

Official Basketball Box Score - Final Ole Miss at Auburn

Officials: Joe Lindsay, Byron Jarrett, Patrick Evans

Ole M	liss - 59		Re	cord: 15	5-3 (2-3	5)													
				FG	3P	FT	Re	bou	Inds	Fo	uls	ΤР	10	то	ет	Blo	cks	+/-	
NO.	Name		Min	M-A	M-A	M-A	OR	DR	тот	PF	FD	15	AS	10	51	BS	BA	+/-	
4	Jaemyn Brakefield	F	23:48	3-10	1-4	0-0	0	2	2	1	0	7	0	1	1	0	1	-10	
33	Moussa Cisse	С	18:11	4-4	0-0	0-0	3	2	5	2	3	8	0	1	0	0	0	-10	
5	Jaylen Murray	G	26:44	3-6	2-5	0-0	1	0	1	1	0	8	3	2	1	0	0	-30	
7	Allen Flanigan	G	28:54	3-10	0-1	4-4	0	4	4	1	5	10	1	3	2	0	1	-21	
11	Matthew Murrell	G	29:39	3-8	0-2	2-2	0	1	1	0	1	8	2	2	3	0	0	-27	
0	Brandon Murray		21:07	1-5	1-3	2-3	1	0	1	2	3	5	1	3	0	1	0	-13	
3	Jamarion Sharp		17:49	2-3	0-0	2-4	5	3	8	2	2	6	1	1	0	2	0	-10	
2	TJ Caldwell		13:20	1-7	0-2	0-0	1	1	2	2	0	2	0	0	2	0	0	-6	
1	Austin Nunez		11:33	0-2	0-0	0-0	1	1	2	1	0	0	3	1	1	0	2	5	
25	Rashaud Marshall		08:56	1-2	0-0	3-5	2	0	2	1	3	5	0	0	0	0	1	7	
Tear	n						2	0	2			0		3				•	1
Tota	ls			21-57	4-17	13-18	16	14	30	13	17	59	11	17	10	3	5	-23	1
							•						Т	echn	ical	Fou	ls::N	ONE	-

Shooting By Period 1st FG% 12-26 46.2% 3PT% 2-9 22.2% FT% 1-2 50% 2nd FG% 9-31 29.0% 3PT% 2-8 25.0% FT% 12-16 75% GM FG% 21-57 36.8% 3PT% 4-17 23.5% FT% 13-18 72.2%

Dead Ball Rebounds: 5, 0

lubu	rn - 82		Re	cord: 16	-2 (5-0)													. –
				FG	3P	FT	Re	bou	nds	Fo	uls	ΤР	٨٩	то	ст	Blo	cks	+/-	
NO.	Name		Min	M-A	M-A	M-A	OR	DR	тот	PF	FD	16	A3	10	51	BS	BA	T /-	1
2	Jaylin Williams	F	21:44	5-7	1-1	2-2	1	0	1	2	2	13	1	1	0	1	0	16	
4	Johni Broome	F	21:15	5-9	1-2	2-2	2	3	5	2	3	13	2	4	3	1	1	13	11
5	Chris Moore	F	15:07	1-2	0-0	0-0	0	0	0	0	0	2	0	1	0	0	0	-7	2
1	Aden Holloway	G	22:01	3-7	1-4	2-2	1	0	1	0	1	9	3	0	1	0	0	14	11
12	Denver Jones	G	20:09	2-4	1-2	0-0	0	1	1	1	0	5	1	1	0	0	0	12	11
10	Chad Baker-Mazara		13:38	2-2	1-1	0-0	0	1	1	1	1	5	2	1	1	0	0	20	
0	K.D. Johnson		18:49	3-8	1-4	1-1	0	2	2	3	2	8	1	1	2	0	1	11	
3	Tre Donaldson		16:57	1-2	1-2	0-0	0	0	0	1	0	3	3	1	1	0	0	9	1
44	Dylan Cardwell		17:43	5-6	0-0	2-2	2	1	3	1	3	12	3	4	1	0	0	10	1
31	Chaney Johnson		18:16	3-4	0-0	0-0	0	5	5	2	0	6	2	1	0	1	0	7	
24	Lior Berman		10:14	1-2	1-2	1-2	1	2	3	3	1	4	0	0	0	0	0	10	
20	Carter Sobera		01:02	0-0	0-0	0-0	0	1	1	0	0	0	0	0	0	0	0	0	
21	Blake Muschalek		01:02	0-0	0-0	0-0	0	0	0	0	0	0	1	0	0	0	0	0	
23	Addarin Scott		01:02	1-1	0-0	0-0	0	0	0	1	0	2	0	0	0	2	0	0	
55	Jalen Harper		01:02	0-1	0-0	0-0	0	0	0	0	0	0	0	0	0	0	1	0	
Tear	n						3	3	6			0		1					
Tota	ls			32-55	8-18	10-11	10	19	29	17	13	82	19	16	9	5	3	23	1

	Shooti	ng By Pe	eriod
1 st	FG%	18-27	66.7%
	3PT%	6-10	60.0%
	FT%	4-4	100%
2 nd	FG%	14-28	50.0%
	3PT%	2-8	25.0%
	FT%	6-7	85.7%
GM	FG%	32-55	58.2%
	3PT%	8-18	44.4%
	FT%	10-11	90.9%

Dead Ball Rebounds: 0, 1

	OLE	AUB	
Biggest lead	2 (1 st 19:27)	35 (2 nd 8:14)	
Best Scoring Run	11(2 nd 1:39)	14(2 nd 12:20)	I
Lead Changes		1	
Times Tied		2	
Time with Lead	00:40	38:05	

Points from	OLE	AUB	B Period by Period Sco					
Turnovers	17	22		1st	2nd	TOT		
Paint	28	42	015	07		50		
Second Chance	17	22	OLE	27	32	59		
Fast Breaks	11	8	AUB	40	00	82		
Bench	18	40	AUB	46	36	02		

Technical Fouls::NONE





01/20/24 Neville Arena, Auburn 2023-24 Men's Basketball

Officials: Joe Lindsay, Byron Jarrett, Patrick Evans

Period 1

AUB	1 Holloway A 2 Williams	J	4 Broome J	5 Moore C	12 Jones D
OLE	4 Brakefield J 5 Murray J		7 Flanigan A	11 Murrell M	33 Cisse M
Game Time	AUB	Score	Diff		OLE
20:00	4 BROOME J jumpball lost			33 CISSE M jumpball won	
19:39	2 WILLIAMS J foul personal (1 - 1)			33 CISSE M foul drawn (1)	
19:27		0-2	-2	11 MURRELL M 2pt FG outsid	e the paint, jump shot made (2)
19:06	2 WILLIAMS J 2pt FG in the paint, layup made (2)	2-2	0		
19:06	1 HOLLOWAY A assist (1)				
18:50				7 FLANIGAN A 2pt FG outside	the paint, jump shot missed
18:46				33 CISSE M offensive rebound	d (1)
18:45		2-4	-2	33 CISSE M 2pt FG second ch	ance in the paint, layup made (2
18:26	2 WILLIAMS J 3pt FG , jump shot made (5)	5-4	1		
18:13				4 BRAKEFIELD J 2pt FG in the	e paint, driving layup missed
18:13	defensive rebound (1)				
17:53	12 JONES D 2pt FG outside the paint, jump shot made (2)	7-4	3		
17:53	4 BROOME J assist (1)				
17:44				4 BRAKEFIELD J 3pt FG , jum	p shot missed
17:40				33 CISSE M offensive rebound	1 (2)
17:34		7-6	1	33 CISSE M 2pt FG second ch	ance in the paint, layup made (4
17:34				7 FLANIGAN A assist (1)	
17:08	2 WILLIAMS J 2pt FG in the paint, dunk, missed				
17:03	4 BROOME J offensive rebound (1)				
17:03	4 BROOME J 2pt FG second chance in the paint, layup made (2)	9-6	3		
16:48		9-9	0	4 BRAKEFIELD J 3pt FG , jum	p shot made (3)
16:48				5 MURRAY J assist (1)	
16:27	5 MOORE C 2pt FG in the paint, driving layup made (2)	11-9	2		
16:05				4 BRAKEFIELD J turnover out	of bounds (1)
16:05	5 MOORE C substitution out				
16:05	10 BAKER-MAZARA C substitution in				
16:05				7 FLANIGAN A substitution ou	t
16:05				33 CISSE M substitution out	
16:05				0 MURRAY B substitution in	
16:05				3 SHARP J substitution in	
15:49	2 WILLIAMS J 2pt FG from turnover in the paint, jump shot mac (7)	^{ie} 13-9	4		
15:49	12 JONES D assist (1)				
15:13				turnover shot clock (2)	
15:13		Time	eout media	•	
15:13	1 HOLLOWAY A substitution out				
15:13	4 BROOME J substitution out				
15:13	12 JONES D substitution out				
15:13	0 JOHNSON K substitution in				
15:13	3 DONALDSON T substitution in				
15:13	44 CARDWELL D substitution in				
15:01	44 CARDWELL D 2pt FG from turnover in the paint, dunk, mad (2)	e 15-9	6		





Officials: Joe Lindsay, Byron Jarrett, Patrick Evans

Game Time	AUB	Score	Diff	OLE
15:01	3 DONALDSON T assist (1)			
14:30		15-11	4	5 MURRAY J 2pt FG in the paint, jump shot made (2)
14:11	2 WILLIAMS J turnover lost ball (1)			4 BRAKEFIELD J steal (1)
14:06	3 DONALDSON T steal (1)			5 MURRAY J turnover bad pass (1)
14:03	0 JOHNSON K 2pt FG fast break from turnover in the paint, driving layup made (2)	17-11	6	
14:03	3 DONALDSON T assist (2)			
14:03	0 JOHNSON K foul drawn (1)			4 BRAKEFIELD J foul shooting (1 - 1)
14:03	2 WILLIAMS J substitution out			
14:03	31 JOHNSON C substitution in			
14:03				4 BRAKEFIELD J substitution out
14:03				7 FLANIGAN A substitution in
14:03	0 JOHNSON K free throw fast break 1 - 1 made (3)	18-11	7	
13:48		18-13	5	3 SHARP J 2pt FG in the paint, alleyoop made (2)
13:48				0 MURRAY B assist (1)
13:19	44 CARDWELL D turnover lost ball (1)			
13:05				3 SHARP J turnover lost ball (1)
12:40	44 CARDWELL D turnover bad pass (2)			
12:40				3 SHARP J substitution out
12:40				33 CISSE M substitution in
12:30				0 MURRAY B turnover bad pass (1)
12:15	0 JOHNSON K 2pt FG from turnover in the paint, driving layup blocked			
12:15				0 MURRAY B block (1)
12:15	offensive rebound (3)			
12:10	44 CARDWELL D foul drawn (1)			7 FLANIGAN A foul personal (1 - 2)
12:02	31 JOHNSON C 2pt FG from turnover second chance outside the paint, jump shot made (2)	20-13	7	
11:39				7 FLANIGAN A 2pt FG outside the paint, jump shot missed
11:34				5 MURRAY J offensive rebound (1)
11:28				turnover shot clock (6)
11:28		Timeou	ıt media	
11:28				11 MURRELL M substitution out
11:28				4 BRAKEFIELD J substitution in
11:02	3 DONALDSON T turnover lost ball (1)			5 MURRAY J steal (1)
10:46		20-16	4	5 MURRAY J 3pt FG from turnover, jump shot made (5)
10:17	44 CARDWELL D 2pt FG in the paint, dunk, made (4)	22-16	6	
10:17	3 DONALDSON T assist (3)			
09:50				5 MURRAY J 3pt FG , jump shot missed
09:47	31 JOHNSON C defensive rebound (1)			
09:43	0 JOHNSON K 3pt FG , jump shot missed			
09:38	44 CARDWELL D offensive rebound (1)			
09:35	0 JOHNSON K 3pt FG second chance, jump shot made (6)	25-16	9	
09:35	10 BAKER-MAZARA C assist (1)			
09:20				4 BRAKEFIELD J 3pt FG , jump shot missed
09:18	defensive rebound (6)			
09:18	3 DONALDSON T substitution out			
09:18	10 BAKER-MAZARA C substitution out			
09:18	31 JOHNSON C substitution out			
09:18	44 CARDWELL D substitution out			





Game Time	AUB	Score	Diff	OLE
09:18	1 HOLLOWAY A substitution in			
09:18	2 WILLIAMS J substitution in			
09:18	4 BROOME J substitution in			
09:18	24 BERMAN L substitution in			
09:18				0 MURRAY B substitution out
09:18				33 CISSE M substitution out
09:18				2 CALDWELL T substitution in
09:18				3 SHARP J substitution in
08:54	4 BROOME J turnover lost ball (1)			7 FLANIGAN A steal (1)
08:47	24 BERMAN L foul shooting (1 - 2)			7 FLANIGAN A foul drawn (1)
08:47	0 JOHNSON K substitution out			
08:47	12 JONES D substitution in			
08:47				7 FLANIGAN A substitution out
08:47				11 MURRELL M substitution in
08:47				3 SHARP J free throw fast break 1 - 2 missed
08:47				offensive dead ball rebound (1)
08:47		25-17	8	3 SHARP J free throw fast break 2 - 2 made (3)
08:30	4 BROOME J 2pt FG in the paint, layup made (4)	27-17	10	
08:01				11 MURRELL M 2pt FG in the paint, layup missed
07:58	4 BROOME J defensive rebound (2)			
07:29	turnover shot clock (6)			
07:29		Timeou	t media	
07:29		Timeou	lineula	2 CALDWELL T substitution out
07:29				7 FLANIGAN A substitution in
07:07	4 BROOME J steal (1)			7 FLANIGAN A turnover lost ball (1)
07:00	4 BROOME J 2pt FG from turnover in the paint, layup blocked			
07:00				3 SHARP J block (1)
07:00	offensive rebound (8)			
06:58	12 JONES D turnover lost ball (1)			
06:39				7 FLANIGAN A 2pt FG from turnover in the paint, layup missed
06:34				3 SHARP J offensive rebound (1)
06:34		27-19	8	3 SHARP J 2pt FG from turnover second chance in the paint, layup made (5)
06:20	4 BROOME J 2pt FG in the paint, jump shot missed			
06:16				4 BRAKEFIELD J defensive rebound (1)
06:11		27-21	6	4 BRAKEFIELD J 2pt FG fast break in the paint, jump shot mad (5)
05:50	12 JONES D 3pt FG , jump shot made (5)	30-21	9	
05:50	1 HOLLOWAY A assist (2)			
05:20				7 FLANIGAN A 2pt FG outside the paint, jump shot missed
05:17	12 JONES D defensive rebound (1)			
04:58	24 BERMAN L 3pt FG , jump shot made (3)	33-21	12	
04:58	1 HOLLOWAY A assist (3)			
04:58				3 SHARP J substitution out
04:58				7 FLANIGAN A substitution out
04:58			<u> </u>	0 MURRAY B substitution in
04:58			<u> </u>	33 CISSE M substitution in
04:43		33-23	10	33 CISSE M 2pt FG in the paint, alleyoop made (6)
				5 MURRAY J assist (2)
04:43				15 MURBAT J ASSIST (2)





Officials: Joe Lindsay, Byron Jarrett, Patrick Evans

<u> </u>			F	Officials: Joe Lindsay, Byron Jarrell, Patrick Evans
Game Time 04:22	AUB	Score	Diff	OLE
				33 CISSE M defensive rebound (3)
04:12				11 MURRELL M 3pt FG , jump shot missed
04:08	24 BERMAN L defensive rebound (1)	05.00	10	
03:53	2 WILLIAMS J 2pt FG in the paint, layup made (9)	35-23	12	
03:53	4 BROOME J assist (2)			
03:53	2 WILLIAMS J foul drawn (1)			5 MURRAY J foul shooting (1 - 3)
03:53		Timeou	t media	
03:53				4 BRAKEFIELD J substitution out
03:53				7 FLANIGAN A substitution in
03:53	2 WILLIAMS J free throw 1 - 1 made (10)	36-23	13	
03:36				0 MURRAY B 2pt FG outside the paint, jump shot missed
03:35				offensive dead ball rebound (2)
03:35	4 BROOME J foul personal (1 - 3)			33 CISSE M foul drawn (2)
03:35	2 WILLIAMS J substitution out			
03:35	31 JOHNSON C substitution in			
03:25	1 HOLLOWAY A steal (1)			5 MURRAY J turnover bad pass (2)
03:05	1 HOLLOWAY A 2pt FG from turnover in the paint, driving layup missed			
03:02	1 HOLLOWAY A offensive rebound (1)			
03:02	1 HOLLOWAY A foul drawn (1)			33 CISSE M foul shooting (1 - 4)
03:02	1 HOLLOWAY A free throw 1 - 2 made (1)	37-23	14	
03:02	4 BROOME J substitution out			
03:02	12 JONES D substitution out			
03:02	24 BERMAN L substitution out			
03:02	0 JOHNSON K substitution in			
03:02	5 MOORE C substitution in			
03:02	44 CARDWELL D substitution in			
03:02				33 CISSE M substitution out
03:02				3 SHARP J substitution in
03:02	1 HOLLOWAY A free throw 2 - 2 made (2)	38-23	15	
02:42		38-25	13	7 FLANIGAN A 2pt FG in the paint, jump shot made (2)
02:42				11 MURRELL M assist (1)
02:24	1 HOLLOWAY A 3pt FG , jump shot missed			
02:20				11 MURRELL M defensive rebound (1)
02:08				5 MURRAY J 3pt FG , jump shot missed
02:04	31 JOHNSON C defensive rebound (2)			
02:01	0 JOHNSON K 3pt FG , jump shot missed			
01:57	44 CARDWELL D offensive rebound (2)			
01:54	1 HOLLOWAY A 3pt FG second chance, jump shot made (5)	41-25	16	
01:54	44 CARDWELL D assist (1)			
01:41	0 JOHNSON K foul personal (1 - 4)			0 MURRAY B foul drawn (1)
01:41	1 HOLLOWAY A substitution out			
01:41	31 JOHNSON C substitution out			
01:41	2 WILLIAMS J substitution in			
01:41	3 DONALDSON T substitution in			
01:41				0 MURRAY B substitution out
01:41				3 SHARP J substitution out
01:41				4 BRAKEFIELD J substitution in
01:41				33 CISSE M substitution in





01/20/24 Neville Arena, Auburn 2023-24 Men's Basketball

Officials: Joe Lindsay, Byron Jarrett, Patrick Evans

Game Time	AUB	Score	Diff	OLE
01:23		41-27	14	7 FLANIGAN A 2pt FG outside the paint, jump shot made (4)
01:01	3 DONALDSON T 3pt FG , jump shot made (3)	44-27	17	
00:39				7 FLANIGAN A 3pt FG , jump shot missed
00:36	defensive rebound (14)			
00:36	5 MOORE C substitution out			
00:36	10 BAKER-MAZARA C substitution in			
00:36				33 CISSE M substitution out
00:36				0 MURRAY B substitution in
00:11	10 BAKER-MAZARA C 2pt FG outside the paint, jump shot made (2)	46-27	19	
00:01				4 BRAKEFIELD J 3pt FG , jump shot missed
00:00	0 JOHNSON K defensive rebound (1)			
	El	ND OF PERIOD		
	A	UB 46-27 OLE		





Ole Miss - 27

Official Basketball Box Score - First Half Ole Miss at Auburn

01/20/24 Neville Arena, Auburn 2023-24 Men's Basketball

Officials: Joe Lindsay, Byron Jarrett, Patrick Evans

			FG	3P	FT	Re	ebou	nds	Fo	uls	ТР	AS	то	ST	Blo	cks	+/-
NO.	Name	Min	M-A	M-A	M-A	OR	DR	тот	PF	FD	IF	AS	10	51	BS	ва	+/-
4	Jaemyn Brakefield F	15:13	2-6	1-4	0-0	0	1	1	1	0	5	0	1	1	0	0	-14
33	Moussa Cisse C	10:18	3-3	0-0	0-0	2	1	3	1	2	6	0	0	0	0	0	-9
5	Jaylen Murray G	20:00	2-4	1-3	0-0	1	0	1	1	0	5	2	2	1	0	0	-19
7	Allen Flanigan G	15:35	2-7	0-1	0-0	0	0	0	1	1	4	1	1	1	0	0	-14
11	Matthew Murrell G	17:19	1-3	0-1	0-0	0	1	1	0	0	2	1	0	0	0	0	-17
0	Brandon Murray	10:41	0-1	0-0	0-0	0	0	0	0	1	0	1	1	0	1	0	-13
3	Jamarion Sharp	09:06	2-2	0-0	1-2	1	0	1	0	0	5	0	1	0	1	0	-8
2	TJ Caldwell	01:49	0-0	0-0	0-0	0	0	0	0	0	0	0	0	0	0	0	-1
Tean	n					0	0	0			0		2				
Tota	ls		12-26	2-9	1-2	4	3	7	4	4	27	5	8	3	2	0	-19

	Shooting By Period										
1 st	FG%	12-26	46.2%								
	3PT%	2-9	22.2%								
	FT%	1-2	50%								
GM	FG%	12-26	46.2%								
	3PT%	2-9	22.2%								
	FT%	1-2	50.0%								

Dead Ball Rebounds: 2, 0

Auburn	- 46	5

Technical Fouls::NONE

			FG	3P	FT	Re	bou	nds	Fo	uls	ТР	AS	то	ST	Blo	ocks	. /
NO.	Name	Min	M-A	M-A	M-A	OR	DR	тот	PF	FD	IF	AS	10	51	BS	BA	+/-
2	Jaylin Williams F	13:21	4-5	1-1	1-1	0	0	0	1	1	10	0	1	0	0	0	13
4	Johni Broome F	11:03	2-4	0-0	0-0	1	1	2	1	0	4	2	1	1	0	1	9
5	Chris Moore F	06:21	1-1	0-0	0-0	0	0	0	0	0	2	0	0	0	0	0	5
1	Aden Holloway G	12:24	1-4	1-3	2-2	1	0	1	0	1	5	3	0	1	0	0	11
12	Denver Jones G	10:32	2-2	1-1	0-0	0	1	1	0	0	5	1	1	0	0	0	9
10	Chad Baker-Mazara	07:24	1-1	0-0	0-0	0	0	0	0	0	2	1	0	0	0	0	9
0	K.D. Johnson	09:28	2-5	1-3	1-1	0	1	1	1	1	6	0	0	0	0	1	10
3	Tre Donaldson	07:36	1-1	1-1	0-0	0	0	0	0	0	3	3	1	1	0	0	8
44	Dylan Cardwell	08:57	2-2	0-0	0-0	2	0	2	0	1	4	1	2	0	0	0	10
31	Chaney Johnson	06:39	1-1	0-0	0-0	0	2	2	0	0	2	0	0	0	0	0	6
24	Lior Berman	06:16	1-1	1-1	0-0	0	1	1	1	0	3	0	0	0	0	0	5
Tear	n					2	3	5			0		1				
Totals 18-27 6-10 4-4						6	9	15	4	4	46	11	7	3	0	2	19
												Т	echr	nical	Fou	ls::N	ONE

Shooting By Period 1st FG% 18-27 66.7% 3PT% 6-10 60.0% FT% 4-4 100% GM FG% 18-27 66.7% 3PT% 6-10 60.0% FT% 4-4 100.0%

Dead Ball Rebounds: 0, 0

	OLE	AUB										
1		-	Points from	OLE	AUB	Period	Period by Period Scoring					
Biggest lead	2 (1 st 19:27)	19 (1 st 0:11)	Turnovers	6	11	i enou	-	1	-			
1	. ,	,	Turnovers				1st	2nd	TOT			
Best Scoring Run	4(1 st 6:11)	6(1 st 15:01)	Paint	16	18		07		50			
Lead Changes	-	1	Second Chance	6	12	OLE	27	32	59			
Times Tied 2		Fast Breaks	3	3		46	26	00				
Time with Lead	00:40	18:05	Bench	5	20	AUB	46	36	82			

BY GENIUS SPORTS



2023-24 Men's Basketball

Officials: Joe Lindsay, Byron Jarrett, Patrick Evans

Period 2

AUB	1 Holloway A 2 Wi	lliams J	4 Broome J	5 Moore C	12 Jones D
OLE	4 Brakefield J 5 Mu	urray J	7 Flanigan A	11 Murrell M	33 Cisse M
Game Time	AUB	Score	Diff	(DLE
20:00	0 JOHNSON K substitution out				
20:00	3 DONALDSON T substitution out				
20:00	10 BAKER-MAZARA C substitution out				
20:00	44 CARDWELL D substitution out				
20:00	1 HOLLOWAY A substitution in				
20:00	4 BROOME J substitution in				
20:00	5 MOORE C substitution in				
20:00	12 JONES D substitution in				
20:00				0 MURRAY B substitution out	
20:00				33 CISSE M substitution in	
19:43	jump ball situation				
19:43	4 BROOME J turnover lost ball (2)			11 MURRELL M steal (1)	
19:29		46-29	17	11 MURRELL M 2pt FG from tu shot made (4)	rnover outside the paint, jum
19:29				5 MURRAY J assist (3)	
19:14	4 BROOME J foul drawn (1)			33 CISSE M foul personal (2 -	1)
19:11	4 BROOME J 2pt FG in the paint, layup made (6)	48-29	19		
19:11	2 WILLIAMS J assist (1)				
18:42				4 BRAKEFIELD J 2pt FG outsic	le the paint, jump shot missed
18:38				33 CISSE M offensive rebound	(4)
18:37				turnover shot clock (9)	
18:37				5 MURRAY J substitution out	
18:37				1 NUNEZ A substitution in	
18:23	1 HOLLOWAY A 3pt FG from turnover, jump shot missed	k			
18:19				1 NUNEZ A defensive rebound	l (1)
18:01				4 BRAKEFIELD J 2pt FG in the	paint, layup blocked
18:01	2 WILLIAMS J block (1)				
18:00				offensive rebound (10)	
17:58		48-31	17	11 MURRELL M 2pt FG second made (6)	d chance in the paint, layup
17:58				1 NUNEZ A assist (1)	
17:27	2 WILLIAMS J 2pt FG in the paint, jump shot missed				
17:26	offensive rebound (16)				
17:13	1 HOLLOWAY A 2pt FG second chance in the paint, driv layup made (7)	^{/ing} 50-31	19		
16:46				7 FLANIGAN A 2pt FG outside	the paint, jump shot missed
16:42	4 BROOME J defensive rebound (3)				
16:38	5 MOORE C 2pt FG in the paint, alleyoop missed				
16:33				4 BRAKEFIELD J defensive rel	oound (2)
16:30		50-33	17	33 CISSE M 2pt FG fast break i	n the paint, dunk, made (8)
16:30				1 NUNEZ A assist (2)	
16:13	5 MOORE C turnover bad pass (1)				
16:13	5 MOORE C substitution out				
16:13	10 BAKER-MAZARA C substitution in				





Officials: Joe Lindsay, Byron Jarrett, Patrick Evans

		-		Officials: Joe Linosay, Byron Jarrell, Patrick Evans
Game Time	AUB	Score	Diff	
16:13				4 BRAKEFIELD J substitution out
16:13				33 CISSE M substitution out
16:13				0 MURRAY B substitution in
16:13				3 SHARP J substitution in
16:01				11 MURRELL M 3pt FG from turnover, jump shot missed
16:01	defensive dead ball rebound (1)			
16:01	4 BROOME J foul drawn (2)			3 SHARP J foul personal (1 - 2)
15:44	10 BAKER-MAZARA C turnover bad pass (1)			7 FLANIGAN A steal (2)
15:35				11 MURRELL M turnover out of bounds (1)
15:35		Timeou	it media	
15:35	1 HOLLOWAY A substitution out			
15:35	2 WILLIAMS J substitution out			
15:35	4 BROOME J substitution out			
15:35	12 JONES D substitution out			
15:35	0 JOHNSON K substitution in			
15:35	3 DONALDSON T substitution in			
15:35	31 JOHNSON C substitution in			
15:35	44 CARDWELL D substitution in			
15:13	31 JOHNSON C 2pt FG from turnover in the paint, dunk, made (4)	52-33	19	
15:13	10 BAKER-MAZARA C assist (2)			
14:56				11 MURRELL M 2pt FG outside the paint, jump shot missed
14:53	10 BAKER-MAZARA C defensive rebound (1)			
14:47	10 BAKER-MAZARA C 3pt FG fast break, jump shot made (5)	55-33	22	
14:47	44 CARDWELL D assist (2)			
14:21				0 MURRAY B 2pt FG in the paint, jump shot missed
14:18	31 JOHNSON C defensive rebound (3)			
14:11	10 BAKER-MAZARA C foul drawn (1)			1 NUNEZ A foul personal (1 - 3)
14:11				1 NUNEZ A substitution out
14:11				7 FLANIGAN A substitution out
14:11				2 CALDWELL T substitution in
14:11				5 MURRAY J substitution in
14:03	44 CARDWELL D 2pt FG in the paint, dunk, made (6)	57-33	24	
14:03	0 JOHNSON K assist (1)			
14:03	44 CARDWELL D foul drawn (2)			0 MURRAY B foul shooting (1 - 4)
14:03	44 CARDWELL D free throw 1 - 1 made (7)	58-33	25	
13:47	10 BAKER-MAZARA C steal (1)		25	0 MURRAY B turnover bad pass (2)
13:20	44 CARDWELL D 2pt FG from turnover in the paint, dunk, made (9)	60-33	27	
13:20	31 JOHNSON C assist (1)			
13:02	3 DONALDSON T foul personal (1 - 1)			3 SHARP J foul drawn (1)
13:02	44 CARDWELL D substitution out			
13:02	4 BROOME J substitution in			
13:02				0 MURRAY B substitution out
13:02				3 SHARP J substitution out
13:02				11 MURRELL M substitution out
13:02				4 BRAKEFIELD J substitution in
13:02				7 FLANIGAN A substitution in
13:02				25 MARSHALL R substitution in
12:59	0 JOHNSON K foul personal (2 - 2)			7 FLANIGAN A foul drawn (2)





Game Time	AUB	Score	Diff	OLE
12:54	0 JOHNSON K steal (1)			7 FLANIGAN A turnover lost ball (2)
12:48	31 JOHNSON C 2pt FG from turnover in the paint, driving layup missed			
12:39	4 BROOME J offensive rebound (4)			
12:39	4 BROOME J 2pt FG from turnover second chance in the paint, layup made (8)	62-33	29	
12:35				Timeout 30 Sec
12:25	0 JOHNSON K steal (2)			7 FLANIGAN A turnover lost ball (3)
12:20	0 JOHNSON K 2pt FG fast break from turnover in the paint, driving layup made (8)	64-33	31	
12:03		64-36	28	5 MURRAY J 3pt FG , jump shot made (8)
11:34	4 BROOME J 2pt FG in the paint, layup missed			
11:31				7 FLANIGAN A defensive rebound (1)
11:23				2 CALDWELL T 2pt FG in the paint, jump shot missed
11:19	31 JOHNSON C defensive rebound (4)			
11:13	4 BROOME J foul drawn (3)			25 MARSHALL R foul shooting (1 - 5)
11:13		Timeou	t media	/
11:13	0 JOHNSON K substitution out			
11:13	3 DONALDSON T substitution out			
11:13	10 BAKER-MAZARA C substitution out			
11:13	31 JOHNSON C substitution out			
11:13	1 HOLLOWAY A substitution in			
11:13	2 WILLIAMS J substitution in			
11:13	12 JONES D substitution in			
11:13	24 BERMAN L substitution in			
11:13				5 MURRAY J substitution out
11:13				1 NUNEZ A substitution in
11:13	4 BROOME J free throw 1 - 2 made (9)	65-36	29	
11:13	4 BROOME J free throw 2 - 2 made (10)	66-36	30	
10:54	24 BERMAN L foul shooting (2 - 3)	00-30	50	7 FLANIGAN A foul drawn (3)
	24 BERMAN LIOUI SHOOLING (2 - 3)	CC 07		
10:54		66-37	29	7 FLANIGAN A free throw 1 - 2 made (5)
10:54				4 BRAKEFIELD J substitution out
10:54				11 MURRELL M substitution in
10:54		66-38	28	7 FLANIGAN A free throw 2 - 2 made (6)
10:41	4 BROOME J turnover bad pass (3)			2 CALDWELL T steal (1)
10:30	4 BROOME J foul shooting (2 - 4)			11 MURRELL M foul drawn (1)
10:30		66-39	27	11 MURRELL M free throw 1 - 2 made (7)
10:30		66-40	26	11 MURRELL M free throw 2 - 2 made (8)
10:09	24 BERMAN L 3pt FG , jump shot missed			
10:06				7 FLANIGAN A defensive rebound (2)
10:02	12 JONES D foul personal (1 - 5)			7 FLANIGAN A foul drawn (4)
10:01	4 BROOME J steal (2)			1 NUNEZ A turnover lost ball (1)
09:42	12 JONES D 2pt FG from turnover in the paint, jump shot missed			
09:41	2 WILLIAMS J offensive rebound (1)			
09:41	2 WILLIAMS J 2pt FG from turnover second chance in the paint, layup made (12)	68-40	28	
09:38	2 WILLIAMS J foul drawn (2)			2 CALDWELL T foul shooting (1 - 6)
09:38				1 NUNEZ A substitution out
09:38				25 MARSHALL R substitution out
09:38				5 MURRAY J substitution in





Game Time	AUB	Score	Diff	Officials: Joe Lindsay, Byron Jarrett, Patrick Ev OLE
09:38				33 CISSE M substitution in
09:38	2 WILLIAMS J free throw 1 - 1 made (13)	69-40	29	
09:29	4 BROOME J steal (3)			11 MURRELL M turnover lost ball (2)
09:23	4 BROOME J turnover lost ball (4)			11 MURRELL M steal (2)
09:15				11 MURRELL M 2pt FG from turnover outside the paint, jump
				shot missed
09:12	24 BERMAN L defensive rebound (2)			
09:12	24 BERMAN L foul drawn (1)			2 CALDWELL T foul personal (2 - 7)
09:12	24 BERMAN L 1&1 free throw 1 made (4)	70-40	30	
09:12	24 BERMAN L 1&1 free throw 2 missed			
09:10	24 BERMAN L offensive rebound (3)			
08:55	4 BROOME J 3pt FG second chance, jump shot made (13)	73-40	33	
08:46				7 FLANIGAN A 2pt FG in the paint, driving layup blocked
08:46	4 BROOME J block (1)			
08:46				offensive rebound (14)
08:38				5 MURRAY J 3pt FG second chance, jump shot missed
08:37				offensive dead ball rebound (3)
08:37	2 WILLIAMS J foul personal (2 - 6)			33 CISSE M foul drawn (3)
08:37				2 CALDWELL T 3pt FG second chance, jump shot missed
08:33	4 BROOME J defensive rebound (5)			
08:14	1 HOLLOWAY A 2pt FG in the paint, driving layup made (9)	75-40	35	
08:12				2 CALDWELL T substitution out
08:12				4 BRAKEFIELD J substitution in
07:54		75-42	33	4 BRAKEFIELD J 2pt FG in the paint, layup made (7)
07:23	4 BROOME J 3pt FG, jump shot missed			
07:19				7 FLANIGAN A defensive rebound (3)
07:15	24 BERMAN L foul shooting (3 - 7)			7 FLANIGAN A foul drawn (5)
07:15		Timeou	t media	
07:15	1 HOLLOWAY A substitution out			
07:15	2 WILLIAMS J substitution out			
07:15	4 BROOME J substitution out			
07:15	12 JONES D substitution out			
07:15	24 BERMAN L substitution out 0 JOHNSON K substitution in			
07:15				
07:15	3 DONALDSON T substitution in			
07:15	5 MOORE C substitution in			
07:15	31 JOHNSON C substitution in			
07:15	44 CARDWELL D substitution in			
07:15				5 MURRAY J substitution out
07:15		-		0 MURRAY B substitution in
07:15		75-43	32	7 FLANIGAN A free throw fast break 1 - 2 made (7)
07:15		75-44	31	7 FLANIGAN A free throw fast break 2 - 2 made (8)
06:59	3 DONALDSON T 3pt FG , jump shot missed			
06:54				7 FLANIGAN A defensive rebound (4)
06:39	44 CARDWELL D steal (1)			33 CISSE M turnover lost ball (1)
06:34	44 CARDWELL D turnover lost ball (3)			11 MURRELL M steal (3)
06:29		75-46	29	7 FLANIGAN A 2pt FG fast break from turnover in the paint, layup made (10)
06:29		1		11 MURRELL M assist (2)





Officials: Joe Lindsay, Byron Jarrett, Patrick Evans

Game Time	AUB	Score	Diff	OLE
06:09				33 CISSE M defensive rebound (5)
06:05				4 BRAKEFIELD J 2pt FG in the paint, jump shot missed
06:01	44 CARDWELL D defensive rebound (3)			
05:47	31 JOHNSON C 2pt FG in the paint, jump shot made (6)	77-46	31	
05:47	44 CARDWELL D assist (3)			
05:32	0 JOHNSON K foul personal (3 - 8)			0 MURRAY B foul drawn (2)
05:32				4 BRAKEFIELD J substitution out
05:32				7 FLANIGAN A substitution out
05:32				11 MURRELL M substitution out
05:32				33 CISSE M substitution out
05:32				1 NUNEZ A substitution in
05:32				2 CALDWELL T substitution in
05:32				3 SHARP J substitution in
05:32				25 MARSHALL R substitution in
05:32				0 MURRAY B 1&1 free throw 1 missed
05:32				3 SHARP J offensive rebound (2)
05:32	31 JOHNSON C foul shooting (1 - 9)			3 SHARP J foul drawn (2)
05:31				3 SHARP J free throw 1 - 2 missed
05:31				offensive dead ball rebound (4)
05:31		77-47	30	3 SHARP J free throw 2 - 2 made (6)
05:16	0 JOHNSON K 2pt FG in the paint, driving layup missed			
05:13	here here here a start here and here an			3 SHARP J defensive rebound (3)
05:10				2 CALDWELL T 2pt FG outside the paint, jump shot missed
05:06				3 SHARP J offensive rebound (4)
05:05				0 MURRAY B 3pt FG second chance, jump shot missed
05:04				0 MURRAY B offensive rebound (1)
05:04	44 CARDWELL D foul personal (1 - 10)			0 MURRAY B foul drawn (3)
05:04		77-48	29	0 MURRAY B free throw 1 - 2 made (1)
05:04		77-49	28	0 MURRAY B free throw 2 - 2 made (2)
04:57	31 JOHNSON C turnover lost ball (1)			1 NUNEZ A steal (1)
04:52		77-51	26	2 CALDWELL T 2pt FG fast break from turnover in the paint, driving layup made (2)
04:52				1 NUNEZ A assist (3)
04:24	44 CARDWELL D turnover lost ball (4)			
04:06				2 CALDWELL T 3pt FG from turnover, jump shot missed
04:01				3 SHARP J offensive rebound (5)
04:00		77-54	23	0 MURRAY B 3pt FG from turnover second chance, jump shot made (5)
04:00				3 SHARP J assist (1)
03:28	0 JOHNSON K turnover bad pass (1)			2 CALDWELL T steal (2)
03:03				0 MURRAY B 3pt FG from turnover, jump shot missed
02:59				2 CALDWELL T offensive rebound (1)
02:57				2 CALDWELL T 2pt FG from turnover second chance in the paint, jump shot missed
02:52				3 SHARP J offensive rebound (6)
02:52				3 SHARP J 2pt FG from turnover second chance in the paint, layup missed
02:51	0 JOHNSON K defensive rebound (2)			
02:34	0 JOHNSON K 3pt FG , jump shot missed			
02:31				3 SHARP J defensive rebound (7)

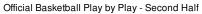


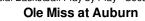


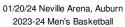
Officials: Joe Lindsay, Byron Jarrett, Patrick Evans

Game Time	AUB	Score	Diff	OLE
02:16	0 JOHNSON K foul drawn (2)			0 MURRAY B foul offensive (2 - 8)
02:16				0 MURRAY B turnover offensive (3)
02:16		Timeou	ut media	· ·
02:16	0 JOHNSON K substitution out			
02:16	3 DONALDSON T substitution out			
02:16	5 MOORE C substitution out			
02:16	1 HOLLOWAY A substitution in			
02:16	10 BAKER-MAZARA C substitution in			
02:16	12 JONES D substitution in			
01:51	12 JONES D 3pt FG from turnover, jump shot missed			
01:46				3 SHARP J defensive rebound (8)
01:41				2 CALDWELL T 2pt FG in the paint, layup missed
01:39				25 MARSHALL R offensive rebound (1)
01:39		77-56	21	25 MARSHALL R 2pt FG second chance in the paint, layup made (2)
01:39	31 JOHNSON C foul shooting (2 - 11)			25 MARSHALL R foul drawn (1)
01:39		77-57	20	25 MARSHALL R free throw 1 - 1 made (3)
01:21	44 CARDWELL D 2pt FG in the paint, layup made (11)	79-57	22	
01:21	31 JOHNSON C assist (2)			
01:21	44 CARDWELL D foul drawn (3)			3 SHARP J foul shooting (2 - 9)
01:21	44 CARDWELL D free throw 1 - 1 made (12)	80-57	23	
01:02	10 BAKER-MAZARA C foul personal (1 - 12)		_	25 MARSHALL R foul drawn (2)
01:02				25 MARSHALL R free throw 1 - 2 missed
01:02				offensive dead ball rebound (5)
01:02	1 HOLLOWAY A substitution out			
01:02	10 BAKER-MAZARA C substitution out			
01:02	12 JONES D substitution out			
01:02	44 CARDWELL D substitution out			
01:02	20 SOBERA C substitution in			
01:02	21 MUSCHALEK B substitution in			
01:02	23 SCOTT A substitution in			
01:02	55 HARPER J substitution in			
01:02		80-58	22	25 MARSHALL R free throw 2 - 2 made (4)
00:43	23 SCOTT A 2pt FG in the paint, layup made (2)	82-58	24	
00:43	21 MUSCHALEK B assist (1)	02-30	24	
00:43	23 SCOTT A foul shooting (1 - 13)			25 MARSHALL R foul drawn (3)
00:32		82-59	23	25 MARSHALL R free throw 1 - 2 made (5)
00:32		02-03	23	25 MARSHALL R free throw 2 - 2 missed
00:32	31 JOHNSON C defensive rebound (5)			
00:30	55 HARPER J 2pt FG in the paint, driving layup blocked			
00:10				3 SHARP J block (2)
00:06				2 CALDWELL T defensive rebound (2)
00:05				1 NUNEZ A 2pt FG in the paint, driving layup blocked
00:05	31 JOHNSON C block (1)			
00:05				25 MARSHALL R offensive rebound (2)
				25 MARSHALL R Onensive rebound (2) 25 MARSHALL R 2pt FG second chance in the paint, layup
00:04				blocked
00:04	23 SCOTT A block (1)			
00:04				1 NUNEZ A offensive rebound (2)
00:02				1 NUNEZ A 2pt FG second chance in the paint, layup blocked











Game Time: 7:30 PM Game Duration: 1:51 Attendance: 9,121

Officials: Joe Lindsay, Byron Jarrett, Patrick Evans

Game Time	AUB	Score	Diff	OLE						
00:02	23 SCOTT A block (2)									
00:00	20 SOBERA C defensive rebound (1)									
	END OF GAME									
	AUB 82-59 OLE									



Official Basketball Box Score - Second Half Ole Miss at Auburn

01/20/24 Neville Arena, Auburn 2023-24 Men's Basketball

Officials: Joe Lindsay, Byron Jarrett, Patrick Evans

~ 1.		~~
ole	Miss	- 3Z

			FG	3P	FT	Re	bou	Inds	Fo	uls	ΤР	AS	то	ст	Blo	ocks	. /	
NO.	Name	Min	M-A	M-A	M-A	OR	DR	тот	PF	FD	18	A3	10	51	BS	BA	+/-	2 ⁿ
4	Jaemyn Brakefield F	08:35	1-4	0-0	0-0	0	1	1	0	0	2	0	0	0	0	1	4	
33	Moussa Cisse C	07:53	1-1	0-0	0-0	1	1	2	1	1	2	0	1	0	0	0	-1	
5	Jaylen Murray G	06:44	1-2	1-2	0-0	0	0	0	0	0	3	1	0	0	0	0	-11	GI
7	Allen Flanigan G	13:19	1-3	0-0	4-4	0	4	4	0	4	6	0	2	1	0	1	-7	
11	Matthew Murrell G	12:20	2-5	0-1	2-2	0	0	0	0	1	6	1	2	3	0	0	-10	
1	Austin Nunez	11:33	0-2	0-0	0-0	1	1	2	1	0	0	3	1	1	0	2	5	
0	Brandon Murray	10:26	1-4	1-3	2-3	1	0	1	2	2	5	0	2	0	0	0	0	
3	Jamarion Sharp	08:43	0-1	0-0	1-2	4	3	7	2	2	1	1	0	0	1	0	-2	
2	TJ Caldwell	11:31	1-7	0-2	0-0	1	1	2	2	0	2	0	0	2	0	0	-5	
25	Rashaud Marshall	08:56	1-2	0-0	3-5	2	0	2	1	3	5	0	0	0	0	1	7	
Tear	n					2	0	2			0		1					
Tota	ls		9-31	2-8	12-16	12	11	23	9	13	32	6	9	7	1	5	-4	
												1	-	nica				

Shooting By Period								
2 nd FG%	9-31	29.0%						
3PT%	2-8	25.0%						
FT%	12-16	75%						
GM FG%	9-31	29.0%						
3PT%	2-8	25.0%						
FT%	12-16	75.0%						

Dead Ball Rebounds: 3, 0

Auburn - 36	
-------------	--

Technical Fouls::NONE

			FG	3P	FT	Re	ebou	nds	Fo	uls	ТР	AS	то	ST	Blo	cks	+/-	Sł
NO.	Name	Min	M-A	M-A	M-A	OR	DR	тот	PF	FD	IP	AS	10	51	BS	ва	+/-	2 nd FC
2	Jaylin Williams F	08:23	1-2	0-0	1-1	1	0	1	1	1	3	1	0	0	1	0	3	3F
4	Johni Broome F	10:12	3-5	1-2	2-2	1	2	3	1	3	9	0	3	2	1	0	4	F
5	Chris Moore F	08:46	0-1	0-0	0-0	0	0	0	0	0	0	0	1	0	0	0	-12	GM FC
1	Aden Holloway G	09:37	2-3	0-1	0-0	0	0	0	0	0	4	0	0	0	0	0	3	3F
12	Denver Jones G	09:37	0-2	0-1	0-0	0	0	0	1	0	0	0	0	0	0	0	3	F
10	Chad Baker-Mazara	06:14	1-1	1-1	0-0	0	1	1	1	1	3	1	1	1	0	0	11	
0	K.D. Johnson	09:21	1-3	0-1	0-0	0	1	1	2	1	2	1	1	2	0	0	1	
3	Tre Donaldson	09:21	0-1	0-1	0-0	0	0	0	1	0	0	0	0	0	0	0	1	
31	Chaney Johnson	11:37	2-3	0-0	0-0	0	3	3	2	0	4	2	1	0	1	0	1	
44	Dylan Cardwell	08:46	3-4	0-0	2-2	0	1	1	1	2	8	2	2	1	0	0	0	
24	Lior Berman	03:58	0-1	0-1	1-2	1	1	2	2	1	1	0	0	0	0	0	5	
20	Carter Sobera	01:02	0-0	0-0	0-0	0	1	1	0	0	0	0	0	0	0	0	0	
21	Blake Muschalek	01:02	0-0	0-0	0-0	0	0	0	0	0	0	1	0	0	0	0	0	
23	Addarin Scott	01:02	1-1	0-0	0-0	0	0	0	1	0	2	0	0	0	2	0	0	
55	Jalen Harper	01:02	0-1	0-0	0-0	0	0	0	0	0	0	0	0	0	0	1	0	
Tean	ı		•	•	-	1	0	1			0		0		-			
Tota	ls		14-28	2-8	6-7	4	10	14	13	9	36	8	9	6	5	1	4	

Shooting By Period								
2 nd FG%	14-28	50.0%						
3PT%	2-8	25.0%						
FT%	6-7	85.7%						
GM FG%	14-28	50.0%						
3PT%	2-8	25.0%						
FT%	6-7	85.7%						

Dead Ball Rebounds: 0, 1

	OLE AUB						
Biggest lead	0 (1 st 20:00)	35 (2 nd 8:14)	•				
Best Scoring Run	11(2 nd 1:39)	14(2 nd 12:20)					
Lead Changes	0						
Times Tied	0						
Time with Lead	00:00	19:29					

OLE	AUB	Period by Period Scoring						
11	11			1st	2nd	TOT		
12	24			07		50		
11	10	0	OLE		32	59		
8	5		A.U.D.	40	00	82		
13	20	AUB		40	30	02		
	11 12 11 8	12 24 11 10 8 5	11 11 12 24 11 10 8 5	11 11 12 24 11 10 8 5 AUB	11 11 1st 12 24 0LE 27 11 10 8 5 AUB 46	11 11 1st 2nd 11 11 1st 2nd 12 24 0LE 27 32 11 10 46 36		

Technical Fouls::NONE

