

2024 AUBURN BASEBALL

AUBURN ATHLETICS COMMUNICATIONS: 392 SOUTH DONAHUE DRIVE || AUBURN, AL 36849 || AUBURNTIGERS.COM || @AUBURN_BASEBALL

20	24 SCH	EDULE	
Day	Date	Opponent	Time/Result
FRI	FEB. 16	EASTERN KENTUCKY	W, 17-6 (7)
SAT	FEB. 17	EASTERN KENTUCKY	W, 6-1
SUN	FEB. 18	EASTERN KENTUCKY	W, 9-1
TUE Fri	FEB. 20 Feb 23	UAB vs. No. 18 Iowa	W, 7-2
Sat	Feb. 24	vs. Wichita State	5 p.m. 11 a.m.
Sun	Feb. 25	vs. No. 10 Virginia	3 p.m.
TUE	FEB. 27	SAMFORD	6 P.M.
FRI	MAR. 1	UCONN	TBA
SAT	MAR. 2	UCONN	1 P.M.
SUN	MAR. 3	UCONN	1 P.M.
TUE WED	MAR. 5 MAR. 6	AIR FORCE AIR FORCE	TBA TBA
FRI	MAR. 8	AUSTIN PEAY	6 P.M.
SAT	MAR. 9	AUSTIN PEAY	1 P.M.
SUN	MAR. 10	AUSTIN PEAY	1 P.M.
Tue	Mar. 12	vs. Troy	6 p.m.
Fri	Mar. 15	at Vanderbilt*	6 p.m.
Sat	Mar. 16	at Vanderbilt*	2 p.m.
Sun	Mar. 17	at Vanderbilt* vs. South Alabama	1 p.m.
Tue THU	Mar. 19 MAR. 21	ARKANSAS*	6 p.m. 6 P.M.
FRI	MAR. 22	ARKANSAS*	2 P.M.
SAT	MAR. 23	ARKANSAS*	1 P.M.
TUE	MAR. 26	JACKSONVILLE STATE	6 P.M.
Thu	Mar. 28	at Texas A&M*	6 p.m.
Fri	Mar. 29	at Texas A&M*	6 p.m.
Sat Tue	Mar. 30 Apr. 2	at Texas A&M* at UAB	7 p.m. 6 p.m.
FRI	APR. 5	TENNESSEE*	6 P.M.
SAT	APR. 6	TENNESSEE*	3:30 P.M.
SUN	APR. 7	TENNESSEE*	1 P.M.
TUE	APR. 9	ALABAMA STATE	6 P.M.
THU	APR. 11	KENTUCKY*	6:30 P.M.
FRI	APR. 12	KENTUCKY* KENTUCKY*	6 P.M.
SAT TUE	APR. 13 APR. 16	GEORGIA TECH	2 P.M. 6 P.M.
Fri	Apr. 19	at Mississippi State*	TBA
Sat	Apr. 20	at Mississippi State*	5 p.m.
Sun	Apr. 21	at Mississippi State*	TBA
TUE	APR. 23	FLORIDA A&M	3 P.M.
Fri	Apr. 26	at LSU*	6:30 p.m.
Sat	Apr. 27	at LSU*	6 p.m.
Sun FRI	Apr. 28	at LSU* OLE MISS*	1 p.m.
SAT	MAY 3 MAY 4	OLE MISS*	6 P.M. 7 P.M.
SUN	MAY 5	OLE MISS*	3 P.M.
Tue	May 7	at Georgia Tech	5 p.m.
Fri	May 10	at Missouri*	6 p.m.
Sat	May 11	at Missouri*	3 p.m.
Sun	May 12	at Missouri*	1 p.m.
Tue	May 14	vs. Samford	6 p.m.
THU	MAY 16	ALABAMA*	6 P.M.
FRI SAT	MAY 17 MAY 18	ALABAMA* ALABAMA*	6 P.M. 2 P.M.
SEC T	OURNAME	NT	
May 2	1-26	SEC Tournament	TBA
NCAA	TOURNAM	1ENT	
	1-June 3	NCAA Regionals	TBA
June 7		NCAA Super Regionals	TBA
June 1	4-24	College World Series	TBA

Home games in **BOLD CAPS**All home games at Plainsman Park | All times central
* SEC game



#14 AUBURN TIGERS (4-0, 0-0 SEC) Head Coach: Butch Thompson (Birmingham-Southern, 1992) Career Record: 299-208-1 (10th season) | Record at Auburn: 260-187-1 (9th season) #18 IOWA HAWKEYES (3-1, 0-0 BIG) Head Coach: Rick Heller (Upper Iowa, 1986) Career Record: 1113-758-4 (37th season) | Record at Iowa: 323-189 (11th season) WICHITA STATE SHOCKERS (2-1, 0-0 AAC) Head Coach: Brian Green (New Mexico State, 1994) Career Record: 251-199-1 (10th season) | Record at Wichita State: 2-1 (1st season) #10 VIRGINIA CAVELIERS (4-0, 0-0 ACC) Head Coach: Brian O'Connor (Creighton, 1993) Career Record: 843-353-2 (21st season) | Record at Virginia: 843-353-2 (21st season)

>> QUICK HITTERS

IOWA

- Auburn is outscoring its opponent 39-10 through four games this season.
- It marks the team's fourth start of 4-0 or better under head coach Butch Thompson.
- The Tigers have allowed two or fewer runs in three straight games.
- The starting rotation combined to go 2-0 with a 1.72 ERA in 15.2 innings last weekend.

3-1, 0-0 BIG

- Auburn has drawn 38 walks in four games 2nd in the SEC and is reaching base at a .451 clip.
- PITCHING MATCHUPS

 FRI
 JR RHP Chase Allsup
 (0-0, 5.79) vs. SO RHP Brody Brecht
 (0-0, 2.08)

 SAT
 R-JR RHP Joseph Gonzalez
 (1-0, 0.00) vs. FR RHP Tommy LaPour
 (0-0, 9.00)

 SUN
 JR LHP Carson Myers
 (1-0, 0.00) vs. TBA

AUBURN	4-0, 0-0 SEC
Team Leaders	
Batting Average:	Two tied (.385)
Runs:	GR OF Bobby Peirce (7)
2B:	Two Tied (2)
HR:	SO C Ike Irish (2)
RBI:	SO C Ike Irish (7)
Stolen Bases:	GR IF Cooper Weiss (6-7)

Team Leaders
Batting Average: JR OF Sam Peterson (.625)
Runs: JR OF Sam Peterson (8)
2B: FR C Reese Moore (4)
HR: JR IF Raider Tello (2)
RBI: JR IF Raider Tello (8)
Stolen Bases: JR IF Raider Tello (6-6)

WICHITA S	TATE 2-1, 0-0 AAC
Team Leaders	
Batting Average:	SR IF/OF Ryan Callahan (.538)
Runs:	SR IF/OF Ryan Callahan (6)
2B:	Six tied (1)
HR:	Two tied (1)
RBI:	Two tied (7)
Stolen Bases:	Two tied (1-1)
VIDCINIA	4-0 0-0 ACC

VIRGINIA	4-0, 0-0 ACC
Team Leaders	
Batting Average:	GR OF Bobby Whalen (.600)
Runs:	Two tied (8)
2B:	SO IF Henry Godbout (4)
HR:	SO OF Harrison Didawick (3)
RBI:	Two tied (7)
Stolen Bases:	JR OF Anthony Stephan (2-2)

POT	POTENTIAL STARTING LINEUP											
Pos.	#	Player	AVG	AB	R	Н	2B	3B	HR	RBI	SB-SBA	BB
С	18	lke Irish	.333	18	4	6	1	1	2	7	0-0	1
1B	26	Cooper McMurray	.077	13	6	1	0	0	1	2	0-0	4
2B	5	Javon Hernandez	.000	11	3	0	0	0	0	2	2-2	4
3B	7	Deric Fabian	.300	10	1	3	0	0	0	6	2-2	3
SS	2	Cooper Weiss	.385	13	2	5	2	0	0	4	6-7	4
LF	21	Mason Maners	.200	15	3	3	1	1	0	0	0-0	4
CF	3	Chris Stanfield	.385	13	6	5	2	1	1	4	2-2	5
RF	27	Bobby Peirce	.286	14	7	4	0	1	1	4	0-1	3
DH	19	Christian Hall	.250	4	2	1	0	0	1	2	0-0	4



AUBURN'S RECORD WHEN...

AUBURN'S RECURD WHEN		
	2024	Under
Overall	2024 4-0	Thompson 260-187-1
SEC	0-0	96-113
Non-Conference	4-0	142-55-1
Postseason	0-0	22-21
Home	4-0	173-83-1
Away	0-0	60-79
Neutral	0-0	23-22
Current streak	W4	W4
Last 5 games		
Last 10 games		
Situational:	2.0	100.00
AU scores first	3-0	168-62
Opp. scores first	1-0	92-125-1
AU scores 4+ runs AU scores 3 runs or less	<u>4-0</u> 0-0	<u>238-86-1</u> 22-101
AU leads after 7 innings	4-0	
8 innings	3-0	<u>211-18</u> 234-14
AU trails after 7 innings	<u> </u>	21-140
8 innings	0-0	8-149
Game tied after 7 innings	0-0	23-25-1
8 innings	<u> </u>	8-17-1
Extra Innings	0-0	13-20
1-run games	0-0	54-49
2-run games	0-0	5-19
3-run games	0-0	27-26
Games decided by 5+ runs	4-0	118-60
vs. LH Starter	3-0	77-56
vs. RH Starter	1-0	184-130-1
More hits than opponent	3-0	192-34
Fewer hits than opponent	1-0	43-140
Hits are tied	0-0	22-14-1
AU has 10+ hits	2-0	158-68-1
Opp. has 10+ hits	0-0	62-115-1
Hit a home run	4-0	179-84-1
Opp. hits a home run	1-0	116-124-1
AU quality start	1-0	73-22
Opp. quality start	0-0	28-66
AU commits no errors	2-0	122-49
Opp. commits no error	1-0	76-96
By Day:		
By Day: Sunday	1-0	39-35-1
Monday	0-0	3-2
Tuesday	1-0	53-21
Wednesday	0-0	20-8
Thursday	0-0	9-18
Friday	1-0	67-42
Saturday	1-0	65-58
Day Games (first pitch before 6 p.m.)	2-0	138-100-1
Night Games (first pitch after 6 p.m.)	2-0	122-87
Doubleheaders	0-0	31-19
By Month:		
February	4-0	54-15-1
March	0-0	87-47
April	0-0	<u>58-60</u>
May	0-0	43-50
_ June	0-0	16-12
By Jersey:		
White	0-0	60-33
Blue	1-0	57-40
Orange	1-0	55-38
Gray	0-0	32-43
Pinstripes	1-0	39-27-1
Cream Throwback	1-0	15-6

UNIVERSITY INFORMATION

Location	Auburn, Ala.
Enrollment	31,526
Founded	October 1, 1856
Nickname	Tigers
Colors	Burnt Orange and Navy Blue
President	Dr. Christopher B. Roberts
Athletics Director	John Cohen
Conference	Southeastern (SEC West)
Stadium / Capacity	Samford Stadium-Hitchcock Field
	at Plainsman Park / 4,403
Ticket Office Phone	855-282-2010

BASEBALL COACHING / SUPPORT STAFF

Head Coach Butch Thompson (Birmingham-Southern, 1992) **Record at Auburn / Seasons** 260-187-1 (.581) / 9th Career Coaching Record / Seasons 299-208-1 (.589) / 10th **Assistant Coach** Karl Nonemaker (Vanderbilt, 2002) **Assistant Coach** Gabe Gross (Auburn, 2012) Everett Teaford (Georgia Southern) Pitching Coach Dir. of Player Development Scott Foxhall (College of Charleston, 1994) Director of Operations Greg Drye (Southern Miss, 1998) Anthony Sandersen (South Dakota State, 2004) **Athletic Trainer** Strength & Conditioning Chris Joyner (Minnesota State - Mankato, 2001)

PROGRAM HISTORY

Modern Era Program Record (si	ince 1949)	2,068-1,420-5 (.592)
College World Series Appearan	ces / Last	6 / 2022
College World Series Record		4-12 (.250)
NCAA Regional Appearances/ I	Last	24 / 2023
NCAA Regional Record		54-47 (.535)
NCAA Super Regional Appeara	nces / Last	4 / 2022
NCAA Super Regional Record		5-6 (.455)
Last Postseason Opponent	Arkansas / 2	2022 College World Series
Result		Lost, 11-1

POSTSEASON HISTORY

College World Series Appearances: 6 (1967, 1976, 1994, 1997, 2019, 2022)

Super Regional Appearances: 4 (1999, 2018, 2019, 2022)

NCAA Regional Appearances: 24 (1963, 1967, 1976, 1978, 1987, 1989, 1993-95, 1997-2003, 2005, 2010, 2015, 2017, 2018, 2019, 2022, 2023)

NCAA Regional Titles: 8 (1967, 1976, 1994, 1997, 1999, 2018, 2019, 2022)

MEDIA RELATIONS

Baseball Contact: George Nunnelley, Asst. Director - Athletics Comm.

Cell: 502-609-9982

Email: gnunnelley@auburn.edu

Twitter: @gnunnelley
Associate AD: Kirk Sampson







	2024 AUBURN BASEBALL ROSTER							
No.	Name	Pos.	CI.	B/T	Ht.	Wt.	Exp.	Hometown (Previous School)
1	Caden Green	IF	Sr.	R/R	6-0	170		Tulsa, Okla. (Seminole State)
2	Cooper Weiss	IF	Gr.	R/R	5-11	201	TR	Fort Myers, Fla. (Miami [OH])
3	Chris Stanfield	OF	So.	R/R	6-2	195	1L	Tallahassee, Fla. (Chiles)
4	Carter Wright	С	Sr.	R/R	5-10	200	1L	Blairsville, Ga. (Iowa Western)
5	Javon Hernandez	IF	Sr.	R/R	5-7	171	TR	Danbury, Conn. (Jacksonville State)
6	Cale Stricklin	С	Fr.	R/R	5-10	197	HS	Watkinsville, Ga. (North Oconee)
7	Deric Fabian	IF	Jr.	R/R	6-3	190	TR	Ocala, Fla. (Florida)
8	Eric Guevara	IF	Fr.	R/R	5-11	204	HS	Parque Lefevre, Pan. (Georgia Premier)
10	Kaleb Freeman	IF/C	Jr.	B/R	6-0	202	JC	Flowery Branch, Ga. (St. John's River State)
11	Gavin Miller	IF	So.	R/R	5-11	202	1L	Oakdale, Pa. (West Allegheny)
12	Drew Nelson	LHP/OF	So.	L/L	5-11	206	1L	Troy, Ala. (Pike Liberal Arts)
13	Ben Schorr	RHP	R-Jr.	R/R	6-1	209	2L	Columbus, Ga. (Columbus)
14	Cade Belyeu	OF	Fr.	L/R	6-4	209	HS	Auburn, Ala. (Auburn)
16	Cole Edwards	OF	Fr.	R/R	6-5	213	HS	Hoover, Ala. (Spain Park)
18	lke Irish	C	So.	L/R	6-2	203	1L	Hudsonville, Mich. (St. Mary's Prep)
19	Christian Hall	IF	Gr.	L/L	6-2	254	TR	Calera, Ala. (UAB)
20	Dylan Watts	RHP	So.	R/R	6-2	187	JC	Enumclaw, Wash. (Tacoma CC)
21	Mason Maners	OF	Sr.	L/R	6-0	191	TR	Vestavia Hills, Ala. (Jacksonville State)
22	Hayden Murphy	RHP/IF	So.	R/R	6-3	191	1L	Chula, Ga. (Tiftarea Academy)
23	Parker Carlson	RHP	Jr.	R/R	6-1	188	2L	Mobile, Ala. (Faith Academy)
24	Carson Myers	LHP	Jr.	L/L	6-2	204	TR	Bowling Green, Ky. (UAB)
25	Tanner Bauman	LHP	Sr.	L/L	6-4	225	1L	Jacksonville, Fla. (St. John's River State)
26	Cooper McMurray	IF	R-Jr.	L/L	6-3	261	1L	Tulsa, Okla. (Kansas)
27	Bobby Peirce	OF	Gr.	R/R	6-0	187	3L	Scottsdale, Ariz. (South Mountain)
29	Christian Herberholz	RHP	R-Sr.	R/R	5-11	195	1L	Scottsboro, Ala. (Southern Union)
32	Griffin Graves	LHP	Fr.	L/L	5-10	184	HS	Jackson, Tenn. (Trinity Christian)
33	Will Cannon	RHP	Jr.	R/R	6-1	201	1L	Phenix City, Ala. (Northwest Florida State)
38	Conner McBride	RHP	Jr.	R/R	6-1	205	JC	San Diego, Calif. (St. John's River State)
40	Cam Tilly	RHP	Fr.	R/R	6-1	201	HS	Newburgh, Ind. (Castle)
41	John Armstrong	RHP	Jr.	R/R	5-11	223	2L	Marietta, Ga. (Harrison)
43	Alex Petrovic	RHP	Fr.	R/R	6-5	232	HS	Cypress, Texas (Concordia Lutheran)
45	Joseph Gonzalez	RHP	R-Jr.		6-4	233	2L	Humacao, P.R. (Leadership Christian Academy)
46	Chase Allsup	RHP	Jr.	R/R	6-2	235	2L	Dothan, Ala. (Dothan)
47	Cameron Keshock	RHP	So.	R/R	6-5	224	1L	Spanish Fort, Ala. (Spanish Fort)
49	Drew Sofield	LHP	Fr.	L/L	6-2	206	HS	Young Harris, Ga. (Towns County)
51	Ty Mauldin	IF		L/R	5-11	187	RS	Trussville, Ala. (Snead State)
52	Sam Robertson	IF	Fr.	R/R	6-2	176	HS	Oxford, Ala. (Oxford)
53	Konner Keplinger	LHP	Fr.	R/L	6-0	183	HS	Morris, Ala. (Mortimer Jordan)
54	Konner Copeland	LHP	5th	L/L	6-2	181	2L	Mobile, Ala. (Pensacola State)
77	Zach Crotchfelt	LHP	Fr.	L/L	6-2	210	HS	Jackson, N.J. (Jackson Memorial)

COACHES & STAFF

UALE	1E3 & 3 I ALL	
30	Butch Thompson	Head Coach
36	Karl Nonemaker	Assistant Coach
39	Gabe Gross	Assistant Coach
17	Everett Teaford	Pitching Coach
	Scott Foxhall	Director of Player Development
	Greg Drye	Director of Operations
	Sara Elizabeth Jackson	Special Assistant to the Head Coach
	Chris Joyner	Strength & Conditioning
	Anthony Sandersen	Athletic Trainer
	Wyn Grantham	Athletic Trainer Intern

PRONUNCIATION GUIDE

Tanner BAUMAN I	BOW-man (of a boat)
Cade BELYEU	Bah-LOO
Eric GUEVARA	Gwe-VAR-ah
JAVON Hernandez	JAY-von
Konner KEPLINGER	Kep-ling-ER
Cameron KESHOCK	KEY-shock
Mason MANERS	MAY-ners
Ben SCHORR	Shore
Cooper WEISS	WHY-ce (like 'ice')





30

BUTCH THOMPSON

HEAD COACH

THE AUBURN SKIPPER

- NIne College World Series appearances / 19 postseason appearances
- 2013 National Runner-up (Mississippi State)
- · 2001 National Champion (Birmingham-Southern)
- 2014 Baseball America/ABCA National Assistant Coach of the Year
- 2006 FCA Coach of the Year
- · Coached 21 pitchers who went on to pitch in the Major Leagues
- Recruited and coached 39 pitchers who were drafted out of college that weren't drafted out of high school

Butch Thompson enters his ninth season at the helm of the program in 2023, posting a record of 256-187-1 in his first eight seasons. He has led the program to the College World Series in two of the last four postseasons.

Butch Thompson was named Auburn's head baseball coach on October 22, 2015 and enters his ninth season with the Tigers in 2024.

Thompson has returned the Tigers to prominence in seven seasons on The Plains as he has guided the team to a 256-187-1 overall record and has advanced to the NCAA Tournament five of the last six postseasons, including three Super Regional appearances in the last five years and two trips to the College World Series in the last four postseasons.

Thompson, who spent three seasons as an assistant coach and recruiting coordinator at Auburn from 2006-08, returned to The Plains after seven seasons at Mississippi State as both associate head coach and pitching coach.

A native of Amory, Miss., Thompson has coached 33 Division I All-Americans and 46 all-conference performers. He has seen 21 of his former pitchers called up to Major League Baseball, including 15 since 2014. Thompson has also turned 39 pitchers who went undrafted out of high school into MLB draft picks.

Along with his pitching pedigree, Thompson is also considered one of the top recruiters in the country. Since 2003, he has secured 16 recruiting classes that were ranked in the top 10 by either Baseball America or Perfect Game, including the program record No. 4 class in 2017 and No. 5 class in 2022. His classes signed from 2006-08 at Auburn each ranked in the top 18 nationally.

In 31 years of coaching at the collegiate level, including 22 in the Southeastern Conference, Thompson has coached nine College World Series participants, including leading the Tigers to the program's first trip to the College World Series in 22 years in 2019 and taking the team back for the second time in three postseasons in 2022. Thompson became one of five active SEC coaches who have taken their program to a pair of College World Series in a three-year span. Thompson has also coached one national champion and a national runner-up, won nine conference championships and made 19 postseason appearances.

Thompson was named the 2006 Fellowship of Christian Athletes SEC Coach of the Year while at Auburn and the 2014 Baseball America and American Baseball Coaches Association (ABCA) National Assistant Coach of the Year while at Mississippi State.

During his tenure with the Tigers, Thompson led the team to three straight NCAA Tournament appearances from 2017-19 for the first time since 2001-03, including back-to-back super regionals in 2018 and 2019 for the first time in program history, and has now hosted back-to-back regionals for the first time in program history.

Auburn's second straight regional host bid in 2023 came thanks to a secondhalf run for the record books, and the Tigers became one of five programs in the country and two in the SEC to host each of the last two seasons.

Auburn posted a league-best 12-3 record in the final five weeks of conference play and finished the SEC season with 17 wins, the most since winning the SEC West in 2010. The Tigers finished top five in the league in back-to-back seasons for the first time since 2002-03. The 12-3 stretch was the program's best since also going 12-3 in the final 15 games of the 2010 season and the nine-game SEC winning streak at the end of the regular season and first game of the SEC Tournament was the team's longest since 1995.

Auburn has finished six of Thompson's eight seasons in the top 25, including three in the top 10. The No. 5 national ranking to finish 2022 was tied for the second highest mark in program history.

In seven seasons at MSU, Thompson made four NCAA regional trips, two Super Regionals, won the SEC Tournament and advanced to the College World Series



finishing as NCAA runner-up in 2013. In three of his last four seasons in Starkville, the Bulldogs' staff ERA finished no higher than 3.06. Thompson's 2013 pitching staff was one of two nationally to finish in the top 15 in ERA, strikeouts per nine innings and hits allowed per nine innings.

In addition to his experience at Auburn and Mississippi State, Thompson also spent four seasons at Georgia from 2002-05, including a trip to the College World Series in 2004. While there, he guided the development of future Major Leaguers Josh Fields, Mitchell Boggs and Brooks Brown.

Thompson launched his coaching career as pitching coach and top assistant at Huntingdon College (Ala.) in 1993, before returning to his alma mater in Birmingham, where he helped lead the Panthers to back-to-back Southern States Conference Championships and in 1995 coached BSC to its first NAIA World Series berth.

Thompson left BSC briefly to serve as head coach at Jefferson State Community College in Birmingham in 1997. While at ISCC, he was honored as the Regional Tournament Coach of the Year, the ABCA Alabama Junior College Coach of the Year and the Southeast Region Coach of the Year after guiding ISCC to a 39-21 mark, the AJCAA Region 22 State Championship and a thirdplace finish in the NJCAA Division II World Series.

He returned to Birmingham-Southern as top assistant the following season, beginning a four-year run during the most successful span in BSC baseball history. The Panthers won 196 games and four TranSouth Conference Championships and made three-consecutive appearances in the NAIA World Series. BSC's 2001 team posted a school-best 55-11 mark and captured the NAIA National Championship.

In 2002, Thompson joined the SEC baseball coaching fraternity as a pitching coach and recruiting coordinator at Georgia and has been a part of the league for the past 22 seasons.

Thompson currently serves as the large-school representative for the Alabama Baseball Coaches Association and is an All-American committee member representing the South region for the American Baseball Coaches Association.

Thompson prepped at Amory (Miss.) High School and later starred as a pitcher at Itawamba (Miss.) Community College from 1989-90. He is a member of both the ICC Athletic Hall of Fame (Class of 2014) and MACCC Hall of Fame (Class of 2021).

Thompson earned a Bachelor's Degree in History at BSC in 1992 and completed a Master's Degree in Sports Administration at UAB in 1996. He is married to the former Robin Ashe of Birmingham, Ala., and they are the parents of three daughters -- Anna, Olivia and Madelyn Gail -- and the grandparents of Mary Gail Moreman.





THE FUTURE OF PLAINMAN PARK

Auburn Athletics finalized plans for the previously approved \$30 million Plainsman Park renovation project last summer.

The renovations are highlighted by the additions of three new premium experiences – the Hall of Fame Club, First Base Club, and Home Plate Club – as well as a unique general admission space atop the War Eagle Wall in left field.



HALL OF FAME CLUB

A tribute to Auburn, Southeastern Conference and Major League Baseball great Frank Thomas, the Hall of Fame Club will add approximately 100 premium seats at field level and is open for the 2024 season. Divided between two tiered rows, these high-end leather seats will offer a dynamic field-level view behind home plate. Club members will have access to a 3,000-square foot climate-controlled club space featuring food, drinks, televisions, restrooms, and indoor seating.



FIRST BASE CLUB

A new three-story structure that will complement Plainsman Park's classic ballpark architecture, the expanded Plainsman Patio and First Base Club will provide a variety of new fan experience offerings, including indoor and outdoor viewing areas, new concession offerings, expanded restrooms, and more. The space will be completed for the 2025 season.


At inner-concourse level, the new covered Plainsman Patio space will provide expanded standing room space, while offering access to an all-new walk-in concession market.

The third level will feature an all-new upscale ballpark experience with the First Base Club. This area is expected to include approximately 200 new seats ranging in type from cushioned chairback seats to outdoor loge seating options, and will offer elevated food and beverage options, a climate-controlled indoor space, as well as private restrooms.



HOME PLATE CLUB

By relocating the existing press box to a new location on the third level of the First Base Club structure, a new high-end club experience will be developed atop the home plate grandstands. With one of the best views in the ballpark, this area is expected to include approximately 50 high-end seats and a climate-controlled environment with access to food, drinks, restrooms, and more premium amenities. This space will be completed prior to the 2025 season.



WAR EAGLE WALL

The experience Auburn fans love within the Tiger Terrace along the third base line will soon be expanded to provide access to a unique experience atop the War Eagle Wall in left field. A general admission space that will be completed for the 2025 season, this project will add a two-tiered terrace atop the wall to provide a one-of-a-kind experience in college baseball.

ENHANCED STUDENT EXPERIENCE

As Auburn University students continue to pack Plainsman Park, the first phase of renovations prior to the 2024 season will provide an enhancement to the current standing room area beyond the right-center field fence. This portion of the project will provide a multi-tiered, elevated platform to bring students closer to the action while providing expanded standing room capacity.

EXPANDED AND RENOVATED TEAM SPACES

The third phase of the project will include upgrades to the student athlete experience through renovated and expanded team spaces. These upgrades include a renovation and expansion of the Tim Hudson Locker Room, a new bullpen and pitching lab, new weight room and nutrition area, new team meeting room, and new coaches' offices. This phase of the project is scheduled to be completed throughout 2025-26.



NATIONAL POLLS

BASEBALL AMERICA

Feb. 19

- 1. Wake Forest
- 2. LSU*
- 3. Arkansas* 4. Oregon State
- 5. Florida
- 6. TCU
- 7. Vanderbilt*
- 8. Tennessee*
- 9 Clemson
- 10. Virginia*
- 11. Texas A&M*
- 12. South Carolina
- 13. Duke
- 14. Texas
- 15. East Carolina
- 16. North Carolina
- 17. Texas Tech
- 18. lowa*
- 19. NC State
- 20. **AUBURN** 21 LIC Irivine
- 22. Indiana
- 23. Costal Carolina
- 24. UCLA
- 25. Dallas Baptist

1. Wake Forest

4. Oregon State

5. Arkansas*

7. Tennessee*

9. Texas A&M*

10. Vanderbilt*

13. East Carolina

14. North Carolina

16. South Carolina

17. N.C. State

18. Alabama*

20. Texas Tech

22. AUBURN

23. Stanford

24. Kentucky*

25. Dallas Baptist

8. Clemson

11. Virginia

12. Duke

15. Texas

19. UCLA

21. lowa³

6. Florida

2. LSU*

3. TCU

NCBWA

Feb. 19

D₁ BASEBALL

Feb. 19

- 1. Wake Forest
- 2. Arkansas*
- 3. LSU*
- 4. Florida
- 5. TCU 6. Vanderbilt*
- 7. Oregon State
- 8. Texas A&M*
- 9 Tennessee*
- 10. Clemson
- 11. East Carolina
- 12. Duke
- 13. NC State
- 14. Virginia*
- 15. North Carolina
- 16. Texas
- 17. Alabama*
- 18. lowa*
- 19. Texas Tech
- 20. UCLA
- 21. South Carolina
- 22. UC Santa Barbara
- 23. Indiana
- 24. Kansas State
- 25. Costal Carolina

USA TODAY

Preseason

- 1. Wake Forest
- 2. LSU*
- 3. Florida*
- 4. Arkansas* 5. TCU
- 6. Vanderbilt*
- 7. Oregon State
- 8. Tennessee*
- 9. Clemson
- 10. Texas A&M*
- 11. Virginia*
- 12. East Carolina 13. Texas
- 14. Duke
- 15. North Carolina
- 16. NC State
- 17. Alabama* 18. UC Santa Barbara
- 18. Costal Carolina
- 20. Iowa
- 21. South Carolina
- 22. Texas Tech
- 23. Stanford
- 24. UCLA
- 25. Northeastern

1. Wake Forest

6. Oregon State

7. Vanderbilt*

8. Texas A&M*

9. Tennessee*

10. Virginia*

11. Clemson

13. N.C. State

14. North Carolina

16. East Carolina

21. UC Santa Barbara

22. Kansas State

25. Ballas Baptist

23. Stanford

24. AUBURN

17. Texas Tech

12. Texas

15. Duke

18. lowa*

19. UCLA 20. South Carolina

3. Arkansas*

2. LSU*

4. TCU

4. Florida

CB FOUNDATION

Feb. 19

NEWS & NOTES SCOUTING THE HAWKEYES

- lowa enters the weekend 3-1, coming off a 20-6 win against Boras Tuesday night.
- The Hawkeyes are hitting .294 as a team, led by Sam Peterson's .625 clip, and have scored 34 runs in four games.
- Friday night starter Brody Brecht struck out 11 and walked six in 4.1 innings in the team's Opening Day win.

SCOUTING THE SHOCKERS

- Led by first-year head coach Brian Green, Wichita State went 2-1 on Opening Weekend vs. Little Rock.
- The Shockers outscored Little Rock 32-5 in the first two games before a one-run loss in the finale.
- Wichita State hit .342 as a team, with three batters hitting .455 or higher, and turned in a 3.12 staff ERA.

SCOUTING THE CAVALIERS

- Coming off a CWS appearance in 2023, Virgina is 4-0 this season and has scored 50 runs in four games.
- The Cavaliers are hitting .374 as a team with 16 doubles, both good for sixth in the country.
- Fourteen pitchers have already seen action in a game this season, including eight who haven't allowed a run.

HOMECOMING TRIP

· Four players in Tanner Bauman, Deric Fabian, Chris Stanfield and Cooper Weiss return to their home state of Florida to compete this weekend.

THOMPSON'S TENURE

- Auburn has hosted back-to-back regionals for the first time in program history and has made a NCAA regional in five of the last six postseasons under Butch Thompson.
- Prior to Thompson's arrival in 2016, Auburn made five tournament appearances in 14 seasons from 2002-15.
- The Tigers have also finished top five in the league in back-to-back years for the first time since 2002-03.
- The team has finished .500 or better in SEC play in four of the last six years under Thompson, and one of the seasons with a sub-.500 SEC record ended in Omaha (2019).
- · Prior to Thompson's arrival, the program had turned in just one such season (2010) in 12 years between 2004-15.

PRESEASON ALL-SEC

- · Ike Irish and Bobby Peirce earned Preseason All-SEC honors as voted on by the league's head coaches.
- · Irish was a first-team honoree at designated hitter/ utility player and Peirce was a second-team outfielder.

MR. ALL-AMERICA

- After becoming Auburn's 20th Freshman All-American in program history a season ago, including the program's first since 2018, Irish garnered Second Team Preseason All-America honors from the NCBWA.
- Irish set Auburn's freshman doubles record (24) and led freshmen nationally in the category.
- He started his sophomore season by going 4-for-5 with a homer and four RBI in the opener vs. EKU.
- · His second homer of the season vs. UAB Tuesday came off the bat at 112 miles per hour.

PERFECT GAME

Feb. 19

- 1. Wake Forest
- 2. Arkansas*
- 3. LSU* 4. Texas A&M*
- 5. TCU
- 6. Florida
- 7. Vanderbilt*
- 8. Oregon State
- 9. Texas
- 10. Virginia*

- 20. NC State

- 24. Dallas Baptist 25. Alabama*

11. Tennessee* 12. South Carolina 13. North Carolina

- 14. AUBURN 15. East Carolina
- 16. UCLA
- 17. Duke 18. Clemson
- 19. lowa*
- 21. Kansas State
- 22. Cal State Fullerton
- 23. Stanford

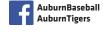
AUBURN IN THE POLLS BA D1 CB NC PG USA

Pre. 23 NR NR 25 15 NR 2/19 20 NR 24 22 14 --













.330+ HIT CLUB

• The Tigers' quartet of Irish (.361), Bryson Ware (.350), Peirce (.343) and Cole Foster (.336) became the program's first quartet of qualified hitters to hit .330 or higher in a season since 2010 and the SEC's first quartet to accomplish the feat since Kentucky did so in 2017.

DIGGIN' THE LONG BALL

- Two of the program's top six home run totals have come in the last three seasons 86 (2021) and 84 (2023) and the team started 2024 with six homers in four games.
- Bryson Ware (24) set Auburn's single-season home run record a season ago, while Sonny DiChiara (22) came one shy of tying the mark the year before.
- Auburn is one of three programs to have a player hit 20 or more home run in each of the last two seasons.

COOP CRUSHES

- Redshirt junior Cooper McMurray, who returned as Auburn's leading home run hitter after hitting 14 a season ago, started the season with a two-run homer vs. EKU.
- Eleven of McMurray's long balls last year came in conference play, tied for the eighth most in the league, and he became Auburn's first player since 2010 with three multi-homer SEC performances.
- His 14 homers in 2023 were the third most by an Auburn newcomer in the BBCOR era -DiChiara (22 in 2022), Julien (17 in 2018).

ARMS APLENTY

 Auburn returns nearly 80 percent of its inning pitched from a season ago, including seven of its top eight innings guys.

CARSON CARVED 'EM UP

- The son of a former Auburn pitching coach, Carson Myers made his debut in the series finale vs. EKU and turned in 6.0 scoreless innings with a career-high eight strikeouts.
- The 6.0 innings were the most by an Auburn pitcher on Opening Weekend since Casey Mize also pitched 6.0 innings in 2018.
- Myers went on to be named the SEC Pitcher of the Week, becoming the first Auburn pitcher to earn the distinction since Joseph Gonzalez in 2022.

WELCOME BACK, GONZO

- Redshirt junior Joseph Gonzalez returned to the Tigers rotation after making only one appearance (Opening Weekend) last year.
- He earned the win in the series-clinching victory against EKU, allowing just one unearned run on two hits in 5.0 innings.
- Gonzalez led Auburn with a 7-4 record and 3.22 ERA in 15 appearances and 14 starts during the team's run to Omaha in 2022.

CANNON THE CLOSER

- Junior right-hander Will Cannon returns to the closer role after ranking tied for fifth in the SEC in the category a season ago.
- Cannon finished the game in 15 of his 20 relief appearances, the fourth most games finished in the league last year.
- He was tabbed to the NCBWA Stopper of the Year Award Preseason Watch List after being named to the midseason list last year.

STOLE A SINGLE-GAME RECORD

- Graduate transfer Cooper Weiss stole four bases in the series finale vs. EKU, setting Auburn's single-game record in the category.
- Auburn has stolen 14 bases through four games, including 11 in the last two games, and ranks second in the SEC in the category.
- The Tigers didn't reach 14 stolen bases last season until Mar. 19 (20 games).

TOP-RANKED TRANSFERS

- Auburn was tabbed by D1Baseball.com to have the No. 14 tranfer class in the country.
- The team's five transfers in the top 130 are tied for the sixth most in the nation.
 - Deric Fabian (Florida): No. 29
 - Mason Maners (Jax State): No. 77
 - Javon Hernandez (Jax State): No. 86
 - Cooper Weiss (Miami [OH]): No. 116
 - Carson Myers (UAB): No. 129

TOP-500 FRESHMEN

• The Tigers have seven freshmen ranked in Perfect Game's preseason top 500.

- Griffin Graves: No. 34 - Cam Tilly: No. 74 - Cade Belyeu: No. 138 - Drew Sofield: No. 144 - Eric Guevara: No. 195 - Cale Stricklin: No. 233

- Sam Robertson: No. 322

STRENGTH OF SCHEDULE

- According to D1Baseball.com's preseason schedule analysis, Auburn is set to play a league-high 33 quad one games in 2024 home games vs. RPI 1-25, neutral site games vs. 1-40, road games vs. 1-60.
- Five of Auburn's opponents are ranked in the preseason top 10 and seven are ranked in the preseason top 20.
- This weekend marks the first two of Auburn's 23 games against teams currently ranked in the top 25 of a major poll.

SECOND HALF SURGE

- Auburn went a league best 12-3 in the second half of SEC play last year, marking the program's best 15-game stretch in conference play since also going 12-3 in 2010.
- The Tigers won five straight SEC series for the first time since 2010 and were one of two teams (Vanderbilt) to win five straight SEC series at any point during the year.

CONGRATS GRADS

• Three Auburn players in Christian Hall, Bobby Peirce and Cooper Weiss have earned their bachelor's degree and will wear the SEC graduate patch throughout the season.

ASSISTANTS OF THE YEAR

- Auburn has three coaches on its current staff who have been named the ABCA National Assistant Coach of the Year in their careers.
 - Butch Thompson (2014)
 - Scott Foxhall (2021)
 - Karl Nonemaker (2022)

MLB EXPERIENCE ON STAFF

- The Tigers coaching staff includes three members with big league experience totaling a combined 19 years of experience.
 - Chris Joyner: 8 years
 - Gabe Gross: 7 years
 - Everett Teaford: 4 years

PACK OUT PLAINSMAN PARK

- Auburn has set back-to-back attendance records with attendance totals of 129,948 (2023) and 127,947 (2022) the last two years.
- Prior to the 2022 season, the previous attendance record from 2004 was 111.627.
- The program has again sold out of season tickets for the fourth straight season and has sold a record number of season tickets.
- All 15 SEC games a year ago were sold out, and three have already sold out this year -Mar. 23 vs. Arkansas, Apr. 6 vs. Tennessee and May 18 vs. Alabama.
- The Opening Day crowd of 4,403 was a program record for Opening Day and the 1,091 students in attendance was an all-time high.

MLB DRAFT HISTORY

- With Cole Foster and Bryson Ware being drafted in the third and eighth rounds, respectively, of last year's MLB Draft, it marked the fifth straight year Auburn had multiple top-10 round draft picks, the longest streak in program history.
- Foster and Ware became the highest-drafted inflied duo since 1979. Chase Isbell was also selected in the 15th round.
- Foster became the eighth Auburn player in the last eight years drafted in the top three rounds. Prior to Butch Thompson taking over in 2016, Auburn's last top-three-round pick came in 2007.
- It marked the 49th consecutive year the Tigers had at least one player selected, tied for the longest active streak in the SEC.

PATH TO THE PROS

- In eight years under Butch Thompson, Auburn has had 39 draft picks, including 18 in the top 10 rounds and 13 in the top five rounds.
- Both top-10 and top-five rounds totals are good for the most in an eight-year span in program history.





THE LAST TIME...

BATTING	SUPERLATIVES
C hitc in a c	72000

6 hits in a game

Reached base 6 times Reached base 7 times

4 runs in a game 5 runs in a game 6 runs in a game

10-game hitting streak 15-game hitting streak 20-game hitting streak 25-game hitting streak 30-game hitting streak

3 doubles in a game 4 doubles in a game

2 triples in a game 3 triples in a game

2 home runs in one game 3 home runs in one game

7 RBI in a game 8 RBI in a game 9 RBI in a game 10 RBI in a game

Grand slam home run Inside-the-park home run HR to begin game Two HR in one inning HR in consecutive at-bats HR in three consecutive at-bats HR in consecutive games HR in three consecutive games HR in three consecutive SEC games HR in four consecutive games HR in four consecutive SEC games HR in five consecutive games Walk-off HR Pinch-hit HR Pinch-hit grand slam HR in first at-bat of season HR in both games of DH

Hit for the cycle

Hit from both sides of plate in same inning Two hits in same inning

Stole home Stole two bases in a game Stole three bases in a game Stole four bases in a game

Hit by a pitch 2 times in a game Hit by a pitch 3+ times in a game

Scored 20 or more runs Scored 25 or more runs Scored 30 or more runs

Scored 5 runs in an Inning Scored 6 runs in an Inning Scored 7 runs in an Inning Scored 8 runs in an Inning Scored 9 runs in an Inning Scored 10+ runs in an Inning Recorded 10+ hits in an Inning

Scored in every inning Recorded 15-19 hits Recorded 20 or more hits

Hit 3 or more home runs in an inning Hit 3 or more home runs in a game Hit 5 or more home runs in a game Hit 7 or more home runs in a game Hit back-to-back home runs Hit back-to-back-to-back home runs

Had 5 doubles Had 6 doubles Had 7 doubles Had 8 doubles Had 9+ doubles

Stole 5 bases in a game Stole 6 bases in a game Stole 7 bases in a game Stole 8 bases in a game

Walked 10+ times Did not strike out in a game Bobby Peirce at Georgia Tech [5-for-5] (4/11/23) Tyler Johnstone vs. Elon [6-for-7, 2B, 3B] (2/25/05)

Kason Howell vs. Florida State [4-5, 2 BB] (6/4/22) Brody Moore vs. Florida State [5-5, 2BB] (6/4/22)

Bobby Peirce vs. #1 LSU (5/7/23) Sonny DiChiara vs. Florida State (6/4/22) Bryson Ware vs. Alabama A&M (2/24/21)

Bobby Peirce, 11 games (3/28-4/15/23) Bryson Ware, 18 games (3/14-4/14/23) A. Grier, 22 games, (5/31/15-3/22/16) Justin Fradejas, 27 games (3/23-5/7/10) Casey Dunn, 31 games (2/22 [G1]-4/15/97)

> Kason Howell at Ole Miss (5/12/23) Ken Dempsey vs. Georgia (1971)

Kason Howell vs. #1 LSU (5/7/23)

Cole Foster at Ole Miss (5/12/23) Cole Foster vs. Southeastern (6/3/22)

Justin Kirby vs. USC (2/26/23) Justin Bryant at Georgia (3/19/10) Cole Foster vs. Southeastern (6/3/22) Bob Berry vs. Huntington (4/15/82)

Cooper McMurray at Ole Miss (5/13/23) Kason Howell vs. Southeastern (3/11/23) Ryan Bliss vs. #11 Ole Miss (5/25/21) Cole Foster vs. Southeastern [1st] (6/3/22) Cooper McMurray vs. Mississippi State (4/23/23) Vs. Mississipp 1 date (4/23/25) Edouard Julien (2/20-22/19) Bryson Ware (5/24-25/23) Bryson Ware (5/23-25/23) Ike Irish (5/12-19/23) Cooper McMurray (4/18-23/23) Mike Bianucci (5/2-9/08) Tim Lemons (4/6-10/85) Kason Howell vs. Yale (G1 - 2/26/22) Cam Hill vs. Kentucky (3/26/21 Edouard Julien vs. BYU (C1 - 3/3/18) Steven Williams vs. Longwood (2/17/18) Bryson Ware vs. Missouri (5/19/23)

Judd Ward [3B, 1B, HR, 2B] vs. Illinois-Chicago (G1 - 2/15/20)

Cole Foster [1st inn.] vs. Southeastern (6/3/22) Chris Stanfield [1B, 1B] at Ole Miss [5th] (5/13/23)

Josh Hall vs. Kansas State (2/20/22) Cole Foster vs. Samford (4/18/23) Chris Stanfield vs. Alabama (5/25/23) Cooper Weiss vs. Eastern Kentucky (2/18/24)

> Cole Foster vs. Missouri (5/23/23) Dan Glevenyak at Alabama (4) (4/11/14)

> > 21 vs. Florida State (6/4/22) 25 vs. Longwood (2/17/18) 33 vs. Alabama A&M (2/24/21)

5, vs. Eastern Kentucky (6th) (2/16/24) 6, at Ole Miss (5th) (5/13/23) 7, vs. Mississippi State (9th) (4/23/23) 8, at UAB (5th) (3/19/19) 9, vs. Rhode Island (1st) (G1 - 3/5/22) 11, vs. Florida A&M (1st) (3/1/23) 11, vs. Furman (5th) (2/12/00) vs. Coppin State (3/18/14)

17, at Ole Miss (5/12/23) 20, at Ole Miss (5/13/23)

3, vs. Florida A&M [1st] (3/1/23) 3, vs. Vanderbilt (5/24/23) 5, at #2 South Carolina (4/30/23 7, vs. Southeastern (6/3/22 B. Ware & I. Irish vs. Missouri (6th) (5/19/23 Bliss, Miller & Woley vs. Texas A&M (1st) (5/15/21)

> 5, vs. Missouri (5/23/23) 6, vs. Missouri (5/20/21) 7, vs. Chicago State (3/8/20) 8, vs. Lipscomb (3/4/23) 11, vs. Alabama A&M (2/24/21)

5, vs. Bethune-Cookman (5/6/14) 6, vs. Eastern Kentucky (2/18/24) 7, vs. Presbyterian (5/8/12) 8, vs. Alcorn State (2/22/12)

10, vs. UAB (2/20/24) vs. Belmont (3/11/12)

PITCHING SUPERLATIVES

INDIVIDUAL

Casey Mize vs. Northeasterm (3/9/18) (combined) Mike Mueller [2.0], Lee Carter [1.0], Brandon Channell [1.0], Reid Price [1.0], Andrew Skinner [1.0], Arnold Nine-inning no-hitter Nine-inning no-hitter (combined) Hughey [1.0], Ken Clayton [1.0], Cory Dueitt [0.2], Sean Jones [0.1] vs. UAB (3/19/02)

Seven-inning no-hitter Jason Johnson vs. LaGrange College (4/30/91)

Eric Brandon vs. Murray State (3/2/02) Nine-inning perfect game Seven-inning perfect game Jason Johnson vs. LaGrange College (4/30/91)

Nine-inning one-hitter (individual) Keegan Thompson vs. Presbyterian (3/1/14) Tanner Burns [7.0], Cody Greenhill [2.0] vs. Chicago State (3/6/20) Kevin Davis [3.2], Jacob Milliman [1.1], vs. Radford Nine-inning one-hitter (combined) Five-inning one-hitter (2/22/15)

Nine-inning two-hitter Tanner Burns [9.0] vs. Cincinnati (3/1/19)

Complete game Drew Nelson vs. North Alabama [7] (3/28/23) Jack Owen vs. UTSA (3/9/19) K. Thompson vs. Arkansas & LSU (4/4 & 4/11/15) Complete game shutout Consecutive complete games

Struck out 10 batters 10 by Tommy Vail vs. Mississippi State (4/21/23) 11 by Jordan Armstrong vs. Yale (2/25/22) 12 by Casey Mize at Kentucky (3/23/18) Struck out 11 batters Struck out 12 batters Struck out 13 batters 13 by Casey Mize vs. Texas A&M (3/16/18) 15 by Tanner Burns vs. Cincinnati (3/1/19) Struck out 15 batters

Struck out 15+ batters

16, Bright [8], Sheehan [3], Burkhalter [5] vs. Stanford (6/20/22) 20, Fuller [4], Watson [4], Anderson [3], Greenhill [4], Skipper [3], Wade [2] vs. #9 Arkansas (4/5/19) es vs. Ga State, at Missouri (4/5-7/16) Struck out 20+ batters Struck out 15 batters consecutive games

vs. da State, at Missouri (4/5-7/16) 4-0 vs. Missouri (5/19/23) 16-0 / 12-0 [7] vs. Rhode Island (3/5/22) 2-0 vs. UT Martin / 6-0 vs. UTSA / 5-0 vs. UTSA (3/6-9/19) 4-0 vs. Missouri (5/19/23) ne road 3-0 at Missouri (5/19/23) Shut out an opponent Consecutive shutouts Three straight shutouts Shut out an SEC opponent
Shut out an SEC opponent on the road
Consecutive SEC shutouts
Consecutive SEC shutouts on the road

5-0 and 4-0 at Miss. State (3/27-28/15) 5-0 and 4-0 at Miss. State (3/27-28/15) 3-0 vs. #1 LSU (5/5/23) Was shut out vs. #24 Missouri (4/1/18) Was held to one hit Was no hit vs. #13 Arkansas (5/25/17)

FIELDING SUPERLATIVES

2 errors in a game 3 errors in a game 4 errors in a game

3 double plays turned in a game 4 double plays turned in a game 5 double plays turned in a game

Triple play (Auburn) Triple play (Opponent)

Threw a runner out at HP to end game

vs. Memphis (5/22/78) at Florida [4th] (3/15/08)

lake Wyandt vs. #1 Ole Miss (3/17/22)

Luke Jarvis vs. Presbyterian (3/11/17)

Brett Burnham at Alabama (4/5/00)

vs. Eastern Kentucky (2/17/24)

at #1 Arkansas (4/3/21)

never

Bryson Ware at Mississippi State (4/17/22)

MISC. SUPERLATIVES

15 (2/24-3/22/19) 15 (2/24-3/22/19) Won 10 or more consecutive games Won 15 or more consecutive games Won 8 or more consecutive SEC games 9 (5/6-23/23 5 (4/2-11/21) Lost 5 or more consecutive games

Home winning streak 21 (1964-66) 14 (1967/1995) Road winning streak Season-opening winning streak 17 (2/7-3/5/97)

Extra-innings victory 7-6, vs. Georgia [11 inn] (3/23/23) Extra-innings loss 3-6, vs. Penn [11 inn] (6/2/23)

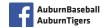
vs. Eastern Kentucky (2/16-18/24) Swept a 3-game series at Ole Miss (5/12-13/23) at Ole Miss (5/12-13/23) vs. Missouri (5/19-20/23) Swept a road series Swept a road SEC series Swept a SEC series Swept a 4-game series Rhode Island (3/4-6/22) Swept a doubleheader vs. Missouri (5/19/23)

Allowed 3 runs or fewer in a three-game series 2, vs. Chicago State (3/6-8/20) 3, vs. Rhode Island (3/4-6/22) 3, vs. Miss. State (3/27-29/15) Allowed 3 runs or fewer in a four-game series Allowed 3 runs or fewer in a SEC series Allowed 4 runs or fewer in a series 3, vs. UTSA (3/8-9/19) Allowed 4 runs or fewer in a SEC series Allowed 3 runs or fewer in a road series 4, vs. Georgia (4/23-25/15) 3, vs. Miss. State (3/27-29/15) Allowed 3 runs or fewer in a SEC road series 3, vs. Miss. State (3/27-29/15)

Overcome a deficit of 7+ runs 7 runs, [0-7] vs. Mississippi State (4/23/23)

Won a 1-0 game vs. Mercer (5/30/15) [NCAA Regional] vs. Ohio State (2/15/14) Lost a 1-0 game

Walk-off win vs. Mississippi State [9 inn.] (4/23/23) at Georgia Tech [10 inn.] (4/11/23) Walk-off loss





HITTER PROFILES

7 • DERIC FABIAN

ΙF

6-3 • 190 • JR • Ocala, FL • Florida

- Has driven in mulitple runs in back-to-back games Went 3-for-4 with 3 RBI in the series finale vs. EKU
- Rated by D1 Baseball as the No. 29 transfer entering the season

CA	R	Ε	ΕF	₹	S	Т	A.	T	15	TI	CS	•

YEAR	AVG	GP-GS	AB	R	н	2B	3B	HR	RBI	SB-A
2022*	.218	46-43	142	25	31	4	0	4	22	4-4
2023*	.289	22-10	38	9	11	0	0	2	10	5-5
2024	.300	3-3	10	1	3	0	0	0	6	2-2
TOTAL	.237	71-56	190	35	45	4	0	6	38	11-11

CAREER HIGHS SEASON HIGHS AB: 4, two times 5, three times R: 1, vs. EKU (2/16) 2, five times H: 3. vs. EKU (2/18) 3. three times 2, vs. Florida A&M (3/2/22) 1, six times 4, vs. Vanderbilt (5/12/23) HD: --**RBI:** 3, vs. EKU (2/18)

1 • CADEN GREEN

ΙF

5-11 • 170 • SR • Tulsa, OK • Seminole State

CA	RFFR	STATISTICS	

YEAR	AVG	GP-GS	AB	R	Н	2B	3B	HR	RBI	SB-A
2023	.211	51-48	147	23	31	4	0	2	21	2-3
2024	.000	1-1	2	1	0	0	0	0	0	0-0
TOTAL	.208	52-49	149	24	31	4	0	2	21	2-3

SEASON HIGHS	CAREER HIGHS
AB: 2, vs. EKU (2/17)	6, vs. Georgia Tech (3/14/23)
R: 1, vs. EKU (2/17)	2, three times
H:	2, five times
2B:	1, four times
HR:	1, two times
RBI:	2, two times

19 • CHRISTIAN HALL IF/OF

6-2 • 254 • SR • Calera, AL • UAB/UT Martin

Homered and walked three times in the finale vs. EKU

Ranks top five among SEC players in career hits (188), RBI (130) and games played (170)

CAREER STATISTICS

YEAR	AVG	GP-GS	AB	R	н	2B	3B	HR	RBI	SB-A
2020*	.368	15-15	57	13	21	2	0	2	9	0-0
2021*	.271	47-47	170	32	46	9	0	9	37	1-1
2022**	.370	53-50	189	38	70	9	2	11	48	0-0
2023**	.258	53-53	194	21	50	10	0	8	34	0-0
2024	.250	2-2	4	2	1	0	0	1	2	0-0
ΤΩΤΔΙ	306	170-167	614	106	188	30	2	31	130	1-1

SEASON HIGHS	CAREER HIGHS
AB: 2, two times	5, 10 times
R: 2, vs. EKU (2/18)	5, at Grambling (3/27/21)
H: 1, vs. EKU (2/18)	5, at Grambling (3/27/21)
2B:	2, two times
HR: 1, vs. EKU (2/18)	2, three times
RBI: 2, vs. EKU (2/18)	8, at Arkansas State (2/27/21)

5 • JAVON HERNANDEZ ΙF

5-7 • 171 • SR • Danbury, CT • Jax State

- Drew 3 BB and dropped down a sac bunt vs. UAB Rated by D1 Baseball as the No. 20 third baseman and
- No. 87 transfer entering the season

CAREER STATISTICS

YEAR	AVG	GP-GS	AB	R	н	2B	3B	HR	RBI	SB-A
2023*	.397	56-56	224	59	89	11	3	7	49	11-12
2024	.000	4-4	11	3	0	0	0	0	4	2-2
TOTAL	.379	60-60	235	62	89	11	3	7	53	13-14

SEASON HIGHS AB: 5, vs. EKU (2/18) R: 2. vs. EKU (2/16) H: --2B: --

HR: --**RBI:** 2, vs. UAB (2/20)

CAREER HIGHS 6, vs. Bradley (3/3/23) 4 at Bellarmine (3/25/23) 5, vs. Jacksonville (4/15/23) 2, at Liberty (5/5/23) 1 seven times 4, two times

18 • IKE IRISH

6-2 • 203 • SO • Hudsonville, MI • St. Mary's Prep

- · Went 4-for-5 with a HR and four RBI in the opener
- Homered for the 2nd time vs. UAB (112 mph exit velo)
- NCBWA Second Team Preseason All-America First Team Preseason All-SEC (DH/UTL)
- Rated by D1 Baseball as the No. 14 catcher and by PG as the No. 3 sophomore/No. 6 prospect for the 2025 draft

CAREER STATISTICS

YEAR	AVG	GP-GS	AB	R	Н	2B	3B	HR	RBI	SB-A
2023	.361	58-58	238	48	88	24	1	6	50	3-3
2024	.333	4-4	18	4	6	1	1	2	7	0-0
TOTAL	.359	62-62	256	52	92	25	2	8	57	3-3

SEASON HIGHS **CAREER HIGHS** AB: 5. two times 6, vs. Georgia Tech (3/14/23) R: 3. vs. EKU (2/16) 3. four times H: 4, vs. EKU (2/16) 4, three times 2B: 1, vs. EKU (2/16) 2. four times HR: 1, two times 1, eight times **RBI:** 4, vs. EKU (2/16) 5, vs. North Alabama (3/28/23)

21 • MASON MANERS

6-0 • 191 • SR • Vestavia Hills, AL • Jax State

- Went 2-for-4 with a 2B in the season opener
- Reached base three times in the finale
- Rated by D1 Baseball as the No. 63 outfielder and No. 78 transfer entering the season

CAREER STATISTICS

YEAR	AVG	GP-GS	AB	R	Н	2B	3B	HR	RBI	SB-A	
2021*	.294	15-9	34	8	10	1	0	0	4	1-1	
2022*	.335	49-43	164	37	55	12	2	4	31	5-7	
2023*	.346	57-57	217	63	75	12	3	12	45	4-4	
2024	.250	3-3	12	3	3	1	1	0	0	0-0	
2024	.200	4-4	15	3	3	1	1	0	0	0-0	
TOTAL	.333	125-113	430	111	143	26	6	16	80	10-12	
SEAS0	N HIG	HS							C	AREER HI	GHS

SEASON HIGHS AB: 4, three times R: 2, vs. EKU (2/16) 4. at North Alabama (4/28/22) H: 2. vs. EKU (2/16) **2B:** 1, vs. EKU (2/16) HR: --

RRI: --

3, at Bellarmine (5/20/22) 2, two times 6. at Eastern Kentucky (5/8/22)

6, two times

IF

CAREER HIGHS

3. three times

0F

6-3 • 261 • R-IR • Tulsa, OK • Kansas Rated by D1 Baseball as the No. 24 first baseman

26 • COOPER McMURRAY

entering the season His 14 HR last year were the third most by an Auburn newcomer in the BBCOR era - DiChiara (22), Julien (17)

CAREER STATISTICS

YEAR	AVG	GP-GS	AB	R	Н	2B	3B	HR	RBI	SB-A
2022*	.248	42-33	113	16	28	6	0	9	19	0-0
2023	.272	43-41	136	37	37	6	0	14	49	1-1
2024	.077	4-4	13	6	1	0	0	1	2	0-0
TOTAL	.252	89-78	262	59	66	12	0	24	70	1-1

SEASON HIGHS **CAREER HIGHS** AB: 4, two times 6, vs. Oklahoma (4/23/22) R: 3, vs. EKU (2/16) 3. three times H: 1, vs. EKU (2/17) 3, three times 2B: -1. 12 times HR: 1, vs. EKU (2/17) 2, four times **RBI:** 2, vs. EKU (2/17) 5, two times

11 • GAVIN MILLER

5-11 • 202 • SO • Oakdale, PA • West Allegheny

 Started two of four games at DH and has reached base in 5 of 8 plate appearances (1 H, 4 BB)

CAREE	CAREER STATISTICS												
YEAR	AVG	GP-GS	AB	R	Н	2B	3B	HR	RBI	SB-A			
2023	.273	14-4	22	3	6	2	0	0	2	0-0			
2024	.250	2-2	4	2	1	0	0	0	1	0-0			
TOTAL	.269	16-6	26	5	7	2	0	0	3	0-0			

SEASON HIGHS

5, vs. Georgia Tech (3/14/23)
2, vs. Georgia Tech (3/14/23)
2, vs. Georgia Tech (3/14/23)
1, two times
2, vs. Georgia Tech (3/14/23)

27 • BOBBY PEIRCE

6-0 • 187 • GR • Scottsdale, AZ • S. Mountain

- · Tripled and homered in the middle game vs. EKU
 - Second Team Preseason All-SEC (OF)
- Rated by D1 Baseball as the No. 44 outfielder entering the season

CAREER STATISTICS

ı	YEAR	AVG	GP-GS	AB	R	Н	2B	3B	HR	RBI	SB-A
	2021	.200	8/2	15	3	3	1	0	0	4	0-0
	2022	.284	48-38	162	33	46	7	4	10	31	5-6
ı	2023	.343	46-45	181	43	62	10	2	5	26	4-5
ı	2024	.286	4-4	14	7	4	0	1	1	4	0-1
ı	TOTAL	.309	106-89	372	86	115	18	7	16	65	9-12

SEASON HIGHS **CAREER HIGHS** AB: 4. two times 5, 16 times 4. vs. LSU (5/7/23) R: 2, three times H: 2, vs. EKU (2/17) 5, at Georgia Tech (4/11/23) 1, 18 times 2R: -HR: 1. vs. EKU (2/17) 1. 16 times **RBI:** 3, vs. EKU (2/17) 3, five times

3 • CHRIS STANFIELD

OF

6-2 • 195 • SO • Tallahassee, FL • Chiles

- Has an extra-base hit in all four games so far
- Hit a three-run homer and drove in a career-high four runs in the season opener
- Accounted for the cycle with his first four hits
- Rated by D1 Baseball as the No. 76 outfielder entering the season

CAREER STATISTICS

YEAR	AVG	GP-GS	AB	R	Н	2B	3B	HR	RBI	SB-A
2023	.280	50-40	164	33	46	8	2	3	22	9-11
2024	.385	4-4	13	6	5	2	1	1	4	2-2
TOTAL	200	E4 44	177	20	E1	10	2	1	20	11 10

SEASON HIGHS CAREER HIGHS AB: 4, vs. EKU (2/18) 6, two times R: 2. three times

3. two times H: 2, vs. EKU (2/17) 3, at Ole Miss (5/13/23) **2B:** 1, two times 1, 10 times HR: 1, vs. EKU (2/16) 1 four times RBI: 4, vs. EKU (2/18) 4, vs. EKU (2/18/24)

2 · COOPER WEISS

IF

5-11 • 201 • GR • Fort Myers, FL • Miami [OH]

- Tied for the team lead with five hits opening weekend Went 3-for-3 and set the program record with four
- stolen bases in the series finale Rated by D1 Baseball as the No. 28 shortstop and No. 117 transfer entering the season
- 2023 MAC Defensive Player of the Year

CAREER STATISTICS

YEAR	AVG	GP-GS	AB	R	Н	2B	3B	HR	RBI	SB-A
2020*	.372	15-12	43	13	16	5	0	2	14	5-6
2021*	.208	44-44	144	27	30	6	4	3	24	1-2
2022*	.222	32-19	72	15	16	2	1	1	12	2-2
2023**	.303	53-53	201	48	61	15	1	12	46	17-18
2024	.385	4-4	13	2	5	2	0	0	4	6-7
TOTAL	271	140 177	477	105	120	20	-	10	100	24 25

TOTAL .271 148-132 473 105 128 30 6 18 100 31-35 **CAREER HIGHS SEASON HIGHS** AB: 5, vs. EKU (2/16) 6, three times R: 2, vs. EKU (2/18) 4, vs. Kent State (4/22/23) H: 3, vs. EKU (2/18) 3, 10 times 2. three times 2B: 1, two times 2, at N. Kentucky (4/12/23) RBI: 3, vs. EKU (2/16) 6, at Georgia State (5/2/21)

4 · CARTER WRIGHT

5-10 • 200 • SR • Blairsville, GA • Iowa Western

CAREER STATISTICS

YEAR	AVG	GP-GS	AB	R	н	2B	3B	HR	RBI	SB-A
2021*	.353	43-/	119	34	42	8	0	0	27	0-0
2022*	.371	39-/	124	29	46	9	1	1	43	4-4
2023	.200	19-7	30	3	6	0	0	0	7	0-0
TOTAL	.344	99-7	273	66	94	17	1	1	77	4-4

-4 **SEASON HIGHS CAREER HIGHS** AB: -4, three times R: --1. three times H: --2, vs. S. Alabama (3/21/23) RRI: -2. two times





PITCHER PROFILES

46 • CHASE ALLSUP RHP

6-2 • 235 • JR • Dothan, AL • Dothan

- Struck out five in 4.2 inning in his second straight Opening Day start
- Rated by D1 Baseball as the No. 60 starting pitcher and by PG as the No. 82 junior entering the season

CA	١R	El	ER	S	TA	T	IS.	П	CS

YEAR	ERA	W-L	G/S	IP	н	R	ER	BB	K	BAA	
2022	3.38	1-0	23/0	29.1	24	15	11	17	36	.226	
2023	5.47	1-2	20/8	49.1	53	33	30	33	49	.273	
2024	5.79	0-0	1/1	4.2	5	5	3	0	5	.250	
TOTAL	4.75	2-2	44/9	83.1	82	53	44	50	90	.256	

CAREER HIGHS SEASON HIGHS IP: 4.2, vs. EKU (2/16) 7.0, vs. Missouri (5/19/23) H: 5. vs. EKU (2/16) 5 three times R: 5. vs. EKU (2/16) 6. at Georgia Tech (4/11/23) ER: 3, vs. EKU (2/16) 6, at Georgia Tech (4/11/23) K: 5, vs. EKU (2/16) 7, vs. Missouri (5/19/23) 4, two times PC: 81, vs. EKU (2/16) 101, vs. Missouri (5/19/23)

41 • IOHN ARMSTRONG RHP

5-11 • 223 • IR • Marietta, GA • Harrison

- Stranded the bases loaded in the 7th inning of the middle game vs. EKU
- His 42 appearances the last two seasons are second on the team to Allsup (44)

CAREER STATISTICS

YEAR	ERA	W-L	G/S	IP	Н	R	ER	BB	K	BAA	
2022	4.26	1-0	19/0	19.0	20	13	9	11	21	.294	
2023	5.40	6-2	22/1	36.2	38	27	22	20	34	.266	
2024	0.00	0-0	1/0	1.2	0	0	0	2	2	.000	
TOTAL	4.87	7-2	42/1	57.1	58	40	31	33	57	.270	
	2022 2023 2024	2022 4.26 2023 5.40 2024 0.00	2022 4.26 1-0 2023 5.40 6-2 2024 0.00 0-0	2022 4.26 1-0 19/0 2023 5.40 6-2 22/1 2024 0.00 0-0 1/0	2022 4.26 1-0 19/0 19.0 2023 5.40 6-2 22/1 36.2 2024 0.00 0-0 1/0 1.2	2022 4.26 1-0 19/0 19.0 20 2023 5.40 6-2 22/1 36.2 38 2024 0.00 0-0 1/0 1.2 0	2022 4.26 1-0 19/0 19.0 20 13 2023 5.40 6-2 22/1 36.2 38 27 2024 0.00 0-0 1/0 1.2 0 0	2022 4.26 1-0 19/0 19.0 20 13 9 2023 5.40 6-2 22/1 36.2 38 27 22 2024 0.00 0-0 1/0 1.2 0 0 0	2022 4.26 1-0 19.0 19.0 20 13 9 11 2023 5.40 6-2 22/1 36.2 38 27 22 20 2024 0.00 0 1/0 1.2 0 0 0 2	2022 4.26 1-0 19/0 19.0 20 13 9 11 21 2023 5.40 6-2 22/1 36.2 38 27 22 20 34 2024 0.00 0-0 1/0 1.2 0 0 0 2 2	YEAR ERA W-L G/S IP H R ER BB K BAA 2022 4.26 1.0 19/0 19.0 20 13 9 11 21 .294 2023 5.40 6-2 22/1 36.2 38 27 22 20 34 .264 2024 4.00 0-0 1/0 1.2 0 0 0 2 2 200 TOTAL 4.87 7-2 42/1 57.1 58 40 31 33 57 .270

SEASON HIGHS CAREER HIGHS IP: 1.2, vs. EKU (2/17) 3.1. two times 7, at Florida (4/1/23) H: --R: --7, at Florida (4/1/23) ER: --4. two times K: 2, vs. EKU (2/17) 5, vs. Texas A&M (4/7/23) BB: 2, vs. EKU (2/17) 4, vs. Vanderbilt (5/24/23) PC: 28, vs. EKU (2/17) 65, vs. Texas A&M (4/7/23)

25 • TANNER BAUMAN LHP

6-4 • 225 • SR • Jacksonville, FL • St. John's River

- Earned the win in 1.1 innings of relief in the opener Struck out the side in the 8th inning Tuesday vs. UAB
- T-3rd on the team with 23 appearances in 2023

CAREER STATISTICS

YEAR	ERA	W-L	G/S	IP	Н	R	ER	BB	K	BAA
2023	5.77	4-1	22/3	53.0	53	35	34	28	42	.260
2024	0.00	1-0	2/0	2.1	0	0	0	0	4	.000
TOTAL	5.53	5-1	24/3	55.1	53	35	34	28	46	.251

CAREER HIGHS SEASON HIGHS IP: 1.1. vs. EKU (2/16) 4.1. vs. Texas A&M (4/6/23) н. ... 7, vs. Southeastern (3/10/23) 6, vs. Texas A&M (4/6/23) 6, vs. Texas A&M (4/6/23) ER: --K: 3, vs. UAB (2/20) 5, vs. Lipscomb (3/3/23) BR: 3. three times PC: 18, vs. EKU (2/16) 82, vs. Texas A&M (4/6/23)

33 • WILL CANNON RHP

6-1 • 201 • JR • Phenix City, AL • NW Florida State

- Struck out three batters in the 9th inning Saturday
- NCBWA Preseason Stopper of the Year Watch List
- T-4th in the SEC in games finished (15) and T-5th in saves (5) in 2023

CAREER STATISTICS

YEAR	ERA	W-L	G/S	ΙP	Н	R	ER	BB	K	BAA
2023	4.41	3-2	23/3	49.0	54	27	24	28	44	.289
2024	0.00	0-0	1/0	1.0	0	0	0	1	3	.000
TOTAL	4.32	3-2	24/3	50.0	54	27	24	29	47	.284

SEASON HIGHS IP: 1.0. vs. EKU (2/17) 4.2, at Arkansas (3/19/23) H: --8. vs. Miss State (4/23/23) R: --

5, vs. Miss State (4/23/23) 5. vs. Miss State (4/23/23) K: 3 vs FKII (2/17) 4, three times BB: 1. vs. EKU (2/17) 3. three times 77. at Florida (3/31/23)

CAREER HIGHS

23 • P. CARLSON

6-1 • 188 • JR • Mobile, Ala. • Faith Academy

LAREE	RSIA	11511	.5							
YEAR	ERA	W-L	G/S	IP	н	R	ER	BB	K	BAA
2022	8.59	1-1	5/0	7.1	8	7	7	3	10	.267
2023	4.50	1-1	15/0	16.0	17	10	8	16	20	.266
TOTAL	5.79	2-2	20/0	23.1	25	17	15	19	30	.266
	YEAR 2022 2023	YEAR ERA 2022 8.59 2023 4.50	YEAR ERA W-L 2022 8.59 1-1 2023 4.50 1-1	2022 8.59 1-1 5/0 2023 4.50 1-1 15/0	YEAR ERA W-L G/S IP 2022 8.59 1-1 5/0 7.1 2023 4.50 1-1 15/0 16.0	YEAR ERA W-L G/S IP H 2022 8.59 1-1 5/0 7.1 8 2023 4.50 1-1 15/0 16.0 17	YEAR ERA W-L G/S IP H R 2022 8.59 1-1 5/0 7.1 8 7 2023 4.50 1-1 15/0 16.0 17 10	YEAR ERA W-L G/S IP H R ER 2022 8.59 1-1 5/0 7.1 8 7 7 2023 4.50 1-1 15/0 16.0 17 10 8	YEAR ERA W-L G/S IP H R ER BB 2022 8.59 1-1 5/0 7.1 8 7 7 3 2023 4.50 1-1 15/0 16.0 17 10 8 16	YEAR ERA W-L G/S IP H R ER BB K 2022 8.59 1-1 5/0 7.1 8 7 7 3 10 2023 4.50 1-1 15/0 16.0 17 10 8 16 20 TOTAL 5.79 2-2 20/0 23.1 25 17 15 19 30

SEASON HIGHS **CAREER HIGHS** 3.1, vs. Troy (4/25/23) H: --3. three times ER: --3. vs. MTSU (3/13/22) 4, vs. Rhode Island (3/6/22) K: --BB: -3, vs. Troy (4/25/23) 59, vs. Troy (4/25/23)

54 • K. COPELAND LHP

6-2 • 181 • R-SR • Mobile, AL • Pensacola State

CAREER STATISTICS

YEAR	ERA	W-L	G/S	ΙP	н	R	ER	BB	K	BAA
2022	4.20	3-0	9/2	15.0	20	11	7	8	19	.328
2023	7.52	4-2	17/6	40.2	60	36	34	12	39	.349
TOTAL	6.63	7-2	26/8	55.2	80	47	41	20	58	.343

SEASON HIGHS **CAREER HIGHS** 5.1, vs. Missouri (5/19/23) H: --8. vs. Alabama (5/25/23) R: --5, vs. Georgia Tech (3/14/23) ER: --5, vs. Georgia Tech (3/14/23) 8, vs. Kennesaw State (4/20/22) 3, at UAB (4/4/23) PC: --91, vs. Missouri (5/19/23)

77 • Z. CROTCHFELT LHP

6-3 • 215 • SO • Jackson, N.J. • Jackson Memorial

- Struck out the first two batters he faced in the 6th
- inning vs. EKU Saturday Rated by Perfect Game as the No. 49 sophomore entering the season

CAREER STATISTICS

YEAR	ERA	W-L	G/S	ΙP	Н	R	ER	ВВ	K	BAA
2023	5.62	1-2	17/6	41.2	41	32	26	25	45	.253
2024	0.00	0-0	1/0	1.1	2	0	0	0	2	.333
TOTAL	5.44	1-2	18/6	43.0	43	32	26	25	47	.256

SEASON HIGHS	CAREER HIGHS
IP: 1.1, vs. EKU (2/17)	5.0, vs. Southeastern (3/11/23)
H: 2, vs. EKU (2/17)	6, vs. Georgia (3/25/23)
R:	6, at Arkansas (3/18/23)
ER:	4, three times
K: 2, vs. EKU (2/17)	5, two times
BB:	4, vs. Miss State (4/23/23)
PC: 22. vs. EKU (2/17)	82. vs. Southeastern (3/11/23)

45 • I. GONZALEZ

6-4 • 233 • R-JR • Humacao, PR • Leadership Christian

- Earned the win and didn't allow an earned run in 5.0 innings vs. EKU last Saturday
- The start marked his first appearance in 364 days Rated by D1 Baseball as the No. 80 starting pitcher and by PG as the No. 7 senior entering the season

CAREER STATISTICS

YEAR	ERA	W-L	G/S	IP	Н	R	ER	BB	K	BAA
2021	6.17	2-3	21/5	42.1	51	30	29	10	30	.293
2022	3.22	7-4	15/14	78.1	83	30	28	15	54	.276
2023	0.00	1-0	1/1	5.0	2	0	0	0	1	.125
2024	0.00	1-0	1/1	5.0	2	1	0	3	2	.125
TOTAL	3.93	11-7	38/21	130.2	138	61	57	28	87	.272

SEASON HIGHS **CAREER HIGHS**

IP: 5.0, vs. EKU (2/17) 9.0, vs. Vanderbilt (4/10/22) H: 2 vs FKII (2/17) 9 two times 9, vs. Mississippi State (4/11/21) R: 1, vs. EKU (2/17) ER: --9, vs. Mississippi State (4/11/21) K: 2 vs FKII (2/17) 8. two times BB: 3, vs. EKU (2/17) 5, at Arkansas (4/3/21) PC: 69, vs. EKU (2/17) 110, at Mississippi State (4/16/22)

32 • GRIFFIN GRAVES

5-10 • 184 • FR • Jackson, TN • Trinity Christian

LHP

• Earned the win and pitched 2.0 scoreless innings in his collegiate debut vs. UAB Tuesday

CAREER STATISTICS

RHP

YEAR	ERA	W-L	G/S	ΙP	Н	R	ER	ВВ	К	BAA
2024	0.00	1-0	1/0	2.0	1	0	0	0	2	.143

2024	0.00	1-0	1/0	2.0	1	0	0	0	2	.143	
SEASO	ON HIGH	IS					CAI	REER H	IGHS		
IP: 2.0	I, vs. UA	B (2/2		2.0, v	s. UA	AB (2/20)/24)				
H: 1, v:	s. UAB (2/20)						1, ν	s. UA	AB (2/20)/24)
R:											
ER:											
	s. UAB ((2/20)						2, v	s. UA	AB (2/20)/24)
BB:		- (- (-	-\							- /	
PC: 26	, vs. UA	B (2/2	U)					26, v	s. UA	AB (2/20	J/24)

29 • C. HERBERHOLZ RHP

5-11 • 195 • R-SR • Scottsboro, AL • Southern Union

- Struck out the final six batters he faced and earned the 3.0-inning save Sunday
- Led Auburn with a 2.30 ERA in 10 appearances and five starts in SEC play last year

CAREER STATISTICS

YEAR	ERA	W-L	G/S	IΡ	н	R	ER	BB	K	BAA
2020*	10.43	0-4	5/4	14.2	17	19	17	10	13	.288
2021*	13.50	0-0	1/0	0.2	0	1	1	1	1	.000
2023	4.18	1-3	17/8	47.1	51	26	22	22	41	.283
2024	3.00	0-0	1/0	3.0	1	1	1	1	6	.100
TOTAL	5.62	1-7	24/13	65.2	69	47	41	34	61	

SEASON HIGHS **CAREER HIGHS** IP: 3.0, vs. EKU (2/18) 5.0, two times H: 1, vs. EKU (2/18) 6. two times

R: 1, vs. EKU (2/18) 6, at N.C. State (2/23/20) ER: 1, vs. EKU (2/18) 6, at N.C. State (2/23/20) K: 6. vs. EKU (2/18) 6. two times BB: 1, vs. EKU (2/18) PC: 48, vs. EKU (2/18) 92, at S. Carolina (4/29/23)

47 • C. KESHOCK RHP

6-5 • 224 • SO • Spanish Fort, Ala. • Spanish Fort

IP H R FR BB

CAREER STATISTICS G/S

I EAR ER		٠, ٥		• • •						
2023 36.0	0-0	5/0	3.0	10	12	12	2	3	.526	
SEASON H	IGHS				CA	REER HI	GHS			
IP:						1.1,	at S. C	aroli	na (4/30	/23)

/23)4, vs. Georgia (3/25/23) R: --7, vs. Georgia (3/25/23) ER: -7, vs. Georgia (3/25/23 1, three times BB: --1. two times PC: 19, at S. Carolina (4/30/23)

RHP 38 • CONNER McBRIDE

6-1 • 205 • IR • San Diego, CA • St. John's River

· Made his Auburn debut with a midweek start vs. UAB

CAREER STATISTICS

YEAR	ERA	W-L	G/S	IP	Н	R	ER	ВВ	K	BAA
2024	2.45	0-0	1/1	3.2	2	1	1	2	4	.167

SEASON HIGHS	CAREER HIGHS
IP: 3.2, vs. UAB (2/20)	3.2, vs. UAB (2/20)
H: 2, vs. UAB (2/20)	2, vs. UAB (2/20/24)
R: 1, vs. UAB (2/20)	1, vs. UAB (2/20/24)
ER: 1, vs. UAB (2/20)	1, vs. UAB (2/20/24)
K: 4, vs. UAB (2/20)	4, vs. UAB (2/20/24)
BB: 2, vs. UAB (2/20)	2, vs. UAB (2/20/24)
PC: 59, vs. UAB (2/20)	59, vs. UAB (2/20/24)

22 • HAYDEN MURPHY RHP

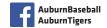
6-3 • 191 • SO • Chula, GA • Tiftarea Academy

Struck out a batter to end the 4th inning and strand the tying run on base Tuesday vs. UAB

CAREER STATISTICS

YEAR	ERA	W-L	G/S	IP	н	R	ER	ВВ	K	BAA	
2023	11.00	1-0	12/1	18.0	32	22	22	8	11	.386	
2024	0.00	0-0	1/0	0.1	1	0	0	0	1	.500	
TOTAL	.10.80	1-0	13/1	18.1	33	22	22	8	12	.388	

SEASON HIGHS CAREER HIGHS IP: 0.1. vs. UAB (2/20) 3.1. vs. Samford (4/18/23) 7. vs. Texas A&M (4/7/23) H: 1. vs. UAB (2/20) 5, two times FR: --5. two times K: 1, vs. UAB (2/20) 2. five times 2, two times PC: 6, vs. UAB (2/20) 64, vs. Texas A&M (4/7/23)





24 • CARSON MYERS

LHP

6-2 • 204 • JR • Bowling Green, KY • UAB

- Named SEC Co-Pitcher of the Week after throwing 6.0
- scoreless innings vs. a career-high eight strikeouts Faced just three batters over the minimum in his start Rated by D1 Baseball as the No. 129 transfer entering the season

CADEED	STATISTICS
LAKEER	SIAIISIILS

YEAR	ERA	W-L	G/S	IP	Н	R	ER	BB	K	BAA	
2022*	6.99	2-3	25/0	28.1	28	25	22	17	28	.259	
2023*	3.52	3-5	14/13	71.2	60	30	28	34	70	.231	
2024	0.00	1-0	1/1	6.0	2	0	0	1	8	.100	
TOTAL	4.25	6-84	10/14	106.0	90	55	50	52	106		

SEASON HIGHS	CAREER HIGHS
IP: 6.0, vs. EKU (2/18)	8.0, at MTSU (5/14/23)
H: 2, vs. EKU (2/18)	10, at FIU (3/26/23)
R:	7, vs. UTSA (4/30/23)
ER:	7, vs. UTSA (4/30/23)
K: 8, vs. EKU (2/18)	8, vs. EKU (2/18/24)
BB: 1, vs. EKU (2/18)	5, at Charlotte (4/23/23)
PC: 75, vs. EKU (2/18)	101, at Charlotte (4/23/23)

12 • DREW NELSON LHP

5-11 • 206 • SO • Troy, AL • Pike Liberal Arts

CAREER STATISTICS										
YEAR	ERA	W-L	G/S	ΙP	н	R	ER	BB	K	BAA
2023	6.34	3-3	18/5	32.2	26	24	23	20	32	.220
SEASO	N HIG	HS							СА	RFFR I

IP:	7.0, vs. North Alabama (3/28/23)
H:	4, vs. USC (2/26/23)
R:	4, two times
ER:	4, two times
K:	7, vs. North Alabama (3/28/23)
BB:	3, four times
PC:	93, vs. North Alabama (3/28/23)

40 · CAM TILLY RHP

6-1 • 201 • FR • Newburgh, IN • Castle

- Rated by PG as the No. 74 incoming freshman
 Won gold with the USA Baseball U18 National Team at 2022 WBSC Baseball World Cup

CAREER STATISTICS YEAR ERA W-L G/S IP H R ER BB K BAA

2024	4.50	0-0	2/0	2.0	2	1	1	0	1	.286	
SEASON HIGHS CAREER HIGHS											IGHS
IP: 1.0, two times									1.	0, two t	imes
H: 2, vs. EKU (2/16) 2, vs. EKU (KU (2/16	5/24)		
R: 1, v	s. EKU (2/16)						1, \	vs. El	KU (2/16	5/24)
ER: 1. \	s FKII	(2/16)						1 v	vs FI	(11 (2 /1)	(74)

K: 1, vs. UAB (2/20) 1, vs. UAB (2/20/24)

PC: 10, vs. EKU (2/16) 10, vs. EKU (2/16/24)

20 • DYLAN WATTS RHP

6-2 • 187 • SO • Enumclaw, WA • Tacoma

- Pitched the 9th inning in his Auburn debut vs. UAB
 Turned in a 0.23 ERA in 14 app at Tacoma CC in 2023
 Named 2023 NWAC First Team All-Region

CAREER STATISTICS

PC: 16. vs. UAB (2/20)

YEAR	ERA	W-L	G/S	ΙP	Н	R	ER	BB	K	BAA
2024	9.00	0-0	1/0	1.0	2	1	1	1	0	.400

SEASON HIGHS	CAREER HIGHS
IP: 1.0, vs. UAB (2/20)	1.0, vs. UAB (2/20/24)
H: 2, vs. UAB (2/20)	2, vs. UAB (2/20/24)
R: 1, vs. UAB (2/20)	1, vs. UAB (2/20/24)
ER: 1, vs. UAB (2/20)	1, vs. UAB (2/20/24)
K:	
BB: 1, vs. UAB (2/20)	1, vs. UAB (2/20/24)

16, vs. UAB (2/20/24)

AUBURN IN THE NATIONAL AND SEC RANKINGS

(as of Feb. 22)

TEAM

Wins

20 C HEDDEDHOLZ

	IUIAL	NLAA	SEL
Triples	4	2	1
Walks	38	7	2
ERA	1.85	9	3
Stolen bases	14	11	2
WHIP	0.91	12	4
H/9.0 IP	5.29	16	4

46 CHASE ALLSUP	TOTAL 0.00	NCAA	SEC
BB/9.0 IP		1	1
25 TANNED BAIIMAN	ΤΩΤΔΙ	ΝΓΔΔ	SEC

VVIIIS	1	Ь	1
45 JOSEPH GONZALEZ ERA	TOTAL 0.00		SEC
ERA	U.UU		

32 GRIFFIN GRAVES	TOTAL	NCAA	SEC
Wins	1	6	1

TOTAL NICAA SEC

Saves	1	11	1	
18 IKE IRISH	TOTAL	NCAA	SEC	

21 MASON MANERS	TOTAL	NCAA	SEC
Triples	1	9	1

24 CARSON MYERS ERA Wins	TOTAL 0.00	NCAA 1 6	SEC 1 1
a= BODDV DEIDCE	TOTAL	NCAA	CEC

Triples	1	9	1
3 CHRIS STANFIELD	TOTAL	NCAA	SEC
Triples		9	1

Triples	1	9	1
2 COOPER WEISS	TOTAL	NCAA	SEC
Stolen bases		2	1





PITCHING CAREERS

	CHASE ALLSUI	P'S AU	IBUF	RN A	PPE	ΑI	RAN	CES				
<u>2022 -</u> Date	- FRESHMAN YEAR Opp (Res.)	DEC	ns	ΙP	Н	R	FR	BB	รถ	HR	ERA	NP
2/20		-	-	1.0	0	0	0	0	3	0	0.00	14
2/25	YALE (W, 9-0)	_	-	1.0	0	0	0	2	2	0	0.00	25
3/2	UAB (W, 16-1)	-	-	1.0	0	0	0	1	2	0	0.00	20
3/9	vs. Tennessee Tech (W, 4-3)	-	-	2.0	2	0	0	1	3	0	0.00	39
3/13	MIDDLE TENNESSEE-G1 (W, 10-	7) -	-	1.1	3	1	0	1	3	0	0.00	35
3/18	#1 OLE MISS (W, 19-5)	-	-	1.1	2	4	2	2	2	1	2.35	49
3/26	at Texas A&M (L, 4-5 [11])	-	-	0.1	0	0	0	0	0	0	2.25	1
3/27	at Texas A&M (W, 13-9)	W	-	1.0	0	1	0	1	0	0	2.00	19
4/5	at UAB (W, 6-4)	S	-	2.1	2	1	1	0	2	1	2.38	34
4/12	SAMFORD (W, 4-1)	-	-	2.0	1	0	0	0	5	0	2.03	33
4/19	ALABAMA STATE (W, 6-5 [10])	-	-	0.2	0	0	0	2	0	0	1.93	15
4/22	SOUTH CAROLINA (W, 6-3)	-	-	0.2	0	0	0	0	0	0	1.84	5
4/26	at Jax State (W, 8-4)	-	-	2.2	2	1	1	0	3	1	2.08	31
4/30	at #1 Tennessee (W, 8-6)	-	-	1.1	2	1	1	1	1	0	2.41	41
5/6	#3 ARKANSAS (L, 8-11)	-	-	1.2	1	0	0	1	0	0	2.21	21
5/8	#3 ARKANSAS (L, 4-7)	-	-	0.2	1	1	1	2	0	0	2.57	22
5/14	ALABAMA (W, 6-4)	S	-	2.0	1	0	0	0	2	0	2.35	21
5/17	at Samford (W, 8-4)	-	-	1.0	1	0	0	1	2	0	2.25	21
5/20	at Kentucky (W, 6-3)	-	-	1.0	1	1	1	0	1	1	2.52	14
5/21	at Kentucky (L, 3-6)	-	-	2.0	2	1	1	0	2	0	2.67	28
5/25	vs. Kentucky (L, 1-3)	-	-	1.0	0	0	0	0	3	0	2.57	20
6/12	at #3 Oregon State (L, 3-4)	-	-	0.2	1	1	1	1	0	0	2.83	11
6/21	vs. Arkansas (L, 1-11)	-	-	0.2	2	2	2	1	1	0	3.38	21
	SOPHOMORE YEAR	555	0.5			_						
Date	• • • •	DEC						BB			ERA	NP 40
2/17	*INDIANA (W, 8-4)	-	-	2.0	3	2	2	2	4	1	9.00	48
2/24	*USC (W, 5-3)	-	-	3.2	5	1	1	2	2	0	4.76	72 FF
3/3	LIPSCOMB (W, 7-3)	S	-	3.0	1	1	1	2	5	1	4.15	55
3/7	UAB (W, 4-1)	S -	-	3.1	3	1	1	1	3	0	3.75	46
3/11	SOUTHEASTERN (L, 3-8)		-	1.0	4	2	2	0	2	0	4.85	23
3/14	GEORGIA TECH (W, 12-11 [12])	-	-	0.2	4	3	3	0	0	0	6.59	20
3/19	at #3 Arkansas (L, 0-5)	-	-	0.1	4	2	2	0	1	0	7.71	19
3/24	GEORGIA (W, 6-3)	-	-	2.2	1	1	0	1	3	0	6.48	50
1/2	at #2 Florida (L, 8-17)	-	-	0.0	1	1	1	3	0	0	7.02	25
4/4	at UAB (L, 5-6)		-	1.0	1	0	0	0	1	0	6.62	13
4/7	TEXAS A&M (W, 10-9)	-	-	0.1	0	0	0	2	0	0	6.50	11
4/11	*at Georgia Tech (L, 8-12 [10])	-	-	3.0	5	6	6	4	3	2	8.14	74
4/16	at Alabama (L, 1-6)	-	-	0.1		0	0	1	0	0	8.02	12
4/22	MISS STATE (L, 10-11)	-	-	2.0	3	3	3	2	4	1	8.49	49
4/30	at #2 South Carolina (L, 7-8)	-	-	2.2	1	1	0	3	3	0	7.62	64
5/5	*#1 LSU (L, 0-3)	L	-	4.0	3	2	2	2	1	1	7.20	72
5/12	*at Ole Miss (W, 16-4 [8])	-	-	2.1	4	3	2	1	1	0	7.24	52
5/19 5/24	*MISSOURI (W, 4-0) *vs. Vanderbilt (L, 4-6)	W L	Χ	7.0 5.0	3	3	0 3	2 4	7 2	0	5.95	101 81
		_	_	5.0						U	5.89	
2N24 .	- IIINIOD VEAD	_		5.0						U	5.89	
	- JUNIOR YEAR Onn (Res)				н	R	FR	BB	sn			
Date	Opp (Res.)	DEC -		ΙP	<u>Н</u>		ER 3			HR	ERA	NP
Date	Opp (Res.) *EKU (W, 17-6 [7])	DEC -	QS -	IP 4.2	5	5	3	0	5			
Date 2/16 2022 -	Opp (Res.) *EKU (W, 17-6 [7]) OHN ARMSTRO FRESHMAN YEAR	DEC - NG'S /	QS - AUB	IP 4.2 URN	5 AP	5 PE	3 ARA	0 NCE	5 S	HR 2	ERA 5.79	<u>NP</u> 81
Date 2/16 2022 - Date	Opp (Res.) *EKU (W, 17-6 [7]) JOHN ARMSTRO FRESHMAN YEAR Opp (Res.)	DEC -	QS - AUB	P 4.2 URN IP	5 AP H	5 PE / R	3 ARA ER	0 NCE BB	5 S 50	HR	ERA 5.79 ERA	NP 81
Date 2/16 2022 - Date 2/18	Opp (Res.) *EKU (W, 17-6 [7]) IOHN ARMSTRO FRESHMAN YEAR Opp (Res.) vs. Oklahoma (L, 0-3)	DEC - NG'S /	QS - AUBI QS -	IP 4.2 URN IP 1.0	5 AP H 0	5 PE R 0	3 ARA ER 0	0 NCE BB 0	5 S 50 1	HR 2 HR 0	ERA 5.79 ERA 0.00	NP 81 NP 8
2/16 2/16 2022 - Date 2/18 2/19	Opp (Res.) *EKU (W, 17-6 [7]) IOHN ARMSTRO FRESHMAN YEAR Opp (Res.) vs. Oklahoma (L, 0-3) vs. #12 Texas Tech (W, 2-1)	DEC - DEC	QS - AUB QS - -	IP 4.2 URN IP 1.0 0.2	5 AP H 0 0	5 PE R 0 0	3 ARA ER 0 0	0 NCE BB 0 1	5 <u>S</u> 50 1 0	HR 2 HR 0	ERA 5.79 ERA 0.00 0.00	NP 81 NP 8 13
2/16 2/16 2022 - Date 2/18 2/19 2/25	Opp (Res.) *EKU (W, 17-6 [7]) JOHN ARMSTRO FRESHMAN YEAR Opp (Res.) vs. Oklahoma (L, 0-3) vs. #12 Texas Tech (W, 2-1) YALE (W, 9-0)	DEC - NG'S A DEC - -	QS - AUB I - - -	IP 4.2 URN IP 1.0 0.2 0.2	5 AP H 0 0	PE R O O	3 ARA ER 0 0 0	0 NCE BB 0 1 0	5 50 1 0 2	HR 2 HR 0	ERA 5.79 ERA 0.00 0.00 0.00	NP 81 NP 8 13 9
2022 - 2022 - Date 2/18 2/19 2/25 2/26	Opp (Res.) *EKU (W, 17-6 [7]) OHN ARMSTRO	DEC - DEC	QS - AUB QS - - -	IP 4.2 URN IP 1.0 0.2 0.2 0.2	5 AP 0 0 0 1	PE R O O O O	3 ER 0 0 0 0	0 NCE BB 0 1	5 50 1 0 2	HR 2 HR 0 0 0 0	ERA 5.79 ERA 0.00 0.00 0.00 0.00	NP 81 NP 8 13 9 12
2022 - 2/16 2/18 2/18 2/19 2/25 2/26 3/1	Opp (Res.) *EKU (W, 17-6 [7]) *IOHN ARMSTRO FRESHMAN YEAR Opp (Res.) vs. Oklahoma (L, 0-3) vs. #12 Texas Tech (W, 2-1) YALE (W, 9-0) YALE-GZ (L, 4-5 [10]) ALABAMA STATE (W, 13-7)	DEC - NG'S A DEC - -		IP 4.2 URN IP 1.0 0.2 0.2 0.2 0.2	5 AP 0 0 0 1 1	PE 0 0 0 0 0 0	3 ER 0 0 0 0	0 NCE BB 0 1 0 0 0	5 50 1 0 2 1 2	HR 2 HR 0 0 0 0	ERA 5.79 ERA 0.00 0.00 0.00 0.00	NP 81 NP 8 13 9 12 16
2022 - 2022 - Date 2/18 2/19 2/25 2/26 3/1 3/9	Opp (Res.) *EKU (W, 17-6 [7]) *IOHN ARMSTRO FRESHMAN YEAR Opp (Res.) vs. Oklahoma (L, 0-3) vs. #12 Texas Tech (W, 2-1) YALE (W, 9-0) YALE-G2 (L, 4-5 [10]) ALABAMA STATE (W, 13-7) vs. Tennessee Tech (W, 4-3)	DEC - NG'S / DEC	QS - AUB QS - - - - -	IP 4.2 URN IP 1.0 0.2 0.2 0.2 0.2 0.2	5 AP 0 0 0 1 1	PE R 0 0 0 0 0 0 0	3 ER 0 0 0 0	0 NCE BB 0 1 0 0 0	5 50 1 0 2 1 2	HR 2 HR 0 0 0 0 0	ERA 5.79 ERA 0.00 0.00 0.00 0.00 0.00 0.00	NP 81 NP 8 13 9 12 16 5
2022 - Date 2/18 2/19 2/25 2/26 3/1 3/9 3/11	Opp (Res.) *EKU (W, 17-6 [7]) IOHN ARMSTRO FRESHMAN YEAR Opp (Res.) vs. Oklahoma (L, 0-3) vs. #12 Texas Tech (W, 2-1) YALE (W, 9-0) YALE-G2 (L, 4-5 [10]) ALABAMA STATE (W, 13-7) vs. Tennessee Tech (W, 4-3) MIDDLE TENNESSEE (L, 8-10)	DEC - NG'S A DEC	QS	IP 4.2 URN 1.0 0.2 0.2 0.2 0.2 0.1 0.1	5 AP 0 0 0 1 1 1	PE R 0 0 0 0 0 3	3 ER 0 0 0 0	BB 0 1 0 0 0 0	5 SO 1 0 2 1 2 1 1	HR 2 HR 0 0 0 0 0 0 0 0 0 0 0 0 0 0 0 0 0 0 0	ERA 5.79 ERA 0.00 0.00 0.00 0.00 0.00 0.00 0.00	NP 81 8 13 9 12 16 5 18
2022 - Date 2/18 2/18 2/19 2/25 2/26 3/1 3/9 3/11	Opp (Res.) *EKU (W, 17-6 [7]) IOHN ARMSTRO FRESHMAN YEAR Opp (Res.) vs. Oklahoma (L, 0-3) vs. #12 Texas Tech (W, 2-1) YALE (W, 9-0) YALE-G2 (L, 4-5 [10]) ALABAMA STATE (W, 13-7) vs. Tennessee Tech (W, 4-3) MIDDLE TENNESSEE (L, 8-10) #1 OLE MISS (L, 6-13)	DEC - NG'S / DEC	QS - - - - - - - -	IP 4.2 URN IP 1.0 0.2 0.2 0.2 0.1 0.1 0.0	5 AP 0 0 1 1 0 2	PE, R 0 0 0 0 0 3 3	3 ER 0 0 0 0 0 0 0	BB 0 1 0 0 0 0 2 2	5 <u>SO</u> 1 0 2 1 2 1 1 0	HR 2 HR 0 0 0 0 0 0 0 0 0 0 0 0 0 0 0 0 0 0 0	ERA 5.79 ERA 0.00 0.00 0.00 0.00 0.00 0.00 0.00 4.15	NP 81 NP 8 13 9 12 16 5 18 19
2022 - Date 2/18 2/19 2/25 2/26 3/1 3/9 3/11 3/17	Opp (Res.) *EKU (W, 17-6 [7]) *IOHN ARMSTRO -FRESHMAN YEAR Opp (Res.) vs. Oklahoma (L, 0-3) vs. #12 Texas Tech (W, 2-1) YALE (W, 9-0) YALE-G2 (L, 4-5 [10]) ALABAMA STATE (W, 13-7) vs. Tennessee Tech (W, 4-3) MIDDLE TENNESSEE (L, 8-10) #1 OLE MISS (L, 6-13) vs. South Alabama (W, 13-12)	DEC	QS	IP 4.2 URN IP 1.0 0.2 0.2 0.2 0.2 0.1 0.1 0.0 0.1	5 AP 0 0 1 1 1 0 2 0	PE R O O O O O O O O O O O O O O O O O O	3 ER 0 0 0 0 0 0 0 0	0 NCE BB 0 1 0 0 0 0 2 2 0	5 50 1 0 2 1 2 1 1 0 0	HR 2 HR 0 0 0 0 0 0 0 0 0 0 0 0 0 0 0 0 0 0 0	ERA 5.79 ERA 0.00 0.00 0.00 0.00 0.00 0.00 4.15 3.86	NP 81 8 13 9 12 16 5 18 19 4
2022 - 2022 - Date 2/18 2/19 2/25 2/26 3/1 3/9 3/11 3/17 3/22 3/29	Opp (Res.) *EKU (W, 17-6 [7]) *IOHN ARMSTRO FRESHMAN YEAR Opp (Res.) vs. Oklahoma (L, 0-3) vs. #12 Texas Tech (W, 2-1) YALE (W, 9-0) YALE-G2 (L, 4-5 [10]) ALABAMA STATE (W, 13-7) vs. Tennessee Tech (W, 4-3) MIDDLE TENNESSEE (L, 8-10) #1 OLE MISS (L, 6-13) vs. South Alabama (W, 13-12) JAX STATE (L, 2-5)	DEC	QS - - - - - - - -	IP 4.2 URN IP 1.0 0.2 0.2 0.2 0.1 0.1 0.0 0.1 1.1	5 AP 0 0 1 1 0 2 0 1	PE R 0 0 0 0 3 3 0 0	3 ER 0 0 0 0 0 0 0 0 0	0 BB 0 1 0 0 0 0 2 2 2 0 1 1	5 SO 1 0 2 1 2 1 0 0 0	HR 2 HR 0 0 0 0 0 0 0 0 0 0 0 0 0 0 0 0 0 0 0	ERA 5.79 ERA 0.00 0.00 0.00 0.00 0.00 0.00 4.15 3.86 3.00	NP 81 NP 8 13 9 12 16 5 18 19 4 26
2/16 2/16 2/16 2/18 2/19 2/25 2/25 3/1 8/9 8/11 8/17 8/22 8/28	Opp (Res.) *EKU (W, 17-6 [7]) *IOHN ARMSTRO FRESHMAN YEAR Opp (Res.) vs. Oklahoma (L, 0-3) vs. #12 Texas Tech (W, 2-1) YALE (W, 9-0) YALE-G2 (L, 4-5 [10]) ALABAMA STATE (W, 13-7) vs. Tennessee Tech (W, 4-3) MIDDLE TENNESSEE (L, 8-10) #1 OLE MISS (L, 6-13) vs. South Alabama (W, 13-12) JAX STATE (L, 2-5) #3 ARKANSAS (L, 4-7)	DEC	OS	IP 4.2 URN 1P 1.0 0.2 0.2 0.2 0.1 0.1 0.0 0.1 1.1 2.2	5 AP 0 0 1 1 0 2 0 1 0	FE R 0 0 0 0 3 3 0 0 0	3 ER 0 0 0 0 0 0 0 2 0 0	0 BB 0 1 0 0 0 0 2 2 0 1 1 1	5 50 1 0 2 1 2 1 0 0 0 4	HR 2 HR 0 0 0 0 0 0 0 0 0 0 0 0 0 0 0 0 0 0 0	ERA 5.79 ERA 0.00 0.00 0.00 0.00 0.00 0.00 4.15 3.86 3.00 2.08	NP 81 NP 8 13 9 12 16 5 18 19 4 26 40
2022 - 2/16 2022 - 2/18 20218 2019 20225 303 301 301 301 301 301 301 301	Opp (Res.) *EKU (W, 17-6 [7]) IOHN ARMSTRO FRESHMAN YEAR Opp (Res.) vs. Oklahoma (L, 0-3) vs. #12 Texas Tech (W, 2-1) YALE (W, 9-0) YALE-G2 (L, 4-5 [10]) ALABAMA STATE (W, 13-7) vs. Tennessee Tech (W, 4-3) MIDDLE TENNESSEE (L, 8-10) #1 OLE MISS (L, 6-13) vs. South Alabama (W, 13-12) JAX STATE (L, 2-5) #3 ARKANSAS (L, 4-7) ALABAMA (W, 3-2)	DEC W	OS - AUB OS - - - - - - - - - - - -	IP 4.2 URN IP 1.0 0.2 0.2 0.2 0.1 0.1 0.0 0.1 1.1 2.2 2.2	5 AP 0 0 0 1 1 0 2 0 1 0 1	R 0 0 0 0 3 3 0 0 0 0	3 ER 0 0 0 0 0 0 0 0 0 0 0 0 0 0 0 0 0 0	BB 0 1 0 0 0 0 0 2 2 0 0 1 1 0 0 0	5 50 1 0 2 1 2 1 1 0 0 0 4 3	HR 2 HR 0 0 0 0 0 0 0 0 0 0 0 0 0 0 0	ERA 5.79 ERA 0.00 0.00 0.00 0.00 0.00 4.15 3.86 3.00 2.08 1.59	NP 81 NP 8 13 9 12 16 5 18 19 4 26 40 29
Date 2022 - Date 22/16 Date 22/18 22/19 22/25 33/1 33/9 33/17 38/22 38/29 55/8	Opp (Res.) *EKU (W, 17-6 [7]) *IOHN ARMSTRO FRESHMAN YEAR Opp (Res.) vs. Oklahoma (L, 0-3) vs. #12 Texas Tech (W, 2-1) YALE (W, 9-0) YALE-G2 (L, 4-5 [10]) ALABAMA STATE (W, 13-7) vs. Tennessee Tech (W, 4-3) MIDDLE TENNESSEE (L, 8-10) #1 OLE MISS (L, 6-13) vs. South Alabama (W, 13-12) JAX STATE (L, 2-5) #3 ARKANSAS (L, 4-7) ALABAMA (W, 3-2) at Samford (W, 8-4)	DEC	OS - AUBI OS - - - - - - - - - - - - - -	IP 4.2 IP 1.0 0.2 0.2 0.2 0.1 0.1 0.0 0.1 1.1 2.2 2.2 2.1	5 AP 0 0 1 1 0 2 0 1 0 1 1 1 1 0 1 1 0 1 1 0 1 1 0 1 1 1 0 1 1 1 0 1 1 1 1 1 1 1 1 1 1 1 1 1 1 1 1 1 1 1 1	R 0 0 0 0 3 3 0 0 0 0 0	3 ER 0 0 0 0 0 0 0 0 0 0 0 0 0 0 0 0 0 0	BB 0 1 0 0 0 0 2 2 0 1 1 0 0 0 0 0 0 0 0 0	5 50 1 0 2 1 1 0 0 0 4 3 3	HR 2 HR 0 0 0 0 0 0 0 0 0 0 0 0 0 0 0 0 0 0 0	ERA 5.79 ERA 0.00 0.00 0.00 0.00 0.00 4.15 3.86 3.00 2.08 1.59 1.32	NP 81 81 9 12 16 5 18 19 4 26 40 29 29
Date 2/16 2022 - Date 2/18 2/19 2/25 8/1 8/17 8/22 8/13 6/13 6/17 20 2/20 6/20 6	Opp (Res.) *EKU (W, 17-6 [7]) *IOHN ARMSTRO FRESHMAN YEAR Opp (Res.) vs. Oklahoma (L, 0-3) vs. #12 Texas Tech (W, 2-1) YALE (W, 9-0) YALE-G2 (L, 4-5 [10]) ALABAMA STATE (W, 13-7) vs. Tennessee Tech (W, 4-3) MIDDLE TENNESSEE (L, 8-10) #1 OLE MISS (L, 6-13) vs. South Alabama (W, 13-12) JAX STATE (L, 2-5) #3 ARKANSAS (L, 4-7) ALABAMA (W, 3-2) at Samford (W, 8-4) at Kentucky (L, 1-5)	DEC W	QS	IP 4.2 IP 1.0 0.2 0.2 0.2 0.1 0.1 0.0 0.1 1.1 2.2 2.2 2.1 0.2	5 AP 0 0 1 1 0 2 0 1 0 1 1 1 1 1 1 1 1 1 1 1 1 1	PE R 0 0 0 0 3 3 0 0 0 0 0 0	3 ER 0 0 0 0 0 0 0 0 0 0 0 0 0 0 0 0 0 0	BB 0 1 0 0 0 2 2 2 0 1 1 0 0	5 50 1 0 2 1 1 0 0 4 3 3 2	HR 2 HR 0 0 0 0 0 0 0 0 0 0 0 0 0 0 0 0 0 0 0	ERA 5.79 ERA 0.00 0.00 0.00 0.00 0.00 4.15 3.86 3.00 2.08 1.59 1.32 1.26	NP 81 81 9 12 16 5 18 19 4 26 40 29 29 10
Date 2/16 Date 2/18 2/18 2/19 2/25 2/26 3/1 3/17 3/17 3/17 3/17 3/17 3/17 3/17	Opp (Res.) *EKU (W, 17-6 [7]) *IOHN ARMSTRO FRESHMAN YEAR Opp (Res.) vs. Oklahoma (L, 0-3) vs. #12 Texas Tech (W, 2-1) YALE (W, 9-0) YALE-G2 (L, 4-5 [10]) ALABAMA STATE (W, 13-7) vs. Tennessee Tech (W, 4-3) MIDDLE TENNESSEE (L, 8-10) #1 OLE MISS (L, 6-13) vs. South Alabama (W, 13-12) JAX STATE (L, 2-5) #3 ARKANSAS (L, 4-7) ALABAMA (W, 3-2) at Samford (W, 8-4) at Kentucky (L, 1-5) at Kentucky (L, 3-6)	DEC W	OS - AUBI OS - - - - - - - - - - - - - -	IP 4.2 URN IP 1.0 0.2 0.2 0.2 0.1 0.1 0.0 0.1 1.1 2.2 2.1 0.2 0.2	5 AP 0 0 0 1 1 0 2 0 1 0 1 1 1 0 1 1 1 0 1 1 1 1 1 1 1 1 1 1 1 1 1	R 0 0 0 0 3 3 0 0 0 0 0 0 2	3 ER 0 0 0 0 0 0 0 0 0 0 0 0 0 0 0 0 0 0	0 BB 0 1 0 0 0 0 2 2 0 1 1 0 0 0 0 1	5 50 1 0 2 1 1 0 0 0 4 3 3 2 0	HR 2 HR 0 0 0 0 0 0 0 0 0 0 0 0 0 0 0 0 0 0 0	ERA 5.79 ERA 0.00 0.00 0.00 0.00 0.00 0.00 0.00 3.86 3.00 2.08 1.59 1.32 2.51	NP 81 81 9 12 16 5 18 19 4 26 40 29 29 10 11
Date 2/16 Date 2/18 2/19 2/25 2/26 3/1 3/17 3/8/22 5/8 5/13 5/6/4	Opp (Res.) *EKU (W, 17-6 [7]) *IOHN ARMSTRO FRESHMAN YEAR Opp (Res.) vs. Oklahoma (L, 0-3) vs. #12 Texas Tech (W, 2-1) YALE (W, 9-0) YALE-G2 (L, 4-5 [10]) ALABAMA STATE (W, 13-7) vs. Tennessee Tech (W, 4-3) MIDDLE TENNESSEE (L, 8-10) #1 OLE MISS (L, 6-13) vs. South Alabama (W, 13-12) JAX STATE (L, 2-5) #3 ARKANSAS (L, 4-7) ALABAMA (W, 3-2) at Samford (W, 8-4) at Kentucky (L, 1-5) at Kentucky (L, 1-5) at Kentucky (L, 3-6) FLORIDA STATE (W, 21-7)	DEC WW	QS	IP 4.2 URN IP 1.0 0.2 0.2 0.2 0.1 0.1 0.0 0.1 1.1 2.2 2.1 0.2 0.2 0.0 2.0 2.0	5 AP 0 0 1 1 0 2 0 1 1 1 1 3 3	FE R 0 0 0 0 0 0 0 0 0 0 2 1	3 ER 0 0 0 0 0 0 0 0 0 0 0 0 0 0 0 0 0 0	0 NCE BB 0 1 0 0 0 0 2 2 0 0 1 1 0 0 0 0 1 1 1	5 50 1 0 2 1 1 0 0 4 3 3 2 0 0	HR 2 HR 0 0 0 0 0 0 0 0 0 0 0 0 0 0 0 0 0 0 0	ERA 5.79 ERA 0.00 0.00 0.00 0.00 0.00 0.00 4.15 3.86 3.00 2.08 1.59 1.32 2.51 2.76	NP 81 81 9 12 16 5 18 19 4 26 40 29 29 10 11 24
Date 2/16 Date Date Date 2/18 2/18 2/19 2/19 2/25 2/26 3/1 3/19 3/29 3/29 5/5/17 5/20 6/4 6/11	Opp (Res.) *EKU (W, 17-6 [7]) *IOHN ARMSTRO FRESHMAN YEAR Opp (Res.) vs. Oklahoma (L, 0-3) vs. #12 Texas Tech (W, 2-1) YALE (W, 9-0) YALE-G2 (L, 4-5 [10]) ALABAMA STATE (W, 13-7) vs. Tennessee Tech (W, 4-3) MIDDLE TENNESSEE (L, 8-10) #1 OLE MISS (L, 6-13) vs. South Alabama (W, 13-12) JAX STATE (L, 2-5) #3 ARKANSAS (L, 4-7) ALABAMA (W, 3-2) at Samford (W, 8-4) at Kentucky (L, 3-6) FLORIDA STATE (W, 21-7) at #3 Oregon State (W, 7-5)	DEC W	QS	IP 4.2 IP 1.0 0.2 0.2 0.2 0.1 0.1 0.0 1.1 2.2 2.1 0.2 0.0 2.0 1.0 1.0	5 AP 0 0 1 1 0 2 0 1 1 1 1 3 0	FE R 0 0 0 0 0 0 0 0 0 0 0 0 0 0 0 0 0 0	3 ER 0 0 0 0 0 0 0 0 0 0 0 0 0 0 0 0 0 0	0 BB 0 1 0 0 0 0 2 2 0 0 1 1 0 0 0 1 1 1 1 1	5 50 1 0 2 1 2 1 1 0 0 4 3 3 2 0 0 0	HR 2 HR 0 0 0 0 0 0 0 0 0 0 0 0 0 0 0 0 0 0 0	ERA 5.79 ERA 0.00 0.00 0.00 0.00 0.00 0.00 4.15 3.00 2.08 1.59 1.32 1.26 2.51 2.76 2.60	NP 81 13 9 12 16 5 18 19 4 26 40 29 10 11 24 15
Date 22/16 Date 22/18 Date 22/18 22/19 22/18 22/19 22/25 22/25 22/25 3/1 38/17 38/22 38/29 38/29 55/8 65/17 65/20 66/4 66/11	Opp (Res.) *EKU (W, 17-6 [7]) *IOHN ARMSTRO FRESHMAN YEAR Opp (Res.) vs. Oklahoma (L, 0-3) vs. #12 Texas Tech (W, 2-1) YALE (W, 9-0) YALE-G2 (L, 4-5 [10]) ALABAMA STATE (W, 13-7) vs. Tennessee Tech (W, 4-3) MIDDLE TENNESSEE (L, 8-10) #1 OLE MISS (L, 6-13) vs. South Alabama (W, 13-12) JAX STATE (L, 2-5) #3 ARKANSAS (L, 4-7) ALABAMA (W, 3-2) at Samford (W, 8-4) at Kentucky (L, 1-5) at Kentucky (L, 3-6) FLORIDA STATE (W, 21-7) at #3 Oregon State (W, 7-5) at #3 Oregon State (L, 3-4)	DEC W	OS	IP 4.2 IP 1.0 0.2 0.2 0.2 0.1 0.1 0.0 1.1 2.2 2.1 0.2 0.0 2.0 1.0 0.0 1.0 0.0 1.0 0.0 1.0 0.0 1.0 0.0 0	5 AP 0 0 0 1 1 0 2 0 1 1 1 3 0 2 2	FE R 0 0 0 0 0 0 0 0 0 0 0 0 0 0 0 0 0 0	3 ARA ER 0 0 0 0 0 0 0 0 0 0 0 0 0 0 0 0 0 0 0	0 BB 0 1 0 0 0 0 2 2 0 0 1 1 0 0 0 1 1 1 1 0 0 0 0	5 50 1 0 2 1 2 1 1 0 0 4 3 3 2 0 0 0 0	HR 2 HR 0 0 0 0 0 0 0 0 0 0 0 0 0 0 0 0 0 0 0	ERA 5.79 ERA 0.00 0.00 0.00 0.00 0.00 0.00 2.08 1.59 1.32 2.51 2.51 2.51 2.60 2.50	NP 81 NP 8 13 9 12 16 5 18 19 4 26 40 29 29 10 11 24 15 9
Date Date 2/16 2/16 2/16 2/16 2/16 2/18 2/19 2/25 8/1 8/9 8/17 8/22 8/17 8/29 6/17 6/20 6/11 6/12 6/11	Opp (Res.) *EKU (W, 17-6 [7]) *IOHN ARMSTRO FRESHMAN YEAR Opp (Res.) vs. Oklahoma (L, 0-3) vs. #12 Texas Tech (W, 2-1) YALE (W, 9-0) YALE-G2 (L, 4-5 [10]) ALABAMA STATE (W, 13-7) vs. Tennessee Tech (W, 4-3) MIDDLE TENNESSEE (L, 8-10) #1 OLE MISS (L, 6-13) vs. South Alabama (W, 13-12) JAX STATE (L, 2-5) #3 ARKANSAS (L, 4-7) ALABAMA (W, 3-2) at Samford (W, 8-4) at Kentucky (L, 1-5) at Kentucky (L, 3-6) FLORIDA STATE (W, 21-7) at #3 Oregon State (W, 7-5) at #3 Oregon State (L, 3-4) vs. Arkansas (L, 1-11)	DEC	QS	IP 4.2 IP 1.0 0.2 0.2 0.2 0.1 0.1 0.0 1.1 2.2 2.1 0.2 0.0 2.0 1.0 1.0	5 AP 0 0 0 1 1 0 2 0 1 1 1 3 0 2 2	FE R 0 0 0 0 0 0 0 0 0 0 0 0 0 0 0 0 0 0	3 ER 0 0 0 0 0 0 0 0 0 0 0 0 0 0 0 0 0 0	0 BB 0 1 0 0 0 0 2 2 0 0 1 1 0 0 0 1 1 1 1 1	5 50 1 0 2 1 2 1 1 0 0 4 3 3 2 0 0 0	HR 2 HR 0 0 0 0 0 0 0 0 0 0 0 0 0 0 0 0 0 0 0	ERA 5.79 ERA 0.00 0.00 0.00 0.00 0.00 0.00 4.15 3.00 2.08 1.59 1.32 1.26 2.51 2.76 2.60	NP 81 13 9 12 166 5 18 4 26 40 29 10 11 24 15
Date 22/16 2022 - Date 2/18 2/19 2/25 2/25 3/1 3/1 3/17 3/1 3/17 3/1 3/17 3/1 3/1	Opp (Res.) *EKU (W, 17-6 [7]) *IOHN ARMSTRO -FRESHMAN YEAR Opp (Res.) vs. Oklahoma (L, 0-3) vs. #12 Texas Tech (W, 2-1) YALE (W, 9-0) YALE-G2 (L, 4-5 [10]) ALABAMA STATE (W, 13-7) vs. Tennessee Tech (W, 4-3) MIDDLE TENNESSEE (L, 8-10) #1 OLE MISS (L, 6-13) vs. South Alabama (W, 13-12) JAX STATE (L, 2-5) #3 ARKANSAS (L, 4-7) ALABAMA (W, 3-2) at Samford (W, 8-4) at Kentucky (L, 1-5) at Kentucky (L, 1-5) at Kentucky (L, 3-6) FLORIDA STATE (W, 21-7) at #3 Oregon State (W, 7-5) at #3 Oregon State (L, 3-4) vs. Arkansas (L, 1-11)	DEC	OS	IP 4.2 URN 1P 1.0 0.2 0.2 0.2 0.1 0.1 0.0 1.1 2.2 2.2 0.0 2.0 1.0 0.0 1.0 1.0	5 API 0 0 1 1 0 2 0 1 1 1 3 3 0 2 4	FE R 0 0 0 0 0 0 0 0 0 0 0 0 4	3 ARA ER 0 0 0 0 0 0 0 0 0 0 0 0 0 0 0 0 0 0	0 NCE BB 0 0 0 0 2 2 0 1 1 0 0 0 1 1 0 0 1 0 0 1 0 0 0 1 1 0 0 0 1 1 1 1 1 1 1 1 1 1 1 1 1	5 50 1 0 2 1 2 1 1 0 0 4 3 3 2 0 0 0 1 1 1 1 1 1 1 1 1 1 1 1 1 1 1 1	HR 2 HR 0 0 0 0 0 0 0 0 0 0 1	ERA 5.79 ERA 0.00 0.00 0.00 0.00 0.00 0.00 2.08 1.59 1.32 2.51 2.76 2.50 4.26	NP 81 81 9 12 166 5 188 19 4 26 40 29 10 11 24 15 9 24
Date 2/16 2022 - Date 2/18 2/19 2/25 2/26 3/1 3/17 3/17 5/20 5/21 6/4 6/11 6/12 2023 -	Opp (Res.) *EKU (W, 17-6 [7]) *IOHN ARMSTRO FRESHMAN YEAR Opp (Res.) vs. Oklahoma (L, 0-3) vs. #12 Texas Tech (W, 2-1) YALE (W, 9-0) YALE-G2 (L, 4-5 [10]) ALABAMA STATE (W, 13-7) vs. Tennessee Tech (W, 4-3) MIDDLE TENNESSEE (L, 8-10) #10 LE MISS (L, 6-13) vs. South Alabama (W, 13-12) JAX STATE (L, 2-5) #3 ARKANSAS (L, 4-7) ALABAMA (W, 3-2) at Samford (W, 8-4) at Kentucky (L, 1-5) at Kentucky (L, 1-5) at Kentucky (L, 3-6) FLORIDA STATE (W, 21-7) at #3 Oregon State (W, 7-5) at #3 Oregon State (L, 3-4) vs. Arkansas (L, 1-11) *SOPHOMORE YEAR Opp (Res.)	DEC	OS OS	IP 4.2 URN IP 1.0 0.2 0.2 0.2 0.1 0.1 0.0 1.1 2.2 2.2 1.0 0.0 2.0 1.0 1.0 1.0 1.0 1.0 1.0 1.0 1.0 1.0 1	5 AP 0 0 1 1 0 2 0 1 1 1 3 3 0 2 4	FE R 0 0 0 0 0 3 3 0 0 0 0 0 2 1 0 0 4 R	3 ER 0 0 0 0 0 0 0 0 0 0 0 0 0 0 0 0 0 0	BB 0 1 0 0 0 0 2 2 0 0 1 1 1 0 0 0 1 1 1 1	5 50 1 0 2 1 1 0 0 4 3 3 2 0 0 0 1 1 1 1 1 1 1 1 1 1 1 1 1	HR 2 HR 0 0 0 0 0 0 0 0 0 0 0 0 0 0 0 0 1 1 HR	ERA 0.00 0.00 0.00 0.00 0.00 4.15 3.86 3.00 2.08 1.39 2.26 2.51 2.76 2.60 2.50 4.26	NP 81 13 9 12 16 5 18 19 4 26 40 29 10 11 24 15 9 24 NP
Date 22/16 2022 - Date 2/18 2/19 2/25 3/1 3/17 3/22 2/56 5/13 5/17 5/20 6/21 66/21 2023 - Date 22/17	Opp (Res.) *EKU (W, 17-6 [7]) *IOHN ARMSTRO FRESHMAN YEAR Opp (Res.) vs. Oklahoma (L, 0-3) vs. #12 Texas Tech (W, 2-1) YALE (W, 9-0) YALE-G2 (L, 4-5 [10]) ALABAMA STATE (W, 13-7) vs. Tennessee Tech (W, 4-3) MIDDLE TENNESSEE (L, 8-10) #1 OLE MISS (L, 6-13) vs. South Alabama (W, 13-12) JAX STATE (L, 2-5) #3 ARKANSAS (L, 4-7) ALABAMA (W, 3-2) at Samford (W, 8-4) at Kentucky (L, 1-5) at Kentucky (L, 3-6) FLORIDA STATE (W, 21-7) at #3 Oregon State (W, 7-5) at #3 Oregon State (L, 3-4) vs. Arkansas (L, 1-11) **SOPHOMORE YEAR Opp (Res.) INDIANA (W, 8-4)	DEC	OS	IP 4.2 IP 1.0 0.2 0.2 0.2 0.2 0.1 0.1 2.2 2.1 0.2 0.0 2.0 1.0 0.2 1.0 1.0 1.0 1.0 1.0 1.0 1.0 1.0 1.0 1.0	5 AP 0 0 1 1 0 2 0 1 1 1 3 3 0 2 4 H	FE R 0 0 0 0 0 0 0 0 0 0 0 0 4 R 0	3 ER 0 0 0 0 0 0 0 0 0 0 0 0 0 0 0 0 0 0	0 NCE BB 0 1 0 0 0 2 2 0 1 1 0 0 0 1 1 1 0 0 1 1 1 0 0 1 1 1 1 1 1 1 1 1 1 1 1 1	5 50 1 0 2 1 2 1 1 0 0 4 3 3 2 0 0 0 1 1 1 1 1 1 1 1 1 1 1 1 1	HR 2 HR 0 0 0 0 0 0 0 0 0 0 0 0 0 0 0 0 1 1 HR 0 0	ERA 0.00 0.00 0.00 0.00 0.00 4.15 3.20 1.26 2.51 2.76 2.50 4.26 ERA 0.00	NP 81 NP 8 13 9 12 16 5 18 19 4 26 40 29 10 11 12 4 15 9 24
Date 22/16 2022 - Date 2/18 2/19 2/25 2/26 3/9 3/11 3/9 3/17 3/22 5/20 5/20 6/21 2023 - Date 2/2/21	Opp (Res.) *EKU (W, 17-6 [7]) *IOHN ARMSTRO FRESHMAN YEAR Opp (Res.) vs. Oklahoma (L, 0-3) vs. #12 Texas Tech (W, 2-1) YALE (W, 9-0) YALE-G2 (L, 4-5 [10]) ALABAMA STATE (W, 13-7) vs. Tennessee Tech (W, 4-3) MIDDLE TENNESSEE (L, 8-10) #1 OLE MISS (L, 6-13) vs. South Alabama (W, 13-12) JAX STATE (L, 2-5) #3 ARKANSAS (L, 4-7) ALABAMA (W, 3-2) at Samford (W, 8-4) at Kentucky (L, 1-5) at Kentucky (L, 3-6) FLORIDA STATE (W, 21-7) at #3 Oregon State (W, 7-5) at #3 Oregon State (L, 3-4) vs. Arkansas (L, 1-11) **SOPHOMORE YEAR Opp (Res.) INDIANA (W, 8-4) vs. North Alabama (W, 13-1)	DEC	QS	IP 4.2 URN 1P 1.0 0.2 0.2 0.2 0.1 0.1 0.0 1.1 2.2 2.1 0.2 0.0 0.2 1.0 1.0 1.0 1.0 1.0 1.0 1.0 1.0 1.0 1.0	5 AP 0 0 1 1 0 2 0 1 1 1 3 3 0 2 4 H	5 R 0 0 0 0 0 0 3 3 0 0 0 0 0 2 1 0 0 4 R 0 0	3 ARA ER 0 0 0 0 0 0 0 0 0 0 0 0 0 0 0 0 0 0	BB 0 1 0 0 0 0 2 2 2 0 0 1 1 1 1 0 0 1 1 1 1	5 50 1 0 2 1 1 0 0 4 3 3 2 0 0 1 1 5 0 1 1 1 1 1 1 1 1 1 1 1 1 1	HR 2 HR 0 0 0 0 0 0 0 0 0 0 0 0 0 0 0 0 0 0 0	ERA 5.79 ERA 0.00 0.00 0.00 0.00 0.00 0.00 4.15 3.86 3.00 2.08 1.59 1.26 2.51 2.76 4.26 4.26 ERA 0.00 0.00	NP 81 13 9 12 16 5 18 19 4 6 29 29 10 11 24 15 9 24 NP 48 18
Date 22/16 2022 - Date 22/18 22/19 2/25 2/26 38/19 38/17 38/17 38/22 36/29 56/21 66/11 66/12 66/21 CCCCCCCCCCCCCCCCCCCCCCCCCCCCCCCCCCC	Opp (Res.) *EKU (W, 17-6 [7]) *IOHN ARMSTRO FRESHMAN YEAR Opp (Res.) vs. Oklahoma (L, 0-3) vs. #12 Texas Tech (W, 2-1) YALE (W, 9-0) YALE-G2 (L, 4-5 [10]) ALABAMA STATE (W, 13-7) vs. Tennessee Tech (W, 4-3) MIDDLE TENNESSEE (L, 8-10) #1 OLE MISS (L, 6-13) vs. South Alabama (W, 13-12) JAX STATE (L, 2-5) #3 ARKANSAS (L, 4-7) ALABAMA (W, 3-2) at Samford (W, 8-4) at Kentucky (L, 1-5) at Kentucky (L, 1-5) at #3 Oregon State (W, 7-5) at #3 Oregon State (L, 3-4) vs. Arkansas (L, 1-11) **SOPHOMORE YEAR Opp (Res.) INDIANA (W, 8-4) vs. North Alabama (W, 13-1) USC (W, 5-3)	DEC	QS	IP 4.2 IP 1.0 0.2 0.2 0.2 0.1 0.1 0.0 1.1 2.2 2.1 0.2 0.0 2.0 0.2 1.0 1.0 1.0 1.0 1.0 1.0 1.0 1.0 1.0 1.0	5 AP H 0 0 1 1 1 0 2 0 1 1 1 3 3 0 2 4 H 0 1 1 1 0 1 1 1 1 1 1 1 1 1 1 1 1 1	5 R 0 0 0 0 0 3 3 0 0 0 0 0 2 1 0 0 4 R 0 0 0	3 ARA ER 0 0 0 0 0 0 0 0 0 0 0 0 0 0 0 0 0 0	BB 0 1 0 0 0 0 0 2 2 2 0 0 1 1 1 1 0 0 1 1 1 1	5 50 1 0 2 1 1 0 0 4 3 3 2 0 0 1 1 0 0 1 1 0 0 0 1 0 0 0 0 0 0 0 0 0 0 0 0 0	HR 2 HR 0 0 0 0 0 0 0 0 0 0 0 0 0 0 0 0 0 0 0	ERA 5.79 ERA 0.00 0.00 0.00 0.00 0.00 0.00 3.86 3.00 2.08 1.59 2.51 2.76 2.60 4.26 ERA 0.00 0.00 0.00	NP 81 13 9 12 16 5 18 19 4 26 40 29 210 11 24 15 9 24 NP 48 18 18 2
Date 2/16 2022 - Date 2/18 2/19 2/18 2/19 3/19 3/17 3/17 3/17 5/20 5/13 6/17 5/20 5/21 2023 - Date 2/17 2/2/21	Opp (Res.) *EKU (W, 17-6 [7]) *IOHN ARMSTRO FRESHMAN YEAR Opp (Res.) vs. Oklahoma (L, 0-3) vs. #12 Texas Tech (W, 2-1) YALE (W, 9-0) YALE-G2 (L, 4-5 [10]) ALABAMA STATE (W, 13-7) vs. Tennessee Tech (W, 4-3) MIDDLE TENNESSEE (L, 8-10) #1 OLE MISS (L, 6-13) vs. South Alabama (W, 13-12) JAX STATE (L, 2-5) #3 ARKANSAS (L, 4-7) ALABAMA (W, 3-2) at Samford (W, 8-4) at Kentucky (L, 1-5) at Kentucky (L, 3-6) FLORIDA STATE (W, 21-7) at #3 Oregon State (W, 7-5) at #3 Oregon State (L, 3-4) vs. Arkansas (L, 1-11) **SOPHOMORE YEAR Opp (Res.) INDIANA (W, 8-4) vs. North Alabama (W, 13-1)	DEC	QS	IP 4.2 URN 1P 1.0 0.2 0.2 0.2 0.1 0.1 0.0 1.1 2.2 2.1 0.2 0.0 0.2 1.0 1.0 1.0 1.0 1.0 1.0 1.0 1.0 1.0 1.0	5 AP H 0 0 1 1 1 0 2 0 1 1 1 3 3 0 2 4 H 0 1 1 1 1 1 1 1 1 1 1 1 1 1	5 R 0 0 0 0 0 0 3 3 0 0 0 0 0 2 1 0 0 4 R 0 0	3 ARA ER 0 0 0 0 0 0 0 0 0 0 0 0 0 0 0 0 0 0	BB 0 1 0 0 0 0 2 2 2 0 0 1 1 1 1 0 0 1 1 1 1	5 50 1 0 2 1 1 0 0 4 3 3 2 0 0 1 1 5 0 1 1 1 1 1 1 1 1 1 1 1 1 1	HR 2 HR 0 0 0 0 0 0 0 0 0 0 0 0 0 0 0 0 0 0 0	ERA 5.79 ERA 0.00 0.00 0.00 0.00 0.00 0.00 4.15 3.86 3.00 2.08 1.59 1.26 2.51 2.76 4.26 4.26 ERA 0.00 0.00	NP 81 NP 8 13 9 12 16 5 18 19 4 6 29 29 10 11 24 15 9 24 NP 48 18

3/5	LIPSCOMB (W.4-3)	W	_	3.0	0	0	0	0	2	0	3.00	43
3/10	SOUTHEASTERN (W, 7-1)	S	-	3.1	0	0	0	1	1	0	2.35	46
3/14	GEORGIA TECH (W, 12-11 [12])	-	-	1.0	3	1	1	0	2	0	2.76	18
3/17	at #3 Arkansas (L, 2-7)	-	-	2.0	5	3	2	1	2	0	3.44	51
3/21 3/24	vs. South Alabama (W, 6-5) GEORGIA (W, 6-3)	W	-	2.0	2	3	3	1	1 0	2	4.43 3.91	33 39
4/1	*at #2 Florida (L, 5-12)	L	-	2.2	7	7	4	0	1	1	4.97	50
4/4	at UAB (L, 5-6)	-	_	0.0	1	0	0	0	0	0	4.97	2
4/7	TEXAS A&M (W, 10-9)	W	-	2.1	3	2	2	3	5	0	5.20	65
4/11	at Georgia Tech (L, 8-12 [10])	-	-	1.0	1	1	1	1	3	0	5.34	24
4/15	at Alabama (L, 2-4)	-	-	2.0	1	0	0	1	0	0	4.99	40
4/18 4/21	SAMFORD (W, 13-3 [8]) MISS STATE (W, 2-1)	S -	-	0.2 1.2	1	0	0 1	0 1	2	0	4.88 4.91	11 26
4/22	MISS STATE (W, 2-1) MISS STATE (L, 10-11)	L	-	0.1	1	2	2	0	0	1	5.40	7
5/6	#1 LSU (W, 8-6)	-	-	1.0	1	0	0	1	0	0	5.24	29
5/20	MISSOURI (W, 9-7)	-	-	0.1	1	0	0	1	0	0	5.19	10
5/24	vs. Vanderbilt (L, 4-6)	-	-	2.0	1	3	2	4	2	0	5.40	35
2024 -	- JUNIOR YEAR											
Date	Opp (Res.)	DEC	QS	ΙP	Н	R	ER	ВВ	50	HR	ERA	NP
2/17	EKU (W, 6-1)	-	-	1.2	0	0	0	2	2	0	0.00	28
	TANNER BAUM	AN'S	UBU	JRN.	API	PE/	RA	NCE:	<u>s</u>			
	- JUNIOR YEAR	556	0.5			_					ED 4	
<u>Date</u> 2/17	Opp (Res.) INDIANA (W, 8-4)	<u>DEC</u> W	<u>QS</u> -	2.2		_ <u>R</u> _	<u>ER</u> 1	<u>BB</u>	<u>50</u> 3	<u>нк</u> 0	ERA 3.38	<u>NP</u> 52
2/1/	USC (W, 5-3)	-	-	3.2		2	2	3	3	0	4.26	52
3/3	*LIPSCOMB (W, 7-3)	_	_	3.2		1	1	1	5	1	3.60	73
3/10	*SOUTHEASTERN (W, 7-1)	-	-	4.0		1	1	1	3	0	3.21	75
3/14	GEORGIA TECH (W, 12-11 [12])	-	-	2.0	3	0	0	0	2	0	2.81	33
3/18	at #3 Arkansas (L, 3-9)	-	-	2.0	4	3	3	2	1	0	4.00	47
3/24 3/31	*GEORGIA (W, 6-3) at #2 Florida (W, 10-1)	W	-	2.2 4.0	4	2	2	2	2	1 0	4.35 3.65	56 68
3/31 4/6	TEXAS A&M (L, 5-9)	L	-	4.0	4	6	6	3	4	2	3.65 4.97	82
4/11	at Georgia Tech (L, 8-12 [10])	-	_	0.0	0	0	0	1	0	0	4.97	5
4/14	at Alabama (W, 8-4)	-	-	1.2	2	4	4	3	2	0	5.87	56
4/16	at Alabama (L, 1-6)	-	-	1.2	2	2	2	0	1	0	6.12	29
4/21	MISS STATE (W, 2-1)	W	-	1.1	0	0	0	2	1	0	5.88	23
4/22 4/28	MISS STATE (L, 10-11)	-	-	0.1	0	2	2	2	0	0	6.35	12 49
4/28	at #2 South Carolina (W, 8-3) at #2 South Carolina (L, 7-8)	_	-	0.1	1	1	1	0	0	1	6.08 6.27	14
5/5	vs. #1 LSU (L, 0-3)	_	_	2.1	2	1	1	2	1	0	6.13	41
5/12	at Ole Miss (W,16-4 [8])	W	-	3.1	3	0	0	0	2	0	5.65	65
5/19	MISSOURI (W, 4-0)	-	-	2.0	0	0	0	0	0	0	5.40	26
5/20	MISSOURI (W, 9-7)	-	-	3.2	3	2	2	0	3	1	5.36	54
5/25	vs. Alabama (L, 4-7)	-	-	1.2	4	3	3	1	1	0	5.72	33
	- SENIOR YEAR											
	Opp (Res.)	DEC			H			BB			ERA	NP 10
2/16 2/20	EKU (W, 17-6 [7]) UAB (W, 7-2)	W	-	1.1 1.0		0	0	0	1 3	0	0.00	18 14
2/20	OND (**, 7 2)			1.0	Ü	Ü	Ü	Ü	,	Ü	0.00	
2023 -	<u>WILL CANNO</u> - SOPHOMORE YEAR	N'S AU	BUF	RN AI	PPE	AR	ANG	CES				
Date	Opp (Res.)	DEC	QS	ΙP	Н	R	ER	ВВ	50	HR	ERA	NP
2/17	INDIANA (W, 8-4)	-	-	1.0	1	0	0	0	2	0	0.00	23
2/24	USC (W, 5-3)	S	-	1.1		0	0	1	1		0.00	26
2/25	USC (W, 12-6)	S	-	1.2		0	0	1	1		0.00	24
3/4 3/8	LIPSCOMB (W, 12-11) at Jacksonville State (W, 6-3)	W S	-	2.0		1	1	2 1	2 4	0	1.50 3.12	36 45
3/11	SOUTHEASTERN (L, 3-8)	-	-	1.0		3	1	1	1	1	3.72	30
3/14	GEORGIA TECH (W, 12-11 [12])	-	-	2.1	1	0	0	0	3	0	3.00	41
3/19	at #3 Arkansas (L, 0-5)	-	-	4.2	2	0	0	2	4	0	2.16	58
3/23	GEORGIA (W, 7-6 [11])	W	-	3.0	1	1	1	2	3	0	2.29	50
3/31	*at #2 Florida (W, 10-1)	-	-	4.0	5	1	1	3	2	0	2.28	77
4/6 4/11	*TEXAS A&M (L, 5-9) at Georgia Tech (L, 8-12 [10])	- L	-	3.0 1.2	5 2	2	2 4	1	3	0 1	2.70 3.81	72 30
4/14	at Alabama (W, 8-4)	-	_	0.2	1	0	0	1	1	0	3.72	23
4/21	MISS STATE (W, 2-1)	S	-	1.0	0	0	0	1	0	0	3.60	15
4/23	MISS STATE (W, 12-11)	-	-	3.0	8	5	5	2	2	1	4.64	68
4/28	at #2 South Carolina (W, 8-3)	-	-	1.0	1	0	0	0	0	0	4.50	29
4/30	*at #2 South Carolina (L, 7-8)	-	-	2.2	3	2	2	3	4	0	4.66	67
5/6 5/12	#1 LSU (W, 8-6) at Ole Miss (W,8-2)	S -	-	3.0 1.0	2	2	2	2	3 1	1 0	4.76 4.87	63 19
5/12	MISSOURI (W, 7-2)	_	_	1.0	0	0	0	0	1	0	4.67	14
5/20	MISSOURI (W, 9-7)	W	_	1.2	0	0	0	0	1	0	4.57	15
5/25	vs. Alabama (L, 4-7)	-	-	3.0	2	0	0	0	0	0	4.27	25
2024 -	- JUNIOR YEAR											
Date	Opp (Res.)	DEC	QS	<u>I</u> P	Н	R	ER	ВВ	<u>5</u> 0	HR	ERA	NP
2/17	EKU (W, 6-1)	-	-	1.0				1	3	0	0.00	28
	PARKER CARLS	ON'S 4	\URI	URN	ДΡ	PF/	λRΔ	NCF	s			
	- FRESHMAN YEAR	J J		J. 14	- 48"				-			
Date	Opp (Res.)	DEC	QS	IP.							ERA	NP
2/23	TROY (W, 13-1)	-	-	1.0	0	0	0	0	1	0	0.00	8
17												



		@AUBURNBASEBALL 🔠
2/26 YALE-G2 (L, 4-5 [10])	1.0 2 1 1 0 1 1 4.50 17	3/14 LITTLE ROCK (L, 6-12) 0.2 2 1 1 0 0 0 3.00 12
3/6 RHODE ISLAND (W, 14-1)	W - 3.0 2 1 1 1 4 1 3.60 40	3/16 at Lipscomb (W, 9-7) - 1.1 1 0 0 0 1 0 2.61 17
3/13 MIDDLE TENNESSEE-G1 (W, 1)	·	3/19 at #4 Ole Miss (L, 0-1) L - 1.0 1 1 1 0 0 1 3.18 16
3/29 JAX STATE (L, 2-5)	L - 1.2 1 2 2 2 2 0 8.59 34	3/27 *KENTUCKY (L, 4-6) L - 4.0 8 5 5 2 4 0 5.28 71 4/3 *at #1 Arkansas (L, 5-6 [10]) 5.0 2 2 2 5 1 0 4.87 86
2023 - SOPHOMORE YEAR		4/11 *#4 MISSISSIPPI STATE (L, 10-19) L - 0.2 7 9 9 1 9 0 8.57 44
Date Opp (Res.)	DEC QS IP H R ER BB SO HR ERA NP	4/17 *at Alabama (L, 9-10) 1.1 4 3 3 0 0 0 9.27 29
2/19 INDIANA (L, 2-11)	0.2 3 1 1 0 1 0 13.50 18	4/21 JAX STATE (W, 8-7 [10]) 3.1 3 0 0 0 3 0 8.06 55
2/26 USC (T, 12-12) 3/1 FLORIDA A&M (W, 18-8)	0.1 0 0 0 0 1 0 9.00 6 1.0 2 3 1 2 3 0 9.00 27	4/25 #10 FLORIDA (W, 10-8 [7]) W - 2.2 3 2 2 1 0 0 7.94 43 4/30 at #20 Georgia (W, 10-6 [14]) 1.0 2 0 0 0 0 0 7.67 16
3/5 LIPSCOMB (W.4-3)	0.1 0 0 0 1 1 0 7.71 10	5/1 at #20 Georgia (W, 9-7) 2.2 3 2 2 0 3 1 7.59 29
3/10 SOUTHEASTERN (W, 7-1)	W - 1.0 0 0 0 0 2 0 5.40 15	5/7 LSU (L, 6-9) 3.1 3 1 1 0 4 0 7.13 51
3/11 SOUTHEASTERN (L, 7-8) 3/17 at #3 Arkansas (L, 2-7)	0.2 1 0 0 1 0 0 4.50 18 0.1 0 0 0 1 0 0 4.15 7	5/12 at Samford (L,1-6) 1.0 0 0 0 1 1 0 6.94 12 5/14 TEXAS A&M (W, 5-4) 1.0 0 0 0 0 0 0 6.75 9
3/25 GEORGIA (L, 7-24 [8])	1.2 3 1 1 1 3 0 4.50 40	5/16 TEXAS AGM (W, 8-5) W - 3.2 3 2 1 0 3 0 6.37 40
4/1 at #2 Florida (L, 5-12)	1.0 2 1 1 1 1 0 5.14 26	5/22 at Missouri (L, 6-7) - 1.0 2 0 0 0 0 6.21 14
4/4 at UAB (L, 5-6) 4/7 TEXAS A&M (W, 10-9)	1.1 1 0 0 0 2 0 4.32 27 S - 0.2 1 0 0 1 0 0 4.00 17	5/25 vs. #11 Ole Miss (L, 4-7) 0.1 0 0 0 0 0 6.17 3
4/15 at Alabama (L, 2-4)	1.2 0 0 0 2 0 0 3.38 22	2022 - SOPHOMORE YEAR
4/18 SAMFORD (W, 13-3 [8])	1.1 1 0 0 1 2 0 3.00 24	Date Opp (Res.) DEC QS IP H R ER BB SO HR ERA NP
4/23 TROY (L, 7-8) 4/30 at #2 South Carolina (L, 7-8)	L - 3.1 1 2 2 3 3 0 3.52 59 0.2 2 2 2 2 1 0 4.50 35	2/19 *vs. #12 Texas Tech (W, 2-1)
		3/5 *RHODE ISLAND-G1 (W, 16-0) W X 6.2 5 0 0 1 8 0 1.84 89
	LAND'S AUBURN APPEARANCES	3/13 *MIDDLE TENNESSEE-G1 (W, 10-7) 1.0 0 0 0 1 0 0 1.72 12
2022 - JUNIOR YEAR Date Opp (Res.)	DEC OS IP H R ER BB SO HR ERA NP	3/29 JAX STATE (L, 2-5) 1.2 0 0 0 0 0 0 1.56 13 4/2 *at #12 LSU (W, 6-4) W X 6.0 9 3 3 2 1 0 2.31 92
3/1 *ALABAMA STATE (W, 13-7)	2.1 5 1 0 2 1 0 0.00 52	4/10 *#12 VANDERBILT (W, 8-2) W X 9.0 8 2 1 0 8 0 1.95 104
4/1 at #12 LSU (L, 2-9)	0.1 0 0 0 0 0 0 0.00 1 0.1 0 0 0 0 1 0 0.00 3	4/16 *at Mississippi State (W, 3-2) W X 8.0 7 2 2 0 6 2 2.01 110 4/24 *SOUTH CAROLINA (W. 2-0) W X 7.0 7 0 0 0 4 0 1.71 89
4/15 at Mississippi State (L, 5-9) 4/20 *KENNESAW STATE (W, 14-1)		4/24 *SOUTH CAROLINA (W, 2-0) W X 7.0 7 0 0 0 4 0 1.71 89 5/1 *at #1 Tennessee (L, 3-5) L - 7.1 7 5 5 1 2 2 2.30 91
4/26 at Jax State (W, 8-4)	W - 1.1 3 2 2 1 1 0 2.16 25	5/7 *#3 ARKANSAS (L, 4-7) L - 2.2 9 5 5 0 0 1 2.98 53
4/30 at #1 Tennessee (W, 8-6)	W - 2.0 3 1 1 0 2 1 2.61 41 1.1 2 4 4 2 1 2 5.40 32	5/21 *at Kentucky (L, 3-6) 5.0 3 0 0 2 3 0 2.74 79
5/6 #3 ARKANSAS (L, 8-11) 5/10 at Troy (W, 11-4)	1.1 2 4 4 2 1 2 5.40 32 0.2 1 0 0 0 1 0 5.11 12	6/4 *FLORIDA STATE (W, 21-7) W X 6.0 4 3 3 3 4 0 2.90 96 6/12 *at #3 Oregon State (L, 3-4) L - 5.1 7 3 2 0 5 2 2.95 77
6/3 SOUTHEASTERN (W, 19-7)	2.2 4 3 0 2 4 0 4.20 56	6/18 *vs. Ole Miss (L, 1-5) L - 5.0 7 4 4 1 7 1 3.22 73
2023 - SENIOR YEAR		2023 - JUNIOR YEAR
Date Opp (Res.)	DEC QS IP H R ER BB SO HR ERA NP	Date Opp (Res.) DEC QS IP H R ER BB SO HR ERA NP
2/21 *vs. North Alabama (W, 13-1)	W - 3.2 3 1 1 0 6 0 2.45 66	2/18 *INDIANA (W, 6-1) W - 5.0 2 0 0 0 1 0 0.00 41
2/26 USC (T, 12-12) 3/4 LIPSCOMB (W, 12-11)	2.0 3 0 0 0 1 0 1.59 39 0.2 4 4 4 0 0 1 7.11 20	2024 - SENIOR YEAR
3/8 *at Jacksonville State (W, 6-3)		Date Opp (Res.) DEC QS IP H R ER BB SO HR ERA NP
3/14 GEORGIA TECH (W, 12-11 [12])		2/17 *EKU (W, 6-1) W - 5.0 2 1 0 3 2 0 0.00 69
3/19 *at #3 Arkansas (L, 0-5) 3/25 GEORGIA (L, 7-24 [8])	L - 2.2 3 3 3 1 2 1 7.63 48 1.0 3 3 3 1 1 0 8.82 24	GRIFFIN GRAVES' AUBURN APPEARANCES
4/2 at #2 Florida (L, 8-17)	0.2 4 2 2 0 1 0 9.53 20	2024 - FRESHMAN YEAR
4/4 *at UAB (L, 5-6) 4/11 at Georgia Tech (L, 8-12 [10])	0.2 2 4 4 3 1 0 11.21 39 2.0 4 1 1 2 1 0 10.53 29	Date Opp (Res.) DEC QS IP H R ER BB SO HR ERA NP 2/20 UAB (W, 7-2) W - 2.0 1 0 0 2 0 0.00 26
4/11 at Georgia Tech (L, 8-12 [10]) 4/23 MISS STATE (W, 12-11)	W - 4.1 3 2 0 0 2 0 8.62 56	2/20 UAB (W, 7-2) W - 2.0 1 0 0 0 2 0 0.00 26
4/29 at #2 South Carolina (W, 9-5)		CHRISTIAN HERBERHOLZ'S AUBURN APPEARANCES
5/6 #1 LSU (W, 8-6) 5/12 at Ole Miss (W, 16-4 [8])	0.2 3 2 2 1 2 0 8.48 24 2.1 4 1 1 1 4 0 8.13 45	2023 - REDSHIRT JUNIOR YEAR Date Opp (Res.) DEC QS IP H R ER BB SO HR ERA NP
5/19 *MISSOURI (W, 7-2)	W - 5.1 3 1 1 1 5 0 7.18 91	2/19 INDIANA (L, 2-11) - 1.1 3 3 3 1 2 0 20.25 39
5/25 *vs. Alabama (L, 4-7)	L - 3.1 8 4 4 0 2 1 7.49 65	2/25 *USC (W, 12-6) 4.0 5 3 2 1 4 1 8.44 68
7ACH CDOTCHI	FELT'S AUBURN APPEARANCES	3/4 *LIPSCOMB (W, 12-11) 3.0 6 4 4 1 2 2 9.72 60 3/8 at acksonville State (W, 6-3) 0.1 1 1 0 0 1 0 9.35 13
2023 - FRESHMAN YEAR	PLET 3 AUBURN APPLANANCES	3/11 *SOUTHEASTERN (L, 7-8) L - 3.0 6 3 3 1 3 0 9.26 65
Date Opp (Res.)	DEC QS IP H R ER BB SO HR ERA NP	3/18 at #3 Arkansas (L, 3-9) 2.0 0 0 0 3 0 7.90 25
2/19 INDIANA (L, 2-11) 2/26 USC (T, 12-12)	3.2 3 2 2 1 4 0 4.91 56 3.2 4 4 4 2 3 0 7.36 62	3/23 GEORGIA (W, 7-6 [11]) 3.0 2 1 1 0 0 0 7.02 25 3/25 GEORGIA L, 7-24 [8]) 2.0 2 2 1 1 2 0 6.75 25
3/5 *LIPSCOMB (W.4-3)	- 4.0 3 2 2 3 4 1 6.35 76	4/1 at #2 Florida (L, 5-12) - 2.0 5 0 0 1 3 0 6.10 33
3/11 *SOUTHEASTERN (L, 3-8)	5.0 3 0 0 3 5 0 4.41 82	4/4 at UAB (L, 5-6) L - 2.1 4 2 2 2 1 0 6.26 32
3/18 *at #3 Arkansas (L, 3-9) 3/25 *GEORGIA (L, 7-24 [8])	L - 4.0 5 6 3 1 5 1 4.87 80 L - 2.1 6 5 4 1 2 2 5.96 47	4/7 TEXAS A6M (W, 10-9) 2.1 2 2 2 3 1 1 6.39 47 4/11 at Georgia Tech (L, 8-12 [10]) 2.0 0 0 0 1 1 0 5.93 32
4/1 at #2 Florida (L, 5-12)	2.2 5 4 4 2 2 0 6.75 60	4/16 *at Alabama (L, 1-6) L - 4.0 3 2 2 3 4 0 5.74 55
4/6 TEXAS ASM (L, 5-9)	1.0 1 1 1 1 1 1 6.84 15	4/22 *MISS STATE (L, 10-11) 5.0 3 0 0 1 4 0 4.95 78
4/7 TEXAS A&M (L, 6-12) 4/15 at Alabama (L, 2-4)	2.0 2 1 0 2 1 0 6.35 34 3.0 2 0 0 1 4 0 5.74 34	4/29 at #2 South Carolina (W, 9-5) 4.0 3 1 1 4 6 0 4.69 92 5/7 *#1 LSU (W, 12-2 [8]) W - 5.0 5 2 1 2 4 1 4.37 90
4/18 *SAMFORD (W, 13-3 [8])	1.0 0 0 0 0 2 3 0 5.57 29	5/13 *at Ole Miss (W, 13-5) 2.0 1 0 0 0 0 4.18 20
4/23 *MISS STATE (W, 12-11)	1.2 2 4 3 4 1 0 6.09 52	
5/6 #1 LSU (W, 8-6) 5/13 at Ole Miss (W,13-5)	0.1 0 0 0 0 1 0 6.03 5 2.1 3 3 3 1 1 0 6.38 35	2024 - REDSHIRT SENIOR YEAR Date Opp (Res.) DEC QS IP H R ER BB SO HR ERA NP
5/13 at tile MISS (W, 13-5) 5/19 MISSOURI (W, 7-2)	2.0 1 0 0 1 4 0 6.05 35	2/18 EKU (W, 9-1) 3.0 1 1 1 1 6 0 3.00 48
5/23 vs. Missouri (W, 10-4)	5 - 2.1 1 0 0 0 4 0 5.71 37	
2024 - SOPHMORE YEAR		CAMERON KESHOCK'S AUBURN APPEARANCES 2023 - FRESHMAN YEAR
Date Opp (Res.)	DEC QS IP H R ER BB SO HR ERA NP	Date Opp (Res.) DEC QS IP H R ER BB SO HR ERA NP
2/17 EKU (W, 6-1)	1.1 2 0 0 0 2 0 0.0 22	3/1 FLORIDA AGM (W, 18-8) 0.0 2 4 4 1 0 0 99.00 10
IOSEPH GONZA	ALEZ'S AUBURN APPEARANCES	3/11 SOUTHEASTERN (L, 7-8) 1.0 1 0 0 0 1 0 36.00 8 3/25 GEORGIA (L, 7-24 [8]) 0.0 4 7 7 1 0 0 99.00 18
2021 - FRESHMAN YEAR		4/30 at #2 South Carolina (L, 7-8) 1.1 2 0 0 0 1 0 42.43 19
Date Opp (Res.)	DEC QS IP H R ER BB SO HR ERA NP 1.0 2 0 0 0 1 0 0.00 12	5/20 MISSOURI (W, 9-7) 0.2 1 1 1 0 1 0 36.00 13
2/20 PRESBYTERIAN (W, 6-1) 2/24 ALABAMA A&M (W, 33-0)	1.0 2 0 0 0 1 0 0.00 12 1.0 0 0 0 0 2 0 0.00 11	
2/26 vs. #25 Oklahoma (L, 3-4 [10])) 1.1 4 1 1 0 0 0 2.70 25	
3/9 *at UAB (W, 6-5)	5.0 1 1 1 0 7 0 2.16 60	
AuburnBaseball		17





2024 AUBURN BASEBALL GAME NOTES

CONNER McBRIDE'S AUBURN APPEARANCES

2024 -	- FRESHMAN YEAR											
Date	Opp (Res.)	DEC	QS	ΙP	Н	R	ER	ВВ	50	HR	ERA	NP
2/20	UAB (W. 7-2)	-	_	2.45	2	1	1	2	4	0	2.45	59

HAYDEN MURPHY'S AUBURN APPEARANCES												
2023 -	FRESHMAN YEAR											
Date	Opp (Res.)	DEC	QS	ΙP	Н	R	ER	BB	50	HR	ERA	NP
2/19	INDIANA (L, 2-11)	-	-	0.2	1	0	0	0	0	0	0.00	9
2/26	USC (T, 12-12)	-	-	1.1	1	0	0	1	0	0	0.00	21
3/5	LIPSCOMB (W.4-3)	-	-	1.2	3	1	1	0	0	0	2.45	28
3/11	SOUTHEASTERN (L, 3-8)	-	-	0.2	1	0	0	0	0	0	2.08	12
3/21	vs. South Alabama (W, 6-5)	-	-	2.0	3	2	2	1	0	1	4.26	32
4/2	at #2 Florida (L, 8-17)	-	-	1.0	3	5	5	2	2	2	9.82	22
4/7	TEXAS A&M (L, 6-12)	-	-	3.0	7	4	4	1	1	0	10.45	64
4/16	at Alabama (L, 1-6)	-	-	0.2	1	1	1	1	2	0	10.64	18
4/18	SAMFORD (W, 13-3 [8])	W	-	3.1	6	3	3	0	2	0	10.05	41
4/23	*TROY (L, 7-8)	-	-	2.0	5	5	5	2	2	2	11.57	57
5/5	#1 LSU (L, 0-3)	-	-	1.0	0	0	0	0	2	0	10.90	11
5/13	at Ole Miss (W,13-5)	-	-	0.2	1	1	1	0	0	1	11.00	11
2024 -	- SOPHOMORE YEAR											
Date	Opp (Res.)	DEC	QS	ΙP	Н	R	ER	BB	50	HR	ERA	NP
2/20	UAB (W, 7-2)	-	-	01	1	0	0	0	1	0	0.00	6

CARSON MYERS' AUBURN APPEARANCES

2024 -	- JUNIOR YEAR											
Date	Opp (Res.)	DEC	QS	ΙP	Н	R	ER	BB	50	HR	ERA	NP
2/18	*EKU (W. 9-1)	W	Χ	6.0	2	0	0	1	8	0	0.00	75

DREW NELSON'S AUBURN APPEARANCES

2023 -	FRESHMAN YEAR												
Date	Opp (Res.)	DEC	QS	ΙP	Н	R	ER	ВВ	50	HR	ERA	NP	
2/19	*INDIANA (L, 2-11)	L	-	0.2	2	4	4	3	0	1	54.00	32	
2/26	USC (T, 12-12)	-	-	1.2	4	4	4	0	1	0	30.86	26	
3/11	SOUTHEASTERN (L, 7-8)	-	-	2.2	2	2	1	1	3	0	16.20	43	
3/17	at #3 Arkansas (L, 2-7)	-	-	1.2	0	0	0	1	5	0	12.15	30	
3/21	*vs. South Alabama (W, 6-5)	W	-	4.0	1	0	0	1	2	0	7.59	65	
3/28	*NORTH ALABAMA (W, 14-1 [7])	W	Χ	7.0	3	1	1	1	7	0	5.09	93	
4/2	at #2 Florida (L, 8-17)	L	-	1.0	1	3	3	3	1	0	6.27	29	
4/6	TEXAS A&M (L, 5-9)	-	-	0.2	1	0	0	0	1	0	6.05	9	
4/7	TEXAS A&M (L, 6-12)	-	-	2.1	0	0	0	3	2	0	5.40	39	
4/15	*at Alabama (L, 2-4)	L	-	1.0	2	3	3	3	1	0	6.35	38	
4/18	SAMFORD (W, 13-3 [8])	-	-	1.2	1	0	0	0	1	0	5.92	23	
4/22	MISS STATE (L, 10-11)	-	-	1.0	1	2	2	2	1	1	6.39	19	
4/23	TROY (L, 7-8)	-	-	0.2	1	1	1	1	0	0	6.58	14	
4/30	*at #2 South Carolina (L, 7-8)	-	-	0.0	1	1	1	0	0	0	6.92	3	
5/7	#1 LSU (W, 12-2 [8])	S	-	3.0	1	0	0	0	3	0	6.21	40	
5/13	at Ole Miss (W,13-5)	W	-	2.0	2	0	0	0	1	0	5.81	27	
5/20	*MISSOURI (W, 9-7)	-	-	0.2	1	3	3	1	2	1	6.54	27	
5/24	vs. Vanderbilt (L, 4-6)	-	-	1.0	2	0	0	0	1	0	6.34	19	

CAM TILLY'S AUBURN APPEARANCES

<u> 2024 - </u>	<u>FRESHMAN YEAR</u>											
Date	Opp (Res.)	DEC	QS	ΙP	Н	R	ER	BB	50	HR	ERA	NP
2/16	EKU (W, 17-6 [7])	-	-	1.0	2	1	1	0	0	0	9.00	10
2/20	UAB (W, 7-2)	-	-	1.0	0	0	0	0	1	0	4.50	7

DVI AN WATTS' AURUDN ADDEADANCES

		LAIT WALLS A	OD	OIVI	101	-	~!V	-1146						
2024	- SOPHOMORE YEAR													
Date	Opp (Res.)	DE	C	QS	ΙP	Н	R	ER	ВВ	50	HR	ERA	NP	
2/20	IIAD (\M 7.2)				1 0	7	1	1	1	n	n	0 00	10	





SUPERLATIVES AND MISCELLANEOUS NOTES

STARTING PITCHER Chase Allsup 1 1-0	
	_
Joseph Gonzalez 1 1-0	
Conner McBride 1 1-0	
Carson Myers 1 1-0	
CATCHER	_
Ike Irish 4 4-0	
FIRST BASE	
Cooper McMurray 4 4-0	
SECOND BASE	_
Javon Hernandez 4 4-0	
THIRD BASE	_
Deric Fabian 3 3-0	
Caden Green 1 1-0	
SHORTSTOP	_
Cooper Weiss 4 4-0	
LEFT FIELD	_
Mason Maners 4 4-0	
CENTER FIELD	_
Chris Stanfield 4 4-0	
RIGHT FIELD	_
Bobby Peirce 4 4-0	
DESIGNATED HITTER	
Christian Hall 2 2-0	_
Gavin Miller 2 2-0	

	2024 AUBURN & OPPONENT	HIGHS
TEAM BATTING	AUBURN	OPPONENT
Runs in a game	17, vs. EKU (2/16)	6, EKU (2/16)
Runs in an inning	5, vs. EKU [6th] (2/16)	3, EKU [2nd] (2/16)
Most Hits in a game	11, vs. EKU (2/16)	7, EKU (2/16)
Fewest Hits in a game	3, vs. UAB (2/20)	3, EKU (2/18)
Hits in an inning	4, vs. EKU [1st] (2/16)	3, EKU [2nd] (2/16)
2B in a game	3, vs. EKU (2/16)	2, EKU (2/17)
3B in a game	2, two times	1, EKU (2/18)
HR in a game	2, two times	2, EKU (2/16)
SB in a game	6, vs. EKU (2/18)	2, UAB (2/20)
LOB in a game	14, vs. EKU (2/18)	9, EKU (2/17)
K in a game	9, vs. UAB (2/20)	14, EKU (2/18)
BB in a game	12, vs. EKU (2/16)	6, EKU (2/17)
TEAM PITCHING	AUBURN	OPPONENT
K in a game	14, vs. EKU (2/18)	9, UAB (2/20)
BB in a game	6, vs. EKU (2/17)	12, EKU (2/16)
Pitchers used	6, vs. UAB (2/20)	9, EKU (2/18)
Total Quality Starts	1	
TEAM FIELDING	AUBURN	OPPONENT
Errors in a game	2, vs. EKU (2/16)	3, EKU (2/16)
DP turned in a game	3, vs. EKU (2/17)	
IND. BATTING	AUBURN	OPPONENT
Hits in a game	4, Irish vs. EKU (2/16)	2, four times
Runs in a game	3, two times	2, Peralta [EKU] (2/16)
2B in a game	1, six times	2, Sullivan [EKU] (2/17)
3B in a game	1, four times	1, Davis [EKU] (2/18)
HR in a game	1, six times	1, two times
RBI in a game	4, two times	2, Nunnally [EKU] (2/16)
XBH in a game	2, two times	2, Sullivan [EKU] (2/17)
SB in a game	4, Weiss vs. EKU (2/18)	1, four times
BB in a game	3, three times	2, Peralta [EKU] (2/17)
HBP in a game	2, McMurray vs. UAB (2/20)	1, three times
K in a game	2, six times	3, two times
Hitting Streak	4, Stanfield (2/16-20)	2, Davis [EKU] (2/17-18)
Consec. G w/HR		
IND. PITCHING	AUBURN	
K by a starter	8, Myers vs. EKU (2/18)	3, Hall [EKU] (2/17)
K by a reliever	6, Herberholz vs. EKU (2/18)	4, two times
BB by a starter	3, Gonzalez vs. EKU (2/17)	2, three times
BB by a reliever	2, Armstrong vs. EKU (2/17)	4, Lawson [EKU] (2/16)
IP by a starter	6.0, Myers vs. EKU (2/18)	3.1, Hall [EKU] (2/1)
IP by a reliever	3.0, Herberholz vs. EKU (2/18)	4.2, Walton [EKU] (2/17)
MISCELLANEOUS	AUBURN	
Biggest comeback win		
Biggest blown lead loss		
Largest margin of victor		
Largest margin of defea		
Longost gamo Timo	2.E0 Ve IIVB (2/20)	

STARTS BY	ORDE	R
LEADOFF		
Javon Hernandez	3	3-0
Mason Maners	1	1-0
2ND SPOT		
Mason Maners	3	3-0
Cooper Weiss	1	1-0
3RD SPOT		
lke Irish	4	4-0
CLEANUP		
Bobby Peirce	4	4-0
5TH SPOT		
Cooper McMurray	4	4-0
6TH SPOT		
Chris Stanfield	4	4-0
7TH SPOT		
Cooper Weiss	3	3-0
Gavin Miller	1	1-0
8TH SPOT		
Christian Hall	2	2-0
Javon Hernandez	1	1-0
Gavin Miller	1	1-0
9TH SPOT		
Deric Fabian	3	3-0
Caden Green	1	1-0

Longest game, Time

Longest game, Innings

Largest crowd, Home

Largest crowd, Road Largest crowd, Neutral

Longest game, Time (9 inn) 2:58, vs. UAB (2/20) Shortest game, Time (9 inn) 2:25, vs. EKU (2/17)



2:58, vs. UAB (2/20)

4,403, vs. EKU (2/16)

9, three times



PITCHING NOTES

2024 BULLPEN BY NUMBERS Total App..... Saves/Opp..... 1/1 IR/IRS..... 5/0 BA Against..... .176 ERA..... 1.84

SAVES/OPP Christian Herberholz..... 1/1

INHERITED RUNNERS/SCORED John Armstrong 2/0 Tanner Bauman Hayden Murphy 1/0

1ST BATTER FACED/RETIRED John Armstrong 1/1 Tanner Bauman 2/2 Will Cannon 1/1 Zach Crotchfelt..... 1/1 Griffin Graves..... 1/1 Christian Herberholz..... 1/0 Hayden Murphy Cam Tilly..... 2/2 Dylan Watts..... 1/0

R	ELIEF ER
John Armstrong	
Tanner Bauman	0.00
Will Cannon	0.00
Zach Crotchfelt	0.00
Griffin Graves	0.00
Hayden Murphy	0.00
Christian Herberholz	3.00
Cam Tilly	4.50
Dvlan Watts	9.00

2024 Auburn Baseball Team Game-by-Game for Auburn (as of Feb 21, 2024) Pitching (All games)

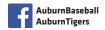
Date	Opponent	ip	h	Γ	er	bb	S 0	2b	3b	hr	wp	bk	hbp	dp	ibb	score	W -	SV	ега
Feb 16	EKU	7.0	7	6	4	0	6	1	0	2	1	0	0	1	0	17-6	1-0	0	5.14
Feb 17	EKU	9.0	4	1	0	6	9	2	0	0	1	0	2	3	0	6-1	2-0	0	2.25
Feb 18	EKU	9.0	3	1	1	2	14	0	1	0	0	0	0	0	0	9-1	3-0	1	1.80
Feb 20	UAB	9.0	6	2	2	3	11	0	0	0	0	0	1	0	0	7-2	4-0	1	1.85
Totals		34.0	20	10	7	11	40	3	1	2	2	0	3	4	0	39-10	4-0	1	1 85


AUBURN STARTING PITCHER BREAKDOWN

Starter	GS	Quality Starts	Run Support	RS/ Start	Auburn Record
Allsup	1		8	8.0	1-0
Gonzalez	1		4	4.0	1-0
Conner McBr	ide 1		3	3.0	1-0
Myers	1	1	8	8.0	1-0

Auburn Ov	rerall Ran	kings	Auburn SEC-Only Rankings								
Category	Rank	No.	Category	Rank	No.						
ERA	3rd	1.85	ERA								
Орр ВА	4th	.168	Орр ВА								
Hits Allowed	2nd	20	Hits Allowed								
Walks	T-3rd	11	Walks								
Strikeouts	11th	40	Strikeouts								
			•								

	AUBURN PITCHING BREAKDOWN																				
				Н	R	ER	ВВ	K	HR	AVG		W-L	ERA	IP	Н	R	ER	ВВ	K	HR	AVG
STARTERS	2-0	1.86	19.1	11	7	4	6	19	2	.162	HOME	4-0	1.85	34.0	20	10	7	11	40	2	.168
RELIEVERS	2-0	1.84	14.2	9	3	3	5	21	0	.176	ROAD										
TOTALS	4-0	1.85	34.0	20	10	7	11	40	2	.168	NEUT.										







HITTING NOTES

2024 MULTI-HIT GAMES TEAM NOTES Cooper Weiss 1 1 - -- 1 - -Deric Fabian - - 1 lke Irish 1 Mason Maners 1 - - -Bobby Peirce 1 - - -Chris Stanfield 1 - - -

CAREER AUBUR	N N	1UL	<u>II-</u>	HIT	GAMES
	2	3	4	5+	Total
lke Irish	18	8	3	-	29
Bobby Peirce	18	8	1	1	28
Chris Stanfield	12	1	-	-	13
Cooper McMurray	5	2	-	-	7
Caden Green	7	-	-	-	7
Cooper Weiss	1	1	-	-	2
Deric Fabian	-	1	-	-	1
Mason Maners	1	-	-	-	1
Gavin Miller	1	-	-	-	1
Carter Wright	1	-	-	-	1

202	4 N	1UL	<u>II-</u>	RBL	GAMES
	2	3	4	5+	Total
Deric Fabian	1	1	-	-	2
lke Irish	1	-	1	-	2
Cooper McMurray	1	-	-	-	1
Christian Hall	1	-	-	-	1
Javon Hernandez	1	-	-	-	1
Bobby Peirce	-	1	-	-	1
Chris Stanfield	-	-	1	-	1
Cooper Weiss	-	1	-	-	1

CAREER AUBURN MULTI-RBI GAMES												
	2	3	4	5+	Total							
lke Irish	10	3	2	1	16							
Cooper McMurray	8	4	1	2	15							
Bobby Peirce	9	5	-	-	14							
Chris Stanfield	6	-	1	-	7							
Caden Green	3	1	-	-	4							
Deric Fabian	1	1	-	-	2							
Carter Wright	2	-	-	-	2							
Christian Hall	1	-	-	-	1							
Javon Hernandez	1	-	-	-	1							
Gavin Miller	1	-	-	-	1							
Cooper Weiss	-	1	-	-	1							

CARE	ER AUBUR	N STARTS
	Career	Consec.
Bobby Peirce	89	41
Ike Irish	62	62
Caden Green	49	-
Cooper McMurr	ay 45	38
Chris Stanfield	44	21
Carter Wright	7	-
Gavin Miller	6	1
Javon Hernande	ez 4	4
Mason Maners	4	4
Cooper Weiss	4	4
Deric Fabian	3	2
Christian Hall	2	-

Auburn Ove	erall SEC R	ankings	Auburn S	EC-Only Ran
Category	Rank	No.	Category	Rank
Avg.	13th	246	Avg.	

Auburn Ov	erall SEC R	ankings	Auburn SEC-Only Ranking								
Category	Rank	No.	Category	Rank	No.						
Avg.	13th	.246	Avg.								
Hits	T-12th	29	Hits								
2B	14th	6	2B								
HR	T-5th	6	HR								
BB	2nd	38	BB								

	2024 AUBURN HOME RUNS												
No.	Player (#)	Opponent (Date)	On	Ou	ts Inn.	Pitcher							
1	Chris Stanfield (1)	EKU (2/16)	2	2	1	Milburn (L)							
2	Ike Irish (1)	EKU (2/16)	0	2	4	Lawson (R)							
3	Cooper McMurray (1)	EKU (2/17)	1	2	3	Hall (L)							
4	Bobby Peirce (1)	EKU (2/17)	0	1	8	Walton (R)							
5	Christian Hall (1)	EKU (2/18)	1	1	2	Yates (R)							
6	Ike Irish (2)	UAB (2/20)	0	0	3	Shelton (R)							

AUBUR	N HITT	ING S	TREAKS
C	urrent	'24	Career
Deric Fabian	-	1	1
Caden Green	-	-	4
Christian Hall	1	1	1
lke Irish	2	2	10
Mason Maners	-	1	1
C. McMurray	-	1	7
Gavin Miller	-	1	2
Bobby Peirce	1	2	11
Chris Stanfield	5	4	8
Cooper Weiss	-	1	1
Carter Wright	1	-	2

AUBURN REA	CHED B	ASE S	TREAKS
	Current	'24	Career
Deric Fabian	-	2	2
Caden Green	1	1	11
Christian Hall	2	2	2
J. Hernandez	1	2	2
lke Irish	2	2	25
Mason Maners	2	2	1
C. McMurray	16	4	16
Gavin Miller	2	2	4
Bobby Peirce	6	4	20
Chris Stanfield	1 5	4	15
Cooper Weiss	4	4	4
Carter Wright	4	-	5

BUNT HITS

Player	No.
Mason Maners	1
Cooper Weiss	1
TOTAL	2
	SAC BUNTS
Player	No.
Javon Hernandez	1
Cooper Weiss	1
TOTAL	2
	SAC FLIES
Player	
Javon Hernandez	1
TOTAL	1
OUTFIE	LD ASSISTS
Player	

TOTAL---

Player

PINCH HITS

	AUBURN CAREER HOME RUN BREAKDOWN												
	1R	2R	3R	GS	Career	Home	Road	Last					
Green	1	1			2	1	1	4/2/23					
Hall		1			1	1		2/18/24					
Irish	6	1	1		8	5	3	2/20/24					
McMurray	6	5	3	1	15	11	4	2/17/24					
Peirce	12	3	1		16	6	10	2/17/24					
Stanfield	1	2	1		4	2	2	2/16/24					





			AUBURI	N 2023 G <i>A</i>	ME-BY-G	AME STARTI	NG LINEUI	PS			
DATE	OPP	1	2	3	4	5	6	7	8	9	SP
2/16	Eastern Kentucky	Hernandez	Maners	Irish	Peirce	McMurray	Stanfield	Weiss	Miller	Fabian	Allsup
2/17	Eastern Kentucky	Hernandez	Maners	Irish	Peirce	McMurray	Stanfield	Weiss	Hall	Green	Gonzalez
2/18	Eastern Kentucky	Hernandez	Maners	Irish	Peirce	McMurray	Stanfield	Weiss	Hall	Fabian	Myers
2/20	UAB	Maners	Weiss	Irish	Peirce	McMurray	Stanfield	Miller	Hernandez	Fabian	McBride
2/23	vs. lowa										
2/24	vs. Wichita State										
2/25	vs. Virginia Samford										
2/27 3/1	Uconn										
3/2	Uconn										
3/3	Uconn										
3/5	Air Force										
3/6	Air Force										
3/8	Austin Peay										
3/9	Austin Peay										
3/10	Austin Peay										
3/12	vs. Troy										
3/15	at Vanderbilt*										
3/16	at Vanderbilt*										
3/17	at Vanderbilt*										
3/19	vs. South Alabama										
3/21	Arkansas* Arkansas*										
3/22 3/23	Arkansas*										
3/26	Jacksonville State										
3/28	at Texas A&M*										
3/29	at Texas A&M*										
3/30	at Texas A&M*										
4/2	at UAB										
4/5	Tennessee*										
4/6	Tennessee*										
4/7	Tennessee*										
4/9	Alabama State										
4/11	Kentucky*										
4/12	Kentucky*										
4/13	Kentucky*										
4/16 4/19	Georgia Tech at Mississippi State*										
4/20	at Mississippi State*										
4/21	at Mississippi State*										
4/23	Florida A&M*										
	at LSU*										
4/27	at LSU*										
4/28	at LSU*										
5/3	Ole Miss*										
5/4	Ole Miss*										
5/5	Ole Miss*										
5/7	at Georgia Tech										
5/10	at Missouri*										
5/11 5/12	at Missouri* at Missouri*										
5/14	vs. Samford										
5/16	Alabama*										
5/17	Alabama*										
5/18	Alabama*										
, -											

* - SEC Game

- SEC Tournament





	@AUBURNBASEBALL &										
			A	UBURN 20:	23 GAME-BY	-GAME ST	ART <u>ERS</u>				
DATE	OPP	SP	С	1B	2B	3B	SS	LF	CF	RF	DH
2/16	Eastern Kentucky	Allsup	Irish		Hernandez	Fabian	Weiss	Maners	Stanfield	Peirce	Miller
2/17	Eastern Kentucky	Gonzalez	Irish	McMurray	Hernadez	Green	Weiss	Maners	Stanfeld	Peirce	Hall
2/18	Eastern Kentucky	Myers	Irish	McMurray	Hernadez	Fabian	Weiss	Maners	Stanfield	Peirce	Hall
2/20	UAB	McBride	Irish	McMurray	Hernadez	Fabian	Weiss	Maners	Stanfield	Perice	Miller
2/23	vs. Iowa										
2/24	vs. Wichita State										
2/25	vs. Virginia										
2/27	Samford										
3/1	Uconn										
3/2	Uconn										
3/3	Uconn										
3/5	Air Force										
3/6	Air Force										
3/8	Austin Peay										
3/9	Austin Peay										
3/10	Austin Peay										
3/12	vs. Troy										
3/15	at Vanderbilt*										
3/16	at Vanderbilt*										
3/17	at Vanderbilt*										
3/19	vs. South Alabama										
3/21	Arkansas*										
3/22	Arkansas*										
3/23	Arkansas*										
3/26	Jacksonville State										
3/28	at Texas A&M*										
3/29	at Texas A&M*										
3/30	at Texas A&M*										
4/2	at UAB										
4/5	Tennessee*										
4/6	Tennessee*										
4/7	Tennessee*										
4/9	Alabama State										
4/11	Kentucky*										
4/12	Kentucky*										
4/13	Kentucky*										
4/16	Georgia Tech										
4/19	at Mississippi State*										
4/20	at Mississippi State*										
4/21	at Mississippi State*										
4/23	Florida A&M*										
	at LSU*										
4/27	at LSU*										
4/28	at LSU*										
5/3	Ole Miss*										
5/4	Ole Miss*										
5/5 5/7	Ole Miss*										
5/7 5/10	at Georgia Tech at Missouri*										
5/11 5/12	at Missouri* at Missouri*										
5/12 5/14	vs. Samford										
5/14 5/16	vs. Samtora Alabama*										
	Alabama*										
5/17 5/18	Alabama*										
סו /כ	Vignailla										

* - SEC Game

- SEC Tournament







2024 OVERALL STATS



2024 Auburn Baseball Overall Statistics for Auburn (as of Feb 20, 2024) (All games Sorted by Batting avg)



Record: 4-0 Home: 4-0 Away: 0-0 SEC: 0-0

Player	avg	gp-gs	ab	r	h	2b	3h	hr	rbi	tb	slg%	bb	hp	so g	adn	ob%	sf	sh	sb-att	ро	а	e fl	ld%
3 Stanfield, Chris	.385	4-4	13	6	5	2	1	1	4	12	.923	5	0	2	0	.556	0	0	2-2	5	0		.833
2 Weiss, Cooper	.385	4-4	13	2	5	2	0	0	4	7	.538	4	1	1	0	.556	0	1	6-7	4	9	0 1	.000
18 Irish, Ike	.333	4-4	18	4	6	1	1	2	7	15	.833	1	0	5	0	.368	0	0	0-0	40	1	0 1	.000
7 Fabian, Deric	.300	3-3	10	1	3	0	0	0	6	3	.300	3	0	1	0	.462	0	0	2-2	1	7	1 .	.889
27 Peirce, Bobby	.286	4-4	14	7	4	0	1	1	4	9	.643	3	2	4	0	.474	0	0	0-1	10	0	0 1	.000
11 Miller, Gavin	.250	2-2	4	2	1	0	0	0	1	1	.250	4	0	1	0	.625	0	0	0-0	0	0	0.	.000
19 Hall, Christian	.250	2-2	4	2	1	0	0	1	2	4	1.000	4	0	1	0	.625	0	0	0-0	0	0	0.	.000
21 Maners, Mason	.200	4-4	15	3	3	1	1	0	0	6	.400	4	1	4	0	.400	0	0	0-0	4	0	0 1	.000
26 McMurray, Cooper	.077	4-4	13	6	1	0	0	1	2	4	.308	4	2	4	0	.368	0	0	0-0	30	0	1.	.968
5 Hernandez, Javon	.000	4-4	11	3	0	0	0	0	4	0	.000	6	0	0	0	.333	1	1	2-2	7	12	0 1	.000
1 Green, Caden	.000	1-1	2	1	0	0	0	0	0	0	.000	0	1	0	0	.333	0	0	0-0	1	1	0 1	.000
14 Belyeu, Cade	.000	3-0	1	1	0	0	0	0	0	0	.000	0	0	1	0	.000	0	0	0-0	0	0	0.	.000
52 Robertson, Sam	.000	1-0	0	1	0	0	0	0	0	0	.000	0	0	0	0	.000	0	0	2-2	0	0	0.	.000
Totals	.246	4	118	39	29	6	4	6	34	61	.517	38	7	24	0	.451	1	2	14-16	102	35	3.	.979
Opponents	.168	4	119	10	20	3	1	2	10	31	.261	11	3	40	4	.254	1	1	4-4	91	27	5.	.959

LOB - Team (36), Opp (23). DPs turned - Team (4). IBB - Team (1), Hall, C. 1.

(All games Sorted by Earned run avg)

Player	era	w-I	app gs	cg	sho	sv	ip	h	r	er	bb	so	2b	3b	hr	b/avg	wp	hp	bk s	sfa s	sha_
24 Myers, Carson	0.00	1-0	1 1	0	0/0	0	6.0	2	0	0	1	8	0	0	0	.100	0	0	0	0	0
45 Gonzalez, Joseph	0.00	1-0	1 1	0	0/0	0	5.0	2	1	0	3	2	2	0	0	.125	0	1	0	0	0
38 McBride, Conner	2.45	0-0	1 1	0	0/0	0	3.2	2	1	1	2	4	0	0	0	.167	0	1	0	0	1
29 Herberholz,Christia	3.00	0-0	1 0	0	0/0	1	3.0	1	1	1	1	6	0	1	0	.100	0	0	0	0	0
46 Allsup, Chase	5.79	0-0	1 1	0	0/0	0	4.2	5	5	3	0	5	1	0	2	.250	0	0	0	1	0
25 Bauman, Tanner	0.00	1-0	2 0	0	0/0	0	2.1	0	0	0	0	4	0	0	0	.000	0	0	0	0	0
32 Graves, Griffin	0.00	1-0	1 0	0	0/0	0	2.0	1	0	0	0	2	0	0	0	.143	0	0	0	0	0
41 Armstrong, John	0.00	0-0	1 0	0	0/0	0	1.2	0	0	0	2	2	0	0	0	.000	0	0	0	0	0
77 Crotchfelt, Zach	0.00	0-0	1 0	0	0/0	0	1.1	2	0	0	0	2	0	0	0	.333	0	0	0	0	0
33 Cannon, Will	0.00	0-0	1 0	0	0/0	0	1.0	0	0	0	1	3	0	0	0	.000	1	1	0	0	0
22 Murphy, Hayden	0.00	0-0	1 0	0	0/0	0	0.1	1	0	0	0	1	0	0	0	.500	0	0	0	0	0
40 Tilly, Cam	4.50	0-0	2 0	0	0/0	0	2.0	2	1	1	0	1	0	0	0	.286	1	0	0	0	0
20 Watts, Dylan	9.00	0-0	1 0	0	0/0	0	1.0	2	1	1	1	0	0	0	0	.400	0	0	0	0	0
Totals	1.85	4-0	4 4	0	0/0	1	34.0	20	10	7	11	40	3	1	2	.168	2	3	0	1	1
Opponents	10.68	0-4	4 4	0	0/0	0	30.1	29	39	36	38	24	6	4	6	.246	5	7	4	1	2

SBA/ATT - Irish, I. (4-4), McBride, C. (2-2), Myers, C. (1-1), Gonzalez, J. (1-1).







2024 GAME SUMMARY



Score by innings

1

2

3

5

2024 Auburn Baseball Games Summary for Auburn (as of Feb 21, 2024) (All games)

6

7

8

9

Total



Auburn Opponents	5 0	7 4	3 7 0	1 0	3 3	6 0	8 2	2 0	0 1	39 10		
Record when Overall Conference Non-Conference Home games Away games Neutral site Day games Night games vs Left starter vs Right starter 1-Run games 2-Run games 5+Run games Extra innings			4-0 0-0 4-0 4-0 0-0 0-0 2-0 2-0 3-0			After 6 leading trailing tied After 7 leading trailing tied After 8 leading trailing trailing tied					4-0 0-0 0-0 3-0 0-0 0-0 3-0 0-0	
			1-0 0-0 0-0 4-0 0-0			Hit 0 home runs 1 home run 2+ home runs					0-0 2-0 2-0	
Shutouts Scoring 0-2 runs 3-5 runs			0-0 0-0 0-0			Opponent 0 home runs 1 home run 2+ HRs						
6-9 runs 10+ runs			3-0 1-0		Made 0 errors 1 error 2+ errors						2-0 1-0 1-0	
Opponent 0-2 runs 3-5 runs 6-9 runs 10+ runs			3-0 0-0 1-0 0-0		Opp. made 0 errors 1 1 error 2 2+ errors 1							
Scored in 1st inning Opp. scored in 1st Scores first Opp. scores first			2-0 0-0 3-0 1-0			Out-hit opponent 3-0 Out-hit by opponent 1-0 Hits are tied 0-0						
Record when team score Runs 0 1 2 W-L 0-0 0-0 0-0		3 0-0	4 0-0)	5 0-0	6 1-		7 1-0	8 0-0	9 1-0	10+ 1-0	
Record when opponent Runs 0 1 2 W-L 0-0 2-0 1-0		es: 3 0-0	4 0-0)	5 0-0	6 1-0		7 0-0	8 0-0	9 0-0	10+ 0-0	
Record when leading aff Inn. 1 2 3 W-L 2-0 3-0 4-0		4 4-0	5 4-0)	6 4-0	7 3-(_	8 3-0				
Record when trailing aft Inn. 1 2 3 W-L 0-0 0-0 0-0		4 0-0	5 0-0)	6 0-0	7 0-0		8 0-0				
Record when tied after: Inn. 1 2 3 W-L 2-0 1-0 0-0) (4 0-0	5 0-0)	6 0-0	7 0-0		8 0-0				
Current winning streak: 4 Longest winning streak: 4 Longest losing streak: 0												



Home attendance : 16315 (4 dates avg = 4078) Away attendance : 0 (0 dates avg = 0) Total attendance: 16315 (4 dates avg = 4078)





TV/RADIO ROSTER



1 CADEN GREEN



2 COOPER WEISS




3 CHRIS STANFIELD



4 CARTER WRIGHT



5 JAVON HERNANDEZ



6 CALE STRICKLIN



7 DERIC FABIAN



8 ERIC GUEVARA



10 KALEB FREEMAN



11 GAVIN MILLER



12 DREW NELSON



13 BEN SCHORR



14 CADE BELYEU



16 COLE EDWARDS



18 IKE IRISH



19 CHRISTIAN HALL



20 DYLAN WATTS



21 MASON MANERS



22 HAYDEN MURPHY



23 PARKER CARLSON



24 CARSON MYERS



25 TANNER BAUMAN




26 COOPER MCMURRAY



27 BOBBY PEIRCE



29 CHRISTIAN HERBERHOLZ



32 GRIFFIN GRAVES



33 WILL CANNON




38 CONNER MCBRIDE



40 CAM TILLY



41 JOHN ARMSTRONG



43 ALEX PETROVIC



45 JOSEPH GONZALEZ



46 CHASE ALLSUP



47 CAMERON KESHOCK



49 DREW SOFIELD



51 TY MAULDIN



52 SAM ROBERTSON



53 KONNER KEPLINGER



54 KONNER COPELAND



77 ZACH CROTCHFELT



30 BUTCH THOMPSON



36 KARL NONEMAKER



39 GABE GROSS



17 EVERETT TEAFORD