

2024 AUBURN BASEBALI

AUBURN ATHLETICS COMMUNICATIONS: 392 SOUTH DONAHUE DRIVE || AUBURN, AL 36849 || AUBURNTIGERS.COM || @AUBURN_BASEBALL

20	24 SCH	EDULE	
Day	Date	Opponent	Time/Result
FRI	FEB. 16	EASTERN KENTUCKY	W, 17-6 (7)
SAT	FEB. 17	EASTERN KENTUCKY	W, 6-1
SUN	FEB. 18	EASTERN KENTUCKY	W, 9-1
TUE Fri	FEB. 20 Feb 23	VS. #18 lowa	W, 7-2 W, 7-5
Sat	Feb. 24	vs. Wichita State	W, 19-8 (7)
Sun	Feb. 25	vs. #10 Virginia	L, 4-6
TUE	FEB. 27	SAMFORD	W, 12-3
SAT	MAR. 2	UCONN	W, 8-1
SAT	MAR. 2	UCONN	L, 4-8
SUN TUE	MAR. 3 MAR. 5	UCONN AIR FORCE	W, 8-2 CANCELED
WED	MAR. 5	AIR FORCE	W, 8-4
FRI	MAR. 8	AUSTIN PEAY	W, 7-6
SAT	MAR. 9	AUSTIN PEAY	L, 6-15
SUN	MAR. 10	AUSTIN PEAY	W, 24-5 (7)
Tue	Mar. 12	vs. Troy	W, 8-2
Fri Sat	Mar. 15 Mar. 16	at #8 Vanderbilt* at #8 Vanderbilt*	L, 1-11 (8) L, 5-13
Sun	Mar. 17	at #8 Vanderbilt*	L, 5-13 L, 6-9
Tue	Mar. 19	vs. South Alabama	6 p.m.
THU	MAR. 21	#1 ARKANSAS*	6 P.M.
FRI	MAR. 22	#1 ARKANSAS*	2 P.M.
SAT	MAR. 23	#1 ARKANSAS*	1 P.M.
TUE Thu	MAR. 26	JACKSONVILLE STATE at Texas A&M*	6 P.M.
Fri	Mar. 28 Mar. 29	at Texas A&M*	6 p.m. 6 p.m.
Sat	Mar. 30	at Texas A&M*	7 p.m.
Tue	Apr. 2	at UAB	6 p.m.
FRI	APR. 5	TENNESSEE*	6 P.M.
SAT	APR. 6	TENNESSEE*	3:30 P.M.
SUN	APR. 7	TENNESSEE*	1 P.M.
TUE THU	APR. 9 APR. 11	ALABAMA STATE KENTUCKY*	6 P.M. 6:30 P.M.
FRI	APR. 12	KENTUCKY*	6 P.M.
SAT	APR. 13	KENTUCKY*	2 P.M.
TUE	APR. 16	GEORGIA TECH	6 P.M.
Fri	Apr. 19	at Mississippi State*	TBA
Sat	Apr. 20	at Mississippi State*	5 p.m.
Sun TUE	Apr. 21 APR. 23	at Mississippi State* FLORIDA A&M	TBA 3 P.M.
Fri	Apr. 26	at LSU*	6:30 p.m.
Sat	Apr. 27	at LSU*	6 p.m.
Sun	Apr. 28	at LSU*	1 p.m.
FRI	MAY 3	OLE MISS*	6 P.M.
SAT	MAY 4	OLE MISS*	7 P.M.
SUN	MAY 5	OLE MISS*	3 P.M.
Tue Fri	May 7	at Georgia Tech at Missouri*	5 p.m.
Sat	May 10	at Missouri*	6 p.m.
Sun	May 11 May 12	at Missouri*	3 p.m. 1 p.m.
Tue	May 14	vs. Samford	6 p.m.
THU	MAY 16	ALABAMA*	6 P.M.
FRI	MAY 17	ALABAMA*	6 P.M.
SAT	MAY 18	ALABAMA*	2 P.M.
SEC T May 2	OURNAMEI 1-26	NT SEC Tournament	TBA
NCAA	TOURNAM	IENT	
	1-June 3	NCAA Regionals	TBA
June 7		NCAA Super Regionals	TBA
June 1	4-24	College World Series	TBA
	Но	ome games in BOLD CAPS	

Home games in BOLD CAPS

All home games at Plainsman Park | All times central * SEC game



GAME 20

MONTGOMERY, ALA. (Riverwalk Stadium)



#17 AUBURN TIGERS (13-6, 0-3 SEC)

Head Coach: Butch Thompson (Birmingham-Southern, 1992) Career Record: 308-214-1 (10th season) | Record at Auburn: 269-193-1 (9th season)



VS.

SOUTH ALABAMA JAGUARS (12-8, 0-3 SBC)

Head Coach: Mark Calvi (Nova Southeastern, 1992)

Career Record: 379-295 (13th season) | Record at USA: 379-295 (13th Season)

» OUICK HITTERS

- Auburn is 4-0 in midweek games this season and is outscoring the opponent 35-11.
- The Tigers have turned in a 2.50 staff ERA and haven't allowed more than four runs in a midweek game this season.
- The team is hitting .295 in midweek games, led by six players hitting .300 or better.
- Auburn is 9-0 when outhitting the opponent and 8-1 when recording 10 or more hits this season.
- The Tigers have homered in 18 of 19 games this season and have hit multiple homers 13 times.
- The team ranks 16th in the country with 37 home runs this season.
- Cooper McMurray has multiple RBI in eight of the last 14 games and multiple hits in seven of the last 14 contests dating back to Feb. 24.
- He is hitting .458 (22-for-48) with seven doubles, seven homers and 26 RBI during the span.
- Cooper Weiss is second in the country with 16 stolen bases, tied for the most in a season since 2016.
- Auburn is 29-50 in the all-time series vs. South Alabama, including 3-1 in neutral-site games.
- The Tigers have won five straight games against the Jaguars dating back to 2018 and are 5-2 against the in-state foe under head coach Butch Thompson.
- Three of the five games during the win streak in the series have been one-run wins.

PITCHING MATCHUP

AUBURN SOUTH ALABAMA

Tue | R-SR RHP Christian Herberholz (0-1, 5.84) vs. SR RHP Lefi Moore (2-0, 5.06)

GAME INFO

Date: Tuesday, March 19, 2024

Game Time: 6 p.m. CT

Site: Montgomery, Ala. / Riverwalk Stadium (7000)

TV: War Eagle +

Talent: Radio Passthrough

Radio: Wings 94.3 FM | AuburnTigers.com

Talent: Brad Law

Live Stats: StatBroadcast.com Twitter Updates: @AuburnBaseball Postgame Recap: AuburnTigers.com Series History: Auburn trails, 29-50 Auburn: Auburn trails, 14-20 Mobile: Auburn trails, 10-26 Neutral: Auburn leads. 3-1 Last Meeting: Auburn 6, South Alabama 5 (3/21/2023)

Streak: W5

AUBURN 13-6, 0-3 SEC

Team Leaders

Batting Average: R-JR IF Cooper McMurray (.369) SO C Ike Irish (23) Runs: 2R: R-JR IF Cooper McMurray (7) HR: R-IR IF Cooper McMurray (8) RBI: R-JR IF Cooper McMurray (28) Stolen Bases: GR IF Cooper Weiss (16-17)

SOUTH ALABAMA

12-8, 0-3 SBC

Team Leaders

Batting Average: FR UT Ethan Melton (.333) IR OF Will Turner (20) Runs: FR UT Ethan Melton (7) 2B: HR: Two tied (4) RBI: JR OF Lucas Ismaili (18) Stolen Bases: JR OF Joseph Sulivan (8-9)

POT	ΗNΙ	TAL STARTING LIN	IEUP									
Pos.	#	Player	AVG	AB	R	Н	2B	3B	HR	RBI	SB-SBA	BB
С	4	Carter Wright	.273	11	4	3	0	0	0	0	1-1	3
1B	26	Cooper McMurray	.369	65	20	24	7	0	8	28	0-0	15
2B	5	Javon Hernandez	.220	41	9	9	1	1	0	5	4-4	9
3B	7	Deric Fabian	.250	60	12	15	2	0	5	21	3-3	14
SS	2	Cooper Weiss	.344	61	21	21	5	0	3	18	16-17	15
LF	21	Mason Maners	.350	65	21	21	5	2	3	7	4-4	12
CF	3	Chris Stanfield	.267	60	13	16	4	1	1	8	5-6	12
RF	27	Bobby Peirce	.242	62	18	15	1	2	4	16	1-2	8
DH	18	Ike Irish	.325	77	23	25	5	1	6	27	2-2	11



AUBURN'S RECORD WHEN...

AUBURN'S RECURD WHEN		Hadau
	2024	Under Thompson
Overall	13-6	269-193-1
SEC	0-3	96-116
Non-Conference	13-3	151-58-1
Postseason	0-0	22-21
Home	10-2	179-85-1
Away	0-3	60-82
Neutral	3-1	26-23
Current streak	L3	L3
Last 5 games	2-3	2-3
Last 10 games	5-5	<u>5-5</u>
Situational: AU scores first	7-3	172 CF
Opp. scores first	6-3	<u>172-65</u> 97-128-1
AU scores 4+ runs	13-5	247-91-1
AU scores 3 runs or less	0-1	22-102
AU leads after 7 innings	12-0	219-18
8 innings	9-0	240-14
AU trails after 7 innings	0-6	21-146
8 innings	0-6	8-155
Game tied after 7 innings	1-0	24-25-1
8 innings	1-0	9-17-1
Extra Innings	0-0	13-20
1-run games	1-0	55-49
2-run games	1-1	6-20
3-run games	0-1	27-27
Games decided by 5+ runs	10-3	124-63
vs. LH Starter	5-3	79-59
vs. RH Starter	8-3	191-133-1
More hits than opponent	9-0	198-34
Fewer hits than opponent	4-6	46-146
Hits are tied	0-0	22-14-1
AU has 10+ hits	8-1	164-69- <u>1</u>
Opp. has 10+ hits	2-6	64-121-1
Hit a home run	13-5	188-89-1
Opp. hits a home run	9-4	124-128-1
AU quality start	2-0	74-22
Opp. quality start	1-2	29-68
AU commits no errors	5-2 4-2	125-51 79-98
Opp. commits no error	4-2	/3-36
By Day:		
Sunday	3-2	41-37-1
Monday	0-0	3-2
Tuesday	3-0	55-21
Wednesday	1-0	21-8
Thursday	0-0	9-18
Friday	3-1	69-43
Saturday	3-3 8-5	67-61
Day Games (first pitch before 6 p.m.)		144-105-1
Night Games (first pitch after 6 p.m.) Doubleheaders	<u>5-1</u> 1-1	125-88 32-20
Doubleffeduers	1-1	32-20
By Month:	7.4	F7 46 4
February	7-1	57-16-1
March	6-5	93-52
April	0-0 0-0	58-60
May lune	0-0	43-50 16-12
	3 0	10 12
By Jersey: White	0-0	£0-33
Blue	<u> </u>	60-33 60-41
Orange	3-2	57-40
Gray	1-1	33-44
Pinstripes	4-0	42-27-1
Cream Throwback	1-2	15-8
	1 2	15 0

UNIVERSITY INFORMATION

Location	Auburn, Ala.
Enrollment	31,526
Founded	October 1, 1856
Nickname	Tigers
Colors	Burnt Orange and Navy Blue
President	Dr. Christopher B. Roberts
Athletics Director	John Cohen
Conference	Southeastern (SEC West)
Stadium / Capacity	Samford Stadium-Hitchcock Field
	at Plainsman Park / 4,403
Ticket Office Phone	855-282-2010

BASEBALL COACHING / SUPPORT STAFF

Head Coach	Butch Thompson (Bir	mingham-Southern, 1992)
Record at Auburn /	/ Seasons	269-193-1 (.582) / 9th
Career Coaching Re	ecord / Seasons	308-214-1 (.590) / 10th
Assistant Coach	Karl Non	emaker (Vanderbilt, 2002)
Assistant Coach		Gabe Gross (Auburn, 2012)
Pitching Coach	Everett T	eaford (Georgia Southern)
Dir. of Player Develop	oment Scott Foxhall (Co	ollege of Charleston, 1994)
Director of Operation	s Greg [Orye (Southern Miss, 1998)
Athletic Trainer	Anthony Sandersen (S	South Dakota State, 2004)
Strength & Condition	ing Chris Joyner (Minnes	sota State - Mankato, 2001)

PROGRAM HISTORY

Modern Era Program Record (si	nce 1949)	2,076-1,426-5 (.593)
College World Series Appearance	es / Last	6 / 2022
College World Series Record		4-12 (.250)
NCAA Regional Appearances/ L	ast	24 / 2023
NCAA Regional Record		54-47 (.535)
NCAA Super Regional Appearan	ices / Last	4 / 2022
NCAA Super Regional Record		5-6 (.455)
Last Postseason Opponent	Arkansas	/ 2022 College World Series
Result		Lost, 11-1

POSTSEASON HISTORY

College World Series Appearances: 6 (1967, 1976, 1994, 1997, 2019, 2022)

Super Regional Appearances: 4 (1999, 2018, 2019, 2022)

NCAA Regional Appearances: 24 (1963, 1967, 1976, 1978, 1987, 1989, 1993-95, 1997-2003, 2005, 2010, 2015, 2017, 2018, 2019, 2022, 2023)

NCAA Regional Titles: 8 (1967, 1976, 1994, 1997, 1999, 2018, 2019, 2022)

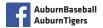
MEDIA RELATIONS

Baseball Contact: George Nunnelley, Asst. Director - Athletics Comm.

Cell: 502-609-9982

Email: gnunnelley@auburn.edu

Twitter: @gnunnelley
Associate AD: Kirk Sampson







			2024	, AUBL	JRN BA	SEBA	ALL RO	STER
No.	Name	Pos.	CI.	B/T	Ht.	Wt.	Exp.	Hometown (Previous School)
1	Caden Green	IF	Sr.	R/R	6-0	170		Tulsa, Okla. (Seminole State)
2	Cooper Weiss	IF	Gr.	R/R	5-11	201	TR	Fort Myers, Fla. (Miami [OH])
3	Chris Stanfield	OF	So.	R/R	6-2	195	1L	Tallahassee, Fla. (Chiles)
4	Carter Wright	С	Sr.	R/R	5-10	200	1L	Blairsville, Ga. (Iowa Western)
5	Javon Hernandez	IF	Sr.	R/R	5-7	171	TR	Danbury, Conn. (Jacksonville State)
6	Cale Stricklin	С	Fr.	R/R	5-10	197	HS	Watkinsville, Ga. (North Oconee)
7	Deric Fabian	IF	Jr.	R/R	6-3	190	TR	Ocala, Fla. (Florida)
8	Eric Guevara	IF	Fr.	R/R	5-11	204	HS	Parque Lefevre, Pan. (Georgia Premier)
10	Kaleb Freeman	IF/C	Jr.	B/R	6-0	202	JC	Flowery Branch, Ga. (St. John's River State)
11	Gavin Miller	IF	So.	R/R	5-11	202	1L	Oakdale, Pa. (West Allegheny)
12	Drew Nelson	LHP/OF	So.	L/L	5-11	206	1L	Troy, Ala. (Pike Liberal Arts)
13	Ben Schorr	RHP	R-Jr.	R/R	6-1	209	2L	Columbus, Ga. (Columbus)
14	Cade Belyeu	OF	Fr.	L/R	6-4	209	HS	Auburn, Ala. (Auburn)
16	Cole Edwards	OF	Fr.	R/R	6-5	213	HS	Hoover, Ala. (Spain Park)
18	lke Irish	C	So.	L/R	6-2	203	1L	Hudsonville, Mich. (St. Mary's Prep)
19	Christian Hall	IF	Gr.	L/L	6-2	254	TR	Calera, Ala. (UAB)
20	Dylan Watts	RHP	So.	R/R	6-2	187	JC	Enumclaw, Wash. (Tacoma CC)
21	Mason Maners	OF	Sr.	L/R	6-0	191	TR	Vestavia Hills, Ala. (Jacksonville State)
22	Hayden Murphy	RHP/IF	So.	R/R	6-3	191	1L	Chula, Ga. (Tiftarea Academy)
23	Parker Carlson	RHP	Jr.	R/R	6-1	188	2L	Mobile, Ala. (Faith Academy)
24	Carson Myers	LHP	Jr.	L/L	6-2	204	TR	Bowling Green, Ky. (UAB)
25	Tanner Bauman	LHP	Sr.	L/L	6-4	225	1L	Jacksonville, Fla. (St. John's River State)
26	Cooper McMurray	IF	R-Jr.	L/L	6-3	261	1L	Tulsa, Okla. (Kansas)
27	Bobby Peirce	OF	Gr.	R/R	6-0	187	3L	Scottsdale, Ariz. (South Mountain)
29	Christian Herberholz	RHP	R-Sr.	R/R	5-11	195	1L	Scottsboro, Ala. (Southern Union)
32	Griffin Graves	LHP	Fr.	L/L	5-10	184	HS	Jackson, Tenn. (Trinity Christian)
33	Will Cannon	RHP	Jr.	R/R	6-1	201	1L	Phenix City, Ala. (Northwest Florida State)
38	Conner McBride	RHP	Jr.	R/R	6-1	205	JC	San Diego, Calif. (St. John's River State)
40	Cam Tilly	RHP	Fr.	R/R	6-1	201	HS	Newburgh, Ind. (Castle)
41	John Armstrong	RHP	Jr.	R/R	5-11	223	2L	Marietta, Ga. (Harrison)
43	Alex Petrovic	RHP	Fr.	R/R	6-5	232	HS	Cypress, Texas (Concordia Lutheran)
45	Joseph Gonzalez	RHP	R-Jr.		6-4	233	2L	Humacao, P.R. (Leadership Christian Academy)
46	Chase Allsup	RHP	Jr.	R/R	6-2	235	2L	Dothan, Ala. (Dothan)
47	Cameron Keshock	RHP	So.	R/R	6-5	224	1L	Spanish Fort, Ala. (Spanish Fort)
49	Drew Sofield	LHP	Fr.	L/L	6-2	206	HS	Young Harris, Ga. (Towns County)
51	Ty Mauldin	IF		L/R	5-11	187	RS	Trussville, Ala. (Snead State)
52	Sam Robertson	IF	Fr.	R/R	6-2	176	HS	Oxford, Ala. (Oxford)
53	Konner Keplinger	LHP	Fr.	R/L	6-0	183	HS	Morris, Ala. (Mortimer Jordan)
54	Konner Copeland	LHP	5th	L/L	6-2	181	2L	Mobile, Ala. (Pensacola State)
77	Zach Crotchfelt	LHP	Fr.	L/L	6-2	210	HS	Jackson, N.J. (Jackson Memorial)

COACHES & STAFF

UALE	1E3 & 3 I AFF	
30	Butch Thompson	Head Coach
36	Karl Nonemaker	Assistant Coach
39	Gabe Gross	Assistant Coach
17	Everett Teaford	Pitching Coach
	Scott Foxhall	Director of Player Development
	Greg Drye	Director of Operations
	Sara Elizabeth Jackson	Special Assistant to the Head Coach
	Chris Joyner	Strength & Conditioning
	Anthony Sandersen	Athletic Trainer
	Wyn Grantham	Athletic Trainer Intern

PRONUNCIATION GUIDE

Tanner BAUMAN I	BOW-man (of a boat)
Cade BELYEU	Bah-LOO
Eric GUEVARA	Gwe-VAR-ah
JAVON Hernandez	JAY-von
Konner KEPLINGER	Kep-ling-ER
Cameron KESHOCK	KEY-shock
Mason MANERS	MAY-ners
Ben SCHORR	Shore
Cooper WEISS	WHY-ce (like 'ice')





30

BUTCH THOMPSON

HEAD COACH

THE AUBURN SKIPPER

- NIne College World Series appearances / 19 postseason appearances
- 2013 National Runner-up (Mississippi State)
- · 2001 National Champion (Birmingham-Southern)
- 2014 Baseball America/ABCA National Assistant Coach of the Year
- 2006 FCA Coach of the Year
- · Coached 21 pitchers who went on to pitch in the Major Leagues
- Recruited and coached 39 pitchers who were drafted out of college that weren't drafted out of high school

Butch Thompson enters his ninth season at the helm of the program in 2023, posting a record of 256-187-1 in his first eight seasons. He has led the program to the College World Series in two of the last four postseasons.

Butch Thompson was named Auburn's head baseball coach on October 22, 2015 and enters his ninth season with the Tigers in 2024.

Thompson has returned the Tigers to prominence in seven seasons on The Plains as he has guided the team to a 256-187-1 overall record and has advanced to the NCAA Tournament five of the last six postseasons, including three Super Regional appearances in the last five years and two trips to the College World Series in the last four postseasons.

Thompson, who spent three seasons as an assistant coach and recruiting coordinator at Auburn from 2006-08, returned to The Plains after seven seasons at Mississippi State as both associate head coach and pitching coach.

A native of Amory, Miss., Thompson has coached 33 Division I All-Americans and 46 all-conference performers. He has seen 21 of his former pitchers called up to Major League Baseball, including 15 since 2014. Thompson has also turned 39 pitchers who went undrafted out of high school into MLB draft picks.

Along with his pitching pedigree, Thompson is also considered one of the top recruiters in the country. Since 2003, he has secured 16 recruiting classes that were ranked in the top 10 by either Baseball America or Perfect Game, including the program record No. 4 class in 2017 and No. 5 class in 2022. His classes signed from 2006-08 at Auburn each ranked in the top 18 nationally.

In 31 years of coaching at the collegiate level, including 22 in the Southeastern Conference, Thompson has coached nine College World Series participants, including leading the Tigers to the program's first trip to the College World Series in 22 years in 2019 and taking the team back for the second time in three postseasons in 2022. Thompson became one of five active SEC coaches who have taken their program to a pair of College World Series in a three-year span. Thompson has also coached one national champion and a national runner-up, won nine conference championships and made 19 postseason appearances.

Thompson was named the 2006 Fellowship of Christian Athletes SEC Coach of the Year while at Auburn and the 2014 Baseball America and American Baseball Coaches Association (ABCA) National Assistant Coach of the Year while at Mississippi State.

During his tenure with the Tigers, Thompson led the team to three straight NCAA Tournament appearances from 2017-19 for the first time since 2001-03, including back-to-back super regionals in 2018 and 2019 for the first time in program history, and has now hosted back-to-back regionals for the first time in program history.

Auburn's second straight regional host bid in 2023 came thanks to a secondhalf run for the record books, and the Tigers became one of five programs in the country and two in the SEC to host each of the last two seasons.

Auburn posted a league-best 12-3 record in the final five weeks of conference play and finished the SEC season with 17 wins, the most since winning the SEC West in 2010. The Tigers finished top five in the league in back-to-back seasons for the first time since 2002-03. The 12-3 stretch was the program's best since also going 12-3 in the final 15 games of the 2010 season and the nine-game SEC winning streak at the end of the regular season and first game of the SEC Tournament was the team's longest since 1995.

Auburn has finished six of Thompson's eight seasons in the top 25, including three in the top 10. The No. 5 national ranking to finish 2022 was tied for the second highest mark in program history.

In seven seasons at MSU, Thompson made four NCAA regional trips, two Super Regionals, won the SEC Tournament and advanced to the College World Series



finishing as NCAA runner-up in 2013. In three of his last four seasons in Starkville, the Bulldogs' staff ERA finished no higher than 3.06. Thompson's 2013 pitching staff was one of two nationally to finish in the top 15 in ERA, strikeouts per nine innings and hits allowed per nine innings.

In addition to his experience at Auburn and Mississippi State, Thompson also spent four seasons at Georgia from 2002-05, including a trip to the College World Series in 2004. While there, he guided the development of future Major Leaguers Josh Fields, Mitchell Boggs and Brooks Brown.

Thompson launched his coaching career as pitching coach and top assistant at Huntingdon College (Ala.) in 1993, before returning to his alma mater in Birmingham, where he helped lead the Panthers to back-to-back Southern States Conference Championships and in 1995 coached BSC to its first NAIA World Series berth.

Thompson left BSC briefly to serve as head coach at Jefferson State Community College in Birmingham in 1997. While at ISCC, he was honored as the Regional Tournament Coach of the Year, the ABCA Alabama Junior College Coach of the Year and the Southeast Region Coach of the Year after guiding ISCC to a 39-21 mark, the AJCAA Region 22 State Championship and a thirdplace finish in the NJCAA Division II World Series.

He returned to Birmingham-Southern as top assistant the following season, beginning a four-year run during the most successful span in BSC baseball history. The Panthers won 196 games and four TranSouth Conference Championships and made three-consecutive appearances in the NAIA World Series. BSC's 2001 team posted a school-best 55-11 mark and captured the NAIA National Championship.

In 2002, Thompson joined the SEC baseball coaching fraternity as a pitching coach and recruiting coordinator at Georgia and has been a part of the league for the past 22 seasons.

Thompson currently serves as the large-school representative for the Alabama Baseball Coaches Association and is an All-American committee member representing the South region for the American Baseball Coaches Association.

Thompson prepped at Amory (Miss.) High School and later starred as a pitcher at Itawamba (Miss.) Community College from 1989-90. He is a member of both the ICC Athletic Hall of Fame (Class of 2014) and MACCC Hall of Fame (Class of 2021).

Thompson earned a Bachelor's Degree in History at BSC in 1992 and completed a Master's Degree in Sports Administration at UAB in 1996. He is married to the former Robin Ashe of Birmingham, Ala., and they are the parents of three daughters -- Anna, Olivia and Madelyn Gail -- and the grandparents of Mary Gail Moreman.





THE FUTURE OF PLAINMAN PARK

Auburn Athletics finalized plans for the previously approved \$30 million Plainsman Park renovation project last summer.

The renovations are highlighted by the additions of three new premium experiences – the Hall of Fame Club, First Base Club, and Home Plate Club – as well as a unique general admission space atop the War Eagle Wall in left field.



HALL OF FAME CLUB

A tribute to Auburn, Southeastern Conference and Major League Baseball great Frank Thomas, the Hall of Fame Club will add approximately 100 premium seats at field level and is open for the 2024 season. Divided between two tiered rows, these high-end leather seats will offer a dynamic field-level view behind home plate. Club members will have access to a 3,000-square foot climate-controlled club space featuring food, drinks, televisions, restrooms, and indoor seating.



FIRST BASE CLUB

A new three-story structure that will complement Plainsman Park's classic ballpark architecture, the expanded Plainsman Patio and First Base Club will provide a variety of new fan experience offerings, including indoor and outdoor viewing areas, new concession offerings, expanded restrooms, and more. The space will be completed for the 2025 season.


At inner-concourse level, the new covered Plainsman Patio space will provide expanded standing room space, while offering access to an all-new walk-in concession market.

The third level will feature an all-new upscale ballpark experience with the First Base Club. This area is expected to include approximately 200 new seats ranging in type from cushioned chairback seats to outdoor loge seating options, and will offer elevated food and beverage options, a climate-controlled indoor space, as well as private restrooms.



HOME PLATE CLUB

By relocating the existing press box to a new location on the third level of the First Base Club structure, a new high-end club experience will be developed atop the home plate grandstands. With one of the best views in the ballpark, this area is expected to include approximately 50 high-end seats and a climate-controlled environment with access to food, drinks, restrooms, and more premium amenities. This space will be completed prior to the 2025 season.



WAR EAGLE WALL

The experience Auburn fans love within the Tiger Terrace along the third base line will soon be expanded to provide access to a unique experience atop the War Eagle Wall in left field. A general admission space that will be completed for the 2025 season, this project will add a two-tiered terrace atop the wall to provide a one-of-a-kind experience in college baseball.

ENHANCED STUDENT EXPERIENCE

As Auburn University students continue to pack Plainsman Park, the first phase of renovations prior to the 2024 season will provide an enhancement to the current standing room area beyond the right-center field fence. This portion of the project will provide a multi-tiered, elevated platform to bring students closer to the action while providing expanded standing room capacity.

EXPANDED AND RENOVATED TEAM SPACES

The third phase of the project will include upgrades to the student athlete experience through renovated and expanded team spaces. These upgrades include a renovation and expansion of the Tim Hudson Locker Room, a new bullpen and pitching lab, new weight room and nutrition area, new team meeting room, and new coaches' offices. This phase of the project is scheduled to be completed throughout 2025-26.



NATIONAL POLLS

BASEBALL AMERICA

March 18

- 1. Arkansas*
- 2. Vanderhilt*
- 3. Clemson
- 4. Oregon State
- 5.LSU*
- 6.Duke
- 7. Florida State
- 8. Florida 9. Alabama*
- 10. Texas A&M* 11. Tennessee*
- 12. East Carolina
- 13. Virginia*
- 14. Oklahoma
- 15. Wake Forest
- 16. Mississippi State*
- 17. Ole Miss*
- 18 TCII
- 19. UC Irvine
- 20. Dallas Baptist
- 21. South Carolina
- 22. Costal Carolina 23. North Carolina

NCBWA

- 24. Campbell
- 25. Southern Miss

March 18

Π1 RΔSFRΔII

- 1. Arkansas*
- 2. Oregon State
- 3. Vanderbilt*
- 4. Clemson
- 5. LSU*
- 6. Florida
- 7. Texas A&M*
- 8. Tennessee*
- 9 Duke
- 10. East Carolina
- 11. Alabama*
- 12. Florida State
- 13. Costal Carolina
- 14. Virginia*
- 15. Dallas Baptist 16. Wake Forest
- 17. Oklahoma
- 18 TCII
- 19. Virginia Tech
- 20. North Carolina
- 21. Mississippi State
- 22. Campbell
- 23. AUBURN
- 24. UC Irvine
- 25. UC Santa Barbara

USA TODAY

- 1. Arkansas*

- 5. Clemson

- 10. Alabama*
- 12. Florida State
- 13. East Carolina
- 14. Wake Forest

- 17. North Carolina

- 21. UC Irvine
- 23. Virginia Tech
- 24. AUBURN
- 25. Kentucky

PERFECT GAME

Mar. 18

- 1. Arkansas*
- 2. Oregon State
- 3. Clemson
- 4. Vanderbilt* 5. LSU*
- 6. Texas A&M*
- 7. Tennessee*
- 8. Alabama*
- 9. Duke
- 10. Florida
- 11. Florida State
- 12. Virginia*
- 13. Coastal Carolina
- 14. East Carolina 15. Wake Forest
- 16. Dallas Baptist
- 17. North Carolina
- 18. TCU
- 21. Kentucky

- 19. Campbell 20. UC Irvine
- 22. UC Santa Barbara

25. South Carolina

23. Oklahoma 24. Mississippi State*

March 18

- 1. Arkansas*
- 2. Oregon State 3. Vanderbilt*
- 4. Clemson
- 5. LSU
- 6. Florida
- 7. Texas A&M*
- 8. Florida State
- 9. Duke
- 10. Dallas Baptist
- 11. Alabama
- 12. Tennessee
- 13. East Carolina 14. Costal Carolina
- 15. Virginia*
- 16. Wake Forest
- 17. **AUBURN** 18. Oklahoma
- 19. Campbell
- 20. UC Santa Barbara
- 21. TCU 22. North Carolina

25. Southern Miss

23. UC Irvine 24. Kentucky

March 18

- 2. Oregon State
- 3. Vanderbilt*
- 4. LSU*
- 6. Texas A&M*
- 7. Tennessee*
- 8. Florida
- 9 Duke
- 11. Virginia*

- 15. Costal Carolina
- 16. Dallas Baptist
- 18. TCU
- 19. Campbell
- 20. Oklahoma
- 22. UC Santa Barbara

March 18

- 2. Oregon State
- 3. Vanderbilt*
- 4. LSU*

- 11. Duke
- 12. Florida State
- 13. Dallas Baptist
- 14. East Carolina

- 18. Alahama*
- 19. Georgia Tech*
- 21. Texas Tech
- 24. South Carolina 25. Kentucky*

CB FOUNDATION

- 1. Arkansas*

- 8. Clemson
- 10. Florida

- 17. Coastal Carolina

- 22. Campbell

- 5. Texas A&M*
- 6. Tennessee* 7. Virginia*
- 9. Wake Forest

- 15. North Carolina
- 16. TCU
- 20. N.C. State
- 23. AUBURN

- **SCOUTING THE JAGUARS** • South Alabama enters the week with a 12-8 overall record after getting swept by Georgia State last weekend.
- The Jaguars are 3-1 in midweek games, most recently
- defeating Mississippi State 6-5 in Biloxi last week. • Offensively, South Alabama is hitting .251 as a team and is led by freshman Ethan Melton's .333 average. Lucas Ismaili leads the way from a run production
- standpoint with four homers and 18 RBI. • On the mound, the team has turned in a 5.36 ERA with 179 strikeouts and 116 walks in 178.0 innings pitched.

NEWS & NOTES

WEEKEND REWIND • Auburn dropped all three games at No. 8 Vanderbilt last weekend, marking the team's first time getting swept since SEC Opening Weekend at Arkansas last year.

BOMBS & BAGS · Auburn is one of eight teams in the country, including two power five programs, with 35+ home runs and 35+ stolen

bases this season. - Auburn: 37 HR, 38 SB - Campbell: 44 HR, 39 SB - Coastal Carolina: 44 HR, 36 SB

> - Dallas Baptist: 39 HR, 37 SB - Georgia Tech: 41 HR, 36 SB - Memphis: 36 HR, 42 SB

- Morehead State: 42 HR: 41 SB

- USC Upstate: 42 HR, 40 SB

- MR. ALL-AMERICA · After becoming Auburn's 20th Freshman All-American in program history a season ago, including the program's first since 2018, Irish garnered Second Team Preseason
- All-America honors from the NCBWA.
- Irish set Auburn's freshman doubles record (24) and led freshmen nationally in the category. • He started his sophomore season by going 4-for-5 with a
- homer and four RBI in the opener vs. EKU and is second on the team in homers (six) and RBI (27).

• Irish has driven in a run in 16 of 19 games this season.

- · Irish collected his 100th career hit in his 68th career
- game played with a solo homer in the first inning of game two vs. UConn (March 2). · He became the fourth fastest player in program history
 - Scott Pratt (1998): 61 games - Todd Faulkner (1998-99): 63 games - Tim Hudson (1996-97): 66 games
 - Ike Irish (2023-pres): 68 games - Gabe Gross (1999-2000): 70 games - Tyler Johnstone (2005-06): 70 games

to reach the milestone.

- FLARE FOR THE DRAMATIC • Two of Mason Maners' three home runs this season have been game-tying or game-winning homers in the seventh inning or later.
 - 7th inning vs. Iowa (2/23)
 - 9th inning vs. Austin Peay (3/8)

AUBURN IN THE POLLS BA D1 CB NC PG USA

Pre. 23 NR NR 25 15 NR 2/19 20 NR 24 22 14 2/26 19 23 20 20 14 22 3/4 18 19 19 20 13 20 3/11 17 18 19 20 12 19

3/18 NR 23 23 NR 17 24
















DIGGIN' THE LONG BALL

- Auburn has homered in 18 of 19 games this season, including multiple homers 13 times.
- The team homered in 16 straight games to start the season, the longest season-openinghomer streak in program history.
- The team's 37 homers through 19 games are the most in the first 19 games of a season since 2009 (40), and the team ranks 16th in the country in the category.
- Two of the program's top six home run totals have come in the last three seasons 86 (2021) and 84 (2023) and Auburn is one of three programs to have a player hit 20 or more home runs in each of the last two seasons DiChiara (22 in 2022), Ware (24 in 2023).

RUNNING AT A RECORD-SETTING RATE

- Graduate transfer Cooper Weiss has set Auburn's single-game record with four stolen bases twice this season - Feb. 18 vs. EKU and Feb. 27 vs. Samford.
- Weiss ranks second in the country with 16 stolen bases in 17 attempts.
- Auburn has stolen 38 bases through 19 games, marking the most stolen bases through 19 games since 2012 (53).
- The Tigers didn't reach 38 stolen bases last season until the final week of the regular season (50 games).

COOP KEEPS CRUSHING

- Since hitting a grand slam and driving in a career-high six runs vs. Wichita State on Feb. 24, Cooper McMurray is hitting .458 (22-for-48) with 7 2B, 7 HR, and 26 RBI in 14 games.
- McMurray hit his 20th HR in an Auburn uniform in his 59th game played last Tuesday.
- He went 4-for-4 with 3 2B, 1 HR and 4 RBI in the finale vs. Austin Peay and became the first player since Cole Foster in 2022 to record four extra-base hits in a game.
- His 14 homers in 2023 were the third most by an Auburn newcomer in the BBCOR era -DiChiara (22 in 2022), Julien (17 in 2018).
- Eleven of McMurray's homers last year came in conference play, tied for the eighth most in the league, and he became Auburn's first player since 2010 with three multi-homer SEC performances.

FABIAN CAUGHT FIRE

- Deric Fabian hit four of his five home runs this season in five games from Mar. 3-10 and is hitting .471 (8-for-17) with 10 RBI in the span.
- He turned in his first career multi-homer game vs. Alr Force on Mar. 3 and went 4-for-6 with three homers and six RBI in two games.
- Through 19 games, Fabian is third on the team in home runs (five) and RBI (21).
- He is tied for second on the team with six multi-RBI games and tied for fourth with five multi-hit efforts.

MILLER IS MAKING HIS MARK

- Gavin Miller turned in multiple hits in backto-back games vs. Austin Peay and Troy, going 4-for-9 in the two games.
- From mar. 2-12, Miller went on a career-best, five-game hitting streak and went 7-for-16 with five runs, three doubles, a homer and six RBI during the span.
- Miller hit his first career HR in the series finale vs. Austin Peay (Mar. 10) a fifth inning grand slam and drove in a career high five in the contest.

ARMS APLENTY

 Auburn returns nearly 80 percent of its inning pitched from a season ago, including seven of its top eight innings guys.

CARSON CARVED 'EM UP

- The son of a former Auburn pitching coach, Carson Myers made his debut in the series finale vs. EKU and turned in 6.0 scoreless innings with a career-high eight strikeouts.
- The 6.0 innings were the most by an Auburn pitcher on Opening Weekend since Casey Mize also pitched 6.0 innings in 2018.
- Myers went on to be named the SEC Co-Pitcher of the Week, becoming the first Auburn pitcher to earn the distinction since Joseph Gonzalez in 2022.

GONZO IS GOOD TO GO

- After pitching in just one game last season, Joseph Gonzalez returned to the starting rotatioin the first three weeks of the season and earned a win in his first two starts.
- Gonzalez was out of the rotation vs. Austin Peay to work on mechanical issues in his delivery but returned for the series finale at Vanderbilt, allowing one earned run in 3.1 IP.

CANNON THE CLOSER

- Junior right-hander Will Cannon returned to the closer role after ranking tied for fifth in the SEC in the category a season ago.
- Cannon finished the game in 15 of his 20 relief appearances last year, the fourth most games finished in the league, and has done so in five of his six appearances this year.
- He was tabbed to the NCBWA Stopper of the Year Award Preseason Watch List after being named to the midseason list last year.

BAUMAN A KEY TO THE BULLPEN

- After ranking second on the team in innings last season (53.0) and tied for third in appearances (22), Bauman leads the team with eight appearance this season.
- Six of his eight appearances this year have been scoreless outings.
- He fininshed his first game of the season last Tuesday vs. Troy 1.0 IP, 2 H, 1 BB, 2 K.

TILLY TAKES THE HILL

- Freshman right hander Cam Tilly earned a win in three straight appearances against No. 18 Iowa, UConn and Austin Peay.
- Tilly turned in a season-high 4.0 innings against the Huskies and retired 10 of the final 11 batters he faced in the outing.
- Prior to arriving at Auburn, Tilly won gold with the USA Baseball U18 National Team at teh 2022 WBSC baseball World Cup.

TOP-RANKED TRANSFERS

- Auburn was tabbed by D1Baseball.com to have the No. 14 tranfer class in the country.
- The team's five transfers in the top 130 are tied for the sixth most in the nation.
 - Deric Fabian (Florida): No. 29
 - Mason Maners (Jax State): No. 77
 - Javon Hernandez (Jax State): No. 86
 - Cooper Weiss (Miami [OH]): No. 116
 - Carson Myers (UAB): No. 129
- Fabian, Maners, Hernandez and Weiss have made a combined 67 starts while Myers is second on the team with a 4.79 ERA and has been in the starting rotation all five weekends.

STRENGTH OF SCHEDULE

- According to D1Baseball.com's preseason schedule analysis, Auburn will play a league-high 33 quad one games in 2024 home games vs. RPI 1-25, neutral site games vs. 1-40, road games vs. 1-60.
- Five of Auburn's opponents were ranked in the preseason top 10 and seven in the top 20.
- The Jax College Classic marked the first two of Auburn's 20 games against teams currently ranked in the top 25 of a major poll.
 - vs. No. 18 Iowa: W. 7-5
 - vs. No. 10 Virginia: L, 4-6
- The Tigers start SEC play with four straight series against top-10 teams at No. 8 Vanderbilt, vs. No. 1 Arkansas, at No. 6 Texas A&M, vs. No. 7 Tennessee.

THOMPSON'S TENURE

- Auburn has hosted back-to-back regionals for the first time in program history and has made a NCAA regional in five of the last six postseasons under Butch Thompson.
- Prior to Thompson's arrival in 2016, Auburn made five tournament appearances in 14 seasons from 2002-15.
- The Tigers have also finished top five in the league in back-to-back years for the first time since 2002-03.
- The team has finished .500 or better in SEC play in four of the last six years under Thompson, and one of the seasons with a sub-.500 SEC record ended in Omaha (2019).
- Prior to Thompson's arrival, the program had turned in just one such season (2010) in 12 years between 2004-15.





SECOND HALF SURGE

- Auburn went a league best 12-3 in the second half of SEC play last year, marking the program's best 15-game stretch in conference play since also going 12-3 in 2010.
- The Tigers won five straight SEC series for the first time since 2010 and were one of two teams (Vanderbilt) to win five straight SEC series at any point during the year.

.330+ HIT CLUB

• The Tigers' quartet of Irish (.361), Bryson Ware (.350), Peirce (.343) and Cole Foster (.336) became the program's first quartet of qualified hitters to hit .330 or higher in a season since 2010 and the SEC's first quartet to accomplish the feat since Kentucky did so in 2017.

CONGRATS GRADS

 Three Auburn players in Christian Hall, Bobby Peirce and Cooper Weiss have earned their bachelor's degree and will wear the SEC graduate patch throughout the season.

ASSISTANTS OF THE YEAR

- Auburn has three coaches on its current staff who have been named the ABCA National Assistant Coach of the Year in their careers.
 - Butch Thompson (2014)
 - Scott Foxhall (2021)
 - Karl Nonemaker (2022)

MLB EXPERIENCE ON STAFF

- The Tigers coaching staff includes three members with big league experience totaling a combined 19 years of experience.
 - Chris Joyner: 8 years
 - Gabe Gross: 7 years
 - Everett Teaford: 4 years

PACK OUT PLAINSMAN PARK

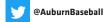
- Auburn has set back-to-back attendance records with attendance totals of 129,948 (2023) and 127,947 (2022) the last two years.
- Prior to the 2022 season, the previous attendance record from 2004 was 111,627.
- The program has again sold out of season tickets for the fourth straight season and has sold a record number of season tickets.
- All 15 SEC games a year ago were sold out, and three have already sold out this year -Mar. 23 vs. Arkansas, Apr. 6 vs. Tennessee and May 18 vs. Alabama.
- The Opening Day crowd of 4,403 was a program record for Opening Day and the 1,091 students in attendance was an all-time high.

MLB DRAFT HISTORY

- With Cole Foster and Bryson Ware being drafted in the third and eighth rounds, respectively, of last year's MLB Draft, it marked the fifth straight year Auburn had multiple top-10 round draft picks, the longest streak in program history.
- Foster and Ware became the highest-drafted inflied duo since 1979. Chase Isbell was also selected in the 15th round.
- Foster became the eighth Auburn player in the last eight years drafted in the top three rounds. Prior to Butch Thompson taking over in 2016, Auburn's last top-three-round pick came in 2007.
- It marked the 49th consecutive year the Tigers had at least one player selected, tied for the longest active streak in the SEC.

PATH TO THE PROS

- In eight years under Butch Thompson, Auburn has had 39 draft picks, including 18 in the top 10 rounds and 13 in the top five rounds.
- Both top-10 and top-five rounds totals are good for the most in an eight-year span in program history.





never

THE LAST TIME...

BATTING SUPERLATIVES

5 hits in a game 6 hits in a game

Reached base 6 times Reached base 7 times

4 runs in a game 5 runs in a game 6 runs in a game

10-game hitting streak 15-game hitting streak 20-game hitting streak 25-game hitting streak 30-game hitting streak

3 doubles in a game 4 doubles in a game

2 triples in a game 3 triples in a game

2 home runs in one game 3 home runs in one game

7 RBI in a game 8 RBI in a game 9 RBI in a game 10 RBI in a game

Grand slam home run Inside-the-park home run HR to begin game Two HR in one inning HR in consecutive at-bats HR in three consecutive at-bats

HR in consecutive games HR in three consecutive games HR in three consecutive SEC games HR in four consecutive games HR in four consecutive SEC games HR in five consecutive games Walk-off HR Pinch-hit HR

Pinch-hit grand slam HR in first at-bat of season HR in both games of DH

Hit for the cycle

Hit from both sides of plate in same inning Two hits in same inning

Stole home Stole two bases in a game Stole three bases in a game Stole four bases in a game

Hit by a pitch 2 times in a game Hit by a pitch 3+ times in a game

Scored 20 or more runs Scored 25 or more runs Scored 30 or more runs

Scored 5 runs in an Inning Scored 6 runs in an Inning Scored 7 runs in an Inning Scored 8 runs in an Inning Scored 9 runs in an Inning Scored 10+ runs in an Inning Recorded 10+ hits in an Inning Scored in every inning

Recorded 15-19 hits Recorded 20 or more hits

Hit 3 or more home runs in an inning Hit 3 or more home runs in a game Hit 5 or more home runs in a game Hit 7 or more home runs in a game Hit back-to-back home runs Hit back-to-back-to-back home runs

Had 5 doubles Had 6 doubles Had 7 doubles Had 8 doubles Had 9+ doubles

Stole 5 bases in a game Stole 6 bases in a game Stole 7 bases in a game Stole 8 bases in a game

Walked 10+ times Did not strike out in a game Bobby Peirce at Georgia Tech [5-for-5] (4/11/23) Tyler Johnstone vs. Elon [6-for-7, 2B, 3B] (2/25/05)

Kason Howell vs. Florida State [4-5, 2 BB] (6/4/22) Brody Moore vs. Florida State [5-5, 2BB] (6/4/22)

Deric Fabian vs. Austin Peay (3/10/24) Sonny DiChiara vs. Florida State (6/4/22) Bryson Ware vs. Alabama A&M (2/24/21)

Bobby Peirce, 11 games (3/28-4/15/23) Bryson Ware, 18 games (3/14-4/14/23) A. Grier, 22 games, (5/31/15-3/22/16) Justin Fradejas, 27 games (3/23-5/7/10) Casey Dunn, 31 games (2/22 [G1]-4/15/97)

Cooper McMurray vs. Austin Peav (3/10/24) Ken Dempsey vs. Georgia (1971)

Kason Howell vs. #1 LSU (5/7/23)

Ike Irish vs. UConn (3/3/24) Cole Foster vs. Southeastern (6/3/22)

Justin Kirby vs. USC (2/26/23) Justin Bryant at Georgia (3/19/10) Cole Foster vs. Southeastern (6/3/22) Bob Berry vs. Huntington (4/15/82)

Gavin Miller vs. Austin Peay (2/24/24)
Kason Howell vs. Southeastern (3/11/23)
Ryan Bliss vs. #11 0le Miss (5/25/21)
Cole Foster vs. Southeastern [1st] (6/3/22)
[Ke Irish vs. UConn (3/3/24) Edouard Julien (2/20-22/19)
Edouard Julien (2/20-22/19)
Cooper McMurray at #8 Vanderbilt (3/16-17/24)
Bryson Ware (5/23-25/23)
Ike Irish (5/12-19/23)
Cooper McMurray (4/18-23/23)
Mike Bianucci (5/2-9/08) Mine United (3)2-3/60)
Tim Lemons (4/6-10/85)
Mason Maners vs. Austin Peay (3/8/24)
Cade Belyeu vs. Austin Peay (3/10/24)
Edouard Julien vs. BYU (51 - 3/3/18)
Steven Williams vs. Longwood (2/17/18)
Bryson Ware vs. Missouri (5/19/23)

Judd Ward [3B, 1B, HR, 2B] vs. Illinois-Chicago (G1 - 2/15/20)

Cole Foster [1st inn.] vs. Southeastern (6/3/22

Cooper McMurray [2B, HR] vs. Austin Peay [3rd] (3/10/24)

Josh Hall vs. Kansas State (2/20/22) **Cooper Weiss vs. Air Force (3/6/24)** Chris Stanfield vs. Alabama (5/25/23) Cooper Weiss vs. Samford (2/27/24)

Chris Stanfield vs. Austin Peav (3/10/24) Dan Glevenyak at Alabama (4) (4/11/14)

> 24 vs. Austin Peav (3/10/24) 25 vs. Longwood (2/17/18) 33 vs. Alabama A&M (2/24/21)

5, vs. Samford (3rd) (2/27/24) 6, at Ole Miss (5th) (5/13/23) 7, vs. Austin Peay (5th) (3/10/24) 8, vs. Austin Peay (3rd) (3/10/24) 9, vs. Rhode Island (1st) (G1 - 3/5/22) 11, vs. Florida A&M (1st) (3/1/23) 11, vs. Furman (5th) (2/12/00 vs. Austin Peay (3/10/24)

15, vs. Austin Peay (3/10/24) 20, at Ole Miss (5/13/23)

3, vs. Florida A&M [1st] (3/1/23) 4, vs. Austin Peay (3/10/24) 5, at #2 South Carolina (4/30/23) 7, vs. Southeastern (6/3/22 B. Ware & I. Irish vs. Missouri (6th) (5/19/23 Bliss, Miller & Woley vs. Texas A&M (1st) (5/15/21)

> 5, vs. Missouri (5/23/23) 6, vs. Missouri (5/20/21 7, vs. Austin Peay (3/10/24 8, vs. Lipscomb (3/4/23 11, vs. Alabama A&M (2/24/21)

5, vs. UAB (2/20/24) 6, vs. Eastern Kentucky (2/18/24) 7, vs. Presbyterian (5/8/12) 8, vs. Alcorn State (2/22/12)

16, vs. Wichita State (2/24/24) vs. Belmont (3/11/12)

PITCHING SUPERLATIVES

INDIVIDUAL

Casey Mize vs. Northeasterm (3/9/18) (combined) Mike Mueller [2.0], Lee Carter [1.0], Brandon Channell [1.0], Reid Price [1.0], Andrew Skinner [1.0], Arnold Nine-inning no-hitter Nine-inning no-hitter (combined) Hughey [1.0], Ken Clayton [1.0], Cory Dueitt [0.2], Sean Jones [0.1] vs. UAB (3/19/02)

Seven-inning no-hitter Jason Johnson vs. LaGrange College (4/30/91)

Eric Brandon vs. Murray State (3/2/02) Nine-inning perfect game Seven-inning perfect game Jason Johnson vs. LaGrange College (4/30/91)

Nine-inning one-hitter (individual) Keegan Thompson vs. Presbyterian (3/1/14) Tanner Burns [7.0], Cody Greenhill [2.0] vs. Chicago State (3/6/20) Kevin Davis [3.2], Jacob Milliman [1.1], vs. Radford Nine-inning one-hitter (combined) Five-inning one-hitter (2/22/15)

Nine-inning two-hitter Tanner Burns [9.0] vs. Cincinnati (3/1/19)

Complete game Drew Nelson vs. North Alabama [7] (3/28/23) Jack Owen vs. UTSA (3/9/19) K. Thompson vs. Arkansas & LSU (4/4 & 4/11/15) Complete game shutout Consecutive complete games

Struck out 10 batters 10 by Tommy Vail vs. Mississippi State (4/21/23) 11 by Jordan Armstrong vs. Yale (2/25/22) 12 by Casey Mize at Kentucky (3/23/18) Struck out 11 batters Struck out 12 batters Struck out 13 batters 13 by Casey Mize vs. Texas A&M (3/16/18) 15 by Tanner Burns vs. Cincinnati (3/1/19) Struck out 15 batters

TFAM

16, Bright [8], Sheehan [3], Burkhalter [5] vs. Stanford (6/20/22) 20, Fuller [4], Watson [4], Anderson [3], Greenhill [4], Skipper [3], Wade [2] vs. #9 Arkansas (4/5/19) es vs. Ga State, at Missouri (4/5-7/16) Struck out 15+ batters Struck out 20+ batters

Struck out 15 batters consecutive games vs. da State, at Missouri (4/5-7/16) 4-0 vs. Missouri (5/19/23) 16-0 / 12-0 [7] vs. Rhode Island (3/5/22) 2-0 vs. UT Martin / 6-0 vs. UTSA / 5-0 vs. UTSA (3/6-9/19) 4-0 vs. Missouri (5/19/23) ne road 3-0 at Missouri (5/19/23) Shut out an opponent Consecutive shutouts Three straight shutouts

Shut out an SEC opponent
Shut out an SEC opponent on the road
Consecutive SEC shutouts
Consecutive SEC shutouts on the road 5-0 and 4-0 at Miss. State (3/27-28/15) 5-0 and 4-0 at Miss. State (3/27-28/15) 3-0 vs. #1 LSU (5/5/23) Was shut out Was held to one hit vs. #24 Missouri (4/1/18) Was no hit vs. #13 Arkansas (5/25/17)

FIELDING SUPERLATIVES

Deric Fabian/Cooper McMurray vs. Austin Peay (3/9/24) Luke Jarvis vs. Presbyterian (3/11/17) 2 errors in a game 3 errors in a game 4 errors in a game Brett Burnham at Alabama (4/5/00)

3 double plays turned in a game vs. Eastern Kentucky (2/17/24) 4 double plays turned in a game 5 double plays turned in a game at #1 Arkansas (4/3/21)

Triple play (Auburn) Triple play (Opponent) vs. Memphis (5/22/78) at Florida [4th] (3/15/08)

Threw a runner out at HP to end game Bryson Ware at Mississippi State (4/17/22)

MISC. SUPERLATIVES

Won 10 or more consecutive games Won 15 or more consecutive games 15 (2/24-3/22/19) 15 (2/24-3/22/19) Won 8 or more consecutive SEC games 9 (5/6-23/23) 5 (4/2-11/21) Lost 5 or more consecutive games

Home winning streak 21 (1964-66) 14 (1967/1995) Road winning streak Season-opening winning streak 17 (2/7-3/5/97)

7-6, vs. Georgia [11 inn] (3/23/23) Extra-innings victory Extra-innings loss 3-6, vs. Penn [11 inn] (6/2/23)

vs. Eastern Kentucky (2/16-18/24) Swept a 3-game series at Ole Miss (5/12-13/23) at Ole Miss (5/12-13/23) vs. Missouri (5/19-20/23) Swept a road series Swept a road SEC series Swept a SEC series Swept a 4-game series Rhode Island (3/4-6/22) Swept a doubleheader vs. Missouri (5/19/23)

Allowed 3 runs or fewer in a three-game series 2, vs. Chicago State (3/6-8/20) 3, vs. Rhode Island (3/4-6/22) 3, vs. Miss. State (3/27-29/15) Allowed 3 runs or fewer in a four-game series Allowed 3 runs or fewer in a SEC series Allowed 4 runs or fewer in a series 3, vs. UTSA (3/8-9/19) 4, vs. Georgia (4/23-25/15) 3, vs. Miss. State (3/27-29/15) 3, vs. Miss. State (3/27-29/15) Allowed 4 runs or fewer in a SEC series Allowed 3 runs or fewer in a road series Allowed 3 runs or fewer in a SEC road series

Overcome a deficit of 7+ runs 7 runs, [0-7] vs. Mississippi State (4/23/23)

Won a 1-0 game vs. Mercer (5/30/15) [NCAA Regional] vs. Ohio State (2/15/14) Lost a 1-0 game

vs. Austin Peay [9 inn.] (3/8/24) at Georgia Tech [10 inn.] (4/11/23) Walk-off win Walk-off loss





HITTER PROFILES

14 • CADE BELYEU OF

6-4 • 209 • FR • Auburn, AL • Auburn

- · Hit his first career HR last Sunday vs. APSU a pinch-hit, two-run shot to right center
- Made his first career start in RF vs. APSU (3/9)
- Rated by PG as the No. 138 freshman entering the year

CAREE	R STA	TISTICS	i							
YEAR	AVG	GP-GS	AB	R	Н	2B	3B	HR	RBI	SB-A
2024	.200	9-1	5	2	1	0	0	1	3	0-1

SEASON HIGHS	CAREER HIGHS
AB: 3, vs. APSU (3/9)	3, vs. APSU (3/9/24)
R: 1, two times	1, two times
H: 1, vs. APSU (3/10)	1, vs. APSU (3/10/24)
HR: 1, vs. APSU (3/10)	1, vs. APSU (3/10/24)
RBI: 2, vs. APSU (3/10)	2, vs. APSU (3/10/24)

16 • COLE EDWARDS OF

6-5 • 213 • FR • Hoover, AL • Spain Park

- · Hit a single 110 mph off the bat in his first career at-bat vs. Samford (2/27)
- Has started two games at DH vs. UConn and APSU

CAREER STATISTICS

YEAR	AVG	GP-GS	AB	R	Н	2B	3B	HR	RBI	SB-A
2024	.111	7-2	9	1	1	0	0	0	0	0-0

SEASON HIGHS	CAREER HIGHS
AB: 3, vs. UConn (3/2)	3, vs. UConn (3/2/24)
R: 1, vs. APSU (3/9)	1, vs. APSU (3/9/24)
H: 1. vs. Samford (2/27)	1. vs. Samford (2/27/24)

7 • DERIC FABIAN

- 6-3 190 JR Ocala, FL Florida • Homered four times in five games from Mar. 3-10,
- going 8-for-17 with 10 RBI during the span Homered twice vs. Air Force and went 4-for-6 with three HR and six RBI in two games vs. UConn/Air Force
- Third on the team with 5 HR and 21 RBI
- Rated by D1 Baseball as the No. 29 transfer entering the season

CAREER STATISTICS

YEAR	AVG	GP-GS	AB	R	н	2B	3B	HR	RBI	SB-A
2022*	.218	46-43	142	25	31	4	0	4	22	4-4
2023*	.289	22-10	38	9	11	0	0	2	10	5-5
2024	.250	18-17	60	12	15	2	0	5	21	3-3
TOTAL	.238	86-70	240	46	57	6	0	11	53	12-12

SEASON HIGHS	CAREER HIGHS
AB: 5, at Vandy (3/17)	5, four times
R: 4, vs. APSU (3/10)	4, vs. APSU (3/10/24)
H: 3, two times	3, four times
2B: 1, two times	2, vs. Florida A&M (3/2/22)
HR: 2, vs. Air Force (3/6)	2, vs. Air Force (3/6/24)
RBI: 4. vs. APSU (3/10)	4. two times

10 • KALEB FREEMAN

6-0 • 202 • JR • Flowery Branc, GA • St. John's River

- 2023 NJCAA DII Second Team All-America
- Led NJĆAA in BB (71) and ranked second in 2B (29)

CAREER STATISTICS

YEAR	AVG	GP-GS	AB	R	н	2B	3B	HR	RBI	SB-A
2024	.000	4-0	4	0	0	0	0	0	1	0-0

SEASON HIGHS CARFER HIGHS AB: 1. four times 1. four times 1, vs. APSU (3/9/24) RBI: 1, vs. APSU (3/9)

1 • CADEN GREEN ΙF

5-11 • 170 • SR • Tulsa, OK • Seminole State

- · Hit a solo HR in the seventh inning of last Tuesday's
- game vs. Troy, marking the third HR of his career Started in 28 of 30 SEC games last season

CAREER STATISTICS

YEAR	AVG	GP-GS	AB	R	Н	2B	3B	HR	RBI	SB-A
2023	.211	51-48	147	23	31	4	0	2	21	2-3
2024	.143	11-6	14	3	2	0	0	1	2	0-0
TOTAL	.205	62-54	161	26	33	4	0	3	23	2-3

CAREER HIGHS

2. three times

2. five times

1, four times

1. three times 3, at Ole Miss (5/12/23)

gia Tech (3/14/23)

SEASON HIGHS	
AB: 3, vs. Troy (3/12)	6, vs. Geor
R: 1, three times	
H: 1, two times	
2B:	
UD. 1 vc Trov (2/12)	

19 • CHRISTIAN HALL

6-2 • 254 • SR • Calera, AL • UAB/UT Martin

- Hit a game-tying HR in the 8th inning of the walkoff win vs. APSU (3/8) - his 4th of the season
- Hit a 3-run HR on his 23rd birthday vs. Samford (2/27) Ranks top 10 among SEC players in career hits (196), home runs (34), RBI (138) and games played (183)

CAREER STATISTICS YEAR AVG GP-GS AB 2020* .368 15-15 57 R H 2B 3B HR RBI SR-A 13 21 Ω 0-0 47-47 170 32 46 1-1 2022** .370 53-50 189 38 70 9 11 48 0-0 2023** .258 53-53 194 21 50 0 0-0 10 8 34 2024 .225 15-12 40 TOTAL .302 183-177 650 111 196

TOTAL .302 103-177 030 111 130	32 2 34 130 1-1
SEASON HIGHS	CAREER HIGHS
AB: 5, vs. UConn (3/2)	5, 11 times
R: 2, vs. EKU (2/18)	5, at Grambling (3/27/21)
H: 2, two times	5, at Grambling (3/27/21)
2B: 1, two times	2, two times
HR: 1, four times	2, three times
RBI: 3. vs. Samford (2/27)	8. at Arkansas State (2/27/21)

5 • JAVON HERNANDEZ IF

5-7 • 171 • SR • Danbury, CT • Jax State

- Went 5-for-8 in the last two games at Vanderbilt
- Has struck out just four times in 41 at-bats
- Rated by D1 Baseball as the No. 20 third baseman and No. 87 transfer entering the season

CAREER STATISTICS

ΙF

YEAR	AVG	GP-GS	AB	R	Н	2B	3B	HR	RBI	SB-A
2023*	.397	56-56	224	59	89	11	3	7	49	11-12
2024	.220	17-13	41	9	9	1	1	0	5	4-4
TOTAL	.370	73-69	265	68	98	12	4	7	54	15-16

SEASON HIGHS	CAREER HIGHS
AB: 5, vs. EKU (2/18)	6, vs. Bradley (3/3/23)
R: 2, vs. EKU (2/16)	4, at Bellarmine (3/25/23)
H: 3, at Vandy (3/17)	5, vs. Jacksonville (4/15/23)
2B: 1, at Vandy (3/17)	2, at Liberty (5/5/23)
HR:	1, seven times
RBI: 2, vs. UAB (2/20)	4, two times

18 • IKE IRISH

6-2 • 203 • SO • Hudsonville, MI • St. Mary's Prep

- Has driven in a run in 16 of 19 games this season
- Became the fourth fastest player in program history to record his 100th career hit (68 games) NCBWA Second Team Preseason All-America
- First Team Preseason All-SEC (DH/UTL)
- Rated by D1 Baseball as the No. 14 catcher and by PG as the No. 3 sophomore/No. 6 prospect for the 2025 draft

CAREER STATISTICS YEAR AVG GP-GS AB R H 2B 3B HR RBI

AB: 5, 9	ix tim	ies					6, vs.	Geo	rgia To	ech (3/14/2	2
SEASO	N HIG	HS							CA	REER HIG	H
TOTAL	.352	77-77	315	71	111	29	2	12	77	5-5	
2024	.325	19-19	77	23	25	5	1	6	27	2-2	
2023	.501	20-20	230	40	00	24		О	50	5-5	

SEASON HIGHS	CAREER HIGHS
AB: 5, six times	6, vs. Georgia Tech (3/14/23)
R: 4, vs. WSU (2/24)	4, vs. WSU (2/24)
H: 4, vs. EKU (2/16)	4, three times
2B: 2, vs. Troy (3/12)	2, five times
HR: 2, vs. UConn (3/3)	2, vs. UConn (3/3/24)
RBI: 4, two times	5, vs. North Alabama (3/28/23)

21 • MASON MANERS OF

6-0 • 191 • SR • Vestavia Hills, AL • lax State

- Ranks 2nd on the team with a .350 average
- Hit a walkoff HR in the 9th inning vs. APSU (3/8)
- Hit a game-tying HR in the 7th inning vs. Iowa (2/23) Rated by D1 Baseball as the No. 63 outfielder and No.

78 transfer entering the season

CAREER STATISTICS HR RBI SB-A YEAR AVG GP-GS AB зΒ .294 15-9 34 10 0 0 1-1 2022* .335 49-43 164 37 55 12 2 4 31 5-7 .346 57-57 217 63 75 2023* 12 45 12 3 4-4 19-18 60 21 21 TOTAL .339 140-127 475 129 161 30 19 87 14-16

SEASON HIGHS	CAREER HIGHS
AB: 5, at Vandy (3/16)	6, two times
R: 3, vs. APSU (3/10)	3, four times
H: 3, vs. UConn (3/2)	4, at North Alabama (4/28/22)
2B: 1, five times	3, at Bellarmine (5/20/22)
HR: 1, three times	2, two times
RBI: 2. vs. UConn (3/2)	6. at Eastern Kentucky (5/8/22)

26 • COOPER McMURRAY

6-3 • 261 • R-JR • Tulsa, OK • Kansas

- Has homered four times in the last five games Went 5-for-7 with 2 2B, 2 HR, 4 RBI in last two at Vandy
- Hit a 1st inning grand slam and drove in a career high six runs vs. Wichita State (2/24) and is hitting .458 (22-for-48) with 7 2B, 7 HR and 26 RBI in 14 games since
- Rated by D1 Baseball as the No. 24 first baseman entering the season

CAREER STATISTICS

ΙF

YEAR	AVG	GP-GS	AB	R	н	2B	3B	HR	RBI	SB-A
2022*	.248	42-33	113	16	28	6	0	9	19	0-0
2023	.272	43-41	136	37	37	6	0	14	49	1-1
2024	.369	19-19	65	20	24	7	0	8	28	0-0
ΤΩΤΔΙ	283	104-93	314	73	29	19	Π	31	96	1-1

SEASON HIGHS	CAREER HIGHS
AB: 5, vs. Troy (3/12)	6, vs. Oklahoma (4/23/22)
R: 3, two times	3, four times
H: 4, vs. APSU (3/10)	4, vs. APSU (3/10/24)
2B: 3, vs. APSU (3/10)	3, vs. APSU (3/10/24)
HR: 1, eight times	2, four times
RBI: 6, vs. WSU (2/23)	6, vs. WSU (2/23/24)

11 • GAVIN MILLER

OF

CAREER HIGHS 5, 20 times

1. 19 times

OF

3, seven times

4. vs. LSU (5/7/23)

5-11 • 202 • SO • Oakdale, PA • West Allegheny

- Hit his first career HR vs. APSU (3/10) a 5th inning
- grand slam and drove in a team-high five in the game Turned in multiple hits in back-to-back games and went 7-for-16 with 3 2B, 1 HR, 6 RBI from 3/2-12

CAREER STATISTICS

YEAR	AVG	GP-GS	AB	R	Н	2B	3B	HR	RBI	SB-A
2023	.273	14-4	22	3	6	2	0	0	2	0-0
2024	.308	12-6	26	8	8	3	0	1	7	0-0
TOTAL	.292	26-10	48	11	14	5	0	1	9	0-0

SEASON HIGHS	CAREER HIGHS
AB: 5, vs. APSU (3/10)	5, two times
R: 2, vs. APSU (3/10)	2, two times
H: 2, two times	2, three times
2B: 1, two times	1, four times
HR: 1, vs. APSU (3/10)	1, vs. APSU (3/10/24)
RBI: 5, vs. APSU (3/10)	5, vs. APSU (3/10/24)

27 • BOBBY PEIRCE

6-0 • 187 • GR • Scottsdale, AZ • S. Mountain

- Named the Jax Classic MVP after hitting two HR, six RBI Hit a go-ahead, two-run HR vs. Iowa (2/23) and hit a HR for the second straight day vs. Wichita State (2/24) Second Team Preseason All-SEC (OF)
- Rated by D1 Baseball as the No. 44 outfielder entering the season

CAREER STATISTICS

۲

YEAR	AVG	GP-GS	AB	R	Н	2B	3B	HR	RBI	SB-A
2021	.200	8/2	15	3	3	1	0	0	4	0-0
2022	.284	48-38	162	33	46	7	4	10	31	5-6
2023	.343	46-45	181	43	62	10	2	5	26	4-5
2024	.242	16-16	62	18	15	1	2	4	16	1-2
TOTAL	.300	118-101	420	97	126	19	8	19	77	10-13

SEASON HIGHS AB: 5, four times

RBI: 3, three times

R: 3, vs. WSU (2/24) H: 3, two times 5. at Georgia Tech (4/11/23) 2B: 1, vs. UConn (3/2) HR: 1. four times

3 • CHRIS STANFIELD

6-2 • 195 • SO • Tallahassee, FL • Chiles

- Hit .400 (6-for-15) in four games last week
- Matched a career high with three hits vs. Troy (3/12)
- Reached four times (2 BB, 2 HBP) and scored three runs in the series finale vs. APSU
- Rated by D1 Baseball as the No. 76 outfielder entering the season

CAREER STATISTICS

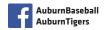
YEAR	AVG	GP-G5	AB	R	н	28	3R	HK	KRI	SR-A
2023	.280	50-40	164	33	46	8	2	3	22	9-11
2024	.267	19-19	60	13	16	4	1	1	8	5-6
TOTAL	.277	69-59	224	46	62	12	3	4	30	14-17

SEASON HIGHS AB: 4, eight times R: 3. vs. APSU (3/10)


H: 3, vs. Troy (3/12) **2B:** 1, four times HR: 1, vs. EKU (2/16) RBI: 4, vs. EKU (2/18)

6, two times 3. three times 3. two times 1, 12 times 1 four times 4, vs. EKU (2/18/24)

CAREER HIGHS



RBI: 2, vs. Troy (3/12)





6 • CALE STRICKLIN

5-10 • 197 • FR • Watkinsville, GA • North Oconee

- Made his first start and recorded his first hit vs. WSU
- Started the middle game vs. UConn and walked
- Rated by PG as the No. 233 freshman entering the year

CAREER STATISTICS

H 2B 3B HR RBI YEAR AVG GP-GS AB R 2024 .333 2-2 3 2 1 0 0 0 0

SEASON HIGHS CAREED HIGHS AB: 2. vs. WSU (2/24) 2. vs. WSU (2/24/24) R: 2, vs. WSU (2/24) 2, vs. WSU (2/24/24) H: 1, vs. WSU (2/24) 1, vs. WSU (2/24/24)

2 • COOPER WEISS

5-11 • 201 • GR • Fort Myers, FL • Miami [OH]

- Went 2-for-4 in his SEC debut vs. Vanderbilt (3/15) Has set the program record with four stolen bases twice
- this season vs. EKU (2/18) and vs. Samford (2/27) Leads the SEC and is 2nd in the NCAA in stolen bases
- Rated by D1 Baseball as the No. 28 shortstop and No.
- 117 transfer entering the season 2023 MAC Defensive Player of the Year

CAREE	R:	<u> 5TA</u>	<u>TIS</u>	TICS

YEAR	AVG	GP-GS	AB	R	н	2B	3B	HR	RBI	SB-A
2020*	.372	15-12	43	13	16	5	0	2	14	5-6
2021*	.208	44-44	144	27	30	6	4	3	24	1-2
2022*	.222	32-19	72	15	16	2	1	1	12	2-2
2023**	.303	53-53	201	48	61	15	1	12	46	17-18
2024	.344	18-18	61	21	21	5	0	3	18	16-17
TOTAL	.276	162-146	521	124	144	33	6	21	114	41-45

SEASON HIGHS	CAREER HIGHS
AB: 5, two times	6, three times
R: 4, vs. Samford (2/27)	4, two times
H: 3, three times	3, 12 times
2B: 2, vs. APSU (3/10)	2, four times
HR: 1, three times	2, at N. Kentucky (4/12/23
DDI: 4 vc ADCII (2/10)	E at Coordia State (E/2/21

4 • CARTER WRIGHT

5-10 • 200 • SR • Blairsville, GA • Iowa Western

- Has started three of the last five games at catcher
- Is 3-for-10 with 3 BB, 1 HBP, 4 R during the span
- Went 2-for-4 with 2 R in the finale at Vandy (3/17)

CAREER STATISTICS

YEAR	AVG	GP-GS	AB	R	н	2B	3B	HR	RBI	SB-A
2023	.226	20-7	31	3	7	0	0	0	7	0-0
2024	.273	5-3	11	4	3	0	0	0	0	1-1
TOTAL	.238	25-10	42	7	10	0	0	0	7	1-1

SEASON HIGHS AB: 4, at Vandy (3/17) R: 2. at Vandy (3/17) H: 2, at Vandy (3/17)

RBI: --

CAREER HIGHS 4. four times 2, at Vandy (3/17/24)

C

2, two times 2. two times

PITCHER PROFILES

46 • CHASE ALLSUP RHP

6-2 • 235 • JR • Dothan, AL • Dothan

- Leads the team with 27 Ks in 22.2 IP
- Earned the win with 6 Ks in 6.0 IP vs. UConn (3/2) His 48 appearances are T-most among AU pitchers
- Rated by D1 Baseball as the No. 60 starting pitcher and by PG as the No. 82 junior entering the season

C

YEAR	ERA	W-L	G/S	ΙP	н	R	ER	BB	K	BAA
2022	3.38	1-0	23/0	29.1	24	15	11	17	36	.226
2023	5.47	1-2	20/8	49.1	53	33	30	33	49	.273
2024	7.15	1-1	5/5	22.2	29	20	18	8	27	.305
TOTAL	5.24	3-3	48/13	101.1	106	68	59	58	112	.268

SEASON HIGHS **CAREER HIGHS** IP: 6.0, vs. UConn (3/2) 7.0, vs. Missouri (5/19/23) 6. vs. UConn (3/2/24) H: 9. at Vandy (3/15) R: 7, at Vandy (3/15) 7, at Vandy (3/15/24) ER: 7. at Vandy (3/15) 7, at Vandy (3/15/24) K: 7, vs. APSU (3/8) 7, three times BB: 3, vs. lowa (2/23) 4, two times PC: 97. vs. APSU (3/8) 101, vs. Missouri (5/19/23)

41 • JOHN ARMSTRONG RHP

5-11 • 223 • JR • Marietta, GA • Harrison

- Struck out two in a 1-2-3 sixth inning vs. Troy (3/12)
- Turned in a season high 2.2 IP vs. APSU (3/8) Earned a save with 3.0 scoreless IP vs. UConn (3/2)
- His 48 appearances the last three seasons are tied with
- Allsup for the team most on the team

CAREER STATISTICS

YEAR	ERA	W-L	G/S	ΙP	Н	R	ER	BB	K	BAA
2022	4.26	1-0	19/0	19.0	20	13	9	11	21	.294
2023	5.40	6-2	22/1	36.2	38	27	22	20	34	.266
2024	1.46	0-0	7/0	12.1	6	2	2	5	14	.146
TOTAL	4.37	7-2	48/1	68.0	64	42	33	36	69	.254

SEASON HIGHS **CAREER HIGHS** IP: 3.0. vs. UConn (3/2) 3.1. two times **H:** 4, vs. APSU (3/8) 7, at Florida (4/1/23) R: 2, vs. APSU (3/8) 7, at Florida (4/1/23) FR: 2 vs APSII (3/8) 4 two times 5, vs. Texas A&M (4/7/23) K: 3, vs. APSU (3/8) BB: 2, two times 4, vs. Vanderbilt (5/24/23) PC: 39, vs. APSU (3/8) 65 vs Texas A&M (4/7/23)

25 • TANNER BAUMAN LHP

6-4 • 225 • SR • Jacksonville, FL • St. John's River

- Earned the win in 1.1 IP in the comeback vs. APSU (3/8) Matched a career high with 5 Ks in a season-high 2.1
- scoreless IP vs. UConn (3/2) Six of his team-high eight outings this year are scoreless

CAREER STATISTICS YEAR ERA W-L G/S IP H R ER BB K BAA

SEASON HIGHS										CAI	REER HI	GHS
	TOTAL	5.46	6-2	30/3	64.1	62	40	39	33	58	.252	
	2024	3.97	2-1	8/0	11.1	9	5	5	5	16	.214	
	2023	5.77	4-1	22/3	53.0	53	35	34	28	42	.260	

.... IIConn (3/2)

IF . 2.1, V3. OCUIII (3/2)	4.1, V3. 1 CAB3 MUIVI (4/0/23)
H: 4, vs. Virginia (2/25)	7, vs. Southeastern (3/10/23)
R: 3, at Vandy (3/17)	6, vs. Texas A&M (4/6/23)
ER: 3, at Vandy (3/17)	6, vs. Texas A&M (4/6/23)
K: 5, vs. UConn (3/2)	5, two times
BB: 2, at Vandy (3/17)	3, three times
PC: 53. at Vandy (3/17)	82. vs. Texas A&M (4/6/23)

33 • WILL CANNON

6-1 • 201 • JR • Phenix City, AL • NW Florida State

- Struck out a season-high three in 2.0 IP vs. Troy (3/12)
- Has finished five of six games he has appeared NCBWA Preseason Stopper of the Year Watch List
- T-4th in the SEC in games finished (15) and T-5th in
 - saves (5) in 2023

CAREER STATISTICS

YEAR	ERA	W-L	G/S	ΙP	н	R	ER	BB	K	BAA
2023	4.41	3-2	23/3	49.0	54	27	24	28	44	.289
2024	5.62	0-0	6/0	8.0	10	5	5	3	13	.294
TOTAL	4.58	3-2	29/3	57.0	64	32	29	31	57	.290

SEASON HIGHS **CAREER HIGHS** IP: 2.0. two times 4.2. at Arkansas (3/19/23) H: 4, at Vandy (3/17) 8, vs. Miss State (4/23/23)

R: 2, vs. lowa (2/23) 5, vs. Miss State (4/23/23) ER: 2, vs. lowa (2/23) 5. vs. Miss State (4/23/23) K: 3, two times 4, three times BB: 2. vs. UConn (3/3) 3. three times PC: 42, at Vandy (3/17) 77, at Florida (3/31/23)

23 • P. CARLSON

6-1 • 188 • JR • Mobile, Ala. • Faith Academy

- · Pitched a season-high 2.0 scoreless IP with 3 Ks in the opener at Vandy (3/15)
- Has turned in five straight scoreless outings
- Holding opponents to a .095 average against

CAREER STATISTICS

YEAR	ERA	W-L	G/S	ΙP	Н	R	ER	BB	K	BAA
2022	8.59	1-1	5/0	7.1	8	7	7	3	10	.267
2023	4.50	1-1	15/0	16.0	17	10	8	16	20	.266
2024	0.00	0-0	5/0	6.1	2	0	0	3	6	.095
TOTAL	4.55	2-2	25/0	29.2	27	17	15	22	36	.235

TUTAL 4.55	2-2 25/0	29.2	27	17	15	22	36	.235
SEASON HIGH	S						CAI	REER HIGHS
IP: 2.0, at Van	dy (3/15)					3.1,	vs. Tr	oy (4/25/23)
H: 1, two times	5						3,	three times
R:								3, two times
ER:						3, v	s. MT	SU (3/13/22)
K: 3, at Vandy	(3/15)				4, vs	. Rho	de Isla	and (3/6/22)
BB: 1, three tir	nes					3,	vs. Tr	oy (4/25/23)
PC: 42, at Van	dy (3/15)					59,	vs. Tr	oy (4/25/23)

54 • K. COPELAND

LHP

6-2 • 181 • R-SR • Mobile, AL • Pensacola State

- Made his season debut Sunday vs. APSU
- Earned a win in decisive games against No. 1 LSU and No. 2 South Carolina last season

CAREER STATISTICS

YEAR	ERA	W-L	G/S	ΙP	н	R	ER	BB	K	BAA
2022	4.20	3-0	9/2	15.0	20	11	7	8	19	.328
2023	7.52	4-2	17/6	40.2	60	36	34	12	39	.349
2024	18.00	0-0	1/0	1.0	2	2	2	2	3	.400
TOTAL	6.83	7-2	27/8	56.2	82	49	43	22	61	.345

101AL 0.03 / 2 2//0	30.2 0	5	73	~~	01	.545	
SEASON HIGHS					CAI	REERI	HIGHS
IP: 1.0, vs. APSU (3/10)			5.1	, vs. N	1isso	uri (5/	19/23)
H: 2, vs. APSU (3/10)			8,	vs. Al	laban	na (5/2	25/23)
R: 2, vs. APSU (3/10)			5, vs.	Georg	ia Te	ch (3/	14/23)
ER: 2, vs. APSU (3/10)			5, vs.	Georg	ia Te	ch (3/	14/23)
K: 3, vs. APSU (3/10)		8, v	s. Ken	nesav	v Sta	te (4/2	20/22)
BB: 2, vs. APSU (3/10)				3	, at U	AB (4)	/4/23)
PC: 29, vs. APSU (3/10)			91	, vs. N	1isso	uri (5/	19/23)

77 • Z. CROTCHFELT

LHP

6-3 • 215 • SO • Jackson, N.J. • Jackson Memorial

- Struck out a season high three batters in 1.1 IP vs. Wichita State (2/24)
- Rated by Perfect Game as the No. 49 sophomore entering the season

CAREER STATISTICS

YEAR	ERA	W-L	G/S	ΙP	Н	R	ER	BB	K	BAA	
2023	5.62	1-2	17/6	41.2	41	32	26	25	45	.253	
2024	7.36	0-0	4/0	3.2	7	4	3	4	5	.389	
TOTAL	5.76	1-2	21/6	45.1	48	36	29	29	50	.267	
SEASO	N HIG	HS							CAI	REER H	IGHS

SEASON HIGHS IP: 1.1. two times

H: 3, vs. WSU (2/24) R: 2, two times **ER:** 2, vs. WSU (2/24) **K:** 3, vs. WSU (2/24)

4, three times 5, two times BB: 2, vs. WSU (2/24) 4, vs. Miss State (4/23/23) PC: 49, vs. WSU (2/24) 82, vs. Southeastern (3/11/23)

45 • J. GONZALEZ

RHP

5.0. vs. Southeastern (3/11/23)

6, vs. Georgia (3/25/23)

6, at Arkansas (3/18/23)

6-4 • 233 • R-JR • Humacao, PR • Leadership Christian

- Returned to the rotation at Vandy after missing a start vs. Austin Peay
- Earned a win in each of his first two starts of the season and in three straight dating back to 2023
- Rated by D1 Baseball as the No. 80 starting pitcher and by PG as the No. 7 senior entering the season

CAREER STATISTICS

BB: 3, two times

PC: 73, at Vandy (3/17)


YEAR	ERA	W-L	G/S	IP	н	R	ER	BB	K	BAA
2021	6.17	2-3	21/5	42.1	51	30	29	10	30	.293
2022	3.22	7-4	15/14	78.1	83	30	28	15	54	.276
2023	0.00	1-0	1/1	5.0	2	0	0	0	1	.125
2024	6.92	2-1	4/4	13.0	16	13	10	9	4	.302
TOTAL	4.35	12-8	41/24	138.2	152	73	67	34	89	.279

101AL 4.35	12-8 41/24	138.2
SEASON HIGH	IS	
IP: 5.0, vs. EK	U (2/17)	
H: 8, at Vandy	/ (3/17)	
R: 6, vs. UCon	n (3/2)	
ER: 6, vs. UCo	nn (3/2)	
K: 2. two time	!S	

CAREER HIGHS 9.0, vs. Vanderbilt (4/10/22) 9. two times 9, vs. Mississippi State (4/11/21) 9, vs. Mississippi State (4/11/21) 8. two times

5, at Arkansas (4/3/21) 110, at Mississippi State (4/16/22)





32 • GRIFFIN GRAVES LHP

5-10 • 184 • FR • Jackson, TN • Trinity Christian

- Earned the win and pitched 2.0 scoreless innings in his collegiate debut vs. UAB (2/20) Struck out a pair of batters in 0.2 IP vs. Air Force (3/6)

CAREER STATISTICS											
YEAR	ERA	W-L	G/S	IP	Н	R	ER	BB	K	BAA	
2024	2 00	1.0	2 / 0	2 0	1	2	1	2	1	200	

CAREER HIGHS
2.0, vs. UAB (2/20/24)
2, vs. Air Force (3/6/24)
2, vs. Samford (2/27/24)
1, vs. Samford (2/27/24)
2, two times
2, vs. Samford (2/27/24)
26, vs. UAB (2/20/24)

29 • C. HERBERHOLZ RHP

5-11 • 195 • R-SR • Scottsboro, AL • Southern Union

- Is second on the team with 17 Ks in 12.1 IP
- Struck out the final six batters he faced and earned the 3.0-inning save in the series finale opening weekend
- Pitched a season-high 4.0 innings with 5 Ks vs. UConn Led Auburn with a 2.30 ERA in 10 appearances and five starts in SEC play last year

CAREER	STAT	ISTIC	S							
YEAR I	ERA	W-L	G/S	IP	Н	R	ER	BB	K	BAA
2020* 10	0.43	0-4	5/4	14.2	17	19	17	10	13	.288
2021* 13	3.50	0-0	1/0	0.2	0	1	1	1	1	.000
2023	4.18	1-3	17/8	47.1	51	26	22	22	41	.283
2024	5.84	0-1	5/1	12.1	15	9	8	3	17	.294
TOTAL	5.76	1-82	8/14	75.0	84	55	48	36	72	

SEASON HIGHS	CAREER HIGHS
IP: 4.0, vs. UConn (3/2)	5.0, two times
H: 6, vs. UConn (3/2)	6, three times
R: 2, four times	6, at N.C. State (2/23/20)
ER: 2, three times	6, at N.C. State (2/23/20)
K: 6, vs. EKU (2/18)	6, two times
BB: 2, vs. APSU (3/10)	4, two times
PC: 60, vs. APSU (3/10)	92, at S. Carolina (4/29/23)

47 • C. KESHOCK RHP

6-5 • 224 • SO • Spanish Fort, Ala. • Spanish Fort

Turned in a clean 9th inning and ended the game vs. Samford (2/27) with a strikeout

CAREE	R STA	TISTIC	S					
YEAR	ERA	W-L	G/S	ΙP	Н	R	ER	

YEAR ERA	W-L	G/S	ΙP	Н	R	ER	BB	K	BAA
2023 36.00	0-0	5/0	3.0	10	12	12	2	3	.526
2024 20.25	0-0	2/0	1.1	2	3	3	2	1	.333
TOTAL 31.15	0-0	7/0	4.1	12	15	15	4	4	.480

SEASON HIGHS	CAREER HIGHS
IP: 1.0, vs. Samford (2/27)	1.1, at S. Carolina (4/30/23)
H: 2, vs. APSU (3/9)	4, vs. Georgia (3/25/23)
R: 3, vs. APSU (3/9)	7, vs. Georgia (3/25/23)
ER: 3, vs. APSU (3/9)	7, vs. Georgia (3/25/23
K: 1, vs. Samford (2/27)	1, four times
BB: 2, vs. APSU (3/9)	2, vs. APSU (3/9/24)
PC: 25, vs. APSU (3/9)	25, vs. APSU (3/9/24)

38 • CONNER McBRIDE RHP

6-1 • 205 • JR • San Diego, CA • St. John's River

- · Has made four straight midweek starts with three straight midweek wins - all of 5.0 IP
- Earned his first win in an Auburn uniform vs. Samford -5.0 IP, 2 H, 1 R, 0 BB, 5 K (63 pitches/44 strikes)
- Allowed 2 R in 5.0 IP with 0 BB and 4 K vs. Air Force
- Allowed just one hit a solo HR in 5.0 IP vs. Troy

CAREER STATISTICS

PC: 70. two times

CHILLE											
YEAR	ERA	W-L	G/S	IP	Н	R	ER	BB	K	BAA	
2024	2.41	3-0	4/4	18.2	12	5	5	4	15	.185	

SEASON HIGHS	CAREER HIGHS
IP: 5.0, three times	5.0, three times
H: 7, vs. Air Forice (3/6)	7, vs. Air Force (3/6/24)
R: 2, vs. Air Forice (3/6)	2, vs. Air Forice (3/6/24)
ER: 2, vs. Air Forice (3/6)	2, vs. Air Forice (3/6/24)
K: 5, vs. Samford (2/27)	5, vs. Samford (2/27/24)
BB: 2, two times	2, two times

22 • HAYDEN MURPHY RHP

6-3 • 191 • SO • Chula, GA • Tiftarea Academy

- Finished the run-rule victory vs. Wichita State (2/24) with a strikeout
- Finished the middle game vs. UConn with a scoreless IP

CAREER STATISTICS YEAR ERA W-L G/S IP H R ER 2023 11.00 1-0 12/1 18.0 32 22 22 2024 7.36 0-0 5/0 3.2 6 3 3 8 11 .386 TOTAL10.38 1-0 17/1 21.2 38 25 25 12 15

SEASON HIGHS	CAREER HIGHS
IP: 1.0, three times	3.1, vs. Samford (4/18/23)
H: 2, two times	7, vs. Texas A&M (4/7/23)
R: 2, at Vandy (3/15)	5, two times
ER: 2, at Vandy (3/15)	5, two times
K: 1, four times	2, five times
BB: 2, vs. APSU (3/9)	2, three times
PC: 27, at Vandy (3/15)	64, vs. Texas A&M (4/7/23)

24 • CARSON MYERS

LHP

6-2 • 204 • JR • Bowling Green, KY • UAB

- Part of the starting rotation all five weekends Named SEC Co-Pitcher of the Week after throwing 6.0 scoreless innings with a career-high eight strikeouts
- opening weekend vs. EKU Second on the team in IP (17.2) and is T-3rd in Ks (13) Rated by D1 Baseball as the No. 129 transfer entering the season

CAREE	R STA	TISTIC	CS							
YEAR	ERA	W-L	G/S	IP	Н	R	ER	BB	K	BAA
2022*	6.99	2-3	25/0	28.1	28	25	22	17	28	.259
2023*	3.52	3-5	14/13	71.2	60	30	28	34	70	.231
2024	4.79	1-2	5/5	20.2	21	11	11	10	15	.259
ΤΩΤΔΙ	4 55	6-10	44/18	120.2	109	66	61	61	113	

SEASON HIGHS	CAREER HIGHS
IP: 6.0, vs. EKU (2/18)	8.0, at MTSU (5/14/23)
H: 7, vs. APSU (3/9)	10, at FIU (3/26/23)
R: 4, two times	7, vs. UTSA (4/30/23)
ER: 4, two times	7, vs. UTSA (4/30/23)
K: 8, vs. EKU (2/18)	8, vs. EKU (2/18/24)
BB: 4, vs. UConn (3/3)	5, at Charlotte (4/23/23)
DC: 82 vs \/irginia (2/25)	101 at Charlotte (4/23/23)

12 • DREW NELSON

LHP

5-11 • 206 • SO • Troy, AL • Pike Liberal Arts

- Made his season debut Sunday vs. APSU (3/10)
- 11 of his 18 appearances last year came vs SEC foes

CAREER STATISTICS													
	YEAR	ERA	W-L	G/S	ΙP	н	R	ER	BB	K	BAA		
	2023	6.34	3-3	18/5	32.2	26	24	23	20	32	.220		
	2024	0.00	0-0	1/0	0.2	1	0	0	1	1	.333		
	TOTAL	6 21	3-3	19/5	33.1	27	24	23	21	33	223		

TOTAL 0.21	5-5	15/5	33.1	21	24	25	21	22	.223
SEASON HIGH	5							CAI	REER HIGHS
IP: 0.2, vs. APS	iU (3/	/10)			7.0, \	vs. No	rth A	laban	na (3/28/23)
H: 1, vs. APSU	(3/10))					4,	vs. U	SC (2/26/23)
R:									4, two times
ER:									4, two times
K: 1, vs. APSU ((3/10))			7, ۱	vs. No	rth A	laban	na (3/28/23)
BB: 1, vs. APSU	(3/1	0)							3, four times
PC: 22, vs. APS	U (3/	10)			93, ۱	vs. No	rth A	laban	na (3/28/23)

40 • CAM TILLY

RHP

6-1 • 201 • FR • Newburgh, IN • Castle

- Earned a win in three straight outings from 2/23-3/10 Struck out three batters in 2.0 scoreless IP and earned
- his first collegiate win in the comeback vs. Iowa (2/23)
- Turned in a season-high 4.0 IP in the finale vs. UConn Rated by PG as the No. 74 incoming freshman
- Won gold with the USA Baseball U18 National Team at 2022 WBSC Baseball World Cup

CAREER STATISTICS

70, two times

 YEAR
 ERA
 W-L
 G/S
 IP
 H
 R
 ER

 2024
 7.50
 3-0
 6/0
 12.0
 13
 10
 10
 4 9 .271

SEASON HIGHS CAREER HIGHS IP: 4.0, vs. UConn (3/3) 4.0, vs. UConn (3/3/24) H: 6, at Vandy (3/16) 6, at Vandy (3/16/24) R: 7. at Vandy (3/16) 7. at Vandy (3/16/24) ER: 7, at Vandy (3/16) 7, at Vandy (3/16/24) **K:** 3, vs. lowa (2/23) 3, vs. Iowa (2/23/24) BB: 3, at Vandy (3/16) 3. at Vandy (3/16/24) PC: 49, two times 49, two times

20 • DYLAN WATTS

6-2 • 187 • SO • Enumclaw, WA • Tacoma

- Has turned in a season-high 2.1 IP in back-to-back
- appearances vs. Austin Peay and Vandy Turned in a 0.23 ERA in 14 app at Tacoma CC in 2023
- Named 2023 NWAC First Team All-Region

CAREE	R STA	TISTIC	S							
YEAR	ERA	W-L	G/S	ΙP	Н	R	ER	BB	K	BAA
2024	4.32	0-0	5/0	8.1	13	7	4	1	9	.351

SEASON HIGHS	CAREER HIGHS
IP: 2.1, two times	2.1, two times
H: 6, vs. APSU (3/9)	6, vs. APSU (3/9/24)
R: 3, vs. APSU (3/9)	3, vs. APSU (3/9/24)
ER: 2, at Vandy (3/16)	2, at Vandy (3/16/24)
K: 4, vs. APSU (3/9)	4, vs. APSU (3/9/24)
BB: 1, vs. UAB (2/20)	1, vs. UAB (2/20/24)
PC: 45, vs. APSU (3/9)	45, vs. APSU (3/9/24)

AUBURN IN THE NATIONAL AND SEC RANKINGS


(as of Mar. 18)

Stolen hases Sacrifice bunts

TEAM	TOTAL	NCAA	SEC
Sacrifice flies Home runs Walks Slugging percentage	1 37 123 .553	9 16 22 25	2 6 6 6
26 C. McMURRAY Slugging percentage	TOTAL .846	NCAA 25	SEC 5
2 COOPER WEISS	TOTAL	NCAA	SEC

8

2





PITCHING CAREERS

2022	<u>CHASE ALLSU</u> - FRESHMAN YEAR											
Date	Opp (Res.)	DEC						ВВ			ERA	NP
2/20	vs. Kansas State (W, 12-1)	-	-	1.0	0	0	0	0	3	0	0.00	14
/25	YALE (W, 9-0)	-	-	1.0	0	0	0	2	2	0	0.00	25
/2	UAB (W, 16-1)	-	-	1.0	0	0	0	1	2	0	0.00	20
/9	vs. Tennessee Tech (W, 4-3)	-	-	2.0	2	0	0	1	3	0	0.00	39
/13	MIDDLE TENNESSEE-G1 (W, 10-	-7) -	-	1.1	3	1	0	1	3	0	0.00	35
/18	#1 OLE MISS (W, 19-5)	-	-	1.1	2	4	2	2	2	1	2.35	49
/26	at Texas A&M (L, 4-5 [11])	-	-	0.1	0	0	0	0	0	0	2.25	1
/27	at Texas A&M (W, 13-9)	W	-	1.0	0	1	0	1	0	0	2.00	19
/5	at UAB (W, 6-4)	S	_	2.1	2	1	1	0	2	1	2.38	34
/12	SAMFORD (W, 4-1)	-	_	2.0	1	0	0	0	5	0	2.03	33
/19	ALABAMA STATE (W, 6-5 [10])	_	_	0.2	0	0	0	2	0	0	1.93	15
/22	SOUTH CAROLINA (W, 6-3)	_	_	0.2	0	0	0	0	0	0	1.84	5
			-	2.2	2	1	1	0	3	1	2.08	31
/26	at Jax State (W, 8-4)		-			-			ء 1			
/30	at #1 Tennessee (W, 8-6)	-	-	1.1	2	1	1	1		0	2.41	41
/6	#3 ARKANSAS (L, 8-11)	-	-	1.2	1	0	0	1	0	0	2.21	21
/8	#3 ARKANSAS (L, 4-7)	-	-	0.2	1	1	1	2	0	0	2.57	22
/14	ALABAMA (W, 6-4)	S	-	2.0	1	0	0	0	2	0	2.35	21
/17	at Samford (W, 8-4)	-	-	1.0	1	0	0	1	2	0	2.25	21
/20	at Kentucky (W, 6-3)	-	-	1.0	1	1	1	0	1	1	2.52	14
/21	at Kentucky (L, 3-6)	-	-	2.0	2	1	1	0	2	0	2.67	28
/25	vs. Kentucky (L, 1-3)	_	_	1.0	0	0	0	0	3	0	2.57	20
/12	at #3 Oregon State (L, 3-4)	_	_	0.2	1	1	1	1	0	0	2.83	11
/12	vs. Arkansas (L, 1-11)		-	0.2	2	2	2	1	1	0	3.38	21
				٥.٢	_	_	_	'		3	5.50	_
023 ate	- <u>SOPHOMORE YEAR</u> Opp (Res.)	DEC	QS	ΙP	Н	R	ER	BR	รถ	HR	ERA	NF
/17	*INDIANA (W, 8-4)	-	-	2.0	3	2	2	2	4	1	9.00	48
					5	1	1	2	2	0		72
/24	*USC (W, 5-3)	-	-	3.2							4.76	
/3	LIPSCOMB (W, 7-3)	S	-	3.0	1	1	1	2	5	1	4.15	55
/7	UAB (W, 4-1)	S	-	3.1	3	1	1	1	3	0	3.75	46
/11	SOUTHEASTERN (L, 3-8)	-	-	1.0	4	2	2	0	2	0	4.85	23
/14	GEORGIA TECH (W, 12-11 [12])	-	-	0.2	4	3	3	0	0	0	6.59	20
/19	at #3 Arkansas (L, 0-5)	-	-	0.1	4	2	2	0	1	0	7.71	19
/24	GEORGIA (W, 6-3)	-	-	2.2	1	1	0	1	3	0	6.48	50
/2	at #2 Florida (L, 8-17)	-	-	0.0	1	1	1	3	0	0	7.02	25
/4	at UAB (L, 5-6)	-	_	1.0	1	0	0	0	1	0	6.62	13
/7	TEXAS A&M (W, 10-9)	_	_	0.1	0	0	0	2	0	0	6.50	11
/11	*at Georgia Tech (L, 8-12 [10])	_	_	3.0	5	6	6	4	3	2	8.14	74
/16	at Alabama (L, 1-6)			0.1	1	0	0	1	0	0	8.02	12
			_			3			4	1		
/22	MISS STATE (L, 10-11)			2.0	3		3	2			8.49	49
/30	at #2 South Carolina (L, 7-8)	-	-	2.2	1	1	0	3	3	0	7.62	64
/5	*#1 LSU (L, 0-3)	L	-	4.0	3	2	2	2	1	1	7.20	72
/12	*at Ole Miss (W, 16-4 [8])	-	-	2.1	4	3	2	1	1	0	7.24	52
/19	*MISSOURI (W, 4-0)	W	Χ	7.0	3	0	0	2	7	0	5.95	101
/24	*vs. Vanderbilt (L, 4-6)	L	-	5.0	3	3	3	4	2	0	5.89	81
024	- JUNIOR YEAR											
	Opp (Res.)	DEC	QS	IP	Н	R	ER	BB	50			
/16	*EKU (W, 17-6 [7])	-	-	4.2	5	5	3	0	5	2	5.79	81
/23	*vs. #18 Iowa (W, 7-5)	-	-	3.1	5	3	3	3	5	0	6.75	80
/2	*UCONN (W, 8-1)	W	Х	6.0	6	1	1	2	6	1	4.50	85
/8	*AUSTIN PEAY (W, 7-6)	_	_	4.2	4	4	4	1	7	0	5.30	97
/15	*at #8 Vanderbilt (L, 1-11)	L	_	4.0	9	7	7	2	4	1	7.15	90
,									_			
022	<u>JOHN ARMSTRO</u> - FRESHMAN YEAR	NG'5 /	AUB	URN	ΑP	PE/	ARA	NCE	<u>></u>			
ate	Opp (Res.)	DEC	QS	ΙP	Н	R	ER	ВВ	<u>S</u> 0	HR	ERA	NP
/18	vs. Oklahoma (L, 0-3)	-	-	1.0	0	0	0	0	1	0	0.00	8
/19	vs. #12 Texas Tech (W, 2-1)	_	_	0.2	0	0	0	1	0	0	0.00	13
/25	YALE (W, 9-0)	_	_	0.2	0	0	0	0	2	0	0.00	9
		-	-	0.2	1	0	0	0	1	0	0.00	12
		-		U.Z	- 1	U	U					
/26	YALE-G2 (L, 4-5 [10])	-		0 7		^	_	_				
/26 /1	YALE-G2 (L, 4-5 [10]) ALABAMA STATE (W, 13-7)	-	-	0.2	1	0	0	0	2	0	0.00	
/26 /1 /9	YALE-G2 (L, 4-5 [10]) ALABAMA STATE (W, 13-7) vs. Tennessee Tech (W, 4-3)	- - -		0.1	1 1	0	0	0	1	0	0.00	5
/26 /1 /9	YALE-G2 (L, 4-5 [10]) ALABAMA STATE (W, 13-7) vs. Tennessee Tech (W, 4-3) MIDDLE TENNESSEE (L, 8-10)		-		1							5
/26 /1 /9 /11	YALE-G2 (L, 4-5 [10]) ALABAMA STATE (W, 13-7) vs. Tennessee Tech (W, 4-3)		-	0.1	1 1	0	0	0	1	0	0.00	18
/26 /1 /9 /11 /17	YALE-G2 (L, 4-5 [10]) ALABAMA STATE (W, 13-7) vs. Tennessee Tech (W, 4-3) MIDDLE TENNESSEE (L, 8-10)	-	-	0.1 0.1	1 1 0	0	0 0	0 2	1 1	0	0.00	18 19
/26 /1 /9 /11 /17 /22	YALE-G2 (L, 4-5 [10]) ALABAMA STATE (W, 13-7) vs. Tennessee Tech (W, 4-3) MIDDLE TENNESSEE (L, 8-10) #1 OLE MISS (L, 6-13) vs. South Alabama (W, 13-12)	-	- - -	0.1 0.1 0.0	1 1 0 2	0 3	0 0 2	0 2 2	1 1 0	0 0 0	0.00 0.00 4.15 3.86	18 19 2
/26 /1 /9 /11 /17 /22 /29	YALE-G2 (L, 4-5 [10]) ALABAMA STATE (W, 13-7) vs. Tennessee Tech (W, 4-3) MIDDLE TENNESSEE (L, 8-10) #1 OLE MISS (L, 6-13) vs. South Alabama (W, 13-12) JAX STATE (L, 2-5)	- - - -	-	0.1 0.1 0.0 0.1 1.1	1 0 2 0 1	0 3 3 0 0	0 0 2 0	0 2 2 0 1	1 1 0 0	0 0 0 0	0.00 0.00 4.15 3.86 3.00	18 19 4 26
/26 /1 /9 /11 /17 /22 /29 /8	YALE-G2 (L, 4-5 [10]) ALABAMA STATE (W, 13-7) vs. Tennessee Tech (W, 4-3) MIDDLE TENNESSEE (L, 8-10) #1 OLE MISS (L, 6-13) vs. South Alabama (W, 13-12) JAX STATE (L, 2-5) #3 ARKANSAS (L, 4-7)	- - - -	-	0.1 0.0 0.1 1.1 2.2	1 0 2 0 1	0 3 3 0 0	0 0 2 0 0	0 2 2 0 1	1 1 0 0 0 4	0 0 0 0 0	0.00 0.00 4.15 3.86 3.00 2.08	18 19 4 26 40
/26 /1 /9 /11 /17 /22 /29 /8 /13	YALE-G2 (L, 4-5 [10]) ALABAMA STATE (W, 13-7) vs. Tennessee Tech (W, 4-3) MIDDLE TENNESSEE (L, 8-10) #1 OLE MISS (L, 6-13) vs. South Alabama (W, 13-12) JAX STATE (L, 2-5) #3 ARKANSAS (L, 4-7) ALABAMA (W, 3-2)	- - - - - W	-	0.1 0.0 0.1 1.1 2.2 2.2	1 0 2 0 1 0	0 3 3 0 0 0	0 0 2 0 0 0	0 2 2 0 1 1	1 1 0 0 0 4 3	0 0 0 0 0	0.00 0.00 4.15 3.86 3.00 2.08 1.59	18 19 4 26 40 29
/26 /1 /9 /11 /17 /22 /29 /8 /13 /17	YALE-G2 (L, 4-5 [10]) ALABAMA STATE (W, 13-7) vs. Tennessee Tech (W, 4-3) MIDDLE TENNESSEE (L, 8-10) #1 OLE MISS (L, 6-13) vs. South Alabama (W, 13-12) JAX STATE (L, 2-5) #3 ARKANSAS (L, 4-7) ALABAMA (W, 3-2) at Samford (W, 8-4)	- - - - - W		0.1 0.0 0.1 1.1 2.2 2.2 2.1	1 0 2 0 1 0 1	0 3 3 0 0 0	0 0 2 0 0 0 0	0 2 2 0 1 1 0 0	1 0 0 0 4 3 3	0 0 0 0 0 0	0.00 0.00 4.15 3.86 3.00 2.08 1.59 1.32	18 19 4 26 40 29
/26 /1 /9 /11 /17 /22 /29 /8 /13 /17	YALE-G2 (L, 4-5 [10]) ALABAMA STATE (W, 13-7) vs. Tennessee Tech (W, 4-3) MIDDLE TENNESSEE (L, 8-10) #1 OLE MISS (L, 6-13) vs. South Alabama (W, 13-12) JAX STATE (L, 2-5) #3 ARKANSAS (L, 4-7) ALABAMA (W, 3-2) at Samford (W, 8-4) at Kentucky (L, 1-5)	- - - - - W		0.1 0.0 0.1 1.1 2.2 2.2 2.1 0.2	1 0 2 0 1 0 1 1	0 3 3 0 0 0 0	0 0 2 0 0 0 0	0 2 2 0 1 1 0 0	1 0 0 0 4 3 3 2	0 0 0 0 0 0	0.00 0.00 4.15 3.86 3.00 2.08 1.59 1.32 1.26	18 19 4 26 40 29 29
/26 /1 /9 /11 /17 /22 /29 /8 /13 /17	YALE-G2 (L, 4-5 [10]) ALABAMA STATE (W, 13-7) vs. Tennessee Tech (W, 4-3) MIDDLE TENNESSEE (L, 8-10) #1 OLE MISS (L, 6-13) vs. South Alabama (W, 13-12) JAX STATE (L, 2-5) #3 ARKANSAS (L, 4-7) ALABAMA (W, 3-2) at Samford (W, 8-4) at Kentucky (L, 1-5) at Kentucky (L, 3-6)	- - - - - W		0.1 0.0 0.1 1.1 2.2 2.2 2.1	1 0 2 0 1 0 1	0 3 3 0 0 0	0 0 2 0 0 0 0	0 2 2 0 1 1 0 0	1 0 0 0 4 3 3	0 0 0 0 0 0	0.00 0.00 4.15 3.86 3.00 2.08 1.59 1.32	18 19 4 26 40 29 29
/26 /1 /9 /11 /17 /22 /29 /8 /13 /17 /20 /21	YALE-G2 (L, 4-5 [10]) ALABAMA STATE (W, 13-7) vs. Tennessee Tech (W, 4-3) MIDDLE TENNESSEE (L, 8-10) #1 OLE MIS5 (L, 6-13) vs. South Alabama (W, 13-12) JAX STATE (L, 2-5) #3 ARKANSAS (L, 4-7) ALABAMA (W, 3-2) at Samford (W, 8-4) at Kentucky (L, 1-5)	- - - - - W		0.1 0.0 0.1 1.1 2.2 2.2 2.1 0.2	1 0 2 0 1 0 1 1	0 3 3 0 0 0 0	0 0 2 0 0 0 0	0 2 2 0 1 1 0 0	1 0 0 0 4 3 3 2	0 0 0 0 0 0	0.00 0.00 4.15 3.86 3.00 2.08 1.59 1.32 1.26	18 19 4 26 40 29 29 10
/26 /1 /9 /11 /17 /22 /29 /8 /13 /17 /20 /21	YALE-G2 (L, 4-5 [10]) ALABAMA STATE (W, 13-7) vs. Tennessee Tech (W, 4-3) MIDDLE TENNESSEE (L, 8-10) #1 OLE MISS (L, 6-13) vs. South Alabama (W, 13-12) JAX STATE (L, 2-5) #3 ARKANSAS (L, 4-7) ALABAMA (W, 3-2) at Samford (W, 8-4) at Kentucky (L, 1-5) at Kentucky (L, 3-6) FLORIDA STATE (W, 21-7)	- - - - - W		0.1 0.0 0.1 1.1 2.2 2.2 2.1 0.2	1 1 0 2 0 1 0 1 1 1 1 3	0 3 3 0 0 0 0 0 0	0 0 2 0 0 0 0 0	0 2 2 0 1 1 0 0	1 0 0 0 4 3 3 2		0.00 0.00 4.15 3.86 3.00 2.08 1.59 1.32 1.26 2.51	18 19 4 26 40 29 10 11 24
/26 /1 /9 /11 /17 /22 /29 /8 /13 /17 /20 /21 /4	YALE-G2 (L, 4-5 [10]) ALABAMA STATE (W, 13-7) vs. Tennessee Tech (W, 4-3) MIDDLE TENNESSEE (L, 8-10) #1 OLE MISS (L, 6-13) vs. South Alabama (W, 13-12) JAX STATE (L, 2-5) #3 ARKANSAS (L, 4-7) ALABAMA (W, 3-2) at Samford (W, 8-4) at Kentucky (L, 1-5) at Kentucky (L, 1-5) at Kentucky (L, 3-6) FLORIDA STATE (W, 21-7) at #3 Oregon State (W, 7-5)	- - - - - W - - -		0.1 0.0 0.1 1.1 2.2 2.2 2.1 0.2 0.0 2.0 1.0	1 1 0 2 0 1 0 1 1 1 3 3	0 3 3 0 0 0 0 0 0 2 1	0 0 2 0 0 0 0 0 2 1	0 2 2 0 1 1 0 0 0 1 1 1	1 1 0 0 4 3 3 2 0 0		0.00 0.00 4.15 3.86 3.00 2.08 1.59 1.32 1.26 2.51 2.76 2.60	166 55 188 199 440 299 100 111 244 155 9
/26 /1 /9 /11 /17 /22 /29 /8 /13 /17 /20 /21 /4 /11 /12	YALE-G2 (L, 4-5 [10]) ALABAMA STATE (W, 13-7) vs. Tennessee Tech (W, 4-3) MIDDLE TENNESSEE (L, 8-10) #1 OLE MISS (L, 6-13) vs. South Alabama (W, 13-12) JAX STATE (L, 2-5) #3 ARKANSAS (L, 4-7) ALABAMA (W, 3-2) at Samford (W, 8-4) at Kentucky (L, 1-5) at Kentucky (L, 1-5) at Kentucky (L, 3-6) FLORIDA STATE (W, 21-7) at #3 Oregon State (W, 7-5) at #3 Oregon State (L, 3-4)	- - - - - W		0.1 0.0 0.1 1.1 2.2 2.2 2.1 0.2 0.0 2.0 1.0 0.2	1 1 0 2 0 1 0 1 1 1 1 3 3	0 3 3 0 0 0 0 0 0 2 1	0 0 2 0 0 0 0 0 0	0 2 2 0 1 1 0 0 0 1 1 1	1 0 0 4 3 3 2 0		0.00 0.00 4.15 3.86 3.00 2.08 1.59 1.32 1.26 2.51 2.76 2.60 2.50	5 18 19 40 26 40 29 10 11 24 15
/26 /1 /9 /11 /17 /22 /29 /8 /13 /17 /20 /21 /4	YALE-G2 (L, 4-5 [10]) ALABAMA STATE (W, 13-7) vs. Tennessee Tech (W, 4-3) MIDDLE TENNESSEE (L, 8-10) #1 OLE MISS (L, 6-13) vs. South Alabama (W, 13-12) JAX STATE (L, 2-5) #3 ARKANSAS (L, 4-7) ALABAMA (W, 3-2) at Samford (W, 8-4) at Kentucky (L, 1-5) at Kentucky (L, 1-5) at Kentucky (L, 3-6) FLORIDA STATE (W, 21-7) at #3 Oregon State (W, 7-5)	- - - - - W - - -		0.1 0.0 0.1 1.1 2.2 2.2 2.1 0.2 0.0 2.0 1.0	1 1 0 2 0 1 0 1 1 1 3 3 0 2	0 3 3 0 0 0 0 0 0 2 1 0	0 0 2 0 0 0 0 0 0 2 1 0	0 2 2 0 1 1 0 0 0 1 1 1	1 0 0 0 4 3 3 2 0 0 0		0.00 0.00 4.15 3.86 3.00 2.08 1.59 1.32 1.26 2.51 2.76 2.60	19 40 29 29 10 11 24 15
/26 /1 /9 /11 /17 /22 /29 /8 /13 /17 /20 /21 /4 /11 /12 /21	YALE-G2 (L, 4-5 [10]) ALABAMA STATE (W, 13-7) vs. Tennessee Tech (W, 4-3) MIDDLE TENNESSEE (L, 8-10) #1 OLE MISS (L, 6-13) vs. South Alabama (W, 13-12) JAX STATE (L, 2-5) #3 ARKANSAS (L, 4-7) ALABAMA (W, 3-2) at Samford (W, 8-4) at Kentucky (L, 1-5) at Kentucky (L, 1-5) at Kentucky (L, 3-6) FLORIDA STATE (W, 21-7) at #3 Oregon State (W, 7-5) at #3 Oregon State (L, 3-4) vs. Arkansas (L, 1-11) - SOPHOMORE YEAR	- - - - - W - - - - -		0.1 0.0 0.1 1.1 2.2 2.2 2.1 0.2 0.0 1.0 0.2 1.0	1 0 2 0 1 0 1 1 3 3 0 2 4	0 3 3 0 0 0 0 0 2 1 0 4	0 0 2 0 0 0 0 0 0 2 1 0 0 4	0 2 2 0 1 1 0 0 0 1 1 1 1 0 0	1 0 0 4 3 2 0 0 0 1	0 0 0 0 0 0 0 0 0	0.00 0.00 4.15 3.86 3.00 2.08 1.59 1.32 1.26 2.51 2.76 2.60 2.50 4.26	18 19 4 26 40 29 29 10 11 24 15 9
/26 /1 /9 /11 /17 /22 /29 /8 /13 /17 /20 /21 /4 /11 /12	YALE-G2 (L, 4-5 [10]) ALABAMA STATE (W, 13-7) vs. Tennessee Tech (W, 4-3) MIDDLE TENNESSEE (L, 8-10) #1 OLE MISS (L, 6-13) vs. South Alabama (W, 13-12) JAX STATE (L, 2-5) #3 ARKANSAS (L, 4-7) ALABAMA (W, 3-2) at Samford (W, 8-4) at Kentucky (L, 1-5) at Kentucky (L, 1-5) at Kentucky (L, 3-6) FLORIDA STATE (W, 21-7) at #3 Oregon State (W, 7-5) at #3 Oregon State (L, 3-4) vs. Arkansas (L, 1-11)	- - - - - W - - -		0.1 0.0 0.1 1.1 2.2 2.2 2.1 0.2 0.0 1.0 0.2 1.0	1 0 2 0 1 0 1 1 3 3 0 2 4	0 3 3 0 0 0 0 0 0 2 1 0 4	0 0 2 0 0 0 0 0 0 2 1 0 0 4	0 2 2 0 1 1 0 0 0 1 1 1	1 0 0 4 3 2 0 0 0 1	0 0 0 0 0 0 0 0 0	0.00 0.00 4.15 3.86 3.00 2.08 1.59 1.32 1.26 2.51 2.76 2.60 2.50	18 19 20 40 29 10 11 24 19

					@ <i>I</i>	١U	BU	RNI	BA9	SEB	ALL	
2/21	vs. North Alabama (W, 13-1)	-	-	1.1	1	0	0	0	2	0	0.00	18
2/24	USC (W, 5-3)	W	-	0.1	0	0	0	0	0	0	0.00	2
2/25	USC (W, 12-6)	W	-	1.2	1	3	3	3	1	0	4.05	34
3/3	LIPSCOMB (W, 7-3)	W	-	2.1	2	1	1	0	4	1	4.00	44
3/5	LIPSCOMB (W.4-3)	W	-	3.0	0	0	0	0	2	0	3.00	43
3/10	SOUTHEASTERN (W, 7-1)	S	-	3.1	0	0	0	1	1	0	2.35	46
3/14	GEORGIA TECH (W, 12-11 [12])	-	-	1.0	3	1	1	0	2	0	2.76	18
3/17	at #3 Arkansas (L, 2-7)	-	-	2.0	5	3	2	1	2	0	3.44	51
3/21	vs. South Alabama (W, 6-5)	-	-	2.0	2	3	3	1	1	2	4.43	33
3/24	GEORGIA (W, 6-3)	W	-	2.2	5	0	0	1	0	0	3.91	39
4/1	*at #2 Florida (L, 5-12)	L	-	2.1	7	7	4	0	1	1	4.97	50
4/4	at UAB (L, 5-6)	-	-	0.0	1	0	0	0	0	0	4.97	2
4/7	TEXAS A&M (W, 10-9)	W	-	2.1	3	2	2	3	5	0	5.20	65
4/11	at Georgia Tech (L, 8-12 [10])	-	-	1.0	1	1	1	1	3	0	5.34	24
4/15	at Alabama (L, 2-4)	-	-	2.0	1	0	0	1	0	0	4.99	40
4/18	SAMFORD (W, 13-3 [8])	S	-	0.2	1	0	0	0	2	0	4.88	11
4/21	MISS STATE (W, 2-1)	-	-	1.2	1	1	1	1	3	0	4.91	26
4/22	MISS STATE (L, 10-11)	L	-	0.1	1	2	2	0	0	1	5.40	7
5/6	#1 LSU (W, 8-6)	-	-	1.0	1	0	0	1	0	0	5.24	29
5/20	MISSOURI (W, 9-7)	-	-	0.1	1	0	0	1	0	0	5.19	10
5/24	vs. Vanderbilt (L, 4-6)	-	-	2.0	1	3	2	4	2	0	5.40	35
<u> 2024 -</u>	- JUNIOR YEAR											
Date	Opp (Res.)	DEC	QS	ΙP	Н	R	ER	BB	50	HR	ERA	NP
2/17	EKU (W, 6-1)	-	-		0	0	0	2	2	0	0.00	28
2/23	vs. Iowa (W, 7-5)	-	-	2.2		0	0	0	2	0	0.00	33
2/25	vs. Virginia (L, 4-6)	-	-	0.2	_	0	0	0	1	0	0.00	6
3/2	UCONN (W, 8-1)	S	-	3.0	_	0	0	1	2	0	0.00	37
3/8	AUSTIN PEAY (W, 7-6)	-	-	2.2	-	2	2	0	3	1	1.69	39
3/12	vs. Troy (W, 8-2)	-	-	1.0		0	0	0	2	0	1.54	15
3/16	at #8 Vanderbilt (L, 5-13)	-	-	0.2	1	0	0	2	2	0	1.46	19
	TANNER BAUM	AN'S A	UBI	JRN /	API	PE#	RA	NCE:	<u>s</u>			
<u> 2023 -</u>	JUNIOR YEAR											

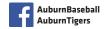
2023 -	JUNIOR YEAR											
<u>Date</u>	Opp (Res.)	DEC	QS	ΙP	Н	R	ER	BB	50	HR	ERA	NP
2/17	INDIANA (W, 8-4)	W	-	2.2	1	2	1	1	3	0	3.38	52
2/24	USC (W, 5-3)	-	-	3.2	1	2	2	3	3	0	4.26	52
3/3	*LIPSCOMB (W, 7-3)	-	-	3.2	4	1	1	1	5	1	3.60	73
3/10	*SOUTHEASTERN (W, 7-1)	-	-	4.0	7	1	1	1	3	0	3.21	75
3/14	GEORGIA TECH (W, 12-11 [12])	-	-	2.0	3	0	0	0	2	0	2.81	33
3/18	at #3 Arkansas (L, 3-9)	-	-	2.0	4	3	3	2	1	0	4.00	47
3/24	*GEORGIA (W, 6-3)	-	-	2.2	4	2	2	2	2	1	4.35	56
3/31	at #2 Florida (W, 10-1)	W	-	4.0	1	0	0	2	4	0	3.65	68
4/6	TEXAS A&M (L, 5-9)	L	-	4.1	4	6	6	3	4	2	4.97	82
4/11	at Georgia Tech (L, 8-12 [10])	-	-	0.0	0	0	0	1	0	0	4.97	5
4/14	at Alabama (W, 8-4)	-	-	1.2	2	4	4	3	2	0	5.87	56
4/16	at Alabama (L, 1-6)			1.2	2	2	2	0	1	0	6.12	29
4/21	MISS STATE (W, 2-1)	W	-	1.1	0	0	0	2	1	0	5.88	23
4/22	MISS STATE (L, 10-11)	-	-	0.1	0	2	2	2	0	0	6.35	12
4/28	at #2 South Carolina (W, 8-3)	-	-	3.0	4	1	1	1	2	0	6.08	49
4/30	at #2 South Carolina (L, 7-8)	-	-	0.1	1	1	1	0	0	1	6.27	14
5/5	vs. #1 LSU (L, 0-3)	-	-	2.1	2	1	1	2	1	0	6.13	41
5/12	at Ole Miss (W,16-4 [8])	W	-	3.1	3	0	0	0	2	0	5.65	65
5/19	MISSOURI (W, 4-0)	-	-	2.0	0	0	0	0	0	0	5.40	26
5/20	MISSOURI (W, 9-7)	-	-	3.2	3	2	2	0	3	1	5.36	54
5/25	vs. Alabama (L, 4-7)	-	-	1.2	4	3	3	1	1	0	5.72	33
2024 -	SENIOR YEAR											
Date	Opp (Res.)	DEC	QS	ΙP	Н	R	ER	BB	50	HR	ERA	NP

Date	Opp (Res.)	DEC	QS	ΙP	Н	R	ER	BB	SO	HR	ERA	NP
2/16	EKU (W, 17-6 [7])	W	-	1.1	0	0	0	0	1	0	0.00	18
2/20	UAB (W, 7-2)	-	-	1.0	0	0	0	0	3	0	0.00	14
2/25	vs. #10 Virginia	-	-	2.0	4	2	2	0	1	0	4.15	26
3/2	UCONN (L, 4-8)	-	-	2.1	0	0	0	1	5	0	2.70	44
3/6	AIR FORCE (W, 8-4)	-	-	0.1	0	0	0	0	0	0	2.57	1
3/8	AUSTIN PEAY (W, 7-6)	W	-	1.1	0	0	0	1	1	0	2.16	19
3/12	vs. Troy (W, 8-2)	-	-	1.0	2	0	0	1	2	0	1.93	23
3/17	at #8 Vanderbilt (L, 6-9)	L	-	2.0	3	3	3	2	3	0	3.97	53

	WILL CANNOR	N'S AU	BUR	N AF	PE	AR	AN	CES				
2023 -	SOPHOMORE YEAR											
Date	Opp (Res.)	DEC	QS	ΙP	Н	R	ER	BB	SO	HR	ERA	NP
2/17	INDIANA (W, 8-4)	-	-	1.0	1	0	0	0	2	0	0.00	23
2/24	USC (W, 5-3)	S	-	1.1	2	0	0	1	1	0	0.00	26
2/25	USC (W, 12-6)	S	-	1.2	2	0	0	1	1	0	0.00	24
3/4	LIPSCOMB (W, 12-11)	W	-	2.0	2	1	1	2	2	0	1.50	36
3/8	at Jacksonville State (W, 6-3)	S	-	2.2	3	2	2	1	4	0	3.12	45
3/11	SOUTHEASTERN (L, 3-8)	-	-	1.0	4	3	1	1	1	1	3.72	30
3/14	GEORGIA TECH (W, 12-11 [12])	-	-	2.1	1	0	0	0	3	0	3.00	41
3/19	at #3 Arkansas (L, 0-5)	-	-	4.2	2	0	0	2	4	0	2.16	58
3/23	GEORGIA (W, 7-6 [11])	W	-	3.0	1	1	1	2	3	0	2.29	50
3/31	*at #2 Florida (W, 10-1)	-	-	4.0	5	1	1	3	2	0	2.28	77
4/6	*TEXAS A&M (L, 5-9)	-	-	3.0	5	2	2	1	3	0	2.70	72
4/11	at Georgia Tech (L, 8-12 [10])	L	-	1.2	2	4	4	3	2	1	3.81	30
4/14	at Alabama (W, 8-4)	-	-	0.2	1	0	0	1	1	0	3.72	23
4/21	MISS STATE (W, 2-1)	S	-	1.0	0	0	0	1	0	0	3.60	15
4/23	MISS STATE (W, 12-11)	-	-	3.0	8	5	5	2	2	1	4.64	68

A128 at #2 South Carolina (W, 8-3) C
#1LSU (W, 8-6)
S/12 at Olle Miss (W, 9-2) - - 1.0 0 0 0 0 1 0 4.87 1.57
S719 MISSOURI (W, 9-7)
5/20 MISSOURI (W, 9-7) 5/25 vs. Alabama (L, 4-7) 5/26 vs. Alabama (L, 4-7) 5/26 vs. Alabama (L, 4-7) 5/26 vs. Alabama (L, 4-7) 5/27 vs. Alabama (L, 4-7) 5/28 vs. Alabama (L, 4-7) 5/28 vs. Alabama (L, 2-8) 5/29 LINIOR YEAR DEC
Solution
DEC OS IP H R EN BB SO HR EN ON ON ON ON ON ON ON
Date Opp (Res.)
Date Opp (Res.)
EKU (W, 6-1)
2/23 VS. ##18 lowa (W, 7-5)
3/3 UCONN (W, 8-2) - - 1.0 1 0 0 2 1 0 6.00 2 3/6 AIR FORCE (W, 8-4) - - 1.0 2 2 1 1 0 0 2 0 6.00 3 3/12 vs. Troy (W, 8-2) - - 2.0 1 1 1 0 3 1 6.00 3 3/12 vs. Troy (W, 8-2) - - 2.0 1 1 1 0 3 1 6.00 3 3/17 at #8 Vanderbilt (L, 6-9) - 2.0 1 1 1 0 3 1 6.00 3 3/17 vs. Troy (W, 8-2) - 2.0 1 1 1 0 3 1 6.00 3 3/17 vs. Troy (W, 8-2) - 2.0 1 1 1 0 3 1 6.00 3 3/17 vs. Troy (W, 8-2) - 2.0 1 1 1 0 3 1 6.00 3 3/18 6.00 3/18 7.00
3/6 AIR FORCE (W, 8-4)
3/12 vs. Troy (W, 6-2) - - - - - - - - -
Vanderbilt (L, 6-9) **PARKER CARLSON'S AUBURN APPERANCES** **PARKER CARLSON'S AUBURN AUBURN APPERANCES** **PARKER CARLSON'S AUBURN AUBUR
PARKER CARLSON'S AUBURN APPEARANCES 2022 - FRESHMAN YEAR
Dec
Date Opp (Res.) DEC OS IP H R ER BB SO HR ERA N O.
Date Opp (Res.)
2/23 TROY (W, 13-1)
7/26 YALE-G2 (L, 4-5 [10])
3/6 RHODE ISLAND (W, 14-1) W - 3.0 2 1 1 1 1 4 1 3.60 4 3/13 MIDDLE TENNESSEE-GI (W, 10-7) 0.2 3 3 3 0 2 1 7.94 2 3/29 JAX STATE (L, 2-5) L - 1.2 1 2 2 2 2 0 8.59 3 3/29 JAX STATE (L, 2-5) L - 1.2 1 2 2 2 2 0 8.59 3 3/20 JAX STATE (L, 2-5) L - 1.2 1 2 2 2 2 0 8.59 3 3/20 JAX STATE (L, 2-5) L - 1.2 1 2 2 2 2 0 8.59 3 3/20 JAX STATE (L, 2-1) 0.2 3 1 1 0 1 0 13.50 1 2/26 USC (T, 12-12) 0.1 0 0 0 0 1 1 0 0 3.50 1 3/11 FLORIDA AGM (W, 18-8) 1.0 2 3 1 1 0 1 0 7.71 3/15 SUTHEASTERN (W, 7-1) W - 1.0 0 0 0 1 1 0 0 7.00 7 3/15 SUTHEASTERN (W, 7-1) W - 1.0 0 0 0 0 1 1 0 0 7.54 1 3/17 at #3 Arkansas (L, 2-7) 0.1 0 0 0 0 1 0 0 4.50 1 3/17 at #3 Arkansas (L, 2-7) 1.0 2 1 1 1 1 3 0 4.50 4 4/1 at #2 Florida (L, 5-12) 1.0 2 1 1 1 1 3 0 4.50 4 4/1 at UAB (L, 5-6) 1.1 1 0 0 0 0 2 0 4.32 2 4/4 at UAB (L, 5-6) 1.1 1 0 0 0 1 0 0 4.32 2 4/18 SAMFORD (W, 13-3 [8]) 1.1 1 0 0 1 1 0 0 4.30 3 3/2 JAY SAMFORD (W, 13-3 [8]) 1.1 1 0 0 0 1 2 0 3.00 2 2/27 SAMFORD (W, 12-3) 0.2 2 2 2 2 2 1 0 0 0.00 1 3/16 AIR FORICE (W, 8-4) 1.0 0 0 0 0 1 1 0 0 0.00 2 3/17 at #3 ARABANA STATE (W, 13-7) 2.0 1 0 0 0 0 0 0 0 0 0.00 4 4/15 at H3 ABAMA STATE (W, 13-7) 2.1 1 0 0 0 0 0 0 0 0 0.00 4 4/16 at #3 VABAMA STATE (W, 13-7) 0.2 1 0 0 0 0 0 0 0 0 0.00 4 4/17 at #3 VABAMA STATE (W, 13-7) 0.2 1 0 0 0 0 0 0 0 0 0.00 4 4/16 at H3 VABAMA STATE (W, 13-7) 0.2 1 0 0 0 0 0 0 1 0 0.00 4 4/16 at H3 VABAMA STATE (W, 13-7) 0.2 1 0 0 0 0 0 1 0 0.00 4 4/20 *KENNESAW STATE (W, 13-7) 0.2 1 0 0 0 0 0 1 0 0.00 4 4/20 *KENNESAW STATE (W, 13-7) 0.2 1 0 0 0 0 0 0 1 0 0.00 4 4/20 *KENNESAW STATE (W, 13-7) 0.2 1 0 0 0 0 1 0 0 0.00 4 4/20 *KENNESAW STATE (W, 13-7) 0.2 1 0 0 0 0 1 0 0 0.00 4 4/20 *KENNESAW STATE (W, 13-7) 0.2 1 0 0 0 0 1 0 0 0 0 0 0.00 6 4/20 *KENNESAW STATE (W, 13-7) 0.2 1 0 0 0 0 1 0 0 0.00 6 4/20 *KENNESAW STATE (W, 13-7) 0.2 1 0 0 0 0 1 0 0 0 0 0 0 0 0 0 0 0 0 0
3/13 MIDDLE TENNESSEE-G1 (W, 10-7) 0.2 3 3 3 0 0 2 1 7.94 2 3/29 JAX STATE (L, 2-5) L - 1.2 1 2 2 2 2 2 0 8.59 3 3/29 JAX STATE (L, 2-5) L - 1.2 1 2 2 2 2 2 0 8.59 3 3/29 JAX STATE (L, 2-5) L - 1.2 1 2 2 2 2 2 0 8.59 3 3/2023 - SOPHOMORE YEAR Date
2023 - SOPHOMORE YEAR DEC Q5 IP H R ER BB SO HR ERA N N N N N N N N N
DEC QS IP H R ER BB SO HR ERA N Z/19 INDIANA (L, 2-11) - - 0.2 3 1 1 0 1 0 13.50 1 2/26 USC (T, 12-12) - - 0.1 0 0 0 0 1 0 9.00 3/15 IFLORIDA A6M (W, 18-8) - - 1.0 2 3 1 2 3 0 9.00 2 3/15 IFLORIDA A6M (W, 4-3) - - 0.1 0 0 0 0 0 0 0 0 0
Date Opp (Res.) DEC OS IP H R ER BB SO HR ERA N
Date Opp (Res.)
2/19 INDIANA (L, 2-11)
2/26 USC (T, 12-12)
3/1 FLORIDA AGM (W, 18-8)
0.1 0 0 0 1 1 0 0 7.71 1 3/10 SOUTHEASTERN (W, 7-1)
3/10 SOUTHEASTERN (W, 7-1)
3/17 at #3 Arkansas (I, 2-7)
3/25 GEORGIA (L, 7-24 [8]) 1.2 3 1 1 1 1 3 0 4.50 4 4/1 at #2 Florida (L, 5-12) 1.0 2 1 1 1 1 1 0 5.14 2 4/4 at UAB (L, 5-6) 1.1 1 0 0 0 2 0 4.32 2 4/4 at UAB (L, 5-6) 1.1 1 0 0 0 2 0 4.32 2 4/4 TEXAS AGM (W, 10-9) S - 0.2 1 0 0 1 0 0 4.00 1 4/15 at Alabama (L, 2-4) 1.2 0 0 0 1 2 0 3.38 2 4/18 SAMFORD (W, 13-3 [8]) 1.1 1 0 0 0 1 2 0 3.00 2 4/23 TROY (L, 7-8) L - 3.1 1 2 2 3 3 0 3.52 5 4/30 at #2 South Carolina (L, 7-8) - 0.2 2 2 2 2 2 1 0 4.50 3 2024 - JUNIOR YEAR Date Opp (Res.) DEC OS IP H R R R BB SO HR ERA N 3/2 UCONN (L, 4-8) - 1.0 0 0 0 1 1 0 0.00 1 3/3/2 UCONN (L, 4-8) - 1.0 0 0 0 1 1 0 0.00 2 3/3/3 AUSTIN PEAY (L, 6-15) - 1.1 0 0 0 0 1 1 0 0.00 1 3/3/3 at #8 Vanderbilt (L, 1-11) - 2 2.1 1 0 0.00 4 KONNER COPELAND'S AUBURN APPEARANCES 2022 - JUNIOR YEAR Date Opp (Res.) DEC OS IP H R R R BB SO HR ERA N 4/10 at #12 LSU (L, 2-9) - 0.1 0 0 0 0 0 0 0 0 0.00 4/15 at Mississippi State (L, 5-9) - 0.1 0 0 0 0 0 1 0 0.00 4/20 *KENNESAW STATE (W, 14-1) W - 4.0 2 0 0 1 1 0 0.00 4/20 *KENNESAW STATE (W, 14-1) W - 4.0 2 0 0 1 1 0 0.00 4/20 *KENNESAW STATE (W, 14-1) W - 4.0 2 0 0 1 0 0 0 1 0 0.00 4/20 *KENNESSE (W, 8-4) - 0.1 0 0 0 0 1 0 0 0.00 4/20 *KENNESSE (W, 8-6) W - 2.0 3 1 1 0 0 2 1 2 5.40 3 5/10 at #17 tennessee (W, 8-6) W - 2.0 3 1 1 0 0 2 1 2 5.40 3 5/10 at Troy (W, 11-4) - 0 0 0 0 1 0 0 0 1 0 5.11 1 6/3 SOUTHEASTERN (W, 19-7) - 0 2.2 4 0 0 4.20 5
4/1 at #2 Florida (L, 5-12) 1.0 2 1 1 1 1 1 0 5.14 2 4/4 at UAB (L, 5-6) 1.1 1 0 0 0 2 0 4.32 2 4/4 at UAB (L, 5-6) 1.1 1 0 0 0 0 2 0 4.32 2 4/47 TEXAS A6M (W, 10-9) S - 0.2 1 0 0 1 0 0 4.00 1 4/15 at Alabama (L, 2-4) 1.2 0 0 0 2 0 0 3.38 2 4/18 SAMFORD (W, 13-3 [8]) 1.1 1 0 0 1 2 0 3.00 2 4/23 TROY (L, 7-8) L - 3.1 1 2 2 3 3 0 3.52 5 4/30 at #2 South Carolina (L, 7-8) 0.2 2 2 2 2 2 1 0 4.50 3 2024 - JUNIOR YEAR Date Opp (Res.) DEC OS IP H R R R BB SO HR ERA N 2/27 SAMFORD (W, 12-3) 1.0 1 0 0 0 0 0 0 0.00 1 3/3 2 UCONN (L, 4-8) 1.0 0 0 0 0 1 1 0 0.00 2 3/4 AUSTIN PEAY (L, 6-15) 1.1 0 0 0 1 1 0 0.00 2 3/4 B Vanderbilt (L, 1-11) 2.0 1 0 0 1 3 0 0.00 4 **KONNER COPELAND'S AUBURN APPEARANCES** 2/222 - JUNIOR YEAR Date Opp (Res.) DEC QS IP H R R R BB SO HR ERA N 3/1 *ALABAMA STATE (W, 13-7) - 2.1 5 1 0 2 1 0 0.00 5 4/15 at Mississippi State (L, 5-9) - 0.1 0 0 0 0 0 1 0 0.00 4 4/20 *KENNESAW STATE (W, 14-1) W - 4.0 2 0 0 1 1 0 0.00 4 4/20 *KENNESAW STATE (W, 14-1) W - 4.0 2 0 0 1 1 0 0.00 5 4/20 *KENNESAW STATE (W, 14-1) W - 4.0 2 0 0 1 1 0 0.00 6 4/26 at Jax State (W, 8-4) W - 1.1 3 2 2 1 1 0 2.16 2 4/26 at Jax State (W, 8-6) W - 2.0 3 1 1 0 0 2 1 2 5.40 3 5/10 at Troy (W, 11-4) 0.2 1 0 0 0 0 1 0 5.11 1 6/3 SOUTHEASTERN (W, 19-7) 2.2 2 4 3 0 2 4 0 4.20 5
4/4 at UAB (L, 5-6) 1.1 1 1 0 0 0 0 2 0 4.32 2 4/7 TEXAS A6M (W, 10-9) S - 0.2 1 0 0 1 0 0 4.00 1 4/15 at Alabama (L, 2-4) 1.2 0 0 0 2 0 0 3.38 2 4/18 SAMFORD (W, 13-3 [8]) 1.1 1 0 0 1 2 0 3.00 2 4/18 SAMFORD (W, 13-3 [8]) 1.1 1 2 2 3 3 0 3.52 5 4/23 TROY (L, 7-8) L - 3.1 1 2 2 3 3 0 3.52 5 4/30 at #2 South Carolina (L, 7-8) - 0.2 2 2 2 2 1 0 4.50 3 2024 - JUNIOR YEAR Date Opp (Res.) DEC OS IP H R ER BB SO HR ERA N 23/6 AIR FORICE (W, 8-4) - 1.0 0 0 0 0 1 1 0 0.00 1 3/7 AUSTIN PEAY (L, 6-15) - 1.1 0 0 0 0 0 1 1 0 0.00 2 3/8/15 at #8 Vanderbilt (L, 1-11) - 2 2.0 1 0 0 0 0 0 0 0 0 0 KONNER COPELAND'S AUBURN APPEARANCES 2022 - JUNIOR YEAR Date Opp (Res.) DEC OS IP H R R ER BB SO HR ERA N 3/1 *ALABAMA STATE (W, 13-7) - 2.1 5 1 0 2 1 0 0.00 4 4/15 at #12 LSUS (L, 2-9) - 0.1 0 0 0 0 0 1 0 0 0.00 4/15 at Missispipi State (L, 5-9) - 0.1 0 0 0 0 1 1 0 0.00 4/20 *KENNESAW STATE (W, 14-1) W - 4.0 2 0 0 1 8 0 0.00 6 4/20 at #1 Tennessee (W, 8-6) W - 2.0 3 1 1 0 2 1 2 5.40 3 5/10 at Troy (W, 11-4) - 0 2.0 2 1 0 0 0 1 0 5.11 1 6/3 SOUTHEASTERN (W, 19-7) - 2.2 2 8 8 8 50 HR ERA N 5/10 at Troy (W, 11-4) - 0 2.0 2 1 0 0 0 5.11 1 6/3 SOUTHEASTERN (W, 19-7) - 2.2 2 8 8 8 50 HR ERA N 5/2023 - SENIOR YEAR
A/7 TEXAS AGM (W, 10-9)
A/15 at Alabama (L, 2-4) 1.2 0 0 0 0 2 0 0 3.38 2 4/18 SAMFORD (W, 13-3 [8]) 1.1 1 0 0 0 1 2 0 3.00 2 4/23 TROY (L, 7-8) L - 3.1 1 2 2 3 3 0 3.52 5 4/30 at #2 South Carolina (L, 7-8) - 0.2 2 2 2 2 2 1 0 4.50 3 3 2024 - JUNIOR YEAR Date
4/18 SAMFORD (W, 13-3 [8]) 1.1 1 0 0 0 1 2 0 3.00 2 4/23 TROY (L, 7-8) L - 3.1 1 2 2 3 3 0 3.52 5 4/30 at #2 South Carolina (L, 7-8) - 0.2 2 2 2 2 3 3 3 0 3.52 5 4/30 at #2 South Carolina (L, 7-8) - 0.2 2 2 2 2 2 1 0 0 4.50 3 2024 - JUNIOR YEAR Date
A/23 TROY (L, 7-8)
4/30 at #2 South Carolina (L, 7-8) - 0.2 2 2 2 2 1 0 4.50 3 2024 - JUNIOR YEAR Date
DEC OS IP H R ER BB SO HR ERA N
Date Opp (Res.) DEC QS IP H R ER BB SO HR ERA N
Date Opp (Res.) DEC QS IP H R ER BB SO HR ERA N
2/27 SAMFORD (W, 12-3)
3/2 UCONN (L, 4-8) 1.0 0 0 0 1 1 1 0 0.00 2 3/6 AIR FORICE (W, 8-4) - 1.0 0 0 0 0 1 1 1 0 0.00 1 3/9 AUSTIN PEAY (L, 6-15) - 1.1 0 0 0 0 1 1 1 0 0.00 2 3/15 at #8 Vanderbilt (L, 1-11) - 2.0 1 0 0 1 1 3 0 0.00 4 KONNER COPELAND'S AUBURN APPEARANCES CONTINUE OF THE
3/6 AIR FORICE (W, 8-4) 1.0 0 0 0 0 1 0 0 1 0 0.00 1 3/9 AUSTIN PEAY (L, 6-15) 1.1 0 0 0 0 0 1 1 0 0.00 2 3/15 at #8 Vanderbilt (L, 1-11) - 2 0 0 1 0 0 1 1 3 0 0.00 4 KONNER COPELAND'S AUBURN APPEARANCES
3/9 AUSTIN PEAY (I, 6-15)
No.00 A State A Stat
Nonner Copeland's Auburn Appearances Nonner Copeland's Auburn Appearances Nonner Copeland's Auburn Appearances Nonner Cope Nonner Copeland's Auburn Appearances No
DEC QS IP H R ER BB SO HR ERA N
DEC QS IP H R ER BB SO HR ERA N
3/1 *ALABAMA STATE (W, 13-7) 2.1 5 1 0 2 1 0 0.00 5 4/1 at #12 LSU (L, 2-9) 0.1 0 0 0 0 0 0 0 0 0.00 4/15 at Mississippi State (L, 5-9) 0.1 0 0 0 0 1 0 0.00 4/20 *KENNESAW STATE (W, 14-1) W - 4.0 2 0 0 1 8 0 0.00 6 4/26 at Jax State (W, 8-4) W - 1.1 3 2 2 1 1 1 0 2.16 2 4/30 at #1 Tennessee (W, 8-6) W - 2.0 3 1 1 0 2 1 2.61 4 5/6 #3 ARKANSAS (L, 8-11) - 1.1 2 4 4 2 1 2 5.40 3 5/10 at Troy (W, 11-4) - 0.2 1 0 0 0 1 0 5.11 1 6/3 SOUTHEASTERN (W, 19-7) - 2.2 4 3 0 2 4 0 4.20 5 2023 - SENIOR YEAR Date Opp (Res.) DEC QS IP H R ER BB SO HR ERA N
4/1 at #12 LSU (L, 2-9) 0.1 0 0 0 0 0 0 0 0.00 4/15 at Mississippi State (L, 5-9) 0.1 0 0 0 0 0 1 0 0.00 4/20 *KENNESAW STATE (W, 14-1) W - 4.0 2 0 0 1 8 0 0.00 6 4/26 at Jax State (W, 8-4) W - 1.1 3 2 2 1 1 0 0 2.16 2 4/30 at #1 Tennessee (W, 8-6) W - 2.0 3 1 1 0 2 1 2.61 4 5/6 #3 ARKANSAS (L, 8-11) - 1.1 2 4 4 2 1 2 5.40 3 5/10 at Troy (W, 11-4) - 0.2 1 0 0 0 1 0 5.11 1 6/3 SOUTHEASTERN (W, 19-7) - 2.2 4 3 0 2 4 0 4.20 5 2023 - SENIOR YEAR Date Opp (Res.) DEC QS IP H R ER BB SO HR ERA N
4/15 at Mississippi State (L, 5-9) - - 0.1 0 0 0 1 0 0.00 4/20 *KENNESAW STATE (W, 14-1) W - 4.0 2 0 0 1 8 0 0.00 6 4/26 at Jax State (W, 8-4) W - 1.1 3 2 2 1 1 0 2.16 2 4/30 at #1 Tennessee (W, 8-6) W - 2.0 3 1 1 0 2 1 2.61 4 5/6 #3 ARKANSAS (L, 8-11) - - 1.1 2 4 4 2 1 2 5.40 3 5/10 at Troy (W, 11-4) - - 0.2 1 0 0 0 1 0 5.11 1 6/3 SOUTHEASTERN (W, 19-7) - - 2.2 4 3 0 2 4 0 4.20 5
4/20 *KENNESAW STATE (W, 14-1) W - 4.0 2 0 0 1 8 0 0.00 6 4/26 at Jax State (W, 8-4) W - 1.1 3 2 2 1 1 1 0 2.16 2 4/30 at #1 Tennessee (W, 8-6) W - 2.0 3 1 1 0 2 1 2.61 4 5/6 #3 ARKANSAS (L, 8-11) - 1.1 2 4 4 2 1 2 5.40 3 5/10 at Troy (W, 11-4) - 0.2 1 0 0 0 1 0 5.11 1 6/3 SOUTHEASTERN (W, 19-7) - 2.2 4 3 0 2 4 0 4.20 5 2023 - SENIOR YEAR Date Opp (Res.) DEC QS IP H R ER BB SO HR ERA N
4/26 at Jax State (W, 8-4) W - 1.1 3 2 2 1 1 0 2.16 2 4/30 at #1 Tennessee (W, 8-6) W - 2.0 3 1 1 0 2 1 2.61 4 5/6 #3 ARKANSAS (L, 8-11) - - 1.1 2 4 4 2 1 2 5.40 3 5/10 at Troy (W, 11-4) - - 0.2 1 0 0 1 0 5.11 1 6/3 SOUTHEASTERN (W, 19-7) - - 2.2 4 3 0 2 4 0 4.20 5 2023 - SENIOR YEAR DEC QS IP H R ER BB SO HR ERA N
4/30 at #1 Tennessee (W, 8-6) W - 2.0 3 1 1 0 2 1 2.61 4 5/6 #3 ARKANSAS (L, 8-11) - 1.1 2 4 4 2 1 2 5.40 3 5/10 at Troy (W, 11-4) - 0.2 1 0 0 0 1 0 5.11 1 6/3 SOUTHEASTERN (W, 19-7) - 2.2 4 3 0 2 4 0 4.20 5 2023 - SENIOR YEAR Date Opp (Res.) DEC QS IP H R ER BB SO HR ERA N
5/6 #3 ARKANSAS (L, 8-11) 1.1 2 4 4 2 1 2 5.40 3 5/10 at Troy (W, 11-4) 0.2 1 0 0 0 1 0 5.11 1 6/3 SOUTHEASTERN (W, 19-7) 2.2 4 3 0 2 4 0 4.20 5 2023 - SENIOR YEAR Date Opp (Res.) DEC QS IP H R ER BB SO HR ERA N
5/10 at Troy (W, 11-4) 0.2 1 0 0 0 1 0 5.11 1 6/3 SOUTHEASTERN (W, 19-7) 2.2 4 3 0 2 4 0 4.20 5 2023 - SENIOR YEAR Date Opp (Res.) DEC QS IP H R ER BB SO HR ERA N
6/3 SOUTHEASTERN (W, 19-7) 2.2 4 3 0 2 4 0 4.20 5 <u>2023 - SENIOR YEAR</u> <u>Date Opp (Res.) DEC QS IP H R ER BB SO HR ERA N</u>
2023 - SENIOR YEAR Date Opp (Res.)
Date Opp (Res.) DEC QS IP H R ER BB SO HR ERA N
Date Opp (Res.) DEC QS IP H R ER BB SO HR ERA N
z/zi ~vs. Nortn Aladama (w, 13-1) - W - 3.2 3 1 1 0 6 0 2.45 6
7/3C LISE(T 13 13)
2/26 USC (T, 12-12) 2.0 3 0 0 0 1 0 1.59 3 3/4 LIPSCOMB (W. 12-11) 0.2 4 4 4 0 0 1 7.11 2
5,0 at juckson time state (**,0 5,
3/14 GEORGIA TECH (W, 12-11 [12]) - - 1.1 6 5 5 1 1 0 7.11 4 3/19 *at #3 Arkansas (L, 0-5) L - 2.2 3 3 3 1 2 1 7.63 4
3/23 0201(0)/(2,721[0]) 1.0 3 3 3 1 1 0 0.02 2
, , , , , , , , , , , , , , , , , , , ,
4/23 MISS STATE (W, 12-11)
4/29 at #2 South Carolina (W, 9-5) W - 4.0 1 2 2 0 4 1 8.04 5
4/29 at #2 South Carolina (W, 9-5) W - 4.0 1 2 2 0 4 1 8.04 5 5/6 #1 LSU (W, 8-6) 0.2 3 2 2 1 2 0 8.48 2
4/29 at #2 South Carolina (W, 9-5) W - 4.0 1 2 2 0 4 1 8.04 5 5/6 #1 LSU (W, 8-6) - - 0.2 3 2 2 1 2 0 8.48 2 5/12 at Ole Miss (W, 16-4 [8]) - - 2.1 4 1 1 1 4 0 8.13 4
4/29 at #2 South Carolina (W, 9-5) W - 4.0 1 2 2 0 4 1 8.04 5 5/6 #1 LSU (W, 8-6) 0.2 3 2 2 1 2 0 8.48 2

202 -	DEDCUIDT CENTOR VICE											
<u>2024 -</u> Date	- REDSHIRT SENIOR YEAR Opp (Res.)	DEC	05	ΙP	Н	R	ER	ВВ	SO	HR	ERA	NP
3/10	AUSTIN PEAY (W, 24-5 [7])	-	-	1.0	2	2	2	2	3	0	18.00	29
	74511 500751155	1 T/C		UDAI	۸.	DE.	A D A	NCE	_			
2023 -	ZACH CROTCHFE FRESHMAN YEAR	L1'5/	AUB	UKN	AP	PE/	AKA	NLE	<u> </u>			
	Opp (Res.)	DEC	QS	ΙP	Н	R	ER	ВВ	50	HR	ERA	NP
2/19	INDIANA (L, 2-11)	-	-	3.2	3	2	2	1	4	0	4.91	56
2/26 3/5	USC (T, 12-12) *LIPSCOMB (W.4-3)	-	-	3.2 4.0		4	4 2	2	3 4	0 1	7.36 6.35	62 76
3/3 3/11	*SOUTHEASTERN (L, 3-8)	-	-	5.0			0	3	5	0	4.41	82
3/18	*at #3 Arkansas (L, 3-9)	L	-	4.0		6	3	1	5	1	4.87	80
3/25	*GEORGIA (L, 7-24 [8])	L	-	2.1		5	4	1	2	2	5.96	47
4/1 4/6	at #2 Florida (L, 5-12) TEXAS A&M (L, 5-9)	-	-	2.2 1.0		4	4	2	2	0 1	6.75 6.84	60 15
4/7	TEXAS AGM (L, 6-12)	_	_	2.0		1	0	2	1	0	6.35	34
4/15	at Alabama (L, 2-4)	-	-	3.0	2	0	0	1	4	0	5.74	34
4/18	*SAMFORD (W, 13-3 [8])	-	-	1.0		0	0	2	3	0	5.57	29
1/23 5/6	*MISS STATE (W, 12-11) #1 LSU (W, 8-6)	-	-	1.2 0.1		4	3	4	1	0	6.09 6.03	52 5
5/13	at Ole Miss (W,13-5)	-	-	2.1		3	3	1	1	0	6.38	35
5/19	MISSOURI (W, 7-2)	-	-	2.0		0	0	1	4	0	6.05	35
5/23	vs. Missouri (W, 10-4)	S	-	2.1	1	0	0	0	4	0	5.71	37
024 -	- SOPHMORE YEAR											
	Opp (Res.)	DEC	QS	ΙP	Н	R	ER	ВВ	50	HR	ERA	NP
1/17	EKU (W, 6-1)	-	-	1.1		0	0	0	2	0	0.0	22
!/24 !/8	vs. Wichita State (W, 19-8 [7]) AUSTIN PEAY (W, 7-6)	-	-	1.1 0.1		2	2	2	3	0	6.75 6.00	49 14
/15	at #8 Vanderbilt (L, 1-11)	-	-	0.1		2	1	1	0	0	7.36	16
	,											
1071	JOSEPH GONZAL	EZ'S	AUB	URN	ΑP	PE/	ARA	NCE	<u>S</u>			
	FRESHMAN YEAR Opp (Res.)	DEC	05	ΙP	Н	R	ER	ВВ	50	HR	ERA	NP
	PRESBYTERIAN (W, 6-1)	-	-	1.0	2	0	0	0	1	0	0.00	12
2/24	1 1	-	-	1.0	0	0	0	0	2	0	0.00	11
2/26 3/9	vs. #25 Oklahoma (L, 3-4 [10]) *at UAB (W, 6-5)	-	-	1.1 5.0	4	1	1	0	0 7	0	2.70 2.16	25 60
1/14	LITTLE ROCK (L, 6-12)	_	_	0.2	2	1	1	0	0	0	3.00	12
1/16	at Lipscomb (W, 9-7)	-	-	1.1	1	0	0	0	1	0	2.61	17
/19	at #4 Ole Miss (L, 0-1)	L	-	1.0	1	1	1	0	0	1	3.18	16
3/27 1/3	*KENTUCKY (L, 4-6) *at #1 Arkansas (L, 5-6 [10])	L	-	4.0 5.0	8	5 2	5 2	2 5	4	0	5.28 4.87	71 86
1/11	*#4 MISSISSIPPI STATE (L, 10-1		_	0.2	7	9	9	1	9	0	8.57	44
1/17	*at Alabama (L, 9-10)	-	-	1.1	4	3	3	0	0	0	9.27	29
4/21	JAX STATE (W, 8-7 [10])	-	-	3.1	3	0	0	0	3	0	8.06	55
4/25 4/30	#10 FLORIDA (W, 10-8 [7]) at #20 Georgia (W, 10-6 [14])	W	-	2.2 1.0	3	2	2	1 0	0	0	7.94 7.67	43 16
5/1	at #20 Georgia (W, 9-7)	-	-	2.2	3	2	2	0	3	1	7.59	29
5/7	LSU (L, 6-9)	-	-	3.1	3	1	1	0	4	0	7.13	51
5/12	at Samford (L, 1-6)	-	-	1.0	0	0	0	1	1	0	6.94	12
5/14 5/16	TEXAS A&M (W, 5-4) TEXAS A&M (W, 8-5)	W	-	1.0 3.2	0	0	0	0	0	0	6.75 6.37	9 40
5/22	at Missouri (L, 6-7)	-	-	1.0		0	0	0	0	0	6.21	14
5/25	vs. #11 Ole Miss (L, 4-7)	-	-	0.1	0	0	0	0	0	0	6.17	3
יכחמ	SOPHOMORE YEAR											
ozz - Date	Opp (Res.)	DEC	QS	ΙP	Н	R	ER	ВВ	<u>5</u> 0	HR	ERA	NP
2/19	*vs. #12 Texas Tech (W, 2-1)	W	-	5.0	3		0	3	5	0	0.00	81
2/26	*YALE (W, 4-3)	-	-	3.0	7	3	3	0	2	0	3.38	47
3/5 3/13	*RHODE ISLAND-G1 (W, 16-0) *MIDDLE TENNESSEE-G1 (W, 10-	-7) -	X -	6.2 1.0	5	0	0	1	8	0	1.84 1.72	89 12
3/29	JAX STATE (L, 2-5)	,, -	-	1.2	0	0	0	0	0	0	1.56	13
1/2	*at #12 LSU (W, 6-4)	W	Χ		9	3	3	2	1	0	2.31	92
1/10	*#12 VANDERBILT (W, 8-2)	W	X		8	2	1	0	8	0	1.95	104
4/16 4/24	*at Mississippi State (W, 3-2) *SOUTH CAROLINA (W, 2-0)	W	X	8.0 7.0	7 7	2	2	0	6 4	2	2.01 1.71	110 89
5/1	*at #1 Tennessee (L, 3-5)	L	-	7.1	7	5	5	1	2	2	2.30	91
5/7	*#3 ARKANSAS (L, 4-7)	L	-	2.2	9	5	5	0	0	1	2.98	53
5/21	*at Kentucky (L, 3-6)	-	-	5.0	3		0	2	3	0	2.74	79
5/4 5/12	*FLORIDA STATE (W, 21-7) *at #3 Oregon State (L, 3-4)	W L	X -	6.0 5.1	4 7		3 2	3	4 5	0	2.90 2.95	96 77
5/18	*vs. Ole Miss (L, 1-5)	Ĺ	-	5.0	7	4	4	1	7	1	3.22	73
	Opp (Res.)	DEC	טר	ID	μ	Р	ED	pп	ςn	μn	ED ^	VID
<u>Date</u> 2/18	Opp (Res.) *INDIANA (W, 6-1)	M M	<u> </u>	<u>IP</u> 5.0		<u>R</u>	<u>ER</u>	<u>BB</u> 0	<u>50</u> 1	<u>HR</u>	0.00	<u>NP</u> 41
., 10		• •		5.0	-	J	J	J	'	J	5.50	71
	- SENIOR YEAR											
	Opp (Res.)			IP.							ERA	NP
2/17 2/24	*EKU (W, 6-1) *vs. Wichita State (W, 19-8 [7])	W	-	5.0 4.0		1	0	3 2	2	0 1	0.00 3.00	69 70
2/24 3/2	*UCONN (L, 4-8)	L	-	0.2			6	1	0	1	8.38	30
3/17	*at #8 Vanderbilt (L, 6-9)	-	-	3.1		3	1	3	0	0	2.70	73
,												





GRIFFIN GRAVES' AUBURN APPEARANCES

2024 -	FRESHMAN YEAR											
Date	Opp (Res.)	DEC	QS	ΙP	Н	R	ER	BB	50	HR	ERA	NP
2/20	UAB (W, 7-2)	W	-	2.0	1	0	0	0	2	0	0.00	26
2/27	SAMFORD (W, 12-3)	-	-	0.1	1	2	1	2	0	0	3.86	22
3/6	AIR FORCE (W, 8-4)	-	-	0.2	2	0	0	1	2	0	3.00	22

CHRISTIAN HERBERHOLZ'S AUBURN APPEARANCES

2023 -	REDSHIRT JUNIOR YEAR											
Date	Opp (Res.)	DEC	QS	ΙP	Н	R	ER	BB	50	HR	ERA	NP
2/19	INDIANA (L, 2-11)	-	-	1.1	3	3	3	1	2	0	20.25	39
2/25	*USC (W, 12-6)	-	-	4.0	5	3	2	1	4	1	8.44	68
3/4	*LIPSCOMB (W, 12-11)	-	-	3.0	6	4	4	1	2	2	9.72	60
3/8	at Jacksonville State (W, 6-3)	-	-	0.1	1	1	0	0	1	0	9.35	13
3/11	*SOUTHEASTERN (L, 7-8)	L	-	3.0	6	3	3	1	3	0	9.26	65
3/18	at #3 Arkansas (L, 3-9)	-	-	2.0	0	0	0	0	3	0	7.90	25
3/23	GEORGIA (W, 7-6 [11])	-	-	3.0	2	1	1	0	0	0	7.02	25
3/25	GEORGIA L, 7-24 [8])	-	-	2.0	2	2	1	1	2	0	6.75	25
4/1	at #2 Florida (L, 5-12)	-	-	2.0	5	0	0	1	3	0	6.10	33
4/4	at UAB (L, 5-6)	L	-	2.1	4	2	2	2	1	0	6.26	32
4/7	TEXAS A&M (W, 10-9)	-	-	2.1	2	2	2	3	1	1	6.39	47
4/11	at Georgia Tech (L, 8-12 [10])	-	-	2.0	0	0	0	1	1	0	5.93	32
4/16	*at Alabama (L, 1-6)	L	-	4.0	3	2	2	3	4	0	5.74	55
4/22	*MISS STATE (L, 10-11)	-	-	5.0	3	0	0	1	4	0	4.95	78
4/29	at #2 South Carolina (W, 9-5)	-	-	4.0	3	1	1	4	6	0	4.69	92
5/7	*#1 LSU (W, 12-2 [8])	W	-	5.0	5	2	1	2	4	1	4.37	90
5/13	*at Ole Miss (W, 13-5)	-	-	2.0	1	0	0	0	0	0	4.18	20

2024 - REDSHIRT SENIOR YEAR

Date	Opp (Res.)	DEC	QS	ΙP	Н	R	ER	ВВ	50	HR	ERA	NP
2/18	EKU (W, 9-1)	-	-	3.0	1	1	1	1	6	0	3.00	48
2/25	vs. #10 Virginia (L, 4-6)	-	-	2.0	4	2	2	0	4	0	5.40	46
3/2	UCONN (L, 4-8)	-	-	4.0	6	2	2	0	5	1	5.00	59
3/10	*AUSTIN PEAY (W, 24-5 [7])	-	-	2.2	2	2	1	2	2	1	4.63	60
3/17	at #8 Vanderbilt (L, 6-9)	-	-	0.2	2	2	2	0	0	0	5.84	17

CAMERON KESHOCK'S AUBURN APPEARANCES

<u> 2023 -</u>	FRESHMAN YEAR											
Date	Opp (Res.)	DEC	QS	ΙP	Н	R	ER	BB	50	HR	ERA	NP
3/1	FLORIDA A&M (W, 18-8)	-	-	0.0	2	4	4	1	0	0	99.00	10
3/11	SOUTHEASTERN (L, 7-8)	-	-	1.0	1	0	0	0	1	0	36.00	8
3/25	GEORGIA (L, 7-24 [8])	-	-	0.0	4	7	7	1	0	0	99.00	18
4/30	at #2 South Carolina (L, 7-8)	-	-	1.1	2	0	0	0	1	0	42.43	19
5/20	MISSOURI (W, 9-7)	-	-	0.2	1	1	1	0	1	0	36.00	13

2024 - SOPHMORE YEAR

Date	Opp (Res.)	DEC	QS	IP	Н	R	ER	BB	50	HR	ERA	<u>NP</u>
2/27	SAMFORD (W, 12-3)	-	-	1.0	0	0	0	0	1	0	0.00	12
3/9	AUSTIN PEAY (L, 6-15)	-	-	0.1	2	3	3	2	0	0	20.25	25

KONNER KEPLINGER'S AUBURN APPEARANCES

2024	<u>- FRESHMAN YEAR</u>											
Date	Opp (Res.)	DEC	QS	ΙP	Н	R	ER	BB	50	HR	ERA	NP
2/24	vs. Wichita State (W, 19-8 [7])	-	-	0.2	4	3	3	0	0	0	40.50	19
3/9	AUSTIN PEAY (L, 6-15)	-	-	0.2	0	3	0	3	0	0	20.25	33

CONNER McBRIDE'S AUBURN APPEARANCES

<u> 2024 - </u>	FRESHMAN YEAR											
Date	Opp (Res.)	DEC	QS	ΙP	Н	R	ER	BB	50	HR	ERA	NP
2/20	*UAB (W, 7-2)	-	-	3.2	2	1	1	2	4	0	2.45	59
2/27	*SAMFORD (W, 12-3)	W	-	5.0	2	1	1	0	5	0	2.08	63
3/6	*AIR FORCE (W, 8-4)	W	-	5.0	7	2	2	0	4	1	2.63	70
3/12	*vs. Troy (W, 8-2)	W	-	5.0	1	1	1	2	2	1	2.41	70

HAYDEN MURPHY'S AUBURN APPEARANCES 2023 - FRESHMAN YEAR

<u> 2023 -</u>	FRESHMAN YEAR											
Date	Opp (Res.)	DEC	QS	ΙP	Н	R	ER	BB	SO	HR	ERA	NP
2/19	INDIANA (L, 2-11)	-	-	0.2	1	0	0	0	0	0	0.00	9
2/26	USC (T, 12-12)	-	-	1.1	1	0	0	1	0	0	0.00	21
3/5	LIPSCOMB (W.4-3)	-	-	1.2	3	1	1	0	0	0	2.45	28
3/11	SOUTHEASTERN (L, 3-8)	-	-	0.2	1	0	0	0	0	0	2.08	12
3/21	vs. South Alabama (W, 6-5)	-	-	2.0	3	2	2	1	0	1	4.26	32
4/2	at #2 Florida (L, 8-17)	-	-	1.0	3	5	5	2	2	2	9.82	22
4/7	TEXAS A&M (L, 6-12)	-	-	3.0	7	4	4	1	1	0	10.45	64
4/16	at Alabama (L, 1-6)	-	-	0.2	1	1	1	1	2	0	10.64	18
4/18	SAMFORD (W, 13-3 [8])	W	-	3.1	6	3	3	0	2	0	10.05	41
4/23	*TROY (L, 7-8)	-	-	2.0	5	5	5	2	2	2	11.57	57
5/5	#1 LSU (L, 0-3)	-	-	1.0	0	0	0	0	2	0	10.90	11
5/13	at Ole Miss (W,13-5)	-	-	0.2	1	1	1	0	0	1	11.00	11

2024 - SOPHOMORE YEAR

Date	Opp (Res.)	DEC	QS	IР	Н	R	ER	BB	50	HR	ERA	<u>NP</u>	
2/20	UAB (W, 7-2)	-	-	0.1	1	0	0	0	1	0	0.00	6	
2/24	vs. Wichita State (W, 19-8 [7])	-	-	1.0	1	0	0	1	1	0	0.00	17	
3/2	UCONN (L, 4-8)	-	-	1.0	2	0	0	0	1	0	0.00	18	
3/9	ALISTIN DEAV (L. 6-15)	_	_	N 1	Π	1	1	2	Π	n	3 37	14	

3/15 at #8 Vanderbilt (L, 1-11) - - 1.0 2 2 2 1 1 0 7.36 27

CARSON MYERS' AUBURN APPEARANCES

	<u> </u>	- / / / -		*** * * * *			** ***					
2024 -	JUNIOR YEAR											
Date	Opp (Res.)	DEC	QS	ΙP	Н	R	ER	BB	50	HR	ERA	NP
2/18	*EKU (W, 9-1)	W	Χ	6.0	2	0	0	1	8	0	0.00	75
2/24	*vs. #10 Virginia (L, 4-6)	L	-	4.1	3	2	2	3	2	0	1.74	82
3/3	*UCONN (W, 8-2)	-	-	4.0	3	1	1	4	0	1	1.88	60
3/9	*AUSTIN PEAY (L, 6-15)	L	-	3.0	7	4	4	0	3	2	3.63	56
3/16	*at #8 Vanderbilt (L, 5-13)	L	-	3.1	6	4	4	2	2	1	4.79	69

DREW NELSON'S AUBURN APPEARANCES

2023	- FRESHMAN YEAR											
Date	Opp (Res.)	DEC	QS	ΙP	Н	R	ER	ВВ	50	HR	ERA	NP
2/19	*INDIANA (L, 2-11)	L	-	0.2	2	4	4	3	0	1	54.00	32
2/26	USC (T, 12-12)	-	-	1.2	4	4	4	0	1	0	30.86	26
3/11	SOUTHEASTERN (L, 7-8)	-	-	2.2	2	2	1	1	3	0	16.20	43
3/17	at #3 Arkansas (L, 2-7)	-	-	1.2	0	0	0	1	5	0	12.15	30
3/21	*vs. South Alabama (W, 6-5)	W	-	4.0	1	0	0	1	2	0	7.59	65
3/28	*NORTH ALABAMA (W, 14-1 [7])	W	Χ	7.0	3	1	1	1	7	0	5.09	93
4/2	at #2 Florida (L, 8-17)	L	-	1.0	1	3	3	3	1	0	6.27	29
4/6	TEXAS A&M (L, 5-9)	-	-	0.2	1	0	0	0	1	0	6.05	9
4/7	TEXAS A&M (L, 6-12)	-	-	2.1	0	0	0	3	2	0	5.40	39
4/15	*at Alabama (L, 2-4)	L	-	1.0	2	3	3	3	1	0	6.35	38
4/18	SAMFORD (W, 13-3 [8])	-	-	1.2	1	0	0	0	1	0	5.92	23
4/22	MISS STATE (L, 10-11)	-	-	1.0	1	2	2	2	1	1	6.39	19
4/23	TROY (L, 7-8)	-	-	0.2	1	1	1	1	0	0	6.58	14
4/30	*at #2 South Carolina (L, 7-8)	-	-	0.0	1	1	1	0	0	0	6.92	3
5/7	#1 LSU (W, 12-2 [8])	S	-	3.0	1	0	0	0	3	0	6.21	40
5/13	at Ole Miss (W,13-5)	W	-	2.0	2	0	0	0	1	0	5.81	27
5/20	*MISSOURI (W, 9-7)	-	-	0.2	1	3	3	1	2	1	6.54	27
5/24	vs. Vanderbilt (L, 4-6)	-	-	1.0	2	0	0	0	1	0	6.34	19
2024	- SOPHOMORE YEAR											
Date	Opp (Res.)	DEC	QS	ΙP	Н	R	ER	BB	50	HR	ERA	NP

3/10 AUSTIN PEAY (W, 24-5 [7]) - - 0.2 1 0 0 1 1 0 0.00 22

	ALEX PETROVIC'S AUBURN APPEARANCES
2024 EDECHMANIVE	\n

2027	TIVESTIMAN TEAN										
Date	Opp (Res.)	DEC	QS	ΙP	Н	R ER	BB	50	HR	ERA	NP
3/9	ALISTIN DE AV (L. 6-15)	_		1 በ	1	1 0	1	7	n	n nn	26

BEN SCHORR'S AUBURN APPEARANCES

2024	- REDSHIRT JUNIOR YEAR											
Date	Opp (Res.)	DEC	QS	ΙP	Н	R	ER	BB	50	HR	ERA	NP
3/10	AUSTIN PEAY (W, 24-5 [7])	-	-	0.1	0	0	0	0	1	0	0.00	3

CAM TILLY'S AUBURN APPEARANCES

2024 -	FRESHMAN YEAR											
Date	Opp (Res.)	DEC	QS	ΙP	Н	R	ER	BB	50	HR	ERA	NP
2/16	EKU (W, 17-6 [7])	-	-	1.0	2	1	1	0	0	0	9.00	10
2/20	UAB (W, 7-2)	-	-	1.0	0	0	0	0	1	0	4.50	7
2/23	vs. #18 Iowa (W, 7-5)	W	-	2.0	1	0	0	0	3	0	2.25	29
3/3	UCONN (W, 8-2)	W	-	4.0	3	1	1	1	2	0	2.25	49
3/10	AUSTIN PEAY (W, 24-5 [7])	W	-	2.1	1	1	1	0	1	0	2.61	37
3/16	at #8 Vanderbilt (L, 5-13)	-	-	1.2	6	7	7	3	2	0	7.50	49

DYLAN WATTS' AUBURN APPEARANCES

ı	<u> 2024 -</u>	<u>- SOPHOMORE YEAR</u>											
ı	Date	Opp (Res.)	DEC	QS	ΙP	Н	R	ER	BB	50	HR	ERA	NP
ı	2/20	UAB (W, 7-2)	-	-	1.0	2	1	1	1	0	0	9.00	16
ı	2/27	SAMFORD (W, 12-3)	-	-	1.2	0	0	0	0	1	0	3.38	19
ı	3/6	AIR FORCE (W, 8-4)	-	-	1.0	1	1	1	0	2	0	4.91	22
ı	3/9	AUSTIN PEAY (L, 6-15)	-	-	2.1	6	3	0	0	4	0	3.00	45
ı	2 /10	at #0 \/andorbilt (L E 12)			2 1	1	2	2	Ω	2	Ω	1 22	20



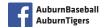


SUPERLATIVES AND MISCELLANEOUS NOTES

STARTS BY POSITION						
STARTING PITCH	ER					
Chase Allsup Carson Myers Joseph Gonzalez Conner McBride Christian Herberho	5 5 4 4	4-1 2-3 2-2 4-0 1-0				
CATCHER						
Ike Irish Carter Wright Cale Stricklin	14 3 2	10-4 2-1 1-1				
FIRST BASE Cooper McMurray	19	13-6				
SECOND BASE						
Javon Hernandez Deric Fabian Caden Green	13 3 3	10-3 3-0 0-3				
THIRD BASE						
Deric Fabian Gavin Miller Caden Green	14 3 2	8-6 3-0 2-0				
SHORTSTOP						
Cooper Weiss Caden Green	18 1	12-6 1-0				
LEFT FIELD						
Mason Maners Bobby Peirce	18 1	13-5 0-1				
CENTER FIELD Chris Stanfield	19	13-6				
RIGHT FIELD Bobby Peirce	15	11-4				
Ike Irish Cade Belyeu	3	2-1 0-1				
DESIGNATED HIT						
Christian Hall Gavin Miller Cole Edwards Ike Irish	12 3 2 2	8-4 2-1 2-0 1-1				

2024 AUBURN & OPPONENT HIGHS							
TEAM BATTING	AUBURN	OPPONENT					
Runs in a game	24, vs. APSU [7] (3/10)	15, APSU (3/9)					
Runs in an inning	8, vs. APSU [3rd] (3/10)	6, UConn [1st] (3/2-Gm 2)					
Most Hits in a game	15, vs. APSU (3/10)	17, Vandy (3/16-17))					
Fewest Hits in a game	3, vs. UAB (2/20)	3, EKU (2/18)					
Hits in an inning	6, vs. APSU [3rd] (3/10)	5, WSU [5th] (2/24)					
2B in a game	7, vs. APSU (3/10)	4, two times					
3B in a game	2, two times	1, four times					
HR in a game	4, vs. APSU (3/10)	2. four times					
SB in a game	6, vs. EKU (2/18)	6, UConn (3/2-Gm 2)					
LOB in a game	14, two times	15, APSU (3/9)					
K in a game	12, two times	14, EKU (2/18)					
BB in a game	16, vs. WSU (2/24)	9, APSU (3/9)					
22 a 5ae	.0, 13. 1130 (2,2 1)	3,7.1. 33 (3,3)					
TEAM PITCHING	AUBURN	OPPONENT					
K in a game	14, vs. EKU (2/18)	12, two times					
BB in a game	9, vs. APSU (3/9)	16, WSU (2/24)					
Pitchers used	7, vs. APSU (3/9)	9, two times					
Total Quality Starts	2	3					
TEAM FIEL DING	AUDUDA	ODDONENT					
TEAM FIELDING	AUBURN	OPPONENT					
Errors in a game DP turned in a game	7, vs. APSU (3/9) 3, vs. EKU (2/17)	3, two times 2. two times					
DP turned in a game	3, VS. EKU (2/1/)	z, two times					
IND. BATTING	AUBURN	OPPONENT					
Hits in a game	4, two times	4, four times					
Runs in a game	4, three times	4, Bay [APSU] (3/9)					
2B in a game	3, McMurray vs. APSU (3/10)	2, two times					
3B in a game	1, seven times	1, four times					
HR in a game	2, two times	1, 17 times					
RBI in a game	6, McMurray vs. WSU (2/24)	5, Voitik [APSU] (3/9)					
XBH in a game	4, McMurray vs. APSU (3/10)	2, three times					
SB in a game	4, Weiss two times	3, Tammaro [UConn] (3/2-Gm 2)					
BB in a game	4, Weiss vs. Samford (2/27)	3, three times					
HBP in a game	2, two times	2, two times					
K in a game	4, Weiss vs. UConn (3/3)	3, seven times					
Hitting Streak	9, Irish (2/18-3/3)	3, 13 times					
Consec. G w/HR	2, five times	2, Malcolm [UConn] (3/2-3)					
IND. PITCHING K by a starter	AUBURN	11, Brecht [Iowa] (2/23)					
K by a starter K by a reliever	8, Myers vs. EKU (2/18) 6, Herberholz vs. EKU (2/18)	6, Van Emon [Uconn] (3/2-Gm 2)					
BB by a starter	4, Myers vs. UConn (3/3)	4, two times					
BB by a reliever	3. two times	4, Lawson [EKU] (2/16)					
IP by a starter	6.0. two times	7.0. three times					
IP by a starter		5.1, Van Emon [Uconn] (3/2-Gm 2)					
i P by a reflever	4.0, Herberholz vs. UConn (3/2)	5.1, Vali Elilon [Ocolli] (5/2-Gill 2)					
MISCELLANEOUS	AUBURN						
Biggest comeback win	2, vs. Iowa (2/23)						
Biggest blown lead loss							
Largest margin of victor							
Largest margin of defea	at 10, at Vanderbilt (3/15)						
Longest game, Time	3:30, vs. WSU [7] (2/24)						
Longest game, Time (9		2)					
Shortest game, Time (9	inn) 2:11, vs. UConn (3/2 - Gm 1)						
Longest game, Innings	9, 15 times						
Largest crowd Home	4 403 vs FKII (2/16)						

STARTS BY	ORDE	R
LEADOFF		
Cooper Weiss	12	8-4
Mason Maners	4	2-2
Javon Hernandez	3	3-0
-ND CDOT		
2ND SPOT Ike Irish	11	7-4
Mason Maners	3	3-0
Cooper Weiss	3	1-2
Deric Fabian	2	2-0
3RD SPOT		
Bobby Peirce	10	7-3
lke Irish	8	6-2
Deric Fabian	1	0-1
CLEANUP		
Cooper McMurray	12	7-5
Bobby Peirce	5 2	4-1
Gavin Miller	2	2-0
5TH SPOT		
Deric Fabian	8	5-3
Cooper McMurray	7	6-1
Chris Stanfield Bobby Peirce	3 1	2-1 0-1
bobby Felice	'	0-1
6TH SPOT		
Christian Hall	8	5-3
Chris Stanfield Carter Wright	5 3	5-0 2-1
Deric Fabian	1	0-1
Javon Hernandez	1	1-0
Gavin Miller	1	0-1
7TH SPOT		
Chris Stanfield	6	4-2
Mason Maners	4	2-2
Cooper Weiss	3	3-0
Christian Hall	2 1	1-1
Cole Edwards Deric Fabian	1	1-0 0-1
Javon Hernandez	1	1-0
Gavin Miller	1	1-0
8TH SPOT		
Mason Maners	7	6-1
Chris Stanfield	4	1-3
Christian Hall	2	2-0
Cade Belyeu	1	0-1
Cole Edwards Caden Green	1 1	1-0 0-1
Javon Hernandez	1	1-0
Gavin Miller	1	1-0
Cale Stricklin	1	1-0
9TH SPOT		
Javon Hernandez	7	4-3
Caden Green	5	3-2
Deric Fabian	4	4-0
Gavin Miller Chris Stanfield	1 1	1-0 1-0
Cale Stricklin	1	0-1
	•	• .





4,403, vs. EKU (2/16)

6,138, vs. Troy (3/12)

3,802, at Vandervilt (3/15-17)

Largest crowd, Home

Largest crowd, Road

Largest crowd, Neutral



PITCHING NOTES

2024 BULLPEN BY NU	IMBERS
Total App	61
Saves/Opp	2/2
IR/IRS	45/16
BA Against	.275
ERA	5.14

SAVE	S/OPP
John Armstrong	1/1
Christian Herberholz	1/1

INHERITED RUNNERS/S	CORED
John Armstrong	4/1
Tanner Bauman	10/1
Parker Carlson	3/1
Zach Crotchfet	4/3
Griffin Graves	1/1
Christian Herberholz	2/2
Konner Keplinger	2/0
Hayden Murphy	3/1
Drew Nelson	1/1
Alex Petrovic	3/3
Ben Schorr	2/0
Cam Tilly	1/0
Dylan Watts	9/2

1ST BATTER FACED/RE	IRED
John Armstrong	7/5
Tanner Bauman	8/7
Will Cannon	6/4
Parker Carlson	5/4
Konner Copeland	1/1
Zach Crotchfelt	4/1
Griffin Graves	3/2
Christian Herberholz	4/1
Konner Keplinger	2/2
Cameron Keshock	2/2
Hayden Murphy	5/2
Drew Nelson	1/0
Alex Petrovic	1/1
Ben Schorr	1/1
Cam Tilly	6/5
Dylan Watts	5/3

REL	IEF ERA
Parker Carlson	0.00
Drew Nelson	0.00
Alex Petrovic	0.00
Ben Schorr	0.00
John Armstrong	1.46
Griffin Graves	3.00
Tanner Bauman	3.97
Dylan Watts	4.32
Will Cannon	5.62
Christian Herberholz	6.52
Zach Crotchfelt	7.36
Hayden Murphy	7.36
Cam Tilly	7.50
Konner Copeland	18.00
Konner Keplinger	20.25
Cameron Keshock	20.25

2024 Auburn Baseball Team Game-by-Game for Auburn (as of Mar 17, 2024) Pitching (All games)

Date	Opponent	ip	h	Γ	ег	bb	S 0	2b	3b	hr	wp	bk	hbp	dp	ibb	score	W -	SV	ега
Feb 16	EKU	7.0	7	6	4	0	6	1	0	2	1	0	0	1	0	17-6	1-0	0	5.14
Feb 17	EKU	9.0	4	1	0	6	9	2	0	0	1	0	2	3	0	6-1	2-0	0	2.25
Feb 18	EKU	9.0	3	1	1	2	14	0	1	0	0	0	0	0	0	9-1	3-0	1	1.80
Feb 20	UAB	9.0 6 2 2 3 11 0 0 0 0 0 1 0 0 7-2 4-0		4-0	1	1.85													
Feb 23	vs lowa	9.0	9	5	5	3	12	1	1	1	1	0	1	0	0	7-5	5-0	1	2.51
Feb 24	vs Wichita State	7.0	10	8	8	5	6	2	0	1	3	0	5	1	0	19-8	6-0	1	3.60
Feb 25	vs Virginia	9.0	11	6	6	3	8	3	0	0	1	0	2	0	0	4-6	6-1	1	3.97
Feb 27	SAMFORD	9.0	4	3	2	2	7	1	0	0	1	0	0	0	0	12-3	7-1	1	3.71
Mar 02	UCONN	9.0	6	1	1	3	8	2	0	1	1	0	1	2	0	8-1	8-1	2	3.39
Mar 02	UCONN	9.0	12	8	8	3	12	1	0	2	2	0	1	0	0	4-8	8-2	2	3.87
Mar 03	UCONN	9.0	7	2	2	7	3	1	0	1	0	0	0	2	0	8-2	9-2	2	3.69
Mar 06	AIR FORCE	9.0	12	4	4	1	11	3	0	1	0	1	2	0	0	8-4	10-2	2	3.72
Mar 08	AUSTIN PEAY	9.0	9	6	6	3	11	0	0	1	1	0	1	0	0	7-6	11-2	2	3.90
Mar 09	AUSTIN PEAY	9.0	16	15	8	9	10	4	0	2	0	0	3	0	0	6-15	11-3	2	4.20
Mar 10	AUSTIN PEAY	7.0	6	5	4	5	8	1	0	1	3	0	2	0	0	24-5	12-3	2	4.26
Mar 12	vs Troy	9.0	4	2	2	3	9	0	0	2	0	0	1	1	0	8-2	13-3	2	4.11
*Mar 15	at Vanderbilt	7.2	13	11	10	5	8	2	1	1	3	0	0	0	0	1-11	13-4	2	4.51
*Mar 16	at Vanderbilt	8.0	17	13	13	7	8	4	1	1	3	0	3	0	0	5-13	13-5	2	5.04
*Mar 17	at Vanderbilt	8.0	17	9	7	5	5	2	0	0	0	0	2	1	0	6-9	13-6	2	5.18
Totals		161.2	173	108	93	75	166	30	4	17	21	1	27	11	0	166-108	13-6	2	5.18

AUBURN STARTING PITCHER BREAKDOWN

Starter	GS	Quality Starts	Run Support	RS/ Start	Auburn Record
Allsup	5	1	20	4.0	4-1
Myers	5	1	18	3.6	2-3
Gonzalez	4		23	5.8	2-2
McBride	4		24	6.0	4-0
Herberholz	1		5	5.0	1-0

Auburn Ov	erall Rar	nkings	Auburn SE	C-Only Ra	nkings
Category	Rank	No.	Category	Rank	No.
ERA	12th	5.18	ERA	13th	11.41
Opp BA	14th	.269	Орр ВА	14th	.398
Hits Allowed	13th	173	Hits Allowed	14th	47
Walks	T-8th	75	Walks	T-10th	17
Strikeouts	12th	166	Strikeouts	11th	21

						ļ	MBU	RN F	PITCH	HING E	REAKI	DOW	N									
	W-L	ERA	IP	Н	R	ER	ВВ	K	HR	AVG		W-L	ERA	IP	Н	R	ER	ВВ	K	HR	AVG	
STARTERS	7-4	5.21	77.2	80	51	45	33	63	13	.263	HOME	10-2	3.63	104.0	92	54	42	44	110	11	.232	
RELIEVERS	6-2	5.14	84.0	93	57	48	42	103	4	.275	ROAD	0-3	11.41	23.2	47	33	30	17	21	2	.398	
TOTALS	13-6	5.18	161.2	173	108	93	75	166	17	.269	NEUT.	3-1	5.56	34.0	34	21	21	_14	_35_	_4	.266	







HITTING NOTES

202	4 N	4UL	JI-	ніт	GAMES
	2	3	4	5+	Total
Cooper McMurray	5	1	1	-	7
Cooper Weiss	4	3	-	-	7
Ike Irish	4	1	1	-	6
Deric Fabian	3	2	-	-	5
Mason Maners	4	1	-	-	5
Chris Stanfield	3	1	-	-	4
Bobby Peirce	1	2	-	-	3
Christian Hall	2	-	-	-	2
Javon Hernandez	1	1	-	-	2
Gavin Miller	2	-	-	-	2
Carter Wright	1	-	-	-	1

CAREER AUBUR	NΛ	1UL	JI-	HIT	GAMES
	2	3	4	5+	Total
lke Irish	22	9	3	-	34
Bobby Peirce	18	10	1	1	30
Chris Stanfield	14	2	-	-	16
Cooper McMurray	10	3	1	-	14
Caden Green	7	-	-	-	7
Cooper Weiss	4	3	-	-	7
Deric Fabian	3	2	-	-	5
Mason Maners	4	1	-	-	5
Gavin Miller	3	-	-	-	3
Christian Hall	2	-	-	-	2
Javon Hernandez	1	1	-	-	2
Carter Wright	2	-	-	-	2

202	4 N	4UL	TI-	RBI	GAMES
	2	3	4	5+	Total
Cooper McMurray	3	4	1	1	9
Deric Fabian	1	4	1	-	6
Ike Irish	3	1	2	-	6
Cooper Weiss	2	2	1	-	5
Bobby Peirce	1	3	-	-	4
Christian Hall	2	1	-	-	3
Cade Belyeu	1	-	-	-	1
Caden Green	1	-	-	-	1
Javon Hernandez	1	-	-	-	1
Mason Maners	1	-	-	-	1
Gavin Miller	-	-	-	1	1
Chris Stanfield	-	-	1	-	1

CAREER AUBUR	NΝ	1UL	<u>TI-</u>	RBI	GAMES
	2	3	4	5+	Total
Cooper McMurray	10	8	2	3	23
lke Irish	12	4	3	1	20
Bobby Peirce	9	7	-	-	16
Chris Stanfield	6	-	1	-	7
Deric Fabian	1	4	1	-	6
Caden Green	4	1	-	-	5
Cooper Weiss	2	2	1	-	5
Christian Hall	2	1	-	-	3
Gavin Miller	1	-	-	1	2
Carter Wright	2	-	-	-	2
Cade Belyeu	1	-	-	-	1
Javon Hernandez	1	-	-	-	1
Mason Maners	1	-	-	-	1

CARE	R AUB	JRN STARTS
	areer	Consec.
Bobby Peirce	101	3
lke Irish	77	77
Cooper McMurra	y 60	53
Chris Stanfield	59	36
Caden Green	54	-
Cooper Weiss	18	3
Mason Maners	18	9
Deric Fabian	17	14
Javon Hernandez	13	2
Christian Hall	12	-
Gavin Miller	10	-
Carter Wright	10	1
Cale Stricklin	2	-
Cole Edwards	2	-
Cade Belyeu	1	-

TEAM NOTES						
	Auburn Ove	erall SEC R	ankings	Auburn	SEC-Only Ra	nkings
	Category	Rank	No.	Category	Rank	No.
	Avg.	11th	.287	Avg.	10th	.248
	Hits	14th	172	Hits	T-9th	25
	2B	11th	35	2B	T-6th	5
	HR	6th	37	HR	T-12th	2
	BB	6th	123	ВВ	13th	9

		2024 AUBURN HOM	E RUNS			
No.	Player (#)	Opponent (Date)			ts Inn	Pitcher
1	Chris Stanfield (1)	EKU (2/16)	2	2	1	Milburn (L)
2	lke Irish (1)	EKU (2/16)	0	2	4	Lawson (R)
3	Cooper McMurray (1)	EKU (2/17)	1	2	3	Hall (L)
4	Bobby Peirce (1)	EKU (2/17)	0	1	8	Walton (R)
5	Christian Hall (1)	EKU (2/18)	1	1	2	Yates (R)
6	Ike Irish (2)	UAB (2/20)	0	0	3	Shelton (R)
7	Mason Maners (1)	Iowa (2/23)	0	0	7	Whitlock (R)
8	Bobby Peirce (2)	Iowa (2/23)	1	2	7	Whitlock (R)
9	Christian Hall (2)	Iowa (2/23)	0	0	8	Voelker (R)
10	Cooper McMurray (2)	Wichita State (2/24)	3	0	1	LaPour (R)
11	Bobby Peirce (3)	Wichita State (2/24)	1	1	2	LaPour (R)
12	Deric Fabian (1)	Virginia (2/25)	0	1	8	Tonas (L)
13	Cooper McMurray (3)	Samford (2/27)	1	1	1	Malone (R)
14	Christian Hall (3)	Samford (2/27)	2	1	3	Flood (R)
15	Mason Maners (2)	Samford (2/27)	0	1	7	Manley (R)
16	Cooper Weiss (1)	UConn (3/2 - Gm 1)	0	0	3	Coe (L)
17	Bobby Peirce (4)	UConn (3/2 - Gm 1)	1	1	5	Ellisen (R)
18	Ike Irish (3)	UConn (3/2 - Gm 2)	0	1	1	Cooke (R)
19	Cooper McMurray (4)	UConn (3/2 - Gm 2)	1	1	1	Cooke (R)
20	Deric Fabian (2)	UConn (3/3)	2	2	1	Quigley (R)
21	lke Irish (4)	UConn (3/3)	1	2	6	Carrea (R)
22	Ike Irish (5)	UConn (3/3)	1	2	8	Sullivan (R)
23	Cooper Weiss (2)	Air Force (3/6)	1	1	2	Davidson (R)
24	Deric Fabian (3)	Air Force (3/6)	1	0	3	Dillinger (L)
25	Deric Fabian (4)	Air Force (3/6)	0	1	6	Hebenstreit (L)
26	Christian Hall (4)	Austin Peay (3/8)	0	2	8	Hampu (R)
27	Mason Maners (3)	Austin Peay (3/8)	0	0	9	Hampu (R)
28	Cooper Weiss (3)	Austin Peay (3/9)	1	0	1	Devine (R)
29	lke Irish (6)	Austin Peay (3/9)	1	0	8 1	Merriweather (L)
30	Deric Fabian (5)	Austin Peay (3/10)	1	1	2	Robinson (L)
31	Cooper McMurray (5)	Austin Peay (3/10)	1	2	3	Holt (L)
32	Gavin Miller (1)	Austin Peay (3/10)	3	2	5	Scott (L)
33	Cade Belyeu (1)	Austin Peay (3/10)	1	0	6	Oak (R)
34	Caden Green (1)	Troy (3/12)	0	1	7	Schmidt (R)
35	Cooper McMurray (6)	Troy (3/12)	1	1	8	Piperakis (L)
36	Cooper McMurray (7)	Vanderbilt (3/16)	0	0	4	Cunningham (R)
37	Cooper McMurray (8)	Vanderbilt 93/17)	0	0	5	Futrell (L)

	AUBURN CAREER HOME RUN BREAKDOWN											
	1R	2R	3R	GS	Career	Home	Road	Last				
Belyeu		1			1	1		3/10/24				
Fabian	2	2	1		5	4	1	3/10/24				
Green	2	1			3	1	2	3/12/24				
Hall	2	1	1		4	3	1	3/8/24				
Irish	7	4	1		12	9	3	3/9/24				
McMurray	8	9	3	2	22	14	8	3/17/24				
Maners	3				3	2	1	3/8/24				
Miller				1	1	1		3/10/24				
Peirce	12	6	1		19	7	12	3/2/24				
Stanfield	1	2	1		4	2	2	2/16/24				
Weiss	1	2			3	3		3/9/24				

AUBU	RN HITT	ING S	<u>TREAKS</u>
	Current	'24	Career
Cade Belyeu	1	1	1
Cole Edwards	-	1	1
Deric Fabian	-	5	5
Caden Green	-	1	4
Christian Hall	-	2	2
J. Hernandez	2	3	3
lke Irish	6	9	10
Mason Maner	s -	8	8
Ty Mauldin	-	1	1
C. McMurray	2	7	7
Gavin Miller	-	5	5
Bobby Peirce	-	3	11
Chris Stanfiel	d 2	6	8
Cale Stricklin	-	1	1
Cooper Weiss	1	5	5
Carter Wright	1	1	2

AUBURN REAC	HED B	ASE S	TREAKS
Cı	ırrent	'24	Career
Cade Belyeu	1	2	2
Cole Edwards	-	1	1
Deric Fabian	-	8	
Caden Green	-	2	11
Christian Hall	1	10	10
J. Hernandez	2	3	3
lke Irish	7	9	25
Mason Maners	-	8	8
C. McMurray	2	16	28
Gavin Miller	-	5	5
Bobby Peirce	-	8	20
Sam Robertson	1	1	1
Chris Stanfield	2	6	15
Cale Stricklin	2	2	2
Cooper Weiss	7	10	10
Carter Wright	3	3	4

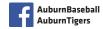
BUNT	HITS
Plaver	No.
Mason Maners	5
Javon Hernandez	2
Cooper Weiss	1
TOTAL	8

SAC BUNTS	
Player No.	
Cooper Weiss5	
Deric Fabian1	
Javon Hernandez1	
Ike irish1	
Mason Maners1	
Chris Stanfield1	
TOTAL10	

	SACFLIES
Plaver	
Cooper Weiss	
Christian Hall	2
Ike irish	2
Chris Stanfield	2
Cade Belyeu	1
Deric Fabian	
Caden Green	1
Kaleb Freeman	1
Javon Hernandez	1
Mason Maners	1
Cooper McMurray	1
TOTAL	

	OUTFIELD ASSISTS
Plaver	No.
Bobby Peirce	3
Chris Stanfield	1
TOTAL	4
	PINCH HITS
	NI.

Plaver	No.
Cade Belyeu	1
Cole Edwards	1
Ty Mauldin	1
Gavin Miller	1
TOTAL	4







									@AUE	URNBASEB	ALL 🙆
			AUBURI	V 2023 G/	AME-BY-GA	ME STARTI	ING LINEU	PS			
DATE	OPP	1	2	3	4	5	6	7	8	9	SP
2/16	Eastern Kentucky	Hernandez	Maners	Irish	Peirce	McMurray	Stanfield	Weiss	Miller	Fabian	Allsup
2/17	Eastern Kentucky	Hernandez	Maners	Irish	Peirce	McMurray	Stanfield	Weiss	Hall	Green	Gonzalez
2/18	Eastern Kentucky	Hernandez	Maners	Irish	Peirce	McMurray	Stanfield	Weiss	Hall	Fabian	Myers
2/20	UAB	Maners	Weiss	Irish	Peirce	McMurray	Stanfield	Miller	Hernandez	Fabian	McBride
2/23	vs. Iowa	Weiss	Irish	Peirce	McMurray	Stanfield	Hall	Hernandez	Maners	Green	Allsup
2/24	vs. Wichita State	Weiss	Irish	Peirce	McMurray	Stanfield	Hernandez	Maners	Stricklin	Fabian	Gonzalez
2/25	vs. Virginia	Weiss	Irish	Peirce	McMurray	Stanfield	Hall	Fabian	Maners	Green	Myers
2/27	Samford	Weiss	Irish	Peirce	McMurray	Fabian	Hall	Stanfield	Maners	Hernandez	McBride
3/2	UConn	Weiss	Irish	Peirce	McMurray	Fabian	Stanfield	Maners	Edwards	Hernandez	Allsup
3/2	UConn	Weiss	Irish	Peirce	McMurray	Fabian	Hall	Stanfield	Green	Stricklin	Gonzalez
3/3	UConn	Weiss	Irish	Peirce	McMurray	Fabian	Hall	Stanfield	Maners	Hernandez	Myers
3/6	Air Force	Weiss	Irish	Peirce	McMurray	Fabian	Hall	Stanfield	Maners	Miller	McBride
3/8	Austin Peay	Weiss	Irish	Peirce	McMurray	Fabian	Hall	Stanfield	Maners	Hernandez	Allsup
3/9	Austin Peay	Maners	Weiss	Irish	McMurray	Fabian	Hall	Stanfield	Belyeu	Hernandez	Myers
3/10	Austin Peay	Weiss	Fabian	Irish	Miller	McMurray	Wright	Edwards	Maners	Stanfield	Herberholz
3/12	vs. Troy	Maners	Fabian	Irish	Miller	McMurray	Wright	Hall	Stanfield	Green	McBride
3/15	at Vanderbilt*	Weiss	Irish	Fabian	McMurray	Peirce	Miller	Maners	Stanfield	Green	Allsup
3/16	at Vanderbilt*	Maners	Weiss	Irish	Peirce	McMurray	Fabian	Hall	Stanfield	Hernandez	Myers
3/17	at Vanderbilt*	Weiss	Irish	Peirce	McMurray	Fabian	Wright	Maners	Stanfield	Hernandez	Gonzalez
3/19	vs. South Alabama										
3/21	Arkansas*										
3/22	Arkansas*										
3/23	Arkansas*										
3/26	Jacksonville State										
3/28	at Texas A&M*										
3/29	at Texas A&M*										
3/30	at Texas A&M*										
4/2	at UAB										
4/5	Tennessee*										
4/6	Tennessee*										

5/18 Alabama*

4/7

4/9

4/11

5/4

5/5

5/7

4/12

Tennessee*

Kentucky*

Kentucky* 4/13 Kentucky* 4/16 Georgia Tech 4/19 at Mississippi State* 4/20 at Mississippi State* 4/21 at Mississippi State* 4/23 Florida A&M* 4/26 at LSU* 4/27 at LSU* 4/28 at LSU* 5/3 Ole Miss*

Ole Miss*

Ole Miss*

at Georgia Tech 5/10 at Missouri* 5/11 at Missouri* 5/12 at Missouri* 5/14 vs. Samford 5/16 Alabama* 5/17 Alabama*

Alabama State

* - SEC Game # - SEC Tournament



			AU	BURN 202	3 GAME-BY	-GAME ST	ARTERS				
DATE	OPP	SP	С	1B	2B	3B	SS	LF	CF	RF	DH
2/16	Eastern Kentucky	Allsup	Irish	McMurray	Hernandez	Fabian	Weiss	Maners	Stanfield	Peirce	Miller
2/17	Eastern Kentucky	Gonzalez	Irish	McMurray	Hernadez	Green	Weiss	Maners	Stanfeld	Peirce	Hall
2/18	Eastern Kentucky	Myers	Irish	McMurray	Hernadez	Fabian	Weiss	Maners	Stanfield	Peirce	Hall
2/20	UAB	McBride	Irish	McMurray	Hernadez	Fabian	Weiss	Maners	Stanfield	Perice	Miller
2/23	vs. Iowa	Allsup	Irish	McMurray	Hernadez	Green	Weiss	Maners	Stanfield	Perice	Hall
2/24	vs. Wichita State	Gonzalez	Stricklin	McMurray	Hernadez	Fabian	Weiss	Maners	Stanfield	Perice	Irish
2/25	vs. Virginia	Myers	Irish	McMurray	Green	Fabian	Weiss	Maners	Stanfield	Perice	Hall
2/27	Samford	McBride	Irish	McMurray	Hernadez	Fabian	Weiss	Maners	Stanfield	Peirce	Hall
3/2	UConn	Allsup	Irish	McMurray	Hernandez	Fabian	Weiss	Maners	Stanfield	Peirce	Edwards
3/2	UConn	Gonzalez	Stricklin	McMurray	Green	Fabian	Weiss	Peirce	Stanfield	Irish	Hall
3/3	UConn	Myers	Irish	McMurray	Hernandez	Fabian	Weiss	Maners	Stanfield	Peirce	Hall
3/6	Air Force	McBride	Irish	McMurray	Fabian	Miller	Weiss	Maners	Stanfield	Peirce	Hall
3/8	Austin Peay	Allsup	Irish	McMurray	Hernandez	Fabian	Weiss	Maners	Stanfield	Peirce	Hall
3/9	Austin Peay	Myers	Irish	McMurray	Hernandez	Fabian	Weiss	Maners	Stanfield	Belyeu	Hall
3/10	Austin Peay	Herberholz	Wright	McMurray	Fabian	Miller	Weiss	Maners	Stanfield	Irish	Edwards
3/12	vs. Troy	McBride	Wright	McMurray	Fabian	Miller	Green	Maners	Stanfield	Irish	Hall
3/15	at Vanderbilt*	Allsup	Irish	McMurray	Green	Fabian	Weiss	Maners	Stanfield	Peirce	Miller
3/16	at Vanderbilt*	Myers	Irish	McMurray	Hernandez	Fabian	Weiss	Maners	Stanfield	Peirce	Hall
3/17	at Vanderbilt*	Gonzalez	Wright	McMurray	Hernandez	Fabian	Weiss	Maners	Stanfield	Peirce	Irish
3/19	vs. South Alabama										
3/21	Arkansas*										
3/22	Arkansas*										

3/23 Arkansas*

3/26 Jacksonville State

3/28 at Texas A&M*

3/29 at Texas A&M*

3/30 at Texas A&M*

4/2 at UAB

4/5 Tennessee*

4/6 Tennessee*

4/7 Tennessee*

4/9 Alabama State

4/11 Kentucky*

4/12 Kentucky*

4/13 Kentucky* 4/16 Georgia Tech

4/19 at Mississippi State*

4/20 at Mississippi State*

4/21 at Mississippi State*

4/23 Florida A&M*

4/26 at LSU*

4/27 at LSU*

4/28 at LSU*

Ole Miss* 5/3

5/4 Ole Miss*

5/5 Ole Miss*

5/7 at Georgia Tech 5/10 at Missouri*

5/11 at Missouri*

5/12 at Missouri*

5/14 vs. Samford

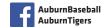
5/16 Alabama*

5/17 Alabama*

5/18 Alabama*

* - SEC Game

- SEC Tournament







OVERALL STATS



2024 Auburn Baseball Overall Statistics for Auburn (as of Mar 17, 2024) (All games Sorted by Batting avg)



Record: 13-6 Home: 10-2 Away: 0-3 Neutral: 3-1 SEC: 0-3

Player	avg	gp-gs	ab	r	h	2b	3b	hr	rbi	tb	slg%	bb	hp	so g	jdp	ob%	sf	sh	sb-att	ро	а	е	fld%
26 McMurray, Cooper	.369	19-19	65	20	24	7	0	8	28	55	.846	15	4	17	0	.506	1	0	0-0	137	4	4	.972
21 Maners, Mason	.350	19-18	60	21	21	5	2	3	7	39	.650	12	4	15	2	.481	1	1	4-4	28	0	1	.966
2 Weiss, Cooper	.344	18-18	61	21	21	5	0	3	18	35	.574	15	3	15	0	.476	3	5	16-17	12	42	1	.982
18 Irish, Ike	.325	19-19	77	23	25	5	1	6	27	50	.649	11	2	10	0	.413	2	1	2-2	130	8	2	.986
3 Stanfield, Chris	.267	19-19	60	13	16	4	1	1	8	25	.417	12	3	9	1	.403	2	1	5-6	37	1	1	.974
7 Fabian, Deric	.250	18-17	60	12	15	2	0	5	21	32	.533	14	1	13	2	.395	1	1	3-3	12	39	5	.911
27 Peirce, Bobby	.242	16-16	62	18	15	1	2	4	16	32	.516	8	5	16	1	.373	0	0	1-2	44	3	1	.979
19 Hall, Christian	.225	15-12	40	7	9	2	0	4	10	23	.575	12	0	10	1	.389	2	0	0-0	0	0	0	.000
5 Hernandez, Javon	.220	17-13	41	9	9	1	1	0	5	12	.293	9	0	4	1	.353	1	1	4-4	24	28	2	.963
51 Mauldin, Ty	.500	2-0	2	0	1	0	0	0	0	1	.500	0	0	0	0	.500	0	0	0-0	0	0	0	.000
6 Stricklin, Cale	.333	2-2	3	2	1	0	0	0	0	1	.333	4	0	0	0	.714	0	0	0-0	15	1	0	1.000
11 Miller, Gavin	.308	12-6	26	8	8	3	0	1	7	14	.538	6	0	5	0	.438	0	0	0-0	7	7	1	.933
4 Wright, Carter	.273	5-3	11	4	3	0	0	0	0	3	.273	3	1	0	0	.467	0	0	1-1	26	1	0	1.000
14 Belyeu, Cade	.200	9-1	5	2	1	0	0	1	3	4	.800	0	2	2	0	.375	1	0	0-1	5	0	0	1.000
1 Green, Caden	.143	11-6	14	3	2	0	0	1	2	5	.357	1	1	4	0	.235	1	0	0-0	5	9	0	1.000
16 Edwards, Cole	.111	7-2	9	1	1	0	0	0	0	1	.111	1	0	3	0	.200	0	0	0-0	0	0	1	.000
10 Freeman, Kaleb	.000	4-0	4	0	0	0	0	0	1	0	.000	0	0	1	0	.000	1	0	0-0	0	2	0	1.000
52 Robertson, Sam	.000	4-0	0	2	0	0	0	0	0	0	.000	0	1	0	0	1.000	0	0	2-2	0	0	0	.000
Totals	.287	19	600	166	172	35	7	37	153	332	.553	123	27	124	8	.420	16	10	38-42	485	164	21	.969
Opponents	.269	19	642	108	173	30	4	17	103	262	.408	75	27	166	9	.367	5	7	27-30	457	141	20	.968

LOB - Team (153), Opp (163). DPs turned - Team (11), Opp (9). IBB - Team (1), Hall, C. 1. Picked off - Stanfield, C 1.

(All games Sorted by Earned run avg)

Player	era	w-l	app gs	cg	sho	sv	ip	h	r	er	bb	so	2b	3b	hr	b/avg	wp	hp	bk s	fa s	sha
38 McBride, Conner	2.41	3-0	4 4	0	0/0	0	18.2	12	5	5	4	15	2	0	2	.185	1	2	1	1	1
24 Myers, Carson	4.79	1-2	5 5	0	0/0	0	20.2	21	11	11	10	15	2	0	4	.259	0	3	0	1	0
46 Allsup, Chase	7.15	1-1	5 5	0	0/0	0	22.2	29	20	18	8	27	5	1	4	.305	4	2	0	1	1
23 Carlson, Parker	0.00	0-0	5 0	0	0/0	0	6.1	2	0	0	3	6	1	0	0	.095	1	1	0	0	0
43 Petrovic, Alex	0.00	0-0	1 0	0	0/0	0	1.0	1	1	0	1	2	1	0	0	.200	0	0	0	0	0
12 Nelson, Drew	0.00	0-0	1 0	0	0/0	0	0.2	1	0	0	1	1	0	0	0	.333	2	0	0	0	0
13 Schorr, Ben	0.00	0-0	1 0	0	0/0	0	0.1	0	0	0	0	1	0	0	0	.000	0	0	0	0	0
41 Armstrong, John	1.46	0-0	7 0	0	0/0	1	12.1	6	2	2	5	14	0	0	1	.146	1	1	0	0	0
32 Graves, Griffin	3.00	1-0	3 0	0	0/0	0	3.0	4	2	1	3	4	1	0	0	.308	0	0	0	1	0
25 Bauman, Tanner	3.97	2-1	8 0	0	0/0	0	11.1	9	5	5	5	16	1	0	0	.214	0	1	0	0	1
20 Watts, Dylan	4.32	0-0	5 0	0	0/0	0	8.1	13	7	4	1	9	3	0	0	.351	0	2	0	1	0
33 Cannon, Will	5.62	0-0	6 0	0	0/0	0	8.0	10	5	5	3	13	1	0	2	.294	1	2	0	0	0
29 Herberholz, Christia	5.84	0-1	5 1	0	0/0	1	12.1	15	9	8	3	17	4	1	2	.294	3	2	0	0	3
45 Gonzalez, Joseph	6.92	2-1	4 4	0	0/0	0	13.0	16	13	10	9	4	3	0	2	.302	0	4	0	0	0
22 Murphy, Hayden	7.36	0-0	5 0	0	0/0	0	3.2	6	3	3	4	4	0	0	0	.400	1	1	0	0	1
77 Crotchfelt, Zach	7.36	0-0	4 0	0	0/0	0	3.2	7	4	3	4	5	0	1	0	.389	2	1	0	0	0
40 Tilly, Cam	7.50	3-0	6 0	0	0/0	0	12.0	13	10	10	4	9	1	1	0	.271	4	3	0	0	0
54 Copeland, Konner	18.00	0-0	1 0	0	0/0	0	1.0	2	2	2	2	3	1	0	0	.400	0	0	0	0	0
53 Keplinger, Konner	20.25	0-0	2 0	0	0/0	0	1.1	4	6	3	3	0	2	0	0	.500	1	1	0	0	0
47 Keshock, Cameron	20.25	0-0	2 0	0	0/0	0	1.1	2	3	3	2	1	2	0	0	.333	0	1	0	0	0
Totals	5.18	13-6	19 19	0	0/0	2	161.2	173	108	93	75	166	30	4	17	.269	21	27	1	5	7
Opponents	8.92	6-13	19 19	0	0/0	3	152.1	172	166	151	123	124	35	7	37	.287	15	27	8	16	10

PB - Team (4), Irish, I. 3, Wright, C. 1. Pickoffs - Team (0), Opp (1). SBA/ATT - Irish, I. (17-20), Stricklin, C (6-6), Myers, C. (6-6), Gonzalez, J. (5-5), Allsup, C. (5-5), Wright, C. (4-4), Carlson, P. (1-3), McBride, C. (3-3), Cannon, W. (2-2), Murphy, H. (2-2), Crotchfelt, Z (2-2), Bauman, T. (1-1), Watts, D. (0-1).







MIDWEEK STATS



2024 Auburn Baseball Overall Statistics for Auburn (as of Mar 18, 2024) (Midweek Games Sorted by Batting avg)



Record: 4-0 Home: 3-0 Away: 0-0 Neutral: 1-0 SEC: 0-0

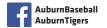
Player	avg	gp-gs	ab	r	h	2b	3b	hr	rbi	tb	slg%	bb	hp	so	gdp	ob%	sf	sh	sb-att	ро	а	e fld%
27 Peirce, Bobby	.500	3-3	10	5	5	0	1	0	1	7	.700	3	2	3	0	.667	0	0	0-1	11	0	0 1.000
2 Weiss, Cooper	.375	3-3	8	5	3	0	0	1	2	6	.750	5	1	2	0	.643	0	1	8-8	1	3	0 1.000
3 Stanfield, Chris	.333	4-4	15	2	5	2	0	0	1	7	.467	2	0	2	0	.412	0	0	3-4	9	0	0 1.000
21 Maners, Mason	.333	4-4	12	5	4	1	1	1	1	10	.833	5	1	4	0	.556	0	0	0-0	7	0	0 1.000
18 Irish, Ike	.313	4-4	16	4	5	3	0	1	5	11	.688	0	1	3	0	.316	2	1	0-0	29	2	0 1.000
11 Miller, Gavin	.300	4-3	10	2	3	1	0	0	1	4	.400	4	0	2	0	.500	0	0	0-0	3	4	0 1.000
26 McMurray, Cooper	.286	4-4	14	5	4	1	0	2	6	11	.786	1	3	3	0	.421	1	0	0-0	31	0	0 1.000
19 Hall, Christian	.273	3-3	11	2	3	1	0	1	4	7	.636	1	0	4	0	.308	1	0	0-0	0	0	0 .000
7 Fabian, Deric	.143	4-4	14	3	2	0	0	2	6	8	.571	3	1	3	0	.316	1	0	1-1	2	11	0 1.000
16 Edwards, Cole	.500	2-0	2	0	1	0	0	0	0	1	.500	0	0	0	0	.500	0	0	0-0	0	0	0 .000
1 Green, Caden	.333	3-1	3	1	1	0	0	1	2	4	1.333	0	0	0	0	.250	1	0	0-0	2	4	0 1.000
4 Wright, Carter	.000	2-1	3	1	0	0	0	0	0	0	.000	2	0	0	0	.400	0	0	0-0	10	0	0 1.000
5 Hernandez, Javon	.000	3-2	3	0	0	0	0	0	2	0	.000	3	0	1	1	.500	0	1	1-1	3	6	1 .900
10 Freeman, Kaleb	.000	1-0	1	0	0	0	0	0	0	0	.000	0	0	0	0	.000	0	0	0-0	0	0	0 .000
52 Robertson, Sam	.000	1-0	0	0	0	0	0	0	0	0	.000	0	0	0	0	.000	0	0	0-0	0	0	0 .000
14 Belyeu, Cade	.000	1-0	0	0	0	0	0	0	0	0	.000	0	0	0	0	.000	0	0	0-0	0	0	0 .000
Totals	.295	4	122	35	36	9	2	9	31	76	.623	29	9	27	1	.446	6	3	13-15	108	34	2 .986
Opponents	.200	4	130	11	26	4	0	3	11	39	.300	9	4	38	1	.267	3	1	4-4	96	35	7 .949

LOB - Team (38), Opp (28). DPs turned - Team (1), Opp (1).

(Midweek Games Sorted by Earned run avg)

	ı											- 1									
Player	era	w-l	app gs	cg	sho	sv	ip	h	r	er	bb	so	2b	3b	hr	b/avg	wp	hp	bk s	sfa s	<u>sha</u>
38 McBride, Conner	2.41	3-0	4 4	0	0/0	0	18.2	12	5	5	4	15	2	0	2	.185	1	2	1	1	1
32 Graves, Griffin	3.00	1-0	3 0	0	0/0	0	3.0	4	2	1	3	4	1	0	0	.308	0	0	0	1	0
20 Watts, Dylan	4.91	0-0	3 0	0	0/0	0	3.2	3	2	2	1	3	0	0	0	.231	0	0	0	1	0
33 Cannon, Will	6.00	0-0	2 0	0	0/0	0	3.0	3	2	2	0	5	1	0	1	.250	0	1	0	0	0
25 Bauman, Tanner	0.00	0-0	3 0	0	0/0	0	2.1	2	0	0	1	5	0	0	0	.222	0	0	0	0	0
23 Carlson, Parker	0.00	0-0	2 0	0	0/0	0	2.0	1	0	0	0	1	0	0	0	.143	0	1	0	0	0
47 Keshock, Cameron	0.00	0-0	1 0	0	0/0	0	1.0	0	0	0	0	1	0	0	0	.000	0	0	0	0	0
40 Tilly, Cam	0.00	0-0	1 0	0	0/0	0	1.0	0	0	0	0	1	0	0	0	.000	0	0	0	0	0
41 Armstrong, John	0.00	0-0	1 0	0	0/0	0	1.0	0	0	0	0	2	0	0	0	.000	0	0	0	0	0
22 Murphy, Hayden	0.00	0-0	1 0	0	0/0	0	0.1	1	0	0	0	1	0	0	0	.500	0	0	0	0	0
Totals	2.50	4-0	4 4	0	0/0	0	36.0	26	11	10	9	38	4	0	3	.200	1	4	1	3	1
Opponents	8.72	0-4	4 4	0	0/0	0	32.0	36	35	31	29	27	9	2	9	.295	5	9	0	6	3

SBA/ATT - Irish, I. (4-4), McBride, C. (3-3), Cannon, W. (1-1).





GAME SUMMARY



2024 Auburn Baseball Games Summary for Auburn (as of Mar 17, 2024) (All games)



Score by innings	1	2	3	4	5	6	7	8	9	Total
Auburn	31	22	29	13	16	18	17	17	3	166
Opponents	18	15	6	7	17	15	8	14	8	108

									_		
	•	Non-Co Hon Aw. Ne Di Nig Vs Le Vs Rig 1-Ri 2-Ri 5+Ri	when Over onferen onferen ay gam eutral s ay gam ht gam eft start un gam un gam un gam	rall ce ce ce es	13-6 0-3 13-3 10-2 0-3 3-1 8-5 5-1 5-3 8-3 1-0 1-1 10-3 0-0			After After Hit 0 h 1	6 leadi traili ti 7 leadi traili traili ti ome ru home ru	ng ed ng ng ed ng ed ns un	12-0 1-6 0-0 9-0 0-6 1-0 9-0 0-5 1-0 0-1 2-3 11-2
		Scoring	Shutou 0-2 ru	ns	0-0 0-1			1	ome ru home r 2+ H	un	4-2 7-2 2-2
			. 3-5 ru . 6-9 ru 10+ ru	ns	0-3 9-2 4-0				e 0 erro 1 err 2+ erro	or	5-2 7-1 1-3
	Οţ		: 0-2 ru : 3-5 ru : 6-9 ru :10+ ru	ns ns	6-0 4-0 3-3 0-3				e 0 erro 1 err 2+ erro	or	4-2 5-3 4-1
		_		lst rst	9-5 5-3 7-3 6-3		(Out	-hit by	oppone oppone s are ti	ent	9-0 4-6 0-0
Record Runs W-L	0 0-0	1 0-1	scores 2 0-0	3 0-0	4 0-2	5 0-1	6 1-2	7 3-0	8 4-0	9 1-0	10+ 4-0
Record Runs W-L	0 0-0	oppor 1 3-0	ent sc 2 3-0	ores: 3 1-0	4 1-0	5 2-0	6 2-1	7 0-0	8 1-1	9 0-1	10+ 0-3
Record Inn. W-L	1 when 1 7-2	l eadi n 2 10-1	19 afte 3 12-1	r: 4 12-2	5 12-1	6 12-0	7 9-0	8 9-0			
Record Inn. W-L	1 when 1 2-3	trailin 2 1-4	ig afte i 3 1-4	r: 4 1-4	5 1-4	6 1-6	7 0-6	8 0-5			
Record Inn.	l when	tied a	fter:	4	5	6	7_	8			

Record wl Inn.

2-1 0-1 0-0 0-1 0-0 1-0 1-0 4-1 W-L

Current losing streak: 3 Longest winning streak: 6 Longest losing streak: 3

Home attendance : 46521 (12 dates avg = 3876) Away attendance : 28753 (7 dates avg = 4107) Total attendance: 75274 (19 dates avg = 3961)







LAST FIVE STATS



2024 Auburn Baseball Overall Statistics for Auburn (as of Mar 18, 2024) (Last Five Sorted by Batting avg)



Record: 2-3 Home: 1-0 Away: 0-3 Neutral: 1-0 SEC: 0-3

Player	avg	gp-gs	ab	r	h	2b	3b	hr	rbi	tb	slg%	bb	hp	so :	gdp	ob%	sf	sh	sb-att	ро	а	e fld%	6
26 McMurray, Cooper	.500	5-5	20	6	10	5	0	4	11	27	1.350	3	0	4	0	.565	0	0	0-0	33	0	1 .97	1
2 Weiss, Cooper	.375	4-4	16	5	6	2	0	0	5	8	.500	2	0	3	0	.421	1	0	2-2	3	8	0 1.00	0
3 Stanfield, Chris	.375	5-5	16	4	6	1	0	0	2	7	.438	2	2	2	1	.500	0	0	1-2	10	0	0 1.00	0
18 Irish, Ike	.368	5-5	19	5	7	3	0	0	7	10	.526	2	2	0	0	.458	1	0	1-1	22	0	0 1.00	0
11 Miller, Gavin	.364	3-3	11	2	4	1	0	1	5	8	.727	1	0	4	0	.417	0	0	0-0	0	5	1 .83	3
4 Wright, Carter	.300	3-3	10	4	3	0	0	0	0	3	.300	3	1	0	0	.500	0	0	1-1	22	0	0 1.00	0
21 Maners, Mason	.286	5-5	14	5	4	3	0	0	1	7	.500	3	2	3	1	.450	1	1	0-0	8	0	1 .889	9
19 Hall, Christian	.125	4-2	8	2	1	1	0	0	1	2	.250	3	0	4	0	.333	1	0	0-0	0	0	0 .00	0
7 Fabian, Deric	.111	5-5	18	5	2	1	0	1	4	6	.333	5	0	9	0	.304	0	0	0-0	5	13	1 .94	7
27 Peirce, Bobby	.083	3-3	12	1	1	0	0	0	1	1	.083	1	0	2	0	.154	0	0	0-0	8	0	0 1.00	0
14 Belyeu, Cade	1.000	1-0	1	1	1	0	0	1	2	4	4.000	0	0	0	0	1.000	0	0	0-0	0	0	0 .00	0
5 Hernandez, Javon	.556	5-2	9	2	5	1	0	0	1	6	.667	0	0	1	0	.556	0	0	1-1	5	6	0 1.00	0
1 Green, Caden	.200	3-2	5	1	1	0	0	1	2	4	.800	0	0	1	0	.167	1	0	0-0	2	4	0 1.00	0
16 Edwards, Cole	.000	3-1	3	0	0	0	0	0	0	0	.000	0	0	2	0	.000	0	0	0-0	0	0	0 .00	0
51 Mauldin, Ty	.000	1-0	1	0	0	0	0	0	0	0	.000	0	0	0	0	.000	0	0	0-0	0	0	0 .00	0
52 Robertson, Sam	.000	1-0	0	1	0	0	0	0	0	0	.000	0	1	0	0	1.000	0	0	0-0	0	0	0 .00	0
Totals	.313	5	163	44	51	18	0	8	42	93	.571	25	8	35	2	.418	5	1	6-7	119	38	6 .96	3
Opponents	.326	5	175	40	57	9	2	5	38	85	.486	25	8	38	2	.433	0	1	5-5	120	37	3 .98	1

LOB - Team (38), Opp (50). DPs turned - Team (2), Opp (3).

(Last Five Sorted by Earned run avg)

Player	era	w-l	app g	s	cg	sho	sv	ip	h	r	er	bb	so	2b	3b	hr	b/avg	wp	hp	bk s	sfa s	sha
38 McBride, Conner	1.80	1-0	1	1	0	0/0	0	5.0	1	1	1	2	2	0	0	1	.067	0	1	0	0	0
33 Cannon, Will	4.50	0-0	2	0	0	0/0	0	4.0	5	2	2	0	5	0	0	1	.294	0	0	0	0	0
46 Allsup, Chase	15.75	0-1	1	1	0	0/0	0	4.0	9	7	7	2	4	1	0	1	.429	1	0	0	0	0
40 Tilly, Cam	18.00	1-0	2	0	0	0/0	0	4.0	7	8	8	3	3	1	1	0	.368	3	3	0	0	0
23 Carlson, Parker	0.00	0-0	1 (0	0	0/0	0	2.0	1	0	0	1	3	1	0	0	.125	1	0	0	0	0
41 Armstrong, John	0.00	0-0	2	0	0	0/0	0	1.2	1	0	0	2	4	0	0	0	.167	1	0	0	0	0
12 Nelson, Drew	0.00	0-0	1 (0	0	0/0	0	0.2	1	0	0	1	1	0	0	0	.333	2	0	0	0	0
13 Schorr, Ben	0.00	0-0	1	0	0	0/0	0	0.1	0	0	0	0	1	0	0	0	.000	0	0	0	0	0
45 Gonzalez, Joseph	2.70	0-0	1	1	0	0/0	0	3.1	8	3	1	3	0	0	0	0	.471	0	0	0	0	0
20 Watts, Dylan	7.71	0-0	1	0	0	0/0	0	2.1	4	2	2	0	2	2	0	0	.364	0	1	0	0	0
29 Herberholz, Christia	8.10	0-0	2	1	0	0/0	0	3.1	4	4	3	2	2	2	0	1	.286	0	2	0	0	1
25 Bauman, Tanner	9.00	0-1	2	0	0	0/0	0	3.0	5	3	3	3	5	0	0	0	.357	0	1	0	0	0
24 Myers, Carson	10.80	0-1	1	1	0	0/0	0	3.1	6	4	4	2	2	1	0	1	.375	0	0	0	0	0
77 Crotchfelt, Zach	13.50	0-0	1	0	0	0/0	0	0.2	1	2	1	1	0	0	1	0	.333	0	0	0	0	0
22 Murphy, Hayden	18.00	0-0	1	0	0	0/0	0	1.0	2	2	2	1	1	0	0	0	.400	1	0	0	0	0
54 Copeland, Konner	18.00	0-0	1	0	0	0/0	0	1.0	2	2	2	2	3	1	0	0	.400	0	0	0	0	0
Totals	8.17	2-3	5	5	0	0/0	0	39.2	57	40	36	25	38	9	2	5	.326	9	8	0	0	1
Opponents	9.00	3-2	5	5	0	0/0	1	40.0	51	44	40	25	35	18	0	8	.313	5	8	2	5	1

PB - Team (2), Irish, I. 1, Wright, C. 1. SBA/ATT - Irish, I. (3-3), Wright, C. (2-2), Allsup, C. (2-2), Gonzalez, J. (1-1), Murphy, H. (1-1), Cannon, W. (1-1).







LAST 10 STATS



2024 Auburn Baseball Overall Statistics for Auburn (as of Mar 18, 2024) (Last 10 Sorted by Batting avg)



Record: 5-5 Home: 4-2 Away: 0-3 Neutral: 1-0 SEC: 0-3

Player	avg	gp-gs	ab	r	h	2b	3b	hr	rbi	tb	slg%	bb	hp	so g	dp	ob%	sf	sh	sb-att	ро	а	е	fld%
26 McMurray, Cooper	.447	10-10	38	9	17	7	0	5	17	39	1.026	7	0	9	0	.533	0	0	0-0	67	2	3	.958
21 Maners, Mason	.393	10-9	28	12	11	3	1	1	2	19	.679	5	3	5	1	.514	1	1	2-2	16	0	1	.941
2 Weiss, Cooper	.353	9-9	34	9	12	2	0	2	9	20	.588	4	0	11	0	.410	1	3	4-4	4	20	1	.960
18 Irish, Ike	.308	10-10	39	10	12	3	0	4	16	27	.692	5	2	2	0	.396	2	0	1-1	59	3	1	.984
3 Stanfield, Chris	.258	10-10	31	6	8	1	0	0	2	9	.290	5	3	4	1	.410	0	0	3-4	21	0	0	1.000
7 Fabian, Deric	.222	10-10	36	8	8	1	0	4	10	21	.583	8	1	11	1	.378	0	0	0-0	9	19	4	.875
19 Hall, Christian	.192	9-7	26	3	5	2	0	1	3	10	.385	5	0	8	1	.303	2	0	0-0	0	0	0	.000
27 Peirce, Bobby	.111	7-7	27	4	3	1	0	0	2	4	.148	3	2	7	1	.250	0	0	0-0	21	1	1	.957
51 Mauldin, Ty	.500	2-0	2	0	1	0	0	0	0	1	.500	0	0	0	0	.500	0	0	0-0	0	0	0	.000
5 Hernandez, Javon	.389	8-5	18	3	7	1	0	0	1	8	.444	0	0	2	0	.389	0	0	1-1	11	8	0	1.000
11 Miller, Gavin	.389	6-4	18	5	7	3	0	1	6	13	.722	1	0	4	0	.421	0	0	0-0	3	7	1	.909
4 Wright, Carter	.273	4-3	11	4	3	0	0	0	0	3	.273	3	1	0	0	.467	0	0	1-1	25	1	0	1.000
1 Green, Caden	.250	6-3	8	1	2	0	0	1	2	5	.625	0	0	2	0	.222	1	0	0-0	3	5	0	1.000
14 Belyeu, Cade	.250	4-1	4	1	1	0	0	1	2	4	1.000	0	2	1	0	.500	0	0	0-1	5	0	0	1.000
16 Edwards, Cole	.000	5-1	5	1	0	0	0	0	0	0	.000	1	0	3	0	.167	0	0	0-0	0	0	1	.000
10 Freeman, Kaleb	.000	2-0	2	0	0	0	0	0	1	0	.000	0	0	1	0	.000	1	0	0-0	0	2	0	1.000
6 Stricklin, Cale	.000	1-1	1	0	0	0	0	0	0	0	.000	1	0	0	0	.500	0	0	0-0	8	1	0	1.000
52 Robertson, Sam	.000	2-0	0	1	0	0	0	0	0	0	.000	0	1	0	0	1.000	0	0	0-0	0	0	0	.000
Totals	.296	10	328	77	97	24	1	20	73	183	.558	48	15	70	5	.401	8	4	12-14	254	79	15	.957
Opponents	.310	10	365	75	113	18	2	12	72	171	.468	48	15	85	3	.411	0	3	15-18	246	72	10	.970

LOB - Team (80), Opp (102). DPs turned - Team (4), Opp (6).

(Last 10 Sorted by Earned run avg)

Player	era	w-l	app gs	cg	sho	sv	ip	h	r	er	bb	so	2b	3b	hr	b/avg	wp	hp	bk s	sfa s	sha
38 McBride, Conner	2.70	2-0	2 2	0	0/0	0	10.0	8	3	3	2	6	1	0	2	.216	0	1	1	0	0
24 Myers, Carson	7.84	0-2	3 3	0	0/0	0	10.1	16	9	9	6	5	2	0	4	.348	0	1	0	0	0
40 Tilly, Cam	10.12	2-0	3 0	0	0/0	0	8.0	10	9	9	4	5	1	1	0	.294	3	3	0	0	0
46 Allsup, Chase	11.42	0-1	2 2	0	0/0	0	8.2	13	11	11	3	11	1	0	1	.333	2	1	0	0	0
23 Carlson, Parker	0.00	0-0	4 0	0	0/0	0	5.1	1	0	0	3	6	1	0	0	.059	1	1	0	0	0
43 Petrovic, Alex	0.00	0-0	1 0	0	0/0	0	1.0	1	1	0	1	2	1	0	0	.200	0	0	0	0	0
12 Nelson, Drew	0.00	0-0	1 0	0	0/0	0	0.2	1	0	0	1	1	0	0	0	.333	2	0	0	0	0
53 Keplinger, Konner	0.00	0-0	1 0	0	0/0	0	0.2	0	3	0	3	0	0	0	0	.000	0	0	0	0	0
32 Graves, Griffin	0.00	0-0	1 0	0	0/0	0	0.2	2	0	0	1	2	1	0	0	.500	0	0	0	0	0
13 Schorr, Ben	0.00	0-0	1 0	0	0/0	0	0.1	0	0	0	0	1	0	0	0	.000	0	0	0	0	0
25 Bauman, Tanner	3.86	1-1	5 0	0	0/0	0	7.0	5	3	3	5	11	0	0	0	.192	0	1	0	0	0
41 Armstrong, John	4.15	0-0	3 0	0	0/0	0	4.1	5	2	2	2	7	0	0	1	.278	1	0	0	0	0
33 Cannon, Will	4.50	0-0	4 0	0	0/0	0	6.0	8	3	3	2	8	1	0	1	.308	0	1	0	0	0
20 Watts, Dylan	4.76	0-0	3 0	0	0/0	0	5.2	11	6	3	0	8	3	0	0	.393	0	2	0	0	0
29 Herberholz, Christia	6.14	0-0	3 1	0	0/0	0	7.1	10	6	5	2	7	2	0	2	.313	2	2	0	0	2
77 Crotchfelt, Zach	9.00	0-0	2 0	0	0/0	0	1.0	2	2	1	2	0	0	1	0	.400	0	0	0	0	0
22 Murphy, Hayden	11.57	0-0	3 0	0	0/0	0	2.1	4	3	3	3	2	0	0	0	.400	1	0	0	0	1
45 Gonzalez, Joseph	15.75	0-1	2 2	0	0/0	0	4.0	12	9	7	4	0	1	0	1	.522	0	1	0	0	0
54 Copeland, Konner	18.00	0-0	1 0	0	0/0	0	1.0	2	2	2	2	3	1	0	0	.400	0	0	0	0	0
47 Keshock, Cameron	81.00	0-0	1 0	0	0/0	0	0.1	2	3	3	2	0	2	0	0	.667	0	1	0	0	0
Totals	6.80	5-5	10 10	0	0/0	0	84.2	113	75	64	48	85	18	2	12	.310	12	15	1	0	3
Opponents	7.46	5-5	10 10	0	0/0	2	82.0	97	77	68	48	70	24	1	20	.296	7	15	3	8	4

PB - Team (3), Irish, I. 2, Wright, C. 1. SBA/ATT - Irish, I. (7-10), Gonzalez, J. (4-4), Stricklin, C (4-4), Wright, C. (4-4), Carlson, P. (1-3), Allsup, C. (3-3), Murphy, H. (2-2), Cannon, W. (2-2), Watts, D. (0-1), Myers, C. (1-1), McBride, C. (1-1), Bauman, T. (1-1).







CAREER vs. SOUTH ALABAMA



Individual Career History vs South Alabama



							ŀ	Arm:	stro	ng,	John													
Year	avq	qp-qs	ab	r	h	2b	3b	hr	rbi	th	sla%	bb	hbp	SO (qdp	ob%	sf	sh	sb-at	+	ро	а	0	fld%_
2022	.000	0-0	0	0	0	0	0	0	0	0		0	0	0	0	.000	0	0	0-0	· ·	1	0		.000
2023	.000	0-0	0	0	0	0	0	0	0	0		0	0	0	0	.000	0	0	0-0		0	1		.000
TOTAL	.000	0-0	0	0	0	0	0	0	0	0	.000	0	0	0	0	.000	0	0	0-0		1	1		.000
Year	era	w-l	арр	gs	cg	sho	SV	i	р	h	r er	bb	S0	2b	3b	hr		bf	bavg	wp	hbp	bk	sfa	sha
2022	0.00	0-0	1	0	0	0/0	0	0.	1	0	0 0	0	0	0	0	0		1	.000	0	0	0	0	0
2023	13.50	0-0	1	0	0	0/0	0	2.	0	2	3 3	1	1	0	0	2		9	.286	0	0	0	0	1
TOTAL	11.57	0-0	2	0	0	0/0	0	2.	1	2	3 3	1	1	0	0	2	1	0	.250	0	0	0	0	1
								Gre	een,	, Ca	iden													
Year	avg	gp-gs	ab	r	h	2b	3b	hr	rbi	tb	slg%	bb	hbp	SO !	gdp	ob%	sf	sh	sb-at	t	ро	а	е	fld%
2023	.000	1-0	1	0	0	0	0	0	0	0	.000	0	0	0	0	.000	0	0	0-0		0	0	0	.000
TOTAL	.000	1-0	1	0	0	0	0	0	0	0	.000	0	0	0	0	.000	0	0	0-0		0	0	0	.000
									Irist	ı, Ik	e													
<u>Year</u>	avq	gp-gs	ab	r	h	2b	3b	hr	rbi	tb	slq%	bb	hbp	SO (qdp	ob%	sf	sh	sb-at	t	po	а	е	fld%_
2023	.250	1-1	4	0	1	0	0	0	0	1		0	0	2	0	.250	0	0	0-0		0	0		.000
TOTAL	.250	1-1	4	0	1	0	0	0	0	1		0	0	2	0	.250	0	0	0-0		0	0		.000
								Mi	ller,	. Ga	avin													
Year	avg	gp-gs	ab	r	<u>h</u>	2b	3b	hr	<u>rbi</u>	tb_			hbp		gdp	0b%	sf_	sh		t	ро	a .		fld%
2023 TOTAL	.333	1-1 1-1	3	0	1 1	0	0	0	0	1 1		0	0	1 1	0	.333	0	0	0-0 0-0		3 3	2		.833 .833
								111111	a h	Пе														
								Murp	JIIY	, Пс	ayden													
Year	avg	gp-gs	ab	r	h	2b	3b	hr	rbi	tb	slg%	bb	hbp	S0	gdp	ob%	sf	sh	sb-at	t	ро	а	е	fld%
Year	era	w-l	арр	qs	cq	sho	SV	i	p	h	r er	bb	S0	2b	3b	hr		bf	bavg	w p	hbp	bk	sfa	sha
2023	9.00	0-0	1	0	0	0/0	0	2.		3	2 2	1	0	0	0				.273	0	0	0	0	0
TOTAL	9.00	0-0	1	0	0	0/0	0	2.		3	2 2	1	0	0	0	1			.273	0	0	0	0	0
								Ne	Isor	1, D	rew													
V			- 1-			21-	21-				-1-0/	l- l-	le le se			- 1- 0/	- 6	- 1-	-14					61-10/
Year	avg	gp-gs	ab	r	<u>h</u>	2b	3b	hr	<u>rbi</u>		slg%	bb_			gdp	ob%		sh		l	ро	a		fld%
2023 TOTAL	.000	0-0 0-0	0	0	0	0	0	0	0	0	.000 .000	0	0	0	0	.000	0	0	0-0 0-0		0 0	0 0		.000 .000
V		1						,		L		le le		01-	21-	h		I- 6	h		la la sa	l- 1.	- 6 -	- 1
Year	0.00	W- 1 N	<u>арр</u>	gs 1	<u>cg</u>	sho	SV	4.	р О	h 1	0 0	<u>bb</u> 1	S0	2b 0	3b				bavg 071		hbp 1	bk n	sfa 0	<u>sha</u> 0
2023 TOTAL	0.00		1 1	1	0	0/0 0/0	0	4.		1	0 0		2		0				.071 .071	2	1 1	0	0	0
			•	•	_											·					•		-	
								Pei	rce	, Вс	bby													
Year	avg	gp-gs	ab	r	h	2b	3b	hr	rbi	tb	slg%	bb	hbp	S0	gdp	ob%	sf	sh	sb-at	t	ро	а		fld%
2022	.667	1-0	3	1	2		1	0	1		1.333	0	0	0	0	.667	0	0			1	0		.000
TOTAL	.667	1-0	3	1	2	0	1	0	1	4	1.333	0	0	0	0	.667	0	0	0-0		1	0	0 1	.000





CAREER vs. SOUTH ALABAMA



Individual Career History vs South Alabama



								Sta	nfiel	d, (Chris											
Year	avg	gp-gs	ab	r	h	2b	3b	hr	rbi	tb	slg%	bb	hbp	S O	gdp	ob%	sf	sh	sb-att	ро	а	e fld%
2023 TOTAL	.250 .250	1-1 1-1	4 4	0	1	0	0	0	0	1 1	.250 .250	0	0	0	-	.250 .250	0	-	0-0 0-0	3 3	0	0 1.000 0 1.000
								Wr	ight	, Ca	arter											
Year	avg	gp-gs	ab	r	h	2b	3b	hr	rbi	tb	slg%	bb	hbp	S O	gdp	ob%	sf	sh	sb-att	ро	а	e fld%
2023 TOTAL	.500 .500	1-1 1-1	4 4	1 1	2	0	0	0	1 1	2	.500 .500	0 0	0	2 2	0	.500 .500	0	0	0-0 0-0	4 4	0	0 1.000 0 1.000





TV/RADIO ROSTER



1 CADEN GREEN



2 COOPER WEISS



3 CHRIS STANFIELD



4 CARTER WRIGHT



5 JAVON HERNANDEZ



6 CALE STRICKLIN



7 DERIC FABIAN



8 ERIC GUEVARA



10 KALEB FREEMAN



11 GAVIN MILLER



12 DREW NELSON



13 BEN SCHORR



14 CADE BELYEU



16 COLE EDWARDS



18 IKE IRISH



19 CHRISTIAN HALL



20 DYLAN WATTS



21 MASON MANERS



22 HAYDEN MURPHY



23 PARKER CARLSON



24 CARSON MYERS



25 TANNER BAUMAN



26 COOPER MCMURRAY



27 BOBBY PEIRCE



29 CHRISTIAN HERBERHOLZ



32 GRIFFIN GRAVES



33 WILL CANNON



38 CONNER MCBRIDE



40 CAM TILLY



41 JOHN ARMSTRONG



43 ALEX PETROVIC



45 JOSEPH GONZALEZ



46 CHASE ALLSUP



47 CAMERON KESHOCK



49 DREW SOFIELD



51 TY MAULDIN




52 SAM ROBERTSON



53 KONNER KEPLINGER



54 KONNER COPELAND



77 ZACH CROTCHFELT



30 BUTCH THOMPSON



36 KARL NONEMAKER



39 GABE GROSS



17 EVERETT TEAFORD

