





AUBURN










AUBURN OWNS THE BEST SEC RECORD IN THE LAST SIX YEARS WITH A MARK OF 42-14 (.778) IN CONFERENCE GAMES SINCE 2000.

• Auburn has earned a school-record 41 victories over the past four seasons. The team's 33 wins over the last three years is also a new school record and is tied for third-best nationally among NCAA Bowl Subdivision teams over that span.

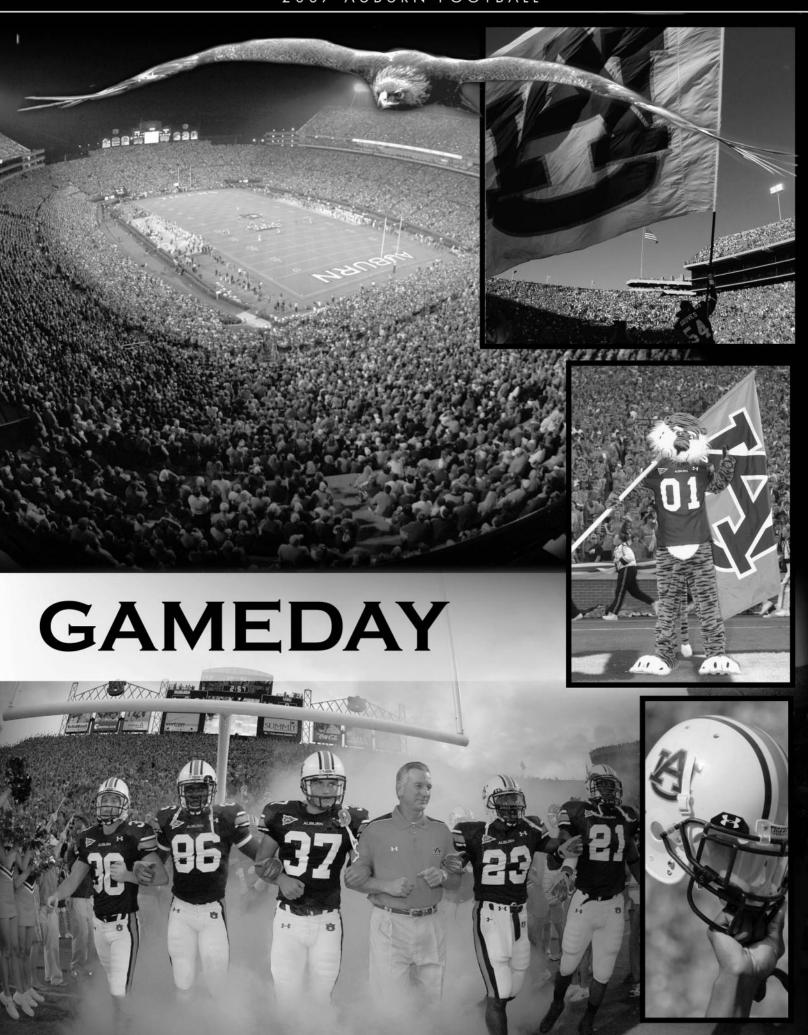
TOMMY TUBERVILLE WAS NAMED THE 2004 AFCA, ASSOCIATED PRESS, PAUL "BEAR" BRYANT, WALTER CAMPAND SEC COACH OF THE YEAR.





AUBURN HAS PLAYED IN SEVEN STRAIGHT BOWL GAMES, INCLUDING FIVE JANUARY GAMES.

TUBERVILLE ERA









EXPOSURE

In the last 10 seasons, Auburn has had 62 games televised nationally by CBS, ESPN, ESPN2 and FOX.

AUBURN HAS APPEARED ON TELEVISION AT LEAST EIGHT TIMES IN EACH OF THE LAST 11 SEASONS.

THE TIGERS HAVE MADE 48 APPEARANCES ON TELEVISION THE LAST FIVE SEASONS.


AUBURN HAS APPEARED ON ESPN 66 TIMES, THE MOST IN THE SEC.

AUBURN PLAYERS RECEIVE A LARGE AMOUNT OF MEDIA ATTENTION FROM STATE, REGIONAL AND NATIONAL OUTLETS. ON A TYPICAL WEEKDAY DURING THE SEASON, MORE THAN 25 MEDIA OUTLETS COVER AUBURN FOOTBALL.

AUBURN'S GAME AGAINST FLORIDA IN 2006 EARNED A 3.94 RATING, WHICH WAS ESPN'S HIGHEST-RATED SATURDAY GAME OF THE SEASON.




AUBURN HAS HAD TWO HEISMAN TROPHY WINNERS, TWO OUTLAND TROPHY WINNERS, A LOMBARDI AWARD WINNER AND A JIM THORPE AWARD WINNER.








ELEVEN FORMER AUBURN
PLAYERS AND COACHES HAVE
BEEN INDUCTED INTO THE
NATIONAL FOOTBALL
FOUNDATION HALL OF FAME.



HONORS



AUBURN PLAYERS HAVE EARNED FIRST-TEAM ALL-AMERICAN HONORS 67 TIMES, INCLUDING SEVEN HONORS IN THE PAST FOUR SEASONS.


AUBURN HAS HAD 10 ACADEMIC ALL-AMERICANS.

ELEVEN AUBURN PLAYERS HAVE BEEN NAMED THE SEC'S MOST VALUABLE PLAYER.

THE TIGERS HAVE HAD 25 PLAYERS NAMED FIRST-TEAM ALL-SEC IN THE LAST FIVE SEASONS.







FORMER AUBURN PLAYERS HAVE EARNED ALL-PRO HONORS 11 TIMES OVER THE PAST EIGHT SEASONS.

AUBURN HAS HAD AT LEAST THREE PLAYERS DRAFTED BY THE NFL IN 20 OF THE LAST 23 YEARS AND HAS HAD 18 PLAYERS DRAFTED IN THE LAST FOUR YEARS.

FORMER AUBURN PLAYERS HAVE MADE 34 APPEARANCES IN THE SUPER BOWL.

FORMER AUBURN PLAYERS HAVE COMBINED FOR 53 PRO BOWL APPEARANCES.





IN 2006, MARCUS MCNEILL, A SECOND-ROUND SELECTION BY SAN DIEGO, EARNED ALL-PRO STATUS AND WAS SELECTED TO THE PRO BOWL AS A ROOKIE. HE FINISHED FOURTH IN NFL ROOKIE OF THE YEAR VOTING AND WAS SELECTED AS THE AFC'S OFFENSIVE ROOKIE OF THE MONTH FOR SEPTEMBER.

RONNIE BROWN


MARCUS McNEILL


SAN DIEGO CHARGERS

MIAMI DOLPHINS













CARNELL WILLIAMS
TAMPA BAY BUCCANEERS



AUBURN HAD 17 OF ITS 21 PROGRAMS PARTICIPATE IN POSTSEASON ACTION IN 2006-07.



- In the last three academic years (since 2004-05), Auburn has won seven national championships (men's swimming and diving [3], women's swimming and diving [2], equestrian, women's outdoor track and field), eight SEC Championships (football, women's golf [2], men's swimming and diving [3], women's swimming and diving [2]) and three divisional titles (football [2] and soccer).
 - SEVEN PROGRAMS FINISHED IN THE TOP 10 NATIONALLY IN 2006-07, INCLUDING TWO
 NATIONAL CHAMPIONS AND FIVE PROGRAMS WITH TOP FIVE FINISHES. THE TOP 10 FINISHERS
 INCLUDED: MEN'S SWIMMING AND DIVING (FIRST), WOMEN'S SWIMMING AND DIVING (FIRST),
 MEN'S OUTDOOR TRACK AND FIELD (THIRD), MEN'S INDOOR TRACK AND FIELD (FIFTH), WOMEN'S
 INDOOR TRACK AND FIELD (FIFTH), FOOTBALL (EIGHTH) AND WOMEN'S GOLF (NINTH).
- 165 Auburn student-athletes were honored at the annual Tiger Torch Banquet in April 2007. Student-athletes have to achieve a minimum 3.0 GPA for the last academic year or for their career.
- 66 Auburn student-athletes received degrees from 2006 through the spring of 2007, including 11 from the sport of football, six from baseball, and five each from soccer, softball, women's swimming and diving, men's track and women's track.





IN DECEMBER 2005, AUBURN SIGNED A FIVE-YEAR CONTRACT WITH UNDER ARMOUR PERFORMANCE APPAREL TO BE THE OFFICIAL OUTFITTER OF THE UNIVERSITY'S ATHLETIC TEAMS. THE FIVE-YEAR CONTRACT, WORTH OVER \$10.6 MILLION IN SPONSORSHIP, PRODUCT AND ADDITIONAL BENEFITS, WILL SEE AUBURN'S ATHLETIC TEAMS WEAR UNDER ARMOUR UNIFORMS, CLEATS, APPAREL AND ACCESSORIES BEGINNING IN THE 2006-07 ACADEMIC YEAR.

AUBURN ATHLETICS

- AUBURN HAD FOUR SEC SCHOLAR-ATHLETE OF THE YEAR AWARD WINNERS. THOSE RECIPIENTS INCLUDE: GYMNAST JULIE DWYER, SWIMMER KARA DENBY, VOLLEYBALL PLAYER RACHEL SHANKS AND TRACK AND FIELD'S DONALD THOMAS.
- Four student-athletes won SEC Athlete of the Year honors, while three freshmen were named SEC Freshman of the Year in their respective sports.
- Two student-athletes, Kody Bliss (football) and Rachel Shanks (volleyball) were named to the ESPN The Magazine Academic All-America teams. Bliss was a second-team member, while Shanks was named to the volleyball third team. Ten student-athletes earned ESPN The Magazine Academic All-District honors, including four from football and two each from volleyball and swimming and diving.



AUBURN ATHLETICS VISION STATEMENT

WE HAVE A TWO-FOLD PURPOSE: TO ENABLE OUR STUDENT-ATHLETES TO BE SUCCESSFUL IN ALL AREAS OF THEIR LIVES, ATHLETICS, ACADEMICS, AND PERSONAL ENDEAVORS, BOTH NOW AND IN THEIR FUTURE CAREERS, BY PROVIDING THEM WITH THE BEST RESOURCES AVAILABLE IN ACADEMICS,

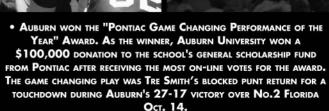
FACILITIES AND COACHES: AND WHILE HEETING THE NEEDS OF OUR STUDENT-ATHLETES, TO REPRESENT AND PROMOTE AUBURN UNIVERSITY IN A POSITIVE MANNER IN ALL THAT WE DO.

THE AUBURN ATHLETICS DEPARTMENT'S ABSOLUTE VALUES ARE TO ALWAYS TELL THE TRUTH AND TO TREAT OTHERS AS WE WOULD LIKE TO BE TREATED. WE WILL ALSO ADHERE TO THE TIMELESS VALUES OF THE AUBURN CREED. WE WILL LEAD THE WAY TO INTEGRITY, DIVERSITY, COMMUNICATIONS, BOTH INTERNALLY AND EXTERNALLY, COMPLIANCE, AND CUSTOMER SERVICE.

WE WILL FUNCTION AS A TEAM, HELPING EACH OTHER TO BE SUCCESSFUL, RAHTER THAN FOCUSING ON PERSONAL SUCCESS. WE WILL WORK FOR THE BENEFIT OF OTHERS AND FOR AUBURN, NOT FOR PERSONAL GAIN. WE WILL HAVE AN ATTITUDE OF CONSTRUCTIVE DISCONTENT; ALWAYS STRIVING TO BE BETTER.

FORMER CROSS COUNTRY AND TRACK AND FIELD ATHLETE ANGELA
 HOMAN WAS ONE OF NINE FINALISTS FOR THE 2006 NCAA
 WOMAN OF THE YEAR AWARD. THE AWARD HONORS OUTSTANDING
 FEMALE STUDENT-ATHLETES WHO HAVE EXCELLED IN ACADEMICS,
 ATHLETICS AND COMMUNITY LEADERSHIP, AND HAVE COMPLETED THEIR
 COLLEGIATE ATHLETICS ELIGIBILITY.





• THE AUBURN MEN'S GOLF TEAM RECEIVED PUBLIC RECOGNITION FROM THE NCAA FOR HAVING AN ACADEMIC PROGRESS RATE IN THE TOP 10 PERCENTILE AMONG DIVISION I MEN'S GOLF PROGRAMS. It WAS THE SECOND CONSECUTIVE YEAR THE MEN'S GOLF TEAM HAS BEEN HONORED AND IT WAS THE ONLY SEC MEN'S GOLF PROGRAM TO RECEIVE THE HONOR BY THE NCAA IN 2006-07.

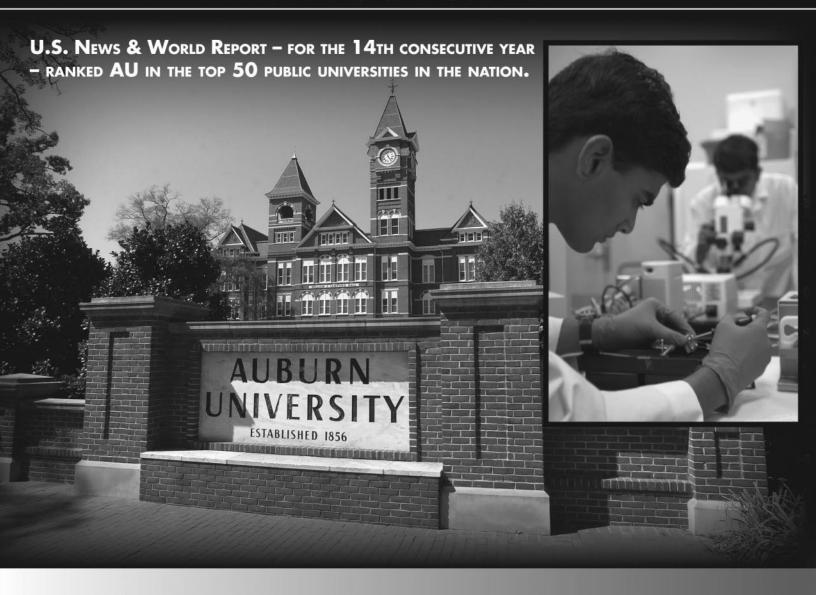


 During the summer, Auburn announced plans to build a new basketball arena that will open prior to the 2010-2011 season. Auburn is also set to open a new outdoor pool, and facilities for golf and tennis.





 THE AUBURN MEN'S SWIMMING AND DIVING TEAM HAS WON FIVE CONSECUTIVE NATIONAL TITLES (SEVEN OVERALL), WHILE THE WOMEN'S PROGRAM HAS BEEN VICTORIOUS AT THE NCAA CHAMPIONSHIPS IN THE LAST TWO SEASONS AND IN FIVE OF THE LAST SIX YEARS.



AUBURN UNIVERSITY



- U.S. News & World Report ranked the AU College of Veterinary Medicine 14th and Graduate programs at the Ginn College of Engineering 45th in the nation in 2007.
- SIX NASA ASTRONAUTS GRADUATED FROM AU, AND TWO PAST DIRECTORS OF KENNEDY SPACE CENTER ARE ALSO AU ALUMNI.
- THE NOVEMBER 2003 EDITION OF KIPLINGER'S MAGAZINE RANKED AU AMONG ITS BEST VALUES IN U.S. PUBLIC INSTITUTIONS, AS DID THE 2004 PRINCETON REVIEW.
- AU RALPH DRAUGHON LIBRARY HAS MORE THAN 2.7 MILLION VOLUMES, WITH 2.5 MILLION VOLUMES OF MICROFILM.

AUBURN ALUMNI INCLUDE:

ASRONAUTS HENRY "HANK" HARTSFIELD ('54),
T.K. MATTINGLY ('58), KATHRYN THORTON ('70), JAN DAVIS ('77),
JIM VOSS ('72), AND THE LATE CLIFTON WILLIAMS ('54).

Bo Jackson ('92), a two-sport professional star and the 1985 Heisman Trophy winner.

FOB JAMES ('57), A FOOTBALL ALL-AMERICA AND FOUNDER OF DP INDUSTRIES WHO WAS TWICE ELECTED GOVERNOR OF ALABAMA.

TIMOTHY D. COOK, SENIOR VICE PRESIDENT OF WORLDWIDE OPERATIONS FOR APPLE COMPUTER, Inc.

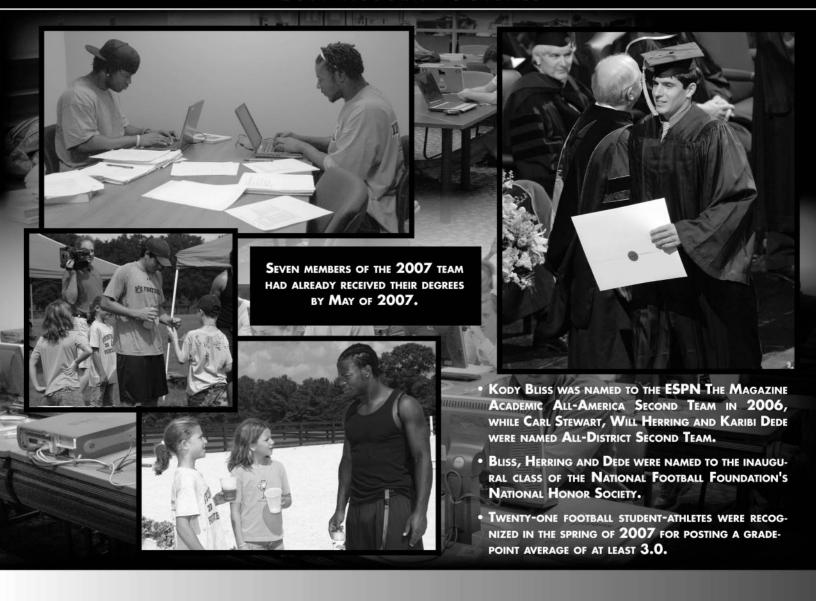
DON LOGAN ('66), PRESIDENT AND CEO OF TIME, INC.

CARL MUNDY ('57), WHO SERVED AS COMMANDANT OF THE MARINE CORPS.

ROWDY GAINES ('82), AN OLYMPIC GOLD MEDALIST, WORLD RECORD HOLDER AND TELEVISION SPORTS COMMENTATOR.

ELMER HARRIS ('62), CHAIRMAN AND CEO OF ALABAMA POWER COMPANY





ACADEMICS/COMMUNITY



Table of Contents

Auburn Football	13-29
Academics	14-15
Jordan-Hare Stadium	
Practice Facilities	
Auburn Strength and Conditioning	
Auburn Sports Medicine	
Uniquely Auburn	24-26
The Fable of War Eagle	
Aubie	
Auburn's Symbols	
2007 Outlook	30-38
Alphabetical Roster	30-31
Numerical Roster	
Depth Chart	34
Squad Analysis	
Previewing the 2007 Season	36-37
Auburn Squad Analysis/Pronunciations .	38
2007 Tigers	39-71
Veterans	
Newcomers	
	70.00
Coaches	
Tommy Tuberville	
Al Borges	
Don Dunn	
Steve Ensminger	
Eddie Gran	
Will Muschamp	
Hugh Nall	
Terry Price	
James Willis	
Support Staff	88-89
2006 Review	0 0_103
2006 Game Reviews 2006 Honors & Awards	90-95
2006 Final Stats	
2006 Scoring Drives/Miscellaneous Stats	
2006 Game-By-Game/Starting Lineups	
2006 Individual Game-By-Game	101-102
2006 Superlatives	103
Records	10/1-122
Individual Records	
Team Records	
All-Time Career Leaders	
Team Single-Season Records	
Team Scoring Records	
Single-Game Records	
Individual Game Highs	126-127
Longest Plays	128
Year-By-Year Leaders	129-132

History	133-183
All-Time Results	133-147
Miscellaneous	
Yearly Records	
Records vs. All Opponents	
Results vs. 2007 Opponents	
Auburn Bowl History	
Lettermen	
All-Time Coaching Records	
Pat Sullivan, 1971 Heisman	166
Bo Jackson, 1985 Heisman	167
Zeke Smith, 1958 Outland	168
Tracy Rocker, 1988 Outland/Lombardi .	
Carlos Rogers, 2004 Jim Thorpe	170
Auburn All-Americans	171-178
Auburn Honors	
National FB Foundation HOF	183
Auburn in the NFL	184-193
Auburn in the NFL	
Auburn in the NFL	
NFL Honors	
Auburn by NFL Team	
Aubum by NPL Team	109-193
University	194-208
Auburn University	
President Jay Gogue	
	196
Athletics Director Jay Jacobs	197
Athletics Director Jay Jacobs Athletics Deptartment Personnel	
Athletics Director Jay Jacobs	197 198-199 200
Athletics Director Jay Jacobs	
Athletics Director Jay Jacobs	
Athletics Director Jay Jacobs	197198-199200201202203-205



The 2007 season marks the 50th anniversary of Auburn's 1957 National Championship team. The team will be recognized at halftime of the Vanderbilt game on Oct. 6.

CREDITS

The 2007 Auburn Football Media Guide is published by the Auburn Media Relations Office, a division of the Auburn Athletic Department. The guide was edited by Kirk Sampson, Brad Gust, Hank Hager and Tony Williams. Editorial assistance was provided by Carol White, Ben Beaty, Rachel Gordon and Kathy Harker.

Cover artwork by Pamela Welch. Photography provided by Todd Van Emst, Tony Hall, John Reed, Ed Jones, Sam Oliver, Mike Cortez, AU Photo Services, Getty Images and NFL Photography. The guide was printed by Craftmaster Printing, Auburn.

2007 Quick Facts

General Information

Location	Auburn, Ala.
	•
Founded	1856
Enrollment	23,547
President	Dr. Jay Gogue
Athletics Director	Jay Jacobs
Faculty Representativ	veMarcia Boosinger
Nickname	Tigers
Colors	Burnt Orange and Navy Blue
	(PMS 172 and 289)
Stadium	Jordan-Hare Stadium (87,451)
Playing Surface	Natural Grass
Conference	Southeastern
	(Western Division)
First Year of Football	1892

Football Staff

Head Coach	Tommy Tuberville
Offensive Coor./QB	Al Borges
Defensive Coor./Secondary	Will Muschamp
Offensive Line	Hugh Nall
Tight Ends	Steve Ensminger
Running Backs/Special Teams	Eddie Gran
Wide Receivers/Recruiting Coord	lGreg Knox
Linebackers	James Willis
Defensive Ends	Terry Price
Defensive Line	Don Dunn

2007 Schedule

Sept. 1	KANSAS STATE	AUBURN
Sept. 8	SOUTH FLORIDA	AUBURN
Sept. 15	MISSISSIPPI STATE	AUBURN
Sept. 22	NEW MEXICO STATE	AUBURN
Sept. 29	at Florida	Gainesville, Fla.
Oct. 6	VANDERBILT	AUBURN
Oct. 13	at Arkansas	Fayetteville, Ark.
Oct. 20	at LSU	Baton Rouge, La.
Oct. 27	OLE MISS	AUBURN
Nov. 3	TENNESSEE TECH (H	C) AUBURN
Nov. 10	at Georgia	Athens, Ga.
Nov. 24	ALABAMA	AUBURN



Auburn Academics

Auburn University is committed to maintaining the highest standard of academic excellence. Auburn's academic curriculum is recognized nationally and internationally by leading education publications for its services in preparing students for challenges of the future.

Auburn student-athletes excel because of one of the top student support service programs in the country. Virgil Starks, Sr. Associate Athletics Director for Student-Athlete Support Services (SASS) and Assistant to the Provost, oversees a staff of seven full-time Academic Counselors, two Learning Specialists and two Eligibility Specialists.



The Charlotte G. Lowder Student Athlete Development Center

Charlotte G. Lowder Student Athlete Development Center

The Charlotte G. Lowder Student Athlete Development Center, with 33,000 square feet of dedicated space to students and learning, gives Auburn University the physical infrastructure that allows the ability to implement and expand the array of programs designed to enhance the academic performance of Auburn student-athletes. Located adjacent to the Auburn Athletic Complex, the facility is centrally located for easy access for all Tiger athletic teams.

The goals of the Charlotte G. Lowder Student Athlete Development Center are to create an opportunity for one-stop learning for all services including academic counseling, life skills, and tutorial services; to utilize the technology available to support academic missions; and to create a showplace that honors achievements of student-athletes. In addition, programs are designed to develop leadership skills and a strong altruistic attitude, which are fundamental characteristics of the Auburn graduate.

Within the walls of the center are the Academic Hall of Honor designed by Auburn student-athletes, two "smart" classrooms with new and innovative technology that hold 50 people per room, seven counselor offices as well as administrative support, the PAW (Promoting Academic Winners) office, Operation Follow-Through, the Student Athletic Advisory Committee office, 40 four-person tutorial rooms, a library resource area, a soft-study lounge, a 25-station computer classroom,



the student "Cantina" for snacks and beverages and the tutor coordinator office.


The construction of the Student Athlete Development Center was made possible by the generosity of Robert and Charlotte Lowder and from the Lowder Family Foundation.

Academic Awards

A total of 21 football student-athletes were honored at the **Tiger Torch Banquet** in the spring for posting a **3.0 grade-point average**. The group included: Cole Bennett, Kody Bliss, Jason Bosley, Neil Caudle, Rick Cherry, Zach Clayton, Eric Coleman, Pete Compton, Joe Cope, John Cubelic, Karibi Dede, Ben Grubbs, Lee Guess, Brant Haynie, Will Herring, Matthew Motley, Jonathan Palmer, Craig Stevens, Carl Stewart, Josh Thompson and Jackson Timmerman.

Sixteen players were named to the **SEC Academic Honor Roll:** Bennett, Bliss, Bosley, Compton, Cope, Dede, Stephen Gowland, Grubbs, Guess, Haynie, Herring, Perry Hooper, Motley, Tre Smith, Stewart and Thompson.

In May, Bliss, Dede and Herring were named to the inaugural class of the National Football Foundation's National Honor Society. Bliss was also a Verizon Academic All-American, while Herring was an AFCA Good Works Team member.



Auburn Academics



Current and former Tigers who graduated in May 2007.
Pictured are (I to r): Pete Ruzicka, Lee Guess, Brandon Cox and Matthew Motley.
Not pictured: Christopher Browder, Tyler DiPace and Perry Hooper.



2007 Top Tigers.

Pictured are (I to r): Pete Compton, Justin Bruce, Carl Stewart, Advisor Brent Wohlers, Josh
Thompson, Cole Bennett, John Cubelic, Rick Cherry and Advisor Troy Smith.

Student-Athlete Support Services

The Tiger CHAMPS/Life Skills program focuses on five commitments that the NCAA has specified as necessary to a holistic approach to student development programming. Auburn University is committed to the growth and development of its student-athletes by promoting the following areas:

- •Commitment to Academic Excellence
- •Commitment to Athletic Excellence
- •Commitment to Personal Development
- •Commitment to Service, Outreach and Leadership
- ${\bf \cdot} {\sf Commitment} \ {\sf to} \ {\sf Career} \ {\sf Development} \\$

The Tiger CHAMPS/Life Skills program at Auburn provides a series of classes, workshops, speakers and seminars that are designed to enhance the total development of student-athletes. The Tiger CHAMPS program is committed to meeting the needs of student-athletes and providing interactive activities which promote and develop skills necessary to compete in the "game" of life.

In order to accomplish this, the Student-

<u>Student-Athlete Advisory Committee</u>

The primary function of the Student-Athlete Advisory Committee (SAAC) is to provide student-athletes with an official voice in the decision-making processes of the athletic department. Auburn's SAAC is comprised of two representatives from each athletic team. These two representatives serve as a liaison between the committee and their teams. Secondary functions of SAAC are the development of leadership skills and to promote citizenship through community service. The SAAC is involved in community service activities such as organizing canned food and clothing drives, visiting patients in area hospitals and nursing homes and hosting local elementary school children each year for National Student-Athlete Day. The Auburn University SAAC also plans and hosts an annual fall picnic and a spring social for all student-athletes in appreciation of their contributions to Auburn.

Athlete Support Services (SASS) department has developed a comprehensive program which includes:

- Academic Counseling
- Tiger Tutor Program
- Specialized Services
- Study Table Program
- Life Skills Classes
- Promoting Academic Winners (P.A.W.)

Academic Counseling

- All staff members participate in recruiting scholar student-athletes.
- Student-Athlete Support Services maintains a book depository.
- Student-Athlete Support Services assists in advising degree curriculum for student-athletes.
- Student-Athlete Support Services monitors progress towards obtaining a degree.

Tiger Tutor Program

- This program is responsible for assigning tutors to student-athletes for one-on-one and group tutorial assistance.
- The Tiger Advantage Supplemental Instruction (SI) is designed to support the core curriculum.

Specialized Services

- An Eligibility Specialist monitors NCAA Eligibility Standards.
- A Learning Specialist serves as a liaison for the Program for Students with Disabilities.
- Student-Athlete Support Services provides an academic monitoring program.

Life Skills Program

The Student-Athlete Support Services life skills program offers four classes:

• Life Skills for Student-Athletes is a freshman/transfer class which provides a variety of life skills components and opportunities for the firstyear student in a university setting. This class offers various activities, discussions, guest speakers and community service opportunities.

- Career Awareness For Student-Athletes is a Freshman/Sophomore class where students learn to research their majors and professional career interest and develop resumes and portfolio resources.
- Career Success for Student-Athletes is a Junior/Senior class developed to explore careers based on their majors, skills and interests. Students also learn to aggressively market themselves through networking and other job search tactics. They are also actively engaged in enhancing their self-confidence by polishing their job search skills, interviewing and business etiquette.
- Athletes in Society is a course designed to help student-athletes with civic involvement and community service through service learning.

Other life skills programs include:

- · Career Seminars for Student-Athletes
- Tiger Tracks Resume Portfolio
- Career Symposium for Student-Athletes
- Drug/Alcohol Education Program
- Adopt a School Program (Stay in Bounds)

The Life/Skills program is uniquely structured so that each counselor has the responsibility of planning activities and/or seminars in a given area of expertise. The Life/Skills coordinator directs the implementation of activities and spearheads the development of the Tiger CHAMPS Program.



The Tigers often interact with children at Storybook Farm.



Pat Dye Field at Jordan-Hare

Stadium, the nation's ninth-largest on-campus stadium with a capacity of 87,451, is entering its 68th year as home to the Auburn Tigers.

On football Saturdays in Auburn, Jordan-Hare Stadium becomes Alabama's fifth-largest city. More than 75,000 season tickets have been sold to Auburn home games in each of the last 14 years.

The stadium is named for Ralph "Shug" Jordan, Auburn's all-time winningest football coach, and Clifford Leroy Hare, a member of Auburn's first football team, president of the old Southern Conference and longtime chairman of Auburn's Faculty Athletic Committee.

Legendary coach Pat Dye has also had his name forever attached to Jordan-Hare Stadium, as the turf officially became known as Pat Dye Field at Jordan-Hare Stadium prior to the 2005 Iron Bowl. Dye, who served as head coach and athletics director at Auburn from 1981-92 and was inducted into the College Football Hall of Fame in December of 2005, led Auburn to a 99-39-4 record and four SEC Championships in his 12 seasons on the Plains.

What is now Jordan-Hare Stadium was first opened and dedicated on Nov. 30, 1939, at the Auburn-Florida game. Babe McGehee, who passed away Oct. 1, 2005, scored the first touchdown in what was then called "Auburn Stadium," by catching a pass from Dick McGowen. McGowen, who later coached at Auburn under Jordan, kicked the extra point and Auburn tied Florida, 7-7.

That first stadium held 7,500 seats and consisted of what is now the bottom part of the lower west stands. When the stadium was renamed "Cliff Hare Stadium" in 1949, 14,000



seat-the present lower east stands-had been added, raising capacity to 21,500.

Jordan became head coach in 1951 and the stadium that was to bear his name underwent three major expansions in 15 years. More than 40,000 seats, virtually half of the stadium's present capacity, were added while Jordan was the coach.

Cliff Hare Stadium became Jordan-Hare Stadium in 1973. It was the first stadium in the country to be named for an active coach.

The history of Auburn Football can be seen by standing in the middle of the playing field and looking at various additions. The original stadium consisted of the bottom half of the lower west stands and later the east stands. Jordan teams added the top half of the lower west stands and the north and south end zone seats.

Players such as William Andrews, Joe Cribbs and James Brooks brought about the west side

upper deck in 1980 and the success of Pat Dyecoached teams led to the addition of the east side upper deck and luxury suites in 1987.

A football attendance record for the state of Alabama was set in the very first game of the "new" stadium when 80,000 fans came to see Auburn defeat Texas 31-3 in the 1987 season opener. Two more 80,000-plus crowds came to Auburn that season and within two years Jordan-Hare Stadium —and Auburn —held every major football attendance record in the state of Alabama.

Overall, Auburn has played 324 games in Jordan-Hare Stadium, winning 255, losing 62 and tying seven for a winning percentage of .804 against some of the best teams in college football. Auburn's longest home winning streak is 30 games covering a period of nine years. It began with a 3-0 win over Clemson in 1952 and ended with a 14-12 upset loss to Kentucky in 1961.

Jordan-Hare Facts

Dedicated: 1939 (7,500)

Stadium Names

1939: Auburn Stadium 1949: Cliff Hare Stadium 1973: Jordan-Hare Stadium

Capacity

1949: 21,500 1987: 85,214 1955: 34,500 2000: 85,612 1960: 44,500 2001: 86,063 1970: 61,261 2004: 87,451 1980: 72,169





Jordan-Hare Year-by-Year

	Total		Average	Auburn
Year	Attendance	Games	Attendance	Record
1939	-	1	15,000	0-0-1
1940	21,000	1	21,000	1-0
1941	20,500	2	10,250	2-0
1942	10,000	1	10,000	1-0
1943	No team be			
1944		2	7,500	2-0
1945		2	8,500	2-0
1946	12,000	1	12,000	1-0
1947	12,000	1 1	12,000	1-0
1948		1	12,000	0-0-1 1-0
1949 1950		3	20,000 14,666	0-3
1950		3	19,833	3-0
1952		3	20,167	2-1
1953	41,000	2	20,500	2-0
1954		3	20,667	3-0
1955	85,322	4	21,333	4-0
1956	98,161	4	24,540	4-0
1957	83,000	3	27,667	3-0
	117,000	4	29,250	4-0
	122,000	4	30,500	4-0
	152,385	5	30,567	5-0
	147,530	5	29,506	4-1
	119,000	4	29,750	2-1-1
1963	121,600	4	30,400	4-0
		5	30,200	5-0
	142,850	5	28,570	3-2
	121,068	4	30,267	3-1
	150,315	5	30,063	5-0
		3	45,655	1-2
		5	41,737	5-0
	235,074	4	58,769	2-2
		6	49,750	6-0
	180,874	4	45,219	4-0
		6 6	56,269 57,461	4-2 6-0
		4	57,461 51,428	1-3
	236,198	4	59,050	1-3
		6	49,167	4-2
		4	57,777	1-2-1
		6	51,996	6-0
		6	61,612	4-2
	352,998	6	58,833	4-2
1982	504,648	8	63,081	6-2
1983	445,428	6	74,238	5-1
1984	375,185	5	75,037	5-0
1985	542,632	7	77,518	6-1
1986		7	66,357	6-1
	475,470	6	79,245	5-1
		8	70,074	8-0
		7	82,508	7-0
	569,975	7	81,425	5-1-1
		6	78,171	3-3
		7	72,936	5-1-1 7.0
		7	81,062	7-0 6.0.1
	569,013	7 7	81,287	6-0-1 6-1
		7	81,181 82,468	5-1 5-2
	501,267	6	83,545	3-2 4-2
	567,733	7	81,105	2-5
		7	80,905	3-4
		7	82,435	7-0
	512,691	6	85,448	5-1
		7	82,943	5-2
		7	85,203	5-2
		7	83,085	7-0
	589,124	7	84,161	6-1
	680,506	8	85,063	6-2
Total	ls 19,308,753	324	59,595	255-62-7
			(.804)	

Jordan-Hare Stadium Compared to Alabama Cities*

1.	Birmingham231,483
3.	Montgomery
2.	Mobile191,544
4.	Huntsville
5.	JORDAN-HARE STADIUM87,451
6.	Tuscaloosa
7.	Hoover
8.	Dothan
9.	Decatur54,909
10.	Auburn

^{*}According to 2005 population estimates. Courtesy: www.census.gov

Jordan-Hare's Top Crowds

Rk Att.	Opponent	Date	W-L-T	Score	
1. 87,451	Georgia	11/11/06	L	15-37	
87,451	Florida	10/14/06	W	27-17	
87,451	Arkansas	10/7/06	L	10-27	
87,451	LSU	9/16/06	W	7-3	
87,451	Washington St.	9/2/06	W	40-14	
87,451	Alabama	11/19/05	W	28-18	
87,451	South Carolina	10/1/05	W	48-7	
87,451	Georgia Tech	9/3/05	L	14-23	
87,451	Georgia	11/13/04	W	24-6	
87,451	Arkansas	10/16/04	W	38-20	
87,451	LSU	9/18/04	W	10-9	
12. 86,063	Alabama	11/22/03	W	28-23	
86,063	Ole Miss	11/8/03	L	20-24	
86,063	Mississippi St.	10/18/03	W	45-13	
86,063	Tennessee	10/4/03	W	28-21	
86,063	USC	8/30/03	L	0-23	
86,063	Georgia	11/16/02	L	21-24	
86,063	Alabama	11/17/01	L	7-31	
86,063	Louisiana Tech	10/20/01	W (OT)	48-41	
86,063	Florida	10/13/01	W	23-20	
86,063	Mississippi St.	10/6/01	W	16-14	
86,063	Ole Miss	9/8/01	W	27-21	
23. 85,791	Ole Miss	10/29/05	W	27-3	
24. 85,612	Georgia	11/11/00	W (OT)	29-26	
85,612	LSU	9/16/00	/16/00 W		

Largest On-Campus Stadiums

Rk	Stadium (School)	Capacity
1.	Michigan (Michigan)	107,501
2.	Beaver (Penn State)	107,282
3.	Neyland (Tennessee)	104,079
4.	Ohio (Ohio State)	101,568
5.	Sanford (Georgia)	92,746
6.	Bryant-Denny (Alabama)	92,158
7.	Tiger (LSU)	91,600
8.	Ben Hill Griffin (Florida)	88,548
9.	Jordan-Hare (Auburn)	87,451
10.	Doak S. Campbell (Florida State)	82,300



Jordan-Hare Stadium Locker Rooms

Prior to the 2000 season, the locker rooms in Jordan-Hare Stadium were rebuilt, making them some of the finest game-day locker rooms in college football. Auburn's locker room encompasses the entire south end zone, utilizing the space that was once both the Auburn and visitors' dressing areas.

Auburn's locker room increased in size from 1,300 square feet to 3,232 square feet. It houses oak lockers in an open area that is carpeted. The carpet includes a large AU logo in the center of the dressing room which, according to tradition started by the 2000 senior class, can not be stepped on by a player or coach. A matching AU hangs from the ceiling. The room is connected to the stadium's closed-circuit television system and has four monitors for viewing.

Adjacent to the main locker room is a renovated and enlarged ceramic tile shower and restroom facilities, an overflow locker room for non-conference games, an equipment room and a room that will be used for X-ray equipment in the future.

In addition to the main dressing area, the locker room also contains a state-of-the-art training room, media room and photographer's dark room.

The Tigers enter the field from the center of the south end zone. While "Eye of the Tiger" is played on the stadium sound system, Auburn takes the field through a cloud of smoke and thunderous cheers from more than 87,000 fans.

The visitor's locker room is now in the north end zone and contains a dressing room, coach's locker room, media room and training room. The visiting team enters the field through the northeast corner of the end zone.

<u>Jordan-Hare Stadium Recruiting Lounge</u> <u>and Tiger Walk Plaza</u>

The Tiger Walk Plaza was completed in the summer of 2001. The courtyard serves as the conclusion of Tiger Walk, the entrance to the home locker rooms and a recruit assembly room. The enclosed courtyard is paved with approximately 6,000 inscribed brick pavers purchased by Auburn alumni and friends.

The recruit assembly area is 3,065 square feet and serves as a reception area. This room provides a comfortable atmosphere with direct connections to the field and the stadium. The room houses graphics of past Auburn games and two large screen projection televisions which provide closed-circuit televised action of the game. A prep kitchen and restroom facilities also support the functions for this area. During the off-season, the room supports other events tied to athletics.

Jordan-Hare Stadium Murals

Prior to the 2006 season, 10 large murals were placed on the east side exterior of Jordan-Hare Stadium. Pamela Welch designed and updated the murals which include pictures of early Auburn football teams and coaches, Heisman Trophy winners Pat Sullivan and Bo Jackson, as well as more recent history, including pictures from Auburn's 1993 and 2004 undefeated seasons. Each mural is 11'x29' and Auburn's football history is displayed in chronological order from south to north.



A large AU logo is featured in the center of the home locker room.



Beginning in 2001, Auburn's Tiger Walk ended at the Tiger Walk Plaza.



Murals picturing Auburn's storied football history decorate the outside of Jordan-Hare Stadium.





Auburn's Largest Winning Margin at Jordan-Hare Stadium

Rk	Margin Score	Opponent	Date
1.	+6673-7	Louisiana-Monroe	11/1/03
	+6676-10	UT-Chattanooga	9/9/95
3.	+6262-0	Fresno State	9/7/96
4.	+6063-3	Ball State	9/17/05
	+6060-0	Cincinnati	11/10/84
6.	+5757-0	Wake Forest	9/20/69
	+5757-0	Presbyterian	11/4/44
8.	+5555-0	Samford	9/12/92
	+5555-0	Pacific	9/9/89
10.	+5360-7	UT-Chattanooga	9/18/71



Auburn's Largest Losing Margin at Jordan-Hare Stadium

Rk	Margin Score	Opponent	Date
1.	-42 0-42	Tennessee	9/27/80
2.	-41 0-41	Clemson	11/25/50
3.	-347-41	Nebraska	10/2/82
4.	-28 6-34	Florida State	11/7/87
	-280-28	Georgia	11/13/76
	-28 0-28	Tulane	10/28/50
7.	-247-31	Alabama	11/17/01
8.	-23 0-23	Southern California	8/30/03
9.	-22 15-37	Georgia	11/11/06
10.	-21 10-31	Florida	11/2/92

Auburn Practice Facilities

Auburn boasts some of the top practice facilities in the nation with a state-of-the-art Sprinturf artificial field and two natural grass fields as well as an indoor practice facility, the John H. Watson Fieldhouse.

The John H. Watson Fieldhouse is a pre-engineered, structural steel, concrete and brick building which houses a 40-yard artificial turf field. The facility, which measures 155 feet by 210 feet, has a heating system and is cooled by large fans.

The facility, which gives the football team a place to practice during inclement weather, was dedicated on Sept. 4, 1999.

The construction of the fieldhouse was made possible because of a generous contribution from Dothan businessman John Watson who graduated from Auburn in 1960 with a degree in mechanical engineering.





James T. Tatum Strength and Conditioning Center

Auburn football players benefit from the direction of one of the finest strength and conditioning staffs in the country. Head strength coach Kevin Yoxall has implemented an extensive program for Auburn's football team which has improved the team's overall strength and conditioning levels.

The James T. Tatum, Jr., Strength and Conditioning Center stands as a testament to Auburn's commitment to providing state-of-the-art training facilities for its student-athletes. The center, which opened in January 2002, encompasses more than 14,000 square feet and is triple the size of the previous facility.

The first floor of the two-story center houses 20 power stations, which contain the majority of the equipment used by student-athletes during workouts and leads to effective and time-efficient training. Also, there are a variety of upper and lower

body selectorized machines around the perimeter of the main floor. The second floor contains various machines, medicine balls, aerobic equipment and an open exercise area for additional overall strength and conditioning development of Auburn's student-athletes.

Adjacent to the weight room is a 20-yard astroturf hill, set at 45 degrees, which is used for speed and endurance conditioning. The center also houses the strength and conditioning coaches' offices.

The center is named for James T. Tatum, Jr., who served 16 years as a member of the Board of Trustees. Dr. Tatum believed




The James T. Tatum Strength and Conditioning Center (right).

strongly and devoutly in Cliff Hare's philosophy that "Athletics Makes Men Strong, Study Makes Men Wise and Character Makes Men Great." His support of Auburn's teams and programs throughout the years strongly illustrated that fact.

The center was dedicated in his memory on April 6, 2002.

Designed by The Butner and Associates Architectural Group, the facility was built by Bailey Harris Construction Corporation at a cost of \$2.7 million.



Strength and Conditioning Staff

Kevin Yoxall

Head Strength and Conditioning Coach

Joined Auburn Staff: January 1999

Responsibility: Supervises all strength and conditioning programs for men's and women's athletics.


Professional Experience: Came to Auburn from UCLA where he was head strength and conditioning coach from 1995-98. Was head strength and conditioning coach for football at the University of Minnesota from 1992-95. Began his coaching career at Texas Christian University (1987-92). Served as a




graduate assistant strength and conditioning coach from 1987-89, and was promoted to head strength and conditioning coach in 1989. Was a collegiate regional record-holder for power lifting in 1982, and was named a Collegiate All-American power lifter in 1983. Was named Collegiate Strength and Conditioning Coach of the Year by the Professional Football Strength and Conditioning Coaches Society in 2005, and the Pac-10 Strength and Conditioning Coach of the Year in 1998. Named "Master Strength and Conditioning Coach" by the Collegiate Strength and Conditioning Coaches Association in 2002, which is the highest honor that can be achieved as a

Personal Information: Born Aug. 3, 1959. He and his wife Nancy have two chil-

dren, Collin, 16, and Marlee, 12. Earned his bachelor of science degree in special education from East Texas State University in 1983 and his master of science in physical educafrom tion Texas Christian University in





Kevin, Marlee, Nancy and Collin Yoxall

Joseph Walker

Asst. Strength and Conditioning Coach

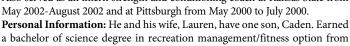
Joined Auburn Staff: February 2007

Responsibility: Strength and Conditioning Coach for Baseball. Assistant Strength and Conditioning Coach for football. Director of Sports Nutrition for football. Strength and Conditioning Coach for softball.

Professional Experience: Comes back to Auburn after serving as an assistant strength and conditioning coach at TCU from May 2005 to January 2007. Served as an intern strength and conditioning coach at Auburn from

January 2003-May 2003 and as a graduate assistant from May 2003-May 2005. Also served as an intern strength and conditioning coach at Kansas State from

a bachelor of science degree in recreation management/fitness option from Lock Haven University in August 2002.



Paul Creighton

Graduate Asst. Strength & Conditioning Coach Joined Auburn Staff: January 2007

Responsibility: Assist head strength coach with football strength and conditioning program.

Professional Experience: Is in his first professional

Personal Information: Born July 22, 1983 in Tecumseh, Neb. Earned bachelor of science in psychology from the University of Colorado in December 2006. Is working on his Masters in higher education administration with a

minor in sports management. Lettered four years at tight end and fullback for Colorado from 2002-2006.




James Hardy

Graduate Asst. Strength & Conditioning Coach Joined Auburn Staff: May 2006

Responsibility: Assist head strength coach with football strength and conditioning program.

Professional Experience: Served as a strength and conditioning intern at Auburn from August 2005-April 2006. Was the assistant strength and conditioning coach at Christopher Newport University from June 2004-June 2005.



Personal Information: Born Dec. 5, 1981, in Danville,

Va. Received bachelor of science in exercise science with a minor in leadership from Christopher Newport in December 2003. Has a Master's in exercise science from Auburn with a concentration in biomechanics. Certifications include: CSCS.



Auburn University Sports Medicine

Auburn Athletic Training

Auburn's Athletic Training Room provides expert health care for student-athletes. Auburn student-athletes have access to the latest in sports medicine equipment and rehabilitation equipment.

The Auburn Athletic Training Room includes a hydro-therapy area which contains a Swim Ex, a aquatic therapy system for rehabilitation and training of injuries. The area also houses a controlled filtered hot and cold tank. The water in the tank can be maintained at any temperature.

Mike Roberts, the Director of Sports Medicine, oversees Auburn's training room facilities. He directs a staff of 20 certified athletic trainers, six of which work directly with football daily. Their experience and expertise contribute to keeping the Tigers healthy and protected during and after their seasons.

Auburn Football Athletic Training Staff

Mike Roberts

Sports Medicine Director

Joined Auburn Staff: September 1994

Responsibility: Administration of sports medicine for all Auburn's student-athletes, and coordinates medical coverage.

Professional Experience: Served as the sports medicine coordinator for HealthSouth from 1985 until 1995. Worked as the head athletic trainer for the WLAF's Birmingham Fire from 1991-92 and the USFL's Birmingham Stallions from 1982-85. Active speaker and author on Sports



Medicine and Athletic Training issues in Alabama and throughout the Southeast. **Personal Information:** Born March 23, 1957. Native of Jackson, Ala. Married to the former Tina Brabner of Mobile, Ala., and has three children, Becky, 22, Alex, 17, and Sarah Katherine, 15. Earned B.S. in physical education/biology from Montevallo in 1979 and M.S. in sports administration from Eastern Kentucky in 1981. Certified member of National Athletics Trainers Association, Alabama Athletic Trainers Association, American College of Sports Medicine and National Strength and Conditioning Association. Former president of World League Athletic Trainers Association and Alabama Athletic Trainers Association.

Arnold Gamber

Head Football Athletic Trainer

Joined Auburn Staff: July 1999

Responsibility: Head athletic trainer for football. Oversees care, prevention and rehabilitation of injuries for football team. Professional Experience: Head athletic trainer at Middle Tennessee State from 1997-99. Responsible for all aspects of sports medicine care for MTSU's 16 intercollegiate sports. Atlanta Falcons Assistant Athletic Trainer from 1994-97 and part-time assistant from 1985-93. Served as assistant athletic trainer at Georgia Tech from 1989-94. Was a host



trainer at Super Bowl XXVII in 1994. Peach Bowl host trainer 1991-94. Head Trainer for North Team at the Georgia High School Football All-Star Game from 1990-92.

Personal Information: Born Sept. 24, 1964. Married to the former Jamie Saddler of St. Martinville, La. Has one son, Christopher Britton, 11. Received B.S. in sports medicine from Valdosta State in 1986. Certified member of National Athletics Trainers Association. Member of Alabama Athletic Trainers Association and Southeast Athletics Trainers Association. Past President of the SEC Sports Medicine Committee. Served as President of Georgia Athletic Trainers Association from 1992-94.

Travis Johnston

Assistant Athletic Trainer

Joined Auburn Staff: August 2005

Responsibility: Assists head athletic trainer with care, prevention and rehabilitation of injuries for the Auburn football team.

Professional Experience: Spent two seasons working with the Auburn baseball team after spending two years as a graduate assistant with the AU softball and soccer teams. He earned his Masters of Education in Higher Administration Education and a minor in Sport Management from Auburn



in the spring of 2005, while also spending time at Presbyterian College where he was Associate Head Athletic Trainer from January until August. He had previously spent a year at PC as a post-graduate intern.

Personal Information: Born November 18, 1978. Native of Rock Hill, S.C. Earned B.S. in parks, recreation and tourism management with a concentration on health and fitness with a minor in business administration from Clemson in 2001. Received his Masters of Education in higher administration education and a minor in sport management from Auburn in 2004. Member of the National Athletic Trainers' Association, the Southeastern Athletic Trainers' Association and the Alabama Athletic Trainers' Association.

Karen Straub Stanton

Assistant Athletic Trainer

Joined Auburn Staff: August 2005

Responsibility: Assists head athletic trainer with care, prevention and rehabilitation of injuries for the Auburn football team.

Professional Experience: Associate Athletic Trainer and Clinical Coordinator at the University of West Alabama from 2001-2005. Responsible for all aspects of sport health care for UWA's 11 intercollegiate sports with primary responsibility for baseball, softball and football.



Director of Sports Medicine for CCPT in New Orleans from 2000-2001. Head Athletic Trainer at Marcos De Niza High School in Tempe, Arizona. Studentathletic trainer at the University of Georgia, graduating in 1998.

Personal Information: Born September 29, 1974. Native of Conyers, Georgia. Married to Nathan Stanton of Coffeen, Illinois. The couple had their first child, Nathan Ezra, in May, 2007. Earned B.S. in exercise science from the University of Georgia in 1998 and MS in Sport Health Care from the Arizona School of Health Science in 2000. Certified member of the National Athletic Trainers' Association, Southeast Athletic Trainers' Association, and the Alabama Athletic Trainers' Association.

Strength and Rehabilitation Center/Plainsman Park Physical Therapy

Auburn student-athletes enjoy the finest amenities with the \$3.5 million, 6,288 square-foot Strength and Rehabilitation Center that opened in January 2004.

The first floor of the state-of-the-art facility features a weight room and locker rooms utilized by many Auburn University teams. The second floor houses clinical offices for the Alabama Sports Medicine and Orthopaedic Center physicians, research space for the American Sports Medicine Institute, an x-ray suite and Plainsman Park Physical Therapy.

Plainsman Park Physical Therapy, under the direction of David Walsh, ATC, PT, is a service of Auburn University created to meet the rehab needs of Auburn University students and athletes as well as nationally-acclaimed professional athletes.

The entire building is dedicated to primarily addressing the medical and rehabilitative needs of all of Auburn University's student-athletes.





Auburn University Sports Medicine

Auburn Sports Medicine

Auburn athletes benefit greatly from the athletic department's association with Auburn Sports Medicine through the Andrews Sports Medicine and Orthopaedic Center and the Lemak Sports Medicine Institute. These organizations helps provide primary and orthopaedic health care for Auburn University's student-athletes.

The team includes Auburn team physician Dr. Michael Goodlett and two of the top orthopaedic surgeons in the country, Dr. James Andrews and Dr. Lawrence Lemak. Auburn Sports Medicine began its association with the Auburn University Athletic Department in 1993 and since then, has provided and coordinated health care for all of Auburn University's varsity sports.

Dr. Andrews and Dr. Lemak are founding members of both Alabama Sports Medicine and Orthopaedic Center (ASMOC) and the American Sports Medicine Institute (ASMI). ASMI is involved in research as well as the training of orthopaedic/sports medicine fellows through its fellowship program.

Dr. James R. Andrews

Orthopaedic Surgeon

Responsibility: Serves as orthopaedic surgeon and Co-Medical Director for Auburn student-athletes.

Professional Experience: A member of the Andrews Sports Medicine and Orthopaedic Center, Chairman of the Board of the American Sports Medicine Institute (ASMI) in Birmingham, Ala. and Medical Director of the Andrews Institute in Gulf Breeze, Fla. Has been mentor for more than 250 orthopaedic/sports medicine



fellows who have trained with him through the American Sports Medicine Institute. A member of the American Board of Orthopedic Surgery and the American Academy of Orthopedic Surgeons. Has been awarded a Doctor of Laws Degree from Livingston University, Doctor of Science Degree from Troy State and a Doctor of Science Degree from Louisiana State University. Currently serves as Senior Orthopaedic Consultant for the Washington Redskins, Medical Director for the Tampa Bay Devil Rays, and is Co-Medical Director for the Ladies Professional Golf Association.

Personal Information: Graduated from Louisiana State University in 1963 where he was Southeastern Conference indoor and outdoor pole vault champion. Completed medical school in 1967 and completed his orthopaedic residency at Tulane Medical School in 1972. Elected to the Alabama Sports Hall of Fame in 1992.

Dr. Michael D. Goodlett

Team Physician

Responsibility: Serves as Auburn University Sports Medicine team physician, overseeing all aspects of the daily sports medicine/primary care needs of all Auburn student-athletes. Coordinates care with the athletic training staff, local medical community, and Auburn University Medical Directors, Dr. Lawrence Lemak and Dr. James Andrews.



Professional Experience: A charter member of the American Medical Society for Sports Medicine. A

member of the American Sports Medicine Fellowship Society. Also affiliated with American Medical Society, Medical Association of the State of Alabama and Lee County Medical Society. An affiliate professor in Health and Human Performance at Auburn University. Was medical director at Etowah County Hospice Organization. Also worked at East Gadsden Clinic, was the Team Physician at Jacksonville State University and was director of Auburn University Health Center.

Personal Information: Married to the former Donna Webster of Tanner, Ala., and has two children, Haley and Hunter. Graduated summa cum laude from the University of North Alabama in Florence, Ala., with a bachelor of science in Chemistry. Graduated from the University of South Alabama College

of Medicine in Mobile, Ala. with a Doctor of Medicine. Family practice residency at University of Alabama-Birmingham/Baptist Memorial Hospital. Fellow, American Board of Family Practice. Certified Team Physician-American College of Sports Medicine.

Dr. Lawrence J. Lemak

Orthopaedic Surgeon

Responsibility: Orthopaedic surgeon and Co-Medical Director for Auburn student-athletes.

Professional Experience: Founder of Lemak Sports Medicine where he practices with his son David, who is also a Sports Medicine and Orthopaedic surgeon. As one of the founders and a member of the Board of Directors of the American Sports Medicine Institute (ASMI), he has played an integral role in sports medi-



cine arthroscopy research. His active role in sports medicine at the professional, collegiate, and high school levels led him to develop and serve as Chairman for the National Center for Sports Safety. He is an active member of the American Academy of Orthopaedic Surgeons, Arthroscopic Association of North Alabama, and American Orthopaedic Society for Sports medicine. Dr. Lemak currently serves as Team Physician for Auburn University, Samford University, Birmingham-Southern College, and Medical Director for Major League Soccer (MLS) and NFL Europe. He founded and serves as Chairman of the Alabama Sports Foundation and is a clinical assistant professor at the University of Alabama at Birmingham and the University of Virginia.

Personal Information: Graduated from the University of Alabama at Birmingham Medical School and completed an Orthopaedic Surgical residency at the University of Pittsburg. He was elected to the Alabama Sports Hall of Fame in 1977. He and his wife, Georgine have three sons, John J. Junior, who manages orthopaedic clinical trials, David, a Sports Medicine and Orthopedic surgeon, and Matthew, a business entrepreneur.

David Walsh

Manager of Plainsman Park Phyiscal Therapy

Joined Auburn Staff: September 2005

Responsibility: Oversees rehabilitation at Plainsman Park Physical Therapy.

Professional Experience: Director of the HealthSouth Physical Therapy Clinic at Auburn from 1998 until accepting current position. Was the Co-Curriculum Director and offisite physical therapy clinic director at East Tennessee State University from 1991-98. Served on the medical staff (track and field) for the 1996



Atlanta Olympic Games. Director and Chief Physical Therapist at Northside Hospital in Johnson City, Tenn., from 1990-91. Served as the director of Physical Therapy (rehabilitation services) at Doctor's Hospital in Columbus, Ga., from 1989-90. Was a staff physical therapist at the Hughston Sports Medicine Clinic in Columbus from 1988-89. An assistant athletic trainer for football, basketball and baseball at The Citadel (Charleston, S.C.) from 1985-88. Was a graduate assistant athletic trainer for football and track at Auburn (1984-85).

Personal Information: Born July 10, 1962, in Bluff City, Tenn. Married to the former Kelly Ladye of Columbus, Ga. Has one daughter, Emily Michelle. Earned B.S. in physical education/sports medicine from East Tennessee State in 1984. Earned Masters in Education from Auburn in 1985. B.S. in physical therapy from Medical University (Charleston, S.C.) in 1988. Is a certified member of the National Athletic Trainers Association. Current member of the American Physical Therapy Association and Alabama Athletic Trainers Association. Founding member of Mountain Empire Sports Medicine Society. Board appointed committee member to advocate working relationships between physical therapists and athletic trainers in 1992 in Nashville, Tenn.



Uniquely Auburn

Here's a quick look at what makes the Auburn football phenomena uniquely "Auburn."

All-America x 11

Jimmy "Red" Phillips made 11 All-America teams in 1957 before becoming an All-Pro with the Los Angeles Rams and Minnesota Vikings and leading the NFL in receiving in 1961.

Aubie


Auburn's award-winning mascot is a favorite for Tiger fans, both young and old. On the job since 1979, Aubie's existence began as a cartoon character drawn by Birmingham Post-Herald artist Phil Neel in 1959 for the Oct. 3, football game program.

Bacardi Bowl

Auburn's first bowl trip and the only bowl game to ever be played outside the United States. Auburn and Villanova battled to a 7-7 tie in Havana, Cuba on New Year's day in 1937. Billy Hitchcock scored the Tigers' only touchdown of the game on a 40-yard run.

Beard, Jeff

Garland Washington "Jeff" Beard could generally be considered the father of modern Auburn athletics. Serving as athletic director from 1951 through 1972, Beard hired legendary coach Ralph "Shug" Jordan, increased the capacity of what is now Jordan-Hare Stadium from 21,500 to 61,500 seats and is responsible for bringing Auburn's football games with Georgia Tech, Georgia and Tennessee to campus. His tenure also produced the basketball arena now named in his honor, the Wilbur Hutsell Track and Field complex and Sewell Hall. Beard is one of only six Auburn athletic directors who didn't serve as head football coach.



Bo Over the Top

Bo over the top

The climax to a 23-22 Auburn victory over Alabama in 1982 which broke a nine-year losing skid to the Crimson Tide. Bo Jackson's 1-yard leap over the Alabama goal line capped a 66-yard drive and set the stage for what Auburn people consider the Tigers' "coming out" party in the 1980s.

December 2, 1989

Alabama came to Auburn's Jordan-Hare Stadium for the first time in the history of the rivalry. Prior to that, all games in the series had been played at Birmingham's Legion Field since the series was resumed in

1948. A 30-20 Auburn victory settled the score of the game, but the cross-state journey for the Tide settled a score which had brewed for nearly a century in the hearts of Auburn people. Alabama coach Ray Perkins once said "it won't happen". On Dec. 2, 1989, it did.

The Deep South's Oldest Rivalry

Auburn and Georgia. It began on Feb. 20, 1892 at Piedmont Park in Atlanta. Since 1898 the Tigers and the Bulldogs have played every year, 110 meetings total, with the exception of 1943, when Auburn didn't field a team due to World War II. To date, Auburn leads the series 53-49-8.

Donahue, Mike

"Iron" Mike Donahue won 99 games in two different stints as Auburn's head coach, tying him with Pat Dye for second on the all-time Auburn victories list. Donahue's 1913 Southern Intercollegiate Athletic Association championship team not only went undefeated at 8-0, but did not allow a single point to be scored on them. On the flip side, his 1920 team averaged 42.5 points per game, despite being shut out twice. During his tenure, 38 players were named as All-Southern Conference. Donahue also served as the basketball, baseball and track coach as well athletic director.

Don't Make Us Go There

For years some of Auburn's chief rivals - Georgia, Tennessee, Georgia Tech and Alabama - never made it to The Plains. Auburn's "home" games with those schools were played in Montgomery, Mobile, Columbus and Birmingham. Athletic Director Jeff Beard changed all that starting in 1960. The Auburn-Georgia game was played in Columbus, Athens, Atlanta, Macon or Savannah from 1892 through 1959. In 1960 the Bulldogs finally came to Auburn and lost, 9-6. From 1906 until 1970 Auburn and Georgia Tech played in either Atlanta or Birmingham - 53 straight times in Atlanta - before the Yellow Jackets finally gave in and came to Auburn to lose 31-7. In a series that began in 1900, Tennessee finally played at Auburn in 1974, losing 21-0. In 1989, cross-state rival Alabama made the trip and left with a 30-20 defeat and dreams of an undefeated season ended.

Dye, Pat

Patrick Fain Dye won 99 games and four Southeastern Conference championships in 12 years as Auburn's head coach, but perhaps he will be remembered most for bringing Auburn's "home" game with Alabama to the Auburn campus on Dec. 2, 1989, a 30-20 Tiger victory. He also fielded such superstars as Bo Jackson, Kurt Crain and Tracy Rocker. Under his leadership as athletic director, Auburn football facilities were elevated to some of the finest in the nation with additions to Jordan-Hare Stadium increasing the seating capacity to 85,214 and 70 luxury suites. In 2005, Jordan-Hare's field was named in his honor.

Eleven and Ohhhhh!!!!!

In 1993, first-year coach Terry Bowden directed Auburn to its first undefeated, 11-win season while the Tigers suffered through the first year of NCAA imposed sanctions which kept AU off television and out of the bowl scene. The 11 wins in 1993 were the opening act of a 20-game winning streak which would set the Auburn record for consecutive victories.

The Entrance

The Auburn team began a new tradition in 2000, entering the field from the middle of the south end zone through a cloud of smoke.



Auburn players enter the field

Four in The First

Auburn set a Southeastern Conference record when four Tigers were selected in the first round of the 2005 NFL Draft. Ronnie Brown went second overall to Miami, Carnell Williams fifth to Tampa Bay, Carlos Rogers ninth to Washington and Jason Campbell 25th to the Redskins. Auburn became just the 11th school to have four players selected in the first round of the same draft. Meanwhile, the backfield of Brown, Campbell and Williams became the first to all be selected in the first round in the same year.



Uniquely Auburn

Hare, Cliff

Cliff Hare was a member of Auburn's first football team who went on to serve as chair of the Auburn Faculty Athletic Committee. Auburn's football stadium is named for the longtime professor and dean of the School of Chemistry. He served as president of the Southern Conference before the formation of the Southeastern Conference.

Heisman, John

The legendary coach for which college football's top honor is named coached at Auburn from 1895-99, posting a 12-4-2 record. Auburn is the only school where John Heisman coached to have a Heisman Trophy winner. Heisman left Auburn for Clemson and then Georgia Tech, where he lost 10 of 15 meetings with Auburn.

Heisman Trophy

Auburn has two. Pat Sullivan won the coveted award in 1971. Bo Jackson did the same in 1985.

Jordan, Ralph

Over the years no name has been more synonymous with Auburn football than Ralph "Shug" Jordan. The all-time winningest football coach at Auburn, Jordan won 176 games over a 25-year career on The Plains. A four-time Southeastern Conference coach of the Year, he was also named national coach of the year in 1957 after leading Auburn to its only football out-right national championship.

Jordan-Hare Stadium

Auburn's showcase football stadium which seats 87,451 with 70 luxury suites located between the lower level and upper deck on the East side of the stadium. The stadium was dedicated Nov. 30, 1939, with 7,500 seats that are now incorporated into the West stands. Ten years later 14,000 more seats were added and the stadium was named Cliff Hare Stadium, although only 12 home games were played there over that 10-year span. Additional seats were added in 1955, 1960 and 1970. The West upper deck was completed in 1980 and the East upper deck and suites were finished for the 1987 season. The facility was renamed Jordan-Hare Stadium in 1973.

Kick it Again

In September 2004, on its way to a perfect 13-0 season, Auburn played host to LSU just days after Hurricane Ivan swept through Alabama. Trailing 9-3, the

game came to a climax when Jason Campbell connected with Courtney Taylor with 1:14 to play, tying the score 9-9. The ensuing extra point was missed, but an LSU penalty allowed for another attempt. John Vaughn promptly nailed the second chance, giving the Tigers the 10-9 advantage and ensuring Auburn's place in the record books.

Lovelace Museum

Auburn's showcase of a rich athletic history is located of off the lobby area of the Auburn Athletic Complex. Opened in April 1996, the John B. Lovelace Museum and Hall of Honor features displays and interactive exhibits which takes visitors from the training table to the Olympic games with Auburn athletes past and present. The museum is open during regular business hours, from 9 a.m. to 5 p.m. on Saturdays and during most campus Auburn athletic events. Admission is free.



The 2004 SEC Champions posted Auburn's first-ever 13-0 sesason

Lupton, Frank

Frank Lupton, a halfback and captain of the 1892 football squad, scored the first touchdown and kicked the first conversion in Auburn football history in a 10-0 Auburn victory over Georgia on Feb. 20, 1892.

Nicknames

There is only one ... Tigers. There is no such thing as an Auburn War Eagle, an Auburn Plainsman or Plainsmen or an Auburn Lady Tiger. It is simply Tigers. "War Eagle" is a battle cry and The Plainsman is the name of Auburn's student newspaper.

Nix-to-Sanders

With starting quarterback Stan White lying in pain on the turf of Jordan-Hare Stadium and Auburn's undefeated season hanging in the balance against Alabama in 1993, sophomore quarterback Patrick Nix was summoned to the huddle to face a 4th-and-15 at the Alabama 35-yard line with Auburn trailing 14-5 and 6:09 left on the third quarter clock. Offensive coordinator Tommy Bowden relayed the call to the sidelines and "278Z Takeoff" would become a part of Auburn football lore. Nix, without a chance to loosen up, hung the ball up and receiver Frank Sanders pulled it down for a touchdown. Auburn went on to win 22-14.

Novo

The name of Auburn's golden eagle mascot. Nova is War Eagle VII and was introduced during halftime of Auburn's game against Georgia in 2006. Nova replaced Tiger, which served as War Eagle VI for 20 years, from 1986-2006.

Outland Trophy

Auburn players have won two. Zeke Smith won the first in 1958, Tracy Rocker the second in 1988. Rocker made it a clean sweep in 1988 by also winning the Lombardi Award.

Pat Dye Field

The turf at Jordan-Hare Stadium was officially named after Pat Dye, Auburn's Hall of Fame coach and athletics director, prior to the 2005 Iron Bowl. The Tigers posted a 99-39-4 record in 12 seasons under Dye from 1981-92, and won four SEC championships. Auburn's home games are now played at Pat Dye Field at Jordan-Hare Stadium.

Perfect in 2004

It began with a 31-0 win over Louisiana-Monroe and culminated with a 16-13 victory over Virginia Tech in the NOKIA Sugar Bowl. The 2004 season will be forever known as Auburn's Perfect Season, a year in which the Tigers defeated four top 10 teams en route to a No. 2 national finish, their highest since ending the season No. 1 in 1957. Auburn rode a high-powered offense and one of the nation's top defenses to its sixth-ever Southeastern Conference Championship and third straight bowl victory.

"Phantom of Union Springs"

Jimmy Hitchcock, a Union Springs, Ala., native, was Auburn's first football All-American. The "Phantom of Union Springs" was also a baseball All-American who later returned to coach and hold a position on the Auburn University Board of Trustees. He earned

his nickname, The Phantom, from his speed and ability to elude defenders on the football field. Auburn's baseball facility, Hitchcock Field at Plainsman Park, is named in honor of Jimmy and Billy Hitchcock, brothers who made a lasting impact on Auburn.



Uniquely Auburn

Picked off

Those who witnessed Auburn's 30-26 victory over LSU in 1994 saw one of the most bizarre finishes ever to a college football game. With LSU leading 23-9 going into the fourth quarter, Auburn safety Ken Alvis picked off an LSU pass and rambled 42 yards for a touchdown. Before the final horn sounded Fred Smith followed suit for 32 yards and a score, then Brian Robinson returned yet another pickoff for a 41-yard TD. In all, the Tigers intercepted five LSU passes in the fourth quarter to keep a 14-game winning streak alive.

Piedmont Park

The site of the first Auburn football game on Feb. 20, 1892, in Atlanta. Auburn defeated Georgia, 10-0, in that game, kicking off the oldest rivalry in the South. The Auburn and Georgia athletic departments held a joint ceremony at Piedmont Park on February 20, 1992, to commemorate the 100-year anniversary of football at both universities.

Petrie, Dr. George

Dr. George Petrie, a faculty member in the Agricultural and Mechanical College in



"Punt Bama Punt"

1892, organized and was the coach of Auburn's first football team. One of Auburn's academic buildings, Petrie Hall, was named in his honor.

"Punt Bama Punt"

Maybe the most famous and easily the most talked about Auburn-Alabama football game. Trailing 16-0 heading into the fourth quarter in the 1972 contest, Auburn's Gardner Jett made a field goal. Then lightning struck - twice.


Bill Newton blocked an Alabama punt and David Langner returned it 25 yards for an Auburn touchdown. Three minutes later Newton blocked another punt and Langner ran 20 yards for the score. The Tigers defeated the Tide 17-16.

Retired Jerseys

There are only three at Auburn; Pat Sullivan's 7, Terry Beasley's 88 and Bo Jackson's 34. Sullivan and Beasley's jerseys were retired following Sullivan's 1971 Heisman Trophy season and Jackson's jersey was retired as part of Auburn's football centennial celebration in 1992.

Sullivan-to-Beasley

Auburn's most prolific passing combination. From 1969 to 1971 Pat Sullivan and Terry Beasley connected for more than 2,500 passing yards and nearly 30 touchdowns. Thirty-four years after the end of their careers, both Sullivan and Beasley still hold Auburn's career passing and receiving records, respectively.



Terry Beasley and Pat Sullivan

Thorpe Award

Carlos Rogers won the award in 2004 after finishing with two interceptions, 10 pass breakups and 47 tackles. The award is given annually to the nation's top collegiate defensive back.

Tiger Walk

An Auburn tradition which began in the early 1960s when Auburn players would walk from Sewell Hall to the football stadium and fans would line Donahue Drive to wish them well. Over the years Tiger Walk has grown into a major part of game day at Auburn, so much so that it is listed on the players' game weekend itinerary. The largest Tiger Walk is believed to have taken place prior to the 1989 Alabama game when more than 20,000 well wishers lined the street. Every Tiger Walk prior to home games draws thousands, and, over the last couple of years the Tiger Walk has become a standard as Auburn football players enter stadiums on the road. Tiger Walk is two hours before kickoff for every game.



Rolling Toomer's Corrner

Toomer's Corner

The center of town where the Auburn University campus meets the City of Auburn. Toomer's Corner, where College Street intersects Magnolia Avenue, has long been the gathering place for Auburn athletic celebrations. After any football win, and significant victories in other sports, Auburn students and citizens alike join forces to "roll" the trees (and anything else that doesn't move) at Toomer's Corner with toilet tissue. Celebrations after significant football victories can go on for hours and leave the heart of town looking like a blizzard passed through.

Toomer's Drug Store

An Auburn landmark at the corner of College and Magnolia reputed to serve the best lemonade in the country. It is Auburn legend that John Heisman used to frequent Toomer's Drugs for a taste of the now-famous lemonade.

Walk-ons

Auburn has a long and storied past of football walk-ons who have gone on to very successful football careers. One success story belongs to former three-time All-Pro and Defensive MVP (1995) defensive end Kevin Greene. After being cut once, Greene walked on at Auburn a second time and made the team. He went on to play 15 seasons in the NFL.

"War Eagle"

Auburn's battle cry, not Auburn's nickname. There are several legends concerning the origin of the War Eagle battle cry, dating back to 1864 and the Civil War at the Battle of the Wilderness in Virginia.



The Fable of War Eagle

According to legend, football and the cry of "War Eagle" came to Auburn the same day.

It was Feb. 20, 1892, the day Auburn and Georgia met in the first game of the longest continuous football rivalry in the Deep South.

The story actually began before that. That first Auburn-Georgia game was only the culmination. It began in 1864 at the Battle of the Wilderness in Virginia.

An Auburn student had gone off to fight with Robert E. Lee and the Confederate troops. He was with them on the worst day of the long and fierce battle.

He was wounded, and when the armies retreated to their respective lines, he was left on the battlefield for dead. When he regained consciousness, there were only two living things as far as he could see, himself and a baby eagle.

Brought together by their common bond of misery, the soldier took the wounded bird with him and nursed him back to health. When he returned to Auburn after the war, the eagle came with him.

The student-turned-soldier came back to Auburn and ultimately became a member of the faculty. He was there that day in Atlanta's Piedmont Park when Auburn and Georgia met in what would now be called "The Game of the Century." As usual, the eagle-called War Eagle because of the circumstances under which he was found-was there with him.

When Auburn scored the first touchdown the old eagle broke free from its master and began to soar above the field. Auburn people looked skyward, saw the familiar figure, and shouted "War Eagle."

At the end of the game which Auburn won 10-0, the old eagle collapsed and died, presumably having given his all in pursuit of victory for Auburn. War Eagle's body may have died that day, but his spirit lives forever in the hearts of Auburn people who love to stand and shout "War-r-r-r Eagle" long into the night following an Auburn victory.

The facts of this legend cannot be authenticated, but it makes a good story and is the one most used to describe how the "War Eagle" battle cry



became associated with Auburn teams.

Auburn teams are known as "The Auburn Tigers," but the cry of Auburn faithful is ever the same: "War-r-r-r Eagle!"

Nova, War Eagle VII, was formally introduced as Auburn's newest symbol in November 2006. Hatched at the Montgomery Zoo in 1999, Nova, a male Golden Eagle, came to Auburn in 2000 and flew for the first time as Auburn took on Kentucky in 2004.

War Eagle V, which had represented Auburn for five seasons, died just days prior to the 1986 season-opener. Following a nationwide search for the perfect eagle, War Eagle VI was located at Land Between the Lakes, Ky. The female golden eagle, Tiger, underwent numerous tests and conditioning programs at the Auburn Vet School before making its debut at the Georgia game on Nov. 15, 1986 in Auburn.

Editor's Note: Jim Phillips, former Plainsman editor, wrote this version of the fable of War Eagle in the late 1950s.

Auburn Nickname Explanation

Auburn's nickname is the TIGERS.

Auburn's battle cry is "WAR EAGLE!"

Through the years, these two Auburn terms have often been used interchangeably and incorrectly. There are hats and T-shirts with Auburn War Eagles on them. Even the news media has been known to refer to an Auburn team as the War Eagles or to an Auburn player as a War Eagle.

In fact, when the Tigers play a game on the road, there is often an article written in the local paper wondering why Auburn has three nicknames – the Auburn Tigers, the Auburn War Eagles and the Auburn Plainsmen.

To set the record straight, Auburn has only \underline{one} nickname – \underline{the} Auburn Tigers.

"War Eagle" is a battle cry, used by Auburn fans in the same manner Alabama fans yell "Roll Tide!" and Arkansas fans yell "Sooie Pig!" You never hear Alabama referred to as the Alabama Roll Tides or Arkansas as the Arkansas Sooie Pigs, and to call Auburn teams the Auburn War Eagles would be just as incorrect. The battle cry "War Eagle" should never have an "s" on the end of it.

The nickname "Tigers" comes from a line in Oliver Goldsmith's poem, "The Deserted Village," published in May 1770, "where crouching tigers wait their hapless prey.".

The term "Plainsmen" comes from a line in that same Goldsmith poem, "Sweet Auburn, loveliest (sic) village of the plain.". Since Auburn athletes were, in the early days, men from the Plains, it was only natural for newspaper headline writers to shorten that to "Plainsmen."

It may be confusing to an outsider, but to Auburn people, it is very simple. That's why War Eagle VII, Auburn's golden eagle symbol, is named Nova!

War Eagle (Fight Song)

War .. Eagle, fly down the field, Ever to conquer, never to yield War .. Eagle fearless and true. Fight on, you orange and blue.

Go! Go! Go!

On to vic'try, strike up the band,

Give 'em hell, give 'em hell.

Stand up and yell, Hey! War .. Eagle, win for Auburn,

Power of Dixie Land!



Auburn's Mascot, "Aubie"

Aubie -

Aubie, Auburn's costumed Tiger mascot, is in his 29th year as a spirit leader and goodwill ambassador for Auburn University.

A popular character among Auburn fans and one of the more animated mascots in the country, Aubie has been on the job since 1979.

Aubie's existence began as a cartoon character that first appeared on the Auburn/Hardin-Simmons football program cover on Oct. 3, 1959. Birmingham Post-Herald artist Phil Neel created the cartoon Tiger who continued to adorn Auburn program covers for 18 years.

Aubie's look changed through the years. In 1962, he began to stand upright and the next year, 1963, wore clothes for the first time-a-blue tie and straw hat.

Aubie's appearances on game programs proved to be somewhat of a good luck charm for Coach Ralph "Shug" Jordan's teams. The Tigers were victorious in the first nine games he graced the cover and, in his first six years, Auburn posted a 23-2-1 home record. Auburn's home record during the 18 years Aubie served as cover tiger was 63-16-2.

Aubie's last appearance on the game program cover was October 23, 1976, when Auburn downed Florida State, 31-19, but Aubie returned to Auburn's cover against Alabama on Nov. 30, 1991, Auburn's last home game at Legion Field.

In 1979, Aubie came to life at the Southeastern Conference basketball tournament. James Lloyd, Auburn spirit director for the Student Government Association, with help from the Alumni Association, contacted Brooks-Van Horn Costumes in New York, N.Y. The company was provided with copies of the 1961 Auburn-Alabama and 1962 Auburn-Georgia Tech game programs to use for reference in creating a costume of the cartoon character. The firm, which also provided costumes for Walt Disney, designed and produced a Tiger costume for \$1,350. Individual contributions from various Auburn clubs, alumni and friends helped pay for the first costume.

Aubie proudly marched into the Birmingham-Jefferson Civic Center on Feb. 28, 1979, and helped lead first-year Auburn coach Sonny Smith's team to an upset of Vanderbilt. The following day, Aubie returned to the arena and the Tigers surprised Georgia in the longest game in SEC tournament history, four overtimes. Before the weekend was complete, Aubie helped lead the ninth-place team in the regular season to the semifinals of the tournament.

Aubie was selected as the nation's No. 1 college mascot in 1990-91 by the Universal Cheerleader Association as Chris Wood, Mike Jernigan and Rob Thomson represented Aubie in the suit. And the 1994-95 Aubies, Trey Humphreys, Mike Murphy, and Billy Stephens, received No. 1 college mascot again. In 1995-96, the three Aubies, Billy Stephens (head Aubie) of Metarie, La., along with Mike Griffin and Josh Agerton, both of Auburn, claimed the title again. In 1998-99, the Aubie's, J.G. Carver (head Aubie) of Huntsville, Eric Krausse of Chesterfield, Va., and Brannon McKim of Montgomery captured Auburn's fourth national championship. Aubie's fifth national championship was awarded in 2002-03, with the following students representing Aubie in the suit- Taylor Griswold (head Aubie) from Montgomery, Jeremy Legg from Franklin, Tenn., and Trey Mock from Marietta, Ga. The most recent championship was brought home in 2005-06 by Evan Thomas, (head Aubie) from Dothan, David Smith from Ozark and Chris Delvizis from Brentwood, Tenn.

Along with Aubie's six national championships he was the first collegiate mas-

Aubie Facts:

First Year as Costumed Mascot: 1979 First Costume Designer: Brooks-Van Horn

Costumes, New York, N.Y.

Other Costume Designers: Bienville

Costumes, Mobile, Ala.; BTS Productions, Auburn.

First Appearance: Auburn men's basketball vs. Vanderbilt, February 28, 1979 at SEC Tournament at Birmingham County Civic Center **National Championships:** 1991, 1995, 1996, 1999, 2003, 2006

Mascot Hall of Fame Inductee: August 15, 2006

Capital One All-American Mascot Team: 2003, 2004, 2005, 2006 Current Aubies: Justin Shugart (head Aubie), Fairhope; Brandon

Bodie, Mobile; Michael Young, Cumming, Ga.



cot inducted into the Mascot Hall of Fame. Aubie received this honor at an induction ceremony held in Philadelphia on August 15, 2006, with the following students representing Aubie in the suit- Chris Delvizis (Head Aubie) of Brentwood, Tenn., Justin Shugart of Fairhope and Shelton Tate of Spartanburg, S.C.

This year's Aubie's are Justin Shugart (Head Aubie) of Fairhope, Brandon Bodie of Mobile, and Michael Young of Cumming, Ga.

The Alma Mater

On the rolling plains of Dixie 'Neath its sun-kissed sky, Proudly stands, our Alma Mater Banners high.

To thy name we'll sing thy praise, From hearts that love so true, And pledge to thee our Loyalty and ages through.

We hail thee, Auburn, and we vow To work for thy just fame, And hold in memory as we do now Thy cherished name.

Hear thy student voices swelling, Echoes strong and clear, Adding laurels to thy fame Enshrined so dear. From thy hallowed halls we'll part, And bid thee sad adieu; Thy sacred trust we'll bear with us The ages through.

We hail thee, Auburn, and we vow To work for thy just fame, And hold in memory as we do now Thy cherished name.

Composed by Bill Wood, 1942 Word revision, 1960

The Auburn Creed

I believe that this is a practical world and that I can count only on what I earn. Therefore, I believe in work, hard work.

I believe in education, which gives me the knowledge to work wisely and trains my mind and my hands to work skillfully.

I believe in honesty and truthfulness, without which I cannot win the respect and confidence of my fellowmen.

I believe in a sound mind, in a sound body and a spirit that is not afraid, and in clean sports that develop these qualities.

I believe in obedience to law because it protects the rights of all.

I believe in the human touch, which cultivates sympathy with my fellowmen and mutual helpfulness and brings happiness for all.

I believe in my Country, because it is a land of freedom and because it is my own home, and that I can best serve that country by "doing justly, loving mercy, and walking humbly with my God."

And because Auburn men and women believe in these things, I believe in Auburn and love it.

-George Petrie Auburn's First Football Coach



Auburn's Symbols

Nova/Tiger/Spirit

For over 100 years, eagles have been associated with Auburn University's football program. From a static presence on the sidelines to rousing flights over the field, WAR EAGLE has become an Auburn icon.

The role of Auburn University's eagles is to promote wildlife conservation as a part of the education initiatives of the U.S. Fish & Wildlife Service and the College of Veterinary Medicine's Southeastern Raptor Center. The USF&WS permits the Raptor Center to house eagles and use them on hundreds of educational presentations each year – including Auburn's home football games. Currently, three flighted eagles and numerous other non-releasable raptors are used for these educational programs. Eagles stir emotions in many people as they have come to symbolize strength, power and courage as well as other important values such as freedom, American heritage and the preservation of our environment. Golden Eagles Tiger (War Eagle VI), Nova

(War Eagle VII) and Spirit (a Bald Eagle) are the eagles who have inspired football fans with their graceful flights over Jordan-Hare Stadium.

Tiger was hatched in captivity in 1980 and came to live at Auburn University in 1986. A frequent sideline fixture, she made her first free flight at the Wyoming game on August 31st, 2000. Since then, she has flown prior to many games as well as at educational programs and the 2002 Winter Olympics. At the Georgia game in November 2006, Tiger made her last stadium flight and is now "retired." A halftime ceremony at that game recognized her contributions to the Auburn community and to the USF&WS conservation mission. Golden Eagle Nova was then inaugurated as War Eagle VII. Tiger will continue to appear at some educational presentations and is doing well despite a diagnosis of skin cancer in 2006. Tiger has already outlived the average lifespan for a Golden Eagle.

Although not titled War Eagle VII until November 2006, Nova's first pre-game flight was at the Kentucky game in 2004. Nova was hatched in 1999 at the Montgomery Zoo and came to Auburn in 2000. Nova looks similar to Tiger but has a smaller stature because he is a male. In many raptors, the females are noticeably larger. Like Tiger, Nova appears in scores of educational programs every year.

Spirit is the only Bald Eagle that has ever flown in Jordan-Hare Stadium. His first game flight was in 2001. You can recognize Spirit soaring before kickoff because unlike the Golden Eagles, Spirit has bright white head and tail feathers. In 1995, Spirit was discovered as an injured fledgling in Florida. He came to Auburn in 1998 and joined the educational collection at the Raptor Center. Due to a damaged beak, he is not releasable. Bald Eagles are found throughout Alabama and wild ones can sometimes be seen soaring in Auburn skies.

In the 1970's, a group from Auburn's College of Veterinary Medicine began an intensive effort to treat and rehabilitate injured raptors. This initiative led to the creation of what is now known as the Southeastern Raptor Center. The SRC is the oldest and only full-service medical and surgical wildlife rehabilitation facility in the Southeast dedicated solely to birds of prey. SRC is supported by the College of Veterinary Medicine and is a non-profit organization that depends upon public and private contributions to accomplish its mission. Hundreds of educational programs per year for schools and other groups help to generate these funds.

The Southeastern Raptor Center's mission is to rehabilitate and release injured and orphaned birds of prey, educate the public about the role and importance of raptors, and to research raptor-related issues. At



Nova during a pre-game flight at Jordan-Hare Stadium

SRC, birds of prey (such as hawks, owls, eagles and falcons) are admitted with a variety of injuries and ailments. Many birds are rehabilitated and released. When release is not an option, the bird may become a permanent resident of the center or transfer to another licensed educational facility.

If you locate an injured raptor, call your local conservation officer or the College of Veterinary Medicine at 844-4690. Raptors should be handled with caution and brought to the emergency door of the Small Animal Clinic. To inquire about scheduling an educational program for your group, call 844-6943 or visit www.auburn.edu/raptor.

Nova's Facts:

Title: War Eagle VII

Type of Bird: Golden Eagle (Aquila chrysaetos)

Hatch Year: 1999 Weight: 9 pounds Favorite Food: Rodents Talon Length: 2 inches

Tiger's Facts:

Title: War Eagle VI

Type of Bird: Golden Eagle (Aquila chrysaetos)

Hatch Year: 1980 Weight: 10 pounds

Habitat: Mountains and open plains

Wingspan: 6.7 feet

Spirit's Facts:

Title: American Emblem

Type of Bird: Bald Eagle (Haliaeetus leucocephalus)

Weight: 9 pounds

Habitat: Open water and wetlands

Favorite Food: Fish

For More Information:

Call (334) 844-6943 or visit the web site at:

www.auburn.edu/raptor



Alphabetical Roster

27	N.	D.	***	¥17.	**		Di di li	Y (YILGI ID I GI I)
No 87	Name Cole Bennett	Pos.	Ht. 6-4	Wt. 258	Yr. Sr.	Exp. 3L	Birthdate 3/14/84	Hometown (High School/Previous School) Dalton, GA (Dalton)
66	Mike Berry	OL	6-3	314	RFr.	RS	8/9/88	Antioch, TN (Brentwood Academy)
84	Montez Billings	WR	6-2	190	So.	1L	6/15/86	Pelham, AL (Pelham)
10	Tray Blackmon	LB	6-0	223	So.	1L	10/20/85	LaGrange, GA (LaGrange)
93	Mike Blanc	DL	6-4	289	RFr.	RS	4/13/87	Pompano Beach, FL (Deerfield Beach)
68	Jason Bosley	OL	6-4	292	Jr.	2L	12/9/85	Huntsville, AL (Grissom)
33	Eric Brock	SS	6-1	209	Sr.	3L	4/4/85	Alexander City, AL (Benjamin Russell)
18	Kodi Burns	QB	6-1	199	Fr.	HS	12/24/88	Fort Smith, AR (Northside)
17	Josh Bynes	LB	6-2	222	Fr.	HS	8/24/89	Lauderdale Lakes, FL (Boyd Anderson)
18	Wes Byrum	K	6-1	213	Fr.	HS	3/18/89	Fort Lauderdale, FL (St. Thomas Aquinas)
37	Brett Carr	DB	6-2	194	So.	SQ	12/12/86	Niceville, FL (Niceville)
85	Quindarius Carr	WR	6-1	169	Fr.	HS	5/1/89	Huntsville, AL (Huntsville)
45	Antoine Carter	DE	6-4	226	Fr.	HS	12/21/89	Ft. Lauderdale, FL (Dillard)
19 63	Neil Caudle Rick Cherry	QB DS	6-3 6-2	198 229	RFr. RFr.	RS RS	5/19/88 9/11/87	Hoover, AL (Spain Park) Ocala, FL (Trinity Catholic)
98	Zach Clayton	DL	6-3	281	RF1.	RS	1/1/88	Opelika, AL (Opelika)
52	Antonio Coleman	DE	6-2	243	So.	1L	9/1/86	Mobile, AL (Williamson)
79	Jared Cooper	OL	6-4	296	Fr.	HS	9/4/88	Brewton, AL (W.S. Neal)
58	Kyle Coulahan	OL	6-4	305	Fr.	HS	3/4/88	Pensacola, FL (Pensacola Catholic)
12	Brandon Cox	QB	6-2	207	Sr.	3L	10/31/83	Trussville, AL (Hewitt Trussville)
70	Antwoin Daniels	OT	6-5	287	Jr.	2L	4/4/86	Forsyth, GA (Mary Persons)
9	Tristan Davis	RB	5-10	210	Jr.	2L	5/5/86	East Point, GA (Tri-Cities)
99	Tez Doolittle	NG	6-3	294	Sr.	2L	12/18/84	Opelika, AL (Opelika)
30	John Douglas	RB	6-2	220	Fr.	HS	6/14/89	Augusta, GA (St. Thomas Aquinas)
77	King Dunlap	OT	6-8	312	Sr.	3L	9/9/85	Brentwood, TN (Brentwood Academy)
3	Robert Dunn	WR	6-0	175	Jr.	2L	5/22/86	Augusta, GA (Laney)
53	Bart Eddins	OL	6-4	294	RFr.	RS	9/4/87	Montgomery, AL (Trinity Presbyterian)
11	Steven Ensminger	QB	6-2	223	RFr.	RS	7/24/87	West Monroe, LA (West Monroe)
4	Zac Etheridge	SS LB	5-11	200	RFr.	RS 2L	7/6/88 10/9/85	Troy, AL (Charles Henderson)
<u>59</u> 27	Chris Evans Mario Fannin	RB	6-0 5-11	221	Jr. RFr.	RS	12/4/87	Prichard, AL (Blount) Hampton, GA (Lovejoy)
65	Nathan Farrow	OG	6-3	299	Jr.	1L	12/24/85	Birmingham, AL (Clay-Chalkville)
14	Lorenzo Ferguson	DB	6-2	204	Jr.	2L	10/3/85	Miami, FL (Southridge)
16	Blake Field	QB	6-2	202	Jr.	2L	12/2/84	Thomasville, GA (North Florida Christian)
	Eltoro Freeman	LB	5-11	199	Fr.	HS	5/7/89	Alexander City, AL (Benjamin Russell)
26	Steve Gandy	LB	6-1	208	Jr.	2L	2/13/86	Waynesboro, MS (Wayne County)
22	Zach Gilbert	DB	5-10	188	Sr.	3L	3/27/85	Florence, AL (Bradshaw)
49	Michael Goggans	DE	6-3	258	RFr.	RS	8/4/88	Alexander City, AL (Benjamin Russell)
78	Oscar Gonzalez	OL	6-7	292	So.	1L	10/16/85	Hialeah, FL (Hialeah)
38	Ross Gornall	K	5-11	201	RFr.	RS	10/15/87	Jupiter, FL (Palm Beach Gardens)
71	Tyronne Green	OL	6-2	308	Jr.	2L	4/6/86	Pensacola, FL (Woodham)
90	A.J. Greene	DE	6-5	264	Fr.	HS	9/25/89	Brentwood, TN (Brentwood Academy)
54	Quentin Groves	DE	6-3	254	Sr. Sr.	3L 2L	7/5/84	Greenville, MS (Weston) Lakeland, FL (George Jenkins)
93 56	Brandon Haley Courtney Harden	DE LB	6-3 6-0	246 227	Jr.	2L 2L	1/11/85 5/18/85	Leighton, AL (Colbert County)
28	Bo Harris	LB	6-2	226	Fr.	HS	8/13/87	Conyers, GA (Milford Academy)
72	Leon Hart	OL	6-4	302	Sr.	3L	1/26/86	Columbia, SC (Spring Valley)
67	Michael Hatter	OL	6-3	289	So.	1L	11/9/85	Snellville, GA (St. Pius X)
13	Tim Hawthorne	WR	6-3	209	RFr.	RS	10/23/87	Homewood, AL (Homewood)
39	Josh Hebert	DB	5-10	191	Sr.	2L	10/11/84	Houston, TX (Klein)
47	Adam Herring	LB	6-1	210	Fr.	HS	5/1/89	Springdale, AR (Shiloh Christian)
57	Byron Isom	OL	6-3	284	RFr.	RS	6/10/88	Jonesboro, GA (Lovejoy)
55	Merrill Johnson	LB	6-0	209	Jr.	2L	11/22/85	Butler, AL (Choctaw County)
16	Zach Kutch	K	5-9	172	Jr.	1L	12/19/85	Milton, FL (Milton)
20	Patrick Lee	DB	6-0	201	Sr.	3L	2/20/84	Miami, FL (Christopher Columbus)
1	Brad Lester	RB	5-11	194	Jr.	2L	10/24/85	Lilburn, GA (Parkview)
94 75	Sen'Derrick Marks	DE	6-1	291	So.	1L	2/23/87	Mobile, AL (Vigor)
75 4	Andrew McCain	OT	6-6	296	So.	1L	8/27/86	Birmingham, AL (Briarwood Christian)
6 83	Walter McFadden Gabe McKenzie	DB TE	6-0 6-4	175 249	So. So.	1L 1L	1/21/87 8/9/86	Pompano Beach, FL (Ely) Mobile, AL (Davidson)
83 5	Michael McNeil	DB	6-4 6-2	249	50. Fr.	HS	3/2/89	Mobile, AL (Davidson) Mobile, AL (Davidson)
51	Bryant Miller	DL DL	6-4	267	RFr.	RS	4/22/88	Miami, FL (Miami Central)
20	Matthew Motley	Н	5-10	169	Sr.	2L	3/7/85	Opelika, AL (Opelika)
69	Rudy Odom	OL	6-3	285	So.	SQ	4/2/87	Mandeville, LA (Fontainebleau)
	•					-		,



Alphabetical Roster

No	Name	Pos.	Ht.	Wt.	Yr.	Exp.	Birthdate	Hometown (High School/Previous School)	
31	Danny Perry	FB	6-2	244	Sr.	3L	12/21/84	Auburn, AL (Auburn)	
8	Jerraud Powers	DB	5-9	183	So.	1L	7/19/87	Decatur, AL (Decatur)	
50	Ryan Pugh	OL	6-4	282	Fr.	HS	12/4/88	Hoover, AL (Hoover)	
76	Chaz Ramsey	OL	6-4	284	Fr.	HS	8/22/88	Madison, MS (Madison Central)	
91	Jermacus Ricks	DL	6-4	289	So.	1L	6/6/87	Muscle Shoals, AL (Colbert County)	
15	Prechae Rodriguez	WR	6-4	208	Sr.	2L	1/21/85	Tampa, FL (Jefferson/Coffeyville JC)	
21	Alex Rose	WR	6-2	185	RFr.	RS	9/6/87	Jacksonville, FL (First Coast)	
41	Darrell Roseman	DL	6-4	260	RFr.	RS	9/27/87	Dunedin, FL (Dunedin)	
2	Aairon Savage	FS	5-11	188	So.	1L	12/29/86	Albany, GA (Westover)	
56	Jacob Shirey	LB	6-0	219	So.	SQ	8/14/86	Fort Payne, AL (Fort Payne)	
60	Robert Shiver	DS	6-3	216	So.	1L	8/4/85	Thomasville, GA (Brookwood)	
4	Ryan Shoemaker	P	6-0	188	RFr.	RS	1/22/88	Birmingham, AL (Oak Mountain)	
28	Blake Shrader	SS	5-10	191	Jr.	2L	11/20/85	Stevenson, AL (North Jackson)	
95	Pat Sims	DT	6-4	316	Jr.	1L	1/29/85	Ft. Lauderdale, FL (Dillard)	
11	Michael Slade	DB	6-2	177	Fr.	HS	4/12/89	Tallahassee, FL (Lincoln)	
86	Chris Slaughter	WR	6-3	180	Fr.	HS	12/19/86	Fort Valley, GA (Hargrave Military Academy)	
35	Brent Slusher	TE	6-3	217	Fr.	HS	6/22/88	Pineville, KY (Bell County)	
80	Rodgeriqus Smith	WR	6-0	188	Jr.	2L	9/8/85	Snellville, GA (South Gwinnett)	
46	Craig Stevens	LB	6-2	219	RFr.	RS	1/19/88	Tallahassee, FL (Lincoln)	
32	Carl Stewart	RB	6-2	229	Sr.	3L	5/30/85	Alcoa, TN (Maryville)	
82	James Swinton	WR	6-0	177	Jr.	1L	8/20/86	Tucker, GA (Tucker)	
44	Ben Tate	RB	5-11	211	So.	1L	8/21/88	Newark, MD (Snow Hill)	
97	Josh Thompson	NG	6-0	301	Sr.	3L	3/15/85	Statesboro, GA (Statesboro)	
74	Lee Tilley	OL	6-7	286	RFr.	RS	8/2/86	Columbus, OH (Franklin Heights)	
65	Jackson Timmerman	OL	6-0	276	RFr.	RS	4/14/87	Rehobeth, LA (Rehobeth)	
5	Tommy Trott	TE	6-5	251	So.	1L	9/17/86	Montgomery, AL (Trinity Presbyterian)	
17	Jonathan Vickers	DB	6-2	207	Jr.	SQ	7/8/85	Athens, AL (Athens)	
24	Jonathan Wilhite	DB	5-11	185	Sr.	2L	2/23/84	Monroe, LA (Ouachita/Butler County JC)	
	Ryan Williams	DB	5-11	182	Fr.	HS	5/12/89	Mobile, AL (B.C. Rain)	
48	Bailey Woods	TE	6-6	239	Fr.	HS	12/4/88	Marietta, GA (Walton)	
81	Terrell Zachery	WR	6-1	205	RFr.	RS	8/2/87	Wadley, AL (Wadley)	
73	Lee Ziemba	OL	6-8	297	Fr.	HS	3/29/89	Rogers, AR (Rogers)	
								· · · · · · · · · · · · · · · · · · ·	

KEY - HS: High School; RS: Red-shirted; JC: Junior College; TR: Transfer; SQ-Squad member: L: Letters earned

				2007 Aul	burn Footbo	all Nu	merical Roster				
NO	NAME	POS.	NO	NAME	POS.	NO	NAME	POS.	NO	NAME	POS.
1	Brad Lester	RB	20	Matthew Motley	Н	52	Antonio Coleman	DE	78	Oscar Gonzalez	OL
2	Aairon Savage	FS	21	Alex Rose	WR	53	Bart Eddins	OL	79	Jared Cooper	OL
3	Robert Dunn	WR	22	Zach Gilbert	DB	54	Quentin Groves	DE	80	Rodgeriqus Smith	WR
4	Zac Etheridge	SS	24	Jonathan Wilhite	DB	55	Merrill Johnson	LB	81	Terrell Zachery	WR
4	Ryan Shoemaker	P	26	Steve Gandy	LB	56	Courtney Harden	LB	82	James Swinton	WR
5	Tommy Trott	TE	27	Mario Fannin	RB	56	Jacob Shirey	LB	83	Gabe McKenzie	TE
5	Michael McNeil	DB	28	Blake Shrader	SS	57	Byron Isom	OL	84	Montez Billings	WR
6	Walter McFadden	DB	28	Bo Harris	LB	58	Kyle Coulahan	OL	85	Quindarius Carr	WR
8	Jerraud Powers	DB	30	John Douglas	RB	59	Chris Evans	LB	86	Chris Slaughter	WR
9	Tristan Davis	RB	31	Danny Perry	FB	60	Robert Shiver	DS	87	Cole Bennett	TE
10	Tray Blackmon	LB	32	Carl Stewart	RB	63	Rick Cherry	DS	90	A.J. Greene	DE
11	Steven Ensminger	QB	33	Eric Brock	SS	65	Nathan Farrow	OG	91	Jermarcus Ricks	DL
11	Michael Slade	DB	35	Brent Slusher	TE	65	Jackson Timmerman	OL	93	Mike Blanc	DL
12	Brandon Cox	QB	37	Brett Carr	DB	66	Mike Berry	OL	93	Brandon Haley	DE
13	Tim Hawthorne	WR	38	Ross Gornall	K	67	Michael Hatter	OL	94	Sen'Derrick Marks	DE
14	Lorenzo Ferguson	DB	39	Josh Hebert	DB	68	Jason Bosley	OL	95	Pat Sims	DT
15	Prechae Rodriguez	WR	41	Darrell Roseman	DL	69	Rudy Odom	OL	97	Josh Thompson	NG
16	Blake Field	QB	44	Ben Tate	RB	70	Antwoin Daniels	OT	98	Zach Clayton	DL
16	Zach Kutch	K	45	Antoine Carter	DE	71	Tyronne Green	OL	99	Tez Doolittle	NG
17	Josh Bynes	LB	46	Craig Stevens	LB	72	Leon Hart	OL		Eltoro Freeman	LB
17	Jonathan Vickers	DB	47	Adam Herring	LB	73	Lee Ziemba	OL		Ryan Williams	DB
18	Kodi Burns	QB	48	Bailey Woods	TE	74	Lee Tilley	OL			
18	Wes Byrum	K	49	Michael Goggans	DE	75	Andrew McCain	OT			
19	Neil Caudle	QB	50	Ryan Pugh	OL	76	Chaz Ramsey	OL			
20	Patrick Lee	DB	51	Bryant Miller	DL	77	King Dunlap	OT			



Numerical Roster

	N		***	¥17.	**		Di di Li	W. (W.101 UD.)
No 1	Name Brad Lester	Pos.	Ht. 5-11	Wt. 194	Yr. Jr.	Exp.	Birthdate	Hometown (High School/Previous School) Lilburn, GA (Parkview)
2	Aairon Savage	FS	5-11	188	So.	2L 1L	10/24/85 12/29/86	Albany, GA (Westover)
3	Robert Dunn	WR	6-0	175	Jr.	2L	5/22/86	Augusta, GA (Westover) Augusta, GA (Laney)
4	Zac Etheridge	SS	5-11	200	RFr.	RS	7/6/88	Troy, AL (Charles Henderson)
4	Ryan Shoemaker	P	6-0	188	RFr.	RS	1/22/88	Birmingham, AL (Oak Mountain)
5	Tommy Trott	TE	6-5	251	So.	1L	9/17/86	Montgomery, AL (Trinity Presbyterian)
5	Michael McNeil	DB	6-2	208	Fr.	HS	3/2/89	Mobile, AL (Davidson)
6	Walter McFadden	DB	6-0	175	So.	1L	1/21/87	Pompano Beach, FL (Ely)
8	Jerraud Powers	DB	5-9	183	So.	1L	7/19/87	Decatur, AL (Decatur)
9	Tristan Davis	RB	5-10	210	Jr.	2L	5/5/86	East Point, GA (Tri-Cities)
10	Tray Blackmon	LB	6-0	223	So.	1L	10/20/85	LaGrange, GA (LaGrange)
11	Steven Ensminger	QB	6-2	223	RFr.	RS	7/24/87	West Monroe, LA (West Monroe)
11	Michael Slade	DB	6-2	177	Fr.	HS	4/12/89	Tallahassee, FL (Lincoln)
12	Brandon Cox	QB	6-2	207	Sr.	3L	10/31/83	Trussville, AL (Hewitt Trussville)
13	Tim Hawthorne	WR	6-3	209	RFr.	RS 2L	10/23/87	Homewood, AL (Homewood)
14 15	Lorenzo Ferguson Prechae Rodriguez	DB WR	6-2 6-4	204 208	Jr. Sr.	2L 2L	10/3/85 1/21/85	Miami, FL (Southridge) Tampa, FL (Jefferson/Coffeyville JC)
16	Blake Field	QB	6-2	202	Jr.	2L 2L	12/2/84	Thomasville, GA (North Florida Christian)
16	Zach Kutch	K	5-9	172	Jr.	1L	12/19/85	Milton, FL (Milton)
17	Josh Bynes	LB	6-2	222	Fr.	HS	8/24/89	Lauderdale Lakes, FL (Boyd Anderson)
17	Jonathan Vickers	DB	6-2	207	Jr.	SQ	7/8/85	Athens, AL (Athens)
18	Kodi Burns	QB	6-1	199	Fr.	HS	12/24/88	Fort Smith, AR (Northside)
18	Wes Byrum	K	6-1	213	Fr.	HS	3/18/89	Fort Lauderdale, FL (St. Thomas Aquinas)
19	Neil Caudle	QB	6-3	198	RFr.	RS	5/19/88	Hoover, AL (Spain Park)
20	Patrick Lee	DB	6-0	201	Sr.	3L	2/20/84	Miami, FL (Christopher Columbus)
20	Matthew Motley	Н	5-10	169	Sr.	2L	3/7/85	Opelika, AL (Opelika)
21	Alex Rose	WR	6-2	185	RFr.	RS	9/6/87	Jacksonville, FL (First Coast)
22	Zach Gilbert	DB	5-10	188	Sr.	3L	3/27/85	Florence, AL (Bradshaw)
24	Jonathan Wilhite	DB	5-11	185	Sr.	2L	2/23/84	Monroe, LA (Ouachita/Butler County JC)
26	Steve Gandy	LB	6-1	208	Jr.	2L	2/13/86	Waynesboro, MS (Wayne County)
27 28	Mario Fannin Blake Shrader	RB SS	5-11 5-10	219 191	RFr. Jr.	RS 2L	12/4/87 11/20/85	Hampton, GA (Lovejoy) Stevenson, AL (North Jackson)
28	Bo Harris	LB	6-2	226	jr. Fr.	HS	8/13/87	Conyers, GA (Milford Academy)
30	John Douglas	RB	6-2	220	Fr.	HS	6/14/89	Augusta, GA (St. Thomas Aquinas)
31	Danny Perry	FB	6-2	244	Sr.	3L	12/21/84	Auburn, AL (Auburn)
32	Carl Stewart	RB	6-2	229	Sr.	3L	5/30/85	Alcoa, TN (Maryville)
33	Eric Brock	SS	6-1	209	Sr.	3L	4/4/85	Alexander City, AL (Benjamin Russell)
35	Brent Slusher	TE	6-3	217	Fr.	HS	6/22/88	Pineville, KY (Bell County)
37	Brett Carr	DB	6-2	194	So.	SQ	12/12/86	Niceville, FL (Niceville)
38	Ross Gornall	K	5-11	201	RFr.	RS	10/15/87	Jupiter, FL (Palm Beach Gardens)
39	Josh Hebert	DB	5-10	191	Sr.	2L	10/11/84	Houston, TX (Klein)
41	Darrell Roseman	DL	6-4	260	RFr.	RS	9/27/87	Dunedin, FL (Dunedin)
44	Ben Tate	RB	5-11	211	So.	1L	8/21/88	Newark, MD (Snow Hill)
45	Antoine Carter	DE	6-4	226	Fr.	HS	12/21/89	Ft. Lauderdale, FL (Dillard)
46 47	Craig Stevens Adam Herring	LB LB	6-2 6-1	219 210	RFr. Fr.	RS HS	1/19/88 5/1/89	Tallahassee, FL (Lincoln) Springdale, AR (Shiloh Christian)
48	Bailey Woods	TE	6-6	239	Fr.	HS	12/4/88	Marietta, GA (Walton)
49	Michael Goggans	DE	6-3	258	RFr.	RS	8/4/88	Alexander City, AL (Benjamin Russell)
50	Ryan Pugh	OL	6-4	282	Fr.	HS	12/4/88	Hoover, AL (Hoover)
51	Bryant Miller	DL	6-4	267	RFr.	RS	4/22/88	Miami, FL (Miami Central)
52	Antonio Coleman	DE	6-2	243	So.	1L	9/1/86	Mobile, AL (Williamson)
53	Bart Eddins	OL	6-4	294	RFr.	RS	9/4/87	Montgomery, AL (Trinity Presbyterian)
54	Quentin Groves	DE	6-3	254	Sr.	3L	7/5/84	Greenville, MS (Weston)
55	Merrill Johnson	LB	6-0	209	Jr.	2L	11/22/85	Butler, AL (Choctaw County)
56	Courtney Harden	LB	6-0	227	Jr.	2L	5/18/85	Leighton, AL (Colbert County)
56	Jacob Shirey	LB	6-0	219	So.	SQ	8/14/86	Fort Payne, AL (Fort Payne)
57	Byron Isom	OL	6-3	284	RFr.	RS	6/10/88	Jonesboro, GA (Lovejoy)
58	Kyle Coulahan	OL	6-4	305	Fr.	HS	3/4/88	Pensacola, FL (Pensacola Catholic)
59	Chris Evans	LB	6-0	221	Jr.	2L	10/9/85	Prichard, AL (Blount)
60	Robert Shiver Rick Cherry	DS DS	6-3	216	So.	1L pc	8/4/85	Thomasville, GA (Brookwood)
63 65	Nathan Farrow	DS OG	6-2 6-3	229 299	RFr. Jr.	RS 1L	9/11/87 12/24/85	Ocala, FL (Trinity Catholic) Birmingham, AL (Clay-Chalkville)
65	Jackson Timmerman	OL	6-0	299	л. RFr.	RS	4/14/87	Rehobeth, LA (Rehobeth)
66	Mike Berry	OL	6-3	314	RFr.	RS	8/9/88	Antioch, TN (Brentwood Academy)
	,		-			-	•	,



Numerical Roster

No	Name	Pos.	Ht.	Wt.	Yr.	Exp.	Birthdate	Hometown (High School/Previous School)	
67	Michael Hatter	OL	6-3	289	So.	1L	11/9/85	Snellville, GA (St. Pius X)	
68	Jason Bosley	OL	6-4	292	Jr.	2L	12/9/85	Huntsville, AL (Grissom)	
69	Rudy Odom	OL	6-3	285	So.	SQ	4/2/87	Mandeville, LA (Fontainebleau)	
70	Antwoin Daniels	OT	6-5	287	Jr.	2L	4/4/86	Forsyth, GA (Mary Persons)	
71	Tyronne Green	OL	6-2	308	Jr.	2L	4/6/86	Pensacola, FL (Woodham)	
72	Leon Hart	OL	6-4	302	Sr.	3L	1/26/86	Columbia, SC (Spring Valley)	
73	Lee Ziemba	OL	6-8	297	Fr.	HS	3/29/89	Rogers, AR (Rogers)	
74	Lee Tilley	OL	6-7	286	RFr.	RS	8/2/86	Columbus, OH (Franklin Heights)	
75	Andrew McCain	OT	6-6	296	So.	1L	8/27/86	Birmingham, AL (Briarwood Christian)	
76	Chaz Ramsey	OL	6-4	284	Fr.	HS	8/22/88	Madison, MS (Madison Central)	
77	King Dunlap	OT	6-8	312	Sr.	3L	9/9/85	Brentwood, TN (Brentwood Academy)	
78	Oscar Gonzalez	OL	6-7	292	So.	1L	10/16/85	Hialeah, FL (Hialeah)	
79	Jared Cooper	OL	6-4	296	Fr.	HS	9/4/88	Brewton, AL (W.S. Neal)	
80	Rodgeriqus Smith	WR	6-0	188	Jr.	2L	9/8/85	Snellville, GA (South Gwinnett)	
81	Terrell Zachery	WR	6-1	205	RFr.	RS	8/2/87	Wadley, AL (Wadley)	
82	James Swinton	WR	6-0	177	Jr.	1L	8/20/86	Tucker, GA (Tucker)	
83	Gabe McKenzie	TE	6-4	249	So.	1L	8/9/86	Mobile, AL (Davidson)	
84	Montez Billings	WR	6-2	190	So.	1L	6/15/86	Pelham, AL (Pelham)	
85	Quindarius Carr	WR	6-1	169	Fr.	HS	5/1/89	Huntsville, AL (Huntsville)	
86	Chris Slaughter	WR	6-3	180	Fr.	HS	12/19/86	Fort Valley, GA (Hargrave Military Academy)	
87	Cole Bennett	TE	6-4	258	Sr.	3L	3/14/84	Dalton, GA (Dalton)	
90	A.J. Greene	DE	6-5	264	Fr.	HS	9/25/89	Brentwood, TN (Brentwood Academy)	
91	Jermacus Ricks	DL	6-4	289	So.	1L	6/6/87	Muscle Shoals, AL (Colbert County)	
93	Mike Blanc	DL	6-4	289	RFr.	RS	4/13/87	Pompano Beach, FL (Deerfield Beach)	
93	Brandon Haley	DE	6-3	246	Sr.	2L	1/11/85	Lakeland, FL (George Jenkins)	
94	Sen'Derrick Marks	DE	6-1	291	So.	1L	2/23/87	Mobile, AL (Vigor)	
95	Pat Sims	DT	6-4	316	Jr.	1L	1/29/85	Ft. Lauderdale, FL (Dillard)	
97	Josh Thompson	NG	6-0	301	Sr.	3L	3/15/85	Statesboro, GA (Statesboro)	
98	Zach Clayton	DL	6-3	281	RFr.	RS	1/1/88	Opelika, AL (Opelika)	
99	Tez Doolittle	NG	6-3	294	Sr.	2L	12/18/84	Opelika, AL (Opelika)	
	Eltoro Freeman	LB	5-11	199	Fr.	HS	5/7/89	Alexander City, AL (Benjamin Russell)	
	Ryan Williams	DB	5-11	182	Fr.	HS	5/12/89	Mobile, AL (B.C. Rain)	

 $KEY-HS: High \ School; \ RS: \ Red-shirted; \ JC: \ Junior \ College; \ TR: \ Transfer; \ SQ-Squad \ member: \ L: \ Letters \ earned$

				2007 Aub	urn Footbal	l Alpi	habetical Roster				
NO	NAME	POS.	NO	NAME	POS.	NO	NAME	POS.	NO	NAME	POS.
87	Cole Bennett	TE	3	Robert Dunn	WR	47	Adam Herring	LB	4	Ryan Shoemaker	P
66	Mike Berry	OL	53	Bart Eddins	OL	57	Byron Isom	OL	28	Blake Shrader	SS
84	Montez Billings	WR	11	Steven Ensminger	QB	55	Merrill Johnson	LB	95	Pat Sims	DT
10	Tray Blackmon	LB	4	Zac Etherdidge	SS	16	Zach Kutch	K	11	Michael Slade	DB
93	Mike Blanc	DL	59	Chris Evans	LB	20	Patrick Lee	DB	86	Chris Slaughter	WR
68	Jason Bosley	OL	27	Mario Fannin	RB	1	Brad Lester	RB	35	Brent Slusher	TE
33	Eric Brock	SS	65	Nathan Farrow	OG	94	Sen'Derrick Marks	DE	80	Rodgeriqus Smith	WR
18	Kodi Burns	QB	14	Lorenzo Ferguson	DB	75	Andrew McCain	OT	46	Craig Stevens	LB
17	Josh Bynes	LB	16	Blake Field	QB	6	Walter McFadden	DB	32	Carl Stewart	RB
18	Wes Byrum	K		Eltoro Freeman	LB	83	Gabe McKenzie	TE	82	James Swinton	WR
37	Brett Carr	DB	26	Steve Gandy	LB	5	Michael McNeil	DB	44	Ben Tate	RB
85	Quindarius Carr	WR	22	Zach Gilbert	DB	51	Bryant Miller	DL	97	Josh Thompson	NG
45	Antoine Carter	DE	49	Michael Goggans	DE	20	Matthew Motley	Н	74	Lee Tilley	OL
19	Neil Caudle	QB	78	Oscar Gonzalez	OL	69	Rudy Odom	OL	65	Jackson Timmerman	OL
63	Rick Cherry	DS	38	Ross Gornall	K	31	Danny Perry	FB	5	Tommy Trott	TE
98	Zach Clayton	DL	71	Tyronne Green	OL	8	Jerraud Powers	DB	17	Jonathan Vickers	DB
52	Antonio Coleman	DE	90	A.J. Greene	DE	50	Ryan Pugh	OL	24	Jonathan Wilhite	DB
79	Jared Cooper	OL	54	Quentin Groves	DE	76	Chaz Ramsey	OL		Ryan Williams	DB
58	Kyle Coulahan	OL	93	Brandon Haley	DE	91	Jermarcus Ricks	DL	48	Bailey Woods	TE
12	Brandon Cox	QB	56	Courtney Harden	LB	15	Prechae Rodriguez	WR	81	Terrell Zachery	WR
70	Antwoin Daniels	OT	28	Bo Harris	LB	21	Alex Rose	WR	73	Lee Ziemba	OL
9	Tristan Davis	RB	72	Leon Hart	OL	41	Darrell Roseman	DL			
99	Tez Doolittle	NG	67	Michael Hatter	OL	2	Aairon Savage	FS			
30	John Douglas	RB	13	Tim Hawthorne	WR	56	Jacob Shirey	LB			
77	King Dunlap	OT	39	Josh Hebert	DB	60	Robert Shiver	DS			



Auburn Depth Chart

Offense

- FB 32 Carl Stewart (6-2, 229, Sr.) 31 Danny Perry (6-2, 244, Sr.)
- TB 1 Brad Lester (5-11, 194, Jr.)
 - 44 Ben Tate (5-11, 211, So.) -- OR--
 - 27 Mario Fannin (5-11, 219, RFr.)
 - 9 Tristan Davis (5-10, 210, Jr.)
- QB 12 Brandon Cox (6-2, 207, Sr.)
 - 16 Blake Field (6-2, 202, Jr.)
- WR 80 Rodgeriqus Smith (6-2, 188, Jr.)
 - 82 James Swinton (6-0, 177, Jr.)
 - 13 Tim Hawthorne (6-3, 209, RFr.)
- LT 77 King Dunlap (6-9, 312, Sr.)
 - 78 Oscar Gonzalez (6-7, 292, So.)
- LG 71 Tyronne Green (6-2, 308, Jr.)
 - 57 Byron Isom (6-3, 284, RFr.)
- C 68 Jason Bosley (6-2, 292, Jr.)
 - 66 Mike Berry (6-3, 314, RFr.)
- RG 72 Leon Hart (6-4, 302, Sr.)
 - 65 Nathan Farrow (6-4, 299, Jr.)
- RT 75 Andrew McCain (6-6, 296, Jr.)
 - 70 Antwoin Daniels (6-6, 287, Jr.)
- TE 87 Cole Bennett (6-5, 258, Sr.)
 - 5 Tommy Trott (6-5, 251, So.) --OR--
 - 83 Gabe McKenzie (6-4, 249, So.)
- WR 84 Montez Billings (6-3, 190, So.)
 - 15 Prechae Rodriguez (6-4, 208, Sr.)
- WR 3 Robert Dunn (6-0, 175, So.)
 - 81 Terrell Zachery (6-0, 205, RFr.)

Defense

- DE 54 Quentin Groves (6-4, 254, Sr.)
 - 52 Antonio Coleman (6-2, 243, So.)
- DT 97 Josh Thompson (6-0, 301, Sr.)
 - 99 Tez Doolittle (6-3, 294, Sr.)
 - 91 Jermarcus Ricks (6-4, 289, So.)
- DT 95 Pat Sims (6-4, 316, Jr.)
 - 93 Mike Blanc (6-3, 289, RFr.)
 - 98 Zach Clayton (6-3, 281, RFr.)
- DE 94 Sen'Derrick Marks (6-2, 291, So.)
 - 49 Michael Goggans (6-3, 258, RFr.)
- LB 46 Craig Stevens (6-2, 219, RFr.)
 - 56 Courtney Harden (6-0, 227, Jr.)
- LB 10 Tray Blackmon (6-0, 223, So.)
 - 59 Chris Evans (6-0, 221, Jr.)
- LB 55 Merrill Johnson (6-0, 209, Jr.)
 - 26 Steve Gandy (6-2, 208, Jr.)
- SS 33 Eric Brock (6-1, 209, Sr.) -- OR--
 - 4 Zac Etheridge (6-0, 200, RFr.)
- FS 2 Aairon Savage (5-11, 188, So.)
 - 17 Jonathan Vickers (6-2, 207, Jr.)
- LC 20 Patrick Lee (6-0, 201, Sr.)
 - 22 Zach Gilbert (5-10, 188, Sr.)
 - 6 Walter McFadden (6-0, 175, So.)
- RC 24 Jonathan Wilhite (5-11, 185, Sr.)
 - 8 Jerraud Powers (5-9, 183, So.)

SPECIAL TEAMS

- PK 18 Wes Byrum (6-1, 213, Fr.) -- OR--
 - 38 Ross Gornall (5-11, 201, RFr.)
 - 16 Zach Kutch (5-9, 172, So.)
- P 4 Ryan Shoemaker (6-0, 188, RFr.)
- DS 60 Robert Shiver (6-3, 216, Jr.)
 - 63 Rick Cherry (6-2, 229, RFr.)

- H 20 Matthew Motley (5-10, 169, Sr.)
- KOR 9 Tristan Davis (5-10, 210, Jr.) &
 - 1 Brad Lester (5-11, 194, Jr.)
 - 27 Mario Fannin (5-11, 219, RFr.) &
 - 44 Ben Tate (5-11, 211, So.)
- PR 27 Mario Fannin (5-11, 219, RFr.) -- OR--
 - 3 Robert Dunn (6-0, 175, Jr.)

2007 Squad Analysis

Starters Returning: 12 (5 offensive, 7 defensive) **Starters Lost:** 10 (6 offensive, 4 defensive)

Specialists Returning: 3 (1 holder, 1 kickoff returner, 1 punt returner) **Specialists Lost:** 4 (1 kicker, 1 kickoff specialist, 1 punter, 1 deep snapper) **Lettermen Returning:** 49 **Lettermen Lost:** 24

Starters Returning (12)

Offense (5): Rodriques Smith, WR; Tommy Trott, TE; King Dunlap, OL; Brandon Cox, QB; Carl Stewart, FB Defense (7): Josh Thompson, NG; Sen'Derrick Marks, DT; Quentin Groves, DE; Merrill Johnson, LB; Eric Brock, SS; Aairon Savage, FS; Jonathan Wihite, CB

Starters Lost (10)

Offense (6): Joe Cope, C; Tim Duckworth, OL; Ben Grubbs, OL; Jonathan Palmer, OL; Kenny Irons, RB; Courtney Taylor, WR

Defense (4): Marquis Gunn, DE; Karibi Dede, LB; Will Herring, LB; David Irons, CB

Specialists Returning (3)

Holder: Matthew Motley **Kickoff Returner:** Tristan Davis **Punt Returner:** Robert Dunn

Specialists Lost (4)

Kickers: John Vaughn, Matt Clark

Punter: Kody Bliss

Deep Snapper: Pete Compton

2006 Lettermen Returning

Offense (21): Cole Bennett, TE; Montez Billings, WR; Jason Bosley, C; Brandon Cox, QB; Antwoin Daniels, OL; King Dunlap, OL; Robert Dunn, WR; Nathan Farrow, OL; Blake Field, QB; Oscar Gonzalez, OL; Tyrone Green, OL; Leon Hart, OL; Brad Lester, RB; Gabe McKenzie, TE; Danny Perry, FB; Prechae Rodriquez, WR; Rodriguez Smith, WR; Carl Stewart, RB; James Swinton, WR; Ben Tate, RB; Tommy Trott, TE

Defense (26): Octavious Balkcom, DE; Tray Blackmon, LB; Eric Brock, SS; Antonio Coleman, DE; Tristan Davis, FS; Tez Doolittle, NG; Chris Evans, LB; Lorenzo Ferguson, DB; Steve Gandy, SS; Zach Gilbert, CB; Quentin Groves, DE; Brandon Haley, DE; Courtney Harden, LB; Josh Hebert, DB; Merrill Johnson, LB; Patrick Lee, CB; Sen'Derrick Marks, DT; Walter McFadden, CB; Jerraud Powers, DB; Jemarcus Ricks, DT; Aairon Savage, DB; Blake Shrader, SS; Pat Sims, DT; Josh Thompson, NG; Jonathan Vickers, FS; Jonathan Wilhite, CB

Specialists (2): Robert Shiver, DS; Matthew Motley, H

Lettermen Lost


Offense (10): Joe Cope, C; Tim Duckworth, OL; Ben Grubbs, OL; Lee Guess, WR; Kenny Irons, RB; Mike McLaughlin, FB; Jonathan Palmer, OL; Tre Smith, RB; Courtney Taylor, WR; Andrew Turman, FB

Defense (10): Christopher Browder, DT; Karibi Dede, LB; Marquies Gunn, DE; Brant Haynie, DB; Will Herring, LB; Alonzo Horton, LB; David Irons, CB; Pete Ruzicka, LB; Kevin Sears, LB; Patrick Trahan, LB

Specialists (4): Kody Bliss, P; Matt Clark, KOS; Pete Compton, DS; John Vaughn, PK



King Dunlap



Patrick Lee



Previewing the 2007 Season

Quoting Head Coach Tommy Tuberville

The Offense

"Overall, I think the offense has a lot of stability in some areas and is very unstable in others. We have a pretty good idea going into two-a-days that there is going to be a lot of movement the first couple of weeks of practice on the offensive side. We have a lot of true freshmen we are bringing in who might play – Quindarius Carr at wide receiver and several of the offensive linemen. Lee Ziemba is one who we could look at at tackle. We're looking at several of the young guys and a lot of competition in two-a-days."

Quarterbacks

"The quarterback position is one of our highlights on offense with a returning starter in Brandon Cox. He has had a good career. His junior season wasn't what he wanted in terms of being physically 100 percent for the whole season, but I think Brandon grew up a lot. He led our team to 11 victories, and that is a big accomplishment for a team in this conference. He beat some good teams. Last year he played around 190-200 pounds. This year he'll play from 200-210, adding weight and muscle.

"It's a toss up for the backup. Blake Field is the heir apparent, but he's being chased by Neil Caudle and Steven Ensminger. Kodi Burns will come in as a true freshman, so there will be a lot of competition in two-a-days."

Running Backs

"We are still running back by committee. We don't have a true starter. I think the guy who made the biggest move in spring practice was Mario Fannin. I thought he showed some signs that he could be a starter.



Brandon Cox

"Brad Lester obviously has been there and done that. He's been injury prone, but he's put on weight. Ben Tate is still in a growing process after playing in his first year. He looked pretty good in the spring.

"Tristan Davis is going to be a special type of guy who will be played in certain situations. I'm really excited about his improvement and carryover after playing running back and going over to defense, then coming back to running back.

"Carl Stewart will be our utility man along with Danny Perry, Danny being more a true full-back. Carl catches the ball well. He'll play fullback in certain situations and he'll play tailback in certain situations. If you look back to last year at the games we were successful in, Carl was a big-play guy for us and we expect more of that this year."

Wide Receivers

"The guy coming back who has made the most progress is Rodgeriqus Smith. He had a great spring, but we need other guys to step up.

"James Swinton needs this to be the year for him to make a move. Montez Billings had one of the better springs of any of the receivers. Prechae Rodriguez will have a big battle with Montez in two-a-days.

"Robert Dunn is a guy who will be our inside slot receiver. I think he has grown up a lot and made a lot of progress. Tim Hawthorne is a guy that we still don't know a lot about after missing a lot of spring practice because of a car accident. He needs to work on his initial move out of the line of scrimmage with his quickness and speed, but he is going to be a good football player for us."

Tight Ends

"The tight end position is one of our better positions right now in terms of experience with Cole Bennett coming back for his fifth year after having an ankle injury last year. He should add leadership and experience to that position that was taken over by Tommy Trott and Gabe McKenzie. They both have experience after being thrown into the lineup after Cole's injury.

"Both Tommy and Gabe have made tremendous strides. Gabe is really coming on as a blocker and has improved on his catching, so we are going to have a three-way spin at tight end. I think these guys will be three of the best in the country with what we are going to do with them."

Offensive Line

"The offensive line is obviously a concern after losing four starters. Andrew McCain, who had a good spring, and Antwoin Daniels are really going to fight it out for a starting position. Leon Hart and Nathan Farrow will battle. Leon has bounced around, but I think we have a position for him now. He is going to stay at guard. He's a senior and has a chance to be an excellent player.

"Tyronne Green is a first-time starter, and Byron Isom is behind him. Tyronne is a defensive



Carl Stewart

player who moved to offense, similar to Ben Grubbs. He is very similar in terms of physical ability, and he has the desire. Now we just have to see if he can get the job done as a starter.

"King Dunlap and Oscar Gonzalez, it's just a toss up there. King has a lot of experience, but Oscar made a big move at that spot to get that position. There will be a chance that they will move back and forth during two-a-days.

"Jason Bosley and Mike Berry will be at center with Leon Hart giving us a third center. Jason had the best spring and summer of any player that we have on the offensive line in terms of leadership, determination, desire and wanting to get better."

The Defense

"We have a lot of speed and quickness. We are going to have a lot of opportunities for young guys to step up and play. This is going to be a young defense, but with Quinton Groves, Josh Thompson and Eric Brock, we have three guys who can be true senior leaders for us. I think the defense has a really good chance to grow quicker than the offense, because we don't have as much experience on the offensive side. I like the makeup of the defense."

Defensive Line

"We are a four-man front team. We will play a lot of three-man fronts when we get in blitzing situations. Going into the season, our front four is going to move back and forth. We moved Sen'Derrick Marks to defensive end but he'll be more of a defensive tackle most of the time.

"There is going to be a lot of experimentation with the defensive front going into two-a-days with Pat Sims, Mike Blanc, Tez Doolittle and Josh Thompson with Zach Clayton moving inside starting two-a-days.

"Quentin Groves obviously is a playmaker who will move around in different situations. I



Previewing the 2007 Season



Quentin Groves

think Quentin is one of the most talented players in the country, not just in our conference. He has a big future after college. It's a credit to him and his family that he decided to come back and continue to improve and upgrade his status as a better player in the country. I think he'll be an All-America candidate from every side.

"Michael Goggans playing defensive end last year really helped us solidify the situation where he had the opportunity to help us with our depth. He has a chance of being an every-down lineman. I also thought Antonio Coleman had a good spring.

"The front four is an integral part of what we do defensively. We have some young guys coming in. I think Pat Sims and Mike Blanc are going to be very important in terms of being a force and making plays on both sides of the line of scrimmage. Mike Blanc has made a lot of strides. That allowed Sen'Derrick Marks to go out and play some defensive end, but you are going to see Sen'Derrick play tackle again this year."

Linebackers

"With the ineligibility of Patrick Trahan, that throws us into a situation where we have to find more depth and more experience. We felt good coming out of spring practice with Merrill Johnson and Steve Gandy coming off injuries. Craig Stevens made a lot of progress.

"Chris Evans is a young guy and it's time for him to step up along with Courtney Harden. We'll look at some changes, maybe moving someone over from another position, or we'll also look at Josh Bynes and Eltoro Freeman, some young freshmen coming in.

"It's a concern experience-wise. It's not a concern talent-wise. We just have to get the right players in the right positions. At linebacker it's going to be a rebuilding process anyway."

Secondary

"I think the secondary can be a strength of our defense. We have some young guys who we redshirted last year like Zac Etheridge, who I think will step up and make progress and give us depth at the strong safety position where we have a senior coming back in Eric Brock. Eric had a good spring. He continues to grow in this defense where we ask the strong safety to do a lot. Growing up at that position is going to be very beneficial. Eric has a lot of ability.

"At the free safety position, Aairon Savage had a good spring. He was really a first-year player last year and is coming into his own as a sophomore. I think he can be a heck of a player in this league, but experience is going to be a factor.

"Patrick Lee is one of our few seniors, along with Jonathan Wilhite. They are two corners who have experience, but again they are growing up in this system. I think this can be a strong position for us as long as we can find backups, like Walter McFadden and Zach Gilbert with Jerraud Powers coming off shoulder surgery after the bowl game."

Special Teams

"Special teams is going to be a major challenge for us. It's going to continue to be that way going through two-a-days. It was a challenge in spring practice and it's going to be more of a challenge during two-a-days because there have really been no decisions made on who is going to be our punter, kicker or kickoff man.

"Ross Gornall finished up the spring as our placekicker. I think he's the only guy who we really felt confident could get the job done coming out of spring practice. Wes Byrum, a true freshman, will come in this summer and start working toward being a possible candidate, but you don't know enough about freshmen until you get them here. He reminds me a lot of John Vaughn. We're not afraid to play true freshmen, but we're going to let the best kicker work it out.

"Ryan Shoemaker is the heir apparent coming out of spring practice as our punter. I thought he had a god spring, not a great spring. He has a lot of room for improvement, but right now it looks like he is our starter going in until someone proves otherwise.

"Our holder Matthew Motley is coming back. Our deep snapper is Robert Shiver. I think he had a good spring. He has worked there before, and he has done a good job for us.

"We have to really concentrate on our return teams next year. With the new kickoff rule from the 30-yard line, I think the starting point should be somewhere between the 30 and 35-yard line for most of your offensive series. Your kickoff return team is going to be very important, and we will work on that a lot next year, and we will work a lot on our kickoff coverage team.

"Our punt returners and kickoff returners are really up in the air with Tristan Davis being a big candidate for most of it along with Mario Fannin and Patrick Lee. Robert Dunn was our punt returner coming out of spring, but I think Mario Fannin has a chance to be a guy who can also do it. We'll look at some young guys coming in from our redshirt group."

Schedule

"The schedule is going to be one of the most competitive that we've had since we've been here or since I've been a head coach or an assistant. We have two very tough non-conference games to open up with, then a very competitive conference schedule with our Western Division opponents. The four teams we'll play on the road, will, at some point, probably be in the top 10 or top 15 in the country. It's going to be a challenging schedule on and off the road.

"It's going to be a very good schedule for our fans, and it's going to be a challenge for our players. They know that and talk about it, but we're looking forward to that challenge."

The Team

"Overall I think we have a solid team. I think we have good talent. There are some key positions where we don't have a lot of depth or experience. That's what practice is for and that's what playing games is for."

Priorities Going Into Two-A-Days

"We want to work on our depth. As we always do and as we did in spring practice, we want to evaluate our young freshmen very early and try to get them in the positions we need them to play. We want to get them to a point where we feel like they are confident in what they are doing.

"Again, the challenges are going to be our offensive line and at linebackers on defense. Every position is going to be a challenge, but those are the positions where we feel like there is more catch up to do with special teams being the No. 1 priority. We have so much work to do it is going to be an endless process."



Josh Thompson



Auburn Squad Analysis

Below is a breakdown of the 2007 Auburn roster. Figures include walk-ons.

Breakdown:

Total Players: 96 Total Offense: 47 Total Defense: 42 Total Specialty: 7

By Position:

Quarterbacks: 5 Running Backs: 7 Offensive Line: 20 Wide Receivers: 10 Tight Ends: 5 Safeties: 4 Defensive Backs: 12 Linebackers: 11 Defensive Line: 15 Place Kickers: 3 Punters: 1 Deep Snappers: 2 Holder: 1

By Class:

Seniors: 17 Juniors: 18 Sophomores: 18 Redshirt Freshmen: 21 Freshmen: 22

Same Names:

Carr (2): Brett, Quindarius

Same High Schools

Alexander City (Benjamin Russell): Eric Brock Eltoro Freeman Michael Goggans Mobile (Davidson): Gabe McKenzie Michael McNeil Montgomery (Trinity Presbyterian): Bart Eddins Tommy Trott Opelika (Opelika): Zach Clayton Tez Doolittle Matthew Motley Ft. Lauderdale, Fla. (Dillard): Antoine Carter Pat Sims Tallahassee, Fla. (Lincoln): Michael Slade Craig Stevens Brentwood, Tenn. (Brentwood Academy): Mike Berry

King Dunlap A.J. Greene

Pronunciation Guide

Mike BLANC	BLAHNK
Josh BYNES	BINES
Neil CAUDLE	CAW-dull
Kyle COULAHAN	KOO-la-han
Michael GOGGANS	
Ross GORNALL	•
TYRONNE Green	ty-ROAN
Josh HEBERT	AY-Bare
BYRON ISOM	buh-RON EYE-som
Zach KUTCH	
Zach KUTCH	KUHTCH
Zach KUTCH	KUHTCH PYEW
Zach KUTCH	PYEWPREE-shay
Zach KUTCH	RUHTCHPYEWPREE-shayAIR-ron
Zach KUTCH Ryan PUGH PRECHAE Rodriguez AAIRON Savage RODGERIQUS Smith	KUHTCHPYEWPREE-shayAIR-ronrod-REE-guez
Zach KUTCH	KUHTCHPYEWPREE-shayAIR-ronrod-REE-guezzee-EM-buh

Roster Breakdown by Hometown

Alabama (35)	l
Alexander CityEric Brock	
Eltoro Freeman	
Michael Goggans	
Auburn	
BirminghamNathan Farrow	l
Andrew McCain	l
Ryan Shoemaker	l
Brewton Jared Cooper	
ButlerMerrill Johnson	
DecaturJerraud Powers	
FlorenceZach Gilbert	
Fort PayneJacob Shirey	
HomewoodTim Hawthorne	
HooverNeil Caudle	
Ryan Pugh	
Huntsville Jason Bosley	l
Quindarius Carr	
Leighton	l
Mobile	l
Ryan Williams	
Montgomery Bart Eddins	
Muscle ShoalsJemarcus Ricks	
Opelika Zach Clayton	
Tez Doolittle	
Matthew Motley	
PelhamMontez Billings	
Prichard	
Stevenson	
TroyZac Etheridge	
Trussville Brandon Cox	
Wadley Terrell Zachery	l
Arkansas (3)	
Fort SmithKodi Burns	
RogersLee Ziemba	l
Springdale	
Florida (22)	
DunedinDarrell Roseman	l
Ft. LauderdaleWes Byrum	
Antoine Carter	
Pat Sims	
HialeahOscar Gonzalez	
JacksonvilleAlex Rose	l
Jupiter	
LakelandBrandon Haley	
Lauderdale Lakes Josh Bynes	l
MiamiLorenzo Ferguson	
	l
Bryant Miller	l
MiltonZach Kutch	

Niceville Brett Carr
Ocala Rich Cherry
Pensacola Kyle Coulahan
Tyronne Green
Pompano Beach Mike Blanc
Walter McFadden
Tallahassee Michael Slade
Craig Stevens
Tampa Prechae Rodriguez

Georgia (20)
Albany
Athens Jonathan Vickers
Augusta John Douglas
Robert Dunn
ConyersBo Harris
DaltonCole Bennett
East Point
ForsythAntwoin Daniels
Fort Valley
HamptonMario Fannin
Jonesboro
LaGrangeTray Blackmon
LaGrange Tray Diackinon
LilburnBrad Lester
MariettaBailey Woods
Snellville Michael Hatter
Rodgeriqus Smith
Statesboro Josh Thompson
ThomasvilleBlake Field
Robert Shiver
TuckerJames Swinton
Kentucky (1)
PinevilleBrent Slusher
Louisiana (4) MandevilleRudy Odom
MonroeJonathan Wilhite
Rehobeth Jackson Timmerman
West Monroe Steven Ensminger
Maryland (1)
NewarkBen Tate
Mississippi (3)
GreenvilleQuentin Groves
Madison
WaynesboroSteve Gandy
Ohio (1)
Columbus Lee Tilley
.,
South Carolina (1)
ColumbiaLeon Hart
- (4)
Tennessee (4)
Alcoa
Antioch Mike Berry
Brentwood King Dunlap
A.J. Greene

Texas (1)

Houston Josh Hebert





2007 SPRING — Awarded the offensive Pat Dye Leadership Award in the spring.
 2006 — Redshirted after missing the last 10 games due to an ankle injury ... Preseason

Third-Team All-SEC ... Preseason Coaches First-Team All-SEC ... Finished with two catches for 25 yards ... Caught one pass for 7 yards before leaving the game in the second quarter with an injury against LSU ... Caught his first pass of the season, an 18 yarder, against Mississippi State.

2005 - Played in all 12 games, starting three ... Had one reception, a 5-yard touchdown in the second quarter, against Alabama ... Finished with a 19-yard reception against Georgia ... Had a 15-yard reception against Ole Miss ... Caught one pass for 9 yards against Arkansas ... Caught one pass for 4 yards against South Carolina ... Posted one reception for 7 yards against Western Kentucky ... Caught two passes for 45 yards against Mississippi State ... First reception was a 33-yard touchdown strike down the left hash that put Auburn on the scoreboard, 7-0.



2004 — Part of the rotation at tight

end ... Recovered a fumble in the end zone for a touchdown in the first quarter against Tennessee in the SEC Championship ... Caught first pass of the season against Kentucky.

2003 — Played in 11 games ... One catch against both Ole Miss and Louisiana-Monroe ... Caught an 8-yard touchdown pass against Tennessee ... Started against Western Kentucky and responded with three catches for 41 yards.

HIGH SCHOOL — High School Coach: Ronnie McClurg ... Finished senior season with 20 catches for 264 yards and four touchdowns ... Also registered 28 tackles, two fumble recoveries, one interception and five sacks playing outside linebacker ... Atlanta Journal Constitution Georgia Top 50 ... Georgia 4A All-State honorable mention ... As a junior, caught 38 passes for 640 yards and six touchdowns and had 20 tackles, four sacks and one fumble recovery on defense ... Four-year starter ... Led Dalton to a 13-2 record and a berth in the class 4A state title game as a junior ... Three-time All-Area selection by the Daily Citizen-News ... Chattanooga Times Best of the Preps first-team offense ... Also lettered three years in basketball and track ... Won the regional high jump title ... 2002 Georgia Hall of Fame Scholar-Athlete Award ... AP Scholar, 2002 ... Member of the National Honor Society.

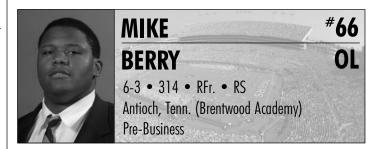
PERSONAL — Born March 14, 1984 ... Son of Jim and Teresa Bennett ... One brother, Ethan, 15 ... Full name is Cole Wesley Bennett ... Graduated in Spring 2006 with a degree in business administration (information systems).

BENNETT'S CAREER RECEIVING STATS

YEAR	G/GS	NO	YDS	AVG	TD	LP/OPPONENT
2003	11/1	6	66	11.0	1	20/Western Kentucky
2004	13/0	1	6	6.0	0	6/Kentucky
2005	12/4	9	107	11.9	2	33/Mississippi State
2006	3/2	2	25	12.5	0	18/Mississippi State
Totals	39/7	18	204	11.3	3	33/Mississippi State

BENNETT'S GAME-BY-GAME STATS

DATE	OPPONENT	REC	YDS	AVG	TD	
8/30/03	USC		ID NOT P			
9/6/03	at Georgia Tech		ID NOT P			
9/13/03	at Vanderbilt	0	0	0.0	0	
9/27/03	* WESTERN KENTUCKY	3	41	13.7	0	
10/4/03	TENNESSEE	1	8	8.0	1	
10/11/03	at Arkansas	0	0	0.0	0	
10/18/03	MISSISSIPPI STATE	0	0	0.0	0	
10/25/03	at LSU	0	0	0.0	0	
11/1/03	LOUISIANA-MONROE	1	11	11.0	0	
11/8/03	OLE MISS	1	6	6.0	0	
11/15/03	at Georgia	0	0	0.0	0	
11/22/03	ALABAMA	0	0	0.0	0	
12/31/03	vs. Wisconsin (Music City)	0	0	0.0	0	
	, ,,					
DATE	OPPONENT	REC	YDS	AVG	TD	
9/4/04	LOUISIANA-MONROE	0	0	0.0	0	
9/11/04	at Mississppi State	0	0	0.0	0	
9/18/04	LSU	0	0	0.0	0	
9/25/04	THE CITADEL	0	0	0.0	0	
10/2/04	at Tennessee	0	0	0.0	0	
10/9/04	LOUISIANA TECH	0	0	0.0	0	
10/16/04	ARKANSAS	0	0	0.0	0	
10/23/04	KENTUCKY	1	6	6.0	0	
10/30/04	at Ole Miss	0	0	0.0	0	
11/13/04	GEORGIA	0	0	0.0	0	
11/20/04	at Alabama	0	0	0.0	0	
12/04/04	vs. Tennessee (SEC)	0	0	0.0	0	
1/3/05	vs. Virginia Tech (Sugar)	0	0	0.0	0	
	g (2g)					
DATE	OPPONENT	REC	YDS	AVG	TD	
9/3/05	GEORGIA TECH	0	0	0.0	0	
9/10/05	MISSISSIPPI STATE	2	45	22.5	1	
9/17/05	* BALL STATE	0	0	0.0	0	
9/24/05	W. KENTUCKY	1	7	7.0	0	
10/1/05	SOUTH CAROLINA	1	4	4.0	0	
10/15/05	at Arkansas	1	9	9.0	0	
10/22/05	* at LSU	0	0	0.0	0	
10/29/05	* OLE MISS	1	15	15.0	0	
11/5/05	at Kentucky	1	3	3.0	0	
11/12/05	at Georgia	1	19	19.0	0	
11/19/05	ALABAMA	1	5	5.0	1	
1/2/06	* vs. Wisconsin (Capital One)	0	0	0.0	0	
	, , ,					
DATE	OPPONENT	REC	YDS	AVG	TD	
9/2/06	WASHINGTON STATE	0	0	0.0	0	
9/9/06	 * at Mississippi State 	1	18	18.0	0	
9/16/06	* LSU	1	7	7.0	0	
9/23/06	BUFFALO		ID NOT P			
9/28/06	at South Carolina	DI	ID NOT P	PLAY		
10/7/06	ARKANSAS	DI	ID NOT P	PLAY		
10/14/06	FLORIDA	DI	ID NOT P	PLAY		
10/21/06	TULANE	DI	ID NOT P	PLAY		
10/28/06	at Ole Miss	DI	ID NOT P	PLAY		
11/4/06	ARKANSAS STATE	DI	ID NOT P	PLAY		
11/11/06	GEORGIA	DI	ID NOT P	PLAY		
11/18/06	at Alabama		ID NOT P			
1/1/07	vs. Nebraska (Cotton)		ID NOT P			
	. ,					



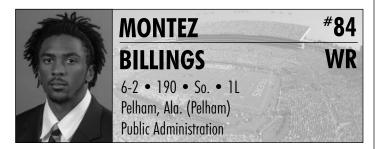
2006 — Redshirted.

<code>HIGH SCHOOL</code> — As a senior, did not allow a sack and had 85 pancake blocks ... Had 235 pancakes during his four-year career ..Named to the Rivals.com Rivals 250 ... Ranked as the No. 15 offensive guard in the country and the No. 3 player in the state of Tennessee by Rivals.com ..Named to the Rivals.com Preseason Tennessee Top 20 (No.



12) ...Ranked 30th among offensive guards by ESPN.com ...Attended the same high school as former Auburn fullback Jake Slaughter, K John Vaughn and P Kody Bliss and current OL King Dunlap and DS Pete Compton.

PERSONAL — Born Aug. 9, 1988 .. Son of George Berry and Kathy Douglas ... Majoring in pre-business.



2006 — Saw time in 10 games, primarily on special teams ... Caught three passes for 47 yards ... Finished with one reception against Arkansas State ... Posted two receptions against Buffalo for 26 yards.

2005 — Redshirted.

HIGH SCHOOL — Hauled in 45 receptions for 550 yards and five touchdowns as a senior .Grabbed 42 catches for 458 yards and three touchdowns as a junior ..Three-time All-State selection ..Alabama Sports Writers Association first-team All-State honors ...Honorable mention All-Southern Football Team selected by Orlando Sentinel ..SuperPrep preseason All-American .Lemming All-American Team ...Lemming All-Southwest Team ...All-Area honors ...

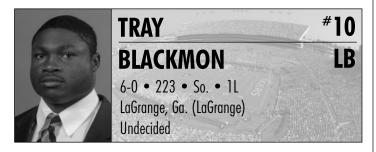


Mobile Register Super Southeast 120 ...Mobile Register's Elite 18 list ...Birmingham News Super Seniors list ...SuperPrep Dixie Team ..Rivals.com Top 25 Wide Receivers ..Rivals.com Alabama Top 25 ...PrepStar All-American ... The South Insiders Hot 100 ...Scout.com top 75 wide receivers ...Scout.com Alabama Top 30 ...U.S. Army All-American Bowl Nominee ...Espn.com's Top 25 Class of Wide Receivers ...Alabama Sports Writers Association's Super 12 ...Won 6A state championship in 200-meter dash with a time of 21.74 seconds as a junior ...Played on basketball team.

PERSONAL — Born June 15, 1986 ...Son of David and Demetria Billings ... Majoring in public administration.

BILLINGS' CAREER RECEIVING STATS

YEAR	G/GS	NO	YDS	AVG	TD	LP/OPPONENT
2006	10/0	3	47	15.7	0	21/Arkansas State




2006 — The Sporting News SEC All-Freshman Team ... The Sporting News Freshman All-America Second Team ... Finished the season with 18 tackles, including 2.5 for loss, in six games ... Tied for team lead with three fumble recoveries ... Started third straight game, making six tackles, including four solo, against Alabama ... Started and finished with four

tackles, including three solo, with a first-quarter fumble recovery against Georgia ... Posted two tackles, including one for loss (-2) and recovered a fumble against Arkansas State ... Tied for third on the team with five tackles, including four solo, against Ole Miss ... Posted 1.5 tackles for loss (-5) and half a sack against the Rebels ... Posted his first career tackle against Tulane ... Played in his first career game against Florida, recovering a fumble at the Auburn 16-yard line and returning it 22 yards to the Auburn 38.

2005 — Redshirted.

HIGH SCHOOL — Racked up 115 tackles, eight sacks and seven forced fumbles leading his team to the Class AAA state title as a senior ..Recorded 116 tackles, 12 sacks and six forced fumbles as a junior lead-



ing his team to a state title ...Compiled 101 tackles and five sacks as a sophomore ...

Parade Magazine All-America Football Team ..EA Sports All-American ...All-USA
Today second team ...PrepNation 101 All-American Team ...Three-time all-state selection ...Atlanta Journal Constitution's 2004 Player of the Year ...Georgia Sports Writers
Association's all-state football team ...3A Georgia Football Coaches Association Player
of the Year ... Named to the All-Southern Football Team by the Orlando Sentinel ...
Georgia Athletic Coaches Association North-South All-Star Football Game ...Mobile
Register Super Southeast 120 ...PrepStar Top 100 Dream Team ...Lemming All-America
Team ... Lemming All-Southeast Team ...Rivals.com Top Outside Linebacker ...
Rivals.com Top 100 ..The National Insiders Hot 100 ..The South Insiders Hot 100 ..The
Georgia Insiders Hot 100 ... Scout.com top ranked linebacker ...
CollegeFootballNews.com's Top High School Linebackers ...SuperPrep Elite 50 ...
SuperPrep All-America 279 ..SuperPrep Dixie Team ..Lemming's Top 100 ..2004 Tampa
Tribune Best of the South team.

PERSONAL — Born Oct. 20, 1985 ...Son of Connie Douglas and Jeffrey Williams.

BLACKMON'S CAREER DEFENSIVE STATS

YEAR	G/GS	TT	UT	ΑT	TFL-YDS	QBS-YDS	FF/FR	PD	I/YDS
2006	6/4	18	14	4	2.5-7	0.5-3	0/3	0	0/0

BLACKMON'S GAME-BY-GAME STATS

DATE	OPPONENT	TT	UT	ΑT	TFL-YDS	INT-YDS	
9/2/06	WASHINGTON STATE		DID	NOT PL	ΑY		
9/9/06	at Mississippi State		DID	NOT PLA	AY		
9/16/06	LSU		DID	NOT PLA	AY		
9/23/06	BUFFALO		DID	NOT PLA	ΑY		
9/28/06	at South Carolina		DID	NOT PLA	AY		
10/7/06	ARKANSAS		DID	NOT PLA	AY		
10/14/06	FLORIDA	0	0	0	0.0-0	0-0	
10/21/06	* TULANE	1	1	0	0.0-0	0-0	
10/28/06	at Ole Miss	5	4	1	1.5-5	0-0	
11/4/06	* ARKANSAS STATE	2	2	0	1.0-2	0-0	
11/11/06	* GEORGIA	4	3	1	0.0-0	0-0	
11/18/06	* at Alabama	6	4	2	0.0-0	0-0	
1/1/07	vs. Nebraska (Cotton)		DID	NOT PLA	AY		





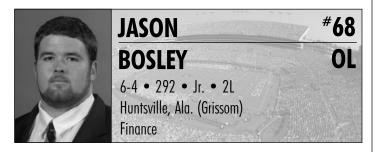
MIKE #93 BLANC DL 6-4 • 289 • RFr. • RS Pompano Beach, Fla. (Deerfield Beach) Undecided

2007 SPRING — Named the Most Improved Defensive Lineman after spring by coaches.

2006 — Redshirted.

HIGH SCHOOL — Was a two-way standout and four-year starter for Deerfield Beach ..Led Deerfield Beach to a spot in the Florida Class 6A state championship game ..Selected to play in the Florida North-South and Dade-Broward All-Star Games .. Ranked as the No. 60 defensive tackle in the country and the No. 89 player in the state of Florida by Rivals.com.


PERSONAL — Born April 13, 1987 ... Son of Moname Blanc and Mary Bonnet.



CAREER — Has played in 10 games, starting four.

2007 SPRING — Given the offensive Eddie Welch Attitude & Effort Award.

2006 — Did not play against Nebraska in the Cotton Bowl due to injury ... Participated in 14 plays as a reserve against Arkansas State ... Finished with one cock-



roach block and one rodeo block against the Indians ... Auburn's backup through the first five games and started against Arkansas, Florida, Tulane and Ole Miss ... Saw time as a reserve against Arkansas State ... Participated in 78 plays against Ole Miss, earning an 88 percent overall grade ... Credited with four rodeo blocks, two cockroach blocks and one pancake against the Rebels ... Earned three rodeo blocks, 1.5 pancakes and one cockroach block in 49 plays against Tulane ... Participated in 70 plays against Florida, earn-

ing an 87 percent overall grade ... Posted six pancakes, two cockroach blocks and a rodeo block against the Gators ... Graded 89 percent against Arkansas, finishing with 4.5 pancakes, two cockroach blocks and two rodeo blocks in his first career start.

2005 — Saw playing time against Western Kentucky and Ball State.

HIGH SCHOOL — Graduated in 2004 ... High School Coach: Ronny Massey ... Two-year starter at offensive guard ... Allowed just one sack in his high school career ... Did not allow a sack as a senior in 250 pass attempts ... Alabama Sports Writers Class 6A All-State selection ... *Huntsville Times* Super All-Metro Team ... Also wrestled and finished fourth in the state championship as a junior ... Led Grissom to a wrestling state championship as a senior.


PERSONAL — Born Dec. 9, 1985 ... Son of Larry and Teri Bosley ... Majoring in



ERIC	#33
BROCK	SS
6-1 • 209 • Sr. • 3L	
Alexander City, Ala. (Benjamin Russell)	
Graduate	

2006 — Finished fourth on the team with 50 tackles ... Tied for third on the team with five tackles, including four solo, against Nebraska in the Cotton Bowl ... Did not

play against Alabama and Georgia due to injury ... Finished with an assisted tackle before leaving the game in the first quarter due to injury against Arkansas State ... Tied for third on the team with six tackles and had an interception in the third quarter against Ole Miss ... Finished with four tackles, including three solo, against Tulane and was credited with a pass breakup ... Led Auburn with five tackles, all solo, against Florida, and intercepted the Gators at Auburn's 46-yard line on Florida's second-tolast possession of the game



... The pick set up an Auburn field goal ... Tied for the team lead with a career-high 11 tackles against Arkansas ... Posted seven solo tackles and a pass breakup against the Razorbacks ... Finished with four tackles, including two solo, against South Carolina and was credited with a pass breakup ... Posted five tackles and a team-high two pass deflections against Buffalo ... Finished second on the team with five tackles, including the final one of the game at Auburn's 4-yard line, against LSU ... A drive earlier, had deflected a pass at the goal line on fourth down against the Tigers ... Finished with two tackles, both solo, against Mississippi State ... Started his eighth career game against Washington State and posted three tackles.

2005 — Came out of spring drills as the starter at strong safety ... Named the Most Improved Defensive Back after spring drills ... Played in all 12 games, starting seven ... Posted two solo tackles against Wisconsin in the Capital One Bowl ... Posted four tackles against LSU ... Tied for the team lead with seven tackles, including six solo, against Arkansas ... Finished with five tackles, including two solo, with a quarterback hurry against South Carolina ... Posted four tackles, including two solo, against Western Kentucky ... Started, but did not post a tackle against Ball State ... Equaled his 2004 season output with six tackles against Mississippi State ... Picked off his second career pass in the third quarter ... Both career picks have come against Mississippi State ... Started first career game against Georgia Tech ... Had two tackles, including one solo, against the Yellow Jackets in addition to a pass breakup.

2004 — Played in all 13 games ... Credited with two tackles, one solo, against Kentucky ... Had two tackles and one interception against Mississippi State ... Blocked a punt against The Citadel.

2003 — Redshirted.

HIGH SCHOOL — High School Coach: Jimmy Dorsey ... Finished with 84 tackles, six interceptions and blocked four punts as a senior ... Returned one interception for a touchdown ... Also caught 25 passes for 515 yards and six touchdowns on offense ... Intercepted eight passes and totaled 68 tackles and caught 10 passes for 120 yards and two touchdowns as a junior ... Helped lead Benjamin Russell to a 13-2 record and 5A state championship as a junior and a 10-3 record as a senior ... *PrepStar* All-Region selection ... Alabama Sports Writers class 5A All-State selection.

PERSONAL — Born April 4, 1985 ... Son of Helen and Jimmy Brock ... One sister, Ariel, 14 ... Graduated with a degree in public administration in Fall 2006.

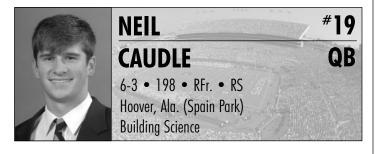


BROCK'S CAREER DEFENSIVE STATS

YEAR	G/GS	TT	UT	ΑT	TFL-YDS	QBS-YDS	FF/FR	PD	I/YDS	
2004	13/0	6	3	3	0.0-0	0.0-0	0/0	1	1-0	
2005	12/7	35	23	12	0.0-0	0.0-0	0/0	3	1-11	
2006	11/11	50	31	19	0.0-0	0.0-0	0/0	6	2-26	
Totals	36/18	51	57	34	0.0-0	0.0-0	0/0	10	4-37	

BROCK'S GAME-BY-GAME STATS

BROCK'S GAME-BY-GAME STATS										
DATE	OPPONENT	TT	UT	AT	PD	INT-YDS				
9/4/04	LOUISIANA-MONROE	1	1	0	0	0-0				
9/11/04	at Mississippi State	2	1	1	0	1-0				
9/18/04	LSU	0	0	0	0	0-0				
9/25/04	THE CITADEL	0	0	0	0	0-0				
10/2/04	at Tennessee	0	0	0	0	0-0				
10/9/04	LOUISIANA TECH	0	0	0	0	0-0				
10/16/04	ARKANSAS	0	0	0	0	0-0				
10/23/04	KENTUCKY	2	1	1	0	0-0				
10/30/04	at Ole Miss	0	0	0	0	0-0				
11/13/04	GEORGIA	0	0	0	0	0-0				
11/20/04	at Alabama	0	0	0	0	0-0				
12/04/04	vs. Tennessee (SEC)	1	0	1	0	0-0				
1/3/05	vs. Virginia Tech (Sugar)	0	0	0	0	0-0				
	g (2.25)									
DATE	OPPONENT	TT	UT	AT	PD	INT-YDS				
9/3/05	* GEORGIA TECH	2	1	1	1	0-0				
9/10/05	* MISSISSIPPI STATE	6	5	1	0	1-11				
9/17/05	* BALL STATE	0	0	0	0	0-0				
9/24/05	* W. KENTUCKY	4	2	2	0	0-0				
10/1/05	* SOUTH CAROLINA	5	2	3	0	0-0				
10/15/05	* at Arkansas	7	6	1	0	0-0				
10/22/05	* at LSU	4	2	2	1	0-0				
10/29/05	OLE MISS	1	0	1	0	0-0				
11/5/05	at Kentucky	2	2	0	0	0-0				
11/12/05	at Georgia	0	0	0	0	0-0				
11/19/05	ALABAMA	2	1	1	0	0-0				
1/2/06	vs. Wisconsin (Capital One)	2	2	0	0	0-0				
	(сарыя с)									
DATE	OPPONENT	TT	UT	AT	PD	INT-YDS				
9/2/06	* WASHINGTON STATE	3	2	1	0	0-0				
9/9/06	 * at Mississippi State 	2	1	1	0	0-0				
9/16/06	* LSU	5	3	2	1	0-0				
9/23/06	* BUFFALO	5	1	4	2	0-0				
9/28/06	* at South Carolina	4	2	2	1	0-0				
10/7/06	* ARKANSAS	11	7	4	1	0-0				
10/14/06	* FLORIDA	5	5	0	0	1-26				
10/21/06	* TULANE	4	3	1	1	0-0				
10/28/06	* at Ole Miss	5	3	2	0	1-0				
11/4/06	* ARKANSAS STATE	1	0	1	0	0-0				
11/11/06	GEORGIA		DID	NOT PLAY						
11/18/06	ALABAMA			NOT PLAY						
1/1/07	* vs. Nebraska (Cotton)	5	4	1	0	0-0				
	` '									



2006 — Redshirted ... Member of the National Society of Collegiate Scholars ... Auburn Football Top 10 Academic Team.

HIGH SCHOOL — Ranked as the nation's No. 7 pro-style quarterback and the No. 8 player in the state of Alabama by Rivals.com ..Rivals.com Rivals 250 ..Ranked as the No. 163 overall player in the country (No. 18 QB) and No. 44 in the Southeast by Tom Lemming's Prep Football Report ..Ranked No. 122 on ESPN.com's ESPN 150 and as its No. 10 quarterback ..Ranked as the No. 10 quarterback nationally by Scout.com .. Ranked No. 63 on collegefootballnews.com's CFN Top 150 ..Ranked eighth on CFN's Top 30 quarterbacks ..Ranked No. 15 nationally among quarterbacks by PrepStar .. Ranks 40th on the *Mobile Register's* Super Southeast 120 list of prospects ..Selected to the EA Sports 2005 Elite 11 ..Rated No. 4 on the *Birmingham News* Super Senior 2006

..Named to the Atlanta Journal-Constitution Super Southern 100 ..Injured during the third play of the second game of his senior year but he accounted for over 250 yards and four touchdowns in a victory over Auburn High in the season opener ..Before his injury, had passed for 224 yards, two touchdowns and one interception on 14 of 26 attempts, and added 51 yards rushing on six attempts ..Missed five games as a junior but still had 129 completions, 1,634 passing yards and 15 touchdowns, while rushing for 424 yards on 43 carries with five scores ..Named Spain Park's Offensive Back of the Year as a junior. ... Also played baseball at Spain Park and was named to the Birmingham All-Metro baseball team ... Won the Spain Park Leadership Award his senior year.

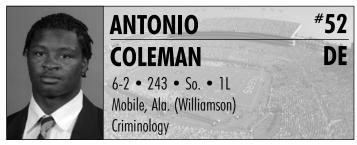
 ${\bf PERSONAL}$ — Born May 19, 1988 ...Son of Keith and Teresa Caudle ... Majoring in building science.



2006 - Redshirted.

HIGH SCHOOL — Selected to the Alabama Sports Writers Association Class 6A All-State team ...Finished his senior season with 46 tackles, six sacks and five pass breakups ...Named the *Opelika-Auburn News*' 2005 Defensive Player of the Year ... Helped lead Opelika to the Class 6A state semifinals his senior year ...Also a track and field standout ...Won the 2005 Alabama Class 6A state discus and shot put championships ..Holds the Class 6A AHSAA state meet discus record.

 $\bf PERSONAL-$ Born Jan. 1, 1988 ...Son of Auburn assistant track and field coach Jerry Clayton and Becky Clayton ... Majoring in pre-business.




2006 — Finished with 18 tackles and six quarterback hurries ... Totaled three solo tackles against Nebraska in the Cotton Bowl ... Finished with two tackles against Alabama,

including one for loss (-3) ... Posted two solo tackles against Georgia ... Finished with two tackles and two quarterback hurries against Arkansas State ... Posted two tackles, including one solo, against Florida ... Credited with a team-leading two quarterback hurries against LSU ... Played in his first career game against Washington State and made three solo tackles.

 ${\bf 2005}-{\sf Redshirted}.$

HIGH SCHOOL — Garnered 147 tackles and 23 sacks as a senior ..Led his team to a 10-3 record and to the quarter-finals of the playoffs .. Birmingham News Super Seniors .. All-State honors .. Alabama Sports Writers Association's Super 12 .. Mobile Register Super Southeast 120



...SuperPrep Dixie Team ...PrepStar All-Region ... Awarded honorable mention All-Southern Football Team by the Orlando Sentinel ...Montgomery Advertiser All-State football team ...Alabama Sports Writers Association 5A Lineman of the Year .. Scout.com top 75 Defensive Ends ..Scout.com Postseason Alabama Top 30 ..Rivals.com Outside Linebackers Top 50 ..Rivals.com Alabama Top 25 ..Also played basketball and ran track.

PERSONAL — Born Sept. 1, 1986 ...Son of Olivia Coleman ... Majoring in criminology.

COLEMAN'S CAREER DEFENSIVE STATS

YEAR	G/GS	TT	UT	ΑT	TFL-YDS	QBS-YDS	FF/FR	PD	I/YDS	
2006	13/0	18	14	4	1.0-3	0.0-0	0/0	0	0/0	

DATE	OPPONENT	TT	UT	ΑT	TFL-YDS	QBS-YDS
9/2/06	WASHINGTON STATE	3	3	0	0.0-0	0.0-0
9/9/06	at Mississippi State	1	1	0	0.0-0	0.0-0
9/16/06	LSU	0	0	0	0.0-0	0.0-0
9/23/06	BUFFALO	1	0	1	0.0-0	0.0-0
9/28/06	at South Carolina	1	0	1	0.0-0	0.0-0
10/7/06	ARKANSAS	0	0	0	0.0-0	0.0-0
10/14/06	FLORIDA	2	1	1	0.0-0	0.0-0
10/21/06	TULANE	0	0	0	0.0-0	0.0-0
10/28/06	at Ole Miss	1	0	1	0.0-0	0.0-0
11/4/06	ARKANSAS STATE	2	2	0	0.0-0	0.0-0
11/11/06	GEORGIA	2	2	0	0.0-0	0.0-0
11/18/06	at Alabama	2	2	0	1.0-3	0.0-0
1/1/07	vs. Nebraska (Cotton)	3	3	0	0.0-0	0.0-0




CAREER — Is 19-5 as a starter and has thrown at least one touchdown pass in 20 of his 24 career starts ... Has thrown for 200 yards or more in a game 12 times ... Second in AU history in passing efficiency (137.90), third in yards per attempt (3.0), fourth in completion percentage (.592), fifth with 33 touchdown passes and sixth in lowest interception percentage (.0310), passing yardage (4,879) and pass completions (362). Ninth with 13.5 yards per completion ... Is the first left-handed AU quarterback to start since Charles Thomas (1978-81).

 $\bf 2007~SPRING-Named~the~Lionel~James~Offensive~MVP~of~A-Day~after~throwing~for~286~yards~and~three~touchdowns~on~15~of~25~passing.$

2006 — Maxwell Award Preseason Watch List ... Athlon Sports Preseason Third-Team All-SEC ... Preseason Second-Team All-SEC, Coaches Second-Team All-SEC ... Manning Award Preseason Watch List ... Completed 163-of-271 passes for 2,198 yards and 14 touchdowns ... Fifth in the SEC and 35th nationally with a 138.7 passing efficiency ... Seventh in the SEC with 169.1 passing yards and 155.5 yards of total offense per game ... Fourth in AU single-season history with 8.348 yards per attempt and sixth with a .612 completion percentage ... Fifth with a 141.28 passing efficiency rating ... Was 10-of-21 passing for 111 yards and a touchdown strike to Carl Stewart against Nebraska in the Cotton Bowl ... Completed six passes in 14 attempts against Alabama, finishing with 137 yards and a 22-yard touchdown strike to Prechae Rodriguez ... Was 4-of-12 passing for 35 yards and four interceptions against Georgia ... Threw a 34-yard touchdown pass to Rodgeriqus Smith in the third quarter against the Bulldogs ... Threw for 251 yards on 12-of-21 passing against Arkansas State ... Threw touchdown passes to Courtney Taylor (13 yards) and Carl Stewart (19 yards) against the Indians ... Completed 21-of-34 passes and threw for a season-high 253 yards at Ole Miss ... Connected on a 13-yard touchdown pass with Rodgeriqus Smith against the Rebels ... Named the Coaches' Offensive Player of the Game for his efforts against Ole Miss ... Posted a season-high three touchdowns and finished 16-of-19 for 212 yards against Tulane ... Connected on touchdowns with Tommy Trott (27 yards), Tre Smith (6) and Courtney Taylor (23) against the Green Wave ... Finished with 182 passing yards on 18-of-27 passing against Florida ... Completed 17-of-29 passes attempted for 153 yards and a 24-

yard touchdown pass Rodgeriqus Smith against Arkansas ... Finished 13-of-19 for 180 yards against South Carolina, connecting on a 9yard touchdown pass with Tommy Trott in the second quarter ... Attempted just 10 passes against Buffalo, completing six for 134 yards and an interception ... Scored Auburn's only touchdown on a 1-yard sneak in the third quarter against LSU ... Completed 11-of-20 passes for 110 yards and an interception against the Tigers ... Completed 18-of-27 passes for 249 yards and two touchdowns against Mississippi State ... Connected on a 6-yarder with Gabe McKenzie and a 20-yarder with Rodgeriqus Smith against the Bulldogs ... Started his 13th career game against Washington State and was 11-of-18 passing for 191 yards and a 34-yard touchdown pass to Brad Lester



... The TD marked the 20th of Cox's career.

2005 - Played in and started 11 games ... Completed 177-of-306 passes (57.8 percent) for 2,324 yards and 15 touchdowns ... 211.3 yards passing per game is fourth-best mark in AU single-season history ... 2,324 passing yards is fifth-best single-season mark in program history ... Second in the SEC with 218.7 passing yards per game and fourth with 209 yards of total offense per game ... Second in the SEC with a 138.4 pass efficiency rating ... Threw for 209.2 yards per game in conference contests, good for third in the SEC, while his 140.4 pass efficiency rating was best in the league 342 passing yards against Georgia Tech was the third-best mark by an SEC quarterback this season ... Threw for more than 200 yards eight times ... Third in Auburn history with most games over 200 yards passing in a single season ... Threw for more than 200 in last six straight, which ties him for second-best mark ever by an AU quarterback ... Finished 14-of-21 for 118 yards and two touchdowns against Alabama ... Connected on touchdowns with Ben Obomanu and Cole Bennett against the Crimson Tide ... Was 16-of-28 for 279 yards against Georgia ... Threw for 159 yards on 6-of-12 passing in the fourth quarter against the Bulldogs ... Completed a career-long 62-yard pass on on 4thand-10 to Devin Aromashodu on Auburn's final drive against the Bulldogs ... Finished 13-of-21 for 201 yards and one touchdown against Kentucky ... Threw a 41-yard touchdown pass to Prechae Rodriguez in the second quarter against the Wildcats ... Finished 17-of-27 for 205 yards and a 1-yard touchdown strike against Ole Miss ... Was 16-of-40 for 221 yards and a touchdown against LSU ... Went over the 200-yard mark for the fourth time this season and for the second straight game after completing 17-of-26 passes against Arkansas ... Finished with 203 yards and three touchdowns against the Razorbacks ... Connected on touchdowns with Devin Aromashodu, Tre Smith and Cooper Wallace against Arkansas ... Completed 19-of-29 passes for 245 yards and one touchdown strike against South Carolina ... Touchdown against the Gamecocks was a 15-yarder to Ben Obomanu in the second quarter ... Did not play against Western Kentucky due to illness ... Finished 16-of-19 for 171 yards and one touchdown against Ball State ... Touchdown was a 3-yard strike to Ben Obomanu late in the second quarter ... First Auburn quarterback since Dameyune Craig in 1997 to throw for more than 200 yards in each of the first two games of the season ... Finished 12-of-18 for 202 yards against Mississippi State ... Threw touchdown strikes to Devin Aromashodu and Cole Bennett ... Was named the Coaches' Offensive Player of the Week for his efforts against Mississippi State ... Started his first career game against Georgia Tech ... Was 22-of-44 for 342 yards and two touchdowns against the Yellow Jackets ... Passing yardage is best by an AU quarterback in his first career start and tied for 13th-best in Auburn singlegame history ... Connected with Devin Aromashodu for a 39-yard touchdown, tying a career-best, in the second quarter to open Auburn's scoring, then found Ben Obomanu for a 15-yard score later in the quarter.

2005 SPRING — Came out of spring drills as the starter at quarterback ... Named the MVP of the A-Day game after completing 13-of-22 passes for 226 yards.

2004 — Auburn's backup quarterback ... Played in seven games ... Finished 22-of-34 for 357 yards and four touchdowns ... Longest pass was 39 yards to Courtney Taylor against Louisiana-Monroe ... Completed all three passes attempted, two of which were for touchdowns, on 37 and 1-yard throws against Louisiana Tech ... Tossed a 9-yard touchdown pass and was 11-for-17 for 165 yards against The Citadel ... Threw first career touchdown pass and was 5-for-5 for 43 yards against Mississippi State ... Rushed for a 14-yard touchdown on his first series and threw for 76 yards on 3-for-6 passing against Louisiana-Monroe in his first game.

2003 — Redshirted.

2002 — Joined the Auburn team in December and participated in bowl practice and spring workouts.

HIGH SCHOOL — As a senior, completed 233-of-329 passes (70.8 percent) for 2,887 yards and 27 touchdowns ... Completion percentage of 70.8 was a Class 6A state record ... During career, completed 424-of-617 passes (68.7 percent) for 5,417 yards and 50 touchdowns ... Set a state record with career .687 completion percentage ... State of Alabama Mr. Football by ASWA ... Named the Class 6A Back of the Year by Alabama Sports Writers Association ... ASWA All-State selection ... Birmingham News Super All-State and Class 6A All-State selection ... Birmingham News Metro Player of the Year ... Huntsville Times Elite 11 ... Four-year starter ... Ranked one of the top 10 pro-style quarterbacks in the nation by Rivals100.com ... Ranked one of the top 20 quarterbacks in the nation by ESPN.com ... SuperPrep Magazine All-American ... Ranked one of the top five players in the state of Alabama by SuperPrep Magazine ... PrepStar All-American ... Atlanta Journal Constitution Super Southern 100 ... Also played basketball and baseball and was a second-team All-State selection as a pitcher.

PERSONAL — Born Oct. 31, 1983 ... Son of Terry Cox and Debbie Bouler ... Three siblings, Ashley Dees, 23, Dustin Cox, 14, and Susanne Bouler, 3 ... Graduated with a degree in business administration in Spring 2007.

COX IN THE AUBURN RECORD BOOKS

Season Yards Per Attempt Passing Efficiency Passing Efficiency	8.1 (2006) 138.68 (2006) 132.59 (2005)	Rank 5th 7th 10th
Career	Cox's Numbers	Rank
Passing Efficiency	137.90	2nd
Yards Per Attempt	8.0	3rd
Completion Percentage	.592	4th
Touchdown Passes	33	5th
Lowest Interception Percentage	.0310	6th
Passing Yardage	4,879	6th
Pass Completions	362	6th
Yards Per Completion	13.5	9th

COX'S CAREER PASSING STATS

YEAR	G/GS	CMP	ATT	PCT	YDS	INT	TD	LP/OPPONENT
2004	7/0	22	34	.647	357	2	4	39/Louisiana-Monroe
2005	11/11	177	306	.578	2324	8	15	62/Georgia
2006	13/13	163	271	.601	2198	9	14	62/Mississippi State
Totals	30/24	362	611	.592	4879	19	33	62/MSU/Georgia

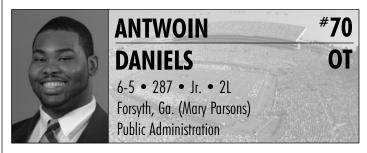
COX'S GAME-BY-GAME STATS

DATE	OPPONENT	CMP	ATT	YDS	INT	TD		
9/4/04	LOUISIANA-MONROE	3	6	76	0	0		
9/11/04	at Mississippi State	5	5	43	0	1		
9/18/04	LSU		DI	D NOT PLAY	1			
9/27/04	THE CITADEL	11	17	165	0	1		
10/2/04	at Tennessee	0	0	0	0	0		
10/7/04	LOUISIANA TECH	3	3	73	0	2		
10/16/04	ARKANSAS	0	1	0	1	0		
10/23/04	KENTUCKY	0	2	0	1	0		
10/30/04	at Ole Miss	DID NOT PLAY						
11/13/04	GEORGIA		DI	D NOT PLA	1			
11/20/04	at Alabama		DI	D NOT PLA	1			
12/04/04	vs. Tennessee (SEC)		DI	D NOT PLA	1			
1/3/05	vs. Virginia Tech (Sugar)		DI	D NOT PLA	1			
DATE	OPPONENT	CMP	ATT	YDS	INT	TD		
9/3/05	* GEORGIA TECH	22	44	342	4	2		
9/10/05	* MISSISSIPPI STATE	12	18	202	0	2		
9/17/05	* BALL STATE	16	19	171	0	1		

10/1/05	* SOUTH CARO	LINA 19	29	245	0	1	
10/15/05	 at Arkansas 	17	26	203	2	3	
10/22/05	* at LSU	16	40	221	0	1	
10/29/05	* OLE MISS	17	27	205	0	1	
11/5/05	* at Kentucky	13	21	201	0	1	
11/12/05	 * at Georgia 	16	28	279	1	0	
11/19/05	* ALABAMA	14	21	118	0	2	
1/2/06	* vs. Wisconsin (Capital One) 15	33	137	1	1	
DATE	OPPONENT	CMP	ATT	YDS	INT	TD	
9/2/06	* WASHINGTON		18	191	0	1	
9/9/06	 * at Mississippi S 	tate 18	27	249	0	2	
9/16/06	* LSU	11	20	110	1	0	
9/23/06	* BUFFALO	6	10	134	1	0	
9/28/06	 * at South Caroli 	na 13	19	180	0	1	
10/7/06	* ARKANSAS	17	29	153	0	1	
10/24/06	* FLORIDA	18	27	182	0	0	
10/21/06	* TULANE	16	19	212	0	3	
10/28/06	 at Ole Miss 	21	34	253	1	1	
11/4/06	* ARKANSAS ST	ATE 12	21	251	2	2	
11/11/06	* GEORGIA	4	12	35	4	1	
11/18/06	* at Alabama	6	14	137	0	1	
1/1/07	* vs. Nebraska (Cotton) 10	21	111	0	1	

DID NOT PLAY

W. KENTUCKY



2006 — Received the Most Improved Offensive Lineman Award during spring drills ... Appeared in nine games ... Saw action against Mississippi State, Buffalo, South

Carolina, Arkansas, Florida, Tulane, Ole Miss, Arkansas State and Alabama.

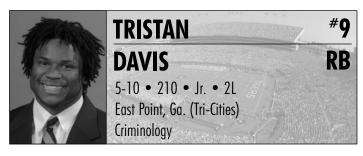
2005 — Backup at right tackle ... Played in seven games ... Saw action against Misssissippi State, Ball State, Western Kentucky, South Carolina, Ole Miss, Kentucky and Georgia.

2004 — Redshirted.

HIGH SCHOOL — High School Coach: Steve Chafin ... Three-year starter ... Led Mary Persons to a 9-3 record as a senior ... Totaled 35 pancakes as a senior and only allowed two sacks in 30 games in career ... Georgia Class 3A All-State team ... Played in the Georgia North-South All-Star game ... SuperPrep All-Region ... Atlanta Journal Constitution Georgia Top 50 ... Also lettered in basketball and track.

PERSONAL — Born April 4, 1986 ... Son of Ella and Alexander Daniels ... Majoring in public administration.







2006 - Set Auburn singleseason 756 kickoff return yards and 28 returns ... Fourth in AU single-season history with a 27yard kickoff return average ... Led the SEC and was 15th nationally with 27.0 kickoff return yards on average ... Had at least one kick return of 30 yards or more in each of his last six games played ... Returned one kickoff for 43 yards against Nebraska in the Cotton Bowl ... Recovered a Nebraska fumble on a fake punt in the second quarter that led to an AU touchdown ... Returned four kicks for 87 yards against Alabama and finished with four tackles ... Returned five kickoffs against Georgia, finishing with 129 yards, including a game-high

40-yarder ... Did not play against Arkansas State ... Returned three kickoffs for 80 yards, including a 45-yarder in the fourth quarter that led to a field goal, against Ole Miss ... Started defensively and made three tackles against Tulane ... Also finished with two kick returns for 77 yards against the Green Wave, including a 53-yard return in the third quarter ... Finished with five kickoff returns against Florida, including a career-best 58-yarder in the second quarter that put Auburn at Florida's 38 ... Named the Coaches' Co-Special Teams Player of the Week for his efforts against the Gators ... Returned two kickoffs against Arkansas, including a 36-yarder ... Had one kickoff return against South Carolina, running it back for 20 yards ... Returned two kickoffs for 55 yards against Buffalo ... Tied for third on the team with four tackles, all solo, against Mississippi State ... Also had a tackle for loss against the Bulldogs ... Finished with two tackles against Washington State ... Returned two kicks for 67 yards against the Cougars.

2005 — Saw action at safety and running back ... Played in all 12 games ... Averaged 19.0 yards per carry (209 yards on 11 carries) ... Rushed eight times for 162 yards against Kentucky, including a 75-yard rush in the third quarter for a touchdown ... Had 49 yards on two carries against Ball State and scored on a 52-yard rush ... Has four tackles.

 $\bf 2005~SPRING-$ Received the Top Freshman Grade Point Average Award after spring drills.

2004 — Redshirted.

HIGH SCHOOL — High School Coach: Robert Dendy ... Played tailback and safety in high school ... Finished senior season with 983 yards and five touchdowns on offense and 142 tackles, five interceptions, five forced fumbles and 15 pass break-ups on defense ... Also returned two kickoffs for touchdowns ... Named the team's Most Valuable Player ... Most Valuable Player of the Georgia North-South All-Star game after totaling eight tackles and three broken up passes ... Georgia Class 5A All-State team ... All-Region selection ... Atlanta Journal Constitution Georgia Top 50 ... Rivals.com Top 30 Athletes ... Rivals.com Top 50 players in Georgia ... TheInsiders.com Georgia Top 25 ... SuperPrep All-Region team ... PrepStar All-American ... Also played baseball and competed in track.

PERSONAL — Born May 5, 1986 ... Full name is Tristan Dion Davis ... Son of Cassandra and Darryl Davis ... Majoring in criminology.

DAVIS IN THE AUBURN RECORD BOOKS

<u>Season</u>	Davis' Numbers	<u>Rank</u>
Kickoff Return Yardage	713 (2006)	1st
Kickoff Returns	28 (2006)	T-1st
Kickoff Return Average	27.0 (2006)	4th

DAVIS' CAREER RUSHING STATS

YEAR	G/GS	NO	YDS	AVG	TD	LP/OPPONENT
2005	3/0	11	209	19.0	2	75/Kentucky

DAVIS' CAREER DEFENSIVE STATS

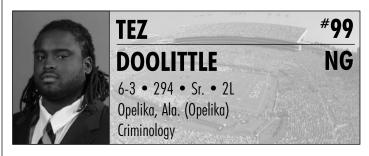
YEAR	G/GS	TT	UT	AT	TFL-YDS	QBS-YDS	FF/FR	PD	I/YDS	
2005	12/0	4	3	1	0.0-0	0.0-0	0/0	0	0/0	
2006	12/2	13	8	5	1.0-1	0.0-0	0/1	0	0/0	
Totals	23/2	17	11	6	1.0-1	0.0-0	0/1	0	0/0	

DAVIS' CAREER KICK RETURN STATS

YEAR	G	NO	YDS	AVG	TD	LP/OPPONENT	
2005	12	0	0	0.0	0	-	
2006	12	28	756	27.0	0	58/Florida	
Totals	24	28	756	27.0	0	58/Florida	_

DAVIS' GAME-BY-GAME STATS

DATE	OPPONENT	TT	UT	AT	PD	INT-YDS
9/2/06	WASHINGTON STATE	2	1	1	0	0-0
9/9/06	at Mississippi State	4	4	0	0	0-0
9/16/06	LSU	0	0	0	0	0-0
9/23/06	BUFFALO	0	0	0	0	0-0
9/28/06	at South Carolina	0	0	0	0	0-0
10/7/06	ARKANSAS	0	0	0	0	0-0
10/14/06	FLORIDA	0	0	0	0	0-0
10/21/06 *	TULANE	3	3	0	0	0-0
10/28/06	at Ole Miss	0	0	0	0	0-0
11/4/06	ARKANSAS STATE		DID	NOT PLA	Y	
11/11/06	GEORGIA	0	0	0	0	0-0
11/18/06 *	at Alabama	4	0	4	0	0-0
1/1/07	vs. Nebraska (Cotton)	0	0	0	0	0-0



2006 — Finished with nine tackles, including 1.5 for loss ... Posted two tackles, including one for loss (-1), against Arkansas State ... Posted one tackle against Arkansas ... Finished with half a tackle for loss (-1) against Buffalo ... Posted three tackles, including one solo, against Mississippi State.

2005 — Played in eight games ... Posted seven tackles, including four solo ... Finished with 1.5 sacks (-5) and two quarterback hurries on the season ... Finished with two tackles apiece against Mississippi State, Ball State and Western Kentucky ... Had a sack (-4) against Western Kentucky.

2004 — Played in three games ... Had two tackles, both solo, against The Citadel.



2003 — Redshirted.

HIGH SCHOOL — High School Coach: Spence McCracken ... Played both defensive tackle and fullback in high school ... Rushed for 860 yards and 13 touchdowns on 173 carries as a senior ... Helped lead Opelika to a 12-1 record and a berth in the third round of the 6A playoffs ... Saw limited time on defense and totaled 25 tackles, five tackles for loss and 11 quarterback pressures ... Birmingham News Super All-State and first-team 6A selection ... ASWA Super All-State and 6A All-State selection ... PrepStar All-American ... Atlanta Journal Constitution Super Southern 100 ... SuperPrep All-American ... Rated as one of the top four players in Alabama by SuperPrep ... Rated the No. 5 defensive end nationally by ESPN.com/Tom Lemming ... Tampa Tribune Best of the South Honorable Mention ... Named to the Opelika-Auburn News All-Area team ... As a junior, registered 86 tackles, 24 tackles for loss, 50 quarterback pressures and six sacks and recovered one fumble which he returned 43 yards for a touchdown ... Rushed for 224 yards on 48 carries and scored nine touchdowns.

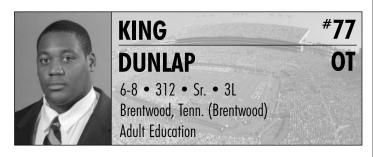
PERSONAL — Played at same high school that produced former Auburn players Montavian Collier, T.J. Jackson and Will Herring ... Born Dec. 18, 1984 ... Son of Beverly Doolittle-Hill and Moses Wynn ... One sibling, Cameron, 11 ... Majoring in criminology.

DOOLITTLE'S CAREER DEFENSIVE STATS

YEAR	G/GS	TT	UT	AT	TFL-YDS	QBS-YDS	FF/FR	PD	I/YDS	
2004	3/0	3	3	0	0.0-0	0.0-0	0/0	0	0-0	
2005	8/0	7	4	3	1.5-5	1.5-5	0/0	0	0-0	
2006	11/0	9	6	3	1.5-2	0.0-0	0/0	0	0-0	
Totals	22/0	19	13	6	3.0-7	1.5-5	0/0	0	0-0	

DOOLITTLE'S GAME-BY-GAME STATS

DATE	OPPONENT	TT	UT	ΑT	TFL-YDS	QBS-YDS
9/2/06	WASHINGTON STATE	0	0	0	0.0-0	0.0-0
9/9/06	at Mississippi State	3	1	2	0.0-0	0.0-0
9/16/06	LSU		DID	NOT PL	AY	
9/23/06	BUFFALO	1	0	1	0.5-1	0.0-0
9/28/06	at South Carolina		DID	NOT PL	AY	
10/7/06	ARKANSAS	1	1	0	0.0-0	0.0-0
10/14/06	FLORIDA	0	0	0	0.0-0	0.0-0
10/21/06	TULANE	1	1	0	0.0-0	0.0-0
10/28/06	at Ole Miss	0	0	0	0.0-0	0.0-0
11/4/06	ARKANSAS STATE	2	2	0	1.0-1	0.0-0
11/11/06	GEORGIA	1	1	0	0.0-0	0.0-0
11/18/06	at Alabama	0	0	0	0.0-0	0.0-0
1/1/07	vs. Nebraska (Cotton)	0	0	0	0.0-0	0.0-0



CAREER — Has played in 37 games, starting 14.

2007 — Named to Outland Trophy preseason watch list.

2006 — Named SEC Offensive Lineman of the Week (Oct. 23) after the Tulane game ... Started all 13 games at left tackle ... Saw time on 51 plays against Arkansas State, earning a 94 percent overall grade ... Finished with three rodeo blocks, two cockroach blocks and a pancake against the Indians ... Finished with an 87 percent overall grade against Ole Miss on 78 plays ... Finished with seven rodeo blocks against the Rebels ... Participated in 52 plays against Tulane, earning a 99 percent overall grade ... Collected four pancakes, four cockroach blocks and four rodeo blocks against the Green Wave ... Named the Coaches' Offensive Player of the Week for the Tulane game ... Posted five rodeo blocks, 3.5 pancakes and one cockroach block in 70 plays against Florida ... Graded 86 percent overall against Florida ... Finished with two rodeo blocks and a pancake against Arkansas ... Graded 89 percent against the Razorbacks ... Participated in 54 plays against South Carolina, earning a 86 percent overall grade ... Finished with two pancakes, two cockroach blocks and one rodeo block against the Gamecocks ... Part of an offensive line that helped Auburn rush for 261 yards and five touchdowns against Buffalo ... Saw action in 42 plays against the Bulls, earning a 91 percent overall grade ... Finished with five cock-



roach blocks, 3.5 pancakes and one rodeo block ... Posted three cockroach blocks and a rodeo block in 60 plays against LSU ... Finished with one cockroach block on 66 plays in Auburn's win over Mississippi State ... Started and was part of an offensive line that helped Auburn running backs rush for 293 yards against Washington State ... Saw action in 64 plays against the Cougars, posting six rodeo blocks, three cockroach blocks and a pancake.

2005 — Played in 11 games ... Graded on 19 plays against South Carolina, finishing with two rodeo blocks and a cockroach block ... Posted two pancake blocks and a 96 percent grade on assignments against Western Kentucky ... Started first career game against Ball State ... Graded 95 percent on assignments against Ball State (graded on 56 plays) ... Posted two cockroach blocks, two

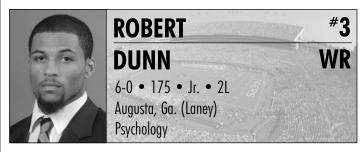
rodeo blocks and one pancake block against the Cardinals.

2004 — Played in 13 games, primarily on special teams ... Graded 90 percent overall in 19 plays against Kentucky ... Credited with two rodeo blocks and one pancake block against the Wildcats ... Saw action against Louisiana Tech ... Participated in 33 plays against The Citadel.

2003 — Redshirted.

HIGH SCHOOL — High School Coach: Carlton Flatt ... Averaged eight pancakes a game and allowed only one sack as a senior ... Also played defensive end and finished the season with 51 solo tackles, five sacks and 10 broken up passes ... Helped lead Brentwood to a 9-3 record and a berth in the Division II, class 3A championship game as a senior ... Won the Tennessee Mr. Football Lineman of the Year Award for Division II-AAA ... Selected to *The Tennessean* All-Midstate team... A Tennessee Sports Writers first-team Division II All-State selection ... Named to the *Associated Press* All-State first team for all divisions ... *Knoxville News Sentinel* Tennessee Top 25 ... Also played basketball and averaged 15 points, eight rebounds and two blocks a game as a junior.

PERSONAL — Full name is King David Dunlap, V ... Son of King and Robin Dunlap ... Father played football at Tennessee State and spent three seasons in the NFL ... Two siblings, George, 17 and Victoria, 15 ... Born Sept. 9, 1985 ... Played at the same high school as former Auburn players Jake Slaughter, Kody Bliss and John Vaughn ... Majoring in adult education.



2006 — Served as Auburn's punt returner ... Finished with 22 punt returns for 120 yards and five catches for 52 yards ... Totaled 16 yards on two receptions against Ole Miss ... Caught one pass for 14 yards against Florida ... Had 11 yards on one punt return against Arkansas ... Returned six punts for 63 yards, including a season and career-high 35-yarder in the second quarter, against Buffalo ... Caught a 14-yard pass against LSU ... Returned seven punts for 39 yards, including a then-season-high 12-yarder, against Mississippi State.

2005 — Played in eight games ... Returned one punt for 10 yards against Wisconsin in the Capital One Bowl ... Finished with two receptions for 29 yards ... Posted a 23-yard




reception against Mississippi State ... Also returned four punts for 26 yards, including a 12-yard return against Mississippi State.

HIGH SCHOOL — High School coach: Eric Parker ... Played receiver, free safety and some running back ... Also returned kicks and punts ... Named All-Region his junior and senior seasons ... Also named All-State his senior year ... Was the Georgia Mr. Football Player of the Year in 2005 ... Associated Press Player of the Year All-Classification in 2005 ... Also played basketball and track.

PERSONAL — Born May 22, 1986 ... Son of Robert Garrett and Sherrell Dunn ... Has one brother,

Rodriguez Dunn, 14 ... Majoring in psychology.



DUNN'S CAREER RECEIVING STATS

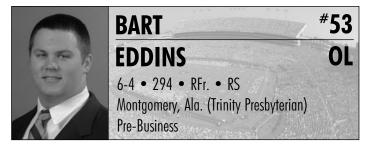
YEAR	G/GS	NO	YDS	AVG	TD	LP/OPPONENT
2005	8/0	2	29	14.5	0	23/Mississippi State
2006	13/0	5	52	10.4	0	14/LSU
Totals	21/0	7	81	11.6	0	23/Mississippi State

DUNN'S CAREER PUNT RETURN STATS

YEAR	G	NO	YDS	AVG	TD	LP/OPPONENT
2005	8	5	36	7.2	0	12/Mississippi State
2006	13	22	120	5.5	0	35/Buffalo
Totals	21	27	156	5.8	0	35/Buffalo

DUNN'S GAME-BY-GAME RECEIVING STATS

DATE	OPPONENT	REC	YDS	AVG	TD
9/2/06	WASHINGTON STATE	0	0	0.0	0
9/9/06	at Mississippi State	0	0	0.0	0
9/16/06	LSU	1	14	14.0	0
9/23/06	BUFFALO	0	0	0.0	0
9/28/06	at South Carolina	1	8	8.0	0
10/7/06	ARKANSAS	0	0	0.0	0
10/14/06	FLORIDA	1	14	14.0	0
10/21/06	TULANE	0	0	0.0	0
10/28/06	at Ole Miss	2	16	8.0	0
11/4/06	ARKANSAS STATE	0	0	0.0	0
11/11/06	GEORGIA	0	0	0.0	0
11/18/06	at Alabama	0	0	0.0	0
1/1/07	vs. Nebraska (Cotton)	0	0	0.0	0

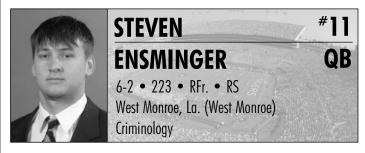


2006 - Redshirted.

HIGH SCHOOL — Selected to play in the 2006 U.S. Army All-American Bowl, serving as an East team captain ...A Class 4A Mr. Football finalist as a senior ...Had 94 tackles his senior season ...Totaled six tackles and two tackles for loss in the 2005 state championship game ...Selected to the 2005 Alabama Sports Writers Association Super 12 team and the Class 4A All-State team ...Ranked No. 5 on the *Birmingham News* Super Senior 2006 ...Named to the *Orlando Sentinel's* All-Southern Team for 2005 ...Selected to play in the Alabama North-South Game as a senior ...Recorded 111 tackles including 20 tackles for loss in his junior season ...Helped Trinity Presbyterian to the Class 4A state title his

sophomore year ... A five-star recruit who ranks as the No. 7 defensive tackle by Scout.com ... Ranked No. 47 in the Scout.com South Hot 100 ... Ranked No. 17 among defensive tackles and as the No. 11 player in the state of Alabama by Rivals.com ... Rivals.com Rivals.250 ... Ranked as the No. 62 player in the Southeast by Tom Lemming's Prep Football Report ... Ranks 45th on the *Mobile Register's* Super Southeast 120 list of prospects ... Named to the *Atlanta Journal-Constitution* Super Southern 100 ... Ranked fifth among collegefootballnews.com's Top 40 defensive tackles.

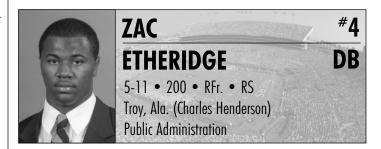
PERSONAL — Born Sept. 4, 1987 ..Son of former Auburn standout Liston Eddins (1973-75) and Nancy Eddins ..Brother Bret was a defensive end for the Auburn Tigers from 2001-04 ... Majoring in pre-business.



2006 — Redshirted.

HIGH SCHOOL — Threw for 1,770 yards and 10 touchdowns as a senior and 1,213 yards and seven scores as a junior ..Led his team to the 2005 Louisiana Class 5A state title his senior year ..Named to the 2005 Louisiana Sports Writers Association All-State team ..Named All-District 1-5A by the Shreveport Times ..An honorable mention selection to the Times-Picayune Top 16 Blue-Chip List ..Ranked as the No. 15 quarterback nationally by ESPN.com .Ranked No. 26 in the Rivals.com Preseason Louisiana Top 40.

PERSONAL — Born July 24, 1987 ...Son of Auburn tight ends coach Steve Ensminger and Amy Ensminger ... Majoring in criminology.



2006 — Appeared in three games ... Saw action against Washington State, Mississippi State and LSU.


HIGH SCHOOL — As a senior, totaled 89 tackles, including 65 solo stops, and 14 pass breakups, three interceptions, six forced fumbles and two fumble recoveries ..Also had 325 rushing yards and five touchdowns, 225 receiving yards with three scores and 175 total return yards ... Named All-State and a member of the 2006 Super 12 by the Dothan Eagle as a senior ... As a junior, tallied 65 tackles and seven interceptions, returning one for a touchdown while also hauling in a 30-yard touchdown ..Ranked No. 31 nationally among cornerbacks and as the No. 15 player in the state of Alabama by Rivals.com ..Ranked No. 27 in Rivals.com Preseason Alabama Top 40 .Ranked No. 49 nationally at the safety position by ESPN.com.

 ${\bf PERSONAL}-{\bf Born\ July\ 6,\ 1988}$.. Son of Donald and Cassandra Kelly ... Majoring in public administration.

ETHERIDGE'S CAREER DEFENSIVE STATS

YEAR	G/GS	TT	UT	AT	TFL-YDS	QBS-YDS	FF/FR	PD	INT-YDS	
2006	3/0	0	0	0	0.0-0	0.0-0	0/0	0	0-0	





EVANS 6-0 • 221 • Jr. • 2L Prichard, Ala. (Blount) Business (Information Systems)

2006 — Saw time in seven games, finishing with two tackles against Arkansas State ... Also played against Washington State, Mississippi State, Buffalo, Tulane, Ole Miss and Alabama.

2005 — Joined Auburn in January ... Saw action in nine games ... Finished with 13 tackles, including seven solo ... Posted four tackles against South Carolina ... Finished with three tackles apiece against Mississippi State and Western Kentucky.



HIGH SCHOOL — Graduated in

2004 ... High School Coach: Ben Harris ... Four-year starter on defense ... Registered 105 tackles, eight tackles for loss, six sacks, three forced fumbles and three fumble recoveries as a senior ... Also blocked a field goal and one punt on special teams

PERSONAL — Born Oct. 9, 1985 ... Played at the same high school that produced former Auburn players Dameyune Craig, Larry Casher and DeMarco McNeil ... Son of Mary and Christopher Jackson ... Majoring in business (information systems).

EVANS' CAREER DEFENSIVE STATS

YEAR	G/GS	TT	UT	ΑT	TFL-YDS	QBS-YDS	FF/FR	PD	INT-YDS	
2005	9/0	13	7	6	0.5-2	0.0-0	0/0	0	0-0	
2006	7/0	2	1	1	0.0-0	0.0-0	0/0	0	0-0	
Totals	16/0	15	8	7	0.5-2	0.0-0	0/0	0	0-0	



 $\bf 2006 - Redshirted \dots Appeared in three games, seeing time against Washington State, Mississippi State and LSU.$

HIGH SCHOOL — Threw for more than 1,000 yards and 20 touchdowns as a senior while rushing for 1,200 yards and 12 TD's ...Accounted for 32 touchdowns as a junior, rushing for 1,210 yards and passing for 1,020 ...Named All-Region Player of the Year as a junior ...Ranked No. 10 at the athlete position by PrepStar ...Ranked as the No. 23 athlete nationally and the No. 12 player from Georgia by Rivals.com ...Ranked No. 13 in Rivals Preseason Georgia Top 75 ...Rivals.com Rivals250 ...Ranked as the No. 15 safety by Scout.com ...Ranked as the No. 54 player in the Southeast by Tom Lemming's Prep Football Report ...Ranked No. 128 on collegefootballnews.com CFN Top 150 and the No. 17 running back ...Ranked No. 20 nationally by ESPN.com at the running back position and No. 143 on ESPN.com's ESPN 150 ...Ranked 80th on the *Mobile Register's* Super Southeast 120 list of prospects ...Named to the *Atlanta Journal-Constitution* Super Southern 100 ...Ranked as the No. 11 player from the state of Georgia by Georgia Sports Monthly ...Class 5A All-State football team honorable mention.

PERSONAL — Born Dec. 4, 1987 ... Son of Mario and Amika Fannin.



NATHAN #65 FARROW OL 6-3 • 299 • Jr. • 1L Birmingham, Ala. (Clay-Chalkville) Criminology

 $\bf 2006 - Moved$ from defensive tackle to offensive line prior to spring drills ... Saw action in four games, playing against Buffalo, Tulane, Ole Miss and Arkansas State.

2005 — Played against Ole Miss and Ball State.

HIGH SCHOOL — High School coach: Bruce Hill ... Played offense tackle and defensive tackle ... Was a three-year starter on the offensive line ... Served as team captain ... Named to All-State his senior season ... Selected to the *Birmingham News* 6A 1st Team and Best of the Rest ... Was All-Metro area First-Team ... Also wrestled for one year and placed eighth in state.

PERSONAL — Born Dec. 24, 1985 ... Son of Kaye and Joel Farrow ... Has one brother, Caleb, 18 ... Majoring in criminology.



LORENZO #14
FERGUSON DB
6-2 • 204 • Jr. • 2L
Miami, Fla. (Southridge)
Sociology

2006 — Played in 12 games, starting two, and finished with 11 tackles ... Started his

first career game and tied for second on the team with five tackles with two pass breakups against Arkansas State ... Finished with a season-high three tackles, including two solo, against Tulane ... Posted two tackles, both solo, against Mississippi State ... Also credited with a pass breakup against the Bulldogs.

2005 — Saw time in all 12 games, primarily on special teams ... Finished with three tackles, including two solo, against Western Kentucky.

2004 — Redshirted.

HIGH SCHOOL — Earned All-Dade County honors as a senior ... Third-team All-State as named by the Florida Sports Writers Association ... Four-year starter at Southridge ... Intercepted three passes and scored three touchdowns as a senior ... In one game, ran a kickoff back 95 yards for a score and scored on a 35-yard interception return ... Injured foot at the end of senior season.

PERSONAL — Full name is Lorenzo Xavier Ferguson ... Born Oct. 3, 1985 ...

Son of Kathy Ferguson and Lenny More Taylor ... Majoring in sociology.



FERGUSON'S CAREER DEFENSIVE STATS

YEAR	G/GS	TT	UT	ΑT	TFL-YDS	QBS-YDS	FF/FR	PD	INT-YDS
2005	12/0	3	2	1	0.0-0	0.0-0	0/0	0	0-0
2006	12/2	11	6	5	0.0-0	0.0-0	0/0	3	0-0
Totals	24/2	14	8	6	0.0-0	0.0-0	0/0	3	0-0

FERGUSON'S GAME-BY-GAME STATS

DATE	OPPONENT	TT	UT	ΑT	TFL-YDS	INT-YDS
9/2/06	WASHINGTON STATE	0	0	0	0.0-0	0-0
9/9/06	at Mississipi State	2	2	0	0.0-0	0-0
9/16/06	LSU	0	0	0	0.0-0	0-0
9/23/06	BUFFALO	0	0	0	0.0-0	0-0
9/28/06	at South Carolina	0	0	0	0.0-0	0-0
10/7/06	ARKANSAS	0	0	0	0.0-0	0-0
10/14/06	FLORIDA	0	0	0	0.0-0	0-0
10/21/06	TULANE	3	2	1	0.0-0	0-0
10/28/06	at Ole Miss	0	0	0	0.0-0	0-0
11/4/06	* ARKANSAS STATE	5	2	3	0.0-0	0-0
11/11/06	* GEORGIA	1	0	1	0.0-0	0-0
11/18/06	at Alabama	0	0	0	0.0-0	0-0
1/1/07	vs. Nebraska (Cotton)		DID	NOT PL	_AY	



2006 — Saw action in five games (Mississippi State, Buffalo, Tulane, Arkansas State and Georgia) ... Was 4-of-4 for 19 yards against Buffalo ... Played in his first game of the season against Mississippi State and completed all four of his passes for 28 yards.

2005 — Named the SEC Freshman of the Week (Sept. 27) for his efforts against Western Kentucky ... Auburn's backup quarterback ... Played in five games, completing 17-of-31 passes for 237 yards and three touchdowns ... Came on in relief of Brandon Cox against South Carolina and completed 2-of-5 passes for 20 yards ... Started his first



career game against Western Kentucky ... Completed 13-of-22 passes for 200 yards and three touchdowns against the Hilltoppers ... Connected on touchdowns of 38 (Brad Lester), 9 (Anthony Mix) and 13 yards (Lee Guess), respectively, against the Hilltoppers ... Saw first career action against Ball State ... Was 1-of-3 for 11 yards against the Cardinals.

2004 — Redshirted.
HIGH SCHOOL — High
School Coach: Tim Cokley ...
Threw for 1,117 yards and 10
touchdowns and punted for a
46.9 yard average as a senior ...
All-State selection at punter ...
Started three seasons at Cairo
High School before transferring
to North Florida Christian in

Tallahassee, Fla. ... Played for his father at Cairo ... Accounted for 3,300 passing yards and 23 touchdowns in career at Cairo ... *Orlando Sentinel* Florida Top 100 ... *PrepStar* All-Region selection.

PERSONAL — Full name is Blake Evans Field ... Born Dec. 2, 1984 ... Son of Connie and Warren Field ... Has one sister, Lindsay ... Majoring in adult education.

FIELD'S CAREER PASSING STATS

YEAR	G/GS	CMP	ATT	PCT	YDS	INT	TD	LP/OPPONENT
2005	5/1	17	31	.548	237	0	3	39/Western Kentucky
2006	5/0	8	9	.889	47	1	0	15/Mississippi State
Totals	10/1	25	40	.625	284	1	3	39/Western Kentucky

FIELD'S GAME-BY-GAME STATS

DATE	OPPONENT	CMP	ATT	YDS	INT	TD	
9/3/05	GEORGIA TECH		DII	D NOT PLAY			
9/10/05	MISSISSIPPI STATE		DII	D NOT PLAY			
9/17/05	BALL STATE	1	3	11	0	0	
9/24/05	* W. KENTUCKY	13	22	200	0	3	
10/1/05	SOUTH CAROLINA	2	5	20	0	0	
10/15/05	at Arkansas	0	0	0	0	0	
10/22/05	at LSU		DII	D NOT PLAY			
10/29/05	OLE MISS	1	1	6	0	0	
11/5/05	at Kentucky		DII	D NOT PLAY			
11/12/05	at Georgia		DII	D NOT PLAY			
11/19/05	ALABAMA		DII	D NOT PLAY			
1/2/06	vs. Wisconsin (Capital One)		DII	D NOT PLAY			
DATE	OPPONENT	CMP	ATT	YDS	INT	TD	
DATE 9/2/06	OPPONENT WASHINGTON STATE	CMP		D NOT PLAY	INT	TD	_
		CMP 4			INT 0	TD 0	
9/2/06	WASHINGTON STATE		DII 4	D NOT PLAY			
9/2/06 9/9/06	WASHINGTON STATE at Mississippi State		DII 4	D NOT PLAY 28			
9/2/06 9/9/06 9/16/06	WASHINGTON STATE at Mississippi State LSU	4	DII 4 DII 4	D NOT PLAY 28 D NOT PLAY	0	0	
9/2/06 9/9/06 9/16/06 9/23/06	WASHINGTON STATE at Mississippi State LSU BUFFALO	4	DII 4 DII 4 DII	D NOT PLAY 28 D NOT PLAY 19	0	0	
9/2/06 9/9/06 9/16/06 9/23/06 9/28/06	WASHINGTON STATE at Mississippi State LSU BUFFALO at South Carolina	4	DII 4 DII 4 DII	D NOT PLAY 28 D NOT PLAY 19 D NOT PLAY	0	0	
9/2/06 9/9/06 9/16/06 9/23/06 9/28/06 10/7/06	WASHINGTON STATE at Mississippi State LSU BUFFALO at South Carolina ARKANSAS	4	DII 4 DII 4 DII	D NOT PLAY 28 D NOT PLAY 19 D NOT PLAY D NOT PLAY	0	0	
9/2/06 9/9/06 9/16/06 9/23/06 9/28/06 10/7/06 10/14/06	WASHINGTON STATE at Mississippi State LSU BUFFALO at South Carolina ARKANSAS FLORIDA	4	DII 4 DII 4 DII DII 0	D NOT PLAY 28 D NOT PLAY 19 D NOT PLAY D NOT PLAY D NOT PLAY	0	0	
9/2/06 9/9/06 9/16/06 9/23/06 9/28/06 10/7/06 10/14/06 10/21/06	WASHINGTON STATE at Mississippi State LSU BUFFALO at South Carolina ARKANSAS FLORIDA TULANE	4	DII 4 DII 4 DII DII 0	D NOT PLAY 28 D NOT PLAY 19 D NOT PLAY D NOT PLAY D NOT PLAY D NOT PLAY	0	0	
9/2/06 9/9/06 9/16/06 9/23/06 9/28/06 10/7/06 10/14/06 10/21/06 10/28/06	WASHINGTON STATE at Mississippi State LSU BUFFALO at South Carolina ARKANSAS FLORIDA TULANE at Ole Miss	4 4 0	DII 4 DII 4 DII DII 0	D NOT PLAY 28 D NOT PLAY 19 D NOT PLAY D NOT PLAY D NOT PLAY 0 NOT PLAY 0 D NOT PLAY	0 0	0 0	
9/2/06 9/9/06 9/16/06 9/23/06 9/28/06 10/7/06 10/14/06 10/21/06 10/28/06 11/4/06	WASHINGTON STATE at Mississippi State LSU BUFFALO at South Carolina ARKANSAS FLORIDA TULANE at Ole Miss ARKANSAS STATE	4 4 0 0	DII 4 DII 4 DII DII 0 DII 1	D NOT PLAY 28 D NOT PLAY 19 D NOT PLAY D NOT PLAY D NOT PLAY O NOT PLAY O D NOT PLAY	0 0 0	0 0 0	




GANDY LB 6-1 • 208 • Jr. • 2L Waynesboro, Miss. (Waynesboro) Criminology

2006 — Played in 10 games and finished with 12 tackles ... Fourth on the team with four tackles against Arkansas State ... Finished with two assisted tackles against Arkansas ... Started his first game of the season against Buffalo, finishing with five tackles, including half for loss ... Did not play the first three games due to injury.

2005 — Played in all 12 games, starting the last five straight ...Posted a pass deflection against Wisconsin in the Capital One Bowl ... Finished with five tackles against Alabama ... Started and finished with four tackles, all solo, against Georgia ... Forced his second fumble of the season in the third quarter against the Bulldogs ...

Earned his first career start against Ole Miss ... Posted six tackles and his first career interception that set up an Auburn field goal in the second quarter against the Rebels ... Tied for the team lead with five tackles, including four solo, against Western Kentucky ... Had one tackle for loss (-7) against the Hilltoppers ... Posted two tackles against Ball State ... Had his first tackles of the season against Mississippi State, finishing with three

2004 — Played in three games. HIGH SCHOOL — Registered 142 tackles, 13 sacks and an interception as a senior ... Helped lead team to two state championships ... As a junior, totaled 110 tackles, one interception and three fumble recoveries ... All-State selection ...



Mobile Register Super Southeast 120 ... Clarion-Ledger Dandy Dozen ... Orlando Sentinel All-Southern Honorable Mention ... Rivals.com Top 20 Outside Linebackers ... Rivals.com Mississippi Top 20 ... TheInsiders.com Mississippi Top 10 ... SuperPrep All-Region and one of the top 10 players in Mississippi ... PrepStar All-Region.

 ${\bf PERSONAL}$ — Born Feb. 13, 1986 ... Son of Everlene and Steve Gandy ... Majoring in criminology.

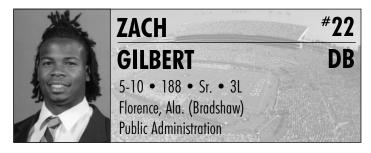
GANDY'S CAREER DEFENSIVE STATS

YEAR	G/GS	TT	UT	ΑT	TFL-YDS	QBS-YDS	FF/FR	PD	I/YDS	
2004	3/0	3	3	0	0.0-0	0.0-0	0/0	0	0/0	
2005	12/5	31	15	16	1.0-7	0.0-0	2/0	1	1/29	
2006	10/1	12	2	10	0.5-1	0.0-0	0/0	0	0/0	
Totals	25/6	46	20	26	1 5-8	0.0-0	2/0	1	1/29	

GANDY'S GAME-BY-GAME STATS

DATE	OPPONENT	TT	UT	ΑT	PD	INT-YDS
9/3/05	GEORGIA TECH	0	0	0	0	0-0
9/10/05	MISSISSIPPI STATE	3	1	2	0	0-0
9/17/05	BALL STATE	2	1	1	0	0-0
9/24/05	W. KENTUCKY	4	4	0	0	0-0
10/1/05	SOUTH CAROLINA	1	1	0	0	0-0
10/15/05	at Arkansas	2	0	2	0	0-0
10/22/05	at LSU	1	0	1	0	0-0
10/29/05	* OLE MISS	6	3	3	0	1-29
11/5/05	* at Kentucky	2	0	2	0	0-0
11/12/05	* at Georgia	4	4	0	0	0-0
11/19/05	* ALABAMA	5	1	4	0	0-0
1/2/06	* vs. Wisconsin (Capital One)	1	0	1	1	0-0

DATE	OPPONENT	TT	UT	ΑT	TFL-YDS	INT-YDS	
9/2/06	WASHINGTON STATE		DID	NOT PL	.AY		
9/9/06	at Mississippi State		DID	NOT PL	.AY		
9/16/06	LSU		DID	NOT PL	.AY		
9/23/06 *	BUFFALO	5	1	4	0.5-1	0-0	
9/28/06	at South Carolina	0	0	0	0.0-0	0-0	
10/7/06	ARKANSAS	2	0	2	0.0-0	0-0	
10/14/06	FLORIDA	0	0	0	0.0-0	0-0	
10/21/06	TULANE	0	0	0	0.0-0	0-0	
10/28/06	at Ole Miss	0	0	0	0.0-0	0-0	
11/4/06	ARKANSAS STATE	4	1	3	0.0-0	0-0	
11/11/06	GEORGIA	0	0	0	0.0-0	0-0	
11/18/06	at Alabama	0	0	0	0.0-0	0-0	
1/1/07	vs. Nebraska (Cotton)	1	0	1	0.0-0	0-0	



2006 — Played in 12 games, finishing with 12 tackles, including nine solo ... Posted three tackles against Tulane and intercepted a pass, returning it an AUlong 57 yards ... Finished with two solo tackles against South Carolina ... Began the season with three tackles, including two solo, against Washington State.

2005 — Played in 11 games ... Finished with six tackles, including five solo ... Intercepted his first career



pass against Western Kentucky and returned the ball 26 yards ... Posted two solo tackles against Ball State.

2004 — Played in 11 games and registered eight tackles with two broken up passes ... Broke up a pass against Alabama ...Totaled four tackles and a broken up pass against The Citadel ... Finished with two tackles against Mississippi State.

2003 — Walked on to the Auburn team and redshirted.

 $HIGH\ SCHOOL\ -$ High School Coach: Gary Horton ... Rushed for 800 yards and six touchdowns his senior season ... Also credited with 50 tackles ... Earned All-Region team honors ... Rushed for 700 yards and seven touchdowns his junior season ... Ran track and played baseball his junior season.

PERSONAL — Born March 27, 1985 in Florence, Ala. ... Son of Tia and Larry Gilbert ... Has one brother, Marques (21), and a twin sister, Tabitha (20) ... Majoring in public administration.

GILBERT'S CAREER DEFENSIVE STATS

YEAR	G/GS	TT	UT	ΑT	TFL-YDS	QBS-YDS	FF/FR	PD	I/YDS	
2004	11/0	8	6	2	0.0-0	0.0-0	0/0	2	0-0	
2005	11/0	6	5	1	1.0-4	0.0-0	0/0	0	1-26	
2006	12/0	12	9	3	1.0-3	0.0-0	0/0	0	1-57	
Totals	34/0	26	20	6	2.0-7	0.0-0	0/0	2	2-83	

GILBERT'S GAME-BY-GAME STATS

DATE	OPPONENT	TT	UT	AT	PD	INT-YDS	
9/4/04	LOUISIANA-MONROE	1	0	1	0	0-0	
9/11/04	at Mississippi State	2	1	1	0	0-0	
9/18/04	LSU	0	0	0	0	0-0	
9/25/04	THE CITADEL	4	4	0	1	0-0	
10/2/04	at Tennessee		DID	NOT PLAY	Y		
10/9/04	LOUISIANA TECH	0	0	0	0	0-0	
10/16/04	ARKANSAS		DID	NOT PLAY	Y		
10/23/04	KENTUCKY	0	0	0	0	0-0	
10/30/04	at Ole Miss	1	1	0	0	0-0	
11/13/04	GEORGIA	0	0	0	0	0-0	
11/20/04	at Alabama	0	0	0	1	0-0	
12/04/04	vs. Tennessee (SEC)	0	0	0	0	0-0	
1/3/05	vs. Virginia Tech (Sugar)	0	0	0	0	0-0	
DATE	OPPONENT	TT	UT	AT	PD	INT-YDS	
9/3/05	GEORGIA TECH		DID	NOT PLAY	Y		
9/10/05	MISSISSIPPI STATE	0	0	0	0	0-0	
9/17/05	BALL STATE	2	2	0	0	0-0	
9/24/05	WESTERN KENTUCKY	1	0	1	0	1-26	
10/1/05	SOUTH CAROLINA	1	1	0	0	0-0	
10/15/05	at Arkansas	0	0	0	0	0-0	
10/22/05	at LSU	0	0	0	0	0-0	
10/29/05	OLE MISS	0	0	0	0	0-0	
11/5/05	at Kentucky	1	1	0	0	0-0	
11/12/05	at Georgia	1	1	0	0	0-0	
11/19/05	ALABAMA	0	0	0	0	0-0	
1/2/06	vs. Wisconsin (Capital One)	0	0	0	0	0-0	
DATE	OPPONENT	TT	UT	AT	PD	INT-YDS	
9/2/06	WASHINGTON STATE	3	2	1	0	0-0	
9/9/06	at Mississippi State	1	1	0	0	0-0	
9/16/06	LSU	2	1	1	0	0-0	
9/23/06	BUFFALO	1	1	0	0	0-0	
9/28/06	at South Carolina	2	2	0	0	0-0	
10/7/06	ARKANSAS	0	0	0	0	0-0	
10/14/06	FLORIDA	0	0	0	0	0-0	
10/21/06	TULANE	3	2	1	0	1-57	
10/28/06	at Ole Miss	0	0	0	0	0-0	
11/4/06	ARKANSAS STATE	0	0	0	0	0-0	
	GEORGIA		DIL	NOT PLAY	Y		
11/11/06							
11/11/06 11/18/06	at Alabama	0	0	0	. 0	0-0	





MICHAEL #49 GOGGANS DE 6-3 • 258 • RFr. • RS Alexander City, Ala. (Benjamin Russell) Undecided

2007 SPRING — Named the Mark Dorminey Defensive MVP of A-Day after finishing with five tackles, including three solo, with a quarterback hurry.

2006 — Redshirted.

HIGH SCHOOL — Named to the Alabama Sports Writers Association Class 5A All-State Defense as a senior ...Ranked as the nation's No. 9 tight end and as the 10th-best player from the state of Alabama by Rivals.com ...Ranked No. 11 in the Rivals Preseason Alabama Top 40 ...Rivals.com Rivals 250 ...Ranked as the ninth-best tight end by PrepStar ...Ranked No. 10 at tight end by collegefootballnews.com ...Ranked No. 14 at tight end by ESPN.com ...Ranked No. 24 at his position by Scout.com ...Ranked No. 69 on the Mobile Register's Super Southeast 120 list of prospects.

PERSONAL — Born August 6, 1988 .. Son of Michael and April Goggans.



2006 — Played in two games, appearing against Buffalo and Tulane.

2005 — Redshirted.

HIGH SCHOOL — Played both offensive and defensive tackle in high school .. Totaled 90 tackles, five sacks and three fumble recoveries as a senior ...Miami Herald's All-Dade County team ..Third-team All-State football team ..Selected to participate in the Dade-Broward All-Star Game ..561sports Pre-Season Top 100 ..SuperPrep Dixie Team ..Top 100 Florida's College Prospect ..Third-team All-Dade County wrestling .. Seventh in state as a junior heavyweight ..Attended same high school as Auburn cornerback Anthony Campbell.

PERSONAL — Born Oct. 16, 1985 ...Son of Narcisco and Damaris Gonzalez ... Majoring in Spanish.



2006 — Saw time in all 13 games as a backup offensive guard.

2005 — Moved to offensive guard from defensive tackle prior to the season ... Played in four games ... Saw action against Ball State, Western Kentucky, South Carolina and Ole Miss.
2004 — Redshirted.

HIGH SCHOOL — High School Coach: Mike Sherrill ... Played in only five games as a senior due to injuries ... Registered 34 tackles, three sacks, nine quarterback hurries, three broken up passes and an interception ... Also lettered in basketball.

 ${\bf PERSONAL}$ — Born April 6, 1986 ... Son of Virginia and Jimmy Green ... Majoring in criminology.




QUENTIN #54 GROVES DE 6-3 • 254 • Sr. • 3L Greenville, Miss. (Weston) Graduate

CAREER — Twenty-three sacks is good for second in AU history ... Needs three sacks to tie Gerald Robinson for most in an Auburn career.

2007 SPRING — Named to Bronko Nagurski Trophy, Chuck Bednarik Award and Hendrick Award preseason watch lists ... Given the defensive Pat Dye Leadership Award after spring.

2006 — Coaches All-SEC First Team ... AP All-SEC First Team ... Rivals.com Third-Team All-American ... SI.com All-American Honorable Mention ... Scout.com All-SEC First Team ... Named the SEC Defensive Lineman of the Week Nov. 20 after finishing with two sacks and two forced fumbles against Alabama ... Named the Football Writers Association of America/Bronko Nagurski National Defensive Player of the Week on Oct. 17 ... Named SEC Defensive Player of the Week (Oct. 16) after three sacks against Florida ... Hendricks Award Preseason Watch List ... Bednarik Award Preseason Watch List ... Lombardi Award Preseason Watch



List ... Lindy's Preseason First-Team All-SEC ... Athlon Sports Preseason Second-Team All-SEC ... Preseason Second-Team All-SEC, Coaches First-Team All-SEC ... Finished with 37 tackles, including 26 solo ... Posted 12 tackles for loss and was tied for third in the SEC and 26th nationally with 9.5 sacks ... Posted seven tackles, including four solo, with two sacks, two forced fumbles and a quarterback hurry against Alabama ... Both fumbles came on sacks on consecutive drives in the second quarter and led to 14 Auburn points ... Named the Coaches' Defensive Player of the Week for his efforts against the Crimson Tide ... Finished with two tackles, including one for loss (-1), and a quarterback hurry against Georgia ... Totaled five tackles, including three solo, with 1.5 sacks (-7) against Ole Miss ... Finished with three tackles, all solo, and a sack (-5) against Tulane ... Was credited with two quarterback hurries against the Green Wave ... Posted three sacks against Florida, finishing with four tackles overall ... Forced a Florida fumble in the fourth quarter that was recovered by Tray Blackmon ... Also had two quarterback hurries against the Gators ... Named the Coaches' Defensive Player of the Week for his efforts against the Gators ... Started and finished with three tackles and a quarterback hurry against Arkansas ... Tied for third on the team with six tackles against South Carolina, including five solo, and was credited with one sack (-8) ... Posted a half tackle for loss against Buffalo ... Started and finished with two tackles against LSU ... Finished with two tackles and a sack (-4) against Mississippi State ... Posted a sack (-6) against Washington State in his fourth career start.

2005 — Coaches' Preseason All-SEC Third-Team ... Athlon Sports Preseason Third-Team All-SEC ... Played in all 12 games, starting three ... Third on the team with 6.0 sacks ... Finished with 1.5 sacks (-12) against Alabama ... Posted four tackles against Kentucky, including three for loss (-16) and two sacks (-13) ... Finished with two tackles, including one for loss (-5), against Ole Miss ... Had a pass breakup against Arkansas ... Started and posted five tackles, including one for loss (-3), against South Carolina ... Finished with a sack (-3) against the Gamecocks ... Posted a tackle for loss (-1) against Western Kentucky ... Started against Ball State and posted two tackles, including one for loss (-8), half a sack and a forced fumble ... Earned the start against Mississippi State, posting a sack (-8) ... Had half a tackle for loss (-5) and half a sack (-5) against Georgia Tech ... Posted two tackles

1/1/07

overall against the Yellow Jackets.

2005 SPRING — Named the Most Improved Defensive Lineman by the coaching staff following spring drills.

2004 — Part of the rotation at defensive end ... Member of *The Sporting News* Freshman All-American First-Team and All-SEC Freshman First-Team ... Member of Rivals.com Freshman All-America First-Team ... FWAA Freshman All-America Team ... Played in all 13 games ... Finished with 23 tackles, including 19 solo ... Tied for third in the SEC and tied for the team lead with 7.5 sacks ... Tied for the team lead with 10 tackles for loss (-41) ... Finished with two quarterback hurries against Tennessee in the SEC Championship game ... Had a sack for a 6-yard loss against Ole Miss ... Had a huge game in the Kentucky backfield, registering four sacks, two forced fumbles and six total tackles en route to being named the Coaches' Defensive Player of the Week ... Both of the forced fumbles occurred inside the UK 20-yard line and one was returned for an Auburn score ... Tied for the team lead with three tackles for loss (-12), including a sack and a half against Louisiana Tech ... Totaled four tackles and a quarterback hurry on 3rd-and-goal that resulted in an interception in the third quarter against Tennessee ... Had first sack of career against The Citadel ... Had two tackles against both Mississippi State and Louisiana-Monroe.

2003 — Redshirted.

HIGH SCHOOL — High School Coach: Phil Short ... Finished senior season with 86 tackles, 22 sacks and three fumble recoveries ... Also played tight end and caught three passes for 175 yards and two touchdowns ... Totaled 89 tackles, 15 sacks, one interception and forced seven fumbles as a junior ... A four-year starter for Weston ... USA Today All-USA second-team selection ... PrepStar All-Region selection ... Orlando Sentinel Super Southern 100 ... Rated the nation's third best defensive end nationally by ESPN.com/Tom Lemming ... ESPN.com/Tom Lemming Top 100 ... SuperPrep All-Region selection ... Clarion Ledger Dandy Dozen ... Clarion Ledger All-State selection ... Also played basketball, competed in the discus and long jump in track and was a member of the power lifting team.

PERSONAL — Born July 5, 1984 ... Son of Barbara and Bennett Groves ... Two siblings, Antonial, 19 and Bennett, 22 ... Graduated with a degree in criminology in Fall 2006.

GROVES IN THE AUBURN RECORD BOOKS

<u>Season</u>	Groves' Numbers	Rank
Sacks	9.5 (2006)	T-6th
<u>Career</u>	Groves' Numbers	Rank
Sacks	23.0	2nd

GROVES' CAREER DEFENSIVE STATS

YEAR	G/GS	TT	UT	AT	TFL-YDS	QBS-YDS	FF/FR	PD	I/YDS	
2003	2/0	3	1	2	0.0-0	0.0-0	0/0	0	0-0	
2004	13/0	23	19	4	10.0-41	7.5-37	2/0	0	0-0	
2005	12/3	21	8	13	8.0-52	6.0-45	1/0	1	0-0	
2006	13/13	37	26	11	12.0-68	9.5-62	3/0	0	0-0	
Totals	40/16	82	58	30	30.0-161	23.0-144	6/0	1	0-0	

GROVES' GAME-BY-GAME STATS

DATE	OPPONENT	TT	UT	ΑT	TFL-YDS	QBS-YDS
9/4/04	LOUISIANA-MONROE	2	2	0	0-0	0-0
9/11/04	at Mississippi State	2	2	0	0-0	0-0
9/18/04	LSU	0	0	0	0-0	0-0
9/25/04	THE CITADEL	1	1	0	1-8	1-8
10/2/04	at Tennessee	4	3	1	0-0	0-0
10/9/04	LOUISIANA TECH	4	2	2	3-12	1.5-9
10/16/04	ARKANSAS	0	0	0	0-0	0-0
10/23/04	KENTUCKY	6	5	1	5-15	4-14
10/30/04	at Ole Miss	2	2	0	1-6	1-6
11/13/04	GEORGIA	1	1	0	0-0	0-0
11/20/04	at Alabama	0	0	0	0-0	0-0
12/04/04	vs. Tennessee (SEC)	0	0	0	0-0	0-0
1/3/05	vs. Virginia Tech (Sugar)	1	1	0	0-0	0-0

ı	DATE		OPPONENT	TT	UT	ΑT	TFL-YDS	QBS-YDS	
ı	9/3/05		GEORGIA TECH	2	1	1	0.5-5	0.5-5	
ı	9/10/05	*	MISSISSIPPI STATE	1	1	0	1.0-8	1.0-	- 8
ı	9/17/05	*	BALL STATE	2	0	2	0.5-8	0.5-8	
ı	9/24/05		W. KENTUCKY	1	0	1	0.5-1	0.0-0	
ı	10/1/05	*	SOUTH CAROLINA	5	1	4	1.0-3	1.0-3	
ı	10/15/05		at Arkansas	0	0	0	0.0-0	0.0-0	
ı	10/22/05		at LSU	1	0	1	0.0-0	0.0-0	
ı	10/29/05		OLE MISS	2	1	1	1.0-5	0.0-0	
ı	11/5/05		at Kentucky	4	2	2	3.0-16	2.0-13	
ı	11/12/05		at Georgia	1	1	0	0.0-0	0.0-0	
ı	11/19/05		ALABAMA	2	1	1	1.5-12	1.5-12	
ı	1/2/06		vs. Wisconsin (Capital One)	0	0	0	0.0-0	0.0-0	
ı									
ı	DATE		OPPONENT	TT	UT	AT	TFL-YDS Q	BS-YDS	
ı	9/2/06	*	WASHINGTON STATE	1	1	0	1.0-6	1.0-6	
ı	9/9/06	*	at Mississippi State	2	1	1	1.0-4	1.0-4	
ı	9/16/06	*	LSU	2	1	1	0.0-0	0.0-0	
ı	9/23/06	*	BUFFALO	1	0	1	0.5-0	0.0-0	
ı	9/28/06	*	at South Carolina	6	5	1	1.0-8	1.0-8	
ı	10/7/06	*	ARKANSAS	3	1	2	0.0-0	0.0-0	
ı	10/14/06	*	FLORIDA	4	4	0	3.0-25	3.0-25	
ı	10/21/06	*	TULANE	3	3	0	1.0-5	0.0-0	
ı	10/28/06	*	at Ole Miss	5	3	2	1.5-7	1.5-7	
ı	11/4/06	*	ARKANSAS STATE	1	1	0	0.0-0	0.0-0	
ı	11/11/06	*	GEORGIA	2	2	0	1.0-1	0.0-0	
ı	11/18/06	*	at Alabama	7	4	3	2.0-12	2.0-12	



2006 — Played in all 13 games ... Finished with five tackles ... Posted two tackles

against Buffalo ... Finished with two assisted tackles against LSU.

vs. Nebraska (Cotton)

2005 — Played in eight games ... Posted six tackles, including two apiece against Mississippi State, Western Kentucky and South Carolina ... Recovered a fumble against Mississippi State.

2004 — Redshirted.

HIGH SCHOOL — High School Coach: Steve Mask ... Had senior season cut short by an injury but still gained 275 yards on 24 carries and three touchdowns from fullback position and registered 33 solo tackles, three sacks, a fumble recovery and an interception on defense ... As a junior, totaled 83 tackles and two sacks ... Also played running back and ran for 823 yards and five touchdowns ... Helped lead Colbert

0.0-0

0.0-0

County to a 12-3 record and a state runner-up finish ... *Mobile Register* Best of the Rest ... *PrepStar* All-Region.

 ${\bf PERSONAL-}$ Born May 18, 1985 ... Son of Marlet and Greg Wilson ... Majoring in criminology.

HARDEN'S CAREER DEFENSIVE STATS

YEAR	G/GS	TT	UT	ΑT	TFL-YDS	QBS-YDS	FF/FR	PD	I/YDS	
2005	8/0	6	3	3	0.0-0	0.0-0	0/1	1	0-0	
2006	13/0	5	1	4	0.0-0	0.0-0	0/0	0	0-0	
Totals	21/0	11	4	7	0.0-0	0.0-0	0/1	1	0-0	





CAREER — Has played in 36 games, starting two.

2006 — Played in all 13 games ... Started for the first time and participated in 53 plays against Tulane, earning three rodeo blocks, a cockroach block and a pancake.

2005 — Named SEC Offensive Lineman of the Week (Nov. 7) after the Kentucky game ... Played in all 12 games, starting one ... Part of an offensive line that helped Auburn's running backs gain 388 yards and six touchdowns against Kentucky ... Started against the Wildcats, posting a 97 percent grade on 64 plays ... Earned four pancakes, two rodeo blocks and one cockroach block against the Wildcats ... Graded 96 percent on 35 plays against South Carolina ... Had two cockroach blocks against the Gamecocks ... Played

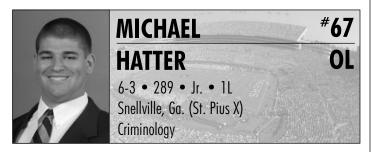
37 plays against Ball State, earning a 90 percent overall grade.

2004 — Played in 12 games ... Saw action for 25 plays against Kentucky ... Graded 92 percent overall with one rodeo block and one pancake block against the Wildcats ... Participated in 24 plays against Louisiana Tech ... Participated in 45 plays against The Citadel ... Finished with one cockroach block and one pancake block against the Bulldogs.

HIGH SCHOOL — Posted better than a 90 percent grade and had 90 knockdown blocks while not allowing a sack as a senior ... Had 17 knockdown blocks in one game ... All-USA Today Team ... EA Sports All-America team ... Played in the Shrine Bowl and the U.S. Army All-

America game ... All-State selection ... Atlanta Journal Constitution Super Southern 100 ... Orlando Sentinel All-Southern Team ... SuperPrep Elite 50 ... SuperPrep All-American ... Ranked the top player in South Carolina by SuperPrep and Rivals.com ... Mobile Register Super Southeast 120 ... Countdown to Signing Day All-South Team ... PrepStar Top 100 Dream Team ... Rivals.com Top 100 and Southeast Elite 88 ... TheInsiders.com first-team All-American.

 $\mathbf{PERSONAL} - \mathbf{Born}$ Jan. 26, 1986 ... Son of Elaine and Leon Hart ... Majoring in criminology.



2006 — Appeared against Buffalo.

HIGH SCHOOL — High school coach: Paul Standard ... Lettered for two years in football and his sophomore year in wrestling ... Led team to best record in 35 years (10-3) his senior season ... Started every game at tackle.

PERSONAL — Born Nov. 11, 1985 ... Son of David and Denise Hatter ... Has a brother, Kevin, 16, and sister, Alicia, 25 ... Majoring in criminology.



TIM #13

HAWTHORNE WR

6-3 • 209 • RFr. • RS
Homewood, Ala. (Homewood)
Pre-Business

2006 — Redshirted.

HIGH SCHOOL — As a senior, caught 72 passes for 996 yards and eight scores as a senior ..Named to the Alabama Sports Writers Association Super 12 and the Class 5A all-state team ...As a junior, had 84 receptions for 1,360 yards with 14 touchdowns en route to first-team all-state honors ...Set season and career receiving records at Homewood ..Ranked No. 4 nationally at wide receiver and as the No. 2 player in the state of Alabama by Rivals.com ..Ranked 49th in the Rivals 100 ..Ranked No. 2 in the Rivals Preseason Alabama Top 40 ..Rivals.com Rivals 250 ..Ranked No. 5 nationally among wide receivers by PrepStar ..Ranked as the No. 7 wide receiver by Scout.com and is No. 72 on the Scout.com National Hot 100 ..Ranked 23rd at WR by ESPN.com ..Ranked as the No. 138 overall player in the country and No. 38 in the Southeast by Tom Lemming's Prep Football Report ..Rated No. 2 on the Birmingham News Super Senior 2006 ..An Atlanta Journal-Constitution Super Southern 100 receiver ..Ranked fifth on the Mobile Register's Super Southeast 120 list of prospects ..Named to The Tampa Tribune's fourth annual Best of the South team as an honorable mention selection.

PERSONAL — Born Oct. 23, 1987 ...Son of Theo and Donna Hawthorne ... Majoring in pre-business.



 ${\bf 2006}-{\rm Played}$ in all 13 games, primarily on special teams ... Made one tackle against South Carolina.

2005 — Played in nine games, appearing primarily on special teams ... Posted six tackles, including a season-high three against Ole Miss ... Named the Coaches Special Teams Player of the Week against Ole Miss.

HIGH SCHOOL — Played running back and defensive back ... Rushed for 612 yards and five touchdowns his senior season ... Posted 112 tackles his junior season with four interceptions, two of which were returned for touchdowns ... Finished with 56 tackles and one interception his sophomore season ... Also averaged 41 yards per kickoff return his sophomore year ... Was a starter in the East Texas All-Star game ... Voted the Most Dedicated Player on Klein his senior season and was a team captain ... Also lettered in track.

PERSONAL — Born Oct. 11, 1984 ... Son of Melanie and Ricky Hebert ... Has six brothers:

John, Jay, Justin, Jeff, Josh and Jordan ... Has five sisters: Jess, Jenny, Jackie, Joanna and Julie ... Majoring in marketing.



HEBERT'S CAREER DEFENSIVE STATS

YEAR	G/GS	TT	UT	ΑT	TFL-YDS	QBS-YDS	FF/FR	PD	I/YDS	
2005	9/0	6	1	5	0.0-0	0.0-0	0/0	0	0/0	
2006	13/0	1	1	0	0.0-0	0.0-0	0/0	0	0/0	
Totals	22/0	7	2	5	0.0-0	0.0-0	0/0	0	0/0	



2006 - Redshirted.

HIGH SCHOOL — Started both ways for Lovejoy his senior season at offensive and defensive tackle, finishing with 30 pancake blocks, 89 tackles and 12 sacks and returning two fumbles for touchdowns .. Finished his career with 219 tackles and 31 sacks ..Ranked No. 56 among defensive linemen by Rivals.com ..Ranked No. 48 in the Rivals Postseason Georgia Top 50 ...Ranked No. 58 at his position by Scout.com .. Ranked as the No. 43 player from the state of Georgia by Georgia Sports Monthly .. All-Region as a junior.

PERSONAL — Born June 10, 1988 .. Son of Lee and Cynthia Isom.

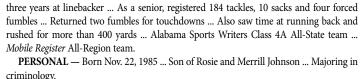


2006 - Played in all 13 games, starting six ... Finished with 33 tackles, including three for loss ... Posted three solo tackles against Nebraska in a start at the Cotton Bowl ... Led Auburn with six tackles and finished with a sack (-10) against Arkansas State ... Credited with two assisted tackles against Tulane ... Finished with two tackles against South Carolina ... Tied for Auburn's team lead with seven tackles against Buffalo, posting one for a loss (-3) ... Also credited with three quarterback hurries against the Bulls ... Finished with five tackles, good for second on the team, against LSU ... Posted a tackle for loss (-4) against the Tigers ... Tied for second on the team with five tackles, in cluding four solo, against Mississippi State ... Tied for second on the team with four tackles, three solo, against Washington State.

2005 — The Sporting News SEC All-Freshman Team ... Played in 11 games ... Posted three tackles, including two solo,

against Ole Miss ... Finished with three tackles against South Carolina ... Was among Auburn's leaders with four tackles against Western Kentucky ... Paced Auburn with nine tackles, including seven solo, with one tackle for loss (-1) against Ball State.

2004 — Redshirted.



HIGH SCHOOL - High School Coach: Charles Graves ... Totaled 401 tackles in

criminology.

JOHNSON'S CAREER DEFENSIVE STATS

YEAR	G/GS	TT	UT	ΑT	TFL-YDS	QBS-YDS	FF/FR	PD	I/YDS	
2005	11/0	21	11	10	1.0-1	0.0-0	0/0	0	0/0	
2006	13/6	35	20	15	3.0-17	1.0-10	0/0	0	0/0	
Totals	24/6	56	31	25	4.0-18	1.0-10	0/0	0	0/0	

JOHNSON'S GAME-BY-GAME STATS

DATE	OPPONENT	TT	UT	AT	TFL-YDS	INT-YDS	
9/3/05	GEORGIA TECH		DID	NOT PL	.AY		
9/10/05	MISSISSIPPI STATE	0	0	0	0-0	0-0	
9/17/05	BALL STATE	9	7	2	1-1	0-0	
9/24/05	W. KENTUCKY	4	1	3	0-0	0-0	
10/1/05	SOUTH CAROLINA	3	0	3	0-0	0-0	
10/15/05	at Arkansas	0	0	0	0-0	0-0	
10/22/05	at LSU	0	0	0	0-0	0-0	
10/29/05	OLE MISS	3	1	2	0-0	0-0	
11/5/05	at Kentucky	1	1	0	0-0	0-0	
11/12/05	at Georgia	1	1	0	0-0	0-0	
11/19/05	ALABAMA	0	0	0	0-0	0-0	
1/2/06	vs. Wisconsin (Capital One)	0	0	0	0-0	0-0	
DATE	OPPONENT	TT	UT	AT	TFL-YDS	INT-YDS	
9/2/06	WASHINGTON STATE	4	3	AT 1	0.0-0	0-0	
9/2/06 9/9/06	WASHINGTON STATE at Mississippi State	4 5	3 4	1 1	0.0-0 0.0-0	0-0 0-0	
9/2/06 9/9/06 9/16/06 *	WASHINGTON STATE at Mississippi State LSU	4 5 5	3	1 1 2	0.0-0 0.0-0 1.0-4	0-0 0-0 0-0	
9/2/06 9/9/06	WASHINGTON STATE at Mississippi State LSU	4 5	3 4	1 1	0.0-0 0.0-0	0-0 0-0	
9/2/06 9/9/06 9/16/06 * 9/23/06 * 9/28/06 *	WASHINGTON STATE at Mississippi State LSU BUFFALO at South Carolina	4 5 5	3 4 3	1 1 2	0.0-0 0.0-0 1.0-4 1.0-3 0.0-0	0-0 0-0 0-0 0-0 0-0	
9/2/06 9/9/06 9/16/06 9/23/06 *	WASHINGTON STATE at Mississippi State LSU BUFFALO at South Carolina ARKANSAS	4 5 5 7	3 4 3	1 1 2 3	0.0-0 0.0-0 1.0-4 1.0-3 0.0-0 0.0-0	0-0 0-0 0-0 0-0	
9/2/06 9/9/06 9/16/06 * 9/23/06 * 9/28/06 *	WASHINGTON STATE at Mississippi State LSU BUFFALO at South Carolina	4 5 5 7 2	3 4 3 4 1	1 1 2 3 1	0.0-0 0.0-0 1.0-4 1.0-3 0.0-0	0-0 0-0 0-0 0-0 0-0	
9/2/06 9/9/06 9/16/06 * 9/23/06 * 9/28/06 * 10/7/06 *	WASHINGTON STATE at Mississippi State LSU BUFFALO at South Carolina ARKANSAS	4 5 5 7 2 0	3 4 3 4 1 0	1 1 2 3 1 0 0 2	0.0-0 0.0-0 1.0-4 1.0-3 0.0-0 0.0-0	0-0 0-0 0-0 0-0 0-0 0-0	
9/2/06 9/9/06 9/16/06 9/23/06 * 9/28/06 * 10/7/06 *	WASHINGTON STATE at Mississippi State LSU BUFFALO at South Carolina ARKANSAS FLORIDA	4 5 5 7 2 0	3 4 3 4 1 0	1 1 2 3 1 0	0.0-0 0.0-0 1.0-4 1.0-3 0.0-0 0.0-0 0.0-0	0-0 0-0 0-0 0-0 0-0 0-0 0-0	
9/2/06 9/9/06 9/16/06 * 9/23/06 * 9/28/06 * 10/7/06 * 10/14/06 10/21/06	WASHINGTON STATE at Mississippi State LSU BUFFALO at South Carolina ARKANSAS FLORIDA TULANE	4 5 7 2 0 0 2	3 4 3 4 1 0 0	1 1 2 3 1 0 0 2	0.0-0 0.0-0 1.0-4 1.0-3 0.0-0 0.0-0 0.0-0 0.0-0	0-0 0-0 0-0 0-0 0-0 0-0 0-0 0-0	
9/2/06 9/9/06 9/16/06 9/28/06 * 9/28/06 * 10/7/06 * 10/14/06 10/21/06 10/28/06 *	WASHINGTON STATE at Mississippi State LSU BUFFALO at South Carolina ARKANSAS FLORIDA TULANE at Ole Miss	4 5 5 7 2 0 0 2 1	3 4 3 4 1 0 0 0	1 1 2 3 1 0 0 2 1	0.0-0 0.0-0 1.0-4 1.0-3 0.0-0 0.0-0 0.0-0 0.0-0 0.0-0	0-0 0-0 0-0 0-0 0-0 0-0 0-0 0-0 0-0	
9/2/06 9/9/06 9/16/06 9/23/06 9/23/06 10/7/06 10/14/06 10/21/06 10/28/06 *	WASHINGTON STATE at Mississippi State LSU BUFFALO at South Carolina ARKANSAS FLORIDA TULANE at Ole Miss ARKANSAS STATE	4 5 5 7 2 0 0 2 1 6	3 4 3 4 1 0 0 0	1 1 2 3 1 0 0 2 1 4	0.0-0 0.0-0 1.0-4 1.0-3 0.0-0 0.0-0 0.0-0 0.0-0 0.0-0 1.0-10	0-0 0-0 0-0 0-0 0-0 0-0 0-0 0-0 0-0	



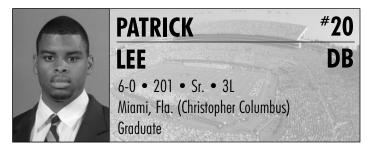
2006 — Did not appear in a game.

2005 - Appeared in five games ... Made 14 kickoffs, with two going for touchbacks ... Averaged 61.9 yards per kickoff.

HIGH SCHOOL — High School Coach: Mike McMillion ... Kicked 11-of-15 field goals with a long field goal of 52 yards as a senior .. Converted 52-of-55 on extra point attempts and 24-of-33 on field goal attempts last two seasons ..100 percent on field goal attempts inside 49 yards .. Averaged 43.5 yards per kick as a punter .. Named All-Northwest Florida as a junior .. First-team all-area kicker two consecutive years .. 3A first-team all-state last two years .. Rivals.com Top 10 Kickers .. Emerald Coast High School All-Star Team ... PrepStar All-Region


PERSONAL — Born Dec. 19, 1985 .. Son of Ray and Kim Kutch ... Majoring in human resources management.





2007 SPRING — Named the Most Improved Linebacker/Defensive Back of the spring by the team's coaches.

2006 — Ended season with 25 tackles while playing in all 13 games, starting four ... Had six pass deflections ... Started and finished with two tackles and a pass deflection against Nebraska in the Cotton Bowl ... Also returned one kickoff for 15 yards against the Cornhuskers ... Broke up a pass and posted one tackle against Georgia ... Intercepted his first career pass in the fourth quarter and returned it 18 yards against Arkansas State ... Credited with two solo tackles and a forced fumble in the second quarter against Tulane ... Posted three tackles against Florida and



returned a fumble 20 yards for a touchdown on the final play of the game ... Started his second straight game and batted down a pass in the end zone on South Carolina's fourth down (and the Gamecocks' last offensive play of the game) in the fourth quarter to seal Auburn's win ... Started his first game of the season and sixth of his career against Buffalo and posted five tackles, a pass deflection and a quarterback hurry ... Posted three tackles and a pass deflection against Mississippi State ... Made three tackles against Washington State in his 25th career game.

2005 — Saw action in 11 games, starting the first five of the season ... Tallied a pass deflection against Alabama ... Posted two tackles against Ball State ... Finished with four solo tackles against Mississippi State with one pass breakup ... Started first career game against Georgia Tech, posting one tackle with one pass breakup.

2004 — Played in 12 games ... Had two solo tackles including a tackle for loss (-2) and pass breakup against Kentucky ... Had five tackles including three solo against Louisiana Tech ... Credited with two solo tackles against Mississippi State ... Started season with two-tackle effort against Louisiana-Monroe.

2003 — Redshirted.

HIGH SCHOOL — High school coach was Chris Merritt ... Started two seasons at safety ... Finished senior season with 70 tackles, five broken up passes, three interceptions, two fumble recoveries and two blocked kicks ... Returned one interception 75 yards for a touchdown ... Also returned 14 kickoffs for 256 yards including one for an 85-yard touchdown ... SuperPrep Magazine All-Dixie Team ... Florida Times Union Super 75 ... Named one of the top five cornerbacks in Florida by the Florida Times Union ... Second-team All-Dade County selection ... Also competed in track and won the state championship in the long jump with a leap of 23'10".

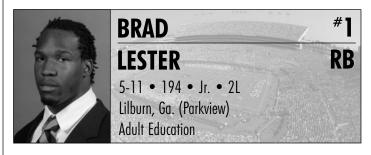
PERSONAL — Born Feb. 20, 1984 ... Son of David and Marlene Lee ... Has two brothers, Troy and DJ, and two sisters, Marsha and Melissa ... Graduated in Fall 2006 with a degree in criminology.

LEE'S CAREER DEFENSIVE STATS

YEAR	G/GS	TT	UT	ΑT	TFL-YDS	QBS-YDS	FF/FR	PD	I/YDS	
2004	12/0	14	12	2	0.0-0	0.0-0	0/0	1	0/0	
2005	12/5	9	7	2	0.0-0	0.0-0	0/0	3	0/0	
2006	13/4	25	15	10	1.0-6	0.0-0	1/1	6	1/18	
Totals	37/9	48	34	14	1.0-6	0.0-0	1/1	10	1/18	

LEE'S GAME-BY-GAME STATS

<u>DATE</u> 9/4/04	OPPONENT LOUISIANA-MONROE	<u>TT</u> 2	UT	AT	PD	INT-YDS 0-0	
9/4/04	at Mississppi State	2	2	0	0	0-0	
	at Mississppi State	2	_	U NOT PLA	-	0-0	
9/18/04 9/25/04	THE CITADEL	1	1) NOT PLA 0	0	0-0	
10/2/04	at Tennessee	0	0	0	0	0-0	
10/2/04	LOUISIANA TECH	5	3	2	0	0-0	
		0	0	_	-		
10/16/04	ARKANSAS	2	-	0	0	0-0	
10/23/04	KENTUCKY	1	2	0	1	0-0	
10/30/04	at Ole Miss			•	0	0-0	
11/13/04	GEORGIA	0	0	0	0	0-0	
11/20/04	at Alabama	0	0	0	0	0-0	
12/04/04	vs. Tennessee (SEC)	1	1	0	0	0-0	
1/3/05	vs. Virginia Tech (Sugar)	0	0	0	0	0-0	
DATE	OPPONENT	TT	UT	AT	PD	INT-YDS	
9/3/05	* GEORGIA TECH	1	1	0	1	0-0	
9/10/05	* MISSISSIPPI STATE	4	4	0	1	0-0	
9/17/05	* BALL STATE	2	0	2	0	0-0	
9/24/05	* W. KENTUCKY	0	0	0	0	0-0	
10/1/05	* SOUTH CAROLINA	0	0	0	0	0-0	
10/15/05	at Arkansas	0	0	0	0	0-0	
10/22/05	at LSU	0	0	0	0	0-0	
10/29/05	OLE MISS	0	0	0	0	0-0	
11/5/05	at Kentucky	2	2	0	0	0-0	
11/12/05	at Georgia	0	0	0	0	0-0	
11/19/05	ALABAMA	0	0	0	1	0-0	
1/2/06	vs. Wisconsin (Capital One)	0	0	0	0	0-0	
DATE	OPPONENT	TT	UT	AT	PD	INT-YDS	
9/2/06	WASHINGTON STATE	3	2	1	0	0-0	
9/9/06	at Mississippi State	3	2	1	1	0-0	
9/16/06	LSU	0	0	0	0	0-0	
9/23/06	* BUFFALO	5	2	3	1	0-0	
9/28/06	* at South Carolina	3	1	2	1	0-0	
10/7/06	ARKANSAS	0	0	0	0	0-0	
10/14/06	* FLORIDA	3	3	0	0	0-0	
10/21/06	TULANE	2	2	0	0	0-0	
10/28/06	at Ole Miss	1	0	1	0	0-0	
11/4/06	ARKANSAS STATE	1	0	1	1	1-18	
11/11/06	GEORGIA	1	1	0	1	0-0	
11/18/06	at Alabama	1	1	0	0	0-0	
1/1/07	* vs. Nebraska (Cotton)	2	1	1	1	0-0	
		_	•			. •	



CAREER — Has five multiple touchdown efforts.

2006 - Second on the team with 104 carries for 510 yards ... Led Auburn with nine rushing touchdowns ... Tied for fifth in the SEC with 5.0 points scored per game (non-kickers) ... Led Auburn with 10 total touchdowns, including nine on the ground ... Did not play against Nebraska in the Cotton Bowl ... Posted 15 carries against Alabama, rushing for 54 yards and a 12-yard touchdown in the second quarter ... Rushed the ball five times for 40 yards against Georgia ... Ran for a 21-yard touchdown in the second quarter against the Bulldogs ... Ran the ball 12 times and finished with 62 yards against Arkansas State ... Also returned one kickoff for 34 yards against the Indians ... Received 14 carries against Ole Miss, finishing with 49 yards and a 6-yard touchdown in the third quarter ... Started and rushed for 23 yards and a 2-yard touchdown on six carries against Tulane ... Also caught a 36-yard pass against the Green Wave ... Carried the ball 17 times against Florida, rushing for a career-high 94 yards (5.5 yards per carry) ... Named the Coaches' Co-Offensive Player of the Week for his efforts against the Gators ... Rushed four times for 28 yards against Arkansas ... Carried the ball three times for 24 yards on Auburn's scoring drive (touchdown) against the Razorbacks ... Returned three kicks for 100 yards against Arkansas, including a seasonhigh 68-yarder ... Started his first game of the season and rushed for his third-multiple



touchdown game of the season against Buffalo ... Rushed for touchdowns of 2 and 4 yards and finished with 83 on the ground overall ... Had his second straight multiple-touchdown effort, rushing for scores from 2 and 20 yards against Mississippi State ... Rushed for 40 yards on five carries against the Bulldogs ... Rushed for a 12-yard touchdown and caught a 34-yard touchdown pass from Brandon Cox on a swing pass against Washington State ... Marked his third career multiple-TD game and his first by rushing and receiving ... Rushed for 37 yards against the Cougars.

2005 — Named SEC Freshman of the Week (Sept. 19) after the Ball State game ... Received Freshman of the Week honors again after the South Carolina game (Oct.

3) ... Played in eight games, starting one ... Second on the team with 339 yards rushing ... Rushed seven times for 31 yards against Wisconsin in the Capital One Bowl ... Also returned one kickoff for 15 yards against the Badgers ... Returned against Georgia after missing three games and rushed two times for 34 yards ... First carry against the Bulldogs was a 30-yard rush up the middle in the second quarter ... Missed the Kentucky, Ole Miss and Arkansas games due to injury ... Saw limited action against Arkansas ... Suffered a strained right groin in the first quarter against the Razorbacks ... Finished with seven carries for 32 yards against Arkansas ... Posted his second multiple touchdown game of the season, and led Auburn with 13 carries for 53 yards against South Carolina ... Scored on touchdown runs of 1 and 4 yards, respectively, against the Gamecocks ... Had one kickoff return for 43 yards against South Carolina ... Named the Coaches' Offensive Player of the Week for his efforts against Western Kentucky ... Carried the ball 10 times against Western Kentucky ... Finished with 64 yards against the Hilltoppers, including a 20-yard carry in the third quarter ... Posted one 45-yard kickoff against Western Kentucky ... Rushed seven times for 91 yards against Ball State, rushing for touchdowns of 1 and 3 yards, respectively ... Posted a career-best 70-yard run, the third longest by an AU freshman, in the fourth quarter against the Cardinals that put Auburn on Ball State's 10 ... Also returned a 93-yard kickoff for a touchdown in the third quarter against the Cardinals ... Became the first Auburn player to return a kick for a touchdown since Tim Carter (100 yards) against LSU in 2000 ... Second on the team with 34 rushing yards against Mississippi State, including a 22-yarder in the third quarter ... Scored his first career touchdown, a 6-yard rush up the middle in the fourth quarter, against the Bulldogs.

 $\bf 2004$ — Played in three games ... Had three-carry effort against The Citadel, rushing for 17 yards ... Returned one kickoff against Mississippi State for 32 yards.

HIGH SCHOOL — High School Coach: Cecil Flowe ... Rushed for 2,090 yards and 27 touchdowns as a senior ... Ran for 1,630 yards on 181 carries and 15 touchdowns as a junior ... Helped lead Parkview to a state title in 2002 ... Two-time Georgia 5A All-State team ... Played in the Georgia North-South All-Star Game ... Mobile Register Super Southeast 120 ... Atlanta Journal Constitution Super Southern 100 ... PrepStar All-American ... SuperPrep All-Region team ... TheInsiders.com South Hot 100 and Georgia Top 20 ... Rivals.com Top 40 running backs ... Rivals.com Georgia Top 50.

PERSONAL — Born Oct. 24, 1985 ... Son of Phillis and Willie Miller ... Majoring in adult education

LESTER'S CAREER RUSHING STATS

YEAR	G/GS	NO	YDS	AVG	TD	LP/OPPONENT
2004	3/0	10	21	2.1	0	11/The Citadel
2005	8/1	52	339	6.5	5	70/Ball State
2006	12/2	104	510	4.9	9	33/Florida
Totals	23/3	166	869	5.2	14	70/Ball State

LESTER'S CAREER KOR STATS

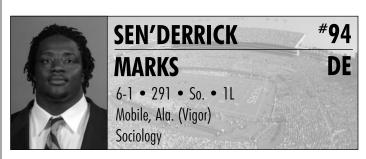
YEAR	G	NO	YDS	AVG	TD	LP/OPPONENT	
2004	3	3	75	25.0	0	32/Mississippi State	
2005	8	4	196	49.0	1	93/Ball State	
2006	12	6	158	26.3	0	68/Arkansas	
Totals	23	13	429	33.0	1	93/Ball State	

LESTER'S CAREER RECEIVING STATS

YEAR	G/GS	NO	YDS	AVG	TD	LP/OPPONENT
2004	3/0	0	0	0.0	0	
2005	8/1	3	52	17.3	1	38/Western Kentucky
2006	12/2	6	87	14.5	1	36/Tulane
Totals	23/3	9	139	15.4	2	38/Western Kentucky

LESTER'S GAME-BY-GAME RUSHING STATS

DATE		OPPONENT	ATT	YDS	Avg.	TD	TD Runs			
9/3/05		GEORGIA TECH	0	0	0.0	0				
9/10/05		MISSISSIPPI STATE	6	34	5.7	1	6			
9/17/05		BALL STATE	ALL STATE 7 91 13.0							
9/24/05		W. KENTUCKY								
10/1/05		SOUTH CAROLINA	13	53	4.1	2	1, 4			
10/15/05	*	at Arkansas	7	32	4.6	0				
10/22/05		at LSU		DI	D NOT PLA	Y				
10/29/05		OLE MISS		DI	D NOT PLA	Y				
11/5/05		at Kentucky		DI	D NOT PLA	Y				
11/12/05		at Georgia	2	34	17.0	0				
11/19/05		ALABAMA		DI	D NOT PLA	Y				
1/2/06		vs. Wisconsin (Capital One)	7	31	4.4	0				
DATE		OPPONENT	ATT	YDS	Avg.	TD	TD Runs			
DATE 9/2/06		OPPONENT WASHINGTON STATE	6	YDS 37	6.2	1	TD Runs 12			
					Avg. 6.2 8.0					
9/2/06 9/9/06 9/16/06		WASHINGTON STATE at Mississippi State LSU	6 5 2	37 40 0	6.2 8.0 0.0	1 2 0	12 2, 20 			
9/2/06 9/9/06	*	WASHINGTON STATE at Mississippi State	6 5	37 40	6.2 8.0 0.0 4.6	1 2 0 2	12			
9/2/06 9/9/06 9/16/06	*	WASHINGTON STATE at Mississippi State LSU	6 5 2	37 40 0	6.2 8.0 0.0	1 2 0	12 2, 20 			
9/2/06 9/9/06 9/16/06 9/23/06	*	WASHINGTON STATE at Mississippi State LSU BUFFALO	6 5 2 18	37 40 0 83	6.2 8.0 0.0 4.6	1 2 0 2	12 2, 20 			
9/2/06 9/9/06 9/16/06 9/23/06 9/28/06	*	WASHINGTON STATE at Mississippi State LSU BUFFALO at South Carolina	6 5 2 18 0	37 40 0 83 0	6.2 8.0 0.0 4.6 0.0	1 2 0 2 0	12 2, 20 			
9/2/06 9/9/06 9/16/06 9/23/06 9/28/06 10/7/06	*	WASHINGTON STATE at Mississippi State LSU BUFFALO at South Carolina ARKANSAS	6 5 2 18 0 4	37 40 0 83 0 28	6.2 8.0 0.0 4.6 0.0 7.0	1 2 0 2 0 0	12 2, 20 			
9/2/06 9/9/06 9/16/06 9/23/06 9/28/06 10/7/06 10/14/06		WASHINGTON STATE at Mississippi State LSU BUFFALO at South Carolina ARKANSAS FLORIDA	6 5 2 18 0 4 17	37 40 0 83 0 28 94	6.2 8.0 0.0 4.6 0.0 7.0 5.5	1 2 0 2 0 0 0	12 2, 20 2, 4 			
9/2/06 9/9/06 9/16/06 9/23/06 9/28/06 10/7/06 10/14/06 10/21/06		WASHINGTON STATE at Mississippi State LSU BUFFALO at South Carolina ARKANSAS FLORIDA TULANE	6 5 2 18 0 4 17 6	37 40 0 83 0 28 94 23	6.2 8.0 0.0 4.6 0.0 7.0 5.5 3.8	1 2 0 2 0 0 0 0	12 2, 20 2, 4 2			
9/2/06 9/9/06 9/16/06 9/23/06 9/28/06 10/7/06 10/14/06 10/21/06 10/28/06		WASHINGTON STATE at Mississippi State LSU BUFFALO at South Carolina ARKANSAS FLORIDA TULANE at Ole Miss	6 5 2 18 0 4 17 6	37 40 0 83 0 28 94 23 49	6.2 8.0 0.0 4.6 0.0 7.0 5.5 3.8 3.5	1 2 0 2 0 0 0 1	12 2, 20 2, 4 2			
9/2/06 9/9/06 9/16/06 9/23/06 9/28/06 10/7/06 10/14/06 10/21/06 10/28/06 11/4/06		WASHINGTON STATE at Mississippi State LSU BUFFALO at South Carolina ARKANSAS FLORIDA TULANE at Ole Miss ARKANSAS STATE	6 5 2 18 0 4 17 6 14	37 40 0 83 0 28 94 23 49 62	6.2 8.0 0.0 4.6 0.0 7.0 5.5 3.8 3.5 5.2	1 2 0 2 0 0 0 1 1	12 2, 20 2, 4 2 6			




2006 — Coaches Freshman All-SEC Team ... The Sporting News Freshman All-America Third Team ... Rivals.com First-Team Freshman All-American ... The Sporting News SEC All-Freshman Team ... Finished with 38 tackles and 3.5 sacks ... Tied for third on the team with five tackles, including 2.5 for loss (-3), against Nebraska in the Cotton Bowl ... Recorded five tackles, two fumble recoveries and posted a tackle for loss (-6) against Alabama ... Finished with four tackles, including one for loss (-3), and recovered a fumble against Georgia ... Posted two tackles, including 1.5 for loss (-3), against Ole Miss ... Finished with two tackles and a quarterback hurry against Tulane ... Finished with three tackles, including two solo, against Florida ... Posted three tackles, including two solo, against Arkansas ... Finished with three tackles including one for loss (-3) against South Carolina ... Posted a sack (-6) and three tackles overall against Buffalo ... Finished with two tackles, including half for a loss, against LSU ... Posted three tackles for the second straight game and had a sack against Mississippi State ... Forced a Tray Rutland fumble in the second quarter that was recovered by Karibi Dede ... Started his first career game and posted 1.5 sacks (-2), a pass breakup and three tackles, two solo, against Washington State.

2005 — Redshirted ... Appeared in games against Mississippi State, Ball State and Western Kentucky ... Had one tackle against Ball State.

HIGH SCHOOL — High School Coach: Kerry Stevenson ... Totaled 81 tackles and 17 sacks as a senior .. Helped lead his team to the first round of the playoffs ...Compiled 87 tackles and 11 sacks as a junior .. Three-year starter at tackle and end .. Led his team to 6A state quarterfinals ...Three-year starter in basketball and averaged 15 points a game.

PERSONAL — Born Feb. 23, 1987 ... Son of Elaine Marks and Matthew Winston ... Majoring in sociology.

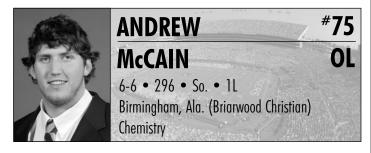


MARKS' CAREER DEFENSIVE STATS

YEAR	G/GS	TT	UT	ΑT	TFL-YDS	QBS-YDS	FF/FR	PD	I/YDS	
2005	3/0	1	1	0	0.0-0	0.0-0	0/0	0	0/0	
2006	13/13	38	26	12	10.5-32	3.5-13	1/3	2	0/0	
Totals	16/13	39	27	12	10.5-32	3.5-13	1/3	2	0/0	

MARKS' GAME-BY-GAME STATS

DATE	OPPONENT	TT	UT	ΑT	TFL-YDS	QBS-YDS
9/2/06	* WASHINGTON STATE	3	2	1	1.5-2	1.5-2
9/9/06	 * at Mississippi State 	3	3	0	1.0-5	1.0-5
9/16/06	* LSU	2	1	1	0.5-1	0.0-0
9/23/06	* BUFFALO	3	2	1	1.0-6	1.0-6
9/28/06	* at South Carolina	3	3	0	1.0-3	0.0-0
10/7/06	* ARKANSAS	3	2	1	0.0-0	0.0-0
10/14/06	* FLORIDA	3	2	1	0.0-0	0.0-0
10/21/06	* TULANE	2	2	0	0.0-0	0.0-0
10/28/06	* at Ole Miss	2	1	1	1.5-3	0.0-0
11/4/06	* ARKANSAS STATE	0	0	0	0.0-0	0.0-0
11/11/06	* GEORGIA	4	2	2	1.0-3	0.0-0
11/18/06	* at Alabama	5	3	2	1.0-6	0.0-0
1/1/07	* vs. Nebraska (Cotton)	5	3	2	2.5-3	0.0-0



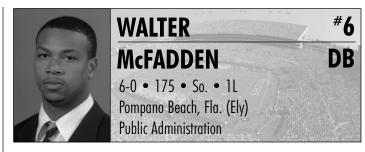
 ${\bf 2007~SPRING}-{\rm Named~the~Most~Improved~Offensive~Lineman~of~spring~by~the~coaches.}$

2006 — Redshirted ... Received the Top Freshman GPA Award during spring drills.

2005 — Former tight end moved to defensive tackle early in the season ... Appeared in five games, posting his first career sack against Ole Miss.

HIGH SCHOOL — High School Coach: Fred Yancey ... Compiled 54 tackles and five and a half sacks on defense as a senior ..Helped lead his team to the playoffs ... Totaled 65 tackles and three sacks on defense as a junior ..All-state honors ..Five career interceptions returned for touchdowns ..Alabama Sports Writers Association's Class 5A all-state team .. Mobile Register Super Southeast 120 ..Rivals.com Top 20 Tight Ends ..Rivals.com Alabama Top 25 ..SuperPrep Dixie Team ..Montgomery Advertiser honorable mention all-state football team ..PrepStar All-Region ... Scout.com Postseason Alabama Top 30 ..Scout.com top 100 defensive ends and tight ends.

 ${\bf PERSONAL}$ — Born Aug. 27, 1986 ...Son of Kyle and Laurie McCain ... Majoring in chemistry.



2006 — Played in 11 games, posting two tackles ... Finished with one tackle apiece against Buffalo and Mississippi State ... Also saw action against Washington State, LSU, South Carolina, Tulane, Ole Miss, Arkansas State and Alabama.

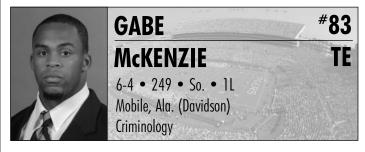
2005 — Redshirted.

HIGH SCHOOL — Registered 67 tackles and four interceptions as a senior ...Added two touchdowns on kick returns ...Made four interceptions as a junior ...Florida Sports Writers Association first-team all-state ...Rivals.com Top 25 Cornerbacks ...Rivals.com Florida Top 100 ...Scout.com top 50 cornerbacks ...*PrepStar* All-Region ... Selected to participate in the Dade-Broward All Star Game ...*Miami Herald* All-Broward Defensive Football Team honorable mention ..Led his team to a 10-3 record and to the fourth round of the playoffs.

 ${\bf PERSONAL-}$ Born Jan. 21, 1987 ... Son of Ella and Walter McFadden ... Majoring in public administration.

McFADDEN'S CAREER DEFENSIVE STATS

YEAR	G/GS	TT	UT	ΑT	TFL-YDS	QBS-YDS	FF/FR	PD	INT-YDS	
2006	11/0	2	2	0	0.0-0	0.0-0	0/0	0	0-0	




2006 — The Sporting News Freshman All-America Honorable Mention ... Finished with

13 receptions for 137 yards and a touchdown ... Caught one pass for 12 yards in the Cotton Bowl against Nebraska ... Posted one reception for 9 yards against Ole Miss ... Totaled two receptions for 11 yards against Tulane ... Finished with two receptions for 21 yards against Arkansas .. Against South Carolina, caught a 25-yard pass from Brandon Cox on Auburn's first drive and tightroped the left sideline before being brought down at the Gamecocks' 30 ... Caught a 13-yard pass in the third quarter giving Auburn a first down against LSU ... Caught four passes for 42 yards, including a 6-yard touchdown reception from Brandon Cox in the first quarter, against Mississippi State ... TD reception and catches were the first of his career.

2005 — Redshirted.

HIGH SCHOOL — Averaged 18 yards a catch and 90 percent on blocking assignments which earned him all-state honors as a senior ...Helped lead his team to a 9-3



record and to the second round of the playoffs ... Caught 26 balls for 367 yards and 14 touchdowns as a junior ... All-league and all-area honors ... Lemming All-American Team ...

Lemming All-Southeast Team ...Mobile Register's Elite 18 list ...SuperPrep All-America 279 ...SuperPrep Dixie Team ..U.S. Army All-American Bowl Nominee ... ESPN.com's Top 25 Class of 2005 Tight ends ..Lemming's Top 100 ..Named to the All-Southern Football Team by the Orlando Sentinel ...Mobile Register Super Southeast 120 ...Montgomery Advertiser all-state football team ...Alabama Sports Writers Association's Super 12 ...Birmingham News Super Senior ...PrepStar All-Region ...Scout.com Alabama Top 30 ...Scout.com top 20 tight ends ...Rivals.com Weakside Defensive Ends Top 10 ...Rivals.com Alabama Top 25 ... Averaged 13 points on the basketball team.

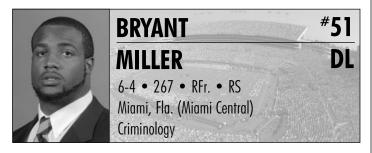
PERSONAL — Born Aug. 9, 1986 ...Son of Gabriel and Kathy McKenzie ... Majoring in criminology.

McKENZIE'S CAREER RECEIVING STATS

YEAR	G/GS	NO	YDS	AVG	TD	LP/OPPONENT
2006	13/0	13	137	10.5	1	25/South Carolina

McKENZIE'S GAME-BY-GAME STATS

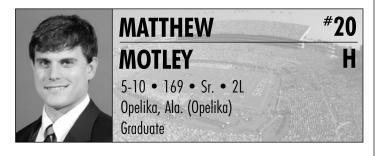
DATE	OPPONENT	REC	YDS	AVG	TD
9/2/06	WASHINGTON STATE	0	0	0.0	0
9/9/06	at Mississippi State	4	42	10.5	1
9/16/06	LSU	1	13	13.0	0
9/23/06	BUFFALO	1	4	4.0	0
9/28/06	at South Carolina	1	25	25.0	0
10/7/06	ARKANSAS	2	21	10.5	0
10/14/06	FLORIDA	0	0	0.0	0
10/21/06	TULANE	2	11	5.5	0
10/28/06	at Ole Miss	1	9	9.0	0
11/4/06	ARKANSAS STATE	0	0	0.0	0
11/11/06	GEORGIA	0	0	0.0	0
11/18/06	at Alabama	0	0	0.0	0
1/1/07	vs. Nebraska (Cotton)	1	12	12.0	0



2006 — Redshirted.

HIGH SCHOOL — Ranked as the No. 6 weakside defensive end nationally by Rivals.com ..Ranked No. 30 in the Rivals Preseason Florida Top 100 ..Ranked No. 39 in the Rivals Postseason Florida Top 100 ..Rivals.com Rivals 250 ..Ranked No. 53 at defensive end by ESPN.com ...Named to the *Atlanta Journal-Constitution* Super Southern 100 ..Ranked as the No. 57 player in the Southeast by Tom Lemming's Prep Football Report ..Played in the prestigious CaliFlorida All-Star game following his senior season ...Named second team All-Dade County ..Also excelled in track and field, finishing second in the shot put and seventh in the discus at the 2005 state meet.

PERSONAL — Born April 22, 1988 ..Son of Alex Miller ... Majoring in criminology.



2007 SPRING — Named the Lewis Colbert Specialty MVP of A-Day.

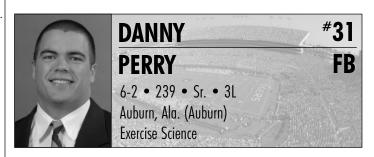
2006 — Played in all 13 games ... Served as the team's holder on field goals and extra points.

2005 — Played in all 12 games ... Served as the team's holder on field goals and

extra points.

HIGH SCHOOL — Was an *Opelika-Auburn News* All-Area member ... Earned *OA News* Player of the Week honors twice ... Also lettered in track.

PERSONAL — Born March 7, 1985 ... Son of Dinah and Joey Motley ... Graduated in Spring 2007 with a degree in exercise science.




2007 SPRING — Given the Off-Season Conditioning Award by the coaches.

2006 — Played in four games ... Saw time at fullback against Tulane, Ole Miss, Arkansas State and Nebraska ... Auburn Football Top 10 Academic Team.

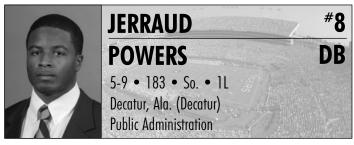
2005 — Appeared in games against Ball State, Western Kentucky, South Carolina and Arkansas.

2004 — Appeared in games against Louisiana-Monroe, The Citadel, Louisiana Tech and Kentucky.

HIGH SCHOOL — Played tight end, defensive end, punter, linebacker and fullback ... Caught 12 catches for 242 yards senior season ... Also earned 85 tackles and four sacks ... Punting average was 39.8 yards per kick ... Earned the Coaches Award at Auburn High School ... High School Coach: Robert Maddox.



PERSONAL — Born Dec. 21, 1984 ... Son of Judy and Jimmy Perry ... Father, Jimmy, is the Director of Football Operations for the Auburn football team ... Has one sister, Jana ... Is a third-generation Auburn student ... Majoring in exercise science.



2006 — Coaches Freshman All-SEC Team ... Finished with 26 tackles and four pass deflections ... Posted a pass deflection and a tackle against Nebraska in the Cotton Bowl ... Finished with three tackles against Alabama ... Made three tackles and returned a fumble recovery eight yards against Georgia ... Finished with two tackles and a pass breakup against Arkansas State ... Named the Coaches' Defensive Player of the Week against the Indians ... Tied for second on the team with four tackles and was credited with a pass deflection against Tulane ... Credited with one tackle against Florida and blocked a Gator punt in the third quarter that was returned for a touchdown ... That play was named the National Pontiac Game Changing Performance of the Year ... Finished with four tackles for the second time this season, including three solo, against South Carolina ... Posted four solo tackles against LSU ... Played in his first career game against Washington State and finished with a tackle.

2005 — Redshirted.

HIGH SCHOOL — Accumulated 46 tackles, four interceptions and forced two fumbles as a senior ..Led his team to the second round of the playoffs ..Compiled 44 tackles,



four interceptions, and added 209 receiving yards and three touchdowns as a junior .. Named All-Decatur defensive back and All-Region .. Class 4A-6A All-Area team .. Montgomery Advertiser All-State football team .. Alabama Sports Writers Association's All-State team ... Awarded honorable mention All-Southern Football Team by the Orlando Sentinel . Mobile Register Super Southeast 120 .. Rivals.com Alabama Top 25 ..Lemming All-Southeast Team ... Mobile Register's Elite 18 list .. SuperPrep Dixie Team . PrepStar All-Region ... Scout.com Alabama Top 30 .. Scout.com top 75 cornerbacks .. Averaged 15 points a game on the basketball team.

PERSONAL — Born July 19, 1987 . Son of Janice Powers and Willie Steele ... Majoring in public administration.

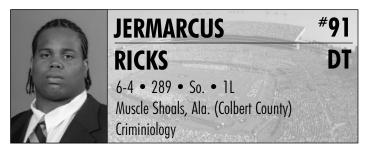


POWERS' CAREER DEFENSIVE STATS

YEAR	G/GS	TT	UT	ΑT	TFL-YDS	QBS-YDS	FF/FR	PD	I/YDS	
2006	13/0	26	20	6	1.0-2	0.0-0	0/1	4	0/0	

POWERS' GAME-BY-GAME STATS

DATE	OPPONENT	TT	UT	ΑT	PD	INT-YDS	
9/2/06	WASHINGTON STATE	1	1	0	0	0-0	
9/9/06	at Mississippi State	1	1	0	0	0-0	
9/16/06	LSU	4	4	0	0	0-0	
9/23/06	BUFFALO	1	0	1	0	0-0	
9/28/06	at South Carolina	4	3	1	1	0-0	
10/7/06	ARKANSAS	0	0	0	0	0-0	
10/14/06	FLORIDA	1	1	0	0	0-0	
10/21/06	TULANE	4	3	1	1	0-0	
10/28/06	at Ole Miss	1	1	0	0	0-0	
11/4/06	ARKANSAS STATE	2	2	0	1	0-0	
11/11/06	GEORGIA	3	1	2	0	0-0	
11/18/06	at Alabama	3	3	0	0	0-0	
1/1/07	vs. Nebraska (Cotton)	1	0	1	1	0-0	



2006 — Appeared in six games ... Finished with an assisted tackle against Buffalo ... Recovered a fumble and returned in 31 yards against Mississippi State ... Also played against South Carolina, Arkansas, Tulane and Arkansas State.

HIGH SCHOOL — Alabama Sports Writers Association Alabama Class 3A Lineman of the Year and first team all-state as a senior ...Was the Florence Times Daily Class 1A-3A Player of the Year (2005) ..Ranked No. 13 among offensive tackles and the No. 6 player in the state of Alabama by Rivals.com ..Rivals.com Rivals 250 ..Ranked No. 13 in the Preseason Alabama Top 40 by Rivals.com ..Ranked No. 37 as an offensive lineman by Scout.com ..Ranked No. 45 nationally at the offensive tackle position by ESPN.com ..Ranked as the No. 70 player in the Southeast by Tom Lemming's Prep Football Report ..Rated No. 11 on the Birmingham News Super Senior 2006 ..Named to the Atlanta Journal-Constitution Super Southern 100 ...Named to the Orlando Sentinel All-Southern team for the state of Alabama ...Ranks 70th on the Mobile Register's Super Southeast 120 list of prospects.

PERSONAL — Born June 6, 1987 ...Son of Coreg and Aretha Wilson ..Is the brother of Auburn sophomore linebacker Courtney Harden ... Majoring in criminology.

RICKS' CAREER DEFENSIVE STATS

YEAR	G/GS	TT	UT	ΑT	TFL-YDS	QBS-YDS	FF/FR	PD	INT-YDS	
2006	6/0	1	0	1	0.5-2	0.0-0	0/1	0	0-0	



2006 - Caught 14 passes for 168 yards and a touchdown ... Posted an 18yard reception against Nebraska in the Cotton Bowl ... Caught one pass, a 22yard touchdown, from Brandon Cox in the third quarter, that served as the game-winner against Alabama ... Had one catch for 17 yards in the second quarter against Arkansas State ... Finished with one reception for 8 yards against Ole Miss ... Posted two receptions for 27 yards against Tulane ... Finished with three receptions for 26 yards against Florida ... Posted a 15yard reception at South Carolina ... Had two catches for 16 yards against LSU ... Posted a 9-yard reception against Mississippi State ... Caught a 10-yard pass against Washington State.

2005 — Saw action in 11 games ... Caught 13 passes for 240 yards and one touchdown ... For the second straight game, posted a team-high in yards

against Kentucky ... Had 79 against Kentucky ... One of three catches against the Wildcats was a team season-high 41-yard touchdown in the second quarter ... Rushed for a 5-yard reverse touchdown early in the fourth quarter against the Wildcats ... Tied for the team lead with three receptions and led with 55 yards receiving against Ole Miss ... Had one reception, an 18-yarder, against South Carolina ... Surpassed the 100-yard receiving mark on the season against the Gamecocks ... Caught two passes, including a season-high 39 yarder, against Western Kentucky ... Caught his first collegiate pass against Ball State and finished with three receptions for 39 yards against the Cardinals.

JUNIOR COLLEGE — Hauled in 39 catches for 553 yards and two touchdowns... Returned 11 kicks for 236 yards..Helped his team to a 10-2 record and a No. 3 ranking in the National Junior College Athletic Association poll..Second-team All-Jayhawk Conference... J.C. Grid Wire honorable mention... SuperPrep Juco 100... CollegeFootballNews.com's Top JUCO Wide Receivers..Redshirted freshman season.

HIGH SCHOOL — Standout in basketball and football at Jefferson High School. **PERSONAL** — Born Jan. 21, 1985. .Son of Sonia Rodriguez ... Majoring in sociology.

RODRIGUEZ'S CAREER RECEIVING STATS

YEAR	G/GS	NO	YDS	AVG	TD	LP/OPPONENT	
2005	11/0	13	240	18.5	1	41/Kentucky	
2006	12/0	14	168	12.0	1	22/Alabama	
Totals	23/0	27	408	15.1	2	41/Kentucky	

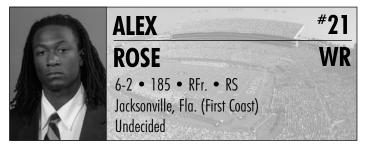
RODRIGUEZ'S CAREER RUSHING STATS

YEAR	G/GS	NO	YDS	AVG	TD	LP/OPPONENT
2005	11/0	2	17	8.5	0	12/Kentucky
2006	12/0	0	0	0.0	0	
Totals	23/0	2	17	8.5	0	12/Kentucky



RODRIGUEZ'S GAME-BY-GAME STATS

DATE	OPPONENT	REC	YDS	AVG	TD	
9/3/05	GEORGIA TECH	0	0	0.0	0	
9/10/05	MISSISSIPPI STATE	0	0	0.0	0	
9/17/05	BALL STATE	3	39	13.0	0	
9/24/05	W. KENTUCKY	2	45	22.5	0	
10/1/05	SOUTH CAROLINA	1	18	18.0	0	
10/15/05	at Arkansas	0	0	0.0	0	
10/22/05	at LSU		DI	D NOT P	_AY	
10/29/05	OLE MISS	3	55	18.3	0	
11/5/05	at Kentucky	3	79	26.3	1	
11/12/05	at Georgia	0	0	0.0	0	
11/19/05	ALABAMA	1	4	4.0	0	
1/2/06	vs. Wisconsin (Capital One)	0	0	0.0	0	
DATE	OPPONENT	REC	YDS	AVG	TD	
DATE 9/2/06	OPPONENT WASHINGTON STATE	REC 1	YDS 10	AVG 10.0	TD 0	
		REC 1 1				
9/2/06	WASHINGTON STATE	1	10	10.0	0	
9/2/06 9/9/06	WASHINGTON STATE at Mississippi State	1 1 2	10 9	10.0 9.0 8.0	0	
9/2/06 9/9/06 9/16/06	WASHINGTON STATE at Mississippi State LSU	1 1 2	10 9 16	10.0 9.0 8.0	0	
9/2/06 9/9/06 9/16/06 9/23/06	WASHINGTON STATE at Mississippi State LSU BUFFALO	1 1 2 DI	10 9 16 D NOT P	10.0 9.0 8.0 LAY	0 0 0	
9/2/06 9/9/06 9/16/06 9/23/06 9/28/06	WASHINGTON STATE at Mississippi State LSU BUFFALO at South Carolina	1 1 2 DI 1	10 9 16 D NOT P 15	10.0 9.0 8.0 PLAY 15.0	0 0 0	
9/2/06 9/9/06 9/16/06 9/23/06 9/28/06 10/7/06	WASHINGTON STATE at Mississippi State LSU BUFFALO at South Carolina ARKANSAS	1 1 2 DI 1 0	10 9 16 D NOT P 15 0	10.0 9.0 8.0 PLAY 15.0 0.0	0 0 0	
9/2/06 9/9/06 9/16/06 9/23/06 9/28/06 10/7/06 10/14/06	WASHINGTON STATE at Mississippi State LSU BUFFALO at South Carolina ARKANSAS FLORIDA	1 1 2 DI 1 0 3	10 9 16 D NOT P 15 0 26	10.0 9.0 8.0 PLAY 15.0 0.0 8.7	0 0 0 0	
9/2/06 9/9/06 9/16/06 9/23/06 9/28/06 10/7/06 10/14/06 10/21/06	WASHINGTON STATE at Mississippi State LSU BUFFALO at South Carolina ARKANSAS FLORIDA TULANE	1 1 2 DI 1 0 3 2	10 9 16 D NOT P 15 0 26 27	10.0 9.0 8.0 PLAY 15.0 0.0 8.7 13.5	0 0 0 0 0	
9/2/06 9/9/06 9/16/06 9/23/06 9/28/06 10/7/06 10/14/06 10/21/06 10/28/06	WASHINGTON STATE at Mississippi State LSU BUFFALO at South Carolina ARKANSAS FLORIDA TULANE at Ole Miss	1 1 2 DI 1 0 3 2	10 9 16 D NOT P 15 0 26 27 8	10.0 9.0 8.0 PLAY 15.0 0.0 8.7 13.5 8.0	0 0 0 0 0 0	
9/2/06 9/9/06 9/16/06 9/23/06 9/28/06 10/7/06 10/14/06 10/21/06 10/28/06 11/4/06	WASHINGTON STATE at Mississippi State LSU BUFFALO at South Carolina ARKANSAS FLORIDA TULANE at Ole Miss ARKANSAS STATE	1 1 2 DI 1 0 3 2 1	10 9 16 D NOT P 15 0 26 27 8 17	10.0 9.0 8.0 PLAY 15.0 0.0 8.7 13.5 8.0 17.0	0 0 0 0 0 0 0	
9/2/06 9/9/06 9/16/06 9/13/06 9/28/06 10/7/06 10/14/06 10/21/06 10/28/06 11/4/06 11/11/06	WASHINGTON STATE at Mississippi State LSU BUFFALO at South Carolina ARKANSAS FLORIDA TULANE at Ole Miss ARKANSAS STATE GEORGIA	1 1 2 DI 1 0 3 2 1 1	10 9 16 D NOT P 15 0 26 27 8 17	10.0 9.0 8.0 LAY 15.0 0.0 8.7 13.5 8.0 17.0 0.0	0 0 0 0 0 0 0 0	



2006 — Redshirted.

HIGH SCHOOL — Had five touchdown receptions and more than 500 receiving yards as a senior ...Totaled 43 receptions for 940 yards and 11 touchdowns in his junior season ...Ranked as the No. 47 wide receiver and the No. 59 player from the state of Florida by Rivals.com ...Ranked No. 64 by Rivals.com in the Preseason Florida Top 100 ...Ranked No. 81 nationally at wide receiver by ESPN.com ...Ranked 54th in the Sunshine 75 by the *Tallahassee Democrat* ...Ranked as the ninth-best receiver in the state of Florida by the *Orlando Sentinel* before the 2005 season.

PERSONAL — Born Sept. 6, 1987 .. Son of Dishone Rose.

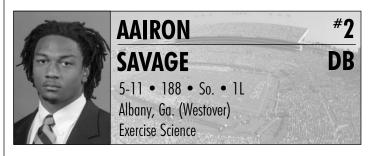


2006 — Redshirted.

HIGH SCHOOL — Finished his senior season with 72 tackles, including 59 solo stops, 17 tackles for loss, 12 sacks, one forced fumble, two fumble recoveries and four pass breakups ...Florida Sports Writers Association Class 5A second-team all-state as a senior ...A three-year starter on both sides of the ball for Dunedin, playing defensive end, defensive tackle and offensive tackle ...Played in the Florida North-South Game ...Played for the North team in the 2005 Pinellas County All-Star Classic (selected by county coaches) ... Named to the All-SunCoast first team defense by the *St. Petersburg Times* ...Named the *St.*


Petersburg Times Defensive Player of the Week for Sept. 14, 2005 ...Ranked No. 50 by Scout.com at the DT position ..Ranked No. 60 nationally among defensive tackles and the No. 99 player from the state of Florida by Rivals.com ...Ranked No. 38 in Sunshinepreps.net Pre-Spring 2006 Top 275 ..Averages 12 points and 10 rebounds a game playing center and power forward for his high school basketball team.

 ${\bf PERSONAL}$ — Born Sept. 27, 1987 ...Son of Lydia Lang Royal ... Majoring in criminology.



2006 — Coaches Freshman All-SEC Team ... The Sporting News Freshman All-America Third Team ... Rivals.com Second-Team Freshman All-American ... The Sporting News SEC All-Freshman Team ... Named SEC Freshman of the Week (Oct. 30) after the Ole Miss

game ... Third on the team with 53 tackles and finished with four for loss (-15) ... Posted two sacks ... Tied for third on the team with five tackles against Nebraska in the Cotton Bowl ... Had a tackle for loss (-1) against the Cornhuskers ... Second on the team with eight tackles against Georgia, finishing with one for loss (-1) and forcing a first-quarter fumble ... Finished with his second sack of the season against Arkansas State ... Returned against Ole Miss and tied for the team lead with six tackles ... Also intercepted his first career pass in the third quarter ... Did not play against Tulane ... Tied for second on the team with four tackles against Florida ... Tied for the team lead with a career-high 11 tackles,



including six solo, against Arkansas ... Had a quarterback hurry against the Razorbacks ... Finished with four tackles, including two solo, and a pass breakup against South Carolina ... Totaled five tackles against Buffalo and posted a 10-yard sack in the second quarter ... Finished with three tackles and his first career pass deflection against LSU ... Named the Coaches' Co-Defensive Player of the Week for his game against LSU ... Started in and played his first career game against Washington State, tying for second on the team with four tackles, three of which were solo.

2005 — Redshirted.

HIGH SCHOOL — Made 61 tackles and had three interceptions as a senior ..As a receiver, finished with 525 receiving yards and three touchdowns ..Also returned a punt 72 yards for a touchdown ..Helped lead his team to the second round of the state playoffs ..Hauled in 35 passes for 406 yards and three touchdowns as a junior ..SuperPrep Dixie Team ..Georgia Athletic Coaches Association North-South All-Star Football Game ..Tifton Gazette's All-Region 1-AAA team ..PrepStar All-Region ... The Georgia Insiders Hot 100 ..Scout.com top 50 cornerbacks ... Rivals.com Top 75 Cornerbacks ... Attended same high school as former Auburn offensive lineman Troy Reddick.

PERSONAL — Born Dec. 29, 1986 ...Son of Alphonse and Adrienne Savage ... Majoring in exercise science.

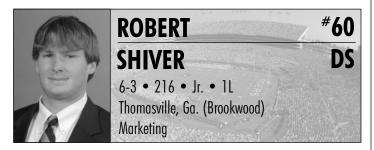


SAVAGE'S CAREER DEFENSIVE STATS

YEAR	G/GS	TT	UT	ΑT	TFL-YDS	QBS-YDS	FF/FR	PD	I/YDS	
2006	12/11	53	34	19	4.0-15	2.0-13	1/0	3	1/0	

SAVAGE'S GAME-BY-GAME STATS

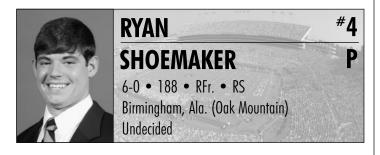
DATE	OPPONENT	TT	UT	AT	PD	INT-YDS
9/2/06	* WASHINGTON STATE	4	3	1	0	0-0
9/9/06	* at Mississippi State	0	0	0	0	0-0
9/16/06	* LSU	3	2	1	1	0-0
9/23/06	* BUFFALO	5	3	2	0	0-0
9/28/06	* at South Carolina	4	2	2	1	0-0
10/7/06	* ARKANSAS	11	6	5	1	0-0
10/14/06	* FLORIDA	4	2	2	0	0-0
10/21/06	TULANE		DIE	NOT PLAY	1	
10/28/06	* at Ole Miss	6	3	3	0	1-0
11/4/06	ARKANSAS STATE	1	1	0	0	0-0
11/11/06	* GEORGIA	8	7	1	0	0-0
11/18/06	* at Alabama	2	1	1	0	0-0
1/1/07	* vs. Nebraska (Cotton)	5	4	1	0	0-0



2006 — Appeared in all 13 games as the team's deep snapper on field goals and extra points.

HIGH SCHOOL — High School coach: Shane Boggs ... Named All-State in football and basketball in 2004, his senior year ... Also earned All-Area honors in football, basketball and baseball in 2004 ... Named to the All-Area team in football and basketball in 2003 ... Was a four-year starter in football and a three-year starter in basketball ... Lettered in baseball his junior and senior years ... High school won the state championship in baseball both years he lettered.

PERSONAL — Born August 4, 1985 ... Son of Alan and Robin Shiver ... Has one sister, Brooke, 16 ... Majoring in marketing.



2006 — Redshirted.

HIGH SCHOOL — Selected to the 2005 Alabama Sports Writers Class 6A All-State First Team ...Averaged 39.5 yards per punt as a senior and 42.5 yards as a junior ...Was 12-18 on FG with a long of 48 and 38-39 on PAT his senior year ...Helped Oak Mountain to its best season ever in 2005 with a 10-4 record and a trip to the state semifinals ...Three-year starter at Oak Mountain ...Shelby County Reporter All-County Team as a senior.

PERSONAL — Born Jan. 22, 1988 .. Son of Jim and Paula Shoemaker.



2006 — Appeared in four games, primarily on special teams ... Played against Washington State, Buffalo, Tulane and Arkansas State.

2005 — Saw time against Ball State.


2004 — Redshirted.

HIGH SCHOOL — High School Coach: Mark Rose ... Named to All-State his junior and senior seasons ... Named to All-Tri State his sophomore, junior and senior seasons ... Also lettered in baseball his junior and senior years.

 ${\bf PERSONAL}$ — Born November 20, 1985 ... Son of Cherie and Barry Shrader ... Majoring in health promotions.



2006 — Played in all 13 games and finished with 16 tackles, including five for loss, and three sacks ... Posted three tackles and a sack (-8) against Nebraska in the Cotton Bowl ... Finished with three tackles against Arkansas State ... Credited with one tackle for loss (-3) against Florida ... Credited with half a tackle for loss (-1) against LSU ... Posted two tackles and half a sack (-4) in Auburn's win over Mississippi State ... Forced a Tray Rutland fumble in the fourth quarter that was recovered by Jermarcus Ricks ... Named the Coaches' Co-Defensive Player of the Week against Mississippi State ...



Played in his first game since 2004 and posted three tackles, half a sack (-1) and a forced fumble against Washington State.

2005 — Did not play.

2004 — Redshirted ... Saw action against Louisiana-Monroe.

HIGH SCHOOL — High School Coach: Ken Scott ... Totaled 65 tackles, 20 tackles for loss and 12 sacks as a senior ... Registered 75 tackles, 22 tackles for loss and 12 sacks as a junior ... Florida Class 5A All-State selection ... Rivals.com Top 20 Defensive Tackles ... Rivals.com Southeast Elite 88 ... Florida Times Union Super 75 ... Mobile Register Super Southeast 120 ... Orlando Sentinel Florida Top 100 ... PrepStar All-American ... Also played basketball and helped lead team to a state championship as a junior.

PERSONAL — Born Jan. 29, 1985 ... Played at the same high school as former Auburn former players Stanley McClover, Charles Dorsey, Frank Sanders, James

Bostic, Brian Robinson, Calvin Jackson and Junior Rosegreen ... Son of Lizzie and George Sims ... Majoring in public administration.

SIMS' CAREER DEFENSIVE STATS

YEAR	G/GS	TT	UT	ΑT	TFL-YDS	QBS-YDS	FF/FR	PD	I/YDS	
2004	1/0	3	3	0	1.0-2	0.0-0	1/0	0	0/0	
2006	13/0	16	9	7	5.0-29	3.0-24	1/0	1	0/0	
Totals	14/0	19	12	7	6.0-31	3.0-24	2/0	1	0/0	

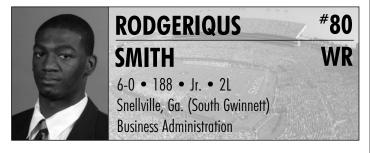
SIMS' GAME-BY-GAME STATS

DATE	OPPONENT	TT	UT	ΑT	TFL-YDS	QBS-YDS
9/2/06	WASHINGTON STATE	3	1	2	1.0-2	0.5-1
9/9/06	at Mississippi State	3	1	2	1.5-15	1.5-15
9/16/06	LSU	1	0	1	0.5-1	0.0-0
9/23/06	BUFFALO	1	1	0	0.0-0	0.0-0
9/28/06	at South Carolina	1	1	0	0.0-0	0.0-0
10/7/06	ARKANSAS	0	0	0	0.0-0	0.0-0
10/14/06	FLORIDA	1	1	0	1.0-3	0.0-0
10/21/06	TULANE	0	0	0	0.0-0	0.0-0
10/28/06	at Ole Miss	0	0	0	0.0-0	0.0-0
11/4/06	ARKANSAS STATE	3	1	2	0.0-0	0.0-0
11/11/06	GEORGIA	0	0	0	0.0-0	0.0-0
11/18/06	at Alabama	0	0	0	0.0-0	0.0-0
1/1/07	vs. Nebraska (Cotton)	3	3	0	1.0-8	1.0-8



2006 — Graduated from high school early in time to participate in spring drills. **HIGH SCHOOL** — Recorded 22 receptions for 264 yards and eight touchdowns as a senior ..Had 14 receptions for 353 yards and five touchdowns as a junior ..Recorded 102 solo tackles, 31 assists and four sacks, narrowly missing the school record for total tackles with 135 ..Forced four fumbles, recovering one, and intercepted four passes .. Played a variety of positions, including fullback, tight end and linebacker ..Named an AP first team All-State Linebacker ..Finalist for Kentucky's 2006 Mr. Football ..Led his team to a 10-3 record his senior year ..Named his conference's Linebacker of the Year .. Set a school record for the most tackles in a game with 22 vs. Rock Castle ..Ranked No. 71 on the Mobile Press-Register's Super Southeast 120 ..Threw shot for the track team and played baseball ..Ranked 25th nationally at tight end by rivals.com and 55th by scout.com ..Maintained a 3.8 GPA ...Graduated high school a semester early and enrolled at Auburn in January 2007.

PERSONAL — Born June 22, 1988 .. Son of Stacie and Jay Slusher.



2007 SPRING — Named the team's Most Improved Offensive Skill Player of the spring by the coaches ... Originally a walk-on, was awarded a scholarship in the summer of 2007.

2006 — Second on the team with 26 receptions for 452 yards and led the team with four touchdown receptions ... Led the team with three receptions against Alabama, finishing with 55 yards ... Finished with one reception against Georgia, a 34-yard touchdown



strike from Brandon Cox in the third quarer ... Posted one reception for 16 yards against Arkansas State ... Finished with 46 yards receiving on four catches against Ole Miss ... Connected with QB Brandon Cox on a 13-yard touchdown in the first quarter against the Rebels ... Caught two passes for 4 yards against Tulane ... Posted three receptions for 33 yards against Florida ... Named the Coaches' Co-Offensive Player of the Week for his efforts against the Gators ... Auburn's leading receiver with 64 yards against Arkansas and was second with a career-high four catches ... Had the Tigers' only touchdown reception, a 24yarder in the second quarter, against the Razorbacks ... Finished with two receptions for 37 yards, including a game-high 31-yarder in the third quarter, against South Carolina ... Posted a 14-yard reception in the second quarter against Buffalo ... Finished with one reception for 17 yards against LSU ... Caught two passes for 85 yards, including a 62-yarder

(career-high) in the second quarter, against Mississippi State ... Caught a 20-yard touch-down reception, the first of his career, in the third quarter against the Bulldogs ... Started his first career game and posted two catches for 47 yards against Washington State ... Caught a career-best 41-yarder against the Cougars in the second quarter.

2005 — Played in seven games ... Caught a pass for the fourth straight game, a 20-yarder, against South Carolina ... Also surpassed the 100-yard receiving mark on the season against the Gamecocks ... Posted two receptions for 30 yards against Western Kentucky ... Finished with two receptions for 21 yards against Ball State ... Caught a pass in his first collegiate game, a 38-yarder against Mississippi State.

HIGH SCHOOL — High School Coach: Thomas McFerrin ... Played wide receiver and defensive back ... Was a three-year letterman in football ... Also lettered four years in track and was two-time All-County ... Holds the school record in the triple jump and sprint medley relay.

PERSONAL — Born September 8, 1985 ... Son of Cassandra and Andre Holmes ... Has two brothers, Brandon and Donavon Smith ... Majoring in business administration.

R. SMITH'S CAREER RECEIVING STATS

YEAR	G/GS	NO	YDS	AVG	TD	LP/OPPONENT
2005	7/0	6	109	18.2	0	38/Mississippi State
2006	13/13	26	452	17.4	4	62/Mississippi State
Totals	20/13	32	561	17.5	4	62/Mississippi State

R. SMITH'S CAREER RUSHING STATS

YEAR	G/GS	NO	YDS	AVG	TD	LP/OPPONENT	
2005	7/0	1	8	8.0	0	8/Kentucky	
2006	13/13	0	0	0.0	0	-	
Totals	20/13	1	8	8.0	0	8/Kentucky	_

R. SMITH'S GAME-BY-GAME STATS

DATE	OPPONENT	REC	YDS	AVG	TD
9/3/05	GEORGIA TECH		DIE	NOT PLAY	
9/10/05	MISSISSIPPI STATE	1	38	38.0	0
9/17/05	BALL STATE	2	21	10.5	0
9/24/05	W. KENTUCKY	2	30	15.0	0
10/1/05	SOUTH CAROLINA	1	20	20.0	0
10/15/05	at Arkansas	0	0	0.0	0
10/22/05	at LSU		DIE	NOT PLAY	
10/29/05	OLE MISS	0	0	0.0	0
11/5/05	at Kentucky	0	0	0.0	0
11/12/05	at Georgia		DIE	NOT PLAY	
11/19/05	ALABAMA		DID	NOT PLAY	
1/2/06	vs. Wisconsin (Capital One)		DIE	NOT PLAY	



DATE	OPPONENT	REC	YDS	AVG	TD
9/2/06	* WASHINGTON STATE	2	47	23.5	0
9/9/06	* at Mississippi State	2	85	42.5	1
9/16/06	* LSU	1	17	17.0	0
9/23/06	* BUFFALO	1	14	14.0	0
9/28/06	* at South Carolina	2	37	18.5	0
10/7/06	* ARKANSAS	4	64	16.0	1
10/14/06	* FLORIDA	3	33	11.0	0
10/21/06	* TULANE	2	4	2.0	0
10/28/06	* at Ole Miss	4	46	11.5	1
11/4/06	* ARKANSAS STATE	1	16	16.0	0
11/11/06	* GEORGIA	1	34	34.0	1
11/18/06	* at Alabama	3	55	18.3	0
1/1/07	* vs. Nebraska (Cotton)	0	0	0.0	0



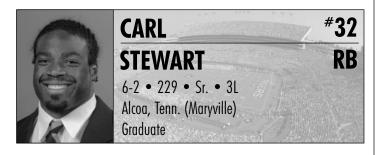
2006 — Saw time in three games ... Placed second on the team with five tackles, including three solo, at Mississippi State ... Posted a tackle for loss (-1) against the Bulldogs ... Played in his first career game against Washington State.

HIGH SCHOOL — Finished with 120 tackles, five sacks and three fumble recoveries as a senior ...Had 22 tackles in his final game in the state playoffs ...Had 140 tackles as a junior including a career-high 25 tackles vs. Madison ...Florida Sports Writers Association Class 4A second-team All-State as a senior ...Helped team to the second round of the 2005 Class 4A playoffs ...Selected to play in the CaliFlorida Bowl, representing the state of Florida ...U.S. Army All-American nomination ...Ranked 18th nationally among linebackers and the No. 41 player from the state of Florida by Rivals.com ...No. 36 in the Rivals Preseason Florida Top 100 and No. 41 in the Postseason Florida Top 100 ...Rivals.com Rivals 250 ...Ranked No. 74 at linebacker by Scout.com ..Ranked as the 35th-best prospect in Florida by the Orlando Sentinel.

 $\mathbf{PERSONAL} - \mathbf{Born\ Jan.\ 19,\ 1988\ ... Son\ of\ Doug\ and\ Elizabeth\ Jones\ ...\ Majoring\ in\ pre-business.}$

STEVENS' CAREER DEFENSIVE STATS


YEAR	G/GS	TT	UT	ΑT	TFL-YDS	QBS-YDS	FF/FR	PD	I/YDS	
2006	3/0	5	3	2	1 0-1	0.0-0	0/0	0	0/0	



CAREER — Seventh all-time at Auburn in receiving yards by a running back ... Has 398 for his career.

2006 — ESPN The Magazine Academic All-District IV First Team ... Finished with 13 receptions for 239 yards and 27 carries for 98 yards ... Provided both of Auburn's touchdowns in the Cotton Bowl, catching a 9-yard TD and rushing for a 1-yarder against Nebraska ... Caught two passes for 60 yards, including a 37-yarder, against Alabama ... Named the Coaches' Offensive Player of the Week for his efforts against the Crimson Tide ... Ran the ball twice against Georgia, finishing with 10 yards ... Caught three passes for 41 yards, including a 19-yard touchdown reception from Brandon Cox in the third quarter, against Arkansas State ... Also rushed twice for 3 yards against the Indians, scoring on a 1-

yard run earlier in the third quarter ... Rushed three times for 13 yards against Ole Miss and caught one pass for 23 yards ... Did not play against Tulane ... Caught one pass for 24 yards against Florida ... Caught one pass for 13 yards and rushed once for 4 yards against Arkansas ... Rushed three times for 22 yards against South Carolina ... Posted two carries and a 54-yard reception in the third quarter against Buffalo that set up a Tre Smith touchdown ... Caught a 19-yard pass down the left side from Brandon Cox in the third quarter against LSU that got Auburn to the Tigers' 2 ... The play set up Cox's 1-yard QB sneak ... Named the Coaches' Offensive Player of the Week for his effort against LSU



... Rushed four times for 10 yards, including a 1-yard touchdown rush with three minutes left in the fourth quarter, against Washington State.

2005 — Saw action in nine games ... Played against Wisconsin in the Capital One Bowl, but did not figure statistically ... Missed the Alabama, Georgia and Kentucky games due to injury ... Had a 25-yard reception against Ole Miss ... Posted nine carries for 15 yards, including a 13-yarder, against South Carolina ... Rushed eight times for 51 yards and one touchdown against Ball State ... 1-yard touchdown run in the first quarter against the Cardinals was Stewart's first of the season and third of his career ... Finished with a team-high 38 yards on nine carries against Mississippi State ... Season-high 19-yard rush came late in the first quarter and placed the Tigers on the Bulldogs' 15-yard line ... Rushed five times against Georgia Tech for 24 yards ... Posted a 14-yarder in the second quarter against the Yellow Jackets.

2005 SPRING — Received the Most Improved Offensive Skill Player Award from the coaching staff after spring drills.

2004 — Saw time in all 13 games ... Finished with 39 carries for 184 yards (4.7 avg.) and two touchdowns ... Scored a touchdown on a 1-yard run against Kentucky ... Gained 36 yards on nine carries against Arkansas ... Named the Coaches' Special Teams Player of the Week for his performance against Arkansas ... Rushed for 91 yards and first career touchdown on a 1-yard run against The Citadel ... Had six carries for 45 yards against Louisiana Tech.

2003 — Redshirted.

HIGH SCHOOL — High School Coach: George Quarles ... Rushed for 1,585 yards on 172 carries and a school-record 28 touchdowns as a senior ... Helped lead Maryville to its third consecutive Class 4A state championship as a senior ... Rushed for 173 yards on 23 carries in the state championship en route to being named the game's Most Valuable Player ... Scored 21 touchdowns and totaled 1,430 yards rushing as a junior ... Finished career with 3,491 yards and 50 touchdowns ... Named the Tennessee Class 4A Mr. Football Back of the Year .Tennessee Sports Writers class 4A first-team All-State ... Associated Press All-State first team for all divisions ... Orlando Sentinel All-Southern Team ... Rated the ninth best running back in the nation by ESPN/Tom Lemming ... PrepStar All-Region honorable mention selection ... Knoxville News Sentinel Tennessee Top 25 ... Also competed in the decathlon and sprints on the track team ... Finished fifth in the state in the decathlon as a junior.

PERSONAL — Born May 30, 1985 ... Son of Marjorie and Dexter Stewart ... One sister, Keri, 30 ... Earned his degree in political science in Spring 2006.

STEWART'S CAREER RUSHING STATS

YEAR	G/GS	NO	YDS	AVG	TD	LP/OPPONENT
2004	13/0	39	184	4.7	2	43/The Citadel
2005	9/0	42	151	3.6	2	19/Mississippi State
2006	12/6	27	98	3.6	3	8/Buffalo
Totals	34/6	108	433	4.0	7	43/The Citadel

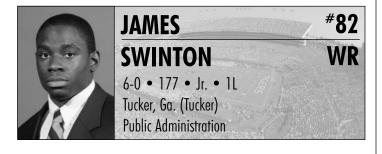


STEWART'S CAREER RECEIVING STATS

YEAR	G/GS	NO	YDS	AVG	TD	LP/OPPONENT	
2004	13/0	6	99	16.5	0	35/Louisiana Tech	
2005	9/0	6	60	10.0	0	25/Ole Miiss	
2006	12/6	13	239	18.4	2	54/Buffalo	
Totals	34/6	25	398	15.8	2	54/Buffalo	

STEWART'S GAME-BY-GAME RUSHING STATS

STEWART'S GAME-BY-GAME RUSHING STATS											
DATE		OPPONENT	ATT	YDS	Avg.	TD	TD Runs				
9/4/04		LOUISIANA-MONROE	0	0	0.0	0					
9/11/04		at Mississippi State	1	0	0.0	0					
9/18/04		LSU	0	0	0.0	0					
9/25/04		THE CITADEL	10	91	9.1	1	1				
10/2/04		at Tennessee	2	0	0.0	0					
10/9/04		LOUISIANA TECH	6	45	7.5	0					
10/16/04		ARKANSAS	9	36	4.0	0					
10/23/04		KENTUCKY	8	6	8.0	1	1				
10/30/04		at Ole Miss	0	0	0.0	0					
11/13/04		GEORGIA	3	6	2.0	0					
11/20/04		at Alabama	0	0	0.0	0					
12/04/04		vs. Tennessee (SEC)	0	0	0.0	0					
1/3/05		vs. Virginia Tech (Sugar)	0	0	0.0	0					
DATE		OPPONENT	ATT	YDS	Avg.	TD	TD Runs				
9/3/05		GEORGIA TECH	5	24	4.8	0					
9/10/05		MISSISSIPPI STATE	9	38	4.2	0					
9/17/05		BALL STATE	8	51	6.4	1	1				
9/24/05		W. KENTUCKY	3	6	2.0	0					
10/1/05		SOUTH CAROLINA	9	15	1.7	0	1				
10/15/05		at Arkansas	3	6	2.0	0					
10/22/05		at LSU	3	8	2.7	0					
10/29/05		OLE MISS	2	3	1.5	0					
11/5/05		at Kentucky			ID NOT PLA						
11/12/05		at Georgia		DI	D NOT PLA	Y					
11/19/05		ALABAMA		DI	D NOT PLA	Y					
1/2/06		vs. Wisconsin (Capital One)	0	0	0.0	0					
DATE		OPPONENT	ATT	YDS	Avg. 2.5	TD	TD Runs				
9/2/06		WASHINGTON STATE	4	10		1	1				
9/9/06		at Mississippi State	3	7	2.3	0					
9/16/06		LSU	2	8	4.0	0					
9/23/06		BUFFALO	2	11	5.5	0	-				
9/28/06		at South Carolina	3	22	7.3	0					
10/7/06	*	ARKANSAS	1	4	4.0	0					
10/14/06	*	FLORIDA	3	7	2.3	0					
10/21/06		TULANE			D NOT PLA						
10/28/06		at Ole Miss	3	13	4.3	0					
11/4/06	*	ARKANSAS STATE	2	3	1.5	1	1				
11/11/06	*	GEORGIA	2	10	5.0	0					
11/18/06	*	at Alabama	1	2	2.0	0					
1/1/07	*	vs. Nebraska	1	1	1.0	1	1				



2006 — Played in seven games, finishing with one reception for 12 yards against Buffalo ... Also saw time against Washington State, Mississippi State, LSU, Ole Miss, Arkansas State and Alabama.

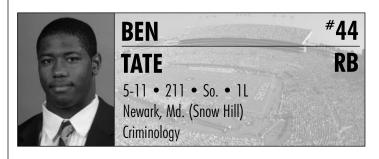
2005 — Appeared in games against South Carolina, Western Kentucky, Ball State and Mississippi State ... Caught an 11-yard pass against Ball State.

2004 — Redshirted.

HIGH SCHOOL — Caught 20 pass for 400 yards and five touchdowns and returned one kickoff for a touchdown as a senior ... Helped lead team to a semifinal berth in the state championship ... Totaled 15 receptions for 200 yards and five touchdowns as a junior ... Georgia 4A All-State honorable mention ... *Atlanta Journal Constitution* Georgia Top 50 ... TheInsiders.com Georgia Top 50 ... High School Coach:

Bill Ballard.

PERSONAL — Full name is James Alvin Swinton ... Born Aug. 20, 1986 ... Son of Debra and James Swinton ... Majoring in public administration



2006 - The Sporting News Freshman All-America Honorable Mention ... Finished with 54 carries for 392 yards and three touchdowns in nine games ... Led Auburn with 93 rushing yards on 11 carries against Arkansas State, narrowly missing his third 100-yard game of the season ... Posted 156 yards rushing against Tulane and scored on a 1-yard run in the fourth quarter ... Gained 144 yards on 22 carries in the second half alone against the Green Wave ... The 156 yards was the seventh-best rushing performance by a freshman in Auburn history ... Rushed seven times against Buffalo, finishing with 114 yards and two touchdowns ... Scored both touchdowns in the fourth quarter against the Bulls, starting with a 42-yarder and finishing with a 28-yarder.

2005 — Graduated from high school early in time to participate in spring drillls.



HIGH SCHOOL — Set Maryland state records for yards rushing in a career (5,920) and a season (2,886) .. In 37 career games played, rushed 542 times for 5,920 yards and 78 touchdowns, averaging 10.9 yards per carry and 160 yards per game ... Also added 210 career receiving yards ..Set the state single-season rushing record as a junior, totaling 2,886 yards and 41 touchdowns, averaging 221.4 yards per game ... Ran for 2,069 yards and 21 touchdowns as a senior, averaging 12.9 yards per carry, while leading his team to a state runner-up finish .. Also set the Maryland record for total offensive yards in a career with 6,123 ...Gatorade State Player of the Year as a senior and a consensus all-state pick .. Also earned first-team all-state honors as a junior .. Baystate Conference Offensive Player of the Year in 2005 .. Ranked No. 6 nationally among running backs and the No. 5 player from the state of Maryland by Rivals.com .. Ranked No. 41 in the Rivals.com Rivals 100 .. Rivals.com Rivals 250 ... Ranked No. 9 nationally among running backs by PrepStar .. Ranked No. 12 nationally at the running back position by ESPN.com ...Ranked No. 78 overall on ESPN.com's ESPN 150 ..Ranked as the No. 22 running back nationally by Scout.com ..Ranked as the No. 57 overall player in the country and No. 8 in the Mid-Atlantic Coast by Tom Lemming's Prep Football Report .. Ranked No. 98 on collegefootballnews.com's CFN Top 150 ...Ranked 15th on CFN's Top 30 Running Backs list ... Graduated high school a semester early.

 ${\bf PERSONAL-}$ Born Aug. 21, 1988 ...Son of Ben Tate, Jr., and Charlotte Green ... Majoring in criminology.

TATE'S CAREER RUSHING STATS

YEAR	G/GS	NO	YDS	AVG	TD	LP/OPPONENT
2006	9/0	54	392	7.3	3	42/Buffalo



TATE'S GAME-BY-GAME RUSHING STATS

DATE	OPPONENT	ATT	YDS	Avg.	TD	TD Runs
9/2/06	WASHINGTON STATE	0	0	0.0	0	
9/9/06	at Mississippi State	4	1	0.3	0	
9/16/06	LSU		DII	D NOT PLAY		
9/23/06	BUFFALO	7	114	16.3	2	42, 28
9/28/06	at South Carolina		DII	D NOT PLAY		
10/7/06	ARKANSAS		DII	D NOT PLAY		
10/14/06	FLORIDA		DII	D NOT PLAY		
10/21/06	TULANE	26	156	6.0	1	1
10/28/06	at Ole Miss	0	0	0.0	0	
11/4/06	ARKANSAS STATE	11	93	8.5	0	
11/11/06	GEORGIA	2	5	2.5	0	
11/18/06	at Alabama	0	0	0.0	0	
1/1/07	vs. Nebraska (Cotton)	4	23	5.8	0	





2007 SPRING — Given the defensive Eddie Welch Attitude & Effort Award after spring ball.

2006 — Started all 13 games ... Posted 44 tackles, including 4.5 for loss, and one sack ... Totaled six tackles, placing him second on the team, against Nebraska in the Cotton Bowl ... Also had a tackle for loss (-1) against the Cornhuskers ... Finished with four solo tackles against Georgia ... Posted two tackles against Arkansas State ... Tied for the team lead with six tackles against Ole Miss ... Posted one tackle for loss (-3) against the Rebels ... Posted three tackles against Florida ... Finished with four assisted tackles against Arkansas ... Tied for third on the team with six tackles, including two solo, against South Carolina ... Tied for second on the

team with five tackles, including three solo, and was credited with a tackle for loss (-1) against LSU ... Finished with two tackles against Mississippi State ... Posted two tackles against Washington State, including 1.5 for loss ... Posted one sack (-7) against the Cougars, coming on the first play from scrimmage, which marked the first of Thompson's career ... Auburn Football Top 10 Academic Team.

2005 — Played in 10 games ... Posted an assisted tackle against Arkansas, his first tackle of the season ... Returned to action against South Carolina after missing two games with an injury but did not register a tackle ... Did not play against Ball State and Western Kentucky due to an ankle injury ... Registered a pass breakup against Georgia Tech.

2005 SPRING — Received the Eddie Welch Attitude and Effort Award for the defense from the coaching staff after spring drills.

2004 — Part of the playing rotation at nose guard ... Totaled three tackles against Georgia ... Recovered a fumble against Louisiana Tech ... Recorded two tackles against Tennessee ... Totaled five tackles against The Citadel and four stops against LSU ... Finished with four tackles including two for loss (-5) against Mississippi State ... Named the Coaches' Defensive Player of the Week for his performance against Mississippi State.

2003 — Redshirted.

HIGH SCHOOL — High School Coach: Howard "Buzz" Busby ... Played nose guard, defensive end and linebacker as a senior ... Finished the season with 99 tackles, seven tackles for loss and four sacks ... Also played tight end and handled place-kicking duties, connecting on 28-of-31 extra points ... Totaled 100 tackles, 20 tackles for loss and 10.5 sacks as a junior ... Two-time Georgia class 4A All-State selection ... Atlanta Journal Constitution Georgia Top 50 ... Led his team to a state championship as a junior ... PrepStar All-Region selection ... Statesboro Police Department Cops-n-Jocks "Role Model of the Year" ... Competed in power lifting and was the state weight lifting champion as a sophomore, junior and senior ... Member of the National Honor Society.

PERSONAL — Born March 15, 1985 ... Son of Georgette and Eric Thompson ... Full name is Joshua Eric Thompson ... One sister, Erica, 23 ... Majoring in exercise science ... Nickname is "Stump."

THOMPSON'S CAREER DEFENSIVE STATS

YEAR	G/GS	TT	UT	ΑT	TFL-YDS	QBS-YDS	FF/FR	PD	I/YDS	
2004	13/0	23	11	12	2.0-5	0.0-0	0/1	0	0-0	
2005	10/0	4	2	2	0.0-0	0.0-0	0/0	1	0-0	
2006	13/13	44	25	19	4.5-13	1.0-7	0/0	0	0-0	
Totals	36/13	71	38	33	6.5-18	1.0-7	0/1	1	0-0	

THOMPSON'S GAME-BY-GAME STATS

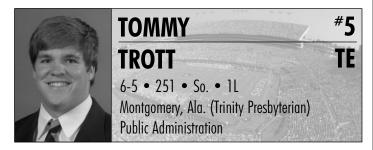
DATE	OPPONENT	TT	UT	AT	TEL VD9	QBS-YDS
9/4/04	LOUISIANA-MONROE	0	0	0	0-0	0-0
9/11/04	at Mississippi State	4	3	1	2-5	0-0
9/18/04	LSU	4	2	2	0-0	0-0
9/25/04	THE CITADEL	5	3	2	0-0	0-0
10/2/04	at Tennessee	2	1	1	0-0	0-0
10/9/04	LOUISIANA TECH	1	0	1	0-0	0-0
10/16/04	ARKANSAS	1	0	1	0-0	0-0
10/23/04	KENTUCKY	1	0	1	0-0	0-0
10/30/04	at Ole Miss	1	1	0	0-0	0-0
11/13/04	GEORGIA	3	1	2	0-0	0-0
11/20/04	at Alabama	0	0	0	0-0	0-0
12/04/04	vs. Tennessee (SEC)	1	0	1	0-0	0-0
1/3/05	vs. Virginia Tech (Sugar)	0	0	0	0-0	0-0
DATE	OPPONENT	<u>TŢ</u>	UŢ	AT		QBS-YDS
9/3/05	GEORGIA TECH	0	0	0	0-0	0-0
9/10/05	MISSISSIPPI STATE	0	0	0	0-0	0-0
9/17/05	BALL STATE			NOT P		
9/24/05	W. KENTUCKY			NOT P		
10/1/05	SOUTH CAROLINA	0	0	0	0-0	0-0
10/15/05	at Arkansas	1	0	1	0-0	0-0
10/22/05	at LSU	1	0	1	0-0	0-0
10/29/05	OLE MISS	0	0	0	0-0	0-0
11/5/05	at Kentucky	0	0	0	0-0	0-0
11/12/05	at Georgia	1	1	0	0-0	0-0
11/19/05	ALABAMA	1	1	0	0-0	0-0
1/2/06	vs. Wisconsin (Capital One)	0	0	0	0-0	0-0
DATE	OPPONENT	TT	UT	AT	TEL VDS	QBS-YDS
9/2/06	* WASHINGTON STATE	2	1	1	1.5-8	1.0-7
9/9/06	* at Mississippi State	2	2	0	0.0-0	0.0-0
9/16/06	* LSU	5	3	2	1.0-1	0.0-0
9/23/06	* BUFFALO	2	0	2	0.0-0	0.0-0
9/28/06	* at South Carolina	6	2	4	0.0-0	0.0-0
10/7/06	* ARKANSAS	4	0	4	0.0-0	0.0-0
10/14/06	* FLORIDA	3	2	1	0.0-0	0.0-0
10/21/06	* TULANE	1	1	0	0.0-0	0.0-0
10/28/06	* at Ole Miss	6	3	3	1.0-3	0.0-0
11/4/06	* ARKANSAS STATE	2	2	0	0.0-0	0.0-0
11/11/06	* GEORGIA	4	4	0	0.0-0	0.0-0
11/18/06	* at Alabama	1	0	1	0.0-0	0.0-0
1/1/07	* vs. Nebraska (Cotton)	6	5	1	1.0-1	0.0-0
., ., 01	13. Hobidana (Oottoil)	U	U	'	1.0-1	0.0 0



2006 — Redshirted.

HIGH SCHOOL — Named first team All-State in his junior and senior seasons ... Earned first team All-Southwest Ohio honors and was an all-county and all-conference selection as a junior and senior ..Did not allow a sack during his junior season ..Ranked as the No. 23 offensive line prospect in the country by Scout.com .. Ranked No. 24 at his position and No.13 in the state of Ohio by Rivals.com ..Ranked 25th at the offensive tackle position by ESPN.com ..Ranked No. 27 in collegefootballnews.com's Top 50 Offensive Lineman list .. Ranked as the No. 168 overall player in the country and No. 25 in the Midwest by Tom Lemming's Prep Football Report.

PERSONAL — Born Aug. 2, 1986 ... Son of Larnell Tilley.



2006 — The Sporting News SEC All-Freshman Team ... The Sporting News Freshman All-America Honorable Mention ... Caught 10 passes for 94 yards and two touchdowns ... Finished with two receptions for 21 yards against Ole Miss ... Caught a 27-yard touchdown pass at the 14:51 mark of the second quarter against Tulane ... Started and caught three passes for 31 yards and a touchdown against South Carolina ... Connected with Brandon Cox for his first career touchdown reception, a 9-yarder, in the second quarter against the Gamecocks ... Caught his first career pass against LSU, a 2-yarder.

2005 - Redshirted ... Played against South Carolina and Ball State. HIGH SCHOOL — Racked up 1,125 yards and 14 touchdowns in 2004 ..Led his team to a 12-1 record and to the quarterfinals of the playoffs ..Also made 68 tackles and eight sacks at defensive end his senior year . Caught 57 passes for 1,153 yards and 17 touchdowns as a junior year while leading his team to a state title ..U.S. Army All-American Bowl Nominee .. Alabama High School Athletic Association's 4-A Back of the Year .. Lemming All-American Team .. Lemming All-Southeast Team .. SuperPrep All-America 279...SuperPrep Dixie Team ...PrepStar All-American ... ESPN.com's Top 25 Class of 2005 Tight Ends .. Lemming's Top 100 .. Alabama's Gatorade Player of the Year .. Named to the All-Southern Football Team by the Orlando Sentinel .. Mobile Register Super Southeast 120 .. Montgomery Advertiser All-State football team and Class 4A Player of the Year .. 2004 *Tampa Tribune* Best of the South team

.. Birmingham News Super Seniors .. Alabama Sports Writers Association's Super 12 ..

The South Insiders Hot 100 .. Scout.com Alabama Top 30 .. Scout.com top 5 tight ends and defensive ends .. Rivals.com Top 10 Tight Ends .. Rivals.com Alabama Top 25 ... Played pitcher on the baseball team and averaged 15 points a game in basketball.

PERSONAL — Born Sept. 17, 1986 . . Son of Debbie and Marvin Trott ... Father, Marvin lettered at center for the Tigers from 1975-77 ... Majoring in public administration.

TROTT'S CAREER RECEIVING STATS

YEAR	G/GS	NO	YDS	AVG	TD	LP/OPPONENT	
2006	13/9	10	94	9.4	2	27/Tulane	

TROTT'S GAME-BY-GAME STATS

DATE	OPPONENT	REC	YDS	AVG	TD
9/2/06	WASHINGTON STATE	0	0	0.0	0
9/9/06	at Mississippi State	0	0	0.0	0
9/16/06	LSU	1	2	2.0	0
9/23/06	* BUFFALO	0	0	0.0	0
9/28/06	at South Carolina	3	31	10.3	1
10/7/06	* ARKANSAS	2	-1	-2.0	0
10/14/06	* FLORIDA	1	14	14.0	0
10/21/06	* TULANE	1	27	27.0	1
10/28/06	at Ole Miss	2	21	10.5	0
11/4/06	* ARKANSAS STATE	0	0	0.0	0
11/11/06	* GEORGIA	0	0	0.0	0
11/18/06	at Alabama	0	0	0.0	0
1/1/07	vs. Nebraska (Cotton)	0	0	0.0	0



2006 — Started in 10 games, finishing with 24 tackles, five pass deflections and

a forced fumble ... Did not play against Nebraska in the Cotton Bowl ... Finished with six tackles against Alabama, including five solo ... Made three tackles against Georgia ... Posted two tackles against Arkansas State ... Earned two pass breakups and was credited with three solo tackles against Ole Miss ... Credited with two tackles, a pass breakup and forced a fumble in the third quarter against Tulane ... Finished with three tackles, including two solo, against Florida ... Returned to the starting lineup against Arkansas after missing the previous three games ... Credited with one tackle and a pass deflection against LSU prior to leaving before halftime with an injury ... Finished with two tackles against Mississippi State ... Started and posted a pass breakup in addition to a tackle against Washington State.

2005 - Played in all 12 games, starting the last seven straight ... Second on the team with seven pass

deflections ... Had five deflections in his last seven games ... Fifth on the team with 47 tackles ... Posted five solo tackles against Wisconsin in the Capital One Bowl ... Finished with five tackles, including three solo, and two pass deflections against Alabama ... Posted three tackles and a pass deflection against Georgia ... Named the Coaches' Defensive Player of the Week for his efforts against Kentucky ... Tied for second on the

team with seven tackles and had his first career interception in the third quarter against Kentucky ... Finished with five tackles against Ole Miss ... Posted his fourth pass breakup of the season against Ole Miss ... Started second straight game and posted four tackles, including three solo, against LSU ... Among the team leaders with six tackles, including five solo, against Arkansas in his first career start ... Posted a pass deflection against the Razorbacks ... Had five tackles, including four solo, against South Carolina ... Finished with three tackles against Western Kentucky ... Posted two tackles and two pass breakups against Mississippi State.

JUNIOR COLLEGE — National Junior College All-American team...J.C. Grid Wire Honorable Mention..CollegeFootballNews.com's Top JUCO Cornerbacks..First-team All-Jayhawk Conference..SuperPrep JUCO 100..NJCAA honorable mention preseason All-American.

HIGH SCHOOL — High School Coach: John Causey ... All-Northeast Louisiana.. All-District second-team..Played receiver and running back in high school.

PERSONAL — Born Feb. 23, 1984 ... Son of Glenda Miley ... Majoring in sociology.

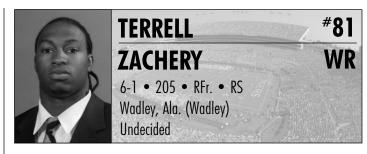
WILHITE'S CAREER DEFENSIVE STATS

YEAR	G/GS	TT	UT	ΑT	TFL-YDS	QBS-YDS	FF/FR	PD	I/YDS	
2005	12/6	47	35	12	0.0-0	0.0-0	0/0	8	1/0	
2006	10/10	24	20	4	0.0-0	0.0-0	1/0	5	0/0	
Totals	22/16	71	55	16	0.0-0	0.0-0	1/0	13	1/0	

WILHITE'S GAME-BY-GAME STATS

DATE	OPPONENT	TT	UT	AT	PD	INT-YDS
9/3/05	GEORGIA TECH	0	0	0	0	0-0
9/10/05	MISSISSIPPI STATE	2	2	0	2	0-0
9/17/05	BALL STATE	2	1	1	0	0-0
9/24/05	W. KENTUCKY	3	3	0	0	0-0
10/1/05	SOUTH CAROLINA	5	4	1	0	0-0
10/15/05	* at Arkansas	6	5	1	1	0-0
10/22/05	* at LSU	4	3	1	0	0-0
10/29/05	* OLE MISS	5	1	4	1	0-0
11/5/05	* at Kentucky	7	6	1	0	1-0
11/12/05	* at Georgia	3	2	1	1	0-0
11/19/05	* ALABAMA	5	3	2	2	0-0
1/2/06	* vs. Wisconsin (Capital One)	5	5	0	0	0-0


DATE		OPPONENT	TT	UT	AT	PD	INT-YDS
9/2/06	*	WASHINGTON STATE	1	1	0	1	0-0
9/9/06	*	at Mississippi State	2	2	0	0	0-0
9/16/06	*	LSU	1	1	0	1	0-0
9/23/06		BUFFALO		DII	D NOT PLAY		
9/28/06		at South Carolina		DII	D NOT PLAY		
10/7/06	*	ARKANSAS	1	1	0	0	0-0
10/14/06	*	FLORIDA	3	2	1	0	0-0
10/21/06	*	TULANE	2	1	1	1	0-0
10/28/06	*	at Ole Miss	3	3	0	2	0-0
11/4/06	*	ARKANSAS STATE	2	2	0	0	0-0
11/11/06	*	GEORGIA	3	2	1	0	0-0
11/18/06	*	at Alabama	6	5	1	0	0-0
1/1/07		vs. Nebraska (Cotton)		DII	D NOT PLAY		



2006 — Redshirted.

HIGH SCHOOL — Set an Alabama high school record for career receiving yards with 4,672 on 190 catches with 53 touchdowns .. Totaled 1,477 yards receiving on 66 catches and 17 touchdowns as a senior .. Had 1,410 yards receiving and 18 scores on 53 catches as a junior .. Also added 422 yards rushing with eight touchdowns and 650 return yards with five scores as a junior, giving him 2,482 all-purpose yards and 31 touchdowns .. Played running back, wide receiver and defensive back at Wadley .. Had a 91-yard touchdown reception and a 70-yard interception return for a score in a second-round playoff game against Addison during his junior season .. Named to the Alabama Sports Writers Association Super 12 team and first team Class 1A all-state as a senior .. Selected as a "Super Senior" by the Birmingham News (No. 12) .. Named to the Orlando Sentinel's 2005 All-Southern team .. First-team all-state and all-area Player of the Year as a junior ...Ranked No. 20 nationally among wide receivers by PrepStar ... Ranked No. 21 nationally among wide receivers and the No. 12 player in the state of Alabama by Rivals.com ...Ranked 10th in the Rivals Preseason Alabama Top 40 ... Rivals.com Rivals250 ...Ranked No. 29 in collegefootballnews.com's Top 45 Wide Receivers list .. Ranked 51st nationally at the wide receiver position by ESPN.com ... Ranked as the No. 170 overall player in the country and No. 47 in the Southeast by Tom Lemming's Prep Football Report .. Rated No. 11 on the Birmingham News Super Senior 2006 .. Ranked 52nd on the Mobile Register's Super Southeast 120 list of prospects.

PERSONAL — Born Aug. 2, 1987 .. Son of Tommy Staples and Nan Zachery.



KODI BURNS

QB • 6-1 • 199

Fort Smith, Ark.

Northside

High School Coach: Darrell Henry

HIGH SCHOOL — Threw for 1,903 yards and 23 TD as a senior, while rushing for 835 yards and 13 TD ...Totaled 6,020 yards passing and 65 touchdowns in three years as a starting quarterback ...Named to the Rivals 250 ...Ranked as the No. 8 dual-threat quarterback prospect in the country and the No. 3 overall recruit in Arkansas by Rivals.com ...Ranked 16th among quarterbacks by espn.com ...Named to the *Atlanta Journal Constitution's* Super Southern 100 and the *Orlando Sentinel's* All-Southern team in 2006 ...Selected as a Prepstar All-American recruit ...No. 42 in the Scout Hot 100 ... Named All-State by the Arkansas High School Athletic Association and All Northwest Arkansas by the *Arkansas Democrat Gazette* ...Ranked 40th in the *Mobile Press Register* Super Southeast 120 ...Selected to play in the Offense-Defense All-American Bowl after completing his senior season.

PERSONAL — Born Dec. 24, 1988 .. Son of Kim and Dazzle Burns.

JOSHUA BYNES

LB • 6-2 • 222

Lauderdale Lakes, Fla.

Boyd Anderson

High School Coach: Mark James

HIGH SCHOOL — Played in just eight games as a senior, totaling 110 tackles, four forced fumbles, three recoveries and two sacks ..Led Boyd Anderson to a 9-3 overall record and to the second round of the state playoffs as a senior ... Earned Broward County Defensive Player of the Year honors in 2006 ... Recorded 146 tackles, eight forced fumbles, five recoveries and two sacks as a junior ... Selected FSWA 6A All-State second-team defense ... Started all four years of high school ... Ranked ninth nationally among inside linebackers and 31st overall in Florida by rivals.com ... Selected to the Rivals 250 ... Ranked 25th among all inside linebacker recruits by espn.com ... Ranked 84th in the Scout National Hot 100 ... Ranked No. 117 in the Mobile Press Register Super Southeast 120 ... Played in the Broward County All-Star game in 2006.

PERSONAL — Born August 24, 1989 .. Son of Herbert and Yolanda Bynes.

WES BYRUM

K • 6-1 • 213

Fort Lauderdale, Fla.

St. Thomas Aquinas

High School Coach: George Smith

HIGH SCHOOL — Kicked 79 of 91 kickoffs for touchbacks and connected on 74 of 75 extra point attempts his senior year ... Converted 11-of-15 field goals including a long of 48 yards in 2006 ... Ranked second among kickers by rivals.com and espn.com ... Named first-team All-Broward County by the *Miami Herald* ... Named FSWA 5A All-State ... Selected by the *Florida Times Union* to the Florida Super 75 ... Named a PrepStar All-American recruit ... Selected to play in the Offense-Defense All-American Bowl.

PERSONAL — Born March 18, 1989 .. Son of Donna and Richard Mallion.

QUINDARIUS CARR

WR • 6-1 • 169

Huntsville, Ala.

Huntsville

High School Coach: Kevin Wieseman

HIGH SCHOOL — Named first-team Huntsville All-City and named Offensive Player of the Year for the city of Huntsville in 2006 ...Elected a team captain his senior season ...Ranked the No. 38 wide receiver in the nation and the No. 13 overall recruit in Alabama by Rivals.com ...Placed 139th among wide receivers by espn.com ...Named Birmingham News All-State and ASWA all-state honorable mention in 2006 ... Huntsville Times Elite 11 recruit before his senior season.

PERSONAL — Born May 1, 1989 .. Son of Jovita and Kelvin Carr.

ANTOINE CARTER

DE • 6-4 • 226

Ft. Lauderdale, Fla.

Dillard

High School Coach: Otis Gray

HIGH SCHOOL — Totaled 76 tackles and eight sacks in his senior year after transferring to Dillard High School ...Tallied 24 sacks in his junior season at Bay Point High School, earning him FSWA All-State honors ...Named First-team All-Broward county and 5A FSWA All-State honorable mention as a senior ...Ranked 34th among strong side defensive ends and 68th overall in the state of Florida by rivals.com ...Selected to play in the Florida North/South All-Star game after his senior season ...Named to the South Florida Sun-Sentinel's Broward County All-Star team.

PERSONAL — Born Dec. 21, 1989 ... Son of Michael and Barbara Carter.



JARED COOPER

OL • 6-4 • 296

Brewton, Ala.

W.S. Neal

High School Coach: Blaine Hathcock

HIGH SCHOOL — Gave up just one sack in 12 games and graded out at over 90 percent his senior season ...Ranked 45th nationally among offensive guards and 20th overall in the state of Alabama by rivals.com ...Named ASWA Class 4A Lineman of the Year in 2006 ...Earned Birmingham News Super All-State honors ...Listed as the No. 9 prospect in the state of Alabama by the Birmingham News ...Selected by the AHSAA to play in the Alabama North/South All-Star game as a junior ...Ranked No. 41 at offensive guard by espn.com ...Selected to the Orlando Sentinel's All-Southern Football Team in 2006 ...Ranked 12th in the Birmingham News "Super Seniors" list before the 2006 campaign ...Participated in the Alabama Junior All-Star game after the 2005 season ... Maintained a perfect 4.0 GPA.

PERSONAL — Born September 4, 1988 .. Son of Sue and Keith Cooper.

KYLE COULAHAN

OL • 6-4 • 305

Pensacola, Fla.

Pensacola Catholic High School High School Coach: Greg Seibert

HIGH SCHOOL — In his senior year, totaled 85 tackles and eight sacks at the nose guard position and caught three touchdowns at fullback ...Helped his school to the Class 2A region finals in 2006 ...Selected to the FSWA 2A All-State team ..Tallied 65 tackles, 25 for losses, and six sacks as a junior at West Florida High School ..Rated the No. 59 defensive tackle prospect in the nation and the No. 88 overall recruit in Florida by rivals.com ..Named to the Florida Super 75 high school recruit list by the *Florida Times-Union* ..Named a "Super Senior" and to the All-Area team by the *Pensacola News Journal* in 2006 ..Selected first team All-State by the Florida Sports Writers Association his senior season.

PERSONAL — Born March 4, 1988 .. Son of Cristy and Chris Coulahan.

JOHN DOUGLAS

RB • 6-2 • 220

Augusta, Ga.

St. Thomas Aquinas

High School Coach: Jim Conner

HIGH SCHOOL — Primarily played offense but also saw time on the defensive side of the ball ...Named Class A All-State honorable mention by the *Atlanta Journal-Constitution* and the Georgia Sports Writers Association in 2006 ..Selected to the 2006 All-Star football team by the Georgia Athletic Coaches Association ...Played in the Georgia North-South All-Star game after his senior season ...Ranked No. 5 nationally among fullbacks and the No. 27 overall recruit in Georgia by rivals.com ..Slated as the No. 8 fullback recruit in the nation by espn.com ..Selected to the *Augusta Chronicle's* "Dream 16" before the 2006 season.

PERSONAL — Born June 14, 1989 .. Son of Maggie and Pat Douglas.

ELTORO FREEMAN

IB • 5-11 • 199

Alexander, Ala. Benjamin Russell

High School Coach: Carl Martin

HIGH SCHOOL — Recorded 140 tackles and 10 sacks at linebacker his senior year, while taking 15 carries for 223 yards and three scores at running back .. Recorded 100 tackles, including 52 for losses his junior year .. Named a PrepStar All-American recruit ... Listed as tenth-ranked prospect in state of Alabama by the *Birmingham News* ... Ranked No. 19 nationally at outside linebacker and the No. 10 overall recruit in Alabama by rivals.com .. Ranked No. 20 among outside linebackers by espn.com ... Selected by the AHSAA to play in the Alabama North/South All-Star game as a junior ... Named *Birmingham News* and ASWA Class 5A All-State .. Selected as a member of the *Atlanta Journal-Constitution* Super Southern 100 .. Ranked the No. 78 prospect in the *Mobile Register's* Super Southeast 120 ... Named a *Birmingham News* Super Senior before the 2006 campaign.

PERSONAL — Born May 7, 1989 ...Son of Greta and Rome Freeman.

A.J. GREENE

DE • 6-5 • 264

Brentwood, Tenn. Brentwood Academy

High School Coach: Carlton Flatt

HIGH SCHOOL — Recorded 46 tackles and six sacks while helping Brentwood Academy to the Div. II Class 3A State Championship his senior year ..Ranked No. 50 at defensive end and the No. 17 overall recruit in Tennessee by rivals.com ..Named a finalist for Div. II, Class 3A Lineman of the Year in 2006 ..Attended the same high school as current Tigers Mike Berry and King Dunlap.

PERSONAL — Born September 25, 1989 ...Son of Sonya Farley-Greene and Aubrey Greene Sr.

BO HARRIS

LB • 6-2 • 226

New Berlin, N.Y. (Milford Academy)

Prep School Coach: William Chaplick

Conyers, Ga. (Heritage)

High School Coach: Al Pellegrino

PREP SCHOOL — Played linebacker, defensive end and running back for Milford \dots Played all 10 games on defense and eight on offense \dots Ranked 13th in Rivals Prep School Top 50.

HIGH SCHOOL — Starred as a quarterback, running back and linebacker in high school ... Rushed for 1,128 yards and 19 touchdowns with a 9.6 yards per carry average as a senior ... Returned three punts and a kickoff for touchdowns his senior year ... Atlanta Journal-Constitution Super 11 running back ... Class 4A honorable mention all-state defensive team as a senior ... Named the Rockdale Citizen's Co-Offensive Player of the Year ... As a junior, had 34 tackles, nine sacks, three forced fumbles and one blocked punt while rushing for 859 yards and 12 touchdowns on 153 carries ... Ranked No. 21 at his position by Scout.com ... Ranked No. 29 nationally at outside linebacker by ESPN.com ... Ranked as the No. 56 outside linebacker by Rivals.com ... Ranked No. 19 in the Rivals Preseason Georgia Top 75 ... Ranks 91st on the Mobile Register's Super Southeast 120 list of prospects ... Named to the Atlanta Journal-Constitution Super Southern 100 ... Ranked as the No. 16 player from the state of Georgia by Georgia Sports Monthly.

PERSONAL — Born August 13, 1987 ... Son of Phyllis Harris.



ADAM HERRING

LB • 6-1 • 210

Springdale, Ark.

Shiloh Christian

High School Coach: Josh Floyd

HIGH SCHOOL — Recorded 101 tackles as a senior at Shiloh Christian School ..Led Shiloh to a perfect 14-0 record and the 3A state championship in 2006 ..Led his team with six tackles and a sack in the 3A state championship game ..Was selected First Team All-Area, All-State and All-Southern team as a senior ..Ranked No. 20 in Arkansas Top 20 by rivals.com .Ranked 59th at inside linebacker by espn.com ..Named to the *Orlando Sentinel's* All-Southern Team ..Named 3A All-State by the Arkansas Sports Writers Association ..Named All-Area by the *Northwest Arkansas Morning News*.

PERSONAL — Born May 1, 1989 ...Son of Lisa and former Auburn linebackers coach Reggie Herring.

MICHAEL McNEIL

DB • 6-2 • 208

Mobile, Ala.

W.P Davidson

High School Coach: Fred Riley

HIGH SCHOOL — Totaled 90 tackles, two sacks, three interceptions and one forced fumble in his senior season ..Made 81 tackles, four picks and added two sacks as a junior ..Named to the 6A All-State team by the Alabama Sports Writers Association .. Listed as No. 1 prospect in state of Alabama by the Birmingham News ..Ranked the No. 8 safety recruit, the third overall prospect in Alabama and the 86th overall recruit in the nation by rivals.com ..Ranked the No. 1 safety prospect in the nation and the eighth overall recruit by espn.com ..Named a PrepStar "Dream Team" recruit and the No. 10 defensive back in the PrepStar 100 ..Ranked No. 95 in the Scout Hot 100 ..Selected to play in the Offense-Defense All-American Bowl after his senior season ..Named a member of the Orlando Sentinel's All-Southern Team and the Atlanta Journal Constitution's Super Southern 100 ..Rated the No. 1 Alabama prospect in the Mobile Press-Register's Elite 18 and the sixth overall recruit on the Register's Super Southeast 120 list ..Played in the AHSAA North/South All-Star game as a junior.

PERSONAL — Born March 2, 1989 ...Son of Melodie Campbell .Lives with grand-parents Clifton and Ruby McNeil.

RYAN PUGH

OL • 6-4 • 282

Hoover, Ala.

Hoover

High School Coach: Rush Propst

HIGH SCHOOL — Played both center and offensive tackle at Hoover High, leading the team to a state runner-up finish his senior season . . Named the 6A Lineman of the Year, All-State and to the "Super 12" by the ASWA . . Also awarded 6A All-State and Super All-State honors by the *Birmingham News* . . Slated as the No. 1 center recruit in the nation by espn.com . . Listed as No. 4 prospect in state of Alabama by the *Birmingham News* . . Ranked second nationally among centers and the No. 7 overall recruit in Alabama by rivals.com . . Named a PrepStar All-American . . Started and played every snap for the East in the U.S. Army All-American Bowl . . Selected by the AHSAA to play in the Alabama North/South All-Star game as a junior . . Selected to the *Atlanta Journal-Constitution* Super Southern 100 and the *Orlando Sentinels* All-Southern Team* . . Ranked 73rd in the *Mobile Press-Registers* Super Southeast 120 . . . Maintains a 3.85 GPA.

PERSONAL — Born December 4, 1988 .. Son of Sandra and Toney Pugh.

CHAZ RAMSEY

 $01 \bullet 6-4 \bullet 284$

Madison, Miss.

Madison Central

High School Coach: Bobby Hall

HIGH SCHOOL — Graded at 90 percent and had 55 pancake blocks his senior season ...Recorded 108 pancake blocks, allowed just two sacks and graded at 89 percent his junior year ...Named *Jackson Clarion-Ledger* First Team All-Metro ...Voted First Team All-Conference as a senior ...Awarded Most Valuable Offensive Lineman Award in the state championship game his junior season ... Named 2006 Class 5A Mississippi Association of Coaches All-State ...Named to the *Clarion-Ledger* Dandy Dozen listing of the top 12 prospects in Mississippi prior to his senior season and the paper's 10 most wanted after the season ..Selected a PrepStar All-American recruit ..Ranked No. 102 in the *Mobile Press-Register's* Super Southeast 120 ... Selected to play in the Offense-Defense All-American Bowl and the Mississippi/Alabama All-Star game in January, 2007 ..Ranked 13th nationally at guard by rivals.com ..Ranked No. 4 in Mississippi Top 25 by rivals.com ..Ranked No. 18 nationally at guard by scout.com ..Ranked 3rd nationally among centers by espn.com ..Ranked No. 115 in the ESPN150.

PERSONAL — Born August 22, 1988 .. Son of Rose and Key Ramsey.

MICHAEL SLADE

DB • 6-2 • 177

Tallahassee, Fla.

Lincoln

High School Coach: Kyle Rice

HIGH SCHOOL — Registered 30 tackles, one interception and two fumble recoveries in his senior season ..Finished his junior season with 15 tackles, two interceptions and one touchdown ..Named one of the Top 10 Safeties to watch in 2006 by the *Orlando Sentinel* ...Ranked No. 87 in the *South Florida Sun-Sentinel's* Top 100 Prospects in December 2006 ..Named to the Florida Super 75 by the *Florida Times-Union* ..Ranked No. 36 nationally at the safety position by rivals.com ..Ranked No. 66 in rivals.com Florida Top 100 ..Ranked No. 44 nationally at the safety position by espn.com.

PERSONAL — Born April 12, 1989 ... Son of Teresa and Alzo Slade.

CHRIS SLAUGHTER

WR • 6-3 • 180

Chatham, Va. (Hargrave Military Acdemy)

Prep School Coach: Robert Prunty Fort Valley, Ga. (Peach County)

High School Coach: Rance Gillespie

 $\mbox{\bf PREP SCHOOL}$ — Caught 43 passes for 930 yards and eight touchdowns ..Ranked sixth in Rivals Prep School Top 50.

HIGH SCHOOL — Totaled 1,350 receiving yards and a state record 23 touchdown catches as a senior, helping Peach County win the GHSA Class AAA state championship ... Totaled 42 catches for 1,016 receiving yards and 14 touchdowns as a junior ... Georgia Sports Writers Association All-State Class AAA Offensive Player of the Year as a senior ... All-State as a junior by the GSWA, Atlanta Journal-Constitution and Georgia Athletic Coaches Association ... Atlanta Journal-Constitution Super 11 as a senior ... Named to the Atlanta Journal-Constitution's Super Southern 100 list ... Named to the 2005 GAsports.com All-State Offensive Team ... Selected for the GACA All-Star football game ... Ranked No. 13 nationally among wide receivers and No. 7 among players from Georgia by Rivals.com ... Ranked No. 10 in the Rivals Preseason Georgia Top 75 ... Rivals.com Rivals250 ... Ranked No. 15 nationally among wide receivers by PrepStar



The Players

... Ranked as the No. 18 wide receiver by Scout.com ... Ranked No. 24 in collegefootballnews.com's top 45 wide receivers ... Ranked No. 65 nationally by ESPN.com at the wide receiver position ... Named to fab50recruiting.com's Top Wide Receivers list ... Ranked as the No. 82 player in the Southeast by Tom Lemming's Prep Football Report ... Ranks 53rd on the *Mobile Register's* Super Southeast 120 list of prospects ... Ranked as the No. 10 player from the state of Georgia by Georgia Sports Monthly ... Also a basketball standout who averaged 18 points and five rebounds a game as a junior.

PERSONAL — Born Dec. 19, 1986 ... Son of Calvin and Glenda Slaughter.

RYAN WILLIAMS

DB • 5-11 • 182

Mobile, Ala.

B.C. Rain

High School Coach: Anthony Shamburger

HIGH SCHOOL — Caught 27 passes for 701 yards and three touchdowns during his senior season ..Recorded 50 tackles with one interception ..Returned four punts for scores and one kick-off for a touchdown ..Recorded 10 receptions for 300 yards with four touchdowns in his junior season ..Registered 50 tackles and four interceptions on defense ..Named to the ASWA 5A All-State team ..Listed as No. 6 prospect in state of Alabama by the *Birmingham News* ..Named to the Birmingham News 5A All-State team and "Super All-State" team ...Ranked No. 24 nationally at cornerback by rivals.com ..Ranked 11th in rivals.com Alabama Top 25 ..Ranked No. 31 nationally at cornerback by scout.com ..Ranked No. 63 nationally at wide receiver by espn.com .. Slated No. 84 on the *Mobile Press-Register's* Super Southeast 120.

PERSONAL — Born May 12, 1989 .. Son of Catherine and Robert Williams.

BAILEY WOODS

TE • 6-6 • 239

Marietta, Ga.

Walton

High School Coach: Ed Dudley

HIGH SCHOOL — Recorded 12 pancake blocks in his senior season ...Selected to play in the Offense-Defense All-American Bowl in January 2007 ...Named All-Region Honorable Mention ...Named a PrepStar All-American and the No. 5 tight end on the PrepStar 100 ...Ranked No. 13 nationally at tight end by rivals.com ...Ranked 16th in the 2007 Georgia Top 50 ...Ranked No. 33 nationally at tight end by espn.com ...No. 74 on the *Mobile Press-Register's* Super Southeast 120 ... Played basketball and ran track in high school.

PERSONAL — Born December 4, 1988 .. Son of Terri and Jim Woods.

LEE ZIEMBA

OL • 6-8 • 297

Rogers, Ark.

Rogers

High School Coach: Ronnie Peacock

HIGH SCHOOL — Registered 31 pancake blocks, 43 knockdown blocks and was in on 11 tackles and 1.5 sacks playing defense in goal line situations as a senior .. Had 27 pancake blocks, 25 knockdowns, 21 champion blocks and 13 deuce blocks his junior season ...Member of the USA Today All-American team ...Gatorade Arkansas Football Player of the Year .. Named Orlando Sentinel Arkansas Player of the Year .. Ranked No. 1 in the Arkansas Top 15 by rivals.com ...Ranked 34th nationally in the Rivals100 ... Slated No. 4 nationally at offensive tackle by rivals.com .. Ranked No. 4 nationally by espn.com .. Named 7A All-State and 7A Player of the Year by the Arkansas High School Athletic Association .. Named to the Atlanta Journal-Constitution Super Southern 100 ... Named to the Parade Magazine All-America team ... Slated as the No. 25 overall prospect in the Mobile Press-Register's Super Southeast 120 .. Named a PrepStar "Dream Team" recruit and the No. 9 offensive lineman in the PrepStar 100 .. Named a Scout All-American and ranked No. 31 in the Scout National Hot 100 ... Selected to play in the Max Emfinger All-American Bowl Game Classic following his senior season ... Named to the Arkansas Democrat-Gazette Super Sophomore team in 2004 .. Named All-State in 2005 by Arkansas Democrat-Gazette and AHSAA ..Led his team to the 7A state championship game ... Selected 2006 Arkansas Gatorade Player of the Year ... Named Northwest Arkansas Morning News Co-Player of the Year.

PERSONAL — Born March 29, 1989 ...Son of Mike and Dawn Ziemba, both of whom attended Auburn University.

Head Coach Tommy Tuberville



In his ninth season at Auburn, head coach Tommy Tuberville has established his program as one of the nation's elite. In the last three seasons, Tuberville has directed the Tigers to 33 wins and an .868 winning percentage (33-5) which is tied for third best in the country in both categories. Over the last six seasons, Auburn has been one of the

most successful programs in the Southeastern Conference.

The 2006 season saw Tuberville direct the Tigers to their second 10-win campaign in the previous three years, including a 17-14 victory over Nebraska in the AT&T Cotton Bowl Classic. His 2006 squad was the only program in the country to defeat two teams ranked in the top five nationally - National Champion Florida and LSU. For his accomplishments on and off the field,

Tuberville was one of three finalists for the inaugural Liberty Mutual Coach of the Year award.

Tuberville, whose 2006 senior class set a school mark with 41 wins over four seasons, has defeated in-state rival Alabama five consecutive years, tying a mark held by legendary Auburn coach Ralph "Shug" Jordan, set from 1954-58.

Coming off a perfect 13-0 season in 2004, expectations for Tommy Tuberville's 2005 Auburn squad were modest after the Tigers lost four players to the first round of the NFL draft, including their entire starting backfield. But Auburn surprised many of the experts, finishing 9-3 and earning a share of its fifth Southeastern Conference Western Division title in six years.

Auburn ended the regular season with back-to-back victories over Georgia and Alabama - two teams ranked at the time in the top 10 - setting a new school record in the process with 22 victories over a two year period.

In 2004, Tuberville led Auburn to its

best season ever as the Tigers won a school-record 13 games and captured the SEC Championship and the NOKIA Sugar Bowl title. Auburn won its first conference title since 1989 including its first outright championship since 1987.

Auburn defeated five top 15 teams, becoming just the 10th NCAA Division I-A team to finish 13-0 or better. The Tigers

earned their first ever berth in a Bowl Championship Series game and defeated Virginia Tech, 16-13 in the Sugar Bowl. For his efforts, Tuberville was named the AFCA, Associated Press, Paul "Bear" Bryant, FCA, SEC and Walter Camp Coach of the Year.

The season before Tuberville's arrival, Auburn finished with a dismal 3-8 overall record and a last place finish in the SEC Western Division. Tuberville guided the program back to the top of the league standings, leading Auburn to an SEC Championship, five Western Division titles including outright championships in 2000 and 2004 and co-championships in 2001, 2002 and 2005. Since 2000, the program has the best conference record among SEC teams with a mark of 42-14 (.750). Tuberville has directed Auburn to seven consecutive bowl appearances, including five New Year's Day bowl berths and three consecutive January 1 bowl games.

Tuberville accomplished these feats while playing 24 percent of his games against top 10 opponents and 34 percent against teams ranked in the nation's top 25. His Auburn record stands at 71-29 while his overall record in 12 years as a head coach is 96-

49. Remarkably, Tuberville has won eight of his last nine games against top 10 teams, including 14 of his last 19.

Plainly stated, in eight seasons at Auburn, Tuberville has built a program that excels both on and off the field.

Players have excelled under Tuberville's guidance as Auburn has earned 34 first-team All-Southeastern Conference awards, eight All-America honors, 18 SEC All-Freshmen accolades, 46 SEC Player of the Week honors, two SEC Player of the Year awards, two Jacobs Awards presented annually to the league's top blocker and one Most Valuable Player of the SEC Championship game.

Twenty four players have been selected in the NFL Draft including an SEC-record four in the first round of the 2005 Draft. Running backs Ronnie Brown and Carnell Williams were taken second and fifth respectively, while cornerback Carlos Rogers was selected ninth overall and quarterback Jason Campbell was picked 25th in the first round. It also marked the first time in NFL Draft history that an

entire backfield from the same team was taken in the first round.

Since 2004, 18 Auburn players have been drafted, including 14 in the last three drafts. Of those 14 selections since 2005, half have been selected in the first two rounds--five first-round selections and two second-round picks.

Carnell Williams earned NFL Offensive Rookie of the Year





Head Coach Tommy Tuberville

honors in 2005, while in 2006 Marcus McNeill became the first NFL rookie offensive lineman in 16 years to start in the Pro Bowl.

The East team head coach at the 2006 Hula Bowl, Tuberville is currently on the Board of Trustees of the American Football Coaches Association and is serving a three-year term on the AFCA rules committee.

Off the field, Auburn has earned more than 81 SEC Academic Honor Roll distinctions during Tuberville's tenure and when the NCAA released its Academic Progress Report (APR) in February 2006, Auburn football had a multi-year score of 981, which was the highest score among public BCS conference institutions. The program received public recognition from the NCAA for being in the top 10 percentile nationally and was one of only four BCS institutions to earn such distinctions.

Entering the 2006 season, 11 players had graduated before the start of the season. Coupled with five December graduates, Auburn played the 2007 AT&T Cotton Bowl with 16 graduates on its roster. In 2005, 12 players graduated prior to the Capital One Bowl, while in 2004, nine players who had already earned their degrees played in the Nokia Sugar Bowl. In 2003, linebacker Dontarrious Thomas, a three-time SEC Honor Roll selection, was one of eight Division I players named a National College Scholar-Athlete which awarded him a \$18,000 post-graduate scholarship from the National Football Foundation and College Football Hall of Fame.

Tuberville also believes in giving back to the community. Among other activities, he hosts charity golf tournaments for Camp ASCAA, the Girls and Boys Club of Montgomery, the Auburn University Marching Band and the Alabama Sheriff's Youth Ranch.

In addition, he continually stresses the importance of participating in community service projects to Auburn's football team. Auburn football players regularly read at local schools, serve as mentors and visit with the elderly. The last two summers, the



Suzanne, Tucker, Troy and Tommy Tuberville

football team spent a day working at Story Book Farm which is a non-profit organization that provides therapeutic horseback riding for children suffering from disabilities, chronic illnesses or those who have suffered a loss.

It's evident that Tuberville has built a strong program both on and off the field. He has also spearheaded efforts to upgrade and improve Auburn's football facilities. Since Tuberville took over the program in November 1998, the Tigers have seen their stadium locker room rebuilt, making it one of the finest game-day facilities in the country. An assembly center and the Tiger Walk Plaza were completed in time for the 2001 season. In 2001, a 14,000-square foot weight room and a state-of-the-art training rehabilitation facility was built adjacent to the Athletic Complex. Prior to the 2003 season, Auburn added a Sprinturf field to its practice fields.

Tuberville understands the process and commitment it takes to build a successful program. Coaching stops at perennial college football powers University of Miami and Texas A&M and a four-year head coaching stint at the University of Mississippi gave him the background in building and maintaining a successful program.

While at Ole Miss from 1995-98, Tuberville posted a 25-20 record. Inheriting a Rebel program plagued by NCAA sanctions and probation, he guided Ole Miss to a winning record in his first season in 1995, despite having just 61 players on scholarship. He did not have a full compliment of scholarship players to work with in any of his four years at Ole Miss.

By the time he had three recruiting classes under his belt, Tuberville led Ole Miss to an 8-4 mark and a victory in the inaugural Motor City Bowl in 1997. His efforts earned him Associated Press SEC Coach of the Year Honors and American Football Quarterly magazine selected him as runner-up for its Schutt Sports Coach of the Year honor.

Prior to becoming head coach at Ole Miss, Tuberville served as defensive coordinator and linebackers coach at Texas A&M for one season. In 1994, he helped lead the Aggies to a 10-0-1 record and No. 8 final ranking by the Associated Press. Under his direction, the Aggie defense finished fourth nationally in scoring defense (13.1 ppg), fifth in total defense (265.5 ypg) and sixth in rushing defense (92.4 ypg).

Tuberville served as a member of the University of Miami staff for eight seasons from 1986-93, taking over as defensive coordinator in 1993.

While serving on the staffs of Jimmy Johnson and Dennis Erickson at Miami, Tuberville was a defensive coach on teams which won three national championships, posted an 87-9 record and played in nine consecutive New Year's Day bowls.

As defensive coordinator for the Hurricanes in 1993, Tuberville directed a Miami defense which was ranked No. 3 nationally in scoring defense (12.6 ppg) and No. 5 nationally in pass defense (91.15 ypg).

Head Coach Tommy Tuberville

Tuberville began his collegiate coaching career at Arkansas State in 1980, coaching various segments of the Indians' defense over the next five seasons. During a five-year stay at Arkansas State, Tuberville coached defensive backs, nose guards and linebackers. During his final year at ASU, the Indians advanced to the second round of the NCAA Division I-AA playoffs.

He began his coaching career at Hermitage (Ark.) High School where he spent two years as an assistant and two as a head coach. After three straight four-win seasons, Tuberville guided HHS to a 7-3 mark in 1979 before moving to Arkansas State.

A 1976 graduate of Southern Arkansas University, Tuberville was a letterman at free safety and a two-year member of the golf team at SAU. He is a 1972 graduate of Harmony Grove High School in Camden, Ark.

Tuberville is married to the former Suzanne Fette of Guilford, Ind. They are the parents of two sons, Thomas Tucker (13) and Troy Allen (11).





The Tuberville File

Personal

Full Name: Thomas Hawley Tuberville

Born: Sept. 18, 1954 Hometown: Camden, Ark.

Wife: The former Suzanne Fette of Guilford, Ind. Children: Thomas Tucker, 13; Troy Allen, 11

Collegiate Coaching Record:

96-49 (12 years)

Previous Coaching Experience

1999-Present: Head coach at Auburn. Led Auburn to the most wins in school history (13), the Sugar Bowl title and its first SEC Championship since 1989 during the 2005 season. Led Auburn to five SEC Western Division titles and seven consecutive bowl appearances from 2000-06.

1995-98: Head coach at University of Mississippi where he compiled a 25-20 record in four years after inheriting a program under serious NCAA scholarship sanctions. Named AP SEC Coach of the Year in 1997.

1994: Defensive coordinator at Texas A&M where the Aggies finished with a 10-0-1 mark and were among national defensive leaders.

1986-93: Various capacities on defensive staff at University of Miami from graduate assistant to defensive coordinator (1993). The Hurricanes were 87-9, including a 55-0 mark at home, and won three national titles during his tenure.

1980-84: Coached defensive ends and linebackers at Arkansas State University where the Indians advanced to the Division 1-AA Playoffs in 1984.

1978-79: Head coach at Hermitage (Ark.) High School where he posted an 11-9 mark and first winning season in school history.

1976-77: Assistant coach at Hermitage (Ark.) High School.

Playing Experience

1972-76: Letterwinner as free safety at Southern Arkansas University; Member of golf team in 1975-76 at SAU.

1968-72: Letterwinner in football, baseball and basketball at Harmony Grove High School in Camden, Ark.

Education

High School: Harmony Grove High School, Camden, Ark. (1972) College: B.S. in physical education, Southern Arkansas University (1976)

Named Auburn's Head Coach

November 28, 1998



Tuberville Year-by-Year

Tuberville Year-by-Year

HEAD COACH

Year	School	Record	SEC	Notes
1995	Ole Miss	6-5	3-5	
1996	Ole Miss	5-6	2-6	
1997	Ole Miss	8-4	4-4	Motor City Bowl
1998	Ole Miss	6-5	3-5	
Ole Mi	ss Totals	25-20	12-20	
1999	Auburn	5-6	2-6	
2000	Auburn	9-4	6-2	SEC West Champs; Citrus Bowl
2001	Auburn	7-5	5-3	SEC West Co-Champs; Peach Bowl
2002	Auburn	9-4	5-3	SEC West Co-Champs; Capital One Bowl Champions
2003	Auburn	8-5	5-3	Music City Bowl Champions
2004	Auburn	13-0	8-0	SEC Champions; Sugar Bowl Champions
2005	Auburn	9-3	7-1	SEC West Co-Champs; Capital One Bowl
2006	Auburn	11-2	6-2	AT&T Cotton Bowl Classic Champions
Auburn Totals		71-29	44-20	
HEAD COACH 9		96-49	56-40	




		COLLLOIAIL ASSISI	AITI/OA	
1980	Arkansas State	Defensive Ends Coach	2-9	
1981	Arkansas State	Linebackers Coach	6-5	
1982	Arkansas State	Linebackers Coach	5-6	
1983	Arkansas State	Linebackers Coach	5-5-1	
1984	Arkansas State	Linebackers Coach	8-4-1	
Arkansa	s State Totals		26-29-2	
1986	Miami	Graduate Assistant	11-1	
1987	Miami	Graduate Assistant	12-0	
1988	Miami	Volunteer Assistant	11-1	
1989	Miami	Linebackers Coach	11-1	
1990	Miami	Linebackers Coach	10-2	
1991	Miami	Linebackers Coach	12-0	
1992	Miami	Linebackers Coach	11-1	
1993	Miami	Defensive Coordinator	9-3	
Miami 7	Totals		87-9	
1994	Texas A&M	Defensive Coordinator	10-0-1	
Texas A	&M Totals		10-0-1	

ASSISTANT COACH TOTALS 123-38-3

HIGH SCHOOL COACH

1976	Hermitage H.S.	Assistant Coach	4-6	
1977	Hermitage H.S.	Assistant Coach	4-6	
Assista	nt Coach Hermitage	H.S. Totals	8-12	
1978	Hermitage HS	Head Coach	4-6	
1979	Hermitage HS	Head Coach	7-3	
Head C	oach at Hermitage	H.S. Totals	11-9	
HIGH	SCHOOL COACH T	TOTALS	19-21	







Tuberville Year-by-Year

1995 — OLE MISS (6-5, 3-	-5 SEC)		at Arkansas	10-34	L	MISSISSIPPI STATE	45-13	W
at Auburn	13-46	L	CENTRAL FLORIDA	28-10	W	at LSU	7-31	I
INDIANA STATE	56-10	W	at Georgia	38-21	W	LOUISIANA-MONROE	73-7	W
GEORGIA	18-10	W	ALABAMA	17-28	L	OLE MISS	20-24	I
at Florida	10-28	L				at Georgia	7-26	I
TULANE	20-17	W	2000 — AUBURN (9-4, 6-5	2 SEC)		ALABAMA	28-23	W
Arkansas (Memphis)	6-13	L	FINAL RANKINGS: AP, #18		20	Wisconsin (Music City)	28-14	W
ALABAMA	9-23	L	SEC WESTERN DIVISION (,		
VANDERBILT	21-10	W	WYOMING	35-21	W	2004 — AUBURN (13-0, 8	-0 SEC)	
at Memphis	34-3	W	at Ole Miss	35-27	W	FINAL RANKINGS: AP, #2,		2
at LSU 1	9-38	L	LSU	34-17	W	SEC CHAMPIONS; SEC WE		
at Mississippi State	13-10	W	NORTHERN ILLINOIS	31-14	W	CHAMPIONS		
11			VANDERBILT	33-0	W	LOUISIANA-MONROE	31-0	W
1996 — OLE MISS (5-6, 2-	-6 SEC)		at Mississippi State	10-17	L	at Mississippi State	43-14	W
IDAHO STATE	38-14	W	at Florida	7-38	L	LSU	10-9	W
VMI (Jackson)	31-7	W	LOUISIANA TECH	38-28	W	THE CITADEL	33-3	W
AUBURN	28-45	···L	ARKANSAS	21-19	W	at Tennessee	34-10	W
at Vanderbilt	20-9	W	GEORGIA	29-26 [OT]	W	LOUISIANA TECH	52-7	W
Tennessee (Memphis)	3-41	L	at Alabama	9-0	W	ARKANSAS	38-20	W
at Alabama	0-37	L	Florida (SEC Champ.)	6-28	L	KENTUCKY	42-10	W
ARKANSAS STATE	38-21	W	Michigan (Citrus)	28-31	L	at Ole Miss	35-14	W
at Arkansas	7-13	'' L				GEORGIA	24-6	W
LSU	7-39	L	2001 — AUBURN (7-5, 5-	3 SEC)		at Alabama	21-13	W
at Georgia	31-27	W	SEC CO-WESTERN DIVISION		S	Tennessee (SEC Champ.)	38-28	W
MISSISSIPPI STATE	0-17	L	BALL STATE	30-0	W	Virginia Tech (Sugar)	16-13	W
	0 1,	-	OLE MISS	27-21	W			
1997 — OLE MISS (8-4, 4-	.4 SFC)		at Syracuse	14-31	L	2005 — AUBURN (9-3, 7-	I SEC)	
CENTRAL FLORIDA	24-23 [OT]	W	at Vanderbilt	24-21	W	FINAL RANKINGS: AP, #14		#14
SMU	23-15	W	MISSISSIPPI STATE	16-14	W	SEC WESTERN DIVISION (
at Auburn	9-19	L	FLORIDA	23-20	W	GEORGIA TECH	14-23	I
VANDERBILT	15-3	W	LOUISIANA TECH	48-41 [OT]	W	MISSISSIPPI STATE	28-0	W
at Tennessee	17-31	L	at Arkansas	17-42	L	BALL STATE	63-3	W
at LSU	36-21	W	at Georgia	24-17	W	WESTERN KENTUCKY	37-14	W
ALABAMA	20-29	L	ALABAMA	7-31	L	SOUTH CAROLINA	48-7	W
ARKANSAS	19-9	W	at LSU	14-27	L	at Arkansas	34-17	W
at Tulane	41-24	W	North Carolina (Peach)	10-16	L	at LSU	17-20 [OT]	
GEORGIA	14-21	L	, ,			OLE MISS	27-3	W
at Mississippi State	15-14	W	2002 — AUBURN (9-4, 5-	3 SEC)		at Kentucky	49-27	W
Marshall (Motor City)	34-31	W	FINAL RANKINGS: AP, #14		16	at Georgia	31-30	W
(,			SEC CO-WESTERN DIVISION			ALABAMA	28-18	W
1998 — OLE MISS (6-5, 3-	-5 SEC)		at Southern Cal	17-24	L	Wisconsin (Capital One)	10-24	I
MEMPHIS	30-10	W	WESTERN CAROLINA	56-0	W			
AUBURN	0-17	L	VANDERBILT	31-6	W	2006 — AUBURN (11-2, 6	-2 SEC)	
at Vanderbilt	30-6	W	at Mississippi State	42-14	W	FINAL RANKINGS: AP, #9,		8
at SMU	48-41	W	SYRACUSE	37-34 [3 OT] W	WASHINGTON STATE	40-14	W
SOUTH CAROLINA	30-28	W	ARKANSAS	17-38	L	at Mississippi State	34-0	W
at Alabama	17-20	L	at Florida	23-30 [OT]	L	LSU	7-3	W
ARKANSAS STATE	30-17	W	LSU	31-7	W	BUFFALO	38-7	W
LSU	37-31	W	at Ole Miss	31-24	W	at South Carolina	24-17	W
at Arkansas	0-34	L	LOUISIANA-MONROE	52-14	W	ARKANSAS	10-27	
at Georgia	17-24	L	GEORGIA	21-24	L	FLORIDA	27-17	W
MISSISSIPPI STATE	6-28	L	at Alabama	17-7	W	TULANE	38-13	W
	0 20	L	Penn State (Capital One)	13-9	W	at Ole Miss	23-17	W
1999 — AUBURN (5-6, 2-	6 SFC)					ARKANSAS STATE	27-0	W
APPALACHIAN STATE	22-15	W	2003 — AUBURN (8-5, 5-	3 SEC)		GEORGIA	15-37	
IDAHO	30-23	W	SOUTHERN CAL	0-23	L	at Alabama	22-15	W
at LSU	30-23 41-7	W	at Georgia Tech	3-17	L	Nebraska (AT&T Cotton)		W
			at Vanderbilt	3-17 45-7	W		.,	• •
OLE MISS	17-24 [OT]	L	WESTERN KENTUCKY		W			
at Tennessee	0-24	L L	TENNESSEE	28-21	W			
MISSISSIPPI STATE	16-18		at Arkansas	10-3	W			
FLORIDA	14-32	L	at Atrailodo	10-3	v V			
			i e e e e e e e e e e e e e e e e e e e			1		



Tuberville Year-by-Year



Tuberville vs. Opponents

Opponent at Ole	<u>Miss</u>	at Auburn	<u>Total</u>
Alabama	0-4	5-2	5-6
Appalachian St.		1-0	1-0
Arkansas	1-3	4-3	5-6
Arkansas St.	2-0		2-0
Auburn	0-4		0-4
Ball State		2-0	2-0
Central Florida	1-0	1-0	2-0
The Citadel		1-0	1-0
Florida	0-1	1-4	1-5
Georgia	2-2	5-2	7-4
Georgia Tech		0-2	0-2
Idaho		1-0	1-0
Idaho State	1-0		1-0
Indiana State	1-0		1-0
Kentucky		2-0	2-0
LSU	2-2	4-3	6-5
Louisiana-Monroe		3-0	3-0
Louisiana Tech		3-0	3-0
Marshall	1-0		1-0
Memphis	2-0		2-0
Michigan		0-1	0-1
Ole Miss		5-2	5-2

Opponent at Ole	<u>Miss</u>	at Auburn	<u>Total</u>
Mississippi St.	2-2	5-2	7-4
Nebraska		1-0	1-0
North Carolina		0-1	0-1
Northern Illinois		1-0	1-0
Penn State		1-0	1-0
South Carolina	1-0	1-0	2-0
Southern Californi	a	0-2	0-2
SMU	2-0		2-0
Syracuse		1-1	1-1
Tennessee	0-2	3-1	3-3
Tulane	2-0		2-0
Vanderbilt	4-0	4-0	8-0
VMI	1-0		1-0
Virginia Tech		1-0	1-0
Western Carolina		1-0	1-0
Western Kentucky		2-0	2-0
Wisconsin		1-1	1-1
Wyoming		1-0	1-0

<u>Tuberville In the Post Season</u> (11-7)

Nov. 24, 1984	NCAA 1-AA Playoffs (Assistant Coach)
	Arkansas State 37, UT-Chattanooga 10
Dec. 1, 1984	NCAA 1-AA Playoffs
,	(Assistant Coach)
	Montana State 31, Arkansas State 14
Jan. 2, 1987	Fiesta Bowl
Jan. 2, 1707	(Assistant Coach)
Tam 1 1000	Penn State 14, Miami 10
Jan. 1, 1988	Orange Bowl
	(Assistant Coach)
T 2 1000	Miami 20, Oklahoma 14
Jan. 2, 1989	Orange Bowl
	(Assistant Coach)
	Miami 23, Nebraska 3
Jan. 1, 1990	Sugar Bowl
	(Assistant Coach)
	Miami 33, Alabama 25
Jan. 1, 1991	Cotton Bowl
	(Assistant Coach)
	Miami 46, Texas 3
Jan. 1, 1992	Orange Bowl
	(Assistant Coach)
	Miami 22, Nebraska 0
Jan. 1, 1993	Sugar Bowl
	(Assistant Coach)
	Alabama 34, Miami 13
Jan. 1, 1994	Fiesta Bowl
, 1, 1,,, 1	(Assistant Coach)
	Arizona 29, Miami 0
Dec. 26, 1997	Ford Motor City Bowl
Dec. 20, 1777	(Head Coach)
	Ole Miss 34, Marshall 31
Inn 1 2001	Capital One Florida Citrus Bowl
Jan. 1, 2001	
	(Head Coach)
	Michigan 31, Auburn 28
Dec. 31, 2001	Chick-fil-A Peach Bowl
	(Head Coach)
	North Carolina 16, Auburn 10
Jan. 1, 2003	Capital One Bowl
	(Head Coach)
	Auburn 13, Penn State 9
Dec. 31, 2003	Gaylord Hotels Music City Bowl
	(Head Coach)
	Auburn 28, Wisconsin 14
Jan. 3, 2005	NOKIA Sugar Bowl
	(Head Coach)
	Auburn 16, Virginia Tech 13
Jan. 2, 2006	Capital One Bowl
	(Head Coach)
	Wisconsin 24, Auburn 10
Jan. 1, 2007	AT&T Cotton Bowl
, ,=	(Head Coach)
	Auburn 17, Nebraska 14



Tuberville Coached Players in the NFL Draft

While as an Assistant/Defensive Coordinator at Miami:				
Player, Position	Drafted By	<u>Year</u>	Round	
Jessie Armstead, LB	Miami Dolphins	1993	8	
Michael Barrow, LB	Houston Oilers	1993	2	
Jerome Brown, DT	Philadelphia Eagles	1987	1	
Bernard Clark, LB	Cincinnati Bengals	1990	3	
Cortez Kennedy, DT	Seattle Seahawks	1990	1	
Ray Lewis, LB	Baltimore Ravens	1996	1	
Russell Maryland, DT	Dallas Cowboys	1991	1(1)	
George Mira, LB	San Francisco 49ers	1988	12	
Winston Moss, LB	Tampa Bay Buccaneers	1987	2	
Richard Newbill, LB	Houston Oilers	1990	5	
Warren Sapp, DT	Tampa Bay Bucs	1995	1	
Randy Shannon, LB	Dallas Cowboys	1989	11	
Darrin Smith, LB	Dallas Cowboys	1993	2	

While as Defensive Coordinator at Texas A&M:

Player, Position	<u>Drafted By</u>	Year	Round
Antonio Armstrong, LB	San Francisco 49ers	1995	6
Reggie Brown, LB	Detroit Lions	1996	1
Edward Jasper, DL	Philadelphia Eagles	1997	6
Ray Mickens, DB	New York Jets	1996	3
Brandon Mitchell, DL	New England Patriots	1997	2
Dat Nguyen, LB	Dallas Cowboys	1999	3

While as Head Coach at the University of Mississippi:

Player, Position	Drafted By	<u>Year</u>	Round
John Avery, RB	Miami Dolphins	1998	1
Derrick Burgess, DE	Philadelphia Eagles	2001	3
Kendrick Clancy, DT	Pittsburgh Steelers	2000	3
Ken Lucas, DB	Seattle Seahawks	2001	2
Kris Mangum, TE	Carolina Panthers	1997	7
Duece McAllister, RB	New Orleans Saints	2001	1
Terrance Metcalf, OT	Chicago Bears	2002	3
Tutan Reyes, OT	New Orleans Saints	2000	5
Todd Wade, OT	Miami Dolphins	2000	2
Nate Wayne, LB	Denver Broncos	1998	7

While as Head Coach at Auburn:

While as Head Coach at Au	burn:		
Player, Position	Drafted By	Year	Round
Devin Aromashodu, WR	Miami Dolphins	2006	7
Ronnie Brown, RB	Miami Dolphins	2005	1
Jason Campbell, QB	Washington Redskins	2005	1
Leonardo Carson, DT	San Diego Chargers	2000	4
Tim Carter, WR	New York Giants	2002	2
Karlos Dansby, LB	Arizona Cardinals	2004	2
Heath Evans, RB	Seattle Seahawks	2001	3
Ben Grubbs, OG	Baltimore Ravens	2007	1
Will Herring, LB	Seattle Seahawks	2007	5
David Irons, DB	Atlanta Falcons	2007	6
Kenny Irons, RB	Cincinnati Bengals	2007	2
Jeno James, OL	Carolina Panthers	2000	6
Rudi Johnson, RB	Cincinnati Bengals	2001	4
Alex Lincoln, LB	San Francisco 49ers	2001	7
Stanley McClover, DE	Carolina Panthers	2006	7
Jeris McIntyre, WR	Kanas City Chiefs	2004	6
Marcus McNeill, OL	San Diego Chargers	2006	2
Ben Obomanu, WR	Seattle Seahawks	2006	7
Mike Pucillo, OL	Buffalo Bills	2002	7
Jay Ratliff, DT	Dallas Cowboys	2005	7
Quinton Reese, DL	Detroit Lions	2000	6
Carlos Rogers, CB	Washington Redskins	2005	1
Kendall Simmons, OL	Pittsburgh Steelers	2002	1
Courtney Taylor, WR	Seattle Seahawks	2007	6
Dontarrious Thomas, LB	Minnesota Vikings	2004	2
Reggie Torbor, DE	New York Giants	2004	3
Marcus Washington, LB	Indianapolis Colts	2000	2
Carnell Williams, RB	Tampa Bay Buccaneers	2005	1








Rudi Johnson



Marcus McNeill



Jay Ratliff



Carlos Rogers



Carnell Williams



Al Borges

OFFENSIVE COORDINATOR/QUARTERBACKS

PERSONAL

Born Salinas, Calif.

Oct. 8, 1955

Wife former Nikki Federico

Children son: Cole, 2; daughter: Mady Jo, born Nov. 2006

EDUCATION

College California State University, Chico (B.A.,1981)

COACHING EXPERIENCE

1975-78, 81 Salinas High School (Calif.)

Assistant Coach

1979-80 Pleasant Valley H.S. (Calif.)

Assistant Coach

1982 California

Assistant Coach

1983-85 Diablo Valley College (Calif.)

Tight Ends/Receivers (1983-84)
Off. Coordinator/Receivers (1985)

1986-92 Portland State

Off. Coordinator/Quarterbacks

1993-94 Boise State

 $O\!f\!f\!.\ Coordinator/Quarter backs$

1995 Oregon

Off. Coordinator/Quarterbacks

1996-00 UCLA

Off. Coordinator/Quarterbacks

2001 California

Off. Coordinator/Quarterbacks

2002-03 Indiana

Off . Coordinator/Quarterbacks


2004- Auburn

Off. Coordinator/Quarterbacks

BOWL EXPERIENCE

Coach	1999 Sun
1995 Cotton	2005 Sugar
1997 Cotton	2006 Capital One
1998 Rose	2007 AT&T Cotton

Notable: 2005 Rivals.com Offensive Coordinator of the Year ... Helped Auburn finish first in the SEC in scoring offense in 2005 and 2004 ... Coached Jason Campbell, the 2004 SEC Offensive MVP and the SEC Championship Game MVP ... Campbell was selected in the first round (25th overall) in the 2005 NFL Draft ... Coached Cade McNown at UCLA, who was an All-American, a Heisman Trophy finalist and an NFL first round pick ... Finalist for the Frank Broyles Assistant Coach of the Year Award in 1997 and 1998 ... Football Coach Quarterly's Offensive Coordinator of the Year in 1997.





Nikki, Mady Jo, Al and Cole





Don Dunn

DEFENSIVE TACKLES/NOSE GUARDS

PERSONAL

Born Louisville, Ky.

Sept. 27, 1953

Wife former Dona Howard Children son: Jonathan, 18

EDUCATION

College East Tennessee State (B.S., 1976)

Union College (M.S., 1980)

PLAYING EXPERIENCE

1971-72 Lees-McRae JC (N.C.) (center) 1973-74 East Tennessee State (center)

COACHING EXPERIENCE

1976 David Crockett High School (Tenn.)

Assistant

1977-79 Holston High School (Tenn.)

Assistant

1980-82 Lees-McRae Junior College

Assistant

1983-84 Tennessee (graduate assistant)

Defensive Line, Head JV Coach

1985-89 Montana State

Defensive Line/Rec. Coordinator

1990-93 Pacific

Assistant Head Coach Defensive Line (1990-91) Co-Def. Coordinator (1992-93)

1994 Nevada-Reno

Co-Defensive Coordinator

Defensive Line

1995-98 Mississippi

Defensive Tackles

1999- Auburn

Defensive Tackles/Nose Guards

BOWL EXPERIENCE

Coach	2003 Capital One
1983 Citrus	2003 Music City
1984 Sun	2005 Sugar
1997 Motor City	2006 Capital One
2001 Citrus	2007 AT&T Cottor
2001 Peach	





Jonathan, Don and Dona Dunn

Notable: Coached eight NFL defensive linemen, including four who are currently playing ... That includes seventh-round 2005 NFL Draft selection Jay Ratliff ... Helped guide Auburn's defensive line to lead the SEC in sacks since 2005 ... Coached Sen'Derrick Marks in 2006, who earned The Sporting News Freshman All-America Third Team honors and was named to the Coaches All-SEC Freshman Team Has helped guide the Tigers to their three-highest single-game sack totals: 11 vs. Alabama (2005), nine vs. Louisiana Tech (2004) and eight vs. Kentucky (2004) ... Helped Tigers rank sixth in the nation in scoring defense in 2005 and seventh in 2006 ... Helped Auburn lead the nation in scoring defense and rank fifth in total defense in 2004 ... Helped Auburn finish fifth nationally in total defense and seventh in rushing defense in 2003 ... Coached All-SEC selections DeMarco McNeil (2003) and TJ Jackson (2004).





Steve Ensminger

TIGHT ENDS

PERSONAL

Born Baton Rouge, La. Sept. 15, 1958

Wife former Amy Gonzales

Children daughters: Krystalin, 22; Brittany Rose, 16; son:

Steven, 20

EDUCATION

College Louisiana State (B.S., 1982)

PLAYING EXPERIENCE

1976-79 LSU (quarterback)

1980 New Orleans Saints (quarterback)
1980 Hamilton Tiger Cats (quarterback)
1981 Philadelphia Eagles (quarterback)

COACHING EXPERIENCE

1982-83 Nicholls State

Receivers

1984-86 McNeese State

Receivers/Quarterbacks Offensive Coordinator

1988-90 Louisiana Tech

Off. Coordinator/Quarterbacks

1991-93 Georgia

Quarterbacks

Passing Game Coordinator

1994-96 Texas A&M

Off. Coordinator/Quarterbacks

1997-98 Clemson

Off. Coordinator/Quarterbacks

2000-02 Central High School (La.)

Athletic Director/Head Coach

2002 West Monroe High School (La.)

Wide Receivers

2003- Auburn

Quarterbacks (2003) Tight Ends (2004-)


BOWL EXPERIENCE

Player 1977 Sun 1978 Liberty 1979 Tangerine

1979 Tangerine

Coach

1990 Independence 1991 Independence 1992 Citrus 1995 Alamo 1997 Peach 2003 Music City 2005 Sugar 2006 Capital One 2007 AT&T Cotton





Steven, Steve, Amy, Krystalin and Brittany Rose Ensminger

Notable: Helped Auburn lead the SEC in scoring offense in 2005 and 2004 ... Directed tight ends, including Cooper Wallace, who had 20 receptions in 2005 ... Helped redshirt freshmen Tommy Trott and Gabe McKenzie earn honorable mention Freshman All-American honors from *The Sporting News* in 2006 ... Coached Jason Campbell who earned MVP honors in the Music City Bowl in 2003.





Eddie Gran

RUNNING BACKS/SPECIAL TEAMS

PERSONAL

Born Escondido, Calif. July 21, 1965

Wife

former Rosemary Scaife

Children daughters: Hannah, 13, Dillan Rivers, 10, Lucy Grace, 2

and the late Sydney (7/1/99-5/31/05)

EDUCATION

College California Lutheran (B.S., 1987)

PLAYING EXPERIENCE

1984-87 California Lutheran (wide receiver)

COACHING EXPERIENCE

1987-88 California Lutheran

Wide Receivers

1989 Southeast Missouri State

Running Backs

1989 East Carolina (graduate assistant)

Defensive Backs

1990-91 Miami (graduate assistant)

Linebackers (1990), Quarterbacks (1991)

1992-93 Cincinnati

Wide Receivers

1994 Idaho State

Wide Receivers

1994-98 Mississippi

Running Backs

1999- Auburn

Running Backs (1999-), Special Teams (2000-)

BOWL EXPERIENCE

Coach

1990 Cotton 1991 Orange 1997 Motor City 2001 Citrus 2001 Peach 2003 Capital One

2003 Music City 2005 Sugar 2006 Capital One 2007 AT&T Cotton





Eddie, Lucy Grace, Hannah, Dillan and Rosemary Gran

Notable: Coached All-American Carnell Williams in 2004, who was the NFL Offensive Rookie of the Year in 2005 with the Tampa Bay Bucaneers ... Coached four first-team All-SEC selections: Kenny Irons (2005, 2006), Carnell Williams (2003, 2004), Ronnie Brown (2004) and Rudi Johnson (2000) ... Has coached three running backs selected in the first round while an assistant for Tuberville: John Avery in 1998 and Brown and Williams in 2005 ... Also coached Deuce McAllister, who was a first round selection in 2001, after Gran came to Auburn ... Six former Gran-coached running backs currently in the NFL: Ronnie Brown, Heath Evans, Kenny Irons, Brandon Jacobs, Deuce McAlister and Carnell Williams ... In 2005, for the fifth time in previous six years and fourth year in a row, had a 1,000-yard rusher with Kenny Irons (1,205) ... Under Gran's guidance, Carnell Williams set the Auburn career record for rushing touchdowns ... Helped Auburn lead the SEC in scoring offense in 2005 and 2004 ... Coached Rudi Johnson, the 2000 SEC Player of the Year, who set an Auburn single-season record with 10 100-yard rushing games ... Directed Auburn's special teams, which in 2006 included SEC Special Teams Player of the Year and Groza Finalist John Vaughn, as well as three-time All-SEC honoree Kody Bliss ... Coached Auburn special teams in 2006 that finished first in the SEC in kickoff coverage, field goal pct., PAT pct., and punting ... Under Gran's direction, Kody Bliss finished third nationally in punting average in 2006, while the team was fourth nationally in the category.



Greg Knox

WIDE RECEIVERS/RECRUITING COORDINATOR

PERSONAL

Rosebud, Texas Born

Sept. 10, 1963

Wife former Toralyn Foster Children son, Gregory James, 5

EDUCATION

College Northeastern State (B.S., 1986)

Northeastern (M.S., 1990)

PLAYING EXPERIENCE

Northeastern State (quarterback) 1982-86

COACHING EXPERIENCE

1988-89 Northeastern State (graduate assistant)

Running Backs/Quarterbacks/

Special Teams

1990-91 Texas Christian (graduate assistant)

Secondary/Special Teams

1992-94 Stephen F. Austin

Receivers/Special Teams

1995-98 Mississippi

Wide Receivers (1995-98)

Recruiting Coordinator (1996-98)

Auburn 1999-

> Wide Receivers Recruiting Coordinator

BOWL EXPERIENCE

Coach

1997 Motor City 2001 Citrus 2001 Peach 2003 Capital One 2003 Music City 2005 Sugar 2006 Capital One 2007 AT&T Cotton

Notable: Helped Auburn lead the SEC in scoring offense in 2005 and 2004 ... Had three receivers selected in the last two NFL Drafts: Courtney Taylor in the sixth round to Seattle in the 2007 NFL Draft, and a pair of seventh rounders in the 2006 draft, with Devin Aromashodu going to Miami and Ben Obomanu to Seattle ... Obomanu is currently second in AU history with 18 touchdown receptions ... Coached Tim Carter, who was a second round draft pick of the New York Giants in 2002, and Jeris McIntyre, who was a sixth round selection by the Kansas City Chiefs in 2004 ... Coached Courtney Taylor, who finished his Auburn career as the school's all-time leader in receptions and fourth in receiving yards ... Coached Auburn's Ronney Daniels, who set a school record with 1,068 receiving yards as a freshman in 1999 ... Also coached with Hugh Nall at Texas Christian ... Taught classes in kinesiology at both Northeastern and Stephen F. Austin.





Toralyn, Greg and Gregory Knox



Will Muschamp

DEFENSIVE COORDINATOR/SECONDARY

PERSONAL

Rome, Ga. Born

Aug. 3, 1971

Wife former Carol Davis Children sons Jackson 5, Whit 2

EDUCATION

College Georgia (B.S., 1994)

Auburn (M.Ed., 1996)

PLAYING EXPERIENCE

Georgia (safety) 1991-94

COACHING EXPERIENCE

1995-96 Auburn

Graduate Assistant Coach

1998 West Georgia

Assistant Coach (secondary)

1999 **Eastern Kentucky**

Assistant Coach (secondary)

2000 Valdosta State

Defensive Coordinator

2001-04

Defensive Coordinator/Linebackers

2005 Miami Dolphins

Assistant Head Coach in Charge of Defense

2005-

Defensive Coordinator/Secondary

BOWL EXPERIENCE

Player 1991 Independence 1993 Florida Citrus

2003 Cotton 2004 Sugar 2005 Capital One 2007 AT&T Cotton


2002 Sugar

Coach 1995 Outback

1996 Independence

Notable: Led Auburn to a No. 7 national ranking in scoring defense in 2006 ... Auburn's defense allowed just 21 touchdowns in 2006, which was tied for eighth nationally ... Coached Miami Dolphins to top-10 rankings in the NFL in yards per play (4.7, 7th), yards per rush (3.7, 7th) and yards per pass (6.0, 9th) in 2005, and the Dolphins were second in the NFL in sacks with 49 ... Helped LB Zach Thomas and DE Jason Taylor earn Pro Bowl selections in 2005 ... Was the defensive coordinator at LSU during its national championship season in 2003 ... LSU led the nation in both scoring defense (11.0 ppg) and total defense (252.0 ypg) in 2003 ... Coached four All-Americans at LSU, including LB Bradie James (2002), DT Chad Lavalais (2003), CB Corey Webster (2003-04) and DE Marcus Spears (2004) ... Four-year

letterman at Georgia (1991-94) as a safety and defensive co-captain as a senior.





Will, Jackson, Whit and Carol Muschamp





Hugh Nall

OFFENSIVE LINE

PERSONAL

Born Thomaston, Ga.

Jan. 18, 1958

Wife former Sandra Smith

Children daughters: Smith, 23, and Mary Ashton, 15;

son: Candler, 19

EDUCATION

College Georgia (1983)

PLAYING EXPERIENCE

1977-80 Georgia (offensive line)

COACHING EXPERIENCE

1981 Georgia (student assistant in spring under Wayne

McDuffie)

1981-84 Georgia Southern

Offensive Line

1989-94 Texas Christian

Offensive Line (1989-92)

Associate Head Coach (1993-94)

Defensive Line

1995-98 Mississippi

Offensive Line

1999- Auburn

Offensive Line (1999-present)

Off. Coordinator (2003)

BOWL EXPERIENCE

1 2001 00

2001 Citrus
2001 Peach
2003 Capital One
2003 Music City
2005 Sugar
2006 Capital One
2007 AT&T Cotton





Mary Ashton, Candler, Smith, Hugh and Sandra Nall

Notable: Named one of the nation's top 25 college football recruiters in 2006 and 2007 by Rivals.com ... Helped Auburn lead the SEC in scoring offense in 2005 and 2004 ... Had at least one first-team All-SEC lineman in six of the last seven years ... Coached Outland Trophy finalist Marcus McNeill and All-SEC selections Ben Grubbs, Tim Duckworth, Ben Nowland, Kendall Simmons, Monreko Crittenden and Danny Lindsey at Auburn ... Had two lineman earn All-America honors at Auburn: T Marcus McNeill in 2004 and 2005 and G Ben Grubbs in 2006 ... McNeill was a second-round pick of the San Diego Chargers in 2006 and the recipient of the Jacobs Award as the SEC's top lineman ... McNeill became the first rookie offensive lineman elected to the NFL Pro Bowl in 16 years when he was named to team in 2006 ... McNeill was the first Auburn rookie ever to start in a Pro Bowl and first Auburn rookie to play in the Pro Bowl in 26 years ... Coached Kendall Simmons, who was a first-round draft pick by the Pittsburgh Steelers and was the recipient of the 2002 Jacobs Award ... Coached NFL offensive linemen Marcus McNeill, Kendall Simmons, Mike Pucillo, Todd Wade, Jeno James, Barret Robins, Tutan Reyes, Kedrick Vincent, Ben Claxton and Shane Grice ... Was a four-year letterman at Georgia ... A member of the Georgia 1980 national championship team.





Terry Price

DEFENSIVE ENDS

PERSONAL

Born: Atlanta, Ga.

April 5, 1968

Wife former Kenya Hodges

Children sons: Alexander, 6, and Devin, 5

EDUCATION

College Texas A&M, 1992

PLAYING EXPERIENCE

1986-89Texas A&M (defensive end)1990Chicago Bears (defensive end)1991Miami Dolphins (defensive end)

COACHING EXPERIENCE

1994 Texas A&M

Graduate Assistant Coach

1994 Western Kentucky

Defensive Line

Strength Coach

1995-98 Mississippi

Defensive Ends


1999- Auburn

Defensive Ends

BOWL EXPERIENCE

Player
1986 Cotton
1987 Cotton
1989 Sun
Coach

1997 Motor City 2001 Peach 2001 Citrus 2003 Capital One 2003 Music City 2005 Sugar 2006 Capital One 2007 AT&T Cotton





Alex, Kenya, Devin and Terry Price

Notable: Helped guide Auburn's defensive line to lead the SEC in sacks in 2005 ... Has helped guide the Tigers to their three-highest single-game sack totals in Auburn history: 11 vs. Alabama (2005), nine vs. Louisiana Tech (2004) and eight vs. Kentucky (2004) ... Tutored former Tiger Reggie Torbor, who led the SEC with 10 sacks in 2003 ... Helped Auburn rank sixth in the nation in scoring defense in 2005 and seventh in 2006 ... Helped Auburn lead the nation in scoring defense and rank fifth in total defense in 2004 ... Helped lead Auburn to a No. 5 national ranking in total defense in 2003 ... Coached All-SEC selections Quentin Groves (2006), Marquies Gunn (2005), Stanley McClover (2005, 2004), Reggie Torbor (2003) and Marcus Washington (1999) ... Helped lead Auburn to a No. 13 national ranking in scoring defense in 2002 ... Coached NFL defensive linemen Stanley McClover, Marcus Washington, Javor Mills, Alton Moore and Derrick Burgess and NFL linebacker Reggie Torbor ... An All-Southwest Conference selection as a senior at Texas A&M ... Also named an honorable mention All-American by *The Sporting News.*.. Helped lead Texas A&M to Southwest Conference crowns in 1986 and 1987 ... Drafted in the 10th round by the Chicago Bears in 1990 ... Played with the Chicago Bears (1990) and Miami Dolphins (1991) ... First cousin of former Auburn All-Americans Tracy and David Rocker.





James Willis

LINEBACKERS

PERSONAL

Born Huntsville, Ala.

Sept. 2, 1972

Wife former Shalane Coolidge
Children daughter: Jade, 12; son: Jalen, 6

EDUCATION

College Auburn (B.S, 2003)

PLAYING EXPERIENCE

1990-92 Auburn (linebacker)

1993-94 Green Bay Packers (linebacker)
1995-98 Philadelphia Eagles (linebacker)
1999 Seattle Seahawks (linebacker)

2001 Birmingham Thunderbolts (XFL) (linebacker)

COACHING EXPERIENCE

2001-03 Auburn

Student Assistant (2001-02)

Defensive Graduate Assistant (2003)

2004-05 Rhode Island

Linebackers

2005 Temple

Linebackers

2006- Auburn

Linebackers

n		/L E	νn	ГNI	ГΝ	-
ĸ	UVV	/I F	XP	FKI		L P


Player

1990 Peach

Coach

2007 AT&T Cotton

Notable: Helped Auburn earn a No. 7 ranking nationally in scoring defense in 2006 ... Coached Tray Blackmon who was named a second-team Freshman All-American by *The Sporting News* in 2006 ... Coached Rhode Island linebacker Teddy Gibbons to team MVP and All-Atlantic 10 Conference honors in 2004 ... Played seven seasons in the NFL and one season in the XFL ... Three-year starter for the Philadelphia Eagles (1996-98) ... Three-year starter under Pat Dye at Auburn (1990-92), recording 344 career tackles ... First team All-SEC in 1992 ... Named SEC Co-Defensive Freshman of the Year in 1990 ... Voted to Auburn's All-Decade team for the 1990s.





James, Jalen and Shalene Willis (not pictured: Jade Willis)

Support Staff

Phillip Lolley

Director of NFL Relations Joined AU Staff: 1999

Responsibility: Handles NFL relations. Organizes

the spring football coaching clinic.

Experience: Helped coach the secondary at Auburn from 2000-03. Served as the conditioning coach at Auburn from 1999-2000. Head Coach at North Jackson (Ala.) High School from 1988-98. Head Coach at Stevenson High School, 1984-87. Defensive Coordinator at Demopolis High School,



1982-84. Head Coach at Warrior Academy, 1978-82. Assistant Coach at South Choctaw Academy, 1977-78.

Personal Information: Born May 19, 1954 in Butler, Ala. Received B.S. from Livingston in 1977 and M.A. in 1981. Married to the former Ann Miller. One son, Brad, 31 and one daughter, Brittany, 19.



Ann, Brittany and Phillip Lolley (not pictured: Brad Lolley)

Andy Lutz

Assistant to the Head Coach Joined AU Staff: Dec. 1, 1998

Responsibility: Serves as an administrative assistant to Head Coach Tommy Tuberville. Organizes the football camps and fantasy camp.

Experience: Worked as the assistant to the athletics director for recruiting at the University of Mississippi, where he coordinated the recruiting process for all sports from 1996-98. Was promoted to this position from graduate assistant coach in charge



of linebackers and on-campus recruiting (1995-96). Before going to Ole Miss, was a graduate assistant in charge of the secondary and on-campus recruiting at the University of Nevada-Reno. Also was a graduate assistant at the University of the Pacific, his alma mater, where he worked with the linebackers and secondary. Was involved in recruiting, as well as being video coordinator and coordinator of the UOP Tiger Passing Camp. Worked for the Frank Glazier Football Clinics from 1990-98 as the clinic director.

Personal Information: Born Oct. 24, 1968 in Lodi, Calif. Earned his bachelor's degree in Public Relations from the University of the Pacific in 1991. Received his master's degree in Educational Counseling and Psychology in 1994. A member of the American Football Coaches Association.

Jimmy Perry

Director of Football Operations Joined AU Staff: Aug. 10, 2000

Responsibility: Directs the day-to-day operations of the Auburn football program.

Experience: Served as Director of High School Relations from August 10, 2000 until February, 2004. Coached high school for 21 years in the state of Alabama. Began coaching career at Trinity High School where he was the Defensive Coordinator from 1979-81. Served as the Offensive Line Coach at



Robert E. Lee High School from 1982-84. Offensive Coordinator at Lee from 1985-95. Head Football Coach and Athletic Director at Lee from 1995-00. Earned three 6A Metro Coach of the Year honors. Guided Lee to a runner-up finish in the 6A state championship in 1999 and to consecutive area championships in 1997 and 1998. His 1995 and 1996 teams advanced to the state quarterfinals, with the 1996 squad earning a national ranking of 22nd by *USA Today* ... Inducted into the Robert E. Lee Hall of Fame.

Personal Information: Born May 3, 1957. Married to the former Judy Massey. Two children, Jana and Danny, who is a senior on the football team at Auburn. Attended Auburn University. Holds a bachelor's and a master's degree in Physical Education. Received a master's certification in Administration.



Jimmy, Judy and Danny Perry, Jana and John Gwin

Brent Thomas

Football Video Coordinator Joined AU Staff: March 2007

Responsibility: Responsible for scouting and breakdown of opponent's game film, as well as filming of daily practices and games.

Experience: Served as the assistant video coordinator for the Tennessee Titans of the NFL from 2003-07. Prior to working with the Titans, worked as a video graduate assistant with the University of Tennessee football team from 2002-03.



Personal Information: Born Sept. 13, 1977 in Louisville, Ky. Earned his bachelor's degree in sports management with a minor in business from the University of Tennessee in 2001. Walked-on to the Tennessee football team as a long-snapper from 1996-2000.



Support Staff

Rev. Chette Williams

Team Chaplain

Joined AU Staff: Fall 1999

Responsibility: Serves as the Auburn team chaplain. Also is the Auburn campus director for Fellowship of Christian Athletes and the State Director for Urban Ministries for FCA.

Experience: Former President of IMPACT Ministries, Spartanburg, S.C. (1995-99). Served as Pastor of New Covenant Baptist Church in New

Orleans, La. (1993-95). Co-Pastor of New Song Baptist Church in Mobile, Ala. from 1991-93. Licensed (1987) and Ordained Minister

Personal Information: Born September 3, 1963. Married to the former Lakeba Hibbler. Two daughters, Lauren Denise, 11, Caitlyn Mae, 9, and one son, Chette LaRue, Jr., 7. Received Bachelor of Science from Auburn in Adult Education in 1985. Received Master of Divinity from New Orleans Baptist Theological Seminary in 1993. Three-year letterman on Auburn football team from 1982-84. During playing career, Auburn won the Sugar Bowl, the Citrus Bowl and the Liberty Bowl.



Lauren Denise, Chette, Chette, Jr., Lakeba and Caitlyn Mae Williams

Wes Yeary

Director of FCA Chaplain Training and Development

Joined AU Staff: August 2005

Responsibility: Oversees the training and development of FCA college team chaplains across the country. Coordinates the chaplain internship program hosted at Auburn. Assists as chaplain with Auburn athletes.

Professional Experience: Coached at Coral Gables High School (Fla.) from 1988-92. Coached defen-

sive backs for two years and running backs and quarterbacks for three. Served with the Fellowship of Christian Athletes at the University of Miami, where Tommy Tuberville was linebackers coach, and in the inner-city high schools in Miami from 1988-92. Directed a recreation program through Dunwoody Baptist Church in Atlanta from 1992-94. Was the recruiting coordinator and receivers coach at Carson-Newman College from 1994-95. Rejoined Tuberville as FCA Campus Director and



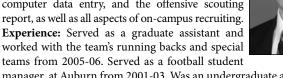
Team Chaplain for football, basketball and baseball at Ole Miss from 1996-2005. Was a Chaplain at the 1994 Winter Olympics in Lillehammer, Norway. Served as a Chaplain at the 1996 Summer Olympics in Atlanta. Licensed (1992) and Ordained (1994) Minister.

Personal Information: Born November 26, 1964. A native of Ft. Worth, Texas. Earned bachelor's degree in education (focuses in recreation and church recreation) from Baylor in 1987. Played defensive back at Baylor under Grant Teaff from 1983-86. Part of teams that played in the 1983 and 1986 Bluebonnet Bowls and the 1985 Liberty Bowl. Earned a letter in 1986.

Joseph Hollis, Jr.

Offensive Graduate Assistant Joined AU Staff: May 2005

Responsibility: Assists with offensive coordinator Al Borges and the team's quaterbacks. Also responsible for opponent scouting and video breakdown, computer data entry, and the offensive scouting report, as well as all aspects of on-campus recruiting. Experience: Served as a graduate assistant and



manager at Auburn from 2001-03. Was an undergraduate administrative assistant from 2003-04.

Personal Information: Born January 2, 1983 in Tulsa, Okla. Married to the former Elizabeth Ewasko of Tallapoosa, Ga., in July 2007. Earned bachelor's degree in physical education from Auburn in 2005. Earned his masters degree in adult education from Auburn in 2007. Working on his EDS in adult education.



Defensive Graduate Assistant Joined AU Staff: February 2007

Responsibility: Assists with all aspects of the defense. Also responsible for opponent scouting, organizing scout teams for the defense and kicking game, video breakdown and computer data entry, the defensive scouting report, as well as all aspects of on-campus recruiting.

Experience: Worked as a student assistant with Auburn for the 2006 season.

Personal Information: Born September 1, 1981. Has a daughter, Jordyn, 2. Is a native of Miami, Fla. Lettered for Auburn from 1999-2002. Played in 48 games for Auburn at free safety. Played for the Atlanta Falcons of the NFL in 2002 and 2004 and Tampa Bay in 2003. Earned his degree in communications from Auburn in 2006.





GAME

WASHINGTON STATE #4 AUBURN

14 40

September 2, 2006 • ESPN2 Jordan-Hare Stadium (87,451) • Auburn, Ala.

Kenny Irons rushed for 183 yards and a touchdown and Brad Lester scored twice as fourth-ranked Auburn opened its season with a 40-14 victory over Washington State.

Irons rushed for his ninth career 100-yard game -- and seventh straight in regular season games -- averaging 9.1 yards on 20 carries. He opened up the third quarter with a 58-yard touchdown run that gave Auburn a 26-7 lead a minute in.

Irons also caught three passes for 40 yards, giving him 223 multi-purpose yards, marking his career high.

Lester posted his third career multiple touchdown game, but the first in which he caught a pass and rushed for a score. The sophomore ended Auburn's first-half scoring with a 34-yard pass from Brandon Cox, then rushed for a 12-yard touchdown early in the fourth quarter. He ended the game with 37 yards on six carries.

Cox completed 11-of-18 passes for 191 yards and a touchdown. The junior improved to 9-3 all-time as Auburn's starting quarterback and has now thrown a touch-

SCORING SUMMARY Washington State 7

AU-Vaughn 31 field goal, 11:16, 1st AU-Vaughn 44 field goal, 5:21, 1st WSU-Hill 2 pass from Brink (Langley kick), 2:09, 1st

AU—Vaughn 52 field goal, 14:09, 2nd AU—Vaughn 30 field goal, 7:37, 2nd

AU-Lester 34 pass from from Cox (Vaughn kick), 4:59, 2nd

AU—K. Irons 58 run (Vaughn kick), 14:20, 3rd WSU—Boyd 50 pass from Rogers (Langley kick), 7:14, 3rd AU-Lester 12 run (Vaughn kick), 11:02, 4th

AU-Stewart 1 run (Vaughn kick), 2:54, 4th

TEAM STATISTICS	WOU	AU
First Downs	17	21
Rushes-Yards	28-124	44-293
Passing Yards	150	191
Comp-Att-Int	17-33-1	11-19-0
Total Yards	61-274	63-484
Punts-Avg.	7-42.1	2-49.0
Fumbles/Lost	2-0	0-0
Penalties-Yards	2-20	3-40
3rd Down Conv.	4-of-14	3-of-12
Time of Possession	25:58	34:02

RUSHING: (WSU) Woolridge 9-86, Hutsona 6-30, Blunt 1-24, Tardy 4-10, Rogers 1-(-2), Brink 7-(-24); (AU) K. Irons 20-183 (TD), Herring 1-42, Lester 6-37 (TD), T. Smith 7-19, Stewart 4-10 (TD), Cox 5-3, Taylor 1-(-1) PASSING: (WSU) Brink 24-11-1, 67 (TD), Rogers 9-6-0, 83 (TD); (AU) Cox 18-11-0, 191 (TD), Stewart 1-0-0,

RECEIVING: (WSU) Bumpus 6-37, Hill 4-18 (TD), Jordan 3-22, Boyd 2-57 (TD), Gibson 1-9, Hutsona 1-7; (AU) Taylor 3-51, K. Irons 3-40. R. Smith 2-47. Lester 1-34 (TD). Rodriguez 1-10. Guess 1-9.

The Tigers scored their first 12 points on four field goals from senior kicker John Vaughn, who connected on attempts of 31, 44, 52 (career long) and 30 yards, marking his career best. It was also the most by an Auburn kicker since Jaret Holmes posted four field goals

down in 11 of his 12 career starts.

Washington State held the lead briefly in the first quarter after Jason Hill caught a 2-yard pass from Alex Brink, giving the Cougars a 7-6 advantage. The Tigers scored the next 20 points, capped off by Irons' 58-yard run to open the second half.

against Alabama in 1997.

Auburn finished Washington State with Lester's 12-yard run and a 1-yard touchdown run by Carl Stewart late in the fourth quarter. The final score completed Auburn's 40point night, which marked the most by Auburn against a Pacific-10 Conference oppo-

GAME

#4 AUBURN MISSISSIPPI STATE

34 0

September 9, 2006 • Lincoln Financial Sports Davis Wade Stadium at Scott Field (43,460) • Starkville, Miss.

Brad Lester ran for two touchdowns and Courtney Taylor led all receivers with nine catches for 103 yards as fourth-ranked Auburn defeated Mississippi State, 34-0, at Davis Wade Stadium.

Auburn improved to 17-1 in its last 18 Southeastern Conference games and has won 18 of its last 19 games against conference opponents.

The win marked the sixth straight for the Tigers over the Bulldogs and the second straight by shutout. Over the past two games against Mississippi State, the Tigers have outscored the Bulldogs, 62-0.

Lester's two touchdowns gave him two multiple-score efforts this year and four in two seasons. He rushed for a two-yard touchdown less than four minutes in the second quarter, and started the third quarter with a 20-yard run to put Auburn up, 24-0.

Taylor, meanwhile, surpassed the 100-yard receiving mark for the second time in his career. The senior has now caught at least one pass in 35 of his 39 career games.

SCORING SUMMARY

Junior quarterback Brandon Cox was 18-of-27 for 249 yards and two touchdowns

the 12th time in his career he threw at least one TD - in the win. He connected with Gabe McKenzie for a 6-yard touchdown to end the first half, then found Rodgeriqus Smith for a 20-vard score with less than two minutes left in the third quarter. The touchdowns for McKenzie and Smith represented the first of their careers.

Senior kicker John Vaughn set a career-high for the third time in two games when he booted a 55-yard field goal with seven seconds left in the second quarter. The field goal was his second of 50 yards or better in 2006 and tied the fourth-longest distance in Auburn (2-0 overall, 1-0 SEC) history. He finished the game 2-for-2, also making a 22-yarder in the fourth quarter.

Auburn dominated defensively, limiting Mississippi State to 161 yards of total offense. The Bulldogs were able to rush for just 79 yards

and pass for 82.

Mississippi State 0 0 0 —

AU-McKenzie 6 pass from Cox (Vaughn kick), 1:07, 1st AU-Lester 2 run (Vaughn kick), 11:35, 2nd

AU-Vaughn 55 field goal, 0:07, 2nd AU-Lester 20 run (Vaughn kick), 13:12, 3rd AU-R. Smith 20 pass from Cox (Vaughn kick), 1:45, 3rd AU-Vaughn 22 field goal, 3:49, 4th

TEAM STATISTICS MSU Rushes-Yards 33-79 Passing Yards Comp-Att-Int 277 82 22-32-0 12-25-1 58-161 Punts-Avg 8-38.9 Fumbles/Lost 3/2 Penalties-Yards 3rd Down Conv. 5-of-15 Time of Possession

INDIVIDUAL STATISTICS

RUSHING: (AU) K. Irons 21-69, Lester 5-40 (2TD), Stewart 3-7, Tate 4-1, T. Smith 1-(-2), Cox 2-(-4); (MSU) Dixon 15-69, Thornton 6-19, Stallworth 2-16, Davis 1-4, Williams 1-1, Long 1-(-1), Ambrose 1-(-6),

PASSING: (AU) Cox 27-18-0, 249 (2TD), Field 4-4-0, 28, Team 1-0-0, 0; (MSU) Rutland 25-12-1, 82.

RECEIVING: (AU) Taylor 9-103, McKenzie 4-42 (TD), R. Smith 2-85 (TD), Bennett 1-18, Lester 1-12, Rodriguez 1-9, Guess 1-8, T. Smith 1-5, Stewart 1-(-1), K. Irons 1-(-4); (MSU) Conner 6-49, Burks 2-19, Husband 1-9, Thornton 1-3, Ambrose 1-2, Stallworth 1-0

Mississippi State had a chance to get on the board for the first time this season in the fourth quarter on a 37-yard field goal, but Adam Carlson's kick was blocked by senior defensive end Marquies Gunn.

GAME

#6 LSU 3 #3 AUBURN 7

September 16, 2006 • CBS Jordan-Hare Stadium (87,451) • Auburn, Ala.

A battle between two top-10 teams turned into a defensive struggle as Brandon Cox's 1-yard quarterback sneak in the third quarter was the difference in No. 3 Auburn's 7-3 victory over No. 6 LSU at Jordan-Hare Stadium.

Cox rushed through the middle of Auburn's line with 4:53 left in the third quarter for Auburn's only score of the game. It capped off a 12-play, 75-yard drive that effectively gave the Tigers

the win in the lowest scoring game at Jordan-Hare Stadium since Auburn's 7-0 win over Houston in 1973.

Auburn, however, needed defensive strength to stop LSU twice late in the game.

LSU got to within striking distance on the last drive of the game. Starting at their own 20, the Bayou Bengals moved all the way to Auburn's 19, highlighted by JaMarcus Russell connecting on a 21-yard pass to Dwayne Bowe. Two plays later, Russell found Craig Davis on the left side, but Auburn's Eric Brock brought him down at the 4-yard-line as the clock expired.

The first defensive stop came in similar fashion for the Tigers, who held



SCORING SUMMARY LSU	0 7	-	3 7	
TEAM STATISTICS	LSU		AU	
First Downs	16		13	
Rushes-Yards	23-42		38-72	
Passing Yards	269		110	
Comp-Att-Int	20-37-0		11-20-1	
Total Yards	60-311		58-182	
Punts-Avg.	6-42.0		6-48.2	
Fumbles/Lost	2-0		0-0	
Penalties-Yards	7-50		4-35	
3rd Down Conv.	4-of-13		6-of-15	
Time of Possession	26:26		33:34	

INDIVIDUAL STATISTICS

RUSHING: (LSU) Vincent 6-16, Broussard 10-16, Russell 4-14, Hester 3-(-4); (AU) K. Irons 25-70, Taylor 1-11, Stewart 2-8, Lester 2-0,

PASSING: (LSU) Russell 35-20-0, 269, Team 2-0-0, 0; (AU) Cox 20-

RECEIVING: (LSU) Davis 7-96, Doucet 4-83, Bowe 4-56, Hester 4-27, Vincent 1-7; (AU) Taylor 3-22, Rodriguez 2-16, Stewart 1-19, R. Smith 1-17, Dunn 1-14, McKenzie 1-13, Bennett 1-7, Trott 1-2.

LSU on its second-to-last possession. The Bayou Bengals started on their own 19 and drove to Auburn's 33. Three straight plays on the ground netted LSU 2 yards before Brock came up big, tipping a Russell pass near the goal line that was intended for Early

Auburn limited LSU to 311 yards of total offense, with 155 of those coming in the fourth quarter. The Bayou Bengals managed just 42 yards rushing on 23 attempts as the hard-hitting Auburn defense stood its ground.

LSU's defense, however, proved to be just as stingy, holding the Tigers to 182 yards of offense, including 110 through the air. Cox was 11of-20 for the day.

Kenny Irons, meanwhile, carried the ball 25 times for 70 yards. Courtney Taylor led all Auburn players with three catches for 22 yards.

LSU opened the game's scoring in the second quarter, coming at the end of the half. Russell rushed for 2 yards after fumbling the snap, setting up a Colt David 42yard field goal on the last play of the half.

The win gave Auburn four straight victories over LSU at Jordan-Hare Stadium and improved the Tigers' record to 7-1 over Associated Press top 10 teams since 2004.

BUFFALO #2 AUBURN

7 38

September 23, 2006

Jordan-Hare Stadium (84,921) • Auburn, Ala.

Brad Lester and Ben Tate rushed for two touchdowns apiece as No. 2 Auburn overcame a sluggish start for a 38-7 victory over Buffalo at Jordan-Hare Stadium. All told, the Tigers finished with 261 yards rushing, led by Tate, who entered the

SCORING SUMMARY Buffalo	0	7 14	0 — 14 —		
AU—Lester 2 run (Vaughn kick), AU—Vaughn 46 field goal, 0:00, AU—Lester 4 run (Vaughn kick), UB—Wallace 5 pass from Willy AU—T. Smith 2 run (Vaughn kick), AU—Tate 42 run (Vaughn kick), AU—Tate 28 run (Vaughn kick),	2nd 12:38, (Packwo k), 0:40, 11:17, 4	3rd ood kick) , 3rd 4th	ı, 5:33. 3n	d	
TEAM CTATICTICS					

TEAM STATISTICS	UB	AU
First Downs	14	19
Rushes-Yards	39-87	36-261
Passing Yards	111	153
Comp-Att-Int	12-24-0	10-14-1
Total Yards	63-198	50-414
Punts-Avg.	7-42.6	3-50.3
Fumbles/Lost	1-0	0-0
Penalties-Yards	3-15	7-52
3rd Down Conv.	2-of-14	4-of-7
Time of Possession	33:24	26:36

RUSHING: (UB) Starks 20-66, King 3-22, Mccune 3-11, Paoli 2-6, Patterson 1-2, Nduka 1-(-4), Willy 9-(-16); (AU) Tate 7-114 (2TD), Lester 18-83 (2TD), T. Smith 8-57 (TD), Stewart 2-11, Cox 1-(-4).

PASSING: (UB) Willy 21-12-0, 111, TD, Paoli 3-0-0, 0; (AU) Cox 10-6-1, 134, Field 4-4-0, 19.

RECEIVING: (UB) Upshaw 4-63, Starks 3-10, Yealu 1-23, Breaux 1-9, Wallace 1-5 (TD), Roosevelt 1-4, Patterson 1-(-3); (AU) Taylor 3-48, Billings 2-26, Stewart 1-54, R. Smith 1-14, Swinton 1-12, McKenzie 1-4, Tate 1-(-5).

game with just four career carries. He finished with a teamleading 114 yards on seven carries against the Bulls.

Lester ran the ball 18 times for 83 yards in his first start of the season.

He rushed for the game's first touchdown from two yards out with 2:46 left in the first quarter but saw the Tigers go into halftime with a 10-0 lead after a John Vaughn field goal at the end of the half.

Lester scored Auburn's second touchdown of the game, a 4-yarder at 12:28 of the third quarter, to put Auburn up 17-0. Buffalo, however, stayed with the Tigers, posting a 5-yard touchdown on an Evan Wallace pass at 5:33 of the third quarter to pull within

That turned out to the be the Bulls' last gasp as Tate and Tre Smith combined to score the Tigers' last 21 points in the final two quarters to widen the gap for good.

Smith made it 24-7 with a 2-yard TD with 40 seconds left in the third quarter. The score capped off an eight carry, 57-yard day for the senior.

Tate finished Auburn's scoring, rushing for a 42-yard touchdown at 11:17 of the fourth quarter and a 28-yarder with 3:44 to play.

Auburn passed the ball just 14 times, with starter Brandon Cox finishing 6-for-10 for 134 yards and one interception. Blake Field relieved Cox in the fourth quarter and was a perfect 4-for-4 for 19 yards.

Courtney Taylor led all Tigers with three receptions for 48 yards, while Carl Stewart had the game's longest play with a 54-yard pass from Cox at the start of the third quarter.

Defensively, the Tigers shined for the third straight game, limiting Buffalo to 198 yards of total offense, including 111 through the air.



#2 AUBURN **SOUTH CAROLINA**

September 28, 2006 • ESPN

Williams-Brice Stadium (74,374) • Columbia, S.C.

Kenny Irons rushed for 117 yards and two 1-yard touchdown runs as No. 2 Auburn held off a late South Carolina rally for a 24-17 victory in front of a national ESPN audience on a rare Thursday night appearance.

The Gamecocks, already having scored one fourth-quarter touchdown, threated late in the game, driving to Auburn's 5 with less than 30 seconds left. A fourthdown pass to Sidney Rice was batted down in the end zone by Auburn's Patrick Lee, preserving the win and sending the Tigers to a 5-0 overall record.

The defense, however, wasn't needed in the third quarter as Auburn's offense ran all 28 plays and held on to the ball for all 15 minutes. Vaughn's field goal at 6:22 ended Auburn's first drive of the quarter, one that lasted for 17 plays and 8:38.

Auburn head coach Tommy Tuberville lived up to his "Riverboat Gambler" moniker after Vaughn's field goal. Matt Clark masked his onside kick perfectly, with the Tigers recoverving his 13-yard kick at their own 48. That set up Auburn's 13-play, 52-yard drive that culminated eight seconds into the fourth quarter on Irons' second touchdown of the game.

Irons opened the game's scoring with a 1-yard run six minutes in, then scored his second of the game with 14:52 left in the fourth quarter. He topped the 100-yard mark for the second time this season and the 10th time in his career.

Brandon Cox was 13-of-19 passing for 180 yards in the win. He connected on his only SCORING SUMMARY touchdown pass of the game in the second quarter, hitting Tommy Trott from 9 yards out with 4:37 left on the clock.

John Vaughn accounted for Auburn's other scoring play, hitting a 24-yard field goal with 6:22 to play in the third quarter.

South Carolina got on the scoreboard at 9:09 of the second quarter on a Ryan Succop 49-yard field goal. The Gamecocks then scored late in the first half when Kenny McKinley caught a 13-yard pass from Syvelle Newton to pull South Carolina within four, 14-10.

The Tiger defense remained stout for much of the game, limiting South Carolina to 109 yards rushing on 34 carries, an average of 3.2 vards per rush.

David Irons led all Auburn

players with 10 tackles, including six solo. The Tigers were credited with four sacks, highlighted by Marquies Gunn's two.



AU-K. Irons 1 run (Vaughn kick), 8:07, 1st

SC-Succop 49 field goal, 9:09, 2nd AU-Trott 9 pass from Cox (Vaughn kick), 4:37, 2nd

SC—McKinley 13 pass from Newton (Succop kick), 0:46, 2nd AU—Vaughn 24 field goal, 6:22, 3rd

AU-K. Irons 1 run (Vaughn kick), 14:52, 4th SC-Cook 25 pass from Newton (Succop kick), 8:25, 4th

TEAM STATISTICS	AU	SC
First Downs	16	24
Rushes-Yards	35-127	34-109
Passing Yards	180	240
Comp-Att-Int	13-19-0	21-35-1
Total Yards	54-307	69-349
Punts-Avg.	2-57.0	1-49.0
Fumbles/Lost	3-1	1-1
Penalties-Yards	8-50	5-31
3rd Down Conv.	4-of-10	6-of-13
Time of Possession	29:40	30:20

INDIVIDUAL STATISTICS

RUSHING: (AU) K. Irons 27-117 (2TD), Stewart 3-22, Taylor 1-1, Cox 4-(-13); (SC) Newton 20-44, Davis 9-37, Boyd 5-28.

PASSING: (AU) Cox 19-13-0, 180 (TD); (SC) Newton 35-21-1, 240

RECEIVING: (AU) Trott 3-31 (TD), Taylor 2-43, R. Smith 2-37, Mckenzie 1-25, Rodriguez 1-15, Guess 1-12, Dunn 1-8, T. Smith 1-7, K Irons 1-2; (SC) McKinley 8-110 (TD), Rice 4-48, Body 3-26, Hail 3-16, Cook 1-25 (TD), Brown 1-9, Whiteside 1-6,



GAME

ARKANSAS #2 AUBURN

27 10

October 7, 2006 • CBS Jordan-Hare Stadium (87,451) • Auburn, Ala.

Darren McFadden and Felix Jones both topped the 100-yard rushing mark as Arkansas upset No. 2 Auburn, 27-10, at Jordan-Hare Stadium.

The loss snapped Auburn's five-game winning streak to start the season and dropped the Tigers to 3-1 in Southeastern Conference play. The Razorbacks, meanwhile, improved to 4-1 overall and 3-0 in the SEC.

McFadden led all rushers with 145 yards on 28 carries and a 63-yard touchdown in the second quarter. Jones was not far behind with 13 carries and 104 yards, scoring on a 1-yard scamper in the third quarter.

Quarterback Mitch Mustain and Arkansas attempted just 10 passes in the win, compared to 45 rushes. In the second half alone, the Razorbacks ran the ball 30 times and passed it just twice.

Arkansas opened the game's scoring eight minutes in with a 34-yard field goal by Jeremy Davis. A little more than four minutes later, the Razorbacks upped the score to 10-0 when Mustain tossed a 50-yard touchdown to Marcus Monk.

Auburn pulled to within three with Rodgeriqus Smith's 24-yard touchdown reception to open the second quarter, but the Razorbacks stretched their lead to 10 again midway through the second quarter when McFadden broke away for a 63-yard touchdown run. It was the first rushing touchdown allowed by the Tigers

SCORING SUMMARY			
Arkansas	7	7	3 — 27
Auburn0	10	0	0 — 10

AR—Davis 34 field goal, 7:56, 1st AR—Monk 50 pass from Mustain (Davis kick), 3:43, 1st AU—R. Smith 24 pass from Cox (Vaughn kick), 14:53, 2nd AR-McFadden 63 run (Davis kick), 5:00, 2nd AU-Vaughn 36 field goal, 1:50, 2nd AR-Jones 1 run (Davis kick), 4:54, 3rd AR-Davis 22 field goal, 3:53, 4th

TEAM STATISTICS	AR	AU
First Downs	17	16
Rushes-Yards	45-279	31-60
Passing Yards	87	153
Comp-Att-Int	7-10-0	17-29-0
Total Yards	55-366	60-213
Punts-Avg.	3-45.3	5-38.2
Fumbles/Lost	0-0	3-0
Penalties-Yards	4-30	5-45
3rd Down Conv.	7-of-12	7-of-15
Time of Possession	31:50	28:10

INDIVIDUAL STATISTICS

RUSHING: (AR) McFadden 28-145 (TD), Jones 13-104 (TD), Fish 1-28, Mustain 1-4, Team 1-(-2); (AU) K. Irons 15-75, Lester 4-28, Stewart 1-4, Taylor 1-(-2), T. Smith 1-(-11), Cox 9-(-34).

PASSING: (AR) Mustain 10-7-0, 87 (TD); (AU) Cox 29-17-0, 153

RECEIVING: (AR) Jones 3-8, Hillis 2-21, Monk 1-50 (TD), Washington 1-8; (AU) Taylor 5-33, R. Smith 4-64 (TD), McKenzie 2-21, K. Irons 2-21, Trott 2-(-1), Stewart 1-13, Lester 1-2.

John Vaughn connected on his ninth field goal in 11 tries this season at 1:50 of the second quarter, nailing a 36yarder that made it 17-10. Brad Lester helped set up the field goal with a 68-yard kickoff return.

But Jones scored on a 1vard rush with 4:54 left in the third quarter, putting the game further out of reach. Davis iced it with 3:53 in the fourth with his second field goal of the game, a 22-yarder.

The Auburn offense could not get on track, managing just 60 yards rushing and 153 passing. Kenny Irons led the team with 75 yards rushing on 15 carries, but the Arkansas defense managed 11 tackles for loss for a total of 60 yards.

Brandon Cox sprayed the ball around to seven different receivers, finishing the game 17-of-29 passing. However, a 24-yard touchdown strike to

17

27

Rodgeriqus Smith with 14:53 left in the second quarter was the only time Auburn managed to find the end zone.

#2 FLORIDA October 14, 2006 • ESPN Jordan-Hare Stadium (87,451) • Auburn, Ala.

Tre Smith returned a third quarter blocked punt for a touchdown and Auburn's defense forced three turnovers and did not allow a point in the second half as the 11th-ranked Tigers scored the game's last 19 points to upset No. 2 Florida, 27-17, at Jordan-Hare Stadium.

On Florida's first drive of the second half with the Gators ahead, 17-11, Auburn's special teams unit came up big. The Gators' Eric Wilbur could not handle the snap on 4th-and-18 and had his punt blocked by Jerraud Powers at



Florida's 15-yard line. Smith recovered the block and returned it 15 yards for the touchdown to give Auburn the lead for good.

The Auburn defense picked up where the team's special teams left off. The Tigers did not allow a point in the second half after giving up 17 points through two quarters on just 18 plays. Florida managed just 85 offensive yards in the second half, including 31 on the ground.

Quentin Groves paced Auburn's stout defense, finishing with three sacks, all in the second half. He also forced a fumble on

Auburn's 6-yard line in the fourth quarter, enabling Tray Blackmon to recover it and return it to the Tigers' 38.

Groves was also instrumental with less than three minutes in the game, pressuring Florida quarterback Chris Leak. Eric Brock stepped in front of Leak's pass for his first interception of the season which effectively killed the Gators' attempt to overcome the 18-17 deficit.

The Tigers began the game's scoring on a 22-yard field goal with nine minutes remaining in the first quarter. Florida, however, matched that five minutes later when Chris Hetland connected from 22 yards out.

Dallas Baker made it 10-3 in favor of Florida a minute into the second quarter, catching a 15-yard touchdown pass from Leak.

With Florida pinned inside its five four minutes later, the Tiger defense used a little luck to make it 10-5. The Gators were guilty of a holding penalty in the the end zone, giving Auburn a team safety.

Six minutes later, Vaughn kicked his second field goal of the game, a 31-yarder, to bring it to within two, 10-8.

The Gators scored their final points of the game at the 4:10 mark of the second quarter on a Tim Tebow quarterback run from 16 yards out.

With 30 seconds remaining in the first half, Vaughn connected on his third field goal from 34 yards out.

The Tigers were not able to manage another score in the third quarter after Smith's punt block return, but put nine points on the board in the fourth quarter. Vaughn hit his fourth field goal of the game from 39 yards with 32 seconds left and Patrick Lee returned a fumble 20 yards with no time left on the clock.

Brandon Cox finished 18of-27 passing for 182 yards and Brad Lester led the rushing attack with a career-high 94 yards on 17 carries.

Auburn improved to 8-1 in

SCORING SUMMARY			
Florida3	14	0	0 — 17
Auburn 3	8	7	9 — 27

AU—Vaughn 22 field goal, 9:00, 1st UF—Hetland 22 field goal, 4:21, 1st UF—Baker 15 pass from Leak (Hetland kick), 14:17, 2nd

AU—Team Safety, 10:14, 2nd

AU-Vaughn 31 field goal, 4:58, 2nd

UF-Tebow 16 run (Hetland kick), 4:10, 2nd

AU—Vaughn 34 field goal, 0:30, 2nd

AU-T. Smith 15 punt block return (Vaughn kick), 10:51, 3rd

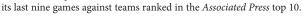
AU-Vaughn 39 field goal, 0:32, 4th AU-Lee 20 fumble return, 0:00, 4th

TEAM STATISTICS First Downs Rushes-Yards Passing Yards 182 Comp-Att-Int 18-27-0 Total Yards 279 315 Punts-Avg. 3-37.3 Fumbles/Lost 3-2 2-1 5-33 4-40 Penalties-Yards 3rd Down Conv. 6-of-16

INDIVIDUAL STATISTICS

RUSHING: (UF) Harvin 5-66. Caldwell 3-47. Wvnn 11-46. Tebow 3-18 (TD), Moore 2-15, Leak 4-(-21); (AU) Lester 17-94, K. Irons 13-67, Stewart 3-7, Cox 7-(-35).

PASSING: (UF) Leak 17-9-1, 108 (TD); (AU) Cox 27-18-0, 182. RECEIVING: (UF) Baker 4-62 (TD), Caldwell 2-25, Casey 2-17, Moore 1-12, Fayson 0-(-8); (AU) Taylor 5-37, R. Smith 3-33, Rodriguez 3-26, K. Irons 2-17, Stewart 1-24, Dunn 1-14, Trott 1-14, Lester 1-9, T. Smith 1-





GAME 8

TULANE #8 AUBURN

13 38

October 21, 2006

Jordan-Hare Stadium (79,837) • Auburn, Ala.

True freshman Ben Tate rushed for 156 yards and a touchdown and Brandon Cox threw for three scores as No. 8 Auburn defeated Tulane, 38-13, on Senior Day and the Tigers' 80th Homecoming game.

Tate carried the ball 26 times and scored on a 1-yard run at the 9:52 mark of the fourth quarter. The 156-yard game, 144 of those coming in the second half, was his second above the century mark in 2006 after rushing for 114 yards against Buffalo. It also marked the seventh-best rushing performance by a freshman in Auburn history.

Cox, meanwhile, completed 16-of-19 passes and found three different receivers for touchdowns. Cox threw a 27-yard strike to Tommy Trott less than 10 seconds into the second half, then less than three minutes later, found Tre Smith on a 6-yard score. Cox

SCORING SUMMARY						
Tulane	3	3	0 -	- 1		
Auburn7	17	7	7 –	- 3		
AU—Lester 2 run (Vaughn kic	k), 9:02, 1:	st				
TU-Davis 23 pass from Rica	rd (Thever	not kick),	6:05, 1:	st		
AU—Trott 27 pass from Cox (Vaughn kick), 14:51, 2nd						
AU—T. Smith 6 pass from Cox (Vaughn kick), 12:07, 2nd						
TU-Thevenot 21 field goal, 0	:16, 2nd					
AU-Vaughn 45 field goal, 0:0	00, 2nd					
AU-Taylor 23 pass from Cox	(Vaughn k	ick), 2:20), 3rd			
TU-Thevenot 31 field goal, 0	:12, 3rd					
AU—Tate 1 run (Vaughn kick)	, 9:52, 4th					

TEAM STATISTICS	TU	AU
First Downs	18	19
Rushes-Yards	27-106	41-220
Passing Yards	283	212
Comp-Att-Int	20-39-1	16-19-0
Total Yards	66-389	60-432
Punts-Avg.	4-38.0	2-55.0
Fumbles/Lost	3-2	1-1
Penalties-Yards	6-45	4-35
3rd Down Conv.	10-of-18	11-of-15
Time of Possession	29:41	30:19

INDIVIDUAL STATISTICS

RUSHING: (TU) Forte 21-117, Anderson 1-2, Ricard 5-(-13); (AU) Tate 26-156 (TD), T. Smith 5-44, Lester 6-23, Turman 1-1, Cox 2-(-1), Team 1-(-3).

PASSING: (TU) Ricard 39-20-1, 283 (TD); (AU) Cox 19-16-0, 212 (3TD)

RECEIVING: (TU) Brown 9-139, Davis 8-126 (TD), Ratcliff 2-9, King 1-9; (AU) Taylor 5-63 (TD), Rodriguez 2-27, T. Smith 2-22 (TD), McKenzie 2-11, R. Smith 2-4, Lester 1-36, Trott 1-27 (TD), Guess 1-22.

ended his day with a 23-yard touchdown pass to Courtney Taylor with 2:20 to play in the third quarter.

The strike marked the first this season for Taylor, who led all Auburn players with five receptions for 63 yards against the Green Wave.

Auburn jumped out to a 24-10 lead at halftime, highlighted by Cox's two touchdown passes. After Tulane scored on a 21-yard field goal with 16 seconds left in the second quarter to get within 11, the Tigers received the ball at the 50 on a Green Wave squib kick. Two plays later, John Vaughn extended Auburn's lead to 14 points with a 45-yard field goal.

It took the Tigers nearly 13 minutes to score in the second half, with Cox finding Taylor down the middle. Taylor broke a couple tackles before finding the end zone, which gave the Tigers a 31-10 lead.

Defensively, Auburn was led by Will Herring and Karibi Dede, who both finished with five tackles.

John Vaughn scored eight points in the win, giving him 284 for his career, setting a new Auburn record. Kody Bliss also set a career-high with a 71-yard punt in the first quarter.

GAME 9

#7 AUBURN OLE MISS

23 17

October 28, 2006 • Lincoln Financial Sports Vaught-Hemingway Stadium (55,211) • Oxford, Miss.

Quarterback Brandon Cox completed 21-of-34 passes for a season-high 253 yards and a touchdown as No. 7 Auburn won its seventh-straight game in Oxford, 23-17, over Ole Miss.

Cox found Rodgeriqus Smith on a 13-yard touchdown in the first quarter and completed eight passes to Courtney Taylor, who finished with a season-high 108 yards. Taylor was just three yards off tying his career high of 111 set in the 2004 SEC Championship Game against Tennessee.

John Vaughn connected on three field goals, including a 20-yarder with 7:35 to play in the game, which broke a 17-17 deadlock and proved to be the game winner.

Tristan Davis had returned an Ole Miss kickoff 45 yards to the Tigers' 45 to help set up Vaughn's field goal.

The field goal also marked the 46th of Vaughn's career, which set a new Auburn career record. The Brentwood, Tenn., native iced the game with 35 seconds to play, connecting on a 29-yard field goal, giving Auburn its final 23-17 lead.

The Auburn defense shut down Ole Miss in the second half, allowing the Rebels just 117 total yards on their last seven possessions of the game after giving up 158 yards in the first three possessions. Aairon Savage teamed with Eric Brock to intercept passes on consecutive Ole Miss series in the third quarter. Brock picked off Brent Schaeffer first, getting the ball at Ole Miss' 29 and setting up a Brad Lester 6-yard touchdown.

Savage was next, intercepting the ball off at the Rebels' 33, setting up Vaughn's first field goal of the game.

Kenny Irons had his third 100-yard rushing game of 2006, averaging 4.6 yards per carry. He finished with 106 yards rushing, including 65 in the second half.

Ole Miss .

TEAM STATISTICS

First Downs

Rushes-Yards

Passing Yards

Comp-Att-Int

Punts-Avg.

Fumbles/Lost

Penalties-Yards

Time of Possession

Schaeffer 7-(-19)

(TD), Hall 1-1-0, 9

INDIVIDUAL STATISTICS

UM-McSwain 27 run (Shene kick), 12:17, 1st

UM—Shene 29 field goal, 10:26, 3rd

AU-Vaughn 31 field goal, 0:55, 3rd

AU-Vaughn 29 field goal, 0:35, 4th

AU-Lester 6 run (Vaughn kick), 5:50, 3rd

AU-R. Smith 13 pass from Cox (Vaughn kick), 4:31, 1st

UM—Lilly 3 pass from Schaeffer (Shene kick), 12:06, 4th AU—Vaughn 20 field goal, 7:35, 4th

UM

170

3-41.0

0-0 2-30

253

21-34-1

2-46.0

9-84

RUSHING: (AU) K. Irons 23-106, Lester 14-49 (TD), Stewart 3-13,

PASSING: (UM) (AU) Cox 34-21-1, 253 (TD); Schaeffer 16-8-2, 161

RECEIVING: (AU) Taylor 8-108, R. Smith 4-46 (TD), Trott 2-21,

Dunn 2-16, Guess 1-25, Stewart 1-23, McKenzie 1-9, Rodriguez 1-8, T

Smith 1-(-3); (UM) Lane 2-78, Wallace 1-38, Hall 1-17, Hodge 1-12,

Schaeffer 1-9, Cook 1-8, Green 1-5, Lilly 1-3 (TD).

Taylor 1-7; (UM) Green-Ellis 13-44, Hall 7-34, McSwain 1-27 (TD),

Ole Miss opened the game's scoring less than three minutes in when Mico McSwain ran for a 27-yard touchdown. Cox and Smith, however, evened it up less than eight minutes later, capping a 15-play drive that lasted 7:46 and accumulated 69 yards. The touchdown tied the game at 7, where it stood until the third quarter.

Ole Miss briefly took the lead again on a Joshua Shene 29-yard field goal at the 10:26 mark of the third quarter. That was the last time Auburn trailed, with Lester punching one into the end zone on a 6-yard run at the 5:50 mark, giving the Tigers a 14-10 lead.

Vaughn extended that lead with less than a minute left in the third quarter, splitting the uprights for a 31-yard field goal.

Lawrence Lilly evened the score at 17 on a 3-yard touchdown reception from Schaeffer three minutes into the fourth quarter. Vaughn, though, was solid from that point on, scoring the game's final six points.

Josh Thompson and Savage both had six tackles to pace the Tiger defense, which limited the Rebels to just 86 yards rushing and 170 yards passing.



Ą

ARKANSAS STATE #6 AUBURN

0 27

November 4, 2006 Jordan-Hare Stadium (78,493) • Auburn, Ala.

The Auburn defense limited Arkansas State to just 177 yards of total offense as the Tigers defeated the Indians, 27-0, in their final regular season non-conference game of

The shutout marked the second of the season for Auburn after defeating Mississippi State 34-0 in the second game of the season. It was the first time since 2000 the Tigers posted two shutouts in the same season.

The Tiger defense limited Arkansas State to 89 yards passing and 88 rushing. The 177 yards allowed by the Tigers was the second-least this season, trailing only the 161 accumulated by Mississippi State on Sept. 9.

Courtney Taylor set a career-high with 116 yards receiving and Carl Stewart scored through the air and the ground to pace the Auburn offense, which finished with 399 yards overall.

Taylor caught four passes - all in the first half - and surpassed his previous career high in receiving by five yards. His 116 yards marked his second straight 100-yard effort, third of the season and fourth of his career. He became the first Auburn player to post back-to-back 100 yard receiving games since 1999.

SCORING SUMMARY			
Arkansas State 0	0	0	0 — 0
Auburn10	3	14	0 — 27

AU-Taylor 13 pass from Cox (Vaughn kick), 12:08, 1st

AU—Vaughn 21 field goal, 1:15, 1st

AU-Vaughn 22 field goal, 4:15, 2nd AU—Stewart 1 run (Vaughn kick), 9:31, 3rd

AU-Stewart 19 pass from Cox (Vaughn kick), 4:01, 3rd

TEAM STATISTICS	ASU	AU
First Downs	14	16
Rushes-Yards	35-88	28-148
Passing Yards	89	251
Comp-Att-Int	12-22-1	12-22-3
Total Yards	177	399
Punts-Avg.	6-38.8	2-45.5
Fumbles/Lost	3-1	2-1
Penalties-Yards	4-36	7-57
3rd Down Conv.	3-of-11	4-of-9
Time of Possession	34:35	25:25

INDIVIDUAL STATISTICS

RUSHING: (ASU) James 7-37, Arnold 11-37, Wilkerson 9-24, Leonard 5-7, Hewitt 2-(-5), Team 1-(-12); (AU) Tate 11-93, Lester 12-62, Stewart 2-3 (TD), K. Irons 1-0, Cox 2-(-10).

PASSING: (ASU) Leonard 17-9-0, 61, Hewitt 4-3-1, 28, Shrable 1-0-0, 0; (AU) Cox 21-12-2, 251 (2TD), Field 1-0-1, 0.

RECEIVING: (ASU) Jones 4-34, Jordan 2-22, Miller 2-15, Johnson 1-12, James 1-6, Dejohnette 1-5, Wilkerson 1-(-5); (AU) Taylor 4-116 (TD), Stewart 4-31 (TD), Guess 1-38, Billings 1-21, Rodriguez 1-17, R. Smith 1-16, Tate 1-2

Taylor also set a career-high with a 57-yard reception from Brandon Cox in the second quarter that put Auburn on the Arkansas State 15 and led to a John Vaughn field goal.

Arkansas State managed to complete just two passes in the first half for no yards. The Indians were able to get into Auburn's territory just once, and it came in Arkansas State's 10th series of the game. The Indians were close to scoring on the drive, but a fumbled snap on a 19-yard attempted field goal kept them off the scoreboard.

Taylor began the game's scoring in the first quarter, catching a 13-yard touchdown pass from Cox. It was the first of two touchdown passes for Cox, who completed 12-of-21 passes for 251 yards. He connected with Carl Stewart in the third quarter for the team's final touchdown of the game.

Stewart, who finished the game with 41 yards receiving on three receptions, also scored on a 1-yard run at the 9:31 mark of the third quarter. The score was his second on the ground this season and put Auburn up, 20-0.

The win marked the 31st for Auburn over the past three seasons, setting a new program record for most victories over a three-year span.

GEORGIA #5 AUBURN

37 15

November 11, 2006 • Lincoln Financial Sports Jordan-Hare Stadium (87,451) • Auburn, Ala.

Georgia scored the game's first 24 points and freshman quarterback Matthew Stafford passed for 219 yards and rushed for 83 more as the Bulldogs defeated No. 5 Auburn, 37-15.

The Tigers entered the locker room at halftime with a 30-7 deficit after Brad Lester scored on a 21-yard run at the 4-minute mark of the second quarter. Auburn was able

to get within 15, 30-15, late in the third quarter after Rodgeriqus Smith scored on a 34yard catch. But a Stafford 9-yard run early in the fourth quarter pulled Georgia away for good.

Kregg Lumpkin ran for a score and 105 yards on 21 carries in the win.

The Georgia defense, meanwhile, limited Auburn to 171 yards of total offense,

including 35 through the air. Brandon Cox was able to complete just four passes in 12 attempts, and was picked off four times, including three times by Georgia's Tra Battle.

Georgia controlled the clock, putting its possession time to 38:12 while Auburn's was 21:48. That led to a clear advantage in the number of plays, 66 to 37, which helped lead to 446 yards of total offense for the Bulldogs.

Lumpkin opened the game's scoring on Georgia's first drive. He rushed for an 8-yard touchdown at the 9:18 mark of the first quarter.

Gordon Ely-Kelso made it 10-0 three minutes into the second quarter with a 34-yard field goal that capped off a six play drive.

Brennan Southerland continued Georgia's scoring streak with a 1-yard run at the 5:42 mark of the second quarter that made it 17-0. And less than a

SCORING SUMMARY Auburn0

UGA-Lumpkin 8 run (Elv-Kelso kick), 9:18, 1st UGA-Ely-Kelso 34 field goal, 12:07, 2nd UGA-Southerland 1 run (Ely-Kelso kick), 5:42, 2nd UGA-Battle 30 interception return (Ely-Kelso kick), 4:56, 2nd AU-Lester 21 run (Vaughn kick), 4:00, 2nd UGA—Lumpkin 14 pass from Stafford (kick blocked), 0:29, 2nd AU-R. Smith 34 pass from Cox (Guess pass from Cox), 4:27, 3rd

UGA-Stafford 9 run (Ely-Kelso kick), 12:28, 4th

TEAM STATISTICS	UGA	AU
First Downs	20	9
Rushes-Yards	46-227	25-136
Passing Yards	219	35
Comp-Att-Int	14-20-0	4-12-4
Total Yards	66-446	37-171
Punts-Avg.	1-55.0	4-38.0
Fumbles/Lost	3-3	0-0
Penalties-Yards	8-49	4-35
3rd Down Conv.	8-of-14	0-of-7
Time of Possession	38:12	21:48

INDIVIDUAL STATISTICS

RUSHING: (UGA) Lumpkin 21-105 (TD), Stafford 7-83, Southerland 7-26, Ware 8-20, Team 3-(-7); (AU) Taylor 2-51, K. Irons 10-49, Lester 5-40 (TD), Stewart 2-10, Tate 2-5, Cox 4-(-19).

PASSING: (UGA) Stafford 20-14-0, 219 (TD); (AU) Cox 12-4-4, 35. RECEIVING: (UGA) Milner 3-41, Massaquoi 3-20, Bryant 2-59, Harris 2-52, Lumpkin 2-26 (TD), Moore 1-17, Durham 1-4; (AU) R. Smith 1-34 (TD), Taylor 1-10, Stewart 1-(-3), Lester 1-(-6).

minute later, Tra Battle intercepted his second pass of the game and returned it 30 yards for a touchdown, giving the Bulldogs a 24-point advantage.

Auburn battled back with a two-play drive. Starting off at the Georga 41 after Tristan Davis returned the ensuing kickoff 40 yards, the Tigers handed the ball to Courtney Taylor for a 20-yard rush. Lester then took the handoff from Cox for the 21yard rushing touchdown.

Georgia, however, pushed the lead to 23 points with Lumpkin's 14-yard touchdown pass from Stafford with 29 seconds to play. The ensuing extra point was blocked, giving the Bulldogs the 30-7 lead at halftime.

Smith's 34-yard touchdown reception from Cox came at the 4:27 mark of the third quarter, pulling the Tigers to within 15 after Lee Guess caught a two-point conversion. Auburn ended the third quarter having gained 95 total yards in the frame, but was not able to make a bigger dent in the score after Georgia gained 121 of its own.

#15 AUBURN 22 **ALABAMA**

November 18, 2006 • CBS

Bryant-Denny Stadium (92,138) • Tuscaloosa, Ala.

Quentin Groves forced two second-quarter fumbles that led to touchdown runs by Brad Lester and Kenny Irons as Auburn won its fifth straight game over Alabama, 22-15, at Bryant-Denny Stadium.

The Tiger defense held off a late Crimson Tide rally in the fourth quarter, stopping Alabama deep in Auburn territory. The Tigers stopped four consecutive Crimson Tide plays on their second-to-last drive of the game, with each play from within the Auburn 20. A 5-yard tackle for loss by Will Herring began the four-play set, then two straight incomplete passes led to a 4th-and-15 from the AU 18 where a John Parker Wilson pass to Nikita Stover fell to the ground.

Auburn went into halftime with a 14-9 lead, courtesy of a 12-yard rushing touchdown by Lester and an 8-yarder by Irons. Groves set up both touchdown drives by forcing fumbles by Wilson -- first on a 7-yard sack to begin the second quarter, then on a 5-yard sack on the next drive.

Groves finished the game with seven tackles, including six solo, to finish third on



SCORING SUMMARY			
Auburn0	14	8	0 — 22
Alabama3	6	6	0 — 15

UA-Christensen 24 field goal, 6:53, 1st

AU—Lester 12 run (Vaughn kick), 11:12, 2nd
AU—K. Irons 8 run (Vaughn kick), 9:39, 2nd
UA—Stover 52 pass from Wilson (Wilson incomplete), 1:23, 2nd
UA—McCall 13 pass from Wilson (Wilson incomplete), 8:56, 3rd
AU—Rodriguez 22 pass from Cox (Guess from Cox), 1:28, 3rd

TEAM STATISTICS	AU	UA
First Downs	14	18
Rushes-Yards	40-124	30-112
Passing Yards	137	252
Comp-Att-Int	6-14-0	18-33-1
Total Yards	54-261	63-364
Punts-Avg.	6-50.2	4-43.0
Fumbles/Lost	1-1	3-3
Penalties-Yards	7-47	5-40
3rd Down Conv.	4-of-11	7-of-14
Time of Possession	30:17	29:43

INDIVIDUAL STATISTICS

RUSHING: (AU) K. Irons 19-85 (TD), Lester 15-54 (TD), Stewart 1-2, Billings 1-0, Team 2-(-6), Cox 2-(-11); (UA) Darby 16-48, Hall 2-28, Wilson 4-16, Johns 5-11, Castille 3-9.

PASSING: (AU) Cox 14-6-0, 137 (TD); **(UA)** Wilson 33-18-1, 252 (2TD).

RECEIVING: (AU) R. Smith 3-55, Stewart 2-60, Rodriguez 1-22 (TD); (UA) Stover 5-101 (TD), Brown 3-39, McClain 3-24, Darby 2-6, Oakley 1-35, Hall 1-15, McCall 1-13, Castille 1-10, Caddell 1-9.

the team, behind both Herring and Karibi Dede, who had eight tackles apiece.

The Tigers fell behind early in the third quarter, 15-14, after Travis McCall caught a 13-yard pass from Wilson. The Crimson Tide, however, failed on the ensuing two-point conversion on an incomplete pass.

Auburn answered back seven minutes later when Prechae Rodriguez stretched over an Alabama defender for a 22-yard touchdown reception from Brandon Cox. Lee Guess then caught a two-point conversion pass from Carl Stewart, giving Auburn its final 22-15 lead.

Alabama opened the game with a 24-yard field goal by Jamie Christensen in the first quarter, then saw the Tigers jump to a 14-3 lead after the touchdowns by Lester and Irons

er, scored the next 12 points. Stover caught a 52-yard touchdown pass from Wilson at the 1:23 mark of the second quarter. The ensuing two-point conversion, however, was

intercepted by the Tigers, giving Auburn a 14-9 lead at the half.

McCall scored Alabama's last points of the game at the 8:56 mark of the third quarter on the 13-yard pass from Wilson.

Irons led all players with 19 rushes for 85 yards and was followed by Lester, who gained 54 yards on 15 carries.

Cox finished the game 6-of-14 passing for 137 yards, completing three passes to Rodgeriqus Smith for 55 yards. Stewart totaled two receptions for 60 yards.

The win marked the fifth in a row for Auburn over Alabama, the Tigers' longest streak in the series since 1954-58.

With the win, Auburn improved to 6-0 all-time in games played in Tuscaloosa.

The win gave Auburn its 10th of the season, marking the 11th time in school history the Tigers reached double-digit victories.



GAME 13

#10 AUBURN #22 NEBRASKA

17 14

January 1, 2007 • FOX • AT&T Cotton Bowl Classic Cotton Bowl (66,777) • Dallas, Texas

John Vaughn's 42-yard field goal in the third quarter proved to be the game winner as Auburn took the 71st AT&T Cotton Bowl Classic with a 17-14 victory over Nebraska in Dallas

Vaughn connected on his 20th field goal of the season at the 6:20 mark of the third quarter, the game's only points of the second half, to give Auburn its 11th win of the season for the fourth time in school history. The field goal ended a 10-play, 55-yard drive that began on the Tigers' 20-yard line.

In the meantime, the Auburn defense remained stout against Nebraska, limiting the Cornhuskers to just 230 yards of total offense, including 73 in the second half. Senior Karibi Dede, playing in his final Auburn game, began the defense's dominance in the first half, intercepting a Zac Taylor pass and returning it 52 yards to the Nebraska 9-yard line.

Just two plays later, the Auburn offense punched it in the end zone when Brandon Cox found Carl Stewart for a 9-yard score with 56 seconds remaining in the first half, evening the score at 7.

Early in the second quarter and aided by Nebraska, the Tigers recovered a fumble at the Cornhuskers' 14 on a failed fake punt attempt. That enabled the Auburn offense to start on a short field again, with Stewart capping off a four play drive with a 1-yard touchdown run.

After Vaughn's third quarter field goal, the Cornhuskers managed to get in Auburn territory just twice. They punted from Auburn's 34 in the third quarter, and Taylor threw a fourth-down incompletion from Auburn's 30 late in the fourth quarter.

The Tiger defense finished with two sacks and 11 tackles for loss, highlighted by Sen'Derrick Marks' 2.5. Senior Will Herring, also playing in his last game for the Tigers, finished with seven solo tackles, including two for loss, and was named the game's outstanding defensive player.

Cox finished the game 10-of-21 passing for 111 yards and one score. Of those 10 completions, six were to Courtney Taylor, who, on his fourth catch of the game, broke

the Auburn school record for most receptions in a career. He finished with 153, which surpassed Karsten Bailey's 150 from 1995-98.

Kenny Irons paced the Tiger rushing game with 72 yards on 24 carries, while freshmen Ben Tate carried the ball four times for 23 yards.

Nebraska started the game's scoring on a Nate Swift 13-yard touchdown reception from Taylor at the 7:37 mark of the first quarter.

With Auburn up 14-7 after Stewart's second quarter touchdown run, the Cornhuskers drove to a 20-yard touchdown run at the 9:00 mark of the second quarter. Brandon Jackson crossed the end zone to cap a 7-play, 72-yard drive that sent the teams into halftime tied at 14.

The win improved Auburn to 18-13-2 all-time in bowl games and 4-3 under head coach Tommy Tuberville.

SCORING SUMMARY			
Auburn7	7	3	0 — 17
Nebraska 7	7	0	0 — 14

NU—Swift 13 pass from Taylor (Congdon kick), 7:37, 1st AU—Stewart 9 pass from Cox (Vaughn kick), 0:56, 1st AU—Stewart 1 run (Vaughn kick), 12:22, 2nd NU—Jackson 20 run (Congdon kick), 9:00, 2nd AU—Vaughn 42 field goal, 6:20, 3rd

TEAM STATISTICS	AU	NU
First Downs	12	17
Rushes-Yards	35-67	38-104
Passing Yards	111	126
Comp-Att-Int	10-21-0	14-27-1
Total Yards	56-178	65-230
Punts-Avg.	6-43.0	6-40.2
Fumbles/Lost	2-2	1-1
Penalties-Yards	6-45	4-45
3rd Down Conv.	4-of-12	5-of-14
Time of Possession	27:00	33:00

INDIVIDUAL STATISTICS

RUSHING: (AU) K. Irons 24-72, Tate 4-23, Taylor 1-3, Stewart 1-1 (TD), Cox 5-(-32); (NU) Lucky 25-88, Jackson 7-38 (TD), Nunn 1-(-2), Taylor 4-(-5), Todd 1-(-15).

PASSING: (AU) Cox 21-10-0, 111 (TD); **(NU)** Taylor 26-14-1, 126 (TD), Team 1-0-0, 0.

RECEIVING: (AU) Taylor 6-70, Rodriguez 1-18, McKenzie 1-12, Stewart 1-9 (TD), K. Irons 1-2; **(NU)** Lucky 6-67, Swift 3-44 (TD), Jackson 2-(-6), Purify 1-9, Nunn 1-8, Todd 1-4.

The 11 wins marked the fourth time in school history the Tigers posted at least 11 in a season. Auburn won 13 in 2004 and 11 in 1983 and 1993.



2006 Honors and Awards

COLE BENNETT

- ▶ AP All-SEC Honorable Mention
- Preseason Third-Team All-SEC
- Preseason Coaches First-Team All-SEC

TRAY BLACKMON

- ▶ The Sporting News Freshman All-American Second
- ▶ The Sporting News SEC All-Freshman Team

KODY BLISS

- Coaches All-SEC Second Team
- AP All-SEC Second Team
- ESPN The Magazine Academic All-America Second Team
- ESPN The Magazine Academic All-District IV First Team
- SEC Special Teams Player of the Week (Sept. 18)
- National Football Foundation National Honor
- Ray Guy Award Watch List
- Rivals.com Preseason Second-Team All-American
- Lindy's Preseason Second-Team All-American
- Lindy's Preseason First-Team All-SEC
- Athlon Sports Preseason Second-Team All-American
- Athlon Sports Preseason First-Team All-SEC
- Blue Ribbon College Football Yearbook Preseason All-SEC
- Scout.com Preseason All-SEC Team
- Preseason First-Team All-SEC
- Preseason Coaches First-Team All-SEC

MATT CLARK

▶ SEC Special Teams Player of the Week (Sept. 25)

JOE COPE

- Preseason Third-Team All-SEC
- ▶ Preseason Coaches Second-Team All-SEC

BRANDON COX

- Maxwell Award Preseason Watch List
- Davey O'Brien Award Preseason Watch List
- Manning Award Preseason Watch List
- Athlon Sports Preseason Third-Team All-SEC
- Preseason Second-Team All-SEC
- Preseason Coaches Second-Team All-SEC

KARIBI DEDE

- ESPN The Magazine Academic All-District IV Second Team
- National Football Foundation National Honor
- Athlon Sports Preseason Third-Team All-SEC
- Preseason Coaches Third-Team All-SEC

TIM DUCKWORTH

- ▶ Rivals.com Second-Team All-American
- Coaches All-SEC First Team
- AP All-SEC Second Team
- Scout.com All-SEC First Team
- SEC Offensive Lineman of the Week (Oct. 2)
- Lombardi Award Preseason Watch List
- Outland Trophy Preseason Watch List
- Rivals.com Preseason Second-Team All-American
- Blue Ribbon College Football Yearbook Preseason
- Lindy's Preseason First-Team All-SEC
- Athlon Sports Preseason Third-Team All-American
- Athlon Sports Preseason First-Team All-SEC
- Scout.com Preseason All-SEC Team
- Preseason First-Team All-SEC
- Preseason Coaches First-Team All-SEC

KING DUNLAP

▶ SEC Offensive Lineman of the Week (Oct. 23)

QUENTIN GROVES

- ▶ Rivals.com Third-Team All-American
- SI.com Honorable Mention All-American
- Coaches All-SEC First Team
- AP All-SEC First Team
- Scout.com All-SEC First Team
- FWAA/Bronko Nagurski National Defensive Player of the Week (Oct. 17)
- SEC Defensive Player of the Week (Nov. 20)
- SEC Defensive Player of the Week (Oct. 16)
- Hendricks Award Preseason Watch List
- Bednarik Award Preseason Watch List
- Lombardi Award Preseason Watch List
- Lindy's Preseason First-Team All-SEC
- ▶ Athlon Sports Preseason Second-Team All-SEC
- Preseason Second-Team All-SEC
- ▶ Preseason Coaches First-Team All-SEC

BEN GRUBBS

- ESPN.com First-Team All-American
- ▶ Pro Football Weekly First-Team All-American
- ▶ Rivals.com First-Team All-American
- Associated Press Second-Team All-American
- AP All-SEC First Team
 - Coaches All-SEC Second Team
- Scout.com All-SEC First Team
- SEC Offensive Lineman of the Week (Nov. 6)
- SEC Offensive Lineman of the Week (Sept. 11)
- Rivals.com Preseason First-Team All-American Lindy's Preseason Second-Team All-SEC
- Athlon Sports Preseason Second-Team All-SEC
- Preseason Second-Team All-SEC
- ▶ Preseason Coaches Second-Team All-SEC

MARQUIES GUNN

- ▶ AP All-SEC Honorable Mention
- Athlon Sports Preseason Third-Team All-American
- Athlon Sports Preseason First-Team All-SEC
- Scout.com Preseason All-SEC Team
- Preseason Second-Team All-SEC Preseason Coaches Third-Team All-SEC

WILL HERRING

- ▶ Wuerffel Trophy Finalist
- Coaches All-SEC Second Team
- ▶ ESPN The Magazine Academic All-District IV Second Team
- National Football Foundation National Honor
- Bednarik Award Preseason Watch List
- Bronko Nagurski Trophy Preseason Watch List Lott Trophy Preseason Watch List
- Athlon Sports Preseason Third-Team All-SEC
- Preseason First-Team All-SEC
- ▶ Preseason Coaches First-Team All-SEC

▶ Cotton Bowl Defensive MVP

- **DAVID IRONS** ▶ AP All-SEC Honorable Mention
- Scout.com All-SEC Second Team
- Rivals.com Second-Team All-American
- Jim Thorpe Award Preseason Watch List
- Rivals.com Preseason Second-Team All-American Blue Ribbon College Football Yearbook Preseason
- ▶ Lindy's Preseason Second-Team All-American
- Lindy's Preseason First-Team All-SEC Athlon Sports Preseason First-Team All-SEC
- Scout.com Preseason All-SEC Team
- Preseason Coaches First-Team All-SEC
- Preseason First-Team All-SEC

KENNY IRONS

- Coaches All-SEC First Team
- AP All-SEC Second Team
- Scout.com All-SEC Second Team
- SEC Offensive Player of the Week (Sept. 4)
- Walter Camp Player of the Year Award Watch List
- Maxwell Award Preseason Watch List
- Doak Walker Award Candidate
- Rivals.com Preseason Second-Team All-American
- Blue Ribbon College Football Yearbook's SEC Preseason Offensive Player of the Year
- Blue Ribbon College Football Yearbook Preseason
- Lindy's Preseason Second-Team All-American
- Lindy's Preseason First-Team All-SEC
- Athlon Sports Preseason Second-Team All-American
- Athlon Sports Preseason First-Team All-SEC
- Scout.com Preseason All-SEC Team
- Preseason Coaches First-Team All-SEC
- Preseason First-Team All-SEC

SEN'DERRICK MARKS

- ▶ Rivals.com Freshman All-American First Team
- The Sporting News Freshman All-American Third
- Coaches All-SEC Freshman Team
- ▶ The Sporting News SEC All-Freshman Team

GABE McKENZIE

The Sporting News Freshman All-American Honorable Mention

JONATHAN PALMER

▶ Preseason Coaches Second-Team All-SEC

JERRAUD POWERS

▶ Coaches All-SEC Freshman Team

- **AAIRON SAVAGE**
- ▶ Rivals.com Freshman All-American Second Team The Sporting News Freshman All-American Third
- Coaches All-SEC Freshman Team
- The Sporting News SEC All-Freshman Team ▶ SEC Freshman of the Week (Oct. 30)

CARL STEWART ▶ ESPN The Magazine Academic All-District IV Football First Team

- **COURTNEY TAYLOR**
- Athlon Sports Preseason Second-Team All-SEC
- Scout.com Preseason All-SEC Team
- Preseason Second-Team All-SEC ▶ Cotton Bowl Offensive MVP

BEN TATE ▶ The Sporting News Freshman All-American Honorable Mention

- TOMMY TROTT The Sporting News Freshman All-American Honorable Mention
- The Sporting News SEC All-Freshman Team

JOHN VAUGHN

- ▶ Lou Groza Award Finalist
- Coaches SEC Special Teams Player of the Year
- Pro Football Weekly Honorable Mention All-American
- SI.com Honorable Mention All-American Coaches All-SEC First Team
- AP All-SEC First Team
- Scout.com All-SEC First Team
- Preseason Coaches Third-Team All-SEC

2006 Final Statistics

RECORD	OVERALL	HOME	AWAY NE	UTRAL
ALL GAMES		6-2	4-0	1-0
CONFERENCE	6-2	2-2	4-0	0-0
NON-CONFERENCE	5-0	4-0	0-0	1-0
DATE OP	PONENT	W/L	SCORE	ATTEND
09/02/2006 WA		W	40-14	87,451
09/09/2006 at N		W	34-0	43,640
09/16/2006 #6		W	7-3	87,451
09/23/2006		W	38-7	84,921
09/28/2006 at S	South Carolina*	W	24-17	74,374
10/07/2006 ARI	KANSAS*	L	10-27	87,451
10/14/2006 #2	FLORIDA*	W	27-17	87,451
10/21/2006 TUI		W	38-13	79,837
10/28/2006 at 0		W	23-17	55,211
11/04/2006 ARI		W	27-0	78,493
11/11/2006 GE		L	15-37	87,451
11/18/2006 at A		W	22-15	92,138
01/01/2007 vs.	#22 Nebraska	W	17-14	66,777
TEAM STATISTICS				
SCORING				
Points Per Game				
FIRST DOWNS				
Rushing		111		94
Passing				
Penalty RUSHING YARDAGE				
Yards gained rushing				
Yards lost rushing				
Rushing Attempts				
Average Per Rush		4.1		3.7
Average Per Game		148.2		124.2
TDs Rushing		21		8
PASSING YARDAGE		2245		2186
Att-Comp-Int		282-171-10		.339-185-10
Average Per Pass		8.0		6.4
Average Per Catch				
Average Per Game		172.7		168.2
TDs Passing				
TOTAL OFFENSE Total Plays				
Average Per Play				
Average Per Game				
KICK RETURNS: #-YARDS				
PUNT RETURNS: #-YARDS				
INT RETURNS: #-YARDS		10-169		10-134
KICK RETURN AVERAGE .				
PUNT RETURN AVERAGE				
INT RETURN AVERAGE				
FUMBLES-LOST				
PENALTIES-YARDS				
PUNTS-YARDS				
Average Per Punt				
Net punt average				
TIME OF POSSESSION/GA	MF	30:09		29:51
3RD-DOWN CONVERSION				
3rd-Down Pct		40%		39%
4TH-DOWN CONVERSION	S	11/14		8/19
4th-Down Pct		79%		42%
SACKS BY-YARDS				
MISC YARDS				
TOUCHDOWNS SCORED				
FIELD GOALS-ATTEMPTS				
ON-SIDE KICKS				
RED-ZONE SCORES				
RED-ZONE TOUCHDOWNS PAT-ATTEMPTS				
ATTENDANCE				
Games/Avg Per Game				
Neutral Site Games				1/66777

SCORE BY QUARTERS		1st	2nd	3rd	4		Total	
Auburn Opponents			99 73	102 33		60 24	322 181	
Орропена		01	73	33	2	.4	101	
RUSHING GP	Att	Gain	Loss	Net	Avg	TD	Long	Avg/G
Kenny Irons11	198	941	48	893	4.5	4	58	81.2
Brad Lester	104	523	13	510	4.9	9	33	42.5
Ben Tate	54	400	8	392	7.3	3	42	43.6
Tre Smith	22 27	128 98	21 0	107 98	4.9 3.6	1	29 20	8.2 8.2
Courtney Taylor	8	73	3	70	8.8	0	31	5.4
Will Herring	1	42	0		42.0	0	42	3.2
Andrew Turman3	1	1	0	1	1.0	0	1	0.3
Montez Billings	1	0	0	0	0.0	0	0	0.0
TEAM7	3	0	9	-9	-3.0	0	0	-1.3
Brandon Cox13	51_	40		-177	-3.5	_1_	14	13.6
Total	470 434	2246 1983		1927 1614	4.1 3.7	21 8	58 63	148.2 124.2
opponents	707	1000	000	1014	0.1	·	00	12-7-2
PASSING G	Effic		Cmp-Int				_	Avg/G_
Brandon Cox	138.68		63-271-9		2198	14	62	169.1
Blake Field5	110.53		8-9-1		47	0	15	9.4
TEAM	0.00		0-1-0 0-1-0		0	0	0	0.0 0.0
Tre Smith	0.00		0-0-0			0	0	0.0
Total13	136.80		1-282-10		2245	14	62	172.7
Opponents	115.49	18	5-339-10	54.6	2186	13	53	168.2
RECEIVING G	No.	Yds	Avq	TD	Long	Δ	vg/G	
Courtney Taylor13	54	704	13.0	2	57		54.2	
R. Smith	26	452	17.4	4	62		34.8	
P. Rodriguez	14	168	12.0	1	22		14.0	
Carl Stewart	13	239	18.4	2	54		19.9	
Gabe McKenzie13	13	137	10.5	1	25		10.5	
Tommy Trott	10	94	9.4	2	27		7.2	
Kenny Irons	10 6	78 114	7.8 19.0	0	15 38		7.1 8.8	
Brad Lester	6	87	14.5	1	36		7.2	
Tre Smith	6	39	6.5	1	16		3.0	
Robert Dunn	5	52	10.4	0	14		4.0	
Montez Billings11	3	47	15.7	0	21		4.3	
Cole Bennett3	2	25	12.5	0	18		8.3	
Ben Tate9	2	-3	-1.5	0	2		-0.3	
James Swinton	171	12 2245	12.0 13.1	0 14	12		1.7_ 172.7	
Opponents13	185	2186	11.8	13	53		168.2	
FIELD GOALS FGM-F	CA Da	t 01-1	0 20 2	0 202	0 40	49 5	0.00	ı Dil.
FIELD GOALS FGM-F John Vaughn20				8 7-		-5		Lg Blk 55 0
•								
SCORING TD	FGs	•	PA1 Rush			VD	Saf	Points
John Vaughn0	20-24	34-34	0-0	0	0-0	0	0	94
Brad Lester	0-0	0-0	0-0	Ö	0-0	0	0	60
Carl Stewart5	0-0	0-0	0-0	0	1-1	0	0	30
R. Smith	0-0	0-0	0-0	0	0-0	0	0	24
Kenny Irons4	0-0	0-0	0-0	0	0-0	0	0	24
Tre Smith	0-0	0-0	0-0	0	0-0	0	0	18
Ben Tate	0-0	0-0	0-0	0	0-0	0	0	18
Courtney Taylor2	0-0	0-0	0-0	0	0-0	0	0	12
Tommy Trott	0-0	0-0	0-0	0	0-0	0	0	12
Gabe McKenzie	0-0 0-0	0-0 0-0	0-0 0-0	0 0	0-0 0-0	0	0	6 6
Brandon Cox1	0-0	0-0	0-0	0	1-1	0	0	6
P. Rodriguez	0-0	0-0	0-0	0	0-0	0	0	6
Lee Guess0	0-0	0-0	0-0	2	0-0	0	0	4
TEAM	0-0	0-0	0-0	00	0-0	00	1_	2
Total	20-24 10-12	34-34 19-20	0-0 0-0	2 0	2-2 0-2	0	1	322 181
ομροιισικό22	10-12	13-20	0-0	U	0-2	U	U	101



2006 Final Statistics

Matt Clark	KICKOFFS No.	Yds	Avg	ТВ	ОВ	Potn	Not \	/dl n	
Total						Keui	IVEL	IULII	
RUNT RETURNS No. Yds Avg TD Long Robert Dunn .22 120 5.5 0 35 Tre Smith .5 23 4.6 1 15						237	45.2	19	
Robert Dunn	Opponents45	2721	60.5	8	0	934	36.2	28	
Robert Dunn									
Tesmith									
Internate Components Comp									
Total									
No. Yes Avg TD Long Tristan Davis 28 756 27.0 0 58 Tristan Davis 28 750 0 15 Tristan Davis 28 750 0 15 Tristan Davis 28 26.3 0 68 Tristan Davis 29 0 0 0 0 0 0 0 0 0									
Tristan Davis				-					
Tristan Davis									
Brad Lester	KICK RETURNS No.	Yds	Avg	TD	Long				
Patrick Lee									
Total									
Note Components Component				-					
NTERCEPTIONS									
David Irons									
David Irons									
Will Herring									
Eric Brock		-			-				
Zach Gilbert									
Raribi Dede				-					
Patrick Lee									
Total									
Propose		-							
FUMBLE RETURNS No. Yds Avg TD Long									
Karibi Dede 1 5 5.0 0 5 Will Herring 1 8 8.0 0 8 Marquies Gunn 1 30 30.0 0 30 Tray Blackmon 1 22 22.0 0 22 Patrick Lee 1 20 20.0 1 20 Jerraud Powers 1 8 8.0 0 8 Total 7 124 17.7 1 31 Opponents 1 5 5.0 0 5 Kenny Irons 11 893 78 0 0 971 88.3 Courtney Taylor 13 70 704 0 0 0 774 59.5 Tristan Davis 12 0 0 0 756 63.0 8 Brad Lester 12 510 87 0 158 0 756 62.9 R. Smith 13 0	Opponents10	134	13.4	1	33				
Will Herring 1 8 8.0 0 8 Marquies Gunn 1 30 30.0 0 30 Tray Blackmon 1 22 22.0 0 22 Patrick Lee 1 20 20.0 1 20 Jerraud Powers 1 8 8.0 0 8 Total 7 124 17.7 1 31 Opponents 1 5 5.0 0 5 Kenny Irons 11 893 78 0 0 0 971 88.3 Courtney Taylor 13 70 704 0 0 0 774 59.5 Tristan Davis 12 0 0 0 756 0 756 63.0 Brad Lester 12 510 87 0 158 0 755 62.9 R. Smith 13 0 452 0 0 452 34.8 <td>FUMBLE RETURNS No.</td> <td>Yds</td> <td>Avg</td> <td>TD</td> <td>Long</td> <td></td> <td></td> <td></td> <td></td>	FUMBLE RETURNS No.	Yds	Avg	TD	Long				
Marquies Ğunn 1 30 30.0 0 30 Tray Blackmon 1 22 22.0 0 22 Patrick Lee 1 20 20.0 1 20 Jermarcus Ricks 1 31 31.0 0 31 Jerraud Powers 1 8 8.0 0 8 Total 7 124 17.7 1 31 Opponents 1 5 5.0 0 5 Kenny Irons 11 893 78 0 0 971 88.3 Courtney Taylor 13 70 704 0 0 0 776 63.0 Brad Lester 12 510 87 0 158 0 755 62.9 R. Smith 13 0 452 0 0 452 34.8 Ben Tate 9 392 -3 0 0 337 28.1 Rob									
Tray Blackmon 1 22 22.0 0 22 Patrick Lee 1 20 20.0 1 20 Jermarcus Ricks 1 31 31.0 0 31 Jerraud Powers 1 8 8.0 0 8 Total .7 124 17.7 1 31 Opponents .1 5 5.0 0 5 Kenny Irons .11 893 78 0 0 0 971 88.3 Courtney Taylor .13 70 704 0 0 0 776 69.5 Tristan Davis .12 0 0 0 756 63.0 895 Brad Lester .12 510 87 0 158 0 755 62.9 R. Smith .13 0 452 0 0 452 34.8 Ben Tate .9 392 -3 0 0									
Patrick Lee									
Jernard Powers				-					
Total .7 124 17.7 1 31 Opponents .1 5 5.0 0 5 ALL PURPOSE G Rush Rec PR KOR IR Tot Avg/G Kenny Irons 11 893 78 0 0 0 971 88.3 Courtney Taylor 13 70 704 0 0 0 774 59.5 Tristan Davis 12 0 0 0 756 63.0 Brad Lester 12 510 87 0 158 0 755 62.9 R. Smith 13 0 452 0 0 0 452 34.8 Ben Tate .9 392 -3 0 0 337 28.1 Robert Dunn 13 0 52 120 0 0 172 13.2 Tre Smith 13 107 39 23 0									
ALL PURPOSE G Rush Rec PR KOR IR Tot Avg/G Kenny Irons .11 893 78 0 0 0 971 88.3 Courtney Taylor .13 70 704 0 0 0 774 59.5 Tristan Davis .12 0 0 0 756 0 756 63.0 Brad Lester .12 510 87 0 158 0 755 62.9 R. Smith .13 0 452 0 0 0 345 34.8 Ben Tate .9 392 -3 0 0 0 337 28.1 Robert Dunn .13 0 52 120 0 172 13.2 Tre Smith .13 107 39 23 0 0 169 13.0 P. Rodriguez .12 0 168 0 0 0 1	Jerraud Powers1	8							
ALL PURPOSE G Rush Rec PR KOR IR Tot Avg/G Kenny Irons 11 893 78 0 0 0 971 88.3 Courtney Taylor 13 70 704 0 0 0 774 59.5 Tristan Davis 12 0 0 0 756 0 756 63.0 Brad Lester 12 510 87 0 158 0 755 62.9 R. Smith 13 0 452 0 0 0 452 34.8 Ben Tate 9 392 -3 0 0 337 28.1 Robert Dunn 13 0 52 120 0 0 172 13.2 Tre Smith 13 107 39 23 0 0 169 13.0 P. Rodriguez 12 0 168 0 0 168 14.0 <td></td> <td></td> <td></td> <td></td> <td></td> <td></td> <td></td> <td></td> <td></td>									
Kenny Irons 11 893 78 0 0 0 971 88.3 Courtney Taylor 13 70 704 0 0 0 774 59.5 Tristan Davis 12 0 0 0 756 0 756 63.0 Brad Lester 12 510 87 0 158 0 755 62.9 R. Smith 13 0 452 0 0 452 34.8 Ben Tate 9 392 -3 0 0 389 43.2 Carl Stewart 12 98 239 0 0 0 337 28.1 Robert Dunn 13 0 52 120 0 0 172 13.2 Tre Smith 13 107 39 23 0 0 169 13.0 P. Rodriguez 12 0 168 0 0 0 168 14.0	Opponents1	5	5.0	U	5				
Kenny Irons 11 893 78 0 0 0 971 88.3 Courtney Taylor 13 70 704 0 0 0 774 59.5 Tristan Davis 12 0 0 0 756 0 756 63.0 Brad Lester 12 510 87 0 158 0 755 62.9 R. Smith 13 0 452 0 0 452 34.8 Ben Tate 9 392 -3 0 0 389 43.2 Carl Stewart 12 98 239 0 0 0 337 28.1 Robert Dunn 13 0 52 120 0 0 172 13.2 Tre Smith 13 107 39 23 0 0 169 13.0 P. Rodriguez 12 0 168 0 0 0 168 14.0	ALL PURPOSE G	Rush	Rec	PR	KOR	IR	Tot	Ava/G	
Courtney Taylor 13 70 704 0 0 774 59.5 Tristan Davis 12 0 0 0 756 0 756 63.0 Brad Lester 12 510 87 0 158 0 755 62.9 R. Smith 13 0 452 0 0 0 452 34.8 Ben Tate 9 392 -3 0 0 0 389 43.2 Carl Stewart 12 98 239 0 0 0 337 28.1 Robert Dunn 13 0 52 120 0 0 172 13.2 Tre Smith 13 107 39 23 0 0 169 13.0 P. Rodriguez 12 0 168 0 0 168 14.0 Gabe McKenzie 13 0 114 0 0 0 137 10.5								•	
Brad Lester 12 510 87 0 158 0 755 62.9 R. Smith 13 0 452 0 0 0 452 34.8 Ben Tate .9 392 -3 0 0 0 389 43.2 Carl Stewart .12 98 239 0 0 0 337 28.1 Robert Dunn .13 0 52 120 0 0 172 13.2 Tre Smith .13 107 39 23 0 0 169 13.0 P. Rodriguez .12 0 168 0 0 0 168 14.0 Gabe McKenzie .13 0 137 0 0 0 148 8.8 Tommy Trott .13 0 114 0 0 0 114 8.8 Zach Gilbert .13 0 0 0 0 57		70	704	0	0	0	774	59.5	
R. Smith									
Ben Tate .9 392 -3 0 0 0 389 43.2 Carl Stewart 12 98 239 0 0 0 337 28.1 Robert Dunn 13 0 52 120 0 0 172 13.2 Tre Smith 13 107 39 23 0 0 169 13.0 P. Rodriguez 12 0 168 0 0 0 168 14.0 Gabe McKenzie 13 0 137 0 0 0 137 10.5 Lee Guess 13 0 114 0 0 0 114 8.8 Tommy Trott 13 0 94 0 5 0 99 7.6 Will Herring 13 42 0 0 0 16 58 4.5 Zach Gilbert 13 0 0 0 57 57 4.4 <td></td> <td></td> <td></td> <td></td> <td></td> <td></td> <td></td> <td></td> <td></td>									
Carl Stewart 12 98 239 0 0 0 337 28.1 Robert Dunn 13 0 52 120 0 0 172 13.2 Tre Smith 13 107 39 23 0 0 169 13.0 P. Rodriguez 12 0 168 0 0 0 168 14.0 Gabe McKenzie 13 0 137 0 0 0 137 10.5 Lee Guess 13 0 114 0 0 0 114 8.8 Tommy Trott 13 0 94 0 5 0 99 7.6 Will Herring 13 42 0 0 0 16 58 4.5 Zach Gilbert 13 0 0 0 57 57 4.4 Karibi Dede 12 0 0 0 52 52 4.3					-				
Robert Dunn 13 0 52 120 0 0 172 13.2 Tre Smith 13 107 39 23 0 0 169 13.0 P. Rodriguez 12 0 168 0 0 0 168 14.0 Gabe McKenzie 13 0 137 0 0 0 137 10.5 Lee Guess 13 0 114 0 0 0 114 8.8 Tommy Trott 13 0 94 0 5 0 99 7.6 Will Herring 13 42 0 0 0 16 58 4.5 Zach Gilbert 13 0 0 0 57 57 4.4 Karibi Dede 12 0 0 0 52 52 4.3 Montez Billings 11 0 47 0 0 47 4.3 Patrick									
P. Rodriguez 12 0 168 0 0 0 168 14.0 Gabe McKenzie 13 0 137 0 0 0 137 10.5 Lee Guess 13 0 114 0 0 0 114 8.8 Tommy Trott 13 0 94 0 5 0 99 7.6 Will Herring 13 42 0 0 0 16 58 4.5 Zach Gilbert 13 0 0 0 57 57 4.4 Karibi Dede 12 0 0 0 52 52 4.3 Montez Billings 11 0 47 0 0 0 47 4.3 Patrick Lee 12 0 0 0 15 18 33 2.8 Eric Brock 11 0 0 0 26 26 2.4 Cole Bennett </td <td></td> <td>0</td> <td></td> <td>120</td> <td>0</td> <td>0</td> <td></td> <td></td> <td></td>		0		120	0	0			
Gabe McKenzie 13 0 137 0 0 0 137 10.5 Lee Guess 13 0 114 0 0 0 114 8.8 Tommy Trott 13 0 94 0 5 0 99 7.6 Will Herring 13 42 0 0 0 16 58 4.5 Zach Gilbert 13 0 0 0 57 57 4.4 Karibi Dede 12 0 0 0 52 52 4.3 Montez Billings 11 0 47 0 0 0 47 4.3 Patrick Lee 12 0 0 0 15 18 33 2.8 Eric Brock 11 0 0 0 26 26 2.4 Cole Bennett 3 0 25 0 0 0 25 8.3 James Swinton	Tre Smith13								
Lee Guess 13 0 114 0 0 0 114 8.8 Tommy Trott 13 0 94 0 5 0 99 7.6 Will Herring 13 42 0 0 0 16 58 4.5 Zach Gilbert 13 0 0 0 57 57 4.4 Karibi Dede 12 0 0 0 52 52 4.3 Montez Billings 11 0 47 0 0 0 47 4.3 Patrick Lee 12 0 0 0 15 18 33 2.8 Eric Brock 11 0 0 0 26 26 2.4 Cole Bennett 3 0 25 0 0 0 25 8.3 James Swinton 7 0 12 0 0 0 12 1.7 Jerraud Powers									
Tommy Trott 13 0 94 0 5 0 99 7.6 Will Herring 13 42 0 0 0 16 58 4.5 Zach Gilbert 13 0 0 0 0 57 57 4.4 Karibi Dede 12 0 0 0 52 52 4.3 Montez Billings 11 0 47 0 0 0 47 4.3 Patrick Lee 12 0 0 0 15 18 33 2.8 Eric Brock 11 0 0 0 26 26 2.4 Cole Bennett 3 0 25 0 0 0 25 8.3 James Swinton 7 0 12 0 0 0 12 1.7 Jerraud Powers 13 0 0 10 0 0 0 0 0 0 </td <td></td> <td></td> <td></td> <td></td> <td></td> <td></td> <td></td> <td></td> <td></td>									
Will Herring 13 42 0 0 0 16 58 4.5 Zach Gilbert 13 0 0 0 0 57 57 4.4 Karibi Dede 12 0 0 0 52 52 4.3 Montez Billings 11 0 47 0 0 0 47 4.3 Patrick Lee 12 0 0 0 15 18 33 2.8 Eric Brock 11 0 0 0 26 26 2.4 Cole Bennett 3 0 25 0 0 0 25 8.3 James Swinton 7 0 12 0 0 0 12 1.7 Jerraud Powers 13 0 0 10 0 0 0 0 0 0 0 0 0 0 0 0 0 0 0 0 <td< td=""><td></td><td></td><td></td><td></td><td></td><td></td><td></td><td></td><td></td></td<>									
Zach Gilbert 13 0 0 0 57 57 4.4 Karibi Dede 12 0 0 0 52 52 4.3 Montez Billings 11 0 47 0 0 0 47 4.3 Patrick Lee 12 0 0 0 15 18 33 2.8 Eric Brock 11 0 0 0 26 26 2.4 Cole Bennett 3 0 25 0 0 0 25 8.3 James Swinton 7 0 12 0 0 0 12 1.7 Jerraud Powers 13 0 0 10 0 0 10 0.8 Andrew Turman 3 1 0 0 0 0 1.3 1.3 1.3 1.3 1.3 1.3 1.3 1.3 1.3 1.3 1.3 1.3 1.3 1.3									
Montez Billings .11 0 47 0 0 47 4.3 Patrick Lee .12 0 0 0 15 18 33 2.8 Eric Brock .11 0 0 0 0 26 26 2.4 Cole Bennett .3 0 25 0 0 0 25 8.3 James Swinton .7 0 12 0 0 0 12 1.7 Jerraud Powers .13 0 0 10 0 0 10 0.8 Andrew Turman .3 1 0 0 0 0 1 0.3 TEAM .7 -9 0 0 0 -9 -1.3 Brandon Cox .13 -177 0 0 0 -177 -13.6 Total .13 1927 2245 153 934 169 5428 417.5			0	0	0				
Patrick Lee 12 0 0 0 15 18 33 2.8 Eric Brock .11 0 0 0 0 26 26 2.4 Cole Bennett .3 0 25 0 0 0 25 8.3 James Swinton .7 0 12 0 0 0 12 1.7 Jerraud Powers .13 0 0 10 0 0 10 0.8 Andrew Turman .3 1 0 0 0 0 1 0.3 TEAM .7 -9 0 0 0 0 -9 -1.3 Brandon Cox .13 -177 0 0 0 0 -177 -13.6 Total .13 1927 2245 153 934 169 5428 417.5									
Eric Brock .11 0 0 0 0 26 26 2.4 Cole Bennett .3 0 25 0 0 0 25 8.3 James Swinton .7 0 12 0 0 0 12 1.7 Jerraud Powers .13 0 0 10 0 0 10 0.8 Andrew Turman .3 1 0 0 0 0 1 0.3 TEAM .7 -9 0 0 0 0 -9 -1.3 Brandon Cox .13 -177 0 0 0 0 -177 -13.6 Total .13 1927 2245 153 934 169 5428 417.5									
Cole Bennett .3 0 25 0 0 0 25 8.3 James Swinton .7 0 12 0 0 0 12 1.7 Jerraud Powers .13 0 0 10 0 0 10 0.8 Andrew Turman .3 1 0 0 0 0 1 0.3 TEAM .7 -9 0 0 0 0 -9 -1.3 Brandon Cox .13 -177 0 0 0 -177 -13.6 Total .13 1927 2245 153 934 169 5428 417.5									
James Swinton .7 0 12 0 0 0 12 1.7 Jerraud Powers .13 0 0 10 0 0 10 0.8 Andrew Turman .3 1 0 0 0 0 1 0.3 TEAM .7 -9 0 0 0 0 -9 -1.3 Brandon Cox .13 -177 0 0 0 -177 -13.6 Total .13 1927 2245 153 934 169 5428 417.5									
Jerraud Powers .13 0 0 10 0 0 10 0.8 Andrew Turman .3 1 0 0 0 0 1 0.3 TEAM .7 -9 0 0 0 0 -9 -1.3 Brandon Cox .13 -177 0 0 0 0 -177 -13.6 Total .13 1927 2245 153 934 169 5428 417.5									
Andrew Turman									
Brandon Cox 13 -177 0 0 0 0 -177 -13.6 Total	Andrew Turman3								
Total									
	Opponents13	1614	2186	177	237	134	4348	334.5	

E/EEX					Itten	mil				history
TOTAL OFFENCE		_	Diama	Durch	Dana	Tatal	۸.	/0		
TOTAL OFFENSE Brandon Cox			322	-177		Total 2021		/g/G 55.5		
Kenny Irons			198	893		893		81.2		
Brad Lester			104	510		510		42.5		
Ben Tate			54	392		392		43.6		
Tre Smith			22	107	0	107		8.2		
Carl Stewart			28	98		98		8.2		
Courtney Taylor			8	70		70		5.4		
Blake Field			9	0		47		9.4		
Will Herring Andrew Turman			1	42 1		42 1		3.2 0.3		
TEAM			4	-9		-9		-1.3		
Total			752	1927		4172	3	20.9		
Opponents			773	1614	2186	3800	2	92.3		
PUNTING		No	Yds		Long	TB	FC	120	Blkd	
Kody Bliss Total			2149 2149	45.7 45.7	71 71	8 8	4 4	13 13	0 0	
Opponents			2409	40.8	55	5	10	15	1	
DEFENSIVE	GP	UT	AT	Total	TFL	SAC	cĸ	INT	PBU	QBH
Will Herring	13	45	27	72	9.5-32	1.5-		2-16	2	3
Karibi Dede	12	30	29	59	2.0-3	1.0-	1	1-52	1	2
Aairon Savage	12	34	19	53	4.0-15	2.0-	13	1-0	2	1
Eric Brock	11	31	19	50			_	2-26	6	
Josh Thompson	13	25	19	44	4.5-13	1.0-	/			2
David Irons Sen'Derrick Marks	13 13	23 26	19 12	42 38	3.0-13 11.0-32	2 3.5-	12	2-0	12 2	1
Quentin Groves	13	26	11	37	12.0-68			:	2	7
Marquies Gunn	13	22	13	35	8.5-39	4.0 -			1	2
Merrill Johnson	13	20	15	35	3.0-17	1.0-				3
Jerraud Powers	13	20	6	26	1.0-2				4	
Patrick Lee	12	15	10	25	1.0-6			1-18	6	1
Jonathan Wilhite	10	20	4	24					5	:
Christopher Browder		12	11	23	6.0-25	2.0-				1
Tray Blackmon Antonio Coleman	6 13	14 14	4 4	18 18	2.5-7 1.0-3	0.5-	3			1 6
Pat Sims	13	9	7	16	5.0-29	3.0-	24	:	1	0
Patrick Trahan	13	11	3	14	1.0-3					:
Kevin Sears	7	4	9	13	0.5-0					
Tristan Davis	12	8	5	13	1.0-1					
Steve Gandy	10	2	10	12	0.5-1			·		
Zach Gilbert	13	9	3	12	1.0-3			1-57		
Lorenzo Ferguson Tez Doolittle	12 11	6 6	5 3	11 9	1.5-2			•	3	
Craig Stevens	3	3	3	6	1.0-1	•			•	
Courtney Harden	13	1	4	5						
Octavius Balkcom	3	1	3	4	0.5-2					
Jonathan Palmer	13	2	1	3						
Brant Haynie	13	2	1	3					1	
Alonzo Horton	11	1	2	3	0.5-2					
Tommy Trott	13	1	1	2						
Walter McFadden Pete Compton	11 13	2	1	2		•				
Chris Evans	8	1	1	2	•	•			•	1
Robert Dunn	13	i		1	•	•			•	
Carl Stewart	12	1		1						
Ben Grubbs	13	1		1						
Lee Guess	13	1		1						
Prechae Rodriguez	12	;	1	1						
Josh Hebert	13	1	;	1						
Jermarcus Ricks	6 13	1	1	1 1	0.5-2					
Rodgeriqus Smith TEAM	7	1	•	ı	•	•		•	•	1
Total	13	453	286	739	82-321	29-1	190	10-16	69 46	32
Opponents	13	469	332	801	75.0-314				34 31	24

Fumbles Recovered-Yds: Tray Blackmon (3-22), Jermarcus Ricks (1-31), Marquies Gunn (1-30), Patrick Lee (1-20), Will Herring (1-8), Jerraud Powers (1-8), Karibi Dede (2-5), Sen'Derrick Marks (3-0), Tristan Davis (1-0), Kevin Sears (1-0).

Fumbles Forced: Quentin Groves (3), Will Herring (2), Pat Sims (2), Brant Haynie (1), David Irons (1), Marquies Gunn (1), Patrick Lee (1), Sen'Derrick Marks (1), Aairon Savage (1), Jonathon Wilhite (1).

Blocked Kicks: Sen'Derrick Marks (1), Marquies Gunn (1), Jerraud Powers (1).

Safeties: TEAM (1)



2006 Scoring Drives/Miscellaneous Statistics

Scoring Drives

Plays \	/ards	ТОР	Qtr	Scoring Play
WASHINGT				
5 10 7 8 3 1 8	43 47 30 57 46 58 78 43	1:26 4:00 3:00 4:06 1:25 0:40 4:44 5:47	1 1 2 2 2 2 3 4 4	J. Vaughn 31-yard field goal J. Vaughn 44-yard field goal J. Vaughn 52-yard field goal J. Vaughn 30-yard field goal B. Lester 34-yard pass from Cox K. Irons 58-yard run B. Lester 12-yard run C. Stewart 1-yard run
MISSISSIPP				
6 2 9 5 13 4	34 1 35 48 79 -1	2:57 0:49 1:24 1:36 5:12 2:06	1 2 2 3 3 4	G. McKenzie 6-yard pass from Cox B. Lester 2-yard run J. Vaughn 55-yard field goal B. Lester 20-yard run R. Smith 20-yard pass from Cox J. Vaughn 22-yard field goal
LSU 12	75	6:43	3	B. Cox 1-yard run
11 3 5 9 5 3	60 11 54 71 63 49	5:45 0:16 2:32 4:53 2:09 1:04	1 2 3 3 4 4	B. Lester 2-yard run J. Vaughn 46-yard field goal B. Lester 4-yard run T. Smith 2-yard run B. Tate 42-yard run B. Tate 28-yard run
SOUTH CAP				
9 9 17 13	69 80 85 52	4:08 4:32 8:38 6:30	1 2 3 4	K. Irons 1-yard run T. Trott 9-yard pass from Cox J. Vaughn 24-yard field goal K. Irons 1-yard run
ARKANSAS 10 7	90 13	3:50 3:10	2 2	R. Smith 24-yard pass from Cox J. Vaughn 36-yard field goal
FLORIDA 13 - 11 9 - 4	85 - 50 55 - 6	6:00 5:16 3:40 - 2:26	1 2 2 2 3 4	J. Vaughn 22-yard field goal Team safety J. Vaughn 31-yard field goal J. Vaughn 34-yard field goal T. Smith 15-yard blocked punt return J. Vaughn 39-yard field goal
TULANE 9 5 2 2 10 11	74 68 15 22 87 84	3:22 2:02 1:02 0:16 4:49 5:20	1 2 2 2 2 3 4	B. Lester 2-yard run T. Trott 27-yard pass from Cox T. Smith 6-yard pass from Cox J. Vaughn 45-yard field goal C. Taylor 23-yard pass from Cox B. Tate 1-yard run
0LE MISS 15 4 7 10 11	69 41 38 51 49	7:46 2:14 3:05 4:31 4:35	1 3 3 4 4	R. Smith 13-yard pass from Cox B. Lester 6-yard run J. Vaughn 31-yard field goal J. Vaughn 20-yard field goal J. Vaughn 29-yard field goal
ARKANSAS 5 6 7 5 5	57 57 67 66 42 45	2:52 3:45 3:21 2:34 1:49	1 1 2 3 3	C. Taylor 13-yard pass from Cox J. Vaughn 21-yard field goal J. Vaughn 22-yard field goal C. Stewart 1-yard run C. Stewart 19-yard pass from Cox
GEORGIA 2 5	41 86	0:56 2:30	2 3	B. Lester 21-yard run R. Smith 34-yard pass from Cox
ALABAMA 4 1 4	27 8 54	2:17 0:11 1:22	2 2 3	B. Lester 12-yard run K. Irons 8-yard run P. Rodriguez 22-yard pass from Cox
NEBRASKA 2 4 10		0:59 1:48 2:53	1 2 3	C. Stewart 9-yard pass from Cox C. Stewart 1-yard run J. Vaughn 42-yard field goal

Average Scoring Drive: Plays: 7.0 Yards: 49.7 Time: 3:11

Miscellaneous Statistics

Average Time of Possession (by Quarter)

	<u>1</u>	<u>2</u>	<u>3</u>	<u>4</u>	<u>Total</u>
AUBURN	7:11	7:53	38:13	6:50	30:08
Opponent	7:48	7:06	6:46	8:09	29:51

Third Down Conversions (by Quarter)

	<u>1</u>	<u>2</u>	<u>3</u>	<u>4</u>	<u>Total</u>
AUBURN	12 of 35	17 of 41	24 of 43	10 of 37	63 of 156
Pct.	34.3	41.5	55.8	27.0	40.4
Opponents	21 of 41	15 of 44	11 of 36	17 of 45	64 of 166
Pct.	51.2	34.1	30.6	37.8	38.6

Third Down Conversions (by Yardage)

Yards to go	<u>1-3</u>	<u>4-6</u>	<u>7-10</u>	<u>11+</u>	<u>Total</u>
AUBURN	27 of 46	13 of 38	13 of 40	10 of 32	63 of 156
Pct.	58.7	34.2	32.5	31.3	40.4
Opponents	25 of 43	22 of 40	15 of 51	2 of 32	64 of 166
Pct.	58.1	55.0	29.4	6.3	38.6

Turnovers

Takeaways — 25, Giveaways — 20 Difference — Plus-5; Ratio — 1.3:1 Points Off TOs — AU 79, Opp. 20 Points Off TOs/Game — AU 6.1, Opp. 1.5

Kickoffs

Kickoffs — 66 Clark — 66 KO, 51 TB, 2 OB Touchbacks — 51 Out of Bounds — 2 Opp. Returns — 13 for 237 yards (18.2) On-side kicks — 1-for-1

Red Zone

AU TDs/Times in Red Zone: 25/45 (.556)
Scores (39): 25 TD, 14 FG
Non-Scores (5): 2 Missed FG, 1 Fumble, 2 INT,
1 Half
Opp. Scores/Times in Red Zone: 22/34 (.647)
Opp. TDs/Times in Red Zone: 14/34 (.412)
Scores (22): 14 TD, 8 FG
Non-Scores (12): 3 Fumbles, 2 Missed FG,
2 Interception, 4 Downs, 1 Half

AU Scores/Times in Red Zone: 39/45 (.867)



99

2006 Game-by-Game Statistics/Starting Lineups

Game	Score	First Downs Tot Ru-Pa-Pe	Rushing No-Yds-TD	Pa C-A-I	ssing Yds TD	Total Off. PI-Yds	Punts No-Avg	Fum. F/L	Penalties No-Yds	3rd Dns	Time of Poss
Washington State at Auburn	14	17 5-10-2	28-124-0	17-33-1	150 2	61-274	7-42.1	2/0	2-20	4-14	25:58
	40	21 12-8-1	44-293-3	11-19-0	191 1	63-484	2-49.0	0/0	3-40	3-12	34:02
at Mississippi State	0	11 7-4-0	33-79-0	12-25-1	82 0	58-161	8-38.9	3/2	4-48	5-15	29:34
Auburn	34	20 7-13-0	36-111-2	22-32-0	277 2	68-388	4-47.5	3/2	4-30	6-13	30:26
LSU	3	16 3-12-1	23-42-0	20-37-0	269 0	60-311	6-42.0	2/0	7-50	4-13	26:26
at Auburn	7	13 7-5-1	38-72-1	11-20-1	110 0	58-182	6-48.2	0/0	4-35	6-15	33:34
Buffalo	7	14 8-6-0	39-87-0	12-24-0	111 1	63-198	7-42.6	1/0	3-15	2-14	33:24
at Auburn	38	19 14-5-0	36-261-5	10-14-1	153 0	50-414	3-50.3	0/0	7-52	4-7	26:36
at South Carolina	17	24 11-12-1	34-109-0	21-35-1	240 2	69-349	1-49.0	1/1	5-31	6-13	30:20
Auburn	24	16 7-9-0	34-127-2	13-19-0	180 1	54-307	2-57.0	3/1	8-50	4-10	29:40
Arkansas	27	17 12-4-1	45-279-2	7-10-0	87 1	55-366	3-45.3	0/0	4-30	7-12	31:50
at Auburn	10	16 8-8-0	31-60-0	17-29-0	153 1	60-213	5-38.2	3/0	5-45	7-15	28:10
Florida	17	18 9-6-3	28-171-1	9-17-1	108 1	45-279	3-30.7	3/2	5-33	1-7	23:17
at Auburn	27	19 9-9-1	40-133-0	18-27-0	182 0	67-315	3-37.3	2/1	4-40	6-16	36:43
Tulane	13	18 6-11-1	27-106-0	20-39-1	283 1	66-389	4-38.0	3/2	6-45	10-18	29:41
at Auburn	38	19 10-8-1	41-220-2	16-19-0	212 3	60-432	2-55.0	1/1	4-35	11-15	30:19
at Ole Miss	17	15 5-6-4	28-86-1	9-17-2	170 1	45-256	3-41.0	0/0	2-30	2-7	22:08
Auburn	23	25 11-14-0	41-175-1	21-34-1	253 1	75-428	2-46.0	1/1	9-84	4-14	37:52
Arkansas State at Auburn	0	14 5-7-2	35-88-0	12-22-1	89 0	57-155	6-38.8	3/1	4-36	3-11	34:35
	27	16 7-8-1	28-148-1	12-22-3	251 2	50-399	2-45.5	2/1	7-57	4-9	25:25
Georgia	37	20 10-9-1	46-227-3	14-20-0	219 1	66-446	1-55.0	3/3	8-49	8-14	38:12
at Auburn	15	9 6-2-1	25-136-1	4-12-4	35 1	37-171	4-38.0	0/0	4-35	0-7	21:48
at Alabama	15	18 7-11-0	30-112-0	18-33-1	252 2	63-364	4-43.0	3/3	5-40	7-14	29:43
Aubum	22	14 8-5-1	40-124-2	6-14-0	137 1	54-261	6-50.2	1/1	7-47	4-11	30:17
vs. Nebraska	14	17 6-8-3	38-104-1	14-27-1	126 1	65-230	6-40.2	1/1	4-45	5-14	33:00
Auburn	17	12 5-6-1	35-67-1	10-21-0	111 1	56-178	6-43.0	2/2	6-45	4-12	27:00

2006 Starting Lineups Offense

	WR	TE	LT	LG	С	RG	RT	WR	QB	TB	FB
WASHINGTON ST.	R. Smith	Guess (WR)	Dunlap	Grubbs	Cope	Duckworth	Palmer	Taylor	Cox	K. Irons	Rodriguez (WR)
at Mississippi St.	R. Smith	Bennett	Dunlap	Grubbs	Cope	Duckworth	Palmer	Taylor	Cox	K. Irons	Smith
LSU	R. Smith	Bennett	Dunlap	Grubbs	Cope	Duckworth	Palmer	Taylor	Cox	K. Irons	Guess (WR)
BUFFALO	R. Smith	Trott	Dunlap	Grubbs	Cope	Duckworth	Palmer	Taylor	Cox	Lester	T. Smith
at South Carolina	R. Smith	Trott	Dunlap	Grubbs	Cope	Duckworth	Palmer	Taylor	Cox	K. Irons	T. Smith
ARKANSAS	R. Smith	Trott	Dunlap	Grubbs	Bosley	Duckworth	Palmer	McKenzie (TE)	Cox	K. Irons	Stewart
FLORIDA	R. Smith	Trott	Dunlap	Grubbs	Bosley	Duckworth	Palmer	Taylor	Cox	K. Irons	Stewart
TULANE	R. Smith	Trott	Dunlap	Grubbs	Bosley	Hart	Palmer	Taylor	Cox	Lester	McKenzie (TE)
at Ole Miss	R. Smith	Trott	Dunlap	Grubbs	Bosley	Duckworth	Palmer	Taylor	Cox	K. Irons	T. Smith
ARKANSAS STATE	R. Smith	Trott	Dunlap	Grubbs	Cope	Duckworth	Palmer	Taylor	Cox	K. Irons	Stewart
GEORGIA	R. Smith	Trott	Dunlap	Grubbs	Cope	Duckworth	Palmer	Taylor	Cox	T. Smith	Stewart
at Alabama	R. Smith	Trott	Dunlap	Grubbs	Cope	Duckworth	Palmer	Taylor	Cox	K. Irons	Stewart
vs. Nebraska	R. Smith	Trott	Dunlap	Grubbs	Cope	Duckworth	Palmer	Taylor	Cox	K. Irons	Stewart

					Defen	se					
	LE	NG	DT	RE	LB	LB	LB	CB	SS	FS	СВ
WASHINGTON ST.	Browder	Thompson	Marks	Groves	Dede	Herring	Gilbert (DB)	D. Irons	Brock	Savage	Wilhite
at Mississippi St.	Browder	Thompson	Marks	Groves	Dede	Herring	Gilbert (DB)	D. Irons	Brock	Savage	Wilhite
LSU	Gunn	Thompson	Marks	Groves	Dede	Herring	Johnson	D. Irons	Brock	Savage	Wilhite
BUFFALO	Gunn	Thompson	Marks	Groves	Gandy	Herring	Johnson	D. Irons	Brock	Savage	Lee
at South Carolina	Gunn	Thompson	Marks	Groves	Dede	Herring	Johnson	D. Irons	Brock	Savage	Lee
ARKANSAS	Gunn	Thompson	Marks	Groves	Dede	Herring	Johnson	D. Irons	Brock	Savage	Wilhite
FLORIDA	Gunn	Thompson	Marks	Groves	Dede	Herring	Lee (DB)	D. Irons	Brock	Savage	Wilhite
TULANE	Gunn	Thompson	Marks	Groves	Dede	Herring	Blackmon	D. Irons	Brock	Davis	Wilhite
at Ole Miss	Gunn	Thompson	Marks	Groves	Dede	Herring	Johnson	D. Irons	Brock	Savage	Wilhite
ARKANSAS STATE	Browder	Thompson	Marks	Groves	Dede	Herring	Blackmon	D. Irons	Brock	Ferguson	Wilhite
GEORGIA	Gunn	Thompson	Marks	Groves	Dede	Herring	Blackmon	D. Irons	Ferguson	Savage	Wilhite
at Alabama	Gunn	Thompson	Marks	Groves	Dede	Herring	Blackmon	D. Irons	Davis	Savage	Wilhite
vs. Nebraska	Gunn	Thompson	Marks	Groves	Dede	Herring	Johnson	D. Irons	Brock	Savage	Lee



2006 Game-by-Game Individual Statistics

			R	ushing				
NoYds, TD	#12 Cox	#23 Irons		#22 Smith	#32 Stewart	#44 Tate		
WASHINGTON STATE	5-3, 0	20-183, 1	6-37, 1	7-19, 0	4-10, 1	0-0, 0		
at Mississippi State	2-(-4), 0	21-69, 0	5-40, 2	1-(-2), 0	3-7, 0	4-1, 0		
LSU	8-(-17), 1	25-70, 0	2-0, 0	0-0, 0	2-8, 0	DNP		
BUFFALO	1-(-4), 0	DNP	18-83, 2	8-57, 1	2-11, 0	7-114, 2		
at South Carolina	4-(-13), 0	24-117, 2	2 0-0, 0	0-0, 0	3-22, 0	DNP		
ARKANSAS	9-(-34), 0	15-75, 0		1-(-11), 0	1-4, 0	DNP		
FLORIDA	7-(-35), 0	13-67, 0	17-94, 0	0-0, 0	3-7, 0	DNP		
TULANE	2-(-1), 0	DNP	6-23, 1	5-44, 0	DNP	26-156, 1		
at Ole Miss	0-0, 0	23-106, 0		0-0, 0	3-13, 0	0-0, 0		
ARKANSAS STATE	2-(-10), 0	1-0, 0	12-62, 0	0-0, 0	2-3, 1	11-93, 0		
GEORGIA	4-(-19), 0	10-49, 0		0-0, 0	2-10, 0	2-5, 0		
at Alabama	2-(-11), 0	19-85, 1		0-0, 0	1-2, 0	0-0, 0		
vs. Nebraska	5-(-32), 0	24-72, 0	DNP	0-0, 0	1-1, 1	4-23, 0		
			Re	ceiving				
NoYds, TD	#87 Bennett	#3 Duni		#83 McKenzie	#15 Rodriquez	#80 Smith	#86 Taylor	
WASHINGTON STATE	0-0, 0	0-0, 0	1-9, 0	0-0, 0	1-10, 0	2-47, 0	3-51, 0	
at Mississippi State	1-18, 0	0-0, 0	1-8, 0	4-42, 1	1-9, 0	2-85, 1	9-103, 0	
LSU	1-7, 0	1-14, 0	0-0, 0	1-13, 0	2-16, 0	1-17, 0	3-22, 0	
BUFFALO	DNP	0-0, 0	0-0, 0	1-4, 0	DNP	1-14, 0	3-48, 0	
at South Carolina	DNP	1-8, 0	1-12, 0	1-25, 0	1-15, 0	2-37, 0	2-43, 0	
ARKANSAS	DNP	0-0, 0	0-0, 0	2-21, 0	0-0, 0	4-64, 1	5-33, 0	
FLORIDA	DNP	1-14, 0	0-0, 0	0-0, 0	3-26, 0	3-33, 0	5-37, 0	
TULANE	DNP	0-0, 0	1-22, 0	2-11, 0	2-27, 0	2-4, 0	5-63, 1	
at Ole Miss	DNP	2-16, 0	1-25, 0	1-9, 0	1-8, 0	4-46, 1	8-108, 0	
ARKANSAS STATE	DNP	0-0, 0	1-38, 0	0-0, 0	1-17, 0	1-16, 0	4-116, 1	
GEORGIA	DNP	0-0, 0	0-0, 0	0-0, 0	0-0, 0	1-34, 1	1-10, 0	
at Alabama	DNP	0-0, 0	0-0, 0	0-0, 0	1-22, 1	3-55, 0	0-0, 0	
vs. Nebraska	DNP	0-0, 0	0-0, 0	1-12, 0	1-18, 0	0-0, 0	6-70, 0	
NoYds, TD	#5 Trott	#23 Iron	s #1 Lester	#32 Stewart				
WASHINGTON STATE	0-0, 0	3-40, 0	1-34, 1	0-0, 0				
at Mississippi State	0-0, 0	1-(-4), 0	1-12, 0	0-0, 0				
LSU	1-2, 0	0-0, 0	0-0, 0	1-19, 0				
BUFFALO	0-0, 0	DNP	0-0, 0	1-54, 0				
at South Carolina	3-31, 1	1-2, 0	0-0, 0	0-0, 0				
ARKANSAS	2-(-1), 0	2-21, 0	1-2, 0	1-13, 0				
FLORIDA	1-14, 0	2-17, 0	1-9, 0	1-24, 0				
TULANE	1-27, 1	DNP	1-36, 0	DNP				
at Ole Miss	2-21, 0	0-0, 0	0-0, 0	1-23, 0				
ARKANSAS STATE	0-0, 0	0-0, 0	0-0, 0	3-41, 1				
GEORGIA	0-0, 0	0-0, 0	1-(-6), 0	1-(-3), 0				
at Alabama	0-0, 0	0-0, 0	0-0, 0	2-60, 0				
vs. Nebraska	0-0, 0	1-2, 0	DNP	1-9, 1				
	Passing		F	ield Goals		Pu	inting	
C-A-Yds-Int, TD	#12 Cox	#16 Field	Made, (Missed)		#37 Vaughn	NoAvg, In 20	-3	#30 Bliss
WASHINGTON ST.	11-18-191-0, 1	DNP	WASHINGTON ST.	31, 44	, 52, 30, (36)	WASHINGTON ST.		2-49.0, 1
at Mississippi State	18-27-249-0, 2	4-4-28-0, 0	at Mississippi State		55, 22	at Mississippi State		4-47.5, 2
LSU	11-20-110-1, 0	DNP	LSU		(26)	LSU		6-48.2, 2
BUFFALO	6-10-134-1, 0	4-4-19-0, 0	BUFFALO		46	BUFFALO		3-50.3, 0
at South Carolina	13-19-180-0, 1	DNP	at South Carolina		24	at SOUTH CAROLINA		2-57.0, 0
ARKANSAS	17-29-153-0, 1	DNP	ARKANSAS		36	ARKANSAS		5-38.2, 0
FLORIDA	18-27-182-0, 0	DNP	FLORIDA	22, 31	, 34, (45), 39	FLORIDA		3-37.3, 1
TULANE	16-19-212-0, 3	0-0-0-0, 0	TULANE		45	TULANE		2-55.0, 1
	-, -		at Ola Mice		31 20 20	at Ola Miaa		2 46 0 0



at Ole Miss

GEORGIA

at Alabama

vs. Nebraska

ARKANSAS ST.

31, 20, 29

21, 22

(53)

at Ole Miss

GEORGIA

at Alabama

vs. Nebraska

ARKANSAS ST.

at Ole Miss

GEORGIA

at Alabama

vs. Nebraska

ARKANSAS ST.

DNP

0-0-0-1, 0

0-0-0-0, 0

DNP

DNP

21-34-253-1, 1

12-21-251-2, 2

4-12-35-4, 1

6-14-137-0, 1

10-21, 111-0, 1

2-46.0, 0

2-45.5, 2

4-38.0, 0

6-50.2, 3

6-43.0, 1

2006 Game-by-Game Individual Statistics

			Defen	sive Lineme	n		
Solo+Ast=Total	#92 Browder	#52 Coleman	#54 Groves	#48 Gunn	#94 Marks	#95 Sims	#97 Thompson
WASHINGTON STATE	1+0=1	3+0=3	1+0=1	0+1=1	2+1=3	1+2=3	1+1=2
at Mississippi State	2+0=2	1+0=1	1+1=2	0+1=1	3+0=3	1+2=3	2+0=2
LSU	1+1=2	0+0=0	1+1=2	3+1=4	1+1=2	0+1=1	3+2-5
BUFFALO	0+0=0	0+1=1	0+1=1	3+2=5	2+1=3	1+0=1	0+2=2
at South Carolina	2+3=5	0+1=1	5+1=6	3+1=4	3+0=3	1+0=1	2+4=6
ARKANSAS	1+1=2	0+0=0	1+2=3	3+0=3	2+1=3	0+0=0	0+4=4
FLORIDA	1+0=0	1+1=2	4+0=4	0+1=1	2+1=3	1+0=1	2+1=3
TULANE	0+0=0	0+0=0	3+0=3	3+0=3	2+0=2	0+0=0	1+0=1
at Ole Miss	0+2=2	0+1=1	3+2=5	1+2=3	1+1=2	0+0=0	3+3=6
ARKANSAS STATE	1+1=2	2+0=2	1+0=1	2+0=2	0+0=0	1+2=3	2+0=2
GEORGIA	0+1=1	2+0=2	2+0=2	3+2=5	2+2=4	0+0=0	4+0=4
at Alabama	0+1=1	2+0=2	4+3=7	0+1=1	3+2=5	0+0=0	0+1=1
vs. Nebraska	3+1=4	3+0=3	0+0=0	1+1=2	3+2=5	3+0=3	5+1=6
			Lin	iebackers			
Solo+Ast=Total	#10 Blackmon	#21 Dede	#26 Gandy	#35 Herring	#55 Johnson	#40 Sears	#46 Stevens
WASHINGTON STATE	DNP	6+2=8	DNP	3+0=3	3+1=4	DNP	0+0=0
at Mississippi State	DNP	4+2=6	DNP	2+2=4	4+1=5	DNP	3+2=5
LSU	DNP	2+2=4	DNP	3+3=6	3+2=5	DNP	0+1=1
BUFFALO	DNP	DNP	1+4=5	4+3=7	4+3=7	0+1=1	DNP
at South Carolina	DNP	2+0=2	0+0=0	5+2=7	1+1=2	0+0=0	DNP
ARKANSAS	DNP	5+4=9	0+2=2	3+3=6	0+0=0	1+1=2	DNP
FLORIDA	0+0=0	1+2=3	0+0=0	2+2=4	0+0=0	0+1=1	DNP
TULANE	1+0=1	2+3=5	0+0=0	4+1=5	0+2=2	1=1=2	DNP
at Ole Miss	4+1=5	3+1=4	0+0=0	2+1=3	0+1=1	DNP	DNP
ARKANSAS STATE	2+0=2	1+1=2	1+3=4	1+2=3	2+4=6	DNP	DNP
GEORGIA	3+1=4	3+2=5	0+0=0	5+4=9	0+0=0	1+1=2	DNP
at Alabama	4+2=6	0+8=8	0+0=0	5+3=8	0+0=0	1+4=5	DNP
vs. Nebraska	DNP	1+2=3	0+1=1	7+0=7	3+0=3	DNP	DNP
			Defe	nsive Backs			
Solo+Ast=Total	#33 Brock	#9 Davis	#38 Gilbert	#4 Irons	#20 Lee	#2 Savage	#24 Wilhite
WASHINGTON STATE	2+1=3	1+1=2	2+1=3	1+1=2	2+1=3	3+1=4	1+0=1
at Mississippi State	1+1=2	4+0=4	1+0=1	2+0=2	2+1=3	0+0=0	2+0=2
LSU	3+2=5	0+0=0	1+1=2	3+0=3	DNP	2+1=3	1+0=1
BUFFALO	1+4=5	0+0=0	1+0=1	3+3=6	2+3=5	3+2=5	DNP
at South Carolina	2+2=4	0+0=0	2+0=2	6+4=10	1+2=3	2+2=4	DNP
ARKANSAS	7+4=11	0+0=0	0+0=0	1+2=3	0+0=0	6+5=11	1+0=1
FLORIDA	5+0=5	0+0=0	0+0=0	1+0=1	3+0=3	2+2=4	2+1=3
TULANE	3+1=4	3+0=3	2+1=3	2+0=2	2+0=2	DNP	1+1=2
at Ole Miss	3+2=5	0+0=0	0+0=0	1+0=1	0+1=1	3+3=6	3+0=3
ARKANSAS STATE	0+1=1	DNP	0+0=0	0+1=1	0+1=1	1+0=1	2+0=2
GEORGIA	DNP	0+0=0	0+0=0	2+4=6	1+0=1	7+1=8	2+1=3
at Alabama	DNP	0+4=4	0+0=0	0+2=2	1+0=1	1+1=2	5+1=6
vs. Nebraska	4+1=5	0+0=0	0+0=0	1+2=3	1+1=2	4+1=5	DNP
				Others			
Solo+Ast=Total	#99 Doolittle	#14 Ferguson	#56 Harden	#36 Haynie	#6 McFadden	#8 Powers	#42 Trahan
WASHINGTON STATE	0+0=0	0+0=0	0+0=0	1+0=1	0+0=0	1+0=1	1+0=1
at Mississippi State	1+2=3	2+0=2	0+0=0	0+0=0	1+0=1	1+0=1	0+0=0
LSU	DNP	0+0=0	0+2=2	0+0=0	0+0=0	4+0=4	0+0=0
BUFFALO	0+1=1	0+0=0	1+1=2	0+0=0	1+0=1	0+1=1	1+0=1
at South Carolina	DNP	0+0=0	0+0=0	0+0=0	0+0=0	3+1=4	1+0=1
ARKANSAS	1+0=1	0+0=0	0+0=0	0+0=0	0+0=0	0+0=0	0+1=1
FLORIDA	0+0=0	0+0=0	0+1=1	0+0=0	DNP	1+0=1	0+0=0
TULANE	1+0=1	2+1=3	0+0=0	0+0=0	0+0=0	3+1=4	0+0=0
at Ole Miss	0+0=0	0+0=0	0+0=0	0+1=1	0+0=0	1+0=1	0+0=0
ARKANSAS STATE	2+0=2	2+3=5	0+0=0	1+0=1	0+0=0	2+0=2	4+1=5
GEORGIA	1+0=1	0+1=1	0+0=0	0+0=0	0+0=0	1+2=3	0+0=0
at Alabama	0+0=0	0+0=0	0+0=0	0+0=0	0+0=0	3+0=3	1+1=2
vs. Nebraska	0+0=0	DNP	0+0=0	0+0=0	0+0=0	0+1=1	3+0=3
	- 0 0		- • •				- • •



2006 Superlatives

	1		6 1.0
Auburn Team S	ouperlatives	Opponent Tec	am Superlatives
Low		Low	
First Downs			
Low	9 vs. Georgia (11/11)	First Downs	, , ,
Rushing Plays	44 vs. Washington State (9/2)	Low	
Low		Low	
Net Rushing Yards		Net Rushing Yards	
Passes Attempted	` /	Low	42 by LSU (9/16)
Low		Passes Attempted	
Passes Completed	22 at Mississippi State (9/9)	Low	
Low		Passes Completed	
Had Intercepted		Had Intercepted	
Low		Low	
Net Passing Yards			
Low		Net Passing Yards	
Total Offensive Plays		Low	
Low		Low	
Total Net Offense			45 by Ole Miss (10/28)
Low		Total Net Offense	
Fumbles		Low	
Low	` '	Fumbles	
		Low	, , ,
Fumbles Lost	2 at Mississippi State (9/9)		
······		Fumbles Lost	
Low		1	
Donaltica	0 (/	Low	
Penalties	` ,	Penalties	
Penalty Yards			2 by Washington State (9/2)
Low			
		Penalty Yards	• • •
Auburn Individuo	ıl Superlatives	Low	15 by Buffalo (9/23)
Rushing Attempts	by Kenny Irons at South Carolina (9/28)	Oppoport Indiv	idual Cuporlativos
Net Rushing Yards		Rushing Attempts	idual Superlatives
Rushing TDs2		Net Rushing Yards	by Darren McFadden of Arkansas (10/7)
Pass Attempts34	last by Kenny Irons at S. Carolina (9/28)	Rushing TDs	
Pass Completions		Pass Attempts39	by Lester Ricard of Tulane (10/21)
Had Intercepted		Pass Completions21	by Syvelle Newton of South Carolina (9/28)
Net Passing Yards253	by Brandon Cox at Ole Miss (10/28)	Had Intercepted	
Passing TDs		Passing TDs 2	by Syvelle Newton of South Carolina (9/28)
Receptions			by John Parker Wilson of Alabama (11/18)
Receiving Yards		Receptions	by Preston Brown of Tulane (10/21)
Punts		Receiving Yards	by Preston Brown of Tulane (10/21)
		TD Receptions	by Blake McAdams of Mississippi St. (9/9)
Punt Average	, , ,	Punt Average	
Punts Inside 203		Punts Inside 20	
Punt Returns			
Punt Return Yards			by Derek Pegues of Mississippi State (9/9)
Kickoff Returns	` ' '	Dunt Datum Varia	
Kickoff Return Yards	• • • • • • • • • • • • • • • • • • • •	Funt Return Yards	by Derek Pegues of Mississippi State (9/9)
FG Attempts		Kickon Returns	
		Kickoff Return Yards	
FG Made4		FG Attempts2	
4	, , ,		
Interceptions		FG Made2	
Interception Yards57		Interceptions	by Ross Thevenot of Tulane (10/21)
interception rards	by Zach Gilbert vs. Tulane (10/21)	Interception Yards	
Auburn Individu	al Lona Plavs	_	
Rushing58	by Kenny Irons vs. Washington St. (9/2)	Opponent Indi	vidual Long Plays
Passing		Rushing	by Darren McFadden of Arkansas (10/7)
Receiving	by Rod Smith vs. Mississippi State (9/9)	Passing	
Field Goal	by John Vaughn vs. Mississippi St. (9/9)	Receiving	
Punt		Punt55	
Punt Return		Punt Return22	
Kickoff Return		Kickoff Return	by Derrell Hutsona of Washington St. (9/2)
interception return	by Zaori Olibor vs. Tulane (10/21)	Interception Return	by Kendrick Hawkins of Buffalo (9/23)



Individual Records

All-Purpose

ALL-PURPOSE

Game — 307, Curtis Kuykendall vs. Miami (11/24/44)

Season —1859, Bo Jackson (1985)

Career — 5596, James Brooks (1977-80)

Games Played/Started

MOST GAMES PLAYED

Career — 54, Tre Smith (2002-06)

MOST GAMES STARTED

Career — 49, Will Herring (2003-06)

MOST CONSECUTIVE GAMES STARTED

Career - 49, Will Herring (2003-06)

Interceptions

INTERCEPTIONS

Game — 4, Junior Rosegreen vs. Tennessee (10/2/04) [0 yards]

Season — 9, Buddy McClinton (1969)

Career —18, Buddy McClinton (1967-69)

INTERCEPTIONS YARDS

Game — 108, David Langner vs. UT-Chattanooga (9/18/71) [2 int, 1 TD]

Season —169, Chris Shelling (1993) [4 int]

Career — 287, David Langner (1971-73) [12 int, 1 TD]

INTERCEPTION YARDS PER RETURN

Game (Min. 2 int.) —54.0, David Langner vs. UT-Chattan. (9/18/71) [2 for 108 yds]

Season (Min. 4 int.) —42.5, Chris Shelling (1993) [4 for 169 yards]

Career (Min. 6 int.) —29.1, Fob James (1952-55) [7 for 204 yards]

INTERCEPTION RETURNS FOR TOUCHDOWN

 $Game \, - \, \, 1,44 \, times \, [Last: Carlos \, Rogers \, vs. \, Louisiana \, Tech \, (10/9/04)]$

Season —2, Ken Alvis (1994); Brian Robinson (1993)

Career — 3, Brian Robinson (1992-94)

LONGEST INTERCEPTION RETURN

Game — 98, John Liptak vs. Georgia (11/15/47)

Game (Since 1950) —96, Calvin Jackson vs. Florida (10/16/93)

Kickoff Returns

MOST KICKOFF RETURNS

Game — 6, Robert Beaird vs. Alabama (11/27/65) [155 yards]

6, Carnell Williams vs. Louisiana Tech (10/20/01) [150 yards]

Season —28, Tristan Davis (2006) [756 yards]

Career — 74, Thomas Bailey (1991-94) [1521 yards]

MOST KICKOFF RETURN YARDS GAINED

Game — 155, Robert Beaird vs. Alabama (11/27/65) [6 returns]

Season — 756, Tristan Davis (2006) [28 returns]

Career — 1726, James Brooks (1977-80) [68 returns]

HIGHEST YARDS-PER-RETURN AVERAGE

Game (Min. 3 ret.) — 46.3, Tim Carter vs. LSU (9./16/00) [3 for 139 yards]

Season (Min. 10 ret.) —28.1, Rick Neel (1975) [17 for 478 yards]

Season (Min. 20 ret.) —27.5, James Brooks (1979) [21 for 577]

Career (Min. 25 ret.) —27.0, Tristan Davis (2005-06) [28 for 756 yds.]

MOST TOUCHDOWNS

Game — 1, 11 times [Last: Brad Lester vs. Ball State (9/17/05)]

Season —1, 11 times [Last: Brad Lester (2005)]

Career -1, 11 times [Last: Brad Lester (2005)]

LONGEST KICKOFF RETURN

Game — 110, Lewis Hardage vs. Georgia Tech (11/7/08)

Modern Era — 100, Tim Carter vs. LSU (9/16/00)

100, Sam Dejarnette vs. Mississippi State (10/25/80)

100, Jimmy Burson vs. UT-Chattanooga (10/8/60)

100, Bobby Duke vs. Mississippi State (10/10/53



Tim Carter

Punt Returns

MOST PUNT RETURNS

Game — 9, Bobby Jordan vs. Clemson (11/22/52) [52 yards]

Season —42, Thomas Bailey (1991) [591 yards]

Career —125, Thomas Bailey (1991-94) [1170 yards]

MOST PUNT RETURN YARDS GAINED

Game — 173, Mike Fuller vs. UT-Chattanooga (9/21/74) [3 returns]

Season —528, Thomas Bailey (1991) [42 returns]

Career —1170, Thomas Bailey (1991-94) [125 returns]

HIGHEST YARDS-PER-RETURN AVERAGE

Game (Min. 3 ret) — 57.7, Mike Fuller vs. UT-Chattanooga (9/21/74) [3 for 173 yds]

Season (Min. 10 ret) — 19.1, Mike Fuller (1973) [20 for 381 yards]

Season (Min. 25 ret) — 16.7, Mike Fuller (1974) [30 for 502 yards]

Career (Min. 25 ret) — 17.6, Mike Fuller (1972-74) [50 for 883 yards]

Career (Min. 55 ret) — 9.4, Thomas Bailey (1991-94) [125 for 1170 yards]

MOST TOUCHDOWNS

Game — 2, Mike Fuller vs. UT-Chattanooga (9/21/74);

2, David Langner vs. Alabama (12/2/72)

Season —3, Mike Fuller (1974)

Career -3, Mike Fuller (1972-74)

LONGEST PUNT RETURN

Game — 95, Bobby Freeman vs. Georgia (11/14/53)



Individual Records

Passing

MOST ATTEMPTS

Game — 58, Stan White vs. Tennessee (9/29/90)

Season — 403, Dameyune Craig (1997)

Career — 1231, Stan White (1990-93)

MOST COMPLETIONS

Game — 34, Patrick Nix vs. Arkansas (10/28/95) [52 att.]

Season — 216, Dameyune Craig (1997) [403 att.]

Career — 659, Stan White (1990-93) [1231 att.]

MOST CONSECUTIVE COMPLETIONS

Game — 16, Stan White vs. New Mexico St. (1993)

HIGHEST COMPLETION PERCENTAGE

Game (Min. 10 att.) — 92.3, Jason Campbell vs. W. Kentucky (9/27/03) [12-of-13]

Game (Min. 15 att.) — 89.5, Jason Campbell vs. Arkansas (10/16/04) [17-of-19]

Game (Min. 20 att.) — 81.8, Jason Campbell vs. Georgia (11/13/04) [18-of-22]

Season (Min. 50 att.) — 70.7, Ben Leard (1999) [111-of-157]

Season (Min. 100 att.) — 70.7, Ben Leard (1999) [111-of-157]

Career (Min. 150 att.) — .646, Jason Campbell (2001-04) [552-of-854]

Career (Min. 300 att.) — .646, Jason Campbell (2001-04) [552-of-854]

MOST YARDS GAINED

Game — 416, Ben Leard vs. Georgia (11/13/99)

Season — 3277, Dameyune Craig (1997)

Career — 8016, Stan White (1990-93)

MOST TOUCHDOWNS THROWN

Game — 5, Daniel Cobb vs. Louisiana Tech (10/20/01)

Season — 20, Jason Campbell (2004); Pat Sullivan (1971)

Career — 53, Pat Sullivan (1969-71)

MOST CONSECUTIVE GAMES THROWING A TD

Season — 8, Dameyune Craig (1997)

Career — 13, Dameyune Craig (1996-97)

MOST INTERCEPTIONS THROWN

Game — 7, Alex Bowden vs. Alabama (11/27/65)

6, Allan Parks vs. Georgia (11/17/51)

5, Pat Sullivan vs. Tennessee (9/27/69)

5, Loran Carter vs. Alabama (11/30/68)

Season — 21, Loran Carter (1968)

Career — 52, Stan White (1990-93)

MOST CONSECUTIVE ATTEMPTS WITHOUT AN INTERCEPTION

Game — 51, Patrick Nix vs. Florida (10/15/94)

Season — 156, Ben Leard (1999)

MOST 300-YARD GAMES

Season — 5, Pat Sullivan (1970)

Career — 6, Dameyune Craig (1994-97)

MOST 200-YARD GAMES

Season — 12, Dameyune Craig (1997)

Career — 21, Pat Sullivan (1969-71)

LONGEST PASS COMPLETION

Game — 87, Jason Campbell to Silas Daniels vs. Louisiana Tech (10/9/04)



Jason Campbell

Punting

MOST PUNTS

Game — 15, Connie Frederick vs. Clemson (10/12/68) [486 yards]

Season — 92, Dick McGowen (1939) [3,883 yards]

Career — 244, Lewis Colbert (1982-85) [10,179 yards]

MOST PUNTING YARDS

Game — 508, Jon Kilgore vs. Tennessee (9/26/64) [11 punts]

Season — 3883, Dick McGowen (1939) [92 punts]

Career — 10,179, Lewis Colbert (1982-85) [244 punts]

HIGHEST YARDS-PER-PUNT AVERAGE

 $\label{eq:Game of Game of Game of Game of Game of Game of Games of Games$

Game (Min. 10 punts) — 46.2, Jon Kilgore vs. Tennessee (9/26/64) [11 for 508 yds]

Season (Min. 30 punts) — 46.9, Terry Daniel (1993) [51 for 2393 yards]

Career (Min. 100 punts) — 44.5, Terry Daniel (1992-94) [169 for 7522 yards]

LONGEST PUNT

Game — 87, Rufus Deal vs. Georgia Tech (10/28/39) [In the air]

Receiving

MOST RECEPTIONS

Game — 17, Willie Gosha vs. Arkansas (10/28/95)

Season - 58, Willie Gosha (1995)

58, Frank Sanders (1994

Career — 153, Courtney Taylor (2003-06)

MOST YARDS GAINED

Game — 263, Alexander Wright vs. Pacific (9/9/89)

Season — 1068, Ronney Daniels (1999)

Career — 2507, Terry Beasley (1969-71)

HIGHEST YARDS-PER-CATCH AVERAGE

Game (Min. 5 rec.) — 52.6, Alexander Wright vs. Pacific (9/9/89) [5 for 263]

Game (Min. 10 rec.) — 14.3, Ronney Daniels vs. C. Florida (11/6/99) [10-143]

Season (Min. 25 rec.) — 24.9, Freddy Weygand (1984) [32 for 797]

Season (Min. 50 rec.) — 20.2, Terry Beasley (1970) [52 for 1051]

Career (Min. 50 rec.) — 23.6, Alexander Wright (1986-89) [56 for 1320]

Career (Min. 100 rec.) — 17.8, Terry Beasley (1969-71) [141 for 2507]



Individual Records

MOST TOUCHDOWN RECEPTIONS

Game — 4, Alexander Wright vs. Pacific (9/9/89)

Season — 12, Terry Beasley (1971)

Career — 29, Terry Beasley (1969-71)

MOST CONSECUTIVE GAMES WITH A TD RECEPTION

Season — 8, Terry Beasley (1971)

MOST 100-YARD GAMES

Season — 6, Terry Beasley (1971)

Career — 12, Terry Beasley (1969-71)

Return Yards

MOST KICK RETURNS

Season —66, Thomas Bailey (1991) [42 PR & 24 KOR]

Career —199#, Thomas Bailey (1991-94) [125 PR & 74 KOR]

MOST RETURN YARDS GAINED

Season —1119, Thomas Bailey (1991) [528 PR & 591 KOR]

Career —2690, Thomas Bailey (1991-94) [1170 PR & 1520 KOR]

-- NCAA Record

Rushing

ATTEMPTS

Game — 41, Carnell Williams vs. Georgia (11/10/01)

Season — 324, Rudi Johnson (2000)

Career — 741, Carnell Williams (2001-04)

NET YARDS GAINED

Game — 307, Curtis Kuykendall vs. Miami (11/24/44)

Season —1786, Bo Jackson (1985)

Career — 4303, Bo Jackson (1983-85)

MOST YARDS GAINED, QUARTERBACK

Game — 222, Travis Tidwell vs. Furman (10/5/46)

Season — 1006, Jimmy Sidle (1963)

Career — 1884, Phil Gargis (1973-76)

MOST NET YARDS GAINED, FRESHMAN

Game — 222, Travis Tidwell vs. Furman(10/5/46)

Season — 829, Bo Jackson (1982)

HIGHEST YARDS-PER-RUSH AVERAGE

Game (Min. 5 att.) — 20.7, Brent Fullwood vs. Vanderbilt (10/11/86) [7 for 145 yds]

20.7, Dave Middleton vs. UT- Chattanooga (9/25/54) [7 for 145 yards]

Game (Min. 10 att.) — 15.7, Brent Fullwood vs. Southwestern Louisiana (9/7/85) [11 for 173 yards]

Game (Min. 15 att.) — 13.4, Bobby Hunt vs. Mississippi State (11/7/59)

[16 for 214 yards]

Game (Min. 25 att.) — 9.3, Curtis Kuykendall vs.Miami (11/24/44)

[33 for 307 yards]

Season (Min. 75 att.) — 8.4, Tommy Lorino (1956) [82 for 692 yards]

Season (Min. 125 att.) — 8.3, Brent Fullwood (1986) [167 for 1391 yds]

Season (Min. 200 att.) — 6.4, Bo Jackson (1985) [278 for 1786 yards]

Career (Min. 225 att.) — 7.2, Brent Fullwood (1983-86) [390 for 2789 yards]

HIGHEST YARDS-PER-GAME AVERAGE

Season — 162.4, Bo Jackson (1985) [1786 in 11 games]

Career (Min. 300 att.) — 113.2, Bo Jackson (1982-85) [4304 in 38 games]

MOST RUSHING TOUCHDOWNS

Game — 6, Carnell Williams vs. Mississippi State (10/18/03)

Season — 17, Carnell Williams (2003); Bo Jackson (1985)

Career — 45, Carnell Williams (2001-04)

MOST 100-YARD GAMES

Season — 10, Rudi Johnson (2000)

Career — 21, Bo Jackson (1982-85)

MOST 100-YARD GAMES, QUARTERBACK

Season — 4, Jimmy Sidle (1963)


Career — 5, Jimmy Sidle (1962-64)

MOST CONSECUTIVE 100-YARD GAMES


Season — 7, Joe Cribbs (1978) [Final 7 games of 1978]



Bo Jackson



Rudi Johnson



Carnell Williams



Individual Records

Scoring

MOST POINTS SCORED

Game — 36, Carnell Williams vs. Mississippi State (6 TD) [10/18/03]

Season —102, Bo Jackson (1985) [17 TD]; Stephen Davis (1995) [17 TD]; Carnell Williams (2003) [17 TD]

Career — 312, John Vaughn (2003-06) [50 FG & 162 PAT}

MOST POINTS SCORED BY A KICKER

Game — 18, Al Del Greco vs. Kentucky (10/9/82) [6 FG]

Season — 94, John Vaughn (2006) [20 FG & 34 PAT]

Career — 312, John Vaughn (2003-06) [50 FG & 162 PAT}



John Vaughn

MOST TOUCHDOWNS SCORED

Game — 6, Carnell Williams vs. Miss. State [10/18/03]

Season —17, Carnell Williams (2003); Stephen Davis (1995); Bo Jackson (1985)

Career — 46, Carnell Williams (2001-04)

MOST FIELD GOALS MADE

Game — 6, Al Del Greco vs. Kentucky (10/9/82)

Season — 22, Scott Etheridge (1992)

Career — 50, John Vaughn (2003-2006)

MOST FIELD GOALS ATTEMPTED

Season — 28, Scott Etheridge (1992)

Career — 74, Damon Duval (1999-2002)

HIGHEST FIELD GOAL PERCENTAGE

Season — 86.7, Matt Hawkins (1995) [13-of-15]

Career (Min. 20 Att.) — 79.1, Scott Etheridge (1992-93) [34-of-43]

LONGEST FIELD GOAL MADE

Game — 57, Philip Yost vs. Western Kentucky (9/27/03)

57, Neil O'Donoghue vs. Tennessee (9/25/76)

MOST PAT KICKS MADE

Game — 9, Gardner Jett vs. Florida (10/31/70);

9, Philip Yost vs. UL-Monroe (11/1/03);

9, John Vaughn vs. Ball State (9/17/05)

Season — 51, John Vaughn (2004)

Career — 162, John Vaughn (2003-06)

HIGHEST PAT PERCENTAGE

Season — 1.000, 18 times [Last: John Vaughn (2006) [34-34]] Career (Min. 20 Att.) — 1.000, Damon Duval (1999-02) [125-125]

MOST CONSECUTIVE PATS MADE

One Season — 50, John Vaughn (2005

Two Seasons — 84, John Vaughn (2005-06

Three Seasons — 107, John Vaughn (2004-06)

Tackles

TOTAL TACKLES

Game — 26, Kurt Crain vs. Georgia (11/15/86)

Season —193, Freddie Smith (1977)

Career — 528, Freddie Smith (1976-79)

SOLO TACKLES

Game — 19, Kurt Crain vs. Georgia (11/15/86)

Season —105, Freddie Smith (1979)

Career — 289, Gregg Carr (1981-84)

ASSISTED TACKLES

Game — 15, Freddie Smith vs. Tennessee (9/25/76)

Season — 87, Quentin Riggins (1989)

Career — 226, Darrel Crawford (1988-91)

SACKS

Game — 4.0, Quentin Groves vs. Kentucky (10/23/04)

4.0, Tim Cromartie vs. Ole Miss (9/5/92)

4.0, Ron Stallworth vs. Alabama (11/25/88)

Season — 11-(-69), Gary Walker, 1994

11-(-64), Kevin Greene, 1984

11-(-62), Craig Olgetree, 1989

Career — 26-(-150), Gerald Robinson (1982-85)

Total Offense

MOST PLAYS

Game — 62, Stan White vs. Tennessee (9/29/90) [4 rushes/58 passes]

Season — 499, Dameyune Craig (1997) [96 rushes/403 passes]

Career — 1481, Stan White (1990-93) [250 rushes/1231 passes]

MOST NET YARDS GAINED

Game — 445, Dameyune Craig vs. Army (12/31/96) [75 rush/370 pass]

Season — 3277, Dameyune Craig (1997) [0 rush/3277 pass]

Career — 7920, Stan White (1990-93) [-96 rush/8016 pass]

HIGHEST YARDS-PER-GAME AVERAGE

Season — 285.6, Pat Sullivan (1970) [2856 in 10 games]


Career — 228.1, Pat Sullivan (1969-71) [6843 in 30 games]

MOST TOUCHDOWNS RESPONSIBLE FOR (RUSHING & PASSING)

Game — 6, Carnell Williams vs. Mississippi State (10/18/03) [6 rushing]

Season — 26, Pat Sullivan (1970) [9 rush/17 pass]

Career — 71, Pat Sullivan (1969-71) [18 rush/53 pass]



Dameyune Craig

Team Records

Passing

MOST ATTEMPTS

Game — 58 vs. Tennessee (9/29/90)

Season — 364 (1990)

FEWEST ATTEMPTS

Game — 2 vs. Miami (10/4/74)

Season — 85 (1955)

MOST COMPLETIONS

Game — 30 vs. Tennessee (9/29/90); vs. Georgia Tech (10/17/87)

Season — 217 (1997)

FEWEST COMPLETIONS

Game — 0 vs. Miami (10/4/74)

Season — 43 (1974)

HIGHEST COMPLETION PERCENTAGE

Game (Min. 10 att.) — 85.7 vs. Wofford (10/11/52) [12-of-14]

Game (Min. 20 att.) — 85.0 vs. Arkansas (10/16/04) [17-of-20]

Game (Min. 30 att.) — 75.6 vs. Georgia Tech (10/16/71) [25-of-34]

Game (Min. 40 att.) — 69.0 vs. Miss. State (10/12/96) [29-of-42]

Game (Min. 50 att.) — 54.9 vs. Florida (10/15/94) [28-of-51]

Season (Min. 75 att.) — 68.5 (2004) [211-of-308)

MOST YARDS GAINED

Game — 442 vs. Florida (10/31/70)

Season — 3282 (1997)

FEWEST YARDS GAINED

Game — minus 2 vs. Tulane (10/25/47)

Season — 504 (1959)

HIGHEST YARDS-PER-GAME AVERAGE

Season — 288.5 (1970) [2885 in 10 games]

LOWEST YARDS-PER-GAME AVERAGE

Season — 50.4 (1959) [504 in 10 games]

MOST TOUCHDOWNS THROWN

Game — 5 vs. Mississippi State (10/12/96) and vs. Louisiana Tech (10/20/01)

Season — 25 (2004)

FEWEST TOUCHDOWNS THROWN

Season — 0 (1950)

MOST INTERCEPTIONS THROWN

Game — 7 vs. Alabama (11/27/65); vs. Vanderbilt (10/29/48)

Season — 29 (1948)

FEWEST INTERCEPTIONS THROWN

Season — 2 (1982)

MOST PASSES WITHOUT AN INTERCEPTION THROWN

Game — 51 vs. Florida (10/15/94)

Punt/Kickoff Returns

MOST PUNT RETURNS

Game — 9 vs. Western Carolina (9/7/02)

9 vs. Wake Forest (9/20/69)

9 vs. Clemson (11/22/52)

Season — 48 (2002)

MOST NET YARDS GAINED

Game — 208 vs. UT-Chattanooga (9/21/74)

Season — 580 (1974)

MOST KICKOFF RETURNS

Game — 8 vs. Mississippi State (11/8/52)

8 vs. Alabama (12/4/48)

Season — 43 (1984)

MOST NET YARDS GAINED

Game — 219 vs. Florida (10/29/66)

Season — 934 (2006)

Scoring

MOST POINTS SCORED

Game — 94 vs. Georgia Tech (11/17/1894)

Modern Game — 76 vs. UT-Chattanooga (9/9/95)

Season — 424 (1995)

HIGHEST POINTS-PER-GAME AVERAGE

Season — 38.6 (1995)

FEWEST POINTS SCORED

Game — 0, many times [Last: vs. Southern California (8/30/03)]

Season — 31 (1951)

MOST TOUCHDOWNS SCORED

Game — 11 vs. UT-Chattanooga (9/9/95)

Season — 56 (1995)

MOST FIELD GOALS MADE

Game — 6 vs. Kentucky (10/9/82)

Season — 20 (2006)

MOST PAT KICKS MADE

Game — 10 vs. UT-Chattanooga (9/9/95); UL-Monroe (11/1/03)

Season — 51 (2004)

MOST PAT KICKS ATTEMPTED

Game — 11 vs. UT-Chattanooga (9/9/95)

Season — 52 (2004)

MOST CONSECUTIVE PATS MADE

209# — Began 9/11/99 (Idaho), snapped 10/16/04 (Arkansas)

— Southeastern Conference Record

Rushing

MOST ATTEMPTS

Game — 86 vs. Vanderbilt (9/29/51)

Season — 673 (1984)

FEWEST ATTEMPTS

Game — 16 vs. Alabama (11/27/71)

Season — 335 (1947)

MOST NETS YARDS GAINED

Game — 565 vs. Southwestern Louisiana (9/7/85)

Season — 3438 (1985)

FEWEST NET YARDS GAINED

Game — (-28) vs. Florida (10/18/97)

Season — 559 (1947)



Team Records

HIGHEST YARDS-PER-RUSH AVERAGE

Game — 9.74 vs. Southwestern Louisiana (9/7/85) [58 for 565 yds]

Season — 5.66 (1979) [579 for 3279 yards]

HIGHEST YARDS-PER-GAME AVERAGE

Season — 312.5 (1985) [3438 in 11 games]

MOST TOUCHDOWNS

Game — 8 vs. UT-Chattanooga (9/9/95)

Season — 36 (1985)

Interceptions

MOST INTERCEPTIONS BY

Quarter —5 vs. LSU (9/17/94) [4th Quarter]

Game — 9 vs. Florida (11/1/69)

Season — 34 (1969)

Punting

MOST PUNTS

Game — 15 vs. Clemson (10/12/68)

Season — 80 (1968)

FEWEST PUNTS

Game — 0 vs. vs. Ball State (9/17/05); vs. Ole Miss (10/5/85); vs. Mississippi State (11/7/70); vs. Wake Forest (9/20/69); vs. Houston (10/27/56);

HIGHEST YARDS-PER-PUNT AVERAGE

Game (Min. 5 punts) — 53.3 vs. Florida (11/4/78) [5 for 266 yards]

Game (Min. 10 punts) — 46.2 vs. Tennessee (9/26/64) [11 for 508 yards]

Season — 46.9 (1993) [51 for 2393 yards]

Total Offense

MOST PLAYS

Game — 101 vs. Ole Miss (10/5/85)

Season — 911 (1984)

FEWEST PLAYS

Game — 37 vs. Georgia (11/11/06)

Season — 460 (1947)

MOST NET YARDS GAINED

Game — 695 vs. Southwestern Louisiana (9/7/85)

Season — 5469 (2004)

FEWEST NET YARDS GAINED

Game — 16 vs. Tulane (10/25/47)

Season — 1107 (1947)

HIGHEST YARDS-PER-PLAY AVERAGE

Game — 10.3 vs. Kansas (9/17/88) [680 in 66 plays]

Season — 7.09 (1970) [4850 in 684 plays]

LOWEST YARDS-PER-PLAY AVERAGE

Game — 0.4 vs. Tulane (10/25/47) [16 in 46 plays]

Season — 2.41 (1947) [1107 in 460 plays]

HIGHEST YARDS-PER-GAME AVERAGE

Season — 485.0 (1970) [4850 in 10 games]

MOST TOUCHDOWNS (RUSHING & PASSING)

Season — 54 (1995) [35 rush/19 pass]

Total Defense

PLAYS ALLOWED

Most, Game — 94 vs. Florida (11/1/69)

Fewest, Game — 30 vs. Ole Miss (10/5/85)

FIRST DOWNS ALLOWED

Most, Game — 32 vs. Florida (10/19/96)

Fewest, Game — 0 vs. Tennessee (9/27/58)

NET YARDS ALLOWED

Most, Game — 625 vs. Florida (10/19/96)

Fewest, Game — minus 30 vs. Tennessee (9/27/58)

Most, Season — 4307 (1984)

Fewest, Season — 1330 (1957)

AVERAGE YARDS PER GAME ALLOWED

Highest, Season — 389.1 (1979)

Lowest, Season — 133.0 (1957)

RUSHING YARDS ALLOWED

Most, Game — 515 vs. Ole Miss (11/10/51)

Fewest, Game — minus 85 vs. Miami (10/26/68)

Most, Season — 2973 (1975)

Fewest, Season — 674 (1957)

AVERAGE RUSHING YARDS ALLOWED

Higest, Season — 270.3 (1975)

Lowest, Season — 63.2 (1988)

PASSING YARDS ALLOWED

Most, Game — 484 vs. Alabama (11/29/69)

Fewest, Game — minus 10 vs. Alabama (11/29/52)

Most, Season — 2631 (1996)

Fewest, Season —528 (1956)

AVERAGE PASSING YARDS ALLOWED

Highest, Season —239.2 (1996)

Lowest, Season — 52.8 (1956)

POINTS ALLOWED

Most, Game — 68 by Georgia Tech (11/29/17)

Most, Game (Modern Era) —55 by Alabama (12/4/48)

Fewest, Game — 0, many times [Last: vs. Arkansas State (11/4/06)]

Most, Season — 267 (1976)

Fewest, Season —0 (1914)

Fewest, Season (Modern Era) -28 (1957)

SCORING AVERAGE ALLOWED

Most, Season — 26.2 (1948)

Lowest, Season —0.0 (1914)

Lowest, Season (Modern Era) —2.8 (1957)

TOUCHDOWNS ALLOWED

Fewest Game — 0, many times [Last: vs. Arkansas State (11/4/06)]

Most, Season — 38 (1950)

Fewest Season — 0 (1914)

Fewest Season (Modern Era) — 4 (1957)

SHUTOUTS BY

Most, Season —9 (1914)

Most, Season (Modern Era) — 6 (1957)

TURNOVERS CAUSED

Most, Game — 10 vs. Tulane (10/30/54); vs. Clemson (11/21/53)

SACKS

Most, Game — 11 vs. Alabama (11/19/05)



All-Purpose Yards

All-Purpose Yards

Player	Seasons	Rush	Rec	KR	PR	Yards
1. James Brooks	1977-80	3523	219	1726	128	5596
2. Carnell Williams	2001-04	3831	342	609	302	5084
3. Bo Jackson	1982-85	4303	272	317	0	4892
4. Joe Cribbs	1976-79	3368	268	597	328	4561
5. Thomas Bailey	1991-94	-5	1243	1520	1170	3928
6. Brent Fullwood	1983-86	2789	77	892	0	3758
7. Ronnie Brown	2000-04	2707	688	15	0	3390
8. Stephen Davis	1993-95	2811	342	25	0	3178
9. James Joseph	1987-90	2264	721	136	0	3121
10. Stacy Danley	1987-90	2427	337	0	0	2764



James Brooks

Defensive Records

Pass Interceptions

Player	Seasons	Yards	Avg	Int
1. Buddy McClinton	1967-69	208	11.6	18
2. Dave Beck	1970-72	142	10.1	14
3. Brian Robinson	1992-94	271	20.8	13
Don Webb	1967-69	142	10.9	13
5. David King	1981-84	145	12.1	12
David Langner	1971-73	287	23.9	12
7. Larry Casher	1997-00	149	13.5	11
Chris Shelling	1991-94	234	21.3	11
Clifford Toney	1978-80	69	6.3	11
Jim McKinney	1972-74	114	10.4	11
Larry Willingham	1968-70	166	15.1	11
Bobby Freeman	1951-54	207	18.8	11

Total Tackles

Player	Seasons	Solo	Asst	TT
1. Freddie Smith	1976-79	323	205	528
2. Gregg Carr	1981-84	289	164	453
3. Darrel Crawford	1988-91	198	226	424
4. Anthony Harris	1992-95	200	200	400

5. Quentin Riggins	1986-89	200	198	398
6. Chris Martin	1979-82	223	151	374
7. Tracy Rocker	1985-88	199	155	354
8. Dontarrious Thomas	2000-03	163	188	351
9. Marcellus Mostella	1993-96	153	183	336
10. Takeo Spikes	1995-97	212	119	331

Solo Tackles

Player	Seasons	TT	Asst	Solo
1. Freddie Smith	1976-79	528	205	323
2. Gregg Carr	1981-84	453	164	289
3. Chris Martin	1979-82	374	151	223
4. Takeo Spikes	1995-97	331	119	212
5. Anthony Harris	1992-95	400	200	200
6. Quentin Riggins	1986-89	398	198	200
7. Tracy Rocker	1985-88	354	155	199
8. Darrel Crawford	1988-91	424	226	198
9 Danny Skutack	1978-81	285	101	184

Assisted Tackles

	Player	Seasons	TT	Solo	Asst
1.	Darrell Crawford	1988-91	424	198	226
2.	Freddie Smith	1976-79	528	323	205
3.	Anthony Harris	1992-95	400	200	200
4.	Quentin Riggins	1986-89	398	200	198
5.	Dontarrious Thomas	2000-03	351	163	188
6.	Marcellus Mostella	1993-96	336	153	183
7.	Gregg Carr	1981-84	453	289	164
8.	Tracy Rocker	1985-88	354	199	155
9.	Kurt Crain	1986-87	324	172	152
10.	Chris Martin	1979-82	374	223	151

Quarterback Sacks (from 1981)

Player	Seasons	Sacks	Total Yds.
1. Gerald Robinson	1982-85	26.0	150
2. Quentin Groves	. 2004-pres.	23.0	144
3. Tracy Rocker	. 1985-88	21.0	146
Craig Olgetree	. 1986-89	21.0	117
5. Reggie Torbor	. 2000-03	18.5	128
6. Leonardo Carson	. 1996-99	17.0	123
Willie Whitehead	. 1991-94	17.0	108
8. Marcus Washington	1994-96	16.0	108
Gary Walker	1993-94	16.0	95
10. Stanley McClover	. 2004-05	15.5	99

Kick Returns

Punt Returns

Player	Seasons	Avg	Yards	Ret
1. Thomas Bailey	1991-94	9.4	1170	125
2. Trey Gainous	1983-86	9.1	951	105
3. Shane Wasden	1988-90	8.7	717	82
4. Tre Smith	2002-06	8.4	644	77
5. Roderick Hood	2000-02	11.2	571	51
6. Mike Fuller	1973-74	17.7	883	50
7. Robert Baker	1995-96	9.7	463	48
8. Joe Cribbs	1976-79	7.6	328	43
Clifton Robinson	1997-00	7.1	307	43
10. Markeith Cooper	1996-99	8.7	364	42



Punt Return Yardage

Player	Seasons	Ret	Avg	Yards
1. Thomas Bailey	1991-94	125	9.4	1170
2. Trey Gainous	1983-86	105	9.1	951
3. Mike Fuller	1973-74	50	17.7	883
4. Shane Wasden	1988-90	82	8.7	717
5. Tre Smith	2002-06	77	8.4	644
6. Roderick Hood	2000-02	51	11.2	571
7. Jimmy Carter	1965-67	38	12.4	473
8. Robert Baker	1995-96	48	9.7	463
9. Lionel James	1981-83	25	15.8	394
10. Larry Willingham	1968-70	30	12.4	372

Punt Return Average (Min. 25 returns)

	Player	Seasons	Ret	Yards	Avg
1.	Mike Fuller	1973-74	50	883	17.66
2.	Lionel James	1981-83	25	394	15.76
3.	Jimmy Carter	1965-67	38	473	12.45
4.	Larry Willingham	1968-70	30	372	12.40
5.	Roderick Hood	2000-02	51	571	11.20
6.	Carnell Williams	2001-04	28	302	10.79
7.	Robert Baker	1995-96	48	463	9.65
8.	Buddy McClinton	1967-69	30	285	9.50
9.	Thomas Bailey	1991-94	125	1170	9.36
10.	Trey Gainous	1983-86	105	951	9.06

Kickoff Returns

	Player	Seasons	Avg	Yards	Ret
1.	Thomas Bailey	. 1991-94	20.5	1520	74
2.	James Brooks	. 1977-80	25.4	1726	68
3.	Robert Baker	. 1995-96	21.3	979	46
4.	Markeith Cooper	. 1996-99	23.9	1077	45
5.	Roderick Hood	. 2000-02	19.9	874	44
6.	Tim Carter	. 1998-01	23.9	956	40
7.	Devin Aromashodu	. 2002-05	22.6	860	38
8.	Brent Fullwood	. 1983-86	22.1	706	32
9.	Carnell Williams	. 2001-04	21.0	609	29
10.	Tristan Davis	. 2005-pres.	27.0	756	28

Kickoff Return Yardage

	Player	Seasons	Ret	Avg	Yards
1.	James Brooks	. 1977-80	68	25.4	1726
2.	Thomas Bailey	. 1991-94	74	20.5	1520
3.	Markeith Cooper	. 1996-99	45	23.9	1077
4.	Robert Baker	. 1995-96	46	21.3	979
5.	Tim Carter	. 1998-01	40	23.9	956
6.	Roderick Hood	. 2000-02	44	19.9	874
7.	Devin Aromashodu	. 2002-05	38	22.6	860
8.	Tristan Davis	. 2005-pres.	28	27.0	756
9.	Brent Fullwood	. 1983-86	32	22.1	706
10.	Rick Neel	. 1973-75	26	25.9	673

Kickoff Return Average (Min. 20 returns)

	Player	Seasons	Ret	Yards	Avg
1.	Tristan Davis	2005-pres.	28	756	27.00
2.	Rick Neel	1973-75	26	673	25.88
3.	James Brooks	1977-80	68	1726	25.38
4.	Markeith Cooper	1996-99	45	1077	23.93
5.	Tim Carter	1998-01	40	956	23.90
6.	Joe Cribbs	1976-79	22	507	23.05
7.	Devin Aromashodu	2002-05	38	860	22.63
8.	Herbert Casey	1989-91	21	473	22.52
9.	Mike Fuller	1973-74	21	472	22.48
10.	Brent Fullwood	1983-86	32	706	22.06

Passing

Passing Yardage

	Player	Seasons	Att	Comp	Pct	Yards
1.	Stan White	. 1990-93	1231	659	.535	8016
2.	Jason Campbell	. 2001-04	854	552	.646	7299
3.	Pat Sullivan	. 1969-71	819	452	.552	6284
4.	Dameyune Craig	. 1994-97	782	427	.546	6026
5.	Patrick Nix	. 1992-95	656	386	.588	4957
6.	Brandon Cox	. 2004-pres.	611	362	.592	4879
7.	Reggie Slack	. 1986-89	585	346	.591	4697
8.	Ben Leard	. 1997-00	592	359	.606	4289
9.	Jeff Burger	. 1984-87	538	331	.615	4082
10.	Loran Carter	. 1966-68	476	221	.464	3129

Passing Yardage Per Game (min. 20 games)

Player	Seasons	Yards	Games	Yds/Gm
1. Pat Sullivan	1969-71	6284	30	209.47
2. Stan White	1990-93	8016	45	178.13
3. Brandon Cox	2004-pres.	4879	31	157.39
4. Patrick Nix	1992-95	4957	32	154.91
5. Reggie Slack		4697	31	151.52
6. Jason Campbell		7299	49	148.95
7. Ben Leard		4289	29	147.90
8. Dameyune Craig	1994-97	6026	41	146.98
9. Jeff Burger	1984-87	4082	29	140.76
10. Loran Carter	1966-68	3129	23	136.04

Passing Attempts

Player	Seasons	Comp	Yards	Att
1. Stan White	1990-93	659	8016	1231
2. Jason Campbell	2001-04	552	7299	854
3. Pat Sullivan	1969-71	452	6284	819
4. Dameyune Craig	1994-97	427	6026	782
5. Patrick Nix	1992-95	386	4957	656
6. Brandon Cox	2004-pres.	362	4879	611
7. Ben Leard	1997-00	359	4289	592
8. Reggie Slack	1986-89	346	4697	585
9. Jeff Burger	1984-87	331	4082	538
10. Loran Carter	1966-68	221	3129	476



Pat Sullivan



Pass Attempts Per Game (min. 20 games)

Player	Seasons	Att	Games	Att/Gm
1. Stan White	1990-93	1231	45	27.355
2. Pat Sullivan	1969-71	819	30	27.300
3. Loran Carter	1966-68	476	23	20.696
4. Patrick Nix	1992-95	656	32	20.500
5. Ben Leard	1997-00	592	29	20.414
6. Brandon Cox	2004-pres.	611	31	19.710
7. Dameyune Craig	1994-97	782	41	19.073
8. Reggie Slack	1986-89	585	31	18.871
9. Jeff Burger	1984-87	538	29	18.552
10. Jason Campbell	2001-04	854	49	17.429

Yards Per Attempt (min. 200 attempts)

P	layer	Seasons	Att	Yards	Yds/Att
1. Ja	son Campbell	2001-04	854	7299	8.546
2. R	eggie Slack	1986-89	585	4697	8.029
3. B	randon Cox	2004-pres.	611	4879	7.985
4. D	ameyune Craig	1994-97	782	6026	7.706
5. Pa	at Sullivan	1969-71	819	6284	7.673
6. Je	ff Burger	1984-87	538	4082	7.587
7. Pa	atrick Nix	1992-95	656	4957	7.556
8. D	aniel Cobb	2000-02	314	2350	7.484
9. B	en Leard	1997-00	592	4289	7.245
10. C	harlie Trotman	1976-79	289	2024	7.003

Pass Completions

Player	Seasons	Att	Yards	Comp
1. Stan White	1990-93	1231	8016	659
2. Jason Campbell	2001-04	854	7299	552
3. Pat Sullivan	1969-71	819	6284	452
4. Dameyune Craig	1994-97	782	6026	427
5. Patrick Nix	1992-95	656	4957	386
6. Brandon Cox	2004-pres.	611	4879	362
7. Ben Leard	1997-00	592	4289	359
8. Reggie Slack	1986-89	585	4697	346
9. Jeff Burger	1984-87	538	4082	331
10. Loran Carter	1966-68	476	3129	221

Pass Completions Per Game (min. 20 games)

Player	Seasons	Comp	Games	Comp/Gm
1. Pat Sullivan	1969-70	452	30	15.067
2. Stan White	1990-93	659	45	14.644
3. Ben Leard	1997-00	359	29	12.379
4. Patrick Nix	1992-95	386	32	12.063
5. Brandon Cox	2004-pres.	362	31	11.677
6. Jeff Burger	1984-87	331	29	11.414
7. Jason Campbell	2001-04	552	49	11.265
8. Reggie Slack	1986-89	346	31	11.161
9. Dameyune Craig	1994-97	427	41	10.415
10. Loran Carter	1966-68	221	23	9.609

Completion Percentage (Min. 150 Attempts)

	Player	Seasons	Att	Comp	Pct
1.	Jason Campbell	. 2001-04	854	552	.646
2.	Jeff Burger	. 1984-87	538	331	.615
3.	Ben Leard	. 1997-00	592	359	.606
4.	Brandon Cox	. 2004-pres.	611	362	.592
5.	Reggie Slack	. 1986-89	585	346	.591
6.	Patrick Nix	. 1992-95	656	386	.588
7.	Pat Sullivan	. 1969-71	819	452	.552
8.	Dameyune Craig	. 1994-97	782	427	.546
9.	Daniel Cobb	. 2000-02	314	170	.541
10.	Stan White	. 1990-93	1231	659	.535

Yards Per Completion (Min. 100 Completions)

Player	Seasons	Comp	Yards	Yds/Comp
1. Charlie Trotman	1976-79	134	2024	15.104
2. Pat Washington	1982-85	145	2092	14.428
3. Travis Tidwell	1946-49	198	2824	14.263
4. Loran Carter	1966-68	221	3129	14.158
5. Dameyune Craig	1994-97	427	6026	14.112
6. Pat Sullivan	1969-71	452	6284	13.841
7. Daniel Cobb	2000-02	170	2350	13.824
8. Reggie Slack	1986-89	346	4697	13.575
9. Brandon Cox	2004-pres.	362	4879	13.478
10. Phil Gargis	1973-76	152	2036	13.395

Touchdown Passes

Player	Seasons	Yards	Int	TD
1. Pat Sullivan	1969-71	6284	39	53
2. Jason Campbell	2001-04	7299	24	45
3. Stan White	1990-93	8016	52	40
4. Dameyune Craig	1994-97	6026	24	39
5. Brandon Cox	2004-pres.	4879	19	33
6. Patrick Nix	1992-95	4957	16	31
7. Ben Leard	1997-00	4289	18	28
8. Loran Carter	1966-68	3129	47	25
9. Jeff Burger	1984-87	4082	21	24
10. Reggie Slack	1986-89	4697	23	23

Touchdown Passes Per Game (min. 20 games)

	,	,		
Player	Seasons	TD	Games	TD/Gm
1. Pat Sullivan	1969-71	53	30	1.767
2. Loran Carter	1966-68	25	23	1.087
3. Brandon Cox	2004-pres.	33	31	1.065
4. Patrick Nix	1992-95	31	32	0.969
5. Ben Leard	1997-00	28	29	0.966
6. Dameyune Craig	1994-97	39	41	0.951
7. Jason Campbell	2001-04	45	49	0.918
8. Stan White	1990-93	40	45	0.889
9. Jeff Burger	1984-87	24	29	0.828

Interceptions Thrown

Player	Seasons	Att	TD	Int
1. Stan White	1990-93	1231	40	52
2. Loran Carter	1966-68	476	25	47
3. Pat Sullivan	1969-71	819	53	39
4. Phil Gargis	1973-76	341	14	29
5. Travis Tidwell	1946-49	415	13	26
6. Jason Campbell	2001-04	854	45	24
Dameyune Craig	1994-97	782	39	24
8. Reggie Slack	1986-89	585	23	23
Jimmy Sidle	1962-64	332	9	23
10. Jeff Burger	1984-87	538	24	21

Lowest Interception Percentage (Min. 300 Att.)

•	•			
Player	Seasons	Int	Att	Pct
1. Randy Campbell	1981-83	5	300	.0167
2. Patrick Nix	1992-95	16	656	.0244
3. Jason Campbell	2001-04	24	854	.0281
4. Ben Leard	1997-00	18	592	.0304
5. Dameyune Craig	1994-97	24	782	.0307
6. Brandon Cox	2004-pres.	19	611	.0311
7. Jeff Burger	1984-87	21	538	.0390
8. Reggie Slack	1986-89	23	585	.0393
9. Stan White	1990-93	52	1231	.0422



Passing Efficiency (Min. 300 Attempts)

Player	Seasons	Comp	Att	Pct	Yards	TD	Int	Rating
1. Jason Campbell .	2001-04	552	854	.646	7299	45	24	148.20
2. Brandon Cox	2004-pres.	362	611	.592	4879	33	19	137.90
3. Patrick Nix	1992-95	386	656	.588	4957	31	16	133.02
4. Jeff Burger	1984-87	331	538	.615	4082	24	21	132.17
5. Pat Sullivan	1969-71	452	819	.552	6284	53	39	132.04
6. Reggie Slack	1986-89	346	585	.591	4697	23	23	131.70
7. Ben Leard	1997-00	359	592	.606	4289	28	18	131.03
8. Dameyune Craig	1994-97	427	782	.546	6026	39	24	129.65
9. Daniel Cobb	2000-02	314	170	.541	2350	14	12	124.10
10. Randy Campbell	1981-83	159	300	.530	1934	12	5	117.02

Punting

Punts

	Player	Seasons	Yards	Avg	No
1.	Lewis Colbert	1982-85	10179	41.7	244
2.	Damon Duval	1999-02	9842	43.4	227
3.	Kody Bliss	2003-06	8861	43.9	202
	Skip Johnston	1977-79	7220	42.0	172
5.	Tommy Lunceford	1965-67	7017	41.0	171
6.	Terry Daniel	1992-94	7522	44.5	169
7.	Jon Kilgore	1962-64	6631	40.1	163
8.	David Beverly	1970-72	6290	39.8	158
9.	Brian Shulman	1986-88	6580	41.9	157
10.	Clyde Baumgartner	1974-76	6086	39.8	153

Punting Yards

	Player	Seasons	No	Avg	Yards
1.	Lewis Colbert	1982-85	244	41.7	10179
2.	Damon Duval	1999-02	227	43.4	9842
3.	Kody Bliss	2003-06	202	43.9	8861
4.	Terry Daniel	1992-94	169	44.5	7522
5.	Skip Johnston	1977-79	172	42.0	7220
6.	Tommy Lunceford	1965-67	171	41.0	7017
7.	Jon Kilgore	1962-64	163	40.1	6631
8.	Brian Shulman	1986-88	157	41.9	6580
9.	David Beverly	1970-72	158	39.8	6290
10.	Clyde Baumgartner	1974-76	153	39.8	6086

Punting Average (Min. 50 punts)

Player	Seasons	No	Yards	Avg
1. Terry Daniel	1992-94	169	7522	44.51
2. Kody Bliss	2003-06	202	8861	43.87
3. Damon Duval	1999-02	227	9842	43.36
4. Jaret Holmes	1996-97	110	4676	42.51
5. Skip Johnston	1977-79	172	7220	41.98
6. Brian Shulman	1986-88	157	6580	41.91
7. Lewis Colbert	1982-85	244	10179	41.72
8. Tommy Lunceford	1965-67	171	7017	41.04
9. Alan Bollinger	1980-81	121	4937	40.80
10. Jon Kilgore	1962-64	163	6631	40.68


Receiving

Receptions

Player	Seasons	Yards	Avg	Rec
1. Courtney Taylor	2003-06	2098	13.71	153
2. Karsten Bailey	1995-98	2174	14.49	150
3. Terry Beasley	1969-71	2507	17.78	141
4. Tyrone Goodson	1993-97	2283	16.79	136
5. Frank Sanders	1991-94	1998	16.51	121
6. Greg Taylor	1987-90	1217	11.93	102
7. Freddy Weygand	1984-88	1946	19.66	99
8. Ben Obomanu	2002-05	1313	13.54	97
9. Thomas Bailey	1991-94	1243	13.37	93
Lawyer Tillman	1985-88	1808	19.44	93
11. Clifton Robinson	1997-00	1167	12.82	91
12. Ronney Daniels	1999-00	1446	16.07	90
13. Freddie Hyatt	1965-67	1396	15.86	88
14. Willie Gosha	1993-96	1048	12.33	85
15. Marcel Willis	1999-02	1022	12.62	81

Receiving Yardage

ILC	Civilig faraage			
	Player	Seasons	Rec	Yards
1.	Terry Beasley	. 1969-71	141	2507
2.	Tyrone Goodson	. 1993-97	136	2283
3.	Karsten Bailey	. 1995-98	150	2174
4.	Courtney Taylor	. 2003-06	153	2098
5.	Frank Sanders	. 1991-94	121	1998
6.	Freddy Weygand	. 1984-88	99	1946
7.	Lawyer Tillman	. 1985-88	93	1808
8.	Byron Franklin	. 1977-80	74	1573
9.	Ronney Daniels	. 1999-00	90	1446
10.	Freddie Hyatt	. 1965-67	88	1396
11.	Devin Aromashodu	. 2002-05	71	1333
12.	Alexander Wright	. 1986-89	56	1320
13.	Ben Obomanu	. 2002-05	97	1313
14.	Thomas Bailey	. 1991-94	93	1243
15.	Greg Taylor	. 1987-90	102	1217
16.	Clifton Robinson	. 1997-00	91	1167
17.	Tim Christian	. 1966-68	78	1126
18.	Willie Gosha	. 1993-96	85	1048
19.	Marcel Willis	. 1999-02	81	1022
20.	Jimmy Phillips	. 1955-57	52	1012



Terry Beasley



Touchdown Receptions

Player	Seasons	Rec	TD
1. Terry Beasley	1969-71	141	29
2. Ben Obomanu	2002-05	97	18
3. Karsten Bailey	1995-98	150	17
4. Frank Sanders	1991-94	121	15
Byron Franklin	1977-80	74	15
6. Lawyer Tillman	1985-88	93	14
7. Ronney Daniels	1999-00	90	12
Tyrone Goodson	1993-97	136	12
Freddie Hyatt	1965-67	88	12
10. Alexander Wright	1986-89	56	11
Tim Christian	1966-68	78	11

Yards Per Reception (min. 40 receptions)

Player		Seasons	Rec	Yards	Yds/Rec
1. Alexander W	right	1986-89	56	1320	23.57
2. Byron Frankl	in	1977-80	74	1573	21.26
3. Freddy Weyg	and	1984-88	99	1946	19.66
4. Jimmy Phillip	os	1955-57	52	1012	19.46
5. Devin Aroma	ıshodu	2002-05	71	1333	18.77
6. Terry Beasley	[,]	1969-71	141	2507	17.78
7. Erk Russell		1947-49	41	701	17.10
8. Tyrone Good	son	1993-97	136	2283	16.79
9. Chris Woods		1980-83	52	872	16.77
10. Frank Sander	·s	1991-94	121	1998	16.51

Rushing

Rushing Attempts

	Player	Seasons	Yards	Avg	Att
1.	Carnell Williams	2001-04	3831	5.31	741
2.	Joe Cribbs	1976-79	3368	5.13	657
3.	Bo Jackson	1982-85	4303	6.62	650
4.	James Brooks	1977-80	3523	5.67	621
5.	Stacy Danley	1987-90	2427	4.61	526
6.	Stephen Davis	1993-95	2811	5.76	488
7.	Secdrick McIntyre	1973-76	1992	4.31	462
8.	Phil Gargis	1974-76	1884	4.13	456
9.	Kenny Irons	2005-06	2186	4.81	454
10.	James Joseph	1986-90	2264	5.17	452

Rushing Yardage

Player	Seasons	Att	Avg	Yards
1. Bo Jackson	1982-85	650	6.62	4303
2. Carnell Williams	2001-04	741	5.17	3831
3. James Brooks	1977-80	621	5.67	3523
4. Joe Cribbs	1976-79	657	5.13	3368
5. Stephen Davis	1993-95	488	5.76	2811
6. Brent Fullwood	1983-86	390	7.15	2789
7. Ronnie Brown	2000-04	513	5.28	2707
8. Stacy Danley	1987-90	526	4.61	2427
9. James Joseph	1986-90	452	5.17	2264
10. Kenny Irons	2005-06	454	4.81	2186
11. James Bostic	1991-93	396	5.26	2084
12. Lionel James	1980-83	348	6.14	2068
13. Secdrick McIntyre	1973-76	462	4.31	1992
14. Fob James	1952-55	317	6.03	1913
15. Phil Gargis	1973-76	456	4.13	1884
16. Tommie Agee	1983-86	356	4.87	1735
17. Jimmy Sidle	1962-64	326	5.22	1703
18. Joe Childress	1953-55	321	5.19	1667
19. Curtis Kuykendall	1944-45	217	7.46	1619
20. Rudi Johnson	2000	324	4.84	1567
21. Terry Henley	1970-72	343	4.47	1534
22. Tommy Lorino	1956-58	227	6.55	1486
23. Monk Gafford	1940-42	221	6.40	1414

24. Mitzi Jackson	1973-75	243	5.65	1373
25. William Andrews	1976-78	267	5.04	1347
26. Ed Dyas	1958-60	261	4.97	1298
27. Tom Bryan	1964-66	265	4.32	1144
28. George Peoples	1978-81	239	4.54	1085
29. Tucker Frederickson .	1962-64	260	4.15	1079
30. Bobby Hoppe	1955-57	194	5.56	1078
31. Charlie Hataway	1951-53	282	3.74	1055

Rushing Touchdowns

Player	Seasons	Att	Yards	Avg	TD
Carnell Williams	2001-04	741	3831	5.17	45
Bo Jackson	1982-85	650	4303	6.62	43
Joe Cribbs	1976-79	657	3368	5.13	34
Stephen Davis	1993-95	488	2811	5.76	30
Ronnie Brown	2000-04	513	2707	5.28	29
Brent Fullwood	1983-86	390	2789	7.15	24
James Brooks	1977-80	621	3523	5.67	24
Reggie Ware	1984-87	231	768	3.32	23
James Bostic	1991-93	396	2084	5.26	18
Pat Sullivan	1969-71	151	560	3.71	18
Fob James	1952-55	317	1913	6.03	18
Travis Tidwell	1946-49	440	1006	2.29	18
	Carnell Williams. Bo Jackson Joe Cribbs Stephen Davis Ronnie Brown Brent Fullwood James Brooks. Reggie Ware. James Bostic Pat Sullivan Fob James.	Player Seasons Carnell Williams 2001-04 Bo Jackson 1982-85 Joe Cribbs 1976-79 Stephen Davis 1993-95 Ronnie Brown 2000-04 Brent Fullwood 1983-86 James Brooks 1977-80 Reggie Ware 1984-87 James Bostic 1991-93 Pat Sullivan 1969-71 Fob James 1952-55 Travis Tidwell 1946-49	Carnell Williams 2001-04 741 Bo Jackson 1982-85 650 Joe Cribbs 1976-79 657 Stephen Davis 1993-95 488 Ronnie Brown 2000-04 513 Brent Fullwood 1983-86 390 James Brooks 1977-80 621 Reggie Ware 1984-87 231 James Bostic 1991-93 396 Pat Sullivan 1969-71 151 Fob James 1952-55 317	Carnell Williams 2001-04 741 3831 Bo Jackson 1982-85 650 4303 Joe Cribbs 1976-79 657 3368 Stephen Davis 1993-95 488 2811 Ronnie Brown 2000-04 513 2707 Brent Fullwood 1983-86 390 2789 James Brooks 1977-80 621 3523 Reggie Ware 1984-87 231 768 James Bostic 1991-93 396 2084 Pat Sullivan 1969-71 151 560 Fob James 1952-55 317 1913	Carnell Williams 2001-04 741 3831 5.17 Bo Jackson 1982-85 650 4303 6.62 Joe Cribbs 1976-79 657 3368 5.13 Stephen Davis 1993-95 488 2811 5.76 Ronnie Brown 2000-04 513 2707 5.28 Brent Fullwood 1983-86 390 2789 7.15 James Brooks 1977-80 621 3523 5.67 Reggie Ware 1984-87 231 768 3.32 James Bostic 1991-93 396 2084 5.26 Pat Sullivan 1969-71 151 560 3.71 Fob James 1952-55 317 1913 6.03

Yards Per Game (Min. 18 games)

Player	Seasons	Yards	Games	Yds/Gm
1. Bo Jackson	1982-85	4303	38	113.2
2. Kenny Irons	2005-06	2186	23	95.0
3. James Brooks	1977-80	3523	38	92.7
4. Carnell Williams	2001-04	3831	42	91.2
5. Stephen Davis	1993-95	2811	31	90.7
6. Joe Cribbs	1976-79	3368	38	88.6
7. Curtis Kuykendall	1944-45	1619	18	89.9
8. Brent Fullwood	1983-86	2789	39	71.5
9. Secdrick McIntyre	1973-76	1992	29	68.7
10. Stacy Danley	1987-90	2427	37	65.6

Yards Per Carry (min. 300 attempts)

Player	Seasons	Yards	Att	Avg
1. Brent Fullwood	1983-86	2789	390	7.15
2. Bo Jackson	1982-85	4303	650	6.62
3. Lionel James	1980-83	2138	348	6.14
4. Fob James	1952-55	1913	317	6.03
5. Stephen Davis	1993-95	2811	488	5.76
6. James Brooks	1977-80	3523	621	5.67
7. Ronnie Brown	2000-04	2707	513	5.28
8. James Bostic	1991-93	2084	396	5.26
9. Jimmy Sidle	1962-64	1703	326	5.22
10. Joe Childress	1953-55	1667	321	5.19

Scoring

Scoring

Player	Seasons	TD	FG	PAT	Pts
1. John Vaughn	2003-06	0	50	162	312
2. Carnell Williams	2001-04	46	0	0	276
3. Bo Jackson	1982-85	45	0	*2	274
4. Damon Duval	1999-02	1	45	125	266
5. Al Del Greco	1980-83	0	42	110	236
6. Win Lyle	1987-89	0	45	95	230
7. Joe Cribbs	1976-79	35	0	*3	216
8. Stephen Davis	1993-95	34	0	0	210
9. Jorge Portela	1977-79	0	38	74	188
10. Ronnie Brown	2000-04	30	0	0	180
James Brooks	1977-80	30	0	0	180
Terry Beasley	1969-71	30	0	0	180
two point communicate					

 * - two-point conversions



Most	Points	Kicking	ı
------	---------------	----------------	---

Player	Seasons	FG	PAT	Pts
1. John Vaughn	2003-06	50	162	312
2. Damon Duval	1999-02	45	125	260
3. Al Del Greco	1980-83	42	110	236
4. Win Lyle	1987-89	45	95	230
5. Jorge Portela	1977-79	38	74	188
6. John Riley	1967-69	31	80	173
7. Scott Etheridge	1992-93	34	65	167
Gardner Jett	1970-72	23	98	167
9. Jaret Holmes	1996-97	27	79	160
Matt Hawkins	1994-95	26	82	160

Field Goals Made

Player	Seasons	Pct	FGA	FGM
1. John Vaughn	2003-06	.725	69	50
2. Damon Duval	1999-02	.608	74	45
Win Lyle	1987-89	.763	59	45
4. Al Del Greco	1980-83	.609	69	42
Jorge Portela	1977-79	.613	62	38
6. Scott Etheridge	1992-93	.791	43	34
7. Jim Von Wyl	1990-91	.667	48	32
8. John Riley	1967-69	.492	63	31
9. Jaret Holmes	1996-97	.730	37	27
10. Matt Hawkins	1994-95	.788	33	26

Field Goals Attempted

Player	Seasons	FGM	FGA
1. Damon Duval	1999-02	45	74
2. John Vaughn	2003-06	50	69
Al Del Greco	1980-83	42	69
4. John Riley	1967-69	31	63
5. Jorge Portela	1977-79	38	62
6. Win Lyle	1987-89	45	59
7. Jim Von Wyl	1990-91	32	48
8. Scott Etheridge	1992-93	34	43
Neil O'Donoghue	1975-76	23	43
Woody Woodall	1961-63	19	43

Field Goal Percentage (Min. 10 Made)

Player	Seasons	FGM	FGA	Pct
1. Scott Etheridge	1992-93	34	43	.791
2. Matt Hawkins	1994-95	26	33	.788
3. Win Lyle	1987-89	45	59	.763
4. Jaret Holmes	1996-97	27	37	.730
5. John Vaughn	2003-06	50	69	.725
6. Ed Dyas	1958-60	17	24	.708
7. Gardner Jett	1970-72	23	34	.676
8. Jim Von Wyl	1990-91	32	48	.667
Robert McGinty	1984	12	18	.667
10. Rob Bironas	1998-99	13	20	.650

PATs Made

]	Player	Seasons	Pct	Att	Made
1.]	John Vaughn	2003-06	.994	163	162
2.]	Damon Duval	1999-02	1.000	125	125
3.	Al Del Greco	1980-83	.991	111	110
4. (Gardner Jett	1970-72	.942	104	98
5. \	Win Lyle	1987-89	.990	96	95
6. l	Matt Hawkins	1994-95	.932	88	82
7.]	John Riley	1967-69	.860	93	80
8. J	Jaret Holmes	1996-97	.963	82	79
J	Jorge Portela	1977-79	.949	78	74
10. 5	Scott Etheridge	1992-93	1.000	65	65

PATs Attempted

Player	Seasons	Made	Pct	Att
1. John Vaughn	2003-06	162	.994	163
2. Damon Duval	1999-02	125	1.000	125
3. Al Del Greco	1980-83	110	.991	111
4. Gardner Jett	1970-72	98	.942	104
5. Win Lyle	1987-89	95	.990	96
6. John Riley	1967-69	80	.860	93
7. Matt Hawkins	1994-95	82	.932	88
8. Jaret Holmes	1996-97	79	.963	82
9. Jorge Portela	1977-79	74	.949	78
10. Joe Davis	1951-53	54	.794	68

PAT Percentage (Min. 30 made)

Player	Seasons	Made	Att	Pct
1. Damon Duval	1999-02	125	125	1.000
Scott Etheridge	1992-93	65	65	1.000
3. John Vaughn	2003-06	162	163	.994
4. Al Del Greco	1980-83	110	111	.991
5. Win Lyle	1987-89	95	96	.990
6. Chris Knapp	1985-86	62	63	.984
7. Neil O'Donoghue	1975-76	32	33	.970
8. Robert McGinty	1984	31	32	.969
9. Jaret Holmes	1996-97	79	82	.9634
10. Chris Wilson	1974-75	26	27	.9630

Total Offense

Total Offense

	Player	Seasons	Plays	Rush	Pass	Total
1.	Stan White	. 1990-93	1481	-96	8016	7920
2.	Jason Campbell	. 2001-04	1103	307	7299	7606
3.	Pat Sullivan	. 1969-71	974	569	6284	6843
4.	Dameyune Craig	. 1994-97	1052	435	6026	6461
5.	Patrick Nix	. 1992-95	752	124	4957	5081
6.	Reggie Slack	. 1986-89	692	-45	4697	4652
7.	Brandon Cox	. 2004-pres.	715	-320	4879	4559
8.	Bo Jackson	. 1982-85	651	4303	0	4303
9.	Ben Leard	. 1997-00	670	-200	4289	4089
10.	Phil Gargis	. 1973-76	797	1884	2036	3920

Touchdowns Responsible For (Rush & Pass)

	Player	Seasons	Rush	Pass	TD
1.	Pat Sullivan	1969-71	18	53	71
2.	Dameyune Craig	1994-97	19	39	58
3.	Jason Campbell	2001-04	9	45	54
4.	Stan White	1990-93	11	40	51
5.	Carnell Williams	2001-04	45	1	46
6.	Bo Jackson	1982-85	43	0	43
7.	Patrick Nix	1992-95	9	31	40
8.	Brandon Cox	2004-pres.	2	33	35
9.	Joe Cribbs	1976-79	34	0	34
10.	Loran Carter	1966-68	6	25	31
	Phil Gargis	1973-76	17	14	31



All-Purpose

All-Purpose Yards

	Player	Season	Rush	Rec	KR	PR	Yards
1.	Bo Jackson	1985	1786	73	0	0	1859
2.	James Brooks	1979	1208	15	577	0	1800
3.	Carnell Williams	2004	1165	152	150	251	1718
4.	James Brooks	1980	1314	63	226	56	1659
5.	Carnell Williams	2003	1307	20	269	51	1647
6.	Rudi Johnson	2000	1567	70	0	0	1637
7.	Brent Fullwood	1986	1391	46	75	0	1512
8.	Kenny Irons	2005	1293	164	0	2	1459
9.	Bo Jackson	1983	1213	73	163	0	1449
10.	Stephen Davis	1994	1263	92	0	0	1355

Defensive

Pass Interceptions

Player	Year	Yards	Avg	Int
1. Buddy McClinton	1969	92	10.2	9
2. Brian Robinson	1994	140	17.5	8
David Langner	1972	156	19.5	8
4. Larry Willingham	1969	85	12.1	7
5. Junior Rosegreen	2004	48	8.0	6
Tom Powell	1985	114	19.0	6
David King	1982	63	10.5	6
Jim McKinney	1973	48	8.0	6
Roger Mitchell	1973	83	13.8	6
Dave Beck	1972	61	10.2	6
Dave Beck	1970	57	9.5	6
Don Webb	1968	45	7.5	6
Bryant Harvard	1960	113	18.8	6
Bobby Jordan	1952	42	7.0	6
Vince Dooley	1951	79	13.2	6
Dickie Flourney	1949	59	9.8	6

Average Yards Per Interception Return (Min. 3)

Player	Year	Int	Yards	Avg
1. Chris Shelling	1993	4	169	42.5
2. Fob James	1953	3	117	38.0
3. David Langner	1971	3	108	36.0
4. John McGeever	1961	3	95	31.7
5. Fob James	1955	3	86	28.7
6. Tommy Lorino	1957	3	85	28.3
7. Ken Alvis	1994	3	79	26.3
8. Brian Robinson	1993	5	131	26.2
9. Aundray Bruce	1987	3	77	25.7
10. Buddy McClinton	1968	5	120	24.0

Total Tackles

Player	Year	Solo	Asst	TT
1. Freddie Smith	1977	114	79	193
2. Kurt Crain	1987	87	81	168
3. Quentin Riggins	1989	78	87	165
4. Freddie Smith	1979	105	57	162
5. Kurt Crain	1986	85	71	156
6. Darrel Crawford	1991	76	77	153
7. Ben Thomas	1984	66	75	141
8. Gregg Carr	1984	100	39	139
9. Takeo Spikes	1997	93	43	136
Gregg Carr	1983	91	45	136

Solo Tackles

Player	Year	TT	Asst	Solo
1. Freddie Smith	1977	193	79	114
2. Freddie Smith	1979	162	57	105
3. Gregg Carr	1984	139	39	100
4. Takeo Spikes	1997	136	43	93
5. Gregg Carr	1983	136	45	91
6. Kurt Crain	1987	168	81	87
7. Kurt Crain	1986	156	71	85

Assisted Tackles

Player	Year	TT	Solo	Asst
1. Quentin Riggins	1989	165	78	87
2. Kurt Crain	1987	168	87	81
3. Bennie Pierce	1991	128	48	80
4. Freddie Smith	1977	193	114	79
5. Darrel Crawford	1991	153	76	77
6. Ben Thomas	1984	141	66	75
7. Harold Hallman	1984	130	56	74
8. Karekin Cunningham	1992	124	51	73
9. Kurt Crain	1986	156	85	71

Sacks (from 1981)

ondito (mom 1901)			
Player	Year	Sacks	Total Yds.
1. Gary Walker	1994	11.0	69
Kevin Greene	1984	11.0	64
Craig Olgetree		11.0	62
4. Gerald Robinson		10.0	71
Mike Pelton		10.0	61
6. Quentin Groves	2006	9.5	62
Reggie Torbor		9.5	64
8. Donnie Humphrey		9.0	60
9. Leonardo Carson		8.5	52
10. Stanley McClover		8.0	52
Aundray Bruce		8.0	48
Gerald Williams		8.0	26
Gerald Robinson	1984	8.0	26



Quentin Riggins



	Kick Re	turns				Kickoff Return Average (Min. 10 Return
	NICK NO	101113				Player Ye
						1. David Langner
un	rt Returns					2. Rick Neel
UII						3. James Brooks
		lear	Avg	Yards	Ret	4. Tristan Davis
1.	Thomas Bailey	991	12.6	528	42	5. Mike Fuller
2.	Jimmy Carter1	967	12.4	473	38	
	Roderick Hood		11.6	417	36	6. Markeith Cooper
	Tre Smith		9.1	327	36	7. Thomas Bailey
5	Trey Gainous		8.7	277	32	8. Tim Carter
	•					9. Devin Aromashodu
	Trey Gainous		8.6	267	31	10. James Brooks
	Mike Fuller		16.7	502	30	
8.	Shane Wasden1		10.4	302	29	
	Bobby Beaird	.966	9.3	266	29	Passi
10.	Thomas Bailey	994	5.6	158	28	
	Thomas Bailey	.992	9.8	274	28	
						Passing Yardage
'un	ıt Return Yardage					
	_	lear (Ret	Avg	Yards	Player Year
1	Thomas Bailey		42	12.6	528	1. Dameyune Craig
						2. Jason Campbell
	Mike Fuller		30	16.7	502	3. Pat Sullivan
	Jimmy Carter		38	12.4	473	4. Patrick Nix
4.	Roderick Hood	2002	36	11.6	417	5. Brandon Cox
5.	Lionel James 1	.982	25	15.7	394	6. Dameyune Craig1996
6.	Mike Fuller	.973	20	19.1	381	7. Stan White
7.	Tre Smith	2003	36	9.1	327	
	Shane Wasden1		29	10.4	302	8. Reggie Slack
	Trey Gainous		32	8.7	277	9. Patrick Nix
٠.	Larry Willingham		22	12.6	277	10. Jason Campbell
	Larry Willingham	.770	22	12.0	2//	
	. B					Passing Yardage Per Game
un	it Return Average (Min. 10 Returns)					
		lear (Ret	Yards	Avg	
1	Mike Fuller	973	20	381	19.05	1. Dameyune Craig
	Mike Fuller		30	502	16.73	2. Pat Sullivan
			25	394	15.76	3. Patrick Nix
	Lionel James					4. Brandon Cox
	Freddy Weygand		13	180	13.85	5. Dameyune Craig1996
	David Langner 1		12	165	13.75	6. Jason Campell
6.	Thomas Bailey	.991	42	528	12.57	7. Jeff Burger
7.	Larry Willingham	970	22	277	12.59	8. Stan White
8.	Jimmy Carter	967	38	473	12.45	9. Ben Leard
9.	Roderick Hood	2002	36	417	11.58	
	Carnell Williams		22	251	11.41	10. Reggie Slack
/ial	off Dotume					Pass Attempts
IL	coff Returns	7		77 1	ъ.	Player Year
		lear .	Avg	Yards	Ret	1. Dameyune Craig1997
		11116	27.0	756	28	2. Stan White
1.	Tristan Davis		27.0			
1. 2.	James Brooks	.977	24.2	654	27	
1. 2. 3.	James Brooks. 1 Thomas Bailey. 1	.977 .993	24.2 19.4	654 504	26	3. Patrick Nix
1. 2. 3. 4.	James Brooks. 1 Thomas Bailey. 1 Robert Baker. 1	.977 .993 .995	24.2 19.4 21.0	654 504 525	26 25	3. Patrick Nix. 1995 4. Ben Leard. 2000
1. 2. 3. 4. 5.	James Brooks 1 Thomas Bailey 1 Robert Baker 1 Thomas Bailey 1	977 993 995 991	24.2 19.4	654 504	26	3. Patrick Nix. 1995 4. Ben Leard. 2000 5. Stan White. 1991
1. 2. 3. 4. 5. 6.	James Brooks 1 Thomas Bailey 1 Robert Baker 1 Thomas Bailey 1 Brent Fullwood 1	977 993 995 991 984	24.2 19.4 21.0	654 504 525	26 25	3. Patrick Nix. 1995 4. Ben Leard. 2000 5. Stan White. 1991 6. Dameyune Craig. 1996
1. 2. 3. 4. 5. 6.	James Brooks 1 Thomas Bailey 1 Robert Baker 1 Thomas Bailey 1	977 993 995 991 984	24.2 19.4 21.0 24.6	654 504 525 591	26 25 24	3. Patrick Nix. 1995 4. Ben Leard. 2000 5. Stan White. 1991 6. Dameyune Craig. 1996 7. Brandon Cox. 2005
1. 2. 3. 4. 5. 6.	James Brooks 1 Thomas Bailey 1 Robert Baker 1 Thomas Bailey 1 Brent Fullwood 1	977 993 995 991 984 2002	24.2 19.4 21.0 24.6 23.1	654 504 525 591 509	26 25 24 22	3. Patrick Nix. 1995 4. Ben Leard. 2000 5. Stan White. 1991 6. Dameyune Craig. 1996 7. Brandon Cox. 2005 8. Stan White. 1992
1. 2. 3. 4. 5. 6.	James Brooks 1 Thomas Bailey 1 Robert Baker 1 Thomas Bailey 1 Brent Fullwood 1 Roderick Hood 2	977 993 995 991 984 9002 996	24.2 19.4 21.0 24.6 23.1 19.8	654 504 525 591 509 416	26 25 24 22 21	3. Patrick Nix. 1995 4. Ben Leard. 2000 5. Stan White. 1991 6. Dameyune Craig. 1996 7. Brandon Cox. 2005 8. Stan White. 1992 9. Patrick Nix. 1994
1. 2. 3. 4. 5. 6.	James Brooks 1 Thomas Bailey 1 Robert Baker 1 Thomas Bailey 1 Brent Fullwood 1 Roderick Hood 2 Robert Baker 1	977 993 995 991 984 9002 996 979	24.2 19.4 21.0 24.6 23.1 19.8 21.6	654 504 525 591 509 416 454	26 25 24 22 21 21	3. Patrick Nix. 1995 4. Ben Leard. 2000 5. Stan White. 1991 6. Dameyune Craig. 1996 7. Brandon Cox. 2005 8. Stan White. 1992
1. 2. 3. 4. 5. 6. 7.	James Brooks. 1 Thomas Bailey. 1 Robert Baker. 1 Thomas Bailey. 1 Brent Fullwood 1 Roderick Hood 2 Robert Baker. 1 James Brooks. 1 Joe Cribbs 1	977 993 995 991 984 9002 996 979	24.2 19.4 21.0 24.6 23.1 19.8 21.6 27.5	654 504 525 591 509 416 454 577	26 25 24 22 21 21 21	3. Patrick Nix. 1995 4. Ben Leard. 2000 5. Stan White. 1991 6. Dameyune Craig. 1996 7. Brandon Cox 2005 8. Stan White. 1992 9. Patrick Nix. 1994 10. Jason Campbell. 2003
1. 2. 3. 4. 5. 6. 7.	James Brooks. 1 Thomas Bailey. 1 Robert Baker. 1 Thomas Bailey. 1 Brent Fullwood 1 Roderick Hood 2 Robert Baker. 1 James Brooks. 1 Joe Cribbs 1	977 993 995 991 984 9002 996 979	24.2 19.4 21.0 24.6 23.1 19.8 21.6 27.5	654 504 525 591 509 416 454 577	26 25 24 22 21 21 21	3. Patrick Nix. 1995 4. Ben Leard. 2000 5. Stan White. 1991 6. Dameyune Craig. 1996 7. Brandon Cox. 2005 8. Stan White. 1992 9. Patrick Nix. 1994
1. 2. 3. 4. 5. 6. 7.	James Brooks. 1 Thomas Bailey. 1 Robert Baker 1 Thomas Bailey. 1 Brent Fullwood 1 Roderick Hood 2 Robert Baker 1 James Brooks 1 Joe Cribbs 1	977 993 995 991 984 9002 996 979 976	24.2 19.4 21.0 24.6 23.1 19.8 21.6 27.5 23.3	654 504 525 591 509 416 454 577 490	26 25 24 22 21 21 21 21	3. Patrick Nix. 1995 4. Ben Leard. 2000 5. Stan White 1991 6. Dameyune Craig. 1996 7. Brandon Cox 2005 8. Stan White 1992 9. Patrick Nix 1994 10. Jason Campbell. 2003 Pass Attempts Per Game Player Year
1. 2. 3. 4. 5. 6. 7.	James Brooks. 1 Thomas Bailey. 1 Robert Baker 1 Thomas Bailey. 1 Brent Fullwood 1 Roderick Hood 2 Robert Baker 1 James Brooks 1 Joe Cribbs 1 Koff Return Yardage Player 1	977 993 995 991 984 2002 996 979 976	24.2 19.4 21.0 24.6 23.1 19.8 21.6 27.5 23.3	654 504 525 591 509 416 454 577 490	26 25 24 22 21 21 21 21 21	3. Patrick Nix. 1995 4. Ben Leard. 2000 5. Stan White. 1991 6. Dameyune Craig. 1996 7. Brandon Cox. 2005 8. Stan White. 1992 9. Patrick Nix. 1994 10. Jason Campbell. 2003 Pass Attempts Per Game
1. 2. 3. 4. 5. 6. 7.	James Brooks 1 Thomas Bailey 1 Robert Baker 1 Thomas Bailey 1 Brent Fullwood 1 Roderick Hood 2 Robert Baker 1 James Brooks 1 Joe Cribbs 1 coff Return Yardage Player 3 Tristan Davis 2	977 993 995 991 984 0002 996 979 976	24.2 19.4 21.0 24.6 23.1 19.8 21.6 27.5 23.3 Ret	654 504 525 591 509 416 454 577 490 Avg	26 25 24 22 21 21 21 21 21 756	3. Patrick Nix. 1995 4. Ben Leard. 2000 5. Stan White 1991 6. Dameyune Craig. 1996 7. Brandon Cox 2005 8. Stan White 1992 9. Patrick Nix 1994 10. Jason Campbell. 2003 Pass Attempts Per Game Player Year
1. 2. 3. 4. 5. 6. 7. (icl	James Brooks. 1 Thomas Bailey. 1 Robert Baker. 1 Thomas Bailey. 1 Brent Fullwood 1 Roderick Hood 2 Robert Baker. 1 James Brooks. 1 Joe Cribbs 1 coff Return Yardage Player 3 Tristan Davis 2 James Brooks. 1	977 993 995 991 984 9002 996 979 976	24.2 19.4 21.0 24.6 23.1 19.8 21.6 27.5 23.3 Ret 28 27	654 504 525 591 509 416 454 577 490 Avg 27.0 24.2	26 25 24 22 21 21 21 21 21 21 5 756 654	3. Patrick Nix. 1995 4. Ben Leard. 2000 5. Stan White 1991 6. Dameyune Craig. 1996 7. Brandon Cox 2005 8. Stan White 1992 9. Patrick Nix 1994 10. Jason Campbell 2003 Pass Attempts Per Game Player Year 1. Dameyune Craig. 1997
1. 2. 3. 4. 5. 6. 7. (icl	James Brooks 1 Thomas Bailey 1 Robert Baker 1 Thomas Bailey 1 Brent Fullwood 1 Roderick Hood 2 Robert Baker 1 James Brooks 1 Joe Cribbs 1 Koff Return Yardage Player Y Tristan Davis 2 James Brooks 1 Thomas Bailey 1	977 993 995 991 984 0002 996 979 976 0006 977 991	24.2 19.4 21.0 24.6 23.1 19.8 21.6 27.5 23.3 Ret 28 27 24	654 504 525 591 509 416 454 577 490 Avg 27.0 24.2 24.6	26 25 24 22 21 21 21 21 21 21 57 66 654 591	3. Patrick Nix. 1995 4. Ben Leard. 2000 5. Stan White. 1991 6. Dameyune Craig. 1996 7. Brandon Cox 2005 8. Stan White. 1992 9. Patrick Nix. 1994 10. Jason Campbell. 2003 Pass Attempts Per Game Player Year 1. Dameyune Craig. 1997 2. Stan White. 1990
1. 2. 3. 4. 5. 6. 7. (ic) 1. 2. 3. 4. 4.	James Brooks 1 Thomas Bailey 1 Robert Baker 1 Thomas Bailey 1 Brent Fullwood 1 Roderick Hood 2 Robert Baker 1 James Brooks 1 Joe Cribbs 1 Koff Return Yardage Player Y Tristan Davis 2 James Brooks 1 Thomas Bailey 1 James Brooks 1	977 993 995 991 984 0002 996 979 976 Cear 0006 977 991	24.2 19.4 21.0 24.6 23.1 19.8 21.6 27.5 23.3 Ret 28 27 24 21	654 504 525 591 509 416 454 577 490 27.0 24.2 24.6 27.5	26 25 24 22 21 21 21 21 21 57 756 654 591 577	3. Patrick Nix. 1995 4. Ben Leard. 2000 5. Stan White. 1991 6. Dameyune Craig. 1996 7. Brandon Cox. 2005 8. Stan White. 1992 9. Patrick Nix. 1994 10. Jason Campbell. 2003 Pass Attempts Per Game Player Year 1. Dameyune Craig. 1997 2. Stan White. 1990 3. Patrick Nix. 1995 4. Stan White. 1991
1. 2. 3. 4. 5. 6. 7. (icl. 1. 2. 3. 4. 5.	James Brooks 1 Thomas Bailey 1 Robert Baker 1 Thomas Bailey 1 Brent Fullwood 1 Roderick Hood 2 Robert Baker 1 James Brooks 1 Joe Cribbs 1 Koff Return Yardage Player Y Tristan Davis 2 James Brooks 1 Thomas Bailey 1 James Brooks 1 Robert Baker 1	977 993 995 991 984 0002 996 979 976 Eear 0006 977 991 979	24.2 19.4 21.0 24.6 23.1 19.8 21.6 27.5 23.3 Ret 28 27 24 21 25	654 504 525 591 509 416 454 577 490 27.0 24.2 24.6 27.5 21.0	26 25 24 22 21 21 21 21 21 57 756 654 591 577 525	3. Patrick Nix. 1995 4. Ben Leard. 2000 5. Stan White. 1991 6. Dameyune Craig. 1996 7. Brandon Cox. 2005 8. Stan White. 1992 9. Patrick Nix. 1994 10. Jason Campbell. 2003 Pass Attempts Per Game Player Year 1. Dameyune Craig. 1997 2. Stan White. 1990 3. Patrick Nix. 1995 4. Stan White. 1991 5. Dameyune Craig. 1996
1. 2. 3. 4. 5. 6. 7. (icl. 1. 2. 3. 4. 5. 6. 6. 7.	James Brooks 1 Thomas Bailey 1 Robert Baker 1 Thomas Bailey 1 Brent Fullwood 1 Roderick Hood 2 Robert Baker 1 James Brooks 1 Joe Cribbs 1 Koff Return Yardage Player Y Tristan Davis 2 James Brooks 1 Thomas Bailey 1 James Brooks 1 Robert Baker 1 Brent Fullwood 1	977 993 995 991 984 9002 996 979 976 	24.2 19.4 21.0 24.6 23.1 19.8 21.6 27.5 23.3 Ret 28 27 24 21 25 22	654 504 525 591 509 416 454 577 490 27.0 24.2 24.6 27.5 21.0 23.1	26 25 24 22 21 21 21 21 21 57 756 654 591 577 525 509	3. Patrick Nix. 1995 4. Ben Leard. 2000 5. Stan White. 1991 6. Dameyune Craig. 1996 7. Brandon Cox. 2005 8. Stan White 1992 9. Patrick Nix. 1994 10. Jason Campbell. 2003 Pass Attempts Per Game Player Year 1. Dameyune Craig. 1997 2. Stan White. 1990 3. Patrick Nix. 1995 4. Stan White. 1995 5. Dameyune Craig. 1996 6. Pat Sullivan 1971
1. 2. 3. 4. 5. 6. 7. (icl. 1. 2. 3. 4. 5. 6. 7. 7. 7. 7. 7. 7. 7. 7. 7. 7. 7. 7. 7.	James Brooks. 1 Thomas Bailey. 1 Robert Baker. 1 Thomas Bailey. 1 Brent Fullwood 1 Roderick Hood 2 Robert Baker. 1 James Brooks. 1 Scoff Return Yardage Player 1 Tristan Davis. 2 James Brooks. 1 Thomas Bailey. 1 James Brooks. 1 Robert Baker. 1 Brent Fullwood. 1 Thomas Bailey. 1	977 993 995 991 984 0002 996 979 976 (ear 0006 977 991 999 995 984 993	24.2 19.4 21.0 24.6 23.1 19.8 21.6 27.5 23.3 Ret 28 27 24 21 25 22 26	654 504 525 591 509 416 454 577 490 27.0 24.2 24.6 27.5 21.0 23.1 19.4	26 25 24 22 21 21 21 21 21 5756 654 591 577 525 509 504	3. Patrick Nix. 1995 4. Ben Leard. 2000 5. Stan White 1991 6. Dameyune Craig. 1996 7. Brandon Cox 2005 8. Stan White 1992 9. Patrick Nix. 1994 10. Jason Campbell. 2003 Pass Attempts Per Game Player Year 1. Dameyune Craig. 1997 2. Stan White 1990 3. Patrick Nix. 1994 4. Stan White 1990 5. Dameyune Craig. 1995 6. Pat Sullivan 1970 Pat Sullivan 1970
1. 2. 3. 4. 5. 6. 7. (icl. 1. 2. 3. 4. 5. 6. 7. 8.	James Brooks 1 Thomas Bailey 1 Robert Baker 1 Thomas Bailey 1 Brent Fullwood 1 Roderick Hood 2 Robert Baker 1 James Brooks 1 Joe Cribbs 1 Koff Return Yardage Player Y Tristan Davis 2 James Brooks 1 Thomas Bailey 1 James Brooks 1 Robert Baker 1 Brent Fullwood 1	977 993 995 991 984 9002 996 979 976 	24.2 19.4 21.0 24.6 23.1 19.8 21.6 27.5 23.3 Ret 28 27 24 21 25 22	654 504 525 591 509 416 454 577 490 27.0 24.2 24.6 27.5 21.0 23.1	26 25 24 22 21 21 21 21 21 57 756 654 591 577 525 509	3. Patrick Nix. 1995 4. Ben Leard. 2000 5. Stan White. 1991 6. Dameyune Craig. 1996 7. Brandon Cox. 2005 8. Stan White 1992 9. Patrick Nix. 1994 10. Jason Campbell. 2003 Pass Attempts Per Game Player Year 1. Dameyune Craig. 1997 2. Stan White. 1990 3. Patrick Nix. 1995 4. Stan White. 1995 5. Dameyune Craig. 1996 6. Pat Sullivan 1971



Ret

Comp

Games

Comp

Pct

.536

.533

.607

.605

.498

.545

.578

.618

Games

Att

Yards

Yards

Att

Yards

Pct

.536

.696

.594

.607

.578

.545

.602

.565

Avg

28.28

28.12

27.48

27.00

26.25

24.83

24.63

24.26

24.25

24.22

Yards

Yds/Gm

273.1

258.6

234.0

211.3

208.7

207.7

206.6

203.8

203.3

202.7

Att

Att/Gm

33.583

30.727

30.091

28.818

28.182

28.100

28.100

27.818

27.727

27.182

Yards Per Attempt (min. 150 Attempts)

Player	Year	Att	Yards	Yds/Att
1. Jason Campbell	2004	270	2700	10.000
2. Pat Sullivan	1970	281	2586	9.203
3. Ben Leard	1999	157	1423	9.064
4. Dameyune Craig	1997	403	3277	8.132
5. Brandon Cox	2006	271	2198	8.111
6. Reggie Slack	1988	279	2230	7.993
7. Reggie Slack	1989	252	1996	7.921
8. Daniel Cobb	2002	150	1175	7.833
9. Patrick Nix	1995	331	2574	7.776
10. Jeff Burger	1987	267	2066	7.738

Pass Completions

Player	Year	Att	Yards	Comp
1. Dameyune Craig	1997	403	3277	216
2. Patrick Nix	1995	331	2574	201
3. Ben Leard	2000	319	2158	193
4. Jason Campbell	2004	270	2700	188
5. Jason Campbell	2003	293	2267	181
6. Stan White	1990	338	2242	180
7. Jeff Burger	1987	267	2066	178
8. Brandon Cox	2005	306	2324	177
9. Dameyune Craig	1996	310	2296	169
Patrick Nix	1994	299	2206	169

Pass Completions Per Game

Player	Year	Comp	Games	Comp/Gm
1. Patrick Nix	1995	201	11	18.273
2. Dameyune Craig	1997	216	12	18.000
3. Jeff Burger	1987	178	10	17.800
4. Pat Sullivan	1970	167	10	16.700
5. Stan White	1990	180	11	16.364
6. Pat Sullivan	1971	162	10	16.200
7. Brandon Cox	2005	177	11	16.091
8. Ben Leard	2000	193	12	16.083
9. Ben Leard	1999	157	7	15.857
10. Dameyune Craig	1996	169	11	15.364
Patrick Nix	1994	169	11	15.364

Completion Percentage (Min. 100 Attempts)

	Player	Year	Att	Comp	Pct
1.	Ben Leard	. 1999	157	111	.707
2.	Jason Campbell	. 2004	270	188	.696
3.	Jeff Burger	. 1987	267	178	.667
4.	Jason Campbell	. 2002	149	94	.631
5.	Jason Campbell	. 2001	142	89	.627
6.	Jason Campbell	. 2003	293	181	.618
7.	Patrick Nix	. 1995	331	201	.607
8.	Stan White	. 1993	271	164	.605
9.	Ben Leard	. 2000	319	193	.605
10.	Reggie Slack	. 1988	279	168	.602

Yards Per Completion (Min. 75 completions)

Playe	er	Year	Comp	Yards	Yds/Comp
1. Pat W	Vashington	1984	77	1202	15.610
2. Pat St	ullivan	1970	167	2586	15.485
3. Lorar	n Carter	1967	86	1307	15.198
4. Dame	eyune Craig	1997	216	3277	15.171
5. Danie	el Cobb	2002	80	1175	14.689
6. Jason	Campbell	2004	188	2700	14.362
7. Phil (Gargis	1976	80	1118	13.975
8. Gabe	Gross	1998	88	1222	13.886
9. Pat Si	ullivan	1969	123	1686	13.707
10. Dame	eyune Craig	1996	169	2296	13.586

Touchdown Passes

Player	Year	Att	Comp	Yards	TD
1. Jason Campbell	. 2004	270	188	2700	20
Pat Sullivan	. 1971	281	162	2012	20
3. Dameyune Craig	. 1997	403	216	3277	18
4. Pat Sullivan	. 1970	281	167	2586	17
5. Dameyune Craig	. 1996	310	169	2296	16
Pat Sullivan	. 1969	257	123	1686	16
7. Brandon Cox	. 2005	306	177	2324	15
Patrick Nix	. 1995	331	201	2574	15
9. Brandon Cox	. 2006	271	163	2198	14
Stan White	. 1990	338	180	2242	14
Loran Carter	1968	248	112	1487	14

Touchdown Passes Per Game

Player	Year	TD	Games	TD/Gm
1. Pat Sullivan	1971	20	10	2.00
2. Ben Leard	1999	12	7	1.71
3. Pat Sullivan	1970	17	10	1.70
4. Pat Sullivan	1969	16	10	1.60
5. Jason Campbell	2004	20	13	1.54
6. Dameyune Craig	1997	18	12	1.50
7. Dameyune Craig	1996	16	11	1.45
8. Loran Carter	1968	14	10	1.40
9. Brandon Cox	2005	15	11	1.36
Patrick Nix	1994	15	11	1.36

Interceptions Thrown

Player	Year	Att	TD	Int
1. Loran Carter	1968	248	14	21
2. Loran Carter	1967	178	9	17
3. Stan White	1992	305	5	16
Dudley Spence	1952	135	8	16
5. Alex Bowden	1965	127	9	15
6. Stan White	1991	317	8	14
Stan White	1990	338	14	14
8. Dameyune Craig	1997	403	18	13
Phil Gargis	1976	166	7	13
10. Pat Sullivan	1969	281	16	12
Allan Parks	1951	150	4	12
Russell Inman	1948	52	NA	12
Caha Cuasa	1000	107	7	12

$\textbf{Highest TD/Interception Ratio} \; (Min. \; 150 \; Att.)$

	Player	Year	TD	Int	Ratio
1.	Ben Leard	1999	12	1	12.00
2.	Randy Campbell	1982	7	2	3.500
3.	Jason Campbell	2004	20	7	2.857
4.	Brandon Cox	2005	15	8	1.875
5.	Patrick Nix	1994	13	7	1.857
6.	Pat Sullivan	1971	20	11	1.818
7.	Patrick Nix	1995	15	9	1.667
8.	Stan White	1993	13	8	1.625
9.	Dameyune Craig	1996	16	10	1.600
10.	Brandon Cox	2006	14	9	1.556

Passing Efficiency (Min. 100 Attempts)

	Player	Year	Comp	Att	Pct	Yards	TD	Int	Rating
1.	Jason Campbell	. 2004	188	270	.696	2700	20	7	172.89
2.	Ben Leard	. 1999	111	157	.707	1423	12	1	170.78
3.	Jason Campbell	. 2002	94	149	.631	1215	11	5	149.23
4.	Pat Sullivan	. 1970	167	281	.594	2586	17	12	148.16
5.	Jeff Burger	. 1987	178	267	.667	2066	13	9	140.99
6.	Brandon Cox	. 2006	163	271	.601	2198	14	9	138.68
7.	Patrick Nix	. 1995	201	331	.607	2574	15	9	135.60
8.	Stan White	. 1993	164	271	.605	2057	13	8	134.20
9.	Pat Sullivan	. 1971	162	281	.576	2012	20	11	133.46
10.	Brandon Cox	. 2005	177	306	.578	2324	15	8	132.59



Punting

Punts

Player	Year	Yards	Avg	No
1. Roger Pruett	1973	3086	39.0	79
2. Connie Frederick	1968	2933	37.6	78
3. David Beverly	1972	2878	40.0	72
4. Jeremy Zills		2846	40.1	71
5. Lewis Colbert	1982	2841	40.6	70
6. Skip Johnston	1978	2857	42.6	67
7. Terry Daniel	1992	2771	42.6	65
Alan Bollinger		2752	42.3	65
Damon Duval	2000	2811	43.2	65
10. Kody Bliss	2003	2748	42.9	64

Punting Yards

	Player	Year	No	Avg	Yards
1.	Roger Pruett	1973	79	39.0	3086
2.	Connie Frederick	1968	78	37.6	2933
3.	David Beverly	1972	72	40.0	2878
4.	Skip Johnston	1978	67	42.6	2857
5.	Jeremy Zills	1998	71	40.1	2846
6.	Lewis Colbert	1982	70	40.6	2841
7.	Damon Duval	2000	65	43.2	2811
8.	Terry Daniel	1992	65	42.6	2771
9.	Alan Bollinger	1981	65	42.3	2752
10.	Kody Bliss	2003	64	42.9	2748

Punting Average (min. 35 punts)

Player	Year	No	Yards	Avg
1. Terry Daniel	1993	51	2393	46.92
2. Lewis Colbert	1985	57	2610	45.79
3. Kody Bliss	2006	47	2149	45.72
4. Kody Bliss	2005	44	1975	44.89
5. Terry Daniel	1994	53	2358	44.49
6. Brian Shulman	1986	49	2161	44.10
7. Damon Duval	2001	51	2244	44.00
8. Damon Duval	2002	54	2344	43.41
9. Damon Duval	2000	65	2811	43.25
10. Kody Bliss	2003	64	2748	42.94

Receiving

Pass Receptions

	Player	Year	Yards	Avg	Rec
1.	Willie Gosha	1995	811	13.98	58
	Frank Sanders	1994	910	15.69	58
3.	Ronney Daniels	1999	1068	19.07	56
	Terry Beasley		846	15.38	55
5.	Courtney Taylor	2006	704	13.04	54
6.	Karsten Bailey	1997	840	15.85	53
7.	Terry Beasley	1970	1051	20.21	52
8.	Tyrone Goodson	1997	906	18.88	48
	Frank Sanders	1993	842	17.54	48
10.	Tim Christian	1968	623	13.26	47

Receiving Yardage

	Player	Year	Rec	Yards
1.	Ronney Daniels	1999	56	1068
2.	Terry Beasley	1970	52	1051
3.	Frank Sanders	1994	58	910
4.	Tyrone Goodson	1997	48	906
5.	Terry Beasley	1971	55	846
6.	Frank Sanders	1993	48	842
7.	Karsten Bailey	1997	53	840
8.	Freddy Weygand	1984	32	796
9.	Courtney Taylor	2004	43	737
10.	Lawyer Tillman	1986	35	730



Frank Sanders

Touchdown Receptions

Player	Year	Rec	TD
1. Terry Beasley	1971	55	12
2. Terry Beasley	1970	52	11
3. Byron Franklin	1980	32	9
Ronney Daniels	1999	56	9
5. Ben Obomanu	2004	25	7
Karsten Bailey	1998	43	7
Karsten Bailey	1997	53	7
Frank Sanders	1994	58	7
Greg Taylor	1990	46	7
Dick Schmalz	1971	44	7
Tim Christian	1968	47	7

Yards Per Reception (min. 20 Receptions)

Player	Year	Rec	Yards	Yds/Rec
1. Freddy Weygand	. 1984	32	796	24.88
2. Alexander Wright	. 1989	30	714	23.80
3. Alvin Bresler	. 1970	23	530	23.04
4. Devin Aromashodu	. 2004	24	513	21.38
5. Lawyer Tillman	. 1986	35	730	20.86
6. Terry Beasley	. 1970	52	1051	20.21
7. Chris Woods	. 1982	21	406	19.33
8. Ronney Daniels	. 1999	56	1068	19.07
9. Devin Aromashodu	. 2005	26	494	19.00
10. Tyrone Goodson	. 1997	48	906	18.88



Rushing

Rushing Attempts

	Player	Year	Yards	Avg	Att
1.	Rudi Johnson	2000	1567	4.84	324
2.	Bo Jackson	1985	1786	6.42	278
3.	James Brooks	1980	1314	5.03	261
4.	Kenny Irons	2005	1293	5.05	256
5.	Joe Cribbs	1978	1205	4.76	253
6.	Carnell Williams	2003	1307	5.42	241
7.	Carnell Williams	2004	1165	4.87	239
8.	Stephen Davis	1994	1263	5.71	221
9.	Terry Henley	1972	843	3.90	216
10.	Joe Cribbs	1979	1120	5.60	200

Rushing Yardage

	Player	Year	Att	Avg	Yards
1.	Bo Jackson	1985	278	6.42	1786
2.	Rudi Johnson	2000	324	4.84	1567
3.	Brent Fullwood	1986	167	8.33	1391
4.	James Brooks	1980	261	5.03	1314
5.	Carnell Williams	2003	241	5.42	1307
6.	Kenny Irons	2005	256	5.05	1293
7.	Stephen Davis	1994	221	5.71	1263
8.	Bo Jackson	1983	158	7.68	1213
9.	James Brooks	1979	163	7.41	1208
10.	James Bostic	1993	199	6.06	1205
	Joe Cribbs	1978	253	4.76	1205
12.	Carnell Williams	2004	239	4.87	1165
13.	Joe Cribbs	1979	200	5.60	1120
14.	Stephen Davis	1995	180	5.93	1068
15.	Ronnie Brown	2002	175	5.76	1008
16.	Jimmy Sidle	1963	185	5.44	1006
17.	Monk Gafford	1942	132	7.61	1004

Rushing Yards Per Game

3				
Player	Year	GP	Yards	Yds/Game
1. Bo Jackson	1985	11	1786	162.4
2. Rudi Johnson	2000	12	1567	130.6
3. Brent Fullwood	1986	11	1391	126.5
4. Joe Cribbs	1978	10	1205	120.5
5. James Brooks	1980	11	1314	119.5
6. Stephen Davis	1994	11	1263	114.8
7. Bo Jackson	1983	11	1213	110.3
8. James Brooks	1979	11	1208	109.8
9. James Bostic	1993	11	1203	109.6
10. Kenny Irons	2005	12	1293	107.8

Rushing Touchdowns

	Player	Year	Att	Yards	Avg	TD
1.	Bo Jackson	1985	278	1786	6.42	17
	Carnell Williams	2003	241	1307	5.42	17
3.	Joe Cribbs	1978	253	1205	4.76	16
4.	Stephen Davis	1995	180	1068	5.93	14
	Joe Cribbs	1979	200	1120	5.60	14
6.	Kenny Irons	2005	256	1293	5.05	13
	Ronnie Brown	2002	175	1008	5.76	13
	Rudi Johnson	2000	324	1567	4.84	13
	Stephen Davis	1994	221	1263	5.71	13
10.	Carnell Williams	2004	239	1165	4.87	12
	James Bostic	1993	199	1205	6.06	12
	Bo Jackson	1983	158	1213	7.68	12
13.	Reggie Ware	1986	54	192	3.56	11
	Billy Atkins	1957	90	359	3.99	11

Yards Per Carry (Min. 80 attempts)

Player	Year	Yards	Att	Avg
1. Tommy Lorino	1956	692	82	8.44
2. Brent Fullwood	1986	1391	167	8.33
3. Bo Jackson	1983	1213	158	7.68
4. Monk Gafford	1942	1004	132	7.61
5. Brent Fullwood	1985	684	92	7.43
6. James Brooks	1979	1208	163	7.41
7. Fob James	1955	879	123	7.15
8. Lionel James	1982	779	113	6.89
9. Bobby Hoppe	1956	542	83	6.530
10. Bo Jackson	1982	829	127	6.528

Scoring

Scoring

Player	Year	TD	FG	PAT	Pts
1. Carnell Williams	2003	17	0	0	102
Stephen Davis	1995	17	0	0	102
Bo Jackson	1985	17	0	0	102
4. Joe Cribbs	1978	16	0	*1	98
5. John Vaughn	2006	0	20	34	94
Joe Cribbs	1979	15	0	*2	94
7. John Vaughn	2004	0	12	51	87
8. John Vaughn	2005	0	12	50	86
Scott Etheridge	1992	0	22	20	86
10. Bo Jackson	1983	14	0	0	84
Ronnie Brown	2002	14	0	0	84
* - two-point conversions					

Most Points Kicking

Player	Year	FG	PAT	Pts
1. John Vaughn	2006	20	34	94
2. John Vaughn	2004	12	51	87
3. John Vaughn	2005	12	50	86
Scott Etheridge	1992	22	20	86
5. Jaret Holmes	1996	13	43	82
6. Matt Hawkins	1995	13	42	81
Scott Etheridge	1993	12	45	81
8. Matt Hawkins	1994	13	40	79
Chris Knapp	1986	10	49	79
10. Jaret Holmes	1997	14	36	78
Jim Von Wyl	1990	17	27	78
Win Lyle	1988	14	36	78

Field Goals Made

Player	Year	Pct	FGA	FGM
1. Scott Etheridge	1992	.786	28	22
2. John Vaughn	2006	.833	24	20
Jim Von Wyl	1990	.773	22	17
4. Damon Duval	2001	.615	26	16
Win Lyle	1989	.842	19	16
6. Jim Von Wyl	1991	.577	26	15
Win Lyle	1987	.789	19	15
Jorge Portela	1977	.682	22	15
9. Jaret Holmes	1997	.824	17	14
Damon Duval	2000	.778	18	14



Field Goals Attempted

Player	Year	FGM	Pct	FGA
1. Scott Etheridge	1992	22	.786	28
2. Jim Von Wyl	1991	15	.577	26
Damon Duval	2001	16	.615	26
4. John Riley	1968	12	.480	25
5. John Vaughn	2006	20	.833	24
6. Neil O'Donoghue	1975	12	.522	23
7. Jim Von Wyl	1990	17	.773	22
Jorge Portela	1977	15	.682	22
9. Win Lyle	1988	14	.667	21
Al Del Greco	1982	13	.619	21
Jorge Portela	1978	10	.476	21
Woody Woodall	1962	8	.381	21

Field Goal Percentage (Min. 10 made)

Player	Year	FGM	FGA	Pct
1. Matt Hawkins	1995	13	15	.867
2. Win Lyle	1989	16	19	.842
3. John Vaughn	2006	20	24	.833
Gardner Jett	1970	10	12	.833
5. Jaret Holmes	1997	14	17	.824
6. John Vaughn	2004	12	15	.800
Scott Etheridge	1993	12	15	.800
8. Win Lyle	1987	15	19	.789
9. Scott Etheridge	1992	22	28	.786
10. Damon Duval	2000	14	18	.778

PATs Made

Player	Year	Pct	Att	Made
1. John Vaughn	2004	.981	52	51
2. John Vaughn	2005	1.000	50	50
3. Chris Knapp	1986	1.000	49	49
4. Scott Etheridge	1993	1.000	45	45
5. Jaret Holmes	1996	.956	45	43
6. Matt Hawkins	1995	.933	45	42
7. Gardner Jett	1970	.932	44	41
8. Damon Duval	2002	1.000	40	40
Matt Hawkins	1994	.930	43	40
10. John Riley	1969	.848	46	39



Al Del Greco

PATs Attempted

Player	Year	Made	Pct	Att
1. John Vaughn	2004	51	.981	52
2. John Vaughn	2005	50	1.000	50
3. Chris Knapp	1986	49	1.000	49
4. John Riley	1969	39	.848	46
5. Jaret Holmes	1996	43	.956	45
Matt Hawkins	1995	42	.933	45
Scott Etheridge	1993	45	1.000	45
8. Gardner Jett	1970	41	.932	44
9. Matt Hawkins	1994	40	.930	43
10. Damon Duval	2000	40	1.000	40

PAT Percentage (Min. 25 made)

Player	Year	Made	Att	Pct
1. John Vaughn	. 2005	50	50	1.000
Chris Knapp	. 1986	49	49	1.000
Scott Etheridge	. 1993	45	45	1.000
Damon Duval	. 2002	40	40	1.000
Al Del Greco	. 1983	36	36	1.000
John Vaughn	. 2006	34	34	1.000
Damon Duval	. 2000	34	34	1.000
Win Lyle	. 1987	32	32	1.000
Damon Duval	. 2001	28	28	1.000
John Vaughn	. 2003	27	27	1.000
Jim Von Wyl	. 1990	27	27	1.000
Win Lyle	. 1989	27	27	1.000
Al Del Greco	. 1980	27	27	1.000
Chris Johnson	. 1985	25	25	1.000

Total Offense

Total Offense

	Player	Season	Plays	Rush	Pass	Total
1.	Dameyune Craig	1997	499	0	3277	3277
2.	Pat Sullivan	1970	333	270	2586	2856
3.	Jason Campbell	2004	328	30	2700	2730
4.	Patrick Nix	1995	379	64	2574	2638
5.	Dameyune Craig	1996	433	207	2296	2503
6.	Jason Campbell	2003	366	-1	2267	2266
7.	Patrick Nix	1994	340	59	2206	2265
8.	Reggie Slack	1988	318	-17	2230	2213
9.	Brandon Cox	2005	350	-125	2324	2199
10.	Stan White	1990	376	-109	2242	2133

Touchdowns Responsible For (Rush & Pass)

Player	Season	Rush	Pass	TD
1. Pat Sullivan	1970	9	17	26
2. Dameyune Craig	1996	8	16	24
3. Jason Campbell	2004	3	20	23
Pat Sullivan	1969	7	16	23
5. Dameyune Craig	1997	4	18	22
Pat Sullivan	1971	2	20	22
7. Patrick Nix	1994	6	13	19
8. Patrick Nix	1995	3	15	18
9. Carnell Williams	2003	17	0	17
Stan White	1993	4	13	17
Bo Jackson	1985	17	0	17
Stephen Davis	1995	17	0	17

Team Single-Season Records

Interceptions

- 1. 34 (1969)
- 2. 25 (1968)
- 3. 24 (1970)
- 4. 22 (1996)
- 4. 22 (1990)
- 22 (1994)
- 22 (1987)
- 22 (1986)
- 22 (1700)
- 22 (1972)
- 9. 21 (1960)
- 21 (2002)

Passing Yardage

- 1. 3282 (1997)
- 2. 3086 (2004)
- 3. 2891 (1995)
- 4. 2885 (1970)
- 5. 2589 (2005)
- 6. 2574 (1996)
- 7. 2499 (2003)
- 8. 2493 (1999)
- 9. 2462 (1990)
- 10. 2419 (1988)

Passing Yards/Game

- 1. 288.5 (1970)
- 2. 273.5 (1997)
- 3. 262.8 (1995)
- 4. 237.4 (2004)
- 5. 234.0 (1996)
- 6. 227.7 (1971)
- 7. 226.6 (1999)
- 8. 223.8 (1990)
- 9. 219.9 (1988)
- 10. 219.7 (1994)

Pass Attempts

- 1. 406 (1997)
- 2. 375 (1995)
- 3. 364 (1990)
- 4. 354 (2000)
- 5. 348 (1996)
- 6. 346 (1999)
- 7. 339 (2005)
- 8. 330 (1994)
- 9. 325 (1991)
- 10. 323 (2003)

Pass Completions

- 1. 233 (1995)
- 2. 217 (1997)
- 3. 211 (2004)
- 4. 208 (2000)
- 5. 202 (1999)
- 202 (2003)
- 7. 197 (1987)
- 8. 196 (1990)
- 9. 195 (2005) 10. 190 (1996)

Pass Completion Pct.

- 1. 68.5 (2004)
- 2. 65.4 (1987)
- 3. 62.5 (2003)
- 4. 62.1 (1995)
- 5. 60.6 (2006) 6. 60.4 (1993)
- 7. 60.3 (1988)
- 8. 58.8 (2000)
- 9. 58.7 (2001)
- 10. 58.3 (1999)

Passing Touchdowns

- 1. 25 (2004)
- 2. 24 (1971)
- 3. 19 (2005)
 - 19 (1996)
- 19 (1995) 19 (1999)
- 7. 18 (2002)
- 18 (1997)
- 18 (1969)
- 10. 17 (1970)

Punting Average

- 1. 46.92 (1993)
- 2. 45.79 (1985)
- 3. 45.72 (2006)
- 4. 44.48 (1994)
- 5. 44.46 (2005)
- 6. 44.10 (1986)
- 7. 43.81 (2001)
- 8. 42.64 (1978)
- 9. 42.59 (2000)
- 10. 42.40 (1979)

Rushing Attempts

- 1. 673 (1984)
- 2. 647 (1974)
- 3. 644 (1978)
- 4. 625 (1981)
- 5. 620 (1985)
- 6. 610 (1980)
- 7. 600 (1002)
- 7. 600 (1983)
- 600 (1977)
- 9. 582 (1982)
- 10. 579 (1979)

Rushing Yards

- 1. 3438 (1985)
- 2. 3279 (1979)
- 3. 3231 (1983)
- 4. 3087 (1974)
- 5. 3086 (1984)
- 6. 2804 (1978)
- 7. 2739 (1982)
- 8. 2732 (1980) 9. 2687 (1986)
- 10. 2648 (2002)

Rushing Yards/Game

- 1. 312.5 (1985)
- 2. 298.1 (1979)
- 3. 293.4 (1983)
- 4. 280.6 (1974) 5. 257.2 (1984)
- 5. 257.2 (1984) 6. 254.9 (1978)
- 7. 249.0 (1982)
- 7. 249.0 (1982)
- 8. 248.4 (1980) 9. 244.3 (1986)
- 10. 224.6 (1977)

Rushing Touchdowns

- 1. 36 (1985)
- 2. 35 (1995)
 - 35 (1986)
- 4. 33 (1984)
- 5. 32 (2003)
- 32 (2002)
- 7. 31 (1979)
- 8. 30 (1988)
- 9. 28 (2005) 28 (1983)

Total Offense Plays

- 1. 911 (1984)
- 2. 864 (2003)
- 3. 862 (2002)
- 4. 861 (2004) 5. 820 (2005)
- 6. 816 (2000)
- 7. 808 (1985)
- 8. 803 (1988)
- 9. 800 (1993) 10. 797 (1990)

Total Offense Yards

- 1. 5469 (2004)
- 2. 5049 (1995)
- 3. 5038 (2002)
- 4. 4923 (1984)
- 5. 4918 (2005)
- 6. 4891 (2003)
- 7. 4850 (1970)
- 8. 4777 (1988)

9. 4620 (1993) 10. 4594 (1985)

- **Total Offense/Game**
- 1. 485.0 (1970) 2. 459.0 (1995)
- 3. 434.3 (1988)
- 4. 423.3 (1969)
- 5. 420.7 (2004)
- 6. 420.0 (1993)
- 7. 417.6 (1985) 8. 416.4 (1986)
- 9. 410.8 (1994) 10. 410.3 (1984)

First Downs

- 1. 271 (2004)
- 1. 2/1 (2004) 2. 257 (2005)
- 3. 256 (1995)
- 4. 248 (2002)
- 248 (1993)
- 6. 246 (2003)
- 7. 244 (1984)
- 8. 238 (1985)
- 9. 233 (1996) 10. 229 (1986)

Passing First Downs

- 1. 135 (1995)
- 2. 129 (1997)
- 3. 124 (2004)
- 4. 122 (2005) 5. 111 (1990)
- 6. 110 (1970)
- 7. 109 (1999) 8. 108 (2003)

108 (1971)

10. 106 (2000)

- Rushing First Downs
- 1. 211 (1969) 2. 208 (1985)
- 3. 158 (1983)
- 4. 157 (1974) 5. 152 (1984)
- 6. 140 (1979)
- 7. 137 (1986) 8. 137 (1978)
- 9. 135 (1980) 10. 134 (2004)

Team Scoring Records

Auburn Scoring Highs

Pts	Opponent (Score)	Site	Date
1. 94	Georgia Tech (0)	Atlanta, GA	11/17/1894
2. 92	Mercer (0)	Auburn	10/14/16
3. 88	Samford (0)	Auburn	10/2/20
4. 78	Marion (0)	Selma, AL	10/1/15
78	Samford (0)	Birmingham, AL	10/15/10
6. 77	Erskine (0)	Auburn	10/1/32
77	Washington & Lee (0)	Birmingham, AL	11/13/20
8. 76	UT-Chattanooga (10)	Auburn	9/9/95
9. 73	Louisiana Monroe (7)	Auburn	11/1/03
10. 72	Samford (0)	Birmingham, AL	9/30/22

Auburn SEC Scoring Highs

	Pts	Opponent (Score)	Site	Date
1.	63	. Florida (14)	Gainesville, FL	10/31/70
2.	56	. Vanderbilt (6)	Auburn	10/13/90
	56	. Mississippi State (0)	Birmingham, AL	11/7/70
4.	52	. Vanderbilt (35)	Auburn	10/13/79
	52	. Mississippi State (13)	Auburn	11/8/69
6.	49	. Georgia (56)	Auburn [4 OT]	11/16/96
	49	. Mississippi State (15)	Starkville, MS	10/12/96
	49	. Kentucky (21)	Lexington, KY	10/8/83
	49	. Alabama (26)	Birmingham, AL	11/29/69
10.	48	. South Carolina (7)	Auburn	10/1/05
	48	. Mississippi State (20)	Auburn	10/7/95
	48	. Vanderbilt (15)	Auburn	10/10/87
	48	. Kentucky (7)	Auburn	10/7/67

Opponent Scoring Highs

Pts	Opponent (AU Score)	Site	Date
1. 68	Georgia Tech (7)	Atlanta, GA	11/29/17
2. 64	North Carolina (0)	Atlanta, GA	11/23/1892
3. 56	Georgia (49)	Auburn [4 OT]	11/16/96
4. 55	Alabama (0)	Birmingham, AL	12/4/48
5. 54	Vanderbilt (0)	Nashville, TN	11/4/05
6. 52	Tulane (0)	New Orleans, LA	11/9/29
7. 51	Florida (10)	Gainesville, FL	10/19/96
51	Georgia Tech (0)	Atlanta, GA	11/29/28
9. 49	Florida (38)	Auburn	10/14/95
49	Mississippi State (34)	Auburn	11/8/52
49	Georgia (13)	Columbus, GA	11/18/44

Opponent SEC Scoring Highs

Pts	Opponent (AU Score)	Site	Date
1. 56	Georgia (49)	Auburn [4 OT]	11/16/96
2. 55	Alabama (0)	Birmingham, AL	12/4/48
3. 51	Florida (10)	Gainesville, FL	10/19/96
4. 49	Florida (38)	Auburn	10/14/95
49	Mississippi State (34)	Auburn	11/8/52
49	Georgia (13)	Columbus, GA	11/18/44
7. 48	Florida (7)	Gainesville, FL	11/3/90
48	Alabama (21)	Birmingham, AL	11/26/77
9. 47	Vanderbilt (0)	Montgomery, AL	10/29/48
10. 46	Georgia (14)	Columbus, GA	11/17/51

Largest Auburn Winning Margins

Margi	in Score	Opponent	Site	Date
1. +94	94-0	Georgia Tech	Atlanta, GA	11/17/1894
2. +92	92-0	Mercer	Auburn	10/14/16
3. +88	88-0	Samford	Auburn	10/2/20
4. +78	78-0	Marion	Selma, AL	10/1/15
+78	78-0	Samford	Birmingham, AL	10/15/10
6. +77	77-0	Erskine	Auburn	10/1/32
+77	77-0	Washington & Lee	Birmingham, AL	11/13/20
8. +72	72-0	Samford	Birmingham, AL	9/30/22
9. +68	68-0	Florida	Auburn	11/3/17
10. +66	76-10	UT-Chattanooga	Auburn	9/9/95
+66	73-7	LaMonroe	Auburn	11/1/03

Largest Auburn SEC Winning Margins

•		•	•	
Margin	Score	Opponent	Site	Date
1. +56	56-0	Miss. State	Birmingham, AL	11/7/70
2. +50	56-6	Vanderbilt	Auburn	10/13/90
3. +49	63-14	Florida	Gainesville, FL	10/31/70
4. +41	48-7	South Carolina	Auburn	10/1/05
+41	41-0	Ole Miss	Auburn	10/5/85
+41	44-3	Kentucky	Auburn	10/4/69
+41	48-7	Kentucky	Auburn	10/7/67
8. +40	40-0	Alabama	Birmingham, AL	11/30/57
9. +39	52-13	Miss. State	Auburn	11/8/69
10. +38	45-7	Vanderbilt	Auburn	9/13/03

Largest Auburn Losing Margins

Margin	Score	Opponent	Site	Date
164	0-64	North Carolina	Atlanta, GA	11/23/1892
261	7-68	Georgia Tech	Atlanta, GA	11/29/17
354	0-54	Vanderbilt	Nashville, TN	11/4/05
452	0-52	Tulane	New Orleans, LA	11/9/29
551	0-51	Georgia Tech	Atlanta, GA	11/29/28
647	0-47	Vanderbilt	Montgomery, AL	10/29/48
-47	0-47	Sewanee	Montgomery, AL	10/31/03
842	0-42	Tennessee	Auburn	9/27/80
941	10-51	Florida	Gainesville, FL	10/19/96
-41	7-48	Florida	Gainesville, FL	11/3/90
-41	0-41	Vanderbilt	Nashville, TN	9/30/50
-41	0-41	Georgia Tech	Atlanta, GA	11/28/18
-41	0-41	Vanderbilt	Montgomery, AL	11/8/01

Largest Auburn SEC Losing Margins

<u>Margii</u>	1 Score	Opponent	Site	Date
147	0-47	Vanderbilt	Montgomery, AL	10/29/48
242	0-42	Tennessee	Auburn	9/27/80
341	10-51	Florida	Gainesville, FL	10/19/96
-41	7-48	Florida	Gainesville, FL	11/3/90
-41	0-41	Vanderbilt	Nashville, TN	9/30/50
640	0-40	Tulane	New Orleans, LA	10/25/47
738	0-38	Alabama	Birmingham, AL	12/1/62
835	0-35	Alabama	Birmingham, AL	12/1/73
-35	0-35	Georgia	Columbus, GA	11/17/45
1034	0-34	Alabama	Birmingham, AL	12/2/61
-34	0-34	Alabama	Birmingham, AL	12/2/50



Single-Game Records

Individual

Total Offense

	Yds	Player	Ru-Pa	Opponent	Date
1.	445	Dameyune Craig	75-370	Army (Independence)	12/31/96
2.	431	Jason Campbell	54-374	Tennessee (SEC Champ)	12/4/04
3.	422	Patrick Nix	35-387	Arkansas [Little Rock, AR]	10/28/95
4.	417	Dameyune Craig	57-360	Central Florida	9/27/97
5.	405	Dameyune Craig	50-355	Louisiana Tech	10/11/97
6.	386	Pat Sullivan	35-351	Ole Miss (Gator)	1/2/71
7.	384	Daniel Cobb	3-381	Louisiana Tech	10/20/01
	384	Ben Leard	(-32)-416	at Georgia	11/13/99
	384	Pat Sullivan	18-366	at Florida	10/31/70
10.	383	Ben Leard	(-11)-394	vs. Michigan (Citrus)	1/1/01

Pass Attempts

	Att	Player	Cmp-Yds	Opponent	Date
1.	58	Stan White	30-338	Tennessee	9/29/90
2.	54	Dameyune Craig	20-270	Mississippi State	11/1/97
3.	52	Patrick Nix	34-387	Arkansas [Little Rock, AR]	10/28/95
4.	51	Patrick Nix	28-319	at Florida	10/15/94
5.	48	Daniel Cobb	28-381	Louisiana Tech	10/20/01
6.	46	Jeff Burger	30-265	at Georgia Tech	10/17/87
7.	45	Dameyune Craig	23-342	at LSU	9/20/97
	45	Pat Sullivan	20-250	Oklahoma [Sugar]	1/1/71
9.	44	Brandon Cox	22-342	Georgia Tech	9/3/05
	44	Dameyune Craig	15-259	Clemson [Peach]	1/2/98
	44	Pat Sullivan	24-320	at Georgia	11/13/70

Pass Completions

		•			
	No	Player	Att-Yds	Opponent	Date
1.	34	Patrick Nix	52-387	Arkansas [Little Rock, AR]	10/28/95
2.	31	Stan White	43-351	Indiana [Peach]	12/29/90
3.	30	Stan White	58-338	Tennessee	9/29/90
	30	Jeff Burger	46-265	at Georgia Tech	10/17/87
5.	28	Dameyune Craig	41-394	at Mississippi State	10/12/96
	28	Daniel Cobb	48-381	Louisiana Tech	10/20/01
	28	Patrick Nix	39-372	Ole Miss	9/2/95
	28	Patrick Nix	51-319	at Florida	10/15/94
8.	27	Jason Campbell	35-374	Tennessee [SEC]	12/4/04
	27	Dameyune Craig	40-360	Central Florida	9/27/97
	27	Pat Sullivan	43-351	Ole Miss [Gator]	1/2/71

Pass Receptions

	No	Player	Yds-TD	Opponent	Date
1.	17	Willie Gosha	222-0	Arkansas (Little Rock)	10/28/95
2.	11	Terry Beasley	100-1	Southern Miss	10/9/71
3.	10	Ronney Daniels	143-0	Central Florida	11/6/99
	10	Willie Gosha	132-1	Army [Shreveport, LA]	12/31/96
	10	Tyrone Goodson	145-2	at Mississippi State	10/12/96
	10	Thomas Bailey	117-1	at Florida	10/15/94
7.	9	Courtney Taylor	103-0	at Mississippi State	9/9/06
	9	Markeith Cooper	49-0	Ole Miss	9/25/99
	9	Ronney Daniels	246-2	at Georgia	11/13/99
	9	Karsten Bailey	114-1	Georgia	11/14/98
	9	Clifton Robinson	130-0	LSU	9/20/98
	9	Lawyer Tillman	150-2	Georgia	11/15/86
	9	Terry Beasley	194-1	Kentucky	10/2/71
	9	Terry Beasley	131-0	Alabama (B'Ham)	11/28/70

Receiving Yards

	Yds	Player	Rec-TD	Opponent	Date
1.	263	Alexander Wright	5-4	Pacific	9/9/89
2.	246	Ronney Daniels	9-2	at Georgia	11/13/99
2.	222	Willie Gosha	17-0	Arkansas (Little Rock, AR)	10/28/95
3.	194	Terry Beasley	9-1	Kentucky	10/2/71
4.	176	Terry Beasley	7-3	at Florida	10/31/70
5.	175	Frank Sanders	6-2	at Miss. State	10/8/94
6.	173	Frank Sanders	6-2	East Carolina	11/5/94
7.	161	Robert Baker	5-2	at Ole Miss	9/14/96
8.	160	Freddy Weygand	5-2	Georgia Tech	10/20/84
9.	156	Tim Carter	7-1	at Arkansas	10/27/01
10.	152	Freddie Hyatt	7-1	UT-Chatt.	9/17/66

Rushing Attempts

Assume Amounts							
	No	Player	Yds	Opponent	Date		
1.	41	Carnell Williams	167	at Georgia	11/10/01		
2.	40	Carnell Williams	202	Syracuse	9/28/02		
3.	38	Stacy Danley	172	Georgia	11/12/88		
	38	Bo Jackson	240	Ole Miss	10/5/85		
5.	37	Kenny Irons	179	at Georgia	11/12/05		
	37	Ronnie Brown	184	Penn State (Orlando, FL)	1/1/03		
	37	Rudi Johnson	130	at Alabama	11/18/00		
7.	36	Carnell Williams	185	Tennessee	10/4/03		
	36	Joe Cribbs	159	at Miss. State	11/11/78		
	36	Rudi Johnson	139	LSU	9/16/00		
10.	35	Carnell Williams	150	at Arkansas	10/11/03		
	35	James Joseph	172	Miss. State	10/28/89		
	35	James Brooks	210	at LSU	10/11/80		
13.	34	Joe Cribbs	250	Georgia	11/18/78		
14.	33	Kenny Irons	182	at Arkansas	10/15/05		
	33	Ronnie Brown	224	at Ole Miss	11/2/02		
	33	Rudi Johnson	249	Louisiana Tech	10/21/00		
	33	Stephen Davis	158	at Ole Miss	9/3/94		
	33	James Brooks	163	at Florida	11/1/80		
	33	Terry Henley	150	Ole Miss (Jackson, Miss.)	10/7/72		
	33	Curtis Kuykendall	307	at Miami	11/24/46		
20.	32	Kenny Irons	101	Ole Miss	10/29/05		
	32	Stephen Davis	186	Georgia	11/12/94		
	32	Bo Jackson	242	at Georgia Tech	11/19/85		
	32	Joe Cribbs	118	Alabama (B'Ham)	12/2/78		
	32	Terry Henley	136	Miss. State (Jackson, Miss.)	9/9/72		
24.	31	Bo Jackson	142	Alabama (B'Ham)	11/30/85		
	31	James Brooks	134	Georgia Tech	10/18/80		
26.	30	Bo Jackson	176	Florida State	10/12/85		
	30	Bo Jackson	205	Southern Miss	9/14/85		
	30	James Brooks	204	Richmond	10/4/80		
	30	Joe Cribbs	111	at Florida	11/4/78		
	30	James Brooks	206	at Kansas State	9/16/78		



Carnell Williams



Single-Game Records

Rus	hing	Yard	S

	Yds	Player	Att-TD	Opponent	Date
1.	307	Curtis Kuykendall	33-4	at Miami	11/24/44
2.	290	Bo Jackson	23-4	SW Louisiana	9/7/85
3.	256	Bo Jackson	20-2	Alabama [B'Ham]	12/3/83
4.	250	Joe Cribbs	34-2	Georgia	11/18/78
5.	249	Rudi Johnson	33-4	Louisiana Tech	10/21/00
6.	246	Stephen Davis	27-3	Arkansas	10/29/94
7.	242	Bo Jackson	32-1	at Georgia Tech	10/19/85
8.	240	Bo Jackson	38-2	Ole Miss	10/5/85
9.	226	James Brooks	30-3	at Kansas State	9/16/78
10.	224	Ronnie Brown	33-3	at Ole Miss	11/2/02
11.	222	Travis Tidwell	18-1	Furman	10/5/46
12.	219	Tommie Agee	24-2	Maryland	11/5/83
	219	Joe Cribbs	14-3	Vanderbilt	10/13/79
14.	218	Kenny Irons	27-1	at LSU	10/22/05
15.	214	Bobby Hunt	16-0	Miss. State [B'Ham]	11/7/59
16.	211	James Bostic	32-2	Arkansas	10/31/92
17.	210	James Brooks	30-1	at LSU	10/11/80
18.	207	Brent Fullwood	18-1	Tennessee	9/27/86
19.	205	Bo Jackson	30-2	Southern Miss	9/14/85
20.	204	Carnell Williams	26-2	Alabama	11/22/03
	204	James Brooks	30-2	Richmond	10/4/80
22.	202	Carnell Williams	40-2	Syracuse	9/28/02
23.	196	Bo Jackson	16-2	Florida	10/29/83
24.	186	Stephen Davis	32-2	Georgia	11/12/94
25.	184	Ronnie Brown	37-2	Penn State	1/1/03

Total Tackles

	No	Player	U-A	Opponent	Date
1.	26	Kurt Crain	19-7	Georgia	11/15/86
2.	24	Freddie Smith	9-15	Tennessee [B'Ham]	9/25/76
3.	23	Mike Pelton	13-10	at Vanderbilt	10/12/91
	23	Quentin Riggins	10-13	Florida	11/4/89
	23	Chris Martin	17-6	Alabama [B'Ham]	11/29/80
	23	Freddie Smith	11-12	Mississippi State	11/5/77
7.	22	Darrel Crawford	14-8	Alabama	12/2/89
	22	Freddie Smith	17-5	Mississippi State	11/10/79
	22	Freddie Smith	14-8	Arizona	9/10/77
	22	Freddie Smith	17-5	Baylor	9/18/76

Solo Tackles

	No	Player	Tackles	Opponent	Date
1.	19	Kurt Crain	26	Georgia	11/15/86
2.	17	Chris Martin	23	Alabama [B'Ham]	11/29/80
	17	Freddie Smith	22	Mississippi State	11/10/79
	17	Bob Harris	17	at Mississippi State	11/11/78
	17	Freddie Smith	22	Baylor	9/18/76

Assisted Tackles

	No	Player	Tackles	Opponent	Date
1.	15	Freddie Smith	24	Tennessee [B'Ham]	9/25/76
2.	14	Bennie Pierce	19	Alabama [B'Ham]	11/30/91
3.	13	Bennie Pierce	21	Southern Miss1	0/5/91
	13	Quentin Riggins	23	Florida	11/4/89
	13	Kurt Crain	18	Florida State	11/7/87
6.	12	James Willis	18	Georgia	11/17/90
	12	Darrel Crawford	19	at Tennessee	9/30/89
	12	Freddie Smith	23	Mississippi State	11/5/77
	12	Freddie Smith	NA	Ole Miss	10/1/77

Team

Passing Yards

Yds	Opponent	Site	Date	Additional Stats
442	Florida	Gainesville, FL	10/31/70	24-of-34, 4 TD
429	Mississippi State	Starkville, MS	10/12/96	29-of-42, 5 TD
416	Georgia	Athens, GA	11/13/99	24-of-32, 4 TD
394	Michigan	Orlando, FL	1/1/01	28-of-37, 3 TD
387	Arkansas	Little Rock, AR	10/28/95	34-of-52, 2 TD
381	Louisiana Tech	Auburn	10/20/01	28-of-48, 5 TD
374	Tennessee [SEC]	Atlanta, GA	12/04/04	27-of-36, 3 TD
373	Ole Miss	Auburn	9/2/95	29-of-41, 2 TD
371	Kansas	Auburn	9/17/88	19-of-27, 4 TD
370	Army [Indy]	Shreveport, LA	12/31/96	24-of-42, 2 TD
360	Louisiana Tech	Auburn	10/11/97	21-of-34, 4 TD
360	Central Florida	Auburn	9/27/97	27-of-40, 2 TD
359	The Citadel	Auburn	9/25/04	22-of-32, 0 TD
352	Pacific	Auburn	9/9/89	16-of-25, 5 TD
351	Indiana [Peach]	Atlanta, GA	12/29/90	31-of-48, 3 TD
351	Ole Miss [Gator]	Jacksonville, FL	1/2/71	27-of-43, 2 TD
	429 416 394 387 381 374 373 371 370 360 360 359 352 351	Horida Ho	442 Florida Gainesville, FL 429 Mississippi State Starkville, MS 416 Georgia Athens, GA 394 Michigan Orlando, FL 387 Arkansas Little Rock, AR 381 Louisiana Tech Auburn 374 Tennessee [SEC] Atlanta, GA 373 Ole Miss Auburn 370 Army [Indy] Shreveport, LA 360 Louisiana Tech Auburn 360 Central Florida Auburn 359 The Citadel Auburn 351 Indiana [Peach] Atlanta, GA	442 Florida Gainesville, FL 10/31/70 429 Mississippi State Starkville, MS 10/12/96 416 Georgia Athens, GA 11/13/99 394 Michigan Orlando, FL 1/1/01 387 Arkansas Little Rock, AR 10/28/95 381 Louisiana Tech Auburn 10/20/01 374 Tennessee [SEC] Atlanta, GA 12/04/04 373 Ole Miss Auburn 9/2/95 371 Kansas Auburn 9/17/88 370 Army [Indy] Shreveport, LA 12/31/96 360 Louisiana Tech Auburn 10/11/97 360 Central Florida Auburn 9/27/97 359 The Citadel Auburn 9/25/04 352 Pacific Auburn 9/9/89 351 Indiana [Peach] Atlanta, GA 12/29/90

Rushing Yards

	Yds	Opponent	Site	Date	Additional Stats
1.	565	SW Louisiana	Auburn	9/7/85	58 carries, 5 TD
2.	526	Furman	Auburn	11/24/46	4 TD
3.	455	Cincinnati	Auburn	11/10/84	54 carries, 7 TD
4.	450	Maryland	Auburn	11/5/83	61 carries, 3 TD
5.	439	Ole Miss	Auburn	10/5/85	82 carries, 5 TD
6.	438	Richmond	Auburn	10/4/80	63 carries, 6 TD
	438	Vanderbilt	Auburn	10/13/79	45 carries, 6 TD
	438	Georgia	Auburn	11/18/78	63 carries, 3 TD
9.	435	Wake Forest	Auburn	9/11/82	57 carries, 4 TD
10.	429	Florida State	Auburn	10/12/85	60 carries, 6 TD

Total Offense (All Games)

	Yds	Opponent	Date	Additional Stats
1.	695	SW Louisiana	9/7/85	565 rush/130 pass (76 plays)
2.	680	Kansas	9/17/88	309 rush/371 pass (66 plays)
3.	664	Mississippi State (B'Ham)	11/7/70	392 rush/272 pass (52 plays)
4.	652	Mississippi State	10/7/95	332 rush/320 pass (87 plays)
5.	622	Cincinnati	11/10/84	455 rush/167 pass (72 plays)
6.	621	Western Carolina	9/7/02	345 rush/276 pass (79 plays)
7.	617	UT-Chattanooga	9/9/95	317 rush/300 pass (66 plays)
8.	606	Ole Miss	10/5/85	438 rush/168 pass (101 plays)
9.	593	The Citadel	9/25/04	234 rush/359 pass (82 plays)
10.	592	Wake Forest	9/20/69	390 rush/202 pass (74 plays)

Total Offense (SEC Games)

	Yds	Opponent	Date	Additional Stats
1.	664	Mississippi State [B'Ham]	11/7/70	392 rush/272 pass (52 plays)
2.	652	Mississippi State	10/7/95	332 rush/320 pass (87 plays)
3.	606	Ole Miss	10/5/85	438 rush/168 pass (101 plays)
4.	589	Kentucky	11/5/05	388 rush/201 pass (70 plays)
5.	584	at Kentucky	9/30/95	285 rush/299 pass (75 plays)
6.	566	at Florida	10/31/70	144 rush/422 pass (72 plays)
7.	559	Ole Miss [Jacksonville, FL]	1/2/71	208 rush/351 pass (84 plays)
8.	556	Florida	10/30/71	315 rush/241 pass (78 plays)
9.	554	at Mississippi State	10/8/94	229 rush/325 pass (70 plays)
	554 at	t LSU	9/18/93	265 rush/289 pass (78 plays)



Individual Game Highs

Auburn's 200-yard Passing Games

416, Ben Leard at Georgia (11/13/99); 24-of-32, 4 TD 394, Ben Leard vs. Michigan (1/1/01, Citrus); 28-of-37, 3 TD 394, Dameyune Craig at Miss. State (10/12/96); 28-of-41, 4 TD 387, Patrick Nix at Arkansas (10/28/95); 34-of-52, 2 TD, 2 int 381, Daniel Cobb vs. La Tech (10/20/01); 28-of-48, 5 TD, 4 int 374, Jason Campbell vs. Tennessee (12/4/04) [SEC Champ.]; 27of-35, 3 TD, 1 int.

372, Patrick Nix vs. Ole Miss (9/2/95); 28-of-39, 1 TD 370, Dameyune Craig vs. Army (12/31/96, Indy); 24-of-42, 2 TD, 1 int 366, Pat Sullivan at Florida (10/31/70); 21-of-27, 4 TD 360, Dameyune Craig vs. Central Fla. (9/27/97); 27-of-40, 2 TD, 1 int 355, Dameyune Craig vs. La. Tech (10/11/97); 20-of-32, 4 TD, 3 int 351, Stan White vs. Indiana (12/29/90, Peach); 31-of-43, 1 TD 351, Pat Sullivan vs. Ole Miss (1/2/71, Gator); 27-of-43, 2 TD, 1 int 342, Brandon Cox vs. Georgia Tech (9/3/05); 22-of-44, 2 TD, 4 int 342, Dameyune Craig at LSU (9/20/97); 23-of-45, 2 TD 338, Stan White vs. Tennessee (9/29/90); 30-of-58, 3 TD, 1 int 324, Stan White vs. Cal State Fullerton (9/8/90); 21-of-35, 4 TD 321, Dameyune Craig at S. Carolina (10/4/97); 24-of-39, 2 TD, 1 int 320, Pat Sullivan vs. Georgia (11/14/70); 24-of-44, 0 TD, 2 int 319, Patrick Nix at Florida (10/15/94); 28-of-51, 3 TD 317, Pat Sullivan vs. Alabama (11/28/70); 22-of-38, 1 TD, 1 int 314, Stan White at Ole Miss (9/5/92); 16-of-39, 1 TD, 4 int 312, Pat Sullivan vs. Georgia Tech (10/17/70); 16-of-29, 3 TD, 1 int 311, Patrick Nix at Miss. State (10/8/94); 16-of-23, 3 TD, 1 int 304, Ben Leard at LSU (9/18/99); 16-of-23, 3 TD 297, Jason Campbell vs. Arkansas (10/16/04); 17-of-19, 3 TD 290, Dameyune Craig vs. Georgia (11/16/96); 22-of-35, 3 TD 290, Reggie Slack vs. Kansas (9/17/88); 12-of-16, 4 TD 285, Ben Leard vs. LSU (9/19/98); 21 of 38, 2 TD, 2 int 285, Reggie Slack at Tennessee (9/30/89); 18-of-40, 1 TD, 1 int 282, Stan White at LSU (9/18/93); 20-of-28, 1 TD 282, Jeff Burger vs. Vanderbilt (10/10/87); 14-of-18, 2 TD 281, Pat Sullivan at Georgia Tech (10/16/71); 26-of-34, 3 TD, 1 int 279, Brandon Cox at Georgia (11/12/05); 16-of-28, 0 TD, 1 int 274, Patrick Nix vs. Miss. State (10/7/95); 23-of-28; 2 TD, 1 int 274, Reggie Slack vs. Alabama (12/2/89); 14-of-26, 0 TD, 1 int 274, Loran Carter vs. Miami (10/26/68); 15-of-28, 3 TD, 3 int 272, Stan White vs. Louisiana Tech (10/6/90); 24-of-37, 0 TD 272, Reggie Slack vs. S. Miss (11/5/88); 14-of-23, 1 TD, 1 int 270, Jason Campbell vs. Alabama (11/22/03); 18-of-27, 1 TD, 2 int 270, Dameyune Craig vs. Miss. State (11/1/97); 20-of-54, 4 int 270, Jeff Klein vs. Central Florida (11/6/99); 19-of-31, 2 TD, 2 int 269, Jeff Burger vs. Texas (9/5/87); 16-of-22, 2 TD 268, Pat Sullivan vs. Tennessee (9/26/70); 17-of-31, 1 TD, 2 int 267, Stan White vs. Florida (10/16/93); 23-of-35, 1 TD 266, Ben Leard vs. Wyoming (8/31/00); 12-of-19, 2 TD 265, Jeff Burger at Georgia Tech (10/17/87); 30-of 46, 1 TD, 2 int 263, Reggie Slack vs. Georgia (11/12/88); 20-of-34, 2 TD, 1 int 262, Dameyune Craig vs. Tennessee (12/6/97); 14-of-34, 2 TD 262, Patrick Nix at Kentucky (9/30/95); 18-of-27, 3 TD, 1 int 261, Patrick Nix vs. East Carolina (11/5/94); 15-of-23, 2 TD 259, Dameyune Craig vs. Clemson (1/2/98); 15-of-44 259, Patrick Nix vs. Alabama (11/18/95); 18-of-36, 2 TD 258, Stan White vs. Southern Miss (10/5/91); 23-of-43, 1 TD, 2 int 254, Daniel Cobb at Arkansas (10/27/01); 22-of-40, 1 TD, 2 int 253, Brandon Cox vs. Ole Miss (10/28/06); 21-of-34, 1 TD, 1 int 253, Pat Sullivan vs. Kentucky (10/2/71); 16-of-25, 2 TD, 2 int 252, Jason Campbell at Tennessee (10/2/04); 16-of-23, 2 TD, 1 int 252, Reggie Slack vs. Pacific (9/9/89); 9-of-10, 4 TD, 1 int 251, Brandon Cox vs. Arkansas State (11/4/06); 12-of-21, 2 TD, 2 int 250, Pat Sullivan vs. Oklahoma (1/1/72, Sugar); 20-of-44, 1 TD, 1 int 249, Brandon Cox vs. Mississippi State (9/9/06); 18-of-27, 2 TD, 0 int 249, Dameyune Craig at Ole Miss (9/14/96); 13-of-25, 3 TD, 1 int 248, Dameyune Craig vs. Northeast La. (11/9/96); 17-of-32, 1 TD, 1 int 248, Stan White vs. New Mexico State (11/6/93); 23-of-30, 3 TD 248, Pat Sullivan at Georgia (11/13/71); 14-of-24, 4 TD 247, Jason Campbell at Vanderbilt (9/29/01); 17-of-24, 1 TD 247, Dameyune Craig at Virginia (9/4/97); 12-of-19, 2 TD, 1 int 247, Patrick Nix at Alabama (11/19/94); 23-of-42, 0 TD, 1 int 246, Bobby Freeman vs. Tulane (10/30/54); 11-of-17, 2 TD, 2 int 245. Brandon Cox vs. South Carolina (10/1/05): 19-of-29. 1 TD 245, Jeff Klein vs. Florida (10/16/99); 19-of-39, 2 TD, 2 int 245, Gabe Gross vs. Georgia (11/14/98); 20-of-45, 1 TD, 3 int 245, Dameyune Craig vs. Ole Miss (9/13/97); 19-of-29, 1 TD 245, Jeff Burger vs. UT-Chatt. (9/6/86); 16-of-25, 3 TD, 2 int 244, Dameyune Craig at Arkansas (10/25/97); 13-of-25, 1 TD 241, Mike Mann vs. Georgia Tech (10/20/84); 11-of-17, 2 TD, 1 int 241, Pat Sullivan vs. Florida (10/30/71); 15-of-30, 2 TD, 1 int 241, Pat Sullivan vs. Southern Miss (9/19/70); 15-of-24, 3 TD 240, Ben Leard vs. Arkansas (10/28/00); 19-of-30, 1 TD 238, Pat Sullivan vs. S. Miss (10/9/71); 23-of-39, 3 TD, 1 int 237, Ben Leard vs. Alabama (11/20/99); 26-of-39, 2 TD, 1 int 236. Stan White vs. Ga. Southern (8/31/91): 14-of-27, 2 TD, 1 int.



Ben Leard

233, Jeff Burger vs. Georgia (11/15/86); 19-of-36, 1 TD, 3 int 232, Stan White vs. Alabama (11/30/91); 13-of-26, 0 TD, 2 int 231, Jason Campbell vs. Ole Miss (11/8/03); 14-of-26, 1 TD 231, Dameyune Craig at Georgia (11/15/97); 12-of-19, 1 TD 230, Reggie Slack at Georgia (11/18/89); 19-of-27, 1 TD, 2 int 229, Reggie Slack vs. North Carolina (10/1/88); 22-of-30, 0 TD 228, Pat Sullivan at Kentucky (10/3/70); 14-of-27, 0 TD, 1 int 226, Pat Washington at Texas (9/15/84); 14-of-27, 0 TD, 1 int 225, Daniel Cobb vs. Arkansas (10/12/02); 13-of-23, 1 TD, 2 int 225, Gabe Gross vs. Arkansas (10/31/98); 13-of-20, 2 TD, 2 int 225, Ben Leard vs. LSU (9/17/00); 21-of-30, 2 TD 224, Jason Campbell at Alabama (11/20/04); 18-of-24, 1 TD, 1 int 224, Patrick Nix at Ole Miss (9/3/94); 18-of-33, 1 TD 224, Stan White at Miss. State (10/27/90); 16-of-27, 1 TD, 1 int 224, Reggie Slack vs. Akron (10/15/88); 18-of-26, 0 TD, 1 int 224, Phil Gargis vs. Tennessee (9/25/76); 10-of-13, 3 TD 224, Loran Carter vs. Mississippi State (11/11/67); 4 TD, 4 int 222, Stan White at Tennessee (9/28/91); 11-of-26, 1 TD, 2 int 222, Pat Sullivan vs. Mississippi State (11/7/70); 15-of-19, 3 TD 221, Brandon Cox at LSU (10/22/05); 16-of-40, 1 TD 221, Pat Sullivan at LSU (10/25/69); 19-of-34, 2 TD, 1 int 220, Jason Campbell at Vanderbilt (9/13/03); 12-of-19, 2 TD 220, Reggie Slack vs. Alabama (11/25/88); 13-of-26, 0 TD, 1 int 220, Reggie Slack vs. Tennessee (9/24/88); 14-of-18, 2 TD, 1 int 220, Loran Carter at Florida (11/2/68); 17-of-30, 3 TD, 1 int 220, Jeff Burger vs. Florida (10/31/87); 18-of-29, 1 TD 219, Patrick Nix vs. Florida (10/14/95); 15-of-37; 1 TD, 2 int 219, Jeff Burger vs. East Carolina (9/20/86); 10-of-18, 2 TD 218, Pat Sullivan vs. Florida (11/1/69); 22-of-39, 2 TD 217, Patrick Nix at Georgia (11/11/95); 15-of-27, 1 TD 217, Jeff Burger at Georgia (11/14/87); 22-of-32, 2 TD, 2 int 217, Pat Sullivan vs. LSU (10/24/70); 17-of-33, 0 TD, 3 int 215, Stan White vs. Georgia (11/14/92); 16-of-26, 0 TD, 1 int 215, Stan White vs. Georgia (11/17/90); 15-of-30, 1 TD, 1 int 215, Reggie Slack vs. La Tech (11/11/89); 13-of-24, 1 TD, 2 int 214, Jason Campbell vs. Ball State (9/1/01); 16-of-28, 1 TD 214, Dudley Spence vs. Wofford (11/11/52); 11-of-13, 3 TD 213, Dameyune Craig vs. Alabama (11/22/97); 14-of-33, 2 int 212, Brandon Cox vs. Tulane (10/12/06); 16-of-19, 3 TD, 0 int 212, Stan White at Arkansas (10/30/93); 15-of-26, 1 TD 212, Lloyd Nix vs. Miss. State (11/8/58); 13-of-19, 1 TD, 1 int 211, Pat Sullivan at Tennessee (9/27/69); 12-of-24, 2 TD, 5 int 211, Allen Parks vs. Georgia (11/17/51); 14-of-28, 1 TD, 6 int 208, Gabe Gross at Alabama (11/21/98); 14-of-34, 1 TD, 2 int 208, Stan White vs. Ole Miss (9/15/90); 16-of-31, 1 TD 207, Dameyune Craig vs. Fresno St. (9/7/96); 19-of-24, 2 TD, 1 int 205, Brandon Cox vs. Ole Miss (10/29/05); 17-of-27, 1 TD 204, Patrick Nix vs. Georgia (11/12/94); 18-of-34, 0 TD, 1 int 204, Pat Sullivan vs. Clemson (10/23/71); 15-of-31, 1 TD, 3 int 203, Brandon Cox at Arkansas (10/15/05); 17-of-26, 3 TD, 2 int 203, Stan White vs. SW Louisiana (11/9/91); 17-of-22, 2 TD 202, Brandon Cox vs. Mississippi State (9/10/05); 12-of-18, 2 TD 202, Ben Leard vs. Vanderbilt (9/30/00); 14-of-27, 2 TD 201, Brandon Cox at Kentucky (11/5/05); 13-of-21, 1 TD 201, Jason Campbell vs. Louisiana Tech (10/9/04), 13-of-18, 2 TD 200, Blake Field vs. Western Kentucky (9/24/05), 13-of-22, 3 TD 200, Stan White at Georgia (11/13/93); 17-of-28, 1 TD, 1 int 200, Pat Sullivan vs. Kentucky (11/4/69); 14-of-29, 4 TD, 2 int

300- and 200-Yard Passing Game Leaders

300-yard passing

- 6 -Dameyune Craig (1994-97)
- 5 -Pat Sullivan (1969-71)
- 4 -Patrick Nix (1992-95) 4 -Stan White (1990-93)
- 2- Ben Leard (1997-99)
- 1-Brandon Cox (2005)
- 1-Jason Campbell (2001-04)
- 1- Daniel Cobb (2001)

200-yard passing

21-Pat Sullivan (1969-71) 19-Stan White (1990-93)

18-Dameyune Craig (1994-97)

13-Patrick Nix (1992-95)

12-Brandon Cox (2004-pres.) 12-Reggie Slack (1986-89)

11-Jason Campbell (2001-04)

10-Ben Leard (1997-99)

Opponent 300-yard Passing Games

484, Scott Hunter, Alabama (11/29/69); 30-of-55, 2 TD, 2 int 426, Eric Zeier, Georgia (11/13/93); 34-of-53, 3 TD, 2 int 422, Luke McCown, La Tech (10/21/00); 47-of-65, 4 TD, 2 int 386, Danny Wuerffel, Florida (10/16/93); 25-of-50, 3 TD, 2 int 381, Luke McCown, La Tech (10/20/01); 27-of-52, 3 TD, 5 int 380, Danny Wuerffel, Florida (10/14/95); 20-of-34, 4 TD, 1 int 374, Vic Penn, Central Florida (11/6/99); 29-of-52, 1 TD, 2 int 373, Peyton Manning, Tennessee (12/6/97); 25-of-43, 4 TD, 2 int 369. John Reaves. Florida (11/1/69): 33-of-66. 2 TD. 9 int. 364, Rex Grossman, Florida (10/13/01); 25-of-42, 2 TD, 4 int 362, Mike Bobo, Georgia (11/15/97); 29-of-43, 3 TD, 1 int 360, Mike Bobo, Georgia (11/16/96); 21-of-37, 2 TD 358, Jay Venuto, Wake Forest (10/27/79); 23-of-43, 1 TD, 1 int 357, Eric Thomas, Florida State (10/13/84); 18-of-29, 4 TD 355, Casey Clausen, Tennesse (10/4/03); 30-of-47, 2 TD, 1 int 355, Andy Kelly, Tennessee (9/28/91); 23-of-35, 3 TD, 1 int 355, Boomer Esiason, Maryland (11/5/83); 23-of-37, 3 TD 351, Quincy Carter, Georgia (11/14/98); 23-of-37, 2 TD, 3 int 346, Danny Wuerffel, Florida (10/19/96); 17-of-30, 3 TD, 1 int 343, Dan Manucci, Kansas State (9/16/78); 19-of-39, 3 TD, 2 int 340, Gary Hollingsworth, Alabama (12/2/89); 27-of-49, 2 TD, 2 int 338, Bubba Wyche, Tennessee (11/9/68); 25-of-45, 2 TD, 2 int 336, Wayne Peace, Florida (10/29/83); 29-of-41, 2 TD 335, Andre' Woodson, Kentucky (11/5/05); 26-of-43, 1 TD, 1 int 329, Bernie Kosar, Miami (8/28/84); 21-of-38, 2 TD, 2 int 325, Clint Stoerner, Arkansas (10/25/97); 20-of-43, 2 TD, 1 int 319, Quincy Carter, Georgia (11/13/99); 26-of-37, 2 TD 310, Doug Johnson, Florida (10/16/99); 24-of-43, 1 TD, 2 int 308, Raymond Philyaw, Northeast La. (10/9/96); 18-of-33, 1 TD, 1 int 305, Aaron Brooks, Virginia (9/4/97); 25-of-41, 2 TD, 1 int 304, D.J. Shockley, Georgia (11/12/05); 20-of-36, 2 TD 302, Freddie Kitchens, Alabama (11/18/95); 19-of-43, 1 TD 302, Carson Palmer, USC (9/2/02); 23-of-32, 1 TD, 2 int 301, John Stocco, Wisconsin (1/2/06); 15-of-27, 2 TD

Auburn's 100-yard Receiving Games

263, Alexander Wright vs. Pacific (9/9/89) - 5 rec, 4 TD 249, Ronney Daniels at Georgia (11/13/99)- 9 rec, 2 TD

222, Willie Gosha at Arkansas (10/28/95) - 17 rec

194, Terry Beasley vs. Kentucky (10/2/71) - 9 rec, 1 TD

176, Terry Beasley at Florida (10/31/70) - 7 rec, 3 TD

175, Frank Sanders at Mississippi State (10/8/94) - 6 rec, 2 TD 173, Frank Sanders vs. East Carolina (11/5/94) - 6 rec, 2 TD

161. Robert Baker at Ole Miss (9/14/96) - 5 rec. 2 TD

160, Freddy Weygand vs. Georgia Tech (10/20/84) - 5 rec, 2 TD

156, Tim Carter at Arkansas (10/27/01)- 7 rec, 1 TD 152, Freddie Hyatt vs. UT-Chattanooga (9/17/66) - 7 rec, 1 TD

151, Karsten Bailey at Virginia (9/4/97) - 4 rec, 2 TD

151, Tim Christian vs. Miami (10/26/68) - 7 rec, 1 TD

150, Ben Obomanu vs. Ole Miss (11/8/03)- 6 rec, 1 TD

150, Lawyer Tillman vs. Georgia (11/15/86) - 9 rec, 2 TD

149, Tyrone Goodson vs. Central Florida (9/27/97) - 5 rec 147, Freddy Weygand at Florida State (10/13/84) - 4 rec

145, Tyrone Goodson vs. Miss. State (10/12/96) - 10 rec, 2 TD

143, Terry Beasley vs. Ole Miss (1/1/71) - 8 rec, 1 TD

143, Ronney Daniels vs. Central Florida (11/6/99) - 10 rec.

141, Alexander Wright vs. Alabama (12/2/89) - 7 rec

141, Chris Vacarella vs. Tennessee (9/25/76) - 4 rec, 1 TD 138, Tyrone Goodson vs. Louisiana Tech (10/11/97) - 8 rec, 2 TD

138, Freddie Hyatt vs. Mississippi State (11/11/67) - 8 rec, 3 TD

137, Tyrone Goodson vs. Ole Miss (9/13/97) - 6 rec, 1 TD

135, Devin Aromashodu at Georgia (11/12/05) - 4 rec

134, Frank Sanders at Arkansas (10/30/93) - 7 rec

134, Terry Beasley vs. LSU (10/24/70) - 5 rec

132, Willie Gosha vs. Army [Indy] (12/31/96) - 10 rec, 1 TD 131, Terry Beasley vs. Alabama (11/28/70) - 9 rec

130, Clifton Robinson vs. LSU (9/19/98) - 9 rec

130, Terry Beasley at Georgia (11/13/71) - 4 rec, 2 TD

129, Alexander Wright at Tennessee (9/30/89) - 4 rec, 1 TD



234, Jason Campbell at Ole Miss (10/30/04); 11-of-22; 1 TD

Individual Game Highs

- 128, Jimmy Phillips vs. Florida State (11/24/56), 6 rec, 1 TD
- 128, Frank Sanders vs. Arkansas (10/29/94) 7 rec, 1 TD
- 127, Tyrone Goodson at LSU (9/20/97) 6 rec
- 125, Lawyer Tillman vs. Syracuse [Sugar] (1/1/88) 6 rec, 1 TD
- 121, Deandre Green vs. Louisiana Tech (10/20/01), 8 rec, 2 TD
- 120, Fred Baxter vs. Alabama (11/30/91) 5 rec
- 120, Byron Franklin vs. Georgia (11/15/80) 7 rec, 2 TD
- 120, Ronney Daniels at LSU (9/18/99) 2 rec, 2 TD
- 118, Erk Russell vs. Georgia (11/12/49) 3 rec, 1 TD
- 117, Thomas Bailey at Florida (10/15/94) 10 rec, 1 TD
- 117, Jeris McIntyre at Vanderbilt (9/13/03)- 4 rec, 2 TD
- 117, Freddy Weygand vs. Akron (10/15/88) 5 rec, 1 TD
- 117, Terry Beasley vs. Oklahoma (1/1/72) 6 rec
- 116, Courtney Taylor vs. Arkansas State (11/4/06) 4 rec, 1 TD
- 116, Tyrone Goodson vs. Fresno State (9/7/96) 7 rec, 1 TD
- 116, Terry Beasley vs. Tennessee (9/26/70) 5 rec, 1 TD 115, Karsten Bailey at Georgia (11/15/97) 4 rec, 1 TD
- 115, Tyrone Goodson vs. Ole Miss (9/2/95) 7 rec
- 115, Andy Fuller at Florida (10/15/94) 7 rec, 1 TD 114, Karsten Bailey vs. Georgia (11/14/98) - 9 rec, 1 TD
- 114, Lawyer Tillman vs. Florida (10/31/87) 5 rec, 1 TD
- 113, Marcel Willis vs. Syracuse (9/28/02)- 3 rec
- 113, Ronney Daniels vs. Mississippi State (10/9/99) 4 rec, 1 TD
- 113, Karsten Bailey vs. Arkansas (10/31/98) 5 rec, 1 TD
- 112, Tyrone Goodson vs. Mississippi State (11/1/97) 4 rec
- 112, Greg Taylor vs. Louisiana Tech (10/6/90) 8 rec
- 112, Alvin Bresler vs. Georgia (11/14/70) 7 rec
- 111, Courtney Taylor vs. Tennessee [SEC] (12/4/04) 6 rec, 1 TD
- 109, Karsten Bailey at Arkansas (10/25/97) 5 rec, 1 TD 109, Greg Taylor vs. Vanderbilt (10/13/90) 5 rec, 2 TD
- 108, Courtney Taylor at Ole Miss (10/28/06) 8 rec
- 108, Alexander Wright vs. Kansas (9/17/88) 3 rec, 1 TD
- 108, Mike Currier vs. Tennessee (9/27/69) 3 rec, 2 TD
- 108, Jimmy Pettus vs. Mississippi State (11/8/58) 5 TD, 3 rec
- 107, Chris Woods vs. TCU (9/5/81) 5 rec
- 107, Lee Hayley vs. Wofford (10/11/52) 2 rec, 1 TD
- 106, Greg Taylor vs. Tennessee (9/29/90) 8 rec, 2 TD 105, Dave Ridgeway vs. Georgia (11/17/51) - 5 rec, 1 TD
- 105, Markeith Cooper at LSU (9/18/99)- 5 rec
- 104, Tyrone Goodson vs. Mississippi State (10/7/95) 5 rec
- 104, Lawyer Tillman vs. Alabama (11/25/88) 3 rec
- 104, Freddie Hyatt vs. Kentucky (10/7/67) 3 rec, 2 TD
- 103, Courtney Taylor vs. Mississippi State (9/9/06) 9 rec
- 103, Terry Beasley at Kentucky (10/3/70) 4 rec, 2 TD
- 103, Doug Brasse at Clemson (10/10/70) 2 rec
- 103, Terry Beasley vs. Kentucky (11/4/69) 4 rec, 2 TD 102, Devin Aromashodu vs. Arkansas (10/16/04) - 4 rec, 1 TD
- 102, Jeff Gilligan at Kentucky (10/11/75) 2 rec, 1 TD
- 102, Terry Beasley vs. Alabama (11/27/71) 8 rec, 1 TD
- 102, Alvin Bresler vs. Ole Miss [Gator] (1/1/71) 4 rec, 1 TD
- 101, Dick Schmalz at Georgia Tech (10/16/71) 7 rec, 1 TD
- 100, Jeris McIntyre vs. Louisiana-Monroe (11/1/03)- $4~{\rm rec},\,1~{\rm TD}$
- 100, Terry Beasley vs. Southern Miss (10/9/71) 11 rec, 1 TD
- 100, Jimmy Laster vs. UT-Chattanooga (10/4/58) 2 rec, 2 TD

100-Yard Receiving Game Leaders

- 12- Terry Beasley (1969-71)
- 9- Tyrone Goodson (1993-97)
- 5- Karsten Bailey (1995-98)
- 4- Courtney Taylor (2003-06)
- 4 -Ronney Daniels (1999)
- 4- Frank Sanders (1991-94) 4- Alexander Wright (1986-89)
- 4- Lawyer Tillman (1985-88)
- 3- Greg Taylor (1987-90)
- 3- Freddy Weygand (1984-88)
- 3- Freddie Hyatt (1965-67)
- 2- Devin Aromashodu (2002-05)
- 2- Jeris McIntyre (2000-03)
- Willie Gosha (1993-96) 2- Alvin Bresler (1968-70)
- Ben Obomanu (2002-05)
- 1- Marcel Willis (1999-02)
- 1- Deandre Green (2000-01)
- 1- Tim Carter (1998-01)
- 1- Clifton Robinson (1997-99)
- 1-Markeith Cooper (1996-99)
- 1- Robert Baker (1995-96)
- 1- Andy Fuller (1992-95) 1- Thomas Bailey (1991-94)
- 1- Fred Baxter (1990-92)
- 1- Chris Woods (1980-83)
- 1- Byron Franklin (1977-80) 1- Chris Vacarella (1973-76)
- 1- Jeff Gilligan (1975)

- 1- Dick Schmalz (1969-71)
- 1- Doug Brasse (1969-71)
- 1- Mike Currier (1967-69)
- 1- Tim Christian (1966-68)
- 1- Jimmy Pettus (1958-60)
- 1- Jimmy Laster (1957-58) 1- Iimmy Phillips (1955-57)
- 1- Lee Hayley (1951-52)
- 1- Dave Ridgeway (1950-51) 1- Erk Russell (1946-49)

Auburn's 150-yard Rushing Games

- 307, Curtis Kuykendall at Miami (11/24/44) 33 carries 290, Bo Jackson vs. SW Louisiana (9/7/85) 23 carries
- 256, Bo Jackson vs. Alabama (12/3/83) 20 carries
- 250, Joe Cribbs vs. Georgia (11/18/78) 34 carries
- 249, Rudi Johnson vs. Louisiana Tech (10/21/00)- 33 carries
- 246, Stephen Davis vs. Arkansas (10/29/94) 27 carries
- 242, Bo Jackson at Georgia Tech (10/19/85) 32 carries
- 240, Bo Jackson vs. Ole Miss (10/5/85) 38 carries
- 226. James Brooks at Kansas State (9/16/78) 30 carries
- 224, Ronnie Brown at Ole Miss (11/2/02)- 33 carries
- 222, Travis Tidwell vs. Furman (10/5/46) 18 carries
- 219, Tommie Agee vs. Maryland (11/5/83) 24 carries
- 219, Joe Cribbs vs. Vanderbilt (10/13/79) 14 carries
- 218, Kenny Irons at LSU (10/22/05) 27 carries
- 214, Bobby Hunt vs. Mississippi State (11/7/59) 16 carries
- 211, James Bostic vs. Arkansas (10/31/92) 32 carries
- 210, James Brooks at LSU (10/11/80) 30 carries
- 207, Brent Fullwood vs. Tennessee (9/27/86) 18 carries
- 205, Bo Jackson vs. Southern Miss (9/14/85) 30 carries
- 204, James Brooks vs. Richmond (10/4/80) 30 carries
- 204, Carnell Williams vs. Alabama (11/22/03)- 26 carries 202, Carnell Williams vs. Syracuse (9/28/02)- 40 carries
- 200, James Brooks at Georgia (11/17/79) 13 carries
- 196, Bo Jackson vs. Florida (10/29/83) 16 carries 186, Stephen Davis vs. Georgia (11/12/94) - 32 carries
- 185, Carnell Williams vs. Tennessee (10/4/03)- 36 carries
- 184, Ronnie Brown vs. Penn State (1/1/03) 37 carries [Capital One]
- 183, Kenny Irons vs. Washington State (9/2/06) 20 carries 183, James Bostic at Georgia (11/13/93) - 19 carries
- 183. Brent Fullwood vs. Ga. Tech (10/18/86) 21 carries
- 182, Kenny Irons at Arkansas (10/15/05) 33 carries
- 182, Brandon Jacobs vs. Mississippi State (10/18/03)- 31 carries
- 179, Kenny Irons at Georgia (11/12/05) 37 carries
- 179, Brent Fullwood at Miss. State (10/25/86) 16 carries
- 178, Fob James vs. UT-Chattanooga (9/24/55) 14 carries
- 177, Carnell Williams at Arkansas (10/27/01)- 19 carries 177, Mitzi Jackson vs. Memphis (9/13/75) - 21 carries
- 176, Bo Jackson vs. Florida State (10/12/85) 30 carries
- 175, James Brooks at Georgia Tech (10/20/79) 20 carries
- 174, Rudi Johnson vs. Wyoming (8/31/00)- 27 carries
- 173, Brent Fullwood vs. SW Louisiana (9/7/85) 11 carries 172, James Joseph vs. Miss. State (10/28/89) - 35 carries 172, Stacy Danley vs. Georgia (11/12/88) - 38 carries

Stephen Davis

- 172, Lionel James vs. Southern Mississippi (9/10/83) 16 carries
- 170, Carnell Williams vs. Vanderbilt (9/14/02)- 20 carries
- 169, Bo Jackson vs. Mississippi State (10/26/85) 28 carries
- 167, Carnell Williams at Georgia (11/10/01)- 41 carries
- 167, Wallace Clark at Kentucky (10/3/70) 13 carries
- 166, Brent Fullwood at Florida (11/1/86) 27 carries 166, Joe Cribbs at Georgia (11/17/79) - 27 carries
- 165, Rudi Johnson at Ole Miss (9/9/00)- 29 carries
- 164, Joe Childress vs. Miami (11/6/54) 29 carries
- 163, Ronnie Brown at Florida (10/19/02)- 22 carries
- 163, James Brooks at Florida (11/1/80) 33 carries
- 162, Tristan Davis at Kentucky (11/5/05) 8 carries
- 162, Stephen Davis vs. Mississippi State (10/7/95) 20 carries 162, Tom Bryan at Georgia (11/13/65) - 19 carries
- 161, Carnell Williams vs. Mississippi State (10/18/03)- 15 carries
- 160, Casinious Moore vs. Mississippi State (10/6/01)- 20 carries
- 160, Phil Gargis vs. Georgia (11/16/74) 24 carries
- 159, James Brooks vs. Mississippi State (10/25/80) 29 carries
- 159, Joe Cribbs at Mississippi State (11/11/78) 36 carries
- 158, Stephen Davis at Ole Miss (9/3/94) 33 carries
- 157, Stacy Danley vs. Alabama (11/27/87) 26 carries
- 156, Ben Tate vs. Tulane (10/21/06) 26 carries 156, James Brooks vs. Tennessee (9/30/78) - 17 carries
- 155, Brent Fullwood vs. East Carolina (11/9/85) 14 carries
- 155, George Peoples vs. Alabama (11/28/81) 26 carries 154, Jimmy Sidle vs. Florida (11/2/63) - 18 carries
- 152, Rudi Johnson vs. Georgia (11/11/00)- 34 carries
- 152, Stephen Davis at Georgia (11/11/95) 28 carries 152, Terry Henley vs. UT-Chattanooga (9/23/72) - 22 carries
- 150, Carnell Williams at Arkansas (10/11/03)- 35 carries 150, Joe Cribbs vs. Wake Forest (10/28/78) - 27 carries 150, Terry Henley vs. Ole Miss (10/7/72) - 33 carries

100-Yard Rushing Game Leaders

- 21- Bo Jackson (1982-85)
- 16- Carnell Williams (2001-04)
- 13- James Brooks (1977-80)
- 13- Ine Cribbs (1976-79) 12- Stephen Davis (1993-95)
- 12- Brent Fullwood (1983-86)
- 11-Kenny Irons (2005-06) 10 - Rudi Johnson (2000)
- 10- James Bostic (1991-93)
- 8- Ronnie Brown (2000-04)
- 7- James Joseph (1986-90) 6- Stacy Danley (1987-89)
- 6- Lionel James (1980-83) 5- Terry Henley (1970-72)
- 5- Jimmy Sidle (1962-64)
- 5- Fob James (1952-55) 4- William Andrews (1976-78)
- 4- Phil Gargis (1974-76) 4- Mitzi Jackson (1973-75)

- Opponent 150-yard Rushing Games
- 241, Fred Talley, Arkansas (10/12/02)- 1 TD
- 233, Bobby Marlow, Alabama (12/1/51) 3 TD 232, Cecil Collins, LSU (9/20/97) - 2 TD
- 225, Reggie Cobb, Tennessee (9/30/89) 1 TD
- 221, Johnny Musso, Alabama (11/28/70) 1 TD 213, Brian Calhoun, Wisconsin (1/2/06) - 1 TD
- 204, Bobby Humphrey, Alabama (11/29/86)
- 203, Kevin McLee, Georgia (11/13/76) 1 TD 199, Santonio Beard, Alabama (11/17/01)- 2 TD
- 196, Errict Rhett, Florida (10/16/93) 1 TD
- 192, Gene Jelks, Alabama (11/30/85) 2 TD 186, Madre Hill, Arkansas (10/28/95) - 1 TD
- 182, Gerald Riggs, Tennessee [SEC] (12/4/04) 2 TD
- 177, Herschel Walker, Georgia (11/13/82) 2 TD 177, Larry Gressette, Clemson (11/24/51) - 1 TD
- 173, Lew Thomas, Vanderbilt (9/29/01)- 2 TD 170, Larry Key, Florida State (11/22/77) - 2 TD
- 169. Farnest Graham. Florida (12/2/00)
- 168, Bobby North, Georgia Tech (10/15/49) 1 TD 167. Johnny Musso, Alabama (11/27/71) - 2 TD
- 165, Herschel Walker, Georgia (11/14/81) 1 TD 164, Moe Williamson, Kentucky (9/30/95) - 2 TD
- 164, Sherman Williams, Alabama (11/19/94) 1 TD
- 163, Fred Cone, Clemson (11/25/50) 3 TD 161, Fred Talley, Arkansas (10/28/00)- 1 TD
- 158, Al Pollard, Georgia (11/13/76) 2 TD 157, Torin Kirtsey, Georgia (11/11/95) - 2 TD
- 153, Reggie Taylor, Cincinnati (11/8/86) 1 TD

Longest Plays

Run

- 1. 92, Ralph O'Gwynne vs. Loyola (11/21/36)
- 88, Brent Fullwood at Mississippi State (10/25/86)
- 3. 87, Lionel James vs. Georgia (11/13/82)
- 85, Joe Cribbs vs. Alabama (11/26/77)
- 84, Lionel James vs. Southern Miss (9/10/83) [no TD] 84, Connie Frederick vs. Alabama (11/29/69)
- 82, Phil Gargis vs. Florida State (10/23/76)
- 80, Carnell Williams vs. Alabama (11/22/03)
- 80, Bo Jackson vs. Florida (10/29/83)
- 80, Travis Tidwell vs. Furman (11/24/46)
- 11. 79, James Brooks vs. Vanderbilt (10/13/79) 79, Bobby Freeman vs. Wofford (10/5/51)
 - 79, Ralph O'Gwynne vs. B'Ham-Southern (9/25/36)
- 14. 78, Terry Henley at Clemson (10/10/70)
 - 78, Rudi Johnson vs. Louisiana Tech (10/21/00)
- 77, Eric Hines-Tucker vs. UT-Chattanooga (9/9/95) 77, Jimmy Sidle vs. Florida State (11/23/63)
 - 77, Jimmy Fenton vs. Birmingham-Southern (9/25/36)
- 19. 76, James Joseph vs. Kansas (9/17/88)
 - 76, Bo Jackson at Georgia Tech (10/19/85)
 - 76, Bo Jackson vs. Southwestern Louisiana (9/7/85) 76, Fob James vs. UT-Chattanooga (9/24/55)
- 23. 75, Tristan Davis at Kentucky (11/5/05)
- 75, Casey Kimbrell at Duke (11/4/33)
- 25. 74. Kenny Irons at LSU (10/22/05)
 - 74, Lionel James vs. Mississippi State (10/22/83) 74, Dick McGowan vs. Florida (11/26/38)
- 28. 73, Alex Smith vs. Vanderbilt (10/12/91)
- 29. 72, James Brooks at Kansas State (9/16/78)
 - 72, Carnell Williams vs. Mississippi State (10/18/03)
 - 72, Carnell Williams, vs. Louiaiana Monroe (11/1/03)
- 71, Bo Jackson vs. Alabama (12/3/83)
- 33. 70, Brad Lester vs. Ball State (9/17/05) [no TD]
 - 70, Rudi Johnson vs. Wyoming (8/31/00)
 - 70, James Bostic vs. Alabama (11/20/93)
 - 70, Brent Fullwood vs. SW Louisiana (9/7/85)
- 70, Bobby Hoppe vs. Mississippi State (11/10/56)
- 38. 69, Collis Campbell at Florida State (10/13/84)
 - 69, Bo Jackson vs. Alabama (12/3/83)
 - 69, Sam Deiarnette vs. Richmond (10/4/80)
- 41. 68, Kenny Irons vs. Ball State (9/17/05)
- 68, Tommie Agee vs. Florida State (10/12/85) [no TD] 68, James Brooks at Georgia Tech (10/20/79)
 - 68, James Brooks at Kansas State (9/16/78)
 - 68, Dwight Hurston vs. Georgia Tech (10/19/68)
 - 68, Fob James vs. Kentucky (10/8/55)
- 68, Jackie Creel vs. Louisiana College (11/3/51)
- 48. 67, Bo Jackson at Georgia (11/16/85)
 - 67, Lionel James vs. Wake Forest (9/11/82)
 - 67, James Brooks vs. Georgia (11/17/79)
- 51. 66, Alex Smith vs. Cal State Fullerton (9/8/90) [no TD] 66, James Brooks vs. Mississippi State (11/10/79)
- 53. 65, Carnell Williams vs. Vanderbilt (9/14/02)
 - 65, Brent Fullwood vs. Cincinnati (11/10/84)
 - 65, Bobby Freeman vs. Georgia (11/14/53)
- 64, Reid McMilion vs. Southern Miss (9/25/93) [no TD]
- 63, Tony Richardson vs. So. Miss (11/10/90) [no TD] 63, George Peoples vs. Alabama (11/28/81)
- 62, Markeith Cooker vs. Fresno State (9/7/96)
- 62, Jim Reynolds vs. Maryland (10/25/58)
- 62, Ed Dyas vs. UT-Chattanooga (10/4/58)
- 62. 61, Mitzi Jackson vs. Memphis (9/13/75)
- 61, Fob James vs. UT-Chattanooga (9/24/55)
- 64. 60, Joe Cribbs vs. Georgia (11/18/78) 60, Charlie Trotman vs. Georgia (11/18/78)

Pass

- 1. 87, Jason Campbell-Silas Daniels vs. La Tech (10/9/04)
- 85, Reggie Slack-James Joseph vs. Kansas (9/17/88) 85, Pat Sullivan-Alvin Bresler vs. Ga. Tech (10/17/70)
- 84, Ben Leard-Ronney Daniels at LSU (9/18/99)
- 5. 83, Reggie Slack-Alexander Wright at Tenn. (9/30/89)
- 81, Dudley Spence-Lee Hayley vs. Wofford (10/11/52) 80, Pat Sullivan-Terry Beasley at Florida (10/31/70)
- 78, Ben Leard-Ronney Daniels at Georgia (11/13/99)
- 78, Stan White-Joe Frazier at Tennessee (9/28/91)

- 78, Reggie Slack-Alexander Wright vs. Pacific (9/9/89) 78, Bobby Hunt-Lamar Rawson at Miami (10/23/59)
- 77, Dameyune Craig-Karsten Bailey at Virginia. (9/4/97)
- 76, Dameyune Craig-Karsten Bailey at Georgia. (11/15/97) 75, Daniel Cobb-Marcel Willis vs. Syracuse (9/28/02)
- 75, Reggie Slack-Alexander Wright vs. Tenn. (9/24/88)
- 74, Charlie Trotman-Byron Franklin vs. Ala. (11/26/77)
- 73, Reggie Slack-Alexander Wright vs. Pacific (9/9/89) 73, Pat Sullivan-Terry Beasley at Kentucky (10/3/70)
- 72, Jason Campbell-Tim Carter at LSU (12/1/01)
- 72, Clyde Baumgartner-Jeff Gilligan at Kentucky. (10/11/75) 72, Pat Sullivan-Terry Beasley vs. Tennessee (9/26/70)
- 71, Lloyd Nix-Red Phillips at Houston (10/26/57)
- 71, William Tucker-Robert Briggs at Vanderbilt (10/29/49)
- 70, Dameyune Craig-Karsten Bailey at Arkansas (10/25/97) 70, Pat Sullivan-Terry Beasley at Georgia (11/13/71)

 - 70, Pat Sullivan-Mark Currier at Tennessee (9/27/69) 70, Loran Carter-Mark Currier vs. Alabama (11/30/68)
 - 70, Loran Carter-Freddie Hyatt vs. Kentucky (10/7/67)
 - 70, Howell Tubbs-Red Phillips vs. Georgia (11/17/56)
- 69, Dameyune Craig-Hicks Poor vs. Tenn. (12/6/97) [SEC] 69, Alex Bowden-Freddie Hyatt vs. Florida (10/30/65)
- 68, J. Campbell-Ben Obomanu vs. Ole Miss (11/8/03)
- 68, Patrick Nix-Frank Sanders vs. East Caro. (11/5/94) 68, Loran Carter-Tim Christian vs. Miami (10/26/68)
- 68, William Tucker-George Davis at Georgia Tech (10/15/49)
- 67, J. Campbell-D. Aromashodu vs. Arkansas (10/16/04) 67, Dameyune Craig-Robert Baker at Ole Miss (9/14/96)
- 67, Howell Tubbs-Red Phillips vs. Florida St. (11/24/56) 66, Ben Leard-Ronney Daniels vs. Wyoming (8/31/00)

Interception Return

- 98, John Liptak vs. Georgia (11/15/47)
- 96, Calvin Jackson vs. Florida (10/16/93)
- 88, David Langner vs. UT-Chattanooga (9/18/71)
- 81, Lloyd Cheatham at Boston College (11/4/39)
- 79, Tommy Lorino vs. Alabama (11/30/57)
- 77, Jayson Bray vs. Tennessee (12/6/97) [SEC]
- 76, Carl Christian at Florida (11/30/46)
- 75, Fob James vs. Mississippi State (11/5/55) 75, Joe Bob Mitchell vs. Oglethorpe (9/29/34)
- 73, Chris Shelling at Georgia (11/13/93)
- 68, George Atkins at Clemson (11/21/53)
- 66, Jackie Burkett vs. Alabama (11/30/57) 65, Takeo Spikes vs. Louisiana Tech (10/11/97)
- 64, Larry Casher vs. Florida (10/16/99)
- 15. 59, Bryant Harvard vs. Miami (10/22/60)

Punt Returns

- 95, Bobby Freeman vs. Georgia (11/14/53)
- 89, James Owens at Florida (10/31/70)
- 83, Thomas Bailey vs. Ole Miss (9/14/91)
- 81, Trey Gainous at Tennessee (9/24/83)
- 79, Robert Baker vs. South Carolina (10/5/96)
- 73, George Rose vs. UT-Chattanooga (10/12/63)
- 72, Shane Wasden vs. Vanderbilt (10/13/90) 70, Larry Willingham vs. Wake Forest (9/20/69)
- 69, Freddie Weygand vs. Kansas (9/12/87)
- 63, Mike Fuller vs. UT-Chattanooga (9/21/74) 61, Jimmy Carter vs. Clemson (10/14/67)

55, Mike Fuller vs. UT-Chattanooga (9/21/74)

Kickoff Returns

- 1. 110, Lewis Hardage at Georgia Tech (11/7/08)
- 2. 100, Tim Carter vs. LSU (9/16/00)
- 100, Sam Dejarnette vs. Mississippi State (10/25/80) 100, Jimmy Burson vs. UT-Chattanooga (10/8/60) 100, Bobby Duke at Mississippi State (10/10/53)
- 96, Brent Fullwood vs. Southern Miss (9/22/84) 96, Mike Fuller at Georgia (11/17/73) 96, Spec Kelly vs. Mississippi State (10/14/38)
- 94, James Brooks vs. Duke (9/20/80)
- 93, Brad Lester vs. Ball State (9/17/05)
- 92, Rick Neel at Florida State (10/25/75)
- 90, Billy Ball at Clemson (11/22/47)
- 89, Larry Ellis at Florida (10/29/66)
- 14. 88, James Pettus vs. Kentucky (10/10/59)
- 87, Ray Pelfrey vs. Louisiana Tech (10/2/48)
- 84, Wallace Clark at Kentucky (10/3/70)

Punts

- 1. 87, Rufus Deal vs. Georgia Tech (10/28/39)
- 77, Lewis Colbert vs. Southwestern Louisiana (9/7/85)
- 71, Kody Bliss vs. Tulane (10/21/06)
 - 71, Damon Duval vs. Northern Illinois (9/23/00)
 - 71, Terry Daniel vs. Florida (10/16/93)

Field Goal

- 1. 57, Philip Yost vs. Western Kentucky (9/27/03)
- 57, Neil O'Donoghue vs. Tennessee (9/25/76)
- 56, John Riley at Tennessee (9/27/69) 55, John Vaughn at Mississippi State (9/9/06)
- 55, Win Lyle vs. Tennessee (9/26/87) 54, Neil O'Donoghue vs. Mississippi State (11/8/75)
- 54, John Riley vs. Kentucky (10/4/69)
- 53, Robert McGinty vs. Cincinnati (11/10/84)
- 53, Neil O'Donoghue vs. Virginia Tech (10/4/75)
- 52, John Vaughn vs. Washington State (9/2/06) 52, Jaret Holmes vs. Clemson (1/2/98) [Peach Bowl]
- 52, Win Lyle at Tennessee (9/26/87)
- 52, Al Del Greco at Nebraska (10/3/81)
- 52, Al Del Greco vs. Alabama (11/29/80)
- 52, Jorge Portela vs. Florida (11/3/79)
- 52, Neil O'Donoghue vs. Mississippi State (11/6/76) 52, Gardner Jett vs. Colorado (12/30/72) [Gator Bowl]
- 52, John Riley vs. Florida (11/1/69)
- 51, Damon Duval vs. Ball State (9/1/01)
 - 51, Jorge Portela vs. Florida (10/29/77)
- 51, John Riley vs. Clemson (10/14/67) 22. 50, Neil O'Donoghue vs. Georgia Tech (10/16/76)



Philip Yost

Year-by-Year Leaders

All-Purpose Yards

Year	Player Rush	Rec	KOR	PR	Yards
1966	Freddie Hyatt 19	475	245	0	739
1967	Freddie Hyatt	553	381	0	949
1968	Mike Currier	137	374	0	722
1969	Mickey Zofko 565	143	194	0	902
1970	Terry Beasley95	1051	0	0	1146
1971	Terry Beasley	846	0	0	859
1972	Terry Henley	33	58	0	934
1973	Mike Fuller 0	0	420	381	*827
1974	Secdrick McIntyre 839	0	0	0	839
1975	Rick Neel 4	0	489	129	622
1976	Joe Cribbs	59	490	80	800
1977	James Brooks	121	654	72	1314
1978	Joe Cribbs	30	17	84	1336
1979	James Brooks	15	577	0	1800
1980	James Brooks	63	226	56	1659
1981	Lionel James 561	39	0	0	600
1982	Lionel James	56	73	394	1302
1983	Bo Jackson	73	163	0	1449
1984	Brent Fullwood628	30	509	0	1167
1985	Bo Jackson 1786	73	0	0	1859
1986	Brent Fullwood1391	46	75	0	1512
1987	Lawyer Tillman1	600	0	0	599
1988	Stacy Danley 877	128	0	0	1005
1989	James Joseph 817	227	59	0	1103
1990	Herbert Casey8	439	348	11	790
1991	Thomas Bailey6	76	591	526	1187
1992	James Bostic 819	130	0	0	949
1993	James Bostic	40	0	0	1245
1994	Stephen Davis	92	0	0	1355
1995	Stephen Davis	128	0	0	1196
1996	Robert Baker4	526	454	230	1214
1997	Tyrone Goodson0	906	0	0	906
1998	Clifton Robinson14	672	198	87	943
1999	Ronney Daniels 0	1068	0	0	1068
2000	Rudi Johnson 1567	70	0	0	1637
2001	Carnell Williams614	140	190	0	944
2002	Ronnie Brown	166	0	15	1189
2003	Carnell Williams	20	51	269	1647
2004	Carnell Williams	152	150	251	1718
2005	Kenny Irons	164	0	2	1459
2006	Kenny Irons	78	0	0	971

^{* -} includes 26 yards in interception returns

Inteceptions

Year	Player Int	Yards	Avg
1960	Bryant Harvard6	113	18.8
1961	Jimmy Burson	74	18.5
1962	Billy Edge2	63	31.5
	George Rose2	27	13.5
	David Rawson2	. 5	2.5
1963	Tucker Frederickson	31	7.9
1964	N/A		
1965	Bill Cody2	51	25.5
	Jack Thornton		2.0
1966	four with2	!	
1967	Buddy McClinton	39	9.7
1968	Donald Webb6	45	7.5
1969	Buddy McClinton9	92	10.2
1970	Dave Beck6	57	9.5
1971	Johnny Simmons	30	7.5
1972	David Langner8	156	19.5
1973	Roger Mitchell6	83	14.0
	Jim McKinney6		8.0
1974	Jim McKinney5	66	13.2
1975	Kim Sellers2	38	19.0
1976	Danny Arnold	. 1	0.5
1977	James McKinney5	49	9.8
1978	Clifford Toney5	36	7.2
1979	James McKinney	67	16.8
1980	Clifford Toney5		4.6
1981	David King		14.6
1982	David King6	63	10.5

1983	David King2	40	20.0
	Jimmie Warren2	28	14.0
	Victor Beasley 2	11	5.5
1984	John Dailey2	13	6.5
	Jonathan Robinson2	1	0.5
1985	Tommie Powell	114	19.0
1986	Chip Powell	94	18.8
	Alvin Briggs5	7	1.4
1987	Kurt Crain	38	7.6
1988	Greg Staples5	16	3.2
1989	John Wiley3	0	0.0
1990	Dennis Wallace4	39	9.8
1991	Corey Barlow4	32	8.0
	Fred Smith4	32	8.0
1992	Chris Shelling 4	0	0.0
1993	Brian Robinson5	131	26.2
1994	Brian Robinson8	140	17.5
1995	7 tied with		
1996	Brad Ware 4	83	20.8
	Jayson Bray 4	41	10.3
1997	Brad Ware4	74	18.5
1998	Brad Ware	0	0.0
	Jayson Bray3	11	3.7
	Larry Casher	32	10.7
1999	Larry Casher 5	117	23.4
2000	Rodney Crayton 5	15	3.0
2001	Karlos Dansby5	41	8.2
2002	Carlos Rogers 4	48	12.0
	Travaris Robinson 4	64	16.0
2003	Kevin Hobbs	33	11.0
	Will Herring3	0	0.0
2004	Junior Rosegreen6	48	8.0
2005	8 tied with		
2006	Eric Brock	26	13.0
	Will Herring2	16	8.0
	David Irons2	0	0.0

Tackles

Year	Player Sol	o Asst	TT
1976	Freddie Smith		125
1977	Freddie Smith		193
1978	Harris Rabren		110
1979	Freddie Smith		162
1980	Chris Martin		124
1981	Danny Skutack		125
1982	Gregg Carr		125
1983	Gregg Carr9		136
1984	Ben Thomas6		141
1985	Tracy Rocker5		93
1986	Kurt Crain		156
1987	Kurt Crain	7 81	168
1988	Quentin Riggins 6	1 59	120
1989	Quentin Riggins	8 87	165
1990	James Willis6	7 56	123
1991	Darrel Crawford	6 77	153
1992	James Willis	3 53	126
1993	Jason Miska6	8 57	125
1994	Anthony Harris6	3 53	116
1995	Marcellus Mostella 6	2 66	128
1996	Takeo Spikes	5 44	119
1997	Takeo Spikes	3 43	136
1998	Leonardo Carson5	0 40	90
1999	Alex Lincoln	5 47	92
2000	Alex Lincoln	0 27	77
2001	Dontarrious Thomas	0 62	122
2002	Mark Brown	1 66	97
2003	Karlos Dansby5	0 34	84
2004	Travis Williams5	8 22	80
2005	Will Herring	4 35	69
2006	Will Herring 4	5 27	72

Year-by-Year Leaders

Punt Return Yardage

	71	** 1	
Year	Player No	Yards	Avg
1966	Bobby Beaird29	266	9.3
1967	Jimmy Carter	473	12.4
1968	Donald Webb	178	6.8
1969	Buddy McClinton	204	10.7
1970	Larry Willingham	277	12.6
1971	James Owens	185	61.7
1972	David Langner12	165	13.8
1973	Mike Fuller	381	19.1
1974	Mike Fuller	502	16.7
1975	Rick Neel	129	6.5
1976	Joe Cribbs	80	8.0
1977	James Brooks	72	7.2
1978	Joe Cribbs	84	7.6
1979	Joe Cribbs	145	7.3
1980	Darryl Wilks9	77	8.6
1981	Chuck Clanton9	90	10.0
1982	Lionel James	394	15.7
1983	Trey Gainous	170	11.3
1984	Trey Gainous	277	8.7
1985	Trey Gainous	267	8.6
1986	Trey Gainous	237	8.9
1987	Freddy Weygand	180	13.8
1988	Shane Wasden	199	7.4
1989	Shane Wasden	216	8.3
1990	Shane Wasden	302	10.4
1991	Thomas Bailey42	528	12.6
1992	Thomas Bailey	274	9.8
1993	Thomas Bailey27	210	7.8
1994	Thomas Bailey	158	5.6
1995	Robert Baker	233	9.3
1996	Robert Baker	230	10.0
1997	Markeith Cooper14	142	10.1
1998	Clifton Robinson	87	6.7
1999	Markeith Cooper	171	10.1
2000	Clifton Robinson24	169	7.0
2001	Joe Walkins	167	11.1
2002	Roderick Hood	417	11.6
2003	Tre Smith	327	9.1
2004	Carnell Williams	251	11.4
2005	Tre Smith	203	7.8
2006	Robert Dunn	120	5.5

Kickoff Return Yardage

Year	Player No	Yards	Avg
1966	Larry Ellis11	246	22.4
1967	Freddie Hyatt17	381	22.4
1968	Mark Currier	374	23.3
1969	Mickey Zofko8	194	24.2
1970	Wallace Clark6	185	30.8
1971	James Owens	254	28.2
1972	David Langner	369	28.4
1973	Mike Fuller	420	26.3
1974	Rick Neel	195	21.7
1975	Rick Neel	478	28.1
1976	Joe Cribbs	490	23.3
1977	James Brooks	654	24.2
1978	James Brooks	269	22.4
1979	James Brooks	577	27.5
1980	James Brooks	226	28.3
1981	Clayton Beauford	389	21.6
1982	Bo Jackson	154	21.3
1983	Bo Jackson	163	23.3
1984	Brent Fullwood	509	23.1
1985	Brent Fullwood	197	19.7
1986	Tommy Agee	215	21.5
1987	Freddy Weygand	194	21.6
1988	Alexander Wright	226	22.6
1989	Alexander Wright5	180	36.0
1990	Herbert Casey	348	23.2
1991	Thomas Bailey24	591	24.6
1992	Thomas Bailey11	209	19.0
1993	Thomas Bailey26	504	19.4
1994	Thomas Bailey	217	16.7

1995	Robert Baker	525	21.0
1996	Robert Baker	454	21.6
1997	Markeith Cooper20	477	23.9
1998	Markeith Cooper18	447	24.8
1999	Travaris Robinson14	316	22.6
2000	Tim Carter19	461	24.3
2001	Roderick Hood	323	17.9
2002	Roderick Hood	416	19.8
2003	Devin Aromashodu15	290	19.3
2004	Carnell Williams	150	18.8
2005	Devin Aromashodu	485	24.2
2006	Tristan Davis	756	*27.0

Passing Yards

Year	Player Att	Comp	Pct	Int	TD	Yards
1947	Travis Tidwell 94	43	.457	9	3	571
1948	Travis Tidwell 56	25	.446	8	1	476
1949	Travis Tidwell	49	.467	5	4	811
1950	William Tucker	41	.446	8	0	414
1951	Allan Parks	67	.450	12	4	839
1952 1953	Dudley Spence	68 42	.504 .494	16 6	8 4	833 603
1954	Bobby Freeman	54	.563	10	6	865
1955	Howell Tubbs	28	.571	3	5	471
1956	Howell Tubbs 61	34	.557	2	5	514
1957	Lloyd Nix	33	.550	7	4	542
1958	Lloyd Nix98	49	.500	7	4	682
1959	Bobby Hunt	15	.417	3	1	234
1960	Bryant Harvard59	36	.610	3	1	493
1961	Bobby Hunt119	55	.462	8	5	737
1962	Mailon Kent	59	.488	6	2	748
1963	Jimmy Sidle	53	.390	10	5	706
1964	Joseph Campbell53	30	.566	4	1	422
1965	Alex Bowden	59	.465	15	9	941
1966	Larry Blakeney	45	.474	5	3	491
1967	Loran Carter	86	.478	17	9	1307
1968 1969	Loran Carter	112 123	.451 .479	21 16	14	1487
1970	Pat Sullivan	167	.594	12	16 17	1686 2586
1971	Pat Sullivan	162	.577	11	20	2012
1972	Randy Walls	46	.474	7	5	736
1973	Wade Whatley53	29	.558	4	1	340
1974	Phil Gargis81	35	.432	7	5	518
1975	Phil Gargis94	37	.394	9	2	400
1976	Phil Gargis	80	.482	13	7	1118
1977	John Crane	43	.398	10	4	679
1978	Charlie Trotman111	53	.477	9	3	760
1979	Charlie Trotman131	58	.443	6	8	875
1980	Joe Sullivan	64	.542	8	6	772
1981	Joe Sullivan	28	.431	4	3	370
1982	Randy Campbell	81	.513	2	7	1061
1983	Randy Campbell	78	.549	3	5	873
1984 1985	Pat Washington 171	77 78	.450 .549	9	4 5	1202 873
1986	Pat Washington. 142 Jeff Burger 222	126	.568	11	9	1671
1987	Jeff Burger	178	.667	9	13	2066
1988	Reggie Slack	168	.602	11	9	2230
1989	Reggie Slack	148	.587	10	11	1996
1990	Stan White	180	.533	14	14	2242
1991	Stan White	158	.498	14	8	1927
1992	Stan White	157	.515	16	5	1790
1993	Stan White	164	.605	8	13	2057
1994	Patrick Nix 299	169	.565	7	13	2206
1995	Patrick Nix	201	.607	9	15	2574
1996	Dameyune Craig	169	.545	10	16	2296
1997	Dameyune Craig	216	.536	13	18	3277
1998	Gabe Gross	88	.447	12	7	1222
1999	Ben Leard	111	.707	1	12	1423
2000	Ben Leard	193	.605	10	12	2158
2001	Daniel Cobb	89	.563	7	7	1165
2002	Jason Campbell	94	.631	5	11	1215
2003	Jason Campbell	181	.618	8	10	2267
2004	Jason Campbell	188	.696	7	20	2700
2005 2006	Brandon Cox	177 163	.578	8 9	15	2324 2198
	ELeader	103	.601	9	14	2198
- SEC	Leuci					

囹

Punting	

Year	Player	No	Yards	Avg
1960	Joe Dolan	.55	2021	36.7
1961	Robert Davis	.55	2034	36.9
1962	Jon Kilgore	.56	2257	40.3
1963	Jon Kilgore	.51	2106	*41.3
1964	Jon Kilgore		2268	40.5
1965	Tommy Lunceford		2108	40.5
1966	Tommy Lunceford	.60	2471	41.2
1967	Tommy Lunceford		2438	41.3
1968	Connie Frederick	.78	2933	37.6
1969	Connie Frederick	.55	2086	37.9
1970	David Beverly	.38	1486	39.1
1971	David Beverly		1926	40.1
1972	David Beverly		2878	40.0
1973	Roger Pruett		3086	39.0
1974	Clyde Baumgartner		1794	37.5
1975	Clyde Baumgartner		2004	*40.9
1976	Clyde Baumgartner		2288	40.9
1977	Skip Johnston		2243	40.8
1978	Skip Johnston		2857	42.6
1979	Skip Johnston		2120	42.4
1980	Alan Bollinger		2185	39.0
1981	Alan Bollinger		2752	42.3
1982	Lewis Colbert		2841	40.6
1983	Lewis Colbert		2251	40.9
1984	Lewis Colbert		2477	40.0
1985	Lewis Colbert		2610	*45.8
1986	Brian Shulman		2161	44.1
1987	Brian Shulman		2358	40.7
1988	Brian Shulman		2061	41.2
1989	Richie Nell		1268	37.3
1990	Richie Nell		2101	36.2
1991	Thery George		2207	36.8
1992	Terry Daniel		2771	42.6
1993	Terry Daniel		2393	*46.9
1994	Terry Daniel		2358	*44.5
1995	Matt Hawkins		1604	40.1
1996	Jaret Holmes		2017	42.0
1997	Jaret Holmes		2659	42.9
1998	Jeremy Zills		2846	40.1
1999	Damon Duval		2443	42.9
2000	Damon Duval	.65	2811	43.2
2001	Damon Duval		2244	44.0
2002	Damon Duval		2344	43.4
2003	Kody Bliss		2748	42.9
2004	Kody Bliss		1989	42.3
2005	Kody Bliss		1975	*44.9
2006	Kody Bliss		2149	*45.7
* CECI.	1		====	2017

* - SEC leader

Receiving

		· · ·			
Year	Player	Rec	Yards	Avg	TD
1947	John Liptak	12	126	10.5	0
1948	Erk Russell	10	198	19.8	1
1949	Erk Russell	25	454	18.2	2
1950	Fred Duart	20	250	12.5	0
	Lee Hayley	20	187	9.4	0
1951	Lee Hayley	33	306	9.3	2
1952	Lee Hayley	24	395	16.5	6
1953	Jim Pyburn	25	379	15.2	3
1954	Jim Pyburn	*28	460	16.4	4
1955	Jimmy Phillips	14	272	19.4	1
1956	Jimmy Phillips	23	383	16.7	4
1957	Jimmy Phillips	15	357	23.8	4
1958	Jerry Wilson	16	207	12.9	0
1959	Leo Sexton	8	75	9.4	0
1960	Joe Leichtnam	10	131	13.1	1
1961	Dave Edwards	25	372	14.9	3
1962	Howard Simpson	24	301	12.5	2
1963	George Rose	15	202	13.5	4
1964	Tucker Frederickson	14	101	7.2	0
1965	Freddie Hyatt	21	368	17.5	2
1966	Freddie Hyatt	33	475	14.4	4
1967	Freddie Hyatt	34	553	16.3	6

1968	Tim Christian	47	623	13.3	7		
1969	Terry Beasley	34	610	17.94	6		
1970	Terry Beasley	52	1051	20.2	11		
1971	Terry Beasley	*55	846	15.4	12		
1972	Sandy Cannon	11	191	17.4	0		
1973	Rett Davis	12	112	9.3	0		
1974	Thomas Gossom	20	294	14.7	3		
1975	Jeff Gilligan	23	421	18.3	3		
1976	Chris Vacarella	15	353	23.5	2		
1977	Byron Franklin	13	389	30.0	3		
1978	Rusty Byrd	14	220	15.7	1		
1979	Byron Franklin	19	373	19.6	3		
1980	Byron Franklin	32	598	18.7	9		
1981	Chris Woods	13	213	16.4	1		
1982	Chris Woods	21	406	19.3	2		
1983	Ed West	16	189	11.8	0		
1984	Freddy Weygand	32	796	24.9	3		
1985	Freddy Weygand	19	367	19.3	1		
1986	Lawyer Tillman	35	730	20.9	6		
1987	Duke Donaldson	43	398	9.3	1		
1988	Freddy Wegand	38	577	15.2	3		
1989	Alexander Wright	30	714	23.8	6		
1990	Greg Taylor	46	650	14.1	7		
1991	Fred Baxter	28	391	14.0	2		
1992	Orlando Parker	31	438	14.1	3		
1993	Frank Sanders	48	842	17.5	6		
1994	Frank Sanders	58	910	15.7	7		
1995	Willie Gosha	58	668	11.5	0		
1996	Karsten Bailey	45	592	13.2	3		
1997	Karsten Bailey	53	840	15.8	7		
1998	Karsten Bailey	43	651	15.1	7		
1999	Ronney Daniels	56	1068	19.1	9		
2000	Ronney Daniels	34	378	11.1	3		
2001	Tim Carter	35	570	16.3	3		
2002	Marcel Willis	31	417	13.5	1		
2003	Jeris McIntyre	41	621	15.1	3		
2004	Courtney Taylor	43	737	17.1	6		
2005	Ben Obomanu	33	357	10.8	5		
2006	Courtney Taylor	54	704	13.0	2		
* - SEC leader							

Rushing

Year	Player Att	Yards	Avg	TD
1947	Billy Ball	157	3.6	
1948	Russell Inman	227	2.0	
1949	Charlie Langner111	405	3.6	
1950	Jim McGowen	225	3.9	
1951	Homer Williams	721	4.9	
1952	Charles Hataway	433	3.8	
1953	Fob James	482	6.6	
1954	Joe Childress	*836	5.6	
1955	Fob James	*879	7.1	
1956	Tommy Lorino*82	*692	8.4	
1957	Tommy Lorino	443	5.7	1
1958	Tommy Lorino	349	5.2	3
1959	Bobby Hunt	552	5.6	
1960	Ed Dyas89	451	5.1	2
1961	Larry Rawson	448	3.7	3
1962	Jimmy Sidle 61	398	6.5	4
1963	Jimmy Sidle	*1006	5.4	10
1964	Tucker Frederickson	571	4.4	5
1965	Tom Bryan	561	4.2	5
1966	Richard Plagge110	420	3.8	0
1967	Al Giffen	392	3.2	5
1968	Dwight Hurston	349	3.1	2
1969	Mickey Zofko119	565	4.7	5
1970	Wallace Clark	422	4.9	5
1971	Tommy Lowry	499	5.7	6
1972	Terry Henley	*499	5.7	10
1973	Secdrick McIntyre64	315	4.9	4
1974	Secdrick McIntyre170	839	4.9	6
1975	Phil Gargis	658	4.1	2
1976	Phil Gargis	534	3.7	9
1977	Joe Cribbs	872	5.4	4
1978	Joe Cribbs	*1205	4.8	16
1979	James Brooks	*1208	7.4	10
1980	James Brooks	1314	5.0	9
1981	Lionel James111	561	5.1	1

Year-by-Year Leaders


1982	Bo Jackson	829	6.5	9
1983	Bo Jackson	1213	7.7	12
1984	Brent Fullwood	628	5.4	7
1985	Bo Jackson	*1786	6.4	17
1986	Brent Fullwood	*1391	8.3	10
1987	Stacy Danley94	468	5.0	1
1988	Stacy Danley	877	4.9	7
1989	James Joseph	817	4.8	4
1990	Stacy Danley	430	4.2	2
1991	Joe Frazier	651	4.7	4
1992	James Bostic	819	4.4	5
1993	James Bostic	*1205	6.1	12
1994	Stephen Davis	*1263	5.7	13
1995	Stephen Davis	1068	5.9	14
1996	Rusty Williams80	439	5.5	4
1997	Rusty Williams77	277	3.6	4
1998	Michael Burks	483	3.2	0
1999	Heath Evans	357	3.5	2
2000	Rudi Johnson	*1567	4.8	13
2001	Carnell Williams	614	5.1	6
2002	Ronnie Brown	1008	5.8	13
2003	Carnell Williams	1307	5.4	17
2004	Carnell Williams	1165	4.9	12
2005	Kenny Irons	*1293	5.1	13
2006	Kenny Irons	893	4.5	4
* - SEC le	eader			

	Scoring					
Year	Player TD	PAT	2PAT	FG	Pts	
1960	Ed Dyas	12	0	13	63	
1961	Bobby Hunt6	0	0	0	36	
	Woody Woodall 0	19	1	5	36	
1962	Woody Woodall 0	17	0	8	41	
1963	Jimmy Sidle10	0	0	0	60	
1964	Tucker Frederickson 5	0	0	0	30	
1965	Tom Bryan 5	0	1	0	32	
1966	Jimmy Jones 0	11	0	7	32	
1967	John Riley 0	16	0	9	43	
1968	John Riley 0	25	0	12	61	
1969	John Riley 0	39	0	10	69	
1970	Terry Beasley	0	0	0	*72	
1971	Terry Beasley	0	0	0	72	
1972	Terry Henley11	0	0	0	66	
1973	Roger Pruett 0	17	0	4	29	
1974	Phil Gargis6	0	0	0	36	
	Secdrick McIntyre 6	0	0	0	36	
1975	Neil O'Donoghue0	13	0	12	49	
1976	Phil Gargis9	0	1	0	56	
1977	Jorge Portela 0	19	0	15	64	
1978	Joe Cribbs	0	1	0	*98	
1979	Joe Cribbs	0	2	0	*94	
1980	James Brooks	0	0	0	66	
1981	Al Del Greco0	21	0	9	48	
1982	Al Del Greco0	26	0	13	65	
1983	Bo Jackson	0	0	0	84	
1984	Robert McGinty 0	31	0	12	67	
1985	Bo Jackson	0	0	0	*102	
1986	Chris Knapp 0	49	0	10	79	
1987	Win Lyle 0	32	0	15	77	
1988	Win Lyle 0	36	0	14	78	
1989	Win Lyle 0	27	0	16	75	
1990	Jim Von Wyl 0	27	0	17	78	
1991	Jim Von Wyl 0	18	0	15	63	
1992	Scott Etheridge0	20	0	22	86	
1993	Scott Etheridge0	45	0	12	81	
1994	Matt Hawkins0	40	0	13	79	
1995	Stephen Davis	0	0	0	*102	
1996	Jaret Holmes 0	43	0	13	82	
1997	Jaret Holmes 0	36	0	14	78	
1998	Rob Bironas 0	18	0	12	54	

Total Offense

Year	Player Rush	Pass	Plays	Yards	TD
1960	Bryant Harvard226	494	128	720	3
1961	Bobby Hunt		219	1050	8
1962	Jimmy Sidle	746	197	1140	8
1963	Jimmy Sidle*1006	706	321	1712	15
1964	Tucker Frederickson 576	0	129	576	5
1965	Alex Bowden	941	191	1061	9
1966	Larry Blakeney	491	173	602	5
1967	Loran Carter*	1307	249	1373	13
1968	Loran Carter	1487	296	1440	15
1969	Pat Sullivan	1686	313	1891	23
1970	Pat Sullivan*	2586	333	2856	26
1971	Pat Sullivan*	2012	328	2096	22
1972	Randy Walls	736	220	925	9
1973	Wade Whatley		106	372	3
1974	Phil Gargis	518	232	1205	11
1975	Phil Gargis 658		256	1058	4
1976	Phil Gargis		308	1652	16
1977	Joe Cribbs		161	872	4
1978	Joe Cribbs		257	1279	16
1979	James Brooks	0	163	1208	10
1980	James Brooks		262	1314	9
1981	Lionel James	. 0	112	561	1
1982	Randy Campbell 284		275	1345	10
1983	Bo Jackson		158	1213	12
1984	Pat Washington 186		252	1388	6
1985	Bo Jackson		279	1786	17
1986	Jeff Burger		248	1573	10
1987	Jeff Burger		305	1886	13
1988	Reggie Slack17		318	2213	11
1989	Reggie Slack		307	1999	13
1990	Stan White109		376	2133	14
1991	Stan White3		374	1924	12
1992	Stan White17	1790	381	1773	8
1993	Stan White		350	2090	17
1994	Patrick Nix	2206	340	2265	19
1995	Patrick Nix 64		379	2638	18
1996	Dameyune Craig 207		433	2503	24
1997	Dameyune Craig		499	3277	22
1998	Gabe Gross		267	1319	9
1999	Ben Leard75		134	1111	13
2000	Ben Leard		352	2071	15
2001	Jason Campbell		188	1189	6
2002	Jason Campbell 206		221	1421	14
2003	Jason Campbell1		366	2266	11
2004	Jason Campbell		328	2730	23
2005	Brandon Cox		350	2199	15
2006	Brandon Cox		322	2021	15
* - SEC le					





Reggie Slack



* - SEC leader

Rob Bironas ... 0
Damon Duval ... 1

Damon Duval......0

John Vaughn.....0

John Vaughn 0

John Vaughn 0

11/16

11/26

Sewanee

Georgia



GEORGE PETRIE

Responsible for forming the first Auburn football team and arranging the first Auburn football game, a 10-0 victory over Georgia on Feb. 20, 1892 at Piedmont Park in Atlanta.

2-7	2
George I	Petrie
George	Petrie

2/20	Georgia	Atlanta, GA	10-0	W
11/22	Duke	Atlanta, GA	6-34	L
11/23	North Carolina	Atlanta, GA	0-64	L
11/25	at Georgia Tech	Atlanta, GA	26-0	W



D.M. BALLIET

Only coached one game at Auburn, but it was the Tigers' first victory over Alabama, 32-22, at Lakeview Park in Birmingham on Feb. 22, 1893.



G.H. HARVEY

Coached the 1893 "Fall" season at Auburn, leading AU to victories over Alabama and Vanderbilt.

1893	3-0-2
1073	G.H. Harvey and D.M. Balliet

2/22	Alabama	Birmingham	32-22	W	
11/6	Vanderbilt	Montgomery	30-10	W	
11/18	Sewanee	Atlanta, GA	14-14		T
11/30	Alabama	Montgomery	40-16	W	
12/7	at Georgia Tech	Atlanta, GA	0-0		T



F.M. HALL

The first to coach an exclusively Fall season at Auburn, but finished 1-3 in his only season.

1-3 E.M. Hall	
------------------	--

11/4	Vanderbilt	Montgomery	4-20	L
11/17	at Georgia Tech	Atlanta, GA	94-0	W
11/24	Georgia	Atlanta, GA	8-10	L
11/29	Alabama	Montgomery	0-18	L



JOHN HEISMAN

Auburn's first "head" football coach, the namesake of college football's highest honor was 12-4-2 in five years.

1905	2-1
1073	John Heisman

11/9 at Vanderbilt Nashville, TN 6-9 I

11/23	at Alabama	Tuscaloosa	48-0	W
11/28	Georgia	Atlanta, GA	16-6	W

Montgomery

Atlanta, GA

18	896		3-1 John Heisman		
10/6	at Mercer	Macon, GA	46-0	W	
11/7	GEORGIA TECH	AUBURN	45-0	W	

1907	2-0-1
107/	John Heisman

38-6

6-12

10/23	at Mercer	Macon, GA	26-0	W	
10/29	at Nashville	Nashville, TN	14-4	W	
10/30	at Sewanee	Sewanee, TN	0-0		T

1202	2-1
1070	John Heisman

11/5	GEORGIA TECH	AUBURN	29-6	W
11/14	NORTH CAROLINA	AUBURN	0-24	L
11/24	Georgia	Atlanta, GA	18-17	W

1899	3-1-1
	John Heisman

10/14	GEORGIA TECH	AUBURN	63-0	W
10/21	MONTGOMERY	AUBURN	41-0 V	W
10/28	CLEMSON	AUBURN	34-0	W
11/18	Georgia	Atlanta, GA	0-0	T
11/30	Sewanee	Montgomery	10-11	L



BILLY WATKINS

Coached Auburn's first undefeated, untied football team in 1900, going 4-0.

19	900	4-0 Billy Watkins			
10/22	NASHVILLE	AUBURN	28-0	W	
11/10	Tennessee	Birmingham	23-0	W	
11/17	Alabama	Montgomery	53-5	W	
11/30	Georgia	Atlanta, GA	44-0	W	
19	901		-3-1 Watkins		
10/19	Nashville	Birmingham	5-23	L	
10/26	NORTH CAROLINA	AUBURN	0-10	L	
11/8	Vanderbilt	Montgomery	0-41	L	
11/15	at Alabama	Tuscaloosa	17-0	W	

Did You Know?

28-0

Baton Rouge, LA

Atlanta, GA

Auburn is the only school that John Heisman coached at that has had a Heisman Trophy winner.



11/20

11/27

at LSU

Georgia



ROBERT KENT

Was 2-2-1 in only season as head coach.



MIKE HARVEY

Coached two games in 1902 and was 0-2.

1902

2-4-1 Robert Kent, Mike Harvey

10/11	at Georgia Tech	Atlanta, GA	18-6	W
10/18	Alabama	Birmingham	23-0	W
10/25	at Tulane	New Orleans, LA	0-0	T
10/27	at LSU	Baton Rouge, LA	0-5	L
11/6	Sewanee	Birmingham	0-6	L
11/15	CLEMSON	AUBURN	0-16	L
11/27	Georgia	Atlanta, GA	5-12	L



BILLY BATES

Also coached just one season at AU, finishing 4-3.

1903	4-3
1703	Billy Bates

10/3	Mont. A.C.	AUBURN	26-0	W
10/17	SAMFORD	AUBURN	58-0	W
10/23	Alabama	Montgomery	6-18	L
10/31	Sewanee	Montgomery	0-47	L
11/11	LSU	AUBURN	12-0	W
11/14	at Georgia Tech	Atlanta, GA	10-5	W
11/26	Georgia	Atlanta, GA	13-22	L



MIKE DONAHUE

Two different stints as coach (1904-06, 1908-22) leaves him tied for second on AU's all-time victories list with 99. Also served as trainer, basketball coach, baseball coach, track coach and athletic director.

19	904	5-0 Mike Donahue				
10/15	at Clemson	n	Clemson, SC	5-0	W	
10/22	Nashville		Birmingham	10-0	W	
10/29	GEORGIA	TECH	AUBURN	12-0	W	
11/12	Alabama		Birmingham	29-5	W	
11/24	Georgia		Macon, GA	17-6	W	

1905		2-4 Mike Donahue			
10/20 10/27	Davidson Miss, State	Birmingham Columbus, MS	0-6 18-0	L W	
11/4	at Vanderhilt	Nashville TN	0-54	vv I	

0-6

0-30

20-0

L

L

W

AUBURN

Birmingham

Macon, GA

1-5-1 Mike Donahue

10/8	MARYVILLE	AUBURN	0-0	T
10/13	GORDON	AUBURN	15-0	W
10/26	Sewanee	Birmingham	5-10	L
11/3	at Georgia Tech	Atlanta, GA	0-11	L
11/10	at Clemson	Clemson, SC	4-6	L
11/17	Alabama	Birmingham	0-10	L
11/29	Georgia	Macon, GA	0-4	L



11/9

11/16

11/28

10/23

11/6

11/13

11/25

10/29

11/5

11/12

11/24

at Vanderbilt

Sewanee

Georgia

at Texas

Tulane

Georgia

at Georgia Tech

at Georgia Tech

MERCER

Alabama

Georgia

W.S. KIENHOLZ

Popular among his players, Kienholz went 6-2-1 as the first coach of a nine-game schedule in his only season at Auburn.

63-0

6-6

0-6

0-17

17-5

11-12

9-0 W

0-9

16-0

33-0

26-0

L

L

W

W

W

W

19	907		2-1 ienholz	
10/5	SAMFORD	AUBURN	23-0	W
10/7	MARYVILLE	AUBURN	29-0	W
10/12	GORDON	AUBURN	34-0	W
10/19	Sewanee	Birmingham	6-12	L
10/26	at Georgia Tech	Atlanta, GA	12-6	W
11/2	CLEMSON	AUBURN	12-0	W

AUBURN

Birmingham

Macon, GA

1908		6 Mike D	- onahue	
10/3	at Samford	Birmingham	18-0	W
10/10	GORDON	AUBURN	42-0	W
10/17	at Mercer	Macon, GA	23-0	W
10/24	Sewanee	Birmingham	6-0	W
10/31	LSU	AUBURN	2-10	L
11/7	at Georgia Tech	Atlanta, GA	44-0	W
11/27	Georgia	Montgomery	23-0	W

1000		5-	-2		
	707	Mike Do	onahue		
10/2	Samford	Montgomery	11-0	W	
10/9	GORDON	AUBURN	46-0	W	
10/16	at Mercer	Macon, GA	23-5	W	

Nashville, TN

Atlanta, GA

Birmingham

Montgomery

Austin, TX

Atlanta, GA

Gulfport, MS

Savannah, GA

19	910	6-1 Mike Donahue			
10/8	MISS. STATE	AUBURN	6-0	W	
10/15	at Samford	Birmingham	78-0	W	
10/22	CLEMSON	AUBURN	17-0	W	



11/11 CLEMSON

Alabama

11/18

11/30

П	011	4-2	?-1
1911 4-2-1 Mike Donahue			
10/7	MEDGED	ALIDITONI	20.0 W
10/7 10/14	MERCER at Clemson	AUBURN Clemson, SC	29-0 W 29-0 W
10/21	Texas A&M	Dallas, TX	0-16 L
10/28	Mississippi State	Birmingham	11-5 W
11/4	at Georgia Tech	Atlanta, GA	11-6 W
11/17 11/29	at Texas Georgia	Austin, TX Savannah, GA	5-18 L 0-0 T
11/29	Georgia	Savailliali, GA	0-0
П	110	6-1	-1
	912	Mike Do	onahue
10/5	Mercer	Columbus, GA	56-0 W
10/12 10/19	FLORIDA CLEMSON	AUBURN AUBURN	27-13 W 27-6 W
10/19	Mississippi State	Birmingham	7-0 W
1/2	at Georgia Tech	Atlanta, GA	27-7 W
1/9	LSU	Mobile	7-0 W
1/23	Vanderbilt	Birmingham	7-7 T
1/28	at Georgia	Athens, GA	6-12 L
14	112	8-	.0
	913	Mike Do	•
		SIAA CHAMPIOI	VS
	NA	TIONAL CHAMPIONS (
0/4	MERCER	AUBURN	53-0 W
0/11	FLORIDA	AUBURN	55-0 W
0/18	Mississippi State	Birmingham	34-0 W
0/25	at Clemson	Clemson, SC	20-0 W
1/1	LSU	Mobile	7-0 W
1/8 1/15	at Georgia Tech Vanderbilt	Atlanta, GA Birmingham	20-0 W 13-6 W
1/22	Georgia	Atlanta, GA	21-7 W
14	214	8-0)_1
	914	Mike Do	· •
		SIAA CHAMPIOI	NS
12.5	MADION	ALIDITON	20.0
0/26 .0/3	MARION Florida	AUBURN Jacksonville, FL	39-0 W 20-0 W
0/3	CLEMSON	AUBURN	28-0 W
0/17	North Ala. A.C.	AUBURN	60-0 W
0/24	Mississippi State	Birmingham	19-0 W
1/7	at Georgia Tech	Atlanta	14-0 W
1/14 1/21	Vanderbilt Georgia	Birmingham Atlanta, GA	6-0 W 0-0 T
1/25	Carlisle Indians	Atlanta, GA Atlanta, GA	7-0 W
_			0
	915	6- Mila D	
Mike Donahue			
			78-0 W
0/1	Marion	Selma	
0/9	FLORIDA	AUBURN	7-0 W
0/9 0/16	FLORIDA Clemson	AUBURN Anderson, SC	7-0 W 14-0 W
10/9 10/16 10/23	FLORIDA Clemson Mississippi State	AUBURN Anderson, SC Birmingham	7-0 W 14-0 W 26-0 W
0/9 0/16 0/23 0/30	FLORIDA Clemson	AUBURN Anderson, SC	7-0 W 14-0 W
	FLORIDA Clemson Mississippi State at Georgia	AUBURN Anderson, SC Birmingham Athens, GA	7-0 W 14-0 W 26-0 W 12-0 W

10	916	6	-2
	710	Mike D	onahue
10/7 10/14 10/20 10/28 11/4 11/11 11/18 11/30	at Samford MERCER CLEMSON Mississippi State Georgia Florida Vanderbilt at Georgia Tech	Birmingham AUBURN AUBURN Birmingham Columbus, GA Jacksonville, FL Birmingham Atlanta, GA	35-0 W 92-0 W 28-0 W 7-3 W 3-0 W 20-0 W 9-20 L 7-33 L
10	917	6-2	2-1
	717	Mike D	onahue
10/6 10/13 10/19 10/27 11/3 11/10 11/17 11/24 11/29	SAMFORD Camp Sheridan at Clemson Mississippi State FLORIDA Davidson at Vanderbilt Ohio State at Georgia Tech	AUBURN Montgomery Clemson, SC Birmingham AUBURN Atlanta, GA Nashville, TN Montgomery Atlanta, GA	53-0 W 13-0 W 7-0 W 13-6 W 68-0 W 7-21 L 31-7 W 0-0 T 7-68 L
19	918	_	-5 Onghue
10/19 10/26 11/3 11/9 11/16 11/28 12/7	OGLETHORPE CAMP GRIFFIN at Marion Camp Gordon Vanderbilt at Georgia Tech Camp Sheridan	AUBURN AUBURN Marion Columbus, GA Birmingham Atlanta, GA Montgomery	58-0 W 0-26 L 20-7 W 6-14 L 0-21 L 0-41 L 0-7 L
19	919	•	- 1 Jonahue
		SIAA CHAMPIO	NS
9/27 10/4 10/12 10/17 10/25 11/1 11/8 11/15 11/27	MARION at Samford CAMP GORDON CLEMSON at Vanderbilt Georgia Spring Hill Mississippi State at Georgia Tech	AUBURN Birmingham AUBURN AUBURN Nashville, TN Columbus, GA Mobile Birmingham Atlanta, GA	37-0 W 19-6 W 25-13 W 7-0 W 6-7 L 7-0 W 10-0 W 7-0 W
19	920		-2 Ionahue
9/23 10/2 10/9 10/15 10/23 10/30 11/6 11/13 11/25	MARION SAMFORD FORT BENNING at Clemson Vanderbilt Georgia B'ham-Southern Washington & Lee at Georgia Tech	AUBURN AUBURN AUBURN Clemson, SC Birmingham Columbus, GA Montgomery Birmingham Atlanta, GA	27-0 W 88-0 W 14-2 W 21-0 W 56-6 W 0-7 L 49-0 W 77-0 W 0-34 L

Did You Know?

Auburn has had six perfect seasons: 1900 (4-0), 1904 (5-0), 1913 (8-0), 1957 (10-0), 1993 (11-0) and 2004 (13-0).



1021	5-3
1741	Mike Donahue

10/1	at Samford	Birmingham	35-3	W
10/8	Spring Hill	Montgomery	44-0	W
10/14	CLEMSON	AUBURN	56-0	W
10/22	FORT BENNING	AUBURN	14-7	W
10/29	Georgia	Columbus, GA	0-7	L
11/5	at Tulane	New Orleans, LA	14-0	W
11/12	Centre	Birmingham	0-21	L
11/24	at Georgia Tech	Atlanta, GA	0-14	L

1922	8-2
	Mike Donahue

9/23	MARION	AUBURN	61-0	W
9/30	at Samford	Birmingham	72-0	W
10/7	Spring Hill	Montgomery	19-6	W
10/14	at Army	West Point, NY	6-19	L
10/21	MERCER	AUBURN	50-6	W
10/28	FORT BENNING	AUBURN	30-0	W
11/4	Georgia	Columbus, GA	7-3	W
11/11	Tulane	Montgomery	19-0	W
11/18	Centre	Birmingham	6-0	W
11/30	at Georgia Tech	Atlanta, GA	6-14	L



BOOZER PITTS

Won seven games in two-plus seasons, but was a standout Auburn player as well as a longtime mathematics professor.

1923	3-3-3
1723	Boozer Pitts

9/29	at Clemson	Clemson, SC	0-0		T
10/6	B'ham-Southern	Montgomery	20-0	W	
10/13	SAMFORD	AUBURN	30-0	W	
10/20	at Army	West Point, NY	6-28	L	
10/27	FORT BENNING	AUBURN	34-0	W	
11/3	Georgia	Columbus, GA	0-7	L	
11/10	Tulane	Montgomery	6-6		Τ
11/17	Centre	Birmingham	0-17	L	
11/29	at Georgia Tech	Atlanta, GA	0-0		T

1924 4-4-1 Boozer Pitts

9/27	at B'ham-Southern	Birmingham	7-0	W	
10/4	CLEMSON	AUBURN	13-0	W	
10/11	Virginia Tech	Richmond, VA	0-0		T
10/18	SAMFORD	AUBURN	17-0	W	
10/25	LSU	Birmingham	3-0	W	
11/1	at Vanderbilt	Nashville, TN	0-13	L	
11/8	Tulane	Montgomery	6-14	L	
11/15	Georgia	Columbus, GA	0-6	L	
11/27	at Georgia Tech	Atlanta, GA	0-7	I.	



DAVE MOREY

"King Dave", as he was called by the students, was 10-10-1 before resigning after the third game of the 1927 season.

|--|

9/26	at B'ham-Southern	Birmingham	25-6	W
10/3	at Clemson	Clemson, SC	13-6	W
10/3	VIRGINIA TECH	AUBURN	19-0	W
10/10			0-33	VV L
	Texas	Dallas, TX		_
10/24	SAMFORD	AUBURN	7-6	W
10/31	Tulane	Montgomery	0-13	L
11/7	Georgia	Columbus, GA	0-34	L
11/14	Vanderbilt	Birmingham	10-9	W
11/26	at Georgia Tech	Atlanta, GA	7-7	T

1926	5-4
	Dave Morey

9/25	UT-CHATTANOOGA	AUBURN	15- 6	W
10/2	CLEMSON	AUBURN	47- 0	W
10/9	at Samford	Birmingham	33-14	W
10/16	LSU	Montgomery	0-10	L
10/24	at Tulane	New Orleans, LA	2- 0	W
10/30	Sewanee	Montgomery	9- 0	W
11/6	Georgia	Columbus, GA	6-16	L
11/13	Marquette	Birmingham	3-19	L
11/26	at Georgia Tech	Atlanta, GA	7-20	L

1927 0-7-2 Dave Morey, Boozer Pitts

9/24	STETSON	AUBURN	0-6	L
10/1	at Clemson	Clemson, SC	0-3	L
10/8	FLORIDA	AUBURN	6-33	L
10/15	LSU	Montgomery	0-9	L
10/22	Georgia	Columbus, GA	3-33	L
10/29	at Samford	Birmingham	9-9	T
11/5	at Tulane	New Orleans, LA	6-6	T
11/12	Miss. State	Birmingham	6-7	L
11/24	at Georgia Tech	Atlanta, GA	0-18	L



GEORGE BOHLER

Replaced by President Bradford Knapp after the fifth game of the 1929 season, Bohler was 3-11 in his Auburn career.

1029	1-8
1720	George Bohler

9/28	B'ham-Southern	Montgomery	0-6	L
10/6	CLEMSON	AUBURN	0-6	L
10/13	at Florida	Gainesville	0-27	L
10/20	Ole Miss	Birmingham	0-19	L
10/27	SAMFORD	AUBURN	25-6	W
11/3	Georgia	Columbus, GA	0-13	L
11/10	at Tulane	New Orleans, LA	12-13	L
11/17	Mississippi State	Birmingham	0-13	L
11/29	at Georgia Tech	Atlanta, GA	0-51	L





JOHN FLOYD

His Auburn coaching career consisted of the final four games of the 1929 season before he moved on to become head coach and athletic director at The Citadel.

2-7 George Bohler, John Floyd

9/27	B'ham-Southern	Montgomery	7-0	W
10/5	at Clemson	Clemson, SC	7-20	L
10/11	Florida	Montgomery	0-19	L
10/19	Vanderbilt	Birmingham	2-41	L
10/26	SAMFORD	AUBURN	6-0	W
11/2	at Tennessee	Knoxville, TN	0-27	L
11/9	at Tulane	New Orleans, LA	0-52	L
11/15	at Georgia	Athens, GA	0-24	L
11/28	at Georgia Tech	Atlanta, GA	6-19	L



CHET WYNNE

An All-America fullback at Notre Dame, Wynne was a member of the Nebraska State Legislature when he took the Auburn coaching job. He hired Ralph Jordan as an assistant coach.

3-7 Chet Wynne

9/26	B'ham-Southern	Montgomery	0-7	L	
10/4	SPRING HILL	AUBURN	13-0	W	
10/11	Florida	Jacksonville, FL	0-7	L	
10/18	at Georgia Tech	Atlanta, GA	12-14	L	
10/25	Georgia	Columbus, GA	7-39	L	
11/1	WOFFORD	AUBURN	38-6	W	
11/8	at Tulane	New Orleans, LA	0-21	L	
11/15	Mississippi State	Birmingham	6-7	L	
11/22	at Vanderbilt	Nashville, TN	0-27	L	
11/27	at South Carolina	Columbus, GA	25-7	W	

5-3-1 Chet Wynne

9/25	B'ham-Southern	Montgomery	24-6	W
10/10	at Wisconsin	Madison, WI	7-7	T
10/17	at Georgia Tech	Atlanta, GA	13-0	W
10/24	Florida	Jacksonville, FL	12-13	L
10/31	SPRING HILL	AUBURN	27-7	W
11/7	Tulane	Montgomery	0-27	L
11/14	Sewanee	Birmingham	12-0	W
11/21	Georgia	Columbus, GA	6-12	L
11/26	South Carolina	Montgomery	13-6	W

1932

9-0-1 Chet Wynne

SOUTHERN CONFERENCE CHAMPIONS

9/23	B'ham-Southern	Montgomery	61-0	W	
10/1	ERSKINE	AUBURN	77-0	W	
10/8	Duke	Birmingham	18-7	W	
10/15	at Georgia Tech	Atlanta, GA	6-0	W	
10/22	at Tulane	New Orleans, LA	19-7	W	
10/29	Ole Miss	Montgomery	14-7	W	
11/5	Samford	Montgomery	25-0	W	
11/12	Florida	Montgomery	21-6	W	
11/19	Georgia	Columbus, GA	14-7	W	
12/3	South Carolina	Birmingham	20-20		T

1933

5-5, 2-2 SEC

Chet Wynne

9/22	B'ham-Southern	Montgomery	20-7	W
9/29	at Samford	Birmingham	19-0	W
10/14	* at Georgia Tech	Atlanta, GA	6-16	L
10/21	at George Washington	Washington, D.C.	6-19	L
10/28	* at Tulane	New Orleans, LA	13-7	W
11/4	at Duke	Durham, NC	7-13	L
11/11	OGLETHORPE	AUBURN	27-6	W
11/18	* Georgia	Columbus, GA	14-6	W
11/25	* at Florida	Gainesville, FL	7-14	L
12/2	South Carolina	Birmingham	14-16	L



JACK MEAGHER

Another Notre Dame product and a strict disciplinarian, Meagher produced Auburn's first two bowl teams. What is now Jordan-Hare Stadium was built and dedicated in 1939 under his leadership.

1934

2-8, 1-6 SEC

Jack Meagher

9/21	B'ham-Southern	Montgomery	0-7	L
9/29	OGLETHORPE	AUBURN	15-0	W
10/6	* at Tulane	New Orleans, LA	0-13	L
10/13	* at LSU	Baton Rouge, LA	6-20	L
10/20	* at Vanderbilt	Nashville, TN	6-7	L
10/27	* at Kentucky	Lexington, KY	0-9	L
11/3	Duke	Birmingham	6-13	L
11/10	* at Georgia Tech	Atlanta, GA	18-6	W
11/17	* Florida	Montgomery	7-14	L
11/24	* Georgia	Columbus, GA	0-18	L

1935

8-2, 5-2 SEC

Jack Meagher

9/27	B'ham-Southern	Montgomery	25-7	W
10/5	* at Tulane	New Orleans, LA	10-0	W
10/12	* Tennessee	Birmingham	6-13	I
10/19	* Kentucky	Montgomery	23-0	W
10/25	at Duke	Durham, NC	7-0	W
11/2	* at LSU	Baton Rouge, LA	0-6	I
11/9	* at Georgia Tech	Atlanta, GA	33-7	W
11/16	OGLETHORPE	AUBURN	51-0	W
11/23	* Georgia	Columbus, GA	19-7	W
11/30	* Florida	Miami, FL	27-6	W

1936

WWW.AUBURNTIGERS.COM

7-2-2, 4-1-1 SEC

Jack Meagher

9/25	B'ham-Southern	Montgomery		45-0	W			
10/3	* at Tulane	New Orleans, LA		0-0		T		
10/10	* at Tennessee	Knoxville, TN		6-0	W			
10/17	at Detroit	Detroit, MI		6-0	W			
10/24	* Georgia	Columbus, GA	NR/NR	20-13	W			
10/30	Santa Clara	San Francisco, CA	16/19	0-12	L			
11/7	* at Georgia Tech	Atlanta, GA	20/NR	13-12	W			
11/14	* LSU	Birmingham	NR/7	6-19	L			
11/21	LOYOLA	AUBURN	NR/NR	44-0	W			
11/28	* Florida	Montgomery	NR/NR	13-0	W			
	BACARDI BOWL							
1/1	Villanova	Hayana Cuba	NR/NR	7-7		Т	12 000	



18,972

1	937	•	4-1-2 Meagher			
9/24	B'ham-Southern	Montgomery		19-0	W	
10/4	* at Tulane	New Orleans, LA		0-0	T	
10/9	at Villanova	Philadelphia, PA		0-0	T	
10/16	* Mississippi State	Birmingham		33-7	W	
10/23	* at Georgia Tech	Atlanta, GA	20/NR	21-0	W	
10/30	at Rice	Houston, TX	12/NR	7-13	L	
11/6	* Tennessee	Birmingham	NR/15	20-7	W	
11/13	* at LSU	Baton Rouge, LA	14/12	7-9	L	
11/20	* Georgia	Columbus, GA	NR/NR	0-0	T	
10/16 10/23 10/30 11/6 11/13	* Mississippi State * at Georgia Tech at Rice * Tennessee * at LSU	Birmingham Atlanta, GA Houston, TX Birmingham Baton Rouge, LA	12/NR NR/15 14/12	33-7 21-0 7-13 20-7 7-9	W W L W	

ORANGE BOWL

NR/NR

14-0

1000	4-5-1, 3-3-1 SEC
1938	Jack Meagher

Jacksonville, FL

11/27

* Florida

Michigan State

9/23	B'ham-Southern	Montgomery		14-0	W
10/1	* at Tulane	New Orleans, LA		0-0	T
10/8	* at Tennessee	Knoxville, TN		0-7	L
10/14	* Mississippi State	Montgomery		20-6	W
10/22	* at Georgia Tech	Atlanta, GA	NR/NR	6-7	L
10/29	at Rice	Houston, TX	NR/NR	0-14	L
11/5	at Villanova	Philadelphia, PA	NR/NR	12-25	L
11/12	* LSU	Birmingham	NR/NR	28-6	W
11/19	* Georgia	Columbus, GA	NR/NR	23-14	W
11/26	* Florida	Jacksonville, FL	NR/NR	7-9	L

5-5-1, 3-3-1 SEC Jack Meagher

9/29	B'ham-Southern	Montgomery		6-0	W
10/7	* at Tulane	New Orleans, LA		0-12	L
10/14	* Mississippi State	Birmingham		7-0	W
10/21	at Manhattan	New York, NY	NR/NR	0-7	L
10/28	* at Georgia Tech	Atlanta, GA	NR/NR	6-7	L
11/4	at Boston College	Boston, MA	NR/NR	7-13	L
11/11	Villanova	Birmingham	NR/NR	10-9	W
11/18	* at LSU	Baton Rouge, LA	NR/NR	21-7	W
11/25	* Georgia	Columbus, GA	NR/NR	7-0	W
11/30	* FLORIDA	AUBURN	NR/NR	7-7	T
12/9	* at Tennessee	Knoxville, TN	NR/2	0-7	L

1940 6-4-1, 3-2-1 SEC Jack Meagher

9/27	Samford	Montgomery		27-13	W	
10/5	* at Tulane	New Orleans, LA		20-14	W	
10/12	* Mississippi State	Birmingham		7-7		Γ
10/19	at SMU	Dallas, TX	NR/NR	13-20	L	
10/26	* at Georgia Tech	Atlanta, GA	NR/NR	16-7	W	
11/2	* Georgia	Columbus, GA	NR/NR	13-14	L	
11/9	CLEMSON	AUBURN	NR/NR	21-7	W	
11/16	* LSU	Birmingham	NR/NR	13-21	L	
11/23	at Boston College	Boston, MA	NR/4	7-33	L	
11/30	* Florida	Columbus, GA	NR/NR	20-7	W	
12/7	Villanova	Montgomery	NR/NR	13-10	W	

4-5-1, 0-4-1 SEC Jack Meagher

9/26	Samford	Montgomery		13-0	W
10/4	* at Tulane	New Orleans, LA		0-32	L
10/1	1 LA. TECH	AUBURN		34-0	W
10/1	8 SMU	Birmingham	NR/NR	7-20	L
10/2	5 * at Georgia Tech	Atlanta, GA	NR/NR	14-28	L
11/1	* Georgia	Columbus, GA	NR/NR	0-7	I.

11/8	* Mississippi State	Birmingham	NR/15	7-14	L
11/15	* at LSU	Baton Rouge, LA	NR/NR	7-7	T
11/22	at Villanova	Philadelphia, PA	NR/NR	13-0	W
11/29	CLEMSON	AUBURN	NR/16	28-7	W

1942

6-4-1, 3-3 SEC Jack Meagher

16th AP

9/18	UT-Chattanooga	Montgomery		20-7	W
9/26	* at Georgia Tech	Atlanta, GA		0-15	L
10/3	* at Tulane	New Orleans, LA		27-13	W
10/10	* at Florida	Gainesville, FL		0-6	L
10/17	at Georgetown	Washington, D.C.	NR/NR	6-6	T
10/23	Villanova	Montgomery	NR/NR	14-6	W
10/31	* Mississippi State	Birmingham	NR/NR	0-6	L
11/7	Georgia Navy P-F	Columbus, GA	NR/NR	14-41	L
11/14	* LSU	Birmingham	NR/NR	25-7	W
11/21	* Georgia	Columbus, GA	NR/1	27-13	W
11/28	CLEMSON	AUBURN	16/NR	41-13	W

1943

No Team wwii



CARL VOYLES

Charged with reinstating the program following World War II, Voyles was 15-22 in four years, but did hire Auburn wrestling coaching legend Swede Umbach as an assistant in 1944.

1944

4-4, 0-4 SEC Carl Voyles

9/29	Samford	Montgomery		32-0	W
10/7	FORT BENNING	AUBURN		7-0	W
10/14	* at Georgia Tech	Atlanta, GA	NR/10	0-27	L
10/21	* at Tulane	New Orleans, LA	NR/NR	13-16	L
11/4	PRESBYTERIAN	AUBURN	NR/NR	57-0	W
11/11	* Mississippi State	Birmingham	NR/19	21-26	L
11/18	* Georgia	Columbus, GA	NR/NR	13-49	L
11/24	at Miami (Fla.)	Miami, FL	NR/NR	38-19	W

1945

5-5, 2-3 SEC Carl Voyles

9/21	Samford	Montgomery		38-0	W
9/28	Maxwell Field	Montgomery		0-7	L
10/6	* Mississippi State	Birmingham		0-20	L
10/20	* at Tulane	New Orleans, LA	NR/NR	20-14	W
10/27	* at Georgia Tech	Atlanta, GA	NR/NR	7-20	L
11/3	* FLORIDA	AUBURN	NR/NR	19-0	W
11/10	SW LOUISIANA	AUBURN	NR/NR	52-0	W
11/17	* Georgia	Columbus, GA	NR/NR	0-35	L
11/24	LA. TECH	AUBURN	NR/NR	29-0	W
11/30	at Miami (Fla.)	Miami, FL	NR/NR	7-33	L

Did You Know?

During his nine seasons at Auburn, Coach Jack Meagher's teams only played nine games at home. His teams played in such places as Miami, Detroit, San Francisco, Cuba, Philadelphia, Houston, New York, Boston and Washington, D.C.



1946

4-6, 1-5 SEC Carl Voyles

9/27	Southern Miss	Montgomery		13-12	W
10/5	FURMAN	AUBURN		26-6	W
10/12	Saint Louis	Birmingham	NR/NR	27-7	W
10/19	* at Tulane	New Orleans, LA	NR/NR	0-32	L
10/26	* at Georgia Tech	Atlanta, GA	NR/15	6-27	L
11/2	* Vanderbilt	Montgomery	NR/NR	0-19	L
11/9	* Mississippi State	Birmingham	NR/NR	0-33	L
11/16	* Georgia	Columbus, GA	NR/3	0-41	L
11/23	Clemson	Montgomery	NR/NR	13-21	L
11/30	* at Florida	Gainesville, FL	NR/NR	47-12	W

1947

2-7, 1-5 SEC Carl Voyles

9/27	Southern Miss	Montgomery		13-19	L
10/4	LA. TECH	AUBURN		14-0	W
10/11	* Florida	Montgomery	NR/NR	20-14	W
10/18	* at Georgia Tech	Atlanta, GA	NR/5	7-27	L
10/25	* at Tulane	New Orleans, LA	NR/NR	0-40	L
11/1	* at Vanderbilt	Nashville, TN	NR/NR	0-28	L
11/8	* Mississippi State	Birmingham	NR/NR	0-14	L
11/15	* Georgia	Columbus, GA	NR/NR	6-28	L
11/22	at Clemson	Clemson, SC	NR/NR	18-34	L



EARL BROWN

Another Notre Dame All-America player, Brown was hired at age 32 from Canisius but went just 3-22-4 in three seasons.

1948

1-8-1, 0-7 SEC

Earl Brown

9/24	Southern Miss	Mantagangani		20-14	W
		Montgomery		20-14	VV
10/2	LA. TECH	AUBURN		13-13	T
10/9	* Florida	Tampa, FL	NR/NR	9-16	L
10/16	* at Georgia Tech	Atlanta, GA	NR/7	0-27	L
10/23	* at Tulane	New Orleans, LA	NR/17	6-21	L
10/29	* Vanderbilt	Montgomery	NR/NR	0-47	L
11/6	* Mississippi State	Birmingham	NR/NR	0-20	L
11/13	* Georgia	Columbus, GA	NR/13	14-42	L
11/27	Clemson	Mobile	NR/9	6-7	L
12/4	* Alahama	Rirmingham	NR/NR	0-55	ī

1949

2-4-3, 2-4-2 SEC

Earl Brown

9/23	* Ole Miss	Montgomery		7-40	L	
10/8	* Florida	Mobile		14-14		Τ
10/15	* at Georgia Tech	Atlanta, GA		21-35	L	
10/22	* at Tulane	New Orleans, LA	NR/20	6-14	L	
10/29	* at Vanderbilt	Nashville, TN	NR/NR	7-26	L	
11/5	* MISSISSIPPI STATE	AUBURN	NR/NR	25-6	W	
11/12	* Georgia	Columbus, GA	NR/NR	20-20		Τ
11/26	Clemson	Mobile	NR/NR	20-20		T
12/3	* Alabama	Birmingham	NR/NR	14-13	W	

1950

0-10, 0-7 SEC Earl Brown

9/22	Wofford	Montgomery	NR/NR	14-19	L
9/30	* at Vanderbilt	Nashville, TN	NR/NR	0-41	L
10/7	SE LOUISIANA	AUBURN	NR/NR	0-6	L
10/14	* at Florida	Gainesville, FL	NR/NR	7-27	L
10/21	* at Georgia Tech	Atlanta, GA	NR/NR	0-20	L
10/28	* TULANE	AUBURN	NR/NR	0-28	L
11/4	* at Mississippi State	Starkville, MS	NR/NR	0-27	L
11/18	* Georgia	Columbus, GA	NR/NR	10-12	L
11/25	CLEMSON	AUBURN	NR/11	0-41	L
12/2	* Alabama	Birmingham	NR/16	0-34	L



RALPH "SHUG" JORDAN

AU's winningest coach, Jordan was named national coach of the year after his 1957 team won Auburn's first national championship. He is a member of the National Football Foundation Hall of Fame.

1951

5-5, 3-4 SEC

Ralph "Shug" Jordan

9/29	* VANDERBILT	AUBURN	NR/NR	24-14	W
10/5	Wofford	Montgomery	NR/NR	30-14	W
10/13	* FLORIDA	AUBURN	NR/NR	14-13	W
10/20	* at Georgia Tech	Atlanta, GA	NR/5	7-27	L
10/27	* at Tulane	New Orleans, LA	NR/NR	21-0	W
11/3	LA. COLLEGE	AUBURN	NR/NR	49-0	W
11/10	* Ole Miss	Mobile	NR/NR	14-39	L
11/17	* Georgia	Columbus, GA	NR/NR	14-46	L
11/24	at Clemson	Clemson, SC	NR/NR	0-34	L
12/1	* Alabama	Birmingham	NR/NR	7-25	L

1952

2-8, 0-7 SEC Ralph "Shug" Jordan

9/27	Maryland * Ole Miss WOFFORD * at Georgia Tech	Birmingham	NR/2	7-13	L
10/4		Memphis, TN	NR/18	7-20	L
10/11		AUBURN	NR/NR	54-7	W
10/18		Atlanta, GA	NR/4	0-33	L
10/25	* Tulane	Mobile	NR/NR	6-21	L
11/1	* at Florida	Gainesville, FL	NR/20	21-31	L
11/8	* MISS. STATE	AUBURN	NR/NR	34-49	L
11/15	* Georgia	Columbus, GA	NR/NR	7-13	L
11/22	CLEMSON	AUBURN	NR/NR	3-0	W
11/29	* Alabama	Birmingham	NR/8	0-21	L

1953

7-3-1, 4-2-1 SEC

Ralph "Shug" Jordan

9/25	Stetson	Montgomery	NR/NR	47-0	W	
10/3	* OLE MISS	AUBURN	NR/15	13-0	W	
10/10	* at Mississippi State	Starkville, MS	NR/13	21-21	T	
10/17	* at Georgia Tech	Atlanta, GA	19/6	6-36	L	
10/24	* Tulane	Mobile	NR/NR	34-7	W	
10/31	* FLORIDA	AUBURN	NR/NR	16-7	W	
11/6	at Miami	Miami, FL	15/NR	29-20	W	
11/14	* Georgia	Columbus, GA	20/NR	39-18	W	
11/21	at Clemson	Clemson, SC	14/NR	45-19	W	
11/28	* Alabama	Birmingham	16/NR	7-10	L	
		GATOR BO	WL			
1/1	Texas Tech	Jacksonville, FL	17/NR	13-35	L	28,641

17th *AP*



1954

8-3, 3-3 SEC Ralph "Shug" Jordan

13th AP

9/25	UT-CHATTANOOGA	AUBURN	NR/NR	45-0	W	
10/2	* at Florida	Gainesville, FL	NR/20	13-19	L	
10/9	* at Kentucky	Lexington, KY	NR/NR	14-21	L	
10/16	* at Georgia Tech	Atlanta, GA	NR/19	7-14	L	
10/23	FLORIDA STATE	AUBURN	NR/NR	33-0	W	
10/30	* Tulane	Mobile	NR/NR	27-0	W	
11/6	Miami (Fla.)	Birmingham	NR/6	14-13	W	
11/13	* Georgia	Columbus, GA	NR/20	35-0	W	
11/20	CLEMSON	AUBURN	18/NR	27-6	W	
11/27	* Alabama	Birmingham	15/NR	28-0	W	
		GATOR BOWL	,			
12/31	Baylor	Jacksonville, FL	13/18	33-13	W	28,426

1955

8-2-1, 5-1-1 SEC

Ralph "Shug" Jordan

8th AP, 8th UPI

9/24	UT-CHATTANOOGA	AUBURN	NR/NR	15-6	W	
10/1	* FLORIDA	AUBURN	NR/NR	13-0	W	
10/8	* Kentucky	Birmingham	14/19	14-14		T
10/15	* at Georgia Tech	Atlanta, GA	17/5	14-12	W	
10/22	FURMAN	AUBURN		52-0	W	
10/29	* at Tulane	New Orleans, LA	8/NR	13-27	L	
11/5	* MISSISSIPPI STATE	AUBURN	14/20	27-26	W	
11/12	* Georgia	Columbus, GA	12/NR	16-13	W	
11/19	Clemson	Mobile	12/NR	21-0	W	
11/26	* Alabama	Birmingham	10/NR	26-0	W	
		GATOR BOWI				
12/31	Vanderbilt	Jacksonville FI	8/NR	13-25	T	32.17

1956

7-3, 4-3 SEC Ralph "Shug" Jordan

9/29	* Tennessee	Birmingham	NR/NR	7-35	L
10/6	FURMAN	AUBURN	NR/NR	41-0	W
10/13	* at Kentucky	Lexington, KY	NR/NR	13-0	W
10/20	* at Georgia Tech	Atlanta, GA	NR/3	7-28	L
10/27	HOUSTON	AUBURN	NR/NR	12-0	W
11/3	* at Florida	Gainesville, FL	NR/NR	0-20	L
11/10	* MISSISSIPPI STATE	AUBURN	NR/NR	27-20	W
11/17	* Georgia	Columbus, GA	NR/NR	20-0	W
11/24	FLORIDA STATE	AUBURN	NR/NR	13-7	W
12/1	* Alabama	Birmingham	NR/NR	34-7	W

NATIONAL CHAMPIONS

1957

10-0, 7-0 SEC

Ralph "Shug" Jordan

1st AP, 2nd UPI

SEC CHAMPIONS

9/28	* at Tennessee	Knoxville, TN	NR/8	7-0	W
10/5	UT-CHATTANOOGA	AUBURN	7/NR	40-7	W
10/12	* KENTUCKY	AUBURN	9/NR	6-0	W
10/19	* at Georgia Tech	Atlanta, GA	9/NR	3-0	W
10/26	at Houston	Houston, TX	5/NR	48-7	W
11/2	* FLORIDA	AUBURN	4/19	13-0	W
11/9	* Mississippi State	Birmingham	3/17	15-7	W
11/16	* Georgia	Columbus, GA	3/NR	6-0	W
11/23	at Florida State	Tallahassee, FL	2/NR	29-7	W
11/30	* Alabama	Birmingham	1/NR	40-0	W



1957 National Championship Team



1958

9-0-1, 6-0-1 SEC

Ralph "Shug" Jordan

4th AP,	4th U	PI
---------	-------	----

9/27	* Tennessee	Birmingham	3/NR	13-0	W	
10/4	UT-CHATTANOOGA	AUBURN	2/NR	30-8	W	
10/11	* at Kentucky	Lexington, KY	1/NR	8-0	W	
10/18	* at Georgia Tech	Atlanta, GA	2/NR	7-7		Τ
10/25	MARYLAND	AUBURN	5/NR	20-7	W	
11/1	* at Florida	Gainesville, FL	4/NR	6-5	W	
11/8	* MISSISSIPPI STATE	AUBURN	5/NR	33-14	W	
11/15	* Georgia	Columbus, GA	4/NR	21-6	W	
11/22	WAKE FOREST	AUBURN	2/NR	21-7	W	
11/29	* Alabama	Birmingham	2/NR	14-8	W	

1959

7-3, 4-3 SEC

Ralph "Shug" Jordan

Tied For 19th UPI

9/26	* at Tennessee	Knoxville, TN	3/NR	0-3	L
10/3	HARDIN-SIMMONS	AUBURN	17/NR	35-12	W
10/10	* KENTUCKY	AUBURN	14/NR	33-0	W
10/17	* at Georgia Tech	Atlanta, GA	11/4	7-6	W
10/23	at Miami	Miami, FL	7/NR	21-6	W
10/31	* FLORIDA	AUBURN	8/NR	6-0	W
11/7	* Mississippi State	Birmingham	8/NR	31-0	W
11/14	* at Georgia	Athens, GA	8/12	13-14	L
11/21	SOUTHERN MISS	AUBURN	12/NR	28-7	W
11/28	* Alabama	Birmingham	11/19	0-10	L

1960

8-2, 5-2 SEC

Ralph "Shug" Jordan

13th *AP*, 14th *UPI*

9/24	* Tennessee	Birmingham	NR/NR	3-10	L
10/1	* at Kentucky	Lexington, KY	NR/NR	10-7	W
10/8	UT-CHATTANOOGA	AUBURN	NR/NR	10-0	W
10/15	* Georgia Tech	Birmingham	NR/19	9-7	W
10/22	MIAMI (FLA.)	AUBURN	17/NR	20-7	W
10/29	* at Florida	Gainesville, FL	14/NR	10-7	W
11/5	* MISSISSIPPI STATE	AUBURN	12/NR	27-12	W
11/12	* GEORGIA	AUBURN	10/NR	9-6	W
11/19	FLORIDA STATE	AUBURN	9/NR	57-21	W
11/26	* Alabama	Birmingham	8/17	0-3	L

1961

6-4, 3-4 SEC Ralph "Shug" Jordan

9/30	* at Tennessee	Knoxville, TN	NR/NR	24-21	W
10/7	* KENTUCKY	AUBURN	NR/NR	12-14	L
10/14	UT-CHATANOOGA.	AUBURN	NR/NR	35-7	W
10/21	* at Georgia Tech	Atlanta, GA	NR/8	6-7	L
10/28	CLEMSON	AUBURN	NR/NR	24-14	W
11/4	WAKE FOREST	AUBURN	NR/NR	21-7	W
11/11	* Mississippi State	Birmingham	NR/NR	10-11	L
11/18	* at Georgia	Athens, GA	NR/NR	10-7	W
11/25	* FLORIDA	AUBURN	NR/NR	32-15	W
12/2	* Alabama	Birmingham	NR/1	0-34	L

1962

6-3-1, 4-3 SEC

Ralph "Shug" Jordan

9/29	* Tennessee	Birmingham	NR/NR	22-21	W
10/7	* at Kentucky	Lexington, KY	NR/NR	16-6	W
10/13	UT-CHATTANOOGA	AUBURN	NR/NR	54-6	W
10/20	* Georgia Tech	Birmingham	NR/NR	17-14	W

10/27	at Clemson	Clemson, SC	NR/NR	17-14	W
11/3	* at Florida	Gainesville, FL	10/NR	3-22	L
11/10	* MISS. STATE	AUBURN	NR/NR	9-3	W
11/17	* GEORGIA	AUBURN	NR/NR	21-30	L
11/24	FLORIDA STATE	AUBURN	NR/NR	14-14	T
12/1	* Alahama	Rirmingham	NR/5	0-38	ī

1963

9-2, 6-1 SEC Ralph "Shug" Jordan

5th AP, 6th UPI

9/21	at Houston	Houston, TX	NR/NR	21-14	W	
9/28	* at Tennessee	Knoxville, TN	NR/NR	23-19	W	
10/5	* KENTUCKY	AUBURN	NR/NR	14-13	W	
10/12	UT-CHATTANOOGA	AUBURN	NR/NR	28-0	W	
10/19	* at Georgia Tech	Atlanta, GA	NR/8	29-21	W	
11/2	* FLORIDA	AUBURN	5/NR	19-0	W	
11/9	* Mississippi State	Jackson, MS	5/NR	10-13	L	
11/16	* at Georgia	Athens, GA	9/NR	14-0	W	
11/23	FLORIDA STATE	AUBURN	9/NR	21-15	W	
11/30	* Alabama	Birmingham	9/6	10-8	W	
ORANGE BOWL						
1/1	Nebraska	Miami, FL	5/6	7-13	L	72,647

1964

6-4, 3-3 SEC Ralph "Shug" Jordan

9/19	HOUSTON	AUBURN	8/NR	30- 0	W
9/26	* Tennessee	Birmingham	8/NR	3- 0	W
10/3	* at Kentucky	Lexington, KY	7/NR	0-20	L
10/10	UT-CHATTANOOGA	AUBURN	NR/NR	33-12	W
10/17	Georgia Tech	Birmingham	NR/NR	3- 7	L
10/24	SOUTHERN MISS	AUBURN	NR/NR	14- 7	W
10/31	* at Florida	Gainesville, FL	NR/10	0-14	L
11/7	* MISSISSIPPI STATE	AUBURN	NR/NR	12- 3	W
11/14	* GEORGIA	AUBURN	NR/NR	14- 7	W
11/26	* Alabama	Birmingham	NR/2	14-21	L

1965

5-5-1, 4-1-1 SEC

Ralph "Shug" Jordan

9/18	BAYLOR	AUBURN	NR/NR	8-14	L	
9/25	* at Tennessee	Knoxville, TN	NR/NR	13-13	T	,
10/2	* KENTUCKY	AUBURN	NR/6	23-18	W	
10/9	UT-CHATTANOOGA	AUBURN	NR/NR	30-7	W	
10/16	at Georgia Tech	Atlanta, GA	NR/NR	14-23	L	
10/23	SOUTHERN MISS	AUBURN	NR/NR	0-3	L	
10/30	* FLORIDA	AUBURN	NR/7	28-17	W	
11/6	* Mississippi State	Birmingham	NR/NR	25-18	W	
11/13	* at Georgia	Athens, GA	NR/NR	21-19	W	
11/27	* Alabama	Birmingham	NR/5	3-30	L	
		LIBERTY BOW	L			
12/18	Ole Miss	Memphis, TN	NR/NR	7-13	I.	38.6

1966

WWW.AUBURNTIGERS.COM

4-6, 1-5 SEC Ralph "Shug" Jordan

9/17	UT-CHATTANOOGA	AUBURN	NR/NR	20-6	W	22,808
9/24	* Tennessee	Birmingham	NR/NR	0-28	L	52,582
10/1	* at Kentucky	Lexington, KY	NR/NR	7-17	L	37,500
10/8	WAKE FOREST	AUBURN	NR/NR	14-6	W	18,511
10/15	Georgia Tech	Birmingham	NR/7	3-17	L	48,362
10/22	TCU	AUBURN	NR/NR	7-6	W	34,976
10/29	* at Florida	Gainesville, FL	NR/7	27-30	L	58,637
11/5	* Mississippi State	Jackson, MS	NR/NR	13-0	W	26,976
11/12	* GEORGIA	AUBURN	NR/9	13-21	L	44,773
12/3	* Alabama	Birmingham	NR/3	0-31	L	66,808



1	067	6-4,	3-3 SEC			
	967	-	hug" Jord			
V22	THE CHARRESTOCK	ALIDIIDAI	MDAD	10.6	147	20.55
/23 /30	UT-CHATTANOOGA * at Tennessee	AUBURN Knoxville, TN	NR/NR	40-6	W	20,573
0/7	* KENTUCKY	AUBURN	NR/NR NR/NR	13-27 48-7	L W	54,566 24,962
0/14	CLEMSON	AUBURN	NR/NR	43-21	W	26,05
)/21	at Georgia Tech	Atlanta, GA	NR/NR	28-10	W	59,603
0/27	at Miami	Miami, FL	NR/NR	0-7	L	48,422
1/4	* FLORIDA	AUBURN	NR/NR	26-21	W	37,858
1/11	* MISSISSIPPI STATE	AUBURN	NR/NR	36-0	W	40,87
1/18	* at Georgia	Athens, GA	NR/NR	0-17	L	56,709
2/2	* Alabama	Birmingham	NR/8	3-7	L	69,72
10	968	7-4,	4-2 SE			
Ш	700	Ralph "S	hug" Jord	lan		
/21	SMU	AUBURN	NR/NR	28-37	L	40,600
/28	* Mississippi State	Jackson, MS	NR/NR	26-0	W	25,200
0/5	* at Kentucky	Lexington, KY	NR/NR	26-7	W	35,200
0/12	at Clemson	Clemson, SC	NR/NR	21-10	W	40,00
0/12	Georgia Tech	Birmingham	NR/NR	20-21	L	47,54
0/19	MIAMI (FLA.)	AUBURN	NR/9	31-6	W	44,71
1/2 1/2	* at Florida		NR/9 NR/20	24-13	W	
1/2 1/9	* Tennessee	Gainesville, FL			W	63,12
		Birmingham	18/5	28-14		68,82
1/16	* GEORGIA	AUBURN	12/5	3-17	L	51,65
1/30	* Alabama	Birmingham SUN BOW	18/15 L	16-24	L	68,82
2/28	Arizona	El Paso, TX	NR/NR	34-10	W	32,30
1	969	8-3,	5-2 SE			
	707	Ralph "S	hug" Jord	lan		
		20th <i>AP</i> , 15th	UPI			
/20	WAKE FOREST	AUBURN	20/NR	57-0	W	35,000
	* at Tennessee	Knoxville, TN	17/19	19-45	L	57,82
///	* KENTUCKY	AUBURN	NR/NR	44-3	W	38,00
		HODORIN		51-0	W	50,00
0/4		ATTRITON			* *	38 00
0/4 0/11	CLEMSON	AUBURN	20/NR	17.14	347	
0/4 0/11 0/18	CLEMSON at Georgia Tech	Atlanta, GA	15/NR	17-14	W	59,46
0/4 0/11 0/18 0/25	CLEMSON at Georgia Tech * at LSU	Atlanta, GA Baton Rouge, LA	15/NR 14/9	20-21	L	59,46 65,00
0/4 0/11 0/18 0/25 1/1	CLEMSON at Georgia Tech * at LSU * FLORIDA	Atlanta, GA Baton Rouge, LA AUBURN	15/NR 14/9 17/7	20-21 38-12	L W	59,46 65,00 50,08
0/4 0/11 0/18 0/25 1/1 1/8	CLEMSON at Georgia Tech * at LSU * FLORIDA * MISSISSIPPI STATE	Atlanta, GA Baton Rouge, LA AUBURN AUBURN	15/NR 14/9 17/7 11/NR	20-21 38-12 52-13	W W	59,46- 65,00 50,08- 47,60
0/4 0/11 0/18 0/25 1/1 1/8 1/15	CLEMSON at Georgia Tech * at LSU * FLORIDA * MISSISSIPPI STATE * at Georgia	Atlanta, GA Baton Rouge, LA AUBURN AUBURN Athens, GA	15/NR 14/9 17/7 11/NR 11/16	20-21 38-12 52-13 16-3	U W W W	59,46 65,00 50,08 47,60 59,30
0/4 0/11 0/18 0/25 1/1 1/8	CLEMSON at Georgia Tech * at LSU * FLORIDA * MISSISSIPPI STATE	Atlanta, GA Baton Rouge, LA AUBURN AUBURN Athens, GA Birmingham	15/NR 14/9 17/7 11/NR 11/16 12/NR	20-21 38-12 52-13	W W	59,46 65,00 50,08 47,60 59,30
0/4 0/11 0/18 0/25 1/1 1/8 1/15 1/29	CLEMSON at Georgia Tech * at LSU * FLORIDA * MISSISSIPPI STATE * at Georgia	Atlanta, GA Baton Rouge, LA AUBURN AUBURN Athens, GA	15/NR 14/9 17/7 11/NR 11/16 12/NR	20-21 38-12 52-13 16-3	U W W W	59,46- 65,00 50,08- 47,60 59,30 72,30
0/4 0/11 0/18 0/25 1/1 1/8 1/15 1/29	CLEMSON at Georgia Tech * at LSU * FLORIDA * MISSISSIPPI STATE * at Georgia * Alabama	Atlanta, GA Baton Rouge, LA AUBURN AUBURN Athens, GA Birmingham ASTRO-BLUEBONN Houston, TX	15/NR 14/9 17/7 11/NR 11/16 12/NR ET BOWL 12/17	20-21 38-12 52-13 16-3 49-26 7-36	W W W W	59,46- 65,00 50,08- 47,60 59,30 72,30
0/4 0/11 0/18 0/25 1/1 1/8 1/15 1/29 2/31	CLEMSON at Georgia Tech * at LSU * FLORIDA * MISSISSIPPI STATE * at Georgia * Alabama at Houston	Atlanta, GA Baton Rouge, LA AUBURN AUBURN Athens, GA Birmingham ASTRO-BLUEBONN Houston, TX	15/NR 14/9 17/7 11/NR 11/16 12/NR ET BOWL 12/17	20-21 38-12 52-13 16-3 49-26 7-36	W W W W	59,46- 65,00 50,08- 47,60 59,30 72,30
2/31	CLEMSON at Georgia Tech * at LSU * FLORIDA * MISSISSIPPI STATE * at Georgia * Alabama	Atlanta, GA Baton Rouge, LA AUBURN AUBURN Athens, GA Birmingham ASTRO-BLUEBONN Houston, TX 9-2, Ralph "5	15/NR 14/9 17/7 11/NR 11/16 12/NR ET BOWL 12/17 5-2 SEC	20-21 38-12 52-13 16-3 49-26 7-36	W W W W	59,46 65,00 50,08 47,60 59,30 72,30
0/4 0/11 0/18 0/25 1/1 1/8 1/15 1/29 2/31	CLEMSON at Georgia Tech * at LSU * FLORIDA * MISSISSIPPI STATE * at Georgia * Alabama at Houston	Atlanta, GA Baton Rouge, LA AUBURN AUBURN Athens, GA Birmingham ASTRO-BLUEBONN Houston, TX	15/NR 14/9 17/7 11/NR 11/16 12/NR ET BOWL 12/17 5-2 SEC	20-21 38-12 52-13 16-3 49-26 7-36	W W W W	59,46 65,00 50,08 47,60 59,30 72,30
0/4 00/11 00/18 00/25 11/1 11/8 11/15 11/29	CLEMSON at Georgia Tech * at LSU * FLORIDA * MISSISSIPPI STATE * at Georgia * Alabama at Houston	Atlanta, GA Baton Rouge, LA AUBURN AUBURN Athens, GA Birmingham ASTRO-BLUEBONN Houston, TX 9-2, Ralph "5	15/NR 14/9 17/7 11/NR 11/16 12/NR ET BOWL 12/17 5-2 SEC	20-21 38-12 52-13 16-3 49-26 7-36	W W W W	59,46 65,000 50,08 47,600 59,300 72,300 55,20
0/4 0/11 0/18 0/25 1/1 1/8 1/15 1/129 1/19	CLEMSON at Georgia Tech * at LSU * FLORIDA * MISSISSIPPI STATE * at Georgia * Alabama at Houston	Atlanta, GA Baton Rouge, LA AUBURN AUBURN Athens, GA Birmingham ASTRO-BLUEBONN Houston, TX 9-2, Ralph "S	15/NR 14/9 17/7 11/NR 11/16 12/NR ET BOWL 12/17 5-2 SEC	20-21 38-12 52-13 16-3 49-26 7-36	L W W W W	59,46 65,000 50,08 47,600 59,300 72,300 55,20
0/4 0/11 0/18 0/25 1/1 1/8 1/15 1/29 2/31	CLEMSON at Georgia Tech * at LSU * FLORIDA * MISSISSIPPI STATE * at Georgia * Alabama at Houston	Atlanta, GA Baton Rouge, LA AUBURN AUBURN Athens, GA Birmingham ASTRO-BLUEBONN Houston, TX 9-2, Ralph "S 10th AP, 9th	15/NR 14/9 17/7 11/NR 11/16 12/NR ET BOWL 12/17 5-2 SEC Shug" Jord	20-21 38-12 52-13 16-3 49-26 7-36	L W W W W	59,46 65,00 50,08 47,60 59,30 72,30 55,20 48,50 65,30
0/4 0/11 0/18 0/25 1/1 1/8 1/15 1/29 1/19 1/26 0/3	at Georgia Tech * at LSU * FLORIDA * MISSISSIPPI STATE * at Georgia * Alabama at Houston 970 SOUTHERN MISS * Tennessee	Atlanta, GA Baton Rouge, LA AUBURN AUBURN Athens, GA Birmingham ASTRO-BLUEBONN Houston, TX 9-2, Ralph "S 10th AP, 9th AUBURN Birmingham	15/NR 14/9 17/7 11/NR 11/16 12/NR ET BOWL 12/17 5-2 SE(Shug" Jord	20-21 38-12 52-13 16-3 49-26 7-36	L W W W W	59,46 65,00 50,08 47,60 59,30 72,30 55,20 48,50 65,30 37,50
0/4 0/11 0/18 0/25 1/1 1/8 1/15 1/29 1/19 1/26 0/3 0/10	* ALSU * FLORIDA * MISSISSIPPI STATE * at Georgia * Alabama at Houston * MOUTHERN MISS * Tennessee * at Kentucky	Atlanta, GA Baton Rouge, LA AUBURN AUBURN Athens, GA Birmingham ASTRO-BLUEBONN Houston, TX 9-2, Rulph "S 10th AP, 9th AUBURN Birmingham Lexington, KY	15/NR 14/9 17/7 11/NR 11/16 12/NR ET BOWL 12/17 5-2 SEC Shug" Jord UPI NR/NR NR/17 12/NR	20-21 38-12 52-13 16-3 49-26 7-36	L W W W W	59,46 65,00 50,08 47,60 59,30 72,30 55,20 48,50 65,30 37,50 41,20
0/4 0/11 0/18 0/25 1/1 1/8 1/15 1/29 1/19 1/26 0/3 0/10 0/17	* ALSU * FLORIDA * MISSISSIPPI STATE * at Georgia * Alabama at Houston * MOUTHERN MISS * Tennessee * at Kentucky at Clemson	Atlanta, GA Baton Rouge, LA AUBURN AUBURN Athens, GA Birmingham ASTRO-BLUEBONN Houston, TX 9-2, Ralph "S 10th AP, 9th AUBURN Birmingham Lexington, KY Clemson, SC AUBURN	15/NR 14/9 17/7 11/NR 11/16 12/NR ET BOWL 12/17 5-2 SEC Shug" Jord UPI NR/NR NR/17 12/NR 9/NR 8/16	20-21 38-12 52-13 16-3 49-26 7-36 C Idan 33-14 36-23 33-15 44-0 31-7	L W W W W	59,46 65,00 50,08 47,60 59,30 72,30 55,20 48,50 65,30 37,50 41,20 62,39
0/4 0/11 0/18 0/25 1/1 1/8 1/15 1/29 2/31 1/19 1/26 0/3 0/10 0/17	CLEMSON at Georgia Tech * at LSU * FLORIDA * MISSISSIPPI STATE * at Georgia * Alabama at Houston 970 SOUTHERN MISS * Tennessee * at Kentucky at Clemson GEORGIA TECH * LSU	Atlanta, GA Baton Rouge, LA AUBURN AUBURN Athens, GA Birmingham ASTRO-BLUEBONN Houston, TX 9-2, Ralph "5 10th AP, 9th AUBURN Birmingham Lexington, KY Clemson, SC AUBURN AUBURN	15/NR 14/9 17/7 11/NR 11/16 12/NR ET BOWL 12/17 5-2 SEC Shug" Jord UPI NR/NR NR/17 12/NR 9/NR 8/16 6/14	20-21 38-12 52-13 16-3 49-26 7-36 C Idan 33-14 36-23 33-15 44-0 31-7 9-17	W W W W W W W L	59,46 65,00 50,08 47,60 59,30 72,30 55,20 48,50 65,30 37,50 41,20 62,39 62,39
7/19 7/19 7/19 7/19 7/19 7/26 7/10	* ALSU * FLORIDA * MISSISSIPPI STATE * at Georgia * Alabama at Houston * MOUTHERN MISS * Tennessee * at Kentucky at Clemson GEORGIA TECH * LSU * at Florida	Atlanta, GA Baton Rouge, LA AUBURN AUBURN Athens, GA Birmingham ASTRO-BLUEBONN Houston, TX 9-2, Ralph "5 10th AP, 9th AUBURN Birmingham Lexington, KY Clemson, SC AUBURN AUBURN Gainesville, FL	15/NR 14/9 17/7 11/NR 11/16 12/NR ET BOWL 12/17 5-2 SEC Shug" Jorc UPI NR/NR NR/17 12/NR 9/NR 8/16 6/14 12/NR	20-21 38-12 52-13 16-3 49-26 7-36 C Jian 33-14 36-23 33-15 44-0 31-7 9-17 63-14	W W W W W W W W W W W W W W W W W W W	59,46 65,00 50,08 47,60 59,30 72,30 55,20 48,50 65,30 37,50 41,20 62,39 62,39 62,56
7/19 7/19 7/19 7/19 7/19 7/26 7/19 7/26 7/27	CLEMSON at Georgia Tech * at LSU * FLORIDA * MISSISSIPPI STATE * at Georgia * Alabama at Houston 970 SOUTHERN MISS * Tennessee * at Kentucky at Clemson GEORGIA TECH * LSU * at Florida * Mississippi State	Atlanta, GA Baton Rouge, LA AUBURN AUBURN Athens, GA Birmingham ASTRO-BLUEBONN Houston, TX 9-2, Ralph "5 10th AP, 9th AUBURN Birmingham Lexington, KY Clemson, SC AUBURN AUBURN Gainesville, FL Birmingham	15/NR 14/9 17/7 11/NR 11/16 12/NR ET BOWL 12/17 5-2 SEC Shug" Jorc UPI NR/NR NR/17 12/NR 9/NR 8/16 6/14 12/NR 10/NR	20-21 38-12 52-13 16-3 49-26 7-36 C Jan 33-14 36-23 33-15 44-0 31-7 9-17 63-14 56-0	W W W W W W W W W W W W W W W W W W W	59,46 65,000 50,080 47,600 59,300 72,30: 55,20 48,500 65,300 37,500 41,20: 62,39 62,39: 62,560 45,000
0/4 0/11 0/18 0/25 11/1 11/8 11/15 11/29 22/31 1 1/19 1/26 0/3 0/10 0/17	* ALSU * FLORIDA * MISSISSIPPI STATE * at Georgia * Alabama at Houston * MOUTHERN MISS * Tennessee * at Kentucky at Clemson GEORGIA TECH * LSU * at Florida	Atlanta, GA Baton Rouge, LA AUBURN AUBURN Athens, GA Birmingham ASTRO-BLUEBONN Houston, TX 9-2, Ralph "5 10th AP, 9th AUBURN Birmingham Lexington, KY Clemson, SC AUBURN AUBURN Gainesville, FL	15/NR 14/9 17/7 11/NR 11/16 12/NR ET BOWL 12/17 5-2 SEC Shug" Jorc UPI NR/NR NR/17 12/NR 9/NR 8/16 6/14 12/NR	20-21 38-12 52-13 16-3 49-26 7-36 C Jian 33-14 36-23 33-15 44-0 31-7 9-17 63-14	W W W W W W W W W W W W W W W W W W W	48,500 65,300 59,46-65,000 59,300 72,303 55,20 48,500 65,300 37,500 41,202 62,392 62,560 45,000 61,799 71,774

	12th AP, 5th UPI						
9/18	UT-CHATTANOOGA	AUBURN	7/NR	60-7	W	45,000	
9/25	* at Tennessee	Knoxville, TN	5/9	10-9	W	62,990	
10/2	* KENTUCKY	AUBURN	5/NR	38-6	W	48,000	
10/9	SOUTHERN MISS	AUBURN	4/NR	27-14	W	42,000	
10/16	at Georgia Tech	Atlanta, GA	5/NR	31-14	W	62,204	
10/23	CLEMSON	AUBURN	5/NR	35-13	W	55,000	
10/30	* FLORIDA	AUBURN	5/NR	40-7	W	63,500	
11/6	* MISSISSIPPI STATE	AUBURN	5/NR	30-21	W	45,000	
11/13	* at Georgia	Athens, GA	6/7	35-20	W	62,891	
11/27	* Alabama	Birmingham	5/3	7-31	L	68,821	
SUGAR BOWL							
1/1	Oklahoma	New Orleans, LA	5/3	22-40	L	84,031	

1972

10-1, 6-1 SEC Ralph "Shug" Jordan

9/9	* Mississippi State	Jackson, MS	NR/NR	14-3	W	40,000
9/23	UT-CHATTANOOGA	AUBURN	NR/NR	14-7	W	43,000
9/30	* Tennessee	Birmingham	NR/4	10-6	W	69,483
10/7	* Ole Miss	Jackson, MS	17/18	19-13	W	46,421
10/14	* at LSU	Baton Rouge, LA	9/8	7-35	L	70,132
10/21	GEORGIA TECH	AUBURN	14/NR	24-14	W	60,261
10/28	FLORIDA STATE	AUBURN	12/17	27-14	W	58,122
11/4	* at Florida	Gainesville, FL	11/NR	26-20	W	57,551
11/18	* GEORGIA	AUBURN	11/NR	27-10	W	62,448
12/2	* Alabama	Birmingham	9/2	17-16	W	72,386
		GATOR BO	WL			
12/30	Colorado	Jacksonville FI	6/13	24-3	W	71 114

5th AP, 7th UPI

1973

6-6, 2-5 SEC Ralph "Shug" Jordan

9/15	Oregon State	Birmingham	12/NR	18-9	W	45,000	
9/13	Oregon State	Biriiiiigiiaiii	12/INK	10-9	VV	43,000	
9/22	UT-CHATTANOOGA	AUBURN	12/NR	31-0	W	46,500	
9/29	* at Tennessee	Knoxville, TN	11/9	0-21	L	71,656	
10/6	* OLE MISS	AUBURN	NR/NR	14-7	W	56,500	
10/13	* LSU	AUBURN		6-20	L	64,331	
10/20	at Georgia Tech	Atlanta, GA	NR/NR	24-10	W	59,123	
10/27	HOUSTON	AUBURN	NR/12	7-0	W	58,426	
11/3	* FLORIDA	AUBURN	19/NR	8-12	L	63,429	
11/10	* MISSISSIPPI STATE	AUBURN	NR/NR	31-17	W	48,427	
11/17	* at Georgia	Athens, GA	NR/NR	14-28	L	59,700	
12/1	* Alabama	Birmingham	NR/1	0-35	L	69,418	
SUN BOWL							
12/19	Missouri	El Paso, TX	NR/NR	17-34	L	30,127	

1974

10-2, 4-2 SEC Ralph "Shug" Jordan

8th AP, 6th UPI						
9/14	Louisville	Birmingham	NR/NR	16-3	W	25,000
9/21	UT-CHATTANOOGA	AUBURN	NR/NR	52-7	W	42,000
9/28	* TENNESSEE	AUBURN	NR/14	21-0	W	64,293
10/4	at Miami (Fla.)	Miami, FL	11/16	3-0	W	33,490
10/12	* KENTUCKY	AUBURN	10/NR	31-13	W	52,111
10/19	GEORGIA TECH	AUBURN	5/NR	31-22	W	62,907
10/26	FLORIDA STATE	AUBURN	5/NR	38-6	W	58,709
11/2	* at Florida	Gainesville, FL	5/11	14-25	L	64,912
11/9	* Mississippi State	Jackson, MS	10/NR	24-20	W	38,000
11/16	* GEORGIA	AUBURN	7/NR	17-13	W	64,748



Ole Miss

Jacksonville, FL

10/NR 35-28 W

71,136

11/29	* Alabama	Birmingham	7/2	13-17	L	71,224	
	GATOR BOWL						
12/30	Texas	Jacksonville, FL	6/11	27-3	W	63,811	

1975	
------	--

4-6-1, 2-4 SEC Ralph "Shug" Jordan

9/13 9/20 9/27	MEMPHIS at Baylor * at Tennessee	AUBURN Waco, TX Knoxville, TN	7/NR NR/NR NR/16	20-31 10-10 17-21	L T L
10/4	VIRGINIA TECH	AUBURN	NR/NR	16-23	L
10/11	* at Kentucky	Lexington, KY	NR/NR	15-9	W
10/18	at Georgia Tech	Atlanta, GA	NR/NR	31-27	W
10/25	at Florida State	Tallahassee, FL	NR/NR	17-14	W
11/1	* FLORIDA	AUBURN	NR/11	14-31	L
11/8	* MISSISSIPPI STATE	AUBURN	NR/NR	21-21	T#
11/15	* at Georgia	Athens, GA	NR/20	13-28	L
11/29	* Alabama	Birmingham	NR/4	0-28	L



DOUG BARFIELD

Elevated from his offensive coordinator position to follow Coach Jordan, Barfield won 29 games in five seasons and produced 14 All-SEC and three All-America players.

1976

4-7, 3-3 SEC

Doug Barfield

9/11	at Arizona	Tucson, AZ	NR/NR	19-31	L	52,206
9/18	BAYLOR	AUBURN	NR/NR	14-15	L	50,000
9/25	* Tennessee	Birmingham	NR/NR	38-28	W	47,500
10/2	* Ole Miss	Jackson, MS	NR/16	10-0	W	40,500
10/9	at Memphis	Memphis, TN	NR/NR	27-28	L	48,561
10/16	GEORGIA TECH	AUBURN	NR/NR	10-28	L	63,786
10/23	FLORIDA STATE	AUBURN	NR/NR	31-19	W	58,500
10/30	* at Florida	Gainesville, FL	NR/12	19-24	L	65,129
11/6	* Mississippi State	Jackson, MS	NR/NR	19-28	L#	37,000
11/13	* GEORGIA	AUBURN	NR/7	0-28	L	63,912
11/27	* Alabama	Birmingham	NR/18	7-38	L	70,303

1977

6-5, 5-1 SEC

Doug Barfield

9/10	ARIZONA	AUBURN	NR/NR	21-10	W	45,000		
9/17	SOUTHERN MISS	AUBURN	NR/NR	13-24	L	42,000		
9/24	* at Tennessee	Knoxville, TN	NR/NR	14-12	W	84,084		
10/1	* OLE MISS	AUBURN	NR/NR	21-15	W	48,000		
10/8	N.C. STATE	AUBURN	NR/NR	15-17	L	45,000		
10/15	at Georgia Tech	Atlanta, GA	NR/NR	21-38	L	45,000		
10/22	at Florida State	Tallahassee, FL	NR/NR	3-24	L	42,464		
10/29	* FLORIDA	AUBURN	NR/18	29-14	W	57,000		
11/5	* MISSISSIPPI STATE	AUBURN	NR/NR	13-27	L#	58,000		
11/12	* at Georgia	Athens, GA	NR/NR	33-14	W	57,000		
11/26	* Alabama	Birmingham	NR/2	21-48	L	69,921		
#_MSI	#_MSU forfeited games from 1975-77							

1978

6-4-1, 3-2-1 SEC Doug Barfield

9/16	at Kansas State	Manhattan, KS	NR/NR	45-32	W	27,600
9/23	at Virginia Tech	Blacksburg, VA	NR/NR	18-7	W	38,000
9/30	* Tennessee	Birmingham	NR/NR	29-10	W	50,136
10/7	MIAMI (FLA.)	AUBURN	NR/NR	15-17	L	55,113
10/14	* at Vanderbilt	Nashville, TN	NR/NR	49-7	W	30,394
10/21	GEORGIA TECH	AUBURN	NR/NR	10-24	L	59,112
10/28	WAKE FOREST	AUBURN	NR/NR	21-7	W	52,120
11/4	* at Florida	Gainesville, FL	NR/NR	7-31	L	59,343
11/11	* at Mississippi State	Starkville, MS	NR/NR	6-0	W	34,100
11/18	* GEORGIA	AUBURN	NR/8	22-22	Т	64,761

12/2 * Alabama

Birmingham

NR/2

16-34

79,218

L

1979

8-3, 4-2 SEC Doug Barfield

16th AP

9/15	KANSAS STATE	AUBURN	NR/NR	26-18	W	50,132
9/22	SOUTHERN MISS	AUBURN	NR/NR	31-9	W	45,226
9/29	* at Tennessee	Knoxville, TN	NR/NR	17-35	L	85,936
10/6	N.C. STATE	AUBURN	NR/14	44-31	W	51,146
10/13	* VANDERBILT	AUBURN	18/NR	52-35	W	47,900
10/20	at Georgia Tech	Atlanta, GA	14/NR	38-14	W	54,236
10/27	at Wake Forest	Winston-Salem, NC	13/18	38-42	L	34,060
11/3	* FLORIDA	AUBURN	20/NR	19-13	W	58,384
11/10	* MISSISSIPPI STATE	AUBURN	16/NR	14-3	W	59,186
11/17	* at Georgia	Athens, GA	15/NR	33-13	W	63,000
12/1	* Alabama	Birmingham	14/1	18-25	L	77,918

1980

5-6, 0-6 SEC Doug Barfield

9/13	at TCU	Fort Worth, TX	18/NR	10-7	W	22,812
9/20	DUKE	AUBURN	19/NR	35-28	W	57,742
9/27	* TENNESSEE	AUBURN	18/NR	0-42	L	75,942
10/4	RICHMOND	AUBURN	NR/NR	55-16	W	47,226
10/11	* at LSU	Baton Rouge, LA	NR/NR	17-21	L	76,094
10/18	GEORGIA TECH	AUBURN	NR/NR	17-14	W	57,950
10/25	* Mississippi State	Jackson, MS	NR/NR	21-24	L	40,822
11/1	* at Florida	Gainesville, FL	NR/NR	10-21	L	63,274
11/8	SOUTHERN MISS	AUBURN	NR/NR	31-0	W	56,800
11/15	* GEORGIA	AUBURN	NR/1	21-31	L	74,900
11/29	* Alabama	Birmingham	NR/9	18-34	L	78,549



PAT DYE

Dye won 99 games and four SEC titles in 12 years at AU. As athletic director he was responsible for bringing the Alabama game to Auburn, elevating AU's facilities and program alongside the nation's elite.

1981

5-6, 2-4 SEC Pat Dye

ГCU	AUBURN	NR/NR	24-16	W	48,000
WAKE FOREST	AUBURN	NR/NR	21-24	L	58,000
at Tennessee	Knoxville, TN	NR/NR	7-10	L	92,612
it Nebraska	Lincoln, NE	NR/NR	3-17	L	76,423
LSU	AUBURN	NR/NR	19-7	W	61,000
at Georgia Tech	Atlanta, GA	NR/NR	31-7	W	50,326
MISSISSIPPI STATE	AUBURN	NR/9	17-21	L	58,000
FLORIDA	AUBURN	NR/NR	14-12	W	65,000
NORTH TEXAS	AUBURN	NR/NR	20-0	W	63,000
at Georgia	Athens, GA	NR/4	13-24	L	82,165
Alabama	Birmingham	NR/4	17-28	L	78,170
	WAKE FOREST tt Tennessee tt Nebraska .SU tt Georgia Tech MISSISSIPPI STATE FLORIDA NORTH TEXAS tt Georgia	WAKE FOREST AUBURN tt Tennessee Knoxville, TN tt Nebraska Lincoln, NE SU AUBURN tt Georgia Tech Atlanta, GA MISSISSIPPI STATE AUBURN FLORIDA AUBURN NORTH TEXAS AUBURN tt Georgia Athens, GA	WAKE FOREST AUBURN NR/NR tt Tennessee Knoxville, TN NR/NR tt Nebraska Lincoln, NE NR/NR SU AUBURN NR/NR dt Georgia Tech Atlanta, GA NR/NR MISSISSIPPI STATE AUBURN NR/9 FLORIDA AUBURN NR/NR NORTH TEXAS AUBURN NR/NR tt Georgia Athens, GA NR/4	WAKE FOREST AUBURN NR/NR 21-24 tt Tennessee Knoxville, TN NR/NR 7-10 tt Nebraska Lincoln, NE NR/NR 3-17 SU AUBURN NR/NR 19-7 tt Georgia Tech Atlanta, GA NR/NR 31-7 MISSISSIPPI STATE AUBURN NR/NR 17-21 FLORIDA AUBURN NR/NR 14-12 NORTH TEXAS AUBURN NR/NR 20-0 tt Georgia Athens, GA NR/4 13-24	WAKE FOREST AUBURN NR/NR 21-24 L tt Tennessee Knoxville, TN NR/NR 7-10 L tt Nebraska Lincoln, NE NR/NR 3-17 L SU AUBURN NR/NR 19-7 W tf Georgia Tech Atlanta, GA NR/NR 31-7 W MISSISSIPPI STATE AUBURN NR/9 17-21 L FLORIDA AUBURN NR/NR 14-12 W NORTH TEXAS AUBURN NR/NR 20-0 W tf Georgia Athens, GA NR/4 13-24 L

1982

9-3, 4-2 SEC Pat Dye

14th AP, 14th UPI

9/11	WAKE FOREST	AUBURN	NR/NR	28-10	W	59,350
9/18	SOUTHERN MISS	AUBURN	NR/NR	21-19	W	55,000
9/25	* TENNESSEE	AUBURN	NR/NR	24-14	W	73,600
10/2	NEBRASKA	AUBURN	20/8	7-41	L	73,900
10/9	* KENTUCKY	AUBURN	NR/NR	18-3	W	53,000
10/16	GEORGIA TECH	AUBURN	NR/NR	24-0	W	57,000
10/23	* at Mississippi State	Starkville, MS	NR/NR	35-17	W	32,826
10/30	* at Florida	Gainesville, FL	19/NR	17-19	L	73,532
11/6	RUTGERS	AUBURN	NR/NR	30-7	W	58,000



11/13	* GEORGIA	AUBURN	NR/1	14-19	L	74,900
11/27	* Alabama	Birmingham	NR/NR	23-22	W	76,300
	TANGERINE BOWL					
12/18	Boston College	Orlando, FL	18/NR	33-26	W	51,296

1983


11-1, 6-0 SEC Pat Dye

3rd AP, 3rd UPI

SEC CHAMPIONS

NATIONAL CHAMPIONS [NY Times, Rothman, College Football Researchers Association]

9/10	SOUTHERN MISS	AUBURN	4/NR	24-3	W	73,500
9/17	TEXAS	AUBURN	5/3	7-20	L	73,500
9/24	* at Tennessee	Knoxville, TN	11/NR	37-14	W	95,185
10/1	FLORIDA STATE	AUBURN	10/NR	27-24	W	75,625
10/8	* at Kentucky	Lexington, KY	7/NR	49-21	W	57,989
10/15	at Georgia Tech	Atlanta, GA	5/NR	31-13	W	55,112
10/22	* MISSISSIPPI STATE	AUBURN	5/NR	28-13	W	71,500
10/29	* FLORIDA	AUBURN	4/5	28-21	W	75,700
11/5	MARYLAND	AUBURN	3/7	35-23	W	75,600
11/12	* at Georgia	Athens, GA	3/4	13-7	W	82,122
12/3	* Alabama	Birmingham	3/19	23-20	W	77,310
		SUGAR BOWI	,			
1/2	Michigan	New Orleans, LA	3/8	9-7	W	77,893



1983 SEC Championship Team

1984

9-4, 4-2 SEC Pat Dye

14th AP, 14th UPI

8/28	Miami (Fla.)	East Rutherford, NJ	1/10	18-20	L	51,131
9/15	at Texas	Austin, TX	11/4	27-35	L.	78,348
9/22	SOUTHERN MISS	AUBURN	19/NR	35-12	W	74,841
9/29	* TENNESSEE	AUBURN	20/NR	29-10	W	75,076
10/6	* at Ole Miss	Oxford, MS	18/NR	17-13	W	35,387
10/13	at Florida State	Tallahassee, FL	16/9	42-41	W	58,671
10/20	GEORGIA TECH	AUBURN	13/NR	48-34	W	75,216
10/27	* at Mississippi State	Starkville, MS	12/NR	24-21	W	31,138
11/3	* at Florida	Gainesville, FL	11/13	3-24	T.	74,397
11/10	CINCINNATI	AUBURN	20/NR	60-0	W	74,750
11/17	* GEORGIA	AUBURN	18/15	21-12	W	75,300
12/1	* Alabama	Birmingham	11/NR	15-17	T.	76,853
12/1	Madama	LIBERTY BOW		13-17	L	70,033
12/27	Arkansas	Memphis, TN	16/NR	21-15	W	50,180
12/2/	711Kansas	wiempins, 11v	10/111	21-13	**	50,100

1985	8-4, 3-3 SEC
1705	Pat Dye

9/7 9/14	SW LOUISIANA SOUTHERN MISS	AUBURN Auburn	2/NR	49-7 29-18	W W	60,000
9/14	* at Tennessee	Knoxville, TN	1/NR 1/NR	20-38	vv L	63,000 94,358
10/5	* OLE MISS	AUBURN	14/NR	41-0	W	67,500
10/12	FLORIDA STATE	AUBURN	12/4	59-27	W	75,000
10/19	at Georgia Tech	Atlanta, GA	8/NR	17-14	W	57,501

10/26	* MISS, STATE	AUBURN	6/NR	21-9	W	68,700
11/2	* FLORIDA	AUBURN	6/2	10-14	L	75,000
11/9	EAST CAROLINA	AUBURN	13/NR	35-10	W	65,600
11/16	* at Georgia	Athens, GA	14/12	24-10	W	82,122
11/30	* Alabama	Birmingham	7/NR	23-25	L	75,808
		COTTON	BOWL			
1/1	Texas A&M	Dallas, TX	16/11	16-36	L	73,137

1986

10-2, 4-2 SEC Pat Dye

	Sin 7 ii 7 Sin Si 1						
9/6	UT-CHATTANOOGA	AUBURN	14/NR	42-14	W	58,000	
9/20	EAST CAROLINA	AUBURN	10/NR	45-0	W	62,000	
9/27	* TENNESSEE	AUBURN	8/NR	34-8	W	72,500	
10/4	W. CAROLINA	AUBURN	7/NR	55-6	W	63,000	
10/11	* at Vanderbilt	Nashville, TN	7/NR	31-9	W	40,378	
10/18	GEORGIA TECH	AUBURN	7/NR	31-10	W	72,500	
10/25	* at Mississippi State	Starkville, MS	7/13	35-6	W	42,700	
11/1	* at Florida	Gainesville, FL	5/20	17-18	L	74,521	
11/8	CINCINNATI	AUBURN	9/NR	52-7	W	63,500	
11/15	* GEORGIA	AUBURN	8/NR	16-20	L	73,000	
11/29	* Alabama	Birmingham	14/7	21-17	W	75,808	
		CITRUS B	OWL				
1/1	Southern Cal	Orlando, FL	10/NR	16-7	W	51,113	

6th AP. 8th UPI

1987

9-1-2, 5-0-1 SEC

Pat Dye

7th AP, 7th UPI

SEC CHAMPIONS

9/5	TEXAS	AUBURN	5/NR	31-3	W		80,000
9/12	KANSAS	AUBURN	4/NR	49-0	W		65,711
9/26	* at Tennessee	Knoxville, TN	3/14	20-20		Τ	93,506
10/3	at North Carolina	Chapel Hill, NC	6/NR	20-10	W		52,811
10/10	* VANDERBILT	AUBURN	5/NR	48-15	W		79,500
10/17	at Georgia Tech	Atlanta, GA	5/NR	20-10	W		45,559
10/24	* MISSISSIPPI STATE	AUBURN	6/NR	38-7	W		79,900
10/31	* FLORIDA	AUBURN	6/10	29-6	W		85,187
11/7	FLORIDA STATE	AUBURN	6/4	6-34	L		85,170
11/14	* at Georgia	Athens, GA	12/8	27-11	W		82,122
11/27	* Alabama	Birmingham	7/18	10-0	W		75,808
SUGAR BOWL							
1/1	Syracuse	New Orleans, LA	6/4	16-16		Τ	75,495

1988

10-2, 6-1 SEC Pat Dye

8th AP, 7th UPI

SEC CHAMPIONS

9/10	* KENTUCKY	AUBURN	7/NR	20-10	W	60,000
9/17	KANSAS	AUBURN	6/NR	56-7	W	55,700
9/24	* TENNESSEE	AUBURN	4/NR	38-6	W	83,687
10/1	NORTH CAROLINA	AUBURN	4/NR	47-21	W	73,611
10/8	* at LSU	Baton Rouge, LA	4/NR	6-7	L	79,431
10/15	AKRON	AUBURN	12/NR	42-0	W	61,300
10/22	* MISSISSIPPI STATE	AUBURN	10/NR	33-0	W	67,300
10/29	* at Florida	Gainesville, FL	9/NR	16-0	W	75,199
11/5	SOUTHERN MISS	AUBURN	9/NR	38-8	W	73,787
11/12	* GEORGIA	AUBURN	9/17	20-10	W	85,214
11/25	* Alabama	Birmingham	7/17	15-10	W	75,962
		SUGAR BOW	L			
1/2	Florida State	New Orleans, LA	7/4	7-13	L	61,934



1989

10-2, 6-1 SEC Pat Dye

6th AP, 6th UPI

SEC CHAMPIONS

9/9	PACIFIC	AUBURN	8/NR	55-0	W	77,000
9/16	SOUTHERN MISS	AUBURN	5/NR	24-3	W	83,465
9/30	* at Tennessee	Knoxville, TN	4/12	14-21	L	95,341
10/7	* at Kentucky	Lexington, KY	11/NR	24-12	W	55,688
10/14	* LSU	AUBURN	12/NR	10-6	W	85,214
10/21	at Florida State	Tallahassee, FL	11/14	14-22	L	62,711
10/28	* MISSISSIPPI STATE	AUBURN	16/NR	14-0	W	84,105
11/4	* FLORIDA	AUBURN	12/19	10-7	W	85,214
11/11	LOUISIANA TECH	AUBURN	12/NR	38-23	W	77,237
11/18	* at Georgia	Athens, GA	11/NR	20-3	W	82,122
12/2	* ALABAMA	AUBURN	11/2	30-20	W	85,319
HALL OF FAME BOWL						
1/1	Ohio State	Tampa, FL	9/21	31-14	W	52,535

1990

8-3-1, 4-2-1 SEC Pat Dye

19th *AP*, 19th *UPI*

9/8	CAL ST. FULLERTON	AUBURN	3/NR	38-17	W	77,500	
9/15	* Ole Miss	Jackson, MS	2/NR	24-10	W	41,500	
9/29	* TENNESSEE	AUBURN	3/5	26-26	T	85,214	
10/6	LOUISIANA TECH	AUBURN	5/NR	16-14	W	72,350	
10/13	* VANDERBILT	AUBURN	6/NR	56-6	W	79,269	
10/20	FLORIDA STATE	AUBURN	5/7	20-17	W	85,214	
10/27	* at Mississippi State	Starkville, MS	2/NR	17-16	W	39,106	
11/3	* at Florida	Gainesville, FL	4/15	7-48	L	75,459	
11/10	SOUTHERN MISS	AUBURN	15/NR	12-13	L	85,214	
11/17	* GEORGIA	AUBURN	24/NR	33-10	W	85,214	
12/1	* Alabama	Birmingham	20/NR	7-16	L	75,962	
PEACH BOWL							
12/29	Indiana	Atlanta, GA	NR/NR	27-23	W	38,962	

1991

5-6, 2-5 SEC Pat Dye

8/31	GEORGIA SO.	AUBURN	18/NR	32-17	W	79,124
9/14	* OLE MISS	AUBURN	15/NR	23-13	W	81,622
9/21	at Texas	Austin, TX	13/NR	14-10	W	77,809
9/28	* at Tennessee	Knoxville, TN	13/5	21-30	L	97,731
10/5	SOUTHERN MISS	AUBURN	16/NR	9-10	L	79,793
10/12	* at Vanderbilt	Nashville, TN	24/NR	24-22	W	32,772
10/26	* MISS. STATE (HC)	AUBURN	NR/NR	17-24	L	82,214
11/2	* FLORIDA	AUBURN	NR/6	10-31	L	83,714
11/9	SW LOUISIANA	AUBURN	NR/NR	50- 7	W	62,557
11/16	* at Georgia	Athens, GA	NR/NR	27-37	L	85,434
11/30	* Alabama	Birmingham	NR/8	6-13	L	83,091

1992

5-5-1, 2-5-1 SEC Pat Dye

9/5	* at Ole Miss	Oxford, MS	NR/NR	21-45	L	40,000
9/12	SAMFORD	AUBURN	NR/NR	55-0	W	65,913
9/19	* LSU	AUBURN	NR/NR	30-28	W	76,637
9/26	SOUTHERN MISS	AUBURN	NR/NR	16-8	W	72,296
10/3	* VANDERBILT	AUBURN	NR/NR	31-7	W	58,229
10/10	* at Mississippi State	Starkville, MS	NR/18	7-14	L	41,224
10/17	* at Florida	Gainesville, FL	NR/23	9-24	L	84,098
10/24	SW LA. (HC)	AUBURN	NR/NR	25-24	W	74,327
10/31	* ARKANSAS	AUBURN	NR/NR	24-24	T	77,933
11/14	* GEORGIA	AUBURN	NR/12	10-14	L	85,214
11/26	* Alabama	Birmingham	NR/2	0-17	L	83,091



TERRY BOWDEN

Bowden made NCAA history when he became the first coach to start a Division I-A career with 20-consecutive wins. He led Auburn to its first 11-0 season during his initial campaign on the Plains, 1993.

1993

11-0, 8-0 SEC

Terry Bowden

4th AP

NATIONAL CHAMPIONS [National Championship Foundation]

9/2	* OLE MISS	AUBURN	NR/NR	16-12	W	78,246
9/11	SAMFORD	AUBURN	NR/NR	35-7	W	68,936
9/18	* at LSU	Baton Rouge, LA	NR/NR	34-10	W	71,936
9/25	SOUTHERN MISS	AUBURN	25/NR	35-24	W	83,476
10/2	* at Vanderbilt	Nashville, TN	23/NR	14-10	W	40,527
10/9	* MISSISSIPPI STATE	AUBURN	22/NR	31-17	W	84,222
10/16	* FLORIDA	AUBURN	19/4	38-35	W	85,214
10/30	* at Arkansas	Fayetteville, AR	9/NR	31-21	W	50,100
11/6	N. MEXICO ST. (HC)	AUBURN	8/NR	55-14	W	82,128
11/13	* at Georgia	Athens, GA	7/NR	42-28	W	85,434
11/20	* ALABAMA	AUBURN	6/11	22-14	W	85,214



1993 11-0 Team

1994

9-1-1, 6-1-1 SEC

Terry Bowden

9th AP

9/3	* at Ole Miss	Oxford, MS	11/NR	22-17	W	41,239
9/10	NORTHEAST LA.	AUBURN	12/NR	44-12	W	78,437
9/17	* LSU	AUBURN	11/NR	30-26	W	84,754
9/24	EAST TENN. STATE	AUBURN	10/NR	38-0	W	76,341
9/29	* KENTUCKY	AUBURN	9/NR	41-14	W	74,315
10/8	* at Mississippi State	Starkville, MS	9/NR	42-18	W	41,200
10/15	* at Florida	Gainesville, FL	6/1	36-33	W	85,562
10/29	* ARKANSAS	AUBURN	4/NR	31-14	W	85,214
11/5	E. CAROLINA (HC)	AUBURN	3/NR	38-21	W	84,738
11/12	* GEORGIA	AUBURN	3/NR	23-23	T	85,214
11/19	* Alabama	Birmingham	6/4	14-21	L	83,091

1995

8-4, 5-3 SEC

Terry Bowden

22nd AP, 21st USA TODAY

9/2	* OLE MISS	AUBURN	6/NR	46-13	W	84,371
9/9	UT-CHATTANOOGA	AUBURN	6/NR	76-10	W	81,570
9/16	* at LSU	Baton Rouge, LA	5/NR	6-12	L	80,559



9/30	* at Kentucky	Lexington, KY	13/NR	42-21	W	58,250	
10/7	* MISS. STATE	AUBURN	11/NR	48-20	W	77,641	
10/14	* FLORIDA	AUBURN	7/3	38-49	L	85,214	
10/21	W. MICHIGAN	AUBURN	13/NR	34-13	W	76,107	
10/28	* Arkansas	Little Rock, AR	11/NR	28-30	L	55,630	
11/4	NORTHEAST LA. (HC)	AUBURN	21/NR	38-14	W	78,149	
11/11	* at Georgia	Athens, GA	20/NR	37-31	W	81,013	
11/18	* ALABAMA	AUBURN	21/17	31-27	W	85,214	
OUTBACK BOWL							
1/1	Penn State	Tampa, FL	16/15	14-43	L	65,313	

1996

8-4, 4-4 SEC

Terry Bowden

22nd AP, 21st USA TODAY							
8/31	UAB	AUBURN	16/NR	29-0	W	80,654	
9/7	FRESNO STATE	AUBURN	18/NR	62-0	W	79,026	
9/14	* at Ole Miss	Oxford, MS	15/NR	45-28	W	40,456	
9/21	* LSU	AUBURN	13/21	15-19	L	85,214	
10/5	* SOUTH CAROLINA	AUBURN	20/NR	28-24	W	84,107	
10/12	* at Mississippi State	Starkville, MS	18/NR	49-15	W	40,728	
10/19	* at Florida	Gainesville, FL	16/1	10-51	L	85,697	
11/2	* ARKANSAS	AUBURN	24/NR	28-7	W	84,763	
11/9	NE LOUISIANA (HC)	AUBURN	22/NR	28-24	W	78,309	
11/16	* GEORGIA [4 OT]	AUBURN	20/NR	49-56	L	85,214	
11/23	* at Alabama	Birmingham	NR/15	23-24	L	83,091	
	INDEPENDENCE BOWL						
12/31	Army	Shreveport, LA	NR/24	32-29	W	41,366	

1997

10-3, 6-2 SEC

Terry Bowden

11th AP, 11th UPI

SEC WESTERN DIVISION CHAMPIONS

9/4	at Virginia	Charlottesville, VA	16/NR	28-17	W	45,300		
9/13	* OLE MISS	AUBURN	16/NR	19-9	W	81,203		
9/20	* at LSU	Baton Rouge, LA	12/10	31-28	W	80,538		
9/27	CENTRAL FLORIDA	AUBURN	8/NR	41-14	W	82,109		
10/4	* at South Carolina	Columbia, SC	8/NR	23-6	W	79,411		
10/11	LA. TECH (HC)	AUBURN	8/NR	49-13	W	84,761		
10/18	* FLORIDA	AUBURN	6/7	10-24	L	85,244		
10/25	* at Arkansas	Fayetteville, AR	11/NR	26-21	W	41,277		
11/1	* MISSISSIPPI STATE	AUBURN	11/NR	0-20	L	82,736		
11/15	* at Georgia	Athens, GA	16/7	45-34	W	86,117		
11/22	* ALABAMA	AUBURN	13/NR	18-17	W	85,214		
SEC CHAMPIONSHIP GAME								
12/6	Tennessee	Atlanta, GA	11/3	29-30	L	74,896		
PEACH BOWL								
1/2	Clemson	Atlanta, GA	13/NR	21-17	W	71,212		



BILL OLIVER

Oliver coached the final five games of the 1998 season, leading the Tigers to a 2-3 record.

1998

3-8, 1-7 SEC

Terry Bowden/Bill Oliver

9/3	VIRGINIA	AUBURN	25/NR	0-19	L	78,315
9/12	* at Ole Miss	Oxford, MS	NR/NR	17-0	W	48,371
9/19	* LSU	AUBURN	NR/7	19-31	L	85,214
10/3	* TENNESSEE	AUBURN	NR/3	9-17	L	85,214
10/10	* at Mississippi State	Starkville, MS	NR/NR	21-38	L	40,029
10/17	* at Florida	Gainesville, FL	NR/5	3-24	L	85,557
10/24	LOUISIANA TECH	AUBURN	NR/NR	32-17	W	74,384

10/31	* ARKANSAS	AUBURN	NR/14	21-24	L	78,649
11/7	CENTRAL FLA (HC)	AUBURN	NR/NR	10-6	W	80,743
11/14	* GEORGIA	AUBURN	NR/14	17-28	L	85,214
11/21	* at Alabama	Birmingham	NR/NR	17-31	L	83,091



TOMMY TUBERVILLE

Tuberville became Auburn's 25th head coach on Nov. 28, 1998. He has guided Auburn to five SEC Western Division Championships, one SEC Championship and a perfect 13-0 mark in 2004.

-			
-1	n		
-	4	4	7
-			

5-6, 2-6 SEC

Tommy Tuberville

9/4	APPALACHIAN ST.	AUBURN	NR/NR	22-15	W	78,128
9/11	IDAHO	AUBURN	NR/NR	30-23	W	75,365
9/18	* at LSU	Baton Rouge, LA	NR/NR	41-7	W	80,562
9/25	* OLE MISS [OT]	AUBURN	NR/NR	17-24	I	85,214
10/2	* at Tennessee	Knoxville, TN	NR/7	0-24	L	106,424
10/9	* MISSISSIPPI ST.	AUBURN	NR/14	16-18	I	80,394
10/16	* FLORIDA	AUBURN	NR/7	14-32	L	85,214
10/30	* at Arkansas	Fayetteville, AR	NR/NR	10-34	L	51,133
11/6	CENTRAL FLA (HC)	AUBURN	NR/NR	28-10	W	75,804
11/13	* at Georgia	Athens, GA	NR/14	38-21	W	86,117
11/20	* ALABAMA	AUBURN	NR/8	17-28	L	85,214

2000

9-4, 6-2 SEC

Tommy Tuberville

18th AP, 20th USA Today

SEC WESTERN DIVISION CHAMPIONS

8/31	WYOMING	AUBURN	NR/NR	35-21	W	76,128		
9/9	* at Ole Miss	Oxford, MS	NR/19	35-27	W	52,368		
9/16	* LSU	AUBURN	24/NR	34-17	W	85,612		
9/23	N. ILLINOIS	AUBURN	20/NR	31-14	W	79,635		
9/30	* VANDERBILT	AUBURN	19/NR	33-0	W	84,276		
10/7	* at Mississippi State	Starkville, MS	15/20	10-17	L	40,656		
10/14	* at Florida	Gainesville, FL	19/10	7-38	L	83,000		
10/21	LA TECH (HC)	AUBURN	NR/NR	38-28	W	82,140		
10/28	* ARKANSAS	AUBURN	25/NR	21-19	W	83,642		
11/11	* GEORGIA [OT]	AUBURN	22/14	29-26	W	85,612		
11/18	* at Alabama	Tuscaloosa	18/NR	9-0	W	85,986		
		SEC CHAMPIONS	SHIP GAME					
12/2	Florida	Atlanta, GA	17/7	6-28	L	73,427		
FLORIDA CITRUS BOWL								
1/1	Michigan	Orlando, FL	20/17	28-31	L	66,928		

2001

7-5, 5-3 SEC Tommy Tuberville

SEC WESTERN DIVISION CO-CHAMPIONS

9/1	BALL STATE	AUBURN	NR/NR	30-0	W	82,376	
9/8	* OLE MISS	AUBURN	NR/NR	27-21	W	86,063	
9/22	at Syracuse	Syracuse, NY	NR/NR	14-31	L	43,403	
9/29	* at Vanderbilt	Nashville, TN	NR/NR	24-21	W	39,366	
10/6	* MISSISSIPPI STATE	AUBURN	NR/NR	16-14	W	86,063	
10/13	* FLORIDA	AUBURN	NR/1	23-20	W	86,063	
10/20	LA TECH (HC) [OT]	AUBURN	20/NR	48-41	W	86,063	
10/27	* at Arkansas	Fayetteville, AR	17/NR	17-42	L	67,213	
11/10	* at Georgia	Athens, GA	24/19	24-17	W	86,520	
11/17	* ALABAMA	AUBURN	17/NR	7-31	L	86,063	
12/1	* at LSU	Baton Rouge, LA	22/25	14-27	L	92,141	
CHICK-FIL-A PEACH BOWL							
12/31	North Carolina	Atlanta, GA	NR/NR	10-16	L	71,827	



2002

9-4, 5-3 SEC

Tommy Tuberville

14th AP, 16th ESPN/USA Today

SEC WESTERN DIVISION CO-CHAMPIONS

9/2	at Southern Cal	Los Angeles, CA	NR/18	17-24	L	63,269		
9/7	W. CAROLINA	AUBURN	NR/NR	56-0	W	80,067		
9/14	* VANDERBILT	AUBURN	NR/NR	31-6	W	76,127		
9/19	* at Mississippi State	Starkville, MS	NR/NR	42-14	W	52,583		
9/28	SYRACUSE [2 OT]	AUBURN	NR/NR	37-34	W	83,667		
10/12	* ARKANSAS	AUBURN	24/NR	17-38	L	84,692		
10/19	* at Florida [OT]	Gainesville, FL	NR/NR	23-30	L	85,135		
10/26	* LSU	AUBURN	NR/10	31-7	W	85,366		
11/2	* at Ole Miss	Oxford, MS	NR/NR	31-24	W	60,635		
11/9	LA-MONROE (HC)	AUBURN	NR/NR	52-14	W	84,618		
11/16	* GEORGIA	AUBURN	24/7	21-24	L	86,063		
11/23	* at Alabama	Tuscaloosa	NR/9	17-7	W	84,818		
	CAPITAL ONE BOWL							
1/1	Penn State	Orlando, FL	19/10	13-9	W	66,334		

2003

8-5, 5-3 SEC

Tommy Tuberville

8/30	SOUTHERN CAL	AUBURN	6/8	0-23	L	86,063
9/6	at Georgia Tech	Atlanta, GA	17/NR	3-17	L	55,000
9/13	* at Vanderbilt	Nashville, TN	NR/NR	45-7	W	37,703
9/27	W. KENTUCKY	AUBURN	NR/NR	48-3	W	85,046
10/4	* TENNESSEE	AUBURN	NR/7	28-21	W	86,063
10/11	* at Arkansas	Fayetteville, AR	NR/7	10-3	W	74,026
10/18	* MISSISSIPPI STATE	AUBURN	19/NR	45-13	W	86,063
10/25	* at LSU	Baton Rouge, LA	17/9	7-31	L	92,085
11/1	LA-MONROE (HC)	AUBURN	NR/NR	73-7	W	81,061
11/8	* OLE MISS	AUBURN	NR/20	20-24	L	86,063
11/15	* at Georgia	Athens, GA	NR/7	7-26	L	92,058
11/22	* ALABAMA	AUBURN	NR/NR	28-23	W	86,063
	GA	YLORD HOTELS MUSIC	C CITY BOY	WL		
12/31	Wisconsin	Nashville, TN	NR/NR	28-14	W	55,109



2004 SEC Championship Team

2004

13-0, 8-0 SEC

Tommy Tuberville

2nd AP, 2nd ESPN/USA Today

SEC CHAMPIONS NATIONAL CHAMPIONS [People's Choice]

9/4	LA-MONROE	AUBURN	17/NR	31-0	W	80,663
9/11	* at Mississippi State	Starkville, MS	19/NR	43-14	W	51,021

9/18	* LSU	AUBURN	14/5	10-9	W	87,451
9/25	THE CITADEL	AUBURN	9/NR	33-3	W	76,302
10/2	* at Tennessee	Knoxville, TN	8/10	34-10	W	107,828
10/9	LA TECH (HC)	AUBURN	6/NR	52-7	W	77,016
10/16	* ARKANSAS	AUBURN	4/NR	38-20	W	87,451
10/23	* KENTUCKY	AUBURN	3/NR	42-10	W	85,263
10/30	* at Ole Miss	Oxford, MS	3/NR	35-14	W	60,787
11/13	* GEORGIA	AUBURN	3/8	24-6	W	87,451
11/20	* at Alabama	Tuscaloosa	t2/NR	21-13	W	83,818
SEC CHAMPIONSHIP GAME						
12/4	Tennessee	Atlanta, GA	3/15	38-28	W	74,892
NOKIA SUGAR BOWL						
1/3	Virginia Tech	New Orleans, LA	3/9	16-13	W	77,349

2005

9-3, 7-1 SEC Tommy Tuberville

14th AP, 14th USA Today

SEC WESTERN DIVISION CO-CHAMPIONS

9/3	GEORGIA TECH	AUBURN	16/NR	14-23	L	87,451
9/10	* MISSISSIPPI STATE	AUBURN	NR/NR	28-0	W	81,921
9/17	BALL STATE	AUBURN	NR/NR	63-3	W	78,427
9/24	W. KENTUCKY (HC)	AUBURN	NR/NR	37-14	W	80,632
10/1	* SOUTH CAROLINA	AUBURN	NR/NR	48-7	W	87,451
10/15	* at Arkansas	Fayetteville, AR	21/NR	34-17	W	71,673
10/22	* at LSU (OT)	Baton Rouge, LA	16/7	17-20	L	92,664
10/29	* OLE MISS	AUBURN	19/NR	27-3	W	85,791
11/5	* at Kentucky	Lexington, KY	17/NR	49-27	W	60,519
11/12	* at Georgia	Athens, GA	15/9	31-30	W	92,746
11/19	* ALABAMA	AUBURN	11/8	28-18	W	87,451
	CAPITAL ONE BOWL					
1/2	Wisconsin	Orlando, FL	7/21	10-24	L	57,221

2006

11-2, 6-2 SEC Tommy Tuberville

9th AP, 8th USA Today

9/2	WASHINGTON STATE	AUBURN	4/NR	40-14	W	87,451
9/9	* at Mississippi State	AUBURN	4/NR	34-0	W	43,640
9/16	* LSU	AUBURN	3/6	7-3	W	87,451
9/23	BUFFALO	AUBURN	2/NR	38-7	W	84,921
9/28	* at South Carolina	AUBURN	2/NR	24-17	W	74,374
10/7	* ARKANSAS	Fayetteville, AR	2/NR	10-27	L	87,451
10/14	* FLORIDA	Baton Rouge, LA	11/2	27-17	W	87,451
10/21	TULANE (HC)	AUBURN	8/NR	38-13	W	79,837
10/28	* at Ole Miss	AUBURN	7/NR	23-17	W	55,211
11/4	ARKANSAS STATE	Lexington, KY	6/NR	27-0	W	78,493
11/11	* GEORGIA	Athens, GA	5/NR	15-37	L	87,451
11/18	* at Alabama	AUBURN	15/NR	22-15	W	92,138
AT&T COTTON BOWL CLASSIC						
1/1	Nebraska	Dallas, TX	10/22	17-14	W	66,777

Note: Middle column denotes Auburn/Opponent AP ranking at time of game \dots Attendance listed in far right column.



Miscellaneous Records

Auburn in the Final Polls

AP		2004 -	
1942 –		2005 -	
1953 –	-,	2006 -	
1954 -	13th	COACH	ES
1955 -	8th	1955 -	8th
1957 –	1st	1957 –	2nd
1958 -	4th	1958 -	4th
1960 -	13th	1959 –	19th
1963 -	5th	1960 -	14th
1968 -	16th	1963 -	6th
1969 -	20th	1969 -	15th
1970 -	10th	1970 -	9th
1971 -	12th	1971 -	5th
1972 -	5th	1972 -	7th
1974 -	8th	1974 -	6th
1979 -	16th	1982 -	14th
1982 -	14th	1983 -	3rd
1983 -	3rd	1984 -	14th
1984 -	14th	1986 -	8th
1986 -	6th	1987 -	7th
1987 -	7th	1988 -	7th
1988 -	8th	1989 -	6th
1989 -	6th	1990 -	19th
1990 -	19th	1995 -	21st
1993 -	4th	1996 -	25th
1994 -	9th	1997 –	11th
1995 -	22nd	2000 -	20th
1996 -	24th	2002 -	16th
1997 -	11th	2004 -	2nd
2000 -	18th	2005 -	14th
2002 -	14th	2006 -	8th

Auburn's Record In ...

Site	Record	Pct.
Alabama	445-179-19	.707
Arkansas	4-3	.571
Arizona	0-1	.000
California	0-2	.000
Cuba	0-0-1	.500
Washington D.C	0-1-1	.250
Florida	26-36	.419
Georgia	84-79-11	.514
Kansas	1-0	1.000
Kentucky	11-3	.786
Louisiana	16-26-7	.398
Massachusetts	0-2	.000
Michigan	1-0	1.000
Mississippi	25-8-1	.750
North Carolina		.500
Nebraska	0-1	.000
New Jersey	0-1	.000
New York	0-4	.000
Pennsylvania	1-1-1	.500
South Carolina		.711
Tennessee	14-20-3	.419
Texas	6-12-1	.342
Virginia		.833
Wisconsin		.500

AUBURN's Record ...

Site	Record	Pct.
Home	320-71-8	.812
Away	194-198-21	.495
Neutral	153-115-18	.566

AUBURN in Domes

Site	Record	Pct.
Astrodome	0-1	.000
Carrier Dome	0-1	.000
Georgia Dome	2-3	.400
Superdome	2-1-1	.625
TOTALS		.454

AUBURN on Artificial Turf

43-43-3 (.500) Last game: at Ole Miss (10/28/06)

The Last Time Auburn had an Overall Record of ...

0-1:	2005	5-0:	2006
0-2:	2003	5-1:	2006
0-3:	1950	5-2:	2005
0-4:	1950	5-3:	2003
0-5:	1950	5-4:	1991
0-6:	1950	5-5:	1999
0-7:	1950	5-6:	1999
0-8:	1950		
0-9:	1950	6-0:	2004
0-10:		6-1:	2006
	never	6-2:	2005
		6-3:	2003
1-0:	2006	6-4:	2003
1-1:	2005	6-5:	2003
1-2:	2003	6-6:	1973
1-3:	1998		
1-4:	1998	7-0:	2004
1-5:	1998	7-1:	2006
1-6:	1952	7-2:	2005
1-7:	1952	7-3:	2002
1-8:	1928	7-4:	2002
		7-5:	2003
2-0:	2006		
2-1:	2005	8-0:	2004
2-2:	2003	8-1:	2006
2-3:	1981	8-2:	2005
2-4:	1976	8-3:	1995
2-5:	1998	8-4:	2002
2-6:	1998	8-5:	2003
2-7:	1952		
2-8:	1952	9-0:	
		9-1:	2006
3-0:	2006	9-2:	2006
3-1:	2005	9-3:	2005
3-2:	2003	9-4:	2002
3-3:	1999		
3-4:	1999	10-0:	
3-5:	1999	10-1:	
3-6:	1998	10-2:	
3-7:	1998	10-3:	1997
3-8:	1998	11.0	2004
		l	2004
4-0:	2006		1983
4-1:	2005	11-2:	2006
4-2:	2003	12-0-	2004
4-3:	2002	12-0.	2007
4-4:	1991	13-0:	2004
4-5:	1999	Reflects	on-field res
4-6:			

The last time Auburn had an SEC record of ...

0-1:	1992	3-0:	2006
0-2:	1980	3-1:	2006
0-3:	1980	3-2:	2002
0-4:	1980	3-3:	1995
0-5:	1980	3-4:	1961
0-6:	1980		
0-7:	1952	4-0:	2004
0-8:	never	4-1:	2006
		4-2:	2003
1-0:	2006	4-3:	2003
1-1:	1999	4-4:	1996
1-2:	1999		
1-3:	1999	5-0:	2004
1-4:	1999	5-1:	2006
1-5:	1999	5-2:	2006
1-6:	1998	5-3:	2003
1-7:	1998		
		6-0:	2004
2-0:	2006	6-1:	2005
2-1:	2002	6-2:	2006
2-2:	2002		
2-3:	1992	7-0:	2004
2-4:	1991	7-1:	2005
2-5:	1999		
2-6:	1999	8-0:	2004

AUBURN's Longest Winning Streaks

W	TIME PERIODED
1. 209/2/93-11/5/94	Georgia (T, 23-23, 11/12/94)
2. 1711/10/56-10/11/5	at Georgia Tech (T, 7-7, 10/18/58)
3. 1511/22/03-1/3/05	Georgia Tech (L, 14-23, 9/3/05)
1510/4/13-11/14/14	Georgia [@Atlanta, Ga.] (T, 0-0, 11/21/14)
5. 1111/28/70-11/13/7	71 Alabama [@Birmingham] (L, 7-31, 11/27/71)
6. 10 9/24/83-1/1/84	Miami [@E. Rutherford, NJ] (L, 18-20, 8/28/84)
1011/26/31-11/19/3	2 South Carolina [@B'ham] (T, 20-20, 12/3/32)
8. 9 10/23/54-10/1/55	Kentucky [@Birmingham] (T, 14-14, 10/8/55)
9 11/1/19-10/23/20	Georgia [@Columbus, Ga.] (L, 0-7, 10/30/20)
10. 8 10/21/72-9/22/73	at Tennessee (L, 0-21, 9/29/73)
8 10/1/60-11/19/60	Alabama [@Birmingham] (L, 0-3, 11/26/60)

AUBURN's Longest Unbegten Streaks

	AUDUKII .	Longest Onbeaten Streams
	GTIME PERIOD	ENDED
1	. 24 11/10/56-11/29/58	at Tennessee (L, 0-3, 9/26/59)
2	. 23 10/4/13-11/6/15	Vanderbilt [@Birmingham] (L, 0-17, 11/13/13)
3	. 21 9/2/93-11/12/94	Alabama [@Birmingham] (L, 14-21, 11/19/94)
4	. 15 11/22/03-1/3/05	Georgia Tech (L, 14-23, 9/3/05)
5	5. 1311/26/31-9/29/33	at Georgia Tech (L, 6-16, 10/14/33)
6	5. 12 10/28/89-10/27/90	at Florida (L, 7-48, 11/3/90)
7	7. 1111/28/70-11/13/71	Alabama [@Birmingham] (L, 7-31, 11/27/71)
	1110/23/54-10/15/55	at Tulane (L, 13-27, 10/29/55)
9	. 10 11/29/86-10/31/87	Florida State (L, 6-34, 11/7/87)
	109/24/83-1/1/84	Miami [@E. Rutherford, NJ] (L, 18-20, 8/28/84)
11	. 9 11/9/35-10/24/36	at Santa Clara (L, 0-12, 10/30/36)
	911/1/19-10/23/20	Georgia [@Columbus, Ga.] (L, 0-7, 10/30/20)

AUBURN's Longest Losing Streaks

AUDUKN	a roudeat rostild attents
L TIME PERIOD	ENDED
1. 109/22/50-12/2/50	Vanderbilt (W, 24-14, 9/29/51)
2. 9 10/9/48-9/23/49	Florida [@Mobile, Ala.] (T, 14-14, 10/8/49)
3. 8 11/6/26-10/22/27	at Samford (T, 9-9, 10/29/27)
4. 6 11/10/51-10/4/52	Wofford (W, 54-7, 10/11/52)
610/18/47-11/22/47	USM [@Montgomery, Ala.] (W, 20-14, 9/24/48)
610/19/46-11/23/46	at Florida (W, 47-12, 11/30/46)
611/12/27-10/20/28	Samford (W, 25-6, 10/27/28)
8. 5 9/25/99-11/5/99	Central Florida (W, 28-10, 11/6/99)
510/18/52-11/15/52	Clemson (W, 3-0, 11/22/52)
510/6/34-11/3/34	at Georgia Tech (W, 18-6, 11, 10, 34)
511/2/29-9/26/30	Spring Hill (W, 13-0, 10/4/30)
510/26/06-11/29/06	Samford (W. 23-0, 10/5/07)

AUBURN's Longest Winless Streaks

AUDUKN	AUDUKN 5 Lungesi Williess Sileuks		
GTIME PERIOD	ENDED		
1. 1611/6/26-10/20/28	Samford (W, 25-6, 10/27/28)		
2. 1410/2/48-10/29/49	Mississippi State (W, 25-6, 11/5/49)		
3. 109/22/50-12/2/50	Vanderbilt (W, 24-14, 9/29/51)		
4. 6 11/1/75-9/18/76	Tennessee [@Birmingham] (W, 38-28, 9/25/76)		
611/10/51-10/4/52	Wofford (W, 54-7, 10/11/52)		
610/18/47-11/22/47	USM [@Montgomery, Ala.] (W, 20-14, 9/24/48)		
610/19/46-11/23/46	at Florida (W, 47-12, 11/30/46)		
8. 5 seven times			

AUBURN's Longest Streaks Without Being Shut Out

G	TIME PERIOD (Record)	G		TIME PERIOD (Record)
1. 149	10/4/80-11/14/92 (101-44-4)	6.	38	9/25/53-10/27/56 (26-10-2)
2. 58	12/2/67-9/22/73 (45-13)	7.	36	11/27/76-9/20/80 (22-13-1)
3. 50	9/6/03-current (41-9)	8.	24	11/10/56-11/29/58 (23-0-1)
4. 46	9/2/93-9/3/98 (36-9-1)	9.	23	12/19/73-11/29/75 (14-8-1)
5. 44	10/9/99-1/1/03 (27-17)		23	11/14/31-12/2/33 (16-6-1)
			23	10/5/12-11/14/14 (21-1-1)

*Last Auburn shutout was vs. Southern California (8/30/03) [0-23]



Yearly Records

PRE-SEC YEARS (1892-32)

YearOverall	Conference	Head Coach
1892 2-2		Dr. G. Petrie
1893 3-0-2		G.H. Harvey, D.M. Balliet
1894 1-3	SIAA	F.M. Hall
1895 2-1	SIAA	John Heisman
1896	SIAA	John Heisman
1897 2-0-1	SIAA	John Heisman
1898 2-1	SIAA	John Heisman
1899 3-1-1	SIAA	John Heisman
1900 4-0	SIAA	Billy Watkins
1901 2-2-1	SIAA	Billy Watkins
1902 2-4-1	SIAA	R.S. Kent, Mike Harvey
1903 4-3	SIAA	Billy Bates
1904 5-0	SIAA	Mike Donahue
1905 2-4	SIAA	Mike Donahue
1906 1-5-1	SIAA	Mike Donahue
1907 6-2-1	SIAA	W.S. Keinholz
1908 6-1	SIAA	Mike Donahue
1909 5-2	SIAA	Mike Donahue
1910 6-1	SIAA	Mike Donahue
1911 4-2-1	SIAA	Mike Donahue
1912 6-1-1	SIAA	Mike Donahue
1913 8-0	SIAA	Mike Donahue
1914 8-0-1	SIAA	Mike Donahue
1915 6-2	SIAA	Mike Donahue
1916 6-2	SIAA	Mike Donahue
1917 6-2-1	SIAA	Mike Donahue
1918 2-5	SIAA	Mike Donahue
1919 8-1	SIAA	Mike Donahue
1920	SIAA	Mike Donahue
1921 5-3	SC	Mike Donahue
1922 8-2	SC	Mike Donahue
1923 3-3-3	SC	Boozer Pitts
1924 4-4-1	SC	Boozer Pitts
1925 5-3-1	SC	Dave Morey
1926 5-4	SC	Dave Morey
1927	SC	Dave Morey
1927 0-4-2	SC	Boozer Pitts
1928 1-8	SC	George Bohler
1929 2-7	SC	George Bohler, John Floyd
1930 3-7	SC	Chet Wynne
1931 5-3-1	SC	Chet Wynne
1932 9-0-1	SC	Chet Wynne
SIAA Southam Intercall	ogiata Athlatic	•

SIAA - Southern Intercollegiate Athletic Association SC - Southern Conference

SEC YEARS (1933-06)

YearOverall	SEC	Finish	Head Coach
1933 5-5	2-2	t-6th	Chet Wynne
1934 2-8	1-6	10th	Jack Meagher
1935 8-2	5-2	4th	Jack Meagher
1936	4-1-1	3rd	Jack Meagher
1937 6-2-3	4-1-2	3rd	Jack Meagher
1938 4-5-1	3-3-1	t-7th	Jack Meagher
1939 5-5-1	3-3-1	t-5th	Jack Meagher
1940 6-4-1	3-2-1	5th	Jack Meagher
1941 4-5-1	0-4-1	11th	Jack Meagher
1942 6-4-1	3-3	7th	Jack Meagher
1943 NO TE	AM WORL	D WAR II	-
1944 4-4	0-4	t-10th	Carl Voyles

114 Years667-384-47	273-194-18	. 2110/ 11001	25 Coaches
2005	/-1 6-2		Tommy Tuberville
2004 13-0 2005 9-3	8-0 7-1	1st/1st W t-1st/West	Tommy Tuberville Tommy Tuberville
2003 8-5	5-3 8-0	3rd West	Tommy Tuberville
2002	5-3 5-3	t-1st West	Tommy Tuberville
2001	5-3	t-1st West	Tommy Tuberville
2000	6-2	1st West	Tommy Tuberville
1999 5-6	2-6	5th West	Tommy Tuberville
1998 3-8	1-7	6th West	Bowden/Bill Oliver
199710-3	6-2	t-1st West	Terry Bowden
1996 8-4	4-4	3rd West	Terry Bowden
1995 8-4	5-3	2nd West	Terry Bowden
1994 9-1-1	6-1-1	NA	Terry Bowden
199311-0	8-0	NA	Terry Bowden
1992 5-5-1	2-5-1	5th West	Pat Dye
1991 5-6	2-5	8th	Pat Dye
1990 8-3-1	4-2-1	4th	Pat Dye
1989 10-2	6-1	t-1st	Pat Dye
1988 10-2	6-1	t-1st	Pat Dye
1987 9-1-2	5-0-1	1st	Pat Dye
1986 10-2	4-2	t-2nd	Pat Dye
1985 8-4	3-3	5th	Pat Dye
1984	4-2	t-3rd	Pat Dye
1983	6-0	1st	Pat Dye
1982	4-2	t-oui t-3rd	Pat Dye
1981 5-6	2-4	t-9th t-6th	Pat Dye
1980 5-6	0-6	t-9th	Doug Barfield Doug Barfield
1979 8-3	3-2-1 4-2	t-3rd	Doug Barfield
1978 6-4-1	3-2-1	3rd	Doug Barfield Doug Barfield
1977 6-5	5-3 5-1	3rd	Doug Barfield
1976 4-0-1	3-3	t-6th	Doug Barfield
1974	4-2 2-4	t-2na t-6th	Ralph Jordan Ralph Jordan
197410-2	2-5 4-2	t-8th t-2nd	Ralph Jordan
1972	6-1 2-5	2na t-8th	Ralph Jordan
1971	5-1 6-1	t-2na 2nd	
1970	5-2 5-1	t-2nd t-2nd	Ralph Jordan
1970	5-2 5-2	t-2nd	Ralph Jordan
1969 8-3	5-2	3rd	Ralph Jordan
1968	4-2	t-3rd	Ralph Jordan
1967 6-4	3-3	7th	Ralph Jordan
1966 4-6	1-5	8th	Ralph Jordan
1965 5-5-1	4-1-1	2nd	Ralph Jordan
1964 6-4	3-3	6th	Ralph Jordan
1963 9-2	6-1	2nd	Ralph Jordan
1962 6-3-1	4-3	6th	Ralph Jordan
1961 6-4	3-4	7th	Ralph Jordan
1960 8-2	5-2	4th	Ralph Jordan
1959	4-3	t-5th	Ralph Jordan
1958	6-0-1	2nd	Ralph Jordan
195710-0	7-0	1st	Ralph Jordan
1956	4-3	5th	Ralph Jordan
1955 8-2-1	5-1-1	2nd	Ralph Jordan
1954 8-3	3-3	t-6th	Ralph Jordan
1953	4-2-1	t-5th	Ralph Jordan
1952 2-8	0-7	12th	Ralph Jordan
1951 5-5	3-4	6th	Ralph Jordan
19500-10	0-7	12th	Earl Brown
1949 2-4-3	2-4-2	8th	Earl Brown
1948 1-8-1	0-7	12th	Earl Brown
1947 2-7	1-5	11th	Carl Voyles
1946 4-6	1-5	10th	Carl Voyles
1945 5-5	2-3	t-7th	Carl Voyles

Records vs. All Opponents

Opponent Won	Lost	Tied	First Last Game		Game
Akron1	0	0		1988	
Alabama32	38	1	1893		2006
UAB1	0	0		1996	
Arizona	1	0	1968		1977
Arkansas9	6	1	1984		2006
Arkansas State	0	0		2006	
Appalachian State	0	0		1999	
Army1	2	0	1922		1996
Ball State2	0	0	2001		2005
Baylor	2	1	1954		1976
Birmingham-Southern13	3	0	1920		1939
Boston College1	2	0	1939		1982
Buffalo1	0	0		2006	
Cal State-Fullerton	0	0		1990	
Camp Gordon	1	0	1918		1919
Camp Greenleaf0	1	0		1918	
Camp Sheridan	1	0	1917		1918
Carlisle Indians	0	0		1914	
Central Florida3	0	0	1997		1999
Centre1	2	0	1921		1923
Citadel1	0	0		2004	
Clemson	11	2	1899		1998
Cincinnati2	0	0	1984		1986
Colorado1	0	0		1972	
Davidson	2	0	1905		1917
Detroit	0	0		1936	
Duke	3	0	1892	1,00	1980
East Carolina	0	0	1985		1994
East Tennessee State	0	0		1994	1,,,1
Erskine	0	0		1932	
Diskine	Ü	Ü		1752	
Florida41	38	2	1912		2006
Florida State	4	1	1954		1990
Fort Benning5	0	0	1921		1944
Fresno State	0	0		1996	
Furman	0	0	1946		1956
Georgetown	0	1		1942	
George Washington0	1	0		1933	
Georgia53	49	8	1892		2006
Georgia Navy P-F 0	1	0		1942	
Georgia Southern1	0	0		1991	
Georgia Tech	41	4	1892		2004
Gordon	0	0	1906		1909
Hardin-Simmons1	0	0		1959	
Houston5	1	0	1956		1973
Idaho1	0	0		1999	
Indiana	0	0		1990	
Kansas2	0	0	1987		1988
Kansas State2	0	0	1978		1979
Kentucky24	5	1	1934		2005
Louisiana College	0	0		1951	
Louisiana-Lafayette4	0	0	1945		1992
Louisiana-Monroe	0	0	1994		2004
LSU19	21	1	1901		2006
Louisiana Tech10	0	1	1941		2004
Louisville1	0	0		1974	
Loyola	0	0		1936	
Manhattan0	1	0		1939	
Marion	0	0	1914		1922
Maryland	1	0	1952		1983
Maryville	0	1	1906		1907
Marquette0	1	0		1926	
Maxwell Field0	1	0		1945	

			First		Last
Opponent Won	Lost	Tied	Game		Game
Memphis 0	2	0	1975		1976
Mercer11	0	0	1896		1922
Miami (Fla.)	4	0	1944		1984
Michigan1	1	0	1984		2001
. =	0	0	1704	1937	2001
Michigan State			1020	1937	2006
Mississippi	8	0	1928		2006
Mississippi State56	22	2	1905		2006
Missouri	1	0		1973	
Montgomery	0	0	1899		1903
Nashville	1	0	1897		1901
Nebraska0	3	0	1964		1982
New Mexico State1	0	0		1993	
North Alabama A.C1	0	0		1914	
North Carolina2	4	0	1892		2001
North Carolina State1	1	0	1977		1979
North Texas	0	0		1981	
Northern Illinois1	0	0		2000	
Oglethorpe4	0	0	1918		1935
Ohio State1	0	1	1917		1990
	1	0	1717	1972	1770
Oklahoma0					
Oregon State1	0	0		1973	
D 10					
Pacific1	0	0		1989	
Penn State1	1	0	1996		2002
Presbyterian1	0	0		1944	
Rice	2	0	1937		1938
Richmond1	0	0		1980	
Rutgers	0	0		1982	
3					
Saint Louis	0	0		1946	
Samford (Howard)	0	1	1903		1993
Santa Clara0	1	0	1,00	1936	1,,,0
Sewanee	6	2	1893	1750	1931
South Carolina	1	1	1930		2006
			1930	1050	2000
Southeastern Louisiana 0	1	0	1007	1950	2002
Southern California	2	0	1987		2003
SMU0	3	0	1940		1968
Southern Mississippi16	5	0	1946		1993
Spring Hill5	0	0	1919		1931
Stetson	1	0	1927		1953
Syracuse1	1	1	1988		2002
Tennessee	21	3	1900		2004
UT-Chattanooga 20	0	0	1926		1995
Texas	5	0	1910		1991
Texas A&M0	2	0	1911		1986
TCU3	0	0	1966		1981
Texas Tech 0	1	0	1,00	1954	1,01
Tulane14	17	6	1902	1754	2006
Tutane	17	U	1702		2000
Vandankilt 10	10	1	1002		2002
Vanderbilt19	19	1	1893		2003
Villanova4	1	2	1936		1942
Virginia1	1	0	1997		1998
Virginia Tech	1	1	1924		2004
Wake Forest6	2	0	1958		1982
Washington State1	0	0		2006	
Washington & Lee1	0	0		1920	
Western Carolina2	0	0	1986		2002
Western Kentucky2	0	0	2003		2005
Western Michigan1	0	0		1995	
Wisconsin1	1	1	1931		2005
Wofford3	1	0	1930		1952
Wyoming	0	0	-200	2000	
,	Ü	Ü			
bold indicates a 2007 opponent					
one marcates a 2007 oppositiff					



All-Time Results vs. 2007 Opponents

ALABAMA (UA leads, 38-32-1)

		leaas, 30-32-1)	Data
Year 1893:	Score AU, 32-22	Site at Birmingham, AL	Date Feb. 22
1073.	AU, 40-16	at Montgomery, AL	Nov. 30
1894:	UA, 18-0	at Montgomery, AL	Nov. 29
1895:	AU, 48-0	at Tuscaloosa	Nov. 23
1900:	AU, 53-5	at Montgomery, AL	Nov. 17
1901:	AU, 17-0	at Tuscaloosa	Nov. 15
1902:	AU, 23-0	at Birmingham, AL	Oct. 18
1903:	UA, 18-6	at Montgomery, AL	Oct. 23
1904:	AU, 29-5	at Birmingham, AL	Nov. 12
1905:	UA, 30-0	at Birmingham, AL	Nov. 18
1906:	UA, 10-0	at Birmingham, AL	Nov. 17
1907:	Tie, 6-6	at Birmingham, AL	Nov. 16
1948: 1949:	UA, 55-0 AU, 14-13	at Birmingham, AL	Dec. 4 Dec. 3
1950:	UA, 34-0	at Birmingham, AL at Birmingham, AL	Dec. 3
1951:	UA, 25-7	at Birmingham, AL	Dec. 2
1952:	UA, 21-0	at Birmingham, AL	Nov. 29
1953:	UA, 10-7	at Birmingham, AL	Nov. 28
1954:	AU, 28-0	at Birmingham, AL	Nov. 27
1955:	AU, 26-0	at Birmingham, AL	Nov. 26
1956:	AU, 34-7	at Birmingham, AL	Dec. 1
1957:	AU, 40-0	at Birmingham, AL	Nov. 30
1958:	AU, 14-8	at Birmingham, AL	Nov. 29
1959: 1960:	UA, 10-0 UA, 3-0	at Birmingham, AL at Birmingham, AL	Nov. 28 Nov. 26
1961:	UA, 34-0	at Birmingham, AL	Dec. 2
1962:	UA, 38-0	at Birmingham, AL	Dec. 1
1963:	AU, 10-8	at Birmingham, AL	Nov. 30
1964:	UA, 21-14	at Birmingham, AL	Nov. 26
1965:	UA, 30-3	at Birmingham, AL	Nov. 27
1966:	UA, 31-0	at Birmingham, AL	Dec. 3
1967:	UA, 7-3	at Birmingham, AL	Dec. 2
1968: 1969:	UA, 24-16 AU, 49-26	at Birmingham, AL at Birmingham, AL	Nov. 30 Nov. 29
1970:	AU, 33-28	at Birmingham, AL	Nov. 28
1971:	UA, 31-7	at Birmingham, AL	Nov. 27
1972:	AU, 17-16	at Birmingham, AL	Dec. 2
1973:	UA, 35-0	at Birmingham, AL	Dec. 1
1974:	UA, 17-13	at Birmingham, AL	Nov. 29
1975:	UA, 28-0	at Birmingham, AL	Nov. 29
1976: 1977:	UA, 38-7 UA, 48-21	at Birmingham, AL at Birmingham, AL	Nov. 27 Nov. 26
1978:	UA, 34-16	at Birmingham, AL	Dec. 2
1979:	UA, 25-18	at Birmingham, AL	Dec. 1
1980:	UA, 34-18	at Birmingham, AL	Nov. 29
1981:	UA, 28-17	at Birmingham, AL	Nov. 28
1982:	AU, 23-22	at Birmingham, AL	Nov. 27
1983:	AU, 23-20	at Birmingham, AL	Dec. 3
1984:	UA, 17-15	at Birmingham, AL	Dec. 1
1985: 1986:	UA, 25-23 AU, 21-17	at Birmingham, AL at Birmingham, AL	Nov. 30 Nov. 29
1987:	AU, 10-0	at Birmingham, AL	Nov. 27
1988:	AU, 15-10	at Birmingham, AL	Nov. 25
1989:	AU, 30-20	at Auburn	Dec. 2
1990:	UA, 16-7	at Birmingham, AL	Dec. 1
1991:	UA, 13-6	at Birmingham, AL	Nov. 30
1992:	UA, 17-0	at Birmingham, AL	Nov. 26
1993: 1994:	AU, 22-14 UA, 21-14	at Auburn at Birmingham, AL	Nov. 20 Nov. 19
1994:	AU, 31-27	at Auburn	Nov. 19 Nov. 18
1996:	UA, 24-23	at Birmingham, AL	Nov. 23
1997:	AU, 18-17	at Auburn	Nov. 22
1998:	UA, 31-17	at Birmingham	Nov. 21
1999:	UA, 28-17	at Auburn	Nov. 20
2000:	AU, 9-0	at Tuscaloosa	Nov. 18
2001: 2002:	UA, 31-7 AU, 17-7	at Auburn at Tuscaloosa	Nov. 17 Nov. 23
2002:	AU, 28-23	at Auburn	Nov. 23 Nov. 22
2004:	AU, 21-13	at Tuscaloosa	Nov. 20
2005:	AU, 28-18	at Auburn	Nov. 19
2006:	AU, 22-15	at Tuscaloosa	Nov. 18

at Auburn: AU leads, 6-2	
at Tuscaloosa: AU leads, 6-0	
at Neutral Sites: UA leads, 30-19-1 (6-1*)	
at Birmingham, AL: UA leads, 28-17-1 (6-1*)	
at Montgomery, AL: Tied, 2-2	
*Birmingham games were not counted as a neutral site after 1988	whe
ticket allocation changed.	

ARKANSAS (AU leads, 9-6-1)

Year	Score	Site	Date
1984:	AU, 21-15	at Memphis, TN	Dec. 27
		[Liberty]	
1992:	Tie, 24-24	at Auburn	Oct. 31
1993:	AU, 31-21	at Fayetteville	Oct. 30
1994:	AU, 31-14	at Auburn	Oct. 29
1995:	UA, 30-28	at Little Rock, AR	Oct. 28
1996:	AU, 28-7	at Auburn	Nov. 2
1997:	AU, 26-21	at Fayetteville	Oct. 25
1998:	UA 24-21	at Auburn	Oct. 31
1999:	UA, 34-10	at Fayetteville	Oct. 30
2000:	AU, 21-19	at Auburn	Oct. 28
2001:	UA, 42-17	at Fayetteville	Oct. 27
2002:	UA, 38-17	at Auburn	Oct. 12
2003:	AU, 10-3	at Fayetteville	Oct. 11
2004:	AU, 38-20	at Auburn	Oct. 16
2005:	AU, 34-17	at Fayetteville	Oct. 15
2006:	UA, 27-10	at Auburn	Oct. 7
at Aub	urn: AU leads,	4-2-1	
at Fay	etteville, AU le	uds, 4-3	
at Neu	tral Sites: Tied	, 1-1	
		: UA leads, 1-0	
at	Memphis, TN:	AU leads, 1-0	

FLORIDA (AU leads, 41-38-2)

Year	Score	Site	Date
1912:	AU, 27-13	at Auburn	Oct. 12
1913:	AU, 55-0	at Auburn	Oct. 11
1914:	AU, 20-0	at Jacksonville, FL	Oct. 3
1915:	AU, 7-0	at Auburn	Oct. 9
1916:	AU, 20-0	at Jacksonville, FL	Nov. 11
1917:	AU, 68-0	at Auburn	Nov. 3
1927:	UF, 33-6	at Auburn	Oct. 8
1928:	UF, 27-0	at Gainesville	Oct. 13
1929:	UF, 19-0	at Montgomery, AL	Oct. 11
1930:	UF, 7-0	at Tampa, FL	Oct. 11
1931:	UF, 13-12	at Jacksonville, FL	Oct. 24
1932:	AU, 21-6	at Montgomery, AL	Nov. 12
1933:	UF, 14-7	at Gainesville	Nov. 25
1934:	UF, 14-7	at Montgomery, AL	Nov. 17
1935:	AU, 27-6	at Miami, FL	Nov. 30
1936:	AU, 13-0	at Montgomery, AL	Nov. 28
1937:	AU, 14-0	at Jacksonville, FL	Nov. 27
1938:	UF, 9-7	at Jacksonville, FL	Nov. 26
1939:	Tie, 7-7	at Auburn	Nov. 30
1940:	AU, 20-7	at Columbus, GA	Nov. 30
1942:	UF, 6-0	at Gainesville	Oct. 10
1945:	AU, 19-0	at Auburn	Nov. 3
1946:	AU, 47-12	at Gainesville	Nov. 30
1947:	AU, 20-14	at Montgomery, AL	Oct. 11
1948:	UF, 16-9	at Tampa, FL	Oct. 9
1949:	Tie, 14-14	at Mobile, AL	Oct. 8
1950:	UF, 27-7	at Gainesville	Oct. 14
1951:	AU, 14-13	at Auburn	Oct. 13
1952:	UF, 31-21	at Gainesville	Nov. 1
1953:	AU, 16-7	at Auburn	Oct. 31
1954:	UF, 19-13	at Gainesville	Oct. 2
1955:	AU, 13-0	at Auburn	Oct. 1
1956:	UF, 20-0	at Gainesville	Nov. 3
1957:	AU, 13-0	at Auburn	Nov. 2
1958:	AU, 6-5	at Gainesville	Nov. 1
1959:	AU, 6-0	at Auburn	Oct. 31

1960:	AU, 10-7	at Gainesville	Oct. 29				
1961:	AU, 32-15	at Auburn	Nov. 25				
1962:	UF, 22-3	at Gainesville	Nov. 3				
1963:	AU, 19-0	at Auburn	Nov. 2				
1964:	UF, 14-0	at Gainesville	Oct. 31				
1965:	AU, 28-17	at Auburn	Oct. 30				
1966:	UF, 30-27	at Gainesville	Oct. 29				
1967:	AU, 26-21	at Auburn	Nov. 4				
1968:	AU, 24-13	at Gainesville	Nov. 2				
1969:	AU, 38-12	at Auburn	Nov. 1				
1970:	AU, 63-14	at Gainesville	Oct. 31				
1971:	AU, 40-7	at Auburn	Oct. 30				
1972:	AU, 26-20	at Gainesville	Nov. 4				
1973:	UF, 12-8	at Auburn	Nov. 3				
1974:	UF, 25-14	at Gainesville	Nov. 2				
1975:	UF, 31-14	at Auburn	Nov. 1				
1976:	UF, 24-19	at Gainesville	Oct. 30				
1977:	AU, 29-14	at Auburn	Oct. 29				
1978:	UF, 31-7	at Gainesville	Nov. 4				
1979:	AU, 19-13	at Auburn	Nov. 3				
1980:	UF, 21-10	at Gainesville	Nov. 1				
1981:	AU, 14-12	at Auburn	Oct. 31				
1982:	UF, 19-17	at Gainesville	Oct. 30				
1983:	AU, 28-21	at Auburn	Oct. 29				
1984:	UF, 24-3	at Gainesville	Nov. 3				
1985:	UF, 14-10	at Auburn	Nov. 2				
1986:	UF, 18-17	at Gainesville	Nov. 1				
1987:	AU, 29-6	at Auburn	Oct. 31				
1988:	AU, 16-0	at Gainesville	Nov. 5				
1989:	AU, 10-7	at Auburn	Nov. 4				
1990:	UF, 48-7	at Gainesville	Nov. 3				
1991:	UF, 31-10	at Auburn at Gainesville	Nov. 2				
1992: 1993:	UF, 24-9 AU, 38-35	at Auburn	Oct. 17 Oct. 16				
1993:	AU, 36-33	at Auburn at Gainesville	Oct. 15				
1995:	UF, 49-38	at Auburn	Oct. 13				
1996:	UF, 51-10	at Gainesville	Oct. 19				
1997:	UF, 24-10	at Auburn	Oct. 18				
1998:	UF, 24-3	at Gainesville	Oct. 17				
1999:	UF, 32-14	at Auburn	Oct. 16				
2000:	UF, 38-7	at Gainesville	Oct. 14				
2000:	UF, 28-6	at Atlanta, GA	Dec. 2				
	,	[SEC Championship]					
2001:	AU, 23-20	at Auburn	Oct. 13				
2002:		Γ) at Gainesville	Oct. 19				
2006:	AU, 27-17	at Auburn	Oct. 14				
at Aubu	rn: AU leads, 25-						
at Gainesville: UF leads, 23-8							
at Neutral Sites: AU leads, 8-7-1							
at Atlanta, GA: UF leads, 1-0							
at Columbus, GA: AU leads, 1-0							
at Jacksonville, FL: AU leads, 3-2							
at	at Miami, FL: AU leads, 1-0						
	Mobile, AL: Tied,						
	Montgomery, AL:						
at	Tampa, FL: UF le	ads, 2-0					

GEORGIA (AU leads, 53-49-8)

Year	Score	Site	Date
1892:	AU, 10-0	at Atlanta, GA	Feb. 20
1894:	UGA, 10-8	at Atlanta, GA	Nov. 24
1895:	AU, 16-6	at Atlanta, GA	Nov. 28
1896:	UGA, 12-6	at Atlanta, GA	Nov. 26
1898:	AU, 18-17	at Atlanta, GA	Nov. 24
1899:	Tie, 0-0	at Atlanta, GA	Nov. 18
1900:	AU, 44-0	at Atlanta, GA	Nov. 30
1901:	Tie, 0-0	at Atlanta, GA	Nov. 27
1902:	UGA, 12-5	at Atlanta, GA	Nov. 27
1903:	UGA, 13-22	at Atlanta, GA	Nov. 26
1904:	AU, 17-6	at Macon, GA	Nov. 24
1905:	AU, 20-0	at Macon, GA	Nov. 30
1906:	UGA, 4-0	at Macon, GA	Nov. 29

1907:	UGA, 6-0	at Macon, GA	Nov. 28
1908:	AU, 23-0	at Montgomery, AL	Nov. 27
1909:	AU, 17-5	at Montgomery, AL	Nov. 25
		0 ,	
1910:	AU, 26-0	at Savannah, GA	Nov. 24
1911:	Tie, 0-0	at Savannah, GA	Nov. 29
1912:	UGA, 12-6	at Athens	Nov. 28
1913:	AU, 21-7	at Atlanta, GA	Nov. 22
1914:	Tie, 0-0	at Atlanta, GA	Nov. 21
1915:	AU, 12-0	at Athens	Oct. 30
1916:	AU, 3-0	at Columbus, GA	Nov. 4
1919:	AU, 7-0	at Columbus, GA	Nov. 1
1920:	UGA, 7-0	at Columbus, GA	Oct. 30
1921:	UGA, 7-0	at Columbus, GA	Oct. 29
1922:	AU, 7-3	at Columbus, GA	Nov. 4
1923:	UGA, 7-0	at Columbus, GA	Nov. 3
1924:	UGA, 6-0	at Columbus, GA	Nov. 15
1925:	UGA, 34-0	at Columbus, GA	Nov. 7
1926:	UGA, 16-6	at Columbus, GA	Nov. 6
1927:	UGA, 33-3	at Columbus, GA	Oct. 8
1928:	UGA, 13-0	at Columbus, GA	Nov. 3
1929:	UGA, 24-0	at Athens	Nov. 15
1930:		at Columbus, GA	
	UGA, 39-7		Nov. 25
1931:	UGA, 12-6	at Columbus, GA	Nov. 21
1932:	AU, 14-7	at Columbus, GA	Nov. 19
1933:	AU, 14-6	at Columbus, GA	Nov. 18
1934:	UGA, 18-0	at Columbus, GA	Nov. 24
1935:	AU, 19-7	at Columbus, GA	Nov. 23
			Oct. 24
1936:	AU, 20-13	at Columbus, GA	
1937:	Tie, 0-0	at Columbus, GA	Nov. 20
1938:	AU, 23-14	at Columbus, GA	Nov. 19
1939:	AU, 7-0	at Columbus, GA	Nov. 25
1940:	UGA, 14-13	at Columbus, GA	Nov. 2
1941:	UGA, 7-0	at Columbus, GA	Nov. 1
		at Columbus, GA	Nov. 21
1942:	AU, 27-13		
1944:	UGA, 49-13	at Columbus, GA	Nov. 18
1945:	UGA, 35-0	at Columbus, GA	Nov. 17
1946:	UGA, 41-0	at Columbus, GA	Nov. 16
1947:	UGA, 28-6	at Columbus, GA	Nov. 15
1948:	UGA, 42-14	at Columbus, GA	Nov. 13
1949:	Tie, 20-20	at Columbus, GA	Nov. 12
1950:	UGA, 12-10	at Columbus, GA	Nov. 12
1951:	UGA, 46-14	at Columbus, GA	Nov. 17
1952:	UGA, 13-7	at Columbus, GA	Nov. 15
1953:	AU, 39-18	at Columbus, GA	Nov. 14
1954:	AU, 35-0	at Columbus, GA	Nov. 13
1955:	AU, 16-13	at Columbus, GA	Nov. 12
1956:	AU, 20-0	at Columbus, GA	Nov. 17
1957:	AU, 6-0	at Columbus, GA	Nov. 16
1958:	AU, 21-6	at Columbus, GA	Nov. 15
1959:	UGA, 14-13	at Athens	Nov. 14
1960:	AU, 9-6	at Auburn	Nov. 12
1961:	AU, 10-7	at Athens	Nov. 18
1962:	UGA, 30-21	at Auburn	Nov. 17
	AU, 14-0	at Athens	Nov. 16
1963:			
1964:	AU, 14-7	at Auburn	Nov. 14
1965:	AU, 21-19	at Athens	Nov. 13
1966:	UGA, 21-13	at Auburn	Nov. 12
1967:	UGA, 17-0	at Athens	Nov. 18
1968:	UGA, 17-3	at Auburn	Nov. 16
1969:	AU, 16-3	at Athens	Nov. 15
1970:	UGA, 31-17	at Auburn	Nov. 14
1971:	AU, 35-20	at Athens	Nov. 13
1972:	AU, 27-10	at Auburn	Nov. 18
1973:	UGA, 28-14	at Athens	Nov. 17
1974:	AU, 17-13	at Auburn	Nov. 16
1975:	UGA, 28-13	at Athens	Nov. 15
1976:	UGA, 28-0	at Auburn	Nov. 13
1977:	AU, 33-14	at Athens	Nov. 12
1978:	Tie, 22-22	at Auburn	Nov. 18
1979:	AU, 33-13	at Athens	Nov. 17
1980:	UGA, 31-21	at Auburn	Nov. 15
1981-	UGA, 24-13	at Athens	Nov 14

Nov. 13

1981: UGA, 24-13 at Athens 1982: UGA, 19-14 at Auburn

All-Time Results vs. 2007 Opponents

1983:	AU, 13-7	at Athens	Nov. 12					
1984:	AU, 21-12	at Auburn	Nov. 17					
1985:	AU, 24-10	at Athens	Nov. 16					
1986:	UGA, 20-16	at Auburn	Nov. 15					
1987:	AU, 27-11	at Athens	Nov. 14					
1988:	AU, 20-10	at Auburn	Nov. 12					
1989:	AU, 20-3	at Athens	Nov. 18					
1990:	AU, 33-10	at Auburn	Nov. 17					
1991:	UGA, 37-27	at Athens	Nov. 16					
1992:	UGA, 14-10	at Auburn	Nov. 14					
1993:	AU, 42-28	at Athens	Nov. 13					
1994:	Tie, 23-23	at Auburn	Nov. 12					
1995:	AU, 37-31	at Athens	Nov. 11					
1996:	UGA, 56-49	at Auburn [4OT]	Nov. 16					
1997:	AU, 45-34	at Athens	Nov. 15					
1998:	UGA, 28-17	at Auburn	Nov. 14					
1999:	AU, 38-21	at Athens	Nov. 13					
2000:	AU, 29-26	at Auburn [OT]	Nov. 11					
2001:	AU, 24-17	at Athens	Nov. 10					
2002:	UGA, 24-21	at Auburn	Nov. 16					
2003:	UGA, 26-7	at Athens	Nov. 15					
2004:	AU, 24-6	at Auburn	Nov. 13					
2005:	AU, 31-30	at Athens	Nov. 12					
2006:	UGA, 37-15	at Auburn	Nov. 11					
at Aub	urn: UGA leads,	13-9-2						
at Athe	ens: AU leads, 1	8-9						
at Neu	tral Sites: UGA	leads, 27-26-6						
at	at Atlanta, GA: AU leads, 5-4-3							
at Columbus, GA: UGA leads, 21-16-2								
at	Macon, GA: Tie	d, 2-2						
at	Montgomery, A	L: AU leads, 2-0						
at	at Savannah, GA: AU leads, 1-0-1							
	ui Juruillui, eni ne iouas, i e i							

KANSAS STATE (AU leads, 2-0)

Year	Score	Site	Date
1978:	AU, 45-32	at Manhattan	Sept. 16
1979:	AU, 26-18	at Auburn	Sept. 15
at Aub	urn: AU leads,	1-0	•
at Mai	ıhattan: AU led	ıds, 1-0	

Date

Year Score

1905: AU, 18-0

1910: AU, 6-0

1911: AU, 11-5

1912: AU, 7-0

1913: AU, 34-0

Site

at Columbus, MS

at Birmingham, AL

at Birmingham, AL

at Birmingham, AL Oct. 28

at Auburn

LSU (LSU leads, 21-19-1)

Year Score

icui	JUIC	JIIC	Duic
1901:	AU, 28-0	at Baton Rouge	Nov. 20
1902:	LSU, 5-0	at Baton Rouge	Oct. 27
1903:	AU, 12-0	at Auburn	Nov. 11
1908:	LSU, 10-2	at Auburn	Oct. 31
1912:	AU, 7-0	at Mobile, AL	Nov. 9
1913:	AU, 7-0	at Mobile, AL	Nov. 1
1924:	AU, 3-0	at Birmingham, AL	Oct. 25
1926:	LSU, 10-0	at Montgomery, AL	Oct. 16
1927:	LSU, 9-0	at Montgomery, AL	Oct. 15
1934:	LSU, 20-6	at Baton Rouge	Oct. 13
1935:	LSU, 6-0	at Baton Rouge	Nov. 2
1936:	LSU, 19-6	at Birmingham, AL	Nov. 14
1937:	LSU, 9-7	at Baton Rouge	Nov. 13
1938:	AU, 28-6	at Birmingham, AL	Nov. 12
1939:	AU, 21-7	at Baton Rouge	Nov. 18
1940:	LSU, 21-13	at Birmingham, AL	Nov. 16
1941:	Tie, 7-7	at Baton Rouge	Nov. 15
1942:	AU, 25-7	at Birmingham, AL	Nov. 14
1969:	LSU, 21-20	at Baton Rouge	Oct. 25
1970:	LSU, 17-9	at Auburn	Oct. 24
1972:	LSU, 35-7	at Baton Rouge	Oct. 14
1973:	LSU, 20-6	at Auburn	Oct. 13
1980:	LSU, 21-17	at Baton Rouge	Oct. 11
1981:	AU, 19-7	at Auburn	Oct. 10
1988:	LSU, 7-6	at Baton Rouge	Oct. 8
1989:	AU, 10-6	at Auburn	Oct. 14
1992:	AU, 30-28	at Auburn	Sept. 19
1993:	AU, 34-10	at Baton Rouge	Sept. 18
1994:	AU, 30-26	at Auburn	Sept. 17

1995:	LSU, 12-6	at Baton Rouge	Sept. 16	1914:	AU, 19-0	at Birmingham, AL
1996:	LSU, 19-15	at Auburn	Sept. 21	1915:	AU, 26-0	at Birmingham, AL
1997:	AU, 31-28	at Baton Rouge	Sept. 20	1916:	AU, 7-3	at Birmingham, AL
1998:	LSU, 31-19	at Auburn	Sept. 19	1917:	AU, 13-6	at Birmingham, AL
1999:	AU, 41-7	at Baton Rouge	Sept. 18	1919:	AU, 7-0	at Birmingham, AL
2000:	AU, 34-17	at Auburn	Sept. 16	1927:	MSU, 7-0	at Birmingham, AL
2001:	LSU, 27-15	at Baton Rouge	Dec. 1	1928:	MSU, 13-0	at Birmingham, AL
2002:	AU, 31-7	at Auburn	Oct. 26	1930:	MSU, 7-6	at Birmingham, AL
2003:	LSU, 31-7	at Baton Rouge	Oct. 25	1937:	AU, 33-7	at Birmingham, AL
2004:	AU, 10-9	at Auburn	Sept. 18	1938:	AU, 20-6	at Montgomery, AL
2005:	LSU, 20-17	at Baton Rouge [OT]	Oct. 22	1939:	AU, 7-0	at Birmingham, AL
2006:	AU, 7-3	at Auburn	Sept. 16	1940:	Tie, 7-7	at Birmingham, AL
at Aub	orn: AU leads, 9	9-5		1941:	MSU, 14-7	at Birmingham, AL
at Bat	on Rouge: LSU l	eads, 12-5-1		1942:	MSU, 6-0	at Birmingham, AL
at Neu	ıtral Sites: AU le	eads, 5-4		1944:	MSU, 26-21	at Birmingham, AL
at Birmingham, AL: AU leads, 3-2					MSU, 20-0	at Birmingham, AL
at Mobile, AL: AU leads, 2-0					MSU, 33-0	at Birmingham, AL
at Montgomery, AL: LSU leads, 2-0			1947:	MSU, 14-0	at Birmingham, AL	
				1948:	MSU, 20-0	at Birmingham, AL
				1949-	AU. 25-6	at Auburn

OLE MISS (AU leads, 23-8)

OLE	MI33 (AU	ieuus, 23-0)		1950:	MSU, 27-0	at Starkville	NOV. 4
Year	Score	Site	Date	1952:	MSU, 49-34	at Auburn	Nov. 8
1928:	UM, 19-0	at Birmingham, AL	Oct. 20	1953:	Tie, 21-21	at Starkville	Oct. 10
1932:	AU, 14-7	at Montgomery, AL	Oct. 29	1955:	AU, 27-26	at Auburn	Nov. 5
1949:	UM, 40-7	at Montgomery, AL	Sept. 23	1956:	AU, 27-20	at Auburn	Nov. 10
1951:	UM, 39-14	at Mobile, AL	Nov. 10	1957:	AU, 15-7	at Birmingham, AL	Nov. 9
1952:	UM, 20-7	at Memphis, TN	Oct. 4	1958:	AU, 33-14	at Auburn	Nov. 8
1953:	AU, 13-0	at Auburn	Oct. 3	1959:	AU, 31-0	at Birmingham, AL	Nov. 7
1965:	UM, 13-7	at Memphis, TN	Dec. 18	1960:	AU, 27-12	at Auburn	Nov. 5
		[Liberty]		1961:	MSU, 11-10	at Birmingham, AL	Nov. 11
1970:	AU, 35-28	at Jacksonville, FL	Jan. 1,71	1962:	AU, 9-3	at Auburn	Nov. 10
		[Gator]		1963:	MSU, 13-10	at Jackson, MS	Nov. 9
1972:	AU, 19-13	at Jackson, MS	Oct. 7	1964:	AU, 12-3	at Auburn	Nov. 7
1973:	AU, 14-7	at Auburn	Oct. 6	1965:	AU, 25-18	at Birmingham, AL	Nov. 6
1976:	AU, 10-0	at Jackson, MS	Oct. 2	1966:	AU, 13-0	at Jackson, MS	Nov. 5
1977:	AU, 21-15	at Auburn	Oct. 1	1967:	AU, 36-0	at Auburn	Nov. 11
1984:	AU, 17-13	at Oxford	Oct. 6	1968:	AU, 26-0	at Jackson, MS	Sept. 28
1985:	AU, 41-0	at Auburn	Oct. 5	1969:	AU, 52-13	at Auburn	Nov. 8
1990:	AU, 24-10	at Jackson, MS	Sept. 15	1970:	AU, 56-0	at Birmingham, AL	Nov. 7
1991:	AU, 23-13	at Auburn	Sept. 14	1971:	AU, 30-21	at Auburn	Nov. 6
1992:	UM, 45-21	at Oxford	Sept. 5	1972:	AU, 14-3	at Jackson, MS	Sept. 9
1993:	AU, 16-12	at Auburn	Sept. 2	1973:	AU, 31-17	at Auburn	Nov. 10
1994:	AU, 22-17	at Oxford	Sept. 3	1974:	AU, 24-20	at Jackson, MS	Nov. 9
1995:	AU, 46-13	at Auburn	Sept. 2	1975:	*Tie, 21-21	at Auburn	Nov. 8
1996:	AU, 45-28	at Oxford	Sept. 14	1976:	*MSU, 28-19	at Jackson, MS	Nov. 6
1997:	AU, 19-9	at Auburn	Sept. 13	1977:	*MSU, 27-13	at Auburn	Nov. 5
1998:	AU, 17-0	at Oxford	Sept. 12	1978:	AU, 6-0	at Starkville	Nov. 11
1999:		T) at Auburn	Sept. 25	1979:	AU, 14-3	at Auburn	Nov. 10
2000:	AU, 35-27	at Oxford	Sept. 9	1980:	MSU, 24-21	at Jackson, MS	Oct. 25
2001:	AU, 27-21	at Auburn	Sept. 8	1981:	MSU, 21-17	at Auburn	Oct. 24
2002:	AU, 31-24	at Oxford	Nov. 2	1982:	AU, 35-17	at Starkville	Oct. 23
2003:	UM, 20-24	at Auburn	Nov. 8	1983:	AU, 28-13	at Auburn	Oct. 22
2004:	AU, 35-14	at Oxford	Oct. 30	1984:	AU, 24-21	at Starkville	Oct. 27
2005:	AU, 27-3	at Auburn	Oct. 29	1985:	AU, 21-9	at Auburn	Oct. 26
2006:	AU, 23-17	at Oxford	Oct. 28	1986:	AU, 35-6	at Starkville	Oct. 25
	urn: AU leads, 1			1987:	AU, 38-7	at Auburn	Oct. 24
	ord: AU leads, 8			1988:	AU, 33-0	at Auburn	Oct. 22
	tral Sites: Tied,			1989:	AU, 14-0	at Auburn	Oct. 28
	Birmingham, AL:			1990:	AU, 17-16	at Starkville	Oct. 27
	ackson, MS: AU			1991:	MSU, 24-17	at Auburn	Oct. 26
	acksonville, FL:			1992: 1993:	MSU, 14-7	at Starkville	Oct. 10
	at Memphis, TN: UM leads, 2-0 at Mobile, AL: UM leads, 1-0				AU, 31-17	at Auburn at Starkville	Oct. 9 Oct. 8
				1994: 1995:	AU, 42-18	at Starkville at Auburn	
ul I	Nontgomery, AL:	i ileu, I-I		1995:	AU, 48-20	at Auburn at Starkville	Oct. 7 Oct. 12
					AU, 49-15 MSII 20 0	at Auburn	Nov. 1
MIC	CICCIDDI C.	TATE (AU leads,	56-22-21	1997: 1998:	MSU, 20-0 MSU, 38-21	at Starkville	Oct. 10
11113	,,,,,,,,,,,,,,,,,,,,,,,,,,,,,,,,,,,,,,,	INIT (NO ICUUS,	JU-LL-2]	1770:	19150, 30-21	at Starkville	OCI. 10

2005.	AU, 28-0	at Auburn	Comt 10				
2005.	AU, 20-0	at Aubuiii	Sept. 10				
2006:	AU, 34-0	at Starkville	Sept. 9				
at Aub	urn: AU leads,	25-5					
at Star	kville: AU lead	ls, 10-4-1					
at Neu	tral Sites: AU	leads, 21-13-1					
at	at Birmingham, AL: AU leads, 14-11-1						
at	at Columbus, MS: AU leads, 1-0						
at	at Jackson, MS: AU leads, 5-2						
at Montgomery, AL: AU leads, 1-0							
*1	ASU forfeit						

NEW	MEXICO	STATE	(AU	leads,	1-0)
Year	Score	Site			Date

Nov. 6

1993: AU, 55-14 at Auburn at Auburn: AU leads, 1-0

Oct. 24

Oct 28

Oct. 27

Nov. 15

Nov 17

Oct. 16

Oct. 14

Nov. 8

Oct. 31

Nov. 11

Nov. 9

Nov. 6 Nov. 5

Nov. 4

1950: MSU, 27-0 at Starkville

VANDERBILT (Tied, 19-19-1)

Year	Score	Site	Date
1893:	AU, 30-10	at Montgomery, AL	Nov. 6
1894:	VU, 20-4	at Montgomery, AL	Nov. 4
1895:	VU, 9-6	at Nashville	Nov. 9
1901:	VU, 41-0	at Montgomery, AL	Nov. 8
1905:	VU, 54-0	at Nashville	Nov. 4
1909:	VU, 17-0	at Nashville	Oct. 23
1912:	Tie, 7-7	at Birmingham, AL	Nov. 23
1913:	AU, 13-6	at Birmingham, AL	Nov. 15
1914:	AU, 6-0	at Birmingham, AL	Nov. 14
1915:	VU, 17-0	at Birmingham, AL	Nov. 13
1916:	VU, 20-9	at Birmingham, AL	Nov. 18
1917:	AU, 31-7	at Nashville	Nov. 17
1918:	VU, 21-0	at Birmingham, AL	Nov. 16
1919:	VU, 7-6	at Nashville	Oct. 25
1920:	AU, 56-6	at Birmingham, AL	Oct. 23
1924:	VU, 13-0	at Nashville	Nov. 1
1925:	AU, 10-9	at Birmingham, AL	Nov. 14
1929:	VU, 41-2	at Birmingham, AL	Oct. 19
1930:	VU, 27-0	at Nashville	Nov. 22
1934:	VU, 7-6	at Nashville	Oct. 20
1946:	VU, 19-0	at Montgomery, AL	Nov. 2
1947:	VU, 28-0	at Nashville	Nov. 1
1948:	VU, 47-0	at Montgomery, AL	Oct. 29
1949:	VU, 26-7	at Nashville	Oct. 29
1950:	VU, 41-0	at Nashville	Sept. 30
1951:	AU, 24-14	at Auburn	Sept. 29
1955:	VU, 25-13	at Jacksonville, FL	Dec. 31
		[Gator]	
1978:	AU, 49-7	at Nashville	Oct. 14
1979:	AU, 52-35	at Auburn	Oct. 13
1986:	AU, 31-9	at Nashville	Oct. 11
1987:	AU, 48-15	at Auburn	Oct. 10
1990:	AU, 56-6	at Auburn	Oct. 13
1991:	AU, 24-22	at Nashville	Oct. 12
1992:	AU, 31-7	at Auburn	Oct. 3
1993:	AU, 14-10	at Nashville	Oct. 2
2000:	AU, 33-0	at Auburn	Sept. 30
2001:	AU, 24-21	at Nashville	Sept. 29
2002:	AU, 31-6	at Auburn	Sept. 14
2003:	AU, 45-7	at Nashville	Sept. 13
at Aub	urn: AU leads,	7-0	

at Auburn: AU leads, 7-0 at Nashville: VU leads, 10-7 at Neutral Sites: VU leads, 9-5-1 at Birmingham, AL: Tied, 4-4-1 at Jacksonville, FL: VU leads, 1-0 at Montgomery, AL: VU leads, 4-1

Oct. 9

Oct. 7

Oct. 6

Sept. 19

Oct. 18

Sept. 11

1999: MSU, 18-16 at Auburn

2000: MSU, 17-10 at Starkville

at Starkville

at Starkville

2002: AU, 42-14

2003: AU, 45-13

2004: AU, 43-14

Date

Oct. 27

Oct. 8

Oct. 26

Oct. 18

Auburn Bowl History

All-Time Bowl Appearances

AI	I-IIIIIE DOWI	Appearance
<u>Sch</u>	<u>ool</u>	<u>Appearances</u>
1.	Alabama	54
2.	Tennessee	46
	Texas	46
4.	Southern Cal	45
5.	Nebraska	44
6.	Georgia	42
7.	Oklahoma	40
8.	Penn State	39
9.	LSU	38
	Michigan	38
11.	Ohio State	37
12.	Arkansas	35
	Georgia Tech	35
	Florida State	35
15.	Florida	34
16.	Auburn	33
17.	Ole Miss	31
	Miami (Fla.)	31
19.	Texas Tech	30
20.	Washington	29

All-Time Bowl Wins

	All-lime bowl	VVINS
Sch	ool	<u>Wins</u>
1.	Alabama	30
2.	Southern Cal	29
3.	Penn State	25
4.	Oklahoma	24
	Tennessee	24
6.	Georgia	23
	Texas	23
8.	Georgia Tech	22
	Nebraska	22
10.	Florida State	20
11.	LSU	19
	Ole Miss	19
13.	Auburn	18
	Miami (Fla.)	18
	Michigan	18
	Ohio State	18
17.	Florida	16
18.	Clemson	15
19.	Washington	14
20.	Notre Dame	13
	Texas A&M	13

Auburn in Bowl Games (18-13-2)

<u>Season</u>	<u>Bowl</u>	<u>Opponent</u>	<u>Score</u>	W-L-T	AU Coach	<u>Date</u>
1936	Bacardi	Villanova	7-7	T	Jack Meagher	1/1/37
1937	Orange	Michigan State	6-0	W	Jack Meagher	1/1/38
1953	Gator	Texas Tech	13-35	L	Shug Jordan	1/1/54
1954	Gator	Baylor	33-13	W	Shug Jordan	12/31/54
1955	Gator	Vanderbilt	13-25	L	Shug Jordan	12/31/55
1963	Orange	Nebraska	7-13	L	Shug Jordan	1/1/64
1965	Liberty	Ole Miss	7-13	L	Shug Jordan	12/18/65
1968	Sun	Arizona	34-10	W	Shug Jordan	12/28/68
1969	Astro-Bluebonnet	Houston	7-36	L	Shug Jordan	12/31/69
1970	Gator	Ole Miss	35-28	W	Shug Jordan	1/2/71
1971	Sugar	Oklahoma	22-40	L	Shug Jordan	1/1/72
1972	Gator	Colorado	24-3	W	Shug Jordan	12/30/72
1973	Sun	Missouri	17-34	L	Shug Jordan	12/29/73
1974	Gator	Texas	27-3	W	Shug Jordan	12/30/74
1982	Tangerine	Boston College	33-26	W	Pat Dye	12/18/82
1983	Sugar	Michigan	9-7	W	Pat Dye	1/2/84
1984	Liberty	Arkansas	21-15	W	Pat Dye	12/27/84
1985	Cotton	Texas A&M	16-36	L	Pat Dye	1/1/86
1986	Citrus	Southern Cal	16-7	W	Pat Dye	1/1/87
1987	Sugar	Syracuse	16-16	Т	Pat Dye	1/1/88
1988	Sugar	Florida State	7-13	L	Pat Dye	1/2/89
1989	Hall of Fame	Ohio State	31-14	W	Pat Dye	1/1/90
1990	Peach	Indiana	27-23	W	Pat Dye	12/29/90
1995	Outback	Penn State	13-43	L	Terry Bowden	1/1/96
1996	Independence	Army	32-29	W	Terry Bowden	12/31/96
1997	Peach	Clemson	21-17	W	Terry Bowden	1/2/98
2000	Citrus	Michigan	28-31	L	Tommy Tuberville	1/1/01
2001	Peach	North Carolina	10-16	L	Tommy Tuberville	12/31/01
2002	Capital One	Penn State	13-9	W	Tommy Tuberville	1/1/03
2003	Music City	Wisconsin	28-14	W	Tommy Tuberville	12/31/03
2004	Sugar	Virginia Tech	16-13	W	Tommy Tuberville	1/3/05
2005	Capital One	Wisconsin	10-24	L	Tommy Tuberville	1/2/06
2006	Cotton	Nebraska	17-14	W	Tommy Tuberville	1/1/07

Auburn's Bowl Series Record

Bowl	Appearances	W-L-T	Pct.	Seasons	
Gator	6	4-2	.667	1954-54-55-71-72-74	
Sugar	5	2-2-1	.500	1972-84-88-89-04	
Capital One (Citrus/Tangerine)	5	3-2	.600	1982-87-00-02-05	
Peach	3	2-1	.667	1990-98-01	
Sun		1-1	.500	1968-73	
Orange		1-1	.500	1938-64	
Liberty		1-1	.500	1965-84	
Music City		1-0	1.000	2003	
Outback (Hall of Fame)		1-1	.500	1990-96	
Independence		1-0	1.000	1996	
Bacardi		0-0-1	.500	1937	
Cotton		1-1	.500	1986-06	
Astro-Bluebonnet		0-1	.000	1969	
TOTALS		18-13-2	.576		

Auburn's Bowl MVPs

Citrus Bowl/Capital One Bowl MVP 1982 Randy Campbell

1987 Aundray Bruce
2001 Ben Leard (offense)
Javor Mills (defense)
2003 Ronnie Brown (MVP)
Dontarrious Thomas (def.)

Cotton Bowl MVP

1986 Bo Jackson 2006 Courtney Taylor (offense) Will Herring (defense)

Gator Bowl MVP

1954 Vince Dooley 1954 Joe Childress 1955 Joe Childress 1971 Pat Sullivan 1972 Wade Whatley 1974 Phil Gargis

Independence Bowl MVP

1996 Dameyune Craig (offense) Ricky Neal (co-defense) Takeo Spikes (co-defense)

Liberty Bowl MVP

1965 Tom Bryan 1984 Bo Jackson

Music City Bowl MVP

2003 Jason Campbell

Outback Bowl MVP

1990 Reggie Slack

Peach Bowl MVP

1990 Stan White (offense)
Darrel Crawford (defense)
1998 Dameyune Craig (offense)
Takeo Spikes (defense)

Sugar Bowl MVP

1984 Bo Jackson 2005 Jason Campbell

Sun Bowl MVP

1968 Buddy McClinton (defense)
David Campbell (offense)



A	
William AbrahamHB	Jeanette, PA1945
Anthony AbramsDE	Atlanta, GA1991
Arnoldo AbreuOT	Miami, FL1974-75-76
Johnny AdamsHB	Bessemer1953-54-55
Thurston AdamsQΒ	Pineapple1925-26-27-28
Brian AdcockC	Tampa, FL1995-96
John AdcockT	Birmingham1947-48-49
Johnny AdcockB	Tampa1965
Tommie AgeeFB	Maplesville1983-84-85-86
Lamel AgesCB	Columbus, GA2001-02-03
L.L. Aldridge	1925
Mike AlfordC	Niceville, FL1962-63-64
Percy AlfordHB	Birmingham1950-52
Ed AllenHB	Selma1922-26
Jacob AllenH	Bridgeport, TX1999-00-01
Ricky AllenDT	Friendswood, TX1977-78
John Alley, Jr	Montgomery1946
H.A. AllisonHB	Sumter2002-03-04
Ken AlvisS	Demopolis1994
Tony AmasonH	Dunwoody, GA1991
Dominko AndersonS	Warner Robins, GA1987-88-89
Don AndersonS	Stone Mountain, GA1982-83
Maurice AndersonWR	Semmes2004
Toby AndersonLB	Eufaula1994-95
Willie AndersonOT	Whistler1993-94-95
Willis AndersonHB	Samford, FL1947
H.C. AndressG	Beatrice1926-27
loe AndrewsB	Montgomery1929
Will AndrewsLB	Clinton, LA1996
William AndrewsFB	Thomasville, GA1976-77-78
Benny AnthonyTE	Bainbridge, GA1980
Lester AntleyC	Ebloree, SC1935-36-37
Nick ArdilloRG	Birmingham1940-41
David AriailE	Birmingham1931-32-33
Devin AromashoduWR	Miami, FL2002-03-04-05
Danny ArnoldDB	Birmingham1974-76-77
Ted Arnold	1911-12-13-14
Pat ArringtonOT	Rome, GA1981-82-83
Robert ArthurT	Birmingham1930
Mark AstonOT	Columbus, GA1984
Ace AtkinsDE	Atlanta, GA1992-93
Brian AtkinsWR	Birmingham1979-80
George AtkinsG	Birmingham1952-53-54
Ryan AtkinsPK	Lexington, KY1997-98
William AtkinsFB	Millport1956-57
Ronaldo AttimyDB	Spring Valley, NY2000-01
Dowe AughtmanNG	Brewton1979-81-82-83
Billy AustinC	Columbus, GA1956-57
Scott AustinDT	Birmingham1986-87
Marcus AutryOG	Pontotoc, MS1998
Max AutreyT	Greenville1944-47-48-49
Pat AutreyTE	Ft. Deposit1988-89
Rhett AutreyOL	Jay, FL2003-04
Bucky AyersHB	Cedartown, GA1965-66-67
В	
Ed "Foots" BauerOG	Montgomery1949-50-51
Torris BabbsTR	Talladega1942-30-31
Will BaconMgr	
vv III DacoiiVlgr	Enterprise1986-87-88-89

A		Lance BaileyTnr	Birmingham1982-83-84-85
William AbrahamHB	Tographic DA 1045	Paul BaileyTnr	Trussville1986-87-88
	Jeanette, PA1945 Atlanta, GA1991	Thomas BaileyWR	Enterprise1991-92-93-94
Anthony AbramsDE Arnoldo AbreuOT	Miami, FL1974-75-76	Ed BakerC	Mobile1951-52-53
Johnny AdamsHB	Bessemer1953-54-55	Robert BakerWR	Gainesville, FL1995-96
Thurston AdamsQB	Pineapple1925-26-27-28	Rusty BakerTnr	Anniston1986-87
Brian AdcockC	Tampa, FL1995-96	Tim BakerOG	Decatur1955-56-57
John AdcockT	Birmingham1947-48-49	Derrick BalkcomOT	Chipley, FL1995
Johnny AdcockB	Tampa1965	Octavious BalkcomDE	Blakely, GA2005-06
Tommie AgeeFB	Maplesville1983-84-85-86	Billy BallHB	Norton, VA1944-45-47
Lamel AgesCB	Columbus, GA2001-02-03	Steve BallardMgr	Sulligent1979-80-81-82
L.L. Aldridge	1925	Jeremy BanksDL	Pahokee, FL1997-98
Mike AlfordC	Niceville, FL1962-63-64	Thomas S. BanksG	Birmingham1948-49
Percy AlfordHB	Birmingham1950-52	Tom BanksC	Birmingham1968-69
Ed AllenHB	Selma1922-26	Harold BarkerG	Turtle Creek, WV1944
Jacob AllenH	Bridgeport, TX1999-00-01	Breece BarleyT	Florence1950
Ricky AllenDT	Friendswood, TX1977-78	Corey BarlowCB	Atlanta, GA1988-89-90-91
John Alley, Jr	Montgomery1946	Reggie BarlowDE	Albany, GA1988-90-91
H.A. AllisonHB	Sumter2002-03-04	Paul BarnesMgr	Enterprise1989-90
Ken AlvisS	Demopolis1994	Norman BarringtonE	Birmingham1940-44
Tony AmasonH	Dunwoody, GA1991	Charles BarnwellFB	Samford, FL1891-92
Dominko AndersonS	Warner Robins, GA1987-88-89	Billy D. BartonE	Birmingham
Don AndersonS	Stone Mountain, GA1982-83	Coker BartonC	Birmingham1947-48-49
Maurice AndersonWR	Semmes2004	Weems BaskinT	Carrollton, GA1926 Birmingham1905-06-07-08
Toby AndersonLB	Eufaula1994-95	S.R. BatsonG	O .
Willie AndersonOT	Whistler1993-94-95	Lewis BattleWR Joe W. BaughnT	Roanoke
Willis AndersonHB	Samford, FL1947		
H.C. AndressG	Beatrice1926-27	Clyde BaumgartnerQB Fred BaxterTE	Birmingham1974-75-76 Brundidge1990-91-92
Joe AndrewsB	Montgomery1929	Randy BaylesSE	Monroeville
Will AndrewsLB	Clinton, LA1996	Ronnie BaynesDE	Talladega1962-63-64
William AndrewsFB	Thomasville, GA1976-77-78	Robert BeairdHB	Auburn
Benny AnthonyTE	Bainbridge, GA1980	Paul BeardenG	Gadsden1945
Lester AntleyC	Ebloree, SC1935-36-37	Dave BeasleyLB	Brentwood, TN1996-97-98-99
Nick ArdilloRG	Birmingham1940-41	Fred BeasleyRB	Montgomery1994-95-96-97
David AriailE	Birmingham1931-32-33	Jerry BeasleyCB	Montgomery1977-78-79-80
Devin AromashoduWR	Miami, FL2002-03-04-05	Terry BeasleyWR	Montgomery1969-70-71
Danny ArnoldDB	Birmingham1974-76-77	Victor BeasleySS	Adairsville, GA1982-83-84
Ted Arnold	1911-12-13-14	Clayton BeaufordSE	Palatka, FL1981-82-83-84
Pat ArringtonOT	Rome, GA1981-82-83	J.J. BeaverG	Oakman1910
Robert ArthurT	Birmingham1930	Dave BeckSB	Huntsville1970-71-72
Mark AstonOT	Columbus, GA1984	Gary BeckRB	Mobile1975
Ace AtkinsDE	Atlanta, GA1992-93	Doug BellDB	Brewton1991-92
Brian AtkinsWR	Birmingham1979-80	Tony BellS	Alabaster2004
George AtkinsG	Birmingham1952-53-54	Rodney BellamyDT	Phenix City1975-76-77-78
Ryan AtkinsPK	Lexington, KY1997-98	Ronny BellewLB	Atalla1980-81-82
William AtkinsFB	Millport	Cole BennettTE	Dalton, GA2003-04-05-06
Ronaldo AttimyDB	Spring Valley, NY2000-01	Edwin Bennett	Montgomery1918
Dowe AughtmanNG	Brewton	Danny BentleyLB	Oneonta1969
Billy AustinC	Columbus, GA1956-57 Birmingham1986-87	Duncan Benton	Birmingham1948-49
Scott AustinDT Marcus Autry OG	•	Phillip BentonMgr	Birmingham1934
Marcus AutryOG Max AutreyT	Pontotoc, MS1998 Greenville1944-47-48-49	Ken BernichLB	Gretna, LA1972-73-74
Pat AutreyTE	Ft. Deposit1988-89	David BeverlyP	Sweetwater1970-71-72
Rhett AutreyOL	Jay, FL2003-04	Hugh BickerstaffT	Russell County1894
Bucky AyersHB	Cedartown, GA1965-66-67	Paul BidezFB	Auburn1912-13-14-15
bucky rijetorib	Cedartown, Gri	Montez BillingsWR	Pelham2006
		Eltin BillingsleaLB	Fairfax1987-88-89
В		Rob BironasPK	Goshen, KY1998
	Montgomery1949-50-51	Bob BishopTnr	1976-77-78
Ed "Foots" BauerOG Torris BabbsTR		Luvell BivinsDB	Alabaster1985
	Talladega	Vernon BlackardDT	Gainesville, TX1979-80-81-82
Will BaconMgr Milton BagbyC	Enterprise1986-87-88-89 Birmingham1936	Don BlackerbyFB	Bessemer
Bill BaggettFB	Empire	Scott BlackmonDB	Eufaula
Jay BaileyMgr	Pensacola, FL1984-85-86-87	Tray BlackmonLB	LaGrange, GA2006
Karsten BaileyWR	Newnan, GA1995-96-97-98	Gill W. BlackshearE	Dothan
- aroten Duney		Eddie BlakeOG	Fayetteville, TN1990-91

1	Robert F. BlakeHB	Birmingham1934-36
	Larry BlakeneyQB	Gordo1966-67-69
	Alec BlankenshipTnr	Talladega1984-85-86-87
	Dave BlanksPK	Decatur, GA1980-81-82
	Kody BlissP	Brentwood, TN2003-04-05-06
	Forrest BlueC Michael BodnerT	Tampa, FL1965-66-67 McKeesport, PA1965
	Frank BogueQB	Mobile1905
	Alan BohlertT	W. Islap, NY1963-64
	Todd BolandC	New Brockton1991-92-93
	Alan BollingerP	Montgomery1980-81
	Scott BoltonWR	Theodore1984-85-86-87
	Dee BonderantMgr	Flomaton1990-91
	Jim BondsMgr	Griffin, GA1984-85-86
	Jim BoneLB	Columbus, GA1982-83-84
	Gordy BonnerMgr	Americus, GA1983-84-85-86
	Jimmy BonnerFB	Atlanta, GA1961
	M.L. BonnerB	Lineville1917
	T.H. BonnerT	Auburn1918-19-20
	Calvin BookerQB Dante BookerDT	Atlanta, GA2005 Akron, OH2001-02
	Jason BosleyOL	Huntsville2005-06
	James BosticFB	Ft. Lauderdale, FL1991-92-93
	James BouchillonE	Cedar Bluff1965-66-67
	Taylor BourgeoisOT	Brentwood, TN2002
	Brad BourneTE	Columbia, MS1997-98
	Alex BowdenQB	Brundidge1965
	Billy BowlesB	Tallassee1944
	William BowlesHB	Tallassee1944
	Vince BowlinDT	Grand Bay1968-69
	M.L. BrackettT	Gadsden1953-54-55
	Scott BrackettTnr	Gadsden1988-89-90
	Bob BradleyFB	Ft. Lauderdale, FL1976-77
	Bo BraggWR	Rome, GA1976
	Albert BrameG Butch Branch	Montgomery1952-53-54 Gainesville, FL1968
	Robert BrantonMgr	Montgomery1988
	Bill BraswellT	Birmingham1964-65-66
	Bill BraswellT	Eufaula1964-65-66
	Don BraswellOG	Albany, GA1957-58
	Donald BrauseT	New Britain, CT1946
	Jayson BrayDB	LaGrange, GA1995-96-97-98
	Terry BrennanWR	Homestead, FL1966-67-68
	Alvin BreslerWB	Birmingham1969-70
	Ralph G. BriceC	Charlotte, NC1923-24
	Alvin BriggsCB	Greenville1983-84-86-87
	Robert BriggsHB	Leonia, NJ
	Brian BrinsfieldDS	Fairhope1991-92-93-94
	Dwight BrisendineQB Don BristowDT	Ft. Payne1968 Walter1969-70-71
	Jarrod BrittOG	Powder Springs, GA2003
	Eric BrockS	Alexander City2004-05-06
	James BrooksRB	Warner Robbins, GA1977-78-79-80
	Jim BrooksG	Altoona1949
	Kelly BrooksFB	Tenille, GA1989-90-91-92
	Ryan BroomeOT	Marietta, GA2001-02
	Lott BrouneMgr	1969-70
	Chris BrowderDE	Camden2004-05-06
	Allan BrownS	Mobile1996
	Anthony BrownOT	Montgomery1988-89
	Bob BrownDE	Savannah, GA1969-70-71
	J.V. BrownG	Georgia
	L.Cleve BrownC Mark BrownLB	Montgomery1934-35 Germantown, TN1999-00-01-02
	Neil BrownDL	Buford, GA2004
	R.C. BrownHB	Ensley
1	210.11111D	



Ronnie BrownTB	Cartersville, GA2001-02-03-04	Mike CampbellDT	Tampa, FL1989-90	Bill ClayMgr	Auburn1973-74-75-76
Steve BrownLB	Bellevue, NE1987-88-89	Randy CampbellQB	Hartselle1981-82-83	Aubrey ClaytonQB	Collierville, TN1941-42
Teapot BrownFB	Dothan1988-89-90-91	Robert CampbellC	Whitfield1914-15	Mark ClementC	Phenix City1977-78-79
Tom F. BrownFB	Montgomery1930-31-32	William N. CampbellQB	Jacksonville, FL1965-66	Hal ClemmerLB	Birmingham1987-88-89
Aundray BruceLB	Montgomery1984-85-86-87	Larry CannonOT	Clinton, TN1980	Jimmy ClemmerS	Birmingham1987-88
Billy BruceTE	Cartersville, GA1974	Robert CannonT	Gadsden1945-46-47-48	Rob ClevelandMgr	1992
Guy BruceC	Bessemer1950-51-52	Sandy CannonWR	Dothan1971-72	William CliftonOT	Opelika1998-99
Jimmy BrumbaughNT	Keystone Hts., FL1995-96-97-99	G.W. CantrellHB	Lanett1937-39	Chester ClineG	Attalla1948-49
James BryanFB	Tehachapi, CA1993	A.G. CanzoneriE	Bessemer1942-43	James ClineG	LaGrange, GA1951
Tom BryanFB	Hartford1964-65-66	Sean CarderWR	Marietta, GA1993	Greg CloutierTrn	Gulfport, MS1988
Philip BryantMgr	1973-74-75	David CarmichealTnr	Oak Grove1988-89-90	Daniel CobbQB	Marietta, GA2000-01-02
Chester BulgerG	Rumford, ME1938-39-40	Lee CarpenterDB	Childersburg1972-73	David CobbMgr	Auburn1986
E.W. BullardHB	Calhoun County1897-98	Gregg CarrLB	Birmingham1981-82-83-84	John CochranLB	Crossville1963-64-65
	Montgomery1918-19-20	Russ CarrekerLB	Americus, GA1984-85-86	Leon CochranQB	Birmingham1945-46-47
Bill BurbankQB	Birmingham1955		Dunwoody, GA1981-82-83	Bill CodyLB	Orlando, FL1963-64-65
Jeff BurchfieldTnr	Oak Grove1985-86-87-88	Leonardo CarsonDE	Mobile1996-97-98-99	Thomas CoffeyRB	Leighton1980
Ron BurchfieldDS	Birmingham1989-90	Demontray CarterTB	Pensacola, FL1997-98	Homer CogdellFB	Bullock County1908-09-10-11
	Columbus, GA1936-37-38	H.J. CarterT		Lewis ColbertP	Phenix City1982-83-84-85
Jeff BurgerQB	Cedartown, GA1984-85-86-87		Blountsville1927	Antonio ColemanDE	Mobile2006
Bill BurgessFB	Birmingham1962	Jimmy CarterHB	Cedartown, GA1965-66-67	T.W. Coleman	Anniston1921
•	Kenner, LA1998	John CarterG	Birmingham1921	Jere ColleyTE	Troy1970
	Ft. Walton Beach, FL1957-58-59	Loran CarterQB	Dalton, GA1966-67-68	Dennis CollierFS	Sheffield1980-81-82
Ken BurksFB	Birmingham1973-74-75		St. Petersburg, FL1998-99-00-01	Meiko CollierQB	Cordele, GA1998
	Montezuma, GA2004	Dunican CaselberryWR	· ·	Charles CollinsT	Smyrna, GA1965-66-67
	Lineville1951-52	,	Foley1989-90-91	Kyle CollinsHB	Gadsden1983-84-85
	Florence	Jay CaseyOG	Bessemer1970-71-72	Michael ComeauThr	Rome, GA1989-90-91
	Greensboro1964-65-66	Larry CasherCB	Prichard1997-98-99-00	Hubert ComerDE	Ft. Walton, FL1966
	Birmingham1939	Coley CassedyQB	Statesboro, GA1997-98-39-00	Pete ComptonDS	Brentwood, TN2004-05-06
	Greensboro1945-48	Eugene Castellow	Columbus1944	Jason CookDB	Birmingham1998
	Selma1926-27	•	Forsyth, GA1978	Jimmy CookQB	•
		Tim CastroOT	· ·	William Cook	College Park, GA1955-56
Robert V. BurnsFB	Birmingham1938	E.L. CatonFB	Wetumpka1998-99-00 River Falls1909-10-11		Birmingham1946 Sarasota, FL1994-95-96
,	Greensboro		River Falls1909-10-11	Jon CooleyQB	
Mike BurrowOT	Birmingham1976-77-78			Markeith CooperRB	Miami, FL1996-97-98-99
	LaGrange, GA1960-61-62		Marlton, NJ1989-90-91	Joe CopeC	Andalusia2004-05-06
'	Columbus, GA1993	Nat CeasarDB	Valdosta, GA1982-83-84	Reges CoptsiasHB	Americus, GA1952
	Irondale1928-29-30		Valley Head1966-67	Ray CorhenLB	Albany, GA1984-85
	Mobile1929-30-31		Americus, GA1940-41	William CorneliusLG	Jasper1941-42
T.G. BushQB	Calhoun County1898		Media, PA1998	Mark CorrMgr	Selma1936
	Atlanta, GA1977		Eufaula1997-98-99-00	Adolph CosbyFB	Athens1979-81
	Hoover2001-02		Montgomery1931-32-33	James CosperQB	Blountsville1927
	Atlanta, GA1972-73-74-75	Mac ChampionQB	Haneyville1957	Vic CostellosRG	Birmingham1941-42
	Opelika1898-1899-04		Columbus, GA1938-39	Yann CowartOG	Gallion1983-84-85-86
	Montgomery1969-70-71		Birmingham1929	-	Trussville2004-05-06
	Opelika1988-89-90		Atlanta1970-71		Prichard1994-95-96-97
	Enterprise1998		New Orleans, LA1942		Birmingham1986-87
	Bay Minette1976-77-78-79		Jasper1940-41		Stuart, FL1977
L.E. ByrumT	North Carolina1896		Sheffield1985-86-87-88	T.R. CraneQB	Birmingham1923-25
			Panama City, FL1967-68-69	Darrel CrawfordLB	Montrose1988-89-90-91
		Johnny CheeksCB	Flowery Branch, GA1979-80-81-82	J.B. CrawfordHB	Rockmart, GA1927-28-29
			Decatur1976-77	Mac CrawfordFB	High Springs, FL1968-69
Jack CahoonG	Gadsden1944-45	Pedro CherryWR	Windsor, NC1989-90	Rodney CraytonCB	Dadeville1996-98-99-00
Hamlin CaldwellOT	Scottsboro1972-73-74	Chet ChessherFB	DeFuniak Spgs., FL1977-78-79	Chip CreelOT	Atlanta, GA1980
Dennis CalhounC	Columbus, GA1951-52	George ChessherTE	Niceville, FL1977-78-79	Homer CreelQB	Haig1923
Mark CallahanOG	Fairhope1977-79	Joe ChildressFB	Robertsdale1953-54-55	Jackie CreelHB	Dothan1951
	Cullman1927-28-29	Abb ChrietzburgC	Auburn1938-39-40	John CreelB	Morris1917-18-19-20
James Callaway, Jr	Birmingham1939	Wm. D. ChrietzburgC	Auburn1931-32-33	Theodore CremerLE	Birmingham1940
	Miami, FL1998-99-00-01	Steve ChristenberryDB	Bay Minette1983	Joe CribbsRB	Sulligent1976-77-78-79
	1989-90	Tim ChristianWB	Covington, GA1966-67-68	Francis CrimminsLT	Falls Church, VA1940-41
	Talladega1903	Wallace ChristianMgr	Covington, GA1972-73-74	Monreko CrittendenOL	Montgomery2000-01-02-03
*	Lithonia, GA1995-96	Foster ChristyTE	Huntsville1976-77-78-79	John CrollaC	Chicago, IL1949-50-51
*	Senick, GA1921	Chuck ClantonCB	Pensacola, FL1980-81-82	Tim CromartieDT	Tallahassee, FL1989-90-91-92
*	Pensacola, FL1924	G.W. ClappOG	Hanceville1958-59-61	Kelsey CrookDB	Ohatchee1993-94
*	Florence1983-84-86	Matt ClarkK	Grayson, GA2005-06	Terrence CrowderLB	Carrollton, GA1995-96-97
	Sumiton1967-68-69	Wallace ClarkFB	Trion, GA1968-69-70	Chas CrofootDS	Orlando, FL2004-05
Jason CampbellQB	Taylorsville, MS2001-02-03-04	Sean ClarkeFS	Birmingham1993	Juan CrumOG	Mobile1991-92
	Pascagoula, MS1964-65-66	Berney S. ClayFB	Montgomery1911	S.R. CruseT	Huntsville1910-11
,					



C.W. CulpepperG	Wadley1912-13-14
Kevin CummingsOT	Opelika1995
Bill CunninghamS	Carbon Hill1975-76
Jeff CunninghamFB	Eastaboga1980
Karekin CunninghamLB	Peachtree City, GA1990-91-92
R.E. CunninghamT	Summerville1926
Mike CurrierTB	Oneonta1967-68-69
DeMarcus CurryOT	Columbus, GA1995-96-97-98
John Paul CraneHB	Birmingham1977
D	
Frank D-AgostinoT	Philadelphia, PA1953-54-55
Bobby DaffinOLB	Prichard1994-95-96-97
John DaileyDE	Birmingham1982-83-84
Terry DanielP	Valley1992-93-94
Antwoin DanielsOL	Forsyth, GA2005-06
Ronney DanielsWR	Lake Wales, FL1999-00
Silas DanielsWR	Jacksonville, FL2001-02-03-04
Ernest DanjeanOG	New Orleans, LA1953-54-55
Stacy DanleyTB	Winston, GA1987-88-89-90
Karlos DansbyLB	Birmingham2001-02-03
M.V. DavidsonQB	Montgomery1929-30-31
Sean DavidsonWR	Athens1992-93
W.M. Davidson, JrMgr	Montgomery1959-60-61
Bobby DavisLB	Huntsville1959-60-61
Clay DavisK	Montgomery1990
George DavisHB	Corinth, MS1949-50
Jason DavisTE	Oneonta1992
Joe DavisK	Auburn1951-52-53
John E. DavisFB	Oak Grove1908-09-10-11
John E. Davis, JrQB	Birmingham1937-38
John Elliot DavisQB	Birmingham1923
Mike DavisOG	Mobile1964-65-66
Rhett DavisSE	Auburn1972-73
Robert DavisRB	Scottsboro1959-60-61
S. Joe DavisHB	
Stephen DavisRB	Spartanburg, SC1993-94-95
Steve DavisS	Dadeville1996-97
Tim DavisWR	Knoxville, TN1980
Tristan DavisS	East Point, GA2005-06
William H. DavisHB	Wetumpka1901
George DavisonWB	Marietta1967
Rufus DealFB	Tuscaloosa1940
Mike DeanMgr	Fairhope1990-91-92-93
Ross DeanB	Auburn1935
Larkin DeasonOG	Sprott1998-00
Henry DeBardelebenG	Auburn
Karibi DedeS/LB	Woodbridge, VA2003-04-05-06
Rusty DeenDE	Thomaston, GA1972-73-74
Sam DejarnetteRB	Selma
Al Del GrecoPK	Key Biscayne, FL1980-81-82-83
Phillip DembowskiDT	Miami, FL
Kyle DerozanDE/TE	Morganza, LA2003-04
Jep DennisMgr	Auburn
John Denson	Chambers County1905
Neal DettmeringDE	Fayetteville, GA1968-69-70
Matt DeValkTE	Daphne
Lorenzo DiamondTE	Biloxi, MS1999-00-01-02
Dan DickersonDT	Birmingham1979-80-81
George DickeyG	Crenshaw
Wayne DickensDL	Lakeland, FL2002-03-04-05 Vestavia Hills1988-89-90
Chris DickinsonP	Vestavia Hills

Frank DicksonDT Dalton, GA1970-71

Cole Cubelic.....

...C Birmingham......

.....1997-98-99-00

Name and Address of the Owner, where the Owner, which is	
Tyronne DillardTE	Riverdale, GA1994-95-96-97
John DobbsFS	Jacksonville, FL1986
Joe DolanQB	Cedartown, GA1959-60
William F. DonahueHB	Oneonta1917-18
Duke DonaldsonWR	Cairo, GA1985-86-87-88
John DooleyNG	Fort Sill, OK1986
Vince DooleyQB	Mobile1951-52-53
Tez DoolittleNG	Opelika2005-06
Mark DormineyFS	Miami, FL1980-81-82
Derrick DornTE	Daleville1992-93
Charles DorseyNT	Ft. Lauderdale, FL1995-96-97-98
Gary DorseyWR	Dora1987-88
Rufus "Dutch" DorseyHB	1892-93
Andrew S. DouglassC	1947
Rick DoverTE	Athens, GA1976-77-78
Mitch DowneyWB	Birmingham1974
Don DownsDE	Birmingham1960-61-62
Robert DownsMgr	Milton, FL1988
Kwesi DrakeDT	Marrero, LA2001
Tim DrinkardCB	Linden1981-82
Lewis DrumhellerFL	Camp Springs, MD1976
Fred DuartE	Jamaica, NY1947-49-50
Ed DuboseFB	Mobile1978
Tim DuckworthDT/OT	Taylorsville, MS2003-04-05-06
R.J. DucoteG	Mobile1916-17
Alex DudchockDT	Birmingham1983-84-85
Robert DukeHB	Mobile1952-53
Brian DulaneyC/DS	Rome1982-83
Ed DuncanG	Birmingham1951-52-53
T.J. DuniganC	Coffeeville1996-97
King DunlapOT	Brentwood, TN2004-05-06
Jeff DunlapDL	Pearson, GA1997-98-99
Gary DunnDT	Nashville, NC1988
Robert DunnWR	Augusta, GA2005-06
Stacy DunnOG	Huntsville1986-87-88
Sterling DupreeFB	Sylvester, GA1931-32-33
Harold B. DupuyG	Birmingham1944-45
Dee DurhamCB	Atlanta, GA2002
Damon DuvalP/K	Chattanooga, TN1999-00-01-02
Ed DyasFB/K	Mobile1958-59-60
E	
J.M EarnestG	Auburn1926
Joel EavesE	Atlanta1934-35-36
Lamar Nolan EcholsE	Atlanta1958-59

Jacksonville, FL	1986
Cedartown, GA	1959-60
Oneonta	1917-18
Cairo, GA	1985-86-87-88
Fort Sill, OK	1986
Mobile	1951-52-53
Opelika	2005-06
Miami, FL	1980-81-82
Daleville	1992-93
Ft. Lauderdale, FL	1995-96-97-98
Dora	1987-88
	1892-93
	1947
Athens, GA	1976-77-78
Birmingham	
Birmingham	1960-61-62
Milton, FL	1988
Marrero, LA	2001
Linden	1981-82
Camp Springs, MD	1976
Jamaica, NY	1947-49-50
Mobile	1978
Taylorsville, MS	2003-04-05-06
Mobile	1916-17
Birmingham	1983-84-85
Mobile	1952-53
Rome	1982-83
Birmingham	1951-52-53
Coffeeville	
Brentwood, TN	2004-05-06
Pearson, GA	1997-98-99
Nashville, NC	1988
Augusta, GA	2005-06
Huntsville	1986-87-88
Sylvester, GA	1931-32-33
Birmingham	
Atlanta, GA	
Chattanooga, TN	
Mobile	
Auburn	1926

t	
J.M EarnestG	Auburn1926
Joel EavesE	Atlanta1934-35-36
Lamar Nolan EcholsE	Atlanta1958-59
Bret EddinsDE	Montgomery2001-02-03-04
Jo Jo EddinsLT	Gadsden1940-41-42
Liston EddinsDE	Bratt, FL1973-74-75
Billy EdgeG	Jasper1962-63-64
Harvey Edge	Buffalo1922
Dave EdwardsTE	Abbeville1959-60-61
Mike EdwardsSE	Bradenton, FL1980-81-82
Tom EdwardsE	Birmingham1950
Ben EfirdWR	Birmingham1993
George EggeE	Montgomery1929-30-31
P.M. EichelbergerT	Montgomery1894-02
Scott ElamFB	Birmingham1969-70-71
Robert EliaWR	Ozark1987
Ben ElliottOG	Poplarville, MS1996-97
Jerry ElliottDE	Birmingham1951-54-55-56
George EllisE	Marvel1925-26-27
Larry EllisFB	Mobile1966-67-68
Tellie EmberyFB	Sylacauga1997-98-99
Paul EntrekinDB	Decatur1974-75

M.S. Esslinger	Ozark1912-13-14
Alonzo EtheridgeDE	Selma1991-92-93-94
Scott EtheridgeMgr	Excel1989-90
Scott EtheridgeK	Valencia, CA1992-93
Alan EvansTB	Enterprise1983
Bill EvansDT	Montgomery1973-74-75-76
Bruce EvansSB	Birmingham1972-73-74
Chris EvansLB	Prichard2005-06
Dan EvansDB	L-dale Lakes, FL1995-96
Heath EvansRB	W. Palm Bch., FL1998-99-00
Brad EverettOL	Alabaster1977-78-79-80

F		
Arnold FagenT	St. Augustine, FL	1947-48-49
Getty FairchildC	Anniston	1938-39
Andy FarquaharMgr		1972-73-74
W.G. FarriorOG	Letohatchee	1972-73-74
Nathan FarrowOL	Birmingham	2006
Teedie FaulkLE	Selma	1946
A.H. FeaginHB	Montgomery	1898-1899-00
C.E. FeaginFB		1901
Joel D. Feagin	Union Springs	1920
William Feagin	Barbour County	1892-1893
James FentonC	Lakeland, FL	1935-36-37
William FentonE	Lakeland, FL	1892-1893
Lorenzo FergusonDB	Miami, FL	2005-06
Sonny FergusonLB	Birmingham	
J.F. FerrellG	Birmingham	
Justin FetskoWR	Pensacola, FL	
Blake FieldQB	Thomasville, GA	
Haven FieldsLB	Miami, FL	
Allan FinlaysonMgr	Monroeville	
Charlie FinneyHB	Buffalo	
M.F. FisherHB	LaGrange, GA	
Jason FitzgeraldDS	Dayton, TN	
	Mobile	
Mike FitzhughLB	Mobile	
Bob FlemingFB		
Carl FletcherE	Atlanta, GA	
Chuck FletcherOT	Bay Minette	
Dickie FlourneyHB	Salem	
Josiah FlourneyHB	Georgia	
Eric FloydOT	Rome, GA	
Mike FlynnLB	Miami, FL	
R.V. FordT	Hartford	
Bobby ForetE	New Orleans, LA .	
Teddy ForetT	New Orleans, LA	
Manoso FostonFB	Tuskegee	1997
Joe FountainTnr	Hueytown	1988-89
Julian FowlerQB	Pell City	1939
Humphrey FoyT	Eufaula	1904-05-06
Robert FoyE	Barbour County	1891-92-93
Г.М. FrancisВ	Ohatchee	1909-10-11
Byron FranklinWR	Sheffield	1977-78-79-80
John FranklinOL/TE	Graceville, FL	1993-94-95
Joe FrazierTB	Montgomery	1991-92-93-94
Wayne FrazierC	Evergreen	1959-60-61
Connie FrederickWB	Montgomery	
Tucker FredericksonHB	Hollywood, FL	
Anthony FreemanMgr	LaGrange, GA	
Rick FreemanDB	Auburn	
Robert FreemanQB	Decatur	
Nate FrenchOG	Moultrie, GA	
Richard FrenchTnr	Roanoke	
Roland Fricke	Guntersville	



Harry EsslingerE Memphis, TN......1907-08-09

77.3		TO WINE	No. of the last		100
Joe FriddleMgr	Birmingham1968-69	Bobby GoldenHB	Decatur1949-50-51	Jonathan HaralsonHB	1898
	Ft. Washington, MD1999	,	Hialeah, FL2006	Rick HarbuckFB	Birmingham1974-75
Danny FulfordOG	Hartford1964-65		Brooksville, FL1994-95-96-97	Courtney HardenLB	Leighton2005-06
Robert FulghumHB	Bolivar, TN1965-66-67	John GoodwinT	Albertville1915-16	Alan HardinDB	Birmingham1976-77-78
Andy FullerTE	Huntsville1992-93-94-95	Jerry GordonOT	Chattanooga, TN1967-68	Carl HardyHB	Myrtle Beach, SC1965-66
Franklin D. FullerSB	Eatonton, GA1963-65		Ft. Walton, FL1993-94-95-96	Henry HardyMgr	Birmingham1973-74-75
Mike FullerS	Mobile1972-73-74	Thomas GossomSE	Birmingham1972-73-74	Ken HardyDE	Gulf Breeze, FL1977-78-79
Rusty FullerFB	Birmingham1972-73	Steve GoulaOL	Mobile2000-01	Zac HardyDE	Hueytown1977-78-79-80
Terry FullerDB	Mobile1975-76	Ed GrahamTB	Bayou La Batre1982-83-84	C.L. HareB	Auburn1892
James FullingtonHB	Birmingham1952	John GrangerHB	Bessemer1925	F.W. Hare	Auburn1898
Brent FullwoodTB	St. Cloud, FL1983-84-85-86	W.G. GrangerFB	Bessemer1927-28-29	C.D. HarkinsC	Bessemer1928-29-30
Floyd FulmerG	Jacksonville, FL1946-47	Bob GrantMgr	Mobile1969-70-71	E.M. HarkinsG	Bessemer1920-21-22-23
		Russell GrantE	Dothan1930-31-32	E.W. HarmanG	Dixie, GA1908-09-10
		Derrick GravesLB	Holt2001-02-03-04	Charles HarperC	Tallassee1946
G		Chris GrayOT	Birmingham1989-90-91-92	Matt HarperMgr	Blakely, GA1987-88
Fred GaffordFB	Montgomery1948	Jeff GrayCB	Atlanta, GA1976-77-78	A.J. HarrisE	Morgan County1893
Monk GaffordHB	Montgomery1940-41-42	Deandre GreenWR	Prichard2000-01	Anthony HarrisLB	Ft. Pierce, FL1992-93-94-95
Kerry GainesTnr	1980-81-82-83	H.L. GreenHB	Pensacola, FL1928	Bob HarrisSS	Decatur, GA1978-79-81-82
Robin GainesTnr		Johnny GreenDB	Birmingham1979-80		Lanett1920-21
Trey GainousSE	Cairo, GA1983-84-85-86	Keith GreenFS	Rome, GA1968-69-70		Lineville1950
Eric Gaither	1961-62	Tyronne GreenOL	Pensacola, FL2005-06		Montgomery1906-07-08-09
Sam GallowayC	Hendersonville, NC1961	Carson GreeneFB	Ozark1923-24-25	*	Lucien, MS1944
Travis GallowayC	Lakeland, FL1988-89-90	Kevin GreeneDE	Anniston1983-84	*	Columbiana2000
Steve GandyS	Waynesboro, MS2005-06	Bobby GriffinT	Union Springs1951		Birmingham1986-87-88
Wayne GandyOT	Haines City, FL1990-91-92-93	Doc GriffithHB	Hokes Bluff1962-63-64	William HarrisHB	Wilcox1945
Frank GanttG	Lavonia, GA1934-35-36	Louie GrimesMgr	Opp1983-84-85-86		Fairfield1945
Nathan GardnerLB	Leeds1997	Clarence GrimmettLE Bill GrishamTE	Birmingham1941-42 Huntsville1920-24	Joe HarrisonHB	Montgomery1923-24
Phil GargisQB	Leighton1974-75-76	W.P. GrishamG	Athens1978-79-80	Joe F. HarrisonMgr Max HarrisonE	Mobile
Peter GarlandHB	Jones1921-22		Ft. Payne1966-67	Leon HartOL	
L.C. GarnerE	Bessemer	Mike Groover	Dixie, GA1960	Randy HartDT	Enterprise1991-92-93
Rodney GarnerNG		Andy GrossOG	Elizabeth, NJ1964-65-66	J.L. HartselleHB	Hartselle
Tim GarnerLB Charlie GarnhamOG	Opelika	Gabe GrossQB	Dothan1998	Bryant HarvardQB	Thomasville, GA1957-59-60
Pasco GarramoreE	Atlanta, GA1980-81 Hazelton, PA1945	George GrossOT	Elizabeth, NJ1960-61-62	Everett HarwellE	Birmingham1944
Mike GatesWB	Birmingham1972-73-74	Gerald GrossHB	Carrollton, GA1962-63-64-65	Dominicke HastonDB	Eight Mile1999-00
Frank GatskiC	Grant Town, WV1945	Lee GrossC		Charles HatawayHB	Troy1951-52-53
Carl Gaum	Ensley	Quentin GrovesDE	Greenville, MS2004-05-06	Daniel D. HatawayB	Troy1944-45
James G. GaunttG	Chattanooga, TN1906-08	Charles GrubbHB	Auburn1944-45-46-47	Reginald HatcherMgr	Hartford1929
A.J. GendusaB		Ben GrubbsTE/OG	Eclectic2003-04-05-06	L.L. HatfieldHB	Montgomery1929-30-31
Kevin GentleK	·	Lee GuessWR	Trussville2004-05-06	Hawk HawkinsB	Gadsden1944
Thery GeorgeP		Jerry GulledgeG	Mobile1959-60-61	Herb Hawkins	Georgiana1944
	Mobile1980	Marquies GunnDE	Alexander City2003-04-05-06	Matt HawkinsK/P	Pensacola, FL1993-94-95
Charles GibsonQB	LaGrange1921-22	Scott GuroskyQB	Vestavia Hills1988	Frank HayesLB	Montgomery1949
U.F. GibsonE	Lineville1917	Richard GuthrieT	Union Springs1961	Richard HayesC	Orlando, FL1947
Winkey GiddensT	Childersburg1960-61-62	Terry GwinT	Jefferson County1899		Auburn76-77-78
	Gainesville, FL1966-67-68	W.H. GwinC	Cohort1900	Lee HayleyE	Birmingham1951-52
Brent GilbertOG	Dothan1986			Charlie HaynesworthFB	Birmingham1937-38-39
Walter GilbertC	Fairfield1934-35-36	ш		Brant HaynieSS	Gadsden2004-05-06
Zach GilbertDB	Florence2004-05-06	Н		E.C. HaynieE	Auburn
Phillip GilchristB		Bill HaasOG	Birmingham1960-61	Larry HaynieDG	Atlanta, GA1964-65-66 Decatur, GA1969-70-71
Phillip P. GilchristDB	Mobile1935	Larry K. HaganOT	Bradley, FL1967	John HayworthLB T.R. HeadQB	
Fred GilliamG	Chattanooga, TN1935-37	M.H. Hagood, JrFB	Brewton	Dean HeartelFS	Atlanta, GA1991
Robert GilliamHB	1948	,	Lakeland, FL2005-06	Walter HeathFB	Birmingham1936-37
	Perk, IL1975	Cordova HallTB	Columbus, GA1998		·
Chad GillilandTnr		Hank HallHB	Miami, FL1965-66-67 Haddon Fields, NJ1955-56-57		Covington, GA1987
Ronald C. GillilandTnr	1990-91 Brewton1974	Jim HallE Phillip HallOL	Birmingham1978-79-80	Mike HelmsE	Abbeville1962-63-64
Greg GillisSP Ted GilreathMgr	Chattanooga, TN1957-58-59	Victor HallTE	Anniston1989-90-91	Clay HeltonQB	Sugarland, TX1992
William GilreathMgr	Montgomery, AL1937-38-39	Warren HallMgr	Hamilton1985-86-87		
	Marietta, GA1980		Macon, GA1983-84-85	Mike HenleyTB	Oxford1974-75
Roshard GilyardS	Jacksonville, FL2000-01-02-03		Montezuma, GA1967-68	Terry HenleyTB	Oxford1970-71-72
Donnie GivensNG			Florence	Wayne HeplerG	New Kensington, PA1946
Charlie GlennOT	Chattanooga, TN1966-67		Douglasville, GA1968-69-70	Daniel HerrenHB	Tallassee1909-10
	Columbus, GA1988		Auburn1995-96-97	Hal M. HerringC	Lanett1946-47-48



Ludwig GoetzOT Ridgefield, NJ1959

Robert Goff......DT Bradenton, FL1986-87

Sam HanksT Evergreen1950-51-52

McCay Hewlett......HB Birmingham1946

Miles III des	A
Mike HicksS	Anniston
Tommy HicksDE	Montgomery1976-77
Mike HigginsDB	Uniondale, NY1985
Aubrey HillQB	Sulligent1934
David HillOT	Lanett
G.B. HillT	Talladega1902-03
Lance HillSB	Birmingham1974-75-76
Larry HillOG	Alex City1969-70-71
Nate HillDT	LaGrange, GA1984-85-86-87
Melvin HinesWR	Huntsville1989-90-91-92
Eric Hines-TuckerRB	Lannett1995-96
Billy HitchcockHB	Union Springs1935-36-37
James HitchcockE	Union Springs1930-31-32
Dwight HittHB	Jackson, MS1949-50-51
Bob HixOT	Jefferson, GA1981-82-83
J.M. HobbieHB	Montgomery County1903
Kevin HobbsDB	Tampa, FL2003-04-05
Ken HobbyQB	Tifton, GA1981
J.B. Hobdy	Bullock Co1897
Ryan HockettOG	Jacksonville, FL2002
Barry HocuttMgr	Alabaster1979-80-81-82
Smokey HodgeLB	Birmingham1986-87-88
W.A. HodgesQB	Bessemer1925-26-27
Murray HoffmanE	Waverly1925
Ralph HoffmanG	Waverly1925
Bill HogarthG	Miami, FL1949-50
Walter HolcombeQB	Mobile1896-1897
George HoldcroftG	Ensley1929
Joe HolifieldMgr	Mobile1984-85-86-87
Chris HollandOG	Pensacola, FL1991-92
W.R. HolleyG	Henry County1907-08
Bret HollimanS	Marion Junction2001-02-03-04
Fred HolmanT	Dothan1935-36-37
Jaret HolmesK/P	Clinton, MS1996-97
J. Crawford HolmesB	Joppa1937-38-39
M.C. HolmesT	Montgomery1933
Chip HoltMgr	Franklin, TN1996-97-98-99
Mike HoltzclawLB	Rainsville1967-68-69
Eugene HoneycuttHB	Bessemer
Roderick HoodDB	Columbus, GA1999-00-01-02
Ryan HookerWR	Pontotoc, MS1998-99
Robert HoppeRHB Fernando HornDT	Chattanooga, TN1955-56-57 Winston-Salem, NC1987-88-89
Alonzo HortonDE	New Orleans2006
Edwin House	Wichita Falls, TX1945
Martavius HoustonDB	Lauderdale Lakes, FL1995-96-97
N.G. HoustonG	Sylvester, GA1933-34
Bucky HowardT	Birmingham1966-67-68
C.S. HowardQB	Union Springs1919-20-21
R.B. HowardG	Ensley1926
T. Herman HowardFB	LaGrange, GA1951-52
Fox HoweFB	Montgomery1921-22-23
Frank HoweTnr	New Brockton1989-90
Milton V. HowellRG	Bessemer1937-38-39
Willie HowellRB	Thomaston, GA1979-80-81-82
Thomas HowleE	Oxford1915
Brian HowtonMgr	Gurley1987-88
Carl HubbardLB	Columbus, GA1973-74-75
Mike HubbardLB	Columbus, GA1977
Bert HudsonRB	Jay, FL1999
John HudsonC	Paris, TN1986-87-88-89
John HudsonC John HuffB	Paris, TN
John HuffB	LaGrange, GA1939-40
John HuffB David HughesDE	LaGrange, GA1939-40 Tampa, FL1971-72-73
John HuffB David HughesDE L.E. HughesG	LaGrange, GA1939-40 Tampa, FL1971-72-73 Birmingham1911-12-13

D i. H DT	1070 00 01 02 02
Donnie HumphreyDT	Huntsville1979-80-81-82-83 Lanett1959-60-61
Bobby HuntQB Phillip HuntQB	Lanett1939-60-61
Roy HunterS	Bessemer1987-88-89-90
	Montgomery1987-88
Doug HuntleyB Willie HuntleyRB	Montgomery1978-79-80
Chuck HurstonT	Columbus, GA1962-63-64
Dwight HurstonHB	Bremen, GA1966-67-68
Jerry HutchinsonE	Jackson, MS1958
Freddie HyattE	Sylacauga1965-66-67
rreddie rrydd	oylacaaga
1	
Jeremy IngleC	Montgomery2002-03-04
Jim IngleE	Birmingham1963
Rupert IngramE	Wetumpka1927-28
Dick IngwersenDE	Pascagoula, MS1969
Russell InmanHB	Birmingham1947-48-49
L.E. IrbyB	Eufaula1940-41-42
David IronsCB	Dacula, GA2005-06
Kenny IronsRB	Dacula, GA2005-06
Don IrvinC	Birmingham1960-61
Andy IrvineLB	Ft. Lauderdale, FL1986
J	
Adrian JacksonDE	Mobile1990-91
Bo JacksonHB	Bessemer1982-83-84-85
Calvin JacksonCB	Ft. Lauderdale, FL1992-93
Clay JacksonFB	Birmingham1920-21
Eddy JacksonFB	Demopolis1956-57
Hubert Jackson	Clairmont Springs1924
Jeff JacksonDE	Griffin, GA1981-82-83
Mike JacksonDB	Montgomery1973
Mitzi JacksonTB	DeFuniak Spgs., FL1973-74-75
Oliver Jackson	1933
Tommy "TJ" Jackson NG	Opelika2002-03-04-05
Brandon JacobsTB	Napoleanville, LA2003
Butch JacobsMgr Jay JacobsOT	Alexander City1996-97 Jacksonville, FL1982-83
Bill JamesDE	Jasper1967-68-69
D.T. James	1930
Ebb James	1750
Fob James, Sr	
Fob James, JrHB	Lanett1952-53-54-55
Jeno JamesOT	Montgomery1996-97-98-99
Lionel JamesHB	Albany, GA1981-82-83
Louie James	1928-29
Tim JamesFB	Montgomery1980-81-82
James JeffersHB	Birmingham1949
James JeffreyT	Chattanooga, TN1957-58
B.S. JenkinsHB	1942
Frank Jenkins	Auburn1964-65-66
George JenkinsB	Columbus, GA1932-33
Z.T. JenkinsHB	West Point, GA1942-47
Morrell JerkinsLB	Enterprise1969-70
Tim JessieTB	Opp1982-83-84-86
Gardner JettSP	Atlanta, GA1970-71-72
Ken JohnsOG	Mobile1956
Arthur JohnsonSS	Alabaster1983-84-85-86
Brad JohnsonOG	Centre
Brandon JohnsonFB	Bayou La Batre2000-01-02-03
C.J. JohnsonQB	Missouri
Chris JohnsonPK Chuckie JohnsonDT	Spanish Fort1985-87-88 Fayetteville, NC1989-90-91-92
Chuckie joinisuiiD1	1 ayetteviiie, 1401707-70-91-92

George JohnsonC	Langdale1930-32
Hal JohnsonLB	Bradenton, FL1980
ynn JohnsonOT	Dozier1973-74-75
Mark JohnsonFS	Centre1990-91-92-93
Merrill JohnsonLB	Butler2005-06
Pat JohnsonOT	Scottsboro
Richard M. Johnson	
	Market 2000 01 02
Robert JohnsonTE	Montgomery2000-01-02
Rudi JohnsonRB	Ettrick, VA
Sherman JohnsonTE	Pensacola, FL
Skip JohnstonP	Auburn1977-78-79
Spencer JohnsonDT	Silas2000-01-02-03
George Johnston	1918-19-20
Anthony JonesDT	Birmingham1975-76-77
Charles A. JonesE	1915-16
Chris JonesSS	Riverside1989-90-91
Oonald T. JonesG	Chattanooga, TN1930-32
Doug Jones	1964
Frank JonesG	Brewton1904-05
Frank E. JonesT	Birmingham1949
Freddie JonesFS	Portsmouth, VA1983
Greg JonesMgr	New Market1985-86-87
Herman J. JonesHB	Eufaula1929-30
immy JonesOT	Lanett1966-67
ohn Allen JonesHB	Opelika1892
Ken JonesOG	Hueytown1965-66-67
Miles JonesFB	Fairhope1971-72
Pat JonesLB	Jackson, TN1974-75
Ronnie JonesOT	Chattanooga, TN1974-75-76
Vincent JonesOG	Dothan1986-87
David JordanOG	Birmingham1980-81-82-83
Herbert JordanHB	Fulton
ames Jordan	1959
Ralph JordanC	Selma1929-30-31
Robert C. JordanHB	Birmingham1951-52
ames JosephFB	Phenix City1986-88-89-90
Anthony JudgeLB	Ft. Lauderdale, FL1988-90-91
,	
Charles L. JustoE	Birmingham1950
1	
K	

K	
James KaramHB	Lake Village, AR1934
Bryan KarkoskaK	Tallahassee, FL1992-93
Richard KearleyHB	Auburn1910-11-12-13
Shane KeaslerOG	Centre1990-91-92
Charles KelleyCB	Ozark1989
Gary KelleyDE	Birmingham1984-85-86
Barry Kelly	1975-76
H.E."Spec" KellyHB	Tarrant1936-37-38
Kenny KellyLB	Panama City, FL1998-99
Jeff KempDE	Montgomery1976
William KempE	Bessemer1932-33
King KemperMgr	Macon, GA1990-91
George V. KenmoreHB	Americus, GA1937-38-39
Mailon KentQB	Lanett1961-62-63
Johnny KernRB	Mobile1957-58-59
Weyman L. KiddFB	Atlanta, GA1966-67
Chuck KieferMgr	1967-68
James KigerC	Daleville1995-96
Jon KilgoreE	Atlanta, GA1962-63-64
Wilton KilgoreFB	Wadley1934-35-36
William KilpatrickG	Bessemer1951-52
Casy KimbrellHB	Thomasville1932-33
David KingCB	Fairhope1981-82-83-84
Ed KingOG	Phenix City1988-89-90
Kelly KingG	Atlanta, GA1963



A CONTRACTOR OF THE PARTY OF TH			COLUMN DATE		
Dot Ving Mar	Bessemer	Chris Lindorman TD	Atlanta, GA1972-73	Com Mason	1930
Pat KingMgr			· ·		
	Alexander City1988-89		Douglas, GA2001-02-03-04		1984-85-86-87
	Greenville, GA2003	· ·	Griffin, GA1913		Phenix City1978-79-80
*	Corona1919-20-21		Atlanta, GA1999-00-01-02		Jamestown, ND1954-55-56
W.R. Kirkwood	Edgewater1928	*	1945-46-47	Don MayFB	Fairfax1956
C.F. KirschC	1942	Charles A. LittleFB	Andalusia1951-52-53	,	Jefferson County1901-02-03
Billy KitchensRHB	Macon1956-57-58	John LittleTnr	Mobile1988	John McAfeeG	Lawley1963-64-65
Jeff KleinQB	Alpharetta, GA1999-00-01	Burt LivelyOG	Rome, GA1989-90	Andrew McCainDT	Birmingham2005
R.P. Kloeti	1942	T.C. LockeT	Montgomery1907-08-09	William McCainDT	Anniston1992
A.D. KnappE	Auburn1922-23		Fort Payne1951-52-53-54	Mac McCallMgr	1970-71-72
Chris KnappPK	Americus, GA1985-86-87		Ft. Payne1977-78-79	Reese McCallTE	Bessemer1975-76-77
* *	1923		Montgomery1912-13-14		1986-87
•	Montgomery1993-94-95		Memphis, TN1951	,	Adamsville1965-66-67
Mike KolenLB	Montgomery1967-68-69		Athens, GA1951	Kirk McClendonMgr	Ozark1977-78-79-80
	Montgomery1973	· ·	1919		
	• ,			Tommy McClendonMgr	
Curtis KuykendallHB	Sallis, MS1942-43-44	. 0	1928-29		Montgomery1967-68-69
			Danville1927-28-29		Montgomery1994-95
			Falkville1892		Montgomery1975-76
L			Hartselle1951-52-53-54	Stanley McCloverDE	Ft. Lauderdale, FL2004-05
Ed LaceyT	Orrville1902-03-04-05	S.R. LongG	Danville1924-25-26	J.H. McClurkinE	Birmingham1940-41-42
Tim LaceyMgr	Birmingham1972-73-74	Scotty LongE	Lawton, OK1964-65-66	Sam P. McClurkinE	Birmingham1945-46
	Petersburg, VA1945	Tony LongLB	Powder Springs, GA1975-76	F.G. McCollumT	Birmingham1931-32-33
	Union1910-11-12	Mac LorendoOT	Auburn1970-71-72	Jeff McCollumDE	Florence1974-75-76
	Americus, GA1986	Tommy LorinoRB	Bessemer1956-57-58	Jessie McCoveryTE	St. Elmo1993-94-95-96
	Alexander City1948-49	Jeff LottOG	Gainesville, GA1982-83-84-85	C.L. McCoyHB	Birmingham1907-08-09-10
	'	,	Mobile1912-13	Edward M. McCoy IIMgr	Ooltewah, TN1996-97
	Dalton, GA1991		Douglasville, GA1988		Montgomery1969-70-71
-	Waycross, GA1944-45		1913	I.H. McCraryFB	Lineville1920-21
	Moncks Corner, SC2003-04		Lake Worth, FL1995-96-97-98	•	Andalusia1920-21
Clay LangfordDS	Lanett1995		· ·	Harrison McCrawLB	
Jack LangfordFB	Griffin, GA1952	' '	Oneonta1969-70-71	Sam McCroskeyG	Birmingham1934-35-36
Charles LangnerFB	Birmingham1948-49-50		Jemison1989-90-91	Ben McCurdyLB	Ider1984-85
David LangnerDB	Birmingham1971-72-73		Memphis1971-72-73	James McDanielQB	Birmingham1944-45-46-47
Gaines LanierDT	West Point, GA1972-73-74		1911	Ben McDavidSP	Montgomery1964-65-66
Harold LannomT	Lebanon, TN1946-47		Mobile1978-79	John McDonaldOG	Tuscumbia1968-69-70
William LarimoreE	Silver Spring, MD1952	Tommy LuncefordSP	Montgomery1965-66-67	Francis McDuffieE	East Point, GA1961
John LarkinTnr	Huntsville1972-73-74	Frank LuptonHB	Lee County1892	Gordon McEachern	1938-39-40
Pat LaRockLB	Birmingham1975	Ramon LusterDT	Birmingham1992-93	J.W. McEldery	1925
	Birmingham1956-57-58	Earle LutzG	Montgomery1923	William McEniryQB	Jefferson County1903
Larry LaskyTnr	1977-78-79-80		Chattanooga, TN1967-68		Montgomery1924-25-26
James LasterHB			Auburn1987-88-89		Pompano Beach, FL2006
		,	Vestavia1981-85		Prattville1998-99-00-01
	Covington, GA1961-62	,	Tyler1971	,	Columbus, GA1992-93-94-95
	Foley1957-58-60		Collirene1942		Birmingham1959-60-61
	Ft. Walton, FL1995-96	David W. Lyon	Confirence1942	John McGeeverFB	-
1	1951-52				Auburn
*	Planterville1921-22-23-24	AA			Wadley1998
Sydney LeachE	Tuscaloosa1893	M		•	Neptune Beach, FL1984
Ben LeardQB	Hartwell, GA1997-98-99-00	Don MachenRB	Sylacauga1959-60-61		Atlanta, GA1989-90
Danny LedbetterLB	Norman, OK1990	Kendall MackOT	Pineville, SC1995-96-97-98		Empire1938-39-40
Lowell Ledbetter	1956-57	Mike MackieMgr	Bradenton, FL1988-89-90-91	Jim McGowenFB	Empire1947-48
Alan Lee	1981	Derek MagwoodDE	Pooler, GA1999	John McGrawTnr	Buchanan, GA1983-87
Barry LeeMgr	Childersburg1984-85	J.P. MajorFB	Auburn1910-11-12	Joseph McGraw	1965-66
	1957-58-59	Roymon MalcolmTB	Ruston, LA1993	Bert McGuffeyDE	Athens1975-76
•	Miami, FL2004-05-06		Luverne1996	Bill McGuireG	McKeesport, PA1948-49
Robert W. LeeHB	Robertsdale1961	Robert MaloneB	Birmingham1911	Frank McIntoshQB	Camden1988-89-90
		Mike MannQB	Marietta, GA1982-83-84		Tampa, FL2000-01-02-03
	Hackensack, NJ1958-59-60	`		Secdrick McIntyreFB	Montgomery1973-74-75-76
Jim LeNoirE		Richard ManrySS	Flomaton	Don McKayLB	• ,
Brad LesterRB	Lilburn, GA2005-06	Donato MantroneT	New York, NY1948-49		·
Andrew LettsWR/S	Hinsdale, IL2002-03-04	· ·	Gadsden1982-83	·	
Irving LeviG	Gadsden1934-35	Robert MargesenLB	Albany, GA1965-66-67		Mobile
Aubrey Lewis	1931		Opelika1924-25-26	James McKinneyFS	Sulligent1976-77-78-79
Corey LewisQB	Gallatin, TN1989-90-91	Sen'Derrick MarksDT	Mobile2006	Jim McKinneySB	Birmingham1972-73-74
Don LewisS	Decatur1963-64-65	C.B. MartinT	Dora1913-14	Tom McKinneyDB	Birmingham1946
Ben Lightfoot	1952	Chris MartinLB	Huntsville1979-80-81-82	A.H. McKissickC	South Carolina1892-93-94
Alex LincolnLB	Mobile1999-00	Dan MartinG	Barbour County1898-99-00-01	Rex McKissickE	Equality1935-36-37-38
			·	3 611 3 6 7 1 11 PP	



Phillip Martin.....OG Birmingham1967-68

.....1909

Mike McLaughlinFB Waynesboro, MS.....2005-06

J. Alan McLennan Clarkston, GA

Kevin McLeodFB	Clarkston, GA1995-96-97
Tom McLureQB	Louisville, KY1906-07-08
Royce L. McMahenQB	Magnolia, AR1947
C.E. McMahon	1939-40
Bill McManusC	Dalton, GA1969-70-71
Reid McMilionFB	Selma1990-91-92-93
L.E. McMillanHB	Inverness1921
Bill McMurryE	Fairfield1950-51-52
DeMarco McNeilDT	Prichard2000-01-02-03
George McNeillC	Birmingham1925
Marcus McNeillOT	Ellenwood, GA2002-03-04-05
Mike McQuaigLB	Waycross, GA1975-77-78-79
Alex McReeDS	Birmingham1997-98
J.L. McReeE	Montgomery1929
Clyde McSweenG	Mobile1951
M.E. MeadowsT	Salem1911-12-13
W.T. Meadows	1965-66
Pat MeagherHB	Auburn1956-57
Philip Medlin	1962
Bob MeeksC	Evergreen1988-89-90-91
T.J. MeersOL	Atlanta, GA1997-99
Larry MeltonDB	Valdosta, GA1994-95-96-97
Ray MercerFB	Moultrie, GA1952
Jason MerchantDE	Citronelle1990-91-92
A.W. MerkleC	Jefferson County1903-04
David MiddletonHB	Birmingham1952-53-54
Ron MiddletonTE	Atmore1982-83-84-85
David MilfordFS	Birmingham1992-93
Andre MillerDE	Meridian, MS1992-93-94-95
Bogue MillerDE	Alex City1964-65
Gerald MillerMgr	Enterprise1982-83-84
H.R. MillerT	Somerville1931-32-33
Thomas B. MillerMgr	Birmingham1982-83
Robert MillerE	Cedartown, GA1964-65-66
Ernest MillsT	Columbus, GA1938-39-40
Javor MillsDE	Wilmington, DE2000-01
David MimsHB	Haineville1925
W.D. MimsG	Haleyville1937-38-39
Ray MinorFB	Hamilton1954
Joe MiracleC	Jacksonville, FL1962-63-64
Jason MiskaLB	Bridgeport, CT1993-94-95
George MitchamC	Georgia1896-97-98
Alvin MitchellLB	Venice, FL1985-86-87-88
Henry G. Mitchell	1905
Jack MitchellHB	Georgia1903
Joe Bob MitchellHB	Alexander City1934-35
Roger MitchellDB	Eufaula1971-72-73
Sam MitchellHB	Florence1961
Anthony MixWR	Bay Minette2002-03-04-05
Wesley MixonTnr	Monroeville1989-90
C.E. MolpusT	Mobile1930-31
Henry MonseesE	Savannah, GA1940
Joe MoonLB	Birmingham1970
Pitt MoonG	Coosa County1901-02-03-04
Adolphus Moore	1911
Alan MooreTnr	Florence1982-83-84-85
Allen MooreHB	Doraville, GA1970
Alton MooreDE	Bay Minette2000-01
Casinious MooreRB	Anniston2000-01
George MooreG	Auburn1946-47-48-49
J. Allen Moore	1920
Rayburn MooreG	Atmore1946-47-48-49
Malvern MorganC	Lanett1937-38-39
M.K. MorrisT	Blountsville1933-34-35
Max MorrisLG	Blountsville1941
Mike MorrisMgr	Trussville1992

Shan MorrisS	Atlanta, GA1985-86-88
Harold MorrowTB	Maplesville1992-93-94-95
Clarence MortonSS	Maplesville1989-90-91-92
Harry MoseTB	Lake Wales, FL1987
Taylor MosleyP	Jasper2001
Ben Moss	1944
Marcellus MostellaOLB	Gadsden1993-94-95-96
Pat MoteDS	Thorsby1984-85
J.W. MotleyG	Birmingham1907-08
John Motley	1990
Matthew MotleyH	Opelika2005-06
John L. MoultonE	Lindale, GA1945-47
E. Russell "Slick" MoultonE	1920-21-22
William P. MoultonE	Mobile1926
Otis MoundsTB	Ft. Lauderdale, FL1991-92-93-94
Brent MuellerNT	Fairfax, VA1998
Chad MuilenburgFB	Odessa, FL1989-90-91
Eugene MulhallT	Chicago, IL1950-51
Gordon Mummert	1952-53-54-55
Dexter MurphyDT	LaGrange, GA2000-01-02-03
John MurphyQB	Birmingham1981
Paul MusgroveTnr	Mobile1984-85-86
W.T. MusgroveC	Jasper1932-33-34
Leon MyersOT	Chickamauga, GA1958-59-60

Sam Nader..... James Nall George Nalor Alvin Nash Ricky Neal Mike Neel..... Rick Neel..... Richie Nell Roman Nelsen .. Edmund Nelson L.L. Nelson Tom Nettleman Ted Neura..... Kirk Newell Douglas Newson Bill Newton Bob Newton J.B. Newton..... Bill Nichols

Sam NaderQB	Shreveport, LA1967
James NallHB	Birmingham1915-10
George NalorG	Attalla194
Alvin NashLB	Bessemer1989-90-9
Ricky NealLB	Daytona, FL1994-95-96-97
Mike NeelLB	Birmingham1970-71-72
Rick NeelS	Birmingham1973-74-75
Richie NellP	Satsuma1989-90
Roman NelsenFB	Fairfax, VA1997-98
Edmund NelsonDT	Tampa1978-79-80-8
L.L. NelsonQB	Gadsden1920
Tom NettlemanC	Birmingham1975-76-77
Ted NeuraT	Brunswick, OH1952-53-54
Kirk NewellQB	Dadeville1910-11-12
Douglas NewsomeHB	Winter Park, FL192
Bill NewtonLB	Fayette1971-72-73
Bob NewtonDT	Fayette1971-72-73
J.B. NewtonT	Greenville1930
Bill NicholsRT	Sylacauga1937-38-39
Lloyd NixQB	Kansas, AL1956-57-58
Patrick NixQB	Rainbow City1992-93-94-95
Paul M. NixMgr	Kansas, AL1967-68
Charles Nixon	Chattanooga, TN1900
Glen Nixon	Tulsa, OK1948-49
Antwoine NolanCB	Newnan, GA1996-97-98-99
A.S. NobleHB	Tallassee1908-09-10
W.L. NollHB	Chattanooga, TN1900
Eugene NormanHB	194
Bryan NorthcuttK/H	Ft. Payne1995
Walter NorthcuttMgr	Auburn1978-79-80
Mike NorthrupC	Pascagoula, MS1970
Clarence NortonHB	Clayton1948-49
Ben NowlandC	Ponte Vedra, FL1999-00-01-02
Dan NugentTE	Pompano Beach, FL1972-73-74

Ben ObomanuWR	Selma2002-03-04-05
Richard O-Cain	Durant, MS1946
Neil O'DonoghuePK	Dublin, Ireland1975-76
Ralph O'GwynneHB	Selma1936-37-38
Ron O'NealFB	Atlanta, GA1981-82
D.D. O'RourkeFB	West Palm Bch., FL1935
Sammy OatesQB	Columbus, GA1970-71
J.B. OglesbyE	Georgia1892-93
Craig OgletreeLB	Barnesville, GA1986-87-88-89
G.B. OllingerE	Mobile1923-25
Rodney OllingerE	Mobile1918-19-20-21
Brian OsbornOT	Plant City, FL1991-92-93-94
Steve OsborneOT	Birmingham1963-64
Dave OstrowskiOT	Peru, IL1973-74-75-76
Jeff OstrowskiOT	Peru, IL1983-84
Dale OvertonWR	Hackleburg1988-89-90-91
Joe OvertonQB	Greenville, MS1961-62
Hunter OwensQB	Birmingham1944
James OwensFB	Fairfield1970-71-72
Michael OwensRB	Tuscumbia1999-00-01-02
Paul OwensTE	Birmingham1997

P	
Ken PaduchOT	Hasborough Hts., NJ1957-58
J.M. PageB	Jefferson County1904-05-06
Terry PageFB	Mobile1971
W.G. PageE	Samson1911
Jonathan PalmerOG	Decatur, GA2003-04-05-06
Kenneth ParhamQB	Birmingham1984
John ParishMgr	Atlanta, GA1990
H.Bingham ParkE	LaGrange, GA1898
Orlando ParkerWR	Montgomery1991-92
Tate ParkerMgr	Macon, GA1989-90-91-92
W.D. ParkerQB	Ozark1930-31-32
Allan ParksQB	Jackson, MS1950-51
Jeff ParksTE	Gardendale1982-83-84-85
Keith ParksMgr	Birmingham1982-83-84-85
Mike ParksMgr	Auburn1985-86-87-88
John ParrishMgr	Lawrenceville, GA1992
James PartinQB	Chamblee, GA1963-64
John PassPK	Collierville, TN1997
Phillip PateLB	Birmingham2000-01
Rob PateS	Birmingham1997-98-99-00
R.H. PateFB	Montgomery1930
Haygood PatersonG/E	Montgomery1903-04-05
Haygood Paterson, JrT	Montgomery1932-34-35
James PatersonE/B	Montgomery1902-03-05
Julius PatersonQB	Montgomery1932-33
Wallace PatersonE	Montgomery1907-08
William PatersonG	Montgomery1899-00
William W. PatersonC	Montgomery1925-26-27
Jim PattonSE	Oneonta1976-77
Edward PeakeQB	Pensacola, FL1927-28
James PearceG	Winfield1920-21-22
Marvin PearceT	Marion County1896-97
T.H. PearceG	Clinton1926-27
Gus PearsonE	Birmingham1938-39
Raymond PelfreyB	Portsmouth, OH1947
Morris PelhamT	Mabilep1898-99-00
Mike PeltonLB	Goshen1991-92-93-94
F.H. PendergastHB	Birmingham1913-14-15-16
Cencade PenningtonRB	Troy1996-97-98-99
George PentonG	Coosa County1905-06-07-08



John PentonG	Coosa County1897
George PeoplesFB	Tampa, FL1979-80-81
Mark PeraOL	Memphis, TN2000-01-02-03
Mike PerillardHB	Hollywood, FL1965-66-67
Beauford PerkinsDT	Prichard1984
E. Snow PerkinsHB	Calhoun County1893
Danny PerryTE	Auburn2005-06
S.D. PetersonQB	Chattanooga, TN1922
George Petrie	1893
Jimmy PettusHB	Oxford1958-59-60
Raymond PhaganLB	Thomaston, GA1974-75-76
Jim PharrC	Fort Payne1942-43-46
Edward PhillipsLB	Thomasville1984-85-86-87
Jimmy "Red" PhillipsE	Alexander City1955-56-57
W.E. PhippsHB	Carrollton, GA1931-32-33
F.E. PickettT	Inverness1912
Bennie PierceLB	Valdosta, GA1989-90-91-92
Danny PierceTnr	Montgomery1988-89-90-91
L.W. PierceG	Montgomery1902-03
Mike PinaFS	Merritt Island, FL1990-91-92-93
Tom PinkstonTB	Montgomery1982-83
Eddie PitmanMgr	Atlanta, GA1958-59-60
Richard PittmanC	Dothan1966-67-68
Jim PittsDE	Northport1973-74-75
John PittsC	Pittsview1908-09-10
Montavis PittsCB	Loachapoka2003-04-05
Richard PlaggeHB	Columbus, GA1965-66-67
Steve PoitevintFL	Cairo, GA
Whitney PolsonWH	Birmingham
Jeff PoolMgr	Summerville, GA1982-83-84-85
Hicks PoorWR	Marietta, GA1994-95-96-97
Jerry PopwellC	Birmingham1963-64-65
Jorge PortelaPK	Miami, FL
Kevin PorterCB	Warner Robbins, GA1984-85-86-87
Steve PoseyOT Summie PossG	Andalusia
Tavarreus PoundsLB	Villa Rica, GA1998-99-00-01
Phillip PoundstoneG	Montgomery1946-47
Chip PowellCB	Prattville1984-85-86
Ezell PowellDL	Georgiana1997
Francis PowellG	Langdale1945
James PowellHB	Dora1955
Ray PowellFL	Birmingham1976-77-78
Tommie PowellFS	Greenville
Jerraud PowersDB	Decatur2006
Greg PrattFB	Albany, GA1982
Louis PreisHB	Waterproof, LA1956
Dan Jasper PresleyT	Opp1956-57
Ben PrestonOT	Eufaula1955-56-57
Gary PriceG	Felton, GA1961-62-63
James PriceC	Huntsville1960-61-62
Pat PrichardDE	East Lansing, MI1983
H.B. PrimT	Jackson1930-31-32
Damon PrimusDT	Detroit, MI1992-93
E.A. PruettT	Pine Hill1925-26
Roger PruettSP	Pisgah1971-72-73
C.A. PruittE	Pine Hill1919-22-23-24
Mike PucilloOG	Brandon, FL1998-99-00-01
John Pummer	1974
Pete PummerDT	Montgomery1969-70
John PurifoyHB	- ·
	Montgomery1895
Jimmy PutnamOG	Montgomery1895 Birmingham1960-61
Jimmy PutnamOG Jim PyburnE	Birmingham1960-61
Jimmy Putnam OG Jim Pyburn E Ralph Pyburn E	

K	
Harris RabrenLB	Andalusia1976-78-79
J.M. Rainer	Union Springs1918
Mark RainerT	Bellamy1942
Danny RainesQB	Woodbridge, VA199
Eric RamseyCB Jamoga RamseyWR	Homewood1987-88-89-90
Jerry RandallC	Delray Beach, FL
Don RandolphE	Gordo
Jay RatliffDE/DT	Valdosta, GA2001-02-03-04
David RawsonFB	Pensacola, FL1962-63
Larry RawsonFB	Pensacola, FL1961-62-63
Lamar RawsonRB	Pensacola, FL1957-58-59
W.M. RayG	Alexander City1921-22
Frank ReaganC	Delta1920-2
Troy ReddickOL	Albany, GA2002-03-04-05
S.A. ReddingT	Georgia1893-94
Anthony RedmonOT	Brewton1990-91-92-93
Eric ReebalsLB	Homewood1993-94-95
Brandon ReedDB	Mobile1999
Perry ReedCB	Guin
John ReeseFB Quinton ReeseLB	Birmingham1996-97-98-99
Bishop ReevesC	Auburn
Carver ReevesTE	Auburn
Frank ReevesC	Hogansville, GA1954-55-56
Walter ReevesTE	Eufaula1985-86-87-88
Greg RemingtonSE	Nashville, TN1984
George RevingtonFB	Chattanooga, TN1916-17
Bill ReynoldsMgr	Enterprise1982-83-84-8
James A. ReynoldsFB	Manchester, GA1940-41-42
Jimmy ReynoldsFB	Rossville, GA1957-58-59
O-Neal ReynoldsPK	Lafayette1970
Walker ReynoldsHB	Anniston1907-08-09
Robert RhedG	McComb, MS1950
Bob RhodesDE Ken RiceOT	Columbus, GA1976-77-78 Bainbridge, GA1958-59-60
Virgil Preston RiceMgr	Birmingham1938-39-00
Tony RichardsonFB	Daleville1990-91-92-93
Jimmy RickettsC	Grove Hill1956-57-58
Jermarcus RicksDT	Muscle Shoals2006
Obie Riddle	Goodwater1907-0
Dave RidgewayQB	Jackson, MS1950-5
Darryl RigginsCB	Ft. Pierce, FL1993-94-95-96
Quentin RigginsLB	Montgomery1986-87-88-89
Robert RigsbyMgr	Evergreen1966-67
Frank RileyB	Greenville1950
John RileySP	Abbeville1967-68-69
Marshall RileyDT	Swansea, SC1977-78-79-80
Scott RileyDE Victor RileyOT	Birmingham1980-81-82 Swansea, SC1994-95-96-92
Sam RivesH	Pelham2004
Franklin Carlisle Rivings	
Mark RobbinsWR	Homewood1976-77-78-79
Ronnie RobbsFB	Chattanooga, TN1957-58
Greg RobertOT	Columbus, MS1968-69
J.P. RobertsonB	Fayette1918
Robby RobinettTE	Columbus, MS1969-70-7
Abe RobinsonC	Lawrenceville, GA1925
Brian RobinsonSS	Ft. Lauderdale, FL1992-93-94
Carey RobinsonC	Waverly1914-15-16-17
Clifton RobinsonWR	Naples, FL1997-98-99-00
Danny RobinsonCB	Atlanta, GA1983
Derrick RobinsonLB	Denham Springs, LA1993-94
L-arald Mobinson INC	NOTACILITA IUVI VI 04 0

Henry RobinsonC	Brooklyn1911-12-13-14
John RobinsonTnr	Birmingham1982-83-84
Jonathan RobinsonCB	Villa Rica, GA1983-84-85
M. Ardath Robinson	Cullman1949
Rusty RobinsonTnr	Monroeville1986-87-88
Tommy RobinsonMgr	Pell City1992
Travaris RobinsonDB	Miami, FL1999-00-01-02
Todd RockTnr	Forest Park, GA1986-87-88
David RockerDT	Atlanta, GA1987-88-89-90
Tracy RockerDT	Atlanta, GA1985-86-87-88
Prechae RodriguezWR	Tampa, FL2005-06
Jim RoeOT	Mauldin, SC93 -94 -95-96
Carlos RogersDB	Augusta, GA2001-02-03-04
Dennis RogersDE	Birmingham1978-79-80
Don RogersT	Birmingham1952
Foreman Rogers	
George RogersT	Birmingham1953-54
Hugh RogersT	Langdale1934-35-36
Lamar RogersDT	Opp1987-88-89-90
R.C. RogersG	Brewton1918-19-20
Robert W. RogersT	Gadsden1962
Stephen RogersTnr	Jackson, MS1988-89-90
Tres RogersG	Montgomery1971
W.A. RogersDB	1931-32-33
Benji RolandNG	Eastman, GA1985-86-87-88
Ray RollinsDE	Moultrie, GA1976-77-78-79
James RoscoeDE	Ft. Lauderdale, FL1995
Charles RoseDB	Leeds1992-94-95-96
Courtney RoseS	Town Creek1997-98-99-00
George RoseHB	Brunswick, GA1961-62-63
Jimmy RoseG	Florence1942-46
Mark RoseDE	Venice, FL1986-87-88-89
Junior RosegreenS	Ft. Lauderdale, FL2001-02-03-04
John Ross	1956-57
Ronnie RossTE	Tuscaloosa1968-69-70
Steven RossOG	Nashville, TN2002-03-05
Herbert RotonT	Montgomery1935-36
Shannon RoubiqueC	Denham Spgs., LA1992-93-94-95
Joe RoweOT	Montgomery1981
Lynn RoweTnr	Haleyville1983-84-85
Lemarcus RowellLB	Opelika2002
Todd RubleyQB	Davenport, IA1981
Bo RussellT	Birmingham1936-37-38
Erskine RussellE	Birmingham1946-47-48-49
Tony RussellWR	Birmingham1989-90-91-92
William Russell	Selma1924
Pete RuzickaSS	Cranberry Twp., PA2004-05-06
	22011 1p., 2112001.03-00
_	
S	
Claude SaiaHB	Birmingham1952-53
Ed SaidlaThr	Auburn1982
Herman SalterFB/T	Hueytown1924-25

Claude SaiaHB	Birmingham1952-5
Ed SaidlaTnr	Auburn1982
Herman SalterFB/T	Hueytown1924-25
Steve SamelsonTnr	Orlando, FL1984-85-86-87
James D. SamfordG	Montgomery1917
James H. SamfordE	Montgomery1939-40-4
Jim SamfordDT	Albany, GA1967-68
Yetta SamfordE	Montgomery1915-10
A.D SampleT	Somerville1914-15-16
Ronald SamuelDT	Columbus, GA200
Francis SandaMgr	Mobile1961-62
Bill SandersTnr	1976-77-78-79
Daryl SandersDL	Roanoke1995
Frank SandersWR	Ft. Lauderdale, FL1991-92-93-94
Gabe SandersDS	Opp199
Ricky SandersLB	Oneonta1974-75



Ronnie SandersMgr	Fort Payne1996-97
Gerald SansomDE	Fairfield1954-55-56
Danny SanspreeDE	Atmore1970-71-72
H.O. SargentG	Jasper1896
Erich SauerbreyE	Macon, GA1950-51
Durward SaulsDE	Macon, GA1968-69
Aairon SavageDB	Albany, GA2006
Morris SavageOG	Dora1957-58
Sidney ScarboroughQB	Atlanta, GA1934-35-36
Robert ScarbroughFB	Troy1952-53-54-55
Carl SchlichT Dick SchmalzSE	Mobile
William SchulerE	Birmingham1969-70-71
Jack SchwiegerTE	Chicago, IL1998-99
Charles ScottHB	Bessemer1920-21-22-23
Robert ScottWR	Winter Haven, FL1992-94
Stan SealyMgr	Blakely, GA1988-89
Stacy SearelsOT	Trion, GA1984-85-86-87
Chris SearsOG	Cullman1990
Colin SearsOG	Russellville1998-99-00
Kevin SearsLB	Russellville2003-04-05-06
Jason SeehaferMgr	Oxford1989-90
Robert Seibert	Lancaster, IL1946
Rob SelbyOT	Birmingham1987-88-89-90
Geddes SelfG	Lewisburg1923-24-25
Clyde Sellers	1927
Gilbert SellersLB	Ramer1978-79-80
Kim SellersLB Lee Mark SellersTE	Montgomery1974-75-76-77
Mel SellersThr	Brewton1985-86-87-88
Scott SelmanP	Opp1983-87 Summerville, GA1983
Cary SennHB	Auburn1930-31-32
John SewellThr	Bremen, GA1986-87-88-89
Leo SextonDE	Atlanta, GA1957-58-59
Tom ShackelfordFB	1931-32
J.G. Shackleford	1930
R.G. Shanks	1894
E. Shannon	1928
Mark SharpeTE	Wetumpka1996-97
Jimmy ShawMgr	Montgomery1985-86-87-88
Joe ShawDE	Birmingham1975-76-77
Shawn ShawLB	Pearson, GA1998
Richard SheaDT	Birmingham1988-89-90-91
David ShelbyFB	Birmingham1971
Alton ShellHB	Georgiana1954-55
Chris ShellingSS F.L. Sheridan	Columbus, GA1991-92-93-94
E.C. Sherling	1918-19-20-21
W.G. Sherling	1910-11-12
John Shirey	1920-21-22
Mike ShireyC	Ft. Payne1980
Merrill ShirleyDB	Elba1967-68-69
Robert ShiverDS	Thomasville, GA2006
David ShortTnr	Haleyville1970
David ShortMgr	Birmingham1970
Tom ShottsE	Bexar1925-26-27
Mike ShowsSE	Chickasaw1967-68
Blake ShraderSS	Stevenson2005-06
Rob ShulerOT	Atlanta, GA1982-83-84-85
Brian ShulmanP	Brentwood, TN1986-87-88
Jimmy SidleQB	Birmingham1962-63-64
Arnold SilverbergT	Jacksonville, FL
Johnny SimmonsS Kendall SimmonsOL	Childersburg, AL1970-71-72
Michael S. SimmonsE	Ripley, MS1997-98-00-01 New Brunswick, NJ1956-57-58
Stanford SimmonsFS	Ashland1999-00-01
Stamord Shinions	

	12
Howard SimpsonE	Marietta, GA1961-62-63
Jess SimpsonTE	Marietta, GA1990-91
Donald SimsMgr	Talladega1981
Pat SimsDT	Ft. Lauderdale2006
Jim SirmansLB	Tifton, GA1972-73
John SistrunkRB	Cottonwood1976
Pelham SitzRB	1937-38
W.C. SitzT	Gadsden1922-23-24
James SivellG	Chipley, GA1935-36-37
Benny SivleyDT	Blountsville1971-72-73
Emmitt Sizemore	1917-18-20
Henry Skeggs	1898-99
Mike SkeltonOT	Tuscaloosa1976-77
Danny SkutackLB	Opelika1978-79-80-81
Jim SkuthanOT	Leesburg1978-79-80
Reggie SlackQB	Milton, FL1986-87-88-89
Jake SlaughterLB/FB	Brentwood, TN2002-03-04-05
Jonathan SledgeFB	Birmingham1995
John Slone	1919
Harley SmalleyB	Birmingham1945
A. Champion Smith	1926
Alex SmithTB	College Park, GA1989-90-91-92
Brian SmithDE	Opelika1985-86-87-88
C.E. SmithE	Montgomery1938
Doug SmithDT	Bayboro, NC1982-83
E.R. Smith	1929
Fred SmithCB	Eufaula1991-92-94
Freddie SmithLB	Athens1976-77-78-79
George W. SmithMgr	Sheffield
Greg SmithTE	Auburn
Hal SmithWR	Gadsden
Harry Smith	1894-95
Henry Smith	1913
John SmithDT	Florence1975-76-77
Mark SmithDE	Vicksburg, MS1995-96
Mike SmithDB	Memphis1989
Nate SmithDT	Cairo, GA1994-95-96-97
Osmo SmithE	Chattanooga, TN1936-37-38
Robert SmithQB	Atlanta, GA1986-87
Rodgeriqus SmithWR	Snellville, GA2005-06
Sammy SmithTB	Dothan1968-69
Scott SmithTnr	Lineville1981-82-83-84
Tre SmithTB	Venice, FL2002-03-05-06
Whit SmithLB	Cordele, GA1998-99-00
Zac SmithQB	Birmingham1902-03
Zeke SmithG	Uniontown1957-58-59
W.T. Snapp	1923
Les SneadTE	Eufaula1993
Denvard SnellT	Dothan1944-45-46-48
Ralph M. Snider	1918-19
Snitz Snider	1926-27
Terry SolomonLB	Cairo, GA1992-93-95-96
Mayo SowellLB	Birmingham2001-02-03-04
Danny SpeignerOT	Montgomery1969-70-71
Jimmy SpeignerOG	Montgomery1968-69-70
Dudley SpenceQB	McComb, MS1951-52
Jackie SpencerHB	Montgomery1959
John C. Spencer	Tampa, FL1942
Scott SpencerMgr	Vernon1985-86
Takeo SpikesLB	Sandersville, GA1995-96-97
Leslie SpinksE	Thomasville1923-24-25
Pete SpinksT	Thomasville1926-27-28
Rob SpiveyTE	Ft. Walton, FL1973-74-75
E. Scott SpragueMgr	Birmingham1937
Joseph Miles Sprague	Ensley1941

Ed SpurlinLB	Opp	
Scott StaceyDE	Prattville	
Ron StallworthDT	Pensacola, FL	
Steve StanalandDT	Valdosta, GA	
Frankie StankunasS	Live Oak, FL	
Royden K. StanleyB	Chambers County	
Greg StaplesS	Atmore	
John SteadhamQB	Auburn	
George SteedT	Sunny South	
Andy SteeleOG	Birmingham	
George StephensonOG	Hartselle	
Carl StewartRB	Alcoa, TN	
Curtis StewartTB	Montgomery	
Daniel StewartT	Birmingham	
Jack StewartB	Anniston	
John StewartFB	Riceboro, GA	
Joseph StewartHB	Montgomery	
W.A. StickneyFB	Anniston	
Andy StidfoleWR	Birmingham	
Burt StilesG	Birmingham	
Randy StokesOG	Tallassee	
Gordon StoneDB	Pine Apple	
David StoreyMgr	Ozark	
Ron StoreyFB	Ozark	
Tim StowersOL	Huntsville	
Jimmy StrainC	Fairfield	
Bradley StreitFB	Birmingham	
G.W. StreitT	Birmingham	
Ben StricklandC	Auburn	
Bobby StricklandLB	Grand Bay	
Paul StricklandTnr	Vestavia	
Raymond StringerT	Highland Home	
Jim Bob StriplinQB	Hartford	
Alex StrongFB	Macon, GA	
Francis StubbsHB	Douglas	
Doug SuellT	Birmingham	
Joe SullivanQB Josh SullivanQB	Birmingham Little Rock, AR	
Pat SullivanQB	Birmingham	
Patrick SullivanQB	Birmingham	
Johnny SumnerLB	Cottonton	
Manning SumnerLB	Birmingham	
Shannon SuttleDE	LaFayette, GA	
Mickey SuttonHB	Mobile	
Ricky SuttonDE	Tucker, GA	
Henry SweetB	Bessemer	
James SwintonWR	Tucker, GA	
James SwintonWIC	240001, 071	2000

T	
Marion TalleyFB	Decatur1931-32-33
Ben TamburelloC	Birmingham1983-84-85-86
Reid TankersleyTE	Wetumpka1998-00
Joe Tanory	Birmingham1970-71-72
Andre TarranceFB	Jacksonville, FL1991
Ben TateRB	Newark, MD2006
Walter TateDT	Decatur1989-90
Roy TatumT	Flomaton1965-66-67
Brandon TaylorOT	Olive Branch, MS1998
Chris TaylorFS	Webb1983
Courtney TaylorWR	Carrollton2003-04-05-06
Doug TaylorDB	Opelika1981
E. TaylorHB	Phenix City1929-30
Greg TaylorWR	Opelika1987-88-89-90
Jason TaylorOG	Mobile1992-93-94-95
Larry Taylor DT	Et Lauderdale, EL. 1971-72



Marlan Taulan CD	Smiths Station1996-97
Marlon TaylorCB Ryan TaylorLB	Dublin, GA1995-96-97-98
Sean TaylorLB	Brooklyn, NY1993-90-97-98
Steve TaylorC	Atlanta, GA1972-73
Rick TelhiardDT	Mobile1973-74-75
Paul TerryOT	Decatur1954-55-56
F.J. ThagardT	Butler County1907
Steve ThaxtonMgr	Jacksonville, FL1964-65-66
J.H. ThigpenG	1912-13-14-15
Alex ThomasSS	Dothan1988-89-90-91
Ben ThomasDT	Ashburn, GA1981-82-83-84
Charles ThomasQB	Douglasville, GA1978-79-80-81
Dontarrious ThomasLB	Perry2000-01-02-03
Frank ThomasTE	Columbus, GA1986
J. ThomasT	Montgomery1940-41-42
Leonard ThomasOG	Columbus, GA1993-94-95-96
Liron ThomasDB	Plant City, FL1995
Pat ThomasDE	Mobile1983-84-85
W.D. ThomasonC	Auburn1923
Foy ThompsonG	Camden, SC1950-51-52
Greg ThompsonC	Enterprise1990-91-92-93
Jim ThompsonC	Enterprise1985-86-87-88
Josh ThompsonNG	Statesboro, GA2004-05-06
Larry ThompsonOT	Tarrant1971
Carlos ThorntonLB	Holy Trinity1991-92-93
Jack ThorntonDT	Washington, GA1963-64-65
Marshall ThomtonRB	Jonesboro, GA2002
William ThorpeG	Aiken, SC1937-38-39
Demetrius ThreattFB	Alabaster1983-84
Joe TiburziT	Chester, PA1950-51
Reynolds TichenorQB	Atlanta, GA1894-95-96
Don TidwellOG	Caleia1970
Travis TidwellQB/HB	Birmingham1946-47-48-49
Don E. Tillery	Phenix City1945
Allen TillmanQB	Newton, MS2000-01
Lawyer TillmanWR	Mobile1985-86-87-88
Tim TillmanOG	Theodore1990-91
Jay TimmermanTnr	Tallassee1978-79
Don TimmonsRB	Montgomery2000-01
Craig TindleMgr	Auburn1986-87-88
John TipperHB	Carbon Hill1934-35-36
Clifford ToneyDB	Huntsville1977-78-79-80
Sheldon ToomerHB	Auburn1892
Reggie TorborDE	Baton Rouge, LA2000-01-02-03
Jeremy ToungettOT	Olive Branch, MS1998-99-00
Patrick TrahanLB	New Orleans2006
Raymond TrammellB	Comer1924
R.R. TrapaniE	Savannah, GA1944
U.L. TrapaniT	Savannah, GA
John TrappHB	Tupelo, MS1917-18-19
Tommy TraylorQB Adlai TroneDB	Montgomery1968-69-70
	Trussville
Charlie TrotmanQB John TrotmanC	Montgomery1977-78-79
	Troy1944-45 Montgomery1975-76-77
Marvin TrottC Tommy TrottTE	Montgomery2006
Rich TrucksOL	Hoover2001-02-04
Howell TubbsQB	Birmingham1954-55-56
Marvin TuckerB	Linden1965-66-67
William TuckerQB	Birmingham1949-50
C.H. TurkB	Marion1924
Andrew TurmanFB	Hoover
Bill TurnbeaughT	Tucamcari, NM1951-52
Brent TurnerDS	Titus1995-96-97-98
Brent TurnerDS Paul TurnerFB	Titus

Steve TurnerMgr	Birmingham1977-78-79
Tracy TurnerOG	Chatom1982-83-84
Greg TuttDB	Rome, GA1980-81-82
F.E. TuxworthQB	Lafayette1925-26-28

U

Keith UeckerOG	Hollywood, FL1978-79-81
Trent UlrichSS	St. Petersburg, FL1986
Andy UnderwoodLB	Huntsville1986
Harry UngerFB	Fayette1970-71

V

•	
Chris VacarellaQB/WR	Birmingham1973-74-75-7
Johnny ValentineOG	Melbourne, FL1968-69-7
George ValloneOT	Deltona, FL200-
Bill Van DykeG	Atlanta, GA1962-63-6
Jack Van YperenDB	Ridgewood, NJ197
Anthony VanDeusenDE	Licking, MO1997-9
James VannB	Henry County1895-96-99
John VaughnK	Brentwood, TN2003-04-05-0
Ted VaranoT	Media, PA1949-5
B.W. VaughnMgr	Dothan192
Terry Vaughn	Dauphin Island195
Willis VenableG	Birmingham1904-0
Jonathan VickersDB	Athens200
David VinsonDE	Red Bay198
Neal VinsonDE	Slocomb
Matt VoglerQB	Tampa, FL198
Jim Von WylK	Akron, OH1989-90-9

W

**	
Bill WaddailE	Elba1946-47-48
Troy Wagnon	1977
Bucky WaidE	Springville1962-63-64
Bobby WaldenQB	Bainbridge, GA1985
Gary WalkerDT	Lavonia, GA1993-94
Gene WalkerLB	Columbus, GA1969-70-71
J.D. WalkerWR	Powder Springs, GA1994
Marion WalkerQB	Newbern1937-38
Rashaud WalkerDB	Decatur, GA1999-00-01-02
Ricardo WalkerDT	Darlington, SC1993
Sullivan WalkerHB	Montgomery1973
Terry WalkerHB	Ashburn, GA1984
Joe WalkinsWR	Ft. Lauderdale, FL2001
Hindman WallDE	Birmingham1957
Cooper WallaceTE	Nashville, TN2002-03-04-05
Dennis WallaceS	Carollton, GA1987-88-89-90
Ernest WallaceOT	Gadsden1990-91-92
James WallaceOG	Gadsden1982
Steve WallaceOT	Atlanta, GA1982-83-84-85
Johnny WallisHB	Birmingham1948-49-50
Randy WallsS	Brundidge1972-73
David WalshTnr	Bluff City, TN1984
James WalshFB	Philadelphia, PA1954-55-56
Bobby WaltonDT	Ft. Walton, FL1963-64-65
Glen WardS	Fayetteville, GA1974-75
Harry WardFB	Montgomery1973-74
Luke WardQB	Bessemer1927
Richard Ward	Birmingham1962-63-64
Will WardC	Prattville2004
Brad WareS	Powder Springs, GA1996-97-98
Reggie WareFB	Huntsville1984-85-86-87

D 1	T. CC
Robert Ware	Jefferson County1905-06-07
C.C. WarrenT	Coal City1918-19-20
Ernie WarrenG	Marietta, GA1962-63-64
Frank WarrenOT	Birmingham1977-78-79-80
James WarrenOT	Valdosta, GA1954-56-57
Jimmie WarrenCB	Birmingham1982-83-85
Ordell WarrenE	Marion1953
Haywood WarrickOG	Dothan1957-58-59
Caleb WarringtonC	Dover, DE1944
Bobby WasdenDE	Greenville1957-58-59
Shayne WasdenWR	Selma1988-89-90
Marcus WashingtonLB	Auburn1996-97-98-99
Pat WashingtonQB	Mobile1983-84-85
James WatkinsB	Columbus1944
Johnnie WatwoodE	Birmingham1926
Bobby WeaverE	Talladega1947-48
Donald WebbDB	Scottsboro1967-68-69
James WebbHB	Lee County1902-03
Judson WebbG	Anniston1901
Jeff WeekleyOT	Columbus, GA1955-56-57
Warren WeeksMgr	Geneva
Eddie WelchDE	Columbus, GA1970-71-72
Michael C. WelchE	Atlanta, GA1957
Mike WelchG	Atlanta, GA1932-33-34
Josh WeldonDE	Cordele, GA1998-99-00
Jeremy WellsDS	Mobile2000-01-02-03
George WendlingHB	Birmingham1939-40
Thomas WertG	· ·
	Morgan County1898
Homer Wesley	1950
Ed WestTE	Leighton1980-81-82-83
Herschel WestE	Key1933
Willis WestE	Piedmont1944
Cleve WesterT	Albany, GA1956-57-58
Ricky WestbrookLB	Piedmont1979-80
•	
Freddy WeygandSE	Gadsden1984-85-87-88
Hancie WhatleyE	Opelika1937
John WhatleyDE	Eufaula1957
Wade WhatleyQB	Tuskegee1972-73
George WheelerE	Madison County1897-98
Jack WhighamMgr	Opp1982-86
Brandon WhiteWR	Birmingham1998-99
	Colbert County1907
H.T. WhiteB	
Marcus WhiteDT	Theodore2000-01
Parker White	Troy1952-53-55
Stan WhiteQB	Birmingham1990-91-92-93
Willie WhiteheadDE	Tuskegee1991-92-93-94
Joe WhittWR	Auburn1998-99
John WileyCB/S	Opelika1987-88-89-90
	*
Jonathan WilhiteCB	Monroe, La2005-06
Don WilkesHB	Gainesville, FL1945
Herman WilkesOG	Swainsboro, GA1962
Mark WilkinsonMgr	1971-72-73
Ron WilkinsonTnr	Tupelo, MS1988-89-90-91
D.V. WillettLE	Tallahassee, F1948-49-50
Darryl WilksLB	Phenix City1979-80-81
Antarrious WilliamsLB	Columbus, GA2002-03-04-05
Carnell WilliamsTB	Attalla2001-02-03-04
Chette WilliamsLB	Douglasville, GA1983-84
Darrell WilliamsTB	Prichard1989-90-91
David WilliamsLB	Pensacola, FL1972-73-74
E.E. WilliamsHB	Chattanooga, TN1923-24-25
George WilliamsQB	Tuscumbia1931-32-33
Gerald WilliamsDT	Valley1982-83-84-85
	•
Gerald WilliamsCB	Columbus, GA2003-04
H.D. WilliamsE	Andalusia1935-36
Homer WilliamsFB	Greensboro1949-50-51

Jack WilliamsC	Lianerch, PA1940-41
James R. Williams	1946-47
Jamie WilliamsDB	Union Springs1993-94
Kyle WilliamsMgr	Bessemer1983-84-85-86
Marvin WilliamsDT	Evergreen1977-78-79-80
Quency WilliamsDE	Douglasville, GA1980-81-82-83
Ray WilliamsC	Birmingham1946-47
Rusty WilliamsRB	Moncks Corner, SC1996-97-98-99
Travis WilliamsLB	Columbia, SC2002-03-04-05
Tyreece WilliamsDB	Moss Point, MS1995-96-97
William WilliamsHB	Georgia1894-95-96
Larry WillinghamDB	Birmingham1968-69-70
Chester WillisFB	Gainesville, GA1979-80
Horace WillisDB	Mabelton, GA2001-02
James WillisLB	Huntsville1990-91-92
Marcel WillisWR	Jacksonville, FL1999-00-01-02
Will WillisE	Pensacola, FL1897
Bill WilsonOT	Birmingham1946
Bobby WilsonTB	Pensacola, FL1966-67-68
Chris WilsonSP	Gainesville, FL1972-73-74
David WilsonG	Jefferson County1892
Jerry WilsonE	Birmingham1956-57-58
John Wesley WilsonT	Goodwater1929
Jon WilsonDE	Haleyville1988-89-90-91
Robert L. WilsonHB	Pensacola, FL1966-67-68
Steve WilsonLB	Huntsville1970-72
Steve WilsonOG	Montgomery1984-85
William WilsonT	Fairfield1959-60-61
Thomas WingoQB	Birmingham1911
Warren WiseG	Clayton1939-40

George WolffT	St. Louis, MO1937-38-39
John Woller	1977-78-79
Billy WoodSE	Birmingham1975
Charles WoodDE	Heflin1976-77-78-80
Richard WoodQB	Lanett1958-59
Tim WoodLB	Polk1978-80
William C. WoodG	Wetumpka1930-31-32
William T. WoodG	Montgomery1923-24
Woody WoodallQB	Atlanta, GA1961-62-63
Bobby WoodruffLB	Lowndesboro1969
Charles W. WoodruffE	Jefferson County1906-07-08
Chris WoodsSE	Birmingham1980-81-82-83
Dave WoodwardOT	Cedartown, GA1959-60-61
Reggie WorthyWR	Gadsden1997-99-00
Joe WozniakT	Shenandoah, PA1944
Edward WrenFB	Talladega1915-16
A.Z. WrightFB	Lee County1893-94
Alexander WrightWR	Albany, GA1986-87-88-89
Dennis WrightCB	Lauderdale Lks., FL1989-90-91
G.H. WrightMgr	Auburn1949
E.L. WynnT	Ashland1921-22

Tommy YearoutOG	Birmingham1969-70-71
W.T. YearoutFB	Dyersburg, TN1940
James A. YorkT	Dale County1907
Philip YostK	Auburn2001-02-03-04
Donnay YoungFS	College Park, GA2001-02-03-04
Larry YoungLB	Lakeland, FL1989-90
Leo YoungHB	1929

Z

Brentwood, TN1992
Brentwood, TN1989-90-92
Town Creek1996-97-98
Union City, TN1979-80-81
Melbourne, FL1968-69-70

Research on Lettermen's hometowns and positions compiled by former Auburn Media Relations student assistant Chris Bell.

All Time Toam Cantains

F.R. Yarbrough, Jr.1929 Ron YarbroughLB Columbus, GA.....1967-68-69 Ted Yarbrough.....TB Blakely, GA1992 Bruce YatesDT El Paso, TX......1963-64-65 Gusty YearoutLB Birmingham.....1965-66-67

Y

892	Frank Lupton	1930	D. Harkins	1965	Game Captains	1985	Lewis Colbert		Randy Hart
893	Tom Daniels	1931	J.D. Bush	1966	Gusty Yearout		Harold Hallman		Scott Etheridge
0,0	R.T. Dorsey	1,01	C. Davidson	1,00	Tom Bryan		Bo Jackson	1994	Frank Sanders
894	I.V. Brown	1932	I. Hitchcock	1967	Gusty Yearout		Pat Washington	1,,,,	Mike Pelton
895	W.R. Shafer	1933	R. Williams	1968	Loran Carter		Gerald Williams		Ioe Frazier
896	W.R. Tichenor	1934	Mike Welch	1969	Mike Kolen	1986	Tommie Agee	1995	Game Captains
897	W.B. Stokes	1935	Mutt Morris	1970	Ronnie Ross	1	Chip Powell	1996	Game Captains
898	G.N. Mitcham	1936	Walt Gilbert	1971	Pat Sullivan		Tom Powell	1997	Game Captains
899	A.H. Feagin	1937	Lester Antley	1972	Mike Neel		Ben Tamburello	1998	Game Captains
900	D.S. Martin	1938	Bo Russell	1973	Benny Sivley	1987	Aundray Bruce	1999	Game Captains
901	Henry S. Park	1939	Milton Howell		Steve Taylor	1	Jeff Burger	2000	Cole Cubelic
902	H.A. Allison	1940	Dick McGowen	1974	Mike Fuller		Kurt Crain		Ben Leard
903	I.P. Paterson	1941	L. Cheatham		Lee Gross		Stacy Searels		Alex Lincoln
904	R.S. Reynolds	1942	Vic Costellos	1975	Liston Eddins	1988	Rodney Garner		Colin Sears
905	Pete Lacey	1944	C. Kuykendall		Ed Butler		Tracy Rocker	2001	Kendall Simmons
906	W.C. Whitner		T. Warrington	1976	Phil Gargis		Benji Roland		James Callier
907	D.E. Wilkinson	1945	C. Kuykendall		Jeff McCollum		Brian Shulman	2002	Mark Brown
908	Tom McClure	1946	Iim Pharr	1977	Lynn Johnson		Lawyer Tillman		Ben Nowland
909	W. Reynold		S. McClurkin		Rick Freeman	1989	John Hudson		Travaris Robinson
910	John Davis	1947	Harold Lannom	1978	William Andrews		Win Lyle	2003	Karlos Dansby
911	M.S. Bonner	1948	Russell Inman		Donnie Givens		Craig Ogletree		Jeris McIntyre
912	J.P. Major	1949	Ralph Pyburn	1979	Charlie Trotman		Quentin Riggins		Dontarrious Thomas
913	Kirk Newell	1950	Iim McGowen		Harris Rabren		Reggie Slack	2004	Ronnie Brown
914	H.W. Robinson	1951	Ed Bauer	1980	James Brooks	1990	James Joseph		Jason Campbell
915	Bedie Bidez	1952	Lee Hayley		Clifford Toney		David Rocker		Bret Eddins
916	Lucy Hairston	1953	Vince Dooley	1981	Edmund Nelson		Lamar Rogers		Carlos Rogers
917	C. Robinson	1954	Jimmy Long		Keith Uecker		Greg Taylor		Carnell Williams
918	Ike Rogers	1955	Bob Scarbrough	1982	Dennis Collier	1991	Corey Barlow	2005	Ben Obomanu
919	Pete Bonner	1956	Jerry Elliott		Mike Edwards		Teapot Brown		Marcus McNeill
920	E. Sizemore	1957	Tim Baker		Bob Harris		Darrel Crawford		T.J. Jackson
921	N.W. Caton	1958	Lloyd Nix		Bishop Reeves		Chris Jones		Travis Williams
922	J.B. Shirey	1959	Jackie Burkett	1983	Dowe Aughtman		Bob Meeks	2006	Karibi Dede
923	Rip Reagan	1960	Ken Rice		Randy Campbell		Chad Muilenburg		Ben Grubbs
924	Fatty Lawrence	1961	John McGeever		Donnie Humphrey	1992	Karekin Cunningham		Will Herring
925	M. Harkins		Don Machen		Lionel James		Bennie Pierce		Courtney Taylor
926	Paul S. Turner	1962	None	1984	Gregg Carr		Fred Baxter		, ,
927	W.W. Paterson	1963	Howard Simpson		Ed Graham		Chris Gray		
928	H.J. Carter		George Rose		Mike Mann		Doug Bell		
929	H.J. Long	1964	Tucker Frederickson		Ben Thomas	1993	Stan White		



All-Time Coaching Records

Auburn All-Time Coaches' Records

Coach Years	Tenure	Record	Pct.
Dr. George Petrie1	1892	2-2	.500
G.H. Harvey1	1893	2-0-2	.750
D.M. Balliet	1893	1-0	1.000
F.M. Hall1	1894	1-3	.250
John Heisman5	1895-99	12-4-2	.722
Billy Watkins 2	1900-01	6-3-1	.650
R.S. Kent1	1902	2-2-1	.500
Mike Harvey1	1902	0-2	.000
Billy Bates1	1903	4-3	.571
Mike Donahue18	1904-06, '08-22	99-35-5	.730
W.S. Kienholz1	1907	6-2-1	.722
Boozer Pitts	1923-24, '27	7-10-4	.429
Dave Morey	1925-27	10-10-1	.500
George Bohler2	1928-29	3-11	.214
John Floyd1	1929	0-4	.000
Chet Wynne4	1930-33	22-15-2	.591
Jack Meagher9	1934-42	48-37-10	.558
Carl Voyles4	1944-47	15-22	.405
Earl Brown3	1948-50	3-22-4	.172
Ralph Jordan25	1951-75	176-83-6	.675
Doug Barfield5	1976-80	29-25-1	.536
Pat Dye12	1981-92	99-39-4	.711
Terry Bowden6	1993-98	47-17-1	.731
Bill Oliver*1	1998	2-3-0	.400
Tommy Tuberville8	1999-current	71-29-0	.710

^{*}Bill Oliver coached the final five games of 1998 season after Terry Bowden resigned.

Auburn All-Time Top 10 Coaching Leaders (BY VICTORIES)

Coach Years	Tenure	Record	Pct.
1. Ralph Jordan25	1951-75	176-83-6	.675
2. Mike Donahue18	1904-06, '08-22	99-35-5	.730
Pat Dye12	1981-92	99-39-4	.711
4. Tommy Tuberville8	1999-current	71-29	.710
5. Jack Meagher9	1934-42	48-37-10	.558
6. Terry Bowden6	1993-98	47-17-1	.731
7. Doug Barfield5	1976-80	29-25-1	.536
8. Chet Wynne	1930-33	22-15-2	.591
9. Carl Voyles 4	1944-47	15-22	.405
10. John Heisman5	1895-99	12-4-2	.722

Auburn All-Time Top 10 Coaching Leaders (BY WINNING PERCENTAGE)

Coach Years	Tenure	Record	Pct.
1. D.M. Balliet1	1893	1-0	1.000
2. G.H. Harvey1	1893	2-0-2	.750
3. Terry Bowden6	1993-98	47-17-1	.731
4. Mike Donahue18	1904-06, '08-22	99-35-5	.730
5. John Heisman5	1895-99	12-4-2	.722
W.S. Kienholz1	1907	6-2-1	.722
7. Pat Dye12	1981-92	99-39-4	.711
8. Tommy Tuberville8	1999-current	71-29	.710
9. Ralph Jordan25	1951-75	176-83-6	.675
10. Billy Watkins	1900-01	6-3-1	.650

Auburn All-Time Assistant Coaches

Alley, E.H. "Herc," 1944-47 Allison, Rodney, 1993-98 Atkins, George, 1956-71 Atkinson, Professor, 1892

Barfield, Doug, 1972-75 Baskin, Weems, 1930 Blakeney, Larry, 1977-90 Beck, Dave, 1974-79 Beightol, Larry, 1976 Bernard, Charles, 1948-50 Bidez, Biddie, 1919

Borges, Al, 2004-07 Bowden, Tommy, 1980, 1990-96 Bradberry, Buck, 1955-65 Burns, Iack, 1979-80

Callaway, Neil, 1981-92 Campbell, Randy, 1992 Cannon, Jack, 1933 Casey, Bud, 1981-92 Chambless, Boots, 1934-46 Chizik, Gene, 2002-04 Christian, Tim, 1969-80 Connally, Joe, 1951-75 Crain, Kurt, 1993-95 Crowe, Jack, 1982-85

Daniel, James, 1981-92 Darrow, George, 1946-47 Davis, Paul, 1967-80, 1987-90 Dennis, Steve, 1985-92 Denson, J.V., 1907 Donahue, M.J., 1907 Dooley, Vince, 1956-63 **Dunn, Don, 1999-07**

Dupree, Sterling, 1936

Eaves, Joel, 1949-63 Edmondson, Larry, 1997-98 Elliot, Jerry, 1962-66 Ensminger, Steve, 2003-07

Fisher, Jimbo, 1993-98 Floyd, John "Red," 1929 Freeman, Bobby, 1964-73

Garner, Rodney, 1993-95

Gaum, C.G., 1908-12 Gibbs, Alex, 1979-80 Gibbs, David, 2005 **Gran, Eddie, 1999-07** Grant, Porter, 1933-35 Greer, Steve, 1972-78

Guy, Al, 1979

Hall, Wayne, 1981-95
Harkins, C.D. "Red," 1931-35
Harvey, Mike, 1893-1902
Hayley, Lee, 1963-66
Herring, Hal, 1953-65
Herring, Reggie, 1987-91
Hewlett, McCoy, 1949-50
Hilyer, Jim, 1968-73
Hines, Jack, 1993-98
Hitchcock, Jimmy, 1933-46
Hobbs, Homer, 1951
Hollis, Joe, 1979
Hutsell, Wilbur, 1933

James, Lionel, 1996-97 Jenkins, Pete, 1996-98 Jones, Tom, 1966-71 Jordan, Ralph, 1933-45 Kiley, Roger, 1930-33 Kinard, Billy, 1961-63 King, Jim, 1977-78 **Knox, Greg, 1999-07**

Lee, 1928 Levine, Dutch, 1908 Lolley, Phillip, 2000-03 Lorendo, Gene, 1951-75 Louiselle, W.C., 1916 Lovett, John, 1999-01

Marshall, Walter, 1948-50 Mazzone, Noel, 1999-01 McAllister, Sam, 1930-33 McCollum, Buddy, 1934-46 McFaden, Earl "Bull," 1930-33 McGowen, Dick, 1948-64 Mitchell, Sam, 1966-73 Morgan, Del, 1934-40 Morris, Pap, 1972-75 Moulton, Edward "Slick," 1928 Murphy, John, 1948-50 Muschamp, Will, 2006-07

Nall, Hugh, 1999-07 Neel, Mike, 1974-76 Newell, Kirk, 1916 Nix, Buddy, 1976-80

Oliver, Bill, 1966-70, 1996-98 Orgel, Frank, 1981-85

Pannunzio, Joe, 1999 Papke, Mike, 1930-33 Penton, G.W., 1913-1915 Petrino, Bob, 2002 Pitts, J.E. "Boozer," 1919-22, 1925-27 Pray, 1913 **Price, Terry, 1999-07** Propst, Shorty, 1944-47 Purvis, Chuck, 1945

Raye, Tommy, 1992 Roberts, J.D., 1961 Rose, George, 1972-75 Russell. Erk. 1958-62

Saia, Claude, 1964-75 Senn, C.L. "Shot," 1947-64 Shealy, Dal, 1977-78 Slaten, Ralph, 1948-50 Spinks, Buck, 1925-27 Streit, Bill, 1911 Sullins, S.E., 1979-80 Sullivan, Pat, 1986-91

Tichenor, Isaac, 1917-1919 Ticknor, R., 1916 Tolbert, Tyke, 1998 Trickett, Rick, 1993-98

Umbach, Arnold "Swede," 1944-47 Underwood, P.W., 1976-80

Wallace, Bobby, 1981-84 Waller, Charlie, 1951-54 Werner, "Pop," 1946 Whitt, Joe, 1981-2005 Wigham, Byrd, 1967-68 Williamson, John, 1949 Willis, James, 2006-07 Wilson, Bob, 1923

Wright, E.A., 1907

Young, Frank, 1971, 1974-90



11/16

11/26

Sewanee

Georgia



GEORGE PETRIE

Responsible for forming the first Auburn football team and arranging the first Auburn football game, a 10-0 victory over Georgia on Feb. 20, 1892 at Piedmont Park in Atlanta.

2-7	2
George I	Petrie
George	Petrie

2/20	Georgia	Atlanta, GA	10-0	W
11/22	Duke	Atlanta, GA	6-34	L
11/23	North Carolina	Atlanta, GA	0-64	L
11/25	at Georgia Tech	Atlanta, GA	26-0	W



D.M. BALLIET

Only coached one game at Auburn, but it was the Tigers' first victory over Alabama, 32-22, at Lakeview Park in Birmingham on Feb. 22, 1893.



G.H. HARVEY

Coached the 1893 "Fall" season at Auburn, leading AU to victories over Alabama and Vanderbilt.

1893	3-0-2
1073	G.H. Harvey and D.M. Balliet

2/22	Alabama	Birmingham	32-22	W	
11/6	Vanderbilt	Montgomery	30-10	W	
11/18	Sewanee	Atlanta, GA	14-14		T
11/30	Alabama	Montgomery	40-16	W	
12/7	at Georgia Tech	Atlanta, GA	0-0		T



F.M. HALL

The first to coach an exclusively Fall season at Auburn, but finished 1-3 in his only season.

1-3 E.M. Hall	
------------------	--

11/4	Vanderbilt	Montgomery	4-20	L
11/17	at Georgia Tech	Atlanta, GA	94-0	W
11/24	Georgia	Atlanta, GA	8-10	L
11/29	Alabama	Montgomery	0-18	L



JOHN HEISMAN

Auburn's first "head" football coach, the namesake of college football's highest honor was 12-4-2 in five years.

1905	2-1
1073	John Heisman

11/9 at Vanderbilt Nashville, TN 6-9 I

11/23	at Alabama	Tuscaloosa	48-0	W
11/28	Georgia	Atlanta, GA	16-6	W

Montgomery

Atlanta, GA

1896			3- I John Heisman		
10/6	at Mercer GEORGIA TECH	Macon, GA	46-0 45-0	W	

38-6

6-12

1007	2-0-1
107/	John Heisman

10/23	at Mercer	Macon, GA	26-0	W	
10/29	at Nashville	Nashville, TN	14-4	W	
10/30	at Sewanee	Sewanee, TN	0-0		T

1202	2-1
1070	John Heisman

11/5	GEORGIA TECH	AUBURN	29-6	W
11/14	NORTH CAROLINA	AUBURN	0-24	L
11/24	Georgia	Atlanta, GA	18-17	W

1200	3-1-1
1077	John Heisman

10/14	GEORGIA TECH	AUBURN	63-0	W
10/21	MONTGOMERY	AUBURN	41-0	W
10/28	CLEMSON	AUBURN	34-0	W
11/18	Georgia	Atlanta, GA	0-0	T
11/30	Sewanee	Montgomery	10-11	L



Georgia

BILLY WATKINS

Coached Auburn's first undefeated, untied football team in 1900, going 4-0.

	900	4- Billy W	•		
10/22 11/10 11/17 11/30	NASHVILLE Tennessee Alabama Georgia	AUBURN Birmingham Montgomery Atlanta, GA	28-0 23-0 53-5 44-0	W W W	
19	901	2-3 Billy W			
10/19 10/26 11/8 11/15 11/20	Nashville NORTH CAROLINA Vanderbilt at Alabama at LSU	Birmingham AUBURN Montgomery Tuscaloosa Baton Rouge, LA	5-23 0-10 0-41 17-0 28-0	L L L W	

Did You Know?

Auburn is the only school that John Heisman coached at that has had a Heisman Trophy winner.





ROBERT KENT

Was 2-2-1 in only season as head coach.



MIKE HARVEY

Coached two games in 1902 and was 0-2.

1902

2-4-1 Robert Kent, Mike Harvey

at Georgia Tech	Atlanta, GA	18-6	W
Alabama	Birmingham	23-0	W
at Tulane	New Orleans, LA	0-0	T
at LSU	Baton Rouge, LA	0-5	L
Sewanee	Birmingham	0-6	L
CLEMSON	AUBURN	0-16	L
Georgia	Atlanta, GA	5-12	L
	Alabama at Tulane at LSU Sewanee CLEMSON	Alabama Birmingham at Tulane New Orleans, LA at LSU Baton Rouge, LA Sewanee Birmingham CLEMSON AUBURN	AlabamaBirmingham23-0at TulaneNew Orleans, LA0-0at LSUBaton Rouge, LA0-5SewaneeBirmingham0-6CLEMSONAUBURN0-16



BILLY BATES

Also coached just one season at AU, finishing 4-3.

1903	4-3
1700	Billy Bates

10/3	Mont. A.C.	AUBURN	26-0	W
10/17	SAMFORD	AUBURN	58-0	W
10/23	Alabama	Montgomery	6-18	L
10/31	Sewanee	Montgomery	0-47	L
11/11	LSU	AUBURN	12-0	W
11/14	at Georgia Tech	Atlanta, GA	10-5	W
11/26	Georgia	Atlanta, GA	13-22	L



Alabama

Georgia

11/24

MIKE DONAHUE

Two different stints as coach (1904-06, 1908-22) leaves him tied for second on AU's all-time victories list with 99. Also served as trainer, basketball coach, baseball coach, track coach and athletic director.

17-6

W

1904		5 Mike D			
10/15	at Clemson	Clemson, SC	5-0	W	
10/22	Nashville	Birmingham	10-0	W	
10/29	GEORGIA TECH	AUBURN	12-0	W	

1905	2-4 Mike Donahue

10/20	Davidson	Birmingham	0-6	L
10/27	Miss. State	Columbus, MS	18-0	W
11/4	at Vanderbilt	Nashville, TN	0-54	L
11/11	CLEMSON	AUBURN	0-6	L
11/18	Alabama	Birmingham	0-30	L
11/30	Georgia	Macon, GA	20-0	W

Birmingham Macon, GA

1906

1-5-1 Mike Donahue

10/8	MARYVILLE	AUBURN	0-0	T
10/13	GORDON	AUBURN	15-0	W
10/26	Sewanee	Birmingham	5-10	L
11/3	at Georgia Tech	Atlanta, GA	0-11	L
11/10	at Clemson	Clemson, SC	4-6	L
11/17	Alabama	Birmingham	0-10	L
11/29	Georgia	Macon, GA	0-4	I.



W.S. KIENHOLZ

Popular among his players, Kienholz went 6-2-1 as the first coach of a nine-game schedule in his only season at Auburn.

1907	6-2-1 W.S. Kienholz

10/5	SAMFORD	AUBURN	23-0	W	
10/7	MARYVILLE	AUBURN	29-0	W	
10/12	GORDON	AUBURN	34-0	W	
10/19	Sewanee	Birmingham	6-12	L	
10/26	at Georgia Tech	Atlanta, GA	12-6	W	
11/2	CLEMSON	AUBURN	12-0	W	
11/9	MERCER	AUBURN	63-0	W	
11/16	Alabama	Birmingham	6-6		T
11/28	Georgia	Macon, GA	0-6	L	

1908	6-1
	Mike Donahue

10/3	at Samford	Birmingham	18-0	W
10/10	GORDON	AUBURN	42-0	W
10/17	at Mercer	Macon, GA	23-0	W
10/24	Sewanee	Birmingham	6-0	W
10/31	LSU	AUBURN	2-10	L
11/7	at Georgia Tech	Atlanta, GA	44-0	W
11/27	Georgia	Montgomery	23-0	W

5-2 Mike Donahue

10/2	Samford	Montgomery	11-0	W	
10/9	GORDON	AUBURN	46-0	W	
10/16	at Mercer	Macon, GA	23-5	W	
10/23	at Vanderbilt	Nashville, TN	0-17	L	
11/6	at Georgia Tech	Atlanta, GA	17-5	W	
11/13	Sewanee	Birmingham	11-12	L	
11/25	Georgia	Montgomery	9-0	W	

0-1
Mike Donahue

10/8	MISS. STATE	AUBURN	6-0	W
10/15	at Samford	Birmingham	78-0	W
10/22	CLEMSON	AUBURN	17-0	W
10/29	at Texas	Austin, TX	0-9	L
11/5	at Georgia Tech	Atlanta, GA	16-0	W
11/12	Tulane	Gulfport, MS	33-0	W
11/24	Georgia	Savannah, GA	26-0	W



П	911	4-2	?-1
	711	Mike Do	onahue
10/7	MEDGED	ALIDITONI	20.0 W
10/7 10/14	MERCER at Clemson	AUBURN Clemson, SC	29-0 W 29-0 W
10/21	Texas A&M	Dallas, TX	0-16 L
10/28	Mississippi State	Birmingham	11-5 W
11/4	at Georgia Tech	Atlanta, GA	11-6 W
11/17 11/29	at Texas Georgia	Austin, TX Savannah, GA	5-18 L 0-0 T
11/29	Georgia	Savailliali, GA	0-0
П	110	6-1	-1
	912	Mike Do	onahue
10/5	Mercer	Columbus, GA	56-0 W
10/12 10/19	FLORIDA CLEMSON	AUBURN AUBURN	27-13 W 27-6 W
10/19	Mississippi State	Birmingham	7-0 W
1/2	at Georgia Tech	Atlanta, GA	27-7 W
1/9	LSU	Mobile	7-0 W
1/23	Vanderbilt	Birmingham	7-7 T
1/28	at Georgia	Athens, GA	6-12 L
14	112	8-	.0
	913	Mike Do	•
		SIAA CHAMPIOI	VS
	NA	TIONAL CHAMPIONS (
0/4	MERCER	AUBURN	53-0 W
0/11	FLORIDA	AUBURN	55-0 W
0/18	Mississippi State	Birmingham	34-0 W
0/25	at Clemson	Clemson, SC	20-0 W
1/1	LSU	Mobile	7-0 W
1/8 1/15	at Georgia Tech Vanderbilt	Atlanta, GA Birmingham	20-0 W 13-6 W
1/22	Georgia	Atlanta, GA	21-7 W
14	214	8-0)_1
	914	Mike Do	· •
		SIAA CHAMPIOI	NS
12.5	MADION	ALIDITON	20.0
0/26 .0/3	MARION Florida	AUBURN Jacksonville, FL	39-0 W 20-0 W
0/3	CLEMSON	AUBURN	28-0 W
0/17	North Ala. A.C.	AUBURN	60-0 W
0/24	Mississippi State	Birmingham	19-0 W
1/7	at Georgia Tech	Atlanta	14-0 W
1/14 1/21	Vanderbilt Georgia	Birmingham Atlanta, GA	6-0 W 0-0 T
1/25	Carlisle Indians	Atlanta, GA Atlanta, GA	7-0 W
_			0
	915	6- Mila D	
Mike Donahue			onanve
			78-0 W
0/1	Marion	Selma	
0/9	FLORIDA	AUBURN	7-0 W
0/9 0/16	FLORIDA Clemson	AUBURN Anderson, SC	7-0 W 14-0 W
10/9 10/16 10/23	FLORIDA Clemson Mississippi State	AUBURN Anderson, SC Birmingham	7-0 W 14-0 W 26-0 W
0/9 0/16 0/23 0/30	FLORIDA Clemson	AUBURN Anderson, SC	7-0 W 14-0 W
	FLORIDA Clemson Mississippi State at Georgia	AUBURN Anderson, SC Birmingham Athens, GA	7-0 W 14-0 W 26-0 W 12-0 W

10	916	6	-2
	710	Mike D	onahue
10/7 10/14 10/20 10/28 11/4 11/11 11/18 11/30	at Samford MERCER CLEMSON Mississippi State Georgia Florida Vanderbilt at Georgia Tech	Birmingham AUBURN AUBURN Birmingham Columbus, GA Jacksonville, FL Birmingham Atlanta, GA	35-0 W 92-0 W 28-0 W 7-3 W 3-0 W 20-0 W 9-20 L 7-33 L
10	917	6-2	2-1
	717	Mike D	onahue
10/6 10/13 10/19 10/27 11/3 11/10 11/17 11/24 11/29	SAMFORD Camp Sheridan at Clemson Mississippi State FLORIDA Davidson at Vanderbilt Ohio State at Georgia Tech	AUBURN Montgomery Clemson, SC Birmingham AUBURN Atlanta, GA Nashville, TN Montgomery Atlanta, GA	53-0 W 13-0 W 7-0 W 13-6 W 68-0 W 7-21 L 31-7 W 0-0 T 7-68 L
19	918	_	-5 Onghue
10/19 10/26 11/3 11/9 11/16 11/28 12/7	OGLETHORPE CAMP GRIFFIN at Marion Camp Gordon Vanderbilt at Georgia Tech Camp Sheridan	AUBURN AUBURN Marion Columbus, GA Birmingham Atlanta, GA Montgomery	58-0 W 0-26 L 20-7 W 6-14 L 0-21 L 0-41 L 0-7 L
19	919	•	- 1 Jonahue
	·	SIAA CHAMPIO	NS
9/27 10/4 10/12 10/17 10/25 11/1 11/8 11/15 11/27	MARION at Samford CAMP GORDON CLEMSON at Vanderbilt Georgia Spring Hill Mississippi State at Georgia Tech	AUBURN Birmingham AUBURN AUBURN Nashville, TN Columbus, GA Mobile Birmingham Atlanta, GA	37-0 W 19-6 W 25-13 W 7-0 W 6-7 L 7-0 W 10-0 W 7-0 W
19	920		-2 Ionahue
9/23 10/2 10/9 10/15 10/23 10/30 11/6 11/13 11/25	MARION SAMFORD FORT BENNING at Clemson Vanderbilt Georgia B'ham-Southern Washington & Lee at Georgia Tech	AUBURN AUBURN AUBURN Clemson, SC Birmingham Columbus, GA Montgomery Birmingham Atlanta, GA	27-0 W 88-0 W 14-2 W 21-0 W 56-6 W 0-7 L 49-0 W 77-0 W 0-34 L

Did You Know?

Auburn has had six perfect seasons: 1900 (4-0), 1904 (5-0), 1913 (8-0), 1957 (10-0), 1993 (11-0) and 2004 (13-0).



1021	5-3
1741	Mike Donahue

10/1	at Samford	Birmingham	35-3	W
10/8	Spring Hill	Montgomery	44-0	W
10/14	CLEMSON	AUBURN	56-0	W
10/22	FORT BENNING	AUBURN	14-7	W
10/29	Georgia	Columbus, GA	0-7	L
11/5	at Tulane	New Orleans, LA	14-0	W
11/12	Centre	Birmingham	0-21	L
11/24	at Georgia Tech	Atlanta, GA	0-14	L

1022	8-2
1722	Mike Donahue

9/23	MARION	AUBURN	61-0	W
9/30	at Samford	Birmingham	72-0	W
10/7	Spring Hill	Montgomery	19-6	W
10/14	at Army	West Point, NY	6-19	L
10/21	MERCER	AUBURN	50-6	W
10/28	FORT BENNING	AUBURN	30-0	W
11/4	Georgia	Columbus, GA	7-3	W
11/11	Tulane	Montgomery	19-0	W
11/18	Centre	Birmingham	6-0	W
11/30	at Georgia Tech	Atlanta, GA	6-14	L



BOOZER PITTS

Won seven games in two-plus seasons, but was a standout Auburn player as well as a longtime mathematics professor.

1923	3-3-3
1723	Boozer Pitts

9/29	at Clemson	Clemson, SC	0-0		T
10/6	B'ham-Southern	Montgomery	20-0	W	
10/13	SAMFORD	AUBURN	30-0	W	
10/20	at Army	West Point, NY	6-28	L	
10/27	FORT BENNING	AUBURN	34-0	W	
11/3	Georgia	Columbus, GA	0-7	L	
11/10	Tulane	Montgomery	6-6		Τ
11/17	Centre	Birmingham	0-17	L	
11/29	at Georgia Tech	Atlanta, GA	0-0		T

1924 4-4-1 Boozer Pitts

9/27	at B'ham-Southern	Birmingham	7-0	W	
10/4	CLEMSON	AUBURN	13-0	W	
10/11	Virginia Tech	Richmond, VA	0-0		T
10/18	SAMFORD	AUBURN	17-0	W	
10/25	LSU	Birmingham	3-0	W	
11/1	at Vanderbilt	Nashville, TN	0-13	L	
11/8	Tulane	Montgomery	6-14	L	
11/15	Georgia	Columbus, GA	0-6	L	
11/27	at Georgia Tech	Atlanta, GA	0-7	I.	



DAVE MOREY

"King Dave", as he was called by the students, was 10-10-1 before resigning after the third game of the 1927 season.

|--|

9/26	at B'ham-Southern	Birmingham	25-6	W
10/3	at Clemson	Clemson, SC	13-6	W
10/3	VIRGINIA TECH	AUBURN	19-0	W
10/10			0-33	VV L
	Texas	Dallas, TX		_
10/24	SAMFORD	AUBURN	7-6	W
10/31	Tulane	Montgomery	0-13	L
11/7	Georgia	Columbus, GA	0-34	L
11/14	Vanderbilt	Birmingham	10-9	W
11/26	at Georgia Tech	Atlanta, GA	7-7	T

1024	5-4
1926	Dave Morey

9/25	UT-CHATTANOOGA	AUBURN	15- 6	W
10/2	CLEMSON	AUBURN	47- 0	W
10/9	at Samford	Birmingham	33-14	W
10/16	LSU	Montgomery	0-10	L
10/24	at Tulane	New Orleans, LA	2- 0	W
10/30	Sewanee	Montgomery	9- 0	W
11/6	Georgia	Columbus, GA	6-16	L
11/13	Marquette	Birmingham	3-19	L
11/26	at Georgia Tech	Atlanta, GA	7-20	L

1927 0-7-2 Dave Morey, Boozer Pitts

9/24	STETSON	AUBURN	0-6	L
10/1	at Clemson	Clemson, SC	0-3	L
10/8	FLORIDA	AUBURN	6-33	L
10/15	LSU	Montgomery	0-9	L
10/22	Georgia	Columbus, GA	3-33	L
10/29	at Samford	Birmingham	9-9	T
11/5	at Tulane	New Orleans, LA	6-6	T
11/12	Miss. State	Birmingham	6-7	L
11/24	at Georgia Tech	Atlanta, GA	0-18	L



GEORGE BOHLER

Replaced by President Bradford Knapp after the fifth game of the 1929 season, Bohler was 3-11 in his Auburn career.

1029	1-8
1720	George Bohler

9/28	B'ham-Southern	Montgomery	0-6	L
10/6	CLEMSON	AUBURN	0-6	L
10/13	at Florida	Gainesville	0-27	L
10/20	Ole Miss	Birmingham	0-19	L
10/27	SAMFORD	AUBURN	25-6	W
11/3	Georgia	Columbus, GA	0-13	L
11/10	at Tulane	New Orleans, LA	12-13	L
11/17	Mississippi State	Birmingham	0-13	L
11/29	at Georgia Tech	Atlanta, GA	0-51	L





JOHN FLOYD

His Auburn coaching career consisted of the final four games of the 1929 season before he moved on to become head coach and athletic director at The Citadel.

2-7 George Bohler, John Floyd

9/27	B'ham-Southern	Montgomery	7-0	W
10/5	at Clemson	Clemson, SC	7-20	L
10/11	Florida	Montgomery	0-19	L
10/19	Vanderbilt	Birmingham	2-41	L
10/26	SAMFORD	AUBURN	6-0	W
11/2	at Tennessee	Knoxville, TN	0-27	L
11/9	at Tulane	New Orleans, LA	0-52	L
11/15	at Georgia	Athens, GA	0-24	L
11/28	at Georgia Tech	Atlanta, GA	6-19	L



CHET WYNNE

An All-America fullback at Notre Dame, Wynne was a member of the Nebraska State Legislature when he took the Auburn coaching job. He hired Ralph Jordan as an assistant coach.

3-7 Chet Wynne

9/26	B'ham-Southern	Montgomery	0-7	L	
10/4	SPRING HILL	AUBURN	13-0	W	
10/11	Florida	Jacksonville, FL	0-7	L	
10/18	at Georgia Tech	Atlanta, GA	12-14	L	
10/25	Georgia	Columbus, GA	7-39	L	
11/1	WOFFORD	AUBURN	38-6	W	
11/8	at Tulane	New Orleans, LA	0-21	L	
11/15	Mississippi State	Birmingham	6-7	L	
11/22	at Vanderbilt	Nashville, TN	0-27	L	
11/27	at South Carolina	Columbus, GA	25-7	W	

5-3-1 Chet Wynne

9/25	B'ham-Southern	Montgomery	24-6	W
10/10	at Wisconsin	Madison, WI	7-7	T
10/17	at Georgia Tech	Atlanta, GA	13-0	W
10/24	Florida	Jacksonville, FL	12-13	L
10/31	SPRING HILL	AUBURN	27-7	W
11/7	Tulane	Montgomery	0-27	L
11/14	Sewanee	Birmingham	12-0	W
11/21	Georgia	Columbus, GA	6-12	L
11/26	South Carolina	Montgomery	13-6	W

1932

9-0-1 Chet Wynne

SOUTHERN CONFERENCE CHAMPIONS

9/23	B'ham-Southern	Montgomery	61-0	W	
10/1	ERSKINE	AUBURN	77-0	W	
10/8	Duke	Birmingham	18-7	W	
10/15	at Georgia Tech	Atlanta, GA	6-0	W	
10/22	at Tulane	New Orleans, LA	19-7	W	
10/29	Ole Miss	Montgomery	14-7	W	
11/5	Samford	Montgomery	25-0	W	
11/12	Florida	Montgomery	21-6	W	
11/19	Georgia	Columbus, GA	14-7	W	
12/3	South Carolina	Birmingham	20-20		T

1933

5-5, 2-2 SEC

Chet Wynne

9/22	B'ham-Southern	Montgomery	20-7	W
9/29	at Samford	Birmingham	19-0	W
10/14	* at Georgia Tech	Atlanta, GA	6-16	L
10/21	at George Washington	Washington, D.C.	6-19	L
10/28	* at Tulane	New Orleans, LA	13-7	W
11/4	at Duke	Durham, NC	7-13	L
11/11	OGLETHORPE	AUBURN	27-6	W
11/18	* Georgia	Columbus, GA	14-6	W
11/25	* at Florida	Gainesville, FL	7-14	L
12/2	South Carolina	Birmingham	14-16	L



JACK MEAGHER

Another Notre Dame product and a strict disciplinarian, Meagher produced Auburn's first two bowl teams. What is now Jordan-Hare Stadium was built and dedicated in 1939 under his leadership.

1934

2-8, 1-6 SEC

Jack Meagher

9/21	B'ham-Southern	Montgomery	0-7	L
9/29	OGLETHORPE	AUBURN	15-0	W
10/6	* at Tulane	New Orleans, LA	0-13	L
10/13	* at LSU	Baton Rouge, LA	6-20	L
10/20	* at Vanderbilt	Nashville, TN	6-7	L
10/27	* at Kentucky	Lexington, KY	0-9	L
11/3	Duke	Birmingham	6-13	L
11/10	* at Georgia Tech	Atlanta, GA	18-6	W
11/17	* Florida	Montgomery	7-14	L
11/24	* Georgia	Columbus, GA	0-18	L

1935

8-2, 5-2 SEC

Jack Meagher

B'ham-Southern	Montgomery	25-7	W
* at Tulane	New Orleans, LA	10-0	W
* Tennessee	Birmingham	6-13	L
* Kentucky	Montgomery	23-0	W
at Duke	Durham, NC	7-0	W
* at LSU	Baton Rouge, LA	0-6	L
* at Georgia Tech	Atlanta, GA	33-7	W
OGLETHORPE	AUBURN	51-0	W
* Georgia	Columbus, GA	19-7	W
* Florida	Miami, FL	27-6	W
	* at Tulane * Tennessee * Kentucky at Duke * at LSU * at Georgia Tech OGLETHORPE * Georgia	* at Tulane New Orleans, LA * Tennessee Birmingham * Kentucky Montgomery at Duke Durham, NC * at LSU Baton Rouge, LA * at Georgia Tech Atlanta, GA OGLETHORPE AUBURN * Georgia Columbus, GA	* at Tulane New Orleans, LA 10-0 * Tennessee Birmingham 6-13 * Kentucky Montgomery 23-0 at Duke Durham, NC 7-0 * at LSU Baton Rouge, LA 0-6 * at Georgia Tech Atlanta, GA 33-7 OGLETHORPE AUBURN 51-0 * Georgia Columbus, GA 19-7

1936

WWW.AUBURNTIGERS.COM

7-2-2, 4-1-1 SEC

Jack Meagher

0.10.5	P11 0 1						
9/25	B'ham-Southern	Montgomery		45-0	W		
10/3	* at Tulane	New Orleans, LA		0-0		Τ	
10/10	* at Tennessee	Knoxville, TN		6-0	W		
10/17	at Detroit	Detroit, MI		6-0	W		
10/24	* Georgia	Columbus, GA	NR/NR	20-13	W		
10/30	Santa Clara	San Francisco, CA	16/19	0-12	L		
11/7	* at Georgia Tech	Atlanta, GA	20/NR	13-12	W		
11/14	* LSU	Birmingham	NR/7	6-19	L		
11/21	LOYOLA	AUBURN	NR/NR	44-0	W		
11/28	* Florida	Montgomery	NR/NR	13-0	W		
BACARDI BOWL							
1/1	Villanova	Havana, Cuba	NR/NR	7-7		Τ	12,000



18,972

1	937	•	4-1-2 Meagher			
9/24	B'ham-Southern	Montgomery		19-0	W	
10/4	* at Tulane	New Orleans, LA		0-0	T	
10/9	at Villanova	Philadelphia, PA		0-0	T	
10/16	* Mississippi State	Birmingham		33-7	W	
10/23	* at Georgia Tech	Atlanta, GA	20/NR	21-0	W	
10/30	at Rice	Houston, TX	12/NR	7-13	L	
11/6	* Tennessee	Birmingham	NR/15	20-7	W	
11/13	* at LSU	Baton Rouge, LA	14/12	7-9	L	
11/20	* Georgia	Columbus, GA	NR/NR	0-0	T	
10/16 10/23 10/30 11/6 11/13	* Mississippi State * at Georgia Tech at Rice * Tennessee * at LSU	Birmingham Atlanta, GA Houston, TX Birmingham Baton Rouge, LA	12/NR NR/15 14/12	33-7 21-0 7-13 20-7 7-9	W W L W	

ORANGE BOWL

NR/NR

14-0

1000	4-5-1, 3-3-1 SEC
1938	Jack Meagher

Jacksonville, FL

11/27

* Florida

Michigan State

9/23	B'ham-Southern	Montgomery		14-0	W
10/1	* at Tulane	New Orleans, LA		0-0	T
10/8	* at Tennessee	Knoxville, TN		0-7	L
10/14	* Mississippi State	Montgomery		20-6	W
10/22	* at Georgia Tech	Atlanta, GA	NR/NR	6-7	L
10/29	at Rice	Houston, TX	NR/NR	0-14	L
11/5	at Villanova	Philadelphia, PA	NR/NR	12-25	L
11/12	* LSU	Birmingham	NR/NR	28-6	W
11/19	* Georgia	Columbus, GA	NR/NR	23-14	W
11/26	* Florida	Jacksonville, FL	NR/NR	7-9	L

5-5-1, 3-3-1 SEC Jack Meagher

9/29	B'ham-Southern	Montgomery		6-0	W
10/7	* at Tulane	New Orleans, LA		0-12	L
10/14	* Mississippi State	Birmingham		7-0	W
10/21	at Manhattan	New York, NY	NR/NR	0-7	L
10/28	* at Georgia Tech	Atlanta, GA	NR/NR	6-7	L
11/4	at Boston College	Boston, MA	NR/NR	7-13	L
11/11	Villanova	Birmingham	NR/NR	10-9	W
11/18	* at LSU	Baton Rouge, LA	NR/NR	21-7	W
11/25	* Georgia	Columbus, GA	NR/NR	7-0	W
11/30	* FLORIDA	AUBURN	NR/NR	7-7	T
12/9	* at Tennessee	Knoxville, TN	NR/2	0-7	L

1940 6-4-1, 3-2-1 SEC Jack Meagher

9/27	Samford	Montgomery		27-13	W	
10/5	* at Tulane	New Orleans, LA		20-14	W	
10/12	* Mississippi State	Birmingham		7-7		Γ
10/19	at SMU	Dallas, TX	NR/NR	13-20	L	
10/26	* at Georgia Tech	Atlanta, GA	NR/NR	16-7	W	
11/2	* Georgia	Columbus, GA	NR/NR	13-14	L	
11/9	CLEMSON	AUBURN	NR/NR	21-7	W	
11/16	* LSU	Birmingham	NR/NR	13-21	L	
11/23	at Boston College	Boston, MA	NR/4	7-33	L	
11/30	* Florida	Columbus, GA	NR/NR	20-7	W	
12/7	Villanova	Montgomery	NR/NR	13-10	W	

4-5-1, 0-4-1 SEC Jack Meagher

9/26	Samford	Montgomery		13-0	W
10/4	* at Tulane	New Orleans, LA		0-32	L
10/1	1 LA. TECH	AUBURN		34-0	W
10/1	8 SMU	Birmingham	NR/NR	7-20	L
10/2	5 * at Georgia Tech	Atlanta, GA	NR/NR	14-28	L
11/1	* Georgia	Columbus, GA	NR/NR	0-7	I.

11/8	* Mississippi State	Birmingham	NR/15	7-14	L
11/15	* at LSU	Baton Rouge, LA	NR/NR	7-7	T
11/22	at Villanova	Philadelphia, PA	NR/NR	13-0	W
11/29	CLEMSON	AUBURN	NR/16	28-7	W

1942

6-4-1, 3-3 SEC Jack Meagher

16th AP

9/18	UT-Chattanooga	Montgomery		20-7	W
9/26	* at Georgia Tech	Atlanta, GA		0-15	L
10/3	* at Tulane	New Orleans, LA		27-13	W
10/10	* at Florida	Gainesville, FL		0-6	L
10/17	at Georgetown	Washington, D.C.	NR/NR	6-6	T
10/23	Villanova	Montgomery	NR/NR	14-6	W
10/31	* Mississippi State	Birmingham	NR/NR	0-6	L
11/7	Georgia Navy P-F	Columbus, GA	NR/NR	14-41	L
11/14	* LSU	Birmingham	NR/NR	25-7	W
11/21	* Georgia	Columbus, GA	NR/1	27-13	W
11/28	CLEMSON	AUBURN	16/NR	41-13	W

1943

No Team www



CARL VOYLES

Charged with reinstating the program following World War II, Voyles was 15-22 in four years, but did hire Auburn wrestling coaching legend Swede Umbach as an assistant in 1944.

1944

4-4, 0-4 SEC Carl Voyles

9/29	Samford	Montgomery		32-0	W
10/7	FORT BENNING	AUBURN		7-0	W
10/14	* at Georgia Tech	Atlanta, GA	NR/10	0-27	L
10/21	* at Tulane	New Orleans, LA	NR/NR	13-16	L
11/4	PRESBYTERIAN	AUBURN	NR/NR	57-0	W
11/11	* Mississippi State	Birmingham	NR/19	21-26	L
11/18	* Georgia	Columbus, GA	NR/NR	13-49	L
11/24	at Miami (Fla.)	Miami, FL	NR/NR	38-19	W

1945

5-5, 2-3 SEC Carl Voyles

9/21	Samford	Montgomery		38-0	W
9/28	Maxwell Field	Montgomery		0-7	L
10/6	* Mississippi State	Birmingham		0-20	L
10/20	* at Tulane	New Orleans, LA	NR/NR	20-14	W
10/27	* at Georgia Tech	Atlanta, GA	NR/NR	7-20	L
11/3	* FLORIDA	AUBURN	NR/NR	19-0	W
11/10	SW LOUISIANA	AUBURN	NR/NR	52-0	W
11/17	* Georgia	Columbus, GA	NR/NR	0-35	L
11/24	LA. TECH	AUBURN	NR/NR	29-0	W
11/30	at Miami (Fla.)	Miami, FL	NR/NR	7-33	L

Did You Know?

During his nine seasons at Auburn, Coach Jack Meagher's teams only played nine games at home. His teams played in such places as Miami, Detroit, San Francisco, Cuba, Philadelphia, Houston, New York, Boston and Washington, D.C.



1946

4-6, 1-5 SEC Carl Voyles

9/27	Southern Miss	Montgomery		13-12	W
10/5	FURMAN	AUBURN		26-6	W
10/12	Saint Louis	Birmingham	NR/NR	27-7	W
10/19	* at Tulane	New Orleans, LA	NR/NR	0-32	L
10/26	* at Georgia Tech	Atlanta, GA	NR/15	6-27	L
11/2	* Vanderbilt	Montgomery	NR/NR	0-19	L
11/9	* Mississippi State	Birmingham	NR/NR	0-33	L
11/16	* Georgia	Columbus, GA	NR/3	0-41	L
11/23	Clemson	Montgomery	NR/NR	13-21	L
11/30	* at Florida	Gainesville, FL	NR/NR	47-12	W

1947

2-7, 1-5 SEC Carl Voyles

9/27	Southern Miss	Montgomery		13-19	L
10/4	LA. TECH	AUBURN		14-0	W
10/11	* Florida	Montgomery	NR/NR	20-14	W
10/18	* at Georgia Tech	Atlanta, GA	NR/5	7-27	L
10/25	* at Tulane	New Orleans, LA	NR/NR	0-40	L
11/1	* at Vanderbilt	Nashville, TN	NR/NR	0-28	L
11/8	* Mississippi State	Birmingham	NR/NR	0-14	L
11/15	* Georgia	Columbus, GA	NR/NR	6-28	L
11/22	at Clemson	Clemson, SC	NR/NR	18-34	L



EARL BROWN

Another Notre Dame All-America player, Brown was hired at age 32 from Canisius but went just 3-22-4 in three seasons.

1948

1-8-1, 0-7 SEC

Earl Brown

9/24	Southern Miss	Mantagangani		20-14	W
		Montgomery		20-14	VV
10/2	LA. TECH	AUBURN		13-13	T
10/9	* Florida	Tampa, FL	NR/NR	9-16	L
10/16	* at Georgia Tech	Atlanta, GA	NR/7	0-27	L
10/23	* at Tulane	New Orleans, LA	NR/17	6-21	L
10/29	* Vanderbilt	Montgomery	NR/NR	0-47	L
11/6	* Mississippi State	Birmingham	NR/NR	0-20	L
11/13	* Georgia	Columbus, GA	NR/13	14-42	L
11/27	Clemson	Mobile	NR/9	6-7	L
12/4	* Alahama	Rirmingham	NR/NR	0-55	T

1949

2-4-3, 2-4-2 SEC

Earl Brown

9/23	* Ole Miss	Montgomery		7-40	L	
10/8	* Florida	Mobile		14-14		Τ
10/15	* at Georgia Tech	Atlanta, GA		21-35	L	
10/22	* at Tulane	New Orleans, LA	NR/20	6-14	L	
10/29	* at Vanderbilt	Nashville, TN	NR/NR	7-26	L	
11/5	* MISSISSIPPI STATE	AUBURN	NR/NR	25-6	W	
11/12	* Georgia	Columbus, GA	NR/NR	20-20		Τ
11/26	Clemson	Mobile	NR/NR	20-20		T
12/3	* Alabama	Birmingham	NR/NR	14-13	W	

1950

0-10, 0-7 SEC Earl Brown

9/22	Wofford	Montgomery	NR/NR	14-19	L
9/30	* at Vanderbilt	Nashville, TN	NR/NR	0-41	L
10/7	SE LOUISIANA	AUBURN	NR/NR	0-6	L
10/14	* at Florida	Gainesville, FL	NR/NR	7-27	L
10/21	* at Georgia Tech	Atlanta, GA	NR/NR	0-20	L
10/28	* TULANE	AUBURN	NR/NR	0-28	L
11/4	* at Mississippi State	Starkville, MS	NR/NR	0-27	L
11/18	* Georgia	Columbus, GA	NR/NR	10-12	L
11/25	CLEMSON	AUBURN	NR/11	0-41	L
12/2	* Alabama	Birmingham	NR/16	0-34	L



RALPH "SHUG" JORDAN

AU's winningest coach, Jordan was named national coach of the year after his 1957 team won Auburn's first national championship. He is a member of the National Football Foundation Hall of Fame.

1951

5-5, 3-4 SEC

Ralph "Shug" Jordan

9/29	* VANDERBILT	AUBURN	NR/NR	24-14	W
10/5	Wofford	Montgomery	NR/NR	30-14	W
10/13	* FLORIDA	AUBURN	NR/NR	14-13	W
10/20	* at Georgia Tech	Atlanta, GA	NR/5	7-27	L
10/27	* at Tulane	New Orleans, LA	NR/NR	21-0	W
11/3	LA. COLLEGE	AUBURN	NR/NR	49-0	W
11/10	* Ole Miss	Mobile	NR/NR	14-39	L
11/17	* Georgia	Columbus, GA	NR/NR	14-46	L
11/24	at Clemson	Clemson, SC	NR/NR	0-34	L
12/1	* Alabama	Birmingham	NR/NR	7-25	L

1952

2-8, 0-7 SEC Ralph "Shug" Jordan

9/27	Maryland * Ole Miss WOFFORD	Birmingham	NR/2	7-13	L
10/4		Memphis, TN	NR/18	7-20	L
10/11		AUBURN	NR/NR	54-7	W
10/18	* at Georgia Tech	Atlanta, GA	NR/4	0-33	L
10/25	* Tulane	Mobile	NR/NR	6-21	L
11/1	* at Florida	Gainesville, FL	NR/20	21-31	L
11/8	* MISS. STATE	AUBURN	NR/NR	34-49	L
11/15	* Georgia	Columbus, GA	NR/NR	7-13	L
11/22	CLEMSON	AUBURN	NR/NR	3-0	W
11/29	* Alabama	Birmingham	NR/8	0-21	L

1953

7-3-1, 4-2-1 SEC Ralph "Shug" Jordan

17th AP

9/25	Stetson	Montgomery	NR/NR	47-0	W	
10/3	* OLE MISS	AUBURN	NR/15	13-0	W	
10/10	* at Mississippi State	Starkville, MS	NR/13	21-21	T	
10/17	* at Georgia Tech	Atlanta, GA	19/6	6-36	L	
10/24	* Tulane	Mobile	NR/NR	34-7	W	
10/31	* FLORIDA	AUBURN	NR/NR	16-7	W	
11/6	at Miami	Miami, FL	15/NR	29-20	W	
11/14	* Georgia	Columbus, GA	20/NR	39-18	W	
11/21	at Clemson	Clemson, SC	14/NR	45-19	W	
11/28	* Alabama	Birmingham	16/NR	7-10	L	
		GATOR BOWI				
1/1	Texas Tech	Jacksonville, FL	17/NR	13-35	L	28,641



1954

8-3, 3-3 SEC Ralph "Shug" Jordan

13th AP

9/25	UT-CHATTANOOGA	AUBURN	NR/NR	45-0	W	
10/2	* at Florida	Gainesville, FL	NR/20	13-19	L	
10/9	* at Kentucky	Lexington, KY	NR/NR	14-21	L	
10/16	* at Georgia Tech	Atlanta, GA	NR/19	7-14	L	
10/23	FLORIDA STATE	AUBURN	NR/NR	33-0	W	
10/30	* Tulane	Mobile	NR/NR	27-0	W	
11/6	Miami (Fla.)	Birmingham	NR/6	14-13	W	
11/13	* Georgia	Columbus, GA	NR/20	35-0	W	
11/20	CLEMSON	AUBURN	18/NR	27-6	W	
11/27	* Alabama	Birmingham	15/NR	28-0	W	
		GATOR BOWL	,			
12/31	Baylor	Jacksonville, FL	13/18	33-13	W	28,426

1955

8-2-1, 5-1-1 SEC

Ralph "Shug" Jordan

8th AP, 8th UPI

9/24	UT-CHATTANOOGA	AUBURN	NR/NR	15-6	W	
10/1	* FLORIDA	AUBURN	NR/NR	13-0	W	
10/8	* Kentucky	Birmingham	14/19	14-14		T
10/15	* at Georgia Tech	Atlanta, GA	17/5	14-12	W	
10/22	FURMAN	AUBURN		52-0	W	
10/29	* at Tulane	New Orleans, LA	8/NR	13-27	L	
11/5	* MISSISSIPPI STATE	AUBURN	14/20	27-26	W	
11/12	* Georgia	Columbus, GA	12/NR	16-13	W	
11/19	Clemson	Mobile	12/NR	21-0	W	
11/26	* Alabama	Birmingham	10/NR	26-0	W	
		GATOR BOWI				
12/31	Vanderbilt	Jacksonville FI	8/NR	13-25	T	32.17

1956

7-3, 4-3 SEC Ralph "Shug" Jordan

9/29	* Tennessee	Birmingham	NR/NR	7-35	L
10/6	FURMAN	AUBURN	NR/NR	41-0	W
10/13	* at Kentucky	Lexington, KY	NR/NR	13-0	W
10/20	* at Georgia Tech	Atlanta, GA	NR/3	7-28	L
10/27	HOUSTON	AUBURN	NR/NR	12-0	W
11/3	* at Florida	Gainesville, FL	NR/NR	0-20	L
11/10	* MISSISSIPPI STATE	AUBURN	NR/NR	27-20	W
11/17	* Georgia	Columbus, GA	NR/NR	20-0	W
11/24	FLORIDA STATE	AUBURN	NR/NR	13-7	W
12/1	* Alabama	Birmingham	NR/NR	34-7	W

NATIONAL CHAMPIONS

1957

10-0, 7-0 SEC

Ralph "Shug" Jordan

1st AP, 2nd UPI

SEC CHAMPIONS

9/28	* at Tennessee	Knoxville, TN	NR/8	7-0	W
10/5	UT-CHATTANOOGA	AUBURN	7/NR	40-7	W
10/12	* KENTUCKY	AUBURN	9/NR	6-0	W
10/19	* at Georgia Tech	Atlanta, GA	9/NR	3-0	W
10/26	at Houston	Houston, TX	5/NR	48-7	W
11/2	* FLORIDA	AUBURN	4/19	13-0	W
11/9	* Mississippi State	Birmingham	3/17	15-7	W
11/16	* Georgia	Columbus, GA	3/NR	6-0	W
11/23	at Florida State	Tallahassee, FL	2/NR	29-7	W
11/30	* Alabama	Birmingham	1/NR	40-0	W



1957 National Championship Team



1958

9-0-1, 6-0-1 SEC

Ralph "Shug" Jordan

4th AP,	4th U	PI
---------	-------	----

9/27	* Tennessee	Birmingham	3/NR	13-0	W	
10/4	UT-CHATTANOOGA	AUBURN	2/NR	30-8	W	
10/11	* at Kentucky	Lexington, KY	1/NR	8-0	W	
10/18	* at Georgia Tech	Atlanta, GA	2/NR	7-7		Τ
10/25	MARYLAND	AUBURN	5/NR	20-7	W	
11/1	* at Florida	Gainesville, FL	4/NR	6-5	W	
11/8	* MISSISSIPPI STATE	AUBURN	5/NR	33-14	W	
11/15	* Georgia	Columbus, GA	4/NR	21-6	W	
11/22	WAKE FOREST	AUBURN	2/NR	21-7	W	
11/29	* Alabama	Birmingham	2/NR	14-8	W	

1959

7-3, 4-3 SEC

Ralph "Shug" Jordan

Tied For 19th UPI

9/26	* at Tennessee	Knoxville, TN	3/NR	0-3	L
10/3	HARDIN-SIMMONS	AUBURN	17/NR	35-12	W
10/10	* KENTUCKY	AUBURN	14/NR	33-0	W
10/17	* at Georgia Tech	Atlanta, GA	11/4	7-6	W
10/23	at Miami	Miami, FL	7/NR	21-6	W
10/31	* FLORIDA	AUBURN	8/NR	6-0	W
11/7	* Mississippi State	Birmingham	8/NR	31-0	W
11/14	* at Georgia	Athens, GA	8/12	13-14	L
11/21	SOUTHERN MISS	AUBURN	12/NR	28-7	W
11/28	* Alabama	Birmingham	11/19	0-10	L

1960

8-2, 5-2 SEC

Ralph "Shug" Jordan

13th *AP*, 14th *UPI*

9/24	* Tennessee	Birmingham	NR/NR	3-10	L
10/1	* at Kentucky	Lexington, KY	NR/NR	10-7	W
10/8	UT-CHATTANOOGA	AUBURN	NR/NR	10-0	W
10/15	* Georgia Tech	Birmingham	NR/19	9-7	W
10/22	MIAMI (FLA.)	AUBURN	17/NR	20-7	W
10/29	* at Florida	Gainesville, FL	14/NR	10-7	W
11/5	* MISSISSIPPI STATE	AUBURN	12/NR	27-12	W
11/12	* GEORGIA	AUBURN	10/NR	9-6	W
11/19	FLORIDA STATE	AUBURN	9/NR	57-21	W
11/26	* Alabama	Birmingham	8/17	0-3	L

1961

6-4, 3-4 SEC Ralph "Shug" Jordan

9/30	* at Tennessee	Knoxville, TN	NR/NR	24-21	W
10/7	* KENTUCKY	AUBURN	NR/NR	12-14	L
10/14	UT-CHATANOOGA.	AUBURN	NR/NR	35-7	W
10/21	* at Georgia Tech	Atlanta, GA	NR/8	6-7	L
10/28	CLEMSON	AUBURN	NR/NR	24-14	W
11/4	WAKE FOREST	AUBURN	NR/NR	21-7	W
11/11	* Mississippi State	Birmingham	NR/NR	10-11	L
11/18	* at Georgia	Athens, GA	NR/NR	10-7	W
11/25	* FLORIDA	AUBURN	NR/NR	32-15	W
12/2	* Alabama	Birmingham	NR/1	0-34	L

1962

6-3-1, 4-3 SEC

Ralph "Shug" Jordan

9/29	* Tennessee	Birmingham	NR/NR	22-21	W
10/7	* at Kentucky	Lexington, KY	NR/NR	16-6	W
10/13	UT-CHATTANOOGA	AUBURN	NR/NR	54-6	W
10/20	* Georgia Tech	Birmingham	NR/NR	17-14	W

10/2	27 at Clemson	Clemson, SC	NR/NR	17-14	W
11/3	* at Florida	Gainesville, FL	10/NR	3-22	L
11/1	0 * MISS. STATE	AUBURN	NR/NR	9-3	W
11/1	7 * GEORGIA	AUBURN	NR/NR	21-30	L
11/2	24 FLORIDA STATE	AUBURN	NR/NR	14-14	T
12/1	* Alabama	Birmingham	NR/5	0-38	L

1963

9-2, 6-1 SEC Ralph "Shug" Jordan

5th AP, 6th UPI

9/21	at Houston	Houston, TX	NR/NR	21-14	W		
9/28	* at Tennessee	Knoxville, TN	NR/NR	23-19	W		
10/5	* KENTUCKY	AUBURN	NR/NR	14-13	W		
10/12	UT-CHATTANOOGA	AUBURN	NR/NR	28-0	W		
10/19	* at Georgia Tech	Atlanta, GA	NR/8	29-21	W		
11/2	* FLORIDA	AUBURN	5/NR	19-0	W		
11/9	* Mississippi State	Jackson, MS	5/NR	10-13	L		
11/16	* at Georgia	Athens, GA	9/NR	14-0	W		
11/23	FLORIDA STATE	AUBURN	9/NR	21-15	W		
11/30	* Alabama	Birmingham	9/6	10-8	W		
ORANGE BOWL							
1/1	Nebraska	Miami, FL	5/6	7-13	L	72,647	

1964

6-4, 3-3 SEC Ralph "Shug" Jordan

9/19	HOUSTON	AUBURN	8/NR	30- 0	W
9/26	* Tennessee	Birmingham	8/NR	3- 0	W
10/3	* at Kentucky	Lexington, KY	7/NR	0-20	L
10/10	UT-CHATTANOOGA	AUBURN	NR/NR	33-12	W
10/17	Georgia Tech	Birmingham	NR/NR	3- 7	L
10/24	SOUTHERN MISS	AUBURN	NR/NR	14- 7	W
10/31	* at Florida	Gainesville, FL	NR/10	0-14	L
11/7	* MISSISSIPPI STATE	AUBURN	NR/NR	12- 3	W
11/14	* GEORGIA	AUBURN	NR/NR	14- 7	W
11/26	* Alabama	Rirmingham	NID/2	1/1/21	T

1965

5-5-1, 4-1-1 SEC

Ralph "Shug" Jordan

9/18	BAYLOR	AUBURN	NR/NR	8-14	L	
9/25	* at Tennessee	Knoxville, TN	NR/NR	13-13	T	
10/2	* KENTUCKY	AUBURN	NR/6	23-18	W	
10/9	UT-CHATTANOOGA	AUBURN	NR/NR	30-7	W	
10/16	at Georgia Tech	Atlanta, GA	NR/NR	14-23	L	
10/23	SOUTHERN MISS	AUBURN	NR/NR	0-3	L	
10/30	* FLORIDA	AUBURN	NR/7	28-17	W	
11/6	* Mississippi State	Birmingham	NR/NR	25-18	W	
11/13	* at Georgia	Athens, GA	NR/NR	21-19	W	
11/27	* Alabama	Birmingham	NR/5	3-30	L	
LIBERTY BOWL						
12/18	Ole Miss	Memphis, TN	NR/NR	7-13	L	38,607

1966

4-6, 1-5 SEC Ralph "Shug" Jordan

9/17	UT-CHATTANOOGA	AUBURN	NR/NR	20-6	W	22,808
9/24	* Tennessee	Birmingham	NR/NR	0-28	L	52,582
10/1	* at Kentucky	Lexington, KY	NR/NR	7-17	L	37,500
10/8	WAKE FOREST	AUBURN	NR/NR	14-6	W	18,511
10/15	Georgia Tech	Birmingham	NR/7	3-17	L	48,362
10/22	TCU	AUBURN	NR/NR	7-6	W	34,976
10/29	* at Florida	Gainesville, FL	NR/7	27-30	L	58,637
11/5	* Mississippi State	Jackson, MS	NR/NR	13-0	W	26,976
11/12	* GEORGIA	AUBURN	NR/9	13-21	L	44,773
12/3	* Alabama	Birmingham	NR/3	0-31	L	66,808



9/23 9/30 *	167	0-1, 0	3-3 SE	C		
9/30 * 10/7 * 10/14 10/21		Ralph "Sh				
9/30 * 10/7 * 10/14 10/21	TEL CITTERITY OF C.	ALIDIDAY	ND ATD	10.7	147	20.55
.0/7 * .0/14 .0/21	UT-CHATTANOOGA at Tennessee	AUBURN Knoxville, TN	NR/NR	40-6	W	20,57
0/14 0/21	KENTUCKY	AUBURN	NR/NR NR/NR	13-27 48-7	L W	54,560 24,960
0/21	CLEMSON	AUBURN	NR/NR	43-21	W	26,05
	at Georgia Tech	Atlanta, GA	NR/NR	28-10	W	59,60
	at Miami	Miami, FL	NR/NR	0-7	L	48,42
	FLORIDA	AUBURN	NR/NR	26-21	W	37,85
1/11 *	MISSISSIPPI STATE	AUBURN	NR/NR	36-0	W	40,87
	at Georgia	Athens, GA	NR/NR	0-17	L	56,70
	Alabama	Birmingham	NR/8	3-7	L	69,72
10	68	7-4, 4	-2 SE	C		
17	00	Ralph "Sh	ug" Jor	dan		
/21	SMU	AUBURN	NR/NR	28-37	L	40,60
	Mississippi State	Jackson, MS	NR/NR	26-0	W	25,20
	at Kentucky		NR/NR	26-7	W	35,20
	,	Lexington, KY				
0/12	at Clemson	Clemson, SC	NR/NR	21-10	W	40,00
0/19	Georgia Tech	Birmingham	NR/NR	20-21	L	47,54
0/26	MIAMI (FLA.)	AUBURN	NR/9	31-6	W	44,71
	at Florida	Gainesville, FL	NR/20	24-13	W	63,12
	Tennessee	Birmingham	18/5	28-14	W	68,82
	GEORGIA	AUBURN	12/5	3-17	L	51,65
1/30 *	[†] Alabama	Birmingham SUN BOWL	18/15	16-24	L	68,82
2/28	Arizona	El Paso, TX	NR/NR	34-10	W	32,30
10	//0	8-3, 5	5-2 SE	C		
17	969	Ralph "Sh				
		20th AP, 15th (JPI			
/20	WAKE FOREST	AUBURN	20/NR	57-0	W	35,00
	at Tennessee	Knoxville, TN	17/19	19-45	L	57,82
	KENTUCKY	AUBURN	NR/NR	44-3	W	38,00
0/11	CLEMSON	AUBURN	20/NR	51-0	W	38,00
0/18	at Georgia Tech	Atlanta, GA	15/NR	17-14	W	59,46
	at LSU	Baton Rouge, LA	14/9	20-21	L	65,00
	FLORIDA	AUBURN	17/7	38-12	W	50,08
1/8 *	MISSISSIPPI STATE	AUBURN	11/NR	52-13	W	47,60
	at Georgia	Athens, GA	11/16	16-3	W	59,30
	Alabama	Birmingham	12/NR	49-26	W	72,30
		ASTRO-BLUEBONNE	T BOWL			
		Houston, TX	12/17	7-36	L	55,20
1/29 *	at Houston		12/1/			
1/29 * 2/31		9-2, 5		C		
1/29 * 2/31	at Houston	9-2, 5 Ralph "Sh	5-2 SE			
1/29 * 2/31		-	5-2 SE			
1/29 * 2/31	770	Ralph "Sh 10th AP, 9th U	5-2 SE lug" Jor	dan	TAI.	40.50
1/29 * 2/31 19 /19	SOUTHERN MISS	Ralph "Sh 10th AP, 9th U	5-2 SE lug" Jor	33-14	W	
1/29 * 2/31 19 //19 //26 *	SOUTHERN MISS Tennessee	Ralph "Sh 10th AP, 9th U AUBURN Birmingham	5-2 SE nug" Jor PI NR/NR NR/17	33-14 36-23	W	65,30
1/29 * 2/31 19 //19 //26 * 0/3 *	SOUTHERN MISS † Tennessee † at Kentucky	Ralph "Sh 10th AP, 9th U AUBURN Birmingham Lexington, KY	D-2 SE aug" Jor PI NR/NR NR/17 12/NR	33-14 36-23 33-15	W W	65,30 37,50
1/29 * 2/31 19 /19 /26 * 0/3 *	SOUTHERN MISS † Tennessee † at Kentucky at Clemson	Ralph "Sh 10th AP, 9th U AUBURN Birmingham Lexington, KY Clemson, SC	NR/NR NR/17 12/NR 9/NR	33-14 36-23 33-15 44-0	W W W	65,30 37,50 41,20
1/29 * 2/31 19 /19 /26 * 0/3 *	SOUTHERN MISS † Tennessee † at Kentucky	Ralph "Sh 10th AP, 9th U AUBURN Birmingham Lexington, KY	D-2 SE aug" Jor PI NR/NR NR/17 12/NR	33-14 36-23 33-15	W W	65,30 37,50 41,20
1/29 * 2/31 19 /19 /26 * 0/3 * 0/10 0/17	SOUTHERN MISS † Tennessee † at Kentucky at Clemson	Ralph "Sh 10th AP, 9th U AUBURN Birmingham Lexington, KY Clemson, SC	NR/NR NR/17 12/NR 9/NR	33-14 36-23 33-15 44-0	W W W	65,30 37,50 41,20 62,39
1/29 * 2/31 19 //19 //26 * 0/3 * 0/10 0/17 0/24 *	SOUTHERN MISS Tennessee t at Kentucky at Clemson GEORGIA TECH	Ralph "Sh 10th AP, 9th U AUBURN Birmingham Lexington, KY Clemson, SC AUBURN	D-2 SE nug" Jor PI NR/NR NR/17 12/NR 9/NR 8/16	33-14 36-23 33-15 44-0 31-7	W W W	65,30 37,50 41,20 62,39 62,39
1/29 * 2/31 19 /19 /26 * 0/3 * 0/10 0/17 0/24 * 0/31 *	SOUTHERN MISS Tennessee at Kentucky at Clemson GEORGIA TECH	AUBURN Birmingham Lexington, KY Clemson, SC AUBURN AUBURN AUBURN	D-2 SE nug" Jor PI NR/NR NR/17 12/NR 9/NR 8/16 6/14	33-14 36-23 33-15 44-0 31-7 9-17	W W W W	65,30 37,50 41,20 62,39 62,39 62,56
11/29 * * 12/2/31 19 19 19 19 19 19 19 19 19 19 19 19 19	SOUTHERN MISS Tennessee at Kentucky at Clemson GEORGIA TECH LSU at Florida	Ralph "Sh 10th AP, 9th U AUBURN Birmingham Lexington, KY Clemson, SC AUBURN AUBURN Gainesville, FL	NR/NR NR/17 12/NR 9/NR 8/16 6/14 12/NR	33-14 36-23 33-15 44-0 31-7 9-17 63-14	W W W W L	65,30 37,50 41,20 62,39 62,39 62,56 45,00
1/29 * * 2/31	SOUTHERN MISS Tennessee at Kentucky at Clemson GEORGIA TECH LSU at Florida Mississippi State	AUBURN Birmingham Lexington, KY Clemson, SC AUBURN AUBURN Gainesville, FL Birmingham	NR/NR NR/17 12/NR 9/NR 8/16 6/14 12/NR 10/NR	33-14 36-23 33-15 44-0 31-7 9-17 63-14 56-0	W W W W L	48,500 65,300 37,500 41,200 62,39 62,560 45,000 61,79 71,774

1971	9-2, 5-1 SEC				
17/1	Ralph "Shug" Jordan				
	-				
161 16 11 1161					

	1211 71 / 511 61 /						
9/18	UT-CHATTANOOGA	AUBURN	7/NR	60-7	W	45,000	
9/25	* at Tennessee	Knoxville, TN	5/9	10-9	W	62,990	
10/2	* KENTUCKY	AUBURN	5/NR	38-6	W	48,000	
10/9	SOUTHERN MISS	AUBURN	4/NR	27-14	W	42,000	
10/16	at Georgia Tech	Atlanta, GA	5/NR	31-14	W	62,204	
10/23	CLEMSON	AUBURN	5/NR	35-13	W	55,000	
10/30	* FLORIDA	AUBURN	5/NR	40-7	W	63,500	
11/6	* MISSISSIPPI STATE	AUBURN	5/NR	30-21	W	45,000	
11/13	* at Georgia	Athens, GA	6/7	35-20	W	62,891	
11/27	* Alabama	Birmingham	5/3	7-31	L	68,821	
	SUGAR BOWL						
1/1	Oklahoma	New Orleans, LA	5/3	22-40	L	84,031	

1972

10-1, 6-1 SEC Ralph "Shug" Jordan

9/9	* Mississippi State	Jackson, MS	NR/NR	14-3	W	40,000	
9/23	UT-CHATTANOOGA	AUBURN	NR/NR	14-7	W	43,000	
9/30	* Tennessee	Birmingham	NR/4	10-6	W	69,483	
10/7	* Ole Miss	Jackson, MS	17/18	19-13	W	46,421	
10/14	* at LSU	Baton Rouge, LA	9/8	7-35	L	70,132	
10/21	GEORGIA TECH	AUBURN	14/NR	24-14	W	60,261	
10/28	FLORIDA STATE	AUBURN	12/17	27-14	W	58,122	
11/4	* at Florida	Gainesville, FL	11/NR	26-20	W	57,551	
11/18	* GEORGIA	AUBURN	11/NR	27-10	W	62,448	
12/2	* Alabama	Birmingham	9/2	17-16	W	72,386	
GATOR BOWL							
12/30	Colorado	Jacksonville FI	6/13	24-3	W	71 114	

5th AP, 7th UPI

1973

6-6, 2-5 SEC Ralph "Shug" Jordan

9/15	Oregon State	Birmingham	12/NR	18-9	W	45,000
9/22	UT-CHATTANOOGA	AUBURN	12/NR	31-0	W	46,500
9/29	* at Tennessee	Knoxville, TN	11/9	0-21	L	71,656
10/6	* OLE MISS	AUBURN	NR/NR	14-7	W	56,500
10/13	* LSU	AUBURN		6-20	L	64,331
10/20	at Georgia Tech	Atlanta, GA	NR/NR	24-10	W	59,123
10/27	HOUSTON	AUBURN	NR/12	7-0	W	58,426
11/3	* FLORIDA	AUBURN	19/NR	8-12	L	63,429
11/10	* MISSISSIPPI STATE	AUBURN	NR/NR	31-17	W	48,427
11/17	* at Georgia	Athens, GA	NR/NR	14-28	L	59,700
12/1	* Alabama	Birmingham	NR/1	0-35	L	69,418
SUN BOWL						
12/19	Missouri	El Paso, TX	NR/NR	17-34	L	30,127

1974

10-2, 4-2 SEC Ralph "Shug" Jordan

8th AP, 6th UPI							
			· · · · · · · · · · · · · · · · · · ·				
9/	14	Louisville	Birmingham	NR/NR	16-3	W	25,000
9/	21	UT-CHATTANOOGA	AUBURN	NR/NR	52-7	W	42,000
9/	28	* TENNESSEE	AUBURN	NR/14	21-0	W	64,293
10)/4	at Miami (Fla.)	Miami, FL	11/16	3-0	W	33,490
10	0/12	* KENTUCKY	AUBURN	10/NR	31-13	W	52,111
10	0/19	GEORGIA TECH	AUBURN	5/NR	31-22	W	62,907
10	0/26	FLORIDA STATE	AUBURN	5/NR	38-6	W	58,709
11	1/2	* at Florida	Gainesville, FL	5/11	14-25	L	64,912
11	1/9	* Mississippi State	Jackson, MS	10/NR	24-20	W	38,000
11	1/16	* GEORGIA	AUBURN	7/NR	17-13	W	64,748



Ole Miss

Jacksonville, FL

10/NR 35-28 W

71,136

11/29	* Alabama	Birmingham	7/2	13-17	L	71,224
GATOR BOWL						
12/30	Texas	Jacksonville, FL	6/11	27-3	W	63,811

1975	
------	--

4-6-1, 2-4 SEC Ralph "Shug" Jordan

9/13 9/20 9/27	MEMPHIS at Baylor * at Tennessee	AUBURN Waco, TX Knoxville, TN	7/NR NR/NR NR/16	20-31 10-10 17-21	L T L
10/4	VIRGINIA TECH	AUBURN	NR/NR	16-23	L
10/11	* at Kentucky	Lexington, KY	NR/NR	15-9	W
10/18	at Georgia Tech	Atlanta, GA	NR/NR	31-27	W
10/25	at Florida State	Tallahassee, FL	NR/NR	17-14	W
11/1	* FLORIDA	AUBURN	NR/11	14-31	L
11/8	* MISSISSIPPI STATE	AUBURN	NR/NR	21-21	T#
11/15	* at Georgia	Athens, GA	NR/20	13-28	L
11/29	* Alabama	Birmingham	NR/4	0-28	L



DOUG BARFIELD

Elevated from his offensive coordinator position to follow Coach Jordan, Barfield won 29 games in five seasons and produced 14 All-SEC and three All-America players.

1976

4-7, 3-3 SEC

Doug Barfield

9/11	at Arizona	Tucson, AZ	NR/NR	19-31	L	52,206
9/18	BAYLOR	AUBURN	NR/NR	14-15	L	50,000
9/25	* Tennessee	Birmingham	NR/NR	38-28	W	47,500
10/2	* Ole Miss	Jackson, MS	NR/16	10-0	W	40,500
10/9	at Memphis	Memphis, TN	NR/NR	27-28	L	48,561
10/16	GEORGIA TECH	AUBURN	NR/NR	10-28	L	63,786
10/23	FLORIDA STATE	AUBURN	NR/NR	31-19	W	58,500
10/30	* at Florida	Gainesville, FL	NR/12	19-24	L	65,129
11/6	* Mississippi State	Jackson, MS	NR/NR	19-28	L#	37,000
11/13	* GEORGIA	AUBURN	NR/7	0-28	L	63,912
11/27	* Alabama	Birmingham	NR/18	7-38	L	70,303

1977

6-5, 5-1 SEC

Doug Barfield

9/10	ARIZONA	AUBURN	NR/NR	21-10	W	45,000		
9/17	SOUTHERN MISS	AUBURN	NR/NR	13-24	L	42,000		
9/24	* at Tennessee	Knoxville, TN	NR/NR	14-12	W	84,084		
10/1	* OLE MISS	AUBURN	NR/NR	21-15	W	48,000		
10/8	N.C. STATE	AUBURN	NR/NR	15-17	L	45,000		
10/15	at Georgia Tech	Atlanta, GA	NR/NR	21-38	L	45,000		
10/22	at Florida State	Tallahassee, FL	NR/NR	3-24	L	42,464		
10/29	* FLORIDA	AUBURN	NR/18	29-14	W	57,000		
11/5	* MISSISSIPPI STATE	AUBURN	NR/NR	13-27	L#	58,000		
11/12	* at Georgia	Athens, GA	NR/NR	33-14	W	57,000		
11/26	* Alabama	Birmingham	NR/2	21-48	L	69,921		
#_MSI	#-MSU forfeited games from 1975-77							

1978

6-4-1, 3-2-1 SEC Doug Barfield

9/16	at Kansas State	Manhattan, KS	NR/NR	45-32	W	27,600
9/23	at Virginia Tech	Blacksburg, VA	NR/NR	18-7	W	38,000
9/30	* Tennessee	Birmingham	NR/NR	29-10	W	50,136
10/7	MIAMI (FLA.)	AUBURN	NR/NR	15-17	L	55,113
10/14	* at Vanderbilt	Nashville, TN	NR/NR	49-7	W	30,394
10/21	GEORGIA TECH	AUBURN	NR/NR	10-24	L	59,112
10/28	WAKE FOREST	AUBURN	NR/NR	21-7	W	52,120
11/4	* at Florida	Gainesville, FL	NR/NR	7-31	L	59,343
11/11	* at Mississippi State	Starkville, MS	NR/NR	6-0	W	34,100
11/18	* GEORGIA	AUBURN	NR/8	22-22	Т	64,761

12/2 * Alabama

Birmingham

NR/2

16-34

79,218

L

1979

8-3, 4-2 SEC Doug Barfield

16th AP

9/15	KANSAS STATE	AUBURN	NR/NR	26-18	W	50,132
9/22	SOUTHERN MISS	AUBURN	NR/NR	31-9	W	45,226
9/29	* at Tennessee	Knoxville, TN	NR/NR	17-35	L	85,936
10/6	N.C. STATE	AUBURN	NR/14	44-31	W	51,146
10/13	* VANDERBILT	AUBURN	18/NR	52-35	W	47,900
10/20	at Georgia Tech	Atlanta, GA	14/NR	38-14	W	54,236
10/27	at Wake Forest	Winston-Salem, NC	13/18	38-42	L	34,060
11/3	* FLORIDA	AUBURN	20/NR	19-13	W	58,384
11/10	* MISSISSIPPI STATE	AUBURN	16/NR	14-3	W	59,186
11/17	* at Georgia	Athens, GA	15/NR	33-13	W	63,000
12/1	* Alabama	Birmingham	14/1	18-25	L	77,918

1980

5-6, 0-6 SEC Doug Barfield

9/13	at TCU	Fort Worth, TX	18/NR	10-7	W	22,812
9/20	DUKE	AUBURN	19/NR	35-28	W	57,742
9/27	* TENNESSEE	AUBURN	18/NR	0-42	L	75,942
10/4	RICHMOND	AUBURN	NR/NR	55-16	W	47,226
10/11	* at LSU	Baton Rouge, LA	NR/NR	17-21	L	76,094
10/18	GEORGIA TECH	AUBURN	NR/NR	17-14	W	57,950
10/25	* Mississippi State	Jackson, MS	NR/NR	21-24	L	40,822
11/1	* at Florida	Gainesville, FL	NR/NR	10-21	L	63,274
11/8	SOUTHERN MISS	AUBURN	NR/NR	31-0	W	56,800
11/15	* GEORGIA	AUBURN	NR/1	21-31	L	74,900
11/29	* Alabama	Birmingham	NR/9	18-34	L	78,549



PAT DYE

Dye won 99 games and four SEC titles in 12 years at AU. As athletic director he was responsible for bringing the Alabama game to Auburn, elevating AU's facilities and program alongside the nation's elite.

1981

5-6, 2-4 SEC Pat Dye

ГCU	AUBURN	NR/NR	24-16	W	48,000
WAKE FOREST	AUBURN	NR/NR	21-24	L	58,000
at Tennessee	Knoxville, TN	NR/NR	7-10	L	92,612
it Nebraska	Lincoln, NE	NR/NR	3-17	L	76,423
LSU	AUBURN	NR/NR	19-7	W	61,000
at Georgia Tech	Atlanta, GA	NR/NR	31-7	W	50,326
MISSISSIPPI STATE	AUBURN	NR/9	17-21	L	58,000
FLORIDA	AUBURN	NR/NR	14-12	W	65,000
NORTH TEXAS	AUBURN	NR/NR	20-0	W	63,000
at Georgia	Athens, GA	NR/4	13-24	L	82,165
Alabama	Birmingham	NR/4	17-28	L	78,170
	WAKE FOREST tt Tennessee tt Nebraska .SU tt Georgia Tech MISSISSIPPI STATE FLORIDA NORTH TEXAS tt Georgia	WAKE FOREST AUBURN tt Tennessee Knoxville, TN tt Nebraska Lincoln, NE SU AUBURN tt Georgia Tech Atlanta, GA MISSISSIPPI STATE AUBURN FLORIDA AUBURN NORTH TEXAS AUBURN tt Georgia Athens, GA	WAKE FOREST AUBURN NR/NR tt Tennessee Knoxville, TN NR/NR tt Nebraska Lincoln, NE NR/NR SU AUBURN NR/NR dt Georgia Tech Atlanta, GA NR/NR MISSISSIPPI STATE AUBURN NR/9 FLORIDA AUBURN NR/NR NORTH TEXAS AUBURN NR/NR tt Georgia Athens, GA NR/4	WAKE FOREST AUBURN NR/NR 21-24 tt Tennessee Knoxville, TN NR/NR 7-10 tt Nebraska Lincoln, NE NR/NR 3-17 SU AUBURN NR/NR 19-7 tt Georgia Tech Atlanta, GA NR/NR 31-7 MISSISSIPPI STATE AUBURN NR/NR 17-21 FLORIDA AUBURN NR/NR 14-12 NORTH TEXAS AUBURN NR/NR 20-0 tt Georgia Athens, GA NR/4 13-24	WAKE FOREST AUBURN NR/NR 21-24 L tt Tennessee Knoxville, TN NR/NR 7-10 L tt Nebraska Lincoln, NE NR/NR 3-17 L SU AUBURN NR/NR 19-7 W tf Georgia Tech Atlanta, GA NR/NR 31-7 W MISSISSIPPI STATE AUBURN NR/9 17-21 L FLORIDA AUBURN NR/NR 14-12 W NORTH TEXAS AUBURN NR/NR 20-0 W tf Georgia Athens, GA NR/4 13-24 L

1982

9-3, 4-2 SEC Pat Dye

14th AP, 14th UPI

9/11	WAKE FOREST	AUBURN	NR/NR	28-10	W	59,350
9/18	SOUTHERN MISS	AUBURN	NR/NR	21-19	W	55,000
9/25	* TENNESSEE	AUBURN	NR/NR	24-14	W	73,600
10/2	NEBRASKA	AUBURN	20/8	7-41	L	73,900
10/9	* KENTUCKY	AUBURN	NR/NR	18-3	W	53,000
10/16	GEORGIA TECH	AUBURN	NR/NR	24-0	W	57,000
10/23	* at Mississippi State	Starkville, MS	NR/NR	35-17	W	32,826
10/30	* at Florida	Gainesville, FL	19/NR	17-19	L	73,532
11/6	RUTGERS	AUBURN	NR/NR	30-7	W	58,000



11/13	* GEORGIA	AUBURN	NR/1	14-19	L	74,900	
11/27	* Alabama	Birmingham	NR/NR	23-22	W	76,300	
	TANGERINE BOWL						
12/18	Boston College	Orlando, FL	18/NR	33-26	W	51,296	

1983


11-1, 6-0 SEC Pat Dye

3rd AP, 3rd UPI

SEC CHAMPIONS

NATIONAL CHAMPIONS [NY Times, Rothman, College Football Researchers Association]

9/10	SOUTHERN MISS	AUBURN	4/NR	24-3	W	73,500	
9/17	TEXAS	AUBURN	5/3	7-20	L	73,500	
9/24	* at Tennessee	Knoxville, TN	11/NR	37-14	W	95,185	
10/1	FLORIDA STATE	AUBURN	10/NR	27-24	W	75,625	
10/8	* at Kentucky	Lexington, KY	7/NR	49-21	W	57,989	
10/15	at Georgia Tech	Atlanta, GA	5/NR	31-13	W	55,112	
10/22	* MISSISSIPPI STATE	AUBURN	5/NR	28-13	W	71,500	
10/29	* FLORIDA	AUBURN	4/5	28-21	W	75,700	
11/5	MARYLAND	AUBURN	3/7	35-23	W	75,600	
11/12	* at Georgia	Athens, GA	3/4	13-7	W	82,122	
12/3	* Alabama	Birmingham	3/19	23-20	W	77,310	
	SUGAR BOWL						
1/2	Michigan	New Orleans, LA	3/8	9-7	W	77,893	



1983 SEC Championship Team

1984

9-4, 4-2 SEC Pat Dye

14th AP, 14th UPI

8/28	Miami (Fla.)	East Rutherford, NJ	1/10	18-20	L	51,131
9/15	at Texas	Austin, TX	11/4	27-35	L.	78,348
9/22	SOUTHERN MISS	AUBURN	19/NR	35-12	W	74,841
9/29	* TENNESSEE	AUBURN	20/NR	29-10	W	75,076
10/6	* at Ole Miss	Oxford, MS	18/NR	17-13	W	35,387
10/13	at Florida State	Tallahassee, FL	16/9	42-41	W	58,671
10/20	GEORGIA TECH	AUBURN	13/NR	48-34	W	75,216
10/27	* at Mississippi State	Starkville, MS	12/NR	24-21	W	31,138
11/3	* at Florida	Gainesville, FL	11/13	3-24	T.	74,397
11/10	CINCINNATI	AUBURN	20/NR	60-0	W	74,750
11/17	* GEORGIA	AUBURN	18/15	21-12	W	75,300
12/1	* Alabama	Birmingham	11/NR	15-17	T.	76,853
12/1	Madama	LIBERTY BOW		13-17	L	70,055
12/27	Arkansas	Memphis, TN	16/NR	21-15	W	50,180
12/2/	711Kansas	wiempins, 11v	10/111	21-13	**	50,100

1985	8-4, 3-3 SEC
1705	Pat Dye

9/7 9/14	SW LOUISIANA SOUTHERN MISS	AUBURN Auburn	2/NR	49-7 29-18	W W	60,000
9/14	* at Tennessee	Knoxville, TN	1/NR 1/NR	20-38	vv L	63,000 94,358
10/5	* OLE MISS	AUBURN	14/NR	41-0	W	67,500
10/12	FLORIDA STATE	AUBURN	12/4	59-27	W	75,000
10/19	at Georgia Tech	Atlanta, GA	8/NR	17-14	W	57,501

10/26	* MISS, STATE	AUBURN	6/NR	21-9	W	68,700
11/2	* FLORIDA	AUBURN	6/2	10-14	L	75,000
11/9	EAST CAROLINA	AUBURN	13/NR	35-10	W	65,600
11/16	* at Georgia	Athens, GA	14/12	24-10	W	82,122
11/30	* Alabama	Birmingham	7/NR	23-25	L	75,808
		COTTON	BOWL			
1/1	Texas A&M	Dallas, TX	16/11	16-36	L	73,137

1986

10-2, 4-2 SEC Pat Dye

		J 7 7 J				
9/6	UT-CHATTANOOGA	AUBURN	14/NR	42-14	W	58,000
9/20	EAST CAROLINA	AUBURN	10/NR	45-0	W	62,000
9/27	* TENNESSEE	AUBURN	8/NR	34-8	W	72,500
10/4	W. CAROLINA	AUBURN	7/NR	55-6	W	63,000
10/11	* at Vanderbilt	Nashville, TN	7/NR	31-9	W	40,378
10/18	GEORGIA TECH	AUBURN	7/NR	31-10	W	72,500
10/25	* at Mississippi State	Starkville, MS	7/13	35-6	W	42,700
11/1	* at Florida	Gainesville, FL	5/20	17-18	L	74,521
11/8	CINCINNATI	AUBURN	9/NR	52-7	W	63,500
11/15	* GEORGIA	AUBURN	8/NR	16-20	L	73,000
11/29	* Alabama	Birmingham	14/7	21-17	W	75,808
		CITRUS B	OWL			
1/1	Southern Cal	Orlando, FL	10/NR	16-7	W	51,113

6th AP. 8th UPI

1987

9-1-2, 5-0-1 SEC

Pat Dye

7th AP, 7th UPI

SEC CHAMPIONS

9/5	TEXAS	AUBURN	5/NR	31-3	W		80,000
9/12	KANSAS	AUBURN	4/NR	49-0	W		65,711
9/26	* at Tennessee	Knoxville, TN	3/14	20-20		Τ	93,506
10/3	at North Carolina	Chapel Hill, NC	6/NR	20-10	W		52,811
10/10	* VANDERBILT	AUBURN	5/NR	48-15	W		79,500
10/17	at Georgia Tech	Atlanta, GA	5/NR	20-10	W		45,559
10/24	* MISSISSIPPI STATE	AUBURN	6/NR	38-7	W		79,900
10/31	* FLORIDA	AUBURN	6/10	29-6	W		85,187
11/7	FLORIDA STATE	AUBURN	6/4	6-34	L		85,170
11/14	* at Georgia	Athens, GA	12/8	27-11	W		82,122
11/27	* Alabama	Birmingham	7/18	10-0	W		75,808
SUGAR BOWL							
1/1	Syracuse	New Orleans, LA	6/4	16-16		Τ	75,495

1988

10-2, 6-1 SEC Pat Dye

8th AP, 7th UPI

SEC CHAMPIONS

9/10	* KENTUCKY	AUBURN	7/NR	20-10	W	60,000
9/17	KANSAS	AUBURN	6/NR	56-7	W	55,700
9/24	* TENNESSEE	AUBURN	4/NR	38-6	W	83,687
10/1	NORTH CAROLINA	AUBURN	4/NR	47-21	W	73,611
10/8	* at LSU	Baton Rouge, LA	4/NR	6-7	L	79,431
10/15	AKRON	AUBURN	12/NR	42-0	W	61,300
10/22	* MISSISSIPPI STATE	AUBURN	10/NR	33-0	W	67,300
10/29	* at Florida	Gainesville, FL	9/NR	16-0	W	75,199
11/5	SOUTHERN MISS	AUBURN	9/NR	38-8	W	73,787
11/12	* GEORGIA	AUBURN	9/17	20-10	W	85,214
11/25	* Alabama	Birmingham	7/17	15-10	W	75,962
		SUGAR BOW	L			
1/2	Florida State	New Orleans, LA	7/4	7-13	L	61,934



1989

10-2, 6-1 SEC Pat Dye

6th AP, 6th UPI

SEC CHAMPIONS

9/9	PACIFIC	AUBURN	8/NR	55-0	W	77,000	
				33-0	VV	77,000	
9/16	SOUTHERN MISS	AUBURN	5/NR	24-3	W	83,465	
9/30	* at Tennessee	Knoxville, TN	4/12	14-21	L	95,341	
10/7	* at Kentucky	Lexington, KY	11/NR	24-12	W	55,688	
10/14	* LSU	AUBURN	12/NR	10-6	W	85,214	
10/21	at Florida State	Tallahassee, FL	11/14	14-22	L	62,711	
10/28	* MISSISSIPPI STATE	AUBURN	16/NR	14-0	W	84,105	
11/4	* FLORIDA	AUBURN	12/19	10-7	W	85,214	
11/11	LOUISIANA TECH	AUBURN	12/NR	38-23	W	77,237	
11/18	* at Georgia	Athens, GA	11/NR	20-3	W	82,122	
12/2	* ALABAMA	AUBURN	11/2	30-20	W	85,319	
	HALL OF FAME BOWL						
1/1	Ohio State	Tampa, FL	9/21	31-14	W	52,535	

1990

8-3-1, 4-2-1 SEC Pat Dye

19th *AP*, 19th *UPI*

9/8	CAL ST. FULLERTON	AUBURN	3/NR	38-17	W	77,500	
9/15	* Ole Miss	Jackson, MS	2/NR	24-10	W	41,500	
9/29	* TENNESSEE	AUBURN	3/5	26-26	T	85,214	
10/6	LOUISIANA TECH	AUBURN	5/NR	16-14	W	72,350	
10/13	* VANDERBILT	AUBURN	6/NR	56-6	W	79,269	
10/20	FLORIDA STATE	AUBURN	5/7	20-17	W	85,214	
10/27	* at Mississippi State	Starkville, MS	2/NR	17-16	W	39,106	
11/3	* at Florida	Gainesville, FL	4/15	7-48	L	75,459	
11/10	SOUTHERN MISS	AUBURN	15/NR	12-13	L	85,214	
11/17	* GEORGIA	AUBURN	24/NR	33-10	W	85,214	
12/1	* Alabama	Birmingham	20/NR	7-16	L	75,962	
	PEACH BOWL						
12/29	Indiana	Atlanta, GA	NR/NR	27-23	W	38,962	

1991

5-6, 2-5 SEC Pat Dye

8/31	GEORGIA SO.	AUBURN	18/NR	32-17	W	79,124
9/14	* OLE MISS	AUBURN	15/NR	23-13	W	81,622
9/21	at Texas	Austin, TX	13/NR	14-10	W	77,809
9/28	* at Tennessee	Knoxville, TN	13/5	21-30	L	97,731
10/5	SOUTHERN MISS	AUBURN	16/NR	9-10	L	79,793
10/12	* at Vanderbilt	Nashville, TN	24/NR	24-22	W	32,772
10/26	* MISS. STATE (HC)	AUBURN	NR/NR	17-24	L	82,214
11/2	* FLORIDA	AUBURN	NR/6	10-31	L	83,714
11/9	SW LOUISIANA	AUBURN	NR/NR	50- 7	W	62,557
11/16	* at Georgia	Athens, GA	NR/NR	27-37	L	85,434
11/30	* Alabama	Birmingham	NR/8	6-13	L	83,091

1992

5-5-1, 2-5-1 SEC Pat Dye

* at Ole Miss	Oxford, MS	NR/NR	21-45	I.	40,000
SAMFORD	AUBURN	NR/NR	55-0	W	65,913
* LSU	AUBURN	NR/NR	30-28	W	76,637
SOUTHERN MISS	AUBURN	NR/NR	16-8	W	72,296
* VANDERBILT	AUBURN	NR/NR	31-7	W	58,229
* at Mississippi State	Starkville, MS	NR/18	7-14	L	41,224
* at Florida	Gainesville, FL	NR/23	9-24	L	84,098
SW LA. (HC)	AUBURN	NR/NR	25-24	W	74,327
* ARKANSAS	AUBURN	NR/NR	24-24	T	77,933
* GEORGIA	AUBURN	NR/12	10-14	L	85,214
* Alabama	Birmingham	NR/2	0-17	L	83,091
	* LSU SOUTHERN MISS * VANDERBILT * at Mississippi State * at Florida SW LA. (HC) * ARKANSAS * GEORGIA	SAMFORD AUBURN * LSU AUBURN SOUTHERN MISS AUBURN * VANDERBILT AUBURN * at Mississippi State Starkville, MS * at Florida Gainesville, FL SW LA. (HC) AUBURN * ARKANSAS AUBURN * GEORGIA AUBURN	SAMFORD AUBURN NR/NR * LSU AUBURN NR/NR SOUTHERN MISS AUBURN NR/NR * VANDERBILT AUBURN NR/NR * at Mississippi State Starkville, MS NR/18 * at Florida Gainesville, FL NR/23 SW LA. (HC) AUBURN NR/NR * ARKANSAS AUBURN NR/NR * GEORGIA AUBURN NR/12	SAMFORD AUBURN NR/NR 55-0 * LSU AUBURN NR/NR 30-28 SOUTHERN MISS AUBURN NR/NR 16-8 * VANDERBILT AUBURN NR/NR 31-7 * at Mississippi State Starkville, MS NR/18 7-14 * at Florida Gainesville, FL NR/23 9-24 SW LA. (HC) AUBURN NR/NR 25-24 * ARKANSAS AUBURN NR/NR 24-24 * GEORGIA AUBURN NR/12 10-14	SAMFORD AUBURN NR/NR 55-0 W * LSU AUBURN NR/NR 30-28 W SOUTHERN MISS AUBURN NR/NR 16-8 W * VANDERBILT AUBURN NR/NR 31-7 W * at Mississippi State Starkville, MS NR/18 7-14 L * at Florida Gainesville, FL NR/23 9-24 L SW LA. (HC) AUBURN NR/NR 25-24 W * ARKANSAS AUBURN NR/NR 24-24 T * GEORGIA AUBURN NR/12 10-14 L



TERRY BOWDEN

Bowden made NCAA history when he became the first coach to start a Division I-A career with 20-consecutive wins. He led Auburn to its first 11-0 season during his initial campaign on the Plains, 1993.

1993

11-0, 8-0 SEC

Terry Bowden

4th AP

NATIONAL CHAMPIONS [National Championship Foundation]

9/2	* OLE MISS	AUBURN	NR/NR	16-12	W	78,246
9/11	SAMFORD	AUBURN	NR/NR	35-7	W	68,936
9/18	* at LSU	Baton Rouge, LA	NR/NR	34-10	W	71,936
9/25	SOUTHERN MISS	AUBURN	25/NR	35-24	W	83,476
10/2	* at Vanderbilt	Nashville, TN	23/NR	14-10	W	40,527
10/9	* MISSISSIPPI STATE	AUBURN	22/NR	31-17	W	84,222
10/16	* FLORIDA	AUBURN	19/4	38-35	W	85,214
10/30	* at Arkansas	Fayetteville, AR	9/NR	31-21	W	50,100
11/6	N. MEXICO ST. (HC)	AUBURN	8/NR	55-14	W	82,128
11/13	* at Georgia	Athens, GA	7/NR	42-28	W	85,434
11/20	* ALABAMA	AUBURN	6/11	22-14	W	85,214



1993 11-0 Team

1994

9-1-1, 6-1-1 SEC

Terry Bowden

9th AP

* at Ole Miss	Oxford, MS	11/NR	22-17	W	41,239
NORTHEAST LA.	AUBURN	12/NR	44-12	W	78,437
* LSU	AUBURN	11/NR	30-26	W	84,754
EAST TENN. STATE	AUBURN	10/NR	38-0	W	76,341
* KENTUCKY	AUBURN	9/NR	41-14	W	74,315
* at Mississippi State	Starkville, MS	9/NR	42-18	W	41,200
* at Florida	Gainesville, FL	6/1	36-33	W	85,562
* ARKANSAS	AUBURN	4/NR	31-14	W	85,214
E. CAROLINA (HC)	AUBURN	3/NR	38-21	W	84,738
* GEORGIA	AUBURN	3/NR	23-23	T	85,214
* Alabama	Birmingham	6/4	14-21	L	83,091
	NORTHEAST LA. * LSU EAST TENN. STATE * KENTUCKY * at Mississispipi State * at Florida * ARKANSAS E. CAROLINA (HC) * GEORGIA	NORTHEAST LA. * LSU AUBURN EAST TENN. STATE AUBURN * KENTUCKY AUBURN * at Mississippi State Starkville, MS * at Florida Gainesville, FL * ARKANSAS AUBURN E. CAROLINA (HC) AUBURN * GEORGIA AUBURN	NORTHEAST LA. AUBURN 12/NR * LSU AUBURN 11/NR EAST TENN. STATE AUBURN 10/NR * KENTUCKY AUBURN 9/NR * at Mississippi State Starkville, MS 9/NR * at Florida Gainesville, FL 6/1 * ARKANSAS AUBURN 4/NR E. CAROLINA (HC) AUBURN 3/NR * GEORGIA AUBURN 3/NR	NORTHEAST LA. AUBURN 12/NR 44-12 * LSU AUBURN 11/NR 30-26 EAST TENN. STATE AUBURN 10/NR 38-0 * KENTUCKY AUBURN 9/NR 41-14 * at Mississippi State Starkville, MS 9/NR 42-18 * at Florida Gainesville, FL 6/1 36-33 * ARKANSAS AUBURN 4/NR 31-14 E. CAROLINA (HC) AUBURN 3/NR 38-21 * GEORGIA AUBURN 3/NR 23-23	NORTHEAST LA. AUBURN 12/NR 44-12 W * LSU AUBURN 11/NR 30-26 W EAST TENN. STATE AUBURN 10/NR 38-0 W * KENTUCKY AUBURN 9/NR 41-14 W * at Mississippi State Starkville, MS 9/NR 42-18 W * at Florida Gainesville, FL 6/1 36-33 W * ARKANSAS AUBURN 4/NR 31-14 W E. CAROLINA (HC) AUBURN 3/NR 38-21 W * GEORGIA AUBURN 3/NR 23-23 T

1995

8-4, 5-3 SEC

Terry Bowden 22nd AP, 21st USA TODAY

9/2	* OLE MISS	AUBURN	6/NR	46-13	W	84,371
9/9	UT-CHATTANOOGA	AUBURN	6/NR	76-10	W	81,570
9/16	* at LSU	Baton Rouge, LA	5/NR	6-12	L	80,559



All-Time Results

9/30	* at Kentucky	Lexington, KY	13/NR	42-21	W	58,250	
10/7	* MISS. STATE	AUBURN	11/NR	48-20	W	77,641	
10/14	* FLORIDA	AUBURN	7/3	38-49	L	85,214	
10/21	W. MICHIGAN	AUBURN	13/NR	34-13	W	76,107	
10/28	* Arkansas	Little Rock, AR	11/NR	28-30	L	55,630	
11/4	NORTHEAST LA. (HC)	AUBURN	21/NR	38-14	W	78,149	
11/11	* at Georgia	Athens, GA	20/NR	37-31	W	81,013	
11/18	* ALABAMA	AUBURN	21/17	31-27	W	85,214	
OUTBACK BOWL							
1/1	Penn State	Tampa, FL	16/15	14-43	L	65,313	

1996

8-4, 4-4 SEC

Terry Bowden

		22nd AP, 21st USA	TODAY				
8/31	UAB	AUBURN	16/NR	29-0	W	80,654	
9/7	FRESNO STATE	AUBURN	18/NR	62-0	W	79,026	
9/14	* at Ole Miss	Oxford, MS	15/NR	45-28	W	40,456	
9/21	* LSU	AUBURN	13/21	15-19	L	85,214	
10/5	* SOUTH CAROLINA	AUBURN	20/NR	28-24	W	84,107	
10/12	* at Mississippi State	Starkville, MS	18/NR	49-15	W	40,728	
10/19	* at Florida	Gainesville, FL	16/1	10-51	L	85,697	
11/2	* ARKANSAS	AUBURN	24/NR	28-7	W	84,763	
11/9	NE LOUISIANA (HC)	AUBURN	22/NR	28-24	W	78,309	
11/16	* GEORGIA [4 OT]	AUBURN	20/NR	49-56	L	85,214	
11/23	* at Alabama	Birmingham	NR/15	23-24	L	83,091	
	INDEPENDENCE BOWL						
12/31	Army	Shreveport, LA	NR/24	32-29	W	41,366	

1997

10-3, 6-2 SEC

Terry Bowden

11th AP, 11th UPI

SEC WESTERN DIVISION CHAMPIONS

9/4	at Virginia	Charlottesville, VA	16/NR	28-17	W	45,300		
9/13	* OLE MISS	AUBURN	16/NR	19-9	W	81,203		
9/20	* at LSU	Baton Rouge, LA	12/10	31-28	W	80,538		
9/27	CENTRAL FLORIDA	AUBURN	8/NR	41-14	W	82,109		
10/4	* at South Carolina	Columbia, SC	8/NR	23-6	W	79,411		
10/11	LA. TECH (HC)	AUBURN	8/NR	49-13	W	84,761		
10/18	* FLORIDA	AUBURN	6/7	10-24	L	85,244		
10/25	* at Arkansas	Fayetteville, AR	11/NR	26-21	W	41,277		
11/1	* MISSISSIPPI STATE	AUBURN	11/NR	0-20	L	82,736		
11/15	* at Georgia	Athens, GA	16/7	45-34	W	86,117		
11/22	* ALABAMA	AUBURN	13/NR	18-17	W	85,214		
SEC CHAMPIONSHIP GAME								
12/6	Tennessee	Atlanta, GA	11/3	29-30	L	74,896		
PEACH BOWL								
1/2	Clemson	Atlanta, GA	13/NR	21-17	W	71,212		



BILL OLIVER

Oliver coached the final five games of the 1998 season, leading the Tigers to a 2-3 record.

1998

3-8, 1-7 SEC

Terry Bowden/Bill Oliver

9/3	VIRGINIA	AUBURN	25/NR	0-19	L	78,315
9/12	* at Ole Miss	Oxford, MS	NR/NR	17-0	W	48,371
9/19	* LSU	AUBURN	NR/7	19-31	L	85,214
10/3	* TENNESSEE	AUBURN	NR/3	9-17	L	85,214
10/10	* at Mississippi State	Starkville, MS	NR/NR	21-38	L	40,029
10/17	* at Florida	Gainesville, FL	NR/5	3-24	L	85,557
10/24	LOUISIANA TECH	AUBURN	NR/NR	32-17	W	74,384

10/31	* ARKANSAS	AUBURN	NR/14	21-24	L	78,649
11/7	CENTRAL FLA (HC)	AUBURN	NR/NR	10-6	W	80,743
11/14	* GEORGIA	AUBURN	NR/14	17-28	L	85,214
11/21	* at Alabama	Birmingham	NR/NR	17-31	L	83,091



TOMMY TUBERVILLE

Tuberville became Auburn's 25th head coach on Nov. 28, 1998. He has guided Auburn to five SEC Western Division Championships, one SEC Championship and a perfect 13-0 mark in 2004.

-			
-1	n		
-	4	4	7
-			

5-6, 2-6 SEC

Tommy Tuberville

9/4	APPALACHIAN ST.	AUBURN	NR/NR	22-15	W	78,128
9/11	IDAHO	AUBURN	NR/NR	30-23	W	75,365
9/18	* at LSU	Baton Rouge, LA	NR/NR	41-7	W	80,562
9/25	* OLE MISS [OT]	AUBURN	NR/NR	17-24	I	85,214
10/2	* at Tennessee	Knoxville, TN	NR/7	0-24	L	106,424
10/9	* MISSISSIPPI ST.	AUBURN	NR/14	16-18	I	80,394
10/16	* FLORIDA	AUBURN	NR/7	14-32	L	85,214
10/30	* at Arkansas	Fayetteville, AR	NR/NR	10-34	L	51,133
11/6	CENTRAL FLA (HC)	AUBURN	NR/NR	28-10	W	75,804
11/13	* at Georgia	Athens, GA	NR/14	38-21	W	86,117
11/20	* ALABAMA	AUBURN	NR/8	17-28	L	85,214

2000

9-4, 6-2 SEC

Tommy Tuberville

18th AP, 20th USA Today

SEC WESTERN DIVISION CHAMPIONS

8/31	WYOMING	AUBURN	NR/NR	35-21	W	76,128		
9/9	* at Ole Miss	Oxford, MS	NR/19	35-27	W	52,368		
9/16	* LSU	AUBURN	24/NR	34-17	W	85,612		
9/23	N. ILLINOIS	AUBURN	20/NR	31-14	W	79,635		
9/30	* VANDERBILT	AUBURN	19/NR	33-0	W	84,276		
10/7	* at Mississippi State	Starkville, MS	15/20	10-17	L	40,656		
10/14	* at Florida	Gainesville, FL	19/10	7-38	L	83,000		
10/21	LA TECH (HC)	AUBURN	NR/NR	38-28	W	82,140		
10/28	* ARKANSAS	AUBURN	25/NR	21-19	W	83,642		
11/11	* GEORGIA [OT]	AUBURN	22/14	29-26	W	85,612		
11/18	* at Alabama	Tuscaloosa	18/NR	9-0	W	85,986		
		SEC CHAMPIONS	SHIP GAME					
12/2	Florida	Atlanta, GA	17/7	6-28	L	73,427		
FLORIDA CITRUS BOWL								
1/1	Michigan	Orlando, FL	20/17	28-31	L	66,928		

2001

7-5, 5-3 SEC Tommy Tuberville

SEC WESTERN DIVISION CO-CHAMPIONS

9/1	BALL STATE	AUBURN	NR/NR	30-0	W	82,376	
9/8	* OLE MISS	AUBURN	NR/NR	27-21	W	86,063	
9/22	at Syracuse	Syracuse, NY	NR/NR	14-31	L	43,403	
9/29	* at Vanderbilt	Nashville, TN	NR/NR	24-21	W	39,366	
10/6	* MISSISSIPPI STATE	AUBURN	NR/NR	16-14	W	86,063	
10/13	* FLORIDA	AUBURN	NR/1	23-20	W	86,063	
10/20	LA TECH (HC) [OT]	AUBURN	20/NR	48-41	W	86,063	
10/27	* at Arkansas	Fayetteville, AR	17/NR	17-42	L	67,213	
11/10	* at Georgia	Athens, GA	24/19	24-17	W	86,520	
11/17	* ALABAMA	AUBURN	17/NR	7-31	L	86,063	
12/1	* at LSU	Baton Rouge, LA	22/25	14-27	L	92,141	
CHICK-FIL-A PEACH BOWL							
12/31	North Carolina	Atlanta, GA	NR/NR	10-16	L	71,827	



All-Time Results

2002

9-4, 5-3 SEC

Tommy Tuberville

14th AP, 16th ESPN/USA Today

SEC WESTERN DIVISION CO-CHAMPIONS

9/2	at Southern Cal	Los Angeles, CA	NR/18	17-24	L	63,269	
9/7	W. CAROLINA	AUBURN	NR/NR	56-0	W	80,067	
9/14	* VANDERBILT	AUBURN	NR/NR	31-6	W	76,127	
9/19	* at Mississippi State	Starkville, MS	NR/NR	42-14	W	52,583	
9/28	SYRACUSE [2 OT]	AUBURN	NR/NR	37-34	W	83,667	
10/12	* ARKANSAS	AUBURN	24/NR	17-38	L	84,692	
10/19	* at Florida [OT]	Gainesville, FL	NR/NR	23-30	L	85,135	
10/26	* LSU	AUBURN	NR/10	31-7	W	85,366	
11/2	* at Ole Miss	Oxford, MS	NR/NR	31-24	W	60,635	
11/9	LA-MONROE (HC)	AUBURN	NR/NR	52-14	W	84,618	
11/16	* GEORGIA	AUBURN	24/7	21-24	L	86,063	
11/23	* at Alabama	Tuscaloosa	NR/9	17-7	W	84,818	
CAPITAL ONE BOWL							
1/1	Penn State	Orlando, FL	19/10	13-9	W	66,334	

2003

8-5, 5-3 SEC

Tommy Tuberville

8/30	SOUTHERN CAL	AUBURN	6/8	0-23	L	86,063
9/6	at Georgia Tech	Atlanta, GA	17/NR	3-17	L	55,000
9/13	* at Vanderbilt	Nashville, TN	NR/NR	45-7	W	37,703
9/27	W. KENTUCKY	AUBURN	NR/NR	48-3	W	85,046
10/4	* TENNESSEE	AUBURN	NR/7	28-21	W	86,063
10/11	* at Arkansas	Fayetteville, AR	NR/7	10-3	W	74,026
10/18	* MISSISSIPPI STATE	AUBURN	19/NR	45-13	W	86,063
10/25	* at LSU	Baton Rouge, LA	17/9	7-31	L	92,085
11/1	LA-MONROE (HC)	AUBURN	NR/NR	73-7	W	81,061
11/8	* OLE MISS	AUBURN	NR/20	20-24	L	86,063
11/15	* at Georgia	Athens, GA	NR/7	7-26	L	92,058
11/22	* ALABAMA	AUBURN	NR/NR	28-23	W	86,063
	GA	YLORD HOTELS MUSIC	C CITY BOY	WL		
12/31	Wisconsin	Nashville, TN	NR/NR	28-14	W	55,109



2004 SEC Championship Team

2004

13-0, 8-0 SEC

Tommy Tuberville

2nd AP, 2nd ESPN/USA Today

SEC CHAMPIONS NATIONAL CHAMPIONS [People's Choice]

9/4	LA-MONROE	AUBURN	17/NR	31-0	W	80,663
9/11	* at Mississippi State	Starkville, MS	19/NR	43-14	W	51,021

	9/18	* LSU	AUBURN	14/5	10-9	W	87,451
	9/25	THE CITADEL	AUBURN	9/NR	33-3	W	76,302
	10/2	* at Tennessee	Knoxville, TN	8/10	34-10	W	107,828
	10/9	LA TECH (HC)	AUBURN	6/NR	52-7	W	77,016
	10/16	* ARKANSAS	AUBURN	4/NR	38-20	W	87,451
	10/23	* KENTUCKY	AUBURN	3/NR	42-10	W	85,263
	10/30	* at Ole Miss	Oxford, MS	3/NR	35-14	W	60,787
	11/13	* GEORGIA	AUBURN	3/8	24-6	W	87,451
	11/20	* at Alabama	Tuscaloosa	t2/NR	21-13	W	83,818
SEC CHAMPIONSHIP GAME							
	12/4	Tennessee	Atlanta, GA	3/15	38-28	W	74,892
	NOKIA SUGAR BOWL						
	1/3	Virginia Tech	New Orleans, LA	3/9	16-13	W	77,349

2005

9-3, 7-1 SEC Tommy Tuberville

14th AP, 14th USA Today

SEC WESTERN DIVISION CO-CHAMPIONS

9/3	GEORGIA TECH	AUBURN	16/NR	14-23	L	87,451
9/10	* MISSISSIPPI STATE	AUBURN	NR/NR	28-0	W	81,921
9/17	BALL STATE	AUBURN	NR/NR	63-3	W	78,427
9/24	W. KENTUCKY (HC)	AUBURN	NR/NR	37-14	W	80,632
10/1	* SOUTH CAROLINA	AUBURN	NR/NR	48-7	W	87,451
10/15	* at Arkansas	Fayetteville, AR	21/NR	34-17	W	71,673
10/22	* at LSU (OT)	Baton Rouge, LA	16/7	17-20	L	92,664
10/29	* OLE MISS	AUBURN	19/NR	27-3	W	85,791
11/5	* at Kentucky	Lexington, KY	17/NR	49-27	W	60,519
11/12	* at Georgia	Athens, GA	15/9	31-30	W	92,746
11/19	* ALABAMA	AUBURN	11/8	28-18	W	87,451
	CAPITAL ONE BOWL					
1/2	Wisconsin	Orlando, FL	7/21	10-24	L	57,221

2006

11-2, 6-2 SEC Tommy Tuberville

9th AP, 8th USA Today

9/2	WASHINGTON STATE	AUBURN	4/NR	40-14	W	87,451
9/9	* at Mississippi State	AUBURN	4/NR	34-0	W	43,640
9/16	* LSU	AUBURN	3/6	7-3	W	87,451
9/23	BUFFALO	AUBURN	2/NR	38-7	W	84,921
9/28	* at South Carolina	AUBURN	2/NR	24-17	W	74,374
10/7	* ARKANSAS	Fayetteville, AR	2/NR	10-27	L	87,451
10/14	* FLORIDA	Baton Rouge, LA	11/2	27-17	W	87,451
10/21	TULANE (HC)	AUBURN	8/NR	38-13	W	79,837
10/28	* at Ole Miss	AUBURN	7/NR	23-17	W	55,211
11/4	ARKANSAS STATE	Lexington, KY	6/NR	27-0	W	78,493
11/11	* GEORGIA	Athens, GA	5/NR	15-37	L	87,451
11/18	* at Alabama	AUBURN	15/NR	22-15	W	92,138
		AT&T COTTON BOWL	CLASSIC			
1/1	Nebraska	Dallas, TX	10/22	17-14	W	66,777

Note: Middle column denotes Auburn/Opponent AP ranking at time of game \dots Attendance listed in far right column.



Miscellaneous Records

Auburn in the Final Polls

AP		2004 -	
1942 –		2005 -	
1953 –	-,	2006 -	
1954 -	13th	COACH	ES
1955 -	8th	1955 -	8th
1957 –	1st	1957 –	2nd
1958 -	4th	1958 -	4th
1960 -	13th	1959 –	19th
1963 -	5th	1960 -	14th
1968 -	16th	1963 -	6th
1969 -	20th	1969 -	15th
1970 -	10th	1970 -	9th
1971 -	12th	1971 -	5th
1972 -	5th	1972 -	7th
1974 -	8th	1974 -	6th
1979 -	16th	1982 -	14th
1982 -	14th	1983 -	3rd
1983 -	3rd	1984 -	14th
1984 -	14th	1986 -	8th
1986 -	6th	1987 -	7th
1987 -	7th	1988 -	7th
1988 -	8th	1989 -	6th
1989 -	6th	1990 -	19th
1990 -	19th	1995 -	21st
1993 -	4th	1996 -	25th
1994 -	9th	1997 –	11th
1995 -	22nd	2000 -	20th
1996 -	24th	2002 -	16th
1997 -	11th	2004 -	2nd
2000 -	18th	2005 -	14th
2002 -	14th	2006 -	8th

Auburn's Record In ...

Site	Record	Pct.
Alabama	445-179-19	.707
Arkansas	4-3	.571
Arizona	0-1	.000
California	0-2	.000
Cuba	0-0-1	.500
Washington D.C	0-1-1	.250
Florida	26-36	.419
Georgia	84-79-11	.514
Kansas	1-0	1.000
Kentucky	11-3	.786
Louisiana	16-26-7	.398
Massachusetts	0-2	.000
Michigan	1-0	1.000
Mississippi	25-8-1	.750
North Carolina		.500
Nebraska	0-1	.000
New Jersey	0-1	.000
New York	0-4	.000
Pennsylvania	1-1-1	.500
South Carolina		.711
Tennessee	14-20-3	.419
Texas	6-12-1	.342
Virginia		.833
Wisconsin		.500

AUBURN's Record ...

Site	Record	Pct.
Home	320-71-8	.812
Away	194-198-21	.495
Neutral	153-115-18	.566

AUBURN in Domes

Site	Record	Pct.
Astrodome	0-1	.000
Carrier Dome	0-1	.000
Georgia Dome	2-3	.400
Superdome	2-1-1	.625
TOTALS		.454

AUBURN on Artificial Turf

43-43-3 (.500) Last game: at Ole Miss (10/28/06)

The Last Time Auburn had an Overall Record of ...

0-1:	2005	5-0:	2006
0-2:	2003	5-1:	2006
0-3:	1950	5-2:	2005
0-4:	1950	5-3:	2003
0-5:	1950	5-4:	1991
0-6:	1950	5-5:	1999
0-7:	1950	5-6:	1999
0-8:	1950		
0-9:	1950	6-0:	2004
0-10:		6-1:	2006
	never	6-2:	2005
		6-3:	2003
1-0:	2006	6-4:	2003
1-1:	2005	6-5:	2003
1-2:	2003	6-6:	1973
1-3:	1998		
1-4:	1998	7-0:	2004
1-5:	1998	7-1:	2006
1-6:	1952	7-2:	2005
1-7:	1952	7-3:	2002
1-8:	1928	7-4:	2002
		7-5:	2003
2-0:	2006		
2-1:	2005	8-0:	2004
2-2:	2003	8-1:	2006
2-3:	1981	8-2:	2005
2-4:	1976	8-3:	1995
2-5:	1998	8-4:	2002
2-6:	1998	8-5:	2003
2-7:	1952		
2-8:	1952	9-0:	
		9-1:	2006
3-0:	2006	9-2:	2006
3-1:	2005	9-3:	2005
3-2:	2003	9-4:	2002
3-3:	1999		
3-4:	1999	10-0:	
3-5:	1999	10-1:	
3-6:	1998	10-2:	
3-7:	1998	10-3:	1997
3-8:	1998	11.0	2004
		l	2004
4-0:	2006		1983
4-1:	2005	11-2:	2006
4-2:	2003	12-0-	2004
4-3:	2002	12-0.	2007
4-4:	1991	13-0:	2004
4-5:	1999	Reflects	on-field res
4-6:			

The last time Auburn had an SEC record of ...

0-1:	1992	3-0:	2006
0-2:	1980	3-1:	2006
0-3:	1980	3-2:	2002
0-4:	1980	3-3:	1995
0-5:	1980	3-4:	1961
0-6:	1980		
0-7:	1952	4-0:	2004
0-8:	never	4-1:	2006
		4-2:	2003
1-0:	2006	4-3:	2003
1-1:	1999	4-4:	1996
1-2:	1999		
1-3:	1999	5-0:	2004
1-4:	1999	5-1:	2006
1-5:	1999	5-2:	2006
1-6:	1998	5-3:	2003
1-7:	1998		
		6-0:	2004
2-0:	2006	6-1:	2005
2-1:	2002	6-2:	2006
2-2:	2002		
2-3:	1992	7-0:	2004
2-4:	1991	7-1:	2005
2-5:	1999		
2-6:	1999	8-0:	2004

AUBURN's Longest Winning Streaks

W	TIME PERIODED
1. 20 9/2/93-11/5/94	Georgia (T, 23-23, 11/12/94)
2. 1711/10/56-10/11/5	at Georgia Tech (T, 7-7, 10/18/58)
3. 1511/22/03-1/3/05	Georgia Tech (L, 14-23, 9/3/05)
1510/4/13-11/14/14	Georgia [@Atlanta, Ga.] (T, 0-0, 11/21/14)
5. 1111/28/70-11/13/7	71 Alabama [@Birmingham] (L, 7-31, 11/27/71)
6. 10 9/24/83-1/1/84	Miami [@E. Rutherford, NJ] (L, 18-20, 8/28/84)
1011/26/31-11/19/3	2 South Carolina [@B'ham] (T, 20-20, 12/3/32)
8. 9 10/23/54-10/1/55	Kentucky [@Birmingham] (T, 14-14, 10/8/55)
9 11/1/19-10/23/20	Georgia [@Columbus, Ga.] (L, 0-7, 10/30/20)
10. 8 10/21/72-9/22/73	at Tennessee (L, 0-21, 9/29/73)
8 10/1/60-11/19/60	Alabama [@Birmingham] (L, 0-3, 11/26/60)

AUBURN's Longest Unbegten Streaks

	Addokii 5 Longesi Onbedien Siredks				
	GTIME PERIOD	ENDED			
1	. 24 11/10/56-11/29/58	at Tennessee (L, 0-3, 9/26/59)			
2	. 23 10/4/13-11/6/15	Vanderbilt [@Birmingham] (L, 0-17, 11/13/13)			
3	. 21 9/2/93-11/12/94	Alabama [@Birmingham] (L, 14-21, 11/19/94)			
4	. 15 11/22/03-1/3/05	Georgia Tech (L, 14-23, 9/3/05)			
5	5. 1311/26/31-9/29/33	at Georgia Tech (L, 6-16, 10/14/33)			
6	5. 12 10/28/89-10/27/90	at Florida (L, 7-48, 11/3/90)			
7	7. 1111/28/70-11/13/71	Alabama [@Birmingham] (L, 7-31, 11/27/71)			
	11 10/23/54-10/15/55	at Tulane (L, 13-27, 10/29/55)			
9	. 10 11/29/86-10/31/87	Florida State (L, 6-34, 11/7/87)			
	109/24/83-1/1/84	Miami [@E. Rutherford, NJ] (L, 18-20, 8/28/84)			
11	. 9 11/9/35-10/24/36	at Santa Clara (L, 0-12, 10/30/36)			
	911/1/19-10/23/20	Georgia [@Columbus, Ga.] (L, 0-7, 10/30/20)			

AUBURN's Longest Losing Streaks

ADDON'N 3 Longest Losing Streams				
L TIME PERIOD	ENDED			
1. 109/22/50-12/2/50	Vanderbilt (W, 24-14, 9/29/51)			
2. 9 10/9/48-9/23/49	Florida [@Mobile, Ala.] (T, 14-14, 10/8/49)			
3. 8 11/6/26-10/22/27	at Samford (T, 9-9, 10/29/27)			
4. 6 11/10/51-10/4/52	Wofford (W, 54-7, 10/11/52)			
610/18/47-11/22/47	USM [@Montgomery, Ala.] (W, 20-14, 9/24/48)			
610/19/46-11/23/46	at Florida (W, 47-12, 11/30/46)			
611/12/27-10/20/28	Samford (W, 25-6, 10/27/28)			
8. 5 9/25/99-11/5/99	Central Florida (W, 28-10, 11/6/99)			
510/18/52-11/15/52	Clemson (W, 3-0, 11/22/52)			
510/6/34-11/3/34	at Georgia Tech (W, 18-6, 11, 10, 34)			
511/2/29-9/26/30	Spring Hill (W, 13-0, 10/4/30)			
510/26/06-11/29/06	Samford (W. 23-0, 10/5/07)			

AUBURN's Longest Winless Streaks

AODOKIN S LONGEST WITHESS SHEUKS					
GTIME PERIOD	ENDED				
1. 1611/6/26-10/20/28	Samford (W, 25-6, 10/27/28)				
2. 1410/2/48-10/29/49	Mississippi State (W, 25-6, 11/5/49)				
3. 109/22/50-12/2/50	Vanderbilt (W, 24-14, 9/29/51)				
4. 6 11/1/75-9/18/76	Tennessee [@Birmingham] (W, 38-28, 9/25/76)				
611/10/51-10/4/52	Wofford (W, 54-7, 10/11/52)				
610/18/47-11/22/47	USM [@Montgomery, Ala.] (W, 20-14, 9/24/48)				
610/19/46-11/23/46	at Florida (W, 47-12, 11/30/46)				
8. 5 seven times					

AUBURN's Longest Streaks Without Being Shut Out

G	TIME PERIOD (Record)	G		TIME PERIOD (Record)
1. 149	10/4/80-11/14/92 (101-44-4)	6.	38	9/25/53-10/27/56 (26-10-2)
2. 58	12/2/67-9/22/73 (45-13)	7.	36	11/27/76-9/20/80 (22-13-1)
3. 50	9/6/03-current (41-9)	8.	24	11/10/56-11/29/58 (23-0-1)
4. 46	9/2/93-9/3/98 (36-9-1)	9.	23	12/19/73-11/29/75 (14-8-1)
5. 44	10/9/99-1/1/03 (27-17)		23	11/14/31-12/2/33 (16-6-1)
			23	10/5/12-11/14/14 (21-1-1)

*Last Auburn shutout was vs. Southern California (8/30/03) [0-23]



Yearly Records

PRE-SEC YEARS (1892-32)

YearOverall	Conference	Head Coach
1892 2-2		Dr. G. Petrie
1893 3-0-2		G.H. Harvey, D.M. Balliet
1894 1-3	SIAA	F.M. Hall
1895 2-1	SIAA	John Heisman
1896	SIAA	John Heisman
1897 2-0-1	SIAA	John Heisman
1898 2-1	SIAA	John Heisman
1899 3-1-1	SIAA	John Heisman
1900 4-0	SIAA	Billy Watkins
1901 2-2-1	SIAA	Billy Watkins
1902 2-4-1	SIAA	R.S. Kent, Mike Harvey
1903 4-3	SIAA	Billy Bates
1904 5-0	SIAA	Mike Donahue
1905 2-4	SIAA	Mike Donahue
1906 1-5-1	SIAA	Mike Donahue
1907 6-2-1	SIAA	W.S. Keinholz
1908 6-1	SIAA	Mike Donahue
1909 5-2	SIAA	Mike Donahue
1910 6-1	SIAA	Mike Donahue
1911 4-2-1	SIAA	Mike Donahue
1912 6-1-1	SIAA	Mike Donahue
1913 8-0	SIAA	Mike Donahue
1914 8-0-1	SIAA	Mike Donahue
1915 6-2	SIAA	Mike Donahue
1916 6-2	SIAA	Mike Donahue
1917 6-2-1	SIAA	Mike Donahue
1918 2-5	SIAA	Mike Donahue
1919 8-1	SIAA	Mike Donahue
1920	SIAA	Mike Donahue
1921 5-3	SC	Mike Donahue
1922 8-2	SC	Mike Donahue
1923 3-3-3	SC	Boozer Pitts
1924 4-4-1	SC	Boozer Pitts
1925 5-3-1	SC	Dave Morey
1926 5-4	SC	Dave Morey
1927	SC	Dave Morey
1927 0-4-2	SC	Boozer Pitts
1928 1-8	SC	George Bohler
1929 2-7	SC	George Bohler, John Floyd
1930	SC	Chet Wynne
1931 5-3-1	SC	Chet Wynne
1932 9-0-1	SC	Chet Wynne
SIAA Southam Intercall	ogiata Athlatic	•

SIAA - Southern Intercollegiate Athletic Association SC - Southern Conference

SEC YEARS (1933-06)

YearOverall	SEC	Finish	Head Coach
1933 5-5	2-2	t-6th	Chet Wynne
1934 2-8	1-6	10th	Jack Meagher
1935 8-2	5-2	4th	Jack Meagher
1936	4-1-1	3rd	Jack Meagher
1937 6-2-3	4-1-2	3rd	Jack Meagher
1938 4-5-1	3-3-1	t-7th	Jack Meagher
1939 5-5-1	3-3-1	t-5th	Jack Meagher
1940 6-4-1	3-2-1	5th	Jack Meagher
1941 4-5-1	0-4-1	11th	Jack Meagher
1942 6-4-1	3-3	7th	Jack Meagher
1943 NO TE	AM WORL	D WAR II	-
1944 4-4	0-4	t-10th	Carl Voyles

114 Years667-384-47	273-194-18	. 2110/ 11001	25 Coaches
2005	/-1 6-2		Tommy Tuberville
2004 13-0 2005 9-3	8-0 7-1	1st/1st W t-1st/West	Tommy Tuberville Tommy Tuberville
2003 8-5	5-3 8-0	3rd West	Tommy Tuberville
2002	5-3 5-3	t-1st West	Tommy Tuberville
2001	5-3	t-1st West	Tommy Tuberville
2000	6-2	1st West	Tommy Tuberville
1999 5-6	2-6	5th West	Tommy Tuberville
1998 3-8	1-7	6th West	Bowden/Bill Oliver
199710-3	6-2	t-1st West	Terry Bowden
1996 8-4	4-4	3rd West	Terry Bowden
1995 8-4	5-3	2nd West	Terry Bowden
1994 9-1-1	6-1-1	NA	Terry Bowden
199311-0	8-0	NA	Terry Bowden
1992 5-5-1	2-5-1	5th West	Pat Dye
1991 5-6	2-5	8th	Pat Dye
1990 8-3-1	4-2-1	4th	Pat Dye
1989 10-2	6-1	t-1st	Pat Dye
1988 10-2	6-1	t-1st	Pat Dye
1987 9-1-2	5-0-1	1st	Pat Dye
1986 10-2	4-2	t-2nd	Pat Dye
1985 8-4	3-3	5th	Pat Dye
1984	4-2	t-3rd	Pat Dye
1983	6-0	1st	Pat Dye
1982	4-2	t-oui t-3rd	Pat Dye
1981 5-6	2-4	t-9th t-6th	Pat Dye
1980 5-6	0-6	t-9th	Doug Barfield Doug Barfield
1979 8-3	3-2-1 4-2	t-3rd	Doug Barfield
1978 6-4-1	3-2-1	3rd	Doug Barfield Doug Barfield
1977 6-5	5-3 5-1	3rd	Doug Barfield
1976 4-0-1	3-3	t-6th	Doug Barfield
1974	4-2 2-4	t-2na t-6th	Ralph Jordan Ralph Jordan
197410-2	2-5 4-2	t-8th t-2nd	Ralph Jordan
1972	6-1 2-5	2na t-8th	Ralph Jordan
1971	5-1 6-1	t-2na 2nd	
1970	5-2 5-1	t-2nd t-2nd	Ralph Jordan
1970	5-2 5-2	t-2nd	Ralph Jordan
1969 8-3	5-2	3rd	Ralph Jordan
1968	4-2	t-3rd	Ralph Jordan
1967 6-4	3-3	7th	Ralph Jordan
1966 4-6	1-5	8th	Ralph Jordan
1965 5-5-1	4-1-1	2nd	Ralph Jordan
1964 6-4	3-3	6th	Ralph Jordan
1963 9-2	6-1	2nd	Ralph Jordan
1962 6-3-1	4-3	6th	Ralph Jordan
1961 6-4	3-4	7th	Ralph Jordan
1960 8-2	5-2	4th	Ralph Jordan
1959	4-3	t-5th	Ralph Jordan
1958	6-0-1	2nd	Ralph Jordan
195710-0	7-0	1st	Ralph Jordan
1956	4-3	5th	Ralph Jordan
1955 8-2-1	5-1-1	2nd	Ralph Jordan
1954 8-3	3-3	t-6th	Ralph Jordan
1953	4-2-1	t-5th	Ralph Jordan
1952 2-8	0-7	12th	Ralph Jordan
1951 5-5	3-4	6th	Ralph Jordan
19500-10	0-7	12th	Earl Brown
1949 2-4-3	2-4-2	8th	Earl Brown
1948 1-8-1	0-7	12th	Earl Brown
1947 2-7	1-5	11th	Carl Voyles
1946 4-6	1-5	10th	Carl Voyles
1945 5-5	2-3	t-7th	Carl Voyles

Records vs. All Opponents

Opponent Won	Lost	Tied	First Last Game		Game
Akron1	0	0		1988	
Alabama32	38	1	1893		2006
UAB1	0	0		1996	
Arizona	1	0	1968		1977
Arkansas9	6	1	1984		2006
Arkansas State	0	0		2006	
Appalachian State	0	0		1999	
Army1	2	0	1922		1996
Ball State2	0	0	2001		2005
Baylor	2	1	1954		1976
Birmingham-Southern13	3	0	1920		1939
Boston College1	2	0	1939		1982
Buffalo1	0	0		2006	
Cal State-Fullerton	0	0		1990	
Camp Gordon	1	0	1918		1919
Camp Greenleaf0	1	0		1918	
Camp Sheridan	1	0	1917		1918
Carlisle Indians	0	0		1914	
Central Florida3	0	0	1997		1999
Centre1	2	0	1921		1923
Citadel1	0	0		2004	
Clemson	11	2	1899		1998
Cincinnati2	0	0	1984		1986
Colorado1	0	0		1972	
Davidson	2	0	1905		1917
Detroit	0	0		1936	
Duke	3	0	1892	1,00	1980
East Carolina	0	0	1985		1994
East Tennessee State	0	0		1994	1,,,1
Erskine	0	0		1932	
Diskine	Ü	Ü		1752	
Florida41	38	2	1912		2006
Florida State	4	1	1954		1990
Fort Benning5	0	0	1921		1944
Fresno State	0	0		1996	
Furman	0	0	1946		1956
Georgetown	0	1		1942	
George Washington0	1	0		1933	
Georgia53	49	8	1892		2006
Georgia Navy P-F 0	1	0		1942	
Georgia Southern1	0	0		1991	
Georgia Tech	41	4	1892		2004
Gordon	0	0	1906		1909
Hardin-Simmons1	0	0		1959	
Houston5	1	0	1956		1973
Idaho1	0	0		1999	
Indiana	0	0		1990	
Kansas2	0	0	1987		1988
Kansas State2	0	0	1978		1979
Kentucky24	5	1	1934		2005
Louisiana College	0	0		1951	
Louisiana-Lafayette4	0	0	1945		1992
Louisiana-Monroe	0	0	1994		2004
LSU19	21	1	1901		2006
Louisiana Tech10	0	1	1941		2004
Louisville1	0	0		1974	
Loyola	0	0		1936	
Manhattan0	1	0		1939	
Marion	0	0	1914		1922
Maryland	1	0	1952		1983
Maryville	0	1	1906		1907
Marquette0	1	0		1926	
Maxwell Field0	1	0		1945	

			First		Last
Opponent Won	Lost	Tied	Game		Game
Memphis 0	2	0	1975		1976
Mercer11	0	0	1896		1922
Miami (Fla.)	4	0	1944		1984
Michigan1	1	0	1984		2001
. =	0	0	1704	1937	2001
Michigan State			1020	1937	2006
Mississippi	8	0	1928		2006
Mississippi State56	22	2	1905		2006
Missouri	1	0		1973	
Montgomery	0	0	1899		1903
Nashville	1	0	1897		1901
Nebraska0	3	0	1964		1982
New Mexico State1	0	0		1993	
North Alabama A.C1	0	0		1914	
North Carolina2	4	0	1892		2001
North Carolina State1	1	0	1977		1979
North Texas	0	0		1981	
Northern Illinois1	0	0		2000	
Oglethorpe4	0	0	1918		1935
Ohio State1	0	1	1917		1990
	1	0	1717	1972	1770
Oklahoma0					
Oregon State1	0	0		1973	
D 10					
Pacific1	0	0		1989	
Penn State1	1	0	1996		2002
Presbyterian1	0	0		1944	
Rice	2	0	1937		1938
Richmond1	0	0		1980	
Rutgers	0	0		1982	
Saint Louis	0	0		1946	
Samford (Howard)	0	1	1903		1993
Santa Clara0	1	0	1,00	1936	1,,,,
Sewanee	6	2	1893	1750	1931
South Carolina	1	1	1930		2006
			1930	1050	2000
Southeastern Louisiana 0	1	0	1007	1950	2002
Southern California	2	0	1987		2003
SMU0	3	0	1940		1968
Southern Mississippi16	5	0	1946		1993
Spring Hill5	0	0	1919		1931
Stetson	1	0	1927		1953
Syracuse1	1	1	1988		2002
Tennessee	21	3	1900		2004
UT-Chattanooga 20	0	0	1926		1995
Texas	5	0	1910		1991
Texas A&M0	2	0	1911		1986
TCU3	0	0	1966		1981
Texas Tech 0	1	0	1,00	1954	1,01
Tulane14	17	6	1902	1754	2006
Tutane	17	U	1702		2000
Vandankilt 10	10	1	1002		2002
Vanderbilt19	19	1	1893		2003
Villanova4	1	2	1936		1942
Virginia1	1	0	1997		1998
Virginia Tech	1	1	1924		2004
Wake Forest6	2	0	1958		1982
Washington State1	0	0		2006	
Washington & Lee1	0	0		1920	
Western Carolina2	0	0	1986		2002
Western Kentucky2	0	0	2003		2005
Western Michigan1	0	0		1995	
Wisconsin1	1	1	1931		2005
Wofford3	1	0	1930		1952
Wyoming	0	0	-200	2000	
,	Ü	Ü			
bold indicates a 2007 opponent					
one marcates a 2007 oppositiff					



All-Time Results vs. 2007 Opponents

ALABAMA (UA leads, 38-32-1)

		leaas, 30-32-1)	Data
Year 1893:	Score AU, 32-22	Site at Birmingham, AL	Date Feb. 22
1073.	AU, 40-16	at Montgomery, AL	Nov. 30
1894:	UA, 18-0	at Montgomery, AL	Nov. 29
1895:	AU, 48-0	at Tuscaloosa	Nov. 23
1900:	AU, 53-5	at Montgomery, AL	Nov. 17
1901:	AU, 17-0	at Tuscaloosa	Nov. 15
1902:	AU, 23-0	at Birmingham, AL	Oct. 18
1903:	UA, 18-6	at Montgomery, AL	Oct. 23
1904:	AU, 29-5	at Birmingham, AL	Nov. 12
1905:	UA, 30-0	at Birmingham, AL	Nov. 18
1906:	UA, 10-0	at Birmingham, AL	Nov. 17
1907:	Tie, 6-6	at Birmingham, AL	Nov. 16
1948: 1949:	UA, 55-0 AU, 14-13	at Birmingham, AL	Dec. 4 Dec. 3
1949.	UA, 34-0	at Birmingham, AL at Birmingham, AL	Dec. 3
1951:	UA, 25-7	at Birmingham, AL	Dec. 2
1952:	UA, 21-0	at Birmingham, AL	Nov. 29
1953:	UA, 10-7	at Birmingham, AL	Nov. 28
1954:	AU, 28-0	at Birmingham, AL	Nov. 27
1955:	AU, 26-0	at Birmingham, AL	Nov. 26
1956:	AU, 34-7	at Birmingham, AL	Dec. 1
1957:	AU, 40-0	at Birmingham, AL	Nov. 30
1958:	AU, 14-8	at Birmingham, AL	Nov. 29
1959: 1960:	UA, 10-0 UA, 3-0	at Birmingham, AL at Birmingham, AL	Nov. 28 Nov. 26
1961:	UA, 34-0	at Birmingham, AL	Dec. 2
1962:	UA, 38-0	at Birmingham, AL	Dec. 1
1963:	AU, 10-8	at Birmingham, AL	Nov. 30
1964:	UA, 21-14	at Birmingham, AL	Nov. 26
1965:	UA, 30-3	at Birmingham, AL	Nov. 27
1966:	UA, 31-0	at Birmingham, AL	Dec. 3
1967:	UA, 7-3	at Birmingham, AL	Dec. 2
1968: 1969:	UA, 24-16 AU, 49-26	at Birmingham, AL at Birmingham, AL	Nov. 30 Nov. 29
1970:	AU, 33-28	at Birmingham, AL	Nov. 28
1971:	UA, 31-7	at Birmingham, AL	Nov. 27
1972:	AU, 17-16	at Birmingham, AL	Dec. 2
1973:	UA, 35-0	at Birmingham, AL	Dec. 1
1974:	UA, 17-13	at Birmingham, AL	Nov. 29
1975:	UA, 28-0	at Birmingham, AL	Nov. 29
1976: 1977:	UA, 38-7 UA, 48-21	at Birmingham, AL at Birmingham, AL	Nov. 27 Nov. 26
1978:	UA, 34-16	at Birmingham, AL	Dec. 2
1979:	UA, 25-18	at Birmingham, AL	Dec. 1
1980:	UA, 34-18	at Birmingham, AL	Nov. 29
1981:	UA, 28-17	at Birmingham, AL	Nov. 28
1982:	AU, 23-22	at Birmingham, AL	Nov. 27
1983:	AU, 23-20	at Birmingham, AL	Dec. 3
1984:	UA, 17-15	at Birmingham, AL	Dec. 1
1985: 1986:	UA, 25-23 AU, 21-17	at Birmingham, AL at Birmingham, AL	Nov. 30 Nov. 29
1987:	AU, 10-0	at Birmingham, AL	Nov. 27
1988:	AU, 15-10	at Birmingham, AL	Nov. 25
1989:	AU, 30-20	at Auburn	Dec. 2
1990:	UA, 16-7	at Birmingham, AL	Dec. 1
1991:	UA, 13-6	at Birmingham, AL	Nov. 30
1992:	UA, 17-0	at Birmingham, AL	Nov. 26
1993: 1994:	AU, 22-14 UA, 21-14	at Auburn at Birmingham, AL	Nov. 20 Nov. 19
1994:	AU, 31-27	at Auburn	Nov. 19 Nov. 18
1996:	UA, 24-23	at Birmingham, AL	Nov. 23
1997:	AU, 18-17	at Auburn	Nov. 22
1998:	UA, 31-17	at Birmingham	Nov. 21
1999:	UA, 28-17	at Auburn	Nov. 20
2000:	AU, 9-0	at Tuscaloosa	Nov. 18
2001: 2002:	UA, 31-7 AU, 17-7	at Auburn at Tuscaloosa	Nov. 17 Nov. 23
2002:	AU, 28-23	at Auburn	Nov. 23 Nov. 22
2004:	AU, 21-13	at Tuscaloosa	Nov. 20
2005:	AU, 28-18	at Auburn	Nov. 19
2006:	AU, 22-15	at Tuscaloosa	Nov. 18

at Auburn: AU leads, 6-2	
at Tuscaloosa: AU leads, 6-0	
at Neutral Sites: UA leads, 30-19-1 (6-1*)	
at Birmingham, AL: UA leads, 28-17-1 (6-1*)	
at Montgomery, AL: Tied, 2-2	
*Birmingham games were not counted as a neutral site after 1988	whe
ticket allocation changed.	

ARKANSAS (AU leads, 9-6-1)

Year	Score	Site	Date
1984:	AU, 21-15	at Memphis, TN	Dec. 27
		[Liberty]	
1992:	Tie, 24-24	at Auburn	Oct. 31
1993:	AU, 31-21	at Fayetteville	Oct. 30
1994:	AU, 31-14	at Auburn	Oct. 29
1995:	UA, 30-28	at Little Rock, AR	Oct. 28
1996:	AU, 28-7	at Auburn	Nov. 2
1997:	AU, 26-21	at Fayetteville	Oct. 25
1998:	UA 24-21	at Auburn	Oct. 31
1999:	UA, 34-10	at Fayetteville	Oct. 30
2000:	AU, 21-19	at Auburn	Oct. 28
2001:	UA, 42-17	at Fayetteville	Oct. 27
2002:	UA, 38-17	at Auburn	Oct. 12
2003:	AU, 10-3	at Fayetteville	Oct. 11
2004:	AU, 38-20	at Auburn	Oct. 16
2005:	AU, 34-17	at Fayetteville	Oct. 15
2006:	UA, 27-10	at Auburn	Oct. 7
at Aub	urn: AU leads,	4-2-1	
at Fay	etteville, AU le	nds, 4-3	
at Neu	tral Sites: Tied	, 1-1	
		: UA leads, 1-0	
at	Memphis, TN:	AU leads, 1-0	

FLORIDA (AU leads, 41-38-2)

Year	Score	Site	Date
1912:	AU, 27-13	at Auburn	Oct. 12
1913:	AU, 55-0	at Auburn	Oct. 11
1914:	AU, 20-0	at Jacksonville, FL	Oct. 3
1915:	AU, 7-0	at Auburn	Oct. 9
1916:	AU, 20-0	at Jacksonville, FL	Nov. 11
1917:	AU, 68-0	at Auburn	Nov. 3
1927:	UF, 33-6	at Auburn	Oct. 8
1928:	UF, 27-0	at Gainesville	Oct. 13
1929:	UF, 19-0	at Montgomery, AL	Oct. 11
1930:	UF, 7-0	at Tampa, FL	Oct. 11
1931:	UF, 13-12	at Jacksonville, FL	Oct. 24
1932:	AU, 21-6	at Montgomery, AL	Nov. 12
1933:	UF, 14-7	at Gainesville	Nov. 25
1934:	UF, 14-7	at Montgomery, AL	Nov. 17
1935:	AU, 27-6	at Miami, FL	Nov. 30
1936:	AU, 13-0	at Montgomery, AL	Nov. 28
1937:	AU, 14-0	at Jacksonville, FL	Nov. 27
1938:	UF, 9-7	at Jacksonville, FL	Nov. 26
1939:	Tie, 7-7	at Auburn	Nov. 30
1940:	AU, 20-7	at Columbus, GA	Nov. 30
1942:	UF, 6-0	at Gainesville	Oct. 10
1945:	AU, 19-0	at Auburn	Nov. 3
1946:	AU, 47-12	at Gainesville	Nov. 30
1947:	AU, 20-14	at Montgomery, AL	Oct. 11
1948:	UF, 16-9	at Tampa, FL	Oct. 9
1949:	Tie, 14-14	at Mobile, AL	Oct. 8
1950:	UF, 27-7	at Gainesville	Oct. 14
1951:	AU, 14-13	at Auburn	Oct. 13
1952:	UF, 31-21	at Gainesville	Nov. 1
1953:	AU, 16-7	at Auburn	Oct. 31
1954:	UF, 19-13	at Gainesville	Oct. 2
1955:	AU, 13-0	at Auburn	Oct. 1
1956:	UF, 20-0	at Gainesville	Nov. 3
1957:	AU, 13-0	at Auburn	Nov. 2
1958:	AU, 6-5	at Gainesville	Nov. 1
1959:	AU, 6-0	at Auburn	Oct. 31

1960:	AU, 10-7	at Gainesville	Oct. 29				
1961:	AU, 32-15	at Auburn	Nov. 25				
1962:	UF, 22-3	at Gainesville	Nov. 3				
1963:	AU, 19-0	at Auburn	Nov. 2				
1964:	UF, 14-0	at Gainesville	Oct. 31				
1965:	AU, 28-17	at Auburn	Oct. 30				
1966:	UF, 30-27	at Gainesville	Oct. 29				
1967:	AU, 26-21	at Auburn	Nov. 4				
1968:	AU, 24-13	at Gainesville	Nov. 2				
1969:	AU, 38-12	at Auburn	Nov. 1				
1970:	AU, 63-14	at Gainesville	Oct. 31				
1971:	AU, 40-7	at Auburn	Oct. 30				
1972:	AU, 26-20	at Gainesville	Nov. 4				
1973:	UF, 12-8	at Auburn	Nov. 3				
1974:	UF, 25-14	at Gainesville	Nov. 2				
1975:	UF, 31-14	at Auburn	Nov. 1				
1976:	UF, 24-19	at Gainesville	Oct. 30				
1977:	AU, 29-14	at Auburn	Oct. 29				
1978:	UF, 31-7	at Gainesville	Nov. 4				
1979:	AU, 19-13	at Auburn	Nov. 3				
1980:	UF, 21-10	at Gainesville	Nov. 1				
1981:	AU, 14-12	at Auburn	Oct. 31				
1982:	UF, 19-17	at Gainesville	Oct. 30				
1983:	AU, 28-21	at Auburn	Oct. 29				
1984:	UF, 24-3	at Gainesville	Nov. 3				
1985:	UF, 14-10	at Auburn	Nov. 2				
1986:	UF, 18-17	at Gainesville	Nov. 1				
1987:	AU, 29-6	at Auburn	Oct. 31				
1988:	AU, 16-0	at Gainesville	Nov. 5				
1989:	AU, 10-7	at Auburn	Nov. 4				
1990:	UF, 48-7	at Gainesville	Nov. 3				
1991:	UF, 31-10	at Auburn at Gainesville	Nov. 2				
1992: 1993:	UF, 24-9 AU, 38-35	at Auburn	Oct. 17 Oct. 16				
1993:	AU, 36-33	at Auburn at Gainesville	Oct. 15				
1995:	UF, 49-38	at Auburn	Oct. 13				
1996:	UF, 51-10	at Gainesville	Oct. 19				
1997:	UF, 24-10	at Auburn	Oct. 18				
1998:	UF, 24-3	at Gainesville	Oct. 17				
1999:	UF, 32-14	at Auburn	Oct. 16				
2000:	UF, 38-7	at Gainesville	Oct. 14				
2000:	UF, 28-6	at Atlanta, GA	Dec. 2				
	,	[SEC Championship]					
2001:	AU, 23-20	at Auburn	Oct. 13				
2002:		Γ) at Gainesville	Oct. 19				
2006:	AU, 27-17	at Auburn	Oct. 14				
at Aubu	rn: AU leads, 25-						
at Gain	esville: UF leads,	23-8					
at Neut	ral Sites: AU lead	s, 8-7-1					
	Atlanta, GA: UF						
at	Columbus, GA: A	U leads, 1-0					
at Jacksonville, FL: AU leads, 3-2							
at	at Miami, FL: AU leads, 1-0						
	at Mobile, AL: Tied, 0-0-1						
	Montgomery, AL:						
at	Tampa, FL: UF le	ads, 2-0					

GEORGIA (AU leads, 53-49-8)

Year	Score	Site	Date
1892:	AU, 10-0	at Atlanta, GA	Feb. 20
1894:	UGA, 10-8	at Atlanta, GA	Nov. 24
1895:	AU, 16-6	at Atlanta, GA	Nov. 28
1896:	UGA, 12-6	at Atlanta, GA	Nov. 26
1898:	AU, 18-17	at Atlanta, GA	Nov. 24
1899:	Tie, 0-0	at Atlanta, GA	Nov. 18
1900:	AU, 44-0	at Atlanta, GA	Nov. 30
1901:	Tie, 0-0	at Atlanta, GA	Nov. 27
1902:	UGA, 12-5	at Atlanta, GA	Nov. 27
1903:	UGA, 13-22	at Atlanta, GA	Nov. 26
1904:	AU, 17-6	at Macon, GA	Nov. 24
1905:	AU, 20-0	at Macon, GA	Nov. 30
1906:	UGA, 4-0	at Macon, GA	Nov. 29

1907:	UGA, 6-0	at Macon, GA	Nov. 28
1908:	AU, 23-0	at Montgomery, AL	Nov. 27
1909:	AU, 17-5	at Montgomery, AL	Nov. 25
		0 ,	
1910:	AU, 26-0	at Savannah, GA	Nov. 24
1911:	Tie, 0-0	at Savannah, GA	Nov. 29
1912:	UGA, 12-6	at Athens	Nov. 28
1913:	AU, 21-7	at Atlanta, GA	Nov. 22
1914:	Tie, 0-0	at Atlanta, GA	Nov. 21
1915:	AU, 12-0	at Athens	Oct. 30
1916:	AU, 3-0	at Columbus, GA	Nov. 4
1919:	AU, 7-0	at Columbus, GA	Nov. 1
1920:	UGA, 7-0	at Columbus, GA	Oct. 30
1921:	UGA, 7-0	at Columbus, GA	Oct. 29
1922:	AU, 7-3	at Columbus, GA	Nov. 4
1923:	UGA, 7-0	at Columbus, GA	Nov. 3
1924:	UGA, 6-0	at Columbus, GA	Nov. 15
1925:	UGA, 34-0	at Columbus, GA	Nov. 7
1926:	UGA, 16-6	at Columbus, GA	Nov. 6
1927:	UGA, 33-3	at Columbus, GA	Oct. 8
1928:	UGA, 13-0	at Columbus, GA	Nov. 3
1929:	UGA, 24-0	at Athens	Nov. 15
1930:		at Columbus, GA	
	UGA, 39-7		Nov. 25
1931:	UGA, 12-6	at Columbus, GA	Nov. 21
1932:	AU, 14-7	at Columbus, GA	Nov. 19
1933:	AU, 14-6	at Columbus, GA	Nov. 18
1934:	UGA, 18-0	at Columbus, GA	Nov. 24
1935:	AU, 19-7	at Columbus, GA	Nov. 23
			Oct. 24
1936:	AU, 20-13	at Columbus, GA	
1937:	Tie, 0-0	at Columbus, GA	Nov. 20
1938:	AU, 23-14	at Columbus, GA	Nov. 19
1939:	AU, 7-0	at Columbus, GA	Nov. 25
1940:	UGA, 14-13	at Columbus, GA	Nov. 2
1941:	UGA, 7-0	at Columbus, GA	Nov. 1
		at Columbus, GA	Nov. 21
1942:	AU, 27-13		
1944:	UGA, 49-13	at Columbus, GA	Nov. 18
1945:	UGA, 35-0	at Columbus, GA	Nov. 17
1946:	UGA, 41-0	at Columbus, GA	Nov. 16
1947:	UGA, 28-6	at Columbus, GA	Nov. 15
1948:	UGA, 42-14	at Columbus, GA	Nov. 13
1949:	Tie, 20-20	at Columbus, GA	Nov. 12
1950:	UGA, 12-10	at Columbus, GA	Nov. 12
1951:	UGA, 46-14	at Columbus, GA	Nov. 17
1952:	UGA, 13-7	at Columbus, GA	Nov. 15
1953:	AU, 39-18	at Columbus, GA	Nov. 14
1954:	AU, 35-0	at Columbus, GA	Nov. 13
1955:	AU, 16-13	at Columbus, GA	Nov. 12
1956:	AU, 20-0	at Columbus, GA	Nov. 17
1957:	AU, 6-0	at Columbus, GA	Nov. 16
1958:	AU, 21-6	at Columbus, GA	Nov. 15
1959:	UGA, 14-13	at Athens	Nov. 14
1960:	AU, 9-6	at Auburn	Nov. 12
1961:	AU, 10-7	at Athens	Nov. 18
1962:	UGA, 30-21	at Auburn	Nov. 17
	AU, 14-0	at Athens	Nov. 16
1963:			
1964:	AU, 14-7	at Auburn	Nov. 14
1965:	AU, 21-19	at Athens	Nov. 13
1966:	UGA, 21-13	at Auburn	Nov. 12
1967:	UGA, 17-0	at Athens	Nov. 18
1968:	UGA, 17-3	at Auburn	Nov. 16
1969:	AU, 16-3	at Athens	Nov. 15
1970:	UGA, 31-17	at Auburn	Nov. 14
1971:	AU, 35-20	at Athens	Nov. 13
1972:	AU, 27-10	at Auburn	Nov. 18
1973:	UGA, 28-14	at Athens	Nov. 17
1974:	AU, 17-13	at Auburn	Nov. 16
1975:	UGA, 28-13	at Athens	Nov. 15
1976:	UGA, 28-0	at Auburn	Nov. 13
1977:	AU, 33-14	at Athens	Nov. 12
1978:	Tie, 22-22	at Auburn	Nov. 18
1979:	AU, 33-13	at Athens	Nov. 17
1980:	UGA, 31-21	at Auburn	Nov. 15
1981-	UGA, 24-13	at Athens	Nov 14

Nov. 13

1981: UGA, 24-13 at Athens 1982: UGA, 19-14 at Auburn

All-Time Results vs. 2007 Opponents

1983:	AU, 13-7	at Athens	Nov. 12
1984:	AU, 21-12	at Auburn	Nov. 17
1985:	AU, 24-10	at Athens	Nov. 16
1986:	UGA, 20-16	at Auburn	Nov. 15
1987:	AU, 27-11	at Athens	Nov. 14
1988:	AU, 20-10	at Auburn	Nov. 12
1989:	AU, 20-3	at Athens	Nov. 18
1990:	AU, 33-10	at Auburn	Nov. 17
1991:	UGA, 37-27	at Athens	Nov. 16
1992:	UGA, 14-10	at Auburn	Nov. 14
1993:	AU, 42-28	at Athens	Nov. 13
1994:	Tie, 23-23	at Auburn	Nov. 12
1995:	AU, 37-31	at Athens	Nov. 11
1996:	UGA, 56-49	at Auburn [4OT]	Nov. 16
1997:	AU, 45-34	at Athens	Nov. 15
1998:	UGA, 28-17	at Auburn	Nov. 14
1999:	AU, 38-21	at Athens	Nov. 13
2000:	AU, 29-26	at Auburn [OT]	Nov. 11
2001:	AU, 24-17	at Athens	Nov. 10
2002:	UGA, 24-21	at Auburn	Nov. 16
2003:	UGA, 26-7	at Athens	Nov. 15
2004:	AU, 24-6	at Auburn	Nov. 13
2005:	AU, 31-30	at Athens	Nov. 12
2006:	UGA, 37-15	at Auburn	Nov. 11
at Aub	urn: UGA leads,	13-9-2	
at Athe	ens: AU leads, 1	8-9	
at Neu	tral Sites: UGA	leads, 27-26-6	
at	Atlanta, GA: AL	J leads, 5-4-3	
at	Columbus, GA:	UGA leads, 21-16-2	
at	Macon, GA: Tie	d, 2-2	
at	Montgomery, A	L: AU leads, 2-0	
at	Savannah, GA:	AU leads, 1-0-1	

KANSAS STATE (AU leads, 2-0)

Year	Score	Site	Date
1978:	AU, 45-32	at Manhattan	Sept. 16
1979:	AU, 26-18	at Auburn	Sept. 15
at Aub	urn: AU leads,	1-0	•
at Mai	ıhattan: AU led	ıds, 1-0	

Date

Year Score

1905: AU, 18-0

1910: AU, 6-0

1911: AU, 11-5

1912: AU, 7-0

1913: AU, 34-0

Site

at Columbus, MS

at Birmingham, AL

at Birmingham, AL

at Birmingham, AL Oct. 28

at Auburn

LSU (LSU leads, 21-19-1)

Year Score

icui	JUIC	JIIC	Duic
1901:	AU, 28-0	at Baton Rouge	Nov. 20
1902:	LSU, 5-0	at Baton Rouge	Oct. 27
1903:	AU, 12-0	at Auburn	Nov. 11
1908:	LSU, 10-2	at Auburn	Oct. 31
1912:	AU, 7-0	at Mobile, AL	Nov. 9
1913:	AU, 7-0	at Mobile, AL	Nov. 1
1924:	AU, 3-0	at Birmingham, AL	Oct. 25
1926:	LSU, 10-0	at Montgomery, AL	Oct. 16
1927:	LSU, 9-0	at Montgomery, AL	Oct. 15
1934:	LSU, 20-6	at Baton Rouge	Oct. 13
1935:	LSU, 6-0	at Baton Rouge	Nov. 2
1936:	LSU, 19-6	at Birmingham, AL	Nov. 14
1937:	LSU, 9-7	at Baton Rouge	Nov. 13
1938:	AU, 28-6	at Birmingham, AL	Nov. 12
1939:	AU, 21-7	at Baton Rouge	Nov. 18
1940:	LSU, 21-13	at Birmingham, AL	Nov. 16
1941:	Tie, 7-7	at Baton Rouge	Nov. 15
1942:	AU, 25-7	at Birmingham, AL	Nov. 14
1969:	LSU, 21-20	at Baton Rouge	Oct. 25
1970:	LSU, 17-9	at Auburn	Oct. 24
1972:	LSU, 35-7	at Baton Rouge	Oct. 14
1973:	LSU, 20-6	at Auburn	Oct. 13
1980:	LSU, 21-17	at Baton Rouge	Oct. 11
1981:	AU, 19-7	at Auburn	Oct. 10
1988:	LSU, 7-6	at Baton Rouge	Oct. 8
1989:	AU, 10-6	at Auburn	Oct. 14
1992:	AU, 30-28	at Auburn	Sept. 19
1993:	AU, 34-10	at Baton Rouge	Sept. 18
1994:	AU, 30-26	at Auburn	Sept. 17

1995:	LSU, 12-6	at Baton Rouge	Sept. 16	1914:	AU, 19-0	at Birmingham, AL
1996:	LSU, 19-15	at Auburn	Sept. 21	1915:	AU, 26-0	at Birmingham, AL
1997:	AU, 31-28	at Baton Rouge	Sept. 20	1916:	AU, 7-3	at Birmingham, AL
1998:	LSU, 31-19	at Auburn	Sept. 19	1917:	AU, 13-6	at Birmingham, AL
1999:	AU, 41-7	at Baton Rouge	Sept. 18	1919:	AU, 7-0	at Birmingham, AL
2000:	AU, 34-17	at Auburn	Sept. 16	1927:	MSU, 7-0	at Birmingham, AL
2001:	LSU, 27-15	at Baton Rouge	Dec. 1	1928:	MSU, 13-0	at Birmingham, AL
2002:	AU, 31-7	at Auburn	Oct. 26	1930:	MSU, 7-6	at Birmingham, AL
2003:	LSU, 31-7	at Baton Rouge	Oct. 25	1937:	AU, 33-7	at Birmingham, AL
2004:	AU, 10-9	at Auburn	Sept. 18	1938:	AU, 20-6	at Montgomery, AL
2005:	LSU, 20-17	at Baton Rouge [OT]	Oct. 22	1939:	AU, 7-0	at Birmingham, AL
2006:	AU, 7-3	at Auburn	Sept. 16	1940:	Tie, 7-7	at Birmingham, AL
at Aub	orn: AU leads, 9	9-5		1941:	MSU, 14-7	at Birmingham, AL
at Bat	on Rouge: LSU l	eads, 12-5-1		1942:	MSU, 6-0	at Birmingham, AL
at Neu	ıtral Sites: AU le	eads, 5-4		1944:	MSU, 26-21	at Birmingham, AL
a	t Birmingham, A	L: AU leads, 3-2		1945:	MSU, 20-0	at Birmingham, AL
a	Mobile, AL: AU	leads, 2-0		1946:	MSU, 33-0	at Birmingham, AL
a	t Montgomery, A	L: LSU leads, 2-0		1947:	MSU, 14-0	at Birmingham, AL
				1948:	MSU, 20-0	at Birmingham, AL
				1949-	AU. 25-6	at Auburn

OLE MISS (AU leads, 23-8)

OLE	MI33 (AU	ieuus, 23-0)		1950:	MSU, 27-0	at Starkville	NOV. 4
Year	Score	Site	Date	1952:	MSU, 49-34	at Auburn	Nov. 8
1928:	UM, 19-0	at Birmingham, AL	Oct. 20	1953:	Tie, 21-21	at Starkville	Oct. 10
1932:	AU, 14-7	at Montgomery, AL	Oct. 29	1955:	AU, 27-26	at Auburn	Nov. 5
1949:	UM, 40-7	at Montgomery, AL	Sept. 23	1956:	AU, 27-20	at Auburn	Nov. 10
1951:	UM, 39-14	at Mobile, AL	Nov. 10	1957:	AU, 15-7	at Birmingham, AL	Nov. 9
1952:	UM, 20-7	at Memphis, TN	Oct. 4	1958:	AU, 33-14	at Auburn	Nov. 8
1953:	AU, 13-0	at Auburn	Oct. 3	1959:	AU, 31-0	at Birmingham, AL	Nov. 7
1965:	UM, 13-7	at Memphis, TN	Dec. 18	1960:	AU, 27-12	at Auburn	Nov. 5
		[Liberty]		1961:	MSU, 11-10	at Birmingham, AL	Nov. 11
1970:	AU, 35-28	at Jacksonville, FL	Jan. 1,71	1962:	AU, 9-3	at Auburn	Nov. 10
		[Gator]		1963:	MSU, 13-10	at Jackson, MS	Nov. 9
1972:	AU, 19-13	at Jackson, MS	Oct. 7	1964:	AU, 12-3	at Auburn	Nov. 7
1973:	AU, 14-7	at Auburn	Oct. 6	1965:	AU, 25-18	at Birmingham, AL	Nov. 6
1976:	AU, 10-0	at Jackson, MS	Oct. 2	1966:	AU, 13-0	at Jackson, MS	Nov. 5
1977:	AU, 21-15	at Auburn	Oct. 1	1967:	AU, 36-0	at Auburn	Nov. 11
1984:	AU, 17-13	at Oxford	Oct. 6	1968:	AU, 26-0	at Jackson, MS	Sept. 28
1985:	AU, 41-0	at Auburn	Oct. 5	1969:	AU, 52-13	at Auburn	Nov. 8
1990:	AU, 24-10	at Jackson, MS	Sept. 15	1970:	AU, 56-0	at Birmingham, AL	Nov. 7
1991:	AU, 23-13	at Auburn	Sept. 14	1971:	AU, 30-21	at Auburn	Nov. 6
1992:	UM, 45-21	at Oxford	Sept. 5	1972:	AU, 14-3	at Jackson, MS	Sept. 9
1993:	AU, 16-12	at Auburn	Sept. 2	1973:	AU, 31-17	at Auburn	Nov. 10
1994:	AU, 22-17	at Oxford	Sept. 3	1974:	AU, 24-20	at Jackson, MS	Nov. 9
1995:	AU, 46-13	at Auburn	Sept. 2	1975:	*Tie, 21-21	at Auburn	Nov. 8
1996:	AU, 45-28	at Oxford	Sept. 14	1976:	*MSU, 28-19	at Jackson, MS	Nov. 6
1997:	AU, 19-9	at Auburn	Sept. 13	1977:	*MSU, 27-13	at Auburn	Nov. 5
1998:	AU, 17-0	at Oxford	Sept. 12	1978:	AU, 6-0	at Starkville	Nov. 11
1999:		T) at Auburn	Sept. 25	1979:	AU, 14-3	at Auburn	Nov. 10
2000:	AU, 35-27	at Oxford	Sept. 9	1980:	MSU, 24-21	at Jackson, MS	Oct. 25
2001:	AU, 27-21	at Auburn	Sept. 8	1981:	MSU, 21-17	at Auburn	Oct. 24
2002:	AU, 31-24	at Oxford	Nov. 2	1982:	AU, 35-17	at Starkville	Oct. 23
2003:	UM, 20-24	at Auburn	Nov. 8	1983:	AU, 28-13	at Auburn	Oct. 22
2004:	AU, 35-14	at Oxford	Oct. 30	1984:	AU, 24-21	at Starkville	Oct. 27
2005:	AU, 27-3	at Auburn	Oct. 29	1985:	AU, 21-9	at Auburn	Oct. 26
2006:	AU, 23-17	at Oxford	Oct. 28	1986:	AU, 35-6	at Starkville	Oct. 25
	urn: AU leads, 1			1987:	AU, 38-7	at Auburn	Oct. 24
	ord: AU leads, 8			1988:	AU, 33-0	at Auburn	Oct. 22
	tral Sites: Tied,			1989:	AU, 14-0	at Auburn	Oct. 28
	Birmingham, AL:			1990:	AU, 17-16	at Starkville	Oct. 27
	ackson, MS: AU			1991:	MSU, 24-17	at Auburn	Oct. 26
	acksonville, FL:			1992:	MSU, 14-7	at Starkville	Oct. 10
	Nemphis, TN: UI Nobile, AL: UM			1993: 1994:	AU, 31-17	at Auburn at Starkville	Oct. 9 Oct. 8
				1994:	AU, 42-18	at Starkville at Auburn	
ul I	Nontgomery, AL:	i ileu, I-I		1995:	AU, 48-20	at Auburn at Starkville	Oct. 7 Oct. 12
					AU, 49-15 MSII 20 0	at Auburn	Nov. 1
MIC	CICCIDDI C.	TATE (AU leads,	56-22-21	1997: 1998:	MSU, 20-0 MSU, 38-21	at Starkville	Oct. 10
11113	,,,,,,,,,,,,,,,,,,,,,,,,,,,,,,,,,,,,,,,	INIT (NO ICUUS,	JU-LL-2]	1770:	19150, 30-21	at Starkville	OCI. 10

2005.	AU, 28-0	at Auburn	Comt 10
2005.	AU, 20-0	at Aubuiii	Sept. 10
2006:	AU, 34-0	at Starkville	Sept. 9
at Aub	urn: AU leads,	25-5	
at Star	kville: AU lead	ls, 10-4-1	
at Neu	tral Sites: AU	leads, 21-13-1	
at	Birmingham,	AL: AU leads, 14-11-1	
at	Columbus, MS	5: AU leads, 1-0	
at	Jackson, MS:	AU leads, 5-2	
at	Montgomery,	AL: AU leads, 1-0	
*1	ASU forfeit		

NEW	MEXICO	STATE	(AU	leads,	1-0)
Year	Score	Site			Date

Nov. 6

1993: AU, 55-14 at Auburn at Auburn: AU leads, 1-0

Oct. 24

Oct 28

Oct. 27

Nov. 15

Nov 17

Oct. 16

Oct. 14

Nov. 8

Oct. 31

Nov. 11

Nov. 9

Nov. 6 Nov. 5

Nov. 4

1950: MSU, 27-0 at Starkville

VANDERBILT (Tied, 19-19-1)

Year	Score	Site	Date
1893:	AU, 30-10	at Montgomery, AL	Nov. 6
1894:	VU, 20-4	at Montgomery, AL	Nov. 4
1895:	VU, 9-6	at Nashville	Nov. 9
1901:	VU, 41-0	at Montgomery, AL	Nov. 8
1905:	VU, 54-0	at Nashville	Nov. 4
1909:	VU, 17-0	at Nashville	Oct. 23
1912:	Tie, 7-7	at Birmingham, AL	Nov. 23
1913:	AU, 13-6	at Birmingham, AL	Nov. 15
1914:	AU, 6-0	at Birmingham, AL	Nov. 14
1915:	VU, 17-0	at Birmingham, AL	Nov. 13
1916:	VU, 20-9	at Birmingham, AL	Nov. 18
1917:	AU, 31-7	at Nashville	Nov. 17
1918:	VU, 21-0	at Birmingham, AL	Nov. 16
1919:	VU, 7-6	at Nashville	Oct. 25
1920:	AU, 56-6	at Birmingham, AL	Oct. 23
1924:	VU, 13-0	at Nashville	Nov. 1
1925:	AU, 10-9	at Birmingham, AL	Nov. 14
1929:	VU, 41-2	at Birmingham, AL	Oct. 19
1930:	VU, 27-0	at Nashville	Nov. 22
1934:	VU, 7-6	at Nashville	Oct. 20
1946:	VU, 19-0	at Montgomery, AL	Nov. 2
1947:	VU, 28-0	at Nashville	Nov. 1
1948:	VU, 47-0	at Montgomery, AL	Oct. 29
1949:	VU, 26-7	at Nashville	Oct. 29
1950:	VU, 41-0	at Nashville	Sept. 30
1951:	AU, 24-14	at Auburn	Sept. 29
1955:	VU, 25-13	at Jacksonville, FL	Dec. 31
		[Gator]	
1978:	AU, 49-7	at Nashville	Oct. 14
1979:	AU, 52-35	at Auburn	Oct. 13
1986:	AU, 31-9	at Nashville	Oct. 11
1987:	AU, 48-15	at Auburn	Oct. 10
1990:	AU, 56-6	at Auburn	Oct. 13
1991:	AU, 24-22	at Nashville	Oct. 12
1992:	AU, 31-7	at Auburn	Oct. 3
1993:	AU, 14-10	at Nashville	Oct. 2
2000:	AU, 33-0	at Auburn	Sept. 30
2001:	AU, 24-21	at Nashville	Sept. 29
2002:	AU, 31-6	at Auburn	Sept. 14
2003:	AU, 45-7	at Nashville	Sept. 13
at Aub	urn: AU leads,	7-0	

at Auburn: AU leads, 7-0 at Nashville: VU leads, 10-7 at Neutral Sites: VU leads, 9-5-1 at Birmingham, AL: Tied, 4-4-1 at Jacksonville, FL: VU leads, 1-0 at Montgomery, AL: VU leads, 4-1

Oct. 9

Oct. 7

Oct. 6

Sept. 19

Oct. 18

Sept. 11

1999: MSU, 18-16 at Auburn

2000: MSU, 17-10 at Starkville

at Starkville

at Starkville

2002: AU, 42-14

2003: AU, 45-13

2004: AU, 43-14

Date

Oct. 27

Oct. 8

Oct. 26

Oct. 18

Auburn Bowl History

All-Time Bowl Appearances

AI	I-IIIIIE DOWI	Appearance
Sch	<u>ool</u>	<u>Appearances</u>
1.	Alabama	54
2.	Tennessee	46
	Texas	46
4.	Southern Cal	45
5.	Nebraska	44
6.	Georgia	42
7.	Oklahoma	40
8.	Penn State	39
9.	LSU	38
	Michigan	38
11.	Ohio State	37
12.	Arkansas	35
	Georgia Tech	35
	Florida State	35
15.	Florida	34
16.	Auburn	33
17.	Ole Miss	31
	Miami (Fla.)	31
19.	Texas Tech	30
20.	Washington	29

All-Time Bowl Wins

	All-lime bowl	VVINS
Sch	ool	<u>Wins</u>
1.	Alabama	30
2.	Southern Cal	29
3.	Penn State	25
4.	Oklahoma	24
	Tennessee	24
6.	Georgia	23
	Texas	23
8.	Georgia Tech	22
	Nebraska	22
10.	Florida State	20
11.	LSU	19
	Ole Miss	19
13.	Auburn	18
	Miami (Fla.)	18
	Michigan	18
	Ohio State	18
17.	Florida	16
18.	Clemson	15
19.	Washington	14
20.	Notre Dame	13
	Texas A&M	13

Auburn in Bowl Games (18-13-2)

<u>Season</u>	<u>Bowl</u>	<u>Opponent</u>	<u>Score</u>	W-L-T	AU Coach	<u>Date</u>
1936	Bacardi	Villanova	7-7	T	Jack Meagher	1/1/37
1937	Orange	Michigan State	6-0	W	Jack Meagher	1/1/38
1953	Gator	Texas Tech	13-35	L	Shug Jordan	1/1/54
1954	Gator	Baylor	33-13	W	Shug Jordan	12/31/54
1955	Gator	Vanderbilt	13-25	L	Shug Jordan	12/31/55
1963	Orange	Nebraska	7-13	L	Shug Jordan	1/1/64
1965	Liberty	Ole Miss	7-13	L	Shug Jordan	12/18/65
1968	Sun	Arizona	34-10	W	Shug Jordan	12/28/68
1969	Astro-Bluebonnet	Houston	7-36	L	Shug Jordan	12/31/69
1970	Gator	Ole Miss	35-28	W	Shug Jordan	1/2/71
1971	Sugar	Oklahoma	22-40	L	Shug Jordan	1/1/72
1972	Gator	Colorado	24-3	W	Shug Jordan	12/30/72
1973	Sun	Missouri	17-34	L	Shug Jordan	12/29/73
1974	Gator	Texas	27-3	W	Shug Jordan	12/30/74
1982	Tangerine	Boston College	33-26	W	Pat Dye	12/18/82
1983	Sugar	Michigan	9-7	W	Pat Dye	1/2/84
1984	Liberty	Arkansas	21-15	W	Pat Dye	12/27/84
1985	Cotton	Texas A&M	16-36	L	Pat Dye	1/1/86
1986	Citrus	Southern Cal	16-7	W	Pat Dye	1/1/87
1987	Sugar	Syracuse	16-16	T	Pat Dye	1/1/88
1988	Sugar	Florida State	7-13	L	Pat Dye	1/2/89
1989	Hall of Fame	Ohio State	31-14	W	Pat Dye	1/1/90
1990	Peach	Indiana	27-23	W	Pat Dye	12/29/90
1995	Outback	Penn State	13-43	L	Terry Bowden	1/1/96
1996	Independence	Army	32-29	W	Terry Bowden	12/31/96
1997	Peach	Clemson	21-17	W	Terry Bowden	1/2/98
2000	Citrus	Michigan	28-31	L	Tommy Tuberville	1/1/01
2001	Peach	North Carolina	10-16	L	Tommy Tuberville	12/31/01
2002	Capital One	Penn State	13-9	W	Tommy Tuberville	1/1/03
2003	Music City	Wisconsin	28-14	W	Tommy Tuberville	12/31/03
2004	Sugar	Virginia Tech	16-13	W	Tommy Tuberville	1/3/05
2005	Capital One	Wisconsin	10-24	L	Tommy Tuberville	1/2/06
2006	Cotton	Nebraska	17-14	W	Tommy Tuberville	1/1/07

Auburn's Bowl Series Record

Bowl	Appearances	W-L-T	Pct.	Seasons	
Gator	6	4-2	.667	1954-54-55-71-72-74	
Sugar	5	2-2-1	.500	1972-84-88-89-04	
Capital One (Citrus/Tangerine)	5	3-2	.600	1982-87-00-02-05	
Peach	3	2-1	.667	1990-98-01	
Sun		1-1	.500	1968-73	
Orange		1-1	.500	1938-64	
Liberty		1-1	.500	1965-84	
Music City		1-0	1.000	2003	
Outback (Hall of Fame)		1-1	.500	1990-96	
Independence		1-0	1.000	1996	
Bacardi		0-0-1	.500	1937	
Cotton		1-1	.500	1986-06	
Astro-Bluebonnet		0-1	.000	1969	
TOTALS		18-13-2	.576		

Auburn's Bowl MVPs

Citrus Bowl/Capital One Bowl MVP 1982 Randy Campbell

1987 Aundray Bruce
2001 Ben Leard (offense)
Javor Mills (defense)
2003 Ronnie Brown (MVP)
Dontarrious Thomas (def.)

Cotton Bowl MVP

1986 Bo Jackson 2006 Courtney Taylor (offense) Will Herring (defense)

Gator Bowl MVP

1954 Vince Dooley 1954 Joe Childress 1955 Joe Childress 1971 Pat Sullivan 1972 Wade Whatley 1974 Phil Gargis

Independence Bowl MVP

1996 Dameyune Craig (offense) Ricky Neal (co-defense) Takeo Spikes (co-defense)

Liberty Bowl MVP

1965 Tom Bryan 1984 Bo Jackson

Music City Bowl MVP

2003 Jason Campbell

Outback Bowl MVP

1990 Reggie Slack

Peach Bowl MVP

1990 Stan White (offense)
Darrel Crawford (defense)
1998 Dameyune Craig (offense)
Takeo Spikes (defense)

Sugar Bowl MVP

1984 Bo Jackson 2005 Jason Campbell

Sun Bowl MVP

1968 Buddy McClinton (defense)
David Campbell (offense)



A	
William AbrahamHB	Jeanette, PA1945
Anthony AbramsDE	Atlanta, GA1991
Arnoldo AbreuOT	Miami, FL1974-75-76
Johnny AdamsHB	Bessemer1953-54-55
Thurston AdamsQΒ	Pineapple1925-26-27-28
Brian AdcockC	Tampa, FL1995-96
John AdcockT	Birmingham1947-48-49
Johnny AdcockB	Tampa1965
Tommie AgeeFB	Maplesville1983-84-85-86
Lamel AgesCB	Columbus, GA2001-02-03
L.L. Aldridge	1925
Mike AlfordC	Niceville, FL1962-63-64
Percy AlfordHB	Birmingham1950-52
Ed AllenHB	Selma1922-26
Jacob AllenH	Bridgeport, TX1999-00-01
Ricky AllenDT	Friendswood, TX1977-78
John Alley, Jr	Montgomery1946
H.A. AllisonHB	Sumter2002-03-04
Ken AlvisS	Demopolis1994
Tony AmasonH	Dunwoody, GA1991
Dominko AndersonS	Warner Robins, GA1987-88-89
Don AndersonS	Stone Mountain, GA1982-83
Maurice AndersonWR	Semmes2004
Toby AndersonLB	Eufaula1994-95
Willie AndersonOT	Whistler1993-94-95
Willis AndersonHB	Samford, FL1947
H.C. AndressG	Beatrice1926-27
Joe AndrewsB	Montgomery1929
Will AndrewsLB	Clinton, LA1996
William AndrewsFB	Thomasville, GA1976-77-78
Benny AnthonyTE	Bainbridge, GA1980
Lester AntleyC	Ebloree, SC1935-36-37
Nick ArdilloRG	Birmingham1940-41
David AriailE	Birmingham1931-32-33
Devin AromashoduWR	Miami, FL2002-03-04-05
Danny ArnoldDB	Birmingham1974-76-77
Ted Arnold	1911-12-13-14
Pat ArringtonOT	Rome, GA1981-82-83
Robert ArthurT	Birmingham1930
Mark AstonOT	Columbus, GA1984
Ace AtkinsDE	Atlanta, GA1992-93
Brian AtkinsWR	Birmingham1979-80
George AtkinsG	Birmingham1952-53-54
Ryan AtkinsPK	Lexington, KY1997-98
William AtkinsFB	Millport1956-57
Ronaldo AttimyDB	Spring Valley, NY2000-01
Dowe AughtmanNG	Brewton1979-81-82-83
Billy AustinC	Columbus, GA1956-57
Scott AustinDT	Birmingham1986-87
Marcus AutryOG	Pontotoc, MS1998
Max AutreyT	Greenville1944-47-48-49
Pat AutreyTE	Ft. Deposit1988-89
Rhett AutreyOL	Jay, FL2003-04
Bucky AyersHB	Cedartown, GA1965-66-67
В	
Ed "Foots" BauerOG	Montgomery1949-50-51
Torris BabbsTR	Talladega1942-30-31
Will BaconMgr	
vv III DacoiiVlgr	Enterprise1986-87-88-89

A		Lance BaileyTnr	Birmingham1982-83-84-85
William AbrahamHB	Togratta DA 1045	Paul BaileyTnr	Trussville1986-87-88
	Jeanette, PA1945 Atlanta, GA1991	Thomas BaileyWR	Enterprise1991-92-93-94
Anthony AbramsDE Arnoldo AbreuOT	Miami, FL1974-75-76	Ed BakerC	Mobile1951-52-53
Johnny AdamsHB	Bessemer1953-54-55	Robert BakerWR	Gainesville, FL1995-96
Thurston AdamsQB	Pineapple1925-26-27-28	Rusty BakerTnr	Anniston1986-87
Brian AdcockC	Tampa, FL1995-96	Tim BakerOG	Decatur1955-56-57
John AdcockT	Birmingham1947-48-49	Derrick BalkcomOT	Chipley, FL1995
Johnny AdcockB	Tampa1965	Octavious BalkcomDE	Blakely, GA2005-06
Tommie AgeeFB	Maplesville1983-84-85-86	Billy BallHB	Norton, VA1944-45-47
Lamel AgesCB	Columbus, GA2001-02-03	Steve BallardMgr	Sulligent1979-80-81-82
L.L. Aldridge	1925	Jeremy BanksDL	Pahokee, FL1997-98
Mike AlfordC	Niceville, FL1962-63-64	Thomas S. BanksG	Birmingham1948-49
Percy AlfordHB	Birmingham1950-52	Tom BanksC	Birmingham1968-69
Ed AllenHB	Selma1922-26	Harold BarkerG	Turtle Creek, WV1944
Jacob AllenH	Bridgeport, TX1999-00-01	Breece BarleyT	Florence1950
Ricky AllenDT	Friendswood, TX1977-78	Corey BarlowCB	Atlanta, GA1988-89-90-91
John Alley, Jr	Montgomery1946	Reggie BarlowDE	Albany, GA1988-90-91
H.A. AllisonHB	Sumter2002-03-04	Paul BarnesMgr	Enterprise1989-90
Ken AlvisS	Demopolis1994	Norman BarringtonE	Birmingham1940-44
Tony AmasonH	Dunwoody, GA1991	Charles BarnwellFB	Samford, FL1891-92
Dominko AndersonS	Warner Robins, GA1987-88-89	Billy D. BartonE	Birmingham
Don AndersonS	Stone Mountain, GA1982-83	Coker BartonC	Birmingham1947-48-49
Maurice AndersonWR	Semmes2004	Weems BaskinT	Carrollton, GA1926 Birmingham1905-06-07-08
Toby AndersonLB	Eufaula1994-95	S.R. BatsonG	O .
Willie AndersonOT	Whistler1993-94-95	Lewis BattleWR Joe W. BaughnT	Roanoke
Willis AndersonHB	Samford, FL1947		
H.C. AndressG	Beatrice1926-27	Clyde BaumgartnerQB Fred BaxterTE	Birmingham1974-75-76 Brundidge1990-91-92
Joe AndrewsB	Montgomery1929	Randy BaylesSE	Monroeville
Will AndrewsLB	Clinton, LA1996	Ronnie BaynesDE	Talladega1962-63-64
William AndrewsFB	Thomasville, GA1976-77-78	Robert BeairdHB	Auburn
Benny AnthonyTE	Bainbridge, GA1980	Paul BeardenG	Gadsden1945
Lester AntleyC	Ebloree, SC1935-36-37	Dave BeasleyLB	Brentwood, TN1996-97-98-99
Nick ArdilloRG	Birmingham1940-41	Fred BeasleyRB	Montgomery1994-95-96-97
David AriailE	Birmingham1931-32-33	Jerry BeasleyCB	Montgomery1977-78-79-80
Devin AromashoduWR	Miami, FL2002-03-04-05	Terry BeasleyWR	Montgomery1969-70-71
Danny ArnoldDB	Birmingham1974-76-77	Victor BeasleySS	Adairsville, GA1982-83-84
Ted Arnold	1911-12-13-14	Clayton BeaufordSE	Palatka, FL1981-82-83-84
Pat ArringtonOT	Rome, GA1981-82-83	J.J. BeaverG	Oakman1910
Robert ArthurT	Birmingham1930	Dave BeckSB	Huntsville1970-71-72
Mark AstonOT	Columbus, GA1984	Gary BeckRB	Mobile1975
Ace AtkinsDE	Atlanta, GA1992-93	Doug BellDB	Brewton1991-92
Brian AtkinsWR	Birmingham1979-80	Tony BellS	Alabaster2004
George AtkinsG	Birmingham1952-53-54	Rodney BellamyDT	Phenix City1975-76-77-78
Ryan AtkinsPK	Lexington, KY1997-98	Ronny BellewLB	Atalla1980-81-82
William AtkinsFB	Millport	Cole BennettTE	Dalton, GA2003-04-05-06
Ronaldo AttimyDB	Spring Valley, NY2000-01	Edwin Bennett	Montgomery1918
Dowe AughtmanNG	Brewton	Danny BentleyLB	Oneonta1969
Billy AustinC	Columbus, GA1956-57 Birmingham1986-87	Duncan Benton	Birmingham1948-49
Scott AustinDT Marcus Autry OG	•	Phillip BentonMgr	Birmingham1934
Marcus AutryOG Max AutreyT	Pontotoc, MS1998 Greenville1944-47-48-49	Ken BernichLB	Gretna, LA1972-73-74
Pat AutreyTE	Ft. Deposit1988-89	David BeverlyP	Sweetwater1970-71-72
Rhett AutreyOL	Jay, FL2003-04	Hugh BickerstaffT	Russell County1894
Bucky AyersHB	Cedartown, GA1965-66-67	Paul BidezFB	Auburn1912-13-14-15
bucky rijetorib	Cedartown, Gri	Montez BillingsWR	Pelham2006
		Eltin BillingsleaLB	Fairfax1987-88-89
В		Rob BironasPK	Goshen, KY1998
	Montgomery1949-50-51	Bob BishopTnr	1976-77-78
Ed "Foots" BauerOG Torris BabbsTR		Luvell BivinsDB	Alabaster1985
	Talladega	Vernon BlackardDT	Gainesville, TX1979-80-81-82
Will BaconMgr Milton BagbyC	Enterprise1986-87-88-89 Birmingham1936	Don BlackerbyFB	Bessemer
Bill BaggettFB	Empire	Scott BlackmonDB	Eufaula
Jay BaileyMgr	Pensacola, FL1984-85-86-87	Tray BlackmonLB	LaGrange, GA2006
Karsten BaileyWR	Newnan, GA1995-96-97-98	Gill W. BlackshearE	Dothan
- aroten Duney		Eddie BlakeOG	Fayetteville, TN1990-91

1	Robert F. BlakeHB	Birmingham1934-36
	Larry BlakeneyQB	Gordo1966-67-69
	Alec BlankenshipTnr	Talladega1984-85-86-87
	Dave BlanksPK	Decatur, GA1980-81-82
	Kody BlissP	Brentwood, TN2003-04-05-06
	Forrest BlueC Michael BodnerT	Tampa, FL1965-66-67 McKeesport, PA1965
	Frank BogueQB	Mobile1905
	Alan BohlertT	W. Islap, NY1963-64
	Todd BolandC	New Brockton1991-92-93
	Alan BollingerP	Montgomery1980-81
	Scott BoltonWR	Theodore1984-85-86-87
	Dee BonderantMgr	Flomaton1990-91
	Jim BondsMgr	Griffin, GA1984-85-86
	Jim BoneLB	Columbus, GA1982-83-84
	Gordy BonnerMgr	Americus, GA1983-84-85-86
	Jimmy BonnerFB	Atlanta, GA1961
	M.L. BonnerB	Lineville1917
	T.H. BonnerT	Auburn1918-19-20
	Calvin BookerQB Dante BookerDT	Atlanta, GA2005 Akron, OH2001-02
	Jason BosleyOL	Huntsville2005-06
	James BosticFB	Ft. Lauderdale, FL1991-92-93
	James BouchillonE	Cedar Bluff1965-66-67
	Taylor BourgeoisOT	Brentwood, TN2002
	Brad BourneTE	Columbia, MS1997-98
	Alex BowdenQB	Brundidge1965
	Billy BowlesB	Tallassee1944
	William BowlesHB	Tallassee1944
	Vince BowlinDT	Grand Bay1968-69
	M.L. BrackettT	Gadsden1953-54-55
	Scott BrackettTnr	Gadsden1988-89-90
	Bob BradleyFB	Ft. Lauderdale, FL1976-77
	Bo BraggWR	Rome, GA1976
	Albert BrameG Butch Branch	Montgomery1952-53-54 Gainesville, FL1968
	Robert BrantonMgr	Montgomery1988
	Bill BraswellT	Birmingham1964-65-66
	Bill BraswellT	Eufaula1964-65-66
	Don BraswellOG	Albany, GA1957-58
	Donald BrauseT	New Britain, CT1946
	Jayson BrayDB	LaGrange, GA1995-96-97-98
	Terry BrennanWR	Homestead, FL1966-67-68
	Alvin BreslerWB	Birmingham1969-70
	Ralph G. BriceC	Charlotte, NC1923-24
	Alvin BriggsCB	Greenville1983-84-86-87
	Robert BriggsHB	Leonia, NJ
	Brian BrinsfieldDS	Fairhope1991-92-93-94
	Dwight BrisendineQB Don BristowDT	Ft. Payne1968 Walter1969-70-71
	Jarrod BrittOG	Powder Springs, GA2003
	Eric BrockS	Alexander City2004-05-06
	James BrooksRB	Warner Robbins, GA1977-78-79-80
	Jim BrooksG	Altoona1949
	Kelly BrooksFB	Tenille, GA1989-90-91-92
	Ryan BroomeOT	Marietta, GA2001-02
	Lott BrouneMgr	1969-70
	Chris BrowderDE	Camden2004-05-06
	Allan BrownS	Mobile1996
	Anthony BrownOT	Montgomery1988-89
	Bob BrownDE	Savannah, GA1969-70-71
	J.V. BrownG	Georgia
	L.Cleve BrownC Mark BrownLB	Montgomery1934-35 Germantown, TN1999-00-01-02
	Neil BrownDL	Buford, GA2004
	R.C. BrownHB	Ensley
1	210.11111D	



Ronnie BrownTB	Cartersville, GA2001-02-03-04	Mike CampbellDT	Tampa, FL1989-90	Bill ClayMgr	Auburn1973-74-75-76
Steve BrownLB	Bellevue, NE1987-88-89	Randy CampbellQB	Hartselle1981-82-83	Aubrey ClaytonQB	Collierville, TN1941-42
Teapot BrownFB	Dothan1988-89-90-91	Robert CampbellC	Whitfield1914-15	Mark ClementC	Phenix City1977-78-79
Tom F. BrownFB	Montgomery1930-31-32	William N. CampbellQB	Jacksonville, FL1965-66	Hal ClemmerLB	Birmingham1987-88-89
Aundray BruceLB	Montgomery1984-85-86-87	Larry CannonOT	Clinton, TN1980	Jimmy ClemmerS	Birmingham1987-88
Billy BruceTE	Cartersville, GA1974	Robert CannonT	Gadsden1945-46-47-48	Rob ClevelandMgr	1992
Guy BruceC	Bessemer1950-51-52	Sandy CannonWR	Dothan1971-72	William CliftonOT	Opelika1998-99
Jimmy BrumbaughNT	Keystone Hts., FL1995-96-97-99	G.W. CantrellHB	Lanett1937-39	Chester ClineG	Attalla1948-49
James BryanFB	Tehachapi, CA1993	A.G. CanzoneriE	Bessemer1942-43	James ClineG	LaGrange, GA1951
Tom BryanFB	Hartford1964-65-66	Sean CarderWR	Marietta, GA1993	Greg CloutierTrn	Gulfport, MS1988
Philip BryantMgr	1973-74-75	David CarmichealTnr	Oak Grove1988-89-90	Daniel CobbQB	Marietta, GA2000-01-02
Chester BulgerG	Rumford, ME1938-39-40	Lee CarpenterDB	Childersburg1972-73	David CobbMgr	Auburn1986
E.W. BullardHB	Calhoun County1897-98	Gregg CarrLB	Birmingham1981-82-83-84	John CochranLB	Crossville1963-64-65
	Montgomery1918-19-20	Russ CarrekerLB	Americus, GA1984-85-86	Leon CochranQB	Birmingham1945-46-47
Bill BurbankQB	Birmingham1955		Dunwoody, GA1981-82-83	Bill CodyLB	Orlando, FL1963-64-65
Jeff BurchfieldTnr	Oak Grove1985-86-87-88	Leonardo CarsonDE	Mobile1996-97-98-99	Thomas CoffeyRB	Leighton1980
Ron BurchfieldDS	Birmingham1989-90	Demontray CarterTB	Pensacola, FL1997-98	Homer CogdellFB	Bullock County1908-09-10-11
	Columbus, GA1936-37-38	H.J. CarterT		Lewis ColbertP	Phenix City1982-83-84-85
Jeff BurgerQB	Cedartown, GA1984-85-86-87		Blountsville1927	Antonio ColemanDE	Mobile2006
Bill BurgessFB	Birmingham1962	Jimmy CarterHB	Cedartown, GA1965-66-67	T.W. Coleman	Anniston1921
•	Kenner, LA1998	John CarterG	Birmingham1921	Jere ColleyTE	Troy1970
	Ft. Walton Beach, FL1957-58-59	Loran CarterQB	Dalton, GA1966-67-68	Dennis CollierFS	Sheffield1980-81-82
Ken BurksFB	Birmingham1973-74-75		St. Petersburg, FL1998-99-00-01	Meiko CollierQB	Cordele, GA1998
	Montezuma, GA2004	Dunican CaselberryWR	· ·	Charles CollinsT	Smyrna, GA1965-66-67
	Lineville1951-52	,	Foley1989-90-91	Kyle CollinsHB	Gadsden1983-84-85
	Florence	Jay CaseyOG	Bessemer1970-71-72	Michael ComeauThr	Rome, GA1989-90-91
	Greensboro1964-65-66	Larry CasherCB	Prichard1997-98-99-00	Hubert ComerDE	Ft. Walton, FL1966
	Birmingham1939	Coley CassedyQB	Statesboro, GA1997-98-39-00	Pete ComptonDS	Brentwood, TN2004-05-06
	Greensboro1945-48	Eugene Castellow	Columbus1944	Jason CookDB	Birmingham1998
	Selma1926-27	•	Forsyth, GA1978	Jimmy CookQB	•
		Tim CastroOT	· ·	William Cook	College Park, GA1955-56
Robert V. BurnsFB	Birmingham1938	E.L. CatonFB	Wetumpka1998-99-00 River Falls1909-10-11		Birmingham1946 Sarasota, FL1994-95-96
,	Greensboro		River Falls1909-10-11	Jon CooleyQB	
Mike BurrowOT	Birmingham1976-77-78			Markeith CooperRB	Miami, FL1996-97-98-99
	LaGrange, GA1960-61-62		Marlton, NJ1989-90-91	Joe CopeC	Andalusia2004-05-06
'	Columbus, GA1993	Nat CeasarDB	Valdosta, GA1982-83-84	Reges CoptsiasHB	Americus, GA1952
	Irondale1928-29-30		Valley Head1966-67	Ray CorhenLB	Albany, GA1984-85
	Mobile1929-30-31		Americus, GA1940-41	William CorneliusLG	Jasper1941-42
T.G. BushQB	Calhoun County1898		Media, PA1998	Mark CorrMgr	Selma1936
	Atlanta, GA1977		Eufaula1997-98-99-00	Adolph CosbyFB	Athens1979-81
	Hoover2001-02		Montgomery1931-32-33	James CosperQB	Blountsville1927
	Atlanta, GA1972-73-74-75	Mac ChampionQB	Haneyville1957	Vic CostellosRG	Birmingham1941-42
	Opelika1898-1899-04		Columbus, GA1938-39	Yann CowartOG	Gallion1983-84-85-86
	Montgomery1969-70-71		Birmingham1929	-	Trussville2004-05-06
	Opelika1988-89-90		Atlanta1970-71		Prichard1994-95-96-97
	Enterprise1998		New Orleans, LA1942		Birmingham1986-87
	Bay Minette1976-77-78-79		Jasper1940-41		Stuart, FL1977
L.E. ByrumT	North Carolina1896		Sheffield1985-86-87-88	T.R. CraneQB	Birmingham1923-25
			Panama City, FL1967-68-69	Darrel CrawfordLB	Montrose1988-89-90-91
		Johnny CheeksCB	Flowery Branch, GA1979-80-81-82	J.B. CrawfordHB	Rockmart, GA1927-28-29
			Decatur1976-77	Mac CrawfordFB	High Springs, FL1968-69
Jack CahoonG	Gadsden1944-45	Pedro CherryWR	Windsor, NC1989-90	Rodney CraytonCB	Dadeville1996-98-99-00
Hamlin CaldwellOT	Scottsboro1972-73-74	Chet ChessherFB	DeFuniak Spgs., FL1977-78-79	Chip CreelOT	Atlanta, GA1980
Dennis CalhounC	Columbus, GA1951-52	George ChessherTE	Niceville, FL1977-78-79	Homer CreelQB	Haig1923
Mark CallahanOG	Fairhope1977-79	Joe ChildressFB	Robertsdale1953-54-55	Jackie CreelHB	Dothan1951
	Cullman1927-28-29	Abb ChrietzburgC	Auburn1938-39-40	John CreelB	Morris1917-18-19-20
James Callaway, Jr	Birmingham1939	Wm. D. ChrietzburgC	Auburn1931-32-33	Theodore CremerLE	Birmingham1940
	Miami, FL1998-99-00-01	Steve ChristenberryDB	Bay Minette1983	Joe CribbsRB	Sulligent1976-77-78-79
	1989-90	Tim ChristianWB	Covington, GA1966-67-68	Francis CrimminsLT	Falls Church, VA1940-41
	Talladega1903	Wallace ChristianMgr	Covington, GA1972-73-74	Monreko CrittendenOL	Montgomery2000-01-02-03
*	Lithonia, GA1995-96	Foster ChristyTE	Huntsville1976-77-78-79	John CrollaC	Chicago, IL1949-50-51
*	Senick, GA1921	Chuck ClantonCB	Pensacola, FL1980-81-82	Tim CromartieDT	Tallahassee, FL1989-90-91-92
*	Pensacola, FL1924	G.W. ClappOG	Hanceville1958-59-61	Kelsey CrookDB	Ohatchee1993-94
*	Florence1983-84-86	Matt ClarkK	Grayson, GA2005-06	Terrence CrowderLB	Carrollton, GA1995-96-97
	Sumiton1967-68-69	Wallace ClarkFB	Trion, GA1968-69-70	Chas CrofootDS	Orlando, FL2004-05
Jason CampbellQB	Taylorsville, MS2001-02-03-04	Sean ClarkeFS	Birmingham1993	Juan CrumOG	Mobile1991-92
	Pascagoula, MS1964-65-66	Berney S. ClayFB	Montgomery1911	S.R. CruseT	Huntsville1910-11
,					



C.W. CulpepperG	Wadley1912-13-14
Kevin CummingsOT	Opelika1995
Bill CunninghamS	Carbon Hill1975-76
Jeff CunninghamFB	Eastaboga1980
Karekin CunninghamLB	Peachtree City, GA1990-91-92
R.E. CunninghamT	Summerville1926
Mike CurrierTB	Oneonta1967-68-69
DeMarcus CurryOT	Columbus, GA1995-96-97-98
John Paul CraneHB	Birmingham1977
D	
Frank D-AgostinoT	Philadelphia, PA1953-54-55
Bobby DaffinOLB	Prichard1994-95-96-97
John DaileyDE	Birmingham1982-83-84
Terry DanielP	Valley1992-93-94
Antwoin DanielsOL	Forsyth, GA2005-06
Ronney DanielsWR	Lake Wales, FL1999-00
Silas DanielsWR	Jacksonville, FL2001-02-03-04
Ernest DanjeanOG	New Orleans, LA1953-54-55
Stacy DanleyTB	Winston, GA1987-88-89-90
Karlos DansbyLB	Birmingham2001-02-03
M.V. DavidsonQB	Montgomery1929-30-31
Sean DavidsonWR	Athens1992-93
W.M. Davidson, JrMgr	Montgomery1959-60-61
Bobby DavisLB	Huntsville1959-60-61
Clay DavisK	Montgomery1990
George DavisHB	Corinth, MS1949-50
Jason DavisTE	Oneonta1992
Joe DavisK	Auburn1951-52-53
John E. DavisFB	Oak Grove1908-09-10-11
John E. Davis, JrQB	Birmingham1937-38
John Elliot DavisQB	Birmingham1923
Mike DavisOG	Mobile1964-65-66
Rhett DavisSE	Auburn1972-73
Robert DavisRB	Scottsboro1959-60-61
S. Joe DavisHB	
Stephen DavisRB	Spartanburg, SC1993-94-95
Steve DavisS	Dadeville1996-97
Tim DavisWR	Knoxville, TN1980
Tristan DavisS	East Point, GA2005-06
William H. DavisHB	Wetumpka1901
George DavisonWB	Marietta1967
Rufus DealFB	Tuscaloosa1940
Mike DeanMgr	Fairhope1990-91-92-93
Ross DeanB	Auburn1935
Larkin DeasonOG	Sprott1998-00
Henry DeBardelebenG	Auburn
Karibi DedeS/LB	Woodbridge, VA2003-04-05-06
Rusty DeenDE	Thomaston, GA1972-73-74
Sam DejarnetteRB	Selma
Al Del GrecoPK	Key Biscayne, FL1980-81-82-83
Phillip DembowskiDT	Miami, FL
Kyle DerozanDE/TE	Morganza, LA2003-04
Jep DennisMgr	Auburn
John Denson	Chambers County1905
Neal DettmeringDE	Fayetteville, GA1968-69-70
Matt DeValkTE	Daphne
Lorenzo DiamondTE	Biloxi, MS1999-00-01-02
Dan DickersonDT	Birmingham1979-80-81
George DickeyG	Crenshaw
Wayne DickensDL	Lakeland, FL2002-03-04-05 Vestavia Hills1988-89-90
Chris DickinsonP	Vestavia Hills

Frank DicksonDT Dalton, GA1970-71

Cole Cubelic.....

...C Birmingham......

.....1997-98-99-00

Name and Address of the Owner, where the Owner, which is	
Tyronne DillardTE	Riverdale, GA1994-95-96-97
John DobbsFS	Jacksonville, FL1986
Joe DolanQB	Cedartown, GA1959-60
William F. DonahueHB	Oneonta1917-18
Duke DonaldsonWR	Cairo, GA1985-86-87-88
John DooleyNG	Fort Sill, OK1986
Vince DooleyQB	Mobile1951-52-53
Tez DoolittleNG	Opelika2005-06
Mark DormineyFS	Miami, FL1980-81-82
Derrick DornTE	Daleville1992-93
Charles DorseyNT	Ft. Lauderdale, FL1995-96-97-98
Gary DorseyWR	Dora1987-88
Rufus "Dutch" DorseyHB	1892-93
Andrew S. DouglassC	1947
Rick DoverTE	Athens, GA1976-77-78
Mitch DowneyWB	Birmingham1974
Don DownsDE	Birmingham1960-61-62
Robert DownsMgr	Milton, FL1988
Kwesi DrakeDT	Marrero, LA2001
Tim DrinkardCB	Linden1981-82
Lewis DrumhellerFL	Camp Springs, MD1976
Fred DuartE	Jamaica, NY1947-49-50
Ed DuboseFB	Mobile1978
Tim DuckworthDT/OT	Taylorsville, MS2003-04-05-06
R.J. DucoteG	Mobile1916-17
Alex DudchockDT	Birmingham1983-84-85
Robert DukeHB	Mobile1952-53
Brian DulaneyC/DS	Rome1982-83
Ed DuncanG	Birmingham1951-52-53
T.J. DuniganC	Coffeeville1996-97
King DunlapOT	Brentwood, TN2004-05-06
Jeff DunlapDL	Pearson, GA1997-98-99
Gary DunnDT	Nashville, NC1988
Robert DunnWR	Augusta, GA2005-06
Stacy DunnOG	Huntsville1986-87-88
Sterling DupreeFB	Sylvester, GA1931-32-33
Harold B. DupuyG	Birmingham1944-45
Dee DurhamCB	Atlanta, GA2002
Damon DuvalP/K	Chattanooga, TN1999-00-01-02
Ed DyasFB/K	Mobile1958-59-60
E	
J.M EarnestG	Auburn1926
Joel EavesE	Atlanta1934-35-36
Lamar Nolan EcholsE	Atlanta1958-59

Jacksonville, FL	1986
Cedartown, GA	1959-60
Oneonta	1917-18
Cairo, GA	1985-86-87-88
Fort Sill, OK	1986
Mobile	1951-52-53
Opelika	2005-06
Miami, FL	1980-81-82
Daleville	1992-93
Ft. Lauderdale, FL	1995-96-97-98
Dora	1987-88
	1892-93
	1947
Athens, GA	1976-77-78
Birmingham	
Birmingham	1960-61-62
Milton, FL	1988
Marrero, LA	2001
Linden	1981-82
Camp Springs, MD	1976
Jamaica, NY	1947-49-50
Mobile	1978
Taylorsville, MS	2003-04-05-06
Mobile	1916-17
Birmingham	1983-84-85
Mobile	1952-53
Rome	1982-83
Birmingham	1951-52-53
Coffeeville	
Brentwood, TN	2004-05-06
Pearson, GA	1997-98-99
Nashville, NC	1988
Augusta, GA	2005-06
Huntsville	1986-87-88
Sylvester, GA	1931-32-33
Birmingham	
Atlanta, GA	
Chattanooga, TN	
Mobile	
Auburn	1926

t	
J.M EarnestG	Auburn1926
Joel EavesE	Atlanta1934-35-36
Lamar Nolan EcholsE	Atlanta1958-59
Bret EddinsDE	Montgomery2001-02-03-04
Jo Jo EddinsLT	Gadsden1940-41-42
Liston EddinsDE	Bratt, FL1973-74-75
Billy EdgeG	Jasper1962-63-64
Harvey Edge	Buffalo1922
Dave EdwardsTE	Abbeville1959-60-61
Mike EdwardsSE	Bradenton, FL1980-81-82
Tom EdwardsE	Birmingham1950
Ben EfirdWR	Birmingham1993
George EggeE	Montgomery1929-30-31
P.M. EichelbergerT	Montgomery1894-02
Scott ElamFB	Birmingham1969-70-71
Robert EliaWR	Ozark1987
Ben ElliottOG	Poplarville, MS1996-97
Jerry ElliottDE	Birmingham1951-54-55-56
George EllisE	Marvel1925-26-27
Larry EllisFB	Mobile1966-67-68
Tellie EmberyFB	Sylacauga1997-98-99
Paul EntrekinDB	Decatur1974-75

M.S. Esslinger	Ozark1912-13-14
Alonzo EtheridgeDE	Selma1991-92-93-94
Scott EtheridgeMgr	Excel1989-90
Scott EtheridgeK	Valencia, CA1992-93
Alan EvansTB	Enterprise1983
Bill EvansDT	Montgomery1973-74-75-76
Bruce EvansSB	Birmingham1972-73-74
Chris EvansLB	Prichard2005-06
Dan EvansDB	L-dale Lakes, FL1995-96
Heath EvansRB	W. Palm Bch., FL1998-99-00
Brad EverettOL	Alabaster1977-78-79-80

F		
Arnold FagenT	St. Augustine, FL	1947-48-49
Getty FairchildC	Anniston	1938-39
Andy FarquaharMgr		1972-73-74
W.G. FarriorOG	Letohatchee	1972-73-74
Nathan FarrowOL	Birmingham	2006
Teedie FaulkLE	Selma	1946
A.H. FeaginHB	Montgomery	1898-1899-00
C.E. FeaginFB		1901
Joel D. Feagin	Union Springs	1920
William Feagin	Barbour County	1892-1893
James FentonC	Lakeland, FL	1935-36-37
William FentonE	Lakeland, FL	1892-1893
Lorenzo FergusonDB	Miami, FL	2005-06
Sonny FergusonLB	Birmingham	
J.F. FerrellG	Birmingham	
Justin FetskoWR	Pensacola, FL	
Blake FieldQB	Thomasville, GA	
Haven FieldsLB	Miami, FL	
Allan FinlaysonMgr	Monroeville	
Charlie FinneyHB	Buffalo	
M.F. FisherHB	LaGrange, GA	
Jason FitzgeraldDS	Dayton, TN	
	Mobile	
Mike FitzhughLB	Mobile	
Bob FlemingFB		
Carl FletcherE	Atlanta, GA	
Chuck FletcherOT	Bay Minette	
Dickie FlourneyHB	Salem	
Josiah FlourneyHB	Georgia	
Eric FloydOT	Rome, GA	
Mike FlynnLB	Miami, FL	
R.V. FordT	Hartford	
Bobby ForetE	New Orleans, LA .	
Teddy ForetT	New Orleans, LA	
Manoso FostonFB	Tuskegee	1997
Joe FountainTnr	Hueytown	1988-89
Julian FowlerQB	Pell City	1939
Humphrey FoyT	Eufaula	1904-05-06
Robert FoyE	Barbour County	1891-92-93
Г.М. FrancisВ	Ohatchee	1909-10-11
Byron FranklinWR	Sheffield	1977-78-79-80
John FranklinOL/TE	Graceville, FL	1993-94-95
Joe FrazierTB	Montgomery	1991-92-93-94
Wayne FrazierC	Evergreen	1959-60-61
Connie FrederickWB	Montgomery	
Tucker FredericksonHB	Hollywood, FL	
Anthony FreemanMgr	LaGrange, GA	
Rick FreemanDB	Auburn	
Robert FreemanQB	Decatur	
Nate FrenchOG	Moultrie, GA	
Richard FrenchTnr	Roanoke	
Roland Fricke	Guntersville	



Harry EsslingerE Memphis, TN......1907-08-09

77.33		THE WHAT	The state of the s		100
Joe FriddleMgr	Birmingham1968-69	Bobby GoldenHB	Decatur1949-50-51	Jonathan HaralsonHB	1898
	Ft. Washington, MD1999	,	Hialeah, FL2006	Rick HarbuckFB	Birmingham1974-75
Danny FulfordOG	Hartford1964-65		Brooksville, FL1994-95-96-97	Courtney HardenLB	Leighton2005-06
Robert FulghumHB	Bolivar, TN1965-66-67	John GoodwinT	Albertville1915-16	Alan HardinDB	Birmingham1976-77-78
Andy FullerTE	Huntsville1992-93-94-95	Jerry GordonOT	Chattanooga, TN1967-68	Carl HardyHB	Myrtle Beach, SC1965-66
Franklin D. FullerSB	Eatonton, GA1963-65		Ft. Walton, FL1993-94-95-96	Henry HardyMgr	Birmingham1973-74-75
Mike FullerS	Mobile1972-73-74	Thomas GossomSE	Birmingham1972-73-74	Ken HardyDE	Gulf Breeze, FL1977-78-79
Rusty FullerFB	Birmingham1972-73	Steve GoulaOL	Mobile2000-01	Zac HardyDE	Hueytown1977-78-79-80
Terry FullerDB	Mobile1975-76	Ed GrahamTB	Bayou La Batre1982-83-84	C.L. HareB	Auburn1892
James FullingtonHB	Birmingham1952	John GrangerHB	Bessemer1925	F.W. Hare	Auburn1898
Brent FullwoodTB	St. Cloud, FL1983-84-85-86	W.G. GrangerFB	Bessemer1927-28-29	C.D. HarkinsC	Bessemer1928-29-30
Floyd FulmerG	Jacksonville, FL1946-47	Bob GrantMgr	Mobile1969-70-71	E.M. HarkinsG	Bessemer1920-21-22-23
		Russell GrantE	Dothan1930-31-32	E.W. HarmanG	Dixie, GA1908-09-10
		Derrick GravesLB	Holt2001-02-03-04	Charles HarperC	Tallassee1946
G		Chris GrayOT	Birmingham1989-90-91-92	Matt HarperMgr	Blakely, GA1987-88
Fred GaffordFB	Montgomery1948	Jeff GrayCB	Atlanta, GA1976-77-78	A.J. HarrisE	Morgan County1893
Monk GaffordHB	Montgomery1940-41-42	Deandre GreenWR	Prichard2000-01	Anthony HarrisLB	Ft. Pierce, FL1992-93-94-95
Kerry GainesTnr	1980-81-82-83	H.L. GreenHB	Pensacola, FL1928	Bob HarrisSS	Decatur, GA1978-79-81-82
Robin GainesTnr		Johnny GreenDB	Birmingham1979-80		Lanett1920-21
Trey GainousSE	Cairo, GA1983-84-85-86	Keith GreenFS	Rome, GA1968-69-70		Lineville1950
Eric Gaither	1961-62	Tyronne GreenOL	Pensacola, FL2005-06		Montgomery1906-07-08-09
Sam GallowayC	Hendersonville, NC1961	Carson GreeneFB	Ozark1923-24-25	*	Lucien, MS1944
Travis GallowayC	Lakeland, FL1988-89-90	Kevin GreeneDE	Anniston1983-84	*	Columbiana2000
Steve GandyS	Waynesboro, MS2005-06	Bobby GriffinT	Union Springs1951		Birmingham1986-87-88
Wayne GandyOT	Haines City, FL1990-91-92-93	Doc GriffithHB	Hokes Bluff1962-63-64	William HarrisHB	Wilcox1945
Frank GanttG	Lavonia, GA1934-35-36	Louie GrimesMgr	Opp1983-84-85-86		Fairfield1945
Nathan GardnerLB	Leeds1997	Clarence GrimmettLE Bill GrishamTE	Birmingham1941-42 Huntsville1920-24	Joe HarrisonHB	Montgomery1923-24
Phil GargisQB	Leighton1974-75-76	W.P. GrishamG	Athens1978-79-80	Joe F. HarrisonMgr Max HarrisonE	Mobile
Peter GarlandHB	Jones1921-22		Ft. Payne1966-67	Leon HartOL	
L.C. GarnerE	Bessemer	Mike Groover	Dixie, GA1960	Randy HartDT	Enterprise1991-92-93
Rodney GarnerNG		Andy GrossOG	Elizabeth, NJ1964-65-66	J.L. HartselleHB	Hartselle
Tim GarnerLB Charlie GarnhamOG	Opelika	Gabe GrossQB	Dothan1998	Bryant HarvardQB	Thomasville, GA1957-59-60
Pasco GarramoreE	Atlanta, GA1980-81 Hazelton, PA1945	George GrossOT	Elizabeth, NJ1960-61-62	Everett HarwellE	Birmingham1944
Mike GatesWB	Birmingham1972-73-74	Gerald GrossHB	Carrollton, GA1962-63-64-65	Dominicke HastonDB	Eight Mile1999-00
Frank GatskiC	Grant Town, WV1945	Lee GrossC		Charles HatawayHB	Troy1951-52-53
Carl Gaum	Ensley	Quentin GrovesDE	Greenville, MS2004-05-06	Daniel D. HatawayB	Troy1944-45
James G. GaunttG	Chattanooga, TN1906-08	Charles GrubbHB	Auburn1944-45-46-47	Reginald HatcherMgr	Hartford1929
A.J. GendusaB		Ben GrubbsTE/OG	Eclectic2003-04-05-06	L.L. HatfieldHB	Montgomery1929-30-31
Kevin GentleK	·	Lee GuessWR	Trussville2004-05-06	Hawk HawkinsB	Gadsden1944
Thery GeorgeP		Jerry GulledgeG	Mobile1959-60-61	Herb Hawkins	Georgiana1944
	Mobile1980	Marquies GunnDE	Alexander City2003-04-05-06	Matt HawkinsK/P	Pensacola, FL1993-94-95
Charles GibsonQB	LaGrange1921-22	Scott GuroskyQB	Vestavia Hills1988	Frank HayesLB	Montgomery1949
U.F. GibsonE	Lineville1917	Richard GuthrieT	Union Springs1961	Richard HayesC	Orlando, FL1947
Winkey GiddensT	Childersburg1960-61-62	Terry GwinT	Jefferson County1899		Auburn76-77-78
	Gainesville, FL1966-67-68	W.H. GwinC	Cohort1900	Lee HayleyE	Birmingham1951-52
Brent GilbertOG	Dothan1986			Charlie HaynesworthFB	Birmingham1937-38-39
Walter GilbertC	Fairfield1934-35-36	ш		Brant HaynieSS	Gadsden2004-05-06
Zach GilbertDB	Florence2004-05-06	Н		E.C. HaynieE	Auburn
Phillip GilchristB		Bill HaasOG	Birmingham1960-61	Larry HaynieDG	Atlanta, GA1964-65-66 Decatur, GA1969-70-71
Phillip P. GilchristDB	Mobile1935	Larry K. HaganOT	Bradley, FL1967	John HayworthLB T.R. HeadQB	
Fred GilliamG	Chattanooga, TN1935-37	M.H. Hagood, JrFB	Brewton	Dean HeartelFS	Atlanta, GA1991
Robert GilliamHB	1948	,	Lakeland, FL2005-06	Walter HeathFB	Birmingham1936-37
	Perk, IL1975	Cordova HallTB	Columbus, GA1998		·
Chad GillilandTnr		Hank HallHB	Miami, FL1965-66-67 Haddon Fields, NJ1955-56-57		Covington, GA1987
Ronald C. GillilandTnr	1990-91 Brewton1974	Jim HallE Phillip HallOL	Birmingham1978-79-80	Mike HelmsE	Abbeville1962-63-64
Greg GillisSP Ted GilreathMgr	Chattanooga, TN1957-58-59	Victor HallTE	Anniston1989-90-91	Clay HeltonQB	Sugarland, TX1992
William GilreathMgr	Montgomery, AL1937-38-39	Warren HallMgr	Hamilton1985-86-87		
	Marietta, GA1980		Macon, GA1983-84-85	Mike HenleyTB	Oxford1974-75
Roshard GilyardS	Jacksonville, FL2000-01-02-03		Montezuma, GA1967-68	Terry HenleyTB	Oxford1970-71-72
Donnie GivensNG			Florence	Wayne HeplerG	New Kensington, PA1946
Charlie GlennOT	Chattanooga, TN1966-67		Douglasville, GA1968-69-70	Daniel HerrenHB	Tallassee1909-10
	Columbus, GA1988		Auburn1995-96-97	Hal M. HerringC	Lanett1946-47-48



Ludwig GoetzOT Ridgefield, NJ1959

Robert Goff......DT Bradenton, FL1986-87

Sam HanksT Evergreen1950-51-52

McCay Hewlett......HB Birmingham1946

Miles III des	A
Mike HicksS	Anniston
Tommy HicksDE	Montgomery1976-77
Mike HigginsDB	Uniondale, NY1985
Aubrey HillQB	Sulligent1934
David HillOT	Lanett
G.B. HillT	Talladega1902-03
Lance HillSB	Birmingham1974-75-76
Larry HillOG	Alex City1969-70-71
Nate HillDT	LaGrange, GA1984-85-86-87
Melvin HinesWR	Huntsville1989-90-91-92
Eric Hines-TuckerRB	Lannett1995-96
Billy HitchcockHB	Union Springs1935-36-37
James HitchcockE	Union Springs1930-31-32
Dwight HittHB	Jackson, MS1949-50-51
Bob HixOT	Jefferson, GA1981-82-83
J.M. HobbieHB	Montgomery County1903
Kevin HobbsDB	Tampa, FL2003-04-05
Ken HobbyQB	Tifton, GA1981
J.B. Hobdy	Bullock Co1897
Ryan HockettOG	Jacksonville, FL2002
Barry HocuttMgr	Alabaster1979-80-81-82
Smokey HodgeLB	Birmingham1986-87-88
W.A. HodgesQB	Bessemer1925-26-27
Murray HoffmanE	Waverly1925
Ralph HoffmanG	Waverly1925
Bill HogarthG	Miami, FL1949-50
Walter HolcombeQB	Mobile1896-1897
George HoldcroftG	Ensley1929
Joe HolifieldMgr	Mobile1984-85-86-87
Chris HollandOG	Pensacola, FL1991-92
W.R. HolleyG	Henry County1907-08
Bret HollimanS	Marion Junction2001-02-03-04
Fred HolmanT	Dothan1935-36-37
Jaret HolmesK/P	Clinton, MS1996-97
J. Crawford HolmesB	Joppa1937-38-39
M.C. HolmesT	Montgomery1933
Chip HoltMgr	Franklin, TN1996-97-98-99
Mike HoltzclawLB	Rainsville1967-68-69
Eugene HoneycuttHB	Bessemer
Roderick HoodDB	Columbus, GA1999-00-01-02
Ryan HookerWR	Pontotoc, MS1998-99
Robert HoppeRHB Fernando HornDT	Chattanooga, TN1955-56-57 Winston-Salem, NC1987-88-89
Alonzo HortonDE	New Orleans2006
Edwin House	Wichita Falls, TX1945
Martavius HoustonDB	Lauderdale Lakes, FL1995-96-97
N.G. HoustonG	Sylvester, GA1933-34
Bucky HowardT	Birmingham1966-67-68
C.S. HowardQB	Union Springs1919-20-21
R.B. HowardG	Ensley1926
T. Herman HowardFB	LaGrange, GA1951-52
Fox HoweFB	Montgomery1921-22-23
Frank HoweTnr	New Brockton1989-90
Milton V. HowellRG	Bessemer1937-38-39
Willie HowellRB	Thomaston, GA1979-80-81-82
Thomas HowleE	Oxford1915
Brian HowtonMgr	Gurley1987-88
Carl HubbardLB	Columbus, GA1973-74-75
Mike HubbardLB	Columbus, GA1977
Bert HudsonRB	Jay, FL1999
John HudsonC	Paris, TN1986-87-88-89
John HudsonC John HuffB	Paris, TN
John HuffB	LaGrange, GA1939-40
John HuffB David HughesDE	LaGrange, GA1939-40 Tampa, FL1971-72-73
John HuffB David HughesDE L.E. HughesG	LaGrange, GA1939-40 Tampa, FL1971-72-73 Birmingham1911-12-13

D i. H DT	1070 00 01 02 02
Donnie HumphreyDT	Huntsville1979-80-81-82-83 Lanett1959-60-61
Bobby HuntQB Phillip HuntQB	Lanett1939-60-61
Roy HunterS	Bessemer1987-88-89-90
	Montgomery1987-88
Doug HuntleyB Willie HuntleyRB	Montgomery1978-79-80
Chuck HurstonT	Columbus, GA1962-63-64
Dwight HurstonHB	Bremen, GA1966-67-68
Jerry HutchinsonE	Jackson, MS1958
Freddie HyattE	Sylacauga1965-66-67
rreddie rrydd	oylacaaga
1	
Jeremy IngleC	Montgomery2002-03-04
Jim IngleE	Birmingham1963
Rupert IngramE	Wetumpka1927-28
Dick IngwersenDE	Pascagoula, MS1969
Russell InmanHB	Birmingham1947-48-49
L.E. IrbyB	Eufaula1940-41-42
David IronsCB	Dacula, GA2005-06
Kenny IronsRB	Dacula, GA2005-06
Don IrvinC	Birmingham1960-61
Andy IrvineLB	Ft. Lauderdale, FL1986
J	
Adrian JacksonDE	Mobile1990-91
Bo JacksonHB	Bessemer1982-83-84-85
Calvin JacksonCB	Ft. Lauderdale, FL1992-93
Clay JacksonFB	Birmingham1920-21
Eddy JacksonFB	Demopolis1956-57
Hubert Jackson	Clairmont Springs1924
Jeff JacksonDE	Griffin, GA1981-82-83
Mike JacksonDB	Montgomery1973
Mitzi JacksonTB	DeFuniak Spgs., FL1973-74-75
Oliver Jackson	1933
Tommy "TJ" Jackson NG	Opelika2002-03-04-05
Brandon JacobsTB	Napoleanville, LA2003
Butch JacobsMgr Jay JacobsOT	Alexander City1996-97 Jacksonville, FL1982-83
Bill JamesDE	Jasper1967-68-69
D.T. James	1930
Ebb James	1750
Fob James, Sr	
Fob James, JrHB	Lanett1952-53-54-55
Jeno JamesOT	Montgomery1996-97-98-99
Lionel JamesHB	Albany, GA1981-82-83
Louie James	1928-29
Tim JamesFB	Montgomery1980-81-82
James JeffersHB	Birmingham1949
James JeffreyT	Chattanooga, TN1957-58
B.S. JenkinsHB	1942
Frank Jenkins	Auburn1964-65-66
George JenkinsB	Columbus, GA1932-33
Z.T. JenkinsHB	West Point, GA1942-47
Morrell JerkinsLB	Enterprise1969-70
Tim JessieTB	Opp1982-83-84-86
Gardner JettSP	Atlanta, GA1970-71-72
Ken JohnsOG	Mobile1956
Arthur JohnsonSS	Alabaster1983-84-85-86
Brad JohnsonOG	Centre
Brandon JohnsonFB	Bayou La Batre2000-01-02-03
C.J. JohnsonQB	Missouri
Chris JohnsonPK Chuckie JohnsonDT	Spanish Fort1985-87-88 Fayetteville, NC1989-90-91-92
Chuckie joinisuiiD1	1 ayetteviiie, 1401707-70-91-92

George JohnsonC	Langdale1930-32
Hal JohnsonLB	Bradenton, FL1980
Lynn JohnsonOT	Dozier1973-74-75
Mark JohnsonFS	Centre1990-91-92-93
Merrill JohnsonLB	Butler2005-06
Pat JohnsonOT	Scottsboro
Richard M. Johnson	
Robert JohnsonTE	Montgomery2000-01-02
Rudi JohnsonRB	Ettrick, VA
Sherman JohnsonTE	Pensacola, FL
Skip JohnstonP	Auburn1977-78-79
Spencer JohnsonDT	Silas2000-01-02-03
George Johnston	1918-19-20
Anthony JonesDT	Birmingham1975-76-77
Charles A. JonesE	1915-16
Chris JonesSS	Riverside1989-90-91
Oonald T. JonesG	Chattanooga, TN1930-32
Doug Jones	1964
Frank JonesG	Brewton1904-05
Frank E. JonesT	Birmingham1949
Freddie JonesFS	Portsmouth, VA1983
Greg JonesMgr	New Market1985-86-87
Herman J. JonesHB	Eufaula1929-30
immy JonesOT	Lanett1966-67
ohn Allen JonesHB	Opelika1892
Ken JonesOG	Hueytown1965-66-67
Miles JonesFB	Fairhope1971-72
Pat JonesLB	Jackson, TN1974-75
Ronnie JonesOT	Chattanooga, TN1974-75-76
Vincent JonesOG	Dothan1986-87
David JordanOG	Birmingham1980-81-82-83
Herbert JordanHB	Fulton
ames Jordan	1959
Ralph JordanC	Selma1929-30-31
Robert C. JordanHB	Birmingham1951-52
ames JosephFB	Phenix City1986-88-89-90
Anthony JudgeLB	Ft. Lauderdale, FL1988-90-91
,	
Charles L. JustoE	Birmingham1950
1	
K	

K	
James KaramHB	Lake Village, AR1934
Bryan KarkoskaK	Tallahassee, FL1992-93
Richard KearleyHB	Auburn1910-11-12-13
Shane KeaslerOG	Centre1990-91-92
Charles KelleyCB	Ozark1989
Gary KelleyDE	Birmingham1984-85-86
Barry Kelly	1975-76
H.E."Spec" KellyHB	Tarrant1936-37-38
Kenny KellyLB	Panama City, FL1998-99
Jeff KempDE	Montgomery1976
William KempE	Bessemer1932-33
King KemperMgr	Macon, GA1990-91
George V. KenmoreHB	Americus, GA1937-38-39
Mailon KentQB	Lanett1961-62-63
Johnny KernRB	Mobile1957-58-59
Weyman L. KiddFB	Atlanta, GA1966-67
Chuck KieferMgr	1967-68
James KigerC	Daleville1995-96
Jon KilgoreE	Atlanta, GA1962-63-64
Wilton KilgoreFB	Wadley1934-35-36
William KilpatrickG	Bessemer1951-52
Casy KimbrellHB	Thomasville1932-33
David KingCB	Fairhope1981-82-83-84
Ed KingOG	Phenix City1988-89-90
Kelly KingG	Atlanta, GA1963



A CONTRACTOR OF THE PARTY OF TH		- WAR	COLUMN DATE		
Dot Ving Mar	Bessemer	Chris Lindorman TD	Atlanta, GA1972-73	Com Mason	1930
Pat KingMgr			· ·		
	Alexander City1988-89		Douglas, GA2001-02-03-04		1984-85-86-87
	Greenville, GA2003	· ·	Griffin, GA1913		Phenix City1978-79-80
*	Corona1919-20-21		Atlanta, GA1999-00-01-02		Jamestown, ND1954-55-56
W.R. Kirkwood	Edgewater1928	*	1945-46-47	Don MayFB	Fairfax1956
C.F. KirschC	1942	Charles A. LittleFB	Andalusia1951-52-53	,	Jefferson County1901-02-03
Billy KitchensRHB	Macon1956-57-58	John LittleTnr	Mobile1988	John McAfeeG	Lawley1963-64-65
Jeff KleinQB	Alpharetta, GA1999-00-01	Burt LivelyOG	Rome, GA1989-90	Andrew McCainDT	Birmingham2005
R.P. Kloeti	1942	T.C. LockeT	Montgomery1907-08-09	William McCainDT	Anniston1992
A.D. KnappE	Auburn1922-23		Fort Payne1951-52-53-54	Mac McCallMgr	1970-71-72
Chris KnappPK	Americus, GA1985-86-87		Ft. Payne1977-78-79	Reese McCallTE	Bessemer1975-76-77
* *	1923		Montgomery1912-13-14		1986-87
•	Montgomery1993-94-95		Memphis, TN1951	,	Adamsville1965-66-67
Mike KolenLB	Montgomery1967-68-69		Athens, GA1951	Kirk McClendonMgr	Ozark1977-78-79-80
	Montgomery1973	· ·	1919		
	• ,			Tommy McClendonMgr	
Curtis KuykendallHB	Sallis, MS1942-43-44	. 0	1928-29		Montgomery1967-68-69
			Danville1927-28-29		Montgomery1994-95
			Falkville1892		Montgomery1975-76
L			Hartselle1951-52-53-54	Stanley McCloverDE	Ft. Lauderdale, FL2004-05
Ed LaceyT	Orrville1902-03-04-05	S.R. LongG	Danville1924-25-26	J.H. McClurkinE	Birmingham1940-41-42
Tim LaceyMgr	Birmingham1972-73-74	Scotty LongE	Lawton, OK1964-65-66	Sam P. McClurkinE	Birmingham1945-46
	Petersburg, VA1945	Tony LongLB	Powder Springs, GA1975-76	F.G. McCollumT	Birmingham1931-32-33
	Union1910-11-12	Mac LorendoOT	Auburn1970-71-72	Jeff McCollumDE	Florence1974-75-76
	Americus, GA1986	Tommy LorinoRB	Bessemer1956-57-58	Jessie McCoveryTE	St. Elmo1993-94-95-96
	Alexander City1948-49	Jeff LottOG	Gainesville, GA1982-83-84-85	C.L. McCoyHB	Birmingham1907-08-09-10
	'	,	Mobile1912-13	Edward M. McCoy IIMgr	Ooltewah, TN1996-97
	Dalton, GA1991		Douglasville, GA1988		Montgomery1969-70-71
-	Waycross, GA1944-45		1913	I.H. McCraryFB	Lineville1920-21
	Moncks Corner, SC2003-04		Lake Worth, FL1995-96-97-98	•	Andalusia1920-21
Clay LangfordDS	Lanett1995		· ·	Harrison McCrawLB	
Jack LangfordFB	Griffin, GA1952	' '	Oneonta1969-70-71	Sam McCroskeyG	Birmingham1934-35-36
Charles LangnerFB	Birmingham1948-49-50		Jemison1989-90-91	Ben McCurdyLB	Ider1984-85
David LangnerDB	Birmingham1971-72-73		Memphis1971-72-73	James McDanielQB	Birmingham1944-45-46-47
Gaines LanierDT	West Point, GA1972-73-74		1911	Ben McDavidSP	Montgomery1964-65-66
Harold LannomT	Lebanon, TN1946-47		Mobile1978-79	John McDonaldOG	Tuscumbia1968-69-70
William LarimoreE	Silver Spring, MD1952	Tommy LuncefordSP	Montgomery1965-66-67	Francis McDuffieE	East Point, GA1961
John LarkinTnr	Huntsville1972-73-74	Frank LuptonHB	Lee County1892	Gordon McEachern	1938-39-40
Pat LaRockLB	Birmingham1975	Ramon LusterDT	Birmingham1992-93	J.W. McEldery	1925
	Birmingham1956-57-58	Earle LutzG	Montgomery1923	William McEniryQB	Jefferson County1903
Larry LaskyTnr	1977-78-79-80		Chattanooga, TN1967-68		Montgomery1924-25-26
James LasterHB			Auburn1987-88-89		Pompano Beach, FL2006
		, ·	Vestavia1981-85		Prattville1998-99-00-01
	Covington, GA1961-62	,	Tyler1971	,	Columbus, GA1992-93-94-95
	Foley1957-58-60		Collirene1942		Birmingham1959-60-61
	Ft. Walton, FL1995-96	David W. Lyon	Confirence1942	John McGeeverFB	-
1	1951-52				Auburn
*	Planterville1921-22-23-24	AA			Wadley1998
Sydney LeachE	Tuscaloosa1893	M		•	Neptune Beach, FL1984
Ben LeardQB	Hartwell, GA1997-98-99-00	Don MachenRB	Sylacauga1959-60-61		Atlanta, GA1989-90
Danny LedbetterLB	Norman, OK1990	Kendall MackOT	Pineville, SC1995-96-97-98		Empire1938-39-40
Lowell Ledbetter	1956-57	Mike MackieMgr	Bradenton, FL1988-89-90-91	Jim McGowenFB	Empire1947-48
Alan Lee	1981	Derek MagwoodDE	Pooler, GA1999	John McGrawTnr	Buchanan, GA1983-87
Barry LeeMgr	Childersburg1984-85	J.P. MajorFB	Auburn1910-11-12	Joseph McGraw	1965-66
	1957-58-59	Roymon MalcolmTB	Ruston, LA1993	Bert McGuffeyDE	Athens1975-76
•	Miami, FL2004-05-06		Luverne1996	Bill McGuireG	McKeesport, PA1948-49
Robert W. LeeHB	Robertsdale1961	Robert MaloneB	Birmingham1911	Frank McIntoshQB	Camden1988-89-90
		Mike MannQB	Marietta, GA1982-83-84		Tampa, FL2000-01-02-03
	Hackensack, NJ1958-59-60	`		Secdrick McIntyreFB	Montgomery1973-74-75-76
Jim LeNoirE		Richard ManrySS	Flomaton	Don McKayLB	• ,
Brad LesterRB	Lilburn, GA2005-06	Donato MantroneT	New York, NY1948-49		·
Andrew LettsWR/S	Hinsdale, IL2002-03-04	· ·	Gadsden1982-83	·	
Irving LeviG	Gadsden1934-35	Robert MargesenLB	Albany, GA1965-66-67		Mobile
Aubrey Lewis	1931		Opelika1924-25-26	James McKinneyFS	Sulligent1976-77-78-79
Corey LewisQB	Gallatin, TN1989-90-91	Sen'Derrick MarksDT	Mobile2006	Jim McKinneySB	Birmingham1972-73-74
Don LewisS	Decatur1963-64-65	C.B. MartinT	Dora1913-14	Tom McKinneyDB	Birmingham1946
Ben Lightfoot	1952	Chris MartinLB	Huntsville1979-80-81-82	A.H. McKissickC	South Carolina1892-93-94
Alex LincolnLB	Mobile1999-00	Dan MartinG	Barbour County1898-99-00-01	Rex McKissickE	Equality1935-36-37-38
			·	3 611 3 6 7 1 11 PP	



Phillip Martin.....OG Birmingham1967-68

.....1909

Mike McLaughlinFB Waynesboro, MS.....2005-06

J. Alan McLennan Clarkston, GA

Kevin McLeodFB	Clarkston, GA1995-96-97
Tom McLureQB	Louisville, KY1906-07-08
Royce L. McMahenQB	Magnolia, AR1947
C.E. McMahon	1939-40
Bill McManusC	Dalton, GA1969-70-71
Reid McMilionFB	Selma1990-91-92-93
L.E. McMillanHB	Inverness1921
Bill McMurryE	Fairfield1950-51-52
DeMarco McNeilDT	Prichard2000-01-02-03
George McNeillC	Birmingham1925
Marcus McNeillOT	Ellenwood, GA2002-03-04-05
Mike McQuaigLB	Waycross, GA1975-77-78-79
Alex McReeDS	Birmingham1997-98
J.L. McReeE	Montgomery1929
Clyde McSweenG	Mobile1951
M.E. MeadowsT	Salem1911-12-13
W.T. Meadows	1965-66
Pat MeagherHB	Auburn1956-57
Philip Medlin	1962
Bob MeeksC	Evergreen1988-89-90-91
T.J. MeersOL	Atlanta, GA1997-99
Larry MeltonDB	Valdosta, GA1994-95-96-97
Ray MercerFB	Moultrie, GA1952
Jason MerchantDE	Citronelle1990-91-92
A.W. MerkleC	Jefferson County1903-04
David MiddletonHB	Birmingham1952-53-54
Ron MiddletonTE	Atmore1982-83-84-85
David MilfordFS	Birmingham1992-93
Andre MillerDE	Meridian, MS1992-93-94-95
Bogue MillerDE	Alex City1964-65
Gerald MillerMgr	Enterprise1982-83-84
H.R. MillerT	Somerville1931-32-33
Thomas B. MillerMgr	Birmingham1982-83
Robert MillerE	Cedartown, GA1964-65-66
Ernest MillsT	Columbus, GA1938-39-40
Javor MillsDE	Wilmington, DE2000-01
David MimsHB	Haineville1925
W.D. MimsG	Haleyville1937-38-39
Ray MinorFB	Hamilton1954
Joe MiracleC	Jacksonville, FL1962-63-64
Jason MiskaLB	Bridgeport, CT1993-94-95
George MitchamC	Georgia1896-97-98
Alvin MitchellLB	Venice, FL1985-86-87-88
Henry G. Mitchell	1905
Jack MitchellHB	Georgia1903
Joe Bob MitchellHB	Alexander City1934-35
Roger MitchellDB	Eufaula1971-72-73
Sam MitchellHB	Florence1961
Anthony MixWR	Bay Minette2002-03-04-05
Wesley MixonTnr	Monroeville1989-90
C.E. MolpusT	Mobile1930-31
Henry MonseesE	Savannah, GA1940
Joe MoonLB	Birmingham1970
Pitt MoonG	Coosa County1901-02-03-04
Adolphus Moore	1911
Alan MooreTnr	Florence1982-83-84-85
Allen MooreHB	Doraville, GA1970
Alton MooreDE	Bay Minette2000-01
Casinious MooreRB	Anniston2000-01
George MooreG	Auburn1946-47-48-49
J. Allen Moore	1920
Rayburn MooreG	Atmore1946-47-48-49
Malvern MorganC	Lanett1937-38-39
M.K. MorrisT	Blountsville1933-34-35
Max MorrisLG	Blountsville1941
Mike MorrisMgr	Trussville1992

Shan MorrisS	Atlanta, GA1985-86-88
Harold MorrowTB	Maplesville1992-93-94-95
Clarence MortonSS	Maplesville1989-90-91-92
Harry MoseTB	Lake Wales, FL1987
Taylor MosleyP	Jasper2001
Ben Moss	1944
Marcellus MostellaOLB	Gadsden1993-94-95-96
Pat MoteDS	Thorsby1984-85
J.W. MotleyG	Birmingham1907-08
John Motley	1990
Matthew MotleyH	Opelika2005-06
John L. MoultonE	Lindale, GA1945-47
E. Russell "Slick" MoultonE	1920-21-22
William P. MoultonE	Mobile1926
Otis MoundsTB	Ft. Lauderdale, FL1991-92-93-94
Brent MuellerNT	Fairfax, VA1998
Chad MuilenburgFB	Odessa, FL1989-90-91
Eugene MulhallT	Chicago, IL1950-51
Gordon Mummert	1952-53-54-55
Dexter MurphyDT	LaGrange, GA2000-01-02-03
John MurphyQB	Birmingham1981
Paul MusgroveTnr	Mobile1984-85-86
W.T. MusgroveC	Jasper1932-33-34
Leon MyersOT	Chickamauga, GA1958-59-60

Sam Nader..... James Nall George Nalor Alvin Nash Ricky Neal Mike Neel..... Rick Neel..... Richie Nell Roman Nelsen .. Edmund Nelson L.L. Nelson Tom Nettleman Ted Neura..... Kirk Newell Douglas Newson Bill Newton Bob Newton J.B. Newton..... Bill Nichols

Sam NaderQB	Shreveport, LA1967
James NallHB	Birmingham1915-10
George NalorG	Attalla194
Alvin NashLB	Bessemer1989-90-9
Ricky NealLB	Daytona, FL1994-95-96-97
Mike NeelLB	Birmingham1970-71-72
Rick NeelS	Birmingham1973-74-75
Richie NellP	Satsuma1989-90
Roman NelsenFB	Fairfax, VA1997-98
Edmund NelsonDT	Tampa1978-79-80-8
L.L. NelsonQB	Gadsden1920
Tom NettlemanC	Birmingham1975-76-77
Ted NeuraT	Brunswick, OH1952-53-54
Kirk NewellQB	Dadeville1910-11-12
Douglas NewsomeHB	Winter Park, FL192
Bill NewtonLB	Fayette1971-72-73
Bob NewtonDT	Fayette1971-72-73
J.B. NewtonT	Greenville1930
Bill NicholsRT	Sylacauga1937-38-39
Lloyd NixQB	Kansas, AL1956-57-58
Patrick NixQB	Rainbow City1992-93-94-95
Paul M. NixMgr	Kansas, AL1967-68
Charles Nixon	Chattanooga, TN1900
Glen Nixon	Tulsa, OK1948-49
Antwoine NolanCB	Newnan, GA1996-97-98-99
A.S. NobleHB	Tallassee1908-09-10
W.L. NollHB	Chattanooga, TN1900
Eugene NormanHB	194
Bryan NorthcuttK/H	Ft. Payne1995
Walter NorthcuttMgr	Auburn1978-79-80
Mike NorthrupC	Pascagoula, MS1970
Clarence NortonHB	Clayton1948-49
Ben NowlandC	Ponte Vedra, FL1999-00-01-02
Dan NugentTE	Pompano Beach, FL1972-73-74

Ben ObomanuWR	Selma2002-03-04-05
Richard O-Cain	Durant, MS1946
Neil O'DonoghuePK	Dublin, Ireland1975-76
Ralph O'GwynneHB	Selma1936-37-38
Ron O'NealFB	Atlanta, GA1981-82
D.D. O'RourkeFB	West Palm Bch., FL1935
Sammy OatesQB	Columbus, GA1970-71
J.B. OglesbyE	Georgia1892-93
Craig OgletreeLB	Barnesville, GA1986-87-88-89
G.B. OllingerE	Mobile1923-25
Rodney OllingerE	Mobile1918-19-20-21
Brian OsbornOT	Plant City, FL1991-92-93-94
Steve OsborneOT	Birmingham1963-64
Dave OstrowskiOT	Peru, IL1973-74-75-76
Jeff OstrowskiOT	Peru, IL1983-84
Dale OvertonWR	Hackleburg1988-89-90-91
Joe OvertonQB	Greenville, MS1961-62
Hunter OwensQB	Birmingham1944
James OwensFB	Fairfield1970-71-72
Michael OwensRB	Tuscumbia1999-00-01-02
Paul OwensTE	Birmingham1997

P	
Ken PaduchOT	Hasborough Hts., NJ1957-58
J.M. PageB	Jefferson County1904-05-06
Terry PageFB	Mobile1971
W.G. PageE	Samson1911
Jonathan PalmerOG	Decatur, GA2003-04-05-06
Kenneth ParhamQB	Birmingham1984
John ParishMgr	Atlanta, GA1990
H.Bingham ParkE	LaGrange, GA1898
Orlando ParkerWR	Montgomery1991-92
Tate ParkerMgr	Macon, GA1989-90-91-92
W.D. ParkerQB	Ozark1930-31-32
Allan ParksQB	Jackson, MS1950-51
Jeff ParksTE	Gardendale1982-83-84-85
Keith ParksMgr	Birmingham1982-83-84-85
Mike ParksMgr	Auburn1985-86-87-88
John ParrishMgr	Lawrenceville, GA1992
James PartinQB	Chamblee, GA1963-64
John PassPK	Collierville, TN1997
Phillip PateLB	Birmingham2000-01
Rob PateS	Birmingham1997-98-99-00
R.H. PateFB	Montgomery1930
Haygood PatersonG/E	Montgomery1903-04-05
Haygood Paterson, JrT	Montgomery1932-34-35
James PatersonE/B	Montgomery1902-03-05
Julius PatersonQB	Montgomery1932-33
Wallace PatersonE	Montgomery1907-08
William PatersonG	Montgomery1899-00
William W. PatersonC	Montgomery1925-26-27
Jim PattonSE	Oneonta1976-77
Edward PeakeQB	Pensacola, FL1927-28
James PearceG	Winfield1920-21-22
Marvin PearceT	Marion County1896-97
T.H. PearceG	Clinton1926-27
Gus PearsonE	Birmingham1938-39
Raymond PelfreyB	Portsmouth, OH1947
Morris PelhamT	Mabilep1898-99-00
Mike PeltonLB	Goshen1991-92-93-94
F.H. PendergastHB	Birmingham1913-14-15-16
Cencade PenningtonRB	Troy1996-97-98-99
George PentonG	Coosa County1905-06-07-08



John PentonG	Coosa County1897
George PeoplesFB	Tampa, FL1979-80-81
Mark PeraOL	Memphis, TN2000-01-02-03
Mike PerillardHB	Hollywood, FL1965-66-67
Beauford PerkinsDT	Prichard1984
E. Snow PerkinsHB	Calhoun County1893
Danny PerryTE	Auburn2005-06
S.D. PetersonQB	Chattanooga, TN1922
George Petrie	1893
Jimmy PettusHB	Oxford1958-59-60
Raymond PhaganLB	Thomaston, GA1974-75-76
Jim PharrC	Fort Payne1942-43-46
Edward PhillipsLB	Thomasville1984-85-86-87
Jimmy "Red" PhillipsE	Alexander City1955-56-57
W.E. PhippsHB	Carrollton, GA1931-32-33
F.E. PickettT	Inverness1912
Bennie PierceLB	Valdosta, GA1989-90-91-92
Danny PierceTnr	Montgomery1988-89-90-91
L.W. PierceG	Montgomery1902-03
Mike PinaFS	Merritt Island, FL1990-91-92-93
Tom PinkstonTB	Montgomery1982-83
Eddie PitmanMgr	Atlanta, GA1958-59-60
Richard PittmanC	Dothan1966-67-68
Jim PittsDE	Northport1973-74-75
John PittsC	Pittsview1908-09-10
Montavis PittsCB	Loachapoka2003-04-05
Richard PlaggeHB	Columbus, GA1965-66-67
Steve PoitevintFL	Cairo, GA
Whitney PolsonWH	Birmingham
Jeff PoolMgr	Summerville, GA1982-83-84-85
Hicks PoorWR	Marietta, GA1994-95-96-97
Jerry PopwellC	Birmingham1963-64-65
Jorge PortelaPK	Miami, FL
Kevin PorterCB	Warner Robbins, GA1984-85-86-87
Steve PoseyOT Summie PossG	Andalusia
Tavarreus PoundsLB	Villa Rica, GA1998-99-00-01
Phillip PoundstoneG	Montgomery1946-47
Chip PowellCB	Prattville1984-85-86
Ezell PowellDL	Georgiana1997
Francis PowellG	Langdale1945
James PowellHB	Dora1955
Ray PowellFL	Birmingham1976-77-78
Tommie PowellFS	Greenville
Jerraud PowersDB	Decatur2006
Greg PrattFB	Albany, GA1982
Louis PreisHB	Waterproof, LA1956
Dan Jasper PresleyT	Opp1956-57
Ben PrestonOT	Eufaula1955-56-57
Gary PriceG	Felton, GA1961-62-63
James PriceC	Huntsville1960-61-62
Pat PrichardDE	East Lansing, MI1983
H.B. PrimT	Jackson1930-31-32
Damon PrimusDT	Detroit, MI1992-93
E.A. PruettT	Pine Hill1925-26
Roger PruettSP	Pisgah1971-72-73
C.A. PruittE	Pine Hill1919-22-23-24
Mike PucilloOG	Brandon, FL1998-99-00-01
John Pummer	1974
Pete PummerDT	Montgomery1969-70
John PurifoyHB	- ·
	Montgomery1895
Jimmy PutnamOG	Montgomery1895 Birmingham1960-61
Jimmy PutnamOG Jim PyburnE	Birmingham1960-61
Jimmy Putnam OG Jim Pyburn E Ralph Pyburn E	

K	
Harris RabrenLB	Andalusia1976-78-79
J.M. Rainer	Union Springs1918
Mark RainerT	Bellamy1942
Danny RainesQB	Woodbridge, VA199
Eric RamseyCB Jamoga RamseyWR	Homewood1987-88-89-90
Jerry RandallC	Delray Beach, FL
Don RandolphE	Gordo
Jay RatliffDE/DT	Valdosta, GA2001-02-03-04
David RawsonFB	Pensacola, FL1962-63
Larry RawsonFB	Pensacola, FL1961-62-63
Lamar RawsonRB	Pensacola, FL1957-58-59
W.M. RayG	Alexander City1921-22
Frank ReaganC	Delta1920-2
Troy ReddickOL	Albany, GA2002-03-04-05
S.A. ReddingT	Georgia1893-94
Anthony RedmonOT	Brewton1990-91-92-93
Eric ReebalsLB	Homewood1993-94-95
Brandon ReedDB	Mobile
Perry ReedCB	Guin
John ReeseFB Quinton ReeseLB	Birmingham1996-97-98-99
Bishop ReevesC	Auburn
Carver ReevesTE	Auburn
Frank ReevesC	Hogansville, GA1954-55-56
Walter ReevesTE	Eufaula1985-86-87-88
Greg RemingtonSE	Nashville, TN1984
George RevingtonFB	Chattanooga, TN1916-17
Bill ReynoldsMgr	Enterprise1982-83-84-8
James A. ReynoldsFB	Manchester, GA1940-41-42
Jimmy ReynoldsFB	Rossville, GA1957-58-59
O-Neal ReynoldsPK	Lafayette1970
Walker ReynoldsHB	Anniston1907-08-09
Robert RhedG	McComb, MS1950
Bob RhodesDE Ken RiceOT	Columbus, GA1976-77-78 Bainbridge, GA1958-59-60
Virgil Preston RiceMgr	Birmingham1938-39-00
Tony RichardsonFB	Daleville1990-91-92-93
Jimmy RickettsC	Grove Hill1956-57-58
Jermarcus RicksDT	Muscle Shoals2006
Obie Riddle	Goodwater1907-0
Dave RidgewayQB	Jackson, MS1950-5
Darryl RigginsCB	Ft. Pierce, FL1993-94-95-96
Quentin RigginsLB	Montgomery1986-87-88-89
Robert RigsbyMgr	Evergreen1966-67
Frank RileyB	Greenville1950
John RileySP	Abbeville1967-68-69
Marshall RileyDT	Swansea, SC1977-78-79-80
Scott RileyDE Victor RileyOT	Birmingham1980-81-82 Swansea, SC1994-95-96-92
Sam RivesH	Pelham2004
Franklin Carlisle Rivings	
Mark RobbinsWR	Homewood1976-77-78-79
Ronnie RobbsFB	Chattanooga, TN1957-58
Greg RobertOT	Columbus, MS1968-69
J.P. RobertsonB	Fayette1918
Robby RobinettTE	Columbus, MS1969-70-7
Abe RobinsonC	Lawrenceville, GA1925
Brian RobinsonSS	Ft. Lauderdale, FL1992-93-94
Carey RobinsonC	Waverly1914-15-16-17
Clifton RobinsonWR	Naples, FL1997-98-99-00
Danny RobinsonCB	Atlanta, GA1983
Derrick RobinsonLB	Denham Springs, LA1993-94
L-arald Mobinson INC	NOTACILITA IUVI VI 04 0

Henry RobinsonC	Brooklyn1911-12-13-14
John RobinsonTnr	Birmingham1982-83-84
Jonathan RobinsonCB	Villa Rica, GA1983-84-85
M. Ardath Robinson	Cullman1949
Rusty RobinsonTnr	Monroeville1986-87-88
Tommy RobinsonMgr	Pell City1992
Travaris RobinsonDB	Miami, FL1999-00-01-02
Todd RockTnr	Forest Park, GA1986-87-88
David RockerDT	Atlanta, GA1987-88-89-90
Tracy RockerDT	Atlanta, GA1985-86-87-88
Prechae RodriguezWR	Tampa, FL2005-06
Jim RoeOT	Mauldin, SC93 -94 -95-96
Carlos RogersDB	Augusta, GA2001-02-03-04
Dennis RogersDE	Birmingham1978-79-80
Don RogersT	Birmingham1952
Foreman Rogers	
George RogersT	Birmingham1953-54
Hugh RogersT	Langdale1934-35-36
Lamar RogersDT	Opp1987-88-89-90
R.C. RogersG	Brewton1918-19-20
Robert W. RogersT	Gadsden1962
Stephen RogersTnr	Jackson, MS1988-89-90
Tres RogersG	Montgomery1971
W.A. RogersDB	1931-32-33
Benji RolandNG	Eastman, GA1985-86-87-88
Ray RollinsDE	Moultrie, GA1976-77-78-79
James RoscoeDE	Ft. Lauderdale, FL1995
Charles RoseDB	Leeds1992-94-95-96
Courtney RoseS	Town Creek1997-98-99-00
George RoseHB	Brunswick, GA1961-62-63
Jimmy RoseG	Florence1942-46
Mark RoseDE	Venice, FL1986-87-88-89
Junior RosegreenS	Ft. Lauderdale, FL2001-02-03-04
John Ross	1956-57
Ronnie RossTE	Tuscaloosa1968-69-70
Steven RossOG	Nashville, TN2002-03-05
Herbert RotonT	Montgomery1935-36
Shannon RoubiqueC	Denham Spgs., LA1992-93-94-95
Joe RoweOT	Montgomery1981
Lynn RoweTnr	Haleyville1983-84-85
Lemarcus RowellLB	Opelika2002
Todd RubleyQB	Davenport, IA1981
Bo RussellT	Birmingham1936-37-38
Erskine RussellE	Birmingham1946-47-48-49
Tony RussellWR	Birmingham1989-90-91-92
William Russell	Selma1924
Pete RuzickaSS	Cranberry Twp., PA2004-05-06
	22011 1p., 2112001.03-00
_	
S	
Claude SaiaHB	Birmingham1952-53
Ed SaidlaThr	Auburn1982
Herman SalterFB/T	Hueytown1924-25

Claude SaiaHB	Birmingham1952-5
Ed SaidlaTnr	Auburn1982
Herman SalterFB/T	Hueytown1924-25
Steve SamelsonTnr	Orlando, FL1984-85-86-87
James D. SamfordG	Montgomery1917
James H. SamfordE	Montgomery1939-40-4
Jim SamfordDT	Albany, GA1967-68
Yetta SamfordE	Montgomery1915-10
A.D SampleT	Somerville1914-15-16
Ronald SamuelDT	Columbus, GA200
Francis SandaMgr	Mobile1961-62
Bill SandersTnr	1976-77-78-79
Daryl SandersDL	Roanoke1995
Frank SandersWR	Ft. Lauderdale, FL1991-92-93-94
Gabe SandersDS	Opp199
Ricky SandersLB	Oneonta1974-75



Ronnie SandersMgr	Fort Payne1996-97
Gerald SansomDE	Fairfield1954-55-56
Danny SanspreeDE	Atmore1970-71-72
H.O. SargentG	Jasper1896
Erich SauerbreyE	Macon, GA1950-51
Durward SaulsDE	Macon, GA1968-69
Aairon SavageDB	Albany, GA2006
Morris SavageOG	Dora1957-58
Sidney ScarboroughQB	Atlanta, GA1934-35-36
Robert ScarbroughFB	Troy1952-53-54-55
Carl SchlichT Dick SchmalzSE	Mobile
William SchulerE	Birmingham1969-70-71
Jack SchwiegerTE	Chicago, IL1998-99
Charles ScottHB	Bessemer1920-21-22-23
Robert ScottWR	Winter Haven, FL1992-94
Stan SealyMgr	Blakely, GA1988-89
Stacy SearelsOT	Trion, GA1984-85-86-87
Chris SearsOG	Cullman1990
Colin SearsOG	Russellville1998-99-00
Kevin SearsLB	Russellville2003-04-05-06
Jason SeehaferMgr	Oxford1989-90
Robert Seibert	Lancaster, IL1946
Rob SelbyOT	Birmingham1987-88-89-90
Geddes SelfG	Lewisburg1923-24-25
Clyde Sellers	1927
Gilbert SellersLB	Ramer1978-79-80
Kim SellersLB Lee Mark SellersTE	Montgomery1974-75-76-77
Mel SellersThr	Brewton1985-86-87-88
Scott SelmanP	Opp1983-87 Summerville, GA1983
Cary SennHB	Auburn1930-31-32
John SewellThr	Bremen, GA1986-87-88-89
Leo SextonDE	Atlanta, GA1957-58-59
Tom ShackelfordFB	1931-32
J.G. Shackleford	1930
R.G. Shanks	1894
E. Shannon	1928
Mark SharpeTE	Wetumpka1996-97
Jimmy ShawMgr	Montgomery1985-86-87-88
Joe ShawDE	Birmingham1975-76-77
Shawn ShawLB	Pearson, GA1998
Richard SheaDT	Birmingham1988-89-90-91
David ShelbyFB	Birmingham1971
Alton ShellHB	Georgiana1954-55
Chris ShellingSS F.L. Sheridan	Columbus, GA1991-92-93-94
E.C. Sherling	1918-19-20-21
W.G. Sherling	1910-11-12
John Shirey	1920-21-22
Mike ShireyC	Ft. Payne1980
Merrill ShirleyDB	Elba1967-68-69
Robert ShiverDS	Thomasville, GA2006
David ShortTnr	Haleyville1970
David ShortMgr	Birmingham1970
Tom ShottsE	Bexar1925-26-27
Mike ShowsSE	Chickasaw1967-68
Blake ShraderSS	Stevenson2005-06
Rob ShulerOT	Atlanta, GA1982-83-84-85
Brian ShulmanP	Brentwood, TN1986-87-88
Jimmy SidleQB	Birmingham1962-63-64
Arnold SilverbergT	Jacksonville, FL
Johnny SimmonsS Kendall SimmonsOL	Childersburg, AL1970-71-72
Michael S. SimmonsE	Ripley, MS1997-98-00-01 New Brunswick, NJ1956-57-58
Stanford SimmonsFS	Ashland1999-00-01
Stamord Shinions	

	12
Howard SimpsonE	Marietta, GA1961-62-63
Jess SimpsonTE	Marietta, GA1990-91
Donald SimsMgr	Talladega1981
Pat SimsDT	Ft. Lauderdale2006
Jim SirmansLB	Tifton, GA1972-73
John SistrunkRB	Cottonwood1976
Pelham SitzRB	1937-38
W.C. SitzT	Gadsden1922-23-24
James SivellG	Chipley, GA1935-36-37
Benny SivleyDT	Blountsville1971-72-73
Emmitt Sizemore	1917-18-20
Henry Skeggs	1898-99
Mike SkeltonOT	Tuscaloosa1976-77
Danny SkutackLB	Opelika1978-79-80-81
Jim SkuthanOT	Leesburg1978-79-80
Reggie SlackQB	Milton, FL1986-87-88-89
Jake SlaughterLB/FB	Brentwood, TN2002-03-04-05
Jonathan SledgeFB	Birmingham1995
John Slone	1919
Harley SmalleyB	Birmingham1945
A. Champion Smith	1926
Alex SmithTB	College Park, GA1989-90-91-92
Brian SmithDE	Opelika1985-86-87-88
C.E. SmithE	Montgomery1938
Doug SmithDT	Bayboro, NC1982-83
E.R. Smith	1929
Fred SmithCB	Eufaula1991-92-94
Freddie SmithLB	Athens1976-77-78-79
George W. SmithMgr	Sheffield
Greg SmithTE	Auburn
Hal SmithWR	Gadsden
Harry Smith	1894-95
Henry Smith	1913
John SmithDT	Florence1975-76-77
Mark SmithDE	Vicksburg, MS1995-96
Mike SmithDB	Memphis1989
Nate SmithDT	Cairo, GA1994-95-96-97
Osmo SmithE	Chattanooga, TN1936-37-38
Robert SmithQB	Atlanta, GA1986-87
Rodgeriqus SmithWR	Snellville, GA2005-06
Sammy SmithTB	Dothan1968-69
Scott SmithTnr	Lineville1981-82-83-84
Tre SmithTB	Venice, FL2002-03-05-06
Whit SmithLB	Cordele, GA1998-99-00
Zac SmithQB	Birmingham1902-03
Zeke SmithG	Uniontown1957-58-59
W.T. Snapp	1923
Les SneadTE	Eufaula1993
Denvard SnellT	Dothan1944-45-46-48
Ralph M. Snider	1918-19
Snitz Snider	1926-27
Terry SolomonLB	Cairo, GA1992-93-95-96
Mayo SowellLB	Birmingham2001-02-03-04
Danny SpeignerOT	Montgomery1969-70-71
Jimmy SpeignerOG	Montgomery1968-69-70
Dudley SpenceQB	McComb, MS1951-52
Jackie SpencerHB	Montgomery1959
John C. Spencer	Tampa, FL1942
Scott SpencerMgr	Vernon1985-86
Takeo SpikesLB	Sandersville, GA1995-96-97
Leslie SpinksE	Thomasville1923-24-25
Pete SpinksT	Thomasville1926-27-28
Rob SpiveyTE	Ft. Walton, FL1973-74-75
E. Scott SpragueMgr	Birmingham1937
Joseph Miles Sprague	Ensley1941

Ed SpurlinLB	Opp	
Scott StaceyDE	Prattville	
Ron StallworthDT	Pensacola, FL	
Steve StanalandDT	Valdosta, GA	
Frankie StankunasS	Live Oak, FL	
Royden K. StanleyB	Chambers County	
Greg StaplesS	Atmore	
John SteadhamQB	Auburn	
George SteedT	Sunny South	
Andy SteeleOG	Birmingham	
George StephensonOG	Hartselle	
Carl StewartRB	Alcoa, TN	
Curtis StewartTB	Montgomery	
Daniel StewartT	Birmingham	
Jack StewartB	Anniston	
John StewartFB	Riceboro, GA	
Joseph StewartHB	Montgomery	
W.A. StickneyFB	Anniston	
Andy StidfoleWR	Birmingham	
Burt StilesG	Birmingham	
Randy StokesOG	Tallassee	
Gordon StoneDB	Pine Apple	
David StoreyMgr	Ozark	
Ron StoreyFB	Ozark	
Tim StowersOL	Huntsville	
Jimmy StrainC	Fairfield	
Bradley StreitFB	Birmingham	
G.W. StreitT	Birmingham	
Ben StricklandC	Auburn	
Bobby StricklandLB	Grand Bay	
Paul StricklandTnr	Vestavia	
Raymond StringerT	Highland Home	
Jim Bob StriplinQB	Hartford	
Alex StrongFB	Macon, GA	
Francis StubbsHB	Douglas	
Doug SuellT	Birmingham	
Joe SullivanQB Josh SullivanQB	Birmingham Little Rock, AR	
Pat SullivanQB	Birmingham	
Patrick SullivanQB	Birmingham	
Johnny SumnerLB	Cottonton	
Manning SumnerLB	Birmingham	
Shannon SuttleDE	LaFayette, GA	
Mickey SuttonHB	Mobile	
Ricky SuttonDE	Tucker, GA	
Henry SweetB	Bessemer	
James SwintonWR	Tucker, GA	
James SwintonWIC	240001, 071	2000

T	
Marion TalleyFB	Decatur1931-32-33
Ben TamburelloC	Birmingham1983-84-85-86
Reid TankersleyTE	Wetumpka1998-00
Joe Tanory	Birmingham1970-71-72
Andre TarranceFB	Jacksonville, FL1991
Ben TateRB	Newark, MD2006
Walter TateDT	Decatur1989-90
Roy TatumT	Flomaton1965-66-67
Brandon TaylorOT	Olive Branch, MS1998
Chris TaylorFS	Webb1983
Courtney TaylorWR	Carrollton2003-04-05-06
Doug TaylorDB	Opelika1981
E. TaylorHB	Phenix City1929-30
Greg TaylorWR	Opelika1987-88-89-90
Jason TaylorOG	Mobile1992-93-94-95
Larry Taylor DT	Et Lauderdale, EL. 1971-72



Marlan Taulan CD	Smiths Station1996-97
Marlon TaylorCB Ryan TaylorLB	Dublin, GA1995-96-97-98
Sean TaylorLB	Brooklyn, NY1993-90-97-98
Steve TaylorC	Atlanta, GA1972-73
Rick TelhiardDT	Mobile1973-74-75
Paul TerryOT	Decatur1954-55-56
F.J. ThagardT	Butler County1907
Steve ThaxtonMgr	Jacksonville, FL1964-65-66
J.H. ThigpenG	1912-13-14-15
Alex ThomasSS	Dothan1988-89-90-91
Ben ThomasDT	Ashburn, GA1981-82-83-84
Charles ThomasQB	Douglasville, GA1978-79-80-81
Dontarrious ThomasLB	Perry2000-01-02-03
Frank ThomasTE	Columbus, GA1986
J. ThomasT	Montgomery1940-41-42
Leonard ThomasOG	Columbus, GA1993-94-95-96
Liron ThomasDB	Plant City, FL1995
Pat ThomasDE	Mobile1983-84-85
W.D. ThomasonC	Auburn1923
Foy ThompsonG	Camden, SC1950-51-52
Greg ThompsonC	Enterprise1990-91-92-93
Jim ThompsonC	Enterprise1985-86-87-88
Josh ThompsonNG	Statesboro, GA2004-05-06
Larry ThompsonOT	Tarrant1971
Carlos ThorntonLB	Holy Trinity1991-92-93
Jack ThorntonDT	Washington, GA1963-64-65
Marshall ThomtonRB	Jonesboro, GA2002
William ThorpeG	Aiken, SC1937-38-39
Demetrius ThreattFB	Alabaster1983-84
Joe TiburziT	Chester, PA1950-51
Reynolds TichenorQB	Atlanta, GA1894-95-96
Don TidwellOG	Caleia1970
Travis TidwellQB/HB	Birmingham1946-47-48-49
Don E. Tillery	Phenix City1945
Allen TillmanQB	Newton, MS2000-01
Lawyer TillmanWR	Mobile1985-86-87-88
Tim TillmanOG	Theodore1990-91
Jay TimmermanTnr	Tallassee1978-79
Don TimmonsRB	Montgomery2000-01
Craig TindleMgr	Auburn1986-87-88
John TipperHB	Carbon Hill1934-35-36
Clifford ToneyDB	Huntsville1977-78-79-80
Sheldon ToomerHB	Auburn1892
Reggie TorborDE	Baton Rouge, LA2000-01-02-03
Jeremy ToungettOT	Olive Branch, MS1998-99-00
Patrick TrahanLB	New Orleans2006
Raymond TrammellB	Comer1924
R.R. TrapaniE	Savannah, GA1944
U.L. TrapaniT	Savannah, GA
John TrappHB	Tupelo, MS1917-18-19
Tommy TraylorQB Adlai TroneDB	Montgomery1968-69-70
	Trussville
Charlie TrotmanQB John TrotmanC	Montgomery1977-78-79
	Troy1944-45 Montgomery1975-76-77
Marvin TrottC Tommy TrottTE	Montgomery2006
Rich TrucksOL	Hoover2001-02-04
Howell TubbsQB	Birmingham1954-55-56
Marvin TuckerB	Linden1965-66-67
William TuckerQB	Birmingham1949-50
C.H. TurkB	Marion1924
Andrew TurmanFB	Hoover
Bill TurnbeaughT	Tucamcari, NM1951-52
Brent TurnerDS	Titus1995-96-97-98
Brent TurnerDS Paul TurnerFB	Titus

Steve TurnerMgr	Birmingham1977-78-79
Tracy TurnerOG	Chatom1982-83-84
Greg TuttDB	Rome, GA1980-81-82
F.E. TuxworthQB	Lafayette1925-26-28

U

Keith UeckerOG	Hollywood, FL1978-79-81
Trent UlrichSS	St. Petersburg, FL1986
Andy UnderwoodLB	Huntsville1986
Harry UngerFB	Fayette1970-71

V

•	
Chris VacarellaQB/WR	Birmingham1973-74-75-7
Johnny ValentineOG	Melbourne, FL1968-69-7
George ValloneOT	Deltona, FL200-
Bill Van DykeG	Atlanta, GA1962-63-6
Jack Van YperenDB	Ridgewood, NJ197
Anthony VanDeusenDE	Licking, MO1997-9
James VannB	Henry County1895-96-99
John VaughnK	Brentwood, TN2003-04-05-0
Ted VaranoT	Media, PA1949-5
B.W. VaughnMgr	Dothan192
Terry Vaughn	Dauphin Island195
Willis VenableG	Birmingham1904-0
Jonathan VickersDB	Athens200
David VinsonDE	Red Bay198
Neal VinsonDE	Slocomb
Matt VoglerQB	Tampa, FL198
Jim Von WylK	Akron, OH1989-90-9

W

**	
Bill WaddailE	Elba1946-47-48
Troy Wagnon	1977
Bucky WaidE	Springville1962-63-64
Bobby WaldenQB	Bainbridge, GA1985
Gary WalkerDT	Lavonia, GA1993-94
Gene WalkerLB	Columbus, GA1969-70-71
J.D. WalkerWR	Powder Springs, GA1994
Marion WalkerQB	Newbern1937-38
Rashaud WalkerDB	Decatur, GA1999-00-01-02
Ricardo WalkerDT	Darlington, SC1993
Sullivan WalkerHB	Montgomery1973
Terry WalkerHB	Ashburn, GA1984
Joe WalkinsWR	Ft. Lauderdale, FL2001
Hindman WallDE	Birmingham1957
Cooper WallaceTE	Nashville, TN2002-03-04-05
Dennis WallaceS	Carollton, GA1987-88-89-90
Ernest WallaceOT	Gadsden1990-91-92
James WallaceOG	Gadsden1982
Steve WallaceOT	Atlanta, GA1982-83-84-85
Johnny WallisHB	Birmingham1948-49-50
Randy WallsS	Brundidge1972-73
David WalshTnr	Bluff City, TN1984
James WalshFB	Philadelphia, PA1954-55-56
Bobby WaltonDT	Ft. Walton, FL1963-64-65
Glen WardS	Fayetteville, GA1974-75
Harry WardFB	Montgomery1973-74
Luke WardQB	Bessemer1927
Richard Ward	Birmingham1962-63-64
Will WardC	Prattville2004
Brad WareS	Powder Springs, GA1996-97-98
Reggie WareFB	Huntsville1984-85-86-87

D 1	T. CC
Robert Ware	Jefferson County1905-06-07
C.C. WarrenT	Coal City1918-19-20
Ernie WarrenG	Marietta, GA1962-63-64
Frank WarrenOT	Birmingham1977-78-79-80
James WarrenOT	Valdosta, GA1954-56-57
Jimmie WarrenCB	Birmingham1982-83-85
Ordell WarrenE	Marion1953
Haywood WarrickOG	Dothan1957-58-59
Caleb WarringtonC	Dover, DE1944
Bobby WasdenDE	Greenville1957-58-59
Shayne WasdenWR	Selma1988-89-90
Marcus WashingtonLB	Auburn1996-97-98-99
Pat WashingtonQB	Mobile1983-84-85
James WatkinsB	Columbus1944
Johnnie WatwoodE	Birmingham1926
Bobby WeaverE	Talladega1947-48
Donald WebbDB	Scottsboro1967-68-69
James WebbHB	Lee County1902-03
Judson WebbG	Anniston1901
Jeff WeekleyOT	Columbus, GA1955-56-57
Warren WeeksMgr	Geneva
Eddie WelchDE	Columbus, GA1970-71-72
Michael C. WelchE	Atlanta, GA1957
Mike WelchG	Atlanta, GA1932-33-34
Josh WeldonDE	Cordele, GA1998-99-00
Jeremy WellsDS	Mobile2000-01-02-03
George WendlingHB	Birmingham1939-40
Thomas WertG	· ·
	Morgan County1898
Homer Wesley	1950
Ed WestTE	Leighton1980-81-82-83
Herschel WestE	Key1933
Willis WestE	Piedmont1944
Cleve WesterT	Albany, GA1956-57-58
Ricky WestbrookLB	Piedmont1979-80
•	
Freddy WeygandSE	Gadsden1984-85-87-88
Hancie WhatleyE	Opelika1937
John WhatleyDE	Eufaula1957
Wade WhatleyQB	Tuskegee1972-73
George WheelerE	Madison County1897-98
Jack WhighamMgr	Opp1982-86
Brandon WhiteWR	Birmingham1998-99
	Colbert County1907
H.T. WhiteB	
Marcus WhiteDT	Theodore2000-01
Parker White	Troy1952-53-55
Stan WhiteQB	Birmingham1990-91-92-93
Willie WhiteheadDE	Tuskegee1991-92-93-94
Joe WhittWR	Auburn1998-99
John WileyCB/S	Opelika1987-88-89-90
	*
Jonathan WilhiteCB	Monroe, La2005-06
Don WilkesHB	Gainesville, FL1945
Herman WilkesOG	Swainsboro, GA1962
Mark WilkinsonMgr	1971-72-73
Ron WilkinsonTnr	Tupelo, MS1988-89-90-91
D.V. WillettLE	Tallahassee, F1948-49-50
Darryl WilksLB	Phenix City1979-80-81
Antarrious WilliamsLB	Columbus, GA2002-03-04-05
Carnell WilliamsTB	Attalla2001-02-03-04
Chette WilliamsLB	Douglasville, GA1983-84
Darrell WilliamsTB	Prichard1989-90-91
David WilliamsLB	Pensacola, FL1972-73-74
E.E. WilliamsHB	Chattanooga, TN1923-24-25
George WilliamsQB	Tuscumbia1931-32-33
Gerald WilliamsDT	Valley1982-83-84-85
	•
Gerald WilliamsCB	Columbus, GA2003-04
H.D. WilliamsE	Andalusia1935-36
Homer WilliamsFB	Greensboro1949-50-51

Jack WilliamsC	Lianerch, PA1940-41
James R. Williams	1946-47
Jamie WilliamsDB	Union Springs1993-94
Kyle WilliamsMgr	Bessemer1983-84-85-86
Marvin WilliamsDT	Evergreen1977-78-79-80
Quency WilliamsDE	Douglasville, GA1980-81-82-83
Ray WilliamsC	Birmingham1946-47
Rusty WilliamsRB	Moncks Corner, SC1996-97-98-99
Travis WilliamsLB	Columbia, SC2002-03-04-05
Tyreece WilliamsDB	Moss Point, MS1995-96-97
William WilliamsHB	Georgia1894-95-96
Larry WillinghamDB	Birmingham1968-69-70
Chester WillisFB	Gainesville, GA1979-80
Horace WillisDB	Mabelton, GA2001-02
James WillisLB	Huntsville1990-91-92
Marcel WillisWR	Jacksonville, FL1999-00-01-02
Will WillisE	Pensacola, FL1897
Bill WilsonOT	Birmingham1946
Bobby WilsonTB	Pensacola, FL1966-67-68
Chris WilsonSP	Gainesville, FL1972-73-74
David WilsonG	Jefferson County1892
Jerry WilsonE	Birmingham1956-57-58
John Wesley WilsonT	Goodwater1929
Jon WilsonDE	Haleyville1988-89-90-91
Robert L. WilsonHB	Pensacola, FL1966-67-68
Steve WilsonLB	Huntsville1970-72
Steve WilsonOG	Montgomery1984-85
William WilsonT	Fairfield1959-60-61
Thomas WingoQB	Birmingham1911
Warren WiseG	Clayton1939-40

George WolffT	St. Louis, MO1937-38-39
John Woller	1977-78-79
Billy WoodSE	Birmingham1975
Charles WoodDE	Heflin1976-77-78-80
Richard WoodQB	Lanett1958-59
Tim WoodLB	Polk1978-80
William C. WoodG	Wetumpka1930-31-32
William T. WoodG	Montgomery1923-24
Woody WoodallQB	Atlanta, GA1961-62-63
Bobby WoodruffLB	Lowndesboro1969
Charles W. WoodruffE	Jefferson County1906-07-08
Chris WoodsSE	Birmingham1980-81-82-83
Dave WoodwardOT	Cedartown, GA1959-60-61
Reggie WorthyWR	Gadsden1997-99-00
Joe WozniakT	Shenandoah, PA1944
Edward WrenFB	Talladega1915-16
A.Z. WrightFB	Lee County1893-94
Alexander WrightWR	Albany, GA1986-87-88-89
Dennis WrightCB	Lauderdale Lks., FL1989-90-91
G.H. WrightMgr	Auburn1949
E.L. WynnT	Ashland1921-22

Tommy YearoutOG	Birmingham1969-70-71
W.T. YearoutFB	Dyersburg, TN1940
James A. YorkT	Dale County1907
Philip YostK	Auburn2001-02-03-04
Donnay YoungFS	College Park, GA2001-02-03-04
Larry YoungLB	Lakeland, FL1989-90
Leo YoungHB	1929

Z

Brentwood, TN1992
Brentwood, TN1989-90-92
Town Creek1996-97-98
Union City, TN1979-80-81
Melbourne, FL1968-69-70

Research on Lettermen's hometowns and positions compiled by former Auburn Media Relations student assistant Chris Bell.

All Time Toam Cantains

F.R. Yarbrough, Jr.1929 Ron YarbroughLB Columbus, GA.....1967-68-69 Ted Yarbrough.....TB Blakely, GA1992 Bruce YatesDT El Paso, TX......1963-64-65 Gusty YearoutLB Birmingham.....1965-66-67

Y

892	Frank Lupton	1930	D. Harkins	1965	Game Captains	1985	Lewis Colbert		Randy Hart
893	Tom Daniels	1931	J.D. Bush	1966	Gusty Yearout		Harold Hallman		Scott Etheridge
0,0	R.T. Dorsey	1,01	C. Davidson	1,00	Tom Bryan		Bo Jackson	1994	Frank Sanders
894	I.V. Brown	1932	I. Hitchcock	1967	Gusty Yearout		Pat Washington	1,,,,	Mike Pelton
895	W.R. Shafer	1933	R. Williams	1968	Loran Carter		Gerald Williams		Ioe Frazier
896	W.R. Tichenor	1934	Mike Welch	1969	Mike Kolen	1986	Tommie Agee	1995	Game Captains
897	W.B. Stokes	1935	Mutt Morris	1970	Ronnie Ross	1	Chip Powell	1996	Game Captains
898	G.N. Mitcham	1936	Walt Gilbert	1971	Pat Sullivan		Tom Powell	1997	Game Captains
899	A.H. Feagin	1937	Lester Antley	1972	Mike Neel		Ben Tamburello	1998	Game Captains
900	D.S. Martin	1938	Bo Russell	1973	Benny Sivley	1987	Aundray Bruce	1999	Game Captains
901	Henry S. Park	1939	Milton Howell		Steve Taylor	1	Jeff Burger	2000	Cole Cubelic
902	H.A. Allison	1940	Dick McGowen	1974	Mike Fuller		Kurt Crain		Ben Leard
903	I.P. Paterson	1941	L. Cheatham		Lee Gross		Stacy Searels		Alex Lincoln
904	R.S. Reynolds	1942	Vic Costellos	1975	Liston Eddins	1988	Rodney Garner		Colin Sears
905	Pete Lacey	1944	C. Kuykendall		Ed Butler		Tracy Rocker	2001	Kendall Simmons
906	W.C. Whitner		T. Warrington	1976	Phil Gargis		Benji Roland		James Callier
907	D.E. Wilkinson	1945	C. Kuykendall		Jeff McCollum		Brian Shulman	2002	Mark Brown
908	Tom McClure	1946	Iim Pharr	1977	Lynn Johnson		Lawyer Tillman		Ben Nowland
909	W. Reynold		S. McClurkin		Rick Freeman	1989	John Hudson		Travaris Robinson
910	John Davis	1947	Harold Lannom	1978	William Andrews		Win Lyle	2003	Karlos Dansby
911	M.S. Bonner	1948	Russell Inman		Donnie Givens		Craig Ogletree		Jeris McIntyre
912	J.P. Major	1949	Ralph Pyburn	1979	Charlie Trotman		Quentin Riggins		Dontarrious Thomas
913	Kirk Newell	1950	Iim McGowen		Harris Rabren		Reggie Slack	2004	Ronnie Brown
914	H.W. Robinson	1951	Ed Bauer	1980	James Brooks	1990	James Joseph		Jason Campbell
915	Bedie Bidez	1952	Lee Hayley		Clifford Toney		David Rocker		Bret Eddins
916	Lucy Hairston	1953	Vince Dooley	1981	Edmund Nelson		Lamar Rogers		Carlos Rogers
917	C. Robinson	1954	Jimmy Long		Keith Uecker		Greg Taylor		Carnell Williams
918	Ike Rogers	1955	Bob Scarbrough	1982	Dennis Collier	1991	Corey Barlow	2005	Ben Obomanu
919	Pete Bonner	1956	Jerry Elliott		Mike Edwards		Teapot Brown		Marcus McNeill
920	E. Sizemore	1957	Tim Baker		Bob Harris		Darrel Crawford		T.J. Jackson
921	N.W. Caton	1958	Lloyd Nix		Bishop Reeves		Chris Jones		Travis Williams
922	J.B. Shirey	1959	Jackie Burkett	1983	Dowe Aughtman		Bob Meeks	2006	Karibi Dede
923	Rip Reagan	1960	Ken Rice		Randy Campbell		Chad Muilenburg		Ben Grubbs
924	Fatty Lawrence	1961	John McGeever		Donnie Humphrey	1992	Karekin Cunningham		Will Herring
925	M. Harkins		Don Machen		Lionel James		Bennie Pierce		Courtney Taylor
926	Paul S. Turner	1962	None	1984	Gregg Carr		Fred Baxter		, ,
927	W.W. Paterson	1963	Howard Simpson		Ed Graham		Chris Gray		
928	H.J. Carter		George Rose		Mike Mann		Doug Bell		
929	H.J. Long	1964	Tucker Frederickson		Ben Thomas	1993	Stan White		



All-Time Coaching Records

Auburn All-Time Coaches' Records

Coach Years	Tenure	Record	Pct.
Dr. George Petrie1	1892	2-2	.500
G.H. Harvey1	1893	2-0-2	.750
D.M. Balliet	1893	1-0	1.000
F.M. Hall1	1894	1-3	.250
John Heisman5	1895-99	12-4-2	.722
Billy Watkins 2	1900-01	6-3-1	.650
R.S. Kent1	1902	2-2-1	.500
Mike Harvey1	1902	0-2	.000
Billy Bates1	1903	4-3	.571
Mike Donahue18	1904-06, '08-22	99-35-5	.730
W.S. Kienholz1	1907	6-2-1	.722
Boozer Pitts	1923-24, '27	7-10-4	.429
Dave Morey	1925-27	10-10-1	.500
George Bohler2	1928-29	3-11	.214
John Floyd1	1929	0-4	.000
Chet Wynne4	1930-33	22-15-2	.591
Jack Meagher9	1934-42	48-37-10	.558
Carl Voyles4	1944-47	15-22	.405
Earl Brown3	1948-50	3-22-4	.172
Ralph Jordan25	1951-75	176-83-6	.675
Doug Barfield5	1976-80	29-25-1	.536
Pat Dye12	1981-92	99-39-4	.711
Terry Bowden6	1993-98	47-17-1	.731
Bill Oliver*1	1998	2-3-0	.400
Tommy Tuberville8	1999-current	71-29-0	.710

^{*}Bill Oliver coached the final five games of 1998 season after Terry Bowden resigned.

Auburn All-Time Top 10 Coaching Leaders (BY VICTORIES)

Coach Years	Tenure	Record	Pct.
1. Ralph Jordan25	1951-75	176-83-6	.675
2. Mike Donahue18	1904-06, '08-22	99-35-5	.730
Pat Dye12	1981-92	99-39-4	.711
4. Tommy Tuberville8	1999-current	71-29	.710
5. Jack Meagher9	1934-42	48-37-10	.558
6. Terry Bowden6	1993-98	47-17-1	.731
7. Doug Barfield5	1976-80	29-25-1	.536
8. Chet Wynne	1930-33	22-15-2	.591
9. Carl Voyles 4	1944-47	15-22	.405
10. John Heisman5	1895-99	12-4-2	.722

Auburn All-Time Top 10 Coaching Leaders (BY WINNING PERCENTAGE)

Coach Years	Tenure	Record	Pct.
1. D.M. Balliet1	1893	1-0	1.000
2. G.H. Harvey1	1893	2-0-2	.750
3. Terry Bowden6	1993-98	47-17-1	.731
4. Mike Donahue18	1904-06, '08-22	99-35-5	.730
5. John Heisman5	1895-99	12-4-2	.722
W.S. Kienholz1	1907	6-2-1	.722
7. Pat Dye12	1981-92	99-39-4	.711
8. Tommy Tuberville8	1999-current	71-29	.710
9. Ralph Jordan25	1951-75	176-83-6	.675
10. Billy Watkins	1900-01	6-3-1	.650

Auburn All-Time Assistant Coaches

Alley, E.H. "Herc," 1944-47 Allison, Rodney, 1993-98 Atkins, George, 1956-71 Atkinson, Professor, 1892

Barfield, Doug, 1972-75 Baskin, Weems, 1930 Blakeney, Larry, 1977-90 Beck, Dave, 1974-79 Beightol, Larry, 1976 Bernard, Charles, 1948-50 Bidez, Biddie, 1919

Borges, Al, 2004-07 Bowden, Tommy, 1980, 1990-96 Bradberry, Buck, 1955-65 Burns, Iack, 1979-80

Callaway, Neil, 1981-92 Campbell, Randy, 1992 Cannon, Jack, 1933 Casey, Bud, 1981-92 Chambless, Boots, 1934-46 Chizik, Gene, 2002-04 Christian, Tim, 1969-80 Connally, Joe, 1951-75 Crain, Kurt, 1993-95 Crowe, Jack, 1982-85

Daniel, James, 1981-92 Darrow, George, 1946-47 Davis, Paul, 1967-80, 1987-90 Dennis, Steve, 1985-92 Denson, J.V., 1907 Donahue, M.J., 1907 Dooley, Vince, 1956-63 **Dunn, Don, 1999-07**

Dupree, Sterling, 1936

Eaves, Joel, 1949-63 Edmondson, Larry, 1997-98 Elliot, Jerry, 1962-66 Ensminger, Steve, 2003-07

Fisher, Jimbo, 1993-98 Floyd, John "Red," 1929 Freeman, Bobby, 1964-73

Garner, Rodney, 1993-95

Gaum, C.G., 1908-12 Gibbs, Alex, 1979-80 Gibbs, David, 2005 **Gran, Eddie, 1999-07** Grant, Porter, 1933-35 Greer, Steve, 1972-78

Guy, Al, 1979

Hall, Wayne, 1981-95
Harkins, C.D. "Red," 1931-35
Harvey, Mike, 1893-1902
Hayley, Lee, 1963-66
Herring, Hal, 1953-65
Herring, Reggie, 1987-91
Hewlett, McCoy, 1949-50
Hilyer, Jim, 1968-73
Hines, Jack, 1993-98
Hitchcock, Jimmy, 1933-46
Hobbs, Homer, 1951
Hollis, Joe, 1979
Hutsell, Wilbur, 1933

James, Lionel, 1996-97 Jenkins, Pete, 1996-98 Jones, Tom, 1966-71 Jordan, Ralph, 1933-45 Kiley, Roger, 1930-33 Kinard, Billy, 1961-63 King, Jim, 1977-78 **Knox, Greg, 1999-07**

Lee, 1928 Levine, Dutch, 1908 Lolley, Phillip, 2000-03 Lorendo, Gene, 1951-75 Louiselle, W.C., 1916 Lovett, John, 1999-01

Marshall, Walter, 1948-50 Mazzone, Noel, 1999-01 McAllister, Sam, 1930-33 McCollum, Buddy, 1934-46 McFaden, Earl "Bull," 1930-33 McGowen, Dick, 1948-64 Mitchell, Sam, 1966-73 Morgan, Del, 1934-40 Morris, Pap, 1972-75 Moulton, Edward "Slick," 1928 Murphy, John, 1948-50 Muschamp, Will, 2006-07

Nall, Hugh, 1999-07 Neel, Mike, 1974-76 Newell, Kirk, 1916 Nix, Buddy, 1976-80

Oliver, Bill, 1966-70, 1996-98 Orgel, Frank, 1981-85

Pannunzio, Joe, 1999 Papke, Mike, 1930-33 Penton, G.W., 1913-1915 Petrino, Bob, 2002 Pitts, J.E. "Boozer," 1919-22, 1925-27 Pray, 1913 **Price, Terry, 1999-07** Propst, Shorty, 1944-47 Purvis, Chuck, 1945

Raye, Tommy, 1992 Roberts, J.D., 1961 Rose, George, 1972-75 Russell. Erk. 1958-62

Saia, Claude, 1964-75 Senn, C.L. "Shot," 1947-64 Shealy, Dal, 1977-78 Slaten, Ralph, 1948-50 Spinks, Buck, 1925-27 Streit, Bill, 1911 Sullins, S.E., 1979-80 Sullivan, Pat, 1986-91

Tichenor, Isaac, 1917-1919 Ticknor, R., 1916 Tolbert, Tyke, 1998 Trickett, Rick, 1993-98

Umbach, Arnold "Swede," 1944-47 Underwood, P.W., 1976-80

Wallace, Bobby, 1981-84 Waller, Charlie, 1951-54 Werner, "Pop," 1946 Whitt, Joe, 1981-2005 Wigham, Byrd, 1967-68 Williamson, John, 1949 Willis, James, 2006-07 Wilson, Bob, 1923

Wright, E.A., 1907

Young, Frank, 1971, 1974-90



1971 Heisman Trophy


Pat Sullivan

QB • 6-0 • 190 • 3L • Birmingham, Ala.









SULLIVAN'S 1971 Game-by-Game Statistics

	Rushing				Passing				Total	Avg. Gain
A	tt.	Yds.	TD	Att.	Comp.	HI	Yds.	TD	Offense	Per Play
UT-CHATTANOOGA	3	-4	0	16	13	0	132	2	128	6.7
at Tennessee	5	0	0	31	14	0	154	0	154	4.2
KENTUCKY	3	12	0	25	16	2	253	2	265	9.4
SOUTHERN MISSISSIPPI	6	9	0	39	23	1	238	3	247	5.5
at Georgia Tech	3	-12	0	34	25	1	281	3	269	7.2
CLEMSON	5	26	0	31	15	3	204	1	230	6.4
FLORIDA	1	38	2	30	15	1	241	2	279	6.8
MISSISSIPPI STATE	4	25	0	24	13	1	140	3	165	5.7
at Georgia	6	-8	0	24	14	0	248	4	240	8.0
Alabama (B'ham)		-2	0	27	14	2	121	0	119	4.2
1971 Totals 4	7	84	2	281	162	11	2012	20	2096	6.3

SULLIVAN'S Career Highlights


- Two-time All-American (1970-71)
- Led NCAA with 2,856 yards of total offense in 1970
- Led Auburn to three bowl games
- Threw for 351 yards in Gator Bowl win over Ole Miss
- Accounted for 71 TDs in three years (53 pass/18 rush)
- Twice named SEC Player of the Year (1970-71)

SULLIVAN'S Career Passing Statistics

Year	\boldsymbol{G}	Att.	Comp.	Yds.	Int.	TD
1969	10	257	123	1686	16	16
1970	10	281	167	2586	12	17
1971	10	281	162	2012	11	20
Totals	30	819	452	6284	39	53

SULLIVAN'S Career Rushing Statistics

Year	\boldsymbol{G}	Att.	Yds.	Avg.	TD
1969	10	56	205	3.6	7
1970	10	52	270	5.1	9
1971	10	47	84	1.8	2
Totals	30	155	559	3.6	18





1985 Heisman Trophy



Bo Jackson

RB • 6-1 • 222 • 4L • Bessemer, Ala.







JACKSON'S 1985 Game-by-Game Statistics

		DAY DIO V UN					
ATT	YDS	AVG	TD	LG	RUNS	YARDS	RUNS
SOUTHWESTERN LOUISIANA 23	290	12.6	4	76	10	6	7, 47, 76, 12
SOUTHERN MISSISSIPPI 30	205	6.8	2	34	9	4	2, 2
at Tennessee*	80	4.7	0	17	2	3	_
OLE MISS	240	6.3	2	25	16	9	3, 3
FLORIDA STATE	176	5.9	2	53	9	3	54, 35
at Georgia Tech	242	7.6	1	76	9	5	76
MISSISSIPPI STATE	169	6.0	2	40	9	5	22, 4
FLORIDA**	48	3.0	0	12	3	1	_
EAST CAROLINA 14	73	5.2	0	16	6	2	_
at Georgia	121	6.4	2	67	4	2	67, 6
Alabama (B'ham)	142	4.6	2	20	4	2	7, 1
1985 TOTALS278	1786	6.4	17	76	81	42	

^{*}Injured in third quarter **Injured in second quarter

JACKSON'S Career Rushing Statistics										
Year	G	Att.	Yds.	Avg.	TD	LG	Avg./Game			
1982	11	127	829	6.5	9	53	75.4			
1983	11	158	1213	7.7	12	80	110.3			
1984	6	87	475	5.5	5	53	79.2			
1985	11	278	1786	6.4	17	76	162.4			
Totals	39	650	4303	6.6	43	80	113.2			
JACKSON'S Career Receiving Statistics										
Year		No.	Yds.	Avg.	TD	LP				
1982		5	64	12.8	0	43				

Year	No.	Yds.	Avg.	TD	LP
1982	5	64	12.8	0	43
1983	13	73	5.6	2	44
1984	4	62	15.5	0	21
1985	4	73	18.3	0	29
Totals	26	272	10.5	2	44

JACKSON'S Career Baseball Statistics

Year	G	AB	R	Н	Avg.	HR	RBI	SB
1983	26	68	14	19	.279	4	13	5
1985	42	147	55	59	.401	17	43	9
1986	21	69	21	17	.246	7	14	5
Totals	89	284	90	95	.335	28	70	19






1958 Outland Trophy

Zeke Smith

G • 6-2 • 215 • 3L • Uniontown, Ala.








Individual Defensive Statistics were not recorded in Zeke Smith's playing days. Here is his bio from the 1959 Auburn Football Media Guide, the season after he won the Outland Trophy:


ROGER DUANE (Zeke) SMITH—22-6-2-215-Sr.—Uniontown, Ala. ...Won Outland Award in 1958 as nation's most outstanding lineman ...Greatest guard in history of Auburn ...All-SEC and All-America in 1958 by unanimous choice ...Considered best line-backing guard in Dixie ...Selected to first-string All-America on following teams: Look Magazine, Associated Press, NEA, FWAA, Football Digest, Time Magazine, Sports Illustrated, Chicago Tribune, Coach and Athlete ... All-SEC on Associated Press and United Press International and SEC Lineman of the Year choice of Atlanta Touchdown Club and Birmingham Quarterback Club ...Lineman of the Week by the Associated Press for his play against Tennessee in 1958 season opener ... Led a Tiger defense which allowed the Vols no first downs and minus-33 yards total offense for the afternoon ...Third-string frosh center who was held out as a sophomore ...Came to Auburn as a slow-footed runner but worked hard to obtain powerful muscles and agility ...Has tremendous quickness, speed and power ...Plays left guard on offense but becomes middle linebacker on a five-man line, which Auburn uses 70 percent of the time ...Voted "Best Offensive Guard in SEC" by conference coaches in 1958 ... Speed

and quickness make him a natural on pulling and blocking ends (Auburn guards pull on about 80 percent of all plays) ..Drafted by Baltimore Colts following 1958 season as fourth draft pick despite having another year of eligibility ... Turned down \$15,000 to sign with Canadian League team because, as he said: "Auburn took me when no one else wanted me. I'm where I am today because of Coach Ralph Jordan and Auburn, and I believe I owe Auburn more than I could ever give" ...Education major.

OTHER CHARACTERISTICS OF ZEKE SMITH—Handsome blond with blue eyes .. Born on Sept. 29, 1936, at Walker Springs, Ala. . Moved to Uniontown (Pop. 2,000) when he was six years old ... Unheralded as a high school fullback, he was not approached by another college ... Nicknamed "Zeke" by high school coach who said he ran like Zeke Bratkowski (Georgia's famed "Brat" averaged losing 200 yards rushing each year) ...First-string Scholastic All-America by the Peoples Encyclopedia Company .. Called, along with Lou Michaels of Kentucky, "The Greatest Lineman in the SEC in the past 10 years," by Georgia Tech's Bobby Dodd ..Will be always remembered by football writers who attended the Look Magazine party in New York for accepting the OUT-LAND AWARD by saying, "Thank you gentlemen for this HEISMAN TROPHY .. I mean OUTLAND AWARD." Smith did this twice within 30 seconds .. Spent this past summer as assistant sergeant-at-arms in Alabama Senate .. Pre-season All-SEC and All-America .. Married this summer.



1988 Outland and Lombardi Trophy



Tracy Rocker

DT • 6-3 • 278 • 4L • Atlanta, Ga.







ROCKER'S 1988 Game-by-Game Statistics

Solo	Asst.	Total	Sack-Yds.	TL-Yds.	FF	FR	PBU	CI	INT
KENTUCKY 0	2	2	0-0	0-0	1	0	1	0	0
KANSAS 0	0	0	0-0	0-0	0	0	0	0	0
TENNESSEE 5	9	14	2-10	1-7	1	0	0	0	0
NORTH CAROLINA 3	3	6	0-0	1-1	0	0	1	0	0
at LSU 4	6	10	0-0	1-4	0	0	1	0	0
AKRON 7	4	11	0-0	2-7	0	0	0	0	0
MISSISSIPPI STATE 7	3	10	0-0	2-7	0	0	0	0	0
at Florida10	6	16	0-0	3-7	1	0	0	0	0
SOUTHERN MISSISSIPPI 7	1	8	2-7	1-2	1	0	0	0	0
GEORGIA 7	4	11	0-0	1-1	0	0	1	0	0
Alabama (B'ham) 7	5	12	1-8	1-2	0	0	0	0	0
1988 TOTALS 57	43	100	5-25	13-38	4	0	4	0	0

ROCKER'S Career Highlights

- First SEC Player to win both the Outland and Lombardi
- Two-time All-America (1987-88)
- Three-time All-SEC (1986-87-88)
- Made 48 career tackles behind the line of scrimmage
- Helped Auburn win a pair of SEC titles (1987-88)
- Led SEC down linemen in tackles as a freshman

ROCKER'S Career Defensive Statistics

Year	Solo	Asst.	Total	Sack-Yds.	TL-Yds.	FF	FR	PBU	INT
1985	52	41	93	6-43	5-9	0	0	1	0
1986	46	40	86	7-58	4-8	1	0	4	0
1987	44	31	75	3-20	5-10	3	1	2	0
1988	57	43	100	5-25	13-38	3	0	4	0
Totals	199	155	354	21-146	27-65	7	1	11	0





2004 Jim Thorpe Award


Carlos Rogers

CB • 6-1 • 194 • 4L • Augusta, Ga.









ROGERS' 2004 Game-by-Game Statistics


			-						
Solo	Asst.	Total	Sack-Yds.	TL-Yds.	FF	FR	PBU	INT	
LOUISIANA-MONROE 3	1	4	0.0-0	1-1	0	0	0	0	
at Mississippi State	0	1	0.0-0	0-0	0	0	0	0	
LSU	0	5	0.0-0	0-0	0	0	1	0	
THE CITADEL 0	0	0	0.0-0	0-0	0	0	0	0	
at Tennessee3	1	4	0.0-0	0-0	0	0	1	0	
LOUISIANA TECH1	2	3	0.0-0	0-0	0	0	0	1	
ARKANSAS5	0	5	0.0-0	1-4	0	0	1	0	
KENTUCKY3	1	4	0.0-0	1-3	0	0	0	0	
at Ole Miss	0	5	0.0-0	0-0	0	0	2	0	
GEORGIA5	3	8	0.5-3	2-6	0	0	2	1	
at Alabama0	1	1	0.0-0	0-0	0	0	1	0	
vs. Tennessee	0	1	0.0-0	0-0	0	0	2	0	
vs. Virginia Tech 5	1	6	0.0-0	0-0	0	0	0	0	
2004 TOTALS37	10	47	0.5-3	5-14	0	0	10	2	

ROGERS' Career Highlights

- Consensus All-American in 2004
- Named to the 2004 Coaches' All-SEC First-Team and Associated Press All-SEC First-Team
- Named to the 2001 Freshman All-SEC Team
- • Named to the 2001 The Sporting News Freshman All-America Second-Team

ROGERS' Career Defensive Statistics

Year	Solo	Asst.	Total	Sack-Yds.	TL-Yds.	FF	FR	PBU	INT
2001	46	12	58	0.0-0	0-0	0	1	12	0
2002	34	14	48	0.0-0	2-2	0	0	9	4
2003	17	12	29	0.0-0	1-1	0	1	9	1
2004	37	10	47	0.5-3	5-14	0	0	10	2
Totals	134	48	182	0.5-3	8-17	0	2	40	7







JIMMY HITCHCOCK

The "Phantom of Union Springs," Jimmy Hitchcock became Auburn's first All-American in 1932. He was an offensive triple threat as a passer, runner and punter who led Auburn to the 1932 Southern Conference Championship. Against Tulane in 1932 Hitchcock returned an interception 60 yards for an Auburn touchdown and later returned an errant punt snap 63 yards for a second score. Duke head coach Wallace Wade said, "Hitchcock is the finest all-around back ever to play against any of my teams." Hitchcock also received All-America honors in baseball and played briefly in the Major Leagues after leaving Auburn.




WALTER GILBERT

Auburn's only three-time All-American, Walter Gilbert played center on the 1934, 1935 and 1936 teams. Known as one of the first "roving centers," he also excelled at linebacker. Then Auburn assistant Ralph Jordan described Gilbert "as possibly the greatest linebacker-center in the history of Southern football." Gilbert became a member of the National Football Foundation Hall of Fame in 1956. Since 1981, Auburn University has issued the Walter Gilbert Award to Auburn athletes who have distinguished themselves through achievements after graduating from Auburn.



MONK GAFFORD

With 1,414 career rushing yards, Gafford averaged 6.4 yards per carry and was named SEC Player of the Year by the Birmingham Quarterback Club in 1942. Coach Bernie Moore of LSU called Gafford "the best back the SEC had seen in the last 10 years." A great punter and fine defensive player, he will be best remembered for his performance in the 1942 Georgia game. Gafford had 119 yards on 21 carries and returned three punts for a total of 92 yards leading the Tigers to defeat the No. 1 Bulldogs, 27-13.




TEX WARRINGTON

As Auburn's second center to win All-American honors, Tex Warrington was known for his love of contact and ability to size up situations on the field. He was a determined and dedicated blocker as well as a talented linebacker. Warrington was named All-American by the NCAA Guide in 1944.



TRAVIS TIDWELL

As a freshman in 1946, Travis Tidwell led the nation in total offense with 1,715 yards. His 3,280 career offensive yards set and held the Auburn record for two decades. Tidwell was a leader on offense and defense. Chosen as a Williamson All-American, he was virtually single-handedly responsible for Auburn's 14-13 victory over Alabama in 1949. After his successful tenure at Auburn where he also lettered in baseball, Tidwell went on to play for the New York Giants in 1950 and 1951.




JIM PYBURN

During his sophomore year Jim Pyburn caught 25 passes for 379 yards and three touchdowns. One year later he had 28 receptions for 460 yards and two touchdowns. He once held the Auburn record for yards by a receiver in a season. Coach Ralph Jordan said, "We have a passing attack ... just throw the ball in Pyburn's direction." Pyburn was named All-American after his junior year and passed up his senior season to play professional baseball. After playing with the Baltimore Orioles, Pyburn returned to SEC football as an assistant coach at the University of Georgia.



JOE CHILDRESS

Joe Childress was a threat as both a fullback and a placekicker for the 1953-1955 squads. He led the team in rushing as a junior with 836 yards on 148 carries. His top game in his Auburn career came against fifth-ranked Miami in 1954 when he gained 164 yards on 29 carries as Auburn won 14-13. Childress was selected MVP in the 1954 and 1955 Gator Bowls and was also selected All-SEC in those years. Childress was named All-American by the Football Writers of America in 1955. After leaving Auburn, Childress played in the NFL for 10 years with the Chicago and St. Louis Cardinals



FRANK D'AGOSTINO

A quick, powerful tackle and explosive blocker, Frank D'Agostino made four All-America teams as a tackle including the Associated Press team in 1953. He was known for his ability to block at the point of attack and was a talented downfield blocker. Regarded as one of the quickest tackles to ever play in the SEC, D'Agostino was a first-team All-SEC selection in 1953 and 1955. Following his tenure at Auburn, he returned home to Philadelphia and played briefly with the Philadelphia Eagles.




FOB JAMES

After gaining 879 yards on 123 carries in 1955 including 178 against Chattanooga, Fob James held the record as Auburn's all-time leading rusher with 1,913 yards. His record stood for 21 years. James was named All-American by Movietone News and International News Service in 1955. He was also selected SEC Back of the Year by the Atlanta Touchdown Club the same year. James later served as Alabama's governor from 1979-1983 and again from 1995-1999.




JIMMY PHILLIPS

Jimmy Phillips is one of Auburn's most celebrated All-Americans, making 11 All-America teams in 1957. He averaged 23.8 yards per reception and caught four touchdown passes that year. Phillips led the SEC in receiving in 1956 with 23 receptions for 383 yards and four touchdowns. In 1955, he was named the SEC's Sophomore of the Year and was named national Lineman of the Week for his performance in Auburn's 14-12 victory over Georgia Tech, Auburn's first win over the Yellow Jackets in 15 years. Phillips was later an all-pro receiver for the Los Angeles Rams and Minnesota Vikings and led the NFL in receiving in 1961.



ZEKE SMITH

In 1958, Zeke Smith won the Outland Trophy given to the nation's top lineman and was selected as an All-America guard. He was the ringleader of a Tiger defense that held Tennessee to minus-33 yards offense and no first downs. Smith was named All-SEC later that year. Bobby Dodd, then Georgia head coach, called Smith and Kentucky lineman Lou Michaels "the greatest lineman in the SEC in the past 10 years." After leaving Auburn, Smith played professional football for the Baltimore Colts and New York Giants. Since 1977, Auburn has presented the Zeke Smith Award to the team's defensive Player of the Year.



JACKIE BURKETT

Though he played college baseball and basketball, Jackie Burkett will be remembered as one of Auburn's greatest centers. Burkett and Zeke Smith combined to give Auburn some of its greatest line play in history. He was named top center and linebacker by SEC coaches in 1958. Selected All-American in 1958 and 1959, Burkett captained the 1959 team and called defensive signals during his three-year varsity career.



KEN RICE

Ken Rice was a two-time All-American lineman, making two All-America squads in 1959, then becoming a consensus All-American in 1960. He was voted the SEC's best offensive lineman as a junior and senior, and was named the league's top defensive lineman as a senior. He was also named to the SEC's All-Sophomore team as a tackle despite playing behind All-SEC selection Cleve Wester in 1958. Rice, a first-round draft pick by both the AFL and NFL, was an All-Pro in his rookie year with the Buffalo Bills.




ED DYAS

Ed Dyas swept All-America honors in football and scholastics in 1960. He set an NCAA record for most field goals in a season with 13. Auburn won four SEC games in 1960 with Dyas field goals. He was also a standout player at linebacker and fullback and concluded his career as Auburn's sixth all-time leading rusher with 1,298 yards. He finished fourth in the Heisman Trophy balloting in 1960 and was selected captain of the 1960 Scholastic All-America team.



JIMMY SIDLE

Jimmy Sidle became the first quarter-back to lead the nation in rushing with 1,006 yards in 1963. He also led the SEC in offense with 1,712 yards and completed 53-of-136 passes for 706 yards and five touchdowns. After leading Auburn to a 9-1 season and an Orange Bowl bid, he was selected All-American in 1963. Due to a shoulder injury in the 1964 season opener against Houston, he was forced to move to tailback and saw limited playing time that year.



TUCKER FREDERICKSON

Tucker Frederickson was described by Coach Ralph Jordan as "the most complete football player I have seen in the 38 years I have been connected with the game." He was a consensus All-American and was Player of the Year in the South in 1964. An outstanding full-back and defensive back, Frederickson ended his Auburn career with 100-yard games against Georgia and Alabama. He was also a two-time winner of the Jacobs Blocking Trophy. Frederickson finished sixth in the Heisman balloting in 1964 and was the first player picked in the NFL draft by the New York Giants.





JACK THORNTON

As the leader of Auburn's 1964 defense which was ranked first in the nation, Jack Thornton was a first-team All-SEC defensive tackle. He started at offensive and defensive tackle on the 1963 Orange Bowl team. In 1965, he repeated as All-SEC and was selected All-American by Newspaper Enterprises Association. Thornton also led Auburn in interceptions that year, one of which led to the tying touchdown against Tennessee in a 13-13 deadlock.




BILL CODY

After playing as a running back and quarterback, Bill Cody made his mark as a linebacker. In 1963, he was a unanimous selection for the All-SEC sophomore team. He was a first-team All-SEC linebacker and made the All-SEC academic team in 1964 and 1965. He played on two bowl teams for Auburn including the Orange Bowl in 1963 and the Liberty Bowl in 1965.




FREDDIE HYATI

Auburn's leading wide receiver for three consecutive seasons, Freddie Hyatt shattered all Auburn receiving records in 1967. That year he caught 34 passes for 553 yards and six touchdowns. In Hyatt's junior year he caught four touchdown passes of over 30 yards, with three accounting for winning touchdowns. He was selected All-American by The Football News in 1967. Following his senior year, he played in the Blue-Gray, Senior Bowl, Coaches' All-America and College All-Star games becoming the first player in Southern football history to have that distinction.




DAVID CAMPBELL

A two-time All-SEC defensive tackle, David Campbell was selected a first-team NEA All-American in 1968. Also in that year, Campbell was twice an Associated Press Southeastern Lineman of the Week, Sports Illustrated Lineman of the Week and was named Most Valuable Lineman in Auburn's 34-10 Sun Bowl victory over Arizona. He will be forever remembered for his spectacular play against Miami that year, leading Auburn to a 31-6 win over the fifthranked Hurricanes.



BUDDY McCLINTON

Buddy McClinton is Auburn's all-time career interception leader with 18. In 1969, McClinton intercepted nine passes, an Auburn record, and was named to seven All-America teams as a safety. He started every game in his career. McClinton intercepted four passes, returning one for a touchdown and was selected the Most Valuable Player in Auburn's 1968 Sun Bowl win over Arizona



LARRY WILLINGHAM

Another consensus All-America defensive back, Larry Willingham made eight All-America teams in 1970. He intercepted 11 passes in his Auburn career, including seven in 1969. He picked off four passes in 1970 and returned one 52 yards for a touchdown in Auburn's 36-23 upset of Tennessee. His first college punt return was 70 yards. Willingham played professionally for the St. Louis Cardinals of the NFL and Birmingham of the WFL.



PAT SULLIVAN

Auburn's first Heisman Trophy winner in 1971, Pat Sullivan changed the face of Auburn football and broke many SEC and NCAA records along the way. He was a two-time All-American in 1970 and 1971. In 1970, he was the NCAA total offense leader with 2856 yards and set an NCAA record for most yards per play with 8.57. Sullivan also tied an NCAA record for most touchdowns responsible with 71. In his career, Sullivan threw 817 passes and completed 454 for 6,284 yards and 53 touchdowns. Former Alabama head coach Paul "Bear" Bryant said of Sullivan, "He does more things to beat you than any quarterback I've ever seen."



TERRY BEASLEY

Georgia coach Vince Dooley described Terry Beasley as "a boy wonder" after his performance that riddled the Georgia secondary for 130 yards and two touchdowns in 1971. For his career, Beasley, an All-American in 1970 and 1971, caught 141 passes for 2,507 yards and 29 touchdowns. He led the SEC in scoring with 72 points in 1970. He also led the SEC in receiving that year with 52 receptions for 1,051 yards. As a senior, he caught 55 passes and scored 12 touchdowns. Beasley was named the College Pass Receiver of the Year by the Columbus, Ohio Touchdown Club following his senior season.






MIKE FULLER

An All-American defensive back in 1974, Mike Fuller was one of Auburn's all-time leading punt returners. He returned 30 punts for 502 yards and three touchdowns in 1974, which ranked him fourth in the nation. Also in 1974, Fuller returned two punts for touchdowns in a 52-6 rout of Chattanooga and returned a punt 52 yards for a touchdown in Auburn's 24-20 win over Mississippi State. During his junior year, 1973, fuller was second in the nation in punt returns averaging 19.1 yards. After leaving Auburn, he played with San Diego and Cincinnati of the NFL and Birmingham of the WFL.



KEN BERNICH

Ken Bernich was a consensus All-America linebacker in 1974. He was a member of the Associated Press, Walter Camp and Kodak-Coaches All-America teams. In 1974, he was Auburn's second leading tackler with 94. Bernich led Auburn in tackles as a sophomore and junior and was captain of the 1975 Senior Bowl team.



NEIL O'DONOGHUE

Neil O'Donoghue's 57-yard field goal against Tennessee in 1976 still remains tied the record for the longest field goal in Auburn history. In 1975, the soccer player from St. Bernard College transferred to Auburn and played in only the third college football game he had ever seen. In his first collegiate season, O'Donoghue connected on nine-of-10 field goal attempts from inside the 43. He was an excellent long-range kicker and made a 54-yarder against Mississippi State and another for 53 yards against Virginia Tech in 1975. In 1976, he made three attempts of over 50 yards and was named All-American by the Football News.



KEITH UECKER

A four-year offensive line starter, Keith Uecker started his first three years at offensive tackle then moved to guard his senior year. He won Auburn's Ken Rice Award twice, given to Auburn's Outstanding Offensive Lineman. As cocaptain of Pat Dye's first Auburn team, Uecker made the Mizlou All-American team in 1981. He also played in the Blue-Gray and Senior Bowl all-star games. After his tenure at Auburn, Uecker played for the Denver Broncos.



BOB HARRIS

Along with Tucker Frederickson, Bob Harris is recognized as the best defensive back in Auburn history. Like Frederickson, Harris' forte was run support. In 1981, he made 118 tackles, third best on the squad. In 1982, he was again Auburn's third leading tackler with 94. His top game came against Alabama in 1982 when he intercepted two passes. Harris' first interception set up a touchdown and the other preserved Auburn's first win over Alabama in 10 years.



DONNIE HUMPHREY

Donnie Humphrey was the first fiveyear letterman in Auburn history. He was an All-SEC performer in 1981 and was Auburn's second leading tackler that year with 121. Touted for All-America honors in 1982, he was injured in Auburn's second game versus Southern Mississippi and was allowed to return for a fifth year. In 1983, Humphrey was a big-play maker on Auburn's SEC and Sugar Bowl championship squad. He was All-SEC and was selected a WTBS All-American in 1983.



GREGG CARR

As Auburn's leading tackler for three seasons, Gregg Carr was the SEC's most honored athlete in 1984. As a senior, he was a consensus All-American, National Football Foundation Scholar-Athlete and one of the NCAA's Top Five Student-Athletes. Carr was nominated for the Lombardi Award in 1984. A three-time All-SEC selection and a four-time Academic All-SEC team member, he was Auburn's leading tackler as a sophomore and junior and the second leading tackler as a senior. After his Auburn career, Carr played briefly with the Pittsburgh Steelers.



BO JACKSON

Bo Jackson is recognized as one of the greatest players to ever play college football. The winner of the 51st-annual Heisman Trophy as the outstanding college football player in America in 1985, Jackson holds virtually every rushing record in the Auburn book. The two-time All-American and three-time All-SEC selection is the Tigers' all-time leading rusher and scorer and the only Auburn back to ever rush in excess of 4,000 yards in a career. He was only the third back in SEC history to do so. Jackson lettered in football, baseball and track at Auburn. He signed a professional baseball contract with the Kansas City Royals.





LEWIS COLBERT

Regarded as one of the best punters in Auburn history, Lewis Colbert was a first-team All-America selection by Kodak. He finished his career as Auburn's record holder for career punts and career yardage. In 1985, his senior season, he led the SEC in punting with a 45.8 yard average. Colbert was known for his long punts including a 77-yarder against Southwest Louisiana in 1985. He also punted the ball inside the opponent's five-yard line on six occasions during his senior season. Colbert walked on at Auburn and overcame a club foot in becoming an All-American.




BEN TAMBURELLO

A finalist for both the Outland Trophy and Lombardi Award in 1986, Ben Tamburello was a unanimous All-America selection as a senior and made The Football News All-America squad as a junior in 1985. He anchored an offensive line that led the league in rushing with a 312.5 yards per game average. An All-SEC and Academic All-SEC selection as well, Tamburello blocked for Heisman Trophy winner Bo Jackson and All-America tailback Brent Fullwood during his Auburn career. He established himself as one of the outstanding offensive linemen in the country and, perhaps, in Auburn history.



BRENT FULLWOOD

A unanimous All-America and All-SEC selection in 1986, Brent Fullwood rushed for 1391 yards on 167 carries and scored ten touchdowns as a senior. His senior-season total was first in the SEC and the second-best single season total in Auburn history. His 8.3 yards per carry average led the nation in 1986 and placed him sixth on the Heisman Trophy ballot. Also during his senior year, Fullwood received the Wally Butts Memorial Award given to the best offensive back in the Southeast. He ended his career with 2,789 yards, fourth on the Auburn all-time rushing list. He went on to a short NFL career with the Green Bay Packers and the Cleveland Browns



AUNDRAY BRUCE

He was the first pick in the 1988 NFL draft, going to the Atlanta Falcons. He was a three-year starter at Auburn making the Walter Camp, Scripps-Howard and Kodak Coaches All-America teams as a senior and All-SEC in 1986 and 1987. Bruce gave what might be Auburn's best defensive performance ever against Georgia Tech in 1987, intercepting three passes, returning one 45 yards for a touchdown, causing a fumble that was recovered in the end zone for another Auburn touchdown, recording three quarterback sacks, recovering one fumble and accounting for an additional nine tackles.




KURT CRAIN

Described by Coach Pat Dye as having "linebacker personality," Kurt Crain led Auburn in tackles in 1986 and 1987, making the Associated Press All-America team in 1987. Known for his kamikaze style, he led the team in interceptions in 1987 with five. Crain, a transfer from Memphis State, had 324 tackles during his Auburn career, four sacks, seven interceptions and three fumble recoveries. He was a two-time All-SEC selection in 1986 and 1987 and was the team's on-field leader those years as well.



STACY SEARELS

Stacy Searels was one of the most versatile offensive linemen in Auburn history. When the Tigers were setting records with Heisman Trophy winner Bo Jackson and All-American Brent Fullwood, Searels was one of Auburn's best run blockers. When Auburn went to a more pass oriented offense in 1987, Searels was one of Auburn's best pass blockers as well. A three-year starter at tackle, he was All-SEC in 1986 and 1987 and an AP and Football News All-American in 1987. Searels was a fourth round pick in the NFL draft, going to San Diego.




TRACY ROCKER

As a premier player for the nation's topranked defense, Tracy Rocker made history in 1988 when he became the first player from the SEC to win both the Outland Trophy and Lombardi Award. Rocker was a three-time All-SEC player at defensive tackle and a two-time All-American. He had 100 tackles in his Lombardi-Outland season and recorded 354 tackles in his four-year career, 48 of which were behind the line of scrimmage. Rocker led the SEC in tackles by a down lineman as a freshman in 1985. He made All-SEC as a sophomore and junior and made the Football Writers, Walter Camp, Scripps-Howard and Football News All-America teams as a junior.



WALTER REEVES

Walter Reeves made *The Sporting News* All-America team in 1988, capping a four-year career that ranks as one of the greatest tight end careers in Auburn history. Reeves consistently graded in the 90s as a blocker and was also a clutch pass receiver. His ability to carry wouldbe tacklers with him resulted in many crucial first downs for Auburn. Reeves was a second-round NFL draft pick by the Phoenix Cardinals.



BENJI ROLAND

Benji Roland anchored the Auburn defensive line for four years, 1985-88. His ability to control the middle of the line from his noseguard position was a big factor in Auburn's 1988 SEC Championship run when the Tigers led the nation in total defense, rushing defense and scoring defense. Roland played briefly with the Tampa Bay Buccaneers after leaving Auburn.




D KING

Ed King became the third player in Auburn history to be named an All-American as a sophomore when he was named to the Scripps Howard, Walter Camp and Football News All-America teams in 1989. He was a consensus All-America selection in 1988 and passed up his senior season to enter the 1991 NFL draft. He was a second round draft pick by the Cleveland Browns.



CRAIG OGLETREE

As the cornerstone of the Auburn defense, Craig Ogletree led the 1989 SEC champions in sacks with 11 for minus-62 yards. His 113 tackles included 14 behind the line of scrimmage. His big play ability contributed to Auburn's three straight SEC championships from 1987 through 1989. Ogletree was named to *The Sporting News* All-America team in 1989. Ogletree had a brief stint with the Cincinnati Bengals after leaving Auburn.




DAVID ROCKER

A Lombardi finalist in 1990, David Rocker joined his brother Tracy in becoming Auburn's All-Americans from the same family. Rocker made the Walter Camp and Kodak Coaches All-America teams in 1990. He was a consensus All-SEC player in 1989 and 1990 and went on to a three-year NFL career with the Los Angeles Rams.




WAYNE GANDY

Wayne Gandy anchored the Tigers' 1993 offensive line that paved the way to the program's first 11-0 season. He played 708 of the 800 snaps during the undefeated season. The finalist for the Outland Trophy was selected to the Scripps Howard, Football Writers and Associated Press All-America teams. Gandy started 31 consecutive games and was a consensus All-SEC offensive tackle. Equally effective in pass protection and run blocking, Gandy did not allow a sack during the 1993 campaign, grading 80 percent for the season. Gandy was a first-round NFL draft pick by the Los Angeles Rams.



TERRY DANIEL

Terry Daniel earned consensus All-America and All-SEC honors as a junior following the best season ever by an Auburn punter. He finished the 1993 season with a 46.9 yards per punt average, ranking him second in the nation. Daniel booted 16 punts of more than 50 yards, three of more than 60 yards as well as a career-long punt of 71 yards. Daniel was more than just a distance punter. He landed 11 punts inside opponents' 20-yard line, including a 49-yard effort against Alabama that was downed at the 6-yard line and led to an Auburn safety.



BRIAN ROBINSON

With eight interceptions his junior year, Brian Robinson led the SEC and placed second in the nation. He is Auburn's career record holder with three interception returns for touchdowns. Robinson was a consensus first-team All-American and ended his career with 13 interceptions. He will always be remembered for his performance in the 1994 Florida game where he intercepted three passes, one of which set up the game-winning drive in Auburn's 36-33 win over the first-ranked Gators.



FRANK SANDERS


After leading the SEC in receiving yards per game and breaking Auburn's single-season record for receptions, Frank Sanders was named first-team All-America by Associated Press, the Football Writers of America and Scripps Howard. He caught 58 passes for 910 yards and seven touchdowns during his senior year. A consensus All-SEC selection, Sanders finished his Auburn career second in total receptions with 121, receiving yardage with 1,998 and receiving touchdowns with 15. He was a second-round draft pick by the Arizona Cardinals.





CHRIS SHELLING

Chris Shelling was a first-team All-America selection by Football Writers and Scripps Howard in 1994. He started at both corner and safety during his fouryear career. Shelling was one of three finalists for the Thorpe Award given to the top defensive back in the nation. His senior year, he led Auburn defensive backs with 96 tackles and was second on the team with 61 solo stops. He recorded two sacks that year and made three interceptions and gained 65 yards in interception returns. His performance in the 1994 LSU game with 18 tackles and a fumble recovery for a touchdown earned him SEC Player of the Week honors.



VICTOR RILEY

Prior to his senior season, Victor Riley was rated by *The Sporting News* as one of the top six offensive tackles in the nation and was a pre-season All-SEC selection. His senior year, he was chosen as a first-team Coaches' All-American and was a consensus All-SEC pick. Riley started 34 games at either tackle or guard, including eight as a true freshman. He led the team with 13 pancake blocks.




TAKEO SPIKES

In 1997, Takeo Spikes led the Tigers with 136 tackles. He recorded 79 tackles in his last six games and was a Butkus semi-finalist two-straight years. Rated by The Sporting News as one of the top four inside linebackers in the nation, Spikes tied his career-high with 18 tackles against Florida, 14 solo. Also in his junior season, Spikes had two interceptions and returned one for a touchdown. In 1996, Spikes received the Zeke Smith Award as Auburn's Defensive Player of the Year and the Mike Kolen Award as Auburn's leading tackler. Spikes passed up his senior season to enter the 1998 NFL draft, after being named as a first-team All-American by The Sporting News.




DAMON DUVAL

In 2001, Damon Duval was named to the Walter Camp and American Football Coaches' Association All-America teams as a kicker after connecting on 16-of-26 field goals during his junior season. Duval kicked three game-winning field goals for the Tigers in 2001, including a 44-yarder with 10 seconds left in driving rain to help Auburn upset top-ranked Florida, 23-20, on Oct. 13. A finalist for the Lou Groza Award, Duval was also named to the Coaches' All-SEC team at both kicker and punter, becoming the first player to ever be named to the team at two different positions.



KARLOS DANSBY

Karlos Dansby was named an All-American by the American Football Coaches Association after leading the Auburn defense to a number five national ranking in total defense in 2003. As a senior, Dansby collected a team-leading 84 tackles including 14 tackles for loss. He also forced four fumbles and broke up six passes. A semifinalist for the Butkus Award, Dansby was a two-time All-SEC selection. He also named the Atlanta Touchdown Club Defensive Back of the Year. In 2001, he was invited to the ESPY Awards for an acrobatic interception and ensuing pass he made in the Chick-fil-A Peach Bowl.



CARLOS ROGERS

The 2004 Auburn perfect season was led by cornerback Carlos Rogers, who helped the Tigers lead the country in scoring defense. A consensus All-American, Rogers won the Jim Thorpe Award, presented annually to the nation's best defensive back. A finalist for the Broko Nagurski Award, Rogers tallied 47 stops with two interceptions. A native of Augusta, Ga., Rogers was named All-American by the Associated Press, Football Writers Association of America and Walter Camp. Rogers was the highest Auburn defensive back ever drafted when the Washington Redskins selected him ninth overall in the 2005 NFL Draft.



JUNIOR ROSEGREEN

Junior Rosegreen was a Sportsline.com and SI.com All-American in 2004. Rosegreen was a All-SEC First-Team member after recording 57 tackles with a team-leading six interceptions. Against Tennessee in 2004, Rosegreen tied a Southeastern Conference record and set a school mark with four interceptions against the Volunteers. A four-year starter at Auburn, Rosegreen notched 196 stops with nine interceptions in 51 starts. His 51 career games tied a school mark for most games in a career.



CARNELL WILLIAMS

In 2004, Carnell "Cadillac" Williams was named to the American Football Coaches Association All-America team after rushing for 1,165 vards and 12 TDs. As a senior, Williams was an All-SEC first-team member and was the SEC Special Teams Player of the Year while leading Auburn to a 13-0 record. A two-time first-team All-SEC pick, Williams finished as the school's all-time leader in rushing attempts (741), rushing touchdowns (45) and scoring (276) and ended second all-time in career rushing yards (3,831) and all-purpose yards (5,084). A 2001 freshman All-American, Williams was selected fifth overall by the Tampa Bay Buccaneers in the 2005 NFL Draft.





MARCUS McNEILL

Offensive tackle Marcus McNeill was was a two-time All-American for the Tigers and the first AU player since Ed King (1989-90) to be All-American in back-to-back years. He was named a Sportsline.com All-American in 2004, becoming Auburn's first offensive lineman to earn All-America honors since 1997, and was a consensus All-American as a senior in 2005 McNeill was a coaches and Associated Press All-SEC First-Team member as both a junior and senior, and received the Jacobs Trophy as the SEC's top blocker following his senior campaign, when he was also one of three finalists for the Outland Trophy.



BEN GRUBBS

A model of consistency on the Auburn offensive line, Ben Grubbs started 38 consecutive games over three seasons at the guard spot and helped pave the way for 26 100-yard rushing performances in that span. He was named a first-team All-American in 2006 by ESPN.com, Rivals.com and Pro Football Weekly in addition to garnering second-team honors from the Associated Press. He was twice named SEC Lineman of the Week during the 2006 campaign and was the first guard selected in the 2007 NFL Draft, going to the Baltimore Ravens with the 29th pick in the first round.

ALL-AMERICANS

Zeke Smith, G

Jimmy Sidle, QB

Jack Thornton, T

Freddie Hyatt, E

Dave Campbell, T

Terry Beasley, FL

Pat Sullivan, QB

Terry Beasley, WR

Pat Sullivan, QB

Ken Bernich, LB

Keith Uecker, OT

Bob Harris, DB

Bo Jackson, RB

Gregg Carr, LB

Lewis Colbert, P

Bo Iackson, RB

Ben Tamburello, C

Brent Fullwood, RB

Aundray Bruce, OLB

Ben Tamburello, C

Kurt Crain, LB

Tracy Rocker, DT

Stacy Searels, OT

Walter Reeves, TE

Tracy Rocker, DT

Benji Roland, NG

Craig Ogletree, LB

David Rocker, DL

Wayne Gandy, OT

Chris Shelling, DB

Brian Robinson, DB

Frank Sanders, WR

Victor Riley, OL

Takeo Spikes, LB

Damon Duval, K

Karlos Dansby, LB

Carlos Rogers, DB

Marcus McNeill, OT

Junior Rosegreen, DB

Carnell Williams, RB

Marcus McNeill, OT

Ben Grubbs, OG

Terry Daniel, P

Ed King, OG

Ed King, OG

Mike Fuller, S

Buddy McClinton, S

Larry Willingham, DB

Neil O'Donoghue, PK

Donnie Humphrey, DL

Tucker Frederickson, FB

Ed Dyas, FB

Ken Rice, T

Bill Cody, LB

1932:

1960:

1963:

1964:

1965:

1967:

1968:

1969:

1970:

1974:

1976:

1981:

1982:

1983:

1984:

1985:

1986:

1987:

1988:

1989:

1990:

1993:

1994:

1997:

2001:

2003:

2004:

2005.

2006:

1937: Walter Gilbert, C Terry Beasley, WR 1942: Monk Gafford, HB Mike Donahue, Coach Tex Warrington, C 1944: Pat Dye, Coach 1949: Travis Tidwell, QB Tucker Frederickson, HB 1954: Jim Pyburn, E Walter Gilbert, C Frank D'Agostino, T 1955: John W. Heisman, Coach Joe Childress, FB Jimmy Hitchcock, HB Fob James, HB Bo Jackson, RB Jimmy Phillips, E 1957: 1958: Jackie Burkett, C Tracy Rocker, DT Zeke Smith, G Pat Sullivan, QB 1959: Ken Rice, T

HEISMAN TROPHY

1971: 1985:

1958: Zeke Smith, G 1988: Tracy Rocker, DT

LOMBARDI AWARD

1988: Tracy Rocker, DT

Carlos Rogers, CB

Jackie Burkett, C 1959: 1960: Ed Dyas, FB/K 1965: Bill Cody, LB Buddy McClinton, S 1969. Pat Sullivan, QB 1971: Bobby Davis, LB 1974: Chuck Fletcher, OT 1975: 1976: Chris Vacarella, FL 1980: Jim Skuthan, OG 1984: Gregg Carr, LB 1994: Matt Hawkins, PK Matt Hawkins, PK/P 1995: 2003:

NATIONAL FB FOUNDATION SCHOLAR-ATHLETE AWARDS

Ed Dyas, FB 1960: John Cochran, LB Gregg Carr, LB 1985: Dontarrious Thomas, LB

SEC COACH OF THE YEAR

1935: Jack Meagher Ralph "Shug" 1953: Jordan Ralph "Shug" 1963: Jordan 1972: Ralph "Shug" Jordan 1983: Pat Dye 1987: Pat Dye

Terry Bowden

Tommy Tuberville

Pat Dye

SEC MOST VALUABLE PLAYER

1936: Walter Gilbert, C 1949: Travis Tidwell, QB 1963: Jimmy Sidle, QB Tucker Frederickson, FB 1964: Pat Sullivan, QB 1970: 1971: Pat Sullivan, QB Joe Cribbs, RB 1979: 1985: Bo Jackson, TB 1988: Tracy Rocker, DT Rudi Johnson, TB 2000: 2004: Jason Campbell, QB (Off.) Carnell Williams, RB (Special Teams) John Vaughn, PK

1942:

SEC SCHOLAR-ATHLETE OF THE YEAR

(Special Teams)

2003: Dontarrious Thomas, LB

BIRMINGHAM QB CLUB SEC

Monk Gafford (Back)

1949: Travis Tidwell (Back) 1954: Joe Childress (Back) 1957: Jimmy Phillips (Lineman) Zeke Smith (Lineman) 1958: 1960: Ed Dyas (Back) Jimmy Sidle (Back) 1963: 1964: Tucker Frederickson (Back) 1969: Mike Kolen (Lineman) 1970: Pat Sullivan (Back) Terry Beasley (Lineman) 1971: Pat Sullivan (Back) 1974: Mike Fuller (Back) Ioe Cribbs (Back) 1978: Joe Cribbs (Back) 1979: 1984: Gregg Carr (Lineman) 1985: Bo Jackson (Back) 1986: Brent Fullwood (Back) 1988: Tracy Rocker (Lineman) 1989: Reggie Slack (Back) 1993: Stan White (Back) Jason Campbell (Back) 2004:

ATLANTA TD CLUB AWARDS

SEC Back of the Year

1954: Bobby Freeman, QB 1955: Fob James, HB 1964: Tucker Frederickson, FB 1970: Pat Sullivan, QB 1972: Terry Henley, TB Joe Cribbs, RB 1979: 1983: Bo Jackson, RB 1985: Bo Jackson, RB 1986: Brent Fullwood, RB 2000: Rudi Johnson, RB 2002: Ronnie Brown, RB

SEC Lineman of the Year

Zeke Smith, G 1958: 1984: Gregg Carr, LB 1986:

Ralph "Shug" Jordan, Coach

Pat Sullivan, QB Bo Jackson, RB

OUTLAND TROPHY

THORPE AWARD

ACADEMIC ALL-AMERICANS

1957: Jimmy "Red" Phillips, E

Dontarrious Thomas, LB

2006: Kody Bliss, P

Ben Tamburello, C

1988:

1993:

2004:

1987: Stacy Searels, OT1988: Tracy Rocker, DT1993: Wayne Gandy, OT

SEC Defensive Back of the Year

1994: Brian Robinson, FS2003: Karlos Dansby, LB2004: Carlos Rogers, DB

Special Teams Player of the Year

2006: John Vaughn, PK

JACOBS AWARD

SEC Blocker of the Year

1940: Lloyd Cheatham, G
1963: Tucker Frederickson, FB
1964: Tucker Frederickson, FB
2001: Kendall Simmons, OT
2005: Marcus McNeill, OT

ASWA AMATEUR ATHLETE OF THE YEAR

1976: Harvey Glance (Track)
1979: Joe Cribbs (Football)
1980: Rowdy Gaines (Swimming)
1982: Randy Campbell (Football)
1985: Rowdy Gaines (Swimming)
1986: Bo Jackson (Football)
2001: Gabe Gross (Baseball)
2004: Jason Campbell (Football)

ASWA PROFESSIONAL ATHLETE OF THE YEAR

William Andrews (Football) 1980: 1987: Charles Barkley (Basketball) Bo Jackson (Football/Baseball) 1989: 1991: Frank Thomas (Baseball) Frank Thomas (Baseball) 1993: Frank Thomas (Baseball) 1994: Kevin Greene (Football) 1997: 2001: Tim Hudson (Baseball)

ison Campben (Pootban)

Takeo Spikes

SEC ALL-FRESHMAN

1986: John Hudson, OL, James Joseph, RB1988: Anthony Judge, LB, Ed King, OL, Henry Love, RB, Shayne Wasden, WR

1989: Darrell Williams, RB

1990: Anthony Redmon, OL, Stan White, QB Iames Willis, LB

1991: Thomas Bailey, KR, Joe Frazier, RB

Fred Smith, DB

1992: Anthony Harris, ILB 1993: Willie Anderson, OL

1994: Ken Alvis, DB, Victor Riley, OL1995: Robert Baker, KR, Jimmy Brumbaugh,

DL, Martavius Houston, DB, Takeo Spikes, LB

Spikes, L.

1996: Jeno James, OL, Brad Ware, DB

1997: Larry Casher, DB, Rob Pate, DB

1998: James Callier, LB

1999: Ronney Daniels, WR, Damon Duval, P

2000: Roshard Gilyard, Whip, Robert Johnson, TE, DeMarco McNeil, DT, Dontarrious Thomas, LB

2001: Ronnie Brown, RB, Carlos Rogers, CB,

Carnell Williams, RB

2002: Marcus McNeill, OT, Cooper Wallace, TE
2003: Will Herring, S, Courtney Taylor, WR
2004: Quentin Groves, DE, Stanley McClover, DE
2006: Sen'Derrick Marks, DT, Jerraud Powers, DB

Aairon Savage, DB

SEC FRESHMAN OF THE YEAR

1990: James Willis (Defensive)1995: Martavius Houston (Co-Defensive)

1999: Ronney Daniels

SEC PLAYER OF THE WEEK OFFENSE

1985: Bo Jackson (9/6)

Bo Jackson (10/4)

Bo Jackson (10/18)

Bo Jackson (11/16)

1986: Brent Fullwood (9/27)

Brent Fullwood (10/11)

Brent Fullwood (10/25)

Brent Fullwood (11/29)

1987: Jeff Burger (10/10)

Jeff Burger (11/14)

Stacy Danley (11/28) 1988: Reggie Slack (11/12) 1989: Alexander Wright (9/9) Alexander Wright 12/2) 1990: James Joseph (9/15) Stan White (9/29) 1993: James Bostic (9/4) Stan White (9/18) Stan White (10/16) James Bostic (11/13) 1994: Patrick Nix (10/8) Patrick Nix (10/15) Stephen Davis (10/29) 1997: Dameyune Craig (9/22) 1999: Ben Leard (11/15) 2000: Rudi Johnson (9/2) Carnell Williams (11/10) 2001: Carnell Williams (9/16) 2002: Carnell Williams (9/30) Ronnie Brown (11/4) 2003: Carnell Williams (10/6) Carnell Williams (10/13) Carnell Williams (10/20) Carnell Williams (11/24) 2004: Carnell Williams (9/13) Jason Campbell (9/20) Jason Campbell (10/18) 2005: Kenny Irons (10/15) Kenny Irons (11/12) Kenny Irons (9/4) 2006:

DEFENSE

1986: Aundray Bruce (9/27) Kurt Crain (10/18) Kurt Crain (11/29)

1987: Nate Hill (9/5)

Kurt Crain (10/3) Aundray Bruce (10/17)

Kurt Crain (10/31) Kurt Crain (11/28)

1988: Tracy Rocker (9/24) Quentin Riggins (10/29) Brian Smith (11/12)

Ron Stallworth (11/26)

1989: Lamar Rogers (9/16) Quentin Riggins (11/4)


John Wiley (11/18) 1990: Walter Tate (10/6)

1991: Darrell Crawford (9/14)

1992: Tim Cromartie (9/26)



Kendall Simmons



Patrick Nix

2553					
1993:	Chris Shelling (10/9)	1922:	John Shirey, HB		David King, CB, Bo Jackson, HB
	Brian Robinson (10/30)	1923:	J.D. Lawrence, C		David Jordan, OG, Doug Smith, DT
	Jason Miska (11/20)	1932:	David Arial, E, Jimmy Hitchcock, HB	1984:	Gregg Carr, LB, David King, CB
1994:	Mike Pelton (9/5)		•		Jeff Lott, OG, Gerald Robinson, DE
	Chris Shelling (9/19)				Ben Thomas, DT
1995:	Marcellus Mostella (9/2)		<u>ALL-SEC</u>	1985:	Lewis Colbert, P ,Harold Hallman, NG,
	Marcellus Mostella (10/7)		(AP, UPI and Coaches Polls)		Bo Jackson, TB, Tom Powell, FS
1996:	Jimmy Brumbaugh (10/12)		(First-Team Only)		Ben Tamburello, C, Steve Wallace, OT
	Takeo Spikes (11/2)	1933:	Ripper Williams, QB, Gump Ariail, E		Gerald Williams, DT
1997:	Takeo Spikes (11/17)	1934:	Bennie Fenton, E	1986:	Aundray Bruce, OLB, Kurt Crain, ILB
2000:	Rodney Crayton (10/28)	1935:	Haygood Paterson, T, Walter Gilbert, C		Brent Fullwood, TB, Tracy Rocker, DT
2001:	Dontarrious Thomas (10/13)	1936:	Walter Gilbert, C, Joel Eaves, E		Stacy Searels, OT, Ben Tamburello, C
	Rashaud Walker (10/13)	1937:	Ralph Sivell, G	1987:	Aundray Bruce, OLB, Jeff Burger, QB
2002:	Reggie Torbor (9/23)	1938:	Torrance Russell, T		Kurt Crain, ILB, Win Lyle, PK
	Karlos Dansby (10/28)	1940:	Dick McGowen, LH		Kevin Porter, CB, Walter Reeves, TE
	Travaris Robinson (11/25)	1942:	Monk Gafford, LH		Tracy Rocker, DT, Stacy Searels, OT
2004:	Junior Rosegreen (10/4)	1944:	Tex Warrington, C	1000	Brian Shulman, P, Lawyer Tillman, WR
2005	Travis Williams (11/1)	1949:	Travis Tidwell, QB	1988:	Carlo Cheattom, CB, Stacy Danley, TB
2005:	Will Herring (9/10)	1953:	Frank D'Agostino, T, Jim Pyburn, E		Rodney Garner, OG, Walter Reeves, TE,
2006.	Travis Williams (10/1)	1954:	Jim Pyburn, E, Joe Childress, FB		Quentin Riggins, LB, Tracy Rocker, DT,
2006:	Quentin Groves (10/16)	1955:	Joe Childress, FB, Frank D'Agostino, T		Benji Roland, NG, Brian Shulman, P, Reggie
	OFFENSIVE LINEMAN		Fob James, LH, Jimmy Phillips, E		Slack, QB, Greg Staples, S; Ron Stallworth,
2004.	Troy Reddick (9/13)	1957:	Jimmy Phillips, E, Jerry Wilson, E	1989:	DT, Jim Thompson, OT
2004:	Marcus McNeill (10/25)	1958:	Jerry Wilson, E, Zeke Smith, G	1909;	Ed King, OG, John Hudson, C, Craig Ogletree, OLB, Quentin Riggins, ILB
2005:	Leon Hart (11/5)	1050.	Jackie Burkett, C, Cleve Wester, T		David Rocker, DT, John Wiley, DB
2005.	Joe Cope (11/12)	1959:	Zeke Smith, G, Jackie Burkett, C	1990:	Corey Barlow, DB, Ed King, OG
2006:	Ben Grubbs (9/11)	1060.	Ken Rice, T	1770.	David Rocker, DT, Rob Selby, OT
2000.	Tim Duckworth (10/2)	1960: 1961:	Ken Rice, T, Ed Dyas, FB Dave Edwards, E		John Wiley, DB
	King Dunlap (10/23)	1963:	Jimmy Sidle, QB	1991:	Corey Barlow, DB, Eddie Blake, OG,
	Ben Grubbs (11/6)	1964:	Tucker Frederickson, FB, Bill Cody, LB	1,,,1,	Darrel Crawford, LB, Victor Hall, TE,
		1701.	Jack Thornton, T		Bob Meeks, C
	DEFENSIVE LINEMAN	1965:	Bill Cody, LB, Jack Thornton, T	1992:	James Bostic, TB, Scott Etheridge, Kicker,
2004:	Jay Ratliff (11/22)	1966:	Gusty Yearout, G, Tommy Lunceford, S		James Willis, LB
2005:	Marquies Gunn (10/29)	1967:	Gusty Yearout, LB	1993:	James Bostic, TB, Terry Daniel, P,
2006:	Quentin Groves (11/20)	1968:	Tim Christian, SE, Mike Kolen, LB		Wayne Gandy, OT, Calvin Jackson, CB,
			Buddy McClinton, S, David Campbell, DT,		Chris Shelling, CB, Anthony Redmon, OT,
	SPECIAL TEAMS		John Riley, PK, Loran Carter, QB, Tom		Shannon Roubique, C
2004:	Kody Bliss (11/1)		Banks, C	1994:	Willie Anderson, OT, Terry Daniel, P,
2006	Carnell Williams (11/15)	1969:	Tom Banks, C, Mike Kolen, LB		Stephen Davis, RB, Mike Pelton, DT, Brian
2006:	Kody Bliss (9/18)		Buddy McClinton, S, John Riley, PK		Robinson, DB, Shannon Roubique, C, Frank
	Matt Clark (9/25)	1970:	Pat Sullivan, QB, Terry Beasley, SE, Gardner	1005	Sanders, WR
	FRESHMAN		Jett, SP, Larry Willingham, DB, Bobby	1995:	Willie Anderson, OT, Stephen Davis, RB,
2005.		1051	Strickland, LB		Andy Fuller, TE, Shannon Roubique, C,
2005:	Brad Lester (9/17) Blake Field (9/24)	19/1:	Dick Schmalz, WB, Tommy Yearout, DT,		Matt Hawkins, PK Marcellus Mostella, OLB
	Brad Lester (10/1)		Bob Brown, DE, David Beverly, P, Terry	1996:	Jaret Holmes, PK, Victor Riley, OT
2006:	Aairon Savage (10/30)	1972:	Beasley, SE, Pat Sullivan, QB Dave Beck, DB, Terry Henley, TB	1770.	Takeo Spikes, LB
		17,2.	Mac Lorendo, OT, Danny Sanspree, DE	1997:	Jimmy Brumbaugh, DE, Jaret
			Benny Sivley, DT		Holmes, PK, Victor Riley, OT,
	ALL-SOUTHERN CONFERENCE	1973:	Benny Sivley, DT, Steve Taylor, C		Takeo Spikes, LB
	(1902-32)		Mike Fuller, DB, David Langner, DB	1998:	Leonardo Carson, DE
1902:	James Elmer, G	1974:	Rusty Deen, DE, Ken Bernich, LB	1999:	Larry Casher, CB
1904:	Humphrey Foy, FB		Mike Fuller, S, Lee Gross, C	2000:	Rodney Crayton, CB, Damon Duval, P
1905:	Frank Jones, T	1975:	Chuck Fletcher, OT, Rick Telhiard, DT		Rudi Johnson, TB, Ben Leard, QB
1908:	John Davis, T, Walker, Reynolds, E,		Clyde Baumgartner, SP		Kendall Simmons, OT
	L. Hardage, HB	1977:	Lynn Johnson, OG, James McKinney, DB,	2001:	Kendall Simmons, OT, Damon Duval, PK/P
1909:	T.C. Locke, G, Harry Esslinger, T		Jorge Portela, SP, Freddie Smith, LB	2002:	Ben Nowland, C, Karlos Dansby, LB;
1910:	E.L. Caton, C, Bradley Streit,FB	1978:	James McKinney, DB, Joe Cribbs, RB, Mike		Travaris Robinson, S
1911:	J.E. Davis, FB		Burrow, OT, Frank Warren, DT	2003:	Monreko Crittenden, OG, Karlos Dansby,
1912:	J.H. Thigpen, G, M.E, Meadows, T	1979:	James Brooks RB, Joe Cribbs, RB, Freddie		LB, DeMarco McNeil, NG, Dontarrious
1913:	Frank Lockwood, G, Henry Robinson, E,		Smith, LB, George Stephenson, OT, Frank	2004	Thomas, LB, Carnell Williams, RB
101:	Kirk Newell, QB, F.U. Harris, FB	1000	Warren, DT	2004:	Ronnie Brown, RB, Jason Campbell,
1914:	J.E. Pitts, C, G.E. Taylor, T,	1980:	James Brooks, RB, Frank Warren, DT		QB, TJ Jackson, NG, Stanley McClover,
101-	J.H. Thigpen, G, Richard Kearley, E	1001	George Stephenson, OT		DE, Marcus McNeill, OT, Carlos
1915:	G.E. Taylor, T, George Steed, G	1981:	Danny Skutack, LB, Keith Uecker, OT		Rogers, CB, Junior Rosegreen, S, Carnell Williams, RR, Travis Williams, LR
1916:	R.J. Ducote, E	1982:	Dowe Aughtman, NG, Bob Harris, SS	2005:	Williams, RB, Travis Williams, LB Kody Bliss, P, Kenny Irons, RB, Marcus
1917:	Pete Bonner, G, R.J. Ducote, FB		Bo Jackson, HB, David Jordan, OB	2003.	McNeill, OT
1919: 1920:	Pete Bonner, T C.C. Warren, G. Noah Caton, C	1983:	Doug Smith, DT Dowe Aughtman, NG, Pat Arrington, OT,	2006:	Tim Duckworth, OG, Kenny Irons, RB,

1983: Dowe Aughtman, NG, Pat Arrington, OT,

Gregg Carr, LB, Donnie Humphrey, DT,



2006:

Tim Duckworth, OG, Kenny Irons, RB,

Quentin Groves, DE, John Vaughn PK

1921: Noah Caton, C

1920:

C.C. Warren, G, Noah Caton, C

ACAD	EMIC	ALL-SEC
------	-------------	----------------

Year	Player	Pos.	Curriculum	Grade
1954:	Jimmy Long	End	Mechanical Engineering	B+
	Dave Middleton	HB	Pre-Medicine	A
1955:	Bob Scarbrough	G	Engineering	A
	Fob James	HB	Aero Engineering	В
1057.	Joe Childress	HB	Education	В
1957:	Jimmy Phillips Lloyd Nix	E QB	Education Pre-Dental	B+ B+
1958:	Zeke Smith	G G	Education	В
1,000	Lloyd Nix	QB	Pre-Dental	A
	Tommy Lorino	НB	Business Administration	В
1959:	Jackie Burkett	C	Forestry	В
1960:	Ed Dyas	FB	Pre-Medicine	A-
1961:	Wayne Frazier	С	Education	A
1962:	Winky Giddens	T FB	Business Administration Pre-Dental	B A-
1963:	David Rawson Billy Edge	гь НВ	Pre-Medicine	A- B+
1964:	Bill Cody	LB	Education	B+
1965:	John Cochran	MG	Space Engineering	A+
	Bill Cody	LB	Education	В
1966:	Al Griffin	DE	Pre-Law	В
	Charles Collins	DT	Education	В
	Bobby Beaird	DB	Pre-Medicine	A
1967:	Charles Collins	DT MG	Education	В
	Gusty Yearout	MG DB	Pre-Law Liberal Arts	В А-
1968:	George Davison Al Griffin	Т	Engineering	B
1700.	John Riley	PK	Business Administration	В
1969:	John Riley	PK	Business Administration	В
	Buddy McClinton	S	Business Administration	B+
			System)	
1970:	Neal Dettmering	DE	Pre-Law	2.34
1971:	Marell Jerkins Pat Sullivan	LB	Civil Engineering Business Administration	2.06 2.20
19/1;	Tommy Lowery	QB FB	Business Administration	2.20
	Mike Neel	R	English	2.22
1972:	Chris Linderman	RB	Secondary Education	2.02
	Benny Sivley	DT	Secondary Education	2.11
	Mike Neel	R	English	2.35
	Dave Beck	DB	Business	2.00
1973:	Benny Sivley	DT	Secondary Education	2.41
	Bill Luka Bobby Davis	LB LB	Accounting Finance	2.33 2.76
1974:	Rick Neel	RB	Engineering	3.13
1771.	Bobby Davis	LB	Business	2.39
	Bruce Evans	CB	Education	2.76
1975:	Chuck Fletcher	T	Pre-Medicine	3.00
	Chris Vacarella	WB	Business	2.41
	Rick Neel	CB	Electrical Engineering	2.22
1976:	Dick Hayley	TE T	Business Marine Biology	2.37
	Bill Evans Chris Vacarella	WB	Marine Biology Business	3.00 2.80
1977:	Dick Hayley	TE	Business	2.81
22771	Marvin Trott	C	Pre-Optometry	2.43
	Freddie Smith	LB	Education	2.44
	Jeff Gray	DB	Pre-Medicine	2.42
1978:	Dick Hayley	TE	Business	2.25
	Jorge Portela	PK	Electrical Engineering	2.22
1979:	Jeff Gray Brad Everett	DB T	Pre-Medicine Business	2.54 2.00
17/7;	Ken Luke	FS	Business	2.00
	Jorge Portela	PK	Electrical Engineering	2.20
	Gilbert Sellers	LB/C	Pre-Veterinary Medicine	2.36
	Charlie Trotman	QB	Political Science	2.00
			System)	
1980:	Gilbert Sellers	C	Pre-Veterinary Medicine	3.93
	Ken Luke	DB	Industrial Management	3.39
	Brian Atkins	WR	Building Science	3.01

	Vernon Blackard	DE	Pre-Engineering	3.20
	Mark Dorminey	FS	Building Science	3.61
	Jim Skuthan	G	Political Science	3.54
1981:	Vernon Blackard	DT	Pre-Engineering	3.04
	Alan Bollinger	P	Civil Engineering	3.19
	Gregg Carr	LB	Chemical Engineering	3.08
	Dan Dickerson	DT	Distributive Education	3.06
	Mark Dorminey	FS	Building Science	3.07
1982:	Scott Riley	DE DT	Building Science	3.13
1982:	Vernon Blackard		Forestry Engineering	3.03
	Gregg Carr	LB FS	Engineering	3.15 3.02
	Mark Dorminey	OT	Building Science Pre-Law	3.02
1983:	Tracy Turner Gregg Carr	LB		3.72
1705.	Ed Graham	RB	Civil Engineering Mechanical Engineering	3.72
1984:	Gregg Carr	LB	Civil Engineering	3.47
1704.	Kyle Collins	HB	Public Administration	3.08
	Yann Cowart	С	Architecture	3.00
	Jeff Parks	TE	Speech Communication	3.15
	Ed Graham	HB	Mechanical Engineering	3.48
	Tracy Turner	OL	Political Science	3.65
1985:	Russ Carreker	LB	Animal & Dairy Science	3.37
1705.	Kyle Collins	TB	Public Administration	3.01
	Yann Cowart	OL	Building Science	3.28
	Jeff Parks	TE	Speech Communication	3.48
	Rob Shuler	OL	Finance	3.44
	Jimmie Warren	CB	Rehabilitation Services	3.08
1986:	Russ Carreker	LB	Animal & Dairy Science	3.38
	Yann Cowart	OG	Architecture	3.19
	Gary Kelley	OLB	Adult Education	3.00
	Pat Mote	SN	Industrial Arts	3.05
	Tom Powell	FS	Vocational Education	3.04
	Ben Tamburello	С	Adult Education	3.05
1987:	Win Lyle	PK	Pre-Medicine	3.24
1988:	Hal Clemmer	OLB	Accounting	3.14
	Jimmy Clemmer	S	Economics	3.04
	Win Lyle	PK	Pre-Medicine	3.39
	Greg Staples	S	Criminal Justice	3.08
	Shayne Wasden	WR	Liberal Arts	3.30
1989:	Hal Clemmer	OLB	Finance	3.39
	Win Lyle	PK	Pre-Medicine	3.66
1990:	Pedro Cherry	WR	Pre-Engineering	3.48
	Clay Davis	K	Pre-Medicine	3.31
	Roy Hunter	DB	Social Work	3.08
	Danny Ledbetter	LB	Pre-Business	3.04
	Chad Muilenburg	FB	Building Science	3.11
	Dale Overton	WR	Physical Education	3.03
1001	Shayne Wasden	WR	Social Science Ed.	3.38
1991:	Chris Jones	SS	Management	3.00
	Chad Muilenburg	FB DT	Building Science	3.11
1992:	Richard Shea Todd Boland	OL	Management Marketing	3.22 3.14
1992.	Sean Carder	WR	Pre-Vet Medicine	3.14
	Terry Daniel	P	Physical Education	3.12
	Chris Gray	OL	Marketing	3.05
	Richard Hanna	QB	Management	3.00
	Clay Helton	QB	Mechanical Engineering	3.02
	Shawn Malone	TE	Electrical Engineering	3.63
1993:	Todd Boland	OL	Marketing	3.08
2,,,,,	Jimmy Bryan	FB	Mechanical Engineer	3.43
	Sean Carder	WR	Veterinary Medicine	3.36
	John Franklin	OL	Pre-Mech. Engineer	3.02
	Stan White	QB	Radio Television Film	3.04
1994:	John Franklin	OL	Engineering	3.34
	Matt Hawkins	PK	Finance	3.86
	Patrick Nix	QB	Math/Political Science	3.56
	J.D. Walker	WR	Health Promotion	3.31
1995:	Toby Anderson	LB	Forestry	3.41
	John Franklin	TE	Agricultural Engineer	3.15
	Matt Hawkins	P/PK	Graduate MBA	3.97



	Bryan Northcutt	PK/H	Applied Math	3.40		Ben Obomanu	WR	Finance	3.57
	Jim Roe	OT	Business	3.00		Jonathan Palmer	OG	Electrical Engineering	3.10
1996:	Allan Brown	DB	Political	3.55		Mark Pera	OG	Marketing	3.03
	Jim Roe	OT	Economics	3.00		Tre Smith	RB	Accounting	3.00
	Jeremy Zills	P	Forestry Engineering	3.16		Dontarrious Thomas	LB	Political Science	3.89
1997:	Andrew Chambers	PK	Electrical Engineering	3.00		Jeremy Wells	DS	Business Administration	3.12
	Dameyune Craig	QB	Adult Ed./Distribution	3.48		Philip Yost	K	Business Administration	3.07
	Ryan Hooker	QB	Pre-Business	3.23	2004:	Cole Bennett	TE	Business Administration	3.57
	David McGill	LB	Agricultural Education	3.29		Kody Bliss	P	Marketing	3.52
	Paul Owen	TE	Finance	3.07		Ronnie Brown	RB	Adult Education	3.27
	John Pass	PK	Aerospace Engineering	3.31		Jason Campbell	QB	Adult Education	4.00
	Hicks Poor	WR	Secondary School/Math	3.52		Karibi Dede	LB	Collaborative Teacher	3.34
	Anthony VanDeusen	DL	Aerospace Engineering	3.30				Special Education	
	Brandon White	WR	Philosophy	3.61		Lee Guess	WR	Pre-Business	3.27
	Jeremy Zills	P	Forestry Engineering	3.34		Brant Haynie	DB	Pre-Medicine	3.64
1998:	Dustin Byrd	WR	Exercise Science	3.14		Will Herring	S	Exercise Science	3.44
	Andrew Chambers	PK	Electrical Engineering	3.07		Bret Holliman	FS	Agricultural Economics	3.80
	Ryan Hooker	WR	Marketing	3.39		TJ Jackson	NG	Public Administration	3.06
	David McGill	DB	Agricultural Education Liberal Arts	3.88		Danny Lindsey	OG	Exercise Science	4.00
	Rob Pate Reid Tankersley	DB TE	Liberal Arts	3.10 3.25		Matthew Motley Ben Obomanu	WR WR	Pre-Nursing Finance	3.08 3.35
	Brent Turner	SN	Distributive Education	3.23		Tre Smith	RB	Economics - Liberal Arts	3.13
	Marcus Washington	OLB	Wildlife Science	3.02		Carl Stewart	RB	Political Science	3.13
	Brandon White	WR	Philosophy	3.34		Carnell Williams	RB	Sociology	3.00
	Jeremy Zills	P	Forestry Engineering	3.47		Philip Yost	K	Finance	3.06
1999:	Dave Beasley	TE	Finance	3.011	2005:	Cole Bennett	TE	Information Systems Mgmt.	3.62
2,,,,,	Rob Bironas	PK	International Business	3.239	2000.	Kody Bliss	P	Marketing	3.49
	Brad Bourne	TE	Management	3.017		Chas Crofoot	DS	Adult Education	3.27
	Damon Duval	P	Undeclared	3.021		Karibi Dede	LB	Collaborative Teacher	3.24
	Rashan Frost	DT	Exercise Science	3.348				Special Education	
	Ryan Hooker	WR	Marketing	3.391		Lee Guess	WR	Graduate - Finance	3.00
	Brent Mueller	DT	Mechanical Engineering	3.18		Brant Haynie	DB	Biomedical Studies	3.63
	Rob Pate	FS	Zoology	3.31		Will Herring	S	Exercise Science	3.50
	Colin Sears	OL	Mgmt Info. Systems	3.007		TJ Jackson	NG	Adult Education	4.00
	Reid Tankersley	TE	Health Promotion	3.231		Jake Slaughter	FB	Adult Education	4.00
	Brent Turner	SN	Marketing Education	3.419		Tre Smith	RB	Information Systems Mgmt.	3.17
	Brandon White	WR	Philosophy	3.354		Carl Stewart	RB	Political Science	3.42
2000:	Damon Duval	P	Health Promotion	3.08		Josh Thompson	NG	Physical Education	3.41
	Rashan Frost	DT	Exercise Science	3.41		Antarrious Williams	LB	Adult Education	4.00
	Spencer Harris	OL	Mechanical Engineering	3.03		Travis Williams	LB	Adult Education	4.00
	Ryan Hooker	WR	Marketing	3.69	2006:	Cole Bennet	TE	Graduate - Information Systems	4.00
	Michael Lindsey	DS	Business Education	3.09		rr 1 pl	D	Mgmt.	2.45
	Taylor Mosley	K	Pre-Med	3.76		Kody Bliss	P	Adult Education	3.45
	Brent Mueller Rob Pate	DT	Biomedical Sciences	3.66 3.31		Jason Bosley	OL	Finance Geography	3.08
		Whip OT	Zoology Mgmt Info. Systems	3.22		Pete Compton	DS C	Adult Education	5.00
	Colin Sears Reid Tankersley	TE	Health Promotion	3.12		Joe Cope Karibi Dede	LB	Collaborative Teacher	4.00
2001:	Damon Duval	K	Health Promotion	3.78		Rantoi Dede	LD	Special Education	4.00
2001.	Justin Fetsko	WR	Pre-Physical Therapy	3.89		Stephen Gowland	FB	Finance	3.25
	Michael Lindsey	DS	Business Education	3.37		Ben Grubbs	OG	Adult Education	4.00
	Javor Mills	DE	Sociology	3.09		Lee Guess	WR	Business Administration	3.25
	Alton Moore	DE	Adult Education	3.19		Brant Haynie	SS	Biomedical Sciences	3.61
	Taylor Mosley	K	Biomedical Sciences	4.00		Will Herring	LB	Exercise Science	
	Ben Nowland	C	Industrial Design	3.00		Perry Hooper	RB	Information Systems Mgmt.	3.25
	Dontarrious Thomas	LB	Management Info. Systems	3.34		Matthew Motley	Н	Exercise Science	3.20
	Reggie Torbor	DE	Criminology	3.21		Tre Smith	RB	Information Systems Mgmt.	3.60
	Jeremy Wells	DS	Marketing	3.28		Carl Stewart	FB	Social Science Education	3.42
2002:	Daniel Cobb	QB	Marketing	3.43		Josh Thompson	NG	Physical Education	3.33
	Damon Duval	K/P	Health Promotion	3.33					
	Justin Fetsko	Н	Exercise Science	4.00					
	Bret Holliman	S	Biosystems Engineering	3.03					
	Michael Lindsey	DS	Business Education	3.90					
	Ben Nowland	С	Industrial Design	3.70					
	Mark Pera	OT	International Business	3.00					
	Dontarrious Thomas	LB K	Management Info. Systems Business Administration	3.57 3.30					
2003:	Philip Yost	QB	Public Administration	3.30					
2003;	Jason Campbell Karibi Dede	QБ S	Collaborative Teacher Ed	3.13					
	Justin Fetsko	WR	Psychology	4.00					
	Will Herring	FS	Exercise Science	3.46					
	Tommy Jackson	NG	Public Administration	3.43					



National Football Foundation Hall of Fame


Auburn has 11 players and coaches that have been inducted into the College Football Hall of Fame that is located in South Bend, Ind.



Coach Mike Donahue 1904-06; 1908-22 Inducted 1951



Coach John W. Heisman 1895-1899 Inducted 1954



Jimmy Hitchcock 1930-32 • Halfback Inducted 1954



Walter Gilbert 1934-36 • Center Inducted 1956




Coach Ralph "Shug" Jordan 1951-75 Inducted 1982



Pat Sullivan 1969-71 • Quarterback Inducted 1991




Tucker Frederickson 1962-64 • Fullback Inducted 1994



Bo Jackson 1982-85 • Runningback Inducted 1998



Terry Beasley
1969-71 • Wide Receiver
Inducted 2002



Tracy Rocker 1985-88 • Defensive Tackle Inducted 2004



Coach Pat Dye 1981-92 Inducted 2005



1971 Heisman Trophy


Pat Sullivan

QB • 6-0 • 190 • 3L • Birmingham, Ala.









SULLIVAN'S 1971 Game-by-Game Statistics

		Rushing				Passing			Total	Avg. Gain
A	tt.	Yds.	TD	Att.	Comp.	HI	Yds.	TD	Offense	Per Play
UT-CHATTANOOGA	3	-4	0	16	13	0	132	2	128	6.7
at Tennessee	5	0	0	31	14	0	154	0	154	4.2
KENTUCKY	3	12	0	25	16	2	253	2	265	9.4
SOUTHERN MISSISSIPPI	6	9	0	39	23	1	238	3	247	5.5
at Georgia Tech	3	-12	0	34	25	1	281	3	269	7.2
CLEMSON	5	26	0	31	15	3	204	1	230	6.4
FLORIDA	1	38	2	30	15	1	241	2	279	6.8
MISSISSIPPI STATE	4	25	0	24	13	1	140	3	165	5.7
at Georgia	6	-8	0	24	14	0	248	4	240	8.0
Alabama (B'ham)		-2	0	27	14	2	121	0	119	4.2
1971 Totals 4	7	84	2	281	162	11	2012	20	2096	6.3

SULLIVAN'S Career Highlights


- Two-time All-American (1970-71)
- Led NCAA with 2,856 yards of total offense in 1970
- Led Auburn to three bowl games
- Threw for 351 yards in Gator Bowl win over Ole Miss
- Accounted for 71 TDs in three years (53 pass/18 rush)
- Twice named SEC Player of the Year (1970-71)

SULLIVAN'S Career Passing Statistics

Year	\boldsymbol{G}	Att.	Comp.	Yds.	Int.	TD
1969	10	257	123	1686	16	16
1970	10	281	167	2586	12	17
1971	10	281	162	2012	11	20
Totals	30	819	452	6284	39	53

SULLIVAN'S Career Rushing Statistics

Year	\boldsymbol{G}	Att.	Yds.	Avg.	TD
1969	10	56	205	3.6	7
1970	10	52	270	5.1	9
1971	10	47	84	1.8	2
Totals	30	155	559	3.6	18





1985 Heisman Trophy



Bo Jackson

RB • 6-1 • 222 • 4L • Bessemer, Ala.







JACKSON'S 1985 Game-by-Game Statistics

		DAY DIO V UN					
ATT	YDS	AVG	TD	LG	RUNS	YARDS	RUNS
SOUTHWESTERN LOUISIANA 23	290	12.6	4	76	10	6	7, 47, 76, 12
SOUTHERN MISSISSIPPI 30	205	6.8	2	34	9	4	2, 2
at Tennessee*	80	4.7	0	17	2	3	_
OLE MISS	240	6.3	2	25	16	9	3, 3
FLORIDA STATE	176	5.9	2	53	9	3	54, 35
at Georgia Tech	242	7.6	1	76	9	5	76
MISSISSIPPI STATE	169	6.0	2	40	9	5	22, 4
FLORIDA**	48	3.0	0	12	3	1	_
EAST CAROLINA 14	73	5.2	0	16	6	2	_
at Georgia	121	6.4	2	67	4	2	67, 6
Alabama (B'ham)	142	4.6	2	20	4	2	7, 1
1985 TOTALS278	1786	6.4	17	76	81	42	

^{*}Injured in third quarter **Injured in second quarter

	J/	ACKSON	VS Car	eer Rus	hing S	tatistic	CS .
Year	G	Att.	Yds.	Avg.	TD	LG	Avg./Game
1982	11	127	829	6.5	9	53	75.4
1983	11	158	1213	7.7	12	80	110.3
1984	6	87	475	5.5	5	53	79.2
1985	11	278	1786	6.4	17	76	162.4
Totals	39	650	4303	6.6	43	80	113.2
	JA	CKSON	'S Care	er Rece	eiving S	Statisti	ics
Year		No.	Yds.	Avg.	TD	LP	
1982		5	64	12.8	0	43	

Year	No.	Yds.	Avg.	TD	LP
1982	5	64	12.8	0	43
1983	13	73	5.6	2	44
1984	4	62	15.5	0	21
1985	4	73	18.3	0	29
Totals	26	272	10.5	2	44

JACKSON'S Career Baseball Statistics

Year	G	AB	R	Н	Avg.	HR	RBI	SB
1983	26	68	14	19	.279	4	13	5
1985	42	147	55	59	.401	17	43	9
1986	21	69	21	17	.246	7	14	5
Totals	89	284	90	95	.335	28	70	19






1958 Outland Trophy

Zeke Smith

G • 6-2 • 215 • 3L • Uniontown, Ala.








Individual Defensive Statistics were not recorded in Zeke Smith's playing days. Here is his bio from the 1959 Auburn Football Media Guide, the season after he won the Outland Trophy:


ROGER DUANE (Zeke) SMITH—22-6-2-215-Sr.—Uniontown, Ala. ...Won Outland Award in 1958 as nation's most outstanding lineman ...Greatest guard in history of Auburn ...All-SEC and All-America in 1958 by unanimous choice ...Considered best line-backing guard in Dixie ...Selected to first-string All-America on following teams: Look Magazine, Associated Press, NEA, FWAA, Football Digest, Time Magazine, Sports Illustrated, Chicago Tribune, Coach and Athlete ... All-SEC on Associated Press and United Press International and SEC Lineman of the Year choice of Atlanta Touchdown Club and Birmingham Quarterback Club ...Lineman of the Week by the Associated Press for his play against Tennessee in 1958 season opener ... Led a Tiger defense which allowed the Vols no first downs and minus-33 yards total offense for the afternoon ...Third-string frosh center who was held out as a sophomore ...Came to Auburn as a slow-footed runner but worked hard to obtain powerful muscles and agility ...Has tremendous quickness, speed and power ...Plays left guard on offense but becomes middle linebacker on a five-man line, which Auburn uses 70 percent of the time ...Voted "Best Offensive Guard in SEC" by conference coaches in 1958 ... Speed

and quickness make him a natural on pulling and blocking ends (Auburn guards pull on about 80 percent of all plays) ..Drafted by Baltimore Colts following 1958 season as fourth draft pick despite having another year of eligibility ... Turned down \$15,000 to sign with Canadian League team because, as he said: "Auburn took me when no one else wanted me. I'm where I am today because of Coach Ralph Jordan and Auburn, and I believe I owe Auburn more than I could ever give" ...Education major.

OTHER CHARACTERISTICS OF ZEKE SMITH—Handsome blond with blue eyes .. Born on Sept. 29, 1936, at Walker Springs, Ala. . Moved to Uniontown (Pop. 2,000) when he was six years old ... Unheralded as a high school fullback, he was not approached by another college ... Nicknamed "Zeke" by high school coach who said he ran like Zeke Bratkowski (Georgia's famed "Brat" averaged losing 200 yards rushing each year) ...First-string Scholastic All-America by the Peoples Encyclopedia Company .. Called, along with Lou Michaels of Kentucky, "The Greatest Lineman in the SEC in the past 10 years," by Georgia Tech's Bobby Dodd ..Will be always remembered by football writers who attended the Look Magazine party in New York for accepting the OUT-LAND AWARD by saying, "Thank you gentlemen for this HEISMAN TROPHY .. I mean OUTLAND AWARD." Smith did this twice within 30 seconds .. Spent this past summer as assistant sergeant-at-arms in Alabama Senate .. Pre-season All-SEC and All-America .. Married this summer.



1988 Outland and Lombardi Trophy



Tracy Rocker

DT • 6-3 • 278 • 4L • Atlanta, Ga.







ROCKER'S 1988 Game-by-Game Statistics

Solo	Asst.	Total	Sack-Yds.	TL-Yds.	FF	FR	PBU	CI	INT
KENTUCKY 0	2	2	0-0	0-0	1	0	1	0	0
KANSAS 0	0	0	0-0	0-0	0	0	0	0	0
TENNESSEE 5	9	14	2-10	1-7	1	0	0	0	0
NORTH CAROLINA 3	3	6	0-0	1-1	0	0	1	0	0
at LSU 4	6	10	0-0	1-4	0	0	1	0	0
AKRON 7	4	11	0-0	2-7	0	0	0	0	0
MISSISSIPPI STATE 7	3	10	0-0	2-7	0	0	0	0	0
at Florida10	6	16	0-0	3-7	1	0	0	0	0
SOUTHERN MISSISSIPPI 7	1	8	2-7	1-2	1	0	0	0	0
GEORGIA 7	4	11	0-0	1-1	0	0	1	0	0
Alabama (B'ham) 7	5	12	1-8	1-2	0	0	0	0	0
1988 TOTALS 57	43	100	5-25	13-38	4	0	4	0	0

ROCKER'S Career Highlights

- First SEC Player to win both the Outland and Lombardi
- Two-time All-America (1987-88)
- Three-time All-SEC (1986-87-88)
- Made 48 career tackles behind the line of scrimmage
- Helped Auburn win a pair of SEC titles (1987-88)
- Led SEC down linemen in tackles as a freshman

ROCKER'S Career Defensive Statistics

Year	Solo	Asst.	Total	Sack-Yds.	TL-Yds.	FF	FR	PBU	INT
1985	52	41	93	6-43	5-9	0	0	1	0
1986	46	40	86	7-58	4-8	1	0	4	0
1987	44	31	75	3-20	5-10	3	1	2	0
1988	57	43	100	5-25	13-38	3	0	4	0
Totals	199	155	354	21-146	27-65	7	1	11	0





2004 Jim Thorpe Award


Carlos Rogers

CB • 6-1 • 194 • 4L • Augusta, Ga.









ROGERS' 2004 Game-by-Game Statistics


			-						
Solo	Asst.	Total	Sack-Yds.	TL-Yds.	FF	FR	PBU	INT	
LOUISIANA-MONROE 3	1	4	0.0-0	1-1	0	0	0	0	
at Mississippi State	0	1	0.0-0	0-0	0	0	0	0	
LSU	0	5	0.0-0	0-0	0	0	1	0	
THE CITADEL 0	0	0	0.0-0	0-0	0	0	0	0	
at Tennessee3	1	4	0.0-0	0-0	0	0	1	0	
LOUISIANA TECH1	2	3	0.0-0	0-0	0	0	0	1	
ARKANSAS5	0	5	0.0-0	1-4	0	0	1	0	
KENTUCKY3	1	4	0.0-0	1-3	0	0	0	0	
at Ole Miss	0	5	0.0-0	0-0	0	0	2	0	
GEORGIA5	3	8	0.5-3	2-6	0	0	2	1	
at Alabama0	1	1	0.0-0	0-0	0	0	1	0	
vs. Tennessee	0	1	0.0-0	0-0	0	0	2	0	
vs. Virginia Tech 5	1	6	0.0-0	0-0	0	0	0	0	
2004 TOTALS37	10	47	0.5-3	5-14	0	0	10	2	

ROGERS' Career Highlights

- Consensus All-American in 2004
- Named to the 2004 Coaches' All-SEC First-Team and Associated Press All-SEC First-Team
- Named to the 2001 Freshman All-SEC Team
- • Named to the 2001 The Sporting News Freshman All-America Second-Team

ROGERS' Career Defensive Statistics

Year	Solo	Asst.	Total	Sack-Yds.	TL-Yds.	FF	FR	PBU	INT
2001	46	12	58	0.0-0	0-0	0	1	12	0
2002	34	14	48	0.0-0	2-2	0	0	9	4
2003	17	12	29	0.0-0	1-1	0	1	9	1
2004	37	10	47	0.5-3	5-14	0	0	10	2
Totals	134	48	182	0.5-3	8-17	0	2	40	7







JIMMY HITCHCOCK

The "Phantom of Union Springs," Jimmy Hitchcock became Auburn's first All-American in 1932. He was an offensive triple threat as a passer, runner and punter who led Auburn to the 1932 Southern Conference Championship. Against Tulane in 1932 Hitchcock returned an interception 60 yards for an Auburn touchdown and later returned an errant punt snap 63 yards for a second score. Duke head coach Wallace Wade said, "Hitchcock is the finest all-around back ever to play against any of my teams." Hitchcock also received All-America honors in baseball and played briefly in the Major Leagues after leaving Auburn.




WALTER GILBERT

Auburn's only three-time All-American, Walter Gilbert played center on the 1934, 1935 and 1936 teams. Known as one of the first "roving centers," he also excelled at linebacker. Then Auburn assistant Ralph Jordan described Gilbert "as possibly the greatest linebacker-center in the history of Southern football." Gilbert became a member of the National Football Foundation Hall of Fame in 1956. Since 1981, Auburn University has issued the Walter Gilbert Award to Auburn athletes who have distinguished themselves through achievements after graduating from Auburn.



MONK GAFFORD

With 1,414 career rushing yards, Gafford averaged 6.4 yards per carry and was named SEC Player of the Year by the Birmingham Quarterback Club in 1942. Coach Bernie Moore of LSU called Gafford "the best back the SEC had seen in the last 10 years." A great punter and fine defensive player, he will be best remembered for his performance in the 1942 Georgia game. Gafford had 119 yards on 21 carries and returned three punts for a total of 92 yards leading the Tigers to defeat the No. 1 Bulldogs, 27-13.




TEX WARRINGTON

As Auburn's second center to win All-American honors, Tex Warrington was known for his love of contact and ability to size up situations on the field. He was a determined and dedicated blocker as well as a talented linebacker. Warrington was named All-American by the NCAA Guide in 1944.



TRAVIS TIDWELL

As a freshman in 1946, Travis Tidwell led the nation in total offense with 1,715 yards. His 3,280 career offensive yards set and held the Auburn record for two decades. Tidwell was a leader on offense and defense. Chosen as a Williamson All-American, he was virtually single-handedly responsible for Auburn's 14-13 victory over Alabama in 1949. After his successful tenure at Auburn where he also lettered in baseball, Tidwell went on to play for the New York Giants in 1950 and 1951.



JIM PYBURN

During his sophomore year Jim Pyburn caught 25 passes for 379 yards and three touchdowns. One year later he had 28 receptions for 460 yards and two touchdowns. He once held the Auburn record for yards by a receiver in a season. Coach Ralph Jordan said, "We have a passing attack ... just throw the ball in Pyburn's direction." Pyburn was named All-American after his junior year and passed up his senior season to play professional baseball. After playing with the Baltimore Orioles, Pyburn returned to SEC football as an assistant coach at the University of Georgia.



JOE CHILDRESS

Joe Childress was a threat as both a fullback and a placekicker for the 1953-1955 squads. He led the team in rushing as a junior with 836 yards on 148 carries. His top game in his Auburn career came against fifth-ranked Miami in 1954 when he gained 164 yards on 29 carries as Auburn won 14-13. Childress was selected MVP in the 1954 and 1955 Gator Bowls and was also selected All-SEC in those years. Childress was named All-American by the Football Writers of America in 1955. After leaving Auburn, Childress played in the NFL for 10 years with the Chicago and St. Louis Cardinals



FRANK D'AGOSTINO

A quick, powerful tackle and explosive blocker, Frank D'Agostino made four All-America teams as a tackle including the Associated Press team in 1953. He was known for his ability to block at the point of attack and was a talented downfield blocker. Regarded as one of the quickest tackles to ever play in the SEC, D'Agostino was a first-team All-SEC selection in 1953 and 1955. Following his tenure at Auburn, he returned home to Philadelphia and played briefly with the Philadelphia Eagles.




FOB JAMES

After gaining 879 yards on 123 carries in 1955 including 178 against Chattanooga, Fob James held the record as Auburn's all-time leading rusher with 1,913 yards. His record stood for 21 years. James was named All-American by Movietone News and International News Service in 1955. He was also selected SEC Back of the Year by the Atlanta Touchdown Club the same year. James later served as Alabama's governor from 1979-1983 and again from 1995-1999.




JIMMY PHILLIPS

Jimmy Phillips is one of Auburn's most celebrated All-Americans, making 11 All-America teams in 1957. He averaged 23.8 yards per reception and caught four touchdown passes that year. Phillips led the SEC in receiving in 1956 with 23 receptions for 383 yards and four touchdowns. In 1955, he was named the SEC's Sophomore of the Year and was named national Lineman of the Week for his performance in Auburn's 14-12 victory over Georgia Tech, Auburn's first win over the Yellow Jackets in 15 years. Phillips was later an all-pro receiver for the Los Angeles Rams and Minnesota Vikings and led the NFL in receiving in 1961.



ZEKE SMITH

In 1958, Zeke Smith won the Outland Trophy given to the nation's top lineman and was selected as an All-America guard. He was the ringleader of a Tiger defense that held Tennessee to minus-33 yards offense and no first downs. Smith was named All-SEC later that year. Bobby Dodd, then Georgia head coach, called Smith and Kentucky lineman Lou Michaels "the greatest lineman in the SEC in the past 10 years." After leaving Auburn, Smith played professional football for the Baltimore Colts and New York Giants. Since 1977, Auburn has presented the Zeke Smith Award to the team's defensive Player of the Year.



JACKIE BURKETT

Though he played college baseball and basketball, Jackie Burkett will be remembered as one of Auburn's greatest centers. Burkett and Zeke Smith combined to give Auburn some of its greatest line play in history. He was named top center and linebacker by SEC coaches in 1958. Selected All-American in 1958 and 1959, Burkett captained the 1959 team and called defensive signals during his three-year varsity career.



KEN RICE

Ken Rice was a two-time All-American lineman, making two All-America squads in 1959, then becoming a consensus All-American in 1960. He was voted the SEC's best offensive lineman as a junior and senior, and was named the league's top defensive lineman as a senior. He was also named to the SEC's All-Sophomore team as a tackle despite playing behind All-SEC selection Cleve Wester in 1958. Rice, a first-round draft pick by both the AFL and NFL, was an All-Pro in his rookie year with the Buffalo Bills.




ED DYAS

Ed Dyas swept All-America honors in football and scholastics in 1960. He set an NCAA record for most field goals in a season with 13. Auburn won four SEC games in 1960 with Dyas field goals. He was also a standout player at linebacker and fullback and concluded his career as Auburn's sixth all-time leading rusher with 1,298 yards. He finished fourth in the Heisman Trophy balloting in 1960 and was selected captain of the 1960 Scholastic All-America team.



JIMMY SIDLE

Jimmy Sidle became the first quarter-back to lead the nation in rushing with 1,006 yards in 1963. He also led the SEC in offense with 1,712 yards and completed 53-of-136 passes for 706 yards and five touchdowns. After leading Auburn to a 9-1 season and an Orange Bowl bid, he was selected All-American in 1963. Due to a shoulder injury in the 1964 season opener against Houston, he was forced to move to tailback and saw limited playing time that year.



TUCKER FREDERICKSON

Tucker Frederickson was described by Coach Ralph Jordan as "the most complete football player I have seen in the 38 years I have been connected with the game." He was a consensus All-American and was Player of the Year in the South in 1964. An outstanding full-back and defensive back, Frederickson ended his Auburn career with 100-yard games against Georgia and Alabama. He was also a two-time winner of the Jacobs Blocking Trophy. Frederickson finished sixth in the Heisman balloting in 1964 and was the first player picked in the NFL draft by the New York Giants.





JACK THORNTON

As the leader of Auburn's 1964 defense which was ranked first in the nation, Jack Thornton was a first-team All-SEC defensive tackle. He started at offensive and defensive tackle on the 1963 Orange Bowl team. In 1965, he repeated as All-SEC and was selected All-American by Newspaper Enterprises Association. Thornton also led Auburn in interceptions that year, one of which led to the tying touchdown against Tennessee in a 13-13 deadlock.




BILL CODY

After playing as a running back and quarterback, Bill Cody made his mark as a linebacker. In 1963, he was a unanimous selection for the All-SEC sophomore team. He was a first-team All-SEC linebacker and made the All-SEC academic team in 1964 and 1965. He played on two bowl teams for Auburn including the Orange Bowl in 1963 and the Liberty Bowl in 1965.




FREDDIE HYATI

Auburn's leading wide receiver for three consecutive seasons, Freddie Hyatt shattered all Auburn receiving records in 1967. That year he caught 34 passes for 553 yards and six touchdowns. In Hyatt's junior year he caught four touchdown passes of over 30 yards, with three accounting for winning touchdowns. He was selected All-American by The Football News in 1967. Following his senior year, he played in the Blue-Gray, Senior Bowl, Coaches' All-America and College All-Star games becoming the first player in Southern football history to have that distinction.




DAVID CAMPBELL

A two-time All-SEC defensive tackle, David Campbell was selected a first-team NEA All-American in 1968. Also in that year, Campbell was twice an Associated Press Southeastern Lineman of the Week, Sports Illustrated Lineman of the Week and was named Most Valuable Lineman in Auburn's 34-10 Sun Bowl victory over Arizona. He will be forever remembered for his spectacular play against Miami that year, leading Auburn to a 31-6 win over the fifthranked Hurricanes.



BUDDY McCLINTON

Buddy McClinton is Auburn's all-time career interception leader with 18. In 1969, McClinton intercepted nine passes, an Auburn record, and was named to seven All-America teams as a safety. He started every game in his career. McClinton intercepted four passes, returning one for a touchdown and was selected the Most Valuable Player in Auburn's 1968 Sun Bowl win over Arizona



LARRY WILLINGHAM

Another consensus All-America defensive back, Larry Willingham made eight All-America teams in 1970. He intercepted 11 passes in his Auburn career, including seven in 1969. He picked off four passes in 1970 and returned one 52 yards for a touchdown in Auburn's 36-23 upset of Tennessee. His first college punt return was 70 yards. Willingham played professionally for the St. Louis Cardinals of the NFL and Birmingham of the WFL.



PAT SULLIVAN

Auburn's first Heisman Trophy winner in 1971, Pat Sullivan changed the face of Auburn football and broke many SEC and NCAA records along the way. He was a two-time All-American in 1970 and 1971. In 1970, he was the NCAA total offense leader with 2856 yards and set an NCAA record for most yards per play with 8.57. Sullivan also tied an NCAA record for most touchdowns responsible with 71. In his career, Sullivan threw 817 passes and completed 454 for 6,284 yards and 53 touchdowns. Former Alabama head coach Paul "Bear" Bryant said of Sullivan, "He does more things to beat you than any quarterback I've ever seen."



TERRY BEASLEY

Georgia coach Vince Dooley described Terry Beasley as "a boy wonder" after his performance that riddled the Georgia secondary for 130 yards and two touchdowns in 1971. For his career, Beasley, an All-American in 1970 and 1971, caught 141 passes for 2,507 yards and 29 touchdowns. He led the SEC in scoring with 72 points in 1970. He also led the SEC in receiving that year with 52 receptions for 1,051 yards. As a senior, he caught 55 passes and scored 12 touchdowns. Beasley was named the College Pass Receiver of the Year by the Columbus, Ohio Touchdown Club following his senior season.






MIKE FULLER

An All-American defensive back in 1974, Mike Fuller was one of Auburn's all-time leading punt returners. He returned 30 punts for 502 yards and three touchdowns in 1974, which ranked him fourth in the nation. Also in 1974, Fuller returned two punts for touchdowns in a 52-6 rout of Chattanooga and returned a punt 52 yards for a touchdown in Auburn's 24-20 win over Mississippi State. During his junior year, 1973, fuller was second in the nation in punt returns averaging 19.1 yards. After leaving Auburn, he played with San Diego and Cincinnati of the NFL and Birmingham of the WFL.



KEN BERNICH

Ken Bernich was a consensus All-America linebacker in 1974. He was a member of the Associated Press, Walter Camp and Kodak-Coaches All-America teams. In 1974, he was Auburn's second leading tackler with 94. Bernich led Auburn in tackles as a sophomore and junior and was captain of the 1975 Senior Bowl team.



NEIL O'DONOGHUE

Neil O'Donoghue's 57-yard field goal against Tennessee in 1976 still remains tied the record for the longest field goal in Auburn history. In 1975, the soccer player from St. Bernard College transferred to Auburn and played in only the third college football game he had ever seen. In his first collegiate season, O'Donoghue connected on nine-of-10 field goal attempts from inside the 43. He was an excellent long-range kicker and made a 54-yarder against Mississippi State and another for 53 yards against Virginia Tech in 1975. In 1976, he made three attempts of over 50 yards and was named All-American by the Football News.



KEITH UECKER

A four-year offensive line starter, Keith Uecker started his first three years at offensive tackle then moved to guard his senior year. He won Auburn's Ken Rice Award twice, given to Auburn's Outstanding Offensive Lineman. As cocaptain of Pat Dye's first Auburn team, Uecker made the Mizlou All-American team in 1981. He also played in the Blue-Gray and Senior Bowl all-star games. After his tenure at Auburn, Uecker played for the Denver Broncos.



BOB HARRIS

Along with Tucker Frederickson, Bob Harris is recognized as the best defensive back in Auburn history. Like Frederickson, Harris' forte was run support. In 1981, he made 118 tackles, third best on the squad. In 1982, he was again Auburn's third leading tackler with 94. His top game came against Alabama in 1982 when he intercepted two passes. Harris' first interception set up a touchdown and the other preserved Auburn's first win over Alabama in 10 years.



DONNIE HUMPHREY

Donnie Humphrey was the first fiveyear letterman in Auburn history. He was an All-SEC performer in 1981 and was Auburn's second leading tackler that year with 121. Touted for All-America honors in 1982, he was injured in Auburn's second game versus Southern Mississippi and was allowed to return for a fifth year. In 1983, Humphrey was a big-play maker on Auburn's SEC and Sugar Bowl championship squad. He was All-SEC and was selected a WTBS All-American in 1983.



GREGG CARR

As Auburn's leading tackler for three seasons, Gregg Carr was the SEC's most honored athlete in 1984. As a senior, he was a consensus All-American, National Football Foundation Scholar-Athlete and one of the NCAA's Top Five Student-Athletes. Carr was nominated for the Lombardi Award in 1984. A three-time All-SEC selection and a four-time Academic All-SEC team member, he was Auburn's leading tackler as a sophomore and junior and the second leading tackler as a senior. After his Auburn career, Carr played briefly with the Pittsburgh Steelers.



BO JACKSON

Bo Jackson is recognized as one of the greatest players to ever play college football. The winner of the 51st-annual Heisman Trophy as the outstanding college football player in America in 1985, Jackson holds virtually every rushing record in the Auburn book. The two-time All-American and three-time All-SEC selection is the Tigers' all-time leading rusher and scorer and the only Auburn back to ever rush in excess of 4,000 yards in a career. He was only the third back in SEC history to do so. Jackson lettered in football, baseball and track at Auburn. He signed a professional baseball contract with the Kansas City Royals.





LEWIS COLBERT

Regarded as one of the best punters in Auburn history, Lewis Colbert was a first-team All-America selection by Kodak. He finished his career as Auburn's record holder for career punts and career yardage. In 1985, his senior season, he led the SEC in punting with a 45.8 yard average. Colbert was known for his long punts including a 77-yarder against Southwest Louisiana in 1985. He also punted the ball inside the opponent's five-yard line on six occasions during his senior season. Colbert walked on at Auburn and overcame a club foot in becoming an All-American.




BEN TAMBURELLO

A finalist for both the Outland Trophy and Lombardi Award in 1986, Ben Tamburello was a unanimous All-America selection as a senior and made The Football News All-America squad as a junior in 1985. He anchored an offensive line that led the league in rushing with a 312.5 yards per game average. An All-SEC and Academic All-SEC selection as well, Tamburello blocked for Heisman Trophy winner Bo Jackson and All-America tailback Brent Fullwood during his Auburn career. He established himself as one of the outstanding offensive linemen in the country and, perhaps, in Auburn history.



BRENT FULLWOOD

A unanimous All-America and All-SEC selection in 1986, Brent Fullwood rushed for 1391 yards on 167 carries and scored ten touchdowns as a senior. His senior-season total was first in the SEC and the second-best single season total in Auburn history. His 8.3 yards per carry average led the nation in 1986 and placed him sixth on the Heisman Trophy ballot. Also during his senior year, Fullwood received the Wally Butts Memorial Award given to the best offensive back in the Southeast. He ended his career with 2,789 yards, fourth on the Auburn all-time rushing list. He went on to a short NFL career with the Green Bay Packers and the Cleveland Browns



AUNDRAY BRUCE

He was the first pick in the 1988 NFL draft, going to the Atlanta Falcons. He was a three-year starter at Auburn making the Walter Camp, Scripps-Howard and Kodak Coaches All-America teams as a senior and All-SEC in 1986 and 1987. Bruce gave what might be Auburn's best defensive performance ever against Georgia Tech in 1987, intercepting three passes, returning one 45 yards for a touchdown, causing a fumble that was recovered in the end zone for another Auburn touchdown, recording three quarterback sacks, recovering one fumble and accounting for an additional nine tackles.




KURT CRAIN

Described by Coach Pat Dye as having "linebacker personality," Kurt Crain led Auburn in tackles in 1986 and 1987, making the Associated Press All-America team in 1987. Known for his kamikaze style, he led the team in interceptions in 1987 with five. Crain, a transfer from Memphis State, had 324 tackles during his Auburn career, four sacks, seven interceptions and three fumble recoveries. He was a two-time All-SEC selection in 1986 and 1987 and was the team's on-field leader those years as well.



STACY SEARELS

Stacy Searels was one of the most versatile offensive linemen in Auburn history. When the Tigers were setting records with Heisman Trophy winner Bo Jackson and All-American Brent Fullwood, Searels was one of Auburn's best run blockers. When Auburn went to a more pass oriented offense in 1987, Searels was one of Auburn's best pass blockers as well. A three-year starter at tackle, he was All-SEC in 1986 and 1987 and an AP and Football News All-American in 1987. Searels was a fourth round pick in the NFL draft, going to San Diego.




TRACY ROCKER

As a premier player for the nation's topranked defense, Tracy Rocker made history in 1988 when he became the first player from the SEC to win both the Outland Trophy and Lombardi Award. Rocker was a three-time All-SEC player at defensive tackle and a two-time All-American. He had 100 tackles in his Lombardi-Outland season and recorded 354 tackles in his four-year career, 48 of which were behind the line of scrimmage. Rocker led the SEC in tackles by a down lineman as a freshman in 1985. He made All-SEC as a sophomore and junior and made the Football Writers, Walter Camp, Scripps-Howard and Football News All-America teams as a junior.



WALTER REEVES

Walter Reeves made *The Sporting News* All-America team in 1988, capping a four-year career that ranks as one of the greatest tight end careers in Auburn history. Reeves consistently graded in the 90s as a blocker and was also a clutch pass receiver. His ability to carry wouldbe tacklers with him resulted in many crucial first downs for Auburn. Reeves was a second-round NFL draft pick by the Phoenix Cardinals.



BENJI ROLAND

Benji Roland anchored the Auburn defensive line for four years, 1985-88. His ability to control the middle of the line from his noseguard position was a big factor in Auburn's 1988 SEC Championship run when the Tigers led the nation in total defense, rushing defense and scoring defense. Roland played briefly with the Tampa Bay Buccaneers after leaving Auburn.




D KING

Ed King became the third player in Auburn history to be named an All-American as a sophomore when he was named to the Scripps Howard, Walter Camp and Football News All-America teams in 1989. He was a consensus All-America selection in 1988 and passed up his senior season to enter the 1991 NFL draft. He was a second round draft pick by the Cleveland Browns.



CRAIG OGLETREE

As the cornerstone of the Auburn defense, Craig Ogletree led the 1989 SEC champions in sacks with 11 for minus-62 yards. His 113 tackles included 14 behind the line of scrimmage. His big play ability contributed to Auburn's three straight SEC championships from 1987 through 1989. Ogletree was named to *The Sporting News* All-America team in 1989. Ogletree had a brief stint with the Cincinnati Bengals after leaving Auburn.




DAVID ROCKER

A Lombardi finalist in 1990, David Rocker joined his brother Tracy in becoming Auburn's All-Americans from the same family. Rocker made the Walter Camp and Kodak Coaches All-America teams in 1990. He was a consensus All-SEC player in 1989 and 1990 and went on to a three-year NFL career with the Los Angeles Rams.




WAYNE GANDY

Wayne Gandy anchored the Tigers' 1993 offensive line that paved the way to the program's first 11-0 season. He played 708 of the 800 snaps during the undefeated season. The finalist for the Outland Trophy was selected to the Scripps Howard, Football Writers and Associated Press All-America teams. Gandy started 31 consecutive games and was a consensus All-SEC offensive tackle. Equally effective in pass protection and run blocking, Gandy did not allow a sack during the 1993 campaign, grading 80 percent for the season. Gandy was a first-round NFL draft pick by the Los Angeles Rams.



TERRY DANIEL

Terry Daniel earned consensus All-America and All-SEC honors as a junior following the best season ever by an Auburn punter. He finished the 1993 season with a 46.9 yards per punt average, ranking him second in the nation. Daniel booted 16 punts of more than 50 yards, three of more than 60 yards as well as a career-long punt of 71 yards. Daniel was more than just a distance punter. He landed 11 punts inside opponents' 20-yard line, including a 49-yard effort against Alabama that was downed at the 6-yard line and led to an Auburn safety.



BRIAN ROBINSON

With eight interceptions his junior year, Brian Robinson led the SEC and placed second in the nation. He is Auburn's career record holder with three interception returns for touchdowns. Robinson was a consensus first-team All-American and ended his career with 13 interceptions. He will always be remembered for his performance in the 1994 Florida game where he intercepted three passes, one of which set up the game-winning drive in Auburn's 36-33 win over the first-ranked Gators.



FRANK SANDERS


After leading the SEC in receiving yards per game and breaking Auburn's single-season record for receptions, Frank Sanders was named first-team All-America by Associated Press, the Football Writers of America and Scripps Howard. He caught 58 passes for 910 yards and seven touchdowns during his senior year. A consensus All-SEC selection, Sanders finished his Auburn career second in total receptions with 121, receiving yardage with 1,998 and receiving touchdowns with 15. He was a second-round draft pick by the Arizona Cardinals.





CHRIS SHELLING

Chris Shelling was a first-team All-America selection by Football Writers and Scripps Howard in 1994. He started at both corner and safety during his fouryear career. Shelling was one of three finalists for the Thorpe Award given to the top defensive back in the nation. His senior year, he led Auburn defensive backs with 96 tackles and was second on the team with 61 solo stops. He recorded two sacks that year and made three interceptions and gained 65 yards in interception returns. His performance in the 1994 LSU game with 18 tackles and a fumble recovery for a touchdown earned him SEC Player of the Week honors.



VICTOR RILEY

Prior to his senior season, Victor Riley was rated by *The Sporting News* as one of the top six offensive tackles in the nation and was a pre-season All-SEC selection. His senior year, he was chosen as a first-team Coaches' All-American and was a consensus All-SEC pick. Riley started 34 games at either tackle or guard, including eight as a true freshman. He led the team with 13 pancake blocks.




TAKEO SPIKES

In 1997, Takeo Spikes led the Tigers with 136 tackles. He recorded 79 tackles in his last six games and was a Butkus semi-finalist two-straight years. Rated by The Sporting News as one of the top four inside linebackers in the nation, Spikes tied his career-high with 18 tackles against Florida, 14 solo. Also in his junior season, Spikes had two interceptions and returned one for a touchdown. In 1996, Spikes received the Zeke Smith Award as Auburn's Defensive Player of the Year and the Mike Kolen Award as Auburn's leading tackler. Spikes passed up his senior season to enter the 1998 NFL draft, after being named as a first-team All-American by The Sporting News.




DAMON DUVAL

In 2001, Damon Duval was named to the Walter Camp and American Football Coaches' Association All-America teams as a kicker after connecting on 16-of-26 field goals during his junior season. Duval kicked three game-winning field goals for the Tigers in 2001, including a 44-yarder with 10 seconds left in driving rain to help Auburn upset top-ranked Florida, 23-20, on Oct. 13. A finalist for the Lou Groza Award, Duval was also named to the Coaches' All-SEC team at both kicker and punter, becoming the first player to ever be named to the team at two different positions.



KARLOS DANSBY

Karlos Dansby was named an All-American by the American Football Coaches Association after leading the Auburn defense to a number five national ranking in total defense in 2003. As a senior, Dansby collected a team-leading 84 tackles including 14 tackles for loss. He also forced four fumbles and broke up six passes. A semifinalist for the Butkus Award, Dansby was a two-time All-SEC selection. He also named the Atlanta Touchdown Club Defensive Back of the Year. In 2001, he was invited to the ESPY Awards for an acrobatic interception and ensuing pass he made in the Chick-fil-A Peach Bowl.



CARLOS ROGERS

The 2004 Auburn perfect season was led by cornerback Carlos Rogers, who helped the Tigers lead the country in scoring defense. A consensus All-American, Rogers won the Jim Thorpe Award, presented annually to the nation's best defensive back. A finalist for the Broko Nagurski Award, Rogers tallied 47 stops with two interceptions. A native of Augusta, Ga., Rogers was named All-American by the Associated Press, Football Writers Association of America and Walter Camp. Rogers was the highest Auburn defensive back ever drafted when the Washington Redskins selected him ninth overall in the 2005 NFL Draft.



JUNIOR ROSEGREEN

Junior Rosegreen was a Sportsline.com and SI.com All-American in 2004. Rosegreen was a All-SEC First-Team member after recording 57 tackles with a team-leading six interceptions. Against Tennessee in 2004, Rosegreen tied a Southeastern Conference record and set a school mark with four interceptions against the Volunteers. A four-year starter at Auburn, Rosegreen notched 196 stops with nine interceptions in 51 starts. His 51 career games tied a school mark for most games in a career.



CARNELL WILLIAMS

In 2004, Carnell "Cadillac" Williams was named to the American Football Coaches Association All-America team after rushing for 1,165 vards and 12 TDs. As a senior, Williams was an All-SEC first-team member and was the SEC Special Teams Player of the Year while leading Auburn to a 13-0 record. A two-time first-team All-SEC pick, Williams finished as the school's all-time leader in rushing attempts (741), rushing touchdowns (45) and scoring (276) and ended second all-time in career rushing yards (3,831) and all-purpose yards (5,084). A 2001 freshman All-American, Williams was selected fifth overall by the Tampa Bay Buccaneers in the 2005 NFL Draft.





MARCUS McNEILL

Offensive tackle Marcus McNeill was was a two-time All-American for the Tigers and the first AU player since Ed King (1989-90) to be All-American in back-to-back years. He was named a Sportsline.com All-American in 2004, becoming Auburn's first offensive lineman to earn All-America honors since 1997, and was a consensus All-American as a senior in 2005 McNeill was a coaches and Associated Press All-SEC First-Team member as both a junior and senior, and received the Jacobs Trophy as the SEC's top blocker following his senior campaign, when he was also one of three finalists for the Outland Trophy.



BEN GRUBBS

A model of consistency on the Auburn offensive line, Ben Grubbs started 38 consecutive games over three seasons at the guard spot and helped pave the way for 26 100-yard rushing performances in that span. He was named a first-team All-American in 2006 by ESPN.com, Rivals.com and Pro Football Weekly in addition to garnering second-team honors from the Associated Press. He was twice named SEC Lineman of the Week during the 2006 campaign and was the first guard selected in the 2007 NFL Draft, going to the Baltimore Ravens with the 29th pick in the first round.

ALL-AMERICANS

Zeke Smith, G

Jimmy Sidle, QB

Jack Thornton, T

Freddie Hyatt, E

Dave Campbell, T

Terry Beasley, FL

Pat Sullivan, QB

Terry Beasley, WR

Pat Sullivan, QB

Ken Bernich, LB

Keith Uecker, OT

Bob Harris, DB

Bo Jackson, RB

Gregg Carr, LB

Lewis Colbert, P

Bo Iackson, RB

Ben Tamburello, C

Brent Fullwood, RB

Aundray Bruce, OLB

Ben Tamburello, C

Kurt Crain, LB

Tracy Rocker, DT

Stacy Searels, OT

Walter Reeves, TE

Tracy Rocker, DT

Benji Roland, NG

Craig Ogletree, LB

David Rocker, DL

Wayne Gandy, OT

Chris Shelling, DB

Brian Robinson, DB

Frank Sanders, WR

Victor Riley, OL

Takeo Spikes, LB

Damon Duval, K

Karlos Dansby, LB

Carlos Rogers, DB

Marcus McNeill, OT

Junior Rosegreen, DB

Carnell Williams, RB

Marcus McNeill, OT

Ben Grubbs, OG

Terry Daniel, P

Ed King, OG

Ed King, OG

Mike Fuller, S

Buddy McClinton, S

Larry Willingham, DB

Neil O'Donoghue, PK

Donnie Humphrey, DL

Tucker Frederickson, FB

Ed Dyas, FB

Ken Rice, T

Bill Cody, LB

1932:

1960:

1963:

1964:

1965:

1967:

1968:

1969:

1970:

1974:

1976:

1981:

1982:

1983:

1984:

1985:

1986:

1987:

1988:

1989:

1990:

1993:

1994:

1997:

2001:

2003:

2004:

2005.

2006:

1937: Walter Gilbert, C Terry Beasley, WR 1942: Monk Gafford, HB Mike Donahue, Coach Tex Warrington, C 1944: Pat Dye, Coach 1949: Travis Tidwell, QB Tucker Frederickson, HB 1954: Jim Pyburn, E Walter Gilbert, C Frank D'Agostino, T 1955: John W. Heisman, Coach Joe Childress, FB Jimmy Hitchcock, HB Fob James, HB Bo Jackson, RB Jimmy Phillips, E 1957: 1958: Jackie Burkett, C Tracy Rocker, DT Zeke Smith, G Pat Sullivan, QB 1959: Ken Rice, T

<u>HEISMAN TROPHY</u>

1971: 1985:

1958: Zeke Smith, G 1988: Tracy Rocker, DT

LOMBARDI AWARD

1988: Tracy Rocker, DT

Carlos Rogers, CB

Jackie Burkett, C 1959: 1960: Ed Dyas, FB/K 1965: Bill Cody, LB Buddy McClinton, S 1969. Pat Sullivan, QB 1971: Bobby Davis, LB 1974: Chuck Fletcher, OT 1975: 1976: Chris Vacarella, FL 1980: Jim Skuthan, OG 1984: Gregg Carr, LB 1994: Matt Hawkins, PK Matt Hawkins, PK/P 1995: 2003: Dontarrious Thomas, LB 2006: Kody Bliss, P

1960: John Cochran, LB Gregg Carr, LB

1935: Jack Meagher Ralph "Shug" 1953: Jordan Ralph "Shug" 1963: Jordan 1972: Ralph "Shug" Jordan 1983: Pat Dye

SEC MOST VALUABLE PLAYER

1936: Walter Gilbert, C 1949: Travis Tidwell, QB 1963: Jimmy Sidle, QB Tucker Frederickson, FB 1964: Pat Sullivan, QB 1970: 1971: Pat Sullivan, QB Joe Cribbs, RB 1979: 1985: Bo Jackson, TB 1988: Tracy Rocker, DT Rudi Johnson, TB 2000: 2004: Jason Campbell, QB (Off.) Carnell Williams, RB (Special Teams) John Vaughn, PK

1942:

SEC SCHOLAR-ATHLETE OF THE YEAR

(Special Teams)

2003: Dontarrious Thomas, LB

BIRMINGHAM QB CLUB SEC

Monk Gafford (Back)

1949: Travis Tidwell (Back) 1954: Joe Childress (Back) 1957: Jimmy Phillips (Lineman) Zeke Smith (Lineman) 1958: 1960: Ed Dyas (Back) Jimmy Sidle (Back) 1963: 1964: Tucker Frederickson (Back) 1969: Mike Kolen (Lineman) 1970: Pat Sullivan (Back) Terry Beasley (Lineman) 1971: Pat Sullivan (Back) 1974: Mike Fuller (Back) Ioe Cribbs (Back) 1978: Joe Cribbs (Back) 1979: 1984: Gregg Carr (Lineman) 1985: Bo Jackson (Back) 1986: Brent Fullwood (Back) 1988: Tracy Rocker (Lineman) 1989: Reggie Slack (Back) 1993: Stan White (Back) Jason Campbell (Back) 2004:

ATLANTA TD CLUB AWARDS

SEC Back of the Year Travis Tidwell, QB

1954: Bobby Freeman, QB 1955: Fob James, HB 1964: Tucker Frederickson, FB 1970: Pat Sullivan, QB 1972: Terry Henley, TB Joe Cribbs, RB 1979: 1983: Bo Jackson, RB 1985: Bo Jackson, RB 1986: Brent Fullwood, RB 2000: Rudi Johnson, RB 2002: Ronnie Brown, RB

SEC Lineman of the Year

Zeke Smith, G 1958: 1984: Gregg Carr, LB 1986: Ben Tamburello, C

Ralph "Shug" Jordan, Coach

Pat Sullivan, QB Bo Jackson, RB

OUTLAND TROPHY

THORPE AWARD

ACADEMIC ALL-AMERICANS

1957: Jimmy "Red" Phillips, E

NATIONAL FB FOUNDATION SCHOLAR-ATHLETE AWARDS Ed Dyas, FB

1985: Dontarrious Thomas, LB

SEC COACH OF THE YEAR

1987: Pat Dye 1988: Pat Dye 1993: Terry Bowden

Tommy Tuberville

2004:

1987: Stacy Searels, OT1988: Tracy Rocker, DT1993: Wayne Gandy, OT

SEC Defensive Back of the Year

1994: Brian Robinson, FS2003: Karlos Dansby, LB2004: Carlos Rogers, DB

Special Teams Player of the Year

2006: John Vaughn, PK

JACOBS AWARD

SEC Blocker of the Year

1940: Lloyd Cheatham, G
1963: Tucker Frederickson, FB
1964: Tucker Frederickson, FB
2001: Kendall Simmons, OT
2005: Marcus McNeill, OT

ASWA AMATEUR ATHLETE OF THE YEAR

1976: Harvey Glance (Track)
1979: Joe Cribbs (Football)
1980: Rowdy Gaines (Swimming)
1982: Randy Campbell (Football)
1985: Rowdy Gaines (Swimming)
1986: Bo Jackson (Football)
2001: Gabe Gross (Baseball)
2004: Jason Campbell (Football)

ASWA PROFESSIONAL ATHLETE OF THE YEAR

William Andrews (Football) 1980: 1987: Charles Barkley (Basketball) Bo Jackson (Football/Baseball) 1989: 1991: Frank Thomas (Baseball) Frank Thomas (Baseball) 1993: Frank Thomas (Baseball) 1994: Kevin Greene (Football) 1997: 2001: Tim Hudson (Baseball)

ison Campben (Pootban)

Takeo Spikes

SEC ALL-FRESHMAN

1986: John Hudson, OL, James Joseph, RB1988: Anthony Judge, LB, Ed King, OL, Henry Love, RB, Shayne Wasden, WR

1989: Darrell Williams, RB

1990: Anthony Redmon, OL, Stan White, QB Iames Willis, LB

1991: Thomas Bailey, KR, Joe Frazier, RB

Fred Smith, DB

1992: Anthony Harris, ILB1993: Willie Anderson, OL

1994: Ken Alvis, DB, Victor Riley, OL1995: Robert Baker, KR, Jimmy Brumbaugh,

DL, Martavius Houston, DB, Takeo Spikes, LB

Spikes, L.

1996: Jeno James, OL, Brad Ware, DB

1997: Larry Casher, DB, Rob Pate, DB

1998: James Callier, LB

1999: Ronney Daniels, WR, Damon Duval, P

2000: Roshard Gilyard, Whip, Robert Johnson, TE, DeMarco McNeil, DT, Dontarrious Thomas, LB

2001: Ronnie Brown, RB, Carlos Rogers, CB,

Carnell Williams, RB

2002: Marcus McNeill, OT, Cooper Wallace, TE
2003: Will Herring, S, Courtney Taylor, WR
2004: Quentin Groves, DE, Stanley McClover, DE
2006: Sen'Derrick Marks, DT, Jerraud Powers, DB

Aairon Savage, DB

SEC FRESHMAN OF THE YEAR

1990: James Willis (Defensive)1995: Martavius Houston (Co-Defensive)

1999: Ronney Daniels

SEC PLAYER OF THE WEEK OFFENSE

1985: Bo Jackson (9/6)

Bo Jackson (10/4)

Bo Jackson (10/18)

Bo Jackson (11/16)

1986: Brent Fullwood (9/27)

Brent Fullwood (10/11)

Brent Fullwood (10/25)

Brent Fullwood (11/29)

1987: Jeff Burger (10/10)

Jeff Burger (11/14)

Stacy Danley (11/28) 1988: Reggie Slack (11/12)

1989: Alexander Wright (9/9) Alexander Wright 12/2)

1990: James Joseph (9/15) Stan White (9/29)

1993: James Bostic (9/4) Stan White (9/18) Stan White (10/16)

James Bostic (11/13)

1994: Patrick Nix (10/8)
Patrick Nix (10/15)
Stephen Davis (10/29)

1997: Dameyune Craig (9/22)

1999: Ben Leard (11/15) 2000: Rudi Johnson (9/2)

2001: Carnell Williams (11/10)

2002: Carnell Williams (9/16) Carnell Williams (9/30) Ronnie Brown (11/4)

2003: Carnell Williams (10/6) Carnell Williams (10/13)

Carnell Williams (10/20) Carnell Williams (11/24)

2004: Carnell Williams (9/13) Jason Campbell (9/20)

Jason Campbell (10/18) 2005: Kenny Irons (10/15)

Kenny Irons (11/12) **2006:** Kenny Irons (9/4)

DEFENSE

1986: Aundray Bruce (9/27) Kurt Crain (10/18)

Kurt Crain (11/29) 1987: Nate Hill (9/5)

Kurt Crain (10/3) Aundray Bruce (10/17) Kurt Crain (10/31)

Kurt Crain (11/28)

1988: Tracy Rocker (9/24)

Quentin Riggins (10/29)

Brian Smith (11/12)

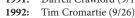
Ron Stallworth (11/26)

1989: Lamar Rogers (9/16)

Quentin Riggins (11/4)

John Wiley (11/18) **1990:** Walter Tate (10/6)

1990: Walter Tate (10/6) 1991: Darrell Crawford (9/14)





Kendall Simmons



Patrick Nix



2553					
1993:	Chris Shelling (10/9)	1922:	John Shirey, HB		David King, CB, Bo Jackson, HB
	Brian Robinson (10/30)	1923:	J.D. Lawrence, C		David Jordan, OG, Doug Smith, DT
	Jason Miska (11/20)	1932:	David Arial, E, Jimmy Hitchcock, HB	1984:	Gregg Carr, LB, David King, CB
1994:	Mike Pelton (9/5)		•		Jeff Lott, OG, Gerald Robinson, DE
	Chris Shelling (9/19)				Ben Thomas, DT
1995:	Marcellus Mostella (9/2)		<u>ALL-SEC</u>	1985:	Lewis Colbert, P ,Harold Hallman, NG,
	Marcellus Mostella (10/7)		(AP, UPI and Coaches Polls)		Bo Jackson, TB, Tom Powell, FS
1996:	Jimmy Brumbaugh (10/12)		(First-Team Only)		Ben Tamburello, C, Steve Wallace, OT
	Takeo Spikes (11/2)	1933:	Ripper Williams, QB, Gump Ariail, E		Gerald Williams, DT
1997:	Takeo Spikes (11/17)	1934:	Bennie Fenton, E	1986:	Aundray Bruce, OLB, Kurt Crain, ILB
2000:	Rodney Crayton (10/28)	1935:	Haygood Paterson, T, Walter Gilbert, C		Brent Fullwood, TB, Tracy Rocker, DT
2001:	Dontarrious Thomas (10/13)	1936:	Walter Gilbert, C, Joel Eaves, E		Stacy Searels, OT, Ben Tamburello, C
	Rashaud Walker (10/13)	1937:	Ralph Sivell, G	1987:	Aundray Bruce, OLB, Jeff Burger, QB
2002:	Reggie Torbor (9/23)	1938:	Torrance Russell, T		Kurt Crain, ILB, Win Lyle, PK
	Karlos Dansby (10/28)	1940:	Dick McGowen, LH		Kevin Porter, CB, Walter Reeves, TE
	Travaris Robinson (11/25)	1942:	Monk Gafford, LH		Tracy Rocker, DT, Stacy Searels, OT
2004:	Junior Rosegreen (10/4)	1944:	Tex Warrington, C	1000	Brian Shulman, P, Lawyer Tillman, WR
2005	Travis Williams (11/1)	1949:	Travis Tidwell, QB	1988:	Carlo Cheattom, CB, Stacy Danley, TB
2005:	Will Herring (9/10)	1953:	Frank D'Agostino, T, Jim Pyburn, E		Rodney Garner, OG, Walter Reeves, TE,
2006.	Travis Williams (10/1)	1954:	Jim Pyburn, E, Joe Childress, FB		Quentin Riggins, LB, Tracy Rocker, DT,
2006:	Quentin Groves (10/16)	1955:	Joe Childress, FB, Frank D'Agostino, T		Benji Roland, NG, Brian Shulman, P, Reggie
	OFFENSIVE LINEMAN		Fob James, LH, Jimmy Phillips, E		Slack, QB, Greg Staples, S; Ron Stallworth,
2004.	Troy Reddick (9/13)	1957:	Jimmy Phillips, E, Jerry Wilson, E	1989:	DT, Jim Thompson, OT
2004:	Marcus McNeill (10/25)	1958:	Jerry Wilson, E, Zeke Smith, G	1909;	Ed King, OG, John Hudson, C, Craig Ogletree, OLB, Quentin Riggins, ILB
2005:	Leon Hart (11/5)	1050.	Jackie Burkett, C, Cleve Wester, T		David Rocker, DT, John Wiley, DB
2005.	Joe Cope (11/12)	1959:	Zeke Smith, G, Jackie Burkett, C	1990:	Corey Barlow, DB, Ed King, OG
2006:	Ben Grubbs (9/11)	1060.	Ken Rice, T	1770.	David Rocker, DT, Rob Selby, OT
2000.	Tim Duckworth (10/2)	1960: 1961:	Ken Rice, T, Ed Dyas, FB Dave Edwards, E		John Wiley, DB
	King Dunlap (10/23)	1963:	Jimmy Sidle, QB	1991:	Corey Barlow, DB, Eddie Blake, OG,
	Ben Grubbs (11/6)	1964:	Tucker Frederickson, FB, Bill Cody, LB	1,,,1,	Darrel Crawford, LB, Victor Hall, TE,
		1701.	Jack Thornton, T		Bob Meeks, C
	DEFENSIVE LINEMAN	1965:	Bill Cody, LB, Jack Thornton, T	1992:	James Bostic, TB, Scott Etheridge, Kicker,
2004:	Jay Ratliff (11/22)	1966:	Gusty Yearout, G, Tommy Lunceford, S		James Willis, LB
2005:	Marquies Gunn (10/29)	1967:	Gusty Yearout, LB	1993:	James Bostic, TB, Terry Daniel, P,
2006:	Quentin Groves (11/20)	1968:	Tim Christian, SE, Mike Kolen, LB		Wayne Gandy, OT, Calvin Jackson, CB,
			Buddy McClinton, S, David Campbell, DT,		Chris Shelling, CB, Anthony Redmon, OT,
	SPECIAL TEAMS		John Riley, PK, Loran Carter, QB, Tom		Shannon Roubique, C
2004:	Kody Bliss (11/1)		Banks, C	1994:	Willie Anderson, OT, Terry Daniel, P,
2006	Carnell Williams (11/15)	1969:	Tom Banks, C, Mike Kolen, LB		Stephen Davis, RB, Mike Pelton, DT, Brian
2006:	Kody Bliss (9/18)		Buddy McClinton, S, John Riley, PK		Robinson, DB, Shannon Roubique, C, Frank
	Matt Clark (9/25)	1970:	Pat Sullivan, QB, Terry Beasley, SE, Gardner	1005	Sanders, WR
	FRESHMAN		Jett, SP, Larry Willingham, DB, Bobby	1995:	Willie Anderson, OT, Stephen Davis, RB,
2005.		1051	Strickland, LB		Andy Fuller, TE, Shannon Roubique, C,
2005:	Brad Lester (9/17) Blake Field (9/24)	19/1:	Dick Schmalz, WB, Tommy Yearout, DT,		Matt Hawkins, PK Marcellus Mostella, OLB
	Brad Lester (10/1)		Bob Brown, DE, David Beverly, P, Terry	1996:	Jaret Holmes, PK, Victor Riley, OT
2006:	Aairon Savage (10/30)	1972:	Beasley, SE, Pat Sullivan, QB Dave Beck, DB, Terry Henley, TB	1770.	Takeo Spikes, LB
		17,2.	Mac Lorendo, OT, Danny Sanspree, DE	1997:	Jimmy Brumbaugh, DE, Jaret
			Benny Sivley, DT		Holmes, PK, Victor Riley, OT,
	ALL-SOUTHERN CONFERENCE	1973:	Benny Sivley, DT, Steve Taylor, C		Takeo Spikes, LB
	(1902-32)		Mike Fuller, DB, David Langner, DB	1998:	Leonardo Carson, DE
1902:	James Elmer, G	1974:	Rusty Deen, DE, Ken Bernich, LB	1999:	Larry Casher, CB
1904:	Humphrey Foy, FB		Mike Fuller, S, Lee Gross, C	2000:	Rodney Crayton, CB, Damon Duval, P
1905:	Frank Jones, T	1975:	Chuck Fletcher, OT, Rick Telhiard, DT		Rudi Johnson, TB, Ben Leard, QB
1908:	John Davis, T, Walker, Reynolds, E,		Clyde Baumgartner, SP		Kendall Simmons, OT
	L. Hardage, HB	1977:	Lynn Johnson, OG, James McKinney, DB,	2001:	Kendall Simmons, OT, Damon Duval, PK/P
1909:	T.C. Locke, G, Harry Esslinger, T		Jorge Portela, SP, Freddie Smith, LB	2002:	Ben Nowland, C, Karlos Dansby, LB;
1910:	E.L. Caton, C, Bradley Streit,FB	1978:	James McKinney, DB, Joe Cribbs, RB, Mike		Travaris Robinson, S
1911:	J.E. Davis, FB		Burrow, OT, Frank Warren, DT	2003:	Monreko Crittenden, OG, Karlos Dansby,
1912:	J.H. Thigpen, G, M.E, Meadows, T	1979:	James Brooks RB, Joe Cribbs, RB, Freddie		LB, DeMarco McNeil, NG, Dontarrious
1913:	Frank Lockwood, G, Henry Robinson, E,		Smith, LB, George Stephenson, OT, Frank	2004	Thomas, LB, Carnell Williams, RB
101:	Kirk Newell, QB, F.U. Harris, FB	1000	Warren, DT	2004:	Ronnie Brown, RB, Jason Campbell,
1914:	J.E. Pitts, C, G.E. Taylor, T,	1980:	James Brooks, RB, Frank Warren, DT		QB, TJ Jackson, NG, Stanley McClover,
101-	J.H. Thigpen, G, Richard Kearley, E	1001	George Stephenson, OT		DE, Marcus McNeill, OT, Carlos
1915:	G.E. Taylor, T, George Steed, G	1981:	Danny Skutack, LB, Keith Uecker, OT		Rogers, CB, Junior Rosegreen, S, Carnell Williams, RR, Travis Williams, LR
1916:	R.J. Ducote, E	1982:	Dowe Aughtman, NG, Bob Harris, SS	2005:	Williams, RB, Travis Williams, LB Kody Bliss, P, Kenny Irons, RB, Marcus
1917:	Pete Bonner, G, R.J. Ducote, FB		Bo Jackson, HB, David Jordan, OB	2003.	McNeill, OT
1919: 1920:	Pete Bonner, T C.C. Warren, G. Noah Caton, C	1983:	Doug Smith, DT Dowe Aughtman, NG, Pat Arrington, OT,	2006:	Tim Duckworth, OG, Kenny Irons, RB,

1983: Dowe Aughtman, NG, Pat Arrington, OT,

Gregg Carr, LB, Donnie Humphrey, DT,



2006:

Tim Duckworth, OG, Kenny Irons, RB,

Quentin Groves, DE, John Vaughn PK

1921: Noah Caton, C

1920:

C.C. Warren, G, Noah Caton, C

Year	Player	Pos.	Curriculum	Grade	1
1954:	Jimmy Long	End	Mechanical Engineering	B+	
	Dave Middleton	HB	Pre-Medicine	A	
1955:	Bob Scarbrough	G	Engineering	A	
	Fob James	HB	Aero Engineering	В	
1057	Joe Childress	HB E	Education	В	
1957:	Jimmy Phillips	_	Education	B+ B+	1
1958:	Lloyd Nix Zeke Smith	QB G	Pre-Dental Education	В	
1750.	Lloyd Nix	QB	Pre-Dental	A	
	Tommy Lorino	HB	Business Administration	В	١.
1959:	Jackie Burkett	C	Forestry	В	1
1960:	Ed Dyas	FB	Pre-Medicine	A-	1
1961:	Wayne Frazier	C	Education	A	1
1962:	Winky Giddens	T	Business Administration	В	
	David Rawson	FB	Pre-Dental	A-	
1963:	Billy Edge	HB	Pre-Medicine	B+	
1964:	Bill Cody	LB	Education	B+	
1965:	John Cochran	MG	Space Engineering	A+	1
	Bill Cody	LB	Education	В	
1966:	Al Griffin	DE	Pre-Law	В	
	Charles Collins	DT	Education	В	
	Bobby Beaird	DB	Pre-Medicine	A	
1967:	Charles Collins	DT	Education	В	
	Gusty Yearout	MG	Pre-Law	В	1
1060	George Davison	DB	Liberal Arts	A-	
1968:	Al Griffin	T	Engineering	B B	
1969:	John Riley	PK PK	Business Administration Business Administration	В	
1909:	John Riley Buddy McClinton	S	Business Administration	ь В+	
	buddy McCiliton	-	System)	DT	١.
1970:	Neal Dettmering	DE	Pre-Law	2.34	1
1770.	Marell Jerkins	LB	Civil Engineering	2.06	1
1971:	Pat Sullivan	QB	Business Administration	2.20	
	Tommy Lowery	FB	Business Administration	2.10	
	Mike Neel	R	English	2.22	
1972:	Chris Linderman	RB	Secondary Education	2.02	1
	Benny Sivley	DT	Secondary Education	2.11	-
	Mike Neel	R	English	2.35	1
	Dave Beck	DB	Business	2.00	
1973:	Benny Sivley	DT	Secondary Education	2.41	
	Bill Luka	LB	Accounting	2.33	
	Bobby Davis	LB	Finance	2.76	
1974:	Rick Neel	RB	Engineering	3.13	
	Bobby Davis	LB	Business	2.39	
1075	Bruce Evans	CB	Education	2.76	1
1975:	Chuck Fletcher Chris Vacarella	T	Pre-Medicine	3.00	
	Rick Neel	WB CB	Business Electrical Engineering	2.41 2.22	_
1976:	Dick Hayley	TE	Business	2.37	1
1970.	Bill Evans	T	Marine Biology	3.00	
	Chris Vacarella	WB	Business	2.80	
1977:	Dick Hayley	TE	Business	2.81	
	Marvin Trott	C	Pre-Optometry	2.43	
	Freddie Smith	LB	Education	2.44	
	Jeff Gray	DB	Pre-Medicine	2.42	1
1978:	Dick Hayley	TE	Business	2.25	^
	Jorge Portela	PK	Electrical Engineering	2.22	
	Jeff Gray	DB	Pre-Medicine	2.54	
1979:	Brad Everett	T	Business	2.00	
	Ken Luke	FS	Business	2.27	1
	Jorge Portela	PK	Electrical Engineering	2.20	
	Gilbert Sellers	LB/C	Pre-Veterinary Medicine	2.36	
	Charlie Trotman	QB	Political Science	2.00	
1000	Cills ant Call		System)	2.02	1
1980:	Gilbert Sellers Ken Luke	C DB	Pre-Veterinary Medicine	3.93	
	Brian Atkins		Industrial Management Building Science	3.39	
	DITAII AIKIIIS	WR	building science	3.01	

	, , ,			
	Vernon Blackard	DE	Pre-Engineering	3.20
	Mark Dorminey	FS	Building Science	3.61
1001.	Jim Skuthan	G DT	Political Science	3.54
1981:	Vernon Blackard Alan Bollinger	D1 P	Pre-Engineering Civil Engineering	3.04 3.19
	Gregg Carr	LB	Chemical Engineering	3.08
	Dan Dickerson	DT	Distributive Education	3.06
	Mark Dorminey	FS	Building Science	3.07
	Scott Riley	DE	Building Science	3.13
1982:	Vernon Blackard	DT	Forestry Engineering	3.03
	Gregg Carr	LB	Engineering	3.15
	Mark Dorminey	FS	Building Science	3.02
	Tracy Turner	OT	Pre-Law	3.06
1983:	Gregg Carr	LB	Civil Engineering	3.72
	Ed Graham	RB	Mechanical Engineering	3.35
1984:	Gregg Carr	LB	Civil Engineering	3.47
	Kyle Collins	HB	Public Administration	3.08
	Yann Cowart	С	Architecture	3.00
	Jeff Parks	TE	Speech Communication	3.15
	Ed Graham	HB	Mechanical Engineering	3.48
	Tracy Turner	OL	Political Science	3.65
1985:	Russ Carreker	LB	Animal & Dairy Science	3.37
	Kyle Collins	TB	Public Administration	3.01
	Yann Cowart	OL	Building Science	3.28
	Jeff Parks	TE	Speech Communication	3.48
	Rob Shuler	OL	Finance	3.44
1986:	Jimmie Warren	CB LB	Rehabilitation Services	3.08
1980:	Russ Carreker Yann Cowart	OG	Animal & Dairy Science Architecture	3.38 3.19
	Gary Kelley	OLB	Adult Education	3.00
	Pat Mote	SN	Industrial Arts	3.05
	Tom Powell	FS	Vocational Education	3.04
	Ben Tamburello	C	Adult Education	3.05
1987:	Win Lyle	PK	Pre-Medicine	3.24
1988:	Hal Clemmer	OLB	Accounting	3.14
	Jimmy Clemmer	S	Economics	3.04
	Win Lyle	PK	Pre-Medicine	3.39
	Greg Staples	S	Criminal Justice	3.08
	Shayne Wasden	WR	Liberal Arts	3.30
1989:	Hal Clemmer	OLB	Finance	3.39
			Pre-Medicine	
	Win Lyle	PK		3.66
1990:	Pedro Cherry	WR	Pre-Engineering	3.48
1990:	Pedro Cherry Clay Davis	WR K	Pre-Engineering Pre-Medicine	3.48 3.31
1990:	Pedro Cherry Clay Davis Roy Hunter	WR K DB	Pre-Engineering Pre-Medicine Social Work	3.48 3.31 3.08
1990:	Pedro Cherry Clay Davis Roy Hunter Danny Ledbetter	WR K DB LB	Pre-Engineering Pre-Medicine Social Work Pre-Business	3.48 3.31 3.08 3.04
1990:	Pedro Cherry Clay Davis Roy Hunter Danny Ledbetter Chad Muilenburg	WR K DB LB FB	Pre-Engineering Pre-Medicine Social Work Pre-Business Building Science	3.48 3.31 3.08 3.04 3.11
1990:	Pedro Cherry Clay Davis Roy Hunter Danny Ledbetter Chad Muilenburg Dale Overton	WR K DB LB FB WR	Pre-Engineering Pre-Medicine Social Work Pre-Business Building Science Physical Education	3.48 3.31 3.08 3.04 3.11 3.03
	Pedro Cherry Clay Davis Roy Hunter Danny Ledbetter Chad Muilenburg Dale Overton Shayne Wasden	WR K DB LB FB WR	Pre-Engineering Pre-Medicine Social Work Pre-Business Building Science Physical Education Social Science Ed.	3.48 3.31 3.08 3.04 3.11 3.03 3.38
1990: 1991:	Pedro Cherry Clay Davis Roy Hunter Danny Ledbetter Chad Muilenburg Dale Overton Shayne Wasden Chris Jones	WR K DB LB FB WR WR SS	Pre-Engineering Pre-Medicine Social Work Pre-Business Building Science Physical Education Social Science Ed. Management	3.48 3.31 3.08 3.04 3.11 3.03 3.38 3.00
	Pedro Cherry Clay Davis Roy Hunter Danny Ledbetter Chad Muilenburg Dale Overton Shayne Wasden Chris Jones Chad Muilenburg	WR K DB LB FB WR WR SS FB	Pre-Engineering Pre-Medicine Social Work Pre-Business Building Science Physical Education Social Science Ed. Management Building Science	3.48 3.31 3.08 3.04 3.11 3.03 3.38 3.00 3.11
1991:	Pedro Cherry Clay Davis Roy Hunter Danny Ledbetter Chad Muilenburg Dale Overton Shayne Wasden Chris Jones Chad Muilenburg Richard Shea	WR K DB LB FB WR SS FB DT	Pre-Engineering Pre-Medicine Social Work Pre-Business Building Science Physical Education Social Science Ed. Management Building Science Management	3.48 3.31 3.08 3.04 3.11 3.03 3.38 3.00 3.11 3.22
	Pedro Cherry Clay Davis Roy Hunter Danny Ledbetter Chad Muilenburg Dale Overton Shayne Wasden Chris Jones Chad Muilenburg Richard Shea Todd Boland	WR K DB LB FB WR WR SS FB DT OL	Pre-Engineering Pre-Medicine Social Work Pre-Business Building Science Physical Education Social Science Ed. Management Building Science Management Marketing	3.48 3.31 3.08 3.04 3.11 3.03 3.38 3.00 3.11 3.22 3.14
1991:	Pedro Cherry Clay Davis Roy Hunter Danny Ledbetter Chad Muilenburg Dale Overton Shayne Wasden Chris Jones Chad Muilenburg Richard Shea	WR K DB LB FB WR SS FB DT	Pre-Engineering Pre-Medicine Social Work Pre-Business Building Science Physical Education Social Science Ed. Management Building Science Management Marketing Pre-Vet Medicine	3.48 3.31 3.08 3.04 3.11 3.03 3.38 3.00 3.11 3.22
1991:	Pedro Cherry Clay Davis Roy Hunter Danny Ledbetter Chad Muilenburg Dale Overton Shayne Wasden Chris Jones Chad Muilenburg Richard Shea Todd Boland Sean Carder	WR K DB LB FB WR WR SS FB DT OL WR	Pre-Engineering Pre-Medicine Social Work Pre-Business Building Science Physical Education Social Science Ed. Management Building Science Management Marketing Pre-Vet Medicine Physical Education	3.48 3.31 3.08 3.04 3.11 3.03 3.38 3.00 3.11 3.22 3.14 3.23
1991:	Pedro Cherry Clay Davis Roy Hunter Danny Ledbetter Chad Muilenburg Dale Overton Shayne Wasden Chris Jones Chad Muilenburg Richard Shea Todd Boland Sean Carder Terry Daniel	WR K DB LB FB WR WR SS FB DT OL WR P	Pre-Engineering Pre-Medicine Social Work Pre-Business Building Science Physical Education Social Science Ed. Management Building Science Management Marketing Pre-Vet Medicine	3.48 3.31 3.08 3.04 3.11 3.03 3.38 3.00 3.11 3.22 3.14 3.23 3.12
1991:	Pedro Cherry Clay Davis Roy Hunter Danny Ledbetter Chad Muilenburg Dale Overton Shayne Wasden Chris Jones Chad Muilenburg Richard Shea Todd Boland Sean Carder Terry Daniel Chris Gray	WR K DB LB FB WR WR SS FB DT OL WR P OL	Pre-Engineering Pre-Medicine Social Work Pre-Business Building Science Physical Education Social Science Ed. Management Building Science Management Marketing Pre-Vet Medicine Physical Education Marketing	3.48 3.31 3.08 3.04 3.11 3.03 3.38 3.00 3.11 3.22 3.14 3.23 3.12 3.05
1991:	Pedro Cherry Clay Davis Roy Hunter Danny Ledbetter Chad Muilenburg Dale Overton Shayne Wasden Chris Jones Chad Muilenburg Richard Shea Todd Boland Sean Carder Terry Daniel Chris Gray Richard Hanna	WR K DB LB FB WR WR SS FB DT OL WR P OL QB	Pre-Engineering Pre-Medicine Social Work Pre-Business Building Science Physical Education Social Science Ed. Management Building Science Management Marketing Pre-Vet Medicine Physical Education Marketing Management	3.48 3.31 3.08 3.04 3.11 3.03 3.38 3.00 3.11 3.22 3.14 3.23 3.12 3.05 3.00
1991:	Pedro Cherry Clay Davis Roy Hunter Danny Ledbetter Chad Muilenburg Dale Overton Shayne Wasden Chris Jones Chad Muilenburg Richard Shea Todd Boland Sean Carder Terry Daniel Chris Gray Richard Hanna Clay Helton	WR K DB LB FB WR WR SS FB DT OL WR P OL QB QB	Pre-Engineering Pre-Medicine Social Work Pre-Business Building Science Physical Education Social Science Ed. Management Building Science Management Marketing Pre-Vet Medicine Physical Education Marketing Management Marketing Management Mechanical Engineering	3.48 3.31 3.08 3.04 3.11 3.03 3.38 3.00 3.11 3.22 3.14 3.23 3.05 3.00 3.02
1991: 1992:	Pedro Cherry Clay Davis Roy Hunter Danny Ledbetter Chad Muilenburg Dale Overton Shayne Wasden Chris Jones Chad Muilenburg Richard Shea Todd Boland Sean Carder Terry Daniel Chris Gray Richard Hanna Clay Helton Shawn Malone	WR K DB LB FB WR WR SS FB DT OL WR P OL QB QB TE	Pre-Engineering Pre-Medicine Social Work Pre-Business Building Science Physical Education Social Science Ed. Management Building Science Management Marketing Pre-Vet Medicine Physical Education Marketing Management Marketing Electrical Engineering Electrical Engineering	3.48 3.31 3.08 3.04 3.11 3.03 3.38 3.00 3.11 3.22 3.14 3.23 3.05 3.00 3.02 3.63
1991: 1992:	Pedro Cherry Clay Davis Roy Hunter Danny Ledbetter Chad Muilenburg Dale Overton Shayne Wasden Chris Jones Chad Muilenburg Richard Shea Todd Boland Sean Carder Terry Daniel Chris Gray Richard Hanna Clay Helton Shawn Malone Todd Boland	WR K DB LB FB WR WR SS FB DT OL WR P OL QB QB TE OL	Pre-Engineering Pre-Medicine Social Work Pre-Business Building Science Physical Education Social Science Ed. Management Building Science Management Marketing Pre-Vet Medicine Physical Education Marketing Management Mechanical Engineering Electrical Engineering Marketing	3.48 3.31 3.08 3.04 3.11 3.03 3.38 3.00 3.11 3.22 3.14 3.23 3.12 3.05 3.00 3.02 3.63 3.08
1991: 1992:	Pedro Cherry Clay Davis Roy Hunter Danny Ledbetter Chad Muilenburg Dale Overton Shayne Wasden Chris Jones Chad Muilenburg Richard Shea Todd Boland Sean Carder Terry Daniel Chris Gray Richard Hanna Clay Helton Shawn Malone Todd Boland Jimmy Bryan Sean Carder John Franklin	WR K DB LB FB WR WR SS FB DT OL WR P OL QB QB TE OL FB WR OL	Pre-Engineering Pre-Medicine Social Work Pre-Business Building Science Physical Education Social Science Ed. Management Building Science Management Marketing Pre-Vet Medicine Physical Education Marketing Management Mechanical Engineering Electrical Engineering Marketing Mechanical Engineer Veterinary Medicine Pre-Mech. Engineer	3.48 3.31 3.08 3.04 3.11 3.03 3.38 3.00 3.11 3.22 3.14 3.23 3.12 3.05 3.00 3.02 3.63 3.08 3.43 3.36
1991: 1992: 1993:	Pedro Cherry Clay Davis Roy Hunter Danny Ledbetter Chad Muilenburg Dale Overton Shayne Wasden Chris Jones Chad Muilenburg Richard Shea Todd Boland Sean Carder Terry Daniel Chris Gray Richard Hanna Clay Helton Shawn Malone Todd Boland Jimmy Bryan Sean Carder John Franklin Stan White	WR K DB LB FB WR WR SS FB DT OL WR P OL QB QB TE OL FB WR OL QB	Pre-Engineering Pre-Medicine Social Work Pre-Business Building Science Physical Education Social Science Ed. Management Building Science Management Marketing Pre-Vet Medicine Physical Education Marketing Management Mechanical Engineering Electrical Engineering Marketing Mechanical Engineer Veterinary Medicine Pre-Mech. Engineer Radio Television Film	3.48 3.31 3.08 3.04 3.11 3.03 3.38 3.00 3.11 3.22 3.14 3.23 3.12 3.05 3.00 3.02 3.63 3.08 3.43 3.36 3.02
1991: 1992:	Pedro Cherry Clay Davis Roy Hunter Danny Ledbetter Chad Muilenburg Dale Overton Shayne Wasden Chris Jones Chad Muilenburg Richard Shea Todd Boland Sean Carder Terry Daniel Chris Gray Richard Hanna Clay Helton Shawn Malone Todd Boland Jimmy Bryan Sean Carder John Franklin Stan White John Franklin	WR K DB LB FB WR WR SS FB DT OL WR P OL QB QB TE OL FB WR OL QB OL	Pre-Engineering Pre-Medicine Social Work Pre-Business Building Science Physical Education Social Science Ed. Management Building Science Management Marketing Pre-Vet Medicine Physical Education Marketing Management Mechanical Engineering Electrical Engineering Mechanical Engineer Veterinary Medicine Pre-Mech. Engineer Radio Television Film Engineering	3.48 3.31 3.08 3.04 3.11 3.03 3.38 3.00 3.11 3.22 3.14 3.23 3.12 3.05 3.00 3.02 3.63 3.36 3.36 3.36 3.36 3.36 3.36 3.3
1991: 1992: 1993:	Pedro Cherry Clay Davis Roy Hunter Danny Ledbetter Chad Muilenburg Dale Overton Shayne Wasden Chris Jones Chad Muilenburg Richard Shea Todd Boland Sean Carder Terry Daniel Chris Gray Richard Hanna Clay Helton Shawn Malone Todd Boland Jimmy Bryan Sean Carder John Franklin Stan White John Franklin Matt Hawkins	WR K DB LB FB WR WR SS FB DT OL WR P OL QB QB TE OL FB WR OL QB OL PK	Pre-Engineering Pre-Medicine Social Work Pre-Business Building Science Physical Education Social Science Ed. Management Building Science Management Marketing Pre-Vet Medicine Physical Education Marketing Management Mechanical Engineering Electrical Engineering Marketing Mechanical Engineer Veterinary Medicine Pre-Mech. Engineer Radio Television Film Engineering Finance	3.48 3.31 3.08 3.04 3.11 3.03 3.38 3.00 3.11 3.22 3.14 3.23 3.12 3.05 3.00 3.02 3.63 3.38 3.02 3.34 3.36 3.34 3.34
1991: 1992: 1993:	Pedro Cherry Clay Davis Roy Hunter Danny Ledbetter Chad Muilenburg Dale Overton Shayne Wasden Chris Jones Chad Muilenburg Richard Shea Todd Boland Sean Carder Terry Daniel Chris Gray Richard Hanna Clay Helton Shawn Malone Todd Boland Jimmy Bryan Sean Carder John Franklin Stan White John Franklin Matt Hawkins Patrick Nix	WR K DB LB FB WR WR SS FB DT OL WR P OL QB QB TE OL FB WR OL QB QB CD PK QB	Pre-Engineering Pre-Medicine Social Work Pre-Business Building Science Physical Education Social Science Ed. Management Building Science Management Marketing Pre-Vet Medicine Physical Education Marketing Management Mechanical Engineering Electrical Engineering Marketing Mechanical Engineer Veterinary Medicine Pre-Mech. Engineer Radio Television Film Engineering Finance Math/Political Science	3.48 3.31 3.08 3.04 3.11 3.03 3.38 3.00 3.11 3.22 3.14 3.23 3.12 3.05 3.00 3.02 3.63 3.08 3.43 3.36 3.02 3.34 3.36 3.36 3.36 3.36 3.36 3.36 3.36
1991: 1992: 1993:	Pedro Cherry Clay Davis Roy Hunter Danny Ledbetter Chad Muilenburg Dale Overton Shayne Wasden Chris Jones Chad Muilenburg Richard Shea Todd Boland Sean Carder Terry Daniel Chris Gray Richard Hanna Clay Helton Shawn Malone Todd Boland Jimmy Bryan Sean Carder John Franklin Stan White John Franklin Matt Hawkins Patrick Nix J.D. Walker	WR K DB LB FB WR WR SS FB DT OL WR P OL QB QB TE OL FB WR OL QB WR	Pre-Engineering Pre-Medicine Social Work Pre-Business Building Science Physical Education Social Science Ed. Management Building Science Management Marketing Pre-Vet Medicine Physical Education Marketing Management Mechanical Engineering Electrical Engineering Marketing Mechanical Engineer Veterinary Medicine Pre-Mech. Engineer Radio Television Film Engineering Finance Math/Political Science Health Promotion	3.48 3.31 3.08 3.04 3.11 3.03 3.38 3.00 3.11 3.22 3.14 3.23 3.12 3.05 3.00 3.02 3.63 3.08 3.43 3.36 3.36 3.36 3.36 3.36 3.36 3.36
1991: 1992: 1993:	Pedro Cherry Clay Davis Roy Hunter Danny Ledbetter Chad Muilenburg Dale Overton Shayne Wasden Chris Jones Chad Muilenburg Richard Shea Todd Boland Sean Carder Terry Daniel Chris Gray Richard Hanna Clay Helton Shawn Malone Todd Boland Jimmy Bryan Sean Carder John Franklin Stan White John Franklin Matt Hawkins Patrick Nix J.D. Walker Toby Anderson	WR K DB LB FB WR WR SS FB DT OL WR P OL QB QB TE OL FB WR OL GB WR LB	Pre-Engineering Pre-Medicine Social Work Pre-Business Building Science Physical Education Social Science Ed. Management Building Science Management Marketing Pre-Vet Medicine Physical Education Marketing Management Mechanical Engineering Electrical Engineering Electrical Engineering Marketing Mechanical Engineer Veterinary Medicine Pre-Mech. Engineer Radio Television Film Engineering Finance Math/Political Science Health Promotion Forestry	3.48 3.31 3.08 3.04 3.11 3.03 3.38 3.00 3.11 3.22 3.14 3.23 3.05 3.00 3.02 3.63 3.08 3.43 3.36 3.02 3.04 3.34 3.36 3.36 3.31 3.36 3.31 3.36 3.36 3.36
1991: 1992: 1993:	Pedro Cherry Clay Davis Roy Hunter Danny Ledbetter Chad Muilenburg Dale Overton Shayne Wasden Chris Jones Chad Muilenburg Richard Shea Todd Boland Sean Carder Terry Daniel Chris Gray Richard Hanna Clay Helton Shawn Malone Todd Boland Jimmy Bryan Sean Carder John Franklin Stan White John Franklin Matt Hawkins Patrick Nix J.D. Walker	WR K DB LB FB WR WR SS FB DT OL WR P OL QB QB TE OL FB WR OL QB WR	Pre-Engineering Pre-Medicine Social Work Pre-Business Building Science Physical Education Social Science Ed. Management Building Science Management Marketing Pre-Vet Medicine Physical Education Marketing Management Mechanical Engineering Electrical Engineering Marketing Mechanical Engineer Veterinary Medicine Pre-Mech. Engineer Radio Television Film Engineering Finance Math/Political Science Health Promotion	3.48 3.31 3.08 3.04 3.11 3.03 3.38 3.00 3.11 3.22 3.14 3.23 3.12 3.05 3.00 3.02 3.63 3.08 3.43 3.36 3.36 3.36 3.36 3.36 3.36 3.36



	Bryan Northcutt	PK/H	Applied Math	3.40		Ben Obomanu	WR	Finance	3.57
	Jim Roe	OT	Business	3.00		Jonathan Palmer	OG	Electrical Engineering	3.10
1996:	Allan Brown	DB	Political	3.55		Mark Pera	OG	Marketing	3.03
	Jim Roe	OT	Economics	3.00		Tre Smith	RB	Accounting	3.00
	Jeremy Zills	P	Forestry Engineering	3.16		Dontarrious Thomas	LB	Political Science	3.89
1997:	Andrew Chambers	PK	Electrical Engineering	3.00		Jeremy Wells	DS	Business Administration	3.12
	Dameyune Craig	QB	Adult Ed./Distribution	3.48		Philip Yost	K	Business Administration	3.07
	Ryan Hooker	QB	Pre-Business	3.23	2004:	Cole Bennett	TE	Business Administration	3.57
	David McGill	LB	Agricultural Education	3.29		Kody Bliss	P	Marketing	3.52
	Paul Owen	TE	Finance	3.07		Ronnie Brown	RB	Adult Education	3.27
	John Pass	PK	Aerospace Engineering	3.31		Jason Campbell	QB	Adult Education	4.00
	Hicks Poor	WR	Secondary School/Math	3.52		Karibi Dede	LB	Collaborative Teacher	3.34
	Anthony VanDeusen	DL	Aerospace Engineering	3.30				Special Education	
	Brandon White	WR	Philosophy	3.61		Lee Guess	WR	Pre-Business	3.27
	Jeremy Zills	P	Forestry Engineering	3.34		Brant Haynie	DB	Pre-Medicine	3.64
1998:	Dustin Byrd	WR	Exercise Science	3.14		Will Herring	S	Exercise Science	3.44
	Andrew Chambers	PK	Electrical Engineering	3.07		Bret Holliman	FS	Agricultural Economics	3.80
	Ryan Hooker	WR	Marketing	3.39		TJ Jackson	NG	Public Administration	3.06
	David McGill	DB	Agricultural Education Liberal Arts	3.88		Danny Lindsey	OG	Exercise Science	4.00
	Rob Pate Reid Tankersley	DB TE	Liberal Arts	3.10 3.25		Matthew Motley Ben Obomanu	WR WR	Pre-Nursing Finance	3.08 3.35
	Brent Turner	SN	Distributive Education	3.23		Tre Smith	RB	Economics - Liberal Arts	3.13
	Marcus Washington	OLB	Wildlife Science	3.02		Carl Stewart	RB	Political Science	3.13
	Brandon White	WR	Philosophy	3.34		Carnell Williams	RB	Sociology	3.00
	Jeremy Zills	P	Forestry Engineering	3.47		Philip Yost	K	Finance	3.06
1999:	Dave Beasley	TE	Finance	3.011	2005:	Cole Bennett	TE	Information Systems Mgmt.	3.62
2,,,,,	Rob Bironas	PK	International Business	3.239	2000.	Kody Bliss	P	Marketing	3.49
	Brad Bourne	TE	Management	3.017		Chas Crofoot	DS	Adult Education	3.27
	Damon Duval	P	Undeclared	3.021		Karibi Dede	LB	Collaborative Teacher	3.24
	Rashan Frost	DT	Exercise Science	3.348				Special Education	
	Ryan Hooker	WR	Marketing	3.391		Lee Guess	WR	Graduate - Finance	3.00
	Brent Mueller	DT	Mechanical Engineering	3.18		Brant Haynie	DB	Biomedical Studies	3.63
	Rob Pate	FS	Zoology	3.31		Will Herring	S	Exercise Science	3.50
	Colin Sears	OL	Mgmt Info. Systems	3.007		TJ Jackson	NG	Adult Education	4.00
	Reid Tankersley	TE	Health Promotion	3.231		Jake Slaughter	FB	Adult Education	4.00
	Brent Turner	SN	Marketing Education	3.419		Tre Smith	RB	Information Systems Mgmt.	3.17
	Brandon White	WR	Philosophy	3.354		Carl Stewart	RB	Political Science	3.42
2000:	Damon Duval	P	Health Promotion	3.08		Josh Thompson	NG	Physical Education	3.41
	Rashan Frost	DT	Exercise Science	3.41		Antarrious Williams	LB	Adult Education	4.00
	Spencer Harris	OL	Mechanical Engineering	3.03		Travis Williams	LB	Adult Education	4.00
	Ryan Hooker	WR	Marketing	3.69	2006:	Cole Bennet	TE	Graduate - Information Systems	4.00
	Michael Lindsey	DS	Business Education	3.09		rr 1 pl	D	Mgmt.	2.45
	Taylor Mosley	K	Pre-Med	3.76		Kody Bliss	P	Adult Education	3.45
	Brent Mueller Rob Pate	DT	Biomedical Sciences	3.66 3.31		Jason Bosley	OL	Finance Geography	3.08
		Whip OT	Zoology Mgmt Info. Systems	3.22		Pete Compton	DS C	Adult Education	3.00
	Colin Sears Reid Tankersley	TE	Health Promotion	3.12		Joe Cope Karibi Dede	LB	Collaborative Teacher	4.00
2001:	Damon Duval	K	Health Promotion	3.78		Rantoi Dede	LD	Special Education	4.00
2001.	Justin Fetsko	WR	Pre-Physical Therapy	3.89		Stephen Gowland	FB	Finance	3.25
	Michael Lindsey	DS	Business Education	3.37		Ben Grubbs	OG	Adult Education	4.00
	Javor Mills	DE	Sociology	3.09		Lee Guess	WR	Business Administration	3.25
	Alton Moore	DE	Adult Education	3.19		Brant Haynie	SS	Biomedical Sciences	3.61
	Taylor Mosley	K	Biomedical Sciences	4.00		Will Herring	LB	Exercise Science	
	Ben Nowland	C	Industrial Design	3.00		Perry Hooper	RB	Information Systems Mgmt.	3.25
	Dontarrious Thomas	LB	Management Info. Systems	3.34		Matthew Motley	Н	Exercise Science	3.20
	Reggie Torbor	DE	Criminology	3.21		Tre Smith	RB	Information Systems Mgmt.	3.60
	Jeremy Wells	DS	Marketing	3.28		Carl Stewart	FB	Social Science Education	3.42
2002:	Daniel Cobb	QB	Marketing	3.43		Josh Thompson	NG	Physical Education	3.33
	Damon Duval	K/P	Health Promotion	3.33					
	Justin Fetsko	Н	Exercise Science	4.00					
	Bret Holliman	S	Biosystems Engineering	3.03					
	Michael Lindsey	DS	Business Education	3.90					
	Ben Nowland	С	Industrial Design	3.70					
	Mark Pera	OT	International Business	3.00					
	Dontarrious Thomas	LB K	Management Info. Systems Business Administration	3.57 3.30					
2003:	Philip Yost	QB	Public Administration	3.30					
2003;	Jason Campbell Karibi Dede	QБ S	Collaborative Teacher Ed	3.13					
	Justin Fetsko	WR	Psychology	4.00					
	Will Herring	FS	Exercise Science	3.46					
	Tommy Jackson	NG	Public Administration	3.43					



National Football Foundation Hall of Fame


Auburn has 11 players and coaches that have been inducted into the College Football Hall of Fame that is located in South Bend, Ind.



Coach Mike Donahue 1904-06; 1908-22 Inducted 1951



Coach John W. Heisman 1895-1899 Inducted 1954



Jimmy Hitchcock 1930-32 • Halfback Inducted 1954



Walter Gilbert 1934-36 • Center Inducted 1956




Coach Ralph "Shug" Jordan 1951-75 Inducted 1982



Pat Sullivan 1969-71 • Quarterback Inducted 1991




Tucker Frederickson 1962-64 • Fullback Inducted 1994



Bo Jackson 1982-85 • Runningback Inducted 1998



Terry Beasley
1969-71 • Wide Receiver
Inducted 2002



Tracy Rocker 1985-88 • Defensive Tackle Inducted 2004



Coach Pat Dye 1981-92 Inducted 2005



Auburn In The NFL

AGEE, Tommie, FB - Seattle Seahawks (1988), Kansas City Chiefs (1989), Dallas Cowboys (1990-94) ALFORD, Mike, C - St. Louis Cardinals (1965), Detroit Lions (1966)

ANDERSON, Willie, T - Cincinnati Bengals (1996-07) ANDREWS, William, RB - Atlanta Falcons (1979-83, 1986)

ARIAIL, David 'Gump,' E - Brooklyn Dodgers (1934), Cincinnati Reds (1934)

AROMASHODU, Devin, WR - Indianapolis Colts (2006-07)

ATKINS, Billy, DB - San Francisco 49ers (1958-59), Buffalo Bills (1960-61, 63), New York

Titans/Jets (1962-63), Denver Broncos (1964) ATKINS, George, G - Detroit Lions (1955)

AUGHTMAN, Dowe, DT - Dallas Cowboys (1984)

BAILEY, Karsten, WR - Seattle Seahawks (1999-01), Green Bay Packers (2002-03)

BAILEY, Thomas, WR - Cincinnati Bengals (1995)

BAKER, Robert, WR - Miami Dolphins (1999-03)

BANKS, Tom, C - St. Louis Cardinals (1971-80)

BARLOW, Corey, CB - Philadelphia Eagles (1993)

BAXTER, Fred, TE - New York Jets (1993-00), Chicago Bears (2001-02), New England Patriots (2002-03), Washington Redskins (2004)

BEASLEY, Fred, RB - San Francisco 49ers (1998-05),

BEASLEY, Terry, WR - San Francisco 49ers (1972, 74-75)

BEAUFORD, Clayton, WR - Cleveland Browns (1987)

BERNICH, Ken, LB - New York Jets (1975)

BEVERLY, David, P - Houston Oilers (1974-75), Green Bay Packers (1975-80)

BIRONAS, Rob, K - Tennessee Titans (2005-07)

BLUE, Forrest, C - San Francisco 49ers (1968-74), Baltimore Colts (1975-78)

BOLTON, Scott, WR - Green Bay Packers (1988)

BOOKER, Dante, DT - Indianapolis Colts (2003)

BOSTIC, James, RB - Philadelphia Eagles (1998-99)

BRACKETT, M.L., G - Chicago Bears (1956-57), New York Giants (1958)

BROOKS, James, RB - San Diego Chargers (1981-83), Cincinnati Bengals (1984-91), Cleveland Browns (1992), Tampa Bay Buccaneers (1992)

BROWN, Mark, LB - New York Jets (2003-05)

BROWN, Ronnie, RB - Miami Dolphins (2005-07)

BRUCE, Aundray, LB - Atlanta Falcons (1988-91), LA/Oakland Raiders (1992-98)

BULGER, Chester, T - Chicago Cardinals (1942-43, 45-49), Pittsburgh Steelers (1944), Detroit Lions (1950)

BURKETT, Jackie, LB - Baltimore Colts (1961-66), New Orleans Saints (1967, 70), Dallas Cowboys (1968-69)

BURSON, Jimmy, DB - St. Louis Cardinals (1963-67), Atlanta Falcons (1968)

CAMPBELL, Jason, QB - Washington Redskins (2005-07)

CARR, Gregg, LB - Pittsburgh Steelers (1985-88)

CARSON, Leonardo, DT - San Diego Chargers (2000-03), Dallas Cowboys (2004-05)

CARTER, Tim, WR - New York Giants (2002-06), Cleveland Browns (2007)

CHEATHAM, Lloyd, QB - Chicago Cardinals (1942)

CHEEK, Richard, G - Buffalo Bills (1970)

CHILDRESS, Joe, RB - Chicago/St. Louis Cardinals (1956-60, 62-65)

CLANTON, Chuck, DB - Green Bay Packers (1985)

COCHRAN, Tom 'Bull,' B - Washington Redskins (1949)

CODY, Bill, LB - Detroit Lions (1966), New Orleans Saints (1967-70), Philadelphia Eagles (1972)

COLBERT, Lewis, P - Kansas City Chiefs (1986-87), San Diego Chargers (1989)

CRAIG, Dameyune, QB - Carolina Panthers (1998-01)

CREMER, TED, E - Detroit Lions (1946-48), Green Bay Packers (1948)

CRIBBS, Joe, RB - Buffalo Bills (1980-83, 85), San Francisco 49ers (1986-87), Indianapolis Colts (1988), Miami Dolphins (1988)

CRITTENDEN, Monreko, T - Baltimore Ravens (2004)

CURRY, DeMarcus, T - Tampa Bay Buccaneers (2000-01)

 $\mbox{D'AGOSTINO},$ Frank, G - Philadelphia Eagles (1956), New York Jets (1960)

DANIELS, Ronney, WR - New England Patriots (2001), Miami Dolphins (2002)

DANJEAN, Ernie, LB - Green Bay Packers (1957)

DANSBY, Karlos, LB - Arizona Cardinals (2004-07)

DAVIS, Stephen, RB - Washington Redskins (1996-02), Carolina Panthers (2003-05), St. Louis Rams (2006-07)

DEAL, Rufus, B - Washington Redskins (1942)

DEL GRECO, Al, K - Green Bay Packers (1984-87), St. Louis/Phoenix Cardinals (1987-90), Houston/Tennessee Oilers/Titans (1991-00)

DIAMOND, Lorenzo, TE - Arizona Cardinals (2003-04)

DUCOTE, R.J., RB - Cleveland Tigers (1920)

EDWARDS, Dave, LB - Dallas Cowboys (1963-75)

EVANS, Heath, FB - Seattle Seahawks (2001-04), Miami Dolphins (2005), New England Patriots (2006-07)

FLOYD, Eric, OL - San Diego Chargers (1990-91), Philadelphia Eagles (1992-93), Arizona Cardinals (1995)

FRANKLIN, Byron, WR - Buffalo Bills (1981, 83-84), Seattle Seahawks (1985-87)

FRAZIER, Wayne, C - San Diego Chargers (1962), Houston Oilers (1965), Kansas City (1966-67), Buffalo Bills (1967)

FREDERICKSON, Tucker, FB - New York Giants (1965, '67-71)

FREEMAN, Bobby, B - Cleveland Browns (1957-58), Green Bay Packers (1959), Philadelphia Eagles (1960-61), Washington Redskins (1962)

FULLER, Mike, S - San Diego Chargers (1975-80), Cincinnati Bengals (1981-82)

FULLWOOD, Brent, RB - Green Bay Packers (1987-90), Cleveland Browns (1990)

GANDY, Wayne, OT - Los Angeles/St. Louis Rams (1994-98), Pittsburgh Steelers (1999-02), New Orleans Saints (2003-05), Atlanta Falcons (2006-07)

GATSKI, Frank, C - Cleveland Browns (1946-56), Detroit Lions (1957)

GHERSANICH, Vernon, G - Chicago Cardinals (1943)

GOFF, Robert, DT - Tampa Bay Buccaneers (1988-89), New Orleans Saints (1990-95), Minnesota Vikings (1996)

GRAY, Chris, G - Miami Dolphins (1993-96), Chicago Bears (1997), Seattle Seahawks (1998-2007)

GREENE, Kevin, LB - Los Angeles Rams (1985-92), Pittsburgh Steelers (1993-95), Carolina Panthers (1996, 1998-99), San Francisco 49ers (1997)

GROSS, Andy, G - New York Giants (1967-68)

GROSS, George, DT - San Diego Chargers (1963-67)

GROSS, Lee, C - New Orleans Saints (1975-77), Baltimore Colts (1979)

GRUBBS, Ben, G - Baltimore Ravens (2007)

GUNN, Marquies, DE - New York Giants (2007)

HARRIS, Anthony, LB - Miami Dolphins (1996-99)

HARRIS, Bob, LB - St. Louis Cardinals (1983-85), Kansas City Chiefs (1987)

HARRISON, Max, E - New York Giants (1940)

HERRING, Hal, LB - Cleveland Browns (1950-52)

HERRING, Will, LB - Seattle Seahawks (2007)

HILL, Dave, OT - Kansas City Chiefs (1963-74)

HILL, Nate, DE - Green Bay Packers (1988), Miami Dolphins (1988)

HOBBS, Kevin, DB - Atlanta Falcons (2006), Seattle Seahawks (2007)

HOLMES, Jaret, PK - Chicago Bears (1999), New York Giants (2000), Jacksonville Jaguars (2001)

HOOD, Roderick, DB - Philadelphia Eagles (2003-06), Arizona Cardinals (2007)

HUDSON, John, G - Philadelphia Eagles (1991-95), New York Jets (1996-99), Baltimore Ravens (2000)

HUMPHREY, Donnie, DE - Green Bay Packers (1984-86)

HUNT, Bobby, DB - Kansas City Chiefs (1963-67), Cincinnati Bengals (1968-69)

HURSTON, Chuck, DE - Kansas City Chiefs (1965-70), Buffalo Bills (1971)

HYATT, Fred, WR - St Louis Cardinals (1968-72), New Orleans Saints (1973), Washington Redskins (1973)

IRONS, David, CB - Atlanta Falcons (2007)

IRONS, Kenny, RB - Cincinnati Bengals (2007)

JACKSON, Bo, RB -Los Angeles Raiders (1987-90)

JACKSON, Calvin, DB - Miami Dolphins (1994-99)

JACKSON, Jeff, LB - Atlanta Falcons (1984-85), San Diego Chargers (1987-88)

JACKSON, TJ, NG - Atlanta Falcons (2006-07)

JACOBS, Brandon, RB - New York Giants (2005-07)

JAMES, Jeno, G - Carolina Panthers (2000-03), Miami Dolphins (2005-06)

JAMES, Lionel, RB - San Diego Chargers (1984-88)

JESSIE, Tim, RB - Washington Redskins (1987)

JOHNSON, Chuckie, DT - Phoenix Cardinals (1993)

JOHNSON, Robert, TE - Chicago Bears (2003-04), Tampa Bay Buccaneers (2005), Washington Redskins (2006)

JOHNSON, Rudi, RB - Cincinnati Bengals (2001-07)

JOHNSON, Spencer, DT - Minnesota Vikings (2005-07)

JORDAN, David, G - New York Giants (1984-85), Tampa Bay Buccaneers (1987)

JOSEPH, James, RB - Philadelphia Eagles (1991-94), Cincinnati Bengals (1995)

KILGORE, Jon, P - Los Angeles Rams (1965-67), Chicago Bears (1968), San Francisco 49ers (1969)

KING, David, DB - San Diego Chargers (1985), Green Bay Packers (1987)

KING, Ed, G - Cleveland Browns (1991-93), New Orleans Saints (1995-97) KOLEN, Mike, LB - Miami Dolphins (1970-77)

LINCOLN, Alex, LB - San Francisco 49ers (2001-02)



Auburn In The NFL

MACK, Kendall, OT - Tampa Bay Buccaneers (2000-01)

MARTIN, Chris, LB - New Orleans Saints (1983), Minnesota Viking (1984-88), Kansas City Chiefs (1988-92), Los Angeles Rams (1993-94)

McCALL, Reese, TE - Baltimore Colts (1978-82), Detroit Lions (1983-85)

McCLOVER, Stanley, DE - Carolina Panthers (2006-07)

McGEE, Dell, DB - Arizona Cardinals (1998)

McGEEVER, John, DB - Denver Broncos (1962-65), Miami Dolphins (1966)

McINTYRE, Jeris, WR - Kansas City Chiefs (2004-05)

McINTYRE, Secdrick, RB - Atlanta Falcons (1977)

McLEOD, Kevin, RB - Tampa Bay Buccaneers (1999), Green Bay Packers (2002), Cleveland Browns (2002)

McNEIL, Demarco, DT - New England Patriots (2005)

McNEILL, Marcus, OT - San Diego Chargers (2006-07)

MEEKS, Bob, C - Denver Broncos (1993)

MIDDLETON, Dave, E - Detroit Lions (1955-60), Minnesota Vikings (1961)

MIDDLETON, Ron, TE - Atlanta Falcons (1986-87), Washington Redskins (1988, 90-93), Cleveland Browns (1989), Los Angeles Rams (1994), San Diego Chargers (1995)

MILLS, Javor, DE - Jacksonville Jaguars (2002-03), Indianapolis Colts (2005)

MITCHELL, Alvin, FB - Tampa Bay Buccaneers (1989)

MIX, Anthony, WR - New York Giants (2006-07)

MOORE, Alton, DE - Arizona Cardinals (2002-03)

MORROW, Harold, RB - Minnesota Vikings (1996-02), Baltimore Ravens (2003-04), Arizona Cardinals (2005)

NELSON, Edmund, DE - Pittsburgh Steelers (1982-87), New England (1988)

NOWLAND, Ben, C - Washington Redskins (2004-05)

NUGENT, Dan, G - Washington Redskins (1976-78, 80)

OBOMANU, Ben, WR - Seattle Seahawks (2006-07)

O'DONOGHUE, Neil, K - Buffalo Bills (1977), Tampa Bay Buccaneers (1978-79), St. Louis Cardinals (1980-85)

OGLETREE, Craig, LB - Cincinnati Bengals (1990)

PALMER, Jonathan, G - Philadelphia Eagles (2007)

PARKS, Jeff, TE - Houston Oilers (1986-87), Tampa Bay Buccaneers (1988)

PEOPLES, George, RB - Dallas Cowboys (1982), New England Patriots (1983), Tampa Bay Buccaneers (1984-85)

PHILLIPS, Jim, E - Los Angeles Rams (1958-64), Minnesota Vikings (1965-67)

PORTER, Kevin, S - Kansas City Chiefs (1988-1992), New York Jets (1992)

POUNDS, Tavarreus, LB - Carolina Panthers (2002)

PRICE, Jim, LB - New York Jets (1963), Denver Broncos (1964)

PUCILLO, Mike, G - Buffalo Bills (2002-04), Cleveland Browns (2005), Washington Redskins (2006-07)

RATLIFF, Jay - Dallas Cowboys (2005-07)

REDMON, Anthony, G - Arizona Cardinals (1994-97), Carolina Panthers (1998-99), Atlanta Falcons (2000)

REESE, Quinton, DE - San Diego Chargers (2000)

REEVES, Walter, TE - Phoenix Cardinals (1989-93), Cleveland Browns (1994-95) San Diego Chargers (1996)

RICE, Ken, G - Buffalo Bills (1961, 63), Oakland Raiders (1964-65), Miami Dolphins (1966-67) RICHARDSON, Tony, RB - Kansas City Chiefs (1995-05), Minnesota Vikings (2006-07) RILEY, Victor, OT - Kansas City Chiefs (1998-01), New Orleans Saints (2002-04), Houston Texans (2005)

ROBINSON, Gerald, DE - Minnesota Vikings (1986-87), San Diego Chargers (1989-90), Los Angeles Rams (1991-94)

ROBINSON, Travaris, DB - Atlanta Falcons (2003), Tampa Bay Buccaneers (2004)

ROCKER, David, DT - Los Angeles Rams (1991-94)

ROCKER, Tracy, DT - Washington Redskins (1989-90)

ROGERS, Carlos, DB - Washington Redskins (2005-07)

ROGERS, Lamar, DE - Cincinnati Bengals (1991-92)

ROLAND, Benji, DE - Tampa Bay Buccaneers (1990)

ROSE, George, DB - Minnesota Vikings (1964-66), New Orleans Saints (1967)

ROSEGREEN, Junior, DB - Seattle Seahawks (2005), Arizona Cardinals (2005)

ROTON, Herbert, E - Philadelphia Eagles (1937)

RUSSELL, Bo, T - Washington Redskins (1939-40)

SANDERS, Frank, WR - Arizona Cardinals (1995-02), Baltimore Ravens (2003)

SEARS, Colin, OT - Dallas Cowboys (2001)

SEARS, Kevin, LB - Cleveland Browns (2007)

SELBY, Rob, OL - Philadelphia Eagles (1991-94), Arizona Cardinals (1995-97)

SHELLING, Chris, DB - Cincinnati Bengals (1995-96), Atlanta Falcons (1997)

SIDLE, Jimmy, TE/RB - Atlanta Falcons (1966)

SIMMONS, Kendall, G - Pittsburgh Steelers (2002-07)

SIMPSON, Howard, OT - Minnesota Vikings (1964)

SIVELL, Jim, G - Brooklyn Dodgers (1938-44), New York Giants (1944-45)

SLACK, Reggie, QB - Houston Oilers (1990-91)

SMITH, Brian, LB - Los Angeles Rams (1989-90)

SMITH, Doug, DT - Houston Oilers (1985-92)

SMITH, Mark, DL - Arizona Cardinals (1997-00), Cleveland Browns (2001-02)

SMITH, Zeke, LB/G - Baltimore Colts (1960), New York Giants (1961)

SPIKES, Takeo, LB - Cincinnati Bengals (1998-02), Buffalo Bills (2003-06), Philadelphia Eagles (2007)

STALLWORTH, Ron, DE - New York Jets (1989-90)

STEWART, Curtis, RB - Dallas Cowboys (1989)

SULLIVAN, Pat, QB - Atlanta Falcons (1972-75)

SUTTON, Mickey, S - Houston Oilers (1966)

SUTTON, Ricky, DL - Pittsburgh Steelers (1993)

TAMBURELLO, Ben, C/G - Philadelphia Eagles (1987-90)

TAYLOR, Courtney, WR - Seattle Seahawks (2007) TAYLOR, Erquiet, G - Staten Island Stapletons (1931)

TAYLOR, Ryan, LB - Cleveland Browns (2000)

THOMAS, Ben, DE - New England Patriots (1985-86), Green Bay Packers (1986), Pittsburgh Steelers (1988), Atlanta Falcons (1989), Los Angeles Rams (1991)

THOMAS, Dontarrious, LB - Minnesota Vikings (2004-07)

THORNTON, Jack, LB - Miami Dolphins (1966)

TIDWELL, Travis, QB - New York Giants (1950-51)

TILLMAN, Lawyer, WR/TE - Cleveland Browns (1989, 92-93), Carolina Panthers (1995)

TORBOR, Reggie, DE - New York Giants (2004-07)

UECKER, Keith, OT - Denver Broncos (1982-83), Green Bay Packers (1984-85, 87-88, 90-91)

VAUGHN, John, PK - Tennessee Titans (2007)

WALKER, Gary, DE - Houston/Tenn. Oilers/Titans (1995-98), Jacksonville Jaguars (1999-01), Houston Texans (2002-05)

WALLACE, Cooper, TE - Tennessee Titans (2006-07)

WALLACE, Steve, OT - San Francisco 49ers (1986-96), Kansas City Chiefs (1997)

WARE, Brad, DB - Tennessee Titans (1999)

WARREN, Frank, NT - New Orleans Saints (1981-89, '91-94)

WASHINGTON, Marcus, LB - Indianapolis Colts (2000-03), Washington Redskins (2004-07)

WEST, Ed, TE - Green Bay Packers (1984-94), Philadelphia Eagles (1995-96), Atlanta Falcons (1997)

WHITE, Stan, QB - New York Giants (1994-97)

WHITEHEAD, Willie, DE - New Orleans Saints (1999-07)

WILLIAMS, Carnell, RB - Tampa Bay Buccaneers (2005-07)

WILLIAMS, Gerald, DE - Pittsburgh Steelers (1986-94), Carolina Panthers (1995-97), Green Bay Packers (1997)

WILLIAMS, Travis, LB - Atlanta Falcons (2006-07)

WILLIAMS, Tex, G - Philadelphia Eagles (1942)

WILLINGHAM, Larry, DB - St. Louis Cardinals (1971-72)

WILLIS, Chester, RB - Oakland/Los Angeles Raiders (1981-84)

WILLIS, Horace, DB - Minnesota Vikings (2003-04)

WILLIS, James, LB - Green Bay Packers (1993-94), Philadelphia Eagles (1995-98)

WILSON, Jerry, E - Philadelphia Eagles (1959-60), San Francisco 49ers (1960)

WOOD, Dick, QB - San Diego Chargers (1962), Denver Broncos (1962), New York Jets (1963-64), Oakland Raiders (1965), Miami Dolphins (1966)

WOODS, Chris, WR - Los Angeles Raiders (1987-88), Denver Broncos (1989)

WRIGHT, Alexander, WR - Dallas Cowboys (1990-92), Los Angeles Raiders (1992-94), St. Louis Rams (1995-96)

ZOFKO, Mickey, RB - Detroit Lions (1971-74), New York Giants (1974)

Bold - On roster as of June 13, 2007



Auburn In The NFL Draft

Year	Rnd	Pick	Name, Pos.	Team	Year	Rnd	Pick	Name, Pos.	Team
1937	4	31	Walt Gilbert, B	Philadelphia Eagles	_	20	268	Mailon Kent, B	Minnesota Vikings
	8	76	Joel Eaves, E	Boston Braves		20	274	Joe Baughan, T	Washington Redskins
1938	8	83	Jim Sivell, G	Brooklyn Dodgers	1964	3	34	George Rose, HB	Minnesota Vikings
1939	6	68	Bo Russell, T	Washington Redskins		19	253	Larry Rawson, B	San Francisco 49ers
1940	20	184	Milt Howell, G	Brooklyn Dodgers	1965	1	1	Tucker Frederickson, RB	New York Giants
	21	191	Malvern Morgan, C	Detroit Lions		4	47	Jimmy Sidle, HB	Dallas Cowboys
1941	14	129	Lloyd Cheatham, B	Brooklyn Dodgers		7	90	Mickey Sutton, B	Chicago Bears
	17	158	Dick McGowan, B	Brooklyn Dodgers		14	194	Mike Alford, C	St. Louis Cardinals
1942	2	14	Lloyd Cheatham, B	Chicago Cardinals		15	206	Chuck Hurston, T	Green Bay Packers
	2	21	Rufus Deal, B	Washington Redskins	1966	5	67	Bill Cody, LB	Detroit Lions
1943	3	17	Monk Gafford, B	Philadelphia Eagles	1,00	5	78	Dan Fulford, E	Cleveland Browns
1, 10	6	46	Jim Reynolds, B	New York Giants		9	140	Jerry Gross, HB	Baltimore Colts
1944	9	87	Tex Warrington, C	Boston Yanks		10	148	Bruce Yates, T	Detroit Lions
1711	17	187	Aubrey Clayton, B	Cleveland Rams	1967	11	286	Bill Braswell, G	Kansas City Chiefs
	23	240	Jim Pharr, C	Cleveland Rams	1707	14	346	Tom Bryan, RB	St. Louis Cardinals
1945	9	84	Curt Kuykendall, B	Washington Redskins		14	361	Bobby Beard, LB	Boston Patriots
1743			,		1069			•	
	19	193	Jim Bradshaw, C	Washington Redskins	1968	1	15	Forrest Blue, C	San Francisco 49ers
1046	23	231	Everett Hartwell, E	Pittsburgh Steelers		2	40	Freddie Hyatt, FL	St. Louis Cardinals
1946	6	47	Joe Eddins, G	Detroit Lions		11	281	Richard Plagge, RB	Buffalo Bills
	10	84	Bill Harris, C	Chicago Bears		15	402	Tony Lunceford, K	Dallas Cowboys
	14	127	Ty Irby, B	Detroit Lions	1969	7	165	Al Griffin, TE	Denver Broncos
1949	9	90	Hal Herring, C	Chicago Cardinals		10	255	Jerry Gordan, T	Los Angeles Rams
	16	156	Denvard Snell, T	Pittsburgh Steelers	1970	6	132	Dave Campbell, DE	Miami Dolphins
1950	1	7	Travis Tidwell, B	New York Giants		8	186	Richard Cheek, T	Buffalo Bills
	19	236	Bill Waddall, B	Baltimore Colts		8	189	Tom Banks, C	St. Louis Cardinals
	28	353	John Adcock, T	Baltimore Colts		12	289	Mike Kolen, LB	Miami Dolphins
1951	19	230	Billy Conn, B	New York Giants		14	362	John Riley, K	Oakland Raiders
1953	20	234	Will Lee Hayley, E	Pittsburgh Steelers	1971	4	95	Larry Willingham, DB	St. Louis Cardinals
	22	259	Bill Turnbeaugh, T	Green Bay Packers		6	153	Al Bresler, WR	San Francisco 49ers
1955	1	12	David Middleton, B	Detroit Lions		9	213	Bob Strickland, LB	Buffalo Bills
1,55	3	37	Bobby Freeman, B	Cleveland Browns		9	229	Mickey Zofko, RB	Detroit Lions
	7	85	Jack Locklear, C	Cleveland Browns		15	371	Wallace Clark, RB	Atlanta Falcons
	10	113			1972	13	19		San Francisco 49ers
			George Rogers, T	Green Bay Packers	19/2			Terry Beasley, RB	
	15	180	George Atkins, G	Detroit Lions		2	40	Pat Sullivan, QB	Atlanta Falcons
1056	16	189	Jim Hall, E	San Francisco 49ers	1050	17	440	Dick Schmalz, WR	Minnesota Vikings
1956	1	7	Joe Childress, B	Chicago Cardinals	1973	11	262	James Ownes, RB	New Orleans Saints
	2	16	Frank D'Agostino, T	Philadelphia Eagles		11	267	Dan Sanspree, DE	St. Louis Cardinals
	2	22	M.L. Brackett, T	Chicago Bears		16	405	Harry Unger, RB	Cincinnati Bengals
	11	125	Fob James, B	Chicago Cardinals	1974	11	261	Steve Taylor, C	Houston Oilers
	18	213	Jim Pyburn, E	Washington Redskins		17	431	David Langner, DB	Kansas City Chiefs
	20	232	Bob Scarbrough, C/G	San Francisco 49ers	1975	2	32	Lee Gross, C	New Orleans Saints
	20	239	Charley Maxime, G	Chicago Bears		3	67	Dan Nugent, TE	Los Angeles Rams
1957	13	150	Jerry Sansom, E	Cleveland Browns		3	73	Mike Fuller, DB	San Diego Chargers
	19	220	Ernie Danjean, K	Green Bay Packers		4	101	Ken Bernich, LB	San Diego Chargers
1958	1	5	Jim Phillips, E	Los Angeles Rams		14	353	Tom Gossom, WR	New England Patriots
	3	33	Bob Hoppe, HB	San Francisco 49ers	1977	5	127	Neil O'Donoghue, K	Buffalo Bills
	5	59	Bill Atkins, HB	San Francisco 49ers		12	312	Phil Gargis, RB	New York Jets
	10	114	Ben Preston, T	Washington Redskins	1978	1	25	Reese McCall, TE	Baltimore Colts
	18	212	Bill Austin, C	Detroit Lions	1979	3	79	William Andrews, RB	Atlanta Falcons
	22	262	Cleve Wester, T	New York Giants		6	141	Mike Burrow, G	Buffalo Bills
	25	301	Jim Cook, B	Detroit Lions	1980	2	29	Joe Cribbs, RB	Buffalo Bills
	27	316	Hindman Wall, E	Philadelphia Eagles	1981	1	24	James Brooks, RB	San Diego Chargers
1959	1	12	Jackie Burkett, C	Baltimore Colts	1701	2	50	Byron Franklin, WR	Buffalo Bills
1,01	2	14	Jerry Wilson, E	Chicago Cardinals		3	50 57	Frank Warren, DE	New Orleans Saints
			•						
	4	48	Zeke Smith, G	Baltimore Colts		8	219	Cliff Toney, DT	Atlanta Falcons
	12	144	Dick Wood, QB	Baltimore Colts		11	297	Claude Matthews, G	Houston Oilers
	15	180	Ted Foret, T	Baltimore Colts	4.5	11	304	Chester Willis, RB	Oakland Raiders
	16	182	Ken Paduch, T	Philadelphia Eagles	1982	7	172	Edmund Nelson, DE	Pittsburgh Steelers
	19	220	Bobby Lauder, B	Washington Redskins		8	216	George Peoples, RB	Dallas Cowboys
	25	290	Jim Jeffery, T	Chicago Cardinals		9	243	Keith Uecker, T	Denver Broncos
	28	326	Leo Sexton, E	Philadelphia Eagles	1983	8	211	Bob Harris, DB	St. Louis Cardinals
960	9	107	Bob Wasden, C/LB	San Francisco 49ers	1984	2	29	Doug Smith, DT	Houston Oilers
961	1	8	Ken Rice, T	St. Louis Cardinals		3	72	Donnie Humphrey, DE	Green Bay Packers
	3	31	Billy Wilson, T	St. Louis Cardinals		5	118	Lionel James, WR	San Diego Chargers
	5	62	Ed Dyas, B	Baltimore Colts		8	206	Jeff Jackson, LB	Atlanta Falcons
	16	216	Wayne Frazier, C	Chicago Bears		10	255	David Jordan, T	New York Giants
	16	224	G.W. Clapp, G	Philadelphia Eagles		11	304	Dowe Aughtman, G	Dallas Cowboys
1962	6	83	John McGeever, HB	Philadelphia Eagles	1985	2	56	Ben Thomas, DE	New England Patriots
	8	103	George Gross, T	St. Louis Cardinals		5	113	Kevin Greene, OLB	Los Angeles Rams
	13	173	Dave Woodward, T	Pittsburgh Steelers		6	160	Gregg Carr, LB	Pittsburgh Steelers
			Jim Price, LB	Dallas Cowboys		10	258	Clayton Beauford, WR	Detroit Lions
1963	3						430	Ciayton Deaulolu, Will	Denoit Lions
1963	3	34 62					264	David King CR	
1963	3 5 11	62 142	Dave Hill, T Jim Burson, B	New York Giants St. Louis Cardinals	1986	10 1	264 1	David King, CB Bo Jackson, RB	San Diego Chargers Tampa Bay Buccaneers



Auburn In The NFL Draft

Year	Rnd	Pick	Name, Pos.	Team
	1	14	Gerald Robinson, DE	Minnesota Vikings
	2	36	Gerald Williams, DE	Pittsburgh Steelers
	4	101	Steve Wallace, T	San Francisco 49ers
	5	114	Jeff Parks, TE	Houston Oilers
	8 10	196 270	Lewis Colbert, P	Kansas City Chiefs San Francisco 49ers
1987	10	4	Harold Hallman, NG Brent Fullwood, RB	Green Bay Packers
1707	3	65	Ben Tamburello, C/G	Philadelphia Eagles
	5	119	Tommie Agee, FB	Seattle Seahawks
	7	183	Bo Jackson, RB	Los Angeles Raiders
	11	305	Tim Jessie, RB	Chicago Bears
1988	1	1	Aundray Bruce, LB	Atlanta Falcons
	3	59	Kevin Porter, S	Kansas City Chiefs
	4	83	Robert Goff, DT	Tampa Bay Buccaneers
	4	93	Stacy Searels, C/G	San Diego Chargers
	6	144	Nate Hill, DE	Green Bay Packers
	6	157	Kurt Crain, LB	Houston Oilers
	9 12	227 312	Reggie Ware, RB Scott Bolton, WR	Los Angeles Raiders Green Bay Packers
1989	2	312	Lawyer Tillman, WR	Cleveland Browns
1707	2	40	Walter Reeves, TE	Phoenix Cardinals
	2	48	Brian Smith, DT	Los Angeles Rams
	3	66	Tracey Rocker, DT	Washington Redskins
	4	98	Ron Stallworth, DE	New York Jets
	7	191	Benji Roland, DT	Minnesota Vikings
	8	206	Brian Shulman, P	Green Bay Packers
	10	266	Jim Thompson, T	Indianapolis Colts
	10	276	Carlo (Kenneth) Cheattom, S	Buffalo Bills
	12	330	Freddy Weygand, WR	Chicago Bears
1990	2	26	Alexander Wright, WR	Dallas Cowboys
	7	177	Craig Ogletree, OLB	Cincinnati Bengals
	11 12	294 321	John Hudson, G Reggie Slack, QB	Philadelphia Eagles Houston Oilers
1991	2	29	Ed King, T	Cleveland Browns
1,,,1	2	52	Lamar Rogers, DE	Cincinnati Bengals
	3	75	Rob Selby, G	Philadelphia Eagles
	4	101	David Rocker, DT	Houston Oilers
	7	187	James Joseph, RB	Philadelphia Eagles
	10	273	Eric Ramsey, DB	Kansas City Chiefs
1992	2	43	Eddie Blake, G	Miami Dolphins
	5	129	Corey Barlow, CB	Philadelphia Eagles
1002	10	278	Bob Meeks, C/T	Denver Broncos
1993	5	115	Fred Baxter, TE	New York Jets
	5 5	119 132	James Willis, LB Chris Gray, T	Green Bay Packers Miami Dolphins
1994	1	152	Wayne Gandy, T	Los Angeles Rams
1774	3	83	James Bostic, RB	Los Angeles Rams
	5	139	Anthony Redmon, G	Arizona Cardinals
1995	2	47	Frank Sanders, WR	Arizona Cardinals
	5	155	Mike Pelton, DT	Kansas City Chiefs
	5	159	Gary Walker, DT	Houston Oilers
1996	1	10	Willie Anderson, T	Cincinnati Bengals
	4	102	Stephen Davis, RB	Washington Redskins
1007	5	162	Dell McGee, DB	Arizona Cardinals Arizona Cardinals
1997 1998	7 1	212 13	Mark Smith, DT Takeo Spikes, LB	Cincinnati Bengals
1770	1	27	Victor Riley, T	Kansas City Chiefs
	6	180	Fred Beasley, FB	San Francisco 49ers
	6	182	Kevin McLeod, FB	Jacksonville Jaguars
1999	3	82	Karsten Bailey, WR	Seattle Seahawks
	4	114	Brad Ware, S	Tennessee Oilers
2000	2	59	Marcus Washington, LB	Indianapolis Colts
	4	113	Leonardo Carson, DT	San Diego Chargers
	6	181	Quinton Reese, DE	Detroit Lions
	6	182	Jeno James, G	Carolina Panthers
2001	3	82	Heath Evans, FB	Seattle Seahawks
	4	100	Rudi Johnson, RB	Cincinnati Bengals
2002	7 1	209 30	Alex Lincoln, LB	San Francisco 49ers
2002	2	46	Kendall Simmons, OT Tim Carter, WR	Pittsburgh Steelers New York Giants
	7	215	Mike Pucillo, G	Buffalo Bills
2004	2	33	Karlos Dansby, LB	Arizona Cardinals
	2	48	Dontarrious Thomas, LB	Minnesota Vikings
	4	97	Reggie Torbor, DE	New York Giants

Year	Rnd	Pick	Name, Pos.	Team
	6	195	Jeris McIntyre, WR	Kansas City Chiefs
2005	1	2	Ronnie Brown, RB	Miami Dolphins
	1	5	Carnell Williams, RB	Tampa Bay Buccaneers
	1	9	Carlos Rogers, CB	Washington Redskins
	1	25	Jason Campbell, QB	Washington Redskins
	7	224	Jay Ratliff, DT	Dallas Cowboys
2006	2	50	Marcus McNeill, OT	San Diego Chargers
	7	233	Devin Aromashodu, WR	Miami Dolphins
	7	237	Stanley McClover, DE	Carolina Panthers
	7	249	Ben Obomanu, WR	Seattle Seahawks
2007	1	29	Ben Grubbs, G	Baltimore Ravens
	2	49	Kenny Irons, RB	Cincinnati Bengals
	5	161	Will Herring, LB	Seattle Seahawks
	6	194	David Irons, CB	Atlanta Falcons
	6	197	Courtney Taylor, WR	Seattle Seahawks



Ben Grubbs after being selected in the first round of the 2007 NFL Draft by Baltimore.

AFL/Supplemental/Expansion Drafts

Year	Rnd	Pick	Name, Pos.	Team
1960			Jackie Burkett, C	New York Titans [AFL]
		Te	ddy Foret, T/G	Denver Broncos [AFL]
		La	mar Rawson, HB	L.A. Chargers [AFL]
		Ze	ke Smith, G	New York Titans [AFL]
		Вс	bby Wasden, E	Houston Oilers [AFL]
1961	1	1	Ken Rice, T	Buffalo Bills [AFL]
	14	112	Billy Wilson, T	San Diego Chargers [AFL]
	18	144	Ed Dyas, FB	San Diego Chargers [AFL]
1961	E	xpansion	Dave Middleton, E	Minnesota (from Detroit)
1961	E	xpansion	Zeke Smith, LB	Minnesota (from Bal.)
1962	7	50	John McGeever, HB	Denver Broncos [AFL]
	16	128	George Gross, T	San Diego Chargers [AFL]
	25	194	Dave Edwards, E	Denver Broncos [AFL]
1964	3	21	George Rose, DB	Buffalo Bills [AFL]
	10	76	Howard Simpson, E	Buffalo Bills [AFL]
1965	12		Chuck Hurston, T	Buffalo Bills [AFL]
1966	2		Harold Fulford, WR	Miami [AFL Redshirt]
1966	E	xpansion	John McGeever, S	Miami (from Denver)
1966	E	xpansion	Ken Rice, G	Miami (from Oakland)
1966	E	xpansion	Howard Simpson, DT	Miami (from Buffalo)
1966	E	xpansion	Dick Wood, QB	Miami (from Oakland)
1967	E	xpansion	Jackie Burkett, LB	New Orleans (from Bal.)
1967	E	xpansion	Bill Cody, LB	New Orleans (from Det.)
1967	E	xpansion	George Rose, DB	New Orleans (from Min.)
1968	E	xpansion	Bobby Hunt, DB	Cincinnati (from K.C.)
1968	E	xpansion	Bobby Hunt, DB	Cincinnati (from K.C.)
1984	1	28	Chris Woods, WR	Los Angeles Raiders
				(from Edm. [CFL])
	2	39	Chuck Clanton, DB	Green Bay Packers
				(from B'ham [USFL])
2002	E	xpansion	Gary Walker, DL	Houston (from Jac.)



Auburn NFL Honors

Hall of Fame

1985: Frank Gatski, C

Defensive MVP/Player of the Year

1996: Kevin Greene, Carolina Panthers, LB (UP -NFC)

Rookie of the Year

2005: Carnell Williams, Tampa Bay Buccaneers, RB (AP, NFL)

1942: Chester Bulger, Chicago Cardinals, T - UP (2)

1945: Chester Bulger, Chicago Cardinals, T - PF (2)

1951: Frank Gatski, Cleveland Browns, C - UP (1), NY (1)

1952: Frank Gatski, Cleveland Browns, C - AP (1), UP (2), NY (1)

1953: Frank Gatski, Cleveland Browns, C - AP (1), UP (1), NY (1)

1954: Frank Gatski, Cleveland Browns, C - AP (2), UP (2), SN (2)

1955: Frank Gatski, Cleveland Browns, C - AP (1), UP (1), NE (1), SN (1), NY (1)

1960: Jim Phillips, Los Angeles Rams, E - AP (2), UP (2), SN (1)

1961: Jim Phillips, Los Angeles Rams, E - AP (1), UP (1), NY (1), NE (2)

1961: Billy Atkins, Buffalo Bills, S - All-AFL - UP (1), SN (1), NY (1), OL (2)

1964: Bobby Hunt, Kansas City Chiefs, S - All-AFL - AP (2), NY (2)

1966: Bobby Hunt, Kansas City Chiefs, S - All-AFL - AP (2), OL (2), NE (2)

1971: Forest Blue, San Francisco 49ers, C - AP (1), FW (1), PW (1)

1972: Forest Blue, San Francisco 49ers, C - AP (2), FW (1), PW (1), NE (2)

1973: Forest Blue, San Francisco 49ers, C - AP (1), FW (1),

1976: Tom Banks, Saint Louis Cardinals, C - AP (1), FW (1), NE (2)

1977: Tom Banks, Saint Louis Cardinals, C - AP (2), NE (2)

1981: William Andrews, Atlanta Falcons, RB - AP (2)

1981: Joe Cribbs, Buffalo Bills, RB - NE (2)

1982: William Andrews, Atlanta Falcons, RB - AP (2), NE

1983: William Andrews, Atlanta Falcons, RB - NE (1), SN (1)

1989: Kevin Greene, Los Angeles Rams, LB - AP (2), NE (1), SN (1)

1992: Steve Wallace, San Francisco 49ers, T - AP (2), FW (1)

1994: Kevin Greene, Pittsburgh Steelers, LB - AP (1), FW (1)

1996: Kevin Greene, Carolina Panthers, LB - AP (1), FW (1) 1999: Stephen Davis, Washington Redskins, RB - AP (2);

Tony Richardson, FB - SI

2000: Tony Richardson, FB - SI

2001: Gary Walker, Jacksonville Jaguars, DT - SI (2), FD (2)

2002: Fred Beasley, San Francisco 49ers, FB

2004: Willie Anderson, Cincinnati Bengals, OT - AP (1), PW (1); Takeo Spikes, Buffalo Bills, LB - AP (1); Tony Richardson, Kansas City Chiefs, FB - AP (2), FD (1), PW (1)

2005: Willie Anderson, Cincinnati Bengals, OT - AP (1), PW (1)

2006: Willie Anderson, Cincinnati Bengals, OT - AP (1), SW; Marcus McNeill, San Diego Chargers, OT - SW

Key: AP - Associated Press, UP - United Press International, PF - Pro Football Illustrated, NY - New York Daily News, SN - The Sporting News, NE -Newspaper Enterprise Association, OL - Official AFL Team, FW - Pro Football Writers of America, PW - Pro Football Weekly, SI - Sports Illustrated, FD Football Digest, SW - USA Today Sports Weekly. (1) indicates first team, (2) indicates second team

Auburn in the Super Bowl

Dave Hill, OT, Bobby Hunt, DB, Chuck Hurston, DE, Wayne Frazier, C (Kansas CIty Chiefs)

IV: Dave Hill, OT, Chuck Hurston, DE (Kansas City

V: Dave Edwards, LB (Dallas Cowboys)

VI: Dave Edwards, LB (Dallas Cowboys); Mike

Kolen, LB (Miami Dolphins)

VII: Mike Kolen, LB (Miami Dolphins)

VIII: Mike Kolen, LB (Miami Dolpins) X: Dave Edwards, LB (Dallas Cowboys)

XVI: Mike Fuller, S (Cincinnati Bengals)

XVIII: Chester Willis, RB (Los Angeles Raiders)

Ben Thomas, DE (New England Patriots) XX: XXII: Tim Jessie, RB (Washington Redskins)

XXIII: James Brooks, RB (Cincinnati Bengals), Steve

Wallace, OT (San Francisco 49ers) XXIV: Steve Wallace, OT (San Francisco 49ers); Chris

Woods, WR (Denver Broncos)

XXVI: Ron Middleton, TE (Washington Redskins)

XXVII: Tommie Agee, FB, Alexander Wright, WR (Dallas Cowboys)

XXVIII: Tommie Agee, FB (Dallas Cowboys) XXIX: Steve Wallace, OT (San Francisco 49ers)

Kevin Greene, LB (Pittsburgh Steelers)

XXXIV: Al Del Greco, PK (Tennessee Titans) XXXV: John Hudson, OL (Baltimore Ravens) Jaret Holmes, K (New York Giants)

XXXIII: Stephen Davis, RB (Carolina Panthers) Jeno James, OG (Carolina Panthers)

XXXIX: Roderick Hood, DB (Philadelphia Eagles)

Chris Gray, OL (Seattle Seahawks) Kendall Simmons, OL (Pittsburgh Steelers)

1941: Jim Sivell, Brooklyn Dodgers, G 1942: Rufus Deal, Washington Redskins, FB Frank Gatski, Cleveland Browns, C 1955: 1960: Jim Phillips, Los Angeles Rams, E Bill Atkins, Buffalo Bills, DB 1961:

Jim Phillips, Los Angeles Rams, E Ken Rice, Buffalo Bills, TE

Auburn in the Pro Bowl

1962: Jim Phillips, Los Angeles Rams, E

1964: Bobby Hunt, Kansas City Chiefs, DB 1965: Tucker Frederickson, New York Giants, FB

1971: Forrest Blue, San Francisco 49ers, C

1972: Forrest Blue, San Francisco 49ers, C

1973: Forrest Blue, San Francisco 49ers, C 1974: Forrest Blue, San Francisco 49ers, C

1975: Tom Banks, St. Louis Cardinals, C

1976: Tom Banks, St. Louis Cardinals, C 1977: Tom Banks, St. Louis Cardinals, C

1978: Tom Banks, St. Louis Cardinals, C 1980: William Andrews, Atlanta Falcons, RB

Joe Cribbs, Buffalo Bills, RB 1981: William Andrews, Atlanta Falcons, RB

Joe Cribbs, Buffalo Bills, RB* 1982: William Andrews, Atlanta Falcons, RB

1983-William Andrews, Atlanta Falcons, RB Joe Cribbs, Buffalo Bills, RB

1986: James Brooks, Cincinnati Bengals, RB

1988: James Brooks, Cincinnati Bengals, RB

James Brooks, Cincinnati Bengals, RB 1989: Kevin Greene, Los Angeles Rams, LB Brent Fullwood, Green Bay Packers, RB

1990: James Brooks, Cincinnati Bengals, RB Bo Jackson, Los Angeles Rams, RB*

1992: Steve Wallace, San Francisco 49ers, OT 1994: Kevin Greene, Pittsburgh Steelers, LB

Kevin Greene, Pittsburgh Steelers, LB 1995:

Kevin Greene, Carolina Panthers, LB 1996: 1998: Kevin Greene, Carolina Panthers, LB

1999: Stephen Davis, Washington Redskins, RB 2000: Stephen Davis, Washington Redskins, RB

2001: Gary Walker, Jacksonville Jaguars, DT

2002: Gary Walker, Houston Texans, DT 2003:

Willie Anderson, Cincinnati Bengals, OT Fred Beasley, San Francisco 49ers, FB Stephen Davis, Carolina Panthers, RB Tony Richardson, Kansas City Chiefs, FB Takeo Spikes, Buffalo Bills, LB

2004: Willie Anderson, Cincinnati Bengals, OT* Rudi Johnson, Cincinnati Bengals, RB Tony Richardson, Kansas City Chiefs, FB Takeo Spikes, Buffalo Bills, LB

Marcus Washington, Washington Redskins, LB 2005: Willie Anderson, Cincinnati Bengals, OT

2006: Willie Anderson, Cincinnati Bengals, OT* Marcus McNeill, San Diego Chargers, OT

selected but did not play due to injury.

Note: Year refers to the season the Pro Bowl followed, not the year the game was played.



Marcus McNeill

Arizona Cardinals

	Ariz	ona	<u>Cardinals</u>
DRAFT	CHOICES		
YEAR	RND	PICK	NAME, POS.
1942	2	14	Lloyd Cheatam, B
1949	9	90	Hal Herring, C
1956	1	7	Joe Childress, B
	11	125	Fob James, B
1959	2	14	Jerry Wilson, E
	25	290	Jim Jeffrey, T
1961	1	8	Ken Rice, T
	3	31	Billy Wilson, T
1962	8	103	George Gross, T
1963	11	142	Jim Burson, B
1965	14	194	Mike Alford, C
1968	2	40	Freddie Hyatt, FL
1970	8	189	Tom Banks, C
1971	4	95	Larry Willingham, DB
1973	11	267	Dan Sanspree, DE
1983	8	211	Bob Harris, DB
1989	2	40	Walter Reeves, TE
1994	5	139	Anthony Redmon, G
1995	2	47	Frank Sanders, WR
1996	5	162	Dell McGee, DB
1997	7	191	Mark Smith, DL
2004	2	33	Karlos Dansby, LB
	IE ROSTER	33	Karios Dansby, EB
NAME, I			YEARS
Mike Alfo			1965 (St. Louis)
Tom Ban	-		1971-80 (St. Louis)
Chester E	-		1942-43, '45-49 (Chicago)
	ırson, DB		1963-67 (St. Louis)
	eatam, QB		1942 (Chicago)
Joe Child			1956-60, '62-65 (Chicago, St.
joe Ciliia	1035, 105		Louis)
Al Del G	raco V		1987-90 (St. Louis, Phoenix)
Karlos Da			2004-07*
	Diamond, TE		2003-04
Eric Floy			1995
,	a, OL Shersanich, G		1943 (Chicago)
Bob Harr	-		1983-83 (St. Louis)
	Hood, DB		2007*
Fred Hya			1968-72 (St. Louis)
,	Johnson, DT		1993 (Phoenix)
Dell McC			1998 (1 HOEHIX)
			2002-03
Alton Mo	Morrow, RB		2002-03
	onoghue, K		1980-85 (St. Louis) 1994-97
	Redmon, G		
Walter Re			1989-93 (Phoenix)
	nders, WR		1995-02 1995-97
Rob Selby			1995-97
Mark Sm	itn, DL llingham, DB		1971-72 (St. Louis)
Larry WI	ıınıgnanı, DD		19/1-/2 (St. LOUIS)

Atlanta Falcons

	AII	ulliu	<u>i uicons</u>					
DRAFT (DRAFT CHOICES							
YEAR	RND	PICK	NAME, POS.					
1967	14	346	Tom Bryan					
1971	15	371	Wallace Clark, RB					
1972	2	40	Pat Sullivan, QB					
1979	3	79	William Andrews, RB					
1981	8	219	Clifford Toney, DB					
1984	8	206	Jeff Jackson, LB					
1988	1	1	Aundray Bruce, DT					
2007	6	194	David Irons, DB					
ALL-TIM	E ROSTER							
NAME, P	OS.		YEARS					
William A	Andrews, RB		1979-83, 1986					
Aundray 1	Bruce, LB		1988-91					
Jimmy Bu	rson, DB		1968					
Damon D	uval, K		2004					
Wayne Ga	andy, OT		2006-07*					
Kevin Ho	bbs, DB		2006					
David Iro	ns, DB		2007*					
Jeff Jackso	on, LB		1984-85					
TJ Jackson	n, NG		2006-07*					
Secdrick l	McIntyre, RB		1977					
Ron Midd	lleton, TE		1986-87					

Anthony Redmon, G	2000
Travaris Robinson, DB	2003
Chris Shelling, DB	1997
Jimmy Sidle, TE/RB	1966
Pat Sullivan, QB	1972-75
Joe Szczecko, DT	1966-68
Ben Thomas, DE	1989
Ed West, TE	1997
Travis Williams, LB	2006-07*

Baltimore Ravens

				170110110
	DRAFT CH	OICES		
	YEAR	RND	PICK	NAME, POS
	2007	1	29	Ben Grubbs,
	ALL-TIME I	ROSTER	t	
	NAME, POS			YEARS
Ben Grubbs, G				2007*
John Hudson, OL				2000
	Harold Morr	ow, RB		2003-04
	Frank Sander	rs, WR		2003

Buffalo Bills

DRAFT CHOICES				
YEAR	RND	PICK	NAME, POS.	
1968	11	281	Dick Plagge, RB	
1970	8	186	Richard Cheek, OT	
1971	9	213	Bob Strickland, LB	
1977	5	127	Neil O'Donoghue, K	
1979	6	141	Mike Burrow, G	
1980	2	29	Joe Cribbs, RB	
1981	2	50	Byron Franklin, WR	
2002	7	215	Mike Pucillo, OL	
ALL-TIM	IE ROSTER			
NAME, P	OS.		YEARS	
Billy Atkin	ns, DB		1960-61, 63	
Richard Cheek, G			1970	
Joe Cribbs	s, RB		1980-83, '85	
Byron Fra	ınklin, WR		1981, '83-84	
Wayne Fr	azier, C		1967	
Chuck Hurston, DE			1971	
Neil O'Donoghue, K			1977	
Mike Puc	illo, OL		2002-04	
Ken Rice,	G		1961, '63	
Takeo Spi	kes, LB		2003-06	

Carolina Panthers

	DRAFT CHOICES					
	YEAR	RND	PICK	NAME, POS.		
	2000	6	182	Jeno James, OL		
	2006	7	237	Stanley McClover, DE		
	ALL-TIMI	E ROSTER				
	NAME, PO	OS.		YEARS		
	Dameyune	Craig, QB		1998-01		
	Stephen Da	avis, RB		2003-05		
	Kevin Gree	ene, LB		1996, '98-99		
	Jeno James	, OL		2000-03		
	Stanley Mo	Clover, DE		2006-07*		
Tavarreus Pounds, LB			2002			
Anthony Redmon, G			1998-99			
	Lawyer Tillman, WR/TE			1995		
Gerald Williams, DE			1995-97			



Karlos Dansby



T.J. Jackson





Willie Anderson



Jay Ratliff

Chicago Bears

DRAFT CHOICES				
YEAR	RND	PICK	NAME, POS.	
1946	10	84	Bill Harris, C	
1956	2	22	M.L. Brackett, T	
	20	239	Charley Maxime, (
1961	16	216	Wayne Frazier, C	
1965	7	90	Mickey Sutton, B	
1987	11	305	Tim Jessie, RB	
ALL-TIM	IE ROSTEF	ł		
NAME, P	os.		YEARS	
Fred Baxt	er, TE	2001-02		
M.L. Brac	kett, G		1956-57	
Chris Gra	ıy, OL	1997		
Jaret Holr	nes, PK	1999		
Robert Jo	hnson, TE	2003-04		
Ion Kilgo	re, P	1968		

Cincinnati Benaals

	41114		DOIIGUID
DRAFT (CHOICES		
YEAR	RND	PICK	NAME, POS.
1973	16	405	Harry Unger, RB
1990	7	177	Craig Ogletree, LB
1991	2	52	Lamar Rogers, DE
1996	1	10	Willie Anderson, OT
1997	1	13	Takeo Spikes, LB
2001	4	100	Rudi Johnson, RB
2007	2	49	Kenny Irons, RB
ALL-TIM	E ROSTER		
NAME, P	OS.		YEARS
Willie An	derson, T		1996-07*
Thomas B	Sailey, WR		1995
James Bro	oks, RB		1984-91
Mike Full	er, S		1981-82
Bobby Hu	nt, DB		1968-69
Kenny Iro	ns, RB		2007*
James Jose	eph		1995
Rudi John	son, RB		2001-07*
Craig Ogl	etree, LB		1990
Lamar Ro	gers, DE		1991-92
Chris She	lling, DB		1995-96
Takeo Spi	kes, LB		1998-02

Cleveland Browns

	4101	<u> </u>	DI O III II I
DRAFT (CHOICES		
YEAR	RND	PICK	NAME, POS.
1955	3	37	Bobby Freeman, B
	7	85	Jack Locklear, C
1957	13	150	Jerry Sansom, E
1966	5	78	Dan Fulford, E
1989	2	31	Lawyer Tillman, WR
1991	2	29	Ed King, G
ALL-TIM	IE ROSTER		
NAME, P	OS.		YEARS
Tim Carte	er, WR		2007*
Beafort C	layton, WR		1987
James Bro	ooks, RB		1992
Bobby Fre	eeman, B		1957-58
Brent Full	lwood, RB		1990
Frank Gat	tski, C		1950-56
Hal Herri	ng, LB		1950-52
Ed King,	G		1991-93
Ron Midd	lleton, TE		1989
Walter Re	eves, TE		1994-95
Kevin Sea	rs, LB		2007*
Mark Smi	ith, DL		2001-02
Ryan Tayl	or, LB		2000
Lawyer Ti	illman, WR/TI	3	1989, '92-93

Dallas Cowboys

DKAFI	CHOICES		
YEAR	RND	PICK	NAME, POS.
1963	3	34	Jim Price, LB
1965	4	47	Jimmy Sidle, HB
1968	15	402	Tony Lunceford, K
1982	8	216	George Peoples, RB

1984	11	304	Dowe Aughtman, DT
2005	7	224	Jay Ratliff, DT
ALL-TIME	ROSTER		
NAME, PO	S.		YEARS
Tommie Ag	gee, FB		1990-94
Dowe Augh	itman, OL		1984
Jackie Burk	ett, LB		1968-69
Leonardo C	Carson, DT		2004-05
Dave Edwa	rds, LB		1963-75
George Peo	ples, RB		1982
Jay Ratliff, l	DT		2005-07*
Curtis Stew	art, RB		1989
Alexander 1	Wright, WF	}	1990-92

Denver Broncos

DRAFT CHOICES				
YEAR	RND	PICK	NAME, POS.	
1969	7	165	Al Griffin, TE	
1982	9	243	Keith Uecker, OT	
1992	10	278	Bob Meeks, C	
ALL-TIM	IE ROSTER			
NAME, POS.			YEARS	
Billy Atkins, DB			1964	
John McGeever, DB			1962-65	
Bob Meel	cs, C		1993	
Jim Price	, LB		1964	
Keith Uecker, OT			1982-83	
Dick Wood, QB			1962	
Chris Wo	ods, WR		1989	

Detroit Lions

	DRAFT C	HOICES "		
	YEAR	RND	PICK	NAME, POS.
	1940	21	191	Malvem Morgan, C
	1946	6	47	Joe Eddins, G
		14	127	Ty Irby, B
	1955	1	12	Dave Middleton, B
		15	180	George Atkins, G
	1958	18	212	Bill Austin, C
		25	301	Jim Cook, B
	1966	5	67	Bill Cody, LB
		10	148	Bruce Yates, T
	1971	9	229	Mickey Zofko, RB
	1985	10	255	Clayton Beauford, WF
	2000	6	181	Quinton Reese, DL
	ALL-TIM	E ROSTER		
	NAME, PO	OS.		YEARS
	Mike Alfor	rd, C		1966
	George Atl	kins, G		1955
	Chester Bu	ılger, T		1950
	Ted Creme	er, E		1946-48
Bill Cody, LB			1966	
	Frank Gatski, C			1957
	Reese McCall, TE			1983-85
	Dave Mide	-		1955-60
	Mickey Zo	fko, RB		1971-74

Green Ray Packers

	Ole	eli Duy	I UCKEIS
DRAF	T CHOICES		
YEAR	RND	PICK	NAME, POS.
1953	22	259	Bill Tumbeaugh, T
1955	10	113	George Rogers, T
1957	19	220	Ernie Danjean, G
1965	15	206	Chuck Hurston, T
1984	3	72	Donnie Humphrey, D'
1987	1	4	Brent Fullwood, RB
1988	12	312	Scott Bolton, WR
1993	5	119	James Willis, LB
ALL-T	IME ROSTER		
NAME	, POS.		YEARS
Karster	n Bailey, WR		2002-03
David 1	Beverly, P		1975-80
Scott Bolton, WR			1988
Chuck Clanton, DB			1985
Ted Cr	emer, E		1948
Ernie I	Danjean, G		1957



Al Del Greco, K	1984-87
Bobby Freeman, B	1959
Brent Fullwood, RB	1987-90
Tyrone Goodson, WR	1999
Nate Hill, DE	1988
Donnie Humphrey, DE	1984-86
David King, DB	1987
Ben Thomas, DE	1986
Keith Uecker, OT	1984-85, '87-88, '90-91
Ed West, TE	1984-94
Gerald Williams, DE	1997
James Willis, LB	1993-94

Houston Texans

ALL-TIME ROSTER	
NAME, POS.	YEARS
Victor Riley, OT	2005
Gary Walker, DL	2002-05

Indianapolis Colts

		<u> </u>	0115 (0115
DRAFT (CHOICES		
YEAR	RND	PICK	NAME, POS.
1950	19	236	Bill Waddall, B
	28	353	John Adcock, T
1959	1	12	Jackie Burkett, C
	4	48	Zeke Smith, G
	12	144	Dick Wood, QB
	15	180	Ted Foret, T
1961	5	62	Ed Dyas, B
1966	9	140	Jerry Gross, HB
1978	1	25	Reese McCall, TE
2000	2	59	Marcus Washington, LB
ALL-TIM	IE ROSTER		
NAME, P	OS.		YEARS
Devin Ar	omashodu		2006-07*
Forrest Bl	ue, C		1975-78 (Baltimore)
Dante Bo	oker, DT		2003
Jackie Bu	rkett, LB		1961-66 (Baltimore)
Joe Cribbs, RB			1988
Lee Gross	, C	1979 (Baltimore)	
Reese Mc	Call, TE	1978-82 (Baltimore)	
Javor Mill	ls, DE	2005	
Zeke Smi	th, LB/G		1960 (Baltimore)
Marcus V	Vashington, LE	3	2000-03

Jacksonville Jaguars

DRAFT (CHOICES		
YEAR	RND	PICK	NAME, POS.
1998	6	182	Kevin McLeod,
ALL-TIM	IE ROSTER		
NAME, F	OS.		YEARS
Damon I	Ouval, P		2003
Jaret Holi	nes, PK		2001
Javor Mil	ls, DE		2002-03
Gary Wal	ker, DE		1999-01

Kansas City Chiefs

1101	1000	17 4111013		
DRAFT CHOICES				
RND	PICK	NAME, POS.		
11	286	Bill Braswell, G		
17	431	David Langer, DB		
8	196	Lewis Colbert, P		
3	59	Kevin Porter, DB		
10	273	Eric Ramsey, DB		
5	155	Mike Pelton, DT		
1	27	Victor Riley, OT		
6	195	Jeris McIntyre, WR		
E ROSTER				
OS.		YEARS		
gee, FB		1989		
bert, P		1986-87		
s, LB		1987		
OT		1963-74		
nt, DB		1963-67		
rston, DE		1965-70		
	RND 11 17 8 3 10 5 1 6 E ROSTER OSee, FB oert, P s, LB OT nt, DB	RND PICK 11 286 17 431 8 196 3 59 10 273 5 155 1 27 6 195 E ROSTER OS. see, FB oert, P s, LB OT nt, DB		

Wayne Frazier, C	1966-67
Chris Martin, LB	1988-92
Jeris McIntyre, WR	2004-06
Kevin Porter, S	1988-92
Victor Riley, OT	1998-01
Tony Richardson, RB	1995-05
Steve Wallace, OT	1997

Miami Dolphins DRAFT CHOICES

DKAFI C	HOICES		
YEAR	RND	PICK	NAME, POS.
1970	6	132	Dave Campbell, DE
	12	289	Mike Kolen, LB
1992	2	43	Eddie Blake, DT
1993	5	132	Chris Gray, G
2005	1	2	Ronnie Brown, RB
2006	7	233	Devin Aromashodu, W
ALL-TIM	E ROSTER		
NAME, P	OS.		YEARS
Robert Ba	ker, WR		1999-03
Ronnie Br	own, RB		2005-07*
Joe Cribbs	, RB		1988
Ronney Daniels, WR			2002
Heath Evans, FB			2005
Chris Gray, G			1993-96
Anthony Harris, LB			1996-99
Nate Hill, DE			1988
Calvin Jac	kson, DB		1994-99
Jeno James	s, OG		2004-06
Mike Kolen, LB			1970-77
John McGeever, DB			1966
Ken Rice, G			1966-67
Jack Thori	nton, LB		1966
Dick Woo	d, QB		1966

Minnesota Vikings DRAFT CHOICES VEAD

NAME, POS.


1963	20	268	Mailon Kent, B
1964	3	34	George Rose, HB
1972	17	440	Dick Schmaltz, WR
1986	1	14	Gerald Robinson, DE
2004	2	48	Dontarrious Thomas, LB
ALL-TIN	ME ROSTE	R	
NAME,	POS.		YEARS
Robert C	Goff, DT		1996
Spencer	Johnson, D'	Γ	2005-07*
Chris Ma	artin, LB		1984-88
Dave Mi	ddleton, E		1961
Harold N	Morrow, RB		1996-2002
Jim Phill	ips, E		1965-67
Tony Ric	hardson, RI	3	2006-07*
Gerald R	obinson, D	E	1986-87
George I	Rose, DB		1964-66
Howard	Simpson, O	T	1964
Dontarri	ous Thoma:	s, LB	2004-07*
Horrace	Willis, DB		2003-04

YEAR RND

<u>New</u>	<u> Englai</u>	nd Patriots
IOICES		
RND	PICK	NAME, POS.
14	361	Bobby Beard, DB
14	353	Thomas Gossom, WR
2	56	Ben Thomas, DE
ROSTE	₹	
S.		YEARS
, TE		2002-03
niels, WR		2001
Marco, D	T	2005
s, RB		2005-07*
elson, DE		1988
ples, RB		1983
is, DE		1985-86
	HOICES RND 14 14 2 ROSTEH S.; TE niels, WR Marco, D s, RB elson, DE ples, RB	RND PICK 14 361 14 353 2 56 ROSTER S. 5, TE niels, WR Marco, DT s, RB elson, DE ples, RB



Ronnie Brown



Dontarrious Thomas





Carnell Williams



Kendall Simmons

New Orleans Saints

DRAFT CHOICES				
YEAR	RND	PICK	NAME, POS.	
1973	11	262	James Owens, RB	
1975	2	32	Lee Gross, C	
1981	3	57	Frank Warren, NT	

ALL-TIME ROSTER	
NAME, POS.	YEARS
Jackie Burkett, LB	1967, 1970
Bill Cody, LB	1967-70
Wayne Gandy, OT	2003-05
Robert Goff, DT	1990-95
Lee Gross, C	1975-77
Fred Hyatt, WR	1973
Ed King, G	1995-97
Chris Martin, LB	1983
Victor Riley, OT	2002-04
George Rose, DB	1967
Frank Warren, NT	1981-89, 1991-94
Willie Whitehead, DE	1999-07*

New York Giants

DRAFT CHOICES				
YEAR	RND	PICK	NAME, POS.	
1943	6	46	Jim Reynolds, B	
1950	1	7	Travis Tidwell, B	
1951	19	230	Billy Conn, B	
1958	22	262	Cleve Wester, T	
1963	5	62	Dave Hill, T	
1965	1	1	Tucker Frederickson, B	
1984	10	255	David Jordan, G	
2002	2	46	Tim Carter, WR	
2004	4	97	Reggie Torbor, DE	
ALL-TIM	IE ROSTER			
NAME, P	OS.		YEARS	
M.L. Brac	kett, G		1958	
Tim Carter, WR			2002-06	
Bret Eddins, DE			2005	
Tucker Frederickson, FB			1965, '67-71	
Andy Gro	oss, G		1967-68	
Marquies	Gunn, DE		2007*	
Max Harı	rison, E		1940	

Jaret Holmes, PK

David Jordan, G

Anthony Mix, WR Jim Sivell, G

Travis Tidwell, QB

Reggie Torbor, DE

Stan White, QB

Mickey Zofko, FB

Zeke Smith, G

Brandon Jacobs, RB

New York Jets

2000

2005-07*

1984-85

2006-07* 1944-45

1961

1950-51

2004-07*

1994-97

		ACW IO	<u>ik jeij</u>
DRAFT (CHOICES		
YEAR	RND	PICK	NAME, POS.
1977	12	312	Phil Gargis, RB/DB
1989	4	98	Ron Stallworth, DE
1993	5	115	Fred Baxter, TE
ALL-TIM	E ROSTER	l l	
NAME, P	OS.		YEARS
Billy Atki	ns, DB		1962-63 (New York Titans,
•			New York Jets)
Fred Baxt	er, TE		1993-2000
Mark Bro	wn, LB		2003-05
Ken Bern	ich, LB		1975
Frank D'A	gostino, G		1960
John Hud	son, C		1996-99
Kevin Por	ter, S		1992
Jim Price,	LB		1963
Ron Stally	worth, DE		1989-90
Dick Woo	od, QB		1963-64

Oakland Raiders

DRAFT CHOICES			
YEAR	RND	PICK	NAME, POS.
1970	14	362	John Riley, K/P
1981	11	304	Chester Willis, RB
1987	7	183	Bo Jackson, RB
1988	9	227	Reggie Ware, RB
ALL-TIM	IE ROSTER		
NAME, P	OS.		YEARS
Aundray	Bruce, LB		1992-98 (Los Angeles, Oakland)
Bo Jackso	n, RB		1987-90 (Los Angeles)
Ken Rice,	G		1964-65
Ryan Tay	lor, LB		2000
Chester V	Villis, RB		1981-84 (Los Angeles, Oakland)
Dick Woo	od, QB		1965
Chris Wo	ods, WR		1987-88 (Los Angeles)
Alexande	r Wright, WR		1992-94 (Los Angeles)
	-		=

Philadelphia Eagles

DRAFT	CHOICES	имотр	ind Edgios
YEAR	RND	PICK	NAME, POS.
1937	4	31	Walter Gilbert, B
1943	3	17	Monk Gafford, B
1956	2	16	Frank D'Agostino, T
1958	27	316	Hindman Wall, E
1959	16	182	Ken Paduch, T
	28	326	Leo Sexton, E
1961	16	224	G.W. Clapp, G
1962	6	83	John McGeever, HB
1987	3	65	Ben Tamburello, C
1991	3	76	Rob Selby, G/T
	7	188	James Joseph, RB
1992	5	129	Corey Barlow, DB
ALL-TIM	IE ROSTER		
NAME, P	OS.		YEARS
Corey Bar	rlow, CB		1993
James Bos	stic, RB		1998-99
Bill Cody,	LB		1972
Frank D'A	gostino, G		1956
Eric Floyd	l, OL		1992-93
Bobby Fre	eeman, B		1960-61
Roderick	Hood, DB		2003-06
John Hud	son, G		1991-95
James Jos	eph, RB		1991-94
Jonathan	Palmer, OT		2007*
Herbert R	loton, E		1937
Rob Selby, OL			1991-94
Takeo Spikes, LB			2007*
Ben Tamburello, C/G			1987-90
Ed West, TE			1995-96
Tex Willia	ams, G		1942
James Wi	llis, LB		1995-98
Jerry Wils	son, E		1959-60

Pittsburgh Steelers

	<u>PITT</u>	<u>sburgr</u>	<u> 1 Steelers</u>
DRAFT (CHOICES		
YEAR	RND	PICK	NAME, POS.
1945	23	231	Everett Hartwell, E
1949	16	156	Denvard Snell, T
1953	20	234	Will Lee Hayley, E
1962	13	173	Dave Woodward, T
1982	7	172	Edmund Nelson, DT
1986	2	36	Gerald Williams, DE
2002	1	30	Kendall Simmons, O
ALL-TIM	IE ROSTER		
NAME, P	POS.		YEARS
Chester B	Bulger, T		1944
Gregg Ca	rr, LB		1985-88
Wayne G	andy, OT		1999-02
Kevin Gr	eene, LB		1993-95
Edmund	Nelson, DE		1982-87
Kendall S	immons, OL		2002-07*
Ricky Sut	ton, DL		1993
Ben Thor	nas, DE		1988
Gerald W	illiams, DE		1986-94



St. Louis Rams

	<u> </u>	<u>. LUUI3</u>	<u>Kuiii3</u>	
DRAFT CHOICES				
YEAR	RND	PICK	NAME, POS.	
1944	17	187	Aubrey Clayton, B	
	23	240	Jim Pharr, C	
1958	1	5	Jim "Red" Phillips, E	
1969	10	255	Jerry Gordon, T	
1975	3	67	Dan Nugent, TE	
1985	5	113	Kevin Greene, LB	
1994	1	15	Wayne Gandy, T	
	3	83	James Bostic, RB	
ALL-TIME	ROSTER			
NAME, PO	OS.		YEARS	
Stephen Da	avis		2006-07*	
Wayne Gar	ndy, OT		1994-98 (Los Angeles, St	
			Louis)	
Kevin Gree	ene, LB		1985-92 (Los Angeles)	
Jon Kilgore	e, P		1965-67 (Los Angeles)	
Chris Mart	in, LB		1993-94 (Los Angeles)	
Ron Middl	eton, TE		1994 (Los Angeles)	
Jim Phillips	s, E		1958-64 (Los Angeles)	
Gerald Rob	oinson, DE		1991-94 (Los Angeles)	
David Rock	ker, DT		1991-94 (Los Angeles)	
Brian Smit	h, LB		1989-90 (Los Angeles)	
Ben Thoma	as, DE		1991 (Los Angeles)	
Alexander	Wright, WR		1995-96	

San Diego Chargers

DRAFT CHOICES				
RND	PICK	NAME, POS.		
3	73	Mike Fuller, DB		
4	101	Ken Bernich, LB		
1	24	James Brooks, RE		
5	118	Lionel James, RB		
10	264	David King, DB		
4	113	Leonardo Carson		
2	50	Marcus McNeill,		
IE ROSTER				
OS.		YEARS		
ooks, RB	1981-83			
Carson, DT	2000-03			
lbert, P	1989			
d, OL	1990-91			
azier, C	1962			
er, S	1975-80			
ross, DT	1963-67			
on, LB		1987-88		
nes, RB		1984-88		
ng, DB		1985		
IcNeill, OT	2006-07*			
dleton, TE	1995			
eves, TE	1996			
obinson, DE		1989-90		
od, QB		1962		
	RND 3 4 1 5 10 4 2 IE ROSTER POOS.	RND PICK 3 73 4 101 1 24 5 118 10 264 4 113 2 50 IE ROSTER OOS. POOS. P		

San Francisco 49ers

	<u>Juli</u>	HUIIC	13CO T/C13	
DRAFT CHOICES				
YEAR	RND	PICK	NAME, POS.	
1955	16	189	Jim Hall, E	
1956	20	232	Bob Scarborough, C	
1958	3	33	Bob Hoppe, B	
	5	59	Billy Atkins, B	
1960	9	107	Bobby Wasden, E	
1964	19	253	Larry Rawson, B	
1968	1	15	Forrest Blue, C	
1971	6	153	Alvin Bresler, WR	
1972	1	19	Terry Beasley, WR	
1986	4	101	Steve Wallace, T	
	10	270	Harold Hallman, LB	
1997	6	180	Fred Beasley, FB	
2001	7	209	Alex Lincoln, LB	
ALL-TIM	IE ROSTER			
NAME, F	OS.		YEARS	
Billy Atki	ns, DB		1958-59	
Fred Beas	sley, RB		1998-05	
Forrest B	lue, C		1968-74	
Joe Cribb	s, RB		1986-87	

Kevin Greene, LB	1997
Jon Kilgore, P	1969
Alex Lincoln, LB	2001-02
Steve Wallace, OT	1986-96
Jerry Wilson, E	1960

Seattle Seahawks

HOICES		
RND	PICK	NAME, POS.
5	119	Tommie Agee, FB
3	82	Heath Evans, FB
7	249	Ben Obomanu, WR
5	161	Will Herring, LB
6	197	Courtney Taylor, WR
E ROSTER		
OS.		YEARS
gee, FB	1988	
ailey, WR		1999-01
ns, FB		2001-04
nklin, WR		1985-87
y, OT		1998-07*
ng, LB		2007*
bs, DB		2007*
nanu, WR		2006-07*
segreen, DB		2005
Taylor, WR		2007*
lis, LB		1999
	5 3 7 5	RND PICK 5 119 3 82 7 249 5 161 6 197 E ROSTER OS. ugee, FB niklin, WR y, OT ng, LB obs, DB nanu, WR segreen, DB Taylor, WR

Tampa Bay Buccaneers

DRAFT C	CHOICES		
YEAR	RND	PICK	NAME, POS.
1986	1	1	Bo Jackson, RB
1988	4	83	Robert Goff, DT
2005	1	5	Carnell Williams, RB
ALL-TIM	E ROSTER		
NAME, P	OS.		YEARS
James Bro	oks, RB		1992
DeMarcus	Curry, T		2000-01
Robert Go	off, DT		1988-89
Robert Jol	nnson, TE		2005
Travaris R	obinson, FS		2004
David Jord	dan, G		1987
Kendall M	Iack, OT		2000-01
Kevin Mc	Leod, RB		1999
Alvin Mite	chell, FB		1989
Neil O'Do	noghue, K		1978-79
Jeff Parks,	TE		1988
George Pe	oples, RB		1984-85
Benji Rola	nd, DE		1990
Carnell W	illiams, RB		2005-07*

<u>Tennessee Titans</u>

DRAFT CHOICES				
YEAR	RND	PICK	NAME, POS.	
1974	11	261	Steve Taylor, C	
1981	11	297	Claude Mathews, G	
1984	2	29	Doug Smith, DE	
1986	5	114	Jeff Parks, TE	
1988	6	157	Kurt Crain, LB	
1995	5	159	Gary Walker, DE	
ALL-TIM	E ROSTER			
NAME, POS.			YEARS	
David Bev	erly, P		1974 (Houston Oilers)	
Rob Bironas, K			2005-07*	
Al Del Greco, K			1991-00 (Hou. Oilers, Tenn.	
			Oilers, Tenn. Titans)	
Wayne Frazier, C			1965 (Houston Oilers)	
Jeff Parks, TE			1986-87 (Houston Oilers)	
Reggie Sla	ick, QB		1990-91 (Houston Oilers)	
Doug Smi	th, DT		1985-92 (Houston Oilers)	
Mickey St	itton, S		1966 (Houston Oilers)	
John Vaughn, PK			2007*	
Gary Walker, DE			1995-98 (Hou. Oilers, Tenn.	
			Oilers, Tenn. Titans)	
Cooper W	allace, TE		2006-07*	
Brad Ware, DB			1999	

Washington Redskins

DRAFT CHOICES			
YEAR	RND	PICK	NAME, POS.
1939	6	68	Bo Russell, T
1942	2	21	Rufus Deal, B
1945	9	84	Curtis Kuykendall, B
	17	193	Jim Bradshaw, C
1956	18	213	Jim Pyburn, E
1958	10	114	Ben Preston, T
1959	19	220	Bobby Lauder, B
1963	20	274	Joe Baughan, T
1996	4	102	Stephen Davis, RB
2005	1	9	Carlos Rogers, CB
2005	1	25	Jason Campbell, QB
ALL-TIM	IE ROSTER		
NAME, I	POS.		YEARS
Fred Baxt	ter, TE		2004
Jason Campbell, QB			2005-07*
Bull Cochran			1949
Stephen I			1996-02
Rufus De	al, B		1942
Bobby Freeman, B			1962
Tyrone Goodson, WR			2000
Fred Hya			1973
Tim Jessi	e, RB		1987
	hnson, TE		2006
Ron Mide	dleton, TE		1988, '90-93
Ben Now	land, C		2004-05
Dan Nug			1976-78, '80
Mike Puc	illo, OG	2006-07*	
Tracy Ro			1989-90
Carlos Ro	ogers, DB		2005-07*
Bo Russe	ll, T		1939-40
Marcus '	Washington,	, LB	2004-07*

^{*}On roster as of June 14, 2007

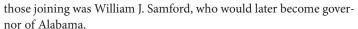


Marcus Washington

Auburn University

Auburn University has a proud and dynamic history. The institution was chartered on Feb. 1, 1856, as the East Alabama Male College, a private liberal arts school established by Alabama Methodists to foster Christian education.

A single four-story building was completed at a cost of \$111,000 in 1859 with 80 students enrolled and a faculty of five. Five male students were graduated in the first commencement held. When Alabama seceded from the Union, faculty and students resigned to enlist for the duration of the Civil War. Among



The college building, then named Old Main, was used as a Confederate hospital from 1864 until classes resumed in 1866. When fire destroyed Old Main in 1887, it was replaced on the same site in 1888 by Samford Hall, named after Gov. Samford. Today Samford Hall serves as AU's administrative headquarters.

The college struggled in the shattered Southern economy during the years after the Civil War. Those that pledged large sums to the college went bankrupt and could not meet their pledges. The Methodist Church granted the institution to the state in 1872 for use as a landgrant university under the Morrill Act, signed by President Lincoln in 1862. The institution then became the Agricultural and Mechanical College of Alabama, changing from the private liberal arts school to a state-supported college with an emphasis on the new scientific and agricultural programs.

Continuous expansion followed. In 1899, the Alabama Legislature decided a new name was needed to reflect the expanded role of the institution. The college's name was changed to the Alabama Polytechnic Institute.

From the beginning, however, virtually everyone connected with the university ignored official names, preferring always the name selected for the town, founded in 1836, where the institution was located---Auburn. Elizabeth Harper, the daughter-in-law of the settlement's founder, was inspired by a line from Oliver Goldsmith's poem, "The Deserted Village," which reads, "Sweet Auburn, loveliest village of the plain." Would the history of this institution have been the same had it been named Geneva as once was proposed for naming the town? The story goes that straws were drawn for naming the town Geneva or Auburn. Auburn won out.

As Charles C. Thach, the university's sixth president said, "The Alabama Polytechnic Institute, a high sounding phrase, is fit for legal document and grave legislation, but not to conjure with and not to yell and not to dream with as is 'Fair Auburn." The Legislature agreed, and in 1960 Alabama Polytechnic Institute became Auburn University. Female students were first admitted to Auburn in 1892, making Auburn the oldest four-year coeducational school in Alabama



and the second oldest in the Southeast.

Today, 12 schools and colleges advance the University's outstanding programs of teaching, research and service. The current colleges and schools and the dates of their original inceptions are: College of Agriculture, 1872; College of Architecture, Design and Construction, 1907; College of Business, 1967; College of Education, 1915; Samuel Ginn College of Engineering, 1872; School of Forestry and Wildlife Sciences, 1984; College of Human Sciences, 1916; College of Liberal Arts, 1986; School of

Nursing, 1979; James Harrison School of Pharmacy, 1885; College of Sciences and Mathematics, 1986; College of Veterinary Medicine, 1907; Graduate School, 1872. In 1986, a university reorganization created the College of Liberal Arts and the College of Sciences and Mathematics from the former School of Arts and Sciences (1872), as well as portions of the School of Agriculture and Biological Sciences and the School of Architecture and Fine Arts (both subsequently renamed).

Auburn's greatest growth and development came after World War II. From a campus of 35 buildings in 1946, the university's multi-million dollar physical complex has grown to approximately 375 buildings on 1,840 acres. The Alabama Agricultural Experiment Station conducts crop, animal and soil experimentation statewide, and Extension agents are stationed in all 67 Alabama counties. Main campus enrollment currently exceeds 23,000, with more than 1,100 faculty.

In 1967, the State Legislature approved a \$5 million bond issue for the purpose of establishing a four-year university at Montgomery under the supervision and control of the Auburn University Board of Trustees. It was named Auburn University at Montgomery. AUM temporarily began operation in the former Extension Center of the University of Alabama in 1969. The Montgomery community raised money to purchase a 500-acre site seven miles east of the city off I-85. The new campus was built and occupied in 1971. Currently its enrollment stands at approximately 5,000.

Economic Impact Highlights

- A recent study determined AU has a more than \$4 billion economic impact on the state of Alabama.
- AU provides principal academic support for Alabama agricultural, construction and manufacturing industries.
- AU is the primary source of instruction and research for Alabama's emerging aerospace, automotive, microelectronics and wireless technology industries.
- AU is developing alternative fuels from renewable energy sources such as switchgrass and other agricultural produce and dedicated \$3 million to a new alternative energy initiative.



Auburn University

Research Highlights

- The Auburn University Natural Resources Management & Development Institute was established in 2007 to create and promote traditional and innovative natural resource products and services. The Institute will develop sustainable practices for the benefit of communities today and for the wellbeing of generations to come.
- Sponsored research at AU totals more than \$72 million annually.
- Construction is under way for a new 156-acre research park. At full development, the park should provide more than 12,000 new jobs stemming from those created within the park and spin-off employment within businesses supporting park tenant companies.

Instruction/Academics Highlights

• U.S. News & World Report ranked two AU colleges in the top 100 in their fields

nationwide. The Samuel Ginn College of Engineering was ranked 74th and the AU College of Education was ranked 82nd in the ranking of America's Best Graduate Schools.

- U.S. News & World Report--for the 14th consecutive year-ranked AU in the top 50 public universities in the nation.
- Kiplinger's Personal Finance magazine has ranked AU among its best values in U.S. public institutions, as has the Princeton Review. Kiplinger rated AU 26th in terms of in-state student value and 31st for out-of-state student value.
- AU is the only university in the country to offer a degree in wireless engineering, and the first in the Southeast to offer degrees in software engineering.
- AU is known for its "rocket science": six NASA astronauts graduated from AU, and two past directors of Kennedy Space Center are also AU alumni. AU's Ralph Brown Draughon Library has more than 2.7 million volumes, with 2.5 million volumes of microfilm.

Auburn People

Auburn faculty and alumni are world-class achievers in practical-



Auburn Profile

STUDENT PROFILE (2006-07)

Enrollment	23,547
Graduate students	3,245
New freshmen	4,092
Male students	11,896 (50.5%)
Female students	11,651 (49.5%)
In-State students	14,456 (62%)
Minority students	2,873 (12.2%)

FACULTY PROFILE: (2006-07)

Faculty with terminal (highest av	⁄ailable) degree
	93%
Full-time faculty	1,176
Minority faculty	183 (15.6%)
Female faculty	337 (28.6%)
Male faculty	839 (71.3%)
Student to faculty ratio	17:1

CAMPUS PROFILE (2006-07)

Size......89 academic buildings; 1,843 acres

ly every arena. Here are just a few examples:

- Auburn has graduated six astronauts: Henry "Hank" Hartsfield ('54), T.K. Mattingly ('58), Kathryn Thornton ('70), Jan Davis ('77), Jim Voss ('72) and the late Clifton Williams ('54).
- Vincent "Bo" Jackson, a two-sport professional athlete who won the Heisman Trophy in 1985, received his Bachelor of Science degree in family and child development from Auburn in 1992. Fob James ('57), earned all-America honors as a running back for the Tigers. In addition to an extremely successful career in industry, including founding DP Industries, he was twice elected governor of Alabama.
- AU grad Timothy D. Cook, senior vice president of worldwide operations for Apple Computer, Inc., of Cupertino, Calif., is responsible for leading Apple's global operations organization.
- Don Logan ('66) is retired chairman of Time Warner's Media & Communications Group and is currently the chairman of the board of Time Warner Cable, Inc.
- Carl Mundy ('57) retired after serving as Commandant of the Marine Corps. More than 100 AU graduates have served as admirals or generals in the U.S. armed forces.
- Rowdy Gaines ('82) is an Olympic gold medalist, world record holder and television sports commentator. Elmer Harris ('62) is retired chairman and CEO of Alabama Power Company.

The Campus/City

Auburn's beautiful main campus--graced by greenery and open spaces and highlighted by historic Samford Park--is made up of 375 buildings spread across 1,875 acres. Buildings in the main campus area are within walking distance of each other. Residence halls are only a short walk from classrooms, dining and athletic facilities. Auburn is located in the Southeastern United States in east-central Alabama about 30 miles from the Georgia border.

One of the state's fastest growing cities, Auburn has a population of about 47,000. An adjacent twin-city, Opelika, has a population of

about 30,000. Atlanta, Ga., is only 100 miles to the northeast via Interstate 85; Birmingham is 100 miles to the north via U.S. 280 or I-85/65; Montgomery is 50 miles to the east via I-85; and the Gulf beaches are about 200 miles away.

The university enjoys the advantages of security, seclusion and clean air and water. Auburn is a clean city with a mild climate that offers many cultural opportunities.



Auburn Administration



DR. JAY GOGUE President

Jay Gogue began his tenure as Auburn University's 18th president on July 16, 2007.

The Waycross, Ga., native is a 1969 AU alumnus. He received his bachelor's and master's degrees in horticulture from AU and a doctorate in horticulture from Michigan State University in 1973.

Gogue arrived at AU with ample experience in the top ranks of University leadership.

He was selected president of New Mexico State University in 2000 and, in 2003, named chancellor of the University of Houston System and president of the University of Houston.

Gogue worked for the National Park Service from 1973 to 1986, starting as a field research scientist and rising to the position of chief administrative scientist for several regions of the U.S. Park system.

He began his distinguished career in higher education administration in 1986 as associate director of the Office of University Research at Clemson University, where he also served as vice president for research and vice president/vice provost for agriculture and natural resources. Utah State University selected Gogue as provost in 1995.

Gogue and his wife, Susie, met in the eighth grade as classmates in their native Waycross. They were married during their undergraduate years at Auburn. Susie also earned her undergraduate and graduate degrees from AU. They are the parents of three children and have two grandchildren.

He is a member of Phi Kappa Phi and Golden Key honor societies, Sigma Chi Fraternity, Sigma Xi scientific research society and the National Society of Scabbard and Blade, the honorary military society for all branches of service. Gogue previously served as an accreditation reviewer for the Pacific Northwest Association of Schools and Colleges.





Jay and Susie Gogue



Auburn Administration



JAY JACOBS Athletics Director

Auburn Director of Athletics Jay Jacobs has a vision of leading Auburn Athletics to becoming the nation's preeminent Athletics Department. In his brief tenure at the helm of the Tigers' program, the department has prospered athletically, academically and financially.

Under Jacobs' leadership, Auburn Athletics has made major strides that have benefited Auburn

student-athletes, coaches and fans.

Athletically, the Tigers have claimed seven national championships under Jacobs, including a school-record four titles in 2005-06 along with nine Southeastern Conference titles. Last year, the Auburn men's and women's swimming and diving programs each won NCAA titles, while eight programs finished in the top 15 nationally, including seven that recorded top 10 finishes on the national level.

Individually in 2006-07, Auburn produced 73 All-Americans, 37 All-SEC performers, 11 NCAA individual and relay champions, 24 Southeastern Conference champions and four Tiger student-athletes were named SEC Athlete of the Year in their respective sport.

Academically, Auburn has earned four public recognitions by the NCAA for scoring in the 90th-100th percentile nationally in the Academic Progress Rate (APR). The APR, which is a formula based upon student-athletes' retention and eligibility, has honored the men's golf team twice and the football and men's golf programs in 2006.

In 2006-07, four Auburn student-athletes were Academic All-Americans, four were named SEC Scholar Athletes of the Year, 106 earned Academic All-SEC honors and National Champion Kerron Stewart won the Honda Sports Award for Track and Field, presented annually to the nation's top collegiate female track and field athlete. A total of 40 percent of Auburn student-athletes earned grade point averages of 3.0 or better during the Spring 2007 semester, including 165 student-athletes that were honored at the annual Tiger Torch Banquet.

Jacobs, who gained strong business expertise as the Senior Associate Athletics Director in charge of Tigers Unlimited prior to his appointment as Director of Athletics, has initiated several successful business ventures for the Athletics Department.

In December 2005, Auburn signed a five-year contract with Under Armour Performance Apparel to be the official outfitter of the University's athletic teams. The five-year contract, worth over \$10.6 million in sponsorship, product and additional benefits, provides Auburn's athletic teams Under Armour uniforms, cleats, apparel and accessories.

Auburn also extended its multi-media rights contract with ISP Sports for an additional nine years following the end of the current agreement in 2007. The new terms include revenue to the Athletics Department of an average of more than \$5.8 million annually, more than double the previous contract of nearly \$2.4 million per year.

Under Jacobs' leadership, Auburn has also moved forward with numerous



Meagan, Jayne, Jay, Angie and Haley Jacobs



facility projects designed to benefit Tiger athletic programs and their fans.

The approval in June 2007 of a new \$92.5 million state-of-the-art basketball arena and practice facility ranks among Jacobs' most significant accomplishments. Groundbreaking for the new arena will occur in the summer of 2008 with the facility opening prior to the 2010-11 season.

The 243,792 square foot facility, which will be built on campus north and west of the existing Beard-Eaves-Memorial Coliseum on Roosevelt Drive, will have an approximate capacity of 9,600. It will include over 29,000 square feet of student-athlete space, a two-court practice facility, coaches offices, the Auburn University Athletic Ticket Office, an AU Team Store, the relocated Lovelace Museum, two food courts along with many other amenities.

The most recognizable completed project under Jacobs' watch has been the Jordan-Hare Stadium Phase 1C renovation which was completed in August 2006. The renovations included new concessions and expanded restroom facilities on the west and east concourses along with a spacious plaza on the west side of the stadium.

For the 2007 football season, Auburn fans will enjoy a new \$2.9 million high definition (HD) video display scoreboard in the south end zone. The first of its kind in the Southeastern Conference, the HD display will measure approximately 30 feet high by 74 feet wide.

In 2005-06, Auburn opened the new Rosen-Hutsell Track and a new wood floor surface was placed over the old tartan floor at Beard-Eaves-Memorial Coliseum. Other projects set for completion for the 2007-08 academic year include a new tennis facility west of campus, an outdoor training pool located at the old Luther Young Tennis Complex and a golf training center.

For Jacobs, it was only fitting that he was named Auburn's 14th Director of Athletics on Dec. 22, 2004, after working in almost every area of the Auburn Athletic Department for the previous 20 years.

It was the final step for Jacobs in a career that had allowed him to gain a wide range of experiences in collegiate athletics, from the perspective of a student-athlete, to the position of Senior Associate Athletics Director in charge of Tigers Unlimited, Auburn's fund-raising arm.

Jacobs grew up just 20 miles from Auburn in LaFayette and made several trips a year to the campus to watch athletic events. Later, after moving to Jacksonville, Fla., to attend high school, he returned to Auburn for college. After walking on the Auburn football team, he earned two letters as an offensive tackle in 1982 and 1983. As a senior, he started for the SEC Championship Tigers that finished the season ranked third nationally.

Not long after his career ended against Michigan in the 1984 Sugar Bowl, Jacobs started the journey that led him to being named Director of Athletics.

After one season as a coach at Lee-Scott Academy in Auburn, Jacobs returned to his alma matter in 1985 as the Assistant Strength and Conditioning Coach. After serving two seasons (1986-87) as a graduate assistant football coach, Jacobs was named Conditioning Coach, a position he held for three years (1988-91).

In 1991, he became an Assistant Athletics Director. Three years later, he was promoted to Associate Athletics Director for Operations, overseeing a variety of support functions in the Athletics Department.

As the Senior Associate Athletics Director in charge of Tigers Unlimited from 2001-05, Jacobs oversaw the fund-raising efforts that secured approximately \$60 million in gifts the last three years. He spearheaded a \$90 million capital campaign, the largest in Auburn athletics history.

Jacobs earned his undergraduate and master's degree in business administration from Auburn in 1985 and 1988, respectively. He is married to the former Angie Sapp of Dublin, Ga. The couple has three daughters, Haley, Meagan, and Jayne.



Athletic Department Personnel



1-2-2-7-

Lori ArthursDirector, Athletics
Finance



Keith Bagwell
Director of
Facilities
Operations



Marka Blackerby
Accountant III



Janie Boles Director of Donor Services and Annual Giving



Joyce BolesExecutive Secretary,
Football



Marcia Boosinger Faculty Athletics Representative



Nikki Borges Associate Athletics Director, Marketing & Communications



Randy Byars Director, Facility Planning



Academic Counselor



Dody Cadenhead Athletics Program Assistant



Kayron Campbell
Athletics Business
Assistant



Susan Canaan
Compliance
Coordinator



Rebecca CoanAthletics
Development
Officer



Linda Cochran Eligibility, Student Services



Anita Cox Manager, Ticket Sales Office



Kimberly CrabbGift Collections
Specialist



Jean DavisExecutive Secretary,
Head Football
Coach



Latisha Durroh
Director of
Community
Relations/Spirit



Jeanetta Felton Facilities & Operations Admin. Specialist



Haven Fields
Athletics
Development
Officer



Steven Fifield Information Technology Specialist



Claudia Gleaton Recruiting Secretary



Mike Hales Coordinator, Athletics Marketing



Kay Hargrave
Associate Athletics
Director,
Development



Ann Harper
Athletics Business
Assistant



Jimmy Harris
Associate Director
of Athletics
Development



Brenda Headley Receptionist, Football Complex



Cathie Helmbold Assistant Athletics Director, SASS



Steven Herren Coordinator, Ticket Office



Bernard Hill
Associate Athletics
Director,
Compliance



Dot Hill Mail Room Clerk



Kymberly Holland Assistant Director of Athletics Development



Tim JacksonExecutive Associate
Athletics Director



Meredith Jenkins Sr. Associate AD, Senior Women's Administrator



Sandra Johns Athletics Business Assistant



Donna Kennedy Academic Counselor



Eric KleypasManager, Turf
and Grounds



Sue Locklar
On-Campus
Recruiting
Coordinator



Dana Marquez
Equipment
Director

Athletic Department Personnel



1-1-2

Amy Martin Receptionist, Business Office



Judy Mask Executive Assistant, Facilities and Operations



Mary Mask Athletics Business Assistant



Kathryn McCullough Executive Secretary for Donor Services and Annual Giving



Rich McGlynn Associate Athletics Director, Compliance



Dede McKeller Academic Counselor



Brent McNeely Manager, Athletic Facility Operations



Vicki Meetze
Dir. of Development
Operations and
Programs



David Mines Assistant Athletics Director



Tina Minor Accounts Payable Specialist



Lisa Mullins Ticket Specialist



Amy Myatt Receptionist, Coliseum



Stephen Naughton Director, Ticket Office



Hillary Nowland Assistant Director of Donor Services and Annual Giving



Cathy Ogletree Academic Administrative Assistant



Jolene Patterson Executive Assistant to the Director of Athletics



Kirsten Perkins Academic Counselor/ Learning Specialist



Kim PresleyBusiness Office
Supervisor



Mark Richard Senior Associate Athletics Director/ Team Support



Anne Riedel Athletics Program Assistant



Jeremy Roberts
Director of
Operational
Support Services



Janice Robinson
LifeSkills Coor./
Academic
Counselor



Dave Rosenblatt
Athletics Museum
Coordinator



Kathleen Rourke
Office
Administrative
Assistant



Kirk Sampson Assistant Athletics Director/ Media Relations



Jon Sirico Coordinator, Athletics Marketing



Troy SmithAcademic
Counselor



Virgil Starks
Sr. Associate AD/
Student-Athlete
Support Services



Jeff Steele Associate Athletics Director/ Athletic Facilities



Joy Stephenson Office Of The Athletics Director



Ben Thomas Director, Athletic Events



Cindy Wall Assistant, Athletic Training



Pamela Welch Creative Designer



Jean Welsh
Coordinator,
Academic
Compliance and
Eligibility



Joe Whitt Assistant Athletics Director



Bob Whittenburg
Ticket Office



Terry Windle Senior Associate Athletics Director



Brett Wohlers Academic Counselor



Jennifer Wright Accountant, Business Office



Helen Yates
Assistant Director
of Athletic
Development

Athletic Department Personnel

Security



Nance Bishop Alabama State Trooper



Randy Byrd Alabama State



Melvin Owens Auburn University



Ron Short Alabama State Trooper

University Pilots



Ty Ashe Pilot

Matt Morgan

Pilot



Chadd Kelley Pilot

Pilot



Chris Long



Ron PilzDirector,
Air Transportation

Grounds Crew



George Johns, Justin Sutton, Stan Czerkawski, Mindy Bowen.
Not pictured: Mic Cronin.

Technical Operations



Front row (L to R): Steve Bledsoe, Eddie Mackey.
Back row (L to R): Joe Mack Huey, David Webster, Larry Hill,
Ira Hunt, Eddie Philpot, Tommy Howard.
Not pictured: Hal Bufford and Roger Tate.

The NCAA Rules and You

Auburn University is committed to full compliance with all Southeastern Conference (SEC) and National Collegiate Athletics Association (NCAA) rules and regulations. Therefore, Auburn University is responsible for insuring its student-athletes, coaches, faculty and staff, alumni, donors, boosters and friends adhere to the rules of the SEC and NCAA.

The loyalty and support demonstrated by our fans, alumni and friends is unparalleled. Please help Auburn University position itself for greatness today and in the future by reviewing this summary of NCAA rules.

I. Representatives of Athletic Interests.

A "representative of Auburn's athletic interests," or booster is anyone who:

Has ever participated in or is currently a member of any of the various athletic department support groups or Auburn Clubs nationwide.

Has made a donation to the athletics program;

Has helped arrange for summer and/or vacation employment for student-athletes or provided benefits to enrolled student-athletes;

Has assisted in the recruitment of prospective student-athletes; or

Has been involved, in any way, in the promotion of Auburn University's athletic program.

II. Recruiting

Only coaches and athletic department staff can be involved in the recruiting process. Athletic representatives are prohibited from contacting a prospective student-athlete or members of his/her family by telephone, letter or in person for the purpose of encouraging participation in athletics at Auburn University. Please contact the coaching staff if you know of a prospect that may have the interest and ability to participate in intercollegiate athletics at Auburn University. The coach can then take appropriate action.

III. Prospective Student-Athlete.

A prospective student-athlete is a person who has started classes for the ninth (9th) grade. In addition, a student-athlete who has not started classes for the ninth grade becomes a prospective student-athlete if the institution provides such an individual (or the individual's relatives or friends) any

financial assistance or other benefits that the institution does not provide to prospective students generally.

IV. Extra Benefits.

An extra benefit is any special arrangement by an institutional employee or a representative of the institution's athletics interests to provide a student-athlete or his/her family a benefit not authorized by NCAA legislation. Extra benefits would include, but are not limited to:

Cash or loans in any amount

Co-signing or arranging a loan

Gifts or free services (e.g., airline ticket, restaurant meals, etc.)

Use of an automobile

Rent-free or reduced-cost housing

Money for, or a guarantee of, bail or bond

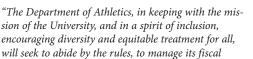
Employment of a student-athlete at a rate higher than the wages paid for similar work

Payment to a student-athlete for work not performed

Your commitment to helping Auburn University comply with the letter and the spirit of the rules and regulations of the SEC and the NCAA is greatly appreciated.

If you have any questions concerning SEC or NCAA rules which help govern Auburn Athletics, please contact **the Auburn Compliance Office** at (334) 844-9736.

Auburn University Athletic Department Mission Statement





affairs in a responsible manner, to educate its student-athletes, and to win championships, thereby bringing credit to Auburn and its people."



City of Auburn

Auburn, Alabama was founded in 1836 by Judge John J. Harper of Harris County, Georgia. Envisioned as a religious, educational and cultural center, Auburn was incorporated as a town on Feb. 2, 1839. By 1856, Auburn University was chartered as the East Alabama Male College and has since become a thriving addition to the city.

With each year, "the loveliest village of the plains" continues to grow and improve. With a steadily increasing population of over 42,000, Auburn offers big-city appeal in a hometown atmosphere. activities, Cultural sporting events and educational opportunities are never in short supply. Auburn also boasts a newly expandmall, Colonial University Village, a number of unique downtown shops and



over 100 restaurants, two bed and breakfasts, four campgrounds and 1,550 hotel rooms.

Geographically, the city of Auburn and Auburn University meet at

Mileage Chart

Miles From Auburn To
Athens, GA187
Atlanta, GA
Baton Rouge, LA448
Birmingham, AL116
Chattanooga, TN
Columbia, SC
Columbus, GA
Dothan, AL122
Fayetteville, AR749
Gainesville, FL327
Huntsville, AL206
Jackson, MS
Knoxville, TN
Lexington, KY537
Little Rock, AR525
Memphis, TN
Miami, FL647
Mobile, AL
Montgomery, AL55
Nashville, TN
New Orleans, LA398
Orlando, FL
Oxford, MS312
Pensacola, FL229
Shreveport, LA522
Starkville, MS
Tampa, FL
Tuscaloosa, AL

what is known as "Toomers Corner." Here the flourishing community and expanding university create a warm, friendly spirit that can only be described as "Auburn."

The bond between the city and university is exemplified along the streets of downtown Auburn where tribute is paid to Auburn University's greatest athletes, coaches and administrators. Known as Trail Tiger Auburn, this walk of fame consists of 38 granite plaques bearing the names of those honored along the Trail. Each new year

plaques are added as more Auburn women and men are recognized for their contributions to Auburn. The Tiger Trail is sponsored by the Auburn Chamber of Commerce and funded by

Auburn people. This tradition represents a connection between the city of Auburn and Auburn University that will remain forever.



Truly, the city of Auburn is unique to the state of Alabama. Once the "Auburn Spirit" gets in your blood, you will never want to leave. Come to visit and stay a lifetime.

Some of the activities Auburn offers include:

CHEWACLA STATE PARK

A 696-acre park with a 26-acre lake, offers rustic cabins, tennis courts, nature trails and camping facilities.

KIESEL PARK

Willed to the city by Dr. Goerge Kiesel, this property has been developed as a "nature park." A two and one-half mile walking and jogging trail winds in and around gurgling streams, over rolling, tree-covered hills and through a wildflower meadow.

GOLF

In an area known for big time sports and small town charm, a golfer's dream awaits. The Auburn area offers more than 162 holes of great golf: Auburn University Club, Auburn Links at Mill Creek; Grand National; Indian Pines Golf Complex; Moore's Mill Country Club, Pin Oaks Golf Club; Saugahatchee Country Club and the Driver's Club, a lighted driving range.

A 696-acre park with a 26-acre lake, offers rustic cabins, tennis courts, nature trails and camping facilities.



Auburn Media Relations







Chuck Gallina



Dan Froehlich



Brad Gust



Carol White



Matt Crouch



Hank Hager



Ryan Lackey



Steve Sain



Todd Van Emst



Kathy Harker

AUBURN MEDIA RELATIONS	HOME PHONE
KIRK SAMPSON, Asst. AD/Media Relations	
Football	sampska@auburn.edu
CHUCK GALLINA, Sports Information Director	1 -
Men's Basketball, Equestrian, Men's Golf	
DAN FROEHLICH, Associate Director	
Soccer, Baseball	, ,
	froehdp@auburn.edu
BRAD GUST, Associate Director	, ,
Football, Track and Field	gustbra@.auburn.edu
CAROL WHITE, Associate Director	(334) 750-0401
Football, Women's Basketball, Women's Golf	
MATT CROUCH, Assistant Director	(334) 740-4109
Volleyball, Swimming and Diving, Men's Tennis	
HANK HAGER, Assistant Director	(334) 707-1588
Football, Softball	hagerhp@auburn.edu
RYAN LACKEY, Media Relations Asst	TBA
Cross Country, Gymnastics, Women's Tennis	TBA
STEVE SAIN, Video Contact	
TODD VAN EMST, Photographer	(334) 740-1380
Still photograph contact	vanemtj@auburn.edu
KATHY HARKER, Administrative Assistant	

Mailing Address

P.O. Box 351 Auburn, AL 36831-0351

Overnight Address

Auburn Athletic Complex 392 South Donahue Drive Auburn, AL 36849

INTERNET: www.auburntigers.com

Other Important Numbers

Athletic Department: (334) 844-4750 *Media Relations:* (334) 844-9800 *Media Relations, Fax:* (334) 844-9807

Athletic Ticket Office: (334) 844-4040, (800) AUB-1957

Auburn Network: (334) 826-2929 **Satellite Uplink:** (334) 844-5707 **SEC Media Relations:** (205) 458-3010

Media Relations Working Policies

The Auburn Media Relations staff appreciates your interest in Auburn and constantly strives to assist you in your coverage of the Tigers and to make your job easier and more enjoyable.

We have certain policies and procedures that we ask you to abide by. These policies and procedures are designed to take your needs as well as the needs of our players and coaches into consideration and create a good working situation for all.

As always, we seek your suggestions and will try to handle any special requests you may have.

Player Interviews

Interviews with our players are encouraged.

All player interviews must be arranged through the Media Relations Office.

This policy is not intended to limit media access to players. It is intended to ensure to the fullest degree possible that members of the media get needed interviews and that the interviews are conducted at the best time for the media representative and for the player. Players are usually available after the Tuesday press conference, and after practice in most instances.

Players will be available following the Tuesday press conference through prior arrangement with the Media Relations Office. Requests for players should be made to Brad Gust by 4 p.m. on Mondays prior to the Tuesday press session. All requests for Coach Tuberville should be made through Kirk Sampson. **Please do not**

expect players to be available if you have not made arrangements for them to be there. In cases of conflicting circulation or coverage areas, priority will be given to media outlets which request in advance.

Post-practice interviews may be arranged by contacting a member of the Media Relations staff. The player will be brought to the press workroom AFTER his football and academic obligations have been completed.

The Media Relations Office will make every effort to arrange telephone interviews, but player telephone numbers will not be given out. Because it would be difficult for players to distinguish legitimate media calls from calls from individuals claiming to represent the media, players are instructed not to conduct a telephone interview unless it is cleared through the



Media Information

Media Relations Office. When conducting telephone interviews, players will return calls at an agreed upon time.

All player interviews must be completed by Tuesday evening on game weeks.

PER SEC REGULATIONS, PLAYERS ARE NOT PERMITTED TO DO LIVE TELEVISION OR RADIO INTERVIEWS.

Dorm Rooms, Apartments, Locker Rooms and Training Rooms

Players' rooms, apartments, the locker room and the training room are off-limits to everyone except staff. Interviews should be conducted in the press workroom or at other sites arranged by the Media Relations Office.

Football Practice

The first 15-30 minutes of Auburn football practice will usually be open to the media. If you want to attend practice, contact Brad Gust to be sure that practices will be open on that particular day.

Television and still photographers are welcome to shoot any part of the practice that is open. All media representatives are asked and expected to stay in the area between practice fields for safety reasons.

SEC Media Services

Weekly Coaches Teleconference

The 12 SEC coaches will be featured on a weekly teleconference each Wednesday at 10 a.m.-11:30 a.m. (CT) beginning Aug. 29 through Nov. 21.

Media representatives wishing to participate in the teleconference should consult the SEC's weekly release or contact the SEC Media Relations Department for further details

Each coach will be on the teleconference for seven minutes, according to the following schedule:

10 a.m.	Mark Richt, Georgia
10:07 a.m.	Steve Spurrier, South Carolina
10:14 a.m.	Urban Meyer, Florida
10:21 a.m.	Bobby Johnson, Vanderbilt
10:28 a.m.	Phillip Fulmer, Tennessee
10:35 a.m.	Nick Saban, Alabama
10:42 a.m.	Houston Nutt, Arkansas
10:49 a.m.	Ed Orgeron, Ole Miss
10:56 a.m.	Les Miles, LSU
11:03 a.m.	Sylvester Croom, Mississippi Stat
11:10 a.m.	Tommy Tuberville, Auburn
11:17 a.m.	Rich Brooks, Kentucky

Press Credentials

Working press and photographer credentials for Auburn's home games will be handled by Auburn's Chuck Gallina.

All credential requests should be made in writing by Sports Editors or Sports Directors of accredited media outlets on company letterhead. All requests should be made as early as possible and should be limited to working press only. Requests made within seven days of the game will not be considered.

Pilots are not considered working media involved in coverage of the game and therefore will not be allowed in the press box. We will not be responsible for pilot tickets.

The credential authorizes the use by an accredited organization for news coverage of the game. Any unauthorized use of credentials subjects the bearer to ejection from the stadium and subjects the accredited organization to revocation of its credentials for future Auburn athletic events. The accredited organization and bearer assume all risk incident to the performance by the bearer.

No online service will be allowed "real-time" transmission of Auburn's home football games. Only the Auburn Athletic Department or the Auburn Network will be allowed "real-time" transmission during home games. This includes any on-line media that provides continual on-line play-by-play, digital images, audio or video of an event.

Credential and Access Guidelines for Media Covering Auburn Athletics

- * Auburn's goal is to disseminate information as widely, uniformly and fairly as possible using normally accepted media standards.
- * Media must meet the following guidelines in order to be granted credentials. Only media that meet the criteria will be considered for access to Auburn's press conferences and other media opportunities.
- * The number of credentials issued is limited by available resources. Due to space and facility restrictions, access, seat assignments on press row as well as sideline photography will be made on a space available basis. In some situations, pool reporting may be necessary.

PRINT

1. Daily newspapers are eligible to apply for credentials and access to media opportunities. The granting and number of credentials will be

based on circulation of the newspaper on a space available basis.

- 2. Weekly newspapers should contact the Alabama Press Association to request credentials.
- 3. Speciality publications that cover college football or sports in the host site of the two participating schools are eligible to be granted credentials on a space available basis.

TELEVISION

- 1. Television stations that have nightly news broadcasts that include sports coverage are eligible to apply for credentials. All other stations will be filled on a space available basis.
- 2. Student television stations from the two participating schools are eligible to apply for credentials.

RADIO

- 1. National and regional networks are eligible to apply for credentials.
- 2. Radio stations that employ a full-time sports director and regularly air sports news are eligible to apply for credentials. Credentials will be granted on a space available basis.

INTERNET

- 1. Internet sites of the home and visiting school (as determined by the Media Relations Director) are eligible to apply for credentials.
- 2. The internet site that is the official online service of the national cable network that is televising the game will receive credentials in accordance with conference contractual obligation
- 3. Auburn's policy is to issue credentials only to those organizations whose primary purpose is gathering news and disseminating it and for which other commercial activities are ancillary.
- 4. Other internet sites must meet each of the following guidelines in addition to meeting the above criteria to be eligible to apply for credentials and access as determined on a space available basis.
 - *Web site must be a legal, corporate entity.
- *Web site must provide daily coverage of Auburn or the visiting team with its own full-time staff of reporters, photographers and equipment.
 - *Web site must travel to and cover all away

Important Dates

Aug. 1 ... Upperclassmen & Freshmen Report

Aug. 6 . . . First Day in Full Pads

Aug. 11 . .Football Fan Day

Sept. 1 . . . Auburn vs. Kansas State



Media Information

games and all major post-season events.

*Web site must be accredited by home university as working media.

Media Opportunities and Services

TUBERVILLE'S WEEKLY PRESS CONFERENCE

Coach Tuberville will meet with the media on Tuesday preceding a game in the auditorium of the Athletic Complex, at a time to be determined. Contact the Media Relations Office to find out what time the press conference will begin.

Requests for specific interviews with players or assistant coaches should be made to the Media Relations Office by 4 p.m. Monday preceding the press conference.

The Tuesday press conference will be available by teleconference to members who cannot be in Auburn on a particular Tuesday.

TUBERVILLE'S WEEKLY TELECONFERENCE

Coach Tuberville will hold a teleconference each Sunday prior to games beginning Sept. 3. For additional information on the media-only teleconference, contact the Media Relations Office.

INTERNET

Stats and news releases on Auburn Football and all Auburn athletic programs are available by accessing Auburn's web site at www.auburntigers.com.

SATELLITE FEEDS

The Auburn Athletic Department operates a satellite feed on a weekly basis. These feeds include game footage, player and coach soundbites, and various features material and packages. Contact **Steve Sain** at (334) 844-9809 for specific information regarding the feed.

State-of-the-art satellite technology for media covering the Tigers is available through the AU Satellite Uplink Service. The uplink is connected to Jordan-Hare Stadium, Beard-Eaves-Memorial Coliseum and the Auburn Athletic Complex's studio by fiber optic cables. The Satellite Uplink Service may be reached by calling Deb Taylor at (334) 844-9369.

Gameday Media Facilities & Services

PRESS BOX

Jordan-Hare Stadium is equipped with power outlets and ethernet connections at every seat as well as telephone jacks near each seat. Wireless connections will also be provided with information available on gameday. If you want a private telephone line, call (205) 557-6000 in Alabama, or outside of Alabama, 1-800-285-4410, between the hours of 8:30-4:30 Monday through Friday. At the request of the telephone company, please allow two weeks for installation.

FAX service is also available. Quarterly playby-play, offensive and defensive statistics and quotes from players and coaches of both teams will be passed out as soon as they are compiled.

Stats and play-by-plays of Auburn games will be available on Auburn's web site, www.auburntigers.com within minutes of the conclusion of the game.

PHOTOGRAPHIC SERVICES

Working press photography credentials will allow photographers to work from the photo deck or the sideline. Photo credentials will usually be issued only to those newspapers having Sunday editions, specialized publications and television stations.

DARKROOM FACILITIES

Limited darkroom space for developing and printing is available in the Jordan-Hare Stadium press box and in a room adjacent to the media room in the South end zone. Ethernet connections are available in the south end zone darkroom. Those wishing to use the facilities should make arrangements through Media Relations Director Kirk Sampson or Todd Van Emst.

POST-GAME INTERVIEWS

Coach Tuberville's post-game press conference following games in Jordan-Hare Stadium will be held in the media room adjacent to the Auburn dressing room in the south end zone. Auburn players will be made available to the media in a manner deemed most appropriate by Auburn Media Relations Director Kirk Sampson, with media needs always a foremost consideration.

Auburn University is committed to a policy of equal access for both male and female reporters and photographers.

All post-game interviews must be requested through Auburn Media Relations.

Coach Tuberville's post-game press conference may be viewed in the press box on Jordan-Hare Television, the stadium's in-house closed-circuit TV system. This may be especially helpful in tight deadline situations.

The visiting locker room and media room are located in the north end zone. Please contact Kirk Sampson or the visiting SID for information on visiting team interview policies and procedures.

SIDELINE PATROL

In an effort to ensure the best possible working conditions for media photographers, uniformed security personnel will be patrolling the sidelines. Anyone holding a media pass who is not actively involved in coverage of the game will be escorted from the sideline. Similar procedures will be in effect in the press box.

UNAUTHORIZED USE OF CREDENTIALS

Press credentials will be issued to working press only. Press credentials are not transferable and use by anyone other than members of the working press is unauthorized. Press credentials used in an unauthorized manner will be revoked immediately. News organizations allowing unauthorized individuals to use credentials will have their credentials revoked for the remainder of the year.

All press credentials remain the property of the Auburn Athletic Department and must be returned on request.

VISITING RADIO INFORMATION

The official radio broadcast network for the opposing team must be designated in writing by the visiting team's athletic director or sports information director. For information on radio lines, contact Mike Hubbard, President of the Auburn Network (334) 826-2929.





Media Information

Newspapers

Anniston Star

Joe Medley, Beat Writer imedley@annistonstar.com

256-235-3576 Fax: 256-241-1991

Atlanta Journal-Constitution

Tony Barnhart, College FB Editor

tbarnhart@ajc.com

404-526-5331 Fax: 404-526-5977

Auburn Plainsman

Sports Editor

334-844-9104 Fax: 334-844-9114

Birmingham News

Charles Goldberg, Beat Writer goldcrim@hotmail.com Kevin Scarbinsky, Columnist

205-325-2431 Fax: 205-325-2425

Columbus Ledger-Enquirer

Christa Turner, Beat Writer turnerc@ledger-enquirer.com

706-571-8500 Fax: 706-576-6290

Decatur Daily

Ross Dellenger, Beat Writer dellenger@gmail.com

256-353-4612 Fax: 256-340-2392

Dothan Eagle

Jon Johnson, Sports Editor jjohnson@dothanealge.com

334-792-3141 Fax: 334-712-7979

Florence Times Daily

Gregg Dewalt, Sports Editor gregg.dewalt@timesdaily.com

256-766-3434 Fax: 256-740-4717

Gadsden Times

Matthew Martin, Sports Editor matthew.martin@gadsdentimes.com Jimmy Smothers, Columnist

jimmysmothers@yahoo.com 256-740-5748

Fax: 256-549-2105

Huntsville Times

Phillip Marshall, Beat Writer pmarsh9485@yahoo.com John Pruett, Sports Editor pruettjb@aol.com

256-532-4430 Fax: 256-532-4420

Montgomery Advertiser

Jay G. Tate, Beat Writer advertiserjay@yahoo.com

334-261-1522 Fax: 334-261-1548

Mobile Register

Evan Woodbery, Beat Writer ewoodbery@yahoo.com Tommy Hicks, Columnist

800-239-1340 Fax: 251-219-5797

Opelika-Auburn News

Collin Mickle, Beat Writer cmickle@oanow.com

334-749-6271 Fax: 334-749-1228

Wire Services

Associated Press

John Zenor jzenor@ap.org 334-262-5947

Fax: 334-265-7177

Radio

Tiger Communications (Auburn)

Drew Peacock, Sports Director

drew@thetiger.fm 334-887-9999

Fax: 334-826-9599

WANI 1400 AM (Auburn)

Ben Taylor, Sports Director btaylor@wani1400.com

334-826-2929 Fax: 334-826-9151

WEGL 91.1 FM (Auburn)

334-844-4114 Fax: 334-844-4118

WERC 960 AM (Birmingham)

THE PAUL FINEBAUM RADIO NETWORK

Pat Smith, Sports Director patsmith@mindspring.com

205-439-9600 Fax: 205-439-8390

WKKR 97.7 FM (Opelika)

Woody Ross, News Director

Fax: 334-749-1520 334-745-4657

WJOX 690 AM (Birmingham)

Ryan Haney, Sports Contact

ryan.haney@citcomm.com

205-945-4656 Fax: 205-945-3999

WNSP 105.5 FM (Mobile)

Wayne Gardener, Sports Contact

wayne@wnsp.com

251-438-5460 Fax: 251-438-5462

Specialty

INSIDE THE AUBURN TIGERS (autigers.com)

Mark Murphy, Editor insideautigers@mindspring.com

Jason Caldwell jc@tigerdesign.com

334-887-7100 Fax: 334-887-7175

RIVALS.COM (Auburnsports.com)

Bryan Matthews, Editor bryan@rivals.com 334-201-3301

Television

ABC 33/40 (Birmingham) Mike Raita, Sports Director

miker@abc3340.com

205-982-3988

Fax: 205-982-3942

WBRC (FOX Ch. 6) (Birmingham)

Rick Karle, Sports Director

sports@wbrc.com

Fax: 205-583-4356 205-583-4345

WVTM (NBC Ch. 13) (Birmingham)

Don Hawes, Sports Director

don.hawes@wvtm.com

205-558-7348 Fax: 205-323-3314 WIAT (CBS Ch. 42) (Birmingham)

Brad Radice, Sports Director

bradice@wiat.com

205-322-4200 Fax: 205-320-2722

WAAY (ABC Ch. 31) (Huntsville)

T. W. Starr, Sports Director starr@waavtv.com

256-533-3131 Fax: 256-533-5191

WAFF (NBC Ch. 48) (Huntsville)

Scott Theisen, Sports Director

sports@waff.com

256-533-6397 Fax: 256-534-4101

WHNT (CBS Ch. 19) (Huntsville)

John Pearson, Sports Director

john.pearson@whnt.com

Fax: 256-535-4503 256-535-9287

WALA (FOX Ch. 10) (Mobile)

Eric Richey, Sports Director

erichey@fox10tv.com

251-434-1084 Fax: 251-434-1023

WKRG (CBS Ch. 5) (Mobile)

Randy Patrick, Sports Director

rpatick@wkrg.com

251-662-3003 Fax: 251-662-3071

WAKA (CBS Ch. 8) (Montgomery)

Dee Jackson, Sports Director

djackson@waka.com

334-420-3358 Fax: 334-244-7859

WNCF (ABC Ch. 32) (Montgomery)

David Wilkinson, Sports Director

dwilkinson@wncftv.com

334-270-3200 ext. 304 Fax: 334-271-6348

WSFA (NBC Ch. 12) (Montgomery)

Jeff Shearer, Sports Director

jshearer@wsfa.com

334-613-8299 Fax: 334-613-8303

WRBL (CBS Ch. 3) (Columbus)

Dan Edward, Sports Director

dedward@wrbl.com

706-324-6397 Fax: 706-323-0841

WTVM (NBC Ch. 9) (Columbus)

Dave Platta, Sports Director

thenewsleader@wtvm.com 706-322-5734 Fax: 706-327-0179

Auburn Radio Crew

Rod Bramblett (play-by-play)

bramblett@aunetwork.com (334) 826-2929

Stan White (color)

stancwhite@hotmail.com

(205) 403-0099

Quentin Riggins (sidelines) qriggins@charter.net (334) 279-6719

Andy Burcham (television)

aburcham@aunetwork.com (334) 826-2929



2007 Opponents' Directory

Kansas State

September 1 • Auburn, Ala.

Head CoachRon Prin	nce (Appalachian State, 1992
Career record	7-6 (one year)
Record at KSU	Šame
Series vs. Auburn	AU leads, 2-0
at Auburn	AU leads, 1-0
at Manhattan	AU leads, 1-0
Football Contact	Kenny Lannou
Email	klannou@ksu.edu
Home	(785) 587-7867
Office	(785) 532-7708
SID Fax	(785) 532-6093
Press Box	(785) 539-3423

South Florida

September 8 • Auburn, Ala.

Head Coach	Jim Leavitt (Missouri, 1978)
Career record	70-43 (10 years)
Record at USF	Same
Series vs. Auburn	First meeting
Football Contact	John Gerdes
Email	gerdes@admin.usf.edu
Home	(813) 971-4967
Office	(813) 974-4086
SID Fax	(813) 974-5328
Press Box	(813) 350-6225

Mississippi State

September 15 • Auburn, Ala.

Career record	Sylvester Croom (Alabama, 1975) 9-25 (three years) Same
Series vs. Auburn	AU leads, 56-22-2
	AU leads, 25-5 AU leads, 10-4-1
	Mike Nemeth nemeth@athletics.msstate.edu
Home	(662) 323-7780
SID Fax	(662) 325-2563
Press Box	(662) 325-3776

New Mexico State

September 22 • Auburn, Ala.

Head Coach	Hal Mumme (Tarleton State, 1975)
Career record	101-84-1 (16 years)
Record at NMSU	J4-20 (two years)
Series vs. Auburn	AU leads, 1-0
at Auburn	AU leads, 1-0
Football Contact	Tyler Dunkel
Email	tydunkel@nmsu.edu
Home	(505) 523-0084
Office	(505) 646-2927
SID Fax	(505) 646-2425
Press Box	(505) 646-2700

Florida

September 29 • Gainesville, Fla.

Head Coach	Urban Meyer (Cincinnati, 1986)
Career record	61-12 (six years)
Record at Florida	16-4 (two years)
Series vs. Auburn	AU leads, 41-38-2
at Auburn	AU leads, 25-8-1
at Gainesville	UF leads, 23-8
at Neutral	AU leads, 8-7-1
Football Contact	Steve McClain
Email	stevem@gators.uaa.ufl.edu
Home	(352) 332-9131
Office	(352) 375-4683, ext. 6100
SID Fax	(352) 375-4809
Press Box	(352) 692-3497

Vanderbilt

October 6 • Auburn, Ala.

Head Coach	Bobby Johnson (Clemson, 1973)
Career record	75-79 (nine years)
Record at VU	15-43 (five years)
Series vs. Auburn	Tied, 19-19-1
at Auburn	AU leads, 7-0
	VU leads, 10-7
at Neutral	VU leads, 9-5-1
Football Contact	Larry Leathers
Email	larry.leathers@vanderbilt.edu
Cell	(615) 480-8226
Office	(615) 322-4121
SID Fax	(615) 343-7064
Press Box	(615) 320-0436

Arkansas

October 13 • Fayetteville, Ark.

	Houston Nutt (Okla. State, 1981)
Career record	103-66 (14 years)
Record at UA	67-44 (nine years)
Series vs. Auburn	AU leads, 9-6-1
at Auburn	AU leads, 4-2-1
at Fayetteville	AU leads, 4-3
	Tied, 1-1
Football Contact	Kevin Trainor
Email	ktrainor@uark.edu
	(479) 582-9046
Office	(479) 575-2751
SID Fax	(479) 575-7481
Press Box	(479) 575-6622

LSU

October 20 • Baton Rouge, La.

	Les Miles (Michigan, 1976)
Record at LSU	22-4 (two years)
	LSU leads, 21-19-1 AU leads, 9-5
	LSU leads, 12-5-1 AU leads, 5-4
Football Contact	Michael Bonnette
	mbonnet@lsu.edu (225) 776-2702
	(225) 578-8226
	(225) 578-6122

Ole Miss

October 27 • Auburn, Ala.

Head Coach	Ed Orgeron (NW State, 1984)
Career record	
Record at Ole Miss.	Same
Series vs. Auburn	AU leads, 23-8
at Auburn	AU leads, 10-2
at Oxford	AU leads, 8-1
at Neutral	Tied, 5-5
Football Contact	Langston Rogers
Email	lrogers@olemiss.edu
Home	(662) 236-3535
Office	(662) 915-7522
SID Fax	(662) 915-7006
Press Box	(662) 236-1931

Tennessee Tech

November 3 • Auburn, Ala.

	Watson Brown (Vanderbilt, 1973)
Career record	52-57 (12 years)
Record at TTU.	First year
Series vs. Auburn	First meeting
Football Contact	Rob Schabert
Email	rschabert@tntech.edu
Cell	(931) 267-1065
Office	(931) 372-3088
SID Fax	(931) 372-6139
Press Box	(931) 372-6030 or 6031

Georgia

November 10 • Athens, Ga.

Head Coach	Mark Richt (Miami, 1982) 61-17 (five years)
	Same
Series vs. Auburn	AU leads, 53-49-8
at Auburn	UGA leads, 13-9-2
at Athens	AU leads, 18-9
Neutral sites	UGA leads, 27-26-6
Football Contact	Claude Felton
Email	cfelton@sports.uga.edu
	(706) 543-3910
Office	(706) 542-1621
SID Fax	(706) 542-9339
Press Box	(706) 542-7780

Alabama

November 24 • Auburn, Ala.

Head Coach	Nick Saban (Kent State, 1973)
Career record	91-42-1 (11 years)
Record at UA	First year
Series vs. Auburn	UA leads, 38-32-1
at Auburn	AU leads, 6-2
at Tuscaloosa	AU leads, 5-0
Neutral Sites	UA leads, 30-19-1
Football Contact	Doug Walker
Email	dwalker@ia.ua.edu
Home	(205) 331-1556
Office	(205) 348-6084
SID Fax	(205) 348-8841
Press Box	(205) 348-6084



2007 Opponents' Schedules

				VENEX SKS				- 120
Kansas State		Florida		Ole Miss				
Sept. 1	at Auburn	Auburn, Ala.	Sept. 1	WESTERN KENTUCKY	Gainesville, Fla.	Sept. 1	at Memphis	Memphis, Tenn.
Sept. 8	SAN JOSE STATE	Manhattan, Kan.	Sept. 8	TROY	Gainesville, Fla.	Sept. 8	MISSOURI	Oxford, Miss.
Sept. 15	MISSOURI STATE	Manhattan, Kan.	Sept. 15	TENNESSEE	Gainesville, Fla.	Sept. 15	at Vanderbilt	Nashville, Tenn.
Sept. 29	at Texas	Austin, Texas	Sept. 22	at Ole Miss	Oxford, Miss.	Sept. 22	FLORIDA	Oxford, Miss.
Oct. 6	KANSAS	Manhattan, Kan.	Sept. 29	AUBURN	Gainesville, Fla.	Sept. 29	at Georgia	Athens, Ga.
Oct. 13	COLORADO	Manhattan, Kan.	Oct. 6	at LSU	Baton Rouge, La.	Oct. 6	LOUISIANA TECH	Oxford, Miss.
Oct. 20	at Oklahoma State	Stillwater, Okla.	Oct. 20	at Kentucky	Lexington, Ky.	Oct. 13	ALABAMA	Oxford, Miss.
Oct. 27	BAYLOR	Manhattan, Kan.	Oct. 27	Georgia	Jacksonville, Fla.	Oct. 20	ARKANSAS	Oxford, Miss.
Nov. 3	at Iowa State	Ames, Iowa	Nov. 3	VANDERBILT	Gainesville, Fla.	Oct. 27	at Auburn	Auburn, Ala.
Nov. 10	at Nebraska	Lincoln, Neb.	Nov. 10	at South Carolina	Columbia, S.C.	Nov. 3	NORTHWESTERN STA	*
Nov. 17	MISSOURI	Manhattan, Kan.	Nov. 17	FLORIDA ATLANTIC	Gainesville, Fla.	Nov. 17	LSU	Oxford, Miss.
Nov. 24	at Fresno State	Fresno, Calif.	Nov. 24	FLORIDA STATE	Gainesville, Fla.	Nov. 24	at Mississippi State	Starkville, Miss.
	South Flor	ida	Vanderbilt		Tennessee Tech			
Sept. 1	ELON	Tampa, Fla.	Sept. 1	RICHMOND	Nashville, Tenn.	Aug. 30	at Eastern Illinois	Charleston, Ill.
Sept. 8	at Auburn	Auburn, Ala.	Sept. 8	ALABAMA	Nashville, Tenn.	Sept. 6	CUMBERLAND UNIVERSIT	TY Cookeville, Tenn.
Sept. 22	NORTH CAROLINA	Tampa, Fla.	Sept. 15	MISSISSIPPI	Nashville, Tenn.	Sept. 13	CONCORDIA COLLEGE	Cookeville, Tenn.
Sept. 28	WEST VIRGINIA	Tampa, Fla.	Sept. 29	EASTERN MICHIGAN	Nashville, Tenn.	Sept. 20	MURRAY STATE	Cookeville, Tenn.
Oct. 6	at Florida Atlantic	Boca Raton, Fla.	Oct. 6	at Auburn	Auburn, Ala.	Sept. 27	at UT Martin	Martin, Tenn.
Oct. 13	UCF	Tampa, Fla.	Oct. 13	GEORGIA	Nashville, Tenn.	Oct. 6	AUSTIN PEAY	Cookeville, Tenn.
Oct. 18	at Rutgers	New Brunswick, N.J.	Oct. 20	at South Carolina	Columbia, S.C.	Oct. 11	TENNESSEE STATE	Cookeville, Tenn.
Oct. 27	at Connecticut	Hartford, Conn.	Oct. 27	MIAMI (Oh)	Nashville, Tenn.	Oct. 20	at Jacksonville State	Jacksonville, Ala.
Nov. 3	CINCINNATI	Tampa, Fla.	Nov. 3	at Florida	Gainesville, Fla.	Oct. 27	SAMFORD	Cookeville, Tenn.
Nov. 10	at Syracuse	Syracuse, N.Y.	Nov. 10	KENTUCKY	Nashville, Tenn.	Nov. 3	at Auburn	Auburn, Ala.
Nov. 17	LOUISVILLE	Tampa, Fla.	Nov. 17	at Tennessee	Knoxville, Tenn.	Nov. 17	at Eastern Kentucky	Richmond, Ky.
Nov. 24	at Pittsburgh	Pittsburgh, Pa.	Nov. 24	WAKE FOREST	Nashville, Tenn.			
	Mississippi S	State	Arkansas			Georgia		
Aug. 30	LSU	Starkville, Miss.	Sept. 1	TROY	Fayetteville, Ark.	Sept. 1	OKLAHOMA STATE	Athens, Ga.
Sept. 8	at Tulane	New Orleans, La.	Sept. 15	at Alabama	Tuscaloosa, Ala.	Sept. 8	SOUTH CAROLINA	Athens, Ga.
Sept. 15	at Auburn	Auburn, Ala.	Sept. 22	KENTUCKY	Fayetteville, Ark.	Sept. 15	WESTERN CAROLINA	Athens, Ga.
Sept. 22	JACKSONVILLE STA	ATE Starkville, Miss.	Sept. 29	NORTH TEXAS	Fayetteville, Ark.	Sept. 22	at Alabama	Tuscaloosa, Ala.
Sept. 29	at South Carolina	Columbia, S.C.	Oct. 6	Tennessee-Chattanooga	Little Rock, Ark.	Sept. 29	OLE MISS	Athens, Ga.
Oct. 6	UAB	Starkville, Miss.	Oct. 13	AUBURN	Fayetteville, Ark.	Oct. 6	at Tennessee	Knoxville, Tenn.
Oct. 13	TENNESSEE	Starkville, Miss.	Oct. 20	at Ole Miss	Oxford, Miss.	Oct. 13	at Vanderbilt	Nashville, Tenn.
Oct. 20	at West Virginia	Morgantown, W.Va.	Oct. 27	FLORIDA INTERNATION	NAL Fayetteville, Ark.	Oct. 27	at Florida	Jacksonville, Fla.
Oct. 27	at Kentucky	Lexington, Ky.	Nov. 3	SOUTH CAROLINA	Fayetteville, Ark.	Nov. 3	TROY	Athens, Ga.
Nov. 10	ALABAMA	Starkville, Miss.	Nov. 10	at Tennessee	Knoxville, Tenn.	Nov. 10	AUBURN	Athens, Ga.
Nov. 17	at Arkansas	Fayetteville, Ark.	Nov. 17	Mississippi State	Little Rock, Ark.	Nov. 17	KENTUCKY	Athens, Ga.
Nov. 24	OLE MISS	Starkville, Miss.	Nov. 24	at LSU	Baton Rouge, La.	Nov. 24	at Georgia Tech	Atlanta, Ga.
	New Mexico	State		LSU		Alabar	na Sept. 1	WESTERN CAR-
Aug. 30		SIANA Las Cruces, N.M.	Aug. 30	at Mississippi State	Starkville, Miss.	OLINA	Tuscaloosa	
Sept. 8	at New Mexico	Albuquerque, N.M.	Sept. 8	VIRGINIA TECH	Baton Rouge, La.	Sept. 8	at Vanderbilt	Nashville, Tenn.
Sept. 15	UTEP	Las Cruces, N.M.	Sept. 15	MIDDLE TENNESSEE	Baton Rouge, La.	Sept. 15	ARKANSAS	Tuscaloosa, Ala.
Sept. 22	at Auburn	Auburn, Ala.	Sept. 22	SOUTH CAROLINA	Baton Rouge, La.	Sept. 13	GEORGIA	Tuscaloosa, Ala.
Sept. 29		JFF Las Cruces, N.M.	Sept. 29	at Tulane	New Orleans, La.	Sept. 22 Sept. 29	at Florida State	Jacksonville, Fla.
Oct. 7	at Boise State	Boise, Idaho	Oct. 6	FLORIDA	Baton Rouge, La.	Oct. 6	HOUSTON	Tuscaloosa, Ala.
Oct. 13	at Louisiana Tech	Ruston, La.	Oct. 13	at Kentucky	Lexington, Ky.	Oct. 13	at Ole Miss	Oxford, Miss.
Oct. 20	IDAHO	Las Cruces, N.M.	Oct. 20	AUBURN	Baton Rouge, La.	Oct. 20	TENNESSEE	Tuscaloosa, Ala.
Oct. 27	at Hawaii	Honolulu, Hawaii	Nov. 3	at Alabama	Tuscaloosa, Ala.	Nov. 3	LSU	Tuscaloosa, Ala.
Nov. 2	NEVADA	Las Cruces, N.M.	Nov. 10	LOUISIANA TECH	Baton Rouge, La.	Nov. 10	at Mississippi State	Starkville, Miss.
NI 10	. 0 7 0	2 7 2 110	Nov. 17	at Ola Mica	Orford Miss	1.510	I I I I I I I I I I I I I I I I I I	

Nov. 10

Nov. 17

Dec. 1

at San Jose State

FRESNO STATE

UTAH STATE

Auburn, Ala.

at Ole Miss

ARKANSAS

Nov. 17

Nov. 24

San Jose, Calif.

Las Cruces, N.M.

Las Cruces, N.M.

Nov. 17

Nov. 24

Oxford, Miss.

Baton Rouge, La.

at Auburn

LOUISIANA-MONROE Tuscaloosa, Ala.

Auburn ISP Sports Network

The Auburn ISP Sports Network is the exclusive producer and marketer of Auburn sports programming and offers radio and television broadcasts, gameday publications, and Internet services to Auburn fans worldwide.

The network is responsible for all marketing and advertising opportunities associated with Auburn athletics. Such projects include radio and television broadcasts, coaches' televisions shows and pay-per view and cable telecasts for various sports. Additionally, the network is responsible for a myriad of signage, event marketing and promotional opportunities.

Auburn's award-winning gameday programs are published by the network, in concert with the Athletics Department. The official web site for Auburn sports, www.auburntigers.com, is coordinated by the Network in conjunction with CSTV.

For more information on the multimedia rights held by Auburn Network or for advertising opportunities, call (334) 826-2929, or visit them on the web at www.auburntigers.com.

FOOTBALL RADIO AFFILIATES

Town		
Abbeville		
Alexander City		
Andalusia	WAAO-FM	103.7
Atlanta, GA		
Auburn/Opelika		
Bainbridge, GA	WBGE-FM	101.9
Birmingham		
Carrolton		
Centre	WEIS-AM	990
Columbus,GA		
Cullman		
Demopolis	WZNJ-FM	106.5
Demopolis	WXAL-AM	1400
Dothan	WLDA-FM	100.5
Evergreen	WIJK-AM	1470
Evergreen	WPGG-FM	101.1
Fairhope	WABF-FM	1220
Foley		
Fort Payne	WZOB-AM	1250
Ft. Walton Beach, FL		
Ft. Walton Beach, FL		
Gadsden		
Greenville		
Gulf Shores		
Guntersville		
Haleyville		
Hattiesburg, MS		
Huntsville		
Jackson		
Jackson		
Jasper		
McComb, MS	WQJJ-FW	
Mobile		
Montgomery		
Montgomery	VV LVV I-FIVI	92.3
Moulton		
Oneonta		
Oneonta		
Panama City, FL		
Panama City, FL Pensacola/Flomaton	WLIG-AM	1430
Roanoke/LaGrange	WELK-FM	102.3
Rome, GA		
Scottsboro		
Selma		
Selma		
Sheffield/Shoals Area	WBTG-FM	106.3
Spartanburg, SC	WASC-AM	1530
Talladega/Anniston/Oxford .	WTDR-FM	92.7
Tallapoosa, GA	WKNG-AM	1060
Thomaston, GA	WTGA-FM	101.1
Troy		
Tuscaloosa		
Vernon	WVSA-AM	1380
Vernon		

Football Television Shows

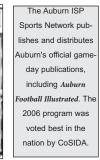
The Auburn Football Review featuring Coach Tommy Tuberville. The show airs on Sundays during football season on the following stations:

Market	Station	Ch
Birmingham	ABC 33/40	
Cullman	WCQT-TV	27
Dothan	WTVY-TV	4
Sheffield	WLLP-TV	
Huntsville	WZDX-TV	54
Jasper	WACN-TV	55
Mobile/Pensacola	WJTC-TV	44
Montgomery	WSFA-TV	12
Opelika	WSWS-TV	66
Columbus/Phenix City	WTVM-TV	9
Regional Cable	CSS	
Regional Cable	CSTV	
Regional Cable	Cox Sports TV	
Regional Cable	Fox Sports Net	
-	_	

The Auburn Football Preview gives an in-depth look at Saturday's game featuring assistant coaches. The show airs on Saturday's during football season on the following stations:

Market	Station	Ch.
Birmingham	ABC 33/40	
Huntsville	WZDX-TV	54
Jasper	WACN-TV	55
Mobile/Pensacola	WJTC-TV	44
Montgomery	WSFA-TV	12
Opelika	WSWS-TV	66
Columbus/Phenix City	WTVM-TV	9
Regional Cable	CSS	

AUEURN ISP SPORTS NETWORK







Rod Bramblett Play-by-play



Quentin Riggins Sideline Reporter



Andy Burcham Lockerroom Host



Mike Hubbard President



Steve Witten General Sales Manager



Sam Brumbeloe Radio Operations



Mark Payne Assistant G.M.



Wilbur Christy Regional Sales



Tracy Ledbetter
Administrative Assistant



Stan White Color Analyst



Paul Ellen Studio Host



Cole Cublic CSS Color Analyst



Jon Cole Assistant VP / GM



Audra Plummer Video Operations



Kevin DuvallEngineer / Tech Mgr.



Drew KingSr. Account Executive



Billy FerrisTV Production Assistant



Ed Bagwell Vending Director





