Table of Contents

| Auburn Football | 13-29 |
|----------------------------------|-------|
| Academics | 14-15 |
| Jordan-Hare Stadium | 16-19 |
| Practice Facilities | |
| Auburn Strength and Conditioning | 20-21 |
| Auburn Sports Medicine | |
| Uniquely Auburn | 24-26 |
| The Fable of War Eagle | |
| Aubie | |
| Tiger | |
| | |

| 2006 Outlook | 30-38 |
|----------------------------------------|-------|
| Alphabetical Roster | 30-31 |
| Numerical Roster | 32-33 |
| Depth Chart | |
| Squad Analysis | 35 |
| Previewing the 2006 Season | 36-37 |
| Auburn Squad Analysis/Pronunciations . | |

| 2006 Tigers | .39-73 |
|-------------|--------|
| Veterans | 39-70 |
| Newcomers | 71-73 |

| Coaches | .74-89 |
|------------------|--------|
| Tommy Tuberville | 74-78 |
| Al Borges | 79 |
| Don Dunn | 80 |
| Steve Ensminger | 81 |
| Eddie Gran | |
| Greg Knox | 83 |
| Will Muschamp | |
| Hugh Nall | 85 |
| Terry Price | 86 |
| James Willis | 87 |
| Support Staff | 88-89 |

| 2005 Review | .90-103 |
|-----------------------------------------|---------|
| 2005 Game Reviews | 90-95 |
| 2005 Honors & Awards | 96 |
| 2005 Final Stats | |
| 2005 Scoring Drives/Miscellaneous Stats | 99 |
| 2005 Game-By-Game/Starting Lineups | 100 |

2005 Individual Game-By-Game101-102

| 2005 Superlatives | |
|--------------------------------|----------|
| Records | .104-132 |
| Individual Records | 104-107 |
| Team Records | 108-109 |
| All-Time Career Leaders | 110-115 |
| All-Time Single-Season Leaders | 116-121 |
| Team Single-Season Records | |
| Team Scoring Records | |
| Single-Game Records | 124-125 |
| Individual Game Highs | 126-127 |
| Longest Plays | 128 |
| Year-By-Year Leaders | 129-132 |

| History133-183 |
|----------------------------------------|
| All-Time Results |
| Miscellaneous148 |
| Yearly Records149 |
| Records vs. All Opponents |
| Results vs. 2006 Opponents151-152 |
| Auburn Bowl History153 |
| Lettermen154-164 |
| All-Time Coaching Records165 |
| Pat Sullivan, 1971 Heisman166 |
| Bo Jackson, 1985 Heisman167 |
| Zeke Smith, 1958 Outland168 |
| Tracy Rocker, 1988 Outland/Lombardi169 |
| Carlos Rogers, 2004 Jim Thorpe170 |
| Auburn All-Americans171-178 |
| Auburn Honors179-182 |
| National FB Foundation HOF183 |

| Auburn in tl | ne NFL | | 184-185 |
|--------------|-----------|-----|-------------|
| Auburn in tl | ne NFL Dr | aft | 186-187 |
| NFL Honors | | | |
| Auburn by N | IFL Team | | 189-193 |

| University194-208 | |
|--------------------------------------|--|
| Auburn University194-195 | |
| Interim President Ed Richardson196 | |
| Athletic Director Jay Jacobs | |
| Athletic Dept. Personnel198-199 | |
| Mission Statement/NCAA/Fight Song200 | |
| City of Auburn201 | |
| Auburn Media Relations | |
| Media Information | |
| Opponents' Directory | |
| 2006 Opponents' Schedules | |
| Auburn Network | |

2006 Quick Facts

General Information

| Location | Auburn, Ala. |
|------------------------|------------------------------|
| Founded | |
| Enrollment | |
| Interim President | Dr. Ed Richardson |
| Athletic Director | Jay Jacobs |
| Faculty Representativ | eMarcia Boosinger |
| Nickname | |
| Colors | Burnt Orange and Navy Blue |
| | (PMS 172 and 289) |
| Stadium | Jordan-Hare Stadium (87,451) |
| Playing Surface | Natural Grass |
| Conference | Southeastern |
| | (Western Division) |
| First Year of Football | |

Football Staff

| Head Coach | Tommy Tuberville |
|---------------------------------|------------------|
| Offensive Coor./QB | Al Borges |
| Defensive Coor./Secondary | Will Muschamp |
| Offensive Line | Hugh Nall |
| Tight Ends | Steve Ensminger |
| Running Backs/Special Teams | Eddie Gran |
| Wide Receivers/Recruiting Coord | lGreg Knox |
| Linebackers | James Willis |
| Defensive Ends | Terry Price |
| Defensive Line | Don Dunn |

2006 Schedule

| Sept. 2 | WASHINGTON STATE | AUBURN |
|----------|----------------------|------------|
| Sept. 9 | at Mississippi State | Starkville |
| Sept. 16 | LSU | AUBURN |
| Sept. 23 | BUFFALO | AUBURN |
| Sept. 28 | at South Carolina | Columbia |
| Oct. 7 | ARKANSAS | AUBURN |
| Oct. 14 | FLORIDA | AUBURN |
| Oct. 21 | TULANE (HC) | AUBURN |
| Oct. 28 | at Ole Miss | Oxford |
| Nov. 4 | ARKANSAS STATE | AUBURN |
| Nov. 11 | GEORGIA | AUBURN |
| Nov. 18 | at Alabama | Tuscaloosa |
| | | |



The 2006 Auburn Football Media Guide is published by the Auburn Media Relations Office, a division of **CREDITS** the Auburn Athletic Department. The guide was edited by Kirk Sampson, Brad Gust, Mendy Nestor and Hank Hager. Editorial assistance was provided by Ryan Schulz, Kathy Harker and Tony Williams. Cover artwork by Pamela Welch. Photography provided by Todd Van Emst and Emily McLain, AU Photo Services, John Reed, Ed Jones, Sam Oliver, Mike Cortez, Getty Images and NFL Photography. The guide was printed by Craftmaster Printing, Auburn.

Outlook

Auburn Academics

Auburn

future.

Specialists.

Outlook

Players

Auburn/NFL

The Charlotte G. Lowder Student Athlete Development Center

Charlotte G. Lowder Student Athlete Development Center

Auburn University is committed to maintaining the highest standard of academic

Auburn student-athletes excel because of one of the top student support service pro-

grams in the country. Virgil Starks, Sr. Associate Athletics Director for Student-Athlete Support Services (SASS) and Assistant to the Provost, oversees a staff of seven full-time Academic Counselors, a Learning Specialist and two Eligibility

excellence. Auburn's academic curriculum is recognized nationally and internationally by leading education publications for its services in preparing students for challenges of the

The Charlotte G. Lowder Student Athlete Development Center, with 33,000 square feet of dedicated space to students and learning, gives Auburn University the physical infrastructure that allows the ability to implement and expand the array of programs designed to enhance the academic performance of Auburn student-athletes. Located adjacent to the Auburn Athletic Complex, the facility is centrally located for easy access for all Tiger athletic teams.

The goals of the Charlotte G. Lowder Student Athlete Development Center are to create an opportunity for one-stop learning for all services including academic counseling, life skills, and tutorial services; to utilize the technology available to support academic missions; and to create a showplace that honors achievements of student-athletes. In addition, programs are designed to develop leadership skills and a strong altruistic attitude, which are fundamental characteristics of the Auburn graduate.

Within the walls of the center are the Academic Hall of Honor designed by Auburn student-athletes, two "smart" classrooms with new and innovative technology that hold 50 people per room, seven counselor offices as well as administrative support, the PAW (Promoting Academic Winners) office, Operation Follow-Through, the Student Athletic Advisory Committee office, 40 four-person tutorial rooms, a library resource area, a soft-study lounge, a 25-station computer classroom, the student "Cantina" for snacks and beverages and the tutor coordinator office.

The construction of the Student Athlete Development Center was made possible by the generosity of Robert and Charlotte Lowder and from the Lowder Family Foundation.

Academic Awards

A total of 21 football student-athletes were honored at the Tiger Torch Banquet in the spring for posting a 3.0 grade-point average. The group included: Cole Bennett, Kody Bliss, Jason Bosley, Brett Carr, Karibi Dede, Steven Gowland, Lee Guess, Brant Haynie, Will Herring, Zach Kutch, Tyler Maloney, Andrew McCain, Jake Slaughter, Tre Smith, Carl Stewart, Brian Summerhill, Josh Thompson, Cooper Wallace, Antarrious Williams, Jarvez Williams and Travis Williams.

Fourteen players were named to the SEC Academic Honor Roll: Bennett, Bliss, Chas Crofoot, Dede, Guess, Haynie, Herring, T.J. Jackson, Slaughter, Smith, Stewart, Thompson, Antarrious Williams and Travis Williams.







Auburn Academics



Ten current and former Tigers graduated in May 2006. Pictured are (front row, I to r): Wesley Hill, Tre Smith, Carl Stewart and Jamoga Ramsey; (back row, I to r): academic counselor Troy Smith, Todd Hughes, Cole Bennett and Ben Grubbs.

Student-Athlete Support Services

The Tiger CHAMPS/Life Skills program focuses on five commitments that the NCAA has specified as necessary to a holistic approach to student development programming. Auburn University is committed to the growth and development of its student-athletes by promoting the following areas:

•Commitment to Academic Excellence

- •Commitment to Athletic Excellence
- •Commitment to Personal Development

•Commitment to Service, Outreach and Leadership

•Commitment to Career Development

The Tiger CHAMPS/Life Skills program at Auburn provides a series of classes, workshops, speakers and seminars that are designed to enhance the total development of student-athletes. The Tiger CHAMPS program is committed to meeting the needs of student-athletes and providing interactive activities which promote and develop skills necessary to compete in the "game" of life.

Student-Athlete Advisory Committee

The primary function of the Student-Athlete Advisory Committee (SAAC) is to provide student-athletes with an official voice in the decision-making processes of the athletic department. Auburn's SAAC is comprised of two representatives from each athletic team. These two representatives serve as a liaison between the committee and their teams. Secondary functions of SAAC are the development of leadership skills and to promote citizenship through community service. The SAAC is involved in community service activities such as organizing canned food and clothing drives, visiting patients in area hospitals and nursing homes and hosting local elementary school children each year for National Student-Athlete Day. The Auburn University SAAC also plans and hosts an annual fall picnic and a spring social for all student-athletes in appreciation of their contributions to Auburn.

In order to accomplish this, the Student-Athlete Support Services (SASS) department has developed a comprehensive program which includes:

- Academic Counseling
- Tiger Tutor Program
- Specialized Services
- Study Table Program
- Life Skills Classes
- Promoting Academic Winners (P.A.W.)

Academic Counseling

· All staff members participate in recruiting scholar student-athletes.

- · Student-Athlete Support Services maintains a book depository.
- · Student-Athlete Support Services assists in advising degree curriculum for student-athletes.
- Student-Athlete Support Services monitors progress towards obtaining a degree.

Tiger Tutor Program

• This program is responsible for assigning tutors to student-athletes for one-on-one and group tutorial assistance.

· The Tiger Advantage Supplemental Instruction (SI) is designed to support the core curriculum.

Specialized Services

· An Eligibility Specialist monitors NCAA Eligibility Standards.

A Learning Specialist serves as a liaison for the Program for Students with Disabilities.

· Student-Athlete Support Services provides an academic monitoring program.

Life Skills Program

The Student-Athlete Support Services life skills program offers four classes:

· Life Skills for Student-Athletes is a freshman/transfer class which provides a variety of life skills components and opportunities for the firstyear student in a university setting. This class offers various activities, discussions, guest speakers and community service opportunities.

Auburn Football Among Tops Nationally In Academic Progress Rate

The Auburn football program posted an impressive multi-year academic progress rate of 981 in the 2004-05 Division I Academic Progress Rate (APR) report, which ranks in the 90th-100th percentile nationally.

Football received public recognition by the NCAA as being in the top 10 percentile by sport, for its score. Auburn's football program is one of only four BCS schools to earn such recognition, joining Boston College, Duke, and Stanford, making Auburn the only public BCS institution to earn such distinctions.

The national APR average for football at public institutions is 920, while the national average for football at all Division I-A institutions is 929.

Coaches

2005 Review

Records

History

Auburn

Outlook

· Career Awareness For Student-Athletes is a Freshman/Sophomore class where students learn to research their majors and professional career interest and develop resumes and portfolio resources.


· Career Success for Student-Athletes is a Junior/Senior class developed to explore careers based on their majors, skills and interests. Students also learn to aggressively market themselves through networking and other job search tactics. They are also actively engaged in enhancing their self-confidence by polishing their job search skills, interviewing and business etiquette.

• Athletes in Society is a course designed to help student-athletes with civic involvement and community service through service learning.

Other life skills programs include:

- Career Seminars for Student-Athletes
- Tiger Tracks Resume Portfolio
- Career Symposium for Student-Athletes
- Drug/Alcohol Education Program
- Adopt a School Program (Stay in Bounds) The Life/Skills program is uniquely struc-

tured so that each counselor has the responsibility of planning activities and/or seminars in a given area of expertise. The Life/Skills coordinator directs the implementation of activities and spearheads the development of the Tiger CHAMPS Program.



Senior Karibi Dede reads to a group of local school children.

Pat Dye Field at Jordan-Hare Stadium

Auburn

History

University

Pat Dye Field at Jordan-Hare Stadium, the nation's ninth-largest on-campus stadium with a capacity of 87,451, is entering its 67th year as home to the Auburn Tigers.

On football Saturdays in Auburn, Jordan-Hare Stadium becomes Alabama's fifth-largest city. More than 75,000 season tickets have been sold to Auburn home games in each of the last 13 years.

The stadium is named for Ralph "Shug" Jordan, Auburn's all-time winningest football coach, and Clifford Leroy Hare, a member of Auburn's first football team, president of the old Southern Conference and longtime chairman of Auburn's Faculty Athletic Committee.

Legendary coach Pat Dye has also had his name forever attached to Jordan-Hare Stadium, as the turf officially became known as Pat Dye Field at Jordan-Hare Stadium prior to the 2005 Iron Bowl. Dye, who served as head coach and athletics director at Auburn from 1981-92 and was inducted into the College Football Hall of Fame in December of 2005, led Auburn to a 99-39-4 record and four SEC Championships in his 12 seasons on the Plains.

What is now Jordan-Hare Stadium was first opened and dedicated on Nov. 30, 1939, at the Auburn-Florida game. Babe McGehee, who passed away Oct. 1, 2005, scored the first touchdown in what was then called "Auburn Stadium," by catching a pass from Dick McGowen. McGowen, who later coached at Auburn under Jordan, kicked the extra point and Auburn tied Florida, 7-7.

That first stadium held 7,500 seats and consisted of what is now the bottom part of the lower west stands. When the stadium was renamed "Cliff Hare Stadium" in 1949, 14,000 seats—the present lower east stands—had been



added, raising capacity to 21,500.

Jordan became head coach in 1951 and the stadium that was to bear his name underwent three major expansions in 15 years. More than 40,000 seats, virtually half of the stadium's present capacity, were added while Jordan was the coach.

Cliff Hare Stadium became Jordan-Hare Stadium in 1973. It was the first stadium in the country to be named for an active coach.

The history of Auburn Football can be seen by standing in the middle of the playing field and looking at various additions. The original stadium consisted of the bottom half of the lower west stands and later the east stands. Jordan teams added the top half of the lower west stands and the north and south end zone seats.

Players such as William Andrews, Joe Cribbs and James Brooks brought about the west side

upper deck in 1980 and the success of Pat Dyecoached teams led to the addition of the east side upper deck and luxury suites in 1987.

A football attendance record for the state of Alabama was set in the very first game of the "new" stadium when 80,000 fans came to see Auburn defeat Texas 31-3 in the 1987 season opener. Two more 80,000-plus crowds came to Auburn that season and within two years Jordan-Hare Stadium — and Auburn — held every major football attendance record in the state of Alabama.

Overall, Auburn has played 316 games in Jordan-Hare Stadium, winning 249, losing 60 and tying seven for a winning percentage of .799 against some of the best teams in college football. Auburn's longest home winning streak is 30 games covering a period of nine years. It began with a 3-0 win over Clemson in 1952 and ended with a 14-12 upset loss to Kentucky in 1961.

> Jordan-Hare Facts Dedicated: 1939 (7,500)

<u>Stadium Names</u> 1939: Auburn Stadium 1949: Cliff Hare Stadium 1973: Jordan-Hare Stadium

Capacity

| 1949: 21,500 | 1987: 85,214 |
|--------------|--------------|
| 1955: 34,500 | 2000: 85,612 |
| 1960: 44,500 | 2001: 86,063 |
| 1970: 61,261 | 2004: 87,451 |
| 1980: 72,169 | |



The Jordan-Hare Stadium turf was named Pat Dye Field after Auburn's Hall of Fame coach prior to the 2005 Iron Bowl.

Jordan-Hare Year-by-Year

| /ear 939 | Attendance | Games | Attendance | |
|--------------------|-------------|---------------|------------------|------------------------|
| | | 1 | 15,000 | <u>Record</u> 0-0-1 |
| 040 | | 1 | | 1-0 |
| 940 | | 1 | 21,000 | |
| 941 | | | 10,250 | 2-0 |
| 942 | | 1 | 10,000 | 1-0 |
| 943 | No team bec | | rld War II | |
| 944 | 15,000 | 2 | 7,500 | 2-0 |
| 945 | 17,000 | 2 | 8,500 | 2-0 |
| 946 | 12,000 | 1 | 12,000 | 1-0 |
| 947 | 12,000 | 1 | 12,000 | 1-0 |
| 948 | | 1 | 12,000 | 0-0-1 |
| 949 | | 1 | 20,000 | 1-0 |
| 950 | | 3 | 14,666 | 0-3 |
| | | | | |
| 951 | | 3 | 19,833 | 3-0 |
| 952 | | 3 | 20,167 | 2-1 |
| 953 | | 2 | 20,500 | 2-0 |
| 954 | 62,000 | 3 | 20,667 | 3-0 |
| 955 | 85,322 | 4 | 21,333 | 4-0 |
| 956 | 98,161 | 4 | 24,540 | 4-0 |
| 957 | 83,000 | 3 | 27,667 | 3-0 |
| 958 | | 4 | 29,250 | 4-0 |
| 959 | | 4 | 30,500 | 4-0 |
| | | | | |
| 960 | | 5 | 30,567 | 5-0 |
| 961 | | 5 | 29,506 | 4-1 |
| 962 | | 4 | 29,750 | 2-1-1 |
| 963 | | 4 | 30,400 | 4-0 |
| 964 | 151,000 | 5 | 30,200 | 5-0 |
| 965 | | 5 | 28,570 | 3-2 |
| 966 | | 4 | 30,267 | 3-1 |
| 967 | | 5 | 30,063 | 5-0 |
| 968 | | 3 | | 1-2 |
| | | | 45,655 | |
| 969 | | 5 | 41,737 | 5-0 |
| 970 | | 4 | 58,769 | 2-2 |
| 971 | | 6 | 49,750 | 6-0 |
| 972 | | 4 | 45,219 | 4-0 |
| 973 | | 6 | 56,269 | 4-2 |
| 974 | | 6 | 57,461 | 6-0 |
| 975 | | 4 | 51,428 | 1-3 |
| 976 | | 4 | 59,050 | 1-3 |
| 977 | | 6 | 49,167 | 4-2 |
| | | | | |
| 978 | | 4 | 57,777 | 1-2-1 |
| 979 | | 6 | 51,996 | 6-0 |
| 980 | | 6 | 61,612 | 4-2 |
| 981 | 352,998 | 6 | 58,833 | 4-2 |
| 982 | | 8 | 63,081 | 6-2 |
| 983 | | 6 | 74,238 | 5-1 |
| 984 | | 5 | 75,037 | 5-0 |
| 985 | , | 7 | 77,518 | 6-1 |
| 986 | | , 7 | 66,357 | 6-1 |
| 987 | | 6 | | 5-1 |
| | | | 79,245 | |
| 988 | | 8 | 70,074 | 8-0 |
| 989 | | 7 | 82,508 | 7-0 |
| 990 | 569,975 | 7 | 81,425 | 5-1-1 |
| 991 | | 6 | 78,171 | 3-3 |
| 992 | 510,549 | 7 | 72,936 | 5-1-1 |
| 993 | | 7 | 81,062 | 7-0 |
| 994 | | 7 | 81,287 | 6-0-1 |
| 995 | | , 7 | 81,181 | 6-1 |
| | | 7 | | 5-2 |
| 996 | | | 82,468 | |
| 997 | | 6 | 83,545 | 4-2 |
| 998 | | 7 | 81,105 | 2-5 |
| 999 | | 7 | 80,905 | 3-4 |
| .000 | | 7 | 82,435 | 7-0 |
| .001 | | 6 | 85,448 | 5-1 |
| 002 | | 7 | 82,943 | 5-2 |
| .002 | | 7 | 85,203 | 5-2 |
| | | 7 | 83,085 | 3-2 7-0 |
| | 501 507 | | | |
| .004 | | | | |
| | | 7 7 316 | 84,161 58,950 | <u>6-1</u> 249-60- |

Jordan-Hare Stadium Compared to Alabama Cities*

| 1. | Birmingham242,820 |
|-----|---------------------|
| 3. | Montgomery |
| 2. | Mobile |
| 4. | Huntsville |
| 5. | JORDAN-HARE STADIUM |
| 6. | Tuscaloosa77,906 |
| 7. | Hoover |
| 8. | Dothan |
| 9. | Decatur |
| 10. | Auburn |

*According to 2000 population estimates. Courtesy: www.census.gov

Jordan-Hare's Top Crowds

| Rk Att. | Opponent | Date | W-L-T | Score |
|------------|-----------------|----------|--------|-------|
| 1. 87,451 | Georgia Tech | 9/3/05 | L | 14-23 |
| 87,451 | South Carolina | 10/1/05 | W | 48-7 |
| 87,451 | Alabama | 11/19/05 | W | 28-18 |
| 87,451 | LSU | 9/18/04 | W | 10-9 |
| 87,451 | Arkansas | 10/16/04 | W | 38-20 |
| 87,451 | Georgia | 11/13/04 | W | 24-6 |
| 7. 86,063 | USC | 8/30/03 | L | 0-23 |
| 86,063 | Tennessee | 10/4/03 | W | 28-21 |
| 86,063 | Mississippi St. | 10/18/03 | W | 45-13 |
| 86,063 | Ole Miss | 11/8/03 | L | 20-24 |
| 86,063 | Alabama | 11/22/03 | W | 28-23 |
| 86,063 | Georgia | 11/16/02 | L | 21-24 |
| 86,063 | Alabama | 11/17/01 | L | 7-31 |
| 86,063 | Louisiana Tech | 10/20/01 | W (OT) | 48-41 |
| 86,063 | Florida | 10/13/01 | W | 23-20 |
| 86,063 | Mississippi St. | 10/6/01 | W | 16-14 |
| 86,063 | Ole Miss | 9/8/01 | W | 27-21 |
| 18. 85,791 | Ole Miss | 10/29/05 | W | 27-3 |
| 19. 85,612 | Georgia | 11/11/00 | W (OT) | 29-26 |
| 85,612 | LSU | 9/16/00 | W | 34-17 |
| 21. 85,319 | Alabama | 12/2/89 | W | 30-20 |
| 22. 85,244 | Florida | 10/18/97 | L | 10-24 |

Largest On-Campus Stadiums

| Rk | Stadium (School) | Capacity |
|-----|----------------------------------|----------|
| 1. | Michigan (Michigan) | 107,501 |
| 2. | Beaver (Penn State) | 107,282 |
| 3. | Neyland (Tennessee) | 104,079 |
| 4. | Ohio (Ohio State) | 101,568 |
| 5. | Sanford (Georgia) | 92,746 |
| 6. | Bryant-Denny (Alabama) | 92,158 |
| 7. | Tiger (LSU) | 91,600 |
| 8. | Ben Hill Griffin (Florida) | 88,548 |
| 9. | Jordan-Hare (Auburn) | 87,451 |
| 10. | Doak S. Campbell (Florida State) | 82,300 |

A

Pat Dye Field at Jordan-Hare Stadium

Jordan-Hare Stadium Locker Rooms

Prior to the 2000 season, the locker rooms in Jordan-Hare Stadium were rebuilt, making them some of the finest game-day locker rooms in college football. Auburn's locker room encompasses the entire south end zone, utilizing the space that was once both the Auburn and visitors' dressing areas.

Auburn's locker room increased in size from 1,300 square feet to 3,232 square feet. It houses oak lockers in an open area that is carpeted. The carpet includes a large AU logo in the center of the dressing room which, according to tradition started by the 2000 senior class, can not be stepped on by a player or coach. A matching AU hangs from the ceiling. The room is connected to the stadium's closed-circuit television system and has four monitors for viewing.

Adjacent to the main locker room is a renovated and enlarged ceramic tile shower and restroom facilities, an overflow locker room for non-conference games, an equipment room and a room that will be used for X-ray equipment in the future.

In addition to the main dressing area, the locker room also contains a state-of-the-art training room, media room and photographer's dark room.

The Tigers enter the field from the center of the south end zone. While "Eye of the Tiger" is played on the stadium sound system, Auburn takes the field through a cloud of smoke and thunderous cheers from more than 87,000 fans.

The visitor's locker room is now in the north end zone and contains a dressing room, coach's locker room, media room and training room. The visiting team enters the field through the northeast corner of the end zone.

Jordan-Hare Stadium Recruiting Lounge and Tiger Walk Plaza

The Tiger Walk Plaza was completed in the summer of 2001. The courtyard serves as the conclusion of Tiger Walk, the entrance to the home locker rooms and a recruit assembly room. The enclosed courtyard is paved with approximately 6,000 inscribed brick pavers purchased by Auburn alumni and friends.

The recruit assembly area is 3,065 square feet and serves as a reception area. This room provides a comfortable atmosphere with direct connections to the field and the stadium. The room houses graphics of past Auburn games and two large screen projection televisions which provide closed-circuit televised action of the game. A prep kitchen and restroom facilities also support the functions for this area. During the off-season, the room supports other events tied to athletics.

Jordan-Hare Stadium Murals

Prior to the 1998 season, 10 large murals were placed on the east side exterior of Jordan-Hare Stadium. Artist Michael Taylor created the murals which include pictures of early Auburn football teams and coaches, Heisman Trophy winners Pat Sullivan and Bo Jackson, as well as more recent history, including pictures from Auburn's 1993 undefeated season. Each mural is 11'x29' and Auburn's football history is displayed in chronological order from south to north.



A large AU logo is featured in the center of the home locker room.



Beginning in 2001, Auburn's Tiger Walk ended at the Tiger Walk Plaza.




Murals picturing Auburn's storied football history decorate the outside of Jordan-Hare Stadium.

History

Auburn/NFL

University

Pat Dye Field at Jordan-Hare Stadium





Auburn Practice Facilities

Auburn boasts some of the top practice facilities in the nation with a state-ofthe-art Sprinturf artificial field and two natural grass fields as well as an indoor practice facility, the John H. Watson Fieldhouse.

The John H. Watson Fieldhouse is a pre-engineered, structural steel, concrete and brick building which houses a 40-yard artificial turf field. The facility, which measures 155 feet by 210 feet, has a heating system and is cooled by large fans.

The facility, which gives the football team a place to practice during inclement weather, was dedicated on Sept. 4, 1999.

The construction of the fieldhouse was made possible because of a generous contribution from Dothan businessman John Watson who graduated from Auburn in 1960 with a degree in mechanical engineering.

Auburn's Largest Winning Margin at Jordan-Hare Stadium

| Rk | Margin Score | Opponent | Date |
|-----|--------------|------------------|----------|
| 1. | +6673-7 | Louisiana-Monroe | 11/1/03 |
| | +6676-10 | UT-Chattanooga | 9/9/95 |
| 3. | +6262-0 | Fresno State | 9/7/96 |
| 4. | +6063-3 | Ball State | 9/17/05 |
| | +6060-0 | Cincinnati | 11/10/84 |
| 6. | +5757-0 | Wake Forest | 9/20/69 |
| | +5757-0 | Presbyterian | 11/4/44 |
| 8. | +5555-0 | Samford | 9/12/92 |
| | +5555-0 | Pacific | 9/9/89 |
| 10. | +5360-7 | UT-Chattanooga | 9/18/71 |

Auburn's Largest Losing Margin at Jordan-Hare Stadium

| Rk | Margin Score | Opponent | Date |
|-----|--------------|---------------------|----------|
| 1. | -42 0-42 | Tennessee | 9/27/80 |
| 2. | -410-41 | Clemson | 11/25/50 |
| 3. | -34 | Nebraska | 10/2/82 |
| 4. | -28 6-34 | Florida State | 11/7/87 |
| | -280-28 | Georgia | 11/13/76 |
| | -28 0-28 | Tulane | 10/28/50 |
| 7. | -24 | Alabama | 11/17/01 |
| 8. | -23 0-23 | Southern California | 8/30/03 |
| 9. | -21 10-31 | Florida | 11/2/92 |
| 10. | -20 0-20 | Mississippi State | 11/1/97 |





James T. Tatum Strength and Conditioning Center

Auburn football players benefit from the direction of one of the finest strength and conditioning staffs in the country. Head strength coach Kevin Yoxall has implemented an extensive program for Auburn's football team which has improved the team's overall strength and conditioning levels.

The James T. Tatum, Jr., Strength and Conditioning Center stands as a testament to Auburn's commitment to providing state-of-the-art training facilities for its student-athletes. The center, which opened in January 2002, encompasses more than 14,000 square feet and is triple the size of the previous facility.

The first floor of the two-story center houses 20 power stations, which contain the majority of the equipment used by student-athletes during workouts and leads to effective and time-efficient training. Also, there are a variety of upper and lower

body selectorized machines around the perimeter of the main floor. The second floor contains various machines, medicine balls, aerobic equipment and an open exercise area for additional overall strength and conditioning development of Auburn's student-athletes.

Adjacent to the weight room is a 20-yard astroturf hill, set at 45 degrees, which is used for speed and endurance conditioning. The center also houses the strength and conditioning coaches' offices.

The center is named for James T. Tatum, Jr., who served 16 years as a member of the Board of Trustees. Dr. Tatum believed




The James T. Tatum Strength and Conditioning Center (right).

strongly and devoutly in Cliff Hare's philosophy that "Athletics Makes Men Strong, Study Makes Men Wise and Character Makes Men Great." His support of Auburn's teams and programs throughout the years strongly illustrated that fact.

The center was dedicated in his memory on April 6, 2002.

Designed by The Butner and Associates Architectural Group, the facility was built by Bailey Harris Construction Corporation at a cost of \$2.7 million.



University

Strength and Conditioning Staff

Kevin Yoxall

Head Strength and Conditioning Coach JOINED AUBURN STAFF: January 1999

RESPONSIBILITY: Supervises all strength and conditioning programs for men's and women's athletics. **PROFESSIONAL EXPERIENCE:** Came to Auburn from UCLA where he was head strength and conditioning coach from 1995-98. Was head strength and conditioning coach for football at the University of Minnesota from 1992-95. Began his coaching career



at Texas Christian University (1987-92). Served as a graduate assistant strength and conditioning coach from 1987-89, and was promoted to head strength and conditioning coach in 1989. Was a collegiate regional recordholder for power lifting in 1982, and was named a Collegiate All-American power lifter in 1983. Was named Collegiate Strength and Conditioning Coach of the Year by the Professional Football Strength and Conditioning Coaches Society in 2005, and the Pac-10 Strength and Conditioning Coach of the Year in 1998. Named "Master Strength and Conditioning Coach" by the Collegiate Strength and Conditioning Coaches Association in 2002, which is the highest honor that can be achieved as a strength coach.

PERSONAL INFORMATION: Born Aug. 3, 1959. He and his wife Nancy have two children, Collin, 15, and Marlee, 11. Earned his bachelor of science degree in special education from East Texas State University in 1983 and his matter of sci

master of science in physical education from Texas Christian University in 1989.





Marlee, Nancy, Kevin and Collin Yoxall

Jason Loscalzo

Asst. Strength and Conditioning Coach JOINED AUBURN STAFF: May 2003

RESPONSIBILITY: Strength and Conditioning Coach for Baseball. Assistant Strength and Conditioning Coach for football. Director of Sports Nutrition for football. Strength and Conditioning Coach for softball.

PROFESSIONAL EXPERIENCE: Prior to Auburn, served as the Assistant Strength and Conditioning

Coach/Sports Nutrition Professional Consultant at Marshall from August 2001-May 2003. Was an Assistant Strength and Conditioning Coach and Athletic Sports Nutritionist at the University of Nevada, Reno from August 1999-August 2001. Was a Graduate Assistant Strength and Conditioning Coach at Arkansas from May 1999-August 1999. Began career as a Student Assistant Strength and Conditioning Coach at Humboldt State from January 1996-May 1999.

PERSONAL INFORMATION: Born April 13, 1975. Native of Cool, Calif. Wife: Nicole. Received B.S. in Kinesiology from Humboldt State in May, 1999, and master's in Athletic Administration from University of Nevada, Reno in 2001. Received an A.A. in Liberal Arts from Sierra Junior College in May 1995. Played fullback at Humboldt State from 1996-97 and at Sierra Junior College from 1993-95. Certifications include: CSCS, SCCC, SPN, USAW Level I.

James Hardy

Graduate Asst. Strength & Conditioning Coach JOINED AUBURN STAFF: May 2006

RESPONSIBILITY: Assist head strength coach with football strength and conditioning program.

PROFESSIONAL EXPERIENCE: Served as a strength and conditioning intern at Auburn from August 2005-April 2006. Was the assistant strength and conditioning coach at Christopher Newport University from June 2004-June 2005.

PERSONAL INFORMATION: Born Dec. 5, 1981, in

Danville, Va. Received B.S. in exercise science with a minor in leadership from Christopher Newport in December 2003. Working towards a Master's in exercise science with a concentration in biomechanics. Certifications include: CSCS

Ryan Russell

Graduate Asst. Strength & Conditioning Coach JOINED AUBURN STAFF: August 2005 **RESPONSIBILITY:** Assist head strength coach with

football strength and conditioning program. **PROFESSIONAL EXPERIENCE:** Served as an Intern

Strength and Conditioning coach at the University of Pittsburgh from May-June 2005. Served as an Intern Strength & Conditioning coach at the University of Louisville from Febuary 2004-April 2005.

PERSONAL INFORMATION: Born Nov. 2, 1980 in

Palm Springs, Ca. Married to the former Sarah Porter. Recieved BA with an empahsis in Exercise Science from West Liberty State in 2003. Played wide receiver for West Liberty from 2000-2002, receiving all-conference honors all three years and All-Northeast Region honors as a junior and senior. Played Arena Football for the Las Vegas Gladiators and the Louisville Fire in 2003. Currently pursuing a Master's in Adult Education. Certifications: SSC,SAQ,USAW Level 1.



Outlook



Auburn Sports Medicine

Auburn Athletic Training

Auburn's Athletic Training Room provides expert health care for student-athletes. Auburn student-athletes have access to the latest in sports medicine equipment and rehabilitation equipment.

The Auburn Athletic Training Room includes a newly renovated hydrotherapy area which contains a Swim Ex, a aquatic therapy system for rehabilitation and training of injuries. The area also houses a controlled filtered hot and cold tank. The water in the tank can be maintained at any temperature.

Mike Roberts, the Director of Sports Medicine, oversees Auburn's training room facilities. He directs a staff of 19 certified athletic trainers, six of which work directly with football daily. Their experience and expertise contribute to keeping the Tigers healthy and protected during and after their seasons. These athletic trainers teach and work with eight student athletic trainers during the season and spring training.

Auburn Football Athletic Training Staff

Mike Roberts

Sports Medicine Director

JOINED AUBURN STAFF: September 1994 **RESPONSIBILITY:** Administration of sports medicine for all Auburn's student-athletes, and coordinates medical coverage.

PROFESSIONAL EXPERIENCE: Served as the sports medicine coordinator for HealthSouth from 1985 until accepting current position. Worked as the head athletic trainer for the WLAF's Birmingham Fire from 1991-92 and the USFL's Birmingham Stallions from 1982-85.

Active speaker and author on Sports Medicine and Athletic Training issues in Alabama and throughout the Southeast.

PERSONAL INFORMATION: Born March 23, 1957. Native of Jackson, Ala. Married to the former Tina Brabner of Mobile, Ala., and has three children, Becky, 21, Alex, 16, and Sarah Katherine, 14. Earned B.S. in physical education/biology from Montevallo in 1979 and M.S. in sports administration from Eastern Kentucky in 1981. Certified member of National Athletics Trainers Association, Alabama Athletic Trainers Association, American College of Sports Medicine and National Strength and Conditioning Association. Former president of World League Athletic Trainers Association and Alabama Athletic Trainers Association.

Arnold Gamber

Head Football Athletic Trainer

JOINED AUBURN STAFF: July 1999 RESPONSIBILITY: Head athletic trainer for football. Oversees care, prevention and rehabilitation of injuries for football team.

PROFESSIONAL EXPERIENCE: Head athletic trainer at Middle Tennessee State from 1997-99. Responsible for all aspects of sports medicine care for MTSU's 16 intercollegiate sports. Atlanta Falcons Assistant Athletic Trainer from 1994-97 and part-time assistant from

1985-93. Served as assistant athletic trainer at Georgia Tech from 1989-94. Was a host trainer at Super Bowl XXVII in 1994. Peach Bowl host trainer 1991-94. Head Trainer for North Team at the Georgia High School Football All-Star Game from 1990-92.

PERSONAL INFORMATION: Born Sept. 24, 1964. Married to the former Jamie Saddler of St. Martinville, La. Has one son, Christopher Britton, 10. Received bachelor of science in sports medicine from Valdosta State in 1986. Certified member of National Athletics Trainers Association. American Red Cross Instructor. Member of Alabama Athletic Trainers Association and Southeast Athletics Trainers Association. Past President of the SEC Sports Medicine Committee. Served as President of Georgia Athletic Trainers Association from 1992-94.



Assistant Athletic Trainer JOINED AUBURN STAFF: March 2004

RESPONSIBILITY: Assistant athletic trainer for football and men's golf. Assists head athletic trainer with care, prevention and rehabilitation of injuries for the Auburn football team.

PROFESSIONAL EXPERIENCE: Athletic trainer intern for Atlanta Falcons, 2003-04. Graduate assistant athletic trainer at Georgia Tech, 2001-03. Student-athletic trainer at Indiana University from 1996-2001.

athletic trainer at Georgia Tech, 2001-03. Student-athletic trainer at Indiana University from 1996-2001. **PERSONAL INFORMATION:** Born Jan. 3, 1978. Married to the former Katie Griffin of Stone Mountain, Ga. Earned bachelor of science with distinction from Indiana in kinesiology and teacher preparation in May 2001. Earned master of science from Georgia State in sports medicine in May 2003. Certified member of National Athletic Trainers Association and Southeast Athletic Trainers Association. Licensed athletic trainer in Alabama.

Karen Straub Stanton

Assistant Athletic Trainer JOINED AUBURN STAFF: August 2005

RESPONSIBILITY: Assists head athletic trainer with care, prevention and rehabilitation of injuries for the Auburn football team.

PROFESSIONAL EXPERIENCE: Associate Athletic Trainer / Clinical Coordinator at the University of West Alabama from 2001-2005. Responsible for all aspects of sport health care for UWA's 11 intercollegiate sports with primary responsibility for baseball, softball and



football. Director of Sports Medicine for CCPT in New Orleans from 2000-2001. Head Athletic Trainer at Marcos De Niza High School in Tempe, Arizona. Student-athletic trainer at the University of Georgia, graduating in 1998.

PERSONAL INFORMATION: Born September 29, 1974. Native of Conyers, Georgia. Married to Nathan Stanton of Coffeen, Illinois. Earned B.S. in exercise science from the University of Georgia in 1998 and MS in Sport Health Care from the Arizona School of Health Science in 2000. Certified member of the National Athletic Trainers' Association, Southeast Athletic Trainers' Association.



Strength and Rehabilitation Center/ Plainsman Park Physical Therapy

Auburn athletes benefit greatly from the new \$3.5 million, 6,288 square-foot Strength and Rehabilitation Center that opened in January 2004.

The first floor of the state-of-the-art facility features a weight room and locker rooms utilized by many Auburn University teams. The second floor houses clinical offices for the Alabama Sports Medicine and Orthopaedic Center physicians, research space for the American Sports Medicine Institute, an x-ray suite and Plainsman Park Physical Therapy.

Plainsman Park Physical Therapy, under the direction of David Walsh, ATC, PT, is a service of Auburn University created to meet the rehab needs of Auburn University students and athletes as well as nationally-acclaimed professional athletes.

The entire building is dedicated to primarily addressing the medical and rehabilitative needs of all of Auburn University's student-athletes.



University

Auburn Sports Medicine

Alabama Sports Medicine and Orthopaedic Center

Auburn athletes benefit greatly from the athletic department's association with Alabama Sports Medicine and Orthopaedic Center. The ASMOC helps provide primary and orthopaedic health care for Auburn's student-athletes.

The Alabama Sports Medicine and Orthopaedic Center's team includes Auburn team physician Dr. Michael Goodlett and two of the top orthopaedic surgeons in the country, Dr. James Andrews and Dr. Lawrence Lemak. Alabama Sports Medicine and Orthopaedic Center began its association with the Auburn University Athletic Department in 1993 and since then, has provided and coordinated health care for all of Auburn University's varsity sports.

Dr. Andrews and Dr. Lemak are founding members of both Alabama Sports Medicine and Orthopaedic Center (ASMOC) and the American Sports Medicine Institute (ASMI). ASMI is involved in research as well as the training of orthopaedic/sports medicine fellows through its fellowship program. Both Dr. Lemak and Dr. Andrews perform their surgical procedures at St. Vincent's Hospital in Birmingham.

Dr. James R. Andrews

Orthopaedic Surgeon

RESPONSIBILITY: Serves as orthopaedic surgeon and Co-Medical Director for Auburn student-athletes. **PROFESSIONAL EXPERIENCE:** One of the founding members of the Alabama Sports Medicine and Orthopaedic Center (ASMOC) and the American Sports Medicine Institute (ASMI) in Birmingham, Ala. Serves as Chairman and Medical Director of ASMI. Has been mentor for more than 100 orthopaedic/sports medicine fellows who have trained with him through



the American Sports Medicine Institute. A member of the American Board of Orthopedic Surgery and the American Academy of Orthopedic Surgeons. Has been awarded a Doctor of Laws Degree from Livingston University, Doctor of Science Degree from Troy State and a Doctor of Science Degree from Louisiana State University. Currently serves as Senior Orthopaedic Consultant for the Washington Redskins, Medical Director for the Tampa Bay Devil Rays, and is Co-Medical Director for the Ladies Professional Golf Association.

PERSONAL INFORMATION: Graduated from Louisiana State University in 1963 where he was Southeastern Conference indoor and outdoor pole vault champion. Completed medical school in 1967 and completed his orthopaedic residency at Tulane Medical School in 1972. Elected to the Alabama Sports Hall of Fame in 1992.

Dr. Michael D. Goodlett

Team Physician

RESPONSIBILITY: Serves as Auburn University Sports Medicine team physician, overseeing all aspects of the daily sports medicine/primary care needs of all Auburn student-athletes. Coordinates care with the athletic training staff, local medical community, and Auburn University Medical Directors, Dr. Lawrence Lemak and Dr. James Andrews.



PROFESSIONAL EXPERIENCE: A charter member of the American Medical Society for Sports Medicine. A

member of the American Sports Medicine Fellowship Society. Also affiliated with American Medical Society, Medical Association of the State of Alabama and Lee County Medical Society. An affiliate professor in Health and Human Performance at Auburn University. Was medical director at Etowah County Hospice Organization. Also worked at East Gadsden Clinic, was the Team Physician at Jacksonville State University and was director of Auburn University Health Center. **PERSONAL INFORMATION:** Married to the former Donna Webster of Tanner, Ala., and has two children, Haley and Hunter. Graduated summa cum laude from the University of North Alabama in Florence, Ala., with a bachelor of science in Chemistry. Graduated from the University of South Alabama College of Medicine in Mobile, Ala. with a Doctor of Medicine. Family practice residency at University of Alabama-Birmingham/Baptist Memorial Hospital. Fellow, American Board of Family Practice. Certified Team Physician-American College of Sports Medicine.

Dr. Lawrence J. Lemak

Orthopaedic Surgeon

RESPONSIBILITY: Serves as orthopaedic surgeon and Co-Medical Director for Auburn student-athletes. **PROFESSIONAL EXPERIENCE:** Founding partner of Alabama Sports Medicine and Orthopaedic Center. Has played an integral role in sports medicine arthroscopy research as one of the founders and member of the Board of Directors of the American Sports Medicine Institute. Currently serves as Medical Director for Benchmark. A member of the American



Academy of Orthopaedic Surgeons, Arthroscopic Association of North Alabama, and American Orthopaedic Society for Sports Medicine. Currently serves as Team Physician for Auburn University, Samford University, Birmingham-Southern College, as well Medical Director for Major League Soccer (MLS) and NFL Europe. Is Co-Medical Director of the Ladies Professional Golf Association. Founded and Chairman of the Alabama Sports Foundation and National Center for Sport Safety. Clinical assistant professor at the University of Alabama at Birmingham and the University of Virginia. **PERSONAL INFORMATION:** Graduated from the University of Alabama at Birmingham Medical School and the University of Pittsburgh Orthopaedic Residency. Elected to the Alabama Sports Hall of Fame in 1997.

David Walsh

Manager of Plainsman Park Phyiscal Therapy JOINED AUBURN STAFF: September 2005

RESPONSIBILITY: Oversees rehabilitation at Plainsman Park Physical Therapy.

PROFESSIONAL EXPERIENCE: Director of the HealthSouth Physical Therapy Clinic at Auburn from 1998 until accepting current position. Was the Co-Curriculum Director and offisite physical therapy clinic director at East Tennessee State University from 1991-98. Served on the medical staff (track and field)



for the 1996 Atlanta Olympic Games. Director and Chief Physical Therapist at Northside Hospital in Johnson City, Tenn., from 1990-91. Served as the director of Physical Therapy (rehabilitation services) at Doctor's Hospital in Columbus, Ga., from 1989-90. Was a staff physical therapist at the Hughston Sports Medicine Clinic in Columbus from 1988-89. An assistant athletic trainer for football, basketball and baseball at The Citadel (Charleston, S.C.) from 1985-88. Was a graduate assistant athletic trainer for football and track at Auburn (1984-85).

PERSONAL INFORMATION: Born July 10, 1962, in Bluff City, Tenn. Married to the former Kelly Ladye of Columbus, Ga. Has one daughter, Emily Michelle, 14. Earned B.S. in physical education/sports medicine from East Tennessee State in 1984. Earned Masters in Education from Auburn in 1985. B.S. in physical therapy from Medical University (Charleston, S.C.) in 1988. Is a certified member of the National Athletic Trainers Association. Current member of the American Physical Therapy Association and Alabama Athletic Trainers Association. Founding member of Mountain Empire Sports Medicine Society. Board appointed committee member to advocate working relationships between physical therapists and athletic trainers in 1992 in Nashville, Tenn. Records



Ø

Uniquely Auburn

Here's a quick look at what makes the Auburn football phenomena uniquely "Auburn."

All-America x 11

Jimmy "Red" Phillips made 11 All-America teams in 1957 before becoming an All-Pro with the Los Angeles Rams and Minnesota Vikings and leading the NFL in receiving in 1961.

Aubie

Auburn

Outlook

Players

Coaches

Auburn's award-winning mascot is a favorite for Tiger fans, both young and old. On the job since 1979, Aubie's existence began as a cartoon character drawn by Birmingham Post-Herald artist Phil Neel in 1959 for the Oct. 3, football game program.

Bacardi Bowl

Auburn's first bowl trip and the only bowl game to ever be played outside the United States. Auburn and Villanova battled to a 7-7 tie in Havana, Cuba on New Year's day in 1937. Billy Hitchcock scored the Tigers' only touchdown of the game on a 40-yard run.

Beard, Jeff

Garland Washington "Jeff" Beard could generally be considered the father of modern Auburn athletics. Serving as athletic director from 1951 through 1972, Beard hired legendary coach Ralph "Shug" Jordan, increased the capacity of what is now Jordan-Hare Stadium from 21,500 to 61,500 seats and is responsible for bringing Auburn's football games with Georgia Tech, Georgia and Tennessee to campus. His tenure also produced the basketball arena now named in his honor, the Wilbur

Hutsell Track and Field complex and Sewell Hall. Beard is one of only six Auburn athletic directors who didn't serve as head football coach.

Bo over the top

The climax to a 23-22 Auburn victory over Alabama in 1982 which broke a nine-year losing skid to the Crimson Tide. Bo Jackson's 1-yard leap over the Alabama goal line capped a 66-yard drive and set the stage for what Auburn people consider the Tigers' "coming out" party in the 1980s.

December 2, 1989

Alabama came

Bo Over the Top

Auburn's Jordan-Hare Stadium for the first time in the history of the rivalry. Prior to that, all games in the series had been played at Birmingham's Legion Field since the series was resumed in 1948. A 30-20 Auburn victory settled the score of the game, but the cross-state journey for the Tide settled a score which had brewed for nearly a century in the hearts of Auburn people. Alabama coach Ray Perkins once said "it won't happen". On Dec. 2, 1989, it did.

The Deep South's Oldest Rivalry

to

Auburn and Georgia. It began on Feb. 20, 1892 at Piedmont Park in Atlanta. Since 1898 the Tigers and the Bulldogs have played every year, 106 meetings total, with the exception of 1943, when Auburn didn't field a team due to World War II. To date, Auburn leads the series 53-48-8.

Donahue, Mike

"Iron" Mike Donahue won 99 games in two different stints as Auburn's head coach, tying him with Pat Dye for second on the all-time Auburn victories list. Donahue's 1913 Southern Intercollegiate Athletic Association championship team not only went undefeated at 8-0, but did not allow a single point to be scored on them. On the flip side, his 1920 team averaged 42.5 points per game, despite being shut out twice. During his tenure, 38 players were named as All-Southern Conference. Donahue also served as the basketball, baseball and track coach as well athletic director.

Don't Make Us Go There

For years some of Auburn's chief rivals - Georgia, Tennessee, Georgia Tech and Alabama - never made it to The Plains. Auburn's "home" games with those schools were played in Montgomery, Mobile, Columbus and Birmingham. Athletic Director Jeff Beard changed all that starting in 1960. The Auburn-Georgia game was played in Columbus, Athens, Atlanta, Macon or Savannah from 1892 through 1959. In 1960 the Bulldogs finally came to Auburn and lost, 9-6. From 1906 until 1970 Auburn and Georgia Tech played in either Atlanta or Birmingham - 53 straight times in Atlanta - before the Yellow Jackets finally gave in and came to Auburn to lose 31-7. In a series that began in 1900, Tennessee finally played at Auburn in 1974, losing 21-0. In 1989, cross-state rival Alabama made the trip and left with a 30-20 defeat and dreams of an undefeated season ended.

Dye, Pat

Patrick Fain Dye won 99 games and four Southeastern Conference championships in 12 years as Auburn's head coach, but perhaps he will be remembered most for bringing Auburn's "home" game with Alabama to the Auburn campus on Dec. 2, 1989, a 30-20 Tiger victory. He also fielded such superstars as Bo Jackson, Kurt Crain and Tracy Rocker. Under his leadership as athletic director, Auburn football facilities were elevated to some of the finest in the nation with additions to Jordan-Hare Stadium increasing the seating capacity to 85,214 and 70 luxury suites.

Eleven and Ohhhhh!!!!!

In 1993, first-year coach Terry Bowden directed Auburn to its first undefeated, 11-win season while the Tigers suffered through the first year of NCAA imposed sanctions which kept AU off television and out of the bowl scene. The 11 wins in 1993 were the opening act of a 20-game winning streak which would set the Auburn record for consecutive victories.

The Entrance

The Auburn team began a new tradition in 2000, entering the field from the middle of the south end zone through a cloud of smoke.

Four in The First

Auburn set a Southeastern Conference record when four Tigers were selected in the first round of the 2005 NFL Draft. Ronnie Brown went second overall to Miami, Carnell Williams fifth to Tampa Bay, Carlos Rogers ninth to Washington and Jason Campbell 25th to the Redskins. Auburn became just the 11th school to have four players selected in the first round of the same draft. Meanwhile, the backfield of Brown, Campbell and Williams became the first to all be selected in the first round in the same year.

Hare, Cliff

Cliff Hare was a member of Auburn's first football team who went on to serve as chair of the Auburn Faculty Athletic Committee. Auburn's football stadium is named for the longtime professor and dean of the School of Chemistry. He served as president of the Southern Conference before the formation of the Southeastern Conference.



Uniquely Auburn

Heisman, John

The legendary coach for which college football's top honor is named coached at Auburn from 1895-99, posting a 12-4-2 record. Auburn is the only school where John Heisman coached to have a Heisman Trophy winner. Heisman left Auburn for Clemson and then Georgia Tech, where he lost 10 of 15 meetings with Auburn.

Heisman Trophy

Auburn has two. Pat Sullivan won the coveted award in 1971. Bo Jackson did the same in 1985.

Jordan, Ralph

Over the years no name has been more synonymous with Auburn football than Ralph "Shug" Jordan. The all-time winningest football coach at Auburn, Jordan won 176 games over a 25-year career on The Plains. A four-time Southeastern Conference coach of the Year, he was also named national coach of the year in 1957 after leading Auburn to its only football out-right national championship.

Jordan-Hare Stadium

Auburn's showcase football stadium which seats 87,451 with 70 luxury suites located between the lower level and upper deck on the East side of the stadium. The stadium was dedicated Nov. 30, 1939, with 7,500 seats that are now incorporated into the West stands. Ten years later 14,000 more seats were added and the stadium was named Cliff Hare Stadium, although only 12 home games were played there over that 10-year span. Additional seats were added in 1955, 1960 and 1970. The West upper deck was completed in 1980 and the East upper deck and suites were finished for the 1987 season. The facility was renamed Jordan-Hare Stadium in 1973.

Kick it Again

In September 2004, on its way to a perfect 13-0 season, Auburn played host to LSU just days after Hurricane Ivan swept through Alabama. Trailing 9-3, the game came to a climax when Jason Campbell connected with Courtney Taylor with 1:14 to play, tying the score 9-9. The ensuing extra point was missed, but an LSU penalty allowed for another attempt. John Vaughn promptly nailed the second chance, giving the Tigers the 10-9 advantage and ensuring Auburn's place in the record books.

Lovelace Museum

Auburn's showcase of a rich athletic history is located of off the lobby area of the Auburn Athletic Complex. Opened in April 1996, the John B. Lovelace Museum and Hall of Honor features displays and interactive exhibits which takes visitors from the training table to the Olympic games with Auburn athletes past and present. The museum is open during regular business hours, from 9 a.m. to 5 p.m. on Saturdays and during most campus Auburn athletic events. Admission is free.

Lupton, Frank

Frank Lupton, a halfback and captain of the 1892 football squad, scored the first touchdown and kicked the first conversion in Auburn football history in a 10-0 Auburn victory over Georgia on Feb. 20, 1892.

Nicknames

There is only one ... Tigers. There is no such thing as an Auburn War Eagle, an Auburn Plainsman or Plainsmen or an Auburn Lady Tiger. It is simply Tigers. "War Eagle" is a battle cry and The Plainsman is the name of Auburn's student newspaper.



"Punt Bama Punt"

Nix-to-Sanders

With starting quarterback Stan White lying in pain on the turf of Jordan-Hare Stadium and Auburn's undefeated season hanging in the balance against Alabama in 1993, sophomore quarterback Patrick Nix was summoned to the huddle to face a 4th-and-15 at the Alabama 35-yard line with Auburn trailing 14-5 and 6:09 left on the third quarter clock. Offensive coordinator Tommy Bowden relayed the call to the sidelines and "278Z Takeoff" would become a part of Auburn football lore. Nix, without a chance to loosen up, hung the ball up and receiver Frank Sanders pulled it down for a touchdown. Auburn went on to win 22-14.

Outland Trophy

Auburn players have won two. Zeke Smith won the first in 1958, Tracy Rocker the second in 1988. Rocker made it a clean sweep in 1988 by also winning the Lombardi Award.

Pat Dye Field

The turf at Jordan-Hare Stadium was officially named after Pat Dye, Auburn's Hall of Fame coach and athletics director, prior to the 2005 Iron Bowl. The Tigers posted a 99-39-4 record in 12 seasons under Dye from 1981-92, and won four SEC championships. Auburn's home games are now played at Pat Dye Field at Jordan-Hare Stadium.

Perfect in 2004

It began with a 31-0 win over Louisiana-Monroe and culminated with a 16-13 victory over Virginia Tech in the NOKIA Sugar Bowl. The 2004 season will be forever known as Auburn's Perfect Season, a year in which the Tigers defeated four top 10 teams en route to a No. 2 national finish, their highest since ending the season No. 1 in 1957.



The 2004 SEC Champions posted Auburn's first-ever 13-0 sesason

Auburn rode a high-powered offense and one of the nation's top defenses to its sixthever Southeastern Conference Championship and third straight bowl victory.

"Phantom of Union Springs"

Jimmy Hitchcock, a Union Springs, Ala., native, was Auburn's first football All-American. The "Phantom of Union Springs" was also a baseball All-American who later returned to coach and hold a position on the Auburn University Board of Trustees. He earned his nickname, The Phantom, from his speed and ability to elude defenders on the football field. Auburn's baseball facility, Hitchcock Field at Plainsman Park, is named in honor of Jimmy and Billy Hitchcock, brothers who made a lasting impact on Auburn.

Uniquely Auburn

Picked off

Auburn

Outlook

Players

Coaches

2005 Review

Records

History

Those who witnessed Auburn's 30-26 victory over LSU in 1994 saw one of the most bizarre finishes ever to a college football game. With LSU leading 23-9 going into the fourth quarter, Auburn safety Ken Alvis picked off an LSU pass and rambled 42 yards for a touchdown. Before the final horn sounded Fred Smith followed suit for 32 yards and a score, then Brian Robinson returned yet another pickoff for a 41-yard TD. In all, the Tigers intercepted five LSU passes in the fourth quarter to keep a 14-game winning streak alive.

Piedmont Park

The site of the first Auburn football game on Feb. 20, 1892, in Atlanta. Auburn defeated Georgia, 10-0, in that game, kicking off the oldest rivalry in the South. The Auburn and Georgia athletic departments held a joint ceremony at Piedmont Park on February 20, 1992, to commemorate the 100-year anniversary of football at both universities.

Petrie, Dr. George

Dr. George Petrie, a faculty member in the Agricultural and Mechanical College in 1892, organized and was the coach of Auburn's first football team. One of Auburn's academic buildings, Petrie Hall, was named in his honor.

"Punt Bama Punt"

Maybe the most famous and easily the most talked about Auburn-Alabama football game. Trailing 16-0 heading into the fourth quarter in the 1972 contest, Auburn's Gardner Jett made a field goal. Then lightning struck - twice. Bill Newton blocked an Alabama punt and David Langner returned it 25 yards for an Auburn touchdown. Three minutes later Newton blocked another punt and Langner ran 20 yards for the score. The Tigers defeated the Tide 17-16.

Retired Jerseys

There are only three at Auburn; Pat Sullivan's 7, Terry Beasley's 88 and Bo Jackson's 34. Sullivan and Beasley's jerseys were retired following Sullivan's 1971 Heisman Trophy season and Jackson's jersey was retired as part of Auburn's football centennial celebration in 1992.

Sullivan-to-Beasley

Auburn's most prolific passing combination. From 1969 to 1971 Pat Sullivan and Terry Beasley connected for more than 2,500 passing yards and nearly 30 touchdowns. Thirty-four years after the end of their careers, both Sullivan and Beasley

still hold Auburn's career passing and receiving records, respectively.

The name of Auburn's golden eagle mascot. Not to be confused with "Tigers", which is the correct and only nickname for Auburn athletic teams.

Tiger Walk

An Auburn tradition which

Terry Beasley and Pat Sullivan

began in the early 1960s when Auburn players would walk from Sewell Hall to the football stadium and fans would line Donahue Drive to wish them well. Over the years Tiger Walk has grown into a major part of game day at Auburn, so much so that it is listed on the players' game weekend itinerary. The largest Tiger Walk is believed to have taken place prior to the 1989 Alabama game when more than 20,000 well wishers lined the street. Every Tiger Walk prior to home games draws thousands, and, over the last couple of years the Tiger Walk has become a standard as Auburn football players enter stadiums on the road. Tiger Walk is two hours before kickoff for every game.



Tiger Walk

Toomer's Corner

The center of town where the Auburn University campus meets the City of Auburn. Toomer's Corner, where College Street intersects Magnolia Avenue, has long been the gathering place for Auburn athletic celebrations. After any football win, and significant victories in other sports, Auburn students and citizens alike join forces to "roll" the trees (and anything else that doesn't move) at Toomer's Corner with toilet tissue. Celebrations after significant football victories can go on for hours and leave the heart of town looking like a blizzard passed through.

Toomer's Drug Store

An Auburn landmark at the corner of College and Magnolia reputed to serve the best lemonade in the country. It is Auburn legend that John Heisman used to frequent Toomer's Drugs for a taste of the now-famous lemonade.

Walk-ons

Auburn has a long and storied past of football walk-ons who have gone on to very successful football careers. One success story belongs to former three-time All-Pro and Defensive MVP (1995) defensive end Kevin Greene. After being cut once, Greene walked on at Auburn a second time and made the team. He went on to play 15 seasons in the NFL.

"War Eagle"

Auburn's battle cry, not Auburn's nickname. There are several legends concerning the origin of the War Eagle battle cry, dating back to 1864 and the Civil War at the Battle of the Wilderness in Virginia.



Rolling Toomer's Corrner



The Fable of War Eagle

According to legend, football and the cry of "War Eagle" came to Auburn the same day.

It was Feb. 20, 1892, the day Auburn and Georgia met in the first game of the longest continuous football rivalry in the Deep South.

The story actually began before that. That first Auburn-Georgia game was only the culmination. It began in 1864 at the Battle of the Wilderness in Virginia.

An Auburn student had gone off to fight with Robert E. Lee and the Confederate troops. He was with them on the worst day of the long and fierce battle.

He was wounded, and when the armies retreated to their respective lines, he was left on the battlefield for dead. When he regained consciousness, there were only two living things as far as he could see, himself and a baby eagle.

Brought together by their common bond of misery, the soldier took the wounded bird with him and nursed him back to health. When he returned to Auburn after the war, the eagle came with him.

The student-turned-soldier came back to Auburn and ultimately became a member of the faculty. He was there that day in Atlanta's Piedmont Park when Auburn and Georgia met in what would now be called "The Game of the Century." As usual, the eagle—called War Eagle because of the circumstances under which he was found—was there with him.

When Auburn scored the first touchdown the old eagle broke free from its master and began to soar above the field. Auburn people looked skyward, saw the familiar figure, and shouted "War Eagle."

At the end of the game which Auburn won 10-0, the old eagle collapsed and died, presumably having given his all in pursuit of victory for Auburn.

Auburn Nickname Explanation

Auburn's nickname is the TIGERS.

Auburn's battle cry is "WAR EAGLE!"

Through the years, these two Auburn terms have often been used interchangeably and incorrectly. There are hats and T-shirts with Auburn War Eagles on them. Even the news media has been known to refer to an Auburn team as the War Eagles or to an Auburn player as a War Eagle.

In fact, when the Tigers play a game on the road, there is often an article written in the local paper wondering why Auburn has three nicknames – the Auburn Tigers, the Auburn War Eagles and the Auburn Plainsmen.

To set the record straight, Auburn has only <u>one</u> nickname – <u>the</u> <u>Auburn Tigers</u>.

"War Eagle" is a battle cry, used by Auburn fans in the same manner Alabama fans yell "Roll Tide!" and Arkansas fans yell "Sooie Pig!" You never hear Alabama referred to as the Alabama Roll Tides or Arkansas as the Arkansas Sooie Pigs, and to call Auburn teams the Auburn War Eagles would be just as incorrect. The battle cry "War Eagle" should never have an "s" on the end of it.

The nickname "Tigers" comes from a line in Oliver Goldsmith's poem, "The Deserted Village," published in May 1770, "where crouching tigers wait their hapless prey..."

The term "Plainsmen" comes from a line in that same Goldsmith poem, "Sweet Auburn, loveliest (sic) village of the plain..." Since Auburn athletes were, in the early days, men from the Plains, it was only natural for newspaper headline writers to shorten that to "Plainsmen."

It may be confusing to an outsider, but to Auburn people, it is very simple. That's why War Eagle VI, Auburn's golden eagle symbol, is named Tiger! War Eagle's body may have died that day, but his spirit lives forever in the hearts of Auburn people who love to stand and shout "War-r-r-r Eagle" long into the night following an Auburn victory.

The facts of this legend cannot be authenticated, but it makes a good story and is the one most used to describe how the "War Eagle" battle cry became associated with Auburn teams.

Auburn teams are known as "The Auburn Tigers," but the cry of Auburn faithful is ever the same: "War-r-r-r Eagle!"

War Eagle V, which had represented Auburn for five seasons, died just days prior to the 1986 season-opener. Following a nationwide search for the perfect eagle, War Eagle VI was located at Land Between the Lakes, Ky. The female golden eagle underwent numerous tests and conditioning programs at the Auburn Vet School before making its debut at the Georgia game on Nov. 15, 1986 in Auburn.

Editor's Note: Jim Phillips, former Plainsman editor, wrote this version of the fable of War Eagle in the late 1950s.



War Eagle (Fight Song)

War ... Eagle, fly down the field, Ever to conquer, never to yield War ... Eagle fearless and true. Fight on, you orange and blue. Go! Go! Go!

On to vic'try, strike up the band,

Give 'em hell, give 'em hell.

Stand up and yell, Hey! War ... Eagle, win for Auburn, Power of Dixie Land!

Outlook

Auburn's Mascot, "Aubie"

Aubie -

Aubie, Auburn's costumed Tiger mascot, is in his 28th season as a spirit leader and goodwill ambassador for Auburn University.

A popular character among Auburn fans and one of the more animated mascots in the country, Aubie has been on the job since 1979.

Aubie's existence began as a cartoon character that first appeared on the Auburn/Hardin-Simmons football program cover on Oct. 3, 1959. *Birmingham Post-Herald* artist Phil Neel created the cartoon Tiger who continued to adorn Auburn program covers for 18 years.

Aubie's look changed through the years. In 1962, he began to stand upright and the next year, 1963, wore clothes for the first time—a blue tie and straw hat.

Aubie's appearances on game programs proved to be somewhat of a good luck charm for Coach Ralph "Shug" Jordan's teams. The Tigers were victorious in the first nine games he graced the cover and, in his first six years, Auburn posted a 23-2-1 home record. Auburn's home record during the 18 years Aubie served as cover tiger was 63-16-2.

Aubie's last appearance on the game program cover was October 23, 1976, when Auburn downed Florida State, 31-19, but Aubie returned to Auburn's cover against Alabama on Nov. 30, 1991, Auburn's last home game at Legion Field.

In 1979, Aubie came to life at the Southeastern Conference basketball tournament. James Lloyd, Auburn spirit director for the Student Government Association, with help from the Alumni Association, contacted Brooks-Van Horn Costumes in New York, N.Y.

The company was provided with copies of the 1961 Auburn-Alabama and 1962 Auburn-Georgia Tech game programs to use for reference in creating a costume of the cartoon character. The firm, which also provided costumes for Walt Disney, designed and produced a Tiger costume for \$1,350. Individual contributions from various Auburn clubs, alumni and friends helped pay for the first costume.

Aubie proudly marched into the Birmingham-Jefferson Civic Center on Feb. 28, 1979, and helped lead first-year Auburn coach Sonny Smith's team to an upset of Vanderbilt. The following day, Aubie returned to the arena and the Tigers surprised Georgia in the longest game in SEC tournament history, four overtimes. Before the weekend was complete, Aubie helped lead the ninth-place team in the regular season to the semifinals of the tournament.

Aubie was selected as the nation's No. 1 college mascot of 1990-91 by the Universal Cheerleader Association as Chris Wood, Mike Jernigan and Rob Thomson represented Aubie in the suit. And the 1994-95 Aubies, Trey Humphreys, Mike Murphy, and Billy Stephens, received No. 1 college mascot again. In 1995-96, the three Aubies, Billy Stephens (head



Aubie) of Metarie, La., along with Mike Griffin and Josh Agerton, both of Auburn, claimed the title again. In 1998-99, the Aubies, J.G. Carver (head Aubie) of Huntsville, Eric Krausse of Chesterfield, Va., and Brannon McKim of Montgomery captured Auburn's fourth national championship. The most recent and fifth national championship was awarded in 2002-03, with the following students representing Aubie in the suit- Taylor Griswold (head Aubie) from Montgomery, Jeremy Legg from Franklin, Tenn., and Trey Mock from Marietta, Ga.

This year's Aubies are Chris Delvizis (head Aubie) of Brentwood, Tenn., Justin Shugart of Fairhope and Shelton Tate of Spartanburg, S.C.

Aubie Facts:

First Year as Costumed Mascot: 1979 First Costume Designer: Brooks-Van Horn Costumes, New York, N.Y.

Other Costume Designers: Bienville

Costumes, Mobile, Ala.; BTS Productions, Auburn.

First Appearance: Auburn men's basketball vs. Vanderbilt, February 28, 1979 at SEC Tournament at Birmingham County Civic Center **National Championships:** 1991, 1995, 1996, 1999, 2003 **Current Aubies:** Chris Delvizis (head Aubie), Brentwood, Tenn.; Justin Shugart, Fairhope; Shelton Tate, Spartanburg, S.C.

The Alma Mater

On the rolling plains of Dixie 'Neath its sun-kissed sky, Proudly stands, our Alma Mater Banners high.

To thy name we'll sing thy praise, From hearts that love so true, And pledge to thee our Loyalty and ages through.

We hail thee, Auburn, and we vow To work for thy just fame, And hold in memory as we do now Thy cherished name.

Hear thy student voices swelling, Echoes strong and clear, Adding laurels to thy fame Enshrined so dear. From thy hallowed halls we'll part, And bid thee sad adieu; Thy sacred trust we'll bear with us The ages through.

We hail thee, Auburn, and we vow To work for thy just fame, And hold in memory as we do now Thy cherished name.

Composed by Bill Wood, 1942 Word revision, 1960

The Auburn Creed

- I believe that this is a practical world and that I can count only on what I earn. Therefore, I believe in work, hard work.
- I believe in education, which gives me the knowledge to work wisely and trains my mind and my hands to work skillfully.
- I believe in honesty and truthfulness, without which I cannot win the respect and confidence of my fellowmen.
- I believe in a sound mind, in a sound body and a spirit that is not afraid, and in clean sports that develop these qualities.
- I believe in obedience to law because it protects the rights of all.
- I believe in the human touch, which cultivates sympathy with my fellowmen and mutual helpfulness and brings happiness for all.
- I believe in my Country, because it is a land of freedom and because it is my own home, and that I can best serve that country by "doing justly, loving mercy, and walking humbly with my God."
- And because Auburn men and women believe in these things, I believe in Auburn and love it.

-George Petrie Auburn's First Football Coach

Auburn



Auburn's Symbol

Tiger

Auburn University's icon, War Eagle VI, won a place in the hearts of college football fans across the country as she gracefully soared onto the field before each home football game. The 27-year old golden eagle is a proud representation of the Auburn spirit.

Tiger's role is to help promote wildlife conservation as a part of the conservation education efforts of Auburn's Raptor Center, where she is housed by permission of the U.S. Fish and Wildlife Service, the federal agency responsible for protecting fish, wildlife and plants

and their habitats for the continuing benefit of the American people. Tiger was rescued in the mid-1980s by the Fish and Wildlife Service from an illegal breeding operation in Missouri.

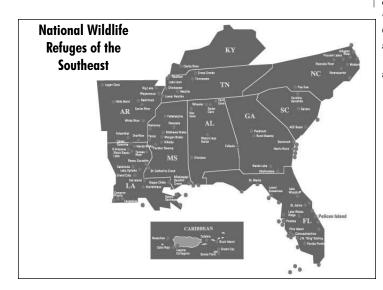
Birds of prey, such as Tiger, are among the most popular forms of wildlife in the world. They symbolize strength and courage as well as other important values, such as freedom, heritage and the preservation of our natural environment. With this charismatic quality, they can be used as flagship species to focus attention on the need for wildlife research and conservation.

Auburn's Raptor Center

Almost 30 years ago, a group from Auburn's College of Veterinary Medicine began an intensive effort to treat and rehabilitate raptor populations, which led to the creation of the Raptor Center. The Raptor Center's mission is to conserve birds of prey and natural systems through education, rehabilitation and research. Educational programs are provided by the Raptor Center throughout the Southeast on topics such as habitat destruction, endangered species, water quality and raptor issues. Educational programs that feature raptors in flight are presented to school groups, conservation societies and at various public events to spread the word about wildlife conservation.

The Raptor Center houses a number of species including bald eagles, golden eagles, peregrine falcons, great horned owls, red-tailed hawks and many others. The center has also earned national recognition from the National Wildlife Rehabilitators Association for award-winning research in raptor biomedicine and for rehabilitation and environmental education efforts.

Perhaps the biggest recognition the Raptor Center has received was during the Opening Ceremonies of the 2002 Winter Olympics in Salt Lake City, when Tiger flew across the ice in front of thousands in the stadium and billions of viewers worldwide. After her outstanding performance, Tiger was also featured on NBC's Today Show.





Threats to Raptors

Raptors have proven sensitive to many forms of environmental change, such as chemical pollution and habitat degradation. Because of this sensitivity, raptor communities serve as an early warning system, or indicators, for environmental pollution and other change.

As predators, raptors also have been extensively killed to protect game and livestock, so that numbers in some areas may still be well below the level that contemporary landscapes can support. Other than minimizing the use of chemicals which can harm raptors and their reproductive cycle, protecting natural landscapes is the most important thing we can do to protect raptors like Tiger for future generations.

100 Years of Conservation

Tiger's role as a steward for conservation is especially significant as last year marked the Centennial of the National Wildlife Refuge System. With nearly 540 national wildlife refuges and encompassing nearly 95 million acres, the National Wildlife Refuge System is the only system of federal lands dedicated primarily to the protection of fish and wildlife.



The system was established in 1903 when president Theodore Roosevelt ordered that Pelican Island, a fiveacre island along the east coast of Florida and one of the last breeding grounds for brown pelicans, be federally protected. Today refuges protect some of our nation's most pristine and unique fish and wildlife habitats. National wildlife refuges play an important role by protecting natural habitats for raptors like Tiger.

More than 120 national wildlife refuges can be found in the southeastern United States. Alabama is home to nine national wildlife refuges, which protect more than 58,000 acres of fish and wildlife habitat, and Georgia has 10 national wildlife refuges protecting more than 480,000 acres.

For more information about the National Wildlife Refuge System and refuges near you, visit http://southeast.fws.gov.

Tiger's Facts:

Type of Bird: Golden Eagle Weight: 9 pounds Age: 27 years old Home and Care Provided By: The Southeastern Raptor Rehabilitation Center

For More Information:

Call (334) 844-6943 or visit the web site at: www.auburn.edu/raptor

Outlook

University

Alphabetical Roster

| | No | Name | Pos. | Ht. | Wt. | Yr. | Exp. | Birthdate | Hometown (High School/Previous School) |
|-------------|----------|------------------------------|----------|-------------|------------|------------|----------|----------------------|---------------------------------------------------------------------|
| | 90 | Octavius Balkcom | DE | 6-4 | 259 | So. | 1L | 12/30/85 | Blakely, GA (Early County) |
| E | 87 | Cole Bennett | TE | 6-4 | 261 | Sr. | 3L | 3/14/84 | Dalton, GA (Dalton) |
| Auburn | 66 | Mike Berry | OL | 6-3 | 296 | Fr. | HS | 8/9/88 | Antioch, TN (Brentwood Academy) |
| l la | 84 | Montez Billings | WR | 6-2 | 182 | RFr. | RS | 6/15/86 | Pelham, AL (Pelham) |
| Ā | 10 | Tray Blackmon | LB | 6-0 | 210 | RFr. | RS | 10/20/85 | LaGrange, GA (LaGrange) |
| | 93 | Mike Blanc | DL | 6-4 | 265 | Fr. | HS | 4/13/87 | Pompano Beach, FL (Deerfield Beach) |
| | 30 | Kody Bliss | Р | 5-10 | 173 | Sr. | 3L | 2/21/85 | Brentwood, TN (Brentwood Academy) |
| | 68 | Jason Bosley | OL | 6-4 | 280 | So. | 1L | 12/9/85 | Huntsville, AL (Grissom) |
| | 33 | Eric Brock | SS | 6-1 | 209 | Jr. | 2L | 4/4/85 | Alexander City, AL (Benjamin Russell) |
| Outlook | 92 | Christopher Browder | DT | 6-4 | 267 | Sr. | 2L | 3/25/83 | Camden, AL (Wilcox Central/SW Mississippi CC) |
| Ŏ | 17 | Anthony Campbell | WR | 5-10 | 192 | So. | 1L DC | 8/3/84 | Hialeah, FL (Hialeah) |
| ut | 49 | Brett Carr | DB | 6-2 | 194 | RFr. | RS | 12/12/86 | Niceville, FL (Niceville) |
| ō | 17 | Neil Caudle | QB | 6-3 | 192 | Fr. | HS | 5/19/88 | Hoover, AL (Spain Park) |
| • | 84 | Matt Clark | K | 6-1 | 194 | Sr. | 1L | 8/9/84 | Grayson, GA (South Gwinnett) |
| | 98 | Zach Clayton | DL | 6-3 | 265 | Fr. | HS | 1/1/88 | Opelika, AL (Opelika) |
| | 46 | Antonio Coleman | DE | 6-2 | 248 | RFr. | RS | 9/1/86 | Mobile, AL (Williamson) |
| | 62 | Pete Compton | DS | 6-6 | 235 | Jr. | 2L | 11/30/84 | Brentwood, TN (Brentwood Academy) |
| S | 50 | Joe Cope Brandon Cox | C | 6-0 | 272 | Sr. | 2L | 12/23/83 10/31/83 | Andalusia, AL (Andalusia) Trussville, AL (Hewitt Trussville) |
| Players | 12 70 | Antwoin Daniels | QB OT | 6-2 6-5 | 202 285 | Jr. So. | 2L 1L | 4/4/86 | Forsyth, GA (Mary Persons) |
| la | 9 | | FS | | | 30. So. | 1L 1L | 5/5/86 | East Point, GA (Tri-Cities) |
| P | 21 | Tristan Davis Karibi Dede | LB | 5-10 6-0 | 204 216 | 50. Sr. | 3L | 5/8/83 | Woodbridge, VA (C.D. Hylton) |
| | 21 99 | Tez Doolittle | NG | 6-3 | 210 | 31. Jr. | JL 1L | 12/18/84 | Opelika, AL (Opelika) |
| | 99 76 | Tim Duckworth | OG | 6-4 | 318 | JI. Sr. | 3L | 9/14/82 | Taylorsville, MS (Taylorsville) |
| | 70 | King Dunlap | OG | 6-8 | 318 | 31. Jr. | 3L 2L | 9/9/85 | Brentwood, TN (Brentwood Academy) |
| | 3 | Robert Dunn | WR | 6-0 | 178 | So. | 1L | 5/22/86 | Augusta, GA (Laney) |
| Coaches | 93 | Bart Eddins | DL | 6-4 | 274 | Fr. | HS | 9/4/87 | Montgomery, AL (Trinity Presbyterian) |
| C- | 11 | Steven Ensminger | QB | 6-2 | 207 | Fr. | HS | 7/24/87 | Wongomery, AL (Hinty Fresbyterian) West Monroe, LA (West Monroe) |
| oa | 28 | Zaccheus Etheridge | DB | 5-11 | 175 | Fr. | HS | 7/6/88 | Troy, AL (Charles Henderson) |
| Ŭ | 20 59 | Chris Evans | LB | 6-0 | 220 | So. | 1L | 10/9/85 | Prichard, AL (Blount) |
| _ | 27 | Mario Fannin | RB | 5-11 | 207 | Fr. | HS | 12/4/87 | Hampton, GA (Lovejoy) |
| | 65 | Nathan Farrow | OG | 6-3 | 304 | So. | SQ | 12/24/85 | Birmingham, AL (Clay-Chalkville) |
| ⊳ | 14 | Lorenzo Ferguson | DB | 6-2 | 204 | So. | 1L | 10/3/85 | Miami, FL (Southridge) |
| ev | 16 | Blake Field | QB | 6-2 | 194 | So. | 1L 1L | 12/2/84 | Thomasville, GA (North Florida Christian) |
| Ţ. | 26 | Steve Gandy | SS | 6-1 | 201 | So. | 1L 1L | 2/13/86 | Waynesboro, MS (Wayne County) |
| 2005 Review | 38 | Zach Gilbert | DB | 5-10 | 183 | Jr. | 2L | 3/27/85 | Florence, AL (Bradshaw) |
| | 49 | Michael Goggans | TE | 6-3 | 246 | Fr. | HS | 8/4/88 | Alexander City, AL (Benjamin Russell) |
| õ | 78 | Oscar Gonzalez | OL | 6-7 | 294 | RFr. | RS | 10/16/85 | Hialeah, FL (Hialeah) |
| 20 | 42 | Steven Gowland | FB | 6-4 | 225 | RFr. | RS | 11/27/86 | Lilburn, GA (Parkview) |
| | 71 | Tyronne Green | OL | 6-2 | 315 | So. | 1L | 4/6/86 | Pensacola, FL (Woodham) |
| | 54 | Quentin Groves | DE | 6-3 | 254 | Jr. | 2L | 7/5/84 | Greenville, MS (Weston) |
| s | 69 | Ben Grubbs | OG | 6-3 | 318 | Sr. | 3L | 3/10/84 | Eclectic, AL (Elmore County) |
| 5 | 25 | Lee Guess | WR | 5-10 | 181 | Sr. | 2L | 3/30/84 | Trussville, AL (Hewitt Trussville) |
| kecords | 48 | Marquies Gunn | DE | 6-4 | 264 | Sr. | 3L | 11/22/83 | Alexander City, AL (Benjamin Russell) |
| ĕ | 93 | Brandon Haley | DE | 6-3 | 249 | Jr. | 1L | 1/11/85 | Lakeland, FL (George Jenkins) |
| 2 | 56 | Courtney Harden | LB | 6-0 | 230 | So. | 1L | 5/18/85 | Leighton, AL (Colbert County) |
| | 72 | Leon Hart | OL | 6-4 | 301 | Jr. | 2L | 1/26/86 | Columbia, SC (Spring Valley) |
| | 67 | Michael Hatter | OL | 6-3 | 289 | RFr. | RS | 11/9/85 | Snellville, GA (St. Pius X) |
| | 13 | Tim Hawthorne | WR | 6-3 | 205 | Fr. | HS | 10/23/87 | Homewood, AL (Homewood) |
| \succ | 36 | Brant Haynie | SS | 5-10 | 190 | Sr. | 2L | 4/13/84 | Gadsden, AL (Gadsden) |
| or | 39 | Josh Hebert | DB | 5-10 | 193 | Jr. | 1L | 10/11/84 | Houston, TX (Klein) |
| ste | 35 | Will Herring | LB | 6-3 | 221 | Sr. | 3L | 8/28/83 | Opelika, AL (Opelika) |
| History | 85 | Alonzo Horton | DE | 6-2 | 242 | RFr. | RS | 9/20/86 | New Orleans, LA (Abramson) |
| | 18 | Austin Hoyt | DB | 6-0 | 190 | RFr. | RS | 4/21/86 | Montgomery, AL (Trinity) |
| | 4 | David Irons | DB | 5-11 | 188 | Sr. | 1L | 10/9/82 | Dacula, GA (Dacula/Butler County CC) |
| | 23 | Kenny Irons | RB | 5-11 | 200 | Sr. | 1L | 9/15/83 | Dacula, GA (Dacula/South Carolina) |
| E | 58 | Byron Isom | DL | 6-3 | 265 | Fr. | HS | 6/10/88 | Jonesboro, GA (Lovejoy) |
| Auburn/NFL | 55 | Merrill Johnson | LB | 6-0 | 201 | So. | 1L | 11/22/85 | Butler, AL (Choctaw County) |
| 5 | 18 | Zach Kutch | K | 5-9 | 175 | So. | 1L | 12/19/85 | Milton, FL (Milton) |
| | 20 | Patrick Lee | DB | 6-0 | 199 | Jr. | 2L | 2/20/84 | Miami, FL (Christopher Columbus) |
| | 1 | Brad Lester | RB | 5-11 | 189 | So. | 1L | 10/24/85 | Lilburn, GA (Parkview) |
| n l | 53 | Hendrick Leverette | LB | 6-0 | 200 | Fr. | HS | 2/24/88 | Hattiesburg, MS (Oak Grove Attendance Center) |
| V | 94 | Sen'Derrick Marks | DT | 6-1 | 287 | RFr. | RS | 2/23/87 | Mobile, AL (Vigor) |
| | 13 | Patrick Martyn | Р | 5-11 | 196 | Sr. | 1L | 10/4/83 | New Orleans, LA (Jesuit) |
| > | 75 | Andrew McCain | OT | 6-6 | 252 | So. | 1L | 8/27/86 | Birmingham, AL (Briarwood Christian) |
| it | 6 | Walter McFadden | DB | 6-0 | 176 | RFr. | RS | 1/21/87 | Pompano Beach, FL (Ely) |
| rs | 83 | Gabe McKenzie | TE | 6-4 | 250 | RFr. | RS | 8/9/86 | Mobile, AL (Davidson) |
| University | 45 | Mike McLaughlin | FB | 6-1 | 234 | So. | 1L | 10/27/85 | Waynesboro, MS (Wayne County) |
| ni | 51 | Bryant Miller | DL | 6-4 | 240 | Fr. | HS | 4/22/88 | Miami, FL (Miami Central) |
| 5 | 20 | Matthew Motley | Н | 5-10 | 165 | Jr. | 1L | 3/7/85 | Opelika, AL (Opelika) |
| | | | | | | | | | |
| | | | | | | | | | |

Alphabetical Roster

| No | Name | Pos. | Ht. | Wt. | Yr. | Exp. | Birthdate | Hometown (High School/Previous School) | |
|-------|------------------------------|------------------|--------------|---------------|-------------|---------------|------------|-----------------------------------------|-------------|
| 79 | Jonathan Palmer | OG | 6-4 | 321 | Sr. | 3L | 12/3/83 | Decatur, GA (Cedar Grove) | |
| 31 | Danny Perry | FB | 6-2 | 236 | Jr. | 1L | 12/21/84 | Auburn, AL (Auburn) | |
| 57 | Mark Pickett | LB | 6-2 | 206 | So. | SQ | 9/4/85 | Thomasville, GA (Thomas County Central) | |
| 19 | Montavis Pitts | DB | 6-1 | 197 | Sr. | 3L | 3/3/84 | Loachapoka, AL (Loachapoka) | ŭ |
| 8 | Jerraud Powers | DB | 5-9 | 181 | RFr. | RS | 7/19/87 | Decatur, AL (Decatur) | Auburn |
| 19 | Jim Reed | WR | 5-10 | 180 | RFr. | RS | 11/21/86 | Guntersville, AL (Guntersville) | _ |
| 91 | Jermacus Ricks | DL | 6-4 | 296 | Fr. | HS | 6/6/87 | Muscle Shoals, AL (Colbert County) | |
| 15 | Prechae Rodriguez | WR | 6-4 | 202 | Jr. | 1L | 1/21/85 | Tampa, FL (Jefferson/Coffeyville JC) | |
| 2 | Alex Rose | WR | 6-2 | 177 | Fr. | HS | 9/6/87 | Jacksonville, FL (First Coast) | |
| 41 | Darrell Roseman | DL | 6-4 | 235 | Fr. | HS | 9/27/87 | Dunedin, FL (Dunedin) | 0 |
| 43 | Pete Ruzicka | FS | 6-0 | 203 | Sr. | 2L | 10/8/82 | Cranberry Twp, PA (Seneca Valley) | Outlook |
| 2 | Aairon Savage | DB | 5-11 | 170 | RFr. | RS | 12/29/86 | Albany, GA (Westover) | |
| 40 | Kevin Sears | LB | 6-4 | 242 | Sr. | 3L | 7/1/83 | Russellville, AL (Russellville) | Ιŏ |
| 56 | Jacob Shirey | LB | 6-0 | 215 | RFr. | RS | 8/14/86 | Fort Payne, AL (Fort Payne) | k |
| 60 | Robert Shiver | DS | 6-3 | 208 | RFr. | RS | 8/4/85 | Thomasville, GA (Brookwood) | |
| 4 | Ryan Shoemaker | Р | 6-0 | 182 | Fr. | HS | 1/22/88 | Birmingham, AL (Oak Mountain) | |
| 28 | Blake Shrader | SS | 5-10 | 194 | So. | 1L | 11/20/85 | Stevenson, AL (North Jackson) | |
| 95 | Pat Sims | DT | 6-4 | 312 | So. | RS | 1/29/85 | Ft. Lauderdale, FL (Dillard) | |
| 53 | Greg Smith | DL | 6-3 | 315 | Jr. | JC | 9/18/85 | Chattanooga, TN (Tyner/NE Mississippi) | Players |
| 21 | Rodgeriqus Smith | WR | 6-0 | 179 | So. | 1L | 9/8/85 | Snellville, GA (South Gwinnett) | ay |
| 22 | Tre Smith | RB | 5-10 | 195 | Sr. | 3L | 4/4/84 | Venice, FL (Venice) | l e |
| 46 | Craig Stevens | LB | 6-2 | 215 | Fr. | HS | 1/19/88 | Tallahassee, FL (Lincoln) | Ś |
| 32 | Carl Stewart | RB | 6-2 | 224 | Jr. | 2L | 5/30/85 | Alcoa, TN (Maryville) | |
| 82 | James Swinton | WR | 6-0 | 176 | So. | SQ | 8/20/86 | Tucker, GA (Tucker) | |
| 44 | Ben Tate | RB | 5-11 | 204 | Fr. | HS | 8/21/88 | Newark, MD (Snow Hill) | |
| 86 | Courtney Taylor | WR | 6-2 | 209 | Sr. | 3L | 4/7/84 | Carrollton, AL (Carrollton) | |
| 97 | Josh Thompson | NG | 6-0 | 300 | Jr. | 2L | 3/15/85 | Statesboro, GA (Statesboro) | |
| 73 | Lee Tilley | OL | 6-7 | 321 | Fr. | HS | 8/2/86 | Columbus, OH (Franklin Heights) | a |
| 66 | Jackson Timmerman | OL | 6-0 | 235 | Fr. | HS | 4/14/87 | Rehobeth, LA (Rehobeth) | Coaches |
| 42 | Patrick Trahan | LB | 6-2 | 216 | RFr. | RS | 11/7/86 | New Orleans, LA (St. Augustine) | es |
| 5 | Tommy Trott | TE | 6-5 | 252 | RFr. | RS | 9/17/86 | Montgomery, AL (Trinity Presbyterian) | |
| 47 | Andrew Turman | FB | 6-0 | 232 | Jr. | SQ | 11/5/84 | Hoover, AL (Hoover) | |
| 37 | John Vaughn | K | 6-1 | 195 | Sr. | 3L | 6/15/84 | Brentwood, TN (Brentwood) | N |
| 14 | Jonathan Vickers | QB | 6-2 | 199 | So. | SQ | 7/8/85 | Athens, AL (Athens) | Ö |
| 24 | Jonathan Wilhite | DB | 5-11 | 182 | Jr. | 1L | 2/23/84 | Monroe, LA (Ouachita/Butler County JC) | ្រភ |
| 81 | Terrell Zachery | WR | 6-1 | 189 | Fr. | HS | 8/2/87 | Wadley, AL (Wadley) | Ħ |
| 17137 | | | | T (0) | | 1 | , | | lev |
| KEY - | HS: High School; RS: Red-shi | rtea; JC: Junior | College; TR: | Transfer; SO | 2-Squad mer | mber: L: Lett | ers earned | | 2005 Review |
| | | | | | | | | | < |

| | | | | 2006 Au | ıburn Footbe | all Nu | imerical Roster | | | | |
|----|-------------------|------|----|--------------------|--------------|--------|--------------------|------|----|---------------------|------|
| NO | NAME | POS. | NO | NAME | POS. | NO | NAME | POS. | NO | NAME | POS. |
| 1 | Brad Lester | RB | 21 | Rodgeriqus Smith | WR | 47 | Andrew Turman | FB | 76 | Tim Duckworth | OG |
| 2 | Alex Rose | WR | 22 | Tre Smith | RB | 48 | Marquies Gunn | DE | 77 | King Dunlap | OT |
| 2 | Aairon Savage | DB | 23 | Kenny Irons | RB | 49 | Michael Goggans | TE | 78 | Oscar Gonzalez | OL |
| 3 | Robert Dunn | WR | 24 | Jonathan Wilhite | DB | 50 | Joe Cope | С | 79 | Jonathan Palmer | OG |
| 4 | David Irons | DB | 25 | Lee Guess | WR | 51 | Bryant Miller | DL | 81 | Terrell Zachery | WR |
| 4 | Ryan Shoemaker | Р | 26 | Steve Gandy | SS | 53 | Hendrick Leverette | LB | 82 | James Swinton | WR |
| 5 | Tommy Trott | TE | 27 | Mario Fannin | RB | 53 | Greg Smith | DL | 83 | Gabe McKenzie | TE |
| 6 | Walter McFadden | DB | 28 | Zaccheus Etheridge | DB | 54 | Quentin Groves | DE | 84 | Montez Billings | WR |
| 8 | Jerraud Powers | DB | 28 | Blake Shrader | SS | 55 | Merrill Johnson | LB | 84 | Matt Clark | K |
| 9 | Tristan Davis | FS | 30 | Kody Bliss | Р | 56 | Courtney Harden | LB | 85 | Alonzo Horton | DE |
| 10 | Tray Blackmon | LB | 31 | Danny Perry | FB | 56 | Jacob Shirey | LB | 86 | Courtney Taylor | WR |
| 11 | Steven Ensminger | QB | 32 | Carl Stewart | RB | 57 | Mark Pickett | LB | 87 | Cole Bennett | TE |
| 12 | Brandon Cox | QB | 33 | Eric Brock | SS | 58 | Byron Isom | DL | 90 | Octavius Balkcom | DE |
| 13 | Tim Hawthorne | WR | 35 | Will Herring | LB | 59 | Chris Evans | LB | 91 | Jermarcus Ricks | DL |
| 13 | Patrick Martyn | Р | 36 | Brant Haynie | SS | 60 | Robert Shiver | DS | 92 | Christopher Browder | DT |
| 14 | Lorenzo Ferguson | DB | 37 | John Vaughn | K | 62 | Pete Compton | DS | 93 | Mike Blanc | DL |
| 14 | Jonathan Vickers | QB | 38 | Zach Gilbert | DB | 65 | Nathan Farrow | OG | 93 | Bart Eddins | DL |
| 15 | Prechae Rodriguez | WR | 39 | Josh Hebert | DB | 66 | Mike Berry | OL | 93 | Brandon Haley | DE |
| 16 | Blake Field | QB | 40 | Kevin Sears | LB | 66 | Jackson Timmerman | OL | 94 | Sen'Derrick Marks | DT |
| 17 | Anthony Campbell | WR | 41 | Darrell Roseman | DL | 67 | Michael Hatter | OL | 95 | Pat Sims | DT |
| 17 | Neil Caudle | QB | 42 | Steven Gowland | FB | 68 | Jason Bosley | OG | 97 | Josh Thompson | NG |
| 18 | Zach Kutch | К | 42 | Patrick Trahan | DB | 69 | Ben Grubbs | OG | 98 | Zach Clayton | DL |
| 19 | Montavis Pitts | DB | 43 | Pete Ruzicka | FS | 70 | Antwoin Daniels | OT | 99 | Tez Doolittle | NG |
| 19 | Jim Reed | WR | 44 | Ben Tate | RB | 71 | Tyronne Green | OL | | | |
| 20 | Patrick Lee | DB | 45 | Mike McLaughlin | FB | 72 | Leon Hart | OL | | | |
| 20 | Matthew Motley | Н | 46 | Antonio Coleman | DE | 73 | Lee Tilley | OL | | | |
| 21 | Karibi Dede | LB | 46 | Craig Stevens | LB | 75 | Andrew McCain | OT | | | |

Records

History

Auburn/NFL

University



Numerical Roster

| | No | Name | Pos. | Ht. | Wt. | Yr. | Exp. | Birthdate | Hometown (High School/Previous School) |
|--------------------|----------|-----------------------------------|----------|--------------|------------|--------------|----------|---------------------|--------------------------------------------------------------------|
| | 1 | Brad Lester | RB | 5-11 | 189 | So. | 1L | 10/24/85 | Lilburn, GA (Parkview) |
| ц. | 2 | Alex Rose | WR | 6-2 | 177 | Fr. | HS | 9/6/87 | Jacksonville, FL (First Coast) |
| In | 2 | Aairon Savage | DB | 5-11 | 170 | RFr. | RS | 12/29/86 | Albany, GA (Westover) |
| Auburn | 3 | Robert Dunn | WR | 6-0 | 178 | So. | 1L | 5/22/86 | Augusta, GA (Laney) |
| ٩١ | 4 | David Irons | DB | 5-11 | 188 | Sr. | 1L | 10/9/82 | Dacula, GA (Dacula/Butler County CC) |
| | 4 | Ryan Shoemaker | Р | 6-0 | 182 | Fr. | HS | 1/22/88 | Birmingham, AL (Oak Mountain) |
| | 5 | Tommy Trott | TE | 6-5 | 252 | RFr. | RS | 9/17/86 | Montgomery, AL (Trinity Presbyterian) |
| | 6 8 | Walter McFadden Jerraud Powers | DB DB | 6-0 5-9 | 176 | RFr. RFr. | RS RS | 1/21/87 7/19/87 | Pompano Beach, FL (Ely) Decatur, AL (Decatur) |
| ¥ | 8 9 | Tristan Davis | FS | 5-9 5-10 | 181 204 | KFT. So. | кз 1L | 5/5/86 | East Point, GA (Tri-Cities) |
| Outlook | 10 | Tray Blackmon | LB | 6-0 | 210 | RFr. | RS | 10/20/85 | LaGrange, GA (LaGrange) |
| tlc | 11 | Steven Ensminger | QB | 6-2 | 207 | Fr. | HS | 7/24/87 | West Monroe, LA (West Monroe) |
| n | 12 | Brandon Cox | QB | 6-2 | 202 | Jr. | 2L | 10/31/83 | Trussville, AL (Hewitt Trussville) |
| 0 | 13 | Tim Hawthorne | WR | 6-3 | 205 | Fr. | HS | 10/23/87 | Homewood, AL (Homewood) |
| | 13 | Patrick Martyn | Р | 5-11 | 196 | Sr. | 1L | 10/4/83 | New Orleans, LA (Jesuit) |
| | 14 | Lorenzo Ferguson | DB | 6-2 | 204 | So. | 1L | 10/3/85 | Miami, FL (Southridge) |
| | 14 | Jonathan Vickers | QB | 6-2 | 199 | So. | SQ | 7/8/85 | Athens, AL (Athens) |
| Players | 15 | Prechae Rodriguez | WR | 6-4 | 202 | Jr. | 1L | 1/21/85 | Tampa, FL (Jefferson/Coffeyville JC) |
| vei | 16 | Blake Field | QB | 6-2 | 194 | So. | 1L | 12/2/84 | Thomasville, GA (North Florida Christian) |
| la, | 17 17 | Anthony Campbell Neil Caudle | WR QB | 5-10 6-3 | 192 204 | So. Fr. | 1L HS | 8/3/84 5/19/88 | Hialeah, FL (Hialeah) Hoover, AL (Spain Park) |
| P | 17 | Austin Hoyt | DB | 6-0 | 204 190 | RFr. | RS | 4/21/86 | Montgomery, AL (Spain Fark) |
| | 18 | Zach Kutch | K | 5-9 | 175 | So. | 1L | 12/19/85 | Milton, FL (Milton) |
| | 19 | Montavis Pitts | DB | 6-1 | 197 | Sr. | 3L | 3/3/84 | Loachapoka, AL (Loachapoka) |
| | 19 | Jim Reed | WR | 5-10 | 180 | RFr. | RS | 11/21/86 | Guntersville, AL (Guntersville) |
| S | 20 | Patrick Lee | DB | 6-0 | 199 | Jr. | 2L | 2/20/84 | Miami, FL (Christopher Columbus) |
| he | 20 | Matthew Motley | Н | 5-10 | 165 | Jr. | 1L | 3/7/85 | Opelika, AL (Opelika) |
| Coaches | 21 | Karibi Dede | LB | 6-0 | 216 | Sr. | 3L | 5/8/83 | Woodbridge, VA (C.D. Hylton) |
| ပိ | 21 | Rodgeriqus Smith | WR | 6-0 | 179 | So. | 1L | 9/8/85 | Snellville, GA (South Gwinnett) |
| \mathbf{U} | 22 23 | Tre Smith Kenny Irons | RB RB | 5-10 5-11 | 195 200 | Sr. Sr. | 3L 1L | 4/4/84 9/15/83 | Venice, FL (Venice) Dacula, GA (Dacula/South Carolina) |
| | 23 | Jonathan Wilhite | DB | 5-11 | 182 | 31. Jr. | 1L 1L | 2/23/84 | Monroe, LA (Ouachita/Butler County JC) |
| > | 25 | Lee Guess | WR | 5-10 | 181 | Sr. | 2L | 3/30/84 | Trussville, AL (Hewitt Trussville) |
| ev | 26 | Steve Gandy | SS | 6-1 | 201 | So. | 1L | 2/13/86 | Waynesboro, MS (Wayne County) |
| Ĭ. | 27 | Mario Fannin | RB | 5-11 | 207 | Fr. | HS | 12/4/87 | Hampton, GA (Lovejoy) |
| Re | 28 | Zaccheus Etheridge | DB | 5-11 | 175 | Fr. | HS | 7/6/88 | Troy, AL (Charles Henderson) |
| 2005 Review | 28 | Blake Shrader | SS | 5-10 | 194 | So. | 1L | 11/20/85 | Stevenson, AL (North Jackson) |
| 00 | 30 | Kody Bliss | Р | 5-10 | 173 | Sr. | 3L | 2/21/85 | Brentwood, TN (Brentwood Academy) |
| 7 | 31 32 | Danny Perry Carl Stewart | FB RB | 6-2 6-2 | 236 224 | Jr. Jr. | 1L 2L | 12/21/84 5/30/85 | Auburn, AL (Auburn) Alcoa, TN (Maryville) |
| | 32 | Eric Brock | SS | 6-1 | 209 | Jr. | 2L 2L | 4/4/85 | Alexander City, AL (Benjamin Russell) |
| | 35 | Will Herring | LB | 6-3 | 20) | Sr. | 3L | 8/28/83 | Opelika, AL (Opelika) |
| ĝ | 36 | Brant Haynie | SS | 5-10 | 190 | Sr. | 2L | 4/13/84 | Gadsden, AL (Gadsden) |
| ō | 37 | John Vaughn | Κ | 6-1 | 195 | Sr. | 3L | 6/15/84 | Brentwood, TN (Brentwood) |
| kecords | 38 | Zach Gilbert | DB | 5-10 | 183 | Jr. | 2L | 3/27/85 | Florence, AL (Bradshaw) |
| В | 39 | Josh Hebert | DB | 5-10 | 193 | Jr. | 1L | 10/11/84 | Houston, TX (Klein) |
| | 40 | Kevin Sears | LB | 6-4 | 242 | Sr. | 3L | 7/1/83 | Russellville, AL (Russellville) |
| | 41 | Darrell Roseman Steven Gowland | DL FB | 6-4 | 235 | Fr. RFr. | HS | 9/27/87 | Dunedin, FL (Dunedin) Lilburn, GA (Parkview) |
| | 42 42 | Patrick Trahan | LB | 6-4 6-2 | 225 216 | RFr. | RS RS | 11/27/86 11/7/86 | New Orleans, LA (St. Augustine) |
| ry | 42 | Pete Ruzicka | FS | 6-0 | 203 | Sr. | 2L | 10/8/82 | Cranberry Twp, PA (Seneca Valley) |
| History | 44 | Ben Tate | RB | 5-11 | 203 | Fr. | HS | 8/21/88 | Newark, MD (Snow Hill) |
| Iis | 45 | Mike McLaughlin | FB | 6-1 | 234 | So. | 1L | 10/27/85 | Waynesboro, MS (Wayne County) |
| Ţ | 46 | Antonio Coleman | DE | 6-2 | 248 | RFr. | RS | 9/1/86 | Mobile, AL (Williamson) |
| | 46 | Craig Stevens | LB | 6-2 | 215 | Fr. | HS | 1/19/88 | Tallahassee, FL (Lincoln) |
| | 47 | Andrew Turman | FB | 6-0 | 232 | Jr. | SQ | 11/5/84 | Hoover, AL (Hoover) |
| ΕI | 48 | Marquies Gunn | DE | 6-4 | 264 | Sr. | 3L | 11/22/83 | Alexander City, AL (Benjamin Russell) Niceville, FL (Niceville) |
| Auburn/NFL | 49 49 | Brett Carr Michael Goggans | DB TE | 6-2 6-3 | 194 246 | RFr. Fr. | RS HS | 12/12/86 8/4/88 | Alexander City, AL (Benjamin Russell) |
| / u . | 50 | Joe Cope | C | 6-0 | 240 | Sr. | 2L | 12/23/83 | Andalusia, AL (Andalusia) |
| In | 51 | Bryant Miller | DL | 6-4 | 240 | Fr. | HS | 4/22/88 | Miami, FL (Miami Central) |
| qn | 53 | Hendrick Leverette | LB | 6-0 | 200 | Fr. | HS | 2/24/88 | Hattiesburg, MS (Oak Grove Attendance Center) |
| A | 53 | Greg Smith | DL | 6-3 | 315 | Jr. | JC | 9/18/85 | Chattanooga, TN (Tyner/NE Mississippi) |
| | 54 | Quentin Groves | DE | 6-3 | 254 | Jr. | 2L | 7/5/84 | Greenville, MS (Weston) |
| $\mathbf{\lambda}$ | 55 | Merrill Johnson | LB | 6-0 | 201 | So. | 1L | 11/22/85 | Butler, AL (Choctaw County) |
| sit | 56 | Courtney Harden | LB | 6-0 | 230 | So. | 1L DC | 5/18/85 | Leighton, AL (Colbert County) |
| ere | 56 57 | Jacob Shirey Mark Dickett | LB | 6-0 | 215 | RFr. | RS | 8/14/86 | Fort Payne, AL (Fort Payne) |
| iv | 57 58 | Mark Pickett Byron Isom | LB DL | 6-2 6-3 | 206 265 | So. Fr. | SQ HS | 9/4/85 6/10/88 | Thomasville, GA (Thomas County Central) Jonesboro, GA (Lovejoy) |
| University | 58 59 | Chris Evans | LB | 6-0 | 205 | Fr. So. | нз 1L | 10/9/85 | Prichard, AL (Blount) |
| | | | | | | | | | |
| | 1 | | | | | | | | |

Numerical Roster

| No | Name | Pos. | Ht. | Wt. | Yr. | Exp. | Birthdate | Hometown (High School/Previous School) | |
|-------|------------------------------|------------------|-------------|----------------|-------------|---------------|------------|-----------------------------------------------|-------------|
| 60 | Robert Shiver | DS | 6-3 | 208 | RFr. | RS | 8/4/85 | Thomasville, GA (Brookwood) | |
| 62 | Pete Compton | DS | 6-6 | 235 | Jr. | 2L | 11/30/84 | Brentwood, TN (Brentwood Academy) | |
| 65 | Nathan Farrow | OG | 6-3 | 304 | So. | SQ | 12/24/85 | Birmingham, AL (Clay-Chalkville) | Auburn |
| 66 | Mike Berry | OL | 6-3 | 296 | Fr. | HS | 8/9/88 | Antioch, TN (Brentwood Academy) | Ĕ |
| 66 | Jackson Timmerman | OL | 6-0 | 235 | Fr. | HS | 4/14/87 | Rehobeth, LA (Rehobeth) | |
| 67 | Michael Hatter | OL | 6-3 | 289 | RFr. | RS | 11/9/85 | Snellville, GA (St. Pius X) | |
| 68 | Jason Bosley | OL | 6-4 | 280 | So. | 1L | 12/9/85 | Huntsville, AL (Grissom) | |
| 69 | Ben Grubbs | OG | 6-3 | 318 | Sr. | 3L | 3/10/84 | Eclectic, AL (Elmore County) | |
| 70 | Antwoin Daniels | OT | 6-5 | 285 | So. | 1L | 4/4/86 | Forsyth, GA (Mary Persons) | |
| 71 | Tyronne Green | OL | 6-2 | 315 | So. | 1L | 4/6/86 | Pensacola, FL (Woodham) | \circ |
| 72 | Leon Hart | OL | 6-4 | 301 | Jr. | 2L | 1/26/86 | Columbia, SC (Spring Valley) | ŭ |
| 73 | Lee Tilley | OL | 6-7 | 321 | Fr. | HS | 8/2/86 | Columbus, OH (Franklin Heights) | E |
| 75 | Andrew McCain | OT | 6-6 | 252 | So. | 1L | 8/27/86 | Birmingham, AL (Briarwood Christian) | Outlook |
| 76 | Tim Duckworth | OG | 6-4 | 318 | Sr. | 3L | 9/14/82 | Taylorsville, MS (Taylorsville) | k |
| 77 | King Dunlap | OT | 6-8 | 318 | Jr. | 2L | 9/9/85 | Brentwood, TN (Brentwood Academy) | |
| 78 | Oscar Gonzalez | OL | 6-7 | 294 | RFr. | RS | 10/16/85 | Hialeah, FL (Hialeah) | |
| 79 | Jonathan Palmer | OG | 6-4 | 321 | Sr. | 3L | 12/3/83 | Decatur, GA (Cedar Grove) | |
| 81 | Terrell Zachery | WR | 6-1 | 189 | Fr. | HS | 8/2/87 | Wadley, AL (Wadley) | |
| 82 | James Swinton | WR | 6-0 | 176 | So. | SQ | 8/20/86 | Tucker, GA (Tucker) | Players |
| 83 | Gabe McKenzie | TE | 6-4 | 250 | RFr. | RS | 8/9/86 | Mobile, AL (Davidson) | L A |
| 84 | Montez Billings | WR | 6-2 | 182 | RFr. | RS | 6/15/86 | Pelham, AL (Pelham) | er |
| 84 | Matt Clark | Κ | 6-1 | 194 | Sr. | 1L | 8/9/84 | Grayson, GA (South Gwinnett) | Ś |
| 85 | Alonzo Horton | DE | 6-2 | 242 | RFr. | RS | 9/20/86 | New Orleans, LA (Abramson) | |
| 86 | Courtney Taylor | WR | 6-2 | 209 | Sr. | 3L | 4/7/84 | Carrollton, AL (Carrollton) | |
| 87 | Cole Bennett | TE | 6-4 | 261 | Sr. | 3L | 3/14/84 | Dalton, GA (Dalton) | |
| 90 | Octavius Balkcom | DE | 6-4 | 259 | So. | 1L | 12/30/85 | Blakely, GA (Early County) | |
| 91 | Jermacus Ricks | DL | 6-4 | 296 | Fr. | HS | 6/6/87 | Muscle Shoals, AL (Colbert County) |) ò |
| 92 | Christopher Browder | DT | 6-4 | 267 | Sr. | 2L | 3/25/83 | Camden, AL (Wilcox Central/SW Mississippi CC) | ac |
| 93 | Mike Blanc | DL | 6-4 | 265 | Fr. | HS | 4/13/87 | Pompano Beach, FL (Deerfield Beach) | Coaches |
| 93 | Bart Eddins | DL | 6-4 | 274 | Fr. | HS | 9/4/87 | Montgomery, AL (Trinity Presbyterian) | Š |
| 93 | Brandon Haley | DE | 6-3 | 249 | Jr. | 1L | 1/11/85 | Lakeland, FL (George Jenkins) | |
| 94 | Sen'Derrick Marks | DT | 6-1 | 287 | RFr. | RS | 2/23/87 | Mobile, AL (Vigor) | |
| 95 | Pat Sims | DT | 6-4 | 312 | So. | RS | 1/29/85 | Ft. Lauderdale, FL (Dillard) | N |
| 97 | Josh Thompson | NG | 6-0 | 300 | Jr. | 2L | 3/15/85 | Statesboro, GA (Statesboro) | 18 |
| 98 | Zach Clayton | DL | 6-3 | 265 | Fr. | HS | 1/1/88 | Opelika, AL (Opelika) | 5 |
| 99 | Tez Doolittle | NG | 6-3 | 294 | Jr. | 1L | 12/18/84 | Opelika, AL (Opelika) | |
| | | | | | | | | | 2005 Review |
| KEY - | HS: High School; RS: Red-shi | rted; JC: Junior | College; TR | : Transfer; SO | Q-Squad mei | nber: L: Lett | ers earned | | lie |
| | | | | | | | | | 2 |
| | | | | | | | | | |

| 2006 Auburn Football Alphabetical Roster | | | | | | | | | | |
|------------------------------------------|------|----|---------------------|------|----|--------------------|------|----|-------------------|------|
| NO NAME | POS. | NO | NAME | POS. | NO | NAME | POS. | NO | NAME | POS. |
| 1 Ulyesses Alexander | WR | 93 | Bart Eddins | DL | 18 | Austin Hoyt | DB | 43 | Pete Ruzicka | FS |
| 90 Octavius Balkcom | DE | 11 | Steven Ensminger | QB | 4 | David Irons | DB | 2 | Aairon Savage | DB |
| 87 Cole Bennett | TE | 28 | Zaccheus Etherdidge | DB | 23 | Kenny Irons | RB | 40 | Kevin Sears | LB |
| 66 Mike Berry | OL | 59 | Chris Evans | LB | 58 | Byron Isom | DL | 56 | Jacob Shirey | LB |
| 84 Montez Billings | WR | 27 | Mario Fannin | RB | 55 | Merrill Johnson | LB | 60 | Robert Shiver | DS |
| 10 Tray Blackmon | LB | 65 | Nathan Farrow | OG | 18 | Zach Kutch | К | 4 | Ryan Shoemaker | Р |
| 93 Mike Blanc | DL | 14 | Lorenzo Ferguson | DB | 20 | Patrick Lee | DB | 28 | Blake Shrader | SS |
| 30 Kody Bliss | Р | 16 | Blake Field | QB | 53 | Hendrick Leverette | LB | 95 | Pat Sims | DT |
| 68 Jason Bosley | OG | 26 | Steve Gandy | FS | 1 | Brad Lester | RB | 53 | Greg Smith | DL |
| 33 Eric Brock | SS | 38 | Zach Gilbert | DB | 94 | Sen'Derrick Marks | DT | 21 | Rodgeriqus Smith | WR |
| 92 Christopher Browder | DT | 49 | Michael Goggans | TE | 13 | Patrick Martyn | Р | 22 | Tre Smith | RB |
| 17 Anthony Campbell | WR | 78 | Oscar Gonzalez | OL | 75 | Andrew McCain | OT | 46 | Craig Stevens | LB |
| 49 Brett Carr | DB | 42 | Steven Gowland | FB | 6 | Walter McFadden | DB | 32 | Carl Stewart | RB |
| 17 Neil Caudle | QB | 71 | Tyronne Green | OL | 83 | Gabe McKenzie | TE | 82 | James Swinton | WR |
| 84 Matt Clark | K | 54 | Quentin Groves | DE | 45 | Mike McLaughlin | FB | 44 | Ben Tate | RB |
| 98 Zach Clayton | DL | 69 | Ben Grubbs | OG | 51 | Bryant Miller | DL | 86 | Courtney Taylor | WR |
| 46 Antonio Coleman | DE | 25 | Lee Guess | WR | 20 | Matthew Motley | Н | 97 | Josh Thompson | NG |
| 62 Pete Compton | DS | 48 | Marquies Gunn | DE | 79 | Jonathan Palmer | OG | 73 | Lee Tilley | OL |
| 50 Joe Cope | С | 93 | Brandon Haley | DE | 31 | Danny Perry | FB | 66 | Jackson Timmerman | OL |
| 12 Brandon Cox | QB | 56 | Courtney Harden | LB | 57 | Mark Pickett | LB | 42 | Patrick Trahan | DB |
| 70 Antwoin Daniels | OT | 72 | Leon Hart | OL | 19 | Montavis Pitts | DB | 5 | Tommy Trott | TE |
| 9 Tristan Davis | FS | 67 | Michael Hatter | OL | 8 | Jerraud Powers | DB | 47 | Andrew Turman | FB |
| 21 Karibi Dede | LB | 13 | Tim Hawthorne | WR | 19 | Jim Reed | WR | 37 | John Vaughn | K |
| 99 Tez Doolittle | NG | 36 | Brant Haynie | SS | 91 | Jermarcus Ricks | DL | 14 | Jonathan Vickers | QB |
| 76 Tim Duckworth | OG | 39 | Josh Hebert | DB | 15 | Prechae Rodriguez | WR | 24 | Jonathan Wilhite | DB |
| 77 King Dunlap | OT | 35 | Will Herring | FS | 2 | Alex Rose | WR | 81 | Terrell Zachery | WR |
| 3 Robert Dunn | WR | 85 | Alonzo Horton | DE | 41 | Darrell Roseman | DL | | | |

Records

History

Auburn/NFL

University

Ø

Auburn Depth Chart

OFFENSE

Auburn

Outlook

Players

Coaches

2005 Review

Records

History

University Auburn/NFL

| FB | 32 | Carl Stewart (6-2, 224, Jr.) -OR- |
|-----------|---------|----------------------------------------------------------------------|
| | 22 | Tre Smith (5-10, 195, Jr.) |
| | 45 | Mike McLaughlin (6-1, 234, So.) |
| | 47 | Andrew Turman (6-0, 232, Jr.) |
| TB | 23 | Kenny Irons (5-11, 200, Sr.) |
| | 1 | Brad Lester (5-11, 189, So.) |
| | 44 | Ben Tate (5-11, 204, Fr.) |
| QB | 10 | |
| QD | 12 | Brandon Cox (6-2, 202, Jr.) |
| | 16 | Blake Field (6-2, 194, So.) |
| WR | 15 | Prechae Rodriguez (6-4, 202, Jr.) |
| | 82 | James Swinton (6-0, 176, So.) |
| | 1 | Ulysses Alexander (6-4, 200, RFr.) |
| LT | 77 | King Duplen (6.9. 219. Ir.) |
| F1 | | King Dunlap (6-8, 318, Jr.) |
| | 78 | Oscar Gonzalez (6-6, 294, RFr.) |
| LG | 69 | Ben Grubbs (6-3, 318, Sr.) |
| -• | 71 | Tyronne Green (6-2, 315, So.) |
| | /1 | Tyronne Green (0-2, 515, 50.) |
| C | 50 | Joe Cope (6-0, 272, Sr.) |
| | 68 | Jason Bosley (6-4, 280, So.) |
| DC | | |
| RG | 76 | Tim Duckworth (6-4, 318, Sr.) |
| | 72 | Leon Hart (6-4, 301, Jr.) |
| | 65 | Nathan Farrow (6-3, 304, So.) |
| RT | 79 | Jonathan Palmer (6-4, 321, Sr.) |
| | 70 | Antwoin Daniels (6-5, 285, So.) |
| | 75 | Andrew McCain (6-6, 252, So.) |
| TE | 07 | Cala Barmatt (6.4.261 Sr.) |
| 16 | 87 | Cole Bennett (6-4, 261, Sr.) |
| | 5 83 | Tommy Trott (6-5, 252, R-Fr.) -OR- Gabe McKenzie (6-4, 250, RFr.) |
| | | |
| WR | 86 | Courtney Taylor (6-2, 209, Sr.) |
| | 84 | Montez Billings (6-2, 182, RFr.) |
| | 21 | Rodgeriqus Smith (6-0, 179, So.) |
| WR | 3 | Robert Dunn (6-0, 178, So.) |
| | 25 | Lee Guess (5-10, 181, Sr.) |
| | 17 | Anthony Campbell (5-10, 192, So.) |
| | 17 | inition, Gampber (5-15, 172, 56.) |
| | | S |
| PK | 37 | John Vaughn (6-1, 195, Sr.) |
| | | , o , i , , |
| | 18 | Zach Kutch (5-9, 175, RFr.) |
| Р | 30 | Kody Bliss (5-10, 173, Sr.) |
| - | 13 | Patrick Martyn (5-10, 196, So.) |
| | 10 | |
| | | |

DEFENSE

| DE | 48 | Marquies Gunn (6-4, 264, Sr.) |
|----|----------|-------------------------------------------------------------------|
| | 90 93 | Octavius Balkcom (6-4, 259, So.) Brandon Haley (6-3, 249, Jr.) |
| NG | 97 | Josh Thompson (6-0, 300, Jr.) |
| | 99 | Tez Doolittle (6-3, 294, Jr.) |
| | 95 | Pat Sims (6-4, 312, So.) |
| DT | 92 | Chris Browder (6-4, 267, Sr.) |
| | 94 | Sen'Derrick Marks (6-2, 287, RFr.) |
| DE | 54 | Quentin Groves (6-3, 254, Jr.) |
| | 46 | Antonio Coleman (6-2, 248, RFr.) |
| LB | 35 | Will Herring (6-3, 221, Sr.) |
| | 85 | Alonzo Horton (6-2, 242, RFr.) |
| | 42 | Patrick Trahan (6-2, 216, RFr.) |
| LB | 21 | Karibi Dede (6-0, 216, Sr.) |
| | 40 | Kevin Sears (6-4, 242, Sr.) |
| | 56 | Courtney Harden (6-0, 230, So.) |
| | 57 | Mark Pickett (6-2, 206, So.) |
| LB | 10 | Tray Blackmon (6-0, 210, RFr.) |
| | 55 | Merrill Johnson (6-0, 201, So.) |
| | 59 | Chris Evans (6-0, 220, So.) |
| SS | 33 | Eric Brock (6-1, 209, Jr.) -OR- |
| | 26 | Steve Gandy (6-1, 201, So.) -OR- |
| | 14 | Lorenzo Ferguson (6-2, 204, So.) |
| | 36 | Brant Haynie (5-10, 190, Sr.) |
| FS | 2 | Aairon Savage (5-11, 170, RFr.) -OR- |
| | 9 | Tristan Davis (5-10, 204, So.) |
| | 39 | Josh Hebert (5-10, 193, Jr.) |
| LC | 4 | David Irons (5-11, 188, Sr.) |
| | 8 | Jerraud Powers (5-9, 181, RFr.) |
| | 20 | Patrick Lee (6-0, 199, Jr.) |
| | 38 | Zach Gilbert (5-10, 183, Jr.) |
| RC | 24 | Jonathan Wilhite (5-11, 182, Jr.) |
| | 19 | Montavis Pitts (6-1, 197, Sr.) |
| | 6 | Walter McFadden (6-0, 176, RFr.) |
| | | |

SPECIAL TEAMS

| Vaughn (6-1, 195, Sr.) | DS | 62 | Pete Compton (6-6, 235, Jr.) |
|------------------------------------------------------------|----|-----------|-------------------------------------|
| Kutch (5-9, 175, RFr.) | | 60 | Robert Shiver (6-3, 208, So.) |
| Bliss (5-10, 173, Sr.) k Martyn (5-10, 196, So.) | H | 20 | Matthew Motley (5-10, 165, So.) |

Ð

2006 Squad Analysis

Starters Returning: 11 (5 offensive, 6 defensive)
Starters Lost: 11 (6 offensive, 5 defensive)
Specialists Returning: 5 (1 field goal kicker, 1 kickoff specialist, 1 punter, 1 deep snapper, 1 holder)
Specialists Lost: 2 (1 kickoff returner, 1 deep snapper)
Lettermen Returning: 59 Lettermen Lost: 16

Starters Returning (11)

Offense (5): Joe Cope, C; Brandon Cox, QB; Tim Duckworth, OL; Ben Grubbs, OL; Kenny Irons, RB **Defense (6):** Karibi Dede, LB; Steve Gandy, SS; Marquies Gunn, DE; Will Herring, FS; David Irons, CB; Jonathan Wilhite, CB

Starters Lost (11)

Offense (6): Devin Aromashodu, WR; Marcus McNeill, OT; Ben Obomanu, WR; Troy Reddick, OT; Jake Slaughter, FB; Cooper Wallace, TE **Defense (5):** Wayne Dickens, DT; T.J. Jackson, NG; Stanley McClover, DE; Antarrious Williams, LB; Travis Williams, LB

Specialists Returning (5)

Kickers: John Vaughn, Matt Clark Punter: Kody Bliss Deep Snapper: Pete Compton Holder: Matthew Motley

Specialists Lost (2)

Deep Snapper: Chas Crofoot Kickoff Returner: Devin Aromashodu

2005 Lettermen Returning

Offense (26): Cole Bennett, TE; Jason Bosley, OL; Anthony Campbell, WR; Joe Cope, C; Brandon Cox, QB; Antwoin Daniels, OT; Tim Duckworth, OL; King Dunlap, OL; Robert Dunn, WR; Blake Field, QB; Tyronne Green, OL; Ben Grubbs, OL; Lee Guess, WR; Leon Hart, OL; Kenny Irons, RB; Brad Lester, RB; Andrew McCain, OL; Gabe McKenzie, TE; Mike McLaughlin, FB; Jonathan Palmer, OL; Danny Perry, FB; Prechae Rodriguez, WR; Rodgeriqus Smith, WR; Tre Smith, RB; Carl Stewart, RB; Courtney Taylor, WR

Defense (26): Octavius Balkcom, DE; Eric Brock, SS; Christopher Browder, DT; Tristan Davis, FS; Karibi Dede, LB; Tez Doolittle, NG; Chris Evans, LB; Lorenzo Ferguson, DB; Steve Gandy, SS; Zach Gilbert, CB; Quentin Groves, DE; Marquies Gunn, DE; Brandon Haley, DE; Courtney Harden, LB; Brant Haynie, DB; Josh Hebert, DB; Will Herring, LB; David Irons, CB; Merrill Johnson, LB; Patrick Lee, CB; Montavis Pitts, CB; Jerraud Powers, DB; Pete Ruzicka, FS; Blake Shrader, SS; Josh Thompson, NG; Jonathan Wilhite, CB


Specialists (7): Kody Bliss, P; Matt Clark, K; Pete Compton, DS; Zach Kutch, K; Patrick Martyn, P; Matthew Motley, H; John Vaughn, K

Lettermen Lost


Offense (9): Devin Aromashodu, WR; Calvin Booker, QB; Marcus McNeill, OT; Anthony Mix, WR; Ben Obomanu, WR; Troy Reddick, OT; Steven Ross, C; Jake Slaughter, FB; Cooper Wallace, TE

Defense (6): Wayne Dickens, DT; Kevin Hobbs, DB; T.J. Jackson, NG; Stanley McClover, DE; Antarrious Williams, LB; Travis Williams, LB

Specialists (1): Chas Crofoot, DS







Karibi Dede

Records

Auburn/NFL

University

Previewing the 2006 Season

Quoting Head Coach Tommy Tuberville

Quarterbacks

Auburn

Outlook

Players

Coaches

2005 Review

"Brandon Cox is coming off a successful first year as a starter, but he has a lot of room for improvement. He has gotten stronger and bigger and knows more about the offense. He's going to have to depend on some young guys around him, but this is a year Brandon needs to make a statement for himself. He has two years remaining and he needs to take more of a leadership role. Now that he has the experience, and I think he will do that.

"Blake Field is much better than he was this time last year. He will be our backup going into the season, but needs to show improvement as Brandon has over the past couple of years. We then have a couple young players who we will look to to be our third quarterback going into the season."

Running Backs

"Kenny Irons is back for his senior year and he should be one of the top players in college football. He worked very hard in the offseason on some of the things he didn't do well last year. He has a great work ethic. He is primed to have a good year.

"Brad Lester, Carl Stewart and Tre Smith are all guys who have played and continue to improve. I'm really excited about Brad. He's going to be a big special teams player for us. Tre Smith lost some weight and gained some quickness. Carl Stewart will be at tailback and fullback, and had a very productive spring.

"Ben Tate is a freshman who went through spring practice. I think he will have a chance to help us this year. It's still a possibility to redshirt him, but with the strong spring that he had and if he continues to improve , he could be beneficial in helping us win games this year."



Kenny Irons

Fullbacks

"Mike McLaughlin had knee surgery in the spring, but he has really worked hard to get back. We'll have to wait and see if he'll be in the mix in two-a-days. Andrew Turman, Steven Gowland and Danny Perry will all be given opportunities at fullback, along with Carl Stewart, who can play both fullback and tailback."

Wide Receivers

"This is one of the big question marks of our offense. Courtney Taylor might be one of the best players in our conference, if not the country, at that position. He is very athletic, skilled and experienced. He is a big-play man, and will also be involved in special teams at punt or kickoff returns. But behind him there is not a lot of experience.

"Prechae Rodriguez, Lee Guess, James Swinton, Ulysses Alexander, Montez Billings, Robert Dunn and Rodgeriqus Smith - we have a list of players who are capable of doing the job, but who do not have a lot of experience. We'll go into the season looking for two-deep. I think the guys with experience, such as Prechae and Robert, have the upper hand. We will also look at a few true freshmen coming in and mixing into the rotation."

Tight Ends

"We lost a very good tight end in Cooper Wallace, but Cole Bennett is back for his senior year. Basically, he has as much experience as any tight end we've had, but he's one of those guys who's been used more as a role player and in blocking. He can also catch the ball.


"Tommy Trott had a very good spring. He is a very athletic redshirt freshman. We will use him in several roles, as a tight end, maybe fullback. Gabe McKenzie is very physical. I think he has an opportunity to be a starter this year. He has a very good work ethic and his attitude has been outstanding. Those three guys have the capabilities to be one of the best tight end groups in the conference."

Offensive Line

"The center of our offensive line, Joe Cope, is very strong. Tim Duckworth and Ben Grubbs, our guards, have proven themselves over the past couple of years. They have had a very good offseason. They have some young guys behind them in Tyronne Green at one guard and Jason Bosley at center, and Nathan Farrow at the other guard. Now we have to put together two new tackles, who are starting for the first time after we lost two threeyear starters in Troy Reddick and Marcus McNeill.

"King Dunlap, the heir apparent to the left tackle position, needs to have a lot of improvement in two-a-days, coming off a big spring. He, along with Oscar Gonzalez, will be at left tackle. King is going to be a very big key to our success, whether it's running the ball or throwing it.

"At right tackle, we have Jonathan Palmer, who came out of the spring as probably our starter,



Courtney Taylor

along with Leon Hart and Antwoin Daniels. Jonathan is very athletic and we need to see him do it on a consistent basis. There's going to be a lot of competition between him, Leon Hart and Antwoin Daniels going into two-a-days."

Defensive Line

"We're a little bit smaller and younger than in the past, but very athletic. Josh Thompson is not an overly quick person, but has a lot of strength. He's had an opportunity to show his leadership during the spring. Backups Tez Doolittle and Pat Sims have to come through for us to have a real solid defensive line and for depth. Doolittle and Sims had a more productive spring than they've had in the past, but there's a lot of room for improvement.


"We moved Christopher Browder from the defensive end position to tackle. He has gained some weight; we are looking for him to be around 280 by the time we start two-a-days. Sen'Derrick Marks is going to be a good football player for us but he is a redshirt freshman. He's going to have to play a role for us this fall at tackle for us to have a productive defensive line because of depth.

"Marquies Gunn, coming back at the defensive end position, has a chance to have an All-SEC caliber year, along with junior Quentin Groves. Those guys have speed and quickness and are very physical. Antonio Coleman and Octavious Balkcom are also two guys who have played end before. Antonio will see playing time this year along with a guy who is probably an undersized linebacker and will eventually be an every-down player in Alonzo Horton."

Linebackers

"We've moved Will Herring and I thought that was one of our better moves from the spring. He will be at the strong linebacker position along with Kevin Sears and Patrick Trahan. Those guys I

Previewing the 2006 Season



Marquies Gunn

thought did a very good job during the spring and there will be a lot of competition there.

"One area where we're not very big but we are athletic is middle linebacker. Karibi Dede, a twoyear starter, will move inside after playing outside linebacker, along with Chris Evans and Courtney Harden. Merrill Johnson and Tray Blackmon will fight it out for the weakside linebacker position. Merrill's progress has been slowed some because of a bad ankle sprain in the spring. Tray got a lot of repetitions and was probably the highlight of the spring at linebacker with his athletic ability and willingness to fly around and make tackles from anywhere on the field."

Secondary

"Eric Brock is the only true player at the safety position who has played a lot that is coming back as a starter. Steve Gandy and Blake Shrader are playing behind him. We feel solid there, but we need some improvement with all the defenses we are running. Eric started catching on late in the spring. Steve needs to play more and I think that will give us two real strong guys at strong safety.

"Tristan Davis, moving from running back to free safety, along with Lorenzo Ferguson, will compete to be the starter at that position. Aairon Savage moved from corner to safety late in the spring, and with his athletic abilities he will have the opportunity to play at either free safety or strong safety, depending on where we're going to need more help.

"Cornerback could be the strength of our defense. We have David Irons, maybe the quickest corner I've ever coached, coming back after a productive year. I think he has the possibility of being a first-round draft pick if he continues to improve. He has a lot of competition behind him in Patrick Lee, who is a junior who is working his way up the depth chart, along with Zach Gilbert.

"On the other side, Jonathan Wilhite beat out Montavis Pitts, but there will be a lot of competition in the summer and during two-a-days to see who will win that position, along with redshirt freshmen Jerraud Powers and Walter McFadden.

Special Teams

"We have most of our starters back: holder Matthew Motley, deep snapper Pete Compton, placekicker John Vaughn, punter Kody Bliss and a kickoff guy in Matt Clark. Everything is in place to have a successful year in special teams. We need a little more consistentcy from John. Kody, coming off a great year, has a chance to be a first-team all-American if he continues his improvement. It looked like Courtney Taylor came out of spring as a returner on punts, but we have a lot of speed, and in two-a-days, we'll look for the right guys to be return specialists."

Priorities in Two-a-Days

"Priorities in two-a-days will be to get as far along in the two-deep as we can. We feel like we have a good handle on a lot of our starters at most positions. There's going to be a lot of competition at some positions on both sides of the ball. There is a lot up in the air for backup positions. There's going to be an attitude we're going to have the first 10 days of practice to come up with a depth chart early so we can work on our assignments and things we're going to do on both sides of the ball, more than a week before the first game. We want to get two weeks in with everybody going into the season because we have 12 games in a row. I don't foresee us doing a lot of scrimmaging this two-adays because of that. We will get one good scrimmage in. Where it's going to fall, I don't know. We want to find out where that two-deep is at, get them on the field, teach them what's going on and get ready for a long 12-game stretch."

Two New Defensive Coaches

"Will Muschamp, running the defense, will have some new ideas. We want to continue with the things we really know how to do, but it will give us an opportunity to do some things that might catch people by surprise.

"James Willis played here, has coached here before and is in tune to what we're doing and how we're doing it. He's really done well with a lot of younger players. He's brought them along very quickly, which is what we needed to have happen.

"This might be our best staff in terms of how they work together, how they're doing things on and off the field and how they're putting together game plans. There's a lot of knowledge on this staff, but the biggest thing I like is the enthusiasm, and it spilled over onto both sides of the field this spring."

Senior Leadership


"You build leadership during the summer in tough workouts, and this year is no different. We're going to have good leaders. We have a good senior bunch. You can't win without leadership no matter how talented you are. I think our players understand that. It starts with their individual coaches and works down through the third and fourth teams. Leadership is going to be a priority this season."

Schedule

"The schedule is very difficult. Probably half the teams we play will be ranked in the top 25 at one point or another. We do have a very favorable schedule in that a lot of tough teams we play will be at home. But you can't tell a lot about how a team's going to be until you get closer to the time of playing them. When you look at the schedule, it will be one of the most difficult we've played. There were a couple coaches last year who were in their first year and are now more familiar with the league. We get back on the schedule against Florida for the first time in four years and we go to South Carolina for the first time since I've been at Auburn. So it's going to be a very difficult schedule, but everybody has to play basically the same thing in conference. We're looking forward to the challenge."

Overall expectations

"We have high expectations every year. A lot of the magazines are picking us in the top 10. But there are a lot of teams in the top 10 we are playing. I'm excited about the preseason expectations because I think they're predicted off of what you've done the last few years. Most people have recognized that we've had one of the best teams in the country the last several years. We have the best record in the conference since the year 2000. We've been more consistent than everybody and just been a few plays away from having a couple more championships. We've been on the verge, we crossed that threshold one time, in 2004. Is this a championship team? I think it has the makings of a team that can compete for it and have an opportunity. Now we have to go out and get the job done. That's the reason you play the games. We're excited about it. We're excited about the recruiting, the prospects, the work ethic, the attitude and all our academic successes we've had. We're just looking forward to getting back on to the field in 2006."



David Irons

Auburn Squad Analysis

Below is a breakdown of the 2006 Auburn roster. Figures include walkons.

Breakdown:

Auburn

Outlook

Players

Coaches

Total Players: 106 Total Offense: 48 Total Defense: 49 Total Specialty: 9

By Position:

Quarterbacks: 5 Running Backs: 10 Offensive Line: 17 Wide Receivers: 12 Tight Ends: 4 Safeties: 6 Defensive Backs: 13 Linebackers: 12 Defensive Line: 18 Place Kickers: 3 Punters: 3 Deep Snappers: 2 Holder: 1

<u>By Class:</u>

Seniors: 22 Juniors: 19 Sophomores: 24 Redshirt Freshmen: 19 Freshmen: 22

Same Names:

Irons (2): David, Kenny (brothers) Smith (3): Greg, Rodgeriqus, Tre

Same High Schools

| Alexander City (Benjamin Russell): |
|------------------------------------|
| Eric Brock |
| Michael Goggans |
| Marquies Gunn |
| Montgomery (Trinity Presbyterian): |
| Bart Eddins |
| Tommy Trott |
| Opelika (Opelika): |
| Zach Clayton |
| Tez Doolittle |
| Will Herring |
| Matthew Motley |
| Trussville (Hewitt-Trussville): |
| Brandon Cox |
| Lee Guess |
| Hialeah, Fla. (Hialeah): |
| Anthony Campbell |
| Oscar Gonzalez |
| Dacula, Ga. (Dacula): |
| David Irons |
| Kenny Irons |
| Lilburn, Ga. (Parkview): |
| Steven Gowland |
| Brad Lester |
| Snellville, Ga. (South Gwinnett): |
| Matt Clark |
| Rodgeriqus Smith |
| Waynesboro, Miss. (Wayne County): |
| Steve Gandy |
| Mike McLaughlin |
| Brentwood, Tenn. (Brentwood |
| Academy): |
| Mike Berry |
| Kody Bliss |
| Pete Compton |
| King Dunlap |
| John Vaughn |
| |

Pronunciation Guide

| Octavious BALKCOM | BAHL-com |
|--------------------|--------------|
| Mike BLANC | BLAHNK |
| Neil Caudle | CAW-dull |
| KARIBI Dede | Kuh-REE-bee |
| ZACCHEUS Etheridge | zak-EE-us |
| Michael GOGGANS | |
| TYRONNE Green | |
| MARQUIES Gunn | |
| Josh HEBERT | |
| BYRON ISOM | |
| Zach KUTCH | KUHTCH |
| Hendrick LEVERETTE | LEV-er-et |
| Patrick MARTYN | MAR-tin |
| MONTAVIS Pitts | mon-TAY-vis |
| PRECHAE Rodriguez | PREE-shay |
| AAIRON Savage | |
| RODGERIQUS Smith | |
| TRE Smith | |
| Patrick TRAHAN | |
| Tommy TUBERVILLE | TUB-er-ville |
| | |

Roster Breakdown by Hometown

Alabama (42)

| Alaballa (42) | |
|----------------------------------------|---------------|
| Alexander City | .Eric Brock |
| Micha | |
| Mar | |
| Andalusia | |
| AuburnE | |
| BirminghamNat | han Farrow |
| Andr | ew McCain |
| Ryan | |
| ButlerMer | rill Johnson |
| CamdenChrostoph | er Browder |
| CarrolltonCour | tney Taylor |
| DecaturJerr | aud Powers |
| Eclectic | Ben Grubbs |
| FlorenceZ | ach Gilbert |
| Fort PayneJ | |
| GadsdenB | |
| Guntersville | Jim Reed |
| HomewoodTim | |
| Hoover | |
| Andr | |
| HuntsvilleJa | |
| LeightonCourt | |
| LoachapokaMo | ontavis Pitts |
| MobileAnton | |
| Sen'De | |
| Gab | |
| Montgomery | |
| ······································ | |
| To | |
| Muscle ShoalsJem | arcus Ricks |
| OpelikaZa | |
| T | ez Doolittle |
| V | |
| Mattl | |
| PelhamMor | |
| Prichard | |
| Russellville | |
| StevensonBla | ake Shrader |
| TroyZaccheu | |
| TrussvilleBi | |
| | |
| WadleyTern | |
| , | |
| | |

Florida (18)

| Dunedin Ft. Lauderdale Hialeah | Pat Sims Anthony Campbell |
|--------------------------------------|------------------------------|
| Jacksonville | |
| Lakeland | Brandon Haley |
| Miami | Lorenzo Ferguson |
| | |
| Milton | |
| Niceville | |
| Pensacola | |
| Pompano Beach | |
| Tallahassee | Craig Stevens |
| Tampa Venice | .Prechae Rodriguez |

Georgia (23)

| 0001914 (20) | |
|--------------|------------------|
| Albany | Aairon Savage |
| Athens | Jonathan Vickers |
| Augusta | Robert Dunn |
| Blakely | Octavius Balkcom |
| Dacula | David Irons |
| | Kenny Irons |
| Dalton | Cole Bennett |
| Decatur | Jonathan Palmer |
| | |

| East Point | Tristan Davis |
|-------------|------------------|
| Forsyth | Antwoin Daniels |
| Grayson | Matt Clark |
| Hampton | Mario Fannin |
| Jonesboro | Byron Isom |
| LaGrange | Tray Blackmon |
| Lilburn | Steven Gowland |
| | Brad Lester |
| Snellville | Michael Hatter |
| | Rodgeriqus Smith |
| Statesboro | Josh Thompson |
| Thomasville | Blake Field |
| | Mark Pickett |
| | Robert Shiver |
| Tucker | James Swinton |
| | |

Louisiana (6)

| Monroe | Jonathan Wilhite |
|-------------|-------------------|
| New Orleans | Alonzo Horton |
| | Patrick Martyn |
| | Patrick Trahan |
| Rehobeth | Jackson Timmerman |
| West Monroe | Steven Ensminger |

Maryland (1)

NewarkBen Tate

Mississippi (5)

| Greenville | Quentin Groves |
|--------------|--------------------|
| Hattiesburg | Hendrick Leverette |
| Taylorsville | Tim Duckworth |
| Waynesboro | Steve Gandy |
| | Mike McLaughlin |
| | |

Ohio (1)

|--|

Pennsylvania (1)

Cranberry TwpPete Ruzicka

South Carolina (1) ColumbiaLeon Hart

Tennessee (7)

| Alcoa | Carl Stewart |
|-------------|--------------|
| Antioch | Mike Berry |
| Brentwood | Kody Bliss |
| | Pete Compton |
| | King Dunlap |
| | John Vaughn |
| Chattanooga | Greg Smith |
| | |

Texas (1)

| Houston | | .Josh Hebert |
|---------|------|------------------|
| | | |

Virginia (1)

WoodbridgeKaribi Dede





2005 - Saw time in five games ... Posted two tackles apiece against Western Kentucky and Mississippi State.

2004 — Redshirted.

HIGH SCHOOL - High School Coach: Trey Wolf ... Totaled 120 tackles, 25 tackles for loss and seven sacks as a senior ... Also caught 12 passes for 200 yards and six touchdowns ... Led Early County to a 12-1 record ... Finished with 98 tackles, 10 tackles for loss, and two sacks as a junior ... Georgia Class 2A All-State selection ... Played in the Georgia North-South All-Star Game ... Named All-Region and All-County ... Atlanta Journal Constitution Georgia Top 50 ... SuperPrep All-Region ... TheInsiders.com Georgia Top 50 ... Rivals.com Top 32 inside linebackers ... State runner-up in the shot put as a sophomore.

PERSONAL - Full name is Octavius Lamar Balkcom ... Born Dec. 30, 1985 ... Son of Gloria Balkcom and Arthur Wimbush.



2006 — During spring drills, received the Eddie Welch Attitude and Effort Award, the Off-Season Conditioning Award and the Overall Top GPA Award.

2005 — Played in all 12 games, starting three ... Had one reception, a 5-yard touchdown in the second quarter, against Alabama ... Finished with a 19-yard reception against Georgia ... Had a 15-yard reception against Ole Miss ... Caught one pass for 9 yards against Arkansas ... Caught one pass for 4 yards against South Carolina ... Posted one reception for 7 yards against Western Kentucky ... Caught two passes for 45 yards against Mississippi State ... First reception was a 33-yard touchdown strike down the left hash that put Auburn on the scoreboard, 7-0.

2004 — Part of the rotation at tight end ... Recovered a fumble in the end zone for a touchdown in the first quarter against Tennessee in the SEC Championship ... Caught first pass of the season against Kentucky.



2003 — Played in 11 games ... One catch against both Ole Miss and Louisiana-Monroe ... Caught an eight-yard touchdown pass against Tennessee ... Started against Western Kentucky and responded with three catches for 41 yards.

HIGH SCHOOL - High School Coach: Ronnie McClurg ... Finished senior season with 20 catches for 264 yards and four touchdowns ... Also registered 28 tackles,

two fumble recoveries, one interception and five sacks playing outside linebacker ... Atlanta Journal Constitution Georgia Top 50 ... Georgia 4A All-State honorable mention ... As a junior, caught 38 passes for 640 yards and six touchdowns and had 20 tackles, four sacks and one fumble recovery on defense ... Four-year starter ... Led Dalton to a 13-2 record and a berth in the class 4A state title game as a junior ... Three-time All-Area selection by the Daily Citizen-News ... Chattanooga Times Best of the Preps first-team offense ... Also lettered three years in basketball and track ... Won the regional high jump title ... 2002 Georgia Hall of Fame Scholar-Athlete Award ... AP Scholar, 2002 ... Member of the National Honor Society.

Auburn

Outlook

University

PERSONAL - Born March 14, 1984 ... Son of Jim and Teresa Bennett ... One brother, Ethan, 15 ... Full name is Cole Wesley Bennett ... Graduated in Spring 2006 with a degree in business administration.

BENNETT'S CAREER RECEIVING STATS

| YEAR | G/GS | NO | YDS | AVG | TD | LP/OPPONENT |
|--------|------|----|-----|------|----|----------------------|
| 2003 | 11/1 | 6 | 66 | 11.0 | 1 | 20/Western Kentucky |
| 2004 | 13/0 | 1 | 6 | 6.0 | 0 | 6/Kentucky |
| 2005 | 12/4 | 9 | 107 | 11.9 | 2 | 33/Mississippi State |
| Totals | 36/5 | 16 | 179 | 11.2 | 3 | 33/Mississippi State |

BENNETT'S GAME-BY-GAME STATS

| 2004 | | 13/0 | 1 | 0 | 0.0 | 0 | 0/nem | lucky | |
|----------|---|------|----------------|--------------|------|---------------|--------|-----------------|-------------|
| 2005 | | 12/4 | 9 | 107 | 11.9 | 2 | 33/Mis | sissippi State | H |
| Totals | : | 36/5 | 16 | 179 | 11.2 | 3 | | ssissippi State | lay |
| |] | BEI | NETT | "S GAN | ME-E | BY-G | AME | STATS | rers |
| DATE | | c | PPONENT | | REC | YDS | AVG | TD | - |
| 8/30/03 | | ι | PPONENT ISC | | D | YDS ID NOT | PLAY | | |
| 9/6/03 | | а | t Georgia Te | ch | D | ID NOT | PLAY | | |
| 9/13/03 | | а | t Vanderbilt | | 0 | 0 | 0.0 | 0 | |
| 9/27/03 | | * V | VESTERN K | ENTUCKY | 3 | 41 | 13.7 | 0 | |
| 10/4/03 | | Т | ENNESSEE | | 1 | 8 | 8.0 | 1 | |
| 10/11/03 | | | t Arkansas | | 0 | 0 | 0.0 | 0 | a |
| 10/18/03 | | Ν | IISSISSIPPI | STATE | 0 | 0 | 0.0 | 0 | Coaches |
| 10/25/03 | | | t LSU | | 0 | 0 | 0.0 | 0 | l le |
| 11/1/03 | | Ĺ | OUISIANA-N | IONROE | 1 | 11 | 11.0 | 0 | Ś |
| 11/8/03 | | | LE MISS | | 1 | 6 | 6.0 | 0 | |
| 11/15/03 | | | t Georgia | | 0 | 0 | 0.0 | 0 | |
| 11/22/03 | | | LABAMA | | 0 | 0 | 0.0 | 0 | N |
| 12/31/03 | | | | (Music City) | | 0 | 0.0 | 0 | Ö |
| | | | | (| - | - | | - | 05 |
| DATE | | c | PPONENT | | REC | YDS | AVG | TD | 2005 Review |
| 9/4/04 | | | OUISIANA-N | IONROE | 0 | 0 | 0.0 | 0 | e |
| 9/11/04 | | а | t Mississppi | State | 0 | 0 | 0.0 | 0 | |
| 9/18/04 | | L | SU | | 0 | 0 | 0.0 | 0 | e |
| 9/25/04 | | Т | HE CITADE | _ | 0 | 0 | 0.0 | 0 | 2 |
| 10/2/04 | | а | t Tennessee | | 0 | 0 | 0.0 | 0 | |
| 10/9/04 | | L | OUISIANA T | ECH | 0 | 0 | 0.0 | 0 | |
| 10/16/04 | | A | RKANSAS | | 0 | 0 | 0.0 | 0 | Ħ |
| 10/23/04 | | k | ENTUCKY | | 1 | 6 | 6.0 | 0 | Records |
| 10/30/04 | | а | t Ole Miss | | 0 | 0 | 0.0 | 0 | 8 |
| 11/13/04 | | 0 | SEORGIA | | 0 | 0 | 0.0 | 0 | Ē |
| 11/20/04 | | a | t Alabama | | 0 | 0 | 0.0 | 0 | Sp |
| 12/04/04 | | v | s. Tennessee | e (SEC) | 0 | 0 | 0.0 | 0 | •- |
| 1/3/05 | | ۷ | s. Virginia Te | ch (Sugar) | 0 | 0 | 0.0 | 0 | |
| Date | | Oni | onent | | Rec | Yds | Avg | TD | |
| 9/3/05 | | | ORGIA TECH | 1 | 0 | 0 | 0.0 | 0 | |
| 9/10/05 | | | SISSIPPI S | | 2 | 45 | 22.5 | 1 | |
| 9/17/05 | * | | L STATE | | 0 | 0 | 0.0 | 0 | S |
| 9/24/05 | | | KENTUCKY | | 1 | 7 | 7.0 | 0 | 0 |
| 10/1/05 | | | JTH CAROL | INA | 1 | 4 | 4.0 | 0 | 5 |
| 10/15/05 | | | rkansas | | 1 | 9 | 9.0 | 0 | |
| 10/22/05 | * | at L | | | 0 | 0 | 0.0 | 0 | |
| 10/29/05 | * | | E MISS | | 1 | 15 | 15.0 | 0 | |
| 11/5/05 | | | entucky | | 1 | 3 | 3.0 | 0 | |
| 11/12/05 | | | Georgia | | 1 | 19 | 19.0 | 0 | |
| 11/19/05 | | | BAMA | | 1 | 5 | 5.0 | 1 | ב |
| 1/2/06 | * | VS. | Wisconsin (C | Capital One) | 0 | 0 | 0.0 | 0 | H |
| | | | , | . , | | | | | Auburn/NFL |
| | | | | | | | | | |
| | | | | | | | | | Ξ |
| | | | | | | | | | |
| | | | | | | | | | |



Players

Coaches

University

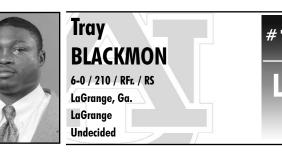




2005 - Redshirted.

HIGH SCHOOL - Hauled in 45 receptions for 550 yards and five touchdowns as a senior ...Grabbed 42 catches for 458 yards and three touchdowns as a junior ... Three-time All-State selection ... Alabama Sports Writers Association first-team All-State honors ... Honorable mention All-Southern Football Team selected by Orlando Sentinel ... SuperPrep preseason All-American ... Lemming All-American Team ... Lemming All-Southwest Team ... All-Area honors ... Mobile Register Super Southeast 120 ... Mobile Register's Elite 18 list ... Birmingham News Super Seniors list ... SuperPrep Dixie Team ... Rivals.com Top 25 Wide Receivers ... Rivals.com Alabama Top 25 ... PrepStar All-American ... The South Insiders Hot 100 ... Scout.com top 75 wide receivers ... Scout.com Alabama Top 30 ... U.S. Army All-American Bowl Nominee ... Espn.com's Top 25 Class of Wide Receivers ... Alabama Sports Writers Association's Super 12 ... Won 6A state championship in 200-meter dash with a time of 21.74 seconds as a junior ... Played on basketball team.


PERSONAL - Born June 15, 1986 ... Son of David and Demetria Billings.



2005 - Redshirted.

HIGH SCHOOL - Racked up 115 tackles, eight sacks and seven forced fumbles leading his team to the Class AAA state title as a senior ... Recorded 116 tackles, 12 sacks and six forced fumbles as a junior leading his team to a state title ... Compiled 101 tackles and five sacks as a sophomore ... Parade Magazine All-America Football Team ... EA Sports All-American ... All-USA Today second team ... PrepNation 101 All-American Team ... Three-time all-state selection ... Atlanta Journal Constitution's 2004 Player of the Year ... Georgia Sports Writers Association's all-state football team ... 3A Georgia Football Coaches Association Player of the Year ... Named to the All-Southern Football Team by the Orlando Sentinel ... Georgia Athletic Coaches Association North-South All-Star Football Game ... Mobile Register Super Southeast 120 ... PrepStar Top 100 Dream Team ... Lemming All-America Team Lemming All-Southeast Team ... Rivals.com Top Outside Linebacker ... Rivals.com Top 100 ... The National Insiders Hot 100 ... The South Insiders Hot 100 ... The Georgia Insiders Hot 100 ... Scout.com top ranked linebacker ... CollegeFootballNews.com's Top High School Linebackers ... SuperPrep Elite 50 ... SuperPrep All-America 279 ... SuperPrep Dixie Team ... Lemming's Top 100 ... 2004 Tampa Tribune Best of the South team.

PERSONAL - Born Oct. 20, 1985 ... Son of Connie Douglas and Jeffrey Williams.



CAREER - Third in Auburn history with a 43.3 yard per punt average ... Sixth with 6,712 total punt yards and ninth with 155 punts.

2006 - Named the A-Day Special Teams MVP after averaging 46.8 yards on six punts.

2005 - Coaches' All-SEC First-Team ... Associated Press All-SEC First-Team ... Led the SEC in punting with a 44.9-yard per kick average ... Averaged a conference-leading 45.8 yards per punt in SEC play ... Had at least one punt of 50 yards or better in his last six games and in eight overall ... Punted six

times against Wisconsin in the Capital One Bowl, averaging 45.7 yards per ... Trapped the Badgers inside their 20 three times and had one touchback ... Punted a season-high seven times against Alabama, averaging 45.3 vards per ... Punted five times against Georgia, averaging 39 yards per ... Kept the Bulldogs in their 20 twice ... Named the Coaches' Special Teams Player of the Week for his efforts against Kentucky ... Finished with three punts for a 52.3 yard per average against Kentucky ... Had a 59-yarder in the third quarter that pinned the Wildcats on their own 13 ... Posted a 57-yarder in the second quarter against Kentucky that put the Wildcats on their 18 ... Had just two punts against Ole Miss, including a game-high 51yarder ... Averaged 46.2 yards on five punts against LSU ... Posted a career-high 63yarder against LSU, pinning the Tigers on their own 4-yard-line ... Punted just twice against Arkansas, averaging 48.5 yards per ... Did not punt in the second half against the



Razorbacks ... Posted three punts against South Carolina, trapping the Gamecocks inside their 20 once ... Averaged 49 yards per punt against South Carolina, and had a game-high 58-yarder in the first quarter that kept the Gamecocks on their own 20 ... Punted once against Western Kentucky, a 37-yarder that pinned the Hilltoppers inside their own 20 ... Did not attempt a punt against Ball State ... Averaged 46.7 vards per punt against Mississippi State, including a game-high 61-yarder, a yard shy of tying his career best... 61-yarder kept Mississippi State at its own 5-yard-line ... Pinned the Bulldogs inside their 20 two times ... Punted four times against Georgia Tech, averaging 38 yards per ... Pinned the Yellow Jackets inside their 20 once.

2004 - Associated Press All-SEC Honorable Mention ... Punted 47 times for an average of 42.3 yards per ... Longest was 61 yards against Ole Miss ... Has had 38 punts downed inside the 20 during his career ... Placed 17-of-47 punts (36 percent) inside the 20 in 2004 ... Ranked third in the Auburn career records with a 42.7 average ... Named to the preseason Coaches' All-SEC third-team ... Averaged 43 yards per punt against Virginia Tech in the Nokia Sugar Bowl ... Pinned the Hokies on their own 2-yard-line with a 45-yard punt midway through the fourth quarter ... Placed 2-of-3 punts inside the 20-yard line against Georgia ... Punted six times for 47.7 average including a season-long 61-yarder and placed three inside the 20 against Ole Miss ... Helped Auburn hold Ole Miss to -7 return yards on punts ... Named the SEC and Coaches' Special Teams Player of the Week for his performance against Ole Miss ... Had 2-of-4 punts downed inside 20 against Kentucky ... Placed four punts inside the 20 against LSU, including two inside the 10 ... Averaged 46 yards on four punts, including a 57-yarder against Louisiana-Monroe ... Named the Coaches Special Teams Player of the Week for his performance against Louisiana-

Monroe

2003 - Finished the season with 2,748 yards on 64 punts for a 42.9 average ... Ranked eighth in the Auburn single-season records with 42.94 average, tenth in punting yards and tenth in punts ... Had 21 punts downed inside the 20-yard line ... Had the most punts downed inside the 20-yard line since Auburn began keeping records in 1994 ... Averaged 45 yards or better on punts in six games and had a 50yard or longer punt in 10 games ... Averaged 45.2 yards on five punts against Wisconsin in the Music City Bowl ... Had four-of-seven punts downed inside the 20 against Georgia ... Punted five times for a 46.4 yard average against Ole Miss ... Landed all three punts inside the 20 and posted top average of the season with 54.7 average per punt, including a season-long punt of 62 yards, against Louisiana-Monroe ... Averaged 43.8 yards on four punts, placing one inside the 20 against Mississippi State ... Punted seven times for a 44.6 average and landed two inside the 20, including one that was downed on the three-yard line against Arkansas ... Averaged 52 yards on three punts and landed one inside the 20 against Tennessee ... Named the Coaches' Special Teams Player of the Week for his performance against Tennessee ... Punted four times for 40.8 yard average against Vanderbilt ... Had an 82-yard punt which traveled 64 yards in the air that was called back because of illegal procedure against Vanderbilt ... Landed four punts inside the 20-yard line and punted six times for a 38.7 average against USC ... Landed two punts inside the 20 against Georgia Tech.

HIGH SCHOOL - High School Coach: Carlton Flatt ... Averaged 46.9 yards per punt and landed 10 punts inside the five-yard line as a senior ... Finished season with a 44.0 net average on punts ... Helped lead Brentwood to a 9-3 record and a berth in the Division II, Class 3A championship game as a senior ... Averaged 52 yards per punt as a junior and had three punts of 70 yards or longer...Sent 91 percent (54-of-60) of kickoffs into end zone...Served as the team's long field goal kicker...Made a 61-yard field goal as a junior...Mr. Football Kicker of the Year finalist voted by The Tennessean...Selected to the The Tennessean all-midstate team...first-team Division II All-State selection as a senior...Named to the Associated Press All-State first team for all divisions ... One of the top five kickers in Tennessee according to the Knoxville News Sentinel ... Started four years in wrestling and soccer.

PERSONAL - Full name is Kody Andrew Bliss ... Born Feb. 21, 1985 ... Son of Linda and Bill Bliss ... Has four brothers: Kent, 39, Kevin, 36, Kelly 31, and Kristopher, 26 ... Played at the same high school as Pete Compton, King Dunlap, Jake Slaughter and John Vaughn ... Majoring in business marketing.

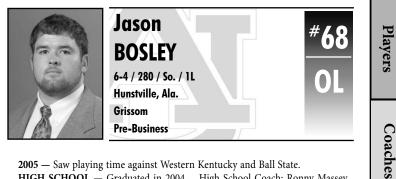
BLISS' CAREER PUNTING STATS

| YEAR | G | NO | YDS | AVG | IN20 | LP/OPPONENT | |
|--------|----|-----|------|------|------|---------------------|--|
| 2003 | 13 | 64 | 2748 | 42.9 | 21 | 62/Louisiana-Monroe | |
| 2004 | 13 | 47 | 1989 | 42.3 | 17 | 61/Ole Miss | |
| 2005 | 12 | 44 | 1975 | 44.9 | 14 | 63/LSU | |
| Totals | 38 | 155 | 6712 | 43.3 | 52 | 63/LSU | |

BLISS' GAME-BY-GAME STATS

| | DEIOO GIIIIIE | | un | | 1110 | | |
|----------|----------------------------|----|-----|------|------|------------|--|
| DATE | OPPONENT | NO | YDS | AVG | IN20 | Long | |
| 8/30/03 | USC | 6 | 232 | 38.7 | 4 | 6 0 | |
| 9/6/03 | at Georgia Tech | 8 | 280 | 35.0 | 2 | 49 | |
| 9/13/03 | at Vanderbilt | 4 | 163 | 40.8 | 0 | 59 | |
| 9/27/03 | WESTERN KENTUCKY | 1 | 45 | 45.0 | 1 | 45 | |
| 10/4/03 | TENNESSEE | 3 | 156 | 52.0 | 1 | 55 | |
| 10/11/03 | at Arkansas | 7 | 312 | 44.6 | 2 | 53 | |
| 10/18/03 | MISSISSIPPI STATE | 4 | 175 | 43.8 | 1 | 52 | |
| 10/25/03 | at LSU | 7 | 329 | 47.0 | 1 | 55 | |
| 11/01/03 | LOUISIANA-MONROE | 3 | 164 | 54.7 | 3 | 62 | |
| 11/8/03 | OLE MISS | 5 | 232 | 46.4 | 1 | 54 | |
| 11/15/03 | at Georgia | 7 | 260 | 37.1 | 4 | 43 | |
| 11/22/03 | ALABAMA | 4 | 174 | 43.5 | 1 | 52 | |
| 12/31/03 | vs. Wisconsin (Music City) | 5 | 226 | 45.2 | 0 | 52 | |
| | | | | | | | |
| DATE | OPPONENT | NO | YDS | AVG | IN20 | Long | |
| 9/4/04 | LOUISIANA-MONROE | 4 | 184 | 46.0 | 1 | 57 | |
| 9/11/04 | at Mississippi State | 3 | 130 | 43.3 | 0 | 45 | |
| 9/18/04 | LSU | 6 | 244 | 40.7 | 4 | 49 | |
| 9/25/04 | THE CITADEL | 3 | 102 | 34.0 | 2 | 48 | |
| 10/2/04 | at Tennessee | 4 | 167 | 41.8 | 0 | 53 | |
| 10/9/04 | LOUISIANA TECH | 2 | 83 | 41.5 | 0 | 49 | |
| 10/16/04 | ARKANSAS | 2 | 79 | 39.5 | 1 | 44 | |
| 10/23/04 | KENTUCKY | 4 | 175 | 43.8 | 2 | 53 | |
| 10/30/04 | at Ole Miss | 6 | 286 | 47.7 | 3 | 61 | |
| 11/13/04 | GEORGIA | 3 | 116 | 38.7 | 2 | 42 | |

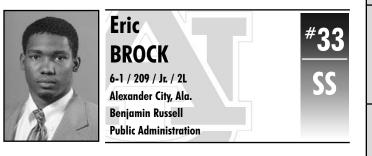
| 11/20/04 | at Alabama | 4 | 192 | 48.0 | 1 | 50 | |
|----------|-----------------------------|----|-----|------|------|------|--|
| 12/04/04 | vs. Tennessee (SEC) | 2 | 59 | 29.5 | 0 | 44 | |
| 1/3/05 | vs. Virginia Tech (Sugar) | 4 | 172 | 43.0 | 1 | 52 | |
| | | | | | | | |
| DATE | OPPONENT | NO | YDS | AVG | IN20 | Long | |
| 9/3/05 | GEORGIA TECH | 4 | 152 | 38.0 | 1 | 47 | |
| 9/10/05 | MISSISSIPPI STATE | 6 | 280 | 46.7 | 2 | 61 | |
| 9/17/05 | BALL STATE | 0 | 0 | 0.0 | 0 | 0 | |
| 9/24/05 | W. KENTUCKY | 1 | 37 | 37.0 | 1 | 37 | |
| 10/1/05 | SOUTH CAROLINA | 3 | 147 | 49.0 | 1 | 58 | |
| 10/15/05 | at Arkansas | 2 | 97 | 48.5 | 0 | 49 | |
| 10/22/05 | at LSU | 5 | 231 | 46.2 | 2 | 63 | |
| 10/29/05 | OLE MISS | 2 | 88 | 44.0 | 0 | 51 | |
| 11/5/05 | at Kentucky | 3 | 157 | 52.3 | 2 | 59 | |
| 11/12/05 | at Georgia | 5 | 195 | 39.0 | 2 | 54 | |
| 11/19/05 | ALABAMA | 7 | 317 | 45.3 | 0 | 55 | |
| 1/2/06 | vs. Wisconsin (Capital One) | 6 | 274 | 45.7 | 3 | 58 | |
| | | | | | | | |



2005 — Saw playing time against Western Kentucky and Ball State.

HIGH SCHOOL - Graduated in 2004 ... High School Coach: Ronny Massey ... Two-year starter at offensive guard ... Allowed just one sack in his high school career ... Did not allow a sack as a senior in 250 pass attempts ... Alabama Sports Writers Class 6A All-State selection ... Huntsville Times Super All-Metro Team ... Also wrestled and finished fourth in the state championship as a junior ... Led Grissom to a wrestling state championship as a senior.

PERSONAL - Born Dec. 9, 1985 ... Son of Larry and Teri Bosley ... Majoring in pre-business.



2005 - Came out of spring drills as the starter at strong safety ... Named the Most Improved Defensive Back after spring drills ... Played in all 12 games, starting seven ... Posted two solo tackles against Wisconsin in the Capital One Bowl ... Posted four tackles against LSU ... Tied for the team lead with seven tackles, including six solo, against Arkansas ... Finished with five tackles, including two solo, with a quarterback hurry against South Carolina ... Posted four tackles, including two solo, against Western Kentucky ... Started, but did not post a tackle against Ball State ... Equaled his 2004 season output with six tackles against Mississippi State ... Picked off his second career pass in the third quarter ... Both career picks have come against Mississippi State ... Started first career game against Georgia Tech ... Had two tackles, including one solo, against the Yellow Jackets in addition to a pass breakup.

2004 - Played in all 13 games ... Credited with two tackles, one solo, against Kentucky ... Had two tackles and one interception against Mississippi State ... Blocked a punt against The Citadel.

2003 - Redshirted.

HIGH SCHOOL - High School Coach: Jimmy Dorsey ... Finished with 84 tackles, six interceptions and blocked four punts as a senior ... Returned one interception 2005 Review

Auburn

Outlook

Auburn

Outlook

Players

Coaches

2005 Review

Records

History

BROCK'S CAREER DEFENSIVE STATS

for a touchdown ... Also caught 25 pass-

es for 515 yards and six touchdowns on

offense ... Intercepted eight passes and

totaled 68 tackles and caught 10 passes for 120 yards and two touchdowns as a

junior ... Helped lead Benjamin Russell

to a 13-2 record and 5A state championship as a junior and a 10-3 record as a

senior ... PrepStar All-Region selection ...

Alabama Sports Writers class 5A All-

PERSONAL - Born April 4, 1985 ...

Son of Helen and Jimmy Brock ... One

sister, Ariel, 14 ... Majoring in public

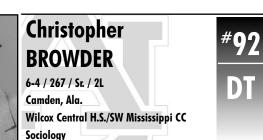
State selection.

administration.

| YEAR | G/GS | TT | UT | AT | TFL-YDS | QBS-YDS | FF/FR | PD | I/YDS | |
|--------|------|----|----|----|---------|---------|-------|----|-------|--|
| 2004 | 13/0 | 6 | 3 | 3 | 0-0 | 0-0 | 0/0 | 0 | 1-0 | |
| 2005 | 12/7 | 35 | 23 | 12 | 0-0 | 0-0 | 0/0 | 2 | 1-11 | |
| Totals | 25/7 | 41 | 26 | 15 | 0-0 | 0-0 | 0/0 | 2 | 2-11 | |

BROCK'S GAME-BY-GAME STATS

| DATE | OPPONENT | TT | UT | AT | PD | INT-YDS |
|----------|-----------------------------|----|----|----|----|---------|
| 9/4/04 | LOUISIANA-MONROE | 1 | 1 | 0 | 0 | 0-0 |
| 9/11/04 | at Mississippi State | 2 | 1 | 1 | 0 | 1-0 |
| 9/18/04 | LSU | 0 | 0 | 0 | 0 | 0-0 |
| 9/25/04 | THE CITADEL | 0 | 0 | 0 | 0 | 0-0 |
| 10/2/04 | at Tennessee | 0 | 0 | 0 | 0 | 0-0 |
| 10/9/04 | LOUISIANA TECH | 0 | 0 | 0 | 0 | 0-0 |
| 10/16/04 | ARKANSAS | 0 | 0 | 0 | 0 | 0-0 |
| 10/23/04 | KENTUCKY | 2 | 1 | 1 | 0 | 0-0 |
| 10/30/04 | at Ole Miss | 0 | 0 | 0 | 0 | 0-0 |
| 11/13/04 | GEORGIA | 0 | 0 | 0 | 0 | 0-0 |
| 11/20/04 | at Alabama | 0 | 0 | 0 | 0 | 0-0 |
| 12/04/04 | vs. Tennessee (SEC) | 1 | 0 | 1 | 0 | 0-0 |
| 1/3/05 | vs. Virginia Tech (Sugar) | 0 | 0 | 0 | 0 | 0-0 |
| | | | | | | |
| DATE | OPPONENT | TT | UT | AT | PD | INT-YDS |
| 9/3/05 | * GEORGIA TECH | 2 | 1 | 1 | 1 | 0-0 |
| 9/10/05 | * MISSISSIPPI STATE | 6 | 5 | 1 | 0 | 1-11 |
| 9/17/05 | * BALL STATE | 0 | 0 | 0 | 0 | 0-0 |
| 9/24/05 | * W. KENTUCKY | 4 | 2 | 2 | 0 | 0-0 |
| 10/1/05 | * SOUTH CAROLINA | 5 | 2 | 3 | 0 | 0-0 |
| 10/15/05 | * at Arkansas | 7 | 6 | 1 | 0 | 0-0 |
| 10/22/05 | * at LSU | 4 | 2 | 2 | 1 | 0-0 |
| 10/29/05 | OLE MISS | 1 | 0 | 1 | 0 | 0-0 |
| 11/5/05 | at Kentucky | 2 | 2 | 0 | 0 | 0-0 |
| 11/12/05 | at Georgia | 0 | 0 | 0 | 0 | 0-0 |
| 11/19/05 | ALABAMA | 2 | 1 | 1 | 0 | 0-0 |
| 1/2/06 | vs. Wisconsin (Capital One) | 2 | 2 | 0 | 0 | 0-0 |
| | (i , | | | | | |
| | | | | | | |



2005 - Played in 11 games, starting three ... Did not play against Ole Miss due to injury ... Had half a tackle for loss (-3) and half a sack (-3) against South Carolina ... Started his second straight game, earning two tackles against Western Kentucky ... Posted a 6-yard sack and a quarterback hurry against the Hilltoppers ... Earned his first career start and posted one sack (-4) with one quarterback hurry against Ball State ... Credited with two solo tackles, including a tackle for loss (-12), one forced fumble and a sack (-12) against Mississippi State ... Posted three tackles with one quarterback hurry against Georgia Tech.

2004 - Part of the playing rotation at defensive end ... Played in 11 games ... Had a sack for a 5-yard loss and three tackles against Kentucky ... Forced a fumble, had a sack and two tackles against Louisiana Tech ... Totaled three tackles against The Citadel.

JUNIOR COLLEGE Totaled 99 tackles, three forced fumbles, four sacks and 27 quarterback hurries as a freshman.

HIGH SCHOOL - Finished senior season with 135 tackles and 29 sacks ... Led Wilcox Central to a 12-1 record ... Had 109 tackles, 19 sacks, six forced fumbles and four fumble recoveries as a junior ... Birmingham



News Dandy Dozen ... Mobile Press Register Elite 18 ... Birmingham Post Herald Most Wanted ... Montgomery Advertiser Elite 11 ... Totaled 45 sacks his high school career. PERSONAL - Born March 25, 1983 ... Son of Christine Browder ... Majoring in sociology.

BROWDER'S CAREER DEFENSIVE STATS

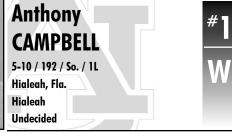
| YEAR | G/GS | TT | UT | AT | TFL-YDS | QBS-YDS | FF/FR | PD | I/YDS | |
|---------------------|------|----|----|----|---------|---------|-------|----|-------|--|
| <u>YEAR</u> 2004 | 11/0 | 10 | 5 | 5 | 2-9 | 2.0-9 | 1/0 | 0 | 0-0 | |
| 2005 | 11/3 | 12 | 7 | 5 | 3.5-25 | 3.5-25 | 1/0 | 0 | 0-0 | |
| Totals | 22/3 | 22 | 12 | 10 | 5.5-34 | 5.5-34 | 2/0 | 0 | 0-0 | |

BROWDER'S GAME-BY-GAME STATS

| DATE | OPPONENT | TT | UT | AT | TFL-YDS C | |
|----------------------------------------------------------------------------------------------------------------|----------------------------------------------------------------------------------------------------------------------------------------------------------|---------------------------------|------------------------------------------------|------------------------------------------------|----------------------------------------------------------------------------------------|--------------------------------------------------------------------------------|
| 9/4/04 | LOUISIANA-MONROE | 1 | 1 | 0 | 0-0 | 0-0 |
| 9/11/04 | at Mississippi State | 0 | 0 | 0 | 0-0 | 0-0 |
| 9/18/04 | LSU | | DI | D NOT | PLAY | |
| 9/25/04 | THE CITADEL | 3 | 2 | 1 | 0-0 | 0-0 |
| 10/2/04 | at Tennessee | 0 | 0 | 0 | 0-0 | 0-0 |
| 10/9/04 | LOUISIANA TECH | 2 | 0 | 2 | 1-4 | 1-4 |
| 10/16/04 | ARKANSAS | 1 | 1 | 0 | 0-0 | 0-0 |
| 10/23/04 | KENTUCKY | 3 | 1 | 2 | 1-5 | 1-5 |
| 10/30/04 | at Ole Miss | 0 | 0 | 0 | 0-0 | 0-0 |
| 11/13/04 | GEORGIA | | DI | D NOT | PLAY | |
| 11/20/04 | ALABAMA | 0 | 0 | 0 | 0-0 | 0-0 |
| 12/04/04 | vs. Tennessee (SEC) | 0 | 0 | 0 | 0-0 | 0-0 |
| 1/3/05 | vs. Virginia Tech (Sugar) | 0 | 0 | 0 | 0-0 | 0-0 |
| | | | | | | |
| | | | | | | |
| DATE | OPPONENT | TT | UT | AT | TFL-YDS | QBS-YDS |
| DATE 9/3/05 | GEORGIA TECH | 4 | 3 | AT | TFL-YDS 0.0-0 | QBS-YDS 0.0-0 |
| | GEORGIA TECH MISSISSIPPI STATE | 4 | | AT 1 0 | | |
| 9/3/05 | GEORGIA TECH MISSISSIPPI STATE * BALL STATE | 4 2 2 | 3 | 1 | 0.0-0 | 0.0-0 |
| 9/3/05 9/10/05 | GEORGIA TECH MISSISSIPPI STATE | 4 | 3 2 | 1 0 | 0.0-0 | 0.0-0 1.0-12 |
| 9/3/05 9/10/05 9/17/05 | GEORGIA TECH MISSISSIPPI STATE * BALL STATE | 4 2 2 | 3 2 1 | 1 0 1 | 0.0-0 1.0-12 1.0-4 | 0.0-0 1.0-12 1.0-4 |
| 9/3/05 9/10/05 9/17/05 9/24/05 | GEORGIA TECH MISSISSIPPI STATE * BALL STATE * W. KENTUCKY | 4 2 2 2 | 3 2 1 1 | 1 0 1 1 | 0.0-0 1.0-12 1.0-4 1.0-6 | 0.0-0 1.0-12 1.0-4 1.0-6 |
| 9/3/05 9/10/05 9/17/05 9/24/05 10/1/05 | GEORGIA TECH MISSISSIPPI STATE * BALL STATE * W. KENTUCKY SOUTH CAROLINA | 4 2 2 2 1 | 3 2 1 1 0 | 1 0 1 1 1 | 0.0-0 1.0-12 1.0-4 1.0-6 0.5-3 | 0.0-0 1.0-12 1.0-4 1.0-6 0.5-3 |
| 9/3/05 9/10/05 9/17/05 9/24/05 10/1/05 10/15/05 | GEORGIA TECH MISSISSIPPI STATE * BALL STATE * W. KENTUCKY SOUTH CAROLINA * at Arkansas | 4 2 2 2 1 1 | 3 2 1 1 0 0 0 | 1 0 1 1 1 | 0.0-0 1.0-12 1.0-4 1.0-6 0.5-3 0.0-0 0.0-0 | 0.0-0 1.0-12 1.0-4 1.0-6 0.5-3 0.0-0 |
| 9/3/05 9/10/05 9/17/05 9/24/05 10/1/05 10/15/05 10/22/05 | GEORGIA TECH MISSISSIPPI STATE * BALL STATE * W. KENTUCKY SOUTH CAROLINA * at Arkansas at LSU | 4 2 2 2 1 1 | 3 2 1 1 0 0 0 | 1 0 1 1 1 0 | 0.0-0 1.0-12 1.0-4 1.0-6 0.5-3 0.0-0 0.0-0 | 0.0-0 1.0-12 1.0-4 1.0-6 0.5-3 0.0-0 |
| 9/3/05 9/10/05 9/17/05 9/24/05 10/1/05 10/15/05 10/22/05 10/29/05 | GEORGIA TECH MISSISSIPPI STATE * BALL STATE * W. KENTUCKY SOUTH CAROLINA * at Arkansas at LSU OLE MISS | 4 2 2 1 1 0 | 3 2 1 1 0 0 0 DII | 1 0 1 1 1 0 0 NOT | 0.0-0 1.0-12 1.0-4 1.0-6 0.5-3 0.0-0 0.0-0 PLAY | 0.0-0 1.0-12 1.0-4 1.0-6 0.5-3 0.0-0 0.0-0 |
| 9/3/05 9/10/05 9/17/05 9/24/05 10/15/05 10/25/05 10/22/05 10/29/05 11/5/05 | GEORGIA TECH MISSISSIPPI STATE * BALL STATE * W. KENTUCKY SOUTH CAROLINA * at Arkansas at LSU OLE MISS at Kentucky | 4 2 2 1 1 0 | 3 2 1 0 0 0 DII 0 | 1 0 1 1 1 0 0 0 NOT 0 | 0.0-0 1.0-12 1.0-4 1.0-6 0.5-3 0.0-0 0.0-0 PLAY 0.0-0 | 0.0-0 1.0-12 1.0-4 1.0-6 0.5-3 0.0-0 0.0-0 0.0-0 |
| 9/3/05 9/10/05 9/17/05 9/24/05 10/15/05 10/22/05 10/22/05 10/29/05 11/5/05 11/12/05 | GEORGIA TECH MISSISSIPPI STATE * BALL STATE * W. KENTUCKY SOUTH CAROLINA * at Arkansas at LSU OLE MISS at Kentucky at Georgia | 4 2 2 1 1 0 0 | 3 2 1 0 0 0 0 0 0 0 | 1 0 1 1 1 0 0 0 0 0 | 0.0-0 1.0-12 1.0-4 1.0-6 0.5-3 0.0-0 0.0-0 PLAY 0.0-0 0.0-0 | 0.0-0 1.0-12 1.0-4 1.0-6 0.5-3 0.0-0 0.0-0 0.0-0 0.0-0 |

Auburn/NFL University





2005 — Saw time in four games ... Posted a solo tackle against Western Kentucky.
 2004 — Redshirted.

HIGH SCHOOL — High School Coach: Glenn Maiolini ... Rushed for 1,093 yards and 17 touchdowns and registered 25 tackles and two interceptions in limited action on defense ... Returned five kickoffs and one punt for a touchdown ... Rushed for 1,100 yards and 18 touchdowns as a junior ... Finished high school career with nearly 4,000 career rushing yards and was a three-year starter at tailback ... All-Dade County selection ... Class 6A All-State Third-Team selection as a utility player ... Orlando Sentinel Florida Top 100 ... Also ran track.


PERSONAL - Born Aug. 3, 1984 ... Son of Cassandra Mills.

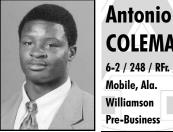


2005 — Served as the team's kickoff specialist ... Joined the squad prior to Auburn's game with Ball State ... Kicked off 49 times, averaging 62.5 yards per ... Finished with 26 touchbacks ... Second in the SEC in touchdback percentage (53.1 percent).

HIGH SCHOOL — High School Coach: Thomas McFerrin ... Played kicker ... Also lettered in soccer his sophomore, junior and senior seasons and was a three-year starter.

PERSONAL – Played at same high school that produced current Auburn player Rodgeriqus Smith ... Born August 9, 1984 ... Son of David and Susan Clark ... Has one sister, Veronica, 24 ... Majoring in industrial design.



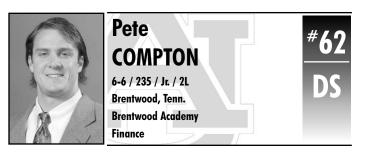


COLEMAN 6-2 / 248 / RFr. / RS Mobile, Ala. Williamson Pre-Business

2005 — Redshirted.

HIGH SCHOOL — Garnered 147 tackles and 23 sacks as a senior ... Led his team to a 10-3 record and to the quarter-finals of the playoffs ... *Birmingham News* Super Seniors ... All-State honors ... Alabama Sports Writers Association's Super 12 ... *Mobile Register* Super Southeast 120 ... *SuperPrep* Dixie Team ... *PrepStar* All-Region ... Awarded honorable mention All-Southern Football Team by the *Orlando Sentinel* ... *Montgomery Advertiser* All-State football team ... Alabama Sports Writers Association 5A Lineman of the Year ... Scout.com top 75 Defensive Ends ... Scout.com Postseason Alabama Top 30 ... Rivals.com Outside Linebackers Top 50 ... Rivals.com Alabama Top 25 ... Also played basketball and ran track.

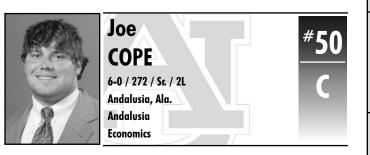
PERSONAL — Born Sept. 1, 1986 ... Son of Olivia Coleman.



2005 — Played in all 12 games as the team's deep snapper on punts.
2004 — Played in all 13 games as the team's deep snapper on punts.
2003 — Walked on and redshirted.

HIGH SCHOOL — High School Coach: Carlton Flatt ... Four-year starter ... Allstate as a pitcher in baseball ... Named to the All-Midstate team in basketball.

PERSONAL — Played at same high school that produced current Auburn players Kody Bliss, King Dunlap and John Vaughn ... Born Nov. 30, 1984 ... Son of Paul Compton ... Majoring in finance.



2005 — SEC Offensive Lineman of the Week (Nov. 14) after the Georgia game ... Played in 11 games, starting each ... Started first 10 games before missing Alabama game with an injury ... Received the Eddie Welch Attitude and Effort Award for the offense from the coaching staff after spring drills ... Named the Coaches' Offensive Player of the Week for his efforts against Georgia ... Participated in 56 plays against Georgia, earning an overall grade of 97 percent ... Tallied six pancakes and three cockroach blocks against the Bulldogs ... Graded on 62 plays against Kentucky, earning a 93 percent grade with 2.5 pancakes, two cockroach blocks and one rodeo block ... Part of an offensive line against the Wildcats that helped Auburn running backs rush for 388 yards and six touchdowns ... Finished with two pancakes and two cockroach blocks in 60 plays



against Ole Miss ... Posted two cockroach blocks and two rodeo blocks against LSU while participating in 84 plays ... Member of the offensive line that earned Coaches' Offensive Player of the Week honors against Arkansas ... Graded on 77 plays against Arkansas, earning a 92 percent overall grade ... Finished with three cockroach blocks, three rodeo blocks and two pancakes ... Posted three cockroach blocks and a rodeo block against South Carolina ... Was graded 94 percent on assignments against the Gamecocks ... Finished with two cockroach blocks and 2.5 pancake blocks against Western Kentucky ... Was graded 98 percent assignments against the on



Hilltoppers ... Graded 94 percent overall and 99 percent on assignments against Ball State ... Accumulated three rodeo blocks and two cockroach blocks against the Cardinals ... Finished with a 94 percent grade on assignments and 88 percent overall against Mississippi State ... Finished with three cockroach blocks against the Bulldogs ... Graded 94 percent on assignments and totaled three cockroach blocks against Georgia Tech.


2004 — Saw time against Louisiana-Monroe, Louisiana Tech and Kentucky.

HIGH SCHOOL — Played offensive tackle and defensive tackle ... Four-year starter at Andalusia ... Was team's captain his senior season ... Earned All-County honors two years straight ... High School Coach: Paul Wooley.

PERSONAL — Born Dec. 23, 1983 ... Son of Felicia and Lucky Cope ... Has one brother, Bricken, 17 ... Majoring in economics.



2005 - Played in and started 11 games ... Completed 177-of-306 passes (57.8 percent) for 2,324 yards and 15 touchdowns ... 211.3 yards passing per game is fourth-best mark in AU single-season history ... 2,324 passing yards is fifth-best single-season mark in program history ... Second in the SEC with 218.7 passing yards per game and fourth with 209.0 yards of total offense per game ... Second in the SEC with a 138.4 pass efficiency rating ... Threw for 209.2 yards per game in conference contests, good for third in the SEC, while his 140.4 pass efficiency rating was best in the league ... 342 passing yards against Georgia Tech was the third-best mark by an SEC quarterback this season ... Threw for more than 200 yards eight times ... Third in Auburn history with most games over 200 yards passing in a single season ... Threw for more than 200 in last six straight, which



ties him for second-best mark ever by an AU quarterback ... Finished 14-of-21 for 118 yards and two touchdowns against Alabama ... Connected on touchdowns with Ben Obomanu and Cole Bennett against the Crimson Tide ... Was 16-of-28 for 279 yards against Georgia ... Threw for 159 yards on 6-of-12 passing in the fourth quarter against the Bulldogs ... Completed a career-long 62-yard pass on on 4th-and-10 to Devin Aromashodu on Auburn's final drive against the Bulldogs ... Finished 13-of-21 for 201 yards and one touchdown against Kentucky ... Threw a 41-yard touchdown pass to Prechae Rodriguez in the second quarter against the Wildcats ... Finished 17-of-27 for 205 yards and a 1-yard touchdown strike against Ole Miss ... Was 16-of-40 for 221 yards and a touchdown against LSU ... Went over the 200-yard mark for the fourth time this season and for the second straight game after completing 17-of-26 passes against Arkansas ... Finished with 203 yards and three touchdowns against the Razorbacks ... Connected on touchdowns with Devin Aromashodu, Tre Smith and Cooper Wallace against Arkansas ... Completed 19-of-29 passes for 245 yards and one touchdown strike against South Carolina ... Touchdown against the Gamecocks was a 15-yarder to Ben Obomanu in the second quarter ... Did not play against Western Kentucky due to illness ... Finished 16-of-19 for 171 yards and one touchdown against Ball State ... Touchdown was a 3-yard strike to Ben Obomanu late in the second quarter ... First Auburn quarterback since Dameyune Craig in 1997 to throw for more than 200 yards in each of the first two games of the season ... Finished 12-of-18 for 202 yards against Mississippi State ... Threw touchdown strikes to Devin Aromashodu and Cole Bennett ... Was named the Coaches' Offensive Player of the Week for his efforts against Mississippi State ... Started his first career game against Georgia Tech ... Was 22-of-44 for 342 yards and two touchdowns against the Yellow Jackets ... Passing yardage is best by an AU quarterback in his first career start and tied for 13th-best in Auburn singlegame history ... Connected with Devin Aromashodu for a 39-yard touchdown, tying a career-best, in the second quarter to open Auburn's scoring, then found Ben Obomanu for a 15-yard score later in the quarter ... Is the first left-handed AU quarterback to start since Charles Thomas (1978-81).

2005 SPRING — Came out of spring drills as the starter at quarterback ... Named the MVP of the A-Day game after completing 13-of-22 passes for 226 yards.

2004 — Auburn's backup quarterback ... Played in seven games ... Finished 22-of-34 for 357 yards and four touchdowns ... Longest pass was 39 yards to Courtney Taylor against Louisiana-Monroe ... Completed all three passes attempted, two of which were for touchdowns, on 37 and 1-yard throws against Louisiana Tech ... Tossed a 9-yard touchdown pass and was 11-for-17 for 165 yards against The Citadel ... Threw first career touchdown pass and was 5-for-5 for 43 yards against Mississippi State ... Rushed for a 14-yard touchdown on his first series and threw for 76 yards on 3-for-6 passing against Louisiana-Monroe in his first game.

2003 — Redshirted.

2002 — Joined the Auburn team in December and participated in bowl practice and spring workouts.

HIGH SCHOOL — As a senior, completed 233-of-329 passes (70.8 percent) for 2,887 yards and 27 touchdowns ... Completion percentage of 70.8 was a Class 6A state record ... During career, completed 424-of-617 passes (68.7 percent) for 5,417 yards and 50 touchdowns ... Set a state record with career .687 completion percentage ... State of Alabama Mr. Football by ASWA ... Named the Class 6A Back of the Year by Alabama Sports Writers Association ... ASWA All-State selection ... Birmingham News Super All-State and Class 6A All-State selection ... Birmingham News Metro Player of the Year ... Huntsville Times Elite 11 ... Four-year starter ... Ranked one of the top 10 pro-style quarterbacks in the nation by Rivals100.com ... Ranked one of the top 20 quarterbacks in the nation by ESPN.com ... SuperPrep Magazine All-American ... Ranked one of the top five players in the state of Alabama by SuperPrep Magazine ... PrepStar All-American ... Atlanta Journal Constitution Super Southern 100 ... Also played basketball and baseball and was a second-team All-State selection as a pitcher.

PERSONAL — Son of Terry Cox and Debbie Bouler ... Three siblings, Ashley Dees, 23, Dustin Cox, 14, and Susanne Bouler, 3 ... Born Oct. 31, 1983 ... Majoring in economics (liberal arts).


COX'S CAREER PASSING STATS

| YEAR | G/GS | CMP | ATT | PCT | YDS | INT | TD | LP/OPPONENT |
|--------|-------|-----|-----|------|------|-----|----|---------------------|
| 2004 | 7/0 | 22 | 34 | .647 | 357 | 2 | 4 | 39/Louisiana-Monroe |
| 2005 | 11/11 | 177 | 306 | .578 | 2324 | 8 | 15 | 62/Georgia |
| Totals | 18/11 | 199 | 340 | .585 | 2681 | 10 | 19 | 62/Georgia |

Auburn

| | COA 5 GAME- | D I - 9 | GAN | IE 31 | AIS | TD 0 1 0 2 0 0 0 0 TD 2 2 1 1 | |
|----------|-------------------------------|---------|-----|----------|-----|------------------------------------------------------------------------------------|--|
| DATE | | СМР | ATT | YDS | INT | TD | |
| 9/4/04 | LOUISIANA-MONROE | 3 | 6 | 76 | 0 | 0 | |
| 9/11/04 | at Mississippi State | 5 | 5 | 43 | 0 | 1 | |
| 9/18/04 | LSU | | D | ID NOT P | LAY | | |
| 9/27/04 | THE CITADEL | 11 | 17 | 165 | 0 | 1 | |
| 10/2/04 | at Tennessee | 0 | 0 | 0 | 0 | 0 | |
| 10/7/04 | LOUISIANA TECH | 3 | 3 | 73 | 0 | 2 | |
| 10/16/04 | ARKANSAS | 0 | 1 | 0 | 1 | 0 | |
| 10/23/04 | KENTUCKY | 0 | 2 | 0 | 1 | 0 | |
| 10/30/04 | at Ole Miss | | D | ID NOT P | LAY | | |
| 11/13/04 | GEORGIA | | D | ID NOT P | LAY | | |
| 11/20/04 | at Alabama | | D | ID NOT P | LAY | | |
| 12/04/04 | vs. Tennessee (SEC) | | D | ID NOT P | LAY | | |
| 1/3/05 | vs. Virginia Tech (Sugar) | | D | ID NOT P | LAY | | |
| DATE | OPPONENT | СМР | ATT | YDS | INT | тп | |
| 9/3/05 | * GEORGIA TECH | 22 | 44 | 342 | 4 | | |
| 9/10/05 | * MISSISSIPPI STATE | 12 | 18 | 202 | 0 | 2 | |
| 9/17/05 | * BALL STATE | 16 | 19 | 171 | 0 | | |
| 9/24/05 | W. KENTUCKY | | D | ID NOT P | LAY | | |
| 10/1/05 | * SOUTH CAROLINA | 19 | 29 | 245 | 0 | 1 | |
| 10/15/05 | * at Arkansas | 17 | 26 | 203 | 2 | 3 | |
| 10/22/05 | * at LSU | 16 | 40 | 221 | 0 | 1 | |
| 10/29/05 | * OLE MISS | 17 | 27 | 205 | 0 | 1 | |
| 11/5/05 | * at Kentucky | 13 | 21 | 201 | 0 | 1 | |
| 11/12/05 | * at Georgia | 16 | 28 | 279 | 1 | 0 | |
| 11/19/05 | * ALABAMA | 14 | 21 | 118 | 0 | 2 | |
| 1/2/06 | * vs. Wisconsin (Capital One) | 15 | 33 | 137 | 1 | 1 | |



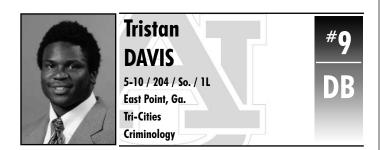


2006 — Received the Most Improved Offensive Lineman Award during spring drills. **2005** — Backup at right tackle ... Played in seven games ... Saw action against Misssissippi State, Ball State, Western Kentucky, South Carolina, Ole Miss, Kentucky and Georgia.

2004 — Redshirted.

HIGH SCHOOL — High School Coach: Steve Chafin ... Three-year starter ... Led Mary Persons to a 9-3 record as a senior ... Totaled 35 pancakes as a senior and only allowed two sacks in 30 games in career ... Georgia Class 3A All-State team ... Played in the Georgia North-South All-Star game ... SuperPrep All-Region ... Atlanta Journal Constitution Georgia Top 50 ... Also lettered in basketball and track.

PERSONAL — Born April 4, 1986 ... Son of Ella and Alexander Daniels.



2005 — Saw action at safety and running back ... Played in all 12 games ... Averaged 19.0 yards per carry (209 yards on 11 carries) ... Rushed eight times for 162 yards against Kentucky, including a 75-yard rush in the third quarter for a touchdown ... Had 49 yards on two carries against Ball State and scored on a 52-yard yard rush ... Has four tackles.

2005 SPRING — Received the Top Freshman Grade Point Average Award after spring drills.

2004 — Redshirted.

HIGH SCHOOL - High School Coach: Robert Dendy ... Played tailback and safety in high school ... Finished senior season with 983 yards and five touchdowns on offense and 142 tackles, five interceptions, five forced fumbles and 15 pass breakups on defense ... Also returned two kickoffs for touchdowns ... Named the team's Most Valuable Player ... Most Valuable Player of the Georgia North-South All-Star game after totaling eight tackles and three broken up passes ... Georgia Class 5A All-State team ... All-Region selection ... Atlanta Journal Constitution Georgia Top 50 ... Rivals.com Top 30 Athletes ... Rivals.com Top 50 players in Georgia ... TheInsiders.com Georgia Top 25 ... SuperPrep All-Region team ... PrepStar



All-American ... Also played baseball and competed in track.

PERSONAL — Full name is Tristan Dion Davis ... Born May 5, 1986 ... Son of Cassandra and Darryl Davis ... Majoring in criminology.

| YEAR 2005 | G/GS 3/0 | <u>NO</u> | 209 | AVG TD 19.0 2 | | | |
|--------------|-------------|-----------|-------|------------------|-------|----|------|
| | | | | | NSIVE | | 'S |
| EAR G/C | | | | | | PD | IYDS |
| 005 12 | /0 4 | 3 | 1 0-0 | 0-0 | 0/0 | 0 | 0/0 |
| - | | _ | EDE | Sr. / 3L | | | "Z |

2005 - Started all 12 games at linebacker ... Finished with four tackles, including three solo, against Wisconsin in the Capital One Bowl ... Named the Coaches' Defensive Player of the Week for his efforts against Georgia ... Finished with four tackles against Georgia ... Posted two fumble recoveries against the Bulldogs, running one 15 yards for a touchdown in the fourth quarter ... Posted five tackles against Kentucky ... Finished with three tackles against Ole Miss ... Second on the Tigers with six tackles, including four solo and one for loss (-2), against LSU ... Tied a career-high with six tackles, including four solo, with 1.5 tackles for loss (-8), one fumble recov-





ery and an interception against Arkansas ... Interception came in the fourth quarter and was made after Montavis Pitts tipped the ball against the Razorbacks ... Interception was the first of his career and set up an Auburn touchdown ... Fumble recovery came late in the first quarter and stopped Arkansas at Auburn's 19 ... Posted two tackles with one pass breakup against South Carolina ... Had two tackles, including one solo, and his first career half a sack (-1) against Western Kentucky ... Finished second on the team with six total tackles against Ball State ... Posted one tackle for loss (-2) against the Cardinals ... Posted three tackles, including two solo, against Mississippi State ... Started against Georgia Tech, posting one solo tackle with one pass breakup.

2004 — Moved from safety to linebacker during the spring ... Played in 13 games, starting one ... Finished with 29 tackles, including 17 solo ... Made one tackle for loss and had one fumble recovery ... Totaled a season-high five tackles against both Georgia and Alabama ... Recovered a fumble in the fourth quarter and had four tackles against Ole Miss ... Recorded two tackles against Kentucky ... Totaled four stops against Arkansas ... Finished with two tackles including one for loss and a quarterback hurry against Tennessee ... Had one stop against Mississippi State, LSU and The Citadel and two tackles against Louisiana Tech.

2003 - Started six games and played in all 13 ... Collected six tackles against LSU ... Forced a fumble in the second quarter on a Mississippi State wide receiver and had two tackles and a hurry against the Bulldogs ... Started against Arkansas and registered four tackles and one broken up pass ... Totaled two tackles against Western Kentucky and Vanderbilt ... Finished third on the team with six tackles against Georgia Tech ... Started at safety against USC and had two broken up passes.

2002 — Redshirted ... Enrolled at Auburn in January after playing fall at Hargrave Military Academy.

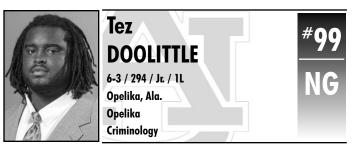
HIGH SCHOOL - As a senior, split time at halfback and defensive end ... Totaled 600 yards rushing, 300 yards receiving and 17 touchdowns ... Registered 55 tackles, four sacks, one interception and eight broken up passes ... First-team All-State and first-team All-Metro ... George Michaels Golden Eleven ... Cardinal District Defensive Player of the Year ... Also ran track and was an All-State selection ... High School Coach: Bill Brown.

PERSONAL - Born May 8, 1983 ... Son of Karen Dede ... Three siblings, Bereni, 26; Soso, 24; and Destiny, 18 ... Brother, Soso was a running back at Indiana State ... Majoring in rehab special education.

DEDE'S CAREER DEFENSIVE STATS

| | | | U/I | KLLK | | | | JIMI | 5 | |
|-------|----------------------------------------|------------------------------------------------------------------------------------------------------------------------------------------------------------------------------------------------------------------------------------------------------------------------------------------------------------------------------------------------------------------------------------------------------------------------------------------------------------------------------------------------------------------------------------------------------------------------------------------------------------------------------------------------------------------------------------------------------------------------------------------------------------------------------------------------------------|-------------------------------------------------------------------------------------------------------------------------------------------------------------------------------------------------------------------------------------------------------------------------------------------------------------------------------------------------------------------------------------------------------------------------------------------------------------------------------------------------------------------------------------------------------------------------------------------------------------------------------------------------------------------------------------------------------------------------------------------------------------------------------------------------------------------------------------------------------------------------------------------------------------------|------------------------------------------------------------------------------------------------------------------------------------------------------------------------------------------------------------------------------------------------------------------------------------------------------------------------------------------------------------------------------------------------------------------------------------------------------------------------------------------------------------------------------------------------------------------------------------------------------------------------------------------------------------------------------------------------------------------------------------------------------------------------------------------------------------------------------------------------------------------------------------------------------------------------------------------------------------------------------------------------------------|------------------------------------------------------------------------------------------------------------------------------------------------------------------------------------------------------------------------------------------------------------------------------------------------------------------------------------------------------------------------------------------------------------------------------------------------------------------------------------------------------------------------------------------------------------------------------------------------------------------------------------------------------------------------------------------------------------------------------------------------------------------------------------------------------------------------------------------------------|----------------------------------------------------------------------------------------------------------------------------------------------------------------------------------------------------------------------------------------------------------------------------------------------------------------------------------------------------------------------------------------------------------------------------------------------------------------------------------------------------------------------------------------------------------------------------------------------------------------------------------------------------------------------------------------------------------------------------------------------------------------------------------------------------------------------------------------------------------------------------------------------------------------------------------------------------------------------------------------------------------------------------------------------------------------------------------------------|----------------------------------------------------------------------------------------------------------------------------------------------------------------------------------------------------------------------------------------------------------------------------------------------------------------------------------------------------------------------------------------------------------------------------------------------------------------------------------------------------------------------------------------------------------------------------------------------------------------------------------------------------------------------------------------------------------------------------------------------------------------------------------------------------------------------------------------------------------------------------------------------------------------------------------------------------------------------------------------------------------------------------------------------------------------|-----------------------------------------------------------------------------------------------------------------------------------------------------------------------------------------------------------------------------------------------------------------------------------------------------------------------------------------------------------------------------------------------------------------------------------------------------------------------------------------------------------------------------------------------------------------------------------------------------------------------------------------------------------------------------------------------------------------------------------------------------------------------------------------------------------------------------------------------------------------------------------------------------------------------------------------------------------------------------------------------------------------------------------------------------------------------------|------------------------------------------------------------------------------------------------------------------------------------------------------------------------------------------------------------------------------------------------------------------------------------------------------------------------------------------------------------------------------------------------------------------------------------------------------------------------------------------------------------------------------------------------------------------------------------------------------------------------------------------------------------------------------------------------------------------------------------------------------------------------------------------------------------------------------------------------------------------------------------------------------------------------------------------------------------------------------------------------------------------------------------------------------------------------------------------|----------------------------------------------------------------------------------------------------------------------------------------------------------------------------------------------------------------------------------------------------------------------------------------------------------------------------------------------------------------------------------------------------------------------------------------------------------------------------------------------------------------------------------------------------------------------------------------------------------------------------------------------------------------------------------------------------------------------------------------------------------------------------------------------------------------------------------------------------------------------------------------------------------------------------------------------------------------------------------------------------------------------|
| G/GS | TT | UT | AT | TFL-YDS | QBS | S-YDS | FF/FR | PD | I/YDS | |
| 13/6 | 27 | 19 | 8 | 0.0-0 | 0. | .0-0 | 1/1 | 3 | 0-0 | |
| 13/1 | 29 | 17 | 12 | 1.0-1 | | | 0/1 | 0 | 0-0 | |
| 12/12 | 42 | 23 | 19 | 4.5-18 | 1. | .5-6 | 0/3 | 4 | 1-0 | |
| 38/19 | 98 | 59 | 39 | 5.5-19 | 1. | .5-6 | 1/5 | 7 | 1-0 | |
| | D | EDE | 'S G | GAME- | BY- | GAN | AE ST | TATS | | |
| | OP | PONE | T | | TT | UT | | | | |
| | 03 | - | | | | • | | | | |
| | | | | | | | | | | |
| | | | | | | | - | | | |
| | | | | TUCKY | - | - | 0 | | | |
| | TE | NNESS | EE | | 1 | 0 | 1 | 0-0 | 0-0 | |
| | | | | | 4 | 3 | 1 | 0-0 | 0-0 | |
| | * MI | SSISSI | PPI ST | ATE | 2 | 2 | 0 | 0-0 | 0-0 | |
| | * at l | LSU | | | 6 | 3 | 3 | 0-0 | 0-0 | |
| | LO | UISIAN | A-MO | NROE | 0 | 0 | 0 | 0-0 | 0-0 | |
| | OL | OLE MISS | | | | 1 | 0 | 0-0 | 0-0 | |
| | at | at Georgia | | | | 0 | 0 | 0-0 | 0-0 | |
| | AL | ABAMA | | | 1 | 1 | 0 | 0-0 | 0-0 | |
| | VS. | Wiscor | nsin (N | lusic City) | 1 | 1 | 0 | 0-0 | 0-0 | |
| | OP | PONE | Т | | TT | UT | AT | TFL-YDS | INT-YDS | |
| | | | | | • | 0 | 0 | | 0-0 | |
| | | | ppi St | ate | 1 | 1 | 0 | | 0-0 | |
| | | - | | | | - | 1 | | | |
| | TH | E CITA | DEL | | | - | 1 | | | |
| | | | | | 2 | 2 | 0 | 1-1 | 0-0 | |
| | LO | UISIAN | A TEC | H | | 0 | 2 | 0-0 | 0-0 | |
| | | | | | 4 | 2 | 2 | 0-0 | 0-0 | |
| | * KE | NTUCK | Y | | 2 | 2 | 0 | 0-0 | 0-0 | |
| | at | Ole Mis | S | | 4 | 4 | 0 | 0-0 | 0-0 | |
| | GE | ORGIA | | | 5 | 3 | 2 | 0-0 | 0-0 | |
| | at / | Alabam | a | | 5 | 2 | 3 | 0-0 | 0-0 | |
| | VS. | Tennes | see (S | SEC) | 1 | 1 | 0 | 0-0 | 0-0 | |
| | VS. | Virginia | a Tech | (Sugar) | 1 | 0 | 1 | 0-0 | 0-0 | |
| | G/GS 13/6 13/1 12/12 38/19 | G/GS TT 13/6 27 13/1 29 12/12 42 38/19 98 DI 0 * US * at / * at / * US * at / * at / WE TE * at / * MI! * at / MI! * at / MI! * at / MI! * at / LO OL at / AL vs. OF LO AL vs. OF LO At / AL vs. OF LO AC AR KE at / GE at / GE at / GE at / GE at / vs. | G/GS TT UT 13/6 27 19 13/1 29 17 12/12 42 23 38/19 98 59 DEDEE OPPONEN USC * at Georgia * at Vandert WESTERN TENNESS * at SUSC * at Arkanss * MISSISSIF * at LSU LOUISIAN OLE MISS at Georgia ALABAMA vs. Wiscor USUS USU THE CITAI at Tenness LOUISIAN LOUISIAN AKANAS KENTUCK at OLOUSIAN ALABAMA vs. Wiscor UOUSIAN AKANAS KENTUCK at Mississi LSU THE CITAI at Tenness LOUISIAN ARKANAS * KENTUCK at OLOUSIAN ARKANAS | G/GS TT UT AT 13/6 27 19 8 13/1 29 17 12 12/12 42 23 19 38/19 98 59 39 DEDE'S C 0 OPPONENT * USC * * at Georgia Tech * * at Georgia Tech * * at Vanderbilt WESTERN KEN TENNESSEE * at Arkansas * MISSISSIPPI ST * * at LSU LOUISIANA-MO OLE MISS at Georgia ALABAMA vs. Wisconsin (M * * ALDUISIANA-MO at Mississippi St LSU THE CITADEL at Tennessee LOUISIANA TEC ARKANASAS * * KENTUCKY at Ole Miss GEORGIA at Alabama vs. Tennessee (S | G/GS TI UT AT TFL-VDS 13/6 27 19 8 0.0-0 13/1 29 17 12 1.0-1 12/12 42 23 19 4.5-78 38/19 98 59 39 5.5-19 DEDE'S GAME- OPPONENT * USC * at Georgia Tech * at Georgia Tech * at Vanderbilt WESTERN KENTUCKY TENNESSEE * at Arkansas * MISSISIPPI STATE * at SU LOUISIANA-MONROE OLE MISS at Georgia ALABAMA vs. Wisconsin (Music City) OPPONENT LOUISIANA-MONROE at Mississippi State LSU THE CITADEL at Tennessee LOUISIANA TECH ARKANASAS * KENTUCKY at Ole Miss GEORGIA at Alabama | G/GS TI UT AT TFL-YDS QBS 13/6 27 19 8 0.0-0 0 13/1 29 17 12 1.0-1 0 12/12 42 23 19 4.5-18 1. 38/19 98 59 39 5.5-19 1. DEDE'S GAME-BY- OPPONENT TI * at Georgia Tech 6 * at Vanderbilt 2 WESTERN KENTUCKY 2 WESTERN KENTUCKY 2 TENNESSE 1 * at Arkansas 4 MISSISSIPPI STATE 2 * at SUS 1 at Georgia 0 ALABAMA 1 vs. Wisconsin (Music City) 1 * MISSISSIPPI STATE 2 * * at Georgia 0 0 ALABAMA 1 vs. Wisconsin (Music City) 1 1 THE CITADEL 1 1 | G/GS TT UT AT TFL-YDS QBS-YDS 13/6 27 19 8 0.0-0 0.0-0 13/1 29 17 12 1.0-1 0.0-0 12/12 42 23 19 4.5-18 1.5-6 38/19 98 59 39 5.5-19 1.5-6 38/19 98 59 39 5.5-19 1.5-6 DEDE'S GAME-BY-GAN • USC 1 0 * at Georgia Tech 6 4 * at Oderbilt 2 2 WESTERN KENTUCKY 2 2 2 TENNESSE 1 0 0 at Arkansas 4 3 3 MISSISSIPPI STATE 2 2 * at LSU 6 3 LOUISIANA-MONROE 0 0 ALABAMA 1 1 vs. Wisconsin (Music City) 1 1 | G/GS TT UT AT TFL-YDS QBS-YDS FF/FR 13/6 27 19 8 0.0-0 0.0-0 1/1 13/1 29 17 12 1.0-1 0.0-0 0/1 12/12 42 23 19 4.5-18 1.5-6 0/3 38/19 98 59 39 5.5-19 1.5-6 1/5 DEDEDE'S GAME-BY-GAME ST OPPONENT TT UT AT * USC 1 0 1 * at Georgia Tech 6 4 2 * at Anderbilt 2 2 0 TENNESSEE 1 0 1 1 * at Arkansas 4 3 1 * MISSISSIPPI STATE 2 2 0 * at LSU 6 3 3 LOUISIANA-MONROE 0 0 0 0 at | G/GS TI UT AT TFL-YDS QBS-YDS FF/FR PD 13/6 27 19 8 0.0-0 0.0-0 1/1 3 13/1 29 17 12 1.0-1 0.0-0 0/1 0 12/12 42 23 19 4.5-18 1.5-6 0/3 4 38/19 98 59 39 5.5-19 1.5-6 1/5 7 DEDEY'S GAME-BY-GAWE STATS 0 0 0 0 0 0 * USC 1 0 1 0 0 * at Georgia Tech 6 4 2 0 0 * at Georgia Tech 6 3 3 1 0 * at Arkansas 4 3 1 0 0 * at Arkansas 4 3 1 0 0 0 * MISSISSIPPI STATE 2 2 0 0 0 | 13/6 27 19 8 0.0-0 0.0-0 1/1 3 0-0 13/1 29 17 12 1.0-1 0.0-0 0/1 0 0-0 12/12 42 23 19 4.5-18 1.5-6 0/3 4 1-0 38/19 98 59 39 5.5-19 1.5-6 1/5 7 1-0 DEDE'S GAME-BY-GAME STATS OPPONENT T UT AT TFL-YDS INT-YDS * USC 1 0 1 0-0 0-0 * at Georgia Tech 6 4 2 0-0 0-0 * at Georgia Tech 6 4 2 0 0-0 WESTERN KENTUCKY 2 2 0 0-0 0-0 * at Arkansas 4 3 1 0-0 0-0 * at Arkansas 4 3 1 0-0 0-0 * at Arkansas 1 1 0 0-0 0-0 * at Beorgia 0 0 0 </td |

| DATE | OPPONENT | TT | UT | AT | TFL-YDS | INT-YDS |
|----------|------------------------------|-----|----|----|---------|---------|
| 9/3/05 | * GEORGIA TECH | 1 | 1 | 0 | 0.0-0 | 0-0 |
| 9/10/05 | * MISSISSIPPI STATE | 3 | 2 | 1 | 0.0-0 | 0-0 |
| 9/17/05 | * BALL STATE | 6 | 3 | 3 | 0.5-2 | 0-0 |
| 9/24/05 | * W. KENTUCKY | 2 | 1 | 1 | 0.5-1 | 0-0 |
| 10/1/05 | * SOUTH CAROLINA | 2 | 0 | 2 | 0.0-0 | 0-0 |
| 10/15/05 | * at Arkansas | 6 | 4 | 2 | 1.5-8 | 1-0 |
| 10/22/05 | * at LSU | 6 | 4 | 2 | 1.0-2 | 0-0 |
| 10/29/05 | * OLE MISS | 3 | 1 | 2 | 0.0-0 | 0-0 |
| 11/5/05 | * at Kentucky | 5 | 1 | 4 | 0.0-0 | 0-0 |
| 11/12/05 | * at Georgia | 4 | 3 | 1 | 1.0-5 | 0-0 |
| 11/19/05 | * ALABAMA | 0 | 0 | 0 | 0.0-0 | 0-0 |
| 1/2/06 | * vs. Wisconsin (Capital One |) 4 | 3 | 1 | 0.0-0 | 0-0 |




2005 - Played in eight games ... Posted seven tackles, including four solo ... Finished with 1.5 sacks (-5) and two quarterback hurries on the season ... Finished with two tackles apiece against Mississippi State, Ball State and Western Kentucky ... Had a sack (-4) against Western Kentucky.

2004 - Played in three games ... Had two tackles, both solo, against The Citadel.

2003 — Redshirted.

HIGH SCHOOL - High School Coach: Spence McCracken ... Played both defensive tackle and fullback in high school ... Rushed for 860 yards and 13 touchdowns on 173 carries as a senior ... Helped lead Opelika to a 12-1 record and a berth in the third round of the 6A playoffs ... Saw limited time on defense and totaled 25



tackles, five tackles for loss and 11 quarterback pressures ... Birmingham News Super All-State and first-team 6A selection ... ASWA Super All-State and 6A All-State selection ... PrepStar All-American ... Atlanta Journal Constitution Super Southern 100 ... SuperPrep All-American ... Rated as one of the top four players in Alabama by SuperPrep ... Rated the No. 5 defensive end nationally by ESPN.com/Tom Lemming ... Tampa Tribune Best of the South Honorable Mention ... Named to the Opelika-Auburn News All-Area team ... As a junior, registered 86 tackles, 24 tackles for loss, 50 quarterback pressures and six sacks and recovered one fumble which he returned 43 yards for a touchdown ... Rushed for 224 yards on 48 carries and scored nine touchdowns.

PERSONAL - Played at same high school that produced current Auburn players Montavian Collier, Tommy Jackson and Will Herring ... Born Dec. 18, 1984 ... Son of Beverly Doolittle-Hill and Moses Wynn ... One sibling, Cameron, 11 ... Majoring in criminology.

DOOLITTLE'S CAREER DEFENSIVE STATS

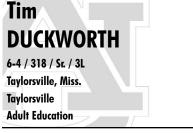
| YEAR | G/GS | TT | UT | AT | TFL-YDS | QBS-YDS | FF/FR | PD | I/YDS | |
|--------|------|----|----|----|---------|---------|-------|----|-------|--|
| 2004 | 3/0 | 3 | 3 | 0 | 0.0-0 | 0.0-0 | 0/0 | 0 | 0-0 | |
| 2005 | 8/0 | 7 | 4 | 3 | 1.5-5 | 1.5-5 | 0/0 | 0 | 0-0 | |
| Totals | 11/0 | 10 | 7 | 3 | 1.5-5 | 1.5-5 | 0/0 | 0 | 0-0 | |

Outlook

Auburn/NFL


University





2005 — Coaches' All-SEC Second-Team ... Associated Press All-SEC Second-Team .

Starter at right guard ... Played in 10 games ... Had 22.5 pancakes through team's first 10 games ... Graded on 74 plays against Georgia, earning an overall grade of 101 percent ... Tallied four pancakes, three rodeo blocks and two cockroach blocks against the Bulldogs ... Did not play against Kentucky ... Graded on 77 plays against Ole Miss, earning three pancakes and one cockroach block ... Earned a 93 percent overall grade on 84 plays against LSU ... Posted four rodeo blocks, 2.5 pancakes and two cockroach blocks against the Tigers ... Member of the offensive line that earned Coaches' Offensive Player of the Week honors against Arkansas ... Graded 99 percent overall on 79 plays against Arkansas ... Finished with eight



pancakes, three rodeo blocks and two cockroach blocks against the Razorbacks ... Graded 90 percent overall and 103 on assignments against South Carolina ... Finished with two pancakes, two rodeo blocks and a cockroach block against the Gamecocks ... Was graded on 35 plays against Western Kentucky ... Finished with a 96 percent on assignments with three cockroach blocks and two pancake blocks against the Hilltoppers ... Did not play against Ball State ... Posted five cockroach blocks against Mississippi State ... Graded 94 percent on assignments against Georgia Tech ... Accumulated three cockroach blocks and one pancake against the Yellow Jackets.

2005 SPRING - Named the Most Improved Offensive Lineman by the coaching staff after spring drills.

2004 — Moved from nose guard to offensive tackle after the spring ... Saw action in 10 games primarily on special teams.

2003 - Part of the playing rotation at defensive tackle ... Played in 11 games ... Registered two tackles against LSU and Mississippi State ... Blocked a field goal and had two tackles for loss including a sack (-7) against Western Kentucky ... Finished the game with a sack on Vanderbilt's quarterback for a four-yard loss ... Saw time against USC and had two tackles.

HIGH SCHOOL - High School Coach: Shannon White ... Re-signed in 2003 upon qualification ... Played both offensive and defensive line ... As a senior, tallied 52 tackles, seven sacks, two fumble recoveries and caused a fumble ... Also registered more than 30 pancakes on offense ... Four-year starter on offensive line ... Clarion-Ledger All-State selection ... Orlando Sentinel All-Southern Team Honorable Mention ... Atlanta Journal Constitution Super Southern 100 ... CNNSI.com and The Insiders Top 101 ... SuperPrep Magazine All-American ... PrepStar All-American ... Ranked as one of the top 15 offensive linemen in the nation by Rivals100.com ... Also played center on basketball team.

PERSONAL - Played at same high school as Auburn quarterback Jason Campbell ... Son of Dorthy and Charles Duckworth ... Three siblings, Charles, 32, Carol, 32, and Steven, 30 ... Born Sept. 14, 1982 ... Majoring in adult education.

DUCKWORTH'S CAREER DEFENSIVE STATS

| YEAR | G/GS | TT | UT | AT | TFL-YDS | QBS-YDS | FF/FR | PD | I/YDS | |
|------|------|----|----|----|---------|---------|-------|----|-------|--|
| 2003 | 11/0 | 12 | 4 | 8 | 3-12 | 2-11 | 0/0 | 0 | 0-0 | |

DUCKWORTH'S GAME-BY-GAME STATS

| DATE | OPPONENT | TT | UT | AT | TFL-YDS QB | S-YDS | |
|----------|----------------------------|----|---------|------|------------|-------|--|
| 8/30/03 | USC | 2 | 0 | 2 | 0-0 | 0-0 | |
| 9/7/03 | at Georgia Tech | DI | D NOT F | PLAY | | | |
| 9/13/03 | at Vanderbilt | 2 | 1 | 1 | 1-4 | 1-4 | |
| 9/27/03 | WESTERN KENTUCKY | 3 | 2 | 1 | 2-8 | 1-7 | |
| 10/4/03 | TENNESSEE | 1 | 0 | 1 | 0-0 | 0-0 | |
| 10/11/03 | at Arkansas | 0 | 0 | 0 | 0-0 | 0-0 | |
| 10/18/03 | MISSISSIPPI STATE | 2 | 1 | 1 | 0-0 | 0-0 | |
| 10/25/03 | at LSU | 2 | 0 | 2 | 0-0 | 0-0 | |
| 11/1/03 | LOUISIANA-MONROE | 0 | 0 | 0 | 0-0 | 0-0 | |
| 11/8/03 | OLE MISS | 0 | 0 | 0 | 0-0 | 0-0 | |
| 11/15/03 | at Georgia | 0 | 0 | 0 | 0-0 | 0-0 | |
| 11/22/03 | ALABAMA | DI | D NOT F | PLAY | | | |
| 12/31/03 | vs. Wisconsin (Music City) | 0 | 0 | 0 | 0-0 | 0-0 | |




2005 - Played in 11 games ... Graded on 19 plays against South Carolina, finishing with two rodeo blocks and a cockroach block ... Posted two pancake blocks and a 96 percent grade on assignments against Western Kentucky ... Started first career game against Ball State ... Graded 95 percent on assignments against Ball State (graded on 56 plays) ... Posted two cockroach blocks, two rodeo blocks and one pancake block against the Cardinals.

2004 - Played in 13 games, primarily on special teams ... Graded 90 percent overall in 19 plays against Kentucky Credited with two rodeo blocks and one pancake block against the Wildcats ... Saw action

against Louisiana Tech ... Participated in 33 plays against The Citadel. 2003 — Redshirted.

HIGH SCHOOL - High School Coach: Carlton Flatt ... Averaged eight pancakes a game and allowed only one sack as a senior ... Also played defensive end and finished the season with 51 solo tackles, five sacks and 10 broken up passes ... Helped lead Brentwood to a 9-3 record and a berth in the Division II, class 3A championship game as a senior ... Won the Tennessee Mr. Football Lineman of the Year Award for Division II-AAA ... Selected to The Tennessean All-Midstate team... A Tennessee Sports Writers first-team Division II All-State selection ... Named to the Associated Press All-State first team for all divisions ... Knoxville News Sentinel Tennessee Top 25 ... Also played basketball and averaged 15 points, eight rebounds and two blocks a game as a junior.

PERSONAL - Full name is King David Dunlap, V ... Son of King and Robin Dunlap ... Father played football at Tennessee State and spent three seasons in the NFL ... Two siblings, George, 17 and Victoria, 15 ... Born Sept. 9, 1985 ... Played at the same high school as current Auburn players Jake Slaughter, Kody Bliss and John Vaughn ... Majoring in business.



History

Auburn

Outlook

Players

Coaches

2005 Review

Records



Outlook

Players


Robert DUNN 6-0 / 178 / So. / 1L Augusta, Ga. Laney Undecided

2005 - Played in eight games ... Returned one punt for 10 yards against Wisconsin in the Capital One Bowl ... Finished with two receptions for 29 yards ... Posted a 23-yard reception against Mississippi State ... Also returned four punts for 26 yards, including a 12-yard return against Mississippi State.

HIGH SCHOOL - High School coach: Eric Parker ... Played receiver, free safety and some running back ... Also returned kicks and punts ... Named All-Region his junior and senior seasons ... Also named All-State his senior year ... Was the Georgia Mr. Football Player of the Year in 2005 .. Associated Press Player of the Year All-

Classification in 2005 ... Also played basketball and track.


PERSONAL - Born May 22, 1986 ... Son of Robert Garrett and Sherrell Dunn ... Has one brother, Rodriguez Dunn, 14.



2005 — Joined Auburn in January ... Saw action in nine games ... Finished with 13 tackles, including seven solo ... Posted four tackles against South Carolina ... Finished with three tackles apiece against Mississippi State and Western Kentucky.

HIGH SCHOOL - Graduated in 2004 ... High School Coach: Ben Harris ... Four-year starter on defense ... Registered 105 tackles, eight tackles for loss, six sacks, three forced fumbles and three fumble recoveries as a senior ... Also blocked a field goal and one punt on special teams

PERSONAL — Played at the same high school that produced former Auburn players Dameyune Craig, Larry Casher and DeMarco McNeil ... Born Oct. 9, 1985 ... Son of Mary and Christopher Jackson ... Majoring in business.



EVANS' CAREER DEFENSIVE STATS

| YEAR | G/GS | тт | UT | AT | TFL-YDS | QBS-YDS | FF/FR | PD | INT-YDS | |
|------|------|----|----|----|---------|---------|-------|----|---------|--|
| 2005 | 9/0 | 13 | 7 | 6 | 0.5-2 | 0-0 | 0/0 | 0 | 0-0 | |



SPRING 2006 - Moved from defensive tackle to offensive line prior to spring drills.

2005 — Played against Ole Miss and Ball State.

HIGH SCHOOL - High School coach: Bruce Hill ... Played offense tackle and defensive tackle ... Was a three-year starter on the offensive line ... Served as team captain ... Named to All-State his senior season ... Selected to the Birmingham News 6A 1st Team and Best of the Rest ... Was All-Metro area First-Team ... Also wrestled for one year and placed eighth in state.

PERSONAL - Born Dec. 24, 1985 ... Son of Kaye and Joel Farrow ... Has one brother, Caleb, 18 ... Majoring in criminology.




2006 - Received the Most Improved GPA Award during spring drills.

2005 — Saw time in all 12 games, primarily on special teams ... Finished with three tackles, including two solo, against Western Kentucky.

2004 — Redshirted.

HIGH SCHOOL - Earned All-Dade County honors as a senior ... Third-team All-State as named by the Florida Sports Writers Association ... Four-year starter at Southridge ... Intercepted three passes for scored three touchdowns as a senior ... In one game, ran a kickoff back 95 yards for a score and scored on a 35-yard interception return ... Injured foot at the end of senior season.

PERSONAL - Full name is Lorenzo Xavier Ferguson ... Born Oct. 3, 1985 ... Son of Kathy Ferguson and Lenny More Taylor.







2005 — Named the SEC Freshman of the Week (Sept. 27) for his efforts against Western Kentucky ... Auburn's backup quarterback ... Played in five games, completing 17-of-31 passes for 237 yards and three touchdowns ... Came on in relief of Brandon Cox against South Carolina and completed 2-of-5 passes for 20 yards ... Started his first career game against Western Kentucky ... Completed 13-of-22 passes for 200 yards and three touchdowns against the Hilltoppers ... Connected on touchdowns of 38 (Brad Lester), 9 (Anthony Mix) and 13 yards (Lee Guess), respectively, against the Hilltoppers ... Saw first career action against Ball State ... Was 1-of-3 for 11 yards against the Cardinals.

2004 — Redshirted.

HIGH SCHOOL - High School Coach: Tim Cokley ... Threw for 1,117 yards and 10 touchdowns and punted for a 46.9 yard average as a senior ... All-State selection at punter ... Started three seasons at Cairo High School before transferring to North Florida Christian in Tallahassee, Fla. ... Played for his father at

Cairo ... Accounted for 3,300 passing yards and 23 touchdowns in career at Cairo ... Orlando Sentinel Florida Top 100 ... PrepStar All-Region selection.

PERSONAL - Full name is Blake Evans Field ... Born Dec. 2, 1984 ... Son of Connie and Warren Field.

FIELD'S CAREER PASSING STATS

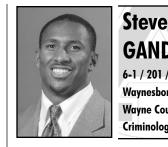
LP/OPPONENT

39/Western Kentucky

| YEAR | G/GS | CMP | ATT | PCT | YDS | INT | TD |
|------|------|-----|-----|------|-----|-----|----|
| 2005 | 5/1 | 17 | 31 | .548 | 237 | 0 | 3 |

FIELD'S GAME-BY-GAME STATS

| DATE | OPPONENT | CMP | ATT | YDS | INT | TD | |
|----------|--------------------------|-----|-----|----------|-----|----|--|
| 9/3/05 | GEORGIA TECH | | DI | D NOT PL | .AY | | |
| 9/10/05 | MISSISSIPPI STATE | | DI | D NOT PL | AY. | | |
| 9/17/05 | BALL STATE | 1 | 3 | 11 | 0 | 0 | |
| 9/24/05 | * W. KENTUCKY | 13 | 22 | 200 | 0 | 3 | |
| 10/1/05 | SOUTH CAROLINA | 2 | 5 | 20 | 0 | 0 | |
| 10/15/05 | at Arkansas | 0 | 0 | 0 | 0 | 0 | |
| 10/22/05 | at LSU | | DI | D NOT PL | AY. | | |
| 10/29/05 | OLE MISS | 1 | 1 | 6 | 0 | 0 | |
| 11/5/05 | at Kentucky | | DI | D NOT PL | AY. | | |
| 11/12/05 | at Georgia | | DI | D NOT PL | .AY | | |
| 11/19/05 | ALABAMA | | DI | D NOT PL | AY. | | |
| 1/2/06 | vs. Wisconsin (Capital O | ne) | DI | D NOT PL | AY. | | |



GANDY 6-1 / 201 / So. / 1L Waynesboro, Miss. Wayne County Criminology

2005 - Played in all 12 games, starting the last fivve straight ...Posted a pass deflection against Wisconsin in the Capital One Bowl ... Finished with five tackles against Alabama ... Started and finished with four tackles, all solo, against Georgia ... Forced his second fumble of the season in the third quarter against the Bulldogs ... Earned his first career start against Ole Miss ... Posted six tackles and his first career interception that set up an Auburn field goal in the second quarter against the Rebels ... Tied for the team lead with five tackles, including four solo, against Western Kentucky ... Had one tackle for loss (-7) against the Hilltoppers ... Posted two tackles against Ball State ... Had his first tackles of the season against Mississippi State, finishing with three.

2004 — Played in three games.

HIGH SCHOOL - Registered 142 tackles, 13 sacks and an interception as a senior ... Helped lead team to two state championships ... As a junior, totaled 110 tackles, one interception and three fumble recoveries ... All-State selection ...

Mobile Register Super Southeast 120 ... Clarion-Ledger Dandy Dozen ... Orlando Sentinel All-Southern Honorable Mention ... Rivals.com Top 20 Outside Linebackers ... Rivals.com Mississippi Top 20 ... TheInsiders.com Mississippi Top 10 ... SuperPrep All-Region and one of the top 10 players in Mississippi ... PrepStar All-Region. PERSONAL - Born Feb. 13, 1986 ... Son of Everlene and Steve Gandy ... High

School teammate of Mike McLaughlin.

GANDY'S CAREER DEFENSIVE STATS

| YEAR | G/GS | тт | UT | AT 1 | FL-YDS | QBS | -YDS | FF/FR | PD | I/YDS | |
|----------|------|--------|---------|---------|------------|-----|------|-------|------|-------|------|
| 2004 | 3/0 | 3 | 3 | 0 | 0-0 | 0. | 0-0 | 0/0 | 0 | 0-0 | |
| 2005 | 12/5 | 31 | 15 | 16 | 1-7 | 0. | 0-0 | 2/0 | 1 | 1-29 | |
| Totals | 15/5 | 34 | 18 | 16 | 1-7 | 0.0 |)-0 | 2/0 | 1 | 1-29 | |
| | | GA | ND | Y'S G | AME | -BY | -GA | ME ST | ГАТЅ | | |
| DATE | | | PONE | | | TT | UT | AT | PD | INT | YDS |
| 9/3/05 | | GE | ORGIA | TECH | | 0 | 0 | 0 | 0 | | 0-0 |
| 9/10/05 | | MIS | SSISSI | PPI STA | ΓE | 3 | 1 | 2 | 0 | | 0-0 |
| 9/17/05 | | BA | LL STA | TE | | 2 | 1 | 1 | 0 | | 0-0 |
| 9/24/05 | | W. | KENTU | JCKY | | 4 | 4 | 0 | 0 | | 0-0 |
| 10/1/05 | | SO | UTH C | AROLIN | A | 1 | 1 | 0 | 0 | | 0-0 |
| 10/15/05 | | at A | Arkansa | as | | 2 | 0 | 2 | 0 | | 0-0 |
| 10/22/05 | | at l | SU | | | 1 | 0 | 1 | 0 | | 0-0 |
| 10/29/05 | | * OL | E MISS | 3 | | 6 | 3 | 3 | 0 | | 1-29 |
| 11/5/05 | | * at l | Kentuck | (V | | 2 | 0 | 2 | 0 | | 0-0 |
| 11/12/05 | | | Georgia | | | 4 | 4 | 0 | 0 | | 0-0 |
| 11/19/05 | | | ABAMA | | | 5 | 1 | 4 | 0 | | 0-0 |
| 1/2/06 | | | | | oital One) | 1 | 0 | 1 | 1 | | 0-0 |





Auburn

University

History




Outlook

Players

Coaches



University



2005 — Played in 11 games ... Finished with six tackles, including five solo ... Intercepted his first career pass against Western Kentucky and returned the ball 26 yards ... Posted two solo tackles against Ball State.

2004 — Played in 11 games and registered eight tackles with two broken up passes ... Broke up a pass against Alabama ...Totaled four tackles and a broken up pass against The Citadel ... Finished with two tackles against Mississippi State.

2003 — Walked on to the Auburn team and redshirted.

HIGH SCHOOL - High School Coach: Gary Horton ... Rushed for 800 yards and six touchdowns his senior season ... Also credited with 50 tackles ...

Earned All-Region team honors ... Rushed for 700 yards and seven touchdowns his junior season ... Ran track and played baseball his junior season.

PERSONAL - Born March 27, 1985 in Florence, Ala. ... Son of Tia and Larry Gilbert ... Has one brother, Marques (21), and a twin sister, Tabitha (20) ... Majoring in public administration.

GILBERT'S CAREER DEFENSIVE STATS

| YEAR | G/GS | TT | UT | AT | TFL-YDS | QBS-YDS | FF/FR | PD | I/YDS | |
|--------|------|----|----|----|---------|---------|-------|----|-------|--|
| 2004 | 11/0 | 8 | 6 | 2 | 0.0-0 | 0-0 | 0/0 | 2 | 0-0 | |
| 2005 | 11/0 | 6 | 5 | 1 | 1.0-4 | 0-0 | 0/0 | 0 | 1-26 | |
| Totals | 22/0 | 14 | 11 | 3 | 1.0-4 | 0-0 | 0/0 | 2 | 1-26 | |

GILBERT'S GAME-BY-GAME STATS

| | | GILDERI 5 GAMI | D -D | I-UA | | | , | |
|---|-----------------------------------------------------------------------------------------------------|-----------------------------------------------------------------------------------------------------------------------------------------|--------------------------------------|-------------------------------------------|--------------------------------------|-------------------------------------------|--------------------------------------------------------------|--|
| | DATE | OPPONENT | TT | UT | AT | PD | INT-YDS | |
| | 9/4/04 | LOUISIANA-MONROE | 1 | 0 | 1 | 0 | 0-0 | |
| | 9/11/04 | at Mississippi State | 2 | 1 | 1 | 0 | 0-0 | |
| - | 9/18/04 | LSU | 0 | 0 | 0 | 0 | 0-0 | |
| | 9/25/04 | THE CITADEL | 4 | 4 | 0 | 1 | 0-0 | |
| | 10/2/04 | at Tennessee | | DI |) NOT PL | AY | | |
| | 10/9/04 | LOUISIANA TECH | 0 | 0 | 0 | 0 | 0-0 | |
| | 10/16/04 | ARKANSAS | | DI |) NOT PL | AY | | |
| | 10/23/04 | KENTUCKY | 0 | 0 | 0 | 0 | 0-0 | |
| | 10/30/04 | at Ole Miss | 1 | 1 | 0 | 0 | 0-0 | |
| | 11/13/04 | GEORGIA | 0 | 0 | 0 | 0 | 0-0 | |
| | 11/20/04 | at Alabama | 0 | 0 | 0 | 1 | 0-0 | |
| - | 12/04/04 | vs. Tennessee (SEC) | 0 | 0 | 0 | 0 | 0-0 | |
| | 1/3/05 | vs. Virginia Tech (Sugar) | 0 | 0 | 0 | 0 | 0-0 | |
| | | | | | | | | |
| | DATE | OPPONENT | TT | UT | AT | PD | INT-YDS | |
| | | | | | | | | |
| | 9/3/05 | GEORGIA TECH | | DIE |) NOT PL | AY | | |
| | 9/3/05 9/10/05 | GEORGIA TECH MISSISSIPPI STATE | 0 | DIE 0 | 0 NOT PL | AY 0 | 0-0 | |
| | | | 0 2 | | | | 0-0 0-0 | |
| | 9/10/05 | MISSISSIPPI STATE | • | 0 | 0 | 0 | | |
| | 9/10/05 9/17/05 | MISSISSIPPI STATE BALL STATE | • | 0 2 | 0 0 | 0 0 | 0-0 | |
| | 9/10/05 9/17/05 9/24/05 | MISSISSIPPI STATE BALL STATE WESTERN KENTUCKY | • | 0 2 0 | 0 0 1 | 0 0 0 | 0-0 1-26 | |
| | 9/10/05 9/17/05 9/24/05 10/1/05 | MISSISSIPPI STATE BALL STATE WESTERN KENTUCKY SOUTH CAROLINA at Arkansas at LSU | 2 1 1 | 0 2 0 1 | 0 0 1 0 | 0 0 0 0 | 0-0 1-26 0-0 | |
| | 9/10/05 9/17/05 9/24/05 10/1/05 10/15/05 | MISSISSIPPI STATE BALL STATE WESTERN KENTUCKY SOUTH CAROLINA at Arkansas | 2 1 1 0 | 0 2 0 1 0 | 0 0 1 0 0 | 0 0 0 0 | 0-0 1-26 0-0 0-0 | |
| | 9/10/05 9/17/05 9/24/05 10/1/05 10/15/05 10/22/05 | MISSISSIPPI STATE BALL STATE WESTERN KENTUCKY SOUTH CAROLINA at Arkansas at LSU | 2 1 1 0 0 | 0 2 0 1 0 0 | 0 0 1 0 0 | 0 0 0 0 0 | 0-0 1-26 0-0 0-0 0-0 | |
| | 9/10/05 9/17/05 9/24/05 10/1/05 10/15/05 10/22/05 10/29/05 | MISSISSIPPI STATE BALL STATE WESTERN KENTUCKY SOUTH CAROLINA at Arkansas at LSU OLE MISS | 2 1 1 0 0 | 0 2 0 1 0 0 0 | 0 0 1 0 0 0 | 0 0 0 0 0 0 | 0-0 1-26 0-0 0-0 0-0 0-0 | |
| | 9/10/05 9/17/05 9/24/05 10/1/05 10/15/05 10/22/05 10/29/05 11/5/05 | MISSISSIPPI STATE BALL STATE WESTERN KENTUCKY SOUTH CAROLINA at Arkansas at LSU OLE MISS at Kentucky | 2 1 1 0 0 | 0 2 0 1 0 0 0 | 0 0 1 0 0 0 0 | 0 0 0 0 0 0 0 0 | 0-0 1-26 0-0 0-0 0-0 0-0 0-0 | |
| | 9/10/05 9/17/05 9/24/05 10/1/05 10/15/05 10/22/05 10/29/05 11/5/05 11/12/05 | MISSISSIPPI STATE BALL STATE WESTERN KENTUCKY SOUTH CAROLINA at Arkansas at LSU OLE MISS at Kentucky at Georgia | 2 1 1 0 0 0 1 1 | 0 2 0 1 0 0 0 1 1 | 0 0 1 0 0 0 0 0 | 0 0 0 0 0 0 0 0 0 | 0-0 1-26 0-0 0-0 0-0 0-0 0-0 0-0 0-0 | |



2005 - Redshirted.

HIGH SCHOOL - Played both offensive and defensive tackle in high school ... Totaled 90 tackles, five sacks and three fumble recoveries as a senior ... Miami Herald's All-Dade County team ... Third-team All-State football team ... Selected to participate in the Dade-Broward All-Star Game ... 561sports Pre-Season Top 100 ... SuperPrep Dixie Team ... Top 100 Florida's College Prospect ... Third-team All-Dade County wrestling ... Seventh in state as a junior heavyweight ... Attended same high school as Auburn cornerback Anthony Campbell.

PERSONAL - Born Oct. 16, 1985 ... Son of Narcisco and Damaris Gonzalez.



2005 - Moved to offensive guard from defensive tackle prior to the season ... Played in four games ... Saw action against Ball State, Western Kentucky, South Carolina and Ole Miss.

2004 — Redshirted.

HIGH SCHOOL - High School Coach: Mike Sherrill ... Played in only five games as a senior due to injuries ... Registered 34 tackles, three sacks, nine quarterback hurries, three broken up passes and an interception ... Also lettered in basketball.

PERSONAL — Born April 6, 1986 ... Son of Virginia and Jimmy Green.



2005 - Coaches' Preseason All-SEC Third-Team ... Athlon Sports Preseason Third-Team All-SEC ... Played in all 12 games, starting three ... Third on the team with 6.0 sacks ... Finished with 1.5 sacks (-12) against Alabama ... Posted four tackles against Kentucky, including three for loss (-16) and two sacks (-13) ... Finished with two tackles, including one for loss (-5), against Ole Miss ... Had a pass breakup against Arkansas ... Started and posted five tackles, including one for loss (-3), against South Carolina ... Finished with a sack (-3) against the Gamecocks ... Posted a tackle for loss (-1) against Western Kentucky ... Started against Ball State and posted two tackles, including one for loss (-8), half a sack and a forced fumble ... Earned the start against Mississippi State, posting a sack (-8) ... Had half a tackle for loss (-5) and half a sack (-5) against Georgia Tech ... Posted two tackles overall against the Yellow Jackets.

2005 SPRING - Named the Most Improved Defensive Lineman by the coaching





staff following spring drills.

2004 — Part of the rotation at defensive end ... Member of The Sporting News Freshman All-American First-Team and All-SEC Freshman First-Team ... Member of Rivals.com Freshman All-America First-Team ... FWAA Freshman All-America Team ... Played in all 13 games ... Finished with 23 tackles, including 19 solo ... Tied for third in the SEC and tied for the team lead with 7.5 sacks ... Tied for the team lead with 10 tackles for loss (-41) ... Finished with two quarterback hurries against Tennessee in the SEC Championship game ... Had a sack for a 6-yard loss against Ole Miss ... Had a huge game in the Kentucky backfield, registering four sacks, two forced fumbles and six total tackles en route to being named the Coaches' Defensive Player of the Week ... Both of the forced fumbles occurred inside the UK

20-yard line and one was returned for an Auburn score ... Tied for the team lead with three tackles for loss (-12), including a sack and a half against Louisiana Tech ... Totaled four tackles and a quarterback hurry on 3rd-and-goal that resulted in an interception in the third quarter against Tennessee ... Had first sack of career against The Citadel ... Had two tackles against both Mississippi State and Louisiana-Monroe.

2003 — Redshirted.

HIGH SCHOOL — High School Coach: Phil Short ... Finished senior season with 86 tackles, 22 sacks and three fumble recoveries ... Also played tight end and caught three passes for 175 yards and two touchdowns ... Totaled 89 tackles, 15 sacks, one interception and forced seven fumbles as a junior ... A four-year starter for Weston ... USA Today All-USA second-team selection ... PrepStar All-Region selection ... Orlando Sentinel Super Southern 100 ... Rated the nation's third best defensive end nationally by ESPN.com/Tom Lemming ... ESPN.com/Tom Lemming Top 100 ... SuperPrep All-Region selection ... Clarion Ledger Dandy Dozen ... Clarion Ledger All-State selection ... Also played basketball, competed in the discus and long jump in track and was a member of the power lifting team.

PERSONAL — Born July 5, 1984 ... Son of Barbara and Bennett Groves ... Two siblings, Antonial, 19; Bennett, 22 ... Majoring in criminology.

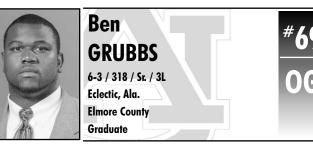
GROVES' CAREER DEFENSIVE STATS

| YEAR | G/GS | TT | UT | AT | TFL-YDS | QBS-YDS | FF/FR | PD | I/YDS | |
|--------|------|----|----|----|---------|---------|-------|----|-------|--|
| 2003 | 2/0 | 3 | 1 | 2 | 0.0-0 | 0-0 | 0/0 | 0 | 0-0 | |
| 2004 | 13/0 | 23 | 19 | 4 | 10.0-41 | 7.5-37 | 2/0 | 0 | 0-0 | |
| 2005 | 12/3 | 21 | 8 | 13 | 8.0-52 | 6.0-45 | 1/0 | 1 | 0-0 | |
| Totals | 27/2 | 47 | 28 | 10 | 19 0.02 | 12 5 92 | 2/0 | 1 | 0.0 | |

GROVES' GAME-BY-GAME STATS

| DATE | OPPONENT | TT | UT | AT | TFL-YDS Q | BS-YDS |
|----------|---------------------------|----|----|----|-----------|---------|
| 9/4/04 | LOUISIANA-MONROE | 2 | 2 | 0 | 0-0 | 0-0 |
| 9/11/04 | at Mississippi State | 2 | 2 | 0 | 0-0 | 0-0 |
| 9/18/04 | LSU | 0 | 0 | 0 | 0-0 | 0-0 |
| 9/25/04 | THE CITADEL | 1 | 1 | 0 | 1-8 | 1-8 |
| 10/2/04 | at Tennessee | 4 | 3 | 1 | 0-0 | 0-0 |
| 10/9/04 | LOUISIANA TECH | 4 | 2 | 2 | 3-12 | 1.5-9 |
| 10/16/04 | ARKANSAS | 0 | 0 | 0 | 0-0 | 0-0 |
| 10/23/04 | KENTUCKY | 6 | 5 | 1 | 5-15 | 4-14 |
| 10/30/04 | at Ole Miss | 2 | 2 | 0 | 1-6 | 1-6 |
| 11/13/04 | GEORGIA | 1 | 1 | 0 | 0-0 | 0-0 |
| 11/20/04 | at Alabama | 0 | 0 | 0 | 0-0 | 0-0 |
| 12/04/04 | vs. Tennessee (SEC) | 0 | 0 | 0 | 0-0 | 0-0 |
| 1/3/05 | vs. Virginia Tech (Sugar) | 1 | 1 | 0 | 0-0 | 0-0 |
| | | | | | | |
| DATE | OPPONENT | TT | UT | AT | TFL-YDS | QBS-YDS |
| 9/3/05 | GEORGIA TECH | 2 | 1 | 1 | 0.5-5 | 0.5-5 |
| 9/10/05 | * MISSISSIPPI STATE | 1 | 1 | 0 | 1.0-8 | 1.0-8 |
| 9/17/05 | * BALL STATE | 2 | 0 | 2 | 0.5-8 | 0.5-8 |
| | | | | | | |

| 9/24/05 | | W. KENTUCKY | 1 | 0 | 1 | 0.5-1 | 0.0-0 | |
|----------|---|-----------------------------|---|---|---|--------|--------|--------|
| 10/1/05 | * | SOUTH CAROLINA | 5 | 1 | 4 | 1.0-3 | 1.0-3 | |
| 10/15/05 | | at Arkansas | 0 | 0 | 0 | 0.0-0 | 0.0-0 | 5 |
| 10/22/05 | | at LSU | 1 | 0 | 1 | 0.0-0 | 0.0-0 | |
| 10/29/05 | | OLE MISS | 2 | 1 | 1 | 1.0-5 | 0.0-0 | 5 |
| 11/5/05 | | at Kentucky | 4 | 2 | 2 | 3.0-16 | 2.0-13 | Auburn |
| 11/12/05 | | at Georgia | 1 | 1 | 0 | 0.0-0 | 0.0-0 | |
| 11/19/05 | | ALABAMA | 2 | 1 | 1 | 1.5-12 | 1.5-12 | _ |
| 1/2/06 | | vs. Wisconsin (Capital One) | 0 | 0 | 0 | 0.0-0 | 0.0-0 | |
| | | | | | | | | |
| | | | | | | | | |



CAREER — Has played in 37 games, starting 25.

2005 - Played in and started all 12 games ... Participated in 74 plays against Georgia ... Graded 97 percent overall against the Bulldogs ... Accumulated five rodeo blocks, two cockroach blocks and 1.5 pancakes against Georgia ... Part of an offensive line that helped Auburn's running backs gain 388 yards and six touchdowns against Kentucky ... Finished with two cockroach blocks and two rodeo blocks against the Wildcats ... Graded 87 percent on 76 plays against Ole Miss ... Finished with three pancakes and two cockroach blocks against the Rebels ... Earned a 91 percent overall grade on 84 plays against LSU ... Posted three rodeo blocks, one pancake and one cockroach block against the Tigers ... Member of the offensive line that earned Coaches' Offensive Player of the Week honors



against Arkansas ... Finished with a 92 percent overall grade on 79 plays against Arkansas ... Finished with 3.5 pancakes, three rodeo blocks and two cockroach blocks ... Posted a 93 percent overall grade against South Carolina while finishing with three cockroach blocks and two rodeo blocks ... Had one cockroach block against Western Kentucky ... Finished with one cockroach block and was graded 92 percent overall against Ball State ... Was graded 99 percent on assignments against the Cardinals ... Graded 93 percent overall and 100 percent on assignments against Mississippi State ... Credited with three cockroach blocks, one rodeo block and one pancake against Bulldogs ... Graded 94 percent on assignments against Georgia Tech ... Posted two rodeo blocks and one cockroach block against the Yellow Jackets.

2004 — Started all 13 games ... Finished with a 91 percent overall grade with 98 on assignments against Alabama ... Credited with nine rodeo blocks against the Crimson Tide ... Posted 93 percent overall mark with two pancakes and helped Auburn accumulate 404 yards of offense against Georgia ... Graded 92 percent with 100 percent mark on assignments with 10 rodeo and two pancakes against Ole Miss ... Finished with 93 percent overall and 98 percent on assignments against Kentucky ... Had the highest grade of the starters with an overall 91 percent and helped Auburn total 522 yards of offense against Arkansas ... Finished with 97 percent grade on assignments against Tennessee ... Posted a 100 percent grade on assignments and an overall mark of 91 percent against The Citadel ... Had a 95 percent on assignments against Mississippi State and Louisiana-Monroe, respectively ... Moved from tight end to

Outlook

Players

Coaches

2005 Review

University

guard prior to spring drills.


2003 — Moved from defensive tackle to tight end in two-a-days ... Played in nine games including the last seven ... Used mainly in blocking situations.

2002 — Redshirted.

HIGH SCHOOL — Registered 150 tackles and six sacks and an interception as a senior ... Also played fullback, rushing for 130 yards on 28 carries and two touchdowns and caught seven passes for 50 yards ... Totaled 110 tackles, four sacks and an interception as a junior ... Four-year starter ... Ranked as one of the top 10 players in the state of Alabama by *SuperPrep Magazine* ... *SuperPrep* All-American ... Alabama Sports Writers Class 4A All-State selection as an offensive lineman ... All-County and All-Metro selection as a linebacker ... *PrepStar* All-Region selection ... Four-year starter on the basketball team.

PERSONAL — Full name is Benjamin Richard Grubbs ... Born March 10, 1984 ... Son of Deborah Grubbs ... One brother, Cedric, 23 ... Graduated in Spring 2006 with a degree in business.





(

2005 — Played in nine games ... Caught three passes for 52 yards and one touchdown ... Posted two receptions for 37 yards and a 13-yard touchdown against Western Kentucky.

2004 — Played in seven games ... Caught first career pass against Mississippi State and finished game with two catches for 21 yards ... Caught a 37yard pass against The Citadel.

2003 – Saw time against Western Kentucky, Mississippi State and Louisiana-Monroe.

2002 — Redshirted.

HIGH SCHOOL — As a senior, made 93 catches for 1,341 yards and 12 touchdowns ... Set a Class 6A state record with 93 catches ... Also returned 27 kickoffs for 810 yards and scored one touchdown and blocked three field goal attempts ... As a

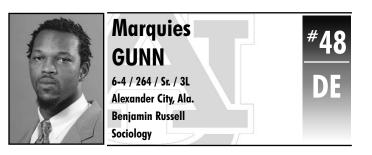
junior, snared 87 passes for 1,252 yards and 11 touchdowns and returned 25 kickoffs for 675 yards and one touchdown ... Two-time *Birmingham News* Super All-State and Class 6A All-State selection ... Alabama Sports Writers Association All-State selection ... Named to the *PrepStar* All-Region team ... Also played basketball and competed in track in high school ... Placed third in the state indoor track championships in the 55-meters as a junior ... Member of the National Honor Society.

PERSONAL — Full name is Christopher Lee Guess ... Born March 30, 1984 ... Son of Connie and Chris Guess ... One brother, Chance, 18 ... Graduated in August 2005 with a degree in business marketing.

| GUESS' | CAREER | RECEIVIN | G STATS |
|--------|--------|----------|----------|
| JUE22 | CAREER | RECEIVIN | G 21AI 2 |


| | GUI | 00 C | MULI | | CLI | | mo | |
|--------|------|--------|------|-------|-----|---------------|---------|--|
| YEAR | G/GS | NO | YDS | AVG | TD | LP/OPPONE | NT | |
| 2002 | 1/0 | 0 | 0 | 0.0 | 0 | | | |
| 2003 | 3/0 | 0 | 0 | 0.0 | 0 | | | |
| 2004 | 7/0 | 4 | 77 | 19.3 | 0 | 37/The Citade | el | |
| 2005 | 9/0 | 3 | 52 | 17.3 | 1 | 24/Western K | entucky | |
| Totals | 20/0 | 7 | 129 | 18.4 | 1 | 37/The Citad | el | |
| | G | UESS' | GAM | IE-BY | -GA | ME STA | ATS . | |
| DATE | OP | PONENT | | REC | YD | S AVG | TD | |

| 9/4/0 | 4 | LOUISIANA-MONROE | 0 | 0 | 0.0 | 0 | |
|-----------------------------------------------------------------------------------------|--------------------------------------------------------------------|---------------------------------------------------------------------------------------------------------------------------------------------------------|-------------------------------------------------------|-------------------------------------------------------------------|----------------------------------------------------------|--------------------------------------|--|
| 9/11/ | 04 | at Mississippi State | 2 | 21 | 10.5 | 0 | |
| 9/18/ | 04 | LSU | DI | d not | PLAY | | |
| 9/25/ | 04 | THE CITADEL | 1 | 37 | 37.0 | 0 | |
| 10/2/ | 04 | at Tennessee | 0 | 0 | 0.0 | 0 | |
| 10/9/ | 04 | LOUISIANA TECH | 0 | 0 | 0.0 | 0 | |
| 10/16 | 6/04 | ARKANSAS | DI | D NOT | PLAY | | |
| 10/23 | 3/04 | KENTUCKY | 1 | 19 | 19.0 | 0 | |
| 10/30 |)/04 | at Ole Miss | DI | d not | PLAY | | |
| 11/13 | /04 | GEORGIA | DI | d not | PLAY | | |
| 12/04 | 1/04 | vs. Tennessee (SEC) | 0 | 0 | 0.0 | 0 | |
| 1/3/0 | 5 | vs. Virginia Tech (Sugar) | DI | d not | PLAY | | |
| | | | | | | | |
| | | | | | | | |
| DATE | | OPPONENT | REC | YDS | AVG | TD | |
| DATE 9/3/0 | | GEORGIA TECH | | YDS D NOT | | TD | |
| | 5 | GEORGIA TECH MISSISSIPPI STATE | DI DI | D NOT D NOT | PLAY PLAY | TD | |
| 9/3/0 | 5 05 | GEORGIA TECH | DI DI | D NOT | PLAY PLAY | TD | |
| 9/3/0 9/10/ 9/17/ 9/24/ | 5 05 05 05 | GEORGIA TECH MISSISSIPPI STATE BALL STATE WESTERN KENTUCKY | DI DI | d not d not | PLAY PLAY | 1 | |
| 9/3/0 9/10/ 9/17/ | 5 05 05 05 | GEORGIA TECH MISSISSIPPI STATE BALL STATE | DI DI DI | d not d not d not | PLAY PLAY PLAY | | |
| 9/3/0 9/10/ 9/17/ 9/24/ | 5 05 05 05 05 | GEORGIA TECH MISSISSIPPI STATE BALL STATE WESTERN KENTUCKY | DI DI DI 2 | D NOT D NOT D NOT 37 | PLAY PLAY PLAY 18.5 0.0 0.0 | 1 0 0 | |
| 9/3/0 9/10/ 9/17/ 9/24/ 10/1/ 10/15 10/22 | 5 05 05 05 05 5/05 5/05 | GEORGIA TECH MISSISSIPPI STATE BALL STATE WESTERN KENTUCKY SOUTH CAROLINA at Arkansas at LSU | DI DI DI 2 0 | D NOT D NOT D NOT 37 0 | PLAY PLAY PLAY 18.5 0.0 | 1 0 0 0 | |
| 9/3/0 9/10/ 9/17/ 9/24/ 10/1/ 10/15 | 5 05 05 05 05 5/05 5/05 | GEORGIA TECH MISSISSIPPI STATE BALL STATE WESTERN KENTUCKY SOUTH CAROLINA at Arkansas | DI DI DI 2 0 0 | D NOT D NOT D NOT 37 0 0 | PLAY PLAY PLAY 18.5 0.0 0.0 | 1 0 0 0 0 | |
| 9/3/0 9/10/ 9/17/ 9/24/ 10/1/ 10/15 10/22 10/29 11/5/ | 5 05 05 05 05 5/05 5/05 5/05 005 | GEORGIA TECH MISSISSIPPI STATE BALL STATE WESTERN KENTUCKY SOUTH CAROLINA at Arkansas at LSU OLE MISS at Kentucky | DI DI 2 0 0 0 0 1 | D NOT D NOT D NOT 37 0 0 0 | PLAY PLAY 18.5 0.0 0.0 0.0 0.0 15.0 | 1 0 0 0 0 0 | |
| 9/3/0 9/10/ 9/17/ 9/24/ 10/1/ 10/15 10/22 10/29 | 5 05 05 05 05 5/05 5/05 5/05 005 | GEORGIA TECH MISSISSIPPI STATE BALL STATE WESTERN KENTUCKY SOUTH CAROLINA at Arkansas at LSU OLE MISS | DI DI 2 0 0 0 | D NOT D NOT D NOT 37 0 0 0 0 0 | PLAY PLAY PLAY 18.5 0.0 0.0 0.0 0.0 | 1 0 0 0 0 0 0 0 | |
| 9/3/0 9/10/ 9/17/ 9/24/ 10/1/ 10/15 10/22 10/29 11/5/ | 5 05 05 05 05 5/05 5/05 0/05 05 0/05 | GEORGIA TECH MISSISSIPPI STATE BALL STATE WESTERN KENTUCKY SOUTH CAROLINA at Arkansas at LSU OLE MISS at Kentucky | DI DI 2 0 0 0 0 1 | D NOT D NOT D NOT 37 0 0 0 0 0 15 | PLAY PLAY 18.5 0.0 0.0 0.0 0.0 15.0 | 1 0 0 0 0 0 | |
| 9/3/0 9/10/ 9/17/ 9/24/ 10/1/ 10/15 10/22 10/29 11/5/0 11/12 | 5 05 05 05 05 05 005 005 005 005 005 | GEORGIA TECH MISSISSIPPI STATE BALL STATE WESTERN KENTUCKY SOUTH CAROLINA at Arkansas at LSU OLE MISS at Kentucky at Georgia | DI DI 2 0 0 0 0 1 0 0 0 | D NOT D NOT D NOT 37 0 0 0 0 0 15 0 | PLAY PLAY 18.5 0.0 0.0 0.0 15.0 0.0 | 1 0 0 0 0 0 0 0 | |



2005 — Associated Press All-SEC Second-Team ... Named SEC Defensive Lineman of the Week on Oct. 31 after the Ole Miss game ... Played in and started all 12 games ...

Second on the team and seventh in the SEC with 12.5 tackles for loss (-54) ... Led Auburn with 16 quarterback hurries ... Posted one tackle, a pass deflection and a quarterback hurry against Wisconsin in the Capital One Bowl ... Finished with three assisted tackles, half a sack (-4) and three quarterback hurries against Alabama ... Posted four tackles, including two for loss (-5), against Georgia ... Also posted a pass breakup and forced a fumble against the Bulldogs, his third of the season ... Started against Ole Miss, finishing second on the team with six tackles, all solo ... Named the SEC's Defensive Lineman of the Week and the Coaches' Defensive Player of the Week for his efforts against the Rebels ... Posted 2.5



tackles for loss (-11) and a sack (-4) with two quarterback hurries against the Rebels ... Finished with three tackles, including one for loss (-1), against LSU ... Second on the Tigers with seven tackles against South Carolina ... Finished with four tackles for loss (-9), one sack (-2) and one quarterback hurry against the Gamecocks ... Named the Coaches' Defensive Player of the Week for his efforts against Western Kentucky ... Posted two tackles, half a sack (-2) and two quarterback hurries against Western Kentucky ... Started and posted two tackles, including two tackles for loss (-9), half a

2005 Review

Auburn

Outlook

sack, a pass breakup and three quarterback hurries against Ball State ... Had a solid game against Mississippi State, posting three tackles with a sack (-9) and two quarterback hurries ... Started second career game against Georgia Tech, accumulating five tackles, including four solo, one tackle for loss (-3) and two quarterback hurries.

2005 SPRING - Received the Most Improved Grade Point Average Award from the coaching staff during spring drills.

2004 - Part of the playing rotation at defensive end ... Played in all 13 games, starting one ... Finished with 14 tackles, including five for loss (-22) ... Had three sacks (-18) ... Recorded three quarterback hurries, a sack (-5) and three tackles against Kentucky ... Finished with two tackles and a hurry against Arkansas ... Forced a fumble and had a sack (-9) against Louisiana Tech ... Had a sack early in the second quarter and finished with two tackles for loss (-6) against Tennessee ... Earned first career start against Mississippi State ... Tied for third on the team with three sacks.

2003 — Played in seven games ... Totaled two tackles including half a sack against Western Kentucky ... Forced a fumble and finished with four tackles including two for loss (-10) against Louisiana-Monroe.

HIGH SCHOOL - High School Coach: Willie Carl Martin ... Recorded 123 tackles and 20 sacks as a senior defensive end ... Helped lead Benjamin Russell to a state championship as a junior and a 9-3 record as a senior ... Birmingham News class 5A All-State selection ... Alabama Sports Writers Association class 5A All-State selection ... Finished with 110 tackles and 15 sacks as a junior ... Also competed in wrestling.

PERSONAL - Full name is Marquies LaRoy Gunn ... Born Nov. 22, 1983 ... Son of Lisa and James Daniels ... Five siblings, James Daniels, 19, Corderrick Daniels, 17, Kanyana Russell, 7, Nika Kelley, 24, Leshia Gunn, 11 ... Majoring in sociology.

GUNN'S CAREER DEFENSIVE STATS

| YEAR | G/GS | TT | UT | AT | TFL-YDS | QBS-YDS | FF/FR | PD | I/YDS | |
|--------|-------|----|----|----|---------|---------|-------|----|-------|--|
| 2003 | 9/0 | 7 | 4 | 3 | 3.0-16 | 0.5-6 | 1/0 | 1 | 0-0 | |
| 2004 | 13/1 | 14 | 9 | 5 | 5.0-22 | 3.0-18 | 1/0 | 0 | 0-0 | |
| 2005 | 12/12 | 40 | 19 | 21 | 12.5-54 | 4.5-28 | 1/0 | 4 | 0-0 | |
| Totals | 34/13 | 61 | 32 | 29 | 20.5-92 | 8.0-52 | 3/0 | 5 | 0-0 | |

GUNN'S GAME-BY-GAME STATS

| DATE | OPPONENT | тт | υт | AT | TFL-YDS | DBS-YDS |
|----------|----------------------------|----|---------|-------|----------|---------|
| 8/30/03 | USC | | D NOT P | | 11 2-100 | |
| 9/6/03 | at Georgia Tech | DI | D NOT P | LAY | | |
| 9/13/03 | at Vanderbilt | 0 | 0 | 0 | 0-0 | 0-0 |
| 9/27/03 | WESTERN KENTUCKY | 2 | 1 | 1 | 1-6 | 0.5-6 |
| 10/4/03 | TENNESSEE | DI | D NOT P | LAY | | |
| 10/11/03 | at Arkansas | DI | D NOT P | LAY | | |
| 10/18/03 | MISSISSIPPI STATE | 0 | 0 | 0 | 0-0 | 0-0 |
| 10/25/03 | at LSU | 0 | 0 | 0 | 0-0 | 0-0 |
| 11/1/03 | LOUISIANA-MONROE | 4 | 2 | 2 | 2-10 | 0-0 |
| 11/8/03 | OLE MISS | 0 | 0 | 0 | 0-0 | 0-0 |
| 11/15/03 | at Georgia | 1 | 1 | 0 | 0-0 | 0-0 |
| 11/22/03 | ALABAMA | 0 | 0 | 0 | 0-0 | 0-0 |
| 12/31/03 | vs. Wisconsin (Music City) | 0 | 0 | 0 | 0-0 | 0-0 |
| | ·····,)) | | | | | |
| DATE | OPPONENT | TT | UT | AT | TFL-YDS | DBS-YDS |
| 9/4/04 | LOUISIANA-MONROE | 1 | 1 | 0 | 0-0 | 0-0 |
| 9/11/04 | * at Mississippi State | 0 | 0 | 0 | 0-0 | 0-0 |
| 9/18/04 | LSU | | DIE |) NOT | PLAY | |
| 9/25/04 | THE CITADEL | 0 | 0 | 0 | 0-0 | 0-0 |
| 10/2/04 | at Tennessee | 2 | 2 | 0 | 2-6 | 1-4 |
| 10/9/04 | LOUISIANA TECH | 3 | 1 | 2 | 1.5-10 | 1-9 |
| 10/16/04 | ARKANSAS | 2 | 1 | 1 | 0-0 | 0-0 |
| 10/23/04 | KENTUCKY | 3 | 2 | 1 | 1-5 | 1-5 |
| 10/30/04 | at Ole Miss | 1 | 1 | 0 | 0-0 | 0-0 |
| 11/13/04 | GEORGIA | 0 | 0 | 0 | 0-0 | 0-0 |
| 11/20/04 | at Alabama | 2 | 1 | 1 | 0.5-1 | 0-0 |
| 12/04/04 | vs. Tennessee (SEC) | 0 | 0 | 0 | 0-0 | 0-0 |
| 1/3/05 | vs. Virginia Tech (Sugar) | 0 | 0 | 0 | 0-0 | 0-0 |
| | | | | | | |
| DATE | OPPONENT | TT | UT | AT | TFL-YDS | QBS-YDS |
| 9/3/05 | * GEORGIA TECH | 5 | 4 | 1 | 1.0-3 | 0.0-0 |
| 9/10/03 | * MISSISSIPPI STATE | 3 | 3 | 0 | 1.0-9 | 1.0-9 |
| 9/17/03 | * BALL STATE | 2 | 1 | 1 | 1.5-9 | 0.5-7 |
| 5/24/03 | * W. KENTUCKY | 2 | 0 | 2 | 0.5-2 | 0.5-2 |
| 10/1/03 | * SOUTH CAROLINA | 7 | 0 | 7 | 2.0-9 | 1.0-2 |
| 10/15/05 | * at Arkansas | 2 | 0 | 2 | 0.0-0 | 0.0-0 |
| 10/22/05 | * at LSU | 3 | 2 | 1 | 1.0-1 | 0.0-0 |

| 10/29/05 | * OLE MISS | 6 | 3 | 3 | 2.5-11 | 1.0-4 | |
|----------|-------------------------------|---|---|---|--------|-------|--|
| 11/5/05 | * at Kentucky | 1 | 0 | 1 | 0.0-0 | 0.0-0 | |
| 11/12/05 | * at Georgia | 5 | 5 | 0 | 2.0-5 | 0.0-0 | |
| 11/19/05 | * ALABAMA | 3 | 0 | 3 | 1.0-5 | 0.5-4 | |
| 1/2/06 | * vs. Wisconsin (Capital One) | 1 | 1 | 0 | 0.0-0 | 0.0-0 | |
| | | | | | | | |
| | | | | | | | |



2005 - Played in two games ... Saw action against Ball State and South Carolina. HIGH SCHOOL - High School Coach: Caeey Vaughn ... Played tight end and defensive end ... Posted 25 tackles and four sacks his senior season ... Had 28 tackles and seven sacks his junior year ... Named to the All-County and All-District honorable mention team in 2001 and 2002 ... Was the team captain and earned the Leadership Award in 2002.

PERSONAL - Born January 11, 1985 ... Son of Brenda and Don Haley ... Majoring in industrial & systems engineering.



2005 - Played in eight games ... Posted six tackles, including two apiece against Mississippi State, Western Kentucky and South Carolina ... Recovered a fumble against Mississippi State.

2004 — Redshirted.

HIGH SCHOOL - High School Coach: Steve Mask ... Had senior season cut short by an injury but still gained 275 yards on 24 carries and three touchdowns from fullback position and registered 33 solo tackles, three sacks, a fumble recovery and an interception on defense ... As a junior, totaled 83 tackles and two sacks ... Also played running back and ran for 823 yards and five touchdowns ... Helped lead Colbert County to a 12-3 record and a state runner-up finish ... Mobile Register Best of the Rest ... PrepStar All-Region.


PERSONAL - Born May 18, 1985 ... Son of Marlet and Greg Wilson.

HARDEN'S CAREER **DEFENSIVE STATS**

FF/FR

QBS-YDS 0-0

TFL-YDS



I/YDS

Auburn

Outlook

Players

Coaches

History







University



Leon HART 6-4 / 301 / Jr. / 2L Columbia, S.C. Spring Valley Undecided

2005 — Named SEC Offensive Lineman of the Week (Nov. 7) after the Kentucky game ... Played in all 12 games this season, starting one ... Part of an offensive line that helped Auburn's running backs gain 388 yards and six touchdowns against Kentucky ... Started against the Wildcats, posting a 97 percent grade on 64 plays ... Earned four pancakes, two rodeo blocks and one cockroach block against the Wildcats ... Graded 96 percent on 35 plays against South Carolina ... Had two cockroach blocks against the Gamecocks ... Played 37 plays

against Ball State, earning a 90 percent overall grade.

2004 — Played in 12 games ... Saw action for 25 plays against Kentucky ... Graded 92 percent overall with one rodeo block and one pancake block against the Wildcats ... Participated in 24 plays against Louisiana Tech ... Participated in 45 plays against The Citadel ... Finished with one cockroach block and one pancake block against the Bulldogs.

HIGH SCHOOL — Posted better than a 90 percent grade and had 90 knockdown blocks while not allowing a sack as a senior ... Had 17 knockdown blocks in one game ... All-USA Today Team ... EA Sports All-America team ... Played in the Shrine Bowl and the U.S. Army All-America game ... All-State selection ... Atlanta Journal Constitution Super Southern 100 ... Orlando Sentinel All-Southern Team ... SuperPrep Elite 50 ... SuperPrep All-American ... Ranked the top player in South Carolina by SuperPrep and Rivals.com ... Mobile Register Super Southeast 120 ... Countdown to Signing Day All-South Team ... PrepStar Top 100 Dream Team ... Rivals.com Top 100 and Southeast Elite 88 ... TheInsiders.com first-team All-American.

 $\ensuremath{\textbf{PERSONAL}}$ — Born Jan. 26, 1986 ... Son of Elaine and Leon Hart ... Major is undecided.



 $\mathbf{2005}-\mathbf{Appeared}$ in six games and made solo tackles against South Carolina and Western Kentucky.

2004 — Appeared in games against The Citadel and Louisiana Tech.

HIGH SCHOOL — Played wide receiver and defensive back at Gadsden High School ... Earned All-Region honors his junior and senior seasons ... High School Coach: Vince DiLorenzo ... Also lettered in baseball junior and senior years ... Graduated in the top 10 of his senior class.

PERSONAL — Born April 13, 1984 ... Son of Marian and Ed Haynie ... Has one sister, Adrian, 25 ... Majoring in building science.

HAYNIE'S CAREER DEFENSIVE STATS

| YEAR | G/GS | TT | UT | AT | TFL-YDS | QBS-YDS | FF/FR | PD | I/YDS | |
|--------|------|----|----|----|---------|---------|-------|----|-------|--|
| 2004 | 2/0 | 0 | 0 | 0 | 0-0 | 0-0 | 0/0 | 0 | 0/0 | |
| 2005 | 6/0 | 2 | 2 | 0 | 0-0 | 0-0 | 0/0 | 0 | 0/0 | |
| Totals | 8/0 | 2 | 2 | 0 | 0-0 | 0-0 | 0/0 | 0 | 0/0 | |



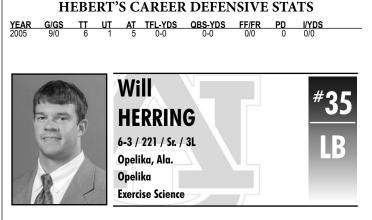
2005 — Played in nine games, appearing primarily on special teams ... Posted six tackles, including a season-high three against Ole Miss ... Named the Coaches Special Teams Player of the Week against Ole Miss.

HIGH SCHOOL — Played running back and defensive back ... Rushed for 612 yards and five touchdowns his senior season ... Posted 112 tackles his junior season with four interceptions, two of which were returned for touchdowns ... Finished with 56 tackles and one interception his sophomore seasosn ... Also averaged 41 yards per kickoff return his sophomore year ... Was a starter in the East Texas All-Star game ... Voted the Most Dedicated Player on Klein his senior season and was a team captain ... Also lettered in track.

PERSONAL - Born Oct. 11, 1984 ...

Son of Melanie and Ricky Hebert ... Has six brothers: John, Jay, Justin, Jeff, Josh and Jordan ... Has five sisters: Jess, Jenny, Jackie, Joanna and Julie ... Majoring in business marketing.





CAREER — Has played in 40 career games, starting the last 36 straight ... Has three double-digit tackle efforts.

2006 — Received the Eddie Welch Attitude and Effort Award for the defense during spring drills ... Moved from free safety to linebacker during spring drills.

2005 — Coaches' All-SEC Second-Team ... Associated Press All-SEC Second-Team ... AFCA Good Works First Team ... SEC Good Works Team Player of the Week (Sept. 10) ... Named the SEC Defensive Player of the Week on Sept. 12 after the Mississippi State game ... Played in and started all 12 games ... Led the team with 69 tackles ... Finished with five tack-





les, including four solo, against Wisconsin in the Capital One Bowl ... Also had a quarterback hurry against the Badgers ... Posted six tackles against Alabama ... Near the team lead with five tackles, four solo, against Georgia ... Led the Tigers with nine tackles, including eight solo, against Kentucky ... Posted two tackles for loss (-3) against the Wildcats ... Tied for the team-high with seven tackles against LSU ... Named the Coaches' Defensive Player of the Week for his efforts against Arkansas ... Tied for the team lead with seven tackles against Arkansas ... Blocked Arkansas' 38-yard field goal attempt in the second quarter ... Finished with four tackles against South Carolina ... Tied for the team lead with five tackles, including two solo, against Western Kentucky ... Posted two tackles, both assisted, against Ball State ... For second straight game, was among Auburn's tackle

leaders against Mississippi State, earning him SEC Defensive Player of the Week honors ... Finished with five against Bulldogs, in addition to half a sack (-1) and a fumble recovery in the end zone for an Auburn touchdown ... Posted a career-high 13 tackles against Georgia Tech ... Accumulated six solo and seven assisted against the Yellow Jackets.

2004 — Second on the team with 61 tackles ... Played in and started all 13 games ... Finished with three interceptions and three pass deflections ... Has started 24 consecutive games ... Recorded four tackles against Virginia Tech in the Nokia Sugar Bowl ... Made a goal line tackle late in the second quarter to keep the Hokies off the scoreboard ... Finished with three tackles against Tennessee in the SEC Championship game ... Totaled seven tackles and broke up a pass against Alabama ... Recovered a fumble and totaled six tackles against Georgia ... Intercepted a pass in the third quarter and had five tackles including one for loss against Ole Miss ... Finished with five tackles against Arkansas ... Led Auburn with a career-high 12 tackles including several key open-field tackles against Tennessee ... Tied for a team high with eight tackles against LSU ... Finished with two stops, including a tackle for loss against Mississippi State ... Intercepted his fourth career pass against Louisiana-Monroe ... Also intercepted a pass against The Citadel ... Named the Coaches' Defensive Player of the Week for his performance against The Citadel.

2003 - Finished sixth on the team with 46 tackles ... Started the last 11 games at safety and played in all 13 ... Named first-team Freshman All-SEC by The Sporting News and the coaches ... Tied for the team lead with three interceptions ... Intercepted a pass in the fourth quarter which set up Auburn's game-winning touchdown against Wisconsin in the Music City Bowl ... Intercepted a pass in the fourth quarter and totaled three tackles against Alabama ... Led the team with eight tackles against Georgia ... Totaled a season-high 10 tackles including one tackle for loss against Ole Miss ... Finished with four tackles and broke up a pass in the end zone against LSU ... Intercepted his first career pass in the second quarter which resulted in an Auburn touchdown and had two tackles including one for loss (-2) against Mississippi State ... Registered five tackles against Arkansas ... Finished with four tackles, a quarterback hurry and a broken up pass against Tennessee ... Tied for the team lead with four tackles in a start against Western Kentucky ... Started against Vanderbilt and finished with two tackles and a fumble recovery ... Selected as the Defensive MVP of A-Day after intercepting a pass and registering two tackles.

2002 — Redshirted.

HIGH SCHOOL - Played quarterback in high school, finishing with 1,026 yards rushing on 122 carries (8.4 average) and 11 touchdowns and 952 yards passing and 10 touchdowns as a senior ... Helped lead Opelika to a 10-2 record in 2001 ... Passed for 915 yards and four touchdowns and rushed for 545 yards and 12 touchdowns as a junior ... Three-year starter at quarterback and led team to a 30-6 record during career ... Final career numbers were 2,638 yards passing with 22 touchdowns and 1,632 yards rushing with 27 touchdowns ... Two-time Opelika High School Offensive MVP ... Opelika-Auburn News Super 10 ... Columbus Ledger-Enquirer

Dandy Dozen ... Ranked as one of the top 20 players in the state of Alabama by SuperPrep Magazine ... PrepStar All-Region selection ... Also played baseball and was a two-time All-Area selection ... Member of the National Honor Society.

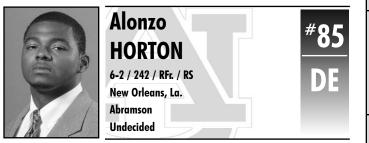
PERSONAL - Born Aug. 28, 1983 ... Son of Libba and Ron Herring ... Two siblings, Laura (24) and Rusty (20) ... Majoring in exercise science.

HERRING'S CAREER DEFENSIVE STATS

| YEAR | G/GS | TT | UT | AT | TFL-YDS | QBS-YDS | FF/FR | PD | INT-YDS | |
|--------|-------|-----|-----|----|---------|---------|-------|----|---------|--|
| 2002 | 2/0 | 2 | 0 | 2 | 0.0-0 | 0.0-0 | 0/0 | 0 | 0-0 | |
| 2003 | 13/11 | 46 | 24 | 22 | 1.5-3 | 0.0-0 | 0/1 | 2 | 3-0 | |
| 2004 | 13/13 | 61 | 44 | 17 | 2.0-4 | 0.0-0 | 0/1 | 3 | 3-(-2) | |
| 2005 | 12/12 | 69 | 34 | 35 | 2.0-3 | 0.5-3 | 0/2 | 1 | 0-0 | |
| Totals | 40/36 | 178 | 102 | 76 | 5.5-10 | 0.5-3 | 0/4 | 6 | 6-(-2) | |

HERRING'S GAME-BY-GAME STATS

| | | | | | | - | |
|----------|-------------------------------------------------|----------|----|----|---------|---------|--|
| DATE | OPPONENT | <u> </u> | UŢ | AT | TFL-YDS | | |
| 8/30/03 | USC | 0 | 0 | 0 | 0-0 | 0-0 | |
| 9/6/03 | at Georgia Tech | 0 | 0 | 0 | 0-0 | 0-0 | |
| 9/13/03 | * at Vanderbilt | 2 | 1 | 1 | 0-0 | 0-0 | |
| 9/27/03 | * WESTERN KENTUCKY | 4 | 1 | 3 | 0-0 | 0-0 | |
| 10/4/03 | * TENNESSEE | 4 | 3 | 1 | 0-0 | 0-0 | |
| 10/11/03 | * at Arkansas | 5 | 2 | 3 | 0-0 | 0-0 | |
| 10/18/03 | * MISSISSIPPI STATE | 2 | 2 | 0 | 1-2 | 1-0 | |
| 10/25/03 | * at LSU | 4 | 2 | 2 | 0-0 | 0-0 | |
| 11/1/03 | * LOUISIANA-MONROE | 2 | 1 | 1 | 0-0 | 0-0 | |
| 11/8/03 | * OLE MISS | 10 | 4 | 6 | 1-1 | 0-0 | |
| 11/15/03 | * at Georgia | 8 | 6 | 2 | 0-0 | 0-0 | |
| 11/22/03 | * ALABAMA | 3 | 1 | 2 | 0-0 | 1-0 | |
| 12/31/03 | * vs. Wisconsin (Music City) | 2 | 1 | 1 | 0-0 | 1-0 | |
| DATE | OPPONENT | тт | UT | AT | TFL-YDS | INT-YDS | |
| 9/4/04 | * LOUISIANA-MONROE | 1 | 1 | | 0-0 | 1-0 | |
| 9/11/04 | * at Mississippi State | 2 | 2 | 0 | 1-3 | 0-0 | |
| 9/18/04 | * LSU | 8 | 7 | 1 | 0-0 | 0-0 | |
| 9/25/04 | * THE CITADEL | 2 | 2 | 0 | 0-0 | 1-(-2) | |
| 10/2/04 | * at Tennessee | 12 | 9 | 3 | 0-0 | 0-0 | |
| 10/9/04 | * LOUISIANA TECH | 2 | 1 | 1 | 0-0 | 0-0 | |
| 10/16/04 | * ARKANSAS | 5 | 3 | 2 | 0-0 | 0-0 | |
| 10/23/04 | * KENTUCKY | 4 | 2 | 2 | 0-0 | 0-0 | |
| 10/30/04 | * at Ole Miss | 5 | 5 | 0 | 1-1 | 1-0 | |
| 11/13/04 | * GEORGIA | 6 | 5 | 1 | 0-0 | 0-0 | |
| 11/20/04 | * at Alabama | 7 | 3 | 4 | 0-0 | 0-0 | |
| 12/04/04 | * vs. Tennessee (SEC) | 3 | 2 | 1 | 0-0 | 0-0 | |
| 1/3/05 | * vs. Virginia Tech (Sugar) | 4 | 2 | 2 | 0-0 | 0-0 | |
| 1/3/03 | vs. virginia tech (Sugar) | 4 | 2 | 2 | 0-0 | 0-0 | |
| DATE | OPPONENT | ŢŢ | UŢ | AŢ | TFL-YDS | | |
| 9/3/05 | * GEORGIA TECH * MISSISSIPPI STATE | 13 | 6 | 7 | 0.0-0 | 0-0 | |
| 9/10/05 | MIGGIGGITTTOTATE | 5 | 5 | 0 | 0.5-0 | 0-0 | |
| 9/17/05 | DALL STATE | 2 | 0 | 2 | 0.0-0 | 0-0 | |
| 9/24/05 | W. KLINTOOKT | 5 | 2 | 3 | 0.0-0 | 0-0 | |
| 10/1/05 | 300TH CAROLINA | 4 | 0 | 4 | 0.0-0 | 0-0 | |
| 10/15/05 | * at Arkansas | 7 | 3 | 4 | 0.0-0 | 0-0 | |
| 10/22/05 | * at LSU | 7 | 2 | 5 | 0.0-0 | 0-0 | |
| 10/29/05 | * OLE MISS | 1 | 1 | 0 | 0.0-0 | 0-0 | |
| 11/5/05 | * at Kentucky | 9 | 6 | 3 | 1.5-3 | 0-0 | |
| 11/12/05 | * at Georgia | 5 | 4 | 1 | 0.0-0 | 0-0 | |
| 11/19/05 | * ALABAMA | 6 | 1 | 5 | 0.0-0 | 0-0 | |
| 1/2/06 | * vs. Wisconsin (Capital One) | 5 | 4 | 1 | 0.0-0 | 0-0 | |
| | | | | | | | |



2005 — Redshirted.

HIGH SCHOOL - Recorded 146 tackles and 13 sacks as a senior ... Registered 95 tackles with 32 for loss and 23 sacks as a junior ... Led the state in sacks as a junior ...

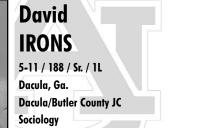
Players

Coaches

5A all-state football team ... All-city honors ... Mobile Register Super Southeast 120 ... SuperPrep preseason All-American ... Rivals.com Top 25 Outside Linebackers ... Rivals.com Louisiana Top 25 ... The South insiders Hot 100 ... Scout.com Top 10 Defensive Ends ... Lemming All-Southwest Team ... District most valuable player in 2003 ... SuperPrep Southwest Team ... SuperPrep All-America 279 ... PrepStar All-American ... Times-Picayune Preseason All-Metro Team ... Played in the Orleans Parish East-West All-Star game.


PERSONAL - Born Sept. 20, 1986 ... Son of Robin Horton and Jerry Taylor ... Major is undecided.





2006 — Named the A-Day defensive MVP after recording five solo tackles and intercepting a pass.

2005 — Associated Press All-SEC Second-Team ... Came out of spring drills as one of the starters at corner ... Played in and started 11 games ... Led Auburn and third in the SEC with 11 pass deflections ... Finished with a team-leadin 11 tackles against Wisconsin in the Capital One Bowl ... Also posted a pass deflection against the Badgers ... Posted five tackles, including four solo, against Alabama while also deflecting one pass ... Led the Tigers with six tackles, five solo, and three pass breakups against Georgia ... Had a tackle for loss (-5) against Kentucky ... Posted two pass breakups and a tackle for loss (-1) to go along with six tackles, five solo, against Ole



Miss ... Among the team leaders with five tackles and a pass breakup against LSU ... Posted three solo tackles against Arkansas ... Had three tackles, including half a tackle for loss (-1), with a pass breakup against South Carolina ... Started and recorded four tackles, including three solo, against Western Kentucky ... Did not play against Ball State ... Finished with one tackle against Mississippi State ... Played in his first collegiate game against Georgia Tech, earning a start at cornerback ... Posted three solo tackles with two pass breakups against the Yellow Jackets.

2004 — Missed season after injuring knee during two-a-days ... Enrolled at Auburn in January.

2001-2003 — Junior college coach was Troy Morrell ... Helped lead Butler County to a NJCAA National Championship ... Totaled 59 tackles, three interceptions and nine broken up passes a sophomore ... Named to the Kansas Jayhawk All-Conference Team ... As a freshman, totaled 45 tackles, two interceptions, 11 broken up passes and forced two fumbles.

HIGH SCHOOL - High School Coach: Kevin Maloof ... Missed three games with injuries, but ran for 700 yards and 10 touchdowns and caught 15 passes for 204 yards and two touchdowns as a senior ... As a junior, rushed for 1,349 yards and 18 touchdowns while leading Dacula to an 11-2 record ... Rushed for 247 yards on nine carries and four touchdowns in one game ... Caught 19 passes for over 300 yards and six touchdowns ... PrepStar All-American ... One of the top 30 players in Georgia by SuperPrep Magazine ... Also ran track and was the region champion in the 200m and 400m as a junior.

PERSONAL - Born Oct. 9, 1982 ... Son of David Irons ... Brother of teammate Kenny Irons ... Majoring in sociology.

D. IRONS' CAREER DEFENSIVE STATS

| <u>YEAR</u> 2005 | G/GS 11/11 | TT 48 | UT 36 | AT 12 | TFL-YDS 2.5-7 | | 5-YDS)-0 | FF/FR 0/0 | PD 11 | I/YDS 0-0 | |
|---------------------|----------------------|-----------------|-----------------|-----------------|-------------------------|-----|---------------------|---------------------|-----------------|---------------------|--|
| | | D.] | IRO | NS' (| GAME | -BY | -GA | ME S' | TAT | 5 | |
| DATE | | 0 | PPONE | T | | TT | UT | AT | PD | INT-YDS | |
| 9/3/05 | | * GI | EORGIA | TECH | | 3 | 3 | 0 | 2 | 0-0 | |
| 9/10/05 | | * MI | SSISSI | PPI STA | TE | 1 | 1 | 0 | 0 | 0-0 | |
| 9/17/05 | | BA | ALL STA | TE | | | DI | D NOT PL | AY | | |
| 9/24/05 | | * W. | . KENTL | JCKY | | 4 | 2 | 1 | 0 | 0-0 | |
| 10/1/05 | | * S0 | DUTH C | AROLIN | ١A | 3 | 0 | 3 | 1 | 0-0 | |
| 10/15/05 | | * at | Arkansa | IS | | 3 | 3 | 0 | 0 | 0-0 | |
| 10/22/05 | | * at | LSU | | | 5 | 3 | 2 | 1 | 0-0 | |
| 10/29/05 | | * OI | E MISS | 5 | | 6 | 5 | 1 | 2 | 0-0 | |
| 11/5/05 | | * at | Kentuck | (V | | 1 | 1 | 0 | 0 | 0-0 | |
| 11/12/05 | | * at | Georgia | | | 6 | 5 | 1 | 3 | 0-0 | |
| 11/19/05 | | | ABAMA | | | 5 | 4 | 1 | 1 | 0-0 | |
| 1/2/06 | | * VS | . Wiscor | nsin (Ca | pital One) | 11 | 9 | 2 | 1 | 0-0 | |

Kenny IRONS 5-11 / 200 / Sr. / 1L Dacula, Ga. Dacula/South Carolina **Economics (Liberal Arts)**

2005 — Coaches' All-SEC First-Team (unanimous) ... Associated Press All-SEC First-Team (unanimous) ... Rivals.com Third-Team All-America ... Named SEC Offensive Player of the Week Nov. 14 for his efforts against Georgia .. SEC Offensive Player of the Week Oct. 17 for his efforts against Arkansas ... Played in all 12 games, starting nine ... Posted 1,293 rushing yards, the sixth-best single-season total in AU history ... 256 rushing attempts is fourth-best in an AU single-season ... 13 rushing touchdowns is tied for sixth best in single-season ... Led the SEC averaging 107.8 rushing yards per game ... Also paced in the conference with 117.6 yards per game (941 total) in SEC games ... Averaged 128 yards per game and 4.9 yards per carry in his last eight regular season games (averaged just 10.8 carries in his first five games) ... Averaged 147.7 yards per game over the last six regular season games ... Finished with eight 100-yard games including one 200-yard game ... 218 yards against LSU was the third-best effort in the SEC this season ... Rushed



for at least 100 yards in six straight games (Arkansas, LSU, Ole Miss, Kentucky, Georgia, Alabama), the first AU running back to accomplish the feat since Joe Cribbs in 1978 ... Had 100 yards in the first half of four games ... Fourth AU running back to combine for 400 yards in two straight games (182 against Arkansas, 218 against LSU), joining Bo Jackson, James Brooks and Joe Cribbs ... 400 yards is the seventh-best two-game total in team history ... Rushed 22 times for 88 yards against Wisconsin in the Capital One Bowl ... Also caught one pass for 21 yards against the Badgers ... Posted his sixth-straight 100 yard game with 103 yards on 28 carries against Alabama ... Scored on an 8-yard run in the first quarter against the Crimson Tide ... Had his fifth-straight 100-yard game against

Outlook

University

Georgia, finishing with 179 yards and two touchdowns on 37 carries ... Posted touchdown runs of 30 and 6 yards, respectively, against the Bulldogs ... Posted 125 yards in the first half against Georgia ... Rushed for 103 yards on 23 carries against Kentucky, rushing for touchdowns of 9, 1 and 2 yards, respectively ... Did not post a carry in the second half against the Wildcats ... Finished with 101 yards against Ole Miss, marking his third straight game over the century mark ... Posted a 4-yard touchdown run in the fourth quarter against the Rebels ... Gained 218 yards on 27 carries against LSU ... 218 yards is 14th-best mark in AU history ... Posted a 74-yard rushing touchdown (Auburn's longest play from scrimmage this season) in the third quarter and added a 36-yard rush early in the fourth quarter against the Tigers ... Rushed 33 times for 182 yards against Arkansas for an average of 5.5 yards per carry ... Of the 182 yards against Arkansas, 126 came in the second half ... Ran for just 27 yards on 11 carries against South Carolina, but scored on touchdown runs of 1 and 2 yards, respectively ... Led Auburn with four receptions for 40 yards against the Gamecocks ... Posted his second straight 100-yard game, rushing 18 times for 111 yards against Western Kentucky ... Scored on an 8-yard run with three minutes left in the first quarter against the Hilltoppers ... Named the Coaches' Offensive Player of the Week for his efforts against Ball State ... Rushed 11 times for 147 yards (13.4 avg.) and two touchdowns against Ball State ... Second touchdown was a 68-yard run in the second quarter ... First touchdown was a 13-yarder that opened Auburn's scoring in the first quarter ... Finished with 28 yards rushing against Mississippi State on a teamhigh 13 carries ... Caught one pass for 23 yards against the Bulldogs ... It was his second reception of more than 20 yards all-time against Mississippi State ... His first came in 2002 as a freshman at South Carolina ... Rushed once for six yards against Georgia Tech.

2005 SPRING - Received the Off-Season Conditioning Award from the coaching staff.

2004 - Transferred from South Carolina and enrolled at Auburn in January ... Scored a touchdown on a five-yard run in the A-Day game ... Sat out the 2004 season per NCAA transfer rules.

2003 - Played at South Carolina and rushed for 51 yards on 19 carries and one touchdown during the season ... Also caught two passes for eight yards ... Rushed for 26 yards and a touchdown against Louisiana-Lafayette ... Played in five games, starting one.

2002 — As a true freshman, earned a letter after appearing in nine games with one start ... Rushed for 201 yards on 47 carries ... Also had four catches for 63 yards and one touchdown on a 30-yard catch and run against Mississippi State ... Rushed for a seasonhigh 43 yards on 12 attempts against Mississippi State.

HIGH SCHOOL - Rushed for 1,985 yards as a senior ... PrepStar All-American ... Sporting News Top 25 ... Named to the Atlanta Journal Constitution's Top 11 ... Gwinnett County Back of the Year ... Played in the Georgia-Florida High School All-Star Game.

PERSONAL - Born Sept. 15, 1983 ... Son of David Irons ... Brother of teammate David Irons ... Majoring in economics (liberal arts).

K. IRONS' CAREER RUSHING STATS

<u>YEAR</u> 2005 **TD** 13 P/OPPONENT

K. IRONS' CAREER RECEIVING STATS

| YEAR | G/GS | NO | YDS | AVG | TD | LP/OPPONENT | |
|------|------|----|-----|------|----|----------------------|--|
| 2005 | 12/9 | 14 | 164 | 11.7 | 0 | 23/Mississippi State | |

K. IRONS' GAME-BY-GAME RUSHING STATS

| DATE | | OPPONENT | ATT | YDS | Ava. | TD | TD Runs | |
|----------|---|-----------------------------|-----|-----|------|----|---------|--|
| 9/3/05 | | GEORGIA TECH | 1 | 6 | 6.0 | 0 | | |
| 9/10/05 | | MISSISSIPPI STATE | 13 | 28 | 2.2 | 0 | | |
| 9/17/05 | * | BALL STATE | 11 | 147 | 13.4 | 2 | 13, 68 | |
| 9/24/05 | * | W. KENTUCKY | 18 | 111 | 6.2 | 1 | 8 | |
| 10/1/05 | * | SOUTH CAROLINA | 11 | 27 | 2.5 | 2 | 1, 2 | |
| 10/15/05 | | at Arkansas | 33 | 182 | 5.5 | 0 | | |
| 10/22/05 | * | at LSU | 27 | 218 | 8.1 | 1 | 74 | |
| 10/29/05 | * | OLE MISS | 32 | 101 | 3.2 | 1 | 4 | |
| 11/5/05 | * | at Kentucky | 23 | 103 | 4.5 | 3 | 9, 1, 2 | |
| 11/12/05 | * | at Georgia | 37 | 179 | 4.8 | 2 | 30, 6 | |
| 11/19/05 | * | ALABAMA | 28 | 103 | 3.7 | 1 | 8 | |
| 1/2/06 | * | vs. Wisconsin (Capital One) | 22 | 88 | 4.0 | 0 | | |




2005 - The Sporting News SEC All-Freshman Team ... Played in 11 games ...

Posted three tackles, including two solo, against Ole Miss ... Finished with three tackles against South Carolina ... Was among Auburn's leaders with four tackles against Western Kentucky ... Paced Auburn with nine tackles, including seven solo, with one tackle for loss (-1) against Ball State.

2004 - Redshirted.

HIGH SCHOOL - High School Coach: Charles Graves ... Totaled 401 tackles in three years at linebacker ... As a senior, registered 184 tackles, 10 sacks and four forced fumbles ... Returned two fumbles for touchdowns ... Also saw time at running back and rushed for more than 400 yards ... Alabama Sports Writers Class 4A All-State team ... Mobile Register All-Region team.

PERSONAL - Born Nov. 22, 1985 ... Son of Rosie and Merrill Johnson .. Majoring in criminology.



JOHNSON'S CAREER DEFENSIVE STATS YEAR 2005 TFL-YDS 1.0-1

JOHNSON'S GAME-BY-GAME STATS

| DATE | OPPONENT | TT | UT | AT | TFL-YDS | INT-YDS | |
|----------|-----------------------------|----|-----|-------|---------|---------|--|
| 9/3/05 | GEORGIA TECH | | DID | NOT I | PLAY | | |
| 9/10/05 | MISSISSIPPI STATE | 0 | 0 | 0 | 0-0 | 0-0 | |
| 9/17/05 | BALL STATE | 9 | 7 | 2 | 1-1 | 0-0 | |
| 9/24/05 | W. KENTUCKY | 4 | 1 | 3 | 0-0 | 0-0 | |
| 10/1/05 | SOUTH CAROLINA | 3 | 0 | 3 | 0-0 | 0-0 | |
| 10/15/05 | at Arkansas | 0 | 0 | 0 | 0-0 | 0-0 | |
| 10/22/05 | at LSU | 0 | 0 | 0 | 0-0 | 0-0 | |
| 10/29/05 | OLE MISS | 3 | 1 | 2 | 0-0 | 0-0 | |
| 11/5/05 | at Kentucky | 1 | 1 | 0 | 0-0 | 0-0 | |
| 11/12/05 | at Georgia | 1 | 1 | 0 | 0-0 | 0-0 | |
| 11/19/05 | ALABAMA | 0 | 0 | 0 | 0-0 | 0-0 | |
| 1/2/06 | vs. Wisconsin (Capital One) | 0 | 0 | 0 | 0-0 | 0-0 | |



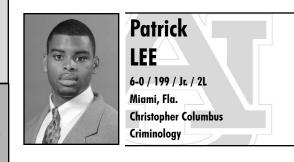
2005 - Appeared in five games ... Made 14 kickoffs, with two going for touchbacks ... Averaged 61.9 yards per kickoff.


Auburn/NFL

University

HIGH SCHOOL — High School Coach: Mike McMillion ... Kicked 11-of-15 field goals with a long field goal of 52 yards as a senior ... Converted 52-of-55 on extra point attempts and 24-of-33 on field goal attempts last two seasons ... 100 percent on field goal attempts inside 49 yards ... Averaged 43.5 yards per kick as a punter ... Named All-Northwest Florida as a junior ... First-team all-area kicker two consecutive years ... 3A first-team all-state last two years ... Rivals.com Top 10 Kickers ... Emerald Coast High School All-Star Team ... *PrepStar* All-Region

PERSONAL — Born Dec. 19, 1985 ... Son of Ray and Kim Kutch.





2005 — Saw action in 11 games, starting the first five of the season ... Tallied a pass deflection against Alabama ... Posted two tackles against Ball State ... Finished with four solo tackles against Mississippi State with one pass breakup ... Started first career game against Georgia Tech, posting one tackle with one pass breakup.

2004 — Played in 12 games ... Had two solo tackles including a tackle for loss (-2) and pass breakup against Kentucky ... Had five tackles including three solo against Louisiana Tech ... Credited with two solo tackles against Mississippi State ... Started season with two-tackle effort against Louisiana-Monroe. **2003** — Redshirted.

HIGH SCHOOL — High school coach was Chris Merritt ... Started two seasons at safety ... Finished senior season with 70 tackles, five bro-

ken up passes, three interceptions, two fumble recoveries and two blocked kicks ... Returned one interception 75 yards for a touchdown ... Also returned 14 kickoffs for 256 yards including one for an 85-yard touchdown ... *SuperPrep Magazine* All-Dixie Team ... *Florida Times Union* Super 75 ... Named one of the top five cornerbacks in Florida by the *Florida Times Union* ... Second-team All-Dade County selection ... Also competed in track and won the state championship in the long jump with a leap of 23'10".

PERSONAL — Son of David and Marlene Lee ... Has two brothers, Troy and DJ, and two sisters, Marsha and Melissa ... Born Feb. 20, 1984 ... Majoring in criminology.

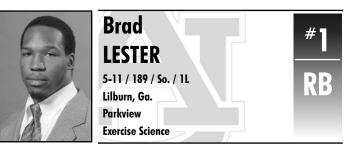
LEE'S CAREER DEFENSIVE STATS

| YEAR | G/GS | TT | UT | AT | TFL-YDS | QBS-YDS | FF/FR | PD | I/YDS | |
|--------|------|----|----|----|---------|---------|-------|----|-------|--|
| 2004 | 12/0 | 14 | 12 | 2 | 0-0 | 0-0 | 0/0 | 1 | 0/0 | |
| 2005 | 12/5 | 9 | 7 | 2 | 0-0 | 0-0 | 0/0 | 3 | 0/0 | |
| Totals | 24/5 | 23 | 19 | 4 | 0-0 | 0-0 | 0/0 | 4 | 0/0 | |

LEE'S GAME-BY-GAME STATS

| | DATE | OPPONENT | | UT | AT | PD I | NT-YDS | |
|---|----------|---------------------|---|----|----------|------|--------|--|
| | 9/4/04 | LOUISIANA-MONROE | 2 | 2 | 0 | 0 | 0-0 | |
| | 9/11/04 | at Mississppi State | 2 | 2 | 0 | 0 | 0-0 | |
| • | 9/18/04 | LSU | | DI | D NOT PL | AY | | |
| | 9/25/04 | THE CITADEL | 1 | 1 | 0 | 0 | 0-0 | |
| | 10/2/04 | at Tennessee | 0 | 0 | 0 | 0 | 0-0 | |
| | 10/9/04 | LOUISIANA TECH | 5 | 3 | 2 | 0 | 0-0 | |
| | 10/16/04 | ARKANSAS | 0 | 0 | 0 | 0 | 0-0 | |
| | 10/23/04 | KENTUCKY | 2 | 2 | 0 | 1 | 0-0 | |
| | | | | | | | | |

| 10/30/04 | at Ole Miss | 1 | 1 | 0 | 0 | 0-0 | |
|----------|-----------------------------|----|----|----|----|---------|--|
| 11/13/04 | GEORGIA | 0 | 0 | 0 | 0 | 0-0 | |
| 11/20/04 | at Alabama | 0 | 0 | 0 | 0 | 0-0 | |
| 12/04/04 | vs. Tennessee (SEC) | 1 | 1 | 0 | 0 | 0-0 | |
| 1/3/05 | vs. Virginia Tech (Sugar) | 0 | 0 | 0 | 0 | 0-0 | |
| | | | | | | | |
| DATE | OPPONENT | TT | UT | AT | PD | INT-YDS | |
| 9/3/05 | * GEORGIA TECH | 1 | 1 | 0 | 1 | 0-0 | |
| 9/10/05 | * MISSISSIPPI STATE | 4 | 4 | 0 | 1 | 0-0 | |
| 9/17/05 | * BALL STATE | 2 | 0 | 2 | 0 | 0-0 | |
| 9/24/05 | * W. KENTUCKY | 0 | 0 | 0 | 0 | 0-0 | |
| 10/1/05 | * SOUTH CAROLINA | 0 | 0 | 0 | 0 | 0-0 | |
| 10/15/05 | at Arkansas | 0 | 0 | 0 | 0 | 0-0 | |
| 10/22/05 | at LSU | 0 | 0 | 0 | 0 | 0-0 | |
| 10/29/05 | OLE MISS | 0 | 0 | 0 | 0 | 0-0 | |
| 11/5/05 | at Kentucky | 2 | 2 | 0 | 0 | 0-0 | |
| 11/12/05 | at Georgia | 0 | 0 | 0 | 0 | 0-0 | |
| 11/19/05 | ALABAMA | 0 | 0 | 0 | 1 | 0-0 | |
| 1/2/06 | vs. Wisconsin (Capital One) | 0 | 0 | 0 | 0 | 0-0 | |
| | | | | | | | |



2006 — Named the A-Day offensive MVP after rushing for a game-high 62 yards.

2005 — Named SEC Freshman of the Week (Sept. 19) after the Ball State game ... Received Freshman of the Week honors again after the South Carolina game (Oct. 3) ... Played in eight games, starting one ... Second on the team with 339 yards rushing ... Rushed seven times for 31 yards against Wisconsin in the Capital One Bowl ... Also returned one kickoff for 15 yards against the Badgers ... Returned against Georgia after missing three games and rushed two times for 34 yards ... First carry against the Bulldogs was a 30-yard rush up the middle in the second quarter ... Missed the Kentucky, Ole Miss and Arkansas games due to injury ... Saw limited action against Arkansas ... Suffered a strained right groin in the first quarter against the Razorbacks



... Finished with seven carries for 32 yards against Arkansas ... Posted his second multiple touchdown game of the season, and led Auburn with 13 carries for 53 yards against South Carolina ... Scored on touchdown runs of 1 and 4 yards, respectively, against the Gamecocks ... Had one kickoff return for 43 yards against South Carolina ...Named the Coaches' Offensive Player of the Week for his efforts against Western Kentucky ... Carried the ball 10 times against Western Kentucky ... Finished with 64 yards against the Hilltoppers, including a 20-yard carry in the third quarter ... Posted one 45-yard kickoff against Western Kentucky ... Rushed seven times for 91 yards against Ball State, rushing for touchdowns of 1 and 3 yards, respectively ... Posted a career-best 70-yard run, the third longest by an AU freshman, in the fourth quarter against the Cardinals that put Auburn on Ball State's 10 ... Also returned a 93-yard kickoff for a touchdown in the third quarter against the Cardinals ... Became the first Auburn player to return a kick for a touchdown since Tim Carter (100 yards) against LSU in 2000 ... Second on the team with 34 rushing yards against Mississippi State, including a 22-yarder in the third quarter ... Scored his first career touchdown, a 6-yard rush up the middle in the fourth quarter, against the Bulldogs.

Outlook

History

2004 - Played in three games ... Had three-carry effort against The Citadel, rushing for 17 yards ... Returned one kickoff against Mississippi State for 32 yards.

HIGH SCHOOL - High School Coach: Cecil Flowe ... Rushed for 2,090 yards and 27 touchdowns as a senior ... Ran for 1,630 yards on 181 carries and 15 touchdowns as a junior ... Helped lead Parkview to a state title in 2002 ... Two-time Georgia 5A All-State team ... Played in the Georgia North-South All-Star Game ... Mobile Register Super Southeast 120 ... Atlanta Journal Constitution Super Southern 100 ... PrepStar All-American ... SuperPrep All-Region team ... TheInsiders.com South Hot 100 and Georgia Top 20 ... Rivals.com Top 40 running backs ... Rivals.com Georgia Top 50. PERSONAL - Born Oct. 24, 1985 ... Son of Phillis and Willie Miller.

LESTER'S CAREER RUSHING STATS

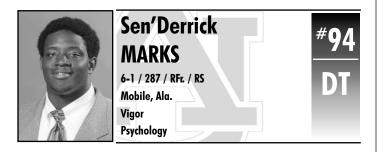
| YEAR | G/GS | NO | YDS | AVG | TD | LP/OPPONENT |
|--------|------|----|-----|-----|----|----------------|
| 2004 | 3/0 | 10 | 21 | 2.1 | 0 | 11/The Citadel |
| 2005 | 8/1 | 52 | 339 | 6.5 | 5 | 70/Ball State |
| Totals | 11/1 | 62 | 360 | 5.8 | 5 | 70/Ball State |

LESTER'S CAREER KOR STATS

| YEAR | G | NO | YDS | AVG | TD | LP/OPPONENT |
|--------|----|----|-----|------|----|----------------------|
| 2004 | 2 | 3 | 75 | 25.0 | 0 | 32/Mississippi State |
| 2005 | 8 | 4 | 196 | 49.0 | 1 | 93/Ball State |
| Totals | 10 | 7 | 271 | 38.7 | 1 | 93/Ball State |

LESTER'S GAME-BY-GAME RUSHING STATS

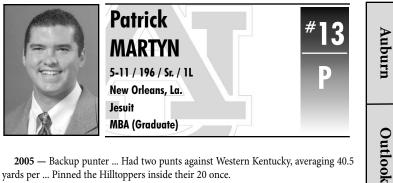
| DATE | OPPONENT | ATT | YDS | Avg. | TD | TD Runs |
|------------|-----------------------------|-----|-----|------------|----|---------|
| 9/3/05 | GEORGIA TECH | 0 | 0 | 0.0 | 0 | |
| 9/10/05 | MISSISSIPPI STATE | 6 | 34 | 5.7 | 1 | 6 |
| 9/17/05 | BALL STATE | 7 | 91 | 13.0 | 2 | 1, 3 |
| 9/24/05 | W. KENTUCKY | 10 | 64 | 6.4 | 0 | |
| 10/1/05 | SOUTH CAROLINA | 13 | 53 | 4.1 | 2 | 1, 4 |
| 10/15/05 * | at Arkansas | 7 | 32 | 4.6 | 0 | |
| 10/22/05 | at LSU | | D | ID NOT PLA | Y | |
| 10/29/05 | OLE MISS | | D | ID NOT PLA | Y | |
| 11/5/05 | at Kentucky | | D | ID NOT PLA | Y | |
| 11/12/05 | at Georgia | 2 | 34 | 17.0 | 0 | |
| 11/19/05 | ALABAMA | | D | ID NOT PLA | Y | |
| 1/2/06 | vs. Wisconsin (Capital One) | 7 | 31 | 4.4 | 0 | |



2005 - Redshirted ... Appeared in games against Mississippi State, Ball State and Western Kentucky ... Had one tackle against Ball State.

HIGH SCHOOL - High School Coach: Kerry Stevenson ... Totaled 81 tackles and 17 sacks as a senior ... Helped lead his team to the first round of the playoffs ... Compiled 87 tackles and 11 sacks as a junior ... Three-year starter at tackle and end ... Led his team to 6A state quarterfinals ... Three-year starter in basketball and averaged 15 points a game.

PERSONAL - Born Feb. 23, 1987 ... Son of Elaine Marks and Matthew Winston ... Majoring in psychology.



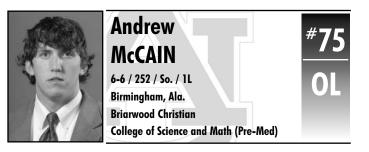
2005 - Backup punter ... Had two punts against Western Kentucky, averaging 40.5 yards per ... Pinned the Hilltoppers inside their 20 once.

2004 — Backup punter ... Saw action against Kentucky, punting once for 19 yards. HIGH SCHOOL - Averaged 40 yards per punt his senior season ... Averaged 41 yards per kick his junior season ... Played safety in addition to punter ... High School Coach: Vic Eumont ... Also lettered in soccer.

PERSONAL - Son of Renny and Patrick Martyn ... Born Oct. 4, 1983 ... Pursuing his MBA ... Graduated in Spring 2006 with a degree in international business.

MARTYN'S CAREER PUNTING STATS

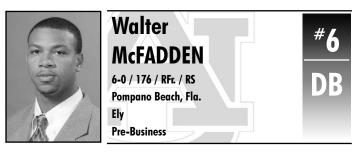
| YEAR | G | NO | YDS | AVG | IN20 | LP/OPPONENT |
|--------|---|----|-----|------|------|---------------------|
| 2004 | 1 | 1 | 19 | 19.0 | 0 | 19/Kentucky |
| 2005 | 1 | 2 | 81 | 40.5 | 1 | 45/Western Kentucky |
| Totals | 2 | 3 | 99 | 33.0 | 1 | 45/Western Kentucky |

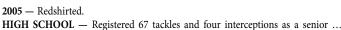


2006 — Received the Top Freshman GPA Award during spring drills. 2005 - Former tight end moved to defensive tackle early in the season ... Appeared in five games, posting his first career sack against Ole Miss.

HIGH SCHOOL - High School Coach: Fred Yancey ... Compiled 54 tackles and five and a half sacks on defense as a senior ... Helped lead his team to the playoffs ... Totaled 65 tackles and three sacks on defense as a junior ... All-state honors ... Five career interceptions returned for touchdowns ... Alabama Sports Writers Association's Class 5A all-state team ... Mobile Register Super Southeast 120 ... Rivals.com Top 20 Tight Ends ... Rivals.com Alabama Top 25 ... SuperPrep Dixie Team ... Montgomery Advertiser honorable mention all-state football team ... PrepStar All-Region ... Scout.com Postseason Alabama Top 30 ... Scout.com top 100 defensive ends and tight ends.

PERSONAL — Born Aug. 27, 1986 ... Son of Kyle and Laurie McCain.





Coaches

Added two touchdowns on kick returns ... Made four interceptions as a junior ... Florida Sports Writers Association first-team all-state ... Rivals.com Top 25 Cornerbacks ... Rivals.com Florida Top 100 ... Scout.com top 50 cornerbacks ... *PrepStar* All-Region ... Selected to participate in the Dade-Broward All Star Game ... *Miami Herald* All-Broward Defensive Football Team honorable mention ... Led his team to a 10-3 record and to the fourth round of the playoffs.

PERSONAL - Born Jan. 21, 1987 ... Son of Ella and Walter McFadden.

Gabe

Mobile, Ala.

Davidson

Undecided

McKENZIE

6-4 / 250 / RFr. / RS



Auburn

2005 — Redshirted.

HIGH SCHOOL — Averaged 18 yards a catch and 90 percent on blocking assignments which earned him all-state honors as a senior … Helped lead his team to a 9-3 record and to the second round of the playoffs … Caught 26 balls for 367 yards and 14 touchdowns as a junior … All-league and all-area honors … Lemming All-American Team … Lemming All-Southeast Team … Mobile Register's Elite 18 list … SuperPrep All-America 279 … SuperPrep Dixie Team … U.S. Army All-American Bowl Nominee … ESPN.com's Top 25 Class of 2005 Tight ends … Lemming's Top 100 … Named to the All-Southern Football Team by the Orlando Sentinel … Mobile Register Super Southeast 120 … Montgomery Advertiser all-state football team … Alabama Sports Writers Association's Super 12 … Birmingham News Super Senior … PrepStar All-Region … Scout.com Alabama Top 30 … Scout.com top 20 tight ends … Rivals.com Weakside Defensive Ends Top 10 … Rivals.com Alabama Top 25 … Averaged 13 points on the basketball team.


PERSONAL — Born Aug. 9, 1986 ... Son of Gabriel and Kathy McKenzie.



2005 — Backup fullback ... Appeared in eight games, primarily on special teams.
 2004 — Redshirted.

HIGH SCHOOL — High School Coach: Marcus Boyles ... Rushed for 1,515 yards and 12 touchdowns on 232 carries as a senior ... Helped lead team to two state championships ... As a junior, rushed for 1,280 yards and 14 touchdowns ... TheInsiders.com Mississippi Top 15 ... Also lettered in basketball.

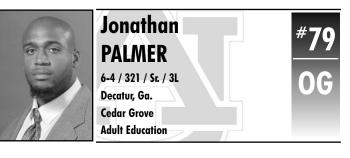
PERSONAL — High school teammate of Steve Gandy ... Born Oct. 27, 1985 ... Son of Sherry and Michael McLaughlin.



2005 — Played in all 12 games ... Served as the team's holder on field goals and extra points.


HIGH SCHOOL — Was an *Opelika-Auburn News* All-Area member ... Earned *OA News* Player of the Week honors twice ... Also lettered in track.

PERSONAL — Born March 7, 1985 ... Son of Dinah and Joey Motley.



CAREER — Has played in 33 games, starting three.

2005 — Played in 11 games ... Started at center against Alabama ... Participated in 18 plays against Georgia, tallying two rodeo blocks ... Started against Kentucky ... Part of an offensive line that helped Auburn's running backs rush for 388 yards and six touchdowns ... Finished with five cockroach blocks and half a pancake in 75 plays against the Wildcats ... Was graded 88 percent overall against Kentucky ... Posted a 96 percent overall grade against South Carolina (graded on 19 plays) ... Finished with two rodeo blocks, a cockroach block and half a pancake against the Gamecocks ... Graded 91 percent overall on 23 plays against Western Kentucky ... Also finished with a 100 percent on assignments with one cockroach block



against the Hilltoppers ... Started his first career game against Ball State ... Posted three cockroach blocks, two rodeo blocks and 1.5 pancake blocks against Ball State ... Graded 101 percent on assignments against the Cardinals.

2004 — Played in nine games ... Saw action against Louisiana Tech ... Participated in 42 plays against The Citadel ... Graded 95 percent with one cockroach block against the Bulldogs.

2003 — Played in all 13 games on special teams ... Named the team's Most Improved Offensive Lineman by the coaching staff after spring drills.

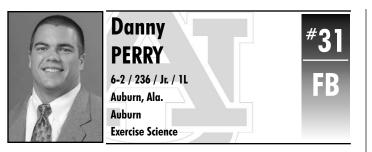
2002 — Redshirted.

HIGH SCHOOL — Four-year starter at defensive tackle and offensive guard ... Finished senior season with 25 tackles and four sacks ... *SuperPrep Magazine* All-Dixie Team ... Rated as one of the top 55 defensive tackles in the nation by Rivals100.com ... Also played basketball.

PERSONAL — Born Dec. 3, 1983 ... Son of Tempie and Roy Palmer ... Four siblings, Rebecca, 27, Belinda, 26, Michael, 25, and Jessica, 23 ... Brother, Michael, was a linebacker at Georgia Tech ... Majoring in adult education.

History

Auburn/NFL



2005 — Appeared in games against Ball State, Western Kentucky, South Carolina and Arkansas

2004 - Appeared in games against Louisiana-Monroe, The Citadel, Louisiana Tech and Kentucky.

HIGH SCHOOL - Played tight end, defensive end, punter, linebacker and fullback ... Caught 12 catches for 242 yards senior season ... Also earned 85 tackles and four sacks ... Punting average was 39.8 yards per kick ... Earned the Coaches Award at Auburn High School ... High School Coach: Robert Maddox.

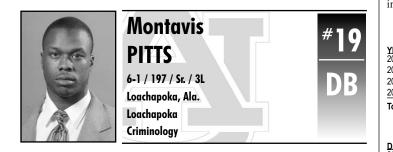
PERSONAL - Son of Judy and Jimmy Perry ... Father, Jimmy, is the Director of Football Operations for the Auburn football team ... Has one sister, Jana ... Born Dec. 21, 1984 ... Is a third-generation Auburn student ... Majoring in exercise science.



2005 — Saw time against Ball State.

HIGH SCHOOL - Played outside linebacker and tight end ... Named to the All-Area team his senior season.

PERSONAL - Born September 4, 1985 ... Son of Nancy and Sam Pickett ... Has one brother, Paul, 31, and one sister, Megan, 19 ... Majoring in building science.



2005 - Played in all 12 games, starting one ... Sixth on the team with 43 tackles ... Had four tackles, including two solo, against Alabama ... Finished with a pass breakup against the Crimson Tide ... Posted four tackles, all solo, with one for loss (-5) against Kentucky ... Led Auburn with seven tackles, all solo, against Ole Miss ... Posted his first pass breakup and fourth of his career against the Rebels ... Finished with three solo tackles against LSU ... Registered six tackles, including five solo, against Arkansas ... Tipped a pass along the sideline in the fourth quarter against the Razorbacks, resulting in Karibi Dede's interception ... Finished with four tackles, including three solo, against South Carolina ... Started and posted five tackles, four solo, against Ball State ... Posted six solo tackles and his first-career interception against Georgia Tech ... Pick came at the start of the fourth quarter on Auburn's 12yard-line.

2004 — Played in 12 games, starting each at corner ... Finished with 46 tackles,

including 41 solo ... Had at least two tackles in all 12 games he played ... Finished with two tackles for loss (-17) ... Posted five tackles including four for loss against Virginia Tech in Nokia Sugar Bowl ... Also credited with a pass breakup ... Finished with three tackles against Tennessee in SEC Championship game ... Tied for team-high honors with career-best eight tackles including a tackle for loss that resulted in -16 yards against Alabama ... Finished with three tackles against Georgia ... Totaled three stops including an open-field tackle for a 1-yard loss against Arkansas ... Finished with five tackles against Tennessee



Tied for the team lead with six tackles against Mississippi State.

2003 - Saw time at corner and played in all 13 games on special teams Finished the season with 15 tackles and two broken up passes ... Started against Wisconsin in the Music City Bowl and totaled two tackles ... Led the team with eight special teams tackles ... Registered four tackles against Louisiana-Monroe and three against Western Kentucky.

2002 — Redshirted.

HIGH SCHOOL — Started at quarterback as a senior and had 615 yards passing, 565 rushing yards and 20 touchdowns ... Also played defensive back and finished with 129 tackles, and four interceptions ... Returned two punts for touchdowns ... As a junior, totaled 1,261 passing yards and 12 touchdowns, 300 yards rushing and four touchdowns, two punt return touchdowns, four kickoff returns for scores and 78 tackles and five interceptions on defense ... Ranked one of the top 10 athletes in the nation by Rivals100.com ... Max Emfinger Top 125 ... Birmingham News Class A All-State selection as an athlete ... Alabama Sports Writers Association All-State Team as a defensive back ... Huntsville Times Elite 11 ... The Sporting News Hot 101 ... PrepStar/CBS Sportsline.com Top 100 Dream Team ... One of the top five players in the state of Alabama by SuperPrep Magazine ... SuperPrep Magazine All-American ... Also a three-year starter in basketball and baseball and competed in track ... Twotime All-Area selection in basketball and baseball ... Set a school record with a .661 batting average as a sophomore.

PERSONAL - Born March 3, 1984 ... Full name is Montavis Demond Pitts ... Nickname is Montae ... Son of Patricia Pitts ... One sister, Geoffreisha, 16 ... Majoring in criminology.

PITTS' CAREER DEFENSIVE STATS

| YEAR | G/GS | TT | UT | AT | TFL-YDS | QBS-YDS | FF/FR | PD | I/YDS | |
|--------|-------|-----|----|----|---------|---------|-------|----|-------|--|
| 2002 | 3/0 | 2 | 0 | 2 | 0-0 | 0-0 | 0/0 | 0 | 0-0 | |
| 2003 | 13/1 | 15 | 12 | 3 | 0-0 | 0-0 | 0/0 | 2 | 0-0 | |
| 2004 | 12/12 | 46 | 41 | 5 | 2-17 | 0-0 | 0/0 | 1 | 0-0 | |
| 2005 | 12/1 | 43 | 35 | 8 | 1-5 | 0-0 | 0/0 | 2 | 1-0 | |
| Totals | 40/14 | 106 | 00 | 19 | 2.22 | 0.0 | 0/0 | 5 | 1.0 | |

PITTS' GAME-BY-GAME STATS

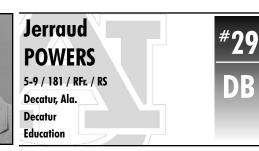
| DATE | OPPONENT | TT | UT | AT | TFL-YDS | INT-YDS |
|----------|------------------------------|----|----|----|---------|---------|
| 8/30/03 | USC | 0 | 0 | 0 | 0-0 | 0-0 |
| 9/6/03 | at Georgia Tech | 1 | 0 | 1 | 0-0 | 0-0 |
| 9/13/03 | at Vanderbilt | 0 | 0 | 0 | 0-0 | 0-0 |
| 9/27/03 | WESTERN KENTUCKY | 3 | 2 | 1 | 0-0 | 0-0 |
| 10/4/03 | TENNESSEE | 1 | 1 | 0 | 0-0 | 0-0 |
| 10/11/03 | at Arkansas | 1 | 1 | 0 | 0-0 | 0-0 |
| 10/18/03 | MISSISSIPPI STATE | 1 | 1 | 0 | 0-0 | 0-0 |
| 10/25/03 | at LSU | 0 | 0 | 0 | 0-0 | 0-0 |
| 11/1/03 | LOUISIANA-MONROE | 4 | 3 | 1 | 0-0 | 0-0 |
| 11/8/03 | OLE MISS | 0 | 0 | 0 | 0-0 | 0-0 |
| 11/15/03 | at Georgia | 1 | 1 | 0 | 0-0 | 0-0 |
| 11/22/03 | ALABAMA | 1 | 1 | 0 | 0-0 | 0-0 |
| 12/31/03 | * vs. Wisconsin (Music City) | 2 | 2 | 0 | 0-0 | 0-0 |

Auburn

Outlook

| | DATE | OPPONENT | TT | UT | AT | | INT-YDS |
|---------|-----------------------------------------------------------------------------------------------------|--------------------------------------------------------------------------------------------------------------------------------------|------------------------------------------------|------------------------------------------------|-------------------------------------------|------------------------------------------------------|-------------------------------------------------------------|
| | 9/4/04 | LOUISIANA-MONROE | | DI | D NOT | PLAY | |
| c | 9/11/04 | * at Mississippi State | 6 | 6 | 0 | 0 | 0-0 |
| E | 9/18/04 | * LSU | 3 | 3 | 0 | 0 | 0-0 |
| no | 9/25/04 | * THE CITADEL | 2 | 2 | 0 | 0 | 0-0 |
| Auburn | 10/2/04 | * at Tennessee | 5 | 5 | 0 | 0 | 0-0 |
| A | 10/9/04 | * LOUISIANA TECH | 3 | 0 | 3 | 0 | 0-0 |
| | 10/16/04 | * ARKANSAS | 3 | 3 | 0 | 0 | 0-0 |
| | 10/23/04 | * KENTUCKY | 3 | 3 | 0 | 0 | 0-0 |
| | 10/30/04 | * at Ole Miss | 2 | 2 | 0 | 0 | 0-0 |
| | 11/13/04 | * GEORGIA | 3 | 3 | 0 | 0 | 0-0 |
| 4 | 11/20/04 | * at Alabama | 8 | 7 | 1 | 0 | 0-0 |
| 0 | 12/04/04 | vs. Tennessee (SEC) | 3 | 3 | 0 | 0 | 0-0 |
| lo | 1/3/05 | * vs. Virginia Tech (Sugar) | 5 | 4 | 1 | 1 | 0-0 |
| ut | | | | | | | |
| Outlook | DATE | OPPONENT | TT | UT | AT | TFL-YDS | INT-YDS |
| • | | | | | | | |
| | 9/3/05 | GEORGIA TECH | 6 | 6 | 0 | 0-0 | 1-0 |
| | 9/10/05 | MISSISSIPPI STATE | 6 1 | 6 1 | 0 | 0-0 0-0 | 0-0 |
| | | MISSISSIPPI STATE * BALL STATE | - | 6 1 4 | - | | 0-0 0-0 |
| _ | 9/10/05 9/17/05 9/24/05 | MISSISSIPPI STATE | 1 | 1 | - | 0-0 | 0-0 |
| | 9/10/05 9/17/05 | MISSISSIPPI STATE * BALL STATE | 1 5 | 1 4 | 0 1 | 0-0 0-0 | 0-0 0-0 |
| rs | 9/10/05 9/17/05 9/24/05 | MISSISSIPPI STATE * BALL STATE W. KENTUCKY | 1 5 0 | 1 4 0 3 5 | 0 1 | 0-0 0-0 0-0 | 0-0 0-0 0-0 |
| yers | 9/10/05 9/17/05 9/24/05 10/1/05 | MISSISSIPPI STATE * BALL STATE W. KENTUCKY SOUTH CAROLINA | 1 5 0 4 | 1 4 0 3 | 0 1 | 0-0 0-0 0-0 0-0 | 0-0 0-0 0-0 0-0 |
| ayers | 9/10/05 9/17/05 9/24/05 10/1/05 10/15/05 | MISSISSIPPI STATE * BALL STATE W. KENTUCKY SOUTH CAROLINA at Arkansas | 1 5 0 4 6 | 1 4 0 3 5 | 0 1 0 1 1 | 0-0 0-0 0-0 0-0 0-0 | 0-0 0-0 0-0 0-0 0-0 |
| Players | 9/10/05 9/17/05 9/24/05 10/1/05 10/15/05 10/22/05 | MISSISSIPPI STATE * BALL STATE W. KENTUCKY SOUTH CAROLINA at Arkansas at LSU | 1 5 0 4 6 3 | 1 4 0 3 5 3 | 0 1 0 1 1 0 | 0-0 0-0 0-0 0-0 0-0 0-0 | 0-0 0-0 0-0 0-0 0-0 0-0 |
| Players | 9/10/05 9/17/05 9/24/05 10/1/05 10/15/05 10/22/05 10/29/05 | MISSISSIPPI STATE * BALL STATE W. KENTUCKY SOUTH CAROLINA at Arkansas at LSU OLE MISS | 1 5 0 4 6 3 7 | 1 4 0 3 5 3 5 5 | 0 1 0 1 1 0 2 | 0-0 0-0 0-0 0-0 0-0 0-0 0-0 | 0-0 0-0 0-0 0-0 0-0 0-0 0-0 |
| Players | 9/10/05 9/17/05 9/24/05 10/1/05 10/15/05 10/22/05 10/29/05 11/5/05 | MISSISSIPPI STATE * BALL STATE W. KENTUCKY SOUTH CAROLINA at Arkansas at LSU OLE MISS at Kentucky | 1 5 0 4 6 3 7 | 1 4 0 3 5 3 5 3 1 2 | 0 1 0 1 1 0 2 1 | 0-0 0-0 0-0 0-0 0-0 0-0 0-0 1-5 | 0-0 0-0 0-0 0-0 0-0 0-0 0-0 0-0 |
| Players | 9/10/05 9/17/05 9/24/05 10/1/05 10/15/05 10/22/05 10/29/05 11/5/05 11/12/05 | MISSISSIPPI STATE * BALL STATE W. KENTUCKY SOUTH CAROLINA at Arkansas at LSU OLE MISS at Kentucky at Georgia | 1 5 0 4 6 3 7 4 1 4 | 1 4 0 3 5 3 5 3 1 | 0 1 0 1 1 0 2 1 0 | 0-0 0-0 0-0 0-0 0-0 0-0 1-5 0-0 | 0-0 0-0 0-0 0-0 0-0 0-0 0-0 0-0 0-0 |





2005 - Redshirted.

HIGH SCHOOL - Accumulated 46 tackles, four interceptions and forced two fumbles as a senior ... Led his team to the second round of the playoffs ... Compiled 44 tackles, four interceptions, and added 209 receiving yards and three touchdowns as a junior ... Named All-Decatur defensive back and All-Region ... Class 4A-6A All-Area team ... Montgomery Advertiser All-State football team ... Alabama Sports Writers Association's All-State team ... Awarded honorable mention All-Southern Football Team by the Orlando Sentinel ... Mobile Register Super Southeast 120 ... Rivals.com Alabama Top 25 ... Lemming All-Southeast Team ... Mobile Register's Elite 18 list ... SuperPrep Dixie Team ... PrepStar All-Region ... Scout.com Alabama Top 30 ... Scout.com top 75 cornerbacks ... Averaged 15 points a game on the basketball team.

PERSONAL - Born July 19, 1987 ... Son of Janice Powers and Willie Steele ... Majoring in education.

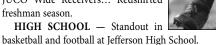




2005 - Saw action in 11 games ... Caught 13 passes for 240 yards and one touchdown ... For the second straight game, posted a team-high in yards against Kentucky ... Had 79 against Kentucky ... One of three catches against the Wildcats was a team season-high 41-yard touchdown in the second quarter ... Rushed for a 5-yard reverse touchdown early in the fourth quarter against the Wildcats ... Tied for the team lead

with three receptions and led with 55 yards receiving against Ole Miss ... Had one reception, an 18-yarder, against South Carolina ... Surpassed the 100yard receiving mark on the season against the Gamecocks ... Caught two passes, including a season-high 39 yarder, against Western Kentucky ... Caught his first collegiate pass against Ball State and finished with three receptions for 39 yards against the Cardinals.

JUNIOR COLLEGE - Hauled in 39 catches for 553 yards and two touchdowns... Returned 11 kicks for 236 yards... Helped his team to a 10-2 record and a No. 3 ranking in the National Junior College Athletic Association poll... Second-team All-Jayhawk Conference... J.C. Grid Wire honorable mention... SuperPrep Juco 100... CollegeFootballNews.com's Top JUCO Wide Receivers... Redshirted freshman season.



PERSONAL - Born Jan. 21, 1985... Son of Sonia Rodriguez ... Majoring in sociology.

RODRIGUEZ'S CAREER RECEIVING STATS

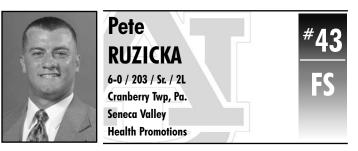
| YEAR | G/GS | NO | YDS | AVG | TD |
|------|------|----|-----|------|----|
| 2005 | 11/0 | 13 | 240 | 18.5 | 1 |

RODRIGUEZ'S GAME-BY-GAME STATS

LP/OPPONENT

41/Kentucky

| DATE | OPPONENT | REC | YDS | AVG | TD |
|----------|-----------------------------|-----|-----|----------|------|
| 9/3/05 | GEORGIA TECH | 0 | 0 | 0.0 | 0 |
| 9/10/05 | MISSISSIPPI STATE | 0 | 0 | 0.0 | 0 |
| 9/17/05 | BALL STATE | 3 | 39 | 13.0 | 0 |
| 9/24/05 | W. KENTUCKY | 2 | 45 | 22.5 | 0 |
| 10/1/05 | SOUTH CAROLINA | 1 | 18 | 18.0 | 0 |
| 10/15/05 | at Arkansas | 0 | 0 | 0.0 | 0 |
| 10/22/05 | at LSU | | D | ID NOT F | PLAY |
| 10/29/05 | OLE MISS | 3 | 55 | 18.3 | 0 |
| 11/5/05 | at Kentucky | 3 | 79 | 26.3 | 1 |
| 11/12/05 | at Georgia | 0 | 0 | 0.0 | 0 |
| 11/19/05 | ALABAMA | 1 | 4 | 4.0 | 0 |
| 1/2/06 | vs. Wisconsin (Capital One) | 0 | 0 | 0.0 | 0 |



2005 — Did not see any game action.

2004 — Saw action against Louisiana Tech and Kentucky.

HIGH SCHOOL - Played quarterback and safety at Seneca Valley ... Played in just two games his senior season due to injury ... Garnered 90 tackles as a junior ... Named First Team All-Conference his junior season ... Also a member of the Butler Sweet 16 ... High School Coach: Bob Ceh ... Also lettered in basketball and baseball his sophomore, junior and senior years.

PERSONAL - Born Oct. 8, 1982 ... Son of Michele and Gary Ruzicka ... Has one brother, Ted, 26 ... Majoring in health promotions.



History



Outlook

Players

Aairon SAVAGE 5-11 / 170 / RFr. / RS Albany, Ga. Westover


Exercise Science

2005 - Redshirted.

HIGH SCHOOL - Made 61 tackles and had three interceptions as a senior ... As a receiver, finished with 525 receiving yards and three touchdowns ... Also returned a punt 72 yards for a touchdown ... Helped lead his team to the second round of the state playoffs ... Hauled in 35 passes for 406 yards and three touchdowns as a junior ... SuperPrep Dixie Team ... Georgia Athletic Coaches Association North-South All-Star Football Game ... Tifton Gazette's All-Region 1-AAA team ... PrepStar All-Region ... The Georgia Insiders Hot 100 ... Scout.com top 50 cornerbacks ... Rivals.com Top 75 Cornerbacks ... Attended same high school as former Auburn offensive lineman Troy Reddick.


PERSONAL - Born Dec. 29, 1986 ... Son of Alphonse and Adrienne Savage ... Majoring in exercise science.





2005 - Played in 10 games, starting three ... Started and posted two tackles, including one for loss (-1), against Ole Miss ... Tied for fourth on the team with five tackles against LSU ... Among the team leaders with five solo tackles against Arkansas ... Finished with four tackles, including one for loss (-6), against South Carolina ... Posted three solo tackles, including a tackle for loss (-2), against Western Kentucky ... Finished with one tackle against Ball State ... Posted four tackles against Georgia Tech, including three solo.

2004 — Starter at linebacker ... Played in and started 12 games ... Finished with 29 tackles, including 20 solo ... Had four and a half tackles for loss (-12) ... Also had one interception, it coming against Alabama ...



Recorded four tackles with two for loss (-9) against Virginia Tech in the Nokia Sugar Bowl ... Finished with two tackles against Tennessee in the SEC Championship ... Intercepted a pass off a tipped ball at the Auburn 1-yard line against Alabama ... Held out of the Kentucky game with a shoulder injury ... Recorded four tackles including one for loss against Arkansas ... Totaled five tackles in win over LSU ... Started first career game against Louisiana-Monroe and finished with three tackles

... Named the Coaches' Defensive Player of the Week for his performance against Louisiana-Monroe.

2003 - Part of the playing rotation at linebacker ... Played in 12 games ... Totaled two tackles against Georgia ... Finished with two tackles and two quarterback hurries against Mississippi State ... Totaled two tackles against Arkansas ... Had three tackles against Vanderbilt and Western Kentucky.

2002 — Joined the Auburn team in December upon qualification.

HIGH SCHOOL - High School Coach: Perry Swindall ... Finished senior season with 68 tackles, two sacks, two fumble recoveries and two interceptions, one of which was returned 50 yards for a touchdown ... Led Russellville to a berth in the state 6A semifinal game ... Part of a secondary that only allowed 78 yards passing per game in 2001 ... Three-year starter ... As a junior, registered 77 tackles, seven interceptions and seven broken up passes ... Also saw time at wide receiver and on special teams ... Two-time 5A All-State selection ... Birmingham News 5A All-State selection ... Huntsville Times Elite 11 ... Tom Lemming's Prep Football Report All-Southeast Team selection ... PrepStar All-Region selection ... Also lettered in basketball.

PERSONAL - Cousin of former Auburn offensive lineman Colin Sears ... Full name is Kevin O'Brian Sears ... Born July 1, 1983 ... Son of Henrietta Sears and Calvin Woods ... Three siblings, April, 26, Ladonna, 24, and Arron, 20 ... Brother, Arron is an offensive lineman at Tennessee ... Majoring in sociology.

SEARS' CAREER DEFENSIVE STATS

| YEAR | G/GS | тт | UT | AT | TFL-YDS | QBS-YDS | FF/FR | PD | INT-YDS |
|--------|-------|----|----|----|---------|---------|-------|----|---------|
| 2003 | 12/0 | 14 | 6 | 8 | 0.0-0 | 0.0-0 | 0/0 | 0 | 0-0 |
| 2004 | 12/12 | 29 | 20 | 9 | 4.5-12 | 0.0-0 | 0/0 | 0 | 1-2 |
| 2005 | 10/3 | 27 | 14 | 13 | 3.0-9 | 0.0-0 | 0/0 | 0 | 0-0 |
| Totals | 34/15 | 70 | 40 | 30 | 7.5-21 | 0.0-0 | 0/0 | 0 | 1-2 |

SEARS' GAME-BY-GAME STATS

| DATE | OPPONENT | TT | UT | AT | TFL-YDS C | BS-YDS |
|----------------|-----------------------------|----|---------|-------------|------------------|---------|
| 8/30/03 | USC | 0 | 0 | 0 | 0-0 | 0-0 |
| 9/6/03 | at Georgia Tech | | d not f | | | |
| 9/13/03 | at Vanderbilt | 3 | 2 | 1 | 0-0 | 0-0 |
| 9/27/03 | WESTERN KENTUCKY | 3 | 1 | 2 | 0-0 | 0-0 |
| 10/4/03 | TENNESSEE | 0 | 0 | 0 | 0-0 | 0-0 |
| 10/11/03 | at Arkansas | 2 | 0 | 2 | 0-0 | 0-0 |
| 10/18/03 | MISSISSIPPI STATE | 2 | 0 | 2 | 0-0 | 0-0 |
| 10/25/03 | at LSU | 0 | 0 | 0 | 0-0 | 0-0 |
| 11/1/03 | LOUISIANA-MONROE | 0 | 0 | 0 | 0-0 | 0-0 |
| 11/8/03 | OLE MISS | 1 | 0 | 1 | 0-0 | 0-0 |
| 11/15/03 | at Georgia | 2 | 2 | 0 | 0-0 | 0-0 |
| 11/22/03 | ALABAMA | 0 | 0 | 0 | 0-0 | 0-0 |
| 12/31/03 | vs. Wisconsin (Music City) | 1 | 1 | 0 | 0-0 | 0-0 |
| B 475 | | | | | | |
| DATE 9/4/04 | * LOUISIANA-MONROE | | | AT 1 | TFL-YDS C 0-0 | 0-0 |
| 9/11/04 | * at Mississippi State | 1 | 1 | 0 | 0-0 | 0-0 |
| 9/18/04 | * LSU | 5 | 4 | 1 | 1-1 | 0-0 |
| 9/25/04 | * THE CITADEL | 2 | 1 | 1 | 0-0 | 0-0 |
| 10/2/04 | * at Tennessee | 1 | 1 | 0 | 0-0 | 0-0 |
| 10/9/04 | * LOUISIANA TECH | 1 | 1 | Ő | 0-0 | 0-0 |
| 10/16/04 | * ARKANSAS | 4 | 3 | 1 | 1-1 | 0-0 |
| 10/23/04 | KENTUCKY | - | - | | | 0-0 |
| 10/23/04 | * at Ole Miss | 2 | 2 | 0 | 0-0 | 0-0 |
| 11/13/04 | * GEORGIA | 1 | 1 | 0 | 0-0 | 0-0 |
| 11/20/04 | * at Alabama | 3 | 2 | 1 | 0.5-1 | 0-0 |
| 12/04/04 | * vs. Tennessee (SEC) | 2 | 2 | 1 | 0.5-1 | 0-0 |
| 1/3/05 | * vs. Virginia Tech (Sugar) | 4 | 1 | 3 | 0-0 2-9 | 0-0 |
| 1/3/05 | vs. virginia tech (Sugar) | 4 | I | 3 | 2-9 | 0-0 |
| DATE | OPPONENT | TT | UT | AT | TFL-YDS | QBS-YDS |
| 9/3/05 | GEORGIA TECH | 4 | 3 | 1 | 0.0-0 | 0.0-0 |
| 9/10/05 | MISSISSIPPI STATE | 1 | 0 | 1 | 0.0-0 | 0.0-0 |
| 9/17/05 | * BALL STATE | 1 | 1 | 0 | 0.0-0 | 0.0-0 |
| 9/24/05 | W. KENTUCKY | 3 | 1 | 2 | 1.0-2 | 0.0-0 |
| 10/1/05 | SOUTH CAROLINA | 4 | 0 | 4 | 0.5-6 | 0.0-0 |
| 10/15/05 | at Arkansas | 5 | 5 | 0 | 0.0-0 | 0.0-0 |
| 10/22/05 | at LSU | 5 | 2 | 3 | 0.0-0 | 0.0-0 |
| 10/29/05 | * OLE MISS | 2 | 1 | 1 | 1.0-1 | 0.0-0 |
| 11/5/05 | * at Kentucky | 1 | 0 | 1 | 0.0-0 | 0.0-0 |
| 11/12/05 | at Georgia | | DI | D NOT | PLAY | |
| 11/19/05 | ALABAMA | 1 | 0 | 1 | 0.0-0 | 0.0-0 |
| | | | | | | |

2



Outlook



Records

University



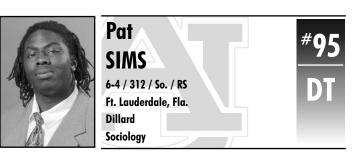
Blake SHRADER 5-10 / 194 / So. / 1L Stevenson, Ala. North Jackson Exercise Science

2005 — Saw time against Ball State.

2004 — Redshirted.

HIGH SCHOOL — High School Coach: Mark Rose ... Named to All-State his junior and senior seasons ... Named to All-Tri State his sophomore, junior and senior seasons ... Also lettered in baseball his junior and senior years.

 $\ensuremath{\textbf{PERSONAL}}$ — Born November 20, 1985 ... Son of Cherie and Barry Shrader ... Majoring in exercise science.

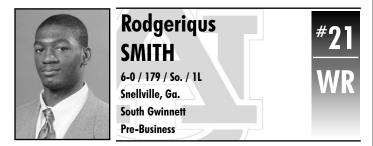


2005 — Did not play.

2004 — Redshirted ... Saw action against Louisiana-Monroe.

HIGH SCHOOL — High School Coach: Ken Scott ... Totaled 65 tackles, 20 tackles for loss and 12 sacks as a senior ... Registered 75 tackles, 22 tackles for loss and 12 sacks as a junior ... Florida Class 5A All-State selection ... Rivals.com Top 20 Defensive Tackles ... Rivals.com Southeast Elite 88 ... *Florida Times Union* Super 75 ... *Mobile Register* Super Southeast 120 ... *Orlando Sentinel* Florida Top 100 ... *PrepStar* All-American ... Also played basketball and helped lead team to a state championship as a junior.

PERSONAL — Played at the same high school as former Auburn former players Stanley McClover, Charles Dorsey, Frank Sanders, James Bostic, Brian Robinson, Calvin Jackson and Junior Rosegreen ... Born Jan. 29, 1985 ... Son of Lizzie and George Sims ... Majoring in sociology.



2005 — Played in seven games ... Caught a pass for the fourth straight game, a 20yarder, against South Carolina ... Also surpassed the 100-yard receiving mark on the season against the Gamecocks ... Posted two receptions for 30 yards against Western Kentucky ... Finished with two receptions for 21 yards against Ball State ... Caught a pass in his first collegiate game, a 38-yarder against Mississippi State.

HIGH SCHOOL — High School Coach: Thomas McFerrin ... Played wide receiver and defensive back ... Was a three-year letterman in football ... Also lettered four years in track and was two-time All-County ... Holds the school record in the triple jump and sprint medley relay. **PERSONAL** — Born September 8, 1985 ... Son of Cassandra and Andre Holmes ... Has two brothers, Brandon and Donavon Smith.

R. SMITH'S CAREER RECEIVING STATS

| YEAR | G/GS | NO | YDS | AVG | TD | LP/OPPONENT | |
|------|------|----|-----|------|----|----------------------|--|
| 2005 | 7/0 | 6 | 109 | 18.2 | 0 | 38/Mississippi State | |
| | | | - | | | | |

R. SMITH'S GAME-BY-GAME STATS

| DATE | OPPONENT | REC | YDS | AVG | TD | |
|----------|----------------------------|-----|-----|----------|------|--|
| 9/3/05 | GEORGIA TECH | | D | ID NOT F | PLAY | |
| 9/10/05 | MISSISSIPPI STATE | 1 | 38 | 38.0 | 0 | |
| 9/17/05 | BALL STATE | 2 | 21 | 10.5 | 0 | |
| 9/24/05 | W. KENTUCKY | 2 | 30 | 15.0 | 0 | |
| 10/1/05 | SOUTH CAROLINA | 1 | 20 | 20.0 | 0 | |
| 10/15/05 | at Arkansas | 0 | 0 | 0.0 | 0 | |
| 10/22/05 | at LSU | | D | ID NOT F | PLAY | |
| 10/29/05 | OLE MISS | 0 | 0 | 0.0 | 0 | |
| 11/5/05 | at Kentucky | 0 | 0 | 0.0 | 0 | |
| 11/12/05 | at Georgia | | D | ID NOT F | PLAY | |
| 11/19/05 | ALABAMA | | D | ID NOT F | PLAY | |
| 1/2/06 | vs. Wisconsin (Capital One |) | D | ID NOT F | PLAY | |



CAREER — Fourth in Auburn history with 72 punt returns ... Fifth with 621 punt return yards.

2005 — Coaches' Preseason All-SEC Third-Team ... Played in all 12 games, starting two ... Rushed for 285 yards on 56 carries ... Caught nine passes for 105 yards ... Named the Coaches' Special Teams Player of the Week against Georgia ... Posted 13 carries against Kentucky for 99 yards ... Had a season-high 46 yard rush on a fourth-quarter touchdown against the Wildcats ... Caught three passes for 21 yards against Ole Miss and returned two punts for 28 yards, including a season-high 25yarder ... Scored two touchdowns against Arkansas, one



from a pass (5 yards) and one on the ground (7 yards) ... 5-yard touchdown reception came late in the fourth quarter, with the run coming with less than four minutes left against Arkansas ... Returned seven punts against South Carolina, amassing 74 return yards, including a game-high 23-yarder ... Also rushed three times for 20 yards against the Gamecocks ... Posted seven carries for 25 yards against Western Kentucky ... Rushed seven times for 52 yards against Ball State ... Rushed for a 6-yard touchdown in the third quarter against the Cardinals ... Caught a 38-yard pass in the second quarter against Mississippi State ... It marked his longest reception since a 40-yarder against Louisiana-Monroe in 2002 ... Started his first game since Nov. 23, 2002 (vs. Alabama) against Georgia Tech ... Ran 13 times for 55 yards, including a team-high 21-yarder late in the fourth quarter ... Caught three passes for 41 yards, including a 33-yard reception in the

first quarter.

2004 — Played in three games ... Returned a punt 12 yards against LSU and had the tackle on the final kickoff, causing LSU to start its drive on the 13-yard line ... Missed 10 games with a shoulder injury.

2003 — Returned 36 punts for 327 yards (9.1 avg.) and eight kickoffs for 138 yards (17.2 avg.) during the season ... Rushed for 141 yards and finished second on the team with six touchdowns ... Scored touchdowns on one and 12-yard runs and totaled 68 yards on 14 carries and had two punt returns for 32 yards against Louisiana-Monroe ... Had a career-long punt return of 37 yards, and gained 62 yards on six returns and rushed five times for 20 yards against Mississippi State ... Scored two touchdowns on two one-yard leaps and finished with 30 yards against Western Kentucky ... Scored two touchdowns on a one-yard leap and a 10-yard run and had a then-career-long punt return of 33 yards against Vanderbilt ... Returned three punts for 32 yards against Georgia Tech ... Returned two punts for 14 yards and four kickoffs for 76 yards against USC ... Named the Offensive MVP of A-Day after rushing for 93 yards on 16 carries and scoring three touchdowns in the game.

2002 — Third on the team in rushing with 454 yards on 79 carries (5.7 avg.) and three touchdowns ... Rushed for 126 yards on 25 carries including a career-long run of 51 yards en route to being named the Coaches' Co-Offensive Player of the Week for his performance against Alabama ... Accounted for 42 percent of Auburn's yards in the Alabama game ... Led Auburn with 65 yards on nine carries and a touchdown on a 10-yard run and scored another touchdown on a 5-yard reception against Louisiana-Monroe ... Finished the ULM game with 180 all-purpose yards (65 rush, 67 receiving, 48 punt return) ... Rushed three times for 18 yards against Ole Miss ... Rushed for 80 yards on 11 carries and a touchdown on a 13-yard run against Elouida ... Rushed three times for 40 yards including a long run of 33 yards against Florida ... Rushed three times for 73 yards and scored his first collegiate touchdown on an eight-yard run against Western Carolina ... Returned one kickoff 20 yards against USC and two against Arkansas for 32 yards.

HIGH SCHOOL — Finished senior season with 1,776 yards on 180 carries (9.9 avg.) and 20 touchdowns ... As a junior, rushed for 1,886 yards and 34 touchdowns ... Led Venice to a 15-0 record and a Florida Class 5A state championship as a junior ... Set Venice High School records in single-game rushing (336 yards) and career yards (4,850 yards) ... Selected to play in the Florida-California All-Star Game ... Named the Florida Class 6A Player of the Year as a junior ... Two-time All-State selection ... Orlando Sentinel Florida Top 100 ... Ranked as one of the top 15 running backs in the nation by Rivals100.com ... Tom Lemming's Prep Football Report All-American ... SuperPrep Magazine All-American ... PrepStar All-American ... Florida Times Union Super 75 ... One of the top 25 running backs in the nation by ESPN.com ... Also ran track and broke the Venice High School record in the 100m ... Also competed in weight lifting ... National Honor Society member and Wendy's High School Heisman Nominee.

PERSONAL — Born April 4, 1984 ... Son of Philip and Pat Mitchem ... One sister, Jessica, 24 ... Graduated in Spring 2006 with a degree in business ... Pursuing his graduate degree in computer science ... Nickname is Tre, because he is the third Lyle C. Smith in his family.

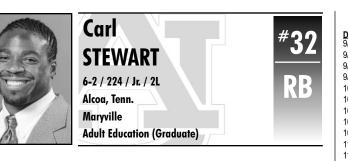
T. SMITH'S CAREER RUSHING STATS


| YEAR | G/GS | NO | YDS | AVG | TD | LP/OPPONENT | |
|--------|------|-----|-----|------|----|----------------------|--|
| 2002 | 13/3 | 79 | 454 | 5.7 | 3 | 51/Alabama | |
| 2003 | 13/0 | 37 | 141 | 3.8 | 6 | 15/Louisiana-Monroe | |
| 2004 | 3/0 | 2 | 36 | 18.0 | 0 | 39/Mississippi State | |
| 2005 | 12/2 | 56 | 285 | 5.1 | 3 | 46/Kentucky | |
| Totals | 11/5 | 17/ | 916 | 53 | 12 | 51/Alahama | |

T. SMITH'S GAME-BY-GAME STATS

| DATE | OPPONENT | ATT | YDS | Ava. | TD TI | O Runs | |
|----------|----------------------|-----|-----|------|-------|--------|--|
| 9/2/02 | at USC | 0 | 0 | 0.0 | 0 | | |
| 9/7/02 | W. CAROLINA | 14 | 73 | 5.2 | 1 | 8 | |
| 9/14/02 | VANDERBILT | 6 | 32 | 5.3 | 0 | | |
| 9/19/02 | at Mississippi State | 3 | 40 | 13.3 | 0 | | |
| 9/28/02 | SYRACUSE | 0 | 0 | 0.0 | 0 | | |
| 10/12/02 | ARKANSAS | 0 | 0 | 0.0 | 0 | | |
| 10/19/02 | at Florida | 1 | 7 | 7.0 | 0 | | |
| 10/26/02 | * LSU | 11 | 80 | 7.3 | 1 | 13 | |
| 11/02/02 | at Ole Miss | 3 | 18 | 6.0 | 0 | | |
| 11/09/02 | * LA-MONROE | 9 | 65 | 7.2 | 1 | 10 | |
| 11/16/02 | GEORGIA | 2 | 3 | 1.5 | 0 | | |

| Players Coac |
|------------------------------------------------------------------------------------------------------------------------------------------------------------------------------------------------------------------------------------------------------------------------------------------------------------------------------------------------------------------------------------------------------------------------------------------------------------------------------------------------------------------------------------------------------------------------------------------------------------------------------------------------------------------------------------------------------------------------------------------------------------------------------------------------------------------------------------------------------------------------------------------------------------------------------------------------------------|
| 0 - ID_TD Runs 0 0 - 0 - 0 - 0 - 0 - 0 - 0 - 0 - 0 - 0 - 0 - 1 7 0 - 1 7 0 - 1 7 0 - 1 7 0 - 1 7 0 - TATS |
| 0.0 0 Players NOT PLAY -3.0 0 NOT PLAY NOT PLAY NOT PLAY NOT PLAY NOT PLAY NOT PLAY NOT PLAY NOT PLAY NOT PLAY |
| DID NOT PLAY DID NOT PLAY S Avg. TD TD Runs 55 4.2 0 - 7 1.4 0 52 7.4 1 6 25 3.6 0 20 6.7 0 22 4.4 1 7 0 0.0 0 4 2.0 0 99 7.6 1 46 1 1.0 0 0 0.0 0 ELVING STATS |
| 3 20 6.7 0 5 22 4.4 1 7 7 0 0 0 0 0 0 0 0 0 0 0 0 0 0 0 0 0 0 0 0 0 0 0 0 0 0 0 0 0 1 1 0 0 0 0 0 0 0 1 1 0 0 0 0 0 0 0 0 0 0 0 0 0 0 0 0 0 0 0 0 0 0 0 0 0 0 0 0 0 0 0 0 0 0 0 0 0 0 0 0 0 0 0 0 0 0 0 0 0 0 0 0 0 0 0 0 0 0 0 0 0 0 0 0 0 |
| TD LP/OPPONENT Record 1 40/Louisiana-Monroe 0 0 0 10/Western Kentucky 0 1 38/Mississippi State 0 |
| 2 40/LOUISIana-Wonroe |
| 3 0 25/Ole Miss |
| 0 25/Ole Miss NT RETURN STATS TD LP/OPPONENT 0 15/Louisiana-Monroe 0 37/Mississippi State 0 12/Mississippi State/LSU 0 25/Ole Miss 0 37/Mississippi State |





2005 — Saw action in nine games ... Played against Wisconsin in the Capital One Bowl, but did not figure statistically ... Missed the Alabama, Georgia and Kentucky games due to injury ... Had a 25yard reception against Ole Miss ... Posted nine carries for 15 yards, including a 13yarder, against South Carolina ... Rushed eight times for 51 yards and one touchdown against Ball State ... 1-yard touchdown run in the first quarter against the Cardinals was Stewart's first of the season and third of his career ... Finished with a team-high 38 yards on nine carries against Mississippi State ... Season-high 19-yard rush came late in the first quarter and placed the Tigers on the Bulldogs' 15-yard-line ... Rushed five times against Georgia Tech for 24 yards ... Posted a 14-yarder in the second quarter against the Yellow Jackets.

2005 SPRING — Received the Most Improved Offensive Skill Player Award from the coaching staff after spring drills.

2004 — Saw time in all 13 games ...

Finished with 39 carries for 184 yards (4.7 avg.) and two touchdowns ... Scored a touchdown on a 1-yard run against Kentucky ... Gained 36 yards on nine carries against Arkansas ...Named the Coaches' Special Teams Player of the Week for his performance against Arkansas ... Rushed for 91 yards and first career touchdown on a 1-yard run against The Citadel ... Had six carries for 45 yards against Louisiana Tech.

2003 — Redshirted.

HIGH SCHOOL - High School Coach: George Quarles ... Rushed for 1,585 yards on 172 carries and a school-record 28 touchdowns as senior ... Helped lead Maryville to its third consecutive Class 4A state championship as a senior ... Rushed for 173 yards on 23 carries in the state championship en route to being named the game's Most Valuable Player ... Scored 21 touchdowns and totaled 1430 yards rushing as a junior ... Finished career with 3,491 yards and 50 touchdowns ... Named the Tennessee Class 4A Mr. Football Back of the Year ... Tennessee Sports Writers class 4A first-team All-State ... Associated Press All-State first team for all divisions ... Orlando Sentinel All-Southern Team ... Rated the ninth best running back in the nation by ESPN/Tom Lemming ... PrepStar All-Region honorable mention selection ... Knoxville News Sentinel Tennessee Top 25 ... Also competed in the decathlon and sprints on the track team ... Finished fifth in the state in the decathlon as junior.

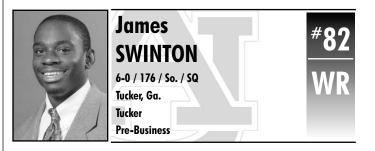
PERSONAL - Born May 30, 1985 ... Son of Marjorie and Dexter Stewart ... One sister, Keri, 30 ... Full name is Carl Douglas Stewart ... Earned his degree in political science in Spring 2006 ... Pursuing a graduate degree in adult education.

STEWART'S CAREER RUSHING STATS

| YEAR | G/GS | NO | YDS | AVG | TD | LP/OPPONENT | |
|--------|------|----|-----|-----|----|----------------------|--|
| 2004 | 13/0 | 39 | 184 | 4.7 | 2 | 43/The Citadel | |
| 2005 | 9/0 | 42 | 151 | 3.6 | 1 | 19/Mississippi State | |
| Totals | 22/0 | 81 | 338 | 4.2 | 3 | 43/The Citadel | |

STEWART'S GAME-BY-GAME RUSHING STATS

| DATE | OPPONENT | ATT | YDS | Avg. | TD | TD Runs |
|----------|-----------------------------|-----|-----|-------------|----|---------|
| 9/4/04 | LOUISIANA-MONROE | 0 | 0 | 0.0 | 0 | |
| 9/11/04 | at Mississippi State | 1 | 0 | 0.0 | 0 | |
| 9/18/04 | LSU | 0 | 0 | 0.0 | 0 | |
| 9/25/04 | THE CITADEL | 10 | 91 | 9.1 | 1 | 1 |
| 10/2/04 | at Tennessee | 2 | 0 | 0.0 | 0 | |
| 10/9/04 | LOUISIANA TECH | 6 | 45 | 7.5 | 0 | |
| 10/16/04 | ARKANSAS | 9 | 36 | 4.0 | 0 | |
| 10/23/04 | KENTUCKY | 8 | 6 | 0.8 | 1 | 1 |
| 10/30/04 | at Ole Miss | 0 | 0 | 0.0 | 0 | |
| 11/13/04 | GEORGIA | 3 | 6 | 2.0 | 0 | |
| 11/20/04 | at Alabama | 0 | 0 | 0.0 | 0 | |
| 12/04/04 | vs. Tennessee (SEC) | 0 | 0 | 0.0 | 0 | |
| 1/3/05 | vs. Virginia Tech (Sugar) | 0 | 0 | 0.0 | 0 | |
| | | | | | | |
| DATE | OPPONENT | ATT | YDS | Avg. | TD | TD Runs |
| 9/3/05 | GEORGIA TECH | 5 | 24 | 4.8 | 0 | |
| 9/10/05 | MISSISSIPPI STATE | 9 | 38 | 4.2 | 0 | |
| 9/17/05 | BALL STATE | 8 | 51 | 6.4 | 1 | 1 |
| 9/24/05 | W. KENTUCKY | 3 | 6 | 2.0 | 0 | |
| 10/1/05 | SOUTH CAROLINA | 9 | 15 | 1.7 | 0 | |
| 10/15/05 | at Arkansas | 3 | 6 | 2.0 | 0 | |
| 10/22/05 | at LSU | 3 | 8 | 2.7 | 0 | |
| 10/29/05 | OLE MISS | 2 | 3 | 1.5 | 0 | |
| 11/5/05 | at Kentucky | | D | ID NOT PLA | Y | |
| 11/12/05 | at Georgia | | D | ID NOT PLA | Y | |
| 11/19/05 | ALABAMA | | D | ID NOT PLAY | Y | |
| 1/2/06 | vs. Wisconsin (Capital One) | 0 | 0 | 0.0 | 0 | - |




2005 — Appeared in games against South Carolina, Western Kentucky, Ball State and Mississippi State ... Caught an 11-yard pass against Ball State.

2004 — Redshirted.

HIGH SCHOOL - Caught 20 pass for 400 yards and five touchdowns and returned one kickoff for a touchdown as a senior ... Helped lead team to a semifinal berth in the state championship ... Totaled 15 receptions for 200 yards and five touchdowns as a junior ... Georgia 4A All-State honorable mention ... Atlanta Journal Constitution Georgia Top 50 ... TheInsiders.com Georgia Top 50 ... High School Coach: Bill Ballard.

PERSONAL - Full name is James Alvin Swinton ... Born Aug. 20, 1986 ... Son of Debra and James Swinton.



2005 — Graduated from high school early in time to participate in spring drills. HIGH SCHOOL — Set Maryland state records for yards rushing in a career (5,920) and a season (2,886) ... In 37 career games played, rushed 542 times for 5,920 yards and 78 touchdowns, averaging 10.9 yards per carry and 160 yards per game ... Also added

Auburn

Outlook

Players

Coaches

210 career receiving yards ... Set the state single-season rushing record as a junior, totaling 2,886 yards and 41 touchdowns, averaging 221.4 yards per game ... Ran for 2,069 yards and 21 touchdowns as a senior, averaging 12.9 yards per carry, while leading his team to a state runner-up finish ... Also set the Maryland record for total offensive yards in a career with 6,123 ... Gatorade State Player of the Year as a senior and a consensus all-state pick ... Also earned first-team all-state honors as a junior ... Baystate Conference Offensive Player of the Year in 2005 ... Ranked No. 6 nationally among running backs and the No. 5 player from the state of Maryland by Rivals.com ... Ranked No. 41 in the Rivals.com Rivals 100 ... Rivals.com Rivals 250 ... Ranked No. 9 nationally among running backs by PrepStar ... Ranked No. 12 nationally at the running back position by ESPN.com ... Ranked No. 78 overall on ESPN.com's ESPN 150

... Ranked as the No. 22 running back nationally by Scout.com ... Ranked as the No. 57 overall player in the country and No. 8 in the Mid-Atlantic Coast by Tom Lemming's Prep Football Report ... Ranked No. 98 on collegefootballnews.com's CFN Top 150 ... Ranked 15th on CFN's Top 30 Running Backs list ... Graduated high school a semester early and is currently enrolled at Auburn.

PERSONAL - Born Aug. 21, 1988 ... Son of Ben Tate, Jr., and Charlotte Green.



CAREER - Tied for sixth in Auburn history with 99 career receptions ... 10th with 1,394 receiving yards ... Has played in 37 career games, starting 20 ... Has caught a pass in 33 of 37 career games ... Has one 100-yard game.

2006 - Received the Pat Dye Leadership Award for the offense and the Most Improved Offensive Skill Player Award during spring drills.

2005 — Preseason All-SEC First-Team ... Coaches' Preseason All-SEC First-Team ... Athlon Sports Preseason First-Team All-SEC ... PHIPPS Preseason All-SEC Offensive First-Team ... Biletnikoff Award Watch List ... Played in 11 games, starting two ... Fourth on the team with 22 receptions for 278 receiving yards ... Posted two receptions and his first touchdown of the season against



Wisconsin in the Capital One Bowl ... Touchdown against the Badgers was a 9-yarder from Brandon Cox early in the fourth quarter Caught two passes for 30 yards against Alabama ... Threw his first career touchdown, a 28-yarder to Devin Aromashodu in the second quarter against Ole Miss ... Is the first AU receiver to do since Tim Carter in 2000 against Florida ... Also caught three passes for 39 yards against the Rebels ... Posted four catches for 58 yards, including a season-best 36-yard reception, against LSU ... Returned to action against South Carolina, posting three receptions for 31 yards ... Had a 19-yarder in the first quarter against the Gamecocks ... Did not play against Western Kentucky due to a sprained left ankle ... Caught a 16-yard pass in the first quarter against Ball State before leaving with a sprained left ankle ... Caught six passes for 80 yards against Georgia Tech.

2004 - Associated Press All-SEC Honorable Mention selection ... Played in and started all 13 games ... Led the team with 43 catches for 737 yards (17.1 avg.) ...

Finished with six touchdowns ... Has multiple catches in 19 games in his career ... 34of-43 catches went for first downs ... Caught a pass in 25-of-26 career games ... Finished last three games of the season with 15 receptions for 287 yards (19.1 yards per catch) and two touchdowns ... Posted five catches for 87 yards against Virginia Tech in the Nokia Sugar Bowl ... Four of his five receptions went for a first down ... Marked a season-high six catches for a career-best 111 yards against Tennessee in the SEC Championship game ... Four of his six catches went for first downs ... First reception of the game came on Auburn's first offense play, a 56-yarder ... Caught a 4-yard touchdown pass in the second quarter ... Snared four catches, all for first downs, for 89 yards including a 32-yard pass for Auburn's second touchdown against Alabama ... Caught a 9-yard touchdown pass in the third quarter and finished with four catches for 73 yards against Ole Miss ... Snared a 30-yard touchdown catch and finished with three receptions for 66 yards against Arkansas ... Wrestled a catch out of a defender's arms on the opening drive to gain 14 yards and caught a 31-yard touchdown pass against Tennessee ... Snared the game-winner and his first career touchdown on a 16-yard reception and led Auburn with five catches for 71 yards against LSU ... Earned the Coaches' Offensive Player of the Week award for his performance against LSU ... Also caught a 14-yard pass on 4th-and-12 on the game winning drive ... Caught a gamehigh three passes for 55 yards against Louisiana-Monroe ... Tied for team-high honors with three catches against Louisiana Tech ... Ranked 15th in the Auburn career records in receiving yardage (1,116 yards) and tied for 15th in pass receptions (77).

2003 - Selected to the Freshman All-SEC teams by The Sporting News and coaches ... Caught at least one pass in every game ... Finished second on the team with 34 catches for 379 yards ... Played in all 13 games, starting five ... Led Auburn with seven catches for 83 yards including a season-long 39-yard reception against Alabama ... Snared two passes for 34 yards against Louisiana-Monroe and Mississippi State ... Finished with three catches for 34 yards against Vanderbilt ... Led Auburn with eight catches for 73 yards against Georgia Tech ... Started and caught four passes for 43 yards against USC ... Tied for the most catches (12) ever by a wide receiver in the first two games of a season ... Had more catches in the first three games (15) than all but four players had in the entire season in 2002.

2002 — Redshirted.

HIGH SCHOOL - Three-year starter at quarterback and cornerback ... As a quarterback, collected 1,200 all-purpose yards passing and running ... Threw for 10 touchdowns ... As a defensive back, totaled 76 tackles and six interceptions ... Led high school team to 10-2 record as a senior ... Also competed in track and won the state Class A high jump as a junior ... Talented basketball player that averaged over 20 points and 10 rebounds as a senior ... As a junior, averaged 21 points, four assists and six rebounds.

PERSONAL - Born April 7, 1984 ... Son of Mary and Joe Walker ... Majoring in business marketing.

TAYLOR'S CAREER RECEIVING STATS

| YEAR | G/GS | NO | YDS | AVG | TD | LP/OPPONENT |
|--------|-------|----|------|------|----|--------------|
| 2003 | 13/5 | 34 | 379 | 11.1 | 0 | 39/Alabama |
| 2004 | 13/13 | 43 | 737 | 17.1 | 6 | 56/Tennessee |
| 2005 | 11/2 | 22 | 278 | 12.6 | 1 | 36/LSU |
| Totals | 37/20 | 97 | 1380 | 14.2 | 7 | 56/Tennessee |


TAYLOR'S GAME-BY-GAME STATS

| DATE | OPPONENT | REC | YDS | AVG | TD | | | | | | |
|----------|-------------------------------------|-----|-----|------|----|--|--|--|--|--|--|
| 8/30/03 | * USC | 4 | 43 | 10.8 | 0 | | | | | | |
| 9/6/03 | at Georgia Tech | 8 | 73 | 9.1 | 0 | | | | | | |
| 9/13/03 | * at Vanderbilt | 3 | 34 | 11.3 | 0 | | | | | | |
| 9/27/03 | * WESTERN KENTUCKY | 1 | 10 | 10.0 | 0 | | | | | | |
| 10/4/03 | * TENNESSEE | 1 | 5 | 5.0 | 0 | | | | | | |
| 10/11/03 | at Arkansas | 1 | 5 | 5.0 | 0 | | | | | | |
| 10/18/03 | * MISSISSIPPI STATE | 2 | 34 | 17.0 | 0 | | | | | | |
| 10/25/03 | at LSU | 1 | 1 | 1.0 | 0 | | | | | | |
| 11/1/03 | LOUISIANA-MONROE | 2 | 34 | 17.0 | 0 | | | | | | |
| 11/8/03 | OLE MISS | 1 | 19 | 19.0 | 0 | | | | | | |
| 11/15/03 | at Georgia | 2 | 25 | 12.5 | 0 | | | | | | |
| 11/22/03 | ALABAMA | 7 | 83 | 11.9 | 0 | | | | | | |
| 12/31/03 | vs. Wisconsin (Music City) | 1 | 13 | 13.0 | 0 | | | | | | |
| | | | | | | | | | | | |
| DATE | OPPONENT | REC | YDS | AVG | TD | | | | | | |
| 9/4/04 | * LOUISIANA-MONROE | 3 | 55 | 18.3 | 0 | | | | | | |
| 9/11/04 | * at Mississippi State | 0 | 0 | 0.0 | 0 | | | | | | |
| 9/18/04 | * LSU | 5 | 71 | 14.2 | 1 | | | | | | |
| 9/25/04 | * THE CITADEL | 3 | 31 | 10.3 | 0 | | | | | | |

Auburn/NFL

University

| | 10/2/04 | * 6 | at Tennessee | 3 | 77 | 25.7 | 1 |
|--------------|-----------------------------------------------------------------------------------------------------|-----------------------------------------------------------------------------------------------------------|---------------------------------------------------------------------------------------------------------------------------------------------------|-------------------------------------------|------------------------------------------------|---------------------------------------------------------------------|----------------------------------------------|
| | 10/9/04 | * l | LOUISIANA TECH | 3 | 40 | 13.3 | 0 |
| c | 10/16/04 | * / | ARKANSAS | 3 | 66 | 22.0 | 1 |
| Ξ | 10/23/04 | * | KENTUCKY | 2 | 17 | 8.5 | 0 |
| 2 | 10/30/04 | * 6 | at Ole Miss | 4 | 73 | 18.3 | 1 |
| Auburn | 11/13/04 | * (| GEORGIA | 2 | 20 | 10.0 | 0 |
| | 11/20/04 | * 6 | at Alabama | 4 | 89 | 22.3 | 1 |
| | 12/04/04 | * \ | vs. Tennessee (SEC) | 6 | 111 | 18.5 | 1 |
| | 1/3/05 | * \ | vs. Virginia Tech (Sugar) | 5 | 87 | 17.4 | 0 |
| | | | | | | | |
| | DATE | (| OPPONENT | REC | YDS | AVG | TD |
| | 9/3/05 | * (| GEORGIA TECH | 6 | 80 | 13.3 | 0 |
| | | | | • | | | |
| | 9/10/05 | I | MISSISSIPPI STATE | 0 | 0 | 0.0 | 0 |
| 100 | 9/10/05 9/17/05 | ! * [| MISSISSIPPI STATE BALL STATE | - | 0 16 | 0.0 16.0 | 0 |
| utlook | 9/10/05 | 1 * E \ | MISSISSIPPI STATE BALL STATE W. KENTUCKY | 0 1 | 0 16 | 0.0 16.0 ID NOT | 0 |
| Outlook | 9/10/05 9/17/05 9/24/05 10/1/05 | * \ \ | MISSISSIPPI STATE BALL STATE W. KENTUCKY SOUTH CAROLINA | 0 1 3 | 0 16 D 31 | 0.0 16.0 ID NOT 10.3 | 0 PLAY 0 |
| Outlook | 9/10/05 9/17/05 9/24/05 10/1/05 10/15/05 | * { | MISSISSIPPI STATE BALL STATE W. KENTUCKY SOUTH CAROLINA at Arkansas | 0 1 3 0 | 0 16 D 31 0 | 0.0 16.0 ID NOT 10.3 0.0 | 0 PLAY 0 0 |
| Outlook | 9/10/05 9/17/05 9/24/05 10/1/05 10/15/05 10/22/05 | * ; ; ; | MISSISSIPPI STATE BALL STATE W. KENTUCKY SOUTH CAROLINA at Arkansas at LSU | 0 1 3 0 4 | 0 16 D 31 0 58 | 0.0 16.0 ID NOT 10.3 0.0 14.5 | 0 PLAY 0 |
| Outlook | 9/10/05 9/17/05 9/24/05 10/1/05 10/15/05 10/22/05 10/29/05 | * ; ; ; ; ; ; ; ; ; ; ; ; ; ; ; ; ; ; ; | MISSISSIPPI STATE BALL STATE W. KENTUCKY SOUTH CAROLINA at Arkansas at LSU DLE MISS | 0 1 3 0 4 3 | 0 16 0 31 0 58 39 | 0.0 16.0 ID NOT 10.3 0.0 14.5 13.0 | 0 PLAY 0 0 0 0 |
| Outlook | 9/10/05 9/17/05 9/24/05 10/1/05 10/15/05 10/22/05 10/29/05 11/5/05 | * 2 2 2 2 2 2 2 2 2 2 2 2 2 2 2 2 2 2 2 | MISSISSIPPI STATE BALL STATE W. KENTUCKY SOUTH CAROLINA at Arkansas at LSU DLE MISS at Kentucky | 0 1 3 0 4 | 0 16 D 31 0 58 39 0 | 0.0 16.0 ID NOT 10.3 0.0 14.5 13.0 0.0 | PLAY 0 0 0 0 0 0 |
| - | 9/10/05 9/17/05 9/24/05 10/1/05 10/15/05 10/22/05 10/29/05 11/5/05 11/12/05 | * ; ; ; ; ; ; ; ; ; ; ; ; ; ; ; ; ; ; ; | MISSISSIPPI STATE BALL STATE W. KENTUCKY SOUTH CAROLINA at Arkansas at Arkansas at LSU DLE MISS at Kentucky at Georgia | 0 1 3 0 4 3 0 1 | 0 16 D 31 0 58 39 0 10 | 0.0 16.0 ID NOT 10.3 0.0 14.5 13.0 0.0 10.0 | 0 PLAY 0 0 0 0 0 0 0 |
| vers Outlook | 9/10/05 9/17/05 9/24/05 10/1/05 10/15/05 10/22/05 10/29/05 11/5/05 | * * 2 2 2 2 2 2 2 2 2 2 2 2 2 2 2 2 2 2 2 | MISSISSIPPI STATE BALL STATE W. KENTUCKY SOUTH CAROLINA at Arkansas at LSU DLE MISS at Kentucky | 0 1 3 0 4 3 0 1 2 | 0 16 D 31 0 58 39 0 | 0.0 16.0 ID NOT 10.3 0.0 14.5 13.0 0.0 | PLAY 0 0 0 0 0 0 |



2006 — Received the Pat Dye Leadership Award for the defense and the Most Improved Defensive Lineman Award during spring drills.

2005 — Played in 10 games ... Posted an assisted tackle against Arkansas, his first tackle of the season ... Returned to action against South Carolina after missing two games with an injury but did not register a tackle ... Did not play against Ball State and Western Kentucky due to an ankle injury ... Registered a pass breakup against Georgia Tech.

2005 SPRING — Received the Eddie Welch Attitude and Effort Award for the defense from the coaching staff after spring drills.

2004 — Part of the playing rotation at noseguard ... Totaled three tackles against Georgia ... Recovered

tackles against Georgia ... Recovered a fumble against Louisiana Tech ... Recorded two tackles against Tennessee ... Totaled five tackles against The Citadel and four stops against LSU ... Finished with four tackles including two for loss (-5) against Mississippi State ... Named the Coaches' Defensive Player of the Week for his performance against Mississippi State.

2003 — Redshirted.

HIGH SCHOOL — High School Coach: Howard "Buzz" Busby ... Played noseguard, defensive end and linebacker as a senior ... Finished the season with 99 tackles, seven tackles for loss and four sacks ... Also played tight end and handled place-kicking duties, connecting on 28-of-31 extra points ... Totaled 100 tackles, 20 tackles for loss and 10.5 sacks as a junior ... Two-time Georgia class 4A All-State selection ... *Atlanta Journal Constitution* Georgia Top 50 ... Led his team to a state championship as a junior ... *PrepStar* All-Region

selection ... Statesboro Police Department Cops-n-Jocks "Role Model of the Year" ... Competed in power lifting and was the state weight lifting champion as a sophomore, junior and senior ... Member of the National Honor Society.

PERSONAL — Born March 15, 1985 ... Son of Georgette and Eric Thompson ... Full name is Joshua Eric Thompson ... One sister, Erica, 23 ... Majoring in physical education ... Nickname is "Stump."

THOMPSON'S CAREER DEFENSIVE STATS

| YEAR | G/GS | TT | UT | AT | TFL-YDS | QBS-YDS | FF/FR | PD | I/YDS | |
|--------|------|----|----|----|---------|---------|-------|----|-------|--|
| 2004 | 13/0 | 23 | 11 | 12 | 2-5 | 0-0 | 0/1 | 0 | 0-0 | |
| 2005 | 10/0 | 4 | 2 | 2 | 0-0 | 0-0 | 0/0 | 1 | 0-0 | |
| Totals | 23/0 | 27 | 13 | 14 | 2-5 | 0-0 | 0/1 | 1 | 0-0 | |

THOMPSON'S GAME-BY-GAME STATS

| DATE | OPPONENT | TT UT AT TFL-YDS QBS-YDS | | | | | |
|----------|-----------------------------|--------------------------|-----|---------|---------|---------|--|
| 9/4/04 | LOUISIANA-MONROE | 0 | 0 | 0 | 0-0 | 0-0 | |
| 9/11/04 | at Mississippi State | 4 | 3 | 1 | 2-5 | 0-0 | |
| 9/18/04 | LSU | 4 | 2 | 2 | 0-0 | 0-0 | |
| 9/25/04 | THE CITADEL | 5 | 3 | 2 | 0-0 | 0-0 | |
| 10/2/04 | at Tennessee | 2 | 1 | 1 | 0-0 | 0-0 | |
| 10/9/04 | LOUISIANA TECH | 1 | 0 | 1 | 0-0 | 0-0 | |
| 10/16/04 | ARKANSAS | 1 | 0 | 1 | 0-0 | 0-0 | |
| 10/23/04 | KENTUCKY | 1 0 1 0-0 0-0 | | | | | |
| 10/30/04 | at Ole Miss | 1 | 1 | 0 | 0-0 | 0-0 | |
| 11/13/04 | GEORGIA | 3 | 1 | 2 | 0-0 | 0-0 | |
| 11/20/04 | at Alabama | 0 | 0 | 0 | 0-0 | 0-0 | |
| 12/04/04 | vs. Tennessee (SEC) | 1 | 0 | 1 | 0-0 | 0-0 | |
| 1/3/05 | vs. Virginia Tech (Sugar) | 0 | 0 | 0 | 0-0 | 0-0 | |
| | | | | | | | |
| DATE | OPPONENT | TT | UT | AT | TFL-YDS | QBS-YDS | |
| 9/3/05 | GEORGIA TECH | 0 | 0 | 0 | 0-0 | 0-0 | |
| 9/10/05 | MISSISSIPPI STATE | 0 | 0 | 0 | 0-0 | 0-0 | |
| 9/17/05 | BALL STATE | | DIE |) NOT I | PLAY | | |
| 9/24/05 | W. KENTUCKY | | DIE |) NOT I | PLAY | | |
| 10/1/05 | SOUTH CAROLINA | 0 | 0 | 0 | 0-0 | 0-0 | |
| 10/15/05 | at Arkansas | 1 | 0 | 1 | 0-0 | 0-0 | |
| 10/22/05 | at LSU | 1 | 0 | 1 | 0-0 | 0-0 | |
| 10/29/05 | OLE MISS | 0 | 0 | 0 | 0-0 | 0-0 | |
| 11/5/05 | at Kentucky | 0 | 0 | 0 | 0-0 | 0-0 | |
| 11/12/05 | at Georgia | 1 | 1 | 0 | 0-0 | 0-0 | |
| 11/19/05 | ALABAMA | 1 | 1 | 0 | 0-0 | 0-0 | |
| 1/2/06 | vs. Wisconsin (Capital One) | 0 | 0 | 0 | 0-0 | 0-0 | |
| | , | | | | | | |



2005 — Redshirted.

HIGH SCHOOL — Totaled 120 tackles, nine sacks, two interceptions and caused 10 fumbles as a senior ... Made 66 tackles, 16 sacks and forced nine fumbles as a junior ... First-team All-State ... First-team All-District ... *Mobile Register* Super Southeast 120 ... Lemming All-Southwest Team ... *SuperPrep* Southwest Team ... All-State honorable mention ... Rivals.com Top 20 Safeties ... Rivals.com Louisiana Top 25 ... *PrepStar* All-Region ... Scout.com top 50 safeties ... Played defensive end and safety in high school.

PERSONAL — Born Nov. 7, 1986 ... Son of Patricia Baranco and Kenneth Trahan ... Major is undecided.

University | Auburn/NFL

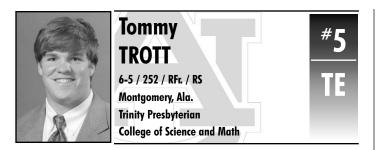


Play

Coaches

2005 Review

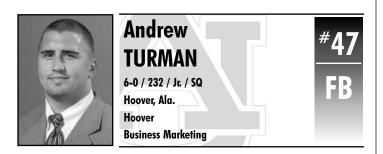
Records



2005 — Redshirted ... Played against South Carolina and Ball State.

HIGH SCHOOL - Racked up 1,125 yards and 14 touchdowns in 2004 ... Led his team to a 12-1 record and to the quarterfinals of the playoffs ... Also made 68 tackles and eight sacks at defensive end his senior year ... Caught 57 passes for 1,153 yards and 17 touchdowns as a junior year while leading his team to a state title ... U.S. Army All-American Bowl Nominee ... Alabama High School Athletic Association's 4-A Back of the Year ... Lemming All-American Team ... Lemming All-Southeast Team ... SuperPrep All-America 279... SuperPrep Dixie Team ... PrepStar All-American ... ESPN.com's Top 25 Class of 2005 Tight Ends ... Lemming's Top 100 ... Alabama's Gatorade Player of the Year ... Named to the All-Southern Football Team by the Orlando Sentinel ... Mobile Register Super Southeast 120 ... Montgomery Advertiser All-State football team and Class 4A Player of the Year ... 2004 Tampa Tribune Best of the South team ... Birmingham News Super Seniors ... Alabama Sports Writers Association's Super 12 ... The South Insiders Hot 100 ... Scout.com Alabama Top 30 ... Scout.com top 5 tight ends and defensive ends ... Rivals.com Top 10 Tight Ends ... Rivals.com Alabama Top 25 ... Played pitcher on the baseball team and averaged 15 points a game in basketball.

PERSONAL — Born Sept. 17, 1986 ... Son of Debbie and Marvin Trott ... Father, Marvin lettered at center for the Tigers in 1975, '76 and '77.

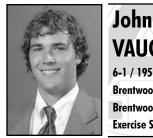


2005 — Played against Western Kentucky.

2004 — Saw action against Louisiana-Monroe and The Citadel.

HIGH SCHOOL — Was a three-year starter ... Led team with 122 tackles his senior season ... Earned All-Metro and honorable mention all-state honors ... Member of two state championship teams and one runner-up ... High School Coach: Rush Propst ... Also wrestled his junior and senior seasons ... Placed third in state at the 215 lb. weight class.


PERSONAL — Son of Janet and Rick Turman ... Has two brothers, Joseph, 22, and Adam, 17 ... Born Nov. 5, 1984 ... Majoring in business marketing.



VAUGHN 6-1 / 195 / Sr. / 3L Brentwood, Tenn. Brentwood Exercise Science

CAREER — Tied for seventh in Auburn history with a .667 field goal percentage (30-for-45) ... First with 129 PATs attempted and 128 PATs made and third with a .992 PAT percentage ... Fourth among kickers with 218 points ... Eighth with 30 field goals made and seventh with 45 field goals attempted.

2005 — Lou Groza Award Preseason Watch List ... Preseason All-SEC First-Team ... Coaches' Preseason All-SEC First-Team ... Lindy's Preseason Second-Team All-SEC ... Athlon Sports Preseason First-Team All-SEC ... Made 12-of-20 field goals and all 50 extra points attempted ... Kicked a 19-yard field goal in the third quarter against Wisconsin in the Capital One Bowl ... Second in the SEC in scoring with



7.5 points per game ... Kicked a 20-yard field goal with six seconds left to give Auburn a 31-30 victory over Georgia ... Was good on four extra points against the Bulldogs and also punted once on a fake field goal (touchback) ... Was 2-for-2 against Ole Miss, connecting on field goals of 35 and 39 yards, respectively ... Was 1-of-6 on field goals against LSU ... Lone make against the Tigers was a 26-yarder in the second quarter ... Connected on field goals from 22 and 38 yards, respectively, against Arkansas ... Made all four extra points attempted against the Razorbacks ... Attempted three field goals against South Carolina, connecting on distances of 36 and 39 yards ... 46-yard attempt against the Gamecocks sailed wide left ... Also connected on six PATs against the Gamecocks ... Named the Coaches' Special Teams Player of the Week for his efforts against Western Kentucky ... Tied a personal best with three field goals against Western Kentucky ... Field goals were first of the season and came at distances of 28, 20 and 32 yards, respectively ... Made nine extra points against Ball State and did not attempt a field goal ... Connected on four extra points against Mississippi State ... Did not attempt a field goal against Georgia Tech ... Was perfect on two PATs.

 $2005\ SPRING$ — Named the A-Day Special Teams MVP after connecting on three field goals, including two from 46 yards.

2004 — Successful on 12-of-15 field goal attempts ... Was 2-for-2 on attempts at 40-49 yards ... Was 7-for-8 from 20-29 yards ... Connected on three first-half field goals (23, 19, 24) to put Tigers up, 9-0, against Virginia Tech in the Nokia Sugar Bowl ... The mark tied an Auburn bowl record, last accomplished by Jaret Holmes in the 1998 Peach Bowl ... Connected on a 22-yarder in the fourth quarter against Tennessee in the SEC Championship game ... Made 32-yard field goal, his first attempt in three games against Georgia ... Connected on both field goal attempts from 24 and 29 yards against Tennessee ... Made a 29-yard field goal and the extra-point that was the difference in a 10-9 win over #5 LSU ... Nailed a career-long 43-yard field goal against Louisiana-Monroe ... First on the team in scoring with 87 points ... Has made 10 of his last 11 field goals.

2003 — Made all 27 extra-point attempts and was 6-of-10 on field goals during the season ... Connected on field goals from 22 and 32 yards against Alabama ... Made a 34-yard field goal against Arkansas ... Connected on a 22-yard field goal against Western Kentucky ... Made a 21-yard field goal and all six extra-point attempts against Vanderbilt ... Connected on his first attempt, a 22-yarder against Georgia Tech.

HIGH SCHOOL — High School Coach: Carlton Flatt ... Connected on 39-of-44 field goals and 137-of-142 point after attempts in his career... Made seven-of-nine field

Auburn

2005 Review

Records

goals as a senior ... Made 39-of-41 field goals inside the 50 and never missed inside 39 yards ... Ranked fourth nationally in career field goals with 39 ... Broke Tennessee record for career field goals with 39... Helped lead Brentwood to a 9-3 record and a berth in the Division II, class 3A championship game as a senior ... A four-year starter ... Two-time Tennessee Sports Writers first-team Division II All-State selection... Named to the Associated Press All-State second team for all divisions Selected to The Tennessean All-Midstate team as a junior and senior ... One of the top five kickers in Tennessee according to the Knoxville News Sentinel ... A five-year starter on the soccer team.

PERSONAL - Son of Julia and Mark Vaughn ... Three siblings, Will, 18, Eliza, 17, and Bryant, 13 ... Born June 15, 1984 ... Played at the same high school as Jake Slaughter, King Dunlap and Kody Bliss ... Majoring in exercise science.

VAUGHN'S CAREER KICKING STATS

| YEAR | FG-A | 0-19 | 20-29 | 30-39 | 40-49 | 50+ | PAT | Pts | |
|--------|-------|------|-------|-------|-------|-----|---------|-----|--|
| 2003 | 6-10 | 0-0 | 4-5 | 2-4 | 0-1 | 0-0 | 27-27 | 45 | |
| 2004 | 12-15 | 1-1 | 7-8 | 2-4 | 2-2 | 0-0 | 51-52 | 87 | |
| 2005 | 12-20 | 1-1 | 5-5 | 6-8 | 0-5 | 0-1 | 50-50 | 86 | |
| Totals | 30-45 | 2-2 | 16-18 | 10-16 | 2-8 | 0-1 | 128-129 | 218 | |

2003 Field Goal Sequence (Made/Missed):

at Georgia Tech: 22 at Vanderbilt: 23, 21 Western Kentucky: 22 Tennessee: 37, 46

Georgia Tech:

at Kentucky: --

Alabama: 46

South Carolina: 36, 46, 39

at LSU: 41, 26, 54, 37, 49, 39

Ball State: --

at Arkansas: 34 Mississippi State: 38 Alabama: 22, 32

at Mississippi State: 39

vs. Tennessee (SEC): 22

The Citadel: 32. 33

Louisiana Tech: 41

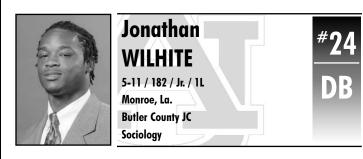
Kentucky: --

Georgia: 32

2004 Field Goal Sequence (Made/Missed):

| Louisiana-Monroe: 43 | |
|---------------------------------------|--|
| LSU: 29 | |
| at Tennessee: 24, 29 | |
| Arkansas: 27 | |
| at Ole Miss: | |
| at Alabama: 21 | |
| vs. Virginia Tech (Sugar): 23, 19, 24 | |
| 0 (0, , , , | |

2005 Field Goal Sequence (Made/Missed) Mississippi State: 42 Western Kentucky: 28, 20, 32 at Arkansas: 22. 38 Ole Miss: 35, 39 at Georgia: 20 vs. Wisconsin (Capital One): 19



2005 - Played in all 12 games, starting the last seven straight ... Second on the team with seven pass deflections ... Had five deflections in his last seven games ... Fifth on the team with 47 tackles ... Posted five solo tackles against Wisconsin in the Capital One Bowl ... Finished with five tackles, including three solo, and two pass deflections against Alabama ... Posted three tackles and a pass deflection against Georgia ... Named the Coaches' Defensive Player of the Week for his efforts against Kentucky ... Tied for second on the team with seven tackles and had his first career interception in the third quarter against Kentucky ... Finished with five tackles against Ole Miss ... Posted his fourth pass breakup of the season against Ole Miss ... Started second straight game and posted four tackles, including three solo, against LSU ... Among the team leaders with six tackles, including five solo, against Arkansas in his first career start ... Posted a pass deflection against the Razorbacks ... Had five tackles, including four solo, against South Carolina ... Finished with three tackles against Western Kentucky ... Posted two tackles and two pass breakups against Mississippi State.

JUNIOR COLLEGE - National Junior College All-American team... I.C. Grid Wire Honorable Mention... CollegeFootballNews.com's Top JUCO Cornerbacks... First-team All-Jayhawk Conference... SuperPrep JUCO 100... NJCAA honorable mention preseason All-American.

HIGH SCHOOL - High School Coach: John Causey ... All-Northeast Louisiana... All-District secondteam... Played receiver and running back in high school.

PERSONAL - Born Feb. 23, 1984 ... Son of Glenda Miley ... Majoring in sociology.



WILHITE'S CAREER DEFENSIVE STATS


| YEAR | G/GS | TT | UT | AT | TFL-YDS | QBS-YDS | FF/FR | PD | I/YDS | |
|------|------|----|----|----|---------|---------|-------|----|-------|--|
| 2005 | 12/7 | 47 | 35 | 12 | 0.0-0 | 0.0-0 | 0/0 | 7 | 1/0 | |

WILHITE'S GAME-BY-GAME STATS

| DATE | OPPONENT | тт | UT | AT | PD | INT-YDS |
|----------|-------------------------------|----|----|----|----|---------|
| 9/3/05 | GEORGIA TECH | 0 | 0 | 0 | 0 | 0-0 |
| 9/10/05 | MISSISSIPPI STATE | 2 | 2 | 0 | 2 | 0-0 |
| 9/17/05 | BALL STATE | 2 | 1 | 1 | 0 | 0-0 |
| 9/24/05 | W. KENTUCKY | 3 | 3 | 0 | 0 | 0-0 |
| 10/1/05 | SOUTH CAROLINA | 5 | 4 | 1 | 0 | 0-0 |
| 10/15/05 | * at Arkansas | 6 | 5 | 1 | 1 | 0-0 |
| 10/22/05 | * at LSU | 4 | 3 | 1 | 0 | 0-0 |
| 10/29/05 | * OLE MISS | 5 | 1 | 4 | 1 | 0-0 |
| 11/5/05 | * at Kentucky | 7 | 6 | 1 | 0 | 1-0 |
| 11/12/05 | * at Georgia | 3 | 2 | 1 | 1 | 0-0 |
| 11/19/05 | * ALABAMA | 5 | 3 | 2 | 2 | 0-0 |
| 1/2/06 | * vs. Wisconsin (Capital One) | 5 | 5 | 0 | 0 | 0-0 |

Outlook

History



MIKE BERRY

OL, 6-3, 296, Antioch, TN (Brentwood Academy) High School Coach: Carlton Flatt

HIGH SCHOOL — As a senior, did not allow a sack and had 85 pancake blocks ... Had 235 pancakes during his four-year career ... Named to the Rivals.com Rivals 250 ... Ranked as the No. 15 offensive guard in the country and the No. 3 player in the state of Tennessee by Rivals.com ... Named to the Rivals.com Preseason Tennessee Top 20 (No. 12) ... Ranked 30th among offensive guards by ESPN.com ... Attended the same high school as former Auburn fullback Jake Slaughter and current OL King Dunlap, K John Vaughn, P Kody Bliss and DS Pete Compton.

PERSONAL - Born Aug. 9, 1988 ... Son of George Berry and Kathy Douglas.

MIKE BLANC

DL, 6-4, 265, Pompano Beach, FL (Deerfield Beach) High School Coach: Greg Minnus

HIGH SCHOOL — Was a two-way standout and four-year starter for Deerfield Beach … Led Deerfield Beach to a spot in the Florida Class 6A state championship game … Selected to play in the Florida North-South and Dade-Broward All-Star Games … Ranked as the No. 60 defensive tackle in the country and the No. 89 player in the state of Florida by Rivals.com.

PERSONAL — Born April 13, 1987 ... Son of Moname Blanc and Mary Bonnet.

NEIL CAUDLE

QB, 6-3, 192, Hoover, AL (Spain Park) High School Coach: Vince DiLorenzo

HIGH SCHOOL - Ranked as the nation's No. 7 pro-style quarterback and the No. 8 player in the state of Alabama by Rivals.com ... Rivals.com Rivals 250 ... Ranked as the No. 163 overall player in the country (No. 18 QB) and No. 44 in the Southeast by Tom Lemming's Prep Football Report ... Ranked No. 122 on ESPN.com's ESPN 150 and as its No. 10 quarterback ... Ranked as the No. 10 quarterback nationally by Scout.com ... Ranked No. 63 on collegefootballnews.com's CFN Top 150 ... Ranked eighth on CFN's Top 30 quarterbacks ... Ranked No. 15 nationally among quarterbacks by PrepStar ... Ranks 40th on the Mobile Register's Super Southeast 120 list of prospects ... Selected to the EA Sports 2005 Elite 11 ... Rated No. 4 on the Birmingham News Super Senior 2006 ... Named to the Atlanta Journal-Constitution Super Southern 100 ... Injured during the third play of the second game of his senior year but he accounted for over 250 yards and four touchdowns in a victory over Auburn High in the season opener ... Before his injury, had passed for 224 yards, two touchdowns and one interception on 14 of 26 attempts, and added 51 yards rushing on six attempts ... Missed five games as a junior but still had 129 completions, 1,634 passing yards and 15 touchdowns, while rushing for 424 yards on 43 carries with five scores ... Named Spain Park's Offensive Back of the Year as a junior. ... Also played baseball at Spain Park and was named to the Birmingham All-Metro baseball team ... Won the Spain Park Leadership Award his senior year.

PERSONAL - Born May 19, 1988 ... Son of Keith and Teresa Caudle.

ZACH CLAYTON

DL, 6-3, 265, Opelika, AL (Opelika) High School Coach: Spence McCracken

HIGH SCHOOL — Selected to the Alabama Sports Writers Association Class 6A All-State team ... Finished his senior season with 46 tackles, six sacks and five pass breakups ... Named the Opelika-Auburn News' 2005 Defensive Player of the Year ... Helped lead Opelika to the Class 6A state semifinals his senior year ... Also a track and field standout ... Won the 2005 Alabama Class 6A state discus and shot put championships ... Holds the Class 6A AHSAA state meet discus record.

PERSONAL — Born Jan. 1, 1988 ... Son of Auburn assistant track and field coach Jerry Clayton and Becky Clayton.

BART EDDINS

DL, 6-4, 274, Montgomery, AL (Trinity Presbyterian) High School Coach: Randy Ragsdale

HIGH SCHOOL - Selected to play in the 2006 U.S. Army All-American Bowl, serving as an East team captain ... A Class 4A Mr. Football finalist as a senior ... Had 94 tackles his senior season ... Totaled six tackles and two tackles for loss in the 2005 state championship game ... Selected to the 2005 Alabama Sports Writers Association Super 12 team and the Class 4A All-State team ... Ranked No. 5 on the Birmingham News Super Senior 2006 ... Named to the Orlando Sentinel's All-Southern Team for 2005 ... Selected to play in the Alabama North-South Game as a senior ... Recorded 111 tackles including 20 tackles for loss in his junior season ... Helped Trinity Presbyterian to the Class 4A state title his sophomore year ... A five-star recruit who ranks as the No. 7 defensive tackle by Scout.com ... Ranked No. 47 in the Scout.com South Hot 100 ... Ranked No. 17 among defensive tackles and as the No. 11 player in the state of Alabama by Rivals.com ... Rivals.com Rivals250 ... Ranked as the No. 62 player in the Southeast by Tom Lemming's Prep Football Report ... Ranks 45th on the Mobile Register's Super Southeast 120 list of prospects ... Named to the Atlanta Journal-Constitution Super Southern 100 ... Ranked fifth among collegefootballnews.com's Top 40 defensive tackles.

PERSONAL — Born Sept. 4, 1987 ... Son of former Auburn standout Liston Eddins (1973-75) and Nancy Eddins ... Brother Bret was a defensive end for the Auburn Tigers from 2001-04.

STEVEN ENSMINGER

QB, 6-2, 207, West Monroe, LA (West Monroe) High School Coach: Don Shows

HIGH SCHOOL — Threw for 1,770 yards and 10 touchdowns as a senior and 1,213 yards and seven scores as a junior ... Led his team to the 2005 Louisiana Class 5A state title his senior year ... Named to the 2005 Louisiana Sports Writers Association All-State team ... Named All-District 1-5A by the Shreveport Times ... An honorable mention selection to the Times-Picayune Top 16 Blue-Chip List ... Ranked as the No. 15 quarterback nationally by ESPN.com ...Ranked No. 26 in the Rivals.com Preseason Louisiana Top 40.

PERSONAL — Born July 24, 1987 ... Son of Auburn tight ends coach Steve Ensminger and Amy Ensminger.

History

ZACCHEUS ETHERIDGE

DB, 5-11, 175, Troy, AL (Charles Henderson) High School Coach: Hugh Fountain

HIGH SCHOOL - As a senior, totaled 89 tackles, including 65 solo stops, and 14 pass breakups, three interceptions, six forced fumbles and two fumble recoveries ... Also had 325 rushing yards and five touchdowns, 225 receiving yards with three scores and 175 total return yards ... Named All-State and a member of the 2006 Super 12 by the Dothan Eagle as a senior ... As a junior, tallied 65 tackles and seven interceptions, returning one for a touchdown while also hauling in a 30-yard touchdown ... Ranked No. 31 nationally among cornerbacks and as the No. 15 player in the state of Alabama by Rivals.com ... Ranked No. 27 in Rivals.com Preseason Alabama Top 40 ...Ranked No. 49 nationally at the safety position by ESPN.com.

PERSONAL - Born July 6, 1988 ... Son of Donald and Cassandra Kelly.

MARIO FANNIN

RB, 5-11, 207, Hampton, GA (Lovejoy) **High School Coach: Al Hughes**

HIGH SCHOOL - Threw for more than 1,000 yards and 20 touchdowns as a senior while rushing for 1,200 yards and 12 TD's ... Accounted for 32 touchdowns as a junior, rushing for 1,210 yards and passing for 1,020 ... Named All-Region Player of the Year as a junior ... Ranked No. 10 at the athlete position by PrepStar ... Ranked as the No. 23 athlete nationally and the No. 12 player from Georgia by Rivals.com ... Ranked No. 13 in Rivals Preseason Georgia Top 75 ... Rivals.com Rivals250 ... Ranked as the No. 15 safety by Scout.com ... Ranked as the No. 54 player in the Southeast by Tom Lemming's Prep Football Report ... Ranked No. 128 on collegefootballnews.com CFN Top 150 and the No. 17 running back ... Ranked No. 20 nationally by ESPN.com at the running back position and No. 143 on ESPN.com's ESPN 150 ... Ranked 80th on the Mobile Register's Super Southeast 120 list of prospects ... Named to the Atlanta Journal-Constitution Super Southern 100 ... Ranked as the No. 11 player from the state of Georgia by Georgia Sports Monthly ... Class AAAAA All-State football team honorable mention.

PERSONAL - Born Dec. 4, 1987 ... Son of Mario and Amika Fannin.

MICHAEL GOGGANS

TE, 6-3, 246, Alexander City, AL (Benjamin Russell) High School Coach: Carl Martin

HIGH SCHOOL - Named to the Alabama Sports Writers Association Class 5A All-State Defense as a senior ... Ranked as the nation's No. 9 tight end and as the 10thbest player from the state of Alabama by Rivals.com ... Ranked No. 11 in the Rivals Preseason Alabama Top 40 ... Rivals.com Rivals 250 ... Ranked as the ninth-best tight end by PrepStar ... Ranked No. 10 at tight end by collegefootballnews.com ... Ranked No. 14 at tight end by ESPN.com ... Ranked No. 24 at his position by Scout.com ... Ranked No. 69 on the Mobile Register's Super Southeast 120 list of prospects.

PERSONAL - Born August 6, 1988 ... Son of Michael and April Goggans.

TIM HAWTHORNE

WR. 6-3, 205, Homewood, Al (Homewood) High School Coach: Bob Newton

HIGH SCHOOL - As a senior, caught 72 passes for 996 yards and eight scores as a senior ... Named to the Alabama Sports Writers Association Super 12 and the Class 5A all-state team ... As a junior, had 84 receptions for 1,360 yards with 14 touchdowns en route to first-team all-state honors ... Set season and career receiving records at Homewood ... Ranked No. 4 nationally at wide receiver and as the No. 2 player in the state of Alabama by Rivals.com ... Ranked 49th in the Rivals 100 ... Ranked No. 2 in the Rivals Preseason Alabama Top 40 ... Rivals.com Rivals 250 ... Ranked No. 5 nationally among wide receivers by PrepStar ... Ranked as the No. 7 wide receiver by Scout.com and is No. 72 on the Scout.com National Hot 100 ... Ranked 23rd at WR by ESPN.com ... Ranked as the No. 138 overall player in the country and No. 38 in the Southeast by Tom Lemming's Prep Football Report ... Rated No. 2 on the Birmingham

News Super Senior 2006 ... An Atlanta Journal-Constitution Super Southern 100 receiver ... Ranked fifth on the Mobile Register's Super Southeast 120 list of prospects ... Named to The Tampa Tribune's fourth annual Best of the South team as an honorable mention selection.

PERSONAL - Born Oct. 23, 1987 ... Son of Theo and Donna Hawthorne.

BYRON ISOM

DL, 6-3, 265, Jonesboro, GA (Lovejoy) **High School Coach: Al Hughes**

HIGH SCHOOL - Started both ways for Lovejoy his senior season at offensive and defensive tackle, finishing with 30 pancake blocks, 89 tackles and 12 sacks and returning two fumbles for touchdowns ... Finished his career with 219 tackles and 31 sacks ... Ranked No. 56 among defensive linemen by Rivals.com ... Ranked No. 48 in the Rivals Postseason Georgia Top 50 ... Ranked No. 58 at his position by Scout.com ... Ranked as the No. 43 player from the state of Georgia by Georgia Sports Monthly ... All-Region as a junior.

PERSONAL — Born June 10, 1988 ... Son of Lee and Cynthia Isom.

HENDRICK LEVERETTE

LB, 6-0, 200, Hattiesburg, MS (Oak Grove Attendance Center) **High School Coach: Nevill Barr**

HIGH SCHOOL - Helped his team reach the Class 5A semifinals as a senior by totaling 152 tackles, including 94 solo stops, with 14 tackles for loss, three forced fumbles and two fumble recoveries ... First-team all-state by the Clarion-Ledger ... Named 1st Team All-Area by the Hattiesburg American ... Three-year starter ... As a junior, was the leading tackler in the state with 203 tackles, four sacks, two interceptions and five forced fumbles and scored five touchdowns at running back ... Ranked No. 20 among outside linebackers and the No. 12 player in the state of Mississippi by Rivals.com ... Ranked No. 18 in the Rivals Preseason Mississippi Top 30 ... Ranked No. 49 nationally at outside linebacker by ESPN.com ... Named to the Clarion-Ledger's list of the top 40 high school prospects ... Rated as the No. 2 area prospect by the Sun Herald.

PERSONAL - Born Feb. 24, 1988 ... Son of Arnold and Natalie Leverette.

BRYANT MILLER

DL, 6-4, 240, Miami, FL (Miami Central) High School Coach: Anthony Saunders

HIGH SCHOOL - Ranked as the No. 6 weakside defensive end nationally by Rivals.com ... Ranked No. 30 in the Rivals Preseason Florida Top 100 ... Ranked No. 39 in the Rivals Postseason Florida Top 100 ... Rivals.com Rivals 250 ... Ranked No. 53 at defensive end by ESPN.com ... Named to the Atlanta Journal-Constitution Super Southern 100 ... Ranked as the No. 57 player in the Southeast by Tom Lemming's Prep Football Report ... Played in the prestigious CaliFlorida All-Star game following his senior season ... Named second team All-Dade County ... Also excelled in track and field, finishing second in the shot put and seventh in the discus at the 2005 state meet. PERSONAL - Born April 22, 1988 ... Son of Alex Miller.

JERMARCUS RICKS

DL, 6-4, 296, Muscle Shoals, AL (Colbert County) High School Coach: Steve Mask

HIGH SCHOOL - Alabama Sports Writers Association Alabama Class 3A Lineman of the Year and first team all-state as a senior ... Was the Florence TimesDaily Class 1A-3A Player of the Year (2005) ... Ranked No. 13 among offensive tackles and the No. 6 player in the state of Alabama by Rivals.com ... Rivals.com Rivals 250 ... Ranked No. 13 in the Preseason Alabama Top 40 by Rivals.com ... Ranked No. 37 as an offensive lineman by Scout.com ... Ranked No. 45 nationally at the offensive tackle position by ESPN.com ... Ranked as the No. 70 player in the Southeast by Tom Lemming's Prep Football Report ... Rated No. 11 on the Birmingham News Super

Records

Auburn/NFL

University

Senior 2006 ... Named to the Atlanta Journal-Constitution Super Southern 100 ... Named to the Orlando Sentinel All-Southern team for the state of Alabama ... Ranks 70th on the Mobile Register's Super Southeast 120 list of prospects.

PERSONAL — Born June 6, 1987 ... Son of Coreg and Aretha Wilson ... Is the brother of Auburn sophomore linebacker Courtney Harden.

ALEX ROSE

WR, 6-2, 177, Jacksonville, FL (First Coast) High School Coach: Marty Lee

HIGH SCHOOL — Had five touchdown receptions and more than 500 receiving yards as a senior ... Totaled 43 receptions for 940 yards and 11 touchdowns in his junior season ... Ranked as the No. 47 wide receiver and the No. 59 player from the state of Florida by Rivals.com ... Ranked No. 64 by Rivals.com in the Preseason Florida Top 100 ... Ranked No. 81 nationally at wide receiver by ESPN.com ... Ranked 54th in the Sunshine 75 by the Tallahassee Democrat ... Ranked as the ninth-best receiver in the state of Florida by the Orlando Sentinel before the 2005 season.

PERSONAL - Born Sept. 6, 1987 ... Son of Dishone Rose.

DARRELL ROSEMAN

DL, 6-4, 235, Dunedin, FL (Dunedin) High School Coach: Mark Everett

HIGH SCHOOL — Finished his senior season with 72 tackles, including 59 solo stops, 17 tackles for loss, 12 sacks, one forced fumble, two fumble recoveries and four pass breakups ... Florida Sports Writers Association Class 5A second-team all-state as a senior ... A three-year starter on both sides of the ball for Dunedin, playing defensive end, defensive tackle and offensive tackle ... Played in the Florida North-South Game ... Played for the North team in the 2005 Pinellas County All-Star Classic (selected by county coaches) ... Named to the All-SunCoast first team defense by the St. Petersburg Times ... Named the St. Petersburg Times Defensive Player of the Week for Sept. 14, 2005 ... Ranked No. 50 by Scout.com at the DT position ... Ranked No. 60 nationally among defensive tackles and the No. 99 player from the state of Florida by Rivals.com ... Ranked No. 38 in Sunshinepreps.net Pre-Spring 2006 Top 275 ... Averages 12 points and 10 rebounds a game playing center and power forward for his high school basket-ball team.

PERSONAL — Born Sept. 27, 1987 ... Son of Lydia Lang Royal.

RYAN SHOEMAKER

P, 6-0, 182, Birmingham, AL (Oak Mountain) High School Coach: Jerry Hood

HIGH SCHOOL — Selected to the 2005 Alabama Sports Writers Class 6A All-State First Team ... Averaged 39.5 yards per punt as a senior and 42.5 yards as a junior ... Was 12-18 on FG with a long of 48 and 38-39 on PAT his senior year ... Helped Oak Mountain to its best season ever in 2005 with a 10-4 record and a trip to the state semifinals ... Three-year starter at Oak Mountain ... Shelby County Reporter All-County Team as a senior.

PERSONAL - Born Jan. 22, 1988 ... Son of Jim and Paula Shoemaker.

GREG SMITH

DL, 6-3, 315, Chattanooga, TN (Tyner/NE Mississippi) High School Coach: Wayne Turner Junior College Coach: Andy Greening

PRIOR TO AUBURN — Originally signed with the Tigers as a high school senior out of Tyner High in Chattanooga ... Ranked No. 5 on the Rivals.com Junior College Top 100 list as a five-star prospect and the nation's top defensive tackle ... Helped Northeast Mississippi rank fourth in the nation in 2005 in total defense (186.9) and rushing defense (59.0) and 11th in pass defense (127.9) ... Made the All-State Juco team as a freshman after recording 37 tackles for loss ... Was the Tennessee Division II

Lineman of the Year after making 164 tackles with 37 tackles for loss, 11 forced fumbles and two fumble recoveries as a senior for Tyner High School, which went 12-2 and advanced to the state playoffs ... Was a three-year starter on both sides of the ball in high school ... Listed as a player to watch on the 2005 JC Grid-Wire Pre-Season All-American team ... Team played in the 2005 Pilgrim's Pride Bowl Classic and finished 7-2.

PERSONAL — Born Sept. 18, 1985 ... Son of Greg Smith and Dewanda Taylor.

CRAIG STEVENS

LB, 6-2, 215, Tallahassee, FL (Lincoln) High School Coach: Kyle Rice

HIGH SCHOOL — Finished with 120 tackles, five sacks and three fumble recoveries as a senior … Had 22 tackles in his final game in the state playoffs … Had 140 tackles as a junior including a career-high 25 tackles vs. Madison … Florida Sports Writers Association Class 4A second-team All-State as a senior … Helped team to the second round of the 2005 Class 4A playoffs … Selected to play in the CaliFlorida Bowl, representing the state of Florida … U.S. Army All-American nomination … Ranked 18th nationally among linebackers and the No. 41 player from the state of Florida by Rivals.com … No. 36 in the Rivals Preseason Florida Top 100 and No. 41 in the Postseason Florida Top 100 … Rivals.com Rivals 250 … Ranked No. 74 at linebacker by Scout.com … Ranked as the 35th-best prospect in Florida by the Orlando Sentinel.

PERSONAL — Born Jan. 19, 1988 ... Son of Doug and Elizabeth Jones.

LEE TILLEY

OL, 6-7, 321, Columbus, OH (Franklin Heights) High School Coach: Eric Gillespie

HIGH SCHOOL — Named first team All-State in his junior and senior seasons ... Earned first team All-Southwest Ohio honors and was an all-county and all-conference selection as a junior and senior ... Did not allow a sack during his junior season ... Ranked as the No. 23 offensive line prospect in the country by Scout.com ... Ranked No. 24 at his position and No.13 in the state of Ohio by Rivals.com ... Ranked 25th at the offensive tackle position by ESPN.com ... Ranked No. 27 in collegefootballnews.com's Top 50 Offensive Lineman list ... Ranked as the No. 168 overall player in the country and No. 25 in the Midwest by Tom Lemming's Prep Football Report.

PERSONAL — Born Aug. 2, 1986 ... Son of Larnell Tilley.

TERRELL ZACHERY

WR, 6-1, 189, Wadley, AL (Wadley) High School Coach: Randy Sparks

HIGH SCHOOL - Set an Alabama high school record for career receiving yards with 4,672 on 190 catches with 53 touchdowns ... Totaled 1,477 yards receiving on 66 catches and 17 touchdowns as a senior ... Had 1,410 yards receiving and 18 scores on 53 catches as a junior ... Also added 422 yards rushing with eight touchdowns and 650 return yards with five scores as a junior, giving him 2,482 all-purpose yards and 31 touchdowns ... Played running back, wide receiver and defensive back at Wadley ... Had a 91-yard touchdown reception and a 70-yard interception return for a score in a second-round playoff game against Addison during his junior season ... Named to the Alabama Sports Writers Association Super 12 team and first team Class 1A all-state as a senior ... Selected as a "Super Senior" by the Birmingham News (No. 12) ... Named to the Orlando Sentinel's 2005 All-Southern team ... First-team all-state and all-area Player of the Year as a junior ... Ranked No. 20 nationally among wide receivers by PrepStar ... Ranked No. 21 nationally among wide receivers and the No. 12 player in the state of Alabama by Rivals.com ... Ranked 10th in the Rivals Preseason Alabama Top 40 ... Rivals.com Rivals250 ... Ranked No. 29 in collegefootballnews.com's Top 45 Wide Receivers list ... Ranked 51st nationally at the wide receiver position by ESPN.com ... Ranked as the No. 170 overall player in the country and No. 47 in the Southeast by Tom Lemming's Prep Football Report ... Rated No. 11 on the Birmingham News Super Senior 2006 ... Ranked 52nd on the Mobile Register's Super Southeast 120 list of prospects.

PERSONAL - Born Aug. 2, 1987 ... Son of Tommy Staples and Nan Zachery.



University

Head Coach Tommy Tuberville

Outlook

Players

Coaches

2005 Review



Coming off a perfect 13-0 season in 2004, expectations for Tommy Tuberville's 2005 Auburn squad were modest after the Tigers lost four players to the first round of the NFL draft, including their entire starting backfield. But Auburn surprised many of the experts, finishing 9-3 and earning a share of its fifth Southeastern Conference Western Division title in the last six years.

Auburn ended the regular season with back-to-back victories over Georgia and Alabama - two teams

ranked at the time in the top 10 - setting a new school record in the process with 22 victories over the previous two seasons. Tuberville, whose 2005 senior class also tied a school mark with 39 wins over the past four seasons, has won six of his last seven games against top 10 teams, and 12 of his last 17.

In 2004, Tuberville led Auburn to its best season ever as the Tigers won a school-record 13 games and captured the SEC Championship and the NOKIA Sugar Bowl title. Auburn won its first conference title since 1989 including its first outright championship since 1987.

Auburn defeated five top 15 teams, becoming just the 10th NCAA Division I-A team to finish 13-0 or better. The Tigers earned their first ever berth in a Bowl Championship Series game and defeated Virginia Tech, 16-13 in the Sugar Bowl. For his efforts, Tuberville was named the AFCA, Associated Press, Paul "Bear" Bryant, FCA, SEC and Walter Camp Coach of the Year.

Under Tuberville's guidance, Auburn's 22 wins and .880 winning percentage (22-3) over the last two years is the third best in the country in both categories. Since 2000, the program has the best conference record among SEC teams with a mark of 36-12 (.750).

Plainly stated, in seven seasons at Auburn, Tuberville has built a program that excels both on and off the field.

The season before Tuberville's arrival, Auburn finished with a dismal 3-8 overall record and a last place finish in the SEC Western Division. Tuberville guided the program back to the top of the league standings, leading Auburn to an SEC Championship, five Western Division titles including outright championships in 2000 and 2004 and co-championships in 2001, 2002 and 2005. Under his direction, the Tigers have made six consecutive bowl appearances including four New Year's Day bowl berths.

Tuberville accomplished these feats while playing 25 percent of his games against top 10 oppo-

nents and 39 percent against teams ranked in the nation's top 25. His Auburn record stands at 60-27 while his overall record in 11 years as a head coach is 85-47.

Players have exceled under Tuberville's guidance as Auburn has earned 29 first-team All-Southeastern Conference awards, seven All-America honors, 15 SEC All-Freshmen accolades, 36 SEC Player of the Weeks honors, one SEC

Player of the Year award, two Jacobs Awards presented annually to the league's top blocker and one Most Valuable Player of the SEC Championship game.

Nineteen players have been selected in the NFL Draft including an SECrecord four in the first round of the 2005 Draft. Running backs Ronnie Brown and Carnell Williams were taken second and fifth respectively, while cornerback Carlos Rogers was selected ninth overall and quarterback Jason Campbell was picked 25th in the first round. It also marked the first time in NFL Draft history that an entire backfield from the same team was taken in the first round.

The East team head coach at the 2006 Hula Bowl, Tuberville is currently on the Board of Trustees of the American Football Coaches Association and is serving a three-year term on the AFCA rule committee.

Off the field, Auburn has earned more than 65 SEC Academic Honor Roll distinctions during Tuberville's tenure and when the NCAA released its Academic Progress Report (APR) in February 2006, Auburn football had a multi-year score of 981, which was the highest score among public BCS conference institutions. The program received public recognition from the NCAA for being in the top 10 percentile nationally and was one of only four BCS institutions to earn such distinctions.

Last season, 12 players graduated prior to the Capital One Bowl, while in 2004, nine players who had already earned their degrees played in the Nokia Sugar Bowl. In 2003, linebacker Dontarrious Thomas, a three-time SEC Honor Roll selection, was one of eight Division I players named a National College

Scholar-Athlete which awarded him a \$18,000 post-graduate scholarship from the National Football Foundation and College Football Hall of Fame.

Tuberville also believes in giving back to the community. Among other activities, he hosts charity golf tournaments for Camp ASCAA, the Girls and Boys Club of Montgomery, the Auburn University Marching Band and the Alabama Sheriff's Youth Ranch.


In addition, he continually stresses the importance of participating in community service projects to Auburn's football team. Auburn football players regularly read at local schools, serve as mentors and visit with the elderly. The last two summers, the football team spent a day working at Story Book Farm which is a non-profit organization that provides therapeutic horseback riding for children suffering from disabilities, chronic illnesses or those who have suffered a loss.

It's evident that Tuberville has built a strong program both on and off the field. He has also spearheaded efforts to upgrade and improve Auburn's football facilities. Since Tuberville took over the program in November 1998, the Tigers have seen their stadium locker room rebuilt, making it one of the finest game-day facilities in the country. An assembly center and the Tiger Walk Plaza were completed in time for the 2001 season.

In 2001, a 14,000-square foot weight room and a

state-of-the-art training rehabilitation facility was built adjacent to the Athletic Complex. Prior to the 2003 season, Auburn added a Sprinturf field to its practice fields.

Tuberville understands the process and commitment it takes to build a successful program. Coaching stops at perennial college football powers University of Miami and Texas A&M and a four-year head coaching stint at the University



Tuberville with the 2004 Walter Camp Coach of the Year Award

Head Coach Tommy Tuberville

of Mississippi gave him the background in building and maintaining a successful program.

While at Ole Miss from 1995-98, Tuberville posted a 25-20 record. Inheriting a Rebel program plagued by NCAA sanctions and probation, he guided Ole Miss to a winning record in his first season in 1995, despite having just 61 players on scholarship. He did not have a full compliment of scholarship players to work with in any of his four years at Ole Miss.

By the time he had three recruiting classes under his belt, Tuberville led Ole Miss to an 8-4 mark and a victory in the inaugural Motor City Bowl in 1997. His efforts earned him Associated Press SEC Coach of the Year Honors and *American Football Quarterly* magazine selected him as runner-up for its Schutt Sports Coach of the Year honor.

Prior to becoming head coach at Ole Miss, Tuberville served as defensive coordinator and linebackers coach at Texas A&M for one season. In 1994, he helped lead the Aggies to a 10-0-1 record and No. 8 final ranking by the Associated Press. Under his direction, the Aggie defense finished fourth nationally in scoring defense (13.1 ppg), fifth in total defense (265.5 ypg) and sixth in rushing defense (92.4 ypg).

Tuberville served as a member of the University of Miami staff for eight seasons from 1986-93, taking over as defensive coordinator in 1993.

While serving on the staffs of Jimmy Johnson and Dennis Erickson at Miami, Tuberville was a defensive coach on teams which won three national championships, posted an 87-9 record and played in nine consecutive New Year's Day bowls.

As defensive coordinator for the Hurricanes in 1993, Tuberville directed a Miami defense which was ranked No. 3 nationally in scoring defense (12.6 ppg) and No. 5 nationally in pass defense (91.15 ypg).

Tuberville began his collegiate coaching career at Arkansas State in 1980, coaching various segments of the Indians' defense over the next five seasons. During a five-year stay at Arkansas State, Tuberville coached defensive backs, noseguards and linebackers. During his final year at ASU, the Indians advanced to the second round of the NCAA Division I-AA playoffs.

He began his coaching career at Hermitage (Ark.) High School where he spent two years as an assistant and two as a head coach. After three straight fourwin seasons, Tuberville guided HHS to a 7-3 mark in 1979 before moving to Arkansas State.

A 1976 graduate of Southern Arkansas University, Tuberville was a letterman at free safety and a two-year member of the golf team at SAU. He is a 1972 graduate of Harmony Grove High School in Camden, Ark.

Tuberville is married to the former Suzanne Fette of Guilford, Ind. They are the parents of two sons, Thomas Tucker (12) and Troy Allen (10).



Suzanne, Troy, Tommy, Tucker and Olive Tuberville

The Tuberville File

<u>Personal</u>

Full Name: Thomas Hawley Tuberville Born: Sept. 18, 1954 Hometown: Camden, Ark. Wife: The former Suzanne Fette of Guilford,Ind. Children: Thomas Tucker, 12; Troy Allen, 10

Collegiate Coaching Record:

85-47 (11 years)

Previous Coaching Experience

1999-Present: Head coach at Auburn. Led Auburn to the most wins in school history (13), the Sugar Bowl title and its first SEC Championship since 1989 during the 2005 season. Led Auburn to five SEC Western Division titles and six consecutive bowl appearances from 2000-05.

1995-98: Head coach at University of Mississippi where he compiled a 25-20 record in four years after inheriting a program under serious NCAA scholarship sanctions. Named AP SEC Coach of the Year in 1997.

1994: Defensive coordinator at Texas A&M where the Aggies finished with a 10-0-1 mark and were among national defensive leaders.

1986-93: Various capacities on defensive staff at University of Miami from graduate assistant to defensive coordinator (1993). The Hurricanes were 87-9, including a 55-0 mark at home, and won three national titles during his tenure.

1980-84: Coached defensive ends and linebackers at Arkansas State University where the Indians advanced to the Division 1-AA Playoffs in 1984.

1978-79: Head coach at Hermitage (Ark.) High School where he posted an 11-9 mark and first winning season in school history.

1976-77: Assistant coach at Hermitage (Ark.) High School.

Playing Experience

1972-76: Letterwinner as free safety at Southern Arkansas University; Member of golf team in 1975-76 at SAU.

1968-72: Letterwinner in football, baseball and basketball at Harmony Grove High School in Camden, Ark.

Education

High School: Harmony Grove High School, Camden, Ark. (1972)

College: B.S. in physical education, Southern Arkansas University (1976)

Named Auburn's Head Coach

November 28, 1998

Records

History

Auburn/NFL

University

Head Coach Tommy Tuberville

Tuberville Year-by-Year

HEAD COACH

| Year | School | Record | SEC | Notes |
|--------|-----------|--------|-------|------------------------------------------------|
| 1995 | Ole Miss | 6-5 | 3-5 | |
| 1996 | Ole Miss | 5-6 | 2-6 | |
| 1997 | Ole Miss | 8-4 | 4-4 | Motor City Bowl |
| 1998 | Ole Miss | 6-5 | 3-5 | |
| Ole Mi | ss Totals | 25-20 | 12-20 | |
| | | | | |
| 1999 | Auburn | 5-6 | 2-6 | |
| 2000 | Auburn | 9-4 | 6-2 | SEC West Champs; Citrus Bowl |
| 2001 | Auburn | 7-5 | 5-3 | SEC West Co-Champs; Peach Bowl |
| 2002 | Auburn | 9-4 | 5-3 | SEC West Co-Champs; Capital One Bowl Champions |
| 2003 | Auburn | 8-5 | 5-3 | Music City Bowl Champions |
| 2004 | Auburn | 13-0 | 8-0 | SEC Champions; Sugar Bowl Champions |
| 2005 | Auburn | 9-3 | 7-1 | SEC West Co-Champs; Capital One Bowl |
| Auburn | n Totals | 60-27 | 38-18 | |
| | | | | |
| HEAD | COACH | 85-47 | 50-38 | |

COLLEGIATE ASSISTANT/GA

| 1981Arkansas StateLinebackers Coach1982Arkansas StateLinebackers Coach1983Arkansas StateLinebackers Coach | 2-9 6-5 |
|---------------------------------------------------------------------------------------------------------------------------------------------------------------------------------------------------------------------------------------------------------------------------------------------------------------------------------|---------------------------|
| 1982Arkansas StateLinebackers Coach1983Arkansas StateLinebackers Coach1984Arkansas StateLinebackers Coach | 5-5 |
| 1983Arkansas StateLinebackers Coach5-11984Arkansas StateLinebackers Coach8-4 | 55 |
| 1984 Arkansas State Linebackers Coach 8-4 | 5-6 |
| | 5-1 |
| Arkansas State Totals 26-29 | 4-1 |
| |) -2 |
| 1986 Miami Graduate Assistant 1 | 1-1 |
| 1987 Miami Graduate Assistant 12 | 2-0 |
| 1988 Miami Volunteer Assistant 1 | 1-1 |
| 1989 Miami Linebackers Coach 1 | 1-1 |
| 1990 Miami Linebackers Coach 10 | 0-2 |
| 1991 Miami Linebackers Coach 12 | 2-0 |
| 1992 Miami Linebackers Coach 1 | 1-1 |
| 1993 Miami Defensive Coordinator | 9-3 |
| Miami Totals 87 | 7-9 |
| 1994 Texas A&M Defensive Coordinator 10-0 | J-1 |
| Texas A&M Totals 10-0 |)-1 |
| ASSISTANT COACH TOTALS 123-38 | 3-3 |
| | |
| HIGH SCHOOL COACH | |
| HIGH SCHOOL COACH | 4-6 |
| HIGH SCHOOL COACH 1976 Hermitage H.S. Assistant Coach 1977 Hermitage H.S. Assistant Coach | 4-6 4-6 |
| HIGH SCHOOL COACH 1976 Hermitage H.S. Assistant Coach 1977 Hermitage H.S. Assistant Coach | |
| HIGH SCHOOL COACH1976Hermitage H.S.Assistant Coach41977Hermitage H.S.Assistant Coach4Assistant Coach Hermitage H.S.Totals8 | 4-6 |
| HIGH SCHOOL COACH1976Hermitage H.S.Assistant Coach1977Hermitage H.S.Assistant CoachAssistant Coach Hermitage H.S.Totals81978Hermitage HSHead Coach1979Hermitage HSHead Coach | 4-6 - 12 |
| HIGH SCHOOL COACH 1976 Hermitage H.S. Assistant Coach 4 1977 Hermitage H.S. Assistant Coach 4 Assistant Coach Hermitage H.S. Totals 8 1978 Hermitage HS Head Coach 4 1979 Hermitage HS Head Coach 4 | 4-6 - 12 4-6 |



Tuberville In the Post Season (10-7) Nov. 24, 1984 NCAA 1-AA Playoffs (Assistant Coach) Arkansas State 37, UT-Chattanooga 10 Dec. 1, 1984 NCAA 1-AA Playoffs (Assistant Coach) Montana State 31, Arkansas State 14 an. 2, 1987 Fiesta Bowl (Asst. Coach) Penn State 14, Miami 10 lan. 1, 1988 Orange Bowl (Assistant Coach) Miami 20, Oklahoma 14 lan. 2, 1989 Orange Bowl (Assistant Coach) Miami 23, Nebraska 3 Sugar Bowl (Assistant Coach) an. 1, 1990 Miami 33, Alabama 25 an. 1, 1991 Cotton Bowl (Assistant Coach) Miami 46, Texas 3 an. 1, 1992 Orange Bowl (Assistant Coach) Miami 22, Nebraska 0 an. 1, 1993 Sugar Bowl (Assistant Coach) Alabama 34, Miami 13 an. 1, 1994 Fiesta Bowl (Assistant Coach) Arizona 29, Miami 0 Dec. 26, 1997 Ford Motor City Bowl (Head Coach) Ole Miss 34, Marshall 31 lan. 1, 2001 Capital One Florida Citrus Bowl (Head Coach) Michigan 31, Auburn 28 Chick-fil-A Peach Bowl (Head Coach) Dec. 31, 2001 North Carolina 16, Auburn 10 Capital One Bowl (Head Coach) an. 1, 2003 Auburn 13, Penn State 9 Dec. 31, 2003 Gaylord Hotels Music City Bowl (Head Coach) Auburn 28, Wisconsin 14 an. 3, 2005 NOKIA Sugar Bowl (Head Coach) Auburn 16, Virginia Tech 13 Jan. 2, 2006 Capital One Bowl (Head Coach) Wisconsin 24, Auburn 10

Auburn

Outlook

Players

Coaches

Tuberville Year-by-Year

| 1995 — OLE MISS (6-5, 3-5 | | |
|---------------------------------|----------------|--------|
| at Auburn | 13-46 | L |
| INDIANA STATE | 56-10 | W |
| GEORGIA at Florida | 18-10 10-28 | W L |
| TULANE | 20-17 | W |
| Arkansas (Memphis) | 6-13 | L |
| ALABAMA | 9-23 | L |
| VANDERBILT | 21-10 | W |
| at Memphis | 34-3 | W |
| at LSU | 9-38 | L |
| at Mississippi State | 13-10 | W |
| 1996 — OLE MISS (5-6, 2-6 | SEC) | |
| IDAHO STATE | 38-14 | W |
| VMI (Jackson) | 31-7 | W |
| AUBURN | 28-45 | L |
| at Vanderbilt | 20-9 | W |
| Tennessee (Memphis) | 3-41 | L |
| at Alabama | 0-37 | L |
| ARKANSAS STATE | 38-21 | W |
| at Arkansas | 7-13 | L |
| LSU | 7-39 | L |
| at Georgia MISSISSIPPI STATE | 31-27 0-17 | W L |
| | | ь |
| 1997 — OLE MISS (8-4, 4-4 | SEC) | |
| CENTRAL FLORIDA | 24-23 [OT] | W |
| SMU | 23-15 | W |
| at Auburn | 9-19 | L |
| VANDERBILT | 15-3 | W |
| at Tennessee | 17-31 | L W |
| at LSU ALABAMA | 36-21 20-29 | W L |
| ARKANSAS | 20-29 19-9 | W |
| at Tulane 41-24 | W | •• |
| GEORGIA | 14-21 | L |
| at Mississippi State | 15-14 | W |
| Marshall (Motor City) | 34-31 | W |
| 1998 — OLE MISS (6-5, 3-5 | (SEC) | |
| MEMPHIS | 30-10 | W |
| AUBURN | 0-17 | L |
| at Vanderbilt | 30-6 | w |
| at SMU | 48-41 | W |
| SOUTH CAROLINA | 30-28 | W |
| at Alabama | 17-20 | L |
| ARKANSAS STATE | 30-17 | W |
| LSU | 37-31 | W |
| at Arkansas | 0-34 | L |
| at Georgia | 17-24 | L |
| MISSISSIPPI STATE | 6-28 | L |
| 1999 — AUBURN (5-6, 2-6 | SEC) | |
| APPALACHIAN STATE | 22-15 | W |
| IDAHO | 30-23 | W |
| at LSU | 41-7 | W |
| OLE MISS | 17-24 [OT] | L |
| at Tennessee | 0-24 | L |
| MISSISSIPPI STATE | 16-18 | L |
| FLORIDA | 14-32 | L |
| at Arkansas | 10-34 | L |
| CENTRAL FLORIDA | 28-10 | W |
| at Georgia | 38-21 | W |
| ALABAMA | 17-28 | L |

2000 — AUBURN (9-4, 6-2 SEC)

| WYOMING | 35-21 | W | |
|----------------------|------------|---|---|
| at Ole Miss | 35-27 | W | |
| LSU | 34-17 | W | |
| NORTHERN ILLINOIS | 31-14 | W | |
| VANDERBILT | 33-0 | W | |
| at Mississippi State | 10-17 | | L |
| at Florida | 7-38 | | L |
| LOUISIANA TECH | 38-28 | W | |
| ARKANSAS | 21-19 | W | |
| GEORGIA | 29-26 [OT] | W | |
| at Alabama | 9-0 | W | |
| Florida (SEC Champ.) | 6-28 | | L |
| Michigan (Citrus) | 28-31 | | L |

| SEC CO-WESTERN DIVISION CH | AMPIONS | |
|----------------------------|------------|---|
| BALL STATE | 30-0 | W |
| OLE MISS | 27-21 | W |
| at Syracuse | 14-31 | L |
| at Vanderbilt | 24-21 | W |
| MISSISSIPPI STATE | 16-14 | W |
| FLORIDA | 23-20 | W |
| LOUISIANA TECH | 48-41 [OT] | W |
| at Arkansas | 17-42 | L |
| at Georgia | 24-17 | W |
| ALABAMA | 7-31 | L |
| at LSU | 14-27 | L |
| North Carolina (Peach) | 10-16 | L |

2002 — AUBURN (9-4, 5-3 SEC)

FINAL RANKINGS: AP, #14, COACHES, #16

| SEC CO-WESTERN DIVISION CHAMPI | ONS | | |
|--------------------------------|--------------|---|---|
| at Southern California | 17-24 | | L |
| WESTERN CAROLINA | 56-0 | W | |
| VANDERBILT | 31-6 | W | |
| at Mississippi State | 42-14 | W | |
| SYRACUSE | 37-34 [3 OT] | W | |
| ARKANSAS | 17-38 | | L |
| at Florida | 23-30 [OT] | | L |
| LSU | 31-7 | W | |
| at Ole Miss | 31-24 | W | |
| LOUISIANA-MONROE | 52-14 | W | |
| GEORGIA | 21-24 | | L |
| at Alabama | 17-7 | W | |
| Penn State (Capital One) | 13-9 | W | |
| 2003 AURIDN (8-5 5-2 C | () | | |

2003 — AUBURN (8-5, 5-3 SEC)

| SOUTHERN CAL | 0-23 | |
|------------------------|-------|---|
| at Georgia Tech | 3-17 | |
| at Vanderbilt | 45-7 | W |
| WESTERN KENTUCKY | 48-3 | W |
| TENNESSEE | 28-21 | W |
| at Arkansas | 10-3 | W |
| MISSISSIPPI STATE | 45-13 | W |
| at LSU | 7-31 | |
| LOUISIANA-MONROE | 73-7 | W |
| OLE MISS | 20-24 | |
| at Georgia | 7-26 | |
| ALABAMA | 28-23 | W |
| Wisconsin (Music City) | 28-14 | W |
| | | |

L

L

L

L

L

| FINAL RANKINGS: AP, #2, COAC | | |
|----------------------------------------------------------------------------------------------------------------------------------------------------------------------------------------------------------------------------------|--------------------------------------------------------------------------------------------------------|----------------------------|
| SEC CHAMPIONS; SEC WESTER | | |
| LOUISIANA-MONROE | 31-0 | W |
| at Mississippi State | 43-14 | W |
| LSU | 10-9 | W |
| THE CITADEL | 33-3 | W |
| at Tennessee | 34-10 | W |
| LOUISIANA TECH | 52-7 | W |
| ARKANSAS | 38-20 | W |
| KENTUCKY | 42-10 | W |
| at Ole Miss | 35-14 | W |
| GEORGIA | 24-6 | W |
| at Alabama | 21-13 | W |
| Tennessee (SEC Champ.) | 38-28 | W |
| Virginia Tech (Sugar) | 16-13 | W |
| 0, | | |
| <u>2005 — AUBURN (9-3, 7</u> | | |
| 2005 — AUBURN (9-3, 7 FINAL RANKINGS: AP, #14, COA | CHES, #14 | |
| 2005 — AUBURN (9-3, 7 FINAL RANKINGS: AP, #14, COA SEC WESTERN DIVISION CO-CH | CHES, #14 AMPIONS | |
| 2005 — AUBURN (9-3, 7 FINAL RANKINGS: AP, #14, COA SEC WESTERN DIVISION CO-CH GEORGIA TECH | CHES, #14 AMPIONS 14-23 | L |
| 2005 — AUBURN (9-3, 7 FINAL RANKINGS: AP, #14, COA SEC WESTERN DIVISION CO-CH GEORGIA TECH MISSISSIPPI STATE | CHES, #14 AMPIONS 14-23 28-0 | W |
| 2005 — AUBURN (9-3, 7 FINAL RANKINGS: AP, #14, COA SEC WESTERN DIVISION CO-CH GEORGIA TECH MISSISSIPPI STATE BALL STATE | CHES, #14 AMPIONS 14-23 28-0 63-3 | W W |
| 2005 — AUBURN (9-3, 7 FINAL RANKINGS: AP, #14, COA SEC WESTERN DIVISION CO-CH GEORGIA TECH MISSISSIPPI STATE BALL STATE WESTERN KENTUCKY | CHES, #14 AMPIONS 14-23 28-0 63-3 37-14 | W W W |
| 2005 — AUBURN (9-3, 7 FINAL RANKINGS: AP, #14, COA SEC WESTERN DIVISION CO-CH GEORGIA TECH MISSISSIPPI STATE BALL STATE WESTERN KENTUCKY SOUTH CAROLINA | CHES, #14 AMPIONS 14-23 28-0 63-3 37-14 48-7 | W W W |
| 2005 — AUBURN (9-3, 7 FINAL RANKINGS: AP, #14, COA SEC WESTERN DIVISION CO-CH GEORGIA TECH MISSISSIPPI STATE BALL STATE WESTERN KENTUCKY SOUTH CAROLINA at Arkansas | CHES, #14 AMPIONS 14-23 28-0 63-3 37-14 48-7 34-17 | W W W W |
| 2005 — AUBURN (9-3, 7 FINAL RANKINGS: AP, #14, COA SEC WESTERN DIVISION CO-CH GEORGIA TECH MISSISSIPPI STATE BALL STATE WESTERN KENTUCKY SOUTH CAROLINA | CHES, #14 AMPIONS 14-23 28-0 63-3 37-14 48-7 | W W W |
| 2005 — AUBURN (9-3, 7 FINAL RANKINGS: AP, #14, COA SEC WESTERN DIVISION CO-CH GEORGIA TECH MISSISSIPPI STATE BALL STATE WESTERN KENTUCKY SOUTH CAROLINA at Arkansas | CHES, #14 AMPIONS 14-23 28-0 63-3 37-14 48-7 34-17 | W W W W |
| 2005 — AUBURN (9-3, 7 FINAL RANKINGS: AP, #14, COA SEC WESTERN DIVISION CO-CH GEORGIA TECH MISSISSIPPI STATE BALL STATE WESTERN KENTUCKY SOUTH CAROLINA at Arkansas at LSU | CHES, #14 AMPIONS 14-23 28-0 63-3 37-14 48-7 34-17 17-20 [OT] | W W W W W L |
| 2005 — AUBURN (9-3, 7 FINAL RANKINGS: AP, #14, COA SEC WESTERN DIVISION CO-CH GEORGIA TECH MISSISSIPPI STATE BALL STATE WESTERN KENTUCKY SOUTH CAROLINA at Arkansas at LSU OLE MISS | CHES, #14 AMPIONS 14-23 28-0 63-3 37-14 48-7 34-17 17-20 [OT] 27-3 | W W W W L W |
| 2005 — AUBURN (9-3, 7 FINAL RANKINGS: AP, #14, COA SEC WESTERN DIVISION CO-CH GEORGIA TECH MISSISSIPPI STATE BALL STATE WESTERN KENTUCKY SOUTH CAROLINA at Arkansas at LSU OLE MISS at Kentucky | CHES, #14 AMPIONS 14-23 28-0 63-3 37-14 48-7 34-17 17-20 [OT] 27-3 49-27 | W W W W L W |

Auburn

Outlook

Players

Coaches

2005 Review

Records

History

Auburn/NFL

University

2004 — AUBURN (13-0, 8-0 SEC)


Tuberville vs. Opponents

| Opponent | at Ole Miss | <u>at Auburn</u> | <u>Total</u> | |
|---------------------|-------------|------------------|--------------|--|
| Alabama | 0-4 | 5-2 | 5-6 | |
| Appalachian State | | 1-0 | 1-0 | |
| Arkansas | 1-3 | 4-3 | 5-6 | |
| Arkansas State | 2-0 | | 2-0 | |
| Auburn | 0-4 | | 0-4 | |
| Ball State | | 2-0 | 2-0 | |
| Central Florida | 1-0 | 1-0 | 2-0 | |
| The Citadel | | 1-0 | 1-0 | |
| Florida | 0-1 | 1-4 | 1-5 | |
| Georgia | 2-2 | 5-2 | 7-4 | |
| Georgia Tech | | 0-2 | 0-2 | |
| Idaho | | 1-0 | 1-0 | |
| Idaho State | 1-0 | | 1-0 | |
| Indiana State | 1-0 | | 1-0 | |
| Kentucky | | 2-0 | 2-0 | |
| LSU | 2-2 | 4-3 | 6-5 | |
| Louisiana-Monroe | | 3-0 | 3-0 | |
| Louisiana Tech | | 3-0 | 3-0 | |
| Marshall | 1-0 | | 1-0 | |
| Memphis | 2-0 | | 2-0 | |
| Michigan | | 0-1 | 0-1 | |
| Ole Miss | | 5-2 | 5-2 | |
| Mississippi State | 2-2 | 5-2 | 7-4 | |
| North Carolina | | 0-1 | 0-1 | |
| Northern Illinois | | 1-0 | 1-0 | |
| Penn State | | 1-0 | 1-0 | |
| South Carolina | 1-0 | 1-0 | 2-0 | |
| Southern California | ı | 0-2 | 0-2 | |
| SMU | 2-0 | | 2-0 | |
| Syracuse | | 1-1 | 1-1 | |
| Tennessee | 0-2 | 3-1 | 3-3 | |
| Tulane | 2-0 | | 2-0 | |
| Vanderbilt | 4-0 | 4-0 | 8-0 | |
| VMI | 1-0 | | 1-0 | |
| Virginia Tech | | 1-0 | 1-0 | |
| Western Carolina | | 1-0 | 1-0 | |
| Western Kentucky | | 2-0 | 2-0 | |
| Wisconsin | | 1-1 | 1-1 | |
| Wyoming | | 1-0 | 1-0 | |
| | | | | |



Tuberville Coached Players in the NFL Draft


| 100 | **約1 ボビム ヤモ マンパライシン い | | | | 2 |
|-----------------|----------------------------|------------------------------|-------------|--------|---|
| | While as an Assistant/Defe | nsive Coordinator at Miami: | | | |
| | | | V | Darrad | |
| | Player, Position | Drafted By | Year | Round | |
| u. | Jessie Armstead, LB | Miami Dolphins | 1993 | 8 | |
| In | Michael Barrow, LB | Houston Oilers | 1993 | 2 | |
| [p] | Jerome Brown, DT | Philadelphia Eagles | 1987 | 1 | |
| Auburn | Bernard Clark, LB | Cincinnati Bengals | 1990 | 3 | |
| Ł | Cortez Kennedy, DT | Seattle Seahawks | 1990 | 1 | |
| | Ray Lewis, LB | Baltimore Ravens | 1996 | 1 | |
| | | | | | |
| | Russell Maryland, DT | Dallas Cowboys | 1991 | 1(1) | |
| ¥ | George Mira, LB | San Francisco 49ers | 1988 | 12 | |
| Outlook | Winston Moss, LB | Tampa Bay Bucs | 1987 | 2 | |
| lc | Richard Newbill, LB | Houston Oilers | 1990 | 5 | |
| n | Warren Sapp, DT | Tampa Bay Bucs | 1995 | 1 | |
| 0 | Randy Shannon, LB | Dallas Cowboys | 1989 | 11 | |
| | Darrin Smith, LB | Dallas Cowboys | 1993 | 2 | |
| | , | | | | |
| | While as Defensive Coordi | nator at Texas A & M. | | | |
| | | | V | Damad | |
| LS | Player, Position | Drafted By | <u>Year</u> | Round | |
| /e] | Antonio Armstrong, LB | San Francisco 49ers | 1995 | 6 | |
| Players | Reggie Brown, LB | Detroit Lions | 1996 | 1 | |
| Ы | Edward Jasper, DL | Philadelphia Eagles | 1997 | 6 | |
| | Ray Mickens, DB | New York Jets | 1996 | 3 | |
| | Brandon Mitchell, DL | New England Patriots | 1997 | 2 | |
| | Dat Nguyen, LB | Dallas Cowboys | 1999 | 3 | |
| | 2 a. 1 (gu) en, 22 | | 1,,,,, | Ū. | |
| Coaches | While as Head Coash at th | a University of Mississinni. | | | |
| he | While as Head Coach at th | | 37 | n 1 | |
| ac | Player, Position | Drafted By | <u>Year</u> | Round | |
| ö | John Avery, RB | Miami Dolphins | 1998 | 1 | |
| 0 | Derrick Burgess, DE | Philadelphia Eagles | 2001 | 3 | |
| | Kendrick Clancy, DT | Pittsburgh Steelers | 2000 | 3 | |
| | Ken Lucas, DB | Seattle Seahawks | 2001 | 2 | |
| > | Kris Mangum, TE | Carolina Panthers | 1997 | 7 | |
| ev | Duece McAllister, RB | New Orleans Saints | 2001 | 1 | |
| vi | Terrance Metcalf, OT | | 2001 | 3 | |
| Se | | Chicago Bears | | | |
| H | Tutan Reyes, OT | New Orleans Saints | 2000 | 5 | |
| 05 | Todd Wade, OT | Miami Dolphins | 2000 | 2 | |
| 2005 Review | Nate Wayne, LB | Denver Broncos | 1998 | 7 | |
| C4 | | | | | |
| | While as Head Coach at Au | ıburn: | | | |
| | Player, Position | Drafted By | Year | Round | |
| ecords | Devin Aromashodu, WR | Miami Dolphins | 2006 | 7 | |
|). | Ronnie Brown, RB | Miami Dolphins | 2005 | 1 | |
| ŭ | | Washington Redskins | 2005 | 1 | |
| Re | Jason Campbell, QB | 0 | | | |
| - | Leonardo Carson, DT | San Diego Chargers | 2000 | 4 | |
| | Tim Carter, WR | New York Giants | 2002 | 2 | |
| | Karlos Dansby, LB | Arizona Cardinals | 2004 | 2 | |
| | Heath Evans, RB | Seattle Seahawks | 2001 | 3 | |
| Y | Jeno James, OL | Carolina Panthers | 2000 | 6 | |
| or | Rudi Johnson, RB | Cincinnati Bengals | 2001 | 4 | |
| History | Alex Lincoln, LB | San Francisco 49ers | 2001 | 7 | |
| Ii | Stanley McClover, DE | Carolina Panthers | 2006 | 7 | |
| H | | | | | |
| | Jeris McIntyre, WR | Kanas City Chiefs | 2004 | 6 | |
| | Marcus McNeill, OL | San Diego Chargers | 2006 | 2 | |
| Ţ | Ben Obomanu, WR | Seattle Seahawks | 2006 | 7 | |
| IF | Mike Pucillo, OL | Buffalo Bills | 2002 | 7 | |
| 4 | Jay Ratliff, DT | Dallas Cowboys | 2005 | 7 | |
| E. | Quinton Reese, DL | Detroit Lions | 2000 | 6 | |
| In | Carlos Rogers, CB | Washington Redskins | 2005 | 1 | |
| Ib. | Kendall Simmons, OL | Pittsburgh Steelers | 2003 | 1 | |
| Αu | | | | 2 | |
| ł | Dontarrious Thomas, LB | Minnesota Vikings | 2004 | | |
| | Reggie Torbor, DE | New York Giants | 2004 | 3 | |
| L, | Marcus Washington, LB | Indianapolis Colts | 2000 | 2 | |
| sity Auburn/NFL | Carnell Williams, RB | Tampa Bay Buccaneers | 2005 | 1 | |
| | | | | | |



Ronnie Brown




Heath Evans



Rudi Johnson

Carlos Rogers



Reggie Torbor

Ø



Carnell Williams



Al Borges

OFFENSIVE COORDINATOR/QUARTERBACKS

PERSONAL

| Born | Salinas, Calif. | |
|----------|---------------------------|--|
| | Oct. 8, 1955 | |
| Wife | former Nikki Federico | |
| Children | son: Cole, born Jan. 2005 | |

EDUCATION

College California State University, Chico (B.A., 1982)

COACHING EXPERIENCE


| 1975-78, 81 | Salinas High School (Calif.) |
|-------------|-----------------------------------|
| | Assistant Coach |
| 1979-80 | Pleasant Valley H.S. (Calif.) |
| | Outside Linebackers |
| 1982 | California |
| | Assistant Coach/Tight Ends |
| 1983-85 | Diablo Valley College (Calif.) |
| | Tight Ends/Receivers (1983-84) |
| | Off. Coordinator/Receivers (1985) |
| 1986-92 | Portland State |
| | Off. Coordinator/Quarterbacks |
| 1993-94 | Boise State |
| | Off. Coordinator/Quarterbacks |
| 1995 | Oregon |
| | Off. Coordinator/Quarterbacks |
| 1996-00 | UCLA |
| | Off. Coordinator/Quarterbacks |
| 2001 | California |
| | Off. Coordinator/Quarterbacks |
| 2002-03 | Indiana |
| | Off .Coordinator/Quarterbacks |
| 2004- | Auburn |
| | Off. Coordinator/Quarterbacks |
| | |

BOWL EXPERIENCE

Coach 1995 Cotton 1997 Cotton 1998 Rose 1999 Sun 2005 Sugar 2006 Capital One

A

Notable: 2005 Rivals.com Offensive Coordinator of the Year ... Helped Auburn finish first in the SEC in scoring offense in 2005 and 2004 ... Coached Jason Campbell, the 2004 SEC Offensive MVP and the SEC Championship Game MVP ... Campbell was selected in the first round (25th overall) in the 2005 NFL Draft ... Coached Cade McNown at UCLA, who was an All-American, a Heisman Trophy finalist and an NFL first round pick ... Finalist for the Frank Broyles Assistant Coach of the Year Award in 1997 and 1998 ... *Football Coach Quarterly's* Offensive Coordinator of the Year in 1997



Nikki, Cole and Al Borges

Outlook

Players

Coaches

2005 Review

Records

History

Auburn/NFL

University

Don Dunn

DEFENSIVE TACKLES/NOSE GUARDS

PERSONAL

| Born | Louisville, Ky. Sept. 27, 1953 |
|--------------------|------------------------------------------------------------------------------------------------|
| Wife Children | former Dona Howard son: Jonathan, 17 |
| College | EDUCATION East Tennessee State (B.S., 1976) Union College (M.S., 1980) |
| 1971-72 1973-74 | PLAYING EXPERIENCE Lees-McRae JC (N.C.) (center) East Tennessee State (center) |
| | COACHING EXPERIENCE |
| 1976 | David Crockett High School (Tenn.) Assistant |
| 1977-79 | Assistant Holston High School (Tenn.) Assistant |
| 1980-82 | Lees-McRae Junior College |
| 1983-84 | Assistant Tennessee (graduate assistant) Defensive Line |
| 1985-89 | Montana State |
| 1990-93 | Defensive Line/Rec. Coordinator Pacific Assistant Head Coach Defensive Line (1990-91) |
| 1994 | Co-Def. Coordinator (1992-93) Nevada-Reno |
| 1774 | Co-Defensive Coordinator Defensive Line |
| 1995-98 | Mississippi |
| 1999- | Defensive Tackles Auburn Defensive Tackles/Nose Guards |





Jonathan, Don and Dona and Dunn

Notable: Coached seven NFL defensive linemen, including five currently playing ... That includes seventh-round 2005 NFL Draft selection Jay Ratliff ... Helped guide the defensive line that led the SEC in sacks in 2005 ... Helped Tigers rank sixth in the nation in scoring defense in 2005 ... Helped Auburn lead the nation in scoring defense and rank fifth in total defense in 2004 ... Helped Auburn finish fifth nationally in total defense and seventh in rushing defense in 2003 ... Coached All-SEC selections DeMarco McNeil (2003) and TJ Jackson (2004).

BOWL EXPERIENCE

- Coach 1983 Citrus 1984 Sun 1997 Motor City 2001 Citrus
- 2001 Peach 2003 Capital One 2003 Music City 2005 Sugar 2006 Capital One





Steve Ensminger

son:


TIGHT ENDS

PERSONAL

| Baton Rouge, La. |
|----------------------------------------------|
| September 15, 1958 |
| former Amy Gonzales |
| daughters: Krystalin, 21; Brittany Rose, 15; |
| Steven, 19 |
| EDUCATION |
| Louisiana State (B.S., 1982) |
| PLAYING EXPERIENCE |
| LSU (quarterback) |
| New Orleans Saints (quarterback) |
| Hamilton Tiger Cats (quarterback) |
| Philadelphia Eagles (quarterback) |
| COACHING EXPERIENCE |
| Nicholls State |
| Receivers |
| McNeese State |
| Receivers/Quarterbacks |
| Offensive Coordinator |
| Louisiana Tech |
| Off. Coordinator/Quarterbacks |
| Georgia |
| Quarterbacks |
| Passing Game Coordinator |
| Texas A&M |
| Off. Coordinator/Quarterbacks |
| Clemson |
| Off. Coordinator/Quarterbacks |
| Central High School (La.) |
| Athletic Director/Head Coach |
| West Monroe High School (La.) |
| Wide Receivers |
| Auburn |
| Quarterbacks (2003) |
| Tight Ends (2004-) |
| |

BOWL EXPERIENCE

| Player | Coach |
|----------------|-------------------|
| 1977 Sun | 1990 Independence |
| 1978 Liberty | 1991 Independence |
| 1979 Tangerine | 1992 Citrus |
| - | 1995 Alamo |
| | 1997 Peach |
| | 2003 Music City |
| | 2005 Sugar |
| | 2006 Capital One |
| | |





Steven, Steve, Amy, Krystalin and Brittany Rose Ensminger

Notable: Helped Auburn lead the SEC in scoring offense in 2005 and 2004 ... Directed tight ends, including Cooper Wallace, who had 20 receptions in 2005 ... Coached Jason Campbell who earned MVP honors in the Music City Bowl in 2003. Auburn

Outlook

Players

Coaches



A



Players

Coaches

2005 Review

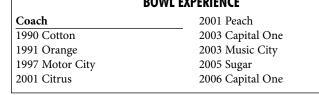
Records

Eddie Gran


RUNNING BACKS/SPECIAL TEAMS

PERSONAL

| | I LKJONAL |
|----------|----------------------------------------------------|
| Born | Escondido, Calif. |
| | July 21, 1965 |
| Wife | former Rosemary Scaife |
| Children | daughters: Hannah, 12, Dillan Rivers, 9, Lucy Grac |
| | born Nov. 2004 and the late Sydney (7/1/99-5/31/0 |
| | EDUCATION |
| College | California Lutheran (B.S., 1987) |
| | PLAYING EXPERIENCE |
| 1984-87 | California Lutheran (wide receiver) |
| | COACHING EXPERIENCE |
| 1987-88 | California Lutheran |
| | Wide Receivers |
| 1989 | Southeast Missouri State |
| | Running Backs |
| 1989 | East Carolina (graduate assistant) |
| | Defensive Backs |
| 1990-91 | Miami (graduate assistant) |
| | Linebackers (1990), Quarterbacks (1991) |
| 1992-93 | Cincinnati |
| | Wide Receivers |
| 1994 | Idaho State |
| | Wide Receivers |
| 1994-98 | Mississippi |
| | Running Backs |
| 1999- | Auburn |
| | Running Backs (1999-), Special Teams (2000-) |
| | |



Notable: Coached All-American Carnell Williams in 2004, who went on to become NFL Offensive Rookie of the Year in 2005 with the Tampa Bay Bucaneers ... Coached four first-team All-SEC selections in Kenny Irons (2005), Carnell Williams (2003, 2004), Ronnie Brown (2004) and Rudi Johnson (2000) ... Has coached three running backs selected in the first round while an assistant for Tuberville: John Avery in 1998 and Brown and Williams in 2005 ... Also coached Deuce McAllister, who was a first round selection in 2001, after Gran came to Auburn ... For the fifth time in six years and fourth in a row, had a 1,000-yard rusher with Kenny Irons who has 1,205 yards in 2005 ... Under Gran's guidance, Carnell Williams set the Auburn career record for rushing touchdowns ... Helped Auburn lead the SEC in scoring offense in 2005 and 2004 ... Coached Rudi Johnson, the 2000 SEC Player of the Year, who set an Auburn single-season record with 10 100-yard rushing games.





Rosemary, Hannah, Eddie, Lucy Grace and Dillan Gran



Greg Knox

WIDE RECEIVERS/RECRUITING COORDINATOR

PERSONAL

| | I LKJUNAL |
|----------|-----------------------------------------|
| Born | Rosebud, Texas |
| | Sept. 10, 1963 |
| | oept. 10, 1905 |
| Wife | former Toralyn Foster |
| Children | son, Gregory James, 4 |
| onnuren | son, cregory junes, r |
| | EDUCATION |
| College | Northeastern State (B.S., 1986) |
| U | Northeastern (M.S., 1990) |
| | |
| | PLAYING EXPERIENCE |
| 1982-86 | Northeastern State (quarterback) |
| | COACHING EXPERIENCE |
| 1988-89 | Northeastern State (graduate assistant) |
| 1700 07 | - |
| | Running Backs/Quarterbacks/ |
| | Special Teams |
| 1990-91 | Texas Christian (graduate assistant) |
| | Secondary/Special Teams |
| 1992-94 | Stephen F. Austin |
| | Receivers/Special Teams |
| 1995-98 | Mississippi |
| | Wide Receivers (1995-98) |
| | Recruiting Coordinator (1996-98) |
| 1999- | Auburn |
| | |


| 0-91 | Texas Christian (graduate assistant) |
|------|--------------------------------------|
| | Secondary/Special Teams |
| 2-94 | Stephen F. Austin |
| | Receivers/Special Teams |
| 5-98 | Mississippi |
| | Wide Receivers (1995-98) |
| | Recruiting Coordinator (1996-98) |
| 9- | Auburn |
| | Wide Receivers |
| | Recruiting Coordinator |
| | |

BOWL EXPERIENCE

Coach 1997 Motor City 2001 Citrus 2001 Peach

2003 Capital One 2003 Music City 2005 Sugar 2006 Capital One

Notable: Helped Auburn lead the SEC in scoring offense in 2005 and 2004 ... Had two of his receivers selected in the seventh round of the 2006 NFL draft, with Devin Aromashodu going to Miami and Ben Obomanu to Seattle ... Coached Tim Carter, who was a second round draft pick of the New York Giants in 2002, and Jeris McIntyre, who was a sixth round selection by the Kansas City Chiefs in 2004 ... Coached Auburn's Ronney Daniels, who set a school record with 1,068 receiving yards as a freshman in 1999 ... Also coached with Hugh Nall at Texas Christian ... Taught classes in kinesiology at both Northeastern and Stephen F. Austin.





Toralyn, Gregory and Greg Knox

History



Outlook

Players

Coaches

2005 Review

Records

History

Auburn/NFL

University



Will **Muschamp**

DEFENSIVE COORDINATOR/SECONDARY

PERSONAL

| Born | Rome, GA |
|----------|--------------------------------------|
| | Aug. 3, 1971 |
| Wife | former Carol Davis |
| Children | Jackson 4, Whit 1 |
| | EDUCATION |
| College | Georgia (B.S., 1994) |
| U | Auburn (M.Ed., 1996) |
| | PLAYING EXPERIENCE |
| 1991-94 | Georgia (safety) |
| | COACHING EXPERIENCE |
| 1995-96 | Auburn |
| | Graduate Assistant Coach |
| 1998 | West Georgia |
| | Assistant Coach (secondary) |
| 1999 | Eastern Kentucky |
| | Assistant Coach (secondary) |
| 2000 | Valdosta State |
| | Defensive Coordinator |
| 2001-04 | LSU |
| | Defensive Coordinator/Linebackers |
| 2005 | Miami Dolphins |
| | Assistant Head Coach in Charge of De |
| 2005- | Auburn |
| | Defensive Coordinator/Secondary |
| | |

Player 1991 Independence 1993 Florida Citrus

1995 Outback 1996 Independence 2002 Sugar 2003 Cotton 2004 Sugar 2005 Capital One

Notable: Coached Miami Dolphins to top-10 rankings in the NFL in yards per play (4.7, 7th), yards per rush (3.7, 7th) and yards per pass (6.0, 9th) in 2005, and the Dolphins were second in the NFL in sacks with 49 ... Helped LB Zach Thomas and DE Jason Taylor earn Pro Bowl selections in 2005 ... Was the defensive coordinator at LSU during its national championship season in 2003 ... LSU led the nation in both scoring defense (11.0 ppg) and total defense (252.0 ypg) in 2003 ... Coached four All-Americans at LSU, including LB Bradie James (2002), DT Chad Lavalais (2003), CB Corey Webster (2003-04) and DE Marcus Spears (2004) ... Four-year letterman at Georgia (1991-94) as a safety and defensive co-captain as a senior.





Jackson, Will, Carol and Whit Muschamp

Assistant Coaches



Hugh Nall

OFFENSIVE LINE


PERSONAL

| | BOWL EXPERIENCE |
|------------------|-------------------------------------------------------------------|
| | Off. Coordinator (2003) |
| | Offensive Line (1999-present) |
| 1999- | Auburn |
| | Offensive Line |
| 1995-98 | Mississippi |
| | Defensive Line |
| | Associate Head Coach (1993-94) |
| | Offensive Line (1989-92) |
| 1989-94 | Texas Christian |
| 1701-04 | Offensive Line |
| 1981-84 | Georgia Southern |
| 1901 | Georgia (student assistant in spring under Wayne McDuffie) |
| 1981 | COACHING EXPERIENCE |
| | |
| 1977-80 | Georgia (offensive line) |
| | PLAYING EXPERIENCE |
| | |
| College | Georgia (1983) |
| | EDUCATION |
| | John Gundier, 10 |
| Unitern | son: Candler, 18 |
| Wife Children | former Sandra Smith daughters: Smith, 22, and Mary Ashton, 14; |
| X 1776 | Jan. 18, 1958 |
| Born | Thomaston, Ga. |
| D | |

BOWL EXPERIENCE

| Player | 2001 Citrus |
|----------------------|------------------|
| 1978 Bluebonnet | 2001 Peach |
| 1981 Sugar | 2003 Capital One |
| | 2003 Music City |
| Coach | 2005 Sugar |
| 1994 Independence | 2006 Capital One |
| 1997 Ford Motor City | |
| | |

Notable: Named one of the nation's top 25 college football recruiters in 2006 by Rivals.com ... Helped Auburn lead the SEC in scoring offense in 2005 and 2004 ... Coached Outland Trophy finalist Marcus McNeill and All-SEC selections Ben Nowland, Kendall Simmons, Monreko Crittenden and Danny Lindsey at Auburn ... Coached Marcus McNeill, who was a second-round pick of the San Diego Charges in 2006 and the recipient of the Jacobs Award as the SEC's top lineman ... Coached Kendall Simmons, who was a first-round draft pick by the Pittsburgh Steelers and was the recipient of the 2002 Jacobs Award ... Coached NFL offensive linemen Kendall Simmons, Mike Pucillo, Todd Wade, Jeno James, Barret Robins, Tutan Reyes, Kedrick Vincent and Shane Grice ... Was a four-year letterman at Georgia ... A member of the Georgia 1980 national championship team.





Mary Ashton, Candler, Sandra, Hugh and Smith Nall

Outlook



Assistant Coaches

Outlook

Players

Coaches

2005 Review

Records

History

Auburn/NFL

University




Terry Price

DEFENSIVE ENDS PERSONAL Born: Atlanta, Ga. April 5, 1968 Wife former Kenya Hodges Children sons: Alexander, 5, and Devin, 4 **EDUCATION** College Texas A&M, 1992 PLAYING EXPERIENCE 1986-89 Texas A&M (defensive end) 1990 Chicago Bears (defensive end) 1991 Miami Dolphins (defensive end) **COACHING EXPERIENCE** Texas A&M 1994 Graduate Assistant Coach 1994 Western Kentucky Defensive Line Strength Coach 1995-98 Mississippi Defensive Ends 1999-Auburn Defensive Ends **BOWL EXPERIENCE** ы

| Player | Coach |
|-------------|------------------|
| 1986 Cotton | 1997 Motor City |
| 1987 Cotton | 2001 Peach |
| 1989 Sun | 2001 Citrus |
| | 2003 Capital One |
| | 2003 Music City |
| | 2005 Sugar |
| | 2006 Capital One |
| | |

Notable: Helped guide Auburn's defensive line to the SEC lead in sacks in 2005 ... Helped Auburn rank sixth in the nation in scoring defense in 2005 ... Helped Auburn lead the nation in scoring defense and rank fifth in total defense in 2004 ... Helped lead Auburn to a No. 5 national ranking in total defense in 2003 ... Coached All-SEC selections Marquies Gunn (2005), Stanley McClover (2005, 2004), Reggie Torbor (2003) and Marcus Washington (1999) ... Helped lead Auburn to a No. 13 national ranking in scoring defense in 2002 ... Coached NFL defensive linemen Stanley McClover, Marcus Washington, Javor Mills, Alton Moore and Derrick Burgess and NFL linebacker Reggie Torbor ... An All-Southwest Conference selection as a senior at Texas A&M ... Also named an honorable mention All-American by *The Sporting News...* Helped lead Texas A&M to Southwest Conference crowns in 1986 and 1987 ... Drafted in the 10th round by the Chicago Bears in 1990 ... Played with the Chicago Bears (1990) and Miami Dolphins (1991) ... First cousin of former Auburn All-Americans Tracy and David Rocker.





Devin, Kenya, Terry and Alex Price

Assistant Coaches

VAN



James Willis

LINEBACKERS

PERSONAL

| Born | Huntsville, Ala. |
|----------|-----------------------------------|
| | Sept. 2, 1972 |
| Wife | former Shalane Coolidge |
| Children | daughter: Jade, 11; son: Jalen, 5 |

EDUCATION

College

Auburn (B.S, 2003)

PLAYING EXPERIENCE

| Auburn (linebacker) |
|--------------------------------------------|
| Green Bay Packers (linebacker) |
| Philadelphia Eagles (linebacker) |
| Seattle Seahawks (linebacker) |
| Birmingham Thunderbolts (XFL) (linebacker) |
| |

COACHING EXPERIENCE


| 2001-03 | Auburn |
|---------|-------------------------------------|
| | Student Assistant (2001-02) |
| | Defensive Graduate Assistant (2003) |
| 2004-05 | Rhode Island |
| | Linebackers |
| 2005 | Temple |
| | Linebackers |
| 2006- | Auburn |
| | Linebackers |
| | |

BOWL EXPERIENCE

Player

1990 Peach

Notable: Coached Rhode Island linebacker Teddy Gibbons to team MVP and All-Atlantic 10 Conference honors in 2004 ... Played seven seasons in the NFL and one season in the XFL ... Three-year starter for the Philadelphia Eagles (1996-98) ... Three-year starter under Pat Dye at Auburn (1990-92), recording 344 career tackles ... First team All-SEC in 1992 ... Named SEC Co-Defensive Freshman of the Year in 1990 ... Voted to Auburn's All-Decade team for the 1990s.



Auburn

Outlook

2005 Review

Records

History

Auburn/NFL

University



Shalane, James and Jalen Willis (not pictured: Jade Willis)

Support Staff

Phillip Lolley

Director of NFL Relations

Joined AU Staff: 1999 Responsibility: Handles NFL relations. Organizes the spring football coaching clinic.

Experience: Helped coach the secondary at Auburn from 2000-03. Served as the conditioning coach at Auburn from 1999-2000. Head Coach at North Jackson (Ala.) High School from 1988-98. Head Coach at Stevenson High School, 1984-87. Defensive Coordinator at Demopolis High School,

1982-84. Head Coach at Warrior Academy, 1978-82. Assistant Coach at South Choctaw Academy, 1977-78.

Personal Information: Born May 19, 1954 in Butler, Ala. Received B.S. from Livingston in 1977 and M.A. in 1981. Married to the former Ann Miller. One son, Brad, 30 and one daughter, Brittany, 18.



Ann, Brittany and Phillip Lolley (not pictured: Brad Lolley)

Andy Lutz

Assistant to the Head Coach

Joined AU Staff: Dec. 1, 1998 Responsibility: Serves as an administrative assis-

tant to Head Coach Tommy Tuberville. Organizes the football camps and fantasy camp.

Experience: Worked as the assistant to the athletics director for recruiting at the University of Mississippi, where he coordinated the recruiting process for all sports from 1996-98. Was promoted to this position from the position of graduate assistant

coach in charge of linebackers and on-campus recruiting (1995-96). Before going to Ole Miss, was a graduate assistant in charge of the secondary and on-campus recruiting at the University of Nevada-Reno. Also was a graduate assistant at the University of the Pacific, his alma mater, where he worked with the linebackers and secondary. Was involved in recruiting, as well as being video coordinator and coordinator of the UOP Tiger Passing Camp. Worked for the Frank Glazier Football Clinics from 1990-98 as the clinic director.

Personal Information: Born Oct. 24, 1968 in Lodi, Calif. Earned his bachelor's degree in Public Relations from the University of the Pacific in 1991. Received his master's degree in Educational Counseling and Psychology in 1994. A member of the American Football Coaches Association.

Jimmy Perry

Director of Football Operations Joined AU Staff: Aug. 10, 2000 Responsibility: Directs the day-to-day operations of the Auburn football program.

Experience: Served as Director of High School Relations from August 10, 2000 until February, 2004. Coached high school for 21 years in the state of Alabama. Began coaching career at Trinity High School where he was the Defensive Coordinator from 1979-81. Served as the Offensive Line Coach at



Robert E. Lee High School from 1982-84. Offensive Coordinator at Lee from 1985-95. Head Football Coach and Athletic Director at Lee from 1995-00. Earned three 6A Metro Coach of the Year honors. Guided Lee to a runner-up finish in the 6A state championship in 1999 and to consecutive area championships in 1997 and 1998. His 1995 and 1996 teams advanced to the state quarterfinals, with the 1996 squad earning a national ranking of 22nd by *USA Today* ... Inducted into the Robert E. Lee Hall of Fame.

Personal Information: Born May 3, 1957. Married to the former Judy Massey. Two children, Jana and Danny, who is a redshirt junior on the football team at Auburn. Attended Auburn University. Holds a bachelor's and a master's degree in Physical Education. Received a master's certification in Administration.



Jimmy, Judy, Jana and Danny Perry

Chris Johnson

Football Video Coordinator Joined AU Staff: July 2005

Responsibility: Responsible for scouting and breakdown of opponent's game film, as well as filming of daily practices and games.

Experience: Served as the video coordinator at Ole Miss for three seasons from 2002-04. Prior to Ole Miss, was the video coordinator at Fresno State from 1999-2001. Started as a student assistant in the video department while at the University of Tennessee from 1995-98.



Personal Information: Born June 15, 1971 in Chattanooga, Tenn. Earned bachelor's degrees in biology and psychology from the University of Tennessee in 1998.



Outlook

Support Staff

Rev. Chette Williams

Team Chaplain

Joined AU Staff: Fall 1999

Responsibility: Serves as the Auburn team chaplain. Also is the Auburn campus director for Fellowship of Christian Athletes and the State Director for Urban Ministries for FCA.

Experience: Former President of IMPACT Ministries, Spartanburg, S.C. (1995-99). Served as Pastor of New Covenant Baptist Church in New

Orleans, La. (1993-95). Co-Pastor of New Song Baptist Church in Mobile, Ala. from 1991-93. Licensed (1987) and Ordained Minister (1988).

Personal Information: Born September 3, 1963. Married to the former Lakeba Hibbler. Two daughters, Lauren Denise, 10, Caitlyn Mae, 8, and one son, Chette LaRue, Jr., 6. Received Bachelor of Science from Auburn in Adult Education in 1985. Received Master of Divinity from New Orleans Baptist Theological Seminary in 1993. Three-year letterman on Auburn football team from 1982-84. During playing career, Auburn won the Sugar Bowl, the Citrus Bowl and the Liberty Bowl.



The Williams' family (I to r): Lauren, Lakeba, Chette Jr., Chette and Caitlyn

Wes Yeary

Director of FCA Chaplain Training and Development

Joined AU Staff: August 2005

Responsibility: Oversees the training and development of FCA college team chaplains across the country. Coordinates the chaplain internship program hosted at Auburn. Assists as chaplain with Auburn athletes.

Professional Experience: Coached at Coral Gables High School (Fla.) from 1988-92. Coached defen-

sive backs for two years and running backs and quarterbacks for three. Served with the Fellowship of Christian Athletes at the University of Miami, where Tommy Tuberville was linebackers coach, and in the inner-city high schools in Miami from 1988-92. Directed a recreation program through Dunwoody Baptist Church in Atlanta from 1992-94. Was the recruiting coordinator and receivers coach at Carson-Newman College from 1994-95. Rejoined Tuberville as FCA Campus Director and

Team Chaplain for football, basketball and baseball at Ole Miss from 1996-2005. Was a Chaplain at the 1994 Winter Olympics in Lillehammer, Norway. Served as a Chaplain at the 1996 Summer Olympics in Atlanta. Licensed (1992) and Ordained (1994) Minister.

Personal Information: Born November 26, 1964. A native of Ft. Worth, Texas. Earned bachelor's degree in education (focuses in recreation and church recreation) from Baylor in 1987. Played defensive back at Baylor under Grant Teaff from 1983-86. Part of teams that played in the 1983 and 1986 Bluebonnet Bowls and the 1985 Liberty Bowl. Earned a letter in 1986.

Joseph Hollis, Jr.

Offensive Graduate Assistant Joined AU Staff: May 2005

Responsibility: Assists with the running backs and special teams. Also responsible for opponent scouting and video breakdown, computer data entry, and the offensive and special teams scouting reports, as well as all aspects of on-campus recruiting.



Experience: Served as a football student manager at Auburn from 2001-03. Was an undergraduate administrative assistant from 2003-04.

Personal Information: Born January 2, 1983 in Tulsa, Okla. Earned bachelor's degree in physical education from Auburn in 2005. Working on Master's in adult education.

Toby Norwood

Defensive Graduate Assistant Ioined AU Staff: June 2005

Responsibility: Assists with all aspects of the defense. Also responsible for opponent scouting, organizing scout teams for the defense and kicking game, video breakdown and computer data entry, the defensive scouting report, as well as all aspects of on-campus recruiting.



Experience: Served as an administrative assistant with Auburn in 2005. Served as a business tech-

nology analyst at Crowley Maritime in Jacksonville, Fla., from 2003-2005. Was a volunteer track and field coach at Fernandina Beach High School in 2003. From 1996-2002, served as a business manager, industrial engineer and senior business analyst for Intel Corp. in Chandler, Ariz. Personal Information: Born December 21, 1971 in Metairie, La. Married to the former Amy Swain. Has one child: Peter, 1. Working on E.D.S. in adult education. Earned bachelor's and master's degrees in industrial engineering from Stanford University. Lettered four years in football and track and field at Stanford. Selected as defensive captain of the 1993 Cardinal football team. As a track and field athlete, earned All-American honors in the hammer throw in 1995.

History



23

14

Auburn

GAME

Outlook

Records

History

Auburn/NFL

University

Time of Possession INDIVIDUAL STATISTICS

first quarter.

SCORING SUMMARY

Auburn0

GT-Bell 32 field goal, 5:29, 1st

GT-Bell 21 field goal, 10:16, 4th

GT-Bell 28 field goal, 1:32, 4th

TEAM STATISTICS

First Downs

Rushes-Yards

Passing Yards Comp-Att-Int

Total Yards

Punts-Avg.

Fumbles/Lost

Penalties-Yards

3rd Down Conv.

RUSHING: (GT) Daniels 23-111 (TD), Ball 9-18, Choice 4-15; (AU) Smith 13-55, Stewart 5-24, Irons 1-6, Cox 4--35. PASSING: (GT) Ball 36-17-1, 174 (TD); (AU) Cox 44-22-4, 342

GEORGIA TECH

September 3, 2005 • ESPN

Jordan-Hare Stadium (87,451) • Auburn, Ala.

Georgia Tech forced five second-half turnovers and withstood Brandon Cox's 342

Cox's 342 yards on the night were the most passing yards for an Auburn quarter-

Auburn was held to just 50 yards on 23 carries on the ground, while the Tech

Georgia Tech running back P.J. Daniels led the team with 23 rushes for a game-

AU

24

23-50

342 22-44-4

67-392

4-38.0

2-1

11-86

4-of-11

25:38

best 111 yards with one touchdown. Jackets' quarterback Reggie Ball completed 17-of-

36 passes for 174 yards including a 35-yard touchdown pass to Calvin Johnson in the

6 - 23

yards passing as the Yellow Jackets ended Auburn's 15-game win streak with a 23-14

back in his first career start. Cox finished the night 22-of-44 with two touchdowns and

four interceptions. The four interceptions led to six Georgia Tech points on two field

#16 AUBURN

victory in the season opener at Jordan-Hare Stadium.

offense ran for 139 yards on 39 rushes.

GT-Johnson 35 pass from Ball (Bell kick), 12:30, 1st

AU-Aromashodu 39 pass from Cox (Vaughn kick), 14:17, 2nd

GT—Daniels 2 run (Bell kick), 1:48, 2nd AU—Obomanu 15 pass from Cox (Vaughn kick), 0:41, 2nd

goals and helped offset Auburn's 392-313 edge in total yards.

0

GT 23

39-139

17-36-1

75-313

5-416

0-0

8-45

7-of-15

34:22

174

14

(2TD) RECEIVING: (GT) Clark 6-36, C. Johnson 4-66 (TD), Bilbo 2-21, Daniels 2-15, J. Johnson 1-25, Dunlap 1-9, Eziemefe 1-2; (AU) Obomanu 6-90 (TD), Taylor 6-80, Aromashodu 3-62 (TD), Smith 3-41, Mix 2-34, Wallace 1-29, Stewart 1-6.

After the Ball to Johnson touchdown, Georgia Tech followed up with a 32-yard Travis Bell field goal with 5:29 remaining in the first quarter, giving the Yellow Jackets a 10-0 advantage.

Auburn first scored on a 39yard Cox pass to Devin Aromashodu 43 seconds into the second quarter. A John Vaughn extra point put the Tigers within three, 10-7.

Georgia Tech answered back late in the half on a Daniels two-yard touchdown run, culminating from a 77-yard drive with 1:48 left in the second. The Bell extra point again gave the Yellow Jackets a 10-point cushion over the Tigers, 17-7.

Just 1:07 later, Auburn attempted to break up the Tech momentum with a score of its own. Cox connected with AU wide receiver Ben Obomanu for a 15-yard touchdown, capping off a six-play, 61-yard drive.

After another Vaughn extra point, Auburn headed into the lockerroom down 17-14. Both teams were held scoreless in the third, but Georgia Tech pulled away in the fourth quarter, scoring two field goals off of interceptions.

Bell hit a 21-yard field goal with 10:16 remaining in the game after a 14-yard Georgia Tech drive.

The final score of the game came again from Bell on a 28-yard field goal with 1:32 on the clock.

MISSISSIPPI STATE 0 GAME AUBURN 28 September 10, 2005 • JP Sports

Jordan-Hare Stadium (81,921) • Auburn, Ala.

Auburn rebounded from a season-opening loss to shut out Mississippi State 28-0 in the teams' Southeastern Conference opener as the Tigers scored a touchdown in each of the four quarters of play.

Auburn's win over Mississippi State gave the Tigers a 10-game win streak in SEC conference games and an 11-game streak over SEC teams.

Auburn quarterback Brandon Cox threw to nine different receivers for a 12of-18 effort for 202 yards passing. Auburn tight ends appeared to be the targets of choice as Cooper Wallace had a team-high three receptions for 21 yards and Cole Bennett grabbed two passes for 45 yards and a touchdown.

Carl Stewart rushed for 44 yards on nine carries on the day and was followed by Brad Lester with 39 yards on six carries. Kenny Irons added 35 yards on 13 carries.

Auburn got on the board on its second drive with a 33yard pass to Bennett from Cox at the 6:56 mark in the first quarter.

On the Tigers' ensuing possession, Cox found Devin Aromashodu from 5-yards out, giving Auburn a 14-0 lead with 13:04 remaining in the second quarter.

The Auburn defense remained strong, giving Auburn an opportunity for a shutout. The Tigers added to their lead as safety Will Herring rounded up a Mississippi State fumble in the end zone, giving Auburn a 21-0 advantage.

| 0 | 0 | 0 — 0 |
|---|---|--------|
| 7 | 7 | 7 — 28 |
| | • | 0 0 |

AU-Bennett 33 pass from Cox (Vaughn kick), 6:56, 1st AU—Aromashodu 5 pass from Cox (Vaughn kick), 13:04, 2nd AU—Herring 7 fumble recovery (Vaughn kick), 7:54, 3rd AU—Lester 6 rush (Vaughn kick) 2:03, 4th

| TEAM STATISTICS | MSU | AU |
|--------------------|---------|---------|
| First Downs | 10 | 16 |
| Rushes-Yards | 38-81 | 41-118 |
| Passing Yards | 126 | 202 |
| Comp-Att-Int | 12-21-1 | 12-18-0 |
| Total Yards | 59-208 | 59-320 |
| Punts-Avg. | 6-41.2 | 6-46.7 |
| Fumbles/Lost | 4-2 | 1-1 |
| Penalties-Yards | 8-40 | 1-10 |
| 3rd Down Conv. | 5-of-14 | 7-of-14 |
| Time of Possession | 31:13 | 28:47 |

INDIVIDUAL STATISTICS

RUSHING: (MSU) Ambrose 6-41, Norwood 10-39, Thornton 6-16, Johnson 6-15, Milons 1-4, Brooks 2-1, Conner 7--35; (AU) Stewart 9-38, Lester 6-34 (TD), Irons 13-28, Cox 8-11, Smith 5-7.

PASSING: (MSU) 19-10-1, 116, Henig 2-2-0, 10; (AU) Cox 18-12-0, 202 (2TD).


RECEIVING: (MSU) Milons 4-54, Prosser 2-31, Butler 2-25, Jones 1-5, Long 1-5, Sanders 1-4, Johnson 1-2; (AU) Wallace 3-21, Bennett 2-45 (TD), T. Smith 1-38, R. Smith 1-38, Dunn 1-23, Irons 1-23, Obomanu 1-9, Aromashodu 1-5 (TD), Stewart 1-0.

Auburn had a few firsts down the stretch including the Tigers' final score of the day, a 6-yard touchdown rush by Brad Lester, the first of his career. In just three plays and 30 yards, Auburn captured its 28-0 shutout of the Bulldogs.

With 202 yards passing on the day, Cox became the first Auburn quarterback since Dameyune Craig in 1997 to throw for more than 200 yards in the first two games of the season.

Mississippi State quarterback Omarr Conner completed 10 passes for 116 yards and one interception and was sacked five times by the Auburn defense. Tee Milons led the team with four receptions for 54 yards and Derek Ambrose collected 42 yards on six carries.

Mississippi State troubles continued with the loss to Auburn as the game marked the 13th consecutive road loss and the 18th straight SEC road loss for the Bulldogs.



3

63

BALL STATE GAME

AUBURN

September 17, 2005 Jordan-Hare Stadium (78,427) • Auburn, Ala.

The Auburn offense was running on all cylinders against Ball State as the Tigers scored on all nine possessions in a 63-3 victory over the Cardinals.

The Tigers accumulated 572 yards - 390 rushing and 182 passing - and rushed for seven touchdowns. Redshirt freshman Brad Lester scored two rushing touchdowns and recorded a 93vard kickoff return for a score. Lester's kickoff return for a score was the first by an Auburn player since Tim Carter in 2000 versus LSU.

Junior Kenny Irons led the Auburn ground attack with 148 yards on two touchdowns on just 11 carries. His biggest score of the day, however, came on a 68-yard run in the second quarter, giving Auburn a 28-0 advantage.

Auburn took a 35-0 lead into the lockerroom at the half, but the next score came from Ball State on a 33-yard

field goal with 9:06 remaining in the third quarter. Prior to the Ball State score, the Auburn defense had held opponents scoreless for 97:26.

Auburn scored a touchdown on its next four possessions including a 93-yard kickoff return by Lester after the Ball State field goal, giving Auburn a 42-3 advantage.

Auburn's next three touchdowns were all on the ground including a 6-yard rush

| SCORING SUMMARY Ball State | | 0 21 | 3 14 | $\begin{array}{rrrr} 0 & - & 3 \\ 14 & - & 63 \end{array}$ |
|------------------------------------------------------------------------------------------------------------------------------------------------------------------------------------------------------------------------|-------------------------------------------------------------------------------------------------------------------------|------------------------------------------------------------------------------------------------|--------------------------------------------------------------|------------------------------------------------------------|
| AU—K. Irons 13 run AU—Stewart 1 run (' AU—Lester 1 run (' AU—K. Irons 66 run AU—Obomanu 3 pa BSU—Jackson 33 fi AU—Lester 93 kicko AU—Smith 6 run (Va AU—Lester 3 run (Va AU—Davis 52 run (V | Vaughn kick aughn kick) (Vaughn ki ss from Co. eld goal, 9:1 ff return (Va aughn kick) aughn kick) | k), 6:37, , 13:06, ck), 9:27 x (Vaugh 06, 3rd aughn ki 2:27, 3rd 10:27, 4 | 1st 2nd 7, 2nd nn kick), 1 ck) 8:40, d 4th | |
| | | | | |

| TEAM STATISTICS | BSU | AU |
|--------------------|---------|---------|
| First Downs | 25 | 15 |
| Rushes-Yards | 35-390 | 29-93 |
| Passing Yards | 182 | 127 |
| Comp-Att-Int | 17-22-0 | 14-26-1 |
| Total Yards | 572 | 220 |
| Punts-Avg. | 0-0 | 5-43.4 |
| Fumbles/Lost | 0/0 | 1/0 |
| Penalties-Yards | 6-47 | 2-12 |
| 3rd Down Conv. | 7-of-8 | 3-of-13 |
| Time of Possession | 27:48 | 32:12 |

INDIVIDUAL STATISTICS

RUSHING: (BSU) Hill 2-16, Degage 2-15, Wynn 8-15, Lynch 9-15, man 1-14, Wedlow 4-14, Bostic 1-4, Love 1-2; (AU) K. Irons 11-147 (2TD), Lester 7-91 (2TD), Smith 7-52 (1TD), Stewart 8-51 (1TD), Davis 2-49 (1TD).

PASSING: (BSU) Lynch 14-24-0, 127; Wynn 0-1-0, 0; Stinson 0-1-1 0; (AU) Cox 16-19-0, 171 (TD); Field 1-3-0, 11.

RECEIVING: (BSU) Moss 4-46. Clancy 2-28. Hawkins 2-17. Williamson 2-15, Bostic 2-13, Wynn 1-4, Steinhaus 1-4; (AU) Obomanu 5-39 (TD), Rodriguez 3-39, R. Smith 2-21, Stewart 2-14, Wallace 1-24, Taylor 1-16, Swinton 1-11, Mix 1-10, Aromashodu 1-8,

by Tre Smith, a 3-yard Lester run and a 52-yard rush by Tristan Davis.

Senior Ben Obomanu and freshman Prechae Rodriguez each caught passes for 39 yards on the day and Obomanu added a 3-yard touchdown reception from quarterback Brandon Cox with just :30 remaining in the first half of play.

Cox completed 16-of-19 passess for 171 yards and one touchdown.

Devin Aromashodu returned a Ball State kickoff 52 yards to open the game, setting up the Tigers' first score, which came on a 13-yard run by Irons with 12:06 left in the first quarter. The return was the longest of Aromashodu's career.

Defensively, Merrill Johnson led the team with nine tackles, including one for a loss and Karibi Dede added six tackles, including one for a loss

GAME Δ

WESTERN KENTUCKY AUBURN

September 24, 2005

Jordan-Hare Stadium (80,632) • Auburn, Ala.

Auburn won its third consecutive game, but this time had to do it without starting quarterback Brandon Cox as redshirt freshman quarterback Blake Field earned his first career start as the Tigers defeated Western Kentucky 37-14.

Field threw for 200 yards and three touchdowns, in place of Cox, who was out due to an illness. The redshirt freshman completed 13-of-22 passes, including a 38yard touchdown pass to Brad Lester in the second quarter. The touchdown pass was the first of Field's career and was the first receiving touchdown of Lester's.

John Vaughn got the Tigers out to an early lead on a 28-yard field goal on just his second attempt of the season, capping off a 58-yard drive in the first quarter.

Running back Kenny Irons, who rushed for a game-best 111 yards on the day, ran in the end zone from 8 yards at the 2:48 mark in the first quarter, giving Auburn a 10-0 advantage.

The Field to Lester touchdown pass came at the 4:41 mark of the second quar-

SCORING SUMMARY

TEAM STATISTICS

First Downs

Rushes-Yards

Passing Yards

Comp-Att-Int

Total Yards

Punts-Avg.

(3TD)

Fumbles/Lost

Penalties-Yards

3rd Down Conv.

Time of Possession

INDIVIDUAL STATISTICS

Western Kentucky . . .

AU-Vaughn 28 field goal, 9:10, 1st

AU-K. Irons 8 run (Vaughn kick), 2:48, 1st

WKU-Haddix 42 run (James kick), 11:54, 4th

WKU-Moore 1 run (James kick) 8:06, 4th

AU-Guess 13 pass from Field (Vaughn kick) 11:19, 4th

AU-Lester 38 pass from Field (Vaughn kick), 4:41, 2nd

AU-Mix 9 pass from Field (Vaughn kick), 0:13, 2nd

0

6

WKU

35-166

11-21-2

176

342

2/0

4-35

5-of-13

RUSHING: (WKU) Haddix 12-82 (TD), Moore 12-42 (TD), Willis 7-

PASSING: (WKU) Haddix 11-21-2, 176; (AU) Field 13-22-0, 200

RECEIVING: (WKU) Jackson 3-71, Wilis 2-39, Perkins 2-28,

Hamilton 1-21, Fitzgerald 1-8, Link 1-5, Brunnemann 1-4; (AU) Rodriguez 2-45 Guess 2-37 (TD) R Smith 2-30 Lester 1-38 (TD) Aromashodu 1-

14, K. Irons 1-12, Mix 1-9 (TD), Bennett 1-7, Wallace 1-4, Obomanu 1-4.

20, Wooldridge 2-16, Fitzgerald 1-4, Cassity 1-2; (AU) K. Irons 18-111

(TD), Lester 10-64, Smith 7-25, Stewart 3-9, Field 4-6.

27:46

4-40.5

14

14 - 14

7 - 37

AU

20

200

409

1/1

8-65

3-of-9

32:14

42-209

13-22-0

3-39.3

ter and was just the beginning of Field's scoring on the day. With just 13 seconds remaining in the half, Field completed a 9-yard pass to Anthony Mix, giving Auburn a 24-0 lead heading into the lockerroom

AU—Vaughn 20 field goal, 5:23, 3rd AU—Vaughn 32 field goal, 0:12, 3rd Vaughn was kept busy in the victory over the Hilltoppers as the junior scored 13 points, including a 20-yard field goal with 5:23 remaining in the third and a 32-yarder with 12 seconds remaining in the same quarter.

The Hilltoppers' 42-yard rushing touchdown by Justin Haddix in the fourth quarter was the first touchdown allowed by the Auburn defense in 13 quarters of play, dating back to the first game of the season against Georgia Tech.

Auburn concluded its scoring on a Lee Guess 13yard reception from Field in the fourth quarter. Western Kentucky's Lerron Moore ran

the ball in from 1-yard out three minutes later to round out the game's scoring. Lester ended the game with 64 yards rushing and a 45-yard kickoff return and wide receiver

| GAME | SOUTH CAROLINA AUBURN | 7 48 |
|------|---------------------------------------------|---------|
| 5 | October 1, 2005 • ESPN2 | |
| | Jordan-Hare Stadium (87,451) • Auburn, Ala. | |

Auburn was clicking on all cylinders as the Tigers cruised to a 48-7 victory over South Carolina, handing Gamecock Coach Steve Spurrier his second-worst loss as a head coach.

The win was Auburn's 18th in its last 20 tries and extended its winning streak over SEC teams to 12 games.

Auburn scored five rushing touchdowns as running backs Kenny Irons and Brad Lester each ran for two touchdowns, while Carl Stewart added one on the ground in the win.

Outlook

Auburn

14

37

Players

Coaches

Records

History

Auburn/NFL

University

Sophomore quarterback Brandon Cox helped lead Auburn to a 31-0 halftime lead, directing the Tigers to five scores in seven first-half possessions.

The Auburn defense was dominant in the contest as USC was unable to cross midfield until its touchdown drive midway through the fourth quarter. The Tigers

held the Gamecocks to just 199 yards of total offense on the night.

South Carolina native Travis Williams led the team with 11 tackles, including five for a loss, and a forced fumble, which led to an Auburn field goal.

Marquies Gunn totaled seven tackles on the night including four tackles for loss and T.J. Jackson added six stops and three tackles for a loss.


Cox ended the game connecting on 19-of-29 passes for 245 yards and a touchdown, throwing to 10 different receivers.

Auburn scored on its first seven trips inside the red zone and ended up scoring on 7-of-8 for the game.

The Tigers 31-0 first half shutout of the Gamecocks marked the fourth game in a row Auburn has not allowed a point in the first half, outscoring opponents 104-0 during that time.

South Carolina escaped the shutout on a 45-yard touchdown pass from Antonio Heffner to Sidney Rice in the fourth quarter, the Gamecocks' lone score of the game.

Irons concluded the game with 67 yards of total offense and two touchdowns on the ground with 27 yards rushing and 40 receiving yards.








34 17

Razorback Stadium (71,673) • Fayetteville, Ark.



For the first time in the 2005 season, Auburn found itself on the road and passed the test behind a 182-yard rushing performance by Kenny Irons as the Tigers defeated Arkansas 34-17 at Reynolds Razorback Stadium.

The victory improved Auburn's consecutive win streak over SEC teams to 13 and its SEC road win streak to five games.

Irons' career-high 182 yards on 33 carries gave him the top singlegame performance in the Southeastern Conference to date in 2005.

Auburn continued its domination in the red zone as it scored on all six chances.

For the first time since the season-opener against Georgia Tech, the Tigers found themselves down as Arkansas jumped out to a 10-6 lead in the first half.

Auburn and quarterback Brandon Cox, responded with three second half touchdowns in the air and a rushing TD from Tre Smith. Cox ended the game completing 17-of-26 for 203 yards and three touchdowns.

In the second half, Auburn dominated from the line of scrimmage, outscoring the Razorbacks 28-7, while accumulating 253 yards of total offense in the final 30 minutes.

In the air, Devin Aromashodu, Cooper Wallace and Smith connected with Cox for touchdowns, the second time this season the Tigers have had three touchdown receptions.

John Vaughn contributed two field goals on the night (22 and 38 yards).

The Auburn defense held the nation's third ranked rushing team to 138 yards below its average as Arkansas managed just 148 yards on the ground.

In the third quarter, the Tigers held Arkansas to just 25 total yards while Auburn totaled 158.

Linebacker Karibi Dede had an interception, a fumble recovery and six tackles, including 1.5 tackles for loss. Aromashodu had six

receptions for 98 yards and a touchdown.

UA-McFadden 17 run (Balserio kick), 9:34, 4th

AU—T. Smith 7 run (Vaughn kick), 3:37, 4th

| TEAM STATISTICS | AU | UA |
|--------------------|---------|---------|
| First Downs | 28 | 16 |
| Rushes-Yards | 52-233 | 30-148 |
| Passing Yards | 203 | 174 |
| Comp-Att-Int | 17-26-2 | 17-28-1 |
| Total Yards | 78-436 | 58-322 |
| Punts-Avg. | 2-48.5 | 3-38.7 |
| Fumbles/Lost | 0-0 | 1-1 |
| Penalties-Yards | 6-43 | 4-40 |
| 3rd Down Conv. | 8-of-13 | 3-of-11 |
| Time of Possession | 36:50 | 23:10 |

INDIVIDUAL STATISTICS

RUSHING: (AU) Irons 33-182, Lester 7-32, Smith 5-22 (TD), Obomanu 1-13, Stewart 3-6, Cox 3-(-22); (UA) McFadden 13-108 (2TD), Jones 6-20, Johnson 6-14, Hillis 4-8.

PASSING: (AU) Cox 26-17-2, 203 (3TD); (UA) Johnson 28-17-1, 174.

RECEIVING: (AU) Aromashodu 6-98 (TD), obomanu 3-49, Wallace 3-36, Mix 2-11, Bennett 1-9, Smith 1-5 (TD), Irons 1-(-5); (UA) Hillis 7-81, Washington 3-58, McFadden 3-1, Monk 1-18, Hicks 1-7, Kennedy 1-6, Jones 1-3.

Auburn

SCORING SUMMARY

TEAM STATISTICS

First Downs

Rushes-Yards

Passing Yards

Comp-Att-Int

Total Yards

Punts-Ava.

Fumbles/Lost

Penalties-Yards

3rd Down Conv.

Time of Possession

INDIVIDUAL STATISTICS

5, Bennett 1-4, T. Smith 1-0.

AU—Irons 1 run (Vaughn kick), 10:21, 1st AU—Vaughn 36 field goal, 2:34, 1st AU—Lester 4 run (Vaughn kick), 0:07, 1st

AU-Irons 2 run (Vaughn kick), 7:45, 2nd

AU-Stewart 1 run (Vaughn kick), 14:27, 4th

(2TD), Smith 3-20, Stewart 9-15 (TD), Cox 3-8.

USC-Rice 45 pass from Hefner (Brown kick), 6:14, 4th

AU-Vaughn 39 field goal, 4:17, 3rd

.0

AU—Obomanu 15 pass from Cox (Vaughn kick), 0:22, 2nd AU—Lester 1 run (Vaughn kick), 7:43, 3rd

14 10

USC

28-70

16-24-0

52-199

8-40.8

5-1

9-62

2-of-12

28:51

RUSHING: (USC) Turman 9-43, Davis 5-27, Wallace 1-7, Sims 1-2, Newton 1-2, Heffner 10-1; (AU) Lester 13-53 (2TD), Irons 11-27

RECEIVING: (USC) Newton 5-29, Rice 3-63 (TD), McKinley 3-30, Thomas 1-8, Askins 1-2, Davis 1-2, Turman 1-(-1), Lindsey 1-(-4); (AU)

PASSING: (USC) Heffner 23-15-0, 133 (TD), Brown 1-1-0 (-4); (AU) Cox 29-19-0, 245 (TD), Field 5-2-0, 20.

Irons 4-40, Obomanu 3-38 (TD), Taylor 3-31, Mix 2-49, Aromashodu 2-

40, R. Smith 1-20, Rodriquez 1-18, Stewart 1-15, Wallace 1-5, Lester 1-

129

AU

21

265

39-123

21-34-0

73-388

3-49.0

0-0

3-35

6-of-14

31:09

Outlook

Players

Records

History

Auburn/NFL

University



#16 AUBURN #7 LSU

17 OT 20

October 22, 2005 • ESPN Tiger Stadium (92,664) · Baton Rouge, La.

Kenny Irons catapulted himself into the Auburn record books with a 218-yard rushing performance at No. 7 LSU, but it was not enough, as LSU defeated Auburn 20-17 in overtime at Tiger Stadium.

The loss halted Auburn's 13-game win streak over SEC teams and continued the trend of home team victories in the series, extending it to six games.

Irons' 218 yards made him just the 14th player in Auburn history to rush for over 200 yards and the first since Carnell Williams ran for 204 against Alabama on Nov. 22, 2003.

The Auburn defense held LSU to 4-of-15 on third down conversions and allowed just one offensive touchdown on the night.

Brandon Cox finished the night completing 16-of-40 passes for 221 yards and a touchdown to Anthony Mix.

LSU's Skyler Green returned an Auburn punt 66 yards for a touchdown with 5:20 remaining in the first quarter.

After a 26-yard John Vaughn field goal early in the second quarter, Irons gave Auburn the lead on a 74-yard touchdown run, putting AU ahead 10-7 in the third. LSU answered with a Dwayne Bowe 18-yard touchdown reception from

JaMarcus Russell.

In

LSU the win

defense.

tage.

Auburn capped off its

LSU answered Auburn's

overtime, Jackson

struck again with a 30-yarder

to give LSU the 20-17 advan-

Auburn to attempt a 39-yard

field goal to send the game

into double overtime, but the

kick hit the left upright, giving

Auburn rushed for 230 yards

against the SEC's top run

Led by Irons' 218 yards,

Vaughn came in for

SCORING SUMMARY scoring with a 13-play, 87-Auburn0 3 0 17 yard drive, which ended with 0 3 20 a fourth down 5-vard touch-LSU-Green 66 punt return (David kick) 5:20, 1st down pass from Cox to Mix AU-Vaughn 26 field goal, 12:49, 2nd with 4:52 remaining. AU-Irons 74 run (Vaughn kick) 7:48, 3rd LSU-Bowe 18 pass from Russell (David kick) 4:35, 3rd AU-Mix 5 pass from Cox (Vaughn kick) 4:52, 4th score with an eight-play, 48-LSU-Jackson 44 field goal, 1:40, 4th yard drive which set up a LSU-Jackson 30 field goal, OT Chris Jackson 44-yard field TEAM STATISTICS LSU AU goal with 1:40 remaining in First Downs 20 17 regulation to tie the game, 17-34-149 Rushes-Yards 38-230 17.

| rassing faius | 221 | 190 |
|--------------------|---------|---------|
| Comp-Att-Int | 16-41-0 | 16-33-0 |
| Total Yards | 451 | 339 |
| Punts-Avg. | 5-46.2 | 7-38.9 |
| Fumbles/Lost | 0/0 | 0/0 |
| Penalties-Yards | 6-45 | 5-30 |
| 3rd Down Conv. | 8-of-19 | 4-of-15 |
| Time of Possession | 29:29 | 30:31 |
| | | |

INDIVIDUAL STATISTICS

RUSHING: (AU) Irons 27-218 (TD), Taylor 1-9, Obomanu 1-8, Stewart 3-8, Cox 6-(-13); (LSU) Addai 24-105, Russell 6-24, Green 1-17, Vincent 1-3, Carey 2-0.

PASSING: (AU) Cox 16-40-0, 221 (TD); (LSU) Russell 16-33-0, 190 (TD)

RECEIVING: (AU) Mix 5-69 (TD), Taylor 4-58, Aromashodu 3-55, Wallace 2-16, Slaughter 1-19, Obomanu 1-4; (LSU) Green 5-27, Addai 4-31, Davis 3-68, Bowe 3-57 (TD), Zinger 1-7.

Defensively, Will Herring and Travis Williams each tallied seven tackles on the night and Karibi Dede added six tackles including one tackle for loss.

For the first time in seven games during the season, neither Auburn, nor the Tigers' opponent had a turnover.



Jordan-Hare Stadium (85,791) • Auburn, Ala.

The Auburn defense held Ole Miss to just 23 yards rushing on 27 attempts and running back Kenny Irons notched his third consecutive 100-yard rushing game as the Tigers defeated the Rebels 27-3 at Jordan-Hare Stadium.

For the fourth time in the 2005 season, Auburn held its opponent to a singledigit score with UM's Matt Hinkle connecting on a 43-yard field goal in the second quarter for Ole Miss' lone score of the game.

Irons finished with 101 yards and one touchdown on 32 attempts. Irons' 101 yards versus Ole Miss made him the first player since Carnell Williams in 2003 to rush for three consecutive 100-yard games.

Wide receiver Courtney Taylor took on a different role for Auburn's first score of the game. Taylor connected on a 28-yard pass to Devin Aromashodu in the end zone early in the second quarter.

Ole Miss

0 3

13

AU-Aromashodu 28 pass from Taylor (Vaughn kick), 13:07, 2nd

.0

AU-Vaughn 39 field goal, 0:51, 2nd

SCORING SUMMARY

Auburn

TEAM STATISTICS

First Downs

Rushes-Yards

Passing Yards

Total Yards

Punts-Avg

Fumbles/Lost

Penalties-Yards

3rd Down Conv.

Time of Possession

INDIVIDUAL STATISTICS

Kicker John Vaughn had a solid day connecting on 35 and 39-yard field goals in the second quarter.

In the third quarter, Auburn added to its point UM-Hingle 43 field goal, 8:41, 2nd AU-Vaughn 35 field goal, 2:37, 2nd total on a 1-yard Brandon Cox pass to Ben Obomanu for a AU-Obomanu 1 pass from Cox (Vaughn kick), 6:46, 3rd touchdown. Obomanu fin-AU-K. Irons 4 run (Vaughn kick), 5:34, 4th ished the game with 43 yards rushing and 8 yards receiving.

Irons' rushing TD from 4 yards out in the fourth quarter capped the scoring for the Comp-Att-Int Tigers.


While Irons led the ground game, sophomore wideout Prechae Rodriguez tied a career best three catches for 55 yards.

Cox finished the game completing 17-of-27 for 205 vards and a touchdown.

On the other side of the ball, defensive end Marquies Gunn finished the day with a career-high three tackles for loss, including a quarterback sack.

Steve Gandy, earning his first career start, intercepted a pass in the second quarter and ran it back 29 yards, the longest interception return for the Tigers this season.

Montavis Pitts finished the game with seven solo tackles follwed by Gunn and Jonathan Wilhite, who each had six unassisted stops.



Auburn

Outlook

3

AU 24

46-123

19-29-0

75-362

2-44.0

4/2

6-47

8-of-17

34:34

239

7 - 27

UM

14

186

27-23

21-35-1

62-209

6-37.3

1/0

5-51

4-of-15

RUSHING: (AU) Irons 32-101 (TD), Obomanu 2-43, Smith 2-4

wart 2-3, Field 1-0, Cox 7-(-28); (UM) McSwain 18-48, Jacobs 2-0,

RECEIVING: (AU) Rodriguez 3-55, Taylor 3-39, Smith 3-21,

Flatt 2-(-1), Turner 1-(-5), Spurlock 4-(-19). PASSING: (AU) Cox 17-27-0, 205 (TD), Taylor 1-1-0, 28 (TD), Field 1-1-0, 6; (UM) Spurlock 10-18-1, 105, Flatt 11-17-0, 81.

Irons 2-24, Obomanu 2-8 (TD), Aromashodu 1-28 (TD), Stewart 1-

25, Bennett 1-15, Mix 1-10, Slaughter 1-8, Dunn 1-6; (UM) Espy 9-

63, Hill 4-51, Biddle 4-45, McSwain 2-18, Lane 1-7, Pittman 1-2.

25:26



Auburn

Outlook

Players

Coaches

9

GAME #17 AUBURN KENTUCKY

November 5, 2005

49 27

Brandon

Commonwealth Stadium (60,519) • Lexington, Ky.

Auburn (7-2, 5-1 SEC) relied on its ground game, rushing for 388 yards and six touchdowns, as the 17th-ranked Tigers defeated Kentucky (2-6, 1-4 SEC), 49-27, in their first game in the Blue Grass State since 1995. It was Auburn's 15th consecutive win over the Wildcats dating back to 1966.

Running back Kenny Irons posted his fourth consecutive 100-yard rushing game, as the junior ran for 103 yards on 23 attempts with three touchdowns--all in the first half.

Defensive back turned running back Tristan Davis gained a team-high 162 yards on just eight carries, for an average of 20.5 yards per carry, including a 75yard TD run on his first touch of the game. Tre Smith added 99 yards on 13 attempts, including at 46-yard TD run.

After the Tigers fell behind 7-0 early in the first quarter, Irons scored from 9yards out midway through the first to tie the game then gave Auburn the lead for good early in the second quarter with a 1-yard touchdown run.

| SCORING SUMMARY Auburn | 21 7 3 7 | 14 — 49 7 — 27 |
|-----------------------------------------------------------------------------------------------------------------------------------------------------------------------------------------------------------------------------------------------------------------------------------------------------------------------------------------------------------------------------------------------|--------------------------------------------------------------------------------------------------------------------------------------------------|-------------------|
| UK—Little 25 run (Begley kick), 1 AU—K. Irons 9 run (Vaughn kick) AU—K. Irons 1 run (Vaughn kick) UK—Begley 25 field goal, 10:18, AU—P. Rodriguez 41 pass from C AU—K. Irons 2 run (Vaughn kick) AU—T. Davis 75 run (Vaughn kick) AU—P. Rodriguez 5 run (Vaughn UK—Burton 11 pass from Woods) UK—Begley 27 field goal, 4:03, 4 AU—T. Smith 46 run (Vaughn kick) | , 7:08, 1st , 13:39, 2nd 2nd 2ox (Vaughn kic , 0:56, 2nd k), 10:04, 3rd 13, 3rd kick), 10:14, 3rc on (Begley kick) th | 1 |
| TEAM STATISTICS | AU | UK |
| First Downs | 24 | 20 |
| Rushes-Yards | 49-388 | 27-115 |
| Passing Yards | 201 | 335 |
| Comp-Att-Int | 13-21-0 | 26-43-1 |
| Total Yards | 70-589 | 70-450 |
| Punts-Avg. | 3-52.3 | 5-41.8 |
| Fumbles/Lost | 3/2 | 0/0 |
| Penalties-Yards | 8-70 | 7-72 |
| 3rd Down Conv. | 9-of-13 | 6-of-16 |
| | | |

INDIVIDUAL STATISTICS RUSHING: (AU) T. Davis 8-162 (TD), K. Irons 23-103 (3 TD), T.

Time of Possession

Smith 13-99 (TD), P. Rodriguez 2-17 (TD); (UK) R. Little 17-124 (2 TD). PASSING: (AU) B. Cox 13-21-0, 201 (TD); (UK) Woodson 26-43-1, 335 (TD).

RECEIVING: (AU) P. Rodriguez 3-79 (TD), Obomanu 3-32, Mix 2-28, K. Irons 1-18, Guess 1-15, Wallace 1-14, Aromashodu 1-12, Bennett 1-3; (UK) Burton 7-100 (TD), Little 6-122, Tamme 5-42, Holt 4-32, Mitchell 3-36, Beach 1-3.

32:53

interception.

or more.

sacks

Quarterback

AU a 28-10 lead.

Cox, who finished the day 13of-21 for 201 yards, connected with Prechae Rodriguez for a

41-yard TD in the second

quarter and Irons scored from the 2-yard line with less than a

minute left in the half, giving

half, gaining 255 yards on 24

carries, including Davis' 75-

yard score on its second

posession of the half and a 46yard TD run by Smith on its

final posession of the game. The Tigers finished with

589 yards of total offense, the

third most in the Tommy

Tuberville Era, and had five

touchdown drives of 75 yards

McClover had seven stops

including four for loss and

two sacks. Ouentin Groves

added three TFLs and two

Jonathan Wilhite had seven

tackles and his first career

while cornerback

Defensively, junior Stanley

Auburn used a steady diet of running plays in the second

UK running back Rafael Little had 124 yards rushing and 122 yard receiving, while wide out Keenan Burton had 100 yards receiving.


27:07



Sanford Stadium (92,746) • Athens, Ga.

The Deep South's oldest rivalry also proved to be the most exciting as Auburn defeated No. 9 Georgia 31-30 in Athens in a game that had nine lead changes, including four in the final quarter.

Junior placekicker John Vaughn's 20-yard field goal with :06 remaining was the



game winner, giving the Tigers their 10th win in the last 12 tries in Athens.

The field goal was set up four plays earlier by a 62-yard reception from quarterback Brandon Cox to Devin Aromashodu on a 4th-and-10 from the Auburn 35yard line. Auburn's game-winning drive which started with 3:25 remaining in the game, took up 77 yards in 10 plays over 3:19.

Auburn led 21-20 entering the fourth quarter and the two teams traded touchdowns, including linebacker Karibi Dede's 15-yard fumble return giving the Tigers a 28-27 advantage.

The lead was short lived as Georgia took a 30-28 lead 2:20 later on a 41-yard field goal by Brandon Coutu.

AU running back Kenny Irons extended his streak of 100-yard rushing games to five consecutive with a 179yard, two-touchdown performance on 37 carries. Irons led the Tigers' offensive attack in the first half, rushing for 125 yards and two touchdowns on 19 carries.

The Tigers totalled 506 yards of total offense, while the Bulldogs countered with 446 yards of their own. Cox completed 16-of-28 for 279 yards on the evening while Georgia signal caller D.J. Shockley was 20-of-36 with 306 yards and two TDs.

Aromashodu led Auburn's receivers with four receptions for a career-high 135 yards including catches of 62 and 53 yards.

Dede, who recovered two fumbles, snatched one on special teams setting up a 30-yard touchdown on an end around by Ben Obomanu midway through the third quarter.

DB David Irons and LB

| | | | | | | 2 |
|---|-------------------------------------------------------------------------------------------------------------------------------------------------------------------------------------------------------------------------------------------------------------------------------------------------------------------------------------------------------------------------|------------------------------------------------------------------------------------------|----------------------------------------------------------|--------------|-----------------------------------------------------------|----------|
| • | SCORING SUMMARY Auburn7 Georgia10 | 7 3 | 7 7 | 10 — 10 — | | |
| | AU—K. Irons 30 run (Vaughn kic UGA—Coutu 49 field goal, 8:28, UGA—Pope 4 pass from Shockl AU—K. Irons 6 run (Vaughn kick UGA—Coutu 28 field goal, 1:13, UGA—Massaquoi 9 pass from S AU—Obomanu 30 run (Vaughn 1 UGA—Brown 6 run (Coutu kick), AU—Dede 15 fumble recovery (1 UGA—Coutu 41 field goal, 3:25, AU—Vaughn 20 field goal, 0:06, | 1st ey (Cou), 6:18, 2nd shockley kick), 8:2 , 12:33, Vaughn 4th | tu kick), 4 2nd (Coutu ki 21, 3rd 4th | ick), 10: | | |
| | TEAM STATISTICS First Downs Rushes-Yards Passing Yards Comp-Att-Int Total Yards Punts-Avo | | AU 23 46-227 279 16-28-1 74-506 6-38 2 | | UGA 22 31-142 304 20-36-0 67-446 5-40.8 | |
| | Passing Yards Comp-Att-Int | | 279 16-28-1 | | 30 20-36- | -0 -0 |

Time of Possession

Fumbles/Lost

Penalties-Yards

3rd Down Conv.

RUSHING: (AU) K. Irons 37-179 (2), Lester 2-34, Obomanu 1-30 (1), Taylor 1-2, Smith 1-1, Cox 4-(-19); (UGA) Brown 13-74 (1), Shockley 7-54, Ware 6-20, Southerland 3-9, Lumpkin 2-2.

3/1

5-39

6-of-15

33:30

3/2

7-59

6-of-14

26:30

PASSING: (AU) B. Cox 16-28-1, 279; (UGA) Shockley 20-36-0 304 (2).

RECEIVING: (AU) Aromashodu 4-135, Irons 3-31, Wallace 3-27, Mix 2-41, Bennett 1-19, Taylor 1-10, Obomanu 1-9, Slaughter 1-7; (UGA) Pope 8-102 (1), Massaquoi 6-108 (1), McClendon 3-63, Ware 1-20, Milner 1-7, Southerland 1-4.

Antarrious Williams led the Tigers defensively with six tackles each.

Records

2005 Review

History



Auburn won its fourth straight game over Alabama in convincing fashion, scoring three first-quarter touchdowns against the nation's top scoring defense and setting a school record with 11 sacks en route to a 28-18 victory over the No. 8 Crimson Tide at Jordan-Hare Stadium.

The victory gave the Tigers a share of the SEC Western Division crown. It is the Tigers' fifth SEC West title in Tommy Tuberville's seven-year tenure as head coach.

| SCORING SUMMARY Alabama0 Auburn21 | 7 7 | 3 0 | 8 — 0 — | 18 28 |
|------------------------------------------------------------------------------------------------------------------------------------------------------------------------------------------------------------------------------|---------------------------------------------------------------|---------------------------------------------|------------|----------|
| AU—Obomanu 7 pass from Co: AU—K. Irons 8 run (Vaughn kic AU—Obomanu 45 run (Vaughn UA—Castille 1 run (Christensen AU—Bennett 5 pass (Vaughn ki UA—Christensen 43 field goal, UA—Parker Wilson 1 run (Chris | k), 7:24, kick), 4: kick), 1 kick), 2:07 10:12, 3 | 1st 01, 1st 3:33, 2nd 7, 2nd rd | | |
| TEAM STATISTICS | | UA | | AU |

| TEAM STATISTICS | UA | AU |
|--------------------|---------|---------|
| First Downs | 11 | 13 |
| Rushes-Yards | 37-33 | 35-139 |
| Passing Yards | 155 | 118 |
| Comp-Att-Int | 16-29-0 | 14-21-0 |
| Total Yards | 66-188 | 56-257 |
| Punts-Avg. | 10-37.8 | 7-45.3 |
| Fumbles/Lost | 2/0 | 2/1 |
| Penalties-Yards | 12-65 | 2-16 |
| 3rd Down Conv. | 4-of-16 | 3-of-11 |
| Time of Possession | 32:22 | 27:38 |

INDIVIDUAL LEADERS

RUSHING: (UA) Darby 18-89, Coffee 1-13, Castille 2-6 (TD), Parker Wilson 2-3 (TD), Croyle 14-(-78); (AU) K. Irons 28-103 (TD), Obomanu 1-45 (TD), B. Cox 2-2, T. Davis 1-(-2), TEAM 3-(-9).

PASSING: (UA) Croyle 16-29-0, 107, Parker Wilson 3-4-0, 48; (AU) B. Cox 14-21-0, 118 (2TD). RECEIVING: (UA) Hall 4-57, Darby 4-21, Walker 2-38, Caddell 2-9,

McCall 1-19, McKnight 1-5, Coffee 1-4, Brown 1-2; (AU) Mix 3-16, Wallace 3-15, Taylor 2-30, Obomanu 2-13 (TD), Aromashodu 1-21, Slaughter 1-14, Bennett 1-5 (TD), P. Rodriguez 1-4

The win gave No. 11 Auburn its first four-game winning streak against the Crimson Tide since 1986-89. It also marked Auburn's sixth win in its last seven games against top 10 teams.

The Tiger offense was led by running back Kenny Irons, who finished with 103 yards rushing -- his sixth straight game over the century mark -and wide receiver Ben Obomanu, who had both a receiving and rushing touchdown. Quarterback Brandon Cox, meanwhile, finished 14of-21 for 118 yards and two touchdowns.

The Auburn defense picked up where the team's offense left off, holding the Crimson Tide (9-2, 6-2) to 188 total yards of offense while posting a school-record 11 sacks. Stanley McClover led the team with 3.5 sacks and four tackles for losses. He was followed closely by T.J. Iackson and Antarrious



Williams, who both had 1.5 sacks in their final game at Jordan-Hare Stadium.

Obomanu opened the game's scoring with a 7-yard touchdown reception in the first quarter. It was the 18th of his career, moving him into sole possession of second place in AU history.

Three minutes later, the Tigers saw Irons cross the plane on an 8-yard run to make it 14-0.

Obomanu made it a comfortable 21-0 lead at the 4:01 mark of the first quarter when he scored on a 45-yard reverse.

The Crimson Tide scored its first points of the game early in the second quarter on a Tim Castille 1-yard touchdown run.

Cole Bennett finished Auburn's scoring with a 5-yard touchdown reception at the 2:07 mark of the second quarter.

Alabama added a field goal in the third quarter and a 1-yard touchdown run by backup quarterback John Parker Wilson with 23 seconds left in the fourth.

The game was also the last for long-time Auburn public address announcer Carl Stephens, who announced his retirement in March, 2006.

| GAME #21 WISCONSIN | 24 |
|------------------------------------------|----|
| | 10 |
| January 2, 2006 • Capital One Bowl • ABC | |
| Citrus Bowl (57,221) • Orlando, Fla. | |

Brian Calhoun rushed for 213 yards and one touchdown and John Stocco passed for 301 yards and two scores as Wisconsin defeated Auburn, 24-10, in the 2006 Capital One Bowl. The loss snapped Auburn's three-game bowl winning streak.

Wisconsin took a 17-0 lead into halftime, but the Tigers scored 10 straight points to pull within 17-10 early in the fourth quarter. Brandon Cox found Courtney Taylor for a 9-yard score at the 14:49 mark of the fourth to pull Auburn within seven.

However, Calhoun rushed for a 33-yard touchdown less than two minutes later, giving the Badgers the final 24-10 outcome.

Cox finished 15-of-33 for 137 yards and one touchdown, while Kenny Irons rushed for 88 yards -- giving him 1,293 on the season - the sixth-best single-season mark in Auburn history.

Wisconsin10

Auburn0

UW-Mehlhaff 19 field goal, 0:21, 1st

UW-B. Williams 30 pass from Stocco (Mehlhaff kick), 7:55, 1st

UW-Daniels 13 pass from Stocco (Mehlhaff kick), 7:19, 2nd

SCORING SUMMARY

TEAM STATISTICS

First Downs

Total Yards

Punts-Avg.

Fumbles/Lost

Penalties-Yards

3rd Down Conv.

Time of Possession

INDIVIDUAL LEADERS

1-8, Cox 5-(-28).

137 (TD).

Slaughter 1-0

Rushes-Yards

Ben Obomanu ended his Auburn career with five receptions for 62 yards. His senior counterpart, Anthony Mix, caught 2 passes for 11 yards, giving him 1,010 yards in his career.

AU—Vaughn 19 field goal, 11:54, 3rd AU—Taylor 9 pass from Cox (Vaughn kick), 14:49, 4th UW—Calhoun 33 run (Mehlhaff kick), 13:22, 4th Wisconsin opened the game's scoring when Stocco found Brandon Williams on a 30-yard reception at the 7:55 mark of the first quarter. Passing Yards Comp-Att-Int

UW's Taylor Mehlhaff connected on his only field goal of the day, a 19-yarder, at the end of the first quarter, then watched as Stocco found Owen Daniels for a 13-yard touchdown pass in the second quarter.

John Vaughn connected on a 19-yard field goal, his 12th of the season, in the third quarter to put Auburn on the board.

Defensively, David Irons led the Tigers with 11 tackles.

Senior Wayne Dickens posted his second multiple-sack game of the season, finishing with two, while Stanley McClover had one.

24 10 _

AU

19

35-99

15-33-1

68-236

6-45.7

1/1

5-35

4-of-14

29:12

137

UW

301

42-247

15-27-0

69-548

3-45.3

2/1

7-56

7-of-15

30:48

RUSHING: (UW) Calhoun 30-213 (TD), B. Williams 4-35, Walker 2-

PASSING: (UW) Stocco 15-27-0, 301 (2TD); (AU) B. Cox 15-33-1,

RECEIVING: (UW) B. Williams 6-173 (TD), Orr 4-74, Daniels 3-46

(TD), Calhoun 1-8, J. Walker 1-0; (AU) Obomanu 5-62, Aromashodu 2-

16, Taylor 2-14 (TD), Mix 2-11, K. Irons 1-21, Lester 1-9, Wallace 1-4,

9, TEAM 1-0, Stocco 5-(-10); (AU) K. Irons 22-88, Lester 7-31, Obomanu

University

2005 Honors and Awards

Kody Bliss

Auburn

Outlook

Players

Coaches

2005 Review

Records

History

Auburn/NFL

University

- ▶ Coaches All-SEC First Team
- Associated Press All-SEC First Team
- Preseason All-SEC First Team
- Coaches' Preseason All-SEC First-Team
- Lindy's Preseason Second-Team All-SEC
 Athlon Sports Preseason Second-Team All-SEC
- Athlon Sports Preseason Second- Ieam All-S
 Ray Guy Award Watch List
- Ray Guy Awaru Watch

Joe Cope

SEC Offensive Lineman of the Week (Nov. 12, 2005)

Tim Duckworth

- Coaches All-SEC Second Team
- Associated Press All-SEC Second Team

Blake Field

SEC Freshman of the Week (Sept. 24, 2005)

Quentin Groves

- Coaches' Preseason All-SEC Third Team
- ► Athlon Sports Preseason Third-Team All-SEC

Marquies Gunn

- Associated Press All-SEC Second Team
- SEC Defensive Lineman of the Week (Oct. 29, 2005)

Leon Hart

▶ SEC Offensive Lineman of the Week (Nov. 5, 2005)

Will Herring

- Coaches All-SEC Second Team
- Associated Press All-SEC Second Team
- American Football Coaches Association Good Works Team
 STC Coache With Translation City III
- SEC Good Works Team Player of the Week
- SEC Defensive Player of the Week (Sept. 10, 2005)

T.J. Jackson

- Associated Press All-SEC Second Team
- Athlon Sports Preseason Second-Team All-SEC
- Chuck Bednarik Award Watch List
- Outland Trophy Award Watch List
- Lott Trophy Award Watch List

David Irons

• Associated Press All-SEC Second Team

Kenny Irons

- Doak Walker Award Semifinalist
- Coaches All-SEC First Team
- Associated Press All-SEC First Team
- Rivals.com Third-Team All-American
- ▶ SEC Offensive Player of the Week (Oct. 15, 2005)
- SEC Offensive Player of the Week (Nov. 12, 2005)
- Master Coaches Survey's Offensive Player of the Week (Nov. 12, 2005)

Brad Lester

- ▶ SEC Freshman of the Week (Sept. 17, 2005)
- ▶ SEC Freshman of the Week (Oct. 1, 2005)

Stanley McClover

- Associated Press All-SEC Honorable Mention
- Preseason All-SEC First-Team
- Coaches' Preseason All-SEC First-Team
- SEC Defensive Player of the Week (Nov. 21, 2005)
- The Sporting News Preseason Second-Team All-America
- The Sporting News Preseason SEC Defensive Player of the Year
- Lindy's Preseason Second-Team All-America
 Lindy's Preseason Second-Team All GEO
- Lindy's Preseason First-Team All-SEC
 All Control of the second seco
- Athlon Sports Preseason First-Team All-SEC
- Chuck Bednarik Award Watch List

Marcus McNeill

- Outland Trophy Finalist
- Consensus All-American
- Walter Camp All-American
- Football Writers Association of America All-American
- Associated Press First-Team All-American
- ▶ Sports Illustrated First-Team All-American
- Rivals.com First-Team All-American
- CollegeFootballNews.com All-American
- ESPN.com All-American
- SEC Jacobs Blocking Trophy
- Coaches All-SEC First Team
- Associated Press All-SEC First Team
- Preseason All-SEC First Team
- Coaches' Preseason All-SEC First Team
- ▶ The Sporting News Preseason First-Team All-America
- Lindy's Preseason First-Team All-America
- Lindy's Preseason First-Team All-SEC
- Athlon Sports Preseason First-Team All-America
- Athlon Sports Preseason First-Team All-SEC
 Blue Ribbon College Football Yearbook All-America
- PHIPPS Preseason All-SEC Offensive First Team

Ben Obomanu

- Finalist for ARA Sportsmanship Award
- Coaches' Preseason All-SEC Third-Team
- Draddy Award Semifinalist

Troy Reddick

- Associated Press All-SEC Honorable Mention
- ▶ *Lindy's* Preseason Second-Team All-SEC

Tre Smith

Coaches' Preseason All-SEC Third-Team

Courtney Taylor

- Preseason All-SEC First-Team
- Coaches' Preseason All-SEC First-Team
- Athlon Sports Preseason First-Team All-SEC
 PHIPPS Preseason All-SEC Offensive First-Team
- Biletnikoff Award Watch List

John Vaughn

Team

Cooper Wallace

Antarrious Williams

Travis Williams

- Lou Groza Award Preseason Watch List
- Preseason All-SEC First-Team

Preseason All-SEC Second-Team

Coaches All-SEC Second Team

Preseason All-SEC First-Team

- Coaches' Preseason All-SEC First-Team
- *Lindy's* Preseason Second-Team All-SEC *Athlon Sports* Preseason First-Team All-SEC

▶ Coaches' Preseason All-SEC Second-Team

Coaches' Preseason All-SEC Second-Team

Associated Press All-SEC Second Team

▶ Coaches' Preseason All-SEC First-Team

▶ Athlon Sports Preseason First-Team All-SEC

▶ SEC Defensive Player of the Week (Oct. 1, 2005)

Rivals.com National Offensive Coordinator of

Master Coaches Survey's Offensive Coordinator

▶ *Lindy's* Preseason First-Team All-SEC

Chuck Bednarik Award Watch List

Butkus Award Preseason Watch List

▶ Lott Trophy Award Watch List

of the Week (Nov. 12, 2005)

Tommy Tuberville

Al Borges

the Year

▶ Hula Bowl (East Coach)

▶ Athlon Sports Preseason Third-Team All-SEC

▶ PHIPPS Preseason All-SEC Offensive First-

2005 Final Statistics

Ø

| RECORD | OVERALL | HOME | AWAY | NEUTRAL |
|----------------------|-------------------|-------|----------|------------|
| ALL GAMES | | 6-1 | 3-1 | 0-1 |
| CONFERENCE | | 4-0 | 3-1 | 0-0 |
| NON-CONFERENCE | | 2-1 | 0-0 | 0-0 |
| | | 2-1 | 0-0 | 0-1 |
| DATE | OPPONENT | W/L | SCO | RE ATTEND |
| Sept. 3, 2005 | GEORGIA TECH | V/ | 14- | |
| | MISSISSIPPI STATE | w | | |
| *Sept. 10, 2005 | | W | | ,. |
| Sept. 17, 2005 | BALL STATE | | | 3-3 78,427 |
| Sept. 24, 2005 | WESTERN KENTUCKY | W | 37- | |
| *Oct. 1, 2005 | SOUTH CAROLINA | W | | 3-7 87,451 |
| *Oct. 15, 2005 | at Arkansas | W | 34- | |
| *Oct. 22, 2005 | at #7 LSU | L | 17-20 (C | |
| *Oct. 29, 2005 | OLE MISS | W | 27 | 7-3 85,791 |
| *Nov. 5, 2005 | at Kentucky | W | 49- | 27 60,519 |
| *Nov. 12, 2005 | at #9 Georgia | W | 31- | -30 92,746 |
| *Nov. 19, 2005 | #8 ALABAMA | W | 28- | 18 87,451 |
| Jan. 2, 2006 | vs. #21 Wisconsin | L | 10- | |
| | | | | |
| TEAM STATISTICS | | | AU | OPP |
| SCORING | | | 386 | |
| Points Per Game | | 3 | 22 | 15.5 |
| | | | | |
| | | | | |
| | | | | |
| 0 | | | | |
| , | | | | |
| | | | | |
| | | | | |
| | | | | |
| | | | | |
| • | | | | |
| | | | | |
| | | | | |
| | | | | |
| | | | | |
| • | | | | |
| | | | | |
| | | | | |
| U U | | | | |
| | | | | |
| Total Plays | | 8 | 320 | 756 |
| | | | | |
| | | | | |
| | S | | | |
| |)S | | | |
| | | | | |
| | | | | |
| | | | | |
| | | | | |
| | | | | |
| | | | | |
| Average Per Game | | 4 | 4.8 | 47.2 |
| | | | | |
| | | | | |
| | | | | |
| TIME OF POSSESSION/C | GAME | 30 | :48 | 29:12 |
| 3RD-DOWN CONVERSIO | NS | | 158 | |
| 3rd-Down Pct | | 4 | 6% | |
| 4TH-DOWN CONVERSIO | NS | 9 | /13 | 6/14 |
| | | | | |
| SACKS BY-YARDS | | | 236 | 21-175 |
| MISC YARDS | | | .23 | 10 |
| |) | | | |
| FIELD GOALS-ATTEMPTS | S | 12 | -20 | 15-23 |
| PAT-ATTEMPTS | | 50 | -50 | 19-19 |
| ATTENDANCE | | 589′ | 124 | |
| Games/Avg Per Game | | 7/84′ | 161 | 4/79400 |
| Neutral Site Games | | | | 1/57221 |
| | | | | |
| | 1st | | 3rd 4th | |
| Auburn | | 127 | 82 94 | 0 386 |
| Opponents | 47 | 37 | 27 72 | 3 186 |
| | | | | |

| RUSHING GP | Att | Gain | Loss | Net | Avg | TD | Long | Avg/G | |
|------------------------------------------------------------------------------------------------------------------------------------------------------------------------------------------------------------------------------------------------------------------------------------------------------------------------------------------------------------------------------------------------------------------------------------------------|-------------------------------------------------------------------------------|-------------------------------------------------------------------------------------------------|-------------------------------------------------------------------------------|-------------------------------------------------------------------------|------------------------------------------------------------------------------------------------|----------------------------------------------------------------------------------|----------------------------------------------------------------------------------------|------------------------------------------|------------------------------|
| Kenny Irons12 | 256 | 1337 | | 1293 | 5.1 | 13 | 74 | 107.8 | |
| Brad Lester | 52 | 347 | 8 | 339 | 6.5 | 5 | 70 | 42.4 | Au |
| Tre Smith | 56 11 | 311 216 | 26 7 | 285 209 | 5.1 19.0 | 3 2 | 46 75 | 23.8 17.4 | Ē |
| Carl Stewart | 42 | 182 | 31 | 151 | 3.6 | 2 | 19 | 16.8 | Ę |
| Ben Obomanu12 | 7 | 147 | 0 | 147 | 21.0 | 2 | 45 | 12.2 | n |
| Prechae Rodriguez11 | 2 | 17 | 0 | 17 | 8.5 | 1 | 12 | 1.5 | |
| Courtney Taylor | 2 1 | 11 8 | 0 0 | 11 8 | 5.5 | 0 0 | 9 7 | 1.0 1.1 | |
| Rodgeriqus Smith | 5 | о 9 | 6 | о 3 | 8.0 0.6 | 0 | 6 | 0.6 | |
| TEAM | 3 | 0 | 9 | -9 | -3.0 | Ő | 0 | -1.8 | 0 |
| Brandon Cox11 | 44 | 61 | | -125 | -2.8 | 0 | 10 | -11.4 | Ĕ |
| TOTAL | 481 | 2646 | | 2329 | 4.8 | 28 | 75 | 194.1 | lo |
| OPPONENTS12 | 396 | 1782 | 387 | 1395 | 3.5 | 11 | 60 | 116.2 | utlook |
| PASSING G | Effic | At | -Cmp-Int | Pct | Yds | TD | Lng | Avg/G | |
| Brandon Cox11 | 132.59 | 3 | 806-177-8 | | | 15 | 62 | 211.3 | |
| Blake Field | 150.99 | | 31-17-0 | | | 3 | 39 | 47.4 | |
| TEAM5 Courtney Taylor11 | 0.00 665.20 | | 1-0-0 1-1-0 | | | 0 1 | 0 28 | 0.0 | |
| TOTAL | 135.45 | | 339-195-8 | | | 19 | 62 | 215.8 | Pl |
| OPPONENTS12 | 114.72 | 3 | 360-202-8 | 56.1 | 2388 | 8 | 65 | 199.0 | ay |
| RECEIVING G | No. | Yds | ٨٧٣ | TD | Long | | Ava/C | | ayers |
| Ben Obomanu | <u>NO.</u> 33 | 357 | Avg_ 10.8 | 5 | Long 2' | | Avg/G 29.8 | | |
| Devin Aromashodu12 | 26 | 494 | 19.0 | 4 | 62 | | 41.2 | | |
| Anthony Mix12 | 23 | 288 | 12.5 | 2 | 35 | | 24.0 | | |
| Courtney Taylor | 22 | 278 | 12.6 | 1 | 36 | | 25.3 | | |
| Cooper Wallace | 20 14 | 195 164 | 9.8 11.7 | 1 0 | 29 23 | | 16.2 13.7 | | D D |
| Prechae Rodriguez11 | 14 | 240 | 18.5 | 1 | 4 | | 21.8 | | Coaches |
| Cole Bennett | 9 | 107 | 11.9 | 2 | 33 | | 8.9 | | <u> </u> |
| Tre Smith | 9 | 105 | 11.7 | 1 | 38 | | 8.8 | | l le |
| Rodgeriqus Smith7 | 6 | 109 | 18.2 | 0 | 38 | | 15.6 | | |
| Carl Stewart | 6 | 60 | 10.0 | 0 | 25 | | 6.7 | | |
| Jake Slaughter | 5 3 | 48 52 | 9.6 17.3 | 0 1 | 19 38 | | 4.0 6.5 | | N) |
| Lee Guess | 3 | 52 | 17.3 | 1 | 24 | | 0.5 5.8 | | l õ |
| Robert Dunn | 2 | 29 | 14.5 | 0 | - 23 | | 3.6 | | 05 |
| James Swinton4 | 1 | 11 | 11.0 | 0 | 1′ | | 2.8 | | |
| TOTAL | 195 202 | 2589 2388 | 13.3 11.8 | 19 8 | 62 65 | | 215.8 199.0 | | ev |
| OFFONENTS12 | 202 | 2300 | 11.0 | 0 | 0. | , | 199.0 | | Review |
| FIELD GOALSFGM-F | | | | | | | 50-99 | Lg Blk | × |
| John Vaughn12 | -20 60.0 |) 1- | 1 5-8 | 5 b | -8 (|)-5 | 0-1 | 39 0 | |
| | | | PAT: | | | | | | Ħ |
| SCORING TD | FGs | Kick | Rush | | Pass | | Saf | Points | l e |
| John Vaughn | 12-20 0-0 | 50-50 0-0 | 0-0 0-0 | 0 0 | 0-0 0-0 | 0 0 | 0 0 | 86 78 | Ö |
| Kenny Irons | 0-0 | 0-0 | 0-0 | 0 | 0-0 | 0 | 0 | 42 | rd |
| Brad Lester | 0-0 | 0-0 | 0-0 | Ő | 0-0 | Ő | 0 | 42 | Ś |
| Tre Smith | 0-0 | 0-0 | 0-0 | 0 | 0-0 | 0 | 0 | 24 | |
| Devin Aromashodu4 | 0-0 | 0-0 | 0-0 | 0 | 0-0 | 0 | 0 | 24 | |
| Anthony Mix2 | 0-0 | 0-0 | 0-0 | 0 | 0-0 | 0 | 0 | 12 | |
| Carl Stowart | 0-0 | 0-0 | 0-0 | 0 | 0-0 | 0 | 0 | 12 | H |
| Carl Stewart | 0-0 | 0-0 | 0-0 | 0 | 0-0 | 0 | 0 | | |
| Carl Stewart | 0-0 0-0 | 0-0 0-0 | 0-0 0-0 | 0 0 | 0-0 0-0 | 0 0 | 0 0 | 12 12 | ist |
| Tristan Davis | | | | | | | | | isto |
| Tristan Davis | 0-0 0-0 0-0 | 0-0 0-0 0-0 | 0-0 0-0 0-0 | 0 0 0 | 0-0 0-0 0-0 | 0 0 0 | 0 0 0 | 12 12 6 | istory |
| Tristan Davis .2 Prechae Rodriguez .2 Cole Bennett .2 Lee Guess .1 Cooper Wallace .1 | 0-0 0-0 0-0 0-0 | 0-0 0-0 0-0 0-0 | 0-0 0-0 0-0 0-0 | 0 0 0 0 | 0-0 0-0 0-0 0-0 | 0 0 0 | 0 0 0 0 | 12 12 6 6 | listory |
| Tristan Davis | 0-0 0-0 0-0 0-0 0-0 | 0-0 0-0 0-0 0-0 0-0 | 0-0 0-0 0-0 0-0 0-0 | 0 0 0 0 | 0-0 0-0 0-0 0-0 0-0 | 0 0 0 0 | 0 0 0 0 | 12 12 6 6 6 | listory |
| Tristan Davis .2 Prechae Rodriguez .2 Cole Bennett .2 Lee Guess .1 Cooper Wallace .1 Courtney Taylor .1 Will Herring .1 | 0-0 0-0 0-0 0-0 0-0 0-0 | 0-0 0-0 0-0 0-0 0-0 0-0 | 0-0 0-0 0-0 0-0 0-0 0-0 | 0 0 0 0 | 0-0 0-0 0-0 0-0 0-0 0-0 | 0 0 0 0 0 | 0 0 0 0 0 | 12 12 6 6 6 6 | istory A |
| Tristan Davis | 0-0 0-0 0-0 0-0 0-0 | 0-0 0-0 0-0 0-0 0-0 | 0-0 0-0 0-0 0-0 0-0 | 0 0 0 0 0 | 0-0 0-0 0-0 0-0 0-0 | 0 0 0 0 | 0 0 0 0 | 12 12 6 6 6 | istory Aul |
| Tristan Davis 2 Prechae Rodriguez 2 Cole Bennett 2 Lee Guess 1 Cooper Wallace 1 Courtney Taylor 1 Will Herring 1 Karibi Dede 1 | 0-0 0-0 0-0 0-0 0-0 0-0 0-0 | 0-0 0-0 0-0 0-0 0-0 0-0 0-0 | 0-0 0-0 0-0 0-0 0-0 0-0 0-0 | 0 0 0 0 0 0 | 0-0 0-0 0-0 0-0 0-0 0-0 0-0 | 0 0 0 0 0 0 | 0 0 0 0 0 0 | 12 12 6 6 6 6 6 | istory Aubu |
| Tristan Davis .2 Prechae Rodriguez .2 Cole Bennett .2 Lee Guess .1 Cooper Wallace .1 Courtney Taylor .1 Will Herring .1 Karibi Dede .1 TOTAL .50 OPPONENTS .20 | 0-0 0-0 0-0 0-0 0-0 0-0 12-20 15-23 | 0-0 0-0 0-0 0-0 0-0 0-0 0-0 50-50 19-19 | 0-0 0-0 0-0 0-0 0-0 0-0 0-0 0-0 0-0 0-0 | 0 0 0 0 0 0 0 0 0 0 1 | 0-0 0-0 0-0 0-0 0-0 0-0 0-0 0-0 1-1 | 0 0 0 0 0 0 0 0 0 | 0 0 0 0 0 0 0 0 0 | 12 12 6 6 6 6 6 386 | istory Auburn |
| Tristan Davis | 0-0 0-0 0-0 0-0 0-0 0-0 0-0 12-20 | 0-0 0-0 0-0 0-0 0-0 0-0 0-0 50-50 | 0-0 0-0 0-0 0-0 0-0 0-0 0-0 0-0 | 0 0 0 0 0 0 0 0 | 0-0 0-0 0-0 0-0 0-0 0-0 0-0 0-0 | 0 0 0 0 0 0 0 0 | 0 0 0 0 0 0 0 0 | 12 12 6 6 6 6 6 386 | istory Auburn/N |
| Tristan Davis .2 Prechae Rodriguez .2 Cole Bennett .2 Lee Guess .1 Cooper Wallace .1 Courtney Taylor .1 Karibi Dede .1 TOTAL .50 OPPONENTS .20 PUNTING No. Kody Bliss .44 Patrick Martyn .2 | 0-0 0-0 0-0 0-0 0-0 12-20 15-23 Yds 1975 81 | 0-0 0-0 0-0 0-0 50-50 19-19 44.9 40.5 | 0-0 0-0 0-0 0-0 0-0 0-0 0-0 0-0 0-0 0-0 | 0 0 0 0 0 0 1 TB 5 0 | 0-0 0-0 0-0 0-0 0-0 0-0 0-0 1-1 FC 7 2 | 0 0 0 0 0 0 0 0 0 120 14 1 | 0 0 0 0 0 0 0 0 0 0 0 0 0 | 12 12 6 6 6 6 6 386 | listory Auburn/NF |
| Tristan Davis | 0-0 0-0 0-0 0-0 0-0 12-20 15-23 Yds 1975 81 34 | 0-0 0-0 0-0 0-0 50-50 19-19 44.9 40.5 34.0 | 0-0 0-0 0-0 0-0 0-0 0-0 0-0 0-0 0-0 63 45 34 | 0 0 0 0 0 0 1 TB 5 0 1 | 0-0 0-0 0-0 0-0 0-0 0-0 0-0 1-1 FC 7 2 0 | 0 0 0 0 0 0 0 0 0 120 14 1 1 0 | 0 0 0 0 0 0 0 0 0 0 0 0 0 0 0 | 12 12 6 6 6 6 6 386 | listory Auburn/NFL |
| Tristan Davis .2 Prechae Rodriguez .2 Cole Bennett .2 Lee Guess .1 Cooper Wallace .1 Courtney Taylor .1 Will Herring .1 Karibi Dede .1 TOTAL .50 OPPONENTS .20 PUNTING No. Kody Bliss .44 Patrick Martyn .2 John Vaughn .1 TOTAL .47 | 0-0 0-0 0-0 0-0 0-0 12-20 15-23 1975 81 34 2090 | 0-0 0-0 0-0 0-0 50-50 19-19 44.9 40.5 34.0 44.5 | 0-0 0-0 0-0 0-0 0-0 0-0 0-0 0-0 0-0 0-0 | 0 0 0 0 0 0 1 TB 5 0 1 6 | 0-0 0-0 0-0 0-0 0-0 0-0 0-0 1-1 FC 7 2 0 9 | 0 0 0 0 0 0 0 0 0 0 120 14 1 1 0 15 | 0 0 0 0 0 0 0 0 0 0 0 0 0 0 0 0 0 0 | 12 12 6 6 6 6 6 386 | istory Auburn/NFL |
| Tristan Davis | 0-0 0-0 0-0 0-0 0-0 12-20 15-23 Yds 1975 81 34 | 0-0 0-0 0-0 0-0 50-50 19-19 44.9 40.5 34.0 | 0-0 0-0 0-0 0-0 0-0 0-0 0-0 0-0 0-0 63 45 34 | 0 0 0 0 0 0 1 TB 5 0 1 | 0-0 0-0 0-0 0-0 0-0 0-0 0-0 1-1 FC 7 2 0 | 0 0 0 0 0 0 0 0 0 120 14 1 1 0 | 0 0 0 0 0 0 0 0 0 0 0 0 0 0 0 | 12 12 6 6 6 6 6 386 | istory Auburn/NFL U |
| Tristan Davis .2 Prechae Rodriguez .2 Cole Bennett .2 Lee Guess .1 Cooper Wallace .1 Courtney Taylor .1 Will Herring .1 Karibi Dede .1 TOTAL .50 OPPONENTS .20 PUNTING No. Kody Bliss .44 Patrick Martyn .2 John Vaughn .1 TOTAL .47 | 0-0 0-0 0-0 0-0 0-0 12-20 15-23 1975 81 34 2090 | 0-0 0-0 0-0 0-0 50-50 19-19 44.9 40.5 34.0 44.5 | 0-0 0-0 0-0 0-0 0-0 0-0 0-0 0-0 0-0 0-0 | 0 0 0 0 0 0 1 TB 5 0 1 6 | 0-0 0-0 0-0 0-0 0-0 0-0 0-0 1-1 FC 7 2 0 9 | 0 0 0 0 0 0 0 0 0 0 120 14 1 1 0 15 | 0 0 0 0 0 0 0 0 0 0 0 0 0 0 0 0 0 0 | 12 12 6 6 6 6 6 386 | istory Auburn/NFL Uni |
| Tristan Davis .2 Prechae Rodriguez .2 Cole Bennett .2 Lee Guess .1 Cooper Wallace .1 Courtney Taylor .1 Will Herring .1 Karibi Dede .1 TOTAL .50 OPPONENTS .20 PUNTING No. Kody Bliss .44 Patrick Martyn .2 John Vaughn .1 TOTAL .47 | 0-0 0-0 0-0 0-0 0-0 12-20 15-23 1975 81 34 2090 | 0-0 0-0 0-0 0-0 50-50 19-19 44.9 40.5 34.0 44.5 | 0-0 0-0 0-0 0-0 0-0 0-0 0-0 0-0 0-0 0-0 | 0 0 0 0 0 0 1 TB 5 0 1 6 | 0-0 0-0 0-0 0-0 0-0 0-0 0-0 1-1 FC 7 2 0 9 | 0 0 0 0 0 0 0 0 0 0 120 14 1 1 0 15 | 0 0 0 0 0 0 0 0 0 0 0 0 0 0 0 0 0 0 | 12 12 6 6 6 6 6 386 | istory Auburn/NFL Unive |
| Tristan Davis .2 Prechae Rodriguez .2 Cole Bennett .2 Lee Guess .1 Cooper Wallace .1 Courtney Taylor .1 Will Herring .1 Karibi Dede .1 TOTAL .50 OPPONENTS .20 PUNTING No. Kody Bliss .44 Patrick Martyn .2 John Vaughn .1 TOTAL .47 | 0-0 0-0 0-0 0-0 0-0 12-20 15-23 1975 81 34 2090 | 0-0 0-0 0-0 0-0 50-50 19-19 44.9 40.5 34.0 44.5 | 0-0 0-0 0-0 0-0 0-0 0-0 0-0 0-0 0-0 0-0 | 0 0 0 0 0 0 1 TB 5 0 1 6 | 0-0 0-0 0-0 0-0 0-0 0-0 0-0 1-1 FC 7 2 0 9 | 0 0 0 0 0 0 0 0 0 0 120 14 1 1 0 15 | 0 0 0 0 0 0 0 0 0 0 0 0 0 0 0 0 0 0 | 12 12 6 6 6 6 6 386 | istory Auburn/NFL Univers |
| Tristan Davis .2 Prechae Rodriguez .2 Cole Bennett .2 Lee Guess .1 Cooper Wallace .1 Courtney Taylor .1 Will Herring .1 Karibi Dede .1 TOTAL .50 OPPONENTS .20 PUNTING No. Kody Bliss .44 Patrick Martyn .2 John Vaughn .1 TOTAL .47 | 0-0 0-0 0-0 0-0 0-0 12-20 15-23 1975 81 34 2090 | 0-0 0-0 0-0 0-0 50-50 19-19 44.9 40.5 34.0 44.5 | 0-0 0-0 0-0 0-0 0-0 0-0 0-0 0-0 0-0 0-0 | 0 0 0 0 0 0 1 TB 5 0 1 6 | 0-0 0-0 0-0 0-0 0-0 0-0 0-0 1-1 FC 7 2 0 9 | 0 0 0 0 0 0 0 0 0 0 120 14 1 1 0 15 | 0 0 0 0 0 0 0 0 0 0 0 0 0 0 0 0 0 0 | 12 12 6 6 6 6 6 386 | istory Auburn/NFL University |

2005 Final Statistics

| 5 | |
|-------|---|
| é | |
| | |
| | - |
| | 2 |
| • | |
| - | |
| - | - |
| | 5 |
| - | r |
| ~ | 5 |
| | |

| KICKOFFS No. | Yds | Avg | | тв | ов | Retn | Net | YdLn |
|----------------------------------------------------------------------------------------------------------------------------------------------------------------------------------------------------------------------------------------------------------------------------------------------------------------------------------------------------------------------------------------------------------------------------------------------------------------------------------------------------------------------------------------------------------------------------------------------------------------------------------------------------------------------------------------------------------------------------------------------------------------------------------------------------------------------|-------------------------------------------------------------------------------------------------------------------------------------------------------------------------------------|---------------------------------------------------------------------------------------------------------------------------------------------------------------------------------------------------------------------------------------------------------------------------------------------|--------------------------|----------------------------------------------------------------------------------------------------|---------------------------------------------------------------------------------------------------------------------------------------------------|-------------------------------------------------------------------------------------------------------------|---------------------------------------------------------------------------------------------------------------------------------------------------------------------------------------------------|-----------------------------------------------------------------------------------------------------------------------------------------------------------------------------------------------------------------------------------------------------------------------------------------------------------------------------------------------------------------------------------------------------------------------------------------------------------------------------------------------------------------------------------------------------------------------------------------------------------------------------------------------------------------------------------------------------------------------------------------------------------------------------------------------------------------------------------------------------------------------------------------------------------------------------------------------------------------------------------------------------------------------------------------------------------------------------------------------------------------------------------------------------------------------------------------------------------------------------------------------------------------------------------------------------------------------------------------------------------------------------------------------------------------------------------------------------------------------------------------------------------------------------------------------------------------------------------------------------------------------------------------------------------------------------------------------------------------------------------------------------------------------------------------------------------------------------------------------------------------------------------------------------------------------------------------------------------------------------------------------------------------------------------------------------------------------------------------------------------------------------------------------------------------------------------------------------------------------------------------------------------------------------------------------------------------------------------------------------------------------------------------------------------------------------------------------------------------------------------------------------------------------------------------------------------------------------------------------------------------------------------------------------------------------------------------------------------------------------------------------------------------------------------------------------------------------------------------------------------------------------------------------------------------------------------------------------------------------------------------------------------------------------------------------------------------------------------------------------------------------------------|
| Matt Clark | | | | 28 | 2 | | | |
| Zach Kutch14 | 867 | 61.9 | | 2 | 3 | | | |
| Kody Bliss8 | | | | 0 | 2 | | | |
| TOTAL74 | | | | 30 | 7 | 777 | 43.7 | 21 |
| OPPONENTS | 2774 | 60.3 | | 18 | 1 | 711 | 37.0 | 27 |
| PUNT RETURNS | | Yds | Avg | TD | L | ong | | |
| Fre Smith | | 203 | 7.8 | 0 | | 25 | | |
| Robert Dunn | | 36 | 7.2 | 0 | | 12 | | |
| Kenny Irons | | 2 | 2.0 | 0 | | 2 | | |
| IOTAL | | 241 203 | 7.5 10.1 | 0 1 | | 25 66 | | |
| | 20 | 205 | 10.1 | | | 00 | | |
| | | Yds | Avg | | | ong | | |
| Devin Aromashodu | | 485 | 24.2 | 0 | | 52 | | |
| Brad Lester | | 196 13 | 49.0 13.0 | 1 0 | | 93 13 | | |
| lake Slaughter | | 13 | 17.0 | 0 | | 17 | | |
| TOTAL | | 711 | 27.3 | 1 | | 93 | | |
| OPPONENTS | | 777 | 21.0 | 0 | | 53 51 | | |
| | | | | - | | | | |
| NTERCEPTIONS Jonathan Wilhite | No. 1 | Yds 0 | Avg 0.0 | <u>TD</u> 0 | | ong 0 | | |
| Steve Gandy | | 29 | 29.0 | 0 | | 0 29 | | |
| Fony Bell | | 29 -8 | -8.0 | 0 | | 29 | | |
| Zach Gilbert | | 26 | 26.0 | 0 | | 26 | | |
| Eric Brock | | 11 | 11.0 | 0 | | 11 | | |
| Iontavis Pitts | | 0 | 0.0 | 0 | | 0 | | |
| ravis Williams | 1 | 9 | 9.0 | 0 | | 9 | | |
| aribi Dede | 1 | 0 | 0.0 | 0 | | 0 | | |
| OTAL | | 67 | 8.4 | 0 | | 29 | | |
| OPPONENTS | 8 | 88 | 11.0 | 0 | | 33 | | |
| UMBLE RETURNS | | Yds | Avg | TD | | ong | | |
| Karibi Dede | 2 | 16 | 0 0 | | | | | |
| | | | 8.0 | 1 | | 15 | | |
| Vill Herring | 1 | 7 | 7.0 | 1 | | 7 | | |
| Vill Herring | 1 3 | | | | | | | |
| Vill Herring OTAL OPPONENTS | 1 3 2 | 7 23 10 | 7.0 7.7 5.0 | 1 2 0 | | 7 15 7 | | A |
| Vill Herring | 1 3 2 Rush | 7 23 10 Rec | 7.0 7.7 5.0 | 1 2 0 PR | KOR | 7 15 7 IR | Tot | |
| Will Herring TOTAL OPPONENTS ALL PURPOSE G Kenny Irons | 1 3 2 Rush 1293 | 7 23 10 <u>Rec</u> 164 | 7.0 7.7 5.0 | 1 2 0 PR 1 | KOR 0 | 7 15 7 IR 0 | 1459 | 121.6 |
| Vill Herring | 1 3 2 Rush 1293 0 | 7 23 10 Rec 164 494 | 7.0 7.7 5.0 | 1 2 0 PR 1 2 0 | KOR 0 485 | 7 15 7 IR 0 0 | 1459 979 | 121.6 81.6 |
| VIII Herring | 1 3 2 Rush 1293 0 285 | 7 23 10 Rec 164 494 105 | 7.0 7.7 5.0 | 1 2 0 PR 1 | KOR 0 | 7 15 7 IR 0 | 1459 | 121.6 81.6 49.4 |
| Will Herring | | 7 23 10 Rec 164 494 105 52 | 7.0 7.7 5.0 | 1 2 0 PR 1 2 0 203 | KOR 0 485 0 | 7 15 7 IR 0 0 0 0 | 1459 979 593 | 121.6 81.6 49.4 73.4 |
| Vill Herring OTAL OPPONENTS ALL PURPOSE G kenny Irons 12 vevin Aromashodu 12 ire Smith 12 irad Lester 8 ien Obomanu 12 | 3 2 Rush 1293 0 285 339 147 | 7 23 10 Rec 164 494 105 52 357 | 7.0 7.7 5.0 | 1 2 0 PR 1 2 0 203 0 | KOR 0 485 0 196 | 7 15 7 IR 0 0 0 0 0 | 1459 979 593 587 | 121.6 81.6 49.4 73.4 42.0 |
| Vill Herring OTAL OPPONENTS JLL PURPOSE G Genny Irons 12 vevin Aromashodu 12 irrad Lester 8 en Obomanu 12 courtney Taylor 11 | 1 3 2 Rush 1293 0 285 339 147 11 | 7 23 10 Rec 164 494 105 52 357 278 | 7.0 7.7 5.0 | 1 2 0 203 0 0 0 | KOR 0 485 0 196 0 | 7 15 7 8 0 0 0 0 0 0 0 0 0 | 1459 979 593 587 504 | 121.6 81.6 49.4 73.4 42.0 26.3 |
| Vill Herring OTAL OPPONENTS JLL PURPOSE Genny Irons 12 tevin Aromashodu 12 re Smith 12 irad Lester 8 een Obomanu 12 ourtney Taylor 11 inthony Mix | 1 2 Rush 1293 0 285 339 147 11 0 | 7 23 10 164 494 105 52 357 278 288 | 7.0 7.7 5.0 | 1 2 0 203 0 0 0 0 | KOR 0 485 0 196 0 0 | 7 15 7 8 0 0 0 0 0 0 0 0 0 0 0 0 0 0 | 1459 979 593 587 504 289 | 121.6 81.6 49.4 73.4 42.0 26.3 24.0 |
| Vill Herring OTAL OPPONENTS JLL PURPOSE G Genny Irons 12 bevin Aromashodu 12 read Lester 8 eren Obomanu 12 courtney Taylor 11 uthony Mix 12 courtney Taylor 11 Rodriguez 11 carl Stewart 9 | | 7 23 10 Rec 164 494 105 52 357 278 288 240 60 | 7.0 7.7 5.0 | 1 2 0 203 0 0 0 0 0 0 0 0 0 0 0 0 0 | KOR 0 485 0 196 0 0 0 0 | 7 15 7 0 0 0 0 0 0 0 0 0 0 0 0 0 0 0 0 0 0 | 1459 979 593 587 504 289 288 257 211 | 21.6 81.6 49.4 73.4 42.0 26.3 24.0 23.4 23.4 |
| Vill Herring OTAL OTAL OPPONENTS ALL PURPOSE G Genny Irons 12 Devin Aromashodu 12 Tre Smith 12 Drad Lester 8 Seen Obomanu 12 Dourtney Taylor 11 Nuthony Mix 12 P. Rodriguez 11 Darl Stewart 9 | | 7 23 10 Rec 164 494 105 52 357 278 288 240 60 | 7.0 7.7 5.0 | 1 2 0 203 0 0 0 0 0 0 0 0 0 0 | KOR 0 485 0 196 0 0 0 0 | 7 15 7 8 0 0 0 0 0 0 0 0 0 0 0 0 0 0 0 0 0 0 | 1459 979 593 587 504 289 288 257 | 21.6 81.6 49.4 73.4 42.0 26.3 24.0 23.4 23.4 |
| Vill Herring OTAL OTAL OPPONENTS ALL PURPOSE G Kenny Irons 12 Jevin Aromashodu 12 Ire Smith 12 grad Lester 8 Ben Obomanu 12 Scourtney Taylor 11 Inthony Mix 12 Padriguez 11 Sart Stewart 99 Scooper Wallace 12 | 1 3 2 Rush 1293 0 285 339 147 11 0 17 151 209 0 | 7 23 10 Rec 164 494 105 52 357 278 288 240 60 0 0 | 7.0 7.7 5.0 | 1 2 0 203 0 0 0 0 0 0 0 0 0 0 0 0 0 0 0 0 | KOR 0 485 0 196 0 0 0 0 0 0 0 0 | 7 15 7 IR 0 0 0 0 0 0 0 0 0 0 0 0 0 | 1459 979 593 587 504 289 288 257 211 209 195 | 121.6 81.6 49.4 73.4 42.0 26.3 24.0 23.4 23.4 23.4 17.4 16.2 |
| Will Herring FOTAL OPPONENTS ALL PURPOSE GKenny Irons 12 Devin Aromashodu 12 Brad Lester 8 Obomanu 12 Ourtney Taylor 11 Anthony Mix 12 P. Rodriguez 11 Cooper Wallace 12 R. Smith | 1 2 Rush 1293 0285 339 147 11 0 177 151 209 8 8 | 7 23 10 Rec 164 494 105 52 357 278 288 280 240 60 0 0 195 109 | 7.0 7.7 5.0 | 1 2 0 203 0 0 0 0 0 0 0 0 0 0 0 0 0 0 0 0 | KOR 0 485 0 196 0 0 0 0 0 0 0 0 0 | 7 15 7 0 0 0 0 0 0 0 0 0 0 0 0 0 | 1459 979 593 587 504 289 288 257 211 209 195 117 | 121.6 81.6 49.4 73.4 42.0 26.3 24.0 23.4 23.4 23.4 17.4 16.2 16.7 |
| Vill Herring OTAL OTAL OPPONENTS ALL PURPOSE G ALL PURPOSE G Xextrest State 12 Devin Aromashodu 12 Zre Smith 12 Zirad Lester 8 Seen Obomanu 12 Outrhey Taylor 11 Inthony Mix 12 P. Rodriguez 11 Jarl Stewart 9 Oppoper Wallace 12 Sonith 7 Cole Bennett 12 | 1 2 Rush 1293 0 285 339 147 11 0 177 151 209 0 8 8 0 | 7 23 10 Rec 164 494 105 52 357 278 288 240 60 0 0 195 109 107 | 7.0 7.7 5.0 | 1 2 0 203 0 0 0 0 0 0 0 0 0 0 0 0 0 0 0 0 | KOR 0 485 0 196 0 0 0 0 0 0 0 0 0 0 0 0 | 7 15 7 IR 0 0 0 0 0 0 0 0 0 0 0 0 0 | 1459 979 593 587 504 289 288 257 211 209 195 117 107 | 121.6 81.6 49.4 73.4 42.0 26.3 24.0 23.4 23.4 23.4 17.4 16.2 16.7 8.9 |
| Vill Herring OTAL OPPONENTS ILL PURPOSE G Genny Irons 12 terin Aromashodu 12 rer Smith 12 trad Lester 8 een Obomanu 12 courtney Taylor 11 unthony Mix 12 P Rodriguez 11 ard Stewart 9 ristan Davis 12 cooper Wallace 12 cole Bennett 77 cole Bennett 12 | 1 | 7 23 10 Rec 164 494 105 52 357 278 288 240 60 0 0 195 109 107 | 7.0 7.7 5.0 | 1 2 0 203 0 0 0 0 0 0 0 0 0 0 0 0 0 0 0 0 | KOR 0 485 0 196 0 0 0 0 0 0 0 0 0 17 | 7 15 7 IR 0 0 0 0 0 0 0 0 0 0 0 0 0 | 1459 979 593 587 504 289 288 257 211 209 195 117 107 65 | 121.6 81.6 49.4 73.4 42.0 26.3 24.0 23.4 23.4 23.4 17.4 16.2 16.7 8.9 5.4 |
| Vill Herring OTAL OPPONENTS ILL PURPOSE G Genny Irons 12 bevin Aromashodu 12 read Lester 8 eren Obomanu 12 courtney Taylor 11 and Lester 8 courtney Taylor 11 and Stewart 12 coorper Wallace 12 cooper Wallace 12 cole Bennett 12 ake Slaughter 12 kobert Dunn 8 | 1 | 7 23 10 Rec 164 494 105 52 3357 278 288 288 240 60 0 195 109 107 48 | 7.0 7.7 5.0 | 1 2 0 203 0 0 0 0 0 0 0 0 0 0 0 0 0 0 0 0 | KOR 0 485 0 196 0 0 0 0 0 0 0 0 0 0 17 0 | 7 15 7 IR 0 0 0 0 0 0 0 0 0 0 0 0 0 | 1459 979 593 587 504 289 288 257 211 209 195 117 107 65 65 | 121.6 81.6 49.4 73.4 26.3 24.0 26.3 24.0 23.4 23.4 17.4 16.2 16.7 8.9 5.4 8.1 |
| Vill Herring OTAL OTAL OPPONENTS LL PURPOSE G Genny Irons 12 Viewin Aromashodu 12 rer Smith 12 rad Lester 8 een Obomanu 12 courtney Taylor 11 unthony Mix 12 Rodriguez 11 and Stewart 99 Cooper Wallace 12 Scorper Wallace 12 Sonith 7 Cole Bennett 12 Ake Slaughter 12 Cobert Dunn 8 ee Guess 9 | | 7 23 10 Rec 164 494 105 52 357 278 288 240 60 60 0 195 109 107 48 29 52 | 7.0 7.7 5.0 | 1 2 0 203 0 0 0 0 0 0 0 0 0 0 0 0 0 0 0 0 | KOR 0 485 0 196 0 0 0 0 0 0 0 0 0 0 0 0 0 0 0 0 0 0 0 | 7 15 7 8 0 0 0 0 0 0 0 0 0 0 0 0 0 0 0 0 0 0 | 1459 979 593 587 504 289 288 257 211 209 195 117 107 65 65 52 | 121.6 81.6 49.4 73.4 42.0 26.3 24.0 23.4 23.4 17.4 16.2 16.7 8.9 5.4 8.1 8.1 8.5.8 |
| Vill Herring OTAL OPPONENTS JPPONENTS ALL PURPOSE Genny Irons 12 Jevin Aromashodu 12 Jerad Lester 8 Jen Obomanu 12 Zourtney Taylor 11 Innthony Mix 12 Podriguez 11 Dayoper Wallace 12 Sooper Wallace 12 Robert Dunn ake Slaughter 12 Robert Dunn 8 Geuess 9 Steve Gandy | | 7 23 10 Rec 164 494 105 52 357 278 288 240 60 0 195 109 107 48 29 52 0 0 0 0 0 105 105 105 105 105 | 7.0 7.7 5.0 | 1 2 0 203 0 0 0 0 0 0 0 0 0 0 0 0 0 0 0 0 | KOR 0 485 0 196 0 0 0 0 0 0 0 0 0 0 0 0 0 0 0 0 0 0 0 | 7 15 7 IR 0 0 0 0 0 0 0 0 0 0 0 0 0 | 1459 979 593 587 504 289 288 257 211 209 195 117 107 65 65 52 29 | 121.6 81.6 49.4 73.4 42.0 26.3 24.0 23.4 23.4 17.4 16.2 16.7 8.9 5.4 8.8 8.1 5.4 8.1 2.4 |
| Vill Herring OTAL OPPONENTS ALL PURPOSE Genny Irons 12 bevin Aromashodu 12 brad Lester 8 12 ourlney Taylor 11 unthony Mix 12 Podriguez 11 variat Eswart 9 ristan Davis 12 Cooper Wallace 12 Robert Dunn 8 ee Guess 9 'ach Gilbert 12 ach Gilbert | | 7 23 10 Rec 164 494 105 52 357 278 288 240 60 0 195 109 109 107 48 29 52 0 0 0 0 0 0 0 0 0 0 0 0 0 | 7.0 5.0 | 1 2 0 2003 0 0 0 0 0 0 0 0 0 0 0 0 0 0 0 | COR 0 485 0 196 0 0 0 0 0 0 0 0 0 0 0 0 0 0 0 0 0 0 0 | 7 15 7 IR 0 0 0 0 0 0 0 0 0 0 0 0 0 | 1459 979 593 587 504 289 288 257 211 209 195 117 107 65 65 52 29 26 | 121.6 81.6 49.4 73.4 42.0 26.3 24.0 23.4 17.4 16.7 8.9 5.4 8.1 5.8 8.1 2.4 4 2.4 4 2.4 4 2.4 4 2.4 4 2.4 4 2.4 4 2.4 4 2.4 |
| Vill Herring OTAL OPPONENTS ALL PURPOSE GK ALL PURPOSE GE Senny Irons 12 Devin Aromashodu 12 Tre Smith 12 Jaraf Lester Ben Obomanu 12 Ourtney Taylor 11 Anthony Mix 12 Prodriguez 11 Cooper Wallace 12 Somith 7 Cole Bennett 12 Ake Slaughter 12 Sobert Dunn 8 ee Guess 9 Steve Gandy 12 Quentin Groves 12 | 1 | 7 23 10 Rec 164 494 105 52 357 278 288 240 60 0 195 109 107 48 29 52 0 0 0 0 0 0 0 0 0 0 0 0 0 | 7.0 5.0 | 1 2 0 2003 0 0 0 0 0 0 0 0 0 0 0 0 0 0 0 | COR 0 485 0 196 0 0 0 0 0 0 0 0 0 0 0 0 0 | 7 15 7 IR 0 0 0 0 0 0 0 0 0 0 0 0 0 | 1459 979 593 587 504 289 288 257 211 209 195 117 107 65 52 52 29 26 13 | 121.6 81.6 49.4 73.4 42.0 26.3 24.0 23.4 23.4 16.7 8.9 5.4 8.1 5.8 5.8 5.8 2.4 4 2.4 4 2.4 4 2.4 4 2.4 4 2.4 4 1.1 |
| Will Herring FOTAL OPPONENTS ALL PURPOSE Genny Irons 12 Devin Aromashodu 12 Tre Smith 12 Jrad Lester 8 Ben Obomanu 12 Ourtney Taylor 11 Anthony Mix 12 P. Rodriguez 11 Cooper Wallace 12 Cooper Wallace 12 Robert Dunn 8 e.ee Guess 9 Steve Gandy 12 Zach Gilbert 11 James Swinton 4 | 1 | 7 23 10 Rec 164 494 105 52 3357 278 288 240 60 00 195 109 109 109 109 52 0 0 0 0 | <u>7.0</u> 7.7 5.0 | 1 2 0 203 0 0 0 0 0 0 0 0 0 0 0 0 0 0 0 0 | KOR 0 485 0 196 0 0 0 0 0 0 0 0 0 0 0 0 0 0 0 0 0 0 0 | 7 15 7 IR 0 0 0 0 0 0 0 0 0 0 0 0 0 | 1459 979 593 587 504 289 288 257 211 209 195 117 107 65 52 29 26 13 11 | 121.6 81.6 49.4 73.4 42.0 26.3 24.0 23.4 23.4 16.2 16.7 8.9 5.4 8.1 16.2 16.7 8.9 5.4 8.1 2.4 2.4 1.1 2.8 |
| Vill Herring OTAL OPPONENTS ALL PURPOSE G Kenny Irons 12 Jevin Aromashodu 12 Te Smith 12 Brad Lester 8 Ben Obomanu 12 Courtney Taylor 11 Inthony Mix 12 Padriguez 11 Inthony Mix 12 Padriguez 11 Inthony Mix 12 Cooper Wallace 12 Cooper Wallace 12 As Slaughter 12 Ake Slaughter 12 Sobert Dunn 8 ee Guess 9 Steve Gandy 12 Pares Swinton 4 Eric Brock 12 | | 7 23 10 Rec 164 494 105 52 3357 278 288 240 60 0 0 195 109 107 48 29 52 0 0 0 0 0 0 0 | <u>7.0</u> 7.7 5.0 | 1 2 0 2003 0 0 0 0 0 0 0 0 0 0 0 0 0 0 0 | COR 0 485 0 196 0 0 0 0 0 0 0 0 0 0 0 0 0 | 7 15 7 IR 0 0 0 0 0 0 0 0 0 0 0 0 0 | 1459 979 593 587 504 289 288 257 211 209 195 117 107 65 52 52 29 26 13 | 121.6 81.6 49.4 73.4 42.0 26.3 24.0 23.4 23.4 17.4 16.2 16.7 8.9 5.4 8.1 5.8 8.2 4 2.4 2.4 1.1 2.8 8 0.9 |
| Vill Herring OTAL OPPONENTS ALL PURPOSE Genny Irons 12 Jevin Aromashodu 12 Irad Lester .8 Ben Obomanu 12 Dourtney Taylor .11 Innthony Mix .12 Podríguez .11 Innthony Mix .12 Courtney Taylor .11 Opper Wallace .12 Cooper Wallace .12 Robert Dunn .8 Re Slaughter .12 Robert Dunn .8 ee Guess .9 Steve Gandy .12 ames Swinton .4 Aric Rocks .12 | 1 3 2 Rush 1293 0 285 339 147 11 0 17 151 209 0 8 8 0 0 0 8 0 0 0 0 0 0 0 0 0 0 0 0 | 7 23 10 Rec 164 494 105 52 357 278 288 240 60 0 0 195 109 107 48 29 52 0 0 0 0 0 107 48 29 52 0 0 0 0 107 107 107 108 108 108 108 108 108 108 108 | <u>7.0</u> 7.7 5.0 | 1 2 0 2003 0 0 0 0 0 0 0 0 0 0 0 0 0 0 0 | KOR 0 485 0 196 0 0 0 0 0 0 0 0 0 0 0 0 0 0 0 0 0 0 0 | 7 15 7 IR 0 0 0 0 0 0 0 0 0 0 0 0 0 | 1459 979 593 587 504 288 257 211 209 195 117 107 65 65 52 29 26 13 11 | 121.6 81.6 49.4 73.4 42.0 26.3 24.0 23.4 23.4 17.4 16.2 16.7 8.9 5.4 5.8 2.4 5.8 2.4 5.8 2.4 1.1 2.8 0.9 0.8 |
| Will Herring FOTAL OPPONENTS ALL PURPOSE G Kenny Irons 12 Devin Aromashodu 12 Tre Smith 12 Band Lester 8 Ban Obomanu 12 Courtney Taylor 11 Anthony Mix 12 P. Rodriguez 11 Carl Stewart 99 Cooper Wallace 12 | | 7 23 10 Rec 164 494 105 52 357 278 288 240 60 0 0 195 109 107 48 29 52 0 0 0 0 0 107 48 29 52 0 0 0 0 0 0 0 0 0 0 0 0 0 | <u>7.0</u> 7.7 5.0 | 1 2 0 2003 0 0 0 0 0 0 0 0 0 0 0 0 0 0 0 | KOR 0 485 0 196 0 0 0 0 0 0 0 0 0 0 0 0 0 0 0 0 0 17 0 0 0 0 | 7 15 7 IR 0 0 0 0 0 0 0 0 0 0 0 0 0 | 1459979 9799533587 50442289 28892288 2882257 2111 20991955 522291 1077 10755522 299226 133 1331 111 | 121.6 81.6 49.4 73.4 42.0 26.3 24.0 23.4 23.4 17.4 16.2 16.7 8.9 5.4 8.1 5.4 8.1 5.4 8.1 5.4 1.1 2.4 1.1 2.4 1.1 2.8 0.8 0.8 0.8 0.8 0.0 8 0.0 8 0.0 8 0.0 8 0.0 8 0.0 8 0.0 8 0.0 8 0.0 8 0.0 8 0.0 8 0.0 8 0.0 8 0.0 8 0.0 8 0.0 8 0.0 8 0.0 8 0.0 8 0.0 8 0.0 8 0.0 8 0.0 8 0.0 8 0.0 8 0.0 8 0.0 8 0.0 8 0.0 8 0.0 8 0.0 8 0.0 8 0.0 8 0.0 8 0.0 8 0.0 8 0.0 8 0.0 8 0.0 8 0.0 8 0.0 8 0.0 8 0.0 8 0.0 8 0.0 8 0.0 8 0.0 8 0.0 8 0.0 8 0.0 8 0.0 8 0.0 8 0.0 8 0.0 8 0.0 8 0.0 8 0.0 8 0.0 8 0.0 8 0.0 8 0.0 8 0.0 8 0.0 8 0.0 8 0.0 8 0.0 8 0.0 8 0.0 8 0.0 8 0.0 8 0.0 8 0.0 8 0.0 8 0.0 8 0.0 8 0.0 8 0.0 8 0.0 8 0.0 8 0.0 8 0.0 8 0.0 8 0.0 8 0.0 8 0.0 8 0.0 8 0.0 8 0.0 8 0.0 8 0.0 8 0.0 8 0.0 8 0.0 8 0.0 8 0.0 8 0.0 8 0.0 8 0.0 8 0.0 8 0.0 8 0.0 8 0.0 8 0.0 8 0.0 8 0.0 8 0.0 8 0.0 8 0.0 8 0.0 8 0.0 8 0.0 8 0.0 8 0.0 8 0.0 8 0.0 8 0.0 8 0.0 8 0.0 8 0 8 |
| Will Herring FOTAL OPPONENTS ALL PURPOSE GKenny Irons Devin Aromashodu 12 Devin Aromashodu 12 Bern Obomanu 12 Dourtney Taylor 11 Anthony Mix 12 Courtney Taylor 11 Anthony Mix 12 Courtney Taylor 11 Anthony Mix 12 Courtney Taylor 11 Cooper Wallace 12 Cooper Wallace 12 Robert Dunn 8 Steve Gandy 12 Zach Gilbert 11 Quentin Groves 12 Iames Swinton 4 Frick Brock 12 Iames Swinton 4 Stevel 13 Ake Field | | 7 23 10 Rec 164 494 105 52 3577 278 288 240 60 0 1955 109 107 48 29 52 0 0 0 0 107 48 29 52 0 0 0 0 0 0 0 0 0 0 0 0 0 | <u>7.0</u> 7.7 5.0 | 1 2 0 203 0 0 0 0 0 0 0 0 0 0 0 0 0 0 0 0 | COR 0 485 0 196 0 0 0 0 0 0 0 0 0 0 0 0 0 0 0 0 0 0 0 | 7 15 7 IR 0 0 0 0 0 0 0 0 0 0 0 0 0 | 14599 9799 5033 5877 50404 2899 2888 2575 50404 2111 1077 1077 1077 1077 1077 1077 1077 | 121.6 81.6 49.4 73.4 42.0 26.3 23.4 23.4 23.4 16.7 8.9 5.4 16.7 8.9 5.4 8.1 16.7 8.9 5.4 8.1 2.4 1.1 2.8 0.9 0.8 8 0.9 0.8 6 0.6 6 1.1 1.1 2.4 1.1 2.4 2.4 1.1 2.4 2.4 3.2 4 2.4 3.2 4 3.4 2.4 4 2.0 2.5 3.4 2.4 2.5 3.4 2.4 2.5 3.4 2.4 2.5 3.4 2.5 3.4 2.5 3.5 2.4 3.5 2.5 3.5 2.5 3.5 2.5 3.5 2.5 3.5 2.5 3.5 2.5 3.5 2.5 3.5 2.5 3.5 2.5 3.5 2.5 3.5 2.5 3.5 2.5 3.5 2.5 3.5 2.5 3.5 2.5 3.5 2.5 3.5 2.5 3.5 2.5 3.5 2.5 3.5 2.5 3.5 2.5 3.5 2.5 3.5 2.5 3.5 2.5 3.5 2.5 3.5 2.5 3.5 2.5 3.5 3.5 3.5 3.5 3.5 3.5 3.5 3.5 3.5 3 |
| Will Herring FOTAL OPPONENTS ALL PURPOSE GKenny Irons 12 Devin Aromashodu 12 Brad Lester Baen Obomanu 12 Ourtney Taylor 11 Anthony Mix 12 Prodriguez 11 Anthony Mix 12 Prodriguez 11 Anthony Mix 12 Prodriguez 11 Cooper Wallace 12 Robert Dunn 8 Beve Gandy 12 Zach Gilbert 11 Quentin Groves 12 Ialakes Siaughter 12 Zach Gilbert 11 Quentin Groves 12 Ialakes Siaughter 12 Zach Gilbert 11 Quentin Groves 12 Jalake Field | 1 | 7 23 10 Rec 164 494 105 52 357 278 288 240 60 0 195 109 107 48 29 52 0 0 0 107 48 29 52 0 0 0 0 107 107 108 108 108 108 109 109 109 109 109 109 109 109 | <u>7.0</u> 7.7 5.0 | 1 2 0 203 0 0 0 0 0 0 0 0 0 0 0 0 0 0 0 0 | COR 0 485 0 196 0 0 0 0 0 0 0 0 0 0 0 0 0 | 7 15 7 IR 0 0 0 0 0 0 0 0 0 0 0 0 0 | 14599 9799 5833 5867 5044 2898 2888 2575 5044 2099 1955 2111 1077 6555 2999 266 655 2992 266 2131 1171 1171 933 3 3 -8 | 121.6 81.6 49.4 73.4 42.0 26.3 24.0 23.4 23.4 16.7 8.9 5.4 16.7 8.9 5.4 16.7 8.9 5.4 16.7 8.9 5.4 1.1 2.8 0.9 0.8 0.8 0.0 8 0.0 8 0.0 8 0.0 8 0.0 8 0.0 8 0.0 8 0.0 8 0.0 8 0.0 8 0.0 8 0.0 8 0.0 8 0.0 8 0.0 8 0.0 8 0.0 8 0.0 8 0.0 8 0.0 8 0.0 8 0.0 8 0.0 8 0.0 8 0.0 8 0.0 8 0.0 8 0.0 8 0.0 8 0.0 8 0.0 8 0.0 8 0.0 8 0.0 8 0.0 8 0.0 8 0.0 8 0.0 8 0.0 8 0.0 8 0.0 8 0.0 8 0.0 8 0.0 8 0.0 8 0.0 8 0.0 8 0.0 8 0.0 8 0.0 8 0.0 8 0.0 8 0.0 8 0.0 8 0.0 8 0.0 8 0.0 8 0.0 8 0.0 8 0.0 8 0.0 8 0.0 8 0.0 8 0.0 8 0.0 8 0.0 8 0.0 8 0.0 8 0.0 8 0.0 8 0.0 8 0.0 8 0.0 8 0.0 8 0.0 8 0.0 8 0.0 8 0.0 8 0.0 8 0.0 8 0.0 8 0.0 8 0.0 8 0.0 8 0.0 8 0.0 8 0.0 8 0.0 8 0.0 8 0.0 8 0.0 8 0.0 8 0.0 8 0.0 8 0.0 8 0.0 8 0.0 8 0.0 8 0.0 8 0.0 8 0.0 8 0.0 8 0.0 8 0.0 8 0.0 8 0.0 8 0.0 8 0.0 8 0.0 8 0.0 8 0.0 8 0.0 8 0.0 8 0.0 8 0.0 8 0.0 8 0.0 8 0.0 8 0.0 8 0.0 8 0.0 8 0.0 8 1.0 8 1.0 8 1.0 8 1.0 8 1.0 8 1.0 8 1.0 8 1.0 8 1.0 8 1.0 8 1.0 8 1.0 8 1.0 8 1.0 8 1.0 8 1.0 8 1.0 8 1.0 8 1.0 8 1.0 8 1.0 8 1.0 8 1.0 8 1.0 8 1.0 8 1.0 8 1.0 8 1.0 8 1.0 8 1.0 8 1.0 8 1.0 8 1.0 8 1.0 8 1.0 8 1.0 8 1.0 8 1.0 8 1.0 8 1.0 8 1.0 8 1.0 8 1.0 8 1.0 8 1.0 8 1.0 8 1.0 8 1.0 8 1.0 8 1.0 8 1.0 8 1.0 8 1.0 8 1.0 8 1.0 8 1.0 8 1.0 8 1.0 8 1.0 8 1.0 8 1.0 8 1.0 8 1.0 8 1.0 8 1.0 8 1.0 8 1.0 8 1.0 8 1.0 8 1.0 8 1.0 8 1.0 8 1.0 8 1.0 8 1.0 8 1.0 8 1.0 8 1.0 8 1.0 8 1.0 8 1.0 8 1.0 8 1.0 8 1.0 8 1.0 8 1.0 8 1.0 8 1.0 8 1.0 8 1.0 8 1.0 8 1.0 8 1.0 8 1.0 8 1.0 8 1.0 8 1.0 8 1.0 8 1.0 8 1.0 8 1.0 8 1.0 8 1.0 8 8 8 8 1.0 8 8 8 8 8 8 8 8 8 8 8 8 8 8 8 8 8 8 8 |

| TOTAL OFFENSE | G | Plays | | Rush | Pass | Total | Avg/G | | | |
|---------------------|----|-------|-----|------|--------|-------|--------|------|-----|-----|
| Brandon Cox | | 350 | | -125 | 2324 | 2199 | 199.9 | | | |
| Kenny Irons | 12 | 256 | | 1293 | 0 | 1293 | 107.8 | | | |
| Brad Lester | 8 | 52 | | 339 | 0 | 339 | 42.4 | | | |
| Tre Smith | 12 | 56 | | 285 | 0 | 285 | 23.8 | | | |
| Blake Field | 5 | 36 | | 3 | 237 | 240 | 48.0 | | | |
| Tristan Davis | | 11 | | 209 | 0 | 209 | 17.4 | | | |
| Carl Stewart | | 42 | | 151 | 0 | 151 | 16.8 | | | |
| Ben Obomanu | 12 | 7 | | 147 | 0 | 147 | 12.2 | | | |
| Courtney Taylor | | 3 | | 11 | 28 | 39 | 3.5 | | | |
| Prechae Rodriguez | 11 | 2 | | 17 | 0 | 17 | 1.5 | | | |
| Rodgeriqus Smith | 7 | 1 | | 8 | 0 | 8 | | | | |
| <u>TEAM</u> | 5 | 4 | | -9 | 0 | -9 | -1.8 | | | |
| TOTAL | | 820 | | 2329 | 2589 | 4918 | 409.8 | | | |
| OPPONENTS | 12 | 756 | | 1395 | 2388 | 3783 | 315.2 | | | |
| DEFENSIVE | GP | UT | АТ | тот | т | FL | SACK | INT | PBU | QBH |
| Will Herring | 12 | 34 | 35 | 69 | |)-3 | 0.5-0 | | 1 | 1 |
| Travis Williams | 11 | 37 | 31 | 68 | 5.5- | | 2.5-9 | 1-9 | 1 | 1 |
| Antarrious Williams | 12 | 31 | 20 | 51 | 3.0- | | 1.5-11 | | 2 | 2 |
| David Irons | 11 | 36 | 12 | 48 | | 5-7 | | • | 11 | - |
| Jonathan Wilhite | 12 | 35 | 12 | 47 | | | | 1-0 | 7 | • |
| Montavis Pitts | 12 | 35 | 8 | 43 | 1 (|)-5 | | 1-0 | 2 | : |
| Karibi Dede | 12 | 23 | 19 | 42 | 4.5- | | 1.5-6 | 1-0 | 3 | |
| T.J. Jackson | 12 | 14 | 27 | 41 | 5.5 | | 2.0-14 | | 1 | 3 |
| Marguies Gunn | 12 | 19 | 21 | 40 | 12.5- | | 4.5-28 | · | 4 | 16 |
| Wayne Dickens | 12 | 22 | 16 | 38 | 9.5- | | 6.5-37 | • | | 2 |
| Eric Brock | 12 | 23 | 12 | 35 | 0.0 | | 0.0 0. | 1-11 | 2 | 1 |
| Stanley McClover | 11 | 21 | 11 | 32 | 13.5- | .65 | 8.0-55 | | 3 | 4 |
| Steve Gandy | 12 | 15 | 16 | 31 | |)-7 | 0.0 00 | 1-29 | 1 | |
| Kevin Sears | 10 | 14 | 13 | 27 | |)-9 | | 0 | | • |
| Kevin Hobbs | 12 | 11 | 13 | 24 | | 5-6 | | • | 3 | ÷ |
| Merrill Johnson | 11 | 11 | 10 | 21 | |)-1 | | ÷ | | |
| Quentin Groves | 12 | 8 | 13 | 21 | 8.0- | | 6.0-45 | · | 1 | 4 |
| Chris Evans | 10 | 7 | 6 | 13 | | 5-2 | 0.0 10 | • | | |
| Christopher Browder | 11 | 7 | 5 | 12 | 3.5- | | 3.5-25 | · | · | 3 |
| Patrick Lee | 12 | 7 | 2 | 9 | 0.0 | | | ÷ | 3 | |
| Tez Doolittle | 8 | 4 | 3 | 7 | 1. | 5-5 | 1.5-5 | ÷ | | 2 |
| Courtney Taylor | 11 | 4 | 2 | 6 | | | | | | |
| Courtney Harden | 9 | 3 | 3 | 6 | | | | | 1 | 1 |
| Josh Hebert | 10 | 1 | 5 | 6 | | | | | | |
| Zach Gilbert | 11 | 5 | 1 | 6 | 1.(|)-4 | | 1-26 | | |
| Josh Thompson | 10 | 2 | 2 | 4 | | | | | 1 | |
| Tristan Davis | 12 | 3 | 1 | 4 | | | | | | |
| Octavious Balkcom | 5 | 1 | 3 | 4 | | | | | | 2 |
| Tony Bell | 11 | 4 | | 4 | | | | 18 | | |
| Lorenzo Ferguson | 12 | 2 | 1 | 3 | | | | | | |
| Tre Smith | 12 | 2 | 1 | 3 | | | | | | |
| Carl Stewart | 9 | 1 | 1 | 2 | | | | | | |
| Brant Haynie | 8 | 2 | | 2 | | | | | | |
| Anthony Mix | 12 | 1 | 1 | 2 | | | | | | |
| Pete Compton | 12 | 2 | | 2 | | | | | | |
| Ben Grubbs | 12 | 2 | | 2 | | | | | | |
| Anthony Campbell | 4 | 1 | ÷ | 1 | | | | | · | |
| Marcus McNeill | 11 | 1 | | 1 | | | | | | |
| Devin Aromashodu | 12 | | 1 | 1 | | | | | · | |
| Andrew McCain | 5 | | | 1 | 1.(|)-1 | 1.0-1 | | | |
| Nathan Farrow | 2 | | 1 | 1 | | | | | | |
| SenDerrick Marks | 3 | 1 | | 1 | | | | | | 1 |
| Cole Bennett | 12 | 1 | | 1 | | | | | | |
| Brad Lester | 8 | 1 | | 1 | | | | | | |
| Ben Obomanu | 12 | 1 | | 1 | | | | | | |
| Zach Kutch | 5 | 1 | | 1 | | | | | | |
| Cooper Wallace | 12 | 1 | | 1 | | | | | | |
| TEAM | 5 | 1 | | 1 | 1.0 |)-4 | | | | |
| TOTAL | 12 | 459 | 328 | 787 | 81-3 | | 39-236 | 8-67 | 47 | 44 |
| OPPONENTS | 12 | 477 | | 923 | 76.0-2 | | 21-175 | 8-88 | 39 | 40 |
| | | | | | | | | | | |

Fumbles Recovered-Yds: Karibi Dede (3-16), Will Herring (1-7), Wayne Dickens (1-0), Courtney Harden (1-0), T.J. Jackson (1-0).

Fumbles Forced: Steve Gandy (2), Travis Williams (2), Christopher Browder (1), Wayne Dickens (1), Quentin Groves (1), Marquies Gunn (1), Stanley McClover (1), Antarrious Williams (1).

Blocked Kicks: Marquies Gunn (1), Will Herring (1), Anthony Mix (1).

Safeties: None.

University

2005 Scoring Drives/Miscellaneous Statistics

Scoring Drives

| Plays GEORGIA 1 | Yards | TOP | Qtr | Score | _ |
|----------------------|--------------------|--------------|-----------------------|-------------------------------------------------------------------------------------|---|
| | 78 61 | 1:22 1:07 | 2 | D. Aromashodu 39-yard pass from Cox B. Obomanu 15-yard pass from Cox | |
| , MISSISSIPF | | | - | | |
| 8 13 | 59 69 | 3:28 6:02 | 1 2 | C. Bennett 33-yard pass from Cox D. Aromashodu 5-yard pass from Cox | |
| 3 | 30 | 0:49 | 3 4 | W. Herring 7-yard fumble recovery B. Lester 6-yard run | |
| BALL STAT | E | | | | |
| 6 6 | 48 44 | 2:54 2:17 | 1 1 | K. Irons 13-yard run C. Stewart 1-yard run | |
| 10 1 | 80 68 | 4:13 0:11 | 2 2 | B. Lester 1-yard run K. Irons 68-yard run | |
| 13 - | 70 | 5:23 | 2 2 3 3 | B. Obomanú 3-yard pass from Cox B. Lester 93-yard kickoff return | |
| 9 3 | 73 80 | 4:39 1:58 | 3 4 | T. Smith 6-yard run B. Lester 3-yard run | |
| 9 | 88 | 5:47 | 4 | T. Davis 52-yard run | |
| NESTERN | KENTU 58 | 4:28 | 1 | J. Vaughn 28-yard field goal | |
| 9 9 5 | 63 52 | 4:31 3:11 | 1 | K. Irons 8-yard run | |
| 9 11 | 52 56 51 | 2:18 5:08 | 2 2 3 | B. Lester 38-yard pass from Field A. Mix 9-yard pass from Field | |
| 5 | 40 | 1:35 | 3 | J. Vaughn 20-yard field goal J. Vaughn 32-yard field goal | |
| 3 | 37 | 0:25 | 4 | L. Guess 13-yard pass from Field | |
| SOUTH CA | 50 | 2:58 | 1 | K. Irons 1-yard run | |
| 4 4 | 3 32 | 1:30 1:22 | 1 | J. Vaughn 36-yard field goal B. Lester 4-yard run | |
| 10 9 | 55 81 | 5:33 1:41 | 2 2 | K. Irons 2-yard run B. Obomanu 15-yard pass from Cox | |
| 9 4 | 65 1 | 3:33 1:03 | 2 2 3 3 | B. Lester 1-yard run J. Vaughn 39-yard field goal | |
| 4 | 39 | 1:45 | 4 | C. Stewart 1-yard run | |
| ARKANSAS | 3 75 | 6:10 | 2 | J. Vaughn 22-yard field goal | |
| 9 7 | 59 73 | 1:46 2:25 | 2 2 3 3 | J. Vaughn 38-yard field goal D. Aromashodu 17-yard pass from Cox | |
| 14 | 85 | 7:01 | 3 | T. Smith 5-yard pass from Cox | |
| 5 11 | 24 82 | 2:32 5:57 | 4 4 | C. Wallace 9-yard pass from Cox B. Lester 1-yard run | |
| .su | 56 | 0.11 | n | L Vougho 26 yord field gool | |
| 7 1 12 | 56 74 | 2:11 0:16 | 2 3 4 | J. Vaughn 26-yard field goal K. Irons 74-yard run A. Mix 5 yard page from Cox | |
| 13 DI E MISS | 87 | 4:35 | 4 | A. Mix 5-yard pass from Cox | |
| DLE MISS | 39 | 2:01 | 2 | D. Aromashodu 28-yard pass from Taylor | |
| 13 4 | 63 1 | 6:04 0:54 | 2 2 2 3 4 | J. Vaughn 35-yard field goal J. Vaughn 39-yard field goal | |
| 11 2 | 42 25 | 6:03 0:34 | 3 | B. Obomanu 1-yard pass from Cox K. Irons 4-yard run | |
| KENTUCKY | | | | | |
| 12 14 | 80 69 | 5:03 6:49 | 1 2 | K. Irons 9-yard run K. Irons 1-yard run | |
| 5 7 | 80 48 | 2:24 3:10 | 2 2 2 3 | P. Rodriguez 41-yard pass from Cox | |
| 1 10 | 75 81 | 0:14 5:38 | 3 4 | K. Irons 2-yard run T. Davis 75-yard run P. Rodriguez 5-yard run | |
| 6 | 80 | 2:28 | 4 | T. Smith 46-yard run | |
| GEORGIA 13 | 92 | 5:15 | 1 | K. Irons 30-yard run | |
| 4 | 75 30 | 1:35 0:09 | 2 3 | K. Irons 6-yard run | |
| <u>'</u> 10 | - 77 | 3:19 | 4 4 | B. Obomanu 30-yard run K. Dede 15-yard fumble recovery | |
| | 11 | 5.13 | 4 | J. Vaughn 20-yard field goal | |
| 6 | 40 | 2:20 | 1 | B. Obomanu 7-yard pass from Cox | |
| 3 | 31 55 | 1:12 | 1 | K. Irons 8-yard run B. Obomanu 45-yard run | |
| 8 ///000/00/ | 61 | 4:33 | 2 | C. Bennett 5-yard pass from Cox | |
| WISCONSII | 16 | 1:29 | 3 | J. Vaughn 19-yard field goal | |
| 14 | 56 | 5:14 | 4 | C. Taylor 9-yard pass from Cox | |

Average Scoring Drive: Plays: 7.4 Yards: 57.0 Time: 3:05

| | Mise | cellaneo | us Statist | ics | | |
|------------------------------------------------------------|-----------------------------------------------------|-------------------------|----------------------|-------------------------|---------------------------|-------------|
| AVERAGE TIME O | F POSSESSION (| BY QUARTER | र) | | | Au |
| | 1 | 2 | 3 | 4 | Total | ե |
| AUBURN | 8:33 | 7:43 | 7:09 | 7:21 | 30:48 | |
| Opponent | 6:26 | 7:16 | 7:50 | 7:38 | 29:11 | n |
| THIRD DOWN CO | NVERSIONS (BY (| QUARTER) | | | | |
| AUBURN | <u>1</u> 23 of 41 | 2 18 of 42 | <u>3</u> 14 of 37 | <u>4/OT</u> 18 of 38 | <u>Total</u> 73 of 158 | |
| AUBURN Pct. | 23 01 4 1 56.1 | 10 01 42 42.9 | 14 01 37 37.8 | 47.4 | 46.2 | O I |
| Opponents | 6 of 34 | 42.9 15 of 45 | 37.0 11 of 39 | 47.4 23 of 51 | 40.2 55 of 169 | 1 5 |
| Pct. | 17.6 | 33.3 | 28.2 | 45.1 | 32.5 | Outlook |
| THIRD DOWN CO | NVERSIONS (BY) | (ARDAGE) | | | | ok |
| <u>Yards to go</u> | <u>1-3</u> | <u>4-6</u> | <u>7-10</u> | <u>11+</u> | Total | |
| AUBURN | 32 of 48 | 14 of 34 | 20 of 42 | 7 of 34 | 73 of 158 | |
| Pct. | 66.7 | 41.2 | 47.6 | 20.6 | 46.2 | |
| Opponents | 24 of 39 | 14 of 37 | 11 of 51 | 6 of 42 | 55 of 169 | P |
| Pct. | 61.5 | 37.8 | 21.6 | 14.3 | 32.5 | a |
| Difference Points Off TOs | 15, Giveaways - — Minus-3; Rati — AU 64, Opp. | o — 1:1.2 43 | | | | |
| KICKOFFS Kickoffs — 74 Clark — 52 KO Kutch — 14 K | O, 2 TB, 3 OB | 3, Ομμ. 3.0 | | | | Coaches |
| Bliss — 8 KO, Touchbacks — | 30 | | | | | 2005 Review |
| Out of Bounds | — 7 — 37 for 777 yar | da (21.0) | | | | 05 |
| Opp. Returns – On-side kicks – | | uə (21.0) | | | | H |
| UTI-SIDE KICKS - | - 0-101-0 | | | | | e |
| | | | | | | vi. |
| | | | | | | et |
| | es in Red Zone: | · · |) | | | 2 |
| AU TDs/Times | in Red Zone: 34 | /51 (.667) | | | | |
| Scores (44 |): 34 TD, 10 FG | | | | | |
| · · | s (7): 2 Missed F | G. 3 Fumble | es. 2 Downs | 5 | | |
| | mes in Red Zone | | | | | e e |
| | s in Red Zone: | | " | | | S S |
| | | 13/34 (.302) | | | | H |
| , |): 13 TD, 11 FG | | | | | Records |
| Non-Score | s (8): 4 Missed F | -G, 2 Downs | s, 1 Fumble, | 1 INT, 2 Half | | |
| | | | | | | |
| | 2 1 - 1 - 1 - 2 ⁻ | 1000 | | Charles Bran | | |
| | S AS ESAN | | TIGERS | S. RELIGION | C. Am | |
| AMER | as sta | AUBURN | TIOLINO | 12 1 1 21 | STAN BU | E |
| ASSAULT | Ple Call | | 18 | IN YOU | A 100 0 0 0 1 3 1 | _ |



University

istory

Auburn/NFL

2005 Game-by-Game Statistics/Starting Lineups

| | | First Downs | Rushing | Pa | assing | | Total Off. | Punts | Fum. | Penalties | 3rd | Time of |
|-------------------|-------|--------------|-----------|---------|--------|----|------------|---------|------|-----------|------|---------|
| Game | Score | Tot Ru-Pa-Pe | No-Yds-TD | C-A-I | Yds | TD | PI-Yds | No-Avg | F/L | No-Yds | Dns | Poss |
| Georgia Tech | 23 | 23 10-9-4 | 39-139-1 | 17-36-1 | 174 | 1 | 75-313 | 5-41.6 | 0/0 | 8-45 | 7-15 | 34:22 |
| at Auburn | 14 | 24 6-18-0 | 23-50-0 | 44-22-4 | 342 | 2 | 67-392 | 4-38.0 | 2/1 | 11-86 | 4-11 | 25:38 |
| Mississippi State | 0 | 10 6-4-0 | 38-81-0 | 12-21-1 | 126 | 0 | 59-207 | 6-41.2 | 4/2 | 8-40 | 5-14 | 31:13 |
| at Auburn | 28 | 16 8-7-1 | 41-118-1 | 12-18-0 | 202 | 2 | 59-320 | 6-46.7 | 1/1 | 1-10 | 7-14 | 28:47 |
| Ball State | 3 | 15 8-6-1 | 29-93-0 | 14-26-1 | 127 | 0 | 55-220 | 5-43.4 | 1/0 | 2-12 | 3-13 | 32:12 |
| at Auburn | 63 | 25 14-11-0 | 35-390-7 | 17-22-0 | 182 | 1 | 57-572 | 0-0 | 0/0 | 6-47 | 7-8 | 27:48 |
| W. Kentucky | 14 | 14 7-6-1 | 34-155-2 | 12-22-2 | 187 | 0 | 56-342 | 4-40-5 | 2/0 | 4-35 | 5-13 | 27:46 |
| at Auburn | 37 | 20 12-7-1 | 42-209-1 | 13-22-0 | 200 | 3 | 64-409 | 3-39.3 | 1/1 | 8-65 | 3-9 | 32:14 |
| South Carolina | 7 | 7 2-5-0 | 28-70-0 | 16-25-0 | 129 | 1 | 52-199 | 8-40.8 | 5/1 | 9-62 | 2-12 | 28:51 |
| at Auburn | 48 | 21 7-13-1 | 39-123-5 | 21-34-0 | 265 | 1 | 73-388 | 3-49.0 | 0/0 | 3-35 | 6-15 | 31:09 |
| at Arkansas | 17 | 16 7-7-2 | 30-148-2 | 17-28-1 | 174 | 0 | 58-322 | 3-38.7 | 1/1 | 4-40 | 3-11 | 23:10 |
| Auburn | 34 | 28 15-12-1 | 52-233-1 | 17-26-2 | 203 | 3 | 78-436 | 2-48.5 | 0/0 | 6-43 | 8-13 | 36:50 |
| at LSU | 20 | 17 8-7-2 | 34-149-0 | 16-33-0 | 190 | 1 | 67-339 | 7-38.9 | 1/0 | 5-30 | 4-15 | 30:31 |
| Auburn | 17 | 20 9-11-0 | 38-230-1 | 16-41-0 | 221 | 1 | 79-451 | 5-46.2 | 0/0 | 6-45 | 8-19 | 29:29 |
| Ole Miss | 3 | 14 3-8-3 | 27-23-0 | 21-35-1 | 186 | 0 | 62-209 | 6-37.3 | 1/0 | 5-51 | 4-15 | 25:26 |
| at Auburn | 27 | 24 10-12-2 | 46-123-1 | 19-29-0 | 239 | 2 | 75-362 | 2-44.0 | 4/2 | 6-47 | 8-17 | 34:34 |
| at Kentucky | 27 | 20 7-12-1 | 27-115-2 | 26-43-1 | 335 | 1 | 70-450 | 5-41.8 | 0/0 | 7-72 | 6-16 | 27:07 |
| Auburn | 49 | 24 15-9-0 | 49-338-6 | 13-21-0 | 201 | 1 | 70-589 | 3-52.3 | 3/2 | 8-70 | 9-13 | 32:53 |
| at Georgia | 30 | 22 8-13-1 | 31-142-1 | 20-36-0 | 304 | 2 | 67-446 | 5-40.8 | 3/2 | 7-59 | 6-14 | 26:30 |
| Auburn | 31 | 23 15-8-0 | 46-227-3 | 16-28-1 | 279 | 0 | 74-506 | 6-38.2 | 3/1 | 5-39 | 6-15 | 33:30 |
| Alabama | 18 | 11 4-7-0 | 33-37-2 | 16-29-0 | 155 | 0 | 66-188 | 10-37.8 | 2/0 | 12-65 | 3-16 | 32:22 |
| at Auburn | 28 | 13 6-6-1 | 35-139-2 | 14-21-0 | 118 | 2 | 56-257 | 7-45.3 | 2/1 | 2-16 | 3-11 | 27:38 |
| vs. Wisconsin | 24 | 24 11-13-0 | 42-247-1 | 15-27-0 | 301 | 2 | 69-548 | 3-45.3 | 2/1 | 7-56 | 7-15 | 30:48 |
| Auburn | 10 | 19 7-8-4 | 35-99-0 | 15-33-1 | 137 | 1 | 68-236 | 6-45.7 | 1/1 | 5-35 | 4-14 | 29:12 |

2005 Starting Lineups OFFENSE

| | WR | TE | LT | LG | С | RG | RT | WR | QB | ТВ | FB |
|---------------|------------|---------|---------|--------|--------|-----------|---------|------------|-------|----------|--------------|
| GEORGIA TECH | Obomanu | Wallace | McNeill | Grubbs | Cope | Duckworth | Reddick | Taylor | Cox | T. Smith | Slaughter |
| MISS. STATE | Aromashodu | Wallace | McNeill | Grubbs | Cope | Duckworth | Reddick | Mix | Cox | T. Smith | Slaughter |
| BALL STATE | Obomanu | Wallace | Dunlap | Grubbs | Cope | Palmer | Reddick | Taylor | Cox | K. Irons | Bennett (TE) |
| W. KENTUCKY | Obomanu | Wallace | McNeill | Grubbs | Cope | Duckworth | Reddick | Aromashodu | Field | K. Irons | Slaughter |
| S. CAROLINA | Obomanu | Wallace | McNeill | Grubbs | Cope | Duckworth | Reddick | Aromashodu | Cox | K. Irons | Stewart (RB) |
| at Arkansas | Obomanu | Wallace | McNeill | Grubbs | Cope | Duckworth | Reddick | Aromashodu | Cox | Lester | Slaughter |
| at LSU | Obomanu | Wallace | McNeill | Grubbs | Cope | Duckworth | Reddick | Aromashodu | Cox | K. Irons | Bennett (TE) |
| OLE MISS | Obomanu | Wallace | McNeill | Grubbs | Cope | Duckworth | Reddick | Aromashodu | Cox | K. Irons | Bennett (TE) |
| at Kentucky | Obomanu | Wallace | McNeill | Grubbs | Cope | Hart | Palmer | Aromashodu | Cox | K. Irons | Slaughter |
| at Georgia | Obomanu | Wallace | McNeill | Grubbs | Cope | Duckworth | Reddick | Aromashodu | Cox | K. Irons | Mix (WR) |
| ALABAMA | Obomanu | Wallace | McNeill | Grubbs | Palmer | Duckworth | Reddick | Aromashodu | Cox | K. Irons | Slaughter |
| vs. Wisconsin | Obomanu | Wallace | McNeill | Grubbs | Соре | Duckworth | Reddick | Mix | Cox | K. Irons | Bennett (TE) |

DEFENSE

| | | | | | 1JE | | | | | |
|------|--------------------------------------------------------------|---------------------------------------------------------------------------------------------------------------------------------------------------------------------------------------------|--------------------------------------------------------------------------------------------------------------------------------------------------------------------------------------------------------------------------------------------------------------------------------|-------------------------------------------------------------------------------------------------------------------------------------------------------------------------------------------------------------------------------------------------------------------------------------------------------------------------------------------------------------------------------------------------|------------------------------------------------------------------------------------------------------------------------------------------------------------------------------------------------------------------------------------------------------------------------------------------------------------------------------------------------------------------------------------------------------------------------------------------------------------------------------------------------------------------------------------------------------------------|--------------------------------------------------------------------------------------------------------------------------------------------------------------------------------------------------------------------------------------------------------------------------------------------------------------------------------------------------------------------------------------------------------------------------------------------------------------------------------------------------------------------------------------------------------------------------------------------------------------------------------------------------------------------|----------------------------------------------------------------------------------------------------------------------------------------------------------------------------------------------------------------------------------------------------------------------------------------------------------------------------------------------------------------------------------------------------------------------------------------------------------------------------------------------------------------------------------------------------------------------------------------------------------------------------------------------------------------------------------------------------------------------------------------------------------------------------------------------------------------------------------------------------------------------------------------------------------------------------------------------------------------------------------------------------------------------------------------------------------------------------------------------------------------------------------------------------------------------------------------------------------------------------------------------------------------------------------------------------------------------------------------------------------------------------------------------------------------------------------------------------------------------------------------------------------------------------------------------------------------------------------------------------------------------------------------------------------------------------------------------------------------------------------------------------------------------------------------------------------------------------------------------------------------------------------------------------------------------------------------------------------------------------------------------------------------------------------------------------------------------------------------------------------------------------------------------------------------------------------------------------------------------------------------------------------------------------------------------------------------------------------------------------------------------------------------------------------------------------------------------------------------------------------------------------------------------------------------------------------------------------------------------------------------------------------------------------------------------------------------------------------------------------------------------------------------------------------------------------------------------------------------------------------------------------------------------------------------------------------------------------------------------------------------------------------------------------------------------------------------------------------------------------------------------------------------------------------------------------------------------------------------------------------------------------------------------------------------------------------------------------------------------------------------------------------------------------------------------|---------------------------------------------------------------------------------------------------------------------------------------------------------------------------------------------------------------------------------------------------------------------------------------------------------------------------------------------------------------------------------------------------------------------------------------------------------------------------------------------------------------------------------------------------------------------------------------------------------------------------------------------------------------------------------------------------------------------------------------------------------------------------------------------------------------------------------------------------------|----------------------------------------------------------------------------------------------------------------------------------------------------------------------------------------------------------------------------------------------------------------------------------------------------------------------------------------------------------------------------------------------------------------------------------------------------------------------------------------------------------------------------------------------------------------------------------------------------------------------------------------------------------------------------------------------------------------------------------------------------------------------------------------------------------------------------------------|--------------------------------------------------------------------------------------------------------------------------------------------------------------------------------------------------------------------------------------------------------------------------------------------------------------------------------------------------------------------------------------------------------------------------------------------------------------------------------------------------------------------------------------------------------------------------------------------------------------------------------------------------------------------------------------------------------------------------------------------------------------------------------------------------------------------------------------------|
| LE | NG | DT | RE | LB | LB | LB | СВ | SS | FS | СВ |
| Gunn | Jackson | Dickens | McClover | Dede | T. Williams | A. Williams | D. Irons | Brock | Herring | Lee |
| Gunn | Jackson | Dickens | Groves | Dede | T. Williams | A. Williams | D. Irons | Brock | Herring | Lee |
| Gunn | Jackson | Dickens | Browder | Sears | Dede | A. Williams | Pitts | Brock | Herring | Lee |
| Gunn | Jackson | Dickens | Browder | Dede | T. Williams | A. Williams | D. Irons | Brock | Herring | Lee |
| Gunn | Jackson | Dickens | Groves | Dede | T. Williams | A. Williams | D. Irons | Brock | Herring | Lee |
| Gunn | Jackson | Dickens | Browder | Dede | T. Williams | A. Williams | D. Irons | Brock | Herring | Wilhite |
| Gunn | Jackson | Dickens | McClover | Dede | T. Williams | A. Williams | D. Irons | Brock | Herring | Wilhite |
| Gunn | Jackson | Dickens | McClover | Dede | T. Williams | Sears | D. Irons | Gandy | Herring | Wilhite |
| Gunn | Jackson | Dickens | McClover | Dede | T. Williams | Sears | D. Irons | Gandy | Herring | Wilhite |
| Gunn | Jackson | Dickens | McClover | Dede | T. Williams | A. Williams | D. Irons | Gandy | Herring | Wilhite |
| Gunn | Jackson | Dickens | McClover | Dede | T. Williams | A. Williams | D. Irons | Gandy | Herring | Wilhite |
| Gunn | Jackson | Dickens | McClover | Dede | T. Williams | A. Williams | D. Irons | Gandy | Herring | Wilhite |
| | Gunn Gunn Gunn Gunn Gunn Gunn Gunn Gunn | GunnJacksonGunnJacksonGunnJacksonGunnJacksonGunnJacksonGunnJacksonGunnJacksonGunnJacksonGunnJacksonGunnJacksonGunnJacksonGunnJacksonGunnJacksonGunnJacksonGunnJacksonGunnJacksonGunnJackson | GunnJacksonDickensGunnJacksonDickensGunnJacksonDickensGunnJacksonDickensGunnJacksonDickensGunnJacksonDickensGunnJacksonDickensGunnJacksonDickensGunnJacksonDickensGunnJacksonDickensGunnJacksonDickensGunnJacksonDickensGunnJacksonDickensGunnJacksonDickensGunnJacksonDickens | GunnJacksonDickensMcCloverGunnJacksonDickensGrovesGunnJacksonDickensBrowderGunnJacksonDickensBrowderGunnJacksonDickensBrowderGunnJacksonDickensBrowderGunnJacksonDickensBrowderGunnJacksonDickensMcCloverGunnJacksonDickensMcCloverGunnJacksonDickensMcCloverGunnJacksonDickensMcCloverGunnJacksonDickensMcCloverGunnJacksonDickensMcCloverGunnJacksonDickensMcCloverGunnJacksonDickensMcClover | LENGDTRELBGunnJacksonDickensMcCloverDedeGunnJacksonDickensGrovesDedeGunnJacksonDickensBrowderSearsGunnJacksonDickensBrowderDedeGunnJacksonDickensBrowderDedeGunnJacksonDickensBrowderDedeGunnJacksonDickensBrowderDedeGunnJacksonDickensMcCloverDedeGunnJacksonDickensMcCloverDedeGunnJacksonDickensMcCloverDedeGunnJacksonDickensMcCloverDedeGunnJacksonDickensMcCloverDedeGunnJacksonDickensMcCloverDedeGunnJacksonDickensMcCloverDedeGunnJacksonDickensMcCloverDedeGunnJacksonDickensMcCloverDedeGunnJacksonDickensMcCloverDedeGunnJacksonDickensMcCloverDede | GunnJacksonDickensMcCloverDedeT. WilliamsGunnJacksonDickensGrovesDedeT. WilliamsGunnJacksonDickensBrowderSearsDedeGunnJacksonDickensBrowderDedeT. WilliamsGunnJacksonDickensBrowderDedeT. WilliamsGunnJacksonDickensGrovesDedeT. WilliamsGunnJacksonDickensBrowderDedeT. WilliamsGunnJacksonDickensMcCloverDedeT. WilliamsGunnJacksonDickensMcCloverDedeT. WilliamsGunnJacksonDickensMcCloverDedeT. WilliamsGunnJacksonDickensMcCloverDedeT. WilliamsGunnJacksonDickensMcCloverDedeT. WilliamsGunnJacksonDickensMcCloverDedeT. WilliamsGunnJacksonDickensMcCloverDedeT. WilliamsGunnJacksonDickensMcCloverDedeT. WilliamsGunnJacksonDickensMcCloverDedeT. Williams | LENGDTRELBLBLBGunnJacksonDickensMcCloverDedeT. WilliamsA. WilliamsGunnJacksonDickensGrovesDedeT. WilliamsA. WilliamsGunnJacksonDickensBrowderSearsDedeA. WilliamsGunnJacksonDickensBrowderDedeT. WilliamsA. WilliamsGunnJacksonDickensBrowderDedeT. WilliamsA. WilliamsGunnJacksonDickensGrovesDedeT. WilliamsA. WilliamsGunnJacksonDickensMcCloverDedeT. WilliamsA. WilliamsGunnJacksonDickensMcCloverDedeT. WilliamsSearsGunnJacksonDickensMcCloverDedeT. WilliamsSearsGunnJacksonDickensMcCloverDedeT. WilliamsSearsGunnJacksonDickensMcCloverDedeT. WilliamsA. WilliamsGunnJacksonDickensMcCloverDedeT. WilliamsA. WilliamsGunnJacksonDickensMcCloverDedeT. WilliamsA. WilliamsGunnJacksonDickensMcCloverDedeT. WilliamsA. WilliamsGunnJacksonDickensMcCloverDedeT. WilliamsA. WilliamsGunnJacksonDickensMcCloverDedeT. WilliamsA. Williams <td>LENGDTRELBLBLBLBCBGunnJacksonDickensMcCloverDedeT. WilliamsA. WilliamsD. IronsGunnJacksonDickensGrovesDedeT. WilliamsA. WilliamsD. IronsGunnJacksonDickensBrowderSearsDedeA. WilliamsPittsGunnJacksonDickensBrowderDedeT. WilliamsA. WilliamsD. IronsGunnJacksonDickensBrowderDedeT. WilliamsA. WilliamsD. IronsGunnJacksonDickensGrovesDedeT. WilliamsA. WilliamsD. IronsGunnJacksonDickensBrowderDedeT. WilliamsA. WilliamsD. IronsGunnJacksonDickensMcCloverDedeT. WilliamsA. WilliamsD. IronsGunnJacksonDickensMcCloverDedeT. WilliamsSearsD. IronsGunnJacksonDickensMcCloverDedeT. WilliamsSearsD. IronsGunnJacksonDickensMcCloverDedeT. WilliamsA. WilliamsD. IronsGunnJacksonDickensMcCloverDedeT. WilliamsA. WilliamsD. IronsGunnJacksonDickensMcCloverDedeT. WilliamsA. WilliamsD. IronsGunnJacksonDickensMcCloverDedeT. WilliamsA. WilliamsD.</td> <td>LENGDTRELBLBLBLBCBSSGunnJacksonDickensMcCloverDedeT. WilliamsA. WilliamsD. IronsBrockGunnJacksonDickensGrovesDedeT. WilliamsA. WilliamsD. IronsBrockGunnJacksonDickensBrowderSearsDedeA. WilliamsPittsBrockGunnJacksonDickensBrowderDedeT. WilliamsA. WilliamsD. IronsBrockGunnJacksonDickensBrowderDedeT. WilliamsA. WilliamsD. IronsBrockGunnJacksonDickensGrovesDedeT. WilliamsA. WilliamsD. IronsBrockGunnJacksonDickensMcCloverDedeT. WilliamsA. WilliamsD. IronsBrockGunnJacksonDickensMcCloverDedeT. WilliamsA. WilliamsD. IronsBrockGunnJacksonDickensMcCloverDedeT. WilliamsSearsD. IronsGandyGunnJacksonDickensMcCloverDedeT. WilliamsSearsD. IronsGandyGunnJacksonDickensMcCloverDedeT. WilliamsA. WilliamsD. IronsGandyGunnJacksonDickensMcCloverDedeT. WilliamsA. WilliamsD. IronsGandyGunnJacksonDickensMcCloverDedeT. W</td> <td>LENGDTRELBLBLBCBSSFSGunnJacksonDickensMcCloverDedeT. WilliamsA. WilliamsD. IronsBrockHerringGunnJacksonDickensGrovesDedeT. WilliamsA. WilliamsD. IronsBrockHerringGunnJacksonDickensBrowderSearsDedeA. WilliamsPittsBrockHerringGunnJacksonDickensBrowderDedeT. WilliamsA. WilliamsD. IronsBrockHerringGunnJacksonDickensBrowderDedeT. WilliamsA. WilliamsD. IronsBrockHerringGunnJacksonDickensBrowderDedeT. WilliamsA. WilliamsD. IronsBrockHerringGunnJacksonDickensBrowderDedeT. WilliamsA. WilliamsD. IronsBrockHerringGunnJacksonDickensMcCloverDedeT. WilliamsA. WilliamsD. IronsBrockHerringGunnJacksonDickensMcCloverDedeT. WilliamsSearsD. IronsGandyHerringGunnJacksonDickensMcCloverDedeT. WilliamsSearsD. IronsGandyHerringGunnJacksonDickensMcCloverDedeT. WilliamsA. WilliamsD. IronsGandyHerringGunnJacksonDickensMcClover</td> | LENGDTRELBLBLBLBCBGunnJacksonDickensMcCloverDedeT. WilliamsA. WilliamsD. IronsGunnJacksonDickensGrovesDedeT. WilliamsA. WilliamsD. IronsGunnJacksonDickensBrowderSearsDedeA. WilliamsPittsGunnJacksonDickensBrowderDedeT. WilliamsA. WilliamsD. IronsGunnJacksonDickensBrowderDedeT. WilliamsA. WilliamsD. IronsGunnJacksonDickensGrovesDedeT. WilliamsA. WilliamsD. IronsGunnJacksonDickensBrowderDedeT. WilliamsA. WilliamsD. IronsGunnJacksonDickensMcCloverDedeT. WilliamsA. WilliamsD. IronsGunnJacksonDickensMcCloverDedeT. WilliamsSearsD. IronsGunnJacksonDickensMcCloverDedeT. WilliamsSearsD. IronsGunnJacksonDickensMcCloverDedeT. WilliamsA. WilliamsD. IronsGunnJacksonDickensMcCloverDedeT. WilliamsA. WilliamsD. IronsGunnJacksonDickensMcCloverDedeT. WilliamsA. WilliamsD. IronsGunnJacksonDickensMcCloverDedeT. WilliamsA. WilliamsD. | LENGDTRELBLBLBLBCBSSGunnJacksonDickensMcCloverDedeT. WilliamsA. WilliamsD. IronsBrockGunnJacksonDickensGrovesDedeT. WilliamsA. WilliamsD. IronsBrockGunnJacksonDickensBrowderSearsDedeA. WilliamsPittsBrockGunnJacksonDickensBrowderDedeT. WilliamsA. WilliamsD. IronsBrockGunnJacksonDickensBrowderDedeT. WilliamsA. WilliamsD. IronsBrockGunnJacksonDickensGrovesDedeT. WilliamsA. WilliamsD. IronsBrockGunnJacksonDickensMcCloverDedeT. WilliamsA. WilliamsD. IronsBrockGunnJacksonDickensMcCloverDedeT. WilliamsA. WilliamsD. IronsBrockGunnJacksonDickensMcCloverDedeT. WilliamsSearsD. IronsGandyGunnJacksonDickensMcCloverDedeT. WilliamsSearsD. IronsGandyGunnJacksonDickensMcCloverDedeT. WilliamsA. WilliamsD. IronsGandyGunnJacksonDickensMcCloverDedeT. WilliamsA. WilliamsD. IronsGandyGunnJacksonDickensMcCloverDedeT. W | LENGDTRELBLBLBCBSSFSGunnJacksonDickensMcCloverDedeT. WilliamsA. WilliamsD. IronsBrockHerringGunnJacksonDickensGrovesDedeT. WilliamsA. WilliamsD. IronsBrockHerringGunnJacksonDickensBrowderSearsDedeA. WilliamsPittsBrockHerringGunnJacksonDickensBrowderDedeT. WilliamsA. WilliamsD. IronsBrockHerringGunnJacksonDickensBrowderDedeT. WilliamsA. WilliamsD. IronsBrockHerringGunnJacksonDickensBrowderDedeT. WilliamsA. WilliamsD. IronsBrockHerringGunnJacksonDickensBrowderDedeT. WilliamsA. WilliamsD. IronsBrockHerringGunnJacksonDickensMcCloverDedeT. WilliamsA. WilliamsD. IronsBrockHerringGunnJacksonDickensMcCloverDedeT. WilliamsSearsD. IronsGandyHerringGunnJacksonDickensMcCloverDedeT. WilliamsSearsD. IronsGandyHerringGunnJacksonDickensMcCloverDedeT. WilliamsA. WilliamsD. IronsGandyHerringGunnJacksonDickensMcClover |

Ø

2005 Game-by-Game Individual Statistics

| | | | R | ushing | | | |
|-------------------|----------------|------------------|------------------|------------|---------------|-----------|-------------|
| <u>NoYds, TD</u> | <u>#12 Cox</u> | <u>#27 Davis</u> | <u>#23 Irons</u> | #28 Lester | #44 Slaughter | #22 Smith | #32 Stewart |
| GEORGIA TECH | 4-(-35), 0 | 0-0, 0 | 1-6, 0 | 0-0, 0 | 0-0, 0 | 13-55, 0 | 5-24, 0 |
| MISSISSIPPI STATE | 8-11, 0 | 0-0, 0 | 13-28, 0 | 6-34, 1 | 0-0, 0 | 5-7, 0 | 9-38, 0 |
| BALL STATE | 0-0, 0 | 2-52, 1 | 11-148, 2 | 7-91, 2 | 0-0, 0 | 7-52, 1 | 8-51, 1 |
| WESTERN KENTUCKY | DNP | 0-0, 0 | 18-111, 1 | 10-64, 0 | 0-0, 0 | 7-25, 0 | 3-6, 0 |
| SOUTH CAROLINA | 3-8, 0 | DNP | 11-27, 2 | 13-53, 2 | 0-0, 0 | 3-20, 0 | 9-15, 1 |
| at Arkansas | 3-(-22), 0 | 0-0, 0 | 33-184, 0 | 7-32, 0 | 0-0, 0 | 5-22, 1 | 3-6, 0 |
| at LSU | 6-(-13), 0 | 0-0, 0 | 27-218, 1 | DNP | 0-0, 0 | 0-0, 0 | 3-8, 0 |
| OLE MISS | 7-(-28), 0 | 0-0, 0 | 32-101, 1 | DNP | 0-0, 0 | 2-4, 0 | 2-3, 0 |
| at Kentucky | 2-(-1), 0 | 8-162, 1 | 23-103, 3 | DNP | 0-0, 0 | 13-99, 1 | DNP |
| at Georgia | 4-(-19), 0 | 0-0, 0 | 37-179, 2 | 2-34, 0 | 0-0, 0 | 1-1, 0 | DNP |
| ALABAMA | 2-2, 0 | 1-(-2), 0 | 28-103, 1 | DNP | 0-0, 0 | 0-0, 0 | DNP |
| vs. Wisconsin | 5-(-28), 0 | 0-0, 0 | 22-88, 0 | 7-31, 0 | 0-0, 0 | 0-0, 0 | 0-0, 0 |

| | | | Re | eceiving | | | |
|-------------------|----------------------|-------------|------------------|---------------------|----------------------|-------------|------------|
| <u>NoYds, TD</u> | <u>#1 Aromashodu</u> | #87 Bennett | <u>#9 Mix</u> | #2 Obomanu | <u>#15 Rodriquez</u> | #86 Taylor | #8 Wallace |
| GEORGIA TECH | 3-62, 1 | 0-0, 0 | 2-34, 0 | 6-90, 1 | 0-0, 0 | 6-80, 0 | 1-29, 0 |
| MISSISSIPPI STATE | 1-5, 1 | 2-45, 1 | DNP | 1-9, 0 | 0-0, 0 | 0-0, 0 | 3-21, 0 |
| BALL STATE | 1-8, 0 | 0-0, 0 | 1-10, 0 | 5-39, 1 | 3-39, 0 | 1-16, 0 | 1-24, 0 |
| WESTERN KENTUCKY | 1-14, 0 | 1-7, 0 | 1-9, 1 | 1-4, 0 | 2-45, 0 | DNP | 1-4, 0 |
| SOUTH CAROLINA | 2-40, 0 | 1-4, 0 | 2-49, 0 | 3-38, 1 | 1-18, 0 | 3-31, 0 | 1-5, 0 |
| at Arkansas | 6-98, 1 | 1-9, 0 | 2-11, 0 | 3-49, 0 | 0-0, 0 | 0-0, 0 | 3-36, 1 |
| at LSU | 3-55, 0 | 0-0, 0 | 5-69, 1 | 1-4, 0 | DNP | 4-58, 0 | 2-16, 0 |
| OLE MISS | 1-28, 1 | 1-15, 0 | 1-10, 0 | 2-8, 1 | 3-55, 0 | 3-39, 0 | 0-0, 0 |
| at Kentucky | 1-12, 0 | 1-3, 0 | 2-28, 0 | 3-32, 0 | 3-79, 1 | 0-0, 0 | 1-14, 0 |
| at Georgia | 4-135, 0 | 1-19, 0 | 2-41, 0 | 1-9, 0 | 0-0, 0 | 1-10, 0 | 3-27, 0 |
| ALABAMA | 1-21, 0 | 1-5, 1 | 3-16, 0 | 2-13, 1 | 1-4, 0 | 2-30, 0 | 3-15, 0 |
| vs. Wisconsin | 2-16, 0 | 0-0, 0 | 2-11, 0 | 5-62, 0 | 0-0, 0 | 2-14, 1 | 1-4, 0 |
| <u>NoYds, TD</u> | <u>#6 Dunn</u> | #25 Guess | <u>#23 Irons</u> | <u>#21 R. Smith</u> | <u>#22 T. Smith</u> | #32 Stewart | |
| GEORGIA TECH | DNP | DNP | 0-0, 0 | DNP | 3-41, 0 | 1-6, 0 | |
| MISSISSIPPI STATE | 1-23, 0 | DNP | 1-23, 0 | 1-38, 0 | 1-38, 0 | 1-0, 0 | |
| BALL STATE | 0-0, 0 | DNP | 0-0, 0 | 2-21, 0 | 0-0, 0 | 2-14, 0 | |
| WESTERN KENTUCKY | 0-0, 0 | 2-37, 1 | 1-12, 0 | 2-30, 0 | 0-0, 0 | 0-0, 0 | |
| SOUTH CAROLINA | 0-0, 0 | 0-0, 0 | 4-40, 0 | 1-20, 0 | 1-0, 0 | 1-15, 0 | |
| at Arkansas | 0-0, 0 | 0-0, 0 | 1-(-5), 0 | 0-0, 0 | 1-5, 1 | 0-0, 0 | |
| at LSU | DNP | 0-0, 0 | 0-0, 0 | DNP | 0-0, 0 | 0-0, 0 | |
| OLE MISS | 1-6, 0 | 0-0, 0 | 2-24, 0 | 0-0, 0 | 3-21, 0 | 1-25, 0 | |
| at Kentucky | 0-0, 0 | 1-15, 0 | 1-18, 0 | 0-0, 0 | 0-0, 0 | DNP | |
| at Georgia | DNP | 0-0, 0 | 3-31, 0 | DNP | 0-0, 0 | DNP | |

0-0, 0

1-21, 0

ALABAMA

vs. Wisconsin

DNP

0-0, 0

0-0, 0

0-0, 0

| | Passing | | Fie | ld Goals | Punting | | | |
|-----------------|----------------|------------------|-----------------------|----------------------------------|---------------------|-------------------|------------------|--|
| C-A-Yds-Int, TD | <u>#12 Cox</u> | <u>#16 Field</u> | <u>Made, (Missed)</u> | <u>#37 Vaughn</u> | <u>NoAvg, In 20</u> | <u>#13 Martyn</u> | <u>#30 Bliss</u> | |
| GEORGIA TECH | 22-44-342-4, 2 | DNP | GEORGIA TECH | | GEORGIA TECH | DNP | 4-38.0, 1 | |
| MISSISSIPPI ST. | 12-18-202-0, 2 | DNP | MISSISSIPPI STATE | (42) | MISSISSIPPI STATE | DNP | 6-46.7, 2 | |
| BALL STATE | 16-19-171-0, 1 | 1-3-11-0, 0 | BALL STATE | | BALL STATE | DNP | | |
| W. KENTUCKY | DNP | 13-22-200-0, 3 | WESTERN KENTUCKY | 28, 20, 32 | W. KENTUCKY | 2-40.8, 1 | 1-37.0, 1 | |
| S. CAROLINA | 19-29-245-0, 1 | 2-5-20-0, 0 | SOUTH CAROLINA | 36, (46), 39 | SOUTH CAROLINA | DNP | 3-49.0, 1 | |
| at Arkansas | 17-26-203-2, 3 | 0-0-0-0, 0 | at Arkansas | 22, 38 | at Arkansas | DNP | 2-48.5, 0 | |
| at LSU | 16-40-221-0, 1 | DNP | at LSU | (41), 26, (54), (37), (49), (39) | at LSU | DNP | 5-46.2, 2 | |
| OLE MISS | 17-27-205-0, 1 | 1-1-6-0, 0 | OLE MISS | 35, 39 | OLE MISS | DNP | 2-44.0, 0 | |
| at Kentucky | 13-21-201-0, 1 | DNP | at Kentucky | | at Kentucky | DNP | 3-52.3, 2 | |
| at Georgia | 16-28-279-1, 0 | DNP | at Georgia | 20 | at Georgia | DNP | 5-39.0, 2 | |
| ALABAMA | 14-21-118-0, 2 | DNP | ALABAMA | (46) | ALABAMA | DNP | 7-45.3, 0 | |
| vs. Wisconsin | 15-33-137-1, 1 | DNP | vs. Wisconsin | 19 | vs. Wisconsin | DNP | 6-45.7, 3 | |

DNP

DNP

0-0, 0

0-0, 0

DNP

0-0, 0

Auburn

Outlook

A

2005 Game-by-Game Individual Statistics

| | | | | Defen | sive Linemen | | | | |
|--------------|---------------------------------------|--------------------------|-------------------------|------------------------------|--------------------------|---------------------------|---------------------------------|---------------------------------|------------------------------|
| | Solo+Ast=Total | <u>#92 Browder</u> | ##96 Dickens | #54 Groves | #48 Gunn | <u>#58 Jackson</u> | #75 McClover | <u> #97 Thompson</u> | |
| rn | GEORGIA TECH | 3+1=4 | 4+1=5 | 1+1=2 | 4+1=5 | 3+0=3 | 1+2=3 | 0+0=0 | |
| pn | MISSISSIPPI STATE | 2+0=2 | 1+1=2 | 1+0=1 | 3+0=3 | 2+2=4 | 3+0=3 | 0+0=0 | |
| Auburn | BALL STATE | 1+1=2 | 1+0=1 | 0+2=2 | 1+1=2 | 1+1=2 | DNP | DNP | |
| 4 | WESTERN KENTUCKY | 1+1=2 | 2+0=2 | 1+0=1 | 1+1=2 | 0+1=1 | 0+0=0 | DNP | |
| | SOUTH CAROLINA | 0+1=1 | 2+3=5 | 1+4=5 | 0+7=7 | 0+6=6 | 0+5=5 | 0+0=0 | |
| | at Arkansas | 0+1=1 | 1+0=1 | 0+0=0 | 0+2=2 | 3+2=5 | 0+0=0 | 0+1=0 | |
| ¥ | at LSU OLE MISS | 0+0=0 DNP | 2+3=5 2+3=5 | 0+1=1 2+0=2 | 2+1=3 6+0=6 | 1+4=5 | 1+0=1 | 0+1=1 0+0=0 | |
| 00 | at Kentucky | 0+0=0 | 2+3-5 1+1=2 | 2+0-2 4+0=4 | 0+0-0 1+0=1 | 1+1=2 2+1=3 | 1+1=2 7+0=7 | 0+0=0 0+0=0 | |
| Outlook | at Georgia | 0+0=0 | 1+0=1 | 4+0=4 1+0=1 | 5+0=5 | 2+1=3 | 2+0=2 | 0+0=0 1+0=1 | |
| ō | ALABAMA | 0+0=0 | 2+2=4 | 1+1=2 | 0+3=3 | 1+4=5 | 3+3=6 | 1+0=1 | |
| | vs. Wisconsin | 0+0=0 | 5+0=5 | 0+0=0 | 1+0=1 | 0+1=1 | 3+0=3 | 0+0=0 | |
| | | | | | | | | | |
| | Solo+Act=Total | #21 Dada | #50 Evens | | 1ebackers #55 Johnson | #40 Sears | #21 A \A/jillion | | ama |
| er | <u>Solo+Ast=Total</u> GEORGIA TECH | <u>#21 Dede</u> 1+0=1 | <u>#59 Evans</u> DNP | <u>#56 Harden</u> DNP | DNP | <u>#40 Sears</u> 3+1=4 | <u>#31 A. Willian</u> 7+4=11 | ns <u>#51 T. Willi</u> 2+5=7 | |
| Players | MISSISSIPPI STATE | 2+1=3 | 3+0=3 | 1+1=2 | 0+0=0 | 0+1=1 | 3+0=3 | 3+1=4 | |
| PI | BALL STATE | 3+3=6 | 1+0=1 | 0+0=0 | 7+2=9 | 1+0=1 | 3+2=5 | DNP | |
| | WESTERN KENTUCKY | 1+1=2 | 3+0=3 | 2+0=2 | 2+2=4 | 3+0=3 | 2+0=2 | 2+0=2 | |
| | SOUTH CAROLINA | 0+2=2 | 1+3=4 | 0+2=2 | 0+3=3 | 0+4=4 | 1+3=4 | 2+9=11 | |
| | at Arkansas | 4+2=6 | 0+0=0 | DNP | 0+0=0 | 5+0=0 | 6+1=7 | 5+2=7 | |
| es | at LSU | 4+2=6 | DNP | DNP | 0+0=0 | 2+3=5 | 1+2=3 | 1+6=7 | |
| Coaches | OLE MISS | 2+1=3 | 0+0=0 | 0+0=0 | 2+1=3 | 2+0=2 | 0+0=0 | 3+0=3 | |
| oa | at Kentucky | 1+4=5 | 0+0=0 | 0+0=0 | 1+0=1 | 0+1=1 | 0+0=0 | 4+1=5 | |
| Ŭ | at Georgia | 3+1=4 | 0+2=2 | 0+0=0 | 1+0=1 | DNP | 4+2=6 | 4+1=5 | |
| | ALABAMA | 0+0=0 | 0+0=0 | 0+0=0 | 0+0=0 | 1+0=1 | 2+5=7 | 6+5=1 | |
| | vs. Wisconsin | 3+1=4 | 0+0=0 | 0+0=0 | 0+0=0 | DNP | 2+1=3 | 6+0=6 | |
| 2005 Review | | | | Defe | nsive Backs | | | | |
| ŝ. | Solo+Ast=Total | #33 Brock | #26 Gandy | | #49 Hobbs | #4 D. Irons | #20 Lee | #19 Pitts | #24 Wilhite |
| R. | GEORGIA TECH | 1+1=2 | 0+0=0 | <u>#35 Herring</u> 6+7=13 | 0+0=0 | 3+0=3 | <u>#20 Lee</u> 1+0=1 | <u>#19 Pills</u> 6+0=6 | <u>#24 vviinite</u> 0+0=0 |
| 05 | MISSISSIPPI STATE | 5+1=6 | 1+2=3 | 5+0=5 | 2+0=2 | 3+0=3 1+0=1 | 4+0=4 | 0+0=0 1+0=1 | 0+0=0 2+0=2 |
| 50 | BALL STATE | 0+0=0 | 1+1=2 | 0+2=2 | 1+3=4 | DNP | 0+2=2 | 4+1=5 | 1+1=2 |
| | WESTERN KENTUCKY | 2+2=4 | 4+1=5 | 3+2=5 | 0+0=0 | 3+1=4 | 0+0=0 | 0+0=0 | 3+0=3 |
| | SOUTH CAROLINA | 2+3=5 | 1+0=1 | 0+4=4 | 0+4=4 | 0+3=3 | 0+0=0 | 3+1=4 | 4+1=5 |
| Is | at Arkansas | 6+1=7 | 0+0=0 | 3+4=7 | 0+0=0 | 3+0=3 | 0+0=0 | 5+1=6 | 5+1=6 |
| DIC | at LSU | 2+2=4 | 0+1=1 | 2+5=7 | 1+0=1 | 3+2=5 | 0+0=0 | 3+0=3 | 3+1=4 |
| Records | OLE MISS | 0+1=1 | 4+2=6 | 1+0=1 | 3+3=6 | 5+1=6 | 0+0=0 | 7+0=7 | 6+0=6 |
| R | at Kentucky | 2+0=0 | 0+2=2 | 8+1=9 | 0+1=1 | 1+0=1 | 2+0=2 | 4+0=4 | 7+0=7 |
| | at Georgia | 0+0=0 | 4+0=4 | 4+1=5 | 3+1=4 | 5+1=6 | 0+0=0 | 1+0=1 | 2+1=3 |
| | ALABAMA | 1+1=2 | 1+4=5 | 1+5=6 | 1+0=1 | 4+1=5 | 0+0=0 | 2+2=4 | 3+2=5 |
| ~ | vs. Wisconsin | 2+0=2 | 0+1=1 | 4+1=5 | 0+1=1 | 9+2=11 | 0+0=0 | 2+0=2 | 5+0=5 |
| History | | | | | Others | | | | |
| ist | Solo+Ast=Total | #3 Bell | #41 Balkcom | #99 Doolittle | #14 Ferguson | <u>#38 Gilbert</u> | #39 Hebert | | |
| H | GEORGIA TECH | 0+0=0 | DNP | 0+0=0 | 0+0=0 | DNP | DNP | | |
| | MISSISSIPPI STATE | 1+0=1 | 1+1=2 | 1+1=2 | 0+0=0 | 0+0=0 | DNP | | |
| | BALL STATE | 0+0=0 | 0+0=0 | 1+1=2 | 0+0=0 | 2+0=2 | 0+1=1 | | |
| E | WESTERN KENTUCKY | 1+0=1 | 2+0=2 | 2+0=2 | 2+1=3 | 1+0=1 | 0+0=0 | | |
| Z | SOUTH CAROLINA | DNP | 0+0=0 | 0+1=1 | 0+0=0 | 1+0=1 | 0+0=0 | | |
| Auburn/NFI | at Arkansas | 2+0=2 | DNP | DNP | 0+0=0 | 0+0=0 | 0+1=1 | | |
| ur | at LSU | 0+0=0 | DNP | 0+0=0 | 0+0=0 | 0+0=0 | 0+0=0 | | |
| ub | OLE MISS | 0+0=0 | DNP | 0+0=0 | 0+0=0 | 0+0=0 | 1+2=3 | | |
| A | at Kentucky | 0+0=0 | 0+0=0 | 0+0=0 | 0+0=0 | 1+0=1 | 0+1=1 | | |
| | at Georgia | 0+0=0 | DNP | DNP | 0+0=0 | 1+0=1 | 0+0=0 | | |
| \mathbf{Y} | ALABAMA | 0+0=0 | DNP | DNP | 0+0=0 | 0+0=0 | 0+0=0 | | |
| sit. | vs. Wisconsin | 0+0=0 | DNP | DNP | 0+0=0 | 0+0=0 | 0+0=0 | | |
| versity | | | | | | | | | |

Ø

2005 Superlatives

Auburn Team Superlatives

| Auburn leam | Superi | atives |
|-----------------------|--------|--------------------------------------------------------|
| Points Scored | 63 | vs. Ball State (9/17) |
| Low | 10 | vs. Wisconsin (1/2) |
| First Downs | 28 | at Arkansas (10/15) |
| Low | 13 | vs. Alabama (11/19) |
| Rushing Plays | | at Arkansas (10/15) |
| Low | | vs. Georgia Tech (9/3) |
| Net Rushing Yards | | vs. Ball State (9/17) |
| Low | | vs. Georgia Tech (9/3) |
| Passes Attempted | | vs. Georgia Tech (9/3) |
| Low | | vs. Mississippi State (9/10) |
| Passes Completed | | vs. Georgia Tech (9/3) |
| Low | | vs. Mississippi State (9/10) |
| Had Intercepted | | vs. Georgia Tech (9/3) |
| Low | | eight times |
| | | last vs. Alabama (11/19) |
| Net Passing Yards | | vs. Georgia Tech (9/3) |
| Low | | vs. Alabama (11/19) |
| Total Offensive Plays | | at LSU (10/22) |
| Low | | vs. Alabama (11/19) |
| Total Net Offense | | at Kentucky (11/5) |
| Low | | vs. Wisconsin (1/2) |
| Fumbles | | vs. Ole Miss (10/22) |
| Low | | four times |
| Function 1 and | | last at LSU (10/22) |
| Fumbles Lost | | vs. Ole Miss (10/22) |
| | | at Kentucky (11/5) |
| Low | | four times |
| Penalties | | last at LSU (10/22) |
| Low | | vs. Georgia Tech (9/3) vs. Mississippi State (9/10) |
| | | vs. Georgia Tech (9/3) |
| Penalty Yards | | 0 () |
| Low | | vs. Mississippi State (9/10) |

Auburn Individual Superlatives

| Auburn Individud | i superialives |
|------------------------|-------------------------------------------|
| Rushing Attempts | by Kenny Irons at Georgia (11/12) |
| Net Rushing Yards | by Kenny Irons at LSU (10/22) |
| Rushing TDs | by Kenny Irons at Kentucky (11/5) |
| Pass Attempts | by Brandon Cox vs. Georgia Tech (9/3) |
| Pass Completions | by Brandon Cox vs. Georgia Tech (9/3) |
| Had Intercepted4 | by Brandon Cox vs. Georgia Tech (9/3) |
| Net Passing Yards | by Brandon Cox vs. Georgia Tech (9/3) |
| Passing TDs | by Blake Field vs. W. Kentucky (9/24) |
| | by Brandon Cox at Arkansas (10/15) |
| Receptions | three times |
| | last by D. Aromashodu at Arkansas (10/15) |
| Receiving Yards | by D. Aromashodu at Georgia (11/12) |
| TD Receptions1 | 19 times |
| Punts7 | by Kody Bliss vs. Alabama (11/19) |
| Punt Average | by Kody Bliss at Kentucky (11/5) |
| Punts Inside 20 | by Kody Bliss vs. Wisconsin (1/2) |
| Punt Returns7 | by Tre Smith vs. South Carolina (10/1) |
| Punt Return Yards74 | by Tre Smith vs. South Carolina (10/1) |
| Kickoff Returns4 | by D. Aromashodu at Georgia (11/12) |
| Kickoff Return Yards93 | by Brad Lester vs. Ball State (9/17) |
| FG Attempts6 | by John Vaughn at LSU (10/22) |
| FG Made | by John Vaughn vs. W. Kentucky (9/24) |
| Interceptions1 | 8 times |
| Interception Yards | by Steve Gandy vs. Ole Miss (10/22) |

Auburn Individual Long Plays

| Rushing | by Tris |
|---------------------|---------|
| Passing | by Bra |
| Receiving | by Dev |
| Field Goal | by Joh |
| | by Joh |
| Punt | by Ko |
| Punt Return | by Tre |
| Kickoff Return93 | by Bra |
| Interception Return | by Ste |

istan Davis at Kentucky (11/5) andon Cox at Georgia (11/12) evin Aromashodu at Georgia (11/12) hn Vaughn vs. S. Carolina (10/1) hn Vaughn vs. Ole Miss (10/29) ody Bliss at LSU (10/22) e Smith vs. Ole Miss (10/22) ad Lester vs. Ball State (9/17) eve Gandy vs. Ole Miss (10/22)

| Opponent Team Supe | rlatives |
|---------------------------|-----------------------------|
| Points Scored | by Georgia (11/12) |
| Low | by Mississippi State (9/10) |
| First Downs | by Wisconsin (1/2) |
| Low | by South Carolina (10/1) |
| Rushing Plays | by Wisconsin (1/2) |
| Low | by Ole Miss (10/29) |
| | by Kentucky (11/5) |
| Net Rushing Yards | by Wisconsin (1/2) |
| Low | by Ole Miss (10/29) |
| Passes Attempted43 | by Kentucky (11/5) |
| Low | by Mississippi State (9/10) |
| Passes Completed | by Kentucky (11/5) |
| Low | by Mississippi State (9/10) |
| | by Western Kentucky (9/24) |
| Had Intercepted | by Western Kentucky (9/24) |
| Low | five times |
| | last by Wisconsin (1/2) |
| Net Passing Yards | by Kentucky (11/5) |
| Low | by Mississippi State (9/10) |
| Total Offensive Plays75 | by Georgia Tech (9/3) |
| Low | by South Carolina (10/1) |
| Total Net Offense | by Wisconsin (1/2) |
| Low | by Alabama (11/19) |
| Fumbles | by South Carolina (10/1) |
| Low | by Georgia Tech (9/3) |
| | by Kentucky (11/5) |
| Fumbles Lost | by Mississippi State (9/10) |
| | by Georgia (11/12) |
| Low | seven times |
| Develte | last by Alabama (11/19) |
| Penalties | by Alabama (11/19) |
| Low | by Ball State (9/17) |
| Penalty Yards | by Kentucky (11/5) |
| Low | by Ball State (9/17) |

Opponent Individual Superlatives

| Opponent man | lauai superialives |
|-------------------------|--------------------------------------------|
| Rushing Attempts | by Brian Calhoun of Wisconsin (1/2) |
| Net Rushing Yards | by Brian Calhoun of Wisconsin (1/2) |
| Rushing TDs2 | by Darren McFadden of Arkansas (10/15) |
| | by Rafael Little of Kentucky (11/5) |
| Pass Attempts43 | by Andre' Woodson of Kentucky (11/5) |
| Pass Completions | by Andre' Woodson of Kentucky (11/5) |
| Had Intercepted | by Justin Haddix of W. Kentucky (9/24) |
| Net Passing Yards | by Andre' Woodson of Kentucky (11/5) |
| | by D.J. Shockley of Georgia (11/12) |
| Passing TDs | |
| | by John Stocco of Wisconsin (1/2) |
| Receptions | by Mike Espy of Ole Miss (10/29) |
| Receiving Yards | by Brandon Williams of Wisconsin (1/2) |
| TD Receptions1 | eight times |
| Punts10 | by Jeremy Schatz of Alabama (11/19) |
| Punt Average | by Tim Masthay of Kentucky (11/5) |
| Punts Inside 20 | by Ben Arndt of Georgia Tech (9/3) |
| | by Rob Park of Ole Miss (10/29) |
| Punt Returns4 | by Jonathan Lowe of Miss. State (9/10) |
| Punt Return Yards65 | by Skyler Green of LSU (10/22) |
| Kickoff Returns | by Carlos Thomas of S. Carolina (10/1) |
| | by Felix Jones of Arkansas (10/15) |
| Kickoff Return Yards117 | by Felix Jones of Arkansas (10/15) |
| FG Attempts | four times |
| | last by Taylor Mehlhaff of Wisconsin (1/2) |
| FG Made | by Travis Bell of Georgia Tech (9/3) |
| | by Brandon Coutu of Georgia (11/12) |
| Interceptions1 | eight times |
| Interception Yards | by G. Wilkinson of Georgia Tech (9/3) |
| | , |

Opponent Individual Long Plays

| Rushing | by Andre' Woodson of Kentucky (11/5) by Rafael Little of Kentucky (11/5) by Brandon Coutu of Georgia (11/12) by Tim Masthay of Kentucky (11/5) by Skyler Green of LSU (10/22) by Derek Pegues of Miss. State (9/10) |
|---------------------|------------------------------------------------------------------------------------------------------------------------------------------------------------------------------------------------------------------------------------|
| Interception Return | |
| | |

Outlook

All-Purpose

ALL-PURPOSE

Game — 307, Curtis Kuykendall vs. Miami (11/24/44) Season — 1859, Bo Jackson (1985) Career — 5596, James Brooks (1977-80)

Interceptions

INTERCEPTIONS

Game — 4, Junior Rosegreen vs. Tennessee (10/2/04) [0 yards] Season — 9, Buddy McClinton (1969) Career — 18, Buddy McClinton (1967-69)

INTERCEPTIONS YARDS

Game - 108, David Langner vs. UT-Chattanooga (9/18/71) [2 int, 1 TD] Season - 169, Chris Shelling (1993) [4 int] Career - 287, David Langner (1971-73) [12 int, 1 TD]

INTERCEPTION YARDS PER RETURN


Game (Min. 2 int.) - 54.0, David Langner vs. UT-Chattan. (9/18/71) [2 for 108 yds] Season (Min. 4 int.) - 42.5, Chris Shelling (1993) [4 for 169 yards] Career (Min. 6 int.) - 29.1, Fob James (1952-55) [7 for 204 yards]

INTERCEPTION RETURNS FOR TOUCHDOWN

Game — 1, 44 times [Last: Carlos Rogers vs. Louisiana Tech (10/9/04)] Season — 2, Ken Alvis (1994); Brian Robinson (1993) Career — 3, Brian Robinson (1992-94)

LONGEST INTERCEPTION RETURN

Game — 98, John Liptak vs. Georgia (11/15/47) Game (Since 1950) — 96, Calvin Jackson vs. Florida (10/16/93)



Junior Rosegreen

Kickoff Returns

MOST KICKOFF RETURNS

Game — 6, Robert Beaird vs. Alabama (11/27/65) [155 yards]

6, Carnell Williams vs. Louisiana Tech (10/20/01) [150 yards] Season — 27, James Brooks (1977) [654 yards]

Career — 74, Thomas Bailey (1991-94) [1521 yards]

MOST KICKOFF RETURN YARDS GAINED

Game — 155, Robert Beaird vs. Alabama (11/27/65) [6 returns] Season — 654, James Brooks (1977) [27 returns] Career — 1726, James Brooks (1977-80) [68 returns]

HIGHEST YARDS-PER-RETURN AVERAGE

Game (Min. 3 ret.) — 46.3, Tim Carter vs. LSU (9./16/00) [3 for 139 yards] Season (Min. 10 ret.) — 28.1, Rick Neel (1975) [17 for 478 yards] Season (Min. 20 ret.) — 23.9, Markeith Cooper (1997) [20 for 477] Season (Min. 30 ret.) — 20.2, Terry Beasley (1970) [52 for 1051] Career (Min. 25 ret.) — 25.4, James Brooks (1977-80) [68 for 1726 yds.]

MOST TOUCHDOWNS

Game — 1, 11 times [Last: Brad Lester vs. Ball State (9/17/05)] Season — 1, 11 times [Last: Brad Lester (2005)] Career — 1, 11 times [Last: Brad Lester (2005)]

LONGEST KICKOFF RETURN

Game — 110, Lewis Hardage vs. Georgia Tech (11/7/08)

- Modern Era 100, Tim Carter vs. LSU (9/16/00)
 - 100, Sam Dejarnette vs. Mississippi State (10/25/80) 100, Jimmy Burson vs. UT-Chattanooga (10/8/60) 100, Bobby Duke vs. Mississippi State (10/10/53)

Punt Returns

MOST PUNT RETURNS

Game - 9, Bobby Jordan vs. Clemson (11/22/52) [52 yards] Season — 42, Thomas Bailey (1991) [591 yards] Career — 125, Thomas Bailey (1991-94) [1170 yards]

MOST PUNT RETURN YARDS GAINED

Game — 173, Mike Fuller vs. UT-Chattanooga (9/21/74) [3 returns] Season — 528, Thomas Bailey (1991) [42 returns] Career — 1170, Thomas Bailey (1991-94) [125 returns]

HIGHEST YARDS-PER-RETURN AVERAGE

Game (Min. 3 ret) — 57.6, Mike Fuller vs. UT-Chattanooga (9/21/74) [3 for 173 yds] Season (Min. 10 ret) - 19.1, Mike Fuller (1973) [20 for 381 yards] Season (Min. 25 ret) — 16.7, Mike Fuller (1974) [30 for 502 yards] Career (Min. 25 ret) — 17.6, Mike Fuller (1972-74) [50 for 883 yards] Career (Min. 55 ret) - 9.4, Thomas Bailey (1991-94) [125 for 1170 yards]

MOST TOUCHDOWNS

Game - 2, Mike Fuller vs. UT-Chattanooga (9/21/74);

2, David Langner vs. Alabama (12/2/72)

Season — 3, Mike Fuller (1974) Career — 3, Mike Fuller (1972-74)

LONGEST PUNT RETURN

Game - 95, Bobby Freeman vs. Georgia (11/14/53)

Outlook

Passing

MOST ATTEMPTS

Game — 58, Stan White vs. Tennessee (9/29/90) Season — 403, Dameyune Craig (1997) Career — 1231, Stan White (1990-93)

MOST COMPLETIONS

Game — 34, Patrick Nix vs. Arkansas (10/28/95) [52 att.] Season — 216, Dameyune Craig (1997) [403 att.] Career — 659, Stan White (1990-93) [1231 att.]

MOST CONSECUTIVE COMPLETIONS

Game — 16, Stan White vs. New Mexico St. (1993)

HIGHEST COMPLETION PERCENTAGE

Game (Min. 10 att.) — 92.3, Jason Campbell vs. W. Kentucky (9/27/03) [12-of-13] Game (Min. 15 att.) — 89.5, Jason Campbell vs. Arkansas (10/16/04) [17-of-19] Game (Min. 20 att.) — 81.8, Jason Campbell vs. Georgia (11/13/04) [18-of-22] Season (Min. 50 att.) — 70.7, Ben Leard (1999) [111-of-157] Season (Min. 100 att.) — 70.7, Ben Leard (1999) [111-of-157] Career (Min. 150 att.) — .646, Jason Campbell (2001-04) [552-of-854] Career (Min. 300 att.) — .646, Jason Campbell (2001-04) [552-of-854]

MOST YARDS GAINED

Game — 416, Ben Leard vs. Georgia (11/13/99) Season — 3277, Dameyune Craig (1997) Career — 8016, Stan White (1990-93)

MOST TOUCHDOWNS THROWN

Game — 5, Daniel Cobb vs. Louisiana Tech (10/20/01) Season — 20, Jason Campbell (2004); Pat Sullivan (1971) Career — 53, Pat Sullivan (1969-71)

MOST CONSECUTIVE GAMES THROWING A TD

Season — 8, Dameyune Craig (1997) Career — 13, Dameyune Craig (1996-97)

MOST INTERCEPTIONS THROWN

Game — 7, Alex Bowden vs. Alabama (11/27/65) 6, Allan Parks vs. Georgia (11/17/51) 5, Pat Sullivan vs. Tennessee (9/27/69) 5, Loran Carter vs. Alabama (11/30/68) Season — 21, Loran Carter (1968) Career — 52, Stan White (1990-93)

MOST CONSECUTIVE ATTEMPTS WITHOUT AN INTERCEPTION

Game — 51, Patrick Nix vs. Florida (10/15/94) Season — 156, Ben Leard (1999)

MOST 300-YARD GAMES


Season — 5, Pat Sullivan (1970) Career — 6, Dameyune Craig (1994-97)

MOST 200-YARD GAMES

Season — 12, Dameyune Craig (1997) Career — 21, Pat Sullivan (1969-71)

LONGEST PASS COMPLETION

Game — 87, Jason Campbell to Silas Daniels vs. Louisiana Tech (10/9/04)



Jason Campbell

Punting

MOST PUNTS

Game — 15, Connie Frederick vs. Clemson (10/12/68) [486 yards] Season — 92, Dick McGowen (1939) [3,883 yards] Career — 244, Lewis Colbert (1982-85) [10,179 yards]

MOST PUNTING YARDS

Game — 508, Jon Kilgore vs. Tennessee (9/26/64) [11 punts] Season — 3883, Dick McGowen (1939) [92 punts] Career — 10,179, Lewis Colbert (1982-85) [244 punts]

HIGHEST YARDS-PER-PUNT AVERAGE

Game (Min. 5 punts) — 53.3, Skip Johnston vs. Florida (11/4/78) [5 for 266 yards] Game (Min. 10 punts) — 46.2, Jon Kilgore vs. Tennessee (9/26/64) [11 for 508 yds] Season (Min. 30 punts) — 46.9, Terry Daniel (1993) [51 for 2393 yards] Career (Min. 100 punts) — 44.5, Terry Daniel (1992-94) [169 for 7522 yards]

LONGEST PUNT

Game — 87, Rufus Deal vs. Georgia Tech (10/28/39) [In the air]

Receiving

MOST RECEPTIONS

Game — 17, Willie Gosha vs. Arkansas (10/28/95) Season — 58, Willie Gosha (1995) 58, Frank Sanders (1994) Career — 150, Karsten Bailey (1995-98)

MOST YARDS GAINED

Game — 263, Alexander Wright vs. Pacific (9/9/89) Season — 1068, Ronney Daniels (1999) Career — 2507, Terry Beasley (1969-71)

HIGHEST YARDS-PER-CATCH AVERAGE

Game (Min. 5 rec.) — 52.6, Alexander Wright vs. Pacific (9/9/89) [5 for 263] Game (Min. 10 rec.) — 14.3, Ronney Daniels vs. C. Florida (11/6/99) [10-143] Season (Min. 25 rec.) — 24.9, Freddy Weygand (1984) [32 for 797] Season (Min. 50 rec.) — 20.2, Terry Beasley (1970) [52 for 1051] Career (Min. 50 rec.) — 23.6, Alexander Wright (1986-89) [56 for 1320] Career (Min. 100 rec.) — 17.8, Terry Beasley (1969-71) [141 for 2507] Outlook

History

A

MOST TOUCHDOWN RECEPTIONS

Season — 12, Terry Beasley (1971)

Season — 8, Terry Beasley (1971)

Season - 6, Terry Beasley (1971)

Career — 12, Terry Beasley (1969-71)

MOST RETURN YARDS GAINED

Season — 324, Rudi Johnson (2000)

Season — 1786, Bo Jackson (1985)

Career — 4303, Bo Jackson (1983-85)

NET YARDS GAINED

Career — 741, Carnell Williams (2001-04)

Season - 66, Thomas Bailey (1991) [42 PR & 24 KOR]

Career — 199#, Thomas Bailey (1991-94) [125 PR & 74 KOR]

Season - 1119, Thomas Bailey (1991) [528 PR & 591 KOR]

Game — 41, Carnell Williams vs. Georgia (11/10/01)

Game — 307, Curtis Kuykendall vs. Miami (11/24/44)

Career — 2690, Thomas Bailey (1991-94) [1170 PR & 1520 KOR]

MOST 100-YARD GAMES

MOST KICK RETURNS

- NCAA Record

ATTEMPTS

Career - 29, Terry Beasley (1969-71)

Game - 4, Alexander Wright vs. Pacific (9/9/89)

MOST CONSECUTIVE GAMES WITH A TD RECEPTION

Return Yards

Rushing

Outlook

Players

Records

University /



Bo Jackson

MOST YARDS GAINED, QUARTERBACK

Game — 222, Travis Tidwell vs. Furman (10/5/46) Season — 1006, Jimmy Sidle (1963) Career — 1884, Phil Gargis (1973-76)

MOST NET YARDS GAINED, FRESHMAN

Game — 222, Travis Tidwell vs. Furman(10/5/46) Season — 829, Bo Jackson (1982)

HIGHEST YARDS-PER-RUSH AVERAGE

 Game (Min. 5 att.) — 20.7, Brent Fullwood vs. Vanderbilt (10/11/86) [7 for 145 yds] 20.7, Dave Middleton vs. UT- Chattanooga (9/25/54) [7 for 145 yards]
 Game (Min. 10 att.) — 15.7, Brent Fullwood vs. Southwestern Louisiana (9/7/85) [11 for 173 yards]
 Game (Min. 15 att.) — 13.4, Bobby Hunt vs.Mississippi State (11/7/59)

Game (Min. 15 att.) — 13.4, Bobby Hunt vs.Mississippi State (11///59) [16 for 214 yards]

Game (Min. 25 att.) — 9.3, Curtis Kuykendall vs.Miami (11/24/44) [33 for 307 yards]

Season (Min. 75 att.) — 8.4, Tommy Lorino (1956) [82 for 692 yards]

Season (Min. 125 att.) — 8.3, Brent Fullwood (1986) [167 for 1391 yds]

Season (Min. 200 att.) — 6.4, Bo Jackson (1985) [278 for 1786 yards]

Career (Min. 225 att.) — 7.2, Brent Fullwood (1983-86) [390 for 2789 yards]

HIGHEST YARDS-PER-GAME AVERAGE

Season — 162.4, Bo Jackson (1985) [1786 in 11 games] Career (Min. 300 att.) — 113.2, Bo Jackson (1982-85) [4304 in 38 games]

MOST RUSHING TOUCHDOWNS

Game — 6, Carnell Williams vs. Mississippi State (10/18/03) Season — 17, Carnell Williams (2003); Bo Jackson (1985) Career — 45, Carnell Williams (2001-04)

MOST 100-YARD GAMES

Season — 10, Rudi Johnson (2000) Career — 21, Bo Jackson (1982-85)


MOST 100-YARD GAMES, QUARTERBACK

Season — 4, Jimmy Sidle (1963) Career — 5, Jimmy Sidle (1962-64)

MOST CONSECUTIVE 100-YARD GAMES

Season — 7, Joe Cribbs (1978) [Final 7 games of 1978]





Carnell Williams

Rudi Johnson



ds 200

Scoring

MOST POINTS SCORED

Game — 36, Carnell Williams vs. Mississippi State (6 TD) [10/18/03] Season — 102, Bo Jackson (1985) [17 TD]; Stephen Davis (1995) [17 TD]; Carnell Williams (2003) [17 TD] Career — 276, Carnell Williams (2001-04) [46 TD}

MOST POINTS SCORED BY A KICKER

Game — 18, Al Del Greco vs. Kentucky (10/9/82) [6 FG] Season — 87, John Vaughn (2004) [12 FG & 51 PAT] Career — 260, Damon Duval (1999-2002) [45 FG & 125 PAT]

MOST TOUCHDOWNS SCORED

Game — 6, Carnell Williams vs. Miss. State [10/18/03] Season — 17, Carnell Williams (2003); Stephen Davis (1995); Bo Jackson (1985) Career — 46, Carnell Williams (2001-04)

MOST FIELD GOALS MADE

Game — 6, Al Del Greco vs. Kentucky (10/9/82) Season — 22, Scott Etheridge (1992) Career — 45, Damon Duval (1999-2002)

MOST FIELD GOALS ATTEMPTED

Season — 28, Scott Etheridge (1992) Career — 74, Damon Duval (1999-2002)

HIGHEST FIELD GOAL PERCENTAGE

Season — 86.7, Matt Hawkins (1995) [13-of-15] Career (Min. 20 Att.) — 79.1, Scott Etheridge (1992-93) [34-of-43]

LONGEST FIELD GOAL MADE

Game — 57, Philip Yost vs. Western Kentucky (9/27/03) 57, Neil O'Donoghue vs. Tennessee (9/25/76)

MOST PAT KICKS MADE

Game — 9, Gardner Jett vs. Florida (10/31/70); 9, Philip Yost vs. UL-Monroe (11/1/03); 9, John Vaughn vs. Ball State (9/17/05) Season — 51, John Vaughn (2004) Career — 128, John Vaughn (2003-05)

HIGHEST PAT PERCENTAGE

Season — 1.000, 17 times [Last: John Vaughn (2005) [50-50]] Career (Min. 20 Att.) — 1.000, Damon Duval (1999-02) [125-125]

MOST CONSECUTIVE PATS MADE

One Season — 50, John Vaughn (2005) Two Seasons — 73-73, John Vaughn (2004-05)

Tackles

TOTAL TACKLES


Game — 26, Kurt Crain vs. Georgia (11/15/86) Season — 193, Freddie Smith (1977) Career — 528, Freddie Smith (1976-79)

SOLO TACKLES

Game — 19, Kurt Crain vs. Georgia (11/15/86) Season — 105, Freddie Smith (1979) Career — 289, Gregg Carr (1981-84)

ASSISTED TACKLES

Game — 15, Freddie Smith vs. Tennessee (9/25/76) Season — 87, Quentin Riggins (1989) Career — 226, Darrel Crawford (1988-91)



Freddie Smith

SACKS

Game — 4.0, Quentin Groves vs. Kentucky (10/23/04) 4.0, Tim Cromartie vs. Ole Miss (9/5/92) 4.0, Ron Stallworth vs. Alabama (11/25/88) Season — 11-(-69), Gary Walker, 1994 11-(-64), Kevin Greene, 1984 11-(-62), Craig Olgetree, 1989 Career — 26-(-150), Gerald Robinson (1982-85)

Total Offense

MOST PLAYS

Game — 62, Stan White vs. Tennessee (9/29/90) [4 rushes/58 passes] Season — 499, Dameyune Craig (1997) [96 rushes/403 passes] Career — 1481, Stan White (1990-93) [250 rushes/1231 passes]

MOST NET YARDS GAINED

Game — 445, Dameyune Craig vs. Army (12/31/96) [75 rush/370 pass] Season — 3277, Dameyune Craig (1997) [0 rush/3277 pass] Career — 7920, Stan White (1990-93) [-96 rush/8016 pass]


HIGHEST YARDS-PER-GAME AVERAGE

Season — 285.6, Pat Sullivan (1970) [2856 in 10 games] Career — 228.1, Pat Sullivan (1969-71) [6843 in 30 games]

MOST TOUCHDOWNS RESPONSIBLE FOR (RUSHING & PASSING)

Game — 6, Carnell Williams vs. Mississippi State (10/18/03) [6 rushing] Season — 26, Pat Sullivan (1970) [9 rush/17 pass]

Career — 71, Pat Sullivan (1969-71) [18 rush/53 pass]



Dameyune Craig

Outlook

History

Auburn/NFL

University

Team Records

Passing

MOST ATTEMPTS

Game — 58 vs. Tennessee (9/29/90) Season — 364 (1990)

FEWEST ATTEMPTS Game — 2 vs. Miami (10/4/74) Season — 85 (1955)

MOST COMPLETIONS Game — 30 vs. Tennessee (9/29/90); vs. Georgia Tech (10/17/87) Season — 217 (1997)

FEWEST COMPLETIONS Game — 0 vs. Miami (10/4/74) Season — 43 (1974)

 HIGHEST COMPLETION PERCENTAGE

 Game (Min. 10 att.) — 85.7 vs. Wofford (10/11/52) [12-of-14]

 Game (Min. 20 att.) — 85.0 vs. Arkansas (10/16/04) [17-of-20]

 Game (Min. 30 att.) — 75.6 vs. Georgia Tech (10/16/71) [25-of-34]

 Game (Min. 40 att.) — 69.0 vs. Miss. State (10/12/96) [29-of-42]

 Game (Min. 50 att.) — 54.9 vs. Florida (10/15/94) [28-of-51]

 Season (Min. 75 att.) — 68.5 (2004) [211-of-308)

MOST YARDS GAINED Game — 442 vs. Florida (10/31/70) Season — 3282 (1997)

FEWEST YARDS GAINED Game — minus 2 vs. Tulane (10/25/47) Season — 504 (1959)

HIGHEST YARDS-PER-GAME AVERAGE Season — 288.5 (1970) [2885 in 10 games]

LOWEST YARDS-PER-GAME AVERAGE Season — 50.4 (1959) [504 in 10 games]

MOST TOUCHDOWNS THROWN Game — 5 vs. Mississippi State (10/12/96) and vs. Louisiana Tech (10/20/01) Season — 25 (2004)

FEWEST TOUCHDOWNS THROWN Season — 0 (1950)

MOST INTERCEPTIONS THROWN Game — 7 vs. Alabama (11/27/65); vs. Vanderbilt (10/29/48) Season — 29 (1948)

FEWEST INTERCEPTIONS THROWN Season — 2 (1982)

MOST PASSES WITHOUT AN INTERCEPTION THROWN Game — 51 vs. Florida (10/15/94)

Punt/Kickoff Returns

MOST PUNT RETURNS

Game — 9 vs. Western Carolina (9/7/02) 9 vs. Wake Forest (9/20/69) 9 vs. Clemson (11/22/52) Season — 48 (2002) MOST NET YARDS GAINED Game — 208 vs. UT-Chattanooga (9/21/74)

Season — 580 (1974)

MOST KICKOFF RETURNS Game — 8 vs. Mississippi State (11/8/52) 8 vs. Alabama (12/4/48) Season — 43 (1984)

MOST NET YARDS GAINED Game — 219 vs. Florida (10/29/66) Season — 882 (1984)

Scoring

MOST POINTS SCORED Game — 94 vs. Georgia Tech (11/17/1894) Modern Game — 76 vs. UT-Chattanooga (9/9/95) Season — 424 (1995)

HIGHEST POINTS-PER-GAME AVERAGE Season — 38.6 (1995)

FEWEST POINTS SCORED Game — 0, many times [Last: vs. Southern California (8/30/03)] Season — 31 (1951)

MOST TOUCHDOWNS SCORED Game — 11 vs. UT-Chattanooga (9/9/95) Season — 56 (1995)

MOST FIELD GOALS MADE Game — 6 vs. Kentucky (10/9/82) Season — 17 (1990)

MOST PAT KICKS MADE Game — 10 vs. UT-Chattanooga (9/9/95); UL-Monroe (11/1/03) Season — 51 (2004)

MOST PAT KICKS ATTEMPTED Game — 11 vs. UT-Chattanooga (9/9/95) Season — 52 (2004)

MOST CONSECUTIVE PATS MADE 209# — Began 9/11/99 (Idaho), snapped 10/16/04 (Arkansas)

— Southeastern Conference Record

Rushing

MOST ATTEMPTS Game — 86 vs. Vanderbilt (9/29/51) Season — 673 (1984)

FEWEST ATTEMPTS Game — 16 vs. Alabama (11/27/71) Season — 335 (1947)

MOST NETS YARDS GAINED Game — 565 vs. Southwestern Louisiana (9/7/85) Season — 3438 (1985)

FEWEST NET YARDS GAINED Game — (-28) vs. Florida (10/18/97) Season — 559 (1947)

Outlook

Records

History

Team Records

HIGHEST YARDS-PER-RUSH AVERAGE Game — 9.74 vs. Southwestern Louisiana (9/7/85) [58 for 565 yds] Season — 5.66 (1979) [579 for 3279 yards]

HIGHEST YARDS-PER-GAME AVERAGE Season — 312.5 (1985) [3438 in 11 games]

MOST TOUCHDOWNS Game — 8 vs. UT-Chattanooga (9/9/95) Season — 36 (1985)

Interceptions

MOST INTERCEPTIONS BY

Quarter — 5 vs. LSU (9/17/94) [4th Quarter] Game — 9 vs. Florida (11/1/69) Season — 34 (1969)

Punting

MOST PUNTS Game — 15 vs. Clemson (10/12/68) Season — 80 (1968)

FEWEST PUNTS

Game — 0 vs. vs. Ball State (9/17/05); vs. Ole Miss (10/5/85); vs. Mississippi State (11/7/70); vs. Wake Forest (9/20/69); vs. Houston (10/27/56);

HIGHEST YARDS-PER-PUNT AVERAGE

Game (Min. 5 punts) — 53.3 vs. Florida (11/4/78) [5 for 266 yards] Game (Min. 10 punts) — 46.2 vs. Tennessee (9/26/64) [11 for 508 yards] Season — 46.9 (1993) [51 for 2393 yards]

Total Offense

MOST PLAYS Game — 101 vs. Ole Miss (10/5/85) Season — 911 (1984)

FEWEST PLAYS Game — 38 vs. Georgia (11/15/47) Season — 460 (1947)

MOST NET YARDS GAINED Game — 695 vs. Southwestern Louisiana (9/7/85) Season — 5469 (2004)

FEWEST NET YARDS GAINED Game — 16 vs. Tulane (10/25/47) Season — 1107 (1947)

HIGHEST YARDS-PER-PLAY AVERAGE Game — 10.3 vs. Kansas (9/17/88) [680 in 66 plays] Season — 7.09 (1970) [4850 in 684 plays]

LOWEST YARDS-PER-PLAY AVERAGE Game — 0.4 vs. Tulane (10/25/47) [16 in 46 plays] Season — 2.41 (1947) [1107 in 460 plays]

HIGHEST YARDS-PER-GAME AVERAGE Season — 485.0 (1970) [4850 in 10 games]

MOST TOUCHDOWNS (RUSHING & PASSING) Season — 54 (1995) [35 rush/19 pass]

Total Defense

PLAYS ALLOWED

Most, Game — 94 vs. Florida (11/1/69) Fewest, Game — 30 vs. Ole Miss (10/5/85)

FIRST DOWNS ALLOWED Most, Game — 32 vs. Florida (10/19/96) Fewest, Game — 0 vs. Tennessee (9/27/58)

NET YARDS ALLOWED Most, Game — 625 vs. Florida (10/19/96) Fewest, Game — minus 30 vs. Tennessee (9/27/58) Most, Season — 4307 (1984) Fewest, Season — 1330 (1957)

AVERAGE YARDS PER GAME ALLOWED Highest, Season — 389.1 (1979) Lowest, Season — 133.0 (1957)

RUSHING YARDS ALLOWED

Most, Game — 515 vs. Ole Miss (11/10/51) Fewest, Game — minus 85 vs. Miami (10/26/68) Most, Season — 2973 (1975) Fewest, Season — 674 (1957)

AVERAGE RUSHING YARDS ALLOWED

Higest, Season — 270.3 (1975) Lowest, Season — 63.2 (1988)

PASSING YARDS ALLOWED

Most, Game — 484 vs. Alabama (11/29/69) Fewest, Game — minus 10 vs. Alabama (11/29/52) Most, Season — 2631 (1996) Fewest, Season — 528 (1956)

AVERAGE PASSING YARDS ALLOWED

Highest, Season — 239.2 (1996) Lowest, Season — 52.8 (1956)

POINTS ALLOWED

Most, Game — 68 by Georgia Tech (11/29/17) Most, Game (Modern Era) — 55 by Alabama (12/4/48) Fewest, Game — 0, many times [Last: vs. Mississippi State (9/10/05)] Most, Season — 267 (1976) Fewest, Season — 0 (1914) Fewest, Season (Modern Era) — 28 (1957)

SCORING AVERAGE ALLOWED

Most, Season — 26.2 (1948) Lowest, Season — 0.0 (1914) Lowest, Season (Modern Era) — 2.8 (1957)

TOUCHDOWNS ALLOWED

Fewest Game — 0, many times [Last: vs. Ole Miss (10/29/05)] Most, Season — 38 (1950) Fewest Season — 0 (1914) Fewest Season (Modern Era) — 4 (1957)

SHUTOUTS BY Most, Season — 9 (1914) Most, Season (Modern Era) — 6 (1957)

TURNOVERS CAUSED Most, Game — 10 vs. Tulane (10/30/54); vs. Clemson (11/21/53)

SACKS Most, Game — 11 vs. Alabama (11/19/05) Outlook

History

University

| All-Purpose Yards | | | | | | |
|-------------------|--------------------------|------|------|------|------|-------|
| | •Purpose Yards | | | | | |
| | Player Seasons | Rush | Rec | KR | PR | Yards |
| 1. | James Brooks | 3523 | 219 | 1726 | 128 | 5596 |
| 2. | Carnell Williams 2001-04 | 3831 | 342 | 609 | 302 | 5084 |
| 3. | Bo Jackson 1982-85 | 4303 | 272 | 317 | 0 | 4892 |
| 4. | Joe Cribbs 1976-79 | 3368 | 268 | 597 | 328 | 456 |
| 5. | Thomas Bailey 1991-94 | -5 | 1243 | 1520 | 1170 | 3928 |
| 6. | Brent Fullwood 1983-86 | 2789 | 77 | 892 | 0 | 3758 |
| 7. | Ronnie Brown 2000-04 | 2707 | 688 | 15 | 0 | 3390 |
| 8. | Stephen Davis 1993-95 | 2811 | 342 | 25 | 0 | 3178 |
| 9. | James Joseph 1987-90 | 2264 | 721 | 136 | 0 | 312 |
| 10. | Stacy Danley 1987-90 | 2427 | 337 | 0 | 0 | 2764 |
| | , , 1 | 2427 | 337 | 0 | 0 | |



James Brooks

Defensive Records

Pass Interceptions

| Player | Seasons | Yards | Avg | Int |
|--------------------|---------|-------|------|-----|
| 1. Buddy McClinton | 1967-69 | 208 | 11.6 | 18 |
| 2. Dave Beck | 1970-72 | 142 | 10.1 | 14 |
| 3. Brian Robinson | 1992-94 | 271 | 20.8 | 13 |
| Don Webb | 1967-69 | 142 | 10.9 | 13 |
| 5. David King | 1981-84 | 145 | 12.1 | 12 |
| David Langner | 1971-73 | 287 | 23.9 | 12 |
| 7. Larry Casher | 1997-00 | 149 | 13.5 | 11 |
| Chris Shelling | 1991-94 | 234 | 21.3 | 11 |
| Clifford Toney | 1978-80 | 69 | 6.3 | 11 |
| Jim McKinney | 1972-74 | 114 | 10.4 | 11 |
| Larry Willingham | 1968-70 | 166 | 15.1 | 11 |
| Bobby Freeman | 1951-54 | 207 | 18.8 | 11 |

Total Tackles

| Player | Seasons | Solo | Asst | TT |
|--------------------|---------|------|------|-----|
| 1. Freddie Smith | 1976-79 | 323 | 205 | 528 |
| 2. Gregg Carr | 1981-84 | 289 | 164 | 453 |
| 3. Darrel Crawford | 1988-91 | 198 | 226 | 424 |
| 4. Anthony Harris | 1992-95 | 200 | 200 | 400 |
| 5. Quentin Riggins | 1986-89 | 200 | 198 | 398 |

| 6. Chris Martin | 1979-82 | 223 | 151 | 374 |
|-----------------------|---------|-----|-----|-----|
| 7. Tracy Rocker | 1985-88 | 199 | 155 | 354 |
| 8. Dontarrious Thomas | 2000-03 | 163 | 188 | 351 |
| 9. Marcellus Mostella | 1993-96 | 153 | 183 | 336 |
| 10. Takeo Spikes | 1995-97 | 212 | 119 | 331 |

Solo Tackles

| Player | Seasons | TT | Asst | Solo |
|--------------------|---------|-----|------|------|
| 1. Freddie Smith | 1976-79 | 528 | 205 | 323 |
| 2. Gregg Carr | 1981-84 | 453 | 164 | 289 |
| 3. Chris Martin | 1979-82 | 374 | 151 | 223 |
| 4. Takeo Spikes | 1995-97 | 331 | 119 | 212 |
| 5. Anthony Harris | 1992-95 | 400 | 200 | 200 |
| 6. Quentin Riggins | 1986-89 | 398 | 198 | 200 |
| 7. Tracy Rocker | 1985-88 | 354 | 155 | 199 |
| 8. Darrel Crawford | 1988-91 | 424 | 226 | 198 |
| 9. Danny Skutack | | 285 | 101 | 184 |

Assisted Tackles

| Player | Seasons | TT | Solo | Asst |
|-----------------------|---------|-----|------|------|
| 1. Darrell Crawford | 1988-91 | 424 | 198 | 226 |
| 2. Freddie Smith | 1976-79 | 528 | 323 | 205 |
| 3. Anthony Harris | 1992-95 | 400 | 200 | 200 |
| 4. Quentin Riggins | 1986-89 | 398 | 200 | 198 |
| 5. Dontarrious Thomas | 2000-03 | 351 | 163 | 188 |
| 6. Marcellus Mostella | 1993-96 | 336 | 153 | 183 |
| 7. Gregg Carr | 1981-84 | 453 | 289 | 164 |
| 8. Tracy Rocker | 1985-88 | 354 | 199 | 155 |
| 9. Kurt Crain | 1986-87 | 324 | 172 | 152 |
| 10. Chris Martin | 1979-82 | 374 | 223 | 151 |

Quarterback Sacks (from 1981)

| Player | Seasons | Sacks | Total Yds. |
|----------------------|---------|-------|------------|
| 1. Gerald Robinson | 1982-85 | 26.0 | 150 |
| 2. Tracy Rocker | 1985-88 | 21.0 | 146 |
| Craig Olgetree | 1986-89 | 21.0 | 117 |
| 4. Reggie Torbor | 2000-03 | 18.5 | 128 |
| 5. Leonardo Carson | 1996-99 | 17.0 | 123 |
| Willie Whitehead | 1991-94 | 17.0 | 108 |
| 7. Marcus Washington | 1994-96 | 16.0 | 108 |
| Gary Walker | 1993-94 | 16.0 | 95 |
| 9. Stanley McClover | 2004-05 | 15.5 | 99 |
| 10. Gerald Williams | 1983-85 | 15.0 | 102 |
| Jimmy Brumbaugh | 1995-99 | 15.0 | 85 |
| Aundray Bruce | 1985-87 | 15.0 | 80 |

Kick Returns

Punt Returns

| Player | Seasons | Avg | Yards | Ret |
|---------------------|------------|------|-------|-----|
| 1. Thomas Bailey | 1991-94 | 9.4 | 1170 | 125 |
| 2. Trey Gainous | 1983-86 | 9.1 | 951 | 105 |
| 3. Shane Wasden | 1988-90 | 8.7 | 717 | 82 |
| 4. Tre Smith | 2002-pres. | 8.6 | 621 | 72 |
| 5. Roderick Hood | 2000-02 | 11.2 | 571 | 51 |
| 6. Mike Fuller | 1973-74 | 17.7 | 883 | 50 |
| 7. Robert Baker | 1995-96 | 9.7 | 463 | 48 |
| 8. Joe Cribbs | 1976-79 | 7.6 | 328 | 43 |
| Clifton Robinson | 1997-00 | 7.1 | 307 | 43 |
| 10. Markeith Cooper | 1996-99 | 8.7 | 364 | 42 |

Outlook

Auburn

Records

University



Punt Return Yardage

| Player | Seasons | Ret | Avg | Yards |
|----------------------|------------|-----|------|-------|
| 1. Thomas Bailey | 1991-94 | 125 | 9.4 | 1170 |
| 2. Trey Gainous | 1983-86 | 105 | 9.1 | 951 |
| 3. Mike Fuller | 1973-74 | 50 | 17.7 | 883 |
| 4. Shane Wasden | 1988-90 | 82 | 8.7 | 717 |
| 5. Tre Smith | 2002-pres. | 72 | 8.6 | 621 |
| 6. Roderick Hood | 2000-02 | 51 | 11.2 | 571 |
| 7. Jimmy Carter | 1965-67 | 38 | 12.4 | 473 |
| 8. Robert Baker | 1995-96 | 48 | 9.7 | 463 |
| 9. Lionel James | 1981-83 | 25 | 15.8 | 394 |
| 10. Larry Willingham | 1968-70 | 30 | 12.4 | 372 |

Punt Return Average (Min. 25 returns)

| | Player | Seasons | Ret | Yards | Avg |
|-----|------------------|-----------|-----|-------|-------|
| 1. | Mike Fuller | . 1973-74 | 50 | 883 | 17.66 |
| 2. | Lionel James | . 1981-83 | 25 | 394 | 15.76 |
| 3. | Jimmy Carter | . 1965-67 | 38 | 473 | 12.45 |
| 4. | Larry Willingham | . 1968-70 | 30 | 372 | 12.40 |
| 5. | Roderick Hood | . 2000-02 | 51 | 571 | 11.20 |
| 6. | Carnell Williams | . 2001-04 | 28 | 302 | 10.79 |
| 7. | Robert Baker | . 1995-96 | 48 | 463 | 9.65 |
| 8. | Buddy McClinton | . 1967-69 | 30 | 285 | 9.50 |
| 9. | Thomas Bailey | . 1991-94 | 125 | 1170 | 9.36 |
| 10. | Trey Gainous | . 1983-86 | 105 | 951 | 9.06 |
| | | | | | |

Kickoff Returns

| Player | Seasons | Avg | Yards | Ret |
|---------------------|---------|------|-------|-----|
| 1. Thomas Bailey | 1991-94 | 20.5 | 1520 | 74 |
| 2. James Brooks | 1977-80 | 25.4 | 1726 | 68 |
| 3. Robert Baker | 1995-96 | 21.3 | 979 | 46 |
| 4. Markeith Cooper | 1996-99 | 23.9 | 1077 | 45 |
| 5. Roderick Hood | 2000-02 | 19.9 | 874 | 44 |
| 6. Tim Carter | 1998-01 | 23.9 | 956 | 40 |
| 7. Devin Aromashodu | 2002-05 | 22.6 | 860 | 38 |
| 8. Brent Fullwood | 1983-86 | 22.1 | 706 | 32 |
| 9. Carnell Williams | 2001-04 | 21.0 | 609 | 29 |
| 10. Rick Neel | 1973-75 | 25.9 | 673 | 26 |

Kickoff Return Yardage

| Player | Seasons | Ret | Avg | Yards |
|----------------------|---------|-----|------|-------|
| 1. James Brooks | 1977-80 | 68 | 25.4 | 1726 |
| 2. Thomas Bailey | 1991-94 | 74 | 20.5 | 1520 |
| 3. Markeith Cooper | 1996-99 | 45 | 23.9 | 1077 |
| 4. Robert Baker | 1995-96 | 46 | 21.3 | 979 |
| 5. Tim Carter | 1998-01 | 40 | 23.9 | 956 |
| 6. Roderick Hood | 2000-02 | 44 | 19.9 | 874 |
| 7. Devin Aromashodu | 2002-05 | 38 | 22.6 | 860 |
| 8. Brent Fullwood | 1983-86 | 32 | 22.1 | 706 |
| 9. Rick Neel | 1973-75 | 26 | 25.9 | 673 |
| 10. Carnell Williams | | 29 | 21.0 | 609 |

Kickoff Return Average (Min. 20 returns)

| Dlawan | Casaana | Ret | Yards | A |
|----------------------|---------|-----|-------|-------|
| Player | Seasons | Ket | Tards | Avg |
| 1. Rick Neel | 1973-75 | 26 | 673 | 25.88 |
| 2. James Brooks | 1977-80 | 68 | 1726 | 25.38 |
| 3. Markeith Cooper | 1996-99 | 45 | 1077 | 23.93 |
| 4. Tim Carter | 1998-01 | 40 | 956 | 23.90 |
| 5. Joe Cribbs | 1976-79 | 22 | 507 | 23.05 |
| 6. Devin Aromashodu | 2002-05 | 38 | 860 | 22.63 |
| 7. Herbert Casey | 1989-91 | 21 | 473 | 22.52 |
| 8. Mike Fuller | 1973-74 | 21 | 472 | 22.48 |
| 9. Brent Fullwood | 1983-86 | 32 | 706 | 22.06 |
| 10. Clayton Beauford | | 23 | 491 | 21.35 |

Passing

Passing Yardage


| Player | Seasons | Att | Comp | Pct | Yards |
|--------------------|---------|------|------|------|-------|
| 1. Stan White | 1990-93 | 1231 | 659 | .535 | 8016 |
| 2. Jason Campbell | 2001-04 | 854 | 552 | .646 | 7299 |
| 3. Pat Sullivan | 1969-71 | 819 | 452 | .552 | 6284 |
| 4. Dameyune Craig | 1994-97 | 782 | 427 | .546 | 6026 |
| 5. Patrick Nix | 1992-95 | 656 | 386 | .588 | 4957 |
| 6. Reggie Slack | 1986-89 | 585 | 346 | .591 | 4697 |
| 7. Ben Leard | 1997-00 | 592 | 359 | .606 | 4289 |
| 8. Jeff Burger | 1984-87 | 538 | 331 | .615 | 4082 |
| 9. Loran Carter | 1966-68 | 476 | 221 | .464 | 3129 |
| 10. Travis Tidwell | 1946-49 | 415 | 198 | .477 | 2824 |
| | | | | | |

Passing Yardage Per Game (min. 20 games)

| Player | Seasons | Yards | Games | Yds/Gm |
|-------------------|---------|-------|-------|--------|
| 1. Pat Sullivan | | 6284 | 30 | 209.47 |
| 2. Stan White | | 8016 | 45 | 178.13 |
| 3. Patrick Nix | | 4957 | 32 | 154.91 |
| 4. Reggie Slack | | 4697 | 31 | 151.52 |
| 5. Jason Campbell | | 7299 | 49 | 148.95 |
| 6. Ben Leard | | 4289 | 29 | 147.90 |
| 7. Dameyune Craig | | 6026 | 41 | 146.98 |
| 8. Jeff Burger | | 4082 | 29 | 140.76 |
| 9. Loran Carter | | 3129 | 23 | 136.04 |
| 10. Daniel Cobb | | 2350 | 20 | 117.50 |

Passing Attempts

| Player | Seasons | Comp | Yards | Att |
|--------------------|---------|------|-------|------|
| 1. Stan White | 1990-93 | 659 | 8016 | 1231 |
| 2. Jason Campbell | 2001-04 | 552 | 7299 | 854 |
| 3. Pat Sullivan | 1969-71 | 452 | 6284 | 819 |
| 4. Dameyune Craig | 1994-97 | 427 | 6026 | 782 |
| 5. Patrick Nix | 1992-95 | 386 | 4957 | 656 |
| 6. Ben Leard | 1997-00 | 359 | 4289 | 592 |
| 7. Reggie Slack | 1986-89 | 346 | 4697 | 585 |
| 8. Jeff Burger | 1984-87 | 331 | 4082 | 538 |
| 9. Loran Carter | 1966-68 | 221 | 3129 | 476 |
| 10. Travis Tidwell | 1946-49 | 198 | 2824 | 415 |
| | | | | |



Pat Sullivan

Outlook

Pass Attempts Per Game (min. 20 games)

| Player | Seasons | Att | Games | Att/Gm |
|-------------------|---------|------|-------|--------|
| 1. Stan White | 1990-93 | 1231 | 45 | 27.355 |
| 2. Pat Sullivan | 1969-71 | 819 | 30 | 27.300 |
| 3. Loran Carter | 1966-68 | 476 | 23 | 20.696 |
| 4. Patrick Nix | 1992-95 | 656 | 32 | 20.500 |
| 5. Ben Leard | 1997-00 | 592 | 29 | 20.414 |
| 6. Dameyune Craig | 1994-97 | 782 | 41 | 19.073 |
| 7. Reggie Slack | 1986-89 | 585 | 31 | 18.871 |
| 8. Jeff Burger | 1984-87 | 538 | 29 | 18.552 |
| 9. Jason Campbell | 2001-04 | 854 | 49 | 17.429 |
| 10. Daniel Cobb | 2000-02 | 314 | 20 | 15.700 |

Yards Per Attempt (min. 200 attempts)

| Player | Seasons | Att | Yards | Yds/Att |
|---------------------|------------|-----|-------|---------|
| 1. Jason Campbell | 2001-04 | 854 | 7299 | 8.546 |
| 2. Reggie Slack | 1986-89 | 585 | 4697 | 8.029 |
| 3. Brandon Cox | 2004-pres. | 340 | 2681 | 7.885 |
| 4. Dameyune Craig | 1994-97 | 782 | 6026 | 7.706 |
| 5. Pat Sullivan | 1969-71 | 819 | 6284 | 7.673 |
| 6. Jeff Burger | 1984-87 | 538 | 4082 | 7.587 |
| 7. Patrick Nix | 1992-95 | 656 | 4957 | 7.556 |
| 8. Daniel Cobb | 2000-02 | 314 | 2350 | 7.484 |
| 9. Ben Leard | 1997-00 | 592 | 4289 | 7.245 |
| 10. Charlie Trotman | 1976-79 | 289 | 2024 | 7.003 |

Pass Completions

| Player | Seasons | Att | Yards | Comp |
|-------------------|------------|------|-------|------|
| 1. Stan White | 1990-93 | 1231 | 8016 | 659 |
| 2. Jason Campbell | 2001-04 | 854 | 7299 | 552 |
| 3. Pat Sullivan | 1969-71 | 819 | 6284 | 452 |
| 4. Dameyune Craig | 1994-97 | 782 | 6026 | 427 |
| 5. Patrick Nix. | 1992-95 | 656 | 4957 | 386 |
| 6. Ben Leard | 1997-00 | 592 | 4289 | 359 |
| 7. Reggie Slack | 1986-89 | 585 | 4697 | 346 |
| 8. Jeff Burger | 1984-87 | 538 | 4082 | 331 |
| 9. Loran Carter | 1966-68 | 476 | 3129 | 221 |
| 10. Brandon Cox | 2004-pres. | 340 | 2681 | 199 |

Pass Completions Per Game (min. 20 games)

| Player | Seasons | Comp | Games | Comp/Gm |
|-------------------|---------|------|-------|---------|
| 1. Pat Sullivan | 1969-70 | 452 | 30 | 15.067 |
| 2. Stan White | 1990-93 | 659 | 45 | 14.644 |
| 3. Ben Leard | 1997-00 | 359 | 29 | 12.379 |
| 4. Patrick Nix | 1992-95 | 386 | 32 | 12.063 |
| 5. Jeff Burger | 1984-87 | 331 | 29 | 11.414 |
| 6. Jason Campbell | 2001-04 | 552 | 49 | 11.265 |
| 7. Reggie Slack | 1986-89 | 346 | 31 | 11.161 |
| 8. Dameyune Craig | 1994-97 | 427 | 41 | 10.415 |
| 9. Loran Carter | 1966-68 | 221 | 23 | 9.609 |
| 10. Daniel Cobb | 2000-02 | 170 | 20 | 8.500 |
| | | | | |

Completion Percentage (Min. 150 Attempts)

| Player | Seasons | Att | Comp | Pct |
|-------------------|------------|------|------|------|
| 1. Jason Campbell | 2001-04 | 854 | 552 | .646 |
| 2. Jeff Burger | 1984-87 | 538 | 331 | .615 |
| 3. Ben Leard | 1997-00 | 592 | 359 | .606 |
| 4. Reggie Slack | 1986-89 | 585 | 346 | .591 |
| 5. Patrick Nix | 1992-95 | 656 | 386 | .588 |
| 6. Brandon Cox | 2004-pres. | 340 | 199 | .585 |
| 7. Pat Sullivan | 1969-71 | 819 | 452 | .552 |
| 8. Dameyune Craig | 1994-97 | 782 | 427 | .546 |
| 9. Daniel Cobb | | 314 | 170 | .541 |
| 10. Stan White | 1990-93 | 1231 | 659 | .535 |

Yards Per Completion (Min. 100 Completions)

| | roo Completions) | | | |
|--------------------|------------------|------|-------|----------|
| Player | Seasons | Comp | Yards | Yds/Comp |
| 1. Charlie Trotman | 1976-79 | 134 | 2024 | 15.104 |
| 2. Pat Washington | 1982-85 | 145 | 2092 | 14.428 |
| 3. Travis Tidwell | 1946-49 | 198 | 2824 | 14.263 |
| 4. Loran Carter | 1966-68 | 221 | 3129 | 14.158 |
| 5. Dameyune Craig | 1994-97 | 427 | 6026 | 14.112 |
| 6. Pat Sullivan | 1969-71 | 452 | 6284 | 13.841 |
| 7. Daniel Cobb | 2000-02 | 170 | 2350 | 13.824 |
| 8. Reggie Slack | 1986-89 | 346 | 4697 | 13.575 |
| 9. Brandon Cox | 2004-pres. | 199 | 2681 | 13.472 |
| 10. Phil Gargis | 1973-76 | 152 | 2036 | 13.395 |

Touchdown Passes

| Player | Seasons | Yards | Int | TD |
|-------------------|---------|-------|-----|----|
| 1. Pat Sullivan | 1969-71 | 6284 | 39 | 53 |
| 2. Jason Campbell | 2001-04 | 7299 | 24 | 45 |
| 3. Stan White | 1990-93 | 8016 | 52 | 40 |
| 4. Dameyune Craig | 1994-97 | 6026 | 24 | 39 |
| 5. Patrick Nix | 1992-95 | 4957 | 16 | 31 |
| 6. Ben Leard | 1997-00 | 4289 | 18 | 28 |
| 7. Loran Carter | 1966-68 | 3129 | 47 | 25 |
| 8. Jeff Burger | 1984-87 | 4082 | 21 | 24 |
| 9. Reggie Slack | 1986-89 | 4697 | 23 | 23 |
| 10. Brandon Cox | | 2681 | 10 | 19 |

Touchdown Passes Per Game (min. 20 games)

| Player | Seasons | TD | Games | TD/Gm |
|-------------------|---------|----|-------|-------|
| 1. Pat Sullivan | 1969-71 | 53 | 30 | 1.767 |
| 2. Loran Carter | 1966-68 | 25 | 23 | 1.087 |
| 3. Patrick Nix | 1992-95 | 31 | 32 | 0.969 |
| 4. Ben Leard | 1997-00 | 28 | 29 | 0.966 |
| 5. Dameyune Craig | 1994-97 | 39 | 41 | 0.951 |
| 6. Jason Campbell | 2001-04 | 45 | 49 | 0.918 |
| 7. Stan White | 1990-93 | 40 | 45 | 0.889 |
| 8. Jeff Burger | 1984-87 | 24 | 29 | 0.828 |
| | | | | |

Interceptions Thrown

| Player | Seasons | Att | TD | Int |
|-------------------|---------|------|----|-----|
| 1. Stan White | | 1231 | 40 | 52 |
| 2. Loran Carter | | 476 | 25 | 47 |
| 3. Pat Sullivan | | 819 | 53 | 39 |
| 4. Phil Gargis | | 341 | 14 | 29 |
| 5. Travis Tidwell | | 415 | 13 | 26 |
| 6. Jason Campbell | | 854 | 45 | 24 |
| Dameyune Craig | | 782 | 39 | 24 |
| 8. Reggie Slack | | 585 | 23 | 23 |
| Jimmy Sidle | | 332 | 9 | 23 |
| 10. Jeff Burger | | 538 | 24 | 21 |

Lowest Interception Percentage (Min. 300 Att.)

| Player | Seasons | Int | Att | Pct |
|-------------------|------------|-----|------|-------|
| 1. Randy Campbell | 1981-83 | 5 | 300 | .0167 |
| 2. Patrick Nix. | 1992-95 | 16 | 656 | .0244 |
| 3. Jason Campbell | 2001-04 | 24 | 854 | .0281 |
| 4. Brandon Cox | 2004-pres. | 10 | 340 | .0294 |
| 5. Ben Leard | 1997-00 | 18 | 592 | .0304 |
| 6. Dameyune Craig | 1994-97 | 24 | 782 | .0307 |
| 7. Jeff Burger | 1984-87 | 21 | 538 | .0390 |
| 8. Reggie Slack | 1986-89 | 23 | 585 | .0393 |
| 9. Stan White | 1990-93 | 52 | 1231 | .0422 |

Records

History

Coaches

Passing Efficiency (Min. 300 Attempts)

| | ·····g -·····, | (1.1.1.1.0001 | nuce in p to) | | | | | | |
|-----|----------------|---------------|---------------|------|------|-------|----|-----|--------|
| | Player | Seasons | Comp | Att | Pct | Yards | TD | Int | Rating |
| 1. | Jason Campbell | . 2001-04 | 552 | 854 | .646 | 7299 | 45 | 24 | 148.20 |
| 2. | Brandon Cox | . 2004-pres. | 199 | 340 | .585 | 2681 | 19 | 10 | 137.30 |
| 2. | Patrick Nix | . 1992-95 | 386 | 656 | .588 | 4957 | 31 | 16 | 133.02 |
| 3. | Jeff Burger | . 1984-87 | 331 | 538 | .615 | 4082 | 24 | 21 | 132.17 |
| 4. | Pat Sullivan | . 1969-71 | 452 | 819 | .552 | 6284 | 53 | 39 | 132.04 |
| 5. | Reggie Slack | . 1986-89 | 346 | 585 | .591 | 4697 | 23 | 23 | 131.70 |
| 6. | Ben Leard | . 1997-00 | 359 | 592 | .606 | 4289 | 28 | 18 | 131.03 |
| 7. | Dameyune Craig | . 1994-97 | 427 | 782 | .546 | 6026 | 39 | 24 | 129.65 |
| 8. | Daniel Cobb | . 2000-02 | 314 | 170 | .541 | 2350 | 14 | 12 | 124.10 |
| 9. | Randy Campbell | . 1981-83 | 159 | 300 | .530 | 1934 | 12 | 5 | 117.02 |
| 10. | Stan White | . 1990-93 | 659 | 1231 | .535 | 8016 | 40 | 52 | 110.51 |

Punting

Punts

| | Player | Seasons | Yards | Avg | No |
|-----|-------------------|--------------|-------|------|-----|
| 1. | Lewis Colbert | . 1982-85 | 10179 | 41.7 | 244 |
| 2. | Damon Duval | . 1999-02 | 9842 | 43.4 | 227 |
| 3. | Skip Johnston | . 1977-79 | 7220 | 42.0 | 172 |
| 4. | Tommy Lunceford | . 1965-67 | 7017 | 41.0 | 171 |
| 5. | Terry Daniel | . 1992-94 | 7522 | 44.5 | 169 |
| 6. | Jon Kilgore | . 1962-64 | 6631 | 40.1 | 163 |
| 7. | David Beverly | . 1970-72 | 6290 | 39.8 | 158 |
| 8. | Brian Shulman | . 1986-88 | 6580 | 41.9 | 157 |
| 9. | Kody Bliss | . 2003-pres. | 6712 | 43.3 | 155 |
| 10. | Clyde Baumgartner | . 1974-76 | 6086 | 39.8 | 153 |

Punting Yards

| Player | Seasons | No | Avg | Yards |
|-----------------------|------------|-----|------|-------|
| 1. Lewis Colbert | 1982-85 | 244 | 41.7 | 10179 |
| 2. Damon Duval | 1999-02 | 227 | 43.4 | 9842 |
| 3. Terry Daniel | 1992-94 | 169 | 44.5 | 7522 |
| 4. Skip Johnston | 1977-79 | 172 | 42.0 | 7220 |
| 5. Tommy Lunceford | 1965-67 | 171 | 41.0 | 7017 |
| 6. Kody Bliss | 2003-pres. | 155 | 43.3 | 6712 |
| 7. Jon Kilgore | 1962-64 | 163 | 40.1 | 6631 |
| 8. Brian Shulman | 1986-88 | 157 | 41.9 | 6580 |
| 9. David Beverly | 1970-72 | 158 | 39.8 | 6290 |
| 10. Clyde Baumgartner | 1974-76 | 153 | 39.8 | 6086 |

Punting Average (Min. 50 punts)

| Player | Seasons | No | Yards | Avg |
|--------------------|--------------|-----|-------|-------|
| 1. Terry Daniel | 1992-94 | 169 | 7522 | 44.51 |
| 2. Damon Duval | 1999-02 | 227 | 9842 | 43.36 |
| 3. Kody Bliss | 2003-present | 155 | 6712 | 43.30 |
| 4. Jaret Holmes | 1996-97 | 110 | 4676 | 42.51 |
| 5. Skip Johnston | 1977-79 | 172 | 7220 | 41.98 |
| 6. Brian Shulman | 1986-88 | 157 | 6580 | 41.91 |
| 7. Lewis Colbert | 1982-85 | 244 | 10179 | 41.72 |
| 8. Tommy Lunceford | 1965-67 | 171 | 7017 | 41.04 |
| 9. Alan Bollinger | 1980-81 | 121 | 4937 | 40.80 |
| 10. Jon Kilgore | 1962-64 | 163 | 6631 | 40.68 |

Receptions Player Seasons 1. Karsten Bailey 1995-98 2. Terry Beasley..... 1969-71 4. Frank Sanders 1991-94 5. Greg Taylor 1987-90 6. Courtney Taylor..... 2003-pres. Freddy Weygand..... 1984-88 8. Ben Obomanu..... 2002-05 9. Thomas Bailey 1991-94 Lawyer Tillman..... 1985-88 11. Clifton Robinson 1997-00 13. Freddie Hyatt 1965-67 14. Willie Gosha 1993-96 15. Marcel Willis 1999-02 16. Tim Christiana 1966-68 Lee Hayley 1950-52 18. Anthony Mix..... 2002-05 19. Byron Franklin 1977-80 20. Devin Aromashodu 2002-05

Receiving Yardage

| | civing raraago | | | |
|-----|------------------|------------|-----|-------|
| | Player | Seasons | Rec | Yards |
| 1. | Terry Beasley | 1969-71 | 141 | 2507 |
| 2. | Tyrone Goodson | 1993-97 | 136 | 2283 |
| 3. | Karsten Bailey | 1995-98 | 150 | 2174 |
| 4. | Frank Sanders | 1991-94 | 121 | 1998 |
| 5. | Freddy Weygand | 1984-88 | 99 | 1946 |
| 6. | Lawyer Tillman | 1985-88 | 93 | 1808 |
| 7. | Byron Franklin | 1977-80 | 74 | 1573 |
| 8. | Ronney Daniels | 1999-00 | 90 | 1446 |
| 9. | Freddie Hyatt | 1965-67 | 88 | 1396 |
| 10. | Courtney Taylor | 2003-pres. | 99 | 1394 |
| 11. | Devin Aromashodu | 2002-05 | 71 | 1333 |
| 12. | Alexander Wright | 1986-89 | 56 | 1320 |
| 13. | Ben Obomanu | 2002-05 | 97 | 1313 |
| 14. | Thomas Bailey | 1991-94 | 93 | 1243 |
| 15. | Greg Taylor | 1987-90 | 102 | 1217 |
| 16. | Clifton Robinson | 1997-00 | 91 | 1167 |
| 17. | Tim Christian | 1966-68 | 78 | 1126 |
| 18. | Willie Gosha | 1993-96 | 85 | 1048 |
| 19. | Marcel Willis | 1999-02 | 81 | 1022 |
| 20. | Jimmy Phillips | 1955-57 | 52 | 1012 |
| | | | | |

Receiving

Yards

2174

2507

2283

1998

1217

1394

1946

1313

1243

1808

1167

1446

1396

1048

1022

1126

888

1010

1573

1333

Avg

14.49

17.78

16.79

16.51

11.93

14.08

19.66

13.54

13.37

19.44

12.82

16.07

15.86

12.33

12.62

14.44

11.53

13.29

21.26

18.77

Rec

150

141

136

121

102

99 99

97

93

93

91

90

88

85

81

78

77

76

74

71



Terry Beasley

Auburn

Touchdown Receptions

| Player | Seasons | Rec | TD |
|---------------------|---------|-----|----|
| 1. Terry Beasley | 1969-71 | 141 | 29 |
| 2. Ben Obomanu | | 97 | 18 |
| 3. Karsten Bailey | 1995-98 | 150 | 17 |
| 4. Frank Sanders | 1991-94 | 121 | 15 |
| Byron Franklin | 1977-80 | 74 | 15 |
| 6. Lawyer Tillman | 1985-88 | 93 | 14 |
| 7. Ronney Daniels | 1999-00 | 90 | 12 |
| Tyrone Goodson | 1993-97 | 136 | 12 |
| Freddie Hyatt | 1965-67 | 88 | 12 |
| 0. Alexander Wright | | 56 | 11 |
| Tim Christian | | 78 | 11 |

Yards Per Reception (min. 40 receptions)

| Player | Seasons | Rec | Yards | Yds/Rec |
|---------------------|---------|-----|-------|---------|
| 1. Alexander Wright | 1986-89 | 56 | 1320 | 23.57 |
| 2. Byron Franklin | 1977-80 | 74 | 1573 | 21.26 |
| 3. Freddy Weygand | 1984-88 | 99 | 1946 | 19.66 |
| 4. Jimmy Phillips | 1955-57 | 52 | 1012 | 19.46 |
| 5. Devin Aromashodu | 2002-05 | 71 | 1333 | 18.77 |
| 6. Terry Beasley | 1969-71 | 141 | 2507 | 17.78 |
| 7. Erk Russell | 1947-49 | 41 | 701 | 17.10 |
| 8. Tyrone Goodson | 1993-97 | 136 | 2283 | 16.79 |
| 9. Chris Woods | 1980-83 | 52 | 872 | 16.77 |
| 10. Frank Sanders | 1991-94 | 121 | 1998 | 16.51 |

Rushing

Rushing Attempts

| Player | Seasons | Yards | Avg | Att |
|----------------------|---------|-------|------|-----|
| 1. Carnell Williams | | 3831 | 5.31 | 741 |
| 2. Joe Cribbs | | 3368 | 5.13 | 657 |
| 3. Bo Jackson | | 4303 | 6.62 | 650 |
| 4. James Brooks | | 3523 | 5.67 | 621 |
| 5. Stacy Danley | | 2427 | 4.61 | 526 |
| 6. Stephen Davis | | 2811 | 5.76 | 488 |
| 7. Secdrick McIntyre | | 1992 | 4.31 | 462 |
| 8. Phil Gargis | | 1884 | 4.13 | 456 |
| 9. James Joseph | | 2264 | 5.17 | 452 |
| 10. Travis Tidwell | | 1006 | 2.29 | 440 |

Rushing Yardage

| Seasons | Att | Avg | Yards |
|---------|--------------------------------------------------------------------------------------------------------------------------------------------------------------------------------------------------------------------------------------------|------------------------------------------------------|-------------------------------------------------------|
| | 650 | 6.62 | 4303 |
| 2001-04 | 741 | 5.17 | 3831 |
| 1977-80 | 621 | 5.67 | 3523 |
| 1976-79 | 657 | 5.13 | 3368 |
| 1993-95 | 488 | 5.76 | 2811 |
| 1983-86 | 390 | 7.15 | 2789 |
| 2000-04 | 513 | 5.28 | 2707 |
| 1987-90 | 526 | 4.61 | 2427 |
| 1986-90 | 452 | 5.17 | 2264 |
| 1991-93 | 396 | 5.26 | 2084 |
| 1980-83 | 348 | 6.14 | 2068 |
| 1973-76 | 462 | 4.31 | 1992 |
| 1952-55 | 317 | 6.03 | 1913 |
| 1973-76 | 456 | 4.13 | 1884 |
| 1983-86 | 356 | 4.87 | 1735 |
| 1962-64 | 326 | 5.22 | 1703 |
| 1953-55 | 321 | 5.19 | 1667 |
| | 217 | 7.46 | 1619 |
| 2000 | 324 | 4.84 | 1567 |
| 1970-72 | 343 | 4.47 | 1534 |
| 1956-58 | 227 | 6.55 | 1486 |
| 1940-42 | 221 | 6.40 | 1414 |
| 1973-75 | 243 | 5.65 | 1373 |
| | $\begin{array}{c}1982-85\\2001-04\\1977-80\\1977-80\\1976-79\\1993-95\\1983-86\\2000-04\\1987-90\\1986-90\\1991-93\\1980-83\\1973-76\\1952-55\\1973-76\\1952-55\\1943-86\\1953-55\\1944-45\\2000\\1970-72\\1956-58\\1940-42\\ \end{array}$ | $\begin{array}{cccccccccccccccccccccccccccccccccccc$ | $\begin{array}{c ccccccccccccccccccccccccccccccccccc$ |

| 24. William Andrews | . 1976-78 | 267 | 5.04 | 1347 |
|-------------------------|------------|-----|------|------|
| 25. Ed Dyas | . 1958-60 | 261 | 4.97 | 1298 |
| 26. Kenny Irons | 2005-pres. | 256 | 5.05 | 1293 |
| 27. Tom Bryan | . 1964-66 | 265 | 4.32 | 1144 |
| 28. George Peoples | . 1978-81 | 239 | 4.54 | 1085 |
| 29. Tucker Frederickson | . 1962-64 | 260 | 4.15 | 1079 |
| 30. Bobby Hoppe | . 1955-57 | 194 | 5.56 | 1078 |
| 31. Charlie Hataway | . 1951-53 | 282 | 3.74 | 1055 |
| | | | | |

Rushing Touchdowns

| Player | Seasons | Att | Yards | Avg | TD |
|---------------------|---------|-----|-------|------|----|
| 1. Carnell Williams | 2001-04 | 741 | 3831 | 5.17 | 45 |
| 2. Bo Jackson | 1982-85 | 650 | 4303 | 6.62 | 43 |
| 3. Joe Cribbs | 1976-79 | 657 | 3368 | 5.13 | 34 |
| 4. Stephen Davis | 1993-95 | 488 | 2811 | 5.76 | 30 |
| 5. Ronnie Brown | 2000-04 | 513 | 2707 | 5.28 | 29 |
| 6. Brent Fullwood | 1983-86 | 390 | 2789 | 7.15 | 24 |
| James Brooks | 1977-80 | 621 | 3523 | 5.67 | 24 |
| 8. Reggie Ware | 1984-87 | 231 | 768 | 3.32 | 23 |
| 9. James Bostic | 1991-93 | 396 | 2084 | 5.26 | 18 |
| Pat Sullivan | 1969-71 | 151 | 560 | 3.71 | 18 |
| Fob James | 1952-55 | 317 | 1913 | 6.03 | 18 |
| Travis Tidwell | 1946-49 | 440 | 1006 | 2.29 | 18 |

Yards Per Game (Min. 18 games)

| Player | Seasons | Yards | Games | Yds/Gm |
|----------------------|---------|-------|-------|--------|
| 1. Bo Jackson | 1982-85 | 4303 | 38 | 113.2 |
| 2. James Brooks | 1977-80 | 3523 | 38 | 92.7 |
| 3. Carnell Williams | 2001-04 | 3831 | 42 | 91.2 |
| 4. Stephen Davis | 1993-95 | 2811 | 31 | 90.7 |
| 5. Joe Cribbs | 1976-79 | 3368 | 38 | 88.6 |
| 6. Curtis Kuykendall | 1944-45 | 1619 | 18 | 89.9 |
| 7. Brent Fullwood | 1983-86 | 2789 | 39 | 71.5 |
| 8. Secdrick McIntyre | 1973-76 | 1992 | 29 | 68.7 |
| 9. Stacy Danley | 1987-90 | 2427 | 37 | 65.6 |
| 10. Terry Henley | 1970-72 | 1534 | 24 | 63.9 |

Yards Per Carry (min. 300 attempts)

| Player | Seasons | Yards | Att | Avg |
|-------------------|---------|-------|-----|------|
| 1. Brent Fullwood | 1983-86 | 2789 | 390 | 7.15 |
| 2. Bo Jackson | 1982-85 | 4303 | 650 | 6.62 |
| 3. Lionel James | 1980-83 | 2138 | 348 | 6.14 |
| 4. Fob James | 1952-55 | 1913 | 317 | 6.03 |
| 5. Stephen Davis | 1993-95 | 2811 | 488 | 5.76 |
| 6. James Brooks | 1977-80 | 3523 | 621 | 5.67 |
| 7. Ronnie Brown | 2000-04 | 2707 | 513 | 5.28 |
| 8. James Bostic | 1991-93 | 2084 | 396 | 5.26 |
| 9. Jimmy Sidle | 1962-64 | 1703 | 326 | 5.22 |
| 10. Joe Childress | 1953-55 | 1667 | 321 | 5.19 |

Scoring

Scoring

| a a a a a a a a a a a a a a a a a a a | | | | | |
|---------------------------------------|------------|----|----|-----|-----|
| Player | Seasons | TD | FG | PAT | Pts |
| 1. Carnell Williams | 2001-04 | 46 | 0 | 0 | 276 |
| 2. Bo Jackson | 1982-85 | 45 | 0 | *2 | 274 |
| 3. Damon Duval | 1999-02 | 1 | 45 | 125 | 266 |
| 4. Al Del Greco | 1980-83 | 0 | 42 | 110 | 236 |
| 5. Win Lyle | 1987-89 | 0 | 45 | 95 | 230 |
| 6. John Vaughn | 2003-pres. | 0 | 30 | 128 | 218 |
| 7. Joe Cribbs | 1976-79 | 35 | 0 | *3 | 216 |
| 8. Stephen Davis | 1993-95 | 34 | 0 | 0 | 210 |
| 9. Jorge Portela | 1977-79 | 0 | 38 | 74 | 188 |
| 10. Ronnie Brown | 2000-04 | 30 | 0 | 0 | 180 |
| James Brooks | 1977-80 | 30 | 0 | 0 | 180 |
| Terry Beasley | 1969-71 | 30 | 0 | 0 | 180 |
| * - two-point conversions | | | | | |



History

Most Points Kicking

| Player | Seasons | FG | PAT | Pts |
|--------------------|------------|----|-----|-----|
| 1. Damon Duval | 1999-02 | 45 | 125 | 260 |
| 2. Al Del Greco | 1980-83 | 42 | 110 | 236 |
| 3. Win Lyle | 1987-89 | 45 | 95 | 230 |
| 4. John Vaughn | 2003-pres. | 30 | 128 | 218 |
| 5. Jorge Portela | 1977-79 | 38 | 74 | 188 |
| 6. John Riley | 1967-69 | 31 | 80 | 173 |
| 7. Scott Etheridge | 1992-93 | 34 | 65 | 167 |
| Gardner Jett | 1970-72 | 23 | 98 | 167 |
| 9. Jaret Holmes | 1996-97 | 27 | 79 | 160 |
| Matt Hawkins | 1994-95 | 26 | 82 | 160 |

Field Goals Made

| Player | Seasons | Pct | FGA | FGM |
|--------------------|------------|------|-----|-----|
| 1. Damon Duval | 1999-02 | .608 | 74 | 45 |
| Win Lyle | 1987-89 | .763 | 59 | 45 |
| 3. Al Del Greco | 1980-83 | .609 | 69 | 42 |
| 4. Jorge Portela | 1977-79 | .613 | 62 | 38 |
| 5. Scott Etheridge | 1992-93 | .791 | 43 | 34 |
| 6. Jim Von Wyl | 1990-91 | .667 | 48 | 32 |
| 7. John Riley | 1967-69 | .492 | 63 | 31 |
| 8. John Vaughn | 2003-pres. | .600 | 45 | 30 |
| 9. Jaret Holmes | 1996-97 | .730 | 37 | 27 |
| 10. Matt Hawkins | 1994-95 | .788 | 33 | 26 |

Field Goals Attempted

| Player | Seasons | FGM | FGA |
|--------------------|------------|-----|-----|
| 1. Damon Duval | 1999-02 | 45 | 74 |
| 2. Al Del Greco | 1980-83 | 42 | 69 |
| 3. John Riley | 1967-69 | 31 | 63 |
| 4. Jorge Portela | 1977-79 | 38 | 62 |
| 5. Win Lyle | 1987-89 | 45 | 59 |
| 6. Jim Von Wyl | 1990-91 | 32 | 48 |
| 7. John Vaughn | 2003-pres. | 30 | 45 |
| 8. Scott Etheridge | 1992-93 | 34 | 43 |
| Neil O'Donoghue | 1975-76 | 23 | 43 |
| Woody Woodall | 1961-63 | 19 | 43 |

Field Goal Percentage (Min. 10 Made)

| Player | Seasons | FGM | FGA | Pct |
|--------------------|------------|-----|-----|------|
| 1. Scott Etheridge | 1992-93 | 34 | 43 | .791 |
| 2. Matt Hawkins | | 26 | 33 | .788 |
| 3. Win Lyle | 1987-89 | 45 | 59 | .763 |
| 4. Jaret Holmes | 1996-97 | 27 | 37 | .730 |
| 5. Ed Dyas | 1958-60 | 17 | 24 | .708 |
| 6. Gardner Jett | 1970-72 | 23 | 34 | .676 |
| 7. John Vaughn | 2003-pres. | 30 | 45 | .667 |
| Jim Von Wyl | 1990-91 | 32 | 48 | .667 |
| Robert McGinty | 1984 | 12 | 18 | .667 |
| 10. Rob Bironas | 1998-99 | 13 | 20 | .650 |
| | | | | |

PATs Made

| Player | Seasons | Pct | Att | Made |
|---------------------|--------------|-------|-----|------|
| 1. Damon Duval | 1999-02 | 1.000 | 125 | 125 |
| 2. John Vaughn | 2003-present | .992 | 129 | 128 |
| 3. Al Del Greco | 1980-83 | .991 | 111 | 110 |
| 4. Gardner Jett | 1970-72 | .942 | 104 | 98 |
| 5. Win Lyle | 1987-89 | .990 | 96 | 95 |
| 6. Matt Hawkins | 1994-95 | .932 | 88 | 82 |
| 7. John Riley | 1967-69 | .860 | 93 | 80 |
| 8. Jaret Holmes | 1996-97 | .963 | 82 | 79 |
| Jorge Portela | 1977-79 | .949 | 78 | 74 |
| 10. Scott Etheridge | 1992-93 | 1.000 | 65 | 65 |

PATs Attempted

| Player | Seasons | Made | Pct | Att | A |
|------------------|------------|------|-------|-----|--------|
| 1. John Vaughn | 2003-pres. | 128 | .992 | 129 | ıburn |
| 2. Damon Duval | 1999-02 | 125 | 1.000 | 125 | |
| 3. Al Del Greco | 1980-83 | 110 | .991 | 111 | B |
| 4. Gardner Jett | 1970-72 | 98 | .942 | 104 | |
| 5. Win Lyle | 1987-89 | 95 | .990 | 96 | |
| 6. John Riley | 1967-69 | 80 | .860 | 93 | |
| 7. Matt Hawkins | 1994-95 | 82 | .932 | 88 | |
| 8. Jaret Holmes | 1996-97 | 79 | .963 | 82 | |
| 9. Jorge Portela | 1977-79 | 74 | .949 | 78 | utlool |
| 10. Joe Davis | 1951-53 | 54 | .794 | 68 | |
| | | | | | × |

PAT Percentage (Min. 30 made)

| Player | Seasons | Made | Att | Pct |
|--------------------|------------|------|-----|-------|
| 1. Damon Duval | 1999-02 | 125 | 125 | 1.000 |
| Scott Etheridge | 1992-93 | 65 | 65 | 1.000 |
| 3. John Vaughn | 2003-pres. | 128 | 129 | .992 |
| 4. Al Del Greco | 1980-83 | 110 | 111 | .991 |
| 5. Win Lyle | 1987-89 | 95 | 96 | .990 |
| 6. Chris Knapp | 1985-86 | 62 | 63 | .984 |
| 7. Neil O'Donoghue | 1975-76 | 32 | 33 | .970 |
| 8. Robert McGinty | 1984 | 31 | 32 | .969 |
| 9. Jaret Holmes | | 79 | 82 | .9634 |
| 10. Chris Wilson | 1974-75 | 26 | 27 | .9630 |

Total Offense

Total Offense

| Player | Seasons | Plays | Rush | Pass | Total |
|-------------------|---------|-------|------|------|-------|
| 1. Stan White | 1990-93 | 1481 | -96 | 8016 | 7920 |
| 2. Jason Campbell | 2001-04 | 1103 | 307 | 7299 | 7606 |
| 3. Pat Sullivan | 1969-71 | 974 | 569 | 6284 | 6843 |
| 4. Dameyune Craig | 1994-97 | 1052 | 435 | 6026 | 6461 |
| 5. Patrick Nix | 1992-95 | 752 | 124 | 4957 | 5081 |
| 6. Reggie Slack | 1986-89 | 692 | -45 | 4697 | 4652 |
| 7. Bo Jackson | 1982-85 | 651 | 4303 | 0 | 4303 |
| 8. Ben Leard | 1997-00 | 670 | -200 | 4289 | 4089 |
| 9. Phil Gargis | 1973-76 | 797 | 1884 | 2036 | 3920 |
| 10. Jeff Burger | 1984-87 | 620 | -163 | 4082 | 3919 |

Touchdowns Responsible For (Rush & Pass)

| Player | Seasons | Rush | Pass | TD |
|---------------------|---------|------|------|----|
| 1. Pat Sullivan | 1969-71 | 18 | 53 | 71 |
| 2. Dameyune Craig | 1994-97 | 19 | 39 | 58 |
| 3. Jason Campbell | 2001-04 | 9 | 45 | 54 |
| 4. Stan White | 1990-93 | 11 | 40 | 51 |
| 5. Carnell Williams | 2001-04 | 45 | 1 | 46 |
| 6. Bo Jackson | 1982-85 | 43 | 0 | 43 |
| 7. Patrick Nix | 1992-95 | 9 | 31 | 40 |
| 8. Joe Cribbs | 1976-79 | 34 | 0 | 34 |
| Loran Carter | 1966-68 | 6 | 25 | 31 |
| Phil Gargis | 1973-76 | 17 | 14 | 31 |

| All-Purpose | | | | | | |
|---------------------|--------|------|-----|-----|-----|-------|
| III-Purpose Yards | | | | | | |
| Player | Season | Rush | Rec | KR | PR | Yards |
| 1. Bo Jackson | 1985 | 1786 | 73 | 0 | 0 | 1859 |
| 2. James Brooks | 1979 | 1208 | 15 | 577 | 0 | 1800 |
| 3. Carnell Williams | | 1165 | 152 | 150 | 251 | 1718 |
| 4. James Brooks | 1980 | 1314 | 63 | 226 | 56 | 1659 |
| 5. Carnell Williams | 2003 | 1307 | 20 | 269 | 51 | 1647 |
| 6. Rudi Johnson | | 1567 | 70 | 0 | 0 | 1637 |
| 7. Brent Fullwood | 1986 | 1391 | 46 | 75 | 0 | 1512 |
| 8. Kenny Irons | 2005 | 1293 | 164 | 0 | 2 | 1459 |
| 9. Bo Jackson | 1983 | 1213 | 73 | 163 | 0 | 1449 |
| 10. Stephen Davis | 1994 | 1263 | 92 | 0 | 0 | 1355 |

Defensive

Pass Interceptions

| 10.2 17.5 | 9 |
|--------------|---------------------------------------------------------------------------------|
| | 8 |
| | 0 |
| 19.5 | 8 |
| 12.1 | 7 |
| 8.0 | 6 |
| 19.0 | 6 |
| 10.5 | 6 |
| 8.0 | 6 |
| 13.8 | 6 |
| 10.2 | 6 |
| 9.5 | 6 |
| 7.5 | 6 |
| 18.8 | 6 |
| 7.0 | 6 |
| 13.2 | 6 |
| 9.8 | 6 |
| | 8.0 19.0 10.5 8.0 13.8 10.2 9.5 7.5 18.8 7.0 13.2 |

Average Yards Per Interception Return (Min. 3)

| Year | Int | Yards | Avg |
|------|----------------------------------------------------------------------|------------------------------------------------------------------------------------------------------------------------------------------------------------------------------------------------------------------------------------------------------------------------------------|------------------------------------------------------|
| 1993 | 4 | 169 | 42.5 |
| 1953 | 3 | 117 | 38.0 |
| 1971 | 3 | 108 | 36.0 |
| 1961 | 3 | 95 | 31.7 |
| 1955 | 3 | 86 | 28.7 |
| 1957 | 3 | 85 | 28.3 |
| 1994 | 3 | 79 | 26.3 |
| 1993 | 5 | 131 | 26.2 |
| 1987 | 3 | 77 | 25.7 |
| 1968 | 5 | 120 | 24.0 |
| | 1993 1953 1971 1961 1955 1957 1994 1993 1987 | 1993 4 1953 3 1953 3 1971 3 1961 3 1955 3 1957 3 1957 3 1994 3 1993 5 1987 3 | $\begin{array}{cccccccccccccccccccccccccccccccccccc$ |

Total Tackles

| Player | Year | Solo | Asst | TT |
|--------------------|------|------|------|-----|
| 1. Freddie Smith | 1977 | 114 | 79 | 193 |
| 2. Kurt Crain | 1987 | 87 | 81 | 168 |
| 3. Quentin Riggins | 1989 | 78 | 87 | 165 |
| 4. Freddie Smith | 1979 | 105 | 57 | 162 |
| 5. Kurt Crain | 1986 | 85 | 71 | 156 |
| 6. Darrel Crawford | 1991 | 76 | 77 | 153 |
| 7. Ben Thomas | 1984 | 66 | 75 | 141 |
| 8. Gregg Carr | 1984 | 100 | 39 | 139 |
| 9. Takeo Spikes | 1997 | 93 | 43 | 136 |
| Gregg Carr | 1983 | 91 | 45 | 136 |

Solo Tackles

| Player | Year | TT | Asst | Solo |
|------------------|------|-----|------|------|
| 1. Freddie Smith | 1977 | 193 | 79 | 114 |
| 2. Freddie Smith | 1979 | 162 | 57 | 105 |
| 3. Gregg Carr | 1984 | 139 | 39 | 100 |
| 4. Takeo Spikes | 1997 | 136 | 43 | 93 |
| 5. Gregg Carr | 1983 | 136 | 45 | 91 |
| 6. Kurt Crain | 1987 | 168 | 81 | 87 |
| 7. Kurt Crain | 1986 | 156 | 71 | 85 |

Assisted Tackles

| Player | Year | TT | Solo | Asst |
|-----------------------|------|-----|------|------|
| 1. Quentin Riggins | 1989 | 165 | 78 | 87 |
| 2. Kurt Crain | 1987 | 168 | 87 | 81 |
| 3. Bennie Pierce | 1991 | 128 | 48 | 80 |
| 4. Freddie Smith | 1977 | 193 | 114 | 79 |
| 5. Darrel Crawford | 1991 | 153 | 76 | 77 |
| 6. Ben Thomas | 1984 | 141 | 66 | 75 |
| 7. Harold Hallman | 1984 | 130 | 56 | 74 |
| 8. Karekin Cunningham | 1992 | 124 | 51 | 73 |
| 9. Kurt Crain | 1986 | 156 | 85 | 71 |

Sacks (from 1981)

| | Player | Year | Sacks | Total Yds. |
|----|------------------|-------|-------|------------|
| 1. | Gary Walker | .1994 | 11.0 | 69 |
| | Kevin Greene | .1984 | 11.0 | 64 |
| | Craig Olgetree | .1989 | 11.0 | 62 |
| 4. | Gerald Robinson | .1985 | 10.0 | 71 |
| | Mike Pelton | .1994 | 10.0 | 61 |
| 6. | Reggie Torbor | .2003 | 9.5 | 64 |
| 7. | Donnie Humphrey | .1981 | 9.0 | 60 |
| 8. | Leonardo Carson | .1998 | 8.5 | 52 |
| 9. | Stanley McClover | .2005 | 8.0 | 52 |
| | Aundray Bruce | .1987 | 8.0 | 48 |
| | Gerald Williams | .1985 | 8.0 | 26 |
| | Gerald Robinson | .1984 | 8.0 | 26 |
| | | | | |



Quentin Riggins

Coaches

Auburn/NFL

Kick Returns

Punt Returns

| Player | Year | Avg | Yards | Ret |
|-------------------|------|------|-------|-----|
| 1. Thomas Bailey | 1991 | 12.6 | 528 | 42 |
| 2. Jimmy Carter | 1967 | 12.4 | 473 | 38 |
| 3. Roderick Hood | 2002 | 11.6 | 417 | 36 |
| Tre Smith | 2003 | 9.1 | 327 | 36 |
| 5. Trey Gainous | 1984 | 8.7 | 277 | 32 |
| 6. Trey Gainous | 1985 | 8.6 | 267 | 31 |
| 7. Mike Fuller | 1974 | 16.7 | 502 | 30 |
| 8. Shane Wasden | 1990 | 10.4 | 302 | 29 |
| Bobby Beaird | 1966 | 9.3 | 266 | 29 |
| 10. Thomas Bailey | 1994 | 5.6 | 158 | 28 |
| Thomas Bailey | 1992 | 9.8 | 274 | 28 |

Punt Return Yardage

| Player | Year | Ret | Avg | Yards |
|------------------|------|-----|------|-------|
| 1. Thomas Bailey | 1991 | 42 | 12.6 | 528 |
| 2. Mike Fuller | 1974 | 30 | 16.7 | 502 |
| 3. Jimmy Carter | 1967 | 38 | 12.4 | 473 |
| 4. Roderick Hood | 2002 | 36 | 11.6 | 417 |
| 5. Lionel James | 1982 | 25 | 15.7 | 394 |
| 6. Mike Fuller | 1973 | 20 | 19.1 | 381 |
| 7. Tre Smith | 2003 | 36 | 9.1 | 327 |
| 8. Shane Wasden | 1990 | 29 | 10.4 | 302 |
| 9. Trey Gainous | 1984 | 32 | 8.7 | 277 |
| Larry Willingham | 1970 | 22 | 12.6 | 277 |

Punt Return Average (Min. 10 Returns)

| Player | Year | Ret | Yards | Avg |
|----------------------|------|-----|-------|-------|
| 1. Mike Fuller | 1973 | 20 | 381 | 19.05 |
| 2. Mike Fuller | 1974 | 30 | 502 | 16.73 |
| 3. Lionel James | 1982 | 25 | 394 | 15.76 |
| 4. Freddy Weygand | 1987 | 13 | 180 | 13.85 |
| 5. David Langner | 1972 | 12 | 165 | 13.75 |
| 6. Thomas Bailey | 1991 | 42 | 528 | 12.57 |
| 7. Larry Willingham | 1970 | 22 | 277 | 12.59 |
| 8. Jimmy Carter | 1967 | 38 | 473 | 12.45 |
| 9. Roderick Hood | 2002 | 36 | 417 | 11.58 |
| 10. Carnell Williams | 2004 | 22 | 251 | 11.41 |

Kickoff Returns

| Player | Year | Avg | Yards | Ret |
|--------------------|------|------|-------|-----|
| 1. James Brooks | 1977 | 24.2 | 654 | 27 |
| 2. Thomas Bailey | 1993 | 19.4 | 504 | 26 |
| 3. Robert Baker | 1995 | 21.0 | 525 | 25 |
| 4. Markeith Cooper | 1998 | 24.8 | 447 | 18 |
| 5. Thomas Bailey | 1991 | 24.6 | 591 | 24 |
| 6. Brent Fullwood | 1984 | 23.1 | 509 | 22 |
| 7. Roderick Hood | 2002 | 19.8 | 416 | 21 |
| Robert Baker | 1996 | 21.6 | 454 | 21 |
| James Brooks | 1979 | 27.5 | 577 | 21 |
| Joe Cribbs | 1976 | 23.3 | 490 | 21 |

Kickoff Return Yardage

| Player | Year | Ret | Avg | Yards |
|---------------------|------|-----|------|-------|
| 1. James Brooks | 1977 | 27 | 24.2 | 654 |
| 2. Thomas Bailey | 1991 | 24 | 24.6 | 591 |
| 3. James Brooks | 1979 | 21 | 27.5 | 577 |
| 4. Robert Baker | 1995 | 25 | 21.0 | 525 |
| 5. Brent Fullwood | 1984 | 22 | 23.1 | 509 |
| 6. Thomas Bailey | 1993 | 26 | 19.4 | 504 |
| 7. Joe Cribbs | 1976 | 21 | 23.3 | 490 |
| 8. Devin Aromashodu | 2005 | 20 | 24.2 | 485 |
| 9. Rick Neel | 1975 | 17 | 28.1 | 478 |
| 10. Markeith Cooper | 1997 | 20 | 23.9 | 477 |

Kickoff Return Average (Min. 10 Returns)

| Player | Year | Ret | Yards | Avg | L . |
|---------------------|---------|-----|-------|-------|-----|
| 1. David Langner | | 13 | 369 | 28.28 | |
| 2. Rick Neel | | 17 | 478 | 28.12 | 1 5 |
| 3. James Brooks | | 21 | 577 | 27.48 | |
| 4. Mike Fuller | | 16 | 420 | 26.25 | n |
| 5. Markeith Cooper | | 18 | 447 | 24.83 | |
| 6. Thomas Bailey | | 24 | 591 | 24.63 | |
| 7. Tim Carter | | 19 | 461 | 24.26 | |
| 8. Devin Aromashodu | 2005 | 20 | 485 | 24.25 | |
| 9. James Brooks | | 27 | 654 | 24.22 | |
| 10. Tim Carter | | 13 | 311 | 23.90 | 1 = |
| | | | | | 0 |
| | Dessing | | | | ¥ |
| | Passing | | | | |
| | | | | | |

Passing Yardage

| Player | Year | Att | Comp | Pct | Yards |
|--------------------|------|-----|------|------|-------|
| 1. Dameyune Craig | 1997 | 403 | 216 | .536 | 3277 |
| 2. Jason Campbell | 2004 | 270 | 188 | .696 | 2700 |
| 3. Pat Sullivan | 1970 | 281 | 167 | .594 | 2586 |
| 4. Patrick Nix | 1995 | 331 | 201 | .607 | 2574 |
| 5. Brandon Cox | 2005 | 306 | 177 | .578 | 2324 |
| 6. Dameyune Craig | 1996 | 310 | 169 | .545 | 2296 |
| 7. Stan White | 1990 | 338 | 180 | .533 | 2242 |
| 8. Reggie Slack | 1988 | 279 | 168 | .602 | 2230 |
| 9. Patrick Nix | 1994 | 299 | 169 | .565 | 2206 |
| 10. Jason Campbell | 2003 | 584 | 364 | .618 | 2267 |

Passing Yardage Per Game

| Player | Year | Yards | Games | Yds/Gm |
|-------------------|------|-------|-------|--------|
| 1. Dameyune Craig | 1997 | 3277 | 12 | 273.1 |
| 2. Pat Sullivan | 1970 | 2586 | 10 | 258.6 |
| 3. Patrick Nix | 1995 | 2574 | 11 | 234.0 |
| 4. Brandon Cox | 2005 | 2324 | 11 | 211.3 |
| 5. Dameyune Craig | 1996 | 2296 | 11 | 208.7 |
| 6. Jason Campell | 2004 | 2700 | 13 | 207.7 |
| 7. Jeff Burger | 1987 | 2066 | 10 | 206.6 |
| 8. Stan White | 1990 | 2242 | 11 | 203.8 |
| 9. Ben Leard | 1999 | 1423 | 7 | 203.3 |
| 10. Reggie Slack | 1988 | 2230 | 11 | 202.7 |

Pass Attempts

| • | | | | | |
|--------------------|------|-------|------|------|-----|
| Player | Year | Yards | Pct | Comp | Att |
| 1. Dameyune Craig | 1997 | 3277 | .536 | 216 | 403 |
| 2. Stan White | 1990 | 2242 | .533 | 180 | 338 |
| 3. Patrick Nix | 1995 | 2574 | .607 | 201 | 331 |
| 4. Ben Leard | | 2158 | .605 | 193 | 319 |
| 5. Stan White | 1991 | 1927 | .498 | 158 | 317 |
| 6. Dameyune Craig | 1996 | 2296 | .545 | 169 | 310 |
| 7. Brandon Cox | 2005 | 2324 | .578 | 177 | 306 |
| 8. Stan White | 1992 | 1790 | .515 | 157 | 305 |
| 9. Patrick Nix | 1994 | 2206 | .565 | 169 | 299 |
| 10. Jason Campbell | 2003 | 2267 | .618 | 181 | 293 |

Pass Attempts Per Game

| | Player | Year | Att | Games | Att/Gm |
|-----|----------------|------|-----|-------|--------|
| 1. | Dameyune Craig | 1997 | 403 | 12 | 33.583 |
| 2. | Stan White | 1990 | 338 | 11 | 30.727 |
| 3. | Patrick Nix | 1995 | 331 | 11 | 30.091 |
| 4. | Stan White | 1991 | 317 | 11 | 28.818 |
| 5. | Dameyune Craig | 1996 | 310 | 11 | 28.182 |
| | Pat Sullivan | | 281 | 10 | 28.100 |
| | Pat Sullivan | 1970 | 281 | 10 | 28.100 |
| 8. | Brandon Cox | 2005 | 306 | 11 | 27.818 |
| 9. | Stan White | 1992 | 305 | 11 | 27.727 |
| 10. | Patrick Nix | 1994 | 299 | 11 | 27.182 |

Records

Players

Coaches

2005 Review

History

Yards Per Attempt (min. 150 Attempts)

| | Player | Year | Att | Yards | Yds/At |
|--------------------------------------------------------------------------------------------------------------------|-------------------------------------------------------------------------------------------------------------------------------------------------------------------------------------------------------------------------------------------------------------------------------------------------------------------------------------------------------------------------------------------------------------------------------------------------------------------------------------------------------------------------------------------------------------------------------------------------------------------------------------------------------------------------------------------------------------------------------------------------------------------------------------------------------------------------------------------------------------------------------------------------------------------------------------------------------------------------------------------------------------------------------------------------------------------------------------------------------------------------------------------------------------------------------------------------------------------------------------------------------------------------------------------------------------------------------------------------------------------------------------------------------------------------------------------------------------------------------------------------------------------------------------------------------------------------------------------------------------------------------------------------------------------------------------------------------------|---------------------------------------------------------------------------------------------------------------------------------------------------------------------------------------------------------------------------------------------------------------------------------------------------------------------------------------------|-----------------------------------------------------------------------------------------------------------------------------|--------------------------------------------------------------------------------------------------------------------------------------------------------------------------------------------------------------------------------------------------------------------------------------------------------------------------------------------------------|------------------------------------------------------------------------------------------------------------------------------------------------------------------------------------------------------------------------------------------------------------------------------------------------------------------------------------------------------------------------------------------------------------------------------------------------------------------------------------------------------------------------------------------------------------------------------------------------------------------------------------------------------------------------------------------------------------------------------------------------------------------------------------------------------------------------------------------------------------------------------------------------------------------------------------------------------------------------------------------------------------------------------------------------------------------------------------------------------------------------------------------------------------------------------------------------------------------------------------------------------------------------------------------------------------------------------------------------------------------------------------------------------------------------------------------------------------------------------------------------------------------------------------------------------------------------------------------------------------------------------------------------------------------------------------------------------------------------------------------------------------------------------------------------------------------------------------------------------------------------------------------------------------------------------------------------------------------------------------------------------------------------------------------------------------------------------------------------------------------------------------------------------------------------------------------------------------------------------------------------------------------------------------------------------------------------------------------------------------------------------------------------------------------------------------------------------------------------------------------------------------------------------------------------------------------------------------------------------------------------------------------------------------------------------------------------------------------------------------|
| 1. | Jason Campbell | 2004 | 270 | 2700 | 10.00 |
| | Pat Sullivan | | 281 | 2586 | 9.20 |
| 3. | Ben Leard | 1999 | 157 | 1423 | 9.06 |
| 4. | Dameyune Craig | 1997 | 403 | 3277 | 8.13 |
| | Reggie Slack | | 279 | 2230 | 7.99 |
| 6. | Reggie Slack | 1989 | 252 | 1996 | 7.92 |
| | Daniel Cobb | | 150 | 1175 | 7.83 |
| | Patrick Nix | | 331 | 2574 | 7.77 |
| 9. | Jeff Burger | 1987 | 267 | 2066 | 7.73 |
| 10. | Jason Campbell | 2003 | 293 | 2267 | 7.73 |
| Pas | s Completions | | | | |
| | Player | Year | Att | Yards | Com |
| 1. | Dameyune Craig | 1997 | 403 | 3277 | 21 |
| 2. | Patrick Nix | 1995 | 331 | 2574 | 20 |
| 3. | Ben Leard | 2000 | 319 | 2158 | 19 |
| 4. | Jason Campbell | 2004 | 270 | 2700 | 18 |
| 5. | Jason Campbell | 2003 | 293 | 2267 | 18 |
| | Stan White | | 338 | 2242 | 18 |
| 7. | Jeff Burger | 1987 | 267 | 2066 | 17 |
| 8. | Brandon Cox | 2005 | 306 | 2324 | 17 |
| 9. | Dameyune Craig | 1996 | 310 | 2296 | 16 |
| | | | 299 | | |
| | Patrick Nix | | 299 | 2206 | 10 |
| Pas | s Completions Per Gan | ne | | | |
| | s Completions Per Gan Player | ne Year | Comp | Games | Comp/Gr |
| 1. | s Completions Per Gan Player Patrick Nix | ne <u>Year</u> 1995 | Comp 201 | Games 11 | Comp/Gr 18.27 |
| 1. 2. | s Completions Per Gan Player Patrick Nix Dameyune Craig | Tear 1995 1997 | Comp 201 216 | Games 11 12 | Comp/Gr 18.27 18.00 |
| 1. 2. 3. | s Completions Per Gan <u>Player</u> Patrick Nix Dameyune Craig Jeff Burger | Ne <u>Year</u> 1995 1997 1987 | Comp 201 216 178 | Games 11 12 10 | Comp/Gr 18.27 18.00 17.80 |
| 1. 2. 3. 4. | s Completions Per Gan <u>Player</u> Patrick Nix Dameyune Craig Jeff Burger Pat Sullivan | Year | Comp 201 216 178 167 | Games 11 12 10 10 | Comp/Gn 18.27 18.00 17.80 16.70 |
| 1. 2. 3. 4. 5. | s Completions Per Gan <u>Player</u> Patrick Nix Dameyune Craig Jeff Burger Pat Sullivan Stan White | Year | Comp 201 216 178 167 180 | Games 11 12 10 10 11 | Comp/Gr 18.27 18.00 17.80 16.70 16.36 |
| 1. 2. 3. 4. 5. 6. | s Completions Per Gan Player Patrick Nix Dameyune Craig Jeff Burger Pat Sullivan Stan White Pat Sullivan | Year 1995 1997 1987 1970 1990 1971 | Comp 201 216 178 167 180 162 | Games 11 12 10 10 11 11 10 | Comp/Gr 18.27 18.00 17.80 16.70 16.36 16.20 |
| 1. 2. 3. 4. 5. 6. 7. | s Completions Per Gan Player Patrick Nix Dameyune Craig Pat Sullivan Stan White Pat Sullivan Brandon Cox | Year | Comp 201 216 178 167 180 162 177 | Games 11 12 10 10 11 10 11 | Comp/Gr 18.27 18.00 17.80 16.70 16.36 16.20 16.09 |
| 1. 2. 3. 4. 5. 6. 7. 8. | s Completions Per Gan Player Patrick Nix Dameyune Craig Jeff Burger Pat Sullivan Stan White Pat Sullivan Brandon Cox Ben Leard. | Year 19951997198719701970197120052000 | Comp 201 216 178 167 180 162 177 193 | Games 11 12 10 10 11 10 11 10 11 12 | Comp/Gr 18.27 18.00 17.80 16.70 16.36 16.20 16.09 16.08 |
| 1. 2. 3. 4. 5. 6. 7. 8. 9. | s Completions Per Gan Player Patrick Nix Dameyune Craig Jeff Burger Pat Sullivan Stan White Pat Sullivan Brandon Cox Ben Leard Ben Leard. | Year 199519971987197019701971200520001999 | Comp 201 216 178 167 180 162 177 193 157 | Games 11 12 10 10 11 10 11 12 7 | Comp/Gr 18.27 18.00 17.80 16.70 16.36 16.20 16.09 16.08 15.85 |
| 1. 2. 3. 4. 5. 6. 7. 8. 9. | s Completions Per Gan Player Patrick Nix Dameyune Craig Jeff Burger Pat Sullivan Stan White Pat Sullivan Brandon Cox Ben Leard Ben Leard Dameyune Craig | Year 1995199719871970197019712005200019991996 | Comp 201 216 178 167 180 162 177 193 157 169 | Games 11 12 10 10 11 10 11 12 7 11 | Comp/Gr 18.27 18.00 17.80 16.70 16.36 16.20 16.09 16.08 15.85 15.36 |
| 1. 2. 3. 4. 5. 6. 7. 8. 9. | s Completions Per Gan Player Patrick Nix Dameyune Craig Jeff Burger Pat Sullivan Stan White Pat Sullivan Brandon Cox Ben Leard Ben Leard. | Year 1995199719871970197019712005200019991996 | Comp 201 216 178 167 180 162 177 193 157 | Games 11 12 10 10 11 10 11 12 7 | Comp/Gr 18.27 18.00 17.80 16.70 16.36 16.20 16.09 16.08 15.85 15.36 |
| 1. 2. 3. 4. 5. 6. 7. 8. 9. 10. | s Completions Per Gan Player Patrick Nix Dameyune Craig Jeff Burger Pat Sullivan Brandon Cox Ben Leard Ben Leard Dameyune Craig Patrick Nix. | Year 1995199719871970197020052000199919961994 | Comp 201 216 178 167 180 162 177 193 157 169 169 | Games 11 12 10 10 11 10 11 12 7 11 | Comp/Gr 18.27 18.00 17.80 16.70 16.36 16.20 16.09 16.08 15.85 15.36 |
| 1. 2. 3. 4. 5. 6. 7. 8. 9. 10. | s Completions Per Gan Player Patrick Nix Dameyune Craig Pat Sullivan Stan White Pat Sullivan Brandon Cox Ben Leard Dameyune Craig Patrick Nix pletion Percentage (M Player | Year 1995 1997 1987 1970 1970 1971 2005 2000 1999 1996 1994 lin, 100 Attempr Year | Comp 201 216 178 167 180 162 177 193 157 169 169 | Games 11 12 10 10 11 10 11 12 7 11 | Comp/Gr 18.27 18.00 17.80 16.70 16.36 16.20 16.09 16.08 15.85 15.36 15.36 |
| 1. 2. 3. 4. 5. 6. 7. 8. 9. 10. | s Completions Per Gan Player Patrick Nix Dameyune Craig Jeff Burger Pat Sullivan Stan White Pat Sullivan Brandon Cox Ben Leard Dameyune Craig Patrick Nix pletion Percentage (M Player Ben Leard B | Year 1995 1997 1987 1970 1970 1970 2005 2000 1999 1996 1994 fin. 100 Attemp Year | Comp 201 216 178 167 180 162 177 193 157 169 169 169 | Games 11 12 10 10 11 10 11 12 7 11 11 11 | Comp/Gr 18.27 18.00 17.80 16.70 16.36 16.20 16.09 16.08 15.85 15.36 15.36 15.36 |
| 1. 2. 3. 4. 5. 6. 7. 8. 9. 10. Con 1. 2. | s Completions Per Gan Player Patrick Nix Dameyune Craig Pat Sullivan Stan White Pat Sullivan Brandon Cox Ben Leard Dameyune Craig Patrick Nix P | Year 1995 1997 1987 1970 1970 1970 2005 2000 1999 1996 1994 lin. 100 Attemp Year 2004 | Comp 201 216 178 167 180 162 177 193 157 169 169 169 169 | Games 11 12 10 10 11 10 11 12 7 11 11 11 11 Comp | Comp/Gr 18.27 18.00 17.80 16.70 16.36 16.20 16.09 16.08 15.85 15.36 15.36 15.36 .5.36 .5.36 .5.36 .5.36 .5.36 .5.36 .5.36 .5.36 .5.36 .5.36 .5.36 .5.36 .5.36 .5.36 .5.36 .5.36 .5.36 .5.36 .5.36 .5.36 .5.36 .5.36 .5.36 .5.36 .5.36 .5.36 .5.36 .5.36 .5.36 .5.36 .5.36 .5.36 .5.36 .5.36 .5.36 .5.36 .5.36 .5.36 .5.36 .5.36 .5.36 .5.36 .5.36 .5.36 .5.36 .5.36 .5.36 .5.36 .5.36 .5.36 .5.36 .5.36 .5.36 .5.36 .5.36 .5.36 .5.36 .5.36 .5.36 .5.36 .5.36 .5.36 .5.36 .5.36 .5.36 .5.36 .5.36 .5.36 .5.36 .5.36 .5.36 .5.36 .5.36 .5.36 .5.36 .5.36 .5.36 .5.36 .5.36 .5.36 .5.36 .5.36 .5.36 .5.36 .5.36 .5.36 .5.36 .5.36 .5.36 .5.36 .5.36 .5.36 .5.36 .5.36 .5.36 .5.36 .5.36 .5.36 .5.36 .5.36 .5.36 .5.36 .5.36 .5.36 .5.36 .5.36 .5.36 .5.36 .5.36 .5.36 .5.36 .5.36 .5.36 .5.36 .5.36 .5.36 .5.36 .5.36 .5.36 .5.36 .5.36 .5.36 .5.36 .5.36 .5.36 .5.36 .5.36 .5.36 .5.36 .5.36 .5.36 .5.36 .5.36 .5.36 .5.36 .5.36 .5.36 .5.36 .5.36 .5.36 .5.36 .5.36 .5.36 .5.36 .5.36 .5.36 .5.36 .5.36 .5.36 .5.36 .5.36 .5.36 .5.36 .5.36 .5.36 .5.36 .5.36 .5.36 .5.36 .5.36 .5.36 .5.36 .5.36 .5.36 .5.36 .5.36 .5.36 .5.36 .5.36 .5.36 .5.36 .5.36 .5.36 .5.36 .5.36 .5.36 .5.36 .5.36 .5.36 .5.36 .5.36 .5.36 .5.36 .5.36 .5.36 .5.36 .5.36 .5.36 .5.36 .5.36 .5.36 .5.36 .5.36 .5.36 .5.36 .5.36 .5.36 .5.36 .5.36 .5.36 .5.36 .5.36 .5.36 .5.36 .5.36 .5.36 .5.36 .5.36 .5.36 .5.36 .5.36 .5.36 .5.36 .5.36 .5.36 .5.36 .5.36 .5.36 .5.36 .5.36 .5.36 .5.36 .5.36 .5.36 .5.36 .5.36 .5.36 .5.36 .5.36 .5.36 .5.36 .5.36 .5.36 .5.36 .5.36 .5.36 .5.36 .5.36 .5.36 .5.36 .5.36 .5.36 .5.36 .5.36 .5.36 .5.36 .5.36 .5.36 .5.36 .5.36 .5.36 .5.36 .5.36 .5.36 .5.36 .5.36 .5.36 .5.36 .5.36 .5.36 .5.36 .5.36 .5.36 .5.36 .5.36 .5.36 .5.36 .5.36 .5.36 .5.36 .5.36 .5.36 .5.36 .5.36 .5.36 .5.36 .5.36 .5.36 .5.36 |
| 1. 2. 3. 4. 5. 6. 7. 8. 9. 10. Con 1. 2. | s Completions Per Gan Player Patrick Nix Dameyune Craig Jeff Burger Pat Sullivan Stan White Pat Sullivan Brandon Cox Ben Leard Dameyune Craig Patrick Nix pletion Percentage (M Player Ben Leard B | Year 1995 1997 1987 1970 1970 1970 2005 2000 1999 1996 1994 lin. 100 Attemp Year 2004 | Comp 201 216 178 167 180 162 177 193 157 169 169 169 169 9 169 | Games 11 12 10 10 10 11 10 11 12 7 11 11 11 12 7 11 11 11 11 11 11 11 11 11 11 11 11 1 | Comp/Gr 18.27 18.00 17.80 16.36 16.20 16.09 16.08 15.85 15.36 15.36 15.36 15.36 |
| 1. 2. 3. 4. 5. 6. 7. 8. 9. 10. 10. Con 1. 2. 3. | s Completions Per Gan Player Patrick Nix Dameyune Craig Pat Sullivan Stan White Pat Sullivan Brandon Cox Ben Leard Dameyune Craig Patrick Nix P | Year 1995 1997 1987 1970 1970 1970 2005 2000 1999 1996 1994 Iin. 100 Attemp Year 2004 1987 | Comp 201 216 178 167 180 162 177 193 157 169 169 169 169 305 157 270 | Games 11 12 10 10 11 10 11 12 7 11 11 12 7 11 11 18 | Comp/Gr 18.27 18.00 17.80 16.70 16.36 16.20 16.09 16.08 15.85 15.36 15.36 15.36 15.36 15.36 .50 .60 .60 .60 .60 .60 .60 .60 .6 |
| 1. 2. 3. 4. 5. 6. 7. 8. 9. 10. Con 1. 2. 3. 4. | s Completions Per Gan Player Patrick Nix Dameyune Craig Pat Sullivan Stan White Pat Sullivan Brandon Cox Ben Leard Dameyune Craig Patrick Nix Patrick Nix Pletion Percentage (M Player Ben Leard Jason Campbell Jason Campbell | Year 1995199719871970197020052000199919961994 lin. 100 Attempt <u>Year</u> 1999199919991994 | Comp 201 216 178 167 180 162 177 193 157 169 169 169 169 169 157 270 267 | Games 11 12 10 10 11 10 11 12 7 11 11 12 7 11 11 18 178 | Comp/Gr 18.27 18.00 17.80 16.70 16.36 16.20 16.09 16.08 15.35 15.36 15.36 15.36 15.36 .5.36 .5.36 .5.36 .5.36 .5.36 .5.36 .5.36 .5.36 .5.36 .5.36 .5.36 .5.36 .5.36 .5.36 .5.36 .5.36 .5.36 .5.36 .5.36 .5.36 .5.36 .5.36 .5.36 .5.36 .5.36 .5.36 .5.36 .5.36 .5.36 .5.36 .5.36 .5.36 .5.36 .5.36 .5.36 .5.36 .5.36 .5.36 .5.36 .5.36 .5.36 .5.36 .5.36 .5.36 .5.36 .5.36 .5.36 .5.36 .5.36 .5.36 .5.36 .5.36 .5.36 .5.36 .5.36 .5.36 .5.36 .5.36 .5.36 .5.36 .5.36 .5.36 .5.36 .5.36 .5.36 .5.36 .5.36 .5.36 .5.36 .5.36 .5.36 .5.36 .5.36 .5.36 .5.36 .5.36 .5.36 .5.36 .5.36 .5.36 .5.36 .5.36 .5.36 .5.36 .5.36 .5.36 .5.36 .5.36 .5.36 .5.36 .5.36 .5.36 .5.36 .5.36 .5.36 .5.36 .5.36 .5.36 .5.36 .5.36 .5.36 .5.36 .5.36 .5.36 .5.36 .5.36 .5.36 .5.36 .5.36 .5.36 .5.36 .5.36 .5.36 .5.36 .5.36 .5.36 .5.36 .5.36 .5.36 .5.36 .5.36 .5.36 .5.36 .5.36 .5.36 .5.36 .5.36 .5.36 .5.36 .5.36 .5.36 .5.36 .5.36 .5.36 .5.36 .5.36 .5.36 .5.36 .5.36 .5.36 .5.36 .5.36 .5.36 .5.36 .5.36 .5.36 .5.36 .5.36 .5.36 .5.36 .5.36 .5.36 .5.36 .5.36 .5.36 .5.36 .5.36 .5.36 .5.36 .5.36 .5.36 .5.36 .5.36 .5.36 .5.36 .5.36 .5.36 .5.36 .5.36 .5.36 .5.36 .5.36 .5.36 .5.36 .5.36 .5.36 .5.36 .5.36 .5.36 .5.36 .5.36 .5.36 .5.36 .5.36 .5.36 .5.36 .5.36 .5.36 .5.36 .5.36 .5.36 .5.36 .5.36 .5.36 .5.36 .5.36 .5.36 .5.36 .5.36 .5.36 .5.36 .5.36 .5.36 .5.36 .5.36 .5.36 .5.36 .5.36 .5.36 .5.36 .5.36 .5.36 .5.36 .5.36 .5.36 .5.36 .5.36 .5.36 .5.36 .5.36 .5.36 .5.36 .5.36 .5.36 .5.36 .5.36 .5.36 .5.36 .5.36 .5.36 .5.36 .5.36 .5.36 .5.36 .5.36 .5.36 .5.36 .5.36 .5.36 .5.36 .5.36 .5.36 .5.36 .5.36 .5.36 .5.36 .5.36 .5.36 .5.36 .5.36 .5.36 .5.36 .5.36 .5.36 .5.36 .5.36 .5.36 .5.36 .5.36 .5.36 .5.36 .5.36 .5.36 .5.36 .5.36 .5.36 .5.36 .5.36 .5.36 .5.36 .5.36 .5.36 .5.36 .5.36 .5.36 .5.36 .5.36 .5.36 |
| 1. 2. 3. 4. 5. 6. 7. 8. 9. 10. 10. Con 1. 2. 3. 4. 5. | s Completions Per Gan Player Patrick Nix Dameyune Craig Pat Sullivan Stan White Pat Sullivan Brandon Cox Ben Leard Dameyune Craig Patrick Nix Patrick Nix Patrick Nix Player Ben Leard Jason Campbell Jeff Burger | Year | Comp 201 216 178 167 180 162 177 193 157 169 169 169 169 169 169 169 169 | Games 11 12 10 10 11 10 11 12 7 11 11 12 7 11 11 18 178 94 | Comp/Gr 18.27 18.00 17.80 16.70 16.36 16.20 16.09 16.08 15.85 15.36 15.36 15.36 Pc .69 .69 .62 |
| 1. 2. 3. 4. 5. 6. 7. 8. 9. 10. 10. Con 1. 2. 3. 4. 5. 6. | s Completions Per Gan Player Patrick Nix Dameyune Craig Pat Sullivan Pat Sullivan Brandon Cox Ben Leard Dameyune Craig Patrick Nix Patrick Nix Patrick Nix Pletion Percentage (M Player Ben Leard Jason Campbell | Year | Comp 201 216 178 167 180 162 177 193 157 169 169 169 169 169 169 169 169 | Games 11 12 10 11 10 11 10 11 10 11 10 11 12 7 11 12 7 11 12 7 11 11 188 178 94 89 | Comp/Gr 18.27 18.00 17.80 16.70 16.36 16.20 16.09 16.08 15.85 15.36 15.36 15.36 Pc .69 .60 .63 .62 .61 |
| 1. 2. 3. 4. 5. 6. 7. 8. 9. 10. 10. 1. 2. 3. 4. 5. 6. 7. | s Completions Per Gan Player Patrick Nix Dameyune Craig Pat Sullivan Stan White Pat Sullivan Brandon Cox Ben Leard Dameyune Craig Patrick Nix Pletion Percentage (M Player Ben Leard Jason Campbell | Year 1995 1997 1987 1970 1970 1970 1990 1971 2005 2000 1999 1996 1994 fin. 100 Attempt Year 2004 1987 2002 2001 2003 1995 | Comp 201 216 178 167 180 162 177 193 157 169 169 169 169 169 169 169 169 | Games 11 12 10 10 11 10 11 12 7 11 11 12 7 11 11 18 178 94 89 181 | 16 Comp/Gn 18.27 18.00 17.80 16.70 16.36 16.20 16.09 16.09 16.08 15.36 15.36 15.36 15.36 0.53 0.69 .66 .63 .62 .61 .60 .60 .60 .60 |

Yards Per Completion (Min. 75 completions)

10. Reggie Slack..... 1988

| Player | Year | Comp | Yards | Yds/Comp |
|--------------------|------|------|-------|----------|
| 1. Pat Washington | 1984 | 77 | 1202 | 15.610 |
| 2. Pat Sullivan | 1970 | 167 | 2586 | 15.485 |
| 3. Loran Carter | 1967 | 86 | 1307 | 15.198 |
| 4. Dameyune Craig | 1997 | 216 | 3277 | 15.171 |
| 5. Daniel Cobb | 2002 | 80 | 1175 | 14.689 |
| 6. Jason Campbell | 2004 | 188 | 2700 | 14.362 |
| 7. Phil Gargis | 1976 | 80 | 1118 | 13.975 |
| 8. Gabe Gross | 1998 | 88 | 1222 | 13.886 |
| 9. Pat Sullivan | 1969 | 123 | 1686 | 13.707 |
| 10. Dameyune Craig | 1996 | 169 | 2296 | 13.586 |

279

168

.602

Touchdown Passes

| Player | Year | Att | Comp | Yards | TD |
|-------------------|------|-----|------|-------|----|
| 1. Jason Campbell | 2004 | 270 | 188 | 2700 | 20 |
| Pat Sullivan | 1971 | 281 | 162 | 2012 | 20 |
| 3. Dameyune Craig | 1997 | 403 | 216 | 3277 | 18 |
| 4. Pat Sullivan | 1970 | 281 | 167 | 2586 | 17 |
| 5. Dameyune Craig | 1996 | 310 | 169 | 2296 | 16 |
| Pat Sullivan | 1969 | 257 | 123 | 1686 | 16 |
| 7. Brandon Cox | 2005 | 306 | 177 | 2324 | 15 |
| Patrick Nix | 1995 | 331 | 201 | 2574 | 15 |
| 9. Stan White | 1990 | 338 | 180 | 2242 | 14 |
| Loran Carter | 1968 | 248 | 112 | 1487 | 14 |

Touchdown Passes Per Game

| Plaver | Year | TD | Games | TD/Gm |
|-------------------|------|----|-------|-------|
| 1. Pat Sullivan | 1971 | 20 | 10 | 2.00 |
| 2. Ben Leard | 1999 | 12 | 7 | 1.71 |
| 3. Pat Sullivan | 1970 | 17 | 10 | 1.70 |
| 4. Pat Sullivan | 1969 | 16 | 10 | 1.60 |
| 5. Jason Campbell | 2004 | 20 | 13 | 1.54 |
| 6. Dameyune Craig | 1997 | 18 | 12 | 1.50 |
| 7. Dameyune Craig | 1996 | 16 | 11 | 1.45 |
| 8. Loran Carter | 1968 | 14 | 10 | 1.40 |
| 9. Brandon Cox | 2005 | 15 | 11 | 1.36 |
| Patrick Nix | 1994 | 15 | 11 | 1.36 |

Interceptions Thrown

| • | | | | |
|-------------------|------|-----|----|-----|
| Player | Year | Att | TD | Int |
| 1. Loran Carter | 1968 | 248 | 14 | 21 |
| 2. Loran Carter | 1967 | 178 | 9 | 17 |
| 3. Stan White | 1992 | 305 | 5 | 16 |
| Dudley Spence | 1952 | 135 | 8 | 16 |
| 5. Alex Bowden | 1965 | 127 | 9 | 15 |
| 6. Stan White | 1991 | 317 | 8 | 14 |
| Stan White | 1990 | 338 | 14 | 14 |
| 8. Dameyune Craig | 1997 | 403 | 18 | 13 |
| Phil Gargis | 1976 | 166 | 7 | 13 |
| 10. Pat Sullivan | 1969 | 281 | 16 | 12 |
| Allan Parks | 1951 | 150 | 4 | 12 |
| Russell Inman | 1948 | 52 | NA | 12 |
| Gabe Gross | 1998 | 197 | 7 | 12 |
| | | | | |

Highest TD/Interception Ratio (Min. 150 Att.)

| Player | Year | TD | Int | Ratio |
|-------------------|------|----|-----|-------|
| 1. Ben Leard | 1999 | 12 | 1 | 12.00 |
| 2. Randy Campbell | 1982 | 7 | 2 | 3.500 |
| 3. Jason Campbell | 2004 | 20 | 7 | 2.857 |
| 4. Brandon Cox | 2005 | 15 | 8 | 1.875 |
| 5. Patrick Nix | 1994 | 13 | 7 | 1.857 |
| 6. Pat Sullivan | 1971 | 20 | 11 | 1.818 |
| 7. Patrick Nix | 1995 | 15 | 9 | 1.667 |
| 8. Stan White | 1993 | 13 | 8 | 1.625 |
| 9. Dameyune Craig | 1996 | 16 | 10 | 1.600 |
| 10. Jeff Burger | 1987 | 13 | 9 | 1.444 |
| , 0 | | | | |

Passing Efficiency (Min. 70 Attempts)

| | - (1,11 | | | | | | | |
|--------------------|---------|------|-----|------|-------|----|-----|--------|
| Player | Year | Comp | Att | Pct | Yards | TD | Int | Rating |
| 1. Jason Campbell | 2004 | 188 | 270 | .696 | 2700 | 20 | 7 | 172.89 |
| 2. Ben Leard | 1999 | 111 | 157 | .707 | 1423 | 12 | 1 | 170.78 |
| 3. Jason Campbell | 2002 | 94 | 149 | .631 | 1215 | 11 | 5 | 149.23 |
| 4. Pat Sullivan | 1970 | 167 | 281 | .594 | 2586 | 17 | 12 | 148.16 |
| 5. Jeff Burger | 1987 | 178 | 267 | .667 | 2066 | 13 | 9 | 140.99 |
| 6. Patrick Nix | 1995 | 201 | 331 | .607 | 2574 | 15 | 9 | 135.60 |
| 7. Stan White | 1993 | 164 | 271 | .605 | 2057 | 13 | 8 | 134.20 |
| 8. Pat Sullivan | 1971 | 162 | 281 | .576 | 2012 | 20 | 11 | 133.46 |
| 9. Brandon Cox | 2005 | 177 | 306 | .578 | 2324 | 15 | 8 | 132.59 |
| 10. Jason Campbell | 2003 | 181 | 293 | .618 | 2267 | 10 | 8 | 132.57 |
| | | | | | | | | |

History

| Pui | nts | | | | |
|-----|------------------|--------|-------|------|----|
| | Player | Year | Yards | Avg | No |
| 1. | Roger Pruett | . 1973 | 3086 | 39.0 | 79 |
| 2. | Connie Frederick | . 1968 | 2933 | 37.6 | 78 |
| 3. | David Beverly | . 1972 | 2878 | 40.0 | 72 |
| 4. | Jeremy Zills | . 1998 | 2846 | 40.1 | 71 |
| 5. | Lewis Colbert | . 1982 | 2841 | 40.6 | 70 |
| 6. | Skip Johnston | . 1978 | 2857 | 42.6 | 67 |
| 7. | Terry Daniel | . 1992 | 2771 | 42.6 | 65 |
| | Alan Bollinger | . 1981 | 2752 | 42.3 | 65 |
| | Damon Duval | . 2000 | 2811 | 43.2 | 65 |
| 10. | Kody Bliss | . 2003 | 2748 | 42.9 | 64 |

Punting

Punting Yards

| Player | Year | No | Avg | Yards |
|---------------------|--------|----|------|-------|
| 1. Roger Pruett | . 1973 | 79 | 39.0 | 3086 |
| 2. Connie Frederick | . 1968 | 78 | 37.6 | 2933 |
| 3. David Beverly | . 1972 | 72 | 40.0 | 2878 |
| 4. Skip Johnston | . 1978 | 67 | 42.6 | 2857 |
| 5. Jeremy Zills | . 1998 | 71 | 40.1 | 2846 |
| 6. Lewis Colbert | . 1982 | 70 | 40.6 | 2841 |
| 7. Damon Duval | . 2000 | 65 | 43.2 | 2811 |
| 8. Terry Daniel | . 1992 | 65 | 42.6 | 2771 |
| 9. Alan Bollinger | . 1981 | 65 | 42.3 | 2752 |
| 10. Kody Bliss | . 2003 | 64 | 42.9 | 2748 |

Punting Average (min. 35 punts)

| Player | Year | No | Yards | Avg |
|------------------|--------|----|-------|-------|
| 1. Terry Daniel | 1993 | 51 | 2393 | 46.92 |
| 2. Lewis Colbert | . 1985 | 57 | 2610 | 45.79 |
| 3. Kody Bliss | 2005 | 44 | 1975 | 44.89 |
| 4. Terry Daniel | 1994 | 53 | 2358 | 44.49 |
| 5. Brian Shulman | | 49 | 2161 | 44.10 |
| 6. Damon Duval | . 2001 | 51 | 2244 | 44.00 |
| 7. Damon Duval | 2002 | 54 | 2344 | 43.41 |
| 8. Damon Duval | 2000 | 65 | 2811 | 43.25 |
| 9. Kody Bliss | 2003 | 64 | 2748 | 42.94 |
| 10. Jaret Holmes | 1997 | 62 | 2659 | 42.89 |


Receiving

Pass Receptions

| Player | Year | Yards | Avg | Rec |
|-------------------|------|-------|-------|-----|
| 1. Willie Gosha | 1995 | 811 | 13.98 | 58 |
| Frank Sanders | 1994 | 910 | 15.69 | 58 |
| 3. Ronney Daniels | 1999 | 1068 | 19.07 | 56 |
| 4. Terry Beasley | 1971 | 846 | 15.38 | 55 |
| 5. Karsten Bailey | | 840 | 15.85 | 53 |
| 6. Terry Beasley | 1970 | 1051 | 20.21 | 52 |
| 7. Tyrone Goodson | 1997 | 906 | 18.88 | 48 |
| Frank Sanders | 1993 | 842 | 17.54 | 48 |
| 9. Tim Christian | 1968 | 623 | 13.26 | 47 |
| 10. Greg Taylor | 1990 | 650 | 14.13 | 46 |

Receiving Yardage

| Player | Year | Rec | Yards |
|--------------------|------|-----|-------|
| 1. Ronney Daniels | 1999 | 56 | 1068 |
| 2. Terry Beasley | 1970 | 52 | 1051 |
| 3. Frank Sanders | 1994 | 58 | 910 |
| 4. Tyrone Goodson | 1997 | 48 | 906 |
| 5. Terry Beasley | 1971 | 55 | 846 |
| 6. Frank Sanders | 1993 | 48 | 842 |
| 7. Karsten Bailey | 1997 | 53 | 840 |
| 8. Freddy Weygand | 1984 | 32 | 796 |
| 9. Courtney Taylor | 2004 | 43 | 737 |
| 10. Lawyer Tillman | 1986 | 35 | 730 |



Frank Sanders

Touchdown Receptions

| Player | Year | Rec | TD |
|-------------------|------|-----|----|
| 1. Terry Beasley | 1971 | 55 | 12 |
| 2. Terry Beasley | 1970 | 52 | 11 |
| 3. Byron Franklin | 1980 | 32 | 9 |
| Ronney Daniels | 1999 | 56 | 9 |
| 5. Ben Obomanu | 2004 | 25 | 7 |
| Karsten Bailey | 1998 | 43 | 7 |
| Karsten Bailey | 1997 | 53 | 7 |
| Frank Sanders | 1994 | 58 | 7 |
| Greg Taylor | 1990 | 46 | 7 |
| Dick Schmalz | 1971 | 44 | 7 |
| Tim Christian | 1968 | 47 | 7 |

Yards Per Reception (min. 20 Receptions)

| (mini 20 receptions) | | | | | | |
|----------------------|------|-----|-------|---------|--|--|
| Player | Year | Rec | Yards | Yds/Rec | | |
| 1. Freddy Weygand | 1984 | 32 | 796 | 24.88 | | |
| 2. Alexander Wright | 1989 | 30 | 714 | 23.80 | | |
| 3. Alvin Bresler | 1970 | 23 | 530 | 23.04 | | |
| 4. Devin Aromashodu | 2004 | 24 | 513 | 21.38 | | |
| 5. Lawyer Tillman | 1986 | 35 | 730 | 20.86 | | |
| 6. Terry Beasley | 1970 | 52 | 1051 | 20.21 | | |
| 7. Chris Woods | 1982 | 21 | 406 | 19.33 | | |
| 8. Ronney Daniels | 1999 | 56 | 1068 | 19.07 | | |
| 9. Devin Aromashodu | 2005 | 26 | 494 | 19.00 | | |
| 10. Tyrone Goodson | 1997 | 48 | 906 | 18.88 | | |
| | | | | | | |

Auburn

Outlook

| Player | Year | Yards | Avg | At |
|----------------------------------------------------------------------------------------------------------------------------|--------------------------------------|--------------------------|------------------------------|---------------------------------|
| 1. Rudi Johnson | 2000 | 1567 | 4.84 | 324 |
| 2. Bo Jackson | 1985 | 1786 | 6.42 | 27 |
| 3. James Brooks | 1980 | 1314 | 5.03 | 26 |
| 4. Kenny Irons | 2005 | 1293 | 5.05 | 25 |
| 5. Joe Cribbs | 1978 | 1205 | 4.76 | 25 |
| 6. Carnell Williams | 2003 | 1307 | 5.42 | 24 |
| 7. Carnell Williams | 2004 | 1165 | 4.87 | 23 |
| 8. Stephen Davis | 1994 | 1263 | 5.71 | 22 |
| 9. Terry Henley. | 1972 | 843 | 3.90 | 21 |
| 10. Joe Cribbs | 1979 | 1120 | 5.60 | 20 |
| Rushing Yardage | Year | Att | Avg | Yard |
| 1. Bo Jackson | 1985 | 278 | 6.42 | 178 |
| 2. Rudi Johnson | | 324 | 4.84 | 156 |
| 3. Brent Fullwood | 1986 | 167 | 8.33 | 139 |
| J. Dient Fullwood. | | 2.11 | 5.03 | 131 |
| 4. James Brooks | 1980 | 261 | 5.05 | 151 |
| | | 261 241 | 5.42 | |
| 4. James Brooks | 2003 | 201 | | 130 |
| James Brooks Carnell Williams | 2003 2005 | 241 | 5.42 | 130 129 |
| James Brooks | 2003 2005 1994 | 241 256 | 5.42 5.05 | 130 129 126 |
| James Brooks | 2003 2005 1994 1983 | 241 256 221 | 5.42 5.05 5.71 | 130 129 126 121 120 |
| James Brooks Carnell Williams Kenny Irons Stephen Davis Bo Jackson | 2003 2005 1994 1983 1979 | 241 256 221 158 | 5.42 5.05 5.71 7.68 | 130 129 120 121 |

| Player | Year | Att | Avg | Yards |
|----------------------|------|-----|------|-------|
| 1. Bo Jackson | 1985 | 278 | 6.42 | 1786 |
| 2. Rudi Johnson | 2000 | 324 | 4.84 | 1567 |
| 3. Brent Fullwood | 1986 | 167 | 8.33 | 1391 |
| 4. James Brooks | 1980 | 261 | 5.03 | 1314 |
| 5. Carnell Williams | 2003 | 241 | 5.42 | 1307 |
| 6. Kenny Irons | 2005 | 256 | 5.05 | 1293 |
| 7. Stephen Davis | 1994 | 221 | 5.71 | 1263 |
| 8. Bo Jackson | 1983 | 158 | 7.68 | 1213 |
| 9. James Brooks | 1979 | 163 | 7.41 | 1208 |
| 10. James Bostic | 1993 | 199 | 6.06 | 1205 |
| Joe Cribbs | 1978 | 253 | 4.76 | 1205 |
| 12. Carnell Williams | 2004 | 239 | 4.87 | 1165 |
| 13. Joe Cribbs | 1979 | 200 | 5.60 | 1120 |
| 14. Stephen Davis | 1995 | 180 | 5.93 | 1068 |
| 15. Ronnie Brown | 2002 | 175 | 5.76 | 1008 |
| 16. Jimmy Sidle | 1963 | 185 | 5.44 | 1006 |
| 17. Monk Gafford | 1942 | 132 | 7.61 | 1004 |
| | | | | |

Rushing Yards Per Game

| Player | Year | GP | Yards | Yds/Game |
|-------------------|------|----|-------|----------|
| 1. Bo Jackson | 1985 | 11 | 1786 | 162.4 |
| 2. Rudi Johnson | 2000 | 12 | 1567 | 130.6 |
| 3. Brent Fullwood | 1986 | 11 | 1391 | 126.5 |
| 4. Joe Cribbs | 1978 | 10 | 1205 | 120.5 |
| 5. James Brooks | 1980 | 11 | 1314 | 119.5 |
| 6. Stephen Davis | 1994 | 11 | 1263 | 114.8 |
| 7. Bo Jackson | 1983 | 11 | 1213 | 110.3 |
| 8. James Brooks | 1979 | 11 | 1208 | 109.8 |
| 9. James Bostic | 1993 | 11 | 1203 | 109.6 |
| 10. Kenny Irons | 2005 | 12 | 1293 | 107.8 |

Rushing Touchdowns

| Player | Year | Att | Yards | Avg | TD |
|----------------------|------|-----|-------|------|----|
| 1. Bo Jackson | | 278 | 1786 | 6.42 | 17 |
| Carnell Williams | | 241 | 1307 | 5.42 | 17 |
| 3. Joe Cribbs | | 253 | 1205 | 4.76 | 16 |
| 4. Stephen Davis | | 180 | 1068 | 5.93 | 14 |
| Joe Cribbs | | 200 | 1120 | 5.60 | 14 |
| 6. Kenny Irons | | 256 | 1293 | 5.05 | 13 |
| Ronnie Brown | | 175 | 1008 | 5.76 | 13 |
| Rudi Johnson | | 324 | 1567 | 4.84 | 13 |
| Stephen Davis | | 221 | 1263 | 5.71 | 13 |
| 10. Carnell Williams | | 239 | 1165 | 4.87 | 12 |
| James Bostic | | 199 | 1205 | 6.06 | 12 |
| Bo Jackson | | 158 | 1213 | 7.68 | 12 |
| 13. Reggie Ware | | 54 | 192 | 3.56 | 11 |
| Billy Atkins | | 90 | 359 | 3.99 | 11 |

Yards Per Carry (Min. 80 attempts)

| Player | Year | Yards | Att | Avg |
|-------------------|------|-------|-----|-------|
| 1. Tommy Lorino | 1956 | 692 | 82 | 8.44 |
| 2. Brent Fullwood | 1986 | 1391 | 167 | 8.33 |
| 3. Bo Jackson | 1983 | 1213 | 158 | 7.68 |
| 4. Monk Gafford | 1942 | 1004 | 132 | 7.61 |
| 5. Brent Fullwood | 1985 | 684 | 92 | 7.43 |
| 6. James Brooks | 1979 | 1208 | 163 | 7.41 |
| 7. Fob James | 1955 | 879 | 123 | 7.15 |
| 8. Lionel James | 1982 | 779 | 113 | 6.89 |
| 9. Bobby Hoppe | 1956 | 542 | 83 | 6.530 |
| 10. Bo Jackson | 1982 | 829 | 127 | 6.528 |

Scoring

Scoring

| Player | Year | TD | FG | PAT | Pts |
|---------------------------|------|----|----|-----|-----|
| 1. Carnell Williams | 2003 | 17 | 0 | 0 | 102 |
| Stephen Davis | 1995 | 17 | 0 | 0 | 102 |
| Bo Jackson | 1985 | 17 | 0 | 0 | 102 |
| 4. Joe Cribbs | 1978 | 16 | 0 | *1 | 98 |
| 5. Joe Cribbs | 1979 | 15 | 0 | *2 | 94 |
| 6. John Vaughn | 2004 | 0 | 12 | 51 | 87 |
| 7. John Vaughn | 2005 | 0 | 12 | 50 | 86 |
| Scott Etheridge | 1992 | 0 | 22 | 20 | 86 |
| 9. Bo Jackson | 1983 | 14 | 0 | 0 | 84 |
| Ronnie Brown | 2002 | 14 | 0 | 0 | 84 |
| * - two-point conversions | | | | | |

Most Points Kicking

| most i onns menng | | | | |
|-------------------|------|----|-----|-----|
| Player | Year | FG | PAT | Pts |
| 1. John Vaughn | 2004 | 12 | 51 | 87 |
| 2. John Vaughn | 2005 | 12 | 50 | 86 |
| Scott Etheridge | 1992 | 22 | 20 | 86 |
| 4. Jaret Holmes | 1996 | 13 | 43 | 82 |
| 5. Matt Hawkins | 1995 | 13 | 42 | 81 |
| Scott Etheridge | 1993 | 12 | 45 | 81 |
| 7. Matt Hawkins | 1994 | 13 | 40 | 79 |
| Chris Knapp | 1986 | 10 | 49 | 79 |
| 9. Jaret Holmes | 1997 | 14 | 36 | 78 |
| Jim Von Wyl | 1990 | 17 | 27 | 78 |
| Win Lyle | 1988 | 14 | 36 | 78 |

Field Goals Made

M

| Player Y | lear | Pct | FGA | FGM |
|---------------------|------|------|-----|-----|
| 1. Scott Etheridge1 | 992 | .786 | 28 | 22 |
| 2. Jim Von Wyl 1 | 990 | .773 | 22 | 17 |
| 3. Damon Duval | 001 | .615 | 26 | 16 |
| Win Lyle 1 | 989 | .842 | 19 | 16 |
| 5. Jim Von Wyl 1 | 991 | .577 | 26 | 15 |
| Win Lyle 1 | 987 | .789 | 19 | 15 |
| Jorge Portela 1 | 977 | .682 | 22 | 15 |
| 8. Jaret Holmes 1 | 997 | .824 | 17 | 14 |
| Damon Duval2 | 000 | .778 | 18 | 14 |
| 0. Jaret Holmes 1 | 996 | .650 | 20 | 13 |
| Matt Hawkins1 | 995 | .867 | 15 | 13 |
| Matt Hawkins1 | 994 | .722 | 18 | 13 |
| Al Del Greco1 | 982 | .619 | 21 | 13 |
| Jorge Portela 1 | 979 | .684 | 19 | 13 |
| Ed Dyas1 | | .722 | 18 | 13 |

Players

History

All-Time Single-Season Leaders

Field Goals Attempted


| Year | FGM | Pct | FGA |
|--------|----------------------------------------------------------------------------------------------|------|-----|
| . 1992 | 22 | .786 | 28 |
| . 1991 | 15 | .577 | 26 |
| 2001 | 16 | .615 | 26 |
| . 1968 | 12 | .480 | 25 |
| . 1975 | 12 | .522 | 23 |
| . 1990 | 17 | .773 | 22 |
| . 1977 | 15 | .682 | 22 |
| . 1988 | 14 | .667 | 21 |
| . 1982 | 13 | .619 | 21 |
| . 1978 | 10 | .476 | 21 |
| . 1962 | 8 | .381 | 21 |
| | Year 1992 1991 2001 1968 1975 1990 1977 1988 1982 1978 1962 | | |

Field Goal Percentage (Min. 7 made)

| Player | Year | FGM | FGA | Pct |
|--------------------|------|-----|-----|------|
| 1. Matt Hawkins | 1995 | 13 | 15 | .867 |
| 2. Win Lyle | 1989 | 16 | 19 | .842 |
| 3. Gardner Jett | 1970 | 10 | 12 | .833 |
| 4. Jaret Holmes | 1997 | 14 | 17 | .824 |
| 5. John Vaughn | 2004 | 12 | 15 | .800 |
| Scott Etheridge | 1993 | 12 | 15 | .800 |
| 7. Win Lyle | 1987 | 15 | 19 | .789 |
| 8. Scott Etheridge | 1992 | 22 | 28 | .786 |
| 9. Damon Duval | 2000 | 14 | 18 | .778 |
| 10. Jim Von Wyl | 1990 | 17 | 22 | .773 |

PATs Made

| Player | Year | Pct | Att | Made |
|--------------------|--------|-------|-----|------|
| 1. John Vaughn | . 2004 | .981 | 52 | 51 |
| 2. John Vaughn | 2005 | 1.000 | 50 | 50 |
| 3. Chris Knapp | 1986 | 1.000 | 49 | 49 |
| 4. Scott Etheridge | . 1993 | 1.000 | 45 | 45 |
| 5. Jaret Holmes | . 1996 | .956 | 45 | 43 |
| 6. Matt Hawkins | 1995 | .933 | 45 | 42 |
| 7. Gardner Jett | . 1970 | .932 | 44 | 41 |
| 8. Damon Duval | 2002 | 1.000 | 40 | 40 |
| Matt Hawkins | 1994 | .930 | 43 | 40 |
| 10. John Riley | 1969 | .848 | 46 | 39 |



Al Del Greco

PATs Attempted

| | Player | Year | Made | Pct | Att | L |
|----|-----------------|------|------|-------|-----|--------------|
| 1 | John Vaughn | 2004 | 51 | .981 | 52 | |
| 2 | John Vaughn | 2005 | 50 | 1.000 | 50 | G |
| 3 | Chris Knapp | 1986 | 49 | 1.000 | 49 | |
| 4 | John Riley | 1969 | 39 | .848 | 46 | B |
| 5 | Jaret Holmes | 1996 | 43 | .956 | 45 | |
| | Matt Hawkins | 1995 | 42 | .933 | 45 | |
| | Scott Etheridge | 1993 | 45 | 1.000 | 45 | |
| 8 | Gardner Jett | 1970 | 41 | .932 | 44 | |
| 9 | Matt Hawkins | 1994 | 40 | .930 | 43 | |
| 10 | Damon Duval | 2000 | 40 | 1.000 | 40 | Ē |
| | | | | | | |

PAT Percentage (Min. 25 made)

| Player | Year | Made | Att | Pct |
|-----------------|------|------|-----|-------|
| I. John Vaughn | 2005 | 50 | 50 | 1.000 |
| Chris Knapp | 1986 | 49 | 49 | 1.000 |
| Scott Etheridge | 1993 | 45 | 45 | 1.000 |
| Damon Duval | 2002 | 40 | 40 | 1.000 |
| Al Del Greco | 1983 | 36 | 36 | 1.000 |
| Damon Duval | 2000 | 34 | 34 | 1.000 |
| Win Lyle | 1987 | 32 | 32 | 1.000 |
| Damon Duval | 2001 | 28 | 28 | 1.000 |
| John Vaughn | 2003 | 27 | 27 | 1.000 |
| Jim Von Wyl | 1990 | 27 | 27 | 1.000 |
| Win Lyle | 1989 | 27 | 27 | 1.000 |
| Al Del Greco | 1980 | 27 | 27 | 1.000 |
| Chris Johnson | 1985 | 25 | 25 | 1.000 |

Total Offense

Total Offense

| Player | Season | Plays | Rush | Pass | Total |
|-------------------|--------|-------|------|------|-------|
| 1. Dameyune Craig | | 499 | 0 | 3277 | 3277 |
| 2. Pat Sullivan | 1970 | 333 | 270 | 2586 | 2856 |
| 3. Jason Campbell | 2004 | 328 | 30 | 2700 | 2730 |
| 4. Patrick Nix | 1995 | 379 | 64 | 2574 | 2638 |
| 5. Dameyune Craig | 1996 | 433 | 207 | 2296 | 2503 |
| 6. Jason Campbell | 2003 | 366 | -1 | 2267 | 2266 |
| 7. Patrick Nix. | 1994 | 340 | 59 | 2206 | 2265 |
| 8. Reggie Slack | 1988 | 318 | -17 | 2230 | 2213 |
| 9. Brandon Cox | | 350 | -125 | 2324 | 2199 |
| 10. Stan White | | 376 | -109 | 2242 | 2133 |

Touchdowns Responsible For (Rush & Pass)

| Player | Season | Rush | Pass | TD |
|---------------------|--------|------|------|----|
| Pat Sullivan | 1970 | 9 | 17 | 26 |
| 2. Dameyune Craig | 1996 | 8 | 16 | 24 |
| 3. Jason Campbell | 2004 | 3 | 20 | 23 |
| Pat Sullivan | 1969 | 7 | 16 | 23 |
| 5. Dameyune Craig | 1997 | 4 | 18 | 22 |
| Pat Sullivan | 1971 | 2 | 20 | 22 |
| 7. Patrick Nix | 1994 | 6 | 13 | 19 |
| 3. Patrick Nix | 1995 | 3 | 15 | 18 |
| 9. Carnell Williams | 2003 | 17 | 0 | 17 |
| Stan White | 1993 | 4 | 13 | 17 |
| Bo Jackson | 1985 | 17 | 0 | 17 |
| Stephen Davis | 1995 | 17 | 0 | 17 |

Γ

University

Team Single-Season Records

| - | Children States in |
|--------------------|-----------------------------------|
| | 1 |
| | Interceptions |
| E | 1. 34 (1969) |
| Auburn | 2. 25 (1968) |
| | 3. 24 (1970) |
| | 4. 22 (1996) |
| | 22 (1994) |
| | 22 (1987) |
| | 22 (1986) |
| | 22 (1972) |
| ok | 9. 21 (1960) |
| Ĭ | 21 (2002) |
| ut | _ |
| ō | Passing Yardage |
| | 1. 3282 (1997) |
| | 2. 3086 (2004) |
| | 3. 2891 (1995) |
| | 4. 2885 (1970) |
| er: | 5. 2589 (2005) |
| Playe | 6. 2574 (1996) |
| | 7. 2499 (2003) |
| | 8. 2493 (1999) |
| | 9. 2462 (1990) |
| | 9. 2402 (1990) 10. 2419 (1988) |
| | 10. 2419 (1988) |
| es | Passing Yards/Game |
| ch | |
|)a(| 1. 288.5 (1970) |
| ũ | 2. 273.5 (1997) |
| • | 3. 262.8 (1995) |
| | 4. 237.4 (2004) |
| > | 5. 234.0 (1996) |
| ev | 6. 227.7 (1971) |
| Ĭ. | 7. 226.6 (1999) |
| Re | 8. 223.8 (1990) |
| 2 | 9. 219.9 (1988) |
| 2005 Review | 10. 219.7 (1994) |
| ñ | |
| | Pass Attempts |
| | 1. 406 (1997) |
| qs | 2. 375 (1995) |
| or | 3. 364 (1990) |
| Ŭ O | 4. 354 (2000) |
| Ř | 5. 348 (1996) |
| | 6. 346 (1999) |
| _ | 7. 339 (2005) |
| | 8. 330 (1994) |
| ¥ | 9. 325 (1991) |
| or | 10. 323 (2003) |
| ist | |
| H | Pass Completions |
| | 1. 233 (1995) |
| | 2. 217 (1997) |
| Г | 3. 211 (2004) |
| E | 4. 208 (2000) |
| Auburn/NFI | 5. 202 (1999) |
| E | 202 (2003) |
| In | 7. 197 (1987) |
| qn | 8. 196 (1990) |
| A | 9. 195 (2005) |
| | 10. 190 (1996) |
| $\mathbf{\lambda}$ | |
| sit | |
| ere | |
| iv | |
| Jn | |
| | |

Pass Completion Pct. 1. 68.5 (2004) 2. 65.4 (1987) 3. 62.5 (2003) 4. 62.1 (1995) 5. 60.4 (1993) 6. 60.3 (1988) 7. 58.8 (2000) 8. 58.7 (2001) 9. 58.3 (1999) 10. 58.2 (2002) 58.2 (1970) **Passing Touchdowns** 1. 25 (2004) 2. 24 (1971) 3. 19 (2005) 19 (1996) 19 (1995) 19 (1999) 7. 18 (2002) 18 (1997) 18 (1969) 10. 17 (1970) Punting Average 1. 46.92 (1993) 2. 45.79 (1985) 3. 44.48 (1994) 4. 44.46 (2005) 5. 44.10 (1986) 6. 43.81 (2001) 7. 42.64 (1978) 8. 42.59 (2000) 9. 42.40 (1979) 10. 42.39 (1992) **Rushing Attempts** 1. 673 (1984) 2. 647 (1974) 3. 644 (1978) 4. 625 (1981) 5. 620 (1985) 6. 610 (1980) 7. 600 (1983) 600 (1977) 9. 582 (1982) 10. 579 (1979) **Rushing Yards** 1. 3438 (1985) 2. 3279 (1979) 3. 3231 (1983) 4. 3087 (1974) 5. 3086 (1984) 6. 2804 (1978)

7. 2739 (1982)

8. 2732 (1980)

9. 2687 (1986)

10. 2648 (2002)

6. 3 7. 8. 3 9. 3 10. 1 Rusl 1. 3 2. 4. 5. 7. 8. 9. 1 Tota 1. 9 2. 8 3. 8 4. 8 5.8 6. 8 7.8 8.8 9.8 10. Tota 1. 2. 3. 4. 4 5. 4 6. 4 7.4 8. 4 9. 4 10. 4 Tota 1. 2. 4 3. 4 4. 4 5. 4 6. 4 7.4 8. 4 9. 4 10. 4

| Ducking Vande/Cause | |
|----------------------------------------------|---|
| Rushing Yards/Game 1. 312.5 (1985) | |
| 2. 298.1 (1979) | |
| 3. 293.4 (1983) | |
| 4. 280.6 (1974) | |
| 5. 257.2 (1984) | |
| 6. 254.9 (1978) | |
| 7. 249.0 (1982) | |
| 8. 248.4 (1980) | |
| 9. 244.3 (1986) 10. 224 ((1977) | |
| 10. 224.6 (1977) | |
| Rushing Touchdowns | |
| 1. 36 (1985) | |
| 2. 35 (1995) | |
| 35 (1986) | |
| 4. 33 (1984) 5. 32 (2003) | |
| 32 (2003) 32 (2002) | |
| 7. 31 (1979) | |
| 8. 30 (1988) | |
| 9. 28 (2005) | |
| 28 (1983) | |
| Total Offense Plays | |
| 1. 911 (1984) | |
| 2. 864 (2003) | |
| 3. 862 (2002) | |
| 4. 861 (2004) | |
| 5. 820 (2005) | |
| 6. 816 (2000) | |
| 7. 808 (1985) | |
| 8. 803 (1988) 9. 800 (1993) | |
| 10. 797 (1990) | |
| | |
| Total Offense Yards | |
| 1. 5469 (2004) | |
| 2. 5049 (1995) | |
| 3. 5038 (2002) | |
| 4. 4923 (1984) 5. 4918 (2005) | |
| 6. 4891 (2003) | |
| 7. 4850 (1970) | |
| 8. 4777 (1988) | |
| 9. 4620 (1993) | |
| 10. 4594 (1985) | |
| Total Offense/Game | |
| 1. 485.0 (1970) | |
| 2. 459.0 (1995) | |
| 3. 434.3 (1988) | |
| 4. 423.3 (1969) | |
| 5. 420.7 (2004) 6. 420.0 (1993) | |
| 6. 420.0 (1993) 7. 417.6 (1985) | |
| 8. 416.4 (1986) | |
| 9. 410.8 (1994) | |
| 10. 410.3 (1984) | |
| | |
| | 1 |

9. 233 (1996) 10. 229 (1986) **Passing First Downs** 1. 135 (1995) 2. 129 (1997) 3. 124 (2004) 4. 122 (2005) 5. 111 (1990) 6. 110 (1970) 7. 109 (1999) 8. 108 (2003) 108 (1971) 10. 106 (2000) **Rushing First Downs** 1. 211 (1969)

First Downs

1. 271 (2004)

2. 257 (2005)

3. 256 (1995)

4. 248 (2002)

6. 246 (2003)

7. 244 (1984)

8. 238 (1985)

248 (1993)

2. 208 (1985) 3. 158 (1983) 4. 157 (1974) 5. 152 (1984) 6. 140 (1979) 7. 137 (1986) 8. 137 (1978) 9. 135 (1980) 10. 134 (2004)

Team Scoring Records

Auburn Scoring Highs

| | Pts | Opponent (Score) | Site | Date |
|-----|-----|----------------------|----------------|------------|
| 1. | 94 | Georgia Tech (0) | Atlanta, GA | 11/17/1894 |
| 2. | 92 | Mercer (0) | Auburn | 10/14/16 |
| 3. | 88 | Samford (0) | Auburn | 10/2/20 |
| 4. | 78 | Marion (0) | Selma, AL | 10/1/15 |
| | 78 | Samford (0) | Birmingham, AL | 10/15/10 |
| 6. | 77 | Erskine (0) | Auburn | 10/1/32 |
| | 77 | Washington & Lee (0) | Birmingham, AL | 11/13/20 |
| 8. | 76 | UT-Chattanooga (10) | Auburn | 9/9/95 |
| 9. | 73 | Louisiana Monroe (7) | Auburn | 11/1/03 |
| 10. | 72 | Samford (0) | Birmingham, AL | 9/30/22 |

Auburn SEC Scoring Highs

| | Pts | Opponent (Score) | Site | Date |
|-----|-----|------------------------|-----------------|----------|
| 1. | 63 | Florida (14) | Gainesville, FL | 10/31/70 |
| 2. | 56 | Vanderbilt (6) | Auburn | 10/13/90 |
| | 56 | Mississippi State (0) | Birmingham, AL | 11/7/70 |
| 4. | 52 | Vanderbilt (35) | Auburn | 10/13/79 |
| | 52 | Mississippi State (13) | Auburn | 11/8/69 |
| 6. | 49 | Georgia (56) | Auburn [4 OT] | 11/16/96 |
| | 49 | Mississippi State (15) | Starkville, MS | 10/12/96 |
| | 49 | Kentucky (21) | Lexington, KY | 10/8/83 |
| | 49 | . Alabama (26) | Birmingham, AL | 11/29/69 |
| 10. | 48 | South Carolina (7) | Auburn | 10/1/05 |
| | 48 | Mississippi State (20) | Auburn | 10/7/95 |
| | 48 | Vanderbilt (15) | Auburn | 10/10/87 |
| | 48 | Kentucky (7) | Auburn | 10/7/67 |

Opponent Scoring Highs

| Pts | Opponent (AU Score) | Site | Date |
|-------|------------------------|-----------------|------------|
| | Georgia Tech (7) | Atlanta, GA | 11/29/17 |
| 2. 64 | North Carolina (0) | Atlanta, GA | 11/23/1892 |
| 3. 56 | Georgia (49) | Auburn [4 OT] | 11/16/96 |
| 4. 55 | Alabama (0) | Birmingham, AL | 12/4/48 |
| 5.54 | Vanderbilt (0) | Nashville, TN | 11/4/05 |
| 6. 52 | Tulane (0) | New Orleans, LA | 11/9/29 |
| 7.51 | Florida (10) | Gainesville, FL | 10/19/96 |
| 51 | Georgia Tech (0) | Atlanta, GA | 11/29/28 |
| 9.49 | Florida (38) | Auburn | 10/14/95 |
| 49 | Mississippi State (34) | Auburn | 11/8/52 |
| 49 | Georgia (13) | Columbus, GA | 11/18/44 |
| | | | |

Opponent SEC Scoring Highs

| Pts | Opponent (AU Score) | Site | Date |
|-------|----------------------------|-----------------|----------|
| 1. 56 | Georgia (49) | Auburn [4 OT] | 11/16/96 |
| 2. 55 | Alabama (0) | Birmingham, AL | 12/4/48 |
| 3. 51 | Florida (10) | Gainesville, FL | 10/19/96 |
| 4. 49 | Florida (38) | Auburn | 10/14/95 |
| 49 | Mississippi State (34) | Auburn | 11/8/52 |
| 49 | Georgia (13) | Columbus, GA | 11/18/44 |
| 7.48 | Florida (7) | Gainesville, FL | 11/3/90 |
| 48 | Alabama (21) | Birmingham, AL | 11/26/77 |
| 9.47 | Vanderbilt (0) | Montgomery, AL | 10/29/48 |
| 10.46 | Georgia (14) | Columbus, GA | 11/17/51 |

Largest Auburn Winning Margins

| Margin | Score | Opponent | Site | Date |
|---------|-------|------------------|----------------|------------|
| 1. +94 | 94-0 | Georgia Tech | Atlanta, GA | 11/17/1894 |
| 2. +92 | 92-0 | Mercer | Auburn | 10/14/16 |
| 3. +88 | 88-0 | Samford | Auburn | 10/2/20 |
| 4. +78 | 78-0 | Marion | Selma, AL | 10/1/15 |
| +78 | 78-0 | Samford | Birmingham, AL | 10/15/10 |
| 6. +77 | 77-0 | Erskine | Auburn | 10/1/32 |
| +77 | 77-0 | Washington & Lee | Birmingham, AL | 11/13/20 |
| 8. +72 | 72-0 | Samford | Birmingham, AL | 9/30/22 |
| 9. +68 | 68-0 | Florida | Auburn | 11/3/17 |
| 10. +66 | 76-10 | UT-Chattanooga | Auburn | 9/9/95 |
| +66 | 73-7 | LaMonroe | Auburn | 11/1/03 |

Largest Auburn SEC Winning Margins

| ~ | | v | • | |
|---------|-------|----------------|-----------------|----------|
| Margin | Score | Opponent | Site | Date |
| 1. +56 | 56-0 | Miss. State | Birmingham, AL | 11/7/70 |
| 2. +50 | 56-6 | Vanderbilt | Auburn | 10/13/90 |
| 3. +49 | 63-14 | Florida | Gainesville, FL | 10/31/70 |
| 4. +41 | 48-7 | South Carolina | Auburn | 10/1/05 |
| +41 | 41-0 | Ole Miss | Auburn | 10/5/85 |
| +41 | 44-3 | Kentucky | Auburn | 10/4/69 |
| +41 | 48-7 | Kentucky | Auburn | 10/7/67 |
| 8. +40 | 40-0 | Alabama | Birmingham, AL | 11/30/57 |
| 9. +39 | 52-13 | Miss. State | Auburn | 11/8/69 |
| 10. +38 | 45-7 | Vanderbilt | Auburn | 9/13/03 |
| | | | | |

Largest Auburn Losing Margins

| | 3 | | - J J | | |
|----|--------|---------|----------------|-----------------|------------|
| | Margin | Score | Opponent | Site | Date |
| 1. | -64 | . 0-64 | North Carolina | Atlanta, GA | 11/23/1892 |
| 2. | -61 | . 7-68 | Georgia Tech | Atlanta, GA | 11/29/17 |
| 3. | -54 | . 0-54 | Vanderbilt | Nashville, TN | 11/4/05 |
| 4. | -52 | . 0-52 | Tulane | New Orleans, LA | 11/9/29 |
| 5. | -51 | . 0-51 | Georgia Tech | Atlanta, GA | 11/29/28 |
| 6. | -47 | . 0-47 | Vanderbilt | Montgomery, AL | 10/29/48 |
| | -47 | . 0-47 | Sewanee | Montgomery, AL | 10/31/03 |
| 8. | -42 | . 0-42 | Tennessee | Auburn | 9/27/80 |
| 9. | -41 | . 10-51 | Florida | Gainesville, FL | 10/19/96 |
| | -41 | . 7-48 | Florida | Gainesville, FL | 11/3/90 |
| | -41 | . 0-41 | Vanderbilt | Nashville, TN | 9/30/50 |
| | -41 | . 0-41 | Georgia Tech | Atlanta, GA | 11/28/18 |
| | -41 | . 0-41 | Vanderbilt | Montgomery, AL | 11/8/01 |

Largest Auburn SEC Losing Margins

| Margin | Score | Opponent | Site | Date |
|--------|-------|------------|-----------------|----------|
| 147 | 0-47 | Vanderbilt | Montgomery, AL | 10/29/48 |
| 242 | 0-42 | Tennessee | Auburn | 9/27/80 |
| 341 | 10-51 | Florida | Gainesville, FL | 10/19/96 |
| -41 | 7-48 | Florida | Gainesville, FL | 11/3/90 |
| -41 | 0-41 | Vanderbilt | Nashville, TN | 9/30/50 |
| 640 | 0-40 | Tulane | New Orleans, LA | 10/25/47 |
| 738 | 0-38 | Alabama | Birmingham, AL | 12/1/62 |
| 835 | 0-35 | Alabama | Birmingham, AL | 12/1/73 |
| -35 | 0-35 | Georgia | Columbus, GA | 11/17/45 |
| 1034 | 0-34 | Alabama | Birmingham, AL | 12/2/61 |
| -34 | 0-34 | Alabama | Birmingham, AL | 12/2/50 |
| | | | | |

Auburn

A

Single-Game Records

Ø


| Individual | | | | | |
|------------|----------|--------------------------|------------------|------------------------------|---------------------|
| Toto | al Of | fense | | | |
| | Yds | Player | Ru-Pa | Opponent | Date |
| 1. | 445 | Dameyune Craig | 75-370 | Army (Independence) | 12/31/96 |
| 2. | 431 | Jason Campbell | 54-374 | Tennessee (SEC Champ) | 12/4/04 |
| 3. | 422 | Patrick Nix | 35-387 | Arkansas [Little Rock, AR] | 10/28/95 |
| 4. | 417 | Dameyune Craig | 57-360 | Central Florida | 9/27/97 |
| 5. | 405 | Dameyune Craig | 50-355 | Louisiana Tech | 10/11/97 |
| 6. | 386 | Pat Sullivan | 35-351 | Ole Miss (Gator) | 1/2/71 |
| 7. | 384 | Daniel Cobb | 3-381 | Louisiana Tech | 10/20/01 |
| | 384 | Ben Leard | (-32)-416 | at Georgia | 11/13/99 |
| | 384 | Pat Sullivan | 18-366 | at Florida | 10/31/70 |
| 10. | 383 | Ben Leard | (-11)-394 | vs. Michigan (Citrus) | 1/1/01 |
| Pas | s Att | empts | | | |
| | Att | Player | Cmp-Yds | Opponent | Date |
| 1. | 58 | Stan White | 30-338 | Tennessee | 9/29/90 |
| 2. | 54 | Dameyune Craig | 20-270 | Mississippi State | 11/1/97 |
| 3. | 52 | Patrick Nix | 34-387 | Arkansas [Little Rock, AR] | 10/28/95 |
| 4. | 51 | Patrick Nix | 28-319 | at Florida | 10/15/94 |
| 5. | 48 | Daniel Cobb | 28-381 | Louisiana Tech | 10/20/01 |
| 6. | 46 | Jeff Burger | 30-265 | at Georgia Tech | 10/17/87 |
| 7. | 45 | Dameyune Craig | 23-342 | at LSU | 9/20/97 |
| | 45 | Pat Sullivan | 20-250 | Oklahoma [Sugar] | 1/1/71 |
| 9. | 44 | Brandon Cox | 22-342 | Georgia Tech | 9/3/05 |
| | 44 | Dameyune Craig | 15-259 | Clemson [Peach] | 1/2/98 |
| | 44 | Pat Sullivan | 24-320 | at Georgia | 11/13/70 |
| Pas | | mpletions | | | |
| | No | Player | Att-Yds | Opponent | Date |
| 1. | 34 | Patrick Nix | 52-387 | Arkansas [Little Rock, AR] | 10/28/95 |
| 2. 3. | 31 30 | Stan White Stan White | 43-351 58-338 | Indiana [Peach] Tennessee | 12/29/90 9/29/90 |
| 5. | 30 | Jeff Burger | 46-265 | at Georgia Tech | 10/17/87 |
| 5. | 28 | Dameyune Craig | 40-205 | at Mississippi State | 10/12/96 |
| 5. | 28 | Daniel Cobb | 48-381 | Louisiana Tech | 10/12/00 |
| | 28 | Patrick Nix | 39-372 | Ole Miss | 9/2/95 |
| | 28 | Patrick Nix | 51-319 | at Florida | 10/15/94 |
| 8. | 27 | Jason Campbell | 35-374 | Tennessee [SEC] | 12/4/04 |
| 0. | 27 | Dameyune Craig | 40-360 | Central Florida | 9/27/97 |
| | 27 | Pat Sullivan | 43-351 | Ole Miss [Gator] | 1/2/71 |
| Pas | s Red | ceptions | | | |
| | No | Player | Yds-TD | Opponent | Date |
| 1. | 17 | Willie Gosha | 222-0 | Arkansas (Little Rock) | 10/28/95 |
| 2. | 11 | Terry Beasley | 100-1 | Southern Miss | 10/9/71 |
| 3. | 10 | Ronney Daniels | 143-0 | Central Florida | 11/6/99 |
| | 10 | Willie Gosha | 132-1 | Army [Shreveport, LA] | 12/31/96 |
| | 10 | Tyrone Goodson | 145-2 | at Mississippi State | 10/12/96 |
| | 10 | Thomas Bailey | 117-1 | at Florida | 10/15/94 |
| 7. | 9 | Markeith Cooper | 49-0 | Ole Miss | 9/25/99 |
| | 9 | Ronney Daniels | 246-2 | at Georgia | 11/13/99 |
| | 9 | Karsten Bailey | 114-1 | Georgia | 11/14/98 |
| | 9 | Clifton Robinson | 130-0 | LSU | 9/20/98 |
| | 9 | Lawyer Tillman | 150-2 | Georgia | 11/15/86 |
| | 9 | Terry Beasley | 194-1 | Kentucky | 10/2/71 |
| | 9 | Terry Beasley | 131-0 | Alabama (B'Ham) | 11/28/70 |
| | | | | | |

Receiving Yards

| | | J | | | |
|-----|-----|------------------|--------|----------------------------|----------|
| | Yds | Player | Rec-TD | Opponent | Date |
| 1. | 263 | Alexander Wright | 5-4 | Pacific | 9/9/89 |
| 2. | 246 | Ronney Daniels | 9-2 | at Georgia | 11/13/99 |
| 2. | 222 | Willie Gosha | 17-0 | Arkansas (Little Rock, AR) | 10/28/95 |
| 3. | 194 | Terry Beasley | 9-1 | Kentucky | 10/2/71 |
| 4. | 176 | Terry Beasley | 7-3 | at Florida | 10/31/70 |
| 5. | 175 | Frank Sanders | 6-2 | at Miss. State | 10/8/94 |
| 6. | 173 | Frank Sanders | 6-2 | East Carolina | 11/5/94 |
| 7. | 161 | Robert Baker | 5-2 | at Ole Miss | 9/14/96 |
| 8. | 160 | Freddy Weygand | 5-2 | Georgia Tech | 10/20/84 |
| 9. | 156 | Tim Carter | 7-1 | at Arkansas | 10/27/01 |
| 10. | 152 | Freddie Hyatt | 7-1 | UT-Chatt. | 9/17/66 |
| | | | | | |

Rushing Attempts

| I/U2 | mny | Allempis | | | |
|------|-----|-------------------|-----|------------------------------|----------|
| | No | Player | Yds | Opponent | Date |
| 1. | 41 | Carnell Williams | 167 | at Georgia | 11/10/01 |
| 2. | 40 | Carnell Williams | 202 | Syracuse | 9/28/02 |
| 3. | 38 | Stacy Danley | 172 | Georgia | 11/12/88 |
| | 38 | Bo Jackson | 240 | Ole Miss | 10/5/85 |
| 5. | 37 | Kenny Irons | 179 | at Georgia | 11/12/05 |
| | 37 | Ronnie Brown | 184 | Penn State (Orlando, FL) | 1/1/03 |
| | 37 | Rudi Johnson | 130 | at Alabama | 11/18/00 |
| 7. | 36 | Carnell Williams | 185 | Tennessee | 10/4/03 |
| | 36 | Joe Cribbs | 159 | at Miss. State | 11/11/78 |
| | 36 | Rudi Johnson | 139 | LSU | 9/16/00 |
| 10. | 35 | Carnell Williams | 150 | at Arkansas | 10/11/03 |
| | 35 | James Joseph | 172 | Miss. State | 10/28/89 |
| | 35 | James Brooks | 210 | at LSU | 10/11/80 |
| 13. | 34 | Joe Cribbs | 250 | Georgia | 11/18/78 |
| 14. | 33 | Kenny Irons | 182 | at Arkansas | 10/15/05 |
| | 33 | Ronnie Brown | 224 | at Ole Miss | 11/2/02 |
| | 33 | Rudi Johnson | 249 | Louisiana Tech | 10/21/00 |
| | 33 | Stephen Davis | 158 | at Ole Miss | 9/3/94 |
| | 33 | James Brooks | 163 | at Florida | 11/1/80 |
| | 33 | Terry Henley | 150 | Ole Miss (Jackson, Miss.) | 10/7/72 |
| | 33 | Curtis Kuykendall | 307 | at Miami | 11/24/46 |
| 20. | 32 | Kenny Irons | 101 | Ole Miss | 10/29/05 |
| | 32 | Stephen Davis | 186 | Georgia | 11/12/94 |
| | 32 | Bo Jackson | 242 | at Georgia Tech | 11/19/85 |
| | 32 | Joe Cribbs | 118 | Alabama (B'Ham) | 12/2/78 |
| | 32 | Terry Henley | 136 | Miss. State (Jackson, Miss.) | 9/9/72 |
| 24. | 31 | Bo Jackson | 142 | Alabama (B'Ham) | 11/30/85 |
| | 31 | James Brooks | 134 | Georgia Tech | 10/18/80 |
| 26. | 30 | Bo Jackson | 176 | Florida State | 10/12/85 |
| | 30 | Bo Jackson | 205 | Southern Miss | 9/14/85 |
| | 30 | James Brooks | 204 | Richmond | 10/4/80 |
| | 30 | Joe Cribbs | 111 | at Florida | 11/4/78 |
| | 30 | James Brooks | 206 | at Kansas State | 9/16/78 |
| | | | | | |



Carnell Williams

University Auburn/NFL

Single-Game Records

Rushing Yards

| 1103 | mig | 14143 | | | |
|------|-----|-------------------|--------|---------------------|----------|
| | Yds | Player | Att-TD | Opponent | Date |
| 1. | 307 | Curtis Kuykendall | 33-4 | at Miami | 11/24/44 |
| 2. | 290 | Bo Jackson | 23-4 | SW Louisiana | 9/7/85 |
| 3. | 256 | Bo Jackson | 20-2 | Alabama [B'Ham] | 12/3/83 |
| 4. | 250 | Joe Cribbs | 34-2 | Georgia | 11/18/78 |
| 5. | 249 | Rudi Johnson | 33-4 | Louisiana Tech | 10/21/00 |
| 6. | 246 | Stephen Davis | 27-3 | Arkansas | 10/29/94 |
| 7. | 242 | Bo Jackson | 32-1 | at Georgia Tech | 10/19/85 |
| 8. | 240 | Bo Jackson | 38-2 | Ole Miss | 10/5/85 |
| 9. | 226 | James Brooks | 30-3 | at Kansas State | 9/16/78 |
| 10. | 224 | Ronnie Brown | 33-3 | at Ole Miss | 11/2/02 |
| 11. | 222 | Travis Tidwell | 18-1 | Furman | 10/5/46 |
| 12. | 219 | Tommie Agee | 24-2 | Maryland | 11/5/83 |
| | 219 | Joe Cribbs | 14-3 | Vanderbilt | 10/13/79 |
| 14. | 218 | Kenny Irons | 27-1 | at LSU | 10/22/05 |
| 15. | 214 | Bobby Hunt | 16-0 | Miss. State [B'Ham] | 11/7/59 |
| 16. | 211 | James Bostic | 32-2 | Arkansas | 10/31/92 |
| 17. | 210 | James Brooks | 30-1 | at LSU | 10/11/80 |
| 18. | 207 | Brent Fullwood | 18-1 | Tennessee | 9/27/86 |
| 19. | 205 | Bo Jackson | 30-2 | Southern Miss | 9/14/85 |
| 20. | 204 | Carnell Williams | 26-2 | Alabama | 11/22/03 |
| | 204 | James Brooks | 30-2 | Richmond | 10/4/80 |
| 22. | 202 | Carnell Williams | 40-2 | Syracuse | 9/28/02 |
| 23. | 196 | Bo Jackson | 16-2 | Florida | 10/29/83 |
| 24. | 186 | Stephen Davis | 32-2 | Georgia | 11/12/94 |
| 25. | 184 | Ronnie Brown | 37-2 | Penn State | 1/1/03 |
| | | | | | |

Total Tackles

| | No | Player | U-A | Opponent | Date |
|----|----|-----------------|-------|-------------------|----------|
| 1. | 26 | Kurt Crain | 19-7 | Georgia | 11/15/86 |
| 2. | 24 | Freddie Smith | 9-15 | Tennessee [B'Ham] | 9/25/76 |
| 3. | 23 | Mike Pelton | 13-10 | at Vanderbilt | 10/12/91 |
| | 23 | Quentin Riggins | 10-13 | Florida | 11/4/89 |
| | 23 | Chris Martin | 17-6 | Alabama [B'Ham] | 11/29/80 |
| | 23 | Freddie Smith | 11-12 | Mississippi State | 11/5/77 |
| 7. | 22 | Darrel Crawford | 14-8 | Alabama | 12/2/89 |
| | 22 | Freddie Smith | 17-5 | Mississippi State | 11/10/79 |
| | 22 | Freddie Smith | 14-8 | Arizona | 9/10/77 |
| | 22 | Freddie Smith | 17-5 | Baylor | 9/18/76 |

Solo Tackles

| | No | Player | Tackles | Opponent | Date |
|----|----|---------------|---------|----------------------|----------|
| 1. | 19 | Kurt Crain | 26 | Georgia | 11/15/86 |
| 2. | 17 | Chris Martin | 23 | Alabama [B'Ham] | 11/29/80 |
| | 17 | Freddie Smith | 22 | Mississippi State | 11/10/79 |
| | 17 | Bob Harris | 17 | at Mississippi State | 11/11/78 |
| | 17 | Freddie Smith | 22 | Baylor | 9/18/76 |

Assisted Tackles

| | No | Player | Tackles | Opponent | Date |
|----|----|-----------------|---------|-------------------|----------|
| 1. | 15 | Freddie Smith | 24 | Tennessee [B'Ham] | 9/25/76 |
| 2. | 14 | Bennie Pierce | 19 | Alabama [B'Ham] | 11/30/91 |
| 3. | 13 | Bennie Pierce | 21 | Southern Miss1 | 0/5/91 |
| | 13 | Quentin Riggins | 23 | Florida | 11/4/89 |
| | 13 | Kurt Crain | 18 | Florida State | 11/7/87 |
| 6. | 12 | James Willis | 18 | Georgia | 11/17/90 |
| | 12 | Darrel Crawford | 19 | at Tennessee | 9/30/89 |
| | 12 | Freddie Smith | 23 | Mississippi State | 11/5/77 |
| | 12 | Freddie Smith | NA | Ole Miss | 10/1/77 |

| | | 11- | • | 18. No. 1. | |
|-----------------------------------------|-------------------------------------------|---------------------|--------------------|----------------------|-------------------------------------------|
| | | | | | |
| | | | eam | | |
| | | | | | |
| issina | Yards | | | | |
| Yds | Opponent | Site | | Date | Additional Stat |
| 1. 442 | Florida | Gainesv | rille, FL | 10/31/70 | 24-of-34, 4 TI |
| . 429 | Mississippi State | Starkvil | | 10/12/96 | 29-of-42, 5 TI |
| 3. 416 | Georgia | Athens, | | 11/13/99 | 24-of-32, 4 TE |
| 4. 394 5. 387 | Michigan Arkansas | Orlando Little R | o, FL ock, AR | 1/1/01 10/28/95 | 28-of-37, 3 TE 34-of-52, 2 TE |
| 5. 381 | Louisiana Tech | Auburn | | 10/20/01 | 28-of-48, 5 TE |
| 7. 374 | Tennessee [SEC] | Atlanta, | | 12/04/04 | 27-of-36, 3 TI |
| 3. 373 | Ole Miss | Auburn | | 9/2/95 | 29-of-41, 2 TE |
| 9. 371 | Kansas | Auburn | | 9/17/88 | 19-of-27, 4 TE |
|). 370 1. 360 | Army [Indy] Louisiana Tech | Shrevep Auburn | | 12/31/96 10/11/97 | 24-of-42, 2 TE 21-of-34, 4 TE |
| 360 | Central Florida | Auburn | | 9/27/97 | 27-of-40, 2 TI |
| 3. 359 | The Citadel | Auburn | | 9/25/04 | 22-of-32, 0 TE |
| 4. 352 | Pacific | Auburn | | 9/9/89 | 16-of-25, 5 TI |
| 5. 351 | Indiana [Peach] | Atlanta, | | 12/29/90 | 31-of-48, 3 TI |
| 351 | Ole Miss [Gator] | Jackson | ville, FL | 1/2/71 | 27-of-43, 2 TI |
| | . Varde | | | | |
| | y Yards Opponent | Site | | Data | Additional Stat |
| <u>Yds</u> 1. 565 | SW Louisiana | Auburn | | Date 9/7/85 | Additional State 58 carries, 5 TI |
| 2. 526 | Furman | Auburn | | 11/24/46 | 4 TE |
| 8. 455 | Cincinnati | Auburn | | 11/10/84 | 54 carries, 7 TI |
| 4. 450 | Maryland | Auburn | | 11/5/83 | 61 carries, 3 TI |
| 5. 439 | Ole Miss | Auburn | | 10/5/85 | 82 carries, 5 TI |
| 6. 438 | Richmond | Auburn Auburn | | 10/4/80 | 63 carries, 6 TI |
| 438 438 | Vanderbilt Georgia | Auburn | | 10/13/79 11/18/78 | 45 carries, 6 TI 63 carries, 3 TI |
| 9. 435 | Wake Forest | Auburn | | 9/11/82 | 57 carries, 4 TI |
| . 429 | Florida State | Auburn | | 10/12/85 | 60 carries, 6 TI |
| | " (1) | , | | | |
| | ffense (All Gai | nes) | _ | | _ |
| Yds . 695 | Opponent SW Louisiana | | Date 9/7/85 | Additional | <u>Stats</u> 30 pass (76 plays) |
| . 680 | Kansas | | 9/17/88 | | 71 pass (66 plays) |
| B. 664 | Mississippi State (I | 3'Ham) | 11/7/70 | | 72 pass (52 plays) |
| . 652 | Mississippi State | | 10/7/95 | | 20 pass (87 plays) |
| 622 | Cincinnati | | 11/10/84 | 455 rush/10 | 67 pass (72 plays) |
| 6. 621 | Western Carolina | | 9/7/02 | | 76 pass (79 plays) |
| 7. 617 8. 606 | UT-Chattanooga Ole Miss | | 9/9/95 10/5/85 | | 00 pass (66 plays) 58 pass (101 plays) |
| . 593 | The Citadel | | 9/25/04 | | 59 pass (82 plays) |
| . 592 | Wake Forest | | 9/20/69 | | 02 pass (74 plays) |
| | | | | | |
| tal O | ffense (SEC Ga | mes) | | | |
| Yds | Opponent | NTT 1 | Date | Additional | |
| 1. 664 2. 652 | Mississippi State [H Mississippi State | Hamj | 11/7/70 10/7/95 | | 72 pass (52 plays) 20 pass (87 plays) |
| . 652 6. 606 | Ole Miss | | 10/7/95 10/5/85 | | 58 pass (101 plays) |
| l. 589 | Kentucky | | 11/5/05 | | 01 pass (70 plays) |
| 5. 584 | at Kentucky | | 9/30/95 | | 99 pass (75 plays) |
| 6. 566 | at Florida | | 10/31/70 | | 22 pass (72 plays) |
| . 559 | Ole Miss [Jacksonv | ille, FL] | 1/2/71 | | 51 pass (84 plays) |
| 8. 556 | Florida | | 10/30/71 | | 41 pass (78 plays) |
| 9. 554 554 | at Mississippi State at LSU | | 10/8/94 9/18/93 | | 25 pass (70 plays) 89 pass (78 plays) |
| 554 | at 200 | | 2,10,23 | 200 1 0011/20 | |
| | | | | | |
| | | | | | |

University

Auburn/NFL

Auburn

Outlook

Players

Coaches

2005 Review

Records

History


Individual Game Highs

Auburn's 200-yard Passing Games

416, Ben Leard vs. Georgia (11/13/99); 24-of-32, 4 TD 394, Ben Leard vs. Michigan (1/1/01, Citrus); 28-of-37, 3 TD 394, Dameyune Craig vs. Miss. State (10/12/96); 28-of-41, 4 TD 387, Patrick Nix vs. Arkansas (10/28/95); 34-of-52, 2 TD, 2 int 381, Daniel Cobb vs. La Tech (10/20/01); 28-of-48, 5 TD, 4 int 374, Jason Campbell vs. Tennessee (12/4/04) [SEC Champ.]; 27of-35, 3 TD 1 int

372, Patrick Nix vs. Ole Miss (9/2/95); 28-of-39, 1 TD 370, Dameyune Craig vs. Army (12/31/96, Indy); 24-of-42, 2 TD, 1 int 366, Pat Sullivan vs. Florida (10/31/70); 21-of-27, 4 TD 360, Dameyune Craig vs. Central Fla. (9/27/97); 27-of-40, 2 TD, 1 int 355, Dameyune Craig vs. La. Tech (10/11/97); 20-of-32, 4 TD, 3 int 351, Stan White vs. Indiana (12/29/90, Peach); 31-of-43, 1 TD 351, Pat Sullivan vs. Ole Miss (1/2/71, Gator); 27-of-43, 2 TD, 1 int 342, Brandon Cox vs. Georgia Tech (9/3/05); 22-of-44, 2 TD, 4 int 342, Dameyune Craig vs. LSU (9/20/97); 23-of-45, 2 TD 338, Stan White vs. Tennessee (9/29/90); 30-of-58, 3 TD, 1 int 324, Stan White vs. Cal State Fullerton (9/8/90); 21-of-35, 4 TD 321, Dameyune Craig vs. S. Carolina (10/4/97); 24-of-39, 2 TD, 1 int 320, Pat Sullivan vs. Georgia (11/14/70); 24-of-44, 0 TD, 2 int 319, Patrick Nix vs. Florida (10/15/94); 28-of-51, 3 TD 317, Pat Sullivan vs. Alabama (11/28/70); 22-of-38, 1 TD, 1 int 314, Stan White vs. Ole Miss (9/5/92); 16-of-39, 1 TD, 4 int 312, Pat Sullivan vs. Georgia Tech (10/17/70); 16-of-29, 3 TD, 1 int 311, Patrick Nix vs. Miss. State (10/8/94); 16-of-23, 3 TD, 1 int 304, Ben Leard vs. LSU (9/18/99); 16-of-23, 3 TD 297, Jason Campbell vs. Arkansas (10/16/04); 17-of-19, 3 TD 290, Dameyune Craig vs. Georgia (11/16/96); 22-of-35, 3 TD 290, Reggie Slack vs. Kansas (9/17/88); 12-of-16, 4 TD 285, Ben Leard vs. LSU (9/19/98); 21 of 38, 2 TD, 2 int 285, Reggie Slack vs. Tennessee (9/30/89); 18-of-40, 1 TD, 1 int 282, Stan White vs. LSU (9/18/93); 20-of-28, 1 TD 282, Jeff Burger vs. Vanderbilt (10/10/87); 14-of-18, 2 TD 281, Pat Sullivan vs. Georgia Tech (10/16/71); 26-of-34, 3 TD, 1 int 279, Brandon Cox at Georgia (11/12/05); 16-of-28, 0 TD, 1 int 274, Patrick Nix vs. Miss. State (10/7/95); 23-of-28; 2 TD, 1 int 274, Reggie Slack vs. Alabama (12/2/89); 14-of-26, 0 TD, 1 int 274, Loran Carter vs. Miami (10/26/68); 15-of-28, 3 TD, 3 int 272, Stan White vs. Louisiana Tech (10/6/90); 24-of-37, 0 TD 272, Reggie Slack vs. S. Miss (11/5/88); 14-of-23, 1 TD, 1 int 270, Jason Campbell vs. Alabama (11/22/03); 18-of-27, 1 TD, 2 int 270, Dameyune Craig vs. Miss. State (11/1/97); 20-of-54, 4 int 270, Jeff Klein vs. Central Florida (11/6/99); 19-of-31, 2 TD, 2 int 269, Jeff Burger vs. Texas (9/5/87); 16-of-22, 2 TD 268, Pat Sullivan vs. Tennessee (9/26/70); 17-of-31, 1 TD, 2 int 267, Stan White vs. Florida (10/16/93); 23-of-35, 1 TD 266, Ben Leard vs. Wyoming (8/31/00); 12-of-19, 2 TD 265, Jeff Burger vs. Georgia Tech (10/17/87); 30-of 46, 1 TD, 2 int 263, Reggie Slack vs. Georgia (11/12/88); 20-of-34, 2 TD, 1 int 262, Dameyune Craig vs. Tennessee (12/6/97); 14-of-34, 2 TD 262, Patrick Nix vs. Kentucky (9/30/95); 18-of-27, 3 TD, 1 int 261, Patrick Nix vs. East Carolina (11/5/94); 15-of-23, 2 TD 259, Dameyune Craig vs. Clemson (1/2/98); 15-of-44 259, Patrick Nix vs. Alabama (11/18/95); 18-of-36, 2 TD 258, Stan White vs. Southern Miss (10/5/91); 23-of-43, 1 TD, 2 int 254, Daniel Cobb vs. Arkansas (10/27/01); 22-40, 1 TD, 2 int 253, Pat Sullivan vs. Kentucky (10/2/71); 16-of-25, 2 TD, 2 int 252, Jason Campbell vs. Tennessee (10/2/04); 16-of-23, 2 TD, 1 int 252, Reggie Slack vs. Pacific (9/9/89); 9-of-10, 4 TD, 1 int 250, Pat Sullivan vs. Oklahoma (1/1/72, Sugar); 20-of-44, 1 TD, 1 int 249, Dameyune Craig vs. Ole Miss (9/14/96); 13-of-25, 3 TD, 1 int 248, Dameyune Craig vs. Northeast La. (11/9/96); 17-of-32, 1 TD 1 int

248, Stan White vs. New Mexico State (11/6/93); 23-of-30, 3 TD 248, Pat Sullivan vs. Georgia (11/13/71); 14-of-24, 4 TD 247, Jason Campbell vs. Vanderbilt (9/29/01); 17-of-24, 1 TD 247, Dameyune Craig vs. Virginia (9/4/97); 12-of-19, 2 TD, 1 int 247, Patrick Nix vs. Alabama (11/19/94); 23-of-42, 0 TD, 1 int 246, Bobby Freeman vs. Tulane (10/30/54); 11-of-17, 2 TD, 2 int 245, Brandon Cox vs. South Carolina (10/1/05); 19-of-29, 1 TD 245, Jeff Klein vs. Florida (10/16/99); 19-of-39, 2 TD, 2 int 245, Gabe Gross vs. Georgia (11/14/98); 20-of-45, 1 TD, 3 int 245, Dameyune Craig vs. Ole Miss (9/13/97); 19-of-29, 1 TD 245, Jeff Burger vs. UT-Chatt. (9/6/86); 16-of-25, 3 TD, 2 int 244, Dameyune Craig vs. Arkansas (10/25/97); 13-of-25, 1 TD 241, Mike Mann vs. Georgia Tech (10/20/84); 11-of-17, 2 TD, 1 int 241, Pat Sullivan vs. Florida (10/30/71); 15-of-30, 2 TD, 1 int 241, Pat Sullivan vs. Southern Miss (9/19/70); 15-of-24, 3 TD 240, Ben Leard vs. Arkansas (10/28/00); 19-of-30, 1 TD 238, Pat Sullivan vs. S. Miss (10/9/71); 23-of-39, 3 TD, 1 int 237, Ben Leard vs. Alabama (11/20/99); 26-of-39, 2 TD, 1 int 236, Stan White vs. Ga. Southern (8/31/91); 14-of-27, 2 TD, 1 int 234, Jason Capbell at Ole Miss (10/30/04); 11-of-22; 1 TD 233, Jeff Burger vs. Georgia (11/15/86); 19-of-36, 1 TD, 3 int



Ben Leard

232, Stan White vs. Alabama (11/30/91); 13-of-26, 0 TD, 2 int 231, Jason Campbell vs. Ole Miss (11/8/03); 14-of-26, 1 TD 231, Dameyune Craig vs. Georgia (11/15/97); 12-of-19, 1 TD 230, Reggie Slack vs. Georgia (11/18/89); 19-of-27, 1 TD, 2 int 229, Reggie Slack vs. North Carolina (10/1/88); 22-of-30, 0 TD 228, Pat Sullivan vs. Kentucky (10/3/70); 14-of-27, 0 TD, 1 int 226, Pat Washington vs. Texas (9/15/84); 14-of-27, 0 TD, 1 int 225, Daniel Cobb vs. Arkansas (10/12/02); 13-of-23, 1 TD, 2 int 225, Gabe Gross vs. Arkansas (10/31/98); 13-of-20, 2 TD, 2 int 225, Ben Leard vs. LSU (9/17/00); 21-of-30, 2 TD 224, Jason Campbell at Alabama (11/20/04); 18-of-24, 1 TD, 1 int 224, Patrick Nix vs. Ole Miss (9/3/94); 18-of-33, 1 TD 224, Stan White vs. Miss. State (10/27/90); 16-of-27, 1 TD, 1 int 224, Reggie Slack vs. Akron (10/15/88); 18-of-26, 0 TD, 1 int 224, Phil Gargis vs. Tennessee (9/25/76); 10-of-13, 3 TD 224, Loran Carter vs. Mississippi State (11/11/67); 4 TD, 4 int 222, Stan White vs. Tennessee (9/28/91); 11-of-26, 1 TD, 2 int 222, Pat Sullivan vs. Mississippi State (11/7/70); 15-of-19, 3 TD 221, Brandon Cox at LSU (10/22/05); 16-of-40, 1 TD 221, Pat Sullivan vs. LSU (10/25/69); 19-of-34, 2 TD, 1 int 220, Jason Campbell vs. Vanderbilt (9/13/03); 12-of-19, 2 TD 220, Reggie Slack vs. Alabama (11/25/88); 13-of-26, 0 TD, 1 int 220, Reggie Slack vs. Tennessee (9/24/88); 14-of-18, 2 TD, 1 int 220, Loran Carter vs. Florida (11/2/68); 17-of-30, 3 TD, 1 int 220, Jeff Burger vs. Florida (10/31/87); 18-of-29, 1 TD 219, Patrick Nix vs. Florida (10/14/95); 15-of-37; 1 TD, 2 int 219, Jeff Burger vs. East Carolina (9/20/86); 10-of-18, 2 TD 218, Pat Sullivan vs. Florida (11/1/69); 22-of-39, 2 TD 217, Patrick Nix vs. Georgia (11/11/95); 15-of-27, 1 TD 217, Jeff Burger vs. Georgia (11/14/87); 22-of-32, 2 TD, 2 int 217, Pat Sullivan vs. LSU (10/24/70); 17-of-33, 0 TD, 3 int 215, Stan White vs. Georgia (11/14/92); 16-of-26, 0 TD, 1 int 215, Stan White vs. Georgia (11/17/90); 15-of-30, 1 TD, 1 int 215, Reggie Slack vs. La Tech (11/11/89); 13-of-24, 1 TD, 2 int 214, Jason Campbell vs. Ball State (9/1/01); 16-of-28, 1 TD 214, Dudley Spence vs. Wofford (11/11/52); 11-of-13, 3 TD 213, Dameyune Craig vs. Alabama (11/22/97); 14-of-33, 2 int 212, Stan White vs. Arkansas (10/30/93); 15-of-26, 1 TD 212, Lloyd Nix vs. Miss. State (11/8/58); 13-of-19, 1 TD, 1 int 211, Pat Sullivan vs. Tennessee (9/27/69); 12-of-24, 2 TD, 5 int 211, Allen Parks vs. Georgia (11/17/51); 14-of-28, 1 TD, 6 int 208, Gabe Gross vs. Alabama (11/21/98); 14-of-34, 1 TD, 2 int 208. Stan White vs. Ole Miss (9/15/90): 16-of-31, 1 TD 207, Dameyune Craig vs. Fresno St. (9/7/96); 19-of-24, 2 TD, 1 int 205, Brandon Cox vs. Ole Miss (10/29/05); 17-of-27, 1 TD 204, Patrick Nix vs. Georgia (11/12/94); 18-of-34, 0 TD, 1 int 204, Pat Sullivan vs. Clemson (10/23/71); 15-of-31, 1 TD, 3 int 203, Brandon Cox at Arkansas (10/15/05); 17-of-26, 3 TD, 2 int 203, Stan White vs. SW Louisiana (11/9/91); 17-of-22, 2 TD 202, Brandon Cox vs. Mississippi State (9/10/05); 12-of-18, 2 TD 202, Ben Leard vs. Vanderbilt (9/30/00); 14-of-27, 2 TD 201, Brandon Cox at Kentucky (11/5/05); 13-of-21, 1 TD 201, Jason Campbell vs. Louisiana Tech (10/9/04), 13-of-18, 2 TD 200, Blake Field vs. Western Kentucky (9/24/05), 13-of-22, 3 TD 200, Stan White vs. Georgia (11/13/93); 17-of-28, 1 TD, 1 int 200, Pat Sullivan vs. Kentucky (11/4/69); 14-of-29, 4 TD, 2 int

300- and 200-Yard Passing Game Leaders

200-yard passing

21-Pat Sullivan (1969-71)

19-Stan White (1990-93)

13-Patrick Nix (1992-95)

12-Reggie Slack (1986-89)

11-Jason Campbell (2001-04) 10-Ben Leard (1997-99)

18-Dameyune Craig (1994-97)

Games

300-yard passing Games

- Games 6 -Dameyune Craig (1994-97)
- 5 -Pat Sullivan (1969-71)
- 4 -Patrick Nix (1992-95) 4 -Stan White (1990-93)
- 2- Ben Leard (1997-99)
- 1-Brandon Cox (2005) 1-Jason Campbell (2001-04)
- 1- Daniel Cobb (2001)

Opponent 300-yard Passing Games

484, Scott Hunter, Alabama (11/29/69); 30-of-55, 2 TD, 2 int 426, Eric Zeier, Georgia (11/13/93); 34-of-53, 3 TD, 2 int 422, Luke McCown, La Tech (10/21/00); 47-of-65, 4 TD, 2 int 386, Danny Wuerffel, Florida (10/16/93); 25-of-50, 3 TD, 2 int 381, Luke McCown, La Tech (10/20/01); 27-of-52, 3 TD, 5 int 380, Danny Wuerffel, Florida (10/14/95); 20-of-34, 4 TD, 1 int 374, Vic Penn, Central Florida (11/6/99); 29-of-52, 1 TD, 2 int 373, Peyton Manning, Tennessee (12/6/97); 25-of-43, 4 TD, 2 int 369, John Reaves, Florida (11/1/69); 33-of-66, 2 TD, 9 int 364, Rex Grossman, Florida (10/13/01); 25-of-42, 2 TD, 4 int 362, Mike Bobo, Georgia (11/15/97); 29-of-43, 3 TD, 1 int 360, Mike Bobo, Georgia (11/16/96); 21-of-37, 2 TD 358, Jay Venuto, Wake Forest (10/27/79); 23-of-43, 1 TD, 1 int 357, Eric Thomas, Florida State (10/13/84); 18-of-29, 4 TD 355, Casev Clausen, Tennesse (10/4/03); 30-of-47, 2 TD, 1 int 355, Andy Kelly, Tennessee (9/28/91); 23-of-35, 3 TD, 1 int 355, Boomer Esiason, Marvland (11/5/83); 23-of-37, 3 TD 351, Quincy Carter, Georgia (11/14/98); 23-of-37, 2 TD, 3 int 346, Danny Wuerffel, Florida (10/19/96); 17-of-30, 3 TD, 1 int 343, Dan Manucci, Kansas State (9/16/78); 19-of-39, 3 TD, 2 int 340, Gary Hollingsworth, Alabama (12/2/89); 27-of-49, 2 TD, 2 int 338, Bubba Wyche, Tennessee (11/9/68); 25-of-45, 2 TD, 2 int 336, Wayne Peace, Florida (10/29/83); 29-of-41, 2 TD 335, Andre' Woodson, Kentucky (11/5/05); 26-of-43, 1 TD, 1 int 329, Bernie Kosar, Miami (8/28/84); 21-of-38, 2 TD, 2 int 325, Clint Stoerner, Arkansas (10/25/97); 20-of-43, 2 TD, 1 int 319, Quincy Carter, Georgia (11/13/99); 26-of-37, 2 TD 310, Doug Johnson, Florida (10/16/99); 24-of-43, 1 TD, 2 int 308, Raymond Philyaw, Northeast La. (10/9/96); 18-of-33, 1 TD, 1 int 305, Aaron Brooks, Virginia (9/4/97); 25-of-41, 2 TD, 1 int 304, D.J. Shockley, Georgia (11/12/05); 20-of-36, 2 TD 302, Freddie Kitchens, Alabama (11/18/95); 19-of-43, 1 TD 302, Carson Palmer, USC (9/2/02); 23-of-32, 1 TD, 2 int 301, John Stocco, Wisconsin (1/2/06); 15-of-27, 2 TD

Auburn's 100-yard Receiving Games

263, Alexander Wright vs. Pacific (9/9/89) - 5 rec, 4 TD 249, Ronney Daniels vs. Georgia (11/13/99)- 9 rec, 2 TD 222, Willie Gosha vs. Arkansas (10/28/95) - 17 rec 194, Terry Beasley vs. Kentucky (10/2/71) - 9 rec, 1 TD 176, Terry Beasley vs. Florida (10/31/70) - 7 rec, 3 TD 175, Frank Sanders vs. Mississippi State (10/8/94) - 6 rec, 2 TD 173, Frank Sanders vs. East Carolina (11/5/94) - 6 rec, 2 TD 161, Robert Baker vs. Ole Miss (9/14/96) - 5 rec, 2 TD 160, Freddy Weygand vs. Georgia Tech (10/20/84) - 5 rec, 2 TD 156, Tim Carter vs. Arkansas (10/27/01)- 7 rec, 1 TD 152, Freddie Hyatt vs. UT-Chattanooga (9/17/66) - 7 rec, 1 TD 151, Karsten Bailey vs. Virginia (9/4/97) - 4 rec, 2 TD 151, Tim Christian vs. Miami (10/26/68) - 7 rec, 1 TD 150, Ben Obomanu vs. Ole Miss (11/8/03)- 6 rec. 1 TD 150, Lawyer Tillman vs. Georgia (11/15/86) - 9 rec, 2 TD 149, Tyrone Goodson vs. Central Florida (9/27/97) - 5 rec 147, Freddy Weygand vs. Florida State (10/13/84) - 4 rec 145, Tyrone Goodson vs. Miss. State (10/12/96) - 10 rec, 2 TD 143, Terry Beasley vs. Ole Miss (1/1/71) - 8 rec, 1 TD 143, Ronney Daniels vs. Central Florida (11/6/99) - 10 rec. 141, Alexander Wright vs. Alabama (12/2/89) - 7 rec 141, Chris Vacarella vs. Tennessee (9/25/76) - 4 rec, 1 TD 138, Tyrone Goodson vs. Louisiana Tech (10/11/97) - 8 rec, 2 TD 138, Freddie Hyatt vs. Mississippi State (11/11/67) - 8 rec, 3 TD 137, Tyrone Goodson vs. Ole Miss (9/13/97) - 6 rec, 1 TD 135, Devin Aromashodu at Georgia (11/12/05) - 4 rec 134, Frank Sanders vs. Arkansas (10/30/93) - 7 rec 134, Terry Beasley vs. LSU (10/24/70) - 5 rec 132, Willie Gosha vs. Army [Indy] (12/31/96) - 10 rec, 1 TD 131, Terry Beasley vs. Alabama (11/28/70) - 9 rec 130, Clifton Robinson vs. LSU (9/19/98) - 9 rec 130, Terry Beasley vs. Georgia (11/13/71) - 4 rec, 2 TD 129, Alexander Wright vs. Tennessee (9/30/89) - 4 rec, 1 TD

Auburn

Records

Individual Game Highs

128, Jimmy Phillips vs. Florida State (11/24/56), 6 rec, 1 TD 128, Frank Sanders vs. Arkansas (10/29/94) - 7 rec, 1 TD 127, Tyrone Goodson vs. LSU (9/20/97) - 6 rec 125, Lawyer Tillman vs. Syracuse [Sugar] (1/1/88) 6 rec, 1 TD 121, Deandre Green vs. Louisiana Tech (10/20/01), 8 rec, 2 TD 120, Fred Baxter vs. Alabama (11/30/91) - 5 rec 120, Byron Franklin vs. Georgia (11/15/80) - 7 rec, 2 TD 120, Ronney Daniels vs. LSU (9/18/99) - 2 rec, 2 TD 118, Erk Russell vs. Georgia (11/12/49) - 3 rec, 1 TD 117, Thomas Bailey vs. Florida (10/15/94) - 10 rec, 1 TD 117, Jeris McIntyre vs. Vanderbilt (9/13/03)- 4 rec, 2 TD 117, Freddy Weygand vs. Akron (10/15/88) - 5 rec, 1 TD 117, Terry Beasley vs. Oklahoma (1/1/72) - 6 rec 116, Tyrone Goodson vs. Fresno State (9/7/96) - 7 rec, 1 TD 116, Terry Beasley vs. Tennessee (9/26/70) - 5 rec, 1 TD 115, Karsten Bailey vs. Georgia (11/15/97) 4 rec, 1 TD 115, Tyrone Goodson vs. Ole Miss (9/2/95) - 7 rec 115, Andy Fuller vs. Florida (10/15/94) - 7 rec, 1 TD 114, Karsten Bailey vs. Georgia (11/14/98) - 9 rec, 1 TD 114, Lawyer Tillman vs. Florida (10/31/87) - 5 rec, 1 TD 113, Marcel Willis vs. Syracuse (9/28/02)- 3 rec 113, Ronney Daniels vs. Mississippi State (10/9/99) - 4 rec, 1 TD 113, Karsten Bailey vs. Arkansas (10/31/98) - 5 rec, 1 TD 112, Tyrone Goodson vs. Mississippi State - 4 rec 112, Greg Taylor vs. Louisiana Tech (10/6/90) - 8 rec 112, Alvin Bresler vs. Georgia (11/14/70) - 7 rec 111, Courtney Taylor vs. Tennessee {SEC] (12/4/04) - 6 rec, 1 TD 109, Karsten Bailey vs. Arkansas (10/25/97) - 5 rec, 1 TD 109, Greg Taylor vs. Vanderbilt (10/13/90) - 5 rec, 2 TD 108, Alexander Wright vs. Kansas (9/17/88) - 3 rec, 1 TD 108, Mike Currier vs. Tennessee (9/27/69) - 3 rec, 2 TD 108, Jimmy Pettus vs. Mississippi State (11/8/58) - 5 TD, 3 rec 107, Chris Woods vs. TCU (9/5/81) - 5 rec 107, Lee Hayley vs. Wofford (10/11/52) - 2 rec, 1 TD 106, Greg Taylor vs. Tennessee (9/29/90) - 8 rec, 2 TD 105, Dave Ridgeway vs. Georgia (11/17/51) - 5 rec, 1 TD 105, Markeith Cooper vs. LSU (9/18/99)- 5 rec 104, Tyrone Goodson vs. Mississippi State (10/7/95) - 5 rec 104, Lawyer Tillman vs. Alabama (11/25/88) - 3 rec 104, Freddie Hyatt vs. Kentucky (10/7/67) - 3 rec, 2 TD 103, Terry Beasley vs. Kentucky (10/3/70) - 4 rec, 2 TD 103, Doug Brasse vs. Clemson (10/10/70) - 2 rec 103, Terry Beasley vs. Kentucky (11/4/69) - 4 rec, 2 TD 102, Devin Aromashodu vs. Arkansas (10/16/04) - 4 rec, 1 TD 102, Jeff Gilligan vs. Kentucky (10/11/75) - 2 rec, 1 TD 102, Terry Beasley vs. Alabama (11/27/71) - 8 rec, 1 TD 102, Alvin Bresler vs. Ole Miss [Gator] (1/1/71) - 4 rec, 1 TD 101, Dick Schmalz vs. Georgia Tech (10/16/71) - 7 rec, 1 TD 100, Jeris McIntyre vs. Louisiana-Monroe (11/1/03)- 4 rec, 1 TD 100, Terry Beasley vs. Southern Miss (10/9/71) - 11 rec, 1 TD 100, Jimmy Laster vs. UT-Chattanooga (10/4/58) - 2 rec, 2 TD

100-Yard Receiving Game Leaders

12- Terry Beasley (1969-71) 9- Tyrone Goodson (1993-97) 5- Karsten Bailey (1995-98) 4 -Ronney Daniels (1999) 4- Frank Sanders (1991-94) 4- Alexander Wright (1986-89) 4- Lawyer Tillman (1985-88) 3- Greg Taylor (1987-90) 3- Freddy Weygand (1984-88) 3- Freddie Hyatt (1965-67) 2- Devin Aromashodu (2002-05) 2- Jeris McIntyre (2000-03) 2- Willie Gosha (1993-96) 2- Alvin Bresler (1968-70) 1- Courtney Taylor (2003-pres.) 1- Ben Obomanu (2002-05) 1- Marcel Willis (1999-02) 1- Deandre Green (2000-01) Tim Carter (1998-01) 1-1- Clifton Robinson (1997-99) 1-Markeith Cooper (1996-99) 1- Robert Baker (1995-96) 1- Andy Fuller (1992-95) 1- Thomas Bailey (1991-94) 1- Fred Baxter (1990-92) 1- Chris Woods (1980-83) 1- Byron Franklin (1977-80) 1- Chris Vacarella (1973-76) 1- Jeff Gilligan (1975) 1- Dick Schmalz (1969-71) 1- Doug Brasse (1969-71) 1- Mike Currier (1967-69)

1- Tim Christian (1966-68) 1- Jimmy Pettus (1958-60) 1- Jimmy Laster (1957-58) 1- Jimmy Phillips (1955-57) 1- Lee Hayley (1951-52) 1- Dave Ridgeway (1950-51) 1- Erk Russell (1946-49)

Auburn's 150-yard Rushing Games

307, Curtis Kuykendall vs. Miami (11/24/44) - 33 carries 290, Bo Jackson vs. SW Louisiana (9/7/85) - 23 carries 256, Bo Jackson vs. Alabama (12/3/83) - 20 carries 250, Joe Cribbs vs. Georgia (11/18/78) - 34 carries 249, Rudi Johnson vs. Louisiana Tech (10/21/00)- 33 carries 246, Stephen Davis vs. Arkansas (10/29/94) - 27 carries 242, Bo Jackson vs. Georgia Tech (10/19/85) - 32 carries 240, Bo Jackson vs. Ole Miss (10/5/85) - 38 carries 226, James Brooks vs. Kansas State (9/16/78) - 30 carries 224, Ronnie Brown vs. Ole Miss (11/2/02)- 33 carries 222, Travis Tidwell vs. Furman (10/5/46) - 18 carries 219, Tommie Agee vs. Maryland (11/5/83) - 24 carries 219, Joe Cribbs vs. Vanderbilt (10/13/79) - 14 carries 218, Kenny Irons at LSU (10/22/05) - 27 carries 214, Bobby Hunt vs. Mississippi State (11/7/59) - 16 carries 211, James Bostic vs. Arkansas (10/31/92) - 32 carries 210, James Brooks vs. LSU (10/11/80) - 30 carries 207, Brent Fullwood vs. Tennessee (9/27/86) - 18 carries 205, Bo Jackson vs. Southern Miss (9/14/85) - 30 carries 204, James Brooks vs. Richmond (10/4/80) - 30 carries 204, Carnell Williams vs. Alabama (11/22/03)- 26 carries 202, Carnell Williams vs. Syracuse (9/28/02)- 40 carries 200, James Brooks vs. Georgia (11/17/79) - 13 carries 196, Bo Jackson vs. Florida (10/29/83) - 16 carries 186, Stephen Davis vs. Georgia (11/12/94) - 32 carries 185, Carnell Williams vs. Tennessee (10/4/03)- 36 carries 184, Ronnie Brown vs. Penn State (1/1/03)- 37 carries 183, James Bostic vs. Georgia (11/13/93) - 19 carries 183, Brent Fullwood vs. Ga. Tech (10/18/86) - 21 carries 182, Kenny Irons at Arkansas (10/15/05) - 33 carries 182, Brandon Jacobs vs. Mississippi State (10/18/03)- 31 carries 179, Kenny Irons at Georgia (11/12/05) - 37 carries 179, Brent Fullwood vs. Miss. State (10/25/86) - 16 carries 178, Fob James vs. UT-Chattanooga (9/24/55) - 14 carries 177, Carnell Williams vs. Arkansas (10/27/01)- 19 carries 177, Mitzi Jackson vs. Memphis (9/13/75) - 21 carries 176, Bo Jackson vs. Florida State (10/12/85) - 30 carries 175, James Brooks vs. Georgia Tech (10/20/79) - 20 carries 174, Rudi Johnson vs. Wyoming (8/31/00)- 27 carries 173, Brent Fullwood vs. SW Louisiana (9/7/85) - 11 carries 172, James Joseph vs. Miss. State (10/28/89) - 35 carries 172, Stacy Danley vs. Georgia (11/12/88) - 38 carries 172, Lionel James vs. Southern Mississippi (9/10/83) - 16 carries 170, Carnell Williams vs. Vanderbilt (9/14/02)- 20 carries 169, Bo Jackson vs. Mississippi State (10/26/85) - 28 carries



Stephen Davis

167, Carnell Williams vs. Georgia (11/10/01)- 41 carries 167, Wallace Clark vs. Kentucky (10/3/70) - 13 carries 166, Brent Fullwood vs. Florida (11/1/86) - 27 carries 166, Joe Cribbs vs. Georgia (11/17/79) - 27 carries 165, Rudi Johnson vs. Ole Miss (9/9/00)- 29 carries 164, Joe Childress vs. Miami (11/6/54) - 29 carries 163, Ronnie Brown vs. Florida (10/19/02)- 22 carries 163, James Brooks vs. Florida (11/1/80) - 33 carries 162, Tristan Davis at Kentucky (11/5/05) - 8 carries 162, Stephen Davis vs. Mississippi State (10/7/95) - 20 carries 162, Tom Bryan vs. Georgia (11/13/65) - 19 carries 161, Carnell Williams vs. Mississippi State (10/18/03)- 15 carries 160, Casinious Moore vs. Mississippi State (10/6/01)- 20 carries 160, Phil Gargis vs. Georgia (11/16/74) - 24 carries 159, James Brooks vs. Mississippi State (10/25/80) - 29 carries 159, Joe Cribbs vs. Mississippi State (11/11/78) - 36 carries 158, Stephen Davis vs. Ole Miss (9/3/94) - 33 carries 157, Stacy Danley vs. Alabama (11/27/87) - 26 carries 156, James Brooks vs. Tennessee (9/30/78) - 17 carries 155, Brent Fullwood vs. East Carolina (11/9/85) - 14 carries 155, George Peoples vs. Alabama (11/28/81) - 26 carries 154, Jimmy Sidle vs. Florida (11/2/63) - 18 carries 152, Rudi Johnson vs. Georgia (11/11/00)- 34 carries 152, Stephen Davis vs. Georgia (11/11/95) - 28 carries 152, Terry Henley vs. UT-Chattanooga (9/23/72) - 22 carries 150, Carnell Williams vs. Arkansas (10/11/03)- 35 carries 150, Joe Cribbs vs. Wake Forest (10/28/78) - 27 carries 150, Terry Henley vs. Ole Miss (10/7/72) - 33 carries

100-Yard Rushing Game Leaders

- 21- Bo Jackson (1982-85)
- 16- Carnell Williams (2001-04) 13- James Brooks (1977-80)
- 13- James Brooks (1977-8 13- Joe Cribbs (1976-79)
- 13- Joe Cribbs (1976-79) 12- Stephen Davis (1993-95)
- 12- Brent Fullwood (1983-86)
- 10 Rudi Johnson (2000) 10- James Bostic (1991-93)
- 8-Kenny Irons (2005-pres.)
- 8- Ronnie Brown (2000-04)
- 7- James Joseph (1986-90)
- 6- Stacy Danley (1987-89) 6- Lionel James (1980-83)
- 5- Terry Henley (1980-83)
- 5- Jimmy Sidle (1962-64)
- 5- Fob James (1952-55)
- 4- William Andrews (1976-78)
- 4- Phil Gargis (1974-76) 4- Mitzi Jackson (1973-75)
 - ----

Opponent 150-yard Rushing Games

241, Fred Talley, Arkansas (10/12/02)- 1 TD 233, Bobby Marlow, Alabama (12/1/51) - 3 TD 232, Cecil Collins, LSU (9/20/97) - 2 TD 225, Reggie Cobb, Tennessee (9/30/89) - 1 TD 221, Johnny Musso, Alabama (11/28/70) - 1 TD 213. Brian Calhoun, Wisconsin (1/2/06) - 1 TD 204, Bobby Humphrey, Alabama (11/29/86) 203, Kevin McLee, Georgia (11/13/76) - 1 TD 199, Santonio Beard, Alabama (11/17/01)- 2 TD 196, Errict Rhett, Florida (10/16/93) - 1 TD 192, Gene Jelks, Alabama (11/30/85) - 2 TD 186, Madre Hill, Arkansas (10/28/95) - 1 TD 182, Gerald Riggs, Tennessee [SEC] (12/4/04) - 2 TD 177, Herschel Walker, Georgia (11/13/82) - 2 TD 177, Larry Gressette, Clemson (11/24/51) - 1 TD 173, Lew Thomas, Vanderbilt (9/29/01)- 2 TD 170, Larry Key, Florida State (11/22/77) - 2 TD 169, Earnest Graham, Florida (12/2/00) 168, Bobby North, Georgia Tech (10/15/49) - 1 TD 167, Johnny Musso, Alabama (11/27/71) - 2 TD 165, Herschel Walker, Georgia (11/14/81) - 1 TD 164, Moe Williamson, Kentucky (9/30/95) - 2 TD 164, Sherman Williams, Alabama (11/19/94) - 1 TD 163, Fred Cone, Clemson (11/25/50) - 3 TD 161, Fred Talley, Arkansas (10/28/00)- 1 TD 158, Al Pollard, Georgia (11/13/76) - 2 TD 157, Torin Kirtsey, Georgia (11/11/95) - 2 TD 153, Reggie Taylor, Cincinnati (11/8/86) - 1 TD

History

Longest Plays

Run

Auburn

Outlook

Players

Coaches

2005 Review

Records

History

Auburn/NFI

University

- 92, Ralph O'Gwynne vs. Loyola (11/21/36)
- 88, Brent Fullwood vs. Mississippi State (10/25/86) 2.
- 87, Lionel James vs. Georgia (11/13/82) 3. 4. 85, Joe Cribbs vs. Alabama (11/26/77)
- 84, Lionel James vs. Southern Miss (9/10/83) [no TD] 5.
- 84, Connie Frederick vs. Alabama (11/29/69)
- 7. 82, Phil Gargis vs. Florida State (10/23/76)
- 80, Carnell Williams vs. Alabama (11/22/03) 80, Bo Jackson vs. Florida (10/29/83)
- 80, Travis Tidwell vs. Furman (11/24/46) 11. 79, James Brooks vs. Vanderbilt (10/13/79) 79, Bobby Freeman vs.Wofford (10/5/51)
 - 79, Ralph O'Gwynne vs. B'Ham-Southern (9/25/36) 78, Terry Henley vs. Clemson (10/10/70)
- 14 78, Rudi Johnson vs. Louisiana Tech (10/21/00)
- 77, Eric Hines-Tucker vs. UT-Chattanooga (9/9/95) 16. 77, Jimmy Sidle vs. Florida State (11/23/63) 77, Jimmy Fenton vs. Birmingham-Southern (9/25/36)
- 19. 76, James Joseph vs. Kansas (9/17/88) 76, Bo Jackson vs. Georgia Tech (10/19/85) 76, Bo Jackson vs. Southwestern Louisiana (9/7/85)
- 76, Fob James vs. UT-Chattanooga (9/24/55) 23. 75, Tristan Davis at Kentucky (11/5/05)
- 75, Casey Kimbrell vs. Duke (11/4/33) 74, Kenny Irons at LSU (10/22/05) 25. 74, Lionel James vs. Mississippi State (10/22/83)
- 74, Dick McGowan vs. Florida (11/26/38) 28. 73, Alex Smith vs. Vanderbilt (10/12/91)
- 29 72, James Brooks vs. Kansas State (9/16/78) 72, Carnell Williams vs. Mississippi State (10/18/03) 72, Carnell Williams, vs. Louiaiana Monroe (11/1/03)
- 71, Bo Jackson vs. Alabama (12/3/83) 32. 70, Brad Lester vs. Ball State (9/17/05) [no TD] 33. 70, Rudi Johnson vs. Wyoming (8/31/00) 70, James Bostic vs. Alabama (11/20/93) 70, Brent Fullwood vs. SW Louisiana (9/7/85)
- 70, Bobby Hoppe vs. Mississippi State (11/10/56) 69, Collis Campbell vs. Florida State (10/13/84)
- 69, Bo Jackson vs. Alabama (12/3/83) 69, Sam Dejarnette vs. Richmond (10/4/80) 41. 68, Kenny Irons vs. Ball State (9/17/05)
- 68, Tommie Agee vs. Florida State (10/12/85) [no TD] 68, James Brooks vs. Georgia Tech (10/20/79) 68, James Brooks vs. Kansas State (9/16/78) 68, Dwight Hurston vs. Georgia Tech (10/19/68) 68, Fob James vs. Kentucky (10/8/55) 68, Jackie Creel vs. Louisiana College (11/3/51)
- 67, Bo Jackson vs. Georgia (11/16/85) 67, Lionel James vs. Wake Forest (9/11/82) 67, James Brooks vs. Georgia (11/17/79)
- 51. 66, Alex Smith vs. Cal State Fullerton (9/8/90) [no TD] 66, James Brooks vs. Mississippi State (11/10/79)
- 65, Carnell Williams vs. Vanderbilt (9/14/02) 53. 65, Brent Fullwood vs. Cincinnati (11/10/84) 65, Bobby Freeman vs. Georgia (11/14/53)
- 64, Reid McMilion vs. Southern Miss (9/25/93) [no TD] 56.
- 63, Tony Richardson vs. So. Miss (11/10/90) [no TD] 57. 63, George Peoples vs. Alabama (11/28/81) 59 62, Markeith Cooker vs. Fresno State (9/7/96)
- 62, Jim Reynolds vs. Maryland (10/25/58) 62, Ed Dyas vs. UT-Chattanooga (10/4/58)
- 62. 61, Mitzi Jackson vs. Memphis (9/13/75) 61, Fob James vs. UT-Chattanooga (9/24/55)
- 64. 60, Joe Cribbs vs. Georgia (11/18/78) 60, Charlie Trotman vs. Georgia (11/18/78)

Pass

- 1. 87, Jason Campbell-Silas Daniels vs. La Tech (10/9/04) 2.
- 85, Reggie Slack-James Joseph vs. Kansas (9/17/88)
- 85, Pat Sullivan-Alvin Bresler vs. Ga. Tech (10/17/70) 84, Ben Leard-Ronney Daniels vs. LSU (9/18/99) 4
- 83, Reggie Slack-Alexander Wright vs. Tenn. (9/30/89) 5.
- 81, Dudley Spence-Lee Hayley vs. Wofford (10/11/52) 6.
- 80, Pat Sullivan-Terry Beasley vs. Florida (10/31/70)3 7.
- 8. 78, Ben Leard-Ronney Daniels vs. Georgia (11/13/99)
 - 78, Stan White-Joe Frazier vs. Tennessee (9/28/91) 78, Reggie Slack-Alexander Wright vs. Pacific (9/9/89)

- 78, Bobby Hunt-Lamar Rawson vs. Miami (10/23/59)
- 77, Dameyune Craig-Karsten Bailey vs. Va. (9/4/97) 12
- 76, Dameyune Craig-Karsten Bailey vs. Ga. (11/15/97) 13. 75, Daniel Cobb-Marcel Willis vs. Syracuse (9/28/02) 14.
- 75, Reggie Slack-Alexander Wright vs. Tenn. (9/24/88)
- 74, Charlie Trotman-Byron Franklin vs. Ala. (11/26/77)
- 73, Reggie Slack-Alexander Wright vs. Pacific (9/9/89) 17.
- 73, Pat Sullivan-Terry Beasley vs. Kentucky (10/3/70) 19.
- 72, Jason Campbell-Tim Carter vs. LSU (12/1/01) 72, Clyde Baumgartner-Jeff Gilligan vs. Ky. (10/11/75) 72, Pat Sullivan-Terry Beasley vs. Tennessee (9/26/70)
- 71, Lloyd Nix-Red Phillips vs. Houston (10/26/57) 71, William Tucker-Robert Briggs vs. Vandy (10/29/49)
- 70, Dameyune Craig-Karsten Bailey vs. Ark. (10/25/97) 24. 70, Pat Sullivan-Terry Beasley vs. Georgia (11/13/71) 70, Pat Sullivan-Mark Currier vs. Tennessee (9/27/69) 70, Loran Carter-Mark Currier vs. Alabama (11/30/68) 70, Loran Carter-Freddie Hyatt vs. Kentucky (10/7/67) 70, Howell Tubbs-Red Phillips vs. Georgia (11/17/56)
- 69, Dameyune Craig-Hicks Poor vs. Tenn. (12/6/97) 30. 69, Alex Bowden-Freddie Hyatt vs. Florida (10/30/65)
- 68, J. Campbell-Ben Obomanu vs. Ole Miss (11/8/03) 68, Patrick Nix-Frank Sanders vs. East Caro. (11/5/94)
- 68, Loran Carter-Tim Christian vs. Miami (10/26/68) 68, William Tucker-George Davis vs. Ga Tech(10/15/49) 36 67, J. Campbell-D. Aromashodu vs. Arkansas (10/16/04)
- 67, Dameyune Craig-Robert Baker vs. Miss. (9/14/96) 67, Howell Tubbs-Red Phillips vs. Florida St. (11/24/56)
- 66, Ben Leard-Ronney Daniels vs. Wyoming (8/31/00)

Interception Return

- 98, John Liptak vs. Georgia (11/15/47)
- 96, Calvin Jackson vs. Florida (10/16/93)
- 88, David Langner vs. UT-Chattanooga (9/18/71) 3.
- 81, Lloyd Cheatham vs. Boston College (11/4/39) 4.
- 79, Tommy Lorino vs. Alabama (11/30/57) 5.
- 77, Jayson Bray vs. Tennessee (12/6/97) [SEC] 6.
- 76, Carl Christian vs. Florida (11/30/46)
- 75, Fob James vs. Mississippi State (11/5/55) 8 75, Joe Bob Mitchell vs. Oglethorpe (9/29/34) 10
- 73, Chris Shelling vs. Georgia (11/13/93) 68, George Atkins vs. Clemson (11/21/53) 11.
- 66, Jackie Burkett vs. Alabama (11/30/57) 12.
- 65, Takeo Spikes vs. Louisiana Tech (10/11/97) 13
- 64, Larry Casher vs. Florida (10/16/99) 14.
- 59, Bryant Harvard vs. Miami (10/22/60) 15.

Punt Returns

- 95, Bobby Freeman vs. Georgia (11/14/53)
- 89, James Owens vs. Florida (10/31/70)
- 3. 83, Thomas Bailey vs. Ole Miss (9/14/91)
- 4. 81, Trey Gainous vs. Tennessee (9/24/83)
- 79, Robert Baker vs. South Carolina (10/5/96) 5.
- 73, George Rose vs. UT-Chattanooga (10/12/63) 6.
- 72, Shane Wasden vs. Vanderbilt (10/13/90) 7.
- 70, Larry Willingham vs. Wake Forest (9/20/69)
- 69, Freddie Weygand vs. Kansas (9/12/87)
- 63, Mike Fuller vs. UT-Chattanooga (9/21/74) 10
- 11. 61, Jimmy Carter vs. Clemson (10/14/67)
- 12. 55, Mike Fuller vs. UT-Chattanooga (9/21/74)

Kickoff Returns

- 1. 110, Lewis Hardage vs. Georgia Tech (11/7/08) 2. 100, Tim Carter vs. LSU (9/16/00)
- 100, Sam Dejarnette vs. Mississippi State (10/25/80) 100, Jimmy Burson vs. UT-Chattanooga (10/8/60) 100, Bobby Duke vs. Mississippi State (10/10/53) 96, Brent Fullwood vs. Southern Miss (9/22/84)
- 96, Mike Fuller vs. Georgia (11/17/73) 96, Spec Kelly vs. Mississippi State (10/14/38)
- 94, James Brooks vs. Duke (9/20/80)
- 10 93, Brad Lester vs. Ball State (9/17/05)
- 92, Rick Neel vs. Florida State (10/25/75) 11.
- 90, Billy Ball vs. Clemson (11/22/47) 12.
- 13. 89, Larry Ellis vs. Florida (10/29/66)
- 88, James Pettus vs. Kentucky (10/10/59)
- 87, Ray Pelfrey vs. Louisiana Tech (10/2/48) 15. 84, Wallace Clark vs. Kentucky (10/3/70) 16.

Punts

3.

4

5.

9.

16.

- 1. 87, Rufus Deal vs. Georgia Tech (10/28/39)
- 77, Lewis Colbert vs. Southwestern Louisiana (9/7/85) 2.
 - 71, Damon Duval vs. Northern Illinois (9/23/00) 71, Terry Daniel vs. Florida (10/16/93)

Field Goal

1. 57, Philip Yost vs. Western Kentucky (9/27/03) 57, Neil O'Donoghue vs. Tennessee (9/25/76)

54, Neil O'Donoghue vs. Mississippi State (11/8/75)

56, John Riley vs. Tennessee (9/27/69) 55, Win Lyle vs. Tennessee (9/26/87)

54, John Riley vs. Kentucky (10/4/69)

52, Win Lyle vs. Tennessee (9/26/87)

52, Al Del Greco vs. Nebraska (10/3/81)

52, Al Del Greco vs. Alabama (11/29/80)

52, Jorge Portela vs. Florida (11/3/79)

52, John Riley vs. Florida (11/1/69)

51, Damon Duval vs. Ball State (9/1/01)

51, Jorge Portela vs. Florida (10/29/77)

51, John Riley vs. Clemson (10/14/67)

19. 50, Neil O'Donoghue vs. Georgia Tech (10/16/76)

53, Robert McGinty vs. Cincinnati (11/10/84)

53, Neil O'Donoghue vs. Virginia Tech (10/4/75)

52, Jaret Holmes vs. Clemson (1/2/98) [Peach Bowl]

52, Neil O'Donoghue vs. Mississippi State (11/6/76)

52, Gardner Jett vs. Colorado (12/30/72) [Gator Bowl]

Philip Yost

All-Purpose Yards

| Year | Player Rush | Rec | KOR | PR | Yards |
|------|-----------------------|------------|----------------|------------|--------------|
| 1966 | Freddie Hyatt | 475 | 245 | 0 | 739 |
| 1967 | Freddie Hyatt | 553 | 381 | 0 | 949 |
| 1967 | Mike Currier | 137 | 374 | 0 | 722 |
| 1968 | Mike Currier | 137 | 374 194 | 0 | 902 |
| 1969 | | 145 | 194 | 0 | 902 1146 |
| | Terry Beasley | | - | 0 | |
| 1971 | Terry Beasley | 846 | 0 | | 859 |
| 1972 | Terry Henley | 33 | 58 | 0 | 934 |
| 1973 | Mike Fuller | 0 | 420 | 381 | *827 |
| 1974 | Secdrick McIntyre | 0 | 0 | 0 | 839 |
| 1975 | Rick Neel | 0 | 489 | 129 | 622 |
| 1976 | Joe Cribbs 171 | 59 | 490 | 80 | 800 |
| 1977 | James Brooks | 121 | 654 | 72 | 1314 |
| 1978 | Joe Cribbs 1205 | 30 | 17 | 84 | 1336 |
| 1979 | James Brooks 1208 | 15 | 577 | 0 | 1800 |
| 1980 | James Brooks 1314 | 63 | 226 | 56 | 1659 |
| 1981 | Lionel James 561 | 39 | 0 | 0 | 600 |
| 1982 | Lionel James 779 | 56 | 73 | 394 | 1302 |
| 1983 | Bo Jackson | 73 | 163 | 0 | 1449 |
| 1984 | Brent Fullwood628 | 30 | 509 | 0 | 1167 |
| 1985 | Bo Jackson1786 | 73 | 0 | 0 | 1859 |
| 1986 | Brent Fullwood1391 | 46 | 75 | 0 | 1512 |
| 1987 | Lawyer Tillman1 | 600 | 0 | 0 | 599 |
| 1988 | Stacy Danley 877 | 128 | 0 | 0 | 1005 |
| 1989 | James Joseph 817 | 227 | 59 | 0 | 1103 |
| 1990 | Herbert Casey | 439 | 348 | 11 | 790 |
| 1991 | Thomas Bailey6 | 76 | 591 | 526 | 1187 |
| 1992 | James Bostic 819 | 130 | 0 | 0 | 949 |
| 1993 | James Bostic | 40 | 0 | 0 | 1245 |
| 1994 | Stephen Davis1263 | 92 | 0 | 0 | 1355 |
| 1995 | Stephen Davis | 128 | 0 | 0 | 1196 |
| 1996 | Robert Baker 4 | 526 | 454 | 230 | 1214 |
| 1997 | Tyrone Goodson0 | 906 | 0 | 0 | 906 |
| 1998 | Clifton Robinson14 | 672 | 198 | 87 | 943 |
| 1999 | Ronney Daniels0 | 1068 | 0 | 0 | 1068 |
| 2000 | Rudi Johnson 1567 | 70 | 0 | 0 | 1637 |
| 2001 | Carnell Williams614 | 140 | 190 | 0 | 944 |
| 2002 | Ronnie Brown 1008 | 166 | 0 | 15 | 1189 |
| 2003 | Carnell Williams1307 | 20 | 51 | 269 | 1647 |
| 2004 | Carnell Williams 1165 | 152 | 150 | 251 | 1718 |
| 2005 | Kenny Irons 1293 | 164 | 0 | 2 | 1459 |
| | | * - incluc | les 26 yards i | n intercep | tion returns |

Ø

Inteceptions

| Year | Player Int | Yards | Avg |
|------|----------------------|-------|------|
| 1960 | Bryant Harvard6 | 113 | 18.8 |
| 1961 | Jimmy Burson | 74 | 18.5 |
| 1962 | Billy Edge2 | 63 | 31.5 |
| | George Rose2 | 27 | 13.5 |
| | David Rawson2 | 5 | 2.5 |
| 1963 | Tucker Frederickson4 | 31 | 7.9 |
| 1964 | N/A | | |
| 1965 | Bill Cody2 | 51 | 25.5 |
| | Jack Thornton | 4 | 2.0 |
| 1966 | four with | | |
| 1967 | Buddy McClinton4 | 39 | 9.7 |
| 1968 | Donald Webb6 | 45 | 7.5 |
| 1969 | Buddy McClinton9 | 92 | 10.2 |
| 1970 | Dave Beck | 57 | 9.5 |
| 1971 | Johnny Simmons4 | 30 | 7.5 |
| 1972 | David Langner | 156 | 19.5 |
| 1973 | Roger Mitchell6 | 83 | 14.0 |
| | Jim McKinney6 | 48 | 8.0 |
| 1974 | Jim McKinney5 | 66 | 13.2 |
| 1975 | Kim Sellers2 | 38 | 19.0 |
| 1976 | Danny Arnold2 | 1 | 0.5 |
| 1977 | James McKinney5 | 49 | 9.8 |
| 1978 | Clifford Toney5 | 36 | 7.2 |
| 1979 | James McKinney4 | 67 | 16.8 |
| 1980 | Clifford Toney5 | 23 | 4.6 |
| 1981 | David King | 44 | 14.6 |
| 1982 | David King6 | 63 | 10.5 |

| 1983 | David King2 | 40 | 20.0 |
|------|--------------------|-----|------|
| | Jimmie Warren | 28 | 14.0 |
| | Victor Beasley2 | 11 | 5.5 |
| 1984 | John Dailey2 | 13 | 6.5 |
| | Jonathan Robinson2 | 1 | 0.5 |
| 1985 | Tommie Powell 6 | 114 | 19.0 |
| 1986 | Chip Powell5 | 94 | 18.8 |
| | Alvin Briggs5 | 7 | 1.4 |
| 1987 | Kurt Crain | 38 | 7.6 |
| 1988 | Greg Staples5 | 16 | 3.2 |
| 1989 | John Wiley | 0 | 0.0 |
| 1990 | Dennis Wallace4 | 39 | 9.8 |
| 1991 | Corey Barlow4 | 32 | 8.0 |
| | Fred Smith4 | 32 | 8.0 |
| 1992 | Chris Shelling4 | 0 | 0.0 |
| 1993 | Brian Robinson5 | 131 | 26.2 |
| 1994 | Brian Robinson8 | 140 | 17.5 |
| 1995 | 7 tied with1 | | |
| 1996 | Brad Ware4 | 83 | 20.8 |
| | Jayson Bray4 | 41 | 10.3 |
| 1997 | Brad Ware4 | 74 | 18.5 |
| 1998 | Brad Ware3 | 0 | 0.0 |
| | Jayson Bray3 | 11 | 3.7 |
| | Larry Casher | 32 | 10.7 |
| 1999 | Larry Casher5 | 117 | 23.4 |
| 2000 | Rodney Crayton5 | 15 | 3.0 |
| 2001 | Karlos Dansby5 | 41 | 8.2 |
| 2002 | Carlos Rogers4 | 48 | 12.0 |
| | Travaris Robinson4 | 64 | 16.0 |
| 2003 | Kevin Hobbs3 | 33 | 11.0 |
| | Will Herring | 0 | 0.0 |
| 2004 | Junior Rosegreen6 | 48 | 8.0 |
| 2005 | 8 tied with1 | | |
| | | | |

Tackles

| Year | Player Solo | Asst | тт |
|------|----------------------|------|-----|
| 1976 | Freddie Smith | 49 | 125 |
| 1977 | Freddie Smith | 79 | 193 |
| 1978 | Harris Rabren | 47 | 110 |
| 1979 | Freddie Smith | 57 | 162 |
| 1980 | Chris Martin | 42 | 124 |
| 1981 | Danny Skutack | 48 | 125 |
| 1982 | Gregg Carr73 | 52 | 125 |
| 1983 | Gregg Carr | 45 | 136 |
| 1984 | Ben Thomas | 75 | 141 |
| 1985 | Tracy Rocker52 | 41 | 93 |
| 1986 | Kurt Crain | 71 | 156 |
| 1987 | Kurt Crain | 81 | 168 |
| 1988 | Quentin Riggins61 | 59 | 120 |
| 1989 | Quentin Riggins | 87 | 165 |
| 1990 | James Willis | 56 | 123 |
| 1991 | Darrel Crawford | 77 | 153 |
| 1992 | James Willis73 | 53 | 126 |
| 1993 | Jason Miska68 | 57 | 125 |
| 1994 | Anthony Harris63 | 53 | 116 |
| 1995 | Marcellus Mostella62 | 66 | 128 |
| 1996 | Takeo Spikes | 44 | 119 |
| 1997 | Takeo Spikes | 43 | 136 |
| 1998 | Leonardo Carson | 40 | 90 |
| 1999 | Alex Lincoln45 | 47 | 92 |
| 2000 | Alex Lincoln | 27 | 77 |
| 2001 | Dontarrious Thomas60 | 62 | 122 |
| 2002 | Mark Brown | 66 | 97 |
| 2003 | Karlos Dansby50 | 34 | 84 |
| 2004 | Travis Williams58 | 22 | 80 |
| 2005 | Will Herring34 | 35 | 69 |

Punt Return Yardage

| Year | Player | No | Yards | Avg |
|------|--------------|----|-------|------|
| 1966 | Bobby Beaird | | 266 | 9.3 |
| 1967 | Jimmy Carter | | 473 | 12.4 |
| 1968 | Donald Webb | | 178 | 6.8 |

Outlook

University

| 1969 | Buddy McClinton19 | 204 | 10.7 |
|------|--------------------|-----|------|
| 1970 | Larry Willingham22 | 277 | 12.6 |
| 1971 | James Owens3 | 185 | 61.7 |
| 1972 | David Langner12 | 165 | 13.8 |
| 1973 | Mike Fuller | 381 | 19.1 |
| 1974 | Mike Fuller | 502 | 16.7 |
| 1975 | Rick Neel | 129 | 6.5 |
| 1976 | Joe Cribbs10 | 80 | 8.0 |
| 1977 | James Brooks10 | 72 | 7.2 |
| 1978 | Joe Cribbs11 | 84 | 7.6 |
| 1979 | Joe Cribbs | 145 | 7.3 |
| 1980 | Darryl Wilks9 | 77 | 8.6 |
| 1981 | Chuck Clanton9 | 90 | 10.0 |
| 1982 | Lionel James25 | 394 | 15.7 |
| 1983 | Trey Gainous15 | 170 | 11.3 |
| 1984 | Trey Gainous | 277 | 8.7 |
| 1985 | Trey Gainous | 267 | 8.6 |
| 1986 | Trey Gainous | 237 | 8.9 |
| 1987 | Freddy Weygand | 180 | 13.8 |
| 1988 | Shane Wasden | 199 | 7.4 |
| 1989 | Shane Wasden | 216 | 8.3 |
| 1990 | Shane Wasden | 302 | 10.4 |
| 1991 | Thomas Bailey42 | 528 | 12.6 |
| 1992 | Thomas Bailey | 274 | 9.8 |
| 1993 | Thomas Bailey | 210 | 7.8 |
| 1994 | Thomas Bailey | 158 | 5.6 |
| 1995 | Robert Baker | 233 | 9.3 |
| 1996 | Robert Baker23 | 230 | 10.0 |
| 1997 | Markeith Cooper14 | 142 | 10.1 |
| 1998 | Clifton Robinson13 | 87 | 6.7 |
| 1999 | Markeith Cooper17 | 171 | 10.1 |
| 2000 | Clifton Robinson | 169 | 7.0 |
| 2001 | Joe Walkins15 | 167 | 11.1 |
| 2002 | Roderick Hood | 417 | 11.6 |
| 2003 | Tre Smith | 327 | 9.1 |
| 2004 | Carnell Williams | 251 | 11.4 |
| 2005 | Tre Smith | 203 | 7.8 |
| | | | |

Kickoff Return Yardage

| Year | Player No | Yards | Avg |
|------|--------------------|-------|-------|
| 1966 | Larry Ellis11 | 246 | 22.4 |
| 1967 | Freddie Hyatt17 | 381 | 22.4 |
| 1968 | Mark Currier | 374 | 23.3 |
| 1969 | Mickey Zofko8 | 194 | 24.2 |
| 1970 | Wallace Clark | 185 | 30.8 |
| 1971 | James Owens9 | 254 | 28.2 |
| 1972 | David Langner | 369 | 28.4 |
| 1973 | Mike Fuller16 | 420 | 26.3 |
| 1974 | Rick Neel | 195 | 21.7 |
| 1975 | Rick Neel | 478 | 28.1 |
| 1976 | Joe Cribbs | 490 | 23.3 |
| 1977 | James Brooks | 654 | 24.2 |
| 1978 | James Brooks | 269 | 22.4 |
| 1979 | James Brooks | 577 | 27.5 |
| 1980 | James Brooks | 226 | 28.3 |
| 1981 | Clayton Beauford | 389 | 21.6 |
| 1982 | Bo Jackson | 154 | 21.3 |
| 1983 | Bo Jackson | 163 | 23.3 |
| 1984 | Brent Fullwood | 509 | 23.1 |
| 1985 | Brent Fullwood10 | 197 | 19.7 |
| 1986 | Tommy Agee | 215 | 21.5 |
| 1987 | Freddy Weygand9 | 194 | 21.6 |
| 1988 | Alexander Wright10 | 226 | 22.6 |
| 1989 | Alexander Wright5 | 180 | 36.0 |
| 1990 | Herbert Casey | 348 | 23.2 |
| 1991 | Thomas Bailey | 591 | 24.6 |
| 1992 | Thomas Bailey11 | 209 | 19.0 |
| 1993 | Thomas Bailey | 504 | 19.4 |
| 1994 | Thomas Bailey | 217 | 16.7 |
| 1995 | Robert Baker | 525 | 21.0 |
| 1996 | Robert Baker | 454 | 21.6 |
| 1997 | Markeith Cooper | 477 | 23.9 |
| 1998 | Markeith Cooper | 447 | 24.82 |
| 1999 | Travaris Robinson | 316 | 22.6 |
| 2000 | Tim Carter19 | 461 | 24.3 |
| 2001 | Roderick Hood18 | 323 | 17.9 |
| 2002 | Roderick Hood | 416 | 19.8 |

| 2003 | Devin Aromashodu15 | 290 | 19.3 |
|------|--------------------|-----|------|
| 2004 | Carnell Williams8 | 150 | 18.8 |
| 2005 | Devin Aromashodu | 485 | 24.2 |

Passing Yards

| Year | Player Att | Comp | Pct | Int | TD | Yards |
|-----------------|-----------------------------------------|------------|--------------|----------|----------|--------------|
| 1947 | Travis Tidwell94 | 43 | .457 | 9 | 3 | 571 |
| 1948 | Travis Tidwell 56 | 25 | .446 | 8 | 1 | 476 |
| 1949 | Travis Tidwell 105 | 49 | .467 | 5 | 4 | 811 |
| 1950 | William Tucker | 41 | .446 | 8 | 0 | 414 |
| 1951 | Allan Parks 149 | 67 | .450 | 12 | 4 | 839 |
| 1952 | Dudley Spence 135 | 68 | .504 | 16 | 8 | 833 |
| 1953 1954 | Bobby Freeman | 42 | .494 | 6 10 | 4 | 603 |
| 1954 1955 | Bobby Freeman | 54 28 | .563 .571 | 3 | 6 5 | 865 471 |
| 1955 | Howell Tubbs | 28 34 | .557 | 2 | 5 | 471 514 |
| 1957 | Lloyd Nix | 33 | .550 | 7 | 4 | 542 |
| 1958 | Lloyd Nix | 49 | .500 | , 7 | 4 | 682 |
| 1959 | Bobby Hunt | 15 | .417 | 3 | 1 | 234 |
| 1960 | Bryant Harvard59 | 36 | .610 | 3 | 1 | 493 |
| 1961 | Bobby Hunt | 55 | .462 | 8 | 5 | 737 |
| 1962 | Mailon Kent 121 | 59 | .488 | 6 | 2 | 748 |
| 1963 | Jimmy Sidle 136 | 53 | .390 | 10 | 5 | 706 |
| 1964 | Joseph Campbell53 | 30 | .566 | 4 | 1 | 422 |
| 1965 | Alex Bowden127 | 59 | .465 | 15 | 9 | 941 |
| 1966 | Larry Blakeney95 | 45 | .474 | 5 | 3 | 491 |
| 1967 | Loran Carter 178 | 86 | .478 | 17 | 9 | 1307 |
| 1968 | Loran Carter | 112 | .451 | 21 | 14 | 1487 |
| 1969 | Pat Sullivan | 123 | .479 | 16 | 16 | 1686 |
| 1970 1971 | Pat Sullivan*281 Pat Sullivan | 167 162 | .594 .577 | 12 11 | 17 20 | 2586 2012 |
| 1971 | Randy Walls | 46 | .474 | 7 | 20 5 | 736 |
| 1972 | Wade Whatley | 40 29 | .558 | 4 | 1 | 340 |
| 1974 | Phil Gargis | 35 | .432 | 7 | 5 | 518 |
| 1975 | Phil Gargis | 37 | .394 | 9 | 2 | 400 |
| 1976 | Phil Gargis166 | 80 | .482 | 13 | 7 | 1118 |
| 1977 | John Crane 108 | 43 | .398 | 10 | 4 | 679 |
| 1978 | Charlie Trotman111 | 53 | .477 | 9 | 3 | 760 |
| 1979 | Charlie Trotman131 | 58 | .443 | 6 | 8 | 875 |
| 1980 | Joe Sullivan | 64 | .542 | 8 | 6 | 772 |
| 1981 | Joe Sullivan 65 | 28 | .431 | 4 | 3 | 370 |
| 1982 | Randy Campbell158 | 81 | .513 | 2 | 7 | 1061 |
| 1983 | Randy Campbell142 | 78 | .549 | 3 | 5 | 873 |
| 1984 | Pat Washington | 77 | .450 | 9 | 4 | 1202 |
| 1985 | Pat Washington | 78 | .549 | 3 | 5 | 873 |
| 1986 | Jeff Burger | 126 | .568 | 11 | 9 | 1671 |
| 1987 1988 | Jeff Burger | 178 168 | .667 .602 | 9 11 | 13 9 | 2066 2230 |
| 1989 | Reggie Slack*279 Reggie Slack | 108 | .587 | 10 | 11 | 1996 |
| 1989 | Stan White | 140 | .533 | 10 | 14 | 2242 |
| 1991 | Stan White | 158 | .498 | 14 | 8 | 1927 |
| 1992 | Stan White | 157 | .515 | 16 | 5 | 1790 |
| 1993 | Stan White | 164 | .605 | 8 | 13 | 2057 |
| 1994 | Patrick Nix 299 | 169 | .565 | 7 | 13 | 2206 |
| 1995 | Patrick Nix | 201 | .607 | 9 | 15 | 2574 |
| 1996 | Dameyune Craig | 169 | .545 | 10 | 16 | 2296 |
| 1997 | Dameyune Craig 403 | 216 | .536 | 13 | 18 | 3277 |
| 1998 | Gabe Gross 197 | 88 | .447 | 12 | 7 | 1222 |
| 1999 | Ben Leard157 | 111 | .707 | 1 | 12 | 1423 |
| 2000 | Ben Leard | 193 | .605 | 10 | 12 | 2158 |
| 2001 | Daniel Cobb | 89 | .563 | 7 | 7 | 1165 |
| 2002 | Jason Campbell | 94 | .631 | 5 | 11 | 1215 |
| 2003 | Jason Campbell | 181 | .618 | 8 | 10 | 2267 |
| 2004 | Jason Campbell | 188 | .696 | 7 | 20 | 2700 |
| 2005 * - SEC | Brandon Cox | 177 | .578 | 8 | 15 | 2324 |
| - 3EC | LEHUEI | | | | | |

Punting

| Year | Player | No | Yards | Avg |
|------|--------------|-----|-------|-------|
| 1960 | Joe Dolan | .55 | 2021 | 36.7 |
| 1961 | Robert Davis | .55 | 2034 | 36.9 |
| 1962 | Jon Kilgore | .56 | 2257 | 40.3 |
| 1963 | Jon Kilgore | .51 | 2106 | *41.3 |
| 1964 | Jon Kilgore | .56 | 2268 | 40.5 |



History



| 1965 | Tommy Lunceford52 | 2108 | 40.5 |
|------------|---------------------|------|-------|
| 1966 | Tommy Lunceford60 | 2471 | 41.2 |
| 1967 | Tommy Lunceford59 | 2438 | 41.3 |
| 1968 | Connie Frederick | 2933 | 37.6 |
| 1969 | Connie Frederick | 2086 | 37.9 |
| 1970 | David Beverly | 1486 | 39.1 |
| 1971 | David Beverly48 | 1926 | 40.1 |
| 1972 | David Beverly | 2878 | 40.0 |
| 1973 | Roger Pruett | 3086 | 39.0 |
| 1974 | Clyde Baumgartner48 | 1794 | 37.5 |
| 1975 | Clyde Baumgartner | 2004 | *40.9 |
| 1976 | Clyde Baumgartner | 2288 | 40.9 |
| 1977 | Skip Johnston | 2243 | 40.8 |
| 1978 | Skip Johnston | 2857 | 42.6 |
| 1979 | Skip Johnston | 2120 | 42.4 |
| 1980 | Alan Bollinger | 2185 | 39.0 |
| 1981 | Alan Bollinger65 | 2752 | 42.3 |
| 1982 | Lewis Colbert | 2841 | 40.6 |
| 1983 | Lewis Colbert55 | 2251 | 40.9 |
| 1984 | Lewis Colbert62 | 2477 | 40.0 |
| 1985 | Lewis Colbert | 2610 | *45.8 |
| 1986 | Brian Shulman49 | 2161 | 44.1 |
| 1987 | Brian Shulman58 | 2358 | 40.7 |
| 1988 | Brian Shulman50 | 2061 | 41.2 |
| 1989 | Richie Nell | 1268 | 37.3 |
| 1990 | Richie Nell | 2101 | 36.2 |
| 1991 | Thery George60 | 2207 | 36.8 |
| 1992 | Terry Daniel65 | 2771 | 42.6 |
| 1993 | Terry Daniel | 2393 | *46.9 |
| 1994 | Terry Daniel | 2358 | *44.5 |
| 1995 | Matt Hawkins40 | 1604 | 40.1 |
| 1996 | Jaret Holmes | 2017 | 42.0 |
| 1997 | Jaret Holmes | 2659 | 42.9 |
| 1998 | Jeremy Zills71 | 2846 | 40.1 |
| 1999 | Damon Duval | 2443 | 42.9 |
| 2000 | Damon Duval | 2811 | 43.2 |
| 2001 | Damon Duval51 | 2244 | 44.0 |
| 2002 | Damon Duval54 | 2344 | 43.4 |
| 2003 | Kody Bliss64 | 2748 | 42.9 |
| 2004 | Kody Bliss47 | 1989 | 42.3 |
| 2005 | Kody Bliss | 1975 | *44.9 |
| * - SEC le | , | | |

| * - | SEC | leader |
|-----|-----|--------|
|-----|-----|--------|

| | R | eceiving | | | |
|------|--------------------|----------|-------|-------|----|
| Year | Player | Rec | Yards | Avg | TD |
| 1947 | John Liptak | 12 | 126 | 10.5 | 0 |
| 1948 | Erk Russell | 10 | 198 | 19.8 | 1 |
| 1949 | Erk Russell | 25 | 454 | 18.2 | 2 |
| 1950 | Fred Duart | 20 | 250 | 12.5 | 0 |
| | Lee Hayley | 20 | 187 | 9.4 | 0 |
| 1951 | Lee Hayley | 33 | 306 | 9.3 | 2 |
| 1952 | Lee Hayley | 24 | 395 | 16.5 | 6 |
| 1953 | Jim Pyburn | 25 | 379 | 15.2 | 3 |
| 1954 | Jim Pyburn | *28 | 460 | 16.4 | 4 |
| 1955 | Jimmy Phillips | 14 | 272 | 19.4 | 1 |
| 1956 | Jimmy Phillips | 23 | 383 | 16.7 | 4 |
| 1957 | Jimmy Phillips | 15 | 357 | 23.8 | 4 |
| 1958 | Geral Wilson | 16 | 207 | 12.9 | 0 |
| 1959 | Leo Sexton | 8 | 75 | 9.4 | 0 |
| 1960 | Joe Leichtnam | 10 | 131 | 13.1 | 1 |
| 1961 | Dave Edwards | 25 | 372 | 14.9 | 3 |
| 1962 | Howard Simpson | 24 | 301 | 12.5 | 2 |
| 1963 | George Rose | 15 | 202 | 13.5 | 4 |
| 1964 | Tucker Fredrickson | 14 | 101 | 7.2 | 0 |
| 1965 | Freddie Hyatt | 21 | 368 | 17.5 | 2 |
| 1966 | Freddie Hyatt | 33 | 475 | 14.4 | 4 |
| 1967 | Freddie Hyatt | 34 | 553 | 16.3 | 6 |
| 1968 | Tim Christian | 47 | 623 | 13.3 | 7 |
| 1969 | Terry Beasley | 34 | 610 | 17.94 | 6 |
| 1970 | Terry Beasley | 52 | 1051 | 20.2 | 11 |
| 1971 | Terry Beasley | *55 | 846 | 15.4 | 12 |
| 1972 | Sandy Cannon | 11 | 191 | 17.4 | 0 |
| 1973 | Rett Davis | 12 | 112 | 9.3 | 0 |
| 1974 | Thomas Gossom | 20 | 294 | 14.7 | 3 |
| 1975 | Jeff Gilligan | 23 | 421 | 18.3 | 3 |
| 1976 | Chris Vacarella | 15 | 353 | 23.5 | 2 |
| 1977 | Byron Franklin | 13 | 389 | 30.0 | 3 |

| 1978 | Rusty Byrd | 14 | 220 | 15.7 | 1 | |
|-------------|------------------|----|------|------|---|----------|
| 1979 | Byron Franklin | 19 | 373 | 19.6 | 3 | |
| 1980 | Byron Franklin | 32 | 598 | 18.7 | 9 | 5 |
| 1981 | Chris Woods | 13 | 213 | 16.4 | 1 | |
| 1982 | Chris Woods | 21 | 406 | 19.3 | 2 | 6 |
| 1983 | Ed West | 16 | 189 | 11.8 | 0 | Auburn |
| 1984 | Freddy Weygand | 32 | 796 | 24.9 | 3 | |
| 1985 | Freddy Weygand | 19 | 367 | 19.3 | 1 | - |
| 1986 | Lawyer Tillman | 35 | 730 | 20.9 | 6 | |
| 1987 | Duke Donaldson | 43 | 398 | 9.3 | 1 | |
| 1988 | Freddy Wegand | 38 | 577 | 15.2 | 3 | |
| 1989 | Alexander Wright | 30 | 714 | 23.8 | 6 | |
| 1990 | Greg Taylor | 46 | 650 | 14.1 | 7 | |
| 1991 | Fred Baxter | 28 | 391 | 14.0 | 2 | E |
| 1992 | Orlando Parker | 31 | 438 | 14.1 | 3 | utlook |
| 1993 | Frank Sanders | 48 | 842 | 17.5 | 6 | <u> </u> |
| 1994 | Frank Sanders | 58 | 910 | 15.7 | 7 | \sim |
| 1995 | Willie Gosha | 58 | 668 | 11.5 | 0 | |
| 1996 | Karsten Bailey | 45 | 592 | 13.2 | 3 | |
| 1997 | Karsten Bailey | 53 | 840 | 15.8 | 7 | |
| 1998 | Karsten Bailey | 43 | 651 | 15.1 | 7 | |
| 1999 | Ronney Daniels | 56 | 1068 | 19.1 | 9 | P |
| 2000 | Ronney Daniels | 34 | 378 | 11.1 | 3 | ູລ |
| 2001 | Tim Carter | 35 | 570 | 16.3 | 3 | ye |
| 2002 | Marcel Willis | 31 | 417 | 13.5 | 1 | Players |
| 2003 | Jeris McIntyre | 41 | 621 | 15.1 | 3 | • |
| 2004 | Courtney Taylor | 43 | 737 | 17.1 | 6 | |
| 2005 | Ben Obomanu | 33 | 357 | 10.8 | 5 | |
| * - SEC lea | ader | | | | | |
| | | | | | | |

| | Rushing | | | | Coache |
|------|----------------------|-------|-----|----|--------------|
| Year | Player Att | Yards | Avg | TD | S |
| 1947 | Billy Ball | 157 | 3.6 | | |
| 1948 | Russell Inman97 | 227 | 2.0 | | |
| 1949 | Charlie Langner111 | 405 | 3.6 | | 2005 Review |
| 1950 | Jim McGowen 57 | 225 | 3.9 | | õ |
| 1951 | Homer Williams148 | 721 | 4.9 | | J |
| 1952 | Charles Hataway 114 | 433 | 3.8 | | |
| 1953 | Fob James | 482 | 6.6 | | ev |
| 1954 | Joe Childress148 | *836 | 5.6 | | l ie |
| 1955 | Fob James 123 | *879 | 7.1 | | × × |
| 1956 | Tommy Lorino*82 | *692 | 8.4 | | ~ |
| 1957 | Tommy Lorino | 443 | 5.7 | 1 | |
| 1958 | Tommy Lorino | 349 | 5.2 | 3 | |
| 1959 | Bobby Hunt | 552 | 5.6 | | |
| 1960 | Ed Dyas | 451 | 5.1 | 2 | e |
| 1961 | Larry Rawson | 448 | 3.7 | 3 | 6 |
| 1962 | Jimmy Sidle61 | 398 | 6.5 | 4 | 1 7 . |
| 1963 | Jimmy Sidle 185 | *1006 | 5.4 | 10 | S |
| 1964 | Tucker Frederickson | 571 | 4.4 | 5 | |
| 1965 | Tom Bryan | 561 | 4.2 | 5 | |
| 1966 | Richard Plagge110 | 420 | 3.8 | 0 | |
| 1967 | Al Giffen | 392 | 3.2 | 5 | |
| 1968 | Dwight Hurston110 | 349 | 3.1 | 2 | H |
| 1969 | Mickey Zofko119 | 565 | 4.7 | 5 | E |
| 1970 | Wallace Clark | 422 | 4.9 | 5 | Ť |
| 1971 | Tommy Lowry | 499 | 5.7 | 6 | H |
| 1972 | Terry Henley | *499 | 5.7 | 10 | Y |
| 1973 | Secdrick McIntyre64 | 315 | 4.9 | 4 | |
| 1974 | Secdrick McIntyre170 | 839 | 4.9 | 6 | |
| 1975 | Phil Gargis | 658 | 4.1 | 2 | |
| 1976 | Phil Gargis 142 | 534 | 3.7 | 9 | |
| 1977 | Joe Cribbs | 872 | 5.4 | 4 | Auburn, |
| 1978 | Joe Cribbs | *1205 | 4.8 | 16 | Ĕ |
| 1979 | James Brooks | *1208 | 7.4 | 10 | |
| 1980 | James Brooks | 1314 | 5.0 | 9 | |
| 1981 | Lionel James111 | 561 | 5.1 | 1 | |
| 1982 | Bo Jackson 127 | 829 | 6.5 | 9 | |
| 1983 | Bo Jackson 158 | 1213 | 7.7 | 12 | |
| 1984 | Brent Fullwood117 | 628 | 5.4 | 7 | |
| 1985 | Bo Jackson | *1786 | 6.4 | 17 | |
| 1986 | Brent Fullwood167 | *1391 | 8.3 | 10 | J |
| 1987 | Stacy Danley94 | 468 | 5.0 | 1 | E. |
| 1988 | Stacy Danley179 | 877 | 4.9 | 7 | e |
| 1989 | James Joseph | 817 | 4.8 | 4 | rs |
| 1990 | Stacy Danley | 430 | 4.2 | 2 | it |
| 1991 | Joe Frazier | 651 | 4.7 | 4 | Y |
| | - | | | | |



| | 1992 | James Bostic | 819 | 4.4 | 5 |
|---|---------|----------------------|-------|-----|----|
| | 1993 | James Bostic 199 | *1205 | 6.1 | 12 |
| | 1994 | Stephen Davis | *1263 | 5.7 | 13 |
| | 1995 | Stephen Davis | 1068 | 5.9 | 14 |
| | 1996 | Rusty Williams | 439 | 5.5 | 4 |
| | 1997 | Rusty Williams77 | 277 | 3.6 | 4 |
| | 1998 | Michael Burks 152 | 483 | 3.2 | 0 |
| | 1999 | Heath Evans | 357 | 3.5 | 2 |
| | 2000 | Rudi Johnson | *1567 | 4.8 | 13 |
| - | 2001 | Carnell Williams 120 | 614 | 5.1 | 6 |
| | 2002 | Ronnie Brown | 1008 | 5.8 | 13 |
| | 2003 | Carnell Williams 241 | 1307 | 5.4 | 17 |
| | 2004 | Carnell Williams 239 | 1165 | 4.9 | 12 |
| | 2005 | Kenny Irons | *1293 | 5.1 | 13 |
| | * - SEC | leader | | | |

| | Scoring | | | | |
|------|----------------------|----------|------|----|----|
| Year | Player TD | PAT | 2PAT | FG |] |
| 1960 | Ed Dyas 2 | 12 | 0 | 13 | |
| 1961 | Bobby Hunt6 | 0 | 0 | 0 | |
| | Woody Woodall 0 | 19 | 1 | 5 | |
| 1962 | Woody Woodall 0 | 17 | 0 | 8 | |
| 1963 | Jimmy Sidle10 | 0 | 0 | 0 | |
| 1964 | Tucker Frederickson5 | 0 | 0 | 0 | |
| 1965 | Tom Bryan5 | 0 | 1 | 0 | |
| 1966 | Jimmy Jones0 | 11 | 0 | 7 | |
| 1967 | John Riley0 | 16 | 0 | 9 | |
| 1968 | John Riley 0 | 25 | 0 | 12 | |
| 1969 | John Riley0 | 39 | 0 | 10 | |
| 1970 | Terry Beasley12 | 0 | 0 | 0 | , |
| 1971 | Terry Beasley12 | 0 | 0 | 0 | |
| 1972 | Terry Henley11 | 0 | 0 | 0 | |
| 1973 | Roger Pruett 0 | 17 | 0 | 4 | |
| 1974 | Phil Gargis6 | 0 | 0 | 0 | |
| | Secdrick McIntyre 6 | 0 | 0 | 0 | |
| 1975 | Neil O'Donoghue0 | 13 | 0 | 12 | |
| 1976 | Phil Gargis9 | 0 | 1 | 0 | |
| 1977 | Jorge Portela0 | 19 | 0 | 15 | |
| 1978 | Joe Cribbs | 0 | 1 | 0 | 3 |
| 1979 | Joe Cribbs 15 | 0 | 2 | 0 | 3 |
| 1980 | James Brooks11 | 0 | 0 | 0 | |
| 1981 | Al Del Greco0 | 21 | 0 | 9 | |
| 1982 | Al Del Greco0 | 26 | 0 | 13 | |
| 1983 | Bo Jackson | 0 | 0 | 0 | |
| 1984 | Robert McGinty0 | 31 | 0 | 12 | |
| 1985 | Bo Jackson | 0 | 0 | 0 | *] |
| 1986 | Chris Knapp0 | 49 | 0 | 10 | |
| 1987 | Win Lyle0 | 32 | 0 | 15 | |
| 1988 | Win Lyle0 | 36 | 0 | 14 | |
| 1989 | Win Lyle0 | 27 | 0 | 14 | |
| 1990 | Jim Von Wyl0 | 27 | 0 | 17 | |
| 1991 | Jim Von Wyl0 | 18 | 0 | 15 | |
| 1992 | Scott Etheridge0 | 20 | 0 | 22 | |
| 1993 | Scott Etheridge0 | 45 | 0 | 12 | |
| 1994 | Matt Hawkins0 | 40 | 0 | 12 | |
| 1995 | Stephen Davis | 40 0 | 0 | 0 | *] |
| 1996 | Jaret Holmes0 | 43 | 0 | 13 | |
| 1990 | Jaret Holmes 0 | 43 36 | 0 | 13 | |
| 1997 | Rob Bironas0 | 18 | 0 | 14 | |
| 1998 | Damon Duval1 | 23 | 0 | 9 | |
| 2000 | Rudi Johnson | 23 | 0 | 9 | |
| 2000 | Damon Duval0 | 28 | 0 | 16 | |
| 2001 | | 28 0 | 0 | 16 | |
| | Ronnie Brown | 0 | | | |
| 2003 | Carnell Williams | | 0 | 0 | 1 |
| 2004 | John Vaughn0 | 51 | 0 | 12 | |
| 2005 | John Vaughn0 | 50 | 0 | 12 | |

| ŀ | - | SEC | leader |
|---|---|-----|--------|

| r |
|------------|
| 5 |
| ÷ |
| S |
| 5 |
| Þ |
| •= |
| _ = |
| |

Auburn/NFL

Auburn

Outlook

Players

Coaches

2005 Review

Records

History

| Year | Player Rush | Pass | Plays | Yards | TD |
|------|-------------------------|------|-------|-------|----|
| 1960 | Bryant Harvard226 | 494 | 128 | 720 | 3 |
| 1961 | Bobby Hunt | 703 | 219 | 1050 | 8 |
| 1962 | Jimmy Sidle 394 | 746 | 197 | 1140 | 8 |
| 1963 | Jimmy Sidle*1006 | 706 | 321 | 1712 | 15 |
| 1964 | Tucker Frederickson 576 | 0 | 129 | 576 | 5 |
| 1965 | Alex Bowden 120 | 941 | 191 | 1061 | 9 |
| 1966 | Larry Blakeney | 491 | 173 | 602 | 5 |
| 1967 | Loran Carter* 66 | 1307 | 249 | 1373 | 13 |
| 1968 | Loran Carter47 | 1487 | 296 | 1440 | 15 |
| 1969 | Pat Sullivan 205 | 1686 | 313 | 1891 | 23 |
| 1970 | Pat Sullivan* | 2586 | 333 | 2856 | 26 |
| 1971 | Pat Sullivan* | 2012 | 328 | 2096 | 22 |
| 1972 | Randy Walls 189 | 736 | 220 | 925 | ç |
| 1973 | Wade Whatley 32 | 340 | 106 | 372 | 3 |
| 1974 | Phil Gargis | 518 | 232 | 1205 | 11 |
| 1975 | Phil Gargis658 | 400 | 256 | 1058 | 4 |
| 1976 | Phil Gargis534 | 1118 | 308 | 1652 | 16 |
| 1977 | Joe Cribbs | 0 | 161 | 872 | 4 |
| 1978 | Joe Cribbs 1205 | 74 | 257 | 1279 | 16 |
| 1979 | James Brooks 1208 | 0 | 163 | 1208 | 10 |
| 1980 | James Brooks 1314 | 0 | 262 | 1314 | ç |
| 1981 | Lionel James | 0 | 112 | 561 | 1 |
| 1982 | Randy Campbell | 1061 | 275 | 1345 | 10 |
| 1983 | Bo Jackson | 0 | 158 | 1213 | 12 |
| 1984 | Pat Washington | 1202 | 252 | 1388 | e |
| 1985 | Bo Jackson | 0 | 279 | 1786 | 17 |
| 1986 | Jeff Burger98 | 1671 | 248 | 1573 | 10 |
| 1987 | Jeff Burger | 2066 | 305 | 1886 | 13 |
| 1988 | Reggie Slack17 | 2230 | 318 | 2213 | 1 |
| 1989 | Reggie Slack | 1996 | 307 | 1999 | 13 |
| 1990 | Stan White109 | 2242 | 376 | 2133 | 14 |
| 1991 | Stan White3 | 1927 | 374 | 1924 | 12 |
| 1992 | Stan White17 | 1790 | 381 | 1773 | 8 |
| 1993 | Stan White | 2057 | 350 | 2090 | 17 |
| 1994 | Patrick Nix | 2206 | 340 | 2265 | 19 |
| 1995 | Patrick Nix64 | 2574 | 379 | 2638 | 18 |
| 1996 | Dameyune Craig | 2296 | 433 | 2503 | 24 |
| 1997 | Dameyune Craig0 | 3277 | 499 | 3277 | 22 |
| 1998 | Gabe Gross | 1222 | 267 | 1319 | |
| 1999 | Ben Leard | 1186 | 134 | 1111 | 13 |
| 2000 | Ben Leard | 2158 | 352 | 2071 | 15 |
| 2000 | Jason Campbell | 1117 | 188 | 1189 | (|
| 2001 | Jason Campbell | 1215 | 221 | 1421 | 14 |
| 2002 | Jason Campbell | 2267 | 366 | 2266 | 11 |
| 2003 | Jason Campbell | 2700 | 328 | 2730 | 2 |
| 2004 | Brandon Cox | 2700 | 350 | 2199 | 15 |
| 2003 | Dianuon Cox125 | 2324 | 350 | 4177 | 13 |



Reggie Slack

Ø



GEORGE PETRIE

Responsible for forming the first Auburn football team and arranging the first Auburn football game, a 10-0 victory over Georgia on Feb. 20, 1892 at Piedmont Park in Atlanta.

| 18 | 892 | - | 2 -2 je Petrie | | |
|---------------|-----------------|----------------------------|--------------------------|--------|--|
| 2/20 11/22 | Georgia Duke | Atlanta, GA Atlanta, GA | 10-0 6-34 | W L | |
| 11/23 | North Carolina | Atlanta, GA | 0-64 | I | |

| 11/22 | Dunc |
|-------|-----------------|
| 11/23 | North Carolina |
| 11/25 | at Georgia Tech |
| | |



D.M. BALLIET

Atlanta, GA

Only coached one game at Auburn, but it was the Tigers' first victory over Alabama, 32-22, at Lakeview Park in Birmingham on Feb. 22, 1893.

26-0

W



G.H. HARVEY

Coached the 1893 "Fall" season at Auburn, leading AU to victories over Alabama and Vanderbilt.

| 1893 | | • | 0-2 Ind D.M. Ballie | t | |
|-------|-----------------|-------------|-------------------------------|---|---|
| 2/22 | Alabama | Birmingham | 32-22 | w | |
| 11/6 | Vanderbilt | Montgomery | 30-10 | W | |
| 11/18 | Sewanee | Atlanta, GA | 14-14 | | Т |
| 11/30 | Alabama | Montgomery | 40-16 | W | |
| 12/7 | at Georgia Tech | Atlanta, GA | 0-0 | | Т |



F.M. HALL

The first to coach an exclusively Fall season at Auburn, but finished 1-3 in his only season.

| 1894 | | | 1-3 F.M. Hall | | |
|-------|-----------------|-------------|-------------------------|---|--|
| 11/4 | Vanderbilt | Montgomery | 4-20 | U | |
| 11/17 | at Georgia Tech | Atlanta, GA | 94-0 | W | |
| 11/24 | Georgia | Atlanta, GA | 8-10 | L | |
| 11/29 | Alabama | Montgomery | 0-18 | L | |



JOHN HEISMAN

Auburn's first "head" football coach, the namesake of college football's highest honor was 12-4-2 in five years.

| 1895 2-1 John Heisman | | | | | |
|--------------------------|---------------|---------------|-----|---|--|
| 11/9 | at Vanderbilt | Nashville, TN | 6-9 | L | |

| | 48-0 W 16-6 W | 'uscaloosa .tlanta, GA | | 11/23 11/28 |
|-------------|-----------------------------------------------|---------------------------------------------------------------------|------------------------------------------|--------------------------------|
| Auburn | | 3-1 John Heismar | 96 | |
| D | 46-0 W 45-0 W | lacon, GA UBURN | GEORGIA TECH A | 10/6 |
| Outlook | 38-6 W 6-12 L | Aontgomery tlanta, GA | | /16 /26 |
| look | | 2-0-1 John Heismar | 97 | 18 |
| Pla | 26-0 W 14-4 W 0-0 T | facon, GA lashville, TN ewanee, TN | at Nashville N |)/23)/29)/30 |
| Players | | 2-1 John Heismar | 98 | 18 |
| Co | 29-6 W 0-24 L 18-17 W | UBURN UBURN tlanta, GA | NORTH CAROLINA | /5 /14 /24 |
| Coaches | | 3-1-1 John Heismar | 99 | 18 |
| 2005 | 63-0 W 41-0 W 34-0 W 0-0 T | UBURN UBURN UBURN tlanta, GA | MONTGOMERY A CLEMSON A | /14 /21 /28 /18 |
| 2005 Review | 10-11 L | ^{fontgomery} | Sewanee M BILLY V |) |
| Records | d football team in 1900, | burn's first undefeated, unti | Coached Au going 4-0. | |
| ords | | 4–0 Billy Watkins | 00 | 19 |
| Hi | 28-0 W 23-0 W 53-5 W | UBURN irmingham fontgomery | Tennessee H |)/22 /10 /17 |
| History | 44-0 W | tlanta, GA 2-3-1 | | /30 |
| Aul | 5-23 L | Billy Watkins | Nashville E |)/19 |
| Auburn/NFL | 0-10 L 0-41 L 17-0 W 28-0 W 0-0 T | UBURN Iontgomery Iuscaloosa Iaton Rouge, LA Itlanta, GA | Vanderbilt M at Alabama T at LSU E | /26 /8 /15 /20 /27 |
| University | | Did You Know? | | |
| ersity | ached at that has had a | ol that John Heisman co c. | rn is the only scho nan Trophy winne: | |



A

| 5 | KEN Was 2-2 | BERT T 2-1 in only as head coach. | Mike HARVEYCoached two games in 1902 and was 0-2. |
|------------------------------------------------------------|------------------------------------------------------------------------------------|--------------------------------------------------------------------------------------------------------|-----------------------------------------------------------------------------------------------------------------------------------------------------------------------|
| 19 | 902 | _ | 4 -1 , Mike Harvey |
| 10/11 10/18 10/25 10/27 11/6 11/15 11/27 | at Georgia Tech Alabama at Tulane at LSU Sewanee CLEMSON Georgia | Atlanta, GA Birmingham New Orleans, LA Baton Rouge, LA Birmingham AUBURN Atlanta, GA | 18-6 W 23-0 W 0-0 T 0-5 L 0-6 L 0-16 L 5-12 L |
| F | | Y BATES ached just one season at | AU, finishing 4-3. |
| 10 | 903 | - | -3 |
| | | Billy | Bates |
| 10/3 10/17 10/23 10/31 11/11 11/14 11/26 | Mont. A.C. SAMFORD Alabama Sewanee LSU at Georgia Tech Georgia | AUBURN AUBURN Montgomery Montgomery AUBURN Atlanta, GA Atlanta, GA | 26-0 W 58-0 W 6-18 L 0-47 L 12-0 W 10-5 W 13-22 L |
| E | Two dij second | on AU's all-time victorie | 04-06, 1908-22) leaves him tied fu s list with 99. Also served as trais ach, track coach and athletic dire |
| | 904 | - | -0 |
| - | | лике | Donahue |
| 10/15 10/22 10/29 11/12 11/24 | at Clemson Nashville GEORGIA TECH Alabama Georgia | Clemson, SC Birmingham AUBURN Birmingham Macon, GA | 5-0 W 10-0 W 12-0 W 29-5 W 17-6 W |
| 19 | 905 | | 2-4 Donahue |
| 10/20 10/27 | Davidson Miss. State at Vanderbilt | Birmingham Columbus, MS Nashville, TN | 0-6 L 18-0 W 0-54 L |

| 19 | 06 | 1-5 Mike Do | = | |
|------------------------------------------|---------------------------------------------------------------------------------------|-----------------------------------------------------------------------------------------|---------------------------------------------------|---------------------------------|
| 10/13 10/26 11/3 11/10 11/17 | MARYVILLE GORDON Sewanee at Georgia Tech at Clemson Alabama Georgia | AUBURN AUBURN Birmingham Atlanta, GA Clemson, SC Birmingham Macon, GA | 0-0 15-0 5-10 0-11 4-6 0-10 0-4 | T W L L L L L |



W.S. KIENHOLZ

Popular among his players, Kienholz went 6-2-1 as the first coach of a nine-game schedule in his only season at Auburn.

| | 07 | 6-2 | 2-1 | | |
|-------|-----------------|---------------|------|---|--|
| 19 | 0/ | W.S. Kienholz | | | |
| 10/5 | SAMFORD | AUBURN | 23-0 | W | |
| 10/7 | MARYVILLE | AUBURN | 29-0 | W | |
| 10/12 | GORDON | AUBURN | 34-0 | W | |
| 10/19 | Sewanee | Birmingham | 6-12 | L | |
| 10/26 | at Georgia Tech | Atlanta, GA | 12-6 | W | |
| 11/2 | CLEMSON | AUBURN | 12-0 | W | |
| 11/9 | MERCER | AUBURN | 63-0 | W | |
| 11/16 | Alabama | Birmingham | 6-6 | Т | |
| 11/28 | Georgia | Macon, GA | 0-6 | L | |

| 1908 | | 6- Mila D | - | | |
|-------|-----------------|--------------|--------|---|--|
| • | | MIKE D | onahue | | |
| 10/3 | at Samford | Birmingham | 18-0 | W | |
| 10/10 | GORDON | AUBURN | 42-0 | W | |
| 10/17 | at Mercer | Macon, GA | 23-0 | W | |
| 10/24 | Sewanee | Birmingham | 6-0 | W | |
| 10/31 | LSU | AUBURN | 2-10 | L | |
| 11/7 | at Georgia Tech | Atlanta, GA | 44-0 | W | |
| 11/27 | Georgia | Montgomery | 23-0 | W | |

| 1909 | | 5-2 Mike Donahue | | |
|-------|-----------------|---------------------|-------|---|
| 10/2 | Samford | Montgomery | 11-0 | W |
| 10/9 | GORDON | AUBURN | 46-0 | W |
| 10/16 | at Mercer | Macon, GA | 23-5 | W |
| 10/23 | at Vanderbilt | Nashville, TN | 0-17 | L |
| 11/6 | at Georgia Tech | Atlanta, GA | 17-5 | W |
| 11/13 | Sewanee | Birmingham | 11-12 | L |
| 11/25 | Georgia | Montgomery | 9-0 | W |
| | | | | |

| 19 | 910 | 6 . Mike D | -] onahue | | |
|------------------------|---------------------------------------|-------------------------------------------|---------------------|-------------|--|
| | | | | | |
| 10/8 | MISS. STATE | AUBURN | 6-0 | W | |
| 10/15 | at Samford | Birmingham | 78-0 | W | |
| 10/22 | CLEMSON | AUBURN | 17-0 | W | |
| 10/29 | at Texas | Austin, TX | 0-9 | L | |
| 11/5 | at Georgia Tech | Atlanta, GA | 16-0 | W | |
| 11/12 | Tulane | Gulfport, MS | 33-0 | W | |
| 11/24 | Georgia | Savannah, GA | 26-0 | W | |
| 10/29 11/5 11/12 | at Texas at Georgia Tech Tulane | Austin, TX Atlanta, GA Gulfport, MS | 0-9 16-0 33-0 | L W W | |

Players

Auburn

Outlook

Records

History

| 10 | 911 | 4-2 | 2-1 |
|----------------|-------------------------------|---------------------------|------------------|
| | 7 | Mike D | onahue |
| | | | |
| 10/7 10/14 | MERCER at Clemson | AUBURN | 29-0 W 29-0 W |
| 10/14 | Texas A&M | Clemson, SC Dallas, TX | 0-16 L |
| 10/21 | Mississippi State | | 11-5 W |
| 11/4 | at Georgia Tech | Atlanta, GA | 11-6 W |
| 11/17 | at Texas | Austin, TX | 5-18 L |
| 11/29 | Georgia | Savannah, GA | 0-0 T |
| 19 | 912 | 6- 1 Mike D | |
| | | Mike D | onanue |
| 10/5 | Mercer | Columbus, GA | 56-0 W |
| 10/12 | FLORIDA | AUBURN | 27-13 W |
| 10/19 | CLEMSON | AUBURN | 27-6 W |
| 10/26 | Mississippi State | | 7-0 W |
| 11/2 | at Georgia Tech | Atlanta, GA | 27-7 W |
| 11/9 | LSU Von donkilt | Mobile | 7-0 W |
| 11/23 11/28 | Vanderbilt at Georgia | Birmingham Athens, GA | 7-7 T 6-12 L |
| | | ~ | • |
| 10 | 913 | 8- | - |
| | | Mike D | onahue |
| | | SIAA CHAMPIO | NS |
| | | NATIONAL CHAMPIONS (| (Billingsley) |
| | | | |
| 10/4 | MERCER | AUBURN | 53-0 W |
| 10/11 | FLORIDA | AUBURN | 55-0 W |
| 10/18 | Mississippi State | 5 | 34-0 W |
| 10/25 11/1 | at Clemson LSU | Clemson, SC Mobile | 20-0 W 7-0 W |
| 11/1 | at Georgia Tech | Atlanta, GA | 20-0 W |
| 11/15 | Vanderbilt | Birmingham | 13-6 W |
| 11/22 | Georgia | Atlanta, GA | 21-7 W |
| | 014 | 8_1 | 0-1 |
| | 914 | - | onahue |
| | | | |
| | | SIAA CHAMPIO | NS |
| 9/26 | MARION | AUBURN | 39-0 W |
| 10/3 | Florida | Jacksonville, FL | 20-0 W |
| 10/10 | CLEMSON | AUBURN | 28-0 W |
| 10/17 | North Ala. A.C. | | 60-0 W |
| 10/24 | Mississippi State | | 19-0 W 14-0 W |
| 11/7 11/14 | at Georgia Tech Vanderbilt | Atlanta Birmingham | 14-0 W 6-0 W |
| 11/14 | Georgia | Atlanta, GA | 0-0 T |
| 11/25 | Carlisle Indians | Atlanta, GA | 7-0 W |
| | | ٨. | -2 |
| | 915 | | |
| | | | |
| 10/1 | Marion | Selma | 78-0 W |
| 10/9 | FLORIDA | AUBURN | 7-0 W |
| 10/16 | Clemson | Anderson, SC | 14-0 W |
| 10/23 | Mississippi State | | 26-0 W |
| 10/30 | at Georgia | Athens, GA | 12-0 W |
| 11/6 11/13 | MERCER Vanderbilt | AUBURN Birmingham | 45-0 W 0-17 L |
| 11/13 | at Georgia Tech | Atlanta, GA | 0-17 L 0-7 L |
| 11,20 | coorgin room | | с, <u>Е</u> |
| | | | |

| 1916 | | -2 Ionahue | Au |
|----------------------------------------------------------------------------------------------------------------------------------------------------------------------------------------------------------------------------------------------------------------------------------------|--------------------------------------------------------------------------------------------------------------------------|--------------------------------------------------------------------------------------|-------------|
| 10/7at Samford10/14MERCER10/20CLEMSON | Birmingham AUBURN AUBURN | 35-0 W 92-0 W 28-0 W | Auburn |
| 10/28Mississippi State11/4Georgia11/11Florida11/18Vanderbilt11/30at Georgia Tech | Birmingham Columbus, GA Jacksonville, FL Birmingham Atlanta, GA | 7-3 W 3-0 W 20-0 W 9-20 L 7-33 L | Ou |
| 1917 | | 2-1 onahue | Outlook |
| 10/6 SAMFORD 10/13 Camp Sheridan 10/19 at Clemson 10/27 Mississippi State 11/3 FLORIDA 11/10 Davidson 11/17 at Vanderbilt 11/24 Ohio State 11/29 at Georgia Tech | AUBURN Montgomery Clemson, SC Birmingham AUBURN Atlanta, GA Nashville, TN Montgomery Atlanta, GA | 53-0 W 13-0 W 7-0 W 13-6 W 68-0 W 7-21 L 31-7 W 0-0 T 7-68 L | Players |
| 1918 | | -5 Ionahue | Coaches |
| 10/26CAMP GRIFFIN11/3at Marion11/9Camp Gordon11/16Vanderbilt11/28at Georgia Tech12/7Camp Sheridan | AUBURN Marion Columbus, GA Birmingham Atlanta, GA Montgomery | 0.26 L 20-7 W 6-14 L 0-21 L 0-41 L 0-7 L | 2005 Review |
| 1919 | • | - I Ionahue | |
| 9/27 MARION 10/4 at Samford 10/12 CAMP GORDON 10/17 CLEMSON | SIAA CHAMPIO AUBURN Birmingham AUBURN AUBURN | NS 37-0 W 19-6 W 25-13 W 7-0 W | Records |
| 10/25 at Vanderbilt 11/1 Georgia 11/8 Spring Hill 11/15 Mississippi State 11/27 at Georgia Tech | Nashville, TN Columbus, GA Mobile Birmingham Atlanta, GA | 6-7 L 7-0 W 10-0 W 7-0 W 14-7 W | History |
| 1920 | | -z Ionahue | |
| 9/23 MARION 10/2 SAMFORD 10/9 FORT BENNING 10/15 at Clemson 10/23 Vanderbilt 10/30 Georgia 11/6 B'ham-Southern | AUBURN AUBURN AUBURN Clemson, SC Birmingham Columbus, GA Montgomery | 27-0 W 88-0 W 14-2 W 21-0 W 56-6 W 0-7 L 49-0 W | Auburn/NFL |
| 11/13 Washington & Lee 11/25 at Georgia Tech Auburn has had six p | Birmingham Atlanta, GA Did You Kno | 77-0 W 0-34 L W? 0 (4-0), 1904 (5-0), 1913 (8-0), | University |

1:

11/6

11/13

Georgia

Marquette

| | 921 | 5- Mike Do | - | |
|---------------------------------------------------------------------------|---------------------------------------------------------------------------------------------------------|----------------------------------------------------------------------------------------------------------------------|------------------------------------------------------------------------------------|---------------------------------|
| - | | | onanue | |
| 10/1 | at Samford | Birmingham | 35-3 W | v |
| 10/8 | Spring Hill | Montgomery | 44-0 W | V |
| 10/14 | CLEMSON | AUBURN | 56-0 W | V |
| 10/22 | FORT BENNING | AUBURN | 14-7 W | V |
| 10/29 | Georgia | Columbus, GA | 0-7 | L |
| 11/5 | at Tulane | New Orleans, LA | 14-0 W | V |
| 11/12 | Centre | Birmingham | 0-21 | L |
| 11/24 | at Georgia Tech | Atlanta, GA | 0-14 | L |
| 1(| 000 | 8- | 2 | |
| 1 | 922 | - | — | |
| 19 | 922 | 8- Mike Do | — | |
| 9/23 | 922 MARION | - | — | V |
| 9/23 | | Mike Do | onahue | |
| 9/23 9/30 | MARION | Mike Do | 61-0 W | V |
| 9/23 9/30 10/7 10/14 | MARION at Samford Spring Hill at Army | Mike Do AUBURN Birmingham Montgomery West Point, NY | 61-0 W 72-0 W 19-6 W 6-19 | V V L |
| 9/23 9/30 10/7 10/14 | MARION at Samford Spring Hill | Mike Do AUBURN Birmingham Montgomery | 61-0 W 72-0 W 19-6 W | V V L |
| 9/23 9/30 10/7 10/14 10/21 10/28 | MARION at Samford Spring Hill at Army MERCER FORT BENNING | AUBURN Birmingham Montgomery West Point, NY AUBURN AUBURN | 61-0 W 72-0 W 19-6 W 6-19 50-6 W 30-0 W | V V L V V |
| 9/23 9/30 10/7 10/14 10/21 10/28 | MARION at Samford Spring Hill at Army MERCER FORT BENNING Georgia | AUBURN Birmingham Montgomery West Point, NY AUBURN | 61-0 W 72-0 W 19-6 W 6-19 50-6 W 30-0 W 7-3 W | V V L V V |
| | MARION at Samford Spring Hill at Army MERCER FORT BENNING | AUBURN Birmingham Montgomery West Point, NY AUBURN AUBURN Columbus, GA Montgomery | 61-0 W 72-0 W 19-6 W 6-19 50-6 W 30-0 W 7-3 W 19-0 W | V V V V V V V |
| 9/23 9/30 10/7 10/14 10/21 10/28 11/4 11/11 11/18 | MARION at Samford Spring Hill at Army MERCER FORT BENNING Georgia Tulane Centre | AUBURN Birmingham Montgomery West Point, NY AUBURN AUBURN Columbus, GA Montgomery Birmingham | 61-0 W 72-0 W 19-6 W 6-19 50-6 W 30-0 W 7-3 W 19-0 W 6-0 W | V V V V V V V |
| 9/23 9/30 10/7 10/14 10/21 10/28 11/4 11/11 | MARION at Samford Spring Hill at Army MERCER FORT BENNING Georgia Tulane | AUBURN Birmingham Montgomery West Point, NY AUBURN AUBURN Columbus, GA Montgomery | 61-0 W 72-0 W 19-6 W 6-19 50-6 W 30-0 W 7-3 W 19-0 W | V V L V V V V |

BOOZER PITTS

Won seven games in two-plus seasons, but was a standout Auburn player as well as a longtime mathematics professor.

| 1923 | | 3-3 Booze | - | |
|-------|-----------------|----------------|------|---|
| | | | | |
| 9/29 | at Clemson | Clemson, SC | 0-0 | Т |
| 10/6 | B'ham-Southern | Montgomery | 20-0 | W |
| 10/13 | SAMFORD | AUBURN | 30-0 | W |
| 10/20 | at Army | West Point, NY | 6-28 | L |
| 10/27 | FORT BENNING | AUBURN | 34-0 | W |
| 11/3 | Georgia | Columbus, GA | 0-7 | L |
| 11/10 | Tulane | Montgomery | 6-6 | Т |
| 11/17 | Centre | Birmingham | 0-17 | L |
| 11/29 | at Georgia Tech | Atlanta, GA | 0-0 | Т |

| 1924 | | 4_4 Booze | 1-1 er Pitts | |
|-------|-------------------|---------------|------------------------|---|
| 9/27 | at B'ham-Southern | Birmingham | 7-0 | W |
| 10/4 | CLEMSON | AUBURN | 13-0 | W |
| 10/11 | Virginia Tech | Richmond, VA | 0-0 | Т |
| 10/18 | SAMFORD | AUBURN | 17-0 | W |
| 10/25 | LSU | Birmingham | 3-0 | W |
| 11/1 | at Vanderbilt | Nashville, TN | 0-13 | L |
| 11/8 | Tulane | Montgomery | 6-14 | L |
| 11/15 | Georgia | Columbus, GA | 0-6 | L |
| 11/27 | at Georgia Tech | Atlanta, GA | 0-7 | L |



DAVE MOREY

"King Dave", as he was called by the students, was 10-10-1 before resigning after the third game of the 1927 season.

5-3-1

1925

| YZD Dave Morey | | | | |
|-----------------------|----------------------------------------------------------------------|--------------------------------------------------------------------------------------------------------------------------------------------------------------------------------------------|-----------------------------------------------------------------------------------------------------------------------------------------------------------------------------------------------------------------------------------|------------------------------------------------------------------------------------------------------------------------------------------------------------------------------------------------------------------------------------------------------------------------------------------------------------------------------------------------------------------------|
| | | | | |
| at B'ham-Southern | Birmingham | 25-6 | W | |
| at Clemson | Clemson, SC | 13-6 | W | |
| VIRGINIA TECH | AUBURN | 19-0 | W | |
| Texas | Dallas, TX | 0-33 | L | |
| SAMFORD | AUBURN | 7-6 | W | |
| Tulane | Montgomery | 0-13 | L | |
| Georgia | Columbus, GA | 0-34 | L | |
| Vanderbilt | Birmingham | 10-9 | W | |
| at Georgia Tech | Atlanta, GA | 7-7 | Т | |
| | VIRGINIA TECH Texas SAMFORD Tulane Georgia Vanderbilt | at B'ham-Southern Birmingham at Clemson Clemson, SC VIRGINIA TECH AUBURN Texas Dallas, TX SAMFORD AUBURN Tulane Montgomery Georgia Columbus, GA Vanderbilt Birmingham | at B'ham-Southern Birmingham 25-6 at Clemson Clemson, SC 13-6 VIRGINIA TECH AUBURN 19-0 Texas Dallas, TX 0-33 SAMFORD AUBURN 7-6 Tulane Montgomery 0-13 Georgia Columbus, GA 0-34 Vanderbilt Birmingham 10-9 | at B'ham-Southern Birmingham 25-6 W at Clemson Clemson, SC 13-6 W VIRGINIA TECH AUBURN 19-0 W Texas Dallas, TX 0-33 L SAMFORD AUBURN 7-6 W Tulane Montgomery 0-13 L Georgia Columbus, GA 0-34 L Vanderbilt Birmingham 10-9 W |

| 19 | 26 | 5-4 Dave Morey | | | |
|-------|----------------|-------------------|-------|---|--|
| | | | | | |
| 9/25 | UT-CHATTANOOGA | AUBURN | 15-6 | W | |
| 10/2 | CLEMSON | AUBURN | 47- 0 | W | |
| 10/9 | at Samford | Birmingham | 33-14 | W | |
| 10/16 | LSU | Montgomery | 0-10 | L | |
| 10/24 | at Tulane | New Orleans, LA | 2-0 | W | |
| 10/30 | Sewanee | Montgomery | 9-0 | W | |

Columbus, GA

Birmingham

6-16

3-19

L

L

| 11/26 | at Georgia Tech | Atlanta, GA | 7-20 | L |
|-------|-----------------|-----------------------|------|---|
| 19 | 7 27 | 0-7- Dave Morey, E | _ | |
| 9/24 | STETSON | AUBURN | 0-6 | L |
| 10/1 | at Clemson | Clemson, SC | 0-3 | L |
| 10/8 | FLORIDA | AUBURN | 6-33 | L |
| 10/15 | LSU | Montgomery | 0-9 | L |
| 10/22 | Georgia | Columbus, GA | 3-33 | L |
| 10/29 | at Samford | Birmingham | 9-9 | Т |
| 11/5 | at Tulane | New Orleans, LA | 6-6 | Т |
| 11/12 | Miss. State | Birmingham | 6-7 | L |
| 11/24 | at Georgia Tech | Atlanta, GA | 0-18 | L |

GEORGE BOHLER

Replaced by President Bradford Knapp after the fifth game of the 1929 season, Bohler was 3-11 in his Auburn career.

| 19 | 728 |] - George | - | |
|------|-------------------|-----------------|-------|---|
| | | | | |
| 9/28 | B'ham-Southern | Montgomery | 0-6 | L |
| 0/6 | CLEMSON | AUBURN | 0-6 | L |
| 0/13 | at Florida | Gainesville | 0-27 | L |
| 0/20 | Ole Miss | Birmingham | 0-19 | L |
| 0/27 | SAMFORD | AUBURN | 25-6 | W |
| 1/3 | Georgia | Columbus, GA | 0-13 | L |
| 1/10 | at Tulane | New Orleans, LA | 12-13 | L |
| 1/17 | Mississippi State | Birmingham | 0-13 | L |
| 1/29 | at Georgia Tech | Atlanta, GA | 0-51 | L |

Auburn

Records

Auburn/NFL



JOHN FLOYD

His Auburn coaching career consisted of the final four games of the 1929 season before he moved on to become head coach and athletic director at The Citadel.

| 19 | 929 | 2-2 George Bohler | | | |
|-------|-----------------|----------------------|------|---|--|
| 9/27 | B'ham-Southern | Montgomery | 7-0 | W | |
| 10/5 | at Clemson | Clemson, SC | 7-20 | L | |
| 10/11 | Florida | Montgomery | 0-19 | L | |
| 10/19 | Vanderbilt | Birmingham | 2-41 | L | |
| 10/26 | SAMFORD | AUBURN | 6-0 | W | |
| 11/2 | at Tennessee | Knoxville, TN | 0-27 | L | |
| 11/9 | at Tulane | New Orleans, LA | 0-52 | L | |
| 11/15 | at Georgia | Athens, GA | 0-24 | L | |
| 11/28 | at Georgia Tech | Atlanta, GA | 6-19 | L | |



CHET WYNNE

An All-America fullback at Notre Dame, Wynne was a member of the Nebraska State Legislature when he took the Auburn coaching job. He hired Ralph Jordan as an assistant coach.

| 19 | 930 | 3- Chet W | | |
|--------------------------------------------------|--------------------------------------------------------------------------------------------|------------------------------------------------------------------------------------------|---------------------------------------------|----------------------------|
| 9/26 10/4 10/11 10/18 | B'ham-Southern SPRING HILL Florida at Georgia Tech | Montgomery AUBURN Jacksonville, FL Atlanta, GA | 0-7 13-0 0-7 12-14 | W L L |
| 10/25 11/1 11/8 11/15 11/22 11/27 | Georgia WOFFORD at Tulane Mississippi State at Vanderbilt at South Carolina | Columbus, GA AUBURN New Orleans, LA Birmingham Nashville, TN Columbus, GA | 7-39 38-6 0-21 6-7 0-27 25-7 | L W L L L W |

| 19 | 931 | 5-3 Chet V | | |
|-------|-----------------|------------------|-------|---|
| 9/25 | B'ham-Southern | Montgomery | 24-6 | W |
| 10/10 | at Wisconsin | Madison, WI | 7-7 | Т |
| 10/17 | at Georgia Tech | Atlanta, GA | 13-0 | W |
| 10/24 | Florida | Jacksonville, FL | 12-13 | L |
| 10/31 | SPRING HILL | AUBURN | 27-7 | W |
| 11/7 | Tulane | Montgomery | 0-27 | L |
| 11/14 | Sewanee | Birmingham | 12-0 | W |
| 11/21 | Georgia | Columbus, GA | 6-12 | L |
| 11/26 | South Carolina | Montgomery | 13-6 | W |

| 19 | 732 | 9-0 Chet W | - | | |
|-----------------------------------------------------------------------------------|----------------------------------------------------------------------------------------------------------------------------------|----------------------------------------------------------------------------------------------------------------------------------------------|------------------------------------------------------------------------------|---------------------------------|---|
| | SOL | JTHERN CONFERENCE | CHAMPIONS | | |
| 9/23 10/1 10/8 10/15 10/22 10/29 11/5 11/12 11/19 12/3 | B'ham-Southern ERSKINE Duke at Georgia Tech at Tulane Ole Miss Samford Florida Georgia South Carolina | Montgomery AUBURN Birmingham Atlanta, GA New Orleans, LA Montgomery Montgomery Montgomery Columbus, GA Birmingham | 61-0 77-0 18-7 6-0 19-7 14-7 25-0 21-6 14-7 20-20 | W W W W W W W | Т |

| 1933 | 5-5, 2- Chet W | | |
|------------------------------------------------------------------------------------------------------------------------------------------------------------------------------------------------------------------------------------------------|-----------------------------------------------------------------------------------------------------------------------|-------------------------------------------------------------------------------------------------------------------------------------------------------------------|----------|
| D/22 B'ham-Southern D/29 at Samford 10/14 * at Georgia Tech 10/21 at George Washington | | 20-7 W 19-0 W 6-16 L 6-19 L | |
| 10/28 * at Tulane 11/4 at Duke 11/11 OGLETHORPE 11/18 * Georgia 11/25 * at Florida 12/2 South Carolina | New Orleans, LA Durham, NC AUBURN Columbus, GA Gainesville, FL Birmingham | 13-7 W 7-13 L 27-6 W 14-6 W 7-14 L 14-16 L | Cutioon |
| produced | Auburn's first two bowl i was built and dedicated 2-8, 1- | | |
| 9/21 B'ham-Southern 9/29 OGLETHORPE 10/5 * at Tulane 10/13 * at LSU 10/20 * at Vanderbilt 10/27 * at Kentucky 11/3 Duke | Jack Me Montgomery AUBURN New Orleans, LA Baton Rouge, LA Nashville, TN Lexington, KY Birmingham | 0-7 L 15-0 W 0-13 L 6-20 L 6-7 L 0-9 L 6-13 L | |
| 11/10 * at Georgia Tech 11/17 * Florida 11/24 * Georgia | Atlanta, GA Montgomery Columbus, GA 8-2, 5- Jack Me | | |
| 9/27 B'ham-Southern 10/5 * at Tulane 10/12 * Tennessee 10/19 * Kentucky 10/25 at Duke 11/2 * at LSU 11/9 * at Georgia Tech | Montgomery New Orleans, LA Birmingham Montgomery Durham, NC Baton Rouge, LA Atlanta, GA | 25-7 W 10-0 W 6-13 L 23-0 W 7-0 W 0-6 L 33-7 W | MCCOT US |

| * at LSU | Baton Rouge, LA | | 0-6 | L |
|-------------------|-----------------------|------------------|-------|---|
| * at Georgia Tech | Atlanta, GA | | 33-7 | W |
| OGLETHORPE | AUBURN | | 51-0 | W |
| * Georgia | Columbus, GA | | 19-7 | W |
| * Florida | Miami, FL | | 27-6 | W |
| 936 | 7-2-2, Jack | 4-1-1 Meaghei | | |
| B'ham-Southern | Montgomery | | 45-0 | W |
| * at Tulane | New Orleans, LA | | 0-0 | Т |
| * at Tennessee | Knoxville, TN | | 6-0 | W |
| at Detroit | Detroit, MI | | 6-0 | W |
| * Georgia | Columbus, GA | NR/NR | 20-13 | W |
| Santa Clara | San Francisco, CA | 16/19 | 0-12 | L |
| * at Georgia Tech | Atlanta, GA | 20/NR | 13-12 | W |
| * LSU | Birmingham | NR/7 | 6-19 | L |
| LOYOLA | AUBURN | NR/NR | 44-0 | W |
| * Florida | Montgomery | NR/NR | 13-0 | W |
| | | | | |

BACARDI BOWL

Havana, Cuba

7-7

NR/NR

Auburn/NFL University

T 12,000

History

11/211/9 11/16 11/23 11/30

9/25 10/3 10/10

10/17 10/24 10/30 11/711/14 11/21 11/28

1/1

Villanova

9/18 9/26 10/310/1010/17 10/23 10/31 11/7

11/14 11/21 11/28

| 2010 | | 5.7. Per | | |
|-----------------------|---------------------------|------------------|-----------------|----------|
| | | | | |
| | | (| | |
| | 1937 | 6-2-3. | 4-1-2 SEC | |
| | | - | | |
| E I | | Jack | (Meagher | |
| H | | 240 | | |
| Auburn | | | | |
| I | 9/24 B'ham-Southern | Montgomery | 19-0 | W |
| 7 | 10/4 * at Tulane | New Orleans, LA | 0-0 | т |
| 4 | | | | |
| | 10/9 at Villanova | Philadelphia, PA | 0-0 | Т |
| | 10/16 * Mississippi State | Birmingham | 33-7 | W |
| | 10/23 * at Georgia Tech | Atlanta, GA | 20/NR 21-0 | W |
| | 10/30 at Rice | Houston, TX | 12/NR 7-13 | L |
| | | | | |
| k | 11/6 * Tennessee | Birmingham | NR/15 20-7 | W |
| | 11/13 * at LSU | Baton Rouge, LA | 14/12 7-9 | L |
| lc | 11/20 * Georgia | Columbus, GA | NR/NR 0-0 | Т |
| E I | 11/27 * Florida | Jacksonville, FL | NR/NR 14-0 | W |
| Outlook | 11/2/ 1101104 | , | | |
| 0 | | ORANGE BC | | |
| | 1/1 Michigan State | Miami, FL | NR/NR 6-0 | W 18,972 |
| | | | | |
| | | | | |
| | 1000 | 4-5-1 | 3-3-1 SEC | |
| | 1938 | - | | |
| Ś | | Jack | (Meagher | |
| Players | | | | |
| Y. | | | | |
| a | 9/23 B'ham-Southern | Montgomery | 14-0 | W |
| | | 0 / | | |
| H | 10/1 * at Tulane | New Orleans, LA | 0-0 | Т |
| | 10/8 * at Tennessee | Knoxville, TN | 0-7 | L |
| | 10/14 * Mississippi State | Montgomery | 20-6 | W |
| | 10/22 * at Georgia Tech | Atlanta, GA | NR/NR 6-7 | L |
| | 0 | | | |
| | | Houston, TX | NR/NR 0-14 | L |
| S | 11/5 at Villanova | Philadelphia, PA | NR/NR 12-25 | L |
| Je | 11/12 * LSU | Birmingham | NR/NR 28-6 | W |
| ct | 11/19 * Georgia | Columbus, GA | NR/NR 23-14 | W |
| a | 11/26 * Florida | Jacksonville, FL | NR/NR 7-9 | L |
| 0 | 11/20 FIOIIda | Jacksonvine, FL | INK/INK /-9 | L |
| Coaches | | | | |
| - | | | 0 0 1 656 | |
| | 1939 | 5-5-1, | 3-3-1 SEC | |
| | 9.59 | • | | |
| 5 | | Jack | (Meagher | |
| N N | | | - | |
| ić | | | | |
| | 9/29 B'ham-Southern | Montgomery | 6-0 | W |
| S | 10/7 * at Tulane | New Orleans, LA | 0-12 | L |
| Ĥ | 10/14 * Mississippi State | Birmingham | 7-0 | W |
| 5 | | U | | |
| 2005 Review | 10/21 at Manhattan | New York, NY | NR/NR 0-7 | L |
| 0 | 10/28 * at Georgia Tech | Atlanta, GA | NR/NR 6-7 | L |
| 2 | 11/4 at Boston College | Boston, MA | NR/NR 7-13 | L |
| | 11/11 Villanova | Birmingham | NR/NR 10-9 | W |
| | 11/18 * at LSU | Baton Rouge, LA | NR/NR 21-7 | W |
| | | 0 | | W |
| Is | 11/25 * Georgia | Columbus, GA | NR/NR 7-0 | |
| 2 | 11/30 * FLORIDA | AUBURN | NR/NR 7-7 | Т |
| lecords | 12/9 * at Tennessee | Knoxville, TN | NR/2 0-7 | L |
| <u> </u> | | | | |
| ~ | | | | |
| R | 1040 | 6-4-1 | 3-2-1 SEC | |
| | I I YAN I | | | |
| | 1940 | Jack | (Meagher | |
| | | 5444 | moughoi | |
| | | | | |
| 5 | 9/27 Samford | Montgomery | 27-13 | W |
| <u> </u> | | 0 / | | |
| History | 10/5 * at Tulane | New Orleans, LA | 20-14 | W |
| st | 10/12 * Mississippi State | Birmingham | 7-7 | Т |
| Ë | 10/19 at SMU | Dallas, TX | NR/NR 13-20 | L |
| Ŧ | 10/26 * at Georgia Tech | Atlanta, GA | NR/NR 16-7 | W |
| | 11/2 * Georgia | Columbus, GA | NR/NR 13-14 | L |
| | 0 | | | |
| | 11/9 CLEMSON | AUBURN | NR/NR 21-7 | W |
| 1 | 11/16 * LSU | Birmingham | NR/NR 13-21 | L |
| E | 11/23 at Boston College | Boston, MA | NR/4 7-33 | L |
| | 11/30 * Florida | Columbus, GA | NR/NR 20-7 | W |
| 4 | 12/7 Villanova | Montgomery | NR/NR 13-10 | W |
| <u>'</u> | 12/7 Villallova | wongomery | 1010/101X 13*10 | vv |
| 5 | | | | |
| n | | 4 5 1 | 0 / 1 CEC | |
| - p | 10/1 | 4-2-1, | 0-4-1 SEC | |
| | 1941 | امدا | (Meagher | |
| A. | | Jack | a meagner | |
| | · | | | |
| | 0/26 Somefand | Montgom | 12.0 | 147 |
| Ň | 9/26 Samford | Montgomery | 13-0 | W |
| ij | 10/4 * at Tulane | New Orleans, LA | 0-32 | L |
| LS | 10/11 LA. TECH | AUBURN | 34-0 | W |
| ē | 10/18 SMU | Birmingham | NR/NR 7-20 | L |
| 2 | 10/25 * at Georgia Tech | Atlanta, GA | NR/NR 14-28 | L |
| | | Allallia, UA | | L |
| Li | | Columbus CA | ND/ND 0 7 | T |
| University Auburn/NFL | 11/1 * Georgia | Columbus, GA | NR/NR 0-7 | L |

| 11/8 | * Mississippi State |
|-------|---------------------|
| 11/15 | * at LSU |
| 11/22 | at Villanova |
| 11/29 | CLEMSON |

Birmingham Baton Rouge, LA Philadelphia, PA AUBURN

NR/15 7-14 L NR/NR 7-7 NR/NR 13-0 W NR/16 28-7 W

Т

| 942 | 6-4-1, 3-3 SEC Jack Meagher | | | | |
|---------------------|--------------------------------|-------|-------|---|---|
| 16th AP | | | | | |
| UT-Chatt. | Montgomery | | 20-7 | W | |
| * at Georgia Tech | Atlanta, GA | | 0-15 | L | |
| * at Tulane | New Orleans, LA | | 27-13 | W | |
| * at Florida | Gainesville, FL | | 0-6 | L | |
| at Georgetown | Washington, D.C. | NR/NR | 6-6 | | Т |
| Villanova | Montgomery | NR/NR | 14-6 | W | |
| * Mississippi State | Birmingham | NR/NR | 0-6 | L | |
| Georgia Navy P-F | Columbus, GA | NR/NR | 14-41 | L | |
| * LSU | Birmingham | NR/NR | 25-7 | W | |
| * Georgia | Columbus, GA | NR/1 | 27-13 | W | |
| CLEMSON | AUBURN | 16/NR | 41-13 | W | |

1943



CARL VOYLES

Charged with reinstating the program following World War II, Voyles was 15-22 in four years, but did hire Auburn wrestling coaching legend Swede Umbach as an assistant in 1944.

No Team

WWII

1944

1945

4-4, 0-4 SEC **Carl Voyles**

- 9/29 Samford Montgomery 10/7FORT BENNING AUBURN * at Georgia Tech 10/14 Atlanta, GA * at Tulane 10/21 11/4PRESBYTERIAN AUBURN 11/11 * Mississippi State Birmingham 11/18* Georgia at Miami (Fla.) 11/24 Miami, FL
 - New Orleans, LA Columbus, GA

32-0 W 7-0 W NR/10 0-27 NR/NR 13-16 NR/NR 57-0 W NR/19 21-26 NR/NR 13-49 W NR/NR 38-19

L

L

Ι

L

5-5, 2-3 SEC **Carl Voyles**

| 9/21 | Samford | Montgomery | | 38-0 | W |
|-------|---------------------|-----------------|-------|-------|---|
| 9/28 | Maxwell Field | Montgomery | | 0-7 | L |
| 10/6 | * Mississippi State | Birmingham | | 0-20 | L |
| 10/20 | * at Tulane | New Orleans, LA | NR/NR | 20-14 | W |
| 10/27 | * at Georgia Tech | Atlanta, GA | NR/NR | 7-20 | L |
| 11/3 | * FLORIDA | AUBURN | NR/NR | 19-0 | W |
| 11/10 | SW LOUISIANA | AUBURN | NR/NR | 52-0 | W |
| 11/17 | * Georgia | Columbus, GA | NR/NR | 0-35 | L |
| 11/24 | LA. TECH | AUBURN | NR/NR | 29-0 | W |
| 11/30 | at Miami (Fla.) | Miami, FL | NR/NR | 7-33 | L |

Did You Know?

During his nine seasons at Auburn, Coach Jack Meagher's teams only played nine games at home. His teams played in such places as Miami, Detroit, San Francisco, Cuba, Philadelphia, Houston, New York, Boston and Washington, D.C.



| 1946 | - | 1-5 SE I Voyles | C | |
|-----------------------------------|----------------------|---------------------------|---------------|--------|
| 9/27 Southern Miss 10/5 FURMAN | Montgomery AUBURN | | 13-12 26-6 | W W |
| 10/12 Saint Louis | Birmingham | NR/NR | 20-0 | W |
| 10/19 * at Tulane | New Orleans, LA | NR/NR | 0-32 | L |
| 10/26 * at Georgia Tech | Atlanta, GA | NR/15 | 6-27 | L |
| 11/2 * Vanderbilt | Montgomery | NR/NR | 0-19 | L |
| 11/9 * Mississippi State | e Birmingham | NR/NR | 0-33 | L |
| 11/16 * Georgia | Columbus, GA | NR/3 | 0-41 | L |
| 11/23 Clemson | Montgomery | NR/NR | 13-21 | L |
| 11/30 * at Florida | Gainesville, FL | NR/NR | 47-12 | W |

1947

2-7, 1-5 SEC Carl Voyles

| _ | | Cu | II voyies | | | |
|-------|---------------------|-----------------|-----------|-------|---|--|
| 9/27 | Southern Miss | Montgomery | | 13-19 | L | |
| 10/4 | LA. TECH | AUBURN | | 14-0 | W | |
| 10/11 | * Florida | Montgomery | NR/NR | 20-14 | W | |
| 10/18 | * at Georgia Tech | Atlanta, GA | NR/5 | 7-27 | L | |
| 10/25 | * at Tulane | New Orleans, LA | NR/NR | 0-40 | L | |
| 11/1 | * at Vanderbilt | Nashville, TN | NR/NR | 0-28 | L | |
| 11/8 | * Mississippi State | Birmingham | NR/NR | 0-14 | L | |
| 11/15 | * Georgia | Columbus, GA | NR/NR | 6-28 | L | |
| 11/22 | at Clemson | Clemson, SC | NR/NR | 18-34 | L | |
| | | | | | | |

EARL BROWN

Another Notre Dame All-America player, Brown was hired at age 32 from Canisius but went just 3-22-4 in three seasons.

| 1948 | | l , 0-7 S rl Brown | EC | |
|--------------------------|-----------------|------------------------------|-------|---|
| 9/24 Southern Miss | Montgomery | | 20-14 | W |
| 10/2 LA. TECH | AUBURN | | 13-13 | Т |
| 10/9 * Florida | Tampa, FL | NR/NR | 9-16 | L |
| 10/16 * at Georgia Tech | Atlanta, GA | NR/7 | 0-27 | L |
| 10/23 * at Tulane | New Orleans, LA | NR/17 | 6-21 | L |
| 10/29 * Vanderbilt | Montgomery | NR/NR | 0-47 | L |
| 11/6 * Mississippi State | Birmingham | NR/NR | 0-20 | L |
| 11/13 * Georgia | Columbus, GA | NR/13 | 14-42 | L |
| 11/27 Clemson | Mobile | NR/9 | 6-7 | L |
| 12/4 * Alabama | Birmingham | NR/NR | 0-55 | L |
| 1949 | - | 2-4-2 rl Brown | SEC | |

* Ole Miss 9/23 Montgomery 7-40 L 10/8 * Florida Mobile 14-14 Т 10/15 * at Georgia Tech Atlanta, GA 21-35 L 10/22 * at Tulane New Orleans, LA NR/20 6-14 L * at Vanderbilt Nashville, TN NR/NR 7-26 10/29L * MISS. STATE 11/5 AUBURN NR/NR 25-6 W 11/12 * Georgia Columbus, GA NR/NR 20-20 Т 11/26 Clemson Mobile NR/NR 20-20 Т 12/3 * Alabama Birmingham NR/NR 14-13 W

| 1950 | | D, O-7 Sl arl Brown | EC | | |
|-----------------------------|-----------------|------------------------|-------|---|--|
| 9/22 Wofford | Montgomery | NR/NR | 14-19 | L | |
| 9/30 * at Vanderbilt | Nashville, TN | NR/NR | 0-41 | L | |
| 10/7 SE LOUISIANA | AUBURN | NR/NR | 0-6 | L | |
| 10/14 * at Florida | Gainesville, FL | NR/NR | 7-27 | L | |
| 10/21 * at Georgia Tech | Atlanta, GA | NR/NR | 0-20 | L | |
| 10/28 * TULANE | AUBURN | NR/NR | 0-28 | L | |
| 11/4 * at Mississippi State | Starkville, MS | NR/NR | 0-27 | L | |
| 11/18 * Georgia | Columbus, GA | NR/NR | 10-12 | L | |
| 11/25 CLEMSON | AUBURN | NR/11 | 0-41 | L | |

Birmingham



* Alabama

12/2

12/1

* Alabama

1952

RALPH "SHUG" JORDAN

AU's winningest coach, Jordan was named national coach of the year after his 1957 team won Auburn's first national championship. He is a member of the National Football Foundation Hall of Fame.

5-5, 3-4 SEC

NR/16

0-34

951 Ralph "Shug" Jordan 9/29 * VANDERBILT AUBURN 10/5 Wofford Montgomery * FLORIDA 10/13AUBURN * at Georgia Tech 10/20Atlanta, GA 10/27 * at Tulane New Orlear 11/3 LA. COLLEGE AUBURN 11/10 * Ole Miss Mobile * Georgia Columbus, 11/17 11/24at Clemson Clemson, S

| ry | NR/NR | 30-14 | W |
|--------|-------|-------|---|
| | NR/NR | 14-13 | W |
| 1 | NR/5 | 7-27 | |
| ns, LA | NR/NR | 21-0 | W |
| | NR/NR | 49-0 | W |
| | NR/NR | 14-39 | |
| GA | NR/NR | 14-46 | |
| С | NR/NR | 0-34 | |
| n | NR/NR | 7-25 | |
| | | | |

NR/NR 24-14

2-8, 0-7 SEC Ralph "Shua" Jordan

| | | | uneg ver | | |
|-------|-------------------|-----------------|----------|-------|---|
| | | | | | |
| 9/27 | Maryland | Birmingham | NR/2 | 7-13 | L |
| 10/4 | * Ole Miss | Memphis, TN | NR/18 | 7-20 | L |
| 10/11 | WOFFORD | AUBURN | NR/NR | 54-7 | W |
| 10/18 | * at Georgia Tech | Atlanta, GA | NR/4 | 0-33 | L |
| 10/25 | * Tulane | Mobile | NR/NR | 6-21 | L |
| 11/1 | * at Florida | Gainesville, FL | NR/20 | 21-31 | L |
| 11/8 | * MISS. STATE | AUBURN | NR/NR | 34-49 | L |
| 11/15 | * Georgia | Columbus, GA | NR/NR | 7-13 | L |
| 11/22 | CLEMSON | AUBURN | NR/NR | 3-0 | W |
| 11/29 | * Alabama | Birmingham | NR/8 | 0-21 | L |

Birminghar

1953

7-3-1, 4-2-1 SEC

Ralph "Shug" Jordan

| | | 17th Al | | | | |
|-------|------------------------|------------------|----------|-------|---|--------|
| 0/25 | Chatasa | Mantana | NID (NID | 47.0 | W | |
| 9/25 | Stetson | Montgomery | NR/NR | 47-0 | | |
| 10/3 | * OLE MISS | AUBURN | NR/15 | 13-0 | W | |
| 10/10 | * at Mississippi State | Starkville, MS | NR/13 | 21-21 | 1 | ſ |
| 10/17 | * at Georgia Tech | Atlanta, GA | 19/6 | 6-36 | L | |
| 10/24 | * Tulane | Mobile | NR/NR | 34-7 | W | |
| 10/31 | * FLORIDA | AUBURN | NR/NR | 16-7 | W | |
| 11/6 | at Miami | Miami, FL | 15/NR | 29-20 | W | |
| 11/14 | * Georgia | Columbus, GA | 20/NR | 39-18 | W | |
| 11/21 | at Clemson | Clemson, SC | 14/NR | 45-19 | W | |
| 11/28 | * Alabama | Birmingham | 16/NR | 7-10 | L | |
| | | GATOR BC | WL | | | |
| 1/1 | Texas Tech | Jacksonville, FL | 17/NR | 13-35 | L | 28,641 |

Auburn

L

W

L

L

L

I.

L

History

| urn | 1954 | | 3-3 SE Shug″ Jor | | | |
|-------------|-------------------------|---------------------|---------------------|-------|---|--------|
| Auburn | | 13th AP | | | | |
| | 9/25 UT-CHATT. | AUBURN | NR/NR | 45-0 | W | |
| | 10/2 * at Florida | Gainesville, FL | NR/20 | 13-19 | L | |
| | 10/9 * at Kentucky | Lexington, KY | NR/NR | 14-21 | L | |
| 4 | 10/16 * at Georgia Tech | Atlanta, GA | NR/19 | 7-14 | L | |
| Outlook | 10/23 FLORIDA STATE | AUBURN | NR/NR | 33-0 | W | |
| lo | 10/30 * Tulane | Mobile | NR/NR | 27-0 | W | |
| ut | 11/6 Miami (Fla.) | Birmingham | NR/6 | 14-13 | W | |
| Ó | 11/13 * Georgia | Columbus, GA | NR/20 | 35-0 | W | |
| - | 11/20 CLEMSON | AUBURN | 18/NR | 27-6 | W | |
| | 11/27 * Alabama | Birmingham | 15/NR | 28-0 | W | |
| | | GATOR BO | WL | | | |
| | 12/31 Baylor | Jacksonville, FL | 13/18 | 33-13 | W | 28,426 |
| Players | 1955 | Ralph " | 5-1-1 Shug″ Jor | | | |
| | | 8th <i>AP</i> , 8th | UPI | | | |
| Coaches | 9/24 UT-CHATT. | AUBURN | NR/NR | 15-6 | W | |
| ch | 10/1 * FLORIDA | AUBURN | NR/NR | 13-0 | W | |
| a | 10/8 * Kentucky | Birmingham | 14/19 | 14-14 | | Т |
| ů. | 10/15 * at Georgia Tech | Atlanta, GA | 17/5 | 14-12 | W | |
| • | 10/22 FURMAN | AUBURN | | 52-0 | W | |
| | 10/29 * at Tulane | New Orleans, LA | 8/NR | 13-27 | L | |
| | 11/5 * MISS. STATE | AUBURN | 14/20 | 27-26 | W | |
| M | 11/12 * Georgia | Columbus, GA | 12/NR | 16-13 | W | |
| ie | 11/19 Clemson | Mobile | 12/NR | 21-0 | W | |
| ev | 11/26 * Alabama | Birmingham | 10/NR | 26-0 | W | |
| R | 12/31 Vanderbilt | GATOR BO | | 12.25 | т | 22 175 |
| 2 | 12/31 Vanderbilt | Jacksonville, FL | 8/NR | 13-25 | L | 32,175 |
| 2005 Review | | | | | | |
| - | | | | | | |

Records

History

Auburn/NFL

University

| 1956 7-3, 4-3 SEC Ralph "Shug" Jordan | | | | | | |
|-------------------------------------------------|-----------------|--------------------------------|-------|-----|--|--|
| 9/29 * Tennessee | Birmingham | NR/NR | 7-35 | L | | |
| 10/6 FURMAN | AUBURN | NR/NR | 41-0 | W | | |
| 10/13 * at Kentucky | Lexington, KY | NR/NR | 13-0 | W | | |
| 10/20 * at Georgia Tech | Atlanta, GA | NR/3 | 7-28 | L | | |
| 10/27 HOUSTON | AUBURN | NR/NR | 12-0 | W | | |
| 11/3 * at Florida | Gainesville, FL | NR/NR | 0-20 | L | | |
| 11/10 * MISS. STATE | AUBURN | NR/NR | 27-20 | W | | |
| 11/17 * Georgia | Columbus, GA | NR/NR | 20-0 | W | | |
| 11/24 FLORIDA STATE | AUBURN | NR/NR | 13-7 | W | | |
| 12/1 * Alabama | Birmingham | NR/NR | 34-7 | W | | |
| 1957 | |), 7-0 SE "Shug" Jor | | | | |
| | 1st AP, 2nd | UPI | | | | |
| | SEC CHAM | PIONS | | | | |
| 9/28 * at Tennessee | Knoxville, TN | NR/8 | 7-0 | W | | |
| 10/5 UT-CHATT. | AUBURN | 7/NR | 40-7 | W | | |
| 10/12 * KENTUCKY | AUBURN | 9/NR | 6-0 | W | | |
| 10/19 * at Georgia Tech | Atlanta, GA | 9/NR | 3-0 | W | | |
| 10/26 at Houston | Houston, TX | 5/NR | 48-7 | W | | |
| 11/2 * FLORIDA | AUBURN | 4/19 | 13-0 | W | | |
| 11/9 * Mississippi State | Birmingham | 3/17 | 15-7 | W | | |
| 11/16 * Coonsis | Columbus CA | 2/NID | 60 | 347 | | |

Columbus, GA

Tallahassee, FL

Birmingham

3/NR

2/NR

1/NR


6-0 29-7

40-0

W

W

W



11/16 * Georgia

11/23 11/30 * Alabama

at Florida State

1957 National Championship Team

| 1958 | | , 6-0-1 SEC | |
|-------------------------------------------------------------------------------------------------------------------------------------------------------------------------------------------------------------------------------------------------------------------------------------------------------------------------------------------------------------------------|-------------------------------------------------------------------------------------------------------------------------------------|-------------------------------------------------------------------------------------------------------------------------------------------------------------------------------------------------------------------------------------------------------------------------------------|------------------------------------------------|
| 1750 | • | "Shug" Jordan | |
| | 4th AP, 4th | ı UPI | |
| 9/27 * Tennessee 10/4 UT-CHATT. 10/11 * at Kentucky 10/18 * at Georgia Tech 10/25 MARYLAND 11/1 * at Florida 11/8 * MISS. STATE 11/15 * Georgia 11/22 WAKE FOREST 11/29 * Alabama | Birmingham AUBURN Lexington, KY Atlanta, GA AUBURN Gainesville, FL AUBURN Columbus, GA AUBURN Birmingham | 3/NR 13-0 2/NR 30-8 1/NR 8-0 2/NR 7-7 5/NR 20-7 4/NR 6-5 5/NR 33-14 4/NR 21-6 2/NR 21-7 2/NR 14-8 | W W T W W W W W W W |
| 1050 | 7-3 | , 4-3 SEC | |
| 1959 | | "Shug" Jordan | |
| | Tied For 19 | | |
| | | | |
| 9/26 * at Tennessee 10/3 HARDIN-SIMMONS 10/10 * KENTUCKY 10/17 * at Georgia Tech 10/23 at Miami 10/31 * FLORIDA 11/7 * Mississippi State 11/17 * Aleorgia 11/21 SOUTHERN MISS 11/28 * Alabama | Knoxville, TN AUBURN AUBURN Atlanta, GA Miami, FL AUBURN Birmingham Athens, GA AUBURN Birmingham | 3/NR 0-3 17/NR 35-12 14/NR 33-0 11/4 7-6 7/NR 21-6 8/NR 6-0 8/NR 31-0 8/12 13-14 12/NR 28-7 11/19 0-10 | L W W W W W L W L |
| 1960 | | , 5-2 SEC "Shug" Jordan | |
| | 13th AP, 14 | _ | |
| 9/24 * Tennessee 10/1 * at Kentucky 10/8 UT-CHATT. 10/15 * Georgia Tech 10/22 MIAMI (FLA.) 10/29 * at Florida 11/5 * MISS. STATE 11/12 * GEORGIA 11/19 FLORIDA STATE 11/26 * Alabama | Birmingham Lexington, KY AUBURN Birmingham AUBURN Gainesville, FL AUBURN AUBURN AUBURN Birmingham | NR/NR 3-10 NR/NR 10-7 NR/NR 10-0 NR/19 9-7 17/NR 20-7 14/NR 10-7 12/NR 27-1 10/NR 9-6 9/NR 57-21 8/17 0-3 | L W W W W W W W L |
| 1961 | 6-4 | , 3-4 SEC | |
| 1701 | Ralph ' | "Shug" Jordan | |
| 9/30 * at Tennessee 10/7 * KENTUCKY 10/14 UT-CHATT. 10/21 * at Georgia Tech 10/28 CLEMSON 11/4 WAKE FOREST 11/11 * Mississippi State 11/18 * at Georgia 11/25 * FLORIDA 12/2 * Alabama | Knoxville, TN AUBURN AUBURN Atlanta, GA AUBURN Birmingham Athens, GA AUBURN Birmingham | NR/NR 24-21 NR/NR 12-14 NR/NR 35-7 NR/NR 24-14 NR/NR 24-14 NR/NR 10-11 NR/NR 10-7 NR/NR 10-7 NR/NR 32-15 NR/1 0-34 | W L W W W L W L L |
| 1962 | | 1, 4-3 SEC "Shug" Jordan | |
| 9/29 * Tennessee 10/7 * at Kentucky 10/13 UT-CHATT. 10/20 * Georgia Tech | Birmingham Lexington, KY AUBURN Birmingham | NR/NR 22-21 NR/NR 16-6 NR/NR 54-6 NR/NR 17-14 | W W W W |

| I | | | | | | | |
|----------------|-------------------------------------|--------------------------------|---------------|---------------|--------|------------------|-------------|
| 10/27 | at Clemson | Clemson, SC | NR/NR | 17-14 | W | | |
| 11/3 | * at Florida | Gainesville, FL | 10/NR | 3-22 | L | | |
| 11/10 | * MISS. STATE | AUBURN | NR/NR | 9-3 | W | | |
| 11/17 | * GEORGIA | AUBURN | NR/NR | 21-30 | L | - | |
| 11/24 12/1 | FLORIDA STATE * Alabama | AUBURN Birmingham | NR/NR NR/5 | 14-14 0-38 | L | | Ĕ |
| 12/1 | Alaballia | Diriningnam | 111/5 | 0-58 | L | | Auburn |
| | | | | - | | | |
| | 963 | 9-2 | , 6-1 SE | C | | | |
| | 703 | Ralph 4 | "Shug" Jor | 'dan | | | |
| | | | | | | | |
| | | 5th AP, 6th | n UPI | | | | Outlook |
| | | | | | | | 1 IE |
| 9/21 | at Houston | Houston, TX | NR/NR | 21-14 | W | | 0 |
| 9/28 | * at Tennessee | Knoxville, TN | NR/NR | 23-19 | W | | |
| 10/5 | * KENTUCKY | AUBURN | NR/NR | 14-13 | W | | |
| 10/12 | UT-CHATT. | AUBURN | NR/NR | 28-0 | W | | |
| 10/19 | * at Georgia Tech | Atlanta, GA | NR/8 | 29-21 | W | | |
| 11/2 11/9 | * FLORIDA * Mississippi State | AUBURN | 5/NR 5/NR | 19-0 | W | | |
| 11/9 | * Mississippi State * at Georgia | Jackson, MS Athens, GA | 5/NR 9/NR | 10-13 14-0 | L W | | Р |
| 11/10 | FLORIDA STATE | AUBURN | 9/NR | 21-15 | w | | la |
| 11/30 | * Alabama | Birmingham | 9/6 | 10-8 | W | | players |
| | | ORANGE B | OWL | | | | T 'S |
| 1/1 | Nebraska | Miami, FL | 5/6 | 7-13 | L | 72,647 | |
| | | | | | | | |
| | 0/1 | 6-4 | , 3-3 SE | C | | | |
| | 964 | | "Shug" Joi | | | | |
| | | Kulpii | Silby JOI | uun | | | Coaches |
| | | | | | | | ac |
| 9/19 | HOUSTON | AUBURN | 8/NR | 30-0 | W | | h |
| 9/26 10/3 | * Tennessee * at Kentucky | Birmingham Lexington, KY | 8/NR 7/NR | 3- 0 0-20 | W L | | es |
| 10/3 | UT-CHATT. | AUBURN | NR/NR | 33-12 | W | | |
| 10/17 | Georgia Tech | Birmingham | NR/NR | 3-7 | L | | |
| 10/24 | SOUTHERN MISS | AUBURN | NR/NR | 14-7 | w | | N |
| 10/31 | * at Florida | Gainesville, FL | NR/10 | 0-14 | L | | Ö |
| 11/7 | * MISS. STATE | AUBURN | NR/NR | 12-3 | W | | 5 |
| 11/14 | * GEORGIA | AUBURN | NR/NR | 14-7 | W | | Ħ |
| 11/26 | * Alabama | Birmingham | NR/2 | 14-21 | L | | er |
| | | | | | | | 2005 Review |
| | 965 | 5-5-1 | , 4-1-1 | SEC | | | 8 |
| | 7UJ | Ralph ' | "Shug" Jor | 'dan | | | |
| | | | | | | | <u> </u> |
| 9/18 | BAYLOR | AUBURN | NR/NR | 8-14 | L | | Record |
| 9/25 | * at Tennessee | Knoxville, TN | NR/NR | 13-13 | Т | | 8 |
| 10/2 | * KENTUCKY | AUBURN | NR/6 | 23-18 | W | | Ĭ |
| 10/9 | UT-CHATT. | AUBURN | NR/NR | 30-7 | W | | S |
| 10/16 | at Georgia Tech | Atlanta, GA | NR/NR | 14-23 | L | | |
| 10/23 10/30 | SOUTHERN MISS * FLORIDA | AUBURN AUBURN | NR/NR NR/7 | 0-3 28-17 | L W | | |
| 11/6 | * Mississippi State | Birmingham | NR/NR | 25-18 | W | | |
| 11/13 | * at Georgia | Athens, GA | NR/NR | 21-19 | W | | |
| 11/27 | * Alabama | Birmingham | NR/5 | 3-30 | L | | |
| | | LIBERTY B | | | | | st |
| 12/18 | Ole Miss | Memphis, TN | NR/NR | 7-13 | L | 38,607 | History |
| | | | | | | | Y |
| 1 | 966 | 4-6 | , 1-5 SE | C | | | |
| | 700 | Ralph ' | "Shug" Jor | rdan | | | + |
| | | - | • | | | | Auburn/NFL |
| 9/17 | UT-CHATT. | AUBURN | NR/NR | 20-6 | W | 22,808 | L P |
| 9/24 | * Tennessee | Birmingham | NR/NR | 0-28 | L | 52,582 | |
| 10/1 | * at Kentucky | Lexington, KY | NR/NR | 7-17 | L | 37,500 | 2 |
| 10/8 | WAKE FOREST | AUBURN | NR/NR | 14-6 | W | 18,511 | Z |
| 10/15 | Georgia Tech | Birmingham | NR/7 | 3-17 | L | 48,362 | Ξ |
| 10/22 | TCU * at Elorida | AUBURN Gainesville, FI | NR/NR | 7-6 | W | 34,976 58,637 | ۲. |
| 10/29 11/5 | * at Florida * Mississippi State | Gainesville, FL Jackson, MS | NR/7 NR/NR | 27-30 13-0 | L W | 58,637 26,976 | |
| 11/12 | * GEORGIA | AUBURN | NR/9 | 13-21 | L | 44,773 | |
| | onononi | neberat | | | | | 2. |
| 12/3 | * Alabama | Birmingham | NR/3 | 0-31 | L | 66,808 | |
| | * Alabama | Birmingham | NR/3 | 0-31 | L | 00,808 | ve |
| | * Alabama | Birmingham | NR/3 | 0-31 | L | 00,808 | vers |
| | * Alabama | Birmingham | NR/3 | 0-31 | L | 00,808 | versit |
| | * Alabama | Birmingham | NR/3 | 0-31 | L | 00,808 | University |

| | 1047 | 6-4, 3 | -3 SE | C | | |
|-----------------------|---------------------------------------------------------------------------------------------------------------------------------------------------------------------------------------------------------------------------------------------------------------------------------------|-----------------------------------------------------------------------------------------------------------------------------|---------------------------------------------------------------------------|---------------------------------------------------------------------------|--------------------------------------|----------------------------------------------------------------------------------------|
| ų | 1967 | Ralph "Sh | ua" Joi | dan | | |
| Auburn | | | - 3 | | | |
| qr | 9/23 UT-CHATT. | AUBURN | NR/NR | 40-6 | W | 20,573 |
| ΨI | 9/30 * at Tennessee | Knoxville, TN | NR/NR | 13-27 | L | 54,566 |
| | 10/7 * KENTUCKY | AUBURN | NR/NR | 48-7 | W | 24,962 |
| | 10/14 CLEMSON | AUBURN | NR/NR | 43-21 | W | 26,051 |
| | 10/21 at Georgia Tech 10/27 at Miami | Atlanta, GA Miami, FL | NR/NR NR/NR | 28-10 0-7 | W L | 59,603 48,422 |
| 4 | 11/4 * FLORIDA | AUBURN | NR/NR | 26-21 | w | 37,858 |
| 0 | 11/11 * MISS. STATE | AUBURN | NR/NR | 36-0 | W | 40,871 |
| tlc | 11/18 * at Georgia | Athens, GA | NR/NR | 0-17 | L | 56,709 |
| Outlook | 12/2 * Alabama | Birmingham | NR/8 | 3-7 | L | 69,723 |
| 0 | | | | | | |
| | 1968 | 7-4, 4 | -2 SE | C | | |
| | 1700 | Ralph "Sh | ug" Joi | dan | | |
| | | - | • | | | |
| Players | 9/21 SMU | AUBURN | NR/NR | 28-37 | L | 40,606 |
| ye | 9/28 * Mississippi State | Jackson, MS | NR/NR | 26-0 | W | 25,200 |
| la | 10/5 * at Kentucky | Lexington, KY | NR/NR | 26-7 | W | 35,200 |
| Р | 10/12 at Clemson | Clemson, SC | NR/NR | 21-10 | W | 40,000 |
| | 10/19 Georgia Tech | Birmingham | NR/NR | 20-21 | L | 47,547 |
| | 10/26 MIAMI (FLA.) | AUBURN | NR/9 | 31-6 | W | 44,710 |
| | 11/2 * at Florida | Gainesville, FL | NR/20 | 24-13 | W | 63,122 |
| Se | 11/9 * Tennessee | Birmingham | 18/5 | 28-14 | W | 68,821 |
| :he | 11/16 * GEORGIA | AUBURN | 12/5 | 3-17 | L | 51,650 |
| ac | 11/30 * Alabama | Birmingham | 18/15 | 16-24 | L | 68,821 |
| Coaches | 12/20 A dimension | SUN BOWL | NID /NID | 24.10 | W | 22.202 |
| • | 12/28 Arizona | El Paso, TX | NR/NR | 34-10 | vv | 32,302 |
| | | 0 2 5 |) (E | r | | |
| 3 | 1969 | 8-3, 5 | | | | |
| ie | 1/0/ | Ralph "Sh | ug" Joi | dan | | |
| 2005 Review | | 20th AP, 15th U | IPI | | | |
| R | | | | | | |
| 05 | 9/20 WAKE FOREST | AUBURN | 20/NR | 57-0 | W | 35,000 |
| 50 | 9/27 * at Tennessee | Knoxville, TN | 20/INK 17/19 | 19-45 | L | 57,826 |
| | 10/4 * KENTUCKY | AUBURN | NR/NR | 44-3 | W | 38,000 |
| | 10/11 CLEMSON | AUBURN | 20/NR | 51-0 | W | 38,000 |
| Ś | 10/18 at Georgia Tech | Atlanta, GA | 15/NR | 17-14 | W | 59,464 |
| rd | 10/25 * at LSU | Baton Rouge, LA | 14/9 | 20-21 | L | 65,000 |
| ecords | 11/1 * FLORIDA | AUBURN | 17/7 | 38-12 | W | 50,086 |
| Š | 11/8 * MISS. STATE | AUBURN | 11/NR | 52-13 | W | 47,600 |
| H | 11/15 * at Georgia | Athens, GA | 11/16 | 16-3 | W | 59,306 |
| | 11/29 * Alabama | Birmingham | 12/NR | 49-26 | W | 72,303 |
| | 12/31 at Houston | ASTRO-BLUEBONNET | 12/17 | 7-36 | L | 55,203 |
| 4 | 12/51 at 11005tol1 | Houston, TX | 12/17 | 7-30 | L | 55,205 |
| History | | 0 2 5 | 2 CE | r | | |
| sta | 1970 | 9-2, 5 | | | | |
| Hi | | Ralph "Sh | ug" Joi | 'dan | | |
| | | 10th AP, 9th U | ΡI | | | |
| | | | | | | |
| | | | | | | |
| L | 9/19 SOUTHEDN MICC | AUBURN | NR/ND | 33-14 | W | 48 500 |
| VFL | 9/19 SOUTHERN MISS 9/26 * Tennessee | AUBURN Birmingham | NR/NR NR/17 | 33-14 36-23 | W W | 48,500 65,306 |
| /NFL | 9/26 * Tennessee | Birmingham | NR/17 | 36-23 | W | 65,306 |
| rn/NFL | | | | | | |
| ourn/NFL | 9/26 * Tennessee 10/3 * at Kentucky | Birmingham Lexington, KY | NR/17 12/NR | 36-23 33-15 | W W | 65,306 37,500 |
| uburn/NFL | 9/26 * Tennessee 10/3 * at Kentucky 10/10 at Clemson | Birmingham Lexington, KY Clemson, SC | NR/17 12/NR 9/NR | 36-23 33-15 44-0 | W W W | 65,306 37,500 41,202 |
| Auburn/NFL | 9/26 * Tennessee 10/3 * at Kentucky 10/10 at Clemson 10/17 GEORGIA TECH | Birmingham Lexington, KY Clemson, SC AUBURN | NR/17 12/NR 9/NR 8/16 | 36-23 33-15 44-0 31-7 | W W W W | 65,306 37,500 41,202 62,391 |
| Auburn/NFL | 9/26 * Tennessee 10/3 * at Kentucky 10/10 at Clemson 10/17 GEORGIA TECH 10/24 * LSU | Birmingham Lexington, KY Clemson, SC AUBURN AUBURN | NR/17 12/NR 9/NR 8/16 6/14 | 36-23 33-15 44-0 31-7 9-17 | W W W L | 65,306 37,500 41,202 62,391 62,392 |
| y Auburn/NFL | 9/26 * Tennessee 10/3 * at Kentucky 10/10 at Clemson 10/17 GEORGIA TECH 10/24 * LSU 10/31 * at Florida | Birmingham Lexington, KY Clemson, SC AUBURN AUBURN Gainesville, FL | NR/17 12/NR 9/NR 8/16 6/14 12/NR | 36-23 33-15 44-0 31-7 9-17 63-14 | W W W L W | 65,306 37,500 41,202 62,391 62,392 62,560 |
| sity Auburn/NFL | 9/26 * Tennessee 10/3 * at Kentucky 10/10 at Clemson 10/17 GEORGIA TECH 10/24 * LSU 10/31 * at Florida 11/7 * Mississippi State | Birmingham Lexington, KY Clemson, SC AUBURN AUBURN Gainesville, FL Birmingham AUBURN Birmingham | NR/17 12/NR 9/NR 8/16 6/14 12/NR 10/NR 8/NR 11/NR | 36-23 33-15 44-0 31-7 9-17 63-14 56-0 | W W W L W | 65,306 37,500 41,202 62,391 62,392 62,560 45,000 |
| ersity Auburn/NFL | 9/26* Tennessee10/3* at Kentucky10/10at Clemson10/17GEORGIA TECH10/24* LSU10/31* at Florida11/7* Mississippi State11/14* GEORGIA11/28* Alabama | Birmingham Lexington, KY Clemson, SC AUBURN Gainesville, FL Birmingham AUBURN Birmingham GATOR BOWL | NR/17 12/NR 9/NR 8/16 6/14 12/NR 10/NR 8/NR 11/NR | 36-23 33-15 44-0 31-7 9-17 63-14 56-0 17-31 33-28 | W W W L W W L W | 65,306 37,500 41,202 62,391 62,392 62,560 45,000 61,791 71,774 |
| Jniversity Auburn/NFL | 9/26 * Tennessee 10/3 * at Kentucky 10/10 at Clemson 10/17 GEORGIA TECH 10/24 * LSU 10/31 * at Florida 11/7 * Mississippi State 11/14 * GEORGIA | Birmingham Lexington, KY Clemson, SC AUBURN AUBURN Gainesville, FL Birmingham AUBURN Birmingham | NR/17 12/NR 9/NR 8/16 6/14 12/NR 10/NR 8/NR 11/NR | 36-23 33-15 44-0 31-7 9-17 63-14 56-0 17-31 | W W W W W W L | 65,306 37,500 41,202 62,391 62,392 62,560 45,000 61,791 |

| 1971 | • | , 5-1 SE 'Shug" Joi | | | |
|-------------------------|-----------------------------|-------------------------------|-------|---|--------|
| | 12th AP, 5th | ı UPI | | | |
| 9/18 UT-CHATT. | AUBURN | 7/NR | 60-7 | W | 45,000 |
| 9/25 * at Tennessee | Knoxville, TN | 5/9 | 10-9 | W | 62,990 |
| 10/2 * KENTUCKY | AUBURN | 5/NR | 38-6 | W | 48,000 |
| 10/9 SOUTHERN MISS | AUBURN | 4/NR | 27-14 | W | 42,000 |
| 10/16 at Georgia Tech | Atlanta, GA | 5/NR | 31-14 | W | 62,204 |
| 10/23 CLEMSON | AUBURN | 5/NR | 35-13 | W | 55,000 |
| 10/30 * FLORIDA | AUBURN | 5/NR | 40-7 | W | 63,500 |
| 11/6 * MISS. STATE | AUBURN | 5/NR | 30-21 | W | 45,000 |
| 11/13 * at Georgia | Athens, GA | 6/7 | 35-20 | W | 62,891 |
| 11/27 * Alabama | Birmingham | 5/3 | 7-31 | L | 68,821 |
| 1/1 Oklahoma | SUGAR BO New Orleans, LA | WL 5/3 | 22-40 | L | 84,031 |
| | 5th AP, 7th | UPI | | | |
| 9/9 * Mississippi State | Jackson, MS | NR/NR | 14-3 | W | 40,000 |
| 9/23 UT-CHATT. | AUBURN | NR/NR | 14-7 | W | 43,000 |
| 9/30 * Tennessee | Birmingham | NR/4 | 10-6 | W | 69,483 |
| 10/7 * Ole Miss | Jackson, MS | 17/18 | 19-13 | W | 46,421 |
| 10/14 * at LSU | Baton Rouge, LA | 9/8 | 7-35 | L | 70,132 |
| 0/21 GEORGIA TECH | AUBURN | 14/NR | 24-14 | W | 60,261 |
| 0/28 FLORIDA STATE | AUBURN | 12/17 | 27-14 | W | 58,122 |
| 1/4 * at Florida | Gainesville, FL | 11/NR | 26-20 | W | 57,551 |
| 1/18 * GEORGIA | AUBURN | 11/NR | 27-10 | W | 62,448 |
| 2/2 * Alabama | Birmingham | 9/2 | 17-16 | W | 72,386 |
| | GATOR BO | WL | | | |
| 2/30 Colorado | Jacksonville, FL | 6/13 | 24-3 | W | 71,114 |
| 1973 | 6-6, | 2-5 SE | C | | |
| 17/3 | • | 'Shug" Joi | | | |
| | | | | | |

| 9/15 | Oregon State | Birmingham | 12/NR | 18-9 | W | 45,000 |
|-------|-----------------|---------------|-------|-------|---|--------|
| 9/22 | UT-CHATT. | AUBURN | 12/NR | 31-0 | W | 46,500 |
| 9/29 | * at Tennessee | Knoxville, TN | 11/9 | 0-21 | L | 71,656 |
| 10/6 | * OLE MISS | AUBURN | NR/NR | 14-7 | W | 56,500 |
| 10/13 | * LSU | AUBURN | | 6-20 | L | 64,331 |
| 10/20 | at Georgia Tech | Atlanta, GA | NR/NR | 24-10 | W | 59,123 |
| 10/27 | HOUSTON | AUBURN | NR/12 | 7-0 | W | 58,426 |
| 11/3 | * FLORIDA | AUBURN | 19/NR | 8-12 | L | 63,429 |
| 11/10 | * MISS. STATE | AUBURN | NR/NR | 31-17 | W | 48,427 |
| 11/17 | * at Georgia | Athens, GA | NR/NR | 14-28 | L | 59,700 |
| 12/1 | * Alabama | Birmingham | NR/1 | 0-35 | L | 69,418 |
| | | SUN BOWL | | | | |
| 12/19 | Missouri | El Paso, TX | NR/NR | 17-34 | L | 30,127 |
| | | | | | | |

1974

Ø

10-2, 4-2 SEC Ralph "Shug" Jordan

8th AP, 6th UPI

| 9/14 | Louisville | Birmingham | NR/NR | 16-3 | W | 25,000 |
|-------|---------------------|-----------------|-------|-------|---|--------|
| 9/21 | UT-CHATT. | AUBURN | NR/NR | 52-7 | W | 42,000 |
| 9/28 | * TENNESSEE | AUBURN | NR/14 | 21-0 | W | 64,293 |
| 10/4 | at Miami (Fla.) | Miami, FL | 11/16 | 3-0 | W | 33,490 |
| 10/12 | * KENTUCKY | AUBURN | 10/NR | 31-13 | W | 52,111 |
| 10/19 | GEORGIA TECH | AUBURN | 5/NR | 31-22 | W | 62,907 |
| 10/26 | FLORIDA STATE | AUBURN | 5/NR | 38-6 | W | 58,709 |
| 11/2 | * at Florida | Gainesville, FL | 5/11 | 14-25 | L | 64,912 |
| 11/9 | * Mississippi State | Jackson, MS | 10/NR | 24-20 | W | 38,000 |

| 11/16 * | GEORGIA | AUBURN | 7/NR | 17-13 | W | 64,748 |
|-------------------------------------|---------------------------------------------------------------|-----------------------------------------------------------|----------------------------------|---------------------------------|--------|--------|
| 11/29 * | Alabama | Birmingham | 7/2 | 13-17 | L | 71,224 |
| | | GATOR BC | WL | | | |
| 12/30 | Texas | Jacksonville, FL | 6/11 | 27-3 | W | 63,811 |
| 10 | 75 | | 1, 2-4 S | | | |
| | // | Ralph " | 'Shug" Joi | dan | | |
| 9/13 | MEMPHIS | AUBURN | 7/NR | 20-31 | L | |
| 9/20 | at Baylor | Waco, TX | NR/NR | 10-10 | | Т |
| 9/27 * | at Tennessee | Knoxville, TN | NR/16 | 17-21 | L | |
| | VIRGINIA TECH | AUBURN | NR/NR | 16-23 | L | |
| 0/4 | VIRGINIA ILCII | noborat | 1110110 | 10 20 | | |
| | at Kentucky | Lexington, KY | NR/NR | 15-9 | W | |
| 0/11 * | | | | | W W | |
| 0/11 * 10/18 | at Kentucky | Lexington, KY | NR/NR | 15-9 | | |
| 10/11 * 10/18 10/25 | at Kentucky at Georgia Tech | Lexington, KY Atlanta, GA | NR/NR NR/NR | 15-9 31-27 | W | |
| 10/11 * 10/18 10/25 11/1 * | at Kentucky at Georgia Tech at Florida State | Lexington, KY Atlanta, GA Tallahassee, FL | NR/NR NR/NR NR/NR | 15-9 31-27 17-14 | W W | T# |
| 10/18 10/25 11/1 * 11/8 * | at Kentucky at Georgia Tech at Florida State FLORIDA | Lexington, KY Atlanta, GA Tallahassee, FL AUBURN | NR/NR NR/NR NR/NR NR/11 | 15-9 31-27 17-14 14-31 | W W | T# |



DOUG BARFIELD

Elevated from his offensive coordinator position to follow Coach Jordan, Barfield won 29 games in five seasons and produced 14 All-SEC and three All-America players.

| 1976 4-7, 3-3 SEC Doug Barfield | | | | | | | |
|----------------------------------------|-----------------|-------|-------|----|--------|--|--|
| 0/11 at Arizona | Tucson, AZ | NR/NR | 19-31 | L | 52,206 | | |
| 0/18 BAYLOR | AUBURN | NR/NR | 14-15 | L | 50,000 | | |
| 25 * Tennessee | Birmingham | NR/NR | 38-28 | W | 47,500 | | |
| 0/2 * Ole Miss | Jackson, MS | NR/16 | 10-0 | W | 40,500 | | |
| 0/9 at Memphis | Memphis, TN | NR/NR | 27-28 | L | 48,561 | | |
| 0/16 GEORGIA TECH | AUBURN | NR/NR | 10-28 | L | 63,786 | | |
| 0/23 FLORIDA STATE | AUBURN | NR/NR | 31-19 | W | 58,500 | | |
| 0/30 * at Florida | Gainesville, FL | NR/12 | 19-24 | L | 65,129 | | |
| 1/6 * Mississippi State | Jackson, MS | NR/NR | 19-28 | L# | 37,000 | | |
| 1/13 * GEORGIA | AUBURN | NR/7 | 0-28 | L | 63,912 | | |
| 1/27 * Alabama | Birmingham | NR/18 | 7-38 | L | 70,303 | | |

| 1977 | 7 6-5, 5-1 SEC Doug Barfield | | | | | | |
|-------------------------------|---------------------------------|-------|-------|----|--------|--|--|
| 9/10 ARIZONA | AUBURN | NR/NR | 21-10 | W | 45,000 | | |
| 9/17 SOUTHERN MISS | AUBURN | NR/NR | 13-24 | L | 42,000 | | |
| 9/24 * at Tennessee | Knoxville, TN | NR/NR | 14-12 | W | 84,084 | | |
| 10/1 * OLE MISS | AUBURN | NR/NR | 21-15 | W | 48,000 | | |
| 10/8 N.C. STATE | AUBURN | NR/NR | 15-17 | L | 45,000 | | |
| 10/15 at Georgia Tech | Atlanta, GA | NR/NR | 21-38 | L | 45,000 | | |
| 10/22 at Florida State | Tallahassee, FL | NR/NR | 3-24 | L | 42,464 | | |
| 10/29 * FLORIDA | AUBURN | NR/18 | 29-14 | W | 57,000 | | |
| 11/5 * MISS. STATE | AUBURN | NR/NR | 13-27 | L# | 58,000 | | |
| 11/12 * at Georgia | Athens, GA | NR/NR | 33-14 | W | 57,000 | | |
| 11/26 * Alabama | Birmingham | NR/2 | 21-48 | L | 69,921 | | |
| #-MSU forfeited games from 19 | 75-77. | | | | | | |

| 1 | 978 6-4-1, 3-2-1 SEC Doug Barfield | | | | | | |
|-------|----------------------------------------------|-----------------|-------|-------|---|--------|--|
| 9/16 | at Kansas State | Manhattan, KS | NR/NR | 45-32 | W | 27,600 | |
| 9/23 | at Virginia Tech | Blacksburg, VA | NR/NR | 18-7 | W | 38,000 | |
| 9/30 | * Tennessee | Birmingham | NR/NR | 29-10 | W | 50,136 | |
| 10/7 | MIAMI (FLA.) | AUBURN | NR/NR | 15-17 | L | 55,113 | |
| 10/14 | * at Vanderbilt | Nashville, TN | NR/NR | 49-7 | W | 30,394 | |
| 10/21 | GEORGIA TECH | AUBURN | NR/NR | 10-24 | L | 59,112 | |
| 10/28 | WAKE FOREST | AUBURN | NR/NR | 21-7 | W | 52,120 | |
| 11/4 | * at Florida | Gainesville, FL | NR/NR | 7-31 | L | 59,343 | |
| 11/11 | * at Mississippi State | Starkville, MS | NR/NR | 6-0 | W | 34,100 | |

| 11/18 * GEORGIA 12/2 * Alabama | AUBURN Birmingham | NR/8 NR/2 | 22-22 16-34 | L | Г 64,761 79,218 | A |
|----------------------------------------------------------------------------------------------------------------------------------------------------------------------------------------------------------------------------------------------------------------------------------------------------------|-----------------------------------------------------------------------------------------------------------------------|----------------------------------------------------------------------|-----------------------------------------------------------------------------|--------------------------------------|----------------------------------------------------------------------------------------|-------------|
| 1979 | | 4-2 SE g Barfield | | | | Auburn |
| 9/15 KANSAS STATE 9/22 SOUTHERN MISS 9/29 * at Tennessee 10/6 N.C. STATE 10/13 * VANDERBILT 10/20 at Georgia Tech 10/27 at Wake Forest 11/3 * FLORIDA 11/10 * MISS. STATE | AUBURN AUBURN Knoxville, TN AUBURN AUBURN Atlanta, GA Winston-Salem, NC AUBURN AUBURN | NR/NR NR/NR NR/14 18/NR 14/NR 13/18 20/NR 16/NR | 26-18 31-9 17-35 44-31 52-35 38-14 38-42 19-13 14-3 | W W W W W L W W | 50,132 45,226 85,936 51,146 47,900 54,236 34,060 58,384 59,186 | Outlook |
| 11/17 * at Georgia 12/1 * Alabama | Athens, GA Birmingham 5-6, | 16/NR 15/NR 14/1 0-6 SE 3 Barfield | 33-13 18-25 | W W L | 63,000 77,918 | Players |
| //13 at TCU //20 DUKE //27 * TENNESSEE //17 * ATENNESSEE //11 * at ICHMOND //11 * at ISU //18 GEORGIA TECH //17 * at Florida /1/18 SOUTHERN MISS | Fort Worth, TX AUBURN AUBURN Baton Rouge, LA AUBURN Jackson, MS Gainesville, FL AUBURN | 18/NR 19/NR 18/NR NR/NR NR/NR NR/NR NR/NR NR/NR | 10-7 35-28 0-42 55-16 17-21 17-14 21-24 10-21 31-0 | W W U W L U U W | 22,812 57,742 75,942 47,226 76,094 57,950 40,822 63,274 56,800 | Coaches |
| Dye wo letic din | AUBURN Birmingham DYE m 99 games and four S rector he was responsib a, elevating AU's faci s elite. | le for bring | ging the | Alabama | game to | 2005 Review |
| 1021 | 5-6, | 2-4 SE | C | | | Re |

Records

History

Auburn/NFL

University

| 1981 | | 5-6, 2-4 SEC Pat Dye | | | | |
|-------|-----------------|--------------------------------|-------|-------|---|--------|
| 9/5 | TCU | AUBURN | NR/NR | 24-16 | W | 48,000 |
| 9/19 | WAKE FOREST | AUBURN | NR/NR | 21-24 | L | 58,000 |
| 9/26 | * at Tennessee | Knoxville, TN | NR/NR | 7-10 | L | 92,612 |
| 10/3 | at Nebraska | Lincoln, NE | NR/NR | 3-17 | L | 76,423 |
| 10/10 | * LSU | AUBURN | NR/NR | 19-7 | W | 61,000 |
| 10/17 | at Georgia Tech | Atlanta, GA | NR/NR | 31-7 | W | 50,326 |
| 10/24 | * MISS. STATE | AUBURN | NR/9 | 17-21 | L | 58,000 |
| 10/31 | * FLORIDA | AUBURN | NR/NR | 14-12 | W | 65,000 |
| 11/7 | NORTH TEXAS | AUBURN | NR/NR | 20-0 | W | 63,000 |
| 11/14 | * at Georgia | Athens, GA | NR/4 | 13-24 | L | 82,165 |
| 11/28 | * Alabama | Birmingham | NR/4 | 17-28 | L | 78,170 |

| 1 | 982 | | , 4-2 SE Pat Dye | C | | |
|-----------------------------------------------------------------|---------------------------------------------------------------------------------------------------------------------------|-----------------------------------------------------------------------------------------------|------------------------------------------------------------|-------------------------------------------------------------------|---------------------------------|------------------------------------------------------------------------------|
| | | 14th AP, 14 | th UPI | | | |
| 9/11 9/18 9/25 10/2 10/9 10/16 10/23 10/30 | WAKE FOREST SOUTHERN MISS * TENNESSEE NEBRASKA * KENTUCKY GEORGIA TECH * at Miss. State * at Florida | AUBURN AUBURN AUBURN AUBURN AUBURN AUBURN Starkville, MS Gainesville, FL | NR/NR NR/NR 20/8 NR/NR NR/NR NR/NR 19/NR | 28-10 21-19 24-14 7-41 18-3 24-0 35-17 17-19 | W W L W W W L | 59,350 55,000 73,600 73,900 53,000 57,000 32,826 73,532 |

10/15 AKRON

Ø

10/22 * MISS. STATE

AUBURN

AUBURN

12/NR

10/NR

42-0

33-0

W

W

61,300

67,300

| | 11/6 RUTGERS | AUBURN | NR/NR | 30-7 | W | 58,000 |
|-------------------------|--------------------------------------------------------------------------------------------------------------------------------------------------------------------------------------------------------------------------------------------------------------------------------------------------------------------------------------------------------------------------------------------------------------------------------------------------------------------------------------------------------------------------------------------------------------------------------------------------------------------------------------------------------------------------------------------------------------------------------------------------------------------------------------------------------------------------------------------------------------------------------------------------------------------------------------------------------------------------------------------------------------------------------------------------------------------------------------------------------------------------------------------------------------------------------------------------------------------------------------------------------------------------------------------------------------------------------------------------------------------------------------------------------------------------------------------------------------------------------------------------------------------------------------------------------------------------------------------------------------------------------------------------------------------------------------------------------------------------------------------------------------------------------------------------------------------------------------------------------------------------------------------------------------------------------------------------------------------------------------------------------------------------------------------------------------------------------------------------------------------------------|-----------------------------------------------------------------------------------------------------------------------------------------------------------------------------------------------------------------------------------------------------------------------------------------------------------------------------------------------------------------------------------------------------------------------------------------------------------------------------------------------------------------------------------------------------------------------------------------------------------------------------------------------------------------------------------------------------|--------------------------|---------------------------|--------------------------------------------------------------------------------------------------------------------------------------------------------------------------------------------------------------------------------------------------------------------------------------------------------------------------------------------------------------------------------------------------------------------------------------------------------------------------------------------------------------------------------------------------------------------------------------------------------------------------------------------------------------------------------------------------------------------------------------------------------------------------------------------------------------------------------------------------------------------------------------------------------------------------------------------------------------------------------------------------------------------------------------------------------------------------------------------------------------------------------------------------------------------------------------------------------------------------------------------------------------------------------------------------------------------------------------------------------------------------------------------------------------------------------------------------------------------------------------------------------------------------------------------------------------------------------------------------------------------------------------------------------------------------------------------------------------------------------------------------------------------------------------------------------------------------------------------------------------------------------------------------------------------------------------------------------------------------------------------------------------------------------------------------------------------------------------------------------------------------------|--------------------------------------------------------------------------------------------------------------------------------------------------------------------------------------------------------------------------------------------------------------------------------------------------------------------------------------------------------------------------------------------------------------------------------------------------------------------------------------------------------------------------------------------------------------------------------------------------------------------------------------------------------------------------------------------------------------------------------------------------------------------------------------------------------------------------------------------------------------------------------------------------------------------------------------------------------------------------------------------------------------------------------------------------------------------------------------------------------------------------------------------------------------------------------------------------------------------------------------------------------------------------------------------------------------------------------------------------------------------------------------------------------------------------------------------------------------------------------------------------------------------------------------------------------------------------------------------------------------------------------------------------------------------------------------------------------------------------------------------------------------------------------------------------------------------------------------------------------------------------------------------------------------------------------------------------------------------------------------------------------------------------------------------------------------------------------------------------------------------------------|
| | 11/13 * GEORGIA | AUBURN | NR/1 | 14-19 | L | 74,900 |
| | | | | | | |
| E | 11/27 * Alabama | Birmingham | NR/NR | 23-22 | W | 76,300 |
| Ę | | TANGERINE | BOWL | | | |
| 5 | 12/18 Boston College | | | 33-26 | 347 | 51.206 |
| ف | 12/18 Boston College | Orlando, FL | 18/NR | 33-20 | W | 51,296 |
| 5 | | | | | | |
| Auburn | | | | | | |
| 7 | 1000 | 11- | 1, 6-0 S | EC | | |
| | 1983 | •• | - | | | |
| | | | Pat Dye | | | |
| | | | | | | |
| | | 3rd <i>AP</i> , 3r | | | | |
| <u> </u> | | əru Ar, ər | u UFI | | | |
| Outlook | | | | | | |
| 0 | | SEC CHAM | PIONS | | | |
| H | | DIONE INV TIME | . Dathman | Caller | | hall |
| 3 | NATIONAL CHAM | FIONS [NT TIME: | s, koinman | , cone | је гооі | ball |
| $\overline{\mathbf{O}}$ | | Researchers As | Inoitation | | | |
| • | | Rescurencis As | sociation] | | | |
| | | | | | | |
| | 9/10 SOUTHERN MISS | AUBURN | 4/NR | 24-3 | W | 73,500 |
| | | | | | | |
| | 9/17 TEXAS | AUBURN | 5/3 | 7-20 | L | 73,500 |
| | 9/24 * at Tennessee | Knoxville, TN | 11/NR | 37-14 | W | 95,185 |
| S | 10/1 FLORIDA STATE | AUBURN | 10/NR | 27-24 | W | 75,625 |
| Players | | | | | | |
| 5 | 10/8 * at Kentucky | Lexington, KY | 7/NR | 49-21 | W | 57,989 |
| 3 | 10/15 at Georgia Tech | Atlanta, GA | 5/NR | 31-13 | W | 55,112 |
| 5 | 10/22 * MISS. STATE | AUBURN | 5/NR | 28-13 | W | 71,500 |
| | 10/29 * FLORIDA | AUBURN | 4/5 | 28-21 | W | 75,700 |
| | | | | | | |
| | 11/5 MARYLAND | AUBURN | 3/7 | 35-23 | W | 75,600 |
| | 11/12 * at Georgia | Athens, GA | 3/4 | 13-7 | W | 82,122 |
| | 12/3 * Alabama | Birmingham | 3/19 | 23-20 | W | 77,310 |
| | 12,0 11000000 | 0 | | 20 20 | | ,010 |
| S | | SUGAR B | | | | |
| ē | 1/2 Michigan | New Orleans, LA | 3/8 | 9-7 | W | 77,893 |
| Coaches | | | | | | |
| 2 | | | | | | |
| ğ | | | | | +++++++++++++++++++++++++++++++++++++++ | |
| ~~ | The supervised in the supervis | A REAL PROPERTY. | Application of the local | | | |
| \mathbf{U} | | | N | All strength of the | | |
| | | | a Creat | | an Brean I | |
| | | | | | The second second | |
| | | | | | - | |
| 5 | | | | | | and the second second |
| E S | | | | | | Same - |
| | Statement of the statem | And the second se | I is the second second | County operation designed | COLUMN D ADDRESS TO DO | |
| \geq | | | | Stand Street and Street | and the second s | Contraction of the local division of the loc |
| e e | 11100 | 2:10000 | | | 0 | 9 |
| A | A THE AND THE AND THE THE THE THE | The second second | | 71 | 70.32 | 10 |
| 5 | Contraction of the second | (2) 14 14 14 19 | Bat 16 15 6.7 | 8.1Q. | 二十二月 | |
| Ö | 9 A1 47 AC 4P | 40 51 52 57 5 | 14 SE C9. | E9 = F1 = | 64~65 | S6 - S |
| 2005 Review | - I - E - E LE - E - E - E | 1 1 19 | STATES | 1 + F | Emile & | |
| 2 | 10 21 22 23 25 | 5 nr 7 nr 3 | 1 5 33 | -4-35 | 1 3 | 34 40 |
| | | | Ent al. | 140 | 10-11 | |
| | 1 2 3 3 4 | 5 0 0 2 | | | mar u | 六司:戸 |
| | | A A A | | and the second | 1-1-1 | The last |
| S | | | | | | and the second |
| ·2 | | | | | | ADIC DE COMPLET |
| ō | | 1983 SEC Champio | nship leam | | | |
| Records | | | | | | |
| ~ | | | | | | |
| | | 0 / | 1 7 CE | (| | |
| | 1984 | 7-4 | , 4-2 SE | | | |
| | 704 | | Pat Dye | | | |
| | | | rui Dye | | | |
| | | | | | | |
| $\mathbf{\Sigma}$ | | 14th AP, 14 | th UPI | | | |
| History | | | | | | |
| 2 | | | | | | |
| S | 8/28 Miami (Fla.) | East Rutherford, NJ | 1/10 | 18-20 | L | 51,131 |
| ÷ | 9/15 at Texas | Austin, TX | 11/4 | 27-35 | L | 78,348 |
| i Li | 9/22 SOUTHERN MISS | AUBURN | 19/NR | 35-12 | w | 74,841 |
| | | | | | | |
| | 9/29 * TENNESSEE | AUBURN | 20/NR | 29-10 | W | 75,076 |
| | 10/6 * at Ole Miss | Oxford, MS | 18/NR | 17-13 | W | 35,387 |
| . 1 | 10/13 at Florida State | Tallahassee, FL | 16/9 | 42-41 | W | 58,671 |
| H | 10/20 GEORGIA TECH | AUBURN | | | w | |
| | | | 13/NR | 48-34 | | 75,216 |
| Z | 10/27 * at Mississippi State | Starkville, MS | 12/NR | 24-21 | W | 31,138 |
| > | 11/3 * at Florida | Gainesville, FL | 11/13 | 3-24 | L | 74,397 |
| E | 11/10 CINCINNATI | AUBURN | 20/NR | 60-0 | w | 74,750 |
| H | | | | | | |
| Z | 11/17 * GEORGIA | AUBURN | 18/15 | 21-12 | W | 75,300 |
| H | 12/1 * Alabama | Birmingham | 11/NR | 15-17 | L | 76,853 |
| 7 | | LIBERTY B | BOWL | | | |
| Auburn/NFL | 12/27 Arkansas | Memphis, TN | 16/NR | 21-15 | W | 50,180 |
| _ | 12/2/ //iKalisað | mempino, 110 | 10/111 | 21-1J | | 20,100 |
| | | | | | | |
| ty | | | | | | |
| | | | | | | |

| 1985 8-44, 3-3 SEC Pat Dye 9/7 SW LOUISIANA SOUTHERN MISS AUBURN AUBURN 2/NR 1/NR 49-7 29.8 W 9/28 9/7 SW LOUISIANA SOUTHERN MISS AUBURN AUBURN 1/NR 29-18 29-18 W 9/28 9/28 * at Tennessee Knoxville, TN 1/NR 29-18 20-38 L 10/19 10/15 OLE MISS AUBURN 12/4 59-27 W 10/19 10/12 FLORIDA STATE AUBURN 12/4 59-27 W 10/12 W 10/12 W 10/10 W 10/26 MISS STATE AUBURN 12/4 59-27 W 10/12 W 11/14 W 10/26 MISS STATE AUBURN 6/NR 11-4 L 10/26 MISS STATE AUBURN 6/NR 11-4 L L 11/16 * at Georgia Athens, GA 14/12 24-10 W 11/16 * at Georgia Athens, GA 14/12 24-10 W 11/16 * at Georgia Athens, GA 14/12 24-10 W 11/16 * at Georgia | 60,00 63,00 94,35 67,50 68,70 75,00 65,60 82,12 75,80 73,13 73,13 58,00 62,00 72,50 63,00 40,37 72,50 42,70 74,52 63,50 73,00 | |
|--------------------------------------------------------------------------------------------------------------------------------------------------------------------------------------------------------------------------------------------------------------------------------------------------------------------------------------------------------------------------------------------------------------------------------------------------------------------------------------------------------------------------------------------------------------------------------------------------------------------------------------------------------------------------------------------------------------------------------------------------------------------------------------------------------------------------------------------------------------------------------------------------------------------------------------------------------------------------------------------------------------------------------------------------------------------------------------------------------------------------------------------------------------------------------------------------------------------------------------------------------------------------------------------------------------------------------------------------------------------------------------------------------------------------------------------------------------------------------------------------------------------------------------------------------------------------------------------------------------------------------------------------------------------------------------------------------------------------------------------------------------------------------------------------------------------------------------------------------------------------------------------------------------------------------------------------------------------------------------------------------------------------------------------------------------------------------------------------------------------------------|-------------------------------------------------------------------------------------------------------------------------------------------------------------------------------------------------------------|----------------------------------------------------------------------------------------|
| 9/7 SW LOUISIANA SOUTHERN MISS AUBURN AUBURN 1/NR I/NR 29-18 29-18 W 9/28 * at Tennessee Knoxville, TN MO19 1/NR 29-38 L 10/15 * OLE MISS AUBURN 1/NR 29-38 L 10/15 * OLE MISS AUBURN 12/4 59-27 W 10/12 FLORIDA STATE AUBURN 12/4 59-27 W 10/12 * FLORIDA Atlanta, GA 8/NR 17-14 W 10/26 * MISS, STATE AUBURN 6/NR 21-9 W 11/2 * FLORIDA AUBURN 6/NR 21-9 W 11/30 * Alabama Birmingham 7/NR 23-25 L COTTON BOWL 11/1 Texas A&M Dallas, TX 16/11 16-36 L 9/20 EAST CAROLINA AUBURN 14/NR 42-14 W 9/21 * TENNESSEE AUBURN 10/NR 45-0 W 9/22 * TENNESSEE <th>63,00 94,35 67,50 75,00 57,50 68,70 75,00 65,60 82,12 75,80 73,13 58,00 62,00 72,50 63,00 40,37 72,50 40,37 72,50 40,37 72,50 63,50 73,00</th> | 63,00 94,35 67,50 75,00 57,50 68,70 75,00 65,60 82,12 75,80 73,13 58,00 62,00 72,50 63,00 40,37 72,50 40,37 72,50 40,37 72,50 63,50 73,00 | |
| 9/14 SOUTHERN MISS AUBURN 1/NR 29-18 W 9/28 * at Tennessee Knoxville, TN 1/NR 20-38 L 10/5 * OLE MISS AUBURN 14/NR 41-0 W 10/12 FLORIDA STATE AUBURN 14/NR 41-0 W 10/12 FLORIDA STATE AUBURN 6/NR 21-9 W 10/12 FLORIDA STATE AUBURN 6/NR 21-9 W 11/2 * FLORIDA AUBURN 6/NR 21-9 W 11/16 * at Georgia Athens, GA 14/12 24-10 W 11/16 * at Georgia Athens, GA 14/12 24-10 W 11/1 Texas A&M Dallas, TX 16/11 16-36 L 11/1 Texas A&M Dallas, TX 16/11 16 | 63,00 94,35 67,50 75,00 57,50 68,70 75,00 65,60 82,12 75,80 73,13 58,00 62,00 72,50 63,00 40,37 72,50 40,37 72,50 40,37 72,50 63,50 73,00 | |
| 9/28 * at Tennessee Knoxville, TN 1/NR 20-38 L 10/5 * OLE MISS AUBURN 14/NR 41-0 W 10/12 FLORIDA STATE AUBURN 12/4 59-27 W 10/12 FLORIDA STATE AUBURN 12/4 59-27 W 10/12 FLORIDA STATE AUBURN 6/NR 21-9 W 10/26 *MISS, STATE AUBURN 6/NR 21-9 W 11/2 *FLORIDA AUBURN 6/R 21-9 W 11/3 *Adeorgia AUBURN 13/NR 35-10 W 11/30 *Alabama Birmingham 7/NR 23-25 L COTTON BOWL 1/1 Texas A&M Dallas, TX 16/11 16-36 L MUT-CHATT: AUBURN 14/NR 42-14 W 9/20 EAST CAROLINA AUBURN 10/NR 45-0 W 9/21 TENNESSEE AUBURN 10/NR 45-0 W 9/227 * TENNESSEE AUB | 63,00 94,35 67,50 75,00 57,50 68,70 75,00 65,60 82,12 75,80 73,13 58,00 62,00 72,50 63,00 40,37 72,50 40,37 72,50 40,37 72,50 63,50 73,00 | |
| 10/5 * OLE MISS AUBURN 14/NR 41-0 W 10/12 FLORIDA STATE AUBURN 12/4 59-27 W 10/19 at Georgia Tech Atlanta, GA 8/NR 17-14 W 10/19 at Georgia Tech Atlanta, GA 8/NR 17-14 W 10/12 * HLORIDA AUBURN 6/R 21-9 W 11/2 * FLORIDA AUBURN 6/R 21-9 W 11/16 * at Georgia AUBURN 13/NR 35-10 W 11/16 * at Georgia Athens, GA 14/12 24-10 W 11/30 * Alabama Birmingham 7/NR 23-25 L COTTON BOWL 1/1 Texas A&M Dallas, TX 16/11 16-36 L 10-2, 4-2 SECC Put Dye Dye Oth AP, 8th UPI 9/20 EAST CAROLINA AUBURN 14/NR 42-14 W 9/20 EAST CAROLINA AUBURN 10/NR 45-0 W < | 67,50 75,00 57,50 68,70 75,00 65,60 82,12 75,80 73,13 58,00 62,00 72,50 63,00 40,37 72,50 40,37 72,50 40,37 72,50 40,37 74,52 63,50 73,00 | |
| 10/12 FLORIDA STATE AUBURN 12/4 59-27 W 10/19 at Georgia Tech Atlanta, GA 8/NR 17-14 W 10/26 MISS, STATE AUBURN 6/NR 21-9 W 11/2 * FLORIDA AUBURN 6/2 10-14 L 11/9 EAST CAROLINA AUBURN 13/NR 35-10 W 11/10 * at Georgia Athens, GA 14/12 24-10 W 11/13 * Alabama Birmingham 7/NR 23-25 L COTTON BOWL 1/1 Texas A&M Dallas, TX 16/11 16-36 L 10-27, 4-2 SEC Pat Dye 10-27, 5-0-1 SEC Pat Dye 10/11 * at Vanderbilt Nashville, TN 7/NR 31-4 W 10/11 * at Florida Gainesville, FL 5/20 17-18 | 75,00 57,50 68,70 75,00 65,60 82,12 75,80 73,13 58,00 62,00 72,50 63,00 40,37 72,50 42,70 74,52 63,50 73,00 | |
| 10/19 at Georgia Tech Atlanta, GA 8/NR 17-14 W 10/26 * MISS. STATE AUBURN 6/NR 21-9 W 11/2 * FLORIDA AUBURN 6/2 10-14 L 11/9 EAST CAROLINA AUBURN 13/NR 35-10 W 11/16 * at Georgia Athens, GA 14/12 24-10 W 11/30 * Alabama Birmingham 7/NR 23-25 L COTTON BOWL 1/1 Texas A&M Dallas, TX 16/11 16-36 L 10-2, 4-2 SEC Part Dye COTTON BOWL 17.1 16-36 L 10-2, 4-2 SEC Part Dye 10-2, 4-2 SEC Part Dye 10-2, 4-2 SEC Part Dye 10-2, 4-2 SEC Part Dye 14/NR 42-14 W 9/20 UT: CHATE COTTON BOWL </td <td>57,50 68,70 75,00 65,60 82,12 75,80 73,13 58,00 62,00 72,50 63,00 40,37 72,50 40,37 72,50 42,70 74,52 63,50 73,00</td> | 57,50 68,70 75,00 65,60 82,12 75,80 73,13 58,00 62,00 72,50 63,00 40,37 72,50 40,37 72,50 42,70 74,52 63,50 73,00 | |
| 10/19 at Georgia Tech Atlanta, GA 8/NR 17-14 W 10/26 * MISS. STATE AUBURN 6/NR 21-9 W 11/2 * FLORIDA AUBURN 6/2 10-14 L 11/9 EAST CAROLINA AUBURN 13/NR 35-10 W 11/16 * at Georgia Athens, GA 14/12 24-10 W 11/30 * Alabama Birmingham 7/NR 23-25 L COTTON BOWL 1/1 Texas A&M Dallas, TX 16/11 16-36 L OCTTON BOWL UIC-CHATT: AUBURN 14/NR 42-14 W 9/20 EAST CAROLINA AUBURN 10/NR 45-0 W 9/21 TENNESSEE AUBURN 8/NR 34-8 W 10/4 W.CAROLINA AUBURN 7/NR 31-9 W 10/14 starkville, TN 7/NR 31-9 W 10/15 GEORGIA TECH AUBURN 7/NR 31-0 W | 57,50 68,70 75,00 65,60 82,12 75,80 73,13 58,00 62,00 72,50 63,00 40,37 72,50 40,37 72,50 42,70 74,52 63,50 73,00 | |
| 10/26 * MISS, STATE AUBURN 6/NR 21-9 W 11/2 * FLORIDA AUBURN 6/2 10-14 L 11/9 EAST CAROLINA AUBURN 6/2 10-14 L 11/10 * at Georgia Athens, GA 14/12 24-10 W 11/13 * Alabama Birmingham 7/NR 23-25 L COTTON BOWL 1/1 Texas A&M Dallas, TX 16/11 16-36 L 10-2, 4-2 SEC Pat Dye Pite Dye OTT-CHATT: AUBURN 14/NR 42-14 W 9/20 EAST CAROLINA AUBURN 10/NR 45-0 W 9/27 * TENESSEE AUBURN 7/NR 31-9 W 10/14 W CAROLINA AUBURN 7/NR 31-9 W 10/14 K CAROLINA AUBURN 7/NR 31-0 W 10/14 K CAROLINA AUBURN 7/NR 31-0 W 10/15 GEORGIA TECH AUBURN< | 68,70 75,00 65,60 82,12 75,80 73,13 58,00 62,00 72,50 63,00 40,37 72,50 40,37 72,50 40,37 72,50 40,37 72,50 40,37 73,10 | |
| 11/2 * FLORIDA AUBURN 6/2 10-14 L 11/9 EAST CAROLINA AUBURN 13/NR 35-10 W 11/16 * at Georgia Athens, GA 14/12 24-10 W 11/30 * Alabama 7/NR 23-25 L COTTON BOWL 1/1 Texas A&M Dallas, TX 16/11 16-36 L ID-2, 4-2 SEC Pat Dye Pye OUT-CHATT: AUBURN 14/NR 42-14 W 9/6 UT-CHATT: AUBURN 14/NR 42-14 W 9/20 EAST CAROLINA AUBURN 10/NR 45-0 W 9/21 TENNESSEE AUBURN 10/NR 45-0 W 9/22 * TENNESSEE AUBURN 7/NR 31-9 W 10/14 W. CAROLINA AUBURN 7/NR 31-9 W 10/14 W. CAROLINA AUBURN 7/NR 31-9 W 10/18 GEORGIA TECH AUBURN 7/NR 31-10 W | 75,00 65,60 82,12 75,80 73,13 58,00 62,00 72,50 63,00 40,37 72,50 63,00 40,37 72,50 63,00 74,52 63,50 73,00 | |
| 11/9 EAST CAROLINA AUBURN 13/NR 35-10 W 11/10 * at Georgia Athens, GA 14/12 24-10 W 11/30 * Alabama Birmingham 7/NR 23-25 L COTTON BOWL 1/1 Texas A&M Dallas, TX 16/11 16-36 L 10-2, 4-2 SEC Pat Dye 6th AP, 8th UPI ON 6th AP, 8th UPI 6th AP, 8th UPI 6th AP, 8th UPI 6th AP, 8th UPI 9/6 UT-CHATT. AUBURN 14/NR 42-14 W 6th AP, 8th UPI 9/6 UT-CHATT. AUBURN 10/NR 45-0 W 9/6 UT-CHATT. AUBURN 10/NR 45-0 W 9/7 TEXNESSEE AUBURN 7/NR 31-9 W 10/1 at Vanderbilt Nashville, TN 7/NR 31-9 W 10/1 at Florida Gainesville, FL | 65,60 82,12 75,80 73,13 58,00 62,00 72,50 63,00 40,37 72,50 40,37 72,50 40,37 72,50 63,00 74,52 63,50 73,00 | |
| 11/16 * af Georgia Athens, GA 14/12 24-10 W 11/30 * Alabama Birmingham 7/NR 23-25 L COTTON BOWL 1/1 Texas A&M Dallas, TX 16/11 16-36 L 10-2, 4-2 SEC Pat Dye 10-2, 4-2 SEC Pat Dye 6th AP, 8th UPI 0 /0 EAST CAROLINA AUBURN 14/NR 42-14 W 9/20 EAST CAROLINA AUBURN 10/NR 45-0 W 9/27 * TENNESSEE AUBURN 8/NR 34-8 W 10/11 * at Vanderbilt Nashville, TN 7/NR 31-9 W 10/18 GEORGIA TECH AUBURN 7/NR 31-10 W 10/18 GEORGIA TECH AUBURN 7/INR 31-10 W 11/15 * GEORGIA AUBURN 8/NR 16-20 L 11/18 CINCINNATI AUBURN 8/NR 16-20 L 11/19 * Alabama Birmingham 14/7 21-17 | 82,12 75,80 73,13 58,00 62,00 72,50 63,00 40,37 72,50 42,70 74,52 63,50 73,00 | |
| 11/30 * Alabama Birmingham 7/NR 23-25 L COTTON BOWL 1/1 Texas A&M Dallas, TX 16/11 16-36 L 10-2, 4-2 SEC Pat Dye Post Dye OTTON BOWL OTTON BOWL 10-2, 4-2 SEC Pat Dye OTTON BOWL OTTON COLSPAND OTTON BOWL OTTON A TOT A OTTON A TOTA <td>75,80 73,13 58,00 62,00 72,50 63,00 40,37 72,50 42,70 74,52 63,50 73,00</td> | 75,80 73,13 58,00 62,00 72,50 63,00 40,37 72,50 42,70 74,52 63,50 73,00 | |
| COTTON BOWL 1/1 Texas A&M Dallas, TX 16/11 16-36 L 1986 10-2, 4-2 SEC Pat Dye 6th AP, 8th UPI 20/6 UT-CHATT. EAST CAROLINA WC AROLINA AUBURN AUBURN 14/NR 42-14 W W 9/20 EAST CAROLINA WC AROLINA AUBURN AUBURN 10/NR 45-0 W W 9/27 TENNESSEE AUBURN AUBURN 8/NR 34-8 W W 10/14 GEORGIA TECH AUBURN AUBURN 7/NR 31-0 W W 10/18 GEORGIA TECH AUBURN AUBURN 7/13 35-6 W W 11/1 at Florida Gainesville, FL Gainesville, FL 5/20 7/18 L L 11/15 GEORGIA AUBURN Birmingham 8/NR 14/7 16-20 L L 11/12 Alabama Birmingham Birmingham 14/7 21-17 W W 11/12 Southern Cal Orlando, FL 10/NR 16-7 W W 19/87 SEC CHAMPIONS S/NR 31-3 W W 9/12 TEXAS< | 58,00 62,00 72,50 63,00 40,37 72,50 42,70 74,52 63,50 73,00 | |
| 1/1 Texas A&M Dallas, TX 16/11 16-36 L 1986 10-2, 4-2 SEC Pat Dye 0/0 Cth AP, 8th UPI 0/0 EAST CAROLINA AUBURN 14/NR 42-14 W 0/20 EAST CAROLINA AUBURN 10/NR 45-0 W 0/27 * TENNESSEE AUBURN 8/NR 34-8 W 10/1 * Vanderbilt Nashville, TN 7/NR 31-9 W 10/18 GEORGIA TECH AUBURN 7/NR 31-10 W 10/18 GEORGIA TECH AUBURN 7/NR 31-10 W 10/18 GEORGIA TECH AUBURN 7/NR 31-10 W 11/1* at Florida Gainesville, FL 5/20 17-18 L 11/15 GEORGIA AUBURN 9/NR 52-7 W 11/15 GEORGIA AUBURN 9/NR 16-20 L 11/19 Alabama Birmingham 14/7 21-17 W 11/12 Southern Cal Orlando, FL 10/NR 16-7 W | 58,00 62,00 72,50 63,00 40,37 72,50 42,70 74,52 63,50 73,00 | |
| Prot Dye Sth AP, 8th UPJ 0/6 UT-CHATT. AUBURN 14/NR 42-14 W 0/20 EAST CAROLINA AUBURN 10/NR 45-0 W 0/27 * TENNESSEE AUBURN 8/NR 34-8 W 10/14 W. CAROLINA AUBURN 7/NR 31-9 W 10/11 * at Vanderbilt Nashville, TN 7/NR 31-10 W 10/18 GEORGIA TECH AUBURN 7/NR 31-10 W 10/18 GEORGIA TECH AUBURN 7/NR 31-10 W 10/18 GEORGIA TECH AUBURN 7/NR 31-10 W 11/12 * at Hiosia State Starkville, MS 7/13 35-6 W 11/15 GEORGIA AUBURN 9/NR 52-7 W 11/15 GEORGIA AUBURN 8/NR 16-20 L 11/12 * Alabama Birmingham 14/7 21-17 W <td col<="" td=""><td>58,00 62,00 72,50 63,00 40,37 72,50 42,70 74,52 63,50 73,00</td></td> | <td>58,00 62,00 72,50 63,00 40,37 72,50 42,70 74,52 63,50 73,00</td> | 58,00 62,00 72,50 63,00 40,37 72,50 42,70 74,52 63,50 73,00 |
| Prot Dye Sth AP, 8th UPJ 0/6 UT-CHATT. AUBURN 14/NR 42-14 W 0/20 EAST CAROLINA AUBURN 10/NR 45-0 W 0/27 * TENNESSEE AUBURN 8/NR 34-8 W 10/14 W. CAROLINA AUBURN 7/NR 31-9 W 10/11 * at Vanderbilt Nashville, TN 7/NR 31-10 W 10/18 GEORGIA TECH AUBURN 7/NR 31-10 W 10/18 GEORGIA TECH AUBURN 7/NR 31-10 W 10/18 GEORGIA TECH AUBURN 7/NR 31-10 W 11/12 * at Hiosia State Starkville, MS 7/13 35-6 W 11/15 GEORGIA AUBURN 9/NR 52-7 W 11/15 GEORGIA AUBURN 8/NR 16-20 L 11/12 * Alabama Birmingham 14/7 21-17 W <td col<="" td=""><td>62,00 72,50 63,00 40,37 72,50 42,70 74,52 63,50 73,00</td></td> | <td>62,00 72,50 63,00 40,37 72,50 42,70 74,52 63,50 73,00</td> | 62,00 72,50 63,00 40,37 72,50 42,70 74,52 63,50 73,00 |
| It is bye 6th AP, 3th UPI 0% UT-CHATT. AUBURN 14/NR 42-14 W 0% EAST CAROLINA AUBURN 10/NR 45-0 W 0% EAST CAROLINA AUBURN 10/NR 45-0 W 0% W. CAROLINA AUBURN 8/NR 34-8 W 10/14 W. CAROLINA AUBURN 7/NR 31-9 W 10/11* at Vanderbilt Nashville, TN 7/NR 31-10 W 10/18 GEORGIA TECH AUBURN 7/INR 31-10 W 10/18 GEORGIA AUBURN 7/INR 31-10 W 11/1* at Florida Gainesville, FL 5/20 17-18 L 11/18 CINCINNATI AUBURN 8/NR 16-20 L L 11/12 * Alabama Birmingham 14/7 21-17 W CITRUS BOWL Orlando, FL 10/NR 16-7 W <t< td=""><td>62,00 72,50 63,00 40,37 72,50 42,70 74,52 63,50 73,00</td></t<> | 62,00 72,50 63,00 40,37 72,50 42,70 74,52 63,50 73,00 | |
| 0% UT-CHATT. AUBURN 14/NR 42-14 W 0/20 EAST CAROLINA AUBURN 10/NR 45-0 W 0/27 * TENNESSEE AUBURN 8/NR 34-8 W 10/4 W. CAROLINA AUBURN 7/NR 34-8 W 10/14 * TENNESSEE AUBURN 7/NR 34-8 W 10/11 * at Vanderbilt Nashville, TN 7/NR 31-9 W 10/18 GEORGIA TECH AUBURN 7/NR 31-10 W 10/25 * at Miss. State Starkville, MS 7/13 35-6 W 11/15 * af Florida Gainesville, FL 5/20 17-18 L 11/15 * GEORGIA AUBURN 9/NR 52-7 W 11/12 * Alabama Birmingham 14/7 21-17 W 11/12 * Alabama Birmingham 14/7 21-17 W 11/12 * Alabama Orlando, FL 10/NR 16-7 W Tht AP, 7th UPI E | 62,00 72,50 63,00 40,37 72,50 42,70 74,52 63,50 73,00 | |
| 9/6 UT-CHATT. AUBURN 14/NR 42-14 W 9/20 EAST CAROLINA AUBURN 10/NR 45-0 W 9/27 * TENNESSEE AUBURN 8/NR 34-8 W 10/4 W. CAROLINA AUBURN 7/NR 34-8 W 10/11 * at Vanderbilt Nashville, TN 7/NR 31-9 W 10/11* at Vanderbilt Nashville, TN 7/NR 31-10 W 10/18 GEORGIA TECH AUBURN 7/NR 31-10 W 10/18 GEORGIA TECH AUBURN 7/IR 31-10 W 10/12 * at Florida Gainesville, FL 5/20 17-18 L 11/1* at Florida Gainesville, FL 5/20 17-18 L 11/15 * GEORGIA AUBURN 8/NR 16-20 L 11/19 * Alabama Birmingham 14/7 21-17 W CITRUS BOWL 1/1 Southern Cal Orlando, FL 10/NR 16-7 W <td colspano<="" td=""><td>62,00 72,50 63,00 40,37 72,50 42,70 74,52 63,50 73,00</td></td> | <td>62,00 72,50 63,00 40,37 72,50 42,70 74,52 63,50 73,00</td> | 62,00 72,50 63,00 40,37 72,50 42,70 74,52 63,50 73,00 |
| 9/20 EAST CAROLINA AUBURN 10/NR 45-0 W 9/27 * TENNESSEE AUBURN 8/NR 34-8 W 10/4 W. CAROLINA AUBURN 7/NR 31-8 W 10/11 * at Vanderbilt Nashville, TN 7/NR 31-9 W 10/18 GEORGIA TECH AUBURN 7/NR 31-10 W 10/125 * at Miss. State Starkville, MS 7/13 35-6 W 11/15 * GEORGIA Gainesville, FL 5/20 17-18 L 11/15 * GEORGIA AUBURN 9/NR 52-7 W 11/15 * GEORGIA AUBURN 8/NR 16-20 L 11/15 * GEORGIA AUBURN 8/NR 16-20 L 11/19 * Alabama Birmingham 14/7 21-17 W CITRUS BOWL Orlando, FL 10/NR 16-7 W SEEC CHAMPIONS SEEC CHAMPIONS 9/5 TEXAS AUBURN 5/NR< | 62,00 72,50 63,00 40,37 72,50 42,70 74,52 63,50 73,00 | |
| 9/20 EAST CAROLINA AUBURN 10/NR 45-0 W 9/27 * TENNESSEE AUBURN 8/NR 34-8 W 10/4 W. CAROLINA AUBURN 7/NR 55-6 W 10/11 * at Vanderbilt Nashville, TN 7/NR 31-9 W 10/18 GEORGIA TECH AUBURN 7/NR 31-10 W 10/25 * at Miss. State Starkville, MS 7/13 35-6 W 11/1 * at Florida Gainesville, FL 5/20 17-18 L 11/8 CINCINNATI AUBURN 9/NR 52-7 W 11/15 * GEORGIA AUBURN 8/NR 16-20 L 11/29 * Alabama 14/7 21-17 W CITRUS BOWL 1/1 Southern Cal Orlando, FL 10/NR 16-7 W 9/12 TEXAS AUBURN 5/NR 31-3 W 9/12 KANSAS AUBURN 4/NR 49-0 W | 62,00 72,50 63,00 40,37 72,50 42,70 74,52 63,50 73,00 | |
| 9/27 * TENNESSEE AUBURN 8/NR 34-8 W 10/4 W. CAROLINA AUBURN 7/NR 31-8 W 10/1 * at Vanderbilt Nashville, TN 7/NR 31-9 W 10/18 GEORGIA TECH AUBURN 7/NR 31-10 W 10/18 GEORGIA TECH AUBURN 7/NR 31-10 W 10/15 * at Miss. State Starkville, MS 7/13 35-6 W 11/1 * at Florida Gainesville, FL 5/20 17-18 L 11/18 CINCINNATI AUBURN 9/NR 52-7 W 11/15 * GEORGIA AUBURN 8/NR 16-20 L 11/12 * Alabama Birmingham 14/7 21-17 W CITRUS BOWL 1/1 Southern Cal Orlando, FL 10/NR 16-7 W SEEC CHAMPIONS SEEC CHAMPIONS S/NR 31-3 W 9/12 KANSAS AUBURN 4/NR 49-0 | 72,50 63,00 40,37 72,50 42,70 74,52 63,50 73,00 | |
| 10/4 W. CAROLINA AUBURN 7/NR 55-6 W 10/11 * at Vanderbilt Nashville, TN 7/NR 31-9 W 10/18 GEORGIA TECH AUBURN 7/NR 31-10 W 10/12 * at Miss. State Starkville, MS 7/13 35-6 W 10/12 * at Miss. State Starkville, MS 7/13 35-6 W 11/1 * at Florida Gainesville, FL 5/20 17-18 L 11/18 CINCINNATI AUBURN 9/NR 52-7 W 11/15 * GEORGIA AUBURN 8/NR 16-20 L 11/19 * GEORGIA AUBURN 8/NR 16-20 L 11/19 * Alabama Birmingham 14/7 21-17 W CITRUS BOWL 1/1 Southern Cal Orlando, FL 10/NR 16-7 W SEEC CHAMPIONS SEEC CHAMPIONS SEEC CHAMPIONS 9/12 KANSAS AUBURN 4/NR 49-0 W | 63,00 40,37 72,50 42,70 74,52 63,50 73,00 | |
| 10/11 * at Vanderbilt Nashville, TN 7/NR 31-9 W 10/18 GEORGIA TECH AUBURN 7/NR 31-10 W 10/25 * at Miss. State Starkville, MS 7/13 35-6 W 10/25 * at Miss. State Starkville, MS 7/13 35-6 W 11/1 * at Florida Gainesville, FL 5/20 17-18 L 11/18 CINCINNATI AUBURN 9/NR 52-7 W 11/15 * GEORGIA AUBURN 8/NR 16-20 L 11/12 * GEORGIA AUBURN 8/NR 16-20 L 11/12 * GEORGIA AUBURN 8/NR 16-20 L 11/12 * Alabama Birmingham 14/7 21-17 W CITRUS BOWL 1/1 Southern Cal Orlando, FL 10/NR 16-7 W 7th AP, 7th UPI SEC CHAMPIONS OP/12 TEXAS AUBURN 5/NR 31-3 W 0/12 KANSAS AUBURN 4/NR 49-0 W <td>40,37 72,50 42,70 74,52 63,50 73,00</td> | 40,37 72,50 42,70 74,52 63,50 73,00 | |
| 10/18 GEORGIA TECH AUBURN 7/NR 31-10 W 10/25 * at Miss. State Starkville, MS 7/13 35-6 W 10/14 * at Florida Gainesville, FL 5/20 17-18 L 11/1 * at Florida Gainesville, FL 5/20 17-18 L 11/18 CINCINNATI AUBURN 9/NR 52-7 W 11/15 * GEORGIA AUBURN 9/NR 52-7 W 11/15 * GEORGIA AUBURN 8/NR 16-20 L 11/29 * Alabama Birmingham 14/7 21-17 W CITRUS BOWL 1/1 Southern Cal Orlando, FL 10/NR 16-7 W 7th AP, 7th UPI SEC CHAMPIONS 5/NR 31-3 W AUBURN 5/NR 31-3 W 0 /12 KANSAS AUBURN 4/NR 49-0 W | 72,50 42,70 74,52 63,50 73,00 | |
| 10/25 * at Miss. State Starkville, MS 7/13 35-6 W 11/1 * at Florida Gainesville, FL 5/20 17-18 L 11/18 CINCINNATI AUBURN 9/NR 52-7 W 11/15 * GEORGIA AUBURN 9/NR 52-7 W 11/15 * GEORGIA AUBURN 8/NR 16-20 L 11/19 * Alabama Birmingham 14/7 21-17 W CITRUS BOWL 1/1 Southern Cal Orlando, FL 10/NR 16-7 W 713 35-6 9-1-2, 5-0-1 SEC Part Dye 714 AP, 7th UPI SEC CHAMPIONS O/12 TEXAS AUBURN 5/NR 31-3 W 0/12 KANSAS AUBURN 4/NR 49-0 W | 42,70 74,52 63,50 73,00 | |
| 11/1 * at Florida Gainesville, FL 5/20 17-18 L 11/8 CINCINNATI AUBURN 9/NR 52-7 W 11/15 * GEORGIA AUBURN 9/NR 52-7 W 11/15 * GEORGIA AUBURN 9/NR 16-20 L 11/12 * Alabama Birmingham 14/7 21-17 W CITRUS BOWL 1/1 Southern Cal Orlando, FL 10/NR 16-7 W 9-1-2, 5-0-1 SEC Pat Dye 7th AP, 7th UPJ SEC CHAMPIONS 9/12 TEXAS AUBURN 5/NR 31-3 W 9/12 KANSAS AUBURN 4/NR 49-0 W | 74,52 63,50 73,00 | |
| 11/8 CINCINNATI AUBURN 9/NR 52-7 W 11/15 * GEORGIA AUBURN 8/NR 16-20 L 11/29 * Alabama Birmingham 14/7 21-17 W CITRUS BOWL 1/1 Southern Cal Orlando, FL 10/NR 16-7 W 9-1-2, 5-0-1 SEC Pat Dye SEC CHAMPIONS O/5 TEXAS AUBURN 5/NR 31-3 W AUBURN 4/NR 49-0 W | 63,50 73,00 | |
| 11/15 * GEORGIA AUBURN 8/NR 16-20 L 11/29 * Alabama Birmingham 14/7 21-17 W CITRUS BOWL 1/1 Southern Cal Orlando, FL 10/NR 16-7 W 9-1-2, 5-0-1 SEC Pat Dye 7th AP, 7th UPI SEC CHAMPIONS 0/5 TEXAS AUBURN 5/NR 31-3 W 0/12 KANSAS AUBURN 4/NR 49-0 W | 73,00 | |
| 11/29 * Alabama Birmingham 14/7 21-17 W 1/1 Southern Cal Orlando, FL 10/NR 16-7 W 1987 9-1-2, 5-0-1 SEC Pat Dye 7th AP, 7th UPI SEC CHAMPIONS 20/5 TEXAS AUBURN 5/NR 31-3 W V/12 KANSAS AUBURN 4/NR 49-0 W | | |
| CITRUS BOWL Orlando, FL IO/NR 16-7 W 1987 9-1-2, 5-0-1 SEC Pat Dye SEC Pat Dye SEC CHAMPIONS SEC CHAMPIONS 0/12 TEXAS AUBURN 5/NR 31-3 W W | 75.80 | |
| 1/1 Southern Cal Orlando, FL 10/NR 16-7 W 1987 9-1-2, 5-0-1 SEC Pat Dye 7th AP, 7th UPJ SEC CHAMPIONS 0/5 TEXAS KANSAS AUBURN AUBURN 5/NR 31-3 4/NR W | 75,00 | |
| 1987 9-1-2, 5-0-1 SEC Pat Dye 7th AP, 7th UPI SEC CHAMPIONS 9/5 TEXAS AUBURN 5/NR 31-3 W 4/NR 49-0 W | 51,11 | |
| Pat Dye Pat Dy | 51,11 | |
| Pat Dye Pat Dy | | |
| SEC CHAMPIONS 9/5 TEXAS AUBURN 5/NR 31-3 W 9/12 KANSAS AUBURN 4/NR 49-0 W | | |
| SEC CHAMPIONS 9/5 TEXAS AUBURN 5/NR 31-3 W 9/12 KANSAS AUBURN 4/NR 49-0 W | | |
| 9/5 TEXAS AUBURN 5/NR 31-3 W 9/12 KANSAS AUBURN 4/NR 49-0 W | _ | |
| 9/12 KANSAS AUBURN 4/NR 49-0 W | | |
| 9/12 KANSAS AUBURN 4/NR 49-0 W | 80,00 | |
| | 65,71 | |
| 7.20 ut termessee | Г 93,50 | |
| 10/3 at North Carolina Chapel Hill, NC 6/NR 20-10 W | 52,81 | |
| 10/5 at North Carolina Chapter Hill, NC 0/NR 20-10 W 10/10 * VANDERBILT AUBURN 5/NR 48-15 W | 79,50 | |
| 10/10 VANDERBELI AUBURN 5/NR 48-15 W 10/17 at Georgia Tech Atlanta, GA 5/NR 20-10 W | | |
| | 45,55 | |
| | 79,90 | |
| 10/31 * FLORIDA AUBURN 6/10 29-6 W | 85,18 | |
| 11/7 FLORIDA STATE AUBURN 6/4 6-34 L | 85,17 | |
| 11/14 * at Georgia Athens, GA 12/8 27-11 W | 82,12 | |
| 11/27 * Alabama Birmingham 7/18 10-0 W SUGAR BOWL | 75,80 | |
| | Г 75,49 | |
| | | |
| 1988 10-2, 6-1 SEC | | |
| Pat Dye | | |
| 8th AP, 7th UPI | | |
| SEC CHAMPIONS | | |
| | | |
| 9/10 * KENTUCKY AUBURN 7/NR 20-10 W | (0.00 | |
| 9/17 KANSAS AUBURN 6/NR 56-7 W | 60,00 | |
| 9/24 * TENNESSEE AUBURN 4/NR 38-6 W | 55,70 | |
| | 55,70 83,68 | |
| J0/1 N. CAROLINA AUBURN 4/NR 47-21 W 10/1 N. CAROLINA AUBURN 4/NR 47-21 W 10/8 * at LSU Baton Rouge, LA 4/NR 6-7 L | 55,70 | |

University Auburn/NFL

10/17

10/24

10/31

11/14

11/26

| | | Land, J.P. Contraction | | The second second | |
|--------------------------------------------|----------------------------|------------------------|---------------|-------------------|------------------|
| | | | | | |
| 10/29 * at Florida | Gainesville, FL | 9/NR | 16-0 | W | 75,199 |
| 11/5 SOUTHERN MISS | AUBURN | 9/NR | 38-8 | W | 73,787 |
| | | | | W | |
| 11/12 * GEORGIA | AUBURN | 9/17 | 20-10 | | 85,214 |
| 11/25 * Alabama | Birmingham | 7/17 | 15-10 | W | 75,962 |
| | SUGAR BC | wi | | | |
| 1/2 51 1 0 1 | | | F 10 | | (1.02.4 |
| 1/2 Florida State | New Orleans, LA | 7/4 | 7-13 | L | 61,934 |
| | | | | | |
| | | | | | |
| | 10 0 |) 4 1 0 | C/ | | |
| 1989 | 10-4 | 2, 6-1 S | | | |
| | | - | | | |
| | | Pat Dye | | | |
| | | • | | | |
| | 6th AP, 6th | IIDI | | | |
| | 0111 AF , 011 | UFI | | | |
| | | | | | |
| | SEC CHAME | PIONS | | | |
| | | | | | |
| | | | | | |
| 9/9 PACIFIC | ALIDIDAL | 0/NID | FF 0 | W | 77.000 |
| | AUBURN | 8/NR | 55-0 | | 77,000 |
| 9/16 SOUTHERN MISS | AUBURN | 5/NR | 24-3 | W | 83,465 |
| 9/30 * at Tennessee | Knoxville, TN | 4/12 | 14-21 | L | 95,341 |
| | | | | | |
| 10/7 * at Kentucky | Lexington, KY | 11/NR | 24-12 | W | 55,688 |
| 10/14 * LSU | AUBURN | 12/NR | 10-6 | W | 85,214 |
| | | | 14-22 | | |
| 10/21 at Florida State | Tallahassee, FL | 11/14 | | L | 62,711 |
| 10/28 * MISS. STATE | AUBURN | 16/NR | 14-0 | W | 84,105 |
| 11/4 * FLORIDA | AUBURN | 12/19 | 10-7 | W | 85,214 |
| | | | | | - |
| 11/11 LOUISIANA TECH | AUBURN | 12/NR | 38-23 | W | 77,237 |
| 11/18 * at Georgia | Athens, GA | 11/NR | 20-3 | W | 82,122 |
| ē | | | | | |
| 12/2 * ALABAMA | AUBURN | 11/2 | 30-20 | W | 85,319 |
| | HALL OF FAM | E BOWL | | | |
| 1/1 Ohio State | Tampa, FL | 9/21 | 31-14 | W | 52,535 |
| 1/1 Olilo State | Tumpu, TE | 5/21 | 51 11 | | 52,555 |
| | | | | | |
| | 0.0.1 | 4 0 1 | CF C | | |
| 1000 | 8-3-1 | , 4-2-1 | SEC | | |
| 1990 | | | | | |
| | | Pat Dye | | | |
| | | | | | |
| | | 1 1101 | | | |
| | 19th AP, 19t | in <i>UPI</i> | | | |
| | | | | | |
| | | | | | |
| 9/8 CAL ST. FULLERTO | N AUBURN | 3/NR | 38-17 | W | 77,500 |
| 9/15 * Ole Miss | Jackson, MS | 2/NR | 24-10 | W | 41,500 |
| | | | | | |
| 9/29 * TENNESSEE | AUBURN | 3/5 | 26-26 | | Г 85,214 |
| 10/6 LA. TECH | AUBURN | 5/NR | 16-14 | W | 72,350 |
| | | | | W | |
| 10/13 * VANDERBILT | AUBURN | 6/NR | 56-6 | | 79,269 |
| 10/20 FLORIDA STATE | AUBURN | 5/7 | 20-17 | W | 85,214 |
| 10/27 * at Miss. State | Starkville, MS | 2/NR | 17-16 | W | 39,106 |
| | | | | | - |
| 11/3 * at Florida | Gainesville, FL | 4/15 | 7-48 | L | 75,459 |
| 11/10 SOUTHERN MISS | AUBURN | 15/NR | 12-13 | L | 85,214 |
| 11/17 * GEORGIA | AUBURN | 24/NR | 33-10 | W | 85,214 |
| | | | | | |
| 12/1 * Alabama | Birmingham | 20/NR | 7-16 | L | 75,962 |
| | PEACH BC | WL | | | |
| 12/29 Indiana | Atlanta, GA | NR/NR | 27-23 | W | 38,962 |
| 12/2) Indiana | Attanta, GA | | 27-23 | | 50,702 |
| | | | | | |
| | F / | 9 E CE | 1 | | |
| 1991 | 5-0 | , 2-5 SE | | | |
| | | | | | |
| | | Pat Dye | | | |
| | | | | | |
| | | 10.0 77 | aa | 1.17 | 50.12.1 |
| 8/31 GEORGIA SO. | AUBURN | 18/NR | 32-17 | W | 79,124 |
| 9/14 * OLE MISS | AUBURN | 15/NR | 23-13 | W | 81,622 |
| 9/21 at Texas | Austin, TX | 13/NR | 14-10 | W | 77,809 |
| | | | | | |
| 9/28 * at Tennessee | Knoxville, TN | 13/5 | 21-30 | L | 97,731 |
| 10/5 SOUTHERN MISS | AUBURN | 16/NR | 9-10 | L | 79,793 |
| 10/12 * at Vanderbilt | Nashville, TN | 24/NR | 24-22 | W | 32,772 |
| | | | | | |
| 10/26 * MISS. STATE (HC) | AUBURN | NR/NR | 17-24 | L | 82,214 |
| 11/2 * FLORIDA | AUBURN | NR/6 | 10-31 | L | 83,714 |
| 11/9 SW LOUISIANA | AUBURN | NR/NR | 50-7 | W | 62,557 |
| | | | | | |
| 11/16 * at Georgia | Athens, GA | NR/NR | 27-37 | L | 85,434 |
| 11/30 * Alabama | Birmingham | NR/8 | 6-13 | L | 83,091 |
| | ~ | | | | |
| | | | | | |
| 1000 | 5-5-1 | , 2-5-1 | SEC | | |
| 1992 | | | | | |
| | | Pat Dye | | | |
| | | - | | | |
| | | | | | |
| 9/5 * at Ole Miss | Oxford, MS | NR/NR | 21-45 | L | 40,000 |
| 9/12 SAMFORD | | NR/NR | 55-0 | W | 65,913 |
| | AUDURIN | 111/11/ | | | |
| | AUBURN | 3 TD /3 TT | 20.20 | | |
| 9/19 * LSU | AUBURN | NR/NR | 30-28 | W | 76,637 |
| | | NR/NR NR/NR | 30-28 16-8 | W W | 76,637 72,296 |
| 9/19 * LSU 9/26 SOUTHERN MISS | AUBURN AUBURN | NR/NR | 16-8 | W | 72,296 |
| 9/19* LSU9/26SOUTHERN MISS10/3* VANDERBILT | AUBURN AUBURN AUBURN | NR/NR NR/NR | 16-8 31-7 | W W | 72,296 58,229 |
| 9/19 * LSU 9/26 SOUTHERN MISS | AUBURN AUBURN | NR/NR | 16-8 | W | 72,296 |
| 9/19* LSU9/26SOUTHERN MISS10/3* VANDERBILT | AUBURN AUBURN AUBURN | NR/NR NR/NR | 16-8 31-7 | W W | 72,296 58,229 |

| † at Florida | Gainesville, FL |
|--------------|-----------------|
| SW LA. (HC) | AUBURN |
| + ARKANSAS | AUBURN |
| GEORGIA | AUBURN |
| ' Alabama | Birmingham |
| | |

| N | R/23 | 9-24 | |
|---|------|-------|---|
| N | R/NR | 25-24 | W |
| N | R/NR | 24-24 | |
| N | R/12 | 10-14 | |
| N | R/2 | 0-17 | |
| | | | |

84,098

74,327

85,214

83,091

78,246

68,936

71,936

83,476

40,527

84,222

85,214

50,100

82,128

85,434 85,214 Auburn

Outlook

Players

Coaches

2005 Review

L

L

L

Т 77,933

TERRY BOWDEN

Bowden made NCAA history when he became the first coach to start a Division I-A career with 20-consecutive wins. He led Auburn to its first 11-0 season during his initial campaign on the Plains, 1993.

| 1993 | |
|------|--|

NATIONAL CH

* OLE MISS

9/2


9/1

11-0, 8-0 SEC **Terry Bowden**

| 4th <i>AP</i> | | | |
|-------------------|----------|----------|-----|
| - | - | | |
| AMPIONS [National | Champion | iship Fo | our |
| F | | P | |
| AUBURN | NR/NR | 16-12 | V |
| AUBURN | NR/NR | 35-7 | V |

| 9/11 | SAMFORD | AUBURN |
|-------|--------------------|------------------|
| 9/18 | * at LSU | Baton Rouge, LA |
| 9/25 | SOUTHERN MISS | AUBURN |
| 10/2 | * at Vanderbilt | Nashville, TN |
| 10/9 | * MISS. STATE | AUBURN |
| 10/16 | * FLORIDA | AUBURN |
| 10/30 | * at Arkansas | Fayetteville, AR |
| 11/6 | N. MEXICO ST. (HC) | AUBURN |
| 11/13 | * at Georgia | Athens, GA |
| 11/20 | * ALABAMA | AUBURN |
| | | |

| [National | Champior | nship F | oundat | ion] |
|------------|----------|---------|--------|------|
| RN | NR/NR | 16-12 | W | 78 |
| RN | NR/NR | 35-7 | W | 68 |
| Rouge, LA | NR/NR | 34-10 | W | 71 |
| RN | 25/NR | 35-24 | W | 83 |
| ille, TN | 23/NR | 14-10 | W | 40 |
| RN | 22/NR | 31-17 | W | 84 |
| RN | 19/4 | 38-35 | W | 85 |
| eville, AR | 9/NR | 31-21 | W | 50 |
| RN | 8/NR | 55-14 | W | 82 |
| s, GA | 7/NR | 42-28 | W | 85 |
| RN | 6/11 | 22-14 | W | 85 |
| | | | | |



1993 11-0 Team

| 1 | 994 | | , 6-1-1 ry Bowder | | | |
|-------|------------------------|-----------------|-----------------------------|-------|---|----------|
| | | 9th AP | | | | |
| 9/3 | * at Ole Miss | Oxford, MS | 11/NR | 22-17 | W | 41,239 |
| 9/10 | NORTHEAST LA. | AUBURN | 12/NR | 44-12 | W | 78,437 |
| 9/17 | * LSU | AUBURN | 11/NR | 30-26 | W | 84,754 |
| 9/24 | EAST TENN. ST. | AUBURN | 10/NR | 38-0 | W | 76,341 |
| 9/29 | * KENTUCKY | AUBURN | 9/NR | 41-14 | W | 74,315 |
| 10/8 | * at Mississippi State | Starkville, MS | 9/NR | 42-18 | W | 41,200 |
| 10/15 | * at Florida | Gainesville, FL | 6/1 | 36-33 | W | 85,562 |
| 10/29 | * ARKANSAS | AUBURN | 4/NR | 31-14 | W | 85,214 |
| 11/5 | E. CAROLINA (HC) | AUBURN | 3/NR | 38-21 | W | 84,738 |
| 11/12 | * GEORGIA | AUBURN | 3/NR | 23-23 | | T 85,214 |
| 11/19 | * Alabama | Birmingham | 6/4 | 14-21 | L | 83,091 |

History

Records

| | | | y Bowder | | | |
|-------|------------------------|-------------------------------|------------------|-------|---|-------|
| | | 22nd AP, 21st US | A TODAY | | | |
| 9/2 | * OLE MISS | AUBURN | 6/NR | 46-13 | W | 84,37 |
| 9/9 | UT-CHATT. | AUBURN | 6/NR | 76-10 | W | 81,57 |
| 9/16 | * at LSU | Baton Rouge, LA | 5/NR | 6-12 | L | 80,55 |
| 9/30 | * at Kentucky | Lexington, KY | 13/NR | 42-21 | W | 58,25 |
| 10/7 | * MISS. STATE | AUBURN | 11/NR | 48-20 | W | 77,64 |
| 10/14 | * FLORIDA | AUBURN | 7/3 | 38-49 | L | 85,21 |
| 10/21 | W. MICHIGAN | AUBURN | 13/NR | 34-13 | W | 76,10 |
| 10/28 | * Arkansas | Little Rock, AR | 11/NR | 28-30 | L | 55,63 |
| 11/4 | NORTHEAST LA. (HC | | 21/NR | 38-14 | W | 78,14 |
| 11/11 | * at Georgia | Athens, GA | 20/NR | 37-31 | W | 81,01 |
| 11/18 | * ALABAMA | AUBURN | 21/17 | 31-27 | W | 85,21 |
| 1/1 | Penn State | OUTBACK BO Tampa, FL | JWL 16/15 | 14-43 | L | 65,31 |
| 1/1 | reiii State | Tanipa, FL | 10/15 | 14-45 | L | 05,51 |
| 1 | 996 | 8-4, | 4-4 SE | C | | |
| | 770 | Terr | y Bowder | 1 | | |
| | | 22nd AP, 21st US | A TODAY | | | |
| 8/31 | UAB | AUBURN | 16/NR | 29-0 | W | 80,65 |
| 9/7 | FRESNO STATE | AUBURN | 18/NR | 62-0 | w | 79,02 |
| 9/14 | * at Ole Miss | Oxford, MS | 15/NR | 45-28 | W | 40,45 |
| 9/21 | * LSU | AUBURN | 13/21 | 15-19 | L | 85,21 |
| 10/5 | * SOUTH CAROLINA | AUBURN | 20/NR | 28-24 | W | 84,10 |
| 0/12 | * at Mississippi State | Starkville, MS | 18/NR | 49-15 | W | 40,72 |
| 0/19 | * at Florida | Gainesville, FL | 16/1 | 10-51 | L | 85,69 |
| 1/2 | * ARKANSAS | AUBURN | 24/NR | 28-7 | W | 84,70 |
| 11/9 | NE LA. (HC) | AUBURN | 22/NR | 28-24 | W | 78,30 |
| 1/16 | * GEORGIA [4 OT] | AUBURN | 20/NR | 49-56 | L | 85,2 |
| 1/23 | * at Alabama | Birmingham | NR/15 | 23-24 | L | 83,09 |
| | | INDEPENDENCE | EBOWL | | | |
| 12/31 | Army | Shreveport, LA | NR/24 | 32-29 | W | 41,3 |
| 1 | 997 | 10-3 | , 6-2 S | EC | | |
| | 77/ | Terr | y Bowder | 1 | | |
| | | 11th AP, 11th | n <i>UPI</i> | | | |
| | SEC W | ESTERN DIVISIO | n chamf | PIONS | | |
| 9/4 | at Virginia | Charlottesville, VA | 16/NR | 28-17 | W | 45,30 |
| 9/13 | * OLE MISS | AUBURN | 16/NR | 19-9 | W | 81,20 |
| 9/20 | * at LSU | Baton Rouge, LA | 12/10 | 31-28 | W | 80,53 |
| 9/27 | CENTRAL FLA. | AUBURN | 8/NR | 41-14 | W | 82,10 |
| 10/4 | * at South Carolina | Columbia, SC | 8/NR | 23-6 | W | 79,4 |
| 10/11 | LA. TECH (HC) | AUBURN | 8/NR | 49-13 | W | 84,76 |
| | * FLORIDA | AUBURN | 6/7 | 10-24 | L | 85,24 |
| | * at Arkansas | Fayetteville, AR | 11/NR | 26-21 | W | 41,27 |
| 11/1 | * MISS. STATE | AUBURN | 11/NR | 0-20 | L | 82,73 |
| | * at Georgia | Athens, GA | 16/7 | 45-34 | W | 86,11 |
| 11/22 | * ALABAMA | AUBURN | 13/NR | 18-17 | W | 85,21 |
| | Tennessee | SEC CHAMPIONSE Atlanta, GA | 11P GAME 11/3 | 29-30 | L | 74,8 |
| 12/6 | | PEACH BOY | | 2, 50 | 2 | / 1,0 |
| 12/6 | | I LITCHI DO | | | | |



1998

9/4

9/11

9/18

9/25

10/2

10/9 10/16 10/30 11/6 11/13 11/20

BILL OLIVER

Oliver coached the final five games of the 1998 season, leading the Tigers to a 2-3 record.

3-8, 1-7 SEC Terry Bowden/Bill Oliver

| 9/3 | VIRGINIA | AUBURN | 25/NR | 0-19 | L | 78,315 |
|-------|------------------------|-----------------|-------|-------|---|--------|
| 9/12 | * at Ole Miss | Oxford, MS | NR/NR | 17-0 | W | 48,371 |
| 9/19 | * LSU | AUBURN | NR/7 | 19-31 | L | 85,214 |
| 10/3 | * TENNESSEE | AUBURN | NR/3 | 9-17 | L | 85,214 |
| 10/10 | * at Mississippi State | Starkville, MS | NR/NR | 21-38 | L | 40,029 |
| 10/17 | * at Florida | Gainesville, FL | NR/5 | 3-24 | L | 85,557 |
| 10/24 | LOUISIANA TECH | AUBURN | NR/NR | 32-17 | W | 74,384 |
| 10/31 | * ARKANSAS | AUBURN | NR/14 | 21-24 | L | 78,649 |
| 11/7 | CENTRAL FLA (HC) | AUBURN | NR/NR | 10-6 | W | 80,743 |
| 11/14 | * GEORGIA | AUBURN | NR/14 | 17-28 | L | 85,214 |
| 11/21 | * at Alabama | Birmingham | NR/NR | 17-31 | L | 83,091 |

TOMMY TUBERVILLE

Tuberville became Auburn's 25th head coach on Nov. 28, 1998. He has guided Auburn to five SEC Western Division Championships, one SEC Championship and a perfect 13-0 mark in 2004.

78,128

75,365

80,562

L 85,214

5-6, 2-6 SEC 1999 **Tommy Tuberville** APPALACHIAN ST. AUBURN NR/NR 22-15 W IDAHO AUBURN NR/NR 30-23 W Baton Rouge, LA * at LSU NR/NR 41-7 W * OLE MISS [OT] AUBURN NR/NR 17-24

| * at Tennessee | Knoxville, TN | NR/7 | 0-24 | L | 106,424 |
|-------------------|------------------|-------|-------|---|---------|
| * MISSISSIPPI ST. | AUBURN | NR/14 | 16-18 | L | 80,394 |
| * FLORIDA | AUBURN | NR/7 | 14-32 | L | 85,214 |
| * at Arkansas | Fayetteville, AR | NR/NR | 10-34 | L | 51,133 |
| CENTRAL FLA (HC) | AUBURN | NR/NR | 28-10 | W | 75,804 |
| * at Georgia | Athens, GA | NR/14 | 38-21 | W | 86,117 |
| * ALABAMA | AUBURN | NR/8 | 17-28 | L | 85,214 |
| | | | | | |

2000

9-4, 6-2 SEC **Tommy Tuberville**

18th AP, 20th USA Today

SEC WESTERN DIVISION CHAMPIONS

| 8/31 | WYOMING | AUBURN | NR/NR | 35-21 | W | 76,128 |
|-------|------------------|------------------|-------|-------|---|--------|
| 9/9 | * at Ole Miss | Oxford, MS | NR/19 | 35-27 | W | 52,368 |
| 9/16 | * LSU | AUBURN | 24/NR | 34-17 | W | 85,612 |
| 9/23 | N. ILLINOIS | AUBURN | 20/NR | 31-14 | W | 79,635 |
| 9/30 | * VANDERBILT | AUBURN | 19/NR | 33-0 | W | 84,276 |
| 10/7 | * at Miss. State | Starkville, MS | 15/20 | 10-17 | L | 40,656 |
| 10/14 | * at Florida | Gainesville, FL | 19/10 | 7-38 | L | 83,000 |
| 10/21 | LA TECH (HC) | AUBURN | NR/NR | 38-28 | W | 82,140 |
| 10/28 | * ARKANSAS | AUBURN | 25/NR | 21-19 | W | 83,642 |
| 11/11 | * GEORGIA [OT] | AUBURN | 22/14 | 29-26 | W | 85,612 |
| 11/18 | * at Alabama | Tuscaloosa | 18/NR | 9-0 | W | 85,986 |
| | | SEC CHAMPIONSHIE | GAME | | | |
| 12/2 | Florida | Atlanta, GA | 17/7 | 6-28 | L | 73,427 |
| | | FLORIDA CITRUS H | BOWL | | | |
| 1/1 | Michigan | Orlando, FL | 20/17 | 28-31 | L | 66,928 |
| | | | | | | |

History

Auburn

Outlook

Players

Coaches

Records 2005 Review



2005

| 200 |)1 | | , 5-3 SE ny Tubervi | | | |
|------------|-------------------|---------------------------|------------------------|--------|-----|--------|
| | SEC WE | STERN DIVISION | CO-CHAN | APIONS | 1 | |
| l BA | LL STATE | AUBURN | NR/NR | 30-0 | W | 82,376 |
| 8 * OL | E MISS | AUBURN | NR/NR | 27-21 | W | 86,063 |
| 2 at S | Syracuse | Syracuse, NY | NR/NR | 14-31 | L | 43,403 |
| 9 * at V | Vanderbilt | Nashville, TN | NR/NR | 24-21 | W | 39,366 |
| 6 * MI | SS. STATE | AUBURN | NR/NR | 16-14 | W | 86,063 |
| '13 * FL | ORIDA | AUBURN | NR/1 | 23-20 | W | 86,063 |
| 20 LA | TECH (HC) [OT] | AUBURN | 20/NR | 48-41 | W | 86,063 |
| 27 * at 1 | Arkansas | Fayetteville, AR | 17/NR | 17-42 | L | 67,213 |
| '10 * at 0 | Georgia | Athens, GA | 24/19 | 24-17 | W | 86,520 |
| '17 * AL | ABAMA | AUBURN | 17/NR | 7-31 | L | 86,063 |
| '1 * at l | LSU | Baton Rouge, LA | 22/25 | 14-27 | L | 92,141 |
| | | CHICK-FIL-A PEA | CH BOWL | | | |
| 31 No | rth Carolina | Atlanta, GA | NR/NR | 10-16 | L | 71,827 |
| ~ ~ ~ | | 9_4 | , 5-3 SE | (| | |
| 200 | Z | • | y Tubervil | | | |
| | | 4th AP, 16th ESPN | - | | | |
| | | STERN DIVISION | | | | |
| | JEC WE | SIEKN DIVISION | | | | |
| at S | Southern Cal | Los Angeles, CA | NR/18 | 17-24 | L | 63,269 |
| W. | CAROLINA | AUBURN | NR/NR | 56-0 | W | 80,062 |
| 4 * VA | NDERBILT | AUBURN | NR/NR | 31-6 | W | 76,122 |
| 9 * at 1 | Mississippi State | Starkville, MS | NR/NR | 42-14 | W | 52,583 |
| | RACUSE [OT] | AUBURN | NR/NR | 37-34 | W | 83,662 |
| 12 * AR | KANSAS | AUBURN | 24/NR | 17-38 | L | 84,692 |
| 19 * at I | Florida [OT] | Gainesville, FL | NR/NR | 23-30 | L | 85,135 |
| 26 * LSI | U | AUBURN | NR/10 | 31-7 | W | 85,366 |
| 2 * at 0 | Ole Miss | Oxford, MS | NR/NR | 31-24 | W | 60,635 |
| 9 LA | -MONROE (HC) | AUBURN | NR/NR | 52-14 | W | 84,618 |
| 16 * GE | ORGIA | AUBURN | 24/7 | 21-24 | L | 86,063 |
| 23 * at 1 | Alabama | Tuscaloosa CAPITAL ONE | NR/9 | 17-7 | W | 84,818 |
| Per | nn State | Orlando, FL | 19/10 | 13-9 | W | 66,334 |
| ~~~ | | 8-5 | , 5-3 SE | C | | |
| 200 | 5 | • | y Tubervil | | | |
| | | | | | | |
| | UTHERN CAL | AUBURN | 6/8 | 0-23 | L | 86,063 |
| | Georgia Tech | Atlanta, GA | 17/NR | 3-17 | L | 55,000 |
| | Vanderbilt | Nashville, TN | NR/NR | 45-7 | W | 37,703 |
| | KENTUCKY | AUBURN | NR/NR | 48-3 | W | 85,046 |
| | NNESSEE | AUBURN | NR/7 | 28-21 | W | 86,063 |
| | Arkansas | Fayetteville, AR | NR/7 | 10-3 | W | 74,026 |
| | SS. STATE | AUBURN | 19/NR | 45-13 | W | 86,063 |
| 25 * at I | | Baton Rouge, LA | 17/9 | 7-31 | L | 92,085 |
| | -MONROE (HC) | AUBURN | NR/NR | 73-7 | W | 81,061 |
| | E MISS | AUBURN | NR/20 | 20-24 | L | 86,063 |
| | Georgia | Athens, GA | NR/7 | 7-26 | L | 92,058 |
| 22 * AL | ABAMA | AUBURN | NR/NR | 28-23 | W | 86,063 |
| 31 Wi | | YLORD HOTELS MU | | | 347 | EE 104 |
| | sconsin | Nashville, TN | NR/NR | 28-14 | W | 55,109 |


2004

13-0, 8-0 SEC Tommy Tuberville

2nd AP, 2nd ESPN/USA Today **SEC CHAMPIONS**

NATIONAL CHAMPIONS [People's Choice]

| 9/4 | LA-MONROE | AUBURN | 17/NR | 31-0 | W | 80,663 | |
|-----|--------------------------|-----------------|----------|-------|---|---------|--|
| 9/1 | 1 * at Mississippi State | Starkville, MS | 19/NR | 43-14 | W | 51,021 | |
| 9/1 | 8 * LSU | AUBURN | 14/5 | 10-9 | W | 87,451 | |
| 9/2 | 5 THE CITADEL | AUBURN | 9/NR | 33-3 | W | 76,302 | |
| 10/ | 2 * at Tennessee | Knoxville, TN | 8/10 | 34-10 | W | 107,828 | |
| 10/ | 9 LA TECH (HC) | AUBURN | 6/NR | 52-7 | W | 77,016 | |
| 10/ | 16 * ARKANSAS | AUBURN | 4/NR | 38-20 | W | 87,451 | |
| 10/ | 23 * KENTUCKY | AUBURN | 3/NR | 42-10 | W | 85,263 | |
| 10/ | 30 * at Ole Miss | Oxford, MS | 3/NR | 35-14 | W | 60,787 | |
| 11/ | 13 * GEORGIA | AUBURN | 3/8 | 24-6 | W | 87,451 | |
| 11/ | 20 * at Alabama | Tuscaloosa | t2/NR | 21-13 | W | 83,818 | |
| | | SEC CHAMPIONS | HIP GAME | | | | |
| 12/ | 4 Tennessee | Atlanta, GA | 3/15 | 38-28 | W | 74,892 | |
| | | NOKIA SUGAR | BOWL | | | | |
| 1/3 | Virginia Tech | New Orleans, LA | 3/9 | 16-13 | W | 77,349 | |
| | | | | | | | |



2004 SEC Championship Team

9-3, 7-1 SEC Tommy Tuberville

14th AP, 14th USA Today

SEC WESTERN DIVISION CO-CHAMPIONS

| 9/3 | GEORGIA TECH | AUBURN | 16/NR | 14-23 | L | 87,451 | |
|-------|---------------------|------------------|-------|-------|---|--------|--|
| 9/10 | * MISSISSIPPI STATE | AUBURN | NR/NR | 28-0 | W | 81,921 | |
| 9/17 | BALL STATE | AUBURN | NR/NR | 63-3 | W | 78,427 | |
| 9/24 | W. KENTUCKY (HC) | AUBURN | NR/NR | 37-14 | W | 80,632 | |
| 10/1 | * SOUTH CAROLINA | AUBURN | NR/NR | 48-7 | W | 87,451 | |
| 10/15 | * at Arkansas | Fayetteville, AR | 21/NR | 34-17 | W | 71,673 | |
| 10/22 | * at LSU (OT) | Baton Rouge, LA | 16/7 | 17-20 | L | 92,664 | |
| 10/29 | * OLE MISS | AUBURN | 19/NR | 27-3 | W | 85,791 | |
| 11/5 | * at Kentucky | Lexington, KY | 17/NR | 49-27 | W | 60,519 | |
| 11/12 | * at Georgia | Athens, GA | 15/9 | 31-30 | W | 92,746 | |
| 11/19 | * ALABAMA | AUBURN | 11/8 | 28-18 | W | 87,451 | |
| | CAPITAL ONE BOWL | | | | | | |
| 1/2 | Wisconsin | Orlando, FL | 7/21 | 10-24 | L | 57,221 | |

Note: Middle column denotes Auburn/Opponent AP ranking at time of game ... Attendance listed in far right column.

History

Auburn

Outlook

Players

Coaches

2005 Review

Records

Miscellaneous Records

1

| | <u>Auburn in th</u> | e Final Polls | The Last Tin | ne Auburn had |
|-----------------------|--------------------------------|-----------------------------|------------------------|---------------------------|
| _ | AP | 2002 – 14th | | Record of |
| ĽIJ | 1942 – 16th | 2002 – 14th 2004 – 2nd | | |
| Auburn | 1953 – 17th | 2005 – 14th | 0-1: 2005 | 5-0: 2004 |
| In | 1954 – 13th | COACHES | 0-2: 2003 | 5-1: 2005 |
| A | 1955 – 8th 1957 – 1st | 1955 – 8th 1957 – 2nd | 0-3: 1950 0-4: 1950 | 5-2: 2005 5-3: 2003 |
| | 1957 = 18t 1958 - 4th | 1957 = 210 1958 - 4th | 0-5: 1950 | 5-4: 1991 |
| | 1960 – 13th | 1959 – 19th | 0-6: 1950 | 5-5: 1999 |
| | 1963 – 5th | 1960 – 14th | 0-7: 1950 0-8: 1950 | 5-6: 1999 |
| ok | 1968 – 16th | 1963 – 6th | 0-9: 1950 | 6-0: 2004 |
| lo | 1969 – 20th 1970 – 10th | 1969 – 15th 1970 – 9th | 0-10: 1950 | 6-1: 2001 |
| Outlook | 1971 – 12th | 1971 – 5th | 0-11: never | 6-2: 2005 6-3: 2003 |
| Ō | 1972 – 5th | 1972 – 7th | 1-0: 2004 | 6-4: 2003 |
| | 1974 – 8th | 1974 – 6th | 1-1: 2005 | 6-5: 2003 |
| | 1979 – 16th 1982 – 14th | 1982 – 14th 1983 – 3rd | 1-2: 2003 1-3: 1998 | 6-6: 1973 |
| | 1982 - 3rd | 1984 – 14th | 1-3: 1998 1-4: 1998 | 7-0: 2004 |
| S | 1984 – 14th | 1986 – 8th | 1-5: 1998 | 7-1: 1997 |
| er | 1986 – 6th | 1987 – 7th | 1-6: 1952 | 7-2: 2005 7-3: 2002 |
| ay | 1987 – 7th 1988 – 8th | 1988 – 7th 1989 – 6th | 1-7: 1952 1-8: 1928 | 7-4: 2002 |
| Players | 1989 – 6th | 1990 – 19th | | 7-5: 2003 |
| | 1990 – 19th | 1995 – 21st | 2-0: 2004 | 8-0: 2004 |
| | 1993 – 4th | 1996 – 25th | 2-1: 2005 2-2: 2003 | 8-1: 1988 |
| | 1994 – 9th 1995 – 22nd | 1997 – 11th 2000 – 20th | 2-3: 1981 | 8-2: 2005 8-3: 1995 |
| S | 1996 – 24th | 2000 – 2011 2002 – 16th | 2-4: 1976 | 8-3: 1995 8-4: 2002 |
| he | 1997 – 11th | 2004 - 2nd | 2-5: 1998 2-6: 1998 | 8-5: 2003 |
| acl | 2000 – 18th | 2005 – 14th | 2-7: 1952 | 9-0: 2004 |
| Coaches | | | 2-8: 1952 | 9-0: 2004 9-1: 1988 |
| 0 | Auburn's k | lecord In | 3-0: 2004 | 9-2: 2005 |
| | Site | Record Pct. | 3-1: 2005 | 9-3: 2005 9-4: 2002 |
| - | Alabama | | 3-2: 2003 | 9-4: 2002 |
| ew | Arizona | | 3-3: 1999 3-4: 1999 | 10-0: 2004 |
| vi | California | 0-2 .000 | 3-5: 1999 | 10-1: 1988 |
| Se | Cuba | | 3-6: 1998 | 10-2: 1989 10-3: 1997 |
| 5] | Washington D.C Florida | | 3-7: 1998 3-8: 1998 | |
| 2005 Review | Georgia | | 0.0.1000 | 11-0: 2004 11-1: 1983 |
| 5 | Kansas | | 4-0: 2004 | |
| | Kentucky Louisiana | | 4-1: 2005 4-2: 2003 | 12-0: 2004 |
| | Massachusetts | | 4-3: 2002 | 13-0: 2004 |
| sp | Michigan | | 4-4: 1991 | Reflects on-field results |
| or | Mississippi North Carolina | | 4-5: 1999 4-6: 1966 | |
| Records | Nebraska | | | I |
| 2 | New Jersey | 0-1 .000 | The last tim | ie Auburn had |
| | New York | | | ecord of |
| | Pennsylvania South Carolina | | | |
| | Tennessee | | 0-1: 1992 | 3-0: 2005 |
| ry | Texas | | 0-2: 1980 0-3: 1980 | 3-1: 2005 3-2: 2002 |
| to | Virginia | | 0-3: 1980 0-4: 1980 | 3-2: 2002 3-3: 1995 |
| History | Wisconsin | | 0-5: 1980 | 3-4: 1961 |
| Ŧ | AUBURN' | s Record | 0-6: 1980 0-7: 1952 | 4-0: 2004 |
| | Site | Record Pct. | 0-8: never | 4-1: 2005 |
| ٦ | Home | | | 4-2: 2003 |
| FI | Away | | 1-0: 2005 1-1: 1999 | 4-3: 2003 4-4: 1996 |
| Z | Neutral | 152-115-18 .565 | 1-2: 1999 | 1 1. 1550 |
| 'n. | | in Domes | 1-3: 1999 | 5-0: 2004 |
| in | | | 1-4: 1999 1-5: 1999 | 5-1: 2005 5-2: 2002 |
| qn | Site Astrodome | Record Pct. 0-1 .000 | 1-6: 1998 | 5-3: 2002 |
| V | Carrier Dome | | 1-7: 1998 | |
| | Georgia Dome | | 2-0: 2005 | 6-0: 2004 6-1: 2005 |
| X | Superdome TOTALS | | 2-1: 2002 | 6-2: 2000 |
| sit | IUIAL3 | 404 | 2-2: 2002 | 7-0: 2004 |
| er | AUBLIRN on | Artificial Turf | 2-3: 1992 2-4: 1991 | 7-1: 2005 |
| University Auburn/NFL | | 3 (.494) | 2-5: 1999 | 8.0. 2004 |
| Ū, | 12 10- | | 2-6: 1999 | 8-0: 2004 |
| | | | I | I. |

AUBURN's Longest Winning Streaks

| W TIME PERIOD | ENDED | | | | |
|-------------------------|------------------------------------------------|--|--|--|--|
| 1. 20 9/2/93-11/5/94 | Georgia (T, 23-23, 11/12/94) | | | | |
| 2. 1711/10/56-10/11/58 | at Georgia Tech (T, 7-7, 10/18/58) | | | | |
| 3. 15 11/22/03-1/3/05 | Georgia Tech (L, 14-23, 9/3/05) | | | | |
| 15 10/4/13-11/14/14 | Georgia [@Atlanta, Ga.] (T, 0-0, 11/21/14) | | | | |
| 5. 11 11/28/70-11/13/71 | Alabama [@Birmingham] (L, 7-31, 11/27/71) | | | | |
| 6. 10 9/24/83-1/1/84 | Miami [@E. Rutherford, NJ] (L, 18-20, 8/28/84) | | | | |
| 10 11/26/31-11/19/32 | South Carolina [@B'ham] (T, 20-20, 12/3/32) | | | | |
| 8. 910/23/54-10/1/55 | Kentucky [@Birmingham] (T, 14-14, 10/8/55) | | | | |
| 9 11/1/19-10/23/20 | Georgia [@Columbus, Ga.] (L, 0-7, 10/30/20) | | | | |
| 10. 8 10/21/72-9/22/73 | at Tennessee (L, 0-21, 9/29/73) | | | | |
| 810/1/60-11/19/60 | Alabama [@Birmingham] (L, 0-3, 11/26/60) | | | | |
| AIIRIIRN's | Longost Unbogton Stronks | | | | |

AUBURN's Longest Unbeaten Streaks

| G TIME PERIOD | ENDED |
|-------------------------|------------------------------------------------|
| 1. 2411/10/56-11/29/58 | at Tennessee (L, 0-3, 9/26/59) |
| 2. 23 10/4/13-11/6/15 | Vanderbilt [@Birmingham] (L, 0-17, 11/13/13) |
| 3. 21 9/2/93-11/12/94 | Alabama [@Birmingham] (L, 14-21, 11/19/94) |
| 4. 15 11/22/03-1/3/05 | Georgia Tech (L, 14-23, 9/3/05) |
| 5. 13 11/26/31-9/29/33 | at Georgia Tech (L, 6-16, 10/14/33) |
| 6. 12 10/28/89-10/27/90 | at Florida (L, 7-48, 11/3/90) |
| 7. 1111/28/70-11/13/71 | Alabama [@Birmingham] (L, 7-31, 11/27/71) |
| 11 10/23/54-10/15/55 | at Tulane (L, 13-27, 10/29/55) |
| 9. 10 11/29/86-10/31/87 | Florida State (L, 6-34, 11/7/87) |
| 10 9/24/83-1/1/84 | Miami [@E. Rutherford, NJ] (L, 18-20, 8/28/84) |
| 11. 911/9/35-10/24/36 | at Santa Clara (L, 0-12, 10/30/36) |
| 911/1/19-10/23/20 | Georgia [@Columbus, Ga.] (L, 0-7, 10/30/20) |
| | |

AUBURN's Longest Losing Streaks

| L TIME PERIOD | ENDED |
|-----------------------|---------------------------------------------|
| 1. 10 9/22/50-12/2/50 | Vanderbilt (W, 24-14, 9/29/51) |
| 2. 9 10/9/48-9/23/49 | Florida [@Mobile, Ala.] (T, 14-14, 10/8/49) |
| 3. 8 11/6/26-10/22/27 | at Samford (T, 9-9, 10/29/27) |
| 4. 6 11/10/51-10/4/52 | Wofford (W, 54-7, 10/11/52) |
| 6 10/18/47-11/22/47 | USM [@Montgomery, Ala.] (W, 20-14, 9/24/48) |
| 6 10/19/46-11/23/46 | at Florida (W, 47-12, 11/30/46) |
| 611/12/27-10/20/28 | Samford (W, 25-6, 10/27/28) |
| 8. 59/25/99-11/5/99 | Central Florida (W, 28-10, 11/6/99) |
| 5 10/18/52-11/15/52 | Clemson (W, 3-0, 11/22/52) |
| 5 10/6/34-11/3/34 | at Georgia Tech (W, 18-6, 11, 10, 34) |
| 5 11/2/29-9/26/30 | Spring Hill (W, 13-0, 10/4/30) |
| 5 10/26/06-11/29/06 | Samford (W, 23-0, 10/5/07) |
| | |

AUBURN's Longest Winless Streaks

| G TIME PERIOD | ENDED |
|------------------------|---------------------------------------------|
| 1. 16 11/6/26-10/20/28 | Samford (W, 25-6, 10/27/28) |
| 2. 14 10/2/48-10/29/49 | Mississippi State (W, 25-6, 11/5/49) |
| 3. 109/22/50-12/2/50 | Vanderbilt (W, 24-14, 9/29/51) |
| 4. 611/1/75-9/18/76 | Tennessee [@Birmingham] (W, 38-28, 9/25/76) |
| 6 11/10/51-10/4/52 | Wofford (W, 54-7, 10/11/52) |
| 6 10/18/47-11/22/47 | USM [@Montgomery, Ala.] (W, 20-14, 9/24/48) |
| 6 10/19/46-11/23/46 | at Florida (W, 47-12, 11/30/46) |
| 8. 5seven times | |
| | |

AUBURN's Longest Streaks Without Being Shut Out

| G | TIME PERIOD (Record) | G | | TIME PERIOD (Record) |
|-------|-----------------------------|-----|----|----------------------------|
| 1.149 | 10/4/80-11/14/92 (101-44-4) | 6. | 37 | 9/6/03-current (30-7) |
| 2. 58 | 12/2/67-9/22/73 (45-13) | 7. | 36 | 11/27/76-9/20/80 (22-13-1) |
| 3. 46 | 9/2/93-9/3/98 (36-9-1) | 8. | 24 | 11/10/56-11/29/58 (23-0-1) |
| 4. 44 | 10/9/99-1/1/03 (27-17) | 9. | 23 | 12/19/73-11/29/75 (14-8-1) |
| 5. 38 | 9/25/53-10/27/56 (26-10-2) | 10. | 23 | 11/14/31-12/2/33 (16-6-1) |
| | | 11. | 23 | 10/5/12-11/14/14 (21-1-1) |

*Last Auburn shutout was vs. Southern California (8/30/03) [0-23]



Yearly Records

Ð

| PRE-SEC YEARS (1892 | -32) | |
|----------------------------|------|--|
|----------------------------|------|--|

| P | KE-SEC TEA | KS (1892-32) | 1947 | 1-5 | 11t |
|-------------------------|--------------------|--------------------------------------|------------|-------|------|
| | | | 1948 1-8-1 | 0-7 | 12t |
| | | | 1949 | 2-4-2 | 8th |
| YearOverall | Conference | Head Coach | 19500-10 | 0-7 | 12t |
| 1892 | | Dr. G. Petrie | 1951 | 3-4 | 6th |
| 1893 | | G.H. Harvey, D.M. Balliet | 1952 | 0-7 | 12t |
| 1894 1-3 | SIAA | F.M. Hall | 1953 | 4-2-1 | t-5 |
| 1895 | SIAA | John Heisman | 1954 8-3 | 3-3 | t-6 |
| 1896 | SIAA | John Heisman | 1955 8-2-1 | 5-1-1 | 2no |
| 1897 | SIAA | John Heisman | 1956 | 4-3 | 5th |
| 1898 | SIAA | John Heisman | 195710-0 | 7-0 | 1st |
| 1899 | SIAA | John Heisman | 1958 | 6-0-1 | 2nd |
| 1900 | SIAA | Billy Watkins | 1959 | 4-3 | t-51 |
| 1901 | SIAA | Billy Watkins | 1960 8-2 | 5-2 | 4th |
| 1902 | SIAA | R.S. Kent, Mike Harvey | 1961 6-4 | 3-4 | 7th |
| 1903 | SIAA | Billy Bates | 1962 6-3-1 | 4-3 | 6th |
| 1904 | SIAA | Mike Donahue | 1963 | 6-1 | 2nc |
| 1905 | SIAA | Mike Donahue | 1964 6-4 | 3-3 | 6th |
| 1906 1-5-1 | SIAA | Mike Donahue | 1965 5-5-1 | 4-1-1 | 2nc |
| 1907 6-2-1 | SIAA | W.S. Keinholz | 1966 | 1-5 | 8th |
| 1908 6-1 | SIAA | Mike Donahue | 1967 6-4 | 3-3 | 7th |
| 1909 | SIAA | Mike Donahue | 1968 | 4-2 | t-31 |
| 1910 6-1 | SIAA | Mike Donahue | 1969 8-3 | 5-2 | 3rd |
| 1911 | SIAA | Mike Donahue | 1970 | 5-2 | t-2 |
| 1912 6-1-1 | SIAA | Mike Donahue | 1971 | 5-1 | t-2 |
| 1913 | SIAA | Mike Donahue | 197210-1 | 6-1 | 2nd |
| 1914 | SIAA | Mike Donahue | 1973 6-6 | 2-5 | t-81 |
| 1915 6-2 | SIAA | Mike Donahue | 197410-2 | 4-2 | t-2 |
| 1916 6-2 | SIAA | Mike Donahue | 1975 | 2-4 | t-6 |
| 1917 6-2-1 | SIAA | Mike Donahue | 1976 | 3-3 | t-61 |
| 1918 | SIAA | Mike Donahue | 1977 6-5 | 5-1 | 3rd |
| 1919 | SIAA | Mike Donahue | 1978 6-4-1 | 3-2-1 | 3rd |
| 1920 | SIAA | Mike Donahue | 1979 8-3 | 4-2 | t-31 |
| 1921 | SC | Mike Donahue | 1980 5-6 | 0-6 | t-9 |
| 1922 | SC | Mike Donahue | 1981 | 2-4 | t-6 |
| 1923 | SC | Boozer Pitts | 1982 | 4-2 | t-3 |
| 1924 | SC | Boozer Pitts | 198311-1 | 6-0 | 1st |
| 1925 | SC | Dave Morey | 1984 | 4-2 | t-3 |
| 1926 | SC | Dave Morey | 1985 8-4 | 3-3 | 5th |
| 1927 | SC | Dave Morey | 198610-2 | 4-2 | t-2 |
| 1927 0-4-2 | SC | Boozer Pitts | 1987 | 5-0-1 | 1st |
| 1928 1-8 | SC | George Bohler | 198810-2 | 6-1 | t-1: |
| 1929 | SC | George Bohler, John Floyd | 198910-2 | 6-1 | t-1: |
| 1930 | SC | Chet Wynne | 1990 8-3-1 | 4-2-1 | 4th |
| 1931 | SC | Chet Wynne | 1991 | 2-5 | 8th |
| 1932 | SC | Chet Wynne | 1992 | 2-5-1 | 5th |
| SIAA - Southern Interco | ollegiate Athletic | Association SC - Southern Conference | . 199311-0 | 8-0 | NA |
| | - | - | 1994 9-1-1 | 6-1-1 | NA |
| | | | 1 | | |

SEC YEARS (1933-05)

| YearOverall | SEC | Finish | Head Coach |
|-------------|------------|--------|--------------|
| 1933 | 2-2 | t-6th | Chet Wynne |
| 1934 | 1-6 | 10th | Jack Meagher |
| 1935 8-2 | 5-2 | 4th | Jack Meagher |
| 1936 | 4-1-1 | 3rd | Jack Meagher |
| 1937 | 4-1-2 | 3rd | Jack Meagher |
| 1938 | 3-3-1 | t-7th | Jack Meagher |
| 1939 | 3-3-1 | t-5th | Jack Meagher |
| 1940 6-4-1 | 3-2-1 | 5th | Jack Meagher |
| 1941 | 0-4-1 | 11th | Jack Meagher |
| 1942 6-4-1 | 3-3 | 7th | Jack Meagher |
| 1943NO | TEAM WORLD | WAR II | |
| 1944 | 0-4 | t-10th | Carl Voyles |
| 1945 | 2-3 | t-7th | Carl Voyles |

| TE ONL | and the second s | 1.50.050.050 | |
|---------------------|--------------------------------------------------------------------------------------------------------------------------------------------------------------------------------------------------------------------------------------------------------------------------------------------------------------------------------------------------------------------------------------------------------------------------------------------------------------------------------------------------------------------------------------------------------------------------------------------------------------------------------------------------------------------------------------------------------------------------------------------------------------------------------------------------------------------------------------------------------------------------------------------------------------------------------------------------------------------------------------------------------------------------------------------------------------------------------------------------------------------------------------------------------------------------------------------------------------------------------------------------------------------------------------------------------------------------------------------------------------------------------------------------------------------------------------------------------------------------------------------------------------------------------------------------------------------------------------------------------------------------------------------------------------------------------------------------------------------------------------------------------------------------------------------------------------------------------------------------------------------------------------------------------------------------------------------------------------------------------------------------------------------------------------------------------------------------------------------------------------------------------|--------------|--------------------|
| 1946 | 1-5 | 10th | Carl Voyles |
| 1947 | 1-5 | 11th | Carl Voyles |
| 1948 | 0-7 | 12th | Earl Brown |
| 1949 | 2-4-2 | 8th | Earl Brown |
| 19500-10 | 0-7 | 12th | Earl Brown |
| 1951 | 3-4 | 6th | Ralph Jordan |
| 1952 | 0-7 | 12th | Ralph Jordan |
| 1953 | 4-2-1 | t-5th | Ralph Jordan |
| 1954 | 3-3 | t-6th | Ralph Jordan |
| 1955 | 5-1-1 | 2nd | Ralph Jordan |
| 1956 | 4-3 | 5th | |
| 1957 | 4-3 7-0 | 1st | Ralph Jordan |
| | | | Ralph Jordan |
| 1958 | 6-0-1 | 2nd | Ralph Jordan |
| 1959 | 4-3 | t-5th | Ralph Jordan |
| 1960 | 5-2 | 4th | Ralph Jordan |
| 1961 | 3-4 | 7th | Ralph Jordan |
| 1962 6-3-1 | 4-3 | 6th | Ralph Jordan |
| 1963 | 6-1 | 2nd | Ralph Jordan |
| 1964 6-4 | 3-3 | 6th | Ralph Jordan |
| 1965 | 4-1-1 | 2nd | Ralph Jordan |
| 1966 | 1-5 | 8th | Ralph Jordan |
| 1967 6-4 | 3-3 | 7th | Ralph Jordan |
| 1968 | 4-2 | t-3rd | Ralph Jordan |
| 1969 | 5-2 | 3rd | Ralph Jordan |
| 1970 | 5-2 | t-2nd | Ralph Jordan |
| 1971 | 5-1 | t-2nd | Ralph Jordan |
| 1972 | 6-1 | 2nd | Ralph Jordan |
| 1973 6-6 | 2-5 | t-8th | Ralph Jordan |
| 1974 | 4-2 | t-2nd | Ralph Jordan |
| 1975 | 2-4 | t-6th | Ralph Jordan |
| 19764-7 | 3-3 | t-6th | Doug Barfield |
| 1977 | 5-1 | 3rd | Doug Barfield |
| 1978 | 3-2-1 | 3rd 3rd | Doug Barfield |
| 1979 | 4-2 | t-3rd | Doug Barfield |
| 1980 | 0-6 | t-9th | Doug Barfield |
| 1981 | 2-4 | t-6th | Pat Dye |
| 1982 | 4-2 | t-3rd | • |
| 1983 | 4-2 6-0 | lst | Pat Dye |
| | 4-2 | t-3rd | Pat Dye |
| 19849-4 19858-4 | | t-sra 5th | Pat Dye |
| | 3-3 | | Pat Dye |
| 1986 | 4-2 | t-2nd | Pat Dye |
| 1987 | 5-0-1 | 1st | Pat Dye |
| 1988 | 6-1 | t-1st | Pat Dye |
| 1989 | 6-1 | t-1st | Pat Dye |
| 1990 | 4-2-1 | 4th | Pat Dye |
| 1991 | 2-5 | 8th | Pat Dye |
| 1992 | 2-5-1 | 5th West | Pat Dye |
| 199311-0 | 8-0 | NA | Terry Bowden |
| 1994 9-1-1 | 6-1-1 | NA | Terry Bowden |
| 1995 | 5-3 | 2nd West | Terry Bowden |
| 1996 8-4 | 4-4 | 3rd West | Terry Bowden |
| 199710-3 | 6-2 | t-1st West | Terry Bowden |
| 1998 | 1-7 | 6th West | Bowden/Bill Oliver |
| 1999 5-6 | 2-6 | 5th West | Tommy Tuberville |
| 2000 | 6-2 | 1st West | Tommy Tuberville |
| 2001 | 5-3 | t-1st West | Tommy Tuberville |
| 2002 | 5-3 | t-1st West | Tommy Tuberville |
| 2003 | 5-3 | 3rd West | Tommy Tuberville |
| 200413-0 | 8-0 | 1st/1st W | Tommy Tuberville |
| 2005 | 7-1 | t-1st/West | Tommy Tuberville |
| 113 Years656-382-47 | 267-192-18 | | 25 Coaches |
| | | | |

Auburn

Records vs. All Opponents

| | | | | First | Last |
|-------------------|----------------------------------------|---------|---------------|--------------|------|
| | Opponent Won | Lost | Tied | Game | Game |
| E | Akron1 | 0 | 0 | 1988 | |
| H | Alabama | 38 | 1 | 1893 | 2005 |
| pi | UAB1 | 0 | 0 | 1996 | |
| n l | Arizona2 | 1 | 0 | 1968 | 1972 |
| A. | Arkansas9 | 5 | 1 | 1984 | 2005 |
| | Appalachian State1 | 0 | 0 | 1999 | |
| | Army1 | 2 | 0 | 1922 | 1996 |
| | | | | | |
| <u> </u> | Ball State2 | 0 | 0 | 2001 | 2005 |
| 0 | Baylor1 | 2 | 1 | 1954 | 1976 |
| lo | Birmingham-Southern13 | 3 | 0 | 1920 | 1939 |
| Dutlook | Boston College1 | 2 | 0 | 1939 | 1982 |
| 0 | | 0 | 0 | 1000 | |
| | Cal State-Fullerton1 | 0 | 0 | 1990 | 1010 |
| | Camp Gordon1 | 1 1 | 0 | 1918 | 1919 |
| | Camp Greenleaf0 Camp Sheridan1 | 1 | 0 0 | 1918 1917 | 1918 |
| | Carlisle Indians | 0 | 0 | 1917 1914 | 1910 |
| layers | Central Florida | 0 | 0 | 1997 | 1999 |
| ye | Centre | 2 | 0 | 1921 | 1923 |
| la | Clemson | 11 | 2 | 1899 | 1998 |
| D. | Cincinnati | 0 | 0 | 1984 | 1986 |
| | Colorado1 | 0 | 0 | 1904 | 1700 |
| | | 0 | 0 | 1772 | |
| | Davidson0 | 2 | 0 | 1905 | 1917 |
| | Detroit | 0 | 0 | 1935 | / |
| es | Duke | 3 | 0 | 1892 | 1980 |
| Coaches | | | | | |
| ac | East Carolina3 | 0 | 0 | 1985 | 1994 |
| പ | East Tennessee State 1 | 0 | 0 | 1994 | |
| | Erskine1 | 0 | 0 | 1932 | |
| | | | | | |
| | Florida40 | 38 | 2 | 1912 | 2002 |
| M | Florida State13 | 4 | 1 | 1954 | 1990 |
| ie | Fort Benning5 | 0 | 0 | 1921 | 1944 |
| ev | Fresno State1 | 0 | 0 | 1996 | |
| 2 | Furman | 0 | 0 | 1946 | 1956 |
| 2005 Review | | 0 | | 10.40 | |
| 0 | Georgetown | 0 | 1 | 1942 | |
| 7 | George Washington | 1 | 0 | 1933 | 2005 |
| | Georgia | 48 1 | 8 0 | 1892 1942 | 2005 |
| | Georgia Navy P-F0 Georgia Southern1 | 0 | 0 | 1942 | |
| ls | Georgia Tech | 41 | 4 | 1892 | 2004 |
| Ľ | Gordon | 0 | 0 | 1906 | 1909 |
| 5 | Coracii | 0 | Ū | 1900 | 1909 |
| Record | Hardin-Simmons1 | 0 | 0 | 1959 | |
| щ | Houston | 1 | 0 | 1956 | 1973 |
| | | | | | |
| | Idaho1 | 0 | 0 | 1999 | |
| | Indiana | 0 | 0 | 1990 | |
| À. | | | | | |
| 0 | Kansas2 | 0 | 0 | 1987 | 1988 |
| st | Kansas State2 | 0 | 0 | 1978 | 1979 |
| History | Kentucky24 | 5 | 1 | 1934 | 2005 |
| - | | | | | |
| | Louisiana College1 | 0 | 0 | 1951 | 1000 |
| | Louisiana-Lafayette4 | 0 | 0 | 1945 | 1992 |
| E | Louisiana-Monroe | 0 | 0 | 1994 | 2004 |
| Z | LSU18 Louisiana Tech10 | 21 | 1 | 1901 1041 | 2005 |
| 5 | | 0 | 1 | 1941 | 2004 |
| LI | Louisville1 | 0 0 | 0 0 | 1974 1936 | |
| nc | Loyola1 | U | 0 | 1936 | |
| In | Manhattan0 | 1 | 0 | 1939 | |
| A | Marion | 0 | 0 | 1939 | 1922 |
| | Maryland | 1 | 0 | 1952 | 1922 |
| $\mathbf{\Sigma}$ | Maryville | 0 | 1 | 1906 | 1907 |
| ersity Auburn/NFL | Marquette0 | 1 | 0 | 1900 | |
| rs | Maxwell Field0 | 1 | 0 | 1945 | |
| je Je | | | | | |

| | | | First | 1 4 |
|-------------------------------------------------|---------|--------|---------------|--------------|
| Opponent Won | Lost | Tied | First Game | Last Game |
| Opponent Won Memphis 0 | 2 | 0 | 1975 | 1976 |
| Mercer | 0 | 0 | 1896 | 1970 |
| Miami (Fla.) | 4 | 0 | 1944 | 1922 |
| Michigan | 1 | 0 | 1984 | 2001 |
| Michigan State | 0 | 0 | 1937 | 2001 |
| Mississippi | 8 | 0 | 1928 | 2005 |
| Mississippi State | 22 | 2 | 1905 | 2005 |
| Missouri0 | 1 | 0 | 1973 | |
| Montgomery2 | 0 | 0 | 1899 | 1903 |
| | | | | |
| Nashville | 1 | 0 | 1897 | 1901 |
| Nebraska0 | 3 | 0 | 1964 | 1982 |
| New Mexico State | 0 | 0 | 1983 | |
| North Alabama A.C1 North Carolina2 | 0 4 | 0 0 | 1914 1892 | 2001 |
| North Carolina State | 1 | 0 | 1892 | 1979 |
| North Texas1 | 0 | 0 | 1977 | 17/7 |
| Northern Illinois1 | 0 | 0 | 2000 | |
| | - | - | | |
| Oglethorpe4 | 0 | 0 | 1918 | 1935 |
| Ohio State1 | 0 | 1 | 1917 | 1990 |
| Oklahoma0 | 1 | 0 | 1972 | |
| Oregon State1 | 0 | 0 | 1973 | |
| | | | | |
| Pacific1 | 0 | 0 | 1989 | |
| Penn State1 | 1 | 0 | 1996 | 2002 |
| Presbyterian1 | 0 | 0 | 1944 | |
| Rice0 | 2 | 0 | 1937 | 1938 |
| Richmond1 | 0 | 0 | 1980 | 1750 |
| Rutgers1 | 0 | 0 | 1982 | |
| | - | - | | |
| Saint Louis | 0 | 0 | 1946 | |
| Samford (Howard)25 | 0 | 1 | 1903 | 1993 |
| Santa Clara0 | 1 | 0 | 1936 | |
| Sewanee4 | 6 | 2 | 1893 | 1931 |
| South Carolina5 | 1 | 1 | 1930 | 2005 |
| Southeastern Louisiana0 | 1 | 0 | 1950 | |
| Southern California1 | 2 | 0 | 1987 | 2003 |
| SMU | 3 | 0 | 1940 | 1968 |
| Southern Mississippi | 5 0 | 0 0 | 1946 | 1993 |
| Spring Hill | 1 | 0 | 1919 1927 | 1931 1953 |
| Syracuse | 1 | 1 | 1927 | 2002 |
| Syracuse | 1 | 1 | 1900 | 2002 |
| Tennessee | 21 | 3 | 1900 | 2004 |
| UT-Chattanooga20 | 0 | 0 | 1926 | 1995 |
| Texas | 5 | 0 | 1910 | 1991 |
| Texas A&M0 | 2 | 0 | 1911 | 1986 |
| TCU | 0 | 0 | 1966 | 1981 |
| Texas Tech0 | 1 | 0 | 1954 | |
| Tulane13 | 17 | 6 | 1902 | 1955 |
| Vanderbilt20 | 10 | , | 1902 | 2004 |
| Villanova | 19 1 | 1 2 | 1893 1936 | 2004 1942 |
| Virginia1 | 1 | 0 | 1930 | 1942 |
| Virginia Tech | 1 | 1 | 1924 | 2004 |
| | 1 | 1 | 1/21 | 2001 |
| Wake Forest6 | 2 | 0 | 1958 | 1982 |
| Washington & Lee1 | 0 | 0 | 1920 | |
| Western Carolina2 | 0 | 0 | 1986 | 2002 |
| Western Kentucky2 | 0 | 0 | 2003 | 2005 |
| Western Michigan1 | 0 | 0 | 1995 | |
| Wisconsin1 | 1 | 1 | 1931 | 2005 |
| Wofford | 1 | 0 | 1930 | 1952 |
| Wyoming1 | 0 | 0 | 2000 | |

bold indicates a 2006 opponent

Ø

All-Time Results vs. 2006 Opponents

1960: AU, 10-7

at Gainesville

Oct. 29

| ALA | BAMA (UA | leads, 38-31-1) | |
|----------------|-----------------------|----------------------------------------|--------------------|
| Year | Score | Site | Date |
| 1893: | AU, 32-22 | at Birmingham, AL | Feb. 22 |
| | AU, 40-16 | at Montgomery, AL | Nov. 30 |
| 1894: | UA, 18-0 | at Montgomery, AL | Nov. 29 |
| 1895: | AU, 48-0 | at Tuscaloosa | Nov. 23 |
| 1900: | AU, 53-5 | at Montgomery, AL | Nov. 17 |
| 1901: | AU, 17-0 | at Tuscaloosa | Nov. 15 |
| 1902: | AU, 23-0 | at Birmingham, AL | Oct. 18 |
| 1903: | UA, 18-6 | at Montgomery, AL | Oct. 23 |
| 1904: | AU, 29-5 | at Birmingham, AL | Nov. 12 |
| 1905: | UA, 30-0 | at Birmingham, AL | Nov. 18 |
| 1906: | UA, 10-0 | at Birmingham, AL | Nov. 17 |
| 1907: | Tie, 6-6 | at Birmingham, AL | Nov. 16 |
| 1948: | UA, 55-0 | at Birmingham, AL | Dec. 4 |
| 1949: | AU, 14-13 | at Birmingham, AL | Dec. 3 |
| 1950: | UA, 34-0 | at Birmingham, AL | Dec. 2 |
| 1951: | UA, 25-7 | at Birmingham, AL | Dec. 1 New 20 |
| 1952: 1953: | UA, 21-0 UA, 10-7 | at Birmingham, AL | Nov. 29 Nov. 28 |
| 1955: | AU, 28-0 | at Birmingham, AL at Birmingham, AL | Nov. 28 |
| 1954. | AU, 26-0 | at Birmingham, AL | Nov. 27 |
| 1956: | AU, 34-7 | at Birmingham, AL | Dec. 1 |
| 1957: | AU, 40-0 | at Birmingham, AL | Nov. 30 |
| 1958: | AU, 14-8 | at Birmingham, AL | Nov. 29 |
| 1959: | UA, 10-0 | at Birmingham, AL | Nov. 28 |
| 1960: | UA, 3-0 | at Birmingham, AL | Nov. 26 |
| 1961: | UA, 34-0 | at Birmingham, AL | Dec. 2 |
| 1962: | UA, 38-0 | at Birmingham, AL | Dec. 1 |
| 1963: | AU, 10-8 | at Birmingham, AL | Nov. 30 |
| 1964: | UA, 21-14 | at Birmingham, AL | Nov. 26 |
| 1965: | UA, 30-3 | at Birmingham, AL | Nov. 27 |
| 1966: | UA, 31-0 | at Birmingham, AL | Dec. 3 |
| 1967: | UA, 7-3 | at Birmingham, AL | Dec. 2 |
| 1968: | UA, 24-16 | at Birmingham, AL | Nov. 30 |
| 1969: | AU, 49-26 | at Birmingham, AL | Nov. 29 |
| 1970: | AU, 33-28 | at Birmingham, AL | Nov. 28 |
| 1971: | UA, 31-7 | at Birmingham, AL | Nov. 27 |
| 1972: 1973: | AU, 17-16 UA, 35-0 | at Birmingham, AL at Birmingham, AL | Dec. 2 Dec. 1 |
| 1975. | UA, 17-13 | at Birmingham, AL | Nov. 29 |
| 1975: | UA, 28-0 | at Birmingham, AL | Nov. 29 |
| 1976: | UA, 38-7 | at Birmingham, AL | Nov. 27 |
| 1977: | UA, 48-21 | at Birmingham, AL | Nov. 26 |
| 1978: | UA, 34-16 | at Birmingham, AL | Dec. 2 |
| 1979: | UA, 25-18 | at Birmingham, AL | Dec. 1 |
| 1980: | UA, 34-18 | at Birmingham, AL | Nov. 29 |
| 1981: | UA, 28-17 | at Birmingham, AL | Nov. 28 |
| 1982: | AU, 23-22 | at Birmingham, AL | Nov. 27 |
| 1983: | AU, 23-20 | at Birmingham, AL | Dec. 3 |
| 1984: | UA, 17-15 | at Birmingham, AL | Dec. 1 |
| 1985: | UA, 25-23 | at Birmingham, AL | Nov. 30 |
| 1986: | AU, 21-17 | at Birmingham, AL | Nov. 29 |
| 1987: | AU, 10-0 | at Birmingham, AL | Nov. 27 |
| 1988: | AU, 15-10 | at Birmingham, AL at Auburn | Nov. 25 Dec. 2 |
| 1989: 1990: | AU, 30-20 | at Auburn at Birmingham, AL | Dec. 2 Dec. 1 |
| 1990: | UA, 16-7 UA, 13-6 | at Birmingham, AL | Nov. 30 |
| 1992: | UA, 17-0 | at Birmingham, AL | Nov. 26 |
| 1993: | AU, 22-14 | at Auburn | Nov. 20 |
| 1994: | UA, 21-14 | at Birmingham, AL | Nov. 19 |
| 1995: | AU, 31-27 | at Auburn | Nov. 18 |
| 1996: | UA, 24-23 | at Birmingham, AL | Nov. 23 |
| 1997: | AU, 18-17 | at Auburn | Nov. 22 |
| 1998: | UA, 31-17 | at Birmingham | Nov. 21 |
| 1999: | UA, 28-17 | at Auburn | Nov. 20 |
| 2000: | AU, 9-0 | at Tuscaloosa, AL | Nov. 18 |
| 2001: | UA, 31-7 | at Auburn | Nov. 17 |
| 2002: | AU, 17-7 | at Tuscaloosa, AL | Nov. 23 |
| 2003: | AU, 28-23 | at Auburn | Nov. 22 Nov. 20 |
| 2004: | AU, 21-13 | at Tuscaloosa, AL at Auburn | Nov. 20 Nov. 19 |
| 2005: | AU, 28-18 | at Auburn | Nov. 19 |

| at Tusc at Nev at at | at Auburn: AU leads, 6-2 at Tuscaloosa: AU leads, 5-0 at Neutral Sites: UA leads, 30-19-1 (6-1*) at Birmingham, AL: UA leads, 28-17-1 (6-1*) at Montgomery, AL: Tied, 2-2 | | | | | |
|-------------------------------|---------------------------------------------------------------------------------------------------------------------------------------------------------------------------------------|--------------------------------------|--------------------|--|--|--|
| *Birmi | | not counted as a neutral site | after 1988 when | | | |
| | tic | ket allocation changed. | | | | |
| | | | | | | |
| | | | | | | |
| AKK | ANSAS (AU | leads, 9-5-1) | | | | |
| Year | Score | Site | Date | | | |
| 1984: | AU, 21-15 | at Memphis, TN | Dec. 27 | | | |
| | | [Liberty] | | | | |
| 1992: | Tie, 24-24 | at Auburn | Oct. 31 | | | |
| 1993: | AU, 31-21 | at Fayetteville | Oct. 30 | | | |
| 1994: | AU, 31-14 | at Auburn | Oct. 29 | | | |
| 1995: | UA, 30-28 | at Little Rock, AR | Oct. 28 | | | |
| 1996: | AU, 28-7 | at Auburn | Nov. 2 | | | |
| 1997: | AU, 26-21 | at Fayetteville | Oct. 25 | | | |
| 1998: | UA 24-21 | at Auburn | Oct. 31 | | | |
| 1999: | UA, 34-10 | at Fayetteville | Oct. 30 | | | |
| 2000: | AU, 21-19 | at Auburn | Oct. 28 | | | |
| 2001: | UA, 42-17 | at Fayetteville | Oct. 27 | | | |
| 2002: | UA, 38-17 | at Auburn | Oct. 12 | | | |
| 2003: | AU, 10-3 | at Fayetteville | Oct. 11 | | | |
| 2004: | AU, 38-20 | at Auburn | Oct. 16 | | | |
| 2005: | AU, 34-17 | at Fayetteville | Oct. 15 | | | |
| at Aub | urn: AU leads, 4- | 1-1 | | | | |
| at Faye | etteville, AU lead | s, 4-3 | | | | |
| at Neu | tral Sites: Tied, 1 | -1 | | | | |
| at | Little Rock, AR: I | JA leads, 1-0 | | | | |
| at | Memphis, TN: A | U leads, 1-0 | | | | |
| | • | | | | | |
| | | | | | | |
| FLO | RIDA (AU İ | eads, 40-38-2) | | | | |
| Year | Score | Site | Date | | | |
| 1912: | AU, 27-13 | at Auburn | Oct. 12 | | | |
| 1913: | AU, 55-0 | at Auburn | Oct. 11 | | | |
| 1914: | AU, 20-0 | at Jacksonville, FL | Oct. 3 | | | |
| 1915: | AU, 7-0 | at Auburn | Oct. 9 | | | |
| 1916: | AU, 20-0 | at Jacksonville, FL | Nov. 11 | | | |
| 1917: | AU, 68-0 | at Auburn | Nov. 3 | | | |
| 1927: | UF, 33-6 | at Auburn | Oct. 8 | | | |
| 1928: | UF, 27-0 | at Gainesville | Oct. 13 | | | |
| 1929: | UF, 19-0 | at Montgomery, AL | Oct. 11 | | | |
| 1929. | UF, 7-0 | at Nontgoinery, AL at Tampa, FL | Oct. 11 Oct. 11 | | | |
| 1930: | UF, 13-12 | at Tanipa, FL at Jacksonville, FL | Oct. 11 Oct. 24 | | | |
| 1931: | AU, 21-6 | at Montgomery, AL | Nov. 12 | | | |
| 1932: 1933: | AU, 21-6 UF, 14-7 | at Montgomery, AL at Gainesville | Nov. 12 Nov. 25 | | | |
| | | | | | | |
| 1934: | UF, 14-7 | at Montgomery, AL | Nov. 17 | | | |

1935: AU, 27-6

1936: AU, 13-0

1937: AU, 14-0

1938: UF, 9-7

1940: AU, 20-7

1942: UF, 6-0

1945: AU, 19-0

1947: AU, 20-14

1948: UF, 16-9

1949: Tie, 14-14

1951: AU. 14-13

1952: UF, 31-21

1953: AU, 16-7

1954: UF, 19-13

1956: UF, 20-0

1957: AU, 13-0

1958: AU, 6-5

1959: AU, 6-0

UF, 27-7

AU, 47-12

1939: Tie, 7-7

1946:

1950:

1955: AU, 13-0 at Miami, FL

at Montgomery, AL

at Jacksonville, FL

at Jacksonville, FL

at Columbus, GA

at Gainesville

at Gainesville

at Tampa, FL

at Mobile, AL

at Gainesville

at Gainesville

at Gainesville

at Gainesville

at Gainesville

at Auburn

at Auburn

at Auburn

at Auburn

at Auburn

at Montgomery, AL

at Auburn

at Auburn

Nov. 30

Nov. 28

Nov. 27

Nov. 26

Nov. 30

Nov. 30

Oct. 10

Nov. 3

Nov. 30

Oct. 11

Oct. 9

Oct. 8

Oct. 14

Oct. 13

Nov. 1

Oct. 31

Oct. 2

Oct. 1

Nov. 3

Nov. 2

Nov. 1

Oct. 31

| 1960: | AU, 10-7 | at Gainesville | Oct. 29 | 1907: | UGA |
|----------------------------------------------------------------------------------------------------------------------------------------------------------|-------------------------------------------------------------------------------------------------------------------------------------------------------------------------------------------------------------|-------------------------------------------------------------------------------------------------------------------------------------------------------------------------------------------------------------------------------------------------------------------------------------------------------------------------------------------------------------------------------------------|------------------------------------------------------------------------------------------------------------------------------------------------------------------------------------------|-------------------------------------------------------------------------------------------------------------------------------------------------------|--------------------------------------------------------------------------------------------------------------------------|
| 1961: | AU, 32-15 | at Auburn | Nov. 25 | 1908: | AU, 2 |
| 1962: | UF, 22-3 | at Gainesville | Nov. 3 | 1909: | AU, |
| 1963: | AU, 19-0 | at Auburn | Nov. 2 | 1910: | |
| | UF, 14-0 | at Gainesville | Oct. 31 | 1911: | |
| 1965: | | at Auburn | Oct. 30 | 1912: | |
| | UF, 30-27 | at Gainesville | Oct. 29 | 1913: | |
| | | | | | |
| | AU, 26-21 | at Auburn | Nov. 4 | 1914: | |
| | AU, 24-13 | at Gainesville | Nov. 2 | 1915: | |
| | AU, 38-12 | at Auburn | Nov. 1 | 1916: | |
| 1970: | AU, 63-14 | at Gainesville | Oct. 31 | 1919: | AU, 1 |
| 1971: | AU, 40-7 | at Auburn | Oct. 30 | 1920: | UGA |
| 1972: | AU, 26-20 | at Gainesville | Nov. 4 | 1921: | UGA |
| 1973: | UF, 12-8 | at Auburn | Nov. 3 | 1922: | AU, 7 |
| 1974: | UF, 25-14 | at Gainesville | Nov. 2 | | UGA |
| | UF, 31-14 | at Auburn | Nov. 1 | 1924: | UGA |
| | UF, 24-19 | at Gainesville | Oct. 30 | 1925: | UGA |
| | AU, 29-14 | at Auburn | Oct. 29 | 1926: | UGA |
| | UF, 31-7 | at Gainesville | Nov. 4 | 1927: | UGA |
| | AU, 19-13 | at Auburn | Nov. 3 | 1928: | UGA |
| | | | | | |
| | UF, 21-10 | at Gainesville | Nov. 1 | 1929: | UGA |
| 1981: | | at Auburn | Oct. 31 | 1930: | |
| | UF, 19-17 | at Gainesville | Oct. 30 | 1931: | |
| 1983: | | at Auburn | Oct. 29 | 1932: | |
| | UF, 24-3 | at Gainesville | Nov. 3 | 1933: | |
| 1985: | UF, 14-10 | at Auburn | Nov. 2 | 1934: | |
| | UF, 18-17 | at Gainesville | Nov. 1 | 1935: | |
| | AU, 29-6 | at Auburn | Oct. 31 | 1936: | |
| 1988: | AU, 16-0 | at Gainesville | Nov. 5 | 1937: | Tie, (|
| 1989: | AU, 10-7 | at Auburn | Nov. 4 | 1938: | AU, 2 |
| 1990: | UF, 48-7 | at Gainesville | Nov. 3 | 1939: | AU, 2 |
| 1991: | UF, 31-10 | at Auburn | Nov. 2 | 1940: | UGA |
| 1992: | UF, 24-9 | at Gainesville | Oct. 17 | 1941: | UGA |
| 1993: | AU, 38-35 | at Auburn | Oct. 16 | 1942: | AU, 2 |
| 1994: | AU, 36-33 | at Gainesville | Oct. 15 | 1944: | UGA |
| | UF, 49-38 | at Auburn | Oct. 14 | 1945: | |
| 1996: | UF, 51-10 | at Gainesville | Oct. 19 | 1946: | UGA |
| 1997: | UF, 24-10 | at Auburn | Oct. 18 | 1947: | UGA |
| 1998: | UF, 24-3 | at Gainesville | Oct. 17 | 1948: | UGA |
| 1999: | | at Auburn | Oct. 17 | 1940: | Tie, 2 |
| 2000: | UF, 38-7 | at Gainesville | Oct. 10 Oct. 14 | 1949. | UGA |
| 2000: | UF, 28-6 | at Atlanta, GA | Dec. 2 | 1950: | UGA |
| 2000. | 01, 20-0 | at Atlanta, GA [SEC Championship] | DUL 2 | 1951: | |
| 2001: | AU, 23-20 | at Auburn | Oct 12 | | |
| | | | Oct. 13 | 1953: | |
| | | T) at Gainesville, FL | Oct. 19 | 1954: | |
| | rn: AU leads, 24- | | | 1955: | |
| | esville: UF leads, | | | 1956: | |
| | ral Sites: AU lead | | | 1957: | AU, (|
| | Atlanta, GA: UF | | | 1958: | |
| | Columbus, GA: A | | | 1959: | UGA |
| | Jacksonville, FL: | | | 1960: | AU, 9 |
| at | Miami, FL: AU le | ads, 1-0 | | 1961: | AU, I |
| | | | | 10/2 | |
| | Mobile, AL: Tied, | 0-0-1 | | 1962: | UGA |
| at | | | | 1962: | UGA AU, 1 |
| at at | Mobile, AL: Tied, | AU leads, 3-2 | | | |
| at at | Mobile, AL: Tied, Montgomery, AL: | AU leads, 3-2 | | 1963: 1964: | AU, |
| at at | Mobile, AL: Tied, Montgomery, AL: | AU leads, 3-2 | | 1963: 1964: 1965: | AU, I AU, I |
| at at at | Mobile, AL: Tied, Montgomery, AL: Tampa, FL: UF le | AU leads, 3-2 ads, 2-0 | | 1963: 1964: 1965: 1966: | AU, 1 AU, 1 AU, 2 UGA |
| at at at GEO | Mobile, AL: Tied, Montgomery, AL: Tampa, FL: UF le | AU leads, 3-2 ads, 2-0 leads, 53-48-8) | | 1963: 1964: 1965: 1966: 1967: | AU, 1 AU, 1 AU, 2 UGA UGA |
| at at GEO <u>Year</u> | Mobile, AL: Tied, Montgomery, AL: Tampa, FL: UF le RGIA (AU Score | AU leads, 3-2 ads, 2-0 leads, 53-48-8) Site | Date | 1963: 1964: 1965: 1966: 1967: 1968: | AU, 1 AU, 1 AU, 2 UGA UGA |
| at at GEO <u>Year</u> 1892: | Mobile, AL: Tied, Montgomery, AL: Tampa, FL: UF le RGIA (AU Score AU, 10-0 | AU leads, 3-2 ads, 2-0 leads, 53-48-8) Site at Atlanta, GA | Date Feb. 20 | 1963: 1964: 1965: 1966: 1966: 1967: 1968: 1969: | AU, 1 AU, 1 AU, 2 UGA UGA UGA AU, 1 |
| at at GEO <u>Year</u> 1892: 1894: | Mobile, AL: Tied, Montgomery, AL: Tampa, FL: UF le RGIA (AU Score AU, 10-0 UGA, 10-8 | AU leads, 3-2 ads, 2-0 leads, 53-48-8) <u>Site</u> at Atlanta, GA at Atlanta, GA | Date Feb. 20 Nov. 24 | 1963: 1964: 1965: 1966: 1967: 1968: 1969: 1970: | AU, 1 AU, 2 AU, 2 UGA UGA UGA AU, 1 UGA |
| at at GEO <u>Year</u> 1892: 1894: 1895: | Mobile, AL: Tied, Montgomery, AL: Tampa, FL: UF le RGIA (AU Score AU, 10-0 UGA, 10-8 AU, 16-6 | AU leads, 3-2 ads, 2-0 leads, 53-48-8) <u>Site</u> at Atlanta, GA at Atlanta, GA at Atlanta, GA | Date Feb. 20 Nov. 24 Nov. 28 | 1963: 1964: 1965: 1966: 1967: 1968: 1969: 1970: 1971: | AU, 1 AU, 2 UGA UGA UGA AU, 1 UGA AU, 1 |
| at at GEO <u>Year</u> 1892: 1894: 1895: 1896: | Mobile, AL: Tied, Montgomery, AL: Tampa, FL: UF le RGIA (AU Score AU, 10-0 UGA, 10-8 AU, 16-6 UGA, 12-6 | AU leads, 3-2 ads, 2-0 leads, 53-48-8) Site at Atlanta, GA at Atlanta, GA at Atlanta, GA at Atlanta, GA | Date Feb. 20 Nov. 24 Nov. 28 Nov. 26 | 1963: 1964: 1965: 1966: 1967: 1968: 1969: 1970: 1971: 1972: | AU, 2 AU, 2 UGA UGA UGA AU, 2 UGA AU, 2 |
| at at GEO <u>Year</u> 1892: 1894: 1895: 1896: 1898: | Mobile, AL: Tied, Montgomery, AL: Tampa, FL: UF le RGIA (AU Score AU, 10-0 UGA, 10-8 AU, 16-6 UGA, 12-6 AU, 18-17 | AU leads, 3-2 ads, 2-0 leads, 53-48-8) Site at Atlanta, GA at Atlanta, GA at Atlanta, GA at Atlanta, GA at Atlanta, GA | Date Feb. 20 Nov. 24 Nov. 28 Nov. 26 Nov. 24 | 1963: 1964: 1965: 1966: 1967: 1968: 1969: 1970: 1971: 1971: 1972: 1973: | AU, 2 AU, 2 UGA UGA AU, 2 UGA AU, 2 AU, 2 UGA |
| at at at GEO <u>Year</u> 1892: 1894: 1895: 1896: 1898: 1899: | Mobile, AL: Tied, Montgomery, AL: Tampa, FL: UF le RGIA (AU Score AU, 10-0 UGA, 10-8 AU, 16-6 UGA, 12-6 AU, 18-17 Tie, 0-0 | AU leads, 3-2 ads, 2-0 ileadds, 53-48-8) Site at Atlanta, GA at Atlanta, GA at Atlanta, GA at Atlanta, GA at Atlanta, GA at Atlanta, GA | Date Feb. 20 Nov. 24 Nov. 28 Nov. 26 Nov. 24 Nov. 18 | 1963: 1964: 1965: 1966: 1967: 1968: 1969: 1970: 1971: 1971: 1972: 1973: 1974: | AU, 1 AU, 1 UGA UGA UGA AU, 1 UGA AU, 1 UGA AU, 1 UGA |
| at at at at at GEO <u>Year</u> 1892: 1894: 1895: 1896: 1898: 1899: 1900: | Mobile, AL: Tied, Montgomery, AL: Tampa, FL: UF le RGIA (AU Score UGA, 10-8 AU, 16-6 UGA, 12-6 AU, 18-17 Tie, 0-0 AU, 44-0 | AU leads, 3-2 ads, 2-0 leads, 53-48-8) Site at Atlanta, GA at Atlanta, GA | Date Feb. 20 Nov. 24 Nov. 28 Nov. 26 Nov. 24 Nov. 18 Nov. 30 | 1963: 1964: 1965: 1966: 1967: 1968: 1969: 1970: 1971: 1972: 1973: 1974: 1975: | AU, 1 AU, 2 AU, 2 UGA UGA AU, 2 UGA AU, 2 UGA |
| at at at GEO <u>Year</u> 1892: 1894: 1895: 1896: 1898: 1899: 1900: 1901: | Mobile, AL: Tied, Montgomery, AL: Tampa, FL: UF le RGIA (AU Score AU, 10-0 UGA, 12-6 AU, 18-17 Tie, 0-0 AU, 44-0 Tie, 0-0 | AU leads, 3-2 ads, 2-0 leads, 53-48-8) Site at Atlanta, GA at Atlanta, GA | Date Feb. 20 Nov. 24 Nov. 28 Nov. 26 Nov. 26 Nov. 24 Nov. 18 Nov. 30 Nov. 27 | 1963: 1964: 1965: 1966: 1967: 1968: 1969: 1970: 1971: 1971: 1972: 1973: 1974: | AU, 1 AU, 2 AU, 2 UGA UGA AU, 2 UGA AU, 2 UGA AU, 2 UGA |
| at at at GEO <u>Year</u> 1892: 1894: 1895: 1896: 1898: 1899: 1900: | Mobile, AL: Tied, Montgomery, AL: Tampa, FL: UF le RGIA (AU Score UGA, 10-8 AU, 16-6 UGA, 12-6 AU, 18-17 Tie, 0-0 AU, 44-0 | AU leads, 3-2 ads, 2-0 leads, 53-48-8) Site at Atlanta, GA at Atlanta, GA | Date Feb. 20 Nov. 24 Nov. 28 Nov. 26 Nov. 24 Nov. 18 Nov. 30 | 1963: 1964: 1965: 1966: 1967: 1968: 1969: 1970: 1971: 1972: 1973: 1974: 1975: | AU, 1 AU, 2 AU, 2 UGA UGA AU, 2 UGA AU, 2 UGA |
| at at at GEO <u>Year</u> 1892: 1894: 1895: 1896: 1898: 1899: 1900: 1901: | Mobile, AL: Tied, Montgomery, AL: Tampa, FL: UF le RGIA (AU Score AU, 10-0 UGA, 12-6 AU, 18-17 Tie, 0-0 AU, 44-0 Tie, 0-0 | AU leads, 3-2 ads, 2-0 leads, 53-48-8) Site at Atlanta, GA at Atlanta, GA | Date Feb. 20 Nov. 24 Nov. 28 Nov. 26 Nov. 26 Nov. 24 Nov. 18 Nov. 30 Nov. 27 | 1963: 1964: 1965: 1966: 1967: 1968: 1969: 1970: 1971: 1972: 1973: 1974: 1975: 1976: | AU, 1 AU, 2 AU, 2 UGA UGA AU, 2 UGA AU, 2 UGA AU, 2 UGA |
| at at at GECO <u>Year</u> 1892: 1894: 1895: 1896: 1898: 1899: 1900: 1901: 1901: | Mobile, AL: Tied, Montgomery, AL: Tampa, FL: UF le RGIA (AU Score AU, 10-0 UGA, 10-0 UGA, 12-6 AU, 18-17 Tie, 0-0 AU, 44-0 Tie, 0-0 UGA, 12-5 | AU leads, 3-2 ads, 2-0 ite at Atlanta, GA at Atlanta, GA | Date Feb. 20 Nov. 24 Nov. 28 Nov. 26 Nov. 26 Nov. 24 Nov. 18 Nov. 30 Nov. 27 Nov. 27 | 1963: 1964: 1965: 1966: 1967: 1968: 1969: 1970: 1971: 1972: 1973: 1974: 1975: 1976: 1977: | AU, 2 AU, 2 AU, 2 UGA UGA AU, 2 UGA AU, 2 UGA AU, 2 UGA UGA AU, 2 |
| at at at GECO <u>Year</u> 1892: 1894: 1895: 1896: 1896: 1898: 1899: 1900: 1901: 1901: 1902: 1903: | Mobile, AL: Tied, Montgomery, AL: Tampa, FL: UF le RGIA (AU Score AU, 10-0 UGA, 10-8 AU, 16-6 UGA, 12-6 AU, 18-17 Tie, 0-0 AU, 44-0 Tie, 0-0 UGA, 12-5 UGA, 13-22 | AU leads, 3-2 ads, 2-0 ite at Atlanta, GA at Atlanta, GA | Date Feb. 20 Nov. 24 Nov. 28 Nov. 26 Nov. 21 Nov. 18 Nov. 30 Nov. 27 Nov. 27 Nov. 26 | 1963: 1964: 1965: 1966: 1967: 1968: 1969: 1970: 1971: 1972: 1973: 1974: 1975: 1976: 1977: 1978: | AU, 2 AU, 2 AU, 2 UGA UGA AU, 2 UGA AU, 2 UGA AU, 2 UGA AU, 2 Tie, 2 |
| at at at GEO <u>Year</u> 1892: 1894: 1895: 1896: 1898: 1899: 1900: 1901: 1902: 1902: 1903: 1904: | Mobile, AL: Tied, Montgomery, AL: Tampa, FL: UF le RGIA (AU Score AU, 10-0 UGA, 10-8 AU, 16-6 UGA, 12-6 UGA, 12-6 UGA, 12-5 UGA, 13-22 AU, 17-6 | AU leads, 3-2 ads, 2-0 tecads, 53-48-8) Site at Atlanta, GA at Atlanta, GA | Date Feb. 20 Nov. 24 Nov. 28 Nov. 26 Nov. 18 Nov. 30 Nov. 27 Nov. 26 Nov. 26 | 1963: 1964: 1965: 1966: 1967: 1968: 1969: 1970: 1971: 1972: 1977: 1974: 1975: 1976: 1977: 1978: 1979: | AU, 3 AU, 4 UGA UGA UGA AU, 3 AU, 3 UGA AU, 3 UGA AU, 3 UGA AU, 3 Tie, 2 AU, 3 |

| 1 | | | | | |
|---|----------------|-------------------------|----------------------------------------|--------------------|-------|
| | 1907: | UGA, 6-0 | at Macon, GA | Nov. 28 | |
| | 1908: 1909: | AU, 23-0 AU, 17-5 | at Montgomery, AL at Montgomery, AL | Nov. 27 Nov. 25 | ~ |
| | 1909. | AU, 26-0 | at Savannah, GA | Nov. 23 | L L |
| | 1911: | Tie, 0-0 | at Savannah, GA | Nov. 29 | bu |
| | 1912: | UGA, 12-6 | at Athens | Nov. 28 | |
| | 1913: | AU, 21-7 | at Atlanta, GA | Nov. 22 | |
| | 1914: | Tie, 0-0 | at Atlanta, GA | Nov. 21 | |
| | 1915: 1916: | AU, 12-0 AU, 3-0 | at Athens at Columbus, GA | Oct. 30 Nov. 4 | |
| | 1910. | AU, 7-0 | at Columbus, GA | Nov. 4 Nov. 1 | |
| | 1920: | UGA, 7-0 | at Columbus, GA | Oct. 30 | |
| | 1921: | UGA, 7-0 | at Columbus, GA | Oct. 29 | Ē |
| | 1922: | AU, 7-3 | at Columbus, GA | Nov. 4 | 8 |
| | 1923: | UGA, 7-0 | at Columbus, GA | Nov. 3 | k |
| | 1924: | UGA, 6-0 | at Columbus, GA | Nov. 15 | |
| | 1925: 1926: | UGA, 34-0 UGA, 16-6 | at Columbus, GA at Columbus, GA | Nov. 7 Nov. 6 | |
| | 1926: | UGA, 18-8 UGA, 33-3 | at Columbus, GA at Columbus, GA | Oct. 8 | |
| | 1928: | UGA, 13-0 | at Columbus, GA | Nov. 3 | P |
| | 1929: | UGA, 24-0 | at Athens | Nov. 15 | lay |
| | 1930: | UGA, 39-7 | at Columbus, GA | Nov. 25 | /er |
| | 1931: | UGA, 12-6 | at Columbus, GA | Nov. 21 | ŝ |
| | 1932: | AU, 14-7 | at Columbus, GA | Nov. 19 | |
| | 1933: | AU, 14-6 | at Columbus, GA | Nov. 18 | |
| | 1934: 1935: | UGA, 18-0 AU, 19-7 | at Columbus, GA at Columbus, GA | Nov. 24 Nov. 23 | |
| | 1935: | AU, 20-13 | at Columbus, GA | Oct. 24 | 0 |
| | 1937: | Tie, 0-0 | at Columbus, GA | Nov. 20 | Oa |
| | 1938: | AU, 23-14 | at Columbus, GA | Nov. 19 | Ch Ch |
| | 1939: | AU, 7-0 | at Columbus, GA | Nov. 25 | les |
| | 1940: | UGA, 14-13 | at Columbus, GA | Nov. 2 | • |
| | 1941: | UGA, 7-0 | at Columbus, GA | Nov. 1 | |
| | 1942: 1944: | AU, 27-13 UGA, 49-13 | at Columbus, GA at Columbus, GA | Nov. 21 Nov. 18 | 2 |
| | 1944. | UGA, 45-15 UGA, 35-0 | at Columbus, GA | Nov. 17 | 8 |
| | 1946: | UGA, 41-0 | at Columbus, GA | Nov. 16 | ы |
| | 1947: | UGA, 28-6 | at Columbus, GA | Nov. 15 | Rev |
| | 1948: | UGA, 42-14 | at Columbus, GA | Nov. 13 | |
| | 1949: | Tie, 20-20 | at Columbus, GA | Nov. 12 | ем |
| | 1950: | UGA, 12-10 | at Columbus, GA | Nov. 18 | ~ |
| | 1951: 1952: | UGA, 46-14 UGA, 13-7 | at Columbus, GA at Columbus, GA | Nov. 17 Nov. 15 | |
| | 1953: | AU, 39-18 | at Columbus, GA | Nov. 14 | Ħ |
| | 1954: | AU, 35-0 | at Columbus, GA | Nov. 13 | lec |
| | 1955: | AU, 16-13 | at Columbus, GA | Nov. 12 | l Ö |
| | 1956: | AU, 20-0 | at Columbus, GA | Nov. 17 | d d |
| | 1957: | AU, 6-0 | at Columbus, GA | Nov. 16 | |
| | 1958: | AU, 21-6 UGA, 14-13 | at Columbus, GA at Athens | Nov. 15 | |
| | 1959: 1960: | AU, 9-6 | at Auburn | Nov. 14 Nov. 12 | |
| | 1961: | AU, 10-7 | at Athens | Nov. 18 | |
| | 1962: | UGA, 30-21 | at Auburn | Nov. 17 | His |
| | 1963: | AU, 14-0 | at Athens | Nov. 16 | ť |
| | | AU, 14-7 | at Auburn | Nov. 14 | iry |
| | 1965: | AU, 21-19 | at Athens | Nov. 13 | |
| | 1966: | UGA, 21-13 UGA, 17-0 | at Auburn at Athens | Nov. 12 Nov. 18 | |
| | 1967: 1968: | | at Auburn | Nov. 16 | |
| | 1969: | AU, 16-3 | at Athens | Nov. 15 | Ē |
| | 1970: | UGA, 31-17 | at Auburn | Nov. 14 | nc |
| | 1971: | AU, 35-20 | at Athens | Nov. 13 | |
| | 1972: | AU, 27-10 | at Auburn | Nov. 18 | |
| | 1973: | UGA, 28-14 | at Athens | Nov. 17 | Ē |
| | 1974: | AU, 17-13 | at Auburn | Nov. 16 | L |
| | 1975: 1976: | UGA, 28-13 UGA, 28-0 | at Athens at Auburn | Nov. 15 Nov. 13 | |
| | 1977: | AU, 33-14 | at Athens | Nov. 12 | C |
| | 1978: | Tie, 22-22 | at Auburn | Nov. 18 | Pi. |
| | 1979: | | at Athens | Nov. 17 | ve |
| | | UGA, 31-21 | | Nov. 15 | rsi |
| | 1981: | UGA, 24-13 | at Athens | Nov. 14 | ity |
| | | | | | |



All-Time Results vs. 2006 Opponents

Nov. 17

Nov. 15

Oct. 16

Oct. 14

Oct. 14

Oct. 12

Nov. 8

Oct. 31

Nov. 11

Oct. 6

Nov. 9

Nov. 8

Nov. 6

Nov. 5

Nov. 4

Nov. 8

Oct. 10

Nov. 5

Nov. 10

Nov. 9

Nov 8

Nov. 7

Nov. 5

Nov. 11

Nov. 10

Nov. 9

Nov. 7

Nov. 6

Nov. 5

Nov. 11

Sept. 28

Nov. 8

Nov. 7

Nov 6

Sept. 9

Nov 10

Nov. 9

Nov. 8

Nov. 6

Nov. 5

Nov. 11

Nov. 10

Oct. 25

Oct. 24

Oct. 23

Oct. 22

Oct 27

Oct. 26

Oct. 25

Oct. 24

Oct 22

Oct. 28

Oct. 27

Oct. 26

Oct. 10

Oct. 9

Oct. 8

Oct. 7

Oct. 12

Nov 1

Oct. 10

Oct. 9

Sept. 19

Oct. 18

Sept. 11

Sept. 10

at Birmingham, AL: AU leads, 14-11-1

at Columbus, MS: AU leads, 1-0 at Jackson, MS: AU leads, 5-2

at Montgomery, AL: AU leads, 1-0

SOUTH CAROLINA (AU leads, 5-1-1)

at Columbus, GA

at Montgomery, AL

at Birmingham, AL

at Birmingham, AL

at Auburn

at Auburn

at Columbia

Date

Nov. 27

Nov 26

Dec. 3

Dec. 2

Oct. 5

Oct. 4

Oct. 1

Date

Oct. 25

Nov. 12

Nov. 5

Nov. 11

Nov. 10

Nov. 8

Oct. 31

Oct. 24

Nov 5

Nov. 10

Nov 9

Nov. 8

Nov. 7

Oct. 22

Oct. 28

Oct. 6

Oct. 5

Oct. 3

Oct. 4

Oct. 1

Oct. 7

Oct 5

Oct. 4

Oct 3

Oct. 21

Oct 20

Oct. 19

Oct. 25

Oct. 23

Oct. 22

Oct. 28

Oct. 27

Oct. 25

Oct. 24

Oct. 30

Oct. 29

Site

*MSU forfeit

AU, 25-7

Tie, 20-20

USC, 16-14

AU, 28-24

at Auburn: AU leads, 2-0 at Columbia: AU leads, 1-0

at Neutral Sites: AU leads, 2-1-1

at Birmingham, AL: USC leads, 1-0-1

at Columbus, GA: AU leads, 1-0

at Montgomery, AL: AU leads, 1-0

TULANE (TU leads, 17-13-6)

Site

at New Orleans

at Gulfport, MS

at New Orleans

at Montgomery, AL

at Montgomery, AL

at Montgomery, AL

at Montgomery, AL

at New Orleans

at Mobile, AL

at Mobile, AL

at Mobile, AL

at New Orleans

at Auburn

at Montgomery, AL

Year Score

1930:

1931. AU 13-6

1932:

1933.

1996:

1997. AU 23-6

2005: AU, 48-7

Year Score

1902: Tie, 0-0

1910: AU, 33-0

1921: AU. 14-0

1922:

1924: TU, 14-6

1925: TU, 13-0

1926: AU, 2-0

1927. Tie. 6-6

1928:

1929. TU 52-0

1930: TU, 21-0

1931. TU 27-0

1932: AU, 19-7

1933: AU, 13-7

1934: TU, 13-0

1935: AU, 10-0

1936: Tie. 0-0

1937: Tie, 0-0

1938: Tie. 0-0

1939: TU, 12-0

1940.

1941: TU. 32-0

1942.

1944:

1945.

1946:

1947: TU, 40-0

1948: TU, 21-6

1949: TU, 14-6

1950: TU, 28-0

1951: AU, 21-0

1952: TU. 21-6

1953: AU, 34-7

1954: AU, 27-0

1955: TU, 27-13

at Auburn: TU leads, 1-0

AU 20-14

AU 27-13

TU, 16-13

AU 20-14

TU, 32-0

AU, 19-0

TU, 13-12

Tie. 6-6 1923:

| 200 | * Yol 8 - 1 | | Contraction of the local division of the loc |
|-----------------------------------------------|----------------------------------------------------------------------------------------------------------------------------------------------------------------------------------------------------------------------------------------------------------------------------------------------------------------------------------------------------------------------------------------------------------------------------------------------------------------------------------------------------------------------------------------------------------------------------------------------------------------------------------------------------------------------------------------------------------------------------------------------------------------------------------------------------------------------------------------------------------------------------------------------------------------------------------------------------------------------------------------------------------------------------------------------------------------------------------------------------------------------------------------------------------------------------------------------------------------------------------------------------------------------------------------------------------------------------------------------------------------------------------------------------------------------------------------------------------------------------------------------------------------------------------------------------------------------------------------------------------------------------------------------------------------------------------------------------------------------------------------------------------------------------------------------------------------------------------------------------------------------------------------------------------------------------------------------------------------------------------------------------------------------------------------------------------------------------------------------------------------------------------------------------------------------------------------------------------------------------------------------------------------------------------------------------------------------------------------------------------------------------------------------------------------------------------------------------------------------------------------------------------------------------------------------------------------------------------------------------------------------------------------------------------------------------------------------------------------------------------------|------------------------------------------------------------------------------------------------------------------------------------------------------------------------------------------------------------------------------------------------------------------------------------------------------------------------------------------------------------------------------------------------------------------------------------------------------------------------------------------------------------------------------------------------------------------------------------------------------------------------------------------------------------------------------------------------------------------------------------------------------------------------------------------------------------------------------------------------------------------------------------------------------------------|--------------------------------------------------------------------------------------------------------------------------------------------------------------------------------------------------------------------------------------------------------------------------------------------------------------------------------------------------------------------------------------------------------------------------------------------------------------------------------------------------------------------------------------------------------------------------------------------------------------------------------------------------------------------------------------------------------------------------------------------------------------------------------------------------------------------------------------------------------------------------------------------------------------------------------------------------------------------------------------------------------------------------------------------------------------------------------------------------------------------------------------------------------------------------------------------------------------------------------------------------------------------------------------------------------------------------------------------------------------------------------------------------------------------------------------------------------------------------------------------------------------------------------------------------------------------------------------------------------------------------------------------------------------------------------------------------------------------------------------------------------------------------------------------------------------------------------------------------------------------------------------------------------------------------------------------------------------------------------------------------------------------------------------------------------------------------------------------------------------------------------|
| | 1002 | 1101 10 11 | 1 |
| | 1982: | UGA, 19-14 | at Auburn |
| _ | 1983: | AU, 13-7 | at Athens |
| 5 | 1984: | AU, 21-12 | at Auburn |
| E | | AU, 24-10 | at Athens |
| qn | 1986: | UGA, 20-16 | at Auburn |
| Ā | 1987: | AU, 27-11 | at Athens |
| | 1988: | AU, 20-10 | at Auburn |
| | 1989: | AU, 20-3 | at Athens |
| | 1990: | AU, 33-10 | at Auburn |
| | 1991: | UGA, 37-27 | at Athens |
| Ŋ | | UGA, 14-10 | at Auburn |
| ŏ | 1993: | AU, 42-28 | at Athens |
| Ξ | 1994: | | at Auburn |
| อี | 1995: | AU, 37-31 | at Athens |
| U | 1996: | | at Auburn [4OT] |
| | 1997: | AU, 45-34 | at Athens |
| | 1998: | UGA, 28-17 | at Auburn |
| | 1999: | | at Athens |
| S | 2000: | AU, 29-26 AU, 24-17 | at Auburn [OT] at Athens |
| ē | | | |
| ay | 2002: 2003: | UGA, 24-21 | at Auburn at Athens |
| Ē | | | |
| - | 2004: | AU, 24-6 | at Auburn |
| | 2005: | AU, 31-30 urn: UGA leads, | at Athens |
| | | | |
| | | ens: AU leads, 1 trail Sites: UCA | |
| S | | tral Sites: UGA Atlanta, GA: AL | |
| he | | | |
| g | | Macon, GA: Tie | UGA leads, 21-16-2 |
| ö | | | |
| \mathbf{O} | | | L: AU leads, 2-0 AU leads, 1-0-1 |
| | u | Suvuilliuli, OA: | AU leuus, 1-0-1 |
| | | | |
| ≽ | | | |
| - | | (IVII lead | c 71_18_1) |
| iev | | - | s, 21-18-1) |
| eviev | Year | Score | Site |
| Reviev | Year 1901: | Score AU, 28-0 | Site at Baton Rouge |
| 5 Reviev | Year 1901: 1902: | Score AU, 28-0 LSU, 5-0 | Site at Baton Rouge at Baton Rouge |
| 005 Reviev | Year 1901: 1902: 1903: | Score AU, 28-0 LSU, 5-0 AU, 12-0 | Site at Baton Rouge at Baton Rouge at Auburn |
| 2005 Review | Year 1901: 1902: 1903: 1908: | Score AU, 28-0 LSU, 5-0 AU, 12-0 LSU, 10-2 | Site at Baton Rouge at Baton Rouge at Auburn at Auburn |
| 2005 Reviev | Year 1901: 1902: 1903: 1908: 1912: | Score AU, 28-0 LSU, 5-0 AU, 12-0 LSU, 10-2 AU, 7-0 | Site at Baton Rouge at Baton Rouge at Auburn at Auburn at Mobile, AL |
| 2005 Reviev | Year 1901: 1902: 1903: 1908: 1912: 1912: 1913: | Score AU, 28-0 LSU, 5-0 AU, 12-0 LSU, 10-2 AU, 7-0 AU, 7-0 | Site at Baton Rouge at Baton Rouge at Auburn at Auburn at Mobile, AL at Mobile, AL |
| ls 2005 Reviev | Year 1901: 1902: 1903: 1908: 1912: 1913: 1924: | Score AU, 28-0 LSU, 5-0 AU, 12-0 LSU, 10-2 AU, 7-0 AU, 7-0 AU, 3-0 | Site at Baton Rouge at Baton Rouge at Auburn at Auburn at Mobile, AL at Mobile, AL at Birmingham, AL |
| rds 2005 Reviev | Year 1901: 1902: 1903: 1908: 1912: 1913: 1924: 1924: | Score AU, 28-0 LSU, 5-0 AU, 12-0 LSU, 10-2 AU, 7-0 AU, 3-0 LSU, 10-0 | Sile at Baton Rouge at Baton Rouge at Auburn at Auburn at Mobile, AL at Mobile, AL at Birmingham, AL at Montgomery, AL |
| cords 2005 Reviev | Year 1901: 1902: 1903: 1908: 1912: 1913: 1924: 1924: | Score AU, 28-0 LSU, 5-0 AU, 12-0 LSU, 10-2 AU, 7-0 AU, 3-0 LSU, 10-0 LSU, 9-0 | Site at Baton Rouge at Baton Rouge at Auburn at Auburn at Mobile, AL at Mobile, AL at Birmingham, AL at Montgomery, AL at Montgomery, AL |
| cords 2005 Review | Year 1901: 1902: 1903: 1908: 1912: 1913: 1924: 1926: 1927: 1934: | Score AU, 28-0 LSU, 5-0 AU, 12-0 LSU, 10-2 AU, 7-0 AU, 7-0 AU, 3-0 LSU, 10-0 LSU, 9-0 LSU, 20-6 | Sile at Baton Rouge at Baton Rouge at Auburn at Auburn at Mobile, AL at Mobile, AL at Birmingham, AL at Montgomery, AL at Montgomery, AL at Baton Rouge |
| Records 2005 Review | Year 1901: 1902: 1903: 1908: 1912: 1913: 1924: 1926: 1927: 1934: 1935: | Score AU, 28-0 LSU, 5-0 AU, 12-0 LSU, 10-2 AU, 7-0 AU, 7-0 AU, 3-0 LSU, 10-0 LSU, 9-0 LSU, 9-0 LSU, 20-6 LSU, 6-0 | Site at Baton Rouge at Baton Rouge at Auburn at Auburn at Mobile, AL at Mobile, AL at Birmingham, AL at Montgomery, AL at Montgomery, AL at Baton Rouge at Baton Rouge |
| Records 2005 Review | Year 1901: 1902: 1903: 1908: 1912: 1913: 1924: 1926: 1927: 1934: | Score AU, 28-0 LSU, 5-0 AU, 12-0 LSU, 10-2 AU, 7-0 AU, 7-0 AU, 3-0 LSU, 10-0 LSU, 9-0 LSU, 20-6 | Sile at Baton Rouge at Baton Rouge at Auburn at Auburn at Mobile, AL at Mobile, AL at Birmingham, AL at Montgomery, AL at Montgomery, AL at Baton Rouge |
| Records 2005 Review | Year 1901: 1902: 1903: 1908: 1912: 1913: 1924: 1926: 1927: 1934: 1935: 1935: | Score AU, 28-0 LSU, 5-0 AU, 12-0 LSU, 10-2 AU, 7-0 AU, 7-0 AU, 3-0 LSU, 10-0 LSU, 9-0 LSU, 20-6 LSU, 6-0 LSU, 19-6 | Site at Baton Rouge at Baton Rouge at Auburn at Auburn at Mobile, AL at Mobile, AL at Birmingham, AL at Montgomery, AL at Montgomery, AL at Baton Rouge at Baton Rouge at Birmingham, AL |
| Records 2005 Review | Year 1901: 1902: 1903: 1908: 1913: 1913: 1924: 1924: 1924: 1925: 1934: 1935: 1936: 1937: | Score AU, 28-0 LSU, 5-0 AU, 12-0 LSU, 10-2 AU, 7-0 AU, 3-0 LSU, 10-0 LSU, 9-0 LSU, 20-6 LSU, 19-6 LSU, 9-7 | Site at Baton Rouge at Auburn at Auburn at Auburn at Mobile, AL at Mobile, AL at Birmingham, AL at Montgomery, AL at Montgomery, AL at Baton Rouge at Baton Rouge at Birmingham, AL at Baton Rouge |
| y Records 2005 Review | Year 1901: 1902: 1903: 1908: 1912: 1913: 1924: 1924: 1925: 1925: 1935: 1935: 1936: 1937: 1938: | Score AU, 28-0 LSU, 5-0 AU, 12-0 LSU, 10-2 AU, 7-0 AU, 3-0 LSU, 10-0 LSU, 9-0 LSU, 20-6 LSU, 19-6 LSU, 9-7 AU, 28-6 | Site at Baton Rouge at Baton Rouge at Auburn at Auburn at Mobile, AL at Mobile, AL at Birmingham, AL at Montgomery, AL at Baton Rouge at Baton Rouge at Birmingham, AL at Baton Rouge at Birmingham, AL |
| ory Records 2005 Review | Year 1901: 1902: 1903: 1908: 1912: 1913: 1924: 1925: 1926: 1927: 1934: 1935: 1936: 1937: 1938: 1938: 1939: | Score AU, 28-0 LSU, 5-0 AU, 12-0 LSU, 10-2 AU, 7-0 AU, 3-0 LSU, 10-2 LSU, 10-2 LSU, 10-2 LSU, 10-2 LSU, 10-2 LSU, 10-0 LSU, 9-0 LSU, 20-6 LSU, 9-7 AU, 28-6 AU, 21-7 | Site at Baton Rouge at Auburn at Auburn at Auburn at Mobile, AL at Mobile, AL at Montgomery, AL at Montgomery, AL at Montgomery, AL at Baton Rouge at Baton Rouge at Birmingham, AL at Baton Rouge |
| story Records 2005 Review | Year 1901: 1902: 1903: 1908: 1912: 1913: 1924: 1926: 1927: 1933: 1934: 1935: 1936: 1937: 1938: 1939: 1939: | Score AU, 28-0 LSU, 5-0 AU, 12-0 LSU, 10-2 AU, 7-0 AU, 7-0 AU, 3-0 LSU, 10-0 LSU, 9-0 LSU, 20-6 LSU, 19-6 LSU, 9-7 AU, 28-6 AU, 21-7 LSU, 21-13 | Site at Baton Rouge at Auburn at Auburn at Auburn at Mobile, AL at Mobile, AL at Birmingham, AL at Montgomery, AL at Montgomery, AL at Baton Rouge at Birmingham, AL at Baton Rouge at Birmingham, AL at Baton Rouge at Birmingham, AL |
| History Records 2005 Review | Year 1901: 1902: 1903: 1908: 1912: 1913: 1924: 1926: 1933: 1934: 1935: 1935: 1937: 1938: 1939: 1939: 1939: 1939: 1939: 1939: 1939: 1939: 1939: 1939: 1939: 1939: 1939: 1939: 1939: 1939: 1939: 1939: 1939: 1939: 1939: 1940: | Score AU, 28-0 LSU, 5-0 AU, 12-0 LSU, 10-2 AU, 7-0 AU, 7-0 AU, 3-0 LSU, 9-0 LSU, 9-0 LSU, 9-6 LSU, 9-7 AU, 28-6 AU, 21-7 LSU, 21-13 Tie, 7-7 | Site at Baton Rouge at Auburn at Auburn at Auburn at Mobile, AL at Mobile, AL at Birmingham, AL at Montgomery, AL at Montgomery, AL at Baton Rouge at Birmingham, AL at Baton Rouge at Birmingham, AL at Baton Rouge at Birmingham, AL at Baton Rouge |
| History Records 2005 Review | Year 1901: 1902: 1903: 1908: 1912: 1913: 1924: 1926: 1927: 1934: 1935: 1935: 1936: 1937: 1938: 1939: 1940: 1941: 1942: | Score AU, 28-0 LSU, 5-0 AU, 12-0 LSU, 10-2 AU, 7-0 AU, 7-0 AU, 7-0 LSU, 10-0 LSU, 20-6 LSU, 9-0 LSU, 9-7 AU, 28-6 AU, 21-7 LSU, 21-13 Tie, 7-7 AU, 25-7 | Sile at Baton Rouge at Auburn at Auburn at Auburn at Mobile, AL at Mobile, AL at Birmingham, AL at Montgomery, AL at Montgomery, AL at Baton Rouge at Baton Rouge at Birmingham, AL at Baton Rouge at Birmingham, AL at Baton Rouge at Birmingham, AL at Baton Rouge at Birmingham, AL |
| History Records 2005 Review | Year 1901: 1902: 1903: 1908: 1913: 1924: 1926: 1927: 1934: 1935: 1936: 1937: 1938: 1937: 1938: 1939: 1939: 1940: 1941: 1941: | Score AU, 28-0 LSU, 5-0 LSU, 5-0 AU, 12-0 LSU, 10-2 AU, 7-0 AU, 7-0 AU, 7-0 LSU, 10-2 LSU, 10-1 LSU, 10-0 LSU, 20-6 LSU, 9-7 AU, 28-6 AU, 28-7 LSU, 21-13 Tie, 7-7 AU, 25-7 LSU, 21-20 | Sile at Baton Rouge at Auburn at Auburn at Mobile, AL at Mobile, AL at Birmingham, AL at Montgomery, AL at Montgomery, AL at Baton Rouge at Birmingham, AL at Baton Rouge |
| History Records 2005 Review | Year 1901: 1902: 1903: 1908: 1912: 1913: 1924: 1925: 1935: 1936: 1937: 1938: 1939: 1939: 1940: 1941: 1942: 1969: 1970: | Score AU, 28-0 LSU, 5-0 AU, 12-0 LSU, 10-2 AU, 7-0 AU, 7-0 LSU, 10-0 LSU, 9-0 LSU, 10-0 LSU, 10-0 LSU, 10-0 LSU, 10-0 LSU, 10-0 LSU, 20-6 LSU, 19-6 LSU, 9-7 AU, 21-7 LSU, 21-13 Tie, 7-7 AU, 25-7 LSU, 21-20 LSU, 12-20 LSU, 12-7 | Sile at Baton Rouge at Jaton Rouge at Auburn at Auburn at Mobile, AL at Mobile, AL at Baton Rouge at Baton Rouge at Birmingham, AL at Baton Rouge at Birmingham, AL |
| ¹ L History Records 2005 Review | Year 1901: 1902: 1903: 1908: 1912: 1913: 1924: 1925: 1934: 1935: 1936: 1937: 1938: 1939: 1939: 1939: 1940: 1941: 1942: 1942: | Score AU, 28-0 LSU, 5-0 AU, 12-0 LSU, 10-2 AU, 7-0 AU, 7-0 AU, 7-0 LSU, 10-2 LSU, 10-1 LSU, 10-2 LSU, 10-1 LSU, 10-0 LSU, 20-6 LSU, 10-6 LSU, 10-7 LSU, 20-6 LSU, 10-7 LSU, 20-7 LSU, 21-7 LSU, 21-70 LSU, 17-9 LSU, 35-7 | Sile at Baton Rouge at Jaton Rouge at Auburn at Auburn at Mobile, AL at Mobile, AL at Monigomery, AL at Montgomery, AL at Montgomery, AL at Baton Rouge at Birmingham, AL at Baton Rouge at Auburn at Baton Rouge |
| VFL History Records 2005 Review | Year 1901: 1902: 1903: 1904: 1912: 1913: 1924: 1926: 1927: 1934: 1935: 1936: 1937: 1938: 1939: 1940: 1941: 1942: 1969: 1970: 1972: 1973: | Score AU, 28-0 LSU, 5-0 AU, 12-0 LSU, 10-2 AU, 7-0 AU, 7-0 AU, 7-0 LSU, 10-2 LSU, 10-2 LSU, 10-2 LSU, 10-2 LSU, 10-0 LSU, 9-0 LSU, 20-6 LSU, 9-7 AU, 28-6 AU, 21-7 LSU, 21-20 LSU, 35-7 LSU, 35-7 LSU, 20-6 | Sile at Baton Rouge at Auburn at Auburn at Auburn at Mobile, AL at Mobile, AL at Monigomery, AL at Montgomery, AL at Montgomery, AL at Baton Rouge at Birmingham, AL at Baton Rouge at Auburn at Baton Rouge at Auburn |
| /NFL History Records 2005 Review | Year 1901: 1902: 1903: 1908: 1912: 1913: 1924: 1925: 1935: 1936: 1937: 1938: 1939: 1940: 1941: 1942: 1966: 1970: 1970: 1970: 1972: 1973: 1980: | Score AU, 28-0 LSU, 5-0 LSU, 5-0 AU, 12-0 LSU, 10-2 AU, 7-0 AU, 7-0 AU, 7-0 LSU, 10-2 LSU, 10-2 LSU, 10-2 LSU, 9-0 LSU, 20-6 LSU, 9-7 AU, 28-6 AU, 21-7 LSU, 21-13 Tie, 7-7 LSU, 12-20 LSU, 12-20 LSU, 12-20 LSU, 12-20 LSU, 12-20 LSU, 12-20 LSU, 21-20 LSU, 21-21 | Sile at Baton Rouge at Auburn at Auburn at Auburn at Mobile, AL at Mobile, AL at Mobile, AL at Baton Rouge at Baton Rouge at Baton Rouge at Birmingham, AL at Baton Rouge at Auburn at Baton Rouge at Auburn at Baton Rouge |
| rn/NFL History Records 2005 Review | Year 1901: 1902: 1903: 1908: 1912: 1913: 1924: 1924: 1925: 1934: 1935: 1936: 1937: 1938: 1939: 1939: 1940: 1941: 1942: 1969: 1970: 1972: 1973: | Score AU, 28-0 LSU, 5-0 AU, 12-0 LSU, 10-2 AU, 7-0 AU, 3-0 LSU, 10-0 LSU, 20-6 LSU, 9-0 LSU, 9-0 LSU, 9-0 LSU, 9-0 LSU, 9-0 LSU, 9-1 LSU, 9-2 LSU, 9-3 AU, 28-6 AU, 21-7 LSU, 21-13 Tie, 7-7 AU, 21-20 LSU, 12-20 LSU, 13-5-7 LSU, 20-6 LSU, 21-17 AU, 20-6 LSU, 21-17 AU, 19-7 | Site at Baton Rouge at Auburn at Auburn at Auburn at Mobile, AL at Mobile, AL at Baton Rouge at Baton Rouge at Baton Rouge at Birmingham, AL at Baton Rouge at Auburn at Baton Rouge at Auburn at Baton Rouge at Auburn |
| ourn/NFL History Records 2005 Review | Year 1901: 1902: 1903: 1908: 1912: 1913: 1924: 1924: 1925: 1934: 1935: 1936: 1937: 1938: 1939: 1940: 1941: 1942: 1940: 1941: 1942: 1969: 1970: 1972: 1973: 1980: | Score AU, 28-0 LSU, 5-0 AU, 12-0 LSU, 10-2 AU, 7-0 AU, 3-0 LSU, 10-0 LSU, 9-0 LSU, 9-0 LSU, 9-0 LSU, 9-6 LSU, 9-7 AU, 28-6 AU, 21-7 LSU, 21-13 Tie, 7-7 SU, 21-7 LSU, 35-7 LSU, 35-7 LSU, 20-6 LSU, 20-6 LSU, 21-17 AU, 19-7 LSU, 20-6 | Site at Baton Rouge at Jaton Rouge at Auburn at Auburn at Mobile, AL at Mobile, AL at Baton Rouge at Baton Rouge at Baton Rouge at Birmingham, AL at Baton Rouge at Birmingham, AL at Baton Rouge at Birmingham, AL at Baton Rouge at Birmingham, AL at Baton Rouge at Baton Rouge at Baton Rouge at Auburn at Baton Rouge |
| uburn/NFL History Records 2005 Review | Year 1901: 1902: 1903: 1908: 1912: 1913: 1924: 1925: 1926: 1927: 1935: 1935: 1936: 1937: 1938: 1939: 1940: 1941: 1942: 1969: 1941: 1942: 1969: 1970: 1977: 1978: 1980: 1981: 1988: 1988: 1989: 1989: 1981: 1988: 1989: 1981: 1988: 1989: 1981: 1988: 1985: 1985: 1985: 1985: 1985: 1985: 1985: 1985: 1985: 1985: 1985: 1985: 1985: 1985: 1985: 1985: 1985: 1985: 1985: 1985: 1985: 1985: 1985: 1985: 1985: 1985: 1985: 1985: 1985: 1985: 1985: 1985: 1985: 1985: 1985: 1985: 1985: 1985: 1985: 1985: 1985: 1985: 1985: 1985: 1985: 1985: 1985: 1985: 1985: 1985: 1985: 1985: 1985: 1985: 1985: 1985: 1985: 1985: 1985: 1985: 1985: 1985: 1985: 1985: 1985: 1985: 1985: 1985: 1985: 1985: 1985: 1985: 1985: 1985: 1985: 1985: 1985: 1985: 1985: 1985: 1985: 1985: 1985: 1985: 1985: 1985: 1985: 1985: 1985: 1985: 1985: 1985: 1985: 1985: 1985: 1985: 1985: 1985: 1985: 1985: 1985: 1985: 1985: 1985: 1985: 1985: 1985: 1985: 1985: 1985: 1985: 1985: 1985: 1985: 1985: 1985: 1985: 1985: 1985: 1985: 1985: 1985: 1985: 1985: 1985: 1985: 1985: 1985: 1985: 1985: 1985: 1985: 1985: 1985: 1985: 1985: 1985: 1985: 1985: 1985: 1985: 1985: 1985: 1985: 1985: 1985: 1985: 1985: 1985: 1985: 1985: 1985: 1985: 1985: 1985: 1985: 1985: 1985: 1985: 1985: 1985: 1985: 1985: 1985: 1985: 1985: 1985: 1985: 1985: 1985: 1985: 1985: 1985: 1985: 1985: 1985: 1985: 1985: 1985: 1985: 1985: 1985: 1985: 1985: 1985: 1985: 1985: 1985: 1985: 1985: 1985: 1985: 1985: 1985: 1985: 1985: 1985: 1985: 1985: 1985: 1985: 1985: 1985: 1985: 1985: 1985: 1985: 1985: 1985: 1985: 1985: 1985: 1985: 1985: 1985: 1985: 1985: 1985: 1985: 1985: 1985: 1985: 1985: 1985: 1985: 1985: 1985: 1985: 1985: 1985: 1985: 1985: 1985: 1985: 1985: 1985: 1985: 1985: 1985: 1985: 1985: 1985: 1985: 1985: 1985: 1985: 1985: 1985: 1985: 1985: 1985: 199 | Score AU, 28-0 LSU, 5-0 AU, 12-0 LSU, 10-2 AU, 7-0 AU, 3-0 LSU, 10-2 LSU, 10-2 LSU, 10-2 AU, 7-0 AU, 3-0 LSU, 10-0 LSU, 20-6 LSU, 20-6 LSU, 20-6 LSU, 21-7 LSU, 21-7 LSU, 21-7 LSU, 21-7 LSU, 35-7 LSU, 35-7 LSU, 20-6 LSU, 21-17 AU, 19-7 LSU, 20-6 LSU, 21-17 AU, 19-7 LSU, 21-6 | Site at Baton Rouge at Jaton Rouge at Auburn at Auburn at Mobile, AL at Mobile, AL at Baton Rouge at Baton Rouge at Baton Rouge at Baton Rouge at Birmingham, AL at Baton Rouge at Birmingham, AL at Baton Rouge at Birmingham, AL at Baton Rouge at Auburn at Baton Rouge at Auburn |
| Auburn/NFLHistoryRecords2005 Review | Year 1901: 1902: 1903: 1908: 1912: 1913: 1924: 1926: 1927: 1934: 1935: 1936: 1937: 1938: 1939: 1940: 1941: 1940: 1941: 1942: 1969: 1970: 1977: 1978: 1988: 1988: 1988: 1988: 1988: 1989: 1992: | Score AU, 28-0 ISU, 5-0 AU, 12-0 ISU, 10-2 AU, 7-0 AU, 30-0 ISU, 9-0 ISU, 9-0 ISU, 9-0 ISU, 9-6 ISU, 9-7 AU, 28-6 AU, 21-7 ISU, 21-13 Tie, 7-7 AU, 25-7 ISU, 30-6 ISU, 30-7 ISU, 30-7 ISU, 30-6 ISU, 21-17 AU, 19-7 ISU, 21-6 AU, 19-7 ISU, 21-6 AU, 19-7 ISU, 21-17 | Sile at Baton Rouge at Jaton Rouge at Auburn at Auburn at Auburn at Mobile, AL at Mobile, AL at Montgomery, AL at Montgomery, AL at Montgomery, AL at Montgomery, AL at Baton Rouge at Birmingham, AL at Baton Rouge at Birmingham, AL at Baton Rouge at Birmingham, AL at Baton Rouge at Birmingham, AL at Baton Rouge at Auburn at Baton Rouge at Auburn |
| Auburn/NFLHistoryRecords2005 Review | Year 1901: 1902: 1903: 1908: 1912: 1913: 1924: 1926: 1927: 1935: 1935: 1935: 1935: 1936: 1937: 1938: 1939: 1941: 1942: 1969: 1970: 1972: 1973: 1988: 1988: 1988: 1988: 1988: 1989: 1982: 1992: 1993: | Score AU, 28-0 ISU, 5-0 AU, 12-0 ISU, 10-2 AU, 7-0 AU, 3-0 ISU, 9-0 ISU, 9-0 ISU, 9-0 ISU, 9-0 ISU, 9-7 AU, 28-6 AU, 21-7 ISU, 21-13 Tie, 7-7 AU, 25-7 ISU, 17-9 ISU, 21-12 ISU, 21-7 ISU, 20-6 ISU, 21-7 ISU, 21-7 ISU, 21-7 ISU, 20-6 ISU, 21-7 ISU, 20-6 ISU, 21-7 ISU, 7-6 AU, 10-7 ISU, 7-6 AU, 34-10 | Sile at Baton Rouge at Jaton Rouge at Auburn at Auburn at Auburn at Mobile, AL at Mobile, AL at Montgomery, AL at Montgomery, AL at Montgomery, AL at Baton Rouge at Baton Rouge at Birmingham, AL at Baton Rouge at Birmingham, AL at Baton Rouge at Birmingham, AL at Baton Rouge at Birmingham, AL at Baton Rouge at Auburn at Baton Rouge at Auburn |
| Auburn/NFL History Records 2005 Review | Year 1901: 1902: 1903: 1908: 1912: 1913: 1924: 1935: 1936: 1937: 1938: 1937: 1938: 1939: 1940: 1941: 1942: 1969: 1977: 1978: 1980: 1981: 1988: 1988: 1988: 1988: 1988: 1988: 1988: 1988: 1988: 1988: 1988: 1988: 1988: 1988: 1988: 1988: 1988: 1988: 1988: 1988: 1988: 1988: 1988: 1988: 1988: 1988: 1988: 1988: 1988: 1988: 1988: 1988: 1988: 1988: 1988: 1988: 1988: 1988: 1988: 1988: 1988: 1988: 1988: 1988: 1988: 1988: 1988: 1988: 1988: 1988: 1988: 1988: 1988: 1988: 1988: 1988: 1988: 1988: 1988: 1988: 1988: 1988: 1988: 1988: 1988: 1988: 1988: 1988: 1988: 1988: 1988: 1988: 1988: 1988: 1988: 1988: 1988: 1988: 1988: 1988: 1988: 1988: 1988: 1988: 1988: 1988: 1988: 1988: 1988: 1989: 1988: 1988: 1989: 1989: 1988: 1989: 1989: 1988: 1989: 1989: 1988: 1989: 1989: 1989: 1988: 1989: 1989: 1989: 1989: 1989: 1989: 1989: 1989: 1989: 1989: 1989: 1989: 1989: 1989: 1989: 1989: 1989: 1989: 1989: 1989: 1989: 1989: 1989: 1989: 1989: 1989: 1989: 1989: 1989: 1989: 1989: 1989: 1989: 1989: 1989: 1989: 1989: 1989: 1989: 1989: 1989: 1989: 1989: 1989: 1989: 1989: 1989: 1989: 1989: 1989: 1989: 1989: 1989: 1989: 1989: 1989: 1989: 1989: 1989: 1989: 1989: 1989: 1989: 1989: 1989: 1984: 1984: 1984: 1984: 1984: 1984: 1984: 1984: 1984: 1984: 1984: 1984: 1984: 1984: 1984: 1984: 1984: 1984: 1984: 1984: 1984: 1984: 1984: 1984: 1984: 1984: 1984: 1984: 1984: 1984: 1984: 1984: 1984: 1984: 1984: 1984: 1984: 1984: 1984: 1984: 1984: 1984: 1984: 1984: 1984: 1984: 1984: 1984: 1984: 1984: 1984: 1984: 1984: 1984: 1984: 1984: 1984: 1984: 1984: 1984: 1984: 1984: 1984: 1984: 1984: 1984: 1984: 1984: 1984: 1984: 1984: 1984: 1984: 1984: 1984: 1984: 1984: 1984: 1984: 1984: 1984: 1984: 1984: 1984: 1984: 1984: 1984: 1984: 1984: 1984: 1984: 1984: 1984: 1984: 1984: 1984: 1984: 1984: 1984: 198 | Score AU, 28-0 LSU, 5-0 AU, 12-0 LSU, 10-2 AU, 7-0 AU, 7-0 AU, 7-0 LSU, 10-0 LSU, 10-0 LSU, 10-0 LSU, 10-0 LSU, 10-0 LSU, 20-6 LSU, 19-6 LSU, 21-7 LSU, 35-7 LSU, 35-7 LSU, 21-120 LSU, 21-17 AU, 19-7 LSU, 21-17 LSU, 21-17 AU, 10-6 AU, 30-28 AU, 30-28 | Sile at Baton Rouge at Jaton Rouge at Auburn at Auburn at Mobile, AL at Mobile, AL at Morigomery, AL at Montgomery, AL at Montgomery, AL at Baton Rouge at Birmingham, AL at Baton Rouge at Auburn at Baton Rouge at Auburn |
| ty Auburn/NFL History Records 2005 Review | Year 1901: 1902: 1903: 1908: 1912: 1913: 1924: 1927: 1934: 1935: 1936: 1937: 1938: 1939: 1941: 1942: 1969: 1970: 1972: 1973: 1980: 1981: 1988: 1989: 1993: 1994: 1995: | Score AU, 28-0 LSU, 5-0 AU, 12-0 LSU, 10-2 AU, 7-0 AU, 7-0 AU, 7-0 LSU, 10-2 LSU, 10-12 LSU, 10-2 LSU, 10-12 LSU, 10-12 LSU, 10-12 LSU, 10-12 LSU, 10-12 LSU, 10-2 LSU, 10-12 LSU, 10-2 LSU, 10-3 LSU, 10-4 LSU, 10-5 LSU, 21-17 LSU, 21-20 LSU, 20-6 LSU, 20-7 LSU, 20-6 LSU, 20-6 LSU, 20-6 | Sile at Baton Rouge at Jaton Rouge at Auburn at Auburn at Mobile, AL at Mobile, AL at Mobile, AL at Monigomery, AL at Baton Rouge at Baton Rouge at Birmingham, AL at Baton Rouge at Auburn at Baton Rouge at Auburn |
| sity Auburn/NFL History Records 2005 Review | Year 1901: 1902: 1903: 1908: 1912: 1913: 1924: 1927: 1934: 1935: 1936: 1937: 1938: 1939: 1938: 1939: 1941: 1942: 1969: 1970: 1972: 1973: 1980: 1981: 1988: 1988: 1988: 1988: 1988: 1988: 1988: 1988: 1988: 1988: 1988: 1988: 1988: 1988: 1988: 1988: 1988: 1988: 1988: 1988: 1988: 1988: 1988: 1988: 1988: 1988: 1988: 1988: 1988: 1988: 1988: 1988: 1988: 1988: 1988: 1988: 1988: 1988: 1988: 1988: 1988: 1988: 1988: 1988: 1988: 1988: 1988: 1988: 1988: 1988: 1988: 1988: 1988: 1988: 1988: 1988: 1988: 1988: 1988: 1988: 1988: 1988: 1988: 1988: 1988: 1988: 1988: 1988: 1988: 1988: 1988: 1988: 1988: 1988: 1988: 1988: 1988: 1988: 1988: 1988: 1989: 1989: 1992: 1992: 1994: 1994: 1994: 1995: 1995: 1995: 1995: 1995: 1995: 1995: 1995: 1995: 1995: 1995: 1995: 1995: 1995: 1995: 1995: 1995: 1995: 1995: 1995: 1995: 1995: 1995: 1995: 1995: 1995: 1995: 1995: 1995: 1995: 1995: 1995: 1995: 1995: 1995: 1995: 1995: 1995: 1995: 1995: 1995: 1995: 1995: 1995: 1995: 1995: 1995: 1995: 1995: 1995: 1995: 1995: 1995: 1995: 1995: 1995: 1995: 1995: 1995: 1995: 1995: 1995: 1995: 1995: 1995: 1995: 1995: 1995: 1995: 1995: 1995: 1995: 1995: 1995: 1995: 1995: 1995: 1995: 1995: 1995: 1995: 1995: 1995: 1995: 1995: 1995: 1995: 1995: 1995: 1995: 1995: 1995: 1995: 1995: 1995: 1995: 1995: 1995: 1995: 1995: 1995: 1995: 1995: 1995: 1995: 1995: 1995: 1995: 1995: 1995: 1995: 1995: 1995: 1995: 1995: 1995: 1995: 1995: 1995: 1995: 1995: 1995: 1995: 1995: 1995: 1995: 1995: 1995: 1995: 1995: 1995: 1995: 1995: 1995: 1995: 1995: 1995: 1995: 1995: 1995: 1995: 1995: 1995: 1995: 1995: 1995: 1995: 1995: 1995: 1995: 1995: 1995: 1995: 1995: 1995: 1995: 1995: 1995: 1995: 1995: 1995: 1995: 1995: 1995: 1995: 1995: 1995: 1995: 1995: 1995: 1995: 1995: 1995: 1995: 1995: 1995: 1995: 1995: 1995: 1995: 199 | Score AU, 28-0 LSU, 5-0 AU, 12-0 LSU, 10-2 AU, 7-0 AU, 7-0 AU, 7-0 LSU, 10-2 LSU, 10-12 LSU, 10-2 LSU, 10-12 LSU, 10-12 LSU, 10-12 LSU, 10-12 LSU, 10-12 LSU, 10-2 LSU, 10-12 LSU, 10-2 LSU, 10-3 LSU, 10-4 LSU, 10-5 LSU, 10-6 LSU, 21-7 LSU, 20-6 LSU, 21-7 LSU, 20-6 LSU, 20-7 LSU, 20-8 AU, 30-28 AU, 3 | Sile at Baton Rouge at Jaton Rouge at Auburn at Auburn at Auburn at Mobile, AL at Mobile, AL at Monigomery, AL at Montgomery, AL at Montgomery, AL at Baton Rouge at Baton Rouge at Birmingham, AL at Baton Rouge at Auburn at Baton Rouge at Auburn |
| ersity Auburn/NFL History Records 2005 Review | Year 1901: 1902: 1903: 1908: 1912: 1913: 1924: 1926: 1927: 1934: 1935: 1936: 1937: 1938: 1939: 1940: 1941: 1942: 1969: 1970: 1972: 1973: 1980: 1988: 1988: 1988: 1988: 1989: 1991: 1992: 1993: 1994: 1995: 1996: 1997: | Score AU, 28-0 LSU, 5-0 AU, 12-0 LSU, 10-2 AU, 7-0 AU, 7-0 AU, 7-0 LSU, 10-2 SU, 10-0 LSU, 9-0 LSU, 9-0 LSU, 9-0 LSU, 9-7 AU, 28-6 AU, 21-7 LSU, 21-7 LSU, 21-7 LSU, 21-7 LSU, 21-7 LSU, 21-20 LSU, 12-20 LSU, 12-20 LSU, 21-20 LSU, 21-20 | Sile at Baton Rouge at Jaton Rouge at Auburn at Auburn at Mobile, AL at Mobile, AL at Mobile, AL at Monigomery, AL at Montgomery, AL at Montgomery, AL at Baton Rouge at Birmingham, AL at Baton Rouge at Auburn at Baton Rouge at Auburn |

Nov. 13

Nov. 12

Nov. 17

Nov. 16

Nov. 15

Nov. 14

Nov. 12

Nov. 18

Nov. 17

Nov. 16

Nov. 14

Nov. 13

Nov. 12

Nov. 11

Nov. 16

Nov. 15

Nov. 14

Nov. 13

Nov. 11

Nov. 10

Nov 16 Nov. 15

Nov. 13

Nov. 12

Date

Nov. 20

Oct. 27

Nov. 11

Oct. 31

Nov. 9

Nov. 1

Oct. 25

Oct. 16

Oct. 15

Oct. 13

Nov 2

Nov. 14

Nov 13

Nov. 12

Nov. 18

Nov. 16

Nov. 15

Nov. 14

Oct. 25

Oct. 24

Oct. 14

Oct. 13

Oct. 11

Oct 10

Oct. 8

Oct. 14

Sept. 19

Sept. 18

Sept. 17

Sept. 16

Sept. 21

Sept. 20

Sept. 19

Sept. 18

Sept. 16

at Auburn

| 0001- | 1511 27 15 | at Baton Dourse | Dec 1 |
|-------------------------------------------------------------------------------------------------------------------|--------------------------------------------------------------------------------------------------------------------------------|-----------------------------------------------------------------------------------------------------------------------------------------------|-----------------------------------------------------------------------------------------------------------------------------------------------------|
| | LSU, 27-15 AU, 31-7 | at Baton Rouge at Auburn | Dec. 1 Oct. 26 |
| 2002: 2003: | LSU, 31-7 | at Baton Rouge | Oct. 25 |
| 2003. 2004: | AU, 10-9 | at Auburn | Sept. 18 |
| 2004. | LSU, 20-17 | at Baton Rouge [OT] | Oct. 22 |
| | urn: AU leads, | | == |
| | on Rouge: LSU I | | |
| at Neu | tral Sites: AU le | ads, 5-4 | |
| at | Birmingham, A | L: AU leads, 3-2 | |
| at | Mobile, AL: AU | leads, 2-0 | |
| at | Montgomery, A | L: LSU leads, 2-0 | |
| | | | |
| <u> </u> | MICC / | landa 00 0\ | |
| ULE Year | | leads, 22-8) Site | Derto |
| 1928: | UM, 19-0 | at Birmingham, AL | Date Oct. 20 |
| 1928: 1932: | OM, 19-0 AU, 14-7 | at Montgomery, AL | Oct. 20 Oct. 29 |
| | UM, 40-7 | at Montgomery, AL | Sept. 23 |
| 1949: | UM, 40-7 UM, 39-14 | at Mobile, AL | Sept. 25 Nov. 10 |
| | UM, 39-14 UM, 20-7 | at Memphis, TN | Oct. 4 |
| 1952: | AU, 13-0 | at Auburn | Oct. 3 |
| 1955: | | at Memphis, TN | Dec. 18 |
| | , / | [Liberty] | 2.00.10 |
| 1970: | AU, 35-28 | at Jacksonville, FL | Jan. 1,'71 |
| | | [Gator] | |
| 1972: | AU, 19-13 | at Jackson, MS | Oct. 7 |
| 1973: | AU, 14-7 | at Auburn | Oct. 6 |
| 1976: | AU, 10-0 | at Jackson, MS | Oct. 2 |
| 1977: | AU, 21-15 | at Auburn | Oct. 1 |
| 1984: | AU, 17-13 | at Oxford | Oct. 6 |
| 1985: | AU, 41-0 | at Auburn | Oct. 5 Sent 15 |
| 1990: | AU, 24-10 | at Jackson, MS | Sept. 15 Sept. 14 |
| 1991: | AU, 23-13 | at Auburn at Oxford | Sept. 14 |
| 1992: | UM, 45-21 AU, 16-12 | at Oxford at Auburn | Sept. 5 Sept. 2 |
| 1993: 1994: | AU, 16-12 AU, 22-17 | at Auburn at Oxford | Sept. 2 Sept. 3 |
| 1994: 1995: | AU, 22-17 AU, 46-13 | at Oxford at Auburn | Sept. 3 Sept. 2 |
| 1995: | AU, 40-13 AU, 45-28 | at Oxford | Sept. 2 Sept. 14 |
| 1990. | AU, 19-28 AU, 19-9 | at Auburn | Sept. 14 Sept. 13 |
| 1998: | AU, 17-0 | at Oxford | Sept. 12 |
| 1999: | | T) at Auburn | Sept. 25 |
| 2000: | AU, 35-27 | at Oxford | Sept. 9 |
| 2001: | AU, 27-21 | at Auburn | Sept. 8 |
| 2002: | AU, 31-24 | at Oxford | Nov. 2 |
| 2003: | UM, 20-24 | at Auburn | Nov. 8 |
| 2004: | AU, 35-14 | at Oxford | Oct. 30 |
| 2005: | AU, 27-3 | at Auburn | Oct. 29 |
| | urn: AU leads, | | |
| | ord: AU leads, 7 | | |
| | tral Sites: Tied, | | |
| | • • | : UM leads, 1-0 loads 3-0 | |
| | ackson, MS: AU acksonville, FL: | | |
| | lemphis, TN: U | | |
| | lobile, AL: UM | | |
| u // | | : Tied, 1-1 | |
| | ionigoniery, AL | | |
| | ionigoniery, AL | | |
| at N | • • | TATE (All lands | 55_99 91 |
| at M | SISSIPPI S | TATE (AU leads, _{Site} | - |
| at M MISS Year | SISSIPPI S Score | TATE (AU leads, Site at Columbus, MS | Date |
| at N MISS Year 1905: | SISSIPPI S Score AU, 18-0 | Site at Columbus, MS | Date Oct. 27 |
| at N MISS <u>Year</u> 1905: 1910: | SISSIPPI S Score AU, 18-0 AU, 6-0 | Site at Columbus, MS at Auburn | Date Oct. 27 Oct. 8 |
| at N MISS Year 1905: 1910: 1911: | SISSIPPI S Score AU, 18-0 AU, 6-0 AU, 11-5 | Site at Columbus, MS at Auburn at Birmingham, AL | Date Oct. 27 Oct. 8 Oct. 28 |
| at N MISS Year 1905: 1910: 1911: 1912: | SISSIPPI S Score AU, 18-0 AU, 6-0 AU, 11-5 AU, 7-0 | Site at Columbus, MS at Auburn at Birmingham, AL at Birmingham, AL | Date Oct. 27 Oct. 8 Oct. 28 Oct. 26 |
| at N | SISSIPPI S Score AU, 18-0 AU, 6-0 AU, 11-5 | Site at Columbus, MS at Auburn at Birmingham, AL at Birmingham, AL at Birmingham, AL | Date Oct. 27 Oct. 8 Oct. 28 |
| at N <u>Year</u> 1905: 1910: 1911: 1912: 1913: | SISSIPPI S Score AU, 18-0 AU, 6-0 AU, 11-5 AU, 7-0 AU, 34-0 | Site at Columbus, MS at Auburn at Birmingham, AL at Birmingham, AL | Date Oct. 27 Oct. 8 Oct. 28 Oct. 26 Oct. 18 |
| at N MISS <u>Year</u> 1905: 1910: 1911: 1912: 1913: 1914: 1915: | SISSIPPI S Score AU, 18-0 AU, 6-0 AU, 11-5 AU, 7-0 AU, 34-0 AU, 19-0 | Site at Columbus, MS at Auburn at Birmingham, AL at Birmingham, AL at Birmingham, AL at Birmingham, AL | Date Oct. 27 Oct. 8 Oct. 28 Oct. 26 Oct. 18 Oct. 24 |
| at N MISS <u>Year</u> 1905: 1910: 1911: 1912: 1913: 1914: 1915: 1916: | SISSIPPI S Score AU, 18-0 AU, 16-0 AU, 11-5 AU, 7-0 AU, 34-0 AU, 19-0 AU, 26-0 | Site at Columbus, MS at Auburn at Birmingham, AL at Birmingham, AL at Birmingham, AL at Birmingham, AL | Date Oct. 27 Oct. 8 Oct. 28 Oct. 26 Oct. 18 Oct. 24 Oct. 23 |
| at N Year 1905: 1910: 1911: 1912: 1913: 1914: | SISSIPPI S Score AU, 18-0 AU, 18-0 AU, 18-0 AU, 18-0 AU, 19-0 AU, 34-0 AU, 19-0 AU, 26-0 AU, 7-3 | Site at Columbus, MS at Auburn at Birmingham, AL at Birmingham, AL at Birmingham, AL at Birmingham, AL at Birmingham, AL | Date Oct. 27 Oct. 8 Oct. 28 Oct. 26 Oct. 18 Oct. 24 Oct. 23 Oct. 28 |

| 928: | MSU, 13-0 | at Birmingham, AL |
|---------------------------|--------------------------------------|-------------------------------------|
| 930: | MSU, 7-6 | at Birmingham, AL |
| 937: | AU, 33-7 | at Birmingham, AL |
| 938: | AU, 20-6 | at Montgomery, AL |
| 939: | AU, 7-0 | at Birmingham, AL |
| 940: | Tie, 7-7 | at Birmingham, AL |
| 941: | MSU, 14-7 | at Birmingham, AL |
| 942: | MSU, 6-0 | at Birmingham, AL |
| 944: | MSU, 26-21 | at Birmingham, AL |
| 945: | MSU, 20-0 | at Birmingham, AL |
| 946: | MSU, 33-0 | at Birmingham, AL |
| 947: | MSU, 14-0 | at Birmingham, AL |
| 948: | MSU, 20-0 | at Birmingham, AL |
| 949: | AU, 25-6 | at Auburn |
| 950: | MSU, 27-0 | at Starkville |
| 952: | MSU, 49-34 | at Auburn |
| 953: | Tie, 21-21 | at Starkville |
| 955: | AU, 27-26 | at Auburn |
| 956: | AU, 27-20 | at Auburn |
| 957: | AU, 15-7 | at Birmingham, AL |
| 958: | AU, 33-14 | at Auburn |
| 959: | AU, 31-0 | at Birmingham, AL |
| 960: | AU, 27-12 | at Auburn |
| 961: | MSU, 11-10 | at Birmingham, AL |
| 962: | AU, 9-3 | at Auburn |
| 1963: | MSU, 13-10 | at Jackson, MS |
| 1964: | AU, 12-3 | at Auburn |
| 1965: | AU, 25-18 | at Birmingham, AL |
| 1966: | AU, 13-0 | at Jackson, MS |
| 1967: | AU, 36-0 | at Auburn |
| 968: | AU, 26-0 | at Jackson, MS |
| 969: | AU, 52-13 | at Auburn |
| 970: | AU, 56-0 | at Birmingham, AL at Auburn |
| 1971: 1972: | AU, 30-21 AU, 14-3 | at Auburn at Jackson, MS |
| 972: | AU, 14-5 AU, 31-17 | at Jackson, Mis |
| 974: | AU, 24-20 | at Jackson, MS |
| 975: | *Tie, 21-21 | at Auburn |
| 976: | *MSU, 28-19 | at Jackson, MS |
| 977: | *MSU, 27-13 | at Auburn |
| 978: | AU, 6-0 | at Starkville |
| 979: | AU, 14-3 | at Auburn |
| 980: | MSU, 24-21 | at Jackson, MS |
| 981: | MSU, 21-17 | at Auburn |
| 982: | AU, 35-17 | at Starkville |
| 983: | AU, 28-13 | at Auburn |
| 984: | AU, 24-21 | at Starkville |
| 985: | AU, 21-9 | at Auburn |
| 986: | AU, 35-6 | at Starkville |
| 987: | AU, 38-7 | at Auburn |
| 988: | AU, 33-0 | at Auburn |
| 989: | AU, 14-0 | at Auburn |
| 990: | AU, 17-16 | at Starkville |
| 991: | MSU, 24-17 | at Auburn |
| 992: | MSU, 14-7 | at Starkville |
| 993: | AU, 31-17 | at Auburn |
| 994: | AU, 42-18 | at Starkville |
| 995: | AU, 48-20 | at Auburn |
| 996: | AU, 49-15 | at Starkville |
| 997: | MSU, 20-0 | at Auburn |
| 998: | MSU, 38-21 | at Starkville |
| 999: | MSU, 18-16 | at Auburn |
| 2000: | MSU, 17-10 | at Starkville |
| 2001: | AU, 16-14 | at Auburn |
| 2002: | AU, 42-14 | at Starkville |
| 2003: | AU, 45-13 | at Auburn at Starkrillo |
| 2004: | AU, 43-14 | at Starkville at Auburn |
| 2005: 1 t Auh i | AU, 28-0 J rn: AU leads, 2 | |
| | ville: AU leads, 2: | |
| | ral Sites: AU leaas, | |
| | | 105, 21-13-1 • All londe 14 11 1 |

```
Oct. 7
                    at New Orleans: TU leads, 12-9-5
Oct. 6
                    at Neutral Sites: Tied, 4-4-1
```

at Gulfport, MS: AU leads, 1-0 at Mobile, AL: AU leads, 2-0

at Montgomery, AL: TU leads, 3-1-1

Dlawers

Auburn Bowl History

| | | простанс |
|------------|---------------|--------------------|
| <u>Sch</u> | <u>ool</u> | Appearances |
| 1. | Alabama | 53 |
| 2. | Tennessee | 45 |
| | Texas | 45 |
| 4. | Southern Cal | 44 |
| 5. | Nebraska | 43 |
| 6. | Georgia | 41 |
| 7. | Oklahoma | 39 |
| 8. | Penn State | 38 |
| 9. | LSU | 37 |
| | Michigan | 37 |
| 11. | Ohio State | 36 |
| 12. | Arkansas | 34 |
| | Georgia Tech | 34 |
| | Florida State | 34 |
| 15. | Florida | 33 |
| 16. | Auburn | 32 |
| 17. | Ole Miss | 31 |
| 18. | Miami (Fla.) | 30 |
| 19. | Texas Tech | 29 |
| | Washington | 29 |

All-Time Bowl Wins

| <u>Sch</u> | <u>ool</u> | <u>Wins</u> |
|------------|---------------|-------------|
| 1. | Alabama | 30 |
| 2. | Southern Cal | 28 |
| 3. | Oklahoma | 24 |
| | Penn State | 24 |
| | Tennessee | 24 |
| 6. | Georgia Tech | 22 |
| | Georgia | 22 |
| | Nebraska | 22 |
| | Texas | 22 |
| 10. | Ole Miss | 19 |
| | Florida State | 19 |
| 12. | LSU | 18 |
| | Michigan | 18 |
| | Ohio State | 18 |
| 15. | Auburn | 17 |
| | Miami (Fla.) | 17 |
| 17. | Clemson | 15 |
| | Florida | 15 |
| 19. | Washington | 14 |
| 20. | Notre Dame | 13 |
| | Texas A&M | 13 |
| | | |

| • | _ . |
|--------|------------------|
| Season | <u>Bowl</u> |
| 1936 | Bacardi |
| 1937 | Orange |
| 1953 | Gator |
| 1954 | Gator |
| 1955 | Gator |
| 1963 | Orange |
| 1965 | Liberty |
| 1968 | Sun |
| 1969 | Astro-Bluebonnet |
| 1970 | Gator |
| 1971 | Sugar |
| 1972 | Gator |
| 1973 | Sun |
| 1974 | Gator |
| 1982 | Tangerine |
| 1983 | Sugar |
| 1984 | Liberty |
| 1985 | Cotton |
| 1986 | Citrus |
| 1987 | Sugar |
| 1988 | Sugar |
| 1989 | Hall of Fame |
| 1990 | Peach |
| 1995 | Outback |
| 1996 | Independence |
| 1997 | Peach |
| 2000 | Citrus |
| 2001 | Peach |
| 2002 | Capital One |
| 2003 | Music City |
| 2004 | Sugar |

Capital One

2005

Auburn in Bowl Games (17-13-2)

| | • • | •• \ | / | | |
|-----------------|-------------|--------------|------------------|----------|---------|
| Opponent | Score Score | <u>W-L-T</u> | AU Coach | Date | A |
| Villanova | 7-7 | Т | Jack Meagher | 1/1/37 | hu |
| Michigan State | 6-0 | W | Jack Meagher | 1/1/38 | Auburn |
| Texas Tech | 13-35 | L | Shug Jordan | 1/1/54 | I |
| Baylor | 33-13 | W | Shug Jordan | 12/31/54 | n |
| Vanderbilt | 13-25 | L | Shug Jordan | 12/31/55 | |
| Nebraska | 7-13 | L | Shug Jordan | 1/1/64 | |
| Ole Miss | 7-13 | L | Shug Jordan | 12/18/65 | |
| Arizona | 34-10 | W | Shug Jordan | 12/28/68 | 0 |
| Houston | 7-36 | L | Shug Jordan | 12/31/69 | Outlook |
| Ole Miss | 35-28 | W | Shug Jordan | 1/2/71 | t |
| Oklahoma | 22-40 | L | Shug Jordan | 1/1/72 | 00 |
| Colorado | 24-3 | W | Shug Jordan | 12/30/72 | k |
| Missouri | 17-34 | L | Shug Jordan | 12/29/73 | |
| Texas | 27-3 | W | Shug Jordan | 12/30/74 | |
| Boston College | 33-26 | W | Pat Dye | 12/18/82 | |
| Michigan | 9-7 | W | Pat Dye | 1/2/84 | - |
| Arkansas | 21-15 | W | Pat Dye | 12/27/84 | Players |
| Texas A&M | 16-36 | L | Pat Dye | 1/1/86 | ay |
| Southern Cal | 16-7 | W | Pat Dye | 1/1/87 | er |
| Syracuse | 16-16 | Т | Pat Dye | 1/1/88 | s |
| Florida State | 7-13 | L | Pat Dye | 1/2/89 | |
| Ohio State | 31-14 | W | Pat Dye | 1/1/90 | |
| Indiana | 27-23 | W | Pat Dye | 12/29/90 | |
| Penn State | 13-43 | L | Terry Bowden | 1/1/96 | 0 |
| Army | 32-29 | W | Terry Bowden | 12/31/96 | Coaches |
| Clemson | 21-17 | W | Terry Bowden | 1/2/98 | ac |
| Michigan | 28-31 | L | Tommy Tuberville | 1/1/01 | he |
| North Carolina | 10-16 | L | Tommy Tuberville | 12/31/01 | S |
| Penn State | 13-9 | W | Tommy Tuberville | 1/1/03 | |
| Wisconsin | 28-14 | W | Tommy Tuberville | 12/31/03 | |
| Virginia Tech | 16-13 | W | Tommy Tuberville | 1/3/05 | 2 |
| Wisconsin | 10-24 | L | Tommy Tuberville | 1/2/06 | 2005 |
| | | | | | U. |

Auburn's Bowl Series Record

| Bowl Appearances | W-L-T | Pct. | Seasons | |
|---------------------------------|---------|-------|---------------------|--|
| Gator | 4-2 | .667 | 1954-54-55-71-72-74 | |
| Sugar | 2-2-1 | .500 | 1972-84-88-89-04 | |
| Capital One (Citrus/Tangerine)5 | 3-2 | .600 | 1982-87-00-02-05 | |
| Peach | 2-1 | .667 | 1990-98-01 | |
| Sun | 1-1 | .500 | 1968-73 | |
| Orange | 1-1 | .500 | 1938-64 | |
| Liberty | 1-1 | .500 | 1965-84 | |
| Music City1 | 1-0 | 1.000 | 2003 | |
| Outback (Hall of Fame) | 1-1 | .500 | 1990-96 | |
| Independence1 | 1-0 | 1.000 | 1996 | |
| Bacardi1 | 0-0-1 | .500 | 1937 | |
| Cotton | 0-1 | .000 | 1986 | |
| Astro-Bluebonnet1 | 0-1 | .000 | 1969 | |
| TOTALS | 17-13-2 | .563 | | |

Auburn's Bowl MVPs

| Citrus Bowl | Capital One Bowl MVP |
|-------------|---------------------------|
| 1982 | Randy Campbell |
| 1987 | Aundray Bruce |
| 2001 | Ben Leard (offense) |
| | Javor Mills (defense) |
| 2003 | Ronnie Brown (MVP) |
| | Dontarrious Thomas (def.) |

Cotton Bowl MVP

1986 Bo Jackson

Gator Bowl MVP Vince Dooley

1954 Joe Childress Joe Childress 1955 1971 Pat Sullivan Wade Whatley 1972 1974 Phil Gargis

Independence Bowl MVP

1954

Dameyune Craig (offense) 1996 Ricky Neal (co-defense) Takeo Spikes (co-defense)

| Liberty Bo | wl MVP |
|------------|-----------|
| 1965 | Tom Bryan |

1984 Bo Jackson Music City Bowl MVP

2003 Jason Campbell

Outback Bowl MVP 1990 Reggie Slack

Peach Bowl MVP

Stan White (offense) 1990 Darrel Crawford (defense) Dameyune Craig (offense) 1998 Takeo Spikes (defense)

Review

Records

History

Auburn/NFL

University

Sugar Bowl MVP 1984

1968

Bo Jackson 2005 Jason Campbell

Sun Bowl MVP Buddy McClinton (defense) David Campbell (offense)



All-Time Lettermen

| Α | |
|--------------------|-------------------------------------------|
| William AbrahamHB | Jeanette, PA1945 |
| Anthony AbramsDE | Atlanta, GA1991 |
| Arnoldo AbreuOT | Miami, FL1974-75-76 |
| Johnny AdamsHB | Bessemer1953-54-55 |
| Thurston AdamsQB | Pineapple1925-26-27-28 |
| Brian AdcockC | Tampa, FL1995-96 |
| John AdcockT | Birmingham1947-48-49 |
| Johnny AdcockB | Tampa1965 |
| Tommie AgeeFB | Maplesville1983-84-85-86 |
| Lamel AgesCB | Columbus, GA2001-02-03 |
| L.L. Aldridge | |
| Mike AlfordC | Niceville, FL1962-63-64 |
| Percy AlfordHB | Birmingham1950-52 |
| Ed AllenHB | Selma |
| Jacob AllenH | Bridgeport, TX1999-00-01 |
| Ricky AllenDT | Friendswood, TX1977-78 |
| John Alley, Jr | Montgomery1946 |
| H.A. AllisonHB | Sumter2002-03-04 |
| Ken AlvisS | Demopolis1994 |
| Tony AmasonH | Dunwoody, GA1991 |
| Dominko AndersonS | Warner Robins, GA1987-88-89 |
| Don AndersonS | Stone Mountain, GA1982-83 |
| Maurice AndersonWR | Semmes2004 |
| Toby AndersonLB | Eufaula1994-95 |
| Willie AndersonOT | Whistler1993-94-95 |
| Willis AndersonHB | Samford, FL1947 |
| H.C. AndressG | Beatrice1926-27 |
| Joe AndrewsB | Montgomery1929 |
| Will AndrewsLB | Clinton, LA1996 |
| William AndrewsFB | Thomasville, GA1976-77-78 |
| Benny AnthonyTE | Bainbridge, GA1980 |
| Lester AntleyC | Ebloree, SC1935-36-37 |
| Nick ArdilloRG | Birmingham1940-41 |
| David AriailE | Birmingham1931-32-33 |
| Devin AromashoduWR | Miami, FL2002-03-04-05 |
| Danny ArnoldDB | Birmingham1974-76-77 |
| Ted Arnold | |
| Pat ArringtonOT | Rome, GA1981-82-83 |
| Robert ArthurT | Birmingham1930 |
| Mark AstonOT | Columbus, GA1984 |
| Ace AtkinsDE | Atlanta, GA1992-93 |
| Brian AtkinsWR | Birmingham1979-80 |
| George AtkinsG | Birmingham1952-53-54 |
| Ryan AtkinsPK | Lexington, KY1997-98 |
| William AtkinsFB | Millport1956-57 |
| Ronaldo AttimyDB | Spring Valley, NY2000-01 |
| Dowe AughtmanNG | Brewton |
| Billy AustinC | Columbus, GA |
| Scott AustinDT | Birmingham1986-87 |
| Marcus AutryOG | Pontotoc, MS |
| Max AutreyT | Greenville |
| Pat AutreyTE | Ft. Deposit |
| Rhett AutreyOL | Jay, FL2003-04 Cedartown, GA1965-66-67 |
| Bucky AyersHB | Coudi tuwii, GA1903-00-0/ |

| Ed "Foots" BauerOG | Montgomery1949-50-51 |
|--------------------|----------------------------|
| Torris BabbsTR | Talladega1992 |
| Will BaconMgr | Enterprise1986-87-88-89 |
| Milton BagbyC | Birmingham1936 |
| Bill BaggettFB | Empire1960 |
| Jay BaileyMgr | Pensacola, FL1984-85-86-87 |

| Rusty BakerTnr |
|----------------------------------------------------------------------------------------------------------------------------------------------------------------------------------------------------------------------------------------------------------------------------------------------------------------------------------------------------------------------------------------------------------------------------------------------------------|
| Tim BakerOG |
| Derrick BalkcomOT |
| Billy BallHB |
| |
| Steve BallardMgr |
| Jeremy BanksDL |
| Thomas S. BanksG |
| Tom BanksC |
| Harold BarkerG |
| Breece BarleyT |
| Corey BarlowCB |
| |
| Reggie BarlowDE |
| Paul BarnesMgr |
| Norman BarringtonE |
| Charles BarnwellFB |
| Billy D. BartonE |
| Coker BartonC |
| |
| Weems BaskinT |
| S.R. BatsonG |
| Lewis BattleWR |
| Joe W. BaughnT |
| Clyde BaumgartnerQB |
| Fred BaxterTE |
| Randy BaylesSE |
| |
| Ronnie BaynesDE |
| Robert BeairdHB |
| Paul BeardenG |
| Dave BeasleyLB |
| Fred BeasleyRB |
| Jerry BeasleyCB |
| Terry BeasleyWR |
| Terry Deasley WK |
| |
| Victor BeasleySS |
| Clayton BeaufordSE |
| |
| Clayton BeaufordSE |
| Clayton BeaufordSE J.J. BeaverG Dave BeckSB |
| Clayton BeaufordSE J.J. BeaverG Dave BeckSB Gary BeckRB |
| Clayton BeaufordSE J.J. BeaverG Dave BeckSB Gary BeckRB Doug BellDB |
| Clayton BeaufordSE J.J. BeaverG Dave BeckSB Gary BeckRB Doug BellDB Tony BellS |
| Clayton BeaufordSE J.J. BeaverG Dave BeckSB Gary BeckRB Doug BellDB Tony BellS Rodney BellamyDT |
| Clayton BeaufordSE J.J. BeaverG Dave BeckSB Gary BeckRB Doug BellDB Tony BellS Rodney BellamyDT Ronny BellewLB |
| Clayton BeaufordSE J.J. BeaverG Dave BeckSB Gary BeckRB Doug BellDB Tony BellS Rodney BellamyDT |
| Clayton BeaufordSE J.J. BeaverG Dave BeckSB Gary BeckRB Doug BellDB Tony BellS Rodney BellamyDT Ronny BellewLB |
| Clayton BeaufordSE J.J. BeaverG Dave BeckSB Gary BeckB Doug BellDB Tony BellS Rodney BellamyDT Ronny BellewLB Cole BennettTE Edwin Bennett |
| Clayton BeaufordSE J.J. BeaverG Dave BeckSB Gary BeckRB Doug BellDB Tony BellS Rodney BellamyDT Ronny BellewLB Cole BennettTE Edwin BennettTE Edwin Bennett |
| Clayton BeaufordSE J.J. BeaverG Dave BeckSB Gary BeckRB Doug BellDB Tony BellS Rodney BellamyDT Ronny BellewDT Ronny BellewDT Edwin BennettTE Edwin BennettTE Danny BentleyLB Duncan Benton |
| Clayton BeaufordSE J.J. BeaverG Dave BeckSB Gary BeckRB Doug BellDB Tony BellS Rodney BellamyDT Ronny BellewLB Cole BennettTE Edwin Bennett Danny BentleyLB Duncan BentonMgr |
| Clayton BeaufordSE J.J. BeaverG Dave BeckSB Gary BeckRB Doug BellDB Tony BellS Rodney BellamyDT Ronny BellewDT Ronny BellewLB Cole BennettTE Edwin BennettTE Edwin Bennett |
| Clayton BeaufordSE J.J. BeaverG Dave BeckSB Gary BeckRB Doug BellDB Tony BellS Rodney BellamyDT Ronny BellewLB Cole BennettTE Edwin Bennett Danny BentleyLB Duncan BentonPhillip BentonMgr |
| Clayton BeaufordSE J.J. BeaverG Dave BeckSB Gary BeckRB Doug BellDB Tony BellS Rodney BellamyDT Ronny BellewDT Ronny BellewLB Cole BennettTE Edwin BennettTE Edwin Bennett |
| Clayton BeaufordSE J.J. BeaverG Dave BeckSB Gary BeckRB Doug BellDB Tony BellS Rodney BellamyDT Ronny BellewLB Cole BennettTE Edwin Bennett Danny BentleyLB Duncan Benton Phillip BentonMgr Ken BernichLB David BeverlyP |
| Clayton BeaufordSE J.J. BeaverG Dave BeckSB Gary BeckRB Doug BellDB Tony BellS Rodney BellamyDT Ronny BellewLB Cole BennettTE Edwin BennettTE Edwin BentonMgr Ken BernichLB David BeverlyP Hugh BickerstaffT Paul BidezFB |
| Clayton BeaufordSE J.J. BeaverG Dave BeckSB Gary BeckRB Doug BellDB Tony BellS Rodney BellamyDT Ronny BellewLB Cole BennettTE Edwin BennettTE Edwin BennettR Duncan BentonMgr Ken BernichLB David BeverlyP Hugh BickerstaffT Paul BickerstaffTB Eltin BillingsleaLB |
| Clayton BeaufordSE J.J. BeaverG Dave BeckSB Gary BeckRB Doug BellDB Tony BellS Rodney BellamyDT Ronny BellewLB Cole BennettTE Edwin BennettTE Edwin BennettR Duncan BentonMgr Ken BernichLB David BeverlyP Hugh BickerstaffT Paul BickerstaffTB Eltin BillingsleaLB Rob BironasPK |
| Clayton BeaufordSE J.J. BeaverG Dave BeckSB Gary BeckSB Colug BellDB Tony BellS Rodney BellamyDT Ronny BellewLB Cole BennettTE Edwin BennettTE Edwin BennettTE Duncan BentonMgr Ken BernichLB David BeverlyP Hugh BickerstaffT Paul BickerstaffTB Eltin BillingsleaLB Rob BironasPK Bob BishopTnr |
| Clayton BeaufordSE J.J. BeaverG Dave BeckSB Gary BeckSB Colug BellDB Tony BellS Rodney BellamyDT Ronny BellewLB Cole BennettTE Edwin BennettTE Edwin BennettP Duncan BentonMgr Ken BernichLB David BeverlyP Hugh BickerstaffT Paul BickerstaffT Paul BickerstaffT Paul BickerstaffT Bob BisnonaPK Bob BisnonPK |
| Clayton BeaufordSE J.J. BeaverG Dave BeckSB Gary BeckSB Gary BeckSB Tony BellS Rodney BellamyDT Ronny BellewLB Cole BennettTE Edwin BennettTE Edwin Bennett Danny BentleyLB Duncan BentonMgr Ken BernichLB David BeverlyP Hugh BickerstaffT Paul BickerstaffT Paul BickerstaffTB Eltin BillingsleaLB Rob BironasPK Bob BishopTnr Luvell BivinsDB Vernon BlackardDT |
| Clayton BeaufordSE J.J. BeaverG Dave BeckSB Gary BeckSB Colug BellDB Tony BellS Rodney BellamyDT Ronny BellewLB Cole BennettTE Edwin BennettTE Edwin Bennett Danny BentleyLB Duncan BentonMgr Ken BernichLB David BeverlyP Hugh BickerstaffT Paul BickerstaffT Paul BickerstaffTB Eltin BillingsleaLB Rob BironasPK Bob BishopTnr Luvell BivinsDB |
| Clayton BeaufordSE J.J. BeaverG Dave BeckSB Gary BeckSB Gary BeckSB Tony BellS Rodney BellamyDT Ronny BellewLB Cole BennettTE Edwin BennettTE Edwin Bennett Danny BentleyLB Duncan BentonMgr Ken BernichLB David BeverlyP Hugh BickerstaffT Paul BickerstaffT Paul BickerstaffTB Eltin BillingsleaLB Rob BironasPK Bob BishopTnr Luvell BivinsDB Vernon BlackardDT |
| Clayton BeaufordSE J.J. BeaverG Dave BeckSB Gary BeckSB Colue BellDB Tony BellS Rodney BellamyDT Ronny BellewLB Cole BennettTE Edwin BennettTE Edwin BennettB Duncan BentonMgr Ken BernichLB David BeverlyP Hugh BickerstaffT Paul BickerstaffT Paul BickerstaffT Bob BironasPK Bob BishopThr Luvell BivinsDB Vernon BlackardDT Don BlackerbyFB Scott BlackmonDB |
| Clayton BeaufordSE J.J. BeaverG Dave BeckSB Gary BeckSB Gary BeckSB Cole BenletSB Cole BennettTE Edwin BennettTE Edwin BennettTE Edwin BennettTE Duncan BentonM Phillip BentonMgr Ken BernichLB David BeverlyP Hugh BickerstaffT Paul BidezFB Eltin BillingsleaLB Rob BironasPK Bob BishopTr Luvell BivinsDB Vernon BlackardDT Don BlackerbyFB Scott BlackmonDB Gill W. BlackshearE |
| Clayton BeaufordSE J.J. BeaverG Dave BeckSB Gary BeckSB Gary BeckSB Cole BenletSB Cole BennettTE Edwin BennettTE Edwin BennettTE Edwin Bennett |
| Clayton BeaufordSE J.J. BeaverG Dave BeckSB Gary BeckSB Gary BeckSB Cole BenletSB Cole BennettTE Edwin BennettTE Edwin BennettTE Edwin BennettTE Duncan BentonM Phillip BentonMgr Ken BernichLB David BeverlyP Hugh BickerstaffT Paul BidezFB Eltin BillingsleaLB Rob BironasPK Bob BishopTr Luvell BivinsDB Vernon BlackardDT Don BlackerbyFB Scott BlackmonDB Gill W. BlackshearE |
| Clayton BeaufordSE J.J. BeaverG Dave BeckSB Gary BeckSB Gary BeckSB Cole BenletSB Cole BennettTE Edwin BennettTE Edwin BennettTE Edwin Bennett |

| Karsten BaileyWR | Newnan, GA1995-96-97-98 |
|---------------------|------------------------------|
| Lance BaileyTnr | Birmingham1982-83-84-85 |
| Paul BaileyTnr | Trussville1986-87-88 |
| Thomas BaileyWR | Enterprise |
| Ed BakerC | Mobile |
| | |
| Robert BakerWR | Gainesville, FL1995-96 |
| Rusty BakerTnr | Anniston1986-87 |
| Tim BakerOG | Decatur1955-56-57 |
| Derrick BalkcomOT | Chipley, FL1995 |
| Billy BallHB | Norton, VA1944-45-47 |
| Steve BallardMgr | Sulligent1979-80-81-82 |
| Jeremy BanksDL | Pahokee, FL1997-98 |
| Thomas S. BanksG | Birmingham1948-49 |
| Tom BanksC | Birmingham1968-69 |
| Harold BarkerG | Turtle Creek, WV1944 |
| | |
| Breece BarleyT | Florence |
| Corey BarlowCB | Atlanta, GA1988-89-90-91 |
| Reggie BarlowDE | Albany, GA1988-90-91 |
| Paul BarnesMgr | Enterprise1989-90 |
| Norman BarringtonE | Birmingham1940-44 |
| Charles BarnwellFB | Samford, FL1891-92 |
| Billy D. BartonE | Birmingham1941-42 |
| Coker BartonC | Birmingham1947-48-49 |
| Weems BaskinT | Carrollton, GA1926 |
| S.R. BatsonG | |
| | Birmingham1905-06-07-08 |
| Lewis BattleWR | Roanoke |
| Joe W. BaughnT | Huntsville1960-61-62 |
| Clyde BaumgartnerQB | Birmingham1974-75-76 |
| Fred BaxterTE | Brundidge1990-91-92 |
| Randy BaylesSE | Monroeville1983 |
| Ronnie BaynesDE | Talladega1962-63-64 |
| Robert BeairdHB | Auburn1964-65-66 |
| Paul BeardenG | Gadsden1945 |
| Dave BeasleyLB | Brentwood, TN1996-97-98-99 |
| Fred BeasleyRB | Montgomery |
| Jerry BeasleyCB | Montgomery |
| | |
| Terry BeasleyWR | Montgomery |
| Victor BeasleySS | Adairsville, GA1982-83-84 |
| Clayton BeaufordSE | Palatka, FL1981-82-83-84 |
| J.J. BeaverG | Oakman1910 |
| Dave BeckSB | Huntsville1970-71-72 |
| Gary BeckRB | Mobile1975 |
| Doug BellDB | Brewton1991-92 |
| Tony BellS | Alabaster2004 |
| Rodney BellamyDT | Phenix City1975-76-77-78 |
| Ronny BellewLB | Atalla1980-81-82 |
| Cole BennettTE | Dalton, GA2003-04-05 |
| Edwin Bennett | Montgomery1918 |
| | |
| Danny BentleyLB | Oneonta1969 |
| Duncan Benton | Birmingham1948-49 |
| Phillip BentonMgr | Birmingham1934 |
| Ken BernichLB | Gretna, LA1972-73-74 |
| David BeverlyP | Sweetwater1970-71-72 |
| Hugh BickerstaffT | Russell County1894 |
| Paul BidezFB | Auburn |
| Eltin BillingsleaLB | Fairfax1987-88-89 |
| Rob BironasPK | Goshen, KY |
| Bob BishopTnr | |
| | |
| Luvell BivinsDB | Alabaster |
| Vernon BlackardDT | Gainesville, TX1979-80-81-82 |
| Don BlackerbyFB | Bessemer1950 |
| Scott BlackmonDB | Eufaula1969-70 |
| Gill W. BlackshearE | Dothan1917 |
| Eddie BlakeOG | Fayetteville, TN1990-91 |
| Dobort E Plaka UP | Birmingham 103/ 36 |

| Larry Blakeney | .QB |
|---------------------------------------------------------------------------------------------------------------------------------------------------------------------|------------------------------------------------------------------------------------------------------------------------------------------------------------------------------------------------------------------------------------------------------------------------------------------------------------------------------------------------------------------------------------------------------------------------------------------------------------------------------------------------------------------------------------------------------|
| Alec Blankenship | |
| Dave Blanks | |
| Kody Bliss | |
| Forrest Blue | |
| Michael Bodner | |
| Frank Bogue Alan Bohlert | |
| Todd Boland | |
| Alan Bollinger | |
| Scott Bolton | |
| Dee Bonderantl | |
| Jim Bondsl | 0 |
| Jim Bone | 0 |
| Gordy Bonner | |
| Jimmy Bonner | |
| M.L. Bonner | |
| T.H. Bonner | T |
| Calvin Booker | .QB |
| Dante Booker | .DT |
| James Bostic | FB |
| James Bouchillon | Е |
| Taylor Bourgeois | .OT |
| Brad Bourne | .TE |
| Alex Bowden | .QB |
| Billy Bowles | В |
| William Bowles | .HB |
| Vince Bowlin | |
| M.L. Brackett | |
| Scott Brackett | |
| Bob Bradley | |
| Bo Bragg | |
| All and Dataset | |
| Albert Brame | |
| Butch Branch | С |
| Butch Branch Robert Branton | C Mgr |
| Butch Branch Robert Branton Bill Braswell | C Mgr T |
| Butch Branch Robert Branton Bill Braswell Bill Braswell | C Mgr T T |
| Butch Branch Robert Branton Bill Braswell Bill Braswell Don Braswell | C Mgr T T OG |
| Butch Branch Robert Branton Bill Braswell Bill Braswell Don Braswell Donald Brause | C Mgr T T OG T |
| Butch Branch Robert Branton Bill Braswell Bill Braswell Don Braswell Donald Brause Jayson Bray | C Mgr T T OG T .DB |
| Butch Branch Robert Branton Bill Braswell Bill Braswell Don Braswell Donald Brause Jayson Bray Terry Brennan | C Mgr T T OG T .DB WR |
| Butch Branch Robert Branton Bill Braswell Don Braswell Donald Brause Jayson Bray Terry Brennan Alvin Bresler | C Mgr T OG T .DB WR WB |
| Butch Branch Robert Branton Bill Braswell Don Braswell Donald Brause Jayson Bray Terry Brennan Alvin Bresler Ralph G. Brice | C Mgr T OG T .DB WR WB C |
| Butch Branch | C Mgr T OG T .DB WR WB C |
| Butch Branch Robert Branton Bill Braswell Don Braswell Donald Brause Jayson Bray Terry Brennan Alvin Bresler Ralph G. Brice | C Mgr T OG T .DB WR WB C .CB .HB |
| Butch Branch | C Mgr T OG T .DB WR WB C .CB .HB .DS |
| Butch Branch Robert Branton Bill Braswell Don Braswell Donald Brause Jayson Bray Terry Brennan Alvin Bresler Ralph G. Brice Alvin Briggs | C Mgr T OG T .DB WR WB C .CB .HB .DS .QB |
| Butch Branch | C Mgr T T .DB WR WB C .CB .HB .DS .QB .DT |
| Butch Branch | C Mgr T OG T .DB WR WB C .CB .HB .DS .QB .DT OG |
| Butch Branch | C Mgr T .OG T .DB WR WB C .CB .HB .DS .QB .DT OG S |
| Butch Branch | C Mgr T OG T DB WR WB C CB B DS .QB .DT OG S S |
| Butch Branch | C Mgr T OG T DB WR WB C B B S S S S |
| Butch Branch | C Mgr T OG T .DB WR WB C .CB .HB .DS .QB .DT OG S .RB G S |
| Butch Branch | C Mgr T .OG T .DB WR WB C .CB C .CB S .QB .DT OG S S G G G Mgr |
| Butch Branch | C Mgr T OG T .DB WR WB C .CB .HB .DS .QB .DT OG S .RB S .RB G S S S |
| Butch Branch | C Mgr T T .DB WR WB C .CB MB C .CB S S S S S G S G FB G T Mgr S |
| Butch Branch | C Mgr T T T T T T T T T T T T T T T T T T T T T T T T T T T T T T T T T T T T T T T T T T T T T T T T T T T T T T T T T T T T T T T T T T T T T T T T T T T T T T T T T T T T T T T T T T T T T T T T T T T T T T |
| Butch Branch | C Mgr T T T T T T T T T T T T T T T T T T T T T T T T T T T T T T T T T T T T T T T T T T T T T T T T T T T T T T T T T T T T T T T T T T T T T T T T T T T T T T T T T T T T T T T T T T T T T T T T T T T T T T T T |
| Butch Branch | C Mgr T T T T T T T T T T T T T T T T T T T T T T T T T T T T T T T T T T T T T T T T T T T T T T T T T T T T T T T T T T T T T T T T T T T T T T T T T T T T T T T T T T T T T T T T T T T T T T T T T T T T T |
| Butch Branch | C Mgr T T T T T T T T T T T T T T T T T T T T T T T T T T T T T T T T T T T T T T T T T T T T T T T T T T T T T T T T T T T T T T T T T T T T T T T T T T T T T T T T T T T T T T T T T T T T T T T T T T T T T T |
| Butch Branch | C Mgr T T T T T T T T T T T T T T T T T T T T T T T T T T T T T T T T T T T T T T T T T T T T T T T T T T T T T T T T T T T T T T T T T T T T T T T T T T T T T T T T T T T T T T T T T T T T T T T T T T T T T T |
| Butch Branch | C Mgr T T T T T T T T T T T T T T T T T T T T T T T T T T T T T T T T T T T T T T T T T T T T T T T T T T T T T T T T T T T T T T T T T T T T T T T T T T T T T T T T T T T T T T T T T T T T T T T T T T T |
| Butch Branch | C Mgr T T T T T T T T T T T T T T T T T T T T T T T T T T T T T T T T T T T T T T T T T T T T T T T T T T T T T T T T T T T T T T T T T T T T T T T T T T T T T T T T T T T T T T T T T T T T T T T T T T T T T T T |

| Gordo | |
|-------------------------------|---------------|
| Talladega | |
| Decatur, GA | |
| Brentwood, TN | 2003-04-05 |
| Tampa, FL | |
| McKeesport, PA | 1965 |
| Mobile | |
| W. Islap, NY | |
| New Brockton | 1991-92-93 |
| Montgomery | |
| Theodore | 1984-85-86-87 |
| Flomaton | |
| Griffin, GA | 1984-85-86 |
| Columbus, GA | 1982-83-84 |
| Americus, GA | |
| Atlanta, GA | |
| Lineville | |
| Auburn | |
| Atlanta, GA | |
| Akron, OH | |
| Ft. Lauderdale, FL | |
| Cedar Bluff | |
| Brentwood, TN | |
| Columbia, MS | |
| Brundidge | |
| Tallassee | |
| Tallassee | |
| Grand Bay | |
| Grand Bay Gadsden | |
| | |
| Gadsden Ft. Lauderdale, FL | |
| | |
| Rome, GA | |
| Montgomery | |
| Gainesville, FL | |
| Montgomery | |
| Birmingham | |
| Eufaula | |
| Albany, GA | |
| New Britain, CT | |
| LaGrange, GA | |
| Homestead, FL | |
| Birmingham | |
| Charlotte, NC | |
| Greenville | |
| Leonia, NJ | |
| Fairhope | |
| Ft. Payne | |
| Walter | 1969-70-71 |
| Powder Springs, GA. | |
| Alexander City | |
| Warner Robbins, GA | 1977-78-79-80 |
| Altoona | 1949 |
| Tenille, GA | 1989-90-91-92 |
| Marietta, GA | |
| | |
| Camden | 2004-05 |
| Mobile | |
| Montgomery | |
| Savannah, GA | |
| Georgia | |
| Montgomery | |
| Germantown, TN | |
| Buford, GA | |
| Ensley | |
| Cartersville, GA | |
| | |

Ø

Birmingham1934-36

University

B

All-Time Lettermen

Joe Campbell.....

| | 21.54 |
|--------------------|-------|
| Steve BrownLE | 1 |
| Teapot BrownFE | |
| Tom F. BrownFE | |
| Aundray BruceLE | |
| Billy BruceTE | |
| Guy BruceC | |
| Jimmy BrumbaughNT | |
| James BryanFE | |
| Tom BryanFE | |
| Philip BryantMgi | |
| Chester Bulger | |
| | |
| E.W. BullardHE | |
| John BullockFE | |
| Bill BurbankQE | |
| Jeff BurchfieldThi | |
| Ron BurchfieldDS | |
| Oscar W. BurfordB | |
| Jeff BurgerQE | ; |
| Bill BurgessFE | ; |
| Michael BurksTE | ; |
| Jackie Burkett | ; |
| Ken BurksFE | ; |
| Kevin BurnamLE | ; |
| Bob BurnsFE | ; |
| G.O. BurnsE | |
| Herman W. Burns | |
| Howard Burns | ; |
| James Burns | |
| W. Merritt BurnsE | |
| Robert V. BurnsFE | |
| Wayne BurnsOG | |
| Mike BurrowOI | |
| Jimmy BursonHE | |
| • | |
| Myron BurtonDE | |
| Joe B. Burt | |
| J.D. BushG | |
| T.G. BushQE | |
| Bob ButlerOT | |
| Chris ButlerTE | |
| Ed ButlerTE | |
| Rufus W. Butler | ì |
| Bruce BylsmaDE | l |
| Wayne BylsmaLE | |
| Dustin ByrdWR | |
| Rusty ByrdSE | l |
| L.E. Byrum | |
| | |

| 1 | | | |
|---|---|--|--|
| | Į | | |
| | 1 | | |

| Gadsden1944-45 |
|-------------------------------|
| Scottsboro1972-73-74 |
| Columbus, GA1951-52 |
| Fairhope1977-79 |
| Cullman1927-28-29 |
| Birmingham1939 |
| Miami, FL1998-99-00-01 |
| |
| Talladega1903 |
| Lithonia, GA1995-96 |
| Senick, GA1921 |
| Pensacola, FL1924 |
| Florence1983-84-86 |
| Sumiton1967-68-69 |
| Taylorsville, MS2001-02-03-04 |
| |

| | and the second second |
|------------------------|-----------------------|
| Bellevue, NE | |
| Dothan | |
| Montgomery | |
| Montgomery | |
| Cartersville, GA | |
| Bessemer | |
| Keystone Hts., FL | |
| Tehachapi, CA | |
| Hartford | |
| | |
| Rumford, ME | |
| | |
| Calhoun County | |
| Montgomery | |
| Birmingham | |
| Oak Grove | |
| Birmingham | |
| Columbus, GA | |
| Cedartown, GA | |
| Birmingham | |
| Kenner, LA | |
| Ft. Walton Beach, FL | |
| Birmingham | |
| Montezuma, GA | |
| Lineville | 1951-52 |
| Florence | |
| Greensboro | 1964-65-66 |
| Birmingham | |
| Greensboro | 1945-48 |
| Selma | 1926-27 |
| Birmingham | |
| Greensboro | |
| Birmingham | 1976-77-78 |
| LaGrange, GA | 1960-61-62 |
| Columbus, GA | |
| Irondale | 1928-29-30 |
| Mobile | 1929-30-31 |
| Calhoun County | |
| Atlanta, GA | |
| Hoover | |
| Atlanta, GA | 1972-73-74-75 |
| Opelika | |
| Montgomery | |
| Opelika | |
| Enterprise | |
| Bay Minette | |
| North Carolina | |
| - orthe Garonnia minin | |
| | |
| | |

| Joe Campbell | |
|----------------------|-----|
| Mike Campbell | DT |
| Randy Campbell | QB |
| Robert Campbell | |
| William N. Campbell. | |
| Larry Cannon | |
| | |
| Robert Cannon | |
| Sandy Cannon | .WR |
| G.W. Cantrell | HB |
| A.G. Canzoneri | |
| Sean Carder | |
| | |
| David Carmicheal | |
| Lee Carpenter | |
| Gregg Carr | LB |
| Russ Carreker | |
| Tommy Carroll | |
| | |
| Leonardo Carson | DE |
| Demontray Carter | ТВ |
| H.J. Carter | T |
| J.E. Carter | G |
| Jimmy Carter | |
| John Carter | |
| | |
| Loran Carter | |
| Tim Carter | .WR |
| Dunican Caselberry | .WR |
| Herbert Casey | WR |
| Jay Casey | |
| | |
| Larry Casher | |
| Coley Cassedy | |
| Eugene Castellow | |
| Jep Castleberry | DB |
| Tim Castro | |
| E.L. Caton | |
| | |
| Noah Caton | |
| Jeff Catullo | |
| Nat Ceasar | DB |
| Ray Chadwick | |
| Johnnie Chalkley | |
| | |
| Andrew Chambers | |
| Roderick Chambers | |
| W.H. Chambless | Е |
| Mac Champion | QB |
| Walter Chandler | |
| | |
| Howard Chappelle | |
| Rick Chastain | LB |
| L.A. Chateau | RT |
| Lloyd Cheatham | QB |
| Carlo Cheattom | |
| Richard Cheek | |
| | |
| Johnny Cheeks | |
| Rich Chenault | |
| Pedro Cherry | .WR |
| Chet Chessher | |
| George Chessher | |
| Joe Childress | |
| | |
| Abb Chrietzburg | |
| Wm. D. Chrietzburg | |
| Steve Christenberry | DB |
| Tim Christian | |
| Wallace Christian | |
| | |
| Foster Christy | |
| Chuck Clanton | |
| G.W. Clapp | |
| Matt Clark | K |
| Wallace Clark | |
| | - |
| | |

| QB | Pascagoula, MS1964-65-66 | |
|----------|-----------------------------------------------------|--|
| DT | Tampa, FL1989-90 | |
| QB | Hartselle1981-82-83 | |
| C | Whitfield1914-15 | |
| QB | Jacksonville, FL1965-66 | |
| ОТ | Clinton, TN1980 | |
| Т | Gadsden1945-46-47-48 | |
| WR | Dothan1971-72 | |
| HB | Lanett1937-39 | |
| Е | Bessemer1942-43 | |
| WR | Marietta, GA1993 | |
| Tnr | Oak Grove | |
| DB | Childersburg1972-73 Birmingham1981-82-83-84 | |
| LB LB | Americus, GA | |
| ED | Dunwoody, GA1981-82-83 | |
| DE | Mobile | |
| TB | Pensacola, FL | |
| T | Blountsville | |
| G | Blountsville | |
| HB | Cedartown, GA1965-66-67 | |
| G | Birmingham1921 | |
| QB | Dalton, GA1966-67-68 | |
| WR | St. Petersburg, FL 1998-99-00-01 | |
| WR | Gadsden1990-91 | |
| WR | Foley1989-90-91 | |
| OG | Bessemer1970-71-72 | |
| СВ | Prichard1997-98-99-00 | |
| QB | Statesboro, GA1960 | |
| תכו | Columbus | |
| DB OT | Forsyth, GA | |
| | Wetumpka1998-99-00 River Falls | |
| гь С | River Falls1909-10-11 River Falls | |
| OT | Marlton, NJ | |
| DB | Valdosta, GA1982-83-84 | |
| G | Valley Head1966-67 | |
| RT | Americus, GA1940-41 | |
| PK | Media, PA1998 | |
| LB | Eufaula1997-98-99-00 | |
| Е | Montgomery1931-32-33 | |
| QB | Haneyville1957 | |
| G | Columbus, GA1938-39 | |
| Е | Birmingham1929 | |
| LB | Atlanta | |
| RT | New Orleans, LA | |
| QB | Jasper | |
| S OT | Sheffield1985-86-87-88 Panama City, FL1967-68-69 | |
| OI CB | Flowery Branch, GA1979-80-81-82 | |
| OG | Plowery Branch, GA1979-80-81-82 Decatur | |
| WR | Windsor, NC | |
| FB | DeFuniak Spgs., FL | |
| TE | Niceville, FL | |
| FB | Robertsdale | |
| C | Auburn1938-39-40 | |
| C | Auburn1931-32-33 | |
| DB | Bay Minette1983 | |
| WB | Covington, GA1966-67-68 | |
| Mgr | Covington, GA1972-73-74 | |
| TE | Huntsville1976-77-78-79 | |
| СВ | Pensacola, FL | |
| OG | Hanceville1958-59-61 | |
| K | Grayson, GA | |
| FB | Trion, GA1968-69-70 | |
| | | |

| | CENTRO SAFLOR | 2254.5 |
|----------------------------------|---------------|----------|
| Sean Clarke | FS | Bi |
| Berney S. Clay | | М |
| Bill Clay | | A |
| Aubrey Clayton | | С |
| Mark Clement | | Pl |
| Hal Clemmer | | Bi |
| Jimmy Clemmer | | Bi |
| Rob Cleveland | • | 0 |
| William Clifton Chester Cline | | A |
| James Cline | | L |
| Greg Cloutier | | G |
| Daniel Cobb | | М |
| David Cobb | | A |
| John Cochran | - | С |
| Leon Cochran | | Bi |
| Bill Cody | LB | 0 |
| Thomas Coffey | RB | L |
| Homer Cogdell | FB | B |
| Lewis Colbert | Р | Pl |
| T.W. Coleman | | А |
| Jere Colley | TE | Tı |
| Dennis Collier | | Sł |
| Meiko Collier | - | С |
| Charles Collins | | Sı |
| Kyle Collins | | G |
| Michael Comeau | | R |
| Hubert Comer | | Ft |
| Pete Compton | | B |
| Jason Cook | | Bi |
| Jimmy Cook | | C |
| William Cook | | Bi Sa |
| Jon Cooley Markeith Cooper | | M |
| Joe Cope | | A |
| Reges Coptsias | | A |
| Ray Corhen | | A |
| William Cornelius | | Ja |
| Mark Corr | | Se |
| Adolph Cosby | | A |
| James Cosper | | B |
| Vic Costellos | RG | Bi |
| Yann Cowart | | G |
| Brandon Cox | QB | Ti |
| Dameyune Craig | QB | Pı |
| Kurt Crain | LB | Bi |
| John Crane | | St |
| T.R. Crane | - | Bi |
| Darrel Crawford | | Μ |
| J.B. Crawford | | R |
| Mac Crawford | | Н |
| Rodney Crayton | | D |
| Chip Creel Homer Creel | | A H |
| Jackie Creel | - | D |
| John Creel | | М |
| Theodore Cremer | | Bi |
| Joe Cribbs | | Si |
| Francis Crimmins | | Fa |
| Monreko Crittenden . | | Μ |
| John Crolla | | С |
| Tim Cromartie | | Ta |
| Kelsey Crook | DB | 0 |
| Terrence Crowder | | С |
| Chas Crofoot | DS | 0 |
| | | |

| | ESCENSIVE DEN |
|-------------------------------------------------------|---------------------------------------------------------------------------------------------------------------------------|
| Birmingham | 1002 |
| | |
| Montgomery | |
| Auburn1 | |
| Collierville, TN | |
| Phenix City | 1977-78-79 |
| Birmingham | 1987-88-89 |
| Birmingham | |
| - | |
| Opelika | |
| Attalla | |
| LaGrange, GA | |
| 0 : | |
| Gulfport, MS | |
| Marietta, GA | |
| Auburn | |
| Crossville | 1963-64-65 |
| Birmingham | 1945-46-47 |
| Orlando, FL | 1963-64-65 |
| Leighton | |
| Bullock County1 | 908-09-10-11 |
| Phenix City1 | |
| Anniston | |
| | |
| Troy | |
| Sheffield | |
| Cordele, GA | |
| Smyrna, GA | 1965-66-67 |
| Gadsden | 1983-84-85 |
| Rome, GA | 1989-90-91 |
| Ft. Walton, FL | |
| Brentwood, TN | |
| Birmingham | |
| College Park, GA | |
| e e | |
| Birmingham | |
| Sarasota, FL | |
| Miami, FL1 | |
| Andalusia | |
| Americus, GA | |
| Albany, GA | |
| Jasper | 1941-42 |
| Selma | |
| Athens | |
| Blountsville | 1927 |
| Birmingham | |
| • | |
| Gallion1 | |
| Trussville | |
| Prichard1 | |
| Birmingham | |
| Stuart, FL | 1977 |
| Birmingham | |
| Montrose | 988-89-90-91 |
| Rockmart, GA | 1927-28-29 |
| High Springs, FL | |
| Dadeville1 | |
| Atlanta, GA | |
| | |
| Haig | |
| | 1951 |
| Dothan | |
| Morris1 | 917-18-19-20 |
| Morris1 Birmingham | 917-18-19-20 1940 |
| Morris1 | 917-18-19-20 1940 |
| Morris Birmingham Sulligent Falls Church, VA | 917-18-19-20 1940 976-77-78-79 1940-41 |
| Morris Birmingham Sulligent Falls Church, VA | 917-18-19-20 1940 976-77-78-79 1940-41 |
| Morris | 917-18-19-20 1940 976-77-78-79 1940-41 2000-01-02-03 |
| Morris | 917-18-19-20 1940 1976-77-78-79 1940-41 2000-01-02-03 1949-50-51 |
| Morris | 917-18-19-20 1940 1976-77-78-79 1940-41 2000-01-02-03 1949-50-51 1989-90-91-92 |
| Morris | 917-18-19-20 1940 1976-77-78-79 1940-41 2000-01-02-03 1949-50-51 1989-90-91-92 1993-94 |
| Morris | 917-18-19-20 1940 1976-77-78-79 1940-41 2000-01-02-03 1949-50-51 1989-90-91-92 1993-94 1995-96-97 |



Records

Auburn

Outlook

Players

Coaches

2005 Review

All-Time Lettermen

| _ |
|-----|
| - H |
| - |
| = |
| - |
| |
| _ |
| |

D

| | L, | 4 |
|---|----|---|
| 1 | (| |
| | 2 | 5 |
| , | ` | |
| 1 | ÷ | 2 |
| | F | 5 |
| (| 1 |) |
| 1 | - | |
| | | |

University

| Juan CrumOG | Mobile1991-92 |
|----------------------|------------------------------|
| S.R. CruseT | Huntsville1910-11 |
| Cole CubelicC | Birmingham1997-98-99-00 |
| C.W. CulpepperG | Wadley1912-13-14 |
| Kevin CummingsOT | Opelika1995 |
| Bill CunninghamS | Carbon Hill1975-76 |
| Jeff CunninghamFB | Eastaboga1980 |
| Karekin CunninghamLB | Peachtree City, GA1990-91-92 |
| R.E. CunninghamT | Summerville1926 |
| Mike CurrierTB | Oneonta1967-68-69 |
| DeMarcus CurryOT | Columbus, GA1995-96-97-98 |

John Paul CraneHB Birmingham

.. 1977

| D | |
|------------------------------|--------------------------------|
| Frank D-AgostinoT | Philadelphia, PA1953-54-55 |
| Bobby DaffinOLB | Prichard1994-95-96-97 |
| John DaileyDE | Birmingham1982-83-84 |
| Terry DanielP | Valley1992-93-94 |
| Ronney DanielsWR | Lake Wales, FL |
| Silas DanielsWR | Jacksonville, FL2001-02-03-04 |
| Ernest DanjeanOG | New Orleans, LA1953-54-55 |
| Stacy DanleyTB | Winston, GA1987-88-89-90 |
| Karlos DansbyLB | Birmingham2001-02-03 |
| M.V. DavidsonQB | Montgomery1929-30-31 |
| Sean DavidsonWR | Athens |
| W.M. Davidson, JrMgr | Montgomery1959-60-61 |
| Bobby DavisLB | Huntsville1959-60-61 |
| Clay DavisK | Montgomery1990 |
| George DavisHB | Corinth, MS1949-50 |
| Jason DavisTE | Oneonta1992 |
| Joe DavisK | Auburn |
| John E. DavisFB | Oak Grove1908-09-10-11 |
| John E. Davis, JrQB | Birmingham1937-38 |
| John Elliot DavisQB | Birmingham1923 |
| Mike DavisOG | Mobile |
| Rhett DavisSE | Auburn |
| Robert DavisRB | Scottsboro1959-60-61 |
| S. Joe DavisHB | 360135010 |
| Stephen DavisRB | Spartanburg, SC1993-94-95 |
| Steve DavisS | Dadeville |
| Tim DavisWR | Knoxville, TN |
| Tristan DavisS | East Point, GA2005 |
| William H. DavisHB | Wetumpka |
| George DavisonWB | Marietta |
| e | |
| Rufus DealFB Mike DeanMgr | Tuscaloosa1940 Bessemer |
| Ũ | |
| Ross DeanB | Auburn |
| Larkin DeasonOG | Sprott |
| Henry DeBardelebenG | Auburn |
| Karibi DedeS/LB | Woodbridge, VA |
| Rusty DeenDE | Thomaston, GA1972-73-74 |
| Sam DejarnetteRB | Selma |
| Al Del GrecoPK | Key Biscayne, FL 1980-81-82-83 |
| Phillip DembowskiDT | Miami, FL |
| Kyle DerozanDE/TE | Morganza, LA2003-04 |
| Jep DennisMgr | Auburn |
| John Denson | Chambers County1905 |
| Neal DettmeringDE | Fayetteville, GA1968-69-70 |
| Matt DeValkTE | Daphne1993 |
| Lorenzo DiamondTE | Biloxi, MS1999-00-01-02 |
| Dan DickersonDT | Birmingham1979-80-81 |
| George DickeyG | Crenshaw1897 |
| Wayne DickensDL | Lakeland, FL2002-03-04-05 |
| | |

Chris Dickinson.....P Vestavia Hills Alex Dudchock.....DT Robert DukeHB Brian Dulaney.....C/DS Ed Duncan.....G T.J. DuniganC King DunlapOT Jeff DunlapDL Gary DunnDT Nas Robert DunnWR Au Stacy DunnOG Hu Sterling DupreeFB Syl Harold B. Dupuy G Bir Dee DurhamCB Atl Damon DuvalP/K Ch

Frank DicksonDT Dalton, GA1970-71 Tyronne Dillard.....TE Riverdale, GA.....1994-95-96-97 Joe DolanQB Cedartown, GA1959-60 William F. Donahue HB Oneonta 1917-18 Duke Donaldson WR Cairo, GA 1985-86-87-88 John DooleyNG Fort Sill, OK1986 Vince Dooley.....QB Mobile.....1951-52-53 Mark Dorminey.....FS Miami, FL.....1980-81-82 Charles DorseyNT Ft. Lauderdale, FL 1995-96-97-98 Gary Dorsey......WR Dora1987-88 Rick DoverTE Athens, GA1976-77-78 Mitch Downey......WB Birmingham1974 Don Downs.....DE Birmingham.....1960-61-62 Kwesi DrakeDT Marrero, LA......2001 Tim DrinkardCB Linden1981-82 Lewis DrumhellerFL Camp Springs, MD......1976 Fred DuartE Jamaica, NY1947-49-50 Tim DuckworthDT/OT Taylorsville, MS......2003-04-05 R.J. DucoteG Mobile......1916-17 Birmingham.....1983-84-85 Mobile.....1952-53 Rome.....1982-83 Birmingham.....1951-52-53 Coffeeville1996-97 Br Pe

Ε I

| J.M EarnestG |
|---------------------|
| Joel EavesE |
| Lamar Nolan EcholsE |
| Bret EddinsDE |
| Jo Jo EddinsLT |
| Liston EddinsDE |
| Billy EdgeG |
| Harvey Edge |
| Dave EdwardsTE |
| Mike EdwardsSE |
| Tom EdwardsE |
| Ben EfirdWR |
| George EggeE |
| P.M. EichelbergerT |
| Scott ElamFB |
| Robert EliaWR |
| Ben ElliottOG |
| Jerry ElliottDE |
| George EllisE |
| |

| , 0 | |
|---------------------|------------------------------|
| King DunlapOT | Brentwood, TN2004-05 |
| Jeff DunlapDL | Pearson, GA1997-98-99 |
| Gary DunnDT | Nashville, NC1988 |
| Robert DunnWR | Augusta, GA2005 |
| Stacy DunnOG | Huntsville1986-87-88 |
| Sterling DupreeFB | Sylvester, GA1931-32-33 |
| Harold B. DupuyG | Birmingham1944-45 |
| Dee DurhamCB | Atlanta, GA2002 |
| Damon DuvalP/K | Chattanooga, TN1999-00-01-02 |
| Ed DyasFB/K | Mobile1958-59-60 |
| | |
| _ | |
| E | |
| J.M EarnestG | Auburn1926 |
| Joel EavesE | Atlanta1934-35-36 |
| Lamar Nolan EcholsE | Atlanta1958-59 |
| Bret EddinsDE | Montgomery2001-02-03-04 |
| Jo Jo EddinsLT | Gadsden1940-41-42 |
| Liston EddinsDE | Bratt, FL1973-74-75 |
| Billy EdgeG | Jasper1962-63-64 |
| Harvey Edge | Buffalo1922 |
| Dave EdwardsTE | Abbeville1959-60-61 |
| Mike EdwardsSE | Bradenton, FL1980-81-82 |
| Tom EdwardsE | Birmingham1950 |
| Ben EfirdWR | Birmingham1993 |
| George EggeE | Montgomery1929-30-31 |
| P.M. EichelbergerT | Montgomery1894-02 |
| Scott ElamFB | Birmingham1969-70-71 |
| Robert EliaWR | Ozark1987 |
| Ben ElliottOG | Poplarville, MS1996-97 |
| Jerry ElliottDE | Birmingham1951-54-55-56 |
| George EllisE | 1005 07 05 |
| George Lins | Marvel1925-26-27 |

| Larry EllisFB |
|--------------------|
| Tellie EmberyFB |
| Paul EntrekinDB |
| Harry EsslingerE |
| M.S. Esslinger |
| Alonzo EtheridgeDE |
| Scott EtheridgeK |
| Alan EvansTB |
| Bill EvansDT |
| Bruce EvansSB |
| Dan EvansDB |
| Heath EvansRB |
| Brad EverettOL |

| Mobile | 1966-67-68 |
|------------------|---------------|
| Sylacauga | |
| Decatur | |
| Memphis, TN | |
| Ozark | 1912-13-14 |
| Selma | 1991-92-93-94 |
| Excel | 1989-90-92-93 |
| Enterprise | |
| Montgomery | 1973-74-75-76 |
| Birmingham | 1972-73-74 |
| L-dale Lakes, FL | |
| W. Palm Bch., FL | |
| Alabaster | 1977-78-79-80 |
| | |

1988-89-90

| F | | |
|-----------------------|-------------------|--------------|
| Arnold FagenT | St. Augustine, FL | |
| Getty FairchildC | Anniston | 1938-39 |
| Andy FarquaharMgr | | |
| W.G. FarriorOG | Letohatchee | |
| Teedie FaulkLE | Selma | |
| A.H. FeaginHB | Montgomery | 1898-1899-00 |
| C.E. FeaginFB | | |
| Joel D. Feagin | Union Springs | |
| William Feagin | Barbour County | |
| James FentonC | Lakeland, FL | |
| William FentonE | Lakeland, FL | |
| Lorenzo FergusonDB | Miami, FL | |
| Sonny FergusonLB | Birmingham | |
| J.F. FerrellG | Birmingham | |
| Justin FetskoWR | Pensacola, FL | |
| Blake FieldQB | Thomasville, GA | |
| Haven FieldsLB | Miami, FL | |
| Allan FinlaysonMgr | Monroeville | |
| Charlie FinneyHB | Buffalo | |
| M.F. FisherHB | LaGrange, GA | |
| Jason FitzgeraldDS | Dayton, TN | |
| Mike FitzhughLB | Mobile | |
| Bob FlemingFB | Mobile | |
| Carl FletcherE | Atlanta, GA | |
| Chuck FletcherOT | Bay Minette | |
| Dickie FlourneyHB | Salem | |
| Josiah FlourneyHB | Georgia | |
| Eric FloydOT | Rome, GA | |
| Mike FlynnLB | Miami, FL | |
| R.V. FordT | Hartford | |
| Bobby ForetE | New Orleans, LA | |
| Teddy ForetT | New Orleans, LA | |
| Manoso FostonFB | Tuskegee | |
| Joe FountainTnr | Hueytown | |
| Julian FowlerQB | Pell City | |
| Humphrey FoyT | Eufaula | |
| Robert FoyE | Barbour County | |
| T.M. FrancisB | Ohatchee | |
| Byron FranklinWR | Sheffield | |
| John FranklinOL/TE | Graceville, FL | |
| Joe FrazierTB | Montgomery | |
| Wayne FrazierC | Evergreen | |
| Connie FrederickWB | Montgomery | |
| Tucker FredericksonHB | Hollywood, FL | |
| Anthony FreemanMgr | LaGrange, GA | |
| Rick FreemanDB | Auburn | |
| Robert FreemanQB | Decatur | |
| Nate FrenchOG | Moultrie, GA | |
| Ivale Plench | would le, GA | 2001 |



| Richard FrenchTnr | Roanoke1983-84-85-86 |
|----------------------|----------------------------|
| Roland FrickeG | Guntersville1915-16 |
| Joe FriddleMgr | Birmingham1968-69 |
| RaShan FrostDT | Ft. Washington, MD1999 |
| Danny FulfordOG | Hartford1964-65 |
| Robert FulghumHB | Bolivar, TN1965-66-67 |
| Andy FullerTE | Huntsville1992-93-94-95 |
| Franklin D. FullerSB | Eatonton, GA1963-65 |
| Mike FullerS | Mobile1972-73-74 |
| Rusty FullerFB | Birmingham1972-73 |
| Terry FullerDB | Mobile1975-76 |
| James FullingtonHB | Birmingham1952 |
| Brent FullwoodTB | St. Cloud, FL1983-84-85-86 |
| Floyd FulmerG | Jacksonville, FL1946-47 |
| | |

G

| • |
|------------------------|
| Fred GaffordFB |
| Monk GaffordHB |
| Kerry GainesTnr |
| Robin GainesTnr |
| Trey GainousSE |
| Eric Gaither |
| Sam GallowayC |
| Travis GallowayC |
| Steve GandyS |
| Wayne GandyOT |
| Frank GanttG |
| Nathan GardnerLB |
| Phil GargisQB |
| Peter GarlandHB |
| L.C. GarnerE |
| Rodney GarnerNG |
| ' |
| Tim GarnerLB |
| Charlie GarnhamOG |
| Pasco GarramoreE |
| Mike GatesWB |
| Frank GatskiC |
| Carl Gaum |
| James G. GaunttG |
| A.J. GendusaB |
| Kevin GentleK |
| Thery GeorgeP |
| John GibbonsOL |
| Charles GibsonQB |
| U.F. GibsonE |
| Winkey GiddensT |
| Allen GiffinE |
| Brent GilbertOG |
| Walter GilbertC |
| Zach GilbertDB |
| Phillip GilchristB |
| Phillip P. GilchristDB |
| Fred GilliamG |
| Robert GilliamHB |
| Jeff GilliganSE |
| Chad GillilandTnr |
| |
| Ronald C. GillilandTnr |
| Greg GillisSP |
| Ted GilreathMgr |
| William GilreathMgr |
| Mitch GilstrapC |
| Roshard GilyardS |
| Donnie GivensNG |
| |

| Jacksonville, FL | 1946-47 |
|--------------------|---------------|
| | |
| | |
| Montgomery | |
| Montgomery | |
| | 1980-81-82-83 |
| | 1976-77-78-79 |
| Cairo, GA | 1983-84-85-86 |
| | 1961-62 |
| Hendersonville, NO | |
| Lakeland, FL | |
| Waynesboro, MS | |
| Haines City, FL | 1990-91-92-93 |
| Lavonia, GA | |
| Leeds | |
| Leighton | |
| Jones | |
| Bessemer | |
| Leeds | |
| Opelika | |
| Atlanta, GA | |
| Hazelton, PA | |
| Birmingham | |
| Grant Town, WV . | |
| Ensley | |
| Chattanooga, TN . | |
| New Orleans, LA . | |
| Guntersville | |
| Seale | |
| Mobile | |
| LaGrange | |
| Lineville | |
| Childersburg | |
| Gainesville, FL | |
| Dothan | |
| Fairfield | |
| Florence | |
| Auburn | |
| Mobile | |
| Chattanooga, TN . | |
| e | |
| Dorle II | |
| Perk, IL | |
| | |
| | |
| Brewton | |
| Chattanooga, TN | |
| Montgomery, AL . | |
| Marietta, GA | |
| Jacksonville, FL | 2000-01-02-03 |
| 1 6 | 1055 50 |

Montgomery1977-78

| Charlie GlennOT |
|---------------------|
| Mike GlissonOG |
| Ludwig GoetzOT |
| Robert GoffDT |
| Bobby GoldenHB |
| Tyrone GoodsonWR |
| John GoodwinT |
| Jerry GordonOT |
| Willie GoshaWR |
| Thomas GossomSE |
| Steve GoulaOL |
| Ed GrahamTB |
| John GrangerHB |
| W.G. GrangerFB |
| Bob GrantMgr |
| Russell GrantE |
| |
| Derrick GravesLB |
| Chris GrayOT |
| Jeff GrayCB |
| Deandre GreenWR |
| H.L. GreenHB |
| Johnny GreenDB |
| Keith GreenFS |
| Tyronne GreenOL |
| Carson GreeneFB |
| Kevin GreeneDE |
| Bobby GriffinT |
| Doc GriffithHB |
| Louie GrimesMgr |
| Clarence GrimmettLE |
| Bill GrishamTE |
| W.P. GrishamG |
| Tommy GroatE |
| Mike Groover |
| Andy GrossOG |
| Gabe GrossQB |
| |
| George GrossOT |
| Gerald GrossHB |
| Lee GrossC |
| Quentin GrovesDE |
| Charles GrubbHB |
| Ben GrubbsTE/OG |
| Lee GuessWR |
| Jerry GulledgeG |
| Marquies GunnDE |
| Scott GuroskyQB |
| Richard GuthrieT |
| Terry GwinT |
| W.H. GwinC |
| |

| OT | Chattanooga, TN | 1966-67 |
|-----|------------------|---------------|
| OG | Columbus, GA | |
| OT | Ridgefield, NJ | 1959 |
| .DT | Bradenton, FL | 1986-87 |
| HB | Decatur | |
| WR | Brooksville, FL | 1994-95-96-97 |
| Т | Albertville | 1915-16 |
| OT | Chattanooga, TN | |
| WR | Ft. Walton, FL | 1993-94-95-96 |
| SE | Birmingham | |
| .OL | Mobile | 2000-01 |
| .TB | Bayou La Batre | |
| HB | Bessemer | |
| .FB | Bessemer | |
| Mgr | Mobile | |
| Е | Dothan | |
| .LB | Holt | 2001-02-03-04 |
| OT | Birmingham | 1989-90-91-92 |
| .CB | Atlanta, GA | |
| WR | Prichard | 2000-01 |
| HB | Pensacola, FL | |
| .DB | Birmingham | 1979-80 |
| FS | Rome, GA | |
| .OL | Pensacola, FL | 2005 |
| .FB | Ozark | |
| DE | Anniston | 1983-84 |
| Т | Union Springs | |
| HB | Hokes Bluff | |
| Mgr | Opp | 1983-84-85-86 |
| LE | Birmingham | 1941-42 |
| .TE | Huntsville | 1920-24 |
| G | Athens | |
| Е | Ft. Payne | |
| | Dixie, GA | |
| OG | Elizabeth, NJ | |
| .QB | Dothan | |
| .OT | Elizabeth, NJ | |
| HB | Carrollton, GA | 1962-63-64-65 |
| С | Montgomery | |
| .DE | Greenville, MS | |
| HB | Auburn | 1944-45-46-47 |
| OG | Eclectic | |
| WR | Trussville | |
| G | Mobile | |
| .DE | Alexander City | |
| .QB | Vestavia Hills | |
| Т | Union Springs | |
| Т | Jefferson County | |
| С | Cohort | |
| | | |

Η Bill

| Bill HaasOG | Birmir |
|-------------------|--------|
| Larry K. HaganOT | Bradle |
| M.H. Hagood, JrFB | Brewto |
| Brandon HaleyDE | Lakela |
| Cordova HallTB | Colum |
| Hank HallHB | Miami |
| Jim HallE | Haddo |
| Phillip HallOL | Birmir |
| Victor HallTE | Annist |
| Warren HallMgr | Hamilt |
| Harold HallmanDE | Macon |
| Harold HamDE | Monte |
| | |

| ion Springs1951 | |
|---------------------------|--|
| kes Bluff1962-63-64 | |
| p1983-84-85-86 | |
| mingham1941-42 | |
| intsville1920-24 | |
| nens1978-79-80 | |
| Payne1966-67 | |
| xie, GA1960 | |
| zabeth, NJ1964-65-66 | |
| than1998 | |
| zabeth, NJ1960-61-62 | |
| rrollton, GA1962-63-64-65 | |
| ontgomery1972-73-74 | |
| eenville, MS2004-05 | |
| burn1944-45-46-47 | |
| lectic2003-04-05 | |
| 1ssville2004-05 | |
| bile1959-60-61 | |
| exander City2003-04-05 | |
| stavia Hills1988 | |
| ion Springs1961 | |
| ferson County1899 | |
| hort1900 | |
| | |
| | |
| | |
| mingham1960-61 | |
| adley, FL1967 | |
| ewton1924 | |
| keland, FL2005 | |
| lumbus, GA1998 | |
| ami, FL1965-66-67 | |
| ddon Fields, NJ1955-56-57 | |
| mingham1978-79-80 | |
| niston1989-90-91 | |
| milton1985-86-87 | |
| acon, GA1983-84-85 | |
| ontezuma, GA1967-68 | |
| | |
| _ | |
| | |

| Frank HammE | H |
|-----------------------|---|
| Hal HamrickOT | Ι |
| Jeremy HandWR | 4 |
| Sam HanksT | Ē |
| Carl HapperHB | ŀ |
| ** | |
| Jonathan HaralsonHB | • |
| Rick HarbuckFB | ł |
| Courtney HardenLB | Ι |
| Alan HardinDB | ł |
| Carl HardyHB | 1 |
| Henry HardyMgr | ł |
| Ken HardyDE | (|
| Zac HardyDE | ł |
| C.L. HareB | ł |
| F.W. Hare | 4 |
| C.D. HarkinsC | ŀ |
| E.M. HarkinsG | ŀ |
| | |
| E.W. HarmanG | I |
| Charles HarperC | 1 |
| Matt HarperMgr | ł |
| A.J. HarrisE | ľ |
| Anthony HarrisLB | ł |
| Bob HarrisSS | Ι |
| David Harris HillT | Ι |
| Harold HarrisT | Ι |
| Rabbit HarrisT | 1 |
| Ralph HarrisG | I |
| Spencer HarrisOL | (|
| | |
| Vincent HarrisFB | I |
| William HarrisHB | I |
| William F. HarrisC | ł |
| Joe HarrisonHB | ľ |
| Joe F. HarrisonMgr | 1 |
| Max HarrisonE | ł |
| Leon HartOL | (|
| Randy HartDT | H |
| J.L. HartselleHB | ł |
| Bryant HarvardQB | 1 |
| Everett HarwellE | I |
| Dominicke HastonDB | I |
| Charles HatawayHB | 1 |
| ' | |
| Daniel D. HatawayB | 1 |
| Reginald HatcherMgr | ł |
| L.L. HatfieldHB | l |
| Hawk HawkinsB | (|
| Herb Hawkins | (|
| Matt HawkinsK/P | ł |
| Frank HayesLB | 1 |
| Richard HayesC | (|
| Dick HayleyTE | 1 |
| Lee HayleyE | H |
| Charlie HaynesworthFB | ŀ |
| Brant HaynieSS | (|
| | |
| E.C. HaynieE | ł |
| Larry HaynieDG | 1 |
| John HayworthLB | Ι |
| T.R. HeadQB | 1 |
| Dean HeartelFS | ł |
| Walter HeathFB | ł |
| Josh HebertDB | ł |
| Jerry HelmsC | (|
| Mike HelmsE | ł |
| Clay HeltonQB | 5 |
| Jon HeltonOG | I |
| Mike HenleyTB | (|
| mike incincyID | |

| A TAN A CART | |
|------------------------|---------------|
| lorence | 1038 |
| ouglasville, GA | |
| uburn | |
| vergreen | |
| | |
| Iomewood | |
| | |
| irmingham | |
| eighton | 2005 |
| irmingham | 1976-77-78 |
| Ayrtle Beach, SC | 1965-66 |
| sirmingham | 1973-74-75 |
| Gulf Breeze, FL | 1977-78-79 |
| Iueytown | 1977-78-79-80 |
| uburn | |
| uburn | |
| sessemer | |
| sessemer | |
| Dixie, GA | |
| allassee | |
| anassee Blakely, GA | |
| | |
| Iorgan County | |
| t. Pierce, FL | |
| Decatur, GA | |
| anett | |
| ineville | |
| Montgomery | 1906-07-08-09 |
| ucien, MS | 1944 |
| Columbiana | |
| irmingham | 1986-87-88 |
| Vilcox | |
| airfield | |
| Aontgomery | |
| Aobile | |
| Atmore | |
| Columbia, SC | |
| Interprise | |
| fartselle | |
| 'homasville, GA | |
| | |
| Birmingham | |
| ight Mile | |
| roy | |
| roy | |
| Iartford | |
| Montgomery | 1929-30-31 |
| Gadsden | 1944 |
| Georgiana | 1944 |
| ensacola, FL | 1993-94-95 |
| Aontgomery | |
| Orlando, FL | |
| uburn | |
| Birmingham | |
| Birmingham | |
| Gadsden | |
| uburn | |
| | |
| Atlanta, GA | |
| Decatur, GA | |
| roy | |
| Atlanta, GA | |
| sirmingham | |
| Iouston, TX | |
| Covington, GA | |
| Abbeville | 1962-63-64 |
| ugarland, TX | 1992 |
| Dublin, GA | 1990 |
| Dxford | 1974-75 |
| | |



Auburn/NFL

University

Records

Auburn

Outlook

Players

Coaches

2005 Review

Aubur

Bert HudsonRB Jay, FL

History

| m + 1 mp | |
|---------------------|--------------------------------|
| Terry HenleyTB | Oxford1970-71-72 |
| Wayne HeplerG | New Kensington, PA1946 |
| Daniel HerrenHB | Tallassee1909-10 |
| Hal M. HerringC | Lanett1946-47-48 |
| Will HerringS | Opelika2003-04-05 |
| McCay HewlettHB | Birmingham1946 |
| Mike HicksS | Anniston |
| | |
| Tommy HicksDE | Montgomery1976-77 |
| Mike HigginsDB | Uniondale, NY1985 |
| Aubrey HillQB | Sulligent1934 |
| David HillOT | Lanett1961-62 |
| G.B. HillT | Talladega1902-03 |
| Lance HillSB | Birmingham1974-75-76 |
| | · |
| Larry HillOG | Alex City1969-70-71 |
| Nate HillDT | LaGrange, GA1984-85-86-87 |
| Melvin HinesWR | Huntsville1989-90-91-92 |
| Eric Hines-TuckerRB | Lannett1995-96 |
| Billy HitchcockHB | Union Springs1935-36-37 |
| James HitchcockE | Union Springs1930-31-32 |
| Dwight HittHB | Jackson, MS1949-50-51 |
| Bob HixOT | Jefferson, GA |
| | |
| J.M. HobbieHB | Montgomery County1903 |
| Kevin HobbsDB | Tampa, FL2003-04-05 |
| Ken HobbyQB | Tifton, GA1981 |
| J.B. Hobdy | Bullock Co1897 |
| Ryan HockettOG | Jacksonville, FL2002 |
| Barry HocuttMgr | Alabaster1979-80-81-82 |
| Smokey HodgeLB | Birmingham1986-87-88 |
| | e e |
| W.A. HodgesQB | Bessemer1925-26-27 |
| Murray HoffmanE | Waverly1925 |
| Ralph HoffmanG | Waverly1925 |
| Bill HogarthG | Miami, FL1949-50 |
| Walter HolcombeQB | Mobile |
| George HoldcroftG | Ensley1929 |
| Joe HolifieldMgr | Mobile1984-85-86-87 |
| Chris HollandOG | Pensacola, FL1991-92 |
| W.R. HolleyG | Henry County |
| · | |
| Bret HollimanS | Marion Junction2001-02-03-04 |
| Fred HolmanT | Dothan1935-36-37 |
| Jaret HolmesK/P | Clinton, MS1996-97 |
| J. Crawford HolmesB | Joppa1937-38-39 |
| M.C. HolmesT | Montgomery1933 |
| Chip HoltMgr | Franklin, TN1996-97-98-99 |
| Mike HoltzclawLB | Rainsville1967-68-69 |
| Eugene HoneycuttHB | Bessemer1925 |
| Roderick HoodDB | Columbus, GA1999-00-01-02 |
| | |
| Ryan HookerWR | Pontotoc, MS1998-99 |
| Robert HoppeRHB | Chattanooga, TN1955-56-57 |
| Fernando HornDT | Winston-Salem, NC1987-88-89 |
| Edwin House | Wichita Falls, TX1945 |
| Martavius HoustonDB | Lauderdale Lakes, FL1995-96-97 |
| N.G. HoustonG | Sylvester, GA1933-34 |
| Bucky HowardT | Birmingham1966-67-68 |
| C.S. HowardQB | Union Springs |
| - | |
| R.B. HowardG | Ensley1926 |
| T. Herman HowardFB | LaGrange, GA1951-52 |
| Fox HoweFB | Montgomery1921-22-23 |
| Frank HoweTnr | New Brockton1989-90 |
| Milton V. HowellRG | Bessemer1937-38-39 |
| Willie HowellRB | Thomaston, GA1979-80-81-82 |
| Thomas HowleE | Oxford1915 |
| Brian HowtonMgr | Gurley |
| | • |
| Carl HubbardLB | Columbus, GA1973-74-75 |
| Mike HubbardLB | Columbus, GA1977 |
| Bert Hudson RB | Jav FI 1999 |

| John HudsonC |
|-------------------|
| John HuffB |
| David HughesDE |
| L.E. HughesG |
| Todd HughesNT |
| Ed HuguleyQB |
| Donnie HumphreyDT |
| Bobby HuntQB |
| Phillip HuntQB |
| Roy HunterS |
| Doug HuntleyCB |
| Willie HuntleyRB |
| Chuck HurstonT |
| Dwight HurstonHB |
| Jerry HutchinsonE |
| Freddie HyattE |

| С | Paris, TN | |
|---|------------------|------------------|
| В | LaGrange, GA | |
| Е | Tampa, FL | |
| G | Birmingham | 1911-12-13 |
| Т | Marietta, GA | |
| В | West Point, GA . | |
| Т | Huntsville | 1979-80-81-82-83 |
| В | Lanett | 1959-60-61 |
| В | Lanett | |
| S | Bessemer | |
| В | Montgomery | |
| В | Montgomery | 1978-79-80 |
| Т | Columbus, GA | 1962-63-64 |
| В | Bremen, GA | 1966-67-68 |
| E | Jackson, MS | |
| E | Sylacauga | |

| Jeremy IngleC |
|------------------|
| Jim IngleE |
| Rupert IngramE |
| Dick IngwersenDE |
| Russell InmanHB |
| L.E. IrbyB |
| David IronsCB |
| Kenny IronsRB |
| Don IrvinC |
| Andy IrvineLB |

Hubert Jackson

Oliver Jackson.....

Tommy "TJ" Jackson NG

Brandon JacobsTB

Butch JacobsMgr

Jay Jacobs.....OT

Bill JamesDE

D.T. James

Ebb James

Fob James, Sr.

Fob James, Jr.HB

Jeno JamesOT

Lionel JamesHB

Louie James

Tim James.....FB

James JeffersHB

James JeffreyT

B.S. JenkinsHB

Frank Jenkins

George Jenkins......B

Z.T. JenkinsHB

Morrell Jerkins.....LB

Tim JessieTB

Gardner JettSP

| Montgomery | 2002-03-04 |
|--------------------|------------|
| Birmingham | |
| Wetumpka | 1927-28 |
| Pascagoula, MS | |
| Birmingham | 1947-48-49 |
| Eufaula | 1940-41-42 |
| Dacula, GA | |
| Dacula, GA | |
| Birmingham | 1960-61 |
| Ft. Lauderdale, FL | |

Bo Jackson......HB Bessemer.....1982-83-84-85 Calvin JacksonCB Ft. Lauderdale, FL.....1992-93 Clay Jackson......FB Birmingham1920-21 Eddy JacksonFB Demopolis1956-57 Clairmont Springs1924 Jeff JacksonDE Griffin, GA.....1981-82-83 Mike Jackson.....DB Montgomery1973 1933

| Opelika20 | 02-03-04-05 |
|-------------------|-------------|
| Napoleanville, LA | 2003 |
| Alexander City | 1996-97 |
| Jacksonville, FL | 1982-83 |
| Jasper | 1967-68-69 |
| | 1930 |
| | |
| | |
| Lanett19 | 52-53-54-55 |
| Montgomery19 | 96-97-98-99 |
| Albany, GA | 1981-82-83 |
| | 1928-29 |
| Montgomery | 1980-81-82 |
| Birmingham | |
| Chattanooga, TN | 1957-58 |
| | 1942 |
| Auburn | 1964-65-66 |
| Columbus, GA | 1932-33 |
| West Point, GA | 1942-47 |
| Enterprise | 1969-70 |
| Opp19 | 82-83-84-86 |
| Atlanta, GA | |
| | |

| Arthur JohnsonSS |
|-------------------------------------------------------------------------------------------------------------------------------------------------------------------------------------------------------------------------------------------------------------------------------------------------------------------------------------------------------------------------------------------------------------------------------------------------------------------------------------------------|
| minur jonnson |
| Brad JohnsonOG |
| Brandon JohnsonFB |
| C.J. JohnsonQB |
| Chris JohnsonPK |
| Chuckie JohnsonDT |
| George JohnsonC |
| Hal JohnsonLB |
| Lynn JohnsonOT |
| Mark JohnsonFS |
| Merrill JohnsonLB |
| Pat JohnsonOT |
| Richard M. Johnson |
| Robert JohnsonTE |
| Rudi JohnsonRB |
| Sherman JohnsonTE |
| Skip JohnstonP |
| Spencer JohnsonDT |
| George Johnston |
| Anthony JonesDT |
| |
| Charles A. JonesE |
| Chris JonesSS Donald T. JonesG |
| Donald I. JonesG Doug Jones |
| Dong iones |
| - |
| Frank JonesG |
| Frank JonesG Frank E. JonesT |
| Frank JonesG Frank E. JonesT Freddie JonesFS |
| Frank JonesG Frank E. JonesT Freddie JonesFS Greg JonesMgr |
| Frank JonesG Frank E. JonesT Freddie JonesFS Greg JonesMgr Herman J. JonesHB |
| Frank JonesG Frank E. JonesT Freddie JonesFS Greg JonesMgr Herman J. JonesHB Jimmy JonesOT |
| Frank JonesG Frank E. JonesT Freddie JonesFS Greg JonesMgr Herman J. JonesHB Jimmy JonesOT John Allen JonesHB |
| Frank JonesG Frank E. JonesT Freddie JonesFS Greg JonesMgr Herman J. JonesHB Jimmy JonesOT John Allen JonesHB Ken JonesOG |
| Frank JonesG Frank E. JonesT Freddie JonesFS Greg JonesMgr Herman J. JonesMB Jimmy JonesOT John Allen JonesHB Ken JonesOG Miles JonesFB |
| Frank JonesG Frank E. JonesT Freddie JonesTS Greg JonesMgr Herman J. JonesHB Jimmy JonesOT John Allen JonesHB Ken JonesOG Miles JonesFB Pat JonesLB |
| Frank JonesG Frank E. JonesT Freddie JonesTS Greg JonesMgr Herman J. JonesHB Jimmy JonesOT John Allen JonesHB Ken JonesOG Miles JonesB Pat JonesOT |
| Frank JonesG Frank E. JonesT Freddie JonesTS Greg JonesMgr Herman J. JonesHB Jimmy JonesOT John Allen JonesHB Ken JonesOG Miles JonesB Ronnie JonesOT Vincent JonesOG |
| Frank JonesG Frank E. JonesT Freddie JonesTS Greg JonesMB Jimmy JonesOT John Allen JonesOG Miles JonesOG Miles JonesEB Pat JonesOT Vincent JonesOG David JordanOG |
| Frank Jones G Frank E. Jones T Freddie Jones T Greg Jones Mgr Herman J. Jones HB Jimmy Jones OT John Allen Jones OG Miles Jones EB Pat Jones LB Ronnie Jones OT Vincent Jones OG David Jordan OG Herbert Jordan HB |
| Frank Jones |
| Frank Jones G Frank E. Jones T Freddie Jones T Greg Jones Mgr Herman J. Jones HB Jimmy Jones OT John Allen Jones OG Miles Jones CG Miles Jones LB Ronnie Jones OG David Jordan OG Herbert Jordan HB James Jordan CG |
| Frank Jones G Frank E. Jones T Freddie Jones FS Greg Jones Mgr Herman J. Jones OT John Allen Jones OG Miles Jones OG Miles Jones LB Ronnie Jones OG David Jordan OG Herbert Jordan HB James Jordan CG Ralph Jordan C Robert C. Jordan HB |
| Frank Jones |
| Frank Jones G Frank E. Jones T Freddie Jones T Greg Jones Mgr Herman J. Jones MB Jimmy Jones OT John Allen Jones MB Ken Jones OG Miles Jones MB Pat Jones MB Ronnie Jones OG David Jordan OG David Jordan OG Herbert Jordan HB James Jordan CC Robert C. Jordan HB James Joseph |
| Frank Jones |

Alabaster.....1983-84-85-86 Bayou La Batre......2000-01-02-03 Missouri1900-01 Spanish Fort.....1985-87-88 Fayetteville, NC1989-90-91-92 Langdale.....1930-32 Centre1990-91-92-93 Scottsboro19861921 Montgomery2000-01-02 Ettrick, VA2000 Pensacola, FL.....1984 Auburn1977-78-79 Silas2000-01-02-03 Birmingham.....1975-76-771915-16 Riverside.....1989-90-91 Chattanooga, TN1930-32 Brewton1904-05 Birmingham1949 Portsmouth, VA1983 New Market1985-86-87 Eufaula1929-30 Lanett1966-67 Opelika......1892 Hueytown.....1965-66-67 Fairhope1971-72 Jackson, TN1974-75 Chattanooga, TN.....1974-75-76 Dothan1986-87 Birmingham1980-81-82-83 Selma.....1929-30-31 Birmingham1951-52 Phenix City.....1986-88-89-90 Birmingham1950

Mobile

1956

James KaramHB Bryan KarkoskaK Richard KearleyHB Shane KeaslerOG Charles KelleyCB Gary KelleyDE Barry Kelly H.E."Spec" KellyHB Kenny KellyLB Jeff KempDE William KempE King KemperMgr George V. Kenmore HB Mailon KentQB Johnny KernRB Weyman L. KiddFB

K

| Lake Village, AR | 1934 |
|------------------|---------------|
| Tallahassee, FL | |
| Auburn | 1910-11-12-13 |
| Centre | |
| Ozark | |
| Birmingham | |
| | |
| Tarrant | |
| Panama City, FL | |
| Montgomery | |
| Bessemer | |
| Macon, GA | |
| Americus, GA | |
| Lanett | |
| Mobile | |
| Atlanta, GA | |
| | |



lim LeNoir ...

| Chuck KieferMgr | |
|---------------------|---|
| James KigerC | Γ |
| Jon KilgoreE | A |
| Wilton KilgoreFB | V |
| William KilpatrickG | В |
| Casy KimbrellHB | Ί |
| David KingCB | F |
| Ed KingOG | Р |
| Kelly KingG | A |
| Pat KingMgr | В |
| Steve KingTnr | A |
| Drew KirkOT | 0 |
| John KirkwoodHB | C |
| W.R. Kirkwood | E |
| C.F. KirschC | |
| Billy KitchensRHB | Ν |
| Jeff KleinQB | A |
| R.P. Kloeti | |
| A.D. KnappE | A |
| Chris KnappPK | A |
| Walter D. Knight | |
| John KolenLB | Ν |
| Mike KolenDT | Ν |
| Louis KralDE | Ν |
| Curtis KuykendallHB | S |
| • | |

| ļ | | l | |
|---|---|---|--|
| I | L | | |
| I | L | | |
| 2 | | | |

| L |
|-------------------|
| Ed LaceyT |
| Tim LaceyMgr |
| William LaffoonG |
| B.J. LambT |
| Pound LambFB |
| Jack LambertG |
| Matt LandCB |
| Noland LangHB |
| Doug LangenfeldDE |
| Clay LangfordDS |
| Jack LangfordFB |
| Charles LangnerFB |
| David LangnerDB |
| Gaines LanierDT |
| Harold LannomT |
| William LarimoreE |
| John LarkinTnr |
| Pat LaRockLB |
| Frank LaRussaOG |
| Larry LaskyTnr |
| James LasterHB |
| Larry LasterFB |
| Robert LauderHB |
| Karl LavineC |
| Ralph Law |
| J.D. LawrenceG |
| Sydney LeachE |
| Ben LeardQB |
| Danny LedbetterLB |
| Lowell Ledbetter |
| Alan Lee |
| Barry LeeMgr |
| Jimmy S. Lee |
| Patrick LeeDB |
| Robert W. LeeHB |
| Joe LeichtnamDE |
| |

| | 1 |
|--------------------------|---|
| | |
| Daleville1995-96 | |
| Atlanta, GA1962-63-64 | |
| Wadley1934-35-36 | |
| Bessemer1951-52 | |
| Thomasville1932-33 | |
| Fairhope1981-82-83-84 | |
| Phenix City1988-89-90 | |
| Atlanta, GA1963 | |
| Bessemer | |
| Alexander City1988-89 | |
| Greenville, GA2003 | |
| Corona1919-20-21 | |
| Edgewater1928 | |
| | |
| Macon1956-57-58 | |
| Alpharetta, GA1999-00-01 | |
| | |
| Auburn1922-23 | |
| Americus, GA1985-86-87 | |
| | |
| Montgomery1993-94-95 | |
| Montgomery1967-68-69 | |
| Montgomery1973 | |
| Sallis, MS1942-43-44 | |
| | |

| Т | Orrville | 1902-03-04-05 |
|-----|-------------------|---------------|
| Mgr | Birmingham | 1972-73-74 |
| G | Petersburg, VA | |
| Т | Union | 1910-11-12 |
| .FB | Americus, GA | |
| G | Alexander City | |
| .CB | Dalton, GA | |
| HB | Waycross, GA | |
| .DE | Moncks Corner, SC | 2003-04 |
| .DS | Lanett | |
| .FB | Griffin, GA | |
| FB | Birmingham | 1948-49-50 |
| .DB | Birmingham | 1971-72-73 |
| .DT | West Point, GA | 1972-73-74 |
| Т | Lebanon, TN | |
| Е | Silver Spring, MD | |
| Tnr | Huntsville | 1972-73-74 |
| .LB | Birmingham | |
| OG | Birmingham | 1956-57-58 |
| Tnr | | 1977-78-79-80 |
| .HB | Covington, GA | |
| FB | Covington, GA | |
| HB | Foley | 1957-58-60 |
| С | Ft. Walton, FL | |
| | | 1951-52 |
| G | Planterville | 1921-22-23-24 |
| Е | Tuscaloosa | |
| .QB | Hartwell, GA | 1997-98-99-00 |
| .LB | Norman, OK | |
| | | |
| | | |
| Mgr | Childersburg | |
| | | 1957-58-59 |
| .DB | Miami, FL | 2004-05 |
| HB | Robertsdale | |
| .DE | Hackensack, NJ | 1958-59-60 |
| | | |

Brad LesterF Andrew LettsWR Irving Levi Aubrey Lewis Corey Lewis.....Q Don Lewis Ben Lightfoot Alex Lincoln.....I E.W. Lind..... Tim Lindblom......M Chris Linderman Danny Lindsey.....C/O E.M. Lindsey.....H Michael LindseyD John Liptak Charles A. LittleF John LittleTi Burt LivelyO T.C. Locke..... Jack Locklear Mike Locklear Frank Lockwood James C. Loftin Wesley Loftin L.W. Lollar Jr. G.J. Long Howell Long Hunter LongQ James Wallace Long S.R. Long Scotty Long..... Tony LongI Mac Lorendo.....O Tommy LorinoR Jeff Lott0 William Louiselle Henry Love Jonathan Lovelace Errick LoweW Tommy Lowry..... Glenn LucasTi Bill LukaI James M. Luke Ken LukeE Tommy Lunceford Frank Lupton Ramon LusterE Earle Lutz Tim LyleO Win Lyle.....F Tim LynchTi David Lyon David M. Lyon

| E | Butler1938-39-40 |
|-----------|------------------------------|
| RB | Lilburn, GA2005 |
| R/S | Hinsdale, IL2002-03-04 |
| .G | Gadsden1934-35 |
| | |
| QB | Gallatin, TN1989-90-91 |
| S | Decatur |
| | |
| LB | Mobile |
| | |
| | |
| lgr TD | |
| TB | Atlanta, GA |
|)G | Douglas, GA2001-02-03-04 |
| ΗB | Griffin, GA1913 |
| DS | Atlanta, GA1999-00-01-02 |
| | |
| FB | Andalusia1951-52-53 |
| 'nr | Mobile1988 |
|)G | Rome, GA1989-90 |
| T | Montgomery1907-08-09 |
| Т | Fort Payne1951-52-53-54 |
| ΓЕ | Ft. Payne1977-78-79 |
| G | Montgomery1912-13-14 |
| Е | Memphis, TN1951 |
| .G | Athens, GA1951 |
| | |
| | |
| .G | Danville1927-28-29 |
| QB | Falkville1892 |
| Е | Hartselle1951-52-53-54 |
| G | Danville1924-25-26 |
| Е | Lawton, OK1964-65-66 |
| LB | Powder Springs, GA1975-76 |
| ЪТ | Auburn1970-71-72 |
| RB | Bessemer1956-57-58 |
|)G | Gainesville, GA1982-83-84-85 |
| G | Mobile1912-13 |
| ГВ | Douglasville, GA1988 |
| | |
| VR | Lake Worth, FL1995-96-97-98 |
| ГВ | Oneonta1969-70-71 |
| 'nr | Jemison1989-90-91 |
| LB | Memphis |
| | |
| DВ | Mobile1978-79 |
| SP | Montgomery1965-66-67 |
| HB | Lee County |
| DT | Birmingham1992-93 |
| G | Montgomery1923 |
| G)G | Chattanooga, TN1967-68 |
| PK | 0 |
| | Auburn |
| 'nr | Vestavia1981-85 Tyler1971 |
| B | |
| Ď | Collirene1942 |
| | |

М

Don

| Don MachenRB | Sylacauga |
|-------------------|------------|
| Kendall MackOT | Pineville, |
| Mike MackieMgr | Bradentor |
| Derek MagwoodDE | Pooler, GA |
| J.P. MajorFB | Auburn |
| Roymon MalcolmTB | Ruston, L |
| Michael MallardDE | Luverne |
| | |

| | I ` |
|--------------------|-----|
| | 1 |
| |]] |
| | 1 |
| nery1965-66-67 | J |
| nty1892 | 1 |
| am1992-93 | (|
| nery1923 | J |
| oga, TN1967-68 | · |
| | 1 |
| | 1 |
| | 1 |
| | J |
| | (|
| | 1 |
| | 1 |
| a1959-60-61 | 1 |
| SC1995-96-97-98 | 1 |
| n, FL1988-89-90-91 | J |
| A1999 | J |
| | J |
| .A1993 | 1 |
| | 1 |
| | |
| | |
| | |
| | |

Robert Malone в F Mike MannQB M Richard ManrySS F Donato MantroneT N John MargadonnaOG Robert MargesenLB A Joe MarketE C C.B. Martin.....T D Chris MartinLB F Dan MartinG B Phillip Martin.....OG B Patrick MartynP N Sam Mason Russ Matchett Claude MatthewsOL P Chuck Maxime.....OG Ŀ Don May.....FB F I.S. McAdoryE Je John McAfeeG L Andrew McCain.....DT B William McCainDT Mac McCallMgr Reese McCallTE B Malcolm McCary Don McCayLB Kirk McClendon.....Mgr C Tommy McClendon Mgr C Buddy McClinton.....DB David McClintonDB Ν Mike McCloudDB Ν Stanley McCloverDE F J.H. McClurkin.....E E Sam P. McClurkin.....E E F.G. McCollumT E Jeff McCollum.....DE F Jessie McCoveryTE S C.L. McCoy.....HB E Edward M. McCoy IIMgr C Spencer McCrackenLB Ν I.H. McCraryFB L Harrison McCrawLB Δ Sam McCroskeyG B Ben McCurdyLB Id James McDanielQB B Ben McDavidSP M John McDonaldOG T Francis McDuffie.....E E Gordon McEachern J.W. McEldery William McEniryQB Je Earl McFadenG M Hart McGarryOG P Dell McGeeDB C John McGeeverFB F C.H. McGeheeE A David McGillDB V Robert McGinty PK N Scott McGlonTnr A Dick McGowenHB E Jim McGowenFB E John McGrawTnr B Joseph McGraw Bert McGuffeyDE A Bill McGuireG McKeesport, PA Frank McIntoshQB Camden1988-89-90

| Birmingham | |
|-----------------------------|--|
| Marietta, GA | |
| lomaton | |
| Jew York, NY | |
| Gadsden | |
| Albany, GA | |
| Opelika | |
| Dora | |
| Iuntsville | |
| Barbour County | |
| Birmingham | |
| New Orleans, LA | |
| | |
| | |
| henix City | |
| amestown, ND | |
| airfax | |
| efferson County | |
| awley | |
| 3irmingham | |
| Anniston | |
| | |
| Bessemer | |
| | |
| Adamsville | |
| Dzark | |
|)zark | |
| Montgomery | |
| Montgomery | |
| Aontgomery | |
| t. Lauderdale, FL | |
| irmingham | |
| 3irmingham | |
| Birmingham | |
| lorence | |
| t. Elmo | |
| Birmingham | |
| Doltewah, TN | |
| Aontgomery | |
| ineville | |
| Andalusia | |
| Birmingham | |
| der | |
| 3irmingham | |
| Aontgomery | |
| luscumbia | |
| East Point, GA | |
| | |
| | |
| efferson County | |
| Montgomery | |
| Prattville | |
| Columbus, GA | |
| Birmingham | |
| Auburn | |
| Vadley | |
| Vadicy Veptune Beach, FL | |
| Atlanta, GA | |
| Empire | |
| Empire | |
| Smpire Buchanan, GA | |
| sucnanan, GA | |
| Athens | |
| Atnens McKeesport, PA | |
| nereesport, PA | |

Auburn

Outlook

Players

Coaches

2005

Review

Records

History

Auburn/NFL

University

History

| Jeris McIntyreWR | Tampa, FL2000-01-02-03 |
|----------------------------------|------------------------------------------|
| Secdrick McIntyreFB | Montgomery1973-74-75-76 |
| Don McKayLB | Birmingham1965-66-67 |
| W.O. McKay | |
| Gabe McKenzieTE | Mobile2005 |
| James McKinneyFS | Sulligent1976-77-78-79 |
| Jim McKinneySB | Birmingham1972-73-74 |
| Tom McKinneyDB | Birmingham1946 |
| A.H. McKissickC | South Carolina1892-93-94 |
| Rex McKissickE | Equality1935-36-37-38 |
| Mike McLaughlinFB | Waynesboro, MS2005 |
| J. Alan McLennan | Clarkston, GA1923 |
| Kevin McLeodFB | Clarkston, GA1995-96-97 |
| Tom McLureQB | Louisville, KY1906-07-08 |
| Royce L. McMahenQB | Magnolia, AR1947 |
| C.E. McMahon | |
| Bill McManusC | Dalton, GA1969-70-71 |
| Reid McMilionFB | Selma1990-91-92-93 |
| L.E. McMillanHB | Inverness1921 |
| Bill McMurryE | Fairfield1950-51-52 |
| DeMarco McNeilDT | Prichard2000-01-02-03 |
| George McNeillC | Birmingham1925 |
| Marcus McNeillOT | Ellenwood, GA2002-03-04-05 |
| Mike McQuaigLB | Waycross, GA1975-77-78-79 |
| Alex McReeDS | Birmingham1997-98 |
| J.L. McReeE | Montgomery1929 |
| Clyde McSweenG | Mobile1951 |
| M.E. MeadowsT | Salem1911-12-13 |
| W.T. Meadows | |
| Pat MeagherHB | Auburn1956-57 |
| Philip Medlin | |
| Bob MeeksC | Evergreen1988-89-90-91 |
| T.J. MeersOL | Atlanta, GA1997-99 |
| Larry MeltonDB | Valdosta, GA |
| Ray MercerFB | Moultrie, GA |
| Jason MerchantDE A.W. MerkleC | Citronelle1990-91-92 Jefferson County |
| David MiddletonHB | Birmingham1952-53-54 |
| Ron MiddletonTE | Atmore |
| David MilfordFS | Birmingham1992-93 |
| Andre MillerDE | Meridian, MS1992-93-94-95 |
| Bogue MillerDE | Alex City |
| Gerald MillerMgr | Enterprise1982-83-84 |
| H.R. MillerT | Somerville1931-32-33 |
| Thomas B. MillerMgr | Birmingham1982-83 |
| Robert MillerE | Cedartown, GA1964-65-66 |
| Ernest MillsT | Columbus, GA1938-39-40 |
| Javor MillsDE | Wilmington, DE2000-01 |
| David MimsHB | Haineville1925 |
| W.D. MimsG | Haleyville1937-38-39 |
| Ray MinorFB | Hamilton1954 |
| Joe MiracleC | Jacksonville, FL1962-63-64 |
| Jason MiskaLB | Bridgeport, CT1993-94-95 |
| George MitchamC | Georgia1896-97-98 |
| Alvin MitchellLB | Venice, FL1985-86-87-88 |
| Henry G. Mitchell | |
| Jack MitchellHB | Georgia1903 |
| Joe Bob MitchellHB | Alexander City1934-35 |
| Roger MitchellDB | Eufaula1971-72-73 |
| Sam MitchellHB | Florence1961 |
| Anthony MixWR | Bay Minette2002-03-04-05 |
| Wesley MixonTnr | Monroeville1989-90 |
| C.E. MolpusT | Mobile |
| Henry MonseesE | Savannah, GA1940 |
| | |

| Joe MoonLB | B |
|-----------------------------|----|
| Pitt MoonG | C |
| Adolphus Moore | |
| Alan MooreTnr | F |
| Allen MooreHB | Ľ |
| Alton MooreDE | В |
| Casinious MooreRB | A |
| George MooreG | А |
| J. Allen Moore | |
| Rayburn MooreG | A |
| Malvern MorganC | L |
| M.K. MorrisT | В |
| Max MorrisLG | В |
| Mike MorrisMgr | Ί |
| Shan MorrisS | A |
| Harold MorrowTB | Ν |
| Clarence MortonSS | Ν |
| Harry MoseTB | L |
| Taylor MosleyP | Ja |
| Ben Moss | |
| Marcellus MostellaOLB | G |
| Pat MoteDS | Т |
| J.W. MotleyG | В |
| John Motley | |
| Matthew MotleyH | С |
| John L. MoultonE | L |
| E. Russell "Slick" MoultonE | |
| William P. MoultonE | Ν |
| Otis MoundsTB | F |
| Brent MuellerNT | F |
| Chad MuilenburgFB | С |
| Eugene MulhallT | C |
| Gordon Mummert | |
| Dexter MurphyDT | L |
| John MurphyQB | В |
| Paul MusgroveTnr | Ν |
| W.T. MusgroveC | Ja |
| Leon MyersOT | Ć |
| * | |

Ν

| Sam Nader | QB | |
|-----------------|-----|--|
| James Nall | HB | |
| George Nalor | G | |
| Alvin Nash | LB | |
| Ricky Neal | LB | |
| Mike Neel | LB | |
| Rick Neel | S | |
| Richie Nell | Р | |
| Roman Nelsen | FB | |
| Edmund Nelson | .DT | |
| L.L. Nelson | QB | |
| Tom Nettleman | С | |
| Ted Neura | Т | |
| Kirk Newell | QB | |
| Douglas Newsome | .HB | |
| Bill Newton | LB | |
| Bob Newton | .DT | |
| J.B. Newton | Т | |
| Bill Nichols | RT | |
| Lloyd Nix | QB | |
| Patrick Nix | QB | |
| Paul M. Nix | Mgr | |
| Charles Nixon | | |
| | | |

| LB | Birmingham1970 |
|----------|---------------------------------|
| .G | Coosa County |
| | |
| 'nr | Florence |
| HB | Doraville, GA |
| ть ЭЕ | |
| | Bay Minette |
| RB | Anniston |
| .G | Auburn1946-47-48-49 |
| | |
| .G | Atmore1946-47-48-49 |
| C | Lanett |
| Т | Blountsville1933-34-35 |
| G | Blountsville1941 |
| lgr | Trussville1992 |
| S | Atlanta, GA1985-86-88 |
| ΓВ | Maplesville1992-93-94-95 |
| SS | Maplesville1989-90-91-92 |
| ΓВ | Lake Wales, FL1987 |
| Р | Jasper1901 |
| | |
| LB | Gadsden1993-94-95-96 |
| DS | Thorsby1984-85 |
| .G | Birmingham1907-08 |
| | |
| .H | Opelika2005 |
| Е | Lindale, GA1945-47 |
| Е | |
| Е | Mobile1926 |
| ΓВ | Ft. Lauderdale, FL1991-92-93-94 |
| JT | Fairfax, VA1998 |
| FB | Odessa, FL1989-90-91 |
| Т | Chicago, IL1950-51 |
| | |
| ЭT | LaGrange, GA2000-01-02-03 |
| QB | Birmingham1981 |
| 'nr | Mobile1984-85-86 |
| C | Jasper1932-33-34 |
| ЭT | Chickamauga, GA1958-59-60 |
| | |
| | |
| | |

| | | iten i uuuen |
|----|---------------------------|-----------------------|
| | | J.M. Page |
| | | Terry Page |
| В | Shreveport, LA1967 | W.G. Page |
| В | Birmingham1915-16 | Jonathan Palmer |
| G | Attalla1945 | Kenneth Parham |
| В | Bessemer1989-90-91 | John Parish |
| В | Daytona, FL1994-95-96-97 | H.Bingham Park |
| В | Birmingham1970-71-72 | Orlando Parker |
| S | Birmingham1973-74-75 | Tate Parker |
| Р | Satsuma1989-90 | W.D. Parker |
| В | Fairfax, VA1997-98 | Allan Parks |
| Т | Tampa1978-79-80-81 | Jeff Parks |
| В | Gadsden1926 | Keith Parks |
| С | Birmingham1975-76-77 | Mike Parks |
| Т | Brunswick, OH1952-53-54 | John Parrish |
| В | Dadeville1910-11-12 | James Partin |
| В | Winter Park, FL1925 | John Pass |
| В | Fayette1971-72-73 | Phillip Pate |
| Т | Fayette1971-72-73 | Rob Pate |
| Т | Greenville1930 | R.H. Pate |
| Т | Sylacauga1937-38-39 | Haygood Paterson |
| В | Kansas, AL1956-57-58 | Haygood Paterson, Jr. |
| В | Rainbow City1992-93-94-95 | James Paterson |
| gr | Kansas, AL1967-68 | Julius Paterson |
| | Chattanooga, TN1900 | Wallace Paterson |
| | | I |

| Glen Nixon |
|---------------------|
| Antwoine NolanCB |
| A.S. NobleHB |
| W.L. NollHB |
| Eugene NormanHB |
| Bryan NorthcuttK/H |
| Walter NorthcuttMgr |
| Mike NorthrupC |
| Clarence NortonHB |
| Ben NowlandC |
| Dan NugentTE |

0

| Tulsa, OK | |
|-------------------|---------------|
| Newnan, GA | 1996-97-98-99 |
| Tallassee | 1908-09-10 |
| Chattanooga, TN | 1900 |
| | 1945 |
| Ft. Payne | 1995 |
| Auburn | 1978-79-80 |
| Pascagoula, MS | 1976 |
| Clayton | |
| Ponte Vedra, FL | 1999-00-01-02 |
| Pompano Beach, FL | 1972-73-74 |
| | |

..2002-03-04-05

Ben ObomanuWR Selma... Richard O-Cain Neil O'DonoghuePK Ralph O'GwynneHB Ron O'Neal.....FB D.D. O'RourkeFB Sammy OatesQB J.B. Oglesby.....E Craig OgletreeLB G.B. OllingerE Rodney OllingerE Brian OsbornOT Steve Osborne.....OT Dave OstrowskiOT Jeff OstrowskiOT Dale OvertonWR Joe OvertonQB Hunter OwensQB James OwensFB Michael OwensRB

| Durant, MS | 1946 |
|--------------------|---------------|
| Dublin, Ireland | |
| Selma | |
| Atlanta, GA | |
| West Palm Bch., FL | |
| Columbus, GA | |
| Georgia | |
| Barnesville, GA | |
| Mobile | |
| Mobile | 1918-19-20-21 |
| Plant City, FL | 1991-92-93-94 |
| Birmingham | |
| Peru, IL | |
| Peru, IL | |
| Hackleburg | 1988-89-90-91 |
| Greenville, MS | |
| Birmingham | |
| Fairfield | |
| Tuscumbia | 1999-00-01-02 |
| Birmingham | |
| ~ | |

Р

| 1 |
|----------------------|
| Ken PaduchO |
| J.M. Page |
| Terry PageFl |
| W.G. Page |
| Jonathan PalmerOC |
| Kenneth ParhamQl |
| John ParishMg |
| H.Bingham Park |
| Orlando ParkerWI |
| Tate ParkerMg |
| W.D. ParkerQl |
| Allan ParksQl |
| Jeff ParksT |
| Keith ParksMg |
| Mike ParksMg |
| John ParrishMg |
| James PartinQl |
| John PassPI |
| Phillip PateLl |
| Rob Pate |
| R.H. PateFI |
| Haygood PatersonG/I |
| Haygood Paterson, Jr |
| James PatersonE/I |
| Julius PatersonQl |
| Wallace Paterson |

Paul OwensTE

| [| Hasborough Hts., NJ1957-58 |
|---|----------------------------|
| 3 | Jefferson County1904-05-06 |
| 3 | Mobile1971 |
| 3 | Samson1911 |
| ì | Decatur, GA2003-04-05 |
| 3 | Birmingham1984 |
| r | Atlanta, GA1990 |
| Ξ | LaGrange, GA1898 |
| ξ | Montgomery1991-92 |
| r | Macon, GA1989-90-91-92 |
| 3 | Ozark1930-31-32 |
| 3 | Jackson, MS1950-51 |
| Ξ | Gardendale1982-83-84-85 |
| r | Birmingham1982-83-84-85 |
| r | Auburn1985-86-87-88 |
| r | Lawrenceville, GA1992 |
| 3 | Chamblee, GA1963-64 |
| ζ | Collierville, TN1997 |
| 3 | Birmingham2000-01 |
| 5 | Birmingham1997-98-99-00 |
| 3 | Montgomery1930 |
| 3 | Montgomery1903-04-05 |
| ľ | Montgomery1932-34-35 |
| 3 | Montgomery1902-03-05 |
| 3 | Montgomery1932-33 |
| 3 | Montgomery1907-08 |
| | |



| 1. 1. 1. 1. 1. 1. 1. 1. 1. 1. 1. 1. 1. 1 | 3 |
|------------------------------------------|---|
| William PatersonG | |
| William W. PatersonC | |
| Jim PattonSE | |
| Edward PeakeQB | |
| James PearceG | |
| Marvin PearceT | |
| T.H. PearceG | |
| Gus PearsonE | |
| Raymond PelfreyB | |
| Morris PelhamT | |
| Mike PeltonLB | |
| F.H. PendergastHB | |
| Cencade PenningtonRB | |
| | |
| George PentonG John PentonG | |
| | |
| George PeoplesFB | |
| Mark PeraOL Mike PerillardHB | |
| | |
| Beauford PerkinsDT | |
| E. Snow PerkinsHB | |
| Danny PerryTE | |
| S.D. PetersonQB | |
| George Petrie | |
| Jimmy PettusHB | |
| Raymond PhaganLB | |
| Jim PharrC | |
| Edward PhillipsLB | |
| Jimmy "Red" PhillipsE | |
| W.E. PhippsHB | |
| F.E. PickettT | |
| Bennie PierceLB | |
| Danny PierceTnr | |
| L.W. PierceG | |
| Mike PinaFS | |
| Tom PinkstonTB | |
| Eddie PittmanMgr | |
| Richard PittmanC | |
| Jim PittsDE | |
| John PittsC | |
| Montavis PittsCB | |
| Richard PlaggeHB | |
| Steve PoitevintFL | |
| Whitney PolsonWH | |
| Jeff PoolMgr | |
| Hicks PoorWR | |
| Jerry PopwellC | |
| Jorge PortelaPK | |
| Kevin PorterCB | |
| Steve PoseyOT | |
| Summie PossG | |
| Tavarreus PoundsLB | |
| Phillip PoundstoneG | |
| Chip PowellCB | |
| Ezell PowellDL | |
| Francis PowellG | |
| James PowellHB | |
| Ray PowellFL | |
| Tommie PowellFS | |
| Jerraud PowersDB | |
| Greg PrattFB | |
| - | |
| Louis PreisHB | |
| Dan Jasper PresleyT Ben PrestonOT | |
| | |
| Gary PriceG James PriceC | |
| Janico I 1100 | |

| され さん・ボ シーンパント | and the second second second |
|-----------------------|---------------------------------|
| William Dataman C | 1000.00 |
| William PatersonG | Montgomery |
| William W. PatersonC | Montgomery1925-26-27 |
| Jim PattonSE | Oneonta1976-77 |
| Edward PeakeQB | Pensacola, FL1927-28 |
| James PearceG | Winfield1920-21-22 |
| Marvin PearceT | Marion County1896-97 |
| T.H. PearceG | Clinton |
| Gus PearsonE | Birmingham1938-39 |
| Raymond PelfreyB | Portsmouth, OH1947 |
| Morris PelhamT | Mabilep |
| Mike PeltonLB | Goshen |
| | |
| F.H. PendergastHB | Birmingham 1913-14-15-16 |
| Cencade PenningtonRB | Troy1996-97-98-99 |
| George PentonG | Coosa County1905-06-07-08 |
| John PentonG | Coosa County1897 |
| George PeoplesFB | Tampa, FL1979-80-81 |
| Mark PeraOL | Memphis, TN2000-01-02-03 |
| Mike PerillardHB | Hollywood, FL1965-66-67 |
| Beauford PerkinsDT | Prichard1984 |
| E. Snow PerkinsHB | Calhoun County1893 |
| Danny PerryTE | Auburn2005 |
| S.D. PetersonQB | Chattanooga, TN1922 |
| George Petrie | |
| Jimmy PettusHB | Oxford1958-59-60 |
| Raymond PhaganLB | Thomaston, GA1974-75-76 |
| Jim PharrC | Fort Payne |
| | |
| Edward PhillipsLB | Thomasville |
| Jimmy "Red" PhillipsE | Alexander City1955-56-57 |
| W.E. PhippsHB | Carrollton, GA1931-32-33 |
| F.E. PickettT | Inverness1912 |
| Bennie PierceLB | Valdosta, GA1989-90-91-92 |
| Danny PierceTnr | Montgomery1988-89-90-91 |
| L.W. PierceG | Montgomery1902-03 |
| Mike PinaFS | Merritt Island, FL1990-91-92-93 |
| Tom PinkstonTB | Montgomery1982-83 |
| Eddie PittmanMgr | Atlanta, GA1958-59-60 |
| Richard PittmanC | Dothan1966-67-68 |
| Jim PittsDE | Northport1973-74-75 |
| John PittsC | Pittsview1908-09-10 |
| Montavis PittsCB | Loachapoka |
| Richard PlaggeHB | Columbus, GA1965-66-67 |
| Steve PoitevintFL | Cairo, GA1978-79 |
| | |
| Whitney PolsonWH | Birmingham |
| Jeff PoolMgr | Summerville, GA1982-83-84-85 |
| Hicks PoorWR | Marietta, GA1994-95-96-97 |
| Jerry PopwellC | Birmingham1963-64-65 |
| Jorge PortelaPK | Miami, FL1977-78-79 |
| Kevin PorterCB | Warner Robbins, GA1984-85-86-87 |
| Steve PoseyOT | Andalusia1984 |
| Summie PossG | Athens, GA1945 |
| Tavarreus PoundsLB | Villa Rica, GA1998-99-00-01 |
| Phillip PoundstoneG | Montgomery1946-47 |
| Chip PowellCB | Prattville1984-85-86 |
| Ezell PowellDL | Georgiana1997 |
| Francis PowellG | Langdale1945 |
| James PowellHB | Dora |
| Ray PowellFL | Birmingham1976-77-78 |
| Tommie PowellFS | Greenville |
| Jerraud PowersDB | Decatur |
| | |
| Greg PrattFB | Albany, GA |
| Louis PreisHB | Waterproof, LA |
| Dan Jasper PresleyT | Opp1956-57 |
| Ben PrestonOT | Eufaula1955-56-57 |
| Gary PriceG | Felton, GA1961-62-63 |
| James PriceC | Huntsville1960-61-62 |
| | |

| Pat PrichardDE |
|----------------|
| H.B. PrimT |
| Damon PrimusDT |
| E.A. PruettT |
| Roger PruettSP |
| C.A. PruittE |
| Mike PucilloOG |
| John Pummer |
| Pete PummerDT |
| John PurifoyHB |
| Jimmy PutnamOG |
| Jim PyburnE |
| Ralph PyburnE |
| |

R

| DE | East Lansing, MI1983 |
|----|--------------------------|
| T | Jackson1930-31-32 |
| ЭT | Detroit, MI1992-93 |
| T | Pine Hill1925-26 |
| SP | Pisgah1971-72-73 |
| Е | Pine Hill1919-22-23-24 |
|)G | Brandon, FL1998-99-00-01 |
| | |
| ЭT | Montgomery1969-70 |
| ΗB | Montgomery1895 |
|)G | Birmingham1960-61 |
| Е | Birmingham1953-54 |
| Е | Birmingham1946-48-49 |
| | |

Harris RabrenLB J.M. Rainer Mark RainerT Danny RainesQB Eric Ramsey.....CB Jamoga RamseyWR Jerry RandallC Don RandolphE Jay RatliffDE/DT David RawsonFB Larry Rawson.....FB Lamar RawsonRB W.M. RayG Frank ReaganC Troy ReddickOL S.A. ReddingT Anthony RedmonOT Eric ReebalsLB Brandon ReedDB Perry ReedCB John ReeseFB Quinton ReeseLB Bishop ReevesC Carver ReevesTE Frank ReevesC Walter ReevesTE Greg RemingtonSE George RevingtonFB Bill ReynoldsMgr James A. ReynoldsFB Jimmy ReynoldsFB O-Neal ReynoldsPK Walker ReynoldsHB Robert Rhed.....G Bob RhodesDE Ken RiceOT Virgil Preston RiceMgr Tony RichardsonFB Jimmy Ricketts.....C Obie Riddle Dave RidgewayQB Darryl Riggins.....CB Quentin RigginsLB Robert RigsbyMgr Frank RileyB John RileySP Marshall RileyDT S Scott RileyDE Birmingham.....1980-81-82

| Andalusia | 1076 70 70 |
|----------------------------|---------------|
| | |
| Union Springs | |
| Bellamy | |
| Woodbridge, VA | |
| Homewood | 1987-88-89-90 |
| Delray Beach, FL | |
| Bessemer | |
| Gordo | |
| Valdosta, GA | 2001-02-03-04 |
| Pensacola, FL | |
| Pensacola, FL | |
| Pensacola, FL | 1957-58-59 |
| Alexander City | 1921-22 |
| Delta | 1920-21 |
| Albany, GA | |
| Georgia | |
| Brewton | |
| Homewood | |
| Mobile | |
| Guin | |
| Pensacola, FL | |
| Birmingham | |
| Auburn | |
| | |
| Auburn | |
| Hogansville, GA | |
| Eufaula | |
| Nashville, TN | |
| Chattanooga, TN | |
| Enterprise | |
| Manchester, GA | |
| Rossville, GA | |
| Lafayette | |
| Anniston | 1907-08-09 |
| McComb, MS | |
| Columbus, GA | |
| Bainbridge, GA | |
| Birmingham | 1941 |
| Daleville | 1990-91-92-93 |
| Grove Hill | |
| Goodwater | 1907-08 |
| Jackson, MS | |
| Ft. Pierce, FL | |
| Montgomery | |
| Evergreen | |
| Greenville | |
| Abbeville | |
| Swansea, SC | |
| Swallsea, SC Dirmingham | 1000 01 02 |

| Victor RileyOT |
|-------------------------------|
| Sam RivesH |
| Franklin Carlisle Rivings |
| Mark RobbinsWR |
| Ronnie RobbsFB |
| Greg RobertOT |
| J.P. RobertsonB |
| Robby RobinettTE |
| Abe RobinsonC |
| Brian RobinsonSS |
| Carey RobinsonC |
| Clifton RobinsonWR |
| Danny RobinsonCB |
| Derrick RobinsonLB |
| Gerald RobinsonDE |
| Henry RobinsonC |
| John RobinsonTnr |
| Jonathan RobinsonCB |
| M. Ardath Robinson |
| Rusty RobinsonTnr |
| Tommy RobinsonMgr |
| Travaris RobinsonDB |
| Todd RockTnr |
| David RockerDT |
| Tracy RockerDT |
| Prechae RodriguezWR |
| Jim RoeOT |
| Carlos RogersDB |
| Dennis RogersDE |
| Don RogersT |
| Foreman Rogers |
| George RogersT |
| Hugh RogersT |
| Lamar RogersDT |
| R.C. RogersG |
| Robert W. RogersT |
| Stephen RogersThr |
| Tres RogersG W.A. RogersDB |
| Benji RolandNG |
| Ray RollinsDE |
| James RoscoeDE |
| Charles RoseDE |
| Courtney RoseS |
| George RoseHB |
| Jimmy RoseG |
| Mark RoseDE |
| Junior RosegreenS |
| John Ross |
| Ronnie RossTE |
| Steven RossOG |
| Herbert RotonT |
| Shannon RoubiqueC |
| Joe RoweOT |
| Lynn RoweTnr |
| Lemarcus RowellLB |
| Todd RubleyQB |
| Bo RussellT |
| Erskine RussellE |
| Tony RussellWR |
| William Russell |
| Pete RuzickaSS |
| |

| Swansea, SC | 1004 05 06 07 |
|-------------------------------------------------------------------------------------------------------------------------|------------------------------------------------------------------------------------------------------------------------------------------------------------------------------------------------------------------------------------------------------------------------------------------------------------------------------------|
| Pelham | |
| Peinam | |
| Homewood | |
| Chattanooga, TN | |
| Columbus, MS | |
| | |
| Fayette Columbus, MS | |
| Lawrenceville, GA | |
| - | |
| Ft. Lauderdale, FL | |
| Waverly | |
| Naples, FL | |
| Atlanta, GA Denham Springs, LA | |
| | |
| Notasulga | |
| Brooklyn | |
| Birmingham | |
| Villa Rica, GA | |
| Cullman | |
| Monroeville | |
| Pell City | |
| Miami, FL | |
| Forest Park, GA | |
| Atlanta, GA | |
| Atlanta, GA | |
| Tampa, FL | |
| Mauldin, SC | |
| Augusta, GA | |
| Birmingham | |
| Birmingham | |
| | |
| Birmingham | |
| e | |
| Langdale | 1934-35-36 |
| Langdale | 1934-35-36 1987-88-89-90 |
| Langdale Opp Brewton | 1934-35-36 1987-88-89-90 1918-19-20 |
| Langdale Opp Brewton Gadsden | 1934-35-36 1987-88-89-90 1918-19-20 1962 |
| Langdale Opp Brewton Gadsden Jackson, MS | |
| Langdale Opp Brewton Gadsden Jackson, MS Montgomery | |
| Langdale Opp Brewton Gadsden Jackson, MS Montgomery | |
| Langdale Opp Brewton Gadsden Jackson, MS Montgomery Eastman, GA | 1934-35-36 1987-88-89-90 1918-19-20 1962 1988-89-90 1931-32-33 1985-86-87-88 |
| Langdale Opp Brewton Gadsden Jackson, MS Montgomery Eastman, GA Moultrie, GA | 1934-35-36 1987-88-89-90 1918-19-20 1962 1988-89-90 1971 1931-32-33 1985-86-87-88 1976-77-78-79 |
| Langdale Opp Brewton Gadsden Jackson, MS Montgomery Eastman, GA Moultrie, GA Ft. Lauderdale, FL | 1934-35-36 1987-88-89-90 1918-19-20 1962 1988-89-90 1971 1931-32-33 1985-86-87-88 1976-77-78-79 |
| Langdale | 1934-35-36 1987-88-89-90 1918-19-20 1962 1988-89-90 |
| Langdale Opp Brewton Gadsden Jackson, MS Montgomery Eastman, GA Moultrie, GA Ft. Lauderdale, FL | 1934-35-36 1987-88-89-90 1918-19-20 1962 1988-89-90 |
| Langdale | 1934-35-36 1987-88-89-90 1988-89-90 1962 |
| Langdale | 1934-35-36 1987-88-89-90 1987-88-89-90 1962 |
| Langdale | 1934-35-36 1987-88-89-90 1987-88-89-90 1962 1988-89-90 1931-32-33 1985-86-87-88 1976-77-78-79 1992-94-95-96 1997-98-99-00 1961-62-63 |
| Langdale | 1934-35-36 1987-88-89-90 1988-89-90 |
| Langdale | 1934-35-36 1987-88-89-90 1918-19-20 1962 1962 1971 1931-32-33 1985-86-87-88 1976-77-78-79 1992-94-95-96 1997-98-99-00 1997-98-99-00 1942-46 1986-87-88-89 2001-02-03-04 |
| Langdale | 1934-35-36 1987-88-89-90 1988-89-90 1962 1988-89-90 1931-32-33 1935-86-87-88 1976-77-78-79 1992-94-95-96 1997-98-99-00 1967-62-63 1942-46 1986-87-88-89 2001-02-03-04 |
| Langdale | 1934-35-36 1987-88-89-90 1988-89-90 1988-89-90 1931-32-33 1985-86-87-88 1976-77-78-79 1992-94-95-96 1997-98-99-00 1997-98-99-00 1966-87-88-89 2001-02-03-04 1986-87-88-89 2001-02-03-04 |
| Langdale | 1934-35-36 1987-88-89-90 1918-19-20 1962 1988-89-90 1931-32-33 1935-86-87-88 1976-77-78-79 1992-94-95-96 1997-98-99-00 1961-62-63 1942-46 1986-87-88-89 2001-02-03-04 1956-57 1968-69-70 2002-03-05 |
| Langdale | |
| Langdale | 1934-35-36 1987-88-89-90 1918-19-20 1962 1962 1988-89-90 1971 1931-32-33 1985-86-87-88 1976-77-78-79 1995-94-95-96 1997-98-99-00 1997-98-99-00 1961-62-63 1942-46 1986-87-88-89 2001-02-03-04 1968-6970 2002-03-05 1935-36 1992-93-94-95 1981 1983-84-85 2002 |
| Langdale | |
| Langdale | |
| Langdale | |
| Langdale | |

University

Outlook

Auburn

Auburn/NFL

| _ |
|----------|
| E |
| - |
| = |
| 5 |
| <u> </u> |
| 5 |
| - |
| ~ |

| S | |
|----------------------|---------------------------------|
| Claude SaiaHB | Birmingham1952-53 |
| Ed SaidlaTnr | Auburn1982 |
| Herman SalterFB/T | Hueytown1924-25 |
| Steve SamelsonTnr | Orlando, FL1984-85-86-87 |
| James D. SamfordG | Montgomery1917 |
| James H. SamfordE | Montgomery1939-40-41 |
| Jim SamfordDT | Albany, GA1967-68 |
| Yetta SamfordE | Montgomery1915-16 |
| A.D SampleT | Somerville1914-15-16 |
| Ronald SamuelDT | Columbus, GA2001 |
| Francis SandaMgr | Mobile1961-62 |
| Bill SandersTnr | |
| Daryl SandersDL | Roanoke1995 |
| Frank SandersWR | Ft. Lauderdale, FL1991-92-93-94 |
| Gabe SandersDS | Орр1999 |
| Ricky SandersLB | Oneonta |
| Ronnie SandersMgr | Fort Payne1996-97 |
| Gerald SansomDE | Fairfield1954-55-56 |
| Danny SanspreeDE | Atmore1970-71-72 |
| H.O. SargentG | Jasper |
| Erich SauerbreyE | Macon, GA1950-51 |
| Durward SaulsDE | Macon, GA1968-69 |
| Morris SavageOG | Dora1957-58 |
| Sidney ScarboroughQB | Atlanta, GA1934-35-36 |
| Robert ScarbroughFB | Troy1952-53-54-55 |
| Carl SchlichT | Mobile1928-29 |
| Dick SchmalzSE | Birmingham1969-70-71 |
| William SchulerE | Birmingham1941 |
| Jack SchwiegerTE | Chicago, IL1998-99 |
| Charles ScottHB | Bessemer |
| Robert ScottWR | Winter Haven, FL1992-94 |
| Stan SealyMgr | Blakely, GA1988-89 |
| Stacy SearelsOT | Trion, GA1984-85-86-87 |
| Chris SearsOG | Cullman1990 |
| Colin SearsOG | Russellville1998-99-00 |
| Kevin SearsLB | Russellville2003-04 |
| Jason SeehaferMgr | Oxford1989-90 |
| Robert Seibert | Lancaster, IL1946 |
| Rob SelbyOT | Birmingham1987-88-89-90 |
| Geddes SelfG | Lewisburg1923-24-25 |
| Clyde Sellers | |
| Gilbert SellersLB | Ramer1978-79-80 |
| Kim SellersLB | Montgomery1974-75-76-77 |
| Lee Mark SellersTE | Brewton |
| Mel SellersTnr | Opp1983-87 |
| Scott SelmanP | Summerville, GA1983 |
| Cary SennHB | Auburn1930-31-32 |
| John SewellTnr | Bremen, GA1986-87-88-89 |
| Leo SextonDE | Atlanta, GA1957-58-59 |
| Tom ShackelfordFB | |
| J.G. Shackleford | |
| R.G. Shanks | |
| E. Shannon | |
| Mark SharpeTE | Wetumpka1996-97 |
| Jimmy ShawMgr | Montgomery1985-86-87-88 |
| Joe ShawDE | Birmingham1975-76-77 |
| Shawn ShawLB | Pearson, GA1998 |
| Richard SheaDT | Birmingham1988-89-90-91 |
| David ShelbyFB | Birmingham1971 |
| Alton ShellHB | Georgiana1954-55 |
| Chris ShellingSS | Columbus, GA1991-92-93-94 |
| F.L. Sheridan | |
| E.C. Sherling | |
| | |

| W.G. Sherling | |
|---------------------------------------|----------------------|
| John Shirey | |
| Mike ShireyC | Ft. Payn |
| Merrill ShirleyDB | Elba |
| David ShortTnr | Haleyvi |
| David ShortMgr | Birming |
| Tom ShottsE | Bexar |
| Mike ShowsSE | Chickas |
| Blake ShraderSS | Stevense |
| Rob ShulerOT | Atlanta, |
| Brian ShulmanP | Brentwo |
| Jimmy SidleQB | Birming |
| Arnold SilverbergT | Jackson |
| Johnny SimmonsS | Childer |
| Kendall SimmonsOL | Ripley, I |
| Michael S. SimmonsE | New Br |
| Stanford SimmonsFS | Ashlanc |
| Howard SimpsonE | Marietta |
| Jess SimpsonTE | Marietta |
| Donald SimsMgr | Talladeg |
| Jim SirmansLB | Tifton, |
| John SistrunkRB | Cottony |
| Pelham SitzRB | |
| W.C. SitzT | Gadsde |
| James SivellG | Chipley |
| Benny SivleyDT | Blounts |
| Emmitt Sizemore | |
| Henry Skeggs | |
| Mike SkeltonOT | Tuscalo |
| Danny SkutackLB | Opelika |
| Jim SkuthanOT | Leesbur |
| Reggie SlackQB | Milton, |
| Jake SlaughterLB/FB | Brentwo |
| Jonathan SledgeFB | Birming |
| John Slone | |
| Harley SmalleyB | Birming |
| A. Champion Smith | |
| Alex SmithTB | College |
| Brian SmithDE | Opelika |
| C.E. SmithE | Montgo |
| Doug SmithDT | Bayboro |
| E.R. Smith | Eufaula |
| Fred SmithCB | |
| Freddie SmithLB George W. SmithMgr | Athens. Sheffield |
| Greg SmithTE | Auburn |
| Hal SmithWR | Gadsder |
| Harry Smith | Gausue |
| Henry Smith | |
| John SmithDT | Florence |
| Mark SmithDE | Vicksbu |
| Mike SmithDB | Memph |
| Nate SmithDT | Cairo, C |
| Osmo SmithE | Chattan |
| Robert SmithQB | Atlanta, |
| Rodgeriqus SmithWR | Snellvill |
| Sammy SmithTB | Dothan |
| Scott SmithThr | Lineville |
| Tre SmithTB | Venice, |
| Whit SmithLB | Cordele |
| Zac SmithQB | Birming |
| Zeke SmithG | Unionto |
| W.T. Snapp | |
| Les SneadTE | Eufaula |
| Denvard SnellT | Dothan |
| | _ 0.11011 |

| - | 1.94 H | |
|---------|-------------------------------------------|---|
| | | |
| | | |
| 2 | Ft. Payne | |
| В | Elba | |
| r | Haleyville | |
| ŗ | Birmingham1970 | |
| Ē | Bexar | |
| E | Chickasaw | |
| S | Stevenson | |
| T | Atlanta, GA1982-83-84-85 | |
| | Atlanta, GA1982-83-84-85 Brentwood, TN | |
| P | | |
| B | Birmingham1962-63-64 | |
| Г | Jacksonville, FL1944 | |
| S | Childersburg, AL1970-71-72 | |
| L | Ripley, MS1997-98-00-01 | |
| E | New Brunswick, NJ1956-57-58 | |
| S | Ashland1999-00-01 | |
| E | Marietta, GA1961-62-63 | |
| E | Marietta, GA1990-91 | |
| ŗ | Talladega1981 | |
| В | Tifton, GA1972-73 | |
| В | Cottonwood1976 | |
| В | | |
| Г | Gadsden1922-23-24 | |
| G | Chipley, GA1935-36-37 | |
| Г | Blountsville1971-72-73 | |
| | | |
| | | |
| Г | Tuscaloosa1976-77 | |
| В | Opelika1978-79-80-81 | |
| Г | Leesburg | |
| В | Milton, FL1986-87-88-89 | |
| B | Brentwood, TN | |
| B | Birmingham1995 | |
| | | |
| B | Birmingham1945 | |
| | | |
| В | College Park, GA1989-90-91-92 | |
| E | Opelika | |
| E | Montgomery | |
| Г | Bayboro, NC | |
| 1 | 1929 | |
| В | Eufaula1923 | |
| | | |
| В | Athens | |
| gr F | Sheffield | |
| E | Auburn | |
| R | Gadsden | |
| | | |
| | | |
| Г | Florence | |
| E | Vicksburg, MS1995-96 | |
| В | Memphis1989 | |
| Г | Cairo, GA1994-95-96-97 | |
| E | Chattanooga, TN1936-37-38 | |
| В | Atlanta, GA1986-87 | |
| R | Snellville, GA2005 | |
| В | Dothan1968-69 | |
| r | Lineville1981-82-83-84 | |
| В | Venice, FL2002-03-05 | |
| В | Cordele, GA1998-99-00 | |
| В | Birmingham1902-03 | |
| G | Uniontown1957-58-59 | |
| | | |
| E | Eufaula1993 | |
| г | Dothan 1944 45 46 48 | 1 |

| | 1527 |
|-----------------------------------|--------|
| Ralph M. Snider | |
| Snitz Snider | |
| Ferry SolomonLB | C |
| Mayo SowellLB | В |
| Danny SpeignerOT | N |
| immy SpeignerOG | N |
| Dudley SpenceQB | N |
| ackie SpencerHB | N |
| ohn C. Spencer | Т |
| Scott SpencerMgr | V |
| Takeo SpikesLB | S |
| Leslie SpinksE Pete SpinksT | T T |
| Rob SpiveyTE | F |
| E. Scott SpragueMgr | В |
| oseph Miles Sprague | E |
| Alex SpurlinSS | C |
| Ed SpurlinLB | c |
| Scott StaceyDE | Р |
| Ron StallworthDT | Р |
| Steve StanalandDT | V |
| Frankie StankunasS | L |
| Royden K. StanleyB | C |
| Greg StaplesS | A |
| ohn SteadhamQB | A |
| George SteedT | S |
| Andy SteeleOG | В |
| George StephensonOG | H |
| Carl StewartRB | A |
| Curtis StewartTB | N |
| Daniel StewartT | В |
| ack StewartB | A |
| ohn StewartFB | R |
| oseph StewartHB | N |
| W.A. StickneyFB | A |
| Andy StidfoleWR | B |
| Burt StilesG | B |
| Randy StokesOG Gordon StoneDB | P |
| David StoreyMgr | r C |
| Ron StoreyFB | C |
| Γim StowersOL | H |
| immy StrainC | F |
| Bradley StreitFB | В |
| G.W. StreitT | В |
| Ben StricklandC | A |
| Bobby StricklandLB | C |
| Paul StricklandTnr | V |
| Raymond StringerT | H |
| im Bob StriplinQB | H |
| Alex StrongFB | N |
| Francis StubbsHB | Γ |
| Doug SuellT | В |
| oe SullivanQB | В |
| osh SullivanQB | L |
| Pat SullivanQB | В |
| Patrick SullivanQB | B |
| ohnny SumnerLB | 0 |
| Manning SumnerLB | B |
| Shannon SuttleDE | L N |
| Mickey SuttonHB Ricky SuttonDE | Л |
| Henry SweetB | B |
| Jein y OweetD | D |

| | 1918-19 |
|------------------|---------------|
| | |
| Cairo, GA | 1992-93-95-96 |
| Birmingham | 2001-02-03-04 |
| Montgomery | |
| Montgomery | |
| McComb, MS | |
| Montgomery | |
| | |
| Tampa, FL | |
| Vernon | |
| Sandersville, GA | 1995-96-97 |
| Thomasville | 1923-24-25 |
| Thomasville | |
| Ft. Walton, FL | |
| Birmingham | |
| Ensley | |
| Opp | |
| | |
| Opp | |
| Prattville | |
| Pensacola, FL | |
| Valdosta, GA | 1973-74-75 |
| Live Oak, FL | 1988-89-90-91 |
| Chambers County | |
| Atmore | |
| Auburn | |
| Sunny South | |
| Birmingham | |
| | |
| Hartselle | |
| Alcoa, TN | |
| Montgomery | |
| Birmingham | |
| Anniston | |
| Riceboro, GA | |
| Montgomery | |
| Anniston | |
| Birmingham | |
| Birmingham | |
| U | |
| Tallassee | |
| Pine Apple | |
| Ozark | |
| Ozark | 1967-68-69 |
| Huntsville | 1977-78 |
| Fairfield | |
| Birmingham | |
| Birmingham | |
| Auburn | |
| Grand Bay | |
| , | |
| Vestavia | |
| Highland Home | |
| Hartford | |
| Macon, GA | |
| Douglas | 1918-19-20 |
| Birmingham | |
| Birmingham | |
| Little Rock, AR | |
| Birmingham | |
| Birmingham | |
| ě | |
| Cottonton | |
| Birmingham | |
| LaFayette, GA | |
| Mobile | |
| Tucker, GA | 1989-90-91-92 |
| Bessemer | |
| | |
| | |



....1944-45-46-48

Т

| Marion TalleyFB Ben TamburelloC Reid TankersleyTE Joe Tanory Andre TarranceFB Walter TateDT Roy TatumT Brandon TaylorOT Chris TaylorFS Courtney TaylorWR Doug TaylorDB |
|-----------------------------------------------------------------------------------------------------------------------------------------------------------------------------------------------------------------------------------------------------------------------------------------------------------------------------------------------------|
| Reid TankersleyTE Joe TanoryFB Andre TarranceFB Walter TateDT Roy TatumT Brandon TaylorOT Chris TaylorFS Courtney TaylorWR |
| Joe Tanory |
| Andre Tarrance |
| Walter TateDT Roy TatumT Brandon TaylorOT Chris TaylorFS Courtney TaylorWR |
| Roy TatumT Brandon TaylorOT Chris TaylorFS Courtney TaylorWR |
| Brandon TaylorOT Chris TaylorFS Courtney TaylorWR |
| Chris TaylorFS Courtney TaylorWR |
| Courtney TaylorWR |
| |
| Doug laylorDB |
| E T. I. III |
| E. TaylorHB Greg TaylorWR |
| Jason TaylorOG |
| Larry TaylorDT |
| Marlon TaylorCB |
| Ryan TaylorLB |
| Sean TaylorLB |
| Steve TaylorC |
| Rick TelhiardDT |
| Paul TerryOT |
| F.J. ThagardT |
| Steve ThaxtonMgr |
| J.H. ThigpenG |
| Alex ThomasSS |
| Ben ThomasDT |
| Charles ThomasQB |
| Dontarrious ThomasLB |
| Frank ThomasTE |
| J. ThomasT |
| Leonard ThomasOG |
| Liron ThomasDB |
| |
| Pat ThomasDE |
| Pat ThomasDE W.D. ThomasonC |
| Pat ThomasDE W.D. ThomasonC Foy ThompsonG |
| Pat ThomasDE W.D. ThomasonC Foy ThompsonG Greg ThompsonC |
| Pat ThomasDE W.D. ThomasonG Foy ThompsonG Greg ThompsonC Jim ThompsonC |
| Pat ThomasDE W.D. ThomasonC Foy ThompsonG Greg ThompsonC Jim ThompsonC Josh ThompsonNG |
| Pat ThomasDE W.D. ThomasonC Foy ThompsonG Greg ThompsonC Jim ThompsonC Josh ThompsonNG Larry ThompsonOT |
| Pat ThomasDE W.D. ThomasonC Foy ThompsonC Greg ThompsonC Jim ThompsonC Josh ThompsonNG Larry ThompsonDT Carlos ThorntonLB |
| Pat ThomasDE W.D. ThomasonC Foy ThompsonG Greg ThompsonC Jim ThompsonNG Larry ThompsonNG Larry ThompsonDT Carlos ThorntonLB Jack ThorntonDT |
| Pat ThomasDE W.D. ThomasonC Foy ThompsonG Greg ThompsonC Jim ThompsonNG Larry ThompsonNG Larry ThompsonDT Carlos ThorntonLB Jack ThorntonB |
| Pat ThomasDE W.D. ThomasonC Foy ThompsonC Greg ThompsonC Jim ThompsonNG Larry ThompsonOT Carlos ThorntonLB Jack ThorntonDT Marshall ThomtonRB William ThorpeG |
| Pat ThomasDE W.D. ThomasonC Foy ThompsonC Greg ThompsonC Jim ThompsonNG Larry ThompsonNG Larry ThompsonDT Carlos ThorntonB Jack ThorntonB Jack ThorntonB William ThorpeG Demetrius ThreattFB |
| Pat ThomasDE W.D. ThomasonC Foy ThompsonC Greg ThompsonC Jim ThompsonNG Larry ThompsonNG Larry ThompsonDT Carlos ThorntonLB Jack ThorntonB Jack ThorntonB William ThorpeG Demetrius ThreattFB Joe TiburziT |
| Pat ThomasDE W.D. ThomasonC Foy ThompsonC Greg ThompsonC Jim ThompsonOT Josh ThompsonOT Carlos ThorntonB Jack ThorntonDT Marshall ThomtonRB William ThorpeG Demetrius ThreattFB Joe TiburziT Reynolds TichenorQB |
| Pat ThomasDE W.D. ThomasonC Foy ThompsonC Greg ThompsonC Jim ThompsonNG Larry ThompsonOT Carlos ThorntonB Jack ThorntonDT Marshall ThomtonRB William ThorpeG Demetrius ThreattFB Joe TiburziT Reynolds TichenorQB Don TidwellOG |
| Pat ThomasDE W.D. ThomasonC Foy ThompsonC Greg ThompsonC Jim ThompsonOT Josh ThompsonOT Carlos ThorntonB Jack ThorntonB Jack ThorntonB William ThorpeG Demetrius ThreattFB Joe TiburziT Reynolds TichenorQB Don TidwellQB/HB |
| Pat ThomasDE W.D. ThomasonC Foy ThompsonC Greg ThompsonC Jim ThompsonC Josh ThompsonOT Carlos ThorntonB Jack ThorntonB Jack ThorntonB William ThorpeG Demetrius ThreattFB Joe TiburziT Reynolds TichenorQB Don TidwellQB/HB Don E. Tillery |
| Pat ThomasDE W.D. ThomasonC Foy ThompsonC Greg ThompsonC Jim ThompsonC Josh ThompsonOT Carlos ThorntonDT Marshall ThorntonB Jack ThorntonB William ThorpeG Demetrius ThreattFB Joe TiburziT Reynolds TichenorQB Don TidwellQB/HB Don E. TilleryAB |
| Pat ThomasDE W.D. ThomasonC Foy ThompsonC Greg ThompsonC Jim ThompsonC Josh ThompsonOT Carlos ThorntonB Jack ThorntonB Jack ThorntonB William ThorpeG Demetrius ThreattFB Joe TiburziT Reynolds TichenorQB Don TidwellQB/HB Don E. Tillery |
| Pat ThomasDE W.D. ThomasonC Foy ThompsonC Greg ThompsonC Jim ThompsonC Josh ThompsonOT Carlos ThompsonOT Carlos ThorntonLB Jack ThorntonB William ThorpeG Demetrius ThreattFB Joe TiburziT Reynolds TichenorQB Don TidwellQB HB Don E. TilleryQB Lawyer TillmanQB |
| Pat ThomasDE W.D. ThomasonC Foy ThompsonC Greg ThompsonC Jim ThompsonC Josh ThompsonNG Larry ThompsonNG Larry ThompsonDT Marshall ThorntonB Jack ThorntonB William ThorpeG Demetrius ThreattFB Joe TiburziT Reynolds TichenorQB Don TidwellQB HB Don E. TilleryQB Lawyer TillmanQB |
| Pat ThomasDE W.D. ThomasonC Foy ThompsonC Greg ThompsonC Jim ThompsonC Josh ThompsonOT Carlos ThorntonIB Jack ThorntonB Jack ThorntonB William ThorpeG Demetrius ThreattFB Joe TiburziT Reynolds TichenorQB Don TidwellQB HB Don E. TilleryA Allen TillmanQB Lawyer TillmanQB Jay TimmermanThr |
| Pat ThomasDE W.D. ThomasonC Foy ThompsonC Greg ThompsonC Jim ThompsonC Jim ThompsonOT Carlos ThompsonOT Carlos ThorntonLB Jack ThorntonDT Marshall ThomtonRB William ThorpeG Demetrius ThreattFB Joe TiburziT Reynolds TichenorQB Don TidwellQB Don TidwellQB In TillmanQB Lawyer TillmanQB Lawyer TillmanQB Ian Tinr Don TimmonsRB Craig TindleMgr |
| Pat Thomas |

| Decatur | 1931-32-33 |
|-----------------------|---------------|
| Birmingham | |
| Wetumpka | |
| Birmingham | |
| acksonville, FL | |
| Decatur | |
| Flomaton | |
| Olive Branch, MS | |
| Webb | |
| Carrollton | |
| Opelika | |
| Phenix City | |
| , Opelika, | |
| Mobile | |
| Ft. Lauderdale, FL | |
| Smiths Station | |
| Dublin, GA | |
| Brooklyn, NY | |
| Atlanta, GA | |
| Mobile | |
| Decatur | |
| Butler County | |
| acksonville, FL | |
| | |
| Dothan | |
| Ashburn, GA | |
| Douglasville, GA | |
| Perry | |
| Columbus, GA | |
| Montgomery | |
| Columbus, GA | |
| Plant City, FL | |
| Mobile | |
| Auburn | |
| Camden, SC | 1950-51-52 |
| Enterprise | |
| Enterprise | |
| Statesboro, GA | |
| Farrant | |
| Holy Trinity | |
| Washington, GA | |
| onesboro, GA | |
| Aiken, SC | |
| Alabaster | |
| Chester, PA | |
| Atlanta, GA | |
| Caleia | |
| 3irmingham | |
| Phenix City | |
| Newton, MS | |
| Mobile | 1985-86-87-88 |
| Theodore | |
| Fallassee | |
| Montgomery | |
| Auburn | |
| Carbon Hill | |
| Huntsville | |
| Auburn | |
| Baton Rouge, LA | |
| Olive Branch, MS | |
| | |
| Comer | |
| Comer Savannah, GA | |

Savannah, GA1942

| 1 |
|-------------------|
| John TrappHB |
| Tommy TraylorQB |
| Adlai TroneDB |
| Charlie TrotmanQB |
| John TrotmanC |
| Marvin TrottC |
| Rich TrucksOL |
| Howell TubbsQB |
| Marvin TuckerB |
| William TuckerQB |
| C.H. TurkB |
| Bill TurnbeaughT |
| Brent TurnerDS |
| Paul TurnerFB |
| Raymond TurnerT |
| Steve TurnerMgr |
| Tracy TurnerOG |
| Greg TuttDB |
| F.E. TuxworthQB |
| |

| В | Tupelo, MS1917-18-19 | Ernest WallaceOT |
|----|----------------------|------------------|
| В | Montgomery1968-69-70 | James WallaceOG |
| В | Trussville1998-99 | Steve WallaceOT |
| В | Montgomery1977-78-79 | Johnny WallisHB |
| С | Troy1944-45 | Randy WallsS |
| С | Montgomery1975-76-77 | David WalshTnr |
| L | Hoover2001-02-04 | James WalshFB |
| В | Birmingham1954-55-56 | Bobby WaltonDT |
| В | Linden1965-66-67 | Glen WardS |
| В | Birmingham1949-50 | Harry WardFB |
| В | Marion1924 | Luke WardQB |
| Т | Tucamcari, NM1951-52 | Richard Ward |
| os | Titus1995-96-97-98 | Will WardC |
| В | Anniston1924-25-26 | Brad WareS |
| Т | Vernon1927 | Reggie WareFB |
| gr | Birmingham1977-78-79 | Robert Ware |
| G | Chatom1982-83-84 | C.C. WarrenT |
| В | Rome, GA1980-81-82 | Ernie WarrenG |
| В | Lafayette1925-26-28 | Frank WarrenOT |
| | | |

U Keith

| Keith UeckerOG | Hollywood, FL1978-79-81 |
|------------------|-------------------------|
| Trent UlrichSS | St. Petersburg, FL1986 |
| Andy UnderwoodLB | Huntsville1986 |
| Harry UngerFB | Fayette1970-71 |

۷ Chri

| - | |
|----------------------|-------------------------|
| Chris VacarellaQB/WR | Birmingham1973-74-75-76 |
| Johnny ValentineOG | Melbourne, FL1968-69-70 |
| George ValloneOT | Deltona, FL2004 |
| Bill Van DykeG | Atlanta, GA1962-63-64 |
| Jack Van YperenDB | Ridgewood, NJ1970 |
| Anthony VanDeusenDE | Licking, MO1997-98 |
| James VannB | Henry County1895-96-97 |
| John VaughnK | Brentwood, TN2003-04-05 |
| Ted VaranoT | Media, PA1949-50 |
| B.W. VaughnMgr | Dothan1926 |
| Terry Vaughn | Dauphin Island1958 |
| Willis VenableG | Birmingham1904-05 |
| David VinsonDE | Red Bay1983 |
| Neal VinsonDE | Slocomb1985 |
| Matt VoglerQB | Tampa, FL1988 |
| Jim Von WylK | Akron, OH1989-90-91 |
| | |

W

| Bill WaddailE |
|-------------------|
| Troy Wagnon |
| Bucky WaidE |
| Bobby WaldenQB |
| Gary WalkerDT |
| Gene WalkerLB |
| J.D. WalkerWR |
| Marion WalkerQB |
| Rashaud WalkerDB |
| Ricardo WalkerDT |
| Sullivan WalkerHB |
| Terry WalkerHB |
| Joe WalkinsWR |
| Hindman WallDE |
| Cooper WallaceTE |
| Dennis WallaceS |

| Tupelo, MS1917-18-19 | Ernest wanace01 |
|---------------------------------------------------------------------------------------------------------------------------------------------------------------------------------------------------------------------------------------------------------------------------------------------------------------------------------------------------------------------------------------------------------------------------------------------------------------------------|---------------------------------------------------------------------------------------------------------------------------------------------------------------------------------------------------------------------------------------------------------------------------------------------------------------------------------------------------------------------------------------------------------------------------------------------------------------------------------------------------------------------------------------------------------------------------------------------------------------------------------------------------------------------------------------------------------------------------------------------|
| Montgomery1968-69-70 | James WallaceOG |
| Trussville1998-99 | Steve WallaceOT |
| Montgomery1977-78-79 | Johnny WallisHB |
| Troy1944-45 | Randy WallsS |
| | |
| Montgomery1975-76-77 | David WalshTnr |
| Hoover2001-02-04 | James WalshFB |
| Birmingham1954-55-56 | Bobby WaltonDT |
| Linden1965-66-67 | Glen WardS |
| Birmingham1949-50 | Harry WardFB |
| Marion | Luke WardQB |
| | - |
| Tucamcari, NM1951-52 | Richard Ward |
| Titus1995-96-97-98 | Will WardC |
| Anniston1924-25-26 | Brad WareS |
| Vernon1927 | Reggie WareFB |
| Birmingham1977-78-79 | Robert Ware |
| Chatom | C.C. WarrenT |
| | |
| Rome, GA1980-81-82 | Ernie WarrenG |
| Lafayette1925-26-28 | Frank WarrenOT |
| | James WarrenOT |
| | Jimmie WarrenCB |
| | Ordell WarrenE |
| | |
| Hollywood, FL1978-79-81 | Haywood WarrickOG |
| St. Petersburg, FL1986 | Caleb WarringtonC |
| Huntsville1986 | Bobby WasdenDE |
| Fayette1970-71 | Shayne WasdenWR |
| ., | Marcus WashingtonLB |
| | Pat WashingtonQB |
| | = |
| | James WatkinsB |
| Birmingham1973-74-75-76 | Johnnie WatwoodE |
| Melbourne, FL1968-69-70 | Bobby WeaverE |
| Deltona, FL | Donald WebbDB |
| | James WebbHB |
| Atlanta, GA1962-63-64 | Judson WebbG |
| Ridgewood, NJ1970 | Jeff WeekleyOT |
| | I left weekley |
| Licking, MO1997-98 | · |
| | Warren WeeksMgr |
| Henry County1895-96-97 | · |
| Henry County1895-96-97 Brentwood, TN2003-04-05 | Warren WeeksMgr |
| Henry County | Warren WeeksMgr Eddie WelchDE |
| Henry County | Warren WeeksMgr Eddie WelchDE Michael C. WelchE Mike WelchG |
| Henry County | Warren WeeksMgr Eddie WelchDE Michael C. WelchE Mike WelchG Josh WeldonDE |
| Henry County | Warren WeeksMgr Eddie WelchDE Michael C. WelchE Mike WelchG Josh WeldonDE Jeremy WellsDS |
| Henry County | Warren WeeksMgr Eddie WelchDE Michael C. WelchE Mike WelchG Josh WeldonDE Jeremy WellsDS George WendlingHB |
| Henry County | Warren WeeksMgr Eddie WelchDE Michael C. WelchE Mike WelchG Josh WeldonDE Jeremy WellsDS |
| Henry County 1895-96-97 Brentwood, TN 2003-04-05 Media, PA 1949-50 Dothan 1926 Dauphin Island 1958 Birmingham 1904-05 Red Bay 1983 Slocomb 1985 | Warren WeeksMgr Eddie WelchDE Michael C. WelchE Mike WelchG Josh WeldonDE Jeremy WellsDS George WendlingHB |
| Henry County 1895-96-97 Brentwood, TN 2003-04-05 Media, PA 1949-50 Dothan 1926 Dauphin Island 1958 Birmingham 1904-05 Red Bay 1983 Slocomb 1985 Tampa, FL 1988 | Warren WeeksMgr Eddie WelchDE Michael C. WelchE Mike WelchG Josh WeldonDE Jeremy WellsDS George WendlingHB Thomas WertG |
| Henry County 1895-96-97 Brentwood, TN 2003-04-05 Media, PA 1949-50 Dothan 1926 Dauphin Island 1958 Birmingham 1904-05 Red Bay 1983 Slocomb 1985 | Warren WeeksMgr Eddie WelchDE Michael C. WelchE Mike WelchG Josh WeldonDE Jeremy WellsDS George WendlingHB Thomas WertG Homer Wesley |
| Henry County 1895-96-97 Brentwood, TN 2003-04-05 Media, PA 1949-50 Dothan 1926 Dauphin Island 1958 Birmingham 1904-05 Red Bay 1983 Slocomb 1985 Tampa, FL 1988 | Warren WeeksMgr Eddie WelchDE Michael C. WelchE Mike WelchG Josh WeldonDE Jeremy WellsDS George WendlingHB Thomas WertG Homer WesleyE Herschel WestE |
| Henry County 1895-96-97 Brentwood, TN 2003-04-05 Media, PA 1949-50 Dothan 1926 Dauphin Island 1958 Birmingham 1904-05 Red Bay 1983 Slocomb 1985 Tampa, FL 1988 | Warren WeeksMgr Eddie WelchDE Michael C. WelchE Mike WelchG Josh WeldonDE Jeremy WellsDS George WendlingHB Thomas WertG Homer WesleyE Herschel WestE Willis WestE |
| Henry County 1895-96-97 Brentwood, TN 2003-04-05 Media, PA 1949-50 Dothan 1926 Dauphin Island 1958 Birmingham 1904-05 Red Bay 1983 Slocomb 1985 Tampa, FL 1988 | Warren Weeks Mgr Eddie Welch DE Michael C. Welch E Mike Welch |
| Henry County 1895-96-97 Brentwood, TN 2003-04-05 Media, PA 1949-50 Dothan 1926 Dauphin Island 1958 Birmingham 1904-05 Red Bay 1983 Slocomb 1985 Tampa, FL 1988 | Warren Weeks Mgr Eddie Welch DE Michael C. Welch E Mike Welch G Josh Weldon DE Jeremy Wells DS George Wendling HB Thomas Wert G Homer Wesley TE Herschel West E Willis West E Cleve Wester T Ricky Westbrook LB |
| Henry County 1895-96-97 Brentwood, TN 2003-04-05 Media, PA 1949-50 Dothan 1926 Dauphin Island 1958 Birmingham 1904-05 Red Bay 1983 Slocomb 1985 Tampa, FL 1988 Akron, OH 1989-90-91 | Warren Weeks Mgr Eddie Welch DE Michael C. Welch E Mike Welch |
| Henry County 1895-96-97 Brentwood, TN 2003-04-05 Media, PA 1949-50 Dothan 1926 Dauphin Island 1958 Birmingham 1904-05 Red Bay 1983 Slocomb 1985 Tampa, FL 1988 Akron, OH 1989-90-91 Elba 1946-47-48 | Warren Weeks Mgr Eddie Welch DE Michael C. Welch E Mike Welch G Josh Weldon DE Jeremy Wells DS George Wendling HB Thomas Wert G Homer Wesley TE Herschel West E Willis West E Cleve Wester T Ricky Westbrook LB |
| Henry County 1895-96-97 Brentwood, TN 2003-04-05 Media, PA 1949-50 Dothan 1926 Dauphin Island 1958 Birmingham 1904-05 Red Bay 1983 Slocomb 1985 Tampa, FL 1988 Akron, OH 1989-90-91 Elba 1946-47-48 1977 Springville | Warren Weeks Mgr Eddie Welch DE Michael C. Welch E Mike Welch G Josh Weldon DE Jeremy Wells DS George Wendling HB Thomas Wert G Homer Wesley E Ed West E Willis West E Cleve Wester T Ricky Westbrook LB Freddy Weygand SE |
| Henry County 1895-96-97 Brentwood, TN 2003-04-05 Media, PA 1949-50 Dothan 1926 Dauphin Island 1958 Birmingham 1904-05 Red Bay 1983 Slocomb 1985 Tampa, FL 1988 Akron, OH 1989-90-91 Elba 1946-47-48 1977 Springville Springville 1962-63-64 Bainbridge, GA 1985 | Warren Weeks Mgr Eddie Welch DE Michael C. Welch E Mike Welch G Josh Weldon DE Jeremy Wells DS George Wendling HB Thomas Wert G Homer Wesley E Ed West E Willis West E Cleve Wester T Ricky Westbrook LB Freddy Weygand SE Hancie Whatley DE |
| Henry County 1895-96-97 Brentwood, TN 2003-04-05 Media, PA 1949-50 Dothan 1926 Dauphin Island 1958 Birmingham 1904-05 Red Bay 1983 Slocomb 1985 Tampa, FL 1988 Akron, OH 1989-90-91 Elba 1946-47-48 1977 Springville | Warren Weeks Mgr Eddie Welch DE Michael C. Welch E Mike Welch G Josh Weldon DE Jeremy Wells DS George Wendling HB Thomas Wert G Homer Wesley E Ed West E Willis West E Cleve Wester T Ricky Westbrook LB Freddy Weygand SE Hancie Whatley DE Wade Whatley QB |
| Henry County 1895-96-97 Brentwood, TN 2003-04-05 Media, PA 1949-50 Dothan 1926 Dauphin Island 1958 Birmingham 1904-05 Red Bay 1983 Slocomb 1985 Tampa, FL 1988 Akron, OH 1989-90-91 Elba 1946-47-48 1977 Springville Springville 1962-63-64 Bainbridge, GA 1985 | Warren Weeks Mgr Eddie Welch DE Michael C. Welch E Mike Welch G Josh Weldon DE Jeremy Wells DS George Wendling HB Thomas Wert G Homer Wesley E Ed West E Willis West E Villis West E Cleve Wester T Ricky Westbrook LB Freddy Weygand SE Hancie Whatley DE Wade Whatley QB George Wheeler E |
| Henry County 1895-96-97 Brentwood, TN 2003-04-05 Media, PA 1949-50 Dothan 1926 Dauphin Island 1958 Birmingham 1904-05 Red Bay 1983 Slocomb 1985 Tampa, FL 1988 Akron, OH 1989-90-91 Elba 1946-47-48 1977 Springville 1962-63-64 Bainbridge, GA 1985 Lavonia, GA 1993-94 | Warren Weeks Mgr Eddie Welch DE Michael C. Welch E Mike Welch G Josh Weldon DE Jeremy Wells DS George Wendling HB Thomas Wert G Homer Wesley E Ed West E Willis West E Cleve Wester T Ricky Westbrook LB Freddy Weygand SE Hancie Whatley DE Wade Whatley QB George Wheeler E Jack Whigham Mgr |
| Henry County 1895-96-97 Brentwood, TN 2003-04-05 Media, PA 1949-50 Dothan 1926 Dauphin Island 1958 Birmingham 1904-05 Red Bay 1983 Slocomb 1985 Tampa, FL 1988 Akron, OH 1989-90-91 Elba 1946-47-48 | Warren Weeks Mgr Eddie Welch DE Michael C. Welch E Mike Welch G Josh Weldon DE Jeremy Wells DS George Wendling HB Thomas Wert G Homer Wesley E Ed West E Willis West E Cleve Wester T Ricky Westbrook LB Freddy Weygand SE Hancie Whatley DE Wade Whatley QB George Wheeler E Jack Whigham Mgr |
| Henry County 1895-96-97 Brentwood, TN 2003-04-05 Media, PA 1949-50 Dothan 1926 Dauphin Island 1958 Birmingham 1904-05 Red Bay 1983 Slocomb 1985 Tampa, FL 1988 Akron, OH 1989-90-91 Elba 1946-47-48 | Warren Weeks Mgr Eddie Welch DE Michael C. Welch E Mike Welch G Josh Weldon DE Jeremy Wells DS George Wendling HB Thomas Wert G Homer Wesley E Ed West E Willis West E Cleve Wester T Ricky Westbrook LB Freddy Weygand SE Hancie Whatley DE Wade Whatley QB George Wheeler E Jack Whigham Mgr |
| Henry County 1895-96-97 Brentwood, TN 2003-04-05 Media, PA 1949-50 Dothan 1926 Dauphin Island 1958 Birmingham 1904-05 Red Bay 1983 Slocomb 1985 Tampa, FL 1988 Akron, OH 1989-90-91 Elba 1946-47-48 | Warren Weeks Mgr Eddie Welch DE Michael C. Welch E Mike Welch G Josh Weldon DE Jeremy Wells DS George Wendling HB Thomas Wert G Homer Wesley E Ed West E Willis West E Cleve Wester T Ricky Westbrook LB Freddy Weygand SE Hancie Whatley DE Wade Whatley QB George Wheeler E Jack Whigham Mgr |
| Henry County 1895-96-97 Brentwood, TN 2003-04-05 Media, PA 1949-50 Dothan 1926 Dauphin Island 1958 Birmingham 1904-05 Red Bay 1983 Slocomb 1985 Tampa, FL 1988 Akron, OH 1989-90-91 Elba 1946-47-48 | Warren Weeks Mgr Eddie Welch DE Michael C. Welch G Josh Weldon DE Jeremy Wells DS George Wendling HB Thomas Wert G Homer Wesley TE Herschel West E Willis West E Cleve Wester T Ricky Westbrook LB Freddy Weygand SE Hancie Whatley DE Wade Whatley QB George Wheeler E Jack Whigham Mgr Brandon White WR H.T. White B |
| Henry County 1895-96-97 Brentwood, TN 2003-04-05 Media, PA 1949-50 Dothan 1926 Dauphin Island 1958 Birmingham 1904-05 Red Bay 1983 Slocomb 1985 Tampa, FL 1988 Akron, OH 1989-90-91 Elba 1946-47-48 | Warren Weeks Mgr Eddie Welch DE Michael C. Welch G Josh Weldon DE Jeremy Wells DS George Wendling HB Thomas Wert G Homer Wesley TE Herschel West E Willis West E Cleve Wester T Ricky Westbrook LB Freddy Weygand SE Hancie Whatley DE Wade Whatley QB George Wheeler E Jack Whigham Mgr Brandon White WR H.T. White B Marcus White DT Parker White DT |
| Henry County 1895-96-97 Brentwood, TN 2003-04-05 Media, PA 1949-50 Dothan 1926 Dauphin Island 1958 Birmingham 1904-05 Red Bay 1983 Slocomb 1985 Tampa, FL 1988 Akron, OH 1989-90-91 Elba 1946-47-48 | Warren Weeks Mgr Eddie Welch DE Michael C. Welch G Josh Weldon DE Jeremy Wells DS George Wendling HB Thomas Wert G Homer Wesley TE Herschel West E Willis West E Cleve Wester T Ricky Westbrook LB Freddy Weygand SE Hancie Whatley DE Wade Whatley QB George Wheeler E Jack Whigham Mgr Brandon White DT Parker White B Marcus White QB |
| Henry County 1895-96-97 Brentwood, TN 2003-04-05 Media, PA 1949-50 Dothan 1926 Dauphin Island 1958 Birmingham 1904-05 Red Bay 1983 Slocomb 1985 Tampa, FL 1988 Akron, OH 1989-90-91 Elba 1946-47-48 | Warren Weeks Mgr Eddie Welch DE Michael C. Welch G Josh Weldon DE Jeremy Wells DS George Wendling HB Thomas Wert G Homer Wesley TE Herschel West TE Villis West E Cleve Wester T Ricky Westbrook LB Freddy Weygand SE Hancie Whatley DE Wade Whatley QB George Wheeler E Jack Whigham Mgr Brandon White DT Parker White B Marcus White DT Parker White QB Willie Whitehead DE |
| Henry County 1895-96-97 Brentwood, TN 2003-04-05 Media, PA 1949-50 Dothan 1926 Dauphin Island 1958 Birmingham 1904-05 Red Bay 1983 Slocomb 1985 Tampa, FL 1988 Akron, OH 1989-90-91 Elba 1946-47-48 | Warren Weeks Mgr Eddie Welch DE Michael C. Welch G Josh Weldon DE Jeremy Wells DS George Wendling HB Thomas Wert G Homer Wesley TE Herschel West TE Villis West E Cleve Wester T Ricky Westbrook LB Freddy Weygand SE Hancie Whatley DE Wade Whatley QB George Wheeler E Jack Whigham Mgr Brandon White DT Parker White D Marcus White DE Wailie Whitehead DE Joe Whitt WR |
| Henry County 1895-96-97 Brentwood, TN 2003-04-05 Media, PA 1949-50 Dothan 1926 Dauphin Island 1958 Birmingham 1904-05 Red Bay 1983 Slocomb 1985 Tampa, FL 1988 Akron, OH 1989-90-91 Elba 1946-47-48 | Warren Weeks Mgr Eddie Welch DE Michael C. Welch G Josh Weldon DE Jeremy Wells DS George Wendling HB Thomas Wert G Homer Wesley TE Herschel West TE Vests E Villis West E Cleve Wester T Ricky Westbrook LB Freddy Weygand SE Hancie Whatley DE Wade Whatley QB George Wheeler E Jack Whigham Mgr Brandon White DT Parker White DT Parker White QB Willie Whitehead DE Joe Whitt WR John Wiley CB/S |
| Henry County 1895-96-97 Brentwood, TN 2003-04-05 Media, PA 1949-50 Dothan 1926 Dauphin Island 1958 Birmingham 1904-05 Red Bay 1983 Slocomb 1985 Tampa, FL 1988 Akron, OH 1989-90-91 Elba 1946-47-48 | Warren Weeks Mgr Eddie Welch DE Michael C. Welch G Josh Weldon DE Jeremy Wells DS George Wendling HB Thomas Wert G Homer Wesley TE Herschel West TE Villis West E Cleve Wester T Ricky Westbrook LB Freddy Weygand SE Hancie Whatley DE Wade Whatley QB George Wheeler E Jack Whigham Mgr Brandon White DT Parker White D Marcus White DE Wailie Whitehead DE Joe Whitt WR |

| Gadsden | 1990-91-92 |
|--------------------|------------|
| Gadsden | |
| Atlanta, GA198 | |
| Birmingham | |
| 0 | |
| Brundidge | |
| Bluff City, TN | |
| Philadelphia, PA | 1954-55-56 |
| Ft. Walton, FL | 1963-64-65 |
| Fayetteville, GA | 1974-75 |
| Montgomery | |
| Bessemer | |
| | |
| Birmingham | |
| Prattville | |
| Powder Springs, GA | 1996-97-98 |
| Huntsville198 | 4-85-86-87 |
| Jefferson County | 1905-06-07 |
| Coal City | 1918-19-20 |
| Marietta, GA | |
| Birmingham197 | |
| - | |
| Valdosta, GA | |
| Birmingham | 1982-83-85 |
| Marion | 1953 |
| Dothan | 1957-58-59 |
| Dover, DE | |
| Greenville | 1957-58-59 |
| Selma | |
| | |
| Auburn199 | |
| Mobile | |
| Columbus | 1944 |
| Birmingham | 1926 |
| Talladega | 1947-48 |
| Scottsboro | |
| Lee County | |
| Anniston | |
| Columbus, GA | |
| | |
| Geneva | |
| Columbus, GA | |
| Atlanta, GA | |
| Atlanta, GA | 1932-33-34 |
| Cordele, GA | |
| Mobile | 0-01-02-03 |
| Birmingham | 1939-40 |
| Morgan County | 1898 |
| | |
| | |
| Leighton198 | |
| Key | |
| Piedmont | 1944 |
| Albany, GA | 1956-57-58 |
| Piedmont | 1979-80 |
| Gadsden198 | 4-85-87-88 |
| Opelika | |
| Eufaula | |
| Tuskegee | |
| | |
| Madison County | |
| Opp | |
| Birmingham | |
| Colbert County | 1907 |
| Theodore | 2000-01 |
| Troy | |
| Birmingham199 | |
| Tuskegee | |
| e | |
| Auburn | |
| Opelika198 | |
| Monroe, La | 2005 |
| | |

Auburn

Outlook

Players

Coaches

2005 Review

Records

History

Auburn/NFL

University



| Don WilkesHB | Gainesville, FL1945 |
|-----------------------|--------------------------------|
| Herman WilkesOG | Swainsboro, GA1962 |
| Mark WilkinsonMgr | |
| Ron WilkinsonTnr | Tupelo, MS1988-89-90-91 |
| D.V. WillettLE | Tallahassee, F1948-49-50 |
| Darryl WilksLB | Phenix City1979-80-81 |
| Antarrious WilliamsLB | Columbus, GA2002-03-04-05 |
| Carnell WilliamsTB | Attalla2001-02-03-04 |
| Chette WilliamsLB | Douglasville, GA1983-84 |
| Darrell WilliamsTB | Prichard1989-90-91 |
| David WilliamsLB | Pensacola, FL1972-73-74 |
| E.E. WilliamsHB | Chattanooga, TN1923-24-25 |
| George WilliamsQB | Tuscumbia1931-32-33 |
| Gerald WilliamsDT | Valley1982-83-84-85 |
| Gerald WilliamsCB | Columbus, GA2003-04 |
| H.D. WilliamsE | Andalusia1935-36 |
| Homer WilliamsFB | Greensboro1949-50-51 |
| Jack WilliamsC | Lianerch, PA1940-41 |
| James R. Williams | |
| Jamie WilliamsDB | Union Springs1993-94 |
| Kyle WilliamsMgr | Bessemer1983-84-85-86 |
| Marvin WilliamsDT | Evergreen1977-78-79-80 |
| Quency WilliamsDE | Douglasville, GA1980-81-82-83 |
| Ray WilliamsC | Birmingham1946-47 |
| Rusty WilliamsRB | Moncks Corner, SC1996-97-98-99 |
| Travis WilliamsLB | Columbia, SC2002-03-04-05 |
| Tyreece WilliamsDB | Moss Point, MS1995-96-97 |
| William WilliamsHB | Georgia1894-95-96 |
| Larry WillinghamDB | Birmingham1968-69-70 |
| Chester WillisFB | Gainesville, GA1979-80 |
| Horace WillisDB | Mabelton, GA2001-02 |
| James WillisLB | Huntsville1990-91-92 |

| Marcel WillisWR | Jacksonville, F |
|----------------------|-----------------|
| Will WillisE | Pensacola, FL |
| Bill WilsonOT | Birmingham |
| Bobby WilsonTB | Pensacola, FL |
| Chris WilsonSP | Gainesville, F |
| David WilsonG | Jefferson Cou |
| Jerry WilsonE | Birmingham |
| John Wesley WilsonT | Goodwater |
| Jon WilsonDE | Haleyville |
| Robert L. WilsonHB | Pensacola, FL |
| Steve WilsonLB | Huntsville |
| Steve WilsonOG | Montgomery |
| William WilsonT | Fairfield |
| Thomas WingoQB | Birmingham |
| Warren WiseG | Clayton |
| George WolffT | St. Louis, MO |
| John Woller | |
| Billy WoodSE | Birmingham |
| Charles WoodDE | Heflin |
| Richard WoodQB | Lanett |
| Tim WoodLB | Polk |
| William C. WoodG | Wetumpka |
| William T. WoodG | Montgomery |
| Woody WoodallQB | Atlanta, GA |
| Bobby WoodruffLB | Lowndesboro |
| Charles W. WoodruffE | Jefferson Cou |
| Chris WoodsSE | Birmingham. |
| Dave WoodwardOT | Cedartown, G |
| Reggie WorthyWR | Gadsden |
| Joe WozniakT | Shenandoah, |
| Edward WrenFB | Talladega |
| A.Z. WrightFB | Lee County |
| | |

| WR | Jacksonville, FL1999-00-01-02 | |
|-------------------------------------------------------------------------------------------------------------------------------------------------------------------------------------------------------------------------------------------------------------------------------------------------------------------------------------------------------------------------------------------------------------------------------------------------------------------------------------------------------------------------------------------------------------------------------------------------------------------------------------------------------------------------------------------------------------------------------------------------------------------------------------------------------------------|----------------------------------------------------|--|
| Е | Pensacola, FL1897 | |
| OT | Birmingham1946 | |
| ТВ | Pensacola, FL1966-67-68 | |
| SP | Gainesville, FL1972-73-74 | |
| G | Jefferson County1892 | |
| Е | Birmingham1956-57-58 | |
| onT | Goodwater1929 | |
| DE | Haleyville1988-89-90-91 | |
| HB | Pensacola, FL1966-67-68 | |
| LB | Huntsville1970-72 | |
| OG | Montgomery1984-85 | |
| Т | Fairfield1959-60-61 | |
| QB | Birmingham1911 | |
| G | Clayton1939-40 | |
| T | St. Louis, MO1937-38-39 | |
| | | |
| SE | Birmingham1975 | |
| | | |
| DE | Heflin1976-77-78-80 | |
| DE QB | Heflin1976-77-78-80 Lanett1958-59 | |
| | | |
| QB | Lanett1958-59 | |
| QB LB IG | Lanett1958-59 Polk1978-80 | |
| QB LB | Lanett1958-59 Polk1978-80 Wetumpka1930-31-32 | |
| QB LB IG G | Lanett | |
| QB G G QB | Lanett | |
| QB G G G QB LB | Lanett | |
| QB G G QB LB ruffE | Lanett | |
| QB G G G QB LB ruffE SE | Lanett | |
| QB G QB QB LB ruffE SE OT | Lanett | |
| QB B QB QB B B B B B B B B B B B B B B B B B B B B B B B B B B B B B B B B B B B B B B B B B B B B B B B B B B B B B B B B B B B B B B B B B B B B B B B B B B B B B B B B B B B B B B B B B B B B B B B B B B B B B B B B B B B B B B B B B B B B B B B B B B B B B B B B B B B B B B B B B B B B B B B B B B B B B B B B _B | Lanett | |

| Alexander WrightWR | Albany, GA1986-87-88-89 |
|--------------------|-------------------------------|
| Dennis WrightCB | Lauderdale Lks., FL1989-90-91 |
| G.H. WrightMgr | Auburn1949 |
| E.L. WynnT | Ashland1921-22 |

Υ

A

.

| F.R. Yarbrough, Jr | |
|---------------------|-------------------------------|
| F.R. Yarbrough, SrE | Georgia1898-99-00 |
| Ron YarbroughLB | Columbus, GA1967-68-69 |
| Ted YarbroughTB | Blakely, GA1992 |
| Bruce YatesDT | El Paso, TX1963-64-65 |
| Gusty YearoutLB | Birmingham1965-66-67 |
| Tommy YearoutOG | Birmingham1969-70-71 |
| W.T. YearoutFB | Dyersburg, TN1940 |
| James A. YorkT | Dale County1907 |
| Philip YostK | Auburn2001-02-03-04 |
| Donnay YoungFS | College Park, GA2001-02-03-04 |
| Larry YoungLB | Lakeland, FL1989-90 |
| Leo YoungHB | |

Z

| Justin ZappMgr | Brentwood, TN1992 |
|----------------|--------------------------|
| Nathan ZappMgr | Brentwood, TN1989-90-92 |
| Jeremy ZillsP | Town Creek1996-97-98 |
| Greg ZippOL | Union City, TN1979-80-81 |
| Mickey ZofkoHB | Melbourne, FL1968-69-70 |

Research on Lettermen's hometowns and positions compiled by former Auburn Media Relations student assistant Chris Bell.

2005 Review Records

1892

1893

1894

1895 1896

1897 1898

1899

1900

1901

1902

1903

1904

1905

1906 1907

1908

1909

1910

1911

1912

1913

1914

1915

1916

1917

1918 1919

1920

1921

1922

1923

1924

1925

1926

1927

1928

Frank Lupton

Tom Daniels R.T. Dorsey

J.V. Brown W.R. Shafer

W.R. Tichenor

G.N. Mitcham

W.B. Stokes

A.H. Feagin

D.S. Martin

Henry S. Park

H.A. Allison

J.P. Paterson

Pete Lacey

R.S. Reynolds

W.C. Whitner

Tom McClure

W. Reynold

John Davis

M.S. Bonner

Kirk Newell

Bedie Bidez

Lucy Hairston

C. Robinson

Ike Rogers

Pete Bonner

E. Sizemore

N.W. Caton

J.B. Shirey

Rip Reagan

M. Harkins

H.J. Carter

Paul S. Turner

W.W. Paterson

Fatty Lawrence

H.W. Robinson

J.P. Major

D.E. Wilkinson

Auburn

Outlook

Players

Coaches

| 1929 | H.J. Long |
|------|----------------------------|
| 1930 | D. Harkins |
| 1931 | J.D. Bush |
| | C. Davidson |
| 1932 | J. Hitchcock |
| 1933 | R. Williams |
| 1934 | Mike Welch |
| 1935 | Mutt Morris |
| 1936 | Walt Gilbert |
| 1937 | Lester Antley |
| 1938 | Bo Russell |
| 1939 | Milton Howell |
| 1940 | Dick McGowe |
| 1941 | L. Cheatham |
| 1942 | Vic Costellos |
| 1944 | C. Kuykendall |
| | T. Warrington |
| 1945 | C. Kuykendall |
| 1946 | Jim Pharr |
| | S. McClurkin |
| 1947 | Harold Lannoi |
| 1948 | Russell Inman |
| 1949 | Ralph Pyburn |
| 1950 | Jim McGowen |
| 1951 | Ed Bauer |
| 1952 | Lee Hayley |
| 1953 | Vince Dooley |
| 1954 | Jimmy Long |
| 1955 | Bob Scarbroug |
| 1956 | Jerry Elliott |
| 1957 | Tim Baker |
| 1958 | Lloyd Nix |
| 1959 | Jackie Burkett Ken Rice |
| 1960 | |
| 1961 | John McGeeve Don Machen |
| 1962 | None |
| 1962 | |
| 1905 | Howard Simps |

on

All-Time Team Captains

| | George Rose |
|------|---------------------|
| 1964 | Tucker Frederickson |
| 1965 | Game Captains |
| 1966 | Gusty Yearout |
| | Tom Bryan |
| 1967 | Gusty Yearout |
| 1968 | Loran Carter |
| 1969 | Mike Kolen |
| 1970 | Ronnie Ross |
| 1971 | Pat Sullivan |
| 1972 | Mike Neel |
| 1973 | Benny Sivley |
| | Steve Taylor |
| 1974 | Mike Fuller |
| | Lee Gross |
| 1975 | Liston Eddins |
| | Ed Butler |
| 1976 | Phil Gargis |
| | Jeff McCollum |
| 1977 | Lynn Johnson |
| | Rick Freeman |
| 1978 | William Andrews |
| | Donnie Givens |
| 1979 | Charlie Trotman |
| | Harris Rabren |
| 1980 | James Brooks |
| | Clifford Toney |
| 1981 | Edmund Nelson |
| | Keith Uecker |
| 1982 | Dennis Collier |
| | Mike Edwards |
| | Bob Harris |
| | Bishop Reeves |
| 1983 | Dowe Aughtman |
| | Randy Campbell |
| | Donnie Humphrey |
| | Lionel James |
| 1984 | Gregg Carr |
| | |

| | Ed Graham Mike Mann Ben Thomas | |
|-----|-----------------------------------------------------------------|--|
| 985 | Lewis Colbert Harold Hallman Bo Jackson Pat Washington | |
| 986 | Gerald Williams Tommie Agee Chip Powell Tom Powell | |
| 987 | Ben Tamburello Aundray Bruce Jeff Burger | |
| 988 | Kurt Crain Stacy Searels Rodney Garner Tracy Rocker | |
| | Benji Roland Brian Shulman Lawyer Tillman | |
| 989 | John Hudson Win Lyle Craig Ogletree | |
| 990 | Quentin Riggins Reggie Slack James Joseph | |
| | David Rocker Lamar Rogers Greg Taylor | |
| 991 | Corey Barlow Teapot Brown Darrel Crawford | |
| | Chris Jones Bob Meeks Chad Muilenburg | |
| 992 | Karekin Cunningham Bennie Pierce | |

| | Fred Baxter |
|------|--------------------|
| | Chris Gray |
| | Doug Bell |
| 1993 | Stan White |
| | Randy Hart |
| | Scott Etheridge |
| 1994 | Frank Sanders |
| | Mike Pelton |
| | Joe Frazier |
| 1995 | Game Captains |
| 1996 | Game Captains |
| 1997 | Game Captains |
| 1998 | Game Captains |
| 1999 | Game Captains |
| 2000 | Cole Cubelic |
| | Ben Leard |
| | Alex Lincoln |
| | Colin Sears |
| 2001 | Kendall Simmons |
| | James Callier |
| 2002 | Mark Brown |
| | Ben Nowland |
| | Travaris Robinson |
| 2003 | Karlos Dansby |
| | Jeris McIntyre |
| | Dontarrious Thomas |
| 2004 | Ronnie Brown |
| | Jason Campbell |
| | Bret Eddins |
| | Carlos Rogers |
| | Carnell Williams |
| 2005 | Ben Obomanu |
| | Marcus McNeill |
| | T.J. Jackson |
| | Travis Williams |
| | |



All-Time Coaching Records

Auburn All-Time Coaches' Records

| AUDUIII AII-IIIIIE COUCIIES RECOIUS | | | | |
|-------------------------------------|--------------------------------------------------------------------------------------------------------------------------------------------------------------------------------------------------------------------------------------------------|------------------------------------------------------|--|--|
| Tenure | Record | Pct. | | |
| 1892 | 2-2 | .500 | | |
| 1893 | 2-0-2 | .750 | | |
| 1893 | 1-0 | 1.000 | | |
| 1894 | 1-3 | .250 | | |
| 1895-99 | 12-4-2 | .722 | | |
| 1900-01 | 6-3-1 | .650 | | |
| 1902 | 2-2-1 | .500 | | |
| 1902 | 0-2 | .000 | | |
| 1903 | 4-3 | .571 | | |
| 1904-06, '08-22 | 99-35-5 | .730 | | |
| 1907 | 6-2-1 | .722 | | |
| 1923-24, '27 | 7-10-4 | .429 | | |
| 1925-27 | 10-10-1 | .500 | | |
| 1928-29 | 3-11 | .214 | | |
| 1929 | 0-4 | .000 | | |
| 1930-33 | 22-15-2 | .591 | | |
| 1934-42 | 48-37-10 | .558 | | |
| 1944-47 | 15-22 | .405 | | |
| 1948-50 | 3-22-4 | .172 | | |
| 1951-75 | 176-83-6 | .675 | | |
| 1976-80 | 29-25-1 | .536 | | |
| 1981-92 | 99-39-4 | .711 | | |
| 1993-98 | 47-17-1 | .731 | | |
| 1998 | 2-3-0 | .400 | | |
| 1999-current | 60-27-0 | .690 | | |
| | 1892 1893 1893 1893 1894 1895-99 1900-01 1902 1902 1903 1904-06, '08-22 1907 1923-24, '27 1925-27 1928-29 1929 1930-33 1934-42 1948-50 1951-75 1976-80 1981-92 1993-98 1998 | $\begin{array}{cccccccccccccccccccccccccccccccccccc$ | | |

*Bill Oliver coached the final five games of 1998 season after Terry Bowden resigned.

Alley, E.H. "Herc," 1944-47 Allison, Rodney, 1993-98 Atkins, George, 1956-71 Atkinson, Professor, 1892

Barfield, Doug, 1972-75 Baskin, Weems, 1930 Blakeney, Larry, 1977-90 Beck, Dave, 1974-79 Beightol, Larry, 1976 Bernard, Charles, 1948-50 Bidez, Biddie, 1919 **Borges, Al, 2004-06** Bowden, Tommy, 1980, 1990-96 Bradberry, Buck, 1955-65 Burns, Iack. 1979-80

Callaway, Neil, 1981-92 Campbell, Randy, 1992 Cannon, Jack, 1933 Casey, Bud, 1981-92 Chambless, Boots, 1934-46 Chizik, Gene, 2002-04 Christian, Tim, 1969-80 Connally, Joe, 1951-75 Crain, Kurt, 1993-95 Crowe, Jack, 1982-85

Daniel, James, 1981-92 Darrow, George, 1946-47 Davis, Paul, 1967-80, 1987-90 Dennis, Steve, 1985-92 Denson, J.V., 1907 Donahue, M.J., 1907 Dooley, Vince, 1956-63 **Dunn, Don, 1999-06** Dupree, Sterling, 1936 Eaves, Joel, 1949-63 Edmondson, Larry, 1997-98 Elliot, Jerry, 1962-66 Ensminger, Steve, 2003-06

Fisher, Jimbo, 1993-98 Floyd, John "Red," 1929 Freeman, Bobby, 1964-73

Garner, Rodney, 1993-95 Gaum, C.G., 1908-12 Gibbs, Alex, 1979-80 Gibbs, David, 2005 **Gran, Eddie, 1999-06** Grant, Porter, 1933-35 Greer, Steve, 1972-78 Guy, Al, 1979

Hall, Wayne, 1981-95 Harkins, C.D. "Red," 1931-35 Harvey, Mike, 1893-1902 Hayley, Lee, 1963-66 Herring, Hal, 1953-65 Herring, Reggie, 1987-91 Hewlett, McCoy, 1949-50 Hilyer, Jim, 1968-73 Hines, Jack, 1993-98 Hitchcock, Jimmy, 1933-46 Hobbs, Homer, 1951 Hoblis, Joe, 1979 Hutsell, Wilbur, 1933

James, Lionel, 1996-97 Jenkins, Pete, 1996-98 Jones, Tom, 1966-71 Jordan, Ralph, 1933-45

Auburn All-Time Top 10 Coaching Leaders

| (BT VICIORIES) | | | | |
|----------------------|-----------------|----------|------|--|
| Coach Years | Tenure | Record | Pct. | |
| 1. Ralph Jordan25 | 1951-75 | 176-83-6 | .675 | |
| 2. Mike Donahue18 | 1904-06, '08-22 | 99-35-5 | .730 | |
| Pat Dye12 | 1981-92 | 99-39-4 | .711 | |
| 4. Tommy Tuberville7 | 1999-current | 60-27 | .690 | |
| 5. Jack Meagher | 1934-42 | 48-37-10 | .558 | |
| 6. Terry Bowden6 | 1993-98 | 47-17-1 | .731 | |
| 7. Doug Barfield5 | 1976-80 | 29-25-1 | .536 | |
| 8. Chet Wynne4 | 1930-33 | 22-15-2 | .591 | |
| 9. Carl Voyles4 | 1944-47 | 15-22 | .405 | |
| 10. John Heisman5 | 1895-99 | 12-4-2 | .722 | |
| | | | | |

Auburn All-Time Top 10 Coaching Leaders (BY WINNING PERCENTAGE)

| Coach Years | Tenure | Record | Pct. |
|----------------------|-----------------|----------|-------|
| 1. D.M. Balliet1 | 1893 | 1-0 | 1.000 |
| 2. G.H. Harvey1 | 1893 | 2-0-2 | .750 |
| 3. Terry Bowden6 | 1993-98 | 47-17-1 | .731 |
| 4. Mike Donahue | 1904-06, '08-22 | 99-35-5 | .730 |
| 5. John Heisman5 | 1895-99 | 12-4-2 | .722 |
| W.S. Kienholz1 | 1907 | 6-2-1 | .722 |
| 7. Pat Dye12 | 1981-92 | 99-39-4 | .711 |
| 8. Tommy Tuberville7 | 1999-current | 60-27 | .690 |
| 9. Ralph Jordan | 1951-75 | 176-83-6 | .675 |
| 10. Billy Watkins2 | 1900-01 | 6-3-1 | .650 |

Auburn All-Time Assistant Coaches

Kiley, Roger, 1930-33 Kinard, Billy, 1961-63 King, Jim, 1977-78 **Knox, Greg, 1999-06**

Lee, 1928 Levine, Dutch, 1908 Lolley, Phillip, 2000-03 Lorendo, Gene, 1951-75 Louiselle, W.C., 1916 Lovett, John, 1999-01

Marshall, Walter, 1948-50 Mazzone, Noel, 1999-01 McAllister, Sam, 1930-33 McCollum, Buddy, 1934-46 McFaden, Earl "Bull," 1930-33 McGowen, Dick, 1948-64 Mitchell, Sam, 1966-73 Morgan, Del, 1934-40 Morris, Pap, 1972-75 Moulton, Edward "Slick," 1928 Murphy, John, 1948-50 **Muschamp, Will, 2006**

Nall, Hugh, 1999-06 Neel, Mike, 1974-76 Newell, Kirk, 1916 Nix, Buddy, 1976-80

Oliver, Bill, 1966-70, 1996-98 Orgel, Frank, 1981-85

Pannunzio, Joe, 1999 Papke, Mike, 1930-33 Penton, G.W., 1913-1915 Petrino, Bob, 2002 Pitts, J.E. "Boozer," 1919-22, 1925-27 Pray, 1913 **Price, Terry, 1999-06** Propst, Shorty, 1944-47 Purvis, Chuck, 1945

Raye, Tommy, 1992 Roberts, J.D., 1961 Rose, George, 1972-75 Russell, Erk, 1958-62

Saia, Claude, 1964-75 Senn, C.L. "Shot," 1947-64 Shealy, Dal, 1977-78 Slaten, Ralph, 1948-50 Spinks, Buck, 1925-27 Streit, Bill, 1911 Sullins, S.E., 1979-80 Sullivan, Pat, 1986-91

Tichenor, Isaac, 1917-1919 Ticknor, R., 1916 Tolbert, Tyke, 1998 Trickett, Rick, 1993-98

Umbach, Arnold "Swede," 1944-47 Underwood, P.W., 1976-80

Wallace, Bobby, 1981-84 Waller, Charlie, 1951-54 Werner, "Pop," 1946 Whitt, Joe, 1981-2005 Wigham, Byrd, 1967-68 Williamson, John, 1949 Willis, James, 2006 Wilson, Bob, 1923 Wright, E.A., 1907

Young, Frank, 1971, 1974-90

Auburn

Outlook

Players

Coaches

1971 Heisman Trophy


Pat Sullivan

QB • 6-0 • 190 • 3L • Birmingham, Ala.









SULLIVAN'S 1971 Game-by-Game Statistics

| | | Rushing | | | | Passing | | | Total | Avg. Gain |
|----------------------|------|---------|----|------|-------|---------|------|----|---------|-----------|
| | Att. | Yds. | TD | Att. | Comp. | HI | Yds. | TD | Offense | Per Play |
| UT-CHATTANOOGA | 3 | -4 | 0 | 16 | 13 | 0 | 132 | 2 | 128 | 6.7 |
| at Tennessee | 5 | 0 | 0 | 31 | 14 | 0 | 154 | 0 | 154 | 4.2 |
| KENTUCKY | 3 | 12 | 0 | 25 | 16 | 2 | 253 | 2 | 265 | 9.4 |
| SOUTHERN MISSISSIPPI | 6 | 9 | 0 | 39 | 23 | 1 | 238 | 3 | 247 | 5.5 |
| at Georgia Tech | 3 | -12 | 0 | 34 | 25 | 1 | 281 | 3 | 269 | 7.2 |
| CLEMSON | 5 | 26 | 0 | 31 | 15 | 3 | 204 | 1 | 230 | 6.4 |
| FLORIDA | 11 | 38 | 2 | 30 | 15 | 1 | 241 | 2 | 279 | 6.8 |
| MISSISSIPPI STATE | 4 | 25 | 0 | 24 | 13 | 1 | 140 | 3 | 165 | 5.7 |
| at Georgia | 6 | -8 | 0 | 24 | 14 | 0 | 248 | 4 | 240 | 8.0 |
| Alabama (B'ham) | 1 | -2 | 0 | 27 | 14 | 2 | 121 | 0 | 119 | 4.2 |
| 1971 Totals | 47 | 84 | 2 | 281 | 162 | 11 | 2012 | 20 | 2096 | 6.3 |

SULLIVAN'S Career Highlights


- Two-time All-American (1970-71)
- Led NCAA with 2,856 yards of total offense in 1970
- Led Auburn to three bowl games
- Threw for 351 yards in Gator Bowl win over Ole Miss
- Accounted for 71 TDs in three years (53 pass/18 rush)
- Twice named SEC Player of the Year (1970-71)

SULLIVAN'S Career Passing Statistics

| Year | G | Att. | Comp. | Yds. | Int. | TD |
|--------|----|------|-------|------|------|----|
| 1969 | 10 | 257 | 123 | 1686 | 16 | 16 |
| 1970 | 10 | 281 | 167 | 2586 | 12 | 17 |
| 1971 | 10 | 281 | 162 | 2012 | 11 | 20 |
| Totals | 30 | 819 | 452 | 6284 | 39 | 53 |

SULLIVAN'S Career Rushing Statistics

| Year | G | Att. | Yds. | Avg. | TD |
|--------|----|------|------|------|----|
| 1969 | 10 | 56 | 205 | 3.6 | 7 |
| 1970 | 10 | 52 | 270 | 5.1 | 9 |
| 1971 | 10 | 47 | 84 | 1.8 | 2 |
| Totals | 30 | 155 | 559 | 3.6 | 18 |




Outlook

Auburn

History


1985 Heisman Trophy

Bo Jackson



RB • 6-1 • 222 • 4L • Bessemer, Ala.







JACKSON'S 1985 Game-by-Game Statistics

| 4 TTT | VDC | AVC | TD | 10 | 1st DOWN | OVER 10 | TD |
|---------------------------|------|------|----|----|----------|---------|---------------|
| ATT | YDS | AVG | TD | LG | RUNS | YARDS | RUNS |
| SOUTHWESTERN LOUISIANA 23 | 290 | 12.6 | 4 | 76 | 10 | 6 | 7, 47, 76, 12 |
| SOUTHERN MISSISSIPPI 30 | 205 | 6.8 | 2 | 34 | 9 | 4 | 2, 2 |
| at Tennessee* 17 | 80 | 4.7 | 0 | 17 | 2 | 3 | |
| OLE MISS 38 | 240 | 6.3 | 2 | 25 | 16 | 9 | 3, 3 |
| FLORIDA STATE 30 | 176 | 5.9 | 2 | 53 | 9 | 3 | 54, 35 |
| at Georgia Tech | 242 | 7.6 | 1 | 76 | 9 | 5 | 76 |
| MISSISSIPPI STATE 28 | 169 | 6.0 | 2 | 40 | 9 | 5 | 22, 4 |
| FLORIDA** 16 | 48 | 3.0 | 0 | 12 | 3 | 1 | |
| EAST CAROLINA 14 | 73 | 5.2 | 0 | 16 | 6 | 2 | |
| at Georgia 19 | 121 | 6.4 | 2 | 67 | 4 | 2 | 67, 6 |
| Alabama (B'ham) 31 | 142 | 4.6 | 2 | 20 | 4 | 2 | 7, 1 |
| 1985 TOTALS | 1786 | 6.4 | 17 | 76 | 81 | 42 | |

*Injured in third quarter **Injured in second quarter

| JACKSON'S Career Rushing Statistics | | | | | | | | | | |
|-------------------------------------|----|------|------|------|----|----|-----------|--|--|--|
| Year | G | Att. | Yds. | Avg. | TD | LG | Avg./Game | | | |
| 1982 | 11 | 127 | 829 | 6.5 | 9 | 53 | 75.4 | | | |
| 1983 | 11 | 158 | 1213 | 7.7 | 12 | 80 | 110.3 | | | |
| 1984 | 6 | 87 | 475 | 5.5 | 5 | 53 | 79.2 | | | |
| 1985 | 11 | 278 | 1786 | 6.4 | 17 | 76 | 162.4 | | | |
| Totals | 39 | 650 | 4303 | 6.6 | 43 | 80 | 113.2 | | | |

JACKSON'S Career Receiving Statistics

| Year | No. | Yds. | Avg. | TD | LP |
|--------|-----|------|------|----|----|
| 1982 | 5 | 64 | 12.8 | 0 | 43 |
| 1983 | 13 | 73 | 5.6 | 2 | 44 |
| 1984 | 4 | 62 | 15.5 | 0 | 21 |
| 1985 | 4 | 73 | 18.3 | 0 | 29 |
| Totals | 26 | 272 | 10.5 | 2 | 44 |

JACKSON'S Career Baseball Statistics

| Year | G | AB | R | Н | Avg. | HR | RBI | SB |
|--------|----|-----|----|----|------|----|-----|----|
| 1983 | 26 | 68 | 14 | 19 | .279 | 4 | 13 | 5 |
| 1985 | 42 | 147 | 55 | 59 | .401 | 17 | 43 | 9 |
| 1986 | 21 | 69 | 21 | 17 | .246 | 7 | 14 | 5 |
| Totals | 89 | 284 | 90 | 95 | .335 | 28 | 70 | 19 |




Auburn

Outlook

1958 Outland Trophy

Zeke Smith

G • 6-2 • 215 • 3L • Uniontown, Ala.




Individual Defensive Statistics were not recorded in Zeke Smith's playing days. Here is his bio from the 1959 Auburn Football Media Guide, the season after he won the Outland Trophy:

ROGER DUANE (Zeke) SMITH—22—6-2—215—Sr.—Uniontown, Ala. ... Won Outland Award in 1958 as nation's most outstanding lineman ... Greatest guard in history of Auburn ... All-SEC and All-America in 1958 by unanimous choice ... Considered best line-backing guard in Dixie ... Selected to first-string All-America on following teams: *Look Magazine, Associated Press*, NEA, FWAA, *Football Digest, Time Magazine, Sports Illustrated, Chicago Tribune,* Coach and Athlete ... All-SEC on *Associated Press* and *United Press International* and SEC Lineman of the Year choice of Atlanta Touchdown Club and Birmingham Quarterback Club ... Lineman of the Week by the *Associated Press* for his play against Tennessee in 1958 season opener ... Led a Tiger defense which allowed the Vols no first downs and minus-33 yards total offense for the afternoon ... Third-string frosh center who was held out as a sophomore ... Came to Auburn as a slow-footed runner but worked hard to obtain powerful muscles and agility ... Has tremendous quickness, speed and power ... Plays left guard on offense but becomes middle linebacker on a five-man line, which Auburn uses 70 percent of the time ... Voted "Best Offensive Guard in SEC" by con-

ference coaches in 1958 ... Speed and quickness make him a natural on pulling and blocking ends (Auburn guards pull on about 80 percent of all plays) ... Drafted by Baltimore Colts following 1958 season as fourth draft pick despite having another year of eligibility ... Turned down \$15,000 to sign with Canadian League team because, as he said: "Auburn took me when no one else wanted me. I'm where I am today because of Coach Ralph Jordan and Auburn, and I believe I owe Auburn more than I could ever give" ... Education major.

OTHER CHARACTERISTICS OF ZEKE SMITH-Handsome blond with blue eyes ... Born on Sept. 29, 1936, at Walker Springs, Ala. ... Moved to Uniontown (Pop. 2,000) when he was six years old ... Unheralded as a high school fullback, he was not approached by another college ... Nicknamed "Zeke" by high school coach who said he ran like Zeke Bratkowski (Georgia's famed "Brat" averaged losing 200 yards rushing each year) ... First-string Scholastic All-America by the Peoples Encyclopedia Company ... Called, along with Lou Michaels of Kentucky, "The Greatest Lineman in the SEC in the past 10 years," by Georgia Tech's Bobby Dodd ... Will be always remembered by football writers who attended the Look Magazine party in New York for accepting the OUTLAND AWARD by saying, "Thank you gentlemen for this HEIS-MAN TROPHY ... I mean OUTLAND AWARD." Smith did this twice within 30 seconds ... Spent this past summer as assistant sergeant-atarms in Alabama Senate ... Pre-season All-SEC and All-America ... Married this summer.



Outlook

1988 Outland and Lombardi Trophy



Tracy Rocker

DT • 6-3 • 278 • 4L • Atlanta, Ga.





ROCKER'S 1988 Game-by-Game Statistics


| Solo | Asst. | Total | Sack-Yds. | TL-Yds. | FF | FR | PBU | CI | INT |
|------------------------|-------|-------|-----------|---------|----|----|-----|----|-----|
| KENTUCKY 0 | 2 | 2 | 0-0 | 0-0 | 1 | 0 | 1 | 0 | 0 |
| KANSAS 0 | 0 | 0 | 0-0 | 0-0 | 0 | 0 | 0 | 0 | 0 |
| TENNESSEE 5 | 9 | 14 | 2-10 | 1-7 | 1 | 0 | 0 | 0 | 0 |
| NORTH CAROLINA 3 | 3 | 6 | 0-0 | 1-1 | 0 | 0 | 1 | 0 | 0 |
| at LSU 4 | 6 | 10 | 0-0 | 1-4 | 0 | 0 | 1 | 0 | 0 |
| AKRON 7 | 4 | 11 | 0-0 | 2-7 | 0 | 0 | 0 | 0 | 0 |
| MISSISSIPPI STATE 7 | 3 | 10 | 0-0 | 2-7 | 0 | 0 | 0 | 0 | 0 |
| at Florida10 | 6 | 16 | 0-0 | 3-7 | 1 | 0 | 0 | 0 | 0 |
| SOUTHERN MISSISSIPPI 7 | 1 | 8 | 2-7 | 1-2 | 1 | 0 | 0 | 0 | 0 |
| GEORGIA 7 | 4 | 11 | 0-0 | 1-1 | 0 | 0 | 1 | 0 | 0 |
| Alabama (B'ham) 7 | 5 | 12 | 1-8 | 1-2 | 0 | 0 | 0 | 0 | 0 |
| 1988 TOTALS 57 | 43 | 100 | 5-25 | 13-38 | 4 | 0 | 4 | 0 | 0 |

ROCKER'S Career Highlights

- First SEC Player to win both the Outland and Lombardi
- Two-time All-America (1987-88)
- Three-time All-SEC (1986-87-88)
- Made 48 career tackles behind the line of scrimmage
- Helped Auburn win a pair of SEC titles (1987-88)
- Led SEC down linemen in tackles as a freshman

ROCKER'S Career Defensive Statistics

| Year | Solo | Asst. | Total | Sack-Yds. | TL-Yds. | FF | FR | PBU | INT |
|--------|------|-------|-------|-----------|---------|----|----|-----|-----|
| 1985 | 52 | 41 | 93 | 6-43 | 5-9 | 0 | 0 | 1 | 0 |
| 1986 | 46 | 40 | 86 | 7-58 | 4-8 | 1 | 0 | 4 | 0 |
| 1987 | 44 | 31 | 75 | 3-20 | 5-10 | 3 | 1 | 2 | 0 |
| 1988 | 57 | 43 | 100 | 5-25 | 13-38 | 3 | 0 | 4 | 0 |
| Totals | 199 | 155 | 354 | 21-146 | 27-65 | 7 | 1 | 11 | 0 |



2004 Jim Thorpe Award


Carlos Rogers

CB • 6-1 • 194 • 4L • Augusta, Ga.









ROGERS' 2004 Game-by-Game Statistics

| Solo | Asst. | Total | Sack-Yds. | TL-Yds. | FF | FR | PBU | INT | |
|-----------------------|-------|-------|-----------|---------|----|----|-----|-----|--|
| LOUISIANA-MONROE3 | 1 | 4 | 0.0-0 | 1-1 | 0 | 0 | 0 | 0 | |
| at Mississippi State1 | 0 | 1 | 0.0-0 | 0-0 | 0 | 0 | 0 | 0 | |
| LSU | 0 | 5 | 0.0-0 | 0-0 | 0 | 0 | 1 | 0 | |
| THE CITADEL 0 | 0 | 0 | 0.0-0 | 0-0 | 0 | 0 | 0 | 0 | |
| at Tennessee | 1 | 4 | 0.0-0 | 0-0 | 0 | 0 | 1 | 0 | |
| LOUISIANA TECH 1 | 2 | 3 | 0.0-0 | 0-0 | 0 | 0 | 0 | 1 | |
| ARKANSAS5 | 0 | 5 | 0.0-0 | 1-4 | 0 | 0 | 1 | 0 | |
| KENTUCKY | 1 | 4 | 0.0-0 | 1-3 | 0 | 0 | 0 | 0 | |
| at Ole Miss | 0 | 5 | 0.0-0 | 0-0 | 0 | 0 | 2 | 0 | |
| GEORGIA5 | 3 | 8 | 0.5-3 | 2-6 | 0 | 0 | 2 | 1 | |
| at Alabama0 | 1 | 1 | 0.0-0 | 0-0 | 0 | 0 | 1 | 0 | |
| vs. Tennessee1 | 0 | 1 | 0.0-0 | 0-0 | 0 | 0 | 2 | 0 | |
| vs. Virginia Tech | 1 | 6 | 0.0-0 | 0-0 | 0 | 0 | 0 | 0 | |
| 2004 TOTALS | 10 | 47 | 0.5-3 | 5-14 | 0 | 0 | 10 | 2 | |

ROGERS' Career Highlights

Consensus All-American in 2004

• Named to the 2004 Coaches' All-SEC First-Team and Associated Press All-SEC First-Team

• Named to the 2001 Freshman All-SEC Team

• Named to the 2001 *The Sporting News* Freshman All-America Second-Team

ROGERS' Career Defensive Statistics

| Year | Solo | Asst. | Total | Sack-Yds. | TL-Yds. | FF | FR | PBU | INT |
|--------|------|-------|-------|-----------|---------|----|----|-----|-----|
| 2001 | 46 | 12 | 58 | 0.0-0 | 0-0 | 0 | 1 | 12 | 0 |
| 2002 | 34 | 14 | 48 | 0.0-0 | 2-2 | 0 | 0 | 9 | 4 |
| 2003 | 17 | 12 | 29 | 0.0-0 | 1-1 | 0 | 1 | 9 | 1 |
| 2004 | 37 | 10 | 47 | 0.5-3 | 5-14 | 0 | 0 | 10 | 2 |
| Totals | 134 | 48 | 182 | 0.5-3 | 8-17 | 0 | 2 | 40 | 7 |



Auburn

Auburn/NFL

University



JIMMY HITCHCOCK

The "Phantom of Union Springs," Jimmy Hitchcock became Auburn's first All-American in 1932. He was an offensive triple threat as a passer, runner and punter who led Auburn to the 1932 Southern Conference Championship. Against Tulane in 1932 Hitchcock returned an interception 60 yards for an Auburn touchdown and later returned an errant punt snap 63 yards for a second score. Duke head coach Wallace Wade said, "Hitchcock is the finest all-around back ever to play against any of my teams." Hitchcock also received All-America honors in baseball and played briefly in the Major Leagues after leaving Auburn.




WALTER GILBERT

Auburn's only three-time All-American, Walter Gilbert played center on the 1934, 1935 and 1936 teams. Known as one of the first "roving centers," he also excelled at linebacker. Then Auburn assistant Ralph Jordan described Gilbert "as possibly the greatest linebacker-center in the history of Southern football." Gilbert became a member of the National Football Foundation Hall of Fame in 1956. Since 1981, Auburn University has issued the Walter Gilbert Award to Auburn athletes who have distinguished themselves through achievements after graduating from Auburn.




MONK GAFFORD

With 1,414 career rushing yards, Gafford averaged 6.4 yards per carry and was named SEC Player of the Year by the Birmingham Quarterback Club in 1942. Coach Bernie Moore of LSU called Gafford "the best back the SEC had seen in the last 10 years." A great punter and fine defensive player, he will be best remembered for his performance in the 1942 Georgia game. Gafford had 119 yards on 21 carries and returned three punts for a total of 92 yards leading the Tigers to defeat the No. 1 Bulldogs, 27-13.




TEX WARRINGTON

As Auburn's second center to win All-American honors, Tex Warrington was known for his love of contact and ability to size up situations on the field. He was a determined and dedicated blocker as well as a talented linebacker. Warrington was named All-American by the NCAA Guide in 1944.



TRAVIS TIDWELL

As a freshman in 1946, Travis Tidwell led the nation in total offense with 1,715 yards. His 3,280 career offensive yards set and held the Auburn record for two decades. Tidwell was a leader on offense and defense. Chosen as a Williamson All-American, he was virtually singlehandedly responsible for Auburn's 14-13 victory over Alabama in 1949. After his successful tenure at Auburn where he also lettered in baseball, Tidwell went on to play for the New York Giants in 1950 and 1951.



JIM PYBURN

During his sophomore year Jim Pyburn caught 25 passes for 379 yards and three touchdowns. One year later he had 28 receptions for 460 yards and two touchdowns. He once held the Auburn record for yards by a receiver in a season. Coach Ralph Jordan said, "We have a passing attack ... just throw the ball in Pyburn's direction." Pyburn was named All-American after his junior year and passed up his senior season to play professional baseball. After playing with the Baltimore Orioles, Pyburn returned to SEC football as an assistant coach at the University of Georgia.



JOE CHILDRESS

Joe Childress was a threat as both a fullback and a placekicker for the 1953-1955 squads. He led the team in rushing as a junior with 836 yards on 148 carries. His top game in his Auburn career came against fifth-ranked Miami in 1954 when he gained 164 yards on 29 carries as Auburn won 14-13. Childress was selected MVP in the 1954 and 1955 Gator Bowls and was also selected All-SEC in those years. Childress was named All-American by the Football Writers of America in 1955. After leaving Auburn, Childress played in the NFL for 10 years with the Chicago and St. Louis Cardinals.



FRANK D'AGOSTINO

A quick, powerful tackle and explosive blocker, Frank D'Agostino made four All-America teams as a tackle including the *Associated Press* team in 1953. He was known for his ability to block at the point of attack and was a talented downfield blocker. Regarded as one of the quickest tackles to ever play in the SEC, D'Agostino was a first-team All-SEC selection in 1953 and 1955. Following his tenure at Auburn, he returned home to Philadelphia and played briefly with the Philadelphia Eagles. Players

History



Coaches

2005 Review

Records

History

After gaining 879 yards on 123 carries in including 178 1955 against Chattanooga, Fob James held the record as Auburn's all-time leading rusher with 1,913 yards. His record stood for 21 years. James was named All-American by Movietone News and International News Service in 1955. He was also selected SEC Back of the Year by the Atlanta Touchdown Club the same year. James later served as Alabama's governor from 1979-1983 and again from 1995-1999.

FOB JAMES




JIMMY PHILLIPS

Jimmy Phillips is one of Auburn's most celebrated All-Americans, making 11 All-America teams in 1957. He averaged 23.8 yards per reception and caught four touchdown passes that year. Phillips led the SEC in receiving in 1956 with 23 receptions for 383 yards and four touchdowns. In 1955, he was named the SEC's Sophomore of the Year and was named national Lineman of the Week for his performance in Auburn's 14-12 victory over Georgia Tech, Auburn's first win over the Yellow Jackets in 15 years. Phillips was later an all-pro receiver for the Los Angeles Rams and Minnesota Vikings and led the NFL in receiving in 1961.



ZEKE SMITH

In 1958, Zeke Smith won the Outland Trophy given to the nation's top lineman and was selected as an All-America guard. He was the ringleader of a Tiger defense that held Tennessee to minus-33 yards offense and no first downs. Smith was named All-SEC later that year. Bobby Dodd, then Georgia head coach, called Smith and Kentucky lineman Lou Michaels "the greatest lineman in the SEC in the past 10 years." After leaving Auburn, Smith played professional football for the Baltimore Colts and New York Giants. Since 1977, Auburn has presented the Zeke Smith Award to the team's defensive Player of the Year.




JACKIE BURKETT

Though he played college baseball and basketball, Jackie Burkett will be remembered as one of Auburn's greatest centers. Burkett and Zeke Smith combined to give Auburn some of its greatest line play in history. He was named top center and linebacker by SEC coaches in 1958. Selected All-American in 1958 and 1959, Burkett captained the 1959 team and called defensive signals during his three-year varsity career.



KEN RICE

Ken Rice was a two-time All-American lineman, making two All-America squads in 1959, then becoming a consensus All-American in 1960. He was voted the SEC's best offensive lineman as a junior and senior, and was named the league's top defensive lineman as a senior. He was also named to the SEC's All-Sophomore team as a tackle despite playing behind All-SEC selection Cleve Wester in 1958. Rice, a first-round draft pick by both the AFL and NFL, was an All-Pro in his rookie year with the Buffalo Bills.




Ed Dyas swept All-America honors in football and scholastics in 1960. He set an NCAA record for most field goals in a season with 13. Auburn won four SEC games in 1960 with Dyas field goals. He was also a standout player at linebacker and fullback and concluded his career as Auburn's sixth all-time leading rusher with 1,298 yards. He finished fourth in the Heisman Trophy balloting in 1960 and was selected captain of the 1960 Scholastic All-America team.



JIMMY SIDLE

Jimmy Sidle became the first quarterback to lead the nation in rushing with 1,006 yards in 1963. He also led the SEC in offense with 1,712 yards and completed 53-of-136 passes for 706 yards and five touchdowns. After leading Auburn to a 9-1 season and an Orange Bowl bid, he was selected All-American in 1963. Due to a shoulder injury in the 1964 season opener against Houston, he was forced to move to tailback and saw limited playing time that year.



TUCKER FREDERICKSON

Tucker Frederickson was described by Coach Ralph Jordan as "the most complete football player I have seen in the 38 years I have been connected with the game." He was a consensus All-American and was Player of the Year in the South in 1964. An outstanding fullback and defensive back, Frederickson ended his Auburn career with 100-yard games against Georgia and Alabama. He was also a two-time winner of the Jacobs Blocking Trophy. Frederickson finished sixth in the Heisman balloting in 1964 and was the first player picked in the NFL draft by the New York Giants.

Auburn/NFL University



JACK THORNTON

As the leader of Auburn's 1964 defense which was ranked first in the nation, Jack Thornton was a first-team All-SEC defensive tackle. He started at offensive and defensive tackle on the 1963 Orange Bowl team. In 1965, he repeated as All-SEC and was selected All-American by Newspaper Enterprises Association. Thornton also led Auburn in interceptions that year, one of which led to the tying touchdown against Tennessee in a 13-13 deadlock.



BILL CODY

After playing as a running back and quarterback, Bill Cody made his mark as a linebacker. In 1963, he was a unanimous selection for the All-SEC sophomore team. He was a first-team All-SEC linebacker and made the All-SEC academic team in 1964 and 1965. He played on two bowl teams for Auburn including the Orange Bowl in 1963 and the Liberty Bowl in 1965.




FREDDIE HYATT

Auburn's leading wide receiver for three consecutive seasons, Freddie Hyatt shattered all Auburn receiving records in 1967. That year he caught 34 passes for 553 yards and six touchdowns. In Hyatt's junior year he caught four touchdown passes of over 30 yards, with three accounting for winning touchdowns. He was selected All-American by The Football News in 1967. Following his senior year, he played in the Blue-Gray, Senior Bowl, Coaches' All-America and College All-Star games becoming the first player in Southern football history to have that distinction.




DAVID CAMPBELL

A two-time All-SEC defensive tackle, David Campbell was selected a firstteam NEA All-American in 1968. Also in that year, Campbell was twice an *Associated Press* Southeastern Lineman of the Week, *Sports Illustrated* Lineman of the Week and was named Most Valuable Lineman in Auburn's 34-10 Sun Bowl victory over Arizona. He will be forever remembered for his spectacular play against Miami that year, leading Auburn to a 31-6 win over the fifthranked Hurricanes.



BUDDY McCLINTON

Buddy McClinton is Auburn's all-time career interception leader with 18. In 1969, McClinton intercepted nine passes, an Auburn record, and was named to seven All-America teams as a safety. He started every game in his career. McClinton intercepted four passes, returning one for a touchdown and was selected the Most Valuable Player in Auburn's 1968 Sun Bowl win over Arizona.



LARRY WILLINGHAM

Another consensus All-America defensive back, Larry Willingham made eight All-America teams in 1970. He intercepted 11 passes in his Auburn career, including seven in 1969. He picked off four passes in 1970 and returned one 52 yards for a touchdown in Auburn's 36-23 upset of Tennessee. His first college punt return was 70 yards. Willingham played professionally for the St. Louis Cardinals of the NFL and Birmingham of the WFL.



PAT SULLIVAN

Auburn's first Heisman Trophy winner in 1971, Pat Sullivan changed the face of Auburn football and broke many SEC and NCAA records along the way. He was a two-time All-American in 1970 and 1971. In 1970, he was the NCAA total offense leader with 2856 yards and set an NCAA record for most yards per play with 8.57. Sullivan also tied an NCAA record for most touchdowns responsible with 71. In his career, Sullivan threw 817 passes and completed 454 for 6,284 yards and 53 touchdowns. Former Alabama head coach Paul "Bear" Bryant said of Sullivan, "He does more things to beat you than any quarterback I've ever seen."



TERRY BEASLEY

Georgia coach Vince Dooley described Terry Beasley as "a boy wonder" after his performance that riddled the Georgia secondary for 130 yards and two touchdowns in 1971. For his career, Beasley, an All-American in 1970 and 1971, caught 141 passes for 2,507 yards and 29 touchdowns. He led the SEC in scoring with 72 points in 1970. He also led the SEC in receiving that year with 52 receptions for 1,051 yards. As a senior, he caught 55 passes and scored 12 touchdowns. Beasley was named the College Pass Receiver of the Year by the Columbus, Ohio Touchdown Club following his senior season.

Records


Coaches

Auburn

Outlook

Players





MIKE FULLER

An All-American defensive back in 1974, Mike Fuller was one of Auburn's all-time leading punt returners. He returned 30 punts for 502 yards and three touchdowns in 1974, which ranked him fourth in the nation. Also in 1974, Fuller returned two punts for touchdowns in a 52-6 rout of Chattanooga and returned a punt 52 yards for a touchdown in Auburn's 24-20 win over Mississippi State. During his junior year, 1973, fuller was second in the nation in punt returns averaging



KEN BERNICH

Ken Bernich was a consensus All-America linebacker in 1974. He was a member of the Associated Press, Walter Camp and Kodak-Coaches All-America teams. In 1974, he was Auburn's second leading tackler with 94. Bernich led Auburn in tackles as a sophomore and junior and was captain of the 1975 Senior Bowl team.



NEIL O'DONOGHUE Neil O'Donoghue's 57-yard field goal

against Tennessee in 1976 still remains tied the record for the longest field goal in Auburn history. In 1975, the soccer player from St. Bernard College transferred to Auburn and played in only the third college football game he had ever seen. In his first collegiate season, O'Donoghue connected on nine-of-10 field goal attempts from inside the 43. He was an excellent long-range kicker and made a 54-yarder against Mississippi State and another for 53 yards against Virginia Tech in 1975. In 1976, he made three attempts of over 50 yards and was named All-American by the Football News.



KEITH UECKER

A four-year offensive line starter, Keith Uecker started his first three years at offensive tackle then moved to guard his senior year. He won Auburn's Ken Rice Award twice, given to Auburn's Outstanding Offensive Lineman. As cocaptain of Pat Dye's first Auburn team, Uecker made the Mizlou All-American team in 1981. He also played in the Blue-Gray and Senior Bowl all-star games. After his tenure at Auburn, Uecker played for the Denver Broncos.



19.1 yards. After leaving Auburn, he

played with San Diego and Cincinnati of

the NFL and Birmingham of the WFL.

BOB HARRIS

Along with Tucker Frederickson, Bob Harris is recognized as the best defensive back in Auburn history. Like Frederickson, Harris' forte was run support. In 1981, he made 118 tackles, third best on the squad. In 1982, he was again Auburn's third leading tackler with 94. His top game came against Alabama in 1982 when he intercepted two passes. Harris' first interception set up a touchdown and the other preserved Auburn's first win over Alabama in 10 years.



DONNIE HUMPHREY

Donnie Humphrey was the first fiveyear letterman in Auburn history. He was an All-SEC performer in 1981 and was Auburn's second leading tackler that year with 121. Touted for All-America honors in 1982, he was injured in Auburn's second game versus Southern Mississippi and was allowed to return for a fifth year. In 1983, Humphrey was a big-play maker on Auburn's SEC and Sugar Bowl championship squad. He was All-SEC and was selected a WTBS All-American in 1983.



GREGG CARR

As Auburn's leading tackler for three seasons, Gregg Carr was the SEC's most honored athlete in 1984. As a senior, he was a consensus All-American, National Football Foundation Scholar-Athlete and one of the NCAA's Top Five Student-Athletes. Carr was nominated for the Lombardi Award in 1984. A three-time All-SEC selection and a fourtime Academic All-SEC team member, he was Auburn's leading tackler as a sophomore and junior and the second leading tackler as a senior. After his Auburn career, Carr played briefly with the Pittsburgh Steelers.



BO JACKSON

Bo Jackson is recognized as one of the greatest players to ever play college football. The winner of the 51st-annual Heisman Trophy as the outstanding college football player in America in 1985, Jackson holds virtually every rushing record in the Auburn book. The two-time All-American and three-time All-SEC selection is the Tigers' all-time leading rusher and scorer and the only Auburn back to ever rush in excess of 4,000 yards in a career. He was only the third back in SEC history to do so. Jackson lettered in football, baseball and track at Auburn. He signed a professional baseball contract with the Kansas City Royals.







LEWIS COLBERT

Regarded as one of the best punters in Auburn history, Lewis Colbert was a first-team All-America selection by Kodak. He finished his career as Auburn's record holder for career punts and career yardage. In 1985, his senior season, he led the SEC in punting with a 45.8 yard average. Colbert was known for his long punts including a 77-yarder against Southwest Louisiana in 1985. He also punted the ball inside the opponent's five-yard line on six occasions during his senior season. Colbert walked on at Auburn and overcame a club foot in becoming an All-American.




BEN TAMBURELLO

A finalist for both the Outland Trophy and Lombardi Award in 1986, Ben Tamburello was a unanimous All-America selection as a senior and made The Football News All-America squad as a junior in 1985. He anchored an offensive line that led the league in rushing with a 312.5 yards per game average. An All-SEC and Academic All-SEC selection as well, Tamburello blocked for Heisman Trophy winner Bo Jackson and All-America tailback Brent Fullwood during his Auburn career. He established himself as one of the outstanding offensive linemen in the country and, perhaps, in Auburn history.



BRENT FULLWOOD A unanimous All-America and All-SEC selection in 1986, Brent Fullwood rushed

for 1391 yards on 167 carries and scored ten touchdowns as a senior. His senior-season total was first in the SEC and the secondbest single season total in Auburn history. His 8.3 yards per carry average led the nation in 1986 and placed him sixth on the Heisman Trophy ballot. Also during his senior year, Fullwood received the Wally Butts Memorial Award given to the best offensive back in the Southeast. He ended his career with 2,789 yards, fourth on the Auburn all-time rushing list. He went on to a short NFL career with the Green Bay Packers and the Cleveland Browns.



AUNDRAY BRUCE

He was the first pick in the 1988 NFL draft, going to the Atlanta Falcons. He was a three-year starter at Auburn making the Walter Camp, Scripps-Howard and Kodak Coaches All-America teams as a senior and All-SEC in 1986 and 1987. Bruce gave what might be Auburn's best defensive performance ever against Georgia Tech in 1987, intercepting three passes, returning one 45 vards for a touchdown, causing a fumble that was recovered in the end zone for another Auburn touchdown, recording three quarterback sacks, recovering one fumble and accounting for an additional nine tackles.



KURT CRAIN

Described by Coach Pat Dye as having

"linebacker personality," Kurt Crain led

Auburn in tackles in 1986 and 1987,

making the Associated Press All-

America team in 1987. Known for his

kamikaze style, he led the team in inter-

ceptions in 1987 with five. Crain, a

transfer from Memphis State, had 324

tackles during his Auburn career, four

sacks, seven interceptions and three

fumble recoveries. He was a two-time


All-SEC selection in 1986 and 1987 and

was the team's on-field leader those

years as well.

STACY SEARELS

Stacy Searels was one of the most versatile offensive linemen in Auburn history. When the Tigers were setting records with Heisman Trophy winner Bo Jackson and All-American Brent Fullwood, Searels was one of Auburn's best run blockers. When Auburn went to a more pass oriented offense in 1987, Searels was one of Auburn's best pass blockers as well. A three-year starter at tackle, he was All-SEC in 1986 and 1987 and an AP and Football News All-American in 1987. Searels was a fourth round pick in the NFL draft, going to San Diego.



TRACY ROCKER As a premier player for the nation's topranked defense, Tracy Rocker made history in 1988 when he became the first player from the SEC to win both the Outland Trophy and Lombardi Award. Rocker was a three-time All-SEC player at defensive tackle and a two-time All-American. He had 100 tackles in his Lombardi-Outland season and recorded 354 tackles in his four-year career, 48 of which were behind the line of scrimmage. Rocker led the SEC in tackles by a down lineman as a freshman in 1985. He made All-SEC as a sophomore and junior and made the Football Writers, Walter Camp, Scripps-Howard and Football News All-America teams as a junior.

Players

University

Coaches

2005 Review


Walter Reeves made *The Sporting News* All-America team in 1988, capping a four-year career that ranks as one of the greatest tight end careers in Auburn history. Reeves consistently graded in the 90s as a blocker and was also a clutch pass receiver. His ability to carry wouldbe tacklers with him resulted in many crucial first downs for Auburn. Reeves was a second-round NFL draft pick by the Phoenix Cardinals.

WALTER REEVES




BENJI ROLAND

Benji Roland anchored the Auburn defensive line for four years, 1985-88. His ability to control the middle of the line from his noseguard position was a big factor in Auburn's 1988 SEC Championship run when the Tigers led the nation in total defense, rushing defense and scoring defense. Roland played briefly with the Tampa Bay Buccaneers after leaving Auburn.



ED KING

Ed King became the third player in Auburn history to be named an All-American as a sophomore when he was named to the Scripps Howard, Walter Camp and Football News All-America teams in 1989. He was a consensus All-America selection in 1988 and passed up his senior season to enter the 1991 NFL draft. He was a second round draft pick by the Cleveland Browns.



CRAIG OGLETREE

As the cornerstone of the Auburn defense, Craig Ogletree led the 1989 SEC champions in sacks with 11 for minus-62 yards. His 113 tackles included 14 behind the line of scrimmage. His big play ability contributed to Auburn's three straight SEC championships from 1987 through 1989. Ogletree was named to *The Sporting News* All-America team in 1989. Ogletree had a brief stint with the Cincinnati Bengals after leaving Auburn.




DAVID ROCKER

A Lombardi finalist in 1990, David Rocker joined his brother Tracy in becoming Auburn's All-Americans from the same family. Rocker made the Walter Camp and Kodak Coaches All-America teams in 1990. He was a consensus All-SEC player in 1989 and 1990 and went on to a three-year NFL career with the Los Angeles Rams.




Wayne Gandy anchored the Tigers' 1993 offensive line that paved the way to the program's first 11-0 season. He played 708 of the 800 snaps during the undefeated season. The finalist for the Outland Trophy was selected to the Scripps Howard, Football Writers and Associated Press All-America teams. Gandy started 31 consecutive games and was a consensus All-SEC offensive tackle. Equally effective in pass protection and run blocking, Gandy did not allow a sack during the 1993 campaign, grading 80 percent for the season. Gandy was a first-round NFL draft pick by the Los Angeles Rams.



TERRY DANIEL

Terry Daniel earned consensus All-America and All-SEC honors as a junior following the best season ever by an Auburn punter. He finished the 1993 season with a 46.9 yards per punt average, ranking him second in the nation. Daniel booted 16 punts of more than 50 yards, three of more than 60 yards as well as a career-long punt of 71 yards. Daniel was more than just a distance punter. He landed 11 punts inside opponents' 20-yard line, including a 49-yard effort against Alabama that was downed at the 6-yard line and led to an Auburn safety.





BRIAN ROBINSON

With eight interceptions his junior year, Brian Robinson led the SEC and placed second in the nation. He is Auburn's career record holder with three interception returns for touchdowns. Robinson was a consensus first-team All-American and ended his career with 13 interceptions. He will always be remembered for his performance in the 1994 Florida game where he intercepted three passes, one of which set up the game-winning drive in Auburn's 36-33 win over the first-ranked Gators.




After leading the SEC in receiving yards

Preserved and breaking Aubern's singleseason record for receptions, Frank Sanders was named first-team All-America by Associated Press, the Football Writers of America and Scripps Howard. He caught 58 passes for 910 yards and seven touchdowns during his senior year. A consensus All-SEC selection, Sanders finished his Auburn career second in total receptions with 121, receiving yardage with 1,998 and receiving touchdowns with 15. He was a second-round draft pick by the Arizona Cardinals.



CHRIS SHELLING

Chris Shelling was a first-team All-America selection by Football Writers and Scripps Howard in 1994. He started at both corner and safety during his fouryear career. Shelling was one of three finalists for the Thorpe Award given to the top defensive back in the nation. His senior year, he led Auburn defensive backs with 96 tackles and was second on the team with 61 solo stops. He recorded two sacks that year and made three interceptions and gained 65 yards in interception returns. His performance in the 1994 LSU game with 18 tackles and a fumble recovery for a touchdown earned him SEC Player of the Week honors.



VICTOR RILEY

Prior to his senior season, Victor Riley was rated by *The Sporting News* as one of the top six offensive tackles in the nation and was a pre-season All-SEC selection. His senior year, he was chosen as a first-team Coaches' All-American and was a consensus All-SEC pick. Riley started 34 games at either tackle or guard, including eight as a true freshman. He led the team with 13 pancake blocks.




TAKEO SPIKES

In 1997, Takeo Spikes led the Tigers with 136 tackles. He recorded 79 tackles in his last six games and was a Butkus semi-finalist two-straight years. Rated by The Sporting News as one of the top four inside linebackers in the nation, Spikes tied his career-high with 18 tackles against Florida, 14 solo. Also in his junior season, Spikes had two interceptions and returned one for a touchdown. In 1996, Spikes received the Zeke Smith Award as Auburn's Defensive Player of the Year and the Mike Kolen Award as Auburn's leading tackler. Spikes passed up his senior season to enter the 1998 NFL draft, after being named as a first-team All-American by The Sporting News.



DAMON DUVAL

In 2001, Damon Duval was named to the Walter Camp and American Football Coaches' Association All-America teams as a kicker after connecting on 16-of-26 field goals during his junior season. Duval kicked three game-winning field goals for the Tigers in 2001, including a 44-yarder with 10 seconds left in driving rain to help Auburn upset top-ranked Florida, 23-20, on Oct. 13. A finalist for the Lou Groza Award, Duval was also named to the Coaches' All-SEC team at both kicker and punter, becoming the first player to ever be named to the team at two different positions.



KARLOS DANSBY

Karlos Dansby was named an All-American by the American Football Coaches Association after leading the Auburn defense to a number five national ranking in total defense in 2003. As a senior, Dansby collected a team-leading 84 tackles including 14 tackles for loss. He also forced four fumbles and broke up six passes. A semifinalist for the Butkus Award, Dansby was a two-time All-SEC selection. He also named the Atlanta Touchdown Club Defensive Back of the Year. In 2001, he was invited to the ESPY Awards for an acrobatic interception and ensuing pass he made in the Chick-fil-A Peach Bowl.

Auburn

Outlook

University



Coaches

2005 Review


MARCUS McNEILL Offensive tackle Marcus McNeill was was a two-time All-American for the Tigers and the first AU player since Ed King (1989-90) to be All-American in back-to-back years. He was named a

Sportsline.com All-American in 2004, becoming Auburn's first offensive lineman to earn All-America honors since 1997, and was a consensus All-American as a senior in 2005 McNeill was a coaches and Associated Press All-SEC First-Team member as both a junior and senior, and received the Jacobs Trophy as the SEC's top blocker following his senior campaign, when he was also one of three finalists for the Outland Trophy.




CARLOS ROGERS

The 2004 Auburn perfect season was led by cornerback Carlos Rogers, who helped the Tigers lead the country in scoring defense. A consensus All-American, Rogers won the Jim Thorpe Award, presented annually to the nation's best defensive back. A finalist for the Broko Nagurski Award, Rogers tallied 47 stops with two interceptions. A native of Augusta, Ga., Rogers was named All-American by the Associated Press, Football Writers Association of America and Walter Camp. Rogers was the highest Auburn defensive back ever drafted when the Washington Redskins selected him ninth overall in the 2005 NFL Draft.



JUNIOR ROSEGREEN

and SI.com All-American in 2004. Rosegreen was a All-SEC First-Team member after recording 57 tackles with a team-leading six interceptions. Against Tennessee in 2004, Rosegreen tied a Southeastern Conference record and set a school mark with four interceptions against the Volunteers. A four-year starter at Auburn, Rosegreen notched 196 stops with nine interceptions in 51 starts. His 51 career games tied a school mark for most games in a career.



CARNELL WILLIAMS

In 2004, Carnell "Cadillac" Williams was named to the American Football Coaches Association All-America team after rushing for 1,165 yards and 12 TDs. As a senior, Williams was an All-SEC first-team member and was the SEC Special Teams Player of the Year while leading Auburn to a 13-0 record. A two-time first-team All-SEC pick, Williams finished as the school's all-time leader in rushing attempts (741), rushing touchdowns (45) and scoring (276) and ended second all-time in career rushing yards (3,831) and all-purpose yards (5,084). A 2001 freshman All-American, Williams was selected fifth overall by the Tampa Bay Buccaneers in the 2005 NFL Draft.

2005:

Carnell Williams, RB

Marcus McNeill, OT

| | ALL-AMERICANS | |
|----------------|-------------------------------------------|---------|
| 1932: | Jimmy Hitchcock, HB | |
| 1937: | Walter Gilbert, C | Т |
| 1942: | Monk Gafford, HB | Te M |
| 1944: | Tex Warrington, C | Pa |
| 1949: | Travis Tidwell, QB | Tu |
| 1954: | Jim Pyburn, E | W |
| 1955: | Frank D'Agostino, T | Jo |
| | Joe Childress, FB | Jir |
| 1057. | Fob James, HB | Bo |
| 1957: 1958: | Jimmy Phillips, E Jackie Burkett, C | Ra |
| 1956: | Zeke Smith, G | Tr |
| 1959: | Ken Rice, T | Pa |
| 1757. | Zeke Smith, G | |
| 1960: | Ed Dyas, FB | |
| | Ken Rice, T | |
| 1963: | Jimmy Sidle, QB | 19 |
| 1964: | Tucker Frederickson, FB | 19 |
| 1965: | Bill Cody, LB | |
| | Jack Thornton, T | |
| 1967: | Freddie Hyatt, E | |
| 1968: | Dave Campbell, T | 19 |
| 1969: | Buddy McClinton, S | 15 |
| 1970: | Terry Beasley, FL | |
| | Pat Sullivan, QB | |
| 1971: | Larry Willingham, DB Terry Beasley, WR | 19 |
| 19/1: | Pat Sullivan, QB | |
| 1974: | Ken Bernich, LB | |
| 1774. | Mike Fuller, S | |
| 1976: | Neil O'Donoghue, PK | 20 |
| 1981: | Keith Uecker, OT | |
| 1982: | Bob Harris, DB | |
| 1983: | Donnie Humphrey, DL | |
| | Bo Jackson, RB | 19 |
| 1984: | Gregg Carr, LB | 19 |
| 1985: | Lewis Colbert, P | 19 |
| | Bo Jackson, RB | 19 |
| 1001 | Ben Tamburello, C | 19 |
| 1986: | Brent Fullwood, RB | 19 |
| 1097. | Ben Tamburello, C | 19 |
| 1987: | Aundray Bruce, OLB Kurt Crain, LB | 19 |
| | Tracy Rocker, DT | 19 |
| | Stacy Searels, OT | 19 |
| 1988: | Walter Reeves, TE | 19 |
| | Tracy Rocker, DT | 19 |
| | Benji Roland, NG | 20 |
| 1989: | Craig Ogletree, LB | |
| | Ed King, OG | |
| 1990: | Ed King, OG | |
| | David Rocker, DL | |
| 1993: | Terry Daniel, P | 19 |
| 1001 | Wayne Gandy, OT | 19 |
| 1994: | Chris Shelling, DB | 19 |
| | Brian Robinson, DB | 20 |
| 1997: | Frank Sanders, WR Victor Riley, OL | -0 |
| 177/; | Takeo Spikes, LB | |
| 2001: | Damon Duval, K | 1 10 |
| 2001: | Karlos Dansby, LB | 19 |
| 2004: | Marcus McNeill, OT | 19 |
| | Carlos Rogers, DB | 19 |
| | Junior Rosegreen, DB | 19 |
| | Cornell Williams DP | 1 |

NATIONAL FB FOUNDATION HALL OF FAME

erry Beasley, WR like Donahue, Coach at Dye, Coach ucker Frederickson, HB Valter Gilbert, C hn W. Heisman, Coach mmy Hitchcock, HB o Jackson, RB alph "Shug" Jordan, Coach racy Rocker, DT at Sullivan, QB

HEISMAN TROPHY

971: Pat Sullivan, QB 985: Bo Jackson, RB

OUTLAND TROPHY

958: Zeke Smith, G 988: Tracy Rocker, DT

LOMBARDI AWARD

988: Tracy Rocker, DT

THORPE AWARD

004: Carlos Rogers, CB

ACADEMIC ALL-AMERICANS

| 1957: | Jimmy "Red" Phillips, E |
|-------|-------------------------|
| 1959: | Jackie Burkett, C |
| 1960: | Ed Dyas, FB/K |
| 1965: | Bill Cody, LB |
| 1969: | Buddy McClinton, S |
| 1971: | Pat Sullivan, QB |
| 1974: | Bobby Davis, LB |
| 1975: | Chuck Fletcher, OT |
| 1976: | Chris Vacarella, FL |
| 1980: | Jim Skuthan, OG |
| 1984: | Gregg Carr, LB |
| 1994: | Matt Hawkins, PK |
| 1995: | Matt Hawkins, PK/P |
| 2003: | Dontarrious Thomas, LB |

NATIONAL FB FOUNDATION SCHOLAR-ATHLETE AWARDS

Ed Dyas, FB 960: 963: John Cochran, LB Gregg Carr, LB 985: 003: Dontarrious Thomas, LB

SEC COACH OF THE YEAR

Jack Meagher 935: Ralph "Shug" Jordan 953. Ralph "Shug" Jordan 963: 972: Ralph "Shug" Jordan 1983: Pat Dye 1987: Pat Dye 1988: Pat Dye 1993: Terry Bowden 2004: Tommy Tuberville



SEC MOST VALUABLE PLAYER

| 1936: | Walter Gilbert, C |
|-------|--------------------------------|
| 1949: | Travis Tidwell, QB |
| 1963: | Jimmy Sidle, QB |
| 1964: | Tucker Frederickson, FB |
| 1970: | Pat Sullivan, QB |
| 1971: | Pat Sullivan, QB |
| 1979: | Joe Cribbs, RB |
| 1985: | Bo Jackson, TB |
| 1988: | Tracy Rocker, DT |
| 2000: | Rudi Johnson, TB |
| 2004: | Jason Campbell, QB (Offensive) |
| | |

SEC SCHOLAR-ATHLETE OF THE YEAR

2003: Dontarrious Thomas, LB

BIRMINGHAM QB CLUB SEC MVPS

Monk Gafford (Back) 1942: 1949: Travis Tidwell (Back) Joe Childress (Back) 1954: 1957: Jimmy Phillips (Lineman) 1958: Zeke Smith (Lineman) Ed Dyas (Back) 1960: Jimmy Sidle (Back) 1963: Tucker Frederickson (Back) 1964: 1969: Mike Kolen (Lineman) Pat Sullivan (Back) 1970: Terry Beasley (Lineman) 1971: Pat Sullivan (Back) 1974: Mike Fuller (Back) Joe Cribbs (Back) 1978: 1979: Joe Cribbs (Back) 1984: Gregg Carr (Lineman) Bo Jackson (Back) 1985: 1986: Brent Fullwood (Back) Tracy Rocker (Lineman) 1988: Reggie Slack (Back) 1989: Stan White (Back) 1993: Jason Campbell (Back) 2004:

ATLANTA TD CLUB SEC AWARDS

| | SEC Back of the Year |
|-------|-------------------------|
| 1949: | Travis Tidwell, QB |
| 1954: | Bobby Freeman, QB |
| 1955: | Fob James, HB |
| 1964: | Tucker Frederickson, FB |
| 1970: | Pat Sullivan, QB |
| 1972: | Terry Henley, TB |
| 1979: | Joe Cribbs, RB |
| 1983: | Bo Jackson, RB |
| 1985: | Bo Jackson, RB |
| 1986: | Brent Fullwood, RB |
| 2000: | Rudi Johnson, RB |
| 2002: | Ronnie Brown, RB |
| | |

SEC Lineman of the Year

- 1958: Zeke Smith, G 1984: Gregg Carr, LB 1986: Ben Tamburello, C Stacy Searels, OT 1987: 1988: Tracy Rocker, DT
- Wayne Gandy, OT 1993:

SEC Defensive Back of the Year

1994: Brian Robinson, FS

| 2003: | Carlos Rogers, DB |
|-------|-------------------------|
| 2004. | Carlos Rogers, DD |
| | |
| | JACOBS AWARD |
| | SEC Blocker of the Year |
| 1940: | Lloyd Cheatham, G |
| 1963: | Tucker Frederickson, FB |
| 1964: | Tucker Frederickson, FB |
| 2001: | Kendall Simmons, OT |
| 2005: | Marcus McNeill, OT |
| | |
| | |

2003: Karlos Dansby LB

ASWA AMATEUR ATHLETE OF THE YEAR

| 1976: | Harvey Glance (Track) |
|-------|---------------------------|
| 1979: | Joe Cribbs (Football) |
| 1980: | Rowdy Gaines (Swimming) |
| 1982: | Randy Campbell (Football) |
| 1985: | Rowdy Gaines (Swimming) |
| 1986: | Bo Jackson (Football) |
| 2001: | Gabe Gross (Baseball) |
| 2004: | Jason Campbell (Football) |
| | |

ASWA PROFESSIONAL ATHLETE OF THE YEAR

| 1980: | William Andrews (Football) |
|-------|--------------------------------|
| 1987: | Charles Barkley (Basketball) |
| 1989: | Bo Jackson (Football/Baseball) |
| 1991: | Frank Thomas (Baseball) |
| 1993: | Frank Thomas (Baseball) |
| 1994: | Frank Thomas (Baseball) |
| 1997: | Kevin Greene (Football) |
| 2001: | Tim Hudson (Baseball) |
| | |

SEC ALL-FRESHMAN

| 1986: | John Hudson, OL, James Joseph, RB |
|-------|------------------------------------------|
| 1988: | Anthony Judge, LB, Ed King, OL, Henry |
| | Love, RB, Shayne Wasden, WR |
| 1989: | Darrell Williams, RB |
| 1990: | Anthony Redmon, OL, Stan White, QB |
| | James Willis, LB |
| 1991: | Thomas Bailey, KR, Joe Frazier, RB |
| | Fred Smith, DB |
| 1992: | Anthony Harris, ILB |
| 1993: | Willie Anderson, OL |
| 1994: | Ken Alvis, DB, Victor Riley, OL |
| 1995: | Robert Baker, KR, Jimmy Brumbaugh, |
| | DL, Martavius Houston, DB, Takeo |
| | Spikes, LB |
| 1996: | Jeno James, OL, Brad Ware, DB |
| 1997: | Larry Casher, DB, Rob Pate, DB |
| 1998: | James Callier, LB |
| 1999: | Ronney Daniels, WR, Damon Duval, P |
| 2000: | Roshard Gilyard, Whip, Robert |
| | Johnson, TE, DeMarco McNeil, DT, |
| | Dontarrious Thomas, LB |
| 2001: | Ronnie Brown, RB; Carlos Rogers, CB; |
| | Carnell Williams, RB |
| 2002: | Marcus McNeill, OT; Cooper Wallace, TE |
| 2003: | Will Herring, S; Courtney Taylor, WR |
| 2004: | Quentin Groves, DE; Stanley McClover, DE |
| | |
| | SEC FRESHMAN OF THE YEAR |
| | |

<u>SEC FRESHMAN OF THE TEAK</u>

1990: James Willis (Defensive) 1995: Martavius Houston (Co-Defensive) 1999: Ronney Daniels

Bo Jackson (10/18) Bo Jackson (11/16) Brent Fullwood (9/27) Brent Fullwood (10/11) Brent Fullwood (10/25) Brent Fullwood (11/29) Jeff Burger (10/10)

Bo Jackson (9/6) Bo Jackson (10/4)

1985:

1986:

1987:

SEC PLAYER OF THE WEEK

OFFENSE

Jeff Burger (11/14) Stacy Danley (11/28) 1988: Reggie Slack (11/12) 1989: Alexander Wright (9/9) Alexander Wright 12/2) 1990: James Joseph (9/15) Stan White (9/29) 1993: James Bostic (9/4) Stan White (9/18) Stan White (10/16) James Bostic (11/13) 1994: Patrick Nix (10/8) Patrick Nix (10/15) Stephen Davis (10/29) 1997: Dameyune Craig (9/22) 1999: Ben Leard (11/15) 2000: Rudi Johnson (9/2) Carnell Williams (11/10) 2001: 2002: Carnell Williams (9/16) Carnell Williams (9/30) Ronnie Brown (11/4) 2003: Carnell Williams (10/6) Carnell Williams (10/13) Carnell Williams (10/20) Carnell Williams (11/24) 2004: Carnell Williams (9/13) Jason Campbell (9/20) Jason Campbell (10/18) 2005: Kenny Irons (10/15) Kenny Irons (11/12)

DEFENSE

1986: Aundray Bruce (9/27) Kurt Crain (10/18) Kurt Crain (11/29) 1987: Nate Hill (9/5) Kurt Crain (10/3) Aundrav Bruce (10/17) Kurt Crain (10/31) Kurt Crain (11/28) 1988: Tracy Rocker (9/24) Quentin Riggins (10/29) Brian Smith (11/12) Ron Stallworth (11/26) 1989: Lamar Rogers (9/16) Quentin Riggins (11/4) John Wiley (11/18) 1990: Walter Tate (10/6) 1991: Darrell Crawford (9/14) 1992: Tim Cromartie (9/26) Chris Shelling (10/9) 1993: Brian Robinson (10/30) Jason Miska (11/20) 1994: Mike Pelton (9/5) Chris Shelling (9/19) 1995: Marcellus Mostella (9/2) Marcellus Mostella (10/7)

| | i. |
|---|----|
| σ | |
| - | |
| = | |
| | |
| 3 | |
| _ | |
| | |

History



- 1
- 1
- 1
- 1
- 1
- 1 1
- 2
- 2

1942:

1944:

1949:

1953:

1954:

1955:

1957:

1958:

1959:

1960:

1961:

1963: 1964:

1965:

1966:

1967:

1968:

1969:

1970:

1971:

1972:

1973:

1974:

1975:

1977:

1978:

1979:

1980:

1981:

1982:

1983:

1984:

1985:

1986:

1987:

1

F

| Coach | |
|-------------|--|
| 2005 Review | |
| Records | |
| History | |
| Auburn/NFL | |
| sity | |

1

1

1

1

Univer

Auburn

Outlook

Players

es

| | Takeo Spikes (11/2) |
|----------------|---------------------------------------------------------|
| 1997: | Takeo Spikes (11/17) |
| 2000: | Rodney Crayton (10/28) |
| 2001: | Dontarrious Thomas (10/13) |
| | Rashaud Walker (10/13) |
| 2002: | Reggie Torbor (9/23) |
| | Karlos Dansby (10/28) |
| | Travaris Robinson (11/25) |
| 2004: | Junior Rosegreen (10/4) |
| | Travis Williams (11/1) |
| 2005: | Will Herring (9/10) |
| 2000. | Travis Williams (10/1) |
| | |
| | OFFENSIVE LINEMAN |
| 2004: | Troy Reddick (9/13) |
| 2001. | Marcus McNeill (10/25) |
| 2005: | Leon Hart (11/5) |
| 2003. | Joe Cope (11/12) |
| | Joe Cope (11/12) |
| | DEFENSIVE LINEMAN |
| 2004: | Jay Ratliff (11/22) |
| | Marquies Gunn (10/29) |
| 2005: | Marquies Gunn (10/29) |
| | SDECIAL TEAMS |
| 2004 | SPECIAL TEAMS |
| 2004: | Kody Bliss (11/1) |
| | Carnell Williams (11/15) |
| | FRESHMAN |
| 2007 | FRESHMAN |
| 2005: | Brad Lester (9/17) |
| | Blake Field (9/24) |
| | Brad Lester (10/1) |
| | |
| | ALL-SOUTHERN CONFERENCE |
| | |
| 1002 | (1902-32) |
| 1902: | James Elmer, G |
| 1904: | Humphrey Foy, FB |
| 1905: | Frank Jones, T |
| 1908: | John Davis, T, Walker, Reynolds, E, |
| | L. Hardage, HB |
| 1909: | T.C. Locke, G, Harry Esslinger, T |
| 1910: | E.L. Caton, C, Bradley Streit,FB |
| 1911: | J.E. Davis, FB |
| 1912: | J.H. Thigpen, G, M.E, Meadows, T |
| 1913: | Frank Lockwood, G, Henry Robinson, E, |
| | Kirk Newell, QB, F.U. Harris, FB |
| 1914: | J.E. Pitts, C, G.E. Taylor, T, |
| | J.H. Thigpen, G, Richard Kearley, E |
| 1915: | G.E. Taylor, T, George Steed, G |
| 1916: | R.J. Ducote, E |
| 1917: | Pete Bonner, G, R.J. Ducote, FB |
| 1919: | Pete Bonner, T |
| 1920: | C.C. Warren, G, Noah Caton, C |
| 1921: | Noah Caton, C |
| 1922: | John Shirey, HB |
| | • |
| 1923: | J.D. Lawrence, C |
| 1923: 1932: | J.D. Lawrence, C David Arial. E. Jimmy Hitchcock. HB |
| 1923: 1932: | J.D. Lawrence, C David Arial, E, Jimmy Hitchcock, HB |
| | |
| | David Arial, E, Jimmy Hitchcock, HB |
| | |

| | (i ii st-iteani Oniy) |
|------|----------------------------------------|
| 933: | Ripper Williams, QB, Gump Ariail, E |
| 934: | Bennie Fenton, E |
| 935: | Haygood Paterson, T, Walter Gilbert, C |
| 936: | Walter Gilbert, C, Joel Eaves, E |
| 937: | Ralph Sivell, G |
| 938: | Torrance Russell, T |
| 940: | Dick McGowen, LH |
| | |

| | 15 |
|----------------------------------------------------------------------------------|------|
| Monk Gafford, LH | |
| Tex Warrington, C | |
| Travis Tidwell, QB | |
| Frank D'Agostino, T, Jim Pyburn, E | 1988 |
| Jim Pyburn, E, Joe Childress, FB | 1700 |
| Joe Childress, FB, Frank D'Agostino, T | |
| Fob James, LH, Jimmy Phillips, E | |
| Jimmy Phillips, E, Jerry Wilson, E | |
| Jerry Wilson, E, Zeke Smith, G | |
| Jackie Burkett, C, Cleve Wester, T | 1989 |
| Zeke Smith, G, Jackie Burkett, C | 1707 |
| Ken Rice, T | |
| Ken Rice, T, Ed Dyas, FB | 1990 |
| Dave Edwards, E | 1//0 |
| Jimmy Sidle, QB | |
| Tucker Frederickson, FB, Bill Cody, LB | 1991 |
| Jack Thornton, T | 1771 |
| Bill Cody, LB, Jack Thornton, T | |
| Gusty Yearout, G, Tommy Lunceford, S | 1992 |
| Gusty Yearout, LB | 1992 |
| • | 1993 |
| Tim Christian, SE, Mike Kolen, LB | 1993 |
| Buddy McClinton, S, David Campbell, DT, John Riley, PK, Loran Carter, QB, Tom | |
| Banks, C | |
| | 1994 |
| Tom Banks, C, Mike Kolen, LB | 1994 |
| Buddy McClinton, S, John Riley, PK | |
| Pat Sullivan, QB, Terry Beasley, SE, Gardner | |
| Jett, SP, Larry Willingham, DB, Bobby Strickland, LB | 1995 |
| Strickland, LB Dick Schmelz, WP, Temmy Verrout, DT | 1995 |
| Dick Schmalz, WB, Tommy Yearout, DT, Rob Brown, DE, David Boyorly, D. Torry, | |
| Bob Brown, DE, David Beverly, P, Terry | |
| Beasley, SE, Pat Sullivan, QB | 1006 |
| Dave Beck, DB, Terry Henley, TB | 1996 |
| Mac Lorendo, OT, Danny Sanspree, DE | 1007 |
| Benny Sivley, DT | 1997 |
| Benny Sivley, DT, Steve Taylor, C | |
| Mike Fuller, DB, David Langner, DB | 1000 |
| Rusty Deen, DE, Ken Bernich, LB | 1998 |
| Mike Fuller, S, Lee Gross, C | 1999 |
| Chuck Fletcher, OT, Rick Telhiard, DT | 2000 |
| Clyde Baumgartner, SP | |
| Lynn Johnson, OG, James McKinney, DB, | 2001 |
| Jorge Portela, SP, Freddie Smith, LB | 2001 |
| James McKinney, DB, Joe Cribbs, RB, Mike | 2002 |
| Burrow, OT, Frank Warren, DT | |
| James Brooks RB, Joe Cribbs, RB, Freddie | 2003 |
| Smith, LB, George Stephenson, OT, Frank | |
| Warren, DT | |
| James Brooks, RB, Frank Warren, DT | 2004 |
| George Stephenson, OT | |
| Danny Skutack, LB, Keith Uecker, OT | |
| Dowe Aughtman, NG, Bob Harris, SS | |
| Bo Jackson, HB, David Jordan, OB | |
| Doug Smith, DT | 2005 |
| Dowe Aughtman, NG, Pat Arrington, OT, | |
| Gregg Carr, LB, Donnie Humphrey, DT, | |
| David King, CB, Bo Jackson, HB | |

Kevin Porter, CB, Walter Reeves, TE Tracy Rocker, DT, Stacy Searels, OT Brian Shulman, P, Lawyer Tillman, WR Carlo Cheattom, CB, Stacy Danley, TB Rodney Garner, OG, Walter Reeves, TE, Quentin Riggins, LB, Tracy Rocker, DT, Benji Roland, NG, Brian Shulman, P, Reggie Slack, QB, Greg Staples, S; Ron Stallworth, DT, Jim Thompson, OT Ed King, OG, John Hudson, C, Craig Ogletree, OLB, Quentin Riggins, ILB David Rocker, DT, John Wiley, DB): Corey Barlow, DB, Ed King, OG David Rocker, DT, Rob Selby, OT John Wiley, DB Corey Barlow, DB, Eddie Blake, OG, Darrel Crawford, LB, Victor Hall, TE, Bob Meeks, C James Bostic, TB, Scott Etheridge, Kicker, James Willis, LB James Bostic, TB, Terry Daniel, P, Wayne Gandy, OT, Calvin Jackson, CB, Chris Shelling, CB, Anthony Redmon, OT, Shannon Roubique, C Willie Anderson, OT, Terry Daniel, P, Stephen Davis, RB, Mike Pelton, DT, Brian Robinson, DB, Shannon Roubique, C, Frank Sanders, WR Willie Anderson, OT, Stephen Davis, RB, 5: Andy Fuller, TE, Shannon Roubique, C, Matt Hawkins, PK Marcellus Mostella, OLB Jaret Holmes, PK, Victor Riley, OT Takeo Spikes, LB Jimmy Brumbaugh, DE, Jaret **7**: Holmes, PK, Victor Riley, OT, Takeo Spikes, LB Leonardo Carson, DE Larry Casher, CB Rodney Crayton, CB, Damon Duval, P Rudi Johnson, TB, Ben Leard, QB Kendall Simmons, OT Kendall Simmons, OT, Damon Duval, PK/P : Ben Nowland, C, Karlos Dansby, LB; Travaris Robinson, S Monreko Crittenden, OG, Karlos Dansby, LB, DeMarco McNeil, NG, Dontarrious Thomas, LB, Carnell Williams, RB Ronnie Brown, RB, Jason Campbell, QB, TJ Jackson, NG, Stanley McClover, DE, Marcus McNeill, OT, Carlos Rogers, CB, Junior Rosegreen, S, Carnell Williams, RB, Travis Williams, LB Kody Bliss, P, Kenny Irons, RB, Marcus McNeill, OT

David Jordan, OG, Doug Smith, DT

Lewis Colbert, P ,Harold Hallman, NG, Bo Jackson, TB, Tom Powell, FS Ben Tamburello, C, Steve Wallace, OT

Aundray Bruce, OLB, Kurt Crain, ILB

Brent Fullwood, TB, Tracy Rocker, DT

Stacy Searels, OT, Ben Tamburello, C

Aundray Bruce, OLB, Jeff Burger, QB

Kurt Crain, ILB, Win Lyle, PK

Gregg Carr, LB, David King, CB Jeff Lott, OG, Gerald Robinson, DE

Ben Thomas, DT

Gerald Williams, DT

Grade B+ A B B B+ B+

B+

B A B A-A B A-

B+ B+ B B B A B

B A-B

B B B+

2.34

2.06 2.20 2.10 2.22 2.02

2.11 2.35 2.00

2.41 2.33 2.76 3.13 2.39 2.76 3.00

2.41

2.22 2.37

3.00 2.80 2.81

2.43 2.44

2.42 2.25

2.22 2.54

2.00 2.27 2.20 2.36

2.00

3.93 3.39 3.01

ACADEMIC ALL-SEC

| | | _ | |
|-------|-------------------------------|-----------|----------------------------------------|
| Year | Player | Pos. | Curriculum |
| 1954: | Jimmy Long | End HB | Mechanical Engineering |
| 1955: | Dave Middleton | нв G | Pre-Medicine |
| 1955: | Bob Scarbrough Fob James | HB | Engineering Aero Engineering |
| | Joe Childress | HB | Education |
| 1957: | Jimmy Phillips | E | Education |
| | Lloyd Nix | QB | Pre-Dental |
| 1958: | Zeke Smith | Ĝ | Education |
| | Lloyd Nix | QB | Pre-Dental |
| | Tommy Lorino | HB | Business Administration |
| 1959: | Jackie Burkett | С | Forestry |
| 1960: | Ed Dyas | FB | Pre-Medicine |
| 1961: | Wayne Frazier | C | Education |
| 1962: | Winky Giddens David Rawson | T FB | Business Administration Pre-Dental |
| 1963: | | гь НВ | Pre-Dental Pre-Medicine |
| 1963: | Billy Edge Bill Cody | LB | Education |
| 1965: | John Cochran | MG | Space Engineering |
| 1,001 | Bill Cody | LB | Education |
| 1966: | Al Griffin | DE | Pre-Law |
| | Charles Collins | DT | Education |
| | Bobby Beaird | DB | Pre-Medicine |
| 1967: | Charles Collins | DT | Education |
| | Gusty Yearout | MG | Pre-Law |
| 10/0 | George Davison | DB | Liberal Arts |
| 1968: | Al Griffin | T DV | Engineering Business Administration |
| 1969: | John Riley John Riley | PK PK | Business Administration |
| 1909: | Buddy McClinton | FK S | Business Administration |
| | buddy meennion | • | System) |
| 1970: | Neal Dettmering | DE | Pre-Law |
| | Marell Jerkins | LB | Civil Engineering |
| 1971: | Pat Sullivan | QB | Business Administration |
| | Tommy Lowery | FB | Business Administration |
| | Mike Neel | R | English |
| 1972: | Chris Linderman | RB | Secondary Education |
| | Benny Sivley | DT | Secondary Education |
| | Mike Neel Dave Beck | R DB | English Business |
| 1973: | Benny Sivley | DT | Secondary Education |
| 1775. | Bill Luka | LB | Accounting |
| | Bobby Davis | LB | Finance |
| 1974: | Rick Neel | RB | Engineering |
| | Bobby Davis | LB | Business |
| | Bruce Evans | CB | Education |
| 1975: | Chuck Fletcher | Т | Pre-Medicine |
| | Chris Vacarella | WB | Business |
| 1976: | Rick Neel Dick Hayley | CB TE | Electrical Engineering Business |
| 19/0: | Bill Evans | T | Marine Biology |
| | Chris Vacarella | WB | Business |
| 1977: | Dick Hayley | TE | Business |
| | Marvin Trott | С | Pre-Optometry |
| | Freddie Smith | LB | Education |
| | Jeff Gray | DB | Pre-Medicine |
| 1978: | Dick Hayley | TE | Business |
| | Jorge Portela | PK | Electrical Engineering |
| 1070 | Jeff Gray Brad Everatt | DB T | Pre-Medicine Business |
| 1979: | Brad Everett Ken Luke | FS | Business |
| | Jorge Portela | гs PK | Electrical Engineering |
| | Gilbert Sellers | LB/C | Pre-Veterinary Medicine |
| | Charlie Trotman | QB | Political Science |
| | | - | System) |
| 1980: | Gilbert Sellers | С | Pre-Veterinary Medicine |
| | Ken Luke | DB | Industrial Management |
| | Brian Atkins | WR | Building Science |
| | | | |

| | Vernon Blackard | DE | Pre-Engineering | 3.20 | Г |
|-------|-----------------|------|-------------------------|------|-----|
| | Mark Dorminey | FS | Building Science | 3.61 | |
| | Jim Skuthan | G | Political Science | 3.54 | |
| 1981: | Vernon Blackard | DT | Pre-Engineering | 3.04 | |
| | Alan Bollinger | Р | Civil Engineering | 3.19 | |
| | Gregg Carr | LB | Chemical Engineering | 3.08 | |
| | Dan Dickerson | DT | Distributive Education | 3.06 | |
| | Mark Dorminey | FS | Building Science | 3.07 | |
| | Scott Riley | DE | Building Science | 3.13 | - h |
| 1982: | Vernon Blackard | DT | Forestry Engineering | 3.03 | |
| | Gregg Carr | LB | Engineering | 3.15 | |
| | Mark Dorminey | FS | Building Science | 3.02 | |
| | Tracy Turner | OT | Pre-Law | 3.06 | |
| 1983: | Gregg Carr | LB | Civil Engineering | 3.72 | |
| | Ed Graham | RB | Mechanical Engineering | 3.35 | |
| 1984: | Gregg Carr | LB | Civil Engineering | 3.47 | |
| | Kyle Collins | HB | Public Administration | 3.08 | - h |
| | Yann Cowart | С | Architecture | 3.00 | |
| | Jeff Parks | TE | Speech Communication | 3.15 | |
| | Ed Graham | HB | Mechanical Engineering | 3.48 | |
| | Tracy Turner | OL | Political Science | 3.65 | |
| 1985: | Russ Carreker | LB | Animal & Dairy Science | 3.37 | |
| | Kyle Collins | TB | Public Administration | 3.01 | |
| | Yann Cowart | OL | Building Science | 3.28 | |
| | Jeff Parks | TE | Speech Communication | 3.48 | - 1 |
| | Rob Shuler | OL | Finance | 3.44 | |
| | Jimmie Warren | CB | Rehabilitation Services | 3.08 | |
| 1986: | Russ Carreker | LB | Animal & Dairy Science | 3.38 | |
| | Yann Cowart | OG | Architecture | 3.19 | |
| | Gary Kelley | OLB | Adult Education | 3.00 | |
| | Pat Mote | SN | Industrial Arts | 3.05 | |
| | Tom Powell | FS | Vocational Education | 3.04 | |
| | Ben Tamburello | С | Adult Education | 3.05 | - H |
| 1987: | Win Lyle | РК | Pre-Medicine | 3.24 | |
| 1988: | Hal Clemmer | OLB | Accounting | 3.14 | |
| | Jimmy Clemmer | S | Economics | 3.04 | |
| | Win Lyle | РК | Pre-Medicine | 3.39 | |
| | Greg Staples | S | Criminal Justice | 3.08 | |
| | Shayne Wasden | WR | Liberal Arts | 3.30 | |
| 1989: | Hal Clemmer | OLB | Finance | 3.39 | |
| | Win Lyle | РК | Pre-Medicine | 3.66 | - 1 |
| 1990: | Pedro Cherry | WR | Pre-Engineering | 3.48 | |
| | Clay Davis | Κ | Pre-Medicine | 3.31 | |
| | Roy Hunter | DB | Social Work | 3.08 | |
| | Danny Ledbetter | LB | Pre-Business | 3.04 | |
| | Chad Muilenburg | FB | Building Science | 3.11 | |
| | Dale Overton | WR | Physical Education | 3.03 | |
| | Shayne Wasden | WR | Social Science Ed. | 3.38 | |
| 1991: | Chris Jones | SS | Management | 3.00 | 1 |
| | Chad Muilenburg | FB | Building Science | 3.11 | - 1 |
| | Richard Shea | DT | Management | 3.22 | |
| 1992: | Todd Boland | OL | Marketing | 3.14 | |
| | Sean Carder | WR | Pre-Vet Medicine | 3.23 | - 1 |
| | Terry Daniel | Р | Physical Education | 3.12 | - 1 |
| | Chris Gray | OL | Marketing | 3.05 | |
| | Richard Hanna | QB | Management | 3.00 | |
| | Clay Helton | QB | Mechanical Engineering | 3.02 | |
| | Shawn Malone | TE | Electrical Engineering | 3.63 | _ |
| 1993: | Todd Boland | OL | Marketing | 3.08 | _ |
| | Jimmy Bryan | FB | Mechanical Engineer | 3.43 | |
| | Sean Carder | WR | Veterinary Medicine | 3.36 | |
| | John Franklin | OL | Pre-Mech. Engineer | 3.02 | |
| | Stan White | QB | Radio Television Film | 3.04 | |
| 1994: | John Franklin | OL | Engineering | 3.34 | |
| | Matt Hawkins | PK | Finance | 3.86 | - H |
| | Patrick Nix | QB | Math/Political Science | 3.56 | |
| | J.D. Walker | WR | Health Promotion | 3.31 | |
| 1995: | Toby Anderson | LB | Forestry | 3.41 | |
| | John Franklin | TE | Agricultural Engineer | 3.15 | |
| | Matt Hawkins | P/PK | Graduate MBA | 3.97 | |
| 1 | | | | | - 1 |

Auburn

Outlook

Players

Coaches

2005 Review

Records

History

Auburn/NFL

University



A

| r |
|----------|
| |
| + |
| •= |
| Ś |
| <u> </u> |
| 5 |
| |
| > |
| |
| |
| . 🛏 |
| 5 |
| |
| |

| | Bryan Northcutt | PK/H OT | Applied |
|-------|----------------------------------|------------|---------------------|
| 1996: | Jim Roe Allan Brown | OT DB | Busines Politica |
| 1990: | Jim Roe | OT | Econor |
| | Jeremy Zills | P | Forestr |
| 1997: | Andrew Chambers | PK | Electric |
| | Dameyune Craig | QB | Adult F |
| | Ryan Hooker | QB | Pre-Bu |
| | David McGill | LB | Agricul |
| | Paul Owen | TE | Finance |
| | John Pass | PK | Aerosp |
| | Hicks Poor Anthony VanDeusen | WR DL | Second |
| | Brandon White | WR | Aerosp Philoso |
| | Jeremy Zills | P | Forestr |
| 1998: | Dustin Byrd | WR | Exercis |
| | Andrew Chambers | РК | Electric |
| | Ryan Hooker | WR | Market |
| | David McGill | DB | Agricul |
| | Rob Pate | DB | Liberal |
| | Reid Tankersley Brent Turner | TE SN | Liberal Distrib |
| | Marcus Washington | OLB | Wildlife |
| | Brandon White | WR | Philoso |
| | Jeremy Zills | Р | Forestr |
| 1999: | Dave Beasley | TE | Finance |
| | Rob Bironas | РК | Interna |
| | Brad Bourne | TE | Manage |
| | Damon Duval | Р | Undecl |
| | Rashan Frost | DT | Exercis |
| | Ryan Hooker Brent Mueller | WR DT | Market |
| | Rob Pate | FS | Mechai Zoolog |
| | Colin Sears | OL | Mgmt 1 |
| | Reid Tankersley | TE | Health |
| | Brent Turner | SN | Market |
| | Brandon White | WR | Philoso |
| 2000: | Damon Duval | Р | Health |
| | Rashan Frost | DT | Exercis |
| | Spencer Harris Ryan Hooker | OL WR | Mechai Market |
| | Michael Lindsey | DS | Busines |
| | Taylor Mosley | K | Pre-Me |
| | Brent Mueller | DT | Biomed |
| | Rob Pate | Whip | Zoolog |
| | Colin Sears | OT | Mgmt 1 |
| | Reid Tankersley | TE | Health |
| 2001: | Damon Duval | K | Health |
| | Justin Fetsko Michael Lindsey | WR DS | Pre-Phy Busines |
| | Javor Mills | DE | Sociolo |
| | Alton Moore | DE | Adult E |
| | Taylor Mosley | Κ | Biomed |
| | Ben Nowland | С | Industr |
| | Dontarrious Thomas | LB | Manag |
| | Reggie Torbor | DE | Crimin |
| 2002: | Jeremy Wells Daniel Cobb | DS QB | Market Market |
| 2002. | Damon Duval | QВ K/P | Health |
| | Justin Fetsko | Н | Exercis |
| | Bret Holliman | S | Biosyst |
| | Michael Lindsey | DS | Busines |
| | Ben Nowland | С | Industr |
| | Mark Pera | OT | Interna |
| | Dontarrious Thomas | LB V | Manage |
| 2003: | Philip Yost Jacon Comphell | K | Busines |
| 2003: | Jason Campbell Karibi Dede | QB S | Public Collabo |
| | Justin Fetsko | WR | Psychol |
| | Will Herring | FS | Exercis |
| | Tommy Jackson | NG | Public |
| | | | |
| | | | |

| - | | |
|---|--------------------------|-------|
| [| Applied Math | 3.40 |
| | Business | 3.00 |
| | Political | 3.55 |
| | Economics | 3.00 |
| | Forestry Engineering | 3.16 |
| | Electrical Engineering | 3.00 |
| | | |
| | Adult Ed./Distribution | 3.48 |
| | Pre-Business | 3.23 |
| | Agricultural Education | 3.29 |
| | Finance | 3.07 |
| | Aerospace Engineering | 3.31 |
| | Secondary School/Math | 3.52 |
| | Aerospace Engineering | 3.30 |
| | Philosophy | 3.61 |
| | Forestry Engineering | 3.34 |
| | Exercise Science | 3.14 |
| | Electrical Engineering | 3.07 |
| | Marketing | 3.39 |
| | Agricultural Education | 3.88 |
| | | |
| | Liberal Arts | 3.10 |
| | Liberal Arts | 3.25 |
| | Distributive Education | 3.11 |
| | Wildlife Science | 3.02 |
| | Philosophy | 3.34 |
| | Forestry Engineering | 3.47 |
| | Finance | 3.011 |
| | International Business | 3.239 |
| | Management | 3.017 |
| | Undeclared | 3.021 |
| | | 3.348 |
| | Exercise Science | |
| | Marketing | 3.391 |
| | Mechanical Engineering | 3.18 |
| | Zoology | 3.31 |
| | Mgmt Info. Systems | 3.007 |
| | Health Promotion | 3.231 |
| | Marketing Education | 3.419 |
| | Philosophy | 3.354 |
| | Health Promotion | 3.08 |
| | Exercise Science | 3.41 |
| | Mechanical Engineering | 3.03 |
| | Marketing | 3.69 |
| | Business Education | 3.09 |
| | Pre-Med | 3.76 |
| | Biomedical Sciences | |
| | | 3.66 |
| • | Zoology | 3.31 |
| | Mgmt Info. Systems | 3.22 |
| | Health Promotion | 3.12 |
| | Health Promotion | 3.78 |
| | Pre-Physical Therapy | 3.89 |
| | Business Education | 3.37 |
| | Sociology | 3.09 |
| | Adult Education | 3.19 |
| | Biomedical Sciences | 4.00 |
| | Industrial Design | 3.00 |
| | | 3.34 |
| | Management Info. Systems | |
| | Criminology | 3.21 |
| | Marketing | 3.28 |
| | Marketing | 3.43 |
| | Health Promotion | 3.33 |
| | Exercise Science | 4.00 |
| | Biosystems Engineering | 3.03 |
| | Business Education | 3.90 |
| | Industrial Design | 3.70 |
| | International Business | 3.00 |
| | Management Info. Systems | 3.57 |
| | Business Administration | 3.30 |
| | | |
| | Public Administration | 3.13 |
| | Collaborative Teacher Ed | 3.41 |
| | Psychology | 4.00 |
| | Exercise Science | 3.46 |
| | Public Administration | 3.43 |
| | r uone munnion unon | 0110 |

PK/H Applied Math

Bryan Northcutt

| | Ben Obomanu | WR | Fina |
|-------|---------------------|----|-------|
| | Jonathan Palmer | OG | Elect |
| | Mark Pera | OG | Marl |
| | Tre Smith | RB | Acco |
| | Dontarrious Thomas | LB | Polit |
| | Jeremy Wells | DS | Busi |
| | Philip Yost | Κ | Busi |
| 2004: | Cole Bennett | TE | Busi |
| | Kody Bliss | Р | Marl |
| | Ronnie Brown | RB | Adu |
| | Jason Campbell | QB | Adul |
| | Karibi Dede | LB | Colla |
| | | | Spec |
| | Lee Guess | WR | Pre-1 |
| | Brant Haynie | DB | Pre-1 |
| | Will Herring | S | Exer |
| | Bret Holliman | FS | Agri |
| | TJ Jackson | NG | Publ |
| | Danny Lindsey | OG | Exer |
| | Matthew Motley | WR | Pre-1 |
| | Ben Obomanu | WR | Fina |
| | Tre Smith | RB | Econ |
| | Carl Stewart | RB | Polit |
| | Carnell Williams | RB | Socie |
| | Philip Yost | Κ | Fina |
| 2005: | Cole Bennett | TE | Infor |
| | Kody Bliss | Р | Marl |
| | Chas Crofoot | DS | Adu |
| | Karibi Dede | LB | Colla |
| | | | Spec |
| | Lee Guess | WR | Grad |
| | Brant Haynie | DB | Bion |
| | Will Herring | S | Exer |
| | TJ Jackson | NG | Adul |
| | Jake Slaughter | FB | Adul |
| | Tre Smith | RB | Infor |
| | Carl Stewart | RB | Polit |
| | Josh Thompson | NG | Phys |
| | Antarrious Williams | LB | Adul |
| | Travis Williams | LB | Adu |
| | | | |

| WR | Finance | 3.57 |
|----|--------------------------------|------|
| OG | Electrical Engineering | 3.10 |
| OG | Marketing | 3.03 |
| RB | Accounting | 3.00 |
| LB | Political Science | 3.89 |
| DS | Business Administration | 3.12 |
| Κ | Business Administration | 3.07 |
| TE | Business Administration | 3.57 |
| Р | Marketing | 3.52 |
| RB | Adult Education | 3.27 |
| QB | Adult Education | 4.00 |
| LB | Collaborative Teacher | 3.34 |
| | Special Education | |
| WR | Pre-Business | 3.27 |
| DB | Pre-Medicine | 3.64 |
| S | Exercise Science | 3.44 |
| FS | Agricultural Economics | 3.80 |
| NG | Public Administration | 3.06 |
| OG | Exercise Science | 4.00 |
| WR | Pre-Nursing | 3.08 |
| WR | Finance | 3.35 |
| RB | Economics - Liberal Arts | 3.13 |
| RB | Political Science | 3.37 |
| RB | Sociology | 3.00 |
| Κ | Finance | 3.06 |
| TE | Information Systems Mgmt. | 3.62 |
| Р | Marketing | 3.49 |
| DS | Adult Education | 3.27 |
| LB | Collaborative Teacher | 3.24 |
| | Special Education | |
| WR | Graduate Finance | 3.00 |
| DB | Biomedical Studies | 3.63 |
| S | Exercise Science | 3.50 |
| NG | Adult Education | 4.00 |
| FB | Adult Education | 4.00 |
| RB | Information Systems Mgmt. | 3.17 |
| RB | Political Science | 3.42 |
| NG | Physical Education | 3.41 |
| LB | Adult Education | 4.00 |
| LB | Adult Education | 4.00 |
| | | |



Ronnie Brown

National Football Foundation Hall of Fame

Auburn has 11 players and coaches that have been inducted into the College Football Hall of Fame that is located in South Bend, Ind.



Coach Mike Donahue 1904-06; 1908-22 Inducted 1951



Coach John W. Heisman 1895-1899 Inducted 1954



Jimmy Hitchcock 1930-32 • Halfback Inducted 1954




Walter Gilbert 1934-36 • Center Inducted 1956



Coach Ralph "Shug" Jordan 1951-75 Inducted 1982



Pat Sullivan 1969-71 • Quarterback Inducted 1991




Tucker Frederickson 1962-64 • Fullback Inducted 1994



Bo Jackson 1982-85 • Runningback Inducted 1998



Terry Beasley 1969-71 • Wide Receiver Inducted 2002



Tracy Rocker 1985-88 • Defensive Tackle Inducted 2004



Coach Pat Dye 1981-92 Inducted 2005

Auburn In The NFL

Auburn

Outlook

Players

Coaches

2005 Review

Records

History

University Auburn/NFL

| | AGEE, Tommie, FB - Seattle Seahawks (1988), Kansas City Chiefs (1989), Dallas Cowboys (1990-94) | FLOYD, Eric, OL - San Diego Chargers (1990-91), Philadelphia Eagles (1992-93), Arizona Cardinals (1995) |
|---|------------------------------------------------------------------------------------------------------------------------------------------------------------------|---------------------------------------------------------------------------------------------------------------------------------------------------------------------------|
| | ALFORD, Mike, C - St. Louis Cardinals (1965), Detroit Lions (1966) ANDERSON, Willie, T - Cincinnati Bengals (1996-06) | |
| | ANDREWS, William, RB - Atlanta Falcons (1979-83, 1986) | EDWARDS, Dave, LB - Dallas Cowboys (1963-75) EVANS Hoth EB - South Scobards (2001 04) Miami Dolphins (2005) New England |
| | ARIAIL, David 'Gump,' E - Brooklyn Dodgers (1934), Cincinnati Reds (1934) AROMASHODU, Devin, WR - Miami Dolphins (2006) | EVANS, Heath, FB - Seattle Seahawks (2001-04), Miami Dolphins (2005), New England Patriots (2006) |
| | ATKINS, Billy, DB - San Francisco 49ers (1958-59), Buffalo Bills (1960-61, 63), New York | |
| | Titans/Jets (1962-63), Denver Broncos (1964) ATKINS, George, G - Detroit Lions (1955) | FLOYD, Eric, OL - San Diego Chargers (1990-91), Philadelphia Eagles (1992-93), Arizona |
| | AUGHTMAN, Dowe, DT - Dallas Cowboys (1984) | Cardinals (1995) |
| | | FRANKLIN, Byron, WR - Buffalo Bills (1981, 83-84), Seattle Seahawks (1985-87) FRAZIER, Wayne, C - San Diego Chargers (1962), Houston Oilers (1965), Kansas City (1966- |
| | BAILEY, Karsten, WR - Seattle Seahawks (1999-01), Green Bay Packers (2002-03) | 67), Buffalo Bills (1967) |
| | BAILEY, Thomas, WR - Cincinnati Bengals (1995) BAKER, Robert, WR - Miami Dolphins (1999-03) | FREDERICKSON, Tucker, FB - New York Giants (1965, '67-71) FREEMAN, Bobby, B - Cleveland Browns (1957-58), Green Bay Packers (1959), Philadelphia |
| | BANKS, Tom, C - St. Louis Cardinals (1971-80) | Eagles (1960-61), Washington Redskins (1962) |
| | BARLOW, Corey, CB - Philadelphia Eagles (1993) BAXTER, Fred, TE - New York Jets (1993-00), Chicago Bears (2001-02), New England Patriots | FULLER, Mike, S - San Diego Chargers (1975-80), Cincinnati Bengals (1981-82) FULLWOOD, Brent, RB - Green Bay Packers (1987-90), Cleveland Browns (1990) |
| | (2002-03), Washington Redskins (2004) | |
| | BEASLEY, Fred, RB - San Francisco 49ers (1998-05), Miami Dolphins (2006) BEASLEY, Terry, WR - San Francisco 49ers (1972, 74-75) | GANDY, Wayne, OT - Los Angeles/St. Louis Rams (1994-98), Pittsburgh Steelers (1999-02), |
| | BEAUFORD, Clayton, WR - Cleveland Browns (1987) | New Orleans Saints (2003-05), Atlanta Falcons (2006) |
| | BERNICH, Ken, LB - New York Jets (1975) REVERIN David P. Houston Oilers (1974 75) Crean Rev Packars (1975 80) | GATSKI, Frank, C - Cleveland Browns (1946-56), Detroit Lions (1957) |
| _ | BEVERLY, David, P - Houston Oilers (1974-75), Green Bay Packers (1975-80) BIRONAS, Rob, K - Tennessee Titans (2005-06) | GHERSANICH, Vernon, G - Chicago Cardinals (1943) GOFF, Robert, DT - Tampa Bay Buccaneers (1988-89), New Orleans Saints (1990-95), |
| | BLUE, Forrest, C - San Francisco 49ers (1968-74), Baltimore Colts (1975-78) | Minnesota Vikings (1996) CDAV. Chris. C. Miami Dalahina (1002.06). Chicago Baara (1007). Saattla Saahawka |
| | BOLTON, Scott, WR - Green Bay Packers (1988) BOOKER, Dante, DT - Indianapolis Colts (2003) | GRAY, Chris, G - Miami Dolphins (1993-96), Chicago Bears (1997), Seattle Seahawks (1998-06) |
| | BOSTIC, James, RB - Philadelphia Eagles (1998-99) | GREENE, Kevin, LB - Los Angeles Rams (1985-92), Pittsburgh Steelers (1993-95), Carolina |
| | BRACKETT, M.L., G - Chicago Bears (1956-57), New York Giants (1958) BROOKS, James, RB - San Diego Chargers (1981-83), Cincinnati Bengals (1984-91), Cleveland | Panthers (1996, 1998-99), San Francisco 49ers (1997) GROSS, Andy, G - New York Giants (1967-68) |
| | Browns (1992), Tampa Bay Buccaneers (1992) | GROSS, George, DT - San Diego Chargers (1963-67) |
| - | BROWN, Mark, LB - New York Jets (2003-06) BROWN, Ronnie, RB - Miami Dolphins (2005-06) | GROSS, Lee, C - New Orleans Saints (1975-77), Baltimore Colts (1979) |
| | BRUCE, Aundray, LB - Atlanta Falcons (1988-91), LA/Oakland Raiders (1992-98) | |
| | BULGER, Chester, T - Chicago Cardinals (1942-43, 45-49), Pittsburgh Steelers (1944), Detroit Lions (1950) | HARRIS, Anthony, LB - Miami Dolphins (1996-99) HARRIS, Bob, LB - St. Louis Cardinals (1983-85), Kansas City Chiefs (1987) |
| | BURKETT, Jackie, LB - Baltimore Colts (1961-66), New Orleans Saints (1967, 70), Dallas | HARRISON, Max, E - New York Giants (1940) |
| | Cowboys (1968-69) BURSON, Jimmy, DB - St. Louis Cardinals (1963-67), Atlanta Falcons (1968) | HERRING, Hal, LB - Cleveland Browns (1950-52) HILL, Dave, OT - Kansas City Chiefs (1963-74) |
| | | HILL, Nate, DE - Green Bay Packers (1988), Miami Dolphins (1988) |
| | CAMPBELL, Jason, QB - Washington Redskins (2005-06) | HOBBS, Kevin, DB - Seattle Seahawks (2006) HOLMES, Jaret, PK - Chicago Bears (1999), New York Giants (2000), Jacksonville Jaguars |
| | CARR, Gregg, LB - Pittsburgh Steelers (1985-88) | (2001) |
| | CARSON, Leonardo, DT - San Diego Chargers (2000-03), Dallas Cowboys (2004-05) CARTER, Tim, WR - New York Giants (2002-06) | HOOD, Roderick, DB - Philadelphia Eagles (2003-06) HUDSON, John, G - Philadelphia Eagles (1991-95), New York Jets (1996-99), Baltimore Ravens |
| | CHEATHAM, Lloyd, QB - Chicago Cardinals (1942) | (2000) |
| | CHEEK, Richard, G - Buffalo Bills (1970) CHILDRESS, Joe, RB - Chicago/St. Louis Cardinals (1956-60, 62-65) | HUMPHREY, Donnie, DE - Green Bay Packers (1984-86) HUNT, Bobby, DB - Kansas City Chiefs (1963-67), Cincinnati Bengals (1968-69) |
| | CLANTON, Chuck, DB - Green Bay Packers (1985) | HURSTON, Chuck, DE - Kansas City Chiefs (1965-70), Buffalo Bills (1971) |
| | COCHRAN, Tom 'Bull', B - Washington Redskins (1949) CODY, Bill, LB - Detroit Lions (1966), New Orleans Saints (1967-70), Philadelphia Eagles | HYATT, Fred, WR - St Louis Cardinals (1968-72), New Orleans Saints (1973), Washington Redskins (1973) |
| | (1972) | |
| | COLBERT, Lewis, P - Kansas City Chiefs (1986-87), San Diego Chargers (1989) CRAIG, Dameyune, QB - Carolina Panthers (1998-01) | JACKSON, Bo, RB -Los Angeles Raiders (1987-90) JACKSON, Calvin, DB - Miami Dolphins (1994-99) |
| | CREMER, TED, E - Detroit Lions (1946-48), Green Bay Packers (1948) | JACKSON, Jeff, LB - Atlanta Falcons (1984-85), San Diego Chargers (1987-88) |
| | CRIBBS, Joe, RB - Buffalo Bills (1980-83, 85), San Francisco 49ers (1986-87), Indianapolis Colts (1988), Miami Dolphins (1988) | JACKSON, TJ, NG - Atlanta Falcons (2006) JACOBS, Brandon, RB - New York Giants (2005-06) |
| - | CRITTENDEN, Monreko, T - Baltimore Ravens (2004) | JAMES, Jeno, G - Carolina Panthers (2000-03), Miami Dolphins (2005-06) |
| | CURRY, DeMarcus, T - Tampa Bay Buccaneers (2000-01) | JAMES, Lionel, RB - San Diego Chargers (1984-88) JESSIE, Tim, RB - Washington Redskins (1987) |
| | | JOHNSON, Chuckie, DT - Phoenix Cardinals (1993) |
| | D'AGOSTINO, Frank, G - Philadelphia Eagles (1956), New York Jets (1960) DANIELS, Ronney, WR - New England Patriots (2001), Miami Dolphins (2002) | JOHNSON, Robert, TE - Chicago Bears (2003-04), Tampa Bay Buccaneers (2005), Washington Redskins (2006) |
| | DANJEAN, Ernie, LB - Green Bay Packers (1957) | JOHNSON, Rudi, RB - Cincinnati Bengals (2001-06) |
| | DANSBY, Karlos, LB - Arizona Cardinals (2004-06) DAVIS, Stephen, RB - Washington Redskins (1996-02), Carolina Panters (2003-05) | JOHNSON, Spencer, DT - Minnesota Vikings (2005-06) JORDAN, David, G - New York Giants (1984-85), Tampa Bay Buccaneers (1987) |
| | DEAL, Rufus, B - Washington Redskins (1990-02), Carolina Panters (2003-05) | JOSEPH, James, RB - Philadelphia Eagles (1991-94), Cincinnati Bengals (1995) |
| | DEL GRECO, Al, K - Green Bay Packers (1984-87), St. Louis/Phoenix Cardinals (1987-90), Houston/Tennessee Oilers/Titans (1991-00) | |
| | Houston/Tennessee Oilers/Titans (1991-00) DIAMOND, Lorenzo, TE - Arizona Cardinals (2003-04) | KILGORE, Jon, P - Los Angeles Rams (1965-67), Chicago Bears (1968), San Francisco 49ers |
| | DICKENS, Wayne, DT - Tennessee Titans (2006) DUCOTE, R.J., RB - Cleveland Tigers (1920) | (1969) KING, David, DB - San Diego Chargers (1985), Green Bay Packers (1987) |
| | 2000 H, NJ, ND ORMand Figure (1720) | Auro, David, DD - our Diego Grangers (1707), Green Day 1 dekers (1707) |
| | | |

Auburn In The NFL

KING, Ed, G - Cleveland Browns (1991-93), New Orleans Saints (1995-97) KOLEN, Mike, LB - Miami Dolphins (1970-77) LINCOLN, Alex, LB - San Francisco 49ers (2001-02)

MACK, Kendall, OT - Tampa Bay Buccaneers (2000-01) MARTIN, Chris, LB - New Orleans Saints (1983), Minnesota Viking (1984-88), Kansas City Chiefs (1988-92), Los Angeles Rams (1993-94) McCALL, Reese, TE - Baltimore Colts (1978-82), Detroit Lions (1983-85) McCLOVER, Stanley, DE - Carolina Panthers (2006) McGEE, Dell, DB - Arizona Cardinals (1998) McGEEVER, John, DB - Denver Broncos (1962-65), Miami Dolphins (1966) McINTYRE, Jeris, WR - Kansas City Chiefs (2004-05) McINTYRE, Secdrick, RB - Atlanta Falcons (1977) McLEOD, Kevin, RB - Tampa Bay Buccaneers (1999), Green Bay Packers (2002), Cleveland Browns (2002) McNEIL, Demarco, DT - New England Patriots (2005) McNEILL, Marcus, OT - San Diego Chargers (2006) MEEKS, Bob, C - Denver Broncos (1993) MIDDLETON, Dave, E - Detroit Lions (1955-60), Minnesota Vikings (1961) MIDDLETON, Ron, TE - Atlanta Falcons (1986-87), Washington Redskins (1988, 90-93), Cleveland Browns (1989), Los Angeles Rams (1994), San Diego Chargers (1995) MILLS, Javor, DE - Jacksonville Jaguars (2002-03), Indianapolis Colts (2005) MITCHELL, Alvin, FB - Tampa Bay Buccaneers (1989) MIX, Anthony, WR - New York Giants (2006) MOORE, Alton, DE - Arizona Cardinals (2002-03) MORROW, Harold, RB - Minnesota Vikings (1996-02), Baltimore Ravens (2003-04), Arizona Cardinals (2005)

NELSON, Edmund, DE - Pittsburgh Steelers (1982-87), New England (1988) NOWLAND, Ben, C - Washington Redskins (2004-05) NUGENT, Dan, G - Washington Redskins (1976-78, 80)

OBOMANU, Ben, WR - Seattle Seahawks (2006)

O'DONOGHUE, Neil, K - Buffalo Bills (1977), Tampa Bay Buccaneers (1978-79), St. Louis Cardinals (1980-85) OGLETREE, Craig, LB - Cincinnati Bengals (1990)

PARKS, Jeff, TE - Houston Oilers (1986-87), Tampa Bay Buccaneers (1988)
PEOPLES, George, RB - Dallas Cowboys (1982), New England Patriots (1983), Tampa Bay Buccaneers (1984-85)
PHILLIPS, Jim, E - Los Angeles Rams (1958-64), Minnesota Vikings (1965-67)

PORTER, Kevin, S - Kansas City Chiefs (1988-1992), New York Jets (1992) POUNDS, Tavarreus, LB - Carolina Panthers (2002) PRICE, Jim, LB - New York Jets (1963), Denver Broncos (1964) **PUCILLO, Mike, G - Buffalo Bills (2002-05)**

RATLIFF, Jay - Dallas Cowboys (2005-06) REDMON, Anthony, G - Arizona Cardinals (1994-97), Carolina Panthers (1998-99), Atlanta Falcons (2000) REESE, Quinton, DE - San Diego Chargers (2000) DEFNEC Without T. Discourse (2000)

REEVES, Walter, TE - Phoenix Cardinals (1989-93), Cleveland Browns (1994-95) San Diego Chargers (1996)

RICE, Ken, G - Buffalo Bills (1961, 63), Oakland Raiders (1964-65), Miami Dolphins (1966-67) RICHARDSON, Tony, RB - Kansas City Chiefs (1995-05), Minnesota Vikings (2006) RILEY, Victor, OT - Kansas City Chiefs (1998-01), New Orleans Saints (2002-04), Houston

Texans (2005) ROBINSON, Gerald, DE - Minnesota Vikings (1986-87), San Diego Chargers (1989-90), Los

Angeles Rams (1991-94)

ROBINSON, Travaris, DB - Atlanta Falcons (2003), Tampa Bay Buccaneers (2004)

ROCKER, David, DT - Los Angeles Rams (1991-94)

ROCKER, Tracy, DT - Washington Redskins (1989-90) ROGERS, Carlos, DB - Washington Redskins (2005-06)

ROGERS, Lamar, DE - Cincinnati Bengals (1991-92)

ROLAND, Benji, DE - Tampa Bay Buccaneers (1991)

- ROSE, George, DB Minnesota Vikings (1964-66), New Orleans Saints (1967)
- ROSEGREEN, Junior, DB Seattle Seahawks (2005), Arizona Cardinals (2005)

ROTON, Herbert, E - Philadelphia Eagles (1937)

RUSSELL, Bo, T - Washington Redskins (1939-40)

SANDERS, Frank, WR - Arizona Cardinals (1995-02), Baltimore Ravens (2003) SEARS, Colin, OT - Dallas Cowboys (2001) SELBY, Rob, OL - Philadelphia Eagles (1991-94), Arizona Cardinals (1995-97) SHELLING, Chris, DB - Cincinnati Bengals (1995-96), Atlanta Falcons (1997) SIDLE, Jimmy, TE/RB - Atlanta Falcons (1966) SIMMONS, Kendall, OG - Pittsburgh Steelers (2002-06) SIMPSON, Howard, OT - Minnesota Vikings (1964) SIVELL, Jim, G - Brooklyn Dodgers (1938-44), New York Giants (1944-45) SLACK, Reggie, QB - Houston Oilers (1990-91) SLAUGHTER, Jake, FB - Kansas City Chiefs (2006) SMITH, Brian, LB - Los Angeles Rams (1989-90) SMITH, Doug, DT - Houston Oilers (1985-92) SMITH, Mark, DL - Arizona Cardinals (1997-00), Cleveland Browns (2001-02) SMITH, Zeke, LB/G - Baltimore Colts (1960), New York Giants (1961) SPIKES, Takeo, LB - Cincinnati Bengals (1998-02), Buffalo Bills (2003-06) STALLWORTH, Ron, DE - New York Jets (1989-90) STEWART, Curtis, RB - Dallas Cowboys (1989) SULLIVAN, Pat, QB - Atlanta Falcons (1972-75) SUTTON, Mickey, S - Houston Oilers (1966) SUTTON, Ricky, DL - Pittsburgh Steelers (1993)

TAMBURELLO, Ben, C/G - Philadelphia Eagles (1987-90)
TAYLOR, Erquiet, G - Staten Island Stapletons (1931)
TAYLOR, Ryan, LB - Cleveland Browns (2000)
THOMAS, Ben, DE - New England Patriots (1985-86), Green Bay Packers (1986), Pittsburgh Steelers (1988), Atlanta Falcons (1989), Los Angeles Rams (1991) **THOMAS, Dontarrious, LB - Minnesota Vikings (2004-06)**THORNTON, Jack, LB - Miami Dolphins (1966)
TIDWELL, Travis, QB - New York Giants (1950-51)
TILLMAN, Lawver, WR/TE - Cleveland Browns (1989, 92-93), Carolina Panthers (1995)

TORBOR, Reggie, DE - New York Giants (2004-06)

UECKER, Keith, OT - Denver Broncos (1982-83), Green Bay Packers (1984-85, 87-88, 90-91)

WALKER, Gary, DE - Houston/Tenn. Oilers/Titans (1995-98), Jacksonville Jaguars (1999-01), Houston Texans (2002-05) WALLACE, Cooper, TE - Chicago Bears (2006) WALLACE, Steve, OT - San Francisco 49ers (1986-96), Kansas City Chiefs (1997) WARE, Brad, DB - Tennessee Titans (1999) WARREN, Frank, NT - New Orleans Saints (1981-89, '91-94) WASHINGTON, Marcus, LB - Indianapolis Colts (2000-03), Washington Redskins (2004-06) WEST, Ed, TE - Green Bay Packers (1984-94), Philadelphia Eagles (1995-96), Atlanta Falcons (1997) WHITE, Stan, QB - New York Giants (1994-97) WHITEHEAD, Willie, DE - New Orleans Saints (1999-05) WILLIAMS, Carnell, RB - Tampa Bay Buccaneers (2005-06) WILLIAMS, Gerald, DE - Pittsburgh Steelers (1986-94), Carolina Panthers (1995-97), Green Bay Packers (1997) WILLIAMS, Travis, LB - Atlanta Falcons (2006) WILLIAMS, Tex, G - Philadelphia Eagles (1942) WILLINGHAM, Larry, DB - St. Louis Cardinals (1971-72) WILLIS, Chester, RB - Oakland/Los Angeles Raiders (1981-84) WILLIS, Horace, DB - Minnesota Vikings (2003-04) WILLIS, James, LB - Green Bay Packers (1993-94), Philadelphia Eagles (1995-98) WILSON, Jerry, E - Philadelphia Eagles (1959-60), San Francisco 49ers (1960) WOOD, Dick, QB - San Diego Chargers (1962), Denver Broncos (1962), New York Jets (1963-64), Oakland Raiders (1965), Miami Dolphins (1966) WOODS, Chris, WR - Los Angeles Raiders (1987-88), Denver Broncos (1989) WRIGHT, Alexander, WR - Dallas Cowboys (1990-92), Los Angeles Raiders (1992-94), St.

ZOFKO, Mickey, RB - Detroit Lions (1971-74), New York Giants (1974)

Bold - On roster as of June 1, 2006

Louis Rams (1995-96)

Outlook

University

Auburn In The NFL Draft

| | | | | | | | | | N. D. | ~ |
|-----------------|--------------|-----------------|------------|------------------------------------------|--------------------------------------------|------|------------------|-------------|------------------------------------------|-------------------------------------------|
| | Year 1937 | <u>Rnd</u> 4 | Pick 31 | Name, Pos. Walt Gilbert, B | Team Philadelphia Eagles | Year | Rnd 20 | Pick 268 | Name, Pos. Mailon Kent, B | Team Minnesota Vikings |
| J | 1937 | 8 | 76 | Joel Eaves, E | Boston Braves | | 20 | 208 | Joe Baughan, T | Washington Redskins |
| ILI | 1938 | 8 | 83 | Jim Sivell, G | Brooklyn Dodgers | 1964 | 3 | 34 | George Rose, HB | Minnesota Vikings |
| pn | 1939 | 6 | 68 | Bo Russell, T | Washington Redskins | | 19 | 253 | Larry Rawson, B | San Francisco 49ers |
| Auburn | 1940 | 20 | 184 | Milt Howell, G | Brooklyn Dodgers | 1965 | 1 | 1 | Tucker Frederickson, RB | New York Giants |
| A | | 21 | 191 | Malvern Morgan, C | Detroit Lions | | 4 | 47 | Jimmy Sidle, HB | Dallas Cowboys |
| | 1941 | 14 | 129 | Lloyd Cheatham, B | Brooklyn Dodgers | | 7 | 90 | Mickey Sutton, B | Chicago Bears |
| | 1942 | 17 2 | 158 14 | Dick McGowan, B Lloyd Cheatham, B | Brooklyn Dodgers Chicago Cardinals | | 14 15 | 194 206 | Mike Alford, C Chuck Hurston, T | St. Louis Cardinals Green Bay Packers |
| | 1742 | 2 | 21 | Rufus Deal, B | Washington Redskins | 1966 | 5 | 67 | Bill Cody, LB | Detroit Lions |
| ok | 1943 | 3 | 17 | Monk Gafford, B | Philadelphia Eagles | | 5 | 78 | Dan Fulford, E | Cleveland Browns |
| lo | | 6 | 46 | Jim Reynolds, B | New York Giants | | 9 | 140 | Jerry Gross, HB | Baltimore Colts |
| Outlook | 1944 | 9 | 87 | Tex Warrington, C | Boston Yanks | | 10 | 148 | Bruce Yates, T | Detroit Lions |
| Ó | | 17 | 187 | Aubrey Clayton, B | Cleveland Rams | 1967 | 11 | 286 | Bill Braswell, G | Kansas City Chiefs |
| | 1945 | 23 9 | 240 84 | Jim Pharr, C Curt Kuykendall, B | Cleveland Rams Washington Redskins | | 14 14 | 346 361 | Tom Bryan, RB Bobby Beard, LB | St. Louis Cardinals Boston Patriots |
| | 1745 | 19 | 193 | Jim Bradshaw, C | Washington Redskins | 1968 | 14 | 15 | Forrest Blue, C | San Francisco 49ers |
| | | 23 | 231 | Everett Hartwell, E | Pittsburgh Steelers | | 2 | 40 | Freddie Hyatt, FL | St. Louis Cardinals |
| Ś | 1946 | 6 | 47 | Joe Eddins, G | Detroit Lions | | 11 | 281 | Richard Plagge, RB | Buffalo Bills |
| Players | | 10 | 84 | Bill Harris, C | Chicago Bears | | 15 | 402 | Tony Lunceford, K | Dallas Cowboys |
| ay | 1040 | 14 | 127 | Ty Irby, B | Detroit Lions | 1969 | 7 | 165 | Al Griffin, TE | Denver Broncos |
| Pl | 1949 | 9 16 | 90 156 | Hal Herring, C Denvard Snell, T | Chicago Cardinals Pittsburgh Steelers | 1970 | 10 6 | 255 132 | Jerry Gordan, T Dave Campbell, DE | Los Angeles Rams Miami Dolphins |
| | 1950 | 10 | 150 | Travis Tidwell, B | New York Giants | 1970 | 8 | 132 | Richard Cheek, T | Buffalo Bills |
| | 1,00 | 19 | 236 | Bill Waddall, B | Baltimore Colts | | 8 | 189 | Tom Banks, C | St. Louis Cardinals |
| | | 28 | 353 | John Adcock, T | Baltimore Colts | | 12 | 289 | Mike Kolen, LB | Miami Dolphins |
| S | 1951 | 19 | 230 | Billy Conn, B | New York Giants | | 14 | 362 | John Riley, K | Oakland Raiders |
| Coaches | 1953 | 20 | 234 | Will Lee Hayley, E | Pittsburgh Steelers | 1971 | 4 | 95 | Larry Willingham, DB | St. Louis Cardinals |
| acl | 1955 | 22 1 | 259 12 | Bill Turnbeaugh, T David Middleton, B | Green Bay Packers Detroit Lions | | 6 9 | 153 213 | Al Bresler, WR Bob Strickland, LB | San Francisco 49ers Buffalo Bills |
| 00 | 1955 | 3 | 37 | Bobby Freeman, B | Cleveland Browns | | 9 | 213 | Mickey Zofko, RB | Detroit Lions |
| 0 | | 7 | 85 | Jack Locklear, C | Cleveland Browns | | 15 | 371 | Wallace Clark, RB | Atlanta Falcons |
| | | 10 | 113 | George Rogers, T | Green Bay Packers | 1972 | 1 | 19 | Terry Beasley, | San Francisco 49ers |
| | • | 15 | 180 | George Atkins, G | Detroit Lions | | 2 | 40 | Pat Sullivan, QB | Atlanta Falcons |
| Ma | 1054 | 16 | 189 | Jim Hall, E | San Francisco 49ers | 1050 | 17 | 440 | Dick Schmalz, WR | Minnesota Vikings |
| vie | 1956 | 1 2 | 7 16 | Joe Childress, B Frank D'Agostino, T | Chicago Cardinals Philadelphia Eagles | 1973 | 11 11 | 262 267 | James Ownes, RB Dan Sanspree, DE | New Orleans Saints St. Louis Cardinals |
| 2005 Review | | 2 | 22 | M.L. Brackett, T | Chicago Bears | | 16 | 405 | Harry Unger, RB | Cincinnati Bengals |
| 2 1 | | 11 | 125 | Fob James, B | Chicago Cardinals | 1974 | 11 | 261 | Steve Taylor, C | Houston Oilers |
|)0 ² | | 18 | 213 | Jim Pyburn, E | Washington Redskins | | 17 | 431 | David Langner, DB | Kansas City Chiefs |
| 20 | | 20 | 232 | Bob Scarbrough, C/G | San Francisco 49ers | 1975 | 2 | 32 | Lee Gross, C | New Orleans Saints |
| | 1057 | 20 | 239 | Charley Maxime, G | Chicago Bears | | 3 | 67 | Dan Nugent, TE | Los Angeles Rams |
| | 1957 | 13 19 | 150 220 | Jerry Sansom, E Ernie Danjean, K | Cleveland Browns Green Bay Packers | | 3 4 | 73 101 | Mike Fuller, DB Ken Bernich, LB | San Diego Chargers San Diego Chargers |
| ds | 1958 | 1 | 5 | Jim Phillips, E | Los Angeles Rams | | 14 | 353 | Tom Gossom, WR | New England Patriots |
| ecords | | 3 | 33 | Bob Hoppe, HB | San Francisco 49ers | 1977 | 5 | 127 | Neil O'Donoghue, K | Buffalo Bills |
| sce | | 5 | 59 | Bill Atkins, HB | San Francisco 49ers | | 12 | 312 | Phil Gargis, RB | New York Jets |
| R | | 10 | 114 | Ben Preston, T | Washington Redskins | 1978 | 1 | 25 | Reese McCall, TE | Baltimore Colts |
| | | 18 22 | 212 | Bill Austin, C Cleve Wester, T | Detroit Lions | 1979 | 3 | 79 | William Andrews, RB | Atlanta Falcons |
| | | 22 | 262 301 | Jim Cook, B | New York Giants Detroit Lions | 1980 | 6 2 | 141 29 | Mike Burrow, G Joe Cribbs, RB | Buffalo Bills Buffalo Bills |
| | | 27 | 316 | Hindman Wall, E | Philadelphia Eagles | 1981 | 1 | 24 | James Brooks, RB | San Diego Chargers |
| Y. | 1959 | 1 | 12 | Jackie Burkett, C | Baltimore Colts | | 2 | 50 | Byron Franklin, WR | Buffalo Bills |
| OL | | 2 | 14 | Jerry Wilson, E | Chicago Cardinals | | 3 | 57 | Frank Warren, DE | New Orleans Saints |
| History | | 4 | 48 | Zeke Smith, G | Baltimore Colts | | 8 | 219 | Cliff Toney, DT | Atlanta Falcons |
| Η | | 12 15 | 144 180 | Dick Wood, QB Ted Foret, T | Baltimore Colts Baltimore Colts | | 11 11 | 297 304 | Claude Matthews, G Chester Willis, RB | Houston Oilers Oakland Raiders |
| | | 16 | 182 | Ken Paduch, T | Philadelphia Eagles | 1982 | 7 | 172 | Edmund Nelson, DE | Pittsburgh Steelers |
| | | 19 | 220 | Bobby Lauder, B | Washington Redskins | | 8 | 216 | George Peoples, RB | Dallas Cowboys |
| Τ | | 25 | 290 | Jim Jeffery, T | Chicago Cardinals | | 9 | 243 | Keith Uecker, T | Denver Broncos |
| ΝF | | 28 | 326 | Leo Sexton, E | Philadelphia Eagles | 1983 | 8 | 211 | Bob Harris, DB | St. Louis Cardinals |
| | 1960 | 9 | 107 | Bob Wasden, C/LB | San Francisco 49ers | 1984 | 2 | 29 | Doug Smith, DT | Houston Oilers |
| III | 1961 | 1 3 | 8 31 | Ken Rice, T Billy Wilson, T | St. Louis Cardinals St. Louis Cardinals | | 3 5 | 72 118 | Donnie Humphrey, DE Lionel James, WR | Green Bay Packers San Diego Chargers |
| pn | | 5 | 62 | Ed Dyas, B | Baltimore Colts | | 8 | 206 | Jeff Jackson, LB | Atlanta Falcons |
| Auburn/NFL | | 16 | 216 | Wayne Frazier, C | Chicago Bears | | 10 | 255 | David Jordan, T | New York Giants |
| A | | 16 | 224 | G.W. Clapp, G | Philadelphia Eagles | | 11 | 304 | Dowe Aughtman, G | Dallas Cowboys |
| | 1962 | 6 | 83 | John McGeever, HB | Philadelphia Eagles | 1985 | 2 | 56 | Ben Thomas, DE | New England Patriots |
| ty | | 8 | 103 | George Gross, T | St. Louis Cardinals | | 5 | 113 | Kevin Greene, OLB | Los Angeles Rams |
| 'si | 1963 | 13 3 | 173 34 | Dave Woodward, T Jim Price, LB | Pittsburgh Steelers Dallas Cowboys | | 6 10 | 160 258 | Gregg Carr, LB Clayton Beauford, WR | Pittsburgh Steelers Detroit Lions |
| /ei | 1903 | 5 5 | 54 62 | Dave Hill, T | New York Giants | | 10 | 258 264 | David King, CB | San Diego Chargers |
| University | | 11 | 142 | Jim Burson, B | St. Louis Cardinals | 1986 | 10 | 1 | Bo Jackson, RB | Tampa Bay Buccaneers |
| Ŋ | | | | | | | | | • · | ± / |
| | | | | | | I | | | | |




Auburn In The NFL Draft

| Year | Rnd | Pick | Name, Pos. | Team |
|-------|----------|------------|------------------------------------------------|-------------------------------------------|
| | 1 | 14 | Gerald Robinson, DE | Minnesota Vikings |
| | 2 | 36 | Gerald Williams, DE | Pittsburgh Steelers |
| | 4 | 101 | Steve Wallace, T | San Francisco 49ers |
| | 5 | 114 | Jeff Parks, TE | Houston Oilers |
| | 8 | 196 | Lewis Colbert, P | Kansas City Chiefs |
| 1097 | 10 | 270 4 | Harold Hallman, NG | San Francisco 49ers |
| 1987 | 1 3 | 4 65 | Brent Fullwood, RB Ben Tamburello, C/G | Green Bay Packers Philadelphia Eagles |
| | 5 | 119 | Tommie Agee, FB | Seattle Seahawks |
| | 7 | 183 | Bo Jackson, RB | Los Angeles Raiders |
| | 11 | 305 | Tim Jessie, RB | Chicago Bears |
| 1988 | 1 | 1 | Aundray Bruce, LB | Atlanta Falcons |
| | 3 | 59 | Kevin Porter, S | Kansas City Chiefs |
| | 4 | 83 | Robert Goff, DT | Tampa Bay Buccaneers |
| | 4 | 93 | Stacy Searels, C/G | San Diego Chargers |
| | 6 | 144 | Nate Hill, DE | Green Bay Packers |
| | 6 9 | 157 | Kurt Crain, LB | Houston Oilers |
| | 12 | 227 312 | Reggie Ware, RB Scott Bolton, WR | Los Angeles Raiders Green Bay Packers |
| 1989 | 2 | 31 | Lawyer Tillman, WR | Cleveland Browns |
| 1707 | 2 | 40 | Walter Reeves, TE | Phoenix Cardinals |
| | 2 | 48 | Brian Smith, DT | Los Angeles Rams |
| | 3 | 66 | Tracey Rocker, DT | Washington Redskins |
| | 4 | 98 | Ron Stallworth, DE | New York Jets |
| | 7 | 191 | Benji Roland, DT | Minnesota Vikings |
| | 8 | 206 | Brian Shulman, P | Green Bay Packers |
| | 10 | 266 | Jim Thompson, T Carla (Kannath) Chaattam | Indianapolis Colts Buffalo Bills |
| | 10 12 | 276 330 | Carlo (Kenneth) Cheattom Freddy Weygand, WR | Chicago Bears |
| 1990 | 2 | 26 | Alexander Wright, WR | Dallas Cowboys |
| 1,,,0 | 7 | 177 | Craig Ogletree, OLB | Cincinnati Bengals |
| | 11 | 294 | John Hudson, G | Philadelphia Eagles |
| | 12 | 321 | Reggie Slack, QB | Houston Oilers |
| 1991 | 2 | 29 | Ed King, T | Cleveland Browns |
| | 2 | 52 | Lamar Rogers, DE | Cincinnati Bengals |
| | 3 | 75 | Rob Selby, G | Philadelphia Eagles |
| | 4 7 | 101 187 | David Rocker, DT James Joseph, RB | Houston Oilers Philadelphia Eagles |
| | 10 | 273 | Eric Ramsey, DB | Kansas City Chiefs |
| 1992 | 2 | 43 | Eddie Blake, G | Miami Dolphins |
| | 5 | 129 | Corey Barlow, CB | Philadelphia Eagles |
| | 10 | 278 | Bob Meeks, C/T | Denver Broncos |
| 1993 | 5 | 115 | Fred Baxter, TE | New York Jets |
| | 5 5 | 119 132 | James Willis, LB Chris Gray, T | Green Bay Packers Miami Dolphins |
| 1994 | 1 | 152 | Wayne Gandy, T | Los Angeles Rams |
| | 3 | 83 | James Bostic, RB | Los Angeles Rams |
| | 5 | 139 | Anthony Redmon, G | Arizona Cardinals |
| 1995 | 2 | 47 | Frank Sanders, WR | Arizona Cardinals |
| | 5 | 155 | Mike Pelton, DT | Kansas City Chiefs |
| 1007 | 5 | 159 | Gary Walker, DT | Houston Oilers |
| 1996 | 1 4 | 10 102 | Willie Anderson, T | Cincinnati Bengals Washington Badaking |
| | 4 5 | 162 | Stephen Davis, RB Dell, McGee, DB | Washington Redskins Arizona Cardinals |
| 1997 | 7 | 212 | Mark Smith, DT | Arizona Cardinals |
| 1998 | 1 | 13 | Takeo Spikes, LB | Cincinnati Bengals |
| | 1 | 27 | Victor Riley, T | Kansas City Chiefs |
| | 6 | 180 | Fred Beasley, FB | San Francisco 49ers |
| | 6 | 182 | Kevin McLeod, FB | Jacksonville Jaguars |
| 1999 | 3 | 82 | Karsten Bailey, WR | Seattle Seahawks |
| 2000 | 4 | 114 | Brad Ware, S | Tennessee Oilers |
| 2000 | 2 4 | 59 113 | Marcus Washington, LB Leonardo Carson, DT | Indianapolis Colts San Diego Chargers |
| | 4 6 | 113 | Quinton Reese, DE | Detroit Lions |
| | 6 | 181 | Jeno James, G | Carolina Panthers |
| 2001 | 3 | 82 | Heath Evans, FB | Seattle Seahawks |
| | 4 | 100 | Rudi Johnson, RB | Cincinnati Bengals |
| | 7 | 209 | Alex Lincoln, LB | San Francisco 49ers |
| 2002 | 1 | 30 | Kendall Simmons, OT | Pittsburgh Steelers |
| | 2 | 46 | Tim Carter, WR | New York Giants |
| 2004 | 7 | 215 | Mike Pucillo, G Karlas Danshy, I P | Buffalo Bills Arizona Cardinala |
| 2004 | 2 2 | 33 48 | Karlos Dansby, LB Dontarrious Thomas, LB | Arizona Cardinals Minnesota Vikings |
| | 4 | 40 97 | Reggie Torbor, DE | New York Giants |
| | | | | |

| Year | Rnd | Pick | Name, Pos. | Team |
|------|-----|------|----------------------|----------------------|
| | 6 | 195 | Jeris McIntyre, WR | Kansas City Chiefs |
| 2005 | 1 | 2 | Ronnie Brown, RB | Miami Dolphins |
| | 1 | 5 | Carnell Williams, RB | Tampa Bay Buccaneers |
| | 1 | 9 | Carlos Rogers, CB | Washington Redskins |
| | 1 | 25 | Jason Campbell, QB | Washington Redskins |
| | 7 | 224 | Jay Ratliff, DT | Dallas Cowboys |
| 2006 | 2 | 50 | Marcus McNeill, OT | San Diego Chargers |
| | 7 | 233 | Devin Aromashodu, WR | Miami Dolphins |
| | 7 | 237 | Stanley McClover, DE | Carolina Panthers |
| | 7 | 249 | Ben Obomanu, WR | Seattle Seahawks |

AFL/Supplemental/Expansion Drafts

| - | | | | |
|------|-----|---------|--------------------|--------------------------|
| Year | Rnd | Pick | Name, Pos. | Team |
| 1960 | | | Jackie Burkett, C | New York Titans [AFL] |
| | | | Teddy Foret, T/G | Denver Broncos [AFL] |
| | | | Lamar Rawson, HB | L.A. Chargers [AFL] |
| | | | Zeke Smith, G | New York Titans [AFL] |
| | | | Bobby Wasden, E | Houston Oilers [AFL] |
| 1961 | 1 | 1 | Ken Rice, T | Buffalo Bills [AFL] |
| | 14 | 112 | Billy Wilson, T | San Diego Chargers [AFL] |
| | 18 | 144 | Ed Dyas, FB | San Diego Chargers [AFL] |
| 1961 | Ex | pansion | Dave Middleton, E | Minnesota (from Detroit) |
| 1961 | Ex | pansion | Zeke Smith, LB | Minnesota (from Bal.) |
| 1962 | 7 | 50 | John McGeever, HB | Denver Broncos [AFL] |
| | 16 | 128 | George Gross, T | San Diego Chargers [AFL] |
| | 25 | 194 | Dave Edwards, E | Denver Broncos [AFL] |
| 1964 | 3 | 21 | George Rose, DB | Buffalo Bills [AFL] |
| | 10 | 76 | Howard Simpson, E | Buffalo Bills [AFL] |
| 1965 | 12 | | Chuck Hurston, T | Buffalo Bills [AFL] |
| 1966 | 2 | | Harold Fulford, WR | Miami [AFL Redshirt] |
| 1966 | Ex | pansion | John McGeever, S | Miami (from Denver) |
| 1966 | Ex | pansion | Ken Rice, G | Miami (from Oakland) |
| 1966 | Ex | pansion | Howard Simpson, DT | Miami (from Buffalo) |
| 1966 | Ex | pansion | Dick Wood, QB | Miami (from Oakland) |
| 1967 | Ex | pansion | Jackie Burkett, LB | New Orleans (from Bal.) |
| 1967 | Ex | pansion | Bill Cody, LB | New Orleans (from Det.) |
| 1967 | Ex | pansion | George Rose, DB | New Orleans (from Min.) |
| 1968 | Ex | pansion | Bobby Hunt, DB | Cincinnati (from K.C.) |
| 1968 | Ex | pansion | Bobby Hunt, DB | Cincinnati (from K.C.) |
| 1984 | 1 | 28 | Chris Woods, WR | Los Angeles Raiders |
| | | | | (from Edm. [CFL]) |
| | 2 | 39 | Chuck Clanton, DB | Green Bay Packers |
| | | | | (from B'ham [USFL]) |
| 2002 | Ex | pansion | Gary Walker, DL | Houston (from Jac.) |
| | | | | |



Carnell Williams

Ð

Auburn NFL Honors

Hall of Fame

Auburn

Outlook

Players

Coaches

2005 Review

Records

History

1985: Frank Gatski, C

<u>Defensive MVP/Player of the Year</u>

1996: Kevin Greene, Carolina Panthers, LB (UP -NFC)

Rookie of the Year

2005: Carnell Williams, Tampa Bay Buccaneers, RB (AP, NFL)

All-Pro

- 1942: Chester Bulger, Chicago Cardinals, T UP (2)
- 1945: Chester Bulger, Chicago Cardinals, T PF (2)
- 1951: Frank Gatski, Cleveland Browns, C UP (1), NY (1)
- 1952: Frank Gatski, Cleveland Browns, C AP (1), UP (2), NY (1)
- 1953: Frank Gatski, Cleveland Browns, C AP (1), UP (1), NY (1)
- 1954: Frank Gatski, Cleveland Browns, C AP (2), UP (2), SN (2)
- 1955: Frank Gatski, Cleveland Browns, C AP (1), UP (1), NE (1), SN (1), NY (1)
- 1960: Jim Phillips, Los Angeles Rams, E AP (2), UP (2), SN (1)
- 1961: Jim Phillips, Los Angeles Rams, E AP (1), UP (1), NY (1), NE (2)
- 1961: Billy Atkins, Buffalo Bills, S All-AFL UP (1), SN (1), NY (1), OL (2)
- 1964: Bobby Hunt, Kansas City Chiefs, S All-AFL AP (2), NY (2)
- 1966: Bobby Hunt, Kansas City Chiefs, S All-AFL AP (2), OL (2), NE (2)
- 1971: Forest Blue, San Francisco 49ers, C AP (1), FW (1), PW (1)
- 1972: Forest Blue, San Francisco 49ers, C AP (2), FW (1), PW (1), NE (2)
- 1973: Forest Blue, San Francisco 49ers, C AP (1), FW (1), PW (1)
- 1976: Tom Banks, Saint Louis Cardinals, C AP (1), FW (1), NE (2)
- 1977: Tom Banks, Saint Louis Cardinals, C AP (2), NE (2)
- 1981: William Andrews, Atlanta Falcons, RB AP (2) 1981: Joe Cribbs, Buffalo Bills, RB - NE (2)
- 1982: William Andrews, Atlanta Falcons, RB AP (2), NE (2)
- 1983: William Andrews, Atlanta Falcons, RB NE (1), SN (1) 1989: Kevin Greene, Los Angeles Rams, LB - AP (2), NE
- (1), SN (1) 1992: Steve Wallace, San Francisco 49ers, T - AP (2), FW (1)

1994: Kevin Greene, Pittsburgh Steelers, LB - AP (1), FW (1) 1996: Kevin Greene, Carolina Panthers, LB - AP (1), FW (1)

1999: Stephen Davis, Washington Redskins, RB - AP (2); Tony Richardson, FB - SI

2000: Tony Richardson, FB - SI


2001: Gary Walker, Jacksonville Jaguars, DT - SI (2), FD (2) 2002: Fred Beasley, San Francisco 49ers, FB

- 2004: Willie Anderson, Cincinnati Bengals, OT AP (1), PW (1); Takeo Spikes, Buffalo Bills, LB - AP (1); Tony Richardson, Kansas City Chiefs, FB - AP (2), FD (1), PW (1)
- 2005: Willie Anderson, Cincinnati Bengals, OT AP (1), PW (1)

Kev: AP - Associated Press, UP - United Press International, PF - Pro Football Illustrated, NY - New York Daily News, SN - The Sporting News, NE -Newspaper Enterprise Association, OL - Official AFL Team, FW - Pro Football Writers of America, PW - Pro Football Weekly, SI - Sports Illustrated, FD -Football Digest. (1) indicates first team, (2) indicates second team.

Auburn in the Super Bowl

- I: Dave Hill, OT, Bobby Hunt, DB, Chuck Hurston, DE, Wayne Frazier, C (Kansas CIty Chiefs) Dave Hill, OT, Chuck Hurston, DE (Kansas City IV: Chiefs) V: Dave Edwards, LB (Dallas Cowboys)
- VI: Dave Edwards, LB (Dallas Cowboys); Mike Kolen, LB (Miami Dolphins) VII: Mike Kolen, LB (Miami Dolphins)
- VIII: Mike Kolen, LB (Miami Dolpins) X: Dave Edwards, LB (Dallas Cowboys)
- XVI: Mike Fuller, S (Cincinnati Bengals)
- XVIII: Chester Willis, RB (Los Angeles Raiders)
- XX: Ben Thomas, DE (New England Patriots)
- XXII: Tim Jessie, RB (Washington Redskins) XXIII: James Brooks, RB (Cincinnati Bengals), Steve
- Wallace, OT (San Francisco 49ers) XXIV: Steve Wallace, OT (San Francisco 49ers); Chris Woods, WR (Denver Broncos)
- XXVI: Ron Middleton, TE (Washington Redskins)
- XXVII: Tommie Agee, FB, Alexander Wright, WR (Dallas Cowboys)
- XXVIII: Tommie Agee, FB (Dallas Cowboys)
- XXIX: Steve Wallace, OT (San Francisco 49ers)
- XXX: Kevin Greene, LB (Pittsburgh Steelers) XXXIV: Al Del Greco, PK (Tennessee Titans)
- XXXV: John Hudson, OL (Baltimore Ravens)
- Jaret Holmes, K (New York Giants) XXXIII: Stephen Davis, RB (Carolina Panthers)
- Jeno James, OG (Carolina Panthers) XXXIX: Roderick Hood, DB (Philadelphia Eagles)
- Chris Gray, OL (Seattle Seahawks) XL: Kendall Simmons, OL (Pittsburgh Steelers)



Kendall Simmons

Auburn in the Pro Rowl

| <u>Aubu</u> | <u>rn in the Pro Bowl</u> | | |
|----------------|---------------------------------------------------------------------------------------|--|--|
| 1941: | Jim Sivell, Brooklyn Dodgers, G | | |
| 1942: | Rufus Deal, Washington Redskins, FB | | |
| 1955: | Frank Gatski, Cleveland Browns, C | | |
| 1960: | Jim Phillips, Los Angeles Rams, E | | |
| 1961: | Bill Atkins, Buffalo Bills, DB | | |
| | Jim Phillips, Los Angeles Rams, E | | |
| | Ken Rice, Buffalo Bills, TE | | |
| 1962: | Jim Phillips, Los Angeles Rams, E | | |
| 1964: | Bobby Hunt, Kansas City Chiefs, DB | | |
| 1965: | Tucker Frederickson, New York Giants, FB | | |
| 1971: | Forrest Blue, San Francisco 49ers, C | | |
| 1972: | Forrest Blue, San Francisco 49ers, C | | |
| 1973: | Forrest Blue, San Francisco 49ers, C | | |
| 1974: | Forrest Blue, San Francisco 49ers, C | | |
| 1975: | Tom Banks, St. Louis Cardinals, C | | |
| 1976: | Tom Banks, St. Louis Cardinals, C | | |
| 1977: | Tom Banks, St. Louis Cardinals, C | | |
| 1978: | Tom Banks, St. Louis Cardinals, C | | |
| 1980: | William Andrews, Atlanta Falcons, RB | | |
| 1001 | Joe Cribbs, Buffalo Bills, RB | | |
| 1981: | William Andrews, Atlanta Falcons, RB | | |
| 1002 | Joe Cribbs, Buffalo Bills, RB* | | |
| 1982: 1983: | William Andrews, Atlanta Falcons, RB | | |
| 1905: | William Andrews, Atlanta Falcons, RB Joe Cribbs, Buffalo Bills, RB | | |
| 1986: | James Brooks, Cincinnati Bengals, RB | | |
| 1988: | James Brooks, Cincinnati Bengals, RB | | |
| 1989: | James Brooks, Cincinnati Bengals, RB | | |
| 1707. | Kevin Greene, Los Angeles Rams, LB | | |
| | Brent Fullwood, Green Bay Packers, RB | | |
| 1990: | James Brooks, Cincinnati Bengals, RB | | |
| | Bo Jackson, Los Angeles Rams, RB* | | |
| 1992: | Steve Wallace, San Francisco 49ers, OT | | |
| 1994: | Kevin Greene, Pittsburgh Steelers, LB | | |
| 1995: | Kevin Greene, Pittsburgh Steelers, LB | | |
| 1996: | Kevin Greene, Carolina Panthers, LB | | |
| 1998: | Kevin Greene, Carolina Panthers, LB | | |
| 1999: | Stephen Davis, Washington Redskins, RB | | |
| 2000: | Stephen Davis, Washington Redskins, RB | | |
| 2001: | Gary Walker, Jacksonville Jaguars, DT | | |
| 2002: | Gary Walker, Houston Texans, DT | | |
| 2003: | Willie Anderson, Cincinnati Bengals, OT | | |
| | Fred Beasley, San Francisco 49ers, FB | | |
| | Stephen Davis, Carolina Panthers, RB | | |
| | Tony Richardson, Kansas City Chiefs, FB | | |
| | Takeo Spikes, Buffalo Bills, LB | | |
| 2004: | Willie Anderson, Cincinnati Bengals, OT* | | |
| | Rudi Johnson, Cincinnati Bengals, RB | | |
| | Tony Richardson, Kansas City Chiefs, FB | | |
| | Takeo Spikes, Buffalo Bills, LB | | |
| 2005: | Marcus Washington, Washington Redskins, LB Willie Anderson, Cincinnati Bengals, OT | | |
| 2003: | while Anderson, Chieffinian Dengais, OI | | |
| | | | |

* - selected but did not play due to injury.

Note: Year refers to the season the Pro Bowl followed, not the year the game was played.

Auburn/NFL University



Arizona Cardinals

| DRAFT CHOICES | | | | | |
|----------------------|-----------------------|------|-----|--|--|
| YEAR | RND | PICK | NA | | |
| 1942 | 2 | 14 | Lle | | |
| 1949 | 9 | 90 | Ha | | |
| 1956 | 1 | 7 | Jo | | |
| | 11 | 125 | Fo | | |
| 1959 | 2 | 14 | Jei | | |
| | 25 | 290 | Jin | | |
| 1961 | 1 | 8 | Ke | | |
| | 3 | 31 | Bi | | |
| 1962 | 8 | 103 | Ge | | |
| 1963 | 11 | 142 | Jin | | |
| 1965 | 14 | 194 | M | | |
| 1968 | 2 | 40 | Fr | | |
| 1970 | 8 | 189 | То | | |
| 1971 | 4 | 95 | La | | |
| 1973 | 11 | 267 | Da | | |
| 1983 | 8 | 211 | Bo | | |
| 1989 | 2 | 40 | W | | |
| 1994 | 5 | 139 | Ar | | |
| 1995 | 2 | 47 | Fr | | |
| 1996 | 5 | 162 | De | | |
| 1997 | 7 | 191 | M | | |
| 2004 | 2 | 33 | Ka | | |
| ALL-TIM | 1E ROSTER | | | | |
| NAME, POS. Y | | | | | |
| Mike Alford, C | | | | | |
| Tom Banks, C | | | | | |
| Chester Bulger, T | | | | | |
| Jimmy Burson, DB | | | | | |
| Lloyd Cheatam, QB | | | 19 | | |
| Joe Childress, RB | | | 19 | | |
| | | | Lo | | |
| Al Del Gi | | | 19 | | |
| | ansby, LB | | 20 | | |
| | Diamond, TE | | 20 | | |
| Eric Floy | | | 19 | | |
| | Ghersanich, G | | 19 | | |
| Bob Harr | | | 19 | | |
| Fred Hya | | | 19 | | |
| | Johnson, DT | | 19 | | |
| Dell McC | | | 19 | | |
| Alton Moore, DE 2 | | | | | |
| | Harrold Morrow, RB 22 | | | | |
| Neil O'Donoghue, K 1 | | | | | |
| Anthony Redmon, G 1 | | | | | |
| Walter Reeves, TE 19 | | | | | |
| | Frank Sanders, WR 1 | | | | |
| Rob Selby, OL 1 | | | | | |

Mark Smith, DL

Larry Willingham, DB

AME, POS. oyd Cheatam, B al Herring, C e Childress, B b James, B rry Wilson, E m Jeffrey, T en Rice, T illy Wilson, T eorge Gross, T m Burson, B like Alford, C eddie Hyatt, FL om Banks, C arry Willingham, DB an Sanspree, DE ob Harris, DB alter Reeves, TE nthony Redmon, G ank Sanders, WR ell McGee, DB ark Smith, DL arlos Dansby, LB EARS 965 (St. Louis) 971-80 (St. Louis) 942-43, ⁴5-49 (Chicago) 963-67 (St. Louis) 942 (Chicago) 956-60, '62-65 (Chicago, St. ouis) 987-90 (St. Louis, Phoenix))04-06* 003-04 95 943 (Chicago) 983-83 (St. Louis) 968-72 (St. Louis) 993 (Phoenix) 98 02-03)05 980-85 (St. Louis) 994-97 989-93 (Phoenix) 95-02 1995-97

Atlanta Falcons

1997-00

1971-72 (St. Louis)

| DRAFT (| CHOICES | | |
|-----------------------|-------------|------|---------------------|
| YEAR | RND | PICK | NAME, POS. |
| 1967 | 14 | 346 | Tom Bryan |
| 1971 | 15 | 371 | Wallace Clark, RB |
| 1972 | 2 | 40 | Pat Sullivan, QB |
| 1979 | 3 | 79 | William Andrews, RB |
| 1981 | 8 | 219 | Clifford Toney, DB |
| 1984 | 8 | 206 | Jeff Jackson, LB |
| 1988 | 1 | 1 | Aundray Bruce, DT |
| ALL-TIM | E ROSTER | | |
| NAME, P | OS. | | YEARS |
| William A | ndrews, RB | | 1979-83, 1986 |
| Aundray I | Bruce, LB | | 1988-91 |
| Jimmy Bu | rson, DB | | 1968 |
| Damon D | uval, K | | 2004 |
| Wayne Ga | ndy, OT | | 2006* |
| Jeff Jackso | n, LB | | 1984-85 |
| TJ Jacksor | n, NG | | 2006* |
| Secdrick McIntyre, RB | | | 1977 |
| Ron Middleton, TE | | | 1986-87 |
| Anthony l | Redmon, G | | 2000 |
| Travaris R | obinson, DB | | 2003 |
| | | | |

| Chris Shelling, DB |
|---------------------|
| Jimmy Sidle, TE/RB |
| Pat Sullivan, QB |
| Joe Szczecko, DT |
| Ben Thomas, DE |
| Ed West, TE |
| Travis Williams, LB |

1997 1966 1972-75 1966-68 1989 1997 2006*

Baltimore Ravens

ALL-TIME ROSTER NAME, POS. John Hudson, OL Harold Morrow, RB Frank Sanders, WR

YEARS 2000 2003-04 2003

Buffalo Bills

| DRAFT CHOICES | | | | |
|--------------------|----------|------|--|--|
| YEAR | RND | PICK | | |
| 1968 | 11 | 281 | | |
| 1970 | 8 | 186 | | |
| 1971 | 9 | 213 | | |
| 1977 | 5 | 127 | | |
| 1979 | 6 | 141 | | |
| 1980 | 2 | 29 | | |
| 1981 | 2 | 50 | | |
| 2002 | 7 | 215 | | |
| ALL-TIME | E ROSTER | | | |
| NAME, POS. | | | | |
| Billy Atkins, DB | | | | |
| Richard Cheek, G | | | | |
| Joe Cribbs, RB | | | | |
| Byron Franklin, WR | | | | |
| Wayne Frazier, C | | | | |
| Chuck Hurston, DE | | | | |
| Neil O'Donoghue, K | | | | |
| Mike Pucillo, OL | | | | |
| Ken Rice, G | | | | |
| Takeo Spikes, LB | | | | |

Dick Plagge, RB Richard Cheek, OT Bob Strickland, LB Neil O'Donoghue, K Mike Burrow, G Joe Cribbs, RB Byron Franklin, WR Mike Pucillo, OL YEARS 1960-61, 63

NAME, POS.

| 1970 |
|--------------|
| 1980-83, '85 |
| 1981, '83-84 |
| 1967 |
| 1971 |
| 1977 |
| 2002-05* |
| 1961, '63 |
| 2003-06* |
| |

Carolina Panthers

182

DRAFT CHOICES YEAR RND PICK 2000 6 2006 237 7 ALL-TIME ROSTER NAME, POS. Dameyune Craig, QB Stephen Davis, RB Kevin Greene, LB Jeno James, OL Stanley McClover, DE Tavarreus Pounds, LB Anthony Redmon, G Lawyer Tillman, WR/TE Gerald Williams, DE

NAME, POS. Jeno James, OL Stanley McClover, DE

YEARS 1998-01 2003-05 1996, '98-99 2000-03 2006* 2002 1998-99 1995 1995-97

Chicago Bears

| DRAFT CHOICES | | | | | |
|------------------|-----|------|--|--|--|
| YEAR | RND | PICK | | | |
| 1946 | 10 | 84 | | | |
| 1956 | 2 | 22 | | | |
| | 20 | 239 | | | |
| 1961 | 16 | 216 | | | |
| 1965 | 7 | 90 | | | |
| 1987 | 11 | 305 | | | |
| ALL-TIME ROSTER | | | | | |
| NAME, POS. | | | | | |
| Fred Baxter, TE | | | | | |
| M.L. Brackett, G | | | | | |
| Chris Gray, OL | | | | | |
| Jaret Holmes, PK | | | | | |

| NAME, POS. |
|-------------------|
| Bill Harris, C |
| M.L. Brackett, T |
| Charley Maxime, G |
| Wayne Frazier, C |
| Mickey Sutton, B |
| Tim Jessie, RB |
| |
| YEARS |
| 2001-02 |
| 1956-57 |
| 1997 |

1999



Karlos Dansby



Takeo Spikes

Auburn


Outlook

Players

Coaches

2005 Review

Records



Willie Anderson



Robert Johnson, TE Jon Kilgore, P Cooper Wallace, TE

2003-04 1968 2006*

NAME, POS.

Harry Unger, RB

Craig Ogletree, LB

Lamar Rogers, DE

Takeo Spikes, LB Rudi Johnson, RB

YEARS

1996-06*

1984-91

1981-82

1968-69

2001-06*

1991-92

1995-96

1998-02

1995

1990

1995

Willie Anderson, OT

Cincinnati Bengals

| AFT CHOICES | | | | | |
|------------------|----------|------|--|--|--|
| AR | RND | PICK | | | |
| 73 | 16 | 405 | | | |
| 90 | 7 | 177 | | | |
| 91 | 2 | 52 | | | |
| 96 | 1 | 10 | | | |
| 97 | 1 | 13 | | | |
|)1 | 4 | 100 | | | |
| L-TIM | E ROSTER | | | | |
| ME, P | OS. | | | | |
| llie Anderson, T | | | | | |
| omas Bailey, WR | | | | | |
| nes Brooks, RB | | | | | |
| ke Fuller, S | | | | | |
| bby Hunt, DB | | | | | |
| nes Joseph | | | | | |
| di Johnson, RB | | | | | |
| aig Ogletree, LB | | | | | |
| nar Rog | gers, DE | | | | |
| ris Shelling, DB | | | | | |

Cleveland Browns

| DRAFT CHOICES | | | | | |
|-----------------------|------------|------|--------------------|--|--|
| YEAR | RND | PICK | NAME, POS. | | |
| 1955 | 3 | 37 | Bobby Freeman, B | | |
| | 7 | 85 | Jack Locklear, C | | |
| 1957 | 13 | 150 | Jerry Sansom, E | | |
| 1966 | 5 | 78 | Dan Fulford, E | | |
| 1989 | 2 | 31 | Lawyer Tillman, WR | | |
| 1991 | 2 | 29 | Ed King, G | | |
| ALL-TIM | E ROSTER | | | | |
| NAME, P | OS. | | YEARS | | |
| Beafort C | layton, WR | | 1987 | | |
| James Brooks, RB | | | 1992 | | |
| Bobby Freeman, B | | | 1957-58 | | |
| Brent Fullwood, RB | | | 1990 | | |
| Frank Gatski, C | | | 1950-56 | | |
| Hal Herring, LB | | | 1950-52 | | |
| Ed King, G | | | 1991-93 | | |
| Ron Middleton, TE | | | 1989 | | |
| Walter Reeves, TE | | | 1994-95 | | |
| Mark Smith, DL | | | 2001-02 | | |
| Ryan Taylor, LB | | | 2000 | | |
| Lawyer Tillman, WR/TE | | | 1989, '92-93 | | |
| | | | | | |

Dallas Cowboys

| DRAFT CHOICES | | | | | |
|----------------------|----------|------|--------------------|--|--|
| YEAR | RND | PICK | NAME, POS. | | |
| 1963 | 3 | 34 | Jim Price, LB | | |
| 1965 | 4 | 47 | Jimmy Sidle, HB | | |
| 1968 | 15 | 402 | Tony Lunceford, K | | |
| 1982 | 8 | 216 | George Peoples, RB | | |
| 1984 | 11 | 304 | Dowe Aughtman, DT | | |
| 2005 | 7 | 224 | Jay Ratliff, DT | | |
| ALL-TIM | E ROSTER | | | | |
| NAME, POS. | | | YEARS | | |
| Tommie Agee, FB | | | 1990-94 | | |
| Dowe Aughtman, OL | | | 1984 | | |
| Jackie Burkett, LB | | | 1968-69 | | |
| Leonardo Carson, DT | | | 2004-05* | | |
| Dave Edwards, LB | | | 1963-75 | | |
| George Peoples, RB | | | 1982 | | |
| Jay Ratliff, DT | | | 2005-06* | | |
| Curtis Stewart, RB | | | 1989 | | |
| Alexander Wright, WR | | | 1990-92 | | |
| | | | | | |

Denver Broncos

| DRAFT CHOICES | | | | |
|-------------------|-----------|------|------------------|--|
| YEAR | RND | PICK | NAME, POS. | |
| 1969 | 7 | 165 | Al Griffin, TE | |
| 1982 | 9 | 243 | Keith Uecker, OT | |
| 1992 | 10 | 278 | Bob Meeks, C | |
| ALL-TIM | IE ROSTEF | ł | | |
| NAME, POS. | | | YEARS | |
| Billy Atkins, DB | | | 1964 | |
| John McGeever, DB | | | 1962-65 | |
| Bob Meeks, C | | | 1993 | |
| Jim Price, LB | | | 1964 | |
| Keith Uecker, OT | | | 1982-83 | |
| Dick Wood, QB | | | 1962 | |
| Chris Wo | ods, WR | | 1989 | |
| | | | | |

Detroit Lions

| DRAFT CHOICES | | | | |
|-------------------|----------|---------|----------------------|--|
| YEAR | RND | PICK | NAME, POS. | |
| 1940 | 21 | 191 | Malvem Morgan, C | |
| 1946 | 6 | 47 | Joe Eddins, G | |
| | 14 | 127 | Ty Irby, B | |
| 1955 | 1 | 12 | Dave Middleton, B | |
| | 15 | 180 | George Atkins, G | |
| 1958 | 18 | 212 | Bill Austin, C | |
| | 25 | 301 | Jim Cook, B | |
| 1966 | 5 | 67 | Bill Cody, LB | |
| | 10 | 148 | Bruce Yates, T | |
| 1971 | 9 | 229 | Mickey Zofko, RB | |
| 1985 | 10 | 255 | Clayton Beauford, WR | |
| 2000 | 6 | 181 | Quinton Reese, DL | |
| ALL-TIM | E ROSTER | | | |
| NAME, P | OS. | | YEARS | |
| Mike Alfo | ord, C | | 1966 | |
| George A | tkins, G | | 1955 | |
| Chester B | ulger, T | | 1950 | |
| Ted Cremer, E | | | 1946-48 | |
| Bill Cody, LB | | | 1966 | |
| Frank Gatski, C | | | 1957 | |
| Reese McCall, TE | | 1983-85 | | |
| Dave Middleton, E | | 1955-60 | | |
| Mickey Zofko, RB | | | 1971-74 | |

Green Bay Packers

| DRAFT (| DRAFT CHOICES | | | | |
|---------------------|---------------|-------------------------|---------------------|--|--|
| YEAR | RND | PICK | NAME, POS. | | |
| 1953 | 22 | 259 | Bill Tumbeaugh, T | | |
| 1955 | 10 | 113 | George Rogers, T | | |
| 1957 | 19 | 220 | Ernie Danjean, G | | |
| 1965 | 15 | 206 | Chuck Hurston, T | | |
| 1984 | 3 | 72 | Donnie Humphrey, DT | | |
| 1987 | 1 | 4 | Brent Fullwood, RB | | |
| 1988 | 12 | 312 | Scott Bolton, WR | | |
| 1993 | 5 | 119 | James Willis, LB | | |
| ALL-TIM | E ROSTER | | | | |
| NAME, P | OS. | | YEARS | | |
| Karsten B | ailey, WR | | 2002-03 | | |
| David Bev | verly, P | | 1975-80 | | |
| Scott Bolt | on, WR | | 1988 | | |
| Chuck Clanton, DB | | 1985 | | | |
| Ted Cremer, E | | 1948 | | | |
| Ernie Danjean, G | | 1957 | | | |
| Al Del Greco, K | | 1984-87 | | | |
| Bobby Freeman, B | | 1959 | | | |
| Brent Full | wood, RB | | 1987-90 | | |
| Tyrone G | oodson, WR | | 1999 | | |
| Nate Hill, | DE | | 1988 | | |
| Donnie Humphrey, DE | | 1984-86 | | | |
| David King, DB | | 1987 | | | |
| Ben Thomas, DE | | | 1986 | | |
| Keith Uecker, OT | | 1984-85, '87-88, '90-91 | | | |
| Ed West, TE | | | 1984-94 | | |
| Gerald Williams, DE | | 1997 | | | |
| James Willis, LB 1 | | | 1993-94 | | |
| | | | | | |

Jeno James



Houston Texans

| ALL-TIME ROSTER |
|------------------|
| NAME, POS. |
| Victor Riley, OT |
| Gary Walker, DL |

YEARS 2005 2002-05

Indianapolis Colts

| DRAFT O | CHOICES | | |
|------------------|----------------|------|-------------------|
| YEAR | RND | PICK | NAME, POS. |
| 1950 | 19 | 236 | Bill Waddall, B |
| | 28 | 353 | John Adcock, T |
| 1959 | 1 | 12 | Jackie Burkett, C |
| | 4 | 48 | Zeke Smith, G |
| | 12 | 144 | Dick Wood, QB |
| | 15 | 180 | Ted Foret, T |
| 1961 | 5 | 62 | Ed Dyas, B |
| 1966 | 9 | 140 | Jerry Gross, HB |
| 1978 | 1 | 25 | Reese McCall, TE |
| 2000 | 2 | 59 | Marcus Washingto |
| ALL-TIM | IE ROSTER | | |
| NAME, P | OS. | | YEARS |
| Forrest Bl | ue, C | | 1975-78 (Baltimor |
| Dante Bo | oker, DT | | 2003 |
| Jackie Bur | rkett, LB | | 1961-66 (Baltimor |
| Joe Cribb | s, RB | | 1988 |
| Lee Gross, C | | | 1979 (Baltimore) |
| Reese McCall, TE | | | 1978-82 (Baltimor |
| Javor Mills, DE | | | 2005 |
| Zeke Smith, LB/G | | | 1960 (Baltimore) |
| Marcus W | Vashington, LE | 3 | 2000-03 |
| | | | |
| | | | |

HB l, TE nington, LB timore) timore) ore) timore) ore)

Jacksonville Jaguars

| DRAFT CHOICES | | | | |
|------------------|-----|------|------------------|--|
| YEAR | RND | PICK | NAME, POS. | |
| 1998 | 6 | 182 | Kevin McLeod, FB | |
| ALL-TIME ROSTER | | | | |
| NAME, POS. | | | YEARS | |
| Damon Duval, P | | | 2003 | |
| Jaret Holmes, PK | | | 2001 | |
| Javor Mills, DE | | | 2002-03 | |
| Gary Walker, DE | | | 1999-01 | |

Kansas City Chiefs

| DRAFT CHOICES | | | | |
|---------------------|-----------|------|--------------------|--|
| YEAR | RND | PICK | NAME, POS. | |
| 1967 | 11 | 286 | Bill Braswell, G | |
| 1974 | 17 | 431 | David Langer, DB | |
| 1986 | 8 | 196 | Lewis Colbert, P | |
| 1988 | 3 | 59 | Kevin Porter, DB | |
| 1991 | 10 | 273 | Eric Ramsey, DB | |
| 1995 | 5 | 155 | Mike Pelton, DT | |
| 1997 | 1 | 27 | Victor Riley, OT | |
| 2004 | 6 | 195 | Jeris McIntyre, WR | |
| ALL-TIMI | E ROSTEF | Ł | | |
| NAME, PO | DS. | | YEARS | |
| Tommie A | gee, FB | | 1989 | |
| Lewis Colbert, P | | | 1986-87 | |
| Bob Harris, LB | | | 1987 | |
| Dave Hill, OT | | | 1963-74 | |
| Bobby Hunt, DB | | | 1963-67 | |
| Chuck Hur | rston, DE | | 1965-70 | |
| Wayne Fra | zier, C | | 1966-67 | |
| Chris Mart | tin, LB | | 1988-92 | |
| Jeris McIntyre, WR | | | 2004-06* | |
| Kevin Porter, S | | | 1988-92 | |
| Victor Riley, OT | | | 1998-01 | |
| Tony Richardson, RB | | | 1995-05 | |
| Jake Slaughter, FB | | | 2006* | |
| Steve Wallace, OT | | | 1997 | |
| | | | | |

Miami Dolphins

43 132

| DRAFT C | HOICES | | |
|--------------------|-------------|------|--|
| YEAR | RND | PICK | |
| 1970 | 6 | 132 | |
| | 12 | 289 | |
| 1992 | 2 | 43 | |
| 1993 | 5 | 132 | |
| 2005 | 1 | 2 | |
| 2006 | 7 | 233 | |
| ALL-TIM | E ROSTER | | |
| NAME, P | OS. | | |
| Devin Arc | omashodu, V | VR | |
| Robert Ba | ker, WR | | |
| Fred Beasl | ey, RB | | |
| Ronnie Br | own, RB | | |
| Joe Cribbs | , RB | | |
| Ronney D | aniels, WR | | |
| Lorenzo D | Diamond, TE | 1 | |
| Heath Eva | ns, FB | | |
| Chris Gray | y, G | | |
| Anthony H | Harris, LB | | |
| Nate Hill, | DE | | |
| Calvin Jackson, DB | | | |
| Jeno James, OG | | | |
| Mike Kolen, LB | | | |
| John McGeever, DB | | | |
| Ken Rice, G | | | |
| Jack Thornton, LB | | | |
| Dick Woo | d, QB | | |
| | | | |

NAME, POS. Dave Campbell, DE Mike Kolen, LB Eddie Blake, DT Chris Gray, G Ronnie Brown, RB Devin Aromashodu, WR YEARS 2006* 1999-03 2006* 2005-06*

1988 2002 2006

2005

1993-96

1996-99 1988 1994-99 2004-06*

1970-77

1966 1966-67

1966 1966

Minnesota Vikings

DRAFT CHOICES PICK YEAR RND 1963 20 268 1964 3 34 1972 17 440 1986 14 1 2004 2 48 ALL-TIME ROSTER NAME, POS. Robert Goff, DT Spencer Johnson, DT Chris Martin, LB Dave Middleton, E Harold Morrow, RB Jim Phillips, E Gerald Robinson, DE George Rose, DB Howard Simpson, OT Dontarrious Thomas, LB Horrace Willis, DB

NAME, POS. Mailon Kent, B George Rose, HB Dick Schmaltz, WR Gerald Robinson, DE Dontarrious Thomas, LB YEARS 1996 2005-06* 1984-88 1961 1996-2002 1965-67 1986-87 1964-66 1964 2004-06*

2003-04

New England Patriots

| DRAFT (| CHOICES | | |
|---------------------|----------|------|--|
| YEAR | RND | PICK | |
| 1967 | 14 | 361 | |
| 1975 | 14 | 353 | |
| 1985 | 2 | 56 | |
| ALL-TIM | E ROSTER | | |
| NAME, P | OS. | | |
| Fred Baxter, TE | | | |
| Ronney Daniels, WR | | | |
| McNeil, DeMarco, DT | | | |
| Heath Evans, RB | | | |
| Edmund Nelson, DE | | | |
| George Peoples, RB | | | |
| Ben Thomas, DE | | | |
| | | | |

NAME, POS. Bobby Beard, DB Thomas Gossom, WR Ben Thomas, DE YEARS

2002-03 2001 2005* 2005-06* 1988 1983 1985-86


A



Ronnie Brown



History



Reggie Torbor



Carlos Rogers

New Orleans Saints

| DRAFT C | HOICES | |
|-------------|-------------|------|
| YEAR | RND | PICK |
| 1973 | 11 | 262 |
| 1975 | 2 | 32 |
| 1981 | 3 | 57 |
| ALL-TIM | E ROSTER | |
| NAME, PO | OS. | |
| Jackie Bur | kett, LB | |
| Bill Cody, | LB | |
| Wayne Ga | ndy, OT | |
| Robert Go | ff, DT | |
| Lee Gross, | С | |
| Fred Hyatt | , WR | |
| Ed King, C | 3 | |
| Chris Mar | tin, LB | |
| Victor Rile | ey, OT | |
| George Ro | se, DB | |
| Frank War | ren, NT | |
| Willie Wh | itehead, DE | |
| | | |

| NAME, POS. |
|------------------|
| James Owens, RB |
| Lee Gross, C |
| Frank Warren, NT |
| |
| YEARS |
| 1967, 1970 |
| 1967-70 |
| 2003-05 |
| 1990-95 |
| 1975-77 |
| 1973 |
| 1995-97 |
| 1983 |
| 2002-04* |
| 1967 |
| |

1981-89, 1991-94

1999-05*

New York Giants

46

7

1

DRAFT CHOICES YEAR RND PICK 1943 6 1950 1 1951 19 230 1958 22 262 1963 5 62 1965 1 1984 10 255 2002 2 46 2004 97 4 ALL-TIME ROSTER NAME, POS. M.L. Brackett, G Tim Carter, WR Bret Eddins, DE Tucker Frederickson, FB Andv Gross, G Max Harrison, E Jaret Holmes, PK Brandon Jacobs, RB David Jordan, G Anthony Mix, WR Jim Sivell, G Zeke Smith, G Travis Tidwell, QB Reggie Torbor, DE Stan White, QB Mickey Zofko, FB

NAME, POS. Jim Reynolds, B Travis Tidwell, B Billy Conn, B Cleve Wester, T Dave Hill, T Tucker Frederickson, B David Jordan, G Tim Carter, WR Reggie Torbor, DE YEARS 1958 2002-06* 2005 1965, '67-71 1967-68 1940 2000 2005-06* 1984-85 2006* 1944-45 1961 1950-51 2004-06*

New York Jets

1994-97

1974

DRAFT CHOICES РІСК YEAR RND 1977 12 312 1989 4 98 115 1993 5 ALL-TIME ROSTER NAME, POS. Billy Atkins, DB

Fred Baxter, TE Mark Brown, LB Ken Bernich, LB Frank D'Agostino, G John Hudson, C Kevin Porter, S Jim Price, LB Ron Stallworth, DE Dick Wood, QB

NAME, POS. Phil Gargis, RB/DB Ron Stallworth, DE Fred Baxter, TE YEARS

1962-63 (New York Titans, New York Jets) 1993-2000 2003-06* 1975 1960 1996-99 1992 1963 1989-90 1963-64

Oakland Raiders

| DRAFT | CHOICES | | |
|----------------------|------------------|------|-----------------|
| YEAR | RND | PICK | NAME, POS. |
| 1970 | 14 | 362 | John Riley, K/I |
| 1981 | 11 | 304 | Chester Willis, |
| 1987 | 7 | 183 | Bo Jackson, RI |
| 1988 | 9 | 227 | Reggie Ware, I |
| ALL-TIN | 1E ROSTER | | |
| NAME, I | POS. | | YEARS |
| Aundray | Bruce, LB | | 1992-98 (Los A |
| | | | Oakland) |
| Bo Jackso | on, RB | | 1987-90 (Los A |
| Ken Rice, G | | | 1964-65 |
| Ryan Taylor, LB | | | 2000 |
| Chester Willis, RB | | | 1981-84 (Los A |
| | | | Oakland) |
| Dick Wo | od, QB | | 1965 |
| Chris Woods, WR | | | 1987-88 (Los A |
| Alexander Wright, WR | | | 1992-94 (Los A |
| | | | |

n Riley, K/P ester Willis, RB Jackson, RB ggie Ware, RB ARS 92-98 (Los Angeles, kland)

87-90 (Los Angeles) 64-65)() 31-84 (Los Angeles, kland) 87-88 (Los Angeles) 1992-94 (Los Angeles)

Philadelphia Eagles

| DRAFT CHOICES | | | | |
|---------------------|-----|------|---------------------|--|
| YEAR | RND | PICK | NAME, POS. | |
| 1937 | 4 | 31 | Walter Gilbert, B | |
| 1943 | 3 | 17 | Monk Gafford, B | |
| 1956 | 2 | 16 | Frank D'Agostino, T | |
| 1958 | 27 | 316 | Hindman Wall, E | |
| 1959 | 16 | 182 | Ken Paduch, T | |
| | 28 | 326 | Leo Sexton, E | |
| 1961 | 16 | 224 | G.W. Clapp, G | |
| 1962 | 6 | 83 | John McGeever, HB | |
| 1987 | 3 | 65 | Ben Tamburello, C | |
| 1991 | 3 | 76 | Rob Selby, G/T | |
| | 7 | 188 | James Joseph, RB | |
| 1992 | 5 | 129 | Corey Barlow, DB | |
| ALL-TIME ROSTER | | | | |
| NAME, POS. | | | YEARS | |
| Corey Barlow, CB | | | 1993 | |
| James Bostic, RB | | | 1998-99 | |
| Bill Cody, LB | | | 1972 | |
| Frank D'Agostino, G | | | 1956 | |
| Eric Floyd, OL | | | 1992-93 | |
| Bobby Freeman, B | | | 1960-61 | |
| Roderick Hood, DB | | | 2003-06* | |
| John Hudson, G | | | 1991-95 | |
| James Joseph, RB | | | 1991-94 | |
| Herbert Roton, E | | | 1937 | |
| Rob Selby, OL | | | 1991-94 | |
| Ben Tamburello, C/G | | | 1987-90 | |
| Ed West, TE | | | 1995-96 | |
| Tex Williams, G | | | 1942 | |
| James Willis, LB | | | 1995-98 | |
| Jerry Wilson, E | | | 1959-60 | |

Pittsburgh Steelers

| DRAFT CHOICES | | | | | |
|---------------------|-----|------|--|--|--|
| YEAR | RND | PICK | | | |
| 1945 | 23 | 231 | | | |
| 1949 | 16 | 156 | | | |
| 1953 | 20 | 234 | | | |
| 1962 | 13 | 173 | | | |
| 1982 | 7 | 172 | | | |
| 1986 | 2 | 36 | | | |
| 2002 | 1 | 30 | | | |
| ALL-TIME ROSTER | | | | | |
| NAME, POS. | | | | | |
| Chester Bulger, T | | | | | |
| Gregg Carr, LB | | | | | |
| Wayne Gandy, OT | | | | | |
| Kevin Greene, LB | | | | | |
| Edmund Nelson, DE | | | | | |
| Kendall Simmons, OL | | | | | |
| Ricky Sutton, DL | | | | | |
| Ben Thomas, DE | | | | | |
| Gerald Williams, DE | | | | | |

NAME, POS. Everett Hartwell, E Denvard Snell, T Will Lee Hayley, E Dave Woodward, T Edmund Nelson, DT Gerald Williams, DE Kendall Simmons, OL

YEARS 1944 1985-88 1999-02 1993-95 1982-87 2002-06* 1993 1988 1986-94

University



Auburn

Outlook

Players

Coaches

2005 Review

Records

History

Auburn By NFL Team

St. Louis Rams

| DRAFT CHOICES | | |
|---------------|-----|------|
| YEAR | RND | PICK |
| 1944 | 17 | 187 |
| | 23 | 240 |
| 1958 | 1 | 5 |
| 1969 | 10 | 255 |
| 1975 | 3 | 67 |
| 1985 | 5 | 113 |
| 1994 | 1 | 15 |
| | 3 | 83 |

ALL-TIME ROSTER NAME, POS.

Wayne Gandy, OT

Kevin Greene, LB Jon Kilgore, P Chris Martin, LB Ron Middleton, TE Jim Phillips, E Gerald Robinson, DE David Rocker, DT Brian Smith, LB Ben Thomas, DE Alexander Wright, WR NAME, POS. Aubrey Clayton, B Jim Pharr, C Jim "Red" Phillips, E Jerry Gordon, T Dan Nugent, TE Kevin Greene, LB Wavne Gandy, T James Bostic, RB YEARS

1994-98 (Los Angeles, St. Louis) 1985-92 (Los Angeles) 1965-67 (Los Angeles) 1993-94 (Los Angeles) 1994 (Los Angeles) 1958-64 (Los Angeles) 1991-94 (Los Angeles) 1991-94 (Los Angeles) 1989-90 (Los Angeles) 1991 (Los Angeles) 1995-96

San Diego Chargers

| DRAFT (| CHOICES | | |
|---------------------|-------------|---------|---------------------|
| YEAR | RND | PICK | NAME, POS. |
| 1975 | 3 | 73 | Mike Fuller, DB |
| | 4 | 101 | Ken Bernich, LB |
| 1981 | 1 | 24 | James Brooks, RB |
| 1984 | 5 | 118 | Lionel James, RB |
| 1985 | 10 | 264 | David King, DB |
| 2000 | 4 | 113 | Leonardo Carson, DL |
| 2006 | 2 | 50 | Marcus McNeill, OT |
| ALL-TIM | E ROSTER | | |
| NAME, P | OS. | | YEARS |
| James Bro | oks, RB | | 1981-83 |
| Leonardo | Carson, DT | | 2000-03 |
| Lewis Col | bert, P | | 1989 |
| Eric Floyd | l, OL | | 1990-91 |
| Wayne Fra | azier, C | | 1962 |
| Mike Full | er, S | | 1975-80 |
| George G | ross, DT | | 1963-67 |
| Jeff Jackso | on, LB | | 1987-88 |
| Lionel Jan | nes, RB | | 1984-88 |
| David Kir | ıg, DB | | 1985 |
| Marcus M | lcNeill, OT | | 2006* |
| Ron Midd | lleton, TE | | 1995 |
| Walter Reeves, TE | | 1996 | |
| Gerald Robinson, DE | | 1989-90 | |
| Dick Wood, QB | | 1962 | |
| | | | |

San Francisco 49ers

| DRAFT CHOICES | | | |
|---------------|-----------|------|--------------------|
| YEAR | RND | PICK | NAME, POS. |
| 1955 | 16 | 189 | Jim Hall, E |
| 1956 | 20 | 232 | Bob Scarborough, C |
| 1958 | 3 | 33 | Bob Hoppe, B |
| | 5 | 59 | Billy Atkins, B |
| 1960 | 9 | 107 | Bobby Wasden, E |
| 1964 | 19 | 253 | Larry Rawson, B |
| 1968 | 1 | 15 | Forrest Blue, C |
| 1971 | 6 | 153 | Alvin Bresler, WR |
| 1972 | 1 | 19 | Terry Beasley, WR |
| 1986 | 4 | 101 | Steve Wallace, T |
| | 10 | 270 | Harold Hallman, LB |
| 1997 | 6 | 180 | Fred Beasley, FB |
| 2001 | 7 | 209 | Alex Lincoln, LB |
| ALL-TIN | IE ROSTER | | |
| NAME, F | POS. | | YEARS |
| Billy Atki | ns, DB | | 1958-59 |
| Fred Beas | sley, RB | | 1998-05 |
| Forrest B | lue, C | | 1968-74 |
| Joe Cribb | s, RB | | 1986-87 |

Kevin Greene, LB Jon Kilgore, P Alex Lincoln, LB Steve Wallace, OT Jerry Wilson, E

1997 1969 2001-02

Seattle Seahawks

DRAFT CHOICES YEAR RND 1987 5 2001 3 2006 7 ALL-TIME ROSTER NAME, POS. Tommie Agee, FB Karsten Bailey, WR Heath Evans, FB Byron Franklin, WR . Chris Gray, OT Kevin Hobbs, DB Ben Obomanu, WR Junior Rosegreen, DB James Willis, LB

DRAFT CHOICES

RND

YEAR

1999-01 2001-04 1985-87 1998-06* 2006* 2006* 2005 1999 **Tampa Bay Buccaneers** PICK NAME, POS. Bo Jackson, RB 1 Robert Goff, DT 83

1986 1 1988 4 2005 5 1 ALL-TIME ROSTER NAME, POS. James Brooks, RB DeMarcus Curry, T Robert Goff, DT Robert Johnson, TE Travaris Robinson, FS David Jordan, G Kendall Mack, OT Kevin McLeod, RB Alvin Mitchell, FB Neil O'Donoghue, K Jeff Parks, TE George Peoples, RB Benji Roland, DE Carnell Williams, RB

Tennessee Titans

1988

1990

1984-85

2005-06*

NAME, POS. Steve Taylor, C

Claude Mathews, G

Doug Smith, DE

Jeff Parks, TE

Kurt Crain, LB

YEARS

2005-06*

2006*

1999

Gary Walker, DE

1974 (Houston Oilers)

Oilers, Tenn. Titans)

1965 (Houston Oilers)

1986-87 (Houston Oilers) 1990-91 (Houston Oilers)

1985-92 (Houston Oilers) 1966 (Houston Oilers)

1995-98 (Hou, Oilers, Tenn, Oilers, Tenn. Titans)

1991-00 (Hou. Oilers, Tenn.

DRAFT CHOICES YEAR RND PICK 1974 261 11 1981 297 11 1984 2 29 1986 5 114 1988 6 157 1995 159 ALL-TIME ROSTER NAME, POS. David Beverly, P Rob Bironas, K Al Del Greco, K Wayne Dickens, DT Wayne Frazier, C

Jeff Parks, TE Reggie Slack, QB Doug Smith, DT Mickey Sutton, S Gary Walker, DE

Brad Ware, DB

1986-96 1960

PICK NAME, POS. Tommie Agee, FB 119 82 Heath Evans, FB 249 Ben Obomanu, WR YEARS 1988

Carnell Williams, RB YEARS 1992 2000-01 1988-89 2005 2004 1987 2000-01 1999 1989 1978-79

Mike Tracy Carlo Bo Ri Marc



Washington Redskins DRAFT CHOICES

| DIAPT | JIOICES | | |
|--------------------|-------------|--------------|----------------------|
| YEAR | RND | PICK | NAME, POS. |
| 1939 | 6 | 68 | Bo Russell, T |
| 1942 | 2 | 21 | Rufus Deal, B |
| 1945 | 9 | 84 | Curtis Kuykendall, B |
| | 17 | 193 | Jim Bradshaw, C |
| 1956 | 18 | 213 | Jim Pyburn, E |
| 1958 | 10 | 114 | Ben Preston, T |
| 1959 | 19 | 220 | Bobby Lauder, B |
| 1963 | 20 | 274 | Joe Baughan, T |
| 1996 | 4 | 102 | Stephen Davis, RB |
| 2005 | 1 | 9 | Carlos Rogers, CB |
| 2005 | 1 | 25 | Jason Campbell, QB |
| ALL-TIM | E ROSTER | | |
| NAME, P | OS. | | YEARS |
| Fred Baxt | er, TE | | 2004 |
| Jason Can | npbell, QB | | 2005-06* |
| Bull Coch | ran | | 1949 |
| Stephen I | Davis, RB | | 1996-02 |
| Rufus Deal, B | | 1942 | |
| Bobby Freeman, B | | 1962 | |
| Tyrone Goodson, WR | | 2000 | |
| Fred Hyatt, WR | | 1973 | |
| Tim Jessie, RB | | 1987 | |
| Robert Jo | hnson, TE | | 2006* |
| Ron Middleton, TE | | 1988, '90-93 | |
| Ben Nowland, C | | 2004-05 | |
| Dan Nugent, OG | | 1976-78, '80 | |
| Mike Puc | illo, OG | | 2006* |
| Tracy Roc | :ker, DT | | 1989-90 |
| Carlos Rogers, DB | | 2005-06* | |
| Bo Russell, T | | 1939-40 | |
| Marcus V | Nashington, | LB | 2004-06* |
| | - | | |

*On roster as of June 1, 2006



Records

Auburn

Outlook

Players

Coaches

2005 Review

Marcus Washington

Auburn University

Auburn University has a

proud and dynamic 150-year history. The institution was chartered on Feb. 1, 1856 as the East Alabama Male College, a private liberal arts school established by Alabama Methodists to foster Christian education.

A single four-story building was completed at a cost of \$111,000 in 1859 with 80 students enrolled and a faculty of five. Five male students were graduated in the first commencement held. When Alabama seceded from the Union, faculty and students resigned to enlist for the duration of the Civil War. Among those joining was William J.

Samford, who would later become governor of Alabama.

The college building, then named Old Main, was used as a Confederate hospital from 1864 until classes resumed in 1866. When fire destroyed Old Main in 1887, it was replaced on the same site in 1888 by Samford Hall, named after Gov. Samford. Today Samford Hall serves as the AU's administrative headquarters.

The college struggled in the shattered Southern economy during the years after the Civil War. It was a ruined economy and those that pledged large sums to the college went bankrupt and could not meet their pledges. The Methodist Church granted the institution to the state in 1872 for use as a land-grant university under the Morrill Act, signed by President Lincoln in 1862. The institution then became the Agricultural and Mechanical College of Alabama, changing from the private liberal arts school to a state-supported college with an emphasis on the new scientific and agricultural programs.

Continuous expansion followed. In 1899, the Alabama Legislature decided a new name was needed to reflect the expanded role of the institution. The college's name was changed to the Alabama Polytechnic Institute.

From the beginning, however, virtually everyone connected with the university ignored official names, preferring always the name selected for the town, founded in 1836, where the institution was located- Auburn. Elizabeth Harper, the daughter-in-law of the settlement's founder, was inspired by a line from Oliver Goldsmith's poem, "The Deserted Village," which reads, "Sweet Auburn, loveliest village of the plain." Would the history of this institution have been the same had it been named Geneva as once was proposed for naming the town? The story goes that straws were drawn for naming the town Geneva or Auburn. Auburn won out.

As Charles C. Thach, the university's sixth president said, "The Alabama Polytechnic Institute, a high sounding phrase, is fit for legal document; and grave legislation, but not to conjure with and not to yell and not to dream with as is "Fair Auburn." The Legislature agreed, and in 1960 Alabama Polytechnic Institute became Auburn University.

Women students were first admitted to Auburn in 1892, making Auburn the oldest four-year coeducational school in Alabama and the second oldest in the Southeast.

Twelve schools and colleges advance the University's outstanding programs of teaching, research and service. The current colleges and schools and the dates of this original inception are: College of



Agriculture, 1872; College of Architecture Design and Construction, 1907; College of Business, 1967; College of Education, 1915; Samuel Ginn College of Engineering, 1872; School of Forestry and Wildlife Sciences, 1984; College of Human Sciences, 1916; College of Liberal Arts, 1986; School of Nursing, 1979; James Harrison School of Pharmacy, 1885; College of Sciences and Mathematics, 1986; College of Veterinary Medicine, 1907; Graduate School, 1872. In 1986, a university reorganization created the College of Liberal Arts and the College of Sciences and Mathematics from the former

school of Arts and Sciences (1872), as well as portions of the School of Agriculture and Biological Sciences and the School of Architecture and Fine Arts (both subsequently renamed).

Auburn's greatest growth and development came after World War II. From a campus of 35 buildings in 1946, the university's multi-million dollar physical complex has grown to approximately 375 buildings on 1,840 acres. The Alabama Agricultural Experiment Station conducts crop, animal and soil experimentation statewide, and Extension agents are stationed in all 67 Alabama counties. Main campus enrollment currently exceeds 23,000, with about 1,250 faculty.

In 1967, the State Legislature approved a \$5 million bond issue for the purpose of establishing a four-year university at Montgomery under the supervision and control of the Auburn University Board of Trustees. It was name Auburn University at Montgomery. AUM began operation in the former Extension Center of the University of Alabama temporarily in 1969. The Montgomery community raised money to purchase a 500-acre site seven miles east of the city off I-85. The new campus was built and occupied in 1971. Currently its enrollment stands at approximately 5,000.

Auburn University is a pre-eminent land-grant and comprehensive research institution with nearly 23,000 students and 6,500 faculty and staff. Ranked among the top 50 public universities nationally, Auburn is Alabama's largest educational institution, offering more than 230 undergraduate, graduate, and doctoral degree programs.

Economic Impact Highlights

• A recent study determined AU had a nearly \$4 billion economic impact on the state of Alabama.

• AU provides principal academic support for Alabama agricultural, construction and manufacturing industries.

• AU is the primary source of instruction and research for Alabama's emerging aerospace, automotive, microelectronics, and wireless technology industries.

• AU has partnered with the state to develop a hotel and conference center at Gulf State Park, which will offer hands-on education to students and attract tourism to Alabama.

Research Highlights

• Sponsored research at AU totals more than \$71 million annually.

Outlook

Auburn/NFL

Auburn University

• Auburn devotes extensive research funding to seven Peaks of Excellence: cellular and molecular biosciences, detection and food safety, fisheries and aquaculture, forest sustainability, information technology, poultry products safety/quality and transportation.

Research Highlights

• AU research has led to licensing and sponsorship agreements with more than 250 commercial firms in less than three years to transfer a variety of its research developments to the marketplace.

• AU is in the planning phase for a research park to attract significant technology business and industry to the area and enhance and support AU's research mission.

• AU is one of six universities selected by the U.S. Department of Homeland Security to provide experts for a homeland security "think tank."

Instruction/Academics Highlights

• U.S. News & World Report ranked two AU colleges in the top 100 in their fields nationwide. The Ginn College of Engineering was ranked 77th and the AU College of Education was ranked 82nd. The rankings were compiled as part of its America's Best Graduate Schools 2006.

• U.S. News & World Report - for the 12th consecutive year - ranked AU in the top 50 public universities in the nation.

• The November 2003 edition of Kiplinger's magazine ranked AU among its best values in U.S. public institutions, as did the 2004 Princeton Review. Kiplinger rated AU 26th in terms of in-state student value and 31st for out-of-state student value.

• AU is the only university in the country to offer a degree in wireless technology, and the first in the Southeast to offer degrees in software engineering.

• AU is known for its "rocket science": six NASA astronauts graduated from AU, and the current director and one past director of Kennedy Space Center are also AU alumni.



Auburn Profile

STUDENT PROFILE (2005-06)

| Enrollment23,333 |
|-----------------------------------------|
| Undergraduates19,254 |
| Graduate students |
| Professional students910 |
| New freshmen4,197 |
| Male students11,878 (50.9%) |
| Female students11,455 (49.1%) |
| In-State students14,456 (62%) |
| Minority students2,698 (11%) |
| Mean ACT score of entering freshmen24.1 |
| First-Year Retention rate |
| Graduation rates: |
| 4-year |
| 5-year |
| 6-year |
| Number of National Merit Scholars27 |
| |

FACULTY PROFILE: (2005-06)

Faculty with terminal (highest available) degree

| | 90% |
|--------------------------|-----------|
| Full-time faculty | 1,176 |
| Minority faculty | |
| Female faculty | 316 (27%) |
| Male faculty | 855 (73%) |
| Student to faculty ratio | 17:1 |
| , | |

• AU's Ralph Brown Draughon Library has more than 2.7 million volumes, with 2.5 million volumes of microfilm.

Auburn People

Auburn faculty and alumni are world-class achievers in practically every arena. Here are just a few examples:

• Auburn has graduated six astronauts: Henry "Hank" Hartsfield ('54), T.K. Mattingly ('58), Kathryn Thornton ('70), Jan Davis ('77), Jim Voss ('72), and the late Clifton Williams ('54).

• Vincent "Bo" Jackson, a two-sport professional star who won the Heisman Trophy in 1985, received his bachelor of sciences degree in family and child development from Auburn in 1992.

• Fob James ('57), as an Auburn studentathlete earned all-America honors as a running back for the Tigers. In addition to an extremely successful career in industry, including founding DP Industries, he was twice elected governor of Alabama.

• Timothy D. Cook, senior vice president of worldwide operations for Apple Computer, Inc., of Cupertino, Calif., is responsible for leading Apple's global operations organization.

• Don Logan ('66) is president and CEO of Time, Inc.

• Carl Mundy ('57) retired after serving as Commandant of the Marine Corps. More than 100 AU graduates have served as admirals or generals in the U.S. armed forces.

• Rowdy Gaines ('82) is an Olympic gold medalist, world record holder and television sports commentator.

• Elmer Harris ('62) was chairman and CEO of Alabama Power Company.

The Campus/City

Auburn's beautiful main campus graced by greenery and open spaces and highlighted by historic Samford Park -- is made up of 375 buildings spread across 1,875 acres bordered on two sides by farms and

> woodlands. Buildings in the main campus area are within walking distance of each other. Residence halls are only a short walk from classrooms, dining and athletic facilities. Auburn is located in the Southeastern United States in eastcentral Alabama about 30 miles from the Georgia border.

> One of the state's fastest growing cities, Auburn has a population of about 45,000. An adjacent twin-city, Opelika, has a population of about 30,000. Atlanta, Ga. is only 100 miles to the northeast via Interstate 85; Birmingham is 100 miles to the north via U.S. 280 or I-85/65; Montgomery is 50 miles to the east via I-85; and the Gulf beaches are about 200 miles away.

The university enjoys the advantages of security, seclusion and clean air and water. Auburn is a clean city with a mild climate that offers many cultural opportunities.

Auburn Administration



DR. ED RICHARDSON Interim President

The Board of Trustees unanimously named Dr. Ed Richardson as interim president of Auburn University on

January 20, 2004. As State Superintendent of Education, Richardson had served on the Auburn University Board of Trustees from 1995 until his interim appointment.

Upon accepting the position, his primary task was to convince the Southern Association of Colleges and Schools to lift the probationary status placed upon Auburn University late in 2003. Clearing the university's name with regard to its accreditation status in December 2004 was the culmination of a year of difficult work.

With the SACS accreditation problem behind him, Richardson began working on projects of lasting importance: positioning Auburn to attract a permanent president with outstanding qualifications.

To that end, Richardson put before the AU Board of Trustees an aggressive agenda for 2005-2006.

The agenda places major emphasis on the development of Auburn University's Research Park, improving its airport, effecting changes in the current structure of AU's agriculture programs, establishment of a closer working relationship with AU-Montgomery and formation of a process to conduct academic program reviews including post-tenure review and student assessment. The agenda also includes the formation of an Auburn University and University of Alabama team to work for better state funding.

Prior to assuming the post at Auburn, Richardson had served as State Superintendent of Education since October, 1995.

Before he became state superintendent, Richardson was superintendent of schools for the Auburn City Board of Education for 13 years. He spent eight years as a teacher, assistant principal and principal in the Montgomery County school system and served eight years as principal of Andalusia High School. Richardson has earned three degrees from Auburn University a B.S. in science education in 1962, an M.Ed. in 1967, and an Ed.D. in 1972, both in educational administration. Richardson is married to Nell Campbell Richardson, a retired school teacher. Born in Selma, Auburn's future first lady moved to Montgomery at age 16, and graduated from Sidney Lanier High School in 1961.

Mrs. Richardson, who attended AUM, but earned a bachelor's degree from AU in 1983, taught English and French at several high schools. She also served as an adjunct instructor at Southern Union and Alex City Community College. Mrs. Richardson retired from Montgomery Public Schools in 2004 to join her husband in Auburn when he was named the university's interim president. Mrs. Richardson is now compiling a booklet featuring Auburn University's first ladies that lived in the current president's home.

The Richardsons have two daughters, Merit and Laura, both graduates of Auburn. The Richardson family also includes three grandchildren: Seth, 12, Molly 5, and the latest addition, Gunnar who was born April 3 of this year, along with two grand-dogs, Destin and Buckley.



President Ed Richardson and his wife Nell Richardson

Ø

Auburn Administration



JAY JACOBS Athletics Director

Auburn Athletics Director Jay Jacobs has a vision of leading Auburn Athletics to becoming the nation's preeminent Athletics Department. In his brief tenure at the helm of the Tigers' program, Jacobs has set out on a path that has seen the department prosper athletically, academically, and financially, making sound decisions

that have benefited Auburn student-athletes, coaches, and fans.

Athletically, the Tigers have claimed five national championships under Jacobs, including a school-record four titles in 2005-06 along with six Southeastern Conference titles. Last year, the Auburn men's and women's swimming programs each won NCAA titles, the women's outdoor track and field team won its first-ever national championship, and the equestrian team captured the national varsity equestrian crown.

Individually in 2005-06, Auburn produced 54 All-Americans, 52 All-SEC performers, six NCAA individual and relay champions, 21 Southeastern Conference champions, and five Tiger student-athletes were named SEC Athlete of the Year in their respective sport.

Perhaps more impressive than Auburn's athletic achievements, are the successes by Tiger student-athletes in the classroom. The NCAA's Academic Progress Report (APR) that was released in February 2006, recognized three Auburn programs for scoring in the 90th-100th percentile nationally. The APR, which is a formula based upon student-athletes' retention and eligibility, saw the Auburn football team post the highest score of any Division I public institution from a Bowl Championship Series conference. The men's cross country and men's golf programs posted perfect APR scores of 1,000 and joined the football program to receive public recognition by the NCAA.

In 2005-06, five Auburn student-athletes were Academic All-Americans, 122 earned Academic All-SEC honors, and cross country and track and field All-American Angela Homan won the NCAA Postgraduate Scholarship and received the prestigious Auburn University Algernon Sydney Sullivan Award. A total of 200 Auburn student-athletes earned grade point averages of 3.0 or better during the Fall 2005 semester and a record 185 student-athletes were honored at the annual Tiger Torch Banquet.

Jacobs, who gained strong business expertise as the Senior Associate Athletics Director for Tigers Unlimited prior to his appointment as Director of Athletics, has initiated several successful business ventures for the Athletics Department.

In December 2005, Auburn signed a five-year contract with Under Armour Performance Apparel to be the official outfitter of the University's



Jayne, Haley, Jay, Angie and Meagan Jacobs



athletic teams. The five-year contract, worth over \$10.6 million in sponsorship, product, and additional benefits, provides Auburn's athletic teams Under Armour uniforms, cleats, apparel, and accessories.

Auburn also extended its multi-media rights contract with ISP Sports for an additional nine years following the end of the current agreement in 2007. The new terms include revenue to the Athletics Department of an average of more than \$5.8 million annually, more than double the previous contract of nearly \$2.4 million per year.

Under Jacobs' leadership, Auburn has also moved forward with several facility projects designed to benefit Tiger athletic programs and their fans. The most recognizable update has been the Jordan-Hare Stadium Phase 1C renovation, set for completion in August 2006. The renovations include new concessions and expanded restroom facilities on the west and east concourses along with a spacious plaza on the west side of the stadium.

In 2005-06, Auburn opened the new Hutsell-Rosen Track and a new wood floor surface was placed over the old tartan floor at Beard-Eaves-Memorial Coliseum. Other projects set for ground-breaking in 2006-07 include a new tennis facility west of campus, an outdoor training pool located at the old Luther Young Tennis Complex and a new golf training center.

For Jacobs, it was only fitting that he was named Auburn's 14th Director of Athletics on December 22, 2004, after working in almost every area of the Auburn Athletics Department for the previous 20 years.

It was the final step for Jacobs in a career that had allowed him to gain a wide-range of experiences in collegiate athletics, from the perspective of a student-athlete, to the position of Senior Associate Athletics Director for Tigers Unlimited, Auburn's fund-raising arm.

Jacobs grew up just 20 miles from Auburn in LaFayette and made several trips a year to the campus to watch athletic events. Later, after moving to Jacksonville, Fla., to attend high school, he returned to Auburn for college. After walking on the Auburn football team, he earned two letters as an offensive tackle in 1982 and 1983. As a senior, he started for the SEC Championship Tigers that finished the season ranked third nationally.

Not long after his career ended against Michigan in the 1984 Sugar Bowl, Jacobs started the journey that led him to being named Athletics Director.

After one season as a coach at Lee-Scott Academy in Auburn, Jacobs returned to his alma matter in 1985 as the Assistant Strength and Conditioning Coach. After serving two seasons (1986-87) as a graduate football coach, Jacobs was named Conditioning Coach, a position he held for three years (1988-91).

In 1991, he became an Assistant Athletics Director. Three years later, he was promoted to Associate Athletics Director for Operations, overseeing a variety of support functions in the Athletics Department.

As the Senior Associate Athletics Director for Tigers Unlimited from 2001-05, Jacobs oversaw the fund-raising efforts that secured approximately \$60-million in gifts the last three years. He spearheaded a \$90 million capital campaign which is the largest in Auburn athletic history.

Jacobs earned his undergraduate and master's degree in business administration from Auburn in 1985 and 1988, respectively. He is married to the former Angie Sapp of Dublin, Ga. The couple has three daughters, Haley, Meagan, and Jayne. History

Athletic Department Personnel





Lori Arthurs

Director,

Athletic Finance

Stephen Byrd

Academic

Counselor

Latisha Durroh

Athletics

Development

Coordinator

Auburn/NFL

University





Meredith Jenkins Associate AD, Women's Olympic Sports



Sandra Johns Athletic Business Assistant



Haven Fields **Claudia Gleaton Recruiting Secretary** Athletics Development Officer

Bernard Hill

Associate AD,

Compliance



Susan Bazemore Janie Boles Compliance Director of Donor Coordinator Services and Annual Giving



Linda Cochran Eligibility, Student Services

Mike Hales

Coordinator,

Athletic Marketing



Joyce Boles Executive Secretary, Football



Marcia Boosinger Faculty Athletics Representative



Tina Bush Accountant III



Director, Facility Planning



Keith Bagwell

Manager,

Operations

Dody Cadenhead

Athletics Program

Assistant



Anita Cox Manager, Ticket Sales Office

Kay Hargrave

Director

of Athletics

Development



Kimberly Crabb Gift Collections Specialist



Buddy Davidson Assistant AD to the Director and Head Football Coach









Ann Harper Athletic Business Assistant







Building Maintenance

Joe Mack Huey

Tim Jackson Executive Associate



Donna Kennedv **Eric Kleypas** Academic Counselor Manager, Turf and Grounds





On-Campus Recruiting Coordinator



David Housel

Dana Marquez Equipment Director







Receptionist,

Business Office

Diana Martin Compliance Office Secretary









Athletic Department Personnel



Mary Mask Athletic Business Assistant



Kathryn McCollough Executive Secretary



Rich McGlynn Dede McKeller Associate AD, Academic Compliance Counselor



Brent McNeely Manager, Athletic Facility Operations



Vicki Meetze Dir. of Development Operations and Programs



David Mines Assistant AD



Auburn

Outlook

Players

Coaches

2005 Review

Tina Minor Accounts Payable Specialist



Kirsten Perkins Academic Counselor/Learning Specialist



Director,



Lisa Mullins

Ticket Specialist

Dina Popwell Ticket Specialist



Amy Myatt Receptionist, Coliseum



Stephen Naughton Hillary Nowland Director, Ticket Development Office Coordinator





Cathy Ogletree Administrative Assistant



Jolene Patterson Executive Secretary



Ron Pilz



Kirk Sampson **Dave Rosenblatt** Assistant AD/ Media Relations



History



University



Jon Sirico Coordinator, Marketing



Kim Presley

Business Office

Supervisor

Academic Counselor



Troy Smith



Mark Richard

Senior Associate

AD/Team Support

Sr. Associate AD/ Student-Athlete



Anne Riedel

Athletics Program

Assistant

Associate AD







Administrative Assistant



Director, Athletic Events





Pamela Welch



Coordinator, Academic Compliance and



Joe Whitt Athletics Development Officer



Bob Whittenburg Ticket Office



Terry Windle Senior Associate AD and CFO

Athletic Facilities

Academic

Counselor



Jennifer Wright Accountant, **Business** Office

Athletics Museum Coordinator







Creative Designer













Janice Robinson LifeSkills Coordinator/ Academic Counselor

Athletic Department Personnel

Security



Players

Coaches

2005 Review

Records

I.



Bubba Bingham Alabama State Trooper

Nance Bishop Randy Byrd Alabama State Alabama State Trooper Trooper



Tye Ashe Pilot

Matt Morgan Pilot

University Pilots

Jim Nease





Melvin Owens Auburn University





Alabama State Trooper



Front row (L to R): George Johns, Mindy Bowen, Michael Cronin; Back row (L to R): Clifford Stinson, Justin Sutton, Eric Kleypas; Not pictured: Stanley Czerkawski.

Technical Operations

Pilot



Front row (L to R): Ira Hunt, Roger Tate, Eddie Mackey, Eddie Philpot, Steve Bledsoe; Back row (L to R): Larry Hill, Joe Mac Huey, Hal Bufford, David Webster.

The NCAA Rules and You

Auburn University is committed to full compliance with all Southeastern Conference (SEC) and National Collegiate Athletics Association (NCAA) rules and regulations. Therefore, Auburn University is responsible for insuring its studentathletes, coaches, faculty and staff, alumni, donors, boosters and friends adhere to the rules of the SEC and NCAA.

The loyalty and support demonstrated by our fans, alumni and friends is unparalleled. Please help Auburn University position itself for greatness today and in the future by reviewing this summary of NCAA rules.

Representatives of Athletic Interests.

A "representative of Auburn's athletic interests," or booster is anyone who:

Has ever participated in or is currently a member of any of the various athletic department support groups or Auburn Clubs nationwide.

Has made a donation to the athletics program;

Has helped arrange for summer and/or vacation employment for student-athletes or provided benefits to enrolled student-athletes;

Has assisted in the recruitment of prospective student-athletes; or

Has been involved, in any way, in the promotion of Auburn University's athletic program.

П. **Recruiting.**

Only coaches and athletic department staff can be involved in the recruiting process. Athletic representatives are prohibited from contacting a prospective student-athlete or members of his/her family by telephone, letter or in person for the purpose of encouraging participation in athletics at Auburn University. Please contact the coaching staff if you know of a prospect that may have the interest and ability to participate in intercollegiate athletics at Auburn University. The coach can then take appropriate action.

ш. **Prospective Student-Athlete.**

A prospective student-athlete is a person who has started classes for the ninth (9th) grade. In addition, a student-athlete who has not started classes for the ninth grade becomes a prospective student-athlete if the institution provides such an individual (or the individual's relatives or friends) any

financial assistance or other benefits that the institution does not provide to prospective students generally.

IV. Extra Benefits.

Chadd Kelley

Pilot

An extra benefit is any special arrangement by an institutional employee or a representative of the institution's athletics interests to provide a studentathlete or his/her family a benefit not authorized by NCAA legislation. Extra benefits would include, but are not limited to:

- Cash or loans in any amount
- Co-signing or arranging a loan
- Gifts or free services (e.g., airline ticket, restaurant meals, etc.)
- Use of an automobile
- Rent-free or reduced-cost housing
- Money for, or a guarantee of, bail or bond
- Employment of a student-athlete at a rate higher than the wages paid for similar work
- Payment to a student-athlete for work not performed

Your commitment to helping Auburn University comply with the letter and the spirit of the rules and regulations of the SEC and the NCAA is greatly appreciated.

If you have any questions concerning SEC or NCAA rules which help govern Auburn Athletics, please contact the Auburn Compliance Office at (334) 844-9736.

Auburn University Athletic Department Mission Statement

"The Department of Athletics, in keeping with the mission of the University, and in a spirit of inclusion, encouraging diversity and equitable treatment for all, will seek to abide by the rules, to manage its fiscal



affairs in a responsible manner, to educate its student-athletes, and to win championships, thereby bringing credit to Auburn and its people."

History

City of Auburn

Auburn, Alabama was founded in 1836 by Judge John J. Harper of Harris County, Georgia. Envisioned as a religious, educational and cultural center, Auburn was incorporated as a town on Feb. 2, 1839. By 1856, Auburn University was chartered as the East Alabama Male College and has since become a thriving addition to the city.

With each year,

steadily

42,000,

sporting

"the loveliest village of

the plains" continues

to grow and improve.

increasing population

Auburn offers big-city

appeal in a hometown

atmosphere. Cultural

events and education-

al opportunities are never in short supply.

Auburn also boasts a

newly expanded mall,

Colonial University

Village, a number of

downtown

а

over

With

activities,

unique

of

consists of 38 granite plaques bearing the names of those honored along the Trail. Each year new plaques are added as more Auburn women and men are recognized for their contributions to Auburn. The

> Tiger Trail is sponsored by the Auburn Chamber of Commerce and funded by Auburn people. This tradition repre-



sents a connection between the city of Auburn and Auburn University that will remain forever.

Truly, the city of Auburn is unique to the state of Alabama. Once the "Auburn Spirit" gets in your blood, you will never want to leave. Come to visit and stay a lifetime.

Some of the activities Auburn offers include:

CHEWACLA STATE PARK

A 696-acre park with a 26-acre lake, offers rustic cabins, tennis courts, nature trails and camping facilities.

KIESEL PARK

Willed to the city by Dr. Goerge Kiesel, this property has been developed as a "nature park." A two and one-half mile walking and jogging trail winds in and around gurgling streams, over rolling, treecovered hills and through a wildflower meadow.

GOLF

In an area known for big time sports and small town charm, a golfer's dream awaits. The Auburn area offers more than 162 holes of great golf: Auburn University Club, Auburn Links at Mill Creek; Grand National; Indian Pines Golf Complex; Moore's Mill Country Club, Pin Oaks Golf Club; Saugahatchee Country Club and the Driver's Club, a lighted driving range.

A 696-acre park with a 26-acre lake, offers rustic cabins, tennis courts, nature trails and camping facilities.



shops and over 100 restaurants, two bed and breakfasts, four campgrounds and 1,550 hotel rooms.

Mileage Chart

Miles From Auburn To... Birmingham, AL116 Fayetteville, AR749 Lexington, KY537 Starkville, MS235 Tuscaloosa, AL157

Geographically, the city of Auburn and Auburn University meet at what is known as "Toomers Corner." Here the flourishing community and expanding university create a warm, friendly spirit that can only be described as "Auburn."

The bond between the city and university is exemplified along the streets of down-Auburn town where tribute is paid to Auburn University's greatest athletes, coaches and administrators. Known as Tiger Trail of Auburn, this walk of fame 2005 Review

Auburn

Outlook

Players

Coaches

History

Auburn/NFL

Auburn Media Relations



enjoyable.

tion for all.

have.





Kirk Sampson





Carol White



Kyle Cornish

| AUBURN MEDIA RELATIONS | HOME PHONE |
|---------------------------------------------|---------------------|
| KIRK SAMPSON, Asst. AD/Media Relations | (334) 887-0839 |
| Football | sampska@auburn.edu |
| CHUCK GALLINA, Sports Information Director | (334) 502-0929 |
| Men's Basketball, Equestrian, Men's Golf | gallica@.auburn.edu |
| DAN FROEHLICH, Associate Director | (334) 826-2838 |
| Soccer, Baseball | froehdp@auburn.edu |
| BRAD GUST, Associate Director | (334) 501-2239 |
| Football, Track and Field | gustbra@.auburn.edu |
| MENDY NESTOR, Associate Director | (334) 704-0979 |
| Football, Women's Basketball, Women's Golf | nestome@auburn.edu |
| HANK HAGER, Assistant Director | (334) 707-1588 |
| Softball, Football | hagerhp@auburn.edu |
| CAROL WHITE, Assistant Director | (334) 501-7517 |
| Volleyball, Swimming & Diving, Men's Tennis | whitecr@auburn.edu |
| KYLE CORNISH, Media Relations Asst | ТВА |
| Cross Country, Gymnastics, Women's Tennis | |
| STEVE SAIN, Video Contact | (334) 844-9809 |
| TODD VAN EMST, Photographer | (334) 740-1380 |
| Still photograph contact | vanemtj@auburn.edu |
| KATHY HARKER, Administrative Assistant | (334) 887-5532 |



Dan Froehlich



Steve Sain

Brad Gust

Todd Van Emst



Mendy Nestor



Hank Hager

Kathy Harker

Mailing Address P.O. Box 351 Auburn, AL 36831-0351

Overnight Address

Auburn Athletic Complex 392 South Donahue Drive Auburn, AL 36849

INTERNET: www.auburntigers.com

Other Important Numbers

Athletic Department: (334) 844-4750 Media Relations: (334) 844-9800 Media Relations, Fax: (334) 844-9807 Athletic Ticket Office: (334) 844-4040, (800) AUB-1957 Auburn Network: (334) 826-2929 Satellite Uplink: (334) 844-5707 SEC Media Relations: (205) 458-3010

Media Relations Working Policies

All player interviews must be arranged through the Media Relations Office.

This policy is not intended to limit media access to players. It is intended to ensure to the fullest degree possible that members of the media get needed interviews and that the interviews are conducted at the best time for the media representative and for the player. Players are usually available after the Tuesday press conference, and after practice in most instances.

Players will be available following the Tuesday press conference through prior arrangement with the Media Relations Office. Requests for players should be made to Brad Gust by 4 p.m. on Mondays prior to the Tuesday press session. All requests for Coach Tuberville should be made through Kirk Sampson. Please do not expect players to be available if you have not made arrangements for them to be there. In cases of conflicting circulation or coverage areas, priority will be given to media outlets which request in advance.

Post-practice interviews may be arranged by contacting a member of the Media Relations staff. The player will be brought to the press workroom AFTER his football and academic obligations have been completed.

The Media Relations Office will make every effort to arrange telephone interviews, but player telephone numbers will not be given out. Because it would be difficult for players to distinguish legitimate media calls from calls from individuals claiming to represent the media, players are instructed not to conduct a telephone interview unless it is cleared through the

Player Interviews

Interviews with our players are encouraged.

The Auburn Media Relations staff appreci-

ates your interest in Auburn and constantly

strives to assist you in your coverage of the

Tigers and to make your job easier and more

We have certain policies and procedures that

we ask you to abide by. These policies and pro-

cedures are designed to take your needs as well

as the needs of our players and coaches into

consideration and create a good working situa-

As always, we seek your suggestions and will

try to handle any special requests you may

Media Information

Media Relations Office. When conducting telephone interviews, players will return calls at an agreed upon time.

All player interviews must be completed by Wednesday evening on game weeks. Auburn's quarterbacks will not be available after Tuesday on game weeks.

PER SEC REGULATIONS, PLAYERS ARE NOT PERMITTED TO DO LIVE TELEVI-SION OR RADIO INTERVIEWS.

Dorm Rooms, Apartments, Locker Rooms and Training Rooms

Players' rooms, apartments, the locker room and the training room are off-limits to everyone except staff. Interviews should be conducted in the press workroom or at other sites arranged by the Media Relations Office.

Football Practice

The first 15-30 minutes of Auburn football practice will usually be open to the media. If you want to attend practice, contact Brad Gust to be sure that practices will be open on that particular day.

Television and still photographers are welcome to shoot any part of the practice that is open. All media representatives are asked and expected to stay in the area between practice fields for safety reasons.

SEC Media Services

Weekly Coaches Teleconference

The 12 SEC coaches will be featured on a weekly teleconference each Wednesday at 10 a.m.-11:30 a.m. (CT) beginning Aug. 30 through Nov. 22.

Media representatives wishing to participate in the teleconference should consult the SEC's weekly release or contact the SEC Media Relations Department for further details

Each coach will be on the teleconference for seven minutes, according to the following schedule:

| 10 a.m. | Phillip Fulmer, Tennessee |
|------------|--------------------------------|
| 10:07 a.m. | Les Miles, LSU |
| 10:14 a.m. | Tommy Tuberville, Auburn |
| 10:21 a.m. | Urban Meyer, Florida |
| 10:28 a.m. | Steve Spurrier, South Carolina |
| 10:35 a.m. | Mark Richt, Georgia |
| 10:42 a.m. | Mike Shula, Alabama |
| 10:49 a.m. | Sylvester Croom, Miss. State |
| 10:56 a.m. | Bobby Johnson, Vanderbilt |
| 11:03 a.m. | Houston Nutt, Arkansas |
| 11:10 a.m. | Ed Orgeron, Ole Miss |
| 11:17 a.m. | Rich Brooks, Kentucky |
| | |

Press Credentials

Working press and photographer credentials for Auburn's home games will be handled by Auburn Media Relations Director Kirk Sampson.

All credential requests should be made in writing by Sports Editors or Sports Directors of accredited media outlets on company letterhead. All requests should be made as early as possible and should be limited to working press only. Requests made within seven days of the game will not be considered.

Pilots are not considered working media involved in coverage of the game and therefore will not be allowed in the press box. We will not be responsible for pilot tickets.

The credential authorizes the use by an accredited organization for news coverage of the game. Any unauthorized use of credentials subjects the bearer to ejection from the stadium and subjects the accredited organization to revocation of its credentials for future Auburn athletic events. The accredited organization and bearer assume all risk incident to the performance by the bearer.

No online service will be allowed "real-time" transmission of Auburn's home football games. Only the Auburn Athletic Department or the Auburn Network will be allowed "real-time" transmission during home games. This includes any on-line media that provides continual on-line play-by-play, digital images, audio or video of an event.

Credential and Access Guidelines for Media Covering Auburn Athletics

* Auburn's goal is to disseminate information as widely, uniformly and fairly as possible using normally accepted media standards.

* Media must meet the following guidelines in order to be granted credentials. Only media that meet the criteria will be considered for access to Auburn's press conferences and other media opportunities.

* The number of credentials issued is limited by available resources. Due to space and facility restrictions, access, seat assignments on press row as well as sideline photography will be made on a space available basis. In some situations, pool reporting may be necessary.

PRINT

1. Daily newspapers are eligible to apply for credentials and access to media opportunities.

The granting and number of credentials will be based on circulation of the newspaper on a space available basis.

2. Weekly newspapers should contact the Alabama Press Association to request credentials.

3. Speciality publications that cover college football or sports in the host site of the two participating schools are eligible to be granted credentials on a space available basis.

TELEVISION

1. Television stations that have nightly news broadcasts that include sports coverage are eligible to apply for credentials. All other stations will be filled on a space available basis.

2. Student television stations from the two participating schools are eligible to apply for credentials.

RADIO

1. National and regional networks are eligible to apply for credentials.

2. Radio stations that employ a full-time sports director and regularly air sports news are eligible to apply for credentials. Credentials will be granted on a space available basis.

INTERNET

1. Internet sites of the home and visiting school (as determined by the Media Relations Director) are eligible to apply for credentials.

2. The internet site that is the official online service of the national cable network that is televising the game will receive credentials in accordance with conference contractual obligation.

3. Auburn's policy is to issue credentials only to those organizations whose primary purpose is gathering news and disseminating it and for which other commercial activities are ancillary.

4. Other internet sites must meet each of the following guidelines in addition to meeting the above criteria to be eligible to apply for credentials and access as determined on a space available basis.

*Web site must be a legal, corporate entity.

*Web site must provide daily coverage of Auburn or the visiting team with its own fulltime staff of reporters, photographers and equipment.

Important Dates

| Aug. 1 | Upperclassmen | & Freshmen | Report |
|--------|--------------------|--------------|--------|
| 1146.1 | ···opperendosiment | et i reommen | report |

- Aug. 5 . . . Football Fan Day
- Aug. 6 . . . First Day in Full Pads
- Sept. 2 . . . Auburn vs. Washington State

History

Media Information

*Web site must travel to and cover all away games and all major post-season events.

*Web site must be accredited by home university as working media.

Media Opportunities and Services

TUBERVILLE'S WEEKLY PRESS CONFERENCE

Coach Tuberville will meet with the media on Tuesday preceding a game in the auditorium of the Athletic Complex, at a time to be determined. Contact the Media Relations Office to find out what time the press conference will begin.

Requests for specific interviews with players or assistant coaches should be made to the Media Relations Office by 4 p.m. Monday preceding the press conference.

The Tuesday press conference will be available by teleconference to members who cannot be in Auburn on a particular Tuesday.

TUBERVILLE'S WEEKLY TELECONFERENCE

Coach Tuberville will hold a teleconference each Sunday prior to games beginning Sept. 3. For additional information on the media-only teleconference, contact the Media Relations Office.

INTERNET

Stats and news releases on Auburn Football and all Auburn athletic programs are available by accessing Auburn's web site at www.auburntigers.com.

SATELLITE FEEDS

The Auburn Athletic Department operates a satellite feed on a weekly basis. These feeds include game footage, player and coach soundbites, and various features material and packages. Contact **Steve Sain** at (334) 844-9809 for specific information regarding the feed.

State-of-the-art satellite technology for media covering the Tigers is available through the AU Satellite Uplink Service. The uplink is connected to Jordan-Hare Stadium, Beard-Eaves-Memorial Coliseum and the Auburn Athletic Complex's studio by fiber optic cables. The Satellite Uplink Service may be reached by calling Deb Taylor at (334) 844-9369.

Gameday Media Facilities & Services

PRESS BOX

Jordan-Hare Stadium is equipped with power outlets and ethernet connections at every seat as well as telephone jacks near each seat. Wireless connections will also be provided with information available on gameday. If you want a private telephone line, call (205) 557-6000 in Alabama, or outside of Alabama, 1-800-285-4410, between the hours of 8:30-4:30 Monday through Friday. At the request of the telephone company, please allow two weeks for installation.

FAX service is also available. Quarterly playby-play, offensive and defensive statistics and quotes from players and coaches of both teams will be passed out as soon as they are compiled.

Stats and play-by-plays of Auburn games will be available on Auburn's web site, www.auburntigers.com within minutes of the conclusion of the game.

PHOTOGRAPHIC SERVICES

Working press photography credentials will allow photographers to work from the photo deck or the sideline. Photo credentials will usually be issued only to those newspapers having Sunday editions, specialized publications and television stations.

DARKROOM FACILITIES

Limited darkroom space for developing and printing is available in the Jordan-Hare Stadium press box and in a room adjacent to the media room in the South end zone. Ethernet connections are available in the south end zone darkroom. Those wishing to use the facilities should make arrangements through Media Relations Director Kirk Sampson or Todd Van Emst.

POST-GAME INTERVIEWS

Coach Tuberville's post-game press conference following games in Jordan-Hare Stadium will be held in the media room adjacent to the Auburn dressing room in the south end zone. Auburn players will be made available to the media in a manner deemed most appropriate by Auburn Media Relations Director Kirk Sampson, with media needs always a foremost consideration.

Auburn University is committed to a policy of equal access for both male and female reporters and photographers.

All post-game interviews must be requested through Auburn Media Relations.

Coach Tuberville's post-game press conference may be viewed in the press box on Jordan-Hare Television, the stadium's in-house closed-circuit TV system. This may be especially helpful in tight deadline situations.

The visiting locker room and media room are located in the north end zone. Please contact Kirk Sampson or the visiting SID for information on visiting team interview policies and procedures.

SIDELINE PATROL

In an effort to ensure the best possible working conditions for media photographers, uniformed security personnel will be patrolling the sidelines. Anyone holding a media pass who is not actively involved in coverage of the game will be escorted from the sideline. Similar procedures will be in effect in the press box.

UNAUTHORIZED USE OF CREDENTIALS

Press credentials will be issued to working press only. Press credentials are not transferable and use by anyone other than members of the working press is unauthorized. Press credentials used in an unauthorized manner will be revoked immediately. News organizations allowing unauthorized individuals to use credentials will have their credentials revoked for the remainder of the year.

All press credentials remain the property of the Auburn Athletic Department and must be returned on request.

VISITING RADIO INFORMATION

The official radio broadcast network for the opposing team must be designated in writing by the visiting team's athletic director or sports information director. For information on radio lines, contact Mike Hubbard, President of the Auburn Network (334) 826-2929.

University

History

Media Information

Newspapers

Anniston Star Joe Medley, Beat Writer *jmedley@annistonstar.com* 256-235-3576 Fax: 256-241-1991

Atlanta Journal-Constitution Tony Barnhart, College FB Editor *tbarnhart@ajc.com*

404-526-5331 Fax: 404-526-5977

 Auburn Plainsman

 Sports Editor

 334-844-9104
 Fax: 334-844-9114

Birmingham News Charles Goldberg, Beat Writer goldcrim@hotmail.com Kevin Scarbinsky, Columnist 205-325-2431 Fax: 205-325-2425

Columbus Ledger-Enquirer Christa Turner, Beat Writer *turnerc@ledger-enquirer.com*

706-571-8500 Fax: 706-576-6290
Decatur Daily
Bradley Handwerger, Beat Writer

bradley Handwerger, beat writer bshand82@yahoo.com 256-353-4612 Fax: 256-340-2392

Dothan Eagle Jon Johnson, Sports Editor *jjohnson@dothanealge.com* 334-792-3141 Fax: 334-712-7979

Florence Times Daily Gregg Dewalt, Sports Editor gregg.dewalt@timesdaily.com 256-766-3434 Fax: 256-740-4717

Gadsden Times Jimmy Smothers, Sports Editor *jimmysmothers@yahoo.com* 256-549-2054 Fax: 256-549-2105

Huntsville Times Phillip Marshall, Beat Writer pmarsh9485@yahoo.com John Pruett, Sports Editor pruettjb@aol.com 256-532-4430 Fax: 256-532-4420

Montgomery Advertiser Jay G. Tate, Beat Writer advertiserjay@yahoo.com 334-240-0193 Fax: 334-261-1548

Mobile RegisterEvan Woodbery, Beat Writerewoodbery@yahoo.comTommy Hicks, Columnist800-239-1340Fax: 251-219-5797

Opelika-Auburn News Collin Mickle, Beat Writer cmickle@oanow.com 334-749-6271 Fax: 334-749-1228

Wire Services

Associate Press John Zenor *jzenor@ap.org* 334-262-5947

Fax: 334-265-7177

Radio

 Tiger Communications (Auburn)

 Drew Peacock, Sports Director

 drew@thetiger.fm

 334-887-9999
 Fax: 334-826-9599

WANI 1400 AM (Auburn) Ben Taylor, Sports Director btaylor@wani1400.com 334-826-2929 Fax: 334-826-9151

WEGL 91.1 FM (Auburn) 334-844-4114 Fax: 334-844-4118

WERC 960 AM (Birmingham) THE PAUL FINEBAUM RADIO NETWORK Pat Smith, Sports Director patsmith@mindspring.com 205-439-9600 Fax: 205-439-8390

WKKR 97.7 FM (Opelika)

Sandy Mathews, Sports Director sandy.mathews@qatumofauburn.com 334-745-4657 Fax: 334-749-1520

WJOX 690 AM (Birmingham) Don Leo, Sports Contact 205-945-4646 Fax: 205-942-8959

WNSP 105.5 FM (Mobile)

 Wayne Gardener, Sports Contact

 wayne@wnsp.com

 251-438-5460
 Fax: 251-438-5462

Specialty

INSIDE THE AUBURN TIGERS (autigers.com) Mark Murphy, Editor insideautigers@mindspring.com Jason Caldwell jc@tigerdesign.com 334-887-7100 Fax: 334-887-7175

RIVALS.COM (Auburnsports.com)

Bryan Matthews, Editor bryan@rivals.com 334-201-3301

Television

 ABC 33/40 (Birmingham)

 Mike Raita, Sports Director

 miker@abc3340.com

 205-982-3988
 Fax: 205-982-3942

WBRC (FOX Ch. 6) (Birmingham) Rick Karle, Sports Director sports@wbrc.com 205-583-4345 Fax: 205-583-4356

WVTM (NBC Ch. 13) (Birmingham) Don Hawes, Sports Director don.hawes@nbc.com 205-558-7348 Fax: 205-323-3314

WIAT (CBS Ch. 42) (Birmingham) Brad Radice, Sports Director bradice@wiat.com 205-322-4200 Fax: 205-320-2722

 WAAY (ABC Ch. 31) (Huntsville)

 T. W. Starr, Sports Director

 starr@waaytv.com

 256-533-3131

 Fax: 256-533-5191

WAFF (NBC Ch. 48) (Huntsville)

Kristin Tallent, Sports Director sports@waff.com 256-533-6397 Fax: 256-534-4101

WHNT (CBS Ch. 19) (Huntsville) John Pearson, Sports Director *john.pearson@whnt.com* 256-535-9287 Fax: 256-535-4503

WALA (FOX Ch. 10) (Mobile) Eric Richey, Sports Director erichey@wala.emmis.com 251-434-1084 Fax: 251-434-1023

WKRG (CBS Ch. 5) (Mobile) Randy Patrick, Sports Director *rpatick@wkrg.com* 251-662-3003 Fax: 251-473-8130

WAKA (CBS Ch. 8) (Montgomery) Dee Jackson, Sports Director djackson@waka.com 334-420-3227 Fax: 334-244-7859

WNCF (ABC Ch. 32) (Montgomery) Brian Goettel, Sports Director bgoettel@wncftv.com 334-270-3200 ext. 304 Fax: 334-271-6348

WSFA (NBC Ch. 12) (Montgomery) Jeff Shearer, Sports Director *jshearer@wsfa.com* 334-613-8299 Fax: 334-613-8303

WRBL (CBS Ch. 3) (Columbus) Dan Edward, Sports Director dedward@wrbl.com 706-324-6397 Fax: 706-323-0841

WTVM (NBC Ch. 9) (Columbus) Dave Platta, Sports Director thenewsleader@wtvm.com 706-322-5734 Fax: 706-327-0179

Auburn Radio Crew

Rod Bramblett (play-by-play) bramblett@aunetwork.com (334) 826-2929

Stan White (color) stancwhite@hotmail.com (205) 403-0099

Quentin Riggins (sidelines) *qriggins@charter.net* (334) 279-6719

Andy Burcham (television) aburcham@aunetwork.com (334) 826-2929 Records

History

Ø

2006 Opponents' Directory

Washington State

September 2 • Auburn, Ala.

| | Bill Doba (Ball State, 1962) |
|-------------------|------------------------------|
| Career record | 19-16 (three years) |
| Record at WSU | Same |
| Series vs. Auburn | First Meeting |
| Football Contact | Rod Commons |
| email | rodco@wsu.edu |
| Home | (509) 332-8309 |
| Office | (509) 335-2684 |
| SID Fax | (509) 335-0267 |
| Press Box | |

Mississippi State

September 9 • Starkville, Miss.

| Head CoachSyl | vester Croom (Alabama, 1975) |
|-------------------|-------------------------------|
| Career record | 6-16 (two years) |
| Record at MSU | Same |
| Series vs. Auburn | AU leads, 55-22-2 |
| at Auburn | AU leads, 25-5 |
| at Starkville | AU leads, 9-4-1 |
| Football Contact | Mike Nemeth |
| email | .nemeth@athletics.msstate.edu |
| Home | |
| Office | |
| SID Fax | |
| Press Box | |

LSU

September 16 • Auburn, Ala.

| Head CoachL Career record | |
|------------------------------|--------------------|
| Record at LSU | 11-2 (one year) |
| Series vs. Auburn | LSU leads, 20-18-1 |
| at Auburn | AU leads, 9-3 |
| at Baton Rouge | LSU leads, 11-5-1 |
| at Neutral | AU leads, 5-4 |
| Football Contact | Michael Bonnette |
| email | mbonnet@lsu.edu |
| Home | (225) 776-2702 |
| Office | (225) 578-8226 |
| SID Fax | (225) 578-1861 |
| Press Box | (225) 578-6122 |

Buffalo

September 23 • Auburn, Ala.

| Head Coach | Turner Gill (North Texas, 1990) |
|-------------------|---------------------------------|
| Career record | First Year |
| Record at Buffalo | First Year |
| Series vs. Auburn | First Meeting |
| Football Contact | Paul Vecchio |
| email | pvecchio@buffalo.edu |
| Cell | |
| Office | (716) 645-6761 |
| SID Fax | (716) 645-6840 |
| Press Box | (716) 645-6837 |

South Carolina

September 28 • Columbia, SC.

| | Steve Spurrier (Florida, 1967) |
|-------------------|--------------------------------|
| Career record | 149-45-2 (16 years) |
| Record at USC | |
| Series vs. Auburn | AU leads, 5-1-1 |
| at Auburn | AU leads, 2-0 |
| at Columbia | AU leads, 1-0 |
| Neutral sites | AU leads, 2-1-1 |
| Football Contact | Steve Fink |
| email | finksc@gwm.sc.edu |
| Cell | |
| Office | |
| SID Fax | |
| | |

Arkansas

October 7 • Auburn, Ala.

| Head Coach | Houston Nutt (Okla. State, 1981) |
|-------------------|----------------------------------|
| Career record | |
| Record at UA | |
| Series vs. Auburn | AU leads, 9-5-1 |
| at Auburn | AU leads, 4-1-1 |
| at Fayetteville | AU leads, 4-3 |
| Neutral sites | Tied, 1-1 |
| Football Contact | Kevin Trainor |
| email | ktrainor@uark.edu |
| Home | (479) 582-9046 |
| Office | (479) 575-2751 |
| SID Fax | |
| Press Box | |

Florida

October 14 • Auburn, Ala.

| | Urban Meyer (Cincinnati) 48-11 (five years) |
|-------------------|------------------------------------------------|
| Record at Florida | |
| Series vs. Auburn | AU leads, 40-38-2 |
| at Auburn | AU leads, 24-8-1 |
| at Gainesville | UF leads, 23-8 |
| at Neutral | AU leads, 8-7-1 |
| Football Contact | Steve McClain |
| email | stevem@gators.uaa.ufl.edu |
| Home | (352) 332-9131 |
| Office | (352) 375-4683, ext. 6100 |
| SID Fax | (352) 375-4809 |
| Press Box | (352) 692-3497 |

Tulane

October 21 • Auburn, Ala.

| Head Coach | Chris Scelfo (NE Louisiana, 1986) |
|-------------------|-----------------------------------|
| | |
| Record at Tulane. | Same |
| Series vs. Auburn | TU leads, 17-13-6 |
| at Auburn | TU leads, 1-0 |
| at New Orleans | tU leads, 12-9-5 |
| at Neutral | |
| Football Contact | Richie Weaver |
| email | rweaver@tulane.edu |
| Home | (504) 352-5802 |
| Office | |
| | (504) 865-5512 |
| Press Box | TBA |

Ole Miss

October 28 • Oxford, Miss.

| Head CoachEd Orget Career record | |
|-------------------------------------|---------------------|
| Record at Ole Miss | Śame |
| Series vs. Auburn | AU leads, 10-2 |
| at Auburn | AU leads, 12-1 |
| at Oxford | AU leads, 7-1 |
| at Neutral | Tied, 5-5 |
| Football Contact | Langston Rogers |
| email | lrogers@olemiss.edu |
| Home | |
| Office | |
| SID Fax | |
| Press Box | (662) 236-1931 |

Arkansas State

November 4 • Auburn, Ala.

| Head Coach | . Steve Roberts (Ouachita Baptist, 1987) |
|---------------------------|------------------------------------------|
| Career record | |
| Record at ASU. | |
| Series vs. Auburn . | First Meeting |
| Football Contact | Bill Bowen |
| | |
| email | wbowen@astate.edu |
| | wbowen@astate.edu |
| Home | Č. |
| Home Office | |
| Home Office SID Fax | |

Georgia

November 11 • Auburn, Ala.

| | Mark Richt (Miami, 1982) 52-13 (four years) |
|-------------------|------------------------------------------------|
| | |
| Series vs. Auburn | AU leads, 53-48-8 |
| at Auburn | UGA leads, 12-9-2 |
| | AU leads, 18-9 |
| Neutral sites | UGA leads, 27-26-6 |
| Football Contact | Claude Felton |
| email | cfelton@sports.uga.edu |
| Home | |
| Office | (706) 542-1621 |
| SID Fax | (706) 542-9339 |
| Press Box | (706) 542-7780 |

Alabama

November 19 • Auburn, Ala.

| | Mike Shula (Alabama, 1987) 20-17 (two years) |
|-------------------|-------------------------------------------------|
| | |
| Series vs. Auburn | UA leads, 38-31-1 |
| at Auburn | AU leads, 6-2 |
| at Tuscaloosa | AU leads, 4-0 |
| Neutral Sites | UA leads, 30-19-1 |
| Football Contact | Doug Walker |
| email | dwalker@ia.ua.edu |
| Home | (205) 331-1556 |
| Office | |
| SID Fax | |
| Press Box | |
| | |



Players

History

Auburn/NFL



2006 Opponents' Schedules

Washington State

| Sept. 2 | at Auburn | Auburn, Ala. |
|----------|------------------|------------------|
| Sept. 9 | IDAHO | Pullman |
| Sept. 16 | BAYLOR | Seattle, Wash. |
| Sept. 23 | at Stanford | Stanford, Calif. |
| Sept. 30 | USC | Pullman |
| Oct. 7 | at Oregon State | Corvallis, Ore. |
| Oct. 14 | CALIFORNIA | Pullman |
| Oct. 21 | OREGON | Pullman |
| Oct. 28 | at UCLA | Pasadena, Calif. |
| Nov. 4 | ARIZONA | Pullman |
| Nov. 11 | at Arizona State | Tempe, Ariz. |
| Nov. 18 | WASHINGTON | Pullman |
| | | |

Mississippi State

| SOUTH CAROLINA | Starkville |
|-------------------|--------------------------------------------------------------------------------------------------------------------------------|
| AUBURN | Starkville |
| TULANE | Starkville |
| at UAB | Birmingham, Ala. |
| at LSU | Baton Rouge, La. |
| WEST VIRGINIA | Starkville |
| JACKSONVILLESTATE | Starkville |
| at Georgia | Athens, Ga. |
| KENTUCKY | Starkville |
| at Alabama | Tuscaloosa, Ala. |
| ARKANSAS | Starkville |
| at Ole Miss | Oxford, Miss. |
| | AUBURN TULANE at UAB at LSU WEST VIRGINIA JACKSONVILLESTATE at Georgia KENTUCKY at Alabama ARKANSAS |

LSU

| Sept. 2 | LOUISIANA-LAFAYETTE | Baton Rouge |
|----------|---------------------|-------------------|
| Sept. 9 | ARIZONA | Baton Rouge |
| Sept. 16 | at Auburn | Auburn, Ala. |
| Sept. 23 | TULANE | Baton Rouge |
| Sept. 30 | MISSISSIPPI STATE | Baton Rouge |
| Oct. 7 | at Florida | Gainesville, Fla. |
| Oct. 14 | KENTUCKY | Baton Rouge |
| Oct. 21 | FRESNO STATE | Baton Rouge |
| Nov. 4 | at Tennessee | Knoxville, Tenn. |
| Nov. 11 | ALABAMA | Baton Rouge |
| Nov. 18 | OLE MISS | Baton Rouge |
| Nov. 25 | at Arkansas | Little Rock, Ark. |

Buffalo

| TEMPLE | Buffalo |
|----------------------|--------------------------------------------------------------------------------------------------------------------------------------------------------------------|
| at Bowling Green | Bowling Green, Ohio. |
| at Northern Illinios | DeKalb, Ill. |
| at Auburn | Auburn, Ala. |
| BALL STATE | Buffalo |
| MIAMI (OH) | Buffalo |
| at Ohio | Athens, Ohio. |
| at Boston College | Chestnut Hill, Mass. |
| KENT STATE | Buffalo |
| at Akron | Akron, Ohio. |
| at Wisconsin | Madison, Wis. |
| CENTRAL MICHIGAN | N Buffalo |
| | at Bowling Green at Northern Illinios at Auburn BALL STATE MIAMI (OH) at Ohio at Boston College KENT STATE at Akron at Wisconsin |

South Carolina

| Aug. 31 | at Mississippi State | Starkville, Miss. |
|----------|----------------------|-------------------|
| Sept. 9 | GEORGIA | Columbia |
| Sept. 16 | WOFFORD | Columbia |
| Sept. 23 | FLORIDA ATLANTIC | Columbia |
| Sept. 28 | AUBURN | Columbia |
| Oct. 7 | at Kentucky | Lexington, Ky. |
| Oct. 21 | at Vanderbilt | Nashville, Tenn. |
| Oct. 28 | TENNESSEE | Columbia |
| Nov. 4 | ARKANSAS | Columbia |
| Nov. 11 | at Florida | Gainesville, Fla. |
| Nov. 18 | MIDDLE TENNESSEE | Columbia |
| Nov. 25 | at Clemson | Clemson, SC. |
| | | |

Arkansas

| Sept. 2 | SOUTHERN CAL | Fayetteville |
|---------------|----------------------|-------------------|
| Sept. 9 | UTAH STATE | Fayetteville |
| Sept. 16 | at Vanderbilt | Nashville, Tenn. |
| Sept. 23 | ALABAMA | Fayetteville |
| Oct. 7 | at Auburn | Auburn, Ala. |
| Oct. 14 | SE MISSOURI STATE | Fayetteville |
| Oct. 21 | OLE MISS | Fayetteville |
| Oct. 28 | LOUISIANA-MONROE | Little Rock, Ark. |
| Nov. 4 | at South Carolina | Columbia, SC. |
| Nov. 11 | TENNESSEE | Fayetteville |
| Nov. 18 | at Mississippi State | Starkville, Miss. |
| Nov. 25 | LSU | Little Rock, Ark. |
| | | |

Florida

| Sept. 2 | SOUTHERN MISS | Gainesville |
|------------------------------|------------------------------------------------|-------------------------------------------------------|
| Sept. 9 | CENTRAL FLORIDA | Gainesville |
| Sept. 16 | at Tennessee | Knoxville, Tenn. |
| Sept. 23 | KENTUCKY | Gainesville |
| Sept. 30 | ALABAMA | Gainesville |
| Oct. 7 | LSU | Gainesville |
| - · · · | 4.4.1 | |
| Oct. 14 | at Auburn | Auburn, Ala. |
| Oct. 14 Oct. 28 | at Auburn vs. Georgia | Auburn, Ala. Jacksonville, Fla. |
| | | • |
| Oct. 28 | vs. Georgia | Jacksonville, Fla. |
| Oct. 28 Nov. 4 | vs. Georgia at Vanderbilt | Jacksonville, Fla. Nashville, Tenn. |
| Oct. 28 Nov. 4 Nov. 11 | vs. Georgia at Vanderbilt SOUTH CAROLINA | Jacksonville, Fla. Nashville, Tenn. Gainesville |

Tulane

| Sept. 9 | at Houston | Houston, Texas. |
|-------------------|------------------------------|-----------------------------------|
| Sept. 16 | at Mississippi State | Starkville, Miss. |
| Sept. 23 | at LSU | Baton Rouge, La. |
| Sept. 30 | SMU | New Orleans |
| Oct. 7 | RICE | New Orleans |
| Oct. 14 | at UTEP | El Paso, Texas. |
| Oct. 21 | at Auburn | Auburn, Ala. |
| Oct. 28 | ARMY | New Orleans |
| NT (| | |
| Nov. 4 | at Marshall | Huntington, W. Va. |
| Nov. 4 Nov. 11 | at Marshall SOUTHERN MISS | Huntington, W. Va. New Orleans |
| | | 0 |

Sept. Sept. Oct. Oct. Oct. Oct. Nov. Nov. a Nov ARMY Sept. 2 Sept. 9 OKLAHOMA STATE Sept. 23 at SMU Sept. 30 at Florida International Oct. 7 LOUISIANA-MONROE Oct. 14 at Memphis Oct. 21 NORTH TEXAS at Florida Atlantic Oct. 28 Nov. 04 at Auburn MIDDLE TENNESSEE Nov. 11 Nov. 18 at Troy Nov. 25 at Louisiana-Lafayette

| Georgia | | |
|----------|-------------------|--------------------|
| Sept. 2 | WESTERN KENTUCKY | Athens |
| Sept. 9 | at South Carolina | Columbia, S.C. |
| Sept. 16 | UAB | Athens |
| Sept. 23 | COLORADO | Athens |
| Sept. 30 | at Ole Miss | Oxford, Miss. |
| Oct. 7 | TENNESSEE | Athens |
| Oct. 14 | VANDERBILT | Athens |
| Oct. 21 | MISSISSIPPI STATE | Athens |
| Oct. 28 | vs. Florida | Jacksonville, Fla. |
| Nov. 4 | at Kentucky | Lexington, Ky. |
| Nov. 11 | at Auburn | Auburn, Ala. |
| Nov. 25 | GEORGIA TECH | Athens |

Alabama

| Sept. 2 | HAWAII | Tuscaloosa |
|----------|---------------------|--------------------|
| Sept. 9 | VANDERBILT | Tuscaloosa |
| Sept. 16 | LOUISIANA-MONROE | Tuscaloosa |
| Sept. 23 | at Arkansas | Fayetteville, Ark. |
| Sept. 30 | at Florida | Gainesville, Fla. |
| Oct. 7 | DUKE | Tuscaloosa |
| Oct. 14 | OLE MISS | Tuscaloosa |
| Oct. 21 | at Tennessee | Knoxville, Tenn. |
| Oct. 28 | FLORIDA INTERNATION | IAL Tuscaloosa |
| Nov. 4 | MISSISSIPPI STATE | Tuscaloosa |
| Nov. 11 | at LSU | Baton Rouge, La. |
| Nov. 18 | AUBURN | Tuscaloosa |
| | | |

Ole Miss

| A | Oxford | MEMPHIS | Sept. 2 |
|---------|------------------------|--------------------|--------------------|
| Auburn | Columnbia, Mo. | at Missouri | Sept. 9 |
| Ĭ | Lexington, Ky. | at Kentucky | Sept. 16 |
| 'n | Oxford | WAKE FOREST | Sept. 23 |
| | Oxford | GEORGIA | Sept. 30 |
| | Oxford | VANDERBILT | Oct. 7 |
| ~ | Tuscaloosa, Ala. | at Alabama | Oct. 14 |
| u | Fayetteville, Ark. | at Arkansas | Oct. 21 |
| Dutlook | Auburn, Ala. | at Auburn | Oct. 28 |
| Ŏ | Oxford | NORTHWESTERN STATE | Nov. 4 |
| ~ | Baton Rouge, La. | at LSU | Nov. 18 |
| | Oxford | MISSISSIPPI STATE | Nov. 25 |
| | | | |
| | | | |
| Pl | te | Arkansas Stat | |
| Play | te Jonesboro | Arkansas Stat | Sept. 2 |
| Players | | | Sept. 2 Sept. 9 |

Coaches Jonesboro Boca Raton, Fla. Auburn, Ala. Jonesboro Troy, Ala. 2005 Review Lafayette, La.

Dallas, Texas.

Memphis, Tenn.

Miami, Fla.

Jonesboro

History

Auburn/NFL



Auburn Network

The Auburn Network, a division of ISP Sports, is the exclusive producer and marketer of Auburn sports programming and offers radio and television programming, gameday publications, and Internet services to Auburn fans worldwide.

The network is responsible for all marketing and advertising opportunities associated with Auburn athletics. Such projects include radio and television broadcasts, coaches' televisions shows and pay-per view and cable telecasts for various sports. Additionally, the network is responsible for a myriad of signage, event marketing and promotional opportunities.

Auburn's award-winning gameday programs are published by the network, in concert with the Athletics Department. The official web site for Auburn sports, AuburnTigers.com, is maintained by the network.

For more information on the multimedia rights held by Auburn Network or for advertising opportunities, call (334) 826-2929, or visit them on the web at www.AuburnTigers.com.

AUBURN NETWORK FOOTBALL AFFILIATES

| Town | | |
|---------------------------------------------|---------|-------|
| Abbeville | | |
| Alexander City | | |
| Andalusia | | |
| Atlanta, GA | | |
| Auburn/Opelika | WKKR-FM | |
| Bainbridge, GA | WBGE-FM | 101.9 |
| Birmingham | | |
| Carrolton | | |
| Centre | | |
| Columbus,GA | | |
| Cullman | | |
| Demopolis | | |
| Dothan | WLDA-FM | 100.5 |
| Eufaula | WULA-AM | |
| Evergreen | WIJK-AM | 1470 |
| Evergreen | WPGG-FM | |
| Fairhope | | |
| Foley | | |
| Fort Payne | | |
| Ft. Walton Beach, FL | | |
| Ft. Walton Beach, FL | | |
| Gadsden | | |
| Greenville | | |
| Gulf Shores | | |
| Guntersville | | |
| Haleyville | | |
| | | |
| Hattiesburg, MS Huntsville | WBKH-AM | |
| | | |
| Jackson | | |
| Jackson | | |
| Jasper | | |
| McComb, MS | | |
| Mobile | | |
| Montgomery | | |
| Montgomery | | |
| Moulton | | |
| Oneonta | WCRL-AM | 1570 |
| Oneonta | WKLD-FM | |
| Panama City, FL | WLTG-AM | 1430 |
| Pensacola/Flomaton | WPFL-FM | |
| Roanoke/LaGrange | WELR-FM | |
| Rome, GA | | |
| Scottsboro | | |
| Selma | | |
| Selma | | |
| Sheffield/Shoals Area | | |
| Spartanburg, SC | WASC AM | 1520 |
| Talladega/Anniston/Oxford | WTDD EM | |
| Talladega/Anniston/Oxford Tallapoosa, GA | | |
| ranapoosa, GA | | |
| T'G CA | | |
| Tifton, GA Troy | | |



The Auburn Network publishes and distributes Auburn's official gameday publications including Auburn Football Illustrated.

Football Television Shows

The Auburn Football Review featuring Coach Tommy Tuberville. The show airs on Sundays during football season on the following stations:

| Market | Station | Ch. |
|----------------------|---------------|-----|
| Birmingham | ABC 33/40 | |
| Cullman | WCQT-TV | 27 |
| Florence/Sheffield | WYLE-TV | 26 |
| Huntsville | WZDX-TV | 54 |
| Jasper | WACN-TV | 55 |
| Mobile/Pensacola | WJTC-TV | 44 |
| Montgomery | WSFA-TV | 12 |
| Opelika | WSWS-TV | 66 |
| Columbus/Phenix City | WTVM-TV | 9 |
| Regional Cable | CSS | |
| Regional Cable | CSTV | |
| Regional Cable | Cox Sports TV | |
| | | |

The Auburn Football Preview gives an in-depth look at Saturday's game featuring assistant coaches. The show airs on Saturday's during football season on the following stations:

| Market | Station | Ch. |
|----------------------|-----------|-----|
| Birmingham | ABC 33/40 | |
| Huntsville | WZDX-TV | 54 |
| Jasper | WACN-TV | 55 |
| Mobile/Pensacola | WJTC-TV | 44 |
| Montgomery | WSFA-TV | 12 |
| Opelika | WSWS-TV | 66 |
| Columbus/Phenix City | WTVM-TV | 9 |
| Regional Cable | CSS | |
| | | |



America's Home for College Sports

ISP Sports proudly lists 35 NCAA Division I athletic programs, bowls and conferences as its partners. This group includes five schools in the Southeastern Conference. For additional company information, please visit www.ispsports.com.





Play-by-play



Color Analyst



Quentin Riggins Sideline Reporter



Andy Burcham Lockerroom Host



Mike Hubbard President



Steve Witten General Sales Manager



Sam Brumbeloe Radio Operations



Jay McPhillips Account Executive



Tracy Ledbetter Administrative Assistant





Paul Ellen Studio Host



Cole Cublic CSS Color Analyst



Jon Cole Assistant VP / GM



Audra Plummer Video Operations



Kevin Duvall Engineer / Tech Mgr.



Kerri Skelton Account Executive



Ed Bagwell Vending Director

Auburn

Outlook

Players

Coaches

2005 Review

Records

History

