

TIGER TRACKS

SEC & NCAA Records

SEC Individual Records

Game

Field Goal Percentage: 1.000, Charles Barkley, 10 for 10, vs.

Georgia, 1983 (tied)

Free Throw Percentage: 1.000, Eddie Johnson, 15 for 15, vs. Miss.

State, 1975 (tied)

SEC Team Records

Season

Fewest Points Allowed: 1254, 52.3 ppg, 24 games, 1962

SEC Team Champion

Scoring: 1999-81.2 ppg, 2680 in 33 games **Scoring Defense:** 1961—58.1 ppg, 1278 in 22 games

> 1962-52.3 ppg, 1254 in 24 games 1963—59.6 ppg, 1312 in 24 games 1999-61.6 ppg, 2033 in 33 games

Scoring Margin: 1999-81.2 ppg, 2680 in 33 games

Field Goal Percentage: 1961—.491, 500 of 1018

1962-..456, 542 of 1190 1963—.502, 597 of 1187 1964—.472, 600 of 1271 1968—.473, 649 of 1370 1969-...502, 734 of 1461 1984—.518, 908 of 1752 1992—.511, 877 of 1715 1993—.501, 815 of 1627 1994—.506, 854 of 1689 1995—.472, 784 of 1662

3-Point FG Percentage Defense: 2002—.402, 653 of 1624

3-Point FG Percentage: 1992—.452, 182 of 403

3-Point FG Made Per Game: 1996—9.0, 287 in 32 games

Free Throw Percentage: 1966—.792, 476 of 601 1988—.770, 406 of 527

Opponents' Free Throw Percentage: 1995—.608, 322 of 530

Blocks: 2002—5.4 bpg, 151 in 28 games

2003—5.2 bpg, 178 in 34 games

Rebounding: 1975—49.7 rpg, 1292 in 26 games

1985-38.3 rpg, 1301 in 34 games 1986-35.0 rpg, 1156 in 33 games 1987—39.6 rpg, 1228 in 31 games 1988-40.1 rpg, 1203 in 30 games

1989-40.6 rpg, 1138 in 28 games 1999-44.0 rpg, 1452 in 33 games

Rebound Margin: 1984—+8.4 rpg

1985 - +7.1 rpg

1987—+7.6 rpg 1988—+7.5 rpg

1999--- +9.2 rpg

Offensive Rebounds: 1999—19.5 off. rpg, 643 in 33 games

2000-15.7 off. rpg, 5333 in 34 games

Turnover Margin: 1999-+7.0, 425 turnovers, 657 caused

SEC Individual Champions

Scoring: 1941—Shag Hawkins, 15.3 ppg, 291 in 19 games

1942—Frank Manci, 13.2 ppg, 237 in 18 games

1978—Mike Mitchell, 24.9 ppg, 671 in 27 games

1994—Wesley Person, 22.2 ppg, 621 in 28 games

Field Goal Percentage: 1961—Porter Gilbert, .584, 88 of 151

1962—Layton Johns, .584, 129 of 221 1963—Layton Johns, .566, 119 of 210 1964—Joe Newton, .564, 83 of 147 1965—Joe Newton, .606, 126 of 208

1966—Bobby Buisson, .566, 105 of 185 1993—Aaron Swinson, .600, 183 of 305 1994—Aaron Swinson, .631, 234 of 371

2003—Marco Killingsworth, .550, 170 of 309 2004—Marco Killingsworth, .587, 145 of 247

3-Point FG Percentage: 1992—Ronnie Battle, .511, 71 of 139

3-Point Field Goals: 1989—Keenan Carpenter, 3.0 pg, 84 in 28 games

1994—Wesley Person, 3.3 per game, 93 in 28 games **Assists:** 1996—Wes Flanigan, 6.7 apg, 214 in 32 games 2001—Jamison Brewer, 5.8 apg, 187 in 32 games

Assist/Turnover Ratio: 2000—Doc Robinson, +2.65

(175 ast., 66 turnovers in 34 games

Rebounding: 1974—Pepto Bolden, 11.6 rpg, 302 in 26 games

1982—Charles Barkley, 9.8 rpg, 275 in 28 games 1983—Charles Barkley, 9.5 rpg, 266 in 28 games 1984—Charles Barkley, 9.5 rpg, 265 in 28 games

1994—Aubrey Wiley, 9.3 rpg, 261 in 28 games 1998—Bryant Smith, 2.4 spg, 67 in 28 games Steals:

2001—Marquis Daniels, 2.2 spg, 71 in 32 games 2003—Marquis Daniels, 2.3 spg, 78 in 34 games

1999—Mamadou N'diaye, 2.3 bpg, 77 in 33 games **Blocks**

2001—Kyle Davis, 2.8 bpg, 84 in 30 games 2002—Kyle Davis, 3.3 bpg, 78 in 24 games 2003—Kyle Davis, 3.7 bpg, 126 in 34 games 2004—Kyle Davis, 2.6 bpg, 72 in 28 games

SEC Stat Champions

Since 1932-33

Season	Team/Individual	Category (Figure)
2003-04	Kyle Davis	Blocks (2.6)
	Marco Killingsworth	Field Goal Percentage (.587)
2002-03	Auburn	Blocks (5.2)
	Marquis Daniels	Steals (2.3)
	Kyle Davis	Blocks (3.7)
	Marco Killingsworth	Field Goal Percentage (.550)
2001-02	Auburn	Blocks (5.4)
	Auburn	Field Goal Percentage Defense (.402)
	Kyle Davis	Blocks (3.3)
2000-01	Jamison Brewer	Assists (5.8)
	Marquis Daniels	Steals (2.2)
	Kyle Davis	Blocks (2.8)
1999-2000	Auburn	Offensive Rebounds (15.7)
	Doc Robinson	Assist/Turnover Ratio (+2.65)
1998-99	Auburn	Scoring (81.2)
	A 11 h 11 mm	C

Auburn Scoring Defense (61.6)

Auburn Scoring Margin (+19.6) Rebound Margin (+9.2) Auburn Auburn Rebounds (44.0) Auburn Offensive Rebounds (19.5)

Mamadou N'diaye Blocks (2.3)



1997-98	Bryant Smith	Steals Per Game (2.4)
1995-96	Auburn	3-Point Field Goals Per Game (9.0)
	Wes Flanigan	Assists Per Game (6.7)
1994-95	Auburn	Field Goal Percentage (.472)
	Auburn	Opponents' Free Throw Percentage (.608)
1993-94	Auburn	Field Goal Percentage (.506)
	Wesley Person	Scoring (22.2)
	Wesley Person	3-Point Field Goals Per Game (3.3)
	Aubrey Wiley	Rebounding (9.3)
	Aaron Swinson	Field Goal Percentage (.631)
1992-93	Auburn	Field Goal Percentage (.501)
	Auburn	Opponents' Rebounds (34.1)
	Aaron Swinson	Field Goal Percentage (.600)
1991-92	Auburn	Field Goal Percentage (.511)
	Auburn	3-Point FG-Percentage (.452)
	Ronnie Battle	3-Point FG-Percentage (.511)
1988-89	Auburn	Rebounding (40.6)
	Keenan Carpenter	3-Point Field Goals Made (3.0)
1987-88	Auburn	Free Throw Percentage (.770)
	Auburn	Rebounding (40.1)
	Auburn	Rebound Margin (7.5)
1986-87	Auburn	Rebounding (39.6)
	Auburn	Rebound Margin (7.6)
1985 -86	Auburn	Rebounding (35.0)
1984-85	Auburn	Rebounding (38.3)
	Auburn	Rebound Margin (7.1)
1983-84	Auburn	Field Goal Percentage (.518)
	Auburn	Rebound Margin (8.4)
	Charles Barkley	Rebounding (9.5)
1982-83	Charles Barkley	Rebounding (9.5)
1981-82	Charles Barkley	Rebounding (9.8)
1977-78	Mike Mitchell	Scoring (24.9)
1974-75	Auburn	Rebounding (49.7)
1973-74	Pepto Bolden	Rebounding (11.6)
1968-69	Auburn	Field Goal Percentage (.502)
1967-68	Auburn	Field Goal Percentage (.473)
1965-66	Auburn	Free Throw Percentage (.792)
	Bobby Buisson	Field Goal Percentage (.566)
1964-65	Joe Newton	Field Goal Percentage (.606)
1963-64	Auburn	Field Goal Percentage (.472)
	Joe Newton	Field Goal Percentage (.564)
1962-63	Auburn	Scoring Defense (59.6)
	Auburn	Field Goal Percentage (.502)
	Layton Johns	Field Goal Percentage (.566)
1961-62	Auburn	Scoring Defense (52.3)
	Auburn	Field Goal Percentage (.456)
	Layton Johns	Field Goal Percentage (.584)
1960-61	Auburn	Scoring Defense (58.1)
	Auburn	Field Goal Percentage (.491)
	Porter Gilbert	Field Goal Percentage (.584)
1941-42	Frank Manci	Scoring (13.2)
	NICLA A ID	CI.

NCAA Team Champions

Field Goal Percentage: 1959—.488, 593 of 1216

1960—.521, 532 of 1022

1994—.506, 854 of 1689


Free Throw Percentage: 1960—.722, 424 of 549

1966—.792, 476 of 601

NCAA Stat Rankings

Aimual Leaders Since 1747-40		
Season	Team/Individual	Category (Finish/Figure)
2006-07	Quantez Robertson	Assists (49th at 5.1)
	Auburn	Assists (21st at 16.6)
	Auburn	Steals (31st at 8.4)
2004-05	Ian Young	Free Throw Pct. (23rd at .865)
	Auburn	3-Point Field Goals/Game (22nd at 8.4)
2001-02	Kyle Davis	Blocked Shots (t-10th at 3.3)

	Auburn	Blocked Shots (15th at 5.4)
	Auburn	Field Goal Pct. Defense (t-26th at .402)
2000-01	Kyle Davis	Blocked Shots (16th at 2.8)
	Jamison Brewer	Assists (27th at 5.8)
1998-99	Auburn	Scoring Margin (2nd at +19.6)
	Auburn	Rebound Margin (t-2nd at +9.2)
	Auburn	Wins (4th at 29)
	Auburn	Won-Loss Pct. (4th at .879)
	Auburn	Scoring Offense (11th at 81.2)
	Auburn	Scoring Defense (21st at 61.6)
	Auburn	Field Goal Pct. Defense (30th at 39.6)
	Mamadou N'diaye	Blocked Shots (t-29th at 2.3)
1997-98	Auburn	Field Goal Pct. Defense (28th at 40.2)
1,,,,,	Mamadou N'diaye	Blocked Shots (22nd at 2.4)
	Bryant Smith	Steals (29th at 2.4)
1993-94	Auburn	Field Goal Percentage (1st at .506)
1,,,,,,,,,,,,,,,,,,,,,,,,,,,,,,,,,,,,,,	Aaron Swinson	Field Goal Percentage (5th at .631)
	Aaron Swinson	3-Point Field Goals Per Game (57th at 20.7)
	Wesley Person	3-Point Field Goals Per Game (57th at 20.7)
	Wesley Person	Scoring (35th at 22.2)
1992-93	Auburn	Field Goal Percentage (12th at .501)
1772 73	Wesley Person	3-Point FG-Percentage (25th at .464)
	Aaron Swinson	Field Goal Percentage (27th at .600)
1991-92	Auburn	Scoring Offense (14th at 86.6)
1))1)2	Auburn	Field Goal Percentage (8th at .511)
	Auburn	3-Point FG-Percentage (2nd at .452)
	Auburn	3-Point Field Goals Made (28th at 6.7)
	Wesley Person	Scoring (65th at 19.9)
	Ronnie Battle	3-Point FG-Percentage (4th at .511)
	Wesley Person	3-Point FG-Percentage (9th at .489)
1988-89	Auburn	Rebound Margin (27th at 4.6)
1700-07	Keenan Carpenter	3-Point Field Goals Made (23rd at 3.0)
1987-88	Auburn	Free Throw Percentage (5th at .770)
1707-00	Auburn	Rebound Margin (7th at 7.5)
	Chris Morris	Scoring (60th at 20.7)
	Chris Morris	Rebounding (26th at 9.8)
1986-87	Auburn	Rebound Margin (5th at 7.6)
1985-86	Auburn	Free Throw Percentage (18th at .750)
1905-00	Chuck Person	Scoring (28th at 21.5)
	Gerald White	Assists (30th at 6.7)
1984-85	Auburn	Rebound Margin (6th at 7.1)
1704-03	Chuck Person	<u> </u>
	CHUCK PETSON	Scoring (25th at 22.0)




The Auburn Tigers' Charles Barkley led the SEC in rebounding from 1982-



Season	Team/Individual	Category (Finish/Figure)
1983-84	Auburn	Field Goal Percentage (30th at .518)
	Auburn	Rebound Margin (4th at 8.5)
1982-83	Charles Barkley Charles Barkley	Field Goal Percentage (7th at .638) Field Goal Percentage (4th at .644)
1981-82	Charles Barkley	Field Goal Percentage (26th at .595)
1977-78	Auburn	Free Throw Percentage (9th at .758)
	Mike Mitchell	Scoring (10th at 24.9)
	Stan Pietkiewicz	Free Throw Percentage (15th at .877)
1976-77	Auburn	Rebound Margin (9th at 7.8)
1974-75	Auburn	Rebound Margin (14th at 7.0)
1973-74	Eddie Johnson Eddie Johnson	Free Throw Percentage (4th at .879) Scoring (t-31st at 21.8)
1970-71	Auburn	Free Throw Percentage (15th at .746)
	John Mengelt	Scoring (7th at 28.4)
	John Mengelt	Free Throw Percentage (27th at .813)
1969-70	John Mengelt	Scoring (19th at 26.8)
1968-69	Auburn	Field Goal Percentage (2nd at .502)
1967-68	Auburn Auburn	Free Throw Percentage (24th at .725) Scoring Defense (26th at 67.7)
1907-06	Auburn	Field Goal Percentage (24th at .474)
1966-67	Auburn	Scoring Defense (25th at 66.6)
	Auburn	Field Goal Percentage (9th at .492)
1965-66	Auburn	Free Throw Percentage (1st at .792)
	Lee DeFore	Scoring (30th at 23.7)
	Lee DeFore	Free Throw Percentage (11th at .853)
1964-65	Bobby Buisson Auburn	Free Throw Percentage (19th at .840) Scoring Defense (32nd at 67.4)
1704 03	Auburn	Field Goal Percentage (25th at .470)
	Auburn	Free Throw Percentage (15th at .743)
	Auburn	Rebounding* (23rd at .548)
	Joe Newton	Field Goal Percentage (4th at .606)
1963-64	Auburn	Field Goal Percentage (17th at .467)
1962-63	Auburn Auburn	Scoring Defense (13th at 59.6) Scoring Margin (9th at 11.2)
	Auburn	Field Goal Percentage (2nd at .506)
	Auburn	Rebounding* (2nd at .586)
	Layton Johns	Field Goal Percentage (6th at .567)
	John Blackwell	Field Goal Percentage (7th at .562)
1961-62	Auburn	Scoring Defense (2nd at 52.3)
	Auburn Auburn	Field Goal Percentage (17th at .455) Free Throw Percentage (27th at .724)
	Auburn	Rebounding* (15th at .560)
	Layton Johns	Field Goal Percentage (2nd at .584)
	Layton Johns	Rebounding* (15th at .159)
1960-61	Auburn	Scoring Defense (10th at 58.1)
	Auburn	Field Goal Percentage (4th at .491)
	Auburn	Free Throw Percentage (9th at .733)
1959-60	Jimmy Fibbe Auburn	Field Goal Percentage (12th at .538) Scoring Defense (10th at 58.1)
1737-00	Auburn	Field Goal Percentage (1st at .521)
	Auburn	Free Throw Percentage (1st at .772)
	Jimmy Fibbe	Field Goal Percentage (t-9th at .537)
	Henry Hart	Field Goal Percentage (t-9th at .537)
	Henry Hart	Free Throw Percentage (27th at .797)
1958-59	Ray Groover Auburn	Free Throw Percentage (29th at .793) Scoring Offense (32nd at 77.3)
1/30-37	Auburn	Scoring Defense (20th at 59.9)
	Auburn	Scoring Margin (2nd at 17.4)
	Auburn	Field Goal Percentage (1st at .488)
	Auburn	Free Throw Percentage (12th at .727)
1057.50	Auburn	Rebounding* (26th at .548)
1957-58 1956-57	Auburn Auburn	Free Throw Percentage (28th at .703) Scoring Offense (t-30th at 79.0)
1/30-3/	Auburn	Field Goal Percentage (15th at .426)
	Auburn	Free Throw Percentage (2nd at .739)
	Rex Frederick	Field Goal Percentage (12th at .512)
1955-56	Kay Slayden	Field Goal Percentage (26th at .482)
1954-55	Auburn	Scoring Offense (42nd at 78.9)
1953-54	Auburn	Free Throw Percentage (37th at .674)

	Robert Miller	Field Goal Percentage (11th at .496)
1951-52	Jack Turner	Free Throw Percentage (37th at .742)
1950-51	Auburn	Free Throw Percentage (12th at .672)
	George Hill	Free Throw Percentage (t-14th at .803)
	Roy Brawner	Free Throw Percentage (42nd at .752)
1949-50	Auburn	Scoring Offense (46th at 61.8)
	Auburn	Field Goal Percentage (26th at .344)
	Auburn	Free Throw Percentage (3rd at .679)
	Bill Lynn	Scoring (61st at 14.8)
	Roy Brawner	Free Throw Percentage (7th at .817)
1948-49	Auburn	Scoring Defense (35th at 49.3)
1947-48	Auburn	Scoring Defense (32nd at 47.1)
	Roy Brawner	Free Throw Percentage (t-35th at .750)

*From 1955-1967, the rebounding championship was determined on the basis of highest pct. of recoveries made out of the total by both teams in all games.



Mamadou N'diaye led the SEC and tied for 29th in the nation with 2.3 blocked shots in 1998-99.

Sports Arena Remembered

Editor's note: Owen Davis grew up in Auburn and faithfully followed the Auburn University basketball team. Davis, who is deputy sports editor of the Detroit Free Press, offers some reminiscence of the team and its homecourt, the Sports Arena, which was destroyed by fire September 21, 1996. This article was reprinted with permission from Owen Davis and The Detroit Free Press.

One February night in 1960, the Sports Arena in Auburn was the best place to be for a college basketball game.

Auburn was playing Kentucky, which had won four national championships in 12 years and was coached by Adolph Rupp, the basketball equivalent of Knute Rockne. The teams were tied for the Southeastern Conference lead late in the season, and the game was televised -- a first at Auburn.

The Tigers had never won the title or beaten Kentucky at home.

Jimmy Fibbe, an Auburn forward from Lexington, Ky., stood at the free throw line with his team trailing, 60-59. Four seconds were left, and Fibbe was shooting a one-and-one. He made both. Auburn basketball may never have known a better moment.

The Sports Arena is gone now, burned down while Auburn and Louisiana State played football across the street. But memories of times spent there didn't die with the flames.

Auburn played at the arena from 1946-69, and even then it was an unprepossessing place. It was an old airplane hangar, painted white. Fans sat on wooden bleacher seats, and the teams sat on wooden benches behind the baselines. Only 2,500 fans could fit inside.

But the arena had charm, the way relics do when they symbolize something special. And in the late 1950s and early '60s, basketball at Auburn was special.

The Tigers won 30 straight games from the midpoint of the 1957-58 season through late in the following winter. They were ranked in the Associated Press Top 20 three straight years -- 1958-60. And in 1960, they won their only SEC regular-season championship, leading the nation in field goal and free throw shooting.

The Sports Arena typified the kinds of players who went to Auburn then -- a small-town gym for small-town guys. These weren't imports from New York or Indiana, where some Southern schools found players.

All-SEC forward Rex Frederick came from Corner, Porter Gilbert from Geraldine, Henry Hart from Eufaula, Bobby Tucker from New Market, Bill McGriff and the Tinker brothers -- Billy and later Wallace -- played at Pisgah High up on Sand Mountain. They really were like the boys next door.

Local kids, who sneaked into the gym on Sundays, also hung around the Sports Arena to watch the players warm up on practice days, and we gladly chased loose balls. In return, they might let us shoot. The only time I ever dunked on a 10-foot goal was when all-conference center Layton Johns lifted me up on his shoulders.


It was easier to feel close to college basketball players back then. Games weren't televised -- except for the one in 1960 -- so fans saw players only in person, usually close to the court in a small gym. We never saw the likes of Oscar Robertson or Jerry West, but the best in the SEC came to the Sports Arena -- Bailey Howell from Mississippi State, Roger Kaiser from Georgia Tech, Cotton Nash from Kentucky, Donnie Kessinger from Ole Miss. And later, Clyde Lee from Vanderbilt, Louie Dampier and Pat Riley from Kentucky, Pistol Pete Maravich from LSU.



The Sports Arena, Auburn's home from 1946-69.

Miss. State, led by Howell and coached by Babe McCarthy, finished 24-1 in 1959, when the Bulldogs were ranked third in the nation. Their one loss came at the Sports Arena, 97-66.

The m a n who orchestrated Auburn's best seasons was Joel Eaves, who coached in 1950-63, compiling a 213-100 record. Eaves perfected the shuffle offense, which often produced lay-ups after a series of cuts to the basket. And he commanded respect. When Cotton Nash



Jimmy Fibbe sinks the game-winning free throw in Auburn's 61-60 upset of Kentucky en route to the 1960 SEC Championship.

came to the Sports Arena in 1962, fans behind the baskets started waving their arms as Nash shot free throws. This had never happened at Auburn.

Football's prominence didn't diminish Eaves' accomplishments. And nothing could diminish the importance of that February night in 1960, when Auburn beat Kentucky with a team known as Snow White and the Seven Dwarfs -- for Eaves' white hair and the players' lack of height.


As it turned out, Jimmy Fibbe wasn't the final hero in the game. After Fibbe's free throws made it 61-60, Rupp called two consecutive timeouts, which in those days allowed a team to inbound the ball from midcourt.

The pass went to Allen Feldhaus, and unbelievably, he had a clear drive to the basket with no defender blocking his way. For a second, Auburn's victory seemed dashed. But then came the most memorable defensive play ever made at the Sports Arena. John Helmlinger, a 6-foot-6 center who wasn't among the Seven Dwarfs, reached from behind Feldhaus and blocked his shot.

Game over. Auburn had won.

The Tigers clinched the conference championship a week later by beating Alabama in overtime at Montgomery. That game was dramatic -- won on Ray Groover's last-second lay-up -- but it lacked the historical significance of the previous week's victory.

And besides, it wasn't played at the Sports Arena.



Head coach Joel Eaves is interviewed following Auburn's 61-60 upset of Kentucky in the first televised game at Auburn.