# TUBERVILLE ERA

Since 2001
Tommy Tuberville
has guided the
Tigers to 66 wins,
an average of
nine per year. The
66 wins are the
seventh-most in
the nation.



TOMMY TUBERVILLE
HAS LED THE
TIGERS TO EIGHT
STRAIGHT BOWL
GAMES, INCLUDING
FIVE JANUARY
BOWL GAMES.


The Tigers are 9-3 in their last 12 games against teams ranked in the top 10. Auburn has beaten at least one top 10 team each year since 2001 and has 15 wins total against the top 10 in that span.

Auburn has gone 27-6 for a .818 winning percentage against SEC teams since 2004. The 27 wins are the most by a team in the SEC in that span. The Tigers have also posted the best record on the road in SEC games since 2004, going 13-3 for a .812 winning percentage.

In 2004 Tuberville was named the AFCA, Associated Press, Paul "Bear" Bryant, VValter Camp and SEC Coach of the Year. Auburn has won at least a share of the SEC Western Division title five times since 2000.



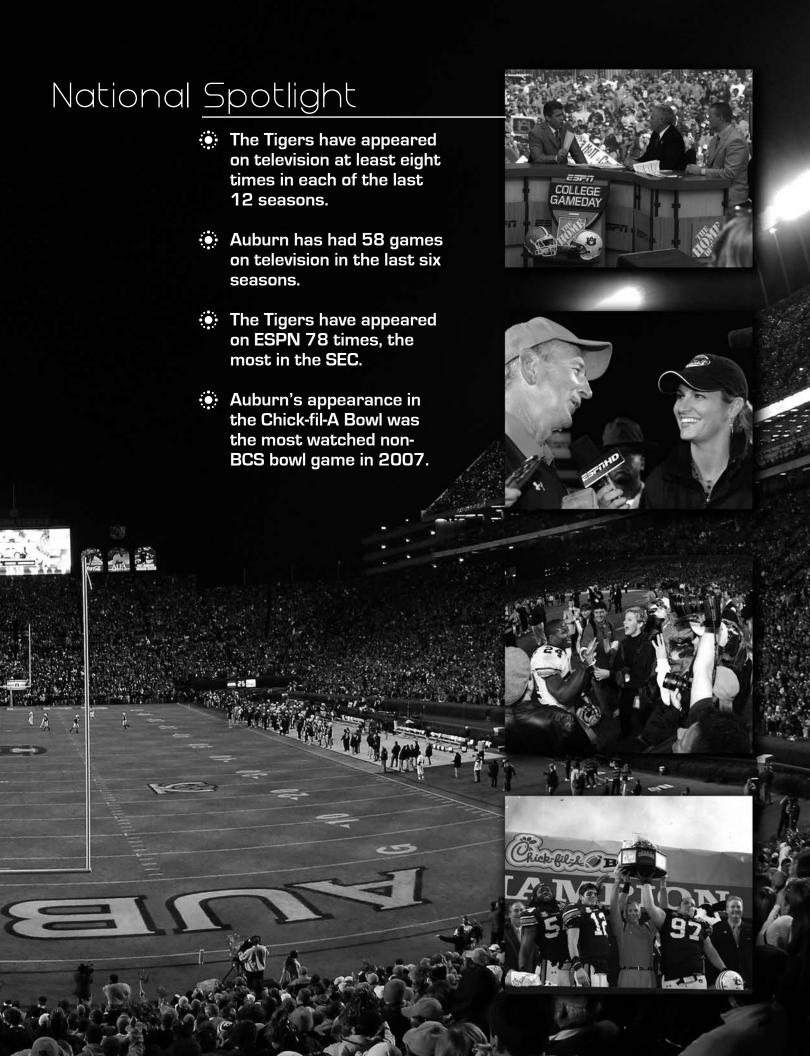




envious,' said Jake Crouthamel, then the Syracuse athletic director who was a wide-eyed witness to all of the SU-Auburn doings. 'You can't be anything but envious when you have that kind of support. I mean, there were 84,000 people in the seats. And the RVs and trailers were lined up five miles outside of town. When you talk about the epitome of what the college football experience is all about....that's it. Auburn is the epitome. You couldn't possibly be unaware of the spectacle, even if you were trying to be unaware."

From the news story: Go To Auburn, Be Forever Changed By Bud Poliquin, Columnist Oct. 2, 2002 Syracuse (N.Y.) Post-Standard

"Before the game, there is the great Tiger Walk during which the Auburn players march along Donahue Street through thousands of people, some of whom weep, and into the stadium. After the game, there is a mass papering of famous Toomer's Corner downtown. And between all of that, a golden eagle circles the place before landing on the field to a deafening roar."



**Bo Jackson** '85 Heisman Trophy





Auburn has had two Heisman Trophy winners, two Outland Trophy winners, a Lombardi Award winner and a Jim Thorpe Award winner.


Auburn players have earned first-team All-American Honors 67 times, including seven in the past five seasons.

Eleven Auburn players have been named the SEC's Most Valuable Player.

Eleven former Auburn players and coaches have been inducted into the National Football Foundation Hall of Fame.









THE TIGERS HAVE
HAD 27 PLAYERS
NAMED FIRST-TEAM
ALL-SEC IN THE
LAST SIX SEASONS.


Two Tigers (Kendall Simmons, Marcus McNeill) have won the Jacobs Award as the SEC's Best Blocker since 2001.





# WINSOVER RAILED TEAMS

- The Tigers have defeated at least one Top 10 team every year since 2001 and a total of 15 overall in that span.
- Auburn is 9-3 in its last 12 games vs. teams ranked in the Top 10.
- In the Tommy Tuberville Era, the Tigers are undefeated against teams ranked in the top three.
- Auburn is 11-5 against ranked teams since 2004.






Auburn 23 No. 1 Florida 20 Oct 13 2001




# TIGERS TIGE





Marcus McNeill became the second offensive lineman in NFL history to make the Pro Bowl in each of his first two seasons.



A total of 39 former Auburn players competed in the NFL in 2007, with 20 of those players on teams that reached the playoffs.
















AUBURN HAS
HAD 13 PLAYERS
DRAFTED IN
THE FIRST TWO
ROUNDS OF
THE NFL DRAFT
IN THE LAST SIX
YEARS.





Carnell Williams earned NFL Offensive Rookie of the Year honors in 2005 and became the first player in NFL history to rush for more than 100 yards in each of his first three career games.



The backfield trio of QB Jason Campbell, RB Ronnie Brown and RB Carnell Williams is the First-Ever college backfield to be drafted in the first round of same season.

FORMER AUBURN
PLAYERS HAVE
MADE 36
SUPER BOWL
APPEARANCES.

# PREPARATION

THE JAMES T. TATUM STRENGTH AND CONDITIONING CENTER FEATURES MORE THAN 14,000 SQUARE FEET OF SPACE. THE \$2.7 MILLION FACILITY FEATURES 24 POWER STATIONS, MULTIPLE UPPER AND LOWER BODY SELECTORIZED MACHINES, AEROBIC EQUIPMENT AND AN OPEN EXERCISE AREA FOR STUDENT-ATHLETES.



Head Strength and Conditioning Coach Kevin Yoxall was named "Master Strength and Conditioning Coach" in 2002 and has more than 20 years experience training student-athletes.





# ACADEMICS& COMMUNITY

- Josh Thompson was named to the ESPN The Magazine Academic All-District First Team, while Cole Bennett was named to the All-District Second Team.
- Eleven Tigers were named to the SEC Academic Honor Roll in 2007, while 20 players were recognized for posting a GPA of 3.0 or higher.
- Nine members of the 2007 team graduated in either fall or spring semesters. Jason Bosley, King Dunlap, Danny Perry, Antwoin Daniels, Steve Gandy, Tyronne Green, Leon Hart, Zach Kutch and Rodgeriqus Smith each earned their degrees.















# AUBURN ATHETICS

The state of the s

Auburn had 53 athletes earn All-American honors during the 2006-07 academic year. The Tigers also had four athletes win SEC Athlete of the Year and two earn National Athlete of the Year.

### Mission Statement

We have a two-fold purpose: To enable our student-athletes to be successful in all areas of their lives, athletics and academics, and personal endeavors, both now and in their future careers, by providing them with the best resources available in academics, facilities and coaches: And while meeting the needs of our student-athletes, to represent and promote Auburn University in a positive manner in all that we do.

The Auburn Athletics Department's absolute values are to always tell the truth and to treat others as we would like to be treated. We will also adhere to the timeless values of the Auburn Creed. We will lead the way to integrity, diversity, communications, both internally and externally, compliance and customer service.

We will function as a team, helping each other to be successful, rather than focusing on personal success. We will work for the benefit of others and for Auburn, not for personal gain. We will have an attitude of constructive discontent; always striving to be better.

AUBURN HAD 18 OF 21 PROGRAMS COMPETE IN POSTSEASON ACTION IN 2007-08



Since the 2004-05 academic year, Auburn has won nine national championships (Men's Swimming & Diving [4]), Women's Swimming & Diving [3]), Equestrian, Women's Outdoor Track and Field) and 10 SEC Championships (Football, Women's Golf [2], Men's Swimming & Diving [4], Women's Swimming & Diving [3] and three divisional titles (Football [2] and Soccer).











In December 2005, Auburn signed a five-year contract with Under Armour Performance Apparel to be the official outfitter of the University's athletics' teams. The five-year contract is worth more than \$10.6 million in sponsorship, product and additional benefits.



- Men's and Women's Swimming & Diving, Men's Outdoor Track and Field, and Equestrian each finished in the top five in national championship competition in 2008
- The Men's and Women's Swimming & Diving teams each captured SEC Championships in 2008. It marked the 14th SEC Championship for the men and the fifth for the women.



- Based on a 2001 economic impact study, AU returns \$7 for every \$1 spent on higher education back to the state.
- The National Security Agency has designated AU as a Center of Academic Excellence because of outstanding programs information security and assurance.
- AU is the only university in the country to offer an undergraduate degree in wireless technology, and the first in the Southeast to offer degrees in software engineering.
- AU is known for its "rocket science": six NASA astronauts graduated from AU, and two past directors for the Kennedy Space Center are also AU alumni.
- The Auburn School of Architecture was named as second most-admired program in the nation in the 2007 issue of Designintelligence Magazine.

## **Table of Contents**



Auburn Football	.13-29
Academics	14-15
Jordan-Hare Stadium	16-19
Practice Facilities	
Auburn Strength and Conditioning	20-21
Auburn Sports Medicine	22-23
Uniquely Auburn	24-26
The Fable of War Eagle	
Aubie	
Auburn's Symbols	29
2008 Outlook	30-38
Alphabetical Roster	
Numerical Roster	32-33
Depth Chart	
Squad Analysis	
Previewing the 2008 Season	36-37
Auburn Squad Analysis/Pronunciations	
2008 Tigers	
Veterans	
Newcomers	69-71
	70.00
Coaches	./2-89
Tommy Tuberville	
Don Dunn	
Steve Ensminger	
Tony Franklin Eddie Gran	
Greg Knox	
Hugh Nall	
Terry Price	
Paul Rhoads	
James Willis	87
Support Staff	88-89
2007 Paulau	00 102
2007 Review	
2007 Game Reviews	
2007 Honors & Awards	
2007 Final Stats	
2007 Game-By-Game/Starting Lineups	100
2007 Individual Game-By-Game	
2007 Superlatives	
Records10	)4-132
Individual Records	.104-107
Team Records	
All-Time Career Leaders	
All-Time Single-Season Leaders	.116-121
Team Single-Season Records	
Team Scoring Records	
Individual Game Highs	
Longest Plays	
	120-132

History	133-183
All-Time Results	133-147
Miscellaneous	
Yearly Records	
Records vs. All Opponents	
Results vs. 2008 Opponents	
Auburn Bowl History	153
Lettermen	
All-Time Coaching Records	165
Pat Sullivan, 1971 Heisman	166
Bo Jackson, 1985 Heisman	167
Zeke Smith, 1958 Outland	168
Tracy Rocker, 1988 Outland/Lombardi .	169
Carlos Rogers, 2004 Thorpe	170
Auburn All-Americans	171-178
Auburn Honors	
National FB Foundation HOF	183
Auburn in the NFL	
Auburn in the NFL	
Auburn in the NFL Draft	186-187
NFL Honors	188
Auburn by NFL Team	189-193
	104 000
Jniversity	
Auburn University	
President Jay Gogue	
Athletics Director Jay Jacobs	
Athletics Deptartment Personnel	
Mission Statement/NCAA/Fight Song	200
City of Auburn	
Auburn Media Relations	
Media Information	
2008 Opponents' Directory	
2008 Opponents' Schedules	
**	
Auburn Network	



Auburn University is an equal opportunity educational institution/employer.

### 2008 Quick Facts

General Intormat	ion
Location	Auburn, Ala.
Founded	1856
Enrollment	24,137
President	Dr. Jay Gogue
Athletics Director	Jay Jacobs
Faculty Representative	Dr. Gary Waters
Nickname	Tigers
Colors	Burnt Orange and Navy Blue
	(PMS 172 and 289)
StadiumJ	ordan-Hare Stadium (87,451)
Playing Surface	Natural Grass
Conference	Southeastern
	(Western Division)
First Year of Football	1892

### **Football Staff**

Head Coach	Tommy Tuberville
Offensive Coor./QB	Tony Franklin
Defensive Coor./Secondary	Paul Rhoads
Offensive Line	Hugh Nall
Tight Ends	Steve Ensminger
Running Backs/Special Teams	Eddie Gran
Wide Receivers/Recruiting Coord.	Greg Knox
Linebackers	James Willis
Defensive Ends	Terry Price
Defensive Line	Don Dunn

### 2008 Schedule

Aug. 30	LOUISIANA-MONR	OE AUBURN
Sept. 6	SOUTHERN MISS	AUBURN
Sept. 13	at Mississippi State	Starkville, Miss.
Sept. 20	LSU	AUBURN
Sept. 27	TENNESSEE	AUBURN
Oct. 4	at Vanderbilt	Nashville, Tenn.
Oct. 11	ARKANSAS	AUBURN
Oct. 23	at West Virginia	Morgantown, W.V.
Nov. 1	at Ole Miss	Oxford, Miss.
Nov. 8	TENNESSEE-MART	IN (HC) AUBURN
Nov. 15	GEORGIA	AUBURN
Nov. 29	at Alabama	Tuscaloosa, Ala.

The 2008 Auburn Football Media Guide is published by the Auburn Media Relations Office, a division of the Auburn Athletic Department. The guide was edited by Kirk Sampson, Brad Gust, Bob Grant, Carol White and Megan Murren. Editorial assistance was provided by Kathy Harker, Nate Swetalla and James Etter.

Cover artwork by Tyler Trout. Photography provided by Todd Van Emst, Tony Hall, John Reed, Ed Jones, Sam Oliver, Mike Cortez, AU Photo Services, Cappy Jackson, Getty Images and NFL Photography. The guide was printed by Craftmaster Printing, Auburn.



## **Auburn Academics**

**Auburn University** is committed to maintaining the highest standard of academic excellence. Auburn's academic curriculum is recognized nationally and internationally by leading education publications for its services in preparing students for challenges of the future.

Auburn student-athletes excel because of one of the top student support service programs in the country. Virgil Starks, Senior Associate Athletics Director for Student-Athlete Support Services (SASS) and Assistant to the Provost, oversees a staff of seven full-time Academic Counselors, two Learning Specialists and two Eligibility Specialists.



The Charlotte G. Lowder Student Athlete Development Center

# Charlotte G. Lowder Student Athlete Development Center

The Charlotte G. Lowder Student Athlete Development Center, with 33,000 square feet of dedicated space to students and learning, gives Auburn University the physical infrastructure that allows the ability to implement and expand the array of programs designed to enhance the academic performance of Auburn student-athletes. Located adjacent to the Auburn Athletic Complex, the facility is centrally located for easy access for all Tiger athletic teams.

The goals of the Charlotte G. Lowder Student Athlete Development Center are to create an opportunity for one-stop learning for all services including academic counseling, life skills, and tutorial services; to utilize the technology available to support academic missions; and to create a showplace that honors achievements of student-athletes. In addition, programs are designed to develop leadership skills and a strong altruistic attitude, which are fundamental characteristics of the Auburn graduate.

Within the walls of the center are the Academic Hall of Honor designed by Auburn student-athletes, two "smart" classrooms with new and innovative technology that hold 50 people per room, seven counselor offices as well as administrative support, the PAW (Promoting Academic Winners) office, Operation Follow-Through, the Student Athletic Advisory Committee office, 40 four-person tutorial rooms, a library resource area, a soft-study lounge, a 25-station computer classroom,



the student "Cantina" for snacks and beverages and the tutor coordinator office.

The construction of the Student Athlete Development Center was made possible by the generosity of Robert and Charlotte Lowder and from the Lowder Family Foundation.

### **Academic Awards**

A total of 20 football student-athletes were honored at the Tiger Torch Banquet in the spring for posting a 3.0 grade-point average. The group included: Cole Bennett, Jason Bosley, Neil Caudle, Rick Cherry, Wade Christopher, Jared Cooper, John Cubelic, Michael Gibson, Zach Gilbert, Adam Herring, Morgan Hull, Charles Olatunji, Danny Perry, Ryan Pugh, Zach Shaw, Carl Stewart, Josh Thompson, Jackson Timmerman, Tommy Trott and Bailey Woods.


Eleven players were named to the SEC Academic Honor Roll: Bennett, Bosley, Caudle, Cherry, Cubelic, Gilberty, Perry, Stewart, Thompson, Timmerman and Trott.

In March, Bennett was nominated by Auburn for the H. Boyd McWhorter Scholar-Athlete Post-Graduate Scholarship, which is presented by the SEC to the league's top male and female scholar-athletes. Bennett was also an ESPN the Magazine Academic All-District second-team selection, while Thompson was named to the first team.



## **Auburn Academics**





Current and former Tigers who graduated in August 2007. Pictured are (I to r): Dante Booker, Tez Doolittle, Senior Associate A.D. Virgil Starks, Zach Gilbert and Travis Coleman.



2008 Top Tigers. Front (I to r): Zach Shaw, Wade Christopher, Zach Gilbert, Jackson Timmerman, Charles Olatunji, Danny Perry and Supervisor Joel Hughes. Back (I to r): Counselor Brent Wohlers, Rick Cherry, Bailey Woods, Ryan Pugh, Morgan Hull, Jared Cooper and Counselor Troy Smith.

### Student-Athlete Support Services

The Tiger CHAMPS/Life Skills program focuses on five commitments that the NCAA has specified as necessary to a holistic approach to student development programming. Auburn University is committed to the growth and development of its student-athletes by promoting the following areas:

- •Commitment to Academic Excellence
- •Commitment to Athletic Excellence
- •Commitment to Personal Development
- •Commitment to Service, Outreach and Leadership
- •Commitment to Career Development

The Tiger CHAMPS/Life Skills program at Auburn provides a series of classes, workshops, speakers and seminars that are designed to enhance the total development of student-athletes. The Tiger CHAMPS program is committed to meeting the needs of student-athletes and providing interactive activities which promote and develop skills necessary to compete in the "game" of life.

In order to accomplish this, the Student-

### **<u>Student-Athlete Advisory Committee</u>**

The primary function of the Student-Athlete Advisory Committee (SAAC) is to provide student-athletes with an official voice in the decision-making processes of the athletic department. Auburn's SAAC is comprised of two representatives from each athletic team. These two representatives serve as a liaison between the committee and their teams. Secondary functions of SAAC are the development of leadership skills and to promote citizenship through community service. The SAAC is involved in community service activities such as organizing canned food and clothing drives, visiting patients in area hospitals and nursing homes and hosting local elementary school children each year for National Student-Athlete Day. The Auburn University SAAC also plans and hosts an annual fall picnic and a spring social for all student-athletes in appreciation of their contributions to Auburn.

Athlete Support Services (SASS) department has developed a comprehensive program which

- Academic Counseling
- Tiger Tutor Program
- Specialized Services
- Study Table Program
- Life Skills Classes
- Promoting Academic Winners (P.A.W.)

### **Academic Counseling**

- · All staff members participate in recruiting scholar student-athletes.
- · Student-Athlete Support Services maintains a book depository.
- · Student-Athlete Support Services assists in advising degree curriculum for student-athletes.
- Student-Athlete Support Services monitors progress towards obtaining a degree.

### **Tiger Tutor Program**

- This program is responsible for assigning tutors to student-athletes for one-on-one and group tutorial assistance.
- The Tiger Advantage Supplemental Instruction (SI) is designed to support the core curriculum.

### Specialized Services

- An Eligibility Specialist monitors NCAA Eligibility Standards.
- A Learning Specialist serves as a liaison for the Program for Students with Disabilities.
- · Student-Athlete Support Services provides an academic monitoring program.

### Life Skills Program

The Student-Athlete Support Services life skills program offers four classes:

· Life Skills for Student-Athletes is a freshman/transfer class which provides a variety of life skills components and opportunities for the firstyear student in a university setting. This class offers various activities, discussions, guest speakers and community service opportunities.

- · Career Awareness For Student-Athletes is a Freshman/Sophomore class where students learn to research their majors and professional career interest and develop resumes and portfolio resources.
- · Career Success for Student-Athletes is a Junior/Senior class developed to explore careers based on their majors, skills and interests. Students also learn to aggressively market themselves through networking and other job search tactics. They are also actively engaged in enhancing their self-confidence by polishing their job search skills, interviewing and business etiquette.
- Athletes in Society is a course designed to help student-athletes with civic involvement and community service through service learning.

### Other life skills programs include:

- Career Seminars for Student-Athletes
- Tiger Tracks Resume Portfolio
- Career Symposium for Student-Athletes
- Drug/Alcohol Education Program
- Adopt a School Program (Stay in Bounds)

The Life/Skills program is uniquely structured so that each counselor has the responsibility of planning activities and/or seminars in a given area of expertise. The Life/Skills coordinator directs the implementation of activities and spearheads the development of the Tiger CHAMPS Program.



The Tigers often interact with children at Storybook Farm.



### Pat Dye Field at Jordan-Hare

**Stadium**, the nation's ninth-largest on-campus stadium with a capacity of 87,451, is entering its 69th year as home to the Auburn Tigers.

On football Saturdays in Auburn, Jordan-Hare Stadium becomes Alabama's fifth-largest city. More than 75,000 season tickets have been sold to Auburn home games in each of the last 15 years.

The stadium is named for Ralph "Shug" Jordan, Auburn's all-time winningest football coach, and Clifford Leroy Hare, a member of Auburn's first football team, president of the old Southern Conference and longtime chairman of Auburn's Faculty Athletic Committee.

Legendary coach Pat Dye has also had his name forever attached to Jordan-Hare Stadium, as the turf officially became known as Pat Dye Field at Jordan-Hare Stadium prior to the 2005 Iron Bowl. Dye, who served as head coach and athletics director at Auburn from 1981-92 and was inducted into the College Football Hall of Fame in December of 2005, led Auburn to a 99-39-4 record and four SEC Championships in his 12 seasons on the Plains.

What is now Jordan-Hare Stadium was first opened and dedicated on Nov. 30, 1939, at the Auburn-Florida game. Babe McGehee, who passed away Oct. 1, 2005, scored the first touchdown in what was then called "Auburn Stadium," by catching a pass from Dick McGowen. McGowen, who later coached at Auburn under Jordan, kicked the extra point and Auburn tied Florida, 7-7.

That first stadium held 7,500 seats and consisted of what is now the bottom part of the lower west stands. When the stadium was renamed "Cliff Hare Stadium" in 1949, 14,000



seats—the present lower east stands—had been added, raising capacity to 21,500.

Jordan became head coach in 1951 and the stadium that was to bear his name underwent three major expansions in 15 years. More than 40,000 seats, virtually half of the stadium's present capacity, were added while Jordan was the coach.

Cliff Hare Stadium became Jordan-Hare Stadium in 1973. It was the first stadium in the country to be named for an active coach.

The history of Auburn Football can be seen by standing in the middle of the playing field and looking at various additions. The original stadium consisted of the bottom half of the lower west stands and later the east stands. Jordan teams added the top half of the lower west stands and the north and south end zone seats.

Players such as William Andrews, Joe Cribbs and James Brooks brought about the west side

upper deck in 1980 and the success of Pat Dyecoached teams led to the addition of the east side upper deck and luxury suites in 1987.

A football attendance record for the state of Alabama was set in the very first game of the "new" stadium when 80,000 fans came to see Auburn defeat Texas 31-3 in the 1987 season opener. Two more 80,000-plus crowds came to Auburn that season and within two years Jordan-Hare Stadium — and Auburn — held every major football attendance record in the state of Alabama.

Overall, Auburn has played 332 games in Jordan-Hare Stadium, winning 261, losing 64 and tying seven for a winning percentage of .797 against some of the best teams in college football. Auburn's longest home winning streak is 30 games covering a period of nine years. It began with a 3-0 win over Clemson in 1952 and ended with a 14-12 upset loss to Kentucky in 1961.

### **Jordan-Hare Facts**

Dedicated: 1939 (7,500)

### **Stadium Names**

1939: Auburn Stadium 1949: Cliff Hare Stadium 1973: Jordan-Hare Stadium

### **Capacity**

 1949: 21,500
 1987: 85,214

 1955: 34,500
 2000: 85,612

 1960: 44,500
 2001: 86,063

 1970: 61,261
 2004: 87,451

1980: 72,169





### Jordan-Hare Year-by-Year

	Total		Average	Auburn
Year	Attendance	Games	Attendance	Record
1939	15,000	1	15,000	0-0-1
1940	21,000	1	21,000	1-0
1941	20,500	2	10,250	2-0
1942	10,000	1	10,000	1-0
1943	No team bec	ause of Wo	rld War II	
944	15,000	2	7,500	2-0
945		2	8,500	2-0
946		1	12,000	1-0
947		1	12,000	1-0
948		1	12,000	0-0-1
949		1	20,000	1-0
950		3	14,666	0-3
951		3	19,833	3-0
952		3	20,167	2-1
1953		2	20,500	2-0
		3		
954			20,667	3-0
955		4	21,333	4-0
.956		4	24,540	4-0
.957		3	27,667	3-0
958		4	29,250	4-0
.959		4	30,500	4-0
960	152,385	5	30,567	5-0
961	147,530	5	29,506	4-1
962	119,000	4	29,750	2-1-1
963	121,600	4	30,400	4-0
964	151,000	5	30,200	5-0
1965	142,850	5	28,570	3-2
966		4	30,267	3-1
967		5	30,063	5-0
968		3	45,655	1-2
969		5	41,737	5-0
970		4	58,769	2-2
971		6		6-0
			49,750	
.972		4	45,219	4-0
1973		6	56,269	4-2
974		6	57,461	6-0
.975		4	51,428	1-3
1976		4	59,050	1-3
.977		6	49,167	4-2
.978		4	57,777	1-2-1
1979		6	51,996	6-0
1980	369,669	6	61,612	4-2
1981		6	58,833	4-2
982	504,648	8	63,081	6-2
983	445,428	6	74,238	5-1
984		5	75,037	5-0
985		7	77,518	6-1
986		7	66,357	6-1
.987		6	79,245	5-1
988		8	70,074	8-0
989		7	82,508	7-0
990		7		
			81,425	5-1-1 3-3
991		6	78,171	
1992		7	72,936	5-1-1
993		7	81,062	7-0
994		7	81,287	6-0-1
995		7	81,181	6-1
996		7	82,468	5-2
.997		6	83,545	4-2
.998		7	81,105	2-5
999		7	80,905	3-4
2000	577,045	7	82,435	7-0
2001	512,691	6	85,448	5-1
2002		7	82,943	5-2
2003		7	85,203	5-2
2004		7	83,085	7-0
2005		7	84,161	6-1
2006		8	85,063	6-2
2007		8	84,689	6-2
200/	/ ,510	o	04,007	0-2
Totals	19,986,263	332	60,200	261-64

### **Jordan-Hare Stadium** Compared to Alabama Cities\*

1.	Birmingham231,483	
3.	Montgomery	
2.	Mobile191,544	
4.	Huntsville	
5.	JORDAN-HARE STADIUM87,451	
6.	Tuscaloosa	
7.	Hoover	
8.	Dothan	
9.	Decatur54,909	
10.	Auburn	

<sup>\*</sup>According to 2005 population estimates. Courtesy: www.census.gov

### **Jordan-Hare's Top Crowds**

Rk Att.	Opponent	Date	W-L-T	Score
1. 87,451	Alabama	11/24/07	W	17-10
87,451	Ole Miss	10/27/07	W	17-3
87,451	Georgia	11/11/06	L	15-37
87,451	Florida	10/14/06	W	27-17
87,451	Arkansas	10/7/06	L	10-27
87,451	LSU	9/16/06	W	7-3
87,451	Washington St.	9/2/06	W	40-14
87,451	Alabama	11/19/05	W	28-18
87,451	South Carolina	10/1/05	W	48-7
87,451	Georgia Tech	9/3/05	L	14-23
87,451	Georgia	11/13/04	W	24-6
87,451	Arkansas	10/16/04	W	38-20
87,451	LSU	9/18/04	W	10-9
14. 86,063	Alabama	11/22/03	W	28-23
86,063	Ole Miss	11/8/03	L	20-24
86,063	Mississippi St.	10/18/03	W	45-13
86,063	Tennessee	10/4/03	W	28-21
86,063	USC	8/30/03	L	0-23
86,063	Georgia	11/16/02	L	21-24
86,063	Alabama	11/17/01	L	7-31
86,063	Louisiana Tech	10/20/01	W (OT)	48-41
86,063	Florida	10/13/01	W	23-20
86,063	Mississippi St.	10/6/01	W	16-14
86,063	Ole Miss	9/8/01	W	27-21
25. 85,791	Ole Miss	10/29/05	W	27-3

## **Largest On-Campus Stadiums**

Rk	Stadium (School)	Capacity
1.	Michigan (Michigan)	107,501
2.	Beaver (Penn State)	107,282
3.	Neyland (Tennessee)	104,079
4.	Ohio (Ohio State)	101,568
5.	Sanford (Georgia)	92,746
6.	Tiger (LSU)	92,400
7.	Bryant-Denny (Alabama)	92,158
8.	Ben Hill Griffin (Florida)	88,548
9.	Jordan-Hare (Auburn)	87,451
10.	Darrell K. Royal-Texas Memorial (Texas)	85,123



### **Jordan-Hare Stadium Locker Rooms**

Prior to the 2000 season, the locker rooms in Jordan-Hare Stadium were rebuilt, making them some of the finest game-day locker rooms in college football. Auburn's locker room encompasses the entire south end zone, utilizing the space that was once both the Auburn and visitors' dressing areas.

Auburn's locker room increased in size from 1,300 square feet to 3,232 square feet. It houses oak lockers in an open area that is carpeted. The carpet includes a large AU logo in the center of the dressing room which, according to tradition started by the 2000 senior class, can not be stepped on by a player or coach. A matching AU hangs from the ceiling. The room is connected to the stadium's closed-circuit television system and has four monitors for viewing.

Adjacent to the main locker room is a renovated and enlarged ceramic tile shower and restroom facilities, an overflow locker room for non-conference games, an equipment room and a room that will be used for X-ray equipment in the future.

In addition to the main dressing area, the locker room also contains a state-of-the-art training room, media room and photographer's dark room.

The Tigers enter the field from the center of the south end zone. While "Eye of the Tiger" is played on the stadium sound system, Auburn takes the field through a cloud of smoke and thunderous cheers from more than 87,000 fans.

The visitor's locker room is now in the north end zone and contains a dressing room, coach's locker room, media room and training room. The visiting team enters the field through the northeast corner of the end zone.

### Jordan-Hare Stadium Recruiting Lounge and Tiger Walk Plaza

The Tiger Walk Plaza was completed in the summer of 2001. The courtyard serves as the conclusion of Tiger Walk, the entrance to the home locker rooms and a recruit assembly room. The enclosed courtyard is paved with approximately 6,000 inscribed brick pavers purchased by Auburn alumni and friends.

The recruit assembly area is 3,065 square feet and serves as a reception area. This room provides a comfortable atmosphere with direct connections to the field and the stadium. The room houses graphics of past Auburn games and two large screen projection televisions which provide closed-circuit televised action of the game. A prep kitchen and restroom facilities also support the functions for this area. During the off-season, the room supports other events tied to athletics.

### <u>**Jordan-Hare Stadium Murals**</u>

Prior to the 2006 season, 10 large murals were placed on the east side exterior of Jordan-Hare Stadium. Pamela Welch designed and updated the murals which include pictures of early Auburn football teams and coaches, Heisman Trophy winners Pat Sullivan and Bo Jackson, as well as more recent history, including pictures from Auburn's 1993 and 2004 undefeated seasons. Each mural is 11'x29' and Auburn's football history is displayed in chronological order from south to north.



A large AU logo is featured in the center of the home locker room.



Beginning in 2001, Auburn's Tiger Walk ended at the Tiger Walk Plaza.



Murals picturing Auburn's storied football history decorate the outside of Jordan-Hare Stadium.





### **Auburn's Largest Winning Margin** at Jordan-Hare Stadium

Rk	Margin Score	Opponent	Date
1.	+6673-7	Louisiana-Monroe	11/1/03
	+6676-10	UT-Chattanooga	9/9/95
3.	+6262-0	Fresno State	9/7/96
4.	+6063-3	Ball State	9/17/05
	+6060-0	Cincinnati	11/10/84
6.	+5757-0	Wake Forest	9/20/69
	+5757-0	Presbyterian	11/4/44
8.	+5555-0	Samford	9/12/92
	+5555-0	Pacific	9/9/89
10.	+5360-7	UT-Chattanooga	9/18/71



### **Auburn's Largest Losing Margin** at Jordan-Hare Stadium

Rk	Margin Score	Opponent	Date
1.	-42 0-42	Tennessee	9/27/80
2.	-410-41	Clemson	11/25/50
3.	-347-41	Nebraska	10/2/82
4.	-286-34	Florida State	11/7/87
	-280-28	Georgia	11/13/76
	-280-28	Tulane	10/28/50
7.	-247-31	Alabama	11/17/01
8.	-230-23	Southern California	8/30/03
9.	-22 15-37	Georgia	11/11/06
10.	-21 10-31	Florida	11/2/92

## **Auburn Practice Facilities**

Auburn boasts some of the top practice facilities in the nation with a state-of-the-art Sprinturf artificial field and two natural grass fields as well as an indoor practice facility, the John H. Watson Fieldhouse.

The John H. Watson Fieldhouse is a pre-engineered, structural steel, concrete and brick building that houses a 40-yard artificial turf field. The facility, which measures 155 feet by 210 feet, has a heating system and is cooled by large fans.

The Fieldhouse, which gives the football team a place to practice during inclement weather, was dedicated on Sept. 4, 1999.

The construction of the fieldhouse was made possible because of a generous contribution from Dothan businessman John Watson who graduated from Auburn in 1960 with a degree in mechanical engineering.







# James T. Tatum Strength & Conditioning Center

Auburn football players benefit from the direction of one of the finest strength and conditioning staffs in the country. Head strength coach Kevin Yoxall has implemented an extensive program for Auburn's football team which has improved the team's overall strength and conditioning levels.

The James T. Tatum, Jr., Strength and Conditioning Center stands as a testament to Auburn's commitment to providing state-of-the-art training facilities for its student-athletes. The center, which opened in January 2002, encompasses more than 14,000 square feet and is triple the size of the previous facility.

The first floor of the two-story center houses 24 power stations, which contain the majority of the equipment used by student-athletes during workouts and leads to effective and time-efficient training. Also, there are several upper and lower

body selectorized machines around the perimeter of the main floor. The second floor contains various machines, medicine balls, aerobic equipment and an open exercise area for additional overall strength and conditioning development of Auburn's student-athletes.

Adjacent to the weight room is a 20-yard astroturf hill, set at 45 degrees, which is used for speed and endurance conditioning. The center also houses the strength and conditioning coaches' offices.

The center is named for James T. Tatum, Jr., who served 16 years as a member of the Board of Trustees. Dr. Tatum believed strongly and devoutly in Cliff Hare's philosophy that "Athletics Makes Men Strong, Study Makes Men Wise and Character Makes Men Great." His support of Auburn's teams and programs throughout the years strongly illustrated that fact.

The center was dedicated in his memory on April 6, 2002.

Designed by The Butner and Associates Architectural Group, the facility was built by Bailey Harris Construction Corporation at a cost of \$2.7 million.





The James T. Tatum Strength and Conditioning Center (right).

### **Kevin Yoxall**

Head Strength and Conditioning Coach

Joined Auburn Staff: January 1999

**Responsibility:** Supervises all strength and conditioning programs for men's and women's athletics.

**Professional Experience:** Came to Auburn from UCLA where he was head strength and conditioning coach from 1995-98. Was head strength and conditioning coach for football at the University of Minnesota from 1992-95. Began his coaching career at Texas Christian University (1987-92). Served as a graduate assistant



strength and conditioning coach from 1987-89, and was promoted to head strength and conditioning coach in 1989. Was a collegiate regional record-holder for power lifting in 1982, and was named a Collegiate All-American power lifter in 1983. Was named Collegiate Strength and Conditioning Coach of the Year by the Professional Football Strength and Conditioning Coaches Society in 2005, and the Pac-10 Strength and Conditioning Coach of the Year in 1998. Named "Master Strength and Conditioning Coach" by the Collegiate Strength and Conditioning Coaches Association in 2002, which is the highest honor that can be achieved as a strength coach.

**Personal Information:** Born Aug. 3, 1959. He and his wife Nancy have two children, Collin, 17, and Marlee, 13. Earned his bachelor of science degree in special education from East Texas State University in 1983 and his master of science in physical education from Texas Christian University in 1989.



Marlee, Kevin, Nancy and Collin Yoxall

# Strength and Conditioning Staff



### Joseph Walker

Asst. Strength and Conditioning Coach

Joined Auburn Staff: February 2007

Responsibility: Assistant Strength and Conditioning Coach for football. Director of Sports Nutrition for football. Strength and Conditioning Coach for softball. Professional Experience: Came back to Auburn after serving as an assistant strength and conditioning coach at TCU from May 2005 to January 2007. Served as an intern strength and conditioning coach at Auburn from January 2003-May 2003 and as a graduate assistant



from May 2003-May 2005. Also served as an intern strength and conditioning coach at Kansas State from May 2002-August 2002 and at Pittsburgh from May 2000 to July 2000.

Personal Information: He and his wife, Lauren, have one son, Caden. Earned a bachelor of science degree in recreation management/fitness option from Lock Haven University in August 2002. Received a Masters in adult education from Auburn in 2004.

### Merritt Bowden

Asst. Strength and Conditioning Coach

Joined Auburn Staff: August 2007

Responsibility: Strength and Conditioning Coach for Football.

Professional Experience: Came back to Auburn after serving as an assistant football coach at Jacksonville State during the 2006 season where he was the special teams coordinator and cornerbacks coach. Was at Auburn from 2004-05, where he was an administrative assistant (2004) and defensive graduate assistant (2005). From



1993-2004 worked at the Chilton County Board of Education. During that stint, was an assistant coach at Jemison High School and Isabella High School and was the head football coach and athletics director at Thorsby High School.

Personal Information: Born Dec. 24, 1968 in Eufaula, Ala. He and his wife Cheri have three sons, Brad, Ryan and Dusty. Received bachelor of science in Education from Jacksonville State University in 1992. Played baseball at Jacksonville State from 1988-91. Was first-team All-American and South Central Regional Player of the Year honors in 1990. Played professionally in the Minnesota Twins organization from 1992-93.

### **Paul Creighton**

Graduate Asst. Strength & Conditioning Coach

Joined Auburn Staff: January 2007

Responsibility: Assist head strength coach with football strength and conditioning program.

Professional Experience: Is in his first professional posi-

Personal Information: Born July 22, 1983 in Tecumseh, Neb. He and his wife, Kathleen, were married in June of 2008. Earned bachelor of science in psychology from the University of Colorado in December 2006. Is working on



his Masters in higher education administration with a minor in sports management. Lettered four years at tight end and fullback for Colorado from 2002-

### **Casey Kramer**

Graduate Asst. Strength & Conditioning Coach

Joined Auburn Staff: August 2006

Responsibility: Assist head strength coach with football strength and conditioning program.

Professional Experience: Served as strength and conditioning intern at Auburn from May 2006 to July 2006. Served as Head Strength and Conditioning Coach at Fort Scott Community College in Kansas from January 2006 to May 2006. Served as strength and conditioning/football coaching intern at Northwestern



Oklahoma State University from August 2005 to December 2005.

Personal Information: Born Sept. 27, 1982. Received a Bachelor of Science in Education from Northwestern Oklahoma State University in December 2005. Received a Master's in Adult Education in December 2007 from Auburn. Played football at Garden City Community College (2001-02) and Northwestern Oklahoma State University (2003-04). Certifications: CSCS,





# **Auburn University Sports Medicine**

### **Auburn Athletic Training**

Auburn's Athletic Training Room provides expert health care for student-athletes. Auburn student-athletes have access to the latest in sports medicine equipment and rehabilitation equipment.

In June of 2008, Auburn completed a \$1.7 million project for the football facilities in the Auburn Athletics Complex that included renovation of the Auburn Athletic Training Room. The hydro-therapy area, an aquatic therapy system for rehabilitation and training of injuries, was improved to include a HydroWorx 600 Series therapy pool, a PolarPlunge pool and two ThermalPlunge pools. The water in the tanks can be maintained at any temperature.

Auburn Sports Medicine has a staff of 20 certified athletic trainers, six of which work directly with football daily. Their experience and expertise contribute to keeping the Tigers healthy and protected during and after their seasons.



# Strength and Rehabilitation Center/Plainsman Park Physical Therapy

Auburn student-athletes enjoy the finest amenities with the \$3.5 million, 6,288 square-foot Strength and Rehabilitation Center that opened in January 2004.

The first floor of the state-of-the-art facility features a weight room and locker rooms utilized by many Auburn University teams. The second floor houses clinical offices for the Alabama Sports Medicine and Orthopaedic Center physicians, research space for the American Sports Medicine Institute, an x-ray suite and Plainsman Park Physical Therapy.

Plainsman Park Physical Therapy, under the direction of David Walsh, ATC, PT, is a service of Auburn University created to meet the rehab needs of Auburn University students and athletes as well as nationally-acclaimed professional athletes.

The entire building is dedicated to primarily addressing the medical and rehabilitative needs of all of Auburn University's student-athletes.



### **Auburn Football Athletic Training Staff**

### **Arnold Gamber**

Head Football Athletic Trainer

Joined Auburn Staff: July 1999

Responsibility: Head athletic trainer for football. Oversees care, prevention and rehabilitation of injuries for football team. Professional Experience: Head athletic trainer at Middle Tennessee State from 1997-99. Responsible for all aspects of sports medicine care for MTSU's 16 intercollegiate sports. Atlanta Falcons Assistant Athletic Trainer from 1994-97 and part-time assistant from 1985-93. Served as assistant



athletic trainer at Georgia Tech from 1989-94. Was a host trainer at Super Bowl XXVII in 1994. Peach Bowl host trainer 1991-94. Head Trainer for North Team at the Georgia High School Football All-Star Game from 1990-92.

**Personal Information:** Born Sept. 24, 1964. Married to the former Jamie Saddler of St. Martinville, La. Has a son, Christopher Britton, 12, and recently adopted a daughter, Joselyn, from Guatemala. Received B.S. in sports medicine from Valdosta State in 1986. Certified member of National Athletics Trainers Association. Member of Alabama Athletic Trainers Association and Southeast Athletics Trainers Association. Past President of the SEC Sports Medicine Committee. Served as President of Georgia Athletic Trainers Association from 1992-94.

### Karen Straub Stanton

Assistant Athletic Trainer

Joined Auburn Staff: August 2005

**Responsibility:** Assists head athletic trainer with care, prevention and rehabilitation of injuries for the Auburn football team.

**Professional Experience:** Associate Athletic Trainer and Clinical Coordinator at the University of West Alabama from 2001-2005. Responsible for all aspects of sport health care for UWA's 11 intercollegiate sports with pri-



mary responsibility for baseball, softball and football. Director of Sports Medicine for CCPT in New Orleans from 2000-2001. Head Athletic Trainer at Marcos De Niza High School in Tempe, Arizona. Student-athletic trainer at the University of Georgia, graduating in 1998.

**Personal Information:** Born Sept. 29, 1974. Native of Conyers, Ga. Married to Nathan Stanton of Coffeen, Ill. The couple had their first child, Nathan Ezra, in May, 2007. Earned B.S. in exercise science from the University of Georgia in 1998 and M.S. in Sport Health Care from the Arizona School of Health Science in 2000. Certified member of the National Athletic Trainers' Association and Southeast Athletic Trainers' Association, and serves on the Executive Council to the Treasurer for the Alabama Athletic Trainers' Association.



# **Auburn University Sports Medicine**



### **Auburn Sports Medicine**

Auburn athletes benefit greatly from the athletic department's association with Auburn Sports Medicine through the Andrews Sports Medicine and Orthopaedic Center and the Lemak Sports Medicine Institute. These organizations helps provide primary and orthopaedic health care for Auburn University's student-athletes.

The team includes Auburn team physician Dr. Michael Goodlett and two of the top orthopaedic surgeons in the country, Dr. James Andrews and Dr. Lawrence Lemak. Auburn Sports Medicine began its association with the Auburn University Athletic Department in 1993 and since then, has provided and coordinated health care for all of Auburn University's varsity sports.

Dr. Andrews and Dr. Lemak are founding members of both Alabama Sports Medicine and Orthopaedic Center (ASMOC) and the American Sports Medicine Institute (ASMI). ASMI is involved in research as well as the training of orthopaedic/sports medicine fellows through its fellowship pro-

### Dr. James R. Andrews

Orthopaedic Surgeon

Responsibility: Serves as orthopaedic surgeon and Co-Medical Director for Auburn student-athletes.

Professional Experience: A member of the Andrews Sports Medicine and Orthopaedic Center, Chairman of the Board of the American Sports Medicine Institute (ASMI) in Birmingham, Ala. and Medical Director of the Andrews Institute in Gulf Breeze, Fla. Has been mentor for more than 250 orthopaedic/sports medicine



fellows who have trained with him through the American Sports Medicine Institute. A member of the American Board of Orthopedic Surgery and the American Academy of Orthopedic Surgeons. Has been awarded a Doctor of Laws Degree from Livingston University, Doctor of Science Degree from Troy State and a Doctor of Science Degree from Louisiana State University. Currently serves as Senior Orthopaedic Consultant for the Washington Redskins, Medical Director for the Tampa Bay Devil Rays, and is Co-Medical Director for the Ladies Professional Golf Association.

Personal Information: Graduated from Louisiana State University in 1963 where he was Southeastern Conference indoor and outdoor pole vault champion. Completed medical school in 1967 and completed his orthopaedic residency at Tulane Medical School in 1972. Elected to the Alabama Sports Hall of Fame in 1992.

### Dr. Michael D. Goodlett

Team Physician

Responsibility: Serves as Auburn University Sports Medicine team physician, overseeing all aspects of the daily sports medicine/primary care needs of all Auburn student-athletes. Coordinates care with the athletic training staff, local medical community, and Auburn University Medical Directors, Dr. Lawrence Lemak and Dr. James Andrews.



Professional Experience: A charter member of the American Medical Society for Sports Medicine. A

member of the American Sports Medicine Fellowship Society. Also affiliated with American Medical Society, Medical Association of the State of Alabama and Lee County Medical Society. An affiliate professor in Health and Human Performance at Auburn University. Was medical director at Etowah County Hospice Organization. Also worked at East Gadsden Clinic, was the Team Physician at Jacksonville State University and was director of Auburn University Health Center.

Personal Information: Married to the former Donna Webster of Tanner, Ala., and has two children, Haley and Hunter. Graduated summa cum laude from the University of North Alabama in Florence, Ala., with a bachelor of science in Chemistry. Graduated from the University of South Alabama College of Medicine in Mobile, Ala. with a Doctor of Medicine. Family practice residency at University of Alabama-Birmingham/Baptist Memorial Hospital. Fellow, American Board of Family Practice. Certified Team Physician-American College of Sports Medicine.

### Dr. Lawrence J. Lemak

Orthopaedic Surgeon

**Responsibility:** Orthopaedic surgeon and Co-Medical Director for Auburn student-athletes.

Professional Experience: Founder of Lemak Sports Medicine where he practices with his son David, who is also a Sports Medicine and Orthopaedic surgeon. As one of the founders and a member of the Board of Directors of the American Sports Medicine Institute (ASMI), he has played an integral role in sports medi-



cine arthroscopy research. His active role in sports medicine at the professional, collegiate, and high school levels led him to develop and serve as Chairman for the National Center for Sports Safety. He is an active member of the American Academy of Orthopaedic Surgeons, Arthroscopic Association of North Alabama, and American Orthopaedic Society for Sports medicine. Dr. Lemak currently serves as Team Physician for Auburn University, Samford University, Birmingham-Southern College, and Medical Director for Major League Soccer (MLS) and the former NFL Europe. He founded and serves as Chairman of the Alabama Sports Foundation and is a clinical assistant professor at the University of Alabama at Birmingham and the University of Virginia.

Personal Information: Graduated from the University of Alabama at Birmingham Medical School and completed an Orthopaedic Surgical residency at the University of Pittsburg. He was elected to the Alabama Sports Hall of Fame in 1977. He and his wife, Georgine have three sons, John J. Junior, who manages orthopaedic clinical trials, David, a Sports Medicine and Orthopedic surgeon, and Matthew, a business entrepreneur.

### David Walsh

Manager of Plainsman Park Phyiscal Therapy Joined Auburn Staff: September 2005

Responsibility: Oversees rehabilitation at Plainsman Park Physical Therapy.

Professional Experience: Director of the HealthSouth Physical Therapy Clinic at Auburn from 1998 until accepting current position. Was the Co-Curriculum Director and offisite physical therapy clinic director at East Tennessee State University from 1991-98. Served on the medical staff (track and field) for the 1996



Atlanta Olympic Games. Director and Chief Physical Therapist at Northside Hospital in Johnson City, Tenn., from 1990-91. Served as the director of Physical Therapy (rehabilitation services) at Doctor's Hospital in Columbus, Ga., from 1989-90. Was a staff physical therapist at the Hughston Sports Medicine Clinic in Columbus from 1988-89. An assistant athletic trainer for football, basketball and baseball at The Citadel (Charleston, S.C.) from 1985-88. Was a graduate assistant athletic trainer for football and track at Auburn (1984-85).

Personal Information: Born July 10, 1962, in Bluff City, Tenn. Married to the former Kelly Ladye of Columbus, Ga. Has one daughter, Emily Michelle. Earned B.S. in physical education/sports medicine from East Tennessee State in 1984. Earned Masters in Education from Auburn in 1985. B.S. in physical therapy from Medical University (Charleston, S.C.) in 1988. Is a certified member of the National Athletic Trainers Association. Current member of the American Physical Therapy Association and Alabama Athletic Trainers Association. Founding member of Mountain Empire Sports Medicine Society. Board appointed committee member to advocate working relationships between physical therapists and athletic trainers in 1992 in Nashville, Tenn.



# **Uniquely Auburn**

Here's a quick look at what makes the Auburn football phenomena uniquely "Auburn."

### All-America x 11

Jimmy "Red" Phillips made 11 All-America teams in 1957 before becoming an All-Pro with the Los Angeles Rams and Minnesota Vikings and leading the NFL in receiving in 1961.

### **Aubie**

Auburn's award-winning mascot, celebrating his 30th year in 2008-09, is a favorite for Tiger fans, both young and old. On the job since 1979, Aubie's existence began as a cartoon character drawn by Birmingham Post-Herald artist Phil Neel in 1959 for the Oct. 3, football game program.

### Bacardi Bowl

Auburn's first bowl trip and the only bowl game to ever be played outside the United States. Auburn and Villanova battled to a 7-7 tie in Havana, Cuba on New Year's day in 1937. Billy Hitchcock scored the Tigers' only touchdown of the game on a 40-yard run.

### Beard, Jeff

Garland Washington "Jeff" Beard could generally be considered the father of modern Auburn athletics. Serving as athletic director from 1951 through 1972, Beard hired legendary coach Ralph "Shug" Jordan, increased the capacity of what is now Jordan-Hare Stadium from 21,500 to 61,500 seats and is responsible for bringing Auburn's football games with Georgia Tech, Georgia and Tennessee to campus. His tenure also produced the basketball arena now named in his honor, the Wilbur Hutsell Track and Field complex and Sewell Hall. Beard is one of only six Auburn athletic directors who didn't serve as head football coach.



Bo Over the Top

### Bo over the top

The climax to a 23-22 Auburn victory over Alabama in 1982 which broke a nine-year losing skid to the Crimson Tide. Bo Jackson's 1-yard leap over the Alabama goal line capped a 66-yard drive and set the stage for what Auburn people consider the Tigers' "coming out" party in the 1980s.

### **December 2, 1989**

Alabama came to Auburn's Jordan-Hare Stadium for the first time in the history of the rivalry. Prior to that, all games in the series had been played at Birmingham's Legion Field since the series was resumed in

1948. A 30-20 Auburn victory settled the score of the game, but the cross-state journey for the Tide settled a score which had brewed for nearly a century in the hearts of Auburn people. Alabama coach Ray Perkins once said "it won't happen". On Dec. 2, 1989, it did.

### The Deep South's Oldest Rivalry

Auburn and Georgia. It began on Feb. 20, 1892 at Piedmont Park in Atlanta. Since 1898 the Tigers and the Bulldogs have played every year, 111 meetings total, with the exception of 1943, when Auburn didn't field a team due to World War II. To date, Auburn leads the series 53-50-8.

### Donahue, Mike

"Iron" Mike Donahue won 99 games in two different stints as Auburn's head coach, tying him with Pat Dye for second on the all-time Auburn victories list. Donahue's 1913 Southern Intercollegiate Athletic Association championship team not only went undefeated at 8-0, but did not allow a single point to be scored on them. On the flip side, his 1920 team averaged 42.5 points per game, despite being shut out twice. During his tenure, 38 players were named as All-Southern Conference. Donahue also served as the basketball, baseball and track coach as well athletic director.

### Don't Make Us Go There

For years some of Auburn's chief rivals - Georgia, Tennessee, Georgia Tech and Alabama - never made it to The Plains. Auburn's "home" games with those schools were played in Montgomery, Mobile, Columbus and Birmingham. Athletic Director Jeff Beard changed all that starting in 1960. The Auburn-Georgia game was played in Columbus, Athens, Atlanta, Macon or Savannah from 1892 through 1959. In 1960 the Bulldogs finally came to Auburn and lost, 9-6. From 1906 until 1970 Auburn and Georgia Tech played in either Atlanta or Birmingham - 53 straight times in Atlanta - before the Yellow Jackets finally gave in and came to Auburn to lose 31-7. In a series that began in 1900, Tennessee finally played at Auburn in 1974, losing 21-0. In 1989, cross-state rival Alabama made the trip and left with a 30-20 defeat and dreams of an undefeated season ended.

### Dye, Pat

Patrick Fain Dye won 99 games and four Southeastern Conference championships in 12 years as Auburn's head coach, but perhaps he will be remembered most for bringing Auburn's "home" game with Alabama to the Auburn campus on Dec. 2, 1989, a 30-20 Tiger victory. He also fielded such superstars as Bo Jackson, Kurt Crain and Tracy Rocker. Under his leadership as athletic director, Auburn football facilities were elevated to some of the finest in the nation with additions to Jordan-Hare Stadium increasing the seating capacity to 85,214 and 70 luxury suites. In 2005, Jordan-Hare's field was named in his honor.

### Eleven and Ohhhhh!!!!!

In 1993, first-year coach Terry Bowden directed Auburn to its first undefeated, 11-win season while the Tigers suffered through the first year of NCAA imposed sanctions which kept AU off television and out of the bowl scene. The 11 wins in 1993 were the opening act of a 20-game winning streak which would set the Auburn record for consecutive victories.

### The Entrance

The Auburn team began a new tradition in 2000, entering the field from the middle of the south end zone through a cloud of smoke.



Auburn players enter the field

### **Four in The First**

Auburn set a Southeastern Conference record when four Tigers were selected in the first round of the 2005 NFL Draft. Ronnie Brown went second overall to Miami, Carnell Williams fifth to Tampa Bay, Carlos Rogers ninth to Washington and Jason Campbell 25th to the Redskins. Auburn became just the 11th school to have four players selected in the first round of the same draft. Meanwhile, the backfield of Brown, Campbell and Williams became the first to all be selected in the first round in the same year.

# **Uniquely Auburn**



### Hare, Cliff

Cliff Hare was a member of Auburn's first football team who went on to serve as chair of the Auburn Faculty Athletic Committee. Auburn's football stadium is named for the longtime professor and dean of the School of Chemistry. He served as president of the Southern Conference before the formation of the Southeastern Conference.

### Heisman, John

The legendary coach for which college football's top honor is named coached at Auburn from 1895-99, posting a 12-4-2 record. Auburn is the only school where John Heisman coached to have a Heisman Trophy winner. Heisman left Auburn for Clemson and then Georgia Tech, where he lost 10 of 15 meetings with Auburn.

### **Heisman Trophy**

Auburn has two. Pat Sullivan won the coveted award in 1971. Bo Jackson did the same in 1985.

### Jordan, Ralph

Over the years no name has been more synonymous with Auburn football than Ralph "Shug" Jordan. The all-time winningest football coach at Auburn, Jordan won 176 games over a 25-year career on The Plains. A four-time Southeastern Conference coach of the Year, he was also named national coach of the year in 1957 after leading Auburn to its only football out-right national championship.

### Jordan-Hare Stadium

Auburn's showcase football stadium which seats 87,451 with 70 luxury suites located between the lower level and upper deck on the East side of the stadium. The stadium was dedicated Nov. 30, 1939, with 7,500 seats that are now incorporated into the West stands. Ten years later 14,000 more seats were added and the stadium was named Cliff Hare Stadium, although only 12 home games were played there over that 10-year span. Additional seats were added in 1955, 1960 and 1970. The West upper deck was completed in 1980 and the East upper deck and suites were finished for the 1987 season. The facility was renamed Jordan-Hare Stadium in 1973.

### Kick it Again

In September 2004, on its way to a perfect 13-0 season, Auburn played host to LSU just days after Hurricane Ivan swept through Alabama. Trailing 9-3, the

game came to a climax when Jason Campbell connected with Courtney Taylor with 1:14 to play, tying the score 9-9. The ensuing extra point was missed, but an LSU penalty allowed for another attempt. John Vaughn promptly nailed the second chance, giving the Tigers the 10-9 advantage and ensuring Auburn's place in the record books.

### Lovelace Museum

Opened in April 1996, the John B. Lovelace Museum and Hall of Honor features displays and interactive exhibits which take visitors from the training table to the Olympic games with Auburn athletes past and present. Auburn's showcase of a rich athletic history is temporarily closed during construction in the Athletics Complex. It will be located in the new basketball arena and re-opened once construction on that building is completed.



The 2004 SEC Champions posted Auburn's first-ever 13-0 sesason

### Lupton, Frank

Frank Lupton, a halfback and captain of the 1892 football squad, scored the first touchdown and kicked the first conversion in Auburn football history in a 10-0 Auburn victory over Georgia on Feb. 20, 1892.

### **Nicknames**

There is only one ... Tigers. There is no such thing as an Auburn War Eagle, an Auburn Plainsman or Plainsmen or an Auburn Lady Tiger. It is simply Tigers. "War Eagle" is a battle cry and The Plainsman is the name of Auburn's student newspaper.

### Nix-to-Sanders

With starting quarterback Stan White lying in pain on the turf of Jordan-Hare Stadium and Auburn's undefeated season hanging in the balance against Alabama in 1993, sophomore quarterback Patrick Nix was summoned to the huddle to face a 4th-and-15 at the Alabama 35-yard line with Auburn trailing 14-5 and 6:09 left in the third quarter. Offensive coordinator Tommy Bowden relayed the call to the sidelines and "278Z Takeoff" would become a part of Auburn football lore. Nix, without a chance to loosen up, hung the ball up and receiver Frank Sanders pulled it down for a touchdown. Auburn went on to win 22-14.

The name of Auburn's golden eagle mascot. Nova is War Eagle VII and was introduced during halftime of Auburn's game against Georgia in 2006. Nova replaced Tiger, which served as War Eagle VI for 20 years, from 1986-2006.

### **Outland Trophy**

Auburn players have won two. Zeke Smith won the first in 1958, Tracy Rocker the second in 1988. Rocker made it a clean sweep in 1988 by also winning the Lombardi Award.

### Pat Dye Field

The turf at Jordan-Hare Stadium was officially named after Pat Dye, Auburn's Hall of Fame coach and athletics director, prior to the 2005 Iron Bowl. The Tigers posted a 99-39-4 record in 12 seasons under Dye from 1981-92, and won four SEC championships. Auburn's home games are now played at Pat Dye Field at Jordan-Hare Stadium.

### Perfect in 2004

It began with a 31-0 win over Louisiana-Monroe and culminated with a 16-13 victory over Virginia Tech in the NOKIA Sugar Bowl. The 2004 season will be forever known as Auburn's Perfect Season, a year in which the Tigers defeated four top 10 teams en route to a No. 2 national finish, their highest since ending the season No. 1 in 1957. Auburn rode a high-powered offense and one of the nation's top defenses to its sixth-ever Southeastern Conference Championship and third straight bowl victory.

### "Phantom of Union Springs"

Jimmy Hitchcock, a Union Springs, Ala., native, was Auburn's first football All-American. The "Phantom of Union Springs" was also a baseball All-American who later returned to coach and hold a position on the Auburn University Board of Trustees. He earned

his nickname, The Phantom, from his speed and ability to elude defenders on the football field. Auburn's baseball facility, Hitchcock Field at Plainsman Park, is named in honor of Jimmy and Billy Hitchcock, brothers who made a lasting impact on Auburn.



# **Uniquely Auburn**

### Picked off


Those who witnessed Auburn's 30-26 victory over LSU in 1994 saw one of the most bizarre finishes ever to a college football game. With LSU leading 23-9 going into the fourth quarter, Auburn safety Ken Alvis picked off an LSU pass and rambled 42 yards for a touchdown. Before the final horn sounded Fred Smith followed suit for 32 yards and a score, then Brian Robinson returned yet another pickoff for a 41-yard TD. In all, the Tigers intercepted five LSU passes in the fourth quarter to keep a 14-game winning streak alive.

### **Piedmont Park**

The site of the first Auburn football game on Feb. 20, 1892, in Atlanta. Auburn defeated Georgia, 10-0, in that game, kicking off the oldest rivalry in the South. The Auburn and Georgia athletic departments held a joint ceremony at Piedmont Park on February 20, 1992, to commemorate the 100-year anniversary of football at both universities.

### Petrie, Dr. George

Dr. George Petrie, a faculty member in the Agricultural and Mechanical College in



"Punt Bama Punt"

1892, organized and was the coach of Auburn's first football team. One of Auburn's academic buildings, Petrie Hall, was named in his honor.

### "Punt Bama Punt"

Maybe the most famous and easily the most talked about Auburn-Alabama football game. Trailing 16-0 heading into the fourth quarter in the 1972 contest, Auburn's Gardner Jett made a field goal. Then lightning struck - twice.


Bill Newton blocked an Alabama punt and David Langner returned it 25 yards for an Auburn touchdown. Three minutes later Newton blocked another punt and Langner ran 20 yards for the score. The Tigers defeated the Tide 17-16.

### **Retired Jerseys**

There are only three at Auburn; Pat Sullivan's 7, Terry Beasley's 88 and Bo Jackson's 34. Sullivan and Beasley's jerseys were retired following Sullivan's 1971 Heisman Trophy season and Jackson's jersey was retired as part of Auburn's football centennial celebration in 1992.

### Sullivan-to-Beasley

Auburn's most prolific passing combination. From 1969 to 1971 Pat Sullivan and Terry Beasley connected for more than 2,500 passing yards and nearly 30 touchdowns. Thirty-seven years after the end of their careers, both Sullivan and Beasley still hold Auburn's career passing and receiving touchdown records, respectively.



Terry Beasley and Pat Sullivan

### Thorpe Award

Carlos Rogers won the award in 2004 after finishing with two interceptions, 10 pass breakups and 47 tackles. The award is given annually to the nation's top collegiate defensive back.

### **Tiger Walk**

An Auburn tradition which began in the early 1960s when Auburn players would walk from Sewell Hall to the football stadium and fans would line Donahue Drive to wish them well. Over the years Tiger Walk has grown into a major part of game day at Auburn, so much so that it is listed on the players' game weekend itinerary. The largest Tiger Walk is believed to have taken place prior to the 1989 Alabama game when more than 20,000 well wishers lined the street. Every Tiger Walk prior to home games draws thousands, and, over the last couple of years the Tiger Walk has become a standard as Auburn football players enter stadiums on the road. Tiger Walk is two hours before kickoff for every game.



**Rolling Toomer's Corrner** 

### **Toomer's Corner**

The center of town where the Auburn University campus meets the City of Auburn. Toomer's Corner, where College Street intersects Magnolia Avenue, has long been the gathering place for Auburn athletic celebrations. After any football win, and significant victories in other sports, Auburn students and citizens alike join forces to "roll" the trees (and anything else that doesn't move) at Toomer's Corner with toilet tissue. Celebrations after significant football victories can go on for hours and leave the heart of town looking like a blizzard passed through.

### **Toomer's Drug Store**

An Auburn landmark at the corner of College and Magnolia reputed to serve the best lemonade in the country. It is Auburn legend that John Heisman used to frequent Toomer's Drugs for a taste of the now-famous lemonade.

### Walk-ons

Auburn has a long and storied past of football walk-ons who have gone on to very successful football careers. One success story belongs to former three-time All-Pro and Defensive MVP (1995) defensive end Kevin Greene. After being cut once, Greene walked on at Auburn a second time and made the team. He went on to play 15 seasons in the NFL.

### "War Eagle"

Auburn's battle cry, not Auburn's nickname. There are several legends concerning the origin of the War Eagle battle cry, dating back to 1864 and the Civil War at the Battle of the Wilderness in Virginia.

# The Fable of War Eagle



According to legend, football and the cry of "War Eagle" came to Auburn the same day.

It was Feb. 20, 1892, the day Auburn and Georgia met in the first game of the longest continuous football rivalry in the Deep South.

The story actually began before that. That first Auburn-Georgia game was only the culmination. It began in 1864 at the Battle of the Wilderness in Virginia.

An Auburn student had gone off to fight with Robert E. Lee and the Confederate troops. He was with them on the worst day of the long and fierce battle.

He was wounded, and when the armies retreated to their respective lines, he was left on the battlefield for dead. When he regained consciousness, there were only two living things as far as he could see, himself and a baby eagle.

Brought together by their common bond of misery, the soldier took the wounded bird with him and nursed him back to health. When he returned to Auburn after the war, the eagle came with him.

The student-turned-soldier came back to Auburn and ultimately became a member of the faculty. He was there that day in Atlanta's Piedmont Park when Auburn and Georgia met in what would now be called "The Game of the Century." As usual, the eagle—called War Eagle because of the circumstances under which he was found—was there with

When Auburn scored the first touchdown the old eagle broke free from its master and began to soar above the field. Auburn people looked skyward, saw the familiar figure, and shouted "War Eagle."

At the end of the game which Auburn won 10-0, the old eagle collapsed and died, presumably having given his all in pursuit of victory for Auburn. War Eagle's body may have died that day, but his spirit lives forever in the hearts of Auburn people who love to stand and shout "War-r-r-r Eagle" long into the night following an Auburn victory.

The facts of this legend cannot be authenticated, but it makes a good story and is the one most used to describe how the "War Eagle" battle cry



became associated with Auburn teams.

Auburn teams are known as "The Auburn Tigers," but the cry of Auburn faithful is ever the same: "War-r-r-r Eagle!"

Nova, War Eagle VII, was formally introduced as Auburn's newest symbol in November 2006. Hatched at the Montgomery Zoo in 1999, Nova, a male Golden Eagle, came to Auburn in 2000 and flew for the first time as Auburn took on Kentucky in 2004.

War Eagle V, which had represented Auburn for five seasons, died just days prior to the 1986 season-opener. Following a nationwide search for the perfect eagle, War Eagle VI was located at Land Between the Lakes, Ky. The female golden eagle, Tiger, underwent numerous tests and conditioning programs at the Auburn Vet School before making its debut at the Georgia game on Nov. 15, 1986 in Auburn.

Editor's Note: Jim Phillips, former Plainsman editor, wrote this version of the fable of War Eagle in the late 1950s.

### **Auburn Nickname Explanation**

Auburn's nickname is the TIGERS.

Auburn's battle cry is "WAR EAGLE!"

Through the years, these two Auburn terms have often been used interchangeably and incorrectly. There are hats and T-shirts with Auburn War Eagles on them. Even the news media has been known to refer to an Auburn team as the War Eagles or to an Auburn player as a War Eagle.

In fact, when the Tigers play a game on the road, there is often an article written in the local paper wondering why Auburn has three nicknames - the Auburn Tigers, the Auburn War Eagles and the Auburn Plainsmen.

To set the record straight, Auburn has only one nickname - the Auburn Tigers.

"War Eagle" is a battle cry, used by Auburn fans in the same manner Alabama fans yell "Roll Tide!" and Arkansas fans yell "Sooie Pig!" You never hear Alabama referred to as the Alabama Roll Tides or Arkansas as the Arkansas Sooie Pigs, and to call Auburn teams the Auburn War Eagles would be just as incorrect. The battle cry "War Eagle" should never have an "s" on the end of it.

The nickname "Tigers" comes from a line in Oliver Goldsmith's poem, "The Deserted Village," published in May 1770, "where crouching tigers wait their hapless prey..."

The term "Plainsmen" comes from a line in that same Goldsmith poem, "Sweet Auburn, loveliest (sic) village of the plain..." Since Auburn athletes were, in the early days, men from the Plains, it was only natural for newspaper headline writers to shorten that to "Plainsmen."

It may be confusing to an outsider, but to Auburn people, it is very simple. That's why War Eagle VII, Auburn's golden eagle symbol, is named Nova!

### War Eagle (Fight Song)

War ... Eagle, fly down the field, Ever to conquer, never to yield War ... Eagle fearless and true. Fight on, you orange and blue.

Go! Go! Go!

On to vic'try, strike up the band,

Give 'em hell, give 'em hell.

Stand up and yell, Hey! War ... Eagle, win for Auburn,

Power of Dixie Land!



# Auburn's Mascot, "Aubie"

### Aubie -

Aubie, Auburn's costumed Tiger mascot, is in his 30th year as a spirit leader and goodwill ambassador for Auburn University.

A popular character among Auburn fans and one of the more animated mascots in the country, Aubie has been on the job since 1979.

Aubie's existence began as a cartoon character that first appeared on the Auburn/Hardin-Simmons football program cover on Oct. 3, 1959. Birmingham Post-Herald artist Phil Neel created the cartoon Tiger who continued to adorn Auburn program covers for 18 years.

Aubie's look changed through the years. In 1962, he began to stand upright and the next year, 1963, wore clothes for the first time—a blue tie and straw hat.

Aubie's appearances on game programs proved to be somewhat of a good luck charm for Coach Ralph "Shug" Jordan's teams. The Tigers were victorious in the first nine games he graced the cover and, in his first six years, Auburn posted a 23-2-1 home record. Auburn's home record during the 18 years Aubie served as cover tiger was 63-16-2.

Aubie's last appearance on the game program cover was Oct. 23, 1976, when Auburn downed Florida State, 31-19, but Aubie returned to Auburn's cover against Alabama on Nov. 30, 1991, Auburn's last home game at Legion Field.

In 1979, Aubie came to life at the Southeastern Conference basketball tournament. James Lloyd, Auburn spirit director for the Student Government Association, with help from the Alumni Association, contacted Brooks-Van Horn Costumes in New York, N.Y. The company was provided with copies of the 1961 Auburn-Alabama and 1962 Auburn-Georgia Tech game programs to use for reference in creating a costume of the cartoon character. The firm, which also provided costumes for Walt Disney, designed and produced a Tiger costume for \$1,350. Individual contributions from various Auburn clubs, alumni and friends helped pay for the first costume.

Aubie proudly marched into the Birmingham-Jefferson Civic Center on Feb. 28, 1979, and helped lead first-year Auburn coach Sonny Smith's team to an upset of Vanderbilt. The following day, Aubie returned to the arena and the Tigers surprised Georgia in the longest game in SEC tournament history, four overtimes. Before the weekend was complete, Aubie helped lead the ninth-place team in the regular season to the semifinals of the tournament.

Aubie was selected as the nation's No. 1 college mascot in 1990-91 by the Universal Cheerleader Association as Chris Wood, Mike Jernigan and Rob Thomson represented Aubie in the suit. And the 1994-95 Aubies, Trey Humphreys, Mike Murphy, and Billy Stephens, received No. 1 college mascot again. In 1995-96, the three Aubies, Billy Stephens (head Aubie) of Metarie, La., along with Mike Griffin and Josh Agerton, both of Auburn, claimed the title again. In 1998-99, the Aubie's, J.G. Carver (head Aubie) of Huntsville, Eric Krausse of Chesterfield, Va., and Brannon McKim of Montgomery captured Auburn's fourth national championship. Aubie's fifth national championship was awarded in 2002-03, with the following students representing Aubie in the suit- Taylor Griswold (head Aubie) from Montgomery, Jeremy Legg from Franklin, Tenn., and Trey Mock from Marietta, Ga. The most recent championship was brought home in 2005-06 by Evan Thomas, (head Aubie) from Dothan, David Smith from Ozark and Chris Delvizis from Brentwood, Tenn.

Along with Aubie's six national championships he was the first collegiate mascot inducted into the Mascot Hall of Fame. Aubie received this honor at an

### **Aubie Facts:**

First Year as Costumed Mascot: 1979 First Costume Designer: Brooks-Van Horn

Costumes, New York, N.Y.

Other Costume Designers: Bienville

Costumes, Mobile, Ala.; BTS Productions, Auburn.

First Appearance: Auburn men's basketball vs. Vanderbilt, February 28, 1979 at SEC Tournament at Birmingham County Civic Center National Championships: 1991, 1995, 1996, 1999, 2003, 2006

Mascot Hall of Fame Inductee: Aug. 15, 2006

Capital One All-American Mascot Team: 2003, 2004, 2005, 2006 Current Aubie: Michael Young (head Aubie), Cumming, Ga;

Brandon Bodie, Mobile; Tyler Weldon, Pinson.



induction ceremony held in Philadelphia on Aug. 15, 2006, with the following students representing Aubie in the suit- Chris Delvizis (Head Aubie) of Brentwood, Tenn., Justin Shugart of Fairhope and Shelton Tate of Spartanburg, S.C.

Donning the Aubie costume this year are Michael Young (Head Aubie) of Cumming, Ga., Brandon Bodie of Mobile, and Tyler Weldon of Pinson.

### The Alma Mater

On the rolling plains of Dixie 'Neath its sun-kissed sky, Proudly stands, our Alma Mater Banners high.

To thy name we'll sing thy praise, From hearts that love so true, And pledge to thee our Loyalty and ages through.

We hail thee, Auburn, and we vow To work for thy just fame, And hold in memory as we do now Thy cherished name.

Hear thy student voices swelling, Echoes strong and clear, Adding laurels to thy fame Enshrined so dear. From thy hallowed halls we'll part, And bid thee sad adieu; Thy sacred trust we'll bear with us The ages through.

We hail thee, Auburn, and we vow To work for thy just fame, And hold in memory as we do now Thy cherished name.

Composed by Bill Wood, 1942 Word revision, 1960

### The Auburn Creed

I believe that this is a practical world and that I can count only on what I earn. Therefore, I believe in work, hard work.

I believe in education, which gives me the knowledge to work wisely and trains my mind and my hands to work skillfully.

I believe in honesty and truthfulness, without which I cannot win the respect and confidence of my fellowmen.

I believe in a sound mind, in a sound body and a spirit that is not afraid, and in clean sports that develop these qualities.

I believe in obedience to law because it protects the rights of all.

I believe in the human touch, which cultivates sympathy with my fellowmen and mutual helpfulness and brings happiness for all.

I believe in my Country, because it is a land of freedom and because it is my own home, and that I can best serve that country by "doing justly, loving mercy, and walking humbly with my God."

And because Auburn men and women believe in these things, I believe in Auburn and love it.

-George Petrie Auburn's First Football Coach

# **Auburn's Symbols**



### Nova/Tiger/Spirit -

For over 100 years, eagles have been associated with Auburn University's football program. From a static presence on the sidelines to rousing flights over the field, WAR EAGLE has become an Auburn icon.

The role of Auburn University's eagles is to promote wildlife conservation as a part of the education initiatives of the U.S. Fish & Wildlife Service and the College of Veterinary Medicine's Southeastern Raptor Center. The USF&WS permits the Raptor Center to house eagles and use them on hundreds of educational presentations each year - including Auburn's home football games. Currently, three flighted eagles and numerous other non-releasable raptors are used for these educational programs. Eagles stir emotions in many people as they have come to symbolize strength, power and courage as well as other important values such as freedom, American heritage and the preservation of our environment. Golden Eagles Tiger (War Eagle VI), Nova (War Eagle VII) and Spirit (a Bald Eagle) are the eagles who have inspired football fans with their graceful flights over Jordan-Hare Stadium.

Tiger was hatched in captivity in 1980 and came to live at Auburn University in 1986. A frequent sideline fixture, she made her first free flight at the Wyoming game on Aug. 31, 2000. Since then, she has flown prior to many games as well as at educational programs and the 2002 Winter Olympics. At the Georgia game in November 2006, Tiger made her last stadium flight and is now "retired." A halftime ceremony at that game recognized her contributions to the Auburn community and to the USF&WS conservation mission. Golden Eagle Nova was then inaugurated as War Eagle VII. Tiger will continue to appear at some educational presentations and is doing well despite a diagnosis of skin cancer in 2006. Tiger has already outlived the average lifespan for a Golden Eagle.

Although not titled War Eagle VII until November 2006, Nova's first pre-game flight was at the Kentucky game in 2004. Nova was hatched in 1999 at the Montgomery Zoo and came to Auburn in 2000. Nova looks similar to Tiger but has a smaller stature because he is a male. In many raptors, the females are noticeably larger. Like Tiger, Nova appears in scores of educational programs every year.

Spirit is the only Bald Eagle that has ever flown in Jordan-Hare Stadium. His first game flight was in 2001. You can recognize Spirit soaring before kickoff because unlike the Golden Eagles, Spirit has bright white head and tail feathers. In 1995, Spirit was discovered as an injured fledgling in Florida. He came to Auburn in 1998 and joined the educational collection at the Raptor Center. Due to a damaged beak, he is not releasable. Bald Eagles are found throughout Alabama and wild ones can sometimes be seen soaring in Auburn skies.

In the 1970's, a group from Auburn's College of Veterinary Medicine began an intensive effort to treat and rehabilitate injured raptors. This initiative led to the creation of what is now known as the Southeastern Raptor Center. The SRC is the oldest and only full-service medical and surgical wildlife rehabilitation facility in the Southeast dedicated solely to birds of prey. SRC is supported by the College of Veterinary Medicine and is a non-profit organization that depends upon public and private contributions to accomplish its mission. Hundreds of educational programs per year for schools and other groups help to generate these funds.

The Southeastern Raptor Center's mission is to rehabilitate and release injured and orphaned birds of prey, educate the public about the role and importance of raptors, and to research raptor-related issues. At SRC, birds of prey (such as hawks, owls, eagles and falcons) are admitted



Nova during a pre-game flight at Jordan-Hare Stadium

with a variety of injuries and ailments. Many birds are rehabilitated and released. When release is not an option, the bird may become a permanent resident of the center or transfer to another licensed educational facility.

If you locate an injured raptor, call your local conservation officer or the College of Veterinary Medicine at 844-4690. Raptors should be handled with caution and brought to the emergency door of the Small Animal Clinic. To inquire about scheduling an educational program for your group, call 844-6943 or visit www.auburn.edu/raptor.

### **Nova's Facts:**

Title: War Eagle VII

**Type of Bird:** Golden Eagle (Aquila chrysaetos)

Hatch Year: 1999 Weight: 9 pounds Favorite Food: Rodents Talon Length: 2 inches

### **Tiger's Facts:**

Title: War Eagle VI

**Type of Bird:** Golden Eagle (Aquila chrysaetos)

Hatch Year: 1980 Weight: 10 pounds

Habitat: Mountains and open plains

Wingspan: 6.7 feet

### Spirit's Facts:

**Title:** American Emblem

Type of Bird: Bald Eagle (Haliaeetus leucocephalus)

Weight: 9 pounds

Habitat: Open water and wetlands

Favorite Food: Fish

### **For More Information:**

Call (334) 844-6943 or visit the web site at:

www.auburn.edu/raptor



# **Alphabetical Roster**

Hometown (High School/Previous School	Birthdate	Exp.	Yr.	Wt.	Ht.	Pos.	Name	No
Kennesaw, GA (Harrison	1/5/90	HS	Fr.	175	6-3	WR	Darvin Adams	89
Ft. Lauderdale, FL (Dillard	11/27/89	HS	Fr.	173	6-0	WR	Harry Adams	14
Tallahassee, FL (Lincoln	12/28/87	HS	Fr.	217	6-2	LB	Da'Shaun Barnes	28
Kissimmee, FL (Osceola	9/22/89	HS	Fr.	175	6-1	DB	T'Sharvan Bell	22
Antioch, TN (Brentwood Academy	8/9/88	1L	So.	306	6-3	OL	Mike Berry	66
Pelham, AL (Pelham	6/15/86	2L	Jr.	183	6-2	WR	Montez Billings	84
LaGrange, GA (LaGrange	10/20/85	2L	Jr.	211	6-0	LB	Tray Blackmon	10
Pompano Beach, FL (Deerfield Beach	4/13/87	1L	So.	290	6-4	DL	Mike Blanc	93
Huntsville, AL (Grissom	12/9/85	3L	Sr.	274	6-4	OL	Jason Bosley	68
Fort Smith, AR (Northside	12/24/88	1L	So.	206	6-1	QB	Kodi Burns	18
Pratttville, AL (Prattville	8/10/88	RS	RFr.	218	6-1	DL	Ryan Burse	19
Lauderdale Lakes, FL (Boyd Anderson	8/24/89	1L	So.	230	6-2	LB	Josh Bynes	17
Ft. Lauderdale, FL (St. Thomas Aquinas	3/18/89	1L	So.	209	6-1	K	Wes Byrum	18
Niceville, FL (Niceville	12/12/86	SQ	Jr.	200	6-2	DB	Brett Carr	37
Huntsville, AL (Huntsville	5/1/89	RS	RFr.	175	6-1	WR	Quindarius Carr	85
Ft. Lauderdale, FL (Dillard	12/21/89	1L	So.	254	6-4	DE	Antoine Carter	45
Hoover, AL (Spain Park	5/19/88	SQ	So.	199	6-3	QB	Neil Caudle	19
Ocala, FL (Trinity Catholic	9/11/87	SQ	So.	229	6-2	DS	Rick Cherry	63
Vestavia Hills, AL (Vestavia Hills	2/16/89	SQ	So.	218	6-1	LB	Wade Christopher	36
Opelika, AL (Opelika							-	
1	1/1/88	1L	So.	288	6-3	DL	Zach Clayton	98
Picayune, MS (Picayune Memorial	12/28/89	HS	Fr.	179	5-11	DB	Drew Cole	20
Mobile, AL (Williamson	9/1/86	2L	Jr.	252	6-2	DE	Antonio Coleman	52
Brewton, AL (W.S. Neal	9/4/88	RS	RFr.	294	6-4	OL	Jared Cooper	79
Pensacola, FL (Pensacola Catholic	3/4/88	RS	RFr.	307	6-4	OL	Kyle Coulahan	58
Orlando, FL (The First Academy	9/15/86	SQ	Jr.	185	6-3	DS	Clayton Crofoot	96
Birmingham, AL (Oak Mountain	8/17/87	SQ	So.	202	6-0	WR	John Cubelic	86
East Point, GA (Tri-Cities	5/5/86	3L	Sr.	211	5-10	RB	Tristan Davis	9
Coconut Creek, FL (North Broward	4/13/90	HS	Fr.	210	6-1	DS	Dax Dellenbach	95
Opelika, AL (Opelika	12/18/84	2L	Sr.	280	6-3	DL	Tez Doolittle	99
Augusta, GA (St. Thomas Aquinas	6/14/89	RS	RFr.	231	6-2	RB	John Douglas	30
Augusta, GA (Laney	5/22/86	3L	Sr.	177	6-0	WR	Robert Dunn	3
Destin, FL (Fort Walton Beach	10/28/86	RS	RFr.	190	6-2	P	Clinton Durst	97
Montgomery, AL (Trinity Presbyterian	9/4/87	1L	So.	287	6-4	OL	Bart Eddins	53
Troy, AL (Charles Henderson	7/6/88	1L	So.	210	5-11	SS	Zac Etheridge	4
Prichard, AL (Blount	10/9/85	3L	Sr.	220	6-0	LB	Chris Evans	59
Hampton, GA (Lovejoy	12/4/87	1L	So.	222	5-11	WR	Mario Fannin	27
Roanoka, AL (Handley	9/21/88	RS	RFr.	247	5-11	DE	Luke Farmer	64
Gadsden, AL (Gadsden City	2/1/89	RS	RFr.	194	5-10	DB	Jeremy Flowers	29
Columbus, GA (Carver	9/27/89	HS	Fr.	207	6-3	S	DeRon Furr	15
Boligee, AL (Greene County	2/18/88	RS	RFr.	222	5-11	RB	Michael Gibson	36
			So.					
Alexander City, AL (Benjamin Russell	8/4/88	1L		252	6-3	DE	Michael Goggans	49
Enterprise, AL (Cophia-Lincoln	11/4/86	JC	Jr.	253	6-5	DE	Raven Gray	43
Pensacola, FL (Woodham	4/6/86	3L	Sr.	309	6-2	OL	Tyronne Green	71
Brentwood, TN (Brentwood Academy	9/25/89	RS	RFr.	269	6-5	DE	A.J. Greene	90
Leighton, AL (Colbert County	5/18/85	3L	Sr.	235	6-0	LB	Courtney Harden	56
Conyers, GA (Milford Academy	8/13/87	1L	So.	239	6-2	LB	Bo Harris	40
Carrollton, GA (Carrollton	4/27/89	RS	RFr.	223	2-1	DS	Josh Harris	61
Salinas, CA (Oregon	1/12/86	SQ	Sr.	245	6-0	RB	Ryan Hastie	42
Homewood, AL (Homewood	10/23/87	1L	So.	208	6-3	WR	Tim Hawthorne	13
Irondale, AL (Shades Valley	6/2/90	HS	Fr.	216	6-5	DL	Cameron Henderson	92
Springdale, AR (Shiloh Christian	5/1/89	RS	RFr.	219	6-1	LB	Adam Herring	31
Phenix City, AL (Central-Phenix	9/25/89	HS	Fr.	187	5-10	DB	D'Antoine Hood	25
Montgomery, AL (Trinity Presbyterian	3/16/88	RS	RFr.	205	6-0	RB	Davis Hooper	48
Decatur, AL (Austin	8/3/89	SQ	So.	192	6-2	K	Morgan Hull	37
Daphne, AL (Daphne	7/8/90	HS	Fr.	185	5-10	RB	Reggie Hunt	24
Jonesboro, GA (Lovejoy	6/10/88	1L	So.	294	6-3	OL	Byron Isom	57
McCalla, AL (McAdory	12/28/89	HS	Fr.	190	6-2	DB	Marcus Jemison	36
Ft. Lauderdale, FL (St. Thomas Aquinas	11/14/87	HS	Fr.	300	6-6	OL	Jermaine Johnson	77
Butler, AL (Choctaw County	11/122/85	3L				LB	Merrill Johnson	55
			Sr.	206	6-0			
Newnan, GA (Newnan	6/15/88	SQ	So.	230	6-0	FB	Jason King	38
Lilburn, GA (Parkview	10/24/85	3L	Sr.	187	5-11	RB	Brad Lester	1
Tucker, GA (Tucker	2/11/90	HS	Fr.	170	6-1	DB	Neiko Lipscomb	9
Clanton, AL (Chilton County	6/4/89	HS	Fr.	284	6-2	DL	Derrick Lykes	97
	2/23/87	2L	Jr.	294	6-1	DL	Sen'Derrick Marks	94
Mobile, AL (Vigor			T.,	200	66	OT	A., J., M.C.:	75
Mobile, AL (Vigor Birmingham, AL (Briarwood Christian	8/27/86	2L	Jr.	288	6-6	O1	Andrew McCain	13
	8/27/86 1/21/87	2L 2L	Jr. Jr.	288 178	6-0	DB	Walter McFadden	6
Birmingham, AL (Briarwood Christian								
Birmingham, AL (Briarwood Christian Pompano Beach, FL (Ely	1/21/87	2L	Jr.	178	6-0	DB	Walter McFadden	6

# **Alphabetical Roster**



No	Name	Pos.	Ht.	Wt.	Yr.	Exp.	Birthdate	Hometown (High School/Previous School)
21	Charles Olatunji	WR	6-2	193	Sr.	SQ	6/19/87	Lilburn, GA (Parkview)
86	Nick Padgett	WR	5-7	180	So.	SQ	6/11/88	Houston, TX (Lamar)
20	Nicholas Patterson	DB	5-9	178	RFr.	RS	6/10/86	Decatur, AL (Decatur)
82	Philip Pierre-Louis	WR	5-8	155	Fr.	HS	12/18/89	Ft. Lauderdale, FL (St. Thomas Aquinas)
8	Jerraud Powers	DB	5-9	191	Jr.	2L	7/19/87	Decatur, AL (Decatur)
50	Ryan Pugh	OL	6-4	278	So.	1L	12/4/88	Hoover, AL (Hoover)
39	Spencer Pybus	LB	6-0	207	Fr.	HS	10/20/89	Dothan, AL (Northview)
76	Chaz Ramsey	OL	6-4	282	So.	1L	8/22/88	Madison, MS (Madison Central)
91	Jake Ricks	DL	6-4	300	Jr.	2L	6/6/87	Muscle Shoals, AL (Colbert County)
41	Darrell Roseman	DL	6-4	279	So.	SQ	9/27/87	Dunedin, FL (Dunedin)
9	Matthew Sample	DB	6-1	196	RFr.	RS	9/15/88	Jemison, AL (Jemison)
2	Aairon Savage	DB	5-11	189	Jr.	2L	12/29/86	Albany, GA (Westover)
47	Jomarcus Savage	DL	6-2	279	Fr.	HS	9/22/89	Huntsville, AL (J.O. Johnson)
56	Jacob Shirey	LB	6-0	224	Jr.	SQ	8/14/86	Fort Payne, AL (Fort Payne)
60	Robert Shiver	DS	6-3	222	Sr.	2L	8/4/85	Thomasville, GA (Brookwood)
21	Ryan Shoemaker	P	6-0	187	So.	1L	1/22/88	Birmingham, AL (Oak Mountain)
11	Mike Slade	DB	6-2	188	RFr.	RS	4/12/89	Tallahassee, FL (Lincoln)
23	Chris Slaughter	WR	6-3	179	So.	1L	12/19/86	Fort Valley, GA (Hargrave Military Academy)
35	Brent Slusher	TE	6-3	232	So.	1L	6/22/88	Pineville, KY (Bell County)
32	Eric Smith	RB	5-10	232	Fr.	HS	3/14/90	Seffner, FL (Armwood)
80	Rodgeriqus Smith	WR	6-0	194	Sr.	3L	9/8/85	Snellville, GA (South Gwinnett)
89	Vance Smith	TE	6-2	240	Fr.	HS	11/10/89	Pace, FL (Pace)
46	Craig Stevens	LB	6-2	222	So.	1L	1/19/88	Tallahassee, FL (Lincoln)
16	James Swinton	WR	6-0	178	Sr.	2L	8/20/86	Tucker, GA (Tucker)
44	Ben Tate	RB	5-11	215	Jr.	2L	8/21/88	Newark, MD (Snow Hill)
22	Patrick Tatum	P	6-2	210	So.	1L	8/15/88	Sylvania, AL (Sylvania)
33	Christian Thompson	DB	6-1	195	Fr.	HS	6/14/90	Ft. Lauderdale, FL (St. Thomas Aquinas)
65	Jackson Timmerman	OL	6-0	288	Jr.	SQ	4/14/87	Rehobeth, LA (Rehobeth)
12	Chris Todd	QB	6-4	219	Jr.	TR	2/4/86	Elizabethtown, KY (Hutchinson JC)
5	Tommy Trott	TE	6-5	242	Jr.	2L	9/17/86	Montgomery, AL (Trinity Presbyterian)
14	Barrett Trotter	QB	6-1	205	Fr.	HS	2/10/89	Birmingham, AL (Briarwood Christian)
17	Jonathan Vickers	DB	6-2	208	Sr.	1L	7/8/85	Athens, AL (Athens)
54	Andre Wadley	DL	6-2	278	Fr.	HS	11/30/88	Hernando, MS (Hernando)
25	Ryan Williams	DB	5-11	204	So.	1L	5/12/89	Mobile, AL (B.C. Rain)
87	Derek Winter	WR	6-0	197	Fr.	HS	10/20/89	Tampa, FL (Plant Senior)
48	Bailey Woods	TE	6-6	234	RFr.	RS	12/4/88	Marietta, GA (Walton)
81	Terrell Zachery	WR	6-1	210	So.	SQ	8/2/87	Wadley, AL (Wadley)
73	Lee Ziemba	OL	6-8	290	So.	1L	3/29/89	Rogers, AR (Rogers)
73	•	OL	6-8	290	So.		3/29/89	· ·

KEY - HS: High School; RS: Red-shirted; JC: Junior College; TR: Transfer; SQ-Squad member: L: Letters earned

	2008 Auburn Football Numerical Roster										
				2008 Aut	ourn Footbo	ill Nu	merical Koster				
NO	NAME	POS.	NO	NAME	POS.	NO	NAME	POS.	NO	NAME	POS.
1	Brad Lester	RB	21	Charles Olatunji	WR	44	Ben Tate	RB	75	Andrew McCain	OT
2	Aairon Savage	DB	22	Patrick Tatum	P	45	Antoine Carter	DE	76	Chaz Ramsey	OL
3	Robert Dunn	WR	22	T'Sharvan Bell	DB	46	Craig Stevens	LB	77	Jermaine Johnson	OL
4	Zac Etheridge	SS	23	Chris Slaughter	WR	47	Jomarcus Savage	DL	79	Jared Cooper	OL
5	Tommy Trott	TE	24	Reggie Hunt	RB	48	Bailey Woods	TE	80	Rodgeriqus Smith	WR
6	Walter McFadden	DB	25	D'Antoine Hood	DB	48	Davis Hooper	RB	81	Terrell Zachery	WR
8	Jerraud Powers	DB	25	Ryan Williams	DB	49	Michael Goggans	DE	82	Philip Pierre-Louis	WR
9	Tristan Davis	RB	26	Mike McNeil	DB	50	Ryan Pugh	OL	83	Gabe McKenzie	TE
9	Neiko Lipscomb	DB	27	Mario Fannin	WR	52	Antonio Coleman	DE	84	Montez Billings	WR
9	Matthew Sample	DB	28	Da'Shaun Barnes	LB	53	Bart Eddins	OL	85	Quindarius Carr	WR
10	Tray Blackmon	LB	29	Jeremy Flowers	DB	54	Andre Wadley	DL	86	John Cubelic	WR
11	Mike Slade	DB	30	John Douglas	RB	55	Merrill Johnson	LB	86	Nick Padgett	WR
12	Chris Todd	QB	31	Adam Herring	LB	56	Courtney Harden	LB	87	Derek Winter	WR
13	Tim Hawthorne	WR	32	Eric Smith	RB	56	Jacob Shirey	LB	89	Vance Smith	TE
14	Barrett Trotter	QB	33	Christian Thompson	DB	57	Byron Isom	OL	89	Darvin Adams	WR
14	Harry Adams	WR	35	Brent Slusher	TE	58	Kyle Coulahan	OL	90	A.J. Greene	DE
15	DeRon Furr	S	36	Michael Gibson	RB	59	Chris Evans	LB	91	Jake Ricks	DL
16	James Swinton	WR	36	Marcus Jemison	DB	60	Robert Shiver	DS	92	Cameron Henderson	DL
17	Josh Bynes	LB	36	Wade Christopher	LB	61	Josh Harris	DS	93	Mike Blanc	DL
17	Jonathan Vickers	DB	37	Morgan Hull	K	63	Rick Cherry	DS	94	Sen'Derrick Marks	DL
18	Kodi Burns	QB	37	Brett Carr	DB	64	Luke Farmer	DE	95	Dax Dellenbach	DS
18	Wes Byrum	K	38	Jason King	FB	65	Jackson Timmerman	OL	96	Clayton Crofoot	DS
19	Neil Caudle	QB	39	Spencer Pybus	LB	66	Mike Berry	OL	97	Derrick Lykes	DL
19	Ryan Burse	DL	40	Bo Harris	LB	68	Jason Bosley	OL	97	Clinton Durst	P
20	Drew Cole	DB	41	Darrell Roseman	DL	69	Rudy Odom	OL	98	Zach Clayton	DL
20	Nicholas Patterson	DB	42	Ryan Hastie	RB	71	Tyronne Green	OL	99	Tez Doolittle	NG
21	Ryan Shoemaker	P	43	Raven Gray	DE	73	Lee Ziemba	OL			



# **Numerical Roster**

<b>No</b> 1	Name Prod Loston	Pos. RB	<b>Ht.</b> 5-11	Wt. 187	Yr. Sr.	Exp.	Birthdate 10/24/85	Hometown (High School/Previous School)
	Brad Lester							Lilburn, GA (Parkview)
2	Aairon Savage	DB	5-11	189	Jr.	2L	12/29/86	Albany, GA (Westover)
3	Robert Dunn	WR	6-0	177	Sr.	3L	5/22/86	Augusta, GA (Laney)
4	Zac Etheridge	SS	5-11	210	So.	1L	7/6/88	Troy, AL (Charles Henderson)
5	Tommy Trott	TE	6-5	242	Jr.	2L	9/17/86	Montgomery, AL (Trinity Presbyterian)
6	Walter McFadden	DB	6-0	178	Jr.	2L	1/21/87	Pompano Beach, FL (Ely)
8	Jerraud Powers	DB	5-9	191	Jr.	2L	7/19/87	Decatur, AL (Decatur)
9	Tristan Davis	RB	5-10	211	Sr.	3L	5/5/86	East Point, GA (Tri-Cities)
9	Neiko Lipscomb	DB	6-1	170	Fr.	HS	2/11/90	Tucker, GA (Tucker)
9	Matthew Sample	DB	6-1	196	RFr.	RS	9/15/88	Jemison, AL (Jemison
10	Tray Blackmon	LB	6-0	211	Jr.	2L	10/20/85	LaGrange, GA (LaGrange
11	Mike Slade	DB	6-2	188	RFr.	RS	4/12/89	Tallahassee, FL (Lincoln
12	Chris Todd	QB	6-4	219	Jr.	TR	2/4/86	Elizabethtown, KY (Hutchinson JC
13	Tim Hawthorne	WR	6-3	208	So.	1L	10/23/87	Homewood, AL (Homewood
14	Barrett Trotter	QB	6-1	205	Fr.	HS	2/10/89	Birmingham, AL (Briarwood Christian
14	Harry Adams	WR	6-0	173	Fr.	HS	11/27/89	Ft. Lauderdale, FL (Dillard
15	DeRon Furr	S	6-3	207	Fr.	HS	9/27/89	Columbus, GA (Carver
16	James Swinton	WR	6-0	178	Sr.	2L	8/20/86	Tucker, GA (Tucker
17	Josh Bynes	LB	6-2	230	So.	1L	8/24/89	Lauderdale Lakes, FL (Boyd Anderson
17	Jonathan Vickers	DB	6-2	208	Sr.	1L	7/8/85	Athens, AL (Athens
18	•							
	Kodi Burns	QB	6-1	206	So.	1L	12/24/88	Fort Smith, AR (Northside
18	Wes Byrum	K	6-1	209	So.	1L	3/18/89	Ft. Lauderdale, FL (St. Thomas Aquinas
19	Neil Caudle	QB	6-3	199	So.	SQ	5/19/88	Hoover, AL (Spain Park
19	Ryan Burse	DL	6-1	218	RFr.	RS	8/10/88	Pratttville, AL (Prattville
20	Drew Cole	DB	5-11	179	Fr.	HS	12/28/89	Picayune, MS (Picayune Memorial
20	Nicholas Patterson	DB	5-9	178	RFr.	RS	6/10/86	Decatur, AL (Decatur
21	Ryan Shoemaker	P	6-0	187	So.	1L	1/22/88	Birmingham, AL (Oak Mountain
21	Charles Olatunji	WR	6-2	193	Sr.	SQ	6/19/87	Lilburn, GA (Parkview
22	Patrick Tatum	P	6-2	210	So.	1L	8/15/88	Sylvania, AL (Sylvania
22	T'Sharvan Bell	DB	6-1	175	Fr.	HS	9/22/89	Kissimmee, FL (Osceola
23	Chris Slaughter	WR	6-3	179	So.	1L	12/19/86	Fort Valley, GA (Hargrave Military Academy
24	Reggie Hunt	RB	5-10	185	Fr.	HS	7/8/90	Daphne, AL (Daphne
25	D'Antoine Hood	DB	5-10	187	Fr.	HS	9/25/89	Phenix City, AL (Central-Phenix
25	Ryan Williams	DB	5-11	204	So.	1L	5/12/89	Mobile, AL (B.C. Rain
26	Mike McNeil	S	6-2	201	So.	1L	3/2/89	Mobile, AL (Davidson
27	Mario Fannin	WR	5-11	222	So.	1L	12/4/87	Hampton, GA (Lovejoy
28	Da'Shaun Barnes	LB	6-2	217	Fr.	HS	12/28/87	Tallahassee, FL (Lincoln
29	Jeremy Flowers	DB	5-10	194	RFr.	RS	2/1/89	Gadsden, AL (Gadsden City
30	John Douglas	RB	6-2	231	RFr.	RS	6/14/89	Augusta, GA (St. Thomas Aquinas
31	Adam Herring	LB	6-1	219	RFr.	RS	5/1/89	Springdale, AR (Shiloh Christian
32	Eric Smith	RB	5-10	232	Fr.	HS	3/14/90	Seffner, FL (Armwood
33	Christian Thompson	DB	6-1	195	Fr.	HS	6/14/90	Ft. Lauderdale, FL (St. Thomas Aquinas
35	Brent Slusher	TE	6-3	232	So.	1L	6/22/88	Pineville, KY (Bell County
36	Michael Gibson	RB	5-11	222	RFr.	RS	2/18/88	Boligee, AL (Greene County
36	Marcus Jemison	DB	6-2	190	Fr.	HS	12/28/89	McCalla, AL (McAdory
36	Wade Christopher	LB	6-1	218	So.	SQ	2/16/89	Vestavia Hills, AL (Vestavia Hills
37	Morgan Hull	K	6-2	192	So.	SQ	8/3/89	Decatur, AL (Austin
37	Brett Carr	DB	6-2	200	Jr.	SQ	12/12/86	Niceville, FL (Niceville
38	Jason King	FB	6-0	230	So.	SQ SQ	6/15/88	Newnan, GA (Newnan
39	Spencer Pybus							, ,
	1 /	LB	6-0	207	Fr.	HS	10/20/89	Dothan, AL (Northview
40	Bo Harris	LB	6-2	239	So.	1L	8/13/87	Conyers, GA (Milford Academy
41	Darrell Roseman	DL	6-4	279	So.	SQ	9/27/87	Dunedin, FL (Dunedin
42	Ryan Hastie	RB	6-0	245	Sr.	SQ	1/12/86	Salinas, CA (Oregon
43	Raven Gray	DE	6-5	253	Jr.	JC	11/4/86	Enterprise, AL (Cophia-Lincoln
44	Ben Tate	RB	5-11	215	Jr.	2L	8/21/88	Newark, MD (Snow Hill
45	Antoine Carter	DE	6-4	254	So.	1L	12/21/89	Ft. Lauderdale, FL (Dillard
46	Craig Stevens	LB	6-2	222	So.	1L	1/19/88	Tallahassee, FL (Lincoln
47	Jomarcus Savage	DL	6-2	279	Fr.	HS	9/22/89	Huntsville, AL (J.O. Johnson
48	Bailey Woods	TE	6-6	234	RFr.	RS	12/4/88	Marietta, GA (Walton
48	Davis Hooper	RB	6-0	205	RFr.	RS	3/16/88	Montgomery, AL (Trinity Presbyterian
49	Michael Goggans	DE	6-3	252	So.	1L	8/4/88	Alexander City, AL (Hinty Fresbyterian Russell
	<u>cc</u>							
50	Ryan Pugh	OL	6-4	278	So.	1L	12/4/88	Hoover, AL (Hoover
52	Antonio Coleman	DE	6-2	252	Jr.	2L	9/1/86	Mobile, AL (Williamson
	Bart Eddins	OL	6-4	287	So.	1L	9/4/87	Montgomery, AL (Trinity Presbyterian
	Andre Wadley	DL	6-2	278	Fr.	HS	11/30/88	Hernando, MS (Hernando
54			( )	206	Sr.	3L	11/22/85	Dutlan AI (Chastary County
54	Merrill Johnson	LB	6-0	200	01.	JL	11/22/03	butter, AL (Choctaw County
54 55	Merrill Johnson Courtney Harden	LB LB	6-0 6-0	235	Sr.	3L	5/18/85	
53 54 55 56 56								Butler, AL (Choctaw County Leighton, AL (Colbert County Fort Payne, AL (Fort Payne

# **Numerical Roster**



No         Name         Pos.         Ht.         Wt.         Yr.         Exp.         Birthdate         Hometown (High School/Prev           58         Kyle Coulahan         OL         6-4         307         RFr.         RS         3/4/88         Pensacola, FL (Pensacola, FL (	-1- C-41:-\
1 - 1 - 1 - 1 - 1 - 1 - 1 - 1 - 1 - 1 -	coia Catholic)
59 Chris Evans LB 6-0 220 Sr. 3L 10/9/85 Prichard	l, AL (Blount)
60 Robert Shiver DS 6-3 222 Sr. 2L 8/4/85 Thomasville, GA	(Brookwood)
61 Josh Harris DS 2-1 223 RFr. RS 4/27/89 Carrollton, GA	(Carrollton)
63 Rick Cherry DS 6-2 229 So. SQ 9/11/87 Ocala, FL (Tri	nity Catholic)
64 Luke Farmer DE 5-11 247 RFr. RS 9/21/88 Roanoka, A	AL (Handley)
65 Jackson Timmerman OL 6-0 288 Jr. SQ 4/14/87 Rehobeth, L.	A (Rehobeth)
66 Mike Berry OL 6-3 306 So. 1L 8/9/88 Antioch, TN (Brentwo	od Academy)
	AL (Grissom)
69 Rudy Odom OL 6-3 279 Jr. SQ 4/2/87 Mandeville, LA (Fo	ontainebleau)
71 Tyronne Green OL 6-2 309 Sr. 3L 4/6/86 Pensacola, FI	(Woodham)
	, AR (Rogers)
75 Andrew McCain OT 6-6 288 Jr. 2L 8/27/86 Birmingham, AL (Briarwo	od Christian)
76 Chaz Ramsey OL 6-4 282 So. 1L 8/22/88 Madison, MS (Mad	ison Central)
77 Jermaine Johnson OL 6-6 300 Fr. HS 11/14/87 Ft. Lauderdale, FL (St. Thoi	mas Aquinas)
	L (W.S. Neal)
80 Rodgeriqus Smith WR 6-0 194 Sr. 3L 9/8/85 Snellville, GA (Sou	ıth Gwinnett)
	AL (Wadley)
82 Philip Pierre-Louis WR 5-8 155 Fr. HS 12/18/89 Ft. Lauderdale, FL (St. Thor	1
	L (Davidson)
	AL (Pelham)
85 Quindarius Carr WR 6-1 175 RFr. RS 5/1/89 Huntsville, AI	'
86 John Cubelic WR 6-0 202 So. SQ 8/17/87 Birmingham, AL (Oa	
	ı, TX (Lamar)
1 .	(Plant Senior)
	ace, FL (Pace)
	GA (Harrison)
90 A.J. Greene DE 6-5 269 RFr. RS 9/25/89 Brentwood, TN (Brentwo	
91 Jake Ricks DL 6-4 300 Jr. 2L 6/6/87 Muscle Shoals, AL (Col	
92 Cameron Henderson DL 6-5 216 Fr. HS 6/2/90 Irondale, AL (S	
93 Mike Blanc DL 6-4 290 So. 1L 4/13/87 Pompano Beach, FL (Dec	
· · · · · · · · · · · · · · · · · · ·	le, AL (Vigor)
95 Dax Dellenbach DS 6-1 210 Fr. HS 4/13/90 Coconut Creek, FL (No	
96 Clayton Crofoot DS 6-3 185 Jr. SQ 9/15/86 Orlando, FL (The Fi	
97 Derrick Lykes DL 6-2 284 Fr. HS 6/4/89 Clanton, AL (Chi	ilton County)
97 Clinton Durst P 6-2 190 RFr. RS 10/28/86 Destin, FL (Fort W	Valton Beach)
•	AL (Opelika)
99 Tez Doolittle DL 6-3 280 Sr. 2L 12/18/84 Opelika,	AL (Opelika)

KEY - HS: High School; RS: Red-shirted; JC: Junior College; TR: Transfer; SQ-Squad member: L: Letters earned

2008 Auburn Football Alphabetical Roster											
NO	NAME	POS.	NO	NAME	POS.	NO	NAME	POS.	NO	NAME	POS.
89	Darvin Adams	WR	95	Dax Dellenbach	DS	24	Reggie Hunt	RB	47	Jomarcus Savage	DL
14	Harry Adams	WR	99	Tez Doolittle	DL	57	Byron Isom	OL	56	Jacob Shirey	LB
28	Da'Shaun Barnes	LB	30	John Douglas	RB	36	Marcus Jemison	DB	60	Robert Shiver	DS
22	T'Sharvan Bell	DB	3	Robert Dunn	WR	77	Jermaine Johnson	OL	21	Ryan Shoemaker	P
66	Mike Berry	OL	97	Clinton Durst	P	55	Merrill Johnson	LB	11	Mike Slade	DB
84	Montez Billings	WR	53	Bart Eddins	OL	38	Jason King	FB	23	Chris Slaughter	WR
10	Tray Blackmon	LB	4	Zac Etherdidge	SS	1	Brad Lester	RB	35	Brent Slusher	TE
93	Mike Blanc	DL	59	Chris Evans	LB	9	Neiko Lipscomb	DB	32	Eric Smith	RB
68	Jason Bosley	OL	27	Mario Fannin	WR	97	Derrick Lykes	DL	80	Rodgeriqus Smith	WR
18	Kodi Burns	QB	64	Luke Farmer	DE	94	Sen'Derrick Marks	DL	89	Vance Smith	TE
19	Ryan Burse	DL	29	Jeremy Flowers	DB	75	Andrew McCain	OT	46	Craig Stevens	LB
17	Josh Bynes	LB	15	DeRon Furr	S	6	Walter McFadden	DB	16	James Swinton	WR
18	Wes Byrum	K	36	Michael Gibson	RB	83	Gabe McKenzie	TE	44	Ben Tate	RB
37	Brett Carr	DB	49	Michael Goggans	DE	26	Mike McNeil	S	22	Patrick Tatum	P
85	Quindarius Carr	WR	43	Raven Gray	DE	69	Rudy Odom	OL	33	Christian Thompson	DB
45	Antoine Carter	DE	71	Tyronne Green	OL	21	Charles Olatunji	WR	65	Jackson Timmerman	OL
19	Neil Caudle	QB	90	A.J. Greene	DE	86	Nick Padgett	WR	12	Chris Todd	QB
63	Rick Cherry	DS	56	Courtney Harden	LB	20	Nicholas Patterson	DB	5	Tommy Trott	TE
36	Wade Christopher	LB	40	Bo Harris	LB	82	Philip Pierre-Louis	WR	14	Barrett Trotter	QB
98	Zach Clayton	DL	61	Josh Harris	DS	8	Jerraud Powers	DB	17	Jonathan Vickers	DB
20	Drew Cole		42	Ryan Hastie	RB	50	Ryan Pugh	OL	54	Andre Wadley	DL
52	Antonio Coleman	DE	13	Tim Hawthorne	WR	39	Spencer Pybus	LB	25	Ryan Williams	DB
79	Jared Cooper	OL	92	Cameron Henderson	DL	76	Chaz Ramsey	OL	87	Derek Winter	WR
58	Kyle Coulahan	OL	31	Adam Herring	LB	91	Jake Ricks	DL	48	Bailey Woods	TE
96	Clayton Crofoot	DS	25	D'Antoine Hood	DB	41	Darrell Roseman	DL	81	Terrell Zachery	WR
86	John Cubelic	WR	48	Davis Hooper	RB	9	Matthew Sample	DB	73	Lee Ziemba	OL
9	Tristan Davis	RB	37	Morgan Hull	K	2	Aairon Savage	DB			



# **Auburn Depth Chart**

	Offense	Defense
RB	<ol> <li>Brad Lester (5-11, 187, Sr.)</li> <li>Ben Tate (5-11, 215, Jr.)</li> <li>Tristan Davis (5-10, 211, Sr.)</li> </ol>	DE <b>52 Antonio Coleman (6-2, 252, Jr.)</b> 45 Antoine Carter (6-4, 254, So.)
QB	18 Kodi Burns (6-1, 208, So.)OR 12 Chris Todd (6-4, 219, Jr.) 19 Neil Caudle (6-3, 199, So.)	DT 91 Jake Ricks (6-4, 300, Jr.) 98 Zach Clayton (6-3, 288, So.) 64 Luke Farmer (5-11, 247, RFr.)
WR	16 James Swinton (6-0, 178, Sr.) 23 Chris Slaughter (6-3, 179, So.)OR 21 Charles Olatunji (6-2, 193, Sr.)	DT 94 Sen'Derrick Marks (6-1, 294, Jr.) 93 Mike Blanc (6-4, 290, So.) 41 Darrell Roseman (6-4, 279, So.)
WR	13 Tim Hawthorne (6-3, 208, So.) 27 Mario Fannin (5-11, 222, So.)	DE <b>49 Michael Goggans (6-3, 252, So.)</b> 90 A.J. Greene (6-5, 269, RFr.) 43 Raven Gray (6-5, 253, Jr.)
LT	<ul> <li>73 Lee Ziemba (6-8, 290, So.)</li> <li>79 Jared Cooper (6-4, 294, RFr.)</li> <li>75 Andrew McCain (6-6, 288, Jr.)</li> </ul>	LB <b>46</b> Craig Stevens (6-2, 222, So.) 56 Courtney Harden (6-0, 235, Sr.) 40 Bo Harris (6-2, 239, So.)
LG	71 Tyronne Green (6-2, 309, Sr.) 58 Kyle Coulahan (6-4, 307, RFr.)	LB <b>10 Tray Blackmon (6-0, 211, Jr.)</b> 17 Josh Bynes (6-2, 230, So.)
С	<ul> <li>68 Jason Bosley (6-4, 274, Sr.)</li> <li>50 Ryan Pugh (6-4, 278, So.)</li> <li>66 Mike Berry (6-3, 306, So.)</li> </ul>	31 Adam Herring (6-1, 219, RFr.)  LB 59 Chris Evans (6-0, 220, Sr.)OR 55 Merrill Johnson (6-0, 206, Sr.)
RG	<ul> <li>57 Byron Isom (6-3, 294, So.)</li> <li>53 Bart Eddins (6-4, 287, So.)</li> <li>76 Chaz Ramsey (6-4, 282, So.)</li> </ul>	56 Courtney Harden (6-0, 235, Sr.)  SS 4 Zac Etheridge (5-11, 210, So.)
RT	<ul><li>50 Ryan Pugh (6-4, 278, So.)</li><li>66 Mike Berry (6-3, 306, So.)</li></ul>	11 Mike Slade (6-2, 188, RFr.)  FS 26 Mike McNeil (6-2, 201, So.)
TE	5 Tommy Trott (6-5, 242, Jr.) 83 Gabe McKenzie (6-4, 254, Jr.) 35 Brent Slusher (6-3, 232, So.)	17 Jonathan Vickers (6-2, 208, Sr.)  LC <b>8 Jerraud Powers (5-9, 191, Jr.)</b> 25 Ryan Williams (5-11, 204, So.)
WR	3 Robert Dunn (6-0, 177, Sr.) 81 Terrell Zachery (6-1, 210, So.)	R C 2 Aairon Savage (5-11, 189, Jr.) OR 6 Walter McFadden (6-0, 178, Jr.)
WR	<ul> <li>80 Rodgeriqus Smith (6-0, 194, Sr.)</li> <li>84 Montez Billings (6-2, 183, Jr.)</li> <li>85 Quindarius Carr (6-1, 175, RFr.)</li> </ul>	
	SPEC	CIAL TEAMS
PK	18 Wes Wes Byrum (6-1, 209, So.) 37 Morgan Hull (6-2, 192, So.)	H <b>96 Clayton Crofoot (6-3, 185, Jr.)</b> 86 John Cubelic (6-0, 202, So.)
P	<ul> <li>21 Ryan Shoemaker (6-0, 187, So.)</li> <li>97 Clinton Durst (6-2, 190, RFr.)</li> <li>22 Patrick Tatum (6-2, 210, So.)</li> </ul>	P R <b>3 Robert Dunn (6-0, 177, Sr.)</b> 23 Chris Slaughter (6-3, 179, So.)
DS	<ul><li>60 Robert Shiver (6-3, 222, Sr.)</li><li>61 Josh Harris (6-1, 223, RFr.)</li></ul>	KOR 9 Tristan Davis (5-10, 211, Sr.) & 1 Brad Lester (5-11, 187, Sr.)
	63 Rick Cherry (6-2, 229, So.)	6 Walter McFadden (6-0, 178, Jr.) & 16 James Swinton (6-0, 178, Sr.)OR44 Ben Tate (5-11, 215, Jr.)

# **2008 Squad Analysis**



**Starters Returning:** 15 (8 offensive, 7 defensive)

**Starters Lost:** 7 (3 offensive, 4 defensive)

Specialists Returning: 7 (1 placekicker, 2 punters, 2 kickoff returners, 1 punt returner, 1 deep snapper)

**Specialists Lost:** 1 (1 holder) Lettermen Returning: 47 Lettermen Lost: 21

### Starters Returning (15)

Offense (8): Montez Billings, WR; Jason Bosley, C; Tyronne Green, OG; Ryan Pugh, OT; Chaz Ramsey, OG; Rod Smith, WR; Ben Tate, RB; Lee Ziemba, OT

Defense (7): Tray Blackmon, LB; Antonio Coleman, DE; Zac Etheridge, SS; Chris Evans, LB; Sen'Derrick Marks, DL; Jerraud Powers, CB; Craig Stevens, LB

### Starters Lost (7)

Offense (3): Cole Bennett, TE; Brandon Cox, QB; Carl Stewart, FB

Defense (4): Eric Brock, SS; Patrick Lee, CB; Pat Sims, DT; Josh Thompson, NG

### Specialists Returning (7)

Kicker: Wes Byrum

Punter: Ryan Shoemaker, Patrick Tatum

Punt Returner: Robert Dunn Deep Snapper: Robert Shiver

Kickoff returner: Mario Fannin, Brad Lester

### Specialists Lost (1)

Holder: Matthew Motley

### 2007 Lettermen Returning

Offense (22): Mike Berry, OL; Montez Billings, WR; Jason Bosley, C; Kodi Burns, QB; Tristan Davis, RB; Robert Dunn, WR; Bart Eddins, OL; Mario Fannin, RB; Tyronne Green, OG; Tim Hawthorne, WR; Byron Isom, OL; Brad Lester, RB; Andrew McCain, OT; Gabe McKenzie, TE; Ryan Pugh, OT; Chaz Ramsey, OG; Chris Slaughter, WR; Rodgeriqus Smith, WR; James Swinton, WR; Ben Tate, RB; Tommy Trott, TE; Lee Ziemba, OT

Defense (21): Tray Blackmon, LB; Mike Blanc, DL; Josh Bynes, LB; Antoine Carter, DE; Zach Clayton, DL; Antonio Coleman, DE; Zac Etheridge, SS; Chris Evans, LB; Michael Goggans, DE; Courntey Harden, LB; Bo Harris, LB; Merrill Johnson, LB; Sen'Derrick Marks, DL; Walter McFadden, DB; Mike McNeil, DB; Jerraud Powers, CB; Jake Ricks, DL; Aairon Savage, DB; Craig Stevens, LB; Jonathan Vickers, DB; Ryan Williams, DB


Specialists (4): Wes Byrum, PK; Robert Shiver, DS; Ryan Shoemaker, P; Patrick Tatum,

### **Lettermen Lost**

Offense (9): Cole Bennett, TE; Brandon Cox, QB; Antwoin Daniels, OT; King Dunlap, OT; Blake Field, QB; Leon Hart, OL; Danny Perry, FB; Prechae Rodriguez, WR; Carl Stewart, FB

Defense (10): Eric Brock, SS; Zach Gilbert, DB; Quentin Groves, DE; Brandon Haley, DE; Josh Hebert, DB; Patrick Lee, CB; Blake Shrader, SS; Pat Sims, DT; Josh Thompson, NG; Jonathan Wilhite, DB

Specialists (2): Zach Kutch, PK; Matthew Motley, H



Tyronne Green



**Jerraud Powers** 



# Previewing the 2008 Season

### **Quoting Head Coach Tommy Tuberville**

### **OFFENSE**

"The offense is going to have a new look this year after changing coordinators. We are excited about the diversity, which I think is going to help our offense be able to move the ball. It's going to give different players more opportunities to be a part of the offense. Plus, we are going to have an opportunity to play a lot more players. That puts a premium on wide receivers. We had to go out and recruit a few more guys that we felt would fit this offense."

### **QUARTERBACKS**


"The offense is built around your quarterback, as almost every offense is. The difference with this offense is you need a more versatile quarterback. You need a guy that can make decisions and throw the ball. But, he must also be able to carry the ball and be tough enough to take hits and be able to keep his senses and keep on going.

"That's the reason it's going to be a premium on having more than one. We'll have a true starting quarterback. We won't have rotation quarterbacks, but we will have other quarterbacks that will play during the game in certain situations.

"Kodi Burns had a great spring. He improved his technique and fundamentals and he got more comfortable with the scheme. I thought he learned a lot, not only from (Offensive Coordinator) Tony Franklin, but also Chris Todd who is battling him for the number one spot.

"Chris was kind of like a coach on the field to all the quarterbacks. He has run this offense most of his football life. Chris has a lot of savvy. Both Chris and Kodi are good leaders and that's what it's going take. Neil Caudle is more of a drop-back quarterback, but he'll see some playing time. I'm excited about the future for that position.

"Barrett Trotter is coming in as a freshman.



**Brad Lester** 

He ran this offense in high school. I think he has a very good arm. He is quick and he's tough. I think he's going to fit into the offense."

### **OFFENSIVE LINE**

"The offensive line is probably one of the stronger groups we've had. It's led by two seniors, Tyronne Green and Jason Bosley. Both of these guys are very smart and versatile. Jason has been the leader of our offensive line. Tyronne is starting to become more of a leader. He will have a chance to play on the next level, as will Jason.

"Bosley is the starter at center, but we have Ryan Pugh and Mike Berry behind him. Ryan will also play at right tackle. Ryan played most of the games last year. He is what you are looking for in an offensive lineman.

"Mike moved over in the spring and really played well as a sophomore. I think Mike was really one of the more improved players on the team in that area.

"At left tackle, Lee Ziemba is probably one of the more athletic big players that we've had. I'd compare him a lot to Marcus McNeill. He had a good spring. We moved him to left tackle from right tackle. I think that set him back a little bit. Lee is going to be a big-time football player for us. Jared Cooper redshirted last year and is behind Lee. He has all kinds of talent. He'll play several positions on the offensive line.

"Andrew McCain came out of spring moving around different positions. He played right tackle and left tackle. He'll be a swingman. I think he's improved quite a bit.

"Tyronne Green at left guard has a lot of chances to be a heck of a player. Redshirt freshman Kyle Coulahan is behind him. The most improved player on the offensive line is probably Byron Isom, who is starting at right guard. He is very athletic and he runs well. Bart Eddins, a former defensive player, also made a lot of improvement since last year and will back-up Isom.


"Chaz Ramsey had an injury during the spring and had offseason surgery. He is working his way back. He has a lot of athletic ability and just needs to work through the injury."

### **TIGHT ENDS**

"A guy who really stood out in the new offense this spring was Tommy Trott. He caught the ball well and ran with it after the catch. He is very knowledgeable about running routes. Gabe McKenzie is a little bit different in terms of physical ability. He is a very good blocker. He has improved catching the ball. He will be a big part of what we are doing. Brent Slusher is a sophomore. We have moved him from defense to offense. He is playing behind two good guys that he can learn a lot from. He'll be the tight end of the future. Bailey Woods got better in the spring, and just needs to continue to improve."

### WIDE RECEIVERS

"We will play a slew of guys because we are going to be in a four and five receiver set a lot of the time. We play an X, a Z, and an H, and we'll move



Jason Bosley

those guys back and forth. The good thing about this offense is that most of these receivers can play every position.

"Robert Dunn is a returning senior. This offense was built for him. Terrell Zachery, who did not play most of last year except for the bowl game, is going to benefit from this offense. He is a possession type of receiver. MARIO FANNIN QUOTE MARIO FANNIN QUOTE MARIO FANNIN QUOTE.

"We are looking for leadership and consistency from Rodgeriqus Smith. That is what we worked on with him in the spring. Montez Billings, a junior, had probably one of the better springs he has had. We are going to need him to step up and start making plays along with Quindarius Carr, who redshirted last year. We probably should have played him because he is a guy who is active with the ball.

"The most improved guy that this offense brought out is James Swinton. He has come out of his shell a little bit. He has tremendous speed. Chris Slaughter played last year as a true freshman. He has ability galore, he just needs to be more consistent and bring himself to another level. Charles Olatunji, a senior walk-on, had a very good spring. He is a big receiver who can help us at that position because of his size."

### **RUNNING BACKS**


"Brad Lester is a senior and he has done a lot of great things. He had a very good spring and had to carry the load because, really, he was the only healthy running back. We are excited about his senior leadership and his ability to score from anywhere on the field.

"Ben Tate got hurt during the spring but with his work ethic he will bounce back. He is a little bit different from Brad. He can run inside and outside. We expect big things out of him.

"Tristan Davis just had some bad luck his junior year (2007) with a broken toe, broken foot

# **Previewing the 2008 Season**





Sen'Derrick Marks

and then he ended up spraining his toe in spring practice. But the experience is there. He is one of the fastest players on the team."

## **DEFENSE**

"I think (Defensive Coordinator) Paul Rhoads is a very good fit for what we are doing here. He understands techniques and fundamentals. The players really accepted him in spring practice. He has a tough act to follow from the defense last year. The problem we had was giving up a lot of big plays, which was because of technique and fundamentals. That was a point of emphasis in the spring."

# **DEFENSIVE LINE**

"The defense is led by a couple of juniors, Antonio Coleman and Sen'Derrick Marks. They should have been All-SEC last year, but were overlooked by a lot of people. They play hard and they make big plays. Even as sophomores they were

"Antonio had a good spring at defensive end, but had an injury about halfway through. We are excited about his speed on the outside. His backup, Antoine Carter, was a true freshman and he played quite a bit last year. He is the perfect size defensive end.

"At the other defensive end position is Michael Goggans, the most improved player on the defense. Really, as we say, he learned what it was all about during spring. Goggans, along with redshirt freshman A.J. Greene and Raven Gray, a true junior college player, will rotate in and out and will all help each other each week.

"Defensive tackle is headed by Sen'Derrick Marks. He has been picked to several All-America teams already and will be a big time player for us the next two years. Mike Blanc is behind Marks. He is a 6-4, 290-pound sophomore. Mike was on the verge of going to the offensive line, but proved he can be an effective defensive lineman.

"Darrell Roseman has fought through injuries. He has had hairline fractures in his shins the last couple of years and they finally operated on him. He was like a new person this past year.

"At the other tackle position is Jake Ricks. Again, another guy that we thought could possibly move to offensive line but he wasn't going to have much to do with that. He is physical, he is maturing and he has a lot of ability. Zach Clayton is behind Ricks and he is a physical young man who has a lot of ability. I think he will make strides towards possibly becoming a starter as the year goes on."

## LINEBACKERS

"We have some guys who have a lot of experience. Craig Stevens will be on the strong side. He has the height and speed to play on that side. Courtney Harden is a senior that has been behind him and played all positions.

"Inside is Tray Blackmon who has been up and down. I think in the spring he saw the light and is now more physical and disciplined. Josh Bynes is behind him. Josh is a prototype middle linebacker. Adam Herring redshirted last year. He comes from a football family and will also get some playing time.

"The unsung hero of the team last year was Chris Evans. He and Merrill Johnson came out of spring at the other outside spot. Merrill may be the best athlete that we have at linebacker."

## SECONDARY

"We lost some corners and that was one of our concerns going into the spring. The player of the year for us was Jerraud Powers. He is one of the most intense football-minded players that I have ever coached.

"Aairon Savage moved from safety to corner. There is a battle there with Walter McFadden who played corner last year. We are going to need both of them. One of them will play quite a bit as a nickel back and one will play corner full-time. They will work both sides.

"With Aairon, Walter and Jerraud, that will really be our three corners going into the year. With the safeties, Mike McNeil is back after starting and playing most of the season. Zac Etheridge also played last year. He has a lot of things going for him in terms of football anticipation. Mike Slade, also a redshirt freshman, is a physical guy."

### **SPECIAL TEAMS**

"They are the same as they were last year except for our holder. Wes Byrum is coming back after a very good true freshman year. We expect some bigger things out of him. I think Morgan Hull could possibly be the kick-off guy. He is also our backup field goal guy, with Wes being the

"There is a lot of competition at punter. Ryan Shoemaker had a good year last year, but not a great year. Ryan has a chance to be a really good player, but he has guys behind him. Clinton Durst had a good spring, and also Patrick Tatum. I think there is going to be a lot of competition there.

"Robert Shiver is back as our deep snapper. We did bring in Dax Dellenbach to be his back-up. Clayton Crowfoot and John Cubelic will work at holder this summer to see who is more consistent and who the placekickers like.

"At returner, Robert Dunn along with Tristan Davis and Brad Lester will be the guys we look at. We will also look at Philip Pierre-Louis, a true freshman with lot of ability and speed."

#### **SCHEDULE**

"The schedule will be tough. We pick up Tennessee in conference and then we play Southern Miss and West Virginia non-conference.

"Southern Miss has been a perennial nemesis for SEC teams. It should be interesting, especially since we are playing them early. Mississippi State will be our first conference game and they had a great year last year. We play LSU at home and that game always has ramifications on who wins the

"We get Tennessee at home and then have to go to Vanderbilt. It will be tough playing them after facing LSU and Tennessee. Bobby Petrino is the new coach at Arkansas. He is a very good offensive guy and that is a tough SEC stretch.

"Then we have a non-conference game on Thursday night at West Virginia. They are a perennial top 10 team. Houston Nutt is at Ole Miss and they have a lot of talent there. For Homecoming we will host Tennessee-Martin. Then Georgia comes to town. After that is the Iron Bowl and we are looking forward to going to Tuscaloosa and playing Alabama, which should have a good team this year."

## PRIORITIES GOING INTO TWO-A-DAYS

"Going into two-a-days we have to solidify what we are doing on offense and get everyone on the same page. Paul Rhoads will put his stamp on the defense in terms of getting ready for a game plan for the season. I think we have some good senior and junior leadership on that side, we just need some of the younger players to step up."



**Chris Evans** 



# **Auburn Squad Analysis**

Below is a breakdown of the 2008 Auburn roster. Figures include walk-ons.

## **Breakdown:**

Total Players: 107 Total Offense: 49 Total Defense: 48 Total Specialty: 10

# **By Position:**

Quarterbacks: 4 Running Backs: 11 Offensive Line: 14 Wide Receivers: 15 Tight Ends: 5 Safeties: 3 Defensive Backs: 16

Linebackers: 12 Defensive Line: 17 Place Kickers: 2 Punters: 3 Deep Snappers: 5

## By Class:

Seniors: 15 Juniors: 19 Sophomores: 33 Redshirt Freshmen: 17 Freshmen: 23

## Same Last Names:

Smith (3): Eric, Rodgeriqus, Vance Adams (2): Darvin, Harry Carr (2): Brett, Quindarius Harris (2): Bo, Josh Johnson (2): Jermaine, Merrill

Savage (2): Aairon, Jomarcus

# Same High Schools

Birmingham (Oak Mountain): John Cubelic

Ryan Shoemaker

Birmingham (Briarwood Christian):

Andrew McCain
Barrett Trotter
Decatur (Decatur):
Jerraud Powers
Nicholas Patterson
Mobile (Davidson):

Gabe McKenzie

Mike McNeil

**Montgomery (Trinity Presbyterian):** 

Bart Eddins
Davis Hooper
Tommy Trott
Opelika (Opelika):

Openka (Openka): Zach Clayton

Zach Clayton Tez Doolittle

Ft. Lauderdale, Fla. (Dillard):

Harry Adams Antoine Carter

Ft. Lauderdale, Fla. (St. Thomas Aquinas):

Wes Byrum Jermaine Johnson Philip Pierre-Louis Christian Thompson

Tallahassee, Fla. (Lincoln):

Da'Shaun Barnes Mike Slade Craig Stevens

Lilburn, Ga. (Parkview):

Brad Lester Charles Olatunji **Tucker, Ga. (Tucker):** Neiko Lipscomb

James Swinton

Brentwood, Tenn. (Brentwood

Academy): Mike Berry A.J. Greene

# **Pronunciation Guide**

T'SHARVAN Bell	tuh-SHAR-vahn
Mike BLANC	BLAHNK
Neil CAUDLE	CAW-dull
Kyle COULAHAN	KOO-la-han
John CUBELIC	CUE-buh-lic
Michael GOGGANS	GAH-gans
TYRONNE Green	ty-ROAN
BYRON ISOM	buh-RON EYE-som
NEIKO Lipscomb	NEE-koh
Charles OLATUNJI	oh-la-TON-jee
Philip PIERRE-LOUIS	
Ryan PUGH	PYEW
AAIRON Savage	
RODGERIQUS Smith	rod-REE-guez
Lee <b>ZIEMBA</b>	ZIM-buh
Tommy TUBERVILLE	TUB-er-ville

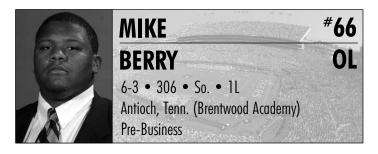
# Roster Breakdown by Hometown

Alabama (48)	K
Alexander CityMichael Goggans	I
AthensJonathan Vickers	l N
BirminghamJohn Cubelic	(
Andrew McCain	
Ryan Shoemaker	F
Barrett Trotter	F
BoligeeMichael Gibson	
Brewton Jared Cooper	F
ButlerMerrill Johnson	
ClantonDerrick Lykes	S
Daphne	T
DecaturMorgan Hull	
Nicholas Patterson	
Jerraud Powers	1
DothanSpencer Pybus	١.
Enterprise	(
Fort Payne	I A
Gadsden Jeremy Flowers	I A
HomewoodTim Hawthorne	١.
Hoover Neil Caudle	
Ryan Pugh	
Huntsville Jason Bosley	
Quindarius Carr	F
Jomarcus Savage	F
IrondaleCameron Henderson	ŀ
Jemison Matthew Sample	Į J
LeightonCourtney Harden	K
McCallaMarcus Jemison	I
Mobile Antonio Coleman	I
Sen'Derrick Marks	١.
Gabe McKenzie	l N
Mike McNeil	l l
Ryan Williams	S
MontgomeryBart Eddins	I
Davis Hooper	Г
Tommy Trott	
Muscle ShoalsJake Ricks	
OpelikaZach Clayton	1 -
Tez Doolittle	E
PelhamMontez Billings	1
Phenix CityD'Antoine Hood	L
PrattvilleRyan Burse	-
Prichard	l N
Roanoka Luke Farmer	1
SylvaniaPatrick Tatum	1
TroyZac Etheridge	N
Vestavia Hills Wade Christopher	1
WadleyTerrell Zachery	1
Arkansas (3)	F
Arkansas (3)	N
Fort Smith	F
	1
Springdale	1
California (1)	Ā
* *	l F
SalinasRyan Hastie	1
Florida (24)	Ιī
Coconut Creek Day Dellenbach	-

Coconut Creek ... Dax Dellenbach
Destin ... Clinton Durst
Dunedin ... Darrell Roseman
Ft. Lauderdale ... Harry Adams
... ... Wes Byrum
... ... Antoine Carter
... ... Jermaine Johnson
... ... Philip Pierre-Louis
... ... ... Christian Thompson

Kissimmee T. T'Sharvan Bell Lauderdale Lakes Josh Bynes Niceville Brett Carr Ocala Rich Cherry Orlando Clayton Crofoot Pace Vance Smith Pensacola Kyle Coulahan Tyronne Green Pompano Beach Mike Blanc Walter McFadden Seffner Eric Smith Tallahassee Da'Shaun Barnes Mike Slade Craig Stevens Tampa Derek Winter
Georgia (20)
Albany Aairon Savage Augusta John Douglas Robert Dunn Carrollton Josh Harris Columbus DeRon Furr Conyers Bo Harris East Point Tristan Davis Fort Valley Chris Slaughter Hampton Mario Fannin Jonesboro Byron Isom
KennesawDarvin Adams LaGrangeTray Blackmon LilburnBrad Lester
Kentucky (2) Elizabethtown
PinevilleBrent Slusher
Louisiana (2)  MandevilleRudy Odom RehobethJackson Timmerman
Maryland (1) Newark
Mississippi (3) Hernando Andre Wadley Madison Chaz Ramsey Picayune Drew Cole
Tennessee (2) Antioch
Texas (1) Houston





2007 — Played in six games ... Made first career start in season opener at right guard ... Started in first three games ... In 72 plays, posted a 96 percent on assignments and 81 percent grade overall vs. Kansas State ... Played 72 snaps against South Florida, earning an overall grade of 81 percent, including 93 percent on assignments ... Action in 67 plays against Mississippi State, graded out at 98 percent on assignments and 79 percent overall ... Three snaps against New Mexico State ... Played 42 snaps vs. Tennessee Tech, grading out at 79 percent overall.


2006 — Redshirted.

HIGH SCHOOL — High School Coach: Carlton Flatt ... As a senior, did not allow a sack and had 85 pancake blocks ... Had 235 pancakes during his four-year career ... Named to the Rivals.com Rivals 250 ... Ranked as the No. 15 offensive guard in the country and the No. 3 player in the state of Tennessee by Rivals.com ... Named to the Rivals.com Preseason Tennessee Top 20 (No. 12) ... Ranked 30th among offensive guards by ESPN.com ... Attended the same high school as former Auburn FB Jake Slaughter, K John Vaughn and P Kody Bliss, former OL King Dunlap and DS Pete Compton.

PERSONAL — Born Aug. 9, 1988 ... Son of George Berry and Kathy Douglas ... Major: Pre-Business.



2007 - Had 27 catches for 316 yards and a touchdown in last nine games after tallying 52 yards on four catches in previous 13 games dating back to 2006 ... Started last nine games ... Had best game of his Auburn career at LSU, leading Auburn with six receptions for 78 yards and one touchdown ... TD reception was a 17-yarder from Brandon Cox on the opening drive of the game ... Five of six catches against LSU came in first half (65 yards) ... Then career-best five catches at Arkansas for 31 yards ... Caught three balls for 56 yards against Florida ... Had



as many catches in Florida game as had in 10 games in 2006 ... 56 yards at Florida were more than he had in 13 career games combined (52 yards) ... Caught one ball for 5 yards against South Florida ... Was slowed by a hamstring injury during fall camp ... Had three grabs for 21 yards vs. Georgia ... Netted 15 yards on three catches vs. Alabama... Had one catch for 13 yards against Clemson in the Chick-fil-A Bowl.

**2006** — Saw time in 10 games, primarily on special teams ... Caught three passes for 47 yards ... Finished with one reception against Arkansas State ... Posted two receptions against Buffalo for 26 yards.

2005 — Redshirted.

HIGH SCHOOL — High School Coach: Sammy Queen ... Hauled in 45 receptions for 550 yards and five touchdowns as a senior ... Grabbed 42 catches for 458 yards and three touchdowns as a junior ... Three-time All-State selection ... Alabama Sports Writers Association first-team All-State honors ... Honorable mention All-Southern Football Team selected by Orlando Sentinel ... SuperPrep preseason All-American ... Lemming All-American Team ... Lemming All-Southwest Team ... All-Area honors ... Mobile Register Super Southeast 120 ... Mobile Register's Elite 18 list ... Birmingham News Super Seniors list ... SuperPrep Dixie Team ... Rivals.com Top 25 Wide Receivers ... Rivals.com Alabama Top 25 ... PrepStar All-American ... The South Insiders Hot 100 ... Scout.com top 75 wide receivers ... Scout.com Alabama Top 30 ... U.S. Army All-American Bowl Nominee ... Espn.com's Top 25 Class of Wide Receivers ... Alabama Sports Writers Association's Super 12 ... Won 6A state championship in 200-meter dash with a time of 21.74 seconds as a junior ... Played on basketball team.

PERSONAL — Born June 15, 1986 ... Son of David and Demetria Billings ... Major: Public Administration.

### **BILLINGS' CAREER RECEIVING STATS**

YEAR	G/GS	NO	YDS	AVG	TD	LP/OPPONENT	
2006	11/0	3	47	15.7	0	21/Arkansas State	
2007	12/9	28	321	11.5	1	31/LSU	
Totals	23/9	31	368	11 9	1	31/I SU	

### **BILLINGS' CAREER GAME HIGH STATS**

	No.	Opponent	Date	
Receptions	6	LSU	10/20/07	
Rec. Yards	78	LSU	10/20/07	
Rec. TDs	1	LSU	10/20/07	

## **BILLINGS' GAME-BY-GAME STATS**

DATE	OPPONENT	REC	YDS	AVG	TD
9/1/07	KANSAS STATE		DII	D NOT PL	.AY
9/8/07	SOUTH FLORIDA	1	5	5.0	0
9/15/07	MISSISSIPPI STATE	0	0	0.0	0
9/22/07	NEW MEXICO STATE	0	0	0.0	0
9/29/07	* at Florida	3	56	18.7	0
10/6/07	* VANDERBILT	2	36	18.0	0
10/13/07	* at Arkansas	5	31	6.2	0
10/20/07	* at LSU	6	78	13.0	1
10/27/07	* OLE MISS	2	22	11.0	0
11/3/07	* TENNESSEE TECH	2	44	22.0	0
11/10/07	* at Georgia	3	21	7.0	0
11/24/07	* ALABAMA	3	15	5.0	0
12/31/07	* vs. Clemson (Chick-fil-A)	1	13	13	0




2008 — Phil Steele's Preseason Third Team All-SEC.

2007 — Coaches' Preseason All-SEC Third Team ... 41 tackles in last seven games including 25 solo ... Started last seven games ... Recorded four tackles and half a TFL (-2) against Clemson in the Chick-fil-A Bowl ... Totaled seven tackles, four solo, in win vs. Alabama ... Registered three tackles, all solo, vs. Georgia ... Had five tackles vs. Tennessee Tech ... Tied career high with nine tackles vs. Ole Miss ... Named Southeastern Conference Defensive Player of the Week (Oct. 15) after posting a career-high nine tackles in win at Arkansas ... Started in Florida game after missing previous three games with a left ankle injury ... Had two stops against the Gators ... Sat out of Vanderbilt game due to reoccurring ankle injury ... Notched three tackles and had first career interception on final play of first half against Kansas State ... Interception return was for 49 yards ... Did not play in second half of K-State game due to ankle injury suffered during interception return.

**2006** — The Sporting News SEC All-Freshman Team ... The Sporting News Freshman All-America Second Team ... Finished the season with 18 tackles, including 2.5 for loss, in six games ... Tied for team lead with three fumble recoveries ... Started third straight game,



making six tackles, including four solo, against Alabama ... Started and finished with four tackles, including three solo, with a first-quarter fumble recovery against Georgia ... Posted two tackles, including one for loss (-2) and recovered a fumble against Arkansas State ... Tied for third on the team with five tackles, including four solo, against Ole Miss ... Posted 1.5 tackles for loss (-5) and half a sack against the Rebels ... Posted his first career tackle against Tulane ... Played in his first career game against Florida, recovering a fumble at the Auburn 16-yard line and returning it 22 yards to the Auburn 38.



2005 - Redshirted.

 ${f HIGH\ SCHOOL}$  — High School Coach: Steve Pardue ... Racked up 115 tackles, eight sacks and seven forced fumbles leading his team to the Class AAA state title as a senior ... Recorded 116 tackles, 12 sacks and six forced fumbles as a junior leading his team to a state title ... Compiled 101 tackles and five sacks as a sophomore ... Parade Magazine All-America Football Team ... EA Sports All-American ... All-USA Today second team ... PrepNation 101 All-American Team ... Three-time all-state selection ... Atlanta Journal Constitution's 2004 Player of the Year ... Georgia Sports Writers Association's all-state football team ... 3A Georgia Football Coaches Association Player of the Year ... Named to the All-Southern Football Team by the Orlando Sentinel ... Georgia Athletic Coaches Association North-South All-Star Football Game ... Mobile Register Super Southeast 120 ... PrepStar Top 100 Dream Team ... Lemming All-America Team .... Lemming All-Southeast Team ... Rivals.com Top Outside Linebacker ... Rivals.com Top 100 ... The National Insiders Hot 100 ... The South Insiders Hot 100 ... The Georgia Insiders Hot 100 ... Scout.com top ranked linebacker ... CollegeFootballNews.com's Top High School Linebackers ... SuperPrep Elite 50 ... SuperPrep All-America 279 ... SuperPrep Dixie Team ... Lemming's Top 100 ... 2004 Tampa Tribune Best of the South team.

**PERSONAL** — Born Oct. 20, 1985 ... Son of Connie Douglas and Jeffrey Williams ... Major: Undecided.

## **BLACKMON'S CAREER DEFENSIVE STATS**

YEAR	G/GS	TT	UT	ΑT	TFL-YDS	QBS-YDS	FF/FR	PD	I/YDS	
2006	6/4	18	14	4	2.5-7	0.5-3	0/3	0	0/0	
2007	9/9	45	26	19	0.5-2	0.0-0	0/0	2	1/49	
Totals	15/13	63	40	23	3 0-9	0.5-3	0/3	2	1/49	

# **BLACKMON'S CAREER GAME HIGH STATS**

	No.	Opponent	Date
Tackles	9	2x (last vs. Ole Miss)	10/27/07
Tackles for loss	1.5	Ole Miss	10/28/06
Sacks	.5	Ole Miss	10/28/06

### **BLACKMON'S GAME-BY-GAME STATS**

DATE	OPPONENT	TT	UT	ΑT	TFL-YDS	INT-YDS	
9/2/06	WASHINGTON STATE		DID	NOT PL	ΑY		
9/9/06	at Mississippi State		DID	NOT PL	ΑY		
9/16/06	LSU		DID	NOT PL	ΑY		
9/23/06	BUFFALO		DID	NOT PL	ΑY		
9/28/06	at South Carolina		DID	NOT PL	ΑY		
10/7/06	ARKANSAS		DID	NOT PL	ΑY		
10/14/06	FLORIDA	0	0	0	0.0-0	0-0	
10/21/06	* TULANE	1	1	0	0.0-0	0-0	
10/28/06	at Ole Miss	5	4	1	1.5-5	0-0	
11/4/06	* ARKANSAS STATE	2	2	0	1.0-2	0-0	
11/11/06	* GEORGIA	4	3	1	0.0-0	0-0	
11/18/06	* at Alabama	6	4	2	0.0-0	0-0	
1/1/07	vs. Nebraska (Cotton)		DID	NOT PL	AY		

DATE	OPPONENT	TT	UT	AT	PD	INT-YDS
9/1/07	* KANSAS STATE	3	1	2	1	1-49
9/8/07	SOUTH FLORIDA		DIE	NOT PLAY		
9/15/07	MISSISSIPPI STATE		DID	NOT PLAY		
9/22/07	NEW MEXICO STATE		DIE	NOT PLAY		
9/29/07	* at Florida	2	0	2	0	0-0
10/6/07	VANDERBILT		DIE	NOT PLAY		
10/13/07	* at Arkansas	9	6	3	0	0-0
10/20/07	* at LSU	3	3	0	0	0-0
10/27/07	* OLE MISS	9	4	5	0	0-0
11/03/07	* TENNESSEE TECH	5	2	3	0	0-0
11/10/07	* at Georgia	3	3	0	0	0-0
11/24/07	* ALABAMA	7	4	3	0	0-0
12/31/07	vs. Clemson (Chick-fil-A)	4	3	1	0	0-0



2007 — Saw action in 11 games ... Named the Most Improved Defensive Lineman after the spring by the coaches ... Played in first career game at Auburn in opener against K-State ... Had one stop against the Wildcats ... Saw action against South Florida, however, did not record a tackle ... One tackle in SEC lid-lifter against Mississippi State ... Career-best two tackles in Vanderbilt win ... One assisted tackle vs. Ole Miss ... Recorded one solo tackle vs. Tennessee Tech.

2007 SPRING — Named the Most Improved Defensive Lineman after spring by coaches.

2006 - Redshirted.

HIGH SCHOOL — High School Coach: Greg Minnus ... Was a two-way standout and four-year starter for Deerfield Beach ... Led Deerfield Beach to a spot in the Florida Class 6A state championship game ... Selected to play in the Florida North-South and Dade-Broward All-Star Games ... Ranked as the No. 60 defensive tackle in the country and the No. 89 player in the state of Florida by Rivals.com.

**PERSONAL** — Born April 13, 1987 ... Son of Moname Blanc and Mary Bonnet ... Major: Undecided.

## **BLANC'S CAREER DEFENSIVE STATS**

YEAR	G/GS	TT	UT	ΑT	TFL-YDS	QBS-YDS	FF/FR	PD	I/YDS	
2007	11/0	6	3	3	0.0-0	0.0-0	0/0	0	0-0	

# **BLANC'S GAME-BY-GAME STATS**

DATE	OPPONENT	TT	UT	ΑT	PD	INT-YDS	
9/1/07	KANSAS STATE	1	1	0	0	0-0	
9/8/07	SOUTH FLORIDA	0	0	0	0	0-0	
9/15/07	MISSISSIPPI STATE	1	1	0	0	0-0	
9/22/07	NEW MEXICO STATE	0	0	0	0	0-0	
9/29/07	at Florida		DIE	NOT PLA	Y		
10/6/07	VANDERBILT	2	0	2	0	0-0	
10/13/07	at Arkansas	0	0	0	0	0-0	
10/20/07	at LSU	0	0	0	0	0-0	
10/27/07	OLE MISS	1	0	1	0	0-0	
11/03/07	TENNESSEE TECH	1	1	0	0	0-0	
11/10/07	at Georgia	0	0	0	0	0-0	
11/24/07	ALABAMA		DIE	NOT PLA	Y		
12/31/08	vs. Clemson (Chick-fil-A)	0	0	0	0	0-0	






JASON	#68
BOSLEY	OL
6-4 • 274 • Sr. • 3L	
Huntsville, Ala. (Grissom)	
Finance	

**CAREER** — Has played in 22 career games, starting 16.

**SPRING 2008** — Received Top Grade Point Average Award and the Pat Dye Leadership Award by the coaching staff following spring drills.

2007 — Started in all 13 games ... Led offensive line with a 93 percent overall grade, including a 99 percent mark on assignments against Kansas State ... Again led offensive line against South Florida, grading out at 87 percent overall and 97 percent on assignments ... In 70 snaps against Mississippi State led offensive line with



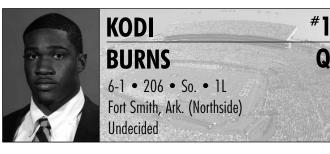
a 88 percent overall, while posting a 96 percent grade on assignments ... Against New Mexico State, helped pave the way for Auburn to rush for five touchdowns, as he posted an 89 overall grade on 65 snaps ... In upset at No. 4 Florida, tied for team lead with 86 percent overall grade, and led O-Line with a 99 percent on assignments ... Injured in first half against Vanderbilt and did not return ... In 41 plays against Vanderbilt, graded out at 93 percent overall and 105 percent on assignments ... Coming off injury against Vanderbilt that caused him to miss second half, started and played 80 snaps in win at Arkansas, grading out at 89 percent ... Team-high 96 percent overall grade against LSU ... Had an 88 percent grade on 77 snaps vs. Ole Miss ... Had an overall grade of 85 percent on just 25 snaps vs. Tennessee Tech ... Played 65 snaps vs. Alabama, grading out at 93 percent ... Given the Eddie Welch Attitude & Effort Award after the spring ... Rimington Trophy Preseason Watch List.

**2006** — Did not play against Nebraska in the Cotton Bowl due to injury ... Participated in 14 plays as a reserve against Arkansas State ... Finished with one cockroach block and one rodeo block against the Indians ... Auburn's backup center through the first five games and started against Arkansas, Florida, Tulane and Ole Miss ... Saw time as a reserve against Arkansas State ... Participated in 78 plays against Ole Miss, earning an 88 percent overall grade ... Credited with four rodeo blocks, two cockroach blocks and one pancake against the Rebels ... Earned three rodeo blocks, 1.5 pancakes and one cockroach block in 49 plays against Tulane ... Participated in 70 plays against Florida, earning an 87 percent overall grade ... Posted six pancakes, two cockroach blocks and a rodeo block against the Gators ... Graded 89 percent against Arkansas, finishing with 4.5 pancakes, two cockroach blocks and two rodeo blocks in his first career start.

 $2005-\mathsf{Saw}$  playing time against Western Kentucky and Ball State.

**HIGH SCHOOL** — Graduated in 2004 ... High School Coach: Ronny Massey ... Two-year starter at offensive guard ... Allowed just one sack in his high school career ... Did not allow a sack as a senior in 250 pass attempts ... Alabama Sports Writers Class 6A All-State selection ... *Huntsville Times* Super All-Metro Team ... Also wrestled and finished fourth in the state championship as a junior ... Led Grissom to a wrestling state championship as a senior.

PERSONAL — Born Dec. 9, 1985 ... Son of Larry and Teri Bosley ... Major: Finance.



SPRING 2008 — Received the Offensive MVP Award for A-Day after completing 14-of-21 passes for 142 yards and one touchdown.

2007 — Saw action in nine games ... Made collegiate debut against Mississippi State, rushing for 87 yards on 22 attempts, including a 1-yard touchdown sneak ... Also was 8-for-12 for 65 yards and one interception against the Bulldogs ... Made first career start against New Mexico State, completing 1-of-5 passes including a 58-yard TD strike to Rod Smith in the first quarter ... Was the



first Auburn true freshman quarterback to start in a game since Gabe Gross in 1998 ... Was first-ever true freshman quarterback to start under Tommy Tuberville during his 13-year career as a head coach ... Start against New Mexico State marked the earliest in a season (fourth game) that an Auburn true freshman QB started ... Scored Auburn's first touchdown, a 6-yard run, in the first quarter of Auburn's win at Florida ... Did not attempt a pass, while gaining 5 yards on three carries against the Gators ... Gained 4 yards on three rushing attempts and 0-for-1 passing against Vanderbilt ... Took two snaps at Arkansas, rushing for 1 yard on one carry ... One snap against LSU, rushing for 1 yard ... One rush for five yards against Ole Miss... Led Auburn in rushing with 69 yards and one touchdown and also threw a 22-yard touchdown pass against Clemson in the Chick-fil-A Bowl.

HIGH SCHOOL — High School Coach: Darrell Henry ... Threw for 1,903 yards and 23 TD's as a senior, while rushing for 835 yards and 13 TD's ... Totaled 6,020 yards passing and 65 touchdowns in three years as a starting quarterback ... Named to the Rivals 250 ... Ranked as the No. 8 dual-threat quarterback prospect in the country and the No. 3 overall recruit in Arkansas by Rivals.com ... Ranked 16th among quarterbacks by Espn.com ... Named to the *Atlanta Journal Constitution*'s Super Southern 100 and the *Orlando Sentinel*'s All-Southern team in 2006 ... Selected as a *Prepstar* All-American recruit ... No. 42 in the Scout Hot 100 ... Named All-State by the Arkansas High School Athletic Association and All Northwest Arkansas by the *Arkansas Democrat Gazette* ... Ranked 40th in the *Mobile Press Register* Super Southeast 120 ... Selected to play in the Offense-Defense All-American Bowl after completing his senior season.

 $\mbox{\bf PERSONAL}$  — Born Dec. 24, 1988 ... Son of Kim and Dazzle Burns ... Major: Undecided.

## **BURNS' CAREER PASSING STATS**

YEAR	G/GS	CMP	ATT	PCT	YDS	INT	TD	LP/OPPONENT
2007	9/1	10	26	38.5	145	1	2	58/New Mexico State

# **BURNS' CAREER RUSHING STATS**

YEAR	G/GS	NO	YDS	AVG	TD	LP/OPPONENT
2007	9/1	54	203	3.8	3	18/Mississippi State



### **BURN'S CAREER GAME HIGH STATS**

	No.	Opponent	Date	
Completions	8	Mississippi State	9/15/07	
Pass Attempts	12	Mississippi State	9/15/07	
Pass Yards	65	Mississippi State	9/15/07	
Pass TDs	1	2x (last vs. Clemson)	12/31/07	
Interceptions	1	Mississippi State	9/15/07	
Rush Attempts	22	Mississippi State	9/15/07	
Rush Yards	87	Mississippi State	9/15/07	
Rush TDs	1	3x (last vs. Clemson)	12/31/07	

### **BURNS' GAME-BY-GAME PASSING STATS**

DATE	OPPONENT	CMP	ATT	YDS	INT	TD		
9/1/07	KANSAS STATE		DI	D NOT PLAY				
9/8/07	SOUTH FLORIDA		DI	D NOT PLAY				
9/15/07	MISSISSIPPI STATE	8	12	65	1	0		
9/22/07	* NEW MEXICO STATE	1	5	58	0	1		
9/29/07	at Florida	0	0	0	0	0		
10/6/07	VANDERBILT	0	1	0	0	0		
10/13/07	at Arkansas	0	0	0	0	0		
10/20/07	at LSU	0	0	0	0	0		
10/27/07	OLE MISS	0	0	0	0	0		
11/03/07	TENNESSEE TECH	0	4	0	0	0		
11/10/07	at Georgia		DID NOT PLAY					
11/24/07	ALABAMA		DI	D NOT PLAY				
12/31/07	vs. Clemson (Chick-fil-A)	1	4	22	0	1		



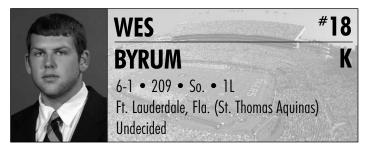
**2007** — Appeared in five games ... Saw first action against Vanderbilt ... Also played against Ole Miss, Tennessee Tech, Georgia and Clemson in the Chick-fil-A Bowl ... Totaled 10 tackles, with eight solo, and two TFLs ... Recorded four tackles in first career game vs. Vandy ... Followed that with six tackles, five solo, and a forced fumble against Tennessee Tech.

HIGH SCHOOL — High School Coach: Mark James ... Played in just eight games as a senior, totaling 110 tackles, four forced fumbles, three recoveries and two sacks ... Led Boyd Anderson to a 9-3 overall record and to the second round of the state playoffs as a senior ... Earned Broward County Defensive Player of the Year honors in 2006 ... Ranked ninth nationally among inside linebackers and 31st overall in Florida by Rivals.com ... Ranked 25th among all inside linebacker recruits by Espn.com ... Ranked 84th in the Scout National Hot 100 ... Ranked No. 117 in the Mobile Press Register Super Southeast 120 ... Played in the Broward County All-Star game in 2006.

**PERSONAL** — Born August 24, 1989 ... Son of Herbert and Yolanda Bynes ... Major: Undecided.

#### BYNES' CAREER DEFENSIVE STATS

YEAR	G/GS	TT	UT	ΑT	TFL-YDS	QBS-YDS	FF/FR	PD	I/YDS	
2007	5/0	10	8	2	2.0-4	0.0-0	1/0	0	0-0	



**CAREER** — Has connected on two game-winning field goals, at Florida and at Arkansas, both in 2007.

**2008** — Athlon Sports Preseason First Team All-SEC.

2007 — Collegefootballnews.com's Freshman All-America Third Team ... Scout.com Second Team Freshman All-America Team ... Sporting News Honorable Mention Freshman All-America honors ... Led Auburn in scoring with 86 points ... Tied for fifth in the SEC in field goal percentage (73.9 percent) and tied for fifth in field goals made (17) ... Nailed two game-win-



ning field goals both with less than 30 seconds remaining on the clock and both on the road ... Named SEC Special Teams Player of the Week (Oct. 1) after booting 43-yard gamewinning field goal as time expired in 20-17 upset at No. 4 Florida ... Had initially made kick, however, Florida called timeout prior to the snap, forcing Byrum to make the kick a second time ... Also had a 30-yard field goal in the third quarter to give Auburn a 17-3 lead ... Booted 20-yard field goal with 21 seconds remaining at Arkansas to give Tigers' a 9-7 win ... Connected 3-of-5 field goals against the Razorbacks ... In first career game at Auburn, connected on three field goals and scored 11 points ... Hit first three FG attempts from 20, 39 and 31, before missing from 47 in the fourth quarter ... Nailed all three field goals against South Florida, including a career-long 49 yards ... 46-yarder with 2:54 in regulation gave AU a 20-17 lead and 39-yarder in overtime gave the Tigers a short-lived 23-20 lead ... Nailed a pair of field goals (22, 33) vs. Georgia ... Hit one of two FG attempts vs. Alabama ... Missed 43-yarder vs. Tide snapped streak of six straight FGs made ... Had at least one field goal made in last six games ... Made one field goal from 36 yards to give Auburn the first lead of the game against Clemson in the Chick-fil-A Bowl.

**HIGH SCHOOL** — High School Coach: George Smith ... Kicked 79-of-91 kickoffs for touchbacks and connected on 74-of-75 extra point attempts his senior year ... Converted 11-of-15 field goals including a long of 48 yards in 2006 ... Ranked second among kickers by Rivals.com and Espn.com ... Named first-team All-Broward County by the *Miami Herald* ... Named FSWA 5A All-State ... Selected by the *Florida Times Union* to the Florida Super 75 ... Named a *PrepStar* All-American recruit ... Selected to play in the Offense-Defense All-American Bowl.

**PERSONAL** — Born March 18, 1989 ... Son of Donna and Richard Mallion ... Major: Undecided.

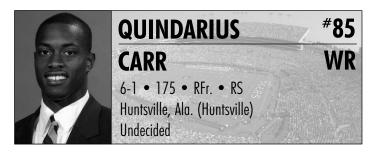
### **BYRUM'S CAREER KICKING STATS**

YEAR	FG-A	Pct.	0-19	20-29	30-39	40-49	50+	PAT	Pts	
2007	17-23	73.9	0-0	5-5	9-10	3-8	0-0	35-36	86	П

#### BYRUM'S CAREER GAME HIGH STATS

	No.	Opponent	Date	
FG Attempts	5	Arkansas	10/13/07	
FGs Made	3	3x (last vs. Arkansas)	10/13/07	





2007 — Redshirted

HIGH SCHOOL - High School Coach: Kevin Wieseman ... Named first-team Huntsville All-City and named Offensive Player of the Year for the city of Huntsville in 2006 ... Elected a team captain his senior season ... Ranked the No. 38 wide receiver in the nation and the No. 13 overall recruit in Alabama by Rivals.com ... Placed 139th among wide receivers by Espn.com ... Named Birmingham News All-State and ASWA all-state honorable mention in 2006 ... Huntsville Times Elite 11 recruit before his sen-

PERSONAL — Born May 1, 1989 ... Son of Jovita and Kelvin Carr ... Major: Undecided.



2007 — Named to Coaches' All-SEC Freshman Team ... Saw action in all 13 contests ... Sixth on team with 4.0 tackles for loss (-23) and fifth with 1.5 quarterback sacks (-16) ... Was a presence in South Florida backfield, registering three tackles, including one quarterback sack (-11) and three quarterback hurries against the Bulls ... Career-best four tackles including 1.5 tackles for loss (-6) against New Mexico State ... Three stops including 1.5 tackles for loss (-6) and 0.5 sacks (-5) versus Vanderbilt ... Two tackles at LSU ... Registered two assisted tackles vs. Tennessee Tech... Recorded two solo tackles against Clemson in the Chick-fil-A Bowl.

HIGH SCHOOL — High School Coach: Otis Gray ... Totaled 76 tackles and eight sacks in his senior year after transferring to Dillard High School ... Tallied 24 sacks in his junior season at Bay Point High School, earning him FSWA All-State honors ... Named First-Team All-Broward county and 5A FSWA All-State honorable mention as a senior ... Ranked 34th among strong side defensive ends and 68th overall in the state of Florida by Rivals.com ... Selected to play in the Florida North/South All-Star game after his senior season ... Named to the South Florida Sun-Sentinel's Broward County All-Star team.

PERSONAL — Born Dec. 21, 1989 ... Son of Michael and Barbara Carter ... Major: Undecided.

# **CARTER'S CAREER DEFENSIVE STATS**

YEAR	G/GS	TT	UT	ΑT	TFL-YDS	QBS-YDS	FF/FR	PD	I/YDS	
2007	13/0	16	8	8	4.0-23	1.5-16	0/0	1	0/0	

## **CARTER'S CAREER GAME HIGH STATS**

	No.	Opponent	Date	
Tackles	4	New Mexico State	9/22/07	
Tackles for loss	1.5	2x (last vs. Vanderbilt)	10/6/07	
Sacks	1.0	South Florida	9/8/07	

CARTER'S GAME-BY-GA	ME STATS
---------------------	----------

DATE	OPPONENT	TT	UT	ΑT	TFL-YDS	QBS-YDS
9/1/07	KANSAS STATE	0	0	0	0.0-0	0.0-0
9/8/07	SOUTH FLORIDA	3	2	1	1.0-11	1.0-11
9/15/07	MISSISSIPPI STATE	0	0	0	0.0-0	0.0-0
9/22/07	NEW MEXICO STATE	4	2	2	1.5-6	0.0-0
9/29/07	at Florida	0	0	0	0.0-0	0.0-0
10/6/07	VANDERBILT	3	1	2	1.5-6	0.5-5
10/13/07	at Arkansas	0	0	0	0.0-0	0.0-0
10/20/07	at LSU	2	1	1	0.0-0	0.0-0
10/27/07	OLE MISS	0	0	0	0.0-0	0.0-0
11/03/07	TENNESSEE TECH	2	0	2	0.0-0	0.0-0
11/10/07	at Georgia	0	0	0	0.0-0	0.0-0
11/24/07	ALABAMA	0	0	0	0.0-0	0.0-0
12/31/07	Clemson (Chick-fil-A)	2	2	0	0.0-0	0.0-0


	NEIL	#19
1919	CAUDLE	QB
	6-3 • 199 • So. • SQ Hoover, Ala. (Spain Park) Building Science	

2007 - Saw action in one game ... Attempted three passes in relief role against Tennessee Tech.

2006 — Redshirted ... Member of the National Society of Collegiate Scholars ... Auburn Football Top 10 Academic Team.

HIGH SCHOOL — High School Coach: Vince DiLorenzo ... Ranked as the nation's No. 7 pro-style quarterback and the No. 8 player in the state of Alabama by Rivals.com ... Rivals.com Rivals 250 ... Ranked as the No. 163 overall player in the country (No. 18 QB) and No. 44 in the Southeast by Tom Lemming's Prep Football Report ... Ranked No. 122 on ESPN.com's ESPN 150 and as its No. 10 quarterback ... Ranked as the No. 10 quarterback nationally by Scout.com ... Ranked No. 63 on Collegefootballnews.com's CFN Top 150 ... Ranked eighth on CFN's Top 30 quarterbacks ... Ranked No. 15 nationally among quarterbacks by PrepStar ... Ranks 40th on the Mobile Register's Super Southeast 120 list of prospects ... Selected to the EA Sports 2005 Elite 11 ... Rated No. 4 on the Birmingham News Super Senior 2006 ... Named to the Atlanta Journal-Constitution Super Southern 100 ... Injured during the third play of the second game of his senior year but he accounted for over 250 yards and four touchdowns in a victory over Auburn High in the season opener ... Before his injury, had passed for 224 yards, two touchdowns and one interception on 14-of-26 attempts, and added 51 yards rushing on six attempts ... Missed five games as a junior but still had 129 completions, 1,634 passing yards and 15 touchdowns, while rushing for 424 yards on 43 carries with five scores ... Named Spain Park's Offensive Back of the Year as a junior. ... Also played baseball at Spain Park and was named to the Birmingham All-Metro baseball team ... Won the Spain Park Leadership Award his senior year.

**PERSONAL** — Born May 19, 1988 ... Son of Keith and Teresa Caudle ... Major: Building Science.



**SPRING 2008** — Received the Top Freshman Grade Point Average award. 2007 — Saw limited action ... First collegiate playing time came against South Florida ... Also saw playing time against Tennessee Tech.



HIGH SCHOOL — High School Coach: Buddy Anderson ... Played tailabck, linebacker and special teams.

PERSONAL — Born Feb. 16, 1989 ... Son of Lisa and Reid Christopher ... Has one brother, Ryan, 15 ... Grandfather Robert O'Connell played football at Florida State ... Major: Undecided.



2007 — Played in 10 of 13 games ... Saw first collegiate game action against Mississippi State ... Registered first career tackles vs. New Mexico State, compiling three total, all assisted ... Also had a TFL (.5) for minus two yards vs. NMSU ... Had two tackles vs. Vanderbilt ... Recorded three tackles, all solo, against Tennessee Tech.

**2008 OUTDOOR TRACK** — Qualified for the NCAA Outdoor Championships in the discus, finishing 19th ... Finished second in the discus at the Mideast Regional Championships with a personal-best throw of 58.49m (191-11) ... His mark ranks fifth in school history ... Finished sixth at the SEC Outdoor Championships with a mark of 55.97m (183-7), earning him a spot on the SEC All-Freshman Team ... Won the discus throw at the Tiger Track Classic.

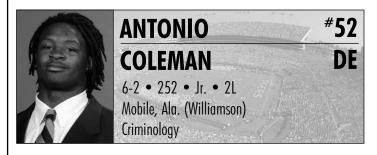
2006 — Redshirted.

 $HIGH\ SCHOOL\ -\ High\ School\ Coach:$  Spencer McCracken ... Selected to the Alabama Sports Writers Association Class 6A All-State team ... Finished his senior season with 46 tackles, six sacks and five pass breakups ... Named the Opelika-Auburn News' 2005 Defensive Player of the Year ... Helped lead Opelika to the Class 6A state semifinals his senior year ... Also a track and field standout ... Won the 2005 Alabama Class 6A state discus and shot put championships ... Holds the Class 6A AHSAA state meet discus record.

PERSONAL — Born Jan. 1, 1988 ... Son of Auburn assistant track and field coach Jerry Clayton and Becky Clayton ... Major: Pre-Business.

### **CLAYTON'S CAREER DEFENSIVE STATS**

YEAR	G/GS	TT	UT	AT	TFL-YDS	QBS-YDS	FF/FR	PD	I/YDS	
2007	10/0	8	4	4	0.5-2	0.0-0	0/0	0	0-0	



2008 — Athlon Sports Preseason Second Team All-SEC ... Phil Steele's Preseason Second Team All-SEC ... Named to Chuck Bednarik Award Preseason Watch List.

 $SPRING\ 2008$  — Received the Off-Season Conditioning Award by the coaching staff following spring drills.

2007 — Rivals.com Second Team All-SEC ... Named SEC Defensive Lineman of the Week (Oct. 29) for his performance vs. Ole Miss ... Led team with 18.5 (-84) TFL's and 8.5 (-54) quarterback sacks ... In last nine games of season had 14.5 tackles for loss (-64) ... Had at least one TFL in nine of 13 games and multiple TFL games seven times ... Fourth in SEC in tackles for loss (18.5) and tied for fifth in sacks (8.5) ... Had three or more tackles in seven of 13 games ... Made first career start in Vanderbilt game, tallying three stops including two tackles for loss (-7) .... Celebrated 21st birthday by recovering a fumble and returning it 34 yards with 1:11 remaining in the fourth quarter to seal 23-13 comefrom-behind victory against Kansas State ... Had three tackles in South Florida loss, including first career quarterback sack (-12) ... Tallied two tackles, including quarterback sack (-4) against Mississippi State ... Notched five tackles, two tackles for loss (-4) and quarterback sack (-2) against New Mexico State ... Recorded a TFL and sack in three consecutive games in Sept., tallying 4.0 tackles for loss (-20) and 3.0 quarterback sacks (-18) during last three contests ... Three tackles, two



for loss (-15) and one sack (-9) at Arkansas ... Set career highs vs. Georgia with eight tackles, all solo, and 4.0 tackles for loss ... Had one QB hurry and one pass break up to go with two tackles vs. Alabama... Recorded two tackles with 1.5 (-6) sacks against Clemson in the Chick-fil-A Bowl.

2006 — Finished with 18 tackles and six quarterback hurries ... Totaled three solo tackles against Nebraska in the Cotton Bowl ... Finished with two tackles against Alabama, including one for loss (-3) ... Posted two solo tackles against Georgia ... Finished with two tackles and two quarterback hurries against Arkansas State ... Posted two tackles, including one solo, against Florida ... Credited with a team-leading two quarterback hurries against LSU ... Played in his first career game against Washington State and made three solo tackles.

2005 — Redshirted.

HIGH SCHOOL — High School Coach: Bobby Parrish ... Garnered 147 tackles and 23 sacks as a senior ... Led his team to a 10-3 record and to the quarterfinals of the playoffs ... Birmingham News Super Seniors ... All-State honors ... Alabama Sports Writers Association's Super 12 ... Mobile Register Super Southeast 120 ... SuperPrep Dixie Team ... PrepStar All-Region ... Awarded honorable mention All-Southern Football Team by the Orlando Sentinel ... Montgomery Advertiser All-State football team ... Alabama Sports Writers Association 5A Lineman of the Year ... Scout.com top 75 Defensive Ends ... Rivals.com Outside Linebackers Top 50 ... Rivals.com Alabama Top 25 ... Also played basketball and ran track.

PERSONAL — Born Sept. 1, 1986 ... Son of Olivia Coleman ... Major: Criminology.

#### **COLEMAN'S CAREER DEFENSIVE STATS**

YEAR	G/GS	TT	UT	ΑT	TFL-YDS	QBS-YDS	FF/FR	PD	I/YDS	
2006	13/0	18	14	4	1.0-3	0.0-0	0/0	0	0/0	
2007	13/8	38	29	9	18.5-84	8.5-54	1/1	3	0/0	
Totals	26/8	56	43	13	19 5-87	8 5-54	1/1	3	0/0	

### **COLEMAN'S CAREER GAME HIGH STATS**

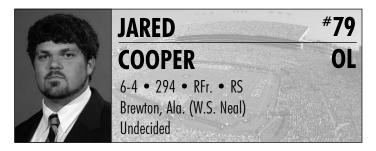
	No.	Opponent	Date	
Tackles	8	Georgia	11/10/07	
Tackles for loss	4.0	Georgia	11/10/07	
Sacks	2.0	Ole Miss	10/27/07	

#### **COLEMAN'S GAME-BY-GAME STATS**

DATE	OPPONENT	TT	UT	AT	TFL-YDS	QBS-YDS	
9/2/06	WASHINGTON STATE	3	3	0	0.0-0	0.0-0	
9/9/06	at Mississippi State	1	1	0	0.0-0	0.0-0	
9/16/06	LSU	0	0	0	0.0-0	0.0-0	
9/23/06	BUFFALO	1	0	1	0.0-0	0.0-0	
9/28/06	at South Carolina	1	0	1	0.0-0	0.0-0	
10/7/06	ARKANSAS	0	0	0	0.0-0	0.0-0	
10/14/06	FLORIDA	2	1	1	0.0-0	0.0-0	
10/21/06	TULANE	0	0	0	0.0-0	0.0-0	
10/28/06	at Ole Miss	1	0	1	0.0-0	0.0-0	
11/4/06	ARKANSAS STATE	2	2	0	0.0-0	0.0-0	
11/11/06	GEORGIA	2	2	0	0.0-0	0.0-0	
11/18/06	at Alabama	2	2	0	1.0-3	0.0-0	
1/1/07	vs. Nebraska (Cotton)	3	3	0	0.0-0	0.0-0	



DATE	OPPONENT	TT	UT	AT	TFL-YDS	QBS-YDS	
9/1/07	KANSAS STATE	0	0	0	0.0-0	0.0-0	_
9/8/07	SOUTH FLORIDA	3	2	1	1.0-12	1.0-12	
9/15/07	MISSISSIPPI STATE	2	2	0	1.0-4	1.0-4	
9/22/07	NEW MEXICO STATE	5	3	2	2.0-4	1.0-2	
9/29/07	at Florida	2	1	1	0.0-0	0.0-0	
10/6/07	* VANDERBILT	3	2	1	2.0-7	0.0-0	
10/13/07	* at Arkansas	3	3	0	2.0-15	1.0-9	
10/20/07	* at LSU	4	3	1	2.0-3	0.0-0	
10/27/07	* OLE MISS	4	3	1	3.0-18	2.0-12	
11/3/07	* TENNESSEE TECH	0	0	0	0.0-0	0.0-0	
11/10/07	<ul><li>* at Georgia</li></ul>	8	8	0	4.0-15	1.0-9	
11/24/07	* ALABAMA	2	1	1	0.0-0	0.0-0	
12/31/07	vs. Clemson (Chick-fil-A)	2	1	1	1.5-6	1.5-6	



2007 — Redshirted

HIGH SCHOOL — High School Coach: Blaine Hathcock ... Gave up just one sack in 12 games and graded out at over 90 percent his senior season ... Named ASWA Class 4A Lineman of the Year in 2006 ... Earned Birmingham News Super All-State honors ... Listed as the No. 9 prospect in the state of Alabama by the Birmingham News ... Selected by the AHSAA to play in the Alabama North/South All-Star game as a junior ... Ranked No. 41 at offensive guard by Espn.com ... Selected to the Orlando Sentinel's All-Southern Football Team in 2006 ... Ranked 12th in the Birmingham News "Super Seniors" list before the 2006 campaign ... Participated in the Alabama Junior All-Star game after the 2005 season ... Maintained a perfect 4.0 GPA.

PERSONAL — Born September 4, 1988 ... Son of Sue and Keith Cooper ... Major: Undecided.



2007 — Redshirted

HIGH SCHOOL — High School Coach: Greg Seibert ... In his senior year, totaled 85 tackles and eight sacks at the nose guard position and caught three touchdowns at fullback ... Helped his school to the Class 2A region finals in 2006 ... Selected to the FSWA 2A All-State team ... Tallied 65 tackles, 25 for losses, and six sacks as a junior at West Florida High School ... Rated the No. 59 defensive tackle prospect in the nation and the No. 88 overall recruit in Florida by Rivals.com ... Named to the Florida Super 75 high school recruit list by the Florida Times-Union ... Named a "Super Senior" and to the All-Area team by the Pensacola News Journal in 2006 ... Selected first team All-State by the Florida Sports Writers Association his senior season.

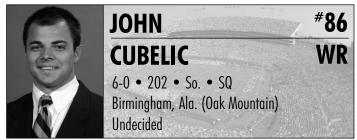
PERSONAL — Born March 4, 1988 ... Son of Cristy and Chris Coulahan ... Major: Undecided.



**2007** — Did not play.

**HIGH SCHOOL** — High School Coach: Dale Salapa.

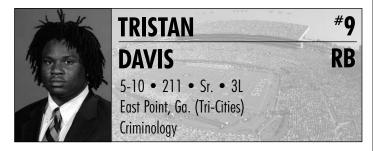
PERSONAL — Born Sept. 15, 1986 ... Son of Kelley and Kroy Crofoot ... Brother Chas was a deep snapper at Auburn (2004-05) and brother Ike was a deep snapper at South Carolina ... Major: Business Management.



**2007** — Appeared in one game, seeing time against Tennessee Tech ... Recorded one assisted tackle on special teams vs. Tennessee Tech.

HIGH SCHOOL — High School Coach: Jerry Hood ... Played wide receiver, free safety and special teams.

PERSONAL — Born Aug. 17, 1987 ... Son of Cathy and Tom Cubelic ... Has one brother, Cole, 28, and one sister, Bree, 21 ... Brother Cole was an offensive lineman for Auburn from 1997-2000 and currently does color telecast for CSS TV ... Major: Undecided.



2008 — Phil Steele's Preseason Honorable Mention All-SEC.

**2007** — Athlon Sports Preseason and CollegeFootballNews.com All-SEC First Team at kickoff returner ... Missed six games after suffering foot injury in Florida game ... Florida game was first action of season after missing first four games of season with toe injury ... Returned two kickoffs for 38 yards, including a long of 23 yards ... Was injured on the 23-yard return which occurred in the third quarter ... Returned to game action vs. Alabama ... Returned one kickoff for four yards vs. Clemson.

2006 — Set Auburn single-season record with 756 kickoff return yards on 28 returns ... Fourth in AU single-season history with a 27-yard kickoff return average ... Led the SEC and was 15th nationally with 27.0 kickoff return yards on average ... Had at least one kick return of 30 yards or more in each of his last six games played ... Returned one kickoff for 43 yards against Nebraska in the Cotton Bowl ... Recovered a Nebraska fumble on a fake punt in the second quarter that led to an AU touchdown ... Returned four kicks for 87 yards against Alabama and finished with four tackles ... Returned five kickoffs against Georgia, finishing with 129 yards, including a game-high 40-yarder ... Did not play against Arkansas State ... Returned three kickoffs for 80 yards, including a 45-yarder in the fourth quarter that led to a field goal, against Ole Miss ...



Started defensively and made three tackles against Tulane ... Also finished with two kick returns for 77 yards against the Green Wave, including a 53-yard return in the third quarter ... Finished with five kickoff returns against Florida, including a careerbest 58-yarder in the second quarter that put Auburn at Florida's 38 ... Named the Coaches' Co-Special Teams Player of the Week for his efforts against the Gators ... Returned two kickoffs against Arkansas, including a 36-yarder ... Returned two kickoffs for 55 yards against Buffalo ...



Tied for third on the team with four tackles, all solo, against Mississippi State ... Finished with two tackles against Washington State ... Returned two kicks for 67 yards against the Cougars.

**2005** — Saw action at safety and running back ... Played in all 12 games ... Averaged 19.0 yards per carry (209 yards on 11 carries) ... Rushed eight times for 162 yards against Kentucky, including a 75-yard rush in the third quarter for a touchdown ... Had 49 yards on two carries against Ball State and scored on a 52-yard rush ... Had four tackles.

**2005 SPRING** — Received the Top Freshman Grade Point Average Award after spring drills.

2004 — Redshirted.

HIGH SCHOOL — High School Coach: Robert Dendy ... Played tailback and safety in high school ... Finished senior season with 983 yards and five touchdowns on offense and 142 tackles, five interceptions, five forced fumbles and 15 pass break-ups on defense ... Also returned two kickoffs for touchdowns ... Named the team's Most Valuable Player ... Most Valuable Player of the Georgia North-South All-Star game after totaling eight tackles and three broken up passes ... Georgia Class 5A All-State team ... All-Region selection ... Atlanta Journal-Constitution Georgia Top 50 ... Rivals.com Top 30 Athletes ... Rivals.com Top 50 players in Georgia ... SuperPrep All-Region team ... PrepStar All-American ... Also played baseball and competed in track.

**PERSONAL** — Born May 5, 1986 ... Full name is Tristan Dion Davis ... Son of Cassandra and Darryl Davis ... Major: Criminology.

# DAVIS IN THE AUBURN RECORD BOOKS

<u>Season</u>	Davis' Numbers	Rank
Kickoff Return Yardage	713 (2006)	1st
Kickoff Returns	28 (2006)	T-1st
Kickoff Return Average	27.0 (2006)	4th

# DAVIS' CAREER RUSHING STATS

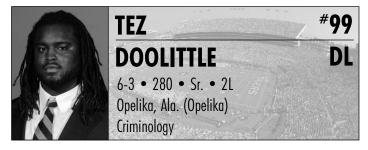
YEAR	G/GS	NO	YDS	AVG	TD	LP/OPPONENT	
2005	12/0	11	209	19.0	2	75/Kentucky	
2006	12/2	0	0	0.0	0		
2007	3/0	0	0	0.0	0		
Totals	27/2	11	209	19.0	2	75/Kentucky	

#### DAVIS' CAREER KICK RETURN STATS

YEAR	G	NO	YDS	AVG	TD	LP/OPPONENT	
2005	12	0	0	0.0	0	-	
2006	12	28	756	27.0	0	58/Florida	
2007	3	3	42	14.0	0	23/Florida	
Totals	27	31	798	25.7	0	58/Florida	

## DAVIS' CAREER GAME HIGH STATS

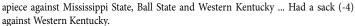
	No.	Opponent	Date	
Tackles	4	2x (last vs. Alabama)	11/18/06	
Interceptions	NA			
Rush Attempts	8	Kentucky	11/5/05	
Rush Yards	162	Kentucky	11/5/05	
Rush TDs	1	2x (last vs. Kentucky)	11/5/05	
Kickoff Returns	5	2x (last vs. Georgia)	11/11/06	
Kick Ret. Yds.	129	Georgia	11/11/06	
Kick Ret. TDs	NA			



2007 — Missed season.

2006 — Finished with nine tackles, including 1.5 for loss ... Posted two tackles, including one for loss (-1), against Arkansas State ... Posted one tackle against Arkansas ... Finished with half a tackle for loss (-1) against Buffalo ... Posted three tackles, including one solo, against Mississippi State.

**2005** — Played in eight games ... Posted seven tackles, including four solo ... Finished with 1.5 sacks (-5) and two quarterback hurries on the season ... Finished with two tackles



2004 — Played in three games ... Had two tackles, both solo, against The Citadel.
2003 — Redshirted.

HIGH SCHOOL — High School Coach: Spence McCracken ... Played both defensive tackle and fullback in high school ... Rushed for 860 yards and 13 touchdowns on 173 carries as a senior ... Helped lead Opelika to a 12-1 record and a berth in the third round of the 6A playoffs ... Saw limited time on defense and totaled 25 tackles, five tackles for loss and 11 quarterback pressures ... Birmingham News Super All-State and first-team 6A selection ... ASWA Super All-State and 6A All-State selection ... PrepStar All-American ... Atlanta Journal Constitution Super Southern 100 ... SuperPrep All-American ... Rated the No. 5 defensive end nationally by ESPN.com/Tom Lemming ... Tampa Tribune Best of the South Honorable Mention ... Named to the Opelika-Auburn News All-Area team ... As a junior, registered 86 tackles, 24 tackles for loss, 50 quarterback pressures and six sacks and recovered one fumble which he returned 43 yards for a touchdown ... Rushed for 224 yards on 48 carries and scored nine touchdowns.

**PERSONAL** — Played at same high school that produced former Auburn players Montavian Collier, T.J. Jackson and Will Herring ... Born Dec. 18, 1984 ... Son of Beverly Doolittle-Hill and Moses Wynn ... One sibling, Cameron, 11 ... Majoring in criminology.

#### DOOLITTLE'S CAREER DEFENSIVE STATS

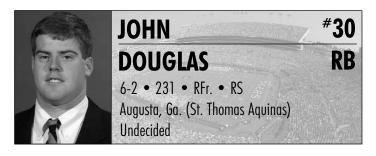
YEAR	G/GS	TT	UT	ΑT	TFL-YDS	QBS-YDS	FF/FR	PD	I/YDS	
2004	3/0	3	3	0	0.0-0	0.0-0	0/0	0	0-0	
2005	8/0	7	4	3	1.5-5	1.5-5	0/0	0	0-0	
2006	11/0	9	6	3	1.5-2	0.0-0	0/0	0	0-0	
Totals	22/0	19	13	6	3.0-7	1.5-5	0/0	0	0-0	

### DOOLITTLE'S GAME-BY-GAME STATS

DATE	OPPONENT	TT	UT	ΑT	TFL-YDS	QBS-YDS	
9/2/06	WASHINGTON STATE	0	0	0	0.0-0	0.0-0	
9/9/06	at Mississippi State	3	1	2	0.0-0	0.0-0	
9/16/06	LSU	DID NOT PLAY					
9/23/06	BUFFALO	1	0	1	0.5-1	0.0-0	
9/28/06	at South Carolina		DID	NOT PL	AY		
10/7/06	ARKANSAS	1	1	0	0.0-0	0.0-0	
10/14/06	FLORIDA	0	0	0	0.0-0	0.0-0	
10/21/06	TULANE	1	1	0	0.0-0	0.0-0	
10/28/06	at Ole Miss	0	0	0	0.0-0	0.0-0	
11/4/06	ARKANSAS STATE	2	2	0	1.0-1	0.0-0	
11/11/06	GEORGIA	1	1	0	0.0-0	0.0-0	
11/18/06	at Alabama	0	0	0	0.0-0	0.0-0	
1/1/07	vs. Nebraska (Cotton)	0	0	0	0.0-0	0.0-0	

DATE

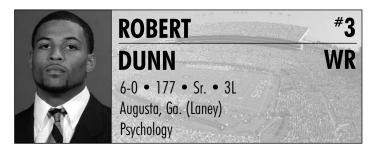




2007 — Redshirted

HIGH SCHOOL — High School Coach: Jim Conner ... Primarily played offense but also saw time on the defensive side of the ball ... Named Class A All-State honorable mention by the *Atlanta Journal-Constitution* and the Georgia Sports Writers Association in 2006 ... Selected to the 2006 All-Star football team by the Georgia Athletic Coaches Association ... Played in the Georgia North-South All-Star game after his senior season ... Ranked No. 5 nationally among fullbacks and the No. 27 overall recruit in Georgia by Rivals.com ... Slated as the No. 8 fullback recruit in the nation by Espn.com ... Selected to the *Augusta Chronicle's* "Dream 16" before the 2006 season.

**PERSONAL** — Born June 14, 1989 ... Son of Maggie and Pat Douglas ... Major: Undecided.



2007 — Third on team with 19 receptions and fourth with 211 receiving yards ... Returned 32 punts for 301 yards ... Sixth in the SEC in punt return average (9.4 ypr) and second in league in punt return yards (301) ... Named team offensive POW vs. Tennessee Tech after recording three catches for 42 yards and two TDs ... The two scores were the first of his career ... Had nine receptions for 95 yards in last four games played ... Two catches for 63 yards in two games against Vanderbilt and at Arkansas ... Had more receptions (8) and receiv-



ing yards (53) in first four games than in 13 contests in 2006 (5 rec., 52 yds.) ... Caught one pass for 6 yards against Kansas State and returned six punts for 74 yards ... Returned punt 57 yards in third quarter that set up a field goal ... Was the longest punt return by an Auburn player during the Tommy Tuberville era ... Two catches for 15 yards and three punt returns for 43 yards against South Florida ... Made first career start versus Mississippi State ... Had two catches for 6 yards against Bulldogs ... Three punt returns for 35 yards against MSU ... Had three returns of over 20 yards ... Career-high in both receptions (3) and yards (26) against New Mexico State ... Only reception at Arkansas was a key play in the game as 30 yard reception late in fourth quarter set up game-winning field goal ... Had one catch for 14 yards vs. Georgia ... Had long punt return of 31 yards to set up fourth-quarter TD that gave Auburn a 17-7 lead over Alabama ... Had five catches for 39 yards and also returned three punts for 25 yards against Clemson in the Chick-fil-A Bowl.

**2006** — Served as Auburn's punt returner ... Finished with 22 punt returns for 120 yards and five catches for 52 yards ... Totaled 16 yards on two receptions against Ole Miss ... Caught one pass for 14 yards against Florida ... Had 11 yards on one punt return

against Arkansas ... Returned six punts for 63 yards, including a season and career-high 35-yarder in the second quarter, against Buffalo ... Caught a 14-yard pass against LSU ... Returned seven punts for 39 yards, including a then-season-high 12-yarder, against Mississippi State.

**2005** — Played in eight games ... Returned one punt for 10 yards against Wisconsin in the Capital One Bowl ... Finished with two receptions for 29 yards ... Posted a 23-yard reception against Mississippi State ... Also returned four punts for 26 yards, including a 12-yard return against Mississippi State.

HIGH SCHOOL — High School Coach: Eric Parker ... Played receiver, free safety and some running back ... Also returned kicks and punts ... Named All-Region his junior and senior seasons ... Also named All-State his senior year ... Was the Georgia Mr. Football Player of the Year in 2005 ... Associated Press Player of the Year All-Classification in 2005 ... Also played basketball and track.

**PERSONAL** — Born May 22, 1986 ... Son of Robert Garrett and Sherrell Dunn ... Has one brother, Rodriguez Dunn, 14 ... Major: Psychology.

#### **DUNN'S CAREER RECEIVING STATS**

YEAR	G/GS	NO	YDS	AVG	TD	LP/OPPONENT	
2005	8/0	2	29	14.5	0	23/Mississippi State	
2006	13/0	5	52	10.4	0	14/LSU	
2007	11/3	19	211	11.1	2	33/Vanderbilt	
Totals	32/3	26	292	11 2	2	33/Vanderhilt	

#### **DUNN'S CAREER PUNT RETURN STATS**

YEAR	G	NO	YDS	AVG	TD	LP/OPPONENT	
2005	8	5	36	7.2	0	12/Mississippi State	
2006	13	22	120	5.5	0	35/Buffalo	
2007	11	32	301	9.4	0	57/Kansas State	
Totals	32	59	457	7.7	0	57/Kansas State	_

#### **DUNN'S CAREER GAME HIGH STATS**

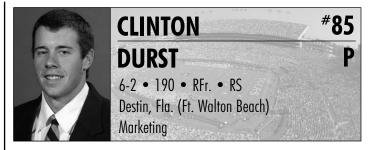
	No.	Opponent	Date	
Receptions	5	Clemson	12/31/07	
Rec. Yards	42	Tennessee Tech	11/3/07	
Rec. TDs	2	Tennessee Tech	11/3/07	
Punt Returns	8	Arkansas	10/13/07	
Punt Ret. Yds.	74	Kansas State	9/1/07	

#### **DUNN'S GAME-BY-GAME RECEIVING STATS**

YDS AVG

DAIE	OPPONENT	REC	YDS	AVG	ID	
9/2/06	WASHINGTON STATE	0	0	0.0	0	
9/9/06	at Mississippi State	0	0	0.0	0	
9/16/06	LSU	1	14	14.0	0	
9/23/06	BUFFALO	0	0	0.0	0	
9/28/06	at South Carolina	1	8	8.0	0	
10/7/06	ARKANSAS	0	0	0.0	0	
10/14/06	FLORIDA	1	14	14.0	0	
10/21/06	TULANE	0	0	0.0	0	
10/28/06	at Ole Miss	2	16	8.0	0	
11/4/06	ARKANSAS STATE	0	0	0.0	0	
11/11/06	GEORGIA	0	0	0.0	0	
11/18/06	at Alabama	0	0	0.0	0	
1/1/07	vs. Nebraska (Cotton)	0	0	0.0	0	
DATE	OPPONENT	REC	YDS	AVG	TD	
9/1/07	KANSAS STATE	1	6	6.0	0	
9/8/07	SOUTH FLORIDA	2	15	7.5	0	
9/15/07	<ul> <li>MISSISSIPPI STATE</li> </ul>	2	6	3.0	0	
9/22/07	* NEW MEXICO STATE	3	26	8.7	0	
9/29/07	at Florida	0	0	0.0	0	
10/6/07	VANDERBILT	1	33	33.0	0	
10/13/07	at Arkansas	1	30	30.0	0	
10/20/07	at LSU			D NOT PL		
10/27/07	OLE MISS			D NOT PL		
11/3/07	TENNESSEE TECH	3	42	14.0	2	
11/10/07	at Georgia	1	14	14.0	0	
11/24/07	ALABAMA	0	0	0.0	0	
12/31/07	vs. Clemson (Chick-fil-A)	5	39	7.8	0	



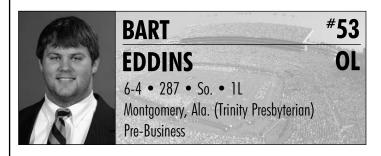


**SPRING 2008** — Named Special Teams MVP of A-Day game after averaging 48.3 yards on three punts with a long punt of 55 yards.

2007 — Redshirted

**HIGH SCHOOL** — High School Coach: Mike Owens ... Played soccer at Fort Walton Beach High School but did not play football ... Member of National Honors Society.

**PERSONAL** — Born Oct. 28, 1986 ... Son of Beth and Justin Durst ... Brother, Justin, played collegiate soccer and professional soccer for the LA Galaxy ... Major: Marketing.

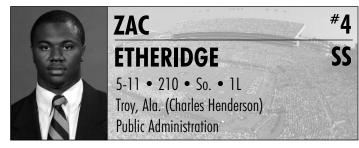


2007 — Saw limited action, appearing in three games ... First collegiate playing time came against New Mexico State ... Also saw playing time vs. Vanderbilt and Tennessee Tech.

2006 - Redshirted.

HIGH SCHOOL — High School Coach: Randy Ragsdale ... Selected to play in the 2006 U.S. Army All-American Bowl, serving as an East team captain ... Class 4A Mr. Football finalist as a senior ... Had 94 tackles his senior season ... Totaled six tackles and two tackles for loss in the 2005 state championship game  $\dots$  Selected to the 2005 Alabama Sports Writers Association Super 12 team and the Class 4A All-State team ... Ranked No. 5 on the Birmingham News Super Senior 2006 ... Named to the Orlando Sentinel's All-Southern Team for 2005 ... Selected to play in the Alabama North-South Game as a senior ... Recorded 111 tackles including 20 tackles for loss in his junior season ... Helped Trinity Presbyterian to the Class 4A state title his sophomore year ... A five-star recruit who ranked as the No. 7 defensive tackle by Scout.com ... Ranked No. 47 in the Scout.com South Hot 100 ... Ranked No. 17 among defensive tackles and as the No. 11 player in the state of Alabama by Rivals.com ... Rivals.com Rivals 250 ... Ranked as the No. 62 player in the Southeast by Tom Lemming's Prep Football Report ... Ranked 45th on the Mobile Register's Super Southeast 120 list of prospects ... Named to the Atlanta Journal-Constitution Super Southern 100 ... Ranked fifth among Collegefootballnews.com's Top 40 defensive tackles.

**PERSONAL** — Born Sept. 4, 1987 ... Son of former Auburn standout Liston Eddins (1973-75) and Nancy Eddins ... Brother Bret was a defensive end for the Auburn Tigers from 2001-04 ... Major: Pre-Business.



2007 — Sporting News Second Team Freshman All-America ... Collegefootballnews.com's Freshman All-America Third Team ... Coaches' All-SEC Freshman Team ... Rivals.com Second team Freshman All-America Team and Scout.com Honorable Mention Freshman All-America ... Started 12 of 13 games at safety position ... Tied for second on team with five PBUs ... Second on team in tackles with 65 stops ... Had 32 tackles including 20 solo in last six games played ... Had at least five tackles in nine of 13 games ... Made the most of



first career start at Auburn by leading team with eight tackles, including six solo stops against Kansas State ... Six tackles, half TFL and a pass break up against South Florida ... Finished with four tackles and a fumble recovery against Mississippi State ... Fumble recovery came on kickoff coverage, which set up an Auburn touchdown late in the first half ... Five stops against New Mexico State, including a forced fumble that resulted in a Pat Sims 21-yard touchdown run ... Named Coaches' Co-Defensive Player of the Game for his efforts against New Mexico State ... Second on team with six tackles at Florida ... Four stops at home against Vanderbilt along with first-career sack (-6) ... Had six tackles in loss at LSU ... Registered five tackles, three solo, with one PBU vs. Georgia ... Totaled six tackles, three solo, vs. Alabama... Led the team with eight tackles, six solo, in the Chick-fil-A Bowl versus Clemson.

2006 — Appeared in three games ... Saw action against Washington State, Mississippi State and LSU.

HIGH SCHOOL — High School Coach: Hugh Fountain ... As a senior, totaled 89 tackles, including 65 solo stops, and 14 pass breakups, three interceptions, six forced fumbles and two fumble recoveries ... Also had 325 rushing yards and five touchdowns, 225 receiving yards with three scores and 175 total return yards ... Named All-State and a member of the 2006 Super 12 by the *Dothan Eagle* as a senior ... As a junior, tallied 65 tackles and seven interceptions, returning one for a touchdown while also hauling in a 30-yard touchdown ... Ranked No. 31 nationally among cornerbacks and as the No. 15 player in the state of Alabama by Rivals.com ... Ranked No. 27 in Rivals.com Preseason Alabama Top 40 ... Ranked No. 49 nationally at the safety position by ESPN.com.

 ${\bf PERSONAL}$  — Born July 6, 1988 ... Son of Donald and Cassandra Kelly ... Major: Public Administration.

#### ETHERIDGE'S CAREER DEFENSIVE STATS

YEAR	G/GS	TT	UT	ΑT	TFL-YDS	QBS-YDS	FF/FR	PD	INT-YDS	
2006	3/0	0	0	0	0.0-0	0.0-0	0/0	0	0-0	
2007	12/12	65	39	26	1.5-7	0.5-6	2/1	5	0-0	
Totals	15/12	65	39	26	1.5-7	0.5-6	2/1	5	0-0	

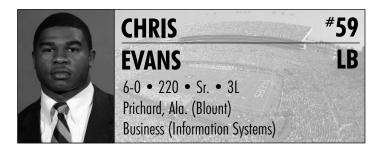
# ETHERIDGE'S CAREER GAME HIGH STATS

	No.	Opponent	Date	
Tackles	8	2x (last vs. Clemson)	12/31/07	




### ETHERIDGE'S GAME-BY-GAME STATS

DATE	OPPONENT	TT	UT	AT	PD	INT-YDS
9/1/07	* KANSAS STATE	8	6	2	1	0-0
9/8/07	* SOUTH FLORIDA	6	3	3	1	0-0
9/15/07	* MISSISSIPPI STATE	4	1	3	0	0-0
9/22/07	* NEW MEXICO STATE	5	4	1	1	0-0
9/29/07	* at Florida	6	3	3	0	0-0
10/6/07	* VANDERBILT	4	2	2	0	0-0
10/13/07	* at Arkansas	3	1	2	1	0-0
10/20/07	* at LSU	6	5	1	0	0-0
10/27/07	* OLE MISS	4	2	2	0	0-0
11/3/07	TENNESSEE TECH		DIE	NOT PLA	Y	
11/10/07	* at Georgia	5	3	2	1	0-0
11/24/07	* ALABAMA	6	3	3	0	0-0
12/31/07	vs. Clemson (Chick-fil-A)	8	6	2	0	0-0



SPRING 2008 - Named the Most Improved Linebacker by the coaching staff following spring drills.

2007 - Third on team with 64 tackles ... 15 of last 24 tackles were solo stops ... Had one stop and first career interception on the final play of the game in opener against Kansas State ... Totaled 22 tackles over two game stretch (S. Florida/Miss. State), which were the most since Karlos Dansby had 22 over two games in 2002 ... Made most of first career start against South Florida by producing a team-high 14 tackles ... The 14 tackles



were the most by an Auburn player since Dansby in 2002 versus Florida ... Led team in tackles for second consecutive game with eight stops against Mississippi State ... Had two tackles and four, respectively, against New Mexico State and Florida ... Second on team with six tackles against Vanderbilt ... Five tackles and a career-high three pass break ups against Arkansas ... The three PBUs were most in a game in 2007 by an Auburn player ... Made seven stops at LSU ... Had three tackles vs. Ole Miss... One tackle and one pass break-up against Clemson in the Chick-fil-A Bowl.

2006 — Saw time in seven games, finishing with two tackles against Arkansas State ... Also played against Washington State, Mississippi State, Buffalo, Tulane, Ole Miss and Alabama.

2005 — Joined Auburn in January ... Saw action in nine games ... Finished with 13 tackles, including seven solo ... Posted four tackles against South Carolina ... Finished with three tackles apiece against Mississippi State and Western Kentucky.

HIGH SCHOOL — Graduated in 2004 ... High School Coach: Ben Harris ... Four-year starter on defense ... Registered 105 tackles, eight tackles for loss, six sacks, three forced fumbles and three fumble recoveries as a senior ... Also blocked a field goal and one punt

PERSONAL — Born Oct. 9, 1985 ... Played at the same high school that produced former Auburn players Dameyune Craig, Larry Casher and DeMarco McNeil ... Son of Mary and Christopher Jackson ... Major: Business (Information Systems).

# **EVANS' CAREER DEFENSIVE STATS**

YEAR	G/GS	TT	UT	ΑT	TFL-YDS	QBS-YDS	FF/FR	PD	I/YDS	
2005	10/0	13	7	6	0.5-2	0.0-0	0/0	0	0/0	-
2006	8/0	2	1	1	0.0-0	0.0-0	0/0	0	0/0	
2007	13/9	64	36	28	0.5-2	0.0-0	0/0	5	1/19	
Totals	31/9	79	44	35	1.0-4	0.0-0	0/0	5	1/19	

#### **EVAN'S CAREER GAME HIGH STATS**


	No.	Opponent	Date							
Tackles	8	Kansas State	9/1/07							
		EVANS' GAME	-BY-0	GAM	E ST	ATS				
DATE		OPPONENT	TT	UT	AT	TFL-YDS	INT-YDS			
9/3/05		GEORGIA TECH			O NOT PI					
9/10/05		MISSISSIPPI STATE	3	3	0	0.0-0	0-0			
9/17/05		BALL STATE	1	1	0	0.0-0	0-0			
9/24/05		W. KENTUCKY	3	2	1	0.0-0	0-0			
10/1/05		SOUTH CAROLINA	4	1	3	0.0-0	0-0			
10/15/05		at Arkansas	0	0	0	0.0-0	0-0			
10/22/05		at LSU		DIE	) Not Pl	LAY				
10/29/05		OLE MISS	0	0	0	0.0-0	0-0			
11/5/05		at Kentucky	0	0	0	0.0-0	0-0			
11/12/05		at Georgia	2	0	2	0.5-2	0-0			
11/19/05		ALABAMA	0	0	0	0.0-0	0-0			
1/2/06		vs. Wisconsin (Capital One)	0	0	0	0.0-0	0-0			
DATE		OPPONENT	TT	UT	AT	TFL-YDS	INT-YDS			
9/2/06		WASHINGTON STATE	0	0	0	0.0-0	0-0			
9/9/06		at Mississippi State	0	0	0	0.0-0	0-0			
9/16/06		LSU	_	DID	NOT PI					
9/23/06		BUFFALO	0	0	0	0.0-0	0-0			
9/28/06		at South Carolina	·	-	O NOT PI					
10/7/06		ARKANSAS			) NOT PI					
10/14/06		FLORIDA			NOT PI					
10/21/06		TULANE	0	0	0	0.0-0	0-0			
10/28/06		at Ole Miss	0	0	0	0.0-0	0-0			
11/4/06		ARKANSAS STATE	2	1	1	0.0-0	0-0			
11/11/06		GEORGIA	2		NOT PI		0-0			
11/18/06		at Alabama	0	0	0	0-0.0	0-0			
1/1/07		vs. Nebraska (Cotton)	0	0	0	0.0-0	0-0			
1/1/07		vs. Nebraska (Colloir)	U	U	U	0.0-0	0-0			
DATE		OPPONENT	TT	UT	AT	TFL-YDS	INT-YDS			
9/1/07		KANSAS STATE	1	1	0	0.5-2	1-19			
9/8/07	*	SOUTH FLORIDA	14	5	9	0.0-0	0-0			
9/15/07	*	MISSISSIPPI STATE	8	4	4	0.0-0	0-0			
9/22/07	*	NEW MEXICO STATE	2	1	1	0.0-0	0-0			
9/29/07		at Florida	4	3	1	0.0-0	0-0			
10/6/07		VANDERBILT	6	4	2	0.0-0	0-0			
10/13/07		at Arkansas	5	3	2	0.0-0	0-0			
10/20/07		at LSU	7	4	3	0.0-0	0-0			
10/27/07		OLE MISS	6	3	3	0.0-0	0-0			
11/3/07	*	TENNESSEE TECH	5	3	2	0.0-0	0-0			
11/10/07		at Georgia	1	0	1	0.0-0	0-0			
11/24/07		ALABAMA	4	4	0	0.0-0	0-0			
12/31/07		vs. Clemson (Chick-fil-A)	1	1	0	0.0-0	0-0			



2007 — Third on team in rushing (448 yds) and third in scoring (42 pts) ... Led team in kickoff returns (399 yds) and is second in all-purpose yards (1,023) ... Caught at least one pass in eight straight games ... Had 219 yards (73.0 ypg) and four rushing touchdowns in three game stretch against New Mexico State, Florida, and Vanderbilt ... In first action at running back, rushed for a team-high 62 yards on 14 carries against South Florida ... Scored first career touchdown in second quarter on a 4-yard run ... Also returned two kickoffs for 71 yards against the Bulls ... Rushed for 40 yards on seven carries against Mississippi State and returned five kickoffs for 110 yards ... Also had first career reception, an 18-yarder against Bulldogs ... Ran for a career-best 103 yards and three touchdowns in win over New Mexico State ... The three TDs were the most by a Tiger since Kenny Irons had three at Kentucky in 2005 ... Had a 67-yard TD run with just 22 seconds remaining in the game ... 13 carries for 62 yards at Florida ... 11 touches for 49 rushing yards, including a career-long 22 yard TD run against Vanderbilt ...



Along with three catches for 26 yards and one 22-yard KOR, posted 102 all-purpose yards in Vanderbilt game ... Three carries for 9 yards and one kickoff return for 27 yards against Arkansas ... Netted 48 yards on four carries in win over Ole Miss ... Also hauled in two passes vs. Ole Miss (29 yds.) ... Led team with 52 yards rushing on 14 carries vs. Tennessee Tech... Rushed the ball three times for 18 yards and led the team in recieving with 53 yards on five catches and a touchdown vs. Clemson in the Chick-fil-A Bowl ... TD came on 22-yard catch from Kodi Burns.



**2006** — Redshirted ... Appeared in three games, seeing time against Washington State, Mississippi State and LSU.

HIGH SCHOOL — High School Coach: Al Hughes ... Threw for more than 1,000 yards and 20 touchdowns as a senior while rushing for 1,200 yards and 12 TD's ... Accounted for 32 touchdowns as a junior, rushing for 1,210 yards and passing for 1,020 ... Named All-Region Player of the Year as a junior ... Ranked No. 10 at the athlete position by *PrepStar* ... Ranked as the No. 23 athlete nationally and the No. 12 player from Georgia by Rivals.com ... Ranked No. 13 in Rivals Preseason Georgia Top 75 ... Rivals.com Rivals250 ... Ranked as the No. 15 safety by Scout.com ... Ranked as the No. 54 player in the Southeast by *Tom Lemming's Prep Football Report* ... Ranked No. 128 on collegefootballnews.com CFN Top 150 and the No. 17 running back ... Ranked No. 20 nationally by ESPN.com at the running back position and No. 143 on ESPN.com's ESPN 150 ... Ranked 80th on the *Mobile Register's* Super Southeast 120 list of prospects ... Named to the *Atlanta Journal-Constitution* Super Southern 100 ... Ranked as the No. 11 player from the state of Georgia by Georgia Sports Monthly ... Class 5A All-State football team honorable mention.

PERSONAL — Born Dec. 4, 1987 ... Son of Mario and Amika Fannin ... Major: Undecided.

# FANNIN'S CAREER RUSHING STATS

YEAR	G/GS	NO	YDS	AVG	TD	LP/OPPONENT	
2006	3/0	0	0	0.0	0		
2007	13/2	84	448	5.3	5	67/New Mexico State	
Totals	16/2	84	448	5.3	5	67/New Mexico State	

# FANNIN'S CAREER KOR STATS

YEAR	G	NO	YDS	AVG	TD	LP/OPPONENT
2006	3	0	0	0.0	0	
2007	13	19	399	21.0	0	40/Mississippi State
Totals	16	19	399	21.0	0	40/Mississippi State

## FANNIN'S CAREER RECEIVING STATS

YEAR	G/GS	NO	YDS	AVG	TD	LP/OPPONENT	
2006	3/0	0	0	0.0	0		
2007	13/2	18	176	9.8	2	22/Clemson	
Totals	16/2	18	176	9.8	2	22/Clemson	

## FANNIN'S CAREER GAME HIGH STATS

	No.	Opponent	Date	
Rush Attempts	15	New Mexico State	9/22/07	
Rush Yards	103	New Mexico State	9/22/07	
Rush TDs	3	New Mexico State	9/22/07	
Receptions	5	Clemson	12/31/07	
Rec. Yards	53	Clemson	12/31/07	
Kickoff Returns	5	Mississippi State	9/15/07	
Kick Ret. Yds.	110	Mississippi State	9/15/07	

#### FANNIN'S GAME-BY-GAME RUSHING STATS

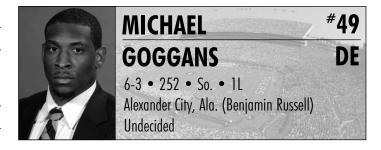
DATE		OPPONENT	ATT	YDS	Avg.	TD	TD Runs
9/1/07		KANSAS STATE	0	0	0.0	0	
9/8/07		SOUTH FLORIDA	14	62	4.4	1	4
9/15/07		MISSISSIPPI STATE	7	40	5.7	0	
9/22/07		NEW MEXICO STATE	15	103	6.9	3	1, 5, 67
9/29/07		at Florida	13	62	4.8	0	
10/6/07	*	VANDERBILT	11	54	4.9	1	22
10/13/07		at Arkansas	3	9	3.0	0	
10/20/07		at LSU	0	0	0.0	0	
10/27/07		OLE MISS	4	48	12.0	0	
11/3/07		TENNESSEE TECH	14	52	3.7	0	
11/10/07		at Georgia	0	0	0.0	0	
11/24/07		ALABAMA	0	0	0.0	0	
12/31/07	*	vs. Clemson (Chick-fil-A)	3	18	6.0	0	



**2008** — Joined team in January ... Participated in spring drills at quarterback before moving to safety ... Completed 2-of-6 passes for 12 yards in A-Day game.

HIGH SCHOOL — High School Coach: Dell McGee ... Earned *Ledger-Enquirer* All-Bi-City Offensive Player of the Year honors as a senior, passing for 1,567 yards and 13 touchdowns, while rushing for 742 yards and 15 touchdowns ... Class AAA Offensive Player of the Year by the *Atlanta Journal-Constitution* and first-team All-State selection by the AJC and Georgia Sports Writers Association as a senior ... Led team to its first state championship as a senior and semifinals as a junior ... As a junior, threw for 1,300 yards and 14 scores, while adding 730 yards and 12 touchdowns on the ground ... Ranked as the No. 31 athlete nationally by Rivals.com ... Also ranked as the No. 22 prospect in Georgia by Rivals.com ... Ranked No. 32 nationally among quarterbacks by Scout.com ... The No. 40-ranked prospect from Georgia by *SuperPrep* ... Named to *PrepStar's* All-Southeast Region team.

**PERSONAL** — Born Sept. 27, 1989 ... Son of Brenda and DeRon Furr, Sr ... Major: Undecided.



 ${\bf SPRING~2008}$  — Named the Most Improved Defensive Lineman by the coaching staff following spring drills.

**2007** — Action in every game ... Notched first career fumble recovery vs. Georgia ... Registered a solo tackle in loss to South Florida and in win at Florida ... Had best game of career versus Vanderbilt, totaling four tackles, including two tackles for loss (-3) and one quarterback sack (-2) ... Recorded one tackles, assisted, in win vs. Ole Miss.

**2007 SPRING** — Named the Mark Dorminey Defensive MVP of A-Day after finishing with five tackles, including three solo, with a quarterback hurry.

2006 — Redshirted.

HIGH SCHOOL — High School Coach: Carl Martin ... Named to the Alabama Sports Writers Association Class 5A All-State Defense as a senior ... Ranked as the nation's No. 9 tight end and as the 10th-best player from the state of Alabama by Rivals.com ... Ranked No. 11 in the Rivals Preseason Alabama Top 40 ... Rivals.com



Rivals 250 ... Ranked as the ninth-best tight end by PrepStar ... Ranked No. 10 at tight end by collegefootballnews.com ... Ranked No. 14 at tight end by ESPN.com ... Ranked No. 24 at his position by Scout.com ... Ranked No. 69 on the Mobile Register's Super Southeast 120 list of prospects.

PERSONAL — Born August 6, 1988 ... Son of Michael and April Goggans ... Major: Undecided.

## **GOGGAN'S CAREER DEFENSIVE STATS**

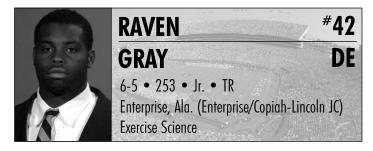
YEAR	G/GS	TT	UT	ΑT	TFL-YDS	QBS-YDS	FF/FR	PD	I/YDS	
2007	13/0	9	4	5	2.0-3	1.0-2	0/1	0	0-0	

### **GOGGAN'S CAREER GAME HIGH STATS**

	No.	Opponent	Date
Tackles	4	Vanderbilt	10/6/07
Tackles for loss	2.0	Vanderbilt	10/6/07
Sacks	1.0	Vanderbilt	10/6/07

#### GOGGAN'S GAME-BY-GAME STATS

	do domino dim	111 111			11110		
DATE	OPPONENT	TT	UT	ΑT	TFL-YDS	QBS-YDS	
9/1/07	KANSAS STATE	0	0	0	0.0-0	0.0-0	
9/8/07	SOUTH FLORIDA	1	1	0	0.0-0	0.0-0	
9/15/07	MISSISSIPPI STATE	0	0	0	0.0-0	0.0-0	
9/22/07	NEW MEXICO STATE	0	0	0	0.0-0	0.0-0	
9/29/07	at Florida	1	0	1	0.0-0	0.0-0	
10/6/07	VANDERBILT	4	2	2	2.0-3	1.0-2	
10/13/07	at Arkansas	0	0	0	0.0-0	0.0-0	
10/20/07	at LSU	0	0	0	0.0-0	0.0-0	
10/27/07	OLE MISS	1	0	1	0.0-0	0.0-0	
11/3/07	TENNESSEE TECH	1	1	0	0.0-0	0.0-0	
11/10/07	at Georgia	1	0	1	0.0-0	0.0-0	
11/24/07	ALABAMA	0	0	0	0.0-0	0.0-0	
12/31/07	vs. Clemson (Chick-fil-A)	0	0	0	0.0-0	0.0-0	

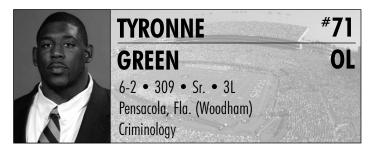


2008 — Joined team in January ... Participated in spring drills.

JUNIOR COLLEGE — Selected All-State and All-Region his freshman season at Copiah-Lincoln Community College ... In 2007, earned NJCAA Pre-Season First Team All-America honors ... Rated the No. 3 overall JC prospect in the nation by Rivals.com ... Signed with Auburn out of high school ... No. 2 overall JC prospect nationally by SuperPrep.

HIGH SCHOOL — High School Coach: Kevin Collins ... Totaled 62 tackles, 10 sacks, 12 tackles for loss, five fumble recoveries and 20 quarterback hurries as a senior ... Caught 12 passes for 156 yards and 3 touchdowns ... Selected to the Class 6A All-State Team by the Alabama Sports Writers Association as a senior, and honorable mention as a junior ... Registered 71 tackles and 10.5 sacks his junior season and returned a fumble 40 yards for a touchdown ... As a junior, played in the Alabama High School Athletic Association North-South All-Star Game ... Ranked as the No. 51 overall player in the country and No. 13 in the Southeast (No. 2 DE) by Tom Lemming's Prep Football Report ... Ranked 13th nationally among strongside defensive ends and the No. 7 player in the state of Alabama by Rivals.com ... Ranked No. 6 in the Rivals Preseason Alabama Top 40 ... Rivals.com Rivals250 ... Ranked No. 41 nationally at the defensive end position by ESPN.com ... Ranked No. 146 on collegefootballnews.com's CFN Top 150 and No. 16 among defensive ends ... Rated as the No. 22 defensive end nationally by Scout.com ... Rated No. 4 on the Birmingham News Super Senior 2006 ... Ranked 86th on the Mobile Register's Super Southeast 120 list of prospects ... Named to the Atlanta Journal-Constitution Super Southern 100.

PERSONAL — Born Nov. 4, 1986 ... Son of Tracie Myhand ... Major: Exercise Science.



CAREER - Played in 30 career games, including 13 starts.

2008 — Lindy's Preseason Second Team All-American ... Athlon Sports Preseason Second Team All-SEC.

**2007** — Started every game at left guard ... Named Southeastern Conference Offensive Lineman of the Week on Oct. 8 after helping Auburn to a victory over Vanderbilt ... Received the Ken Rice Award, presented annually to Auburn's best blocking lineman ... Against Vandy, posted a 92 percent overall mark, while registering a 103 percent on



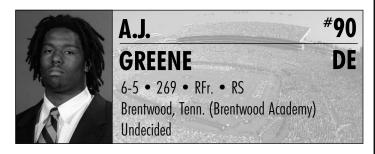
assignments ... Made first career start (left guard) against Kansas State ... Finished with an 84 percent overall grade, including a 99 percent on assignments in 71 plays against the Wildcats ... Against South Florida had an 87 percent overall and graded at 95 percent on assignments ... Against Mississippi State, recorded an 86 percent overall ... Against New Mexico State, posted team-high on overall grade (96 percent) and assignments (103 percent) ... At Florida, had overall grade of 80 percent and 96 percent on assignments ... Had a 91 percent overall grade at LSU ... Played 77 snaps in win vs. Ole Miss with an overall grade of 86 percent ... Had an 87 percent overall grade vs. Tennessee Tech ... Recorded a team-best grade of 94 percent overall on 65 snaps vs. Alabama.

2006 — Saw time in all 13 games as a backup offensive guard.

2005 — Moved to offensive guard from defensive tackle prior to the season ... Played in four games ... Saw action against Ball State, Western Kentucky, South Carolina and Ole Miss. 2004 — Redshirted.

HIGH SCHOOL — High School Coach: Mike Sherrill ... Played in only five games as a senior due to injuries ... Registered 34 tackles, three sacks, nine quarterback hurries, three broken up passes and an interception ... Also lettered in basketball.

PERSONAL — Born April 6, 1986 ... Son of Virginia and Jimmy Green ... Major: Criminology.

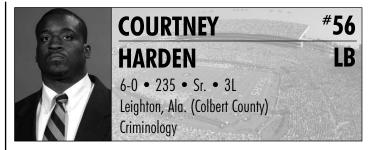


2007 — Redshirted

 $\textbf{HIGH SCHOOL} - \textbf{High School Coach: Carlton Flatt} \dots \textbf{Recorded 46 tackles and six}$ sacks while helping Brentwood Academy to the Div. II Class 3A State Championship his senior year ... Ranked No. 50 at defensive end and the No. 17 overall recruit in Tennessee by Rivals.com ... Named a finalist for Div. II, Class 3A Lineman of the Year in 2006 ... Attended the same high school as current Tiger Mike Berry and former Tiger King Dunlap.

PERSONAL — Born September 25, 1989 ... Son of Sonya Farley-Greene and Aubrey Greene Sr. ... Major: Undecided.





2007 — Appeared in 12 games ... Registered back-to-back career-high tackle efforts, posting five tackles, including three solo against Mississippi State and six tackles (four solo) against New Mexico State.

**2006** — Played in all 13 games ... Finished with five tackles ... Posted two tackles against Buffalo ... Finished with two assisted tackles against LSU.

2005 — Played in eight games ... Posted six tackles, including two apiece against Mississippi State, Western Kentucky and South

Carolina ... Recovered a fumble against Mississippi State.

2004 — Redshirted.

HIGH SCHOOL — High School Coach: Steve Mask ... Had senior season cut short by an injury but still gained 275 yards on 24 carries and three touchdowns from full-back position and registered 33 solo tackles, three sacks, a fumble recovery and an interception on defense ... As a junior, totaled 83 tackles and two sacks ... Also played running back and ran for 823 yards and five touchdowns ... Helped lead Colbert County to a 12-3 record and a state runner-up finish ... *Mobile Register* Best of the Rest ... *PrepStar* All-Region.

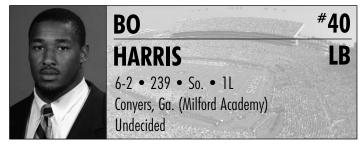
 ${\bf PERSONAL}$  — Born May 18, 1985 ... Son of Marlet and Greg Wilson ... Major: Criminology.

### HARDEN'S CAREER DEFENSIVE STATS

YEAR	G/GS	TT	UT	ΑT	TFL-YDS	QBS-YDS	FF/FR	PD	I/YDS	
2005	9/0	6	3	3	0.0-0	0.0-0	0/1	1	0-0	
2006	13/0	5	1	4	0.0-0	0.0-0	0/0	0	0-0	
2007	12/0	15	8	7	0.0-0	0.0-0	0/0	0	0-0	
Totals	34/0	26	12	14	0.0-0	0.0-0	0/1	1	0/0	

## HARDEN'S CAREER GAME HIGH STATS

	No.	Opponent			Date			
Tackles	6	New Mexico State	!		9/22/07	,		
	HA	RDEN'S GAN	ИЕ-ВҮ	-GAI	ME S'	TATS		
DATE	OPPO	DNENT	TT	UT	ΑT	TFL-YDS	INT-YDS	
9/1/07	KANS	SAS STATE	0	0	0	0.0-0	0-0	
9/8/07	SOUT	'H FLORIDA	1	0	1	0.0-0	0-0	
9/15/07	MISS	ISSIPPI STATE	5	3	2	0.0-0	0-0	
9/22/07	NEW	MEXICO STATE	6	4	2	0.0-0	0-0	
9/29/07	at Flo	rida	0	0	0	0.0-0	0-0	
10/6/07	VAND	ERBILT	2	0	2	0.0-0	0-0	
10/13/07	at Ark	ansas	0	0	0	0.0-0	0-0	
10/20/07	at LS	U	0	0	0	0.0-0	0-0	
10/27/07	OLE	MISS	0	0	0	0.0-0	0-0	
11/3/07	TENN	IESSEE TECH	1	1	0	0.0-0	0-0	
11/10/07	at Ge	orgia		DIE	NOT P	LAY		
11/24/07	ALAB	AMA	0	0	0	0.0-0	0-0	
12/31/07	vs. Cl	emson (Chick-fil-A)	0	0	0	0.0-0	0-0	



SPRING 2008 — Missed spring drills after having shoulder surgery in December. 2007 — Played in 11 games, with one start (Alabama) ... Registered four tackles in first career start vs. Alabama ... Had productive outing vs. Georgia with first-career TFL (-4) and one forced fumble ... Also had two solo tackles vs. UGA ... Established careerhigh with three tackles at LSU ... Had two tackles each Mississippi State, Vanderbilt and Arkansas ... Had a stop and two QB pressures against New Mexico State ... One tackle against Florida while seeing most action of season.

**PREP SCHOOL** — Played linebacker, defensive end and running back for Milford ... Played all 10 games on defense and eight on offense ... Ranked 13th in Rivals Prep School Top 50.

HIGH SCHOOL — High School Coach: Al Pellegrino ... Starred as a quarterback, running back and linebacker in high school ... Rushed for 1,128 yards and 19 touchdowns with a 9.6 yards per carry average as a senior ... Returned three punts and a kickoff for touchdowns his senior year ... Atlanta Journal-Constitution Super 11 running back ... Class 4A honorable mention all-state defensive team as a senior ... Named the Rockdale Citizen's Co-Offensive Player of the Year ... As a junior, had 34 tackles, nine sacks, three forced fumbles and one blocked punt while rushing for 859 yards and 12 touchdowns on 153 carries ... Ranked No. 21 at his position by Scout.com ... Ranked No. 29 nationally at outside linebacker by ESPN.com ... Ranked as the No. 56 outside linebacker by Rivals.com ... Ranked No. 19 in the Rivals Preseason Georgia Top 75 ... Ranked 91st on the Mobile Register's Super Southeast 120 list of prospects ... Named to the Atlanta Journal-Constitution Super Southern 100 ... Ranked as the No. 16 player from the state of Georgia by Georgia Sports Monthly.

PERSONAL — Born August 13, 1987 ... Son of Phyllis Harris ... Major: Undecided.

### HARRIS' CAREER DEFENSIVE STATS

YEAR	G/GS	TT	UT	ΑT	TFL-YDS	QBS-YDS	FF/FR	PD	I/YDS	
2007	11/1	18	8	10	1.0-4	0.0-0	1/0	0	0-0	

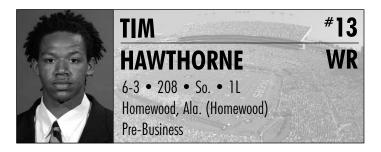
## HARRIS' CAREER GAME HIGH STATS

	No.	Opponent	Date
Tackles	4	Alabama	11/24/07
Tackles for loss	1.0	Georgia	11/10/07

### HARRIS' GAME-BY-GAME STATS

				_	_		
DATE	OPPONENT	TT	UT	ΑT	TFL-YDS	INT-YDS	
9/1/07	KANSAS STATE	0	0	0	0.0-0	0-0	
9/8/07	SOUTH FLORIDA	0	0	0	0.0-0	0-0	
9/15/07	MISSISSIPPI STATE	2	0	2	0.0-0	0-0	
9/22/07	NEW MEXICO STATE	1	0	1	0.0-0	0-0	
9/29/07	at Florida	1	0	1	0.0-0	0-0	
10/6/07	VANDERBILT	2	1	1	0.0-0	0-0	
10/13/07	at Arkansas	2	2	0	0.0-0	0-0	
10/20/07	at LSU	3	1	2	0.0-0	0-0	
10/27/07	OLE MISS		DID	NOT P	_AY		
11/3/07	TENNESSEE TECH	1	1	0	0.0-0	0-0	
11/10/07	at Georgia	2	2	0	1.0-4	0-0	
11/24/07	* ALABAMA	4	0	4	0.0-0	0-0	
12/31/07	vs. Clemson (Chick-fil-A)		DID	NOT P	LAY		





2007 — Saw playing time in every game ... Notched third career start vs. Tennessee Tech and had one catch for 19 yards ... Made first career start in SEC opener against Mississippi State ... Tallied first career reception, a 4-yard catch from Brandon Cox, in the New Mexico State game ... One catch for 12 yards in Vanderbilt win... Had one catch for 12 yards in win vs. Clemson in the Chick-fil-A Bowl.

2006 — Redshirted.

HIGH SCHOOL — High School Coach: Bob Newton ... As a senior, caught 72 passes for 996 yards and eight scores ... Named to the Alabama Sports Writers Association Super 12 and the Class 5A all-state team ... As a junior, had 84 receptions for 1,360 yards with 14 touchdowns en route to first-team all-state honors ... Set season and career receiving records at Homewood ... Ranked No. 4 nationally at wide receiver and as the No. 2 player in the state of Alabama by Rivals.com ... Ranked 49th in the Rivals 100 ... Ranked No. 2 in the Rivals Preseason Alabama Top 40 ... Rivals.com Rivals 250 ... Ranked No. 5 nationally among wide receivers by *PrepStar* ... Ranked as the No. 7 wide receiver by Scout.com and is No. 72 on the Scout.com National Hot 100 ... Ranked 23rd at WR by ESPN.com ... Ranked as the No. 138 overall player in the country and No. 38 in the Southeast by Tom Lemming's Prep Football Report ... Rated No. 2 on the Birmingham News Super Senior 2006 ... An Atlanta Journal-Constitution Super Southern 100 receiver ... Ranked fifth on the Mobile Register's Super Southeast 120 list of prospects ... Named to The Tampa Tribune's fourth annual Best of the South team as an honorable mention selection.

PERSONAL — Born Oct. 23, 1987 ... Son of Theo and Donna Hawthorne ... Major: Pre-Business.

## HAWTHORNE'S CAREER RECEIVING STATS

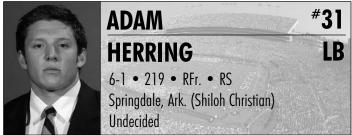
YEAR	G/GS	NO	YDS	AVG	TD	LP/OPPONENT
2007	13/3	4	47	11.8	0	8/New Mexico State

# HAWTHORNE'S CAREER GAME HIGH STATS

	No.	Opponent	Date	
Receptions	1	4x (last vs. Clemson)	12/31/07	
Rec. Yards	19	Tennessee Tech	11/3/07	

### HAWTHORNE'S GAME-BY-GAME STATS

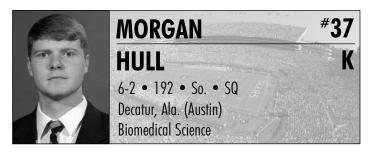
DATE	OPPONENT	REC	YDS	AVG	TD
9/1/07	KANSAS STATE	0	0	0.0	0
9/8/07	SOUTH FLORIDA	0	0	0.0	0
9/15/07	* MISSISSIPPI STATE	0	0	0.0	0
9/22/07	NEW MEXICO STATE	1	4	4.0	0
9/29/07	at Florida	0	0	0.0	0
10/6/07	* VANDERBILT	1	12	12.0	0
10/13/07	at Arkansas	0	0	0.0	0
10/20/07	at LSU	0	0	0.0	0
10/27/07	OLE M ISS	0	0	0.0	0
11/3/07	* TENNESSEE TECH	1	19	19.0	0
11/10/07	at Georgia	0	0	0.0	0
11/24/07	ALABAMA	0	0	0.0	0
12/31/07	vs. Clemson (Chick-fil-A)	1	12	12.0	0



2007 — Redshirted

HIGH SCHOOL — High School Coach: Josh Floyd ... Recorded 101 tackles as a senior at Shiloh Christian School ... Led Shiloh to a perfect 14-0 record and the 3A state championship in 2006 ... Led his team with six tackles and a sack in the 3A state championship game ... Was selected First Team All-Area, All-State and All-Southern team as a senior ... Ranked No. 20 in Arkansas Top 20 by Rivals.com ...Ranked 59th at inside linebacker by Espn.com ... Named to the Orlando Sentinel's All-Southern Team ... Named 3A All-State by the Arkansas Sports Writers Association ... Named All-Area by the Northwest Arkansas Morning News.

PERSONAL — Born May 1, 1989 ... Son of Lisa and former Auburn linebackers coach Reggie Herring ... Major: Undecided.



2007 — Appeared in two games, Kansas State and Tennessee Tech ... Averaged 54.8 vards on five kickoffs.

HIGH SCHOOL — High School Coach: David Norwood.

PERSONAL — Born Aug. 3, 1989 ... Son of Greer and Gran Hull ... One sister, Whitney, 21 ... Major: Biomedical Science.



SPRING 2008 — Named the Most Improved Lineman by the coaching staff follow-

**2007** — Saw action in three games ... First collegiate snap came against New Mexico State ... Also saw limited game action against Vanderbilt and Tennessee Tech.

2006 — Redshirted.

HIGH SCHOOL — High School coach: Al Hughes ... Started both ways for Lovejoy his senior season at offensive and defensive tackle, finishing with 30 pancake blocks, 89 tackles and 12 sacks and returning two fumbles for touchdowns ... Finished his career with 219 tackles and 31 sacks ... Ranked No. 56 among defensive linemen by Rivals.com ... Ranked No. 48 in the Rivals Postseason Georgia Top 50 ... Ranked as the No. 43 player from the state of Georgia by Georgia Sports Monthly.

PERSONAL — Born June 10, 1988 ... Son of Lee and Cynthia Isom ... Major: Undecided.





2007 — Played in nine games, starting in four ... Made 19 tackles, including 10 solo ... Started in season opener against Kansas State, registering a pair of tackles ... Registered three assisted tackles in South Florida game before leaving in the first half with a left shoulder injury ... Missed four and a half games before returning to see limited action on special teams at Arkansas ... Registered one tackle, solo, vs. Ole Miss ... Recorded season-high five tackles, including four solo, vs. Tennessee Tech ... Returned to starting lineup vs. Alabama ... Notched



three tackles against Crimson Tide... Finished with two tackles against Clemson in the Chickfil-A Bowl.

**2006** — Played in all 13 games, starting six ... Finished with 33 tackles, including three for loss ... Posted three solo tackles against Nebraska in a start at the Cotton Bowl ... Led Auburn with six tackles and finished with a sack (-10) against Arkansas State ... Credited with two assisted tackles against Tulane ... Finished with two tackles against South Carolina ... Tied for Auburn's team lead with seven tackles against Buffalo, posting one for a loss (-3) ... Also credited with three quarterback hurries against the Bulls ... Finished with five tackles, good for second on the team, against LSU ... Posted a tackle for loss (-4) against the Tigers ... Tied for second on the team with five tackles, including four solo, against Mississippi State ... Tied for second on the team with four tackles, three solo, against Washington State.

**2005** — *The Sporting News SEC All-Freshman Team* … Played in 11 games … Posted three tackles, including two solo, against Ole Miss … Finished with three tackles against South Carolina … Was among Auburn's leaders with four tackles against Western Kentucky … Paced Auburn with nine tackles, including seven solo, with one tackle for loss (-1) against Ball State.

2004 — Redshirted.

**HIGH SCHOOL** — High School Coach: Charles Graves ... Totaled 401 tackles in three years at linebacker ... As a senior, registered 184 tackles, 10 sacks and four forced fumbles ... Returned two fumbles for touchdowns ... Also saw time at running back and rushed for more than 400 yards ... Alabama Sports Writers Class 4A All-State team ... *Mobile Register* All-Region team.

**PERSONAL** — Born Nov. 22, 1985 ... Son of Rosie and Merrill Johnson ... Major: Criminology.

## **JOHNSON'S CAREER DEFENSIVE STATS**

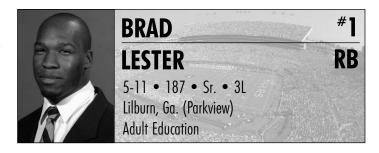
		,								
YEAR	G/GS	TT	UT	ΑT	TFL-YDS	QBS-YDS	FF/FR	PD	I/YDS	
2005	11/0	21	11	10	1.0-1	0.0-0	0/0	0	0/0	
2006	13/6	35	20	15	3.0-17	1.0-10	0/0	0	0/0	
2007	9/4	19	10	9	0.0-0	0.0-0	0/0	0	0/0	
Totals	33/10	75	41	34	4.0-18	1.0-10	0/0	0	0/0	

# JOHNSON'S CAREER GAME HIGH STATS

	NO.	Opponent	Date	
Tackles	9	Ball State	9/17/05	
Tackles for loss	1.0	4x (last vs. Arkansas State)	11/4/06	
Sacks	1.0	Arkansas State	11/4/06	

### JOHNSON'S GAME-BY-GAME STATS

DATE	OPPONENT	TT	UT	AT	TFL-YDS	INT-YDS	
9/3/05	GEORGIA TECH		DID	NOT PI	LAY		
9/10/05	MISSISSIPPI STATE	0	0	0	0.0-0	0-0	
9/17/05	BALL STATE	9	7	2	1.0-1	0-0	
9/24/05	W. KENTUCKY	4	1	3	0.0-0	0-0	
10/1/05	SOUTH CAROLINA	3	0	3	0.0-0	0-0	
10/15/05	at Arkansas	0	0	0	0.0-0	0-0	
10/22/05	at LSU	0	0	0	0.0-0	0-0	
10/29/05	OLE MISS	3	1	2	0.0-0	0-0	
11/5/05	at Kentucky	1	1	0	0.0-0	0-0	
11/12/05	at Georgia	1	1	0	0.0-0	0-0	
11/19/05	ALABAMA	0	0	0	0.0-0	0-0	
1/2/06	vs. Wisconsin (Capital One)	0	0	0	0.0-0	0-0	
DATE	OPPONENT	TT	UT	ΑT	TFL-YDS	INT-YDS	
9/2/06	WASHINGTON STATE	4	3	1	0.0-0	0-0	
9/9/06	at Mississippi State	5	4	1	0.0-0	0-0	
9/16/06	* LSU	5	3	2	1.0-4	0-0	
9/23/06	* BUFFALO	7	4	3	1.0-3	0-0	
9/28/06	* at South Carolina	2	1	1	0.0-0	0-0	
10/7/06	* ARKANSAS	0	0	0	0.0-0	0-0	
10/14/06	FLORIDA	0	0	0	0.0-0	0-0	
10/21/06	TULANE	2	0	2	0.0-0	0-0	
10/28/06	* at Ole Miss	1	0	1	0.0-0	0-0	
11/4/06	ARKANSAS STATE	6	2	4	1.0-10	0-0	
11/11/06	GEORGIA	0	0	0	0-0.0	0-0	
11/18/06	at Alabama	0	0	0	0-0.0	0-0	
1/1/07	* vs. Nebraska (Cotton)	3	3	0	0.0-0	0-0	
DATE	OPPONENT	TT	UT	ΑT	TFL-YDS	INT-YDS	
9/1/07	* KANSAS STATE	2	1	1	0.0-0	0-0	
9/8/07	* SOUTH FLORIDA	3	0	3	0.0-0	0-0	
9/15/07	MISSISSIPPI STATE			NOT P			
9/22/07	NEW MEXICO STATE			NOT P			
9/29/07	at Florida			NOT P			
10/6/07	VANDERBILT			NOT P			
10/13/07	at Arkansas	0	0	0	0.0-0	0-0	
10/20/07	at LSU	0	0	0	0.0-0	0-0	
10/27/07	OLE MISS	1	1	0	0.0-0	0-0	
11/3/07	TENNESSEE TECH	5	4	1	0.0-0	0-0	
11/10/07	at Georgia	3	3	0	0.0-0	0-0	
11/24/07 12/31/07	* ALABAMA * vs. Clomson (Chick fil A)	3 2	0 1	3 1	0.0-0 0.0-0	0-0	
12/31/07	* vs. Clemson (Chick-fil-A)	2	- 1	- 1	0.0-0	0-0	



**CAREER** — Has six multiple-touchdown efforts ... 20 career touchdowns in 325 touches, for an average of one TD every 16.3 touches ... Is 24th all-time at Auburn in career rushing yards with 1,400 ... Is 14 yards shy of tying Monk Gafford (1,414) for 23rd all-time ... Is 86 yards shy of tying Tommy Lorino (1956-58) for 22nd all-time with 1,486 yards and 134 yards shy of tying Terry Henley (1970-72) for 21st all-time with 1,534 yards.

**2007** — Coaches' Preseason All-SEC Third Team ... The Sporting News Preseason All-SEC Second Team ... Second on team with 125 rushes for 530 yards ... Had career-best 96 yards on career-high 23 carries vs. Ole Miss ... Scored a 1-yard rush TD vs. Rebels for 20th career score ... Rushed for 77 yards on 13 carries with two touchdowns ... Had 46 yards on eight carries and one TD in first half against Vandy ... Made first start of season at Arkansas, finishing with a game-high 111 all-purpose yards, including 89 rushing yards on 21 carries ... Had a key 22-yard kickoff return late in the fourth quarter that helped set up game-winning drive ... Rushed for 45 yards on 16 carries vs. Georgia ... Rushed for a career-best 98 yards on 22 carries vs. Alabama... Rushed the ball 14 times for 57 yards and caught three passes for 24 yards in the Chick-fil-A Bowl vs. Clemson ... Missed first five games due to an academic suspension.



2006 — Second on the team with 104 carries for 510 vards ... Led Auburn with nine rushing touchdowns ... Tied for fifth in the SEC with 5.0 points scored per game (non-kickers) ... Led Auburn with 10 total touchdowns, including nine on the ground ... Did not play against Nebraska in the Cotton Bowl ... Posted 15 carries against Alabama, rushing for 54 yards and a 12yard touchdown in the second quarter ... Rushed the ball five times for 40 yards against Georgia ... Ran for a 21-yard touchdown in the second quarter against the Bulldogs ... Ran the ball 12



times and finished with 62 yards against Arkansas State ... Also returned one kickoff for 34 yards against the Indians ... Received 14 carries against Ole Miss, finishing with 49 yards and a 6-yard touchdown in the third quarter ... Started and rushed for 23 yards and a 2-yard touchdown on six carries against Tulane ... Also caught a 36-yard pass against the Green Wave ... Carried the ball 17 times against Florida, rushing for a career-high 94 yards (5.5 yards per carry) ... Named the Coaches' Co-Offensive Player of the Week for his efforts against the Gators ... Rushed four times for 28 yards against Arkansas ... Carried the ball three times for 24 yards on Auburn's scoring drive (touchdown) against the Razorbacks ... Returned three kicks for 100 yards against Arkansas, including a season-high 68-yarder ... Started his first game of the season and rushed for his third-multiple touchdown game of the season against Buffalo ... Rushed for touchdowns of 2 and 4 yards and finished with 83 on the ground overall ... Had his second straight multiple-touchdown effort, rushing for scores from 2 and 20 yards against Mississippi State ... Rushed for 40 yards on five carries against the Bulldogs ... Rushed for a 12-yard touchdown and caught a 34-yard touchdown pass from Brandon Cox on a swing pass against Washington State ... Marked his third career multiple-TD game and his first by rushing and receiving ... Rushed for 37 yards against the

2005 - Named SEC Freshman of the Week (Sept. 19) after the Ball State game ... Received Freshman of the Week honors again after the South Carolina game (Oct. 3) ... Played in eight games, starting one ... Second on the team with 339 yards rushing ... Rushed seven times for 31 yards against Wisconsin in the Capital One Bowl ... Also returned one kickoff for 15 yards against the Badgers ... Returned against Georgia after missing three games and rushed two times for 34 yards ... First carry against the Bulldogs was a 30-yard rush up the middle in the second quarter ... Missed the Kentucky, Ole Miss and Arkansas games due to injury ... Saw limited action against Arkansas ... Suffered a strained right groin in the first quarter against the Razorbacks ... Finished with seven carries for 32 yards against Arkansas ... Posted his second multiple touchdown game of the season, and led Auburn with 13 carries for 53 yards against South Carolina ... Scored on touchdown runs of 1 and 4 yards, respectively, against the Gamecocks ... Had one kickoff return for 43 yards against South Carolina ... Named the Coaches' Offensive Player of the Week for his efforts against Western Kentucky ... Carried the ball 10 times against Western Kentucky ... Finished with 64 yards against the Hilltoppers, including a 20-yard carry in the third quarter ... Posted one 45-yard kickoff against Western Kentucky ... Rushed seven times for 91 yards against Ball State, rushing for touchdowns of 1 and 3 yards, respectively ... Posted a career-best 70-yard run, the third longest by an AU freshman, in the fourth quarter against the Cardinals that put Auburn on Ball State's 10 ... Also returned a 93-yard kickoff for a touchdown in the third quarter against the Cardinals ... Became the first Auburn player to return a kick for a touchdown since Tim Carter (100 yards) against LSU in 2000 ... Second on the team with 34 rushing yards against Mississippi State, including a 22-yarder in the third quarter ... Scored his first career touchdown, a 6-yard rush up the middle in the fourth quarter, against the Bulldogs.

2004 — Played in three games ... Had three-carry effort against The Citadel, rushing for 17 yards ... Returned one kickoff against Mississippi State for 32 yards.

HIGH SCHOOL — High School Coach: Cecil Flowe ... Rushed for 2,090 yards and 27 touchdowns as a senior ... Ran for 1,630 yards on 181 carries and 15 touchdowns as a junior ... Helped lead Parkview to a state title in 2002 ... Two-time Georgia 5A All-State team ... Played in the Georgia North-South All-Star Game ... Mobile Register Super Southeast 120 ... Atlanta Journal-Constitution Super Southern 100 ... PrepStar All-American ... SuperPrep All-Region team ... TheInsiders.com South Hot 100 and Georgia Top 20 ... Rivals.com Top 40 running backs ... Rivals.com Georgia Top 50.

PERSONAL — Born Oct. 24, 1985 ... Son of Phillis and Willie Miller ... Major: Adult Education.

#### LESTER'S CAREER RUSHING STATS

YEAR	G/GS	NO	YDS	AVG	TD	LP/OPPONENT
2004	3/0	10	21	2.1	0	11/The Citadel
2005	8/1	52	339	6.5	5	70/Ball State
2006	12/2	104	510	4.9	9	33/Florida
2007	7/5	125	530	4.2	3	17/Vanderbilt
Totals	30/8	201	1/100	12	17	70/Rall State

#### LESTER'S CAREER KOR STATS

YEAR	G	NO	YDS	AVG	TD	LP/OPPONENT	
2004	3/0	3	75	25.0	0	32/Mississippi State	
2005	8/1	4	196	49.0	1	93/Ball State	
2006	12/2	6	158	26.3	0	68/Arkansas	
2007	7/5	6	96	16.0	0	22/Arkansas	
Totals	30/8	19	525	27.6	1	93/Ball State	

#### LESTER'S CAREER RECEIVING STATS

YEAR	G/GS	NO	YDS	AVG	TD	LP/OPPONENT
2004	3/0	0	0	0.0	0	
2005	8/1	3	52	17.3	1	38/Western Kentucky
2006	12/2	6	87	14.5	1	36/Tulane
2007	7/5	10	82	8.2	0	18/LSU
Totals	30/8	19	221	11.6	2	38/Western Kentucky

## LESTER'S CAREER GAME HIGH STATS

	No.	Opponent	Date
Rush Attempts	23	Ole Miss	10/27/07
Rush Yards	98	Alabama	11/24/07
Rush TDs	2	5x (last vs. Vanderbilt)	10/6/07
Receptions	5	LSU	10/20/07
Rec. Yards	56	LSU	10/20/07
Rec. TDs	1	2x (last vs. Washington State)	9/2/06
Kickoff Returns	3	Arkansas	10/7/06
Kick Ret. Yds.	100	Arkansas	10/7/06

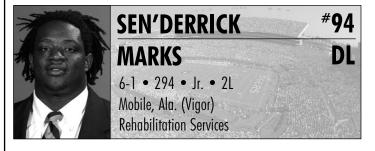
#### LESTER'S GAME-BY-GAME RUSHING STATS

DATE		OPPONENT	ATT	YDS	Avg.	TD	TD Runs
		****					ID Rulis
9/3/05		GEORGIA TECH	0	0	0.0	0	
9/10/05		MISSISSIPPI STATE	6	34	5.7	1	6
9/17/05		BALL STATE	7	91	13.0	2	1, 3
9/24/05		W. KENTUCKY	10	64	6.4	0	
10/1/05		SOUTH CAROLINA	13	53	4.1	2	1, 4
10/15/05	*	at Arkansas	7	32	4.6	0	
10/22/05		at LSU		DI	D NOT PLAY	,	
10/29/05		OLE MISS		DI	D NOT PLAY	•	
11/5/05		at Kentucky		DI	D NOT PLAY	,	
11/12/05		at Georgia	2	34	17.0	0	
11/19/05		ALABAMA		DI	D NOT PLAY	,	
1/2/06		vs. Wisconsin (Capital One)	7	31	4.4	0	
DATE		OPPONENT	ATT	YDS	Avg.	TD	TD Runs
9/2/06		WASHINGTON STATE	6	37	6.2	1	12
9/9/06		at Mississippi State	5	40	8.0	2	2, 20
9/16/06		LSU	2	0	0.0	0	

-,		• · · • · · · · · · · · · · · · · · · ·			, g.			
9/2/06		WASHINGTON STATE	6	37	6.2	1	12	
9/9/06		at Mississippi State	5	40	8.0	2	2, 20	
9/16/06		LSU	2	0	0.0	0		
9/23/06	*	BUFFALO	18	83	4.6	2	2, 4	
9/28/06		at South Carolina	0	0	0.0	0		
10/7/06		ARKANSAS	4	28	7.0	0		
10/14/06		FLORIDA	17	94	5.5	0		
10/21/06	*	TULANE	6	23	3.8	1	2	
10/28/06		at Ole Miss	14	49	3.5	1	6	
11/4/06		ARKANSAS STATE	12	62	5.2	0		
11/11/06		GEORGIA	5	40	8.0	1	21	
11/18/06		at Alabama	15	54	3.6	1	12	
1/1/07		vs. Nebraska (Cotton)		D	ID NOT PLA	Υ		



DATE		OPPONENT	ATT	YDS	Avg.	TD	TD Runs
9/1/07		KANSAS STATE		DI	D NOT PLAY		
9/8/07		SOUTH FLORIDA		DI	D NOT PLAY		
9/15/07		MISSISSIPPI STATE		DI	D NOT PLAY		
9/22/07		NEW MEXICO STATE		DI	D NOT PLAY		
9/29/07		at Florida		DI	D NOT PLAY		
10/6/07		VANDERBILT	13	77	5.9	2	17, 5
10/13/07	*	at Arkansas	21	89	4.2	0	
10/20/07	*	at LSU	16	68	4.2	0	
10/27/07	*	OLE MISS	23	96	4.2	1	1
11/3/07		TENNESSEE TECH		DI	D NOT PLAY		
11/10/07	*	at Georgia	16	45	2.8	0	
11/24/07	*	ALABAMA	22	98	4.5	0	
12/31/07		vs. Clemson (Chick-fil-A)	14	57	4.1	0	



**CAREER** — Has made 26 consecutive starts, which is tied with Rodgerigus Smith for the longest active streak on the team.

2008 — Playboy Preseason All-America ... Lindy's Preseason First Team All-American ... Named to Outland Trophy and Nagurski watch lists ... Athlon Sports Preseason Third Team All-SEC ... Phil Steele's Preseason Third Team All-SEC ... Blue Ribbon College Football Yearbook Preseason All-SEC Team.

**SPRING 2008** — Named the Eddie Welch Attitude and Effort

Award on defense by the coaching staff following spring drills ... Defensive MVP of A-Day after tallying three tackles including a quarterback sack (-7).

2007 — Athlon Sports Preseason All-SEC Second Team ... Eighth on team with 43 tackles and third in tackles for loss with 9.0 (-35) ... Had at least one tackle last 12 games ... Had a sack (.5/-4) and two tackles and a QB hurry against Alabama ... Registered four tackles, three solo, vs. UGA ... Had one of better games of season against LSU, recording five stops including two tackles for loss (-13) and first quarterback sack (-11) of season ... Had 4.5 TFLs in four games from Sept. 29 - Oct. 20 ... Recorded three quarterback hurries against Kansas State ... Career-high 10 tackles in loss to South Florida ... Also blocked a South Florida field goal attempt in the third quarter ... Had five tackles against Mississippi State ... Also notched a TFL (-1) against Bulldogs ... Three tackles, TFL (-1), a fumble recovery and an interception against New Mexico State ... Pick was first of career and came inside the NMSU red zone and returned 8-yards to the 2-yard line ... Is first AU player since Karibi Dede in 2005 at Arkansas to notch an interception and a fumble recovery in the same game ... Had four tackles and a team-high two tackles for loss (-10) along with a blocked field goal attempt in win at No. 4 Florida ... Two blocked field goal attempts on season ... Pair of stops against Vanderbilt and Arkansas ... Recorded three tackles and 1.5 tackles for a loss vs. Clemson in the Chick-fil-A Bowl. 2006 - Coaches Freshman All-SEC Team ... The Sporting News Freshman All-

**2006** — Coaches Freshman All-SEC Team ... The Sporting News Freshman All-America Third Team ... Rivals.com First-Team Freshman All-American ... The Sporting News SEC All-Freshman Team ... Finished with 38 tackles and 3.5 sacks ... Tied for third on the team with five tackles, including 2.5 for loss (-3), against Nebraska in the Cotton Bowl ... Recorded five tackles, two fumble recoveries and posted a tackle for loss (-6) against Alabama ... Finished with four tackles, including one for loss (-3), and recovered a fumble against Georgia ... Posted two tackles, including 1.5 for loss (-3), against Ole Miss ... Finished with two tackles and a quarterback hurry against Tulane ... Finished with three tackles against Florida ... Posted three tackles, including two solo, against Arkansas ... Finished with three tackles

including one for loss (-3) against South Carolina ... Posted a sack (-6) and three tackles overall against Buffalo ... Finished with two tackles, including half for a loss, against LSU ... Posted three tackles for the second straight game and had a sack against Mississippi State and forced a fumble ... Started his first career game and posted 1.5 sacks (-2), a pass breakup and three tackles, two solo, against Washington State.

**2005** — Redshirted ... Appeared in games against Mississippi State, Ball State and Western Kentucky ... Had one tackle against Ball State.

HIGH SCHOOL — High School Coach: Kerry Stevenson ... Totaled 81 tackles and 17 sacks as a senior ... Helped lead his team to the first round of the playoffs ... Compiled 87 tackles and 11 sacks as a junior ... Three-year starter at tackle and end ... Led his team to 6A state quarterfinals ... Three-year starter in basketball and averaged 15 points a game.

**PERSONAL** — Born Feb. 23, 1987 ... Son of Elaine Marks and Kenneth Davis ... Major: Rehabilitation Services.

#### MARKS' CAREER DEFENSIVE STATS

YEAR	G/GS	TT	UT	ΑT	TFL-YDS	QBS-YDS	FF/FR	PD	I/YDS	
2005	3/0	1	1	0	0.0-0	0.0-0	0/0	0	0/0	
2006	13/13	38	26	12	11.0-32	3.5-13	1/3	2	0/0	
2007	13/13	43	20	23	9.0-35	2.0-15	1/1	3	1/8	
Totals	29/26	82	47	35	20.0-67	5.5-28	2/4	5	1/8	

### MARKS' CAREER GAME HIGH STATS

	No.	Opponent	Date	
Tackles	10	South Florida	9/1/07	
Tackles for loss	2.5	Nebraska	1/1/07	
Sacks	1.5	Washington State	9/2/06	

# MARKS' GAME-BY-GAME STATS

UT

AT TFL-YDS QBS-YDS

9/2/06	* WASHINGTON STATE	3	2	1	1.5-2	1.5-2	
9/9/06	<ul> <li>* at Mississippi State</li> </ul>	3	3	0	1.0-5	1.0-5	
9/16/06	* LSU	2	1	1	0.5-1	0.0-0	
9/23/06	* BUFFALO	3	2	1	1.0-6	1.0-6	
9/28/06	* at South Carolina	3	3	0	1.0-3	0.0-0	
10/7/06	* ARKANSAS	3	2	1	0.0-0	0.0-0	
10/14/06	* FLORIDA	3	2	1	0.0-0	0.0-0	
10/21/06	* TULANE	2	2	0	0.0-0	0.0-0	
10/28/06	* at Ole Miss	2	1	1	1.5-3	0.0-0	
11/4/06	* ARKANSAS STATE	0	0	0	0.0-0	0.0-0	
11/11/06	* GEORGIA	4	2	2	1.0-3	0.0-0	
11/18/06	* at Alabama	5	3	2	1.0-6	0.0-0	
1/1/07	* vs. Nebraska (Cotton)	5	3	2	2.5-3	0.0-0	
DATE	OPPONENT	TT	UT	AT	TFL-YDS	QBS-YDS	
9/1/07	* KANSAS STATE	0	0	0	0.0-0	0.0-0	
9/8/07	* SOUTH FLORIDA	10	3	7	0.5-1	0.0-0	
9/15/07	* MISSISSIPPI STATE	5	3	2	1.0-1	0.0-0	
				2	1.0-1 1.0-1	0.0-0 0.0-0	
9/22/07	* MISSISSIPPI STATE	5	3				
9/22/07 9/29/07	* MISSISSIPPI STATE * NEW MEXICO STATE	5	3 2	1	1.0-1	0.0-0	
9/22/07 9/29/07 10/6/07	* MISSISSIPPI STATE * NEW MEXICO STATE * at Florida	5 3 4	3 2 2	1 2	1.0-1 2.0-10	0.0-0 0.0-0	
9/22/07 9/29/07 10/6/07 10/13/07	* MISSISSIPPI STATE * NEW MEXICO STATE * at Florida * VANDERBILT	5 3 4 2	3 2 2 0	1 2 2	1.0-1 2.0-10 0.5-3	0.0-0 0.0-0 0.0-0	
9/22/07 9/29/07 10/6/07 10/13/07 10/20/07	* MISSISSIPPI STATE * NEW MEXICO STATE * at Florida * VANDERBILT * at Arkansas	5 3 4 2 2	3 2 2 0 1	1 2 2 1	1.0-1 2.0-10 0.5-3 0.0-0	0.0-0 0.0-0 0.0-0 0.0-0	
9/22/07 9/29/07 10/6/07 10/13/07 10/20/07 10/27/07	* MISSISSIPPI STATE * NEW MEXICO STATE * at Florida * VANDERBILT * at Arkansas * at LSU	5 3 4 2 2 5	3 2 2 0 1 4	1 2 2 1 1	1.0-1 2.0-10 0.5-3 0.0-0 2.0-13	0.0-0 0.0-0 0.0-0 0.0-0 1.0-11	
9/22/07 9/29/07 10/6/07 10/13/07 10/20/07 10/27/07 11/3/07	* MISSISSIPPI STATE * NEW MEXICO STATE * at Florida * VANDERBILT * at Arkansas * at LSU * OLE MISS	5 3 4 2 2 5 2 1 4	3 2 2 0 1 4 1 0 3	1 2 2 1 1 1 1	1.0-1 2.0-10 0.5-3 0.0-0 2.0-13 0.0-0	0.0-0 0.0-0 0.0-0 0.0-0 1.0-11 0.0-0	
9/15/07 9/22/07 9/29/07 10/6/07 10/13/07 10/20/07 10/27/07 11/3/07 11/10/07 11/24/07	* MISSISSIPPI STATE * NEW MEXICO STATE * at Florida * VANDERBILT * at Arkansas * at LSU * OLE MISS * TENNESSEE TECH	5 3 4 2 2 5 2 1	3 2 2 0 1 4 1 0	1 2 2 1 1 1	1.0-1 2.0-10 0.5-3 0.0-0 2.0-13 0.0-0 0.0-0	0.0-0 0.0-0 0.0-0 0.0-0 1.0-11 0.0-0 0.0-0	





2007 — Played in seven games ... Took 57 snaps at left tackle against Mississippi State in first action of season ... Recorded a 95 percent on assignments versus the Bulldogs and a 87 overall mark, which was second highest among linemen ... Eight snaps against New Mexico State ... Three snaps against Vanderbilt ... Played 42 snaps vs. Tennessee Tech, grading out at 84 percent.

2007 SPRING - Named the Most Improved Offensive Lineman of spring by the coaches.

2006 — Redshirted ... Received the Top Freshman GPA Award during spring drills.

2005 — Former tight end moved to defensive tackle early in the season ... Appeared in five games, posting his first career sack against Ole Miss.

HIGH SCHOOL — High School Coach: Fred Yancey ... Compiled 54 tackles and five and a half sacks on defense as a senior ... Helped lead his team to the playoffs ... Totaled 65 tackles and three sacks on defense as a junior ... All-state honors ... Five career interceptions returned for touchdowns ... Alabama Sports Writers Association's Class 5A allstate team ... Mobile Register Super Southeast 120 ... Rivals.com Top 20 Tight Ends ... Rivals.com Alabama Top 25 ... SuperPrep Dixie Team ... Montgomery Advertiser honorable mention all-state football team ... PrepStar All-Region ... Scout.com Postseason Alabama Top 30 ... Scout.com top 100 defensive ends and tight ends.

PERSONAL — Born Aug. 27, 1986 ... Son of Kyle and Laurie McCain ... Major: Chemistry.

nerbacks ... PrepStar All-Region ... Selected to participate in the Dade-Broward All Star Game ... Miami Herald All-Broward Defensive Football Team honorable mention ... Led his team to a 10-3 record and to the fourth round of the playoffs. PERSONAL — Born Jan. 21, 1987 ... Son of Ella and Walter McFadden ... Major: Public Administration.

McFADDEN'S CAR	EK DEFE	ENSIVE	SIAIS
----------------	---------	--------	-------

interceptions as a senior ... Added two touchdowns on kick returns ... Made four inter-

ceptions as a junior ... Florida Sports Writers Association first-team all-state ... Rivals.com Top 25 Cornerbacks ... Rivals.com Florida Top 100 ... Scout.com top 50 cor-

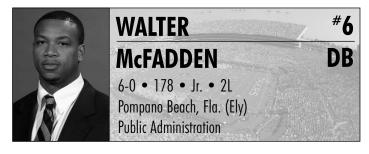
YEAR	G/GS	TT	UT	ΑT	TFL-YDS	QBS-YDS	FF/FR	PD	INT-YDS	
2006	11/0	2	2	0	0.0-0	0.0-0	0/0	0	0-0	
2007	13/0	10	5	5	1.0-4	0.0-0	0/0	1	1-93	
Totals	24/0	12	7	5	1.0-4	0.0-0	0/0	1	1-93	

### McFADDEN'S CAREER GAME HIGH STATS

	No.	Opponent	Date	
Tackles	4	Clemson	12/31/07	
Interceptions	1	Tennessee Tech	11/3/07	

### McFADDEN'S GAME-BY-GAME STATS

DATE	OPPONENT	TT	UT	ΑT	PD	INT-YDS	
9/1/07	KANSAS STATE	1	0	1	0	0-0	
9/8/07	SOUTH FLORIDA	0	0	0	0	0-0	
9/15/07	MISSISSIPPI STATE	0	0	0	0	0-0	
9/22/07	NEW MEXICO STATE	1	1	0	0	0-0	
9/29/07	at Florida	0	0	0	0	0-0	
10/6/07	VANDERBILT	2	1	1	0	0-0	
10/13/07	at Arkansas	0	0	0	0	0-0	
10/20/07	at LSU	1	1	0	0	0-0	
10/27/07	OLE MISS	1	0	1	0	0-0	
11/3/07	TENNESSEE TECH	0	0	0	0	1-93	
11/10/07	at Georgia	0	0	0	0	0-0	
11/24/07	ALABAMA	0	0	0	0	0-0	
12/31/07	vs. Clemson (Chick-fil-A)	4	2	2	1	0-0	



SPRING 2008 - Named the Most Improved Defensive Back by the coaching staff following spring drills.

**2007** — Appeared in every game ... Had one assist in opener against Kansas State ... One stop versus New Mexico State ... Career-best two tackles in win over Vanderbilt ... Recorded one tackle in back-to-back games vs. LSU and Ole Miss ... Returned an interception for first career TD vs. Tennessee Tech ... Interception went for careerbest 93 yards, which was longest interception return since Calvin Jackson's

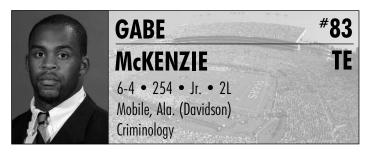


96-yard return vs. Florida in 1993... Had four tackles, with one tackle for a loss and one pass break-up against Clemson in the Chick-fil-A Bowl.

2006 - Played in 11 games, posting two tackles ... Finished with one tackle apiece against Buffalo and Mississippi State ... Also saw action against Washington State, LSU, South Carolina, Tulane, Ole Miss, Arkansas State and Alabama.

2005 — Redshirted.


HIGH SCHOOL — High School Coach: Willie Snead ... Registered 67 tackles and four



2007 — Seventh on team in receptions (13) and eighth on team in receiving yards (117) ... With TD catch in first two games, was first AU player since Devin Aromashodu in 2004 (Tennessee, Virginia Tech) to catch a touchdown pass in consecutive games ... First AU tight end with TD catch in back-to-back games since Jack Schwieger (Idaho, LSU) in 1999 ... Tied a career high with four catches for 42 yards and a touchdown in opener against Kansas State ... Caught game-winning touchdown from 3 yards out with 2:01 remaining in contest ... Three grabs for 27 yards and a 3-yard touchdown recep-

tion against South Florida ... Two catches for 11 yards against Mississippi State, including a spectacular play where he leaped over would-be tackler ... Had two catches for 16 yards vs. Tennessee Tech.

2006 — The Sporting News Freshman All-America Honorable *Mention* ... Finished with 13 receptions for 137 yards and a touchdown ... Caught one pass for 12 yards in the Cotton Bowl against Nebraska ... Posted one reception for 9 yards against Ole Miss ... Totaled two receptions for 11 yards against Tulane ..





Finished with two receptions for 21 yards against Arkansas ... Against South Carolina, caught a 25-yard pass from Brandon Cox on Auburn's first drive and tightroped the left sideline before being brought down at the Gamecocks' 30 ... Caught a 13-yard pass in the third quarter giving Auburn a first down against LSU ... Caught four passes for 42 yards, including a 6-yard touchdown reception from Brandon Cox in the first quarter, against Mississippi State ... TD reception and catches were the first of his career.

2005 — Redshirted.

HIGH SCHOOL — High School Coach: Fred Riley ... Averaged 18 yards a catch and 90 percent on blocking assignments which earned him all-state honors as a senior ... Helped lead his team to a 9-3 record and to the second round of the playoffs ... Caught 26 balls for 367 yards and 14 touchdowns as a junior ... All-league and all-area honors ... Lemming All-American Team  $\dots$  Lemming All-Southeast Team  $\dots$  Mobile Register's Elite 18 list ... SuperPrep All-America 279 ... SuperPrep Dixie Team ... U.S. Army All-American Bowl Nominee ... ESPN.com's Top 25 Class of 2005 Tight ends ... Lemming's Top 100 ... Named to the All-Southern Football Team by the Orlando Sentinel ... Mobile Register Super Southeast 120 ... Montgomery Advertiser all-state football team ... Alabama Sports Writers Association's Super 12 ... Birmingham News Super Senior ... PrepStar All-Region ... Scout.com Alabama Top 30 ... Scout.com top 20 tight ends ... Rivals.com Weakside Defensive Ends Top 10 ... Rivals.com Alabama Top 25 ... Averaged 13 points on the basketball team.

PERSONAL — Born Aug. 9, 1986 ... Son of Gabriel and Kathy McKenzie ... Major: Criminology.

#### McKENZIE'S CAREER RECEIVING STATS

YEAR	G/GS	NO	YDS	AVG	TD	LP/OPPONENT	
2006	13/0	13	137	10.5	1	25/South Carolina	
2007	13/0	13	117	9.0	2	20/Kansas State	
Totals	26/0	26	254	9.7	3	25/South Carolina	

#### McKENZIE'S CAREER GAME HIGH STATS

	No.	Opponent	Date	
Receptions	4	2x (last vs. Kansas State)	9/1/07	
Rec. Yards	42	2x (last vs. Kansas State)	9/1/07	
Rec. TDs	1	3x (last vs. South Florida)	9/8/07	

### McKENZIE'S GAME-BY-GAME STATS

DATE	OPPONENT	REC	YDS	AVG	TD	
9/2/06	WASHINGTON STATE	0	0	0.0	0	
9/9/06	at Mississippi State	4	42	10.5	1	
9/16/06	LSU	1	13	13.0	0	
9/23/06	BUFFALO	1	4	4.0	0	
9/28/06	at South Carolina	1	25	25.0	0	
10/7/06	ARKANSAS	2	21	10.5	0	
10/14/06	FLORIDA	0	0	0.0	0	
10/21/06	TULANE	2	11	5.5	0	
10/28/06	at Ole Miss	1	9	9.0	0	
11/4/06	ARKANSAS STATE	0	0	0.0	0	
11/11/06	GEORGIA	0	0	0.0	0	
11/18/06	at Alabama	0	0	0.0	0	
1/1/07	vs. Nebraska (Cotton)	1	12	12.0	0	
DATE	OPPONENT	REC	YDS	AVG	TD	
<b>DATE</b> 9/1/07	KANSAS STATE	REC 4	42	10.5	<b>TD</b> 1	
	****					
9/1/07	KANSAS STATE	4	42	10.5	1	
9/1/07 9/8/07	KANSAS STATE SOUTH FLORIDA	4	42 27 11 14	10.5 9.0 5.5 14.0	1 1	
9/1/07 9/8/07 9/15/07 9/22/07 9/29/07	KANSAS STATE SOUTH FLORIDA MISSISSIPPI STATE NEW MEXICO STATE at Florida	4 3 2	42 27 11	10.5 9.0 5.5 14.0 7.0	1 1 0	
9/1/07 9/8/07 9/15/07 9/22/07 9/29/07 10/6/07	KANSAS STATE SOUTH FLORIDA MISSISSIPPI STATE NEW MEXICO STATE at Florida VANDERBILT	4 3 2 1	42 27 11 14 7 0	10.5 9.0 5.5 14.0 7.0 0.0	1 1 0 0	
9/1/07 9/8/07 9/15/07 9/22/07 9/29/07 10/6/07 10/13/07	KANSAS STATE SOUTH FLORIDA MISSISSIPPI STATE NEW MEXICO STATE at Florida VANDERBILT at Arkansas	4 3 2 1 1 0 0	42 27 11 14 7 0	10.5 9.0 5.5 14.0 7.0 0.0 0.0	1 1 0 0 0 0	
9/1/07 9/8/07 9/15/07 9/22/07 9/29/07 10/6/07 10/13/07 10/20/07	KANSAS STATE SOUTH FLORIDA MISSISSIPPI STATE NEW MEXICO STATE at Florida VANDERBILT at Arkansas at LSU	4 3 2 1 1 0	42 27 11 14 7 0 0	10.5 9.0 5.5 14.0 7.0 0.0 0.0	1 1 0 0 0 0 0	
9/1/07 9/8/07 9/15/07 9/22/07 9/29/07 10/6/07 10/13/07 10/20/07	KANSAS STATE SOUTH FLORIDA MISSISSIPPI STATE NEW MEXICO STATE at Florida VANDERBILT at Arkansas at LSU OLE MISS	4 3 2 1 1 0 0 0	42 27 11 14 7 0 0 0	10.5 9.0 5.5 14.0 7.0 0.0 0.0 0.0	1 1 0 0 0 0 0 0	
9/1/07 9/8/07 9/15/07 9/22/07 9/29/07 10/6/07 10/13/07 10/20/07 10/27/07 11/3/07	KANSAS STATE SOUTH FLORIDA MISSISSIPPI STATE NEW MEXICO STATE at Florida VANDERBILT at Arkansas at LSU OLE MISS TENNESSEE TECH	4 3 2 1 1 0 0 0 0	42 27 11 14 7 0 0 0 0	10.5 9.0 5.5 14.0 7.0 0.0 0.0 0.0 0.0 8.0	1 1 0 0 0 0 0 0	
9/1/07 9/8/07 9/15/07 9/25/07 9/29/07 10/6/07 10/13/07 10/20/07 10/27/07 11/3/07 11/10/07	KANSAS STATE SOUTH FLORIDA MISSISSIPPI STATE NEW MEXICO STATE at Florida VANDERBILT at Arkansas at LSU OLE MISS TENNESSEE TECH at Georgia	4 3 2 1 1 0 0 0 0 2	42 27 11 14 7 0 0 0 0 0	10.5 9.0 5.5 14.0 7.0 0.0 0.0 0.0 0.0 8.0 0.0	1 1 0 0 0 0 0 0 0	
9/1/07 9/8/07 9/15/07 9/22/07 9/22/07 10/6/07 10/13/07 10/20/07 11/3/07 11/10/07 11/24/07	KANSAS STATE SOUTH FLORIDA MISSISSIPPI STATE NEW MEXICO STATE at Florida VANDERBILT at Arkansas at LSU OLE MISS TENNESSEE TECH at Georgia ALABAMA	4 3 2 1 1 0 0 0 0 0 2 0	42 27 11 14 7 0 0 0 0 0 16 0	10.5 9.0 5.5 14.0 7.0 0.0 0.0 0.0 0.0 8.0 0.0	1 1 0 0 0 0 0 0 0 0	
9/1/07 9/8/07 9/15/07 9/25/07 9/29/07 10/6/07 10/13/07 10/20/07 10/27/07 11/3/07 11/10/07	KANSAS STATE SOUTH FLORIDA MISSISSIPPI STATE NEW MEXICO STATE at Florida VANDERBILT at Arkansas at LSU OLE MISS TENNESSEE TECH at Georgia	4 3 2 1 1 0 0 0 0 2	42 27 11 14 7 0 0 0 0 0	10.5 9.0 5.5 14.0 7.0 0.0 0.0 0.0 0.0 8.0 0.0	1 1 0 0 0 0 0 0 0	



2007 — Led team with 15 special teams tackles ... 15 of 35 tackles (43 percent) came on special teams ... Had 22 solo tackles ... Recorded a special teams tackle in first six games, including two each against Florida and Vanderbilt ... Considerable action against South Florida, tallying a career-best nine tackles, which tied for fourth best on team ... Also had a half TFL against the Bulls ... Had two tackles against Mississippi State and New Mexico State ... Three tackles against Florida, including two on special teams ... Four tackles versus



Vanderbilt, including two on special teams ... Had six tackles, four solo, vs. Tennessee Tech ... Had one tackle vs. Clemson in the Chick-fil-A Bowl.

**HIGH SCHOOL** — High School Coach: Fred Riley ... Totaled 90 tackles, two sacks, three interceptions and one forced fumble in his senior season ... Made 81 tackles, four picks and added two sacks as a junior ... Named to the 6A All-State team by the Alabama Sports Writers Association ... Listed as No. 1 prospect in state of Alabama by the Birmingham News ... Ranked the No. 8 safety recruit, the third overall prospect in Alabama and the 86th overall recruit in the nation by Rivals.com ... Ranked the No. 1 safety prospect in the nation and the eighth overall recruit by Espn.com ... Named a PrepStar "Dream Team" recruit and the No. 10 defensive back in the PrepStar 100 ... Ranked No. 95 in the Scout Hot 100 ... Selected to play in the Offense-Defense All-American Bowl after his senior season ... Named a member of the Orlando Sentinel's All-Southern Team and the Atlanta Journal-Constitution's Super Southern 100 ... Rated the No .1 Alabama prospect in the Mobile Press-Register's Elite 18 and the sixth overall recruit on the Register's Super Southeast 120 list ... Played in the AHSAA North/South

PERSONAL — Born March 2, 1989 ... Son of Melodie Campbell ...Lives with grandparents Clifton and Ruby McNeil ... Major: Undecided.

## McNEIL'S CAREER DEFENSIVE STATS

YEAR	G/GS	TT	UT	ΑT	TFL-YDS	QBS-YDS	FF/FR	PD	I/YDS	
2007	13/0	35	22	13	0.5-1	0.0-0	0/0	0	0/0	

## McNEIL'S CAREER GAME HIGH STATS

Opponent

Tackles	9	South Florida						
	M	cNEIL'S GAI	ME-BY	-GAN	AE STA	ATS		
DATE	OPF	PONENT	TT	UT	ΑT	PD	INT-YDS	
9/1/07	KAN	ISAS STATE	1	0	1	0	0-0	
9/8/07	SOL	JTH FLORIDA	9	4	5	0	0-0	
0145107		01001001 07475	•			•		

9/1/07	KANSAS STATE	1	0	1	0	0-0	
9/8/07	SOUTH FLORIDA	9	4	5	0	0-0	
9/15/07	MISSISSIPPI STATE	2	1	1	0	0-0	
9/22/07	NEW MEXICO STATE	2	2	0	0	0-0	
9/29/07	at Florida	3	3	0	0	0-0	
10/6/07	VANDERBILT	4	2	2	0	0-0	
10/13/07	at Arkansas	0	0	0	0	0-0	
10/20/07	at LSU	5	3	2	0	0-0	
10/27/07	OLE MISS	1	0	1	0	0-0	
11/3/07	TENNESSEE TECH	6	4	2	0	0-0	
11/10/07	at Georgia	0	0	0	0	0-0	
11/24/07	ALABAMA	1	0	1	0	0-0	
12/31/07	vs. Clemson (Chick-fil-A)	1	1	0	0	0-0	





**2007** — Appeared in one game, Tennessee Tech.

HIGH SCHOOL — High School Coach: Larry Favre ... Finished senior season with 93 tackles, 24 tackles for loss, 11 sacks, 10 pass breakups, and six caused fumbles ... Helped lead his team to a 11-3 record while advancing to the fourth round of the playoffs ... Compiled 65 tackles, five sacks, and 27 hurries as a junior ... All-state honors ... Two-time all-district selection... District Most Valuable Player ... All-parish ... Rivals.com Louisiana Top 25 ... SuperPrep preseason All-American... SuperPrep Southwest Team ... PrepStar All-Region ... The South Insiders Hot 100 ... Scout.com top 50 defensive ends ... Also participated in weightlifting and played baseball.

PERSONAL — Born April 2, 1987 ... Son of Rudy and Cecilia Odom ... Major: Undecided.



2008 — Athlon Sports Preseason Third Team All-SEC.

2007 — Started every game and was fourth on the team with 63 tackles ... Had 34 tackles, with 29 solo, in last seven games ... Tied for team lead in INTs (4) ... Recorded five or more tackles in nine of 13 games ... Received the Zeke Smith Award, presented each year to Auburn's Defensive Player of the Year ... Picked off a pass in three straight games ... First player to record an interception in three straight games since Karlos Dansby in 2001-02 ... Named SEC



Defensive Player of the Week (Oct. 1) after recording a career-high seven tackles at Florida while helping hold the SEC's top-ranked total and scoring offensive team to 205 yards and 32 points below the Gators season averages ... Made first career start at Auburn in season opener against Kansas State ... Had five tackles against Wildcats, including a half TFL and two pass breakups ... Notched six tackles against South Florida ... Also had a TFL (-2) against the Bulls ... Five tackles against Mississippi State ... Recorded six tackles against New Mexico State ... For his efforts, was named Coaches' Co-Defensive Player of the Game versus the Aggies ... Four tackles against Arkansas including one outstanding open field tackle against Darren McFadden ... Six tackles at LSU, including a second-quarter fumble recovery that was returned 36 yards and set up Auburn's second touchdown ... Had five tackles, all solo, vs. Tennessee Tech ... Notched third interception of season with a pick vs. Georgia ... Also had four tackles, all solo, vs. UGA ... Picked off pass in the end zone to prevent go-ahead TD by Alabama in second quarter ... Registered six tackles vs. Crimson Tide... Had six tackles, one tackle for a loss, and one pass break-up against Clemson in the Chick-fil-A Bowl.

2006 — Coaches Freshman All-SEC Team ... Finished with 26 tackles and four pass deflections ... Posted a pass deflection and a tackle against Nebraska in the Cotton Bowl

... Finished with three tackles against Alabama ... Made three tackles and returned a fumble recovery eight yards against Georgia ... Finished with two tackles and a pass breakup against Arkansas State ... Named the Coaches' Defensive Player of the Week against the Indians ... Tied for second on the team with four tackles and was credited with a pass deflection against Tulane ... Credited with one tackle against Florida and blocked a Gator punt in the third quarter that was returned for a touchdown ... That play was named the National Pontiac Game Changing Performance of the Year ... Finished with four tackles for the second time this season, including three solo, against South Carolina ... Posted four solo tackles against LSU ... Played in his first career game against Washington State and finished with a tackle.

2005 — Redshirted.

DATE

HIGH SCHOOL — High School Coach: Jere Adcock ... Accumulated 46 tackles, four interceptions and forced two fumbles as a senior ... Led his team to the second round of the playoffs ... Compiled 44 tackles, four interceptions, and added 209 receiving yards and three touchdowns as a junior ... Named All-Decatur defensive back and All-Region ... Class 4A-6A All-Area team ... Montgomery Advertiser All-State football team ... Alabama Sports Writers Association's All-State team ... Awarded honorable mention All-Southern Football Team by the Orlando Sentinel ... Mobile Register Super Southeast 120 ... Rivals.com Alabama Top 25 ... Lemming All-Southeast Team ... Mobile Register's Elite 18 list ... SuperPrep Dixie Team ... PrepStar All-Region ... Scout.com Alabama Top 30 ... Scout.com top 75 cornerbacks ... Averaged 15 points a game on the basketball team.

**PERSONAL** — Born July 19, 1987 ... Son of Janice Powers and Willie Steele ... Major: Public Administration.

#### **POWERS' CAREER DEFENSIVE STATS**

YEAR	G/GS	TT	UT	ΑT	TFL-YDS	QBS-YDS	FF/FR	PD	I/YDS	
2006	13/0	26	20	6	1.0-2	0.0-0	0/1	4	0/0	
2007	13/13	63	47	16	4.0-9	0.0-0	0/1	8	4/35	
Totals	26/13	89	67	22	5.0-11	0.0-0	0/2	12	4/35	

#### POWERS' CAREER GAME HIGH STATS

	No.	Opponent	Date	
Tackles	7	Florida	9/29/07	
Interceptions	1	4x (last vs. Alabama)	11/24/07	

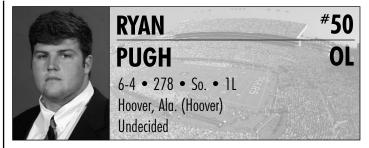
# **POWERS' GAME-BY-GAME STATS**

TT


INT-YDS

9/2/06	WASHINGTON STATE	1	1	0	0	0-0
9/9/06	at Mississippi State	1	1	0	0	0-0
9/16/06	LSU	4	4	0	0	0-0
9/23/06	BUFFALO	1	0	1	0	0-0
9/28/06	at South Carolina	4	3	1	1	0-0
10/7/06	ARKANSAS	0	0	0	0	0-0
10/14/06	FLORIDA	1	1	0	0	0-0
10/21/06	TULANE	4	3	1	1	0-0
10/28/06	at Ole Miss	1	1	0	0	0-0
11/4/06	ARKANSAS STATE	2	2	0	1	0-0
11/11/06	GEORGIA	3	1	2	0	0-0
11/18/06	at Alabama	3	3	0	0	0-0
1/1/07	vs. Nebraska (Cotton)	1	0	1	1	0-0
	roi rioziacia (conon)		·	·		0.0
DATE	OPPONENT	TT	UT	AT	PD	INT-YDS
0/4/07	* KANSAS STATE	5	4	1	2	0-0
9/1/0/	10 11 10/10 0 1/11 2				_	0.0
	* SOUTH FLORIDA	6	5	1	0	0-0
9/8/07		6 5	5 2	1 3	0 1	0-0
9/8/07 9/15/07	* SOUTH FLORIDA	-				
9/8/07 9/15/07 9/22/07	* SOUTH FLORIDA * MISSISSIPPI STATE	5	2	3	1	0-0
9/8/07 9/15/07 9/22/07 9/29/07	* SOUTH FLORIDA * MISSISSIPPI STATE * NEW MEXICO STATE	5	2	3	1	0-0 0-0
9/8/07 9/15/07 9/22/07 9/29/07 10/6/07	* SOUTH FLORIDA * MISSISSIPPI STATE * NEW MEXICO STATE * at Florida	5 6 7	2 3 4	3 3 3	1 0 1	0-0 0-0 0-0
9/8/07 9/15/07 9/22/07 9/29/07 10/6/07 10/13/07	* SOUTH FLORIDA * MISSISSIPPI STATE * NEW MEXICO STATE * at Florida * VANDERBILT	5 6 7 0	2 3 4 0	3 3 3 0	1 0 1 0	0-0 0-0 0-0 0-0
9/8/07 9/15/07 9/22/07 9/29/07 10/6/07 10/13/07 10/20/07	* SOUTH FLORIDA * MISSISSIPPI STATE * NEW MEXICO STATE * at Florida * VANDERBILT * at Arkansas	5 6 7 0 4	2 3 4 0 4 5 2	3 3 3 0	1 0 1 0 0	0-0 0-0 0-0 0-0 1-3
9/8/07 9/15/07 9/22/07 9/29/07 10/6/07 10/13/07 10/20/07 10/27/07	* SOUTH FLORIDA * MISSISSIPPI STATE * NEW MEXICO STATE * at Florida * VANDERBILT * at Arkansas * at LSU	5 6 7 0 4 6	2 3 4 0 4 5	3 3 0 0	1 0 1 0 0	0-0 0-0 0-0 0-0 1-3 0-0
9/8/07 9/15/07 9/22/07 9/29/07 10/6/07 10/13/07 10/20/07 10/27/07 11/3/07	* SOUTH FLORIDA * MISSISSIPPI STATE * NEW MEXICO STATE * at Florida * VANDERBILT * at Arkansas * at LSU * OLE MISS * TENNESSEE TECH * at Georgia	5 6 7 0 4 6 3	2 3 4 0 4 5 2	3 3 0 0 1 1 0	1 0 1 0 0 0	0-0 0-0 0-0 0-0 1-3 0-0 0-0 1-12 1-20
9/1/07 9/8/07 9/15/07 9/22/07 9/29/07 10/6/07 10/13/07 10/27/07 11/3/07 11/10/07 11/24/07	* SOUTH FLORIDA * MISSISSIPPI STATE * NEW MEXICO STATE * at Florida * VANDERBILT * at Arkansas * at LSU * OLE MISS * TENNESSEE TECH	5 6 7 0 4 6 3 5	2 3 4 0 4 5 2 5	3 3 0 0 1 1	1 0 1 0 0 0 0	0-0 0-0 0-0 0-0 1-3 0-0 0-0





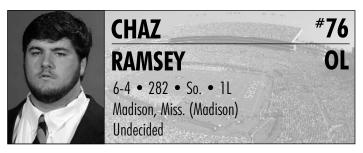
2007 — Collegefootballnews.com's Freshman All-America Second Team ... Coaches' All-SEC Freshman Team ... Scout.com Honorable Mention Freshman All-American ... Appeared in seven games with six starts at left tackle .... Did not play in LSU game ... Also played center in second half of Vanderbilt game after starting center Jason Bosley was injured ... Made first career start in the New Mexico State game ... Was his first action in an Auburn uniform ... Posted a 87 percent grade overall, while finishing with a 102 percent score on assign-



ments ... One of three true freshmen, joining RG Chaz Ramsey and RT Lee Ziemba, to start on the offensive line against the Aggies ... In first career SEC start, at Florida, posted a 73 percent overall grade and 89 percent on assignments ... Against Vanderbilt played 56 snaps, finishing with a 89 percent overall grade and a 101 percent on assignments ... In 50 snaps against Arkansas, graded out at 93 percent overall ... Suffered a leg injury in third quarter against the Razorbacks ... Limited to eight snaps vs. Ole Miss, grading at 96 percent ... Did not play vs. Tennessee Tech ... Returned to action against Alabama and graded at 87 percent overall on 65 snaps.

HIGH SCHOOL — High School Coach: Rush Propst ... Played both center and offensive tackle at Hoover High, leading the team to a state runner-up finish his senior season ... Named the 6A Lineman of the Year, All-State and to the "Super 12" by the ASWA ... Also awarded 6A All-State and Super All-State honors by the *Birmingham News* ... Slated as the No. 1 center recruit in the nation by Espn.com ... Listed as No. 4 prospect in state of Alabama by the *Birmingham News* ... Ranked second nationally among centers and the No. 7 overall recruit in Alabama by Rivals.com ... Named a *PrepStar* All-American ... Started and played every snap for the East in the U.S. Army All-American Bowl ... Selected by the AHSAA to play in the Alabama North/South All-Star game as a junior... Ranked 73rd in the *Mobile Press-Register's* Super Southeast 120.

**PERSONAL** — Born December 4, 1988 ... Son of Sandra and Toney Pugh ... Major: Undecided.



**2008** — Phil Steele's Preseason Honorable Mention All-SEC.

**2007** — Honorable Mention Freshman All-America by Collegefootballnews.com ... Coaches' All-SEC Freshman Team ... Scout.com Honorable Mention Freshman All-American ... Sporting News SEC All-Freshman Team ... Saw first action of career against New Mexico State, when was one of three true freshmen to start in the game ... Appeared in 10 games, starting each at right guard ... Finished with a 83 percent overall and a 95 percent grade on assignments ... Had an 80 percent on overall grade and 92 percent on assignments in first career SEC road start ... Notched an 84 percent overall

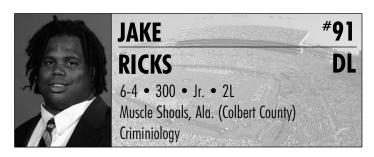
grade and a 100 percent mark on assignments in 59 snaps against Vanderbilt ... 86 percent overall marks in 65 plays at LSU ... Saw action on 69 snaps vs. Ole Miss, grading out at 84 percent ... Played 25 snaps vs. Tennessee Tech, grading at 89 percent overall ... Played 65 snaps vs. Alabama and posted an 84 percent overall grade.

HIGH SCHOOL — High School Coach: Bobby Hall ... Graded at 90 percent and had 55 pancake blocks his senior season ... Recorded 108 pancake blocks, allowed just two sacks and graded at 89 percent his



junior year ... Named Jackson Clarion-Ledger First Team All-Metro ... Voted First Team All-Conference as a senior ... Awarded Most Valuable Offensive Lineman Award in the state championship game his junior season ... Named 2006 Class 5A Mississippi Association of Coaches All-State ... Named to the Clarion-Ledger Dandy Dozen listing of the top 12 prospects in Mississippi prior to his senior season and the paper's 10 most wanted after the season ... Selected a PrepStar All-American recruit ... Ranked No. 102 in the Mobile Press-Register's Super Southeast 120 ... Selected to play in the Offense-Defense All-American Bowl and the Mississippi/Alabama All-Star game in January, 2007 ... Ranked 13th nationally at guard by Rivals.com ... Ranked No. 4 in Mississippi Top 25 by Rivals.com ... Ranked No. 18 nationally at guard by Scout.com ... Ranked 3rd nationally among centers by Espn.com ... Ranked No. 115 in the ESPN150.

**PERSONAL** — Born August 22, 1988 ... Son of Rose and Key Ramsey ... Major: Undecided.



2007 — Limited action in all 13 games ... Six stops in last seven games ... Had one TFL (-1) vs. Georgia ... Recorded two solo stops against Mississippi State, including a tackle for loss (-2) ... Tied season high with two tackles at Arkansas.

2006 — Appeared in six games ... Finished with an assisted tackle against Buffalo ... Recovered a fumble and returned in 31 yards against Mississippi State ... Also played against South Carolina, Arkansas, Tulane and Arkansas State.

HIGH SCHOOL — High School



Coach: Steve Mask ... Alabama Sports Writers Association Alabama Class 3A Lineman of the Year and first team all-state as a senior ... Was the *Florence Times Daily* Class 1A-3A Player of the Year (2005) ... Ranked No. 13 among offensive tackles and the No. 6 player in the state of Alabama by Rivals.com ... Rivals.com Rivals 250 ... Ranked No. 13 in the Preseason Alabama Top 40 by Rivals.com ... Ranked No. 37 as an offensive lineman by Scout.com ... Ranked No. 45 nationally at the offensive tackle position by ESPN.com ... Ranked as the No. 70 player in the Southeast by Tom Lemming's Prep Football Report ... Rated No. 11 on the *Birmingham News* Super Senior 2006 ... Named to the *Atlanta Journal-Constitution* Super Southern 100 ... Named to the *Orlando Sentinel* All-Southern team for the state of Alabama ... Ranked 70th on the *Mobile* 



Register's Super Southeast 120 list of prospects.

PERSONAL - Born June 6, 1987 ... Son of Coreg and Aretha Wilson ... Is the brother of Auburn linebacker Courtney Harden ... Major: Criminology.

#### RICKS' CAREER DEFENSIVE STATS

YEAR	G/GS	TT	UT	ΑT	TFL-YDS	QBS-YDS	FF/FR	PD	I/YDS	
2006	6/0	1	0	1	0.5-2	0.0-0	0/1	0	0/0	
2007	13/0	8	5	3	2.0-3	0.0-0	0/0	0	0/0	
Totals	19/0	9	5	4	2 5-5	0.0-0	0/1	0	0/0	

### RICKS' CAREER GAME HIGH STATS

	No.	Opponent	Date
Tackles	2	2x (last vs. Arkansas)	10/13/07
Tackles for loss	1.0	2x (last vs. Georgia)	11/10/07

#### **RICKS' GAME-BY-GAME STATS**

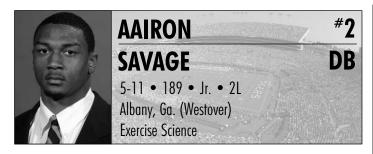
DATE	OPPONENT	TT	UT	ΑT	TFL-YDS	QBS-YDS
9/1/07	KANSAS STATE	0	0	0	0.0-0	0.0-0
9/8/07	SOUTH FLORIDA	0	0	0	0.0-0	0.0-0
9/15/07	MISSISSIPPI STATE	2	2	0	1.0-2	0.0-0
9/22/07	NEW MEXICO STATE	0	0	0	0.0-0	0.0-0
9/29/07	at Florida	0	0	0	0.0-0	0.0-0
10/6/07	VANDERBILT	0	0	0	0.0-0	0.0-0
10/13/07	at Arkansas	2	1	1	0.0-0	0.0-0
10/20/07	at LSU	1	0	1	0.0-0	0.0-0
10/27/07	OLE MISS	1	0	1	0.0-0	0.0-0
11/3/07	TENNESSEE TECH	1	0	1	0.0-0	0.0-0
11/10/07	at Georgia	1	1	0	1.0-1	0.0-0
11/24/07	ALABAMA	0	0	0	0.0-0	0.0-0
12/31/07	vs. Clemson (Chick-fil-A)	0	0	0	0.0-0	0.0-0



**2007** — Did not play. 2006 — Redshirted.

HIGH SCHOOL — High School Coach: Mark Everett ... Finished his senior season with 72 tackles, including 59 solo stops, 17 tackles for loss, 12 sacks, one forced fumble, two fumble recoveries and four pass breakups ... Florida Sports Writers Association Class 5A second-team all-state as a senior ... A three-year starter on both sides of the ball for Dunedin, playing defensive end, defensive tackle and offensive tackle ... Played in the Florida North-South Game ... Played for the North team in the 2005 Pinellas County All-Star Classic (selected by county coaches) ... Named to the All-SunCoast first team defense by the St. Petersburg Times ... Named the St. Petersburg Times Defensive Player of the Week for Sept. 14, 2005 ... Ranked No. 50 by Scout.com at the DT position ... Ranked No. 60 nationally among defensive tackles and the No. 99 player from the state of Florida by Rivals.com ... Ranked No. 38 in Sunshinepreps.net Pre-Spring 2006 Top 275 ... Averages 12 points and 10 rebounds a game playing center and power forward for his high school basketball team.

PERSONAL — Born Sept. 27, 1987 ... Son of Lydia Lang Royal ... Major: Criminology.



2008 - Phil Steele's Preseason Third Team All-SEC.

2007 — Street & Smith's Preseason All-SEC ... The Sporting News Preseason All-SEC Second Team ... Had 26 tackles in seven games ... Returned to action vs. Tennessee Tech and recorded three tackles ... Missed six games due to injury, including the South Florida, Vanderbilt, Arkansas, LSU, Miss. State and Clemson contests ... Had one solo tackles vs. Alabama ... Registered five tackles, with three solo, vs. Georgia ... Had 12 tackles in two games prior to



Vanderbilt game ... Started at free safety against Kansas State with one tackle in limited action after suffering an ankle injury ... Came off bench to record four stops against Mississippi State ... Made first start since season opener against New Mexico State, recording season-high seven tackles to tie for team lead ... Had five tackles in start vs. Florida.

**2006** — Coaches Freshman All-SEC Team ... The Sporting News Freshman All-America Third Team ... Rivals.com Second-Team Freshman All-American ... The Sporting News SEC All-Freshman Team ... Named SEC Freshman of the Week (Oct. 30) after the Ole Miss game ... Third on the team with 53 tackles and finished with four for loss (-15) ... Posted two sacks ... Tied for third on the team with five tackles against Nebraska in the Cotton Bowl ... Had a tackle for loss (-1) against the Cornhuskers ... Second on the team with eight tackles against Georgia, finishing with one for loss (-1) and forcing a first-quarter fumble ... Finished with his second sack of the season against Arkansas State ... Returned against Ole Miss and tied for the team lead with six tackles ... Also intercepted his first career pass in the third quarter ... Did not play against Tulane ... Tied for second on the team with four tackles against Florida ... Tied for the team lead with a career-high 11 tackles, including six solo, against Arkansas ... Had a quarterback hurry against the Razorbacks ... Finished with four tackles, including two solo, and a pass breakup against South Carolina ... Totaled five tackles against Buffalo and posted a 10-yard sack in the second quarter ... Finished with three tackles and his first career pass deflection against LSU ... Named the Coaches' Co-Defensive Player of the Week for his game against LSU ... Started in and played his first career game against Washington State, tying for second on the team with four tackles, three of which were solo.

2005 — Redshirted.

HIGH SCHOOL — High School Coach: Jeff Caldwell ... Made 61 tackles and had three interceptions as a senior ... As a receiver, finished with 525 receiving yards and three touchdowns ... Also returned a punt 72 yards for a touchdown ... Helped lead his team to the second round of the state playoffs ... Hauled in 35 passes for 406 yards and three touchdowns as a junior ... SuperPrep Dixie Team ... Georgia Athletic Coaches Association North-South All-Star Football Game ... Tifton Gazette's All-Region 1-AAA team ... PrepStar All-Region ... The Georgia Insiders Hot 100 ... Scout.com top 50 cornerbacks ... Rivals.com Top 75 Cornerbacks ... Attended same high school as former Auburn offensive lineman Troy Reddick.

PERSONAL — Born Dec. 29, 1986 ... Son of Alphonse and Adrienne Savage ... Major: Exercise Science.

# SAVAGE'S CAREER DEFENSIVE STATS

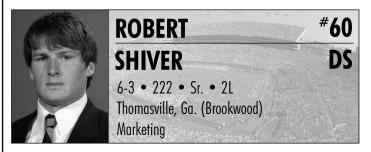
YEAR	G/GS	TT	UT	AT	TFL-YDS	QBS-YDS	FF/FR	PD	I/YDS	
2006	12/11	53	34	19	4.0-15	2.0-13	1/0	3	1/0	
2007	7/3	26	18	8	2.0-1	0.0-0	0/1	0	0/0	
Totals	19/14	79	52	27	5.0-16	2.0-13	1/1	3	1/0	



#### SAVAGE'S CAREER GAME HIGH STATS

	No.	Opponent			Date								
Tackles	11	Arkansas			10/7/06								
Interceptions	1	Ole Miss			10/28/06								
	SAVAGE'S GAME-BY-GAME STATS												
DATE		OPPONENT	TT	UT	AT	PD	INT-YDS						
9/2/06	* 1	WASHINGTON STATE	4	3	1	0	0-0						
9/9/06	*	at Mississippi State	0	0	0	0	0-0						
9/16/06	*	LSU	3	2	1	1	0-0						
9/23/06	*	BUFFALO	5	3	2	0	0-0						
9/28/06	*	at South Carolina	4	2	2	1	0-0						
10/7/06	*	ARKANSAS	11	6	5	1	0-0						
10/14/06	*	FLORIDA	4	2	2	0	0-0						
10/21/06		TULANE		DII	NOT PLAY	1							
10/28/06	*	at Ole Miss	6	3	3	0	1-0						
11/4/06		ARKANSAS STATE	1	1	0	0	0-0						
11/11/06	*	GEORGIA	8	7	1	0	0-0						
11/18/06	*	at Alabama	2	1	1	0	0-0						
1/1/07	* ,	vs. Nebraska (Cotton)	5	4	1	0	0-0						
DATE		OPPONENT	TT	UT	ΑT	PD	INT-YDS						

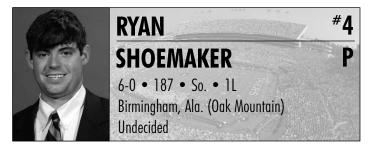
1/1/07	* vs. Nebraska (Cotton)	5	4	1	0	0-0
DATE	OPPONENT	TT	UT	AT	PD	INT-YDS
9/1/07	* KANSAS STATE	1	1	0	0	0-0
9/8/07	SOUTH FLORIDA			DID N	IOT PLAY	
9/15/07	MISSISSIPPI STATE	4	2	2	0	0-0
9/22/07	* NEW MEXICO STATE	7	4	3	0	0-0
9/29/07	* at Florida	5	5	0	0	0-0
10/6/07	VANDERBILT			DID N	IOT PLAY	
10/13/07	at Arkansas			DID N	IOT PLAY	
10/20/07	at LSU			DID N	IOT PLAY	
10/27/07	OLE MISS			DID N	IOT PLAY	
11/3/07	* TENNESSEE TECH	3	2	1	0	0-0
11/10/07	at Georgia	5	3	2	0	0-0
11/24/07	ALABAMA	1	1	0	0	0-0
12/31/07	vs. Clemson (Chick-fil-A)			DID N	IOT PLAY	



**2007** — Saw playing time in all 13 games as deep snapper for field goals and PATs. 2006 — Appeared in all 13 games as the team's deep snapper on field goals and


HIGH SCHOOL — High School Coach: Shane Boggs ... Named All-State in football and basketball in 2004, his senior year ... Also earned All-Area honors in football, basketball and baseball in 2004 ... Named to the All-Area team in football and basketball in 2003 ... Was a four-year starter in football and a three-year starter in basketball ... Lettered in baseball his junior and senior years ... High school won the state championship in baseball both years he lettered.

PERSONAL — Born August 4, 1985 ... Son of Alan and Robin Shiver ... Has one sister, Brooke, 16 ... Major: Marketing.



2008 — Athlon's Preseason Second Team All-SEC ... Phil Steele's Preseason First Team All-

2007 - Second Team Associated Press All-SEC ... Collegefootballnews.com's Freshman All-America Second Team ... Second Team Coaches' All-SEC honors ... Coaches' All-SEC Freshman team ... Rivals.com First Team Freshman All-America Team and Rivals.com First Team All-SEC ... Sporting News SEC All-Freshman Team and Sporting News First Team Freshman All-America Team ... Second in the Southeastern Conference and 16th nationally averaging 42.4 yards per punt ... Recorded at least one punt over 50 yards in nine of 12 games played ... Dropped 10 punts inside the 20 in last 27 punt attempts ... Placed 16 punts inside 20 ... In first



action of Auburn career, punted six times for an average of 42.7 yards including a long of 53 against Kansas State ... Had a long punt of 53 yards against the Wildcats ... Punts of 52 and 53 yards (52.5 avg.) against South Florida before leaving the game with an injury to his left elbow while attempting to make a tackle ... One punt against New Mexico State was a career-long 62 yarder ... Had outstanding night at Florida, booting five kicks for an average of 45.0 with two placed inside the 20 ... Season-low 37.7 average on three punts at Arkansas ... Tallied a 41.6 yard average on five punts with two landing inside the 20 against Vanderbilt ... Named coaches special team's POW after averaging 52.0 yards per punt vs. Tennessee Tech ... Had long of 53 yards and placed two inside the 20 against Clemson in the Chick-fil-A Bowl ... Punted the ball eight times for a 38.6 yard average in bowl game.

2006 — Redshirted.

HIGH SCHOOL - High School Coach: Jerry Hood ... Selected to the 2005 Alabama Sports Writers Class 6A All-State First Team ... Averaged 39.5 yards per punt as a senior and 42.5 yards as a junior ... Was 12-18 on FG with a long of 48 and 38-39 on PAT his senior year ... Helped Oak Mountain to its best season ever in 2005 with a 10-4 record and a trip to the state semifinals ... Three-year starter at Oak Mountain ... Shelby County Reporter All-County Team as a senior.

PERSONAL — Born Jan. 22, 1988 ... Son of Jim and Paula Shoemaker ... Major: Undecided.

## SHOEMAKER'S CAREER PUNTING STATS

YEAR	G	NO	YDS	AVG	IN20	LP/OPPONENT
2007	12	49	2080	42.4	16	62/New Mexico State

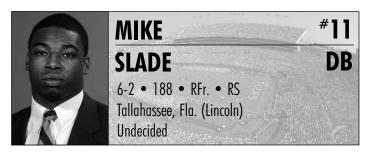
# SHOEMAKER'S CAREER GAME HIGH STATS

	No.	Opponent	Date	
Punts	8	Clemson	12/31/07	
IN 20	2	8x (last vs. Clemson)	12/31/07	



### SHOEMAKER'S GAME-BY-GAME STATS

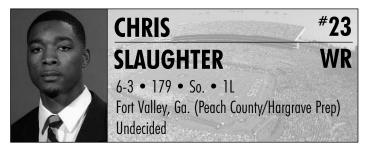
DATE	OPPONENT	NO	YDS	AVG	IN20	Long
9/1/07	KANSAS STATE	6	256	42.7	2	53
9/8/07	SOUTH FLORIDA	2	105	52.5	0	53
9/15/07	MISSISSIPPI STATE			DID	NOT PLAY	
9/22/07	NEW MEXICO STATE	1	62	62.0	0	62
9/29/07	at Florida	5	225	45.0	2	54
10/6/07	VANDERBILT	5	208	41.6	2	54
10/13/07	at Arkansas	3	113	37.7	0	46
10/20/07	at LSU	5	210	42.0	2	53
10/27/07	OLE MISS	3	129	43.0	2	58
11/3/07	TENNESSEE TECH	4	208	52.0	2	64
11/10/07	at Georgia	3	119	44.2	0	44
11/24/07	ALABAMA	4	136	34.0	2	47
12/31/07	vs. Clemson (Chick-fil-A)	8	309	38.6	2	53



2007 — Redshirted

HIGH SCHOOL — High School Coach: Kyle Rice ... Registered 30 tackles, one interception and two fumble recoveries in his senior season ... Finished his junior season with 15 tackles, two interceptions and one touchdown  $\dots$  Named one of the Top 10 safeties to watch in 2006 by the Orlando Sentinel ... Ranked No. 87 in the South Florida Sun-Sentinel's Top 100 Prospects in December 2006 ... Named to the Florida Super 75 by the Florida Times-Union ... Ranked No. 36 nationally at the safety position by Rivals.com ... Ranked No. 66 in Rivals.com Florida Top 100 ... Ranked No. 44 nationally at the safety position by Espn.com.

PERSONAL — Born April 12, 1989 ... Son of Teresa and Alzo Slade ... Major: Undecided.



**2007** — Limited action in 12 games ... Made first career reception, a 4-yard catch, against South Florida ... One catch for 9 yards against New Mexico State ... Caught one pass for 6 yards vs. Ole Miss.

PREP SCHOOL — Caught 43 passes for 930 yards and eight touchdowns ... Ranked sixth in Rivals Prep School Top 50.

HIGH SCHOOL — High School Coach: Rance Gillespie ... Totaled 1,350 receiving yards and a state record 23 touchdown catches as a senior, helping Peach County win the GHSA Class AAA state championship ... Totaled 42 catches for 1,016 receiving yards and 14 touchdowns as a junior ... Georgia Sports Writers Association All-State Class AAA Offensive Player of the Year as a senior ... All-State as a junior by the GSWA, Atlanta Journal-Constitution and Georgia Athletic Coaches Association ... Atlanta Journal-Constitution Super 11 as a senior ... Named to the Atlanta Journal-Constitution's Super Southern 100 list ... Named to the 2005 GAsports.com All-State Offensive Team ... Selected for the GACA All-Star football game ... Ranked No. 13 nationally among wide receivers and No. 7 among players from Georgia by Rivals.com ... Ranked No. 10 in the Rivals Preseason Georgia Top 75 ... Rivals.com Rivals250 ... Ranked No. 15 nationally among wide receivers by PrepStar ... Ranked as the No. 18 wide receiver by Scout.com ... Ranked No. 24 in collegefootballnews.com's top 45 wide receivers ...

Ranked No. 65 nationally by ESPN.com at the wide receiver position ... Ranked as the No. 82 player in the Southeast by Tom Lemming's Prep Football Report ... Ranks 53rd on the Mobile Register's Super Southeast 120 list of prospects ... Ranked as the No. 10 player from the state of Georgia by Georgia Sports Monthly ... Also a basketball standout who averaged 18 points and five rebounds a game as a junior.

PERSONAL — Born Dec. 19, 1986 ... Son of Calvin and Glenda Slaughter ... Major: Undecided.

## SLAUGHTER'S CAREER RECEIVING STATS

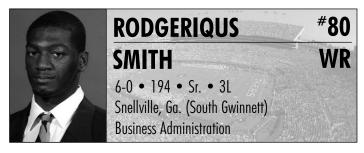
YEAR	G/GS	NO	YDS	AVG	TD	LP/OPPONENT
2007	121/0	3	19	6.3	0	9/New Mexico State



2007 - Saw limited action, getting playing time against South Florida and Tennessee Tech.

**2006** — Graduated from high school early in time to participate in spring drills. HIGH SCHOOL — High School Coach: Tom Greer ... Recorded 22 receptions for  $264\ yards$  and eight touchdowns as a senior ... Had 14 receptions for 353 yards and five touchdowns as a junior ... Recorded 102 solo tackles, 31 assists and four sacks, narrowly missing the school record for total tackles with 135 ... Forced four fumbles, recovering one, and intercepted four passes ... Played a variety of positions, including fullback, tight end and linebacker ... Named an AP first team All-State Linebacker ... Finalist for Kentucky's 2006 Mr. Football ... Led his team to a 10-3 record his senior year ... Named his conference's Linebacker of the Year ... Set a school record for the most tackles in a game with 22 vs. Rock Castle ... Ranked No. 71 on the Mobile Press-Register's Super Southeast 120 ... Threw shot for the track team and played baseball ... Ranked 25th nationally at tight end by Rivals.com and 55th by Sscout.com ... Maintained a 3.8 GPA ... Graduated high school a semester early and enrolled at Auburn in January 2007.

PERSONAL — Born June 22, 1988 ... Son of Stacie and Jay Slusher ... Major: Undecided.



CAREER — Has caught a pass in 24 consecutive regular season games with two or more catches in 19 of last 24 ... One catch in 25 of last 26 games ... Is 14th all-time at Auburn in receiving yards with 1,266 ... Is 47 yards shy of Ben Obomanu (2002-05) for 13th and 54 yards shy of tying Alexander Wright (1986-89) for 12th ... Has two 100-yard receiving games ... Made 26 consecutive starts which is tied with Sen'Derrick Marks for the longest active streak on the team.

**2008** — Phil Steele's Preseason Honorable Mention All-SEC.

2007 — Led Auburn with 52 receptions, 705 receiving yards and five touchdowns ... Hauled in three catches for 46 yards against Alabama ... Had eight catches for a career-best 111 yards vs. Ole Miss ... Scored on 34-yard catch vs. Rebels ... Had a career day in upset win at No. 4 Florida, with career-best nine catches for 102 yards ... Was named Coaches' Offensive Player of the Game against Florida ... One catch for 55 yards in opener against Kansas State ... Three catches for 34 yards against South Florida ... Had a team-high four



DATE

catches for 78 yards against Mississippi State ... Named Coaches' Offensive Player of the Game against New Mexico State after hauling in three catches for a career-high 86 yards with two touchdown catches ... Was the first multi-TD game of his career and first time since Ben Obomanu in 2004 to have two TD receptions in the same game ... Caught a 58-yard touchdown strike from true freshman Kodi Burns in the first quarter and followed it up with an 18-yard catch for a score from Brandon Cox ... Named Coaches' Co-



Offensive Player of the Game for efforts against the Aggies ... Four catches for 19 yards at Arkansas ... Against LSU, hauled in six catches for 56 yards and one touchdown, a 3-yard reception from Brandon Cox, with 3:21 remaining in the game to give Auburn a 24-23 lead ... Named the team's Most Improved Offensive Skill Player of the spring by the coaches ... Originally a walk-on, was awarded a scholarship in the summer of 2007... Had four catches for 45 yards in Chick-fil-A Bowl versus Clemson.

**2007 SPRING** — Named the team's Most Improved Offensive Skill Player of the spring by the coaches.

2006 — Second on the team with 26 receptions for 452 yards and led the team with four touchdown receptions ... Led the team with three receptions against Alabama, finishing with 55 yards ... Finished with one reception against Georgia, a 34-yard touchdown strike from Brandon Cox in the third quarter ... Posted one reception for 16 yards against Arkansas State ... Finished with 46 yards receiving on four catches against Ole Miss ... Connected with QB Brandon Cox on a 13-yard touchdown in the first quarter against the Rebels ... Caught two passes for 4 yards against Tulane ... Posted three receptions for 33 yards against Florida ... Named the Coaches' Co-Offensive Player of the Week for his efforts against the Gators ... Auburn's leading receiver with 64 yards against Arkansas and was second with a career-high four catches ... Had the Tigers' only touchdown reception, a 24-yarder in the second quarter, against the Razorbacks ... Finished with two receptions for 37 yards, including a game-high 31-yarder in the third quarter, against South Carolina ... Posted a 14-yard reception in the second quarter against Buffalo ... Finished with one reception for 17 yards against LSU ... Caught two passes for 85 yards, including a 62-yarder (career-high) in the second quarter, against Mississippi State ... Caught a 20-yard touchdown reception, the first of his career, in the third quarter against the Bulldogs ... Started his first career game and posted two catches for 47 yards against Washington State ... Caught a career-best 41-yarder against the Cougars in the second quarter.

**2005** — Played in seven games ... Caught a pass for the fourth straight game, a 20-yarder, against South Carolina ... Also surpassed the 100-yard receiving mark on the season against the Gamecocks ... Posted two receptions for 30 yards against Western Kentucky ... Finished with two receptions for 21 yards against Ball State ... Caught a pass in his first collegiate game, a 38-yarder against Mississippi State.

**HIGH SCHOOL** — High School Coach: Thomas McFerrin ... Played wide receiver and defensive back ... Was a three-year letterman in football ... Also lettered four years in track and was two-time All-County ... Held the school record in the triple jump and sprint medley relay.

**PERSONAL** — Born September 8, 1985 ... Son of Cassandra and Andre Holmes ... Has two brothers, Brandon and Donavon Smith ... Major: Business Administration.

### SMITH'S CAREER RECEIVING STATS

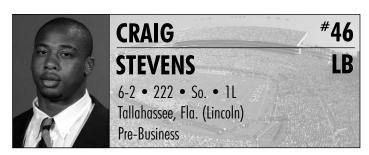
YEAR	G/GS	NO	YDS	AVG	TD	LP/OPPONENT
2005	7/0	6	109	18.2	0	38/Mississippi State
2006	13/13	26	452	17.4	4	62/Mississippi State
2007	13/13	52	705	13.6	5	58/New Mexico State
Totals	33/26	84	1,266	15.1	9	62/Mississippi State

### SMITH'S CAREER GAME HIGH STATS

	No.	Opponent	Date	
Receptions	9	Florida	9/29/07	
Rec. Yards	111	Ole Miss	10/27/07	
Rec. TDs	2	New Mexico State	9/22/07	

### **SMITH'S GAME-BY-GAME STATS**

DATE	OPPONENT	REC	YDS	AVG	TD	
9/3/05	GEORGIA TECH		DI	D NOT PLA	Y	
9/10/05	MISSISSIPPI STATE	1	38	38.0	0	
9/17/05	BALL STATE	2	21	10.5	0	
9/24/05	W. KENTUCKY	2	30	15.0	0	
10/1/05	SOUTH CAROLINA	1	20	20.0	0	
10/15/05	at Arkansas	0	0	0.0	0	
10/22/05	at LSU		DI	D NOT PLA	Y	
10/29/05	OLE MISS	0	0	0.0	0	
11/5/05	at Kentucky	0	0	0.0	0	
11/12/05	at Georgia		DI	D NOT PLA	Y	
11/19/05	ALABAMA		DI	D NOT PLA	Y	
1/2/06	vs. Wisconsin (Capital One)		DI	D NOT PLA	Y	
DATE	OPPONENT	REC	YDS	AVG	TD	
9/2/06	* WASHINGTON STATE	2	47	23.5	0	
9/9/06	<ul> <li>* at Mississippi State</li> </ul>	2	85	42.5	1	
9/16/06	* LSU	1	17	17.0	0	
9/23/06	* BUFFALO	1	14	14.0	0	
9/28/06	<ul> <li>* at South Carolina</li> </ul>	2	37	18.5	0	
10/7/06	* ARKANSAS	4	64	16.0	1	
10/14/06	* FLORIDA	3	33	11.0	0	
10/21/06	* TULANE	2	4	2.0	0	
10/28/06	* at Ole Miss	4	46	11.5	1	
11/4/06	* ARKANSAS STATE	1	16	16.0	0	
11/11/06	* GEORGIA	1	34	34.0	1	
11/18/06	* at Alabama	3	55	18.3	0	
1/1/07	* vs. Nebraska (Cotton)	0	0	0.0	0	
DATE	OPPONENT	REC	YDS	AVG	TD	
9/1/07	* KANSAS STATE	1	55	55.0	0	
9/8/07	* SOUTH FLORIDA	3	34	11.3	0	
9/15/07	* MISSISSIPPI STATE	4	78	19.5	0	
9/22/07	* NEW MEXICO STATE	3	86	28.7	2	
9/29/07	* at Florida	9	102	11.3	0	
10/6/07	* VANDERBILT	3	23	7.7	1	
10/13/07	* at Arkansas	4	19	4.8	0	
10/20/07	* at LSU	6	56	9.3	1	
10/27/07	* OLE MISS	8	111	13.8	1	
11/3/07	* TENNESSEE TECH	2	29	18.0	0	
					^	
11/10/07	* at Georgia	2	21	10.5	0	
	* at Georgia * ALABAMA * vs. Clemson (Chick-fil-A)	3 4	46 45	10.5 15.3 11.2	0	



2007 — Sporting News SEC All-Freshman Team and Sporting News Honorable Mention Freshman All-America ... 11th on team with 35 tackles ... Started eight games ... Had three stops, including one solo tackle and a quarterback hurry against Kansas State ... Two tackles and a hurry versus South Florida ... Made first career start against Mississippi State, tallying three tackles ... Career-best six tackles against New Mexico State ... Four tackles at Florida ... Five tackles, including four solo stops against Vanderbilt ... Tied career-high with



six tackles at Arkansas while helping holding All-Americans Darren McFadden and Felix Jones to 85 yards rushing combined, 197 below their season average ... For his



efforts against the Razorbacks, was named Coaches' Defensive Player of the Game ... Two tackles at LSU ... Had two tackles in win vs. Ole Miss... Recorded two tackles vs. Clemson in the Chick-fil-A Bowl.

2006 - Saw time in three games ... Placed second on the team with five tackles, including three solo, at Mississippi State ... Posted a tackle for loss (-1) against the Bulldogs ... Played in his first career game against Washington State.

HIGH SCHOOL — High School Coach: Kyle Rice ... Finished with 120 tackles, five sacks and three fumble recoveries as a senior ... Had 22 tackles in his final game in the state playoffs ... Had 140 tackles as a junior including a career-high 25 tackles vs. Madison ... Florida Sports Writers Association Class 4A second-team All-State as a senior ... Helped team to the second round of the 2005 Class 4A playoffs ... Selected to play in the CaliFlorida Bowl, representing the state of Florida ... U.S. Army All-American nomination ... Ranked 18th nationally among linebackers and the No. 41 player from the state of Florida by Rivals.com ... No. 36 in the Rivals Preseason Florida Top 100 and No. 41 in the Postseason Florida Top 100 ... Rivals.com Rivals 250 ... Ranked No. 74 at linebacker by Scout.com ... Ranked as the 35th-best prospect in Florida by the Orlando Sentinel.

PERSONAL — Born Jan. 19, 1988 ... Son of Doug and Elizabeth Jones ... Major: Pre-Business.

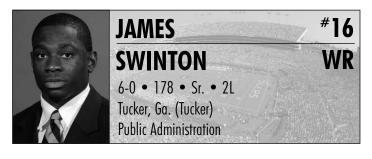
### STEVENS' CAREER DEFENSIVE STATS

YEAR	G/GS	TT	UT	ΑT	TFL-YDS	QBS-YDS	FF/FR	PD	I/YDS	
2006	3/0	6	3	3	1.0-1	0.0-0	0/0	0	0/0	
2007	10/8	35	20	15	0.0-0	0.0-0	1/0	1	0/0	
Totals	13/8	41	23	18	1.0-1	0.0-0	1/0	1	0/0	

#### STEVENS' CAREER GAME HIGH STATS

	No.	Opponent	Date
Tackles	6	2x (last vs. Arkansas)	10/13/07
	ST	EVENS' GAME-BY-	GAME STATS

#### OPPONENT INT-YDS DATE 9/1/07 KANSAS STATE 9/8/07 SOUTH FLORIDA 0.0-0 0-0 9/15/07 MISSISSIPPI STATE 0.0-0 0-0 9/22/07 NEW MEXICO STATE 0-0 0.0-0 0-0 9/29/07 at Florida 0.0-0 10/6/07 VANDERBILT 0.0-0 0-0 10/13/07 0.0-0 0-0 at Arkansas 10/20/07 at LSU 0-0 0.0-0 OLE MISS 10/27/07 0.0-0 DID NOT PLAY 11/3/07 TENNESSEE TECH DID NOT PLAY 11/10/07 at Georgia 11/24/07 ALABAMA DID NOT PLAY vs. Clemson (Chick-fil-A) 0.0-0 0-0 12/31/07



**2007** — Appeared in nine games ... Hauled in one catch for career-long of 16 yards in go-ahead TD drive in fourth quarter of Kansas State game.

2006 — Played in seven games, finishing with one reception for 12 yards against Buffalo ... Also saw time against Washington State, Mississippi State, LSU, Ole Miss, Arkansas State and Alabama.

2005 — Appeared in games against South Carolina, Western Kentucky, Ball State and Mississippi State ... Caught an 11-yard pass against Ball State.

2004 — Redshirted.

HIGH SCHOOL — High School Coach: Bill Ballard ... Caught 20 pass for 400 yards and five touchdowns and returned one kickoff for a touchdown as a senior ... Helped lead team to a semifinal berth in the state championship ... Totaled 15 receptions for 200 yards and five touchdowns as a junior ... Georgia 4A All-State honorable

mention ... Atlanta Journal- Constitution Georgia Top 50 ... TheInsiders.com Georgia Top 50 ... High School Coach: Bill Ballard.

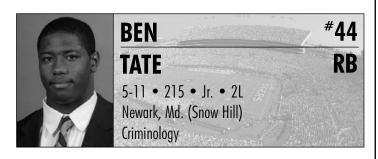
PERSONAL — Born Aug. 20, 1986 ... Son of Debra and James Swinton ... Major: Public Administration.

#### SWINTON'S CAREER RECEIVING STATS

YEAR	G/GS	NO	YDS	AVG	TD	LP/OPPONENT
2005	4/0	1	11	11.0	0	11/Ball State
2006	7/0	1	12	12.0	0	12/Buffalo
2007	9/0	1	16	16.0	0	16/Kansas State
Totals	20/0	3	39	13.0	0	16/Kansas State

#### SWINTON'S CAREER GAME HIGH STATS

	No.	Opponent	Date
Receptions	1	3x (last vs. Kansas State)	9/1/07
Rec. Yards	16	Kansas State	9/1/07



CAREER — Three 100-yard rushing games, including one 150-yard rushing game (156 vs. Tulane, 2006) ... 33rd player in AU history to record 1,000 yards rushing ... 27th on career rushing list with 1,295 yards ... Needs 3 yards to tie Ed Dyas (1958-60) for 26th with 1,298.

2008 — Athlon Sports Preseason Second Team All-SEC ... Phil Steele's Preseason Third Team All-SEC ... Named to Maxwell Award Preseason

2007 — Led team in rushing yards (903), rushing attempts (202), all-pur-



pose yardage (83.3 ypg) and rushing touchdowns (8) ... In first career start, rushed for 82 yards on 23 attempts in season opener against Kansas State ... Tallied 61 yards on 14 carries against South Florida, including a 36-yarder ... Ran for team-best 91 yards on 15 attempts, including a rushing TD of 28 yards against Mississippi State ... Recorded first 100-yard rushing game with 111 yards against New Mexico State on 21 attempts with a 2-yard TD run ... Had 65 yards on 20 carries with one TD from 3-yards out in win at Florida ... Had 19 yards rushing on seven attempts in Auburn's 10-play, 35-yard gamewinning drive that set up Wes Byrum's field goal as time expired against the Gators ... In just nine rushes against Vanderbilt, had 96 yards and one touchdown, including a careerlong run of 44 yards ... Had five carries for 74 yards and a TD in first half against Commodores ... Game-high 91 rushing yards on 23 attempts, including 61 yards on 15 attempts in the fourth quarter against Arkansas ... Season low 17 yards on 10 attempts at LSU ... Rushed 15 times for 72 yards vs. Ole Miss ... Netted 58 yards on 13 carries with one TD vs. Georgia ... Had 77 yards rushing with a TD on 11 carries and one catch for 17 yards vs. Alabama ... TD run came from 3 yards out ... Ran the ball 14 times for 47 yards and one touchdown (one-yard run) against Clemson in the Chick-fil-A Bowl.

**2006** — The Sporting News Freshman All-America Honorable Mention ... Finished with 54 carries for 392 yards and three touchdowns in nine games ... Led Auburn with 93 rushing yards on 11 carries against Arkansas State, narrowly missing his third 100yard game of the season ... Posted 156 yards rushing against Tulane and scored on a 1yard run in the fourth quarter ... Gained 144 yards on 22 carries in the second half alone against the Green Wave ... The 156 yards was the seventh-best rushing performance by a freshman in Auburn history ... Rushed seven times against Buffalo, finishing with 114



DATE

# The Players

yards and two touchdowns ... Scored both touchdowns in the fourth quarter against the Bulls, starting with a 42-yarder and finishing with a 28-yarder.

**2005** — Graduated from high school early in time to participate in spring drills. HIGH SCHOOL - High School Coach: Stan Griffin ... Set Maryland state records for yards rushing in a career (5,920) and a season (2,886) ... In 37 career games played, rushed 542 times for 5,920 yards and 78 touchdowns, averaging 10.9 yards per carry and 160 yards per game ... Also added 210 career receiving yards ... Set the state single-season rushing record as a junior, totaling 2,886 yards and 41 touchdowns, averaging 221.4 yards per game ... Ran for 2,069 yards and 21 touchdowns as a senior, averaging 12.9 yards per carry, while leading his team to a state runner-up finish ... Also set the Maryland record for total offensive yards in a career with 6,123 ... Gatorade State Player of the Year as a senior and a consensus all-state pick ... Also earned first-team all-state honors as a junior ... Baystate Conference Offensive Player of the Year in 2005 ... Ranked No. 6 nationally among running backs and the No. 5 player from the state of Maryland by Rivals.com ... Ranked No. 41 in the Rivals.com Rivals 100 ... Rivals.com Rivals 250 ... Ranked No. 9 nationally among running backs by PrepStar ... Ranked No. 12 nationally at the running back position by ESPN.com ... Ranked No. 78 overall on ESPN.com's ESPN 150 ... Ranked as the No. 22 running back nationally by Scout.com ... Ranked as the No. 57 overall player in the country and No. 8 in the Mid-Atlantic Coast by Tom Lemming's Prep Football Report ... Ranked No. 98 on collegefootballnews.com's CFN Top 150 ... Ranked 15th on CFN's Top 30 Running Backs list ... Graduated high school a semester early.

**PERSONAL** — Born Aug. 21, 1988 ... Son of Ben Tate, Jr., and Charlotte Green ... Major: Criminology.

### TATE'S CAREER RUSHING STATS

YEAR	G/GS	NO	YDS	AVG	TD	LP/OPPONENT	
2006	9/0	54	392	7.3	3	42/Buffalo	
2007	13/7	202	903	4.5	8	44/Vanderbilt	
Totals	22/7	256	1 295	5.1	11	44/Vanderhilt	

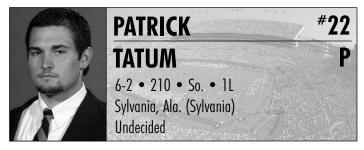
### TATE'S CAREER GAME HIGH STATS

	No.	Opponent	Date
Rush Attempts	26	Tulane	10/21/06
Rush Yards	156	Tulane	10/21/06
Rush TDs	2	Buffalo	9/23/06

## TATE'S GAME-BY-GAME RUSHING STATS

TD Runs

		OFFUNENT	AII	נעו	Avg.	עו	ID Rulis
9/2/06		WASHINGTON STATE	0	0	0.0	0	-
9/9/06		at Mississippi State	4	1	0.3	0	
9/16/06		LSU		DI	D NOT PLAY		
9/23/06		BUFFALO	7	114	16.3	2	42, 28
9/28/06		at South Carolina		DI	D NOT PLAY		
10/7/06		ARKANSAS		DI	D NOT PLAY		
10/14/06		FLORIDA		DI	D NOT PLAY		
10/21/06		TULANE	26	156	6.0	1	1
10/28/06		at Ole Miss	0	0	0.0	0	
11/4/06		ARKANSAS STATE	11	93	8.5	0	
11/11/06		GEORGIA	2	5	2.5	0	
11/18/06		at Alabama	0	0	0.0	0	
1/1/07		vs. Nebraska (Cotton)	4	23	5.8	0	
DATE		OPPONENT	ATT	YDS	Avg.	TD	TD Runs
9/1/07	*	KANSAS STATE	23	<b>YDS</b> 82	<b>Avg.</b> 3.6	<b>TD</b> 0	TD Runs
	*	****					TD Runs  
9/1/07		KANSAS STATE SOUTH FLORIDA MISSISSIPPI STATE	23	82	3.6	0	  28
9/1/07 9/8/07 9/15/07 9/22/07	* *	KANSAS STATE SOUTH FLORIDA	23 14 15 21	82 61 91 111	3.6 4.4 6.1 5.3	0	  28 2
9/1/07 9/8/07 9/15/07 9/22/07 9/29/07	* * * *	KANSAS STATE SOUTH FLORIDA MISSISSIPPI STATE NEW MEXICO STATE at Florida	23 14 15 21 20	82 61 91 111 65	3.6 4.4 6.1 5.3 3.3	0 0 1 1 1	28 2 3
9/1/07 9/8/07 9/15/07 9/22/07 9/29/07 10/6/07	* *	KANSAS STATE SOUTH FLORIDA MISSISSIPPI STATE NEW MEXICO STATE at Florida VANDERBILT	23 14 15 21 20 9	82 61 91 111 65 96	3.6 4.4 6.1 5.3 3.3 10.7	0 0 1 1 1	  28 2
9/1/07 9/8/07 9/15/07 9/22/07 9/29/07 10/6/07 10/13/07	* * * * *	KANSAS STATE SOUTH FLORIDA MISSISSIPPI STATE NEW MEXICO STATE at Florida VANDERBILT at Arkansas	23 14 15 21 20 9 23	82 61 91 111 65 96 91	3.6 4.4 6.1 5.3 3.3 10.7 4.0	0 0 1 1 1 1 1	28 2 3
9/1/07 9/8/07 9/15/07 9/22/07 9/29/07 10/6/07 10/13/07 10/20/07	* * * *	KANSAS STATE SOUTH FLORIDA MISSISSIPPI STATE NEW MEXICO STATE at Florida VANDERBILT at Arkansas at LSU	23 14 15 21 20 9 23 10	82 61 91 111 65 96 91	3.6 4.4 6.1 5.3 3.3 10.7 4.0 1.7	0 0 1 1 1 1 0 0	28 2 3
9/1/07 9/8/07 9/8/07 9/15/07 9/22/07 9/29/07 10/6/07 10/13/07 10/20/07 10/27/07	* * * *	KANSAS STATE SOUTH FLORIDA MISSISSIPPI STATE NEW MEXICO STATE at Florida VANDERBILT at Arkansas at LSU OLE MISS	23 14 15 21 20 9 23 10	82 61 91 111 65 96 91 17	3.6 4.4 6.1 5.3 3.3 10.7 4.0 1.7 4.8	0 0 1 1 1 1 0 0	28 2 3 4 
9/1/07 9/8/07 9/15/07 9/15/07 9/22/07 9/29/07 10/6/07 10/13/07 10/20/07 10/27/07 11/3/07	* * * * *	KANSAS STATE SOUTH FLORIDA MISSISSIPPI STATE NEW MEXICO STATE at Florida VANDERBILT at Arkansas at LSU OLE MISS TENNESSEE TECH	23 14 15 21 20 9 23 10 15	82 61 91 111 65 96 91 17 72 35	3.6 4.4 6.1 5.3 3.3 10.7 4.0 1.7 4.8 2.5	0 0 1 1 1 1 0 0	28 2 3 4   2
9/1/07 9/8/07 9/15/07 9/15/07 9/22/07 9/29/07 10/6/07 10/13/07 10/20/07 10/27/07 11/3/07 11/10/07	* * * *	KANSAS STATE SOUTH FLORIDA MISSISSIPPI STATE NEW MEXICO STATE at Florida VANDERBILT at Arkansas at LSU OLE MISS TENNESSEE TECH at Georgia	23 14 15 21 20 9 23 10 15 14	82 61 91 111 65 96 91 17 72 35 58	3.6 4.4 6.1 5.3 3.3 10.7 4.0 1.7 4.8 2.5 4.5	0 0 1 1 1 1 0 0 0	28 2 3 4   2 7
9/1/07 9/8/07 9/15/07 9/15/07 9/22/07 9/29/07 10/6/07 10/13/07 10/20/07 11/3/07 11/10/07 11/24/07	* * * *	KANSAS STATE SOUTH FLORIDA MISSISSIPPI STATE NEW MEXICO STATE at Florida VANDERBILT at Arkansas at LSU OLE MISS TENNESSEE TECH at Georgia ALABAMA	23 14 15 21 20 9 23 10 15 14 13	82 61 91 111 65 96 91 17 72 35 58	3.6 4.4 6.1 5.3 3.3 10.7 4.0 1.7 4.8 2.5 4.5 7.0	0 0 1 1 1 1 0 0 0	28 2 3 4   2 7 3
9/1/07 9/8/07 9/15/07 9/15/07 9/22/07 9/29/07 10/6/07 10/13/07 10/20/07 10/27/07 11/3/07 11/10/07	* * * *	KANSAS STATE SOUTH FLORIDA MISSISSIPPI STATE NEW MEXICO STATE at Florida VANDERBILT at Arkansas at LSU OLE MISS TENNESSEE TECH at Georgia	23 14 15 21 20 9 23 10 15 14	82 61 91 111 65 96 91 17 72 35 58	3.6 4.4 6.1 5.3 3.3 10.7 4.0 1.7 4.8 2.5 4.5	0 0 1 1 1 1 0 0 0	28 2 3 4   2 7



**2007** — Averaged 43.4 yards on 16 punts ... Nine of 16 punts landed inside the 20 ... Was called into duty after first-string punter Ryan Shoemaker was injured during first half of South Florida game ... First career punt was downed at the 1-yard line ... Three punts for 38.3 average against South Florida, while booting four punts for a 41.2 average, including two inside the 20 against Mississippi State ... Four punts for a season-best 45.5 average, including four punts inside the 20 vs. NMST... The four punts inside the 20 tied for the most during the Tommy Tuberville era ... Named Coaches' Co-Special Teams Player of the Game against New Mexico State ... Two punts for a 39.5 average at Arkansas ... Pair of punts that each traveled 46 yards at LSU ... Two punts downed at 1-yard line ... Punted one time for 61 yards vs. Tennessee Tech.

 $\mbox{HIGH SCHOOL}$  — High School Coach: Brian Mashburn ... Named all-state punter for Class 3A at Sylvania High School.

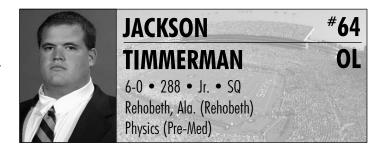
PERSONAL — Born Aug. 15, 1988 ... Son of Sandry and Greg Tatum ... Major: Undecided.

#### TATUM'S CAREER PUNTING STATS

YEAR	G	NO	YDS	AVG	IN20	LP/OPPONENT
2007	6	16	694	43.4	9	50/New Mexico State

### TATUM'S CAREER GAME HIGH STATS

	No.	Opponent	Date	
Punts	4	2x (last vs. New Mexico State)	9/22/07	
IN 20	4	New Mexico State	9/22/07	



**2007** — Appeared in one game, seeing game action against Tennessee Tech. **2006** — Redshirted.

**HIGH SCHOOL** — High School Coach: George Kennedy ... Also lettered in baseball as a catcher.

 ${\bf PERSONAL}$  — Born April 14, 1987 ... Son of Jay and Jan Timmerman ... One sister, Jordyn, 18 ... Major: Physics (Pre-Med).

DATE



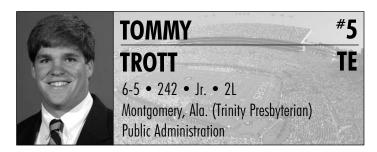


2008 — Enrolled at Auburn in Januray and participated in spring drills.

**JUNIOR COLLEGE** — In one season at Hutchinson completed 104-of-212 passes for 968 yards with eight interceptions and six touchdowns ... Redshirted in 2005 at Texas Tech ... Played in five games in 2006 for Red Raiders before transferring to Hutchinson in January 2007 ... Was 25-of-35 with 241 yards and one touchdown in 2006 ... Best game came against Southeastern Louisiana, hitting 10-of-12 passes for 151 yards and a score ... In three Big 12 games against Missouri, Colorado and Baylor, completed 11-of-18 passes for 69 yards.

HIGH SCHOOL — High School Coach: Brett Burnette ... Threw for 10,776 yards and 120 touchdowns during high school career ... As a senior, led team to Kentucky Class 2A State Championship after throwing for 3,180 yards and 38 touchdowns ... Was Elizabethtown's first state title in football since 1981 ... Associated Press second-team All-State selection as a junior after throwing for 4,583 yards and 51 touchdowns ... Completed a state-record 303 passes (64 percent completion rate) as a junior while leading team to state title game ... Threw for over 2,000 yards and 25 touchdowns as a sophomore ... As a freshman at Taylor County High School, passed for 983 yards and seven touchdowns ... Also played basketball and baseball.

PERSONAL — Born Feb. 4, 1986 ... Son of Brad and Becky Todd ... Major: Business Finance.



SPRING 2008 - Presented the Eddie Welch Attitude and Effort Award on offense by the coaching staff following spring drills ... Received Most Improved Grade Point Average Award.

2007 — Appeared in every game with two starts ... Four grabs for 35 yards .... Had one catch for 6 yards against Kansas State ... Also had a fumble recovery during go-ahead possession in the fourth quarter to keep drive alive ... Broke a four-game catchless streak with a 16-yard grab against Vanderbilt ... Returned one



kickoff for 13 yards vs. Alabama... Had one catch for four yards vs. Clemson in the Chick-fil-A Bowl.

2006 - The Sporting News SEC All-Freshman Team ... The Sporting News Freshman All-America Honorable Mention ... Caught 10 passes for 94 yards and two touchdowns ... Finished with two receptions for 21 yards against Ole Miss ... Caught a 27-yard touchdown pass at the 14:51 mark of the second quarter against Tulane ... Started and caught three passes for 31 yards and a touchdown against South Carolina ... Connected with Brandon Cox for his first career touchdown reception, a 9-yarder, in the second quarter against the Gamecocks ... Caught his first career

pass against LSU, a 2-yarder.

2005 — Redshirted ... Played against South Carolina and Ball State.

HIGH SCHOOL - High School Coach: Randy Ragsdale ... Racked up 1,125 yards and 14 touchdowns in 2004 ... Led his team to a 12-1 record and to the quarterfinals of the playoffs ... Also made 68 tackles and eight sacks at defensive end his senior year ... Caught 57 passes for 1,153 yards and 17 touchdowns as a junior year while leading his team to a state title ... U.S. Army All-American Bowl Nominee ... Alabama High School Athletic Association's 4-A Back of the Year ... Lemming All-American Team ... Lemming All-Southeast Team ... SuperPrep All-America 279 ... SuperPrep Dixie Team ... PrepStar All-American ... ESPN.com's Top 25 Class of 2005 Tight Ends ... Lemming's Top 100 ... Alabama's Gatorade Player of the Year ... Named to the All-Southern Football Team by the Orlando Sentinel ... Mobile Register Super Southeast 120 ... Montgomery Advertiser All-State football team and Class 4A Player of the Year ... 2004 Tampa Tribune Best of the South team ... Birmingham News Super Seniors ... Alabama Sports Writers Association's Super 12 ... The South Insiders Hot 100 ... Scout.com Alabama Top 30 ... Scout.com top 5 tight ends and defensive ends ... Rivals.com Top 10 Tight Ends ... Rivals.com Alabama Top 25 ... Played pitcher on the baseball team and averaged 15 points a game in basketball.

PERSONAL — Born Sept. 17, 1986 ... Son of Debbie and Marvin Trott ... Father, Marvin lettered at center for the Tigers from 1975-77 ... Major: Public Administration.

#### TROTT'S CAREER RECEIVING STATS

YEAR	G/GS	NO	YDS	AVG	TD	LP/OPPONENT	
2006	2/0	0	0	0.0	0	-	
2006	13/9	10	94	9.4	2	27/Tulane	
2007	13/2	4	35	8.8	0	16/Vanderbilt	
Totals	28/11	14	129	9.2	2	27/Tulane	

### TROTT'S CAREER GAME HIGH STATS

	No.	Opponent	Date	
Receptions	3	South Carolina	9/28/06	
Rec. Yards	31	South Carolina	9/28/06	
Rec. TDs	1	2x (last vs. Tulane)	10/21/06	

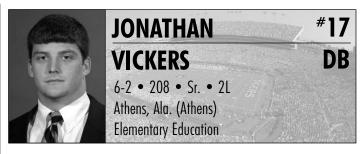
## TROTT'S GAME-BY-GAME STATS

REC YDS AVG

OPPONENT

					,,,,		
9/2/06		WASHINGTON STATE	0	0	0.0	0	
9/9/06		at Mississippi State	0	0	0.0	0	
9/16/06		LSU	1	2	2.0	0	
9/23/06	*	BUFFALO	0	0	0.0	0	
9/28/06	*	at South Carolina	3	31	10.3	1	
10/7/06	*	ARKANSAS	2	-1	-2.0	0	
10/14/06	*	FLORIDA	1	14	14.0	0	
10/21/06	*	TULANE	1	27	27.0	1	
10/28/06	*	at Ole Miss	2	21	10.5	0	
11/4/06	*	ARKANSAS STATE	0	0	0.0	0	
11/11/06	*	GEORGIA	0	0	0.0	0	
11/18/06	*	at Alabama	0	0	0.0	0	
1/1/07	*	vs. Nebraska (Cotton)	0	0	0.0	0	
D. T. T.		OPPONENT	DE0	VD0	41/0	TD	
		OPPONENT	REC	YDS	AVG	TD	
9/1/07	*	KANSAS STATE	1	8	8.0	0	
9/1/07 9/8/07	*	KANSAS STATE SOUTH FLORIDA	1 0	8	8.0 0.0	0	
9/1/07 9/8/07 9/15/07	*	KANSAS STATE SOUTH FLORIDA MISSISSIPPI STATE	1 0 0	8 0 0	8.0 0.0 0.0	0 0 0	
9/1/07 9/8/07 9/15/07 9/22/07	*	KANSAS STATE SOUTH FLORIDA MISSISSIPPI STATE NEW MEXICO STATE	1 0 0 0	8 0 0 0	8.0 0.0 0.0 0.0	0 0 0 0	
9/1/07 9/8/07 9/15/07 9/22/07 9/29/07	*	KANSAS STATE SOUTH FLORIDA MISSISSIPPI STATE NEW MEXICO STATE at Florida	1 0 0	8 0 0 0	8.0 0.0 0.0 0.0 0.0	0 0 0 0	
9/1/07 9/8/07 9/15/07 9/22/07 9/29/07 10/6/07	*	KANSAS STATE SOUTH FLORIDA MISSISSIPPI STATE NEW MEXICO STATE at Florida VANDERBILT	1 0 0 0 0 0	8 0 0 0 0	8.0 0.0 0.0 0.0 0.0 16.0	0 0 0 0 0	
9/1/07 9/8/07 9/15/07 9/22/07 9/29/07 10/6/07 10/13/07	*	KANSAS STATE SOUTH FLORIDA MISSISSIPPI STATE NEW MEXICO STATE at Florida VANDERBILT at Arkansas	1 0 0 0 0 0	8 0 0 0 0 16	8.0 0.0 0.0 0.0 0.0 0.0 16.0	0 0 0 0 0 0	
9/1/07 9/8/07 9/15/07 9/22/07 9/29/07 10/6/07 10/13/07 10/20/07		KANSAS STATE SOUTH FLORIDA MISSISSIPPI STATE NEW MEXICO STATE at Florida VANDERBILT at Arkansas at LSU	1 0 0 0 0 1 0	8 0 0 0 0 16 0	8.0 0.0 0.0 0.0 0.0 16.0 0.0	0 0 0 0 0 0	
9/1/07 9/8/07 9/15/07 9/15/07 9/22/07 9/29/07 10/6/07 10/13/07 10/20/07 10/27/07	*	KANSAS STATE SOUTH FLORIDA MISSISSIPPI STATE NEW MEXICO STATE at Florida VANDERBILT at Arkansas at LSU OLE MISS	1 0 0 0 0 0	8 0 0 0 0 16 0	8.0 0.0 0.0 0.0 0.0 16.0 0.0 0.0	0 0 0 0 0 0 0	
9/1/07 9/8/07 9/15/07 9/22/07 9/29/07 10/6/07 10/13/07 10/20/07 10/27/07 11/3/07		KANSAS STATE SOUTH FLORIDA MISSISSIPPI STATE NEW MEXICO STATE at Florida VANDERBILT at Arkansas at LSU OLE MISS TENNESSEE TECH	1 0 0 0 0 0 1 0 0	8 0 0 0 0 16 0 0	8.0 0.0 0.0 0.0 0.0 16.0 0.0 0.0 0.0	0 0 0 0 0 0 0	
9/1/07 9/8/07 9/15/07 9/22/07 9/29/07 10/6/07 10/13/07 10/20/07 10/27/07 11/3/07 11/10/07		KANSAS STATE SOUTH FLORIDA MISSISSIPPI STATE NEW MEXICO STATE at Florida VANDERBILT at Arkansas at LSU OLE MISS TENNESSEE TECH at Georgia	1 0 0 0 0 0 1 0 0 0	8 0 0 0 0 16 0 0 0	8.0 0.0 0.0 0.0 0.0 16.0 0.0 0.0 0.0 9.0	0 0 0 0 0 0 0	
DATE 9/1/07 9/8/07 9/15/07 9/15/07 9/22/07 9/22/07 9/29/07 10/3/07 10/20/07 11/3/07 11/10/07 11/24/07 12/31/07		KANSAS STATE SOUTH FLORIDA MISSISSIPPI STATE NEW MEXICO STATE at Florida VANDERBILT at Arkansas at LSU OLE MISS TENNESSEE TECH	1 0 0 0 0 0 1 0 0	8 0 0 0 0 16 0 0	8.0 0.0 0.0 0.0 0.0 16.0 0.0 0.0 0.0	0 0 0 0 0 0 0	





**2007** — Saw limited action, seeing playing time against New Mexico State and Tennessee Tech.

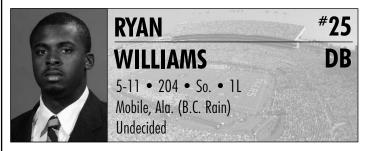
**2006** — Played in one game, seeing action in Tulane game.

2005 — Member of squad, but did not play.

2004 — Redshirted.

HIGH SCHOOL — High School Coach: Allen Creasy.

**PERSONAL** — Born July 8, 1985 ... Son of James and Shelia Vickers ... Has three brothers, Randy (25), Lee (24) and Lance (18) ... Brothers Randy and Lee played football for the University of North Alabama ... Major: Elementary Education.



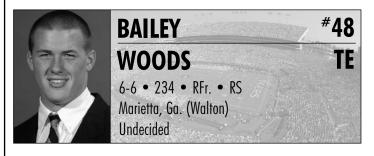
**2007** — Appeared in seven games ... Saw first collegiate game action against Vanderbilt ... Also played against LSU, Ole Miss and Tennessee Tech ... Totaled four tackles on the season.

HIGH SCHOOL — High School Coach: Anthony Shamburger ... Caught 27 passes for 701 yards and three touchdowns during his senior season ... Recorded 50 tackles with one interception ... Returned four punts for scores and one kick-off for a touchdown ... Recorded 10 receptions for 300 yards with four touchdowns in his junior season ... Registered 50 tackles and four interceptions on defense ... Named to the ASWA 5A All-State team ... Listed as No. 6 prospect in state of Alabama by the *Birmingham News* ... Named to the *Birmingham News* 5A All-State team and "Super All-State" team ... Ranked No. 24 nationally at cornerback by Rivals.com ... Ranked 11th in Rivals.com Alabama Top 25 ... Ranked No. 31 nationally at cornerback by Scout.com ... Ranked No. 63 nationally at wide receiver by Espn.com ... Slated No. 84 on the *Mobile Press-Register's* Super Southeast 120.

 ${\bf PERSONAL}$  — Born May 12, 1989 ... Son of Catherine and Robert Williams ... Major: Undecided.

#### WILLIAM'S CAREER DEFENSIVE STATS

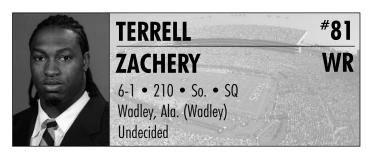
YEAR	G/GS	TT	UT	ΑT	TFL-YDS	QBS-YDS	FF/FR	PD	I/YDS	
2007	7/0	4	2	2	0.0-0	0.0-0	0/0	0	0/0	



**2007** — Redshirted **HIGH SCHOOL** — High School Coach: Ed Dudley ... Recorded 12 pancake blocks

in his senior season ... Selected to play in the Offense-Defense All-American Bowl in January 2007 ... Named All-Region Honorable Mention ... Named a *PrepStar* All-American and the No. 5 tight end on the *PrepStar* 100 ... Ranked No. 13 nationally at tight end by Rivals.com ... Ranked 16th in the 2007 Georgia Top 50 ... Ranked No. 33 nationally at tight end by Espn.com. ... No. 74 on the *Mobile Press-Register's* Super Southeast 120 ... Played basketball and ran track in high school.

**PERSONAL** — Born December 4, 1988 ... Son of Terri and Jim Woods ... Major: Undecided.



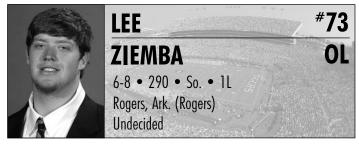
**SPRING 2008** — Named the Most Improved Skill Player by the coaching staff following spring drills.

2007 — Appeared in one game, seeing time against Clemson in the Chick-fil-A Bowl .. Did not have a catch.

2006 — Redshirted.

HIGH SCHOOL — High School Coach: Randy Sparks ... Set an Alabama high school record for career receiving yards with 4,672 on 190 catches with 53 touchdowns ... Totaled 1,477 yards receiving on 66 catches and 17 touchdowns as a senior ... Had 1,410 yards receiving and 18 scores on 53 catches as a junior ... Also added 422 yards rushing with eight touchdowns and 650 return yards with five scores as a junior, giving him 2,482 all-purpose yards and 31 touchdowns ... Played running back, wide receiver and defensive back at Wadley ... Had a 91-yard touchdown reception and a 70-yard interception return for a score in a second-round playoff game against Addison during his junior season ... Named to the Alabama Sports Writers Association Super 12 team and first team Class 1A all-state as a senior ... Selected as a "Super Senior" by the Birmingham News (No. 12) ... Named to the Orlando Sentinel's 2005 All-Southern team ... First-team all-state and all-area Player of the Year as a junior ... Ranked No. 20 nationally among wide receivers by PrepStar ... Ranked No. 21 nationally among wide receivers and the No. 12 player in the state of Alabama by Rivals.com ... Ranked 10th in the Rivals Preseason Alabama Top 40 ... Rivals.com Rivals250 ... Ranked No. 29 in collegefootballnews.com's Top 45 Wide Receivers list ... Ranked 51st nationally at the wide receiver position by ESPN.com ... Ranked as the No. 170 overall player in the country and No. 47 in the Southeast by Tom Lemming's Prep Football Report ... Rated No. 11 on the Birmingham News Super Senior 2006 ... Ranked 52nd on the Mobile Register's Super Southeast 120 list of prospects.

 $\mathbf{PERSONAL} - \mathbf{Born}$  Aug. 2, 1987 ... Son of Tommy Staples and Nan Zachery ... Major: Undecided.



**2008** — Phil Steele's Preseason Second Team All-SEC.

2007 — Collegefootballnews.com's Freshman All-America First Team ... Coaches' All-SEC Freshman Team ... First-Team Freshman All-American by Scout.com and Rivals.com First Team Freshman All-American ... Sporting News SEC All-Freshman Team and Sporting News First Team Freshman All-America Team ... Started all 13 games on offensive line ... First true freshman at Auburn to start season opener since WR's Ben



Obomanu and Devin Aromoshodu in 2002 ... Only third true freshman during Tuberville era to start in season opener ... In a team-high 73 snaps, graded out at 73 percent including 82 percent on assignments against Kansas State ... Also led offensive line with 74 plays against South Florida, earning an overall grade of 86 percent, including 93 percent on assignments ... Graded out at 79 percent overall while playing all 70 snaps against Mississippi State ... Had an 89 percent mark on assignments against the Bulldogs ... 64 plays against New



Mexico State, recording a 91 percent overall grade, which was second highest among AU linemen, and posted a 98 percent on assignments ... In 69 plays against No. 4 Florida, tied for team high in overall grade at 86 percent and tied for second on OL with a 96 percent on assignments ... Team-high 60 snaps versus Vanderbilt ... Posted a 81 percent overall grade and a 93 percent on assignments against the Commodores ... Overall grade of 91 percent on 81 snaps at Arkansas ... At LSU, had an 84 percent overall grade ... Played 79 snaps vs. Ole Miss, grading out at 86 percent ... Graded at 87 percent overall on just 25 snaps vs. Tennessee Tech ... Registered a 90 percent overall grade on 65

HIGH SCHOOL — High School Coach: Ronnie Peacock ... Registered 31 pancake blocks, 43 knockdown blocks and was in on 11 tackles and 1.5 sacks playing defense in goal line situations as a senior ... Had 27 pancake blocks, 25 knockdowns, 21 champion blocks and 13 deuce blocks his junior season ... Member of the USA Today All-American team ... Gatorade Arkansas Football Player of the Year ... Named Orlando Sentinel Arkansas Player of the Year ... Ranked No. 1 in the Arkansas Top 15 by Rivals.com ... Ranked 34th nationally in the Rivals100 ... Slated No. 4 nationally at offensive tackle by Rivals.com ... Ranked No. 4 nationally by Espn.com ... Named 7A All-State and 7A Player of the Year by the Arkansas High School Athletic Association ... Named to the Atlanta Journal-Constitution Super Southern 100 ... Named to the Parade Magazine All-America team ... Named a Scout All-American and ranked No. 31 in the Scout National Hot 100 ... Selected to play in the Max Emfinger All-American Bowl Game Classic following his senior season ... Named to the Arkansas Democrat-Gazette Super Sophomore team in 2004 ... Named All-State in 2005 by Arkansas Democrat-Gazette and AHSAA ... Led his team to the 7A state championship game ... Selected 2006 Arkansas Gatorade Player of the Year ... Named Northwest Arkansas Morning News Co-Player of the Year.

PERSONAL - Born March 29, 1989 ... Son of Mike and Dawn Ziemba, both of whom attended Auburn ... Major: Undecided.

# Signee Bios

# **DARVIN ADAMS**

WR • 6-3 • 175

Kennesaw, Ga. (Harrison HS) High School Coach: Bruce Cobleigh

HIGH SCHOOL — Had 66 catches for 867 yards and 11 touchdowns as a senior ... Also collected 106 tackles and two interceptions during senior season ... Honorable Mention Class AAAAA All-State team as a senior ... Selected to play in Cobb County All-Star Senior Bowl ... Threw for 974 yards and 15 touchdowns as a junior while also rushing for five scores, and had over 40 receptions as a sophomore ... Also had 52 tackles and six interceptions as a junior ... Ranked No. 48 nationally at wide receiver by Rivals.com ... Also ranked as the No. 23 prospect in Georgia by Rivals.com ... Ranked No. 116 among wide receivers by Scout.com ... The No. 44-ranked prospect from Georgia by SuperPrep ... Named to PrepStar's All-Southeast Region team.

PERSONAL - Born Jan. 5, 1990 ... Son of Vincent and Tonya Adams and Darlene and Terry White.

#### HARRY ADAMS

WR • 6-0 • 173

Fort Lauderdale, Fla. (Dillard HS) High School Coach: Keith Franklin

HIGH SCHOOL — Had seven catches for 173 yards and two touchdowns as a senior ... Scored eight touchdowns as a junior and had three return scores ... Ranked No. 50 nationally among wide receivers by Scout.com ... Ranked No. 56 nationally at wide receiver by Rivals.com ... Also ranked as the No. 78 prospect in Florida by Rivals.com ... The No. 59-ranked prospect from Florida in the SuperPrep Florida 111 ... Named to PrepStar's All-Southeast Region team ... At the 2006 Class 4A state track meet, posted times of 10.31 in the 100m and 21.03 in the 200m while winning both events.

PERSONAL — Born Nov. 27, 1989 ... Son of Barbara and Harry Adams.

### **DA'SHAUN BARNES**

LB • 6-2 • 217

Tallahassee, Fla. (Lincoln HS) High School Coach: Kyle Rice

HIGH SCHOOL — As a senior in 2006, recorded 71 tackles with seven tackles for loss, three and a half sacks, four fumble recoveries, three forced fumbles and one pass break-up ... On offense as a senior, caught six passes for 147 yards and two touchdowns ... In the regional championship game against Pace, caught the game winning touchdown pass ... Named 2006 Second Team All-State as a defensive back by the Florida Sports Writers Association ... Named to PrepStar All-Southeast Region team ... As a junior in 2005, finished with 43 tackles, one tackle for loss, two sacks and one interception that was returned for touchdown ... After his senior season, was ranked as the No. 29 overall safety prospect and the No. 53 prospect out of Florida by Rivals.com ... Was ranked as the No. 30 safety nationally and No. 46 prospect in Florida by Scout.com ... Ranked as the No. 37 prospect in the state of Florida by the Orlando Sentinel ... Named to the Florida Super 75 by the Florida Times Union ... Three-year starter and four-year letterman in football ... Contributed to four straight district championships during his career at Lincoln ... Three-year letterman in track and qualified for the state championships in the high-jump (6-3.5) as a junior in 2005.

PERSONAL — Born Dec. 28, 1987.

#### T'SHARVAN BELL

DB • 6-1 • 175

Kissimmee Fla. (Osceola HS) High School Coach: Jeff Rolson

HIGH SCHOOL — Passed for 930 yards and 10 touchdowns as a senior ... Carried 47 times for 606 yards (12.9 average) and seven touchdowns ... Recorded 17 total touchdowns along with seven interceptions defensively, including two for touchdowns ... Class 5A first team all-state, all-Central Florida and all-Oceola County selection as a senior ... Orlando Touchdown Club Offensive Player of the Week (Nov. 12) ... As a junior, scored eight times on offense and had eight interceptions on defense ... Ranked No. 26 nationally among safeties by Scout.com ... Ranked No. 30 nationally among athletes by Rivals.com ... The No. 31-ranked defensive back nationally and the No. 23ranked prospect from Florida in the SuperPrep Florida 111 ... Ranked as the No. 24 prospect in the state of Florida by the Orlando Sentinel.

PERSONAL — Born Sept. 22, 1989 ... Son of Bertia Williams and Earl Bell.

#### DREW COLE

DB • 5-11 • 179

Picayune, Miss. (Picayune Memorial HS) High School Coach: Dodd Lee

HIGH SCHOOL — Had 60 tackles, 16 pass break-ups and five interceptions as a senior, while also rushing for 821 yards and 10 touchdowns ... Named to the Class 4A All-State First Team ... Named to the All-State second team by the Clarion-Ledger ... Earned Class 4A First Team All-State honors as a junior after collecting 59 tackles, 16 pass breakups and one interception ... Offensively as a junior, had 82 carries for 601



yards and nine scores ... Sophomore season collected 51 tackles and two interceptions ... Ranked No. 63 nationally among cornerbacks by Rivals.com ... Ranked No. 128 nationally among cornerbacks by Scout.com ... The No. 25-ranked prospect from Mississippi by *SuperPrep* ... Named to *PrepStar's* All-Southeast Region team ...

**PERSONAL** — Born Feb. 28, 1989 ... Son of Milton Cole and Amanda Walker ... Brother, Milt, was a senior tight end for LSU in 2007.

#### DAX DELLENBACH

LS • 6-1 • 210

Coconut Creek, Fla. (North Broward HS) High School Coach: Jeff Dellenbach

HIGH SCHOOL — Had 18 catches for 176 yards at tight end and had 70 tackles, including 36 solo, eight tackles for loss and seven sacks as a defensive end ... Named to the Class 3A-1A All-State Second Team as a tight end by the South Florida Sun-Sentinel ... Second-team All-Broward Country as a defensive lineman by the Miami Herald ... North Broward HS Special Teams Player of the Year ... As a junior, was named North Broward HS Offensive Lineman of the Year ... Three-year starter ... Ranked as the 19th-best long snapper in the nation by Chris Sailer Kicking.

**PERSONAL** — Born April 13, 1990 ... Son of Mary and Jeff Dellenbach ... Father played in the NFL for 15 seasons with Miami, New England, Green Bay and Philadelphia, helping the Packers win Super Bowl XXXI.

## **CAMERON HENDERSON**

DL • 6-5 • 216

Irondale, Ala. (Shades Valley HS) High School Coach: Curtis Coleman

**HIGH SCHOOL** — Had 90 tackles including 10 sacks as a senior ... Recorded 45 tackles and six sacks as a junior ... Named to All-Southeast Region team by *PrepStar* ... Ranked 17th best player in Alabama by *SuperPrep* ... Rated the No. 9 defensive end in the nation by Rivals.com ... Two sport standout for Shades Valley ... Played defensive end in football and post player in basketball.

PERSONAL — Born June 2, 1990 ... Son of Lisa and Ulysses Henderson.

### D'ANTOINE HOOD

DB • 5-10 • 187

Phenix City, Ala. (Central-Phenix HS)

High School Coach: Ron Nelson

HIGH SCHOOL — As a senior, recorded 42 tackles, two interceptions and broke up four passes ... Averaged 30 yards per kickoff return ... Was selected to play in the Alabama/Mississippi All-Star game following his senior season ... Rivals.com ranks him the 62nd best cornerback in the nation ... Rated No. 99 cornerback in the nation by Scouts.com.

**PERSONAL** — Born Sept. 25, 1989 ... Son of Shirley and Dewayne Hood ... Hood is a cousin of former Auburn and current Arizona Cardinals defensive back Roderick Hood

#### **REGGIE HUNT**

RB • 5-10 • 185

Daphne, Ala. (Daphne HS)

High School Coach: Glenn Vickery

HIGH SCHOOL — Recorded approximately 1,300 yards of total offense as a senior ... A high ankle sprain suffered early during the season hampered him throughout the year ... Selected for the Alabama-Mississippi All-Star Classic ... Ran 72 times for 1,009 yards and 12 touchdowns as a junior for the Trojans ... Ranked 16th best player in Alabama by *SuperPrep* ... Named to All-Southeast Region team by *PrepStar* ... Rivals.com ranks him as the nation's No. 19 all-purpose running back ... Scout.com ranks him as 49th best running back in nation ... Named to *Mobile Press Register* Elite 18 and the Southeast Super 120.

PERSONAL — Born July 8, 1990 ... Son of Sharlene and Louis Barge.

## **MARCUS JEMISON**

DB • 6-2 • 190

McCalla, Ala. (McAdory HS) High School Coach: David Powell

**HIGH SCHOOL** — Named Class 5A all-state as a senior ... Had seven touchdowns rushing, three passing as a junior ... Also had six interceptions during junior season ... Named to All-Southeast Region team by *PrepStar* ... Rated the 36th best athlete in the nation by Rivals.com ... Ranked 37th best player in Alabama by *SuperPrep* ... Ranked the No. 94 safety in the nation by Scout.com.

PERSONAL — Born Dec. 28, 1989 ... Son of Brinetta Jemison.

#### JERMAINE JOHNSON

OL • 6-6 • 300

Fort Lauderdale, Fla. (St. Thomas Aquinas HS)

High School Coach: George Smith Prep School: Hargrave Military Academy Prep School Coach: Robert Prunty

PREP SCHOOL — Named the nation's No. 2 prep school recruit by Rivals.com. HIGH SCHOOL — Rated No. 1 Prep School Offensive Lineman by Rivals.com ... Only played football as a senior, spending his first three years of high school as a basketball standout ... Ranked 94th in the Florida Top 100 by Rivals.com ... Slated as the No. 52 offensive tackle prospect in the nation by ESPN.com ... Played with fellow Auburn recruit Wes Byrum in high school.

PERSONAL — Born Nov. 14, 1987 ... Son of Twilla Johnson.

#### **NEIKO LIPSCOMB**

DB • 6-1 • 170

Tucker, Ga. (Tucker HS)

High School Coach: Franklin Stephens

HIGH SCHOOL — Had 64 tackles including six tackles for loss, 11 pass breakups, three interceptions and forced a fumble as a senior ... Named an Under Armour All-America as a senior ... Registered 18 sacks as a junior ... Was honorable mention all-county as a junior ... Rated as 11th best corner back in nation by Scouts.com ... Ranked 53rd best player in Georgia by *SuperPrep* ... He also ran track.

**PERSONAL** — Born Feb. 11, 1990 ... Son of Glenn Thorpe and Nickie Lipscomb.

### **DERRICK LYKES**

DL • 6-2 • 284

Clanton, Ala. (Chilton County HS)

High School Coach: Steve McCord

**HIGH SCHOOL** — Was able to play in just two games as a senior due to an ankle injury ... As a junior, totaled 75 tackles including eight sacks, forced three fumbles and returned two for touchdowns ... Also caught two touchdown passes as a tight end during his junior season ... Rated 100th defensive end in the nation by Scout.com.

PERSONAL — Born June 4, 1989 ... Son of May Lykes and Lloyd Goodwin.

## PHILIP PIERRE-LOUIS

WR • 5-8 • 155

Fort Lauderdale, Fla. (St. Thomas Aquinas HS)

High School Coach: George Smith

HIGH SCHOOL — As a senior, had 30 receptions for 586 yards and five touchdowns, while rushing 11 times for 148 yards and two TDs ... Returned 13 kickoffs for 313 yards and 27 punt returns for 538 yards as a senior ... Class 5A first-team all-state selection ... Helped St. Thomas Aquinas win the Florida 5A State Championship ... Ranked 54th nationally at athlete by Rivals.com ... No. 149 ranked wide receiver nationally by Scout.com.

PERSONAL — Born Dec. 18, 1989 ... Son of Philip and Vivian Pierre-Louis.



#### **SPENCER PYBUS**

LB • 6-0 • 207

Dothan, Ala. (Northview HS) High School Coach: Chip Harris

HIGH SCHOOL — As a senior, tallied 146 tackles including six for losses and five sacks ... Intercepted three passes and returned two for touchdowns ... Two-year starter at Northview, leading team to its first winning since since 1999 as a senior ... Named Class 6A Honorable Mention all-state as both a senior and a junior by the Alabama Sports Writers Association ... Had 128 tackles and two sacks as a junior ... No. 60-ranked outside linebacker by Scouts, Inc. ... Named to the *Dothan Eagle* Football Super 12.

PERSONAL — Born Oct. 20, 1989... Son of Sonny and Denise Pybus.

#### **JOMARCUS SAVAGE**

DL • 6-2 • 279

Huntsville, Ala. (J.O. Johnson HS) High School Coach: Harold Wells

HIGH SCHOOL — As a senior, tallied 76 tackles including 24 tackles for loss and 12 sacks while helping team to quarterfinals of state playoffs ... Named to the Class 5A all-state team by the Alabama Sports Writers Association ... Played in Alabama-Mississippi All-Star game as a senior ... Had 79 tackles, including nine quarterback sacks as a junior ... No. 34 nationally ranked defensive tackle by Scout.com ... Ranked No. 47 nationally at defensive tackle by Rivals.com ... Rivals.com No. 28 overall prospect in state of Alabama.

PERSONAL — Born Sept. 22, 1989 ... Son of Joseph and Wanda Savage.

#### **ERIC SMITH**

RB • 5-10 • 232

Seffner, Fla. (Armwood HS)

High School Coach: Sean Callahan

HIGH SCHOOL — Rushed for 1,253 yards and 14 touchdowns on 172 attempts as a senior while helping Armwood HS to a 13-1 mark ... Also had 15 receptions for 288 yards ... Named Class 4A third-team All-State as a senior ... Had seven 100-yard rushing games during final season ... Missed most of junior season with a fractured left elbow ... In four games during junior season, rushed for 550 yards and 12 touchdowns ... Ran for 1,600 yards and 25 touchdowns as a sophomore ... Second-team Class 4A as a sophomore ... Ranked No. 4 fullback nationally by Rivals.com ... Listed as 48th nationally as a running back prospect by Rivals.com ... No. 15-ranked running back nationally by Scouts, Inc. ... Ranked No. 146 on the ESPN150 ... Named to the *PrepStar* All-Southeast Region team ... No. 83 overall prospect in the state of Florida by *PrepStar* ... Ranked as the No. 1 fullback in Florida by the *Florida Times-Union*.

PERSONAL — Born March 14, 1990 ... Son of Eric and Lakisa Smith.

# **VANCE SMITH**

TE • 6-2 • 240

Pace, Fla. (Pace HS)

High School Coach: Mickey Lindsey

HIGH SCHOOL — Had 10 receptions and 130 receiving yards with two TD catches as a senior ... On defensive side of ball had 23 tackles and three sacks ... Named to the Class 4A all-state third team as a defensive lineman as a senior ... Caught 11 passes for 162 yards with three touchdowns as a junior ... 36th ranked tight end nationally by Scout.com ... No. 43 national ranking at tight end by Rivals.com ... Also participated in track and played basketball ... Didn't play football until ninth grade.

 $\mathbf{PERSONAL}-\mathbf{Born}$  Nov. 10, 1989 ... Son of Kent and Annette Smith ... Father, Kent, graduated from Auburn.

#### **CHRISTIAN THOMPSON**

DB • 6-1 • 195

Fort Lauderdale, Fla. (St. Thomas Aquinas HS)

High School Coach: George Smith

HIGH SCHOOL — As a senior had 76 tackles, including 14 tackles for loss ... Also had one sack, one interception and a fumble recovery ... Named Class 5A second-team all-state as a senior ... Helped St. Thomas Aquinas to Florida 5A State title ... Ranked as No. 60 nationally at safety by Rivals.com ... No. 23 safety nationally by Scout.com ... Also ran track.

PERSONAL — Born June 14, 1990 ... Son of Deedee Cooper.

### BARRETT TROTTER

QB • 6-1 • 205

Birmingham, Ala. (Briarwood Christian HS)

High School Coach: Fred Yancey

HIGH SCHOOL — Threw for 7,968 passing yards, 88 touchdowns and 23 interceptions during career ... Both marks are school records and his 88 touchdown passes are third all-time in Alabama State High School history ... Completed 63 percent of passes during career ... Led Briarwood to 2007 state semi-finals by completing 228-of-361 passes for 3,469 yards and 47 touchdowns with eight interceptions ... Also rushed for 610 yards on 104 attempts and six touchdowns as a senior ... Named ASWA Super 12 and All-State 6A first-team quarterback as a senior ... As a senior also named Birmingham News Metro Player of the Year, ScoutSouth.com Star of Alabama, Mr. Football 5A Back of the Year, and finalist for Mr. Football ... Played in Alabama-Mississippi All-Star game as a senior ... In 11 contests as a junior, completed 188-of-315 passes for 2,414 yards and 22 touchdowns, while rushing for 489 yards on 99 attempts with seven touchdowns ... Birmingham News All-Metro Team Athlete as a junior ... Passed for 2,074 yards and 19 touchdowns on 178-of-287 passing as a sophomore ... No. 46 ranked quarterback nationally by Scout.com.

**PERSONAL** — Born Feb.10, 1989 ... Son of Rick and Lynn Trotter.

# **ANDRE WADLEY**

DL • 6-2 • 278

Hernando, Miss. (Hernando HS)

High School Coach: Anthony Jenkins

HIGH SCHOOL — Earned second-team all-state honors as a senior ... Selected to play in the Alabama-Mississippi All-Star game as a senior ... Rivals.com No. 21 overall prospect in Mississippi ... The No. 27 defensive end nationally by Scouts, Inc. ... Ranked by SuperPrep as the No. 40 defensive lineman nationally and the No. 5 overall player in the state of Mississippi ... No. 48 national prospect by Rivals.com at strong side defensive end ... Named the No. 7 prospect on The Clarion-Ledger Ten Most Wanted list ... Was a preseason Dandy Dozen pick and a postseason second-team All-State pick by The Clarion-Ledger.

**PERSONAL** — Born Nov. 30, 1988 ... Son of Johnny Wadley, Sr. and Patricia Jones ... Older brother, Johnny, played at Mississippi State.

### **DEREK WINTER**

WR • 6-0 • 197

Tampa, Fla. (Plant Senior HS)

High School Coach: Robert Weiner

HIGH SCHOOL — Caught 192 passes during his high school career for almost 4,000 yards and 44 touchdowns ... Finished his senior season with 75 catches for over 1,668 yards and 18 touchdowns ... Named to the Class 4A All-State First Team by the Florida Sports Writers Association ... Totaled a Hillsborough County record 90 catches for 1,280 yards and 20 touchdowns as a junior ... Helped lead team to the 2006 Class 4A state championship ... Set a state record by catching 13 passes in the title game ... Had 30 catches as a sophomore ... Ranked as the No. 70 prospect in the state of Florida by the *Orlando Sentinel*.

PERSONAL — Born Oct. 20, 1989 ... Son of Dave and Trina Winter.



# **Head Coach Tommy Tuberville**



Ready to embark on his 10th season at Auburn, head coach Tommy Tuberville has established his program as one of the nation's elite. In the last four seasons, Tuberville has directed the Tigers to 42 wins and an .824 winning percentage (42-9) which is fifth best in the country in both categories. Over the last eight seasons, Auburn has been one of the most successful programs in the Southeastern Conference.

In 2007, Tuberville led Auburn to an 9-4 mark, including a 5-3 record in the Southeastern Conference with wins at No. 4 Florida and a record-setting sixth consecutive win over Alabama in the Iron Bowl. The Tigers concluded the season with an overtime victory over Clemson in the Chick-fil-A Bowl, marking the program's fifth bowl victory in the last six seasons. For the second consecutive year, Tuberville was a finalist for the Liberty Mutual Coach of the Year award for his efforts on and off the field.

The 2006 season saw Tuberville direct the Tigers to their second season with at least 10 wins in the previous three years with an 11-2 record after a 17-14 victory over Nebraska in the AT&T Cotton Bowl Classic. One of three finalist for the inaugural Liberty Mutual Coach of the Year award, Tuberville's 2006 squad was the only program in the country to defeat two teams ranked in the top five nationally - National Champion Florida and LSU.

Coming off a perfect 13-0 season in 2004, expectations for Tommy Tuberville's 2005 Auburn squad were modest after the Tigers lost four players to the first round of the NFL draft, including their entire starting backfield. But Auburn surprised many of the experts, finishing 9-3 and earning a share of its fifth Southeastern Conference Western Division title in six years.

Auburn ended the regular season with back-to-back victories over Georgia and Alabama - two teams ranked at the time in the top 10 - set-

ting a new school record in the process with 22 victories over a two year period.

In 2004, Tuberville led Auburn to its best season ever as the Tigers won a school-record 13 games and captured the SEC Championship and the NOKIA Sugar Bowl title. Auburn won its first conference title since 1989 including its first outright championship since 1987.

Auburn defeated five top 15 teams, becoming just the 10th NCAA

Division I-A team to finish 13-0 or better. The Tigers earned their first ever berth in a Bowl Championship Series game and defeated Virginia Tech, 16-13 in the Sugar Bowl. For his efforts, Tuberville was named the AFCA, *Associated Press*, Paul "Bear" Bryant, FCA, SEC and Walter Camp Coach of the Year.

The season before Tuberville's arrival, Auburn finished with a dismal 3-8 overall record and a last place finish in the SEC Western Division. Tuberville guided the program back to the top of the league standings, leading Auburn to an SEC Championship, five Western Division titles including outright championships in 2000 and 2004 and co-championships in 2001, 2002 and 2005. Since 2000, the program is tied for the best conference record among SEC teams with a mark of 47-17 (.734). Tuberville has directed Auburn to eight consecutive bowl appearances, including five New Year's Day bowl berths and three consecutive January 1 bowl games from 2005-07.

Tuberville accomplished these feats while playing 24 percent of his games against top 10 opponents and 33 percent against teams ranked in the nation's top 25. His Auburn record stands at 80-33 while his overall record in 12 years as a head coach is 105-53. Remarkably, Tuberville has won nine of his last 12 games against top 10 teams, including 15 of his last 22.

Plainly stated, in nine seasons at Auburn, Tuberville has built a program that excels both on and off the field.

Players have excelled under Tuberville's guidance as Auburn has earned 35 first-team All-Southeastern Conference awards, eight All-America honors, 24 SEC All-Freshmen accolades, 54 SEC Player of the Week honors, two SEC Player of the Year awards, two Jacobs Awards presented annually to the league's top blocker and one Most Valuable Player of the SEC Championship game.

Twenty-nine players have been selected in the NFL Draft including an SEC-record four in the first round of the 2005 Draft. Running backs Ronnie Brown and Carnell Williams were taken second and fifth respectively, while cornerback Carlos Rogers was selected ninth overall and quarterback Jason Campbell was picked 25th in the first round. It also marked the first time in NFL Draft history that an entire backfield from the same team was taken in the first round.

Since 2004, 23 Auburn players have been drafted, including 19 in the last four drafts. Of those 19 selections since 2005, almost half have been selected in the first two rounds--five first-round selections and four second-round picks.

Carnell Williams earned NFL Offensive Rookie of the Year honors in 2005, while in 2006 Marcus McNeill became the first NFL rookie offensive lineman in 16 years to start in the Pro Bowl. McNeill was



# **Head Coach Tommy Tuberville**



named to the 2007 Pro Bowl making him just the second NFL lineman ever to be named to the Pro Bowl in their first two years.

The East team head coach at the 2006 Hula Bowl, Tuberville is currently on the Board of Trustees of the American Football Coaches Association and is serving a three-year term on the AFCA rules committee. For his numerous achievements during his career, Tuberville was inducted into the Arkansas Sports Hall of Fame in February, 2008.

Off the field, Auburn has earned more than 81 SEC Academic Honor Roll distinctions during Tuberville's tenure and when the NCAA released its Academic Progress Report (APR) in February 2006, Auburn football had a multi-year score of 981, which was the highest score among public BCS conference institutions. The program received public recognition from the NCAA for being in the top 10 percentile nationally and was one of only four BCS institutions to earn such distinctions.

Entering the 2007 season, 10 players had graduated before the start of the season. Coupled with four December graduates, Auburn played in the Chick-fil-A Bowl with 14 graduates on its roster.

In 2006, 11 players had graduated before the start of the season, and Auburn had 16 graduates on its 2007 AT&T Cotton Bowl roster. In 2005, 12 players graduated prior to the Capital One Bowl, while in 2004, nine players who had already earned their degrees played in the Nokia Sugar Bowl. In 2003, linebacker Dontarrious Thomas, a three-time SEC Honor Roll selection, was one of eight Division I players named a National College Scholar-Athlete which awarded him a \$18,000 postgraduate scholarship from the National Football Foundation and College Football Hall of Fame.

Tuberville also believes in giving back to the community. Among other activities, he hosts charity golf tournaments for Camp ASCAA, the Girls and Boys Club of Montgomery, the Auburn University Marching Band and the Alabama Sheriff's Youth Ranch.

Tuberville's community service reached well beyond the local, state and national level in May 2008, when he participated in the inagural Armed Forces Entertainment Coaches Tour in the Middle East with fellow college coaches Mark Richt of Georgia, Randy Shannon of Miami (Fla.), Jack Siedlecki of Yale and Charlie Weis of Notre Dame. With a mission to help boost troop morale, the six-day tour made stops at military bases in Germany, Qatar, Bahrain, United Arab Emirates and a visit to the USS Nassau in the Persian Gulf.



Tucker, Tommy, Suzanne and Troy Tuberville



In addition, Tuberville continually stresses the importance of participating in community service projects to Auburn's football team. Auburn football players regularly read at local schools, serve as mentors and visit with the elderly. The last two summers, the football team spent a day working at Story Book Farm which is a non-profit organization that provides therapeutic horseback riding for children suffering from disabilities, chronic illnesses or those who have suffered a loss.

It's evident that Tuberville has built a strong program both on and off the field. He has also spearheaded efforts to upgrade and improve Auburn's football facilities. Since Tuberville took over the program in November 1998, the Tigers have seen their stadium locker room rebuilt, making it one of the finest game-day facilities in the country. An assembly center and the Tiger Walk Plaza were completed in time for the 2001 season. In 2001, a 14,000-square foot weight room and a state-of-the-art training rehabilitation facility were built adjacent to the Athletic Complex. Prior to the 2003 season, Auburn added a Sprinturf field to its practice fields. Due for completion in the Summer of 2008 will be the complete renovation of the Tigers' practice locker room and athletic training facilities at the Athletic Complex.

Tuberville understands the process and commitment it takes to build a successful program. Coaching stops at perennial college football powers University of Miami and Texas A&M and a four-year head coaching stint at the University of Mississippi gave him the background in building and maintaining a successful program.

While at Ole Miss from 1995-98, Tuberville posted a 25-20 record. Inheriting a Rebel program plagued by NCAA sanctions and probation, he guided Ole Miss to a winning record in his first season in 1995, despite having just 61 players on scholarship. He did not have a full compliment of scholarship players to work with in any of his four years at Ole Miss.

By the time he had three recruiting classes under his belt, Tuberville led Ole Miss to an 8-4 mark and a victory in the inaugural Motor City Bowl in 1997. His efforts earned him Associated Press SEC Coach of the Year Honors and American Football Quarterly magazine selected him as runner-up for its Schutt Sports Coach of the Year honor.

Prior to becoming head coach at Ole Miss, Tuberville served as defensive coordinator and linebackers coach at Texas A&M for one season. In 1994, he helped lead the Aggies to a 10-0-1 record and No. 8 final ranking by the Associated Press. Under his direction, the Aggie



# **Head Coach Tommy Tuberville**



defense finished fourth nationally in scoring defense (13.1 ppg), fifth in total defense (265.5 ypg) and sixth in rushing defense (92.4 ypg).


Tuberville served as a member of the University of Miami staff for eight seasons from 1986-93, taking over as defensive coordinator in 1993.

While serving on the staffs of Jimmy Johnson and Dennis Erickson at Miami, Tuberville was a defensive coach on teams which won three national championships, posted an 87-9 record and played in nine consecutive New Year's Day bowls.

As defensive coordinator for the Hurricanes in 1993, Tuberville directed a Miami defense which was ranked No. 3 nationally in scoring defense (12.6 ppg) and No. 5 nationally in pass defense (91.15 ypg).

Tuberville began his collegiate coaching career at Arkansas State in 1980, coaching various segments of the Indians' defense over the next five seasons. During a five-year stay at Arkansas State, Tuberville coached defensive backs, nose guards and linebackers. During his final year at ASU, the Indians advanced to the second round of the NCAA Division I-AA playoffs.

He began his coaching career at Hermitage (Ark.) High School where



he spent two years as an assistant and two as a head coach. After three straight four-win seasons, Tuberville guided HHS to a 7-3 mark in 1979 before moving to Arkansas State.

A 1976 graduate of Southern Arkansas University, Tuberville was a letterman at free safety and a two-year member of the golf team at SAU. He is a 1972 graduate of Harmony Grove High School in Camden, Ark.

Tuberville is married to the former Suzanne Fette of Guilford, Ind. They are the parents of two sons, Thomas Tucker (14) and Troy Allen (12).

### The Tuberville File

### **Personal**

Full Name: Thomas Hawley Tuberville

Born: Sept. 18, 1954 Hometown: Camden, Ark.

Wife: The former Suzanne Fette of Guilford, Ind. Children: Thomas Tucker, 14; Troy Allen, 12

### **Collegiate Coaching Record:**

105-53 (13 years)

### **Previous Coaching Experience**

1999-Present: Head coach at Auburn. Led Auburn to the most wins in school history (13), the Sugar Bowl title and its first SEC Championship since 1989 during the 2005 season. Led Auburn to five SEC Western Division titles and eight consecutive bowl appearances from 2000-07.

1995-98: Head coach at University of Mississippi where he compiled a 25-20 record in four years after inheriting a program under serious NCAA scholarship sanctions. Named AP SEC Coach of the Year in 1997.

1994: Defensive coordinator at Texas A&M where the Aggies finished with a 10-0-1 mark and were among national defensive leaders.

1986-93: Various capacities on defensive staff at University of Miami from graduate assistant to defensive coordinator (1993). The Hurricanes were 87-9, including a 55-0 mark at home, and won three national titles during his tenure.

1980-84: Coached defensive ends and linebackers at Arkansas State University where the Indians advanced to the Division 1-AA Playoffs in 1984.

1978-79: Head coach at Hermitage (Ark.) High School where he posted an 11-9 mark and first winning season in school history.

1976-77: Assistant coach at Hermitage (Ark.) High School.

### **Playing Experience**

1972-76: Letterwinner as free safety at Southern Arkansas University; Member of golf team in 1975-76 at SAU.

1968-72: Letterwinner in football, baseball and basketball at Harmony Grove High School in Camden, Ark.

### Education

High School: Harmony Grove High School, Camden, Ark. (1972) College: B.S. in physical education, Southern Arkansas University (1976)

### **Named Auburn's Head Coach**

Nov. 28, 1998

# **Tuberville Year-by-Year**



## **Tuberville Year-by-Year**

### **HEAD COACH**


Year	School	Record	SEC	Notes
1995	Ole Miss	6-5	3-5	
1996	Ole Miss	5-6	2-6	
1997	Ole Miss	8-4	4-4	Motor City Bowl
1998	Ole Miss	6-5	3-5	
Ole Mi	ss Totals	25-20	12-20	
1999	Auburn	5-6	2-6	
2000	Auburn	9-4	6-2	SEC West Champs; Citrus Bowl
2001	Auburn	7-5	5-3	SEC West Co-Champs; Peach Bowl
2002	Auburn	9-4	5-3	SEC West Co-Champs;
				Capital One Bowl Champions
2003	Auburn	8-5	5-3	Music City Bowl Champions
2004	Auburn	13-0	8-0	SEC Champions; Sugar Bowl Champions
2005	Auburn	9-3	7-1	SEC West Co-Champs; Capital One Bowl
2006	Auburn	11-2	6-2	AT&T Cotton Bowl Classic Champions
2007	Auburn	9-4	5-3	Chick-fil-A Bowl Champions
Auburn Totals		80-33	49-23	
HEAD COACH 105-53		105-53	61-43	



_			
Arkansas State	Defensive Ends Coach	2-9	
Arkansas State	Linebackers Coach	6-5	
Arkansas State	Linebackers Coach	5-6	
Arkansas State	Linebackers Coach	5-5-1	
Arkansas State	Linebackers Coach	8-4-1	
s State Totals		26-29-2	
Miami	Graduate Assistant	11-1	
Miami	Graduate Assistant	12-0	
Miami	Volunteer Assistant	11-1	
Miami	Linebackers Coach	11-1	
Miami	Linebackers Coach	10-2	
Miami	Linebackers Coach	12-0	
Miami	Linebackers Coach	11-1	
Miami	Defensive Coordinator	9-3	
otals		87-9	
Texas A&M	Defensive Coordinator	10-0-1	
&M Totals		10-0-1	
ANT COACH TOTA	ALS	123-38-3	
	Arkansas State Arkansas State Arkansas State Arkansas State Arkansas State State Totals  Miami	Arkansas State Arkans	Arkansas State Linebackers Coach

### **HIGH SCHOOL COACH**

1976	Hermitage H.S.	Assistant Coach	4-6	
1977	Hermitage H.S.	Assistant Coach	4-6	
Assistan	t Coach Hermitage	H.S. Totals	8-12	
1978	Hermitage HS	Head Coach	4-6	
1979	Hermitage HS	Head Coach	7-3	
Head Co	oach at Hermitage I	H.S. Totals	11-9	
HIGH SCHOOL COACH TOTALS			19-2	








# **Tuberville Year-by-Year**

1995 — OLE MISS (6-5, 3	-5 SEC)		2000 — AUBURN (9-4, 6-	·2 SEC)		2004 — AUBURN (13-0, 8	-0 SEC)	
at Auburn	13-46	L	FINAL RANKINGS: AP #1		.0	FINAL RANKINGS: AP #2,		
INDIANA STATE	56-10	W	SEC WESTERN DIVISION			SEC CHAMPIONS; SEC W		ION
GEORGIA	18-10	W	WYOMING	35-21	W	CHAMPIONS		
at Florida	10-28	L	at Ole Miss	35-27	W	LOUISIANA-MONROE	31-0	W
TULANE	20-17	W	LSU	34-17	W	at Mississippi State	43-14	W
Arkansas (Memphis)	6-13	L	NORTHERN ILLINOIS	31-14	W	LSU	10-9	W
ALABAMA	9-23	L	VANDERBILT	33-0	W	THE CITADEL	33-3	W
VANDERBILT	21-10	W	at Mississippi State	10-17	L	at Tennessee	34-10	W
at Memphis	34-3	W	at Florida	7-38	Ĺ	LOUISIANA TECH	52-7	W
at LSU	9-38	L	LOUISIANA TECH	38-28	W	ARKANSAS	38-20	W
at Mississippi State	13-10	W	ARKANSAS	21-19	W	KENTUCKY	42-10	W
11			GEORGIA	29-26 [OT]	W	at Ole Miss	35-14	W
1996 — OLE MISS (5-6, 2	-6 SEC)		at Alabama	9-0	W	GEORGIA	24-6	W
IDAHO STATE	38-14	W	Florida (SEC Champ.)	6-28	L	at Alabama	21-13	W
VMI (Jackson)	31-7	W	Michigan (Citrus)	28-31	L	Tennessee (SEC Champ.)	38-28	W
AUBURN	28-45	 L	(2,		_	Virginia Tech (Sugar)	16-13	W
at Vanderbilt	20-9	W	2001 — AUBURN (7-5, 5-	.3 SFC)		virginia reen (ougar)	10 13	••
Tennessee (Memphis)	3-41	L	SEC CO-WESTERN DIVISI		<u> </u>	2005 — AUBURN (9-3, 7-	1 CEC/	
at Alabama	0-37	L			w W			14
ARKANSAS STATE	38-21	W	BALL STATE	30-0		FINAL RANKINGS: AP #14		
at Arkansas	7-13	L	OLE MISS	27-21	W	SEC WESTERN DIVISION		
LSU	7-13 7-39	L	at Syracuse	14-31	L	GEORGIA TECH	14-23	L
	31-27	W	at Vanderbilt	24-21	W	MISSISSIPPI STATE	28-0	W
at Georgia MISSISSIPPI STATE			MISSISSIPPI STATE	16-14	W	BALL STATE	63-3	W
MISSISSIPPI STATE	0-17	L	FLORIDA	23-20	W	WESTERN KENTUCKY	37-14	W
1007 OLF MICE (0.4.4	4 CEC\		LOUISIANA TECH	48-41 [OT]	W	SOUTH CAROLINA	48-7	W
1997 — OLE MISS (8-4, 4			at Arkansas	17-42	L	at Arkansas	34-17	W
CENTRAL FLORIDA	24-23 [OT]	W	at Georgia	24-17	W	at LSU	17-20 [OT]	L
SMU	23-15	W	ALABAMA	7-31	L	OLE MISS	27-3	W
at Auburn	9-19	L	at LSU	14-27	L	at Kentucky	49-27	W
VANDERBILT	15-3	W	North Carolina (Peach)	10-16	L	at Georgia	31-30	W
at Tennessee	17-31	L				ALABAMA	28-18	W
at LSU	36-21	W	2002 — AUBURN (9-4, 5-			Wisconsin (Capital One)	10-24	L
ALABAMA	20-29	L	FINAL RANKINGS: AP #14	4, COACHES #1	6			
ARKANSAS	19-9	W	SEC CO-WESTERN DIVISI	ON CHAMPION	S	2006 — AUBURN (11-2, 6	-2 SEC)	
at Tulane	41-24	W	at Southern Cal	17-24	L	FINAL RANKINGS: AP #9,		
GEORGIA	14-21	L	WESTERN CAROLINA	56-0	W	WASHINGTON STATE	40-14	W
at Mississippi State	15-14	W	VANDERBILT	31-6	W	at Mississippi State	34-0	W
Marshall (Motor City)	34-31	W	at Mississippi State	42-14	W	LSU	7-3	W
			SYRACUSE	37-34 [3 OT]	W	BUFFALO	38-7	W
1998 — OLE MISS (6-5, 3	-5 SEC)		ARKANSAS	17-38	L	at South Carolina	24-17	W
MEMPHIS	30-10	W	at Florida	23-30 [OT]	L	ARKANSAS	10-27	 L
AUBURN	0-17	L	LSU	31-7	W	FLORIDA	27-17	W
at Vanderbilt	30-6	W	at Ole Miss	31-24	W	TULANE	38-13	W
at SMU 48-41	W		LOUISIANA-MONROE	52-14	W	at Ole Miss	23-17	W
SOUTH CAROLINA	30-28	W	GEORGIA	21-24	L	ARKANSAS STATE	27-0	W
at Alabama	17-20	L	at Alabama	17-7	W	GEORGIA		
ARKANSAS STATE	30-17	W	Penn State (Capital One)	13-9	W	at Alabama	15-37 22-15	L W
LSU	37-31	W	Temi state (Capital Olle)	13-7	**			
at Arkansas	0-34	 L	2003 — AUBURN (8-5, 5-	2 CEC)		Nebraska (AT&T Cotton)	17-14	W
at Georgia	17-24	L				2007 — AUBURN (9-4, 5-	3 SFC)	
MISSISSIPPI STATE	6-28	L	SOUTHERN CAL	0-23	L	FINAL RANKINGS: AP #15		Γ11
WIIOSIOSII I I STATE	0-20	L	at Georgia Tech	3-17	L	KANSAS STATE	23-13	W
1000 AUDUDN /5 4 2	4 CEC		at Vanderbilt	45-7	W			
1999 — AUBURN (5-6, 2-	•	X17	WESTERN KENTUCKY	48-3	W	SOUTH FLORIDA	23-26 [OT]	L
APPALACHIAN STATE	22-15	W	TENNESSEE	28-21	W	MISSISSIPPI STATE	14-19	L
IDAHO	30-23	W	at Arkansas	10-3	W	NEW MEXICO STATE	55-20	W
at LSU	41-7	W	MISSISSIPPI STATE	45-13	W	at Florida	20-17	W
OLE MISS	17-24 [OT]	L	at LSU	7-31	L	VANDERBILT	35-7	W
at Tennessee	0-24	L	LOUISIANA-MONROE	73-7	W	at Arkansas	9-7	W
MISSISSIPPI STATE	16-18	L	OLE MISS	20-24	L	at LSU	30-24	L
FLORIDA	14-32	L	at Georgia	7-26	L	OLE MISS	17-3	W
at Arkansas	10-34	L	ALABAMA	28-23	W	TENNESSEE TECH	35-3	W
CENTRAL FLORIDA	28-10	W	Wisconsin (Music City)	28-14	W	at Georgia	45-20	L
at Georgia	38-21	W	<u> </u>			ALABAMA	17-10	W
ALABAMA	17-28	L				Clemson (Chick-fil-A)	23-20 [OT]	W

# **Tuberville Year-by-Year**





### **Tuberville vs. Opponents**

Opponent a	at Ole Miss	at Auburn	<b>Total</b>
Alabama	0-4	7-2	7-6
Appalachian S	St	1-0	1-0
Arkansas	1-3	5-4	6-7
Arkansas St.	2-0		2-0
Auburn	0-4		0-4
Ball State		2-0	2-0
Central Florid	da 1-0	1-0	2-0
The Citadel		1-0	1-0
Clemson		1-0	1-0
Florida	0-1	3-4	3-5
Georgia	2-2	5-4	7-6
Georgia Tech		0-2	0-2
Idaho		1-0	1-0
Idaho State	1-0		1-0
Indiana State	1-0		1-0
Kansas State		1-0	1-0
Kentucky		2-0	2-0
LSU	2-2	4-4	6-6
Louisiana-Mo	onroe	3-0	3-0
Louisiana Tec	:h	3-0	3-0
Marshall	1-0		1-0
Memphis	2-0		2-0
Michigan		0-1	0-1
Ole Miss		7-2	7-2

Mississippi St.	2-2	6-3	8-5
Nebraska		1-0	1-0
New Mexico State		1-0	1-0
North Carolina		0-1	0-1
Northern Illinois		1-0	1-0
Penn State		1-0	1-0
South Carolina	1-0	2-0	3-0
South Florida		0-1	0-1
Southern California		0-2	0-2
SMU	2-0		2-0
Syracuse		1-1	1-1
Tennessee	0-2	3-1	3-3
Tennessee Tech		1-0	1-0
Tulane	2-0	1-0	3-0
Vanderbilt	4-0	5-0	9-0
VMI	1-0		1-0
Virginia Tech		1-0	1-0
Western Carolina		1-0	1-0
Western Kentucky		2-0	2-0
Wisconsin		1-1	1-1
Wyoming		1-0	1-0

Opponent at Ole Miss at Auburn Total

### <u>Tuberville In the Post Season</u> (12-7)

Nov 24 1984	NCAA 1-AA Playoffs
1101. 24, 1704	(Assistant Coach)
	Arkansas State 37, UT-Chattanooga 10
Dec. 1, 1984	NCAA 1-AA Playoffs
,	(Assistant Coach)
	Montana State 31, Arkansas State 14
Jan. 2, 1987	Fiesta Bowl
	(Assistant Coach)
	Penn State 14, Miami 10
Jan. 1, 1988	Orange Bowl
	(Assistant Coach)
	Miami 20, Oklahoma 14
Jan. 2, 1989	Orange Bowl
	(Assistant Coach)
	Miami 23, Nebraska 3
Jan. 1, 1990	Sugar Bowl
	(Assistant Coach)
	Miami 33, Alabama 25
Jan. 1, 1991	Cotton Bowl
	(Assistant Coach)
	Miami 46, Texas 3
Jan. 1, 1992	Orange Bowl
	(Assistant Coach)
	Miami 22, Nebraska 0
Jan. 1, 1993	Sugar Bowl
	(Assistant Coach)
	Alabama 34, Miami 13
Jan. 1, 1994	Fiesta Bowl
	(Assistant Coach)
	Arizona 29, Miami 0
Dec. 26, 1997	Ford Motor City Bowl
	(Head Coach)
	Ole Miss 34, Marshall 31
Jan. 1, 2001	Capital One Florida Citrus Bowl
	(Head Coach)
Dag 21 2001	Michigan 31, Auburn 28 Chick-fil-A Peach Bowl
Dec. 31, 2001	(Head Coach)
	North Carolina 16, Auburn 10
Jan. 1, 2003	Capital One Bowl
Jan. 1, 2003	(Head Coach)
	Auburn 13, Penn State 9
Dec. 31, 2003	Gaylord Hotels Music City Bowl
,	(Head Coach)
	Auburn 28, Wisconsin 14
Jan. 3, 2005	NOKIA Sugar Bowl
	(Head Coach)
	Auburn 16, Virginia Tech 13
Jan. 2, 2006	Capital One Bowl
	(Head Coach)
	Wisconsin 24, Auburn 10
Jan. 1, 2007	AT&T Cotton Bowl
	(Head Coach)
	Auburn 17, Nebraska 14
Dec. 31, 2007	Chick-fil-A Bowl
	(Head Coach)
	Auburn 23, Clemson 20 [OT]




# **Tuberville Coached Players in the NFL Draft**

While as an Assistant/Dete Player, Position	nsive Coordinator at Miami: Drafted By	Year	Round
Jessie Armstead, LB	Miami Dolphins	1993	8
Michael Barrow, LB	Houston Oilers	1993	2
Jerome Brown, DT	Philadelphia Eagles	1987	1
Bernard Clark, LB	Cincinnati Bengals	1990	3
Cortez Kennedy, DT	Seattle Seahawks	1990	1
Ray Lewis, LB	Baltimore Ravens	1996	1
Russell Maryland, DT	Dallas Cowboys	1991	1(1)
George Mira, LB Winston Moss, LB	San Francisco 49ers Tampa Bay Buccaneers	1988 1987	12 2
Richard Newbill, LB	Houston Oilers	1990	5
Warren Sapp, DT	Tampa Bay Bucs	1995	1
Randy Shannon, LB	Dallas Cowboys	1989	11
Darrin Smith, LB	Dallas Cowboys	1993	2
While as Defensive Coordi	nator at Texas A&M:		
Antonio Armstrong, LB	San Francisco 49ers	1995	6
Reggie Brown, LB	Detroit Lions	1996	1
Edward Jasper, DL	Philadelphia Eagles	1997	6
Ray Mickens, DB	New York Jets	1996	3
Brandon Mitchell, DL	New England Patriots	1997	2
Dat Nguyen, LB	Dallas Cowboys	1999	3
While as Head Coach at the	e University of Mississippi:		
John Avery, RB	Miami Dolphins	1998	1
Derrick Burgess, DE	Philadelphia Eagles	2001	3
Kendrick Clancy, DT	Pittsburgh Steelers	2000	3
Ken Lucas, DB	Seattle Seahawks	2001	2
Kris Mangum, TE	Carolina Panthers	1997	7
Duece McAllister, RB	New Orleans Saints	2001	1 3
Terrance Metcalf, OT Tutan Reyes, OT	Chicago Bears New Orleans Saints	2002 2000	5
Todd Wade, OT	Miami Dolphins	2000	2
Nate Wayne, LB	Denver Broncos	1998	7
White and the different at As	1		
While as Head Coach at Au Devin Aromashodu, WR	Miami Dolphins	2006	7
Ronnie Brown, RB	Miami Dolphins	2005	1
Jason Campbell, QB	Washington Redskins	2005	1
Leonardo Carson, DT	San Diego Chargers	2000	4
Tim Carter, WR	New York Giants	2002	2
Karlos Dansby, LB	Arizona Cardinals	2004	2
King Dunlap, OT	Philadelphia Eagles	2008	7
Heath Evans, RB Quentin Groves, DE	Seattle Seahawks	2001	3 2
Ben Grubbs, OG	Jacksonville Jaguars Baltimore Ravens	2008 2007	1
Will Herring, LB	Seattle Seahawks	2007	5
David Irons, DB	Atlanta Falcons	2007	6
Kenny Irons, RB	Cincinnati Bengals	2007	2
Jeno James, OL	Carolina Panthers	2000	6
Rudi Johnson, RB	Cincinnati Bengals	2001	4
Patrick Lee, CB	Green Bay Packers	2008	2
Alex Lincoln, LB	San Francisco 49ers	2001	7
Stanley McClover, DE Jeris McIntyre, WR	Carolina Panthers Kanas City Chiefs	2006 2004	7 6
Marcus McNeill, OL	San Diego Chargers	2004	2
Ben Obomanu, WR	Seattle Seahawks	2006	7
Mike Pucillo, OL	Buffalo Bills	2002	7
Jay Ratliff, DT	Dallas Cowboys	2005	7
Quinton Reese, DL	Detroit Lions	2000	6
Carlos Rogers, CB	Washington Redskins	2005	1
Kendall Simmons, OL	Pittsburgh Steelers	2002	1
Pat Sims, DT	Cincinnati Bengals	2008	3
Courtney Taylor, WR	Seattle Seahawks	2007	6
Dontarrious Thomas, LB Reggie Torbor, DE	Minnesota Vikings New York Giants	2004 2004	2 3
Marcus Washington, LB	Indianapolis Colts	2004	2
Jonathan Wilhite, DB	New England Patriots	2008	4
Carnell Williams, RB	Tampa Bay Buccaneers	2005	1







Ben Grubbs



Rudi Johnson



Marcus McNeill



Jay Ratliff



**Carnell Williams** 





# Don Dunn

### **DEFENSIVE TACKLES/NOSE GUARDS**

**PERSONAL** 

Born Louisville, Kv.

Sept. 27, 1953

former Dona Howard Wife Children son: Jonathan, 19

**EDUCATION** 

East Tennessee State (B.S., 1976) College

Union College (M.S., 1980)

PLAYING EXPERIENCE

Lees-McRae JC (N.C.) (center) 1971-72 1973-74 East Tennessee State (center)

**COACHING EXPERIENCE** 

1976 David Crockett High School (Tenn.)

1977-79 Holston High School (Tenn.)

Assistant

1980-82 Lees-McRae Junior College

Assistant

1983-84 Tennessee (graduate assistant)

Defensive Line

1985-89 Montana State

Defensive Line/Rec. Coordinator

1990-93 **Pacific** 

> Assistant Head Coach (1992-93) Defensive Line (1990-91)

Co-Def. Coordinator (1992-93)

1994 Nevada-Reno

Co-Defensive Coordinator

Defensive Line

Mississippi 1995-98

Defensive Tackles

1999-Auburn

Defensive Tackles/Nose Guards

### **BOWL EXPERIENCE**

Coach	2003 Capital One
1983 Citrus	2003 Music City
1984 Sun	2005 Sugar 2006 Capital One
1997 Motor City	2006 Capital One
2001 Citrus	2007 AT&T Cotton
2001 Peach	2007 Chick-fil-A





Jonathan, Don and Dona Dunn

Notable: Coached 11 NFL defensive linemen, including five who are currently playing ... That includes two defensive tackles from 2007: Pat Sims, who was a third-round pick by Cincinnati, and Josh Thompson, who signed as a free agent with St. Louis ... Also coached seventh-round 2005 NFL Draft selection Jay Ratliff ... Helped guide Auburn's defensive line to lead the SEC in sacks since 2005 .. Coached Josh Thompson, who led the team in tackles in 2007 as a defensive tackle ... Coached Sen'Derrick Marks in 2006, who earned The Sporting News Freshman All-America Third Team honors and was named to the Coaches All-SEC Freshman Team ... Has helped guide the Tigers to their three-highest single-game sack totals: 11 vs. Alabama (2005), nine vs. Louisiana Tech (2004) and eight vs. Kentucky (2004) ... Helped Tigers rank sixth in the nation in scoring defense in 2005, seventh in 2006 and sixth in 2007 ... Helped Auburn lead the nation in scoring defense and rank fifth in total defense in 2004 ... Helped Auburn finish sixth nationally in total defense and scoring defense in 2007 ... Coached All-SEC selections DeMarco McNeil (2003), TJ Jackson (2004) and Pat Sims (2007)





# Steve **Ensminger**

### **TIGHT ENDS**

### **PERSONAL**

Born Baton Rouge, La.

September 15, 1958 former Amy Gonzales

Wife Children daughters: Krystalin, 23; Brittany Rose, 17; son:

Steven, 21

### **EDUCATION**

College Louisiana State (B.S., 1982)

### PLAYING EXPERIENCE

1976-79 LSU (quarterback)

1980 New Orleans Saints (quarterback) 1980 Hamilton Tiger Cats (quarterback) 1981 Philadelphia Eagles (quarterback)

### **COACHING EXPERIENCE**

**Nicholls State** 1982-83

Receivers

1984-86 McNeese State

Receivers/Quarterbacks Offensive Coordinator

Louisiana Tech 1988-90

Off. Coordinator/Quarterbacks

1991-93 Georgia

Quarterbacks

Passing Game Coordinator

1994-96 Texas A&M

Off. Coordinator/Quarterbacks

1997-98 Clemson

Off. Coordinator/Quarterbacks

2000-02 Central High School (La.)

Athletic Director/Head Coach

West Monroe High School (La.) Wide Receivers

2003-Auburn

2002

Quarterbacks (2003) Tight Ends (2004-)

### **BOWL EXPERIENCE**


Player 1977 Sun 1978 Liberty 1979 Tangerine

1990 Independence 1991 Independence

1992 Citrus

1995 Alamo 1997 Peach 2005 Sugar

2003 Music City 2006 Capital One 2007 AT&T Cotton 2007 Chick-fil-A





Brittany Rose, Krystalin, Steve, Steven and Amy Ensminger

Notable: Helped Auburn lead the SEC in scoring offense in 2005 and 2004 ... Directed tight ends, including Cooper Wallace, who had 20 receptions in 2005 ... Helped redshirt freshmen Tommy Trott and Gabe McKenzie earn honorable mention Freshman All-American honors from The Sporting News in 2006 ... Coached Jason Campbell who earned MVP honors in the Music City Bowl in 2003.





# Tony Franklin

### OFFENSIVE COORDINATOR/QUARTERBACKS

**PERSONAL** 

Born Princeton, Kv.

August 29, 1957

Wife former Laura Pinska

daughters: Chelsea, 23, Caroline, 20, Caitlin, 19 Children

**EDUCATION** 

Murray State (B.S., 1979) College

Murray State (M.S., 1989)

PLAYING EXPERIENCE

Murray State (running back) 1976-77

**COACHING EXPERIENCE** 

1976-96 **High School Coach** 

Receivers

1997-00 Kentucky

Running backs (1997-99) Offensive Coordinator (2000)

Lexington Horsemen (NIFL)

General Manager/Head Coach

2006-07

Offensive Coordinator

2007-


Offensive Coordinator/Quarterbacks

### **BOWL EXPERIENCE**

Coach

2003

1999 Outback 1999 Music City 2006 New Orleans 2007 Chick-fil-A





Tony, Laura, Chelsea, Caroline and Caitlin Franklin

Notable: Helped lead Troy to back-to-back eight-win seasons, consecutive Sunbelt Conference Co-Championships and a New Orleans Bowl victory in 2006 ... Troy's offense, which was last in the conference in total offense prior to his arrival, was second in the Sun Belt in 2006 and was first in the league in total offense (452.8 ypg) and scoring offense (34.0 ppg) in 2007 ... Troy's offense was 17th in total offense and 25th in scoring offense nationally in 2007 ... Coached quarterback Omar Haugabook, who was the Sunbelt Conference Player of the Year, Offensive Player of the Year and Newcomer of the Year in 2006 and repeated as the Sunbelt Offensive Player of the Year in 2007 ... Helped lead Kentucky to consecutive bowl appearances (1998-99) for the first time in 15 years and their first New Year's Day bowl game (1999 Outback Bowl) in 50 seasons ... Named one of the top 10 recruiters in the South during his tenure in Lexington, Franklin's offense in 2000 finished second nationally in passing offense and 11th in the country in total offense ... Prior to his stint at Kentucky, he coached 16 years on the high school level for seven schools.





# Eddie Gran

### **RUNNING BACKS/SPECIAL TEAMS**

**PERSONAL** 

**Born** Escondido, Calif.

July 21, 1965

Wife former Rosemary Scaife

Children daughters: Hannah, 14, Dillan Rivers, 11, Lucy Grace, 3

and the late Sydney (7/1/99-5/31/05)

**EDUCATION** 

College California Lutheran (B.S., 1987)

PLAYING EXPERIENCE

1984-87 California Lutheran (wide receiver)

**COACHING EXPERIENCE** 

1987-88 California Lutheran

Wide Receivers

1989 Southeast Missouri State

Running Backs

**1989** East Carolina (graduate assistant)

Defensive Backs

1990-91 Miami (graduate assistant)

Linebackers (1990), Quarterbacks (1991)

1992-93 Cincinnati

Wide Receivers

1994 Idaho State

Wide Receivers

1994-98 Mississippi

Running Backs

1999- Auburn


Running Backs (1999-), Special Teams (2000-)

### **BOWL EXPERIENCE**

### Coach

1990 Cotton 1991 Orange 1997 Motor City 2001 Citrus 2001 Peach 2003 Capital One

2003 Music City 2005 Sugar 2006 Capital One 2007 AT&T Cotton 2007 Chick-fil-A





Dillan, Rosemary, Lucy Grace, Eddie and Hannah Gran

Notable: Coached All-American Carnell Williams in 2004, who was the NFL Offensive Rookie of the Year in 2005 with the Tampa Bay Bucaneers ... Coached four first-team All-SEC selections: Kenny Irons (2005, 2006), Carnell Williams (2003, 2004), Ronnie Brown (2004) and Rudi Johnson (2000) ... Has coached three running backs selected in the first round while an assistant for Tuberville: John Avery in 1998 and Brown and Williams in 2005 ... Also coached Deuce McAllister, who was a first round selection in 2001, after Gran came to Auburn ... Seven former Gran-coached running backs currently in the NFL: Ronnie Brown, Heath Evans, Kenny Irons, Brandon Jacobs, Rudi Johnson, Deuce McAlister and Carnell Williams ... In 2005, for the fifth time in previous six years and fourth year in a row, had a 1,000-yard rusher with Kenny Irons (1,205) ... Under Gran's guidance, Carnell Williams set the Auburn career record for rushing touchdowns ... Helped Auburn lead the SEC in scoring offense in 2005 and 2004 ... Coached Rudi Johnson, the 2000 SEC Player of the Year, who set an Auburn single-season record with 10 100-yard rushing games ... Directed Auburn's special teams, which in 2006 included SEC Special Teams Player of the Year and Groza Finalist John Vaughn, as well as three-time All-SEC honoree Kody Bliss ... Coached Auburn special teams in 2006 that finished first in the SEC in kickoff coverage, field goal pct., PAT pct., and punting ... Under Gran's direction, Kody Bliss finished third nationally in punting average in 2006, while the team was fourth nationally in the category.





# Greg Knox

### WIDE RECEIVERS/RECRUITING COORDINATOR

**PERSONAL** 

Rosebud, Texas Born

Sept. 10, 1963

Wife former Toralyn Foster

Children son, Gregory James, 6; twins Torian and Tyson,

born Oct. 1, 2007

**EDUCATION** 

College Northeastern State (B.S., 1986)

Northeastern (M.S., 1990)

**PLAYING EXPERIENCE** 

1982-86 Northeastern State (quarterback)

**COACHING EXPERIENCE** 

Northeastern State (graduate assistant) 1988-89

Running Backs/Quarterbacks/

Special Teams

1990-91 Texas Christian (graduate assistant)

Secondary/Special Teams

1992-94 Stephen F. Austin

Receivers/Special Teams

1995-98 Mississippi

Wide Receivers (1995-98)

Recruiting Coordinator (1996-98)

1999-Auburn

Wide Receivers

Recruiting Coordinator

**BOWL EXPERIENCE** 

Coach

1997 Motor City 2001 Citrus

2001 Peach

2003 Capital One

2003 Music City 2005 Sugar

2006 Capital One 2007 AT&T Cotton

2007 Chick-fil-A

Notable: Helped Auburn lead the SEC in scoring offense in 2005 and 2004 ... Had three receivers selected in the last three NFL Drafts: Courtney Taylor in the sixth round to Seattle in the 2007 NFL Draft, and a pair of seventh rounders in the 2006 draft, with Devin Aromashodu going to Miami and Ben Obomanu to Seattle ... Obomanu is currently second in AU history with 18 touchdown receptions ... Coached Tim Carter, who was a second round draft pick of the New York Giants in 2002, and Jeris McIntyre, who was a sixth round selection by the Kansas City Chiefs in 2004 ... Coached Courtney Taylor, who finished his Auburn career as the school's all-time leader in receptions and fourth in receiving yards ... Coached Auburn's Ronney Daniels, who set a school record with 1,068 receiving yards as a freshman in 1999 ... Also coached with Hugh Nall at Texas Christian ... Taught classes in kinesiology at both Northeastern and Stephen F. Austin.





Toralyn, Torian, Gregory, Greg and Tyson Knox





# Hugh Nall

### **OFFENSIVE LINE**

**PERSONAL** 

Thomaston, Ga. Born

Ian. 18, 1958

Wife former Sandra Smith

Children daughters: Smith, 24, and Mary Ashton, 16;

son: Candler, 20

**EDUCATION** 

College Georgia (1983)

**PLAYING EXPERIENCE** 

1977-80 Georgia (offensive line)

**COACHING EXPERIENCE** 

1981 Georgia (student assistant in spring under Wayne

McDuffie)

1981-84 Georgia Southern

Offensive Line

1989-94 **Texas Christian** 

Offensive Line (1989-92)

Associate Head Coach (1993-94)

Defensive Line

1995-98 Mississippi

Offensive Line

1999-Auburn

Offensive Line (1999-present)

Off. Coordinator (2003)

### **BOWL EXPERIENCE**

Player 2001 Peach 1978 Bluebonnet 2003 Capital One 1981 Sugar 2005 Sugar Coach 1994 Independence

1997 Ford Motor City 2001 Citrus

2003 Music City 2006 Capital One 2007 AT&T Cotton 2007 Chick-fil-A





Clockwise from lower left: Sandra, Candler, Smith and Bob Wilson, Mary Ashton and Huah Nall

Notable: Named one of the nation's top 25 college football recruiters in 2006 and 2007 by Rivals.com ... Had three true freshmen offensive linemen earn Freshman All-SEC honors in 2007 ... Coached Lee Ziemba and Ryan Pugh to Freshman All-America honors in 2007 ... Helped Auburn lead the SEC in scoring offense in 2005 and 2004 ... Had at least one first-team All-SEC lineman in six of the last eight years ... Coached Outland Trophy finalist Marcus McNeill and All-SEC selections Ben Grubbs, Tim Duckworth, Ben Nowland, Kendall Simmons, Monreko Crittenden and Danny Lindsey at Auburn ... Had two lineman earn All-America honors at Auburn: Marcus McNeill in 2004 and 2005 and G Ben Grubbs in 2006 ... McNeill was a second-round pick of the San Diego Chargers in 2006 and the recipient of the Jacobs Award as the SEC's top lineman ... McNeill became the first rookie offensive lineman elected to the NFL Pro Bowl in 16 years when he was named to team in 2006 ... McNeill was the first Auburn rookie ever to start in a Pro Bowl and first Auburn rookie to play in the Pro Bowl in 26 years ... McNeill was named to Pro Bowl in 2007, making him just second offensive lineman in NFL history to be named to Pro Bowl in each of his first two seasons ... Coached Kendall Simmons, who was a first-round draft pick by the Pittsburgh Steelers and was the recipient of the 2002 Jacobs Award ... Coached NFL offensive linemen King Dunlap, Tim Duckworth, Ben Grubbs, Jonathan Palmer, Marcus McNeill, Kendall Simmons, Mike Pucillo, Todd Wade, Jeno James, Barret Robins, Tutan Reyes, Kedrick Vincent, Ben Claxton and Shane Grice ... Was a four-year letterman at Georgia ... A member of the Georgia 1980 national championship team.





# **Terry Price**

### **DEFENSIVE ENDS**

**PERSONAL** 

Atlanta, Ga. Born:

April 5, 1968

Wife former Kenya Hodges

sons: Alexander, 7, and Devin, 6 Children

**EDUCATION** 

College Texas A&M, 1992

**PLAYING EXPERIENCE** 

1986-89 Texas A&M (defensive end) Chicago Bears (defensive end) 1990 1991 Miami Dolphins (defensive end)

**COACHING EXPERIENCE** 

1994 Texas A&M

Graduate Assistant Coach

Western Kentucky 1994

> Defensive Line Strength Coach


1995-98 Mississippi

Defensive Ends

1999-Auburn

Defensive Ends

BOWL EXPERIENCE				
Player	2001 Citrus			
1986 Cotton	2003 Capital One			
1987 Cotton	2003 Music City			
1989 Sun	2005 Sugar			
	2006 Capital One			
Coach	2007 AT&T Cotton			
1997 Motor City	2007 Chick-fil-A			
2001 Peach				





Alex, Terry, Kenya and Devin Price

Notable: Helped guide Auburn's defensive line to lead the SEC in sacks in 2005 ... Has helped guide the Tigers to their three-highest single-game sack totals in Auburn history: 11 vs. Alabama (2005), nine vs. Louisiana Tech (2004) and eight vs. Kentucky (2004) ... Tutored former Tiger Reggie Torbor, who led the SEC with 10 sacks in 2003 ... Helped Auburn rank sixth in the nation in scoring defense in 2005, seventh in 2006 and sixth in 2007 ... Helped Auburn lead the nation in scoring defense and rank fifth in total defense in 2004 ... Helped lead Auburn to a No. 5 national ranking in total defense in 2003 ... Coached All-SEC selections Quentin Groves (2007, 2006), Marquies Gunn (2005), Stanley McClover (2005, 2004), Reggie Torbor (2003) and Marcus Washington (1999) ... Coached Groves who finished tied as Auburn's all-time career leader in sacks with 26.0 ... Helped lead Auburn to a No. 13 national ranking in scoring defense in 2002 ... Coached NFL defensive linemen Quentin Groves, Stanley McClover, Marcus Washington, Javor Mills, Alton Moore and Derrick Burgess and NFL linebacker Reggie Torbor ... An All-Southwest Conference selection as a senior at Texas A&M ... Also named an honorable mention All-American by The Sporting News... Helped lead Texas A&M to Southwest Conference crowns in 1986 and 1987 ... Drafted in the 10th round by the Chicago Bears in 1990 ... Played with the Chicago Bears (1990) and Miami Dolphins (1991) ... First cousin of former Auburn All-Americans Tracy and David Rocker.





# Paul Rhoads

### **DEFENSIVE ENDS**

**PERSONAL** 

Born: Nevada, Iowa

Feb. 2, 1967

Wife former Vickie Miles
Children sons: Jacob, 13, Wyatt, 11

**EDUCATION** 

College Missouri Western (B.S., 1989)

Utah State (M.E.D., 1991)

**PLAYING EXPERIENCE** 

1985-88 Missouri Western (DB)

**COACHING EXPERIENCE** 

1989-90 Utah State

Graduate Assistant Coach

1991 Ohio State

Graduate Assistant Coach

1992-94 Pacific

Defensive Backs (1992-94)

Defensive Pass Coordinator (1994)

1995-99 Iowa State

Inside Linebackers (1995)

Secondary (1996-99)

2000-07 Pittsburgh

Defensive Coordinator, Secondary (2000-06)

Defensive Coorniator, Linebackers (2007)

2008 Auburn

Defensive Coordinator, Secondary (2008-)

### **BOWL EXPERIENCE**

Coach

1992 Hall of Fame 2000 Insight.com 2001 Tangerine 2002 Insight 2003 Continental 7

2003 Continental Tire 2005 Tostitos Fiesta





Vickie, Jacob, Wyatt and Paul Rhoads

Notable: Defense at Pitt finished fifth nationally in total defense (297.7 ypg) and third nationally in pass defense (167.3 ypg) in 2007 ... In 2007, Pitt defense held a high-powered West Virginia offense to a season-low nine points ... Named *The Sporting News*' best defensive coordinator in the Big East in its 2006 college football annual ... Rhoads' Pitt defenses scored 10 defensive touchdowns from 2004-06, including four in 2006, one shy of the school record ... In 2004, Pitt ranked ninth nationally in interceptions (17) en route to the Big East title ... In 2002, Pitt ranked among the nation's top 25 in seven different categories and allowed its fewest points in a season since 1988 despite playing in a school-record 13 games ... In 2001, the Panthers' defense ranked among the nation's top 30 in five different categories at season's end and finished with 38 quarterback sacks, its highest sack total since the 1987 season ... As secondary coach, Rhoads had five players taken in the last six NFL drafts, including 2006 Thorpe Award Finalist Darrelle Revis, who was the first secondary player selected ... Recipient of the Chris Faros Scholarship, honoring Missouri Western's top senior student-athlete ... Was a prep special mention all-state free safety and valedictorian of his high school class at Ankeny High School.





# **James** Willis

### LINEBACKERS

### **PERSONAL**

Huntsville, Ala. Born

Sept. 2, 1972

Wife former Shalane Coolidge

Children daughter: Jade, 13; sons: Jalen, 7, and Jordan James,

born Dec. 10, 2007

### **EDUCATION**

College Auburn (B.S, 2003)

### **PLAYING EXPERIENCE**

1990-92 Auburn (linebacker)

Green Bay Packers (linebacker) 1993-94 1995-98 Philadelphia Eagles (linebacker) 1999 Seattle Seahawks (linebacker)

Birmingham Thunderbolts (XFL) (linebacker) 2001

### **COACHING EXPERIENCE**

Auburn 2001-03

Student Assistant (2001-02)

Defensive Graduate Assistant (2003)

2004-05 **Rhode Island** 

Linebackers

2005 Temple

Linebackers


Auburn 2006-

Linebackers

BOWL EXPERIENCE			
Player	Coach		
1990 Peach	2007 AT&T Cotton		
	2007 Chick-fil-A		

Notable: Helped Auburn earn a No. 7 ranking nationally in scoring defense in 2006 and post a No. 6 ranking in scoring defense in 2007 ... Coached Tray Blackmon who was named a second-team Freshman All-American by The Sporting News in 2006 ... Coached Rhode Island linebacker Teddy Gibbons to team MVP and All-Atlantic 10 Conference honors in 2004 ... Played seven seasons in the NFL and one season in the XFL ... Three-year starter for the Philadelphia Eagles (1996-98) ... Three-year starter under Pat Dye at Auburn (1990-92), recording 344 career tackles ... First team All-SEC in 1992 ... Named SEC Co-Defensive Freshman of the Year in 1990 ... Voted to Auburn's All-Decade team for the 1990s.





Jalen, Jordan James, James and Shalene Willis (not pictured: Jade Willis)



# **Support Staff**

### **Phillip Lolley**

**Director of NFL Relations Joined AU Staff:** 1999

Responsibility: Handles NFL relations. Organizes


the spring football coaching clinic.

Experience: Helped coach the secondary at Auburn from 2000-03. Served as the conditioning coach at Auburn from 1999-2000. Head Coach at North Jackson (Ala.) High School from 1988-98. Head Coach at Stevenson High School, 1984-87. Defensive Coordinator at Demopolis High School,



1982-84. Head Coach at Warrior Academy, 1978-82. Assistant Coach at South Choctaw Academy, 1977-78.

**Personal Information:** Born May 19, 1954 in Butler, Ala. Received B.S. from Livingston in 1977 and M.A. in 1981. Married to the former Ann Miller. One son, Brad, 32, and one daughter, Brittany, 20.



Brittany, Phillip and Ann Lolley (not pictured: Brad Lolley)

### **Andy Lutz**

Assistant to the Head Coach Joined AU Staff: Dec. 1, 1998

**Responsibility:** Serves as an administrative assistant to Head Coach Tommy Tuberville. Organizes the football camps and fantasy camp.

**Experience:** Worked as the assistant to the athletics director for recruiting at the University of Mississippi, where he coordinated the recruiting process for all sports from 1996-98. Was promoted to this position from graduate assistant coach in charge



of linebackers and on-campus recruiting (1995-96). Before going to Ole Miss, was a graduate assistant in charge of the secondary and on-campus recruiting at the University of Nevada-Reno. Also was a graduate assistant at the University of the Pacific, his alma mater, where he worked with the linebackers and secondary. Was involved in recruiting, as well as being video coordinator and coordinator of the UOP Tiger Passing Camp. Worked for the Frank Glazier Football Clinics from 1990-98 as the clinic director.

**Personal Information:** Born Oct. 24, 1968 in Lodi, Calif. Earned his bachelor's degree in Public Relations from the University of the Pacific in 1991. Received his master's degree in Educational Counseling and Psychology in 1994. A member of the American Football Coaches Association.

### Jimmy Perry

Director of Football Operations Joined AU Staff: Aug. 10, 2000

**Responsibility:** Directs the day-to-day operations of the Auburn football program.

**Experience:** Served as Director of High School Relations from August 10, 2000 until February, 2004. Coached high school for 21 years in the state of Alabama. Began coaching career at Trinity High School where he was the Defensive Coordinator from 1979-81. Served as the Offensive Line Coach at



Robert E. Lee High School from 1982-84. Offensive Coordinator at Lee from 1985-95. Head Football Coach and Athletic Director at Lee from 1995-00. Earned three 6A Metro Coach of the Year honors. Guided Lee to a runner-up finish in the 6A state championship in 1999 and to consecutive area championships in 1997 and 1998. His 1995 and 1996 teams advanced to the state quarterfinals, with the 1996 squad earning a national ranking of 22nd by *USA Today* ... Inducted into the Robert E. Lee Hall of Fame.

**Personal Information:** Born May 3, 1957. Married to the former Judy Massey. Two children, Jana and Danny, who was a four-year letterman on the football team at Auburn (2004-07). Attended Auburn University. Holds a bachelor's and a master's degree in Physical Education. Received a master's certification in Administration.



Jimmy, Judy and Danny Perry, Jana and John Gwin

### **Brent Thomas**

Football Video Coordinator Joined AU Staff: March 2007

**Responsibility:** Responsible for scouting and breakdown of opponent's game film, as well as filming of daily practices and games.

**Experience:** Served as the assistant video coordinator for the Tennessee Titans of the NFL from 2003-07. Prior to working with the Titans, worked as a video graduate assistant with the University of Tennessee football team from 2002-03.



**Personal Information:** Born Sept. 13, 1977 in Louisville, Ky. Earned his bachelor's degree in sports management with a minor in business from the University of Tennessee in 2001. Walked on to the Tennessee football team as a long-snapper from 1996-2000.

# Support Staff



### **Rev. Chette Williams**

Team Chaplain

Joined AU Staff: Fall 1999

Responsibility: Serves as the Auburn team chaplain. Also is the Auburn campus director for Fellowship of Christian Athletes and the State Director for Urban Ministries for FCA.

Experience: Former President of IMPACT Ministries, Spartanburg, S.C. (1995-99). Served as Pastor of New Covenant Baptist Church in New

Orleans, La. (1993-95). Co-Pastor of New Song Baptist Church in Mobile, Ala. from 1991-93. Licensed (1987) and Ordained Minister

Personal Information: Born Sept. 3, 1963. Married to the former Lakeba Hibbler. Two daughters, Lauren Denise, 12, Caitlyn Mae, 10, and one son, Chette LaRue, Jr., 8. Received Bachelor of Science from Auburn in Adult Education in 1985. Received Master of Divinity from New Orleans Baptist Theological Seminary in 1993. Three-year letterman on Auburn football team from 1982-84. During playing career, Auburn won the Sugar Bowl, the Citrus Bowl and the Liberty Bowl.



Chette, Jr., Lakeba, Caitlyn Mae, Chette and Lauren Denise Williams

### Whit Smith

Director of FCA Chaplain Training and Development

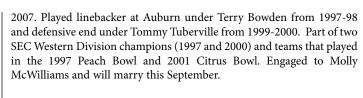
Joined AU Staff: June 2008

Responsibility: Oversees the training and development of FCA college team chaplains across the country. Coordinates the chaplain internship program hosted at Auburn. Assists as chaplain with Auburn athletes.

Professional Experience: Worked for Communities in Schools, serving inner city schools in Fort

Worth, Texas in 2002-06. Served as a college intern twice at Tallowood Baptist Church in 2004 and 2006. Also served as the Groups Division intern and worked in the accounting department at North Point Community before returning to Auburn.

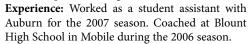
Personal Information: Born Dec. 25, 1978. A native of Cordele, Ga. Earned a bachelor's degree in education from Auburn in 2001. Received Master of Divinity from Soutwestern Baptist Theological Seminary in 2006 and Master of Theology from Trinity Evangelical Divinity School in

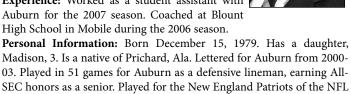


### **DeMarco McNeil**

Defensive Graduate Assistant Joined AU Staff: June 2007

Responsibility: Assists with all aspects of the defense. Also responsible for opponent scouting, organizing scout teams for the defense and kicking game, video breakdown and computer data entry, the defensive scouting report, as well as all aspects of on-campus recruiting.





in 2005. Earned his degree in criminology from Auburn in 2003.





**KANSAS STATE** GAME 13 23 #18 AUBURN Sept. 1, 2007 • ESPN Jordan-Hare Stadium (86,439) • Auburn, Ala.

No. 18 Auburn scored two touchdowns a mere 50 seconds apart in the final 2:01 to come back for a thrilling 23-13 season-opening victory over Kansas State at Iordan-Hare Stadium.

Trailing 13-9 with 2:01 remaining, Brandon Cox connected on the Tigers

first touchdown of the game, a 3yard pass to tight end Gabe McKenzie, to give Auburn a 16-13 lead. Fifty seconds later, defensive end Quentin Groves sacked K-State quarterback Josh Freeman, forcing a fumble that was scooped up by end Antonio Coleman and returned 34 yards to seal the victo-

The Wildcats took the opening kickoff and drove 61 yards to the Auburn 2 before settling for a Brooks Rossman 20-yard field goal to give K-State a 3-0 lead.

55-yard Rodgeriqus Smith pass to the Wildcat 18 set up the first of freshman Wes Byrum's three field goals, a 20-yarder with 14:07 to go in the half, to tie the game at 3. Byrum closed out the first half scoring with a 39-yard field goal with 6:22 to give Auburn its first lead at 6-3.



After allowing Kansas State 91 yards offense in its first two drives, the Tigers defense allowed the Wildcats just 34 yards over their final five drives of the first half

SCORING SUMMARY			
Kansas State (0-1)3	0	10	0 — 13
Auburn (1-0) 0	6	3	14 — 23

KS-Rossman 20 field goal, 10:31, 1st

AU—Byrum, 20 field goal, 14:07, 2nd AU—Byrum, 39 field goal, 6:29, 2nd

KS—Patton 21 pass from Nelson (Rossman kick), 13:06, 3rd

KS—Rossman 40 field goal, 7:31, 3rd AU—Byrum, 31 field goal, 1:46, 3rd AU—McKenzie 3 pass from Cox (Byrum kick), 2:01, 4th

AU—Coleman 34 fumble recovery (Byrum kick), 1:11, 4th

TEAM STATISTICS	KSU	AU
First Downs	16	17
Rushes-Yards	16-27	37-62
Passing Yards	289	229
Comp-Att-Int	33-58-2	17-30-2
Total Yards	74-316	67-291
Punts-Avg.	9-44.7	6-42.7
Fumbles/Lost	4-1	2-0
Penalties-Yards	16-141	8-71
3rd Down Conv.	5-of-18	3-of-15
Time of Possession	27:44	32:16

RUSHING: (KSU) Johnson 7-14, Murphy 2-13, Patton 3-2, Nelson 1-1, Freeman 3-(-3); (AU) Tate 23-82, Stewart 5-7, Cox 8-(-20).

PASSING: (KSU) Freeman 57-32-2, 268, Nelson 1-1-0, 21 (TD); (AU) Cox 30-17-2, 229 (TD).

RECEIVING: (KSU) Nelson 9-90, Johnson 7-40, Murphy 5-39, Mastrud 4-45, Gonzalez 4-44, Patton 2-17 (TD), Pooschke 2-14; (AU) Rodriguez 6-73, McKenzie 4-42 (TD), Tate 2-23, Smith 1-55, Swinton 1-16, Stewart 1-8, Dunn 1-6, Trott 1-6

On its first possession of the second half, Kansas State had a 6-play, 69-yard drive that was capped by a trick play in which wide receiver Iordy Nelson threw a 21-touchdown pass to tailback Leon Patton for a 10-6 lead less than two minutes into the third quarter.

K-State lengthened its lead to 13-6 on a Rossman 40vard field goal with 7:31 left in the third. Byrum brought Auburn to within 13-9 with a 31-yard field goal with 1:46 left in the third.

Cox finished 17-of-30 for 229 yards and a touchdown while Ben Tate gained 82 yards on 23 carries. Prechae Rodriguez caught six passes for 73 yards while McKenzie had four receptions for 42 vards.

Auburn improved to 88-25-2 all-time in season opening games and ended K-State's string of 17-straight seasonopening wins.

GAME	SOUTH FLORIDA #17 AUBURN	<b>26</b> от <b>23</b>
	Sept. 8, 2007 • ESPN2	
	Jordan-Hare Stadium (82,617) • Auburn, Ala.	

No. 17 Auburn overcame five turnovers to take South Florida into overtime, but the Bulls prevailed 26-23 on a game-winning 14-yard touchdown pass from Matt Grothe to Jessie Hester.

Auburn had taken a 23-20 advantage off a Wes Byrum 39-yard field goal to start overtime, but South Florida responded with the winning score moments later.

Auburn committed five turnovers, including three inside its own 25-yard line, in the game, but the Bulls did not turn any of those opportunities into points, thanks in part to four missed field goals.

South Florida jumped on the board early, scoring 14 points in the first quarter off a 1-yard run by Grothe and a 2-yarder by Mike Ford. Byrum put up Auburn's only points in the first quarter, a career-best 49-yard field goal.

Auburn would regroup in the second quarter, pulling within four early in

the quarter as Mario Fannin ran four yards for a score.

The Tigers took their first lead of the game with 29 seconds remaining in the half when Gabe McKenzie grabbed a 3-yard pass from Cox.

Missed opportunities were the story of the third quarter for South Florida as kicker Delbert Alvarado missed a 21-yarder and three other field goals, including one that was blocked by Sen'Derrick Marks on the final play of the third quarter.

South Florida evened the ledger at 17 with 7:28 left to play in regulation after a 38-yard field goal by Alvarado.

With 2:54 left in the fourth quarter, Byrum kicked a 46-yarder to give Auburn a 20-17 lead after Cox completed 4-of-5 passes for 50 yards on the drive.

South Florida responded when Jerome Murphy dashed 59 yards down the left sideline on the kick return to

SCORING SUMMARY					
South Florida (2-0)14	0	0	6	6 —	26
Auburn (1-1)	14	0	3	3 —	23

SF-Grothe 1 run (Alvarado kick), 9:02, 1st AU—Byrum, 49 field goal, 4:19, 1st

AG-Dylam, AG Bold Sela, 4-15, 18t SF—Ford 2 run (Alvarado kick), 1:56, 1st AU—Fannin 4 run (Byrum kick), 14:15, 2nd AU—McKenzie 3 pass from Cox (Byrum kick), 00:29 2nd

SF—Alvarado 38 field goal, 7:46, 4th AU—Byrum 46 field goal, 2:54, 4th

SF-Alvarado 18 field goal, 00:55, 4th

AU—Byrum 39 field goal, 15:00, OT SF—Hester 14 pass from Grothe, 15:00, OT

TEAM STATISTICS	USF	AU
First Downs	18	16
Rushes-Yards	52-135	35-125
Passing Yards	184	165
Comp-Att-Int	18-27-0	16-35-2
Total Yards	79-319	70-290
Punts-Avg.	6-42.8	5-44.0
Fumbles/Lost	0-0	3-3
Penalties-Yards	7-60	7-55
3rd Down Conv.	4-of-17	2-of-13
Time of Possession	32:44	27:16

RUSHING: (USF) Ford 21-74 (TD), Grothe 18-31 (TD), Williams 5-18, Taylor 5-8, Johnson 1-4, Samuels 2-0; (AU) Fannin 14-62 (TD), Tate 14-61, Dunn 1-6, Cox 5-3, Stewart 1- (-7).

PASSING: (USF) Grothe 18-27-0, 184 (TD); (AU) Cox 16-35-2, 165

RECEIVING: (USF) Hester 6-64 (TD), Johnson 4-57, Jackson 2-32, Busbee 2-8. Ford 1-11. Mitchell 1-4. Taylor 1-4. Edwards 1-4: (AU) Stewart 3-45, Rodriguez 3-35, Smith 3-34, McKenzie 3-27 (TD), Dunn 2-15, Billings 1-5, Slaughter 1-4.

the Tigers' 32. After two completions by Grothe, the Bulls stood on the Auburn 2-yardline, but had to settle for an Alvarado 18-yard field goal to tie the game with 55 seconds remaining, sending the game into overtime.

### **MISSISSIPPI STATE** 19 GAME **AUBURN** 14 Sept. 15, 2007 • Lincoln Financial Jordan-Hare Stadium (82,129) • Auburn, Ala.

Christian Ducre scored the go-ahead touchdown with 5:15 remaining in the game and Auburn's final drive came up nine yards short as Mississippi State earned a 19-14 victory at Jordan-Hare Stadium in Auburn's SEC opener.

It was a game of quarterbacks as Auburn and MSU used a combined five different QB's during the game. Tiger fans got a glimpse of true freshman Kodi Burns, who saw action after two quick Brandon Cox interceptions.

Mississippi State got on the board fast even after losing starting quarterback Michael Henig on the first drive. Adam Carlson booted a 32-yarder to put the Bulldogs up 3-0.



SCORI		

Auburn (1-2, 0-1) .....0

MS-Carlson 32 field goal, 9:19, 1st

MS-Pegues 20 interception run (Carlson kick), 8:34, 1st

MS-Carlson 30 field goal, 12:27, 2nd

AU—Tate 28 run (Byrum kick), 4:18, 2nd AU—Burns 1 run (Byrum kick), 00:30, 2nd MS—Ducre 5 run, 5:27, 4th

TEAM STATISTICS	MSU	AU
First Downs	14	16
Rushes-Yards	43-172	46-216
Passing Yards	41	107
Comp-Att-Int	5-18-0	12-22-3
Total Yards	61-213	68-323
Punts-Avg.	6-43.3	4-41.2
Fumbles/Lost	2-1	2-2
Penalties-Yards	7-40	4-42
3rd Down Conv.	7-of-16	9-of-16
Time of Possession	29:11	30:49

#### INDIVIDUAL STATISTICS

RUSHING: (MSU) Dixon 29-103, Ducre 10-63 (TD), Riley 1-12, Riddell 1- (-4); (AU) Tate 15-91 (TD), Burns 22-87 (TD), Fannin 7-40, Cox 2- (-2).

PASSING: (MSU) Carroll 3-10-0. 10. Riddell 1-5-0. 15. Henig 1-3-0. 16: (AU) Burns 8-12-1, 65 Cox 4-10-2, 42,

RECEIVING: (MSU) Bell 1-16. Burks 1-15. Long 1-6. Carroll 1-2. Riley 1-2; (AU) Smith 4-78, McKenzie 2-11, Dunn 2-6, Tate 2-(-4), Fannin 1-16. Stewart 1-0.

Derek Pegues intercepted Cox's first pass and returned it 20 yards for a touchdown less than a minute later, giving MSU an early 10-0 lead.

After Anthony Johnson intercepted Cox's second pass on Auburn's next offensive drive. Burns took over the reins for the majority of the game.

The Bulldogs extended their lead to 13-0 on an Adam Carlson 30-yard field goal early in the second quarter.

Auburn responded at the 4:18 mark in the second quarter as Ben Tate scored on a 28-yard touchdown run, marking the first TD run of the season for AU.

Burns put the Tigers up 14-13 on a one-yard sneak into the endzone with 30 seconds left in the half.

The second half was scoreless until MSU's late

scoring drive. Cox returned to the game and drove the Tigers 67 yards, including passes of 12 and 23 yards to Rodgeriqus Smith and a 17-yard run by Tate. But on fourth down with 53 seconds to play, Cox's pass fell short of Smith

in the end zone, giving Mississippi State its first win over Auburn since 2000.

The Auburn defense allowed the Bulldogs' trio of quarterbacks only 41 total yards in the air. Auburn out gained the Bulldogs 323 to 213, but five costly turnovers thwarted the Tigers offensive efforts.

### **NEW MEXICO STATE** AUBURN

20 55

Sept. 22, 2007

Jordan-Hare Stadium (83,012) • Auburn, Ala.

#### SCORING SUMMARY

New Mexico State (2-2) . Auburn (2-2) . . . . . . . .

AU—Sims 21 fumble recovery (Byrum kick), 7:33, 1st AU—Sims 21 fumble recovery (Byrum kick), 7:33, 1st
NMSU—Holbrook 1 run (Young kick), 3:51, 1st
AU—Smith 58 pass from Burns (Byrum kick), 3:34, 1st
NMSU—Allen 5 pass from Holbrook (Young kick), 10:24, 2nd
NMSU—Williams 25 pass from Holbrook (Young kick failed), 10:05, 2nd
AU—Fannin 1 run (Byrum kick), 7:07, 2nd
AU—Smith 18 pass from Cox (Byrum kick), 10:21, 3rd
AU—Cox 1 run (Byrum kick), 14:56, 4th
AU—Teannin 5 run (Byrum kick), 14:56, 4th
AU—Fannin 67 run (Byrum kick), 10:22, 4th

TEAM CTATICTICS	NMSU	A11
TEAM STATISTICS		AU
First Downs	21	19
Rushes-Yards	35-120	47-229
Passing Yards	259	193
Comp-Att-Int	30-46-3	14-24-0
Total Yards	81-379	71-422
Punts-Avg.	5-41.0	5-48.8
Fumbles/Lost	3-3	2-1
Penalties-Yards	4-24	5-40
3rd Down Conv.	1-of-2	1-of-2
Time of Possession	32:00	28:00

RUSHING: (NMSU) Buries 15-55, Glynn 10-34, Neiman 1-20, Williams 2-13, Perez 1-4, Holbrook 3-(-1) (TD), Hatchett 1-(-1); (AU) Tate 21-111 (TD), Fannin 15-103 (3TD), Burns 7-20, Tatum 1-9, Cox 3-(-14)

PASSING: (NMSU) Holbrook 29-40-3, 254 (2TD), McDermott 1-6-0,

5; (AU) Cox 13-19-0, 135 (TD), Burns 1-5-0, 58 (TD).

RECEIVING: (NMSU) Williams 9-109 (TD), Harris 5-27, Neiman 516, Allen 4-21 (TD), Cleaver 3-45, Glynn 2-30, Nelson 1-6, Buries 1-5;
(AU) Smith 3-86 (ZTD), Dunn 3-26, Stewart 2-1, Tate 1-23, McKenzie 144, Slaunblar 1-9, Rennett 1-9, Fannin 1-8, Hawthorpe 1-4.

Auburn created six turnovers and Brandon Cox led the Tigers to 41 consecutive points to finish off New Mexico State 55-20 at Jordan-Hare Stadium.

Coming off the bench after 24 consecutive starts at quarterback, Cox passed for 135 yards (13-of-19) and a touchdown and rushed for another to lead Auburn.

Auburn's defense scored first, as Zac Etheridge caused a fumble by the Aggies' A.J. Harris and Pat Sims recovered and returned it 21 yards for a score at the 7:33 mark.

After a New Mexico State score, Kodi Burns, who became the first freshman quarterback to start for Auburn since 1998, connected with Rodgeriqus Smith on a 58-yard touchdown pass.

NMSU bounced back to score the next 13 points, but Cox led a 9-play, 62-yard drive that was capped off by a 1-yard touchdown run by Mario Fannin, giving Auburn a lead that it would not relinquish.

Auburn took over in the second half. Jonathan Wilhite intercepted his first of two passes on New Mexico State's first series, which led to an 18-yard touchdown pass from Cox to Smith. A minute later, Sen'Derrick Marks intercepted a Holbrook pass and returned it to the 2. Cox finished the deal from a yard out to put the Tigers up 35-20.

Wilhite's second interception led to a Ben Tate 2-yard score to open the fourth quarter. The Tigers put the finishing touches on the Aggies minutes later when Fannin added a 5-yard run to put Auburn up 48-20. Fannin closed the game with an exclamation point, running 67 yards for the final score with 22 sec-

Tate finished the game with 111 yards on 21 rushes, while Fannin ran 15 times for 103 yards and three touchdowns. It marked the first time since 2005 an Auburn player rushed for three TDs in a game.

GAME

#### 20 AUBURN #4 FLORIDA 17

Sept. 29, 2007 • ESPN

Ben Hill Griffin Stadium (90,685) • Gainesville, Fla.

Freshman Wes Byrum kicked a game-winning 43-yard field goal as time expired to lift Auburn to a 20-17 victory over No. 4 Florida in front of 90,685 stunned fans at Ben Hill Griffin Stadium. Byrum actually made the final field goal twice, but his first attempt was nullified by a timeout called just before the

The Tigers snapped the defending national champion's 11-game winning streak and gave Florida coach Urban Meyer his first home loss since he took over

With 3:38 remaining, the Tigers used up as much time as possible on the game clock as Brandon Cox led a 10-play, 35-yard game-winning drive that included Ben Tate running for 19 yards and Rodgeriqus Smith and Prechae Rodriquez combining for 16 yards through the air.

Cox finished the game completing 17-of-26 passes for 227 yards.

The Auburn defense was the difference maker, as it held Florida to just 17 points, 312 yards of offense and 14 first downs. Entering the contest, Florida was averaging 49.2 points, 517.8 yards and 25 first downs per game.

In addition, Auburn shut out Florida in the first half, becoming the first

team to hold Florida scoreless during the opening half since South Carolina on Nov. 14, 1992. The Tiger defense allowed just one play over 25 yards and held Florida without a first down on five of 10 offensive possessions.

The Tigers got on the board on their first possession as Cox took Auburn on its longest drive of the year. With the help of Tate and Mario Fannin's 42 vards on the ground and 35 yards in the air by Smith and Montez Billings, Kodi Burns was able to come in at quarterback and dart up the middle for a sixyard touchdown to cap the 14-play, 86-yard drive that consumed 7:32.

Auburn totaled 113 yards and eight first downs in the first quarter. Cox hit all five of his passes on Auburn's first drive that ended with Burns' score.

### SCORING SUMMARY

Auburn (3-2, 1-1) .......7 3 - 20

AU-Burns 6 run (Byrum kick), 6:16, 1st

AU—Tate 3 run (Byrum kick), 6:21, 2nd

UF-Ijjas 24 field goal, 11:58, 3rd

AU-Byrum 30 field goal, 6:39, 3rd

UF-Ingram 6 pass from Tebow (Ijjas kick), 14:56, 4th

UF-Tebow 2 run (Ijjas kick), 7:36, 4th AU-Byrum 43 field goal, 0:00, 4th

TEAM STATISTICS	AU	UF
First Downs	23	14
Rushes-Yards	44-154	28-115
Passing Yards	227	201
Comp-Att-Int	17-26-0	20-27-1
Total Yards	70-326	55-312
Punts-Avg.	5-45.0	4-36.0
Fumbles/Lost	1-1	1-1
Penalties-Yards	7-55	7-44
3rd Down Conv.	6-of-14	5-of-12
Time of Possession	32:57	27:03

#### INDIVIDUAL STATISTICS

RUSHING: (AU) Tate 20-65 (TD), Fannin 13-62, Burns 3-5 (TD), tewart 1-2, Dunn 1-(-8), Cox 5-(-26); (UF) Tebow 19-75 (TD), Harvin 4-19, Fayson 2-10, Moore 3-7.

PASSING: (AU) Cox 17-26-0, 227; (UF) Tebow 20-27-1, 201. RECEIVING: (AU) Smith 9-102, Billings 3-56, Stewart 2-40, Tate 1-16, McKenzie 1-7, Rodriguez 1-6; (UF) Harvin 7-119, Ingram 4-37 (TD),

Murphy 3-21, Moore 3-3, Cooper 1-9, James 1-7, Favson 1-5,





In the second quarter, Cox completed a 7-yard pass to Gabe McKenzie, a 22-yard pass to Carl Stewart and a 25-yarder to Montez Bilings to set up a fourth-and-1 on the Florida 4 that the Tigers converted. On the next play, Tate ran for three yards and gave Auburn a 14-0 lead with 6:21 remaining in the

Florida opened the third quarter with Tim Tebow connecting on a 52-yard pass to Percy Harvin that put the Gators on the Auburn 3-yard Auburn's defense stepped up and the Gators settled for a 23-yard Joey

Ijjas field goal.

After a Patrick Lee interception, Byrum put Auburn up by two touchdowns as he connected on a 30-yard field goal.

On the first play of the fourth quarter, Tebow threw a 6-yard pass to Cornelius Ingram for a score that moved Florida within seven.

The Gators knotted the score at 17 with 7:36 remaining on a drive that saw Tebow throw for 48 yards and run for 35 more, including a 2-yard scamper for the score.

Tate ended the game with 65 yards rushing, while Fannin tallied 62. Smith finished with 102 yards receiving, while Billings added 56 yards on three catches.

GAME

### VANDERBILT **AUBURN**

7 35

Oct. 6, 2007 • Lincoln Financial Jordan-Hare Stadium (82,657) • Auburn, Ala.

Auburn scored on its first three possessions en route to a 35-7 victory over Vanderbilt, as head coach Tommy Tuberville earned his 100th career victory.

On the opening drive, the Tigers marched 80 yards on nine plays and fin-

SCORING SUMMARY Vanderbilt (3-2, 1-2) 0 Auburn (4-2, 2-1)	0 14	0 7	7 — 3 0 — 3
AU—Tate 4 yard run (Byrum kir AU—Smith 2 pass from Cox (B AU—Fannin 22 run (Byrum kick AU—Lester 17 run (Byrum kick AU—Lester 5 run (Byrum kick), VU—Jackson-Garrison 1 run (H	yrum kick (), 14:24, ), 3:29, 2 8:57, 3rd	k), 2:55, 2nd nd d	

TEAM STATISTICS	VU	AU
First Downs	17	19
Rushes-Yards	38-133	39-239
Passing Yards	88	165
Comp-Att-Int	12-31-1	14-18-1
Total Yards	69-221	57-404
Punts-Avg.	6-36.3	5-41.6
Fumbles/Lost	0-0	0-0
Penalties-Yards	7-45	11-87
3rd Down Conv.	3-of-13	6-of-11
Time of Possession	31:52	28:08

#### INDIVIDUAL STATISTICS

RUSHING: (VU) Jackson-Garrison 13-45 (TD), Hawkins 6-41, Jennings 9-35, Kovalcheck 1-10, Adams 4-4, Reeves 2-3, Nickson 3-(-5) ; **(AU)** Tate 9-96 (TD), Lester 13-77 (2TD), Fannin 11-54, Stewart 2-15, Burns 3-4, Cox 1-(-7).

PASSING: (VU) Nickson 5-16-0, 38, Adams 4-9-1, 24, Kovalcheck 3-6-0, 26; (AU) Cox 14-17-1, 165 (TD), Burns 0-1-0, 0.

RECEIVING: (VU) Bennett 4-31, Anderson 2-14, Walker 2-10, Washington 1-12, Green 1-8, Smith 1-7, Jennings 1-6; (AU) Fannin 3-26, Smith 3-23 (TD), Billings 2-36, Dunn 1-33, Trott 1-16, Hawthorne 1-12, Stewart 1-9, Tate 1-7, Bennett 1-3,

ished with a 4-yard touchdown by Ben Tate. After a three-and-out by Vanderbilt, Auburn responded with a 74yard, seven-play drive that ended with Brandon Cox connecting with Rodgeriqus Smith in the end zone, putting the Tigers up 14-0 with 3:07 remaining in the first quarter. Cox finished the quarter 7-of-7 for 58 yards and a TD.

The Tigers opened the second quarter with the ball on the Vanderbilt 43. It only took two plays for Auburn to score again as Mario Fannin ran for 21 yards and a 22-yard touchdown on back-to-back

Less than five minutes later, Brad Lester, who returned to the lineup for the first time of the season, rushed over the Vanderbilt defense for a 17-yard score.

The Tigers ended the half up 28-0 and outgained Vanderbilt 324-66 in the half. Auburn's defense allowed the Commodores just five first downs in the half.

Patrick Lee intercepted a tipped pass early in the third quarter and returned it to the Vanderbilt 10-yard line. Two plays later, Lester leaped across the goal line from 5 yards out, making it 35-0.

Playing against Auburn's reserve defenders, Vanderbilt took up half of the fourth quarter on a 15-play scoring drive that ended with Cassen Jackson-Garrison's 1-yard touchdown run.

The Tiger trio of tailbacks finished the game with 227 yards on the ground and three touchdowns. Tate led the charge with 96 yards and a score, while Lester had 77 yards and two TDs. Fannin finished with 54 yards and a TD on the ground and 26 yards on three catches in the air.

The Tigers defense held Vanderbilt to 133 total yards on the ground and 88 in the air.

### #22 AUBURN **ARKANSAS**

9

Oct. 13, 2007 • ESPN

Razorback Stadium (72,463) • Fayetteville, Ark.

Brandon Cox marched Auburn 50 yards in a minute and 15 seconds and handed over the reigns to Wes Byrum, who booted a 20-yard field goal with 21 seconds left to give Auburn a 9-7 win over Arkansas in Razorback Stadium.

Defense was the story of the game as the Tigers held the nation's best running duo - Darren McFadden and Felix Jones - to a mere 85 yards on the ground. It was their lowest combined total since Nov. 25, 2005.

Arkansas' running game averaged 338 yards per game entering the contest, but finished with a net of 67. McFadden brought with him the nation's thirdranked rushing game, averaging 155.8 yards, but was held to 43 total yards on 17 carries against the AU defense.

The Razorbacks were No. 10 in the nation in scoring at 42.6 points a game, but the Tigers limited Arkansas to seven points, which were not scored until 1:36 left in the fourth quarter.

After trailing most of the game, the Razorbacks were given new life when Byrum missed a 46-yard field goal with 4:19 left, keeping the score 6-0. A pass

interference call against Auburn started the drive, and Arkansas took the lead after Casey Dick hit Lucas Miller with a 13-yarder in the end zone.

Brad Lester returned the ensuing kick 22 yards to the Auburn 47 and Cox took over. He hit Rodgeriqus Smith for eight yards and Montez Billings for three before connecting with Robert Dunn for a 30-yard gain, the longest play of the game for either team. Ben Tate ran three times and set up Byrum for the game-winning kick.

Jerraud Powers ended any hope for the Razorbacks when he intercepted a pass as the game clock expired.

For the third straight game, Auburn scored on its opening drive. The Tigers

moved 67 yards on 14 plays and settled for a 22-yard Byrum field goal. Arkansas' best chance of scoring in the first half ended quickly when Alex Tejada missed a 41-yard field goal attempt with 10:51 left in the second quarter.

Auburn had two other scoring opportunities in the second half, but Byrum missed on a 36-yard field goal attempt on the last play of the third quarter and on the 46-yarder with 4:19 left in regulation.

SCORING SUMMARY				
Auburn (5-2, 3-1) 3	0	0	6 —	9
Arkansas (3-3, 0-3) 0	0	0	7 —	7
AU—Byrum 22 field goal, 8:48.	1st			

AU-Byrum 38 field goal, 10:11, 4th UA—Miller 13 pass from Dick (Tejada kick), 1:36, 4th AU-Byrum 20 field goal, 00:21, 4th

AU	UA
21	11
53-189	25-67
101	126
13-23-0	13-27-1
76-290	52-193
5-38.4	9-40.8
1-1	2-0
6-35	10-100
1-of-13	3-of-13
35:53	24.07
	21 53-189 101 13-23-0 76-290 5-38.4 1-1 6-35 1-0f-13

RUSHING: (AU) Tate 23-91, Lester 21-89, Fannin 3-9, Stewart 1-6, Burns 1-1, Cox 4-(-7); (UA) McFadden 17-43, Jones 6-42, Dick 2-(-18). PASSING: (AU) Cox 13-23-0, 101; (UA) Dick 12-26-1, 111 (TD),

RECEIVING: (AU) Billings 5-31, Smith 4-19, Dunn 1-30, Stewart 1-13, Bennett 1-8, Fannin 1-0; (UA) Hillis 5-59, Miller 2-25 (TD), Jones 2-9, Williams 1-14, Fish 1-9, Crawford 1-5, McFadden 1-5.



The only other score of the game came at the 10:11 mark in the fourth quarter when Byrum made a 38-yarder, giving Auburn a 6-0 lead.

Auburn finished with 290 total yards and held Arkansas to 193. Tate and Lester combined for 180 yards on the ground.

It was Auburn's eighth straight win on the road and 14th out of the last 15 against SEC opponents, dating back to the start of the 2004 season.



With one second remaining, LSU's Matt Flynn tossed a 22-yard touchdown pass to Demetrius Byrd in the back of the endzone, lifting No. 5 LSU to a 30-24 victory over No. 18 Auburn.

Just minutes earlier, Brandon Cox had led Auburn on an 83-yard touchdown drive that ended on a 3-yard pass to Rodgeriqus Smith with 3:21 remaining to give Auburn a 24-23 lead.

LSU started the ensuing drive on its own 42. Flynn scrambled twice for 17 yards, and a 10-yard run by Jacob Hester gave LSU a first down at the Auburn

SCORING SUMMARY				
Auburn (5-3, 3-2) 7	10	0	7 — 24	
LSU (7-1, 4-1)	0	6	14 — 30	
AU—Billings 17 pass from Cox	(Byrum l	kick), 10:	:10, 1st	
LSU-K. Williams 46 pass from	n Flynn (D	David kic	k), 3:19, 1st	
AU-Stewart 1 run (Byrum kicl	k), 9:34, 2	nd		
AU-Byrum 22 field goal, 1:40	, 2nd			
LSU-David 29 field goal, 11:2	1, 3rd			
LSU-David 26 field goal, 2:03	3, 3rd			
LSU—Hester 5 pass from Flyn	n (David I	kick), 12	:55, 4th	
AU—Smith 3 pass from Cox (E	Byrum kicl	k), 3:21,	4th	
LSU—Byrd 22 pass from Flynr	(David k	ick), 00:	01. 4th	

TEAM STATISTICS	AU	LSU
First Downs	16	23
Rushes-Yards	35-97	33-169
Passing Yards	199	319
Comp-Att-Int	18-28-0	22-35-1
Total Yards	63-296	68-488
Punts-Avg.	7-43.1	4-52.0
Fumbles/Lost	0-0	3-1
Penalties-Yards	3-20	5-35
3rd Down Conv.	6-of-14	7-of-15
Time of Possession	32:44	27:16

### INDIVIDUAL STATISTICS

(TD), Burns 1-1; (LSU) Hester 9-50, Flynn 10-34, Scott 5-28, Toliver 1-17, Holliday 1-17, Perrilloux 4-11, Murphy 2-6, K. Williams 1-6.

PASSING: (AU) Cox 18-28-0, 199 (2TD); (LSU) Flynn 22-34-1, 319

RECEIVING: (AU) Billings 6-78 (TD), Smith 6-56, Lester 5-56,

five passes for 56 yards. Billings caught six passes for 78 yards, while Smith accumulated 56 yards on six catches.

GAME	OLE MISS #23 AUBURN	3 17
9	Oct. 27, 2007	
	Jordan-Hare Stadium (87,451) • Auburn, Ala.	

Auburn's defense limited Ole Miss to 193 total yards and Brandon Cox threw a late 34-yard pass to Rodgeriqus Smith to clinch Auburn's 17-3 win over Ole Miss before a sellout crowd of 87,451 at Jordan-Hare Stadium.

The Tigers led just 10-3 and faced third-and-eight at the Ole Miss 34 with 3:24 left in the game, when Cox hit Smith 10 yards downfield. Smith did the rest of the work himself, outracing the defenders to the end zone for the clinching

Auburn's defense forced a pair of three-and-out drives to start the game, and after the Tigers' promising opening drive was halted by a fumble, Cox marched Auburn 60 yards in nine plays on the second drive that included a 27yard pass to Mario Fannin. Brad Lester ran in for the 1-yard score and Zach

SCORING SUMMARY

Ole Miss (2-7, 0-6) .....0

Kutch added the extra point to put Auburn up 7-0 with 2:41 left in the first quarter.

Ole Miss got on the board at the end of the second quarter after a 14-play 56yard drive that ended with a 51-yard field goal by Joshua Shene. The drive used up the final 3:57 of the half.

Auburn made it 10-3 when Byrum, who was nursing a quad injury, kicked a 36yard field goal with 7:59 left in the third quarter.

After a pooch punt by Byrum in the fourth quarter put Ole Miss at its own 1-yard line, the Rebels made a strong attempt to tie the score. Ole Miss drove 79 yards in 13 plays to the Auburn 20, even while starting Rebel quarterback Seth Adams was replaced in the drive by Brett Schaeffer after sustaining an

AU-Lester 1 run (Kutch kick), 2:41, 1st UM-Shene 51 field goal, 0:00, 2nd AU-Byrum 36 field goal, 7:59, 3rd AU-Smith 34 pass from Cox (Byrum kick), 3:15, 4th

TEAM STATISTICS	UW	AU
First Downs	15	22
Rushes-Yards	29-70	48-231
Passing Yards	123	189
Comp-Att-Int	14-28-1	16-26-0
Total Yards	57-193	74-420
Punts-Avg.	7-40.4	7-40.5
Fumbles/Lost	1-0	2-1
Penalties-Yards	7-60	7-57
3rd Down Conv.	6-of-14	8-of-16
Time of Possession	23:37	36:23

#### INDIVIDUAL STATISTICS

RUSHING: (UM) Green-Ellis 13-62, Hall 8-15, Schaeffer 1-7, McCluster 1-(-6), Adams 6-(-8); (AU) Lester 23-96 (TD), Tate 15-72, Fannin 4-48, Stewart 4-16, Burns 1-5, Cox 1-(-6).

PASSING: (UM) Adams 11-24-0, 89, Schaeffer 3-4-1, 34; (AU) Cox 16-26-0, 189 (TD) RECEIVING: (UM) Wallace 5-39, McCluster 4-35, Hodge 2-26, Hall

1-10, Hicks 1-8, Hough 1-5; (AU) Smith 8-111 (TD), Fannin 2-29, Billings 2-22, Tate 2-3, Bennett 1-18, Slaughter 1-6.

injury. But on second-and-eight from the 20, Schaeffer fired a deep pass into the end zone that landed in the hands of Patrick Lee.

On the ensuing drive, Cox converted third-down plays with a 23-yard pass to Smith and a 12-yarder to Montez Billings, setting up the clinching score three plays later.

Smith finished with a career-high 111 yards on eight catches. The Tigers finished the game with 420 yards on 74 snaps, including 231 yards rushing, while Ole Miss managed just 193 yards on 57 plays.

Lester carried 23 times for a career-high 96 yards, just missing the first 100-yard day of his career. Ben Tate had 15 runs for 72 yards, including a gamehigh 24-yard carry.

game that Auburn has start-RUSHING: (AU) Lester 16-68, Tate 10-17, Cox 6-12, Stewart 1-1 ed with a lengthy scoring drive.

(3TD), Perrilloux 0-1-0, 0.

Fannin 1-9; **(LSU)** Doucet 7-93, Byrd 3-89 (TD), Dickson 3-31, LaFell 3-18, Toliver 2-19, Hester 2-6 (TD), K. Williams 1-46 (TD), Murphy 1-17.

LSU tied it seven minutes later when Flynn found Keiland Williams for a 46yard touchdown reception.

25. Two plays and three

yards later it looked as if a

game-winning field goal

attempt for Colt David was

on the horizon. Instead, LSU

opted for game-winning

lead, its first of the game,

early in the fourth quarter on

a 5-yard touchdown catch

and run just inside the pylon.

Minutes later, LSU pushed its

lead to 23-17 after David hit

game with an 11-play, 63-

yard drive that ended in a 17-

yard touchdown pass from

Cox to Montez Billings. It

marked the fourth straight

Auburn opened the

Hester gave LSU a 20-17

Flynn pass to Byrd.

a 33-yard field goal.

In the second quarter, Auburn forced its first of two

game-changing turnovers, when Zac Etheridge caused LSU backup quarterback Ryan Perrilloux to fumble. Jerraud Powers recovered the ball and nearly reached the endzone on a 38-yard run to the 3-yard line.

Moments later, Carl Stewart leaped into the endzone for a 1-yard score. After the Wes Byrum extra point, Auburn led 14-7.

Auburn entered halftime with a 17-7 lead after moving 90 yards in 12 plays to set up Byrum for a 22-yard field goal.

LSU inched with seven early in the third quarter after Flynn hit Early Doucet with a 33-yard pass, leading to a David 29-yard field goal. On its next drive, Flynn found a wide-open Brandon LaFell on the sideline, but LaFell bobbled the ball and it bounced into the hands of Patrick Lee.

Auburn was unable to take advantage of the turnover and a 58-yard pass from Flynn to Byrd positioned David for a 26-yard field goal to make it 17-13 with 2:03 left in the third quarter.

Flynn completed 22-of-34, finishing with 319 passing yards and three touchdowns. Cox was 18-for-28 for 199 yards and two touchdowns.

Brad Lester led the ground attack with 68 yards on 16 runs. He also caught



### **TENNESSEE TECH** #19 AUBURN

3 35

Jordan-Hare Stadium (85,754) • Auburn, Ala.

Brandon Cox played just three possessions but engineered three touchdown drives to help Auburn putt away Tennessee Tech, 35-3, on Homecoming.

Auburn marched 64 yards in eight plays on its opening drive as Cox set up Ben Tate for a 2-yard touchdown run after just three minutes had ticked off the game clock.

Tennessee Tech's Henry Sailes returned the ensuing kickoff 67 yards to the Auburn 16. But the Golden Eagles gained just 6 yards on three plays, setting up Justin Kraemer for a 28-yard field goal. It would be Tennessee Tech's only points

A career-long 55-yard pass reception by Carl Stewart on Auburn's next drive set up his ensuing 2-yard rush up the middle for the score, as Auburn led 14-3

Cox completed his first seven passes, and connected four times on the Tigers' third offensive drive that ended with Robert Dunn's 16-vard touchdown to open the second quarter. It was Dunn's first career touchdown. With the score

SCORING SUMMARY Tennessee Tech (4-6) ... 

AU-Tate 2 run (Byrum kick), 11:50, 1st TTU-Kraemer 28 field goal, 10:07, 1st AU-Stewart 2 run (Byrum kick), 8:49, 1st AU-Dunn 16 pass from Cox (Byrum kick), 13:59, 2nd AU—Dunn 20 pass from Field (Byrum kick), 5:32, 3rd AU-McFadden 93 interception return (Byrum kick), 10:21, 4th

TEAM STATISTICS	TTU	AU
First Downs	15	18
Rushes-Yards	34-136	36-115
Passing Yards	168	259
Comp-Att-Int	19-28-2	15-29-1
Total Yards	62-304	65-374
Punts-Avg.	5-44.2	5-53.8
Fumbles/Lost	2-2	1-0
Penalties-Yards	3-25	7-53
3rd Down Conv.	8-of-15	7-of-15
Time of Possession	29:09	30:51

### INDIVIDUAL STATISTICS

3-13, Sailes 2-8; (AU) Fannin 14-52, Tate 14-35 (TD), Burns 3-11, Caudle 1-8, Stewart 3-6 (TD), Perry 1-3.

PASSING: (TTU) Sweeney 19-26-1, 168, Barnes 0-1-1, 0; (AU) Cox 9-11-0, 167 (TD), Field 6-11-0, 92 (TD), Burns 0-4-0, 0, Caudle 0-3-1, 0. RECEIVING: (TTU) Shipp 4-28, Waters 3-65, Ottrix 3-29, White 3-9, Brown 2-12, Sailes 2-9, Jackson 1-13, Paz 1-3; (AU) Dunn 3-42 (2TD), Billings 2-44, Tate 2-36, Smith 2-29, McKenzie 2-16, Stewart 1-55, Hawthorne 1-19, Trott 1-9, Fannin 1-9,

ended the half up 17-10.

The Tigers evened the tilt early in the third quarter with the help of Jerraud Powers, who picked off a Stafford pass to set up the game-tying score. Brandon Cox found Mario Fannin for a 12-yard score to mark Fannin's first career receiving touchdown.

Auburn took the lead with 6:47 remaining in the third quarter on its next drive when Byrum sent a 33-yarder through the uprights.

Moments later, Stafford hit Bailey on a 45-yard pass, and Knowshon Moreno scored on a 24-yard run two plays later to give Georgia a 24-20 lead it would not relinquish.

On the Tigers' next drive, Cox's pass was intercepted by Johnson. Bailey caught a 33-yard pass before the Bulldogs increased their

Matthew Stafford connected with Mohamed Massaquoi for a 58-yard touchdown on the next possession, as Georgia led 10-3 after one quarter.

The Bulldogs extended their lead to 17-3 early in the second quarter when Stafford connected with Sean Bailey for a 13-yard score.

Auburn responded on its next drive as Ben Tate ran three straight times for 21 yards, including a 7-yard dash to the end zone. Georgia SCORING SUMMARY

Auburn (7-4, 4-3) ..... Georgia (8-2, 5-2) 14 — 45 UGA-Coutu 32 field goal, 11:28, 1st AU-Byrum 22 field goal, 4:46, 1st UGA-Massaguoi 58 pass from Stafford (Coutu kick), 3:09, 1st UGA—Bailey 13 pass from Stafford (Coutu kick), 10:54, 2nd AU—Tate 7 run (Byrum kick), 6:13, 2nd AU—Fannin 12 pass from Cox (Byrum kick), 12:19, 3rd AU—Byrum 33 field goal, 6:47, 3rd UGA-Moreno 24 run (Coutu kick), 5:00, 3rd UGA-Moreno 3 run (Coutu kick), 00:00, 3rd UGA-Southerland 1 run (Coutu kick), 12:11, 4th UGA-Brown 1 run (Coutu kick), 6:48, 4th

TEAM STATISTICS	AU	UGA
First Downs	18	16
Rushes-Yards	35-83	43-180
Passing Yards	133	237
Comp-Att-Int	14-30-4	11-19-1
Total Yards	65-216	62-417
Punts-Avg.	3-39.7	3-45.7
Fumbles/Lost	1-0	2-1
Penalties-Yards	6-29	10-98
3rd Down Conv.	4-of-11	8-of-13
Time of Possession	30:49	29:11

RUSHING: (AU) Tate 13-58 (TD), Lester 16-45, Stewart 1-2; (UGA) Moreno 22-101 (2TD), Brown 14-81 (TD), Chapas 2-9, Southerland 1-1

PASSING: (AU) Cox 14-30-4, 133 (TD); (UGA) Stafford 11-19-1, 237 (2TD).

RECEIVING: (AU) Billings 3-21, Bennett 2-32, Smith 2-21, Fannin 2-14 (TD); (UGA) Bailey 4-96 (TD), Chandler 2-44, Southerland 208, Massquoi 1-58 (TD).

lead on a 3-yard score by Moreno, giving Georgia a 31-20 lead after three quarters. The Bulldogs added two more scores in the fourth quarter on 1-yard runs by Brannan Southerland and Thomas Brown.

In his short stay in the game, Cox completed 9-of-11 RUSHING: (TTU) White 18-66, Barnes 6-28, Waters 4-22, Jackson

passes for 167 yards and a score. Field connected on 6of-11 for 92 yards and a TD.

21-3 and 13:59 remaining in

the half, Cox made his exit

quarterbacks to get playing

time, hit Dunn with a 20-

vard touchdown pass with

five minutes left in the third

quarter, putting Auburn

vided the final score of the

game, as Walter McFadden

intercepted a Lee Sweeney

pass and returned in 93 yards

for the score. It was the third longest interception return in

The Tiger defense pro-

Blake Field, one of four

from the game.

ahead 28-3.

Auburn history.

Auburn's running game felt the loss of Brad Lester, who sat out with a minor groin injury. Tennessee Tech out-gained the Tigers on the

ground, 168 to 115. Mario Fannin finished with 52 yards and Tate added 35 and

#18 AUBURN 20 #10 GEORGIA 45 Nov. 10, 2007 • CBS Sanford Stadium (92,746) • Athens, Ga.

Leading 20-17 with 6:47 remaining in the third quarter, the Auburn football team was unable to stop a late Georgia attack as the Bulldogs, sporting black jerseys, scored the last 28 points to prevail 45-20 at Sanford Stadium.

Georgia and Auburn traded field goals early on, as Bulldog kicker Brandon Coutu put the first points on the board at the 11:28 mark in the in the first quarter with a 32-yard field goal, and the Tigers settled for a Wes Byrum 22-yard field goal to even the score with 4:46 left in the first quarter.

10 alabama GAME #25 AUBURN 17 Nov. 24, 2007 • ESPN Jordan-Hare Stadium (87,451) • Auburn, Ala.


Auburn ran its winning streak against Alabama to a school-record six

games, limiting the Crimson Tide to season lows in points and total offense during a 17-10 victory at Jordan-Hare Stadium.

The Tigers scored 10 firstquarter points then let their defense take over, as Alabama managed just 225 yards of offense, including a season low 113 through the air.

Auburn started strong, forcing a three-and-out, and then driving 65 yards on 12 plays, capped by a 3-yard touchdown run by Ben Tate to take a 7-0 lead.

The Tigers' next possession started with a 31-yard pass from Brandon Cox to Rodgeriqus Smith, and ended with a 37-yard field goal by Wes Byrum for a





10-0 advantage.

Alabama answered with an 11-play, 54-yard drive, but found itself facing a fourth down just outside the 1-yard line. John Parker Wilson's quarterback sneak appeared to come up short at first glance, but he eventually forced his way across the goal line for a touchdown to close the Tide within 10-7 with 11:37 left in the second quarter.

Alabama was driving towards another score late in the first half, but with just 17 seconds left, Jerraud Powers popped a potential 11-yard touchdown pass out of DJ Hall's hands, then caught the ball himself for an interception as the Tigers took a 10-7 lead into the lockerroom.

Auburn forced Alabama to punt on the Tide's first four possessions of the

SCORING SUMMARY Alabama (6-6, 4-4) 0 Auburn (8-4, 5-3) 10	7 0 0 0	3 — 10 7 — 17
AU—Tate 3 run (Byrum kick), 8:08 AU—Byrum 37 field goal, 3:12, 1s UA—Wilson 2 run (Tiffin kick), 11: AU—Cox 1 run (Byrum kick), 3:58 UA—Tiffin 49 field goal, 2:11, 4th	t 37, 2nd	
TEAM STATISTICS	UA	AU
First Downs	15	17
Rushes-Yards	36-112	41-165
Passing Yards	113	117
Comp-Att-Int	12-26-1	12-22-1
Total Yards	62-225	63-282
Punts-Avg.	6-36.3	4-34.0
Fumbles/Lost	2-0	0-0
Penalties-Yards	6-38	3-35
3rd Down Conv.	3-of-15	3-of-13
Time of Possession	28:51	31:09
INDIVIDUAL STATISTICS RUSHING: (UA) Coffee 20-60 (TD); (AU) Lester 22-98, Tate 11-7 PASSING: (UA) Wilson 12-26	7 (TD), Stewart	1-1, Cox 5-(-7) (TD).

RECEIVING: (UA) Hall 3-29, Walker 2-27, Stover 2-25, Coffee 2-9,

Brown 1-19, Caddell 1-4, McCall 1-0; (AU) Smith 3-46, Bennett 3-22, Billings 3-15, Tate 1-17, Fannin 1-12, Stewart 1-5.

second half, and Robert Dunn's 31-yard punt return after the last punt set up Auburn's final scoring drive. Starting at the Alabama 44 with 8:48 left in the game, the Tigers ran nine plays before Cox snuck over from a yard out with 3:58 left to give Auburn a 17-7 lead.

Leigh Tiffin kicked a 49yard field goal with 2:11 remaining to pull Alabama within seven points, but Cole Bennett fell on an onsides kick, and Brad Lester's 12yard run on fourth-and-one allowed Auburn to run out the clock

Lester finished with a career-best 98 yards rushing on 22 carries, while Tate had 77 yards and a score on just 11 rushes.

Cox became just the second Auburn quarterback after Jason Campbell to beat Alabama three times.

Josh Thompson led the defense with a career-best 12 tackles, while Tray Blackmon followed with seven. The Tiger defense did not allow a rush of more than nine yards during the entire game, and did not surrender any pass plays of 20 or more yards.

The victory allowed Auburn to finish second in the SEC West with a 5-3 record, giving the Tigers a winning SEC record for an eighth straight season.

GAME	#15 CLEMSON #22 AUBURN	20 23	ОТ
5	Dec. 31, 2007 • ESPN • Chick-fil-A Bowl		•
	Georgia Dome (74,413) • Atlanta, Ga.		

Kodi Burns scored on a 7-yard run in overtime to lift No. 22 Auburn to a 23-20 victory over No. 15 Clemson in the Chick-fil-A Bowl, in the first overtime game in Auburn's bowl history.

Burns' score put the finishing touches on a performance that saw the Tigers record season highs in plays and yards with a spread offense installed by new offensive coordinator Tony Franklin, who was hired earlier in the month. With just eight practices to prepare, Auburn ran 90 plays for 423 yards, including 47 rushes and a season-high 43 passes.

Auburn scored first in a low-scoring first half, following a three-and-out by Clemson on the opening possession with an 11-play, 58-yard drive that culminated in Wes Byrum's 36-yard field goal.

After managing just 52 yards of offense in the first quarter, Clemson got a big chunk in a hurry early in the second quarter, as C.J. Spiller evaded a couple of defenders near the line of scrimmage before racing 83 yards down the left sideline to give Clemson a 7-3 lead. Neither team managed to score again in the opening half, as both teams missed field goals.

Auburn took the opening kickoff in the second half and marched 78 yards on

10 plays, rotating Burns and Brandon Cox at quarterback, with Cox completing three passes and Burns rushing twice for 17 yards on the drive. With Auburn on the Clemson 22, Burns switched roles, hitting Mario Fannin with a 22-yard pass to give Auburn a 10-7 lead.

Clemson finished an 11-play drive with a 22-yard field goal on the first play of the fourth quarter, knotting the score at 10-10.

After Cox was intercepted, Clemson quickly drove 32 yards for the go-ahead score when James Davis plunged in from a yard out with 11:24 remaining.

Auburn answered right back, again mixing Cox Burns in the backfield s cessfully during an 11-p 70-yard drive. Cox's 18-y pass to Robert Dunn and 15-yard rush by Burns set up Ben Tate for a 1-yard run that tied the score at 17-17 with 8:27 left.

Both teams had opportunities to score over the final eight minutes of regulation, reaching the other team's territory, but could not push their way into field goal range, as the teams headed to overtime.

Clemson had the first chance to score, reaching the Auburn 8-yard line, but Patrick Lee broke up a pass in the end zone on third down and Clemson had to settle for a 25-yard field goal.

On Auburn's overtime possession, Cox found

Lester 3-24, Tate 3-19, Bennett 2-16, Billings 1-13, Hawthorne 1-12, Rodriguez 1-8, Trott 1-4. Rodgeriqus Smith for 12 yards on 3rd-and-13, then

snuck ahead for two yards and the first down. Two plays later, Burns powered in for the score, sending the Auburn sideline into a frenzy.

while 10 different Tigers caught passes, led by five each by Fannin and Dunn. Burns had a team-high 69 yards on the ground, followed by Brad Lester (14 for

293 yards of offense and 12 first downs. Sims had five tackles, including three for losses and a sack, while Zac Etheridge and Josh Thompson had eight stops each.

It marked the 42nd win over the past four seasons for Auburn, giving the outgoing senior class a new school record for victories in a four-year period. It also marked the fourth consecutive year Auburn won at least nine games.

and	SCORING SUMMARY					
suc-	Clemson (9-4) 0	7	0	10	3 —	20
olay,	Auburn (9-4)	0	7	7	6 —	23
yard id a	AU—Byrum 36 field goal, 4:16, 1 CU—Spiller 83 run (Buchholz kic	st k), 13:1	14, 2nd			

AU—Fannin 22 pass from Burns (Byrum kick), 11:33, 3rd CU—Buchholz 22 field goal, 14:58, 4th CU—Davis 1 run (Buchholz kick), 11:24, 4th

AU—Tate 1 run (Byrum kick), 8:27, 4th

CU—Buchholz 25 field goal, OT AU-Burns 7 run, OT

TEAM STATISTICS	CU	AU
First Downs	12	24
Rushes-Yards	40-189	47-190
Passing Yards	104	233
Comp-Att-Int	14-33-0	26-43-1
Total Yards	73-293	90-423
Punts-Avg.	8-43.1	8-38.6
Fumbles/Lost	1-0	0-0
Penalties-Yards	1-5	6-40
3rd Down Conv.	5-of-19	7-of-19
Time of Possession	29:14	30:46

### INDIVIDUAL STATISTICS

RUSHING: (CU) Spiller 8-112 (TD), Davis 23-72 (TD), Grisham 1-8, Harper 8-(-3); (AU) Burns 13-69 (TD), Lester 14-57, Tate 14-47 (TD), Fannin 3-18. Cox 3-(-1).

PASSING: (CU) Harper 14-33-0, 104; (AU) Cox 25-39-1, 211, Burns 1-4-0, 22 (TD) RECEIVING: (CU) Kelly 4-36, Taylor 3-32, Grisham 2-24, Harris 2-12, Spiller 2-(-5), Palmer 1-5; (AU) Fannin 5-53 (TD), Dunn 5-39, Smith 4-45,

Cox connected on 25-of-39 passes for 211 yards in his final game for Auburn, 57) and Tate (14 for 47). The Auburn defense, led by defensive MVP Pat Sims, held Clemson to just





## **2007 Honors and Awards**

### COLE BENNETT

- ► ESPN The Magazine Academic All-District IV Second Team
- ▶ Draddy Trophy Semifinalist

### TRAY BLACKMON

- ▶ SEC Defensive Player of the Week (Oct. 15)
- ▶ Preseason Coaches Third-Team All-SEC

#### JASON BOSLEY

▶ Rimington Trophy Preseason Watch List

#### ERIC BROCK

▶ Preseason Coaches Third-Team All-SEC

#### WES BYRUM

- ▶ Scout.com Second-Team Freshman All-American
- ▶ CollegeFootballNews.com Third-Team Freshman All-American
- ▶ Sporting News Honorable Mention Freshman All-American
- ▶ Lou Groza Star of the Week (Oct. 15)
- ▶ Phil Steele's Midseason Second-Team All-SEC
- ▶ Alabama Athlete of the Month (October)
- ▶ SEC Special Teams Player of the Week (Oct. 1)
- ▶ Lou Groza Star of the Week (Oct. 1)
- ▶ Lou Groza Star of the Week (Sept. 10)

#### ANTOINE CARTER

▶ Coaches' All-SEC Freshman Team

### ANTONIO COLEMAN

- ▶ Rivals.com Second-Team All-SEC
- ▶ Phil Steele's Honorable Mention All-SEC
- ▶ SEC Defensive Lineman of the Week (Oct. 29)

### BRANDON COX

▶ Manning Award Preseason Watch List

#### TRISTAN DAVIS

- $\blacktriangleright$  Athlon Sports Preseason First-Team All-SEC
- ▶ Phil Steele's Preseason Second-Team All-SEC

### KING DUNLAP

- ▶ Outland Trophy Preseason Watch List
- ▶ Sporting News Preseason Second-Team All-SEC
- ▶ Athlon Sports Preseason Second-Team All-SEC
- ▶ *Lindy's* Preseason Second-Team All-SEC
- ▶ Phil Steele's Preseason Third-Team All-SEC
- ▶ Preseason Second-Team All-SEC
- ▶ Preseason Coaches Third-Team All-SEC

### ZAC ETHERIDGE

- ▶ Coaches' All-SEC Freshman Team
- ▶ Rivals.com Second-Team Freshman All-American
- ▶ Sporting News Second-Team Freshman All-American
- ▶ CollegeFootballNews.com Third-Team Freshman All-American
- ► Scout.com Honorable Mention Freshman All-American
- ▶ Rivals.com Midseason Freshman All-America Team

#### TYRONNE GREEN

▶ SEC Offensive Lineman of the Week (Oct. 4)

### **QUENTIN GROVES**

- ▶ Coaches' All-SEC First Team
- ▶ AP All-SEC Second Team
- ▶ Finalist for the ARA Sportsmanship Award
- ▶ Phil Steele's Second-Team All-SEC
- ▶ Phil Steele's Midseason First-Team All-SEC
- ▶ Phil Steele's Midseason Fourth-Team All-American
- ▶ Master Coaches Survey Defensive Player of the Week (Sept. 3)
- ▶ SEC Defensive Lineman of the Week (Sept. 3)
- ▶ Lombardi Award Preseason Watch List
- ▶ Bednarik Award Preseason Watch List
- ▶ Bronko Nagurski Trophy Preseason Watch List
- ▶ Hendricks Award Preseason Watch List
- ▶ Athlon Sports Preseason First-Team All-American
- ▶ Lindy's Preseason Second-Team All-American
- ▶ Street & Smith's Preseason Second-Team All-American
- ▶ Phil Steele's Preseason Third-Team All-American
- ▶ Athlon Sports Preseason First-Team All-SEC
- Blue Ribbon Preseason First-Team All-SEC
- ► CBSSportsline.com Preseason First-Team All-SEC
- ► *Lindy's* Preseason First-Team All-SEC
- Phil Steele's Preseason First-Team All-SEC
- ▶ Sporting News Preseason First-Team All-SEC
- ▶ Street & Smith's Preseason First-Team All-SEC
- ▶ Preseason First-Team All-SEC
- ▶ Preseason Coaches First-Team All-SEC

### PATRICK LEE

- Pro Football Weekly Honorable Mention All-American
- ▶ AP All-SEC Second Team
- ▶ Rivals.com Second-Team All-SEC
- ▶ Phil Steele's Honorable Mention All-SEC
- ▶ Phil Steele's Midseason Third-Team All-SEC
- ▶ Preseason Coaches Third-Team All-SEC

#### BRAD LESTER

- ▶ Sporting News Preseason Second-Team All-SEC
- ▶ Preseason Coaches Third-Team All-SEC

### SEN'DERRICK MARKS

- ▶ Phil Steele's Midseason Third-Team All-SEC
- ▶ Athlon Sports Preseason Second-Team All-SEC
- ▶ Phil Steele's Preseason Fourth-Team All-SEC

### IERRAUD POWERS

▶ SEC Defensive Player of the Week (Oct. 1)

### RYAN PUGH

- ▶ Coaches' All-SEC Freshman Team
- ► CollegeFootballNews.com Second-Team Freshman All-American
- ▶ Scout.com Honorable Mention Freshman All-American

### CHAZ RAMSEY

- ▶ Coaches' All-SEC Freshman Team
- ▶ Scout.com Honorable Mention Freshman All-American
- ▶ CollegeFootballNews.com Honorable Mention Freshman All-American
- $\blacktriangleright~$  Sporting News SEC All-Freshman Team

#### A AIRON SAVAGE

- ▶ Street & Smith's Preseason First-Team All-SEC
- Sporting News Preseason Second-Team All-SEC
- ▶ Phil Steele's Preseason Fourth-Team All-SEC

#### RYAN SHOEMAKER

- ▶ Coaches' All-SEC Second Team
- ▶ AP All-SEC Second Team
- ▶ Coaches' All-SEC Freshman Team
- ▶ Rivals.com First-Team Freshman All-American
- ▶ Rivals.com First-Team All-SEC
- ► CollegeFootballNews.com Second-Team Freshman All-American
- ▶ Sporting News First-Team Freshman All-American
- ▶ Sporting News SEC All-Freshman Team
- ▶ Phil Steele's Second-Team All-SEC

#### DATE CIME

- ▶ Chick-fil-A Bowl Defensive MVP
- ▶ Pro Football Weekly Honorable Mention All-American
- ► AP All-SEC First Team
- ▶ Rivals.com Second-Team All-SEC
- ▶ Phil Steele's Honorable Mention All-SEC

### RODGERIQUS SMITH

- ▶ Phil Steele's Honorable Mention All-SEC
- ▶ Phil Steele's Midseason Third-Team All-SEC

### CRAIG STEVENS

- ► Sporting News Honorable Mention Freshman All-
- American
  ▶ Sporting News SEC All-Freshman Team
- Rivals.com Midseason Freshman All-America Team

#### BEN TATE

▶ Phil Steele's Preseason Fourth-Team All-SEC

### PATRICK TATUM

► SEC Special Teams Player of the Week (Sept. 24)

### JOSH THOMPSON

- ▶ SEC Defensive Lineman of the Week (Nov. 26)
- ► ESPN The Magazine Academic All-District IV First
- ► SEC Defensive Lineman of the Week (Nov. 26)
- SEC Defensive Lineman of the Week (Nov. 26)
- Sporting News Preseason Second-Team All-SEC
   Preseason Coaches Third-Team All-SEC

### IONATHAN WILHITE

- ► Athlon Sports Preseason Second-Team All-SEC
- Athlon Sports Preseason Second-Team All-S.
   Phil Steele's Preseason Third-Team All-SEC
- Preseason Second-Team All-SEC
- Preseason Goaches Second-Team All-SEC

### LEE ZIEMBA

- Coaches' All-SEC Freshman Team
- Rivals.com First-Team Freshman All-American
- Scout.com First-Team Freshman All-American
- ▶ CollegeFootballNews.com First-Team Freshman
- ► Sporting News First-Team Freshman All-American
- ▶ Sporting News SEC All-Freshman Team
- ▶ Rivals.com Midseason Freshman All-America Team

# **2007 Final Statistics**



RECORD	OVERALL	HOME	AWAY N	EUTRAL
ALL GAMES	9-4	6-2	2-2	1-0
CONFERENCE	5-3	3-1	2-2	0-0
NON-CONFERENCE .	4-1	3-1	0-0	1-0
DATE	OPPONENT	W/L	SCORE	ATTEN
09/01/2007	KANSAS STATE	W	23-13	86,43
9/08/2007	SOUTH FLORIDA	L (OT)	23-26	82,6
9/15/2007	MISSISSIPPI STATE*	Ĺ	14-19	82,12
	NEW MEXICO STATE	w	55-20	83,0
9/29/2007		W	20-17	90,68
0/06/2007		W	35-7	82,6
0/13/2007		W	9-7	72,46
0/20/2007		L VV	30-24	92,63
0/27/2007		W	17-3	
				87,45
1/03/2007		W	35-3	85,75
1/10/2007		L	45-20	92,74
1/24/2007		W W (OT)	17-10 23-20	87,45 74,41
		,		•
EAM STATISTICS				OP 22
Rushing Attempts		543	3	45
Average Per Rush		3.8	3	3.
Average Per Game		156.9		124.
TDs Rushing		23	3	1
•				
Average Per Pass		6.5	5	5
The Descina		170.2		17 17 1
	RDS			
	RDS			
	)S			
(ICK RETURN AVERA)	3E	19.2	2	21.
PUNT RETURN AVERA	GE	9.1	l	6.
NT RETURN AVERAGI	<b>=</b>	17.0	)	8.
1 0	N/GAME			
	IONS			
	IONS			
OUCHDOWNS SCOR	ED	38	3	2
	PTS			
	WNS			
	WING			
Games/Avg Per Game		b/84688	1	4/8/13

SCORE BY QUARTERS		1st	2nd_	3rd		th	OT_	_Total
Auburn			86	54		31	9	315
Opponents		54	40	33	Č	34	9	220
RUSHING GP	Att	Gain	Loss	Net	Avg	TD	Lona	Avg/G
Ben Tate	202	961	58	903	4.5	8	44	69.5
Brad Lester	125	568	38	530	4.2	3	30	75.7
Mario Fannin13	84	476	28	448	5.3	5	67	34.5
Kodi Burns9	54	231	28	203	3.8	3	18	22.6
Carl Stewart	20	60	11	49	2.5	2	11	3.8
Patrick Tatum6	1	9	0	9	9.0	0	9	1.5
Neil Caudle	1	8	0	8	8.0	0	8	8.0
Danny Perry	1 2	3 6	0 8	3 -2	3.0 -1.0	0	3 6	0.6 -0.2
Team	6	0	15	-15	-2.5	0	0	-1.7
Brandon Cox13	47	97	193	-96	-2.0	2	11	-7.4
Total	543	2419		2040	3.8	23	67	156.9
Opponents13	452	1919	298	1621	3.6	13	83	124.7
PASSING G	Effic		Cmp-Int				•	Avg/G_
Brandon Cox13	115.96		3-316-13		2080	9	55	160.0
Kodi Burns	103.00		10-26-1		145	2	58	16.1
Neil Caudle	154.80 -66.67		6-11-0 0-3-1		92 0	1 0	25 0	11.5 0.0
Total13	114.67		4-356-15		2317	12	58	178.2
Opponents13	104.33		3-403-14		2252	11	58	173.2
RECEIVING G	No.	Yds	Avg	TD	Long		lvg/G	
Rodgeriqus Smith 13	52	705	13.6	5	58		54.2	
Montez Billings	28	321	11.5	1	31		26.8	
Robert Dunn	19	211	11.1	2	33		19.2	
Mario Fannin13	18 16	176 144	9.8 9.0	2	27 25		13.5 11.1	
Ben Tate	14	214	15.3	0	55		16.5	
Gabe McKenzie13	13	117	9.0	2	20		9.0	
Prechae Rodriguez13	11	122	11.1	0	18		9.4	
Cole Bennett13	11	108	9.8	Ö	18		8.3	
Brad Lester	10	82	8.2	0	18	}	11.7	
Tim Hawthorne	4	47	11.8	0	19	)	3.6	
Tommy Trott	4	35	8.8	0	16		2.7	
Chris Slaughter12	3	19	6.3	0	9		1.6	
James Swinton9	11_	16	16.0	0_	16		1.8	
Total	204 223	2317 2252	11.4 10.1	12 11	58 58		178.2 173.2	
Opponents	LLU		10.1	• • • • • • • • • • • • • • • • • • • •	50		175.2	
			PAT					
SCORING TD	FGs		Rush					Points_
Wes Byrum	17-23	35-36	0-0	0	0-0	0	0	86
Ben Tate	0-0 0-0	0-0 0-0	0-0 0-0	0	0-0 0-0	0	0	48 42
Rodgeriqus Smith	0-0	0-0	0-0	0	0-0	0	0	30
Brad Lester	0-0	0-0	0-0	0	0-0	0	0	18
Kodi Burns	0-0	0-0	0-0	0	0-0	0	0	18
Carl Stewart	0-0	0-0	0-0	0	0-0	0	0	12
Gabe McKenzie2	0-0	0-0	0-0	0	0-0	0	0	12
Robert Dunn	0-0	0-0	0-0	0	0-0	0	0	12
Brandon Cox2	0-0	0-0	0-0	0	0-0	0	0	12
Montez Billings 1	0-0	0-0	0-0	0	0-0	0	0	6
Walter McFadden	0-0	0-0	0-0	0	0-0	0	0	6
Pat Sims	0-0	0-0	0-0	0	0-0	0	0	6
Antonio Coleman1	0-0	0-0	0-0	0	0-0	0	0	6
Zach Kutch0	0-1	1-1	0-0	0	0-0	_0_	0_	11_
Total	17-24	36-37	0-0	0	0-0 0-1	0	0	315
Opponents23	16-26	22-23	0-0	U	U- I	U	U	220
FIELD GOALS FGM-F	GA Pc	t 01-1	9 20-29	9 30-3	9 40-4	49 5	0-99	Lg Blk
Wes Byrum17						<b>-</b> 8		49 1
Zach Kutch						-1	0-0	0 0



# **2007 Final Statistics**

KICKOFFS No.	Yds	Avg	ТВ	ОВ	Retn	Net	YdLn	
Wes Byrum44	2636	59.9	7	1				
Zach Kutch16	851	53.2	0	0				
Morgan Hull5	274	54.8	0	0				
Total	3761	57.9	7	1	1166	37.8	32	
Opponents51	2931	57.5	2	1		39.0	31	
PUNT RETURNS No.	Yds	Avg_		Long				
Robert Dunn	301	9.4	0	57				
Chris Slaughter	9	4.5	0					
Total	310	9.1	0	57				
Opponents26	169	6.5	U	29				
KICK RETURNS No.	Yds	Avg	TD	Long				
Mario Fannin19	399	21.0	0	40				
Patrick Lee11	284	25.8	0	36				
Brad Lester 6	96	16.0	0	22				
Cole Bennett3	19	6.3	0	15				
Tristan Davis3	42	14.0	0	23				
Ben Tate	36	18.0	0	24				
Tommy Trott	23	11.5	0	13				
Gabe McKenzie1	5_	5.0	0_	5_				
Total47	904	19.2	0	40				
Opponents55	1166	21.2	0	67				
INTERCEPTIONS No.	Yds	Avg	TD	Long				
Jerraud Powers4	35	8.8	0	20				
Patrick Lee4	34	8.5	0	26				
Jonathan Wilhite	0	0.0	0	0				
Chris Evans1	19	19.0	0	19				
Tray Blackmon	49	49.0	0	49				
Walter McFadden	93	93.0	1	93				
Sen'Derrick Marks 1	8	8.0	0	8				
Total	238	17.0	1	93				
Opponents15	122	8.1	1	38				
FUMBLE RETURNS No.	Yds	Avg		Long				
Antonio Coleman1	34	34.0	1	34				
Jerraud Powers1	36	36.0	0	36				
Pat Sims1	21	21.0	1	21				
Pat Sims	21 <b>91</b>	21.0 <b>30.3</b>	2	21 <b>36</b>				
Pat Sims1	21	21.0	1	21				
Pat Sims         1           Total         3           Opponents         0           ALL PURPOSE         G	21 91 0 Rush	21.0 30.3 0.0	1 2 0	21 36 0 KOR	IR.			
Pat Sims         1           Total         3           Opponents         0           ALL PURPOSE         G           Ben Tate         13	21 91 0 Rush 903	21.0 30.3 0.0 Rec 144	2 0 PR 0	21 36 0 KOR 36	0	1083	3 83.3	
Pat Sims         1           Total         3           Opponents         0           ALL PURPOSE         G           Ben Tate         13           Mario Fannin         13	21 91 0 Rush 903 448	21.0 30.3 0.0 Rec 144 176	2 0 PR 0 0	21 36 0 <b>KOR</b> 36 399	0	1083 1023	83.3 78.7	
Pat Sims         1           Total         3           Opponents         0           ALL PURPOSE         G           Ben Tate         13           Mario Fannin         13           Brad Lester         7	21 91 0 Rush 903 448 530	21.0 30.3 0.0 Rec 144 176 82	1 2 0 PR 0 0 0	21 36 0 <b>KOR</b> 36 399 96	0 0 0	1083 1023 708	83.3 78.7 3 101.1	
Pat Sims         1           Total         3           Opponents         0           ALL PURPOSE         G           Ben Tate         13           Mario Fannin         13           Brad Lester         7           Rodgeriqus Smith         13	21 91 0 Rush 903 448 530 0	21.0 30.3 0.0 Rec 144 176 82 705	2 0 PR 0 0 0	21 36 0 KOR 36 399 96 0	0 0 0 0	1083 1023 708 708	83.3 78.7 3 101.1 5 54.2	
Pat Sims         1           Total         3           Opponents         0           ALL PURPOSE         G           Ben Tate         13           Mario Fannin         13           Brad Lester         7           Rodgeriqus Smith         13           Robert Dunn         11	91 0 Rush 903 448 530 0 -2	21.0 30.3 0.0 Rec 144 176 82 705 211	1 2 0 PR 0 0 0 0 0 301	21 36 0 <b>KOR</b> 36 399 96 0	0 0 0 0	1083 1023 708 708 510	3 83.3 78.7 3 101.1 5 54.2 0 46.4	
Pat Sims         1           Total         3           Opponents         0           ALL PURPOSE         G           Ben Tate         13           Mario Fannin         13           Brad Lester         7           Rodgeriqus Smith         13           Robert Dunn         11           Montez Billings         12	21 91 0 Rush 903 448 530 0	21.0 30.3 0.0 Rec 144 176 82 705 211 321	1 2 0 PR 0 0 0 0 0 301 0	21 36 0 KOR 36 399 96 0 0	0 0 0 0 0	1083 1023 708 708 510 323	3 83.3 78.7 3 101.1 5 54.2 0 46.4 1 26.8	
Pat Sims         1           Total         3           Opponents         0           ALL PURPOSE         G           Ben Tate         13           Mario Fannin         13           Brad Lester         7           Rodgeriqus Smith         13           Robert Dunn         11	21 91 0 Rush 903 448 530 0 -2 0	21.0 30.3 0.0 Rec 144 176 82 705 211	1 2 0 PR 0 0 0 0 0 301	21 36 0 <b>KOR</b> 36 399 96 0	0 0 0 0	1083 1023 708 708 510	33 83.3 78.7 78.7 3 101.1 5 54.2 0 46.4 1 26.8 3 24.5	
Pat Sims         1           Total         3           Opponents         0           ALL PURPOSE         G           Ben Tate         13           Mario Fannin         13           Brad Lester         7           Rodgeriqus Smith         13           Robert Dunn         11           Montez Billings         12           Patrick Lee         13	21 91 0 Rush 903 448 530 0 -2 0	21.0 30.3 0.0 Rec 144 176 82 705 211 321 0	1 2 0 PR 0 0 0 0 0 301 0 0	21 36 0 <b>KOR</b> 36 399 96 0 0 284	0 0 0 0 0 0 34	1083 1023 708 708 510 327 318	33 83.3 78.7 33 101.1 5 54.2 0 46.4 1 26.8 3 24.5 3 20.2	
Pat Sims         1           Total         3           Opponents         0           ALL PURPOSE         G           Ben Tate         13           Mario Fannin         13           Brad Lester         7           Rodgeriqus Smith         13           Robert Dunn         11           Montez Billings         12           Patrick Lee         13           Carl Stewart         13	21 91 0 Rush 903 448 530 0 -2 0 0 49	21.0 30.3 0.0 Rec 144 176 82 705 211 321 0 214	1 2 0 PR 0 0 0 0 301 0 0 0	21 36 0 KOR 36 399 96 0 0 0 284 0	0 0 0 0 0 0 34	1083 1023 708 708 510 323 318 263	83.3 78.7	
Pat Sims         1           Total         3           Opponents         0           ALL PURPOSE         G           Ben Tate         13           Mario Fannin         13           Brad Lester         7           Rodgeriqus Smith         13           Robert Dunn         11           Montez Billings         12           Patrick Lee         13           Carl Stewart         13           Kodi Burns         9	21 91 0 Rush 903 448 530 0 -2 0 0 49 203	21.0 30.3 0.0 Rec 144 176 82 705 211 321 0 214 0	2 0 PR 0 0 0 0 301 0 0 0	21 36 0 KOR 36 399 96 0 0 284 0 0	0 0 0 0 0 0 34 0	1083 1023 708 709 510 322 318 263 203	83.3 78.7 3 101.1 5 54.2 0 46.4 1 26.8 8 24.5 3 20.2 8 22.6 7 9.8	
Pat Sims         1           Total         3           Opponents         0           ALL PURPOSE         G           Ben Tate         13           Mario Fannin         13           Brad Lester         7           Rodgeriqus Smith         13           Robert Dunn         11           Montez Billings         12           Patrick Lee         13           Carl Stewart         13           Kodi Burns         9           Cole Bennett         13	21 91 0 Rush 903 448 530 0 -2 0 0 49 203 0	21.0 30.3 0.0 Rec 144 176 82 705 211 321 0 214 0 108	2 0 PR 0 0 0 0 301 0 0 0 0	21 36 0 KOR 36 399 96 0 0 284 0 0 19	0 0 0 0 0 0 34 0	1083 1023 708 708 510 323 318 263 203 123	3 83.3 78.7 3 101.1 5 54.2 0 46.4 0 26.8 8 24.5 3 20.2 3 22.6 7 9.8 2 9.4	
Pat Sims         1           Total         3           Opponents         0           ALL PURPOSE         G           Ben Tate         13           Mario Fannin         13           Brad Lester         7           Rodgeriqus Smith         13           Robert Dunn         11           Montez Billings         12           Patrick Lee         13           Carl Stewart         13           Kodi Burns         9           Cole Bennett         13           Prechae Rodriguez         13           Gabe McKenzie         13           Walter McFadden         13	21 91 0 Rush 903 448 530 0 -2 0 0 49 203 0 0 0 0 0 0 0 0 0 0 0 0 0	21.0 30.3 0.0 Rec 144 176 82 705 211 321 0 214 0 108 122 117 0	1 2 0 0 0 0 0 0 0 0 0 0 0 0 0 0 0 0 0 0	21 36 0 KOR 36 399 96 0 0 284 0 0 19 0 5 0	0 0 0 0 0 0 34 0 0 0 0	1083 1023 708 709 510 327 318 263 203 123 122 93	33 83.3 78.7 33 101.1 5 54.2 0 46.4 1 26.8 24.5 3 20.2 2.6 7 9.8 2 9.4 2 9.4 3 7.2	
Pat Sims         1           Total         3           Opponents         0           ALL PURPOSE         G           Ben Tate         13           Mario Fannin         13           Brad Lester         7           Rodgeriqus Smith         13           Robert Dunn         11           Montez Billings         12           Patrick Lee         13           Cal Stewart         13           Kodi Burns         9           Cole Bennett         13           Prechae Rodriguez         13           Gabe McKenzie         13           Walter McFadden         13           Tommy Trott         13	21 91 0 Rush 903 448 530 0 -2 0 0 49 203 0 0 0 0 0 0 0 0 0 0 0 0 0	21.0 30.3 0.0 Rec 144 176 82 705 211 321 0 214 0 108 122 117 0 35	1 2 0 0 0 0 0 0 0 0 0 0 0 0 0 0 0 0 0 0	21 36 0 KOR 36 399 96 0 0 284 0 19 0 5 0 23	0 0 0 0 0 0 34 0 0 0 0 93 0	1083 1023 708 709 510 327 318 263 203 123 122 93 58	33 83.3 78.7 33 101.1 5 54.2 0 46.4 1 26.8 24.5 3 20.2 22.6 7 9.8 2 9.4 2 9.4 2 9.4 3 7.2 8 4.5	
Pat Sims         1           Total         3           Opponents         0           ALL PURPOSE         G           Ben Tate         13           Mario Fannin         13           Brad Lester         7           Rodgeriqus Smith         13           Robert Dunn         11           Montez Billings         12           Patrick Lee         13           Carl Stewart         13           Kodi Burns         9           Cole Bennett         13           Prechae Rodriguez         13           Gabe McKenzie         13           Walter McFadden         13           Tommy Trott         13           Tray Blackmon         9	21 91 0 Rush 903 448 530 0 -2 0 0 49 203 0 0 0 0 0 0 0 0 0 0 0 0 0	21.0 30.3 0.0 Rec 144 176 82 705 211 321 0 214 0 108 122 117 0 35 0	1 2 0 0 0 0 0 0 3011 0 0 0 0 0 0 0 0 0 0 0	21 36 0 KOR 36 399 96 0 0 0 284 0 0 19 0 5 0 0 23 0 0 0 0 0 0 0 0 0 0 0 0 0	0 0 0 0 0 0 34 0 0 0 0 0 93 0 49	1083 1023 708 709 510 323 318 263 203 123 122 93 58	33 83.3 78.7 33 101.1 5 54.2 0 46.4 1 26.8 3 24.5 20.2 23.8 22.6 7 9.8 2 9.4 2 9.4 2 9.4 3 7.2 8 4.5 9 5.4	
Pat Sims         1           Total         3           Opponents         0           ALL PURPOSE         G           Ben Tate         13           Mario Fannin         13           Brad Lester         7           Rodgeriqus Smith         13           Robert Dunn         11           Montez Billings         12           Patrick Lee         13           Carl Stewart         13           Kodi Burns         9           Cole Bennett         13           Prechae Rodriguez         13           Gabe McKenzie         13           Walter McFadden         13           Tommy Trott         13           Tray Blackmon         9           Tim Hawthorne         13	21 91 0 Rush 903 448 530 0 -2 0 0 49 203 0 0 0 0 0 0 0 0 0 0 0 0 0	21.0 30.3 0.0 Rec 144 176 82 705 211 321 0 214 0 108 122 117 0 35 0 47	1 2 0 0 0 0 0 0 0 0 0 0 0 0 0 0 0 0 0 0	21 36 0 8 8 399 96 0 0 0 284 0 0 5 0 0 283 0 0 0 0 0 0 0 0 0 0 0 0 0 0 0 0 0 0 0	0 0 0 0 0 0 34 0 0 0 0 0 93 0 49	1083 1023 708 510 327 318 263 203 127 122 93 58 49	83.3 78.7 78.7 78.7 78.7 78.7 78.7 78.7 78.7 78.7 78.7 46.4 46.4 46.4 46.8 24.5 20.2 22.6 79.8 29.4 29.4 30.7	
Pat Sims         1           Total         3           Opponents         0           ALL PURPOSE         G           Ben Tate         13           Mario Fannin         13           Brad Lester         7           Rodgeriqus Smith         13           Robert Dunn         11           Montez Billings         12           Patrick Lee         13           Carl Stewart         13           Kodi Burns         9           Cole Bennett         13           Prechae Rodriguez         13           Gabe McKenzie         13           Tommy Trott         13           Tray Blackmon         9           Tim Hawthorne         13           Tristan Davis         3	21 91 0 Rush 903 448 530 0 -2 0 0 49 203 0 0 0 0 0 0 0 0 0 0 0 0 0	21.0 30.3 0.0 Rec 144 176 82 705 211 321 0 214 0 108 122 117 0 35 0 47 0	1 2 0 0 0 0 0 0 0 0 0 0 0 0 0 0 0 0 0 0	21 36 0 8 36 399 96 0 0 0 284 0 0 5 0 0 223 0 0 42	0 0 0 0 0 0 34 0 0 0 0 0 93 0 49 0	1083 7087 7095 5113 263 203 122 122 93 55 44 47	83.3 78.7 3 101.1 54.2 46.4 1 26.8 3 20.2 22.6 7 9.8 2 9.4 2 9.4 2 9.4 2 9.4 2 9.4 2 9.4 2 9.4 3 6.5 6 7 2 3 4.5 9 5.4 7 3.6 2 14.0	
Pat Sims         1           Total         3           Opponents         0           ALL PURPOSE         G           Ben Tate         13           Mario Fannin         13           Brad Lester         7           Rodgeriqus Smith         13           Robert Dunn         11           Montez Billings         12           Patrick Lee         13           Carl Stewart         13           Kodi Burns         9           Cole Bennett         13           Prechae Rodriguez         13           Gabe McKenzie         13           Tommy Trott         13           Tray Blackmon         9           Tim Hawthorne         13           Tristan Davis         3           Jerraud Powers         13	21 91 0 Rush 903 448 530 0 -2 0 0 49 203 0 0 0 0 0 0 0 0 0 0 0 0 0	21.0 30.3 0.0 Rec 144 176 82 705 211 321 0 214 0 108 122 117 0 35 0 47 0	1 2 0 0 0 0 0 0 0 0 0 0 0 0 0 0 0 0 0 0	21 36 0 8 399 96 0 0 0 284 0 0 5 0 0 283 0 0 0 4 0 0 0 0 0 0 0 0 0 0 0 0 0	0 0 0 0 0 0 34 0 0 0 0 93 0 49 0 35	1088 1022 708 705 511 32 263 203 122 122 9 55 49 42 42 33	83.3 78.7 3 101.1 54.2 46.4 1 26.8 8 24.5 20.2 23.8 22.6 7 9.8 2 9.4 2 9.4 2 9.4 2 9.4 2 9.4 3 6.8 4.5 5 5.4 7 2 3.6 14.0 5 7.7	
Pat Sims         1           Total         3           Opponents         0           ALL PURPOSE         G           Ben Tate         13           Mario Fannin         13           Brad Lester         7           Rodgeriqus Smith         13           Robert Dunn         11           Montez Billings         12           Patrick Lee         13           Carl Stewart         13           Kodi Burns         9           Cole Bennett         13           Prechae Rodriguez         13           Gabe McKenzie         13           Tommy Trott         13           Tray Blackmon         9           Tim Hawthorne         13           Tristan Davis         3           Jerraud Powers         13           Chris Slaughter         12	21 91 0 Rush 903 448 530 0 -2 0 0 49 203 0 0 0 0 0 0 0 0 0 0 0 0 0	21.0 30.3 0.0 Rec 144 176 82 705 211 321 0 214 0 108 122 117 0 35 0 47 0 0 19	1 2 0 0 0 0 0 0 0 0 0 0 0 0 0 0 0 0 0 0	21 36 0 8 399 96 0 0 0 284 0 0 5 0 0 233 0 0 42 0 0	0 0 0 0 0 0 34 0 0 0 93 0 49 0 0 35 0	1088 1022 708 510 32 318 263 203 122 122 9 55 49 44 42 33 26	83.3 78.7	
Pat Sims         1           Total         3           Opponents         0           ALL PURPOSE         G           Ben Tate         13           Mario Fannin         13           Brad Lester         7           Rodgeriqus Smith         13           Robert Dunn         11           Montez Billings         12           Patrick Lee         13           Carl Stewart         13           Kodi Burns         9           Cole Bennett         13           Prechae Rodriguez         13           Gabe McKenzie         13           Walter McFadden         13           Tommy Trott         13           Tray Blackmon         9           Tim Hawthorne         13           Tristan Davis         3           Jerraud Powers         13           Chris Slaughter         12           Chris Evans         13	21 91 0 Rush 903 448 530 0 -2 0 0 49 203 0 0 0 0 0 0 0 0 0 0 0 0 0	21.0 30.3 0.0 Rec 144 176 82 705 211 321 0 214 0 108 122 117 0 35 0 47 0 0 19 0	1 2 0 0 0 0 0 0 0 0 0 0 0 0 0 0 0 0 0 0	21 36 0 KOR 36 39 96 0 0 0 284 0 0 0 5 0 0 42 0 0 0 0 0 0 0 0 0 0 0 0 0	0 0 0 0 0 0 0 0 0 0 0 0 0 0 0 0 0 0 0	1088 1022 708 510 32 318 263 203 122 122 122 93 58 44 47 42 33 28	83.3 78.7	
Pat Sims         1           Total         3           Opponents         0           ALL PURPOSE         G           Ben Tate         13           Mario Fannin         13           Brad Lester         7           Rodgeriqus Smith         13           Robert Dunn         11           Montez Billings         12           Patrick Lee         13           Carl Stewart         13           Kodi Burns         9           Cole Bennett         13           Prechae Rodriguez         13           Gabe McKenzie         13           Walter McFadden         13           Tommy Trott         13           Tray Blackmon         9           Tim Hawthorne         13           Jerraud Powers         13           Chris Slaughter         12           Chris Evans         13           James Swinton         9	21 91 0 Rush 903 448 530 0 -2 0 0 49 203 0 0 0 0 0 0 0 0 0 0 0 0 0	21.0 30.3 0.0 Rec 144 176 82 705 211 321 0 214 0 108 122 117 0 35 0 47 0 0 19 0	1 2 0 0 0 0 0 0 0 0 0 0 0 0 0 0 0 0 0 0	21 36 0 KOR 36 39 96 0 0 0 284 0 0 0 23 0 0 42 0 0 0 0 0 0 0 0 0 0 0 0 0	0 0 0 0 0 0 0 0 0 0 0 0 0 0 0 0 0 0 0	1088 1022 708 510 32 318 265 203 122 122 122 93 58 44 47 42 33 28 111 111 111 111 111 111 111 111 111	83.3 78.7	
Pat Sims         1           Total         3           Opponents         0           ALL PURPOSE         G           Ben Tate         13           Mario Fannin         13           Brad Lester         7           Rodgeriqus Smith         13           Robert Dunn         11           Montez Billings         12           Patrick Lee         13           Col Stewart         13           Kodi Burns         9           Cole Bennett         13           Prechae Rodriguez         13           Gabe McKenzie         13           Walter McFadden         13           Tommy Trott         13           Tray Blackmon         9           Tim Hawthorne         13           Jerraud Powers         13           Jerraud Powers         13           James Swinton         9           Patrick Tatum         6	21 91 0 Rush 903 448 530 0 -2 0 0 49 203 0 0 0 0 0 0 0 0 0 0 0 0 0	21.0 30.3 0.0 Rec 144 176 82 705 211 321 0 214 0 108 122 117 0 35 0 47 0 0 19 0 16 0	1 2 0 0 0 0 0 0 0 0 0 0 0 0 0 0 0 0 0 0	21 36 0 KOR 36 39 96 0 0 0 284 0 0 0 23 0 0 42 0 0 0 0 0 0 0 0 0 0 0 0 0	0 0 0 0 0 0 0 0 0 0 0 0 0 0 0 0 0 0 0	1088 1022 7087 7095 5111 266 200 122 1222 93 558 444 443 33 22 111 111 111 111 111 111 111 111	83.3 78.7	
Pat Sims         1           Total         3           Opponents         0           ALL PURPOSE         G           Ben Tate         13           Mario Fannin         13           Brad Lester         7           Rodgeriqus Smith         13           Robert Dunn         11           Montez Billings         12           Patrick Lee         13           Kodi Burns         9           Cole Bennett         13           Prechae Rodriguez         13           Gabe McKenzie         13           Walter McFadden         13           Tommy Trott         13           Tim Hawthorne         13           Tim Hawthorne         13           Jerraud Powers         13           Chris Slaughter         12           Chris Evans         13           James Swinton         9           Patrick Tatum         6           Sen'Derrick Marks         13	21 91 0 Rush 903 448 530 0 -2 0 0 49 203 0 0 0 0 0 0 0 0 0 0 0 0 0	21.0 30.3 0.0 Rec 144 176 82 705 211 321 0 214 0 108 122 117 0 35 0 47 0 0 19 0 0	1 2 0 0 0 0 0 0 0 0 0 0 0 0 0 0 0 0 0 0	21 36 0 KOR 36 399 96 0 0 0 284 0 0 0 5 0 0 23 0 0 42 0 0 0 0 0 0 0 0 0 0 0 0 0	0 0 0 0 0 0 0 0 0 0 0 0 0 0 0 0 0 0 0	1088 1022 7087 510 322 3112 266 200 122 122 122 93 56 44 43 33 22 111 111 111 111 111 111 111 111	83.3 78.7	
Pat Sims         1           Total         3           Opponents         0           ALL PURPOSE         G           Ben Tate         13           Mario Fannin         13           Brad Lester         7           Rodgerigus Smith         13           Robert Dunn         11           Montez Billings         12           Patrick Lee         13           Carl Stewart         13           Kodi Burns         9           Cole Bennett         13           Prechae Rodriguez         13           Gabe McKenzie         13           Walter McFadden         13           Tommy Trott         13           Tray Blackmon         9           Tim Hawthorne         13           Tristan Davis         3           Jerraud Powers         13           Chris Evans         13           James Swinton         9           Patrick Tatum         6           Sen'Derrick Marks         13           Neil Caudle         1	21 91 0 Rush 903 448 5300 0 -2 0 0 49 203 0 0 0 0 0 0 0 0 0 0 0 0 0	21.0 30.3 0.0 Rec 144 176 82 705 211 321 0 214 0 108 122 117 0 35 0 47 0 0 19 0 0 0 0 0 0 0 0 0 0 0 0 0	1 2 0 0 0 0 0 0 0 0 0 0 0 0 0 0 0 0 0 0	21 36 0 KOR 36 399 96 0 0 0 284 0 0 5 0 0 23 0 0 0 42 0 0 0 0 0 0 0 0 0 0 0 0 0	0 0 0 0 0 0 0 0 0 0 0 0 0 0 0 0 0 0 0	1088 1023 708 709 5113 263 203 1221 1221 1221 1221 1221 1221 1221	83.3 78.7 78.7 78.7 78.7 78.7 78.7 78.7 78.7 78.7 78.7 78.7 78.7 78.7 78.7 78.7 78.7 98.7 9.4 9.4 9.4 9.4 9.4 9.4 9.4 9.4	
Pat Sims         1           Total         3           Opponents         0           ALL PURPOSE         G           Ben Tate         13           Mario Fannin         13           Brad Lester         17           Rodgeriqus Smith         13           Robert Dunn         11           Montez Billings         12           Patrick Lee         13           Carl Stewart         13           Kodi Burns         9           Cole Bennett         13           Prechae Rodriguez         13           Gabe McKenzie         13           Tomy Trott         13           Tomy Blackmon         9           Tim Hawthorne         13           Tristan Davis         3           Jerraud Powers         13           Chris Evans         13           James Swinton         9           Patrick Tatum         6           Sen'Derrick Marks         13           Neil Caudle         1           Danny Perry         5	21 91 0 Rush 903 448 5300 0 -2 0 0 49 203 0 0 0 0 0 0 0 0 0 0 0 0 0	21.0 30.3 0.0 Rec 144 176 82 705 211 321 0 214 0 108 122 117 0 35 0 47 0 19 0 0 16 0 0 0	1 2 0 0 0 0 0 0 0 0 0 0 0 0 0 0 0 0 0 0	21 36 0 8 8 399 96 0 0 0 284 0 0 0 5 0 0 0 23 0 0 0 0 0 0 0 0 0 0 0 0 0	0 0 0 0 0 0 0 0 0 0 0 0 0 0 0 0 0 0 0	1088 1022 708 709 511 322 318 263 203 122 1122 122 122 122 122 122 122 122 1	83.3 78.7 3 101.1 54.2 46.4 1 26.8 2 2.6 7 9.8 2 9.4 2 9.4 2 9.4 2 9.4 2 9.4 2 14.0 5 2.7 3 3 6.5 1.5 6 1.8 9 1.5 9 1.8 9 1.5 9 1.8 9 1.5 9	
Pat Sims         1           Total         3           Opponents         0           ALL PURPOSE         G           Ben Tate         13           Mario Fannin         13           Brad Lester         7           Rodgeriqus Smith         13           Robert Dunn         11           Montez Billings         12           Patrick Lee         13           Carl Stewart         13           Kodi Burns         9           Cole Bennett         13           Prechae Rodriguez         13           Gabe McKenzie         13           Tommy Trott         13           Tray Blackmon         9           Tim Hawthorne         13           Tristan Davis         3           Jerraud Powers         13           Chris Evans         13           James Swinton         9           Patrick Tatum         6           Sen'Derrick Marks         13           Neil Caudle         1           Danny Perry         5           Team         9	21 91 0 Rush 903 448 530 0 -2 0 0 49 203 0 0 0 0 0 0 0 0 0 0 0 0 0	21.0 30.3 0.0 Rec 144 176 82 705 211 321 0 214 0 108 122 117 0 35 0 47 0 0 19 0 0 0 0 0 0 0 0 0 0 0 0 0	1 2 0 0 0 0 0 0 0 0 0 0 0 0 0 0 0 0 0 0	21 36 38 399 96 0 0 284 0 0 19 0 5 0 0 0 42 0 0 0 0 0 0 0 0 0 0 0 0 0	0 0 0 0 0 0 0 0 0 0 0 0 0 0 0 0 0 0 0	1083 1022 7087 7097 3113 226 200 122 122 122 122 122 123 144 442 33 246 49 49 49 49 49 49 49 49 49 49 49 49 49	83.3 78.7 3 101.1 54.2 46.4 1 26.8 8 24.5 20.2 22.6 7 9.8 2 9.4 2 9.4 2 9.4 2 9.4 2 9.4 3 7.2 3 7.2 3 1.5 5 1.8 9 1.5 9 1.	
Pat Sims         1           Total         3           Opponents         0           ALL PURPOSE         G           Ben Tate         13           Mario Fannin         13           Brad Lester         7           Rodgeriqus Smith         13           Robert Dunn         11           Montez Billings         12           Patrick Lee         13           Carl Stewart         13           Kodi Burns         9           Cole Bennett         13           Prechae Rodriguez         13           Gabe McKenzie         13           Tommy Trott         13           Tims Blackmon         9           Tim Hawthorne         13           Tristan Davis         3           Jerraud Powers         13           Chris Slaughter         12           Chris Evans         13           James Swinton         9           Patrick Tatum         6           Sen'Derrick Marks         13           Neil Caudle         1           Danny Perry         5           Team         9           Brandon Cox         13 </td <td>21 91 0 Rush 903 448 5300 0 -2 0 0 49 203 0 0 0 0 0 0 0 0 0 0 0 0 0</td> <td>21.0 30.3 0.0 Rec 144 176 82 705 211 321 0 214 0 108 122 117 0 35 0 47 0 19 0 0 16 0 0 0</td> <td>1 2 0 0 0 0 0 0 0 0 0 0 0 0 0 0 0 0 0 0</td> <td>21 36 0 8 8 399 96 0 0 0 284 0 0 0 5 0 0 0 23 0 0 0 0 0 0 0 0 0 0 0 0 0</td> <td>0 0 0 0 0 0 0 0 0 0 0 0 0 0 0 0 0 0 0</td> <td>1088 1022 708 709 511 322 318 263 203 122 1122 122 122 122 122 122 122 122 1</td> <td>83.3 78.7</td> <td></td>	21 91 0 Rush 903 448 5300 0 -2 0 0 49 203 0 0 0 0 0 0 0 0 0 0 0 0 0	21.0 30.3 0.0 Rec 144 176 82 705 211 321 0 214 0 108 122 117 0 35 0 47 0 19 0 0 16 0 0 0	1 2 0 0 0 0 0 0 0 0 0 0 0 0 0 0 0 0 0 0	21 36 0 8 8 399 96 0 0 0 284 0 0 0 5 0 0 0 23 0 0 0 0 0 0 0 0 0 0 0 0 0	0 0 0 0 0 0 0 0 0 0 0 0 0 0 0 0 0 0 0	1088 1022 708 709 511 322 318 263 203 122 1122 122 122 122 122 122 122 122 1	83.3 78.7	
Pat Sims         1           Total         3           Opponents         0           ALL PURPOSE         G           Ben Tate         13           Mario Fannin         13           Brad Lester         7           Rodgeriqus Smith         13           Robert Dunn         11           Montez Billings         12           Patrick Lee         13           Carl Stewart         13           Kodi Burns         9           Cole Bennett         13           Prechae Rodriguez         13           Gabe McKenzie         13           Tommy Trott         13           Tray Blackmon         9           Tim Hawthorne         13           Tristan Davis         3           Jerraud Powers         13           Chris Evans         13           James Swinton         9           Patrick Tatum         6           Sen'Derrick Marks         13           Neil Caudle         1           Danny Perry         5           Team         9	21 91 0 Rush 903 448 530 0 -2 0 0 49 203 0 0 0 0 0 0 0 0 0 0 0 0 0	21.0 30.3 0.0 Rec 144 176 82 705 211 321 0 214 0 108 122 117 0 35 0 47 0 0 19 0 0 0 0 0 0 0 0 0 0 0 0 0	1 2 0 0 0 0 0 0 0 0 0 0 0 0 0 0 0 0 0 0	21 36 38 399 96 0 0 284 0 0 19 0 23 0 0 0 0 0 0 0 0 0 0 0 0 0	0 0 0 0 0 0 0 0 0 0 0 0 0 0 0 0 0 0 0	1083 1023 7087 7097 5113 326 200 122 122 122 122 123 144 44 44 43 33 24 18 18 18 18 18 18 18 18 18 18 18 18 18	83.3 78.7	

TOTAL OFFENSE		G	Plavs	Rush	Pass	Total	Avg/G		
Brandon Cox			363	-96		1984	152.6		
Ben Tate		.13	202	903	0	903	69.5		
Brad Lester			125	530		530	75.7		
Mario Fannin			84	448		448	34.5		
Kodi Burns			80	203		348	38.7		
Blake Field			11	0		92	11.5		
Carl Stewart Patrick Tatum			20 1	49 9		49 9	3.8 1.5		
Neil Caudle			4	8		8	8.0		
Danny Perry			1	3		3	0.6		
Robert Dunn			2	-2		-2	-0.2		
Team			6	-15		-15	-1.7		
Total			899	2040		4357	335.2		
Opponents			855	1621		3873	297.9		
PUNTING		No.	Yds		Long		C 120	Blkd	
Ryan Shoemaker .			2080	42.4	64		3 16	0	
Patrick Tatum			694	43.4	61	2	3 9	0	
Wes Byrum			33	33.0	33	0	0 1	0	
Total			2807 3265	42.5 41.9	64 73		6 26 11 22	0 0	
DECEMBINE	CD.	ПТ	ΑТ	Total	TEI	640	∠ INIT	DDII	OBIL
Josh Thompson	<b>GP</b> 13	<b>UT</b> 32	<b>AT</b> 35	Total 67	TFL 4.5-8			PBU	<b>QBH</b> 4
Zac Etheridge	12	39	26	65	1.5-7		 6	5	2
Chris Evans	13	36	28	64	0.5-2		1-19		4
Jerraud Powers	13	47	16	63	4.0-9		. 4-35		i
Eric Brock	13	41	18	59	0.5-1			5	3
Patrick Lee	13	40	15	55	1.0-4		. 4-34	10	
Tray Blackmon	9	26	19	45	0.5-2		. 1-49		2
Sen'Derrick Marks	13	20	23	43	9.0-35			2	7
Quentin Groves	11	23	15	38	7.0-34				23
Antonio Coleman	13	29	9	38	18.5-84			3	15
Pat Sims	13	29	8	37	11.5-74	4.5-4	Ι.	3	12
Craig Stevens Mike McNeil	10 13	20 22	15 13	35	0.5-1			1	1 1
Jonathan Wilhite	12	22	8	35 30	1.5-9		9 2-0	2	1
Aairon Savage	7	18	8	26	1.0-1		3 2-0	۷.	
Merrill Johnson	9	10	9	19	1.0-1				•
Bo Harris	11	8	10	18	1.0-4				2
Antoine Carter	13	8	8	16	4.0-23		6 .	1	6
Courtney Harden	11	8	7	15					1
Zach Gilbert	13	10	2	12					
Walter McFadden	13	5	5	10	1.0-4		. 1-93	1	
Josh Bynes	5	8	2	10	2.0-4				:
Michael Goggans	12	4	5	9	2.0-3	1.0-	2.		1
Robert Shiver	13	6	2	8	0.50				
Zach Clayton	10 13	4 5	4	8 8	0.5-2				
Jake Ricks Mike Blanc	12	3	3	6	2.0-3	'			•
Josh Hebert	12	4	J	4					•
Ryan Williams	6	2	2	4	•			•	•
Carl Stewart	13	2	2	4					
Mario Fannin	13	3	1	4					
Robert Dunn	11	3		3					
Rodgeriqus Smith	13	2		2					
Tommy Trott	13	1	1	2					
Montez Billings	12	2	:	2					
Ryan Shoemaker	12	;	1	1					
Brent Slusher	3	1	;	1					•
John Cubelic	1		1	1					•
James Swinton Zach Kutch	9 5	•	1	1 1					
Ben Tate	5 13	1	ı	1	•			•	•
Brandon Haley	3	1	•	'				•	1
TEAM	13	1	•	1	•			•	
Total	13	545	326	871	74-314	22-17	4 14-238	44	87
Opponents	13	584	383	967	89.0-348		5 15-122		75

Fumbles Recovered-Yds: Jerraud Powers (1-36), Antonio Coleman (1-34), Pat Sims (1-31), Zac Etheridge (1-0), Eric Brock (1-0), Sen'Derrick Marks (1-0), Jonathan Wilhite (1-0), Aairon Savage (1-0), Michael Goggans (1-0), Carl Stewart (1-0).

Fumbles Forced: Zac Etheridge (2), Quentin Groves (2), Pat Sims (2), Eric Brock (1), Patrick Lee (1), Sen'Derrick Marks (1), Antonio Coleman (1), Craig Stevens (1), Bo Harris (1), Josh Bynes (1).

Blocked Kicks: Sen'Derrick Marks (2).

# 2007 Scoring Drives/Miscellaneous Statistics



### **Scoring Drives**

Plays		TOP	Qtr	Scoring Play
_	S STATE		_	
9	69	4:27	2	W. Byrum 20-yard field goal
11	44	6:22	2	W. Byrum 39-yard field goal
4	1	1:34	3	W. Byrum 31-yard field goal
6	57	2:25	4	G. McKenzie 3-yard pass from Cox
-	-	-	4	A. Coleman 34-yard fumble recovery
0011711	EL ODID 4			
	FLORIDA		4	W. D
9	48	2:56	1	W. Byrum 49-yard field goal
7	65 27	2:41 3:29	2 2	M. Fannin 4-yard run
8	37 51		4	G. McKenzie 3-yard pass from Cox
9 4	2	3:19 0:00	OT	W. Byrum 46-yard field goal W. Byrum 39-yard field goal
4	2	0.00	Oi	W. Byruin 39-yard lield goal
MISSIS	SIPPI STA	TE		
5	54	2:45	2	B. Tate 28-yard run
7	30	3:42	2	K. Burns 1-yard run
				,
NEW M	EXICO ST	ATE		
-	-	-	1	P. Sims 21-yard fumble recovery
1	58	0:17	1	R. Smith 58-yard pass from Burns
9	62	2:58	2	M. Fannin 1-yard run
7	68	2:20	3	R. Smith 18-yard pass from Cox
2	2	0:22	3	B. Cox 1-yard run
9	41	3:16	4	B. Tate 2-yard run
2	9	0:55	4	M. Fannin 5-yard run
2	69	0:54	4	M. Fannin 67-yard run
EI ODIO				
FLORID		7.20	4	K Rurne 6 yard run
14	86 80	7:32	1	K. Burns 6-yard run
10 10	80 52	3:36 4:07	2	B. Tate 3-yard run W. Byrum 30-yard field goal
10 10	52 35	4:07 3:38	3 4	W. Byrum 30-yard field goal W. Byrum 43-yard field goal
10	33	3.30	4	vv. byruin 43-yaru ilelu goal
VANDE	RBILT			
9	80	4:19	1	B. Tate 4-yard run
7	74	3:07	i	R. Smith 2-yard pass from Cox
4	51	1:55	2	M. Fannin 22-yard run
10	92	5:36	2	B. Lester 17-yard run
2	10	0:42	3	B. Lester 5-yard run
ARKAN				
14	67	6:12	1	W. Byrum 22-yard field goal
8	23	3:14	4	W. Byrum 38-yard field goal
8	50	1:15	4	W. Byrum 20-yard field goal
LSU				
11	63	4:50	1	M. Billings 17-yard pass from Cox
3	3	1:23	2	C. Stewart 1-yard run
12	90	5:12	2	W. Byrum 22-yard field goal
9	83	4:43	4	R. Smith 3-yard pass from Cox
ū		0	•	I I I I I I I I I I I I I I I I I I
OLE MI	SS			
9	60	4:21	1	B. Lester 1-yard run
11	58	3:38	3	W. Byrum 36-yard field goal
9	80	3:52	4	R. Smith 34-yard pass from Cox
	SSEE TEC			D.T.( 0 )
8	66	3:10	1	B. Tate 2-yard run
3	63	1:18	1	C. Stewart 2-yard run
14	66	6:09	2	R. Dunn 16-yard pass from Cox
12	90	6:34	3	R. Dunn 20-yard pass from Field
			4	W. McFadden 93-yard interception return
GEODA	iΔ			
GEORG 12	68	6:42	1	W Ryrum 22-yard field goal
8	65	0.42 4:41	2	W. Byrum 22-yard field goal
o 4	27	1:42	3	B. Tate 7-yard run M. Fannin 12-yard pass from Cox
11	45	3:57	3	W. Byrum 33-yard field goal
• •	.0	0.01	5	Syrum oo yara nota godi
ALABA	MA			
12	65	5:21	1	B. Tate 3-yard run
5	38	2:02	1	W. Byrum 37-yard field goal
9	44	4:50	4	B. Cox 1-yard run
				•
CLEMS				
11	58	4:16	1	W. Byrum 36-yard field goal
10	78	3:27	3	M. Fannin 22-yard pass from Burns
11	70	2:57	4	B. Tate 1-yard run
7	25	0:00	OT	K. Burns 7-yard run
1		Average S	Scoring Dri	ve: Plays: 8.0 Yards: 53.3 Time: 3:30

Miscel	laneous	<b>Statistics</b>

Average	Time	of	Possession	(by	Quarter)	
---------	------	----	------------	-----	----------	--

	<u>1</u>	<u>2</u>	<u>3</u>	<u>4</u>	<u>Total</u>
AUBURN	8:20	7:37	7:44	7:41	31:23
Opponent	6:39	7:22	7:15	7:18	28:36

### Third Down Conversions (by Quarter)

	1	<u>2</u>	<u>3</u>	<u>4</u>	<u>Total</u>
AUBURN	17 of 42	18 of 47	14 of 45	18 of 49	67 of 183
Pct.	40.5	38.3	31.1	36.7	36.6
Opponents	16 of 46	23 of 54	15 of 49	18 of 48	72 of 197
Pct.	34.8	42.6	30.6	37.5	36.5

### Third Down Conversions (by Yardage)

Yards to go	<u>1-3</u>	<u>4-6</u>	<u>7-10</u>	<u>11+</u>	<u>Total</u>
AUBURN	38 of 57	15 of 50	8 of 42	6 of 34	67 of 183
Pct.	66.7	30.0	19.0	17.6	36.6
Opponents	26 of 52	22 of 53	17 of 57	7 of 35	72 of 197
Pct.	50.0	41.5	29.8	20.0	36.5

### **Turnovers**

Takeaways — 24, Giveaways — 24 Difference — Even; Ratio — 1:1 Points Off TOs — AU 86, Opp. 62 Points Off TOs/Game — AU 6.6, Opp. 4.8

### **Kickoffs**

Kickoffs — 65 Byrum — 44 KO, 7 TB, 1 OB Kutch — 16 KO, 0 TB, 0 OB Hull — 5 KO, 0 TB, 0 OB Touchbacks — 7 Out of Bounds — 1 Opp. Returns — 55 for 1166 yards (21.2) On-side kicks — 0-for-0

### **Red Zone**

AU Scores/Times in Red Zone: 41/49 (.837) AU TDs/Times in Red Zone: 30/49 (.612) Scores (41): 30 TD, 11 FG Non-Scores (8): 2 Fumble, 2 Downs, 2 INT, Missed FG, Half Opp. Scores/Times in Red Zone: 29/39 (.744) Opp. TDs/Times in Red Zone: 17/39 (.436) Scores (29): 17 TD, 12 FG Non-Scores (10): 5 Missed FG, 3 INT, Fumble, Downs

### **Special Teams Tackles**

	Sol	o Ast To	otal		Solo	Ast To	otal
26 Mike McNeil	8	7	15	32 Carl Stewart	1	2	3
60 Robert Shiver	4	4	8	40 Bo Harris	0	3	3
8 Jerraud Powers	5	2	7	5 Tommy Trott	1	1	2
33 Eric Brock	3	4	7	25 Ryan Williams	1	1	2
46 Craig Stevens	3	3	6	3 Robert Dunn	1	0	1
4 Zac Etheridge	1	5	6	35 Brent Slusher	1	0	1
6 Walter McFadden	3	2	5	54 Quentin Groves	1	0	1
55 Merrill Johnson	3	2	5	1 Zack Kutch	0	1	1
20 Patrick Lee	4	0	4	21 Ryan Shoemaker	0	1	1
39 Josh Hebert	4	0	4	52 Antonio Coleman	0	1	1
24 Jonathan Wilhite	3	0	3	82 James Swinton	0	1	1
27 Mario Fannin	2	1	3	86 John Cubelic	0	1	1
22 Zach Gilbert	1	2	3	97 Josh Thompson	0	1	1



# **2007** Game-by-Game Statistics/Starting Lineups

Game	Score	First Downs Tot Ru-Pa-Pe	Rushing No-Yds-TD	Pa: C-A-I	ssing Yds TD	Total Off. PI-Yds	Punts No-Avg	Fum. F/L	Penalties No-Yds	3rd Dns	Time of Poss
Kansas State	13	16 2-14-0	16-27-0	33-58-2	289 1	74-316	9-44.7	4/1	16-141	5-18	27:44
at Auburn	23	17 2-10-5	37-62-0	17-30-2	229 1	67-291	6-42.7	2/0	8-71	3-15	32:16
South Florida at Auburn	26	18 7-9-2	52-135-2	18-27-0	184 1	79-319	6-42.8	0/0	7-60	4-17	32:44
	23	16 5-9-2	35-125-1	16-35-2	165 1	70-290	5-44.0	3/3	7-55	2-13	27:16
Mississippi State at Auburn	19	14 11-2-1	43-172-1	5-18-0	41 0	61-213	6-43.3	2/1	7-40	7-16	29:11
	14	16 12-3-1	46-216-2	12-22-3	107 0	68-323	4-41.2	2/2	4-42	9-16	30:49
New Mexico State at Auburn	20	21 5-12-4	35-120-1	30-46-3	259 3	81-379	5-41.0	3/3	4-24	8-17	32:00
	55	19 9-9-1	47-229-5	14-24-0	193 2	71-422	5-48.8	2/1	5-40	5-13	28:00
at Florida	17	14 6-6-2	28-111-1	20-27-1	201 1	55-312	4-36.0	1/1	7-44	5-12	27:03
Auburn	20	23 10-12-1	44-99-2	17-26-0	227 0	70-326	5-45.0	1/1	7-55	6-14	32:57
Vanderbilt	7	17 9-4-4	38-133-1	12-31-1	88 0	69-221	6-36.3	0/0	7-45	3-13	31:52
at Auburn	35	19 10-8-1	39-239-4	14-18-1	165 1	57-404	5-41.6	0/0	11-87	6-11	28:08
at Arkansas	7 9	11 4-6-1	25-67-0	13-27-1	126 1	52-193	9-40.8	2/0	10-100	3-13	24:07
Auburn		21 12-5-4	53-189-0	13-23-0	101 0	76-290	5-38.4	1/1	6-35	1-13	35:53
at LSU	30	23 11-11-1	33-169-0	22-35-1	319 3	68-488	4-52.0	3/1	5-35	7-15	27:16
Auburn	24	16 6-9-1	35-97-1	18-28-0	199 2	63-296	7-43.1	0/0	3-20	6-14	32:44
Ole Miss	3	15 5-8-2	29-70-0	14-28-1	123 0	57-193	7-40.4	1/0	7-60	6-14	23:37
at Auburn	17	22 13-9-0	48-231-1	16-26-0	189 1	74-420	7-40.5	2/1	7-57	8-16	36:23
Tennessee Tech	3	15 5-10-0	34-136-0	19-28-2	168 0	62-304	5-44.2	2/2	3-25	8-15	29:09
at Auburn	35	18 6-11-1	36-115-2	15-29-1	259 2	65-374	5-53.8	1/0	7-53	7-15	30:51
at Georgia	45	16 5-9-2	43-180-4	11-19-1	237 2	62-417	3-45.7	2/1	10-98	8-13	29:11
Auburn	20	18 8-7-3	35-83-1	14-30-4	133 1	65-216	3-39.7	1/0	6-29	4-11	30:49
Alabama	10	15 8-5-2	36-112-1	12-26-1	113 0	62-225	6-36.3	2/0	6-38	3-15	28:51
at Auburn	17	17 11-4-2	41-165-2	12-22-1	117 0	63-282	4-34.0	0/0	3-35	3-13	31:09
vs. Clemson	20	12 9-3-0	40-189-2	14-33-0	104 0	73-293	8-43.1	1/0	1-5	5-19	29:14
Auburn	23	24 12-11-1	47-190-2	26-43-1	233 1	90-423	8-38.6	0/0	6-40	7-19	30:46

## **2007 Starting Lineups**

0	H	ρ	n	C	е
•	41	•			v

	WR	TE	LT	LG	С	RG	RT	WR	QB	TB	FB
KANSAS STATE	Smith	Bennett	Dunlap	Green	Bosley	Berry	Ziemba	Rodriguez	Cox	Tate	Trott (TE)
SOUTH FLORIDA	Smith	Bennett	Dunlap	Green	Bosley	Berry	Ziemba	Rodriguez	Cox	Tate	Stewart
MISSISSIPPI STATE	Smith	Bennett	Dunlap	Green	Bosley	Berry	Ziemba	Dunn	Cox	Tate	Hawthorne (WR)
NEW MEXICO STATE	Smith	Bennett	Pugh	Green	Bosley	Ramsey	Ziemba	Dunn	Burns	Tate	Rodriguez (WR)
at Florida	Smith	Bennett	Pugh	Green	Bosley	Ramsey	Ziemba	Billings	Cox	Tate	Stewart
VANDERBILT	Smith	Bennett	Pugh	Green	Bosley	Ramsey	Ziemba	Billings	Cox	Tate	Fannin
at Arkansas	Smith	Bennett	Pugh	Green	Bosley	Ramsey	Ziemba	Billings	Cox	Lester	Stewart
at LSU	Smith	Bennett	Dunlap	Green	Bosley	Ramsey	Ziemba	Billings	Cox	Lester	Hawthorne (WR)
OLE MISS	Smith	Bennett	Dunlap	Green	Bosley	Ramsey	Ziemba	Billings	Cox	Lester	Trott (TE)
TENNESSEE TECH	Smith	Bennett	Dunlap	Green	Bosley	Ramsey	Ziemba	Billings	Cox	Tate	Hawthorne (WR)
at Georgia	Smith	Bennett	Pugh	Green	Bosley	Ramsey	Ziemba	Billings	Cox	Lester	Stewart
ALABAMA	Smith	Bennett	Pugh	Green	Bosley	Ramsey	Ziemba	Billings	Cox	Lester	Stewart
vs. Clemson	Smith	Bennett	Pugh	Green	Bosley	Ramsey	Ziemba	Billings	Cox	Fannin	Dunn (WR)

_	ſ			
- I)	ρt	ρn	SP	

	LE	NG	DT	RE	LB	LB	LB	CB	SS	FS	CB
KANSAS STATE	Groves	Thompson	Sims	Marks	Johnson	Blackmon	Lee (DB)	Powers	Etheridge	Savage	Wilhite
SOUTH FLORIDA	Groves	Thompson	Sims	Marks	Johnson	Evans	Lee (DB)	Powers	Etheridge	Brock	Wilhite
MISSISSIPPI STATE	Groves	Thompson	Sims	Marks	Stevens	Evans	Gilbert (DB)	Powers	Etheridge	Brock	Lee
NEW MEXICO STATE	Groves	Thompson	Sims	Marks	Stevens	Evans	Wilhite (DB)	Powers	Etheridge	Savage	Lee
at Florida	Groves	Thompson	Sims	Marks	Stevens	Blackmon	Wilhite (DB)	Powers	Etheridge	Savage	Lee
VANDERBILT	Coleman	Thompson	Sims	Marks	Stevens	Evans	Wilhite (DB)	Powers	Etheridge	Brock	Lee
at Arkansas	Coleman	Thompson	Sims	Marks	Stevens	Blackmon	Evans	Powers	Etheridge	Brock	Lee
at LSU	Coleman	Thompson	Sims	Marks	Stevens	Blackmon	Evans	Powers	Etheridge	Brock	Lee
OLE MISS	Coleman	Thompson	Sims	Marks	Stevens	Blackmon	Evans	Powers	Etheridge	Brock	Lee
TENNESSEE TECH	Coleman	Thompson	Sims	Marks	Groves	Blackmon	Evans	Powers	Brock	Savage	Lee
at Georgia	Coleman	Thompson	Sims	Marks	Blackmon	Evans	Wilhite (DB)	Powers	Etheridge	Brock	Lee
ALABAMA	Coleman	Thompson	Sims	Marks	Johnson	Blackmon	Harris	Powers	Etheridge	Brock	Lee
vs. Clemson	Groves	Thompson	Sims	Marks	Stevens	Blackmon	Johnson	Powers	Etheridge	Brock	Lee

# 2007 Game-by-Game Individual Statistics



			Rus	shing				
NoYds, TD	#18 Burns	#12 Cox	#27 Fannin	#1 Lester	#32 Stewart	#44 Tate		
KANSAS STATE	DNP	8-(-20), 0	0-0, 0	DNP	5-7, 0	23-82, 0		
SOUTH FLORIDA	DNP	5-3, 0	14-62, 1	DNP	1-(-7), 0	14-61, 0		
MISSISSIPPI STATE	22-87, 1	2-(-2), 0	7-40, 0	DNP	0-0, 0	15-91, 1		
NEW MEXICO STATE	7-20, 0	3-(-14), 1	15-103, 3	DNP	0-0, 0	21-111, 1		
at Florida	3-5, 1	5-(-26), 0	13-62, 0	DNP	1-2, 0	20-65, 0		
VANDERBILT	3-4, 0	1-(-7), 0	11-54, 1	13-77, 2	2-15, 0	9-96, 1		
at Arkansas	1-1, 0	4-(-7), 0	3-9, 0	21-89, 0	1-6, 0	23-91, 0		
at LSU	1-1, 0	6-12, 0	0-0, 0	16-68, 0	1-1, 1	10-17, 0		
OLE MISS	1-5, 0	1-(-6), 0	4-48, 0	23-96, 1	4-16, 0	15-72, 0		
TENNESSEE TECH	3-11, 0	0-0, 0	14-52, 0	DNP	3-6, 1	14-35, 1		
at Georgia	DNP	4-(-21), 0	0-0, 0	16-45, 0	1-2, 0	13-58, 1		
ALABAMA	DNP	5-(-7), 1	0-0, 0	22-98, 0	1-1, 0	11-77, 1		
vs. Clemson	13-69, 1	3-(-1), 0	3-18, 0	14-57, 0	0-0, 0	14-47, 1		
			Rece	eiving				
NoYds, TD	#87 Bennett	#84 Billings		#13 Hawthorne	#83 McKenzie	#15 Rodriquez	#80 Smith	
KANSAS STATE	0-0, 0	DNP	1-6, 0	0-0, 0	4-42, 1	6-73, 0	1-55, 0	
SOUTH FLORIDA	0-0, 0	1-5, 0	2-15, 0	0-0, 0	3-27, 1	3-35, 0	3-34, 0	
MISSISSIPPI STATE	0-0, 0	0-0, 0	2-6, 0	0-0, 0	2-11, 0	0-0, 0	4-78, 0	
NEW MEXICO STATE	1-9, 0	0-0, 0	3-26, 0	1-4, 0	1-14, 0	0-0, 0	3-86, 2	
at Florida	0-0, 0	3-56, 0	0-0, 0	0-0, 0	1-7, 0	1-6, 0	9-102, 0	
VANDERBILT	1-3, 0	2-36, 0	1-33, 0	1-12, 0	0-0, 0	0-0, 0	3-23, 1	
at Arkansas	1-8, 0	5-31, 0	1-30, 0	0-0, 0	0-0, 0	0-0, 0	4-19, 0	
at LSU	0-0, 0	6-78, 1	DNP	0-0, 0	0-0, 0	0-0, 0	6-56, 1	
OLE MISS	1-18, 0	2-22, 0	DNP	0-0, 0	0-0, 0	0-0, 0	8-111, 1	
TENNESSEE TECH	0-0, 0	2-44, 0	3-42, 2	1-19, 0	2-16, 0	0-0, 0	2-29, 0	
at Georgia	2-32, 0	3-21, 0	1-14, 0	0-0, 0	0-0, 0	0-0, 0	2-21, 0	
ALABAMA	3-22, 0	3-15, 0	0-0, 0	0-0, 0	0-0, 0	0-0, 0	3-46, 0	
vs. Clemson	2-16, 0	1-13, 0	5-39, 0	1-12, 0	0-0, 0	1-8, 0	4-45, 0	
NoYds, TD	#5 Trott	#23 Slaught	er #82 Swinton	#27 Fannin	#1 Lester	#32 Stewart	#44 Tate	
KANSAS STATE	1-6, 0	DNP	1-16, 0	0-0, 0	DNP	1-8, 0	2-23, 0	
SOUTH FLORIDA	0-0, 0	1-4, 0	0-0, 0	0-0, 0	DNP	3-45, 0	0-0, 0	
MISSISSIPPI STATE	0-0, 0	0-0, 0	0-0, 0	1-16, 0	DNP	1-0, 0	2-(-4), 0	
NEW MEXICO STATE	0-0, 0	1-9, 0	0-0, 0	1-8, 0	DNP	2-14, 0	1-23, 0	
at Florida	0-0, 0	0-0, 0	0-0, 0	0-0, 0	DNP	2-40, 0	1-16, 0	
VANDERBILT	1-16, 0	0-0, 0	0-0, 0	3-26, 0	0-0, 0	1-9, 0	1-7, 0	
at Arkansas	0-0, 0	0-0, 0	DNP	1-0, 0	0-0, 0	1-13, 0	0-0, 0	
at LSU	0-0, 0	0-0, 0	0-0, 0	1-9, 0	5-56, 0	0-0, 0	0-0, 0	
OLE MISS	0-0, 0	1-6, 0	0-0, 0	2-29, 0	0-0, 0	0-0, 0	2-3, 0	
TENNESSEE TECH	1-9, 0	0-0, 0	0-0, 0	0-0, 0	DNP	1-55, 0	2-36, 0	
at Georgia	0-0, 0	0-0, 0	DNP	2-14, 1	2-2, 0	1-25, 0	1-4, 0	
ALABAMA	0-0, 0	0-0, 0	DNP	1-12, 0	0-0, 0	1-5, 0	1-17, 0	
vs. Clemson	1-4, 0	0-0, 0	0+0=0	5-53, 1	3-24, 0	0-0, 0	3-19, 0	
	<b>D</b> •	ı	E: a	ld Caula	1	D.		
	Passing			eld Goals	#40 D		unting	
C-A-Yds-Int, TD	#12 Cox	#18 Burns	Made, (Missed)	0/	#18 Byrum		#21 Shoemaker	#23 Tatum
KANSAS STATE	17-30-229-2, 1	DNP	KANSAS STATE	20	0, 39, 31, (47)	KANSAS STATE	6-42.7, 2	DNP
SOUTH FLORIDA	16-35-165-2, 1	DNP	SOUTH FLORIDA		49, 46, 39	SOUTH FLORIDA	2-52.5, 0	3-38.3, 1
MISSISSIPPI STATE	4-10-42-2, 0	8-12-65-1, 0	MISSISSIPPI STATE		(40)	MISSISSIPPI ST.	DNP	4-41.2, 2
		1-5-58-0, 1	NEW MEXICO STATE		(48)	NEW MEXICO ST.	1-62.0, 0	4-45.5, 4
at Florida	17-26-227-0, 0	0-0-0-0, 0	at Florida		30, 43	at Florida	5-45.0, 2	DNP
VANDERBILT	14-17-165-1, 1	0-1-0-0, 0	VANDERBILT	00 /0/		VANDERBILT	5-41.6, 2	DNP
at Arkansas	13-23-101-0, 0	0-0-0-0, 0	at Arkansas	22, (36	6), 38, (46), 20	at Arkansas	3-37.7, 0	2-39.5, 1
at LSU	18-28-199-0, 2	0-0-0-0, 0	at LSU		22	at LSU	5-42.0, 2	2-46.0, 0
OLE MISS	16-26-189-0, 1	0-0-0-0, 0	OLE MISS		36	OLE MISS	3-43.0, 2	DNP
TENNESSEE TECH	9-11-167-0, 1	0-4-0-0, 0	TENNESSEE TECH			TENNESSEE TECH	4-52.0, 2	1-61.0, 1
at Georgia	14-30-133-4, 1	DNP	at Georgia		22, 33	at Georgia	3-39.7, 0	DNP
ALABAMA	12-22-117-1, 0	DNP	ALABAMA vs. Clemson		37, (43)	ALABAMA	4-34.0, 2	DNP
vs. Clemson	25-39-211-1, 0	1-4-22-0, 1	vo. OICHIOUH		36, (44)	vs. Clemson	8-38.6, 2	DNP



# 2007 Game-by-Game Individual Statistics

1			Defen	sive Linem	en		
Solo+Ast=Total	#93 Blanc	#52 Coleman	#54 Groves	#94 Marks	#91 Ricks	#95 Sims	#97 Thompson
KANSAS STATE	1+0=1	0+0=0	4+0=5	0+0=0	0+0=0	0+0=0	3+1=4
SOUTH FLORIDA	0+0=0	2+1=3	4+5=9	3+7=10	0+0=0	2+3=5	2+4=6
MISSISSIPPI STATE	1+0=1	2+0=2	1+1=2	3+2=5	2+0=2	5+0=5	1+5=6
NEW MEXICO STATE	0+0=0	3+2=5	0+2=2	2+1=3	0+0=0	1+1=2	2+1=3
at Florida	DNP	1+1=2	4+0=4	2+2=4	0+0=0	1+0=1	2+1=3
VANDERBILT	0+2=2	2+1=3	DNP	0+2=2	0+0=0	0+2=2	0+2=2
at Arkansas	0+0=0	3+0=3	DNP	1+1=2	1+1=2	1+0=1	0+3=3
at LSU	0+0=0	3+1=4	3+0=3	4+1=5	1+0=1	1+1=2	6+4=10
OLE MISS	0+1=1	3+1=4	0+1=1	1+1=2	0+1=1	2+0=2	1+1=2
TENNESSEE TECH	1+0=1	0+0=0	0+1=1	0+1=1	0+1=1	2+0=2	2+2=4
at Georgia	0+0=0	8+0=8	4+1=5	3+1=4	1+0=1	4+0=4	4+0=4
ALABAMA	0+0=0	1+1=2	1+2=3	0+2=2	0+0=0	5+1=6	4+8=12
vs. Clemson	0+0=0	1+1=2	2+1=3	1+2=3	0+0=0	5+0=5	5+3=8
			lin	ebackers			
Solo+Ast=Total	#10 Blackmon	#59 Evans	#56 Harden	#40 Harris	#55 Johnson	#46 Stevens	
KANSAS STATE	1+2=3	1+0=1	0+0=0	0+0=0	1+1=2	1+2=3	
SOUTH FLORIDA	DNP	5+9=14	0+1=1	0+0=0	0+3=3	1+1=2	
MISSISSIPPI STATE	DNP	4+4=8	3+2=5	0+2=2	DNP	1+2=3	
NEW MEXICO STATE	DNP	1+1=2	4+2=6	0+1=1	DNP	3+3=6	
at Florida	0+2=2	3+1=4	0+0=0	1+0=1	DNP	2+2=4	
VANDERBILT	DNP	4+2=6	0+2=2	1+1=2	DNP	4+1=5	
at Arkansas	6+3=9	3+2=5	0+0=0	2+0=2	0+0=0	5+1=6	
at LSU	3+0=3	4+3=7	0+0=0	1+2=3	0+0=0	1+1=2	
OLE MISS	4+5=9	3+3=6	0+0=0	DNP	1+0=1	1+1=2	
TENNESSEE TECH	2+3=5	3+2=5	1+0=1	1+0=1	4+1=5	DNP	
at Georgia	3+0=3	0+1=1	DNP	2+0=2	3+0=3	DNP	
ALABAMA	4+3=7	4+0=4	0+0=0	0+4=4	0+3=3	DNP	
vs. Clemson	3+1=4	1+0=1	0+0=0	DNP	1+1=2	1+1=2	
			Defe	nsive Back	S		
Solo+Ast=Total	#33 Brock	#4 Etheridge	#22 Gilbert	#20 Lee	#8 Powers	#2 Savage	#24 Wilhite
KANSAS STATE	3+0=3	6+2=8	5+0=5	3+3=6	4+1=5	1+0=1	3+2=5
SOUTH FLORIDA	6+4=10	3+3=6	0+2=2	0+1=1	5+1=6	DNP	1+0=1
MISSISSIPPI STATE	1+1=2	1+3=4	0+0=0	3+0=3	2+3=5	2+2=4	DNP
NEW MEXICO STATE	3+1=4	4+1=5	1+0=1	5+2=7	3+3=6	4+3=7	1+1=2
at Florida	4+0=4	3+3=6	0+0=0	3+1=4	4+3=7	5+0=5	1+1=2
VANDERBILT	4+3=7	2+2=4	2+0=2	1+3=4	0+0=0	DNP	1+0=1
at Arkansas	3+0=3	1+2=3	0+0=0	3+0=3	4+0=4	DNP	4+0=4
at LSU	9+2=11	5+1=6	0+0=0	3+1=4	5+1=6	DNP	1+0=1
OLE MISS	1+2=3	2+2=4	1+0=1	6+2=8	2+1=3	DNP	1+3=4
TENNESSEE TECH	0+1=1	DNP	1+0=1	1+1=2	5+0=5	2+1=3	5+0=5
at Georgia	0+0=0	3+2=5	0+0=0	5+1=6	4+0=4	3+2=5	1+1=2
ALABAMA	3+2=5	3+3=6	0+0=0	3+0=3	4+2=6	1+0=1	1+0=1
vs. Clemson	4+2=6	6+2=8	0+0=0	4+0=4	5+1=6	DNP	2+0=2
				Othora			
0-1-14-4-7-1-1	#4F O . 4	#00 OL 1		Others	#C M-F 11	#00 B# N ''	#C0 C1 :
Solo+Ast=Total	#45 Carter	#98 Clayton	#49 Goggans	#39 Hebert	#6 McFadden	#26 McNeil	#60 Shiver
KANSAS STATE	0+0=0	DNP	0+0=0	1+0=1	0+1=1	1+0=1	1+1=2
SOUTH FLORIDA	2+1=3	DNP	1+0=1 0+0=0	2+0=2 0+0=0	0+0=0	4+5=9 1+1=2	1+0=1
MISSISSIPPI STATE NEW MEXICO STATE	0+0=0 2+2=4	0+0=0 0+3=3	0+0=0 0+0=0	0+0=0 1+0=1	0+0=0 1+0=1	1+1=2 2+0=2	0+0=0 0+0=0
at Florida	2+2=4 0+0=0	0+3=3 0+0=0	0+0=0 0+1=1	0+0=0	0+0=0	2+0=2 3+0=3	0+0=0 0+0=0
VANDERBILT	0+0=0 1+2=3	0+0=0 1+1=2	2+2=4	0+0=0	0+0=0 1+1=2	3+0=3 2+2=4	1+0=1
at Arkansas	0+0=0	0+0=0	2+2=4 0+0=0	0+0=0 0+0=0	0+0=0	2+2=4 0+0=0	0+0=0
at LSU	0+0=0 1+1=2	0+0=0 0+0=0	0+0=0	0+0=0	0+0=0 1+0=1	0+0=0 3+2=5	0+0=0 2+0=2
OLE MISS	0+0=0	0+0=0 0+0=0	0+0=0 0+1=1	0+0=0	0+1=1	3+2-5 1+0=1	2+0=2 1+0=1
TENNESSEE TECH	0+0=0	3+0=3	1+0=1	0+0=0	0+1=1	4+2=6	0+0=0
LININLOOLL IEUII	0.2-2	3.0-3	1.0-1	0.0-0	0.0-0	712-0	0.0-0
at Georgia	0+0=0	DNP	0+1=1	0+0=0	0+0=0	0+0=0	N+N=N
at Georgia ALABAMA	0+0=0 0+0=0	DNP 0+0=0	0+1=1 0+0=0	0+0=0 0+0=0	0+0=0 0+0=0	0+0=0 0+1=1	0+0=0 0+0=0
at Georgia ALABAMA vs. Clemson	0+0=0 0+0=0 2+0=2	DNP 0+0=0 0+0=0	0+1=1 0+0=0 0+0=0	0+0=0 0+0=0 DNP	0+0=0 0+0=0 2+2=4	0+0=0 0+1=1 1+0=1	0+0=0 0+0=0 0+1=1

# **2007 Superlatives**



Auburn	Team	Super	latives
--------	------	-------	---------

MUDUIII ICUIII JUPCI	IUIIVC3
Points Scored	vs. New Mexico State (9/22
Low	at Arkansas (10/13)
First Downs	vs. Clemson (12/31)
Low	three times
	last at LSU (10/20)
Rushing Plays	at Arkansas (10/13)
Low35	three times
	last at Georgia (11/10)
Net Rushing Yards	vs. Vanderbilt (10/6)
Low62	vs. Kansas State (9/1)
Passes Attempted	vs. Clemson (12/31)
Low	vs. Vanderbilt (10/6)
Passes Completed	vs. Clemson (12/31)
Low	vs. Mississippi State (9/15)
	vs. Alabama (11/24)
Had Intercepted4	at Georgia (11/10)
Low0	five times
	last vs. Ole Miss (10/27)
Net Passing Yards259	vs. Tennessee Tech (11/3)
Low	at Arkansas (10/13)
Total Offensive Plays90	vs. Clemson (12/31)
Low	vs. Vanderbilt (10/6)
Total Net Offense	vs. Clemson (12/31)
Low	at Georgia (11/10)
Fumbles	vs. South Florida (9/8)
Low	four times
	last vs. Clemson (12/31)
Fumbles Lost	vs. South Florida (9/8)
Low	seven times
	last vs. Clemson (12/31)
Penalties	vs. Vanderbilt (10/6)
Low	at LSU (10/20)
	vs. Alabama (11/24)
Penalty Yards87	vs. Vanderbilt (10/6)
Low	at LSU (10/20)
	• •

### **Auburn Individual Superlatives**

Rushing Attempts	by Ben Tate vs. Kansas State (9/1) by Ben Tate at Arkansas (10/13)
Net Duelie e Vende	by Brad Lester vs. Ole Miss (10/27)
Net Rushing Yards111	by Ben Tate vs. New Mexico St. (9/22)
Rushing TDs	by Mario Fannin vs. New Mexico St. (9/22)
Pass Attempts	by Brandon Cox vs. Clemson (12/31)
Pass Completions	by Brandon Cox vs. Clemson (12/31)
Had Intercepted4	by Brandon Cox at Georgia (11/10)
Net Passing Yards	by Brandon Cox vs. Kansas State (9/1)
Passing TDs	by Brandon Cox at LSU (10/20)
Receptions	by Rodgeriqus Smith at Florida (9/29)
Receiving Yards111	by Rodgeriqus Smith vs. Ole Miss (10/27)
TD Receptions2	by Rodgeriqus Smith vs. New Mexico St. (9/22)
5	by Robert Dunn vs. Tennessee Tech (11/3)
Punts8	by Ryan Shoemaker vs. Clemson (12/31)
Punt Average	by Ryan Shoemaker vs. South Florida (9/8)
Punts Inside 204	by Patrick Tatum vs. New Mexico St. (9/22)
Punt Returns8	by Robert Dunn at Arkansas (10/13)
Punt Return Yards	by Robert Dunn vs. Kansas State (9/1)
Kickoff Returns	by Mario Fannin vs. Mississippi St. (9/15)
Kickoff Return Yards	by Mario Fannin vs. Mississippi St. (9/15)
FG Attempts5	by Wes Byrum at Arkansas
FG Made	by Wes Byrum vs. Kansas State (9/1)
	by Wes Byrum vs. South Florida (9/8)
1.1	by Wes Byrum at Arkansas (10/13)
Interceptions	by Jonathan Wilhite vs. New Mexico St. (9/22)
Interception Yards	by Walter McFadden vs. Tenn. Tech (11/3)

### **Auburn Individual Long Plays**

AUDUIII IIIUIVIUU	ui Evily i luya
Rushing	by Mario Fannin vs. New Mexico St. (9/22)
Passing	by Kodi Burns vs. New Mexico St. (9/22)
Receiving	by Rod Smith vs. New Mexico St. (9/22)
Field Goal	by Wes Byrum vs. South Florida (9/8)
Punt64	by Ryan Shoemaker vs. Tenn. Tech (11/3)
Punt Return57	by Robert Dunn vs. Kansas State (9/1)
Kickoff Return	by Mario Fannin vs. Mississippi St. (9/15)
Interception Return	by Walter McFadden vs. Tenn. Tech (11/3)

### **Opponent Team Superlatives**

opponem ream sup	CHAIIVCS
Points Scored	by Georgia (11/10)
Low	by Ole Miss (10/27)
	by Tennessee Tech (11/3)
First Downs	by LSU (10/20)
Low	by Arkansas (10/13)
Rushing Plays52	by South Florida (9/8)
Low	by Kansas State (9/1)
Net Rushing Yards	by Clemson (12/31)
Low	by Kansas State (9/1)
Passes Attempted58	by Kansas State (9/1)
Low	by Mississippi State (9/15)
Passes Completed	by Kansas State (9/1)
Low	by Mississippi State (9/15)
Had Intercepted	by New Mexico State (9/22)
Low0	three times
	last by Clemson (12/31)
Net Passing Yards	by LSU (10/20)
Low	by Mississippi State (9/15)
Total Offensive Plays81	by New Mexico State (9/22)
Low	by Arkansas (10/13)
Total Net Offense	by LSU (10/20)
Low	by Arkansas (10/13)
	by Ole Miss (10/27)
Fumbles	by Kansas State (9/1)
Low	by South Florida (9/8)
	by Vanderbilt (10/6)
Fumbles Lost	by New Mexico State (9/22)
Low	six times
	last by Clemson (12/31)
Penalties	by Kansas State (9/1)
Low	by Clemson (12/31)
Penalty Yards	by Kansas State (9/1)
Ĺow	by Clemson (12/31)

### **Opponent Individual Superlatives**

Rushing Attempts	by Anthony Dixon of Mississippi State (9/15)
Net Rushing Yards112	by C.J. Spiller of Clemson (12/31)
Rushing TDs	by Knowshon Moreno of Georgia (11/10)
Pass Attempts57	by Josh Freeman of Kansas State (9/1)
Pass Completions32	by Josh Freeman of Kansas State (9/1)
Had Intercepted3	by Chase Holbrook of New Mexico St. (9/22)
Net Passing Yards	by Matt Flynn of LSU (10/20)
Passing TDs	by Matt Flynn of LSU (10/20)
Receptions	by Jordy Nelson of Kansas State (9/1)
	by Chris Williams of New Mexico St. (9/22)
Receiving Yards	by Percy Harvin of Florida (9/29)
TD Receptions	11 times
Punts9	by Tim Reyer of Kansas State (9/1)
	by Jeremy Davis of Arkansas (10/13)
Punt Average	by Patrick Fisher of LSU (10/20)
Punts Inside 20 4	by Tim Reyer of Kansas State (9/1)
	by Jeremy Davis of Arkansas (10/13)
Punt Returns	by Marcus Edwards of South Florida (9/8)
	by Chad Jones of LSU (10/20)
Punt Return Yards	by Marcus Edwards of South Florida (9/8)
Kickoff Returns	by Leon Patton of Kansas State (9/1)
	by C.J. Spiller of Clemson (12/31)
Kickoff Return Yards	by Jerome Murphy of South Florida (9/8)
FG Attempts 6	by Delbe Alvarado of South Florida (9/8)
FG Made3	by Colt David of LSU (10/20)
Interceptions	Kellin Johnson of Georgia (11/10)
Interception Yards	by Mike Jenkins of South Florida (9/8)

### **Opponent Individual Long Plays**

by C.J. Spiller of Clemson (12/31)
by Matt Flynn of LSU (10/20)
by Matthew Stafford of Georgia (11/10)
by Demetrius Byrd of LSU (10/20)
by Mohamed Massaquoi of Georgia (11/10)
by Joshua Shene of Ole Miss (10/27)
by Blake McAdams of Mississippi St. (9/15)
by Marcus Edwards of South Florida (9/8)
by Henry Sailes of Tennessee Tech (11/3)
by Mike Jenkins of South Florida (9/8)



### **All-Purpose**

#### ALL-PURPOSE

Game — 307, Curtis Kuykendall vs. Miami (11/24/1944)

Season — 1859, Bo Jackson (1985)

Career — 5596, James Brooks (1977-80)

### **Games Played/Started**

#### MOST GAMES PLAYED

Career — 54, Tre Smith (2002-06)

#### MOST GAMES STARTED

Career — 49, Will Herring (2003-06)

### MOST CONSECUTIVE GAMES STARTED

Career — 49, Will Herring (2003-06)

### Interceptions

#### INTERCEPTIONS

Game — 4, Junior Rosegreen vs. Tennessee (10/2/2004) [0 yards]

Season — 9, Buddy McClinton (1969)

Career — 18, Buddy McClinton (1967-69)

### INTERCEPTIONS YARDS

Game — 108, David Langner vs. UT-Chattanooga (9/18/1971) [2 int, 1 TD]

Season — 169, Chris Shelling (1993) [4 int]

Career — 287, David Langner (1971-73) [12 int, 1 TD]

### INTERCEPTION YARDS PER RETURN

Game (Min. 2 int.) — 54.0, David Langner vs. UT-Chattan. (9/18/1971) [2 for 108 yds]

Season (Min. 4 int.) — 42.5, Chris Shelling (1993) [4 for 169 yards]

Career (Min. 6 int.) — 29.1, Fob James (1952-55) [7 for 204 yards]

### INTERCEPTION RETURNS FOR TOUCHDOWN

Game — 1, 44 times [Last: Carlos Rogers vs. Louisiana Tech (10/9/2004)]

Season — 2, Ken Alvis (1994); Brian Robinson (1993)

Career — 3, Brian Robinson (1992-94)

### LONGEST INTERCEPTION RETURN

Game — 98, John Liptak vs. Georgia (11/15/1947)

Game (Since 1950) — 96, Calvin Jackson vs. Florida (10/16/1993)

### **Kickoff Returns**

#### MOST KICKOFF RETURNS

Game — 6, Robert Beaird vs. Alabama (11/27/1965) [155 yards]

6, Carnell Williams vs. Louisiana Tech (10/20/2001) [150 yards]

Season — 28, Tristan Davis (2006) [756 yards]

Career — 74, Thomas Bailey (1991-94) [1521 yards]

### MOST KICKOFF RETURN YARDS GAINED

Game — 155, Robert Beaird vs. Alabama (11/27/1965) [6 returns]

Season — 756, Tristan Davis (2006) [28 returns]

Career — 1726, James Brooks (1977-80) [68 returns]

### HIGHEST YARDS-PER-RETURN AVERAGE

Game (Min. 3 ret.) — 46.3, Tim Carter vs. LSU (9./16/2000) [3 for 139 yards]

Season (Min. 10 ret.) — 28.1, Rick Neel (1975) [17 for 478 yards]

Season (Min. 20 ret.) — 27.5, James Brooks (1979) [21 for 577]

Career (Min. 25 ret.) — 27.0, Tristan Davis (2005-06) [28 for 756 yds.]

### MOST TOUCHDOWNS

Game — 1, 11 times [Last: Brad Lester vs. Ball State (9/17/2005)]

Season — 1, 11 times [Last: Brad Lester (2005)]

Career — 1, 11 times [Last: Brad Lester (2005)]

#### LONGEST KICKOFF RETURN

Game — 110, Lewis Hardage vs. Georgia Tech (11/7/1908)

Modern Era — 100, Tim Carter vs. LSU (9/16/2000)

100, Sam Dejarnette vs. Mississippi State (10/25/1980)

100, Jimmy Burson vs. UT-Chattanooga (10/8/1960)

100, Bobby Duke vs. Mississippi State (10/10/1953



**Tim Carter** 

### **Punt Returns**

### MOST PUNT RETURNS

Game — 9, Bobby Jordan vs. Clemson (11/22/1952) [52 yards]

Season — 42, Thomas Bailey (1991) [591 yards]

Career — 125, Thomas Bailey (1991-94) [1170 yards]

#### MOST PUNT RETURN YARDS GAINED

Game — 173, Mike Fuller vs. UT-Chattanooga (9/21/1974) [3 returns]

Season — 528, Thomas Bailey (1991) [42 returns]

Career — 1170, Thomas Bailey (1991-94) [125 returns]

### HIGHEST YARDS-PER-RETURN AVERAGE

Game (Min. 3 ret) — 57.7, Mike Fuller vs. UT-Chattanooga (9/21/1974) [3 for 173 yds]

Season (Min. 10 ret) — 19.1, Mike Fuller (1973) [20 for 381 yards]

Season (Min. 25 ret) — 16.7, Mike Fuller (1974) [30 for 502 yards]

Career (Min. 25 ret) — 17.6, Mike Fuller (1972-74) [50 for 883 yards]

Career (Min. 55 ret) — 9.4, Thomas Bailey (1991-94) [125 for 1170 yards]

### MOST TOUCHDOWNS

Game — 2, Mike Fuller vs. UT-Chattanooga (9/21/1974);

2, David Langner vs. Alabama (12/2/1972)

Season — 3, Mike Fuller (1974)

Career — 3, Mike Fuller (1972-74)

### LONGEST PUNT RETURN

Game — 95, Bobby Freeman vs. Georgia (11/14/1953)



### **Passing**

#### MOST ATTEMPTS

Game - 58, Stan White vs. Tennessee (9/29/1990)

Season — 403, Dameyune Craig (1997)

Career — 1231, Stan White (1990-93)

### MOST COMPLETIONS

Game — 34, Patrick Nix vs. Arkansas (10/28/1995) [52 att.]

Season — 216, Dameyune Craig (1997) [403 att.]

Career — 659, Stan White (1990-93) [1231 att.]

#### MOST CONSECUTIVE COMPLETIONS

Game - 16, Stan White vs. New Mexico St. (1993)

### HIGHEST COMPLETION PERCENTAGE

Game (Min. 10 att.) — 92.3, Jason Campbell vs. W. Kentucky (9/27/2003) [12-of-13]

Game (Min. 15 att.) — 89.5, Jason Campbell vs. Arkansas (10/16/2004) [17-of-19]

Game (Min. 20 att.) — 81.8, Jason Campbell vs. Georgia (11/13/2004) [18-of-22]

Season (Min. 50 att.) — 70.7, Ben Leard (1999) [111-of-157]

Season (Min. 100 att.) — 70.7, Ben Leard (1999) [111-of-157]

Career (Min. 150 att.) — .646, Jason Campbell (2001-04) [552-of-854]

Career (Min. 300 att.) — .646, Jason Campbell (2001-04) [552-of-854]

#### MOST YARDS GAINED

Game — 416, Ben Leard vs. Georgia (11/13/1999)

Season — 3277, Dameyune Craig (1997)

Career - 8016, Stan White (1990-93)

#### MOST TOUCHDOWNS THROWN

Game — 5, Daniel Cobb vs. Louisiana Tech (10/20/2001)

Season — 20, Jason Campbell (2004); Pat Sullivan (1971)

Career — 53, Pat Sullivan (1969-71)

### MOST CONSECUTIVE GAMES THROWING A TD

Season — 8, Dameyune Craig (1997)

Career — 13, Dameyune Craig (1996-97)

#### MOST INTERCEPTIONS THROWN

Game — 7, Alex Bowden vs. Alabama (11/27/1965)

6, Allan Parks vs. Georgia (11/17/1951)

5, Pat Sullivan vs. Tennessee (9/27/1969)

5, Loran Carter vs. Alabama (11/30/1968)

Season — 21, Loran Carter (1968)

Career — 52, Stan White (1990-93)

#### MOST CONSECUTIVE ATTEMPTS WITHOUT AN INTERCEPTION

Game — 51, Patrick Nix vs. Florida (10/15/1994)

Season — 156, Ben Leard (1999)

### MOST 300-YARD GAMES

Season — 5, Pat Sullivan (1970)

Career — 6, Dameyune Craig (1994-97)


### MOST 200-YARD GAMES

Season — 12, Dameyune Craig (1997)

Career — 21, Pat Sullivan (1969-71)

### LONGEST PASS COMPLETION

Game — 87, Jason Campbell to Silas Daniels vs. Louisiana Tech (10/9/2004)



Jason Campbell

### **Punting**

### MOST PUNTS

Game — 15, Connie Frederick vs. Clemson (10/12/1968) [486 yards]

Season — 92, Dick McGowen (1939) [3,883 yards]

Career — 244, Lewis Colbert (1982-85) [10,179 yards]

#### MOST PUNTING YARDS

Game — 508, Jon Kilgore vs. Tennessee (9/26/1964) [11 punts]

Season — 3883, Dick McGowen (1939) [92 punts]

Career — 10,179, Lewis Colbert (1982-85) [244 punts]

### HIGHEST YARDS-PER-PUNT AVERAGE

Game (Min. 5 punts) — 53.3, Skip Johnston vs. Florida (11/4/1978) [5 for 266 yards] Game (Min. 10 punts) — 46.2, Jon Kilgore vs. Tennessee (9/26/1964) [11 for 508 yds]

Season (Min. 30 punts) — 46.9, Terry Daniel (1993) [51 for 2393 yards]

Career (Min. 100 punts) — 44.5, Terry Daniel (1992-94) [169 for 7522 yards]

### LONGEST PUNT

Game — 87, Rufus Deal vs. Georgia Tech (10/28/1939) [In the air]

### Receiving

### MOST RECEPTIONS

Game — 17, Willie Gosha vs. Arkansas (10/28/1995)

Season — 58, Willie Gosha (1995)

58, Frank Sanders (1994)

Career — 153, Courtney Taylor (2003-06)

### MOST YARDS GAINED

Game — 263, Alexander Wright vs. Pacific (9/9/1989)

Season — 1068, Ronney Daniels (1999)

Career — 2507, Terry Beasley (1969-71)

### HIGHEST YARDS-PER-CATCH AVERAGE

Game (Min. 5 rec.) — 52.6, Alexander Wright vs. Pacific (9/9/1989) [5 for 263]

Game (Min. 10 rec.) — 14.3, Ronney Daniels vs. C. Florida (11/6/1999) [10-143]

Season (Min. 25 rec.) — 24.9, Freddy Weygand (1984) [32 for 797]

Season (Min. 50 rec.) — 20.2, Terry Beasley (1970) [52 for 1051]

Career (Min. 50 rec.) — 23.6, Alexander Wright (1986-89) [56 for 1320]

Career (Min. 100 rec.) — 17.8, Terry Beasley (1969-71) [141 for 2507]



### MOST TOUCHDOWN RECEPTIONS

Game — 4, Alexander Wright vs. Pacific (9/9/1989)

Season — 12, Terry Beasley (1971)

Career — 29, Terry Beasley (1969-71)

### MOST CONSECUTIVE GAMES WITH A TD RECEPTION

Season — 8, Terry Beasley (1971)

### MOST 100-YARD GAMES

Season — 6, Terry Beasley (1971)

Career — 12, Terry Beasley (1969-71)

### Return Yards

#### MOST KICK RETURNS

Season — 66, Thomas Bailey (1991) [42 PR & 24 KOR]

Career — 199#, Thomas Bailey (1991-94) [125 PR & 74 KOR]

#### MOST RETURN YARDS GAINED

Season — 1119, Thomas Bailey (1991) [528 PR & 591 KOR]

Career — 2690, Thomas Bailey (1991-94) [1170 PR & 1520 KOR]

# - NCAA Record

### Rushing

Game — 41, Carnell Williams vs. Georgia (11/10/2001)

Season — 324, Rudi Johnson (2000)

Career — 741, Carnell Williams (2001-04)

#### NET YARDS GAINED

Game — 307, Curtis Kuykendall vs. Miami (11/24/1944)

Season — 1786, Bo Jackson (1985)

Career — 4303, Bo Jackson (1983-85)

#### MOST YARDS GAINED, QUARTERBACK

Game — 222, Travis Tidwell vs. Furman (10/5/1946)

Season — 1006, Jimmy Sidle (1963)

Career — 1884, Phil Gargis (1973-76)

### MOST NET YARDS GAINED, FRESHMAN

Game — 222, Travis Tidwell vs. Furman(10/5/1946)

Season — 829, Bo Jackson (1982)

#### HIGHEST YARDS-PER-RUSH AVERAGE

Game (Min. 5 att.) — 20.7, Brent Fullwood vs. Vanderbilt (10/11/1986) [7 for 145 yds] 20.7, Dave Middleton vs. UT- Chattanooga (9/25/1954) [7 for 145 yards]

Game (Min. 10 att.) — 15.7, Brent Fullwood vs. Southwestern Louisiana (9/7/1985)

[11 for 173 yards]

Game (Min. 15 att.) — 13.4, Bobby Hunt vs. Mississippi State (11/7/1959)

[16 for 214 yards]

Game (Min. 25 att.) — 9.3, Curtis Kuykendall vs. Miami (11/24/1944)

[33 for 307 yards]

Season (Min. 75 att.) — 8.4, Tommy Lorino (1956) [82 for 692 yards]

Season (Min. 125 att.) — 8.3, Brent Fullwood (1986) [167 for 1391 vds]

Season (Min. 200 att.) — 6.4, Bo Jackson (1985) [278 for 1786 yards]

Career (Min. 225 att.) — 7.2, Brent Fullwood (1983-86) [390 for 2789 yards]

#### HIGHEST YARDS-PER-GAME AVERAGE

Season — 162.4, Bo Jackson (1985) [1786 in 11 games]

Career (Min. 300 att.) — 113.2, Bo Jackson (1982-85) [4304 in 38 games]

#### MOST RUSHING TOUCHDOWNS

Game — 6, Carnell Williams vs. Mississippi State (10/18/2003)

Season — 17, Carnell Williams (2003); Bo Jackson (1985)

Career — 45, Carnell Williams (2001-04)

### MOST 100-YARD GAMES

Season — 10, Rudi Johnson (2000)

Career — 21, Bo Jackson (1982-85)


### MOST 100-YARD GAMES, QUARTERBACK


Season — 4, Jimmy Sidle (1963)


Career — 5, Jimmy Sidle (1962-64)

### MOST CONSECUTIVE 100-YARD GAMES

Season — 7, Joe Cribbs (1978) [Final 7 games of 1978]







**Carnell Williams** 

Bo Jackson

Rudi Johnson



### Scoring

#### MOST POINTS SCORED

Game — 36, Carnell Williams vs. Mississippi State (6 TD) [10/18/2003]

Season — 102, Bo Jackson (1985) [17 TD]; Stephen Davis (1995) [17 TD]; Carnell Williams (2003) [17 TD]

Career — 312, John Vaughn (2003-06) [ 50 FG & 162 PAT}

### MOST POINTS SCORED BY A KICKER

Game — 18, Al Del Greco vs. Kentucky (10/9/1982) [6 FG]

Season — 94, John Vaughn (2006) [20 FG & 34 PAT]

Career — 312, John Vaughn (2003-06) [ 50 FG & 162 PAT}

#### MOST TOUCHDOWNS SCORED

Game — 6, Carnell Williams vs. Miss. State [10/18/2003]

Season — 17, Carnell Williams (2003); Stephen Davis (1995); Bo Jackson (1985)

Career — 46, Carnell Williams (2001-04)

### MOST FIELD GOALS MADE

Game — 6, Al Del Greco vs. Kentucky (10/9/1982)

Season — 22, Scott Etheridge (1992)

Career — 50, John Vaughn (2003-2006)

#### MOST FIELD GOALS ATTEMPTED

Season — 28, Scott Etheridge (1992)

Career — 74, Damon Duval (1999-2002)

#### HIGHEST FIELD GOAL PERCENTAGE

Season — 86.7, Matt Hawkins (1995) [13-of-15]

Career (Min. 20 Att.) — 79.1, Scott Etheridge (1992-93) [34-of-43]

### LONGEST FIELD GOAL MADE

Game — 57, Philip Yost vs. Western Kentucky (9/27/2003)

57, Neil O'Donoghue vs. Tennessee (9/25/1976)

### MOST PAT KICKS MADE

Game — 9, Gardner Jett vs. Florida (10/31/1970);

9, Philip Yost vs. UL-Monroe (11/1/2003);

9, John Vaughn vs. Ball State (9/17/2005)

Season — 51, John Vaughn (2004)

Career — 162, John Vaughn (2003-06)

### HIGHEST PAT PERCENTAGE

Season — 1.000, 18 times [Last: John Vaughn (2006) [34-34]]

Career (Min. 20 Att.) — 1.000, Damon Duval (1999-02) [125-125]

#### MOST CONSECUTIVE PATS MADE

One Season — 50, John Vaughn (2005)

Two Seasons — 84, John Vaughn (2005-06)

Three Seasons — 107, John Vaughn (2004-06)

### **Tackles**

### TOTAL TACKLES

Game — 26, Kurt Crain vs. Georgia (11/15/1986)

Season — 193, Freddie Smith (1977)

Career — 528, Freddie Smith (1976-79)

### SOLO TACKLES

Game — 19, Kurt Crain vs. Georgia (11/15/1986)

Season — 105, Freddie Smith (1979)


Career — 289, Gregg Carr (1981-84)

### ASSISTED TACKLES

Game — 15, Freddie Smith vs. Tennessee (9/25/1976)

Season — 87, Quentin Riggins (1989)

Career — 226, Darrel Crawford (1988-91)



**Quentin Groves** 

#### **SACKS**

Game — 4.0, Quentin Groves vs. Kentucky (10/23/2004)

4.0, Tim Cromartie vs. Ole Miss (9/5/1992)

4.0, Ron Stallworth vs. Alabama (11/25/1988)

Season — 11-(-69), Gary Walker, 1994

11-(-64), Kevin Greene, 1984

11-(-62), Craig Olgetree, 1989

Career — 26-(-169), Quentin Groves (2004-07)

26-(-150), Gerald Robinson (1982-85)

### Total Offense

### MOST PLAYS

Game — 62, Stan White vs. Tennessee (9/29/1990) [4 rushes/58 passes]

Season — 499, Dameyune Craig (1997) [96 rushes/403 passes]

Career — 1481, Stan White (1990-93) [250 rushes/1231 passes]

### MOST NET YARDS GAINED

Game — 445, Dameyune Craig vs. Army (12/31/1996) [75 rush/370 pass]

Season — 3277, Dameyune Craig (1997) [0 rush/3277 pass]

Career — 7920, Stan White (1990-93) [-96 rush/8016 pass]

### HIGHEST YARDS-PER-GAME AVERAGE

Season — 285.6, Pat Sullivan (1970) [2856 in 10 games]


Career — 228.1, Pat Sullivan (1969-71) [6843 in 30 games]

### MOST TOUCHDOWNS RESPONSIBLE FOR (RUSHING & PASSING)

Game — 6, Carnell Williams vs. Mississippi State (10/18/2003) [6 rushing]

Season — 26, Pat Sullivan (1970) [9 rush/17 pass]

Career — 71, Pat Sullivan (1969-71) [18 rush/53 pass]



**Dameyune Craig** 



## **Team Records**

### **Passing**

#### MOST ATTEMPTS

Game — 58 vs. Tennessee (9/29/1990)

Season — 364 (1990)

#### FEWEST ATTEMPTS

Game — 2 vs. Miami (10/4/1974)

Season — 85 (1955)

#### MOST COMPLETIONS

Game — 30 vs. Tennessee (9/29/1990); vs. Georgia Tech (10/17/1987)

Season — 217 (1997)

#### FEWEST COMPLETIONS

Game — 0 vs. Miami (10/4/1974)

Season — 43 (1974)

### HIGHEST COMPLETION PERCENTAGE

Game (Min. 10 att.) — 85.7 vs. Wofford (10/11/1952) [12-of-14]

Game (Min. 20 att.) — 85.0 vs. Arkansas (10/16/2004) [17-of-20]

Game (Min. 30 att.) — 75.6 vs. Georgia Tech (10/16/1971) [25-of-34]

Game (Min. 40 att.) — 69.0 vs. Miss. State (10/12/1996) [29-of-42]

Game (Min. 50 att.) — 54.9 vs. Florida (10/15/1994) [28-of-51]

Season (Min. 75 att.) — 68.5 (2004) [211-of-308)

#### MOST YARDS GAINED

Game — 442 vs. Florida (10/31/1970)

Season — 3282 (1997)

#### FEWEST YARDS GAINED

Game — minus 2 vs. Tulane (10/25/1947)

Season — 504 (1959)

### HIGHEST YARDS-PER-GAME AVERAGE

Season — 288.5 (1970) [2885 in 10 games]

#### LOWEST YARDS-PER-GAME AVERAGE

Season — 50.4 (1959) [504 in 10 games]

### MOST TOUCHDOWNS THROWN

Game — 5 vs. Mississippi State (10/12/1996) and vs. Louisiana Tech (10/20/2001)

Season — 25 (2004)

### FEWEST TOUCHDOWNS THROWN

Season — 0 (1950)

### MOST INTERCEPTIONS THROWN

Game — 7 vs. Alabama (11/27/1965); vs. Vanderbilt (10/29/1948)

Season — 29 (1948)

### FEWEST INTERCEPTIONS THROWN

Season — 2 (1982)

### MOST PASSES WITHOUT AN INTERCEPTION THROWN

Game — 51 vs. Florida (10/15/1994)

### **Punt/Kickoff Returns**

### MOST PUNT RETURNS

Game — 9 vs. Western Carolina (9/7/2002)

9 vs. Wake Forest (9/20/1969)

9 vs. Clemson (11/22/1952)

Season — 48 (2002)

### MOST NET YARDS GAINED

Game — 208 vs. UT-Chattanooga (9/21/1974)

Season — 580 (1974)

#### MOST KICKOFF RETURNS

Game — 8 vs. Mississippi State (11/8/1952)

8 vs. Alabama (12/4/1948)

Season — 43 (1984)

#### MOST NET YARDS GAINED

Game — 219 vs. Florida (10/29/1966)

Season — 934 (2006)

### Scoring

### MOST POINTS SCORED

Game — 94 vs. Georgia Tech (11/17/1894)

Modern Game — 76 vs. UT-Chattanooga (9/9/1995)

Season — 424 (1995)

### HIGHEST POINTS-PER-GAME AVERAGE

Season — 38.6 (1995)

#### FEWEST POINTS SCORED

Game — 0, many times [Last: vs. Southern California (8/30/2003)]

Season — 31 (1951)

### MOST TOUCHDOWNS SCORED

Game — 11 vs. UT-Chattanooga (9/9/1995)

Season — 56 (1995)

### MOST FIELD GOALS MADE

Game — 6 vs. Kentucky (10/9/1982)

Season — 20 (2006)

### MOST PAT KICKS MADE

Game — 10 vs. UT-Chattanooga (9/9/1995); UL-Monroe (11/1/2003)

Season — 51 (2004)

### MOST PAT KICKS ATTEMPTED

 $Game — 11 \ vs. \ UT-Chattanooga \ (9/9/1995)$ 

Season — 52 (2004)

### MOST CONSECUTIVE PATS MADE

209# — Began 9/11/1999 (Idaho), snapped 10/16/2004 (Arkansas)

# — Southeastern Conference Record

### Rushing

### MOST ATTEMPTS

Game — 86 vs. Vanderbilt (9/29/1951)

Season — 673 (1984)

### FEWEST ATTEMPTS

Game — 16 vs. Alabama (11/27/1971)

Season — 335 (1947)

### MOST NETS YARDS GAINED

Game — 565 vs. Southwestern Louisiana (9/7/1985)

Season — 3438 (1985)

### FEWEST NET YARDS GAINED

Game — (-28) vs. Florida (10/18/1997)

Season — 559 (1947)

## Team Records



#### HIGHEST YARDS-PER-RUSH AVERAGE

Game — 9.74 vs. Southwestern Louisiana (9/7/1985) [58 for 565 yds] Season — 5.66 (1979) [579 for 3279 yards]

#### HIGHEST YARDS-PER-GAME AVERAGE

Season — 312.5 (1985) [3438 in 11 games]

#### MOST TOUCHDOWNS

Game — 8 vs. UT-Chattanooga (9/9/1995) Season — 36 (1985)

#### Interceptions

#### MOST INTERCEPTIONS BY

Quarter — 5 vs. LSU (9/17/1994) [4th Quarter] Game — 9 vs. Florida (11/1/1969) Season — 34 (1969)

#### **Punting**

#### MOST PUNTS

Game — 15 vs. Clemson (10/12/1968) Season — 80 (1968)

#### FEWEST PUNTS

Game — 0 vs. vs. Ball State (9/17/2005); vs. Ole Miss (10/5/1985); vs. Mississippi State (11/7/1970); vs. Wake Forest (9/20/1969); vs. Houston (10/27/1956);

#### HIGHEST YARDS-PER-PUNT AVERAGE

Game~(Min.~5~punts) --~53.3~vs.~Florida~(11/4/1978)~[5~for~266~yards]Game (Min. 10 punts) — 46.2 vs. Tennessee (9/26/1964) [11 for 508 yards] Season — 46.9 (1993) [51 for 2393 yards]

#### Total Offense

#### MOST PLAYS

Game - 101 vs. Ole Miss (10/5/1985) Season — 911 (1984)

#### FEWEST PLAYS

Game — 37 vs. Georgia (11/11/2006) Season - 460 (1947)

#### MOST NET YARDS GAINED

Game — 695 vs. Southwestern Louisiana (9/7/1985) Season — 5469 (2004)

#### FEWEST NET YARDS GAINED

Game — 16 vs. Tulane (10/25/1947) Season — 1107 (1947)

#### HIGHEST YARDS-PER-PLAY AVERAGE

Game — 10.3 vs. Kansas (9/17/1988) [680 in 66 plays] Season — 7.09 (1970) [4850 in 684 plays]

#### LOWEST YARDS-PER-PLAY AVERAGE

Game — 0.4 vs. Tulane (10/25/1947) [16 in 46 plays] Season — 2.41 (1947) [1107 in 460 plays]

#### HIGHEST YARDS-PER-GAME AVERAGE

Season — 485.0 (1970) [4850 in 10 games]

#### MOST TOUCHDOWNS (RUSHING & PASSING)

Season — 54 (1995) [35 rush/19 pass]

#### **Total Defense**

#### PLAYS ALLOWED

Most, Game — 94 vs. Florida (11/1/1969) Fewest, Game — 30 vs. Ole Miss (10/5/1985)

#### FIRST DOWNS ALLOWED

Most, Game — 32 vs. Florida (10/19/1996) Fewest, Game — 0 vs. Tennessee (9/27/1958)

#### NET YARDS ALLOWED

Most, Game — 625 vs. Florida (10/19/1996) Fewest, Game — minus 30 vs. Tennessee (9/27/1958) Most, Season — 4307 (1984) Fewest, Season — 1330 (1957)

#### AVERAGE YARDS PER GAME ALLOWED

Highest, Season — 389.1 (1979) Lowest, Season — 133.0 (1957)

#### RUSHING YARDS ALLOWED

Most, Game — 515 vs. Ole Miss (11/10/1951) Fewest, Game — minus 85 vs. Miami (10/26/1968) Most, Season — 2973 (1975) Fewest, Season — 674 (1957)

#### AVERAGE RUSHING YARDS ALLOWED

Higest, Season — 270.3 (1975) Lowest, Season — 63.2 (1988)

#### PASSING YARDS ALLOWED

Most, Game — 484 vs. Alabama (11/29/1969) Fewest, Game — minus 10 vs. Alabama (11/29/1952) Most, Season — 2631 (1996) Fewest, Season — 528 (1956)

#### AVERAGE PASSING YARDS ALLOWED

Highest, Season — 239.2 (1996) Lowest, Season — 52.8 (1956)

#### POINTS ALLOWED

Most, Game — 68 by Georgia Tech (11/29/1917) Most, Game (Modern Era) — 55 by Alabama (12/4/1948) Fewest, Game — 0, many times [Last: vs. Arkansas State (11/4/2006)] Most, Season — 267 (1976) Fewest, Season — 0 (1914) Fewest, Season (Modern Era) - 28 (1957)

#### SCORING AVERAGE ALLOWED

Most, Season — 26.2 (1948) Lowest, Season — 0.0 (1914) Lowest, Season (Modern Era) — 2.8 (1957)

#### TOUCHDOWNS ALLOWED

Fewest Game — 0, many times [Last: vs. Tennessee Tech (11/3/2007)] Most, Season — 38 (1950) Fewest Season — 0 (1914)

Fewest Season (Modern Era) — 4 (1957)

#### SHUTOUTS BY

Most, Season — 9 (1914) Most, Season (Modern Era) — 6 (1957)

#### TURNOVERS CAUSED

Most, Game — 10 vs. Tulane (10/30/1954); vs. Clemson (11/21/1953)

Most, Game — 11 vs. Alabama (11/19/2005)



## **All-Purpose Yards**

#### **All-Purpose Yards**

	Player	Seasons	Rush	Rec	KR	PR	Yards
1.	James Brooks	. 1977-80	3523	219	1726	128	5596
2.	Carnell Williams	. 2001-04	3831	342	609	302	5084
3.	Bo Jackson	. 1982-85	4303	272	317	0	4892
4.	Joe Cribbs	. 1976-79	3368	268	597	328	4561
5.	Thomas Bailey	. 1991-94	-5	1243	1520	1170	3928
6.	Brent Fullwood	. 1983-86	2789	77	892	0	3758
7.	Ronnie Brown	. 2000-04	2707	688	15	0	3390
8.	Stephen Davis	. 1993-95	2811	342	25	0	3178
9.	James Joseph	. 1987-90	2264	721	136	0	3121
10.	Stacy Danley	. 1987-90	2427	337	0	0	2764



James Brooks

## **Defensive Records**

## **Pass Interceptions**

Player	Seasons	Yards	Avg	Int
1. Buddy McClinton	1967-69	208	11.6	18
2. Dave Beck	1970-72	142	10.1	14
3. Brian Robinson	1992-94	271	20.8	13
Don Webb	1967-69	142	10.9	13
5. David King	1981-84	145	12.1	12
David Langner	1971-73	287	23.9	12
7. Larry Casher	1997-00	149	13.5	11
Chris Shelling	1991-94	234	21.3	11
Clifford Toney	1978-80	69	6.3	11
Jim McKinney	1972-74	114	10.4	11
Larry Willingham	1968-70	166	15.1	11
Bobby Freeman	1951-54	207	18.8	11

#### **Total Tackles**

Player	Seasons	Solo	Asst	<u>TT</u>
1. Freddie Smith	1976-79	323	205	528
2. Gregg Carr	1981-84	289	164	453
3. Darrel Crawford	1988-91	198	226	424
4. Anthony Harris	1992-95	200	200	400

5. Quentin Riggin	s 1986-89	200	198	398
6. Chris Martin .	1979-82	223	151	374
7. Tracy Rocker .	1985-88	199	155	354
8. Dontarrious Th	iomas 2000-03	163	188	351
9. Marcellus Most	ella 1993-96	153	183	336
10. Takeo Spikes	1995-97	212	119	331

#### **Solo Tackles**

Player	Seasons	TT	Asst	Solo
1. Freddie Smith	1976-79	528	205	323
2. Gregg Carr	1981-84	453	164	289
3. Chris Martin	1979-82	374	151	223
4. Takeo Spikes	1995-97	331	119	212
5. Anthony Harris	1992-95	400	200	200
6. Quentin Riggins	1986-89	398	198	200
7. Tracy Rocker	1985-88	354	155	199
8. Darrel Crawford	1988-91	424	226	198
9 Danny Skutack	1978-81	285	101	184

#### **Assisted Tackles**

	Player	Seasons	TT	Solo	Asst
1.	Darrell Crawford	1988-91	424	198	226
2.	Freddie Smith	1976-79	528	323	205
3.	Anthony Harris	1992-95	400	200	200
4.	Quentin Riggins	1986-89	398	200	198
5.	Dontarrious Thomas	2000-03	351	163	188
6.	Marcellus Mostella	1993-96	336	153	183
7.	Gregg Carr	1981-84	453	289	164
8.	Tracy Rocker	1985-88	354	199	155
9.	Kurt Crain	1986-87	324	172	152
10.	Chris Martin	1979-82	374	223	151

#### Quarterback Sacks (from 1981)

Player	Seasons	Sacks	Total Yds.
1. Quentin Groves	2004-07	169	26.0
Gerald Robinson	1982-85	150	26.0
3. Tracy Rocker	1985-88	21.0	146
Craig Olgetree	1986-89	21.0	117
5. Reggie Torbor	2000-03	18.5	128
6. Leonardo Carson	1996-99	17.0	123
Willie Whitehead	1991-94	17.0	108
8. Marcus Washington	1994-96	16.0	108
Gary Walker	1993-94	16.0	95
10. Stanley McClover	2004-05	15.5	99

## Kick Returns

#### **Punt Returns**

Player	Seasons	Avg	Yards	Ret
1. Thomas Bailey	1991-94	9.4	1170	125
2. Trey Gainous	1983-86	9.1	951	105
3. Shane Wasden	1988-90	8.7	717	82
4. Tre Smith	2002-06	8.4	644	77
5. Robert Dunn	2005-pres.	7.7	457	59
6. Roderick Hood	2000-02	11.2	571	51
7. Mike Fuller	1973-74	17.7	883	50
8. Robert Baker	1995-96	9.7	463	48
9. Joe Cribbs	1976-79	7.6	328	43
Clifton Robinson	1997-00	7.1	307	43



Punt	Return	Yard	ag	e
------	--------	------	----	---

Player	Seasons	Ret	Avg	Yards
1. Thomas Bailey	1991-94	125	9.4	1170
2. Trey Gainous	1983-86	105	9.1	951
3. Mike Fuller	1973-74	50	17.7	883
4. Shane Wasden	1988-90	82	8.7	717
5. Tre Smith	2002-06	77	8.4	644
6. Roderick Hood	2000-02	51	11.2	571
7. Jimmy Carter	1965-67	38	12.4	473
8. Robert Baker	1995-96	48	9.7	463
9. Robert Dunn	2005-pres.	59	7.7	457
10. Lionel James	1981-83	25	15.8	394

#### Punt Return Average (Min. 25 returns)

	Player	Seasons	Ret	Yards	Avg
1.	Mike Fuller	1973-74	50	883	17.66
2.	Lionel James	1981-83	25	394	15.76
3.	Jimmy Carter	1965-67	38	473	12.45
4.	Larry Willingham	1968-70	30	372	12.40
5.	Roderick Hood	2000-02	51	571	11.20
6.	Carnell Williams	2001-04	28	302	10.79
7.	Robert Baker	1995-96	48	463	9.65
8.	Buddy McClinton	1967-69	30	285	9.50
9.	Thomas Bailey	1991-94	125	1170	9.36
10.	Trey Gainous	1983-86	105	951	9.06

#### **Kickoff Returns**

	Player	Seasons	Avg	Yards	Ret
1.	Thomas Bailey	. 1991-94	20.5	1520	74
2.	James Brooks	. 1977-80	25.4	1726	68
3.	Robert Baker	. 1995-96	21.3	979	46
4.	Markeith Cooper	. 1996-99	23.9	1077	45
5.	Roderick Hood	. 2000-02	19.9	874	44
6.	Tim Carter	. 1998-01	23.9	956	40
7.	Devin Aromashodu	. 2002-05	22.6	860	38
8.	Brent Fullwood	. 1983-86	22.1	706	32
9.	Tristan Davis	. 2005-pres.	25.7	798	31
10.	Carnell Williams	. 2001-04	21.0	609	29

## Kickoff Return Yardage

Player	Seasons	Ret	Avg	Yards
1. James Brooks	1977-80	68	25.4	1726
2. Thomas Bailey	1991-94	74	20.5	1520
3. Markeith Cooper	1996-99	45	23.9	1077
4. Robert Baker	1995-96	46	21.3	979
5. Tim Carter	1998-01	40	23.9	956
6. Roderick Hood	2000-02	44	19.9	874
7. Devin Aromashodu	2002-05	38	22.6	860
8. Tristan Davis	2005-pres.	31	25.7	798
9. Brent Fullwood	1983-86	32	22.1	706
10. Rick Neel	1973-75	26	25.9	673

#### Kickoff Return Average (Min. 20 returns)

Player	Seasons	Ret	Yards	Avg
1. Rick Neel	1973-75	26	673	25.88
2. Tristan Davis	2005-pres.	31	798	25.74
3. James Brooks	1977-80	68	1726	25.38
4. Markeith Cooper	1996-99	45	1077	23.93
5. Tim Carter	1998-01	40	956	23.90
6. Joe Cribbs	1976-79	22	507	23.05
7. Devin Aromashodu	2002-05	38	860	22.63
8. Herbert Casey	1989-91	21	473	22.52
9. Mike Fuller	1973-74	21	472	22.48
10. Brent Fullwood	1983-86	32	706	22.06

## **Passing**

## **Passing Yardage**

Player		Seasons	Att	Comp	Pct	Yards
1. Stan Wh	ite	1990-93	1231	659	.535	8016
2. Jason Ca	ımpbell	2001-04	854	552	.646	7299
3. Brandon	Cox	2004-07	927	550	.593	6959
4. Pat Sulli	van	1969-71	819	452	.552	6284
5. Dameyu	ne Craig	1994-97	782	427	.546	6026
6. Patrick l	Vix	1992-95	656	386	.588	4957
7. Reggie S	lack	1986-89	585	346	.591	4697
8. Ben Lea	rd	1997-00	592	359	.606	4289
9. Jeff Burg	ger	1984-87	538	331	.615	4082
10. Loran C	arter	1966-68	476	221	.464	3129

## Passing Yardage Per Game (min. 20 games)

Player	Seasons	Yards	Games	Yds/Gm
1. Pat Sullivan	1969-71	6284	30	209.47
2. Stan White	1990-93	8016	45	178.13
3. Brandon Cox		6959	44	158.16
4. Patrick Nix	1992-95	4957	32	154.91
5. Reggie Slack	1986-89	4697	31	151.52
6. Jason Campbell		7299	49	148.95
7. Ben Leard	1997-00	4289	29	147.90
8. Dameyune Craig	1994-97	6026	41	146.98
9. Jeff Burger	1984-87	4082	29	140.76
10. Loran Carter	1966-68	3129	23	136.04

#### **Passing Attempts**

Player	Seasons	Comp	Yards	Att
1. Stan White	1990-93	659	8016	1231
2. Brandon Cox	2004-07	550	6959	927
3. Jason Campbell	2001-04	552	7299	854
4. Pat Sullivan	1969-71	452	6284	819
5. Dameyune Craig	1994-97	427	6026	782
6. Patrick Nix	1992-95	386	4957	656
7. Ben Leard	1997-00	359	4289	592
8. Reggie Slack	1986-89	346	4697	585
9. Jeff Burger	1984-87	331	4082	538
10. Loran Carter	1966-68	221	3129	476



Pat Sullivan



Player	Seasons	Att	Games	Att/Gn
. Stan White	1990-93	1231	45	27.355
2. Pat Sullivan	1969-71	819	30	27.300
3. Brandon Cox	2004-07	927	44	21.068
4. Loran Carter	1966-68	476	23	20.696
5. Patrick Nix	1992-95	656	32	20.500
6. Ben Leard	1997-00	592	29	20.414
7. Dameyune Craig	1994-97	782	41	19.073
8. Reggie Slack	1986-89	585	31	18.87
9. Jeff Burger	1984-87	538	29	18.552
0. Jason Campbell	2001-04	854	49	17.429

#### Yards Per Attempt (min. 200 attempts)

	Player	Seasons	Att	Yards	Yds/Att
1.	Jason Campbell	2001-04	854	7299	8.546
2.	Reggie Slack	1986-89	585	4697	8.029
3.	Dameyune Craig	1994-97	782	6026	7.706
4.	Pat Sullivan	1969-71	819	6284	7.673
5.	Jeff Burger	1984-87	538	4082	7.587
6.	Patrick Nix	1992-95	656	4957	7.556
7.	Brandon Cox	2004-07	927	6959	7.507
8.	Daniel Cobb	2000-02	314	2350	7.484
9.	Ben Leard	1997-00	592	4289	7.245
10.	Charlie Trotman	1976-79	289	2024	7.003

#### **Pass Completions**

Plaver	Seasons	Att	Yards	Comp
1. Stan White		1231	8016	659
2. Jason Campbell	2001-04	854	7299	552
3. Brandon Cox	2004-07	927	6959	550
4. Pat Sullivan	1969-71	819	6284	452
5. Dameyune Craig	1994-97	782	6026	427
6. Patrick Nix	1992-95	656	4957	386
7. Ben Leard	1997-00	592	4289	359
8. Reggie Slack	1986-89	585	4697	346
9. Jeff Burger	1984-87	538	4082	331
10. Loran Carter	1966-68	476	3129	221

## Pass Completions Per Game (min. 20 games)

Player	Seasons	Comp	Games	Comp/Gm
1. Pat Sullivan	1969-70	452	30	15.067
2. Stan White	1990-93	659	45	14.644
3. Brandon Cox	2004-07	550	44	12.500
4. Ben Leard	1997-00	359	29	12.379
5. Patrick Nix	1992-95	386	32	12.063
6. Jeff Burger	1984-87	331	29	11.414
7. Jason Campbell	2001-04	552	49	11.265
8. Reggie Slack	1986-89	346	31	11.161
9. Dameyune Craig	1994-97	427	41	10.415
10. Loran Carter	1966-68	221	23	9.609

#### Completion Percentage (Min. 150 Attempts)

Player	Seasons	Att	Comp	Pct
1. Jason Campbell	2001-04	854	552	.646
2. Jeff Burger	1984-87	538	331	.615
3. Ben Leard	1997-00	592	359	.606
4. Brandon Cox	2004-07	927	550	.593
5. Reggie Slack	1986-89	585	346	.591
6. Patrick Nix	1992-95	656	386	.588
7. Pat Sullivan	1969-71	819	452	.552
8. Dameyune Craig	1994-97	782	427	.546
9. Daniel Cobb	2000-02	314	170	.541
10. Stan White	1990-93	1231	659	.535

## Yards Per Completion (Min. 100 Completions)

Player	Seasons	Comp	Yards	Yds/Comp
1. Charlie Trotman	1976-79	134	2024	15.104
2. Pat Washington	1982-85	145	2092	14.428
3. Travis Tidwell	1946-49	198	2824	14.263
4. Loran Carter	1966-68	221	3129	14.158
5. Dameyune Craig	1994-97	427	6026	14.112
6. Pat Sullivan	1969-71	452	6284	13.841
7. Daniel Cobb	2000-02	170	2350	13.824
8. Reggie Slack	1986-89	346	4697	13.575
9. Phil Gargis	1973-76	152	2036	13.395
10. Patrick Nix	1992-95	386	4957	12.842

#### **Touchdown Passes**

Player	Seasons	Yards	Int	TD
1. Pat Sullivan	1969-71	6284	39	53
2. Jason Campbell	2001-04	7299	24	45
3. Brandon Cox	2004-07	6959	32	42
4. Stan White	1990-93	8016	52	40
5. Dameyune Craig	1994-97	6026	24	39
6. Patrick Nix	1992-95	4957	16	31
7. Ben Leard	1997-00	4289	18	28
8. Loran Carter	1966-68	3129	47	25
9. Jeff Burger	1984-87	4082	21	24
10. Reggie Slack	1986-89	4697	23	23

## Touchdown Passes Per Game (min. 20 games)

	, ,	,		
Player	Seasons	TD	Games	TD/Gm
1. Pat Sullivan	1969-71	53	30	1.767
2. Loran Carter	1966-68	25	23	1.087
3. Patrick Nix	1992-95	31	32	0.969
4. Ben Leard	1997-00	28	29	0.966
5. Brandon Cox	2004-07	42	44	0.955
6. Dameyune Craig	1994-97	39	41	0.951
7. Jason Campbell	2001-04	45	49	0.918
8. Stan White	1990-93	40	45	0.889
9. Jeff Burger	1984-87	24	29	0.828

## **Interceptions Thrown**

Player	Seasons	Att	TD	Int
1. Stan White	1990-93	1231	40	52
2. Loran Carter	1966-68	476	25	47
3. Pat Sullivan	1969-71	819	53	39
4. Brandon Cox	2004-07	927	42	32
5. Phil Gargis	1973-76	341	14	29
6. Travis Tidwell	1946-49	415	13	26
7. Jason Campbell	2001-04	854	45	24
Dameyune Craig	1994-97	782	39	24
9. Reggie Slack	1986-89	585	23	23
Jimmy Sidle	1962-64	332	9	23

## Lowest Interception Percentage (Min. 300 Att.)

Player	Seasons	Int	Att	Pct
1. Randy Campbell	1981-83	5	300	.0167
2. Patrick Nix	1992-95	16	656	.0244
3. Jason Campbell	2001-04	24	854	.0281
4. Ben Leard	1997-00	18	592	.0304
5. Dameyune Craig	1994-97	24	782	.0307
6. Brandon Cox	2004-07	32	927	.0345
7. Jeff Burger	1984-87	21	538	.0390
8. Reggie Slack	1986-89	23	585	.0393
9 Stan White	1990-93	52	1231	.0422



## Passing Efficiency (Min. 300 Attempts)

•		-						
Player	Seasons	Comp	Att	Pct	Yards	TD	Int	Rating
1. Jason Campbell	2001-04	552	854	.646	7299	45	24	148.20
2. Patrick Nix	1992-95	386	656	.588	4957	31	16	133.02
3. Jeff Burger	1984-87	331	538	.615	4082	24	21	132.17
4. Pat Sullivan	1969-71	452	819	.552	6284	53	39	132.04
5. Reggie Slack	1986-89	346	585	.591	4697	23	23	131.70
6. Ben Leard	1997-00	359	592	.606	4289	28	18	131.03
7. Brandon Cox.	2004-07	525	888	.591	6748	42	31	130.44
8. Dameyune Cra	ig1994-97	427	782	.546	6026	39	24	129.65
9. Daniel Cobb	2000-02	314	170	.541	2350	14	12	124.10
10. Randy Campbe	ll 1981-83	159	300	.530	1934	12	5	117.02

## Punting

#### **Punts**

	Player	Seasons	Yards	Avg	No
1.	Lewis Colbert	1982-85	10179	41.7	244
2.	Damon Duval	1999-02	9842	43.4	227
3.	Kody Bliss	2003-06	8861	43.9	202
	Skip Johnston	1977-79	7220	42.0	172
5.	Tommy Lunceford	1965-67	7017	41.0	171
6.	Terry Daniel	1992-94	7522	44.5	169
7.	Jon Kilgore	1962-64	6631	40.1	163
8.	David Beverly	1970-72	6290	39.8	158
9.	Brian Shulman	1986-88	6580	41.9	157
10.	Clyde Baumgartner	1974-76	6086	39.8	153

## **Punting Yards**

P	layer	Seasons	No	Avg	Yards
1. L	ewis Colbert	. 1982-85	244	41.7	10179
2. D	Damon Duval	1999-02	227	43.4	9842
3. K	Cody Bliss	2003-06	202	43.9	8861
4. T	erry Daniel	1992-94	169	44.5	7522
5. Sl	kip Johnston	. 1977-79	172	42.0	7220
6. T	ommy Lunceford	. 1965-67	171	41.0	7017
7. Jo	on Kilgore	1962-64	163	40.1	6631
8. B	rian Shulman	1986-88	157	41.9	6580
9. D	David Beverly	. 1970-72	158	39.8	6290
10. C	llyde Baumgartner	1974-76	153	39.8	6086

#### Punting Average (Min. 50 punts)

Player	Seasons	No	Yards	Avg
1. Terry Daniel	1992-94	169	7522	44.51
2. Kody Bliss	2003-06	202	8861	43.87
3. Damon Duval	1999-02	227	9842	43.36
4. Jaret Holmes	1996-97	110	4676	42.51
5. Skip Johnston	1977-79	172	7220	41.98
6. Brian Shulman	1986-88	157	6580	41.91
7. Lewis Colbert	1982-85	244	10179	41.72
8. Tommy Lunceford	1965-67	171	7017	41.04
9. Alan Bollinger	1980-81	121	4937	40.80
10. Jon Kilgore	1962-64	163	6631	40.68


## Receiving

#### **Receptions**

Player	Seasons	Yards	Avg	Rec
1. Courtney Taylor	2003-06	2098	13.71	153
2. Karsten Bailey	1995-98	2174	14.49	150
3. Terry Beasley	1969-71	2507	17.78	141
4. Tyrone Goodson	1993-97	2283	16.79	136
5. Frank Sanders	1991-94	1998	16.51	121
6. Greg Taylor	1987-90	1217	11.93	102
7. Freddy Weygand	1984-88	1946	19.66	99
8. Ben Obomanu	2002-05	1313	13.54	97
9. Thomas Bailey	1991-94	1243	13.37	93
Lawyer Tillman	1985-88	1808	19.44	93
11. Clifton Robinson	1997-00	1167	12.82	91
12. Ronney Daniels	1999-00	1446	16.07	90
13. Freddie Hyatt	1965-67	1396	15.86	88
14. Willie Gosha		1048	12.33	85
15. Rodgeriqus Smith	2004-pres.	1266	15.07	84

#### Receiving Yardage

VEC	eivilig luluuge			
	Player	Seasons	Rec	Yards
1.	Terry Beasley	. 1969-71	141	2507
2.	Tyrone Goodson	. 1993-97	136	2283
3.	Karsten Bailey	. 1995-98	150	2174
4.	Courtney Taylor	. 2003-06	153	2098
5.	Frank Sanders	. 1991-94	121	1998
6.	Freddy Weygand	. 1984-88	99	1946
7.	Lawyer Tillman	. 1985-88	93	1808
8.	Byron Franklin	. 1977-80	74	1573
9.	Ronney Daniels	. 1999-00	90	1446
10.	Freddie Hyatt	. 1965-67	88	1396
11.	Devin Aromashodu	. 2002-05	71	1333
12.	Alexander Wright	. 1986-89	56	1320
13.	Ben Obomanu	. 2002-05	97	1313
14.	Rodgeriqus Smith	. 2004-pres.	84	1266
15.	Thomas Bailey	. 1991-94	93	1243
16.	Greg Taylor	. 1987-90	102	1217
17.	Clifton Robinson	. 1997-00	91	1167
18.	Tim Christian	. 1966-68	78	1126
19.	Willie Gosha	. 1993-96	85	1048
20.	Marcel Willis	. 1999-02	81	1022
21.	Jimmy Phillips	. 1955-57	52	1012



**Terry Beasley** 



**Touchdown Receptions** 

# **All-Time Career Leaders**

	Player	Seasons	Rec	TD	
1.	Terry Beasley	1969-71	141	29	
	Ben Obomanu		97	18	
	Karsten Bailey		150	17	
4.	Frank Sanders		121	15	
	Byron Franklin		74	15	
	Lawyer Tillman		93	14	
7.	Ronney Daniels		90	12	
	Tyrone Goodson		136 88	12 12	
10	Freddie Hyatt		56	11	
10.	Tim Christian		78	11	
.,	_				
Yar	ds Per Reception (min. 40 p	receptions)			
	Player	Seasons	Rec	Yards	Yds/Rec
	Alexander Wright		56	1320	23.57
	Byron Franklin		74	1573	21.26
	Freddy Weygand		99	1946	19.66
	Jimmy Phillips		52	1012	19.46
	Devin Aromashodu		71	1333	18.77
	Terry Beasley		141	2507	17.78
	Erk Russell		41 136	701	17.10
	Tyrone Goodson		52	2283 872	16.79 16.77
	Chris Woods		121	1998	16.77
10.	Trank Sanders	1991-94	121	1990	10.51
		D 1:			
		Rushing			
Duc	hina Attompts				
VO2	hing Attempts				
	Player	Seasons	Yards	Avg	Att
	Carnell Williams		3831	5.31	741
	Joe Cribbs		3368	5.13 6.62	657 650
	Bo Jackson		4303 3523	5.67	621
	Stacy Danley		2427	4.61	526
	Stephen Davis		2811	5.76	488
	Secdrick McIntyre		1992	4.31	462
	Phil Gargis		1884	4.13	456
	Kenny Irons		2186	4.81	454
10.	James Joseph	1986-90	2264	5.17	452
D	hina Vardana				
KUS	hing Yardage				
	Player	Seasons	Att	Avg	Yards
	Bo Jackson		650	6.62	4303
	Carnell Williams		741	5.17	3831
	James Brooks		621	5.67	3523
	Stephen Davis		657 488	5.13 5.76	3368 2811
	Brent Fullwood		390	7.15	2789
	Ronnie Brown		513	5.28	2707
	Stacy Danley		526	4.61	2427
	James Joseph		452	5.17	2264
	Kenny Irons		454	4.81	2186
11.	James Bostic	1991-93	396	5.26	2084
12.	Lionel James	1980-83	348	6.14	2068
13.	Secdrick McIntyre	1973-76	462	4.31	1992
14.	Fob James	1952-55	317	6.03	1913
	Phil Gargis		456	4.13	1884
	Tommie Agee		356	4.87	1735
	Jimmy Sidle		326	5.22	1703
	Joe Childress		321	5.19	1667
	Curtis Kuykendall		217	7.46	1619
	Rudi Johnson		324	4.84	1567
	Terry Henley		343	4.47	1534
	Tommy Lorino		227 221	6.55 6.40	1486 1414
23.	ITIOHK Galiulu	1240-42	221	0.40	1414

6	er Leauers					
24	Brad Lester	2004-pres	291		4.81	1400
	Mitzi Jackson	-	243		5.65	1373
	William Andrews		267		5.04	1347
27.	Ed Dyas	1958-60	261		4.97	1298
	Ben Tate		256		5.06	1295
	Fred Beasley		282		4.40	1241
	Tom Bryan		265 239		4.32 4.54	1144 1085
	Tucker Frederickson		260		4.15	1079
	Bobby Hoppe		194		5.56	1078
34.	Charlie Hataway	1951-53	282		3.74	1055
Rus	hing Touchdowns					
		Seasons	Att	Yards	Avg	TD
1.	Carnell Williams		741	3831	5.17	45
2.	Bo Jackson	1982-85	650	4303	6.62	43
	Joe Cribbs		657	3368	5.13	34
	Stephen Davis		488	2811	5.76	
	Ronnie Brown		513	2707	5.28	
0.	Brent Fullwood		390 621	2789 3523	7.15 5.67	24 24
8.	Reggie Ware		231	768	3.32	
	James Bostic		396	2084	5.26	
	Pat Sullivan		151	560	3.71	18
	Fob James		317	1913	6.03	18
	Travis Tidwell	1946-49	440	1006	2.29	18
Yar	ds Per Game (Min. 18 games)					
IWI		Seasons	Yards	Gam	100	Yds/Gm
1.	Bo Jackson		4303	Guii	38	113.2
	Kenny Irons		2186		23	95.0
3.	James Brooks	1977-80	3523		38	92.7
	Carnell Williams		3831		42	91.2
	Stephen Davis		2811		31	90.7
	Joe Cribbs		3368 1619		38 18	88.6 89.9
	Brent Fullwood		2789		39	71.5
	Secdrick McIntyre		1992		29	68.7
	Stacy Danley		2427		37	65.6
Var	ds Per Carry (min. 300 attempts)					
IUI		Cassans	Vanda		144	A ====
1	Player Brent Fullwood	Seasons 1983-86	Yards 2789		Att 390	7.15
	Bo Jackson		4303		650	6.62
	Lionel James		2138		348	6.14
4.	Fob James	1952-55	1913		317	6.03
	Stephen Davis		2811		488	5.76
	James Brooks		3523		621	5.67
	Ronnie Brown		2707 2084		513 396	5.28 5.26
	Jimmy Sidle		1703		326	5.22
	Joe Childress		1667		321	5.19
	•	_				
	50	coring				
Sco	ring					
		Seasons	TD	FG	PAT	Pts
	John Vaughn		0 46	50 0	162 0	312 276
	Bo Jackson		45	0	*2	274
	Damon Duval		1	45	125	266
	Al Del Greco		0	42	110	236
	Win Lyle		0 35	45	95 *3	230
	Joe Cribbs		35 34	0	0	216 204
	Jorge Portela		0	38	74	188
	Ronnie Brown	2000-04	30	0	0	180
	James Brooks		30	0	0	180
* - f1	Terry Beasley	1909-/l	30	0	0	180

\* - two-point conversions



Mact	<b>Points</b>	Kir	bin.
MIO2I	LOHIIS	NIC	VIIIĀ

Player	Seasons	FG	PAT	Pts
1. John Vaughn	2003-06	50	162	312
2. Damon Duval	1999-02	45	125	260
3. Al Del Greco	1980-83	42	110	236
4. Win Lyle	1987-89	45	95	230
5. Jorge Portela	1977-79	38	74	188
6. John Riley	1967-69	31	80	173
7. Scott Etheridge	1992-93	34	65	167
Gardner Jett	1970-72	23	98	167
9. Jaret Holmes	1996-97	27	79	160
Matt Hawkins	1994-95	26	82	160

#### Field Goals Made

Player	Seasons	Pct	FGA	FGM
1. John Vaughn	2003-06	.725	69	50
2. Damon Duval	1999-02	.608	74	45
Win Lyle	1987-89	.763	59	45
4. Al Del Greco	1980-83	.609	69	42
Jorge Portela	1977-79	.613	62	38
6. Scott Etheridge	1992-93	.791	43	34
7. Jim Von Wyl	1990-91	.667	48	32
8. John Riley	1967-69	.492	63	31
9. Jaret Holmes	1996-97	.730	37	27
10. Matt Hawkins	1994-95	.788	33	26

#### **Field Goals Attempted**

Player	Seasons	FGM	FGA
1. Damon Duval	1999-02	45	74
2. John Vaughn	2003-06	50	69
Al Del Greco	1980-83	42	69
4. John Riley	1967-69	31	63
5. Jorge Portela	1977-79	38	62
6. Win Lyle	1987-89	45	59
7. Jim Von Wyl	1990-91	32	48
8. Scott Etheridge	1992-93	34	43
Neil O'Donoghue	1975-76	23	43
Woody Woodall	1961-63	19	43

#### Field Goal Percentage (Min. 10 Made)

Seasons	FGM	FGA	Pct
1992-93	34	43	.791
1994-95	26	33	.788
1987-89	45	59	.763
2007-pres.	17	23	.739
1996-97	27	37	.730
2003-06	50	69	.725
1958-60	17	24	.708
1970-72	23	34	.676
1990-91	32	48	.667
1984	12	18	.667
	1992-93 1994-95 1987-89 2007-pres. 1996-97 2003-06 1958-60 1970-72 1990-91	1992-93 34 1994-95 26 1987-89 45 2007-pres. 17 1996-97 27 2003-06 50 1958-60 17 1970-72 23 1990-91 32	1992-93 34 43 1994-95 26 33 1987-89 45 59 2007-pres. 17 23 1996-97 27 37 2003-06 50 69 1958-60 17 24 1970-72 23 34 1990-91 32 48

#### **PATs Made**

	Player	Seasons	Pct	Att	Made
1.	John Vaughn	. 2003-06	.994	163	162
2.	Damon Duval	. 1999-02	1.000	125	125
3.	Al Del Greco	. 1980-83	.991	111	110
4.	Gardner Jett	. 1970-72	.942	104	98
5.	Win Lyle	. 1987-89	.990	96	95
6.	Matt Hawkins	. 1994-95	.932	88	82
7.	John Riley	. 1967-69	.860	93	80
8.	Jaret Holmes	. 1996-97	.963	82	79
	Jorge Portela	. 1977-79	.949	78	74
10.	Scott Etheridge	. 1992-93	1.000	65	65

## **PATs Attempted**

Player	Seasons	Made	Pct	Att
1. John Vaughn	2003-06	162	.994	163
2. Damon Duval	1999-02	125	1.000	125
3. Al Del Greco	1980-83	110	.991	111
4. Gardner Jett	1970-72	98	.942	104
5. Win Lyle	1987-89	95	.990	96
6. John Riley	1967-69	80	.860	93
7. Matt Hawkins	1994-95	82	.932	88
8. Jaret Holmes	1996-97	79	.963	82
9. Jorge Portela	1977-79	74	.949	78
10. Joe Davis	1951-53	54	.794	68

## PAT Percentage (Min. 30 made)

Player	Seasons	Made	Att	Pct
1. Damon Duval	1999-02	125	125	1.000
Scott Etheridge	1992-93	65	65	1.000
3. John Vaughn	2003-06	162	163	.994
4. Al Del Greco	1980-83	110	111	.991
5. Win Lyle	1987-89	95	96	.990
6. Chris Knapp	1985-86	62	63	.984
7. Wes Byrum	2007-pres.	35	36	.972
8. Neil O'Donoghue	1975-76	32	33	.970
9. Robert McGinty	1984	31	32	.969
10. Jaret Holmes	1996-97	79	82	.963

## **Total Offense**

#### **Total Offense**

Player	Seasons	Plays	Rush	Pass	Total
1. Stan White	1990-93	1481	-96	8016	7920
2. Jason Campbell	2001-04	1103	307	7299	7606
3. Pat Sullivan	1969-71	974	569	6284	6843
4. Brandon Cox	2004-07	1036	-416	6959	6543
5. Dameyune Craig	1994-97	1052	435	6026	6461
6. Patrick Nix	1992-95	752	124	4957	5081
7. Reggie Slack	1986-89	692	-45	4697	4652
8. Bo Jackson	1982-85	651	4303	0	4303
9. Ben Leard	1997-00	670	-200	4289	4089
10. Phil Gargis	1973-76	797	1884	2036	3920

## Touchdowns Responsible For (Rush & Pass)

Player	Seasons	Rush	Pass	TD
1. Pat Sullivan	1969-71	18	53	71
2. Dameyune Craig	1994-97	19	39	58
3. Jason Campbell	2001-04	9	45	54
4. Stan White	1990-93	11	40	51
5. Brandon Cox	2004-07	4	42	46
Carnell Williams	2001-04	45	1	46
7. Bo Jackson	1982-85	43	0	43
8. Patrick Nix	1992-95	9	31	40
9. Joe Cribbs	1976-79	34	0	34
10. Loran Carter	1966-68	6	25	31
Phil Gargis	1973-76	17	14	31



## **All-Purpose**

#### **All-Purpose Yards**

	Player	Season	Rush	Rec	KR	PR	Yards
1.	Bo Jackson	1985	1786	73	0	0	1859
2.	James Brooks	1979	1208	15	577	0	1800
3.	Carnell Williams	2004	1165	152	150	251	1718
4.	James Brooks	1980	1314	63	226	56	1659
5.	Carnell Williams	2003	1307	20	269	51	1647
6.	Rudi Johnson	2000	1567	70	0	0	1637
7.	Brent Fullwood	1986	1391	46	75	0	1512
8.	Kenny Irons	2005	1293	164	0	2	1459
9.	Bo Jackson	1983	1213	73	163	0	1449
10.	Stephen Davis	1994	1263	92	0	0	1355

## **Defensive**

#### **Pass Interceptions**

Player	Year	Yards	Avg	Int
1. Buddy McClinton	1969	92	10.2	9
2. Brian Robinson	1994	140	17.5	8
David Langner	1972	156	19.5	8
4. Larry Willingham	1969	85	12.1	7
5. Junior Rosegreen	2004	48	8.0	6
Tom Powell	1985	114	19.0	6
David King	1982	63	10.5	6
Jim McKinney	1973	48	8.0	6
Roger Mitchell	1973	83	13.8	6
Dave Beck	1972	61	10.2	6
Dave Beck	1970	57	9.5	6
Don Webb	1968	45	7.5	6
Bryant Harvard	1960	113	18.8	6
Bobby Jordan	1952	42	7.0	6
Vince Dooley	1951	79	13.2	6
Dickie Flourney	1949	59	9.8	6

#### Average Yards Per Interception Return (Min. 3)

Player	Year	Int	Yards	Avg
1. Chris Shelling	1993	4	169	42.5
2. Fob James	1953	3	117	38.0
3. David Langner	1971	3	108	36.0
4. John McGeever	1961	3	95	31.7
5. Fob James	1955	3	86	28.7
6. Tommy Lorino	1957	3	85	28.3
7. Ken Alvis	1994	3	79	26.3
8. Brian Robinson	1993	5	131	26.2
9. Aundray Bruce	1987	3	77	25.7
10. Buddy McClinton	1968	5	120	24.0

#### **Total Tackles**

Player	Year	Solo	Asst	TT
1. Freddie Smith	1977	114	79	193
2. Kurt Crain	1987	87	81	168
3. Quentin Riggins	1989	78	87	165
4. Freddie Smith	1979	105	57	162
5. Kurt Crain	1986	85	71	156
6. Darrel Crawford	1991	76	77	153
7. Ben Thomas	1984	66	75	141
8. Gregg Carr	1984	100	39	139
9. Takeo Spikes	1997	93	43	136
Gregg Carr	1983	91	45	136

## Solo Tackles

Player	Year	TT	Asst	Solo
1. Freddie Smith	1977	193	79	114
2. Freddie Smith	1979	162	57	105
3. Gregg Carr	1984	139	39	100
4. Takeo Spikes	1997	136	43	93
5. Gregg Carr	1983	136	45	91
6. Kurt Crain	1987	168	81	87
7. Kurt Crain	1986	156	71	85

#### **Assisted Tackles**

Player	Year	TT	Solo	Asst
1. Quentin Riggins	. 1989	165	78	87
2. Kurt Crain	. 1987	168	87	81
3. Bennie Pierce	. 1991	128	48	80
4. Freddie Smith	. 1977	193	114	79
5. Darrel Crawford	. 1991	153	76	77
6. Ben Thomas	. 1984	141	66	75
7. Harold Hallman	. 1984	130	56	74
8. Karekin Cunningham	. 1992	124	51	73
9. Kurt Crain	. 1986	156	85	71

#### Sacks (from 1981)

Player	Year	Sacks	Total Yds.
1. Gary Walker	1994	11.0	69
Kevin Greene	1984	11.0	64
Craig Olgetree	1989	11.0	62
4. Gerald Robinson	1985	10.0	71
Mike Pelton	1994	10.0	61
6. Quentin Groves	2006	9.5	62
Reggie Torbor	2003	9.5	64
8. Donnie Humphrey		9.0	60
9. Antonio Coleman	2007	8.5	54
Leonardo Carson	1998	8.5	52



**Quentin Riggins** 



Kick	<b>Returns</b>				Kickoff Return Average (Min. 10 Returns)				
					Player Year		Ret	Yards	A
					1. David Langner		13	369	28
unt Returns					2. Rick Neel		17	478	28
Player	Year	Avg	Yards	Ret	3. James Brooks1979		21	577	27.
1. Thomas Bailey		12.6	528	42	4. Tristan Davis		28	756	27.
2. Jimmy Carter		12.4	473	38	5. Mike Fuller		16	420	26
3. Roderick Hood		11.6	417	36	6. Markeith Cooper		18	447	24
Tre Smith		9.1	327	36	7. Thomas Bailey		24	591	24
5. Robert Dunn					8. Tim Carter		19	461	24
		9.4	301	32	9. Devin Aromashodu		20	485	24
Trey Gainous		8.7	277	32	10. James Brooks1977		27	654	24
7. Trey Gainous		8.6	267	31					
8. Mike Fuller		16.7	502	30					
Shane Wasden		10.4 9.3	302 266	29 29	Passing				
Bobby Beaird	1900	9.3	200	29					
unt Return Yardage					Passing Yardage				
Player	Year	Ret	Avg	Yards	Player Year	Att	Comp	Pct	Yaı
1. Thomas Bailey	1991	42	12.6	528	1. Dameyune Craig	403	216	.536	32
2. Mike Fuller	1974	30	16.7	502	2. Jason Campbell	270	188	.696	27
3. Jimmy Carter	1967	38	12.4	473	3. Pat Sullivan	281	167	.594	25
4. Roderick Hood	2002	36	11.6	417	4. Patrick Nix	331	201	.607	25
5. Lionel James	1982	25	15.7	394	5. Brandon Cox	306	177	.578	23
6. Mike Fuller	1973	20	19.1	381	6. Dameyune Craig	310	169	.545	22
7. Tre Smith	2003	36	9.1	327	7. Stan White	338	180	.533	22
8. Shane Wasden	1990	29	10.4	302	8. Reggie Slack	279	168	.602	22
9. Robert Dunn	2007	32	9.4	301	9. Patrick Nix	299	169	.565	22
0. Trey Gainous	1984	32	8.7	277		584			
Larry Willingham		22	12.6	277	10. Jason Campbell2003	384	364	.618	22
, 0					Passing Yardage Per Game				
unt Return Average (Min. 10 Retu	ırns)				Player Year	Yards	Ga	mes	Yds/G
Player	Year	Ret	Yards	Avg	1. Dameyune Craig	3277	- Ga	12	27
1. Mike Fuller	1973	20	381	19.05	2. Pat Sullivan	2586		10	258
2. Mike Fuller	1974	30	502	16.73		2574		11	
3. Lionel James	1982	25	394	15.76	3. Patrick Nix				234
4. Freddy Weygand		13	180	13.85	4. Brandon Cox	2324		11	21
5. David Langner		12	165	13.75	5. Dameyune Craig	2296		11	20
6. Thomas Bailey		42	528	12.57	6. Jason Campell	2700		13	20
7. Larry Willingham		22	277	12.59	7. Jeff Burger	2066		10	20
8. Jimmy Carter		38	473	12.45	8. Stan White	2242		11	20.
9. Roderick Hood		36	417	11.58	9. Ben Leard1999	1423		7	20
0. Carnell Williams		22	251	11.41	10. Reggie Slack1988	2230		11	202
. 1 . 44 =					Pass Attempts				
ickoff Returns				<b>.</b>	Player Year	Yards	Pct	Comp	, A
Player	Year	Avg	Yards	Ret	1. Dameyune Craig	3277	.536	216	
1. Tristan Davis		27.0	756	28	2. Stan White	2242	.533	180	
2. James Brooks		24.2	654	27	3. Patrick Nix	2574	.607	201	
3. Thomas Bailey		19.4	504 525	26 25	4. Ben Leard	2158	.605	193	
4. Robert Baker		21.0	525 501	25	5. Stan White	1927	.498	158	
5. Thomas Bailey		24.6	591	24	6. Brandon Cox	2080	.595	188	
6. Brent Fullwood		23.1	509 416	22	7. Dameyune Craig1996	2296	.545	169	
7. Roderick Hood		19.8	416 454	21	8. Brandon Cox	2324	.578	177	
Robert Baker		21.6	454 577	21	9. Stan White1992	1790	.515	157	
James Brooks		27.5 23.3	577 490	21 21	10. Patrick Nix	2206	.565	169	) 2
,		2010	150		Dura Attampta Day Gama				
ickoff Return Yardage					Pass Attempts Per Game		0		
Player	Year	Ret	Avg	Yards	Player Year	Att	Ga		Att/0
1. Tristan Davis		28	27.0	756	1. Dameyune Craig	403		12	33.5
2. James Brooks		27	24.2	654	2. Stan White	338		11	30.7
3. Thomas Bailey		24	24.6	591	3. Patrick Nix	331		11	30.0
4. James Brooks		21	27.5	577	4. Stan White	317		11	28.8
5. Robert Baker		25	21.0	525	5. Dameyune Craig	310		11	28.
6. Brent Fullwood		22	23.1	509	6. Pat Sullivan	281		10	28.1
	1993	26	19.4	504	Pat Sullivan	281		10	28.1
7. Thomas Bailey									
8. Joe Cribbs	1976	21	23.3	490	8. Brandon Cox	306		11	
	1976 2005	21 20 17	23.3 24.2 28.1	490 485 478	8. Brandon Cox	305 299		11 11 11	27.8 27.7 27.1



rds Per Attempt (min. 150 Attempts)		** *	***	To
Player Year	Att	Yards	Yds/Att	
1. Jason Campbell	270	2700	10.000	1
2. Pat Sullivan	281	2586	9.203	2
3. Ben Leard	157	1423	9.064	3
4. Dameyune Craig	403	3277	8.132	4
5. Brandon Cox	271 279	2198 2230	8.111	5
6. Reggie Slack	279	1996	7.993	7
7. Reggie Slack	150	1175	7.921 7.833	/
9. Patrick Nix	331	2574	7.776	9
0. Jeff Burger	267	2066	7.738	,
ss Completions				_
Player Year	Att	Yards	Comp	To
1. Dameyune Craig	403	3277	216	
2. Patrick Nix	331	2574	201	1
3. Ben Leard	319	2158	193	2
4. Brandon Cox	316	2080	188	3
Jason Campbell	270	2700	188	4
6. Jason Campbell	293	2267	181	5
7. Stan White	338	2242	180	6
8. Jeff Burger	267	2066	178	7
9. Brandon Cox	306	2324	177	8
0. Dameyune Craig1996	310	2296	169	9
Patrick Nix	299	2206	169	
iss Completions Per Game				Int
Player Year	Comp	Games	Comp/Gm	1
1. Patrick Nix	201	11	18.273	
2. Dameyune Craig	216	12	18.000	2
3. Jeff Burger	178	10	17.800	,
4. Pat Sullivan	167	10	16.700	5
5. Stan White	180	11	16.364	6
6. Pat Sullivan	162	10	16.200	U
7. Brandon Cox	177	11	16.091	8
8. Ben Leard	193	12	16.083	U
9. Ben Leard1999	157	7	15.857	
0. Dameyune Craig1996	169	11	15.364	
Patrick Nix	169	11	15.364	Hi
ompletion Percentage (Min. 100 Attemp	ots)			1
Player Year	Att	Comp	Pct	2
1. Ben Leard	157	111	.707	3
2. Jason Campbell	270	188	.696	4
3. Jeff Burger	267	178	.667	5
4. Jason Campbell	149	94	.631	6
5. Jason Campbell	142	89	.627	7
6. Jason Campbell	293	181	.618	8
7. Patrick Nix1995	331	201	.607	9
8. Stan White	271	164	.605	10
9. Ben Leard	319	193	.605	
0. Reggie Slack1988	279	168	.602	Pa
	ns)			1.
rds Per Completion (Min. 75 completion		Yards	Yds/Comp	2.
rds Per Completion (Min. 75 completion Player Year		Iuius		3.
<u>Player</u> Year	<b>Comp</b> 77	1202	15.610	1
Player Year 1. Pat Washington. 1984	Comp	1202		4. 5.
Player         Year           1. Pat Washington         1984           2. Pat Sullivan         1970	<b>Comp</b> 77		15.485	5.
Player         Year           1. Pat Washington         1984           2. Pat Sullivan         1970           3. Loran Carter         1967	77 167 86	1202 2586 1307	15.485 15.198	5. 6.
Player         Year           1. Pat Washington         1984           2. Pat Sullivan         1970           3. Loran Carter         1967           4. Dameyune Craig         1997	77 167 86 216	1202 2586 1307 3277	15.485 15.198 15.171	5.
Player         Year           1. Pat Washington         1984           2. Pat Sullivan         1970           3. Loran Carter         1967           4. Dameyune Craig         1997           5. Daniel Cobb         2002	77 167 86 216 80	1202 2586 1307 3277 1175	15.485 15.198 15.171 14.689	5. 6. 7. 8.
Player         Year           1. Pat Washington         1984           2. Pat Sullivan         1970           3. Loran Carter         1967           4. Dameyune Craig         1997           5. Daniel Cobb         2002           6. Jason Campbell         2004	77 167 86 216	1202 2586 1307 3277	15.485 15.198 15.171 14.689 14.362	5. 6. 7. 8. 9.
Player         Year           1. Pat Washington         1984           2. Pat Sullivan         1970           3. Loran Carter         1967           4. Dameyune Craig         1997           5. Daniel Cobb         2002           6. Jason Campbell         2004           7. Phil Gargis         1976	77 167 86 216 80 188	1202 2586 1307 3277 1175 2700	15.485 15.198 15.171 14.689	5. 6. 7.
Player         Year           1. Pat Washington         1984           2. Pat Sullivan         1970           3. Loran Carter         1967           4. Dameyune Craig         1997           5. Daniel Cobb         2002           6. Jason Campbell         2004	77 167 86 216 80 188 80	1202 2586 1307 3277 1175 2700 1118	15.485 15.198 15.171 14.689 14.362 13.975	5. 6. 7. 8. 9.

Touchdown Passes					
Player	Year	Att	Comp	Yards	
1. Jason Campbell		270	188	2700	
Pat Sullivan		281 403	162 216	2012 3277	
4. Pat Sullivan		281	167	2586	
5. Dameyune Craig		310	169	2296	
Pat Sullivan		257	123	1686	
7. Brandon Cox		306	177	2324	. 15
Patrick Nix	1995	331	201	2574	. 15
9. Brandon Cox	2006	271	163	2198	14
Stan White		338	180	2242	
Loran Carter	1968	248	112	1487	14
Touchdown Passes Per	Game				
Player	Year	TD	Gai	mes	TD/Gm
1. Pat Sullivan	1971	20		10	2.00
2. Ben Leard	1999	12	!	7	1.71
3. Pat Sullivan	1970	17	,	10	1.70
4. Pat Sullivan	1969	16	5	10	1.60
5. Jason Campbell		20	)	13	1.54
6. Dameyune Craig		18		12	1.50
7. Dameyune Craig		16		11	1.45
8. Loran Carter		14	-	10	1.40
9. Brandon Cox Patrick Nix		15 15		11 11	1.36 1.36
_		1.	,	11	1.50
Interceptions Thrown					
Player	Year		Att	TD	Int
1. Loran Carter			248	14	21
2. Loran Carter			178	9	17
3. Stan White			305	5	16
Dudley Spence  5. Alex Bowden			135 127	8 9	16 15
6. Stan White			317	8	13
Stan White			338	14	14
8. Brandon Cox			316	9	13
Dameyune Craig			403	18	13
Phil Gargis	1976		166	7	13
Highest TD/Interception	n Ratio (M	in 150 A	++ \		
Player	Year		.u.) . <b>D</b>	Int	Ratio
1. Ben Leard			12	1	12.00
2. Randy Campbell			7	2	3.500
3. Jason Campbell			20	7	2.857
4. Brandon Cox	2005		15	8	1.875
5. Patrick Nix			13	7	1.857
6. Pat Sullivan			20	11	1.818
7. Patrick Nix			15	9	1.667
8. Stan White			13	8	1.625
9. Dameyune Craig			16 14	10 9	1.600 1.556
					1,000
Passing Efficiency (Min.			37 1 7	ED I.	D 41
Player Year 1. Jason Campbell 2004	188 270	.696		TD Int 20 7	172.89
2. Ben Leard 1999	111 157	.707	1423	12 1	172.89
3. Jason Campbell 2002	94 149	.631	1215	11 5	149.23
4. Pat Sullivan 1970	167 281	.594	2586	17 12	148.16
5. Jeff Burger 1987	178 267	.667	2066	13 9	140.99
6. Brandon Cox 2006	163 271	.601	2198	14 9	138.68
7. Patrick Nix 1995 8. Stan White 1993	201 331 164 271	.607 .605	2574 2057	15 9 13 8	135.60 134.20
9. Pat Sullivan 1971	162 281	.576		20 11	133.46
10. Brandon Cox 2005	177 306	.578	2324	15 8	132.59



## **Punting**

#### **Punts**

	Player	Year	Yards	Avg	No
1.	Roger Pruett	1973	3086	39.0	79
	Connie Frederick		2933	37.6	78
3.	David Beverly	1972	2878	40.0	72
	Jeremy Zills		2846	40.1	71
5.	Lewis Colbert	1982	2841	40.6	70
6.	Skip Johnston	1978	2857	42.6	67
7.	Terry Daniel	1992	2771	42.6	65
	Alan Bollinger	1981	2752	42.3	65
	Damon Duval	2000	2811	43.2	65
10.	Kody Bliss	2003	2748	42.9	64

#### **Punting Yards**

	Player	Year	No	Avg	Yards
1.	Roger Pruett	. 1973	79	39.0	3086
2.	Connie Frederick	. 1968	78	37.6	2933
3.	David Beverly	. 1972	72	40.0	2878
4.	Skip Johnston	. 1978	67	42.6	2857
5.	Jeremy Zills	. 1998	71	40.1	2846
6.	Lewis Colbert	. 1982	70	40.6	2841
7.	Damon Duval	. 2000	65	43.2	2811
8.	Terry Daniel	. 1992	65	42.6	2771
9.	Alan Bollinger	. 1981	65	42.3	2752
10.	Kody Bliss	. 2003	64	42.9	2748

## Punting Average (min. 35 punts)

Pla	yer	Year	No	Yards	Avg
1. Ter	ry Daniel	1993	51	2393	46.92
2. Lev	vis Colbert	1985	57	2610	45.79
3. Ko	dy Bliss	2006	47	2149	45.72
4. Ko	dy Bliss	2005	44	1975	44.89
5. Ter	ry Daniel	1994	53	2358	44.49
6. Bri	an Shulman	1986	49	2161	44.10
7. Dai	mon Duval	2001	51	2244	44.00
8. Da	mon Duval	2002	54	2344	43.41
9. Dai	mon Duval	2000	65	2811	43.25
10. Ko	dy Bliss	2003	64	2748	42.94

## Receiving

#### **Pass Receptions**

Player	Year	Yards	Avg	Rec
1. Willie Gosha	1995	811	13.98	58
Frank Sanders	1994	910	15.69	58
3. Ronney Daniels	1999	1068	19.07	56
4. Terry Beasley		846	15.38	55
5. Courtney Taylor		704	13.04	54
6. Karsten Bailey	1997	840	15.85	53
7. Rodgeriqus Smith	2007	705	13.56	52
Terry Beasley	1970	1051	20.21	52
9. Tyrone Goodson	1997	906	18.88	48
Frank Sanders		842	17.54	48

## **Receiving Yardage**

Player	Year	Rec	<u>Yards</u>
Ronney Daniels	1999	56	1068
Terry Beasley	1970	52	1051
Frank Sanders	1994	58	910
Tyrone Goodson	1997	48	906
Terry Beasley	1971	55	846
Frank Sanders	1993	48	842
Karsten Bailey	1997	53	840
Freddy Weygand	1984	32	796
Courtney Taylor	2004	43	737
Lawyer Tillman	1986	35	730
	Ronney Daniels Terry Beasley Frank Sanders Tyrone Goodson Terry Beasley Frank Sanders Karsten Bailey Freddy Weygand Courtney Taylor	Player         Year           Ronney Daniels         1999           Terry Beasley         1970           Frank Sanders         1994           Tyrone Goodson         1997           Terry Beasley         1971           Frank Sanders         1993           Karsten Bailey         1997           Freddy Weygand         1984           Courtney Taylor         2004           Lawyer Tillman         1986	Ronney Daniels       1999       56         Terry Beasley       1970       52         Frank Sanders       1994       58         Tyrone Goodson       1997       48         Terry Beasley       1971       55         Frank Sanders       1993       48         Karsten Bailey       1997       53         Freddy Weygand       1984       32         Courtney Taylor       2004       43



**Frank Sanders** 

## **Touchdown Receptions**

Player	Year	Rec	TD
1. Terry Beasley	1971	55	12
2. Terry Beasley	1970	52	11
3. Byron Franklin	1980	32	9
Ronney Daniels	1999	56	9
5. Ben Obomanu	2004	25	7
Karsten Bailey	1998	43	7
Karsten Bailey	1997	53	7
Frank Sanders	1994	58	7
Greg Taylor	1990	46	7
Dick Schmalz	1971	44	7
Tim Christian	1968	47	7

#### Yards Per Reception (min. 20 Receptions)

• `	1 /			
Player	Year	Rec	Yards	Yds/Rec
1. Freddy Weygand	1984	32	796	24.88
2. Alexander Wright	1989	30	714	23.80
3. Alvin Bresler	1970	23	530	23.04
4. Devin Aromashodu	2004	24	513	21.38
5. Lawyer Tillman	1986	35	730	20.86
6. Terry Beasley	1970	52	1051	20.21
7. Chris Woods	1982	21	406	19.33
8. Ronney Daniels	1999	56	1068	19.07
9. Devin Aromashodu	2005	26	494	19.00
10. Tyrone Goodson	1997	48	906	18.88



Rushing	

#### **Rushing Attempts**

	Player	Year	Yards	Avg	Att
1.	Rudi Johnson	2000	1567	4.84	324
2.	Bo Jackson	1985	1786	6.42	278
3.	James Brooks	1980	1314	5.03	261
4.	Kenny Irons	2005	1293	5.05	256
5.	Joe Cribbs	1978	1205	4.76	253
6.	Carnell Williams	2003	1307	5.42	241
7.	Carnell Williams	2004	1165	4.87	239
8.	Stephen Davis	1994	1263	5.71	221
9.	Terry Henley	1972	843	3.90	216
10.	Joe Cribbs	1979	1120	5.60	200

## **Rushing Yardage**

3				
Player	Year	Att	Avg	Yards
1. Bo Jackson	1985	278	6.42	1786
2. Rudi Johnson	2000	324	4.84	1567
3. Brent Fullwood	1986	167	8.33	1391
4. James Brooks	1980	261	5.03	1314
5. Carnell Williams	2003	241	5.42	1307
6. Kenny Irons	2005	256	5.05	1293
7. Stephen Davis	1994	221	5.71	1263
8. Bo Jackson	1983	158	7.68	1213
9. James Brooks	1979	163	7.41	1208
10. James Bostic	1993	199	6.06	1205
Joe Cribbs	1978	253	4.76	1205
12. Carnell Williams	2004	239	4.87	1165
13. Joe Cribbs	1979	200	5.60	1120
14. Stephen Davis	1995	180	5.93	1068
15. Ronnie Brown	2002	175	5.76	1008
16. Jimmy Sidle	1963	185	5.44	1006
17. Monk Gafford	1942	132	7.61	1004

## **Rushing Yards Per Game**

	Player	Year	GP	Yards	Yds/Game
1.	Bo Jackson	1985	11	1786	162.4
2.	Rudi Johnson	2000	12	1567	130.6
3.	Brent Fullwood	1986	11	1391	126.5
4.	Joe Cribbs	1978	10	1205	120.5
5.	James Brooks	1980	11	1314	119.5
6.	Stephen Davis	1994	11	1263	114.8
7.	Bo Jackson	1983	11	1213	110.3
8.	James Brooks	1979	11	1208	109.8
9.	James Bostic	1993	11	1203	109.6
10.	Kenny Irons	2005	12	1293	107.8

#### **Rushing Touchdowns**

	•					
	Player	Year	Att	Yards	Avg	TD
1.	Bo Jackson	1985	278	1786	6.42	17
	Carnell Williams	2003	241	1307	5.42	17
3.	Joe Cribbs	1978	253	1205	4.76	16
4.	Stephen Davis	1995	180	1068	5.93	14
	Joe Cribbs	1979	200	1120	5.60	14
6.	Kenny Irons	2005	256	1293	5.05	13
	Ronnie Brown	2002	175	1008	5.76	13
	Rudi Johnson	2000	324	1567	4.84	13
	Stephen Davis	1994	221	1263	5.71	13
10.	Carnell Williams	2004	239	1165	4.87	12
	James Bostic	1993	199	1205	6.06	12
	Bo Jackson	1983	158	1213	7.68	12
13.	Reggie Ware	1986	54	192	3.56	11
	Billy Atkins	1957	90	359	3.99	11

## Yards Per Carry (Min. 80 attempts)

Year	Yards	Att	Avg
1956	692	82	8.44
1986	1391	167	8.33
1983	1213	158	7.68
1942	1004	132	7.61
1985	684	92	7.43
1979	1208	163	7.41
1955	879	123	7.15
1982	779	113	6.89
1956	542	83	6.530
1982	829	127	6.528
	1956 1986 1983 1942 1985 1979 1955 1982 1956	1956 692 1986 1391 1983 1213 1942 1004 1985 684 1979 1208 1955 879 1982 779 1956 542	1956 692 82 1986 1391 167 1983 1213 158 1942 1004 132 1985 684 92 1979 1208 163 1955 879 123 1982 779 113 1956 542 83

## **Scoring**

#### **Scoring**

Player	Year	TD	FG	PAT	Pts
1. Carnell Williams	2003	17	0	0	102
Stephen Davis	1995	17	0	0	102
Bo Jackson	1985	17	0	0	102
4. Joe Cribbs	1978	16	0	*1	98
5. John Vaughn	2006	0	20	34	94
Joe Cribbs	1979	15	0	*2	94
7. John Vaughn	2004	0	12	51	87
8. Wes Byrum	2007	0	17	35	86
John Vaughn	2005	0	12	50	86
Scott Etheridge	1992	0	22	20	86

<sup>\* -</sup> two-point conversions

#### **Most Points Kicking**

Player	Year	FG	PAT	Pts
1. John Vaughn	2006	20	34	94
2. John Vaughn	2004	12	51	87
3. Wes Byrum	2007	17	35	86
John Vaughn	2005	12	50	86
Scott Etheridge	1992	22	20	86
6. Jaret Holmes	1996	13	43	82
Matt Hawkins	1995	13	42	81
Scott Etheridge	1993	12	45	81
9. Matt Hawkins	1994	13	40	79
Chris Knapp	1986	10	49	79

#### **Field Goals Made**

Player	Year	Pct	FGA	FGM
1. Scott Etheridge	1992	.786	28	22
2. John Vaughn	2006	.833	24	20
3. Wes Byrum	2007	.739	23	17
Jim Von Wyl	1990	.773	22	17
5. Damon Duval	2001	.615	26	16
Win Lyle	1989	.842	19	16
7. Jim Von Wyl	1991	.577	26	15
Win Lyle	1987	.789	19	15
Jorge Portela	1977	.682	22	15
10. Jaret Holmes	1997	.824	17	14
Damon Duval		.778	18	14



#### **Field Goals Attempted**

Year	FGM	Pct	FGA
1992	22	.786	28
1991	15	.577	26
2001	16	.615	26
1968	12	.480	25
2006	20	.833	24
2007	17	.739	23
1975	12	.522	23
1990	17	.773	22
1977	15	.682	22
1988	14	.667	21
1982	13	.619	21
1978	10	.476	21
1962	8	.381	21
	Year 1992 1991 2001 1968 2006 2007 1975 1990 1977 1988 1982 1978 1962	1992 221991 152001 161968 122006 202007 171975 121990 171977 151988 141982 131978 10	1992 22 786 1991 15 577 2001 16 615 1968 12 480 2006 20 833 2007 17 739 1975 12 522 1990 17 773 1977 15 682 1988 14 667 1982 13 619 1978 10 476

#### Field Goal Percentage (Min. 10 made)

Player	Year	FGM	FGA	Pct
1. Matt Hawkins	1995	13	15	.867
2. Win Lyle	1989	16	19	.842
3. John Vaughn	2006	20	24	.833
Gardner Jett	1970	10	12	.833
5. Jaret Holmes	1997	14	17	.824
6. John Vaughn	2004	12	15	.800
Scott Etheridge	1993	12	15	.800
8. Win Lyle	1987	15	19	.789
9. Scott Etheridge	1992	22	28	.786
10. Damon Duval	2000	14	18	.778

#### **PATs Made**

Player	Year	Pct	Att	Made
1. John Vaughn	2004	.981	52	51
2. John Vaughn	2005	1.000	50	50
3. Chris Knapp	1986	1.000	49	49
4. Scott Etheridge	1993	1.000	45	45
5. Jaret Holmes	1996	.956	45	43
6. Matt Hawkins	1995	.933	45	42
7. Gardner Jett	1970	.932	44	41
8. Damon Duval	2002	1.000	40	40
Matt Hawkins	1994	.930	43	40
10. John Riley	1969	.848	46	39



Al Del Greco

## **PATs Attempted**

Player	Year	Made	Pct	Att
1. John Vaughn	2004	51	.981	52
2. John Vaughn	2005	50	1.000	50
3. Chris Knapp	1986	49	1.000	49
4. John Riley	1969	39	.848	46
5. Jaret Holmes	1996	43	.956	45
Matt Hawkins	1995	42	.933	45
Scott Etheridge	1993	45	1.000	45
8. Gardner Jett	1970	41	.932	44
9. Matt Hawkins	1994	40	.930	43
10. Damon Duval	2000	40	1.000	40

#### PAT Percentage (Min. 25 made)

Player	Year	Made	Att	Pct
1. John Vaughn	. 2005	50	50	1.000
Chris Knapp	. 1986	49	49	1.000
Scott Etheridge	. 1993	45	45	1.000
Damon Duval	. 2002	40	40	1.000
Al Del Greco	. 1983	36	36	1.000
John Vaughn	. 2006	34	34	1.000
Damon Duval	. 2000	34	34	1.000
Win Lyle	. 1987	32	32	1.000
Damon Duval	. 2001	28	28	1.000
John Vaughn	. 2003	27	27	1.000
Jim Von Wyl	. 1990	27	27	1.000
Win Lyle	. 1989	27	27	1.000
Al Del Greco	. 1980	27	27	1.000
Chris Johnson	. 1985	25	25	1.000

## **Total Offense**

#### **Total Offense**

P	Player	Season	Plays	Rush	Pass	Total
1. I	Dameyune Craig	1997	499	0	3277	3277
2. P	Pat Sullivan	1970	333	270	2586	2856
3. Ja	ason Campbell	2004	328	30	2700	2730
4. P	Patrick Nix	1995	379	64	2574	2638
5. I	Dameyune Craig	1996	433	207	2296	2503
6. Ja	ason Campbell	2003	366	-1	2267	2266
7. P	Patrick Nix	1994	340	59	2206	2265
8. F	Reggie Slack	1988	318	-17	2230	2213
9. E	Brandon Cox	2005	350	-125	2324	2199
10. S	tan White	1990	376	-109	2242	2133

#### Touchdowns Responsible For (Rush & Pass)

Player	Season	Rush	Pass	TD
1. Pat Sullivan	1970	9	17	26
2. Dameyune Craig	1996	8	16	24
3. Jason Campbell	2004	3	20	23
Pat Sullivan	1969	7	16	23
5. Dameyune Craig	1997	4	18	22
Pat Sullivan	1971	2	20	22
7. Patrick Nix	1994	6	13	19
8. Patrick Nix	1995	3	15	18
9. Carnell Williams	2003	17	0	17
Stan White	1993	4	13	17
Bo Jackson	1985	17	0	17
Stephen Davis	1995	17	0	17



# **Team Single-Season Records**

#### **Interceptions**

- 1. 34 (1969)
- 2. 25 (1968)
- 3. 24 (1970)
- 4. 22 (1996)
- 22 (1994)
- 22 (1987)
- 22 (1986)
- 22 (1972)
- 9. 21 (1960)
- 21 (2002)

#### Passing Yardage

- 1. 3282 (1997)
- 2. 3086 (2004)
- 3. 2891 (1995)
- 4. 2885 (1970)
- 5. 2589 (2005)
- 6. 2574 (1996)
- 7. 2499 (2003)
- 8. 2493 (1999)
- 9. 2462 (1990) 10. 2419 (1988)
- Passing Yards/Game

#### 1. 288.5 (1970)

- 2. 273.5 (1997)
- 3. 262.8 (1995)
- 4. 237.4 (2004)
- 5. 234.0 (1996)
- 6. 227.7 (1971)
- 7. 226.6 (1999)
- 8. 223.8 (1990)
- 9. 219.9 (1988)
- 10. 219.7 (1994)

#### Pass Attempts

- 1. 406 (1997)
- 2. 375 (1995)
- 3. 364 (1990)
- 4. 356 (2007)
- 5. 354 (2000)
- 6. 348 (1996)
- 7. 346 (1999)
- 8, 339 (2005) 9. 330 (1994)
- 10. 325 (1991)

#### **Pass Completions**

- 1. 233 (1995)
- 2. 217 (1997)
- 3. 211 (2004)
- 4. 208 (2000)
- 5. 204 (2007)
- 6. 202 (1999)
- 202 (2003)
- 8. 197 (1987)
- 9. 196 (1990)
- 10. 195 (2005)

#### Pass Completion Pct.

- 1. 68.5 (2004)
- 2. 65.4 (1987)
- 3. 62.5 (2003)
- 4. 62.1 (1995)
- 5. 60.6 (2006)
- 6. 60.4 (1993)
- 7. 60.3 (1988)
- 8. 58.8 (2000)
- 9. 58.7 (2001)
- 10. 58.3 (1999)

#### **Passing Touchdowns**

- 1. 25 (2004)
- 2. 24 (1971)
- 3. 19 (2005)
  - 19 (1996)
- 19 (1995)
- 19 (1999)
- 7. 18 (2002)
- 18 (1997) 18 (1969)
- 10. 17 (1970)

#### **Punting Average**

- 1. 46.92 (1993)
- 2. 45.79 (1985)
- 3. 45.72 (2006)
- 4. 44.48 (1994)
- 5. 44.46 (2005)
- 6. 44.10 (1986)
- 7. 43.81 (2001)
- 8. 42.64 (1978)
- 9. 42.59 (2000)
- 10. 42.53 (2007)

#### **Rushing Attempts**

- 1. 673 (1984)
- 2. 647 (1974)
- 3. 644 (1978)
- 4. 625 (1981)
- 5. 620 (1985)
- 6. 610 (1980)
- 7. 600 (1983)
- 600 (1977)
- 9, 582 (1982)
- 10. 579 (1979)

#### **Rushing Yards**

- 1. 3438 (1985)
- 2. 3279 (1979)
- 3. 3231 (1983)
- 4. 3087 (1974)
- 5. 3086 (1984)
- 6. 2804 (1978)
- 7. 2739 (1982)
- 8. 2732 (1980) 9. 2687 (1986)
- 10. 2648 (2002)

#### Rushing Yards/Game

- 1. 312.5 (1985)
- 2. 298.1 (1979)
- 3. 293.4 (1983) 4. 280.6 (1974)
- 5. 257.2 (1984)
- 6. 254.9 (1978) 7. 249.0 (1982)
- 8. 248.4 (1980)
- 9. 244.3 (1986)
- 10. 224.6 (1977)

#### Rushing Touchdowns

- 1. 36 (1985)
- 2. 35 (1995)
  - 35 (1986)
- 4. 33 (1984)
- 5. 32 (2003)
- 32 (2002) 7. 31 (1979)
- 8. 30 (1988)
- 9. 28 (2005) 28 (1983)

## **Total Offensive Plays**

- 1. 911 (1984)
- 2. 899 (2007)
- 3. 864 (2003)
- 4. 862 (2002)
- 5. 861 (2004)
- 6. 820 (2005)
- 7. 816 (2000) 8. 808 (1985)
- 9. 803 (1988) 10. 800 (1993)

## Total Offensive Yards

- 1. 5469 (2004)
- 2. 5049 (1995) 3. 5038 (2002)
- 4. 4923 (1984)
- 5. 4918 (2005)
- 6. 4891 (2003)
- 7. 4850 (1970)
- 8, 4777 (1988)
- 9, 4620 (1993) 10. 4594 (1985)

## Total Offense/Game

- 1. 485.0 (1970)
- 2. 459.0 (1995)
- 3. 434.3 (1988)
- 4. 423.3 (1969)
- 5. 420.7 (2004)
- 6. 420.0 (1993) 7. 417.6 (1985)
- 8. 416.4 (1986)
- 9. 410.8 (1994) 10. 410.3 (1984)

#### First Downs

- 1. 271 (2004)
- 2. 257 (2005)
- 3. 256 (1995)
- 4. 248 (2002)
- 248 (1993)
- 6. 246 (2007)
- 246 (2003)
- 8. 244 (1984)
- 9. 238 (1985) 10. 233 (1996)

## **Passing First Downs**

- 1. 135 (1995)
- 2. 129 (1997)
- 3. 124 (2004)
- 4. 122 (2005) 5. 111 (1990)
- 6. 110 (1970)
- 7. 109 (1999) 8. 108 (2003)
- 108 (1971) 10. 107 (2007)

## **Rushing First Downs**

- 1. 211 (1969)
- 2. 208 (1985)
- 3. 158 (1983) 4. 157 (1974)
- 5. 152 (1984)
- 6. 140 (1979) 7. 137 (1986)
- 8. 137 (1978)
- 9. 135 (1980) 10. 134 (2004)

# **Team Scoring Records**



#### **Auburn Scoring Highs**

	Pts	Opponent (Score)	Site	Date
1.	94	Georgia Tech (0)	Atlanta, GA	11/17/1894
2.	92	Mercer (0)	Auburn	10/14/1916
3.	88	Samford (0)	Auburn	10/2/1920
4.	78	Marion (0)	Selma, AL	10/1/1915
	78	Samford (0)	Birmingham, AL	10/15/1910
6.	77	Erskine (0)	Auburn	10/1/1932
	77	Washington & Lee (0)	Birmingham, AL	11/13/1920
8.	76	UT-Chattanooga (10)	Auburn	9/9/1995
9.	73	Louisiana Monroe (7)	Auburn	11/1/2003
10.	72	Samford (0)	Birmingham, AL	9/30/1922

#### **Auburn SEC Scoring Highs**

Pts	Opponent (Score)	Site	Date
1. 63	Florida (14)	Gainesville, FL	10/31/1970
2. 56	Vanderbilt (6)	Auburn	10/13/1990
56	Mississippi State (0)	Birmingham, AL	11/7/1970
4. 52	Vanderbilt (35)	Auburn	10/13/1979
52	Mississippi State (13)	Auburn	11/8/1969
6. 49	Georgia (56)	Auburn [4 OT]	11/16/1996
49	Mississippi State (15)	Starkville, MS	10/12/1996
49	Kentucky (21)	Lexington, KY	10/8/1983
49	Alabama (26)	Birmingham, AL	11/29/1969
10. 48	South Carolina (7)	Auburn	10/1/2005
48	Mississippi State (20)	Auburn	10/7/1995
48	Vanderbilt (15)	Auburn	10/10/1987
48	Kentucky (7)	Auburn	10/7/1967

#### **Opponent Scoring Highs**

Pts	Opponent (AU Score)	Site	Date
1. 68	Georgia Tech (7)	Atlanta, GA	11/29/1917
2. 64	North Carolina (0)	Atlanta, GA	11/23/1892
3. 56	Georgia (49)	Auburn [4 OT]	11/16/1996
4. 55	Alabama (0)	Birmingham, AL	12/4/1948
5. 54	Vanderbilt (0)	Nashville, TN	11/4/1905
6. 52	Tulane (0)	New Orleans, LA	11/9/1929
7. 51	Florida (10)	Gainesville, FL	10/19/1996
51	Georgia Tech (0)	Atlanta, GA	11/29/1928
9. 49	Florida (38)	Auburn	10/14/1995
49	Mississippi State (34)	Auburn	11/8/1952
49	Georgia (13)	Columbus, GA	11/18/1944

#### **Opponent SEC Scoring Highs**

	Pts	Opponent (AU Score)	Site	Date
1.	56	Georgia (49)	Auburn [4 OT]	11/16/1996
2.	55	Alabama (0)	Birmingham, AL	12/4/1948
3.	51	Florida (10)	Gainesville, FL	10/19/1996
4.	49	Florida (38)	Auburn	10/14/1995
	49	Mississippi State (34)	Auburn	11/8/1952
	49	Georgia (13)	Columbus, GA	11/18/1944
7.	48	Florida (7)	Gainesville, FL	11/3/1990
	48	Alabama (21)	Birmingham, AL	11/26/1977
9.	47	Vanderbilt (0)	Montgomery, AL	10/29/1948
10.	46	Georgia (14)	Columbus, GA	11/17/1951
<ul><li>4.</li><li>7.</li><li>9.</li></ul>	49	Florida (38) Mississippi State (34) Georgia (13) Florida (7) Alabama (21) Vanderbilt (0)	Auburn Columbus, GA Gainesville, FL Birmingham, AL Montgomery, AL	11/8/1952 11/18/194 11/3/1990 11/26/197 10/29/194

#### **Largest Auburn Winning Margins**

Margin	Score	Opponent	Site	Date
1. +94	94-0	Georgia Tech	Atlanta, GA	11/17/1894
2. +92	92-0	Mercer	Auburn	10/14/1916
3. +88	88-0	Samford	Auburn	10/2/1920
4. +78	78-0	Marion	Selma, AL	10/1/1915
+78	78-0	Samford	Birmingham, AL	10/15/1910
6. +77	77-0	Erskine	Auburn	10/1/1932
+77	77-0	Washington & Lee	Birmingham, AL	11/13/1920
8. +72	72-0	Samford	Birmingham, AL	9/30/1922
9. +68	68-0	Florida	Auburn	11/3/1917
10. +66	76-10	UT-Chattanooga	Auburn	9/9/1995
+66	73-7	LaMonroe	Auburn	11/1/2003

#### **Largest Auburn SEC Winning Margins**

Opponent	Site	Date
Miss. State	Birmingham, AL	11/7/1970
Vanderbilt	Auburn	10/13/1990
Florida	Gainesville, FL	10/31/1970
South Carolina	Auburn	10/1/2005
Ole Miss	Auburn	10/5/1985
Kentucky	Auburn	10/4/1969
Kentucky	Auburn	10/7/1967
Alabama	Birmingham, AL	11/30/1957
Miss. State	Auburn	11/8/1969
Vanderbilt	Auburn	9/13/2003
	Miss. State Vanderbilt Florida South Carolina Ole Miss Kentucky Kentucky Alabama Miss. State	Miss. State Birmingham, AL Vanderbilt Auburn Florida Gainesville, FL South Carolina Auburn Ole Miss Auburn Kentucky Auburn Kentucky Auburn Alabama Birmingham, AL Miss. State Auburn

#### **Largest Auburn Losing Margins**

Margin	Score	Opponent	Site	Date
164	0-64	North Carolina	Atlanta, GA	11/23/1892
261	7-68	Georgia Tech	Atlanta, GA	11/29/1917
354	0-54	Vanderbilt	Nashville, TN	11/4/1905
452	0-52	Tulane	New Orleans, LA	11/9/1929
551	0-51	Georgia Tech	Atlanta, GA	11/29/1928
647	0-47	Vanderbilt	Montgomery, AL	10/29/1948
-47	0-47	Sewanee	Montgomery, AL	10/31/1903
842	0-42	Tennessee	Auburn	9/27/1980
941	10-51	Florida	Gainesville, FL	10/19/1996
-41	7-48	Florida	Gainesville, FL	11/3/1990
-41	0-41	Vanderbilt	Nashville, TN	9/30/1950
-41	0-41	Georgia Tech	Atlanta, GA	11/28/1918
-41	0-41	Vanderbilt	Montgomery, AL	11/8/1901

#### **Largest Auburn SEC Losing Margins**

Margin	Score	Opponent	Site	Date
147	0-47	Vanderbilt	Montgomery, AL	10/29/1948
242	0-42	Tennessee	Auburn	9/27/1980
341	10-51	Florida	Gainesville, FL	10/19/1996
-41	7-48	Florida	Gainesville, FL	11/3/1990
-41	0-41	Vanderbilt	Nashville, TN	9/30/1950
640	0-40	Tulane	New Orleans, LA	10/25/1947
738	0-38	Alabama	Birmingham, AL	12/1/1962
835	0-35	Alabama	Birmingham, AL	12/1/1973
-35	0-35	Georgia	Columbus, GA	11/17/1945
1034	0-34	Alabama	Birmingham, AL	12/2/1961
-34	0-34	Alabama	Birmingham, AL	12/2/1950



# **Single-Game Records**

l m	ш	Т	П	

#### **Total Offense**

	Yds	Player	Ru-Pa	Opponent	Date
1.	445	Dameyune Craig	75-370	Army (Independence)	12/31/1996
2.	431	Jason Campbell	54-374	Tennessee (SEC Champ)	12/4/2004
3.	422	Patrick Nix	35-387	Arkansas [Little Rock, AR]	10/28/1995
4.	417	Dameyune Craig	57-360	Central Florida	9/27/1997
5.	405	Dameyune Craig	50-355	Louisiana Tech	10/11/1997
6.	386	Pat Sullivan	35-351	Ole Miss (Gator)	1/2/1971
7.	384	Daniel Cobb	3-381	Louisiana Tech	10/20/2001
	384	Ben Leard	(-32)-416	at Georgia	11/13/1999
	384	Pat Sullivan	18-366	at Florida	10/31/1970
10.	383	Ben Leard	(-11)-394	vs. Michigan (Citrus)	1/1/2001

#### **Pass Attempts**

	Att	Player	Cmp-Yds	Opponent	Date
1.	58	Stan White	30-338	Tennessee	9/29/1990
2.	54	Dameyune Craig	20-270	Mississippi State	11/1/1997
3.	52	Patrick Nix	34-387	Arkansas [Little Rock, AR]	10/28/1995
4.	51	Patrick Nix	28-319	at Florida	10/15/1994
5.	48	Daniel Cobb	28-381	Louisiana Tech	10/20/2001
6.	46	Jeff Burger	30-265	at Georgia Tech	10/17/1987
7.	45	Dameyune Craig	23-342	at LSU	9/20/1997
	45	Pat Sullivan	20-250	Oklahoma [Sugar]	1/1/1971
9.	44	Brandon Cox	22-342	Georgia Tech	9/3/2005
	44	Dameyune Craig	15-259	Clemson [Peach]	1/2/1998
	44	Pat Sullivan	24-320	at Georgia	11/13/1970

## **Pass Completions**

	No	Player	Att-Yds	Opponent	Date
1.	34	Patrick Nix	52-387	Arkansas [Little Rock, AR]	10/28/1995
2.	31	Stan White	43-351	Indiana [Peach]	12/29/1990
3.	30	Stan White	58-338	Tennessee	9/29/1990
	30	Jeff Burger	46-265	at Georgia Tech	10/17/1987
5.	28	Dameyune Craig	41-394	at Mississippi State	10/12/1996
	28	Daniel Cobb	48-381	Louisiana Tech	10/20/2001
	28	Patrick Nix	39-372	Ole Miss	9/2/1995
	28	Patrick Nix	51-319	at Florida	10/15/1994
8.	27	Jason Campbell	35-374	Tennessee [SEC]	12/4/2004
	27	Dameyune Craig	40-360	Central Florida	9/27/1997
	27	Pat Sullivan	43-351	Ole Miss [Gator]	1/2/1971

#### **Pass Receptions**


	No	Player	Yds-TD	Opponent	Date
1.	17	Willie Gosha	222-0	Arkansas (Little Rock)	10/28/1995
2.	11	Terry Beasley	100-1	Southern Miss	10/9/1971
3.	10	Ronney Daniels	143-0	Central Florida	11/6/1999
	10	Willie Gosha	132-1	Army [Shreveport, LA]	12/31/1996
	10	Tyrone Goodson	145-2	at Mississippi State	10/12/1996
	10	Thomas Bailey	117-1	at Florida	10/15/1994
7.	9	Rodgeriqus Smith	102-0	at Florida	9/27/2007
	9	Courtney Taylor	103-0	at Mississippi State	9/9/2006
	9	Markeith Cooper	49-0	Ole Miss	9/25/1999
	9	Ronney Daniels	246-2	at Georgia	11/13/1999
	9	Karsten Bailey	114-1	Georgia	11/14/1998
	9	Clifton Robinson	130-0	LSU	9/20/1998
	9	Lawyer Tillman	150-2	Georgia	11/15/1986
	9	Terry Beasley	194-1	Kentucky	10/2/1971
	9	Terry Beasley	131-0	Alabama (B'Ham)	11/28/1970

## **Receiving Yards**

	Yds	Player	Rec-TD	Opponent	Date
1.	263	Alexander Wright	5-4	Pacific	9/9/1989
2.	246	Ronney Daniels	9-2	at Georgia	11/13/1999
2.	222	Willie Gosha	17-0	Arkansas (Little Rock, AR)	10/28/1995
3.	194	Terry Beasley	9-1	Kentucky	10/2/1971
4.	176	Terry Beasley	7-3	at Florida	10/31/1970
5.	175	Frank Sanders	6-2	at Miss. State	10/8/1994
6.	173	Frank Sanders	6-2	East Carolina	11/5/1994
7.	161	Robert Baker	5-2	at Ole Miss	9/14/1996
8.	160	Freddy Weygand	5-2	Georgia Tech	10/20/1984
9.	156	Tim Carter	7-1	at Arkansas	10/27/2001
10.	152	Freddie Hyatt	7-1	UT-Chatt.	9/17/1966

#### **Rushing Attempts**

KUJ	y	Ancinhis			
	No	Player	Yds	Opponent	Date
1.	41	Carnell Williams	167	at Georgia	11/10/2001
2.	40	Carnell Williams	202	Syracuse	9/28/2002
3.	38	Stacy Danley	172	Georgia	11/12/1988
	38	Bo Jackson	240	Ole Miss	10/5/1985
5.	37	Kenny Irons	179	at Georgia	11/12/2005
	37	Ronnie Brown	184	Penn State (Orlando, FL)	1/1/2003
	37	Rudi Johnson	130	at Alabama	11/18/2000
7.	36	Carnell Williams	185	Tennessee	10/4/2003
	36	Joe Cribbs	159	at Miss. State	11/11/1978
	36	Rudi Johnson	139	LSU	9/16/2000
10.	35	Carnell Williams	150	at Arkansas	10/11/2003
	35	James Joseph	172	Miss. State	10/28/1989
	35	James Brooks	210	at LSU	10/11/1980
13.	34	Joe Cribbs	250	Georgia	11/18/1978
14.	33	Kenny Irons	182	at Arkansas	10/15/2005
	33	Ronnie Brown	224	at Ole Miss	11/2/2002
	33	Rudi Johnson	249	Louisiana Tech	10/21/2000
	33	Stephen Davis	158	at Ole Miss	9/3/1994
	33	James Brooks	163	at Florida	11/1/1980
	33	Terry Henley	150	Ole Miss (Jackson, Miss.)	10/7/1972
	33	Curtis Kuykendall	307	at Miami	11/24/1946
20.	32	Kenny Irons	101	Ole Miss	10/29/1905
	32	Stephen Davis	186	Georgia	11/12/1994
	32	Bo Jackson	242	at Georgia Tech	11/19/1985
	32	Joe Cribbs	118	Alabama (B'Ham)	12/2/1978
	32	Terry Henley	136	Miss. State (Jackson, Miss.)	9/9/1972
24.	31	Bo Jackson	142	Alabama (B'Ham)	11/30/1985
	31	James Brooks	134	Georgia Tech	10/18/1980
26.	30	Bo Jackson	176	Florida State	10/12/1985
	30	Bo Jackson	205	Southern Miss	9/14/1985
	30	James Brooks	204	Richmond	10/4/1980
	30	Joe Cribbs	111	at Florida	11/4/1978
	30	James Brooks	206	at Kansas State	9/16/1978



**Carnell Williams** 

# Single-Game Records



## **Rushing Yards**

	Yds	Player	Att-TD	Opponent	Date		
1.	307	Curtis Kuykendall	33-4	at Miami	11/24/1944		
2.	290	Bo Jackson	23-4	SW Louisiana	9/7/1985		
3.	256	Bo Jackson	20-2	Alabama [B'Ham]	12/3/1983		
4.	250	Joe Cribbs	34-2	Georgia	11/18/1978		
5.	249	Rudi Johnson	33-4	Louisiana Tech	10/21/2000		
6.	246	Stephen Davis	27-3	Arkansas	10/29/1994		
7.	242	Bo Jackson	32-1	at Georgia Tech	10/19/1985		
8.	240	Bo Jackson	38-2	Ole Miss	10/5/1985		
9.	226	James Brooks	30-3	at Kansas State	9/16/1978		
10.	224	Ronnie Brown	33-3	at Ole Miss	11/2/2002		
11.	222	Travis Tidwell	18-1	Furman	10/5/1946		
12.	219	Tommie Agee	24-2	Maryland	11/5/1983		
	219	Joe Cribbs	14-3	Vanderbilt	10/13/1979		
14.	218	Kenny Irons	27-1	at LSU	10/22/2005		
15.	214	Bobby Hunt	16-0	Miss. State [B'Ham]	11/7/1959		
16.	211	James Bostic	32-2	Arkansas	10/31/1992		
17.	210	James Brooks	30-1	at LSU	10/11/1980		
18.	207	Brent Fullwood	18-1	Tennessee	9/27/1986		
19.	205	Bo Jackson	30-2	Southern Miss	9/14/1985		
20.	204	Carnell Williams	26-2	Alabama	11/22/2003		
	204	James Brooks	30-2	Richmond	10/4/1980		
22.	202	Carnell Williams	40-2	Syracuse	9/28/2002		
23.	196	Bo Jackson	16-2	Florida	10/29/1983		
24.	186	Stephen Davis	32-2	Georgia	11/12/1994		
25.	184	Ronnie Brown	37-2	Penn State	1/1/2003		

#### **Total Tackles**

	No	Player	U-A	Opponent	Date
1.	26	Kurt Crain	19-7	Georgia	11/15/1986
2.	24	Freddie Smith	9-15	Tennessee [B'Ham]	9/25/1976
3.	23	Mike Pelton	13-10	at Vanderbilt	10/12/1991
	23	Quentin Riggins	10-13	Florida	11/4/1989
	23	Chris Martin	17-6	Alabama [B'Ham]	11/29/1980
	23	Freddie Smith	11-12	Mississippi State	11/5/1977
7.	22	Darrel Crawford	14-8	Alabama	12/2/1989
	22	Freddie Smith	17-5	Mississippi State	11/10/1979
	22	Freddie Smith	14-8	Arizona	9/10/1977
	22	Freddie Smith	17-5	Baylor	9/18/1976

#### **Solo Tackles**

NO	Player	Tackies	Opponent	Date
19	Kurt Crain	26	Georgia	11/15/1986
17	Chris Martin	23	Alabama [B'Ham]	11/29/1980
17	Freddie Smith	22	Mississippi State	11/10/1979
17	Bob Harris	17	at Mississippi State	11/11/1978
17	Freddie Smith	22	Baylor	9/18/1976
	17 17 17	19 Kurt Crain 17 Chris Martin 17 Freddie Smith 17 Bob Harris	19         Kurt Crain         26           17         Chris Martin         23           17         Freddie Smith         22           17         Bob Harris         17	19         Kurt Crain         26         Georgia           17         Chris Martin         23         Alabama [B'Ham]           17         Freddie Smith         22         Mississippi State           17         Bob Harris         17         at Mississippi State

#### **Assisted Tackles**

	No	Player	Tackles	Opponent	Date
1.	15	Freddie Smith	24	Tennessee [B'Ham]	9/25/1976
2.	14	Bennie Pierce	19	Alabama [B'Ham]	11/30/1991
3.	13	Bennie Pierce	21	Southern Miss	10/5/1991
	13	Quentin Riggins	23	Florida	11/4/1989
	13	Kurt Crain	18	Florida State	11/7/1987
6.	12	James Willis	18	Georgia	11/17/1990
	12	Darrel Crawford	19	at Tennessee	9/30/1989
	12	Freddie Smith	23	Mississippi State	11/5/1977
	12	Freddie Smith	NA	Ole Miss	10/1/1977

#### Team

## Passing Yards

	Yds	Opponent	Site	Date	Additional Stats
1.	442	Florida	Gainesville, FL	10/31/1970	24-of-34, 4 TD
2.	429	Mississippi State	Starkville, MS	10/12/1996	29-of-42, 5 TD
3.	416	Georgia	Athens, GA	11/13/1999	24-of-32, 4 TD
4.	394	Michigan	Orlando, FL	1/1/2001	28-of-37, 3 TD
5.	387	Arkansas	Little Rock, AR	10/28/1995	34-of-52, 2 TD
6.	381	Louisiana Tech	Auburn	10/20/2001	28-of-48, 5 TD
7.	374	Tennessee [SEC]	Atlanta, GA	12/04/2004	27-of-36, 3 TD
8.	373	Ole Miss	Auburn	9/2/1995	29-of-41, 2 TD
9.	371	Kansas	Auburn	9/17/1988	19-of-27, 4 TD
10.	370	Army [Indy]	Shreveport, LA	12/31/1996	24-of-42, 2 TD
11.	360	Louisiana Tech	Auburn	10/11/1997	21-of-34, 4 TD
	360	Central Florida	Auburn	9/27/1997	27-of-40, 2 TD
13.	359	The Citadel	Auburn	9/25/2004	22-of-32, 0 TD
14.	352	Pacific	Auburn	9/9/1989	16-of-25, 5 TD
15.	351	Indiana [Peach]	Atlanta, GA	12/29/1990	31-of-48, 3 TD
	351	Ole Miss [Gator]	Jacksonville, FL	1/2/1971	27-of-43, 2 TD

#### **Rushing Yards**

	Yds	Opponent	Site	Date	<b>Additional Stats</b>
1.	565	SW Louisiana	Auburn	9/7/1985	58 carries, 5 TD
2.	526	Furman	Auburn	11/24/1946	4 TD
3.	455	Cincinnati	Auburn	11/10/1984	54 carries, 7 TD
4.	450	Maryland	Auburn	11/5/1983	61 carries, 3 TD
5.	439	Ole Miss	Auburn	10/5/1985	82 carries, 5 TD
6.	438	Richmond	Auburn	10/4/1980	63 carries, 6 TD
	438	Vanderbilt	Auburn	10/13/1979	45 carries, 6 TD
	438	Georgia	Auburn	11/18/1978	63 carries, 3 TD
9.	435	Wake Forest	Auburn	9/11/1982	57 carries, 4 TD
10.	429	Florida State	Auburn	10/12/1985	60 carries, 6 TD

## **Total Offense (All Games)**

	Yds	Opponent	Date	Additional Stats
1.	695	SW Louisiana	9/7/1985	565 rush/130 pass (76 plays)
2.	680	Kansas	9/17/1988	309 rush/371 pass (66 plays)
3.	664	Mississippi State (B'Ham)	11/7/1970	392 rush/272 pass (52 plays)
4.	652	Mississippi State	10/7/1995	332 rush/320 pass (87 plays)
5.	622	Cincinnati	11/10/1984	455 rush/167 pass (72 plays)
6.	621	Western Carolina	9/7/2002	345 rush/276 pass (79 plays)
7.	617	UT-Chattanooga	9/9/1995	317 rush/300 pass (66 plays)
8.	606	Ole Miss	10/5/1985	438 rush/168 pass (101 plays)
9.	593	The Citadel	9/25/2004	234 rush/359 pass (82 plays)
10.	592	Wake Forest	9/20/1969	390 rush/202 pass (74 plays)

## **Total Offense (SEC Games)**

	Yds	Opponent	Date	Additional Stats
1.	664	Mississippi State [B'Ham]	11/7/1970	392 rush/272 pass (52 plays)
2.	652	Mississippi State	10/7/1995	332 rush/320 pass (87 plays)
3.	606	Ole Miss	10/5/1985	438 rush/168 pass (101 plays)
4.	589	Kentucky	11/5/2005	388 rush/201 pass (70 plays)
5.	584	at Kentucky	9/30/1995	285 rush/299 pass (75 plays)
6.	566	at Florida	10/31/1970	144 rush/422 pass (72 plays)
7.	559	Ole Miss [Jacksonville, FL]	1/2/1971	208 rush/351 pass (84 plays)
8.	556	Florida	10/30/1971	315 rush/241 pass (78 plays)
9.	554	at Mississippi State	10/8/1994	229 rush/325 pass (70 plays)
	554	at LSU	9/18/1993	265 rush/289 pass (78 plays)



# **Individual Game Highs**

#### **Auburn's 200-yard Passing Games**

416, Ben Leard at Georgia (11/13/1999); 24-of-32, 4 TD 394, Ben Leard vs. Michigan (11/12001, Citrus); 28-of-37, 3 TD 394, Dameyune Craig at Miss. State (10/12/1996); 28-of-41, 4 TD 387, Patrick Nix at Arkansas (10/28/1995); 34-of-52, 2 TD, 2 int 381, Daniel Cobb vs. La Tech (10/20/2001); 28-of-48, 5 TD, 4 int 374, Jason Campbell vs. Tennessee (12/4/2004) [SEC Champ.]; 27-of-35, 3 TD, 1 int 372, Patrick Nix vs. Ole Miss (9/2/1995); 28-of-39, 1 TD

370, Dameyune Craig vs. Army (12/31/1996, Indy); 24-of-42, 2 TD, 1 int 366, Pat Sullivan at Florida (10/31/1970); 21-of-27, 4 TD 360, Dameyune Craig vs. Central Fla. (9/27/1997); 27-of-40, 2 TD, 1 int 355, Dameyune Craig vs. La. Tech (10/11/1997); 20-of-32, 4 TD, 3 int 351, Stan White vs. Indiana (12/29/1990, Peach); 31-of-43, 1 TD 351, Pat Sullivan vs. Ole Miss (1/2/1971, Gator); 27-of-43, 2 TD, 1 int 342, Brandon Cox vs. Georgia Tech (9/3/2005); 22-of-44, 2 TD, 4 int 342, Dameyune Craig at LSU (9/20/1997); 23-of-45, 2 TD 338, Stan White vs. Tennessee (9/29/1990); 30-of-58, 3 TD, 1 int 324, Stan White vs. Cal State Fullerton (9/8/1990); 21-of-35, 4 TD 321, Dameyune Craig at S. Carolina (10/4/1997); 24-of-39, 2 TD, 1 int 320, Pat Sullivan vs. Georgia (11/14/1970); 24-of-44, 0 TD, 2 int 319, Patrick Nix at Florida (10/15/1994); 28-of-51, 3 TD 317, Pat Sullivan vs. Alabama (11/28/1970); 22-of-38, 1 TD, 1 int 314, Stan White at Ole Miss (9/5/1992); 16-of-39, 1 TD, 4 int 312, Pat Sullivan vs. Georgia Tech (10/17/1970); 16-of-29, 3 TD, 1 int 311, Patrick Nix at Miss. State (10/8/1994); 16-of-23, 3 TD, 1 int 304, Ben Leard at LSU (9/18/1999); 16-of-23, 3 TD 297, Jason Campbell vs. Arkansas (10/16/2004); 17-of-19, 3 TD 290, Dameyune Craig vs. Georgia (11/16/1996); 22-of-35, 3 TD 290, Reggie Slack vs. Kansas (9/17/1988); 12-of-16, 4 TD 285, Ben Leard vs. LSU (9/19/1998); 21 of 38, 2 TD, 2 int 285, Reggie Slack at Tennessee (9/30/1989); 18-of-40, 1 TD, 1 int 282, Stan White at LSU (9/18/1993); 20-of-28, 1 TD 282, Jeff Burger vs. Vanderbilt (10/10/1987); 14-of-18, 2 TD 281, Pat Sullivan at Georgia Tech (10/16/1971); 26-of-34, 3 TD, 1 int 279, Brandon Cox at Georgia (11/12/2005); 16-of-28, 0 TD, 1 int 274, Patrick Nix vs. Miss. State (10/7/1995); 23-of-28; 2 TD, 1 int 274, Reggie Slack vs. Alabama (12/2/1989); 14-of-26, 0 TD, 1 int 274, Loran Carter vs. Miami (10/26/1968); 15-of-28, 3 TD, 3 int 272, Stan White vs. Louisiana Tech (10/6/1990); 24-of-37, 0 TD 272, Reggie Slack vs. S. Miss (11/5/1988); 14-of-23, 1 TD, 1 int 270, Jason Campbell vs. Alabama (11/22/2003); 18-of-27, 1 TD, 2 int 270, Dameyune Craig vs. Miss. State (11/1/1997); 20-of-54, 4 int 270, Jeff Klein vs. Central Florida (11/6/1999); 19-of-31, 2 TD, 2 int 269, Jeff Burger vs. Texas (9/5/1987); 16-of-22, 2 TD 268, Pat Sullivan vs. Tennessee (9/26/1970); 17-of-31, 1 TD, 2 int 267, Stan White vs. Florida (10/16/1993); 23-of-35, 1 TD 266, Ben Leard vs. Wyoming (8/31/2000); 12-of-19, 2 TD 265, Jeff Burger at Georgia Tech (10/17/1987); 30-of 46, 1 TD, 2 int 263, Reggie Slack vs. Georgia (11/12/1988); 20-of-34, 2 TD, 1 int 262, Dameyune Craig vs. Tennessee (12/6/1997); 14-of-34, 2 TD 262, Patrick Nix at Kentucky (9/30/1995); 18-of-27, 3 TD, 1 int 261, Patrick Nix vs. East Carolina (11/5/1994); 15-of-23, 2 TD 259, Dameyune Craig vs. Clemson (1/2/1998); 15-of-44 259, Patrick Nix vs. Alabama (11/18/1995); 18-of-36, 2 TD 258, Stan White vs. Southern Miss (10/5/1991); 23-of-43, 1 TD, 2 int 254, Daniel Cobb at Arkansas (10/27/2001); 22-of-40, 1 TD, 2 int 253. Brandon Cox vs. Ole Miss (10/28/2006): 21-of-34, 1 TD, 1 int 253, Pat Sullivan vs. Kentucky (10/2/1971); 16-of-25, 2 TD, 2 int 252, Jason Campbell at Tennessee (10/2/2004); 16-of-23, 2 TD, 1 int 252, Reggie Slack vs. Pacific (9/9/1989); 9-of-10, 4 TD, 1 int 251, Brandon Cox vs. Arkansas State (11/4/2006); 12-of-21, 2 TD, 2 int 250, Pat Sullivan vs. Oklahoma (1/1/1972, Sugar); 20-of-44, 1 TD, 1 int 249, Brandon Cox vs. Mississippi State (9/9/2006); 18-of-27, 2 TD, 0 int 249, Dameyune Craig at Ole Miss (9/14/1996); 13-of-25, 3 TD, 1 int 248, Dameyune Craig vs. Northeast La. (11/9/1996); 17-of-32, 1 TD, 1 int 248, Stan White vs. New Mexico State (11/6/1993); 23-of-30, 3 TD 248, Pat Sullivan at Georgia (11/13/1971); 14-of-24, 4 TD 247, Jason Campbell at Vanderbilt (9/29/2001); 17-of-24, 1 TD 247, Dameyune Craig at Virginia (9/4/1997); 12-of-19, 2 TD, 1 int 247, Patrick Nix at Alabama (11/19/1994); 23-of-42, 0 TD, 1 int 246, Bobby Freeman vs. Tulane (10/30/1954); 11-of-17, 2 TD, 2 int 245, Brandon Cox vs. South Carolina (10/1/2005); 19-of-29, 1 TD 245, Jeff Klein vs. Florida (10/16/1999); 19-of-39, 2 TD, 2 int 245, Gabe Gross vs. Georgia (11/14/1998); 20-of-45, 1 TD, 3 int 245, Dameyune Craig vs. Ole Miss (9/13/1997); 19-of-29, 1 TD 245, Jeff Burger vs. UT-Chatt. (9/6/1986); 16-of-25, 3 TD, 2 int 244, Dameyune Craig at Arkansas (10/25/1997); 13-of-25, 1 TD 241, Mike Mann vs. Georgia Tech (10/20/1984); 11-of-17, 2 TD, 1 int 241, Pat Sullivan vs. Florida (10/30/1971); 15-of-30, 2 TD, 1 int 241, Pat Sullivan vs. Southern Miss (9/19/1970); 15-of-24, 3 TD 240, Ben Leard vs. Arkansas (10/28/2000); 19-of-30, 1 TD 238, Pat Sullivan vs. S. Miss (10/9/1971); 23-of-39, 3 TD, 1 int 237, Ben Leard vs. Alabama (11/20/1999); 26-of-39, 2 TD, 1 int 236, Stan White vs. Ga. Southern (8/31/1991); 14-of-27, 2 TD, 1 int 234, Jason Campbell at Ole Miss (10/30/2004); 11-of-22; 1 TD 233, Jeff Burger vs. Georgia (11/15/1986); 19-of-36, 1 TD, 3 int 232, Stan White vs. Alabama (11/30/1991); 13-of-26, 0 TD, 2 int



Ben Leard

231, Jason Campbell vs. Ole Miss (11/8/2003); 14-of-26, 1 TD 231, Dameyune Craig at Georgia (11/15/1997); 12-of-19, 1 TD 230, Reggie Slack at Georgia (11/18/1989); 19-of-27, 1 TD, 2 int 229, Brandon Cox vs. Kansas State (9/1/2007); 17-of-30, 1 TD, 2 int 229, Reggie Slack vs. North Carolina (10/1/1988); 22-of-30, 0 TD 228, Pat Sullivan at Kentucky (10/3/1970); 14-of-27, 0 TD, 1 int 227, Brandon Cox at Florida (9/29/2007); 17-of-26, 0 TD 226, Pat Washington at Texas (9/15/1984); 14-of-27, 0 TD, 1 int 225, Daniel Cobb vs. Arkansas (10/12/2002); 13-of-23, 1 TD, 2 int 225, Gabe Gross vs. Arkansas (10/31/1998); 13-of-20, 2 TD, 2 int 225, Ben Leard vs. LSU (9/17/2000); 21-of-30, 2 TD 224, Jason Campbell at Alabama (11/20/2004); 18-of-24, 1 TD, 1 int 224, Patrick Nix at Ole Miss (9/3/1994); 18-of-33, 1 TD 224, Stan White at Miss. State (10/27/1990); 16-of-27, 1 TD, 1 int 224, Reggie Slack vs. Akron (10/15/1988); 18-of-26, 0 TD, 1 int 224, Phil Gargis vs. Tennessee (9/25/1976); 10-of-13, 3 TD 224, Loran Carter vs. Mississippi State (11/11/1967); 4 TD, 4 int 222, Stan White at Tennessee (9/28/1991); 11-of-26, 1 TD, 2 int 222, Pat Sullivan vs. Mississippi State (11/7/1970); 15-of-19, 3 TD 221, Brandon Cox at LSU (10/22/2005); 16-of-40, 1 TD 221, Pat Sullivan at LSU (10/25/1969); 19-of-34, 2 TD, 1 int 220, Jason Campbell at Vanderbilt (9/13/2003); 12-of-19, 2 TD 220, Reggie Slack vs. Alabama (11/25/1988); 13-of-26, 0 TD, 1 int 220, Reggie Slack vs. Tennessee (9/24/1988); 14-of-18, 2 TD, 1 int 220, Loran Carter at Florida (11/2/1968); 17-of-30, 3 TD, 1 int 220, Jeff Burger vs. Florida (10/31/1987); 18-of-29, 1 TD 219, Patrick Nix vs. Florida (10/14/1995); 15-of-37; 1 TD, 2 int 219, Jeff Burger vs. East Carolina (9/20/1986); 10-of-18, 2 TD 218, Pat Sullivan vs. Florida (11/1/1969); 22-of-39, 2 TD 217, Patrick Nix at Georgia (11/11/1995); 15-of-27, 1 TD 217, Jeff Burger at Georgia (11/14/1987); 22-of-32, 2 TD, 2 int 217, Pat Sullivan vs. LSU (10/24/1970); 17-of-33, 0 TD, 3 int 215, Stan White vs. Georgia (11/14/1992); 16-of-26, 0 TD, 1 int 215, Stan White vs. Georgia (11/17/1990); 15-of-30, 1 TD, 1 int 215, Reggie Slack vs. La Tech (11/11/1989); 13-of-24, 1 TD, 2 int 214, Jason Campbell vs. Ball State (9/1/2001); 16-of-28, 1 TD 214, Dudley Spence vs. Wofford (11/11/1952); 11-of-13, 3 TD 213, Dameyune Craig vs. Alabama (11/22/1997); 14-of-33, 2 int 212, Brandon Cox vs. Tulane (10/12/2006); 16-of-19, 3 TD, 0 int 212, Stan White at Arkansas (10/30/1993); 15-of-26, 1 TD 212. Lloyd Nix vs. Miss. State (11/8/1958): 13-of-19. 1 TD. 1 int. 211, Brandon Cox vs. Clemson (12/31/2007, Chick-fil-A); 25-of-39, 0 TD, 1 int 211, Pat Sullivan at Tennessee (9/27/1969); 12-of-24, 2 TD, 5 int 211, Allen Parks vs. Georgia (11/17/1951); 14-of-28, 1 TD, 6 int 208, Gabe Gross at Alabama (11/21/1998); 14-of-34, 1 TD, 2 int 208, Stan White vs. Ole Miss (9/15/1990); 16-of-31, 1 TD 207, Dameyune Craig vs. Fresno St. (9/7/1996); 19-of-24, 2 TD, 1 int 205, Brandon Cox vs. Ole Miss (10/29/2005); 17-of-27, 1 TD 204, Patrick Nix vs. Georgia (11/12/1994); 18-of-34, 0 TD, 1 int 204, Pat Sullivan vs. Clemson (10/23/1971); 15-of-31, 1 TD, 3 int 203, Brandon Cox at Arkansas (10/15/2005); 17-of-26, 3 TD, 2 int 203, Stan White vs. SW Louisiana (11/9/1991); 17-of-22, 2 TD 202, Brandon Cox vs. Mississippi State (9/10/2005); 12-of-18, 2 TD 202, Ben Leard vs. Vanderbilt (9/30/2000); 14-of-27, 2 TD 201, Brandon Cox at Kentucky (11/5/2005); 13-of-21, 1 TD 201, Jason Campbell vs. Louisiana Tech (10/9/2004), 13-of-18, 2 TD 200, Blake Field vs. Western Kentucky (9/24/2005), 13-of-22, 3 TD 200, Stan White at Georgia (11/13/1993); 17-of-28, 1 TD, 1 int 200, Pat Sullivan vs. Kentucky (11/4/1969); 14-of-29, 4 TD, 2 int

#### 300- and 200-Yard Passing Game Leaders

#### 300-yard passing Games

6 -Dameyune Craig (1994-97) 5 -Pat Sullivan (1969-71)

4 -Patrick Nix (1992-95) 4 -Stan White (1990-93)

2- Ben Leard (1997-99)

1-Brandon Cox (2005) 1-Jason Campbell (2001-04) 1- Daniel Cobb (2001)

#### 200-yard passing Games

21-Pat Sullivan (1969-71) 19-Stan White (1990-93) 18-Dameyune Craig (1994-97)

15-Brandon Cox (2004-07) 13-Patrick Nix (1992-95) 12-Reggie Slack (1986-89)

11-Jason Campbell (2001-04) 10-Ben Leard (1997-99)

#### **Opponent 300-yard Passing Games**

484, Scott Hunter, Alabama (11/29/1969); 30-of-55, 2 TD, 2 int 426, Eric Zeier, Georgia (11/13/1993); 34-of-53, 3 TD, 2 int 422, Luke McCown, La Tech (10/21/2000); 47-of-65, 4 TD, 2 int 386, Danny Wuerffel, Florida (10/16/1993); 25-of-50, 3 TD, 2 int 381, Luke McCown, La Tech (10/20/2001); 27-of-52, 3 TD, 5 int 380, Danny Wuerffel, Florida (10/14/1995); 20-of-34, 4 TD, 1 int 374. Vic Penn, Central Florida (11/6/1999); 29-of-52, 1 TD, 2 int 373, Peyton Manning, Tennessee (12/6/1997); 25-of-43, 4 TD, 2 int 369, John Reaves, Florida (11/1/1969); 33-of-66, 2 TD, 9 int 364, Rex Grossman, Florida (10/13/2001); 25-of-42, 2 TD, 4 int 362, Mike Bobo, Georgia (11/15/1997); 29-of-43, 3 TD, 1 int 360, Mike Bobo, Georgia (11/16/1996); 21-of-37, 2 TD 358, Jay Venuto, Wake Forest (10/27/1979); 23-of-43, 1 TD, 1 int 357, Eric Thomas, Florida State (10/13/1984); 18-of-29, 4 TD 355, Casey Clausen, Tennesse (10/4/2003); 30-of-47, 2 TD, 1 int 355, Andy Kelly, Tennessee (9/28/1991); 23-of-35, 3 TD, 1 int 355, Boomer Esiason, Maryland (11/5/1983); 23-of-37, 3 TD 351, Quincy Carter, Georgia (11/14/1998); 23-of-37, 2 TD, 3 int 346, Danny Wuerffel, Florida (10/19/1996); 17-of-30, 3 TD, 1 int 343, Dan Manucci, Kansas State (9/16/1978); 19-of-39, 3 TD, 2 int 340, Gary Hollingsworth, Alabama (12/2/1989); 27-of-49, 2 TD, 2 int 338, Bubba Wyche, Tennessee (11/9/1968); 25-of-45, 2 TD, 2 int 336, Wayne Peace, Florida (10/29/1983); 29-of-41, 2 TD 335, Andre' Woodson, Kentucky (11/5/2005); 26-of-43, 1 TD, 1 int 329, Bernie Kosar, Miami (8/28/1984); 21-of-38, 2 TD, 2 int 325, Clint Stoerner, Arkansas (10/25/1997); 20-of-43, 2 TD, 1 int 319, Matt Flynn, LSU (10/20/2007); 22-of-35, 3 TD, 1 int 319, Quincy Carter, Georgia (11/13/1999); 26-of-37, 2 TD 310, Doug Johnson, Florida (10/16/1999); 24-of-43, 1 TD, 2 int 308, Raymond Philyaw, Northeast La, (10/9/1996); 18-of-33, 1 TD, 1 int 305, Aaron Brooks, Virginia (9/4/1997); 25-of-41, 2 TD, 1 int 304, D.J. Shockley, Georgia (11/12/2005); 20-of-36, 2 TD 302, Freddie Kitchens, Alabama (11/18/1995); 19-of-43, 1 TD 302, Carson Palmer, USC (9/2/2002); 23-of-32, 1 TD, 2 int 301, John Stocco, Wisconsin (1/2/2006); 15-of-27, 2 TD

#### **Auburn's 100-yard Receiving Games**

263, Alexander Wright vs. Pacific (9/9/1989) - 5 rec, 4 TD 249, Ronney Daniels at Georgia (11/13/1999)- 9 rec, 2 TD 222, Willie Gosha at Arkansas (10/28/1995) - 17 rec 194, Terry Beasley vs. Kentucky (10/2/1971) - 9 rec, 1 TD 176, Terry Beasley at Florida (10/31/1970) - 7 rec, 3 TD 175, Frank Sanders at Mississippi State (10/8/1994) - 6 rec, 2 TD 173. Frank Sanders vs. East Carolina (11/5/1994) - 6 rec. 2 TD 161, Robert Baker at Ole Miss (9/14/1996) - 5 rec, 2 TD 160, Freddy Weygand vs. Georgia Tech (10/20/1984) - 5 rec, 2 TD 156, Tim Carter at Arkansas (10/27/2001)- 7 rec, 1 TD 152, Freddie Hyatt vs. UT-Chattanooga (9/17/1966) - 7 rec, 1 TD 151, Karsten Bailey at Virginia (9/4/1997) - 4 rec, 2 TD 151, Tim Christian vs. Miami (10/26/1968) - 7 rec, 1 TD 150, Ben Obomanu vs. Ole Miss (11/8/2003)- 6 rec, 1 TD 150, Lawyer Tillman vs. Georgia (11/15/1986) - 9 rec, 2 TD 149, Tyrone Goodson vs. Central Florida (9/27/1997) - 5 rec 147, Freddy Weygand at Florida State (10/13/1984) - 4 rec 145, Tyrone Goodson vs. Miss. State (10/12/1996) - 10 rec, 2 TD 143, Terry Beasley vs. Ole Miss (1/1/1971) - 8 rec, 1 TD 143, Ronney Daniels vs. Central Florida (11/6/1999) - 10 rec. 141, Alexander Wright vs. Alabama (12/2/1989) - 7 rec 141, Chris Vacarella vs. Tennessee (9/25/1976) - 4 rec, 1 TD 138, Tyrone Goodson vs. Louisiana Tech (10/11/1997) - 8 rec, 2 TD 138, Freddie Hyatt vs. Mississippi State (11/11/1967) - 8 rec, 3 TD 137, Tyrone Goodson vs. Ole Miss (9/13/97) - 6 rec, 1 TD 135, Devin Aromashodu at Georgia (11/12/2005) - 4 rec 134, Frank Sanders at Arkansas (10/30/1993) - 7 rec 134, Terry Beasley vs. LSU (10/24/1970) - 5 rec 132, Willie Gosha vs. Army [Indy] (12/31/1996) - 10 rec, 1 TD 131, Terry Beasley vs. Alabama (11/28/1970) - 9 rec 130. Clifton Robinson vs. LSU (9/19/1998) - 9 rec.

130, Terry Beasley at Georgia (11/13/1971) - 4 rec, 2 TD

# **Individual Game Highs**



- 129, Alexander Wright at Tennessee (9/30/1989) 4 rec, 1 TD
- 128, Jimmy Phillips vs. Florida State (11/24/1956), 6 rec, 1 TD
- 128, Frank Sanders vs. Arkansas (10/29/1994) 7 rec, 1 TD
- 127, Tyrone Goodson at LSU (9/20/1997) 6 rec
- 125, Lawyer Tillman vs. Syracuse [Sugar] (1/1/1988) 6 rec, 1 TD
- 121, Deandre Green vs. Louisiana Tech (10/20/2001), 8 rec, 2 TD
- 120. Fred Baxter vs. Alabama (11/30/1991) 5 rec
- 120, Byron Franklin vs. Georgia (11/15/1980) 7 rec, 2 TD
- 120, Ronney Daniels at LSU (9/18/1999) 2 rec, 2 TD
- 118, Erk Russell vs. Georgia (11/12/1949) 3 rec, 1 TD
- 117, Thomas Bailey at Florida (10/15/1994) 10 rec, 1 TD
- 117, Jeris McIntyre at Vanderbilt (9/13/2003)- 4 rec, 2 TD
- 117, Freddy Weygand vs. Akron (10/15/1988) 5 rec, 1 TD 117, Terry Beasley vs. Oklahoma (1/1/1972) - 6 rec
- 116, Courtney Taylor vs. Arkansas State (11/4/2006) 4 rec, 1 TD
- 116, Tyrone Goodson vs. Fresno State (9/7/1996) 7 rec, 1 TD
- 116, Terry Beasley vs. Tennessee (9/26/1970) 5 rec, 1 TD
- 115, Karsten Bailey at Georgia (11/15/1997) 4 rec, 1 TD
- 115, Tyrone Goodson vs. Ole Miss (9/2/1995) 7 rec
- 115, Andy Fuller at Florida (10/15/1994) 7 rec, 1 TD
- 114, Karsten Bailey vs. Georgia (11/14/1998) 9 rec, 1 TD 114, Lawyer Tillman vs. Florida (10/31/1987) - 5 rec, 1 TD
- 113, Marcel Willis vs. Syracuse (9/28/2002)- 3 rec
- 113, Ronney Daniels vs. Mississippi State (10/9/1999) 4 rec, 1 TD
- 113, Karsten Bailey vs. Arkansas (10/31/1998) 5 rec, 1 TD
- 112, Tyrone Goodson vs. Mississippi State (11/1/1997) 4 rec 112, Greg Taylor vs. Louisiana Tech (10/6/1990) - 8 rec
- 112, Alvin Bresler vs. Georgia (11/14/1970) 7 rec
- 111, Rodgeriqus Smith vs. Ole Miss (10/27/2007) 8 rec, 1 TD 111, Courtney Taylor vs. Tennessee {SEC] (12/4/2004) 6 rec, 1 TD
- 109, Karsten Bailey at Arkansas (10/25/1997) 5 rec, 1 TD 109, Greg Taylor vs. Vanderbilt (10/13/1990) - 5 rec, 2 TD
- 108, Courtney Taylor at Ole Miss (10/28/2006) 8 rec
- 108, Alexander Wright vs. Kansas (9/17/1988) 3 rec, 1 TD
- 108, Mike Currier vs. Tennessee (9/27/1969) 3 rec, 2 TD
- 108, Jimmy Pettus vs. Mississippi State (11/8/1958) 5 TD, 3 rec
- 107, Chris Woods vs. TCU (9/5/1981) 5 rec
- 107, Lee Hayley vs. Wofford (10/11/1952) 2 rec, 1 TD 106, Greg Taylor vs. Tennessee (9/29/1990) - 8 rec, 2 TD
- 105, Dave Ridgeway vs. Georgia (11/17/1951) 5 rec, 1 TD
- 105, Markeith Cooper at LSU (9/18/1999)- 5 rec
- 104, Tyrone Goodson vs. Mississippi State (10/7/1995) 5 rec
- 104, Lawyer Tillman vs. Alabama (11/25/1988) 3 rec
- 104, Freddie Hyatt vs. Kentucky (10/7/1967) 3 rec, 2 TD
- 103, Courtney Taylor vs. Mississippi State (9/9/1906) 9 rec
- 103, Terry Beasley at Kentucky (10/3/1970) 4 rec, 2 TD
- 103, Doug Brasse at Clemson (10/10/1970) 2 rec
- 103, Terry Beasley vs. Kentucky (11/4/1969) 4 rec, 2 TD
- 102, Rodgeriqus Smith at Florida (9/29/2007) 9 rec 102, Devin Aromashodu vs. Arkansas (10/16/2004) - 4 rec, 1 TD
- 102, Jeff Gilligan at Kentucky (10/11/1975) 2 rec, 1 TD
- 102, Terry Beasley vs. Alabama (11/27/1971) 8 rec, 1 TD
- 102, Alvin Bresler vs. Ole Miss [Gator] (1/1/1971) 4 rec, 1 TD
- 101, Dick Schmalz at Georgia Tech (10/16/1971) 7 rec, 1 TD
- 100, Jeris McIntyre vs. Louisiana-Monroe (11/1/2003)- 4 rec, 1 TD
- 100, Terry Beasley vs. Southern Miss (10/9/1971) 11 rec, 1 TD
- 100, Jimmy Laster vs. UT-Chattanooga (10/4/1958) 2 rec, 2 TD

#### **100-Yard Receiving Game Leaders**

- 12- Terry Beasley (1969-71) 9- Tyrone Goodson (1993-97)
- 5- Karsten Bailey (1995-98)
- 4- Courtney Taylor (2003-06)
- 4 -Ronney Daniels (1999) 4- Frank Sanders (1991-94)
- 4- Alexander Wright (1986-89)
- Lawyer Tillman (1985-88)
- 3- Greg Taylor (1987-90) 3- Freddy Weygand (1984-88) 3- Freddie Hyatt (1965-67)
- Rodgeriqus Smith (2005-pres.)
- 2- Devin Aromashodu (2002-05)
- Jeris McIntyre (2000-03)
- Willie Gosha (1993-96)
- Alvin Bresler (1968-70)
- Ben Obomanu (2002-05) Marcel Willis (1999-02)
- 1- Deandre Green (2000-01)
- Tim Carter (1998-01) Clifton Robinson (1997-99)
- 1-Markeith Cooper (1996-99) 1- Robert Baker (1995-96)
- 1- Andy Fuller (1992-95)
- Thomas Bailey (1991-94) 1- Fred Baxter (1990-92)
- 1- Chris Woods (1980-83)
- 1- Byron Franklin (1977-80)

- 1- Chris Vacarella (1973-76)
- 1- Jeff Gilligan (1975) 1- Dick Schmalz (1969-71)
- 1- Doug Brasse (1969-71)
- 1- Mike Currier (1967-69)
- 1- Tim Christian (1966-68) 1- Jimmy Pettus (1958-60)
- 1- Jimmy Laster (1957-58) 1- Jimmy Phillips (1955-57)
- 1- Lee Hayley (1951-52) 1- Dave Ridgeway (1950-51)
- 1- Erk Russell (1946-49)

#### **Auburn's 150-yard Rushing Games**

- 307, Curtis Kuykendall at Miami (11/24/1944) 33 carries 290, Bo Jackson vs. SW Louisiana (9/7/1985) - 23 carries
- 256, Bo Jackson vs. Alabama (12/3/1983) 20 carries
- 250, Joe Cribbs vs. Georgia (11/18/1978) 34 carries
- 249, Rudi Johnson vs. Louisiana Tech (10/21/2000)- 33 carries
- 246, Stephen Davis vs. Arkansas (10/29/1994) 27 carries
- 242, Bo Jackson at Georgia Tech (10/19/1985) 32 carries
- 240, Bo Jackson vs. Ole Miss (10/5/1985) 38 carries
- 226, James Brooks at Kansas State (9/16/1978) 30 carries
- 224, Ronnie Brown at Ole Miss (11/2/2002)- 33 carries 222, Travis Tidwell vs. Furman (10/5/1946) - 18 carries
- 219, Tommie Agee vs. Maryland (11/5/1983) 24 carries
- 219, Joe Cribbs vs. Vanderbilt (10/13/1979) 14 carries 218, Kenny Irons at LSU (10/22/2005) - 27 carries
- 214, Bobby Hunt vs. Mississippi State (11/7/1959) 16 carries
- 211, James Bostic vs. Arkansas (10/31/1992) 32 carries
- 210, James Brooks at LSU (10/11/1980) 30 carries
- 207, Brent Fullwood vs. Tennessee (9/27/1986) 18 carries
- 205, Bo Jackson vs. Southern Miss (9/14/1985) 30 carries
- 204, James Brooks vs. Richmond (10/4/1980) 30 carries
- 204, Carnell Williams vs. Alabama (11/22/2003)- 26 carries
- 202, Carnell Williams vs. Syracuse (9/28/2002)- 40 carries
- 200, James Brooks at Georgia (11/17/1979) 13 carries
- 196, Bo Jackson vs. Florida (10/29/83) 16 carries
- 186, Stephen Davis vs. Georgia (11/12/1994) 32 carries
- 185, Carnell Williams vs. Tennessee (10/4/2003)- 36 carries
- 184, Ronnie Brown vs. Penn State (1/1/2003) 37 carries [Capital One]
- 183, Kenny Irons vs. Washington State (9/2/2006) 20 carries
- 183, James Bostic at Georgia (11/13/1993) 19 carries
- 183, Brent Fullwood vs. Ga. Tech (10/18/1986) 21 carries 182, Kenny Irons at Arkansas (10/15/2005) - 33 carries
- 182, Brandon Jacobs vs. Mississippi State (10/18/2003)- 31 carries
- 179, Kenny Irons at Georgia (11/12/0505) 37 carries 179, Brent Fullwood at Miss, State (10/25/1986) - 16 carries
- 178, Fob James vs. UT-Chattanooga (9/24/1955) 14 carries
- 177, Carnell Williams at Arkansas (10/27/2001)- 19 carries
- 177, Mitzi Jackson vs. Memphis (9/13/1975) 21 carries
- 176, Bo Jackson vs. Florida State (10/12/1985) 30 carries
- 175, James Brooks at Georgia Tech (10/20/1979) 20 carries
- 174, Rudi Johnson vs. Wyoming (8/31/2000)- 27 carries 173, Brent Fullwood vs. SW Louisiana (9/7/1985) - 11 carries
- 172, James Joseph vs. Miss. State (10/28/1989) 35 carries



Stephen Davis

172, Stacy Danley vs. Georgia (11/12/1988) - 38 carries 172, Lionel James vs. Southern Mississippi (9/10/1983) - 16 carries 170, Carnell Williams vs. Vanderbilt (9/14/2002)- 20 carries 169, Bo Jackson vs. Mississippi State (10/26/1985) - 28 carries 167, Carnell Williams at Georgia (11/10/2001)- 41 carries 167, Wallace Clark at Kentucky (10/3/1970) - 13 carries 166, Brent Fullwood at Florida (11/1/1986) - 27 carries 166, Joe Cribbs at Georgia (11/17/1979) - 27 carries 165, Rudi Johnson at Ole Miss (9/9/2000)- 29 carries 164, Joe Childress vs. Miami (11/6/1954) - 29 carries 163, Ronnie Brown at Florida (10/19/2002)- 22 carries 163, James Brooks at Florida (11/1/1980) - 33 carries 162, Tristan Davis at Kentucky (11/5/2005) - 8 carries 162, Stephen Davis vs. Mississippi State (10/7/1995) - 20 carries 162, Tom Bryan at Georgia (11/13/1965) - 19 carries 161, Carnell Williams vs. Mississippi State (10/18/2003)- 15 carries 160, Casinious Moore vs. Mississippi State (10/6/2001) - 20 carries 160, Phil Gargis vs. Georgia (11/16/1974) - 24 carries 159, James Brooks vs. Mississippi State (10/25/1980) - 29 carries 159, Joe Cribbs at Mississippi State (11/11/1978) - 36 carries 158, Stephen Davis at Ole Miss (9/3/1994) - 33 carries 157, Stacy Danley vs. Alabama (11/27/1987) - 26 carries 156, Ben Tate vs. Tulane (10/21/2006) - 26 carries 156, James Brooks vs. Tennessee (9/30/1978) - 17 carries 155, Brent Fullwood vs. East Carolina (11/9/1985) - 14 carries 155, George Peoples vs. Alabama (11/28/1981) - 26 carries 154, Jimmy Sidle vs. Florida (11/2/1963) - 18 carries 152, Rudi Johnson vs. Georgia (11/11/2000)- 34 carries 152, Stephen Davis at Georgia (11/11/1995) - 28 carries 152, Terry Henley vs. UT-Chattanooga (9/23/1972) - 22 carries

## 150, Terry Henley vs. Ole Miss (10/7/1972) - 33 carries **100-Yard Rushing Game Leaders**

150, Carnell Williams at Arkansas (10/11/2003)- 35 carries

150, Joe Cribbs vs. Wake Forest (10/28/1978) - 27 carries

- 21- Bo Jackson (1982-85) 16- Carnell Williams (2001-04)
- 13- James Brooks (1977-80)
- 13- Joe Cribbs (1976-79)
- 12- Stephen Davis (1993-95)
- 12- Brent Fullwood (1983-86)
- 11-Kenny Irons (2005-06)
- 10 Rudi Johnson (2000)
- 10- James Bostic (1991-93)
- 8- Ronnie Brown (2000-04) 7- James Joseph (1986-90)
- 6- Stacy Danley (1987-89)
- 6- Lionel James (1980-83) 5- Terry Henley (1970-72)
- 5- Jimmy Sidle (1962-64)
- 5- Fob James (1952-55)
- 4- William Andrews (1976-78)
- 4- Phil Gargis (1974-76) 4- Mitzi Jackson (1973-75)

## **Opponent 150-yard Rushing Games**

- 241, Fred Talley, Arkansas (10/12/2002)- 1 TD
- 233, Bobby Marlow, Alabama (12/1/1951) 3 TD
- 232, Cecil Collins, LSU (9/20/1997) 2 TD
- 225, Reggie Cobb, Tennessee (9/30/1989) 1 TD 221, Johnny Musso, Alabama (11/28/1970) - 1 TD
- 213, Brian Calhoun, Wisconsin (1/2/2006) 1 TD
- 204, Bobby Humphrey, Alabama (11/29/1986)
- 203, Kevin McLee, Georgia (11/13/1976) 1 TD
- 199, Santonio Beard, Alabama (11/17/2001) 2 TD
- 196, Errict Rhett, Florida (10/16/1993) 1 TD 192, Gene Jelks, Alabama (11/30/1985) - 2 TD
- 186, Madre Hill, Arkansas (10/28/1995) 1 TD
- 182, Gerald Riggs, Tennessee [SEC] (12/4/2004) 2 TD
- 177, Herschel Walker, Georgia (11/13/1982) 2 TD 177, Larry Gressette, Clemson (11/24/1951) - 1 TD
- 173, Lew Thomas, Vanderbilt (9/29/2001)- 2 TD 170, Larry Key, Florida State (11/22/1977) 2 TD
- 169, Earnest Graham, Florida (12/2/2000) 168, Bobby North, Georgia Tech (10/15/1949) - 1 TD
- 167, Johnny Musso, Alabama (11/27/1971) 2 TD
- 165, Herschel Walker, Georgia (11/14/1981) 1 TD 164, Moe Williamson, Kentucky (9/30/1995) - 2 TD
- 164, Sherman Williams, Alabama (11/19/1994) 1 TD 163, Fred Cone, Clemson (11/25/1950) - 3 TD
- 161, Fred Talley, Arkansas (10/28/2000)- 1 TD
- 158, Al Pollard, Georgia (11/13/1976) 2 TD 157, Torin Kirtsey, Georgia (11/11/1995) - 2 TD
- 153, Reggie Taylor, Cincinnati (11/8/1986) 1 TD



# **Longest Plays**

- 1. 92, Ralph O'Gwynne vs. Loyola (11/21/1936)
- 88, Brent Fullwood at Mississippi State (10/25/1986)
- 87, Lionel James vs. Georgia (11/13/1982)
- 85, Joe Cribbs vs. Alabama (11/26/1977)
- 84, Lionel James vs. Southern Miss (9/10/1983) [no TD] 84, Connie Frederick vs. Alabama (11/29/1969)
- 82, Phil Gargis vs. Florida State (10/23/1976)
- 80. Carnell Williams vs. Alabama (11/22/2003)
  - 80, Bo Jackson vs. Florida (10/29/1983)
- 80, Travis Tidwell vs. Furman (11/24/1946)
- 11. 79, James Brooks vs. Vanderbilt (10/13/1979)
  - 79, Bobby Freeman vs.Wofford (10/5/1951)
  - 79, Ralph O'Gwynne vs. B'Ham-Southern (9/25/1936)
- 78, Terry Henley at Clemson (10/10/1970)
  - 78, Rudi Johnson vs. Louisiana Tech (10/21/2000)
- 77, Eric Hines-Tucker vs. UT-Chattanooga (9/9/1995) 77, Jimmy Sidle vs. Florida State (11/23/1963)
  - 77, Jimmy Fenton vs. Birmingham-Southern (9/25/1936)
- 19. 76, James Joseph vs. Kansas (9/17/1988)
  - 76, Bo Jackson at Georgia Tech (10/19/1985)
  - 76, Bo Jackson vs. Southwestern Louisiana (9/7/1985) 76, Fob James vs. UT-Chattanooga (9/24/1955)
- 23. 75, Tristan Davis at Kentucky (11/5/2005)
- 75, Casey Kimbrell at Duke (11/4/1933)
- 74. Kenny Irons at LSU (10/22/2005)
  - 74, Lionel James vs. Mississippi State (10/22/1983) 74, Dick McGowan vs. Florida (11/26/1938)
- 28. 73, Alex Smith vs. Vanderbilt (10/12/1991)
- 29. 72, James Brooks at Kansas State (9/16/1978)
- 72, Carnell Williams vs. Mississippi State (10/18/2003)
  - 72, Carnell Williams, vs. Louiaiana Monroe (11/1/2003)
- 71, Bo Jackson vs. Alabama (12/3/1983)
- 33. 70, Brad Lester vs. Ball State (9/17/2005) [no TD]
  - 70, Rudi Johnson vs. Wyoming (8/31/2000)
  - 70, James Bostic vs. Alabama (11/20/1993)
  - 70, Brent Fullwood vs. SW Louisiana (9/7/1985)
  - 70, Bobby Hoppe vs. Mississippi State (11/10/1956)
- 69, Collis Campbell at Florida State (10/13/1984)
- 69, Bo Jackson vs. Alabama (12/3/1983) 69, Sam Dejarnette vs. Richmond (10/4/1980)
- 41. 68, Kenny Irons vs. Ball State (9/17/2005)
- 68, Tommie Agee vs. Florida State (10/12/1985) [no TD]
- 68, James Brooks at Georgia Tech (10/20/1979)
- 68, James Brooks at Kansas State (9/16/1978)
- 68, Dwight Hurston vs. Georgia Tech (10/19/1968)
- 68, Fob James vs. Kentucky (10/8/1955)
- 68, Jackie Creel vs. Louisiana College (11/3/1951)
- 48. 67, Mario Fannin vs. New Mexico State (9/22/2007)
  - 67, Bo Jackson at Georgia (11/16/1985)
  - 67, Lionel James vs. Wake Forest (9/11/1982)
  - 67, James Brooks vs. Georgia (11/17/1979)
- 66, Alex Smith vs. Cal State Fullerton (9/8/1990) [no TD] 66, James Brooks vs. Mississippi State (11/10/1979)
- 65, Carnell Williams vs. Vanderbilt (9/14/2002)
  - 65, Brent Fullwood vs. Cincinnati (11/10/1984)
  - 65, Bobby Freeman vs. Georgia (11/14/1953)
- 57. 64, Reid McMilion vs. Southern Miss (9/25/1993) [no TD]
- 63, Tony Richardson vs. So. Miss (11/10/1990) [no TD]
- 63, George Peoples vs. Alabama (11/28/1981)
- 62, Markeith Cooker vs. Fresno State (9/7/1996) 62, Jim Reynolds vs. Maryland (10/25/1958)
- 62, Ed Dyas vs. UT-Chattanooga (10/4/1958)
- 61, Mitzi Jackson vs. Memphis (9/13/1975)
- 61, Fob James vs. UT-Chattanooga (9/24/1955)
- 60, Joe Cribbs vs. Georgia (11/18/1978) 60, Charlie Trotman vs. Georgia (11/18/1978)

#### Pass

- 1. 87, Jason Campbell-Silas Daniels vs. La Tech (10/9/2004)
- 85, Reggie Slack-James Joseph vs. Kansas (9/17/1988) 85, Pat Sullivan-Alvin Bresler vs. Ga. Tech (10/17/1970)
- 84, Ben Leard-Ronney Daniels at LSU (9/18/1999)
- 83, Reggie Slack-Alexander Wright at Tenn. (9/30/1989) 81, Dudley Spence-Lee Hayley vs. Wofford (10/11/1952) 6.
- 80, Pat Sullivan-Terry Beasley at Florida (10/31/1970)
- 78, Ben Leard-Ronney Daniels at Georgia (11/13/1999)

- 78, Stan White-Joe Frazier at Tennessee (9/28/1991)
- 78, Reggie Slack-Alexander Wright vs. Pacific (9/9/1989)
- 78, Bobby Hunt-Lamar Rawson at Miami (10/23/1959) 77, Dameyune Craig-Karsten Bailey at Virginia. (9/4/1997)
- 76, Dameyune Craig-Karsten Bailey at Georgia. (11/15/1997)
- 75, Daniel Cobb-Marcel Willis vs. Syracuse (9/28/2002)
- 75, Reggie Slack-Alexander Wright vs. Tenn. (9/24/1988) 74, Charlie Trotman-Byron Franklin vs. Ala. (11/26/1977)
- 73, Reggie Slack-Alexander Wright vs. Pacific (9/9/1989)
- 73, Pat Sullivan-Terry Beasley at Kentucky (10/3/1970)
- 72, Jason Campbell-Tim Carter at LSU (12/1/2001)
- 72, Clyde Baumgartner-Jeff Gilligan at Kentucky. (10/11/1975) 72, Pat Sullivan-Terry Beasley vs. Tennessee (9/26/1970)
- 71, Lloyd Nix-Red Phillips at Houston (10/26/1957)
- 71, William Tucker-Robert Briggs at Vanderbilt (10/29/1949)
- 70, Dameyune Craig-Karsten Bailey at Arkansas (10/25/1997)
  - 70, Pat Sullivan-Terry Beasley at Georgia (11/13/1971)
  - 70, Pat Sullivan-Mark Currier at Tennessee (9/27/1969)
  - 70, Loran Carter-Mark Currier vs. Alabama (11/30/1968)
  - 70, Loran Carter-Freddie Hyatt vs. Kentucky (10/7/1967) 70, Howell Tubbs-Red Phillips vs. Georgia (11/17/1956)
- 69, Dameyune Craig-Hicks Poor vs. Tenn. (12/6/1997) [SEC]
- 69, Alex Bowden-Freddie Hyatt vs. Florida (10/30/1965) 68, J. Campbell-Ben Obomanu vs. Ole Miss (11/8/2003)
- 68, Patrick Nix-Frank Sanders vs. East Caro. (11/5/1994) 68, Loran Carter-Tim Christian vs. Miami (10/26/1968)
- 68, William Tucker-George Davis at Georgia Tech (10/15/1949) 67, J. Campbell-D. Aromashodu vs. Arkansas (10/16/2004) 67, Dameyune Craig-Robert Baker at Ole Miss (9/14/1996)
- 67, Howell Tubbs-Red Phillips vs. Florida St. (11/24/1956) 39. 66, Ben Leard-Ronney Daniels vs. Wyoming (8/31/2000)

#### Interception Return

- 98, John Liptak vs. Georgia (11/15/1947)
- 96, Calvin Jackson vs. Florida (10/16/1993)
- 93, Walter McFadden vs. Tennessee Tech (11/3/2007)
- 88, David Langner vs. UT-Chattanooga (9/18/1971)
- 81, Lloyd Cheatham at Boston College (11/4/1939)
- 79, Tommy Lorino vs. Alabama (11/30/1957)
- 77, Jayson Bray vs. Tennessee (12/6/1997) [SEC] 76, Carl Christian at Florida (11/30/1946)
- 75, Fob James vs. Mississippi State (11/5/1955) 75, Joe Bob Mitchell vs. Oglethorpe (9/29/1934)
- 73, Chris Shelling at Georgia (11/13/1993)
- 68, George Atkins at Clemson (11/21/1953)
- 66, Jackie Burkett vs. Alabama (11/30/1957) 65, Takeo Spikes vs. Louisiana Tech (10/11/1997)
- 64, Larry Casher vs. Florida (10/16/1999)
- 59, Bryant Harvard vs. Miami (10/22/1960)

#### **Punt Returns**

- 1. 95, Bobby Freeman vs. Georgia (11/14/1953)
- 89, James Owens at Florida (10/31/1970)
- 83, Thomas Bailey vs. Ole Miss (9/14/1991)
- 81, Trey Gainous at Tennessee (9/24/1983)
- 79, Robert Baker vs. South Carolina (10/5/1996) 73, George Rose vs. UT-Chattanooga (10/12/1963)
- 72, Shane Wasden vs. Vanderbilt (10/13/1990)
- 70, Larry Willingham vs. Wake Forest (9/20/1969) 69, Freddie Weygand vs. Kansas (9/12/1987)
- 63, Mike Fuller vs. UT-Chattanooga (9/21/1974)
- 61, Jimmy Carter vs. Clemson (10/14/1967)
- 57, Robert Dunn vs. Kansas State (9/1/2007) 13. 55, Mike Fuller vs. UT-Chattanooga (9/21/1974)

#### **Kickoff Returns**


- 1. 110, Lewis Hardage at Georgia Tech (11/7/2008)
- 100, Tim Carter vs. LSU (9/16/2000)
- 100, Sam Dejarnette vs. Mississippi State (10/25/1980) 100, Jimmy Burson vs. UT-Chattanooga (10/8/1960) 100, Bobby Duke at Mississippi State (10/10/1953)
- 96, Brent Fullwood vs. Southern Miss (9/22/1984) 96, Mike Fuller at Georgia (11/17/1973) 96, Spec Kelly vs. Mississippi State (10/14/1938)
- 94, James Brooks vs. Duke (9/20/1980)
- 93, Brad Lester vs. Ball State (9/17/2005)
- 92, Rick Neel at Florida State (10/25/1975)
- 90, Billy Ball at Clemson (11/22/1947)
- 89, Larry Ellis at Florida (10/29/1966)
- 14. 88, James Pettus vs. Kentucky (10/10/1959)
- 87, Ray Pelfrey vs. Louisiana Tech (10/2/1948)
- 84, Wallace Clark at Kentucky (10/3/1970)

#### Punts

- 1. 87, Rufus Deal vs. Georgia Tech (10/28/1939)
- 77, Lewis Colbert vs. Southwestern Louisiana (9/7/1985)
- 71, Kody Bliss vs. Tulane (10/21/2006)
  - 71, Damon Duval vs. Northern Illinois (9/23/2000)
  - 71, Terry Daniel vs. Florida (10/16/1993)

#### Field Goal

- 1. 57, Philip Yost vs. Western Kentucky (9/27/2003)
  - 57, Neil O'Donoghue vs. Tennessee (9/25/1976)
- 56, John Riley at Tennessee (9/27/1969)
- 55, John Vaughn at Mississippi State (9/9/2006)
  - 55, Win Lyle vs. Tennessee (9/26/1987)
- 54, Neil O'Donoghue vs. Mississippi State (11/8/1975) 54, John Riley vs. Kentucky (10/4/1969)
- 53, Robert McGinty vs. Cincinnati (11/10/1984)
- 53, Neil O'Donoghue vs. Virginia Tech (10/4/1975)
- 52, John Vaughn vs. Washington State (9/2/2006)
- 52, Jaret Holmes vs. Clemson (1/2/1998) [Peach Bowl] 52, Win Lyle at Tennessee (9/26/1987)
- 52, Al Del Greco at Nebraska (10/3/1981)
- 52, Al Del Greco vs. Alabama (11/29/1980)
- 52, Jorge Portela vs. Florida (11/3/1979)
- 52, Neil O'Donoghue vs. Mississippi State (11/6/1976) 52, Gardner Jett vs. Colorado (12/30/1972) [Gator Bowl]
- 52, John Riley vs. Florida (11/1/1969)
- 51, Damon Duval vs. Ball State (9/1/2001)
- 51, Jorge Portela vs. Florida (10/29/1977)
- 51, John Riley vs. Clemson (10/14/1967) 22. 50, Neil O'Donoghue vs. Georgia Tech (10/16/1976)



**Philip Yost** 



## **All-Purpose Yards**

Year	Player Rush	Rec	KOR	PR	Yards
1966	Freddie Hyatt	475	245	0	739
1967	Freddie Hyatt	553	381	0	949
1968	Mike Currier	137	374	0	722
1969	Mickey Zofko 565	143	194	0	902
1970	Terry Beasley95	1051	0	0	1146
1971	Terry Beasley	846	0	0	859
1972	Terry Henley	33	58	0	934
1973	Mike Fuller 0	0	420	381	*827
1974	Secdrick McIntyre 839	0	0	0	839
1975	Rick Neel 4	0	489	129	622
1976	Joe Cribbs	59	490	80	800
1977	James Brooks 467	121	654	72	1314
1978	Joe Cribbs	30	17	84	1336
1979	James Brooks	15	577	0	1800
1980	James Brooks	63	226	56	1659
1981	Lionel James 561	39	0	0	600
1982	Lionel James	56	73	394	1302
1983	Bo Jackson	73	163	0	1449
1984	Brent Fullwood628	30	509	0	1167
1985	Bo Jackson 1786	73	0	0	1859
1986	Brent Fullwood1391	46	75	0	1512
1987	Lawyer Tillman1	600	0	0	599
1988	Stacy Danley 877	128	0	0	1005
1989	James Joseph 817	227	59	0	1103
1990	Herbert Casey8	439	348	11	790
1991	Thomas Bailey6	76	591	526	1187
1992	James Bostic 819	130	0	0	949
1993	James Bostic	40	0	0	1245
1994	Stephen Davis	92	0	0	1355
1995	Stephen Davis	128	0	0	1196
1996	Robert Baker4	526	454	230	1214
1997	Tyrone Goodson0	906	0	0	906
1998	Clifton Robinson	672	198	87	943
1999	Ronney Daniels 0	1068	0	0	1068
2000	Rudi Johnson 1567	70	0	0	1637
2001	Carnell Williams614	140	190	0	944
2002	Ronnie Brown	166	0	15	1189
2003	Carnell Williams	20	51	269	1647
2004	Carnell Williams	152	150	251	1718
2005	Kenny Irons	164	0	2	1459
2006	Kenny Irons	78	0	0	971
2007	Ben Tate903	144	36	0	1083
		* - incl	udes 26 vard	's in interd	eption return

## Inteceptions

Year	Player Int	Yards	Avg
1960	Bryant Harvard6	113	18.8
1961	Jimmy Burson 4	74	18.5
1962	Billy Edge2	63	31.5
	George Rose2	27	13.5
	David Rawson2	5	2.5
1963	Tucker Frederickson4	31	7.9
1964	N/A		
1965	Bill Cody	51	25.5
	Jack Thornton2	4	2.0
1966	four with2		
1967	Buddy McClinton4	39	9.7
1968	Donald Webb6	45	7.5
1969	Buddy McClinton9	92	10.2
1970	Dave Beck 6	57	9.5
1971	Johnny Simmons 4	30	7.5
1972	David Langner8	156	19.5
1973	Roger Mitchell6	83	14.0
	Jim McKinney6	48	8.0
1974	Jim McKinney5	66	13.2
1975	Kim Sellers2	38	19.0
1976	Danny Arnold2	1	0.5
1977	James McKinney5	49	9.8
1978	Clifford Toney5	36	7.2
1979	James McKinney4	67	16.8
1980	Clifford Toney5	23	4.6
1981	David King	44	14.6

1982	David King6	63	10.5
1983	David King	40	20.0
	Jimmie Warren 2	28	14.0
	Victor Beasley 2	11	5.5
1984	John Dailey	13	6.5
	Jonathan Robinson2	1	0.5
1985	Tommie Powell	114	19.0
1986	Chip Powell 5	94	18.8
	Alvin Briggs5	7	1.4
1987	Kurt Crain	38	7.6
1988	Greg Staples5	16	3.2
1989	John Wiley	0	0.0
1990	Dennis Wallace4	39	9.8
1991	Corey Barlow4	32	8.0
	Fred Smith4	32	8.0
1992	Chris Shelling 4	0	0.0
1993	Brian Robinson5	131	26.2
1994	Brian Robinson8	140	17.5
1995	7 tied with		
1996	Brad Ware4	83	20.8
	Jayson Bray4	41	10.3
1997	Brad Ware4	74	18.5
1998	Brad Ware	0	0.0
	Jayson Bray3	11	3.7
	Larry Casher	32	10.7
1999	Larry Casher 5	117	23.4
2000	Rodney Crayton 5	15	3.0
2001	Karlos Dansby5	41	8.2
2002	Carlos Rogers4	48	12.0
	Travaris Robinson 4	64	16.0
2003	Kevin Hobbs	33	11.0
	Will Herring	0	0.0
2004	Junior Rosegreen6	48	8.0
2005	8 tied with		
2006	Eric Brock2	26	13.0
	Will Herring2	16	8.0
	David Irons	0	0.0
2007	Jerraud Powers 4	35	8.8
	Patrick Lee4	34	8.5

## Tackles

Year	Player Solo	Asst	TT
1976	Freddie Smith	49	125
1977	Freddie Smith	79	193
1978	Harris Rabren	47	110
1979	Freddie Smith	57	162
1980	Chris Martin	42	124
1981	Danny Skutack	48	125
1982	Gregg Carr73	52	125
1983	Gregg Carr91	45	136
1984	Ben Thomas	75	141
1985	Tracy Rocker52	41	93
1986	Kurt Crain	71	156
1987	Kurt Crain	81	168
1988	Quentin Riggins 61	59	120
1989	Quentin Riggins	87	165
1990	James Willis	56	123
1991	Darrel Crawford	77	153
1992	James Willis	53	126
1993	Jason Miska68	57	125
1994	Anthony Harris63	53	116
1995	Marcellus Mostella	66	128
1996	Takeo Spikes	44	119
1997	Takeo Spikes	43	136
1998	Leonardo Carson 50	40	90
1999	Alex Lincoln	47	92
2000	Alex Lincoln 50	27	77
2001	Dontarrious Thomas	62	122
2002	Mark Brown	66	97
2003	Karlos Dansby50	34	84
2004	Travis Williams58	22	80
2005	Will Herring34	35	69
2006	Will Herring45	27	72
2007	Josh Thompson32	35	67



## Punt Return Yardage

1066	Player No	Yards	Avg
1966	Bobby Beaird29	266	9.3
1967	Jimmy Carter38	473	12.4
1968	Donald Webb	178	6.
1969	Buddy McClinton	204	10.
1970	Larry Willingham	277	12.
1971	James Owens	185	61.
1972	David Langner	165	13.
1973	Mike Fuller	381	19.
1974	Mike Fuller30	502	16.
1975	Rick Neel	129	6.
1976	Joe Cribbs	80	8.
1977	James Brooks	72	7.
1978	Joe Cribbs	84	7.
1979	Joe Cribbs	145	7.
1980	Darryl Wilks9	77	8.
1981	Chuck Clanton	90	10.
1982	Lionel James	394	15.
1983	Trey Gainous	170	11.
1984	Trey Gainous	277	8.
1985	Trey Gainous	267	8.
1986	Trey Gainous	237	8.
1987	Freddy Weygand	180	13.
1988	Shane Wasden	199	7.
1989	Shane Wasden	216	8.
1990	Shane Wasden	302	10.
1991	Thomas Bailey	528	12.
1992	Thomas Bailey	274	9.
1993	Thomas Bailey27	210	7.
1994	Thomas Bailey28	158	5.
1995	Robert Baker	233	9.
1996	Robert Baker	230	10.
1997	Markeith Cooper14	142	10.
1998	Clifton Robinson	87	6.
1999	Markeith Cooper	171	10.
2000	Clifton Robinson	169	7.
2001	Joe Walkins	167	11.
2002	Roderick Hood	417	11.
2003	Tre Smith	327	9.
2004	Carnell Williams	251	11.
2005	Tre Smith	203	7.
2006	Robert Dunn	120	5.
2007	Robert Dunn	301	9.

## Kickoff Return Yardage

Year	Player N	0	Yards	Avg
1966	Larry Ellis1	1	246	22.4
1967	Freddie Hyatt1	7	381	22.4
1968	Mark Currier	6	374	23.3
1969	Mickey Zofko	8	194	24.2
1970	Wallace Clark	6	185	30.8
1971	James Owens	9	254	28.2
1972	David Langner1	3	369	28.4
1973	Mike Fuller1	6	420	26.3
1974	Rick Neel	9	195	21.7
1975	Rick Neel	7	478	28.1
1976	Joe Cribbs	1	490	23.3
1977	James Brooks	7	654	24.2
1978	James Brooks	2	269	22.4
1979	James Brooks	1	577	27.5
1980	James Brooks	8	226	28.3
1981	Clayton Beauford1	8	389	21.6
1982	Bo Jackson	7	154	21.3
1983	Bo Jackson	7	163	23.3
1984	Brent Fullwood	2	509	23.1
1985	Brent Fullwood	0	197	19.7
1986	Tommy Agee	0	215	21.5
1987	Freddy Weygand	9	194	21.6
1988	Alexander Wright	0	226	22.6
1989	Alexander Wright	5	180	36.0
1990	Herbert Casey1	5	348	23.2
1991	Thomas Bailey2	4	591	24.6
1992	Thomas Bailey1	1	209	19.0
1993	Thomas Bailey	6	504	19.4
1994	Thomas Bailey1	3	217	16.7

1995	Robert Baker	525	21.0
1996	Robert Baker	454	21.6
1997	Markeith Cooper20	477	23.9
1998	Markeith Cooper18	447	24.8
1999	Travaris Robinson14	316	22.6
2000	Tim Carter19	461	24.3
2001	Roderick Hood18	323	17.9
2002	Roderick Hood	416	19.8
2003	Devin Aromashodu15	290	19.3
2004	Carnell Williams	150	18.8
2005	Devin Aromashodu20	485	24.2
2006	Tristan Davis	756	*27.0
2007	Mario Fannin19	399	21.0

## **Passing Yards**

Year	Player Att	Comp	Pct	Int	TD	Yards
1947	Travis Tidwell	43	.457	9	3	571
1948 1949	Travis Tidwell         56           Travis Tidwell         105	25 49	.446 .467	8 5	1 4	476 811
1950	William Tucker	49	.446	8	0	414
1951	Allan Parks	67	.450	12	4	839
1952	Dudley Spence	68	.504	16	8	833
1953	Bobby Freeman85	42	.494	6	4	603
1954	Bobby Freeman96	54	.563	10	6	865
1955	Howell Tubbs 49	28	.571	3	5	471
1956	Howell Tubbs 61	34	.557	2	5	514
1957	Lloyd Nix	33	.550	7	4	542
1958	Lloyd Nix98	49	.500	7	4	682
1959	Bobby Hunt	15	.417	3	1	234
1960	Bryant Harvard	36	.610	3	1	493
1961 1962	Bobby Hunt	55 59	.462 .488	8 6	5 2	737 748
1963	Jimmy Sidle	53	.390	10	5	706
1964	Joseph Campbell53	30	.566	4	1	422
1965	Alex Bowden127	59	.465	15	9	941
1966	Larry Blakeney 95	45	.474	5	3	491
1967	Loran Carter	86	.478	17	9	1307
1968	Loran Carter	112	.451	21	14	1487
1969	Pat Sullivan	123	.479	16	16	1686
1970	Pat Sullivan*281	167	.594	12	17	2586
1971	Pat Sullivan	162	.577	11	20	2012
1972	Randy Walls	46	.474	7	5	736
1973	Wade Whatley53	29	.558	4	1	340
1974 1975	Phil Gargis	35 37	.432 .394	7 9	5 2	518 400
1976	Phil Gargis	80	.482	13	7	1118
1977	John Crane	43	.398	10	4	679
1978	Charlie Trotman111	53	.477	9	3	760
1979	Charlie Trotman131	58	.443	6	8	875
1980	Joe Sullivan	64	.542	8	6	772
1981	Joe Sullivan 65	28	.431	4	3	370
1982	Randy Campbell158	81	.513	2	7	1061
1983	Randy Campbell142	78	.549	3	5	873
1984	Pat Washington171	77	.450	9	4	1202
1985	Pat Washington142	78	.549	3	5	873
1986	Jeff Burger	126	.568	11	9	1671
1987	Jeff Burger	178	.667	9	13	2066
1988 1989	Reggie Slack*279           Reggie Slack	168 148	.602 .587	11 10	9 11	2230 1996
1990	Stan White	180	.533	14	14	2242
1991	Stan White	158	.498	14	8	1927
1992	Stan White	157	.515	16	5	1790
1993	Stan White	164	.605	8	13	2057
1994	Patrick Nix 299	169	.565	7	13	2206
1995	Patrick Nix	201	.607	9	15	2574
1996	Dameyune Craig 310	169	.545	10	16	2296
1997	Dameyune Craig 403	216	.536	13	18	3277
1998	Gabe Gross 197	88	.447	12	7	1222
1999	Ben Leard	111	.707	1	12	1423
2000	Ben Leard	193	.605	10	12	2158
2001	Daniel Cobb	89	.563	7	7	1165
2002 2003	Jason Campbell	94 181	.631 .618	5 8	11 10	1215 2267
2003	Jason Campbell	188	.696	7	20	2700
2004	Brandon Cox	177	.578	8	15	2324
2006	Brandon Cox	163	.601	9	14	2198
2007	Brandon Cox	316	.595	13	9	2080
* - SEC	Leader					



Punting					
Year	Player No	Yards	Avg		
1960	Joe Dolan55	2021	36.7		
1961	Robert Davis	2034	36.9		
1962	Jon Kilgore56	2257	40.3		
1963	Jon Kilgore51	2106	*41.3		
1964	Jon Kilgore	2268	40.5		
1965	Tommy Lunceford	2108	40.5		
1966	Tommy Lunceford	2471	41.2		
1967	Tommy Lunceford	2438	41.3		
1968	Connie Frederick	2933	37.6		
1969	Connie Frederick	2086	37.9		
1970	David Beverly	1486	39.1		
1971	David Beverly48	1926	40.1		
1972	David Beverly72	2878	40.0		
1973	Roger Pruett	3086	39.0		
1974	Clyde Baumgartner48	1794	37.5		
1975	Clyde Baumgartner	2004	*40.9		
1976	Clyde Baumgartner	2288	40.9		
1977	Skip Johnston55	2243	40.9		
1977		2857	40.8		
	Skip Johnston	2120	42.6		
1979	Skip Johnston50				
1980	Alan Bollinger	2185	39.0		
1981	Alan Bollinger	2752	42.3		
1982	Lewis Colbert	2841	40.6		
1983	Lewis Colbert55	2251	40.9		
1984	Lewis Colbert	2477	40.0		
1985	Lewis Colbert	2610	*45.8		
1986	Brian Shulman	2161	44.1		
1987	Brian Shulman	2358	40.7		
1988	Brian Shulman	2061	41.2		
1989	Richie Nell34	1268	37.3		
1990	Richie Nell58	2101	36.2		
1991	Thery George60	2207	36.8		
1992	Terry Daniel	2771	42.6		
1993	Terry Daniel51	2393	*46.9		
1994	Terry Daniel53	2358	*44.5		
1995	Matt Hawkins	1604	40.1		
1996	Jaret Holmes	2017	42.0		
1997	Jaret Holmes62	2659	42.9		
1998	Jeremy Zills	2846	40.1		
1999	Damon Duval	2443	42.9		
2000	Damon Duval	2811	43.2		
2001	Damon Duval	2244	44.0		
2002	Damon Duval	2344	43.4		
2003	Kody Bliss	2748	42.9		
2004	Kody Bliss	1989	42.3		
2005	Kody Bliss	1975	*44.9		
2006	Kody Bliss	2149	*45.7		
2007	Ryan Shoemaker49	2080	42.4		
* - SEC 1					

Receiving						
Year	Player	Rec	Yards	Avg	TD	
1947	John Liptak	12	126	10.5	0	
1948	Erk Russell	10	198	19.8	1	
1949	Erk Russell	25	454	18.2	2	
1950	Fred Duart	20	250	12.5	0	
	Lee Hayley	20	187	9.4	0	
1951	Lee Hayley	33	306	9.3	2	
1952	Lee Hayley	24	395	16.5	6	
1953	Jim Pyburn	25	379	15.2	3	
1954	Jim Pyburn	*28	460	16.4	4	
1955	Jimmy Phillips	14	272	19.4	1	
1956	Jimmy Phillips	23	383	16.7	4	
1957	Jimmy Phillips	15	357	23.8	4	
1958	Jerry Wilson	16	207	12.9	0	
1959	Leo Sexton	8	75	9.4	0	
1960	Joe Leichtnam	10	131	13.1	1	
1961	Dave Edwards	25	372	14.9	3	
1962	Howard Simpson	24	301	12.5	2	
1963	George Rose	15	202	13.5	4	
1964	Tucker Frederickson	14	101	7.2	0	
1965	Freddie Hyatt	21	368	17.5	2	
1966	Freddie Hyatt	33	475	144	4	

1967	Freddie Hyatt	34	553	16.3	6
1968	Tim Christian	47	623	13.3	7
1969	Terry Beasley	34	610	17.94	6
1970	Terry Beasley	52	1051	20.2	11
1971	Terry Beasley	*55	846	15.4	12
1972	Sandy Cannon	11	191	17.4	0
1973	Rett Davis	12	112	9.3	0
1974	Thomas Gossom	20	294	14.7	3
1975	Jeff Gilligan	23	421	18.3	3
1976	Chris Vacarella	15	353	23.5	2
1977	Byron Franklin	13	389	30.0	3
1978	Rusty Byrd	14	220	15.7	1
1979	Byron Franklin	19	373	19.6	3
1980	Byron Franklin	32	598	18.7	9
1981	Chris Woods	13	213	16.4	1
1982	Chris Woods	21	406	19.3	2
1983	Ed West	16	189	11.8	0
1984	Freddy Weygand	32	796	24.9	3
1985	Freddy Weygand	19	367	19.3	1
1986	Lawyer Tillman	35	730	20.9	6
1987	Duke Donaldson	43	398	9.3	1
1988	Freddy Wegand	38	577	15.2	3
1989	Alexander Wright	30	714	23.8	6
1990	Greg Taylor	46	650	14.1	7
1991	Fred Baxter	28	391	14.0	2
1992	Orlando Parker	31	438	14.1	3
1993	Frank Sanders	48	842	17.5	6
1994	Frank Sanders	58	910	15.7	7
1995	Willie Gosha	58	668	11.5	0
1996	Karsten Bailey	45	592	13.2	3
1997	Karsten Bailey	53	840	15.8	7
1998	Karsten Bailey	43	651	15.1	7
1999	Ronney Daniels	56	1068	19.1	9
2000	Ronney Daniels	34	378	11.1	3
2001	Tim Carter	35	570	16.3	3
2002	Marcel Willis	31	417	13.5	1
2003	Jeris McIntyre	41	621	15.1	3
2004	Courtney Taylor	43	737	17.1	6
2005	Ben Obomanu	33	357	10.8	5
2006	Courtney Taylor	54	704	13.0	2
2007	Rodgeriqus Smith	52	705	13.6	5
* - SEC 1	leader				

	Rus	hina
--	-----	------

Year	Player Att	Yards	Avg	TD
1947	Billy Ball	157	3.6	
1948	Russell Inman97	227	2.0	
1949	Charlie Langner111	405	3.6	
1950	Jim McGowen	225	3.9	
1951	Homer Williams	721	4.9	
1952	Charles Hataway	433	3.8	
1953	Fob James	482	6.6	
1954	Joe Childress	*836	5.6	
1955	Fob James	*879	7.1	
1956	Tommy Lorino*82	*692	8.4	
1957	Tommy Lorino	443	5.7	1
1958	Tommy Lorino	349	5.2	3
1959	Bobby Hunt	552	5.6	
1960	Ed Dyas89	451	5.1	2
1961	Larry Rawson	448	3.7	3
1962	Jimmy Sidle 61	398	6.5	4
1963	Jimmy Sidle	*1006	5.4	10
1964	Tucker Frederickson	571	4.4	5
1965	Tom Bryan	561	4.2	5
1966	Richard Plagge110	420	3.8	0
1967	Al Giffen121	392	3.2	5
1968	Dwight Hurston	349	3.1	2
1969	Mickey Zofko119	565	4.7	5
1970	Wallace Clark86	422	4.9	5
1971	Tommy Lowry	499	5.7	6
1972	Terry Henley	*499	5.7	10
1973	Secdrick McIntyre64	315	4.9	4
1974	Secdrick McIntyre170	839	4.9	6
1975	Phil Gargis	658	4.1	2
1976	Phil Gargis	534	3.7	9
1977	Joe Cribbs	872	5.4	4
1978	Joe Cribbs	*1205	4.8	16
1979	James Brooks	*1208	7.4	10



1980	James Brooks	1314	5.0	9
1981	Lionel James111	561	5.1	1
1982	Bo Jackson	829	6.5	9
1983	Bo Jackson	1213	7.7	12
1984	Brent Fullwood	628	5.4	7
1985	Bo Jackson	*1786	6.4	17
1986	Brent Fullwood	*1391	8.3	10
1987	Stacy Danley94	468	5.0	1
1988	Stacy Danley	877	4.9	7
1989	James Joseph	817	4.8	4
1990	Stacy Danley	430	4.2	2
1991	Joe Frazier	651	4.7	4
1992	James Bostic	819	4.4	5
1993	James Bostic	*1205	6.1	12
1994	Stephen Davis	*1263	5.7	13
1995	Stephen Davis	1068	5.9	14
1996	Rusty Williams80	439	5.5	4
1997	Rusty Williams77	277	3.6	4
1998	Michael Burks	483	3.2	0
1999	Heath Evans	357	3.5	2
2000	Rudi Johnson	*1567	4.8	13
2001	Carnell Williams	614	5.1	6
2002	Ronnie Brown	1008	5.8	13
2003	Carnell Williams	1307	5.4	17
2004	Carnell Williams	1165	4.9	12
2005	Kenny Irons	*1293	5.1	13
2006	Kenny Irons	893	4.5	4
2007	Ben Tate	903	4.5	8
* - SEC	leader			

•			
$\mathbf{T}$	77	m	ì
77	71	ш	4

Year	Player TD	PAT	2PAT	FG	Pts
1960	Ed Dyas	12	0	13	63
1961	Bobby Hunt	0	0	0	36
	Woody Woodall 0	19	1	5	36
1962	Woody Woodall 0	17	0	8	41
1963	Jimmy Sidle10	0	0	0	60
1964	Tucker Frederickson 5	0	0	0	30
1965	Tom Bryan 5	0	1	0	32
1966	Jimmy Jones 0	11	0	7	32
1967	John Riley 0	16	0	9	43
1968	John Riley 0	25	0	12	61
1969	John Riley 0	39	0	10	69
1970	Terry Beasley	0	0	0	*72
1971	Terry Beasley	0	0	0	72
1972	Terry Henley11	0	0	0	66
1973	Roger Pruett 0	17	0	4	29
1974	Phil Gargis6	0	0	0	36
	Secdrick McIntyre 6	0	0	0	36
1975	Neil O'Donoghue0	13	0	12	49
1976	Phil Gargis9	0	1	0	56
1977	Jorge Portela 0	19	0	15	64
1978	Joe Cribbs	0	1	0	*98
1979	Joe Cribbs	0	2	0	*94
1980	James Brooks	0	0	0	66
1981	Al Del Greco0	21	0	9	48
1982	Al Del Greco0	26	0	13	65
1983	Bo Jackson	0	0	0	84
1984	Robert McGinty0	31	0	12	67
1985	Bo Jackson	0	0	0	*102
1986	Chris Knapp 0	49	0	10	79
1987	Win Lyle	32	0	15	77
1988	Win Lyle0	36	0	14	78
1989	Win Lyle0	27	0	16	75
1990	Jim Von Wyl 0	27	0	17	78
1991	Jim Von Wyl 0	18	0	15	63
1992	Scott Etheridge 0	20	0	22	86
1993	Scott Etheridge 0	45	0	12	81
1994	Matt Hawkins 0	40	0	13	79
1995	Stephen Davis	0	0	0	*102
1996	Jaret Holmes	43	0	13	82
1997	Jaret Holmes 0	36	0	13	78
1997	Rob Bironas0	36 18	0	12	78 54
1998	Damon Duval1	23	0	9	
					56
2000	Rudi Johnson	0	0	0	78
2001	Damon Duval0	28	0	16	76
2002	Ronnie Brown	0	0	0	84
2003	Carnell Williams	0	0	0	102
2004	John Vaughn0	51	0	12	87
2005	John Vaughn0	50	0	12	86
2006	John Vaughn0	34	0	20	94

## **Total Offense**

Year	Player Rush	Pass	Plays	Yards	TD
1960	Bryant Harvard	494	128	720	3
1961	Bobby Hunt	703	219	1050	8
1962	Jimmy Sidle	746	197	1140	8
1963	Jimmy Sidle*1006	706	321	1712	15
1964	Tucker Frederickson 576	0	129	576	5
1965	Alex Bowden	941	191	1061	9
1966	Larry Blakeney	491	173	602	5
1967	Loran Carter*	1307	249	1373	13
1968	Loran Carter	1487	296	1440	15
1969	Pat Sullivan	1686	313	1891	23
1970	Pat Sullivan*270	2586	333	2856	26
1971	Pat Sullivan*84	2012	328	2096	22
1972	Randy Walls	736	220	925	9
1973	Wade Whatley	340	106	372	3
1974	Phil Gargis	518	232	1205	11
1975	Phil Gargis	400	256	1058	4
1976	Phil Gargis	1118	308	1652	16
1977	Joe Cribbs	0	161	872	4
1978	Joe Cribbs	74	257	1279	16
1979	James Brooks	0	163	1208	10
1980	James Brooks	0	262	1314	9
1981	Lionel James	0	112	561	1
1982	Randy Campbell 284	1061	275	1345	10
1983	Bo Jackson	0	158	1213	12
1984	Pat Washington 186	1202	252	1388	6
1985	Bo Jackson	0	279	1786	17
1986	Jeff Burger	1671	248	1573	10
1987	Jeff Burger	2066	305	1886	13
1988	Reggie Slack17	2230	318	2213	11
1989	Reggie Slack	1996	307	1999	13
1990	Stan White109	2242	376	2133	14
1991	Stan White3	1927	374	1924	12
1992	Stan White17	1790	381	1773	8
1993	Stan White	2057	350	2090	17
1994	Patrick Nix59	2206	340	2265	19
1995	Patrick Nix 64	2574	379	2638	18
1996	Dameyune Craig 207	2296	433	2503	24
1997	Dameyune Craig 0	3277	499	3277	22
1998	Gabe Gross	1222	267	1319	9
1999	Ben Leard75	1186	134	1111	13
2000	Ben Leard	2158	352	2071	15
2001	Jason Campbell	1117	188	1189	6
2002	Jason Campbell 206	1215	221	1421	14
2003	Jason Campbell1	2267	366	2266	11
2004	Jason Campbell	2700	328	2730	23
2005	Brandon Cox125	2324	350	2199	15
2006	Brandon Cox177	2198	322	2021	15
2007	Brandon Cox96	2080	363	1984	11
* CEC!	•				

\* - SEC leader



Reggie Slack





## **GEORGE PETRIE**

Responsible for forming the first Auburn football team and arranging the first Auburn football game, a 10-0 victory over Georgia on Feb. 20, 1892 at Piedmont Park in Atlanta.

1907	2-2
1072	George Petrie

2/20	Georgia	Atlanta, GA	10-0	W
11/22	Duke	Atlanta, GA	6-34	L
11/23	North Carolina	Atlanta, GA	0-64	L
11/25	at Georgia Tech	Atlanta, GA	26-0	W



## D.M. BALLIET

Only coached one game at Auburn, but it was the Tigers' first victory over Alabama, 32-22, at Lakeview Park in Birmingham on Feb. 22, 1893.



#### **G.H. HARVEY**

Coached the 1893 "Fall" season at Auburn, leading AU to victories over Alabama and Vanderbilt.

18	393	<b>3-0-2</b> G.H. Harvey and D.M. Balliet			
2/22	A1.1	Diameter I	22.22	147	

2122	Alaballia	Diffilligham	32-22	vv	
11/6	Vanderbilt	Montgomery	30-10	W	
11/18	Sewanee	Atlanta, GA	14-14		T
11/30	Alabama	Montgomery	40-16	W	
12/7	at Georgia Tech	Atlanta, GA	0-0		T



#### F.M. HALL

The first to coach an exclusively Fall season at Auburn, but finished 1-3 in his only season.

100/	1-3
1074	F.M. Hall

11/4	Vanderbilt	Montgomery	4-20	L
11/17	at Georgia Tech	Atlanta, GA	94-0	W
11/24	Georgia	Atlanta, GA	8-10	L
11/29	Alabama	Montgomery	0-18	L



## **JOHN HEISMAN**

Auburn's first "head" football coach, the namesake of college football's highest honor was 12-4-2 in five years.

1905	2-1
1070	John Heisman

at Vanderbilt Nashville, TN 6-9

11/23	at Alabama	Tuscaloosa	48-0	W
11/28	Georgia	Atlanta, GA	16-6	W

1896		<b>3– 1</b> John Heisman			
10/6	at Mercer	Macon, GA	46-0	W	
11/7	GEORGIA TECH	AUBURN	45-0	W	

11/20 Georgia Atlanta, GA 0-12 L	2-0-1		1007
11/16 Sewanee Montgomery 38-6 W	8 7	Montgomery Atlanta, GA	11/16 Sewanee 11/26 Georgia

John Heisman

18-17

w

10/23	at Mercer	Macon, GA	26-0	W	
10/29	at Nashville	Nashville, TN	14-4	W	
10/30	at Sewanee	Sewanee, TN	0-0		T

Atlanta, GA

1898		<b>2-1</b> John Heisman			
11/5	GEORGIA TECH	AUBURN	29-6	W	
11/14	NORTH CAROLINA	AUBURN	0-24	L	

1899	3-1-1 John Heisman			
10/14 GEODGIA TECH	ATTRITON	63.0	NAT.	

10/14	GEORGIA TECH	AUBURN	63-0	W	
10/21	MONTGOMERY	AUBURN	41-0	W	
10/28	CLEMSON	AUBURN	34-0	W	
11/18	Georgia	Atlanta, GA	0-0	T	
11/30	Sewanee	Montgomery	10-11	L	



11/27

Georgia

Georgia

## **BILLY WATKINS**

Coached Auburn's first undefeated, untied football team in 1900, going 4-0.

19	900	4- Billy W	-		
10/22	NASHVILLE	AUBURN	28-0	W	
11/10	Tennessee	Birmingham	23-0	W	
11/17	Alabama	Montgomery	53-5	W	
11/30	Georgia	Atlanta, GA	44-0	W	
19	901	<b>2-3</b> Billy W			
10/19	Nashville	Birmingham	5-23	L	
10/26	NORTH CAROLINA	AUBURN	0-10	L	
11/8	Vanderbilt	Montgomery	0-41	L	
11/15	at Alabama	Tuscaloosa	17-0	W	
11/20	at LSU	Baton Rouge, LA	28-0	W	

#### **Did You Know?**

Atlanta, GA

Auburn is the only school that John Heisman coached at that has had a Heisman Trophy winner.





## ROBERT KENT

Was 2-2-1 in only season as head coach.



## MIKE HARVEY

Coached two games in 1902 and was 0-2.

# 2-4-1 Robert Kent, Mike Harvey

10/11	at Georgia Tech	Atlanta, GA	18-6	W
10/18	Alabama	Birmingham	23-0	W
10/25	at Tulane	New Orleans, LA	0-0	T
10/27	at LSU	Baton Rouge, LA	0-5	L
11/6	Sewanee	Birmingham	0-6	L
11/15	CLEMSON	AUBURN	0-16	L
11/27	Georgia	Atlanta, GA	5-12	L



#### **BILLY BATES**

Also coached just one season at AU, finishing 4-3.

1903	4-3
1703	Billy Bates

10/3	Mont. A.C.	AUBURN	26-0	W
10/17	SAMFORD	AUBURN	58-0	W
10/23	Alabama	Montgomery	6-18	L
10/31	Sewanee	Montgomery	0-47	L
11/11	LSU	AUBURN	12-0	W
11/14	at Georgia Tech	Atlanta, GA	10-5	W
11/26	Georgia	Atlanta, GA	13-22	L



Alabama

Georgia

at Vanderbilt

CLEMSON

Alabama

Georgia

11/24

11/4

11/11

11/18

11/30

#### **MIKE DONAHUE**

Two different stints as coach (1904-06, 1908-22) leaves him tied for second on AU's all-time victories list with 99. Also served as trainer, basketball coach, baseball coach, track coach and athletic director.

29-5 17-6

0-54

0-6

0-30

20-0

W

L

 $\begin{smallmatrix} & L \\ W \end{smallmatrix}$ 

1904		_	-0 Oonahue		
10/15	at Clemson	Clemson, SC	5-0	W	
10/22	Nashville	Birmingham	10-0	W	
10/29	GEORGIA TECH	AUBURN	12-0	W	

Birmingham

Macon, GA

Nashville, TN

AUBURN

Birmingham

Macon, GA

19	905	<b>2-4</b> Mike Donahue			
10/20	Davidson	Birmingham	0-6	L	
10/27	Miss. State	Columbus, MS	18-0	W	

1004	1-5-1
1700	Mike Donahue

10/8	MARYVILLE	AUBURN	0-0	T
10/13	GORDON	AUBURN	15-0	W
10/26	Sewanee	Birmingham	5-10	L
11/3	at Georgia Tech	Atlanta, GA	0-11	L
11/10	at Clemson	Clemson, SC	4-6	L
11/17	Alabama	Birmingham	0-10	L
11/29	Georgia	Macon, GA	0-4	L



## W.S. KIENHOLZ

Popular among his players, Kienholz went 6-2-1 as the first coach of a nine-game schedule in his only season at Auburn.

1	907		5-2-1 . Kienholz		
10/5	CAMEODD	ALIDIIDNI	22.0	347	

10/5	SAMFORD	AUBURN	23-0	W
10/7	MARYVILLE	AUBURN	29-0	W
10/12	GORDON	AUBURN	34-0	W
10/19	Sewanee	Birmingham	6-12	L
10/26	at Georgia Tech	Atlanta, GA	12-6	W
11/2	CLEMSON	AUBURN	12-0	W
11/9	MERCER	AUBURN	63-0	W
11/16	Alabama	Birmingham	6-6	T
11/28	Georgia	Macon, GA	0-6	L

1908	6-1
	Mike Donahue

10/3	at Samford	Birmingham	18-0	W
10/10	GORDON	AUBURN	42-0	W
10/17	at Mercer	Macon, GA	23-0	W
10/24	Sewanee	Birmingham	6-0	W
10/31	LSU	AUBURN	2-10	L
11/7	at Georgia Tech	Atlanta, GA	44-0	W
11/27	Georgia	Montgomery	23-0	W

# 5-2 Mike Donahue

10/2	Samford	Montgomery	11-0	W
10/9	GORDON	AUBURN	46-0	W
10/16	at Mercer	Macon, GA	23-5	W
10/23	at Vanderbilt	Nashville, TN	0-17	L
11/6	at Georgia Tech	Atlanta, GA	17-5	W
11/13	Sewanee	Birmingham	11-12	L
11/25	Georgia	Montgomery	9-0	W

## 1910 6-1 Mike Donahue

10/8	MISS. STATE	AUBURN	6-0	W
10/15	at Samford	Birmingham	78-0	W
10/22	CLEMSON	AUBURN	17-0	W
10/29	at Texas	Austin, TX	0-9	L
11/5	at Georgia Tech	Atlanta, GA	16-0	W
11/12	Tulane	Gulfport, MS	33-0	W
11/24	Georgia	Savannah, GA	26-0	W



14	)11	4-2 Mike Do	= =	1916	-	-2 onahue
		Mike Di			Mike D	Olluliue
10/7	MERCER	AUBURN	29-0 W	10/7 at Samford	Birmingham	35-0 W
10/14	at Clemson	Clemson, SC	29-0 W	10/14 MERCER	AUBURN	92-0 W
10/21	Texas A&M	Dallas, TX	0-16 L	10/20 CLEMSON	AUBURN	28-0 W
10/28	Mississippi State	Birmingham	11-5 W	10/28 Mississippi State	Birmingham	7-3 W
11/4	at Georgia Tech	Atlanta, GA	11-6 W	11/4 Georgia	Columbus, GA	3-0 W
11/17	at Texas	Austin, TX	5-18 L 0-0 T	11/11 Florida 11/18 Vanderbilt	Jacksonville, FL	20-0 W 9-20 L
11/29	Georgia	Savannah, GA	0-0 1	11/18 Vanderbilt 11/30 at Georgia Tech	Birmingham Atlanta, GA	9-20 L 7-33 L
10	712	6-1			6-2	) 1
	712	Mike Do	onahue	<b>∐    1917</b>		c-ı onahue
10/5	Marcar	Columbus CA	56 O W			
10/5 10/12	Mercer FLORIDA	Columbus, GA AUBURN	56-0 W 27-13 W	10/6 SAMFORD	AUBURN	53-0 W
10/12	CLEMSON	AUBURN	27-13 W 27-6 W	10/0 SAMFORD 10/13 Camp Sheridan	Montgomery	13-0 W
10/26	Mississippi State	Birmingham	7-0 W	10/19 at Clemson	Clemson, SC	7-0 W
11/2	at Georgia Tech	Atlanta, GA	27-7 W	10/27 Mississippi State	Birmingham	13-6 W
11/9	LSU	Mobile	7-0 W	11/3 FLORIDA	AUBURN	68-0 W
11/23	Vanderbilt	Birmingham	7-7 T	11/10 Davidson	Atlanta, GA	7-21 L
11/28	at Georgia	Athens, GA	6-12 L	11/17 at Vanderbilt 11/24 Ohio State	Nashville, TN Montgomery	31-7 W 0-0 T
				11/24 Onio State 11/29 at Georgia Tech	Atlanta, GA	0-0 I 7-68 L
10	713	8-	.0	at Georgia feeli	munta, Gn	, 50 L
17	713	Mike De	onahue	1918	2-	-5
		SIAA CHAMPIOI	NS	1710	Mike D	onahue
	NA	TIONAL CHAMPIONS (	Billingsley)			
10/4	MERCER	AUBURN	53-0 W	10/19 OGLETHORPE	AUBURN	58-0 W
10/11	FLORIDA	AUBURN	55-0 W	10/26 CAMP GRIFFIN	AUBURN	0-26 L
10/18	Mississippi State	Birmingham	34-0 W	11/3 at Marion 11/9 Camp Gordon	Marion Columbus, GA	20-7 W 6-14 L
10/25	at Clemson	Clemson, SC	20-0 W	11/9 Camp Gordon 11/16 Vanderbilt	Birmingham	0-14 L 0-21 L
11/1	LSU	Mobile	7-0 W	11/28 at Georgia Tech	Atlanta, GA	0-41 L
11/8 11/15	at Georgia Tech Vanderbilt	Atlanta, GA Birmingham	20-0 W 13-6 W	12/7 Camp Sheridan	Montgomery	0-7 L
11/22	Georgia	Atlanta, GA	21-7 W			
16	114	8-0	)-1	1919	8-	-1
	914			1717	Mike D	onahue
		Mike D	onahue			
- 1		Mike D SIAA CHAMPIOI			SIAA CHAMPIO	
9/26	MARION			9/27 MARION	AUBURN	37-0 W
		SIAA CHAMPIOI	NS	10/4 at Samford	AUBURN Birmingham	37-0 W 19-6 W
9/26 10/3 10/10	MARION Florida CLEMSON	SIAA CHAMPIOI AUBURN Jacksonville, FL AUBURN	39-0 W 20-0 W 28-0 W	10/4 at Samford 10/12 CAMP GORDON	AUBURN Birmingham AUBURN	37-0 W 19-6 W 25-13 W
9/26 10/3 10/10 10/17	MARION Florida CLEMSON North Ala. A.C.	SIAA CHAMPIOI AUBURN Jacksonville, FL AUBURN AUBURN	39-0 W 20-0 W 28-0 W 60-0 W	10/4 at Samford 10/12 CAMP GORDON 10/17 CLEMSON	AUBURN Birmingham AUBURN AUBURN	37-0 W 19-6 W 25-13 W 7-0 W
9/26 10/3 10/10 10/17 10/24	MARION Florida CLEMSON North Ala. A.C. Mississippi State	SIAA CHAMPIOI AUBURN Jacksonville, FL AUBURN AUBURN Birmingham	39-0 W 20-0 W 28-0 W 60-0 W 19-0 W	10/4 at Samford 10/12 CAMP GORDON	AUBURN Birmingham AUBURN	37-0 W 19-6 W 25-13 W
9/26 10/3 10/10 10/17 10/24 11/7	MARION Florida CLEMSON North Ala. A.C. Mississippi State at Georgia Tech	SIAA CHAMPIOI AUBURN Jacksonville, FL AUBURN AUBURN Birmingham Atlanta	39-0 W 20-0 W 28-0 W 60-0 W 19-0 W 14-0 W	10/4 at Samford 10/12 CAMP GORDON 10/17 CLEMSON 10/25 at Vanderbilt 11/1 Georgia 11/8 Spring Hill	AUBURN Birmingham AUBURN AUBURN Nashville, TN Columbus, GA Mobile	37-0 W 19-6 W 25-13 W 7-0 W 6-7 L
9/26 10/3 10/10 10/17 10/24 11/7 11/14	MARION Florida CLEMSON North Ala. A.C. Mississippi State	SIAA CHAMPIOI AUBURN Jacksonville, FL AUBURN AUBURN Birmingham	39-0 W 20-0 W 28-0 W 60-0 W 19-0 W	10/4       at Samford         10/12       CAMP GORDON         10/17       CLEMSON         10/25       at Vanderbilt         11/1       Georgia         11/8       Spring Hill         11/15       Mississippi State	AUBURN Birmingham AUBURN AUBURN Nashville, TN Columbus, GA Mobile Birmingham	37-0 W 19-6 W 25-13 W 7-0 W 6-7 L 7-0 W 10-0 W 7-0 W
9/26 10/3 10/10 10/17 10/24	MARION Florida CLEMSON North Ala. A.C. Mississippi State at Georgia Tech Vanderbilt	SIAA CHAMPIOI AUBURN Jacksonville, FL AUBURN AUBURN Birmingham Atlanta Birmingham	39-0 W 20-0 W 28-0 W 60-0 W 19-0 W 14-0 W 6-0 W	10/4 at Samford 10/12 CAMP GORDON 10/17 CLEMSON 10/25 at Vanderbilt 11/1 Georgia 11/8 Spring Hill	AUBURN Birmingham AUBURN AUBURN Nashville, TN Columbus, GA Mobile	37-0 W 19-6 W 25-13 W 7-0 W 6-7 L 7-0 W 10-0 W
9/26 10/3 10/10 10/17 10/24 11/7 11/14 11/21 11/25	MARION Florida CLEMSON North Ala. A.C. Mississippi State at Georgia Tech Vanderbilt Georgia Carlisle Indians	SIAA CHAMPIOI AUBURN Jacksonville, FL AUBURN AUBURN Birmingham Atlanta Birmingham Atlanta, GA Atlanta, GA	39-0 W 20-0 W 28-0 W 60-0 W 19-0 W 14-0 W 6-0 W 0-0 T	10/4 at Samford 10/12 CAMP GORDON 10/17 CLEMSON 10/25 at Vanderbilt 11/1 Georgia 11/8 Spring Hill 11/15 Mississippi State 11/27 at Georgia Tech	AUBURN Birmingham AUBURN AUBURN Nashville, TN Columbus, GA Mobile Birmingham Atlanta, GA	37-0 W 19-6 W 25-13 W 7-0 W 6-7 L 7-0 W 10-0 W 7-0 W
9/26 10/3 10/10 10/17 10/24 11/7 11/14 11/21 11/25	MARION Florida CLEMSON North Ala. A.C. Mississippi State at Georgia Tech Vanderbilt Georgia	SIAA CHAMPIOI AUBURN Jacksonville, FL AUBURN AUBURN Birmingham Atlanta Birmingham Atlanta, GA	39-0 W 20-0 W 28-0 W 60-0 W 19-0 W 14-0 W 6-0 W 0-0 T 7-0 W	10/4       at Samford         10/12       CAMP GORDON         10/17       CLEMSON         10/25       at Vanderbilt         11/1       Georgia         11/8       Spring Hill         11/15       Mississippi State	AUBURN Birmingham AUBURN AUBURN Nashville, TN Columbus, GA Mobile Birmingham Atlanta, GA	37-0 W 19-6 W 25-13 W 7-0 W 6-7 L 7-0 W 10-0 W 7-0 W 14-7 W
9/26 10/3 10/10 10/17 10/24 11/7 11/14 11/21	MARION Florida CLEMSON North Ala. A.C. Mississippi State at Georgia Tech Vanderbilt Georgia Carlisle Indians	SIAA CHAMPIOI AUBURN Jacksonville, FL AUBURN AUBURN Birmingham Atlanta Birmingham Atlanta, GA Atlanta, GA	39-0 W 20-0 W 28-0 W 60-0 W 19-0 W 14-0 W 6-0 W 0-0 T 7-0 W	10/4 at Samford 10/12 CAMP GORDON 10/17 CLEMSON 10/25 at Vanderbilt 11/1 Georgia 11/8 Spring Hill 11/15 Mississippi State 11/27 at Georgia Tech	AUBURN Birmingham AUBURN AUBURN Nashville, TN Columbus, GA Mobile Birmingham Atlanta, GA	37-0 W 19-6 W 25-13 W 7-0 W 6-7 L 7-0 W 10-0 W 7-0 W 14-7 W
9/26 10/3 10/10 10/17 10/24 11/7 11/14 11/25	MARION Florida CLEMSON North Ala. A.C. Mississippi State at Georgia Tech Vanderbilt Georgia Carlisle Indians	SIAA CHAMPIOI AUBURN Jacksonville, FL AUBURN AUBURN Birmingham Atlanta Birmingham Atlanta, GA Atlanta, GA Selma	39-0 W 20-0 W 28-0 W 60-0 W 19-0 W 14-0 W 6-0 W 0-0 T 7-0 W	10/4 at Samford 10/12 CAMP GORDON 10/17 CLEMSON 10/25 at Vanderbilt 11/1 Georgia 11/8 Spring Hill 11/15 Mississippi State 11/27 at Georgia Tech	AUBURN Birmingham AUBURN AUBURN Nashville, TN Columbus, GA Mobile Birmingham Atlanta, GA	37-0 W 19-6 W 25-13 W 7-0 W 6-7 L 7-0 W 10-0 W 7-0 W 14-7 W
9/26 10/3 10/10 10/17 10/24 11/7 11/12 11/25	MARION Florida CLEMSON North Ala. A.C. Mississippi State at Georgia Tech Vanderbilt Georgia Carlisle Indians  Marion FLORIDA	SIAA CHAMPIOI AUBURN Jacksonville, FL AUBURN AUBURN Birmingham Atlanta Birmingham Atlanta, GA Atlanta, GA  Selma AUBURN	39-0 W 20-0 W 28-0 W 60-0 W 19-0 W 14-0 W 6-0 W 0-0 T 7-0 W  7-0 W	10/4 at Samford 10/12 CAMP GORDON 10/17 CLEMSON 10/25 at Vanderbilt 11/1 Georgia 11/8 Spring Hill 11/15 Mississippi State 11/27 at Georgia Tech  19/23 MARION 10/2 SAMFORD	AUBURN Birmingham AUBURN AUBURN Nashville, TN Columbus, GA Mobile Birmingham Atlanta, GA	37-0 W 19-6 W 25-13 W 7-0 W 6-7 L 7-0 W 10-0 W 7-0 W 14-7 W  -2 onahue
9/26 10/3 10/10 10/17 10/24 11/7 11/14 11/25 10/1 10/9 10/16	MARION Florida CLEMSON North Ala. A.C. Mississippi State at Georgia Tech Vanderbilt Georgia Carlisle Indians  Marion FLORIDA Clemson	SIAA CHAMPIOI  AUBURN Jacksonville, FL AUBURN Birmingham Atlanta Birmingham Atlanta, GA Atlanta, GA  Selma AUBURN AUBURN Auburn	39-0 W 20-0 W 28-0 W 60-0 W 19-0 W 14-0 W 6-0 W 0-0 T 7-0 W  7-0 W  7-0 W	10/4 at Samford 10/12 CAMP GORDON 10/17 CLEMSON 10/25 at Vanderbilt 11/1 Georgia 11/8 Spring Hill 11/15 Mississippi State 11/27 at Georgia Tech	AUBURN Birmingham AUBURN AUBURN Nashville, TN Columbus, GA Mobile Birmingham Atlanta, GA	37-0 W 19-6 W 25-13 W 7-0 W 6-7 L 7-0 W 10-0 W 7-0 W 14-7 W
9/26 10/3 10/10 10/17 10/24 11/7 11/14 11/25 10/1 10/9 10/16 10/23	MARION Florida CLEMSON North Ala. A.C. Mississippi State at Georgia Tech Vanderbilt Georgia Carlisle Indians  Marion FLORIDA Clemson Mississippi State	SIAA CHAMPIOI  AUBURN Jacksonville, FL AUBURN Birmingham Atlanta Birmingham Atlanta, GA Atlanta, GA  Selma AUBURN  Selma AUBURN Anderson, SC Birmingham	39-0 W 20-0 W 28-0 W 60-0 W 19-0 W 14-0 W 6-0 W 0-0 T 7-0 W  7-0 W  14-0 W 26-0 W	10/4 at Samford 10/12 CAMP GORDON 10/17 CLEMSON 10/25 at Vanderbilt 11/1 Georgia 11/8 Spring Hill 11/15 Mississippi State 11/27 at Georgia Tech  19/23 MARION 10/2 SAMFORD 10/9 FORT BENNING 10/15 at Clemson 10/23 Vanderbilt	AUBURN Birmingham AUBURN AUBURN Nashville, TN Columbus, GA Mobile Birmingham Atlanta, GA  AUBURN AUBURN AUBURN AUBURN Clemson, SC Birmingham	37-0 W 19-6 W 25-13 W 7-0 W 6-7 L 7-0 W 10-0 W 7-0 W 14-7 W  27-0 W 14-7 W  27-0 W 14-7 W
9/26 10/3 10/10 10/17 10/24 11/7 11/14 11/25 10/1 10/9 10/16	MARION Florida CLEMSON North Ala. A.C. Mississippi State at Georgia Tech Vanderbilt Georgia Carlisle Indians  Marion FLORIDA Clemson	SIAA CHAMPIOI  AUBURN Jacksonville, FL AUBURN Birmingham Atlanta Birmingham Atlanta, GA Atlanta, GA  Selma AUBURN AUBURN Auburn	39-0 W 20-0 W 28-0 W 60-0 W 19-0 W 14-0 W 6-0 W 0-0 T 7-0 W  7-0 W  7-0 W	10/4 at Samford 10/12 CAMP GORDON 10/17 CLEMSON 10/25 at Vanderbilt 11/1 Georgia 11/8 Spring Hill 11/15 Mississippi State 11/27 at Georgia Tech  19/23 MARION 10/2 SAMFORD 10/9 FORT BENNING 10/15 at Clemson 10/23 Vanderbilt 10/30 Georgia	AUBURN Birmingham AUBURN AUBURN Nashville, TN Columbus, GA Mobile Birmingham Atlanta, GA  AUBURN AUBURN AUBURN AUBURN Clemson, SC Birmingham Columbus, GA	37-0 W 19-6 W 25-13 W 7-0 W 6-7 L 7-0 W 10-0 W 7-0 W 14-7 W  -2  condhue  27-0 W 88-0 W 14-2 W 21-0 W 56-6 W 0-7 L
9/26 10/3 10/10 10/17 10/24 11/7 11/14 11/21 11/25 10/1 10/9 10/16 10/23 10/30	MARION Florida CLEMSON North Ala. A.C. Mississippi State at Georgia Tech Vanderbilt Georgia Carlisle Indians  Marion FLORIDA Clemson Mississippi State at Georgia	SIAA CHAMPIOI  AUBURN Jacksonville, FL AUBURN AUBURN Birmingham Atlanta Birmingham Atlanta, GA Atlanta, GA  Selma AUBURN Auburn Auburn Anderson, SC Birmingham Athens, GA	39-0 W 20-0 W 28-0 W 60-0 W 19-0 W 14-0 W 6-0 W 0-0 T 7-0 W  7-0 W  14-0 W 26-0 W 12-0 W	10/4 at Samford 10/12 CAMP GORDON 10/17 CLEMSON 10/25 at Vanderbilt 11/1 Georgia 11/8 Spring Hill 11/15 Mississippi State 11/27 at Georgia Tech  19/23 MARION 10/2 SAMFORD 10/9 FORT BENNING 10/15 at Clemson 10/23 Vanderbilt 10/30 Georgia 11/6 B'ham-Southern	AUBURN Birmingham AUBURN AUBURN Nashville, TN Columbus, GA Mobile Birmingham Atlanta, GA  AUBURN AUBURN AUBURN AUBURN Clemson, SC Birmingham Columbus, GA Montgomery	37-0 W 19-6 W 25-13 W 7-0 W 6-7 L 7-0 W 10-0 W 7-0 W 14-7 W  -2 onahue  27-0 W 88-0 W 14-2 W 21-0 W 56-6 W 0-7 L 49-0 W
9/26 10/3 10/10 10/17 10/24 11/7 11/14 11/21 11/25 10/1 10/9 10/16 10/23 10/30 11/6	MARION Florida CLEMSON North Ala. A.C. Mississippi State at Georgia Tech Vanderbilt Georgia Carlisle Indians  Marion FLORIDA Clemson Mississippi State at Georgia MERCER	SIAA CHAMPIOI AUBURN Jacksonville, FL AUBURN AUBURN Birmingham Atlanta Birmingham Atlanta, GA Atlanta, GA  Selma AUBURN Anderson, SC Birmingham Athens, GA AUBURN	39-0 W 20-0 W 28-0 W 60-0 W 19-0 W 14-0 W 6-0 W 0-0 T 7-0 W  7-0 W 14-0 W 26-0 W 12-0 W 45-0 W	10/4 at Samford 10/12 CAMP GORDON 10/17 CLEMSON 10/25 at Vanderbilt 11/1 Georgia 11/8 Spring Hill 11/15 Mississippi State 11/27 at Georgia Tech  19/23 MARION 10/2 SAMFORD 10/9 FORT BENNING 10/15 at Clemson 10/23 Vanderbilt 10/30 Georgia	AUBURN Birmingham AUBURN AUBURN Nashville, TN Columbus, GA Mobile Birmingham Atlanta, GA  AUBURN AUBURN AUBURN AUBURN Clemson, SC Birmingham Columbus, GA	37-0 W 19-6 W 25-13 W 7-0 W 6-7 L 7-0 W 10-0 W 7-0 W 14-7 W  -2  condhue  27-0 W 88-0 W 14-2 W 21-0 W 56-6 W 0-7 L

#### Did You Know?

Auburn has had six perfect seasons: 1900 (4-0), 1904 (5-0), 1913 (8-0), 1957 (10-0), 1993 (11-0) and 2004 (13-0).



1021	5-3
1741	Mike Donahue

10/1	at Samford	Birmingham	35-3	W
10/8	Spring Hill	Montgomery	44-0	W
10/14	CLEMSON	AUBURN	56-0	W
10/22	FORT BENNING	AUBURN	14-7	W
10/29	Georgia	Columbus, GA	0-7	L
11/5	at Tulane	New Orleans, LA	14-0	W
11/12	Centre	Birmingham	0-21	L
11/24	at Georgia Tech	Atlanta, GA	0-14	L

1022	8-2
1722	Mike Donahue

9/23	MARION	AUBURN	61-0	W
9/30	at Samford	Birmingham	72-0	W
10/7	Spring Hill	Montgomery	19-6	W
10/14	at Army	West Point, NY	6-19	L
10/21	MERCER	AUBURN	50-6	W
10/28	FORT BENNING	AUBURN	30-0	W
11/4	Georgia	Columbus, GA	7-3	W
11/11	Tulane	Montgomery	19-0	W
11/18	Centre	Birmingham	6-0	W
11/30	at Georgia Tech	Atlanta, GA	6-14	L



## **BOOZER PITTS**

Won seven games in two-plus seasons, but was a standout Auburn player as well as a longtime mathematics professor.

1022	3-3-3
1723	Boozer Pitts

9/29	at Clemson	Clemson, SC	0-0		Т
10/6	B'ham-Southern	Montgomery	20-0	W	
10/13	SAMFORD	AUBURN	30-0	W	
10/20	at Army	West Point, NY	6-28	L	
10/27	FORT BENNING	AUBURN	34-0	W	
11/3	Georgia	Columbus, GA	0-7	L	
11/10	Tulane	Montgomery	6-6		Τ
11/17	Centre	Birmingham	0-17	L	
11/29	at Georgia Tech	Atlanta, GA	0-0		T

# 1924 4-4-1 Boozer Pitts

9/27	at B'ham-Southern	Birmingham	7-0	W	
10/4	CLEMSON	AUBURN	13-0	W	
10/11	Virginia Tech	Richmond, VA	0-0		T
10/18	SAMFORD	AUBURN	17-0	W	
10/25	LSU	Birmingham	3-0	W	
11/1	at Vanderbilt	Nashville, TN	0-13	L	
11/8	Tulane	Montgomery	6-14	L	
11/15	Georgia	Columbus, GA	0-6	L	
11/27	at Georgia Tech	Atlanta, GA	0-7	L	



## **DAVE MOREY**

"King Dave", as he was called by the students, was 10-10-1 before resigning after the third game of the 1927 season.

1925	5-3-1
	Dave Morey

9/26	at B'ham-Southern	Birmingham	25-6	W
10/3	at Clemson	Clemson, SC	13-6	W
10/10	VIRGINIA TECH	AUBURN	19-0	W
10/17	Texas	Dallas, TX	0-33	L
10/24	SAMFORD	AUBURN	7-6	W
10/31	Tulane	Montgomery	0-13	L
11/7	Georgia	Columbus, GA	0-34	L
11/14	Vanderbilt	Birmingham	10-9	W
11/26	at Georgia Tech	Atlanta, GA	7-7	T

1926	5-4
	Dave Morey

9/25	UT-CHATTANOOGA	AUBURN	15- 6	W
10/2	CLEMSON	AUBURN	47- 0	W
10/9	at Samford	Birmingham	33-14	W
10/16	LSU	Montgomery	0-10	L
10/24	at Tulane	New Orleans, LA	2- 0	W
10/30	Sewanee	Montgomery	9- 0	W
11/6	Georgia	Columbus, GA	6-16	L
11/13	Marquette	Birmingham	3-19	L
11/26	at Georgia Tech	Atlanta, GA	7-20	L

# 1927 0-7-2 Dave Morey, Boozer Pitts

9/24	STETSON	AUBURN	0-6	L
10/1	at Clemson	Clemson, SC	0-3	L
10/8	FLORIDA	AUBURN	6-33	L
10/15	LSU	Montgomery	0-9	L
10/22	Georgia	Columbus, GA	3-33	L
10/29	at Samford	Birmingham	9-9	T
11/5	at Tulane	New Orleans, LA	6-6	T
11/12	Miss. State	Birmingham	6-7	L
11/24	at Georgia Tech	Atlanta, GA	0-18	L



## **GEORGE BOHLER**

Replaced by President Bradford Knapp after the fifth game of the 1929 season, Bohler was 3-11 in his Auburn career.

1928	1-8
	George Bohler

9/28	B'ham-Southern	Montgomery	0-6	L
10/6	CLEMSON	AUBURN	0-6	L
10/13	at Florida	Gainesville	0-27	L
10/20	Ole Miss	Birmingham	0-19	L
10/27	SAMFORD	AUBURN	25-6	W
11/3	Georgia	Columbus, GA	0-13	L
11/10	at Tulane	New Orleans, LA	12-13	L
11/17	Mississippi State	Birmingham	0-13	L
11/29	at Georgia Tech	Atlanta, GA	0-51	L





## **JOHN FLOYD**

His Auburn coaching career consisted of the final four games of the 1929 season before he moved on to become head coach and athletic director at The Citadel.

1929		<b>2-7</b> George Bohler, John Floyd			
9/27	B'ham-Southern	Montgomery	7-0	W	
10/5	at Clemson	Clemson, SC	7-20		

1141	D Hain-Southern	ivionitgonitei y	7-0	**
10/5	at Clemson	Clemson, SC	7-20	L
10/11	Florida	Montgomery	0-19	L
10/19	Vanderbilt	Birmingham	2-41	L
10/26	SAMFORD	AUBURN	6-0	W
11/2	at Tennessee	Knoxville, TN	0-27	L
11/9	at Tulane	New Orleans, LA	0-52	L
11/15	at Georgia	Athens, GA	0-24	L
11/28	at Georgia Tech	Atlanta, GA	6-19	L



#### **CHET WYNNE**

An All-America fullback at Notre Dame, Wynne was a member of the Nebraska State Legislature when he took the Auburn coaching job. He hired Ralph Jordan as an assistant coach.

Chet Wynne	1930	<b>3-7</b> Chet Wynne
------------	------	--------------------------

9/26	B'ham-Southern	Montgomery	0-7	L
10/4	SPRING HILL	AUBURN	13-0	W
10/11	Florida	Jacksonville, FL	0-7	L
10/18	at Georgia Tech	Atlanta, GA	12-14	L
10/25	Georgia	Columbus, GA	7-39	L
11/1	WOFFORD	AUBURN	38-6	W
11/8	at Tulane	New Orleans, LA	0-21	L
11/15	Mississippi State	Birmingham	6-7	L
11/22	at Vanderbilt	Nashville, TN	0-27	L
11/27	at South Carolina	Columbus, GA	25-7	W

1931	5-3-1
1701	Chet Wynne

9/25	B'ham-Southern	Montgomery	24-6	W
10/10	at Wisconsin	Madison, WI	7-7	T
10/17	at Georgia Tech	Atlanta, GA	13-0	W
10/24	Florida	Jacksonville, FL	12-13	L
10/31	SPRING HILL	AUBURN	27-7	W
11/7	Tulane	Montgomery	0-27	L
11/14	Sewanee	Birmingham	12-0	W
11/21	Georgia	Columbus, GA	6-12	L
11/26	South Carolina	Montgomery	13-6	W

1932	9-0-1
	Chet Wynne

	SOUTHERN CONFERENCE CHAMPIONS					
9/23	B'ham-Southern	Montgomery	61-0	W		
10/1	ERSKINE	AUBURN	77-0	W		
10/8	Duke	Birmingham	18-7	W		
10/15	at Georgia Tech	Atlanta, GA	6-0	W		
10/22	at Tulane	New Orleans, LA	19-7	W		
10/29	Ole Miss	Montgomery	14-7	W		
11/5	Samford	Montgomery	25-0	W		
11/12	Florida	Montgomery	21-6	W		
11/19	Georgia	Columbus, GA	14-7	W		
12/3	South Carolina	Birmingham	20-20		T	

#### 5-5, 2-2 SEC 1933

9/22	B'ham-Southern	Montgomery	20-7	W
9/29	at Samford	Birmingham	19-0	W
10/14	* at Georgia Tech	Atlanta, GA	6-16	L
10/21	at George Washington	Washington, D.C.	6-19	L
10/28	* at Tulane	New Orleans, LA	13-7	W
11/4	at Duke	Durham, NC	7-13	L
11/11	OGLETHORPE	AUBURN	27-6	W
11/18	* Georgia	Columbus, GA	14-6	W
11/25	* at Florida	Gainesville, FL	7-14	L
12/2	South Carolina	Birmingham	14-16	L



## **JACK MEAGHER**

Another Notre Dame product and a strict disciplinarian, Meagher produced Auburn's first two bowl teams. What is now Jordan-Hare Stadium was built and dedicated in 1939 under his leadership.

**Chet Wynne** 

1934	2-8, 1-6 SEC
1734	Jack Meagher

9/21	B'ham-Southern	Montgomery	0-7	т
		0 ,		L
9/29	OGLETHORPE	AUBURN	15-0	W
10/6	* at Tulane	New Orleans, LA	0-13	L
10/13	3 * at LSU	Baton Rouge, LA	6-20	L
10/20	) * at Vanderbilt	Nashville, TN	6-7	L
10/27	7 * at Kentucky	Lexington, KY	0-9	L
11/3	Duke	Birmingham	6-13	L
11/10	) * at Georgia Tech	Atlanta, GA	18-6	W
11/17	7 * Florida	Montgomery	7-14	L
11/24	4 * Georgia	Columbus, GA	0-18	T.

#### 8-2, 5-2 SEC 1935 Jack Meagher

9/27	B'ham-Southern	Montgomery	25-7	W
10/5	* at Tulane	New Orleans, LA	10-0	W
10/12	* Tennessee	Birmingham	6-13	L
10/19	* Kentucky	Montgomery	23-0	W
10/25	at Duke	Durham, NC	7-0	W
11/2	* at LSU	Baton Rouge, LA	0-6	L
11/9	* at Georgia Tech	Atlanta, GA	33-7	W
11/16	OGLETHORPE	AUBURN	51-0	W
11/23	* Georgia	Columbus, GA	19-7	W
11/30	* Florida	Miami, FL	27-6	W

#### 7-2-2, 4-1-1 SEC 1936 Jack Meagher

9/25	B'ham-Southern	Montgomery		45-0	W
10/3	* at Tulane	New Orleans, LA		0-0	T
10/10	* at Tennessee	Knoxville, TN		6-0	W
10/17	at Detroit	Detroit, MI		6-0	W
10/24	* Georgia	Columbus, GA	NR/NR	20-13	W
10/30	Santa Clara	San Francisco, CA	16/19	0-12	L
11/7	* at Georgia Tech	Atlanta, GA	20/NR	13-12	W
11/14	* LSU	Birmingham	NR/7	6-19	L
11/21	LOYOLA	AUBURN	NR/NR	44-0	W
11/28	* Florida	Montgomery	NR/NR	13-0	W
		BACARDI BOV	VL		
1/1	Villanova	Havana, Cuba	NR/NR	7-7	T 12,000



1027	6-2-3,	4-1-2 SEC	
1937	-	Meagher .	
9/24 B'ham-Southern	Montgomery	19-0	W
10/4 * at Tulane	New Orleans, LA	0-0	T
10/9 at Villanova	Philadelphia, PA	0-0	T
10/16 * Mississippi State	Birmingham	33-7	W W
10/23 * at Georgia Tech 10/30 at Rice	Atlanta, GA Houston, TX	20/NR 21-0 12/NR 7-13	VV L
11/6 * Tennessee	Birmingham	NR/15 20-7	W
11/13 * at LSU	Baton Rouge, LA	14/12 7-9	 L
11/20 * Georgia	Columbus, GA	NR/NR 0-0	T
11/27 * Florida	Jacksonville, FL	NR/NR 14-0	W
Millian Cont	ORANGE BO		M 10.07
1/1 Michigan State	Miami, FL	NR/NR 6-0	W 18,972
1938	4-5-1,	3-3-1 SEC	
1730	Jack	Meagher	
9/23 B'ham-Southern	Montgomery	14-0	W
10/1 * at Tulane	New Orleans, LA	0-0	T
10/8 * at Tennessee	Knoxville, TN	0-7	L
10/14 * Mississippi State	Montgomery	20-6	W
0/22 * at Georgia Tech	Atlanta, GA	NR/NR 6-7	L
10/29 at Rice	Houston, TX	NR/NR 0-14	L
11/5 at Villanova	Philadelphia, PA	NR/NR 12-25	L
11/12 * LSU	Birmingham	NR/NR 28-6	W
11/19 * Georgia 11/26 * Florida	Columbus, GA Jacksonville, FL	NR/NR 23-14 NR/NR 7-9	W L
11/20 FIOHUA	jacksonvine, FL	111/1NK /-7	ь
1020	5-5-1.	3-3-1 SEC	
1939	-	Meagher	
9/29 B'ham-Southern	Montgomery	6-0	W
10/7 * at Tulane	New Orleans, LA	0-12	L
10/14 * Mississippi State	Birmingham	7-0	W
10/21 at Manhattan	New York, NY	NR/NR 0-7	L
10/28 * at Georgia Tech	Atlanta, GA	NR/NR 6-7	L
11/4 at Boston College	Boston, MA	NR/NR 7-13	L
11/11 Villanova	Birmingham	NR/NR 10-9	W
11/18 * at LSU	Baton Rouge, LA	NR/NR 21-7	W
11/25 * Georgia 11/30 * FLORIDA	Columbus, GA AUBURN	NR/NR 7-0 NR/NR 7-7	W T
12/9 * at Tennessee	Knoxville, TN	NR/2 0-7	L
	1	2 2 1 556	
1940	-	3-2-1 SEC Meagher	
	<b>Juci</b>	mougnor	
9/27 Samford	Montgomery	27-13	W
10/5 * at Tulane	New Orleans, LA	20-14	W
10/12 * Mississippi State	Birmingham	7-7	T
10/19 at SMU	Dallas, TX	NR/NR 13-20	L
10/26 * at Georgia Tech	Atlanta, GA Columbus, GA	NR/NR 16-7	W
11/2 * Georgia 11/9 CLEMSON	AUBURN	NR/NR 13-14 NR/NR 21-7	L W
11/9 CLEMSON 11/16 * LSU	Birmingham	NR/NR 21-7 NR/NR 13-21	VV L
11/16 LSU 11/23 at Boston College	Boston, MA	NR/NR 13-21 NR/4 7-33	L L
11/30 * Florida	Columbus, GA	NR/NR 20-7	W
12/7 Villanova	Montgomery	NR/NR 13-10	W
1941	4-5-1,	0-4-1 SEC	
1741	Jack	Meagher	
9/26 Samford	Montgomery	13-0	W
10/4 * at Tulane	New Orleans, LA	0-32	L
10/11 LA. TECH	AUBURN	34-0	W
10/18 SMIT	Rirmingham	NR/NR 7-20	_

11/8	* Mississippi State	Birmingham	NR/15	7-14	L
11/15	* at LSU	Baton Rouge, LA	NR/NR	7-7	T
11/22	at Villanova	Philadelphia, PA	NR/NR	13-0	W
11/29	CLEMSON	AUBURN	NR/16	28-7	W

1942	6-4-1, 3-3 SEC
1744	Jack Meagher

		16th AP			
9/18	UT-Chattanooga	Montgomery		20-7	W
9/26	* at Georgia Tech	Atlanta, GA		0-15	L
10/3	* at Tulane	New Orleans, LA		27-13	W
10/10	* at Florida	Gainesville, FL		0-6	L
10/17	at Georgetown	Washington, D.C.	NR/NR	6-6	T
10/23	Villanova	Montgomery	NR/NR	14-6	W
10/31	* Mississippi State	Birmingham	NR/NR	0-6	L
11/7	Georgia Navy P-F	Columbus, GA	NR/NR	14-41	L
11/14	* LSU	Birmingham	NR/NR	25-7	W
11/21	* Georgia	Columbus, GA	NR/1	27-13	W
11/28	CLEMSON	AUBURN	16/NR	41-13	W

1943	No Team
	WWII



#### **CARL VOYLES**

Charged with reinstating the program following World War II, Voyles was 15-22 in four years, but did hire Auburn wrestling coaching legend Swede Umbach as an assistant in 1944.

1944	4-4, 0-4 SEC
	Carl Voyles

9/29	Samford	Montgomery		32-0	W
10/7	FORT BENNING	AUBURN		7-0	W
10/14	* at Georgia Tech	Atlanta, GA	NR/10	0-27	L
10/21	* at Tulane	New Orleans, LA	NR/NR	13-16	L
11/4	PRESBYTERIAN	AUBURN	NR/NR	57-0	W
11/11	* Mississippi State	Birmingham	NR/19	21-26	L
11/18	* Georgia	Columbus, GA	NR/NR	13-49	L
11/24	at Miami (Fla.)	Miami, FL	NR/NR	38-19	W

# 1945 5-5, 2-3 SEC Carl Voyles

9/21	Samford	Montgomery		38-0	W
9/28	Maxwell Field	Montgomery		0-7	L
10/6	* Mississippi State	Birmingham		0-20	L
10/20	* at Tulane	New Orleans, LA	NR/NR	20-14	W
10/27	* at Georgia Tech	Atlanta, GA	NR/NR	7-20	L
11/3	* FLORIDA	AUBURN	NR/NR	19-0	W
11/10	SW LOUISIANA	AUBURN	NR/NR	52-0	W
11/17	* Georgia	Columbus, GA	NR/NR	0-35	L
11/24	LA. TECH	AUBURN	NR/NR	29-0	W
11/30	at Miami (Fla.)	Miami, FL	NR/NR	7-33	L

#### Did You Know?

During his nine seasons at Auburn, Coach Jack Meagher's teams only played nine games at home. His teams played in such places as Miami, Detroit, San Francisco, Cuba, Philadelphia, Houston, New York, Boston and Washington, D.C.

Birmingham

Atlanta, GA

Columbus, GA

NR/NR 7-20

NR/NR 14-28

NR/NR

L

10/18 SMU

10/25 \* at Georgia Tech

\* Georgia



#### 4-6, 1-5 SEC 1946 **Carl Voyles**

9/27	Southern Miss	Montgomery		13-12	W
10/5	FURMAN	AUBURN		26-6	W
10/12	Saint Louis	Birmingham	NR/NR	27-7	W
10/19	* at Tulane	New Orleans, LA	NR/NR	0-32	L
10/26	* at Georgia Tech	Atlanta, GA	NR/15	6-27	L
11/2	* Vanderbilt	Montgomery	NR/NR	0-19	L
11/9	* Mississippi State	Birmingham	NR/NR	0-33	L
11/16	* Georgia	Columbus, GA	NR/3	0-41	L
11/23	Clemson	Montgomery	NR/NR	13-21	L
11/30	* at Florida	Gainesville, FL	NR/NR	47-12	W

10/7	2-7, 1-5 SEC
174/	Carl Voyles

9/27	Southern Miss	Montgomery		13-19	L
10/4	LA. TECH	AUBURN		14-0	W
10/11	* Florida	Montgomery	NR/NR	20-14	W
10/18	* at Georgia Tech	Atlanta, GA	NR/5	7-27	L
10/25	* at Tulane	New Orleans, LA	NR/NR	0-40	L
11/1	* at Vanderbilt	Nashville, TN	NR/NR	0-28	L
11/8	* Mississippi State	Birmingham	NR/NR	0-14	L
11/15	* Georgia	Columbus, GA	NR/NR	6-28	L
11/22	at Clemson	Clemson, SC	NR/NR	18-34	L



#### **EARL BROWN**

Another Notre Dame All-America player, Brown was hired at age 32 from Canisius but went just 3-22-4 in three seasons.

#### 1-8-1, 0-7 SEC 1948 **Earl Brown**

9/24	Southern Miss	Montgomery		20-14	W
10/2	LA. TECH	AUBURN		13-13	т
10/9	* Florida	Tampa, FL	NR/NR	9-16	L
10/16	* at Georgia Tech	Atlanta, GA	NR/7	0-27	L
10/23	* at Tulane	New Orleans, LA	NR/17	6-21	L
10/29	* Vanderbilt	Montgomery	NR/NR	0-47	L
11/6	* Mississippi State	Birmingham	NR/NR	0-20	L
11/13	* Georgia	Columbus, GA	NR/13	14-42	L
11/27	Clemson	Mobile	NR/9	6-7	L
12/4	* Alahama	Birmingham	NR/NR	0-55	ī

#### 2-4-3, 2-4-2 SEC 1949 **Earl Brown**

9/23	* Ole Miss	Montgomery		7-40	L	
10/8	* Florida	Mobile		14-14		T
10/15	* at Georgia Tech	Atlanta, GA		21-35	L	
10/22	* at Tulane	New Orleans, LA	NR/20	6-14	L	
10/29	* at Vanderbilt	Nashville, TN	NR/NR	7-26	L	
11/5	* MISSISSIPPI STATE	AUBURN	NR/NR	25-6	W	
11/12	* Georgia	Columbus, GA	NR/NR	20-20		T
11/26	Clemson	Mobile	NR/NR	20-20		T
12/3	* Alabama	Birmingham	NR/NR	14-13	W	

#### 0-10, 0-7 SEC 1950 **Earl Brown**

9/22	Wofford	Montgomery	NR/NR	14-19	L
9/30	* at Vanderbilt	Nashville, TN	NR/NR	0-41	L
10/7	SE LOUISIANA	AUBURN	NR/NR	0-6	L
10/14	* at Florida	Gainesville, FL	NR/NR	7-27	L
10/21	* at Georgia Tech	Atlanta, GA	NR/NR	0-20	L
10/28	* TULANE	AUBURN	NR/NR	0-28	L
11/4	* at Mississippi State	Starkville, MS	NR/NR	0-27	L
11/18	* Georgia	Columbus, GA	NR/NR	10-12	L
11/25	CLEMSON	AUBURN	NR/11	0-41	L
12/2	* Alabama	Birmingham	NR/16	0-34	L



## RALPH "SHUG" JORDAN

AU's winningest coach, Jordan was named national coach of the year after his 1957 team won Auburn's first national championship. He is a member of the National Football Foundation Hall of Fame.

#### 5-5, 3-4 SEC 1951 Ralph "Shug" Jordan

9/29	* VANDERBILT	AUBURN	NR/NR	24-14	W
10/5	Wofford	Montgomery	NR/NR	30-14	W
10/13	* FLORIDA	AUBURN	NR/NR	14-13	W
10/20	* at Georgia Tech	Atlanta, GA	NR/5	7-27	L
10/27	* at Tulane	New Orleans, LA	NR/NR	21-0	W
11/3	LA. COLLEGE	AUBURN	NR/NR	49-0	W
11/10	* Ole Miss	Mobile	NR/NR	14-39	L
11/17	* Georgia	Columbus, GA	NR/NR	14-46	L
11/24	at Clemson	Clemson, SC	NR/NR	0-34	L
12/1	* Alabama	Birmingham	NR/NR	7-25	L

#### 2-8, 0-7 SEC 1952 Ralph "Shug" Jordan

9/27	Maryland	Birmingham	NR/2	7-13	L
10/4	* Ole Miss	Memphis, TN	NR/18	7-20	L
10/11	WOFFORD	AUBURN	NR/NR	54-7	W
10/18	* at Georgia Tech	Atlanta, GA	NR/4	0-33	L
10/25	* Tulane	Mobile	NR/NR	6-21	L
11/1	* at Florida	Gainesville, FL	NR/20	21-31	L
11/8	* MISS. STATE	AUBURN	NR/NR	34-49	L
11/15	* Georgia	Columbus, GA	NR/NR	7-13	L
11/22	CLEMSON	AUBURN	NR/NR	3-0	W
11/29	* Alabama	Birmingham	NR/8	0-21	L

#### 7-3-1, 4-2-1 SEC 1953 Ralph "Shug" Jordan

		17 III AI				
9/25	Stetson	Montgomery	NR/NR	47-0	W	
10/3	* OLE MISS	AUBURN	NR/15	13-0	W	
10/10	* at Mississippi State	Starkville, MS	NR/13	21-21	T	
10/17	* at Georgia Tech	Atlanta, GA	19/6	6-36	L	
10/24	* Tulane	Mobile	NR/NR	34-7	W	
10/31	* FLORIDA	AUBURN	NR/NR	16-7	W	
11/6	at Miami	Miami, FL	15/NR	29-20	W	
11/14	* Georgia	Columbus, GA	20/NR	39-18	W	
11/21	at Clemson	Clemson, SC	14/NR	45-19	W	
11/28	* Alabama	Birmingham	16/NR	7-10	L	
		GATOR BO	WL			
1/1	Texas Tech	Jacksonville FI	17/NR	13-35	ī	28 641



1954

8-3, 3-3 SEC Ralph "Shug" Jordan

		13th <i>AP</i>				
9/25	UT-CHATTANOOGA	AUBURN	NR/NR	45-0	W	
10/2	* at Florida	Gainesville, FL	NR/20	13-19	L	
10/9	* at Kentucky	Lexington, KY	NR/NR	14-21	L	
10/16	* at Georgia Tech	Atlanta, GA	NR/19	7-14	L	
10/23	FLORIDA STATE	AUBURN	NR/NR	33-0	W	
10/30	* Tulane	Mobile	NR/NR	27-0	W	
11/6	Miami (Fla.)	Birmingham	NR/6	14-13	W	
11/13	* Georgia	Columbus, GA	NR/20	35-0	W	
11/20	CLEMSON	AUBURN	18/NR	27-6	W	
11/27	* Alabama	Birmingham	15/NR	28-0	W	
		GATOR BOWI	_			
12/31	Baylor	Jacksonville, FL	13/18	33-13	W	28,426

1955

8-2-1, 5-1-1 SEC

Ralph "Shug" Jordan

		8th AP, 8th UI	7			
9/24	UT-CHATTANOOGA	AUBURN	NR/NR	15-6	W	
10/1	* FLORIDA	AUBURN	NR/NR	13-0	W	
10/8	* Kentucky	Birmingham	14/19	14-14	Γ	•
10/15	* at Georgia Tech	Atlanta, GA	17/5	14-12	W	
10/22	FURMAN	AUBURN		52-0	W	
10/29	* at Tulane	New Orleans, LA	8/NR	13-27	L	
11/5	* MISSISSIPPI STATE	AUBURN	14/20	27-26	W	
11/12	* Georgia	Columbus, GA	12/NR	16-13	W	
11/19	Clemson	Mobile	12/NR	21-0	W	
11/26	* Alabama	Birmingham	10/NR	26-0	W	
		GATOR BOWI	,			
12/31	Vanderbilt	Jacksonville, FL	8/NR	13-25	L	32,175

1956

7-3, 4-3 SEC

Ralph "Shug" Jordan

9/29 \* Tennessee Birmingham NR/NR 7-35 I 10/6 FURMAN AUBURN NR/NR 41-0 W

10/13	* at Kentucky	Lexington, KY	NR/NR	13-0	W
10/20	* at Georgia Tech	Atlanta, GA	NR/3	7-28	L
10/27	HOUSTON	AUBURN	NR/NR	12-0	W
11/3	* at Florida	Gainesville, FL	NR/NR	0-20	L
11/10	* MISSISSIPPI STATE	AUBURN	NR/NR	27-20	W
11/17	* Georgia	Columbus, GA	NR/NR	20-0	W
11/24	FLORIDA STATE	AUBURN	NR/NR	13-7	W
12/1	* Alabama	Birmingham	NR/NR	34-7	W

## **NATIONAL CHAMPIONS**

1st AP. 2nd UPI

1957

10-0, 7-0 SEC


Ralph "Shug" Jordan

Total y and or t							
SEC CHAMPIONS							
9/28	* at Tennessee	Knoxville, TN	NR/8	7-0	W		
10/5	UT-CHATTANOOGA	AUBURN	7/NR	40-7	W		
10/12	* KENTUCKY	AUBURN	9/NR	6-0	W		
10/19	* at Georgia Tech	Atlanta, GA	9/NR	3-0	W		
10/26	at Houston	Houston, TX	5/NR	48-7	W		
11/2	* FLORIDA	AUBURN	4/19	13-0	W		
11/9	* Mississippi State	Birmingham	3/17	15-7	W		
11/16	* Georgia	Columbus, GA	3/NR	6-0	W		
11/23	at Florida State	Tallahassee, FL	2/NR	29-7	W		
11/30	* Alabama	Birmingham	1/NR	40-0	W		

1958

9-0-1, 6-0-1 SEC Ralph "Shug" Jordan

4th AP, 4th UPI \* Tennessee Birmingham 3/NR 13-0 W AUBURN 10/4 UT-CHATTANOOGA 2/NR 30-8 W 10/11 \* at Kentucky Lexington, KY 1/NR 8-0 W 10/18 \* at Georgia Tech Atlanta, GA 2/NR 7-7 10/25 MARYLAND AUBURN 5/NR 20-7 W 11/1 \* at Florida Gainesville, FL 4/NR W 6-5 \* MISSISSIPPI STATE AUBURN 5/NR 33-14 W 11/8 \* Georgia Columbus, GA W 11/15 4/NR 21-6 WAKE FOREST 11/22 AUBURN 2/NR 21-7 W 11/29 \* Alabama Birmingham 2/NR W



1957 National Championship Team



1 1	۸۲۸	7-3	3, 4-3 SEC		11/16 11/23	* at Georgia FLORIDA STATE	Athens, GA AUBURN	9/NR 9/NR	14-0 21-15	W W	
	959		"Shug" Jordan		11/30	* Alabama	Birmingham	9/6	10-8	W	
		•			1/1	Nebraska	ORANGE F Miami, FL	5/6	7-13	L	72,647
		Tied For 19									
9/26 10/3	* at Tennessee HARDIN-SIMMONS	Knoxville, TN AUBURN	3/NR 0-3 17/NR 35-12	L W	1	0//	6-4	, 3-3 SI			
10/10	* KENTUCKY	AUBURN	14/NR 33-0	W		964		"Shug" Jo			
10/17 10/23	* at Georgia Tech at Miami	Atlanta, GA Miami, FL	11/4 7-6 7/NR 21-6	W W				J 5			
10/23	* FLORIDA	AUBURN	8/NR 6-0	W	9/19	HOUSTON	AUBURN	8/NR	30- 0	W	
11/7	* Mississippi State	Birmingham	8/NR 31-0	W	9/26	* Tennessee	Birmingham	8/NR	3- 0	W	
11/14 11/21	* at Georgia SOUTHERN MISS	Athens, GA AUBURN	8/12 13-14 12/NR 28-7	L W	10/3 10/10	* at Kentucky UT-CHATTANOOGA	Lexington, KY AUBURN	7/NR NR/NR	0-20 33-12	L W	
11/28	* Alabama	Birmingham	11/19 0-10	L	10/17	Georgia Tech	Birmingham	NR/NR	3- 7	L	
					10/24 10/31	* SOUTHERN MISS	AUBURN Gainesville, FL	NR/NR NR/10	14- 7 0-14	W L	
14	040	8-2	2, 5-2 SEC		11/7	* MISSISSIPPI STATE	AUBURN	NR/NR	12- 3	W	
	960		"Shug" Jordan			* GEORGIA	AUBURN	NR/NR	14- 7	W	
		-			11/26	* Alabama	Birmingham	NR/2	14-21	L	
		13th <i>AP</i> , 14	th <i>UPI</i>				<i>E E 1</i>	411	CEC		
9/24	* Tennessee	Birmingham	NR/NR 3-10	L	1	965		, 4-1-1			
10/1 10/8	* at Kentucky UT-CHATTANOOGA	Lexington, KY AUBURN	NR/NR 10-7 NR/NR 10-0	W W	•	705	Ralph	"Shug" Jo	rdan		
10/15	* Georgia Tech	Birmingham	NR/19 9-7	W							
10/22 10/29	MIAMI (FLA.) * at Florida	AUBURN Gainesville, FL	17/NR 20-7 14/NR 10-7	W W	9/18 9/25	BAYLOR * at Tennessee	AUBURN Knoxville, TN	NR/NR NR/NR	8-14 13-13	L T	r
11/5	* MISSISSIPPI STATE	AUBURN	12/NR 27-12	W	10/2	* KENTUCKY	AUBURN	NR/6	23-18	W	L
11/12	* GEORGIA	AUBURN	10/NR 9-6	W	10/9	UT-CHATTANOOGA		NR/NR	30-7	W	
11/19 11/26	FLORIDA STATE  * Alabama	AUBURN Birmingham	9/NR 57-21 8/17 0-3	W L	10/16 10/23	at Georgia Tech SOUTHERN MISS	Atlanta, GA AUBURN	NR/NR NR/NR	14-23 0-3	L L	
11/20	mount	Dirimignam	0/1/ 0 3	L	10/23	* FLORIDA	AUBURN	NR/7	28-17	W	
	0.7.1	6.1	, 3-4 SEC		11/6	* Mississippi State	Birmingham	NR/NR	25-18	W	
	961		•		11/13 11/27	* at Georgia * Alabama	Athens, GA Birmingham	NR/NR NR/5	21-19 3-30	W L	
	701	Kalph	"Shug" Jordan		11/2/	Habania	LIBERTY E		3-30	L	
					12/18	Ole Miss	Memphis, TN	NR/NR	7-13	L	38,607
9/30 10/7	* at Tennessee * KENTUCKY	Knoxville, TN AUBURN	NR/NR 24-21 NR/NR 12-14	W L							
10/14	UT-CHATANOOGA.	AUBURN	NR/NR 35-7	W	10	966	4-6	, 1-5 SE	C		
10/21 10/28	* at Georgia Tech CLEMSON	Atlanta, GA AUBURN	NR/8 6-7 NR/NR 24-14	L W		700	Ralph	"Shug" Joi	rdan		
11/4	WAKE FOREST	AUBURN	NR/NR 24-14 NR/NR 21-7	W							
11/11	* Mississippi State	Birmingham	NR/NR 10-11	L	I .						
11/18 11/25	* at Georgia				9/17	UT-CHATTANOOGA	AUBURN	NR/NR	20-6	W	22,808
12/2	* EL ODIDA	Athens, GA	NR/NR 10-7	W	9/24	* Tennessee	Birmingham	NR/NR	0-28	L	52,582
	* FLORIDA * Alabama	AUBURN		W W L	9/24 10/1	* Tennessee * at Kentucky	Birmingham Lexington, KY	NR/NR NR/NR	0-28 7-17	L L	52,582 37,500
12/2			NR/NR 10-7 NR/NR 32-15	W	9/24 10/1 10/8 10/15	* Tennessee * at Kentucky WAKE FOREST Georgia Tech	Birmingham Lexington, KY AUBURN Birmingham	NR/NR NR/NR NR/NR NR/7	0-28 7-17 14-6 3-17	L L W L	52,582 37,500 18,511 48,362
	* Alabama	AUBURN Birmingham	NR/NR 10-7 NR/NR 32-15 NR/1 0-34	W	9/24 10/1 10/8 10/15 10/22	* Tennessee * at Kentucky WAKE FOREST Georgia Tech TCU	Birmingham Lexington, KY AUBURN Birmingham AUBURN	NR/NR NR/NR NR/NR NR/7 NR/NR	0-28 7-17 14-6 3-17 7-6	L L W L	52,582 37,500 18,511 48,362 34,976
	* Alabama	AUBURN Birmingham	NR/NR 10-7 NR/NR 32-15 NR/1 0-34	W	9/24 10/1 10/8 10/15	* Tennessee * at Kentucky WAKE FOREST Georgia Tech TCU * at Florida	Birmingham Lexington, KY AUBURN Birmingham AUBURN Gainesville, FL	NR/NR NR/NR NR/NR NR/7 NR/NR NR/7	0-28 7-17 14-6 3-17	L L W L	52,582 37,500 18,511 48,362
		AUBURN Birmingham	NR/NR 10-7 NR/NR 32-15 NR/1 0-34	W	9/24 10/1 10/8 10/15 10/22 10/29 11/5 11/12	* Tennessee * at Kentucky WAKE FOREST Georgia Tech TCU * at Florida * Mississippi State * GEORGIA	Birmingham Lexington, KY AUBURN Birmingham AUBURN Gainesville, FL Jackson, MS AUBURN	NR/NR NR/NR NR/7 NR/NR NR/7 NR/NR NR/7 NR/NR	0-28 7-17 14-6 3-17 7-6 27-30 13-0 13-21	L W L W L W	52,582 37,500 18,511 48,362 34,976 58,637 26,976 44,773
1	* Alabama	AUBURN Birmingham  6-3- Ralph	NR/NR 10-7 NR/NR 32-15 NR/1 0-34 -1, 4-3 SEC "Shug" Jordan	W L	9/24 10/1 10/8 10/15 10/22 10/29 11/5	* Tennessee * at Kentucky WAKE FOREST Georgia Tech TCU * at Florida * Mississippi State	Birmingham Lexington, KY AUBURN Birmingham AUBURN Gainesville, FL Jackson, MS	NR/NR NR/NR NR/NR NR/7 NR/NR NR/7 NR/NR	0-28 7-17 14-6 3-17 7-6 27-30 13-0	L W L W L W	52,582 37,500 18,511 48,362 34,976 58,637 26,976
	* Alabama	AUBURN Birmingham	NR/NR 10-7 NR/NR 32-15 NR/1 0-34	W	9/24 10/1 10/8 10/15 10/22 10/29 11/5 11/12 12/3	* Tennessee * at Kentucky WAKE FOREST Georgia Tech TCU * at Florida * Mississippi State * GEORGIA * Alabama	Birmingham Lexington, KY AUBURN Birmingham AUBURN Gainesville, FL Jackson, MS AUBURN Birmingham	NR/NR NR/NR NR/NR NR/7 NR/NR NR/7 NR/NR NR/9 NR/3	0-28 7-17 14-6 3-17 7-6 27-30 13-0 13-21 0-31	L W L W L W	52,582 37,500 18,511 48,362 34,976 58,637 26,976 44,773
9/29 10/7 10/13	* Alabama  962  * Tennessee * at Kentucky UT-CHATTANOOGA	AUBURN Birmingham  6-3- Ralph  Birmingham Lexington, KY AUBURN	NR/NR 10-7 NR/NR 32-15 NR/1 0-34 1, 4-3 SEC "Shug" Jordan NR/NR 22-21 NR/NR 16-6 NR/NR 54-6	W L	9/24 10/1 10/8 10/15 10/22 10/29 11/5 11/12 12/3	* Tennessee * at Kentucky WAKE FOREST Georgia Tech TCU * at Florida * Mississippi State * GEORGIA * Alabama	Birmingham Lexington, KY AUBURN Birmingham AUBURN Gainesville, FL Jackson, MS AUBURN Birmingham	NR/NR NR/NR NR/NR NR/7 NR/NR NR/7 NR/NR NR/9 NR/3	0-28 7-17 14-6 3-17 7-6 27-30 13-0 13-21 0-31	L W L W L W	52,582 37,500 18,511 48,362 34,976 58,637 26,976 44,773
9/29 10/7 10/13 10/20	* Alabama  * Tennessee * at Kentucky UT-CHATTANOOGA * Georgia Tech	AUBURN Birmingham  6-3- Ralph  Birmingham Lexington, KY AUBURN Birmingham	NR/NR 10-7 NR/NR 32-15 NR/1 0-34 1, 4-3 SEC "Shug" Jordan NR/NR 22-21 NR/NR 16-6 NR/NR 54-6 NR/NR 17-14	W L W W W W	9/24 10/1 10/8 10/15 10/22 10/29 11/5 11/12 12/3	* Tennessee * at Kentucky WAKE FOREST Georgia Tech TCU * at Florida * Mississippi State * GEORGIA	Birmingham Lexington, KY AUBURN Birmingham AUBURN Gainesville, FL Jackson, MS AUBURN Birmingham	NR/NR NR/NR NR/NR NR/7 NR/NR NR/7 NR/NR NR/9 NR/3	0-28 7-17 14-6 3-17 7-6 27-30 13-0 13-21 0-31	L W L W L W	52,582 37,500 18,511 48,362 34,976 58,637 26,976 44,773
9/29 10/7 10/13	* Alabama  962  * Tennessee * at Kentucky UT-CHATTANOOGA	AUBURN Birmingham  6-3- Ralph  Birmingham Lexington, KY AUBURN	NR/NR 10-7 NR/NR 32-15 NR/1 0-34 1, 4-3 SEC "Shug" Jordan NR/NR 22-21 NR/NR 16-6 NR/NR 54-6	W L	9/24 10/1 10/8 10/15 10/22 10/29 11/5 11/12 12/3	* Tennessee * at Kentucky WAKE FOREST Georgia Tech TCU * at Florida * Mississippi State * GEORGIA * Alabama	Birmingham Lexington, KY AUBURN Birmingham AUBURN Gainesville, FL Jackson, MS AUBURN Birmingham	NR/NR NR/NR NR/NR NR/7 NR/NR NR/7 NR/NR NR/9 NR/3	0-28 7-17 14-6 3-17 7-6 27-30 13-0 13-21 0-31	L W L W L W	52,582 37,500 18,511 48,362 34,976 58,637 26,976 44,773
9/29 10/7 10/13 10/20 10/27 11/3 11/10	* Alabama  * Tennessee * at Kentucky UT-CHATTANOOGA * Georgia Tech at Clemson * at Florida * MISS. STATE	AUBURN Birmingham  6-3- Ralph  Birmingham Lexington, KY AUBURN Birmingham Clemson, SC Gainesville, FL AUBURN	NR/NR 10-7 NR/NR 32-15 NR/1 0-34 11, 4-3 SEC "Shug" Jordan NR/NR 22-21 NR/NR 16-6 NR/NR 16-6 NR/NR 17-14 NR/NR 17-14 NR/NR 17-14 10/NR 3-22 NR/NR 9-3	W L W W W W W W W W W W W W W W W W W W	9/24 10/1 10/8 10/15 10/12 10/29 11/5 11/12 12/3	* Tennessee * at Kentucky WAKE FOREST Georgia Tech TCU * at Florida * Mississippi State * GEORGIA * Alabama  967  UT-CHATTANOOGA	Birmingham Lexington, KY AUBURN Birmingham AUBURN Gainesville, FL Jackson, MS AUBURN Birmingham	NR/NR NR/NR NR/NR NR/NR NR/7 NR/NR NR/7 NR/NR NR/9 NR/3	0-28 7-17 14-6 3-17 7-6 27-30 13-0 13-21 0-31	L L W L W L L U	52,582 37,500 18,511 48,362 34,976 58,637 26,976 44,773 66,808
9/29 10/7 10/13 10/20 10/27 11/3 11/10 11/17	* Alabama  * Tennessee * at Kentucky UT-CHATTANOOGA * Georgia Tech at Clemson * at Florida * MISS. STATE * GEORGIA	AUBURN Birmingham  6-3- Ralph  Birmingham Lexington, KY AUBURN Birmingham Clemson, SC Gainesville, FL AUBURN AUBURN	NR/NR 10-7 NR/NR 32-15 NR/1 0-34 11, 4-3 SEC "Shug" Jordan NR/NR 22-21 NR/NR 16-6 NR/NR 54-6 NR/NR 17-14 NR/NR 17-14 NR/NR 17-14 NR/NR 17-14 NR/NR 3-22 NR/NR 9-3 NR/NR 9-3	W L W W W W W L W L L	9/24 10/1 10/8 10/15 10/12 10/29 11/5 11/12 12/3	* Tennessee * at Kentucky WAKE FOREST Georgia Tech TCU * at Florida * Mississippi State * GEORGIA * Alabama  967  UT-CHATTANOOGA * at Tennessee	Birmingham Lexington, KY AUBURN Birmingham AUBURN Gainesville, FL Jackson, MS AUBURN Birmingham  6-4 Ralph  AUBURN Knoxville, TN	NR/NR NR/NR NR/NR NR/NR NR/7 NR/NR NR/7 NR/NR NR/9 NR/3  7, 3-3 SE "Shug" Jou	0-28 7-17 14-6 3-17 7-6 27-30 13-0 13-21 0-31	L W L W L U L W	52,582 37,500 18,511 48,362 34,976 58,637 26,976 44,773 66,808
9/29 10/7 10/13 10/20 10/27 11/3 11/10	* Alabama  * Tennessee * at Kentucky UT-CHATTANOOGA * Georgia Tech at Clemson * at Florida * MISS. STATE	AUBURN Birmingham  6-3- Ralph  Birmingham Lexington, KY AUBURN Birmingham Clemson, SC Gainesville, FL AUBURN	NR/NR 10-7 NR/NR 32-15 NR/1 0-34 11, 4-3 SEC "Shug" Jordan NR/NR 22-21 NR/NR 16-6 NR/NR 16-6 NR/NR 17-14 NR/NR 17-14 NR/NR 17-14 10/NR 3-22 NR/NR 9-3	W L W W W W W W W W W W W W W W W W W W	9/24 10/1 10/8 10/15 10/12 10/29 11/5 11/12 12/3	* Tennessee * at Kentucky WAKE FOREST Georgia Tech TCU * at Florida * Mississippi State * GEORGIA * Alabama  967  UT-CHATTANOOGA	Birmingham Lexington, KY AUBURN Birmingham AUBURN Gainesville, FL Jackson, MS AUBURN Birmingham	NR/NR NR/NR NR/NR NR/NR NR/7 NR/NR NR/7 NR/NR NR/9 NR/3	0-28 7-17 14-6 3-17 7-6 27-30 13-0 13-21 0-31	L L W L W L L U	52,582 37,500 18,511 48,362 34,976 58,637 26,976 44,773 66,808
9/29 10/7 10/13 10/20 10/27 11/3 11/10 11/17 11/24	* Alabama  * Tennessee * at Kentucky UT-CHATTANOOGA * Georgia Tech at Clemson * at Florida * MISS. STATE * GEORGIA FLORIDA STATE	AUBURN Birmingham  6-3- Ralph  Birmingham Lexington, KY AUBURN Birmingham Clemson, SC Gainesville, FL AUBURN AUBURN AUBURN AUBURN AUBURN	NR/NR 10-7 NR/NR 32-15 NR/1 0-34 1, 4-3 SEC "Shug" Jordan NR/NR 22-21 NR/NR 16-6 NR/NR 17-14 NR/NR 17-14 NR/NR 17-14 10/NR 3-22 NR/NR 9-3 NR/NR 21-30 NR/NR 14-14	W L W W W L L W L T	9/24 10/1 10/8 10/15: 10/22 10/29 11/5 11/12 12/3 9/23 9/30 10/7 10/14 10/21	* Tennessee * at Kentucky WAKE FOREST Georgia Tech TCU * at Florida * Mississippi State * GEORGIA * Alabama  967  UT-CHATTANOOGA * at Tennessee * KENTUCKY CLEMSON at Georgia Tech	Birmingham Lexington, KY AUBURN Birmingham AUBURN Gainesville, FL Jackson, MS AUBURN Birmingham  6-4 Ralph  AUBURN Atlanta, GA	NR/NR NR/NR NR/NR NR/NR NR/7 NR/NR NR/7 NR/NR NR/9 NR/3  7, 3-3 SE "Shug" Joi  NR/NR NR/NR NR/NR NR/NR NR/NR	0-28 7-17 14-6 3-17 7-6 27-30 13-0 13-21 0-31 Crdan 40-6 13-27 48-7 43-21 28-10	L L W L W L W L L W W W W W	52,582 37,500 18,511 48,362 34,976 58,637 26,976 44,773 66,808
9/29 10/7 10/13 10/20 10/27 11/3 11/10 11/17 11/24 12/1	* Alabama  * Tennessee * at Kentucky UT-CHATTANOOGA * Georgia Tech at Clemson * at Florida * MISS. STATE * GEORGIA FLORIDA STATE * Alabama	AUBURN Birmingham  6-3- Ralph  Birmingham Lexington, KY AUBURN Birmingham Clemson, SC Gainesville, FL AUBURN AUBURN AUBURN AUBURN Birmingham	NR/NR 10-7 NR/NR 32-15 NR/1 0-34 1, 4-3 SEC "Shug" Jordan NR/NR 22-21 NR/NR 16-6 NR/NR 17-14 NR/NR 17-14 10/NR 3-22 NR/NR 9-3 NR/NR 9-3 NR/NR 14-14 NR/NR 14-14 NR/S 0-38	W L W W W L L W L T	9/24 10/1 10/8 10/15 10/12 10/29 11/5 11/12 12/3 9/23 9/30 10/7 10/14 10/21 10/27	* Tennessee * at Kentucky WAKE FOREST Georgia Tech TCU * at Florida * Mississippi State * GEORGIA * Alabama  P67  UT-CHATTANOOGA * at Tennessee * KENTUCKY CLEMSON at Georgia Tech at Miami	Birmingham Lexington, KY AUBURN Birmingham AUBURN Gainesville, FL Jackson, MS AUBURN Birmingham  6-4 Ralph  AUBURN Atlanta, GA Miami, FL	NR/NR NR/NR NR/NR NR/NR NR/7 NR/NR NR/9 NR/3  7, 3-3 SE "Shug" Joi NR/NR NR/NR NR/NR NR/NR NR/NR NR/NR NR/NR	0-28 7-17 14-6 3-17 7-6 27-30 13-0 13-21 0-31 C rdan 40-6 13-27 48-7 43-21 28-10 0-7	L L W L W L L W L L W L L W L L W L L W L L W L L W W L L W W L L W W L L W L	52,582 37,500 18,511 48,362 34,976 58,637 26,976 44,773 66,808 20,573 54,962 24,962 26,051 59,603 48,422
9/29 10/7 10/13 10/20 10/27 11/3 11/10 11/17 11/24 12/1	* Alabama  * Tennessee * at Kentucky UT-CHATTANOOGA * Georgia Tech at Clemson * at Florida * MISS. STATE * GEORGIA FLORIDA STATE * Alabama	AUBURN Birmingham  6-3- Ralph  Birmingham Lexington, KY AUBURN Birmingham Clemson, SC Gainesville, FL AUBURN AUBURN AUBURN Birmingham	NR/NR 10-7 NR/NR 32-15 NR/1 0-34 11, 4-3 SEC "Shug" Jordan NR/NR 22-21 NR/NR 16-6 NR/NR 54-6 NR/NR 17-14 10/NR 3-22 NR/NR 9-3 NR/NR 14-14 NR/S 0-38	W L W W W L L W L T	9/24 10/1 10/8 10/15 10/12 10/29 11/5 11/12 12/3 9/23 9/30 10/7 10/14 10/21 10/27	* Tennessee * at Kentucky WAKE FOREST Georgia Tech TCU * at Florida * Mississippi State * GEORGIA * Alabama  967  UT-CHATTANOOGA * at Tennessee * KENTUCKY CLEMSON at Georgia Tech	Birmingham Lexington, KY AUBURN Birmingham AUBURN Gainesville, FL Jackson, MS AUBURN Birmingham  6-4 Ralph  AUBURN Atlanta, GA	NR/NR NR/NR NR/NR NR/NR NR/7 NR/NR NR/7 NR/NR NR/9 NR/3  7, 3-3 SE "Shug" Joi  NR/NR NR/NR NR/NR NR/NR NR/NR	0-28 7-17 14-6 3-17 7-6 27-30 13-0 13-21 0-31 Crdan 40-6 13-27 48-7 43-21 28-10	L L W L W L W L L W W W W W	52,582 37,500 18,511 48,362 34,976 58,637 26,976 44,773 66,808
9/29 10/7 10/13 10/20 10/27 11/3 11/10 11/17 11/24 12/1	* Alabama  * Tennessee * at Kentucky UT-CHATTANOOGA * Georgia Tech at Clemson * at Florida * MISS. STATE * GEORGIA FLORIDA STATE	AUBURN Birmingham  6-3- Ralph  Birmingham Lexington, KY AUBURN Birmingham Clemson, SC Gainesville, FL AUBURN AUBURN AUBURN Birmingham	NR/NR 10-7 NR/NR 32-15 NR/1 0-34 1, 4-3 SEC "Shug" Jordan NR/NR 22-21 NR/NR 16-6 NR/NR 17-14 NR/NR 17-14 10/NR 3-22 NR/NR 9-3 NR/NR 9-3 NR/NR 14-14 NR/NR 14-14 NR/S 0-38	W L W W W L L W L T	9/24 10/1 10/8 10/15 10/22 10/29 11/5 11/12 12/3 9/23 9/30 10/7 10/14 10/21 10/27 11/4 11/11 11/18	* Tennessee * at Kentucky WAKE FOREST Georgia Tech TCU * at Florida * Mississippi State * GEORGIA * Alabama  P67  UT-CHATTANOOGA * at Tennessee * KENTUCKY CLEMSON at Georgia Tech at Miami * FLORIDA * MISSISSIPPI STATE * at Georgia	Birmingham Lexington, KY AUBURN Birmingham AUBURN Gainesville, FL Jackson, MS AUBURN Birmingham  6-4 Ralph  AUBURN AUBURN Knoxville, TN AUBURN	NR/NR NR/NR NR/NR NR/NR NR/7 NR/NR NR/9 NR/3  7, 3-3 SE "Shug" Joi  NR/NR	0-28 7-17 14-6 3-17 7-6 27-30 13-0 13-21 0-31 28-10 0-7 48-7 43-21 28-10 0-7 26-21 36-0 0-17	L L W L W L W L L W W L W W W L W W L L W W L L W W L L W W L L W W L L W W L L W W L L W W L L W W L L W W L L W W L L W W L L W W W L L W W L L W W L L W W L L W W L L W W L L W W L L W W W L L W W L L W W L L W W L L W W L L W W L L W W L L W W L L W W W L L W W W L L W W W L L W W W L L W W W L L W W W L L W W W L L W W W L L W W W W L L W W W W L L W W W W L L W W W W L L W W W W L L W W W W L L W W W W W L L W W W W W L L W W W W W L L W W W W W L L W W W W W L L W W W W W L L W W W W W W L L W	52,582 37,500 18,511 48,362 34,976 58,637 26,976 44,773 66,808 20,573 54,566 24,962 26,051 59,603 48,422 37,858 40,871 56,709
9/29 10/7 10/13 10/20 10/27 11/3 11/10 11/17 11/24 12/1	* Alabama  * Tennessee * at Kentucky UT-CHATTANOOGA * Georgia Tech at Clemson * at Florida * MISS. STATE * GEORGIA FLORIDA STATE * Alabama	AUBURN Birmingham  6-3- Ralph  Birmingham Lexington, KY AUBURN Birmingham Clemson, SC Gainesville, FL AUBURN AUBURN AUBURN Birmingham	NR/NR 10-7 NR/NR 32-15 NR/1 0-34  1, 4-3 SEC "Shug" Jordan  NR/NR 22-21 NR/NR 16-6 NR/NR 17-14 NR/NR 17-14 NR/NR 17-14 10/NR 3-22 NR/NR 9-3 NR/NR 21-30 NR/NR 14-14 NR/5 0-38	W L W W W L L W L T	9/24 10/1 10/8 10/15 10/22 10/29 11/5 11/12 12/3 9/23 9/30 10/7 10/14 10/21 11/4 11/11	* Tennessee * at Kentucky WAKE FOREST Georgia Tech TCU * at Florida * Mississippi State * GEORGIA * Alabama  P67  UT-CHATTANOOGA * at Tennessee * KENTUCKY CLEMSON at Georgia Tech at Miami * FLORIDA * MISSISSIPPI STATE	Birmingham Lexington, KY AUBURN Birmingham AUBURN Gainesville, FL Jackson, MS AUBURN Birmingham  6-4 Ralph  AUBURN AUBURN Knoxville, TN AUBURN	NR/NR NR/NR NR/NR NR/NR NR/7 NR/NR NR/7 NR/NR NR/9 NR/3  7, 3-3 SE "Shug" Joi NR/NR	0-28 7-17 14-6 3-17 7-6 27-30 13-0 13-21 0-31 40-6 13-27 48-7 43-21 28-10 0-7 26-21 36-0	L L W L W L L W L L W W L L W W W W W W	52,582 37,500 18,511 48,362 34,976 58,637 26,976 44,773 66,808 20,573 54,566 24,962 26,051 59,603 48,422 37,858 40,871
9/29 10/7 10/13 10/20 10/27 11/3 11/10 11/17 11/24 12/1	* Alabama  962  * Tennessee * at Kentucky UT-CHATTANOOGA * Georgia Tech at Clemson * at Florida * MISS. STATE * GEORGIA FLORIDA STATE * Alabama  963  at Houston	AUBURN Birmingham  6-3- Ralph  Birmingham Lexington, KY AUBURN Birmingham Clemson, SC Gainesville, FL AUBURN AUBURN AUBURN Birmingham  9-2 Ralph  5th AP, 6th	NR/NR 10-7 NR/NR 32-15 NR/1 0-34  11, 4-3 SEC  "Shug" Jordan  NR/NR 22-21 NR/NR 16-6 NR/NR 17-14 NR/NR 17-14 10/NR 3-22 NR/NR 9-3 NR/NR 21-30 NR/NR 14-14 NR/S 0-38  2, 6-1 SEC  "Shug" Jordan	W L W W W L L T L W	9/24 10/1 10/8 10/15 10/22 10/29 11/5 11/12 12/3 9/23 9/30 10/7 10/14 10/21 11/4 11/11 11/18 12/2	* Tennessee * at Kentucky WAKE FOREST Georgia Tech TCU * at Florida * Mississippi State * GEORGIA * Alabama  P67  UT-CHATTANOOGA * at Tennessee * KENTUCKY CLEMSON at Georgia Tech at Miami * FLORIDA * MISSISSIPPI STATE * at Georgia * Alabama	Birmingham Lexington, KY AUBURN Birmingham AUBURN Gainesville, FL Jackson, MS AUBURN Birmingham  6-4 Ralph  AUBURN AUBURN Knoxville, TN AUBURN	NR/NR NR/NR NR/NR NR/NR NR/7 NR/NR NR/9 NR/3  7, 3-3 SE "Shug" Joi  NR/NR	0-28 7-17 14-6 3-17 7-6 27-30 13-0 13-21 0-31 28-10 0-7 48-7 43-21 28-10 0-7 26-21 36-0 0-17 3-7	L L W L W L W L L W W L W W W L W W L L W W L L W W L L W W L L W W L L W W L L W W L L W W L L W W L L W W L L W W L L W W L L W W W L L W W L L W W L L W W L L W W L L W W L L W W L L W W W L L W W L L W W L L W W L L W W L L W W L L W W L L W W L L W W W L L W W W L L W W W L L W W W L L W W W L L W W W L L W W W L L W W W L L W W W W L L W W W W L L W W W W L L W W W W L L W W W W L L W W W W L L W W W W W L L W W W W W L L W W W W W L L W W W W W L L W W W W W L L W W W W W L L W W W W W W L L W	52,582 37,500 18,511 48,362 34,976 58,637 26,976 44,773 66,808 20,573 54,566 24,962 26,051 59,603 48,422 37,858 40,871 56,709
9/29 10/7 10/13 10/20 10/27 11/3 11/10 11/17 11/24 12/1	* Alabama  962  * Tennessee * at Kentucky UT-CHATTANOOGA * Georgia Tech at Clemson * at Florida * MISS. STATE * GEORGIA FLORIDA STATE * Alabama  963  at Houston * at Houston * at Tennessee	AUBURN Birmingham  6-3- Ralph  Birmingham Lexington, KY AUBURN Birmingham Clemson, SC Gainesville, FL AUBURN AUBURN AUBURN Birmingham  9-2 Ralph  5th AP, 6t Houston, TX Knoxville, TN	NR/NR 10-7 NR/NR 32-15 NR/1 0-34  1, 4-3 SEC "Shug" Jordan  NR/NR 22-21 NR/NR 16-6 NR/NR 54-6 NR/NR 17-14 NR/NR 17-14 10/NR 3-22 NR/NR 9-3 NR/NR 21-30 NR/NR 14-14 NR/5 0-38  2, 6-1 SEC "Shug" Jordan  h UPI  NR/NR 21-14 NR/NR 23-19	W L W W L L T L W W W W W W W W W W W W	9/24 10/1 10/8 10/15 10/22 10/29 11/5 11/12 12/3 9/23 9/30 10/7 10/14 10/21 11/4 11/11 11/18 12/2	* Tennessee * at Kentucky WAKE FOREST Georgia Tech TCU * at Florida * Mississippi State * GEORGIA * Alabama  P67  UT-CHATTANOOGA * at Tennessee * KENTUCKY CLEMSON at Georgia Tech at Miami * FLORIDA * MISSISSIPPI STATE * at Georgia * Alabama	Birmingham Lexington, KY AUBURN Birmingham AUBURN Gainesville, FL Jackson, MS AUBURN Birmingham  6-4 Ralph  AUBURN AUBURN Knoxville, TN AUBURN ATION AUBURN AUBURN AUBURN AUBURN AUBURN AUBURN AUBURN AUBURN ATION AUBURN	NR/NR NR/NR NR/NR NR/NR NR/7 NR/NR NR/9 NR/3  7, 3-3 SE "Shug" Joi NR/NR	0-28 7-17 14-6 3-17 7-6 27-30 13-0 13-21 0-31 6C rdan 40-6 13-27 48-7 43-21 28-10 0-7 26-21 36-0 0-17 3-7	L L W L W L W L L W W L W W W L W W L L W W L L W W L L W W L L W W L L W W L L W W L L W W L L W W L L W W L L W W L L W W L L W W W L L W W L L W W L L W W L L W W L L W W L L W W L L W W W L L W W L L W W L L W W L L W W L L W W L L W W L L W W L L W W W L L W W W L L W W W L L W W W L L W W W L L W W W L L W W W L L W W W L L W W W W L L W W W W L L W W W W L L W W W W L L W W W W L L W W W W L L W W W W W L L W W W W W L L W W W W W L L W W W W W L L W W W W W L L W W W W W L L W W W W W W L L W	52,582 37,500 18,511 48,362 34,976 58,637 26,976 44,773 66,808 20,573 54,566 24,962 26,051 59,603 48,422 37,858 40,871 56,709
9/29 10/7 10/13 10/20 10/27 11/3 11/10 11/17 11/24 12/1	* Alabama  962  * Tennessee * at Kentucky UT-CHATTANOOGA * Georgia Tech at Clemson * at Florida * MISS. STATE * GEORGIA FLORIDA STATE * Alabama  963  at Houston	AUBURN Birmingham  6-3- Ralph  Birmingham Lexington, KY AUBURN Birmingham Clemson, SC Gainesville, FL AUBURN AUBURN AUBURN Birmingham  9-2 Ralph  5th AP, 6th Houston, TX Knoxville, TN AUBURN	NR/NR 10-7 NR/NR 32-15 NR/1 0-34  11, 4-3 SEC  "Shug" Jordan  NR/NR 22-21 NR/NR 16-6 NR/NR 17-14 NR/NR 17-14 10/NR 3-22 NR/NR 9-3 NR/NR 21-30 NR/NR 14-14 NR/S 0-38  2, 6-1 SEC  "Shug" Jordan	W L W W W L L T L W	9/24 10/1 10/8 10/15 10/22 10/29 11/5 11/12 12/3 9/23 9/30 10/7 10/14 10/21 11/4 11/11 11/18 12/2	* Tennessee * at Kentucky WAKE FOREST Georgia Tech TCU * at Florida * Mississippi State * GEORGIA * Alabama  P67  UT-CHATTANOOGA * at Tennessee * KENTUCKY CLEMSON at Georgia Tech at Miami * FLORIDA * MISSISSIPPI STATE * at Georgia	Birmingham Lexington, KY AUBURN Birmingham AUBURN Gainesville, FL Jackson, MS AUBURN Birmingham  6-4 Ralph  AUBURN AUBURN Knoxville, TN AUBURN ATION AUBURN AUBURN AUBURN AUBURN AUBURN AUBURN AUBURN AUBURN ATION AUBURN	NR/NR NR/NR NR/NR NR/NR NR/7 NR/NR NR/9 NR/3  7, 3-3 SE "Shug" Joi  NR/NR	0-28 7-17 14-6 3-17 7-6 27-30 13-0 13-21 0-31 6C rdan 40-6 13-27 48-7 43-21 28-10 0-7 26-21 36-0 0-17 3-7	L L W L W L W L L W W L W W W L W W L L W W L L W W L L W W L L W W L L W W L L W W L L W W L L W W L L W W L L W W L L W W L L W W W L L W W L L W W L L W W L L W W L L W W L L W W L L W W W L L W W L L W W L L W W L L W W L L W W L L W W L L W W L L W W W L L W W W L L W W W L L W W W L L W W W L L W W W L L W W W L L W W W L L W W W W L L W W W W L L W W W W L L W W W W L L W W W W L L W W W W L L W W W W W L L W W W W W L L W W W W W L L W W W W W L L W W W W W L L W W W W W L L W W W W W W L L W	52,582 37,500 18,511 48,362 34,976 58,637 26,976 44,773 66,808 20,573 54,566 24,962 26,051 59,603 48,422 37,858 40,871 56,709
9/29 10/7 10/13 10/20 10/27 11/3 11/10 11/17 11/24 12/1 9/21 9/21 9/28 10/5 10/12 10/19	* Alabama  * Alabama  * Tennessee * at Kentucky UT-CHATTANOOGA * Georgia Tech at Clemson * at Florida * MISS. STATE * GEORGIA FLORIDA STATE * Alabama  * Alabama	AUBURN Birmingham  6-3- Ralph  Birmingham Lexington, KY AUBURN Birmingham Clemson, SC Gainesville, FL AUBURN AUBURN AUBURN Birmingham  9-2 Ralph  5th AP, 6th Houston, TX Knoxville, TN AUBURN	NR/NR 10-7 NR/NR 32-15 NR/1 0-34  1, 4-3 SEC  "Shug" Jordan  NR/NR 22-21 NR/NR 16-6 NR/NR 17-14 NR/NR 17-14 10/NR 3-22 NR/NR 9-3 NR/NR 9-3 NR/NR 14-14 NR/5 0-38  2, 6-1 SEC  "Shug" Jordan	W L W W W L L T L W W W W W W W W W W W	9/24 10/1 10/8 10/15 10/22 10/29 11/5 11/12 12/3 9/23 9/30 10/7 10/14 10/21 11/4 11/11 11/18 12/2	* Tennessee * at Kentucky WAKE FOREST Georgia Tech TCU * at Florida * Mississippi State * GEORGIA * Alabama  P67  UT-CHATTANOOGA * at Tennessee * KENTUCKY CLEMSON at Georgia Tech at Miami * FLORIDA * MISSISSIPPI STATE * at Georgia * Alabama	Birmingham Lexington, KY AUBURN Birmingham AUBURN Gainesville, FL Jackson, MS AUBURN Birmingham  6-4 Ralph  AUBURN AUBURN Knoxville, TN AUBURN ATION AUBURN AUBURN AUBURN AUBURN AUBURN AUBURN AUBURN AUBURN ATION AUBURN	NR/NR NR/NR NR/NR NR/NR NR/7 NR/NR NR/9 NR/3  7, 3-3 SE "Shug" Joi NR/NR	0-28 7-17 14-6 3-17 7-6 27-30 13-0 13-21 0-31 6C rdan 40-6 13-27 48-7 43-21 28-10 0-7 26-21 36-0 0-17 3-7	L L W L W L W L L W W L W W W L W W L L W W L L W W L L W W L L W W L L W W L L W W L L W W L L W W L L W W L L W W L L W W L L W W W L L W W L L W W L L W W L L W W L L W W L L W W L L W W W L L W W L L W W L L W W L L W W L L W W L L W W L L W W L L W W W L L W W W L L W W W L L W W W L L W W W L L W W W L L W W W L L W W W L L W W W W L L W W W W L L W W W W L L W W W W L L W W W W L L W W W W L L W W W W W L L W W W W W L L W W W W W L L W W W W W L L W W W W W L L W W W W W L L W W W W W W L L W	52,582 37,500 18,511 48,362 34,976 58,637 26,976 44,773 66,808 20,573 54,566 24,962 26,051 59,603 48,422 37,858 40,871 56,709
9/29 10/7 10/13 10/20 10/27 11/3 11/10 11/17 11/24 12/1	* Alabama  * Alabama  * Tennessee * at Kentucky UT-CHATTANOOGA * Georgia Tech at Clemson * at Florida * MISS. STATE * GEORGIA FLORIDA STATE * Alabama  * Alabama  * Alabama  * Alabama	AUBURN Birmingham  6-3- Ralph  Birmingham Lexington, KY AUBURN Birmingham Clemson, SC Gainesville, FL AUBURN AUBURN AUBURN AUBURN Birmingham  9-2 Ralph  5th AP, 6th Houston, TX Knoxville, TN AUBURN AUBURN AUBURN AUBURN AUBURN AUBURN AUBURN AUBURN AUBURN	NR/NR 10-7 NR/NR 32-15 NR/1 0-34  1, 4-3 SEC "Shug" Jordan  NR/NR 22-21 NR/NR 16-6 NR/NR 17-14 NR/NR 17-14 10/NR 3-22 NR/NR 21-30 NR/NR 21-30 NR/NR 14-14 NR/5 0-38  2, 6-1 SEC "Shug" Jordan  h UPI  NR/NR 21-14 NR/NR 23-19 NR/NR 23-19 NR/NR 23-19 NR/NR 23-19 NR/NR 24-13 NR/NR 23-19 NR/NR 24-13 NR/NR 28-0	W L W W W L L T L W W W W W W W W W W W	9/24 10/1 10/8 10/15 10/22 10/29 11/5 11/12 12/3 9/23 9/30 10/7 10/14 10/21 11/4 11/11 11/18 12/2	* Tennessee * at Kentucky WAKE FOREST Georgia Tech TCU * at Florida * Mississippi State * GEORGIA * Alabama  P67  UT-CHATTANOOGA * at Tennessee * KENTUCKY CLEMSON at Georgia Tech at Miami * FLORIDA * MISSISSIPPI STATE * at Georgia * Alabama	Birmingham Lexington, KY AUBURN Birmingham AUBURN Gainesville, FL Jackson, MS AUBURN Birmingham  6-4 Ralph  AUBURN AUBURN Knoxville, TN AUBURN ATION AUBURN AUBURN AUBURN AUBURN AUBURN AUBURN AUBURN AUBURN ATION AUBURN	NR/NR NR/NR NR/NR NR/NR NR/7 NR/NR NR/9 NR/3  7, 3-3 SE "Shug" Joi NR/NR	0-28 7-17 14-6 3-17 7-6 27-30 13-0 13-21 0-31 28-10 0-7 24-7 43-21 28-10 0-7 26-21 36-0 0-17 3-7	L L W L W L W L L W W L W W W L W W L L W W L L W W L L W W L L W W L L W W L L W W L L W W L L W W L L W W L L W W L L W W L L W W W L L W W L L W W L L W W L L W W L L W W L L W W L L W W W L L W W L L W W L L W W L L W W L L W W L L W W L L W W L L W W W L L W W W L L W W W L L W W W L L W W W L L W W W L L W W W L L W W W L L W W W W L L W W W W L L W W W W L L W W W W L L W W W W L L W W W W L L W W W W W L L W W W W W L L W W W W W L L W W W W W L L W W W W W L L W W W W W L L W W W W W W L L W	52,582 37,500 18,511 48,362 34,976 58,637 26,976 44,773 66,808 20,573 54,566 24,962 26,051 59,603 48,422 37,858 40,871 56,709



		20th <i>AP</i> , 15	th UPI			
1	969		, <b>5-2 SE</b> "Shug" Joi			
12/28	Arizona	El Paso, TX	NR/NR	34-10	W	32,302
		SUN BOV	VL			
11/30	* Alabama	Birmingham	18/15	16-24	L	68,821
11/16	* GEORGIA	AUBURN	12/5	3-17	L	51,650
11/9	* Tennessee	Birmingham	18/5	28-14	W	68,821
11/2	* at Florida	Gainesville, FL	NR/20	24-13	W	63,122
10/26	MIAMI (FLA.)	AUBURN	NR/9	31-6	W	44,710
10/19	Georgia Tech	Birmingham	NR/NR	20-21	L	47,547
10/12	at Clemson	Clemson, SC	NR/NR	21-10	W	40,000
10/5	* at Kentucky	Lexington, KY	NR/NR	26-7	W	35,200

		20th <i>AP</i> , 15th	UPI			
9/20	WAKE FOREST	AUBURN	20/NR	57-0	W	35,000
9/27	* at Tennessee	Knoxville, TN	17/19	19-45	L	57,826
10/4	* KENTUCKY	AUBURN	NR/NR	44-3	W	38,000
10/11	CLEMSON	AUBURN	20/NR	51-0	W	38,000
10/18	at Georgia Tech	Atlanta, GA	15/NR	17-14	W	59,464
10/25	* at LSU	Baton Rouge, LA	14/9	20-21	L	65,000
11/1	* FLORIDA	AUBURN	17/7	38-12	W	50,086
11/8	* MISSISSIPPI STATE	AUBURN	11/NR	52-13	W	47,600
11/15	* at Georgia	Athens, GA	11/16	16-3	W	59,306
11/29	* Alabama	Birmingham	12/NR	49-26	W	72,303
		ASTRO-BLUEBONN	ET BOWL			
12/31	at Houston	Houston, TX	12/17	7-36	L	55,203

1970	9-2, 5-2 SEC
17/0	Ralph "Shug" Jordan

		IVIN AP, 9IN U	rı			
9/19	SOUTHERN MISS	AUBURN	NR/NR	33-14	W	48,500
9/26	* Tennessee	Birmingham	NR/17	36-23	W	65,306
10/3	* at Kentucky	Lexington, KY	12/NR	33-15	W	37,500
10/10	at Clemson	Clemson, SC	9/NR	44-0	W	41,202
10/17	GEORGIA TECH	AUBURN	8/16	31-7	W	62,391
10/24	* LSU	AUBURN	6/14	9-17	L	62,392
10/31	* at Florida	Gainesville, FL	12/NR	63-14	W	62,560
11/7	* Mississippi State	Birmingham	10/NR	56-0	W	45,000
11/14	* GEORGIA	AUBURN	8/NR	17-31	L	61,791
11/28	* Alabama	Birmingham	11/NR	33-28	W	71,774
		GATOR BOWI	_			
1/1	Ole Miss	Jacksonville, FL	10/NR	35-28	W	71,136

1971	9-2, 5-1 SEC
17/1	Ralph "Shug" Jordan

		12th <i>AP</i> , 5th <i>U</i>	PI			
9/18	UT-CHATTANOOGA	AUBURN	7/NR	60-7	W	45,000
9/25	* at Tennessee	Knoxville, TN	5/9	10-9	W	62,990
10/2	* KENTUCKY	AUBURN	5/NR	38-6	W	48,000
10/9	SOUTHERN MISS	AUBURN	4/NR	27-14	W	42,000
10/16	at Georgia Tech	Atlanta, GA	5/NR	31-14	W	62,204
10/23	CLEMSON	AUBURN	5/NR	35-13	W	55,000
10/30	* FLORIDA	AUBURN	5/NR	40-7	W	63,500
11/6	* MISSISSIPPI STATE	AUBURN	5/NR	30-21	W	45,000
11/13	* at Georgia	Athens, GA	6/7	35-20	W	62,891
11/27	* Alabama	Birmingham	5/3	7-31	L	68,821
		SUGAR BOWL				
1/1	Oklahoma	New Orleans, LA	5/3	22-40	L	84,031

1	972	1 <b>0-1,</b> Ralph "Si	ıug" Joi			
		5th <i>AP</i> , 7th <i>U</i>	PI			
9/9	* Mississippi State	Jackson, MS	NR/NR	14-3	W	40,000
9/23	UT-CHATTANOOGA	AUBURN	NR/NR	14-7	W	43,000
9/30	* Tennessee	Birmingham	NR/4	10-6	W	69,483
10/7	* Ole Miss	Jackson, MS	17/18	19-13	W	46,421
10/14	* at LSU	Baton Rouge, LA	9/8	7-35	L	70,132
10/21	GEORGIA TECH	AUBURN	14/NR	24-14	W	60,261
10/28	FLORIDA STATE	AUBURN	12/17	27-14	W	58,122
11/4	* at Florida	Gainesville, FL	11/NR	26-20	W	57,551
11/18	* GEORGIA	AUBURN	11/NR	27-10	W	62,448
12/2	* Alabama	Birmingham	9/2	17-16	W	72,386
12/2	Timouniu	GATOR BOW		1, 10		, 2,500
12/30	Colorado	Jacksonville, FL	6/13	24-3	W	71,114
10	973	•	2-5 SE			
	// 3	Ralph "Sl	ıug" Joi	dan		
9/15	Oregon State	Birmingham	12/NR	18-9	W	45,000
9/22	UT-CHATTANOOGA	AUBURN	12/NR	31-0	W	46,500
9/29	* at Tennessee	Knoxville, TN	11/9	0-21	L	71,656
10/6	* OLE MISS	AUBURN	NR/NR	14-7	W	56,500
10/13	* LSU	AUBURN		6-20	L	64,331
10/20	at Georgia Tech	Atlanta, GA	NR/NR	24-10	W	59,123
10/27	HOUSTON	AUBURN	NR/12	7-0	W	58,426
11/3	* FLORIDA	AUBURN	19/NR	8-12	L	63,429
11/10	* MISSISSIPPI STATE	AUBURN	NR/NR	31-17	W	48,427
11/17	* at Georgia	Athens, GA	NR/NR	14-28	L	59,700
12/1	* Alabama	Birmingham	NR/1	0-35	L	69,418
		SUN BOWL				
12/19	Missouri	El Paso, TX	NR/NR	17-34	L	30,127
		10.0	4 O C			
110	974	10-2,				
	// T	Ralph "Sl	ıug" Joi	dan		
		8th <i>AP</i> , 6th <i>U</i>	PI			
9/14	Louisville	Birmingham	NR/NR	16-3	W	25,000
9/21	UT-CHATTANOOGA	AUBURN	NR/NR	52-7	W	42,000
9/28	* TENNESSEE	AUBURN	NR/14	21-0	W	64,293
10/4	at Miami (Fla.)	Miami, FL	11/16	3-0	W	33,490
10/12	* KENTUCKY	AUBURN	10/NR	31-13	W	52,111
10/19	GEORGIA TECH	AUBURN	5/NR	31-22	W	62,907
10/26	FLORIDA STATE	AUBURN	5/NR	38-6	W	58,709
11/2 11/9	* at Florida * Mississippi State	Gainesville, FL Jackson, MS	5/11 10/NR	14-25 24-20	L W	64,912 38,000
11/9	* GEORGIA	AUBURN	7/NR	17-13	W	64,748
11/10	* Alabama	Birmingham	7/NK 7/2	13-17	VV L	71,224
,		GATOR BOW		10 17		, 1,221
12/30	Texas	Jacksonville, FL	6/11	27-3	W	63,811

1	975		<b>, 2-4</b> Shug" Jo			
12/30	Texas	Jacksonville, FL	6/11	27-3	W	63,811
11/29	Alabailla	GATOR BO		13-17	L	/1,224
11/29	^ Alabama	Birmingham	7/2	13-17	L	/1.224

					_	
9/13	MEMPHIS	AUBURN	7/NR	20-31	L	
9/20	at Baylor	Waco, TX	NR/NR	10-10		T
9/27	* at Tennessee	Knoxville, TN	NR/16	17-21	L	
10/4	VIRGINIA TECH	AUBURN	NR/NR	16-23	L	
10/11	* at Kentucky	Lexington, KY	NR/NR	15-9	W	
10/18	at Georgia Tech	Atlanta, GA	NR/NR	31-27	W	
10/25	at Florida State	Tallahassee, FL	NR/NR	17-14	W	
11/1	* FLORIDA	AUBURN	NR/11	14-31	L	
11/8	* MISSISSIPPI STATE	AUBURN	NR/NR	21-21		T#
11/15	* at Georgia	Athens, GA	NR/20	13-28	L	
11/29	* Alabama	Birmingham	NR/4	0-28	L	

<sup># -</sup> Auburn awarded victory by forfeit





## **DOUG BARFIELD**

Elevated from his offensive coordinator position to follow Coach Jordan, Barfield won 29 games in five seasons and produced 14 All-SEC and three All-America players.

1	97	6
1	<b>4</b> /	6

#### 4-7, 3-3 SEC **Doug Barfield**

9/11	at Arizona	Tucson, AZ	NR/NR	19-31	L	52,206
9/18	BAYLOR	AUBURN	NR/NR	14-15	L	50,000
9/25	* Tennessee	Birmingham	NR/NR	38-28	W	47,500
10/2	* Ole Miss	Jackson, MS	NR/16	10-0	W	40,500
10/9	at Memphis	Memphis, TN	NR/NR	27-28	L	48,561
10/16	GEORGIA TECH	AUBURN	NR/NR	10-28	L	63,786
10/23	FLORIDA STATE	AUBURN	NR/NR	31-19	W	58,500
10/30	* at Florida	Gainesville, FL	NR/12	19-24	L	65,129
11/6	* Mississippi State	Jackson, MS	NR/NR	19-28	L#	37,000
11/13	* GEORGIA	AUBURN	NR/7	0-28	L	63,912
11/27	* Alabama	Birmingham	NR/18	7-38	L	70,303

## 1977

## 6-5, 5-1 SEC **Doug Barfield**

9/10	ARIZONA	AUBURN	NR/NR	21-10	W	45,000
9/17	SOUTHERN MISS	AUBURN	NR/NR	13-24	L	42,000
9/24	* at Tennessee	Knoxville, TN	NR/NR	14-12	W	84,084
10/1	* OLE MISS	AUBURN	NR/NR	21-15	W	48,000
10/8	N.C. STATE	AUBURN	NR/NR	15-17	L	45,000
10/15	at Georgia Tech	Atlanta, GA	NR/NR	21-38	L	45,000
10/22	at Florida State	Tallahassee, FL	NR/NR	3-24	L	42,464
10/29	* FLORIDA	AUBURN	NR/18	29-14	W	57,000
11/5	* MISSISSIPPI STATE	AUBURN	NR/NR	13-27	L#	58,000
11/12	* at Georgia	Athens, GA	NR/NR	33-14	W	57,000
11/26	* Alabama	Birmingham	NR/2	21-48	L	69,921
#-MS	U forfeited games from 19	<i>75-77</i> .				

#### 6-4-1, 3-2-1 SEC **Doug Barfield**

9/16	at Kansas State	Manhattan, KS	NR/NR	45-32	W	27,600
9/23	at Virginia Tech	Blacksburg, VA	NR/NR	18-7	W	38,000
9/30	* Tennessee	Birmingham	NR/NR	29-10	W	50,136
10/7	MIAMI (FLA.)	AUBURN	NR/NR	15-17	L	55,113
10/14	* at Vanderbilt	Nashville, TN	NR/NR	49-7	W	30,394
10/21	GEORGIA TECH	AUBURN	NR/NR	10-24	L	59,112
10/28	WAKE FOREST	AUBURN	NR/NR	21-7	W	52,120
11/4	* at Florida	Gainesville, FL	NR/NR	7-31	L	59,343
11/11	* at Mississippi State	Starkville, MS	NR/NR	6-0	W	34,100
11/18	* GEORGIA	AUBURN	NR/8	22-22	Т	64,761
12/2	* Alahama	Rirmingham	NR/2	16-34	I.	79.218

#### 8-3, 4-2 SEC **Doug Barfield**

		16th <i>AP</i>				
9/15	KANSAS STATE	AUBURN	NR/NR	26-18	W	50,132
9/22	SOUTHERN MISS	AUBURN	NR/NR	31-9	W	45,226
9/29	* at Tennessee	Knoxville, TN	NR/NR	17-35	L	85,936
10/6	N.C. STATE	AUBURN	NR/14	44-31	W	51,146
10/13	* VANDERBILT	AUBURN	18/NR	52-35	W	47,900
10/20	at Georgia Tech	Atlanta, GA	14/NR	38-14	W	54,236
10/27	at Wake Forest	Winston-Salem, NC	13/18	38-42	L	34,060
11/3	* FLORIDA	AUBURN	20/NR	19-13	W	58,384
11/10	* MISSISSIPPI STATE	AUBURN	16/NR	14-3	W	59,186
11/17	* at Georgia	Athens, GA	15/NR	33-13	W	63,000
12/1	* Alabama	Birmingham	14/1	18-25	L	77,918

## 1980

#### 5-6, 0-6 SEC **Doug Barfield**

9/13	at TCU	Fort Worth, TX	18/NR	10-7	W	22,812
9/20	DUKE	AUBURN	19/NR	35-28	W	57,742
9/27	* TENNESSEE	AUBURN	18/NR	0-42	L	75,942
10/4	RICHMOND	AUBURN	NR/NR	55-16	W	47,226
10/11	* at LSU	Baton Rouge, LA	NR/NR	17-21	L	76,094
10/18	GEORGIA TECH	AUBURN	NR/NR	17-14	W	57,950
10/25	* Mississippi State	Jackson, MS	NR/NR	21-24	L	40,822
11/1	* at Florida	Gainesville, FL	NR/NR	10-21	L	63,274
11/8	SOUTHERN MISS	AUBURN	NR/NR	31-0	W	56,800
11/15	* GEORGIA	AUBURN	NR/1	21-31	L	74,900
11/29	* Alabama	Birmingham	NR/9	18-34	L	78,549



#### **PAT DYE**

Dye won 99 games and four SEC titles in 12 years at AU. As athletic director he was responsible for bringing the Alabama game to Auburn, elevating AU's facilities and program alongside the nation's elite.

#### 5-6, 2-4 SEC Pat Dye

9/5	TCU	AUBURN	NR/NR	24-16	W	48,000
9/19	WAKE FOREST	AUBURN	NR/NR	21-24	L	58,000
9/26	* at Tennessee	Knoxville, TN	NR/NR	7-10	L	92,612
10/3 10/10	at Nebraska * LSU	Lincoln, NE AUBURN	NR/NR NR/NR NR/NR	3-17 19-7	L L W	76,423 61,000
10/17	at Georgia Tech * MISSISSIPPI STATE	Atlanta, GA	NR/NR	31-7	W	50,326
10/24		AUBURN	NR/9	17-21	L	58,000
10/31	* FLORIDA	AUBURN	NR/NR	14-12	W	65,000
11/7	NORTH TEXAS	AUBURN	NR/NR	20-0	W	63,000
11/14	* at Georgia	Athens, GA	NR/4	13-24	L	82,165
11/28	* Alabama	Birmingham	NR/4	17-28	L	78,170

## 1982

## 9-3, 4-2 SEC Pat Dye

## 14th AP, 14th UPI

9/11	WAKE FOREST	AUBURN	NR/NR	28-10	W	59,350		
9/18	SOUTHERN MISS	AUBURN	NR/NR	21-19	W	55,000		
9/25	* TENNESSEE	AUBURN	NR/NR	24-14	W	73,600		
10/2	NEBRASKA	AUBURN	20/8	7-41	L	73,900		
10/9	* KENTUCKY	AUBURN	NR/NR	18-3	W	53,000		
10/16	GEORGIA TECH	AUBURN	NR/NR	24-0	W	57,000		
10/23	* at Mississippi State	Starkville, MS	NR/NR	35-17	W	32,826		
10/30	* at Florida	Gainesville, FL	19/NR	17-19	L	73,532		
11/6	RUTGERS	AUBURN	NR/NR	30-7	W	58,000		
11/13	* GEORGIA	AUBURN	NR/1	14-19	L	74,900		
11/27	* Alabama	Birmingham	NR/NR	23-22	W	76,300		
	TANGERINE BOWL							
12/18	Boston College	Orlando, FL	18/NR	33-26	W	51,296		

1983

## 11-1, 6-0 SEC Pat Dye

#### 3rd AP, 3rd UPI


**Researchers Association**]

#### **SEC CHAMPIONS** NATIONAL CHAMPIONS [NY Times, Rothman, College Football

9/10	SOUTHERN MISS	AUBURN	4/NR	24-3	W	73,500
9/17	TEXAS	AUBURN	5/3	7-20	L	73,500
9/24	* at Tennessee	Knoxville, TN	11/NR	37-14	W	95,185
10/1	FLORIDA STATE	AUBURN	10/NR	27-24	W	75,625
10/8	* at Kentucky	Lexington, KY	7/NR	49-21	W	57,989
10/15	at Georgia Tech	Atlanta, GA	5/NR	31-13	W	55,112
10/22	* MISSISSIPPI STATE	AUBURN	5/NR	28-13	W	71 500



10/29	* FLORIDA	AUBURN	4/5	28-21	W	75,700			
11/5	MARYLAND	AUBURN	3/7	35-23	W	75,600			
11/12	* at Georgia	Athens, GA	3/4	13-7	W	82,122			
12/3	* Alabama	Birmingham	3/19	23-20	W	77,310			
SUGAR BOWL									
1/2	Michigan	New Orleans, LA	3/8	9-7	W	77,893			



1983 SEC Championship Team

1984

## 9-4, 4-2 SEC Pat Dye

14th AP, 14th UPI						
8/28	Miami (Fla.)	East Rutherford, NJ	1/10	18-20	L	51,131
9/15	at Texas	Austin, TX	11/4	27-35	L	78,348
9/22	SOUTHERN MISS	AUBURN	19/NR	35-12	W	74,841
9/29	* TENNESSEE	AUBURN	20/NR	29-10	W	75,076
10/6	* at Ole Miss	Oxford, MS	18/NR	17-13	W	35,387
10/13	at Florida State	Tallahassee, FL	16/9	42-41	W	58,671
10/20	GEORGIA TECH	AUBURN	13/NR	48-34	W	75,216
10/27	* at Mississippi State	Starkville, MS	12/NR	24-21	W	31,138
11/3	* at Florida	Gainesville, FL	11/13	3-24	L	74,397
11/10	CINCINNATI	AUBURN	20/NR	60-0	W	74,750
11/17	* GEORGIA	AUBURN	18/15	21-12	W	75,300
12/1	* Alabama	Birmingham	11/NR	15-17	L	76,853
		LIBERTY BOV	VL			
12/27	Arkansas	Memphis, TN	16/NR	21-15	W	50,180

1985	<b>8-4, 3-3 SEC</b> Pat Dye

9/7	SW LOUISIANA	AUBURN	2/NR	49-7	W	60,000		
9/14	SOUTHERN MISS	AUBURN	1/NR	29-18	W	63,000		
9/28	* at Tennessee	Knoxville, TN	1/NR	20-38	L	94,358		
10/5	* OLE MISS	AUBURN	14/NR	41-0	W	67,500		
10/12	FLORIDA STATE	AUBURN	12/4	59-27	W	75,000		
10/19	at Georgia Tech	Atlanta, GA	8/NR	17-14	W	57,501		
10/26	* MISS. STATE	AUBURN	6/NR	21-9	W	68,700		
11/2	* FLORIDA	AUBURN	6/2	10-14	L	75,000		
11/9	EAST CAROLINA	AUBURN	13/NR	35-10	W	65,600		
11/16	* at Georgia	Athens, GA	14/12	24-10	W	82,122		
11/30	* Alabama	Birmingham	7/NR	23-25	L	75,808		
COTTON BOWL								
1/1	Texas A&M	Dallas, TX	16/11	16-36	L	73,137		

1986	10-2, 4-2 SEC
1700	Pat Dye

6th AP, 8th UPI							
	9/6	UT-CHATTANOOGA	AUBURN	14/NR	42-14	W	58,000
	9/20	EAST CAROLINA	AUBURN	10/NR	45-0	W	62,000
	9/27	* TENNESSEE	AUBURN	8/NR	34-8	W	72,500
	10/4	W. CAROLINA	AUBURN	7/NR	55-6	W	63,000
	10/11	* at Vanderbilt	Nashville, TN	7/NR	31-9	W	40,378
	10/18	GEORGIA TECH	AUBURN	7/NR	31-10	W	72,500
	10/25	* at Mississippi State	Starkville, MS	7/13	35-6	W	42,700
	11/1	* at Florida	Gainesville, FL	5/20	17-18	L	74,521
	11/8	CINCINNATI	AUBURN	9/NR	52-7	W	63,500
	11/15	* GEORGIA	AUBURN	8/NR	16-20	L	73,000

11/29	* Alabama	Birmingham	14/7	21-17	W	75,808		
CITRUS BOWL								
1/1	Southern Cal	Orlando, FL	10/NR	16-7	W	51,113		

1987

## 9-1-2, 5-0-1 SEC Pat Dye

		/In AP, /In	UPI						
	SEC CHAMPIONS								
9/5	TEXAS	AUBURN	5/NR	31-3	W		80,000		
9/12	KANSAS	AUBURN	4/NR	49-0	W		65,711		
9/26	* at Tennessee	Knoxville, TN	3/14	20-20		T	93,506		
10/3	at North Carolina	Chapel Hill, NC	6/NR	20-10	W		52,811		
10/10	* VANDERBILT	AUBURN	5/NR	48-15	W		79,500		
10/17	at Georgia Tech	Atlanta, GA	5/NR	20-10	W		45,559		
10/24	* MISSISSIPPI STATE	AUBURN	6/NR	38-7	W		79,900		
10/31	* FLORIDA	AUBURN	6/10	29-6	W		85,187		
11/7	FLORIDA STATE	AUBURN	6/4	6-34	L		85,170		
11/14	* at Georgia	Athens, GA	12/8	27-11	W		82,122		
11/27	* Alabama	Birmingham	7/18	10-0	W		75,808		
		SUGAR BO	WL						
1/1	Syracuse	New Orleans, LA	6/4	16-16		T	75,495		

1988

## 10-2, 6-1 SEC Pat Dye

8th AP, 7th UPI									
	SEC CHAMPIONS								
9/10	* KENTUCKY	AUBURN	7/NR	20-10	W	60,000			
9/17	KANSAS	AUBURN	6/NR	56-7	W	55,700			
9/24	* TENNESSEE	AUBURN	4/NR	38-6	W	83,687			
10/1	NORTH CAROLINA	AUBURN	4/NR	47-21	W	73,611			
10/8	* at LSU	Baton Rouge, LA	4/NR	6-7	L	79,431			
10/15	AKRON	AUBURN	12/NR	42-0	W	61,300			
10/22	* MISSISSIPPI STATE	AUBURN	10/NR	33-0	W	67,300			
10/29	* at Florida	Gainesville, FL	9/NR	16-0	W	75,199			
11/5	SOUTHERN MISS	AUBURN	9/NR	38-8	W	73,787			
11/12	* GEORGIA	AUBURN	9/17	20-10	W	85,214			
11/25	* Alabama	Birmingham	7/17	15-10	W	75,962			
	SUGAR BOWL								
1/2	Florida State	New Orleans, LA	7/4	7-13	L	61,934			

1989

## 10-2, 6-1 SEC Pat Dye

	om Ar, om or r							
SEC CHAMPIONS								
9/9	PACIFIC	AUBURN	8/NR	55-0	W	77,000		
9/16	SOUTHERN MISS	AUBURN	5/NR	24-3	W	83,465		
9/30	* at Tennessee	Knoxville, TN	4/12	14-21	L	95,341		
10/7	* at Kentucky	Lexington, KY	11/NR	24-12	W	55,688		
10/14	* LSU	AUBURN	12/NR	10-6	W	85,214		
10/21	at Florida State	Tallahassee, FL	11/14	14-22	L	62,711		
10/28	* MISSISSIPPI STATE	AUBURN	16/NR	14-0	W	84,105		
11/4	* FLORIDA	AUBURN	12/19	10-7	W	85,214		
11/11	LOUISIANA TECH	AUBURN	12/NR	38-23	W	77,237		
11/18	* at Georgia	Athens, GA	11/NR	20-3	W	82,122		
12/2	* ALABAMA	AUBURN	11/2	30-20	W	85,319		
	HALL OF FAME BOWL							
1/1	Ohio State	Tampa, FL	9/21	31-14	W	52,535		

1990

## 8-3-1, 4-2-1 SEC Pat Dye

		19th <i>AP</i> ,	19th <i>UPI</i>			
9/8	CAL ST. FULLERTON	AUBURN	3/NR	38-17	W	77,500
9/15	* Ole Miss	Jackson, MS	2/NR	24-10	W	41,500

# **All-Time Results**



9/29	* TENNESSEE	AUBURN	3/5	26-26	7	85,214
10/6	LOUISIANA TECH	AUBURN	5/NR	16-14	W	72,350
10/13	* VANDERBILT	AUBURN	6/NR	56-6	W	79,269
10/20	FLORIDA STATE	AUBURN	5/7	20-17	W	85,214
10/27	* at Mississippi State	Starkville, MS	2/NR	17-16	W	39,106
11/3	* at Florida	Gainesville, FL	4/15	7-48	L	75,459
11/10	SOUTHERN MISS	AUBURN	15/NR	12-13	L	85,214
11/17	* GEORGIA	AUBURN	24/NR	33-10	W	85,214
12/1	* Alabama	Birmingham	20/NR	7-16	L	75,962
		PEACH BOWL				
12/29	Indiana	Atlanta, GA	NR/NR	27-23	W	38,962

1991		, <b>2-5 SE</b> Pat Dye	C		
8/31 GEORGIA SO.	AUBURN	18/NR	32-17	W	79,124
9/14 * OLE MISS	AUBURN	15/NR	23-13	W	81,622
9/21 at Texas	Austin, TX	13/NR	14-10	W	77,809
9/28 * at Tennessee	Knoxville, TN	13/5	21-30	L	97,731
10/5 SOUTHERN MISS	AUBURN	16/NR	9-10	L	79,793
10/12 * at Vanderbilt	Nashville, TN	24/NR	24-22	W	32,772
10/26 * MISS. STATE (HC)	AUBURN	NR/NR	17-24	L	82,214
11/2 * FLORIDA	AUBURN	NR/6	10-31	L	83,714
11/9 SW LOUISIANA	AUBURN	NR/NR	50- 7	W	62,557
11/16 * at Georgia	Athens, GA	NR/NR	27-37	L	85,434
11/30 * Alabama	Birmingham	NR/8	6-13	L	83,091

1	992		, 2-5-I Pat Dye	2FC		
0.15	* . 01 ) [	0.6.1360	ND AID	21.45		40.000
9/5	* at Ole Miss	Oxford, MS	NR/NR	21-45	L	40,000
9/12	SAMFORD	AUBURN	NR/NR	55-0	W	65,913
9/19	* LSU	AUBURN	NR/NR	30-28	W	76,637
9/26	SOUTHERN MISS	AUBURN	NR/NR	16-8	W	72,296
10/3	* VANDERBILT	AUBURN	NR/NR	31-7	W	58,229
10/10	* at Mississippi State	Starkville, MS	NR/18	7-14	L	41,224
10/17	* at Florida	Gainesville, FL	NR/23	9-24	L	84,098



SW LA. (HC)

\* ARKANSAS

\* GEORGIA

\* Alabama

10/24

11/14

11/26

## **TERRY BOWDEN**

AUBURN

AUBURN

AUBURN

Birmingham

Bowden made NCAA history when he became the first coach to start a Division I-A career with 20-consecutive wins. He led Auburn to its first 11-0 season during his initial campaign on the Plains, 1993.

NR/NR

NR/NR

NR/12

NR/2

25-24


24-24

10-14

0-17

11-0, 8-0 SEC 1993 **Terry Bowden** 

4th AP								
	NATIONAL CHAM	PIONS [National	Champior	ıship F	oundat	tion]		
9/2	* OLE MISS	AUBURN	NR/NR	16-12	W	78,246		
9/11	SAMFORD	AUBURN	NR/NR	35-7	W	68,936		
9/18	* at LSU	Baton Rouge, LA	NR/NR	34-10	W	71,936		
9/25	SOUTHERN MISS	AUBURN	25/NR	35-24	W	83,476		
10/2	* at Vanderbilt	Nashville, TN	23/NR	14-10	W	40,527		
10/9	* MISSISSIPPI STATE	AUBURN	22/NR	31-17	W	84,222		
10/16	* FLORIDA	AUBURN	19/4	38-35	W	85,214		
10/30	* at Arkansas	Fayetteville, AR	9/NR	31-21	W	50,100		
11/6	N. MEXICO ST. (HC)	AUBURN	8/NR	55-14	W	82,128		
11/13	* at Georgia	Athens, GA	7/NR	42-28	W	85,434		
11/20	* ALABAMA	AUBURN	6/11	22-14	W	85,214		



1993 11-0 Team

## 9-1-1, 6-1-1 SEC

**Terry Bowden** 

		9th <i>AP</i>				
9/3	* at Ole Miss	Oxford, MS	11/NR	22-17	W	41,239
9/10	NORTHEAST LA.	AUBURN	12/NR	44-12	W	78,437
9/17	* LSU	AUBURN	11/NR	30-26	W	84,754
9/24	EAST TENN. STATE	AUBURN	10/NR	38-0	W	76,341
9/29	* KENTUCKY	AUBURN	9/NR	41-14	W	74,315
10/8	* at Mississippi State	Starkville, MS	9/NR	42-18	W	41,200
10/15	* at Florida	Gainesville, FL	6/1	36-33	W	85,562
10/29	* ARKANSAS	AUBURN	4/NR	31-14	W	85,214
11/5	E. CAROLINA (HC)	AUBURN	3/NR	38-21	W	84,738
11/12	* GEORGIA	AUBURN	3/NR	23-23	,	Т 85,214
11/19	* Alabama	Birmingham	6/4	14-21	L	83,091

# 1995

74,327

77,933

85,214

83,091

## 8-4, 5-3 SEC

**Terry Bowden** 

		22nd AP, 21st US	SA TODAY			
9/2	* OLE MISS	AUBURN	6/NR	46-13	W	84,371
9/9	UT-CHATTANOOGA	AUBURN	6/NR	76-10	W	81,570
9/16	* at LSU	Baton Rouge, LA	5/NR	6-12	L	80,559
9/30	* at Kentucky	Lexington, KY	13/NR	42-21	W	58,250
10/7	* MISS. STATE	AUBURN	11/NR	48-20	W	77,641
10/14	* FLORIDA	AUBURN	7/3	38-49	L	85,214
10/21	W. MICHIGAN	AUBURN	13/NR	34-13	W	76,107
10/28	* Arkansas	Little Rock, AR	11/NR	28-30	L	55,630
11/4	NORTHEAST LA. (HC	) AUBURN	21/NR	38-14	W	78,149
11/11	* at Georgia	Athens, GA	20/NR	37-31	W	81,013
11/18	* ALABAMA	AUBURN	21/17	31-27	W	85,214
		OUTBACK B	OWL			
1/1	Penn State	Tampa, FL	16/15	14-43	L	65,313

## 1996

## 8-4, 4-4 SEC

**Terry Bowden** 

ı			22nd AP, 21st USA	TODAY			
l	8/31	UAB	AUBURN	16/NR	29-0	W	80,654
ı	9/7	FRESNO STATE	AUBURN	18/NR	62-0	W	79,026
ı	9/14	* at Ole Miss	Oxford, MS	15/NR	45-28	W	40,456
ı	9/21	* LSU	AUBURN	13/21	15-19	L	85,214
ı	10/5	* SOUTH CAROLINA	AUBURN	20/NR	28-24	W	84,107
ı	10/12	* at Mississippi State	Starkville, MS	18/NR	49-15	W	40,728
ı	10/19	* at Florida	Gainesville, FL	16/1	10-51	L	85,697
ı	11/2	* ARKANSAS	AUBURN	24/NR	28-7	W	84,763
ı	11/9	NE LOUISIANA (HC)	AUBURN	22/NR	28-24	W	78,309
ı	11/16	* GEORGIA [4 OT]	AUBURN	20/NR	49-56	L	85,214
ı	11/23	* at Alabama	Birmingham	NR/15	23-24	L	83,091



# **All-Time Results**

INDEPENDENCE BOWL

12/31 Army Shreveport, LA NR/24 32-29 W 41,366

1997

10-3, 6-2 SEC Terry Bowden

## 11th AP, 11th UPI

•									
	SEC V	VESTERN DIVISION	CHAME	PIONS					
9/4	at Virginia	Charlottesville, VA	16/NR	28-17	W	45,300			
9/13	* OLE MISS	AUBURN	16/NR	19-9	W	81,203			
9/20	* at LSU	Baton Rouge, LA	12/10	31-28	W	80,538			
9/27	CENTRAL FLORIDA	AUBURN	8/NR	41-14	W	82,109			
10/4	* at South Carolina	Columbia, SC	8/NR	23-6	W	79,411			
10/11	LA. TECH (HC)	AUBURN	8/NR	49-13	W	84,761			
10/18	* FLORIDA	AUBURN	6/7	10-24	L	85,244			
10/25	* at Arkansas	Fayetteville, AR	11/NR	26-21	W	41,277			
11/1	* MISSISSIPPI STATE	AUBURN	11/NR	0-20	L	82,736			
11/15	* at Georgia	Athens, GA	16/7	45-34	W	86,117			
11/22	* ALABAMA	AUBURN	13/NR	18-17	W	85,214			
		SEC CHAMPIONSHI	P GAME						
12/6	Tennessee	Atlanta, GA	11/3	29-30	L	74,896			
		PEACH BOW	L						
1/2	Clemson	Atlanta, GA	13/NR	21-17	W	71,212			



## **BILL OLIVER**

Oliver coached the final five games of the 1998 season, leading the Tigers to a 2-3 record.

1998

# 3-8, 1-7 SEC Terry Bowden/Bill Oliver

9/3	VIRGINIA	AUBURN	25/NR	0-19	L	78,315
9/12	* at Ole Miss	Oxford, MS	NR/NR	17-0	W	48,371
9/19	* LSU	AUBURN	NR/7	19-31	L	85,214
10/3	* TENNESSEE	AUBURN	NR/3	9-17	L	85,214
10/10	* at Mississippi State	Starkville, MS	NR/NR	21-38	L	40,029
10/17	* at Florida	Gainesville, FL	NR/5	3-24	L	85,557
10/24	LOUISIANA TECH	AUBURN	NR/NR	32-17	W	74,384
10/31	* ARKANSAS	AUBURN	NR/14	21-24	L	78,649
11/7	CENTRAL FLA (HC)	AUBURN	NR/NR	10-6	W	80,743
11/14	* GEORGIA	AUBURN	NR/14	17-28	L	85,214
11/21	* at Alabama	Birmingham	NR/NR	17-31	L	83,091



## **TOMMY TUBERVILLE**

Tuberville became Auburn's 25th head coach on Nov. 28, 1998. He has guided Auburn to five SEC Western Division Championships, one SEC Championship and a perfect 13-0 mark in 2004.

1999

# 5-6, 2-6 SEC Tommy Tuberville

9/4	APPALACHIAN ST.	AUBURN	NR/NR	22-15	W	78,128
9/11	IDAHO	AUBURN	NR/NR	30-23	W	75,365
9/18	* at LSU	Baton Rouge, LA	NR/NR	41-7	W	80,562
9/25	* OLE MISS [OT]	AUBURN	NR/NR	17-24	L	85,214
10/2	* at Tennessee	Knoxville, TN	NR/7	0-24	L	106,424
10/9	* MISSISSIPPI ST.	AUBURN	NR/14	16-18	L	80,394
10/16	* FLORIDA	AUBURN	NR/7	14-32	L	85,214
10/30	* at Arkansas	Fayetteville, AR	NR/NR	10-34	L	51,133
11/6	CENTRAL FLA (HC)	AUBURN	NR/NR	28-10	W	75,804
11/13	* at Georgia	Athens, GA	NR/14	38-21	W	86,117
11/20	* ALABAMA	AUBURN	NR/8	17-28	L	85,214

2000

9-4, 6-2 SEC

**Tommy Tuberville** 

18th AP, 20th USA Tod	ay
-----------------------	----

	SEC	WESTERN DIVISION	ON CHAMP	IONS		
8/31	WYOMING	AUBURN	NR/NR	35-21	W	76,128
9/9	* at Ole Miss	Oxford, MS	NR/19	35-27	W	52,368
9/16	* LSU	AUBURN	24/NR	34-17	W	85,612
9/23	N. ILLINOIS	AUBURN	20/NR	31-14	W	79,635
9/30	* VANDERBILT	AUBURN	19/NR	33-0	W	84,276
10/7	* at Mississippi State	Starkville, MS	15/20	10-17	L	40,656
10/14	* at Florida	Gainesville, FL	19/10	7-38	L	83,000
10/21	LA TECH (HC)	AUBURN	NR/NR	38-28	W	82,140
10/28	* ARKANSAS	AUBURN	25/NR	21-19	W	83,642
11/11	* GEORGIA [OT]	AUBURN	22/14	29-26	W	85,612
11/18	* at Alabama	Tuscaloosa	18/NR	9-0	W	85,986
		SEC CHAMPIONS	HIP GAME			
12/2	Florida	Atlanta, GA	17/7	6-28	L	73,427
		FLORIDA CITR	US BOWL			
1/1	Michigan	Orlando, FL	20/17	28-31	L	66,928

2001

## 7-5, 5-3 SEC

Tommy Tuberville

## **SEC WESTERN DIVISION CO-CHAMPIONS**

9/1	BALL STATE	AUBURN	NR/NR	30-0	W	82,376
9/8	* OLE MISS	AUBURN	NR/NR	27-21	W	86,063
9/22	at Syracuse	Syracuse, NY	NR/NR	14-31	L	43,403
9/29	* at Vanderbilt	Nashville, TN	NR/NR	24-21	W	39,366
10/6	* MISSISSIPPI STATE	AUBURN	NR/NR	16-14	W	86,063
10/13	* FLORIDA	AUBURN	NR/1	23-20	W	86,063
10/20	LA TECH (HC) [OT]	AUBURN	20/NR	48-41	W	86,063
10/27	* at Arkansas	Fayetteville, AR	17/NR	17-42	L	67,213
11/10	* at Georgia	Athens, GA	24/19	24-17	W	86,520
11/17	* ALABAMA	AUBURN	17/NR	7-31	L	86,063
12/1	* at LSU	Baton Rouge, LA	22/25	14-27	L	92,141
		CHICK-FIL-A PEACH	I BOWL			
12/31	North Carolina	Atlanta, GA	NR/NR	10-16	L	71,827

2002

9-4, 5-3 SEC

Tommy Tuberville

## 14th AP, 16th ESPN/USA Today

## SEC WESTERN DIVISION CO-CHAMPIONS

9/2	at Southern Cal	Los Angeles, CA	NR/18	17-24	L	63,269
9/7	W. CAROLINA	AUBURN	NR/NR	56-0	W	80,067
9/14	* VANDERBILT	AUBURN	NR/NR	31-6	W	76,127
9/19	* at Mississippi State	Starkville, MS	NR/NR	42-14	W	52,583
9/28	SYRACUSE [3 OT]	AUBURN	NR/NR	37-34	W	83,667
10/12	* ARKANSAS	AUBURN	24/NR	17-38	L	84,692
10/19	* at Florida [OT]	Gainesville, FL	NR/NR	23-30	L	85,135
10/26	* LSU	AUBURN	NR/10	31-7	W	85,366
11/2	* at Ole Miss	Oxford, MS	NR/NR	31-24	W	60,635
11/9	LA-MONROE (HC)	AUBURN	NR/NR	52-14	W	84,618
11/16	* GEORGIA	AUBURN	24/7	21-24	L	86,063
11/23	* at Alabama	Tuscaloosa	NR/9	17-7	W	84,818
		CAPITAL ONE	BOWL			
1/1	Penn State	Orlando FI	19/10	13-9	W	66 334

# **All-Time Results**



2003

8-5, 5-3 SEC **Tommy Tuberville** 

8/30	SOUTHERN CAL	AUBURN	6/8	0-23	L	86,063
9/6	at Georgia Tech	Atlanta, GA	17/NR	3-17	L	55,000
9/13	* at Vanderbilt	Nashville, TN	NR/NR	45-7	W	37,703
9/27	W. KENTUCKY	AUBURN	NR/NR	48-3	W	85,046
10/4	* TENNESSEE	AUBURN	NR/7	28-21	W	86,063
10/11	* at Arkansas	Fayetteville, AR	NR/7	10-3	W	74,026
10/18	* MISSISSIPPI STATE	AUBURN	19/NR	45-13	W	86,063
10/25	* at LSU	Baton Rouge, LA	17/9	7-31	L	92,085
11/1	LA-MONROE (HC)	AUBURN	NR/NR	73-7	W	81,061
11/8	* OLE MISS	AUBURN	NR/20	20-24	L	86,063
11/15	* at Georgia	Athens, GA	NR/7	7-26	L	92,058
11/22	* ALABAMA	AUBURN	NR/NR	28-23	W	86,063
	GA	YLORD HOTELS MUS	IC CITY BOY	WL		
12/31	Wisconsin	Nashville, TN	NR/NR	28-14	W	55,109

2004

13-0, 8-0 SEC Tommy Tuberville

## 2nd AP, 2nd ESPN/USA Today

## **SEC CHAMPIONS** NATIONAL CHAMPIONS [People's Choice]

9/4	LA-MONROE	AUBURN	17/NR	31-0	W	80,663
9/11	* at Mississippi State	Starkville, MS	19/NR	43-14	W	51,021
9/18	* LSU	AUBURN	14/5	10-9	W	87,451
9/25	THE CITADEL	AUBURN	9/NR	33-3	W	76,302
10/2	* at Tennessee	Knoxville, TN	8/10	34-10	W	107,828
10/9	LA TECH (HC)	AUBURN	6/NR	52-7	W	77,016
10/16	* ARKANSAS	AUBURN	4/NR	38-20	W	87,451
10/23	* KENTUCKY	AUBURN	3/NR	42-10	W	85,263
10/30	* at Ole Miss	Oxford, MS	3/NR	35-14	W	60,787
11/13	* GEORGIA	AUBURN	3/8	24-6	W	87,451
11/20	* at Alabama	Tuscaloosa	t2/NR	21-13	W	83,818
		SEC CHAMPIONSI	HIP GAME			
12/4	Tennessee	Atlanta, GA	3/15	38-28	W	74,892
		NOKIA SUGAR	BOWL			
1/3	Virginia Tech	New Orleans, LA	3/9	16-13	W	77,349



2004 SEC Championship Team

2005

9-3, 7-1 SEC **Tommy Tuberville** 

	SEC WE	STERN DIVISION	CO-CHAN	APIONS	•	
9/3	GEORGIA TECH	AUBURN	16/NR	14-23	L	87,451
9/10	* MISSISSIPPI STATE	AUBURN	NR/NR	28-0	W	81,921
9/17	BALL STATE	AUBURN	NR/NR	63-3	W	78,427
9/24	W. KENTUCKY (HC)	AUBURN	NR/NR	37-14	W	80,632
10/1	* SOUTH CAROLINA	AUBURN	NR/NR	48-7	W	87,451
10/15	* at Arkansas	Fayetteville, AR	21/NR	34-17	W	71,673
10/22	* at LSU [OT]	Baton Rouge, LA	16/7	17-20	L	92,664
10/29	* OLE MISS	AUBURN	19/NR	27-3	W	85,791
11/5	* at Kentucky	Lexington, KY	17/NR	49-27	W	60,519
11/12	* at Georgia	Athens, GA	15/9	31-30	W	92,746
11/19	* ALABAMA	AUBURN	11/8	28-18	W	87,451
		CAPITAL ONE	BOWL			
1/2	Wisconsin	Orlando, FL	7/21	10-24	L	57,221

2006

11-2 6-2 SEC

11-4,	0-2	JLV
Tommy	Tube	rville

9th AP, 8th USA Today								
9/2	WASHINGTON STAT	E AUBURN	4/NR	40-14	W	87,451		
9/9	* at Mississippi State	Starkville, MS	4/NR	34-0	W	43,640		
9/16	* LSU	AUBURN	3/6	7-3	W	87,451		
9/23	BUFFALO	AUBURN	2/NR	38-7	W	84,921		
9/28	* at South Carolina	Columbia, SC	2/NR	24-17	W	74,374		
10/7	* ARKANSAS	AUBURN	2/NR	10-27	L	87,451		
10/14	* FLORIDA	AUBURN	11/2	27-17	W	87,451		
10/21	TULANE (HC)	AUBURN	8/NR	38-13	W	79,837		
10/28	* at Ole Miss	Oxford, MS	7/NR	23-17	W	55,211		
11/4	ARKANSAS STATE	AUBURN	6/NR	27-0	W	78,493		
11/11	* GEORGIA	AUBURN	5/NR	15-37	L	87,451		
11/18	* at Alabama	Tuscaloosa, Ala.	15/NR	22-15	W	92,138		
	AT&T COTTON BOWL CLASSIC							
1/1	Nebraska	Dallas, TX	10/22	17-14	W	66,777		

2007

9-4, 5-3 SEC **Tommy Tuberville** 

	15th AP, 114th USA	loday			
KANSAS STATE	AUBURN	18/NR	23-13	W	86,439
SOUTH FLORIDA [OT]	AUBURN	17/NR	23-26	L	82,617
* MISSISSIPPI STATE	AUBURN	NR/NR	14-19	L	82,129
NEW MEXICO STATE	AUBURN	NR/NR	55-20	W	83,012
* at Florida	Gainesville, FL	NR/4	20-17	W	90,685
* VANDERBILT	AUBURN	NR/NR	35-7	W	82,657
* at Arkansas	Fayetteville, AR	22/NR	9-7	W	72,463
* at LSU	Baton Rouge, LA	18/5	24-30	L	92,630
* OLE MISS	AUBURN	23/NR	17-3	W	87,451
TENNESSEE TECH (HC)	AUBURN	19/NR	35-3	W	85,754
* at Georgia	Athens, GA	18/10	20-45	L	92,746
* ALABAMA	AUBURN	25/NR	17-10	W	87,451
	CHICK-FIL-A BO	WL			
Clemson [OT]	Atlanta, GA	22/15	23-20	W	74,413
	SOUTH FLORIDA [OT] * MISSISSIPPI STATE NEW MEXICO STATE * at Florida * VANDERBILT * at Arkansas * at LSU * OLE MISS TENNESSEE TECH (HC) * at Georgia * ALABAMA	KANSAS STATE AUBURN  SOUTH FLORIDA [OT] AUBURN  * MISSISSIPPI STATE AUBURN  * at Florida Gainesville, FL  * VANDERBILT AUBURN  * at Arkansas Fayetteville, AR  * at LSU Baton Rouge, LA  * OLE MISS AUBURN  TENNESSEE TECH (HC) AUBURN  * at Georgia Athens, GA  * ALABAMA AUBURN  CHICK-FIL-A BOY	SOUTH FLORIDA [OT] AUBURN 17/NR * MISSISSIPPI STATE AUBURN NR/NR NEW MEXICO STATE AUBURN NR/NR * at Florida Gainesville, FL NR/4 * VANDERBILT AUBURN NR/NR * at Arkansas Fayetteville, AR 22/NR * at LSU Baton Rouge, LA 18/5 * OLE MISS AUBURN 23/NR TENNESSEE TECH (HC) AUBURN 19/NR * at Georgia Athens, GA 18/10 * ALABAMA AUBURN 25/NR CHICK-FIL-A BOWL	KANSAS STATE         AUBURN         18/NR         23-13           SOUTH FLORIDA [OT]         AUBURN         17/NR         23-26           * MISSISSIPPI STATE         AUBURN         NR/NR         14-19           NEW MEXICO STATE         AUBURN         NR/NR         55-20           * at Florida         Gainesville, FL         NR/NR         35-7           * VANDERBILT         AUBURN         NR/NR         35-7           * at Arkansas         Fayetteville, AR         22/NR         9-7           * at LSU         Baton Rouge, LA         18/5         24-30           * OLE MISS         AUBURN         23/NR         17-3           TENNESSEE TECH (HC)         AUBURN         19/NR         35-3           * at Georgia         Athens, GA         18/10         20-45           * ALABAMA         AUBURN         25/NR         17-10           CHICK-FIL-A BOWL	KANSAS STATE       AUBURN       18/NR       23-13       W         SOUTH FLORIDA [OT]       AUBURN       17/NR       23-26       L         * MISSISSIPPI STATE       AUBURN       NR/NR       14-19       L         NEW MEXICO STATE       AUBURN       NR/NR       55-20       W         * at Florida       Gainesville, FL       NR/N       20-17       W         * VANDERBILT       AUBURN       NR/NR       35-7       W         * at Arkansas       Fayetteville, AR       22/NR       9-7       W         * at LSU       Baton Rouge, LA       18/5       24-30       L         * OLE MISS       AUBURN       23/NR       17-3       W         * TENNESSEE TECH (HC)       AUBURN       19/NR       35-3       W         * at Georgia       Athens, GA       18/10       20-45       L         * ALABAMA       AUBURN       25/NR       17-10       W         CHICK-FIL-A BOWL

 $Note: Middle\ column\ denotes\ Auburn/Opponent\ AP\ ranking\ at\ time\ of\ game\ ...\ Attendance\ listed\ in$ far right column.



# **Miscellaneous Records**

## **Auburn in the Final Polls**

AU	<b>70111 111 111</b>	C I IIIui	1 0113
AP		2005 -	14th
1942 -	16th	2006 -	9th
1953 -	17th	2007 -	15th
1954 -	13th	COACH	ES
1955 -	8th	1955 -	8th
1957 -	1st	1957 -	2nd
1958 -	4th	1958 -	4th
1960 -	13th	1959 -	19th
1963 -	5th	1960 -	
1968 -	16th	1963 -	6th
1969 -	20th	1969 -	15th
1970 -	10th	1970 –	9th
1971 -	12th	1971 –	
1972 -	5th	1972 –	7th
1974 -	8th	1974 –	
1979 –	16th	1982 -	14th
1982 -		1983 –	
1983 -		1984 –	
1984 -		1986 –	
1986 –		1987 –	
1987 –	7th	1988 -	7th
1988 -	8th	1989 –	
1989 –	6th	1990 –	
1990 –		1995 –	
1993 –		1996 –	
1994 –		1997 –	
1995 –		2000 -	
1996 –		2002 -	
1997 –		2004 -	
2000 -		2005 –	
2002 -		2006 –	
2004 -	2nd	2007 –	T14th

## Auburn's Record In ...

Site	Record	Pct.
Alabama	451-181-19	.707
Arkansas	5-3	.625
Arizona	0-1	.000
California	0-2	.000
Cuba	0-0-1	.500
Washington D.C	0-1-1	.250
Florida	27-36	.429
Georgia	85-80-11	.514
Kansas		1.000
Kentucky	11-3	.786
Louisiana	16-27-7	.390
Massachusetts	0-2	.000
Michigan	1-0	1.000
Mississippi	25-8-1	.750
North Carolina	2-2	.500
Nebraska	0-1	.000
New Jersey	0-1	.000
New York	0-4	.000
Pennsylvania	1-1-1	.500
South Carolina	13-5-1	.711
Tennessee	14-20-3	.419
Texas	6-12-1	.342
Virginia	2-0-1	.833
Wisconsin		.500

## AUBURN's Record ...

Site	Record	Pct.
Home	326-73-8	.811
Away	196-200-21	.495
Neutral	154-115-18	.568

## **AUBURN in Domes**

Site	Record	Pct.
Astrodome	0-1	.000
Carrier Dome	0-1	.000
Georgia Dome	3-3	.500
Superdome	2-1-1	.625
TOTALS	5-6-1	.458

## **AUBURN on Artificial Turf**

44-43-3 (.506) Last game: vs. Clemson (12/31/07)

## The Last Time Auburn had an Overall Record of ...

0-1:	2005	5-0:	2006
0-2:	2003	5-1:	2006
0-3:	1950	5-2:	2007
0-4:	1950	5-3:	2007
0-5:	1950	5-4:	1991
0-6:	1950	5-5:	1999
0-7:	1950	5-6:	1999
	1950		•,,,,
0-9:	1950	6-0:	2004
0-10:	1950	6-1:	2006
	never	6-2:	2005
0 11.	never	6-3:	2007
1-0:	2007	6-4:	2003
1-1:	2007	6-5:	2003
1-1:	2007	6-6:	1973
1-2:	1998	0 0.	1,,,,
1-3.	1998	7-0:	2004
1-5:	1998	7-1:	2006
1-6:	1952	7-2:	2005
1-0:	1952	7-3:	2007
1-7:	1932	7-4:	2007
1-6:	1928	7-5:	2003
2-0:	2006		
2-0:		8-0:	2004
2-1:	2005	8-1:	2006
2-2:	2007	8-2:	2005
2-3: 2-4:	1981	8-3:	1995
2-4: 2-5:	1976	8-4:	2007
2-5: 2-6:	1998	8-5:	2003
2-6: 2-7:	1998		
	1952	9-0:	2004
2-8:	1952	9-1:	2006
2.0	2006	9-2:	2006
3-0:	2006	9-3:	2005
3-1:	2005	9-4:	2007
3-2:	2007		
3-3:	1999	10-0:	2004
3-4:	1999	10-1:	1988
3-5:	1999	10-2:	
3-6:	1998	10-3:	
3-7:	1998		
3-8:	1998	11-0:	2004
		11-1:	1983
4-0:		11-2:	2006
4-1:	2005		
4-2:	2007	12-0:	2004
4-3:	2002	12.0	2004
	1991	13-0:	
4-5:	1999	Rejiects	on-field resi
4-6:	1966		

# The last time Auburn had an SEC record of ...

0-1:	2007	3-0:	2006
0-2:	1980	3-1:	2007
0-3:	1980	3-2:	2007
0-4:	1980	3-3:	1995
0-5:	1980	3-4:	1961
0-6:	1980		
0-7:	1952	4-0:	2004
0-8:	never	4-1:	2006
		4-2:	2007
1-0:	2006	4-3:	2007
1-1:	2007	4-4:	1996
1-2:	1999		
1-3:	1999	5-0:	2004
1-4:	1999	5-1:	2006
1-5:	1999	5-2:	2006
1-6:	1998	5-3:	2007
1-7:	1998		
		6-0:	2004
2-0:	2006	6-1:	2005
2-1:	2007	6-2:	2006
2-2:	2002		
2-3:	1992	7-0:	2004
2-4:	1991	7-1:	2005
2-5:	1999		
2-6:	1999	8-0:	2004

## **AUBURN's Longest Winning Streaks**

W TIME PERIOD	ENDED
1. 20 9/2/93-11/5/94	Georgia (T, 23-23, 11/12/94)
2. 1711/10/56-10/11/58	at Georgia Tech (T, 7-7, 10/18/58)
3. 1511/22/03-1/3/05	Georgia Tech (L, 14-23, 9/3/05)
1510/4/13-11/14/14	Georgia [@Atlanta, Ga.] (T, 0-0, 11/21/14)
5. 1111/28/70-11/13/71	Alabama [@Birmingham] (L, 7-31, 11/27/71)
6. 10 9/24/83-1/1/84	Miami [@E. Rutherford, NJ] (L, 18-20, 8/28/84)
1011/26/31-11/19/32	South Carolina [@B'ham] (T, 20-20, 12/3/32)
8. 910/23/54-10/1/55	Kentucky [@Birmingham] (T, 14-14, 10/8/55)
911/1/19-10/23/20	Georgia [@Columbus, Ga.] (L, 0-7, 10/30/20)
10. 8 10/21/72-9/22/73	at Tennessee (L, 0-21, 9/29/73)
810/1/60-11/19/60	Alabama [@Birmingham] (L, 0-3, 11/26/60)

## **AUBURN's Longest Unbeaten Streaks**

	G TIME PERIOD	ENDED
1.	2411/10/56-11/29/58	at Tennessee (L, 0-3, 9/26/59)
2.	2310/4/13-11/6/15	Vanderbilt [@Birmingham] (L, 0-17, 11/13/13)
3.	21 9/2/93-11/12/94	Alabama [@Birmingham] (L, 14-21, 11/19/94)
4.	1511/22/03-1/3/05	Georgia Tech (L, 14-23, 9/3/05)
5.	1311/26/31-9/29/33	at Georgia Tech (L, 6-16, 10/14/33)
6.	1210/28/89-10/27/90	at Florida (L, 7-48, 11/3/90)
7.	1111/28/70-11/13/71	Alabama [@Birmingham] (L, 7-31, 11/27/71)
	1110/23/54-10/15/55	at Tulane (L, 13-27, 10/29/55)
9.	10 11/29/86-10/31/87	Florida State (L, 6-34, 11/7/87)
	10 9/24/83-1/1/84	Miami [@E. Rutherford, NJ] (L, 18-20, 8/28/84)
11.	911/9/35-10/24/36	at Santa Clara (L, 0-12, 10/30/36)
	911/1/19-10/23/20	Georgia [@Columbus, Ga.] (L, 0-7, 10/30/20)

## **AUBURN's Longest Losing Streaks**

L TIME PERIOD	ENDED
1. 10 9/22/50-12/2/50	Vanderbilt (W, 24-14, 9/29/51)
2. 9 10/9/48-9/23/49	Florida [@Mobile, Ala.] (T, 14-14, 10/8/49)
3. 811/6/26-10/22/27	at Samford (T, 9-9, 10/29/27)
4. 611/10/51-10/4/52	Wofford (W, 54-7, 10/11/52)
6 10/18/47-11/22/47	USM [@Montgomery, Ala.] (W, 20-14, 9/24/48)
6 10/19/46-11/23/46	at Florida (W, 47-12, 11/30/46)
611/12/27-10/20/28	Samford (W, 25-6, 10/27/28)
8. 5 9/25/99-11/5/99	Central Florida (W, 28-10, 11/6/99)
510/18/52-11/15/52	Clemson (W, 3-0, 11/22/52)
5 10/6/34-11/3/34	at Georgia Tech (W, 18-6, 11, 10, 34)
511/2/29-9/26/30	Spring Hill (W, 13-0, 10/4/30)
510/26/06-11/29/06	Samford (W, 23-0, 10/5/07)

## **AUBURN's Longest Winless Streaks**

AUDUKN S LONGESI WINIESS SHEUKS					
G TIME PERIOD	ENDED				
1. 1611/6/26-10/20/28	Samford (W, 25-6, 10/27/28)				
2. 14 10/2/48-10/29/49	Mississippi State (W, 25-6, 11/5/49)				
3. 10 9/22/50-12/2/50	Vanderbilt (W, 24-14, 9/29/51)				
4. 6 11/1/75-9/18/76	Tennessee [@Birmingham] (W, 38-28, 9/25/76)				
611/10/51-10/4/52	Wofford (W, 54-7, 10/11/52)				
610/18/47-11/22/47	USM [@Montgomery, Ala.] (W, 20-14, 9/24/48)				
6 10/19/46-11/23/46	at Florida (W, 47-12, 11/30/46)				
8. 5seven times					

## **AUBURN's Longest Streaks Without Being Shut Out**

G	TIME PERIOD (Record)		G	TIME PERIOD (Record)
1. 149	10/4/80-11/14/92 (101-44-4)	6.	38	9/25/53-10/27/56 (26-10-2)
2. 63	9/6/03-current (50-13)	7.	36	11/27/76-9/20/80 (22-13-1)
3. 58	12/2/67-9/22/73 (45-13)	8.	24	11/10/56-11/29/58 (23-0-1)
4. 54	9/2/93-10/25/97 (43-10-1)	9.	23	12/19/73-11/15/75 (14-8-1)
5. 44	10/9/99-1/1/03 (27-17)		23	11/14/31-12/2/33 (16-6-1)
			23	10/5/12-11/14/14 (21-1-1)

\*Last Auburn shutout was vs. Southern California (8/30/03) [0-23]

## AUBURN's Overtime Games (4-5)

Date	Opponent	Score		OTs	Date	Opponent	Score		OTs
11/16/96	Georgia	49-56	L	4	10/19/02	@ Florida	23-30	L	1
9/25/99	Ole Miss	17-24	L	1	10/22/05	@ LSU	17-20	L	1
11/11/00	Georgia	29-26	W	1	9/8/07	South Fla.	23-26	L	1
10/20/01	La. Tech	48-41	W	1	12/31/07	vs. Clemson	23-20	W	1
9/28/02	Syracuse	37-34	W	3					
	•								

# **Yearly Records**



## PRE-SEC YEARS (1892-32)

YearOveral	I Conference	Head Coach
1892 2-2		Dr. G. Petrie
1893 3-0-2		G.H. Harvey, D.M. Balliet
1894 1-3	SIAA	F.M. Hall
1895 2-1	SIAA	John Heisman
1896 3-1	SIAA	John Heisman
1897	SIAA	John Heisman
1898 2-1	SIAA	John Heisman
1899	SIAA	John Heisman
1900 4-0	SIAA	Billy Watkins
1901 2-2-1	SIAA	Billy Watkins
1902 2-4-1	SIAA	R.S. Kent, Mike Harvey
1903 4-3	SIAA	Billy Bates
1904 5-0	SIAA	Mike Donahue
1905 2-4	SIAA	Mike Donahue
1906 1-5-1	SIAA	Mike Donahue
1907 6-2-1	SIAA	W.S. Keinholz
1908 6-1	SIAA	Mike Donahue
1909 5-2	SIAA	Mike Donahue
1910 6-1	SIAA	Mike Donahue
1911 4-2-1	SIAA	Mike Donahue
1912 6-1-1	SIAA	Mike Donahue
1913 8-0	SIAA	Mike Donahue
1914 8-0-1	SIAA	Mike Donahue
1915 6-2	SIAA	Mike Donahue
1916 6-2	SIAA	Mike Donahue
1917 6-2-1	SIAA	Mike Donahue
1918 2-5	SIAA	Mike Donahue
1919 8-1	SIAA	Mike Donahue
1920	SIAA	Mike Donahue
1921 5-3	SC	Mike Donahue
1922 8-2	SC	Mike Donahue
1923 3-3-3	SC	Boozer Pitts
1924 4-4-1	SC	Boozer Pitts
1925 5-3-1	SC	Dave Morey
1926 5-4	SC	Dave Morey
1927 0-3	SC	Dave Morey
1927 0-4-2	SC	Boozer Pitts
1928 1-8	SC	George Bohler
1929 2-7	SC	George Bohler, John Floyd
1930	SC	Chet Wynne
1931 5-3-1	SC	Chet Wynne
1932 9-0-1	SC	Chet Wynne
SIAA Southarn Into	rcollogiato Athlotic	•

 $SIAA-Southern\ Intercollegiate\ Athletic\ Association\ SC-Southern\ Conference$ 

## **SEC YEARS (1933-07)**

YearOverall	SEC	Finish	Head Coach				
1933 5-5	2-2	t-6th	Chet Wynne				
1934 2-8	1-6	10th	Jack Meagher				
1935 8-2	5-2	4th	Jack Meagher				
1936	4-1-1	3rd	Jack Meagher				
1937 6-2-3	4-1-2	3rd	Jack Meagher				
1938 4-5-1	3-3-1	t-7th	Jack Meagher				
1939 5-5-1	3-3-1	t-5th	Jack Meagher				
1940 6-4-1	3-2-1	5th	Jack Meagher				
1941 4-5-1	0-4-1	11th	Jack Meagher				
1942 6-4-1	3-3	7th	Jack Meagher				
1943 <b>NO TE</b> A	1943 <b>NO TEAM WORLD WAR II</b>						
1944	0-4	t-10th	Carl Voyles				

1045			0 117 1
1945 5-5	2-3	t-7th	Carl Voyles
1946 4-6	1-5	10th	Carl Voyles
1947	1-5	11th	Carl Voyles
1948 1-8-1	0-7	12th	Earl Brown
1949	2-4-2	8th	Earl Brown
19500-10	0-7	12th	Earl Brown
1951 5-5	3-4	6th	Ralph Jordan
1952 2-8	0-7	12th	Ralph Jordan
1953	4-2-1	t-5th	Ralph Jordan
1954 8-3	3-3	t-6th	Ralph Jordan
1955 8-2-1	5-1-1	2nd	Ralph Jordan
1956	4-3	5th	Ralph Jordan
195710-0	7-0	1st	Ralph Jordan
1958 9-0-1	6-0-1	2nd	Ralph Jordan
1959	4-3	t-5th	Ralph Jordan
1960 8-2	5-2	4th	Ralph Jordan
1961 6-4	3-4	7th	Ralph Jordan
1962 6-3-1	4-3	6th	Ralph Jordan
1963 9-2	6-1	2nd	Ralph Jordan
1964 6-4	3-3	6th	Ralph Jordan
1965 5-5-1	4-1-1	2nd	Ralph Jordan
1966 4-6	1-5	8th	Ralph Jordan
1967 6-4	3-3	7th	Ralph Jordan
1968	4-2	t-3rd	Ralph Jordan
1969 8-3	5-2	3rd	Ralph Jordan
1970 9-2	5-2	t-2nd	Ralph Jordan
1971 9-2	5-1	t-2nd	Ralph Jordan
197210-1	6-1	2nd	Ralph Jordan
1973 6-6	2-5	t-8th	Ralph Jordan
197410-2	4-2	t-2nd	Ralph Jordan
1975 4-6-1	2-4	t-6th	Ralph Jordan
1976 4-7	3-3	t-6th	Doug Barfield
1977 6-5	5-1	3rd	Doug Barfield
1978 6-4-1	3-2-1	3rd	Doug Barfield
1979 8-3	4-2	t-3rd	Doug Barfield
1980 5-6	0-6	t-9th	Doug Barfield
1981 5-6	2-4	t-6th	Pat Dye
1982 9-3	4-2	t-3rd	Pat Dye
1983 11-1	6-0	1st	Pat Dye
1984 9-4	4-2	t-3rd	Pat Dye
1985 8-4	3-3	5th	Pat Dye
1986 10-2	4-2	t-2nd	Pat Dye
1987 9-1-2	5-0-1	1st	Pat Dye
1988 10-2	6-1	t-1st	Pat Dye
198910-2	6-1	t-1st	Pat Dye
1990 8-3-1	4-2-1	4th	Pat Dye
1991 5-6	2-5	8th	Pat Dye
1992 5-5-1	2-5-1	5th West	Pat Dye
1993 11-0	8-0	NA	Terry Bowden
1994 9-1-1	6-1-1	NA	Terry Bowden
1995 8-4	5-3	2nd West	Terry Bowden
1996 8-4	4-4	3rd West	Terry Bowden
199710-3	6-2	t-1st West	Terry Bowden
1998	1-7	6th West	Bowden/Bill Oliver
1999 5-6	2-6	5th West	Tommy Tuberville
2000 9-4	6-2	1st West	Tommy Tuberville
2001	5-3	t-1st West	Tommy Tuberville
2002 9-4	5-3	t-1st West	Tommy Tuberville
2003 8-5	5-3	3rd West	Tommy Tuberville
200413-0	8-0	1st/1st W	Tommy Tuberville
2005 9-3	7-1	t-1st/West	Tommy Tuberville
200611-2	6-2		Tommy Tuberville
2007 9-4	5-3	2nd/West	Tommy Tuberville
115 Years676-388-47	278-197-18		25 Coaches



# **Records vs. All Opponents**

			First		Last				First		Last
Opponent Won	Lost	Tied	Game		Game	Opponent Won	Lost	Tied	Game		Game
Akron1	0	0		1988		Memphis0	2	0	1975		1976
Alabama33	38	1	1893		2007	Mercer11	0	0	1896		1922
UAB1	0	0		1996		Miami (Fla.)	4	0	1944		1984
Arizona	1	0	1968		1977	Michigan1	1	0	1984		2001
Arkansas10	6	1	1984		2007	Michigan State1	0	0		1938	
Arkansas State	0	0		2006		Mississippi	8	0	1928		2007
Appalachian State	0	0		1999		Mississippi State	23	2	1905		2007
	2	0	1922	1,,,,	1996	Missouri0	1	0	1703	1973	2007
Army1	2	U	1922		1990			0	1000	19/3	1002
D 11 Cr .			2001		2005	Montgomery2	0	U	1899		1903
Ball State2	0	0	2001		2005	37 1 01					
Baylor	2	1	1954		1976	Nashville	1	0	1897		1901
Birmingham-Southern13	3	0	1920		1939	Nebraska1	3	0	1964		2007
Boston College1	2	0	1939		1982	New Mexico State 2	0	0	1993		2007
Buffalo	0	0		2006		North Alabama A.C	0	0		1914	
						North Carolina2	4	0	1892		2001
Cal State-Fullerton	0	0		1990		North Carolina State1	1	0	1977		1979
Camp Gordon	1	0	1918	1,,,,	1919	North Texas	0	0	1,,,	1981	1,,,
· ·		0	1710	1918	1717	Northern Illinois	0	0			
Camp Greenleaf0	1		1015	1916	1010	Northern minors	U	U		2000	
Camp Sheridan1	1	0	1917		1918						
Carlisle Indians	0	0		1914		Oglethorpe4	0	0	1918		1935
Central Florida3	0	0	1997		1999	Ohio State1	0	1	1917		1990
Centre1	2	0	1921		1923	Oklahoma0	1	0		1972	
Citadel	0	0		2004		Oregon State1	0	0		1973	
Clemson	11	2	1899		2007						
Cincinnati2	0	0	1984		1986	Pacific	0	0		1989	
Colorado1	0	0	1704	1972	1700	Penn State1	1	0	1996	1707	2003
Colorado	U	U		19/2					1990	1044	2003
D 11						Presbyterian1	0	0		1944	
Davidson0	2	0	1905		1917						
Detroit1	0	0		1936		Rice	2	0	1937		1938
Duke	3	0	1892		1980	Richmond1	0	0		1980	
						Rutgers	0	0		1982	
East Carolina	0	0	1985		1994						
East Tennessee State	0	0		1994		Saint Louis	0	0		1946	
Erskine	0	0		1932		Samford (Howard)	0	1	1903	1710	1993
EISKIIIC	U	U		1932		, ,			1903	1026	1993
F1 11		_				Santa Clara0	1	0		1936	
Florida	38	2	1912		2007	Sewanee	6	2	1893		1931
Florida State13	4	1	1954		1990	South Carolina6	1	1	1930		2006
Fort Benning5	0	0	1921		1944	South Florida0	1	0		2007	
Fresno State	0	0		1996		Southeastern Louisiana 0	1	0		1950	
Furman3	0	0	1946		1956	Southern California1	2	0	1987		2003
						SMU0	3	0	1940		1968
Georgetown	0	1		1942		Southern Mississippi16	5	0	1946		1993
Georgetown		0									
George Washington0	1		1000	1933	200=	Spring Hill5	0	0	1919		1931
Georgia53	50	8	1892		2007	Stetson1	1	0	1927		1953
Georgia Navy P-F 0	1	0		1942		Syracuse	1	1	1988		2002
Georgia Southern1	0	0		1991							
Georgia Tech	41	4	1892		2004	Tennessee	21	3	1900		2004
Gordon	0	0	1906		1909	Tennessee Tech	0	0		2007	
						UT-Chattanooga20	0	0	1926		1995
Hardin-Simmons	0	0		1959		Texas	5	0	1910		1991
	1	0	1956	1737	1072	Texas A&M0	2	0			
Houston5	1	U	1930		1973				1911		1986
						TCU3	0	0	1966		1981
Idaho1	0	0		1999		Texas Tech0	1	0		1954	
Indiana	0	0		1990		Tulane14	17	6	1902		2006
Kansas2	0	0	1987		1988	Vanderbilt	19	1	1893		2007
Kansas State	0	0	1978		2007	Villanova4	1	2	1936		1942
Kentucky24	5	1	1934		2005	Virginia1	1	0	1997		1998
Remucky24	3	1	1734		2003						
Lauriniana Call	^			1051		Virginia Tech 3	1	1	1924		2005
Louisiana College1	0	0		1951	405-	717.7		_			
Louisiana-Lafayette4	0	0	1945		1992	Wake Forest6	2	0	1958		1982
Louisiana-Monroe6	0	0	1994		2004	Washington State1	0	0		2006	
LSU19	22	1	1901		2007	Washington & Lee1	0	0		1920	
Louisiana Tech10	0	1	1941		2004	Western Carolina2	0	0	1986		2002
Louisville1	0	0		1974		Western Kentucky2	0	0	2003		2005
Loyola1	0	0		1936		Western Michigan1	0	0	2000	1995	2000
10,014	U	U		1930					1021	1993	2006
M 1		^		1020		Wisconsin1	1	1	1931		2006
Manhattan0	1	0		1939		Wofford	1	0	1930		1952
Marion	0	0	1914		1922	Wyoming	0	0		2000	
Maryland	1	0	1952		1983						
Maryville1	0	1	1906		1907	bold indicates a 2008 opponent					
Marquette0	1	0		1926							
Maxwell Field0	1	0		1945							

# All-Time Results vs. 2008 Opponents

1931: UGA, 12-6

1933: AU. 14-6

1935: AU, 19-7

1936: AU, 20-13

1937: Tie, 0-0

1938: AU, 23-14

1940: UGA, 14-13

1941: UGA, 7-0

1942: AU 27-13

1944: UGA, 49-13

1946: UGA, 41-0 1947: UGA, 28-6

1948: UGA, 42-14

1949: Tie, 20-20

1951: UGA, 46-14

1953: AU, 39-18

1954: AU, 35-0

1956: AU, 20-0

1957: AU, 6-0

1958: AU, 21-6

1961: AU, 10-7

1962: UGA, 30-21

1963: AU, 14-0

1964: AU, 14-7

1965: AU, 21-19

1959: UGA, 14-13 at Athens

1966: UGA, 21-13 at Auburn

1967: UGA, 17-0 at Athens

1968: UGA, 17-3 at Auburn

1955: AU, 16-13

1939: AU, 7-0

1932: AU, 14-7 at Columbus, GA

at Athens

at Auburn

at Athens

at Athens

1934: UGA, 18-0 at Columbus, GA

1945: UGA, 35-0 at Columbus, GA

1950: UGA, 12-10 at Columbus, GA

1952: UGA, 13-7 at Columbus, GA

Nov. 21

Nov. 19

Nov. 18

Nov. 24

Nov. 23

Oct. 24

Nov. 20

Nov. 19

Nov. 25

Nov. 2

Nov. 1

Nov 21

Nov. 18

Nov. 17

Nov. 15

Nov. 13

Nov. 12

Nov. 18

Nov. 17

Nov 15

Nov. 13

Nov. 12

Nov. 17

Nov. 16

Nov. 15

Nov. 14 Nov. 12

Nov. 18

Nov. 17

Nov. 16

Nov. 14

Nov. 13

Nov. 12

Nov. 18

Nov. 16



ALAL Year	SAMA (UA Score	N leads, 38-33-1 Site	) Date
1893:	AU, 32-22	at Birmingham, AL	Feb. 22
	AU, 40-16	at Montgomery, AL	Nov. 30
1894:	UA, 18-0	at Montgomery, AL	Nov. 29
1895:	AU, 48-0	at Tuscaloosa	Nov. 23
1900:	AU, 53-5	at Montgomery, AL	Nov. 17
1901:	AU, 17-0	at Tuscaloosa	Nov. 15
1902: 1903:	AU, 23-0 UA, 18-6	at Birmingham, AL at Montgomery, AL	Oct. 18 Oct. 23
1903.	AU, 29-5	at Birmingham, AL	Nov. 12
1905:	UA, 30-0	at Birmingham, AL	Nov. 18
1906:	UA, 10-0	at Birmingham, AL	Nov. 17
1907:	Tie, 6-6	at Birmingham, AL	Nov. 16
1948:	UA, 55-0	at Birmingham, AL	Dec. 4
1949:	AU, 14-13	at Birmingham, AL	Dec. 3
1950:	UA, 34-0	at Birmingham, AL	Dec. 2
1951:	UA, 25-7	at Birmingham, AL	Dec. 1
1952:	UA, 21-0	at Birmingham, AL	Nov. 29
1953:	UA, 10-7	at Birmingham, AL	Nov. 28
1954: 1955:	AU, 28-0 AU, 26-0	at Birmingham, AL at Birmingham, AL	Nov. 27 Nov. 26
1956:	AU, 34-7	at Birmingham, AL	Dec. 1
1957:	AU, 40-0	at Birmingham, AL	Nov. 30
1958:	AU, 14-8	at Birmingham, AL	Nov. 29
1959:	UA, 10-0	at Birmingham, AL	Nov. 28
1960:	UA, 3-0	at Birmingham, AL	Nov. 26
1961:	UA, 34-0	at Birmingham, AL	Dec. 2
1962:	UA, 38-0	at Birmingham, AL	Dec. 1
1963:	AU, 10-8	at Birmingham, AL	Nov. 30
1964:	UA, 21-14	at Birmingham, AL	Nov. 26
1965:	UA, 30-3	at Birmingham, AL	Nov. 27
1966: 1967:	UA, 31-0 UA, 7-3	at Birmingham, AL at Birmingham, AL	Dec. 3 Dec. 2
1968:	UA, 24-16	at Birmingham, AL	Nov. 30
1969:	AU, 49-26	at Birmingham, AL	Nov. 29
1970:	AU, 33-28	at Birmingham, AL	Nov. 28
1971:	UA, 31-7	at Birmingham, AL	Nov. 27
1972:	AU, 17-16	at Birmingham, AL	Dec. 2
1973:	UA, 35-0	at Birmingham, AL	Dec. 1
1974:	UA, 17-13	at Birmingham, AL	Nov. 29
1975:	UA, 28-0	at Birmingham, AL	Nov. 29
1976:	UA, 38-7	at Birmingham, AL	Nov. 27
1977:	UA, 48-21	at Birmingham, AL	Nov. 26
1978: 1979:	UA, 34-16 UA, 25-18	at Birmingham, AL	Dec. 2 Dec. 1
1979:	UA, 25-18 UA, 34-18	at Birmingham, AL at Birmingham, AL	Nov. 29
1981:	UA, 28-17	at Birmingham, AL	Nov. 28
1982:	AU, 23-22	at Birmingham, AL	Nov. 27
1983:	AU, 23-20	at Birmingham, AL	Dec. 3
1984:	UA, 17-15	at Birmingham, AL	Dec. 1
1985:	UA, 25-23	at Birmingham, AL	Nov. 30
1986:	AU, 21-17	at Birmingham, AL	Nov. 29
1987:	AU, 10-0	at Birmingham, AL	Nov. 27
1988:	AU, 15-10	at Birmingham, AL	Nov. 25
1989:	AU, 30-20	at Auburn	Dec. 2
1990: 1991:	UA, 16-7	at Birmingham, AL	Dec. 1
1991: 1992:	UA, 13-6 UA, 17-0	at Birmingham, AL at Birmingham, AL	Nov. 30 Nov. 26
1993:	AU, 22-14	at Auburn	Nov. 20
1994:	UA, 21-14	at Birmingham, AL	Nov. 19
1995:	AU, 31-27	at Auburn	Nov. 18
1996:	UA, 24-23	at Birmingham, AL	Nov. 23
1997:	AU, 18-17	at Auburn	Nov. 22
1998:	UA, 31-17	at Birmingham	Nov. 21
1999:	UA, 28-17	at Auburn	Nov. 20
2000:	AU, 9-0	at Tuscaloosa	Nov. 18
2001:	UA, 31-7	at Auburn	Nov. 17
2002:	AU, 17-7	at Tuscaloosa	Nov. 23
		at Auburn	Nov. 22
2003:	AU, 28-23 AU 21-13		
	AU, 21-13 AU, 28-18	at Tuscaloosa at Auburn	Nov. 20 Nov. 19

2007:	AU, 17-10	at Auburn	Nov. 24
at Aul	burn: AU leads,	7-2	
at Tus	caloosa: AU lea	ds, 6-0	
at Ne	utral Sites: UA I	eads, 30-19-1 (6-1*)	
α	t Birmingham, I	AL: UA leads, 28-17-	1 (6-1*)
α	t Montgomery, A	AL: Tied, 2-2	
*Birm	ingham games we	re not counted as a neut	ral site after 1988 w
	i	ticket allocation changed	l.

#### ARKANSAS (AU leads, 10-6-1)

1992: 1993: 1994: 1995: 1996: 1997: 1998: 1999: 2000:	AU, 21-15 Tie, 24-24 AU, 31-21 AU, 31-14 UA, 30-28 AU, 28-7 AU, 26-21 UA 24-21 UA, 34-10	at Memphis, TN [Liberty] at Auburn at Fayetteville at Auburn at Little Rock, AR at Auburn at Fayetteville at Auburn at Fayetteville at Auburn at Fayetteville	Dec. 27 Oct. 31 Oct. 30 Oct. 29 Oct. 28 Nov. 2 Oct. 25 Oct. 31 Oct. 30
1993: 1994: 1995: 1996: 1997: 1998: 1999: 2000:	AU, 31-21 AU, 31-14 UA, 30-28 AU, 28-7 AU, 26-21 UA 24-21 UA, 34-10	at Auburn at Fayetteville at Auburn at Little Rock, AR at Auburn at Fayetteville at Auburn	Oct. 30 Oct. 29 Oct. 28 Nov. 2 Oct. 25 Oct. 31
1993: 1994: 1995: 1996: 1997: 1998: 1999: 2000:	AU, 31-21 AU, 31-14 UA, 30-28 AU, 28-7 AU, 26-21 UA 24-21 UA, 34-10	at Fayetteville at Auburn at Little Rock, AR at Auburn at Fayetteville at Auburn	Oct. 30 Oct. 29 Oct. 28 Nov. 2 Oct. 25 Oct. 31
1994: 1995: 1996: 1997: 1998: 1999:	AU, 31-14 UA, 30-28 AU, 28-7 AU, 26-21 UA 24-21 UA, 34-10	at Auburn at Little Rock, AR at Auburn at Fayetteville at Auburn	Oct. 29 Oct. 28 Nov. 2 Oct. 25 Oct. 31
1995: 1996: 1997: 1998: 1999: 2000:	UA, 30-28 AU, 28-7 AU, 26-21 UA 24-21 UA, 34-10	at Little Rock, AR at Auburn at Fayetteville at Auburn	Oct. 28 Nov. 2 Oct. 25 Oct. 31
1996: 1997: 1998: 1999: 2000:	AU, 28-7 AU, 26-21 UA 24-21 UA, 34-10	at Auburn at Fayetteville at Auburn	Nov. 2 Oct. 25 Oct. 31
1997: 1998: 1999: 2000:	AU, 26-21 UA 24-21 UA, 34-10	at Fayetteville at Auburn	Oct. 25 Oct. 31
1998: 1999: 2000:	UA 24-21 UA, 34-10	at Auburn	Oct. 31
1999: 2000:	UA, 34-10		
2000:		at Fayetteville	Oct 30
	ATT 21 10		000.00
2001:	AU, 21-19	at Auburn	Oct. 28
	UA, 42-17	at Fayetteville	Oct. 27
2002:	UA, 38-17	at Auburn	Oct. 12
2003:	AU, 10-3	at Fayetteville	Oct. 11
2004:	AU, 38-20	at Auburn	Oct. 16
2005:	AU, 34-17	at Fayetteville	Oct. 15
2006:	UA, 27-10	at Auburn	Oct. 7
2007:	AU, 9-7	at Fayetteville	Oct. 13
at Aubui	rn: AU leads, 4-	2-1	

#### GEORGIA (All lends 53-50-8)

at Little Rock, AR: UA leads, 1-0

at Memphis, TN: AU leads, 1-0

				1700.	UUA, 17-3	at Aubuili	1101. 10
GEO	RGIA (AU	leads, 53-50-8	)	1969:	AU, 16-3	at Athens	Nov. 15
Year	Score	Site	Date	1970:	UGA, 31-17	at Auburn	Nov. 14
1892:	AU, 10-0	at Atlanta, GA	Feb. 20	1971:	AU, 35-20	at Athens	Nov. 13
1894:	UGA, 10-8	at Atlanta, GA	Nov. 24	1972:	AU, 27-10	at Auburn	Nov. 18
1895:	AU, 16-6	at Atlanta, GA	Nov. 28	1973:	UGA, 28-14	at Athens	Nov. 17
1896:	UGA, 12-6	at Atlanta, GA	Nov. 26	1974:	AU, 17-13	at Auburn	Nov. 16
1898:	AU, 18-17	at Atlanta, GA	Nov. 24	1975:	UGA, 28-13	at Athens	Nov. 15
1899:	Tie, 0-0	at Atlanta, GA	Nov. 18	1976:	UGA, 28-0	at Auburn	Nov. 13
1900:	AU, 44-0	at Atlanta, GA	Nov. 30	1977:	AU, 33-14	at Athens	Nov. 12
1901:	Tie, 0-0	at Atlanta, GA	Nov. 27	1978:	Tie, 22-22	at Auburn	Nov. 18
1902:	UGA, 12-5	at Atlanta, GA	Nov. 27	1979:	AU, 33-13	at Athens	Nov. 17
1903:	UGA, 13-22	at Atlanta, GA	Nov. 26	1980:	UGA, 31-21	at Auburn	Nov. 15
1904:	AU, 17-6	at Macon, GA	Nov. 24	1981:	UGA, 24-13	at Athens	Nov. 14
1905:	AU, 20-0	at Macon, GA	Nov. 30	1982:	UGA, 19-14	at Auburn	Nov. 13
1906:	UGA, 4-0	at Macon, GA	Nov. 29	1983:	AU, 13-7	at Athens	Nov. 12
1907:	UGA, 6-0	at Macon, GA	Nov. 28	1984:	AU, 21-12	at Auburn	Nov. 17
1908:	AU, 23-0	at Montgomery, AL	Nov. 27	1985:	AU, 24-10	at Athens	Nov. 16
1909:	AU, 17-5	at Montgomery, AL	Nov. 25	1986:	UGA, 20-16	at Auburn	Nov. 15
1910:	AU, 26-0	at Savannah, GA	Nov. 24	1987:	AU, 27-11	at Athens	Nov. 14
1911:	Tie, 0-0	at Savannah, GA	Nov. 29	1988:	AU, 20-10	at Auburn	Nov. 12
1912:	UGA, 12-6	at Athens	Nov. 28	1989:	AU, 20-3	at Athens	Nov. 18
1913:	AU, 21-7	at Atlanta, GA	Nov. 22	1990:	AU, 33-10	at Auburn	Nov. 17
1914:	Tie, 0-0	at Atlanta, GA	Nov. 21	1991:	UGA, 37-27	at Athens	Nov. 16
1915:	AU, 12-0	at Athens	Oct. 30	1992:	UGA, 14-10	at Auburn	Nov. 14
1916:	AU, 3-0	at Columbus, GA	Nov. 4	1993:	AU, 42-28	at Athens	Nov. 13
1919:	AU, 7-0	at Columbus, GA	Nov. 1	1994:	Tie, 23-23	at Auburn	Nov. 12
1920:	UGA, 7-0	at Columbus, GA	Oct. 30	1995:	AU, 37-31	at Athens	Nov. 11
1921:	UGA, 7-0	at Columbus, GA	Oct. 29	1996:	UGA, 56-49	at Auburn [4OT]	Nov. 16
1922:	AU, 7-3	at Columbus, GA	Nov. 4	1997:	AU, 45-34	at Athens	Nov. 15
1923:	UGA, 7-0	at Columbus, GA	Nov. 3	1998:	UGA, 28-17	at Auburn	Nov. 14
1924:	UGA, 6-0	at Columbus, GA	Nov. 15	1999:	AU, 38-21	at Athens	Nov. 13
1925:	UGA, 34-0	at Columbus, GA	Nov. 7	2000:	AU, 29-26	at Auburn [OT]	Nov. 11
1926:	UGA, 16-6	at Columbus, GA	Nov. 6	2001:	AU, 24-17	at Athens	Nov. 10
1927:	UGA, 33-3	at Columbus, GA	Oct. 8	2002:	UGA, 24-21	at Auburn	Nov. 16
1928:	UGA, 13-0	at Columbus, GA	Nov. 3	2003:	UGA, 26-7	at Athens	Nov. 15
1929:	UGA, 24-0	at Athens	Nov. 15	2004:	AU, 24-6	at Auburn	Nov. 13
1930:	UGA, 39-7	at Columbus, GA	Nov. 25	2005:	AU, 31-30	at Athens	Nov. 12
				ı			

2006:	UGA, 37-15	at Auburn	Nov. 11
2007:	UGA, 45-20	at Athens	Nov. 10
at Aub	urn: UGA leads,	13-9-2	
at Athe	ens: AU leads, 1	8-10	
at Neu	tral Sites: UGA	leads, 27-26-6	
at	Atlanta, GA: AL	l leads, 5-4-3	
at	Columbus, GA:	UGA leads, 21-16-2	
at	Macon, GA: Tie	d, 2-2	
at	Montgomery, A	L: AU leads, 2-0	
at	Savannah, GA:	AU leads, 1-0-1	
at	Savannah, GA:	AU leads, 1-0-1	

#### LOUISIANA-MONROE (AU leads, 6-0)

Year	Score	Site	Date
1994:	AU, 44-12	at Auburn	Sept. 10
1995:	AU, 38-14	at Auburn	Nov. 4
1996:	AU, 28-24	at Auburn	Nov. 9
2002:	AU, 52-14	at Auburn	Nov. 9
2003:	AU, 73-7	at Auburn	Nov. 1
2004:	AU, 31-0	at Auburn	Sept. 4
nt Auh	urn• All lends	6-0	-

## LSU (LSU leads, 22-19-1)

Year	Score	Site	Date
1901:	AU, 28-0	at Baton Rouge	Nov. 20
1902:	LSU, 5-0	at Baton Rouge	Oct. 27
1903:	AU, 12-0	at Auburn	Nov. 11
1908:	LSU, 10-2	at Auburn	Oct. 31
1912:	AU, 7-0	at Mobile, AL	Nov. 9
1913:	AU, 7-0	at Mobile, AL	Nov. 1
1924:	AU, 3-0	at Birmingham, AL	Oct. 25
1926:	LSU, 10-0	at Montgomery, AL	Oct. 16
1927:	LSU, 9-0	at Montgomery, AL	Oct. 15
1934:	LSU, 20-6	at Baton Rouge	Oct. 13
1935:	LSU, 6-0	at Baton Rouge	Nov. 2
1936:	LSU, 19-6	at Birmingham, AL	Nov. 14
1937:	LSU, 9-7	at Baton Rouge	Nov. 13
1938:	AU, 28-6	at Birmingham, AL	Nov. 12
1939:	AU, 21-7	at Baton Rouge	Nov. 18
1940:	LSU, 21-13	at Birmingham, AL	Nov. 16
1941:	Tie, 7-7	at Baton Rouge	Nov. 15
1942:	AU, 25-7	at Birmingham, AL	Nov. 14
1969:	LSU, 21-20	at Baton Rouge	Oct. 25
1970:	LSU, 17-9	at Auburn	Oct. 24
1972:	LSU, 35-7	at Baton Rouge	Oct. 14
1973:	LSU, 20-6	at Auburn	Oct. 13
1980:	LSU, 21-17	at Baton Rouge	Oct. 11
1981:	AU, 19-7	at Auburn	Oct. 10
1988:	LSU, 7-6	at Baton Rouge	Oct. 8
1989:	AU, 10-6	at Auburn	Oct. 14
1992:	AU, 30-28	at Auburn	Sept. 19
1993:	AU, 34-10	at Baton Rouge	Sept. 18
1994:	AU, 30-26	at Auburn	Sept. 17
1995:	LSU, 12-6	at Baton Rouge	Sept. 16
1996:	LSU, 19-15	at Auburn	Sept. 21
1997:	AU, 31-28	at Baton Rouge	Sept. 20
1998:	LSU, 31-19	at Auburn	Sept. 19
1999:	AU, 41-7	at Baton Rouge	Sept. 18
2000:	AU, 34-17	at Auburn	Sept. 16
2001:	LSU, 27-15	at Baton Rouge	Dec. 1
2002:	AU, 31-7	at Auburn	Oct. 26
2003:	LSU, 31-7	at Baton Rouge	Oct. 25
2004:	AU, 10-9	at Auburn	Sept. 18
2005:	LSU, 20-17	at Baton Rouge [OT]	Oct. 22
2006:	AU, 7-3	at Auburn	Sept. 16
2007:	LSU, 30-24	at Baton Rouge	Oct. 20
	urn: AU leads,		
	on Rouge: LSU I		
	tral Sites: AU le		
at	Birmingham, A	L: AU leads, 3-2	
	Mobile, AL: AU		
at	MUDITE, AL. AU		



# All-Time Results vs. 2008 Opponents

OLE Year	Score	Site	Date
1928:	UM, 19-0	at Birmingham, AL	Oct. 20
1932:	AU, 14-7	at Montgomery, AL	Oct. 29
1949:	UM, 40-7	at Montgomery, AL	Sept. 23
1951:	UM, 39-14	at Mobile, AL	Nov. 10
1952:	UM, 20-7	at Memphis, TN	Oct. 4
1953:	AU, 13-0	at Auburn	Oct. 3
1965:	UM, 13-7	at Memphis, TN [Liberty]	Dec. 18
1970:	AU, 35-28	at Jacksonville, FL [Gator]	Jan. 1,71
1972:	AU, 19-13	at Jackson, MS	Oct. 7
1973:	AU, 14-7	at Auburn	Oct. 6
1976:	AU, 10-0	at Jackson, MS	Oct. 2
1977:	AU, 21-15	at Auburn	Oct. 1
1984:	AU, 17-13	at Oxford	Oct. 6
1985:	AU, 41-0	at Auburn	Oct. 5
1990:	AU, 24-10	at Jackson, MS	Sept. 15
1991:	AU, 23-13	at Auburn	Sept. 14
1992:	UM, 45-21	at Oxford	Sept. 5
1993:	AU, 16-12	at Auburn	Sept. 2
1994:	AU, 22-17	at Oxford	Sept. 3
1995:	AU, 46-13	at Auburn	Sept. 2
1996:	AU, 45-28	at Oxford	Sept. 14
1997:	AU, 19-9	at Auburn	Sept. 13
1998:	AU, 17-0	at Oxford	Sept. 12
1999:	UM, 24-17 (C	OT) at Auburn	Sept. 25
2000:	AU, 35-27	at Oxford	Sept. 9
2001:	AU, 27-21	at Auburn	Sept. 8
2002:	AU, 31-24	at Oxford	Nov. 2
2003:	UM, 20-24	at Auburn	Nov. 8
2004:	AU, 35-14	at Oxford	Oct. 30
2005:	AU, 27-3	at Auburn	Oct. 29
2006:	AU, 23-17	at Oxford	Oct. 28
2007:	AU, 17-3	at Auburn	Oct. 27
at Aub	urn: AU leads,	11-2	
at Oxf	ord: AU leads, 8	3-1	
	tral Sites: Tied,		
		: UM leads, 1-0	
	ackson, MS: AU		
at J	acksonville, FL:	AU leads, 1-0	
at I	Nemphis, TN: U	M leads, 2-0	

## MISSISSIPPI STATE (AU leads, 56-23-2)

Year	Score	Site	Date
1905:	AU, 18-0	at Columbus, MS	Oct. 27
1910:	AU, 6-0	at Auburn	Oct. 8
1911:	AU, 11-5	at Birmingham, AL	Oct. 28
1912:	AU, 7-0	at Birmingham, AL	Oct. 26
1913:	AU, 34-0	at Birmingham, AL	Oct. 18
1914:	AU, 19-0	at Birmingham, AL	Oct. 24
1915:	AU, 26-0	at Birmingham, AL	Oct. 23
1916:	AU, 7-3	at Birmingham, AL	Oct. 28
1917:	AU, 13-6	at Birmingham, AL	Oct. 27
1919:	AU, 7-0	at Birmingham, AL	Nov. 15
1927:	MSU, 7-0	at Birmingham, AL	Nov. 12
1928:	MSU, 13-0	at Birmingham, AL	Nov. 17
1930:	MSU, 7-6	at Birmingham, AL	Nov. 15
1937:	AU, 33-7	at Birmingham, AL	Oct. 16
1938:	AU, 20-6	at Montgomery, AL	Oct. 14
1939:	AU, 7-0	at Birmingham, AL	Oct. 14
1940:	Tie, 7-7	at Birmingham, AL	Oct. 12
1941:	MSU, 14-7	at Birmingham, AL	Nov. 8
1942:	MSU, 6-0	at Birmingham, AL	Oct. 31
1944:	MSU, 26-21	at Birmingham, AL	Nov. 11
1945:	MSU, 20-0	at Birmingham, AL	Oct. 6
1946:	MSU, 33-0	at Birmingham, AL	Nov. 9
1947:	MSU, 14-0	at Birmingham, AL	Nov. 8
1948:	MSU, 20-0	at Birmingham, AL	Nov. 6
1949:	AU, 25-6	at Auburn	Nov. 5

1950:	MSU, 27-0	at Starkville	Nov. 4
1952:	MSU, 49-34	at Auburn	Nov. 8
1953:	Tie, 21-21	at Starkville	Oct. 10
1955:	AU, 27-26	at Auburn	Nov. 5
1956:	AU, 27-20	at Auburn	Nov. 10
1957:	AU, 15-7	at Birmingham, AL	Nov. 9
1958:	AU, 33-14	at Auburn	Nov. 8
1959:	AU, 31-0	at Birmingham, AL	Nov. 7
1960:	AU, 27-12	at Auburn	Nov. 5
1961:	MSU, 11-10	at Birmingham, AL	Nov. 11
1962:	AU, 9-3	at Auburn	Nov. 10
1963:	MSU, 13-10	at Jackson, MS	Nov. 9
1964:	AU, 12-3	at Auburn	Nov. 7
1965:	AU, 25-18	at Birmingham, AL	Nov. 6
1966:	AU, 13-0	at Jackson, MS	Nov. 5
1967:	AU, 36-0	at Auburn	Nov. 11
1968:	AU, 26-0	at Jackson, MS	Sept. 28
1969:	AU, 52-13	at Auburn	Nov. 8
1970:	AU, 56-0	at Birmingham, AL	Nov. 7
1971:	AU, 30-21	at Auburn	Nov. 6
1972:	AU, 14-3	at Jackson, MS	Sept. 9
1973:	AU, 31-17	at Auburn	Nov. 10
1974:	AU, 24-20	at Jackson, MS	Nov. 9
1975:	*Tie, 21-21	at Auburn	Nov. 8
1976:	*MSU, 28-19	at Jackson, MS	Nov. 6
1977:	*MSU, 27-13	at Auburn	Nov. 5
1978:	AU, 6-0	at Starkville	Nov. 11
1979:	AU, 14-3	at Auburn	Nov. 10
1980:	MSU, 24-21	at Jackson, MS	Oct. 25
1981:	MSU, 21-17	at Auburn	Oct. 24
1982:	AU, 35-17	at Starkville	Oct. 23
1983:	AU, 28-13	at Auburn	Oct. 22
1984:	AU, 24-21	at Starkville	Oct. 27
1985:	AU, 21-9	at Auburn	Oct. 26
1986:	AU, 35-6	at Starkville	Oct. 25
1987:	AU, 38-7	at Auburn	Oct. 24
1988:	AU, 33-0	at Auburn	Oct. 22
1989:	AU, 14-0	at Auburn	Oct. 28
1990:	AU, 17-16	at Starkville	Oct. 27
1991:	MSU, 24-17	at Auburn	Oct. 26
1992:	MSU, 14-7	at Starkville	Oct. 10
1993:	AU, 31-17	at Auburn	Oct. 9
1994:	AU, 42-18	at Starkville	Oct. 8
1995:	AU, 48-20	at Auburn	Oct. 7
1996:	AU, 49-15	at Starkville	Oct. 12
1997:	MSU, 20-0	at Auburn	Nov. 1
1998:	MSU, 38-21	at Starkville	Oct. 10
1999:	MSU, 18-16	at Auburn	Oct. 9
2000:	MSU, 17-10	at Starkville	Oct. 7
2001:	AU, 16-14	at Auburn	Oct. 6
2002:	AU, 42-14	at Starkville	Sept. 19
2002:	AU, 45-13	at Auburn	Oct. 18
2004:	AU, 43-14	at Starkville	Sept. 11
2004.	AU, 28-0	at Auburn	Sept. 11
2005.	AU, 34-0	at Starkville	Sept. 10
2007:	MSU, 19-14	at Auburn	Sept. 8
	vrn: AU leads, 25		ocpt. 0
	wille: AU leads,		
	ral Sites: AU lea		
ui itcui	nun Jiles, MU leu Diil Al	ua, z 1-10-1	

# at Birmingham, AL: AU leads, 14-11-1

at Columbus, MS: AU leads, 1-0 at Jackson, MS: AU leads, 5-2 at Montgomery, AL: AU leads, 1-0

\*MSU forfeit

## SOUTHERN MISS (AU leads, 16-5)

Year	Score	Site	Date
1946:	AU, 13-12	at Montgomery, AL	Sept. 27
1947:	USM, 19-13	at Montgomery, AL	Sept. 27
1948:	AU, 20-14	at Montgomery, AL	Sept. 24
1959:	AU, 28-7	at Auburn	Nov. 21
1964:	AU, 14-7	at Auburn	Oct. 24
1965:	USM, 3-0	at Auburn	Oct. 23

1970:	AU, 33-14	at Auburn	Sept. 19		
1971:	AU, 27-14	at Auburn	Oct. 9		
1977:	USM, 24-13	at Auburn	Sept. 17		
1979:	AU, 31-9	at Auburn	Sept. 22		
1980:	AU, 31-0	at Auburn	Nov. 8		
1982:	AU, 21-19	at Auburn	Sept. 18		
1983:	AU, 24-3	at Auburn	Sept. 10		
1984:	AU, 35-12	at Auburn	Sept. 22		
1985:	AU, 29-18	at Auburn	Sept. 14		
1988:	AU, 38-8	at Auburn	Nov. 5		
1989:	AU, 24-3	at Auburn	Sept. 16		
1990:	USM, 14-12	at Auburn	Nov. 10		
1991:	USM, 10-9	at Auburn	Oct. 5		
1992:	AU, 16-8	at Auburn	Sept. 26		
1993:	AU, 35-24	at Auburn	Sept. 25		
at Auburn: AU leads, 14-4					
at Neutral Sites: AU leads, 2-1					
at Montgomery, AL: AU leads, 2-1					

## TENNESSEE (AU leads, 25-21-3)

Year	Score	Site	Date
1900:	AU, 23-0	at Birmingham, AL	Nov. 10
1929:	UT, 27-0	at Knoxville	Nov. 2
1935:	UT, 13-6	at Birmingham, AL	Oct. 12
1936:	AU, 6-0	at Knoxville	Oct. 10
1937:	AU, 20-7	at Birmingham, AL	Nov. 6
1938:	UT, 7-0	at Knoxville	Oct. 8
1939:	UT, 7-0	at Knoxville	Dec. 9
1956:	UT, 35-7	at Birmingham, AL	Sept. 29
1957:	AU, 7-0	at Knoxville	Sept. 28
1958:	AU, 13-0	at Birmingham, AL	Sept. 27
1959:	UT, 3-0	at Knoxville	Sept. 26
1960:	UT, 10-3	at Birmingham, AL	Sept. 24
1961:	AU, 24-21	at Knoxville	Sept. 30
1962:	AU, 22-21	at Birmingham, AL	Sept. 29
1963:	AU, 23-19	at Knoxville	Sept. 28
1964:	AU, 3-0	at Birmingham, AL	Sept. 26
1965:	Tie, 13-13	at Knoxville	Sept. 25
1966:	UT, 28-0	at Birmingham, AL	Sept. 24
1967:	UT, 27-13	at Knoxville	Sept. 30
1968:	AU, 28-14	at Birmingham, AL	Nov. 9
1969:	UT, 45-19	at Knoxville	Sept. 27
1970:	AU, 36-23	at Birmingham, AL	Sept. 26
1971:	AU, 10-9	at Knoxville	Sept. 25
1972:	AU, 10-6	at Birmingham, AL	Sept. 30
1973:	UT, 21-0	at Knoxville	Sept. 29
1974:	AU, 21-0	at Auburn	Sept. 28
1975:	UT, 21-17	at Knoxville	Sept. 27
1976:	AU, 38-28	at Birmingham, AL	Sept. 25
1977:	AU, 14-12	at Knoxville	Sept. 24
1978:	AU, 29-10	at Birmingham, AL	Sept. 30
1979:	UT, 35-17	at Knoxville	Sept. 29
1980:	UT, 42-0	at Auburn	Sept. 27
1981:	UT, 10-7	at Knoxville	Sept. 26
1982:	AU, 24-14	at Auburn	Sept. 25
1983:	AU, 37-14	at Knoxville	Sept. 24
1984:	AU, 29-10	at Auburn	Sept. 29
1985:	UT, 38-20	at Knoxville	Sept. 28
1986:	AU, 34-8	at Auburn	Sept. 27
1987:	Tie, 20-20	at Knoxville	Sept. 26
1988:	AU, 38-6	at Auburn	Sept. 24
1989:	UT, 21-14	at Knoxville	Sept. 30
1990:	Tie, 26-26	at Auburn	Sept. 29
1991:	UT, 30-21	at Knoxville	Sept. 28
1997:	UT, 30-29	at Atlanta, GA	Dec. 6
	TTT 4 = 0	[SEC Championship]	
1998:	UT, 17-9	at Auburn	Oct. 2
1999:	UT, 24-0	at Knoxville	Oct. 2
2003:	AU, 28-21	at Auburn	Oct. 4
2004:	AU, 34-10	at Knoxville	Oct. 2
2004:	AU, 38-28	at Atlanta, GA	Dec. 4
		[SEC Championship]	

at Auburn: AU leads, 6-2-1

at Knoxville: UT leads, 14-8-2 at Neutral Sites: AU leads, 11-5 at Atlanta, GA: Series tied, 1-1 at Birmingham, AL: AU leads, 10-4

## VANDERBILT (AU leads, 20-19-1)

VAIV	DEKDILI	(MO IEUUS, ZU-I	,-1,
Year	Score	Site	Date
1893:	AU, 30-10	at Montgomery, AL	Nov. 6
1894:	VU, 20-4	at Montgomery, AL	Nov. 4
1895:	VU, 9-6	at Nashville	Nov. 9
1901:	VU, 41-0	at Montgomery, AL	Nov. 8
1905:	VU, 54-0	at Nashville	Nov. 4
1909:	VU, 17-0	at Nashville	Oct. 23
1912:	Tie, 7-7	at Birmingham, AL	Nov. 23
1913:	AU, 13-6	at Birmingham, AL	Nov. 15
1914:	AU, 6-0	at Birmingham, AL	Nov. 14
1915:	VU, 17-0	at Birmingham, AL	Nov. 13
1916:	VU, 20-9	at Birmingham, AL	Nov. 18
1917:	AU, 31-7	at Nashville	Nov. 17
1918:	VU, 21-0	at Birmingham, AL	Nov. 16
1919:	VU, 7-6	at Nashville	Oct. 25
1920:	AU, 56-6	at Birmingham, AL	Oct. 23
1924:	VU, 13-0	at Nashville	Nov. 1
1925:	AU, 10-9	at Birmingham, AL	Nov. 14
1929:	VU, 41-2	at Birmingham, AL	Oct. 19
1930:	VU, 27-0	at Nashville	Nov. 22
1934:	VU, 7-6	at Nashville	Oct. 20
1946:	VU, 19-0	at Montgomery, AL	Nov. 2
1947:	VU, 28-0	at Nashville	Nov. 1
1948:	VU, 47-0	at Montgomery, AL	Oct. 29
1949:	VU, 26-7	at Nashville	Oct. 29
1950:	VU, 41-0	at Nashville	Sept. 30
1951:	AU, 24-14	at Auburn	Sept. 29
1955:	VU, 25-13	at Jacksonville, FL	Dec. 31
		[Gator]	
1978:	AU, 49-7	at Nashville	Oct. 14
1979:	AU, 52-35	at Auburn	Oct. 13
1986:	AU, 31-9	at Nashville	Oct. 11
1987:	AU, 48-15	at Auburn	Oct. 10
1990:	AU, 56-6	at Auburn	Oct. 13
1991:	AU, 24-22	at Nashville	Oct. 12
1992:	AU, 31-7	at Auburn	Oct. 3
1993:	AU, 14-10	at Nashville	Oct. 2
2000:	AU, 33-0	at Auburn	Sept. 30
2001:	AU, 24-21	at Nashville	Sept. 29
2002:	AU, 31-6	at Auburn	Sept. 14
2003:	AU, 45-7	at Nashville	Sept. 13
2007:	AU, 35-7	at Auburn	Oct. 6
	urn: AU lead:	•	
	I HE MEET	.J. 10 7	

at Nashville: VU leads, 10-7 at Neutral Sites: VU leads, 9-5-1 at Birmingham, AL: Tied, 4-4-1 at Jacksonville, FL: VU leads, 1-0 at Montgomery, AL: VU leads, 4-1

# **Auburn Bowl History**



## **All-Time Bowl Appearances**

	AI	I-IIIIIE DOWI	Appearance
	<u>Sch</u>	<u>ool</u>	<u>Appearances</u>
	1.	Alabama	55
	2.	Tennessee	47
		Texas	47
	4.	Southern Cal	46
	5.	Nebraska	44
	6.	Georgia	43
	7.	Oklahoma	41
	8.	Penn State	40
	9.	LSU	39
		Michigan	39
	11.	Ohio State	38
	12.	Arkansas	36
		Georgia Tech	36
		Florida State	36
	15.	Florida	35
	16.	Auburn	34
	17.	Ole Miss	31
		Miami (Fla.)	31
		Texas Tech	31
	20.	Clemson	30
ı			

## **All-Time Bowl Wins**

	All-lime Bowl	Wins
Sch	ool	<u>Wins</u>
1.	Alabama	31
2.	Southern Cal	30
3.	Penn State	26
4.	Tennessee	25
5.	Oklahoma	24
6.	Georgia	24
	Texas	24
8.	Georgia Tech	22
	Nebraska	22
10.	Florida State	20
	LSU	20
12.	Auburn	19
	Ole Miss	19
	Michigan	19
15.	Miami (Fla.)	18
	Ohio State	18
17.	Florida	16
18.	Clemson	15
19.	Washington	14
20.	Notre Dame	13
	Texas A&M	13

## **Auburn in Bowl Games (19-13-2)**

				•	•	
<u>Season</u>	<u>Bowl</u>	<b>Opponent</b>	<b>Score</b>	W-L-T	AU Coach	<u>Date</u>
1936	Bacardi	Villanova	7-7	T	Jack Meagher	1/1/37
1937	Orange	Michigan State	6-0	W	Jack Meagher	1/1/38
1953	Gator	Texas Tech	13-35	L	Shug Jordan	1/1/54
1954	Gator	Baylor	33-13	W	Shug Jordan	12/31/54
1955	Gator	Vanderbilt	13-25	L	Shug Jordan	12/31/55
1963	Orange	Nebraska	7-13	L	Shug Jordan	1/1/64
1965	Liberty	Ole Miss	7-13	L	Shug Jordan	12/18/65
1968	Sun	Arizona	34-10	W	Shug Jordan	12/28/68
1969	Astro-Bluebonnet	Houston	7-36	L	Shug Jordan	12/31/69
1970	Gator	Ole Miss	35-28	W	Shug Jordan	1/2/71
1971	Sugar	Oklahoma	22-40	L	Shug Jordan	1/1/72
1972	Gator	Colorado	24-3	W	Shug Jordan	12/30/72
1973	Sun	Missouri	17-34	L	Shug Jordan	12/29/73
1974	Gator	Texas	27-3	W	Shug Jordan	12/30/74
1982	Tangerine	Boston College	33-26	W	Pat Dye	12/18/82
1983	Sugar	Michigan	9-7	W	Pat Dye	1/2/84
1984	Liberty	Arkansas	21-15	W	Pat Dye	12/27/84
1985	Cotton	Texas A&M	16-36	L	Pat Dye	1/1/86
1986	Citrus	Southern Cal	16-7	W	Pat Dye	1/1/87
1987	Sugar	Syracuse	16-16	T	Pat Dye	1/1/88
1988	Sugar	Florida State	7-13	L	Pat Dye	1/2/89
1989	Hall of Fame	Ohio State	31-14	W	Pat Dye	1/1/90
1990	Peach	Indiana	27-23	W	Pat Dye	12/29/90
1995	Outback	Penn State	13-43	L	Terry Bowden	1/1/96
1996	Independence	Army	32-29	W	Terry Bowden	12/31/96
1997	Peach	Clemson	21-17	W	Terry Bowden	1/2/98
2000	Citrus	Michigan	28-31	L	Tommy Tuberville	1/1/01
2001	Peach	North Carolina	10-16	L	Tommy Tuberville	12/31/01
2002	Capital One	Penn State	13-9	W	Tommy Tuberville	1/1/03
2003	Music City	Wisconsin	28-14	W	Tommy Tuberville	12/31/03
2004	Sugar	Virginia Tech	16-13	W	Tommy Tuberville	1/3/05
2005	Capital One	Wisconsin	10-24	L	Tommy Tuberville	1/2/06
2006	Cotton	Nebraska	17-14	W	Tommy Tuberville	1/1/07
2007	Chick-fil-A	Clemson	23-20 (OT)	W	Tommy Tuberville	12/31/07
					•	

## **Auburn's Bowl Series Record**

Bowl	Appearances	W-L-T	Pct.	Seasons	
Gator	6	4-2	.667	1954-54-55-71-72-74	
Sugar	5	2-2-1	.500	1972-84-88-89-04	
Capital One (Citrus/Tangerine	e)5	3-2	.600	1982-87-00-02-05	
Chick-fil-A (Peach)	4	3-1	.750	1990-97-01-07	
Cotton	2	1-1	.500	1986-06	
Outback (Hall of Fame)	2	1-1	.500	1990-96	
Sun	2	1-1	.500	1968-73	
Orange		1-1	.500	1938-64	
Liberty	2	1-1	.500	1965-84	
Music City	1	1-0	1.000	2003	
Independence	1	1-0	1.000	1996	
Bacardi	1	0-0-1	.500	1937	
Astro-Bluebonnet	1	0-1	.000	1969	
TOTALS	34	19-13-2	.588		

## **Auburn's Bowl MVPs**

## Citrus/Capital One Bowl MVP

1982 Randy Campbell
1987 Aundray Bruce
2001 Ben Leard (offense)
Javor Mills (defense)
2003 Ronnie Brown (MVP)
Dontarrious Thomas (def.)

## Cotton Bowl MVP

1986 Bo Jackson 2006 Courtney Taylor (offense) Will Herring (defense)

## $\underline{Gator\;Bowl\;MVP}$

1954 Vince Dooley 1954 Joe Childress 1955 Joe Childress 1971 Pat Sullivan 1972 Wade Whatley 1974 Phil Gargis

## Independence Bowl MVP

1996 Dameyune Craig (offense) Ricky Neal (co-defense) Takeo Spikes (co-defense)

## **Liberty Bowl MVP**

1965 Tom Bryan 1984 Bo Jackson

#### **Music City Bowl MVP**

2003 Jason Campbell

## Outback Bowl MVP

1990 Reggie Slack

## Peach/Chick-fil-A Bowl MVP

1990 Stan White (offense)
Darrel Crawford (defense)

1998 Dameyune Craig (offense)

Takeo Spikes (defense)
2007 Pat Sims (defense)

## Sugar Bowl MVP

1984 Bo Jackson 2005 Jason Campbell

## Sun Bowl MVP

968 Buddy McClinton (defense) David Campbell (offense)



William AbrahamHB	Jeanette, PA1945
Anthony AbramsDE	Atlanta, GA1991
Arnoldo AbreuOT	Miami, FL1974-75-76
Johnny AdamsHB	Bessemer1953-54-55
Thurston AdamsQB	Pineapple1925-26-27-28
Brian AdcockC	Tampa, FL1995-96
John AdcockT	Birmingham1947-48-49
Johnny AdcockB	Tampa1965
Tommie AgeeFB	Maplesville1983-84-85-86
Lamel AgesCB	Columbus, GA2001-02-03
L.L. Aldridge	1925
Mike AlfordC	Niceville, FL1962-63-64
Percy AlfordHB	Birmingham1950-52
Ed AllenHB	Selma1922-26
Jacob AllenH	Bridgeport, TX1999-00-01
Ricky AllenDT	Friendswood, TX1977-78
John Alley, Jr	Montgomery1946
H.A. AllisonHB	Sumter2002-03-04
Ken AlvisS	Demopolis1994
Tony AmasonH	Dunwoody, GA1991
Dominko AndersonS	Warner Robins, GA1987-88-89
Don AndersonS	Stone Mountain, GA1982-83
Maurice AndersonWR	Semmes2004
Toby AndersonLB	Eufaula1994-95
Willie AndersonOT	Whistler1993-94-95
Willis AndersonHB	Samford, FL1947
H.C. AndressG	Beatrice
Joe AndrewsB	Montgomery1929
Will AndrewsLB	Clinton, LA1996
William AndrewsFB	Thomasville, GA1976-77-78
Benny AnthonyTE	Bainbridge, GA1980
Lester AntleyC	Ebloree, SC1935-36-37
Nick ArdilloRG	Birmingham1940-41
David AriailE	Birmingham1931-32-33
Devin AromashoduWR	Miami, FL2002-03-04-05
Danny ArnoldDB	Birmingham1974-76-77
Ted Arnold	1911-12-13-14
Pat ArringtonOT	Rome, GA1981-82-83
Robert ArthurT	Birmingham1930
Mark AstonOT	Columbus, GA1984
Ace AtkinsDE	Atlanta, GA1992-93
Brian AtkinsWR	Birmingham1979-80
George AtkinsG	Birmingham1952-53-54
Ryan AtkinsPK	Lexington, KY1997-98
William AtkinsFB	Millport1956-57
Ronaldo AttimyDB	Spring Valley, NY2000-01
Dowe AughtmanNG	Brewton1979-81-82-83
Billy AustinC	Columbus, GA1979-81-82-83
Scott AustinDT	Birmingham1986-87
D1	-
Marcus Autry OC	
•	
Max AutreyT	Greenville1944-47-48-49
Max AutreyT Pat AutreyTE	Greenville1944-47-48-49 Ft. Deposit1988-89
Max AutreyT Pat AutreyTE Rhett AutreyOL	Greenville
Max AutreyT Pat AutreyTE Rhett AutreyOL	Greenville
Max AutreyT Pat AutreyTE Rhett AutreyOL	Greenville
Max AutreyT Pat AutreyTE Rhett AutreyOL Bucky AyersHB	Greenville
Max AutreyT Pat AutreyOL Bucky AyersHB	Greenville
Max AutreyT Pat AutreyOL Bucky AyersHB	Greenville
Max AutreyT Pat AutreyOL Bucky AyersHB  B  Cd "Foots" BauerOG Torris BabbsTR	Greenville
Max AutreyT Pat AutreyOL Bucky AyersHB  B  Cd "Foots" BauerOG Torris BabbsTR	Greenville
Max AutreyT Pat AutreyTE Rhett AutreyOL Bucky AyersHB  B  Control of the c	Pontotoc, MS
Max AutreyT Pat AutreyTE Rhett AutreyOL Bucky AyersHB  B  Control of the	Greenville
Max AutreyT Pat AutreyTE Rhett AutreyOL Bucky AyersHB  B  Ed "Foots" BauerOG Torris BabbsTR Will BaconMgr Milton BagbyC Bill BaggettFB	Greenville
Marcus AutryOG  Max AutreyT  Pat AutreyTE  Rhett AutreyHB  B  Column 1  Bucky AyersHB  B  Column 2  B  Column 3  Column 4  Colum	Greenville       .1944-47-48-49         Ft. Deposit       .1988-89         Jay, FL       .2003-04         Cedartown, GA       .1965-66-67         Montgomery       .1949-50-51         Talladega       .1992         Enterprise       .1986-87-88-89         Birmingham       .1936         Empire       .1960

I	Paul BaileyTnr	Trussville1986-87-88
	Thomas BaileyWR	Enterprise1991-92-93-94
1945	Ed BakerC	Mobile1951-52-53
1991	Robert BakerWR	Gainesville, FL1995-96
1974-75-76	Rusty BakerTnr	Anniston1986-87
1953-54-55	Tim BakerOG	Decatur1955-56-57
1925-26-27-28	Derrick BalkcomOT	Chipley, FL1995
1995-96	Octavious BalkcomDE	Blakely, GA2005-06
1947-48-49	Billy BallHB	Norton, VA1944-45-47
1965	Steve BallardMgr	Sulligent1979-80-81-82
1983-84-85-86	Jeremy BanksDL	Pahokee, FL1997-98
1925	Thomas S. BanksG	Birmingham1948-49
1962-63-64	Tom BanksC	Birmingham1968-69
1902-03-04	Harold BarkerG	Turtle Creek, WV1944
1930-32	Breece BarleyT	Florence1950
1922-20	Corey BarlowCB	Atlanta, GA1988-89-90-91
1999-00-01	Reggie BarlowDE	Albany, GA1988-90-91
1946	Paul BarnesMgr	Enterprise1989-90
2002-03-04	Norman BarringtonE	Birmingham1940-44
1994	Charles BarnwellFB	Samford, FL1891-92
1991	Billy D. BartonE	Birmingham1941-42
1987-88-89	Coker BartonC	Birmingham1947-48-49
A1982-83	Weems BaskinT	Carrollton, GA1926
2004	S.R. BatsonG	Birmingham1905-06-07-08
1994-95	Lewis BattleWR	Roanoke1993
1993-94-95	Joe W. BaughnT	Huntsville1960-61-62
1947	Clyde BaumgartnerQB	Birmingham1974-75-76
1926-27	Fred BaxterTE	Brundidge1990-91-92
1929	Randy BaylesSE	Monroeville1983
1996	Ronnie BaynesDE	Talladega1962-63-64
1976-77-78	Robert BeairdHB	Auburn1964-65-66
1980	Paul BeardenG	Gadsden
1935-36-37	Dave BeasleyLB	Brentwood, TN1996-97-98-99
1940-41	Fred BeasleyRB	Montgomery1994-95-96-97
1931-32-33	Jerry BeasleyCB	Montgomery1977-78-79-80
2002-03-04-05	Terry BeasleyWR	Montgomery1969-70-71
1974-76-77	Victor BeasleySS	Adairsville, GA1982-83-84
1911-12-13-14	Clayton BeaufordSE	Palatka, FL1981-82-83-84
1981-82-83	J.J. BeaverG	Oakman
1930	Dave BeckSB	Huntsville
1984	Gary BeckRB	
1992-93	Doug BellDB	Brewton1991-92
1979-80	Tony BellS	Alabaster
1952-53-54	Rodney BellamyDT	Phenix City1975-76-77-78
1997-98	Ronny BellewLB Cole BennettTE	Atalla1980-81-82
1956-57		Dalton, GA2003-04-05-06-07
2000-01	Edwin BennettLB	Montgomery
1979-81-82-83	Duncan BentonLB	
1956-57	Phillip BentonMgr	Birmingham1948-49
1986-87	Ken BernichLB	Birmingham1934 Gretna, LA1972-73-74
1998	Mike BerryOL	Antioch, TN2007
1944-47-48-49	David BeverlyP	Sweetwater1970-71-72
1988-89	Hugh BickerstaffT	Russell County1894
2003-04	Paul BidezFB	Auburn1912-13-14-15
1965-66-67	Montez BillingsWR	Pelham2006-07
	Eltin BillingsleaLB	Fairfax1987-88-89
	Rob BironasPK	Goshen, KY1998
	Bob BishopTnr	1976-77-78
1949-50-51	Luvell BivinsDB	Alabaster1985
1992	Vernon BlackardDT	Gainesville, TX1979-80-81-82
1986-87-88-89	Don BlackerbyFB	Bessemer1950
1936	Scott BlackmonDB	Eufaula1969-70
1960	Tray BlackmonLB	LaGrange, GA2006-07
1984-85-86-87	Gill W. BlackshearE	Dothan1917
1995-96-97-98	Eddie BlakeOG	Fayetteville, TN1990-91
1982-83-84-85	Robert F. BlakeHB	Birmingham1934-36
ı		0

Larry BlakeneyQB	Gordo1966-67-69
Mike BlancDL	Pompano Beach, FL2007
Alec BlankenshipTnr	Talladega1984-85-86-87
Dave BlanksPK	Decatur, GA1980-81-82
Kody BlissP	Brentwood, TN2003-04-05-06
Forrest BlueC	Tampa, FL1965-66-67
Michael BodnerT	McKeesport, PA1965
Frank BogueQB	Mobile1925
Alan BohlertT	W. Islap, NY1963-64
Todd BolandC	New Brockton1991-92-93
Alan BollingerP Scott BoltonWR	Montgomery1980-81 Theodore1984-85-86-87
Dee BonderantMgr	Flomaton1990-91
Jim BondsMgr	Griffin, GA1984-85-86
Jim BoneLB	Columbus, GA1982-83-84
Gordy BonnerMgr	Americus, GA1983-84-85-86
Jimmy BonnerFB	Atlanta, GA1961
M.L. BonnerB	Lineville1917
T.H. BonnerT	Auburn1918-19-20
Calvin BookerQB	Atlanta, GA2005
Dante BookerDT	Akron, OH2001-02
Jason BosleyOL	Huntsville2005-06-07
James BosticFB	Ft. Lauderdale, FL1991-92-93
James BouchillonE	Cedar Bluff1965-66-67
Taylor BourgeoisOT	Brentwood, TN2002
Brad BourneTE	Columbia, MS1997-98
Alex BowdenQB	Brundidge1965
Billy BowlesB	Tallassee
William BowlesHB	Tallassee
Vince BowlinDT M.L. BrackettT	Grand Bay1968-69
Scott BrackettTnr	Gadsden
Bob BradleyFB	Ft. Lauderdale, FL1976-77
Bo BraggWR	Rome, GA1976
Albert BrameG	Montgomery1952-53-54
Butch BranchC	Gainesville, FL1968
Robert BrantonMgr	Montgomery1988
Bill BraswellT	Birmingham1964-65-66
Don BraswellOG	Albany, GA1957-58
Donald BrauseT	New Britain, CT1946
Jayson BrayDB	LaGrange, GA1995-96-97-98
Terry BrennanWR	Homestead, FL1966-67-68
Alvin BreslerWB	Birmingham1969-70
Ralph G. BriceC	Charlotte, NC1923-24
Alvin BriggsCB	Greenville1983-84-86-87
Robert BriggsHB	Leonia, NJ
Brian BrinsfieldDS	Fairhope1991-92-93-94
Dwight BrisendineQB Don BristowDT	Ft. Payne1968 Walter1969-70-71
Jarrod BrittOG	Powder Springs, GA2003
Eric BrockS	Alexander City2004-05-06-07
James BrooksRB	Warner Robbins, GA1977-78-79-80
Jim BrooksG	Altoona1949
Kelly BrooksFB	Tenille, GA1989-90-91-92
Ryan BroomeOT	Marietta, GA2001-02
Lott BrouneMgr	1969-70
Chris BrowderDE	Camden2004-05-06
Allan BrownS	Mobile1996
Anthony BrownOT	Montgomery1988-89
Bob BrownDE	Savannah, GA1969-70-71
J.V. BrownG	Georgia1892-93-94
L.Cleve BrownC	Montgomery1934-35
Mark BrownLB	Germantown, TN1999-00-01-02
Neil BrownDL	Buford, GA2004
R.C. BrownHB	Ensley
Ronnie BrownTB	Cartersville, GA2001-02-03-04
Steve BrownLB	Bellevue, NE1987-88-89



Teapot BrownFB	Dothan1988-89-90-91	Mike CampbellDT	Tampa, FL1989-90	Bill ClayMgr	Auburn1973-74-75-76
Tom F. BrownFB	Montgomery1930-31-32	Randy CampbellQB	Hartselle1981-82-83	Aubrey ClaytonQB	Collierville, TN1941-42
Aundray BruceLB	Montgomery1984-85-86-87	Robert CampbellC	Whitfield1914-15	Zach ClaytonDL	
Billy BruceTE	Cartersville, GA1974	William N. CampbellQB	Jacksonville, FL1965-66	Mark ClementC	Phenix City1977-78-79
Guy BruceC	Bessemer1950-51-52	*	Clinton, TN1980	Hal ClemmerLB	Birmingham1987-88-89
Jimmy BrumbaughNT	Keystone Hts., FL1995-96-97-99	•	Gadsden1945-46-47-48	Jimmy ClemmerS	Birmingham1987-88
James BryanFB	Tehachapi, CA1993	Sandy CannonWR	Dothan1971-72	Rob ClevelandMgr	1992
Tom BryanFB	Hartford1964-65-66	•	Lanett1937-39		Opelika1998-99
Philip BryantMgr	1973-74-75	A.G. CanzoneriE	Bessemer1942-43		Attalla1948-49
Chester BulgerG	Rumford, ME1938-39-40	Sean CarderWR	Marietta, GA1993	James ClineG	LaGrange, GA1951
E.W. BullardHB	Calhoun County1897-98	David CarmichealTnr	Oak Grove1988-89-90	Greg CloutierTrn	Gulfport, MS1988
John BullockFB	Montgomery1918-19-20	Lee CarpenterDB	Childersburg1972-73	Daniel CobbQB	Marietta, GA2000-01-02
Bill BurbankQB	Birmingham1955	Gregg CarrLB	Birmingham1981-82-83-84	David CobbMgr	Auburn1986
Jeff BurchfieldTnr	Oak Grove1985-86-87-88	Russ CarrekerLB	Americus, GA1984-85-86	John CochranLB	Crossville1963-64-65
Ron BurchfieldDS	Birmingham1989-90	Tommy CarrollSE	Dunwoody, GA1981-82-83	Leon CochranQB	Birmingham1945-46-47
Oscar W. BurfordE	Columbus, GA1936-37-38	Leonardo CarsonDE	Mobile1996-97-98-99	Bill CodyLB	Orlando, FL1963-64-65
Jeff BurgerQB	Cedartown, GA1984-85-86-87	Antoine CarterDE	Ft. Lauderdale, FL2007	Thomas CoffeyRB	Leighton1980
Bill BurgessFB	Birmingham1962	Demontray CarterTB	Pensacola, FL1997-98	Homer CogdellFB	Bullock County1908-09-10-11
Michael BurksTB	Kenner, LA1998	H.J. CarterT	Blountsville1926-27-28	Lewis ColbertP	Phenix City1982-83-84-85
Jackie BurkettC	Ft. Walton Beach, FL1957-58-59	J.E. CarterG	Blountsville1927	Antonio ColemanDE	Mobile2006-07
Ken BurksFB	Birmingham1973-74-75	Jimmy CarterHB	Cedartown, GA1965-66-67	T.W. Coleman	Anniston1921
Kevin BurnamLB	Montezuma, GA2004	John CarterG	Birmingham1921	Jere ColleyTE	Troy1970
Bob BurnsFB	Lineville1951-52	Loran CarterQB	Dalton, GA1966-67-68	Dennis CollierFS	Sheffield1980-81-82
G.O. BurnsE	Florence1916	Tim CarterWR	St. Petersburg, FL1998-99-00-01	Meiko CollierQB	Cordele, GA1998
Herman W. BurnsG	Greensboro1964-65-66	Dunican CaselberryWR	Gadsden1990-91	Charles CollinsT	Smyrna, GA1965-66-67
Howard BurnsC	Birmingham1939	Herbert CaseyWR	Foley1989-90-91	Kyle CollinsHB	Gadsden1983-84-85
James BurnsG	Greensboro1945-48	Jay CaseyOG	Bessemer1970-71-72	Michael ComeauTnr	Rome, GA1989-90-91
Kodi BurnsQB	Fort Smith, AR2007	Larry CasherCB	Prichard1997-98-99-00	Hubert ComerDE	Ft. Walton, FL1966
W. Merritt BurnsE	Selma1926-27	Coley CassedyQB	Statesboro, GA1960	Pete ComptonDS	Brentwood, TN2004-05-06
Robert V. BurnsFB	Birmingham1938	Eugene Castellow	Columbus1944	Jason CookDB	Birmingham1998
Wayne BurnsOG	Greensboro1938	Jep CastleberryDB	Forsyth, GA1978	Jimmy CookQB	College Park, GA1955-56
Mike BurrowOT	Birmingham1976-77-78	Tim CastroOT	Wetumpka1998-99-00	William Cook	Birmingham1946
Jimmy BursonHB	LaGrange, GA1960-61-62	E.L. CatonFB	River Falls1909-10-11	Jon CooleyQB	Sarasota, FL1994-95-96
Myron BurtonDE	Columbus, GA1993		River Falls1920-21	Markeith CooperRB	Miami, FL1996-97-98-99
Joe B. BurtG	Irondale1928-29-30	Jeff CatulloOT		Joe CopeC	Andalusia2004-05-06
J.D. BushG	Mobile1929-30-31	Nat CeasarDB	Valdosta, GA1982-83-84	Reges CoptsiasHB	Americus, GA1952
T.G. BushQB	Calhoun County1898	Ray ChadwickG	Valley Head1966-67	Ray CorhenLB	Albany, GA1984-85
Bob ButlerOT	Atlanta, GA1977	Johnnie ChalkleyRT		William CorneliusLG	Jasper1941-42
Chris ButlerTB	Hoover2001-02		Media, PA1998	Mark CorrMgr	Selma1936
Ed ButlerTE	Atlanta, GA1972-73-74-75	Roderick ChambersLB	Eufaula1997-98-99-00	Adolph CosbyFB	Athens1979-81
Rufus W. ButlerG	Opelika1898-1899-04		Montgomery1931-32-33	James CosperQB	Blountsville1927
Bruce BylsmaDE	Montgomery1969-70-71		Haneyville1957	Vic CostellosRG	Birmingham1941-42
Wayne BylsmaLB	Opelika1988-89-90		Columbus, GA1938-39	Yann CowartOG	Gallion1983-84-85-86
•	Lauderdale Lakes, FL2007	* *	Birmingham1929	•	Trussville2004-05-06-07
· ·	Enterprise		Atlanta1970-71	, ,	Prichard1994-95-96-97
	Bay Minette1976-77-78-79		New Orleans, LA1942	Kurt CrainLB	Birmingham
•	North Carolina	•	Jasper1940-41 Sheffield1985-86-87-88	T.R. CraneQB	Stuart, FL
wes byrum	rt. Lauderdale, r.L2007		Panama City, FL1967-68-69	Darrel CrawfordLB	Montrose1988-89-90-91
			Flowery Branch, GA1979-80-81-82	J.B. CrawfordHB	Rockmart, GA1927-28-29
C		•	Decatur1976-77	Mac CrawfordFB	High Springs, FL1968-69
	Cadadan 1044 :=		Windsor, NC1989-90	Rodney CraytonCB	Dadeville1996-98-99-00
Jack CahoonG	Gadsden	•	DeFuniak Spgs., FL1977-78-79	Chip CreelOT	Atlanta, GA1980
Hamlin CaldwellOT			Niceville, FL1977-78-79	Homer CreelQB	Haig1923
Dennis CalhounC	Columbus, GA1951-52	•	Robertsdale1953-54-55	Jackie CreelHB	Dothan1951
	Fairhope		Auburn1938-39-40	John CreelB	Morris1917-18-19-20
	Cullman1927-28-29	·	Auburn1931-32-33	·	Birmingham1940
James Calliar I B	Birmingham1939	•	Bay Minette1983	Joe CribbsRB	Sulligent1976-77-78-79
Mitre CameauThr	Miami, FL1998-99-00-01	Tim ChristianWB	Covington, GA1966-67-68		Falls Church, VA1940-41
		Wallace ChristianMgr	-		Montgomery2000-01-02-03
•	Talladega1903 Lithonia, GA1995-96	•	Huntsville1976-77-78-79		Chicago, IL1949-50-51
Marcus CampLB N.G. CampE		•	Pensacola, FL1980-81-82	Tim CromartieDT	
•	Senick, GA1921 Pensacola, FL1924		Hanceville1958-59-61	Kelsey CrookDB	
Collis CampbellTB	Florence1983-84-86	**	Grayson, GA2005-06	Terrence CrowderLB	Carrollton, GA1995-96-97
David CampbellDT			Trion, GA1968-69-70		Orlando, FL2004-05
Jason CampbellQB	Taylorsville, MS2001-02-03-04	Sean ClarkeFS	Birmingham1993	Juan CrumOG	Mobile1991-92
_	Pascagoula, MS1964-65-66	Berney S. ClayFB	Montgomery1911	S.R. CruseT	Huntsville1910-11
,	0				



Cole CubelicC	Birmingham1997-98-99-00	Joe DolanQB	Cedartown, GA1959-60	Scott EtheridgeMgr	Excel1989-90
C.W. CulpepperG	Wadley1912-13-14	William F. DonahueHB	Oneonta1917-18	Scott EtheridgeK	Valencia, CA1992-93
Kevin CummingsOT	Opelika1995	Duke DonaldsonWR	Cairo, GA1985-86-87-88	Zac EtheridgeSS	Troy2007
Bill CunninghamS	Carbon Hill1975-76	John DooleyNG	Fort Sill, OK1986	Alan EvansTB	Enterprise1983
Jeff CunninghamFB	Eastaboga1980	Vince DooleyQB	Mobile1951-52-53	Bill EvansDT	Montgomery1973-74-75-76
Karekin CunninghamLB	Peachtree City, GA1990-91-92	Tez DoolittleNG	Opelika2005-06	Bruce EvansSB	Birmingham1972-73-74
R.E. CunninghamT	Summerville1926	Mark DormineyFS	Miami, FL1980-81-82	Chris EvansLB	Prichard2005-06-07
Mike CurrierTB	Oneonta1967-68-69	Derrick DornTE	Daleville1992-93	Dan EvansDB	L-dale Lakes, FL1995-96
DeMarcus CurryOT	Columbus, GA1995-96-97-98	Charles DorseyNT	Ft. Lauderdale, FL1995-96-97-98	Heath EvansRB	W. Palm Bch., FL1998-99-00
John Paul CraneHB	Birmingham1977	Gary DorseyWR	Dora1987-88	Brad EverettOL	Alabaster1977-78-79-80
		Rufus "Dutch" DorseyHB	1892-93		
		Andrew S. DouglassC	1947		
D		Rick DoverTE	Athens, GA1976-77-78	F	
	Philadelphia, PA1953-54-55	Mitch DowneyWB	Birmingham1974	Arnold Fagen T	St. Augustine, FL1947-48-49
•	Prichard1994-95-96-97	Don DownsDE	Birmingham1960-61-62	•	Anniston1938-39
•	Birmingham1982-83-84	Robert DownsMgr	Milton, FL1988	•	Hampton, GA2007
·	Valley1992-93-94	Kwesi DrakeDT	Marrero, LA2001		1972-73-74
•	Forsyth, GA2005-06-07	Tim DrinkardCB	Linden1981-82		Letohatchee1972-73-74
	Lake Wales, FL1999-00	Lewis DrumhellerFL	Camp Springs, MD1976		Birmingham2006
	Jacksonville, FL2001-02-03-04	Fred DuartE	Jamaica, NY1947-49-50		Selma1946
	New Orleans, LA1953-54-55	Ed DuboseFB	Mobile1978		Montgomery1898-1899-00
,	Winston, GA1987-88-89-90	Tim DuckworthDT/OT	Taylorsville, MS2003-04-05-06	U	1901
	Birmingham2001-02-03	R.J. DucoteG	Mobile1916-17		Union Springs1920
·	Montgomery1929-30-31	Alex DudchockDT	Birmingham1983-84-85		Barbour County1892-1893
	Athens1992-93	Robert DukeHB	Mobile1952-53	•	Lakeland, FL1935-36-37
	Montgomery1959-60-61	Brian Dulaney	Rome1982-83	,	Lakeland, FL1892-1893
	Huntsville1959-60-61	Ed DuncanG	Birmingham1951-52-53		Miami, FL2005-06
•	Montgomery1990	T.J. DuniganC	Coffeeville1996-97	U	Birmingham1967-68-69
George DavisHB	• '	King DunlapOT	Brentwood, TN2004-05-06-07		Birmingham1941-42
· ·	Oneonta1992	Jeff DunlapDL	Pearson, GA1997-98-99		Pensacola, FL2000-01-02-03
	Auburn1951-52-53	Gary DunnDT	Nashville, NC1988	· ·	Thomasville, GA2005-06-07
·	Oak Grove1908-09-10-11	Robert DunnWR	Augusta, GA2005-06-07		Miami, FL1996-97-98-99
•	Birmingham1937-38		Huntsville1986-87-88		Monroeville1977-81
	Birmingham1923	Sterling DupreeFB			Buffalo1941-42
	Mobile1964-65-66		Birmingham1944-45		LaGrange, GA1926
Rhett DavisSE	Auburn1972-73		Atlanta, GA2002		Dayton, TN1991
Robert DavisRB	Scottsboro1959-60-61		Chattanooga, TN1999-00-01-02	•	Mobile1969-70
S. Joe DavisHB	3cottsb0101939-00-01		Mobile1958-59-60	-	Mobile1976-78
	Spartanburg, SC1993-94-95	,		•	Atlanta, GA1946
	Dadeville1995-94-95				Bay Minette1946
	Knoxville, TN1980	<b>E</b>			Salem1948-49-50
	East Point, GA2005-06-07	J.M EarnestG	Auburn1926		Georgia1940-49-50
	Wetumpka1901	,	Atlanta1934-35-36		Rome, GA1984-85-86
	*	· ·	Atlanta1958-59		
	Marietta	Bart EddinsOL	Montgomery2007	•	Miami, FL
Rufus DealFB	Tuscaloosa		Montgomery2001-02-03-04		Hartford1921-22-23
Mike DeanMgr	Fairhope1990-91-92-93 Auburn1935		Gadsden1940-41-42	•	New Orleans, LA1960-61 New Orleans, LA1957-58-59
Ross DeanB Larkin DeasonOG			Bratt, FL1973-74-75	•	
	•		Jasper1962-63-64		Tuskegee
Karibi DedeS/LB	Auburn	Harvey Edge	Buffalo1922		Pell City1939
	Thomaston, GA1972-73-74	, .	Abbeville1959-60-61		Eufaula1904-05-06
Rusty DeenDE Sam DejarnetteRB			Bradenton, FL1980-81-82	. , ,	Barbour County1891-92-93
,	Selma		Birmingham1950	•	,
	Key Biscayne, FL1980-81-82-83		Birmingham1993		Ohatchee1909-10-11 Sheffield1977-78-79-80
-	Miami, FL		Montgomery1929-30-31	•	
	Morganza, LA2003-04		Montgomery1894-02		Graceville, FL
Jep DennisMgr		Scott ElamFB			Montgomery1991-92-93-94
John Denson	Chambers County1905	Robert EliaWR	· ·	'	Evergreen
	Fayetteville, GA1968-69-70		Poplarville, MS1996-97		Montgomery1967-68-69
	Daphne	Jerry ElliottDE	•		Hollywood, FL1962-63-64
	Biloxi, MS1999-00-01-02		Marvel1925-26-27	•	LaGrange, GA1984-88
	Birmingham1979-80-81		Mobile1966-67-68		Auburn1951-52-53-54
	Crenshaw	Tellie EmberyFB	Sylacauga1997-98-99		Decatur1951-52-53-54
·	Lakeland, FL2002-03-04-05	'	Decatur1974-75		Moultrie, GA2001
	Vestavia Hills1988-89-90		Memphis, TN1907-08-09		Roanoke1983-84-85-86
	Dalton, GA1970-71		-		Guntersville1915-16
		M.S. Esslinger	Ozark1912-13-14	Joe FriddleMgr	Birmingham1968-69
John DobbsFS	Jacksonville, FL1986	Alonzo EmeriageDE	Selma1991-92-93-94	KaShan FrostDT	Ft. Washington, MD1999



Danny FulfordOG	Hartford1964-65	John GoodwinT	Albertville1915-16	Carl HardyHB	Myrtle Beach, SC1965-66
Robert FulghumHB	Bolivar, TN1965-66-67	Jerry GordonOT	Chattanooga, TN1967-68	Henry HardyMgr	Birmingham1973-74-75
Andy FullerTE	Huntsville1992-93-94-95		Ft. Walton, FL1993-94-95-96	Ken HardyDE	Gulf Breeze, FL1977-78-79
	Eatonton, GA1963-65		Birmingham1972-73-74	Zac HardyDE	•
	Mobile1972-73-74		Mobile2000-01	C.L. HareB	
Rusty FullerFB	Birmingham1972-73		Bayou La Batre1982-83-84	F.W. Hare	Auburn
Terry FullerDB James FullingtonHB		John GrangerHB W.G. GrangerFB	Bessemer	C.D. HarkinsC E.M. HarkinsG	
	St. Cloud, FL1983-84-85-86	· ·	Mobile1969-70-71	E.W. HarmanG	
	Jacksonville, FL1946-47		Dothan1930-31-32	Charles HarperC	
,			Holt2001-02-03-04	Matt HarperMgr	
•		Chris GrayOT	Birmingham1989-90-91-92	A.J. HarrisE	Morgan County1893
G		Jeff GrayCB	Atlanta, GA1976-77-78	Anthony HarrisLB	Ft. Pierce, FL1992-93-94-95
	Montgomery1948		Prichard2000-01		Conyers, GA2007
	Montgomery1940-41-42	H.L. GreenHB	Pensacola, FL1928		Decatur, GA1978-79-81-82
Kerry GainesTnr		Johnny GreenDB	Birmingham1979-80		Lanett1920-21
Robin GainesTnr	1976-77-78-79 Cairo, GA1983-84-85-86	Keith GreenFS	Rome, GA1968-69-70 Pensacola, FL2005-06-07		Lineville1950 Montgomery1906-07-08-09
	1961-62	Carson GreeneFB			Lucien, MS1944
	Hendersonville, NC1961		Anniston1983-84		Columbiana2000
•	Lakeland, FL1988-89-90		Union Springs1951	1 *	Birmingham1986-87-88
•	Waynesboro, MS2005-06		Hokes Bluff1962-63-64		Fairfield1945
	Haines City, FL1990-91-92-93	Louie GrimesMgr		Joe HarrisonHB	
Frank GanttG	Lavonia, GA1934-35-36	Clarence GrimmettLE	Birmingham1941-42	Joe F. HarrisonMgr	Mobile1972-73-74
Nathan GardnerLB	Leeds1997		Huntsville1978-79-80	Max HarrisonE	Atmore1937
Phil GargisQB	•		Athens1920-24	Leon HartOL	
Peter GarlandHB			Ft. Payne1966-67	Randy HartDT	•
	Bessemer1944		Dixie, GA1960	J.L. HartselleHB	Hartselle
•	Leeds	Gabe GrossQB	Elizabeth, NJ1964-65-66 Dothan1998	Bryant HarvardQB Everett HarwellE	Thomasville, GA1957-59-60
	Opelika	=	Elizabeth, NJ1960-61-62	Dominicke HastonDB	Birmingham1944 Eight Mile1999-00
	Hazelton, PA1945	Gerald GrossHB	Carrollton, GA1962-63-64-65	Charles HatawayHB	Troy1951-52-53
	Birmingham1972-73-74		Montgomery1972-73-74	Daniel D. HatawayB	Troy1944-45
	Grant Town, WV1945		Greenville, MS2004-05-06-07	Reginald HatcherMgr	Hartford1929
Carl Gaum	Ensley1908	Charles GrubbHB	Auburn1944-45-46-47	L.L. HatfieldHB	Montgomery1929-30-31
James G. GaunttG	Chattanooga, TN1906-08	Ben GrubbsTE/OG	Eclectic2003-04-05-06	Hawk HawkinsB	Gadsden1944
·	New Orleans, LA1942		Trussville2004-05-06	Herb Hawkins	Georgiana1944
	Guntersville1995-96-97	, .	Mobile1959-60-61	Matt HawkinsK/P	Pensacola, FL1993-94-95
, ,	Seale1991-92	*	Alexander City2003-04-05-06		Homewood2007
	Mobile1980	· ·	Vestavia Hills	· ·	Montgomery1949
-	LaGrange1921-22 Lineville1917		Union Springs	· '	Orlando, FL1947 Auburn76-77-78
	Childersburg1960-61-62		Cohort1900	, ,	Birmingham1951-52
'	Gainesville, FL1966-67-68	W.11. GWIII	Conort		Birmingham1937-38-39
Brent GilbertOG	Dothan1986			Brant HaynieSS	Gadsden2004-05-06
Walter GilbertC		Н		E.C. HaynieE	Auburn1903
Zach GilbertDB	Florence2004-05-06-07	Bill HaasOG	Birmingham1960-61	Larry HaynieDG	Atlanta, GA1964-65-66
Phillip P. GilchristDB	Mobile1935	Larry K. HaganOT	Bradley, FL	John HayworthLB	Decatur, GA1969-70-71
Fred GilliamG	•	M.H. Hagood, JrFB	Brewton1924	T.R. HeadQB	Troy1933
Robert GilliamHB	1948	Brandon HaleyDE	Lakeland, FL2005-06-07	Dean HeartelFS	Atlanta, GA1991
Jeff GilliganSE		Cordova HallTB	Columbus, GA1998	Walter HeathFB	Birmingham1936-37
Chad GillilandTnr	1990-91	Hank HallHB	Miami, FL1965-66-67	Josh HebertDB	Houston, TX2005-06-07
Ronald C. GillilandTnr Greg GillisSP	1990-91 Brewton1974		Haddon Fields, NJ1955-56-57	Jerry HelmsC Mike HelmsE	Covington, GA1987 Abbeville1962-63-64
Ted GilreathMgr	Chattanooga, TN1957-58-59		Birmingham1978-79-80	Clay HeltonQB	Sugarland, TX1992
William GilreathMgr	Montgomery, AL1983		Anniston	Jon HeltonOG	Dublin, GA1990
Mitch GilstrapC	• ,		Hamilton	Mike HenleyTB	Oxford1974-75
•	Jacksonville, FL2000-01-02-03		Montezuma, GA1967-68	Terry HenleyTB	Oxford1970-71-72
•	Montgomery1977-78		Florence	Wayne HeplerG	New Kensington, PA1946
Charlie GlennOT	Chattanooga, TN1966-67		Douglasville, GA1968-69-70	Daniel HerrenHB	Tallassee1909-10
Mike GlissonOG			Auburn1995-96-97	Hal M. HerringC	Lanett1946-47-48
=	Ridgefield, NJ1959	Sam HanksT	Evergreen1950-51-52	Will HerringS	Opelika2003-04-05-06
Robert GoffDT		Carl HapperHB	Homewood1938-39-40	McCay HewlettHB	Birmingham1946
Michael GoggansDE	Alexander City2007	Jonathan HaralsonHB	1898	Mike HicksS	Anniston1981-82
Bobby GoldenHB	Decatur1949-50-51 Hialeah, FL2006	Rick HarbuckFB	Birmingham1974-75	Tommy HicksDE	Montgomery1976-77 Uniondale, NY1985
	Brooksville, FL1994-95-96-97	Courtney HardenLB	Leighton2005-06-07	Mike HigginsDB Aubrey HillQB	
1,1011c G00d3011 W K	21 JOHN 1 HO, 1 L	Alan HardinDB	Birmingham1976-77-78	1QD	Janigent1934



David HillOT	Lanett1961-62
G.B. HillT	Talladega1902-03
Lance HillSB	Birmingham1974-75-76
Larry HillOG	Alex City1969-70-71
Nate HillDT	LaGrange, GA1984-85-86-87
Melvin HinesWR	Huntsville1989-90-91-92
Eric Hines-TuckerRB	Lannett1995-96
Billy HitchcockHB	Union Springs1935-36-37
James HitchcockE	Union Springs1930-31-32
Dwight HittHB	Jackson, MS1949-50-51
Bob HixOT	Jefferson, GA1981-82-83
J.M. HobbieHB	Montgomery County1903
Kevin HobbsDB	Tampa, FL2003-04-05
Ken HobbyQB	Tifton, GA1981
J.B. Hobdy	Bullock Co1897
Ryan HockettOG	Jacksonville, FL2002
Barry HocuttMgr	Alabaster1979-80-81-82
Smokey HodgeLB	Birmingham1986-87-88
W.A. HodgesQB	Bessemer1925-26-27
Murray HoffmanE	Waverly1925
Ralph HoffmanG	Waverly1925
Bill HogarthG	Miami, FL1949-50
Walter HolcombeQB	Mobile1896-1897
George HoldcroftG	Ensley1929
Joe HolifieldMgr	Mobile1984-85-86-87
Chris HollandOG	Pensacola, FL1991-92
W.R. HolleyG	Henry County1907-08
Bret HollimanS	Marion Junction2001-02-03-04
Fred HolmanT	Dothan1935-36-37
Jaret HolmesK/P	Clinton, MS1996-97
J. Crawford HolmesB	Joppa1937-38-39
M.C. HolmesT	Montgomery1933
Chip HoltMgr	Franklin, TN1996-97-98-99
Mike HoltzclawLB	Rainsville1967-68-69
Eugene HoneycuttHB	Bessemer1925
Roderick HoodDB	Columbus, GA1999-00-01-02
Ryan HookerWR	Pontotoc, MS1998-99
Robert HoppeRHB	Chattanooga, TN1955-56-57
Fernando HornDT	Winston-Salem, NC1987-88-89
Alonzo HortonDE	New Orleans2006
Edwin House	Wichita Falls, TX1945
Martavius HoustonDB	Lauderdale Lakes, FL1995-96-97
N.G. HoustonG	Sylvester, GA1933-34
Bucky HowardT	Birmingham1966-67-68
C.S. HowardQB	Union Springs1919-20-21
R.B. HowardG	Ensley1926
T. Herman HowardFB	LaGrange, GA1951-52
Fox HoweFB	Montgomery1921-22-23
Frank HoweTnr	New Brockton1989-90
Milton V. HowellRG	Bessemer
Willie HowellRB	Thomaston, GA1979-80-81-82
Thomas Howlen Mar	Oxford1915
Brian HowtonMgr Carl HubbardLB	Gurley1987-88
Mike HubbardLB	Columbus, GA1973-74-75 Columbus, GA1977
Bert HudsonRB	Jay, FL
John HudsonC	Paris, TN1986-87-88-89
·	
John HuffB	LaGrange, GA1939-40
David HughesDE	Tampa, FL1971-72-73 Birmingham1911-12-13
L.E. HughesG	Marietta, GA2004
Todd HughesNT Ed HuguleyQB	West Point, GA1898-1899-00
Donnie HumphreyDT	Huntsville1979-80-81-82-83
Bobby HuntQB	Lanett1979-80-81-82-83
Phillip HuntQB	Lanett1962-63
Roy HunterS	Bessemer1987-88-89-90
Doug HuntleyCB	Montgomery1987-88
Doug HumaryCD	1-10111g0111c1 y130/-00

Willie HuntleyRB Chuck HurstonT Dwight HurstonB Jerry HutchinsonE Freddie HyattE	Montgomery
Jeremy IngleC	Montgomery2002-03-04
Jim IngleE	Birmingham1963
Rupert IngramE	Wetumpka1927-28
Dick IngwersenDE	Pascagoula, MS1969
Russell InmanHB	Birmingham1947-48-49
L.E. IrbyB David IronsCB	Eufaula
Kenny IronsRB	Dacula, GA2005-06
Don IrvinC	Birmingham1960-61
Andy IrvineLB	Ft. Lauderdale, FL1986
Byron IsomOL	Jonesboro, GA2007
J	
Adrian JacksonDE Bo JacksonHB	Mobile
Calvin JacksonCB	Ft. Lauderdale, FL1992-93
Clay JacksonFB	Birmingham1920-21
Eddy JacksonFB	Demopolis1956-57
Hubert JacksonDE	Clairmont Springs1924 Griffin, GA1981-82-83
Mike JacksonDB	Montgomery1973
Mitzi JacksonTB	DeFuniak Spgs., FL1973-74-75
Oliver Jackson	1933
Tommy "TJ" JacksonNG Brandon JacobsTB	Opelika2002-03-04-05
Butch JacobsMgr	Napoleanville, LA2003 Alexander City1996-97
Jay JacobsOT	Jacksonville, FL1982-83
Bill JamesDE	Jasper1967-68-69
D.T. James	1930
Ebb James Fob James, Sr	
Fob James, JrHB	Lanett1952-53-54-55
Jeno JamesOT	Montgomery1996-97-98-99
Lionel JamesHB	Albany, GA1981-82-83
Louie JamesFB	1928-29 Montgomery1980-81-82
James JeffersHB	Birmingham1949
James JeffreyT	Chattanooga, TN1957-58
B.S. JenkinsHB	1942
Frank JenkinsB	Auburn
Z.T. JenkinsHB	West Point, GA1942-47
Morrell JerkinsLB	Enterprise1969-70
Tim JessieTB	Opp1982-83-84-86
Gardner JettSP Ken JohnsOG	Atlanta, GA1970-71-72 Mobile1956
Arthur JohnsonSS	Alabaster1983-84-85-86
Brad JohnsonOG	Centre1986-87-88-89
Brandon JohnsonFB	Bayou La Batre2000-01-02-03
C.J. JohnsonQB Chris JohnsonPK	Missouri
Chuckie JohnsonDT	Fayetteville, NC1989-90-91-92
George JohnsonC	Langdale1930-32
Hal JohnsonLB	Bradenton, FL1980
Lynn JohnsonOT	Dozier
Mark JohnsonFS Merrill JohnsonLB	Butler2005-06-07
Pat JohnsonOT	Scottsboro1986

Richard M. Johnson	1921
Robert JohnsonTE	Montgomery2000-01-02
Rudi JohnsonRB	Ettrick, VA2000
Sherman JohnsonTE	Pensacola, FL1984
Skip JohnstonP	Auburn1977-78-79
Spencer JohnsonDT	Silas2000-01-02-03
George Johnston	1918-19-20
Anthony JonesDT	Birmingham1975-76-77
Charles A. JonesE	1915-16
Chris JonesSS	Riverside1989-90-91
Donald T. JonesG	Chattanooga, TN1930-32
Doug Jones	1964
Frank JonesG	Brewton1904-05
Frank E. JonesT	Birmingham1949
Freddie JonesFS	Portsmouth, VA1983
Greg JonesMgr	New Market1985-86-87
Herman J. JonesHB	Eufaula1929-30
Jimmy JonesOT	Lanett1966-67
John Allen JonesHB	Opelika1892
Ken JonesOG	Hueytown1965-66-67
Miles JonesFB	Fairhope1971-72
Pat JonesLB	Jackson, TN1974-75
Ronnie JonesOT	Chattanooga, TN1974-75-76
Vincent JonesOG	Dothan1986-87
David JordanOG	Birmingham1980-81-82-83
Herbert JordanHB	Fulton1952
James Jordan	1959
Ralph JordanC	Selma1929-30-31
Robert C. JordanHB	Birmingham1951-52
James JosephFB	Phenix City1986-88-89-90
Anthony JudgeLB	Ft. Lauderdale, FL1988-90-91
Charles L. JustoE	Birmingham1950

#### K

K	
James KaramHB	Lake Village, AR1934
Bryan KarkoskaK	Tallahassee, FL1992-93
Richard KearleyHB	Auburn1910-11-12-13
Shane KeaslerOG	Centre1990-91-92
Charles KelleyCB	Ozark1989
Gary KelleyDE	Birmingham1984-85-86
Barry Kelly	1975-76
H.E. "Spec" KellyHB	Tarrant1936-37-38
Kenny KellyLB	Panama City, FL1998-99
Jeff KempDE	Montgomery1976
William KempE	Bessemer1932-33
King KemperMgr	Macon, GA1990-91
George V. KenmoreHB	Americus, GA1937-38-39
Mailon KentQB	Lanett1961-62-63
Johnny KernRB	Mobile1957-58-59
Weyman L. KiddFB	Atlanta, GA1966-67
Chuck KieferMgr	1967-68
James KigerC	Daleville1995-96
Jon KilgoreE	Atlanta, GA1962-63-64
Wilton KilgoreFB	Wadley1934-35-36
William KilpatrickG	Bessemer1951-52
Casy KimbrellHB	Thomasville1932-33
David KingCB	Fairhope1981-82-83-84
Ed KingOG	Phenix City1988-89-90
Kelly KingG	Atlanta, GA1963
Pat KingMgr	Bessemer
Steve KingTnr	Alexander City1988-89
Drew KirkOT	Greenville, GA2003
John KirkwoodHB	Corona1919-20-21
W.R. Kirkwood	Edgewater1928
C.F. KirschC	1942
Billy KitchensRHB	Macon1956-57-58



•	Alpharetta, GA1999-00-01	•	Rome, GA1989-90		Anniston1992
	1942		Montgomery1907-08-09	Mac McCallMgr	1970-71-72
* *	Auburn1922-23		Fort Payne1951-52-53-54		Bessemer1975-76-77
	Americus, GA1985-86-87		Ft. Payne1977-78-79	,	1986-87
•	1923		Montgomery1912-13-14	,	Adamsville1965-66-67
	Montgomery1993-94-95		Memphis, TN1951	Kirk McClendonMgr	Ozark1977-78-79-80
	Montgomery1967-68-69		Athens, GA1951	Tommy McClendonMgr	Ozark1974-75
	Montgomery1973		1919	Buddy McClintonDB	Montgomery1967-68-69
	Milton, FL2007	, 0	1928-29		Montgomery1994-95
Curtis KuykendallHB	Sallis, MS1942-43-44	•	Danville1927-28-29		Montgomery1975-76
		•	Falkville1892		Ft. Lauderdale, FL2004-05
			Hartselle1951-52-53-54	-	Birmingham1940-41-42
L		•	Danville1924-25-26		Birmingham1945-46
Ed LaceyT	Orrville1902-03-04-05	, ,	Lawton, OK1964-65-66		Birmingham1931-32-33
Tim LaceyMgr	Birmingham1972-73-74		Powder Springs, GA1975-76		Florence
William LaffoonG	Petersburg, VA1945		Auburn1970-71-72	· '	St. Elmo1993-94-95-96
B.J. LambT	Union1910-11-12	'	Bessemer1956-57-58	C.L. McCoyHB	Birmingham1907-08-09-10
	Americus, GA1986	•	Gainesville, GA1982-83-84-85	Edward M. McCoy IIMgr	Ooltewah, TN1996-97
	Alexander City1948-49		Mobile1912-13	•	Montgomery1969-70-71
Matt LandCB	Dalton, GA1991	•	Douglasville, GA1988	I.H. McCraryFB	Lineville1920-21
Noland LangHB	Waycross, GA1944-45	•		Harrison McCrawLB	Andalusia
Doug LangenfeldDE	Moncks Corner, SC2003-04		Lake Worth, FL1995-96-97-98	Sam McCroskeyG	Birmingham1934-35-36
	Lanett1995	Tommy LowryTB		Ben McCurdyLB	Ider
Jack LangfordFB	Griffin, GA1952		Jemison1989-90-91	James McDanielQB	Birmingham1944-45-46-47
Charles LangnerFB	Birmingham1948-49-50		Memphis1971-72-73		Montgomery1964-65-66
David LangnerDB	Birmingham1971-72-73		1911	John McDonaldOG	Tuscumbia1968-69-70
Gaines LanierDT	West Point, GA1972-73-74		Mobile1978-79		East Point, GA1961
Harold LannomT	Lebanon, TN1946-47	•	Montgomery1965-66-67		1938-39-40
William LarimoreE	Silver Spring, MD1952		Lee County1892	·	1925
John LarkinTnr	Huntsville1972-73-74		Birmingham1992-93		Jefferson County1903
Pat LaRockLB	Birmingham1975		Montgomery1923		Montgomery1924-25-26
Frank LaRussaOG	Birmingham1956-57-58	•	Chattanooga, TN1967-68		Pompano Beach, FL2006-07
Larry LaskyTnr	1977-78-79-80	•	Auburn1987-88-89	'	Prattville1998-99-00-01
James LasterHB	Covington, GA1957-58	,	Vestavia1981-85 Tyler1971	Dell McGeeDB	Columbus, GA1992-93-94-95
•	Covington, GA1961-62	'	Collirene1942	John McGeeverFB	Birmingham1959-60-61 Auburn1939-40
	Foley1957-58-60	David W. Lyon	Confirence1942		Wadley1939-40
	Ft. Walton, FL1995-96				Neptune Beach, FL1984
*	1951-52	M		· ·	Atlanta, GA1989-90
•	Planterville1921-22-23-24				Empire1938-39-40
	Tuscaloosa1893	Don MachenRB	, ,		Empire1947-48
	Hartwell, GA1997-98-99-00		Pineville, SC1995-96-97-98		Buchanan, GA1983-87
•	Norman, OK1990	•	Bradenton, FL1988-89-90-91	· 1	1965-66
Lowell Ledbetter	1956-57	· ·	Pooler, GA1999		Athens1975-76
	1981		Auburn1910-11-12	,	McKeesport, PA1948-49
Barry LeeMgr	o l	*	Ruston, LA1993	Frank McIntoshQB	Camden1988-89-90
	1957-58-59		Luverne1996		Tampa, FL2000-01-02-03
	Miami, FL2004-05-06-07		Birmingham1911	Secdrick McIntyreFB	Montgomery1973-74-75-76
Robert W. LeeHB		Richard ManrySS	Marietta, GA1982-83-84	Don McKayLB	Birmingham1965-66-67
Joe LeichtnamDE	· ·	,		W.O. McKay	1918
Jim LeNoirE	Lilburn, GA2005-06-07	John MargadonnaOG	New York, NY1948-49 Gadsden1982-83		Mobile2006-07
	Hinsdale, IL2002-03-04		Albany, GA1965-66-67	James McKinneyFS	Sulligent1976-77-78-79
	Gadsden1934-35	Joe MarketE	·	Jim McKinneySB	Birmingham1972-73-74
•	1931		Mobile2006-07	Tom McKinneyDB	Birmingham1946
*	Gallatin, TN1989-90-91		Dora1913-14	A.H. McKissickC	South Carolina1892-93-94
•	Decatur1963-64-65	Chris MartinLB		Rex McKissickE	Equality1935-36-37-38
	1952	Dan MartinG	Barbour County1898-99-00-01	Mike McLaughlinFB	Waynesboro, MS2005-06
•	Mobile1999-00	Phillip MartinOG	· ·	J. Alan McLennan	Clarkston, GA1923
	1999-00	*	New Orleans, LA2005	Kevin McLeodFB	Clarkston, GA1995-96-97
	1909		2005	Tom McLureQB	Louisville, KY1906-07-08
	Atlanta, GA1972-73		1930		Magnolia, AR1947
Danny LindseyC/OG			Phenix City1984-83-86-87		1939-40
E.M. LindseyHB	•		Jamestown, ND1954-55-56		Dalton, GA1969-70-71
	Atlanta, GA1999-00-01-02		Fairfax1954-55-56		Selma1990-91-92-93
	Atlanta, GA1999-00-01-02	•	Jefferson County1901-02-03		Inverness1921
•	Andalusia1951-52-53		Lawley1963-64-65		Fairfield1950-51-52
	Mobile1931-32-33		Birmingham2005-07	'	Prichard2000-01-02-03
JOHN LITTLEIII	1988	murew McCalliD1	Diffiningham2005-0/	'	



Mike McNeilDB	Mobile2007
George McNeillC	Birmingham1925
Marcus McNeillOT	Ellenwood, GA2002-03-04-05
Mike McQuaigLB	Waycross, GA1975-77-78-79
Alex McReeDS	Birmingham1997-98
J.L. McReeE	Montgomery1929
Clyde McSweenG	Mobile1951
M.E. MeadowsT	Salem1911-12-13
W.T. Meadows	1965-66
Pat MeagherHB	Auburn1956-57
Philip Medlin	1962
Bob MeeksC	Evergreen1988-89-90-91
T.J. MeersOL	Atlanta, GA1997-99
Larry MeltonDB	Valdosta, GA1994-95-96-97
Ray MercerFB	Moultrie, GA1952
Jason MerchantDE	Citronelle1990-91-92
A.W. MerkleC	Jefferson County1903-04
David MiddletonHB	Birmingham1952-53-54
Ron MiddletonTE	Atmore1982-83-84-85
David MilfordFS	Birmingham1992-93
Andre MillerDE	Meridian, MS1992-93-94-95
Bogue MillerDE	Alex City1964-65
Gerald MillerMgr	Enterprise1982-83-84
H.R. MillerT	Somerville1931-32-33
Thomas B. MillerMgr	Birmingham1982-83
Robert MillerE	Cedartown, GA1964-65-66
Ernest MillsT	Columbus, GA1938-39-40
Javor MillsDE	Wilmington, DE2000-01
David MimsHB	Haineville1925
W.D. MimsG	Haleyville1937-38-39
Ray MinorFB	Hamilton1954
Joe MiracleC	Jacksonville, FL1962-63-64
Jason MiskaLB	Bridgeport, CT1993-94-95
George MitchamC	Georgia1896-97-98
Alvin MitchellLB	Venice, FL1985-86-87-88
Henry G. Mitchell	1905
Jack MitchellHB	Georgia1903
Joe Bob MitchellHB	Alexander City1934-35
Roger MitchellDB	Eufaula1971-72-73
Sam MitchellHB	Florence1961
Anthony MixWR	Bay Minette2002-03-04-05
Wesley MixonTnr	Monroeville1989-90
C.E. MolpusT	Mobile1930-31
Henry MonseesE	Savannah, GA1940
Joe MoonLB	
	Birmingham1970
	•
Pitt MoonG	Coosa County1901-02-03-04
Pitt MoonG Adolphus Moore	Coosa County1901-02-03-04
Pitt MoonG Adolphus Moore Alan MooreTnr	Coosa County1901-02-03-041911 Florence1982-83-84-85
Pitt MoonG Adolphus MooreThr Allan MooreThr Allen MooreHB	Coosa County1901-02-03-04
Pitt Moon	Coosa County1901-02-03-04
Pitt Moon	Coosa County1901-02-03-04
Pitt Moon	Coosa County
Pitt Moon	Coosa County       1901-02-03-04         ————————————————————————————————————
Pitt Moon	Coosa County       1901-02-03-04         ————————————————————————————————————
Pitt Moon	Coosa County
Pitt Moon	Birmingham

John Motley	1990
Matthew MotleyH	Opelika2005-06-07
John L. MoultonE	Lindale, GA1945-47
E. Russell "Slick" MoultonE	1920-21-22
William P. MoultonE	Mobile1926
Otis MoundsTB	Ft. Lauderdale, FL1991-92-93-94
Brent MuellerNT	Fairfax, VA1998
Chad MuilenburgFB	Odessa, FL1989-90-91
Eugene MulhallT	Chicago, IL1950-51
Gordon Mummert	1952-53-54-55
Dexter MurphyDT	LaGrange, GA2000-01-02-03
John MurphyQB	Birmingham1981
Paul MusgroveTnr	Mobile1984-85-86
W.T. MusgroveC	Jasper1932-33-34
Leon MyersOT	Chickamauga, GA1958-59-60
	-

## Sam Nader.....QB Shreveport, LA ......1967 James Nall ......HB Birmingham .....1915-16 Alvin Nash ......LB Bessemer ......1989-90-91 Ricky Neal .....LB Daytona, FL .....1994-95-96-97 Mike Neel ......LB Birmingham ......1970-71-72 Rick Neel......S Birmingham.....1973-74-75 Richie Nell ......P Satsuma ......1989-90 Roman Nelsen ......FB Fairfax, VA ......1997-98 Edmund Nelson ......DT Tampa ......1978-79-80-81 L.L. Nelson ......QB Gadsden ......1926 Ted Neura.....T Brunswick, OH ......1952-53-54 Kirk Newell ......QB Dadeville .....1910-11-12 Douglas Newsome ......HB Winter Park, FL......1925 Bill Newton .....LB Fayette.....1971-72-73 Bob Newton ......DT Fayette......1971-72-73 J.B. Newton......T Greenville......1930 Bill Nichols ......RT Sylacauga ......1937-38-39 Lloyd Nix.....QB Kansas, AL ......1956-57-58 Patrick Nix ......QB Rainbow City ......1992-93-94-95 Paul M. Nix .....Mgr Kansas, AL .....1967-68 Antwoine Nolan ......CB Newnan, GA .....1996-97-98-99 A.S. Noble ......HB Tallassee ......1908-09-10 W.L. Noll ......HB Chattanooga, TN .....1900 Eugene Norman ......HB ......1945 Bryan Northcutt ......K/H Ft. Payne ......1995 Walter Northcutt ......Mgr Auburn ......1978-79-80 Clarence Norton......HB Clayton......1948-49 Dan Nugent ......TE Pompano Beach, FL ......1972-73-74

0	
Ben ObomanuWR	Selma2002-03-04-05
Richard O-Cain	Durant, MS1946
Neil O'DonoghuePK	Dublin, Ireland1975-76
Ralph O'GwynneHB	Selma1936-37-38
Ron O'NealFB	Atlanta, GA1981-82
D.D. O'RourkeFB	West Palm Bch., FL1935
Sammy OatesQB	Columbus, GA1970-71
J.B. OglesbyE	Georgia1892-93
Craig OgletreeLB	Barnesville, GA1986-87-88-89
G.B. OllingerE	Mobile1923-25
Rodney OllingerE	Mobile1918-19-20-21

Brian OsbornOT	Plant City, FL1991-92-93-94
Steve OsborneOT	Birmingham1963-64
Dave OstrowskiOT	Peru, IL1973-74-75-76
Jeff OstrowskiOT	Peru, IL1983-84
Dale OvertonWR	Hackleburg1988-89-90-91
Joe OvertonQB	Greenville, MS1961-62
Hunter OwensQB	Birmingham1944
James OwensFB	Fairfield1970-71-72
Michael OwensRB	Tuscumbia1999-00-01-02
Paul OwensTE	Birmingham1997

Р	
Ken PaduchOT	Hasborough Hts., NJ1957-58
J.M. PageB	Jefferson County1904-05-06
Terry PageFB	Mobile1971
W.G. PageE	Samson
Jonathan PalmerOG	Decatur, GA2003-04-05-06
Kenneth ParhamQB	Birmingham1984
John ParishMgr	Atlanta, GA1990
H.Bingham ParkE	LaGrange, GA1898
Orlando ParkerWR	Montgomery1991-92
Tate ParkerMgr	Macon, GA1989-90-91-92
W.D. ParkerQB	Ozark1930-31-32
Allan ParksQB	Jackson, MS1950-51
Jeff ParksTE	Gardendale1982-83-84-85
Keith ParksMgr	Birmingham1982-83-84-85
Mike ParksMgr	Auburn1985-86-87-88
John ParrishMgr	Lawrenceville, GA1992
James PartinQB	Chamblee, GA1963-64
•	Collierville, TN1997
John PassPK	
Phillip PateLB	Birmingham2000-01
Rob PateS R.H. PateFB	Birmingham1997-98-99-00
	Montgomery1930
Haygood PatersonG/E	Montgomery1903-04-05
Haygood Paterson, JrT	Montgomery1932-34-35
James PatersonE/B	Montgomery1902-03-05
Julius PatersonQB	Montgomery1932-33
Wallace PatersonE	Montgomery1907-08
William PatersonG	Montgomery1899-00
William W. PatersonC	Montgomery1925-26-27
Jim PattonSE	Oneonta1976-77
Edward PeakeQB	Pensacola, FL1927-28
James PearceG	Winfield1920-21-22
Marvin PearceT	Marion County1896-97
T.H. PearceG	Clinton1926-27
Gus PearsonE	Birmingham1938-39
Raymond PelfreyB	Portsmouth, OH1947
Morris PelhamT	Mabilep1898-99-00
Mike PeltonLB	Goshen1991-92-93-94
F.H. PendergastHB	Birmingham1913-14-15-16
Cencade PenningtonRB	Troy1996-97-98-99
George PentonG	Coosa County1905-06-07-08
John PentonG	Coosa County1897
George PeoplesFB	Tampa, FL1979-80-81
Mark PeraOL	Memphis, TN2000-01-02-03
Mike PerillardHB	Hollywood, FL1965-66-67
Beauford PerkinsDT	Prichard1984
E. Snow PerkinsHB	Calhoun County1893
Danny PerryTE/FB	Auburn2005-06-07
S.D. PetersonQB	Chattanooga, TN1922
George Petrie	1893
Jimmy PettusHB	Oxford1958-59-60
Raymond PhaganLB	Thomaston, GA1974-75-76
Jim PharrC	Fort Payne1942-43-46
Edward PhillipsLB	Thomasville1984-85-86-87
Jimmy "Red" PhillipsE	Alexander City1955-56-57



**	Carrollton, GA1931-32-33		Alexander City1921-22	-	D 1
	Inverness1912	•	Delta1920-21		Birmingham1953-54
	Valdosta, GA1989-90-91-92		Albany, GA2002-03-04-05		Langdale1934-35-36
•	Montgomery1988-89-90-91	•	Georgia	Lamar RogersDT	**
	Montgomery1902-03		Brewton1990-91-92-93	R.C. RogersG	Brewton
	Merritt Island, FL1990-91-92-93		Homewood1993-94-95	Robert W. RogersT	Gadsden
	Montgomery1982-83		Mobile	Stephen RogersTnr	Jackson, MS1988-89-90
	Atlanta, GA1958-59-60  Dothan1966-67-68	,	Pensacola, FL	W.A. RogersDB	Montgomery1971
	Northport1973-74-75	·			
	Pittsview1908-09-10		Birmingham	l '	Eastman, GA1985-86-87-88 Moultrie, GA1976-77-78-79
	Loachapoka2003-04-05	•	Auburn	1	Ft. Lauderdale, FL1976-77-78-79
	Columbus, GA1965-66-67		Hogansville, GA1954-55-56		Leeds1992-94-95-96
00	Cairo, GA1963-66-67		Eufaula1985-86-87-88	Courtney RoseS	Town Creek1997-98-99-00
	Birmingham1999		Nashville, TN1984	George RoseHB	Brunswick, GA1961-62-63
•	Summerville, GA1982-83-84-85	George RevingtonFB	Chattanooga, TN1916-17	Jimmy RoseG	Florence
	Marietta, GA1994-95-96-97	Bill ReynoldsMgr	Enterprise1982-83-84-85	' '	Venice, FL1986-87-88-89
	Birmingham1963-64-65	James A. ReynoldsFB	Manchester, GA1940-41-42	Junior RosegreenS	Ft. Lauderdale, FL2001-02-03-04
· -	Miami, FL1977-78-79	Jimmy ReynoldsFB	Rossville, GA1957-58-59	John RossHMgr	Tuskegee
	Warner Robbins, GA1984-85-86-87		Lafayette1976	Ronnie RossTE	Tuscaloosa1968-69-70
	Andalusia1984	'	Anniston1907-08-09	Steven RossOG	Nashville, TN2002-03-05
•	Athens, GA1945	•	McComb, MS1950		Montgomery1935-36
	Villa Rica, GA1998-99-00-01	Bob RhodesDE			Denham Spgs., LA1992-93-94-95
	Montgomery1946-47	Ken RiceOT	Bainbridge, GA1958-59-60		Montgomery1981
-	Prattville1984-85-86	Virgil Preston RiceMgr	Birmingham1941		Haleyville1983-84-85
•	Georgiana1997	Tony RichardsonFB	Daleville1990-91-92-93	Lemarcus RowellLB	Opelika2002
	Langdale1945	Jimmy RickettsC	Grove Hill1956-57-58	Todd RubleyQB	Davenport, IA1981
	Dora1955	•	Muscle Shoals2006-07	Bo RussellT	Birmingham1936-37-38
,	Birmingham1976-77-78	Obie Riddle	Goodwater1907-08	Erskine RussellE	Birmingham1946-47-48-49
•	Greenville1983-84-85-86		Jackson, MS1950-51		Birmingham1989-90-91-92
	Decatur2006-07		Ft. Pierce, FL1993-94-95-96	William Russell	Selma1924
•	Albany, GA1982		Montgomery1986-87-88-89		Cranberry Twp., PA2004-05-06
C	Waterproof, LA1956	Robert RigsbyMgr	Evergreen1966-67		, 1
	Opp1956-57	Frank RileyB	-		
	Eufaula1955-56-57	John RileySP	Abbeville1967-68-69	S	
	Felton, GA1961-62-63		Swansea, SC1977-78-79-80	Claude SaiaHB	Birmingham1952-53
•	Huntsville1960-61-62	·	Birmingham1980-81-82	Ed SaidlaThr	Auburn
Pat PrichardDE I	East Lansing, MI1983	•	Swansea, SC1994-95-96-97	Herman SalterFB/T	Hueytown1924-25
H.B. PrimT J	Jackson1930-31-32	Sam RivesH	Pelham2004	Steve SamelsonTnr	Orlando, FL1984-85-86-87
Damon PrimusDT I	Detroit, MI1992-93	Franklin Carlisle Rivings	1899	James D. SamfordG	Montgomery1917
E.A. PruettT I	Pine Hill1925-26	Mark RobbinsWR	Homewood1976-77-78-79		Montgomery1939-40-41
Roger PruettSP I	Pisgah1971-72-73	Ronnie RobbsFB	Chattanooga, TN1957-58		Albany, GA1967-68
	Pine Hill1919-22-23-24		Columbus, MS1968-69		Montgomery1915-16
Mike PucilloOG H	Brandon, FL1998-99-00-01	J.P. RobertsonB	Fayette1918		Somerville1914-15-16
Ryan PughOL I	Hoover2007	Robby RobinettTE	Columbus, MS1969-70-71	-	Columbus, GA2001
John Pummer	1974	Abe RobinsonC	Lawrenceville, GA1925		Mobile1961-62
Pete PummerDT M	Montgomery1969-70	Brian RobinsonSS	Ft. Lauderdale, FL1992-93-94		1976-77-78-79
John PurifoyHB M	Montgomery1895	Carey RobinsonC	Waverly1914-15-16-17		Roanoke1995
Jimmy PutnamOG H	Birmingham1960-61	Clifton RobinsonWR	Naples, FL1997-98-99-00	Frank SandersWR	Ft. Lauderdale, FL1991-92-93-94
Jim PyburnE I	Birmingham1953-54	Danny RobinsonCB	Atlanta, GA1983		Opp1999
Ralph PyburnE I	Birmingham1946-48-49	Derrick RobinsonLB	Denham Springs, LA1993-94		Oneonta1974-75
		Gerald RobinsonDE	Notasulga1982-83-84-85	Ronnie SandersMgr	Fort Payne1996-97
_		Henry RobinsonC	Brooklyn1911-12-13-14		Fairfield1954-55-56
R		John RobinsonTnr	Birmingham1982-83-84		Atmore1970-71-72
Harris RabrenLB	Andalusia1976-78-79	Jonathan RobinsonCB	Villa Rica, GA1983-84-85	H.O. SargentG	Jasper1896
	Union Springs1918	M. Ardath Robinson	Cullman1949	· -	Macon, GA1950-51
		Rusty RobinsonTnr	Monroeville1986-87-88	Durward SaulsDE	Macon, GA1968-69
	Bellamy1942	,			
	Bellamy1942 Woodbridge, VA1991	Tommy RobinsonMgr	Pell City1992	Aairon SavageDB	Albany, GA2006-07
Chaz RamseyOL N	'	Tommy RobinsonMgr Travaris RobinsonDB	Miami, FL1999-00-01-02	Aairon SavageDB Morris SavageOG	Albany, GA2006-07 Dora1957-58
•	Woodbridge, VA1991	Tommy RobinsonMgr Travaris RobinsonDB Todd RockTnr	Miami, FL1999-00-01-02 Forest Park, GA1986-87-88		Dora1957-58
•	Woodbridge, VA1991 Madison, MS2007 Homewood1987-88-89-90	Tommy RobinsonDB Travaris RobinsonDB Todd RockTnr David RockerDT	Miami, FL1999-00-01-02 Forest Park, GA1986-87-88 Atlanta, GA1987-88-89-90	Morris SavageOG Sidney ScarboroughQB	•
Eric RamseyCB H Jamoga RamseyWR I	Woodbridge, VA1991 Madison, MS2007 Homewood1987-88-89-90	Tommy RobinsonDB Travaris RobinsonDB Todd RockDT David RockerDT Tracy RockerDT	Miami, FL	Morris SavageOG Sidney ScarboroughQB Robert ScarbroughFB	Dora
Eric Ramsey	Woodbridge, VA       1991         Madison, MS       2007         Homewood       1987-88-89-90         Delray Beach, FL       2004	Tommy RobinsonMgr Travaris RobinsonDB Todd RockDT David RockerDT Tracy RockerDT Prechae RodriguezWR	Miami, FL	Morris SavageOG Sidney ScarboroughQB Robert ScarbroughFB	Dora
Eric RamseyWR I Jamoga RamseyWR I Jerry RandallC I Don RandolphE C	Woodbridge, VA       1991         Madison, MS       2007         Homewood       1987-88-89-90         Delray Beach, FL       2004         Bessemer       1982	Tommy RobinsonMgr Travaris RobinsonDB Todd RockDT David RockerDT Tracy RockerDT Prechae RodriguezWR Jim RoeOT	Miami, FL	Morris SavageOG Sidney ScarboroughQB Robert ScarbroughFB Carl SchlichT	Dora       1957-58         Atlanta, GA       1934-35-36         Troy       1952-53-54-55         Mobile       1928-29
Eric RamseyCB I Jamoga RamseyWR I Jerry Randall	Woodbridge, VA       1991         Madison, MS       2007         Homewood       1987-88-89-90         Delray Beach, FL       2004         Bessemer       1982         Gordo       1966	Tommy RobinsonMgr Travaris RobinsonDB Todd RockDT David RockerDT Tracy RockerDT Prechae RodriguezWR Jim RoeOT Carlos RogersDB	Miami, FL       1999-00-01-02         Forest Park, GA       1986-87-88         Atlanta, GA       1987-88-89-90         Atlanta, GA       1985-86-87-88         Tampa, FL       2005-06-07         Mauldin, SC       -93 -94 -95-96         Augusta, GA       2001-02-03-04	Morris SavageOG Sidney ScarboroughQB Robert ScarbroughFB Carl SchlichT Dick SchmalzSE	Dora       1957-58         Atlanta, GA       1934-35-36         Troy       1952-53-54-55         Mobile       1928-29         Birmingham       1969-70-71
Eric Ramsey         CB         F           Jamoga Ramsey         WR         I           Jerry Randall         C         F           Don Randolph         E         C           Jay Ratliff         DE/DT         V           David Rawson         FB         F	Woodbridge, VA       1991         Madison, MS       2007         Homewood       1987-88-89-90         Delray Beach, FL       2004         Bessemer       1982         Gordo       1966         Valdosta, GA       2001-02-03-04	Tommy RobinsonMgr Travaris RobinsonDB Todd RockDT David RockerDT Tracy RockerDT Prechae RodriguezWR Jim RoeOT Carlos RogersDB Dennis RogersDE	Miami, FL	Morris SavageOG Sidney ScarboroughQB Robert ScarbroughFB Carl SchlichT Dick SchmalzSE William SchulerE	Dora       1957-58         Atlanta, GA       1934-35-36         Troy       1952-53-54-55         Mobile       1928-29         Birmingham       1969-70-71         Birmingham       1941



Stan SealyMgr	Blakely, GA1988-89
Stacy SearelsOT	Trion, GA1984-85-86-87
Chris SearsOG	Cullman
Colin SearsOG	Russellville1998-99-00
Kevin SearsLB	Russellville2003-04-05-06
Jason SeehaferMgr	Oxford1989-90
Robert Seibert	Lancaster, IL
Rob SelbyOT	Birmingham1987-88-89-90
Geddes SelfG	Lewisburg1923-24-25
Clyde Sellers	1927
Gilbert SellersLB	Ramer1978-79-80
Kim SellersLB	Montgomery1974-75-76-77
Lee Mark SellersTE	Brewton1985-86-87-88
Mel SellersTnr	Opp1983-87
Scott SelmanP	Summerville, GA1983
Cary SennHB	Auburn1930-31-32
John SewellTnr	Bremen, GA1986-87-88-89
Leo SextonDE	Atlanta, GA1957-58-59
Tom ShackelfordFB	1931-32
J.G. Shackleford	1930
R.G. Shanks	1894
E. Shannon	1928
Mark SharpeTE	Wetumpka1996-97
Jimmy ShawMgr	Montgomery1985-86-87-88
Joe ShawDE	Birmingham1975-76-77
Shawn ShawLB	Pearson, GA1973-70-77
Richard SheaDT	Birmingham1988-89-90-91
	•
David ShelbyFB	Birmingham1971
Alton ShellHB	Georgiana1954-55
Chris ShellingSS	Columbus, GA1991-92-93-94
F.L. Sheridan	1924
E.C. Sherling	1918-19-20-21
W.G. Sherling	1910-11-12
John Shirey	1920-21-22
Mike ShireyC	Ft. Payne1980
Merrill ShirleyDB	Elba1967-68-69
Robert ShiverDS	Thomasville, GA2006-07
Ryan ShoemakerP	Birmingham2007
David ShortMgr	Birmingham1970
Tom ShottsE	Bexar1925-26-27
Mike ShowsSE	Chickasaw1967-68
Blake ShraderSS	Stevenson2005-06-07
Rob ShulerOT	Atlanta, GA1982-83-84-85
Brian ShulmanP	Brentwood, TN1986-87-88
Jimmy SidleQB	Birmingham1962-63-64
Arnold SilverbergT	Jacksonville, FL1944
Johnny SimmonsS	Childersburg, AL1970-71-72
Kendall SimmonsOL	Ripley, MS1997-98-00-01
Michael S. SimmonsE	New Brunswick, NJ1956-57-58
Stanford SimmonsFS	Ashland1999-00-01
Howard SimpsonE	Marietta, GA1961-62-63
	Marietta, GA1991-02-03
Jess SimpsonTE	
Donald SimsMgr	Talladega
Pat SimsDT	Ft. Lauderdale2006-07
Jim SirmansLB	Tifton, GA1972-73
John SistrunkRB	Cottonwood1976
Pelham SitzRB	1937-38
W.C. SitzT	Gadsden1922-23-24
James SivellG	Chipley, GA1935-36-37
Benny SivleyDT	Blountsville1971-72-73
Emmitt Sizemore	1917-18-20
Henry Skeggs	1898-99
Mike SkeltonOT	Tuscaloosa1976-77
	Opelika1978-79-80-81
Danny SkutackLB	-1
Danny SkutackLB Jim SkuthanOT	Leesburg1978-79-80
•	

Jake SlaughterLB/FB	Brentwood, TN2002-03-04-05
Jonathan SledgeFB	Birmingham1995
John Slone	1919
Brent SlusherTE	Pineville, KY2008
Harley SmalleyB	Birmingham1945
A. Champion Smith	1926
Alex SmithTB	College Park, GA1989-90-91-92
Brian SmithDE	Opelika1985-86-87-88
C.E. SmithE	Montgomery1938
Doug SmithDT	Bayboro, NC1982-83
E.R. Smith	1929
Fred SmithCB	Eufaula1991-92-94
Freddie SmithLB	Athens1976-77-78-79
George W. SmithMgr	Sheffield1930
Greg SmithTE	Auburn2000
Hal SmithWR	Gadsden1976
Harry Smith	1894-95
Henry Smith	1913
John SmithDT	Florence1975-76-77
Mark SmithDE	Vicksburg, MS1995-96
Mike SmithDB	Memphis1989
Nate SmithDT	Cairo, GA1994-95-96-97
Osmo SmithE	Chattanooga, TN1936-37-38
Robert SmithQB	Atlanta, GA1986-87
Rodgeriqus SmithWR	Snellville, GA2005-06-07
Sammy SmithTB	Dothan1968-69
Scott SmithTnr	Lineville1981-82-83-84
Tre SmithTB	Venice, FL2002-03-05-06
Whit SmithLB	Cordele, GA1998-99-00
Zac SmithQB	Birmingham1902-03
Zeke SmithG	Uniontown1957-58-59
W.T. Snapp	1923
Les SneadTE	Eufaula 1993
Denvard SnellT	Dothan1944-45-46-48
Ralph M. Snider	1918-19
Snitz Snider	1926-27
Terry SolomonLB	Cairo, GA1992-93-95-96
Paul SouthMgr	1977-78-79
Mayo SowellLB	Birmingham2001-02-03-04
Danny SpeignerOT	Montgomery1969-70-71
Jimmy SpeignerOG	Montgomery1968-69-70
Dudley SpenceQB	McComb, MS1951-52
Jackie SpencerHB	Montgomery1959
- 1	Tampa, FL
Scott SpencerMgr	Vernon1985-86
Takeo SpikesLB	Sandersville, GA1995-96-97
Leslie SpinksE	Thomasville1923-24-25
Pete SpinksT	Thomasville1926-27-28
Rob SpiveyTE	Ft. Walton, FL1973-74-75
E. Scott SpragueMgr	Birmingham1937
Joseph Miles Sprague	Ensley
Alex SpurlinSS	Opp1985-86
-	Орр1985
Ed SpurlinLB Scott StaceyDE	Prattville1994-95
Ron StallworthDT	Pensacola, FL1985-86-87-88
Steve StanalandDT	
Frankie StankunasS	Valdosta, GA1973-74-75 Live Oak, FL1988-89-90-91
Royden K. StanleyB	Chambers County1906
Greg StaplesS	Atmore1986-87-88
John SteadhamQB	Auburn
George SteedT	Sunny South1913-14-15
Andy SteeleOG	Birmingham1972-73-74
George StephensonOG	Hartselle
Craig StevensLB	Tallahassee, FL
Carl StewartRB	Alcoa, TN2004-05-06-07
Curtis StewartTB	Montgomery1985-87

Jack StewartB	Anniston1930-31-32
John StewartFB	Riceboro, GA1990
Joseph StewartHB	Montgomery1934-36
W.A. StickneyFB	Anniston1916
Andy StidfoleWR	Birmingham1988-89
Burt StilesG	Birmingham1917
Randy StokesOG	Tallassee1982-83-84-85
Gordon StoneDB	Pine Apple1985
David StoreyMgr	Ozark1971-72-73
Ron StoreyFB	Ozark1967-68-69
Tim StowersOL	Huntsville1977-78
Jimmy StrainC	Fairfield1954-55-56
Bradley StreitFB	Birmingham1909-10
G.W. StreitT	Birmingham1904-05
Ben StricklandC	Auburn1973-74-75
Bobby StricklandLB	Grand Bay1968-69-70
Paul StricklandTnr	Vestavia1988
Raymond StringerT	Highland Home1945
Jim Bob StriplinQB	Hartford1998
Alex StrongFB	Macon, GA1988-89
Francis StubbsHB	Douglas1918-19-20
Doug SuellT	Birmingham1967
Joe SullivanQB	Birmingham1980-81
Josh SullivanQB	Little Rock, AR2003
Pat SullivanQB	Birmingham1969-70-71
Patrick SullivanQB	Birmingham1993-94
Johnny SumnerLB	Cottonton1973-74
Manning SumnerLB	Birmingham1998
Shannon SuttleDE	LaFayette, GA1994-95-96-97
Mickey SuttonHB	Mobile1962-63-64
Ricky SuttonDE	Tucker, GA1989-90-91-92
Henry SweetB	Bessemer1924
James SwintonWR	Tucker, GA2006-07

#### т

T	
Marion TalleyFB	Decatur1931-32-33
Ben TamburelloC	Birmingham1983-84-85-86
Reid TankersleyTE	Wetumpka1998-00
Joe Tanory	Birmingham1970-71-72
Andre TarranceFB	Jacksonville, FL1991
Ben TateRB	Newark, MD2006-07
Walter TateDT	Decatur1989-90
Patrick TatumP	Sylvania2007
Roy TatumT	Flomaton1965-66-67
Brandon TaylorOT	Olive Branch, MS1998
Chris TaylorFS	Webb1983
Courtney TaylorWR	Carrollton2003-04-05-06
Doug TaylorDB	Opelika1981
E. TaylorHB	Phenix City1929-30
Greg TaylorWR	Opelika1987-88-89-90
Jason TaylorOG	Mobile1992-93-94-95
Larry TaylorDT	Ft. Lauderdale, FL1971-72
Marlon TaylorCB	Smiths Station1996-97
Ryan TaylorLB	Dublin, GA1995-96-97-98
Sean TaylorLB	Brooklyn, NY1994
Steve TaylorC	Atlanta, GA1972-73
Rick TelhiardDT	Mobile1973-74-75
Paul TerryOT	Decatur1954-55-56
F.J. ThagardT	Butler County1907
Steve ThaxtonMgr	Jacksonville, FL1964-65-66
J.H. ThigpenG	1912-13-14-15
Alex ThomasSS	Dothan1988-89-90-91
Ben ThomasDT	Ashburn, GA1981-82-83-84
Charles ThomasQB	Douglasville, GA1978-79-80-81
Dontarrious ThomasLB	Perry2000-01-02-03
Frank ThomasTE	Columbus, GA1986



I Thomas T	Monton 1040 41 42	Caaraa Vallana OT	Deltone El 2004	Indoor Walk	Ammistan 1001
	Montgomery1940-41-42 Columbus, GA1993-94-95-96	•	Deltona, FL2004	Jeff WeekleyOT	Anniston
	Plant City, FL1995	Jack Van YperenDB	Atlanta, GA1962-63-64 Ridgewood, NJ1970	Warren WeeksMgr	Geneva1932-83
	Mobile1983-84-85	*	Licking, MO1997-98	Eddie WelchDE	Columbus, GA1970-71-72
	Auburn		Henry County1895-96-97	Michael C. WelchE	Atlanta, GA1957
	Camden, SC1950-51-52	•	Brentwood, TN2003-04-05-06		Atlanta, GA1932-33-34
	Enterprise1990-91-92-93	•	Media, PA1949-50		Cordele, GA1998-99-00
	Enterprise1985-86-87-88		Dothan1926	·	Mobile2000-01-02-03
-	Statesboro, GA2004-05-06-07	Terry Vaughn	Dauphin Island1958	George WendlingHB	Birmingham1939-40
*	Tarrant1971	Willis VenableG	*		Morgan County1898
Carlos ThorntonLB	Holy Trinity1991-92-93	Jonathan VickersDB	Athens2006-07		1950
Jack ThorntonDT	Washington, GA1963-64-65	David VinsonDE	Red Bay1983	Ed WestTE	Leighton1980-81-82-83
Marshall ThomtonRB	Jonesboro, GA2002	Neal VinsonDE	Slocomb1985	Herschel WestE	Key1933
William ThorpeG	Aiken, SC1937-38-39	Matt VoglerQB	Tampa, FL1988	Willis WestE	Piedmont1944
Demetrius ThreattFB	Alabaster1983-84	Jim Von WylK	Akron, OH1989-90-91	Cleve WesterT	Albany, GA1956-57-58
Joe TiburziT	Chester, PA1950-51			Ricky WestbrookLB	Piedmont1979-80
Reynolds TichenorQB		147			Gadsden1984-85-87-88
Don TidwellOG		W		Hancie WhatleyE	Opelika1937
Travis TidwellQB/HB	· ·	Bill WaddailE	Elba1946-47-48	John WhatleyDE	Eufaula1957
Don E. Tillery	Phenix City1945	Troy Wagnon	1977	Wade WhatleyQB	Tuskegee1972-73
Allen TillmanQB	Newton, MS2000-01		Springville1962-63-64	George WheelerE	Madison County1897-98
•	Mobile1985-86-87-88		Bainbridge, GA1985	Jack WhighamMgr	Opp1982-86
Jay TimmermanThr	Theodore1990-91 Tallassee1978-79	•	Lavonia, GA1993-94	Brandon WhiteWR H.T. WhiteB	Birmingham
Don TimmonsRB		Gene WalkerLB			Colbert County1907
	Montgomery2000-01 Auburn1986-87-88		Powder Springs, GA1994	Parker WhiteD1	Theodore2000-01 Troy1952-53-55
Craig TindleMgr John TipperHB	Carbon Hill1934-35-36	Marion WalkerQB	Newbern1937-38	Stan WhiteQB	Birmingham1990-91-92-93
Clifford ToneyDB	Huntsville1977-78-79-80		Decatur, GA1999-00-01-02	Willie WhiteheadDE	Tuskegee1991-92-93-94
Sheldon ToomerHB			Darlington, SC1993	Joe WhittWR	Auburn
	Baton Rouge, LA2000-01-02-03	Sullivan WalkerHB	Montgomery1973	John WileyCB/S	Opelika1987-88-89-90
Jeremy ToungettOT	Olive Branch, MS1998-99-00		Ashburn, GA	Jonathan WilhiteCB	Monroe, La2005-06-07
Patrick TrahanLB	New Orleans2006		Birmingham1957	Don WilkesHB	Gainesville, FL1945
Raymond TrammellB	Comer1924		Nashville, TN2002-03-04-05	Herman WilkesOG	Swainsboro, GA1962
R.R. TrapaniE	Savannah, GA1944	Dennis WallaceS		Mark WilkinsonMgr	1971-72-73
U.L. TrapaniT	Savannah, GA1942	Ernest WallaceOT		Ron WilkinsonTnr	Tupelo, MS1988-89-90-91
John TrappHB	Tupelo, MS1917-18-19	James WallaceOG		D.V. WillettLE	Tallahassee, F1948-49-50
Tommy TraylorQB	Montgomery1968-69-70	Steve WallaceOT		Darryl WilksLB	Phenix City1979-80-81
Adlai TroneDB	Trussville1998-99	Johnny WallisHB	Birmingham1948-49-50	Antarrious WilliamsLB	Columbus, GA2002-03-04-05
Charlie TrotmanQB	Montgomery1977-78-79	Randy WallsS	Brundidge1972-73	Carnell WilliamsTB	Attalla2001-02-03-04
John TrotmanC	Troy1944-45	David WalshTnr	Bluff City, TN1984	Chette WilliamsLB	Douglasville, GA1983-84
	Montgomery1975-76-77	James WalshFB	Philadelphia, PA1954-55-56	Darrell WilliamsTB	Prichard1989-90-91
·	Montgomery2006-07	Bobby WaltonDT	Ft. Walton, FL1963-64-65	David WilliamsLB	Pensacola, FL1972-73-74
	Hoover2001-02-04		Fayetteville, GA1974-75		Chattanooga, TN1923-24-25
Howell TubbsQB	O .	Harry WardFB	Montgomery1973-74	0	Tuscumbia1931-32-33
		Luke WardQB	Bessemer1927		Valley1982-83-84-85
	Birmingham1949-50	Richard Ward	Birmingham1962-63-64		Columbus, GA2003-04
	Marion1924		Prattville2004		Andalusia
	Hoover2006 Tucamcari, NM1951-52		Powder Springs, GA1996-97-98		Greensboro1949-50-51 Lianerch, PA1940-41
·	Titus1995-96-97-98		Huntsville1984-85-86-87		1946-47
	Anniston1924-25-26		Jefferson County1905-06-07		Union Springs1993-94
	Vernon1927		Coal City1918-19-20 Marietta, GA1962-63-64	Kyle WilliamsMgr	Bessemer1983-84-85-86
Steve TurnerMgr	Birmingham1977-78-79		Birmingham1977-78-79-80	,	Evergreen1977-78-79-80
·	Chatom1982-83-84		Valdosta, GA1954-56-57		Douglasville, GA1980-81-82-83
•	Rome, GA1980-81-82		Birmingham1982-83-85	Ray WilliamsC	Birmingham1946-47
F.E. TuxworthQB	Lafayette1925-26-28	•	Marion1953	Rusty WilliamsRB	Moncks Corner, SC1996-97-98-99
			Dothan1957-58-59	Ryan WilliamsDB	Mobile2007
		•	Dover, DE1944	Travis WilliamsLB	Columbia, SC2002-03-04-05
U			Greenville1957-58-59	Tyreece WilliamsDB	Moss Point, MS1995-96-97
Keith UeckerOG	Hollywood, FL1978-79-81		Selma1988-89-90	William WilliamsHB	Georgia1894-95-96
	St. Petersburg, FL1986	Marcus WashingtonLB	Auburn1996-97-98-99	Larry WillinghamDB	Birmingham1968-69-70
	Huntsville1986	Pat WashingtonQB		Chester WillisFB	Gainesville, GA1979-80
•	Fayette1970-71	James WatkinsB		Horace WillisDB	Mabelton, GA2001-02
		Johnnie WatwoodE	Birmingham1926	James WillisLB	Huntsville1990-91-92
V		Bobby WeaverE	Talladega1947-48	Marcel WillisWR	Jacksonville, FL1999-00-01-02
Chris VacarellaQB/WR	Birmingham1973-74-75-76		Scottsboro1967-68-69		Pensacola, FL
	Melbourne, FL1968-69-70	James WebbHB	Lee County1902-03	BIII WIISONOT	Birmingham1946
•					



Bobby WilsonTB	Pensacola, FL1966-67-68
Chris WilsonSP	Gainesville, FL1972-73-74
David WilsonG	Jefferson County1892
Jerry WilsonE	Birmingham1956-57-58
John Wesley WilsonT	Goodwater1929
Jon WilsonDE	Haleyville1988-89-90-91
Robert L. WilsonHB	Pensacola, FL1966-67-68
Steve WilsonLB	Huntsville1970-72
Steve WilsonOG	Montgomery1984-85
William WilsonT	Fairfield1959-60-61
Thomas WingoQB	Birmingham1911
Warren WiseG	Clayton1939-40
George WolffT	St. Louis, MO1937-38-39
John Woller	1977-78-79
Billy WoodSE	Birmingham1975
Charles WoodDE	Heflin1976-77-78-80
Richard WoodQB	Lanett1958-59
Tim WoodLB	Polk1978-80
William C. WoodG	Wetumpka1930-31-32
William T. WoodG	Montgomery1923-24
Woody WoodallQB	Atlanta, GA1961-62-63
Bobby WoodruffLB	Lowndesboro1969
Charles W. WoodruffE	Jefferson County1906-07-08
Chris WoodsSE	Birmingham1980-81-82-83
Dave WoodwardOT	Cedartown, GA1959-60-61
Reggie WorthyWR	Gadsden1997-99-00
Joe WozniakT	Shenandoah, PA1944
Edward WrenFB	Talladega1915-16

A.Z. WrightFB	Lee County1893-94
Alexander WrightWR	Albany, GA1986-87-88-89
Dennis WrightCB	Lauderdale Lks., FL1989-90-91
G.H. WrightMgr	Auburn1949
E.L. WynnT	Ashland1921-22

Jeremy ZillsP	Town Creek1996-97-98
Greg ZippOL	Union City, TN1979-80-81
Mickey ZofkoHB	Melbourne, FL1968-69-70

Research on Lettermen's hometowns and positions compiled by former Auburn Media Relations student assistant Chris Bell.

F.R. Yarbrough, Jr	1929
F.R. Yarbrough, SrE	Georgia1898-99-00
Ron YarbroughLB	Columbus, GA1967-68-69
Ted YarbroughTB	Blakely, GA1992
Bruce YatesDT	El Paso, TX1963-64-65
Gusty YearoutLB	Birmingham1965-66-67
Tommy YearoutOG	Birmingham1969-70-71
W.T. YearoutFB	Dyersburg, TN1940
James A. YorkT	Dale County1907
Philip YostK	Auburn2001-02-03-04
Donnay YoungFS	College Park, GA2001-02-03-04
Larry YoungLB	Lakeland, FL1989-90
Leo YoungHB	1929

## Z

Justin ZappMgr	Brentwood, TN1992
Nathan ZappMgr	Brentwood, TN1989-90-92
Lee ZiembaOL	Rogers, AR2007

	All-Time Team Captains								
1892	Frank Lupton	1932	J. Hitchcock	1970	Ronnie Ross	1987	Aundray Bruce	ı	Alex Lincoln
1893	Tom Daniels	1933	R. Williams	1971	Pat Sullivan		Jeff Burger		Colin Sears
	R.T. Dorsey	1934	Mike Welch	1972	Mike Neel		Kurt Crain	2001	Kendall Simmons
1894	J.V. Brown	1935	Mutt Morris	1973	Benny Sivley		Stacy Searels		James Callier
1895	W.R. Shafer	1936	Walt Gilbert		Steve Taylor	1988	Rodney Garner	2002	Mark Brown
1896	W.R. Tichenor	1937	Lester Antley	1974	Mike Fuller		Tracy Rocker		Ben Nowland
1897	W.B. Stokes	1938	Bo Russell		Lee Gross		Benji Roland		Travaris Robinson
1898	G.N. Mitcham	1939	Milton Howell	1975	Liston Eddins		Brian Shulman	2003	Karlos Dansby
1899	A.H. Feagin	1940	Dick McGowen		Ed Butler		Lawyer Tillman		Jeris McIntyre
1900	D.S. Martin	1941	L. Cheatham	1976	Phil Gargis	1989	John Hudson		Dontarrious Thomas
1901	Henry S. Park	1942	Vic Costellos		Jeff McCollum		Win Lyle	2004	Ronnie Brown
1902	H.A. Allison	1944	C. Kuykendall	1977	Lynn Johnson		Craig Ogletree		Jason Campbell
1903	J.P. Paterson		T. Warrington		Rick Freeman		Quentin Riggins		Bret Eddins
1904	R.S. Reynolds	1945	C. Kuykendall	1978	William Andrews		Reggie Slack		Carlos Rogers
1905	Pete Lacey	1946	Jim Pharr		Donnie Givens	1990	James Joseph		Carnell Williams
1906	W.C. Whitner		S. McClurkin	1979	Charlie Trotman		David Rocker	2005	Ben Obomanu
1907	D.E. Wilkinson	1947	Harold Lannom		Harris Rabren		Lamar Rogers		Marcus McNeill
1908	Tom McClure	1948	Russell Inman	1980	James Brooks		Greg Taylor		T.J. Jackson
1909	W. Reynold	1949	Ralph Pyburn		Clifford Toney	1991	Corey Barlow		Travis Williams
1910	John Davis	1950	Jim McGowen	1981	Edmund Nelson		Teapot Brown	2006	Karibi Dede
1911	M.S. Bonner	1951	Ed Baker		Keith Uecker		Darrel Crawford		Ben Grubbs
1912	J.P. Major	1952	Lee Hayley	1982	Dennis Collier		Chris Jones		Will Herring
1913	Kirk Newell	1953	Vince Dooley		Mike Edwards		Bob Meeks		Courtney Taylor
1914	H.W. Robinson	1954	Jimmy Long		Bob Harris		Chad Muilenburg	2007	Cole Bennett
1915	Bedie Bidez	1955	Bob Scarbrough		Bishop Reeves	1992	Karekin Cunningham		Brandon Cox
1916	Lucy Hairston	1956	Jerry Elliott	1983	Dowe Aughtman		Bennie Pierce		Patrick Lee
1917	C. Robinson	1957	Tim Baker		Randy Campbell		Fred Baxter		Josh Thompson
1918	Ike Rogers	1958	Lloyd Nix		Donnie Humphrey		Chris Gray		•
1919	Pete Bonner	1959	Jackie Burkett		Lionel James		Doug Bell		
1920	E. Sizemore	1960	Ken Rice	1984	Gregg Carr	1993	Stan White		
1921	N.W. Caton	1961	John McGeever		Ed Graham		Randy Hart		
1922	J.B. Shirey		Don Machen		Mike Mann		Scott Etheridge		
1923	Rip Reagan	1962	None		Ben Thomas	1994	Frank Sanders		
1924	Fatty Lawrence	1963	Howard Simpson	1985	Lewis Colbert		Mike Pelton		
1925	M. Harkins		George Rose		Harold Hallman		Joe Frazier		
1926	Paul S. Turner	1964	Tucker Frederickson		Bo Jackson	1995	Game Captains		
1927	W.W. Paterson	1965	Game Captains		Pat Washington	1996	Game Captains		
1928	H.J. Carter	1966	Gusty Yearout		Gerald Williams	1997	Game Captains		
1929	H.J. Long		Tom Bryan	1986	Tommie Agee	1998	Game Captains		
1930	D. Harkins	1967	Gusty Yearout		Chip Powell	1999	Game Captains		
1931	J.D. Bush	1968	Loran Carter		Tom Powell	2000	Cole Cubelic		
	C. Davidson	1969	Mike Kolen		Ben Tamburello		Ben Leard		

# **All-Time Coaching Records**



## **Auburn All-Time Coaches' Records**

Coach Years	Tenure	Record	Pct.
Dr. George Petrie1	1892	2-2	.500
G.H. Harvey1	1893	2-0-2	.750
D.M. Balliet	1893	1-0	1.000
F.M. Hall1	1894	1-3	.250
John Heisman5	1895-99	12-4-2	.722
Billy Watkins 2	1900-01	6-3-1	.650
R.S. Kent1	1902	2-2-1	.500
Mike Harvey1	1902	0-2	.000
Billy Bates1	1903	4-3	.571
Mike Donahue18	1904-06, '08-22	99-35-5	.730
W.S. Kienholz1	1907	6-2-1	.722
Boozer Pitts	1923-24, '27	7-10-4	.429
Dave Morey	1925-27	10-10-1	.500
George Bohler2	1928-29	3-11	.214
John Floyd	1929	0-4	.000
Chet Wynne4	1930-33	22-15-2	.591
Jack Meagher9	1934-42	48-37-10	.558
Carl Voyles4	1944-47	15-22	.405
Earl Brown3	1948-50	3-22-4	.172
Ralph Jordan	1951-75	176-83-6	.675
Doug Barfield5	1976-80	29-25-1	.536
Pat Dye12	1981-92	99-39-4	.711
Terry Bowden6	1993-98	47-17-1	.731
Bill Oliver*1	1998	2-3	.400
Tommy Tuberville9	1999-current	80-33	.708

<sup>\*</sup>Bill Oliver coached the final five games of 1998 season after Terry Bowden resigned.

## **Auburn All-Time Top 10 Coaching Leaders** (BY VICTORIES)

Coach Years	Tenure .	Record	Pct.
1. Ralph Jordan25	1951-75	176-83-6	.675
2. Mike Donahue18	1904-06, '08-22	99-35-5	.730
Pat Dye12	1981-92	99-39-4	.711
4. Tommy Tuberville9	1999-current	80-33	.708
5. Jack Meagher9	1934-42	48-37-10	.558
6. Terry Bowden6	1993-98	47-17-1	.731
7. Doug Barfield5	1976-80	29-25-1	.536
8. Chet Wynne	1930-33	22-15-2	.591
9. Carl Voyles	1944-47	15-22	.405
10. John Heisman5	1895-99	12-4-2	.722

## **Auburn All-Time Top 10 Coaching Leaders** (BY WINNING PERCENTAGE)

Coach Years	Tenure	Record	Pct.
1. D.M. Balliet1	1893	1-0	1.000
2. G.H. Harvey1	1893	2-0-2	.750
3. Terry Bowden6	1993-98	47-17-1	.731
4. Mike Donahue18	1904-06, '08-22	99-35-5	.730
5. John Heisman5	1895-99	12-4-2	.722
W.S. Kienholz1	1907	6-2-1	.722
7. Pat Dye12	1981-92	99-39-4	.711
8. Tommy Tuberville9	1999-current	80-33	.708
9. Ralph Jordan25	1951-75	176-83-6	.675
10. Billy Watkins	1900-01	6-3-1	.650

## **Auburn All-Time Assistant Coaches**

Alley, E.H. "Herc," 1944-47 Allison, Rodney, 1993-98 Atkins, George, 1956-71 Atkinson, Professor, 1892

Barfield, Doug, 1972-75 Baskin, Weems, 1930 Blakeney, Larry, 1977-90 Beck, Dave, 1974-79 Beightol, Larry, 1976 Bernard, Charles, 1948-50 Bidez, Biddie, 1919 Borges, Al, 2004-07 Bowden, Tommy, 1980, 1990-96 Bradberry, Buck, 1955-65 Burns, Jack, 1979-80

Callaway, Neil, 1981-92 Campbell, Randy, 1992 Cannon, Jack, 1933 Casey, Bud, 1981-92 Chambless, Boots, 1934-46 Chizik, Gene, 2002-04 Christian, Tim, 1969-80 Connally, Joe, 1951-75 Crain, Kurt, 1993-95 Crowe, Jack, 1982-85

Daniel, James, 1981-92 Darrow, George, 1946-47 Davis, Paul, 1967-80, 1987-90 Dennis, Steve, 1985-92 Denson, J.V., 1907 Donahue, M.J., 1907 Dooley, Vince, 1956-63 Dunn, Don, 1999-08 Dupree, Sterling, 1936

Eaves, Joel, 1949-63 Edmondson, Larry, 1997-98 Elliot, Jerry, 1962-66 Ensminger, Steve, 2003-08

Fisher, Jimbo, 1993-98 Floyd, John "Red," 1929 Franklin, Tony, 2008 Freeman, Bobby, 1964-73

Garner, Rodney, 1993-95 Gaum, C.G., 1908-12 Gibbs, Alex, 1979-80 Gibbs, David, 2005 Gran, Eddie, 1999-08

Grant, Porter, 1933-35 Greer, Steve, 1972-78 Guy, Al, 1979

Hall, Wayne, 1981-95 Harkins, C.D. "Red," 1931-35 Harvey, Mike, 1893-1902 Hayley, Lee, 1963-66 Herring, Hal, 1953-65 Herring, Reggie, 1987-91 Hewlett, McCov, 1949-50 Hilyer, Jim, 1968-73 Hines, Jack, 1993-98 Hitchcock, Jimmy, 1933-46 Hobbs, Homer, 1951 Hollis, Ioe, 1979 Hutsell, Wilbur, 1933

James, Lionel, 1996-97 Jenkins, Pete. 1996-98 Jones, Tom, 1966-71 Jordan, Ralph, 1933-45 Kiley, Roger, 1930-33 Kinard, Billy, 1961-63 King, Jim, 1977-78 Knox, Greg, 1999-08

Lee, 1928 Levine, Dutch, 1908 Lolley, Phillip, 2000-03 Lorendo, Gene, 1951-75 Louiselle, W.C., 1916 Lovett, John, 1999-01

Marshall, Walter, 1948-50 Mazzone, Noel, 1999-01 McAllister, Sam, 1930-33 McCollum, Buddy, 1934-46 McFaden, Earl "Bull," 1930-33 McGowen, Dick, 1948-64 Mitchell, Sam, 1966-73 Morgan, Del, 1934-40 Morris, Pap, 1972-75 Moulton, Edward "Slick," 1928 Murphy, John, 1948-50 Muschamp, Will, 2006-07

Nall, Hugh, 1999-08 Neel, Mike, 1974-76 Newell, Kirk, 1916 Nix, Buddy, 1976-80

Oliver, Bill, 1966-70, 1996-98 Orgel, Frank, 1981-85

Pannunzio, Ioe, 1999 Papke, Mike, 1930-33 Penton, G.W., 1913-1915 Petrino, Bob, 2002 Pitts, J.E. "Boozer," 1919-22, 1925-27 Pray, 1913

Price, Terry, 1999-08 Propst, Shorty, 1944-47 Purvis, Chuck, 1945

Raye, Tommy, 1992 Rhoads, Paul, 2008 Roberts, J.D., 1961 Rose, George, 1972-75 Russell, Erk, 1958-62

Saia, Claude, 1964-75 Senn, C.L. "Shot," 1947-64 Shealy, Dal, 1977-78 Slaten, Ralph, 1948-50 Spinks, Buck, 1925-27 Streit, Bill, 1911 Sullins, S.E., 1979-80 Sullivan, Pat, 1986-91

Tichenor, Isaac, 1917-1919 Ticknor, R., 1916 Tolbert, Tyke, 1998 Trickett, Rick, 1993-98

Umbach, Arnold "Swede," 1944-47 Underwood, P.W., 1976-80

Wallace, Bobby, 1981-84 Waller, Charlie, 1951-54 Werner, "Pop," 1946 Whitt, Joe, 1981-2005 Wigham, Byrd, 1967-68 Williamson, John, 1949 Willis, James, 2006-08 Wilson, Bob, 1923 Wright, E.A., 1907

Young, Frank, 1971, 1974-90



# 1971 Heisman Trophy


# **Pat Sullivan**

QB • 6-0 • 190 • 3L • Birmingham, Ala.









## **SULLIVAN'S 1971 Game-by-Game Statistics**

		Rushing				Passing			Total	Avg. Gain
	Att.	Yds.	TD	Att.	Comp.	HI	Yds.	TD	Offense	Per Play
UT-CHATTANOOGA	3	-4	0	16	13	0	132	2	128	6.7
at Tennessee	5	0	0	31	14	0	154	0	154	4.2
KENTUCKY	3	12	0	25	16	2	253	2	265	9.4
SOUTHERN MISSISSIPPI	6	9	0	39	23	1	238	3	247	5.5
at Georgia Tech	3	-12	0	34	25	1	281	3	269	7.2
CLEMSON	5	26	0	31	15	3	204	1	230	6.4
FLORIDA	11	38	2	30	15	1	241	2	279	6.8
MISSISSIPPI STATE	4	25	0	24	13	1	140	3	165	5.7
at Georgia	6	-8	0	24	14	0	248	4	240	8.0
Alabama (B'ham)		-2	0	27	14	2	121	0	119	4.2
1971 Totals	<b>4</b> 7	84	2	281	162	11	2012	20	2096	6.3

## **SULLIVAN'S Career Highlights**


- Two-time All-American (1970-71)
- Led NCAA with 2,856 yards of total offense in 1970
- Led Auburn to three bowl games
- Threw for 351 yards in Gator Bowl win over Ole Miss
- Accounted for 71 TDs in three years (53 pass/18 rush)
- Twice named SEC Player of the Year (1970-71)

## **SULLIVAN'S Career Passing Statistics**

Year	G	Att.	Comp.	Yds.	Int.	TD
1969	10	257	123	1686	16	16
1970	10	281	167	2586	12	17
1971	10	281	162	2012	11	20
Totals	30	819	452	6284	39	53


## **SULLIVAN'S Career Rushing Statistics**

Year	G	Att.	Yds.	Avg.	TD
1969	10	56	205	3.6	7
1970	10	52	270	5.1	9
1971	10	47	84	1.8	2
Totals	30	155	559	3.6	18



# 1985 Heisman Trophy





# **Bo Jackson**

RB • 6-1 • 222 • 4L • Bessemer, Ala.







## **JACKSON'S 1985 Game-by-Game Statistics**

ATT	YDS	AVG	TD	LG	1st DOWN RUNS	OVER 10 YARDS	TD RUNS
SOUTHWESTERN LOUISIANA 23	290	12.6	4	76	10	6	7, 47, 76, 12
SOUTHERN MISSISSIPPI 30	205	6.8	2	34	9	4	2, 2
at Tennessee*	80	4.7	0	17	2	3	
OLE MISS 38	240	6.3	2	25	16	9	3, 3
FLORIDA STATE	176	5.9	2	53	9	3	54, 35
at Georgia Tech	242	7.6	1	76	9	5	76
MISSISSIPPI STATE	169	6.0	2	40	9	5	22, 4
FLORIDA**	48	3.0	0	12	3	1	
EAST CAROLINA 14	73	5.2	0	16	6	2	
at Georgia	121	6.4	2	67	4	2	67, 6
Alabama (B'ham)	142	4.6	2	20	4	2	7, 1
1985 TOTALS	1786	6.4	17	76	81	42	

<sup>\*</sup>Injured in third quarter \*\*Injured in second quarter

	JACKSON'S Career Rushing Statistics											
Year	G	Att.	Yds.	Avg.	TD	LG	Avg./Game					
1982	11	127	829	6.5	9	53	75.4					
1983	11	158	1213	7.7	12	80	110.3					
1984	6	87	475	5.5	5	53	79.2					
1985	11	278	1786	6.4	17	76	162.4					
Totals	39	650	4303	6.6	43	80	113.2					

## **JACKSON'S Career Receiving Statistics**

Year	No.	Yds.	Avg.	TD	LP
1982	5	64	12.8	0	43
1983	13	73	5.6	2	44
1984	4	62	15.5	0	21
1985	4	73	18.3	0	29
Totals	26	272	10.5	2	44

## **JACKSON'S Career Baseball Statistics**

Year	G	AB	R	H	Avg.	HR	RBI	SB
1983	26	68	14	19	.279	4	13	5
1985	42	147	55	59	.401	17	43	9
1986	21	69	21	17	.246	7	14	5
Totals	89	284	90	95	.335	28	70	19






# **1958 Outland Trophy**

# **Zeke Smith**

G • 6-2 • 215 • 3L • Uniontown, Ala.








Individual Defensive Statistics were not recorded in Zeke Smith's playing days. Here is his bio from the 1959 Auburn Football Media Guide, the season after he won the Outland Trophy:

ROGER DUANE (Zeke) SMITH—22—6-2—215—Sr.—Uniontown, Ala. ... Won Outland Award in 1958 as nation's most outstanding lineman ... Greatest guard in history of Auburn ... All-SEC and All-America in 1958 by unanimous choice ... Considered best line-backing guard in Dixie ... Selected to first-string All-America on following teams: Look Magazine, Associated Press, NEA, FWAA, Football Digest, Time Magazine, Sports Illustrated, Chicago Tribune, Coach and Athlete ... All-SEC on Associated Press and United Press International and SEC Lineman of the Year choice of Atlanta Touchdown Club and Birmingham Quarterback Club ... Lineman of the Week by the Associated Press for his play against Tennessee in 1958 season opener ... Led a Tiger defense which allowed the Vols no first downs and minus-33 yards total offense for the afternoon ... Third-string frosh center who was held out as a sophomore ... Came to Auburn as a slow-footed runner but worked hard to obtain powerful muscles and agility ... Has tremendous quickness, speed and power ... Plays left guard on offense but becomes middle linebacker on a five-man line, which Auburn uses 70 percent of the time ... Voted "Best Offensive Guard in SEC" by con-


ference coaches in 1958 ... Speed and quickness make him a natural on pulling and blocking ends (Auburn guards pull on about 80 percent of all plays) ... Drafted by Baltimore Colts following 1958 season as fourth draft pick despite having another year of eligibility ... Turned down \$15,000 to sign with Canadian League team because, as he said: "Auburn took me when no one else wanted me. I'm where I am today because of Coach Ralph Jordan and Auburn, and I believe I owe Auburn more than I could ever give" ... Education major.

OTHER CHARACTERISTICS OF ZEKE SMITH—Handsome blond with blue eyes ... Born on Sept. 29, 1936, at Walker Springs, Ala. ... Moved to Uniontown (Pop. 2,000) when he was six years old ... Unheralded as a high school fullback, he was not approached by another college ... Nicknamed "Zeke" by high school coach who said he ran like Zeke Bratkowski (Georgia's famed "Brat" averaged losing 200 yards rushing each year) ... First-string Scholastic All-America by the Peoples Encyclopedia Company ... Called, along with Lou Michaels of Kentucky, "The Greatest Lineman in the SEC in the past 10 years," by Georgia Tech's Bobby Dodd ... Will be always remembered by football writers who attended the Look Magazine party in New York for accepting the OUTLAND AWARD by saying, "Thank you gentlemen for this HEIS-MAN TROPHY ... I mean OUTLAND AWARD." Smith did this twice within 30 seconds ... Spent this past summer as assistant sergeant-atarms in Alabama Senate ... Pre-season All-SEC and All-America ... Married this summer.



# 1988 Outland and Lombardi Trophy





# **Tracy Rocker**

DT • 6-3 • 278 • 4L • Atlanta, Ga.







## **ROCKER'S 1988 Game-by-Game Statistics**


Solo	Asst.	Total	Sack-Yds.	TL-Yds.	FF	FR	PBU	CI	INT
KENTUCKY 0	2	2	0-0	0-0	1	0	1	0	0
KANSAS 0	0	0	0-0	0-0	0	0	0	0	0
TENNESSEE 5	9	14	2-10	1-7	1	0	0	0	0
NORTH CAROLINA 3	3	6	0-0	1-1	0	0	1	0	0
at LSU 4	6	10	0-0	1-4	0	0	1	0	0
AKRON 7	4	11	0-0	2-7	0	0	0	0	0
MISSISSIPPI STATE 7	3	10	0-0	2-7	0	0	0	0	0
at Florida10	6	16	0-0	3-7	1	0	0	0	0
SOUTHERN MISSISSIPPI 7	1	8	2-7	1-2	1	0	0	0	0
GEORGIA 7	4	11	0-0	1-1	0	0	1	0	0
Alabama (B'ham) 7	5	12	1-8	1-2	0	0	0	0	0
1988 TOTALS 57	43	100	5-25	13-38	4	0	4	0	0

## **ROCKER'S Career Highlights**

- First SEC Player to win both the Outland and Lombardi
- Two-time All-America (1987-88)
- Three-time All-SEC (1986-87-88)
- Made 48 career tackles behind the line of scrimmage
- Helped Auburn win a pair of SEC titles (1987-88)
- Led SEC down linemen in tackles as a freshman

## **ROCKER'S Career Defensive Statistics**

1 3	Year	Solo	Asst.	Total	Sack-Yds.	TL-Yds.	FF	FK	PBU	INT
]	1985	52	41	93	6-43	5-9	0	0	1	0
1	1986	46	40	86	7-58	4-8	1	0	4	0
] ]	1987	44	31	75	3-20	5-10	3	1	2	0
1	1988	57	43	100	5-25	13-38	3	0	4	0
7	<b>Fotals</b>	199	155	354	21-146	27-65	7	1	11	0





# **2004 Jim Thorpe Award**


# **Carlos Rogers**

CB • 6-1 • 194 • 4L • Augusta, Ga.









## **ROGERS' 2004 Game-by-Game Statistics**

Solo	Asst.	Total	Sack-Yds.	TL-Yds.	FF	FR	PBU	INT	
LOUISIANA-MONROE3	1	4	0.0-0	1-1	0	0	0	0	
at Mississippi State1	0	1	0.0-0	0-0	0	0	0	0	
LSU5	0	5	0.0-0	0-0	0	0	1	0	
THE CITADEL0	0	0	0.0-0	0-0	0	0	0	0	
at Tennessee3	1	4	0.0-0	0-0	0	0	1	0	
LOUISIANA TECH1	2	3	0.0-0	0-0	0	0	0	1	
ARKANSAS5	0	5	0.0-0	1-4	0	0	1	0	
KENTUCKY3	1	4	0.0-0	1-3	0	0	0	0	
at Ole Miss	0	5	0.0-0	0-0	0	0	2	0	
GEORGIA5	3	8	0.5-3	2-6	0	0	2	1	
at Alabama0	1	1	0.0-0	0-0	0	0	1	0	
vs. Tennessee	0	1	0.0-0	0-0	0	0	2	0	
vs. Virginia Tech 5	1	6	0.0-0	0-0	0	0	0	0	
2004 TOTALS37	10	47	0.5-3	5-14	0	0	10	2	

## **ROGERS' Career Highlights**

- Consensus All-American in 2004
- Named to the 2004 Coaches' All-SEC First-Team and Associated Press All-SEC First-Team
- Named to the 2001 Freshman All-SEC Team
- • Named to the 2001 The Sporting News Freshman All-America Second-Team

## **ROGERS' Career Defensive Statistics**

Year	Solo	Asst.	Total	Sack-Yds.	TL-Yds.	FF	FR	PBU	INT
2001	46	12	58	0.0-0	0-0	0	1	12	0
2002	34	14	48	0.0-0	2-2	0	0	9	4
2003	17	12	29	0.0-0	1-1	0	1	9	1
2004	37	10	47	0.5-3	5-14	0	0	10	2
Totals	134	48	182	0.5-3	8-17	0	2	40	7







#### JIMMY HITCHCOCK

The "Phantom of Union Springs," Jimmy Hitchcock became Auburn's first All-American in 1932. He was an offensive triple threat as a passer, runner and punter who led Auburn to the 1932 Southern Conference Championship. Against Tulane in 1932 Hitchcock returned an interception 60 yards for an Auburn touchdown and later returned an errant punt snap 63 yards for a second score. Duke head coach Wallace Wade said, "Hitchcock is the finest all-around back ever to play against any of my teams." Hitchcock also received All-America honors in baseball and played briefly in the Major Leagues after leaving Auburn.



#### WALTER GILBERT

Auburn's only three-time All-American, Walter Gilbert played center on the 1934, 1935 and 1936 teams. Known as one of the first "roving centers," he also excelled at linebacker. Then Auburn assistant Ralph Jordan described Gilbert "as possibly the greatest linebacker-center in the history of Southern football." Gilbert became a member of the National Football Foundation Hall of Fame in 1956. Since 1981, Auburn University has issued the Walter Gilbert Award to Auburn athletes who have distinguished themselves through achievements after graduating from Auburn.




## MONK GAFFORD

With 1,414 career rushing yards, Gafford averaged 6.4 yards per carry and was named SEC Player of the Year by the Birmingham Quarterback Club in 1942. Coach Bernie Moore of LSU called Gafford "the best back the SEC had seen in the last 10 years." A great punter and fine defensive player, he will be best remembered for his performance in the 1942 Georgia game. Gafford had 119 yards on 21 carries and returned three punts for a total of 92 yards leading the Tigers to defeat the No. 1 Bulldogs, 27-13.




## TEX WARRINGTON

As Auburn's second center to win All-American honors, Tex Warrington was known for his love of contact and ability to size up situations on the field. He was a determined and dedicated blocker as well as a talented linebacker. Warrington was named All-American by the NCAA Guide in 1944.




TRAVIS TIDWELL

As a freshman in 1946, Travis Tidwell led the nation in total offense with 1,715 yards. His 3,280 career offensive yards set and held the Auburn record for two decades. Tidwell was a leader on offense and defense Chosen as a Williamson All-American, he was virtually singlehandedly responsible for Auburn's 14-13 victory over Alabama in 1949. After his successful tenure at Auburn where he also lettered in baseball, Tidwell went on to play for the New York Giants in 1950 and 1951.




JIM PYBURN

During his sophomore year Jim Pyburn caught 25 passes for 379 yards and three touchdowns. One year later he had 28 receptions for 460 yards and two touchdowns. He once held the Auburn record for yards by a receiver in a season. Coach Ralph Jordan said, "We have a passing attack ... just throw the ball in Pyburn's direction." Pyburn was named All-American after his junior year and passed up his senior season to play professional baseball. After playing with the Baltimore Orioles, Pyburn returned to SEC football as an assistant coach at the University of Georgia.



JOE CHILDRESS

Joe Childress was a threat as both a fullback and a placekicker for the 1953-1955 squads. He led the team in rushing as a junior with 836 yards on 148 carries. His top game in his Auburn career came against fifth-ranked Miami in 1954 when he gained 164 yards on 29 carries as Auburn won 14-13. Childress was selected MVP in the 1954 and 1955 Gator Bowls and was also selected All-SEC in those years. Childress was named All-American by the Football Writers of America in 1955. After leaving Auburn, Childress played in the NFL for 10 years with the Chicago and St. Louis Cardinals.



FRANK D'AGOSTINO

A quick, powerful tackle and explosive blocker, Frank D'Agostino made four All-America teams as a tackle including the Associated Press team in 1953. He was known for his ability to block at the point of attack and was a talented downfield blocker. Regarded as one of the quickest tackles to ever play in the SEC, D'Agostino was a first-team All-SEC selection in 1953 and 1955. Following his tenure at Auburn, he returned home to Philadelphia and played briefly with the Philadelphia Eagles.






#### **FOB JAMES**

After gaining 879 yards on 123 carries in 1955 including 178 against Chattanooga, Fob James held the record as Auburn's all-time leading rusher with 1,913 yards. His record stood for 21 years. James was named All-American by Movietone News and International News Service in 1955. He was also selected SEC Back of the Year by the Atlanta Touchdown Club the same year. James later served as Alabama's governor from 1979-1983 and again from 1995-1999.




## JIMMY PHILLIPS

Jimmy Phillips is one of Auburn's most celebrated All-Americans, making 11 All-America teams in 1957. He averaged 23.8 yards per reception and caught four touchdown passes that year. Phillips led the SEC in receiving in 1956 with 23 receptions for 383 yards and four touchdowns. In 1955, he was named the SEC's Sophomore of the Year and was named national Lineman of the Week for his performance in Auburn's 14-12 victory over Georgia Tech, Auburn's first win over the Yellow Jackets in 15 years. Phillips was later an all-pro receiver for the Los Angeles Rams and Minnesota Vikings and led the NFL in receiving in 1961.



#### ZEKE SMITH

In 1958, Zeke Smith won the Outland Trophy given to the nation's top lineman and was selected as an All-America guard. He was the ringleader of a Tiger defense that held Tennessee to minus-33 yards offense and no first downs. Smith was named All-SEC later that year. Bobby Dodd, then Georgia head coach, called Smith and Kentucky lineman Lou Michaels "the greatest lineman in the SEC in the past 10 years." After leaving Auburn, Smith played professional football for the Baltimore Colts and New York Giants. Since 1977, Auburn has presented the Zeke Smith Award to the team's defensive Player of the Year.



#### **JACKIE BURKETT**

Though he played college baseball and basketball, Jackie Burkett will be remembered as one of Auburn's greatest centers. Burkett and Zeke Smith combined to give Auburn some of its greatest line play in history. He was named top center and linebacker by SEC coaches in 1958. Selected All-American in 1958 and 1959, Burkett captained the 1959 team and called defensive signals during his three-year varsity career.



#### **KEN RICE**

Ken Rice was a two-time All-American lineman, making two All-America squads in 1959, then becoming a consensus All-American in 1960. He was voted the SEC's best offensive lineman as a junior and senior, and was named the league's top defensive lineman as a senior. He was also named to the SEC's All-Sophomore team as a tackle despite playing behind All-SEC selection Cleve Wester in 1958. Rice, a first-round draft pick by both the AFL and NFL, was an All-Pro in his rookie year with the Buffalo Bills.




#### **ED DYAS**

Ed Dyas swept All-America honors in football and scholastics in 1960. He set an NCAA record for most field goals in a season with 13. Auburn won four SEC games in 1960 with Dyas field goals. He was also a standout player at linebacker and fullback and concluded his career as Auburn's sixth all-time leading rusher with 1,298 yards. He finished fourth in the Heisman Trophy balloting in 1960 and was selected captain of the 1960 Scholastic All-America team.



## JIMMY SIDLE

Jimmy Sidle became the first quarter-back to lead the nation in rushing with 1,006 yards in 1963. He also led the SEC in offense with 1,712 yards and completed 53-of-136 passes for 706 yards and five touchdowns. After leading Auburn to a 9-1 season and an Orange Bowl bid, he was selected All-American in 1963. Due to a shoulder injury in the 1964 season opener against Houston, he was forced to move to tailback and saw limited playing time that year.



## TUCKER FREDERICKSON

Tucker Frederickson was described by Coach Ralph Jordan as "the most complete football player I have seen in the 38 years I have been connected with the game." He was a consensus All-American and was Player of the Year in the South in 1964. An outstanding full-back and defensive back, Frederickson ended his Auburn career with 100-yard games against Georgia and Alabama. He was also a two-time winner of the Jacobs Blocking Trophy. Frederickson finished sixth in the Heisman balloting in 1964 and was the first player picked in the NFL draft by the New York Giants.





#### JACK THORNTON

As the leader of Auburn's 1964 defense which was ranked first in the nation, Jack Thornton was a first-team All-SEC defensive tackle. He started at offensive and defensive tackle on the 1963 Orange Bowl team. In 1965, he repeated as All-SEC and was selected All-American by Newspaper Enterprises Association. Thornton also led Auburn in interceptions that year, one of which led to the tying touchdown against Tennessee in a 13-13 deadlock.



After playing as a running back and quarterback, Bill Cody made his mark as a linebacker. In 1963, he was a unanimous selection for the All-SEC sophomore team. He was a first-team All-SEC linebacker and made the All-SEC academic team in 1964 and 1965. He played on two bowl teams for Auburn including the Orange Bowl in 1963 and the Liberty Bowl in 1965.



#### FREDDIE HYATT

Auburn's leading wide receiver for three consecutive seasons, Freddie Hyatt shattered all Auburn receiving records in 1967. That year he caught 34 passes for 553 yards and six touchdowns. In Hyatt's junior year he caught four touchdown passes of over 30 yards, with three accounting for winning touchdowns. He was selected All-American by The Football News in 1967. Following his senior year, he played in the Blue-Gray, Senior Bowl, Coaches' All-America and College All-Star games becoming the first player in Southern football history to have that distinction.



#### DAVID CAMPBELL

A two-time All-SEC defensive tackle, David Campbell was selected a firstteam NEA All-American in 1968. Also in that year, Campbell was twice an Associated Press Southeastern Lineman of the Week, Sports Illustrated Lineman of the Week and was named Most Valuable Lineman in Auburn's 34-10 Sun Bowl victory over Arizona. He will be forever remembered for his spectacular play against Miami that year, leading Auburn to a 31-6 win over the fifthranked Hurricanes.



## **BUDDY McCLINTON**

Buddy McClinton is Auburn's all-time career interception leader with 18. In 1969, McClinton intercepted nine passes, an Auburn record, and was named to seven All-America teams as a safety. He started every game in his career. McClinton intercepted three passes, returning one for a touchdown and was selected the Most Valuable Player in Auburn's 1968 Sun Bowl win over Arizona.



#### LARRY WILLINGHAM

Another consensus All-America defensive back, Larry Willingham made eight All-America teams in 1970. He intercepted 11 passes in his Auburn career, including seven in 1969. He picked off four passes in 1970 and returned one 52 yards for a touchdown in Auburn's 36-23 upset of Tennessee. His first college punt return was 70 yards. Willingham played professionally for the St. Louis Cardinals of the NFL and Birmingham of the WFL



## **PAT SULLIVAN**


Auburn's first Heisman Trophy winner in 1971, Pat Sullivan changed the face of Auburn football and broke many SEC and NCAA records along the way. He was a two-time All-American in 1970 and 1971. In 1970, he was the NCAA total offense leader with 2856 yards and set an NCAA record for most yards per play with 8.57. Sullivan also tied an NCAA record for most touchdowns responsible with 71. In his career, Sullivan threw 817 passes and completed 454 for 6,284 yards and 53 touchdowns. Former Alabama head coach Paul "Bear" Bryant said of Sullivan, "He does more things to beat you than any quarterback I've ever seen."



## **TERRY BEASLEY**

Georgia coach Vince Dooley described Terry Beasley as "a boy wonder" after his performance that riddled the Georgia secondary for 130 yards and two touchdowns in 1971. For his career, Beasley, an All-American in 1970 and 1971, caught 141 passes for 2,507 yards and 29 touchdowns. He led the SEC in scoring with 72 points in 1970. He also led the SEC in receiving that year with 52 receptions for 1,051 yards. As a senior, he caught 55 passes and scored 12 touchdowns. Beasley was named the College Pass Receiver of the Year by the Columbus, Ohio Touchdown Club following his senior season.





## **MIKE FULLER**

An All-American defensive back in 1974, Mike Fuller was one of Auburn's all-time leading punt returners. He returned 30 punts for 502 yards and three touchdowns in 1974, which ranked him fourth in the nation. Also in 1974, Fuller returned two punts for touchdowns in a 52-6 rout of Chattanooga and returned a punt 52 yards for a touchdown in Auburn's 24-20 win over Mississippi State. During his junior year, 1973, fuller was second in the nation in punt returns averaging 19.1 yards. After leaving Auburn, he played with San Diego and Cincinnati of the NFL and Birmingham of the WFL.



#### **KEN BERNICH**

Ken Bernich was a consensus All-America linebacker in 1974. He was a member of the Associated Press, Walter Camp and Kodak-Coaches All-America teams. In 1974, he was Auburn's second leading tackler with 94. Bernich led Auburn in tackles as a sophomore and junior and was captain of the 1975 Senior Bowl team.



## **NEIL O'DONOGHUE**

Neil O'Donoghue's 57-yard field goal against Tennessee in 1976 still remains tied the record for the longest field goal in Auburn history. In 1975, the soccer player from St. Bernard College transferred to Auburn and played in only the third college football game he had ever seen. In his first collegiate season, O'Donoghue connected on nine-of-10 field goal attempts from inside the 43. He was an excellent long-range kicker and made a 54-yarder against Mississippi State and another for 53 yards against Virginia Tech in 1975. In 1976, he made three attempts of over 50 yards and was named All-American by the Football News.



#### KEITH UECKER

A four-year offensive line starter, Keith Uecker started his first three years at offensive tackle then moved to guard his senior year. He won Auburn's Ken Rice Award twice, given to Auburn's Outstanding Offensive Lineman. As cocaptain of Pat Dye's first Auburn team, Uecker made the Mizlou All-American team in 1981. He also played in the Blue-Gray and Senior Bowl all-star games. After his tenure at Auburn, Uecker played for the Denver Broncos.



#### **BOB HARRIS**

Along with Tucker Frederickson, Bob Harris is recognized as the best defensive back in Auburn history. Like Frederickson, Harris' forte was run support. In 1981, he made 118 tackles, third best on the squad. In 1982, he was again Auburn's third leading tackler with 94. His top game came against Alabama in 1982 when he intercepted two passes. Harris' first interception set up a touchdown and the other preserved Auburn's first win over Alabama in 10 years.



## DONNIE HUMPHREY

Donnie Humphrey was the first fiveyear letterman in Auburn history. He was an All-SEC performer in 1981 and was Auburn's second leading tackler that year with 121. Touted for All-America honors in 1982, he was injured in Auburn's second game versus Southern Mississippi and was allowed to return for a fifth year. In 1983, Humphrey was a big-play maker on Auburn's SEC and Sugar Bowl championship squad. He was All-SEC and was selected a WTBS All-American in 1983.



## **GREGG CARR**

As Auburn's leading tackler for three seasons, Gregg Carr was the SEC's most honored athlete in 1984. As a senior, he was a consensus All-American, National Football Foundation Scholar-Athlete and one of the NCAA's Top Five Student-Athletes. Carr was nominated for the Lombardi Award in 1984. A three-time All-SEC selection and a four-time Academic All-SEC team member, he was Auburn's leading tackler as a sophomore and junior and the second leading tackler as a senior. After his Auburn career, Carr played briefly with the Pittsburgh Steelers.



## **BO JACKSON**

Bo Jackson is recognized as one of the greatest players to ever play college football. The winner of the 51st-annual Heisman Trophy as the outstanding college football player in America in 1985, Jackson holds virtually every rushing record in the Auburn book. The two-time All-American and three-time All-SEC selection is the Tigers' all-time leading rusher and scorer and the only Auburn back to ever rush in excess of 4,000 yards in a career. He was only the third back in SEC history to do so. Jackson lettered in football, baseball and track at Auburn. He signed a professional baseball contract with the Kansas City Royals.





## **LEWIS COLBERT**

Regarded as one of the best punters in Auburn history, Lewis Colbert was a first-team All-America selection by Kodak. He finished his career as Auburn's record holder for career punts and career yardage. In 1985, his senior season, he led the SEC in punting with a 45.8 yard average. Colbert was known for his long punts including a 77-yarder against Southwest Louisiana in 1985. He also punted the ball inside the opponent's five-yard line on six occasions during his senior season. Colbert walked on at Auburn and overcame a club foot in becoming an All-American.




## **BEN TAMBURELLO**

A finalist for both the Outland Trophy and Lombardi Award in 1986, Ben Tamburello was a unanimous All-America selection as a senior and made The Football News All-America squad as a junior in 1985. He anchored an offensive line that led the league in rushing with a 312.5 yards per game average. An All-SEC and Academic All-SEC selection as well, Tamburello blocked for Heisman Trophy winner Bo Jackson and All-America tailback Brent Fullwood during his Auburn career. He established himself as one of the outstanding offensive linemen in the country and, perhaps, in Auburn history.



## **BRENT FULLWOOD**

A unanimous All-America and All-SEC selection in 1986, Brent Fullwood rushed for 1391 yards on 167 carries and scored ten touchdowns as a senior. His senior-season total was first in the SEC and the secondbest single season total in Auburn history. His 8.3 yards per carry average led the nation in 1986 and placed him sixth on the Heisman Trophy ballot. Also during his senior year, Fullwood received the Wally Butts Memorial Award given to the best offensive back in the Southeast. He ended his career with 2,789 yards, fourth on the Auburn all-time rushing list. He went on to a short NFL career with the Green Bay Packers and the Cleveland Browns.




## AUNDRAY BRUCE

He was the first pick in the 1988 NFL draft, going to the Atlanta Falcons. He was a three-year starter at Auburn making the Walter Camp, Scripps-Howard and Kodak Coaches All-America teams as a senior and All-SEC in 1986 and 1987. Bruce gave what might be Auburn's best defensive performance ever against Georgia Tech in 1987, intercepting three passes, returning one 45 yards for a touchdown, causing a fumble that was recovered in the end zone for another Auburn touchdown, recording three quarterback sacks, recovering one fumble and accounting for an additional nine tackles.




## **KURT CRAIN**

Described by Coach Pat Dye as having "linebacker personality," Kurt Crain led Auburn in tackles in 1986 and 1987, making the Associated Press All-America team in 1987. Known for his kamikaze style, he led the team in interceptions in 1987 with five. Crain, a transfer from Memphis State, had 324 tackles during his Auburn career, four sacks, seven interceptions and three fumble recoveries. He was a two-time All-SEC selection in 1986 and 1987 and was the team's on-field leader those vears as well.



#### STACY SEARELS

Stacy Searels was one of the most versatile offensive linemen in Auburn history. When the Tigers were setting records with Heisman Trophy winner Bo Jackson and All-American Brent Fullwood, Searels was one of Auburn's best run blockers. When Auburn went to a more pass oriented offense in 1987, Searels was one of Auburn's best pass blockers as well. A three-year starter at tackle, he was All-SEC in 1986 and 1987 and an AP and Football News All-American in 1987. Searels was a fourth round pick in the NFL draft, going to San Diego.



## TRACY ROCKER


As a premier player for the nation's topranked defense, Tracy Rocker made history in 1988 when he became the first player from the SEC to win both the Outland Trophy and Lombardi Award. Rocker was a three-time All-SEC player at defensive tackle and a two-time All-American. He had 100 tackles in his Lombardi-Outland season and recorded 354 tackles in his four-year career. 48 of which were behind the line of scrimmage. Rocker led the SEC in tackles by a down lineman as a freshman in 1985. He made All-SEC as a sophomore and junior and made the Football Writers, Walter Camp, Scripps-Howard and Football News All-America teams as a junior.



## WALTER REEVES


Walter Reeves made The Sporting News All-America team in 1988, capping a four-year career that ranks as one of the greatest tight end careers in Auburn history. Reeves consistently graded in the 90s as a blocker and was also a clutch pass receiver. His ability to carry wouldbe tacklers with him resulted in many crucial first downs for Auburn. Reeves was a second-round NFL draft pick by the Phoenix Cardinals.






#### BENJI ROLAND

Benji Roland anchored the Auburn defensive line for four years, 1985-88. His ability to control the middle of the line from his noseguard position was a big factor in Auburn's 1988 SEC Championship run when the Tigers led the nation in total defense, rushing defense and scoring defense. Roland played briefly with the Tampa Bay Buccaneers after leaving Auburn.



#### ED KING

Ed King became the third player in Auburn history to be named an All-American as a sophomore when he was named to the Scripps Howard, Walter Camp and Football News All-America teams in 1989. He was a consensus All-America selection in 1988 and passed up his senior season to enter the 1991 NFL draft. He was a second round draft pick by the Cleveland Browns.



#### CRAIG OGLETREE

As the cornerstone of the Auburn defense, Craig Ogletree led the 1989 SEC champions in sacks with 11 for minus-62 yards. His 113 tackles included 14 behind the line of scrimmage. His big play ability contributed to Auburn's three straight SEC championships from 1987 through 1989. Ogletree was named to *The Sporting News* All-America team in 1989. Ogletree had a brief stint with the Cincinnati Bengals after leaving Auburn.




#### DAVID ROCKER

A Lombardi finalist in 1990, David Rocker joined his brother Tracy in becoming Auburn's All-Americans from the same family. Rocker made the Walter Camp and Kodak Coaches All-America teams in 1990. He was a consensus All-SEC player in 1989 and 1990 and went on to a three-year NFL career with the Los Angeles Rams.




## **WAYNE GANDY**

Wayne Gandy anchored the Tigers' 1993 offensive line that paved the way to the program's first 11-0 season. He played 708 of the 800 snaps during the undefeated season. The finalist for the Outland Trophy was selected to the Scripps Howard, Football Writers and Associated Press All-America teams. Gandy started 31 consecutive games and was a consensus All-SEC offensive tackle. Equally effective in pass protection and run blocking, Gandy did not allow a sack during the 1993 campaign, grading 80 percent for the season. Gandy was a first-round NFL draft pick by the Los Angeles Rams.




## **TERRY DANIEL**

Terry Daniel earned consensus All-America and All-SEC honors as a junior following the best season ever by an Auburn punter. He finished the 1993 season with a 46.9 yards per punt average, ranking him second in the nation. Daniel booted 16 punts of more than 50 yards, three of more than 60 yards as well as a career-long punt of 71 yards. Daniel was more than just a distance punter. He landed 11 punts inside opponents' 20-yard line, including a 49-yard effort against Alabama that was downed at the 6-yard line and led to an Auburn safety.



## **BRIAN ROBINSON**


With eight interceptions his junior year, Brian Robinson led the SEC and placed second in the nation. He is Auburn's career record holder with three interception returns for touchdowns. Robinson was a consensus first-team All-American and ended his career with 13 interceptions. He will always be remembered for his performance in the 1994 Florida game where he intercepted three passes, one of which set up the game-winning drive in Auburn's 36-33 win over the first-ranked Gators.



## FRANK SANDERS


After leading the SEC in receiving yards per game and breaking Auburn's single-season record for receptions, Frank Sanders was named first-team All-America by Associated Press, the Football Writers of America and Scripps Howard. He caught 58 passes for 910 yards and seven touchdowns during his senior year. A consensus All-SEC selection, Sanders finished his Auburn career second in total receptions with 121, receiving yardage with 1,998 and receiving touchdowns with 15. He was a second-round draft pick by the Arizona Cardinals.





## **CHRIS SHELLING**

Chris Shelling was a first-team All-America selection by Football Writers and Scripps Howard in 1994. He started at both corner and safety during his fouryear career. Shelling was one of three finalists for the Thorpe Award given to the top defensive back in the nation. His senior year, he led Auburn defensive backs with 96 tackles and was second on the team with 61 solo stops. He recorded two sacks that year and made three interceptions and gained 65 yards in interception returns. His performance in the 1994 LSU game with 18 tackles and a fumble recovery for a touchdown earned him SEC Player of the Week honors.



## VICTOR RILEY

Prior to his senior season, Victor Riley was rated by The Sporting News as one of the top six offensive tackles in the nation and was a pre-season All-SEC selection. His senior year, he was chosen as a first-team Coaches' All-American and was a consensus All-SEC pick. Riley started 34 games at either tackle or guard, including eight as a true freshman. He led the team with 13 pancake




## **TAKEO SPIKES**

In 1997, Takeo Spikes led the Tigers with 136 tackles. He recorded 79 tackles in his last six games and was a Butkus semi-finalist two-straight years. Rated by The Sporting News as one of the top four inside linebackers in the nation, Spikes tied his career-high with 18 tackles against Florida, 14 solo. Also in his junior season, Spikes had two interceptions and returned one for a touchdown. In 1996, Spikes received the Zeke Smith Award as Auburn's Defensive Player of the Year and the Mike Kolen Award as Auburn's leading tackler. Spikes passed up his senior season to enter the 1998 NFL draft, after being named as a first-team All-American by The Sporting News.




#### DAMON DUVAL

In 2001, Damon Duval was named to the Walter Camp and American Football Coaches' Association All-America teams as a kicker after connecting on 16-of-26 field goals during his junior season. Duval kicked three game-winning field goals for the Tigers in 2001, including a 44-yarder with 10 seconds left in driving rain to help Auburn upset top-ranked Florida, 23-20, on Oct. 13. A finalist for the Lou Groza Award. Duval was also named to the Coaches' All-SEC team at both kicker and punter, becoming the first player to ever be named to the team at two different positions.



## KARLOS DANSBY

Karlos Dansby was named an All-American by the American Football Coaches Association after leading the Auburn defense to a number five national ranking in total defense in 2003. As a senior, Dansby collected a team-leading 84 tackles including 14 tackles for loss. He also forced four fumbles and broke up six passes. A semifinalist for the Butkus Award, Dansby was a two-time All-SEC selection. He also named the Atlanta Touchdown Club Defensive Back of the Year. In 2001, he was invited to the ESPY Awards for an acrobatic interception and ensuing pass he made in the Chick-fil-A Peach Bowl.



## **CARLOS ROGERS**

The 2004 Auburn perfect season was led by cornerback Carlos Rogers, who helped the Tigers lead the country in scoring defense. A consensus All-American, Rogers won the Jim Thorpe Award, presented annually to the nation's best defensive back. A finalist for the Broko Nagurski Award, Rogers tallied 47 stops with two interceptions. A native of Augusta, Ga., Rogers was named All-American by the Associated Press, Football Writers Association of America and Walter Camp. Rogers was the highest Auburn defensive back ever drafted when the Washington Redskins selected him ninth overall in the 2005 NFL Draft.



## JUNIOR ROSEGREEN

Junior Rosegreen was a Sportsline.com and SI.com All-American in 2004. Rosegreen was a All-SEC First-Team member after recording 57 tackles with a team-leading six interceptions. Against Tennessee in 2004, Rosegreen tied a Southeastern Conference record and set a school mark with four interceptions against the Volunteers. A four-year starter at Auburn, Rosegreen notched 196 stops with nine interceptions in 51 starts. His 51 career games tied a school mark for most games in a career.



In 2004, Carnell "Cadillac" Williams was named to the American Football Coaches Association All-America team after rushing for 1,165 vards and 12 TDs. As a senior, Williams was an All-SEC first-team member and was the SEC Special Teams Player of the Year while leading Auburn to a 13-0 record. A two-time first-team All-SEC pick, Williams finished as the school's all-time leader in rushing attempts (741), rushing touchdowns (45) and scoring (276) and ended second all-time in career rushing yards (3,831) and all-purpose yards (5,084). A 2001 freshman All-American, Williams was selected fifth overall by the Tampa Bay Buccaneers in the 2005 NFL Draft.



# **Auburn Honors**



## MARCUS McNEILL

Offensive tackle Marcus McNeill was was a two-time All-American for the Tigers and the first AU player since Ed King (1989-90) to be All-American in back-to-back years. He was named a Sportsline.com All-American in 2004, becoming Auburn's first offensive lineman to earn All-America honors since 1997, and was a consensus All-American as a senior in 2005 McNeill was a coaches and Associated Press All-SEC First-Team member as both a junior and senior, and received the Jacobs Trophy as the SEC's top blocker following his senior campaign, when he was also one of three finalists for the Outland Trophy.



## **BEN GRUBBS**

A model of consistency on the Auburn offensive line, Ben Grubbs started 38 consecutive games over three seasons at the guard spot and helped pave the way for 26 100-yard rushing performances in that span. He was named a first-team All-American in 2006 by ESPN.com, Rivals.com and Pro Football Weekly in addition to garnering second-team honors from the Associated Press. He was twice named SEC Lineman of the Week during the 2006 campaign and was the first guard selected in the 2007 NFL Draft, going to the Baltimore Ravens with the 29th pick in the first round.

## **ALL-AMERICANS**

1932: HALL OF FAME Walter Gilbert, C Terry Beasley, WR Monk Gafford, HB Mike Donahue, Coach Tex Warrington, C Pat Dye, Coach Travis Tidwell, QB Tucker Frederickson, HB Jim Pyburn, E Walter Gilbert, C Frank D'Agostino, T John W. Heisman, Coach Joe Childress, FB Jimmy Hitchcock, HB Fob James, HB Bo Jackson, RB Jimmy Phillips, E Ralph "Shug" Jordan, Coach Jackie Burkett, C Tracy Rocker, DT Zeke Smith, G Pat Sullivan, QB Ken Rice, T

## **HEISMAN TROPHY**

Pat Sullivan, QB 1971: 1985: Bo Jackson, RB

## **OUTLAND TROPHY**

Zeke Smith, G 1958: 1988: Tracy Rocker, DT

## **LOMBARDI AWARD**

1988: Tracy Rocker, DT

## **THORPE AWARD**

Carlos Rogers, CB

## ACADEMIC ALL-AMERICANS

1957: Jimmy "Red" Phillips, E 1959: Jackie Burkett, C 1960: Ed Dyas, FB/K 1965: Bill Cody, LB 1969: Buddy McClinton, S Pat Sullivan, QB 1971: 1974: Bobby Davis, LB Chuck Fletcher, OT 1975: 1976: Chris Vacarella, FL 1980: Jim Skuthan, OG 1984: Gregg Carr, LB 1994: Matt Hawkins, PK Matt Hawkins, PK/P 1995: 2003: Dontarrious Thomas, LB 2006: Kody Bliss, P

## NATIONAL FB FOUNDATION SCHOLAR-ATHLETE AWARDS

1960: Ed Dyas, FB John Cochran, LB Gregg Carr, LB 1985: 2003: Dontarrious Thomas, LB

## **SEC COACH OF THE YEAR**

1935: Jack Meagher 1953: Ralph "Shug" Jordan 1963: Ralph "Shug" Jordan 1972: Ralph "Shug" Jordan 1983: Pat Dye 1987: Pat Dye 1988: Pat Dye 1993: Terry Bowden

Tommy Tuberville

2004:

## **SEC MOST VALUABLE PLAYER**

1936: Walter Gilbert, C 1949: Travis Tidwell, QB 1963: Jimmy Sidle, QB Tucker Frederickson, FB 1964: Pat Sullivan, QB 1970: Pat Sullivan, QB 1971: 1979: Joe Cribbs, RB 1985: Bo Jackson, TB 1988: Tracy Rocker, DT Rudi Johnson, TB 2000: Jason Campbell, QB (Off.) 2004: Carnell Williams, RB (Special Teams) John Vaughn, PK

## **SEC SCHOLAR-ATHLETE OF THE**

YEAR

2003: Dontarrious Thomas, LB

(Special Teams)

# **BIRMINGHAM QB CLUB SEC**

Monk Gafford (Back)

1942:

1949: Travis Tidwell (Back) 1954: Joe Childress (Back) 1957: Jimmy Phillips (Lineman) 1958: Zeke Smith (Lineman) 1960: Ed Dyas (Back) Jimmy Sidle (Back) 1963: Tucker Frederickson (Back) 1964: 1969: Mike Kolen (Lineman) Pat Sullivan (Back) 1970: 1971: Terry Beasley (Lineman) Pat Sullivan (Back) 1974: Mike Fuller (Back) Joe Cribbs (Back) 1978: 1979: Joe Cribbs (Back) 1984: Gregg Carr (Lineman) 1985: Bo Jackson (Back) 1986: Brent Fullwood (Back) 1988: Tracy Rocker (Lineman) 1989: Reggie Slack (Back) 1993: Stan White (Back) 2004: Jason Campbell (Back)

## ATLANTA TD CLUB AWARDS

#### SEC Back of the Year

Travis Tidwell, QB 1954: Bobby Freeman, QB 1955: Fob James, HB 1964: Tucker Frederickson, FB 1970: Pat Sullivan, QB 1972: Terry Henley, TB Joe Cribbs, RB 1979: Bo Jackson, RB 1983: 1985: Bo Jackson, RB 1986: Brent Fullwood, RB 2000: Rudi Johnson, RB 2002: Ronnie Brown, RB

## SEC Lineman of the Year

1958: Zeke Smith, G 1984: Gregg Carr, LB 1986: Ben Tamburello, C

1937: 1942: 1944: 1949: 1954: 1955: 1957: 1958:

1959: Zeke Smith, G

1960: Ed Dyas, FB Ken Rice, T

Jimmy Sidle, QB 1963: 1964: Tucker Frederickson, FB

1965: Bill Cody, LB Jack Thornton, T Freddie Hyatt, E 1967:

1968: Dave Campbell, T 1969: Buddy McClinton, S

1970: Terry Beasley, FL Pat Sullivan, QB Larry Willingham, DB

1971: Terry Beasley, WR Pat Sullivan, QB

1974: Ken Bernich, LB Mike Fuller, S

1976: Neil O'Donoghue, PK

Keith Uecker, OT 1981: 1982: Bob Harris, DB

1983: Donnie Humphrey, DL

Bo Jackson, RB 1984: Gregg Carr, LB Lewis Colbert, P 1985:

Bo Iackson, RB Ben Tamburello, C 1986:

Brent Fullwood, RB Ben Tamburello, C 1987: Aundray Bruce, OLB

Kurt Crain, LB Tracy Rocker, DT Stacy Searels, OT

1988: Walter Reeves, TE Tracy Rocker, DT Benji Roland, NG

1989: Craig Ogletree, LB Ed King, OG

Ed King, OG 1990: David Rocker, DL

1993: Terry Daniel, P Wayne Gandy, OT

1994: Chris Shelling, DB Brian Robinson, DB

Frank Sanders, WR 1997: Victor Riley, OL

Takeo Spikes, LB 2001: Damon Duval, K 2003: Karlos Dansby, LB

2004:

Marcus McNeill, OT Carlos Rogers, DB Junior Rosegreen, DB

Carnell Williams, RB 2005. Marcus McNeill, OT 2006: Ben Grubbs, OG

# **Auburn Honors**



1987: Stacy Searels, OT 1988: Tracy Rocker, DT 1993: Wayne Gandy, OT

SEC Defensive Back of the Year

1994: Brian Robinson, FS 2003: Karlos Dansby, LB Carlos Rogers, DB 2004:

Special Teams Player of the Year

2006: John Vaughn, PK

JACOBS AWARD

SEC Blocker of the Year

Lloyd Cheatham, G 1940: 1963: Tucker Frederickson, FB 1964: Tucker Frederickson, FB 2001: Kendall Simmons, OT Marcus McNeill, OT 2005:

ASWA AMATEUR ATHLETE OF THE YEAR

1976: Harvey Glance (Track) Joe Cribbs (Football) 1979: 1980: Rowdy Gaines (Swimming) 1982: Randy Campbell (Football) 1985. Rowdy Gaines (Swimming) Bo Jackson (Football) 1986: 2001: Gabe Gross (Baseball) Jason Campbell (Football) 2004:

ASWA PROFESSIONAL ATHLETE OF THE YEAR

William Andrews (Football) 1980: Charles Barkley (Basketball) 1987: 1989: Bo Jackson (Football/Baseball) Frank Thomas (Baseball) 1991: Frank Thomas (Baseball) 1993: Frank Thomas (Baseball) 1994: 1997: Kevin Greene (Football) 2001: Tim Hudson (Baseball)

**SEC ALL-FRESHMAN** 

John Hudson, OL, James Joseph, RB 1986: 1988: Anthony Judge, LB, Ed King, OL, Henry Love, RB, Shayne Wasden, WR

1989: Darrell Williams, RB

Kendall Simmons

1990: Anthony Redmon, OL, Stan White, QB James Willis, LB

Thomas Bailey, KR, Joe Frazier, RB 1991: Fred Smith, DB

Anthony Harris, ILB 1992: Willie Anderson, OL 1993:

1994: Ken Alvis, DB, Victor Riley, OL Robert Baker, KR, Jimmy Brumbaugh, 1995:

DL, Martavius Houston, DB, Takeo Spikes, LB

1996: Jeno James, OL, Brad Ware, DB 1997: Larry Casher, DB, Rob Pate, DB

1998. James Callier, LB

1999: Ronney Daniels, WR, Damon Duval, P

2000: Roshard Gilyard, Whip, Robert Johnson, TE, DeMarco McNeil, DT, Dontarrious Thomas, LB

2001: Ronnie Brown, RB, Carlos Rogers, CB, Carnell Williams, RB

Marcus McNeill, OT, Cooper Wallace, TE 2002: Will Herring, S, Courtney Taylor, WR 2003: 2004: Quentin Groves, DE, Stanley McClover, DE 2006: Sen'Derrick Marks, DT, Jerraud Powers, DB

Aairon Savage, DB 2007: Antoine Carter, DE, Zac Etheridge, DB, Ryan Pugh, OL, Chaz Ramsey, OL, Ryan

Shoemaker, P, Lee Ziemba, OL

SEC FRESHMAN OF THE YEAR

1990: James Willis (Defensive) 1995: Martavius Houston (Co-Defensive)

1999: Ronney Daniels

> **SEC PLAYER OF THE WEEK OFFENSE**

1985: Bo Jackson (9/6), Bo Jackson (10/4), Bo Jackson (10/18), Bo Jackson (11/16) 1986: Brent Fullwood (9/27), Brent Fullwood

(10/11), Brent Fullwood (10/25), Brent Fullwood (11/29)

1987: Jeff Burger (10/10), Jeff Burger (11/14), Stacy Danley (11/28)

Reggie Slack (11/12) 1988:

Alexander Wright (9/9), Alexander Wright 1989: (12/2)

1990: James Joseph (9/15), Stan White (9/29) James Bostic (9/4), Stan White (9/18), 1993: Stan White (10/16), James Bostic (11/13) 1994: Patrick Nix (10/8), Patrick Nix (10/15),

Stephen Davis (10/29) 1997: Dameyune Craig (9/22)

1999: Ben Leard (11/15) Rudi Johnson (9/2) 2000: Carnell Williams (11/10) 2001:

2002: Carnell Williams (9/16), Carnell Williams (9/30), Ronnie Brown (11/4)

2003: Carnell Williams (10/6), Carnell Williams (10/13), Carnell Williams (10/20), Carnell Williams (11/24)

2004: Carnell Williams (9/13), Jason Campbell (9/20), Jason Campbell (10/18)

2005: Kenny Irons (10/15), Kenny Irons (11/12)

2006: Kenny Irons (9/4)

**DEFENSE** 

1986: Aundray Bruce (9/27), Kurt Crain (10/18), Kurt Crain (11/29)

Nate Hill (9/5), Kurt Crain (10/3), Aundray 1987: Bruce (10/17), Kurt Crain (10/31), Kurt Crain (11/28)

1988: Tracy Rocker (9/24), Quentin Riggins (10/29), Brian Smith (11/12), Ron Stallworth (11/26)

1989: Lamar Rogers (9/16), Quentin Riggins (11/4), John Wiley (11/18)

Walter Tate (10/6) 1990: 1991: Darrell Crawford (9/14) 1992: Tim Cromartie (9/26)

Chris Shelling (10/9), Brian Robinson 1993: (10/30), Jason Miska (11/20)

1994: Mike Pelton (9/5), Chris Shelling (9/19)

1995: Marcellus Mostella (9/2), Marcellus Mostella (10/7)

1996: Jimmy Brumbaugh (10/12), Takeo Spikes (11/2)

1997: Takeo Spikes (11/17) Rodney Crayton (10/28) 2000:

2001: Dontarrious Thomas (10/13), Rashaud

Walker (10/13) Reggie Torbor (9/23), Karlos Dansby 2002:


(10/28), Travaris Robinson (11/25) 2004: Junior Rosegreen (10/4), Travis Williams

2005: Will Herring (9/10), Travis Williams (10/1)

2006: Quentin Groves (10/16)

2007: Jerraud Powers (10/1), Tray Blackmon

(10/15)



Takeo Spikes



**Patrick Nix** 



## **Auburn Honors**

<u>;</u>					
	OFFENSIVE LINEMAN	1958:	Jerry Wilson, E, Zeke Smith, G		DT, Jim Thompson, OT
2004:	Troy Reddick (9/13), Marcus McNeill		Jackie Burkett, C, Cleve Wester, T	1989:	Ed King, OG, John Hudson, C, Craig
	(10/25)	1959:	Zeke Smith, G, Jackie Burkett, C		Ogletree, OLB, Quentin Riggins, ILB
2005:	Leon Hart (11/5), Joe Cope (11/12)		Ken Rice, T		David Rocker, DT, John Wiley, DB
2006:	Ben Grubbs (9/11), Tim Duckworth (10/2),	1960:	Ken Rice, T, Ed Dyas, FB	1990:	Corey Barlow, DB, Ed King, OG
	King Dunlap (10/23), Ben Grubbs (11/6)	1961:	Dave Edwards, E		David Rocker, DT, Rob Selby, OT
2007:	Tyronne Green (10/8)	1963:	Jimmy Sidle, QB		John Wiley, DB
	, , ,	1964:	Tucker Frederickson, FB, Bill Cody, LB	1991:	Corey Barlow, DB, Eddie Blake, OG,
	DEFENSIVE LINEMAN		Jack Thornton, T		Darrel Crawford, LB, Victor Hall, TE,
2004:	Jay Ratliff (11/22)	1965:	Bill Cody, LB, Jack Thornton, T		Bob Meeks, C
2005:	Marquies Gunn (10/29)	1966:	Gusty Yearout, G, Tommy Lunceford, S	1992:	James Bostic, TB, Scott Etheridge, Kicker,
2006:	Quentin Groves (11/20)	1967:	Gusty Yearout, LB		James Willis, LB
2007:	Quentin Groves (9/3), Antonio Coleman	1968:	Tim Christian, SE, Mike Kolen, LB	1993:	James Bostic, TB, Terry Daniel, P,
	(10/29), Josh Thompson (11/26)		Buddy McClinton, S, David Campbell, DT,		Wayne Gandy, OT, Calvin Jackson, CB,
	• • • • • • • • • • • • • • • • • • • •		John Riley, PK, Loran Carter, QB, Tom		Chris Shelling, CB, Anthony Redmon, OT,
	SPECIAL TEAMS		Banks, C		Shannon Roubique, C
2004:	Kody Bliss (11/1), Carnell Williams (11/15)	1969:	Tom Banks, C, Mike Kolen, LB	1994:	Willie Anderson, OT, Terry Daniel, P,
2006:	Kody Bliss (9/18), Matt Clark (9/25)		Buddy McClinton, S, John Riley, PK		Stephen Davis, RB, Mike Pelton, DT, Brian
2007:	Patrick Tatum (9/24), Wes Byrum (10/1)	1970:	Pat Sullivan, QB, Terry Beasley, SE, Gardner		Robinson, DB, Shannon Roubique, C, Frank
			Jett, SP, Larry Willingham, DB, Bobby		Sanders, WR
	FRESHMAN		Strickland, LB	1995:	Willie Anderson, OT, Stephen Davis, RB,
2005:	Brad Lester (9/17), Blake Field (9/24),	1971:	Dick Schmalz, WB, Tommy Yearout, DT,		Andy Fuller, TE, Shannon Roubique, C,
	Brad Lester (10/1)		Bob Brown, DE, David Beverly, P, Terry		Matt Hawkins, PK
2006:	Aairon Savage (10/30)		Beasley, SE, Pat Sullivan, QB		Marcellus Mostella, OLB
		1972:	Dave Beck, DB, Terry Henley, TB	1996:	Jaret Holmes, PK, Victor Riley, OT
			Mac Lorendo, OT, Danny Sanspree, DE		Takeo Spikes, LB
	<u> ALL-SOUTHERN CONFERENCE</u>		Benny Sivley, DT	1997:	Jimmy Brumbaugh, DE, Jaret
	(1902-32)	1973:	Benny Sivley, DT, Steve Taylor, C		Holmes, PK, Victor Riley, OT,
1902:	James Elmer, G		Mike Fuller, DB, David Langner, DB		Takeo Spikes, LB
1904:	Humphrey Foy, FB	1974:	Rusty Deen, DE, Ken Bernich, LB	1998:	Leonardo Carson, DE
1905:	Frank Jones, T		Mike Fuller, S, Lee Gross, C	1999:	Larry Casher, CB
1908:	John Davis, T, Walker, Reynolds, E,	1975:	Chuck Fletcher, OT, Rick Telhiard, DT	2000:	Rodney Crayton, CB, Damon Duval, P
	L. Hardage, HB		Clyde Baumgartner, SP		Rudi Johnson, TB, Ben Leard, QB
1909:	T.C. Locke, G, Harry Esslinger, T	1977:	Lynn Johnson, OG, James McKinney, DB,		Kendall Simmons, OT
1910:	E.L. Caton, C, Bradley Streit,FB		Jorge Portela, SP, Freddie Smith, LB	2001:	Kendall Simmons, OT, Damon Duval, PK/P
1911:	J.E. Davis, FB	1978:	James McKinney, DB, Joe Cribbs, RB, Mike	2002:	Ben Nowland, C, Karlos Dansby, LB;
1912:	J.H. Thigpen, G, M.E, Meadows, T		Burrow, OT, Frank Warren, DT		Travaris Robinson, S
1913:	Frank Lockwood, G, Henry Robinson, E,	1979:	James Brooks RB, Joe Cribbs, RB, Freddie	2003:	Monreko Crittenden, OG, Karlos Dansby,
	Kirk Newell, QB, F.U. Harris, FB		Smith, LB, George Stephenson, OT, Frank		LB, DeMarco McNeil, NG, Dontarrious
1914:	J.E. Pitts, C, G.E. Taylor, T,		Warren, DT		Thomas, LB, Carnell Williams, RB
	J.H. Thigpen, G, Richard Kearley, E	1980:	James Brooks, RB, Frank Warren, DT	2004:	Ronnie Brown, RB, Jason Campbell,
1915:	G.E. Taylor, T, George Steed, G		George Stephenson, OT		QB, TJ Jackson, NG, Stanley McClover,
1916:	R.J. Ducote, E	1981:	Danny Skutack, LB, Keith Uecker, OT		DE, Marcus McNeill, OT, Carlos
1917:	Pete Bonner, G, R.J. Ducote, FB	1982:	Dowe Aughtman, NG, Bob Harris, SS		Rogers, CB, Junior Rosegreen, S, Carnell
1919:	Pete Bonner, T		Bo Jackson, HB, David Jordan, OB		Williams, RB, Travis Williams, LB
1920:	C.C. Warren, G, Noah Caton, C		Doug Smith, DT	2005:	Kody Bliss, P, Kenny Irons, RB, Marcus
1921:	Noah Caton, C	1983:	Dowe Aughtman, NG, Pat Arrington, OT,		McNeill, OT
1922:	John Shirey, HB		Gregg Carr, LB, Donnie Humphrey, DT,	2006:	Tim Duckworth, OG, Kenny Irons, RB,
1923:	J.D. Lawrence, C		David King, CB, Bo Jackson, HB		Quentin Groves, DE, John Vaughn PK
1932:	David Arial, E, Jimmy Hitchcock, HB		David Jordan, OG, Doug Smith, DT	2007:	Quentin Groves, DE, Pat Sims, DT
		1984:	Gregg Carr, LB, David King, CB		
	ALL-SEC		Jeff Lott, OG, Gerald Robinson, DE		
			Ben Thomas, DT		
	(AP, UPI and Coaches Polls)	1985:	Lewis Colbert, P ,Harold Hallman, NG,		
	(First-Team Only)		Bo Jackson, TB, Tom Powell, FS		
1933:	Ripper Williams, QB, Gump Ariail, E		Ben Tamburello, C, Steve Wallace, OT		
1934:	Bennie Fenton, E	100-	Gerald Williams, DT		
1935:	Haygood Paterson, T, Walter Gilbert, C	1986:	Aundray Bruce, OLB, Kurt Crain, ILB		
1936:	Walter Gilbert, C, Joel Eaves, E		Brent Fullwood, TB, Tracy Rocker, DT		
1937:	Ralph Sivell, G	100-	Stacy Searels, OT, Ben Tamburello, C		
1938:	Torrance Russell, T	1987:	Aundray Bruce, OLB, Jeff Burger, QB		
1940:	Dick McGowen, LH		Kurt Crain, ILB, Win Lyle, PK		
1942:	Monk Gafford, LH		Kevin Porter, CB, Walter Reeves, TE		
1944:	Tex Warrington, C		Tracy Rocker, DT, Stacy Searels, OT		
14/14	Travic Lidwall Lik		Brian Shiilman P Lawyer Lillman W/D	1	

Brian Shulman, P, Lawyer Tillman, WR

Carlo Cheattom, CB, Stacy Danley, TB

Rodney Garner, OG, Walter Reeves, TE,

Quentin Riggins, LB, Tracy Rocker, DT,

Benji Roland, NG, Brian Shulman, P, Reggie

Slack, QB, Greg Staples, S; Ron Stallworth,

1988:

1949:

1954:

1955:

1957:

Travis Tidwell, QB

1953: Frank D'Agostino, T, Jim Pyburn, E

Jim Pyburn, E, Joe Childress, FB

Fob James, LH, Jimmy Phillips, E

Jimmy Phillips, E, Jerry Wilson, E

Joe Childress, FB, Frank D'Agostino, T

# **Auburn Honors**



ACADEMIC ALL-SEC
------------------

	<u>AC</u>	<u>ADEM</u>	IC ALL-SEC			Vernon Blackard Mark Dorminey	DE FS	Pre-Engineering Building Science	3.20 3.61
						Jim Skuthan	G	Political Science	3.54
Year	Player	Pos.	Curriculum	Grade	1981:	Vernon Blackard	DT	Pre-Engineering	3.04
1954:	Jimmy Long	End	Mechanical Engineering	B+		Alan Bollinger	P	Civil Engineering	3.19
	Dave Middleton	HB	Pre-Medicine	A		Gregg Carr	LB	Chemical Engineering	3.08
1955:	Bob Scarbrough	G	Engineering	A		Dan Dickerson	DT	Distributive Education	3.06
	Fob James	HB	Aero Engineering	В		Mark Dorminey	FS	Building Science	3.07
	Joe Childress	HB	Education	В		Scott Riley	DE	Building Science	3.13
1957:	Jimmy Phillips	E	Education	B+	1982:	Vernon Blackard	DT	Forestry Engineering	3.03
	Lloyd Nix	QB	Pre-Dental	B+		Gregg Carr	LB	Engineering	3.15
1958:	Zeke Smith	G	Education	В		Mark Dorminey	FS	Building Science	3.02
	Lloyd Nix	QB	Pre-Dental	A		Tracy Turner	OT	Pre-Law	3.06
	Tommy Lorino	HB	<b>Business Administration</b>	В	1983:	Gregg Carr	LB	Civil Engineering	3.72
1959:	Jackie Burkett	C	Forestry	В		Ed Graham	RB	Mechanical Engineering	3.35
1960:	Ed Dyas	FB	Pre-Medicine	A-	1984:	Gregg Carr	LB	Civil Engineering	3.47
1961:	Wayne Frazier	C	Education	A		Kyle Collins	HB	Public Administration	3.08
1962:	Winky Giddens	T	<b>Business Administration</b>	В		Yann Cowart	C	Architecture	3.00
	David Rawson	FB	Pre-Dental	A-		Jeff Parks	TE	Speech Communication	3.15
1963:	Billy Edge	HB	Pre-Medicine	B+		Ed Graham	HB	Mechanical Engineering	3.48
1964:	Bill Cody	LB	Education	B+		Tracy Turner	OL	Political Science	3.65
1965:	John Cochran	MG	Space Engineering	A+	1985:	Russ Carreker	LB	Animal & Dairy Science	3.37
	Bill Cody	LB	Education	В	1,000.	Kyle Collins	TB	Public Administration	3.01
1966:	Al Griffin	DE	Pre-Law	В		Yann Cowart	OL	Building Science	3.28
	Charles Collins	DT	Education	В		Jeff Parks	TE	Speech Communication	3.48
	Bobby Beaird	DB	Pre-Medicine	A		Rob Shuler	OL	Finance	3.44
1967:	Charles Collins	DT	Education	В		Jimmie Warren	CB	Rehabilitation Services	3.08
	Gusty Yearout	MG	Pre-Law	В	1986:	Russ Carreker	LB	Animal & Dairy Science	3.38
	George Davison	DB	Liberal Arts	A-	1700.	Yann Cowart	OG	Architecture	3.19
1968:	Al Griffin	T	Engineering	В		Gary Kelley	OLB	Adult Education	3.00
	John Riley	PK	Business Administration	В		Pat Mote	SN	Industrial Arts	3.05
1969:	John Riley	PK	Business Administration	В		Tom Powell	FS	Vocational Education	3.04
	Buddy McClinton	S	Business Administration	B+		Ben Tamburello	C	Adult Education	3.04
	,	(3.0	System)		1987:	Win Lyle	PK	Pre-Medicine	3.24
1970:	Neal Dettmering	DÈ	Pre-Law	2.34	1988:	Hal Clemmer	OLB	Accounting	3.14
	Marell Jerkins	LB	Civil Engineering	2.06	1900:	Jimmy Clemmer	S	Economics	3.14
1971:	Pat Sullivan	QB	Business Administration	2.20		Win Lyle	PK	Pre-Medicine	3.39
	Tommy Lowery	FB	Business Administration	2.10		Greg Staples	S	Criminal Justice	3.39
	Mike Neel	R	English	2.22		0 1	WR	Liberal Arts	
1972:	Chris Linderman	RB	Secondary Education	2.02	1989:	Shayne Wasden Hal Clemmer	OLB		3.30
	Benny Sivley	DT	Secondary Education	2.11	1909:		PK	Finance	3.39
	Mike Neel	R	English	2.35	1000.	Win Lyle	WR	Pre-Medicine	3.66
	Dave Beck	DB	Business	2.00	1990:	Pedro Cherry		Pre-Engineering Pre-Medicine	3.48
1973:	Benny Sivley	DT	Secondary Education	2.41		Clay Davis	K		3.31
1775.	Bill Luka	LB	Accounting	2.33		Roy Hunter	DB	Social Work	3.08
	Bobby Davis	LB	Finance	2.76		Danny Ledbetter	LB	Pre-Business	3.04
1974:	•	RB	Engineering	3.13		Chad Muilenburg	FB	Building Science	3.11
17/4.	Bobby Davis	LB	Business	2.39		Dale Overton	WR	Physical Education	3.03
	Bruce Evans	CB	Education	2.76	1001	Shayne Wasden	WR	Social Science Ed.	3.38
1975:	Chuck Fletcher	Т	Pre-Medicine	3.00	1991:	Chris Jones	SS	Management	3.00
1775.	Chris Vacarella	WB	Business	2.41		Chad Muilenburg	FB	Building Science	3.11
	Rick Neel	CB	Electrical Engineering	2.22	1000	Richard Shea	DT	Management	3.22
1976:	Dick Hayley	TE	Business	2.37	1992:	Todd Boland	OL	Marketing	3.14
1770.	Bill Evans	T	Marine Biology	3.00		Sean Carder	WR	Pre-Vet Medicine	3.23
	Chris Vacarella	WB	Business	2.80		Terry Daniel	P	Physical Education	3.12
1977:	Dick Hayley	TE	Business	2.81		Chris Gray	OL	Marketing	3.05
19//.	Marvin Trott	C	Pre-Optometry	2.43		Richard Hanna	QB	Management	3.00
	Freddie Smith	LB	Education			Clay Helton	QB	Mechanical Engineering	3.02
		DB	Pre-Medicine	2.44		Shawn Malone	TE	Electrical Engineering	3.63
1070.	Jeff Gray			2.42	1993:	Todd Boland	OL	Marketing	3.08
1978:	Dick Hayley	TE PK	Business	2.25		Jimmy Bryan	FB	Mechanical Engineer	3.43
	Jorge Portela	DB	Electrical Engineering	2.22		Sean Carder	WR	Veterinary Medicine	3.36
1070.	Jeff Gray		Pre-Medicine	2.54		John Franklin	OL	Pre-Mech. Engineer	3.02
1979:	Brad Everett	T	Business	2.00	.	Stan White	QB	Radio Television Film	3.04
	Ken Luke	FS	Business	2.27	1994:	John Franklin	OL	Engineering	3.34
	Jorge Portela	PK	Electrical Engineering	2.20		Matt Hawkins	PK	Finance	3.86
	Glastic Tectors	LB/C	Pre-Veterinary Medicine	2.36		Patrick Nix	QB	Math/Political Science	3.56
	Charlie Trotman	QB	Political Science	2.00		J.D. Walker	WR	Health Promotion	3.31
1000		•	System)	2.55	1995:	Toby Anderson	LB	Forestry	3.41
1980:	Gilbert Sellers	C	Pre-Veterinary Medicine	3.93		John Franklin	TE	Agricultural Engineer	3.15
	Ken Luke	DB	Industrial Management	3.39		Matt Hawkins	P/PK	Graduate MBA	3.97
	Brian Atkins	WR	Building Science	3.01					



# **Auburn Honors**

	Bryan Northcutt	PK/H	Applied Math	3.40		Ben Obomanu	WR	Finance	3.57
	Jim Roe	OT	Business	3.00		Jonathan Palmer	OG	Electrical Engineering	3.10
1996:	Allan Brown	DB	Political	3.55		Mark Pera	OG	Marketing	3.03
	Jim Roe	OT	Economics	3.00		Tre Smith	RB	Accounting	3.00
	Jeremy Zills	P	Forestry Engineering	3.16		Dontarrious Thomas	LB	Political Science	3.89
1997:	Andrew Chambers	PK	Electrical Engineering	3.00		Jeremy Wells	DS	<b>Business Administration</b>	3.12
	Dameyune Craig	QB	Adult Ed./Distribution	3.48		Philip Yost	K	<b>Business Administration</b>	3.07
	Ryan Hooker	QB	Pre-Business	3.23	2004:	Cole Bennett	TE	Business Administration	3.57
	David McGill	LB	Agricultural Education	3.29		Kody Bliss	P	Marketing	3.52
	Paul Owen	TE	Finance	3.07		Ronnie Brown	RB	Adult Education	3.27
	John Pass	PK	Aerospace Engineering	3.31		Jason Campbell	QB	Adult Education	4.00
	Hicks Poor	WR	Secondary School/Math	3.52		Karibi Dede	LB	Collaborative Teacher	3.34
	Anthony VanDeusen	DL	Aerospace Engineering	3.30				Special Education	
	Brandon White	WR	Philosophy	3.61		Lee Guess	WR	Pre-Business	3.27
	Jeremy Zills	P	Forestry Engineering	3.34		Brant Haynie	DB	Pre-Medicine	3.64
1998:	Dustin Byrd	WR	Exercise Science	3.14		Will Herring	S	Exercise Science	3.44
	Andrew Chambers	PK	Electrical Engineering	3.07		Bret Holliman	FS	Agricultural Economics	3.80
	Ryan Hooker	WR	Marketing	3.39		TJ Jackson	NG	Public Administration	3.06
	David McGill Rob Pate	DB DB	Agricultural Education Liberal Arts	3.88 3.10		Danny Lindsey Matthew Motley	OG WR	Exercise Science Pre-Nursing	4.00 3.08
	Reid Tankersley	TE	Liberal Arts	3.10		Ben Obomanu	WR	Finance	3.35
	Brent Turner	SN	Distributive Education	3.11		Tre Smith	RB	Economics - Liberal Arts	3.13
	Marcus Washington	OLB	Wildlife Science	3.02		Carl Stewart	RB	Political Science	3.37
	Brandon White	WR	Philosophy	3.34		Carnell Williams	RB	Sociology	3.00
	Jeremy Zills	P	Forestry Engineering	3.47		Philip Yost	K	Finance	3.06
1999:	Dave Beasley	TE	Finance	3.011	2005:	Cole Bennett	TE	Information Systems Mgmt.	3.62
1,,,,	Rob Bironas	PK	International Business	3.239	2000.	Kody Bliss	P	Marketing	3.49
	Brad Bourne	TE	Management	3.017		Chas Crofoot	DS	Adult Education	3.27
	Damon Duval	P	Undeclared	3.021		Karibi Dede	LB	Collaborative Teacher	3.24
	Rashan Frost	DT	Exercise Science	3.348				Special Education	
	Ryan Hooker	WR	Marketing	3.391		Lee Guess	WR	Graduate - Finance	3.00
	Brent Mueller	DT	Mechanical Engineering	3.18		Brant Haynie	DB	Biomedical Studies	3.63
	Rob Pate	FS	Zoology	3.31		Will Herring	S	Exercise Science	3.50
	Colin Sears	OL	Mgmt Info. Systems	3.007		TJ Jackson	NG	Adult Education	4.00
	Reid Tankersley	TE	Health Promotion	3.231		Jake Slaughter	FB	Adult Education	4.00
	Brent Turner	SN	Marketing Education	3.419		Tre Smith	RB	Information Systems Mgmt.	3.17
	Brandon White	WR	Philosophy	3.354		Carl Stewart	RB	Political Science	3.42
2000:	Damon Duval	P	Health Promotion	3.08		Josh Thompson	NG	Physical Education	3.41
	Rashan Frost	DT	Exercise Science	3.41		Antarrious Williams	LB	Adult Education	4.00
	Spencer Harris	OL	Mechanical Engineering	3.03	2006	Travis Williams	LB	Adult Education	4.00
	Ryan Hooker	WR DS	Marketing Business Education	3.69 3.09	2006:	Cole Bennet	TE	Graduate - Information Systems	4.00
	Michael Lindsey	K	Pre-Med	3.76		V a day Dlina	P	Mgmt. Adult Education	2 45
	Taylor Mosley Brent Mueller	DT	Biomedical Sciences	3.66		Kody Bliss Jason Bosley	OL	Finance	3.45 3.08
	Rob Pate	Whip	Zoology	3.31		Pete Compton	DS	Geography	3.00
	Colin Sears	OT	Mgmt Info. Systems	3.22		Joe Cope	C	Adult Education	3.00
	Reid Tankersley	TE	Health Promotion	3.12		Karibi Dede	LB	Collaborative Teacher	4.00
2001:	Damon Duval	K	Health Promotion	3.78		runoi Deuc	LD	Special Education	1.00
	Justin Fetsko	WR	Pre-Physical Therapy	3.89		Stephen Gowland	FB	Finance	3.25
	Michael Lindsey	DS	Business Education	3.37		Ben Grubbs	OG	Adult Education	4.00
	Javor Mills	DE	Sociology	3.09		Lee Guess	WR	Business Administration	3.25
	Alton Moore	DE	Adult Education	3.19		Brant Haynie	SS	Biomedical Sciences	3.61
	Taylor Mosley	K	Biomedical Sciences	4.00		Will Herring	LB	Exercise Science	
	Ben Nowland	C	Industrial Design	3.00		Perry Hooper	RB	Information Systems Mgmt.	3.25
	Dontarrious Thomas	LB	Management Info. Systems	3.34		Matthew Motley	Н	Exercise Science	3.20
	Reggie Torbor	DE	Criminology	3.21		Tre Smith	RB	Information Systems Mgmt.	3.60
	Jeremy Wells	DS	Marketing	3.28		Carl Stewart	FB	Social Science Education	3.42
2002:	Daniel Cobb	QB	Marketing	3.43		Josh Thompson	NG	Physical Education	3.33
	Damon Duval	K/P	Health Promotion	3.33	2007:	Cole Bennet	TE	Graduate - Information Systems	3.50
	Justin Fetsko	H	Exercise Science	4.00			0.7	Mgmt.	
	Bret Holliman	S	Biosystems Engineering	3.03		Jason Bosley	OL	Finance	3.13
	Michael Lindsey	DS	Business Education	3.90		Neil Caudle	QB	Pre-Building Science	3.17
	Ben Nowland	C OT	Industrial Design	3.70		Rick Cherry	DS	Pre-Business	3.46
	Mark Pera Dontarrious Thomas	LB	International Business	3.00		John Cubelic Zach Gilbert	WR	Mass Communication	3.30
1	Philip Yost	LВ К	Management Info. Systems Business Administration	3.57 3.30		Danny Perry	DB FB	Interdepartmental Exercise Science	3.27 2.91
2003:	Jason Campbell	QB	Public Administration	3.13		Carl Stewart	FВ	Social Science Education	3.27
2005.	Karibi Dede	S S	Collaborative Teacher Ed	3.41		Josh Thompson	NG	Physical Education	3.32
	Justin Fetsko	WR	Psychology	4.00		Jackson Timmerman	OL	Physics	3.14
	Will Herring	FS	Exercise Science	3.46		Tommy Trott	TE	Public Administration	3.31
1	Tommy Jackson	NG	Public Administration	3.43		•			
•	• *				I .				

## National Football Foundation Hall of Fame




Auburn has 11 players and coaches that have been inducted into the College Football Hall of Fame that is located in South Bend, Ind.



**Coach Mike Donahue** 1904-06; 1908-22 Inducted 1951



Coach John W. Heisman 1895-1899 Inducted 1954



Jimmy Hitchcock 1930-32 • Halfback Inducted 1954




Walter Gilbert 1934-36 • Center Inducted 1956




Coach Ralph "Shug" Jordan 1951-75 Inducted 1982




Pat Sullivan 1969-71 • Quarterback Inducted 1991




**Tucker Frederickson** 1962-64 • Fullback Inducted 1994



**Bo Jackson** 1982-85 • Runningback Inducted 1998



**Terry Beasley** 1969-71 • Wide Receiver **Inducted 2002** 



**Tracy Rocker** 1985-88 • Defensive Tackle **Inducted 2004** 



**Coach Pat Dye** 1981-92 **Inducted 2005** 



## Auburn In The NFL

AGEE, Tommie, FB - Seattle Seahawks (1988), Kansas City Chiefs (1989), Dallas Cowboys EDWARDS, Dave, LB - Dallas Cowboys (1963-75) EVANS, Heath, FB - Seattle Seahawks (2001-04), Miami Dolphins (2005), New England ALFORD, Mike, C - St. Louis Cardinals (1965), Detroit Lions (1966) Patriots (2006-08) ANDERSON, Willie, T - Cincinnati Bengals (1996-08) FLOYD, Eric, OL - San Diego Chargers (1990-91), Philadelphia Eagles (1992-93), Arizona ANDREWS, William, RB - Atlanta Falcons (1979-83, 1986) Cardinals (1995) FRANKLIN, Byron, WR - Buffalo Bills (1981, 83-84), Seattle Seahawks (1985-87) ARIAIL, David 'Gump,' E - Brooklyn Dodgers (1934), Cincinnati Reds (1934) AROMASHODU, Devin, WR - Indianapolis Colts (2006-08) FRAZIER, Wayne, C - San Diego Chargers (1962), Houston Oilers (1965), Kansas City (1966-ATKINS, Billy, DB - San Francisco 49ers (1958-59), Buffalo Bills (1960-61, 63), New York 67), Buffalo Bills (1967) FREDERICKSON, Tucker, FB - New York Giants (1965, '67-71) Titans/Jets (1962-63), Denver Broncos (1964) ATKINS, George, G - Detroit Lions (1955) FREEMAN, Bobby, B - Cleveland Browns (1957-58), Green Bay Packers (1959), Philadelphia AUGHTMAN, Dowe, DT - Dallas Cowboys (1984) Eagles (1960-61), Washington Redskins (1962) FULLER, Mike, S - San Diego Chargers (1975-80), Cincinnati Bengals (1981-82) FULLWOOD, Brent, RB - Green Bay Packers (1987-90), Cleveland Browns (1990) BAILEY, Karsten, WR - Seattle Seahawks (1999-01), Green Bay Packers (2002-03) BAILEY, Thomas, WR - Cincinnati Bengals (1995) BAKER, Robert, WR - Miami Dolphins (1999-03) GANDY, Wayne, OT - Los Angeles/St. Louis Rams (1994-98), Pittsburgh Steelers (1999-02), BANKS, Tom, C - St. Louis Cardinals (1971-80) New Orleans Saints (2003-05), Atlanta Falcons (2006-08) BARLOW, Corey, CB - Philadelphia Eagles (1993) GATSKI, Frank, C - Cleveland Browns (1946-56), Detroit Lions (1957) BAXTER, Fred, TE - New York Jets (1993-00), Chicago Bears (2001-02), New England Patriots GHERSANICH, Vernon, G - Chicago Cardinals (1943) (2002-03), Washington Redskins (2004) GOFF, Robert, DT - Tampa Bay Buccaneers (1988-89), New Orleans Saints (1990-95), BEASLEY, Fred, RB - San Francisco 49ers (1998-05), Minnesota Vikings (1996) GRAY, Chris, G - Miami Dolphins (1993-96), Chicago Bears (1997), Seattle Seahawks BEASLEY, Terry, WR - San Francisco 49ers (1972, 74-75) BEAUFORD, Clayton, WR - Cleveland Browns (1987) (1998-08)BENNETT, Cole, TE - Houston Texans (2008) GREENE, Kevin, LB - Los Angeles Rams (1985-92), Pittsburgh Steelers (1993-95), Carolina BERNICH, Ken, LB - New York Jets (1975) Panthers (1996, 1998-99), San Francisco 49ers (1997) BEVERLY, David, P - Houston Oilers (1974-75), Green Bay Packers (1975-80) GROSS, Andy, G - New York Giants (1967-68) BIRONAS, Rob, K - Tennessee Titans (2005-08) GROSS, George, DT - San Diego Chargers (1963-67) GROSS, Lee, C - New Orleans Saints (1975-77), Baltimore Colts (1979) BLUE, Forrest, C - San Francisco 49ers (1968-74), Baltimore Colts (1975-78) BOLTON, Scott, WR - Green Bay Packers (1988) BOOKER, Dante, DT - Indianapolis Colts (2003) GROVES, Quentin, DE - Jacksonville Jaguars (2008) GRUBBS, Ben, G - Baltimore Ravens (2007-08) BOSTIC, James, RB - Philadelphia Eagles (1998-99) GUNN, Marquies, DE - New York Giants (2007), Tampa Bay Buccaneers (2008) BRACKETT, M.L., G - Chicago Bears (1956-57), New York Giants (1958) BROOKS, James, RB - San Diego Chargers (1981-83), Cincinnati Bengals (1984-91), Cleveland Browns (1992), Tampa Bay Buccaneers (1992) HARRIS, Anthony, LB - Miami Dolphins (1996-99) BROWN, Mark, LB - New York Jets (2003-05) HARRIS, Bob, LB - St. Louis Cardinals (1983-85), Kansas City Chiefs (1987) BROWN, Ronnie, RB - Miami Dolphins (2005-08) HARRISON, Max, E - New York Giants (1940) BRUCE, Aundray, LB - Atlanta Falcons (1988-91), LA/Oakland Raiders (1992-98) HERRING, Hal, LB - Cleveland Browns (1950-52) HERRING, Will, LB - Seattle Seahawks (2007-08) BULGER, Chester, T - Chicago Cardinals (1942-43, 45-49), Pittsburgh Steelers (1944), Detroit HILL, Dave, OT - Kansas City Chiefs (1963-74) Lions (1950) HILL, Nate, DE - Green Bay Packers (1988), Miami Dolphins (1988) BURKETT, Jackie, LB - Baltimore Colts (1961-66), New Orleans Saints (1967, 70), Dallas HOBBS, Kevin, DB - Atlanta Falcons (2006), Seattle Seahawks (2007-08) Cowboys (1968-69) BURSON, Jimmy, DB - St. Louis Cardinals (1963-67), Atlanta Falcons (1968) HOLMES, Jaret, PK - Chicago Bears (1999), New York Giants (2000), Jacksonville Jaguars HOOD, Roderick, DB - Philadelphia Eagles (2003-06), Arizona Cardinals (2007-08) CAMPBELL, Jason, QB - Washington Redskins (2005-08) HUDSON, John, G - Philadelphia Eagles (1991-95), New York Jets (1996-99), Baltimore Ravens CARR, Gregg, LB - Pittsburgh Steelers (1985-88) (2000)CARSON, Leonardo, DT - San Diego Chargers (2000-03), Dallas Cowboys (2004-05) HUMPHREY, Donnie, DE - Green Bay Packers (1984-86) HUNT, Bobby, DB - Kansas City Chiefs (1963-67), Cincinnati Bengals (1968-69) CARTER, Tim, WR - New York Giants (2002-06), Cleveland Browns (2007), Houston Texans (2008) HURSTON, Chuck, DE - Kansas City Chiefs (1965-70), Buffalo Bills (1971) CHEATHAM, Lloyd, QB - Chicago Cardinals (1942) HYATT, Fred, WR - St Louis Cardinals (1968-72), New Orleans Saints (1973), Washington CHEEK, Richard, G - Buffalo Bills (1970) Redskins (1973) CHILDRESS, Joe, RB - Chicago/St. Louis Cardinals (1956-60, 62-65) CLANTON, Chuck, DB - Green Bay Packers (1985) IRONS, David, CB - Atlanta Falcons (2007-08) COCHRAN, Tom 'Bull,' B - Washington Redskins (1949) CODY, Bill, LB - Detroit Lions (1966), New Orleans Saints (1967-70), Philadelphia Eagles IRONS, Kenny, RB - Cincinnati Bengals (2007-08) (1972)COLBERT, Lewis, P - Kansas City Chiefs (1986-87), San Diego Chargers (1989) CRAIG, Dameyune, QB - Carolina Panthers (1998-01) JACKSON, Bo, RB -Los Angeles Raiders (1987-90) CREMER, TED, E - Detroit Lions (1946-48), Green Bay Packers (1948) JACKSON, Calvin, DB - Miami Dolphins (1994-99) CRIBBS, Joe, RB - Buffalo Bills (1980-83, 85), San Francisco 49ers (1986-87), Indianapolis Colts JACKSON, Jeff, LB - Atlanta Falcons (1984-85), San Diego Chargers (1987-88) (1988), Miami Dolphins (1988) JACKSON, TJ, NG - Atlanta Falcons (2006-07), Kansas City Chiefs (2008) CRITTENDEN, Monreko, T - Baltimore Ravens (2004) JACOBS, Brandon, RB - New York Giants (2005-08) JAMES, Jeno, G - Carolina Panthers (2000-03), Miami Dolphins (2005-06) JAMES, Lionel, RB - San Diego Chargers (1984-88) CURRY, DeMarcus, T - Tampa Bay Buccaneers (2000-01) JESSIE, Tim, RB - Washington Redskins (1987) JOHNSON, Chuckie, DT - Phoenix Cardinals (1993) D'AGOSTINO, Frank, G - Philadelphia Eagles (1956), New York Jets (1960) DANIELS, Ronney, WR - New England Patriots (2001), Miami Dolphins (2002) JOHNSON, Robert, TE - Chicago Bears (2003-04), Tampa Bay Buccaneers (2005), Washington DANJEAN, Ernie, LB - Green Bay Packers (1957) Redskins (2006) DANSBY, Karlos, LB - Arizona Cardinals (2004-08) JOHNSON, Rudi, RB - Cincinnati Bengals (2001-08) DAVIS, Stephen, RB - Washington Redskins (1996-02), Carolina Panthers (2003-05), St. Louis JOHNSON, Spencer, DT - Minnesota Vikings (2005-07), Buffalo Bills (2008) IORDAN, David, G - New York Giants (1984-85), Tampa Bay Buccaneers (1987) Rams (2006-07) DEAL, Rufus, B - Washington Redskins (1942) JOSEPH, James, RB - Philadelphia Eagles (1991-94), Cincinnati Bengals (1995) DEL GRECO, Al, K - Green Bay Packers (1984-87), St. Louis/Phoenix Cardinals (1987-90), Houston/Tennessee Oilers/Titans (1991-00) DIAMOND, Lorenzo, TE - Arizona Cardinals (2003-04) KILGORE, Jon, P - Los Angeles Rams (1965-67), Chicago Bears (1968), San Francisco 49ers DUCKWORTH, TIM, G - New Orleans Saints (2007-08) DUCOTE, R.J., RB - Cleveland Tigers (1920) KING, David, DB - San Diego Chargers (1985), Green Bay Packers (1987)

KING, Ed, G - Cleveland Browns (1991-93), New Orleans Saints (1995-97)

KOLEN, Mike, LB - Miami Dolphins (1970-77)

DUNLAP, King, OT - Philadelphia Eagles (2008)

## Auburn In The NFL



LINCOLN, Alex, LB - San Francisco 49ers (2001-02) LEE, Patrick, CB - Green Bay Packers (2008)

MACK, Kendall, OT - Tampa Bay Buccaneers (2000-01)

MARTIN, Chris, LB - New Orleans Saints (1983), Minnesota Viking (1984-88), Kansas City Chiefs (1988-92), Los Angeles Rams (1993-94)

McCALL, Reese, TE - Baltimore Colts (1978-82), Detroit Lions (1983-85)

McCLOVER, Stanley, DE - Carolina Panthers (2006-08)

McGEE, Dell, DB - Arizona Cardinals (1998)

McGEEVER, John, DB - Denver Broncos (1962-65), Miami Dolphins (1966)

McINTYRE, Jeris, WR - Kansas City Chiefs (2004-05) McINTYRE, Secdrick, RB - Atlanta Falcons (1977)

McLEOD, Kevin, RB - Tampa Bay Buccaneers (1999), Green Bay Packers (2002), Cleveland Browns (2002)

McNEIL, Demarco, DT - New England Patriots (2005)

McNEILL, Marcus, OT - San Diego Chargers (2006-08)

MEEKS, Bob, C - Denver Broncos (1993)

MIDDLETON, Dave, E - Detroit Lions (1955-60), Minnesota Vikings (1961)

MIDDLETON, Ron, TE - Atlanta Falcons (1986-87), Washington Redskins (1988, 90-93), Cleveland Browns (1989), Los Angeles Rams (1994), San Diego Chargers (1995)

MILLS, Javor, DE - Jacksonville Jaguars (2002-03), Indianapolis Colts (2005)

MITCHELL, Alvin, FB - Tampa Bay Buccaneers (1989)

MIX, Anthony, WR - New York Giants (2006-07), Washington Redskins (2008)

MOORE, Alton, DE - Arizona Cardinals (2002-03)

MORROW, Harold, RB - Minnesota Vikings (1996-02), Baltimore Ravens (2003-04), Arizona Cardinals (2005)

NELSON, Edmund, DE - Pittsburgh Steelers (1982-87), New England (1988)

NOWLAND, Ben, C - Washington Redskins (2004-05)

NUGENT, Dan, G - Washington Redskins (1976-78, 80)

OBOMANU, Ben, WR - Seattle Seahawks (2006-08)

O'DONOGHUE, Neil, K - Buffalo Bills (1977), Tampa Bay Buccaneers (1978-79), St. Louis Cardinals (1980-85)

OGLETREE, Craig, LB - Cincinnati Bengals (1990)

PALMER, Jonathan, G - Philadelphia Eagles (2007), Oakland Raiders (2008)

PARKS, Jeff, TE - Houston Oilers (1986-87), Tampa Bay Buccaneers (1988)

PEOPLES, George, RB - Dallas Cowboys (1982), New England Patriots (1983), Tampa Bay Buccaneers (1984-85)

PHILLIPS, Jim, E - Los Angeles Rams (1958-64), Minnesota Vikings (1965-67)

PORTER, Kevin, S - Kansas City Chiefs (1988-1992), New York Jets (1992)

POUNDS, Tavarreus, LB - Carolina Panthers (2002)

PRICE, Jim, LB - New York Jets (1963), Denver Broncos (1964)

PUCILLO, Mike, G - Buffalo Bills (2002-04), Cleveland Browns (2005), Washington Redskins (2006-07)

RATLIFF, Jay - Dallas Cowboys (2005-08)

REDMON, Anthony, G - Arizona Cardinals (1994-97), Carolina Panthers (1998-99), Atlanta Falcons (2000)

REESE, Quinton, DE - San Diego Chargers (2000)

REEVES, Walter, TE - Phoenix Cardinals (1989-93), Cleveland Browns (1994-95) San Diego Chargers (1996)

RICE, Ken, G - Buffalo Bills (1961, 63), Oakland Raiders (1964-65), Miami Dolphins (1966-67) RICHARDSON, Tony, RB - Kansas City Chiefs (1995-05), Minnesota Vikings (2006-07), New York Jets (2008)

RILEY, Victor, OT - Kansas City Chiefs (1998-01), New Orleans Saints (2002-04), Houston Texans (2005)

ROBINSON, Gerald, DE - Minnesota Vikings (1986-87), San Diego Chargers (1989-90), Los Angeles Rams (1991-94)

ROBINSON, Travaris, DB - Atlanta Falcons (2003), Tampa Bay Buccaneers (2004)

ROCKER, David, DT - Los Angeles Rams (1991-94) ROCKER, Tracy, DT - Washington Redskins (1989-90)

RODRIGUEZ, Prechae, WR - New York Jets (2008) ROGERS, Carlos, DB - Washington Redskins (2005-08)

ROGERS, Lamar, DE - Cincinnati Bengals (1991-92)

ROLAND, Benji, DE - Tampa Bay Buccaneers (1990)

ROSE, George, DB - Minnesota Vikings (1964-66), New Orleans Saints (1967)

ROSEGREEN, Junior, DB - Seattle Seahawks (2005), Arizona Cardinals (2005)

ROTON, Herbert, E - Philadelphia Eagles (1937)

RUSSELL, Bo, T - Washington Redskins (1939-40)

SANDERS, Frank, WR - Arizona Cardinals (1995-02), Baltimore Ravens (2003) SEARS, Colin, OT - Dallas Cowboys (2001)

SELBY, Rob, OL - Philadelphia Eagles (1991-94), Arizona Cardinals (1995-97)

SHELLING, Chris, DB - Cincinnati Bengals (1995-96), Atlanta Falcons (1997)

SIDLE, Jimmy, TE/RB - Atlanta Falcons (1966)

SIMMONS, Kendall, G - Pittsburgh Steelers (2002-08)

SIMPSON, Howard, OT - Minnesota Vikings (1964)

SIMS, Pat, DT - Cincinnati Bengals (2008) SIVELL, Jim, G - Brooklyn Dodgers (1938-44), New York Giants (1944-45)

SLACK, Reggie, QB - Houston Oilers (1990-91)

SMITH, Brian, LB - Los Angeles Rams (1989-90)

SMITH, Doug, DT - Houston Oilers (1985-92) SMITH, Mark, DL - Arizona Cardinals (1997-00), Cleveland Browns (2001-02)

SMITH, Zeke, LB/G - Baltimore Colts (1960), New York Giants (1961)

SPIKES, Takeo, LB - Cincinnati Bengals (1998-02), Buffalo Bills (2003-06), Philadelphia Eagles (2007-08)

STALLWORTH, Ron, DE - New York Jets (1989-90)

STEWART, Carl, FB - Tampa Bay Buccaneers (2008)

STEWART, Curtis, RB - Dallas Cowboys (1989)

SULLIVAN, Pat, QB - Atlanta Falcons (1972-75)

SUTTON, Mickey, S - Houston Oilers (1966)

SUTTON, Ricky, DL - Pittsburgh Steelers (1993)

TAMBURELLO, Ben, C/G - Philadelphia Eagles (1987-90)

TAYLOR, Courtney, WR - Seattle Seahawks (2007-08)

TAYLOR, Erquiet, G - Staten Island Stapletons (1931)

TAYLOR, Ryan, LB - Cleveland Browns (2000)

THOMAS, Ben, DE - New England Patriots (1985-86), Green Bay Packers (1986), Pittsburgh Steelers (1988), Atlanta Falcons (1989), Los Angeles Rams (1991)

THOMAS, Dontarrious, LB - Minnesota Vikings (2004-07), San Francisco 49ers (2008)

THOMPSON, Josh, NG - St. Louis Rams (2008)

THORNTON, Jack, LB - Miami Dolphins (1966)

TIDWELL, Travis, QB - New York Giants (1950-51)

TILLMAN, Lawyer, WR/TE - Cleveland Browns (1989, 92-93), Carolina Panthers (1995)

TORBOR, Reggie, DE - New York Giants (2004-07), Miami Dolphins (2008)

UECKER, Keith, OT - Denver Broncos (1982-83), Green Bay Packers (1984-85, 87-88, 90-91)

WALKER, Gary, DE - Houston/Tenn. Oilers/Titans (1995-98), Jacksonville Jaguars (1999-01), Houston Texans (2002-05)

WALLACE, Cooper, TE - Tennessee Titans (2006-07), Cincinnati Bengals (2007), San Francisco 49ers (2008)

WALLACE, Steve, OT - San Francisco 49ers (1986-96), Kansas City Chiefs (1997)

WARE, Brad, DB - Tennessee Titans (1999)

WARREN, Frank, NT - New Orleans Saints (1981-89, '91-94)

WASHINGTON, Marcus, LB - Indianapolis Colts (2000-03), Washington Redskins (2004-

WEST, Ed, TE - Green Bay Packers (1984-94), Philadelphia Eagles (1995-96), Atlanta Falcons (1997)

WHITE, Stan, QB - New York Giants (1994-97)

WHITEHEAD, Willie, DE - New Orleans Saints (1999-07)

WILHITE, Jonathan, DB - New England Patriots (2008)

WILLIAMS, Carnell, RB - Tampa Bay Buccaneers (2005-08)

WILLIAMS, Gerald, DE - Pittsburgh Steelers (1986-94), Carolina Panthers (1995-97), Green Bay Packers (1997)

WILLIAMS, Travis, LB - Atlanta Falcons (2006-08)

WILLIAMS, Tex, G - Philadelphia Eagles (1942)

WILLINGHAM, Larry, DB - St. Louis Cardinals (1971-72)

WILLIS, Chester, RB - Oakland/Los Angeles Raiders (1981-84)

WILLIS, Horace, DB - Minnesota Vikings (2003-04)

WILLIS, James, LB - Green Bay Packers (1993-94), Philadelphia Eagles (1995-98)

WILSON, Jerry, E - Philadelphia Eagles (1959-60), San Francisco 49ers (1960)

WOOD, Dick, QB - San Diego Chargers (1962), Denver Broncos (1962), New York Jets (1963-64), Oakland Raiders (1965), Miami Dolphins (1966)

WOODS, Chris, WR - Los Angeles Raiders (1987-88), Denver Broncos (1989)

WRIGHT, Alexander, WR - Dallas Cowboys (1990-92), Los Angeles Raiders (1992-94), St. Louis Rams (1995-96)

ZOFKO, Mickey, RB - Detroit Lions (1971-74), New York Giants (1974)

Bold - On roster as of June 12, 2008



## **Auburn In The NFL Draft**


Year	Rnd	Pick	Name, Pos.	Team	Year	Rnd	Pick	Name, Pos.	Team
.937	4	31	Walt Gilbert, B	Philadelphia Eagles		20	268	Mailon Kent, B	Minnesota Vikings
	8	76	Joel Eaves, E	Boston Braves		20	274	Joe Baughan, T	Washington Redskins
1938	8	83	Jim Sivell, G	Brooklyn Dodgers	1964	3	34	George Rose, HB	Minnesota Vikings
939	6	68	Bo Russell, T	Washington Redskins		19	253	Larry Rawson, B	San Francisco 49ers
1940	20	184	Milt Howell, G	Brooklyn Dodgers	1965	1	1	Tucker Frederickson, RB	New York Giants
	21	191	Malvern Morgan, C	Detroit Lions		4	47	Jimmy Sidle, HB	Dallas Cowboys
941	14	129	Lloyd Cheatham, B	Brooklyn Dodgers		7	90	Mickey Sutton, B	Chicago Bears
	17	158	Dick McGowan, B	Brooklyn Dodgers		14	194	Mike Alford, C	St. Louis Cardinals
942	2	14	Lloyd Cheatham, B	Chicago Cardinals		15	206	Chuck Hurston, T	Green Bay Packers
	2	21	Rufus Deal, B	Washington Redskins	1966	5	67	Bill Cody, LB	Detroit Lions
1943	3	17	Monk Gafford, B	Philadelphia Eagles		5	78	Dan Fulford, E	Cleveland Browns
	6	46	Jim Reynolds, B	New York Giants		9	140	Jerry Gross, HB	Baltimore Colts
1944	9	87	Tex Warrington, C	Boston Yanks		10	148	Bruce Yates, T	Detroit Lions
	17	187	Aubrey Clayton, B	Cleveland Rams	1967	11	286	Bill Braswell, G	Kansas City Chiefs
	23	240	Jim Pharr, C	Cleveland Rams		14	346	Tom Bryan, RB	St. Louis Cardinals
945	9	84	Curt Kuykendall, B	Washington Redskins		14	361	Bobby Beard, LB	Boston Patriots
	19	193	Jim Bradshaw, C	Washington Redskins	1968	1	15	Forrest Blue, C	San Francisco 49ers
	23	231	Everett Hartwell, E	Pittsburgh Steelers		2	40	Freddie Hyatt, FL	St. Louis Cardinals
946	6	47	Joe Eddins, G	Detroit Lions		11	281	Richard Plagge, RB	Buffalo Bills
	10	84	Bill Harris, C	Chicago Bears		15	402	Tony Lunceford, K	Dallas Cowboys
	14	127	Ty Irby, B	Detroit Lions	1969	7	165	Al Griffin, TE	Denver Broncos
949	9	90	Hal Herring, C		1,70,7	10		Jerry Gordan, T	Los Angeles Rams
ノサブ		90 156	Denvard Snell, T	Chicago Cardinals	1070	10 6	255 132		C
050	16			Pittsburgh Steelers	1970			Dave Campbell, DE	Miami Dolphins
950	1	7	Travis Tidwell, B	New York Giants		8	186	Richard Cheek, T	Buffalo Bills
	19	236	Bill Waddall, B	Baltimore Colts		8	189	Tom Banks, C	St. Louis Cardinals
	28	353	John Adcock, T	Baltimore Colts		12	289	Mike Kolen, LB	Miami Dolphins
.951	19	230	Billy Conn, B	New York Giants		14	362	John Riley, K	Oakland Raiders
.953	20	234	Will Lee Hayley, E	Pittsburgh Steelers	1971	4	95	Larry Willingham, DB	St. Louis Cardinals
	22	259	Bill Turnbeaugh, T	Green Bay Packers		6	153	Al Bresler, WR	San Francisco 49ers
1955	1	12	David Middleton, B	Detroit Lions		9	213	Bob Strickland, LB	Buffalo Bills
	3	37	Bobby Freeman, B	Cleveland Browns		9	229	Mickey Zofko, RB	Detroit Lions
	7	85	Jack Locklear, C	Cleveland Browns		15	371	Wallace Clark, RB	Atlanta Falcons
	10	113	George Rogers, T	Green Bay Packers	1972	1	19	Terry Beasley, RB	San Francisco 49ers
	15	180	George Atkins, G	Detroit Lions		2	40	Pat Sullivan, QB	Atlanta Falcons
	16	189	Jim Hall, E	San Francisco 49ers		17	440	Dick Schmalz, WR	Minnesota Vikings
956	1	7	Joe Childress, B	Chicago Cardinals	1973	11	262	James Ownes, RB	New Orleans Saints
	2	16	Frank D'Agostino, T	Philadelphia Eagles		11	267	Dan Sanspree, DE	St. Louis Cardinals
	2	22	M.L. Brackett, T	Chicago Bears		16	405	Harry Unger, RB	Cincinnati Bengals
	11	125	Fob James, B	Chicago Cardinals	1974	11	261	Steve Taylor, C	Houston Oilers
	18	213	Jim Pyburn, E	Washington Redskins	1	17	431	David Langner, DB	Kansas City Chiefs
	20	232	Bob Scarbrough, C/G	San Francisco 49ers	1975	2	32	Lee Gross, C	New Orleans Saints
	20	239	Charley Maxime, G	Chicago Bears	1575	3	67	Dan Nugent, TE	Los Angeles Rams
1957	13	150	Jerry Sansom, E	Cleveland Browns		3	73	Mike Fuller, DB	San Diego Chargers
1937	19	220	Ernie Danjean, K	Green Bay Packers		4	101	Ken Bernich, LB	San Diego Chargers
958	19	5	,			14	353	Tom Gossom, WR	
1936			Jim Phillips, E	Los Angeles Rams San Francisco 49ers	1077				New England Patriots
	3	33	Bob Hoppe, HB		1977	5	127	Neil O'Donoghue, K	Buffalo Bills
	5	59	Bill Atkins, HB	San Francisco 49ers	1050	12	312	Phil Gargis, RB	New York Jets
	10	114	Ben Preston, T	Washington Redskins	1978	1	25	Reese McCall, TE	Baltimore Colts
	18	212	Bill Austin, C	Detroit Lions	1979	3	79	William Andrews, RB	Atlanta Falcons
	22	262	Cleve Wester, T	New York Giants		6	141	Mike Burrow, G	Buffalo Bills
	25	301	Jim Cook, B	Detroit Lions	1980	2	29	Joe Cribbs, RB	Buffalo Bills
	27	316	Hindman Wall, E	Philadelphia Eagles	1981	1	24	James Brooks, RB	San Diego Chargers
959	1	12	Jackie Burkett, C	Baltimore Colts		2	50	Byron Franklin, WR	Buffalo Bills
	2	14	Jerry Wilson, E	Chicago Cardinals		3	57	Frank Warren, DE	New Orleans Saints
	4	48	Zeke Smith, G	Baltimore Colts		8	219	Cliff Toney, DT	Atlanta Falcons
	12	144	Dick Wood, QB	Baltimore Colts		11	297	Claude Matthews, G	Houston Oilers
	15	180	Ted Foret, T	Baltimore Colts		11	304	Chester Willis, RB	Oakland Raiders
	16	182	Ken Paduch, T	Philadelphia Eagles	1982	7	172	Edmund Nelson, DE	Pittsburgh Steelers
	19	220	Bobby Lauder, B	Washington Redskins		8	216	George Peoples, RB	Dallas Cowboys
	25	290	Jim Jeffery, T	Chicago Cardinals		9	243	Keith Uecker, T	Denver Broncos
	28	326	Leo Sexton, E	Philadelphia Eagles	1983	8	211	Bob Harris, DB	St. Louis Cardinals
960	9	107	Bob Wasden, C/LB	San Francisco 49ers	1984	2	29	Doug Smith, DT	Houston Oilers
961	1	8	Ken Rice, T	St. Louis Cardinals	1704	3	72	Donnie Humphrey, DE	Green Bay Packers
701	3	31	Billy Wilson, T	St. Louis Cardinals St. Louis Cardinals		5	118	Lionel James, WR	•
			•						San Diego Chargers
	5	62	Ed Dyas, B	Baltimore Colts		8	206	Jeff Jackson, LB	Atlanta Falcons
	16	216	Wayne Frazier, C	Chicago Bears		10	255	David Jordan, T	New York Giants
0.65	16	224	G.W. Clapp, G	Philadelphia Eagles		11	304	Dowe Aughtman, G	Dallas Cowboys
962	6	83	John McGeever, HB	Philadelphia Eagles	1985	2	56	Ben Thomas, DE	New England Patriots
	8	103	George Gross, T	St. Louis Cardinals		5	113	Kevin Greene, OLB	Los Angeles Rams
	13	173	Dave Woodward, T	Pittsburgh Steelers		6	160	Gregg Carr, LB	Pittsburgh Steelers
963	3	34	Jim Price, LB	Dallas Cowboys		10	258	Clayton Beauford, WR	Detroit Lions
			Dave Hill, T	New York Giants	1	10	264	David King, CB	San Diego Chargers
	5	62	Dave IIII, I	New Tork Glains		10		0, -	

## **Auburn In The NFL Draft**



Year	Rnd	Pick	Name, Pos.	Team
	1 2	14 36	Gerald Robinson, DE Gerald Williams, DE	Minnesota Vikings Pittsburgh Steelers
	4	101	Steve Wallace, T	San Francisco 49ers
	5	114	Jeff Parks, TE	Houston Oilers
	8	196	Lewis Colbert, P	Kansas City Chiefs
	10	270	Harold Hallman, NG	San Francisco 49ers
1987	1	4	Brent Fullwood, RB	Green Bay Packers
	3 5	65 119	Ben Tamburello, C/G Tommie Agee, FB	Philadelphia Eagles Seattle Seahawks
	7	183	Bo Jackson, RB	Los Angeles Raiders
	11	305	Tim Jessie, RB	Chicago Bears
1988	1	1	Aundray Bruce, LB	Atlanta Falcons
	3	59	Kevin Porter, S	Kansas City Chiefs
	4	83 93	Robert Goff, DT	Tampa Bay Buccaneers
	4	144	Stacy Searels, C/G Nate Hill, DE	San Diego Chargers Green Bay Packers
	6	157	Kurt Crain, LB	Houston Oilers
	9	227	Reggie Ware, RB	Los Angeles Raiders
	12	312	Scott Bolton, WR	Green Bay Packers
1989	2	31	Lawyer Tillman, WR	Cleveland Browns
	2 2	40 48	Walter Reeves, TE	Phoenix Cardinals
	3	66	Brian Smith, DT Tracey Rocker, DT	Los Angeles Rams Washington Redskins
	4	98	Ron Stallworth, DE	New York Jets
	7	191	Benji Roland, DT	Minnesota Vikings
	8	206	Brian Shulman, P	Green Bay Packers
	10	266	Jim Thompson, T	Indianapolis Colts
	10	276	Carlo (Kenneth) Cheattom, S	Buffalo Bills
1990	12 2	330 26	Freddy Weygand, WR Alexander Wright, WR	Chicago Bears Dallas Cowboys
1770	7	177	Craig Ogletree, OLB	Cincinnati Bengals
	11	294	John Hudson, G	Philadelphia Eagles
	12	321	Reggie Slack, QB	Houston Oilers
1991	2	29	Ed King, T	Cleveland Browns
	2 3	52 75	Lamar Rogers, DE	Cincinnati Bengals
	4	101	Rob Selby, G David Rocker, DT	Philadelphia Eagles Houston Oilers
	7	187	James Joseph, RB	Philadelphia Eagles
	10	273	Eric Ramsey, DB	Kansas City Chiefs
1992	2	43	Eddie Blake, G	Miami Dolphins
	5	129	Corey Barlow, CB	Philadelphia Eagles
1993	10 5	278 115	Bob Meeks, C/T Fred Baxter, TE	Denver Broncos New York Jets
1993	5	119	James Willis, LB	Green Bay Packers
	5	132	Chris Gray, T	Miami Dolphins
1994	1	15	Wayne Gandy, T	Los Angeles Rams
	3	83	James Bostic, RB	Los Angeles Rams
1005	5	139	Anthony Redmon, G	Arizona Cardinals
1995	2 5	47 155	Frank Sanders, WR Mike Pelton, DT	Arizona Cardinals Kansas City Chiefs
	5	159	Gary Walker, DT	Houston Oilers
1996	1	10	Willie Anderson, T	Cincinnati Bengals
	4	102	Stephen Davis, RB	Washington Redskins
1005	5	162	Dell McGee, DB	Arizona Cardinals
1997 1998	7 1	212 13	Mark Smith, DT Takeo Spikes, LB	Arizona Cardinals Cincinnati Bengals
1990	1	27	Victor Riley, T	Kansas City Chiefs
	6	180	Fred Beasley, FB	San Francisco 49ers
	6	182	Kevin McLeod, FB	Jacksonville Jaguars
1999	3	82	Karsten Bailey, WR	Seattle Seahawks
2000	4	114	Brad Ware, S	Tennessee Oilers
2000	2 4	59 113	Marcus Washington, LB Leonardo Carson, DT	Indianapolis Colts San Diego Chargers
	6	181	Quinton Reese, DE	Detroit Lions
	6	182	Jeno James, G	Carolina Panthers
2001	3	82	Heath Evans, FB	Seattle Seahawks
	4	100	Rudi Johnson, RB	Cincinnati Bengals
2002	7	209	Alex Lincoln, LB	San Francisco 49ers
2002	1 2	30 46	Kendall Simmons, OT Tim Carter, WR	Pittsburgh Steelers New York Giants
	7	215	Mike Pucillo, G	Buffalo Bills
2004	2	33	Karlos Dansby, LB	Arizona Cardinals
	2	48	Dontarrious Thomas, LB	Minnesota Vikings
	4	97	Reggie Torbor, DE	New York Giants

Year	Rnd	Pick	Name, Pos.	Team
	6	195	Jeris McIntyre, WR	Kansas City Chiefs
2005	1	2	Ronnie Brown, RB	Miami Dolphins
	1	5	Carnell Williams, RB	Tampa Bay Buccaneers
	1	9	Carlos Rogers, CB	Washington Redskins
	1	25	Jason Campbell, QB	Washington Redskins
	7	224	Jay Ratliff, DT	Dallas Cowboys
2006	2	50	Marcus McNeill, OT	San Diego Chargers
	7	233	Devin Aromashodu, WR	Miami Dolphins
	7	237	Stanley McClover, DE	Carolina Panthers
	7	249	Ben Obomanu, WR	Seattle Seahawks
2007	1	29	Ben Grubbs, G	Baltimore Ravens
	2	49	Kenny Irons, RB	Cincinnati Bengals
	5	161	Will Herring, LB	Seattle Seahawks
	6	194	David Irons, CB	Atlanta Falcons
	6	197	Courtney Taylor, WR	Seattle Seahawks
2008	2	52	Quentin Groves, DE	Jacksonville Jaguars
	2	60	Patrick Lee, CB	Green Bay Packers
	3	77	Pat Sims, DT	Cincinnati Bengals
	4	129	Jonathan Wilhite, DB	New England Patriots
	7	230	King Dunlap, OT	Philadelphia Eagles



Quentin Groves (right) along with Derrick Harvey after being selected by Jacksonville in 2008.

## AFL/Supplemental/Expansion Drafts

Year	Rnd	Pick	Name, Pos.	Team
1960			Jackie Burkett, C	New York Titans [AFL]
			Teddy Foret, T/G	Denver Broncos [AFL]
			Lamar Rawson, HB	L.A. Chargers [AFL]
			Zeke Smith, G	New York Titans [AFL]
			Bobby Wasden, E	Houston Oilers [AFL]
1961	1	1	Ken Rice, T	Buffalo Bills [AFL]
	14	112	Billy Wilson, T	San Diego Chargers [AFL]
	18	144	Ed Dyas, FB	San Diego Chargers [AFL]
1961	E	xpansion	Dave Middleton, E	Minnesota (from Detroit)
1961	E	xpansion	Zeke Smith, LB	Minnesota (from Bal.)
1962	7	50	John McGeever, HB	Denver Broncos [AFL]
	16	128	George Gross, T	San Diego Chargers [AFL]
	25	194	Dave Edwards, E	Denver Broncos [AFL]
1964	3	21	George Rose, DB	Buffalo Bills [AFL]
	10	76	Howard Simpson, E	Buffalo Bills [AFL]
1965	12		Chuck Hurston, T	Buffalo Bills [AFL]
1966	2		Harold Fulford, WR	Miami [AFL Redshirt]
1966	E	xpansion	John McGeever, S	Miami (from Denver)
1966	Expansion		Ken Rice, G	Miami (from Oakland)
1966	E	xpansion	Howard Simpson, DT	Miami (from Buffalo)
1966	Expansion		Dick Wood, QB	Miami (from Oakland)
1967	E	xpansion	Jackie Burkett, LB	New Orleans (from Bal.)
1967	Expansion		Bill Cody, LB	New Orleans (from Det.)
1967	Expansion		George Rose, DB	New Orleans (from Min.)
1968	Expansion		Bobby Hunt, DB	Cincinnati (from K.C.)
1968	E	xpansion	Bobby Hunt, DB	Cincinnati (from K.C.)
1984	1	28	Chris Woods, WR	Los Angeles Raiders
				(from Edm. [CFL])
	2	39	Chuck Clanton, DB	Green Bay Packers
				(from B'ham [USFL])
2002	E	xpansion	Gary Walker, DL	Houston (from Jac.)



## **Auburn NFL Honors**

## **Hall of Fame**

1985: Frank Gatski, C

### **Defensive MVP/Player of the Year**

1996: Kevin Greene, Carolina Panthers, LB (UP -NFC)

### Rookie of the Year

2005: Carnell Williams, Tampa Bay Buccaneers, RB (AP, NFL)

### All-Pro

1942: Chester Bulger, Chicago Cardinals, T - UP (2)

1945: Chester Bulger, Chicago Cardinals, T - PF (2)

1951: Frank Gatski, Cleveland Browns, C - UP (1), NY (1)

1952: Frank Gatski, Cleveland Browns, C - AP (1), UP (2), NY (1)

**1953:**Frank Gatski, Cleveland Browns, C - AP (1), UP (1), NY (1)

1954: Frank Gatski, Cleveland Browns, C - AP (2), UP (2), SN (2)

**1955:** Frank Gatski, Cleveland Browns, C - AP (1), UP (1), NE (1), SN (1), NY (1)

**1960:** Jim Phillips, Los Angeles Rams, E - AP (2), UP (2),

**1961:** Jim Phillips, Los Angeles Rams, E - AP (1), UP (1), NY (1), NE (2)

**1961:** Billy Atkins, Buffalo Bills, S - All-AFL - UP (1), SN (1), NY (1), OL (2)

1964: Bobby Hunt, Kansas City Chiefs, S - All-AFL - AP (2), NY (2)

**1966:** Bobby Hunt, Kansas City Chiefs, S - All-AFL - AP (2), OL (2), NE (2)

1971: Forest Blue, San Francisco 49ers, C - AP (1), FW (1), PW (1)

**1972:** Forest Blue, San Francisco 49ers, C - AP (2), FW (1), PW (1), NE (2)

1973: Forest Blue, San Francisco 49ers, C - AP (1), FW (1), PW (1)

1976: Tom Banks, Saint Louis Cardinals, C - AP (1), FW

1977: Tom Banks, Saint Louis Cardinals, C - AP (2), NE (2)

1981: William Andrews, Atlanta Falcons, RB - AP (2)

 $\bf 1981:$  Joe Cribbs, Buffalo Bills, RB - NE (2)

 $\bf 1982:$  William Andrews, Atlanta Falcons, RB - AP (2), NE (2)

1983: William Andrews, Atlanta Falcons, RB - NE (1), SN (1)

**1989:** Kevin Greene, Los Angeles Rams, LB - AP (2), NE (1), SN (1)

1992: Steve Wallace, San Francisco 49ers, T - AP (2), FW (1)

1994: Kevin Greene, Pittsburgh Steelers, LB - AP (1), FW (1)

1996: Kevin Greene, Carolina Panthers, LB - AP (1), FW (1)

**1999:** Stephen Davis, Washington Redskins, RB - AP (2); Tony Richardson, FB - SI

2000: Tony Richardson, FB - SI

2001: Gary Walker, Jacksonville Jaguars, DT - SI (2), FD (2)

2002: Fred Beasley, San Francisco 49ers, FB

2004: Willie Anderson, Cincinnati Bengals, OT - AP (1), PW (1); Takeo Spikes, Buffalo Bills, LB - AP (1); Tony Richardson, Kansas City Chiefs, FB - AP (2), FD (1), PW (1)

**2005:** Willie Anderson, Cincinnati Bengals, OT - AP (1), PW (1)

**2006:** Willie Anderson, Cincinnati Bengals, OT - AP (1), SW; Marcus McNeill, San Diego Chargers, OT - SW

2007: Rob Bironas, Tennessee Titans, K - AP (1) Tony Richardson, Minnesota Vikings, FB - AP(2)

Key: AP - Associated Press, UP - United Press International, PF - Pro Football Illustrated, NY - New York Daily News, SN - The Sporting News, NE -

Newspaper Enterprise Association, OL - Official AFL Team, FW - Pro Football Writers of America, PW - Pro Football Weekly, SI - Sports Illustrated, FD - Football Digest, SW - USA Today Sports Weekly. (1) indicates first team, (2) indicates second team.

### Auburn in the Super Bowl

I: Dave Hill, OT, Bobby Hunt, DB, Chuck Hurston, DE, Wayne Frazier, C (Kansas CIty Chiefs)

IV: Dave Hill, OT, Chuck Hurston, DE (Kansas City

V: Dave Edwards, LB (Dallas Cowboys)

VI: Dave Edwards, LB (Dallas Cowboys); Mike

Kolen, LB (Miami Dolphins)

VII: Mike Kolen, LB (Miami Dolphins)

VIII: Mike Kolen, LB (Miami Dolpins)

X: Dave Edwards, LB (Dallas Cowboys)

XVI: Mike Fuller, S (Cincinnati Bengals)
XVIII: Chester Willis, RB (Los Angeles Raiders)

XX: Ben Thomas, DE (New England Patriots)
XXII: Tim Jessie, RB (Washington Redskins)

XXIII: James Brooks, RB (Cincinnati Bengals), Steve
Wallace, OT (San Francisco 49ers)

XXIV: Steve Wallace, OT (San Francisco 49ers); Chris Woods, WR (Denver Broncos)

**XXVI:** Ron Middleton, TE (Washington Redskins)

XXVII: Tommie Agee, FB, Alexander Wright, WR (Dallas Cowboys)

XXVIII: Tommie Agee, FB (Dallas Cowboys)

XXIX: Steve Wallace, OT (San Francisco 49ers)

XXX: Kevin Greene, LB (Pittsburgh Steelers)

XXXIV: Al Del Greco, PK (Tennessee Titans) XXXV: John Hudson, OL (Baltimore Ravens)

Jaret Holmes, K (New York Giants) XXXIII: Stephen Davis, RB (Carolina Panthers) Jeno James, OG (Carolina Panthers)

XXXIX: Roderick Hood, DB (Philadelphia Eagles)
XL: Chris Gray, OL (Seattle Seahawks)

Kendall Simmons, OL (Pittsburgh Steelers)

XLII: Heath Evans, FB (New England Patriots)

Brandon Jacobs, FB (New York Giants)
Reggie Torbor, LB (New York Giants)

### **Auburn in the Pro Bowl**

1941: Jim Sivell, Brooklyn Dodgers, G

1942: Rufus Deal, Washington Redskins, FB

1955: Frank Gatski, Cleveland Browns, C

1960: Jim Phillips, Los Angeles Rams, E

1961: Bill Atkins, Buffalo Bills, DB

Jim Phillips, Los Angeles Rams, E Ken Rice, Buffalo Bills, TE

1962: Jim Phillips, Los Angeles Rams, E

1964: Bobby Hunt, Kansas City Chiefs, DB

1965: Tucker Frederickson, New York Giants, FB

1971: Forrest Blue, San Francisco 49ers, C

1972: Forrest Blue, San Francisco 49ers, C

**1973:** Forrest Blue, San Francisco 49ers, C

**1974:** Forrest Blue, San Francisco 49ers, C

1975: Tom Banks, St. Louis Cardinals, C

1976: Tom Banks, St. Louis Cardinals, C

1977: Tom Banks, St. Louis Cardinals, C1978: Tom Banks, St. Louis Cardinals, C

1980: William Andrews, Atlanta Falcons, RB

Joe Cribbs, Buffalo Bills, RB

**1981:** William Andrews, Atlanta Falcons, RB Joe Cribbs, Buffalo Bills, RB\*

1982: William Andrews, Atlanta Falcons, RB

1983: William Andrews, Atlanta Falcons, RB

Joe Cribbs, Buffalo Bills, RB

1986: James Brooks, Cincinnati Bengals, RB

James Brooks, Cincinnati Bengals, RB 1989: James Brooks, Cincinnati Bengals, RB Kevin Greene, Los Angeles Rams, LB Brent Fullwood, Green Bay Packers, RB 1990: James Brooks, Cincinnati Bengals, RB Bo Jackson, Los Angeles Rams, RB\* 1992: Steve Wallace, San Francisco 49ers, OT 1994: Kevin Greene, Pittsburgh Steelers, LB 1995: Kevin Greene, Pittsburgh Steelers, LB Kevin Greene, Carolina Panthers, LB 1996: Kevin Greene, Carolina Panthers, LB 1998: 1999: Stephen Davis, Washington Redskins, RB 2000: Stephen Davis, Washington Redskins, RB 2001: Gary Walker, Jacksonville Jaguars, DT 2002: Gary Walker, Houston Texans, DT 2003: Willie Anderson, Cincinnati Bengals, OT Fred Beasley, San Francisco 49ers, FB Stephen Davis, Carolina Panthers, RB Tony Richardson, Kansas City Chiefs, FB Takeo Spikes, Buffalo Bills, LB 2004: Willie Anderson, Cincinnati Bengals, OT\* Rudi Johnson, Cincinnati Bengals, RB Tony Richardson, Kansas City Chiefs, FB Takeo Spikes, Buffalo Bills, LB Marcus Washington, Washington Redskins, LB 2005: Willie Anderson, Cincinnati Bengals, OT Willie Anderson, Cincinnati Bengals, OT\* 2006: Marcus McNeill, San Diego Chargers, OT 2007: Rob Bironas, Tennessee Titans, K Marcus McNeill, San Diego Chargers, OT Tony Richardson, Minnesota Vikings, FB

Note: Year refers to the season the Pro Bowl followed, not the year the game was played.



Tony Richardson

<sup>\* -</sup> selected but did not play due to injury.



## Arizona Cardinale

	Ariz	ona	<u>Cardinals</u>
DRAFT (	CHOICES		
YEAR	RND	PICK	NAME, POS.
1942	2	14	Lloyd Cheatam, B
1949	9	90	Hal Herring, C
1956	1	7	Joe Childress, B
	11	125	Fob James, B
1959	2	14	Jerry Wilson, E
	25	290	Jim Jeffrey, T
1961	1	8	Ken Rice, T
	3	31	Billy Wilson, T
1962	8	103	George Gross, T
1963	11	142	Jim Burson, B
1965	14	194	Mike Alford, C
1968	2	40	Freddie Hyatt, FL
1970	8	189	Tom Banks, C
1971	4	95	Larry Willingham, DB
1973	11	267	Dan Sanspree, DE
1983	8	211	Bob Harris, DB
1989	2	40	Walter Reeves, TE
1994	5	139	Anthony Redmon, G
1995	2	47	Frank Sanders, WR
1996	5	162	Dell McGee, DB
1997	7	191	Mark Smith, DL
2004	2	33	Karlos Dansby, LB
ALL-TIM	IE ROSTER		
NAME, P	POS.		YEARS
Mike Alfo	ord, C		1965 (St. Louis)
Tom Banl	ks, C		1971-80 (St. Louis)
Chester B	Bulger, T		1942-43, '45-49 (Chicago)
Jimmy Bu	ırson, DB		1963-67 (St. Louis)
Lloyd Ch	eatam, QB		1942 (Chicago)
Joe Child	ress, RB		1956-60, '62-65 (Chicago, St.
			Louis)
Al Del Gi	reco, K		1987-90 (St. Louis, Phoenix)
Karlos Da	ansby, LB		2004-08*
Lorenzo I	Diamond, TE		2003-04
Eric Floye			1995
Vernon G	hersanich, G		1943 (Chicago)
Bob Harr	is, LB		1983-83 (St. Louis)
Roderick	Hood, DB		2007-08*
Fred Hya			1968-72 (St. Louis)
Chuckie J	lohnson, DT		1993 (Phoenix)
Dell McG			1998
Alton Mo	ore, DE		2002-03
	Morrow, RB		2005
	onoghue, K		1980-85 (St. Louis)
	Redmon, G		1994-97
Walter Re			1989-93 (Phoenix)
	nders, WR		1995-02
Rob Selby			1995-97
Mark Sm			1997-00
Larry Wil	lingham DR		1071 72 (St. Louis)

## **Atlanta Falcons**

1971-72 (St. Louis)

Larry Willingham, DB

DRAFT C	CHOICES					
YEAR	RND	PICK	NAME, POS.			
1967	14	346	Tom Bryan			
1971	15	371	Wallace Clark, RB			
1972	2	40	Pat Sullivan, QB			
1979	3	79	William Andrews, RB			
1981	8	219	Clifford Toney, DB			
1984	8	206	Jeff Jackson, LB			
1988	1	1	Aundray Bruce, DT			
2007	6	194	David Irons, DB			
ALL-TIM	E ROSTER					
NAME, P	OS.	YEARS				
William A	ndrews, RB	1979-83, 1986				
Eric Brock	c, S		2008*			
Aundray I	Bruce, LB		1988-91			
Jimmy Bu	rson, DB		1968			
Damon D	uval, K		2004			
Wayne Ga	ndy, OT		2006-08*			
Kevin Hol	obs, DB		2006			
David Iron	ns, DB	2007-08				
Jeff Jackso	n, LB	1984-85				
TJ Jackson	ı, NG	2006-07				
Secdrick N	AcIntyre, RB		1977			
Ron Midd	leton, TE		1986-87			

Anthony Redmon, G	2000
Travaris Robinson, DB	2003
Chris Shelling, DB	1997
Jimmy Sidle, TE/RB	1966
Pat Sullivan, QB	1972-75
Joe Szczecko, DT	1966-68
Ben Thomas, DE	1989
Ed West, TE	1997
Travic Williams I B	2006-08

### **Baltimore Ravens**

	<u> </u>		, ita i o i i s
DRAFT (	CHOICES		
YEAR	RND	PICK	NAME, POS
2007	1	29	Ben Grubbs,
ALL-TIM	IE ROSTER	t .	
NAME, F	POS.		YEARS
Ben Grub	bs, G		2007-08*
John Hud	lson, OL		2000
Harold M	forrow, RB		2003-04
Frank Sar	nders, WR		2003

## **Buffalo Bills**

DRAFT	CHOICES		
YEAR	RND	PICK	NAME, POS.
1968	11	281	Dick Plagge, RB
1970	8	186	Richard Cheek, OT
1971	9	Bob Strickland, LB	
1977	5	127	Neil O'Donoghue, K
1979	6	141	Mike Burrow, G
1980	2	29	Joe Cribbs, RB
1981	2	50	Byron Franklin, WR
2002	7	215	Mike Pucillo, OL
ALL-TIM	IE ROSTER		
NAME, P	OS.	YEARS	
Billy Atki	ns, DB	1960-61, 63	
Richard C	Cheek, G		1970
Joe Cribb	s, RB		1980-83, '85
Byron Fra	ınklin, WR		1981, '83-84
Wayne Fr	azier, C		1967
Chuck Hu	ırston, DE	1971	
Spencer J	ohnson, DT	2008*	
Neil O'Do	onoghue, K	1977	
Mike Puc	illo, OL	2002-04	
Ken Rice,	G		1961, '63
Takeo Spi	kes, LB		2003-06

## **Carolina Panthers**


	3011	, , , , , , , , , , , , , , , , , , ,			
DRAFT (	DRAFT CHOICES				
YEAR	RND	PICK	NAME, POS.		
2000	6	182	Jeno James, OL		
2006	7	237	Stanley McClover, DE		
ALL-TIM	IE ROSTER				
NAME, P	OS.		YEARS		
Dameyun	e Craig, QB		1998-01		
Stephen I	Davis, RB	2003-05			
Kevin Gro	eene, LB		1996, '98-99		
Jeno Jame	es, OL		2000-03		
Stanley McClover, DE			2006-08*		
Tavarreus Pounds, LB			2002		
Anthony Redmon, G			1998-99		
Lawyer Tillman, WR/TE			1995		
Gerald Williams, DE			1995-97		

## **Chicago Bears**


DRAFT	CHOICES		
YEAR	RND	PICK	NAME, POS.
1946	10	84	Bill Harris, C
1956	2	22	M.L. Brackett, T
	20	239	Charley Maxime, G
1961	16	216	Wayne Frazier, C
1965	7	90	Mickey Sutton, B
1987	11	305	Tim Jessie, RB
ALL-TIM	<b>1E ROSTER</b>		
NAME, I	POS.		YEARS
Fred Bay	ter TF		2001-02

1956-57

M.L. Brackett, G




**Karlos Dansby** 



Ben Grubbs





Rudi Johnson



Jay Ratliff

Chris Gray, OL	1997
aret Holmes, PK	1999
Robert Johnson, TE	2003-04
on Kilgore, P	1968

## **Cincinnati Bengals**

DRAFT CHOICES					
YEAR	RND	PICK	NAME, POS.		
1973	16	405	Harry Unger, RB		
1990	7	177	Craig Ogletree, LB		
1991	2	52	Lamar Rogers, DE		
1996	1	10	Willie Anderson, OT		
1997	1	13	Takeo Spikes, LB		
2001	4	100	Rudi Johnson, RB		
2007	2	49	Kenny Irons, RB		
2008	3	77	Pat Sims, DT		
ALL-TIM	E ROSTER				
NAME, POS.			YEARS		
Willie Anderson, T			1996-08		
Thomas Bailey, WR			1995		
James Brooks, RB			1984-91		
Mike Fuller, S			1981-82		
Bobby Hu	ınt, DB		1968-69		
Kenny Iro	ns, RB		2007-08		
James Jose	eph		1995		
Rudi Johnson, RB			2001-08*		
Craig Ogletree, LB			1990		
Lamar Rogers, DE			1991-92		
Chris Shelling, DB			1995-96		
Pat Sims,	DT		2008*		
Takeo Spikes I R			1998-02		

## **Cleveland Browns**

DRAFT CHOICES					
YEAR	RND	PICK	NAME, POS.		
1955	3	37	Bobby Freeman, B		
	7	85	Jack Locklear, C		
1957	13	150	Jerry Sansom, E		
1966	5	78	Dan Fulford, E		
1989	2	31	Lawyer Tillman, WR		
1991	2	29	Ed King, G		
ALL-TIM	E ROSTER				
NAME, POS.			YEARS		
Tim Carter, WR			2007		
Beafort Clayton, WR			1987		
James Brooks, RB			1992		
Bobby Freeman, B			1957-58		
Brent Fullwood, RB			1990		
Frank Gatski, C			1950-56		
Hal Herring, LB			1950-52		
Ed King, G			1991-93		
Ron Middleton, TE			1989		
Walter Re	eves, TE		1994-95		
Mark Smi	th, DL		2001-02		

## **Dallas Cowboys**

Ryan Taylor, LB Lawyer Tillman, WR/TE

DRAFT CHOICES

Alexander Wright, WR

2000 1989, '92-93

1990-92

	LLIM	ICIAD	IICK	Time, I Oo.
	1963	3	34	Jim Price, LB
	1965	4	47	Jimmy Sidle, HB
	1968	15	402	Tony Lunceford, K
	1982	8	216	George Peoples, RB
	1984	11	304	Dowe Aughtman, DT
	2005	7	224	Jay Ratliff, DT
ALL-TIME ROSTER				
	NAME, POS.			YEARS
Tommie Agee, FB			1990-94	
	Dowe Aughtman, OL			1984
Jackie Burkett, LB			1968-69	
	Leonardo Carson, DT			2004-05
	Dave Edwards, LB			1963-75
	George Peoples, RB			1982
	Jay Ratliff, DT			2005-08*
	Curtis Stewart, RB			1989

## **Denver Broncos**

DRAFT CHOICES				
YEAR	RND	PICK	NAME, POS.	
1969	7	165	Al Griffin, TE	
1982	9	243	Keith Uecker, OT	
1992	10	278	Bob Meeks, C	
ALL-TIM	IE ROSTEF	₹		
NAME, POS.			YEARS	
Billy Atkins, DB			1964	
John McGeever, DB			1962-65	
Bob Meeks, C			1993	
Jim Price, LB			1964	
Keith Uecker, OT			1982-83	
Dick Wood, QB			1962	
Chris Woods, WR			1989	

### **Detroit Lions**

		<u>DEIIUII</u>	<u>LIUII3</u>
DRAFT (	CHOICES		
YEAR	RND	PICK	NAME, POS.
1940	21	191	Malvem Morgan, C
1946	6	47	Joe Eddins, G
	14	127	Ty Irby, B
1955	1	12	Dave Middleton, B
	15	180	George Atkins, G
1958	18	212	Bill Austin, C
	25	301	Jim Cook, B
1966	5	67	Bill Cody, LB
	10	148	Bruce Yates, T
1971	9	229	Mickey Zofko, RB
1985	10	255	Clayton Beauford, WR
2000	6	181	Quinton Reese, DL
ALL-TIM	IE ROSTER	1	
NAME, F	os.		YEARS
Mike Alfo	ord, C		1966
George A	tkins, G		1955
Chester B	Sulger, T		1950
Ted Cremer, E			1946-48
Bill Cody, LB			1966
Frank Gatski, C			1957
Reese McCall, TE			1983-85
Dave Mic	ldleton, E		1955-60
Mickey Zofko, RB			1971-74

## **Green Bay Packers**

	DRAFT C	HOICES		
	YEAR	RND	PICK	NAME, POS.
	1953	22	259	Bill Tumbeaugh, T
	1955	10	113	George Rogers, T
	1957	19	220	Ernie Danjean, G
	1965	15	206	Chuck Hurston, T
	1984	3	72	Donnie Humphrey, DT
	1987	1	4	Brent Fullwood, RB
	1988	12	312	Scott Bolton, WR
	1993	5	119	James Willis, LB
	2008	2	60	Patrick Lee, CB
	ALL-TIME	E ROSTER		
	NAME, PO	OS.		YEARS
	Karsten Ba	iley, WR		2002-03
	David Beve	erly, P		1975-80
	Scott Bolto	n, WR		1988
Chuck Clanton, DB			1985	
	Ted Creme	r, E		1948
Ernie Danjean, G			1957	
Al Del Greco, K			1984-87	
Bobby Freeman, B			1959	
	Brent Fully	vood, RB		1987-90
	Tyrone Go	odson, WR		1999
	Nate Hill, I	DE		1988
	Donnie Hu	ımphrey, DE		1984-86
	David King	g, DB		1987
	Patrick Lee	, CB		2008*
	Ben Thom:	as, DE		1986
	Keith Ueck	er, OT		1984-85, '87-88, '90-91
	Ed West, T	E		1984-94
	Gerald Wil	liams, DE		1997
	James Willi	is, LB		1993-94



## **Houston Texans**

ALL-TIME ROSTER	
NAME, POS.	YEARS
Victor Riley, OT	2005
Gary Walker, DL	2002-05
ALL-TIME ROSTER	
Name, POS.	YEARS
Cole Bennett, TE	2008*
Tim Carter, WR	2008*

## **Indianapolis Colts**

		<u> </u>	unup	<u>Ulia Culia</u>
	DRAFT C			
	YEAR	RND	PICK	NAME, POS.
	1950	19	236	Bill Waddall, B
		28	353	John Adcock, T
	1959	1	12	Jackie Burkett, C
		4	48	Zeke Smith, G
		12	144	Dick Wood, QB
		15	180	Ted Foret, T
	1961	5	62	Ed Dyas, B
	1966	9	140	Jerry Gross, HB
	1978	1	25	Reese McCall, TE
	2000	2	59	Marcus Washington, L.
	ALL-TIM	E ROSTER		
NAME, POS.			YEARS	
	Devin Arc	mashodu		2006-08*
	Forrest Blu	ıe, C		1975-78 (Baltimore)
	Dante Boo	oker, DT		2003
	Jackie Bur	kett, LB		1961-66 (Baltimore)
	Joe Cribbs	s, RB		1988
Lee Gross, C				1979 (Baltimore)
	Reese McCall, TE			1978-82 (Baltimore)
	Javor Mills, DE			2005
	Zeke Smit	h, LB/G		1960 (Baltimore)
	Marcus W	ashington, LE	3	2000-03

## **Jacksonville Jaquars**

			0 0 0 0 0 0 0 0 0 0 0 0 0 0 0 0 0 0 0 0
DRAFT	CHOICES		
YEAR	RND	PICK	NAME, POS.
1998	6	182	Kevin McLeod, FB
2008	2	52	Quentin Groves, DE
ALL-TIN	<b>1E ROSTER</b>	ł .	
NAME, I	POS.		YEARS
Damon Duval, P			2003
Quentin	Groves, DE		2008*
Jaret Hol	mes, PK		2001
Javor Mills, DE			2002-03
Gary Walker, DE			1999-01

## **Kansas City Chiefs**

HOICES		
RND	PICK	NAME, POS.
11	286	Bill Braswell, G
17	431	David Langer, DB
8	196	Lewis Colbert, P
3	59	Kevin Porter, DB
10	273	Eric Ramsey, DB
5	155	Mike Pelton, DT
1	27	Victor Riley, OT
6	195	Jeris McIntyre, WR
E ROSTER		
OS.		YEARS
gee, FB		1989
oert, P		1986-87
zier, C		1966-67
s, LB		1987
OT	1963-74	
nt, DB		1963-67
rston, DE		1965-70
n, NG		2008*
tin, LB		1988-92
tyre, WR	2004-06	
ter, S	1988-92	
y, OT	1998-01	
ardson, RB		1995-05
ace, OT		1997
	RND 11 17 8 3 10 5 1 6 E ROSTER OS. gee, FB oert, P zzier, C s, LB OT nt, DB rston, DE nt, NG tin, LB tyre, WR ter, S y, OT ardson, RB	RND PICK  11 286 17 431 8 196 3 59 10 273 5 155 1 27 6 195 E ROSTER  OS. gee, FB oert, P zzier, C s, LB OT nt, DB rston, DE n, NG tin, LB tyre, WR ter, S y, OT ardson, RB

## **Miami Dolphins**


DRAFT C	CHOICES		<del>_</del>
YEAR	RND	PICK	NAME, POS.
1970	6	132	Dave Campbell, DE
	12	289	Mike Kolen, LB
1992	2	43	Eddie Blake, DT
1993	5	132	Chris Gray, G
2005	1	2	Ronnie Brown, RB
2006	7	233	Devin Aromashodu, V
ALL-TIM	E ROSTER		
NAME, P	OS.		YEARS
Robert Ba	ker, WR		1999-03
Ronnie Br	own, RB		2005-08*
Joe Cribbs	s, RB	1988	
Ronney D	aniels, WR	2002	
Heath Evans, FB			2005
Chris Gray, G			1993-96
Anthony Harris, LB			1996-99
Nate Hill,	DE		1988
Calvin Jac	kson, DB		1994-99
Jeno Jame	s, OG		2004-06
Mike Kolen, LB			1970-77
John McGeever, DB			1966
Ken Rice, G			1966-67
Jack Thorn	nton, LB		1966
Reggie To	rbor, DE		2008*
Dick Woo	d, QB		1966

# Minnesota Vikings DRAFT CHOICES YEAD NOTE:


RND	PICK	NAME, POS.	
20	268	Mailon Kent, B	
3	34	George Rose, HB	
17	440	Dick Schmaltz, WR	
1	14	Gerald Robinson, DE	
2	48	Dontarrious Thomas, LB	
ME ROST	ER .		
POS.		YEARS	
Goff, DT		1996	
Johnson,	DT	2005-07	
artin, LB		1984-88	
iddleton, I	3	1961	
Morrow, R	В	1996-2002	
lips, E		1965-67	
chardson,	RB	2006-07	
Robinson,	DE	1986-87	
Rose, DB		1964-66	
Simpson,	OT	1964	
ious Thon	nas, LB	2004-07	
Willis, DI	3	2003-04	
	20 3 17 1 2 ME ROST POS. Goff, DT Johnson, artin, LB iddleton, R lips, E chardson, Robinson, Robinson, Rose, DB Simpson, ious Thon	20 268 3 34 17 440 1 14 2 48 ME ROSTER POS. Goff, DT Johnson, DT artin, LB iddleton, E Morrow, RB lips, E chardson, RB Robinson, DE	

## **New England Patriots**

DRAFT CHOICES						
YEAR	RND	PICK	NAME, POS.			
1967	14	361	Bobby Beard, DB			
1975	14	353	Thomas Gossom, WR			
1985	2	56	Ben Thomas, DE			
ALL-TIM	IE ROSTER					
NAME, POS.			YEARS			
Fred Baxter, TE			2002-03			
Ronney Daniels, WR			2001			
McNeil, I	DeMarco, D'	ľ	2005			
Heath Evans, RB			2005-08*			
Edmund	Nelson, DE		1988			
George Peoples, RB			1983			
Ben Thomas, DE			1985-86			




Ronnie Brown




**Heath Evans** 





**Kendall Simmons** 



**Marcus Washington** 

## **New Orleans Saints**

DRAFT (	DRAFT CHOICES					
YEAR	RND	PICK	NAME, POS.			
1973	11	262	James Owens, RB			
1975	2	32	Lee Gross, C			
1981	3	57	Frank Warren, NT			
ALL-TIM	E ROSTER					
NAME, P	OS.		YEARS			
Jackie Bui	kett, LB		1967, 1970			
Bill Cody,	LB		1967-70			
Tim Duck	worth, G		2007-08*			
Wayne Gandy, OT			2003-05			
Robert Goff, DT			1990-95			
Lee Gross	, C		1975-77			
Fred Hyat	t, WR		1973			
Ed King,	G		1995-97			
Chris Martin, LB			1983			
Victor Riley, OT			2002-04			
George Re	ose, DB		1967			
Frank Warren, NT			1981-89, 1991-94			
Willie Whitehead, DE			1999-07			

## **New York Giants**

DRAFT (	CHOICES		
YEAR	RND	PICK	NAME, POS.
1943	6	46	Jim Reynolds, B
1950	1	7	Travis Tidwell, B
1951	19	230	Billy Conn, B
1958	22	262	Cleve Wester, T
1963	5	62	Dave Hill, T
1965	1	1	Tucker Frederickson, B
1984	10	255	David Jordan, G
2002	2	46	Tim Carter, WR
2004	4	97	Reggie Torbor, DE
ALL-TIM	IE ROSTER		
NAME, P	OS.		YEARS
M.L. Brac	kett, G	1958	
Tim Carte	er, WR		2002-06
Bret Eddi	ns, DE	2005	
Tucker Frederickson, FB			1965, '67-71
Andy Gross, G			1967-68
Marquies Gunn, DE			2007
Max Harrison, E			1940
Jaret Holr	nes, PK		2000
n 1			****

Jaret Holmes, PK Brandon Jacobs, RB

David Jordan, G Anthony Mix, WR

Zeke Smith, G Travis Tidwell, QB

Reggie Torbor, DE Stan White, QB

Mickey Zofko, FB

## **New York Jets**

2005-08\* 1984-85

2006-07 1944-45

1950-51

2004-07 1994-97

DRAFT (	CHOICES		
YEAR	RND	PICK	NAME, POS.
1977	12	312	Phil Gargis, RB/DB
1989	4	98	Ron Stallworth, DE
1993	5	115	Fred Baxter, TE
ALL-TIM	E ROSTER	l .	
NAME, P	OS.		YEARS
Billy Atki	ns, DB		1962-63 (New York Titans
			New York Jets)
Fred Baxt	er, TE		1993-2000
Mark Bro	wn, LB		2003-05
Ken Bern	ich, LB		1975
Frank D'A	gostino, G		1960
John Hud	son, C		1996-99
Kevin Por	ter, S		1992
Jim Price,	LB		1963
Tony Rich	ardson, FB		2008*
Prechae R	odriguez, V	VR	2008*
Ron Stally	vorth, DE		1989-90
Dick Woo	d, QB		1963-64

# Oakland Raiders DRAFT CHOICES

DIGHT	JIIOICEO			
YEAR	RND	PICK	NAME, POS.	
1970	14	362	John Riley, K/P	
1981	11	304	Chester Willis, RB	
1987	7	183	Bo Jackson, RB	
1988	9	227	Reggie Ware, RB	
ALL-TIM	E ROSTER			
NAME, POS.			YEARS	
Aundray Bruce, LB			1992-98 (Los Angeles, Oakland)	
Bo Jackson, RB			1987-90 (Los Angeles)	
Jonathan Palmer, T			2008*	
Ken Rice, G			1964-65	
Ryan Taylor, LB			2000	
Chester Willis, RB			1981-84 (Los Angeles, Oakland)	
Dick Wood, QB			1965	
Chris Woods, WR			1987-88 (Los Angeles)	
Alexander Wright, WR			1992-94 (Los Angeles)	

## Philadelphia Eagles

YEAR         RND         PICK         NAME, POS.           1937         4         31         Walter Gilbert, B           1943         3         17         Monk Gafford, B           1956         2         16         Frank D'Agostino, T           1958         27         316         Hindman Wall, E           1959         16         182         Ken Paduch, T           28         326         Leo Sexton, E           1961         16         224         G.W. Clapp, G	DRAFT	CHOICES	ичстр	illa Euglos
1937         4         31         Walter Gilbert, B           1943         3         17         Monk Gafford, B           1956         2         16         Frank DAgostino, T           1958         27         316         Hindman Wall, E           1959         16         182         Ken Paduch, T           28         326         Leo Sexton, E           1961         16         224         G.W. Clapp, G           1987         3         65         Ben Tamburello, C           1991         3         76         Rob Selby, G/T           7         188         James Joseph, RB           1992         5         129         Corey Barlow, DB           2008         7         230         King Dunlap, OT           2008         7         230         King Dunlap, OT           2008         1993         1993           3         1998         1993           3         1998         1993           3         1998         1993           3         1998         1993           3         1998         1993           3         1998         1993           3			PICK	NAME, POS.
1943         3         17         Monk Gafford, B           1956         2         16         Frank D'Agostino, T           1958         27         316         Hindman Wall, E           1959         16         182         Ken Paduch, T           1961         16         224         G.W. Clapp, G           1962         6         83         John McGeever, HI           1987         3         65         Ben Tamburello, C           1991         3         76         Rob Selby, G/T           7         188         James Joseph, RB           1992         5         129         Corey Barlow, DB           2008         7         230         King Dunlap, OT           ALL-TIME ROSTER         YEARS           NAME, POS.         YEARS           Corey Barlow, CB         1993           James Bostic, RB         1998-99           Bill Cody, LB         1972           Frank D'Agostino, G         1956           King Dunlap, OT         1992-93           Bobby Freeman, B         1960-61           Roderick Hood, DB         2003-06           Jonathan Palmer, OT         2007           Herbert Rotton, E				
1956         2         16         Frank D'Agostino, 7           1958         27         316         Hindman Wall, E           1959         16         182         Ken Paduch, T           28         326         Leo Sexton, E           1961         16         224         G.W. Clapp, G           1962         6         83         John McGeever, HI           1987         3         65         Ben Tamburello, C           1991         3         76         Rob Selby, G/T           7         188         James Joseph, RB           1992         5         129         Corey Barlow, DB           2008         7         230         King Dunlap, OT           ALL-TIME ROSTER         YEARS           Corey Barlow, CB         1993           James Bostic, RB         1998-99           Bill Cody, LB         1972           Frank D'Agostino, G         1956           King Dunlap, OT         2008*           Eric Floyd, OL         1992-93           Bobby Freeman, B         1960-61           Roderick Hood, DB         2003-06           John Hudson, G         1991-95           James Joseph, RB         1991-94		_		
1958         27         316         Hindman Wall, E           1959         16         182         Ken Paduch, T           28         326         Leo Sexton, E           1961         16         224         G.W. Clapp, G           1962         6         83         John McGeever, HI           1987         3         65         Ben Tamburello, C           1991         3         76         Rob Selby, G/T           7         188         James Joseph, RB           1992         5         129         Corey Barlow, DB           2008         7         230         King Dunlap, OT           ALL-TIME ROSTER         YEARS           NAME, POS.         YEARS           Corey Barlow, CB         1993           James Bostic, RB         1994-99           Bill Cody, LB         1972           Frank D'Agostino, G         1956           King Dunlap, OT         2008*           Eric Floyd, OL         1992-93           Bobby Freeman, B         1960-61           Roderick Hood, DB         2003-06           John Hudson, G         1991-94           James Joseph, RB         1991-94           Jonathan Palmer,			16	
1959         16         182         Ken Paduch, T           28         326         Leo Sexton, E           1961         16         224         G.W. Clapp, G           1962         6         83         John McGeever, HI           1987         3         65         Ben Tamburello, C           1991         3         76         Rob Selby, G/T           7         188         James Joseph, RB           1992         5         129         Corey Barlow, DB           2008         7         230         King Dunlap, OT           ALL-TIME ROSTER         YEARS           Corey Barlow, CB         1993         1993           James Bostic, RB         1998-99         1993           Bill Cody, LB         1972         1972           Frank D'Agostino, G         1956         1956           King Dunlap, OT         2008*         1956           Eric Floyd, OL         1992-93         1900           Bobby Freeman, B         1960-61         1900-61           Roderick Hood, DB         2003-06         1901-94           James Joseph, RB         1991-94         1991-94           James Spikes, LB         2007         1991-94		27	316	
1961         16         224         G.W. Clapp, G           1962         6         83         John McGeever, HI           1987         3         65         Ben Tamburello, C           1991         3         76         Rob Selby, G/T           7         188         James Joseph, RB           1992         5         129         Corey Barlow, DB           2008         7         230         King Dunlap, OT           YEARS           Corey Barlow, CB         1993           James Bostic, RB         1998-99           Bill Cody, LB         1972           Frank D'Agostino, G         1956           King Dunlap, OT         2008*           Eric Floyd, OL         1992-93           Bobby Freeman, B         1960-61           Roderick Hood, DB         2003-06           John Hudson, G         1991-95           James Joseph, RB         1991-95           James Joseph, RB         1991-94           Herbert Rotton, E         1937           Rob Selby, OL         1991-94           Takeo Spikes, LB         2007           Ben Tamburello, C/G         1987-90           Ed West, TE         1995-96		16	182	
1962         6         83         John McGeever, HI           1987         3         65         Ben Tamburello, C           1991         3         76         Rob Selby, G/T           7         188         James Joseph, RB           1992         5         129         Corey Barlow, DB           2008         7         230         King Dunlap, OT           ALL-TIME ROSTER           NAME, POS.         YEARS           Corey Barlow, CB         1993           James Bostic, RB         1998-99           Bill Cody, LB         1972           Frank D'Agostino, G         1956           King Dunlap, OT         2008*           Eric Floyd, OL         1992-93           Bobby Freeman, B         1960-61           Roderick Hood, DB         2003-06           John Hudson, G         1991-95           James Joseph, RB         1991-94           Jonathan Palmer, OT         2007           Herbert Roton, E         1937           Rob Selby, OL         1991-94           Takeo Spikes, LB         2007           Ben Tamburello, C/G         1987-90           Ed West, TE         1995-96           Tex		28	326	Leo Sexton, E
1987         3         65         Ben Tamburello, C           1991         3         76         Rob Selby, G/T           7         188         James Joseph, RB           1992         5         129         Corey Barlow, DB           2008         7         230         King Dunlap, OT           ALL-TIME ROSTER           NAME, POS.         YEARS           Corey Barlow, CB         1993         James Bostic, RB           Bill Cody, LB         1992         1993           Frank D'Agostino, G         1956         King Dunlap, OT         2008*           Eric Floyd, OL         1992-93         1906         61           Bobby Freeman, B         1960-61         190-61         190-91           Roderick Hood, DB         2003-06         190-91         95           James Joseph, RB         1991-94         190-94         190-94           James Joseph, RB         1991-94         190-94         190-94           Jakeo Spikes, LB         2007         1987-90         190-96           Ed West, TE         1995-96         1942         1942           James Willis, LB         1995-98         1995-98	1961	16	224	G.W. Clapp, G
1991         3         76         Rob Selby, G/T           7         188         James Joseph, RB           1992         5         129         Corey Barlow, DB           2008         7         230         King Dunlap, OT           ALL-TIME ROSTER           NAME, POS.         YEARS           Corey Barlow, CB         1993         1993           James Bostic, RB         1998-99         1991           Bill Cody, LB         1972         1972           Frank D'Agostino, G         1956         1956           King Dunlap, OT         2008*         2003*           Bobby Freeman, B         1960-61         1902-93           Bobby Freeman, B         1960-61         190-61           Roderick Hood, DB         2003-06         1991-95           James Joseph, RB         1991-94         1991-94           Jonathan Palmer, OT         2007         1991-94           Herbert Rotton, E         1937         1991-94           Takeo Spikes, LB         2007         1991-94           Ben Tamburello, C/G         1987-90         1987-90           Ed West, TE         1995-96           Tex Williams, G         1942	1962	6	83	John McGeever, HB
7 188 James Joseph, RB 1992 5 129 Corey Barlow, DB 2008 7 230 King Dunlap, OT ALL-TIME ROSTER NAME, POS. Corey Barlow, CB 1993 James Bostic, RB 1998-99 Bill Cody, LB 1972 Frank D'Agostino, G King Dunlap, OT 2008* Eric Floyd, OL 1992-93 Bobby Freeman, B 1960-61 Roderick Hood, DB 2003-06 John Hudson, G 1991-95 James Joseph, RB 1991-94 Jonathan Palmer, OT 2007 Herbert Roton, E 1937 Rob Selby, OL 1991-94 Takeo Spikes, LB 2007 Ben Tamburello, C/G 1987-90 Ed West, TE 1995-96 Tex Williams, G 1942 James Willis, LB 1995-98	1987	3	65	Ben Tamburello, C
1992 5 129 Corey Barlow, DB 2008 7 230 King Dunlap, OT ALL-TIME ROSTER NAME, POS. YEARS Corey Barlow, CB 1993 19mes Bostic, RB 1998-99 19mes Bostic, RB 1998-99 19mes Bostic, RB 1972 19mes Post Simple Post Simpl	1991	3	76	Rob Selby, G/T
2008         7         230         King Dunlap, OT           ALL-TIME ROSTER         NAME, POS.         YEARS           Corey Barlow, CB         1993         1998-99           James Bostic, RB         1998-99         1996-96           Bill Cody, LB         1972         1972           Frank D'Agostino, G         1956         1956           King Dunlap, OT         2008*         2008*           Eric Floyd, OL         1992-93         1906-61           Roderick Hood, DB         2003-06         1901-95           James Joseph, RB         1991-95         1991-95           James Joseph, RB         1991-94         1907           Herbert Roton, E         1937         1937           Rob Selby, OL         1991-94         1991-94           Takeo Spikes, LB         2007         1987-90           Bed West, TE         1995-96           Tex Williams, G         1942           James Willis, LB         1995-98		7	188	James Joseph, RB
ALL-TIME ROSTER  NAME, POS.  Corey Barlow, CB  James Bostic, RB  Bill Cody, LB  Frank D'Agostino, G  King Dunlap, OT  Eric Floyd, OL  Bobby Freeman, B  Roderick Hood, DB  John Hudson, G  James Joseph, RB  Jonathan Palmer, OT  Herbert Roton, E  Ben Tamburello, C/G  Ed West, TE  Tex Williams, G  J993  J994  J995  J94  James Willis, LB  J995  J98  J996  J997  J997  J998  J997  J998  J997  J998  J997  J	1992	5	129	Corey Barlow, DB
NAME, POS.         YEARS           Corey Barlow, CB         1993           James Bostic, RB         1998-99           Bill Cody, LB         1972           Frank D'Agostino, G         1956           King Dunlap, OT         2008*           Eric Floyd, OL         1992-93           Bobby Freeman, B         1960-61           Roderick Hood, DB         2003-06           John Hudson, G         1991-95           James Joseph, RB         1991-94           Jonathan Palmer, OT         2007           Herbert Roton, E         1937           Rob Selby, OL         1991-94           Takeo Spikes, LB         2007           Ben Tamburello, C/G         1987-90           Ed West, TE         1995-96           Tex Williams, G         1942           James Willis, LB         1995-98	2008	7	230	King Dunlap, OT
Corey Barlow, CB 1993  James Bostic, RB 1998-99  Bill Cody, LB 1972  Frank D'Agostino, G 1956  King Dunlap, OT 2008*  Eric Floyd, OL 1992-93  Bobby Freeman, B 1960-61  Roderick Hood, DB 2003-06  John Hudson, G 1991-95  James Joseph, RB 1991-94  Jonathan Palmer, OT 2007  Herbert Roton, E 1937  Rob Selby, OL 1991-94  Takeo Spikes, LB 2007  Ben Tamburello, C/G 1987-90  Ed West, TE 1995-96  Tex Williams, G 1942  James Willis, LB 1995-98	ALL-TIM	IE ROSTER		
James Bostic, RB     1998-99       Bill Cody, LB     1972       Frank D'Agostino, G     1956       King Dunlap, OT     2008*       Eric Floyd, OL     1992-93       Bobby Freeman, B     1960-61       Roderick Hood, DB     2003-06       John Hudson, G     1991-95       James Joseph, RB     1991-94       Jonathan Palmer, OT     2007       Herbert Roton, E     1937       Rob Selby, OL     1991-94       Takeo Spikes, LB     2007       Ben Tamburello, C/G     1987-90       Ed West, TE     1995-96       Tex Williams, G     1942       James Willis, LB     1995-98	NAME, F	POS.		YEARS
Bill Cody, LB 1972 Frank D'Agostino, G 1956 King Dunlap, OT 2008* Eric Floyd, OL 1992-93 Bobby Freeman, B 1960-61 Roderick Hood, DB 2003-06 John Hudson, G 1991-95 James Joseph, RB 1991-94 Jonathan Palmer, OT 2007 Herbert Roton, E 1937 Rob Selby, OL 1991-94 Takeo Spikes, LB 2007 Ben Tamburello, C/G 1987-90 Ed West, TE 1995-96 Tex Williams, G 1942 James Willis, LB 1995-98	Corey Ba	rlow, CB		1993
Frank D'Agostino, G     1956       King Dunlap, OT     2008*       Eric Floyd, OL     1992-93       Bobby Freeman, B     1960-61       Roderick Hood, DB     2003-06       John Hudson, G     1991-95       James Joseph, RB     1991-94       Jonathan Palmer, OT     2007       Herbert Roton, E     1937       Rob Selby, OL     1991-94       Takeo Spikes, LB     2007       Ben Tamburello, C/G     1987-90       Ed West, TE     1995-96       Tex Williams, G     1942       James Willis, LB     1995-98	James Bo	stic, RB		1998-99
King Dunlap, OT       2008*         Eric Floyd, OL       1992-93         Bobby Freeman, B       1960-61         Roderick Hood, DB       2003-06         John Hudson, G       1991-95         James Joseph, RB       1991-94         Jonathan Palmer, OT       2007         Herbert Roton, E       1937         Rob Selby, OL       1991-94         Takeo Spikes, LB       2007         Ben Tamburello, C/G       1987-90         Ed West, TE       1995-96         Tex Williams, G       1942         James Willis, LB       1995-98	Bill Cody	, LB		1972
Eric Floyd, OL       1992-93         Bobby Freeman, B       1960-61         Roderick Hood, DB       2003-06         John Hudson, G       1991-95         James Joseph, RB       1991-94         Jonathan Palmer, OT       2007         Herbert Roton, E       1937         Rob Selby, OL       1991-94         Takeo Spikes, LB       2007         Ben Tamburello, C/G       1987-90         Ed West, TE       1995-96         Tex Williams, G       1942         James Willis, LB       1995-98	Frank D'A	Agostino, G		1956
Bobby Freeman, B       1960-61         Roderick Hood, DB       2003-06         John Hudson, G       1991-95         James Joseph, RB       1991-94         Jonathan Palmer, OT       2007         Herbert Roton, E       1937         Rob Selby, OL       1991-94         Takeo Spikes, LB       2007         Ben Tamburello, C/G       1987-90         Ed West, TE       1995-96         Tex Williams, G       1942         James Willis, LB       1995-98	King Dur	ılap, OT		2008*
Roderick Hood, DB     2003-06       John Hudson, G     1991-95       James Joseph, RB     1991-94       Jonathan Palmer, OT     2007       Herbert Roton, E     1937       Rob Selby, OL     1991-94       Takeo Spikes, LB     2007       Ben Tamburello, C/G     1987-90       Ed West, TE     1995-96       Tex Williams, G     1942       James Willis, LB     1995-98	Eric Floye	d, OL		1992-93
John Hudson, G     1991-95       James Joseph, RB     1991-94       Jonathan Palmer, OT     2007       Herbert Roton, E     1937       Rob Selby, OL     1991-94       Takeo Spikes, LB     2007       Ben Tamburello, C/G     1987-90       Ed West, TE     1995-96       Tex Williams, G     1942       James Willis, LB     1995-98	Bobby Fr	eeman, B		1960-61
James Joseph, RB     1991-94       Jonathan Palmer, OT     2007       Herbert Roton, E     1937       Rob Selby, OL     1991-94       Takeo Spikes, LB     2007       Ben Tamburello, C/G     1987-90       Ed West, TE     1995-96       Tex Williams, G     1942       James Willis, LB     1995-98				2003-06
Jonathan Palmer, OT	John Hud	lson, G		1991-95
Herbert Roton, E     1937       Rob Selby, OL     1991-94       Takeo Spikes, LB     2007       Ben Tamburello, C/G     1987-90       Ed West, TE     1995-96       Tex Williams, G     1942       James Willis, LB     1995-98				1991-94
Rob Selby, OL       1991-94         Takeo Spikes, LB       2007         Ben Tamburello, C/G       1987-90         Ed West, TE       1995-96         Tex Williams, G       1942         James Willis, LB       1995-98				2007
Takeo Spikes, LB       2007         Ben Tamburello, C/G       1987-90         Ed West, TE       1995-96         Tex Williams, G       1942         James Willis, LB       1995-98	Herbert F	Roton, E		1937
Ben Tamburello, C/G       1987-90         Ed West, TE       1995-96         Tex Williams, G       1942         James Willis, LB       1995-98	Rob Selby	, OL		1991-94
Ed West, TE       1995-96         Tex Williams, G       1942         James Willis, LB       1995-98	Takeo Spi	ikes, LB		2007
Tex Williams, G 1942 James Willis, LB 1995-98	Ben Taml	ourello, C/G		1987-90
James Willis, LB 1995-98				
		-		
Jerry Wilson, E 1959-60				
	Jerry Wils	son, E		1959-60

	Pitts	burgh	Steelers
DRAFT (	CHOICES		
YEAR	RND	PICK	NAME, POS.
1945	23	231	Everett Hartwell, E
1949	16	156	Denvard Snell, T
1953	20	234	Will Lee Hayley, E
1962	13	173	Dave Woodward, T
1982	7	172	Edmund Nelson, DT
1986	2	36	Gerald Williams, DE
2002	1	30	Kendall Simmons, OL
ALL-TIM	IE ROSTER		
NAME, P	OS.		YEARS
Chester B	ulger, T		1944
Gregg Ca	rr, LB		1985-88
Wayne G	andy, OT		1999-02
Kevin Gre	eene, LB		1993-95
Edmund	Nelson, DE		1982-87
Kendall S	immons, OL		2002-08*
Ricky Sut	ton, DL		1993
Ben Thor	nas, DE		1988
Gerald W	illiams, DE		1986-94



## St. Louis Rams

	<u> </u>	<u>. LUUI3</u>	<u>Kuiii3</u>		
DRAFT CHOICES					
YEAR	RND	PICK	NAME, POS.		
1944	17	187	Aubrey Clayton, B		
	23	240	Jim Pharr, C		
1958	1	5	Jim "Red" Phillips, E		
1969	10	255	Jerry Gordon, T		
1975	3	67	Dan Nugent, TE		
1985	5	113	Kevin Greene, LB		
1994	1	15	Wayne Gandy, T		
	3	83	James Bostic, RB		
ALL-TIM	E ROSTER				
NAME, PO	OS.		YEARS		
Stephen D	avis		2006-07		
Wayne Ga	ndy, OT		1994-98 (Los Angeles, St		
			Louis)		
Kevin Gre	ene, LB		1985-92 (Los Angeles)		
Jon Kilgor	e, P		1965-67 (Los Angeles)		
Chris Mar	tin, LB		1993-94 (Los Angeles)		
Ron Midd	leton, TE		1994 (Los Angeles)		
Jim Phillip			1958-64 (Los Angeles)		
Gerald Ro	binson, DE		1991-94 (Los Angeles)		
David Roc	ker, DT		1991-94 (Los Angeles)		
Brian Smit	th, LB		1989-90 (Los Angeles)		
Ben Thom			1991 (Los Angeles)		
Josh Thon			2008*		
Alexander	Wright, WR		1995-96		

## **San Diego Chargers**

DDAET	CHOICES		
YEAR	RND	PICK	NAME, POS.
1975	3	73	Mike Fuller, DB
1773	4	101	Ken Bernich, LB
1981	1	24	James Brooks, RB
1984	5	118	Lionel James, RB
1985	10	264	David King, DB
2000	4	113	Leonardo Carson,
2006	2	50	Marcus McNeill, (
	E ROSTER	50	marcus mer tem, c
NAME, P			YEARS
James Bro			1981-83
•	Carson, DT		2000-03
Lewis Col			1989
Eric Floyd	-		1990-91
Wayne Fr			1962
Mike Full			1975-80
George G			1963-67
Jeff Jackso			1987-88
Lionel Jan			1984-88
David Kir			1985
	IcNeill, OT		2006-08*
Ron Mide	lleton, TE		1995
Walter Re			1996
Gerald Ro	binson, DE		1989-90
Dick Woo	od, QB		1962
	•		

## San Francisco 49ers

	<u>Juii</u>	114114	1500 17015	
DRAFT CHOICES				
YEAR	RND	PICK	NAME, POS.	
1955	16	189	Jim Hall, E	
1956	20	232	Bob Scarborough, C	
1958	3	33	Bob Hoppe, B	
	5	59	Billy Atkins, B	
1960	9	107	Bobby Wasden, E	
1964	19	253	Larry Rawson, B	
1968	1	15	Forrest Blue, C	
1971	6	153	Alvin Bresler, WR	
1972	1	19	Terry Beasley, WR	
1986	4	101	Steve Wallace, T	
	10	270	Harold Hallman, LB	
1997	6	180	Fred Beasley, FB	
2001	7	209	Alex Lincoln, LB	
ALL-TIME ROSTER				
NAME, POS.			YEARS	
Billy Atkins, DB			1958-59	
Fred Beasley, RB			1998-05	
Forrest Blue, C			1968-74	
Joe Cribb	s, RB		1986-87	
Kevin Greene, LB			1997	

Jon Kilgore, P	1969
Alex Lincoln, LB	2001-02
Dontarrious Thomas, LB	2008*
Cooper Wallace, TE	2008*
Steve Wallace, OT	1986-96
Jerry Wilson, E	1960

## **Seattle Seahawks**

DRAFT CHOICES			
YEAR	RND	PICK	NAME, POS.
1987	5	119	Tommie Agee, FB
2001	3	82	Heath Evans, FB
2006	7	249	Ben Obomanu, WR
2007	5	161	Will Herring, LB
	6	197	Courtney Taylor, WR
ALL-TIM	E ROSTER		
NAME, POS.			YEARS
Tommie Agee, FB		1988	
Karsten Bailey, WR		1999-01	
Heath Evans, FB		2001-04	
Byron Franklin, WR		1985-87	
Chris Gray, OT		1998-08*	
Will Herring, LB		2007-08*	
Kevin Hobbs, DB		2007-08*	
Ben Obomanu, WR		2006-08*	
Junior Rosegreen, DB		2005	
Courtney Taylor, WR		2007-08*	
James Willis, LB		1999	

## **Tampa Bay Buccaneers**

	19111191		DUTTE
DRAFT CHOICES			
YEAR	RND	PICK	NAME, POS.
1986	1	1	Bo Jackson, RB
1988	4	83	Robert Goff, DT
2005	1	5	Carnell Williams, 1
ALL-TIM	IE ROSTER		
NAME, P	OS.		YEARS
James Bro	ooks, RB		1992
DeMarcu	s Curry, T		2000-01
Robert Go	off, DŤ		1988-89
Marquies Gunn, DE			2008*
Robert Johnson, TE			2005
David Jor	dan, G		1987
Kendall M	Iack, OT		2000-01
Kevin Mc	Leod, RB		1999
Alvin Mitchell, FB			1989
Neil O'Donoghue, K			1978-79
Jeff Parks, TE 1988			1988
George Pe	eoples, RB		1984-85
Benji Rola	and, DE		1990
Travaris F	Robinson, FS		2004
Carl Stew	art, FB		2008*
Carnell W	Villiams, RB		2005-08*

## **Tennessee Titans**

ın.
)
)
)
ın.

## **Washington Redskins**

DRAFT CHOICES				
YEAR	RND	PICK	NAME, POS.	
1939	6	68	Bo Russell, T	
1942	2	21	Rufus Deal, B	
1945	9	84	Curtis Kuykendall, B	
	17	193	Jim Bradshaw, C	
1956	18	213	Jim Pyburn, E	
1958	10	114	Ben Preston, T	
1959	19	220	Bobby Lauder, B	
1963	20	274	Joe Baughan, T	
1996	4	102	Stephen Davis, RB	
2005	1	9	Carlos Rogers, CB	
2005	1	25	Jason Campbell, QB	
	IE ROSTER			
NAME, P			YEARS	
Fred Baxt			2004	
Jason Campbell, QB			2005-08*	
Bull Cochran			1949	
Stephen Davis, RB			1996-02	
Rufus Deal, B			1942	
Bobby Freeman, B			1962	
Tyrone Goodson, WR			2000	
Fred Hyatt, WR			1973	
Tim Jessie, RB			1987	
Robert Johnson, TE			2006	
Ron Middleton, TE			1988, '90-93	
Anthony Mix, WR			2008*	
Ben Nowland, C			2004-05	
Dan Nugent, OG		1976-78, '80 2006-07		
Mike Pucillo, OG		1989-90		
Tracy Rocker, DT		2005-08*		
Carlos Rogers, DB Bo Russell, T			1939-40	
Marcus Washington, LB			2004-08*	
marcus masilingion, LD 2004-00				

<sup>\*</sup>On roster as of June 12, 2008



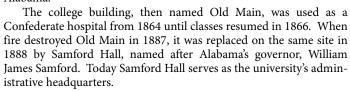
Jason Campbell



## **Auburn University**

Auburn University has a proud and dynamic history. The institution was chartered on February 1, 1856 as the East Alabama Male College, a private liberal arts school established by Alabama Methodists to foster Christian education.

A single four-story building was completed at a cost of \$111,000 in 1859 with 80 students enrolled and a faculty of five. Five male students were graduated in the first commencement held. When Alabama seceded from the Union, faculty and students resigned to enlist for the duration of the Civil War. Among those joining was William J. Samford, later Governor of Alabama.



The college struggled in the shattered Southern economy during the years after the Civil War. It was a ruined economy and those that pledged large sums to the college went bankrupt and could not meet their pledges. The Methodist Church granted the institution to the state in 1872 for use as a land-grant university under the Morrill Act, signed by President Lincoln in 1862. The institution then became the Agricultural and Mechanical College of Alabama, changing from the private liberal arts school to a state-supported college with an emphasis on the new scientific and agricultural programs.

Continuous expansion followed. In 1899, the Alabama Legislature decided a new name was needed to reflect the expanded role of the institution. The college's name was changed to the Alabama Polytechnic Institute.

From the beginning, however, virtually everyone connected with the university ignored official names, preferring always the name selected for the town, founded in 1836, where the institution was located — Auburn. Elizabeth Harper, the daughter-in-law of the settlement's founder, was inspired by a line from Oliver Goldsmith's poem, "The Deserted Village," which reads, "Sweet Auburn, loveliest village of the plain." Would the history of this institution have been the same had it been named Geneva as once was proposed for naming the town? The story goes that straws were drawn for naming the town Geneva or Auburn. Auburn won out.

As Charles C. Thach, the university's sixth president said, "The Alabama Polytechnic Institute, a high sounding phrase, is fit for legal documents and grave legislation, but not to conjure with and not to yell and not to dream with as is 'Fair Auburn." The Legislature agreed, and in 1960 Alabama Polytechnic Institute became Auburn University.

Women students were first admitted to Auburn in 1892, making Auburn the oldest four-year co-educational school in Alabama and the second oldest in the Southeast.

Twelve undergraduate schools and colleges advance the university's outstanding programs of teaching, research and service. The current colleges and schools and the dates of their original inception are:



College of Agriculture, 1872; College of Architecture, Design Construction, 1907; College of Business, 1967; College of Education, 1915; Samuel Ginn College of Engineering, 1872; School of Forestry and Wildlife Sciences, 1984; College of Human Sciences, 1916; College of Liberal Arts, 1986; School of Nursing, 1979; James Harrison School of Pharmacy, 1885; College of Sciences and Mathematics, 1986; College of Veterinary Medicine, 1907; Graduate School, 1872. In 1986, a university reorganization created the College of Liberal Arts and the College of Sciences and Mathematics from

the former school of Arts and Sciences (1872), as well as portions of the School of Agriculture and Biological Sciences and the School of Architecture and Fine Arts (both subsequently renamed).

Auburn's greatest growth and development came after World War II. From a campus of 35 buildings in 1946, the university's multi-million dollar physical complex has grown to approximately 89 major buildings on 1,843 acres. The Alabama Agricultural Experiment Station conducts crop, animal and soil experimentation statewide, and Extension agents are stationed in all 67 Alabama counties.

Today, Auburn University has provided instruction, research, and outreach to benefit the state and nation for more than 150 years, and is among a distinctive group of universities designated as Land, Sea, and Space Grant institutions. AU makes a nearly \$5 billion economic contribution to the state each year, has more than 250,000 graduates and provides 130 degree options to more than 24,000 graduate and undergraduate students.

In 1967, the State Legislature approved a \$5 million bond issue for the purpose of establishing a four-year university at Montgomery under the supervision and control of the Auburn University Board of Trustees. It is named Auburn Montgomery. AUM began operation in the former Extension Center of the University of Alabama temporarily in 1969. Money was raised by the Montgomery community to purchase a 500-acre site seven miles east of the city on Interstate 85 on which to build. The new campus was built and occupied in 1971. Currently its enrollment stands at approximately 5,000.

### **Economic Impact Highlights**

- AU provides a \$4.85 billion economic contribution to the state of Alabama, including a \$1.7 billion direct impact on the economy and a \$3.15 billion impact in "human capital" from the earning power of more than 97,119 alumni working in the state.
- With \$10 million in support from the state, \$5 million from the city of Auburn and a pledge of services in kind from the Lee County Commission, AU broke ground in November 2005 on a research park to occupy a 156-acre site. The initial phase is projected to create some 1,500 new jobs from direct employment by firms within the park and some 2,500 additional jobs in the area. At full build-out, the research park is projected to directly and indirectly provide more than 12,000 new jobs for the area.
- AU provides the principal academic support for Alabama agricultural, construction and manufacturing industries, which represent hundreds of thousands of employees. It also supports these industries

## **Auburn University**



with research that results in new product development, and product innovation.

- AU is the primary source of instruction and research for Alabama's aerospace, automotive, microelectronics, biotech, and wireless industries.
- AU's Technical Assistance Center has worked with the state's business and industry to help them improve efficiency and competitiveness. ATAC projects during the past 10-year outreach effort have resulted in some \$53 million in retained sales by its client companies, \$103 million in increased sales, \$39 million in cost savings, \$46 million in new investment, and more than 1,000 retained and new jobs.

### **Research Highlights**

- AU's combined research funds from competitive contracts and grants increased at an annual average of 17 percent over the past decade. Fiscal 2005 research funding totaled more than \$72 million and AU's federal appropriations for that same year totaled \$58 million.
- AU's Canine and Detection Research Institute and Canine and Detection Training Center has continued to set the nation's standard for producing canines and handlers for defense, transportation security, and security for detection of explosives and weapons of mass destruction. The institute also conducts first-responder training for government agencies, military groups and major municipalities.
- AU holds an exclusive license for emergency preparedness simulation training software originally developed by Lawrence Livermore Laboratories. Using this software, AU and its subcontractor, Emergency Response Training Systems, Inc., have conducted training with emergency management agencies throughout the Southeast and beyond.
- An Auburn-invented microscope technology was ranked by R&D Magazine among the top 100 most technologically significant products introduced in 2005.

#### Instruction/Academics Highlights

• AU has been ranked in the top 50 of public institutions for the past 15 years by U.S. News & World Report, is among the top 15 percent of colleges ranked by the Princeton Review, and has academic programs that score high in national surveys.



### **Auburn Profile**

#### STUDENT PROFILE (2007-08)

Enrollment	24,137
Undergraduates	19,812
Graduate students	3,375
Professional students	950
Male students	12,256 (50.8%)
Female students	11,881 (49.2%)
New freshmen	4,191
In-state students	15,599 (64.6%)
Minority students	3,147 (13%)

### FACULTY PROFILE: (2007-08)

Full-time faculty
Minority faculty186 (16.4%)
Female faculty393
Male faculty893
Student to faculty ratio18:1

#### CAMPUS PROFILE (2007-08)

Size.....89 major academic buildings on 1,843 acres

- AU invests in extensive national assessments to obtain quality, data-driven information for measuring and continually improving instruction and student preparation.
- More than 92 percent of our students and more than 95 percent of our alumni say that if they could start college over again, they would choose Auburn.
- A 2005 Harvard survey ranked AU as one of the top six colleges and universities in the country as a place for young faculty to work, which has a lot to do with actively engaging students.
- AU is the only university in the country to offer an undergraduate degree in wireless engineering, and the first in the Southeast to offer degrees in software engineering.
- AU's Draughon Library is the largest library in the state, with 2.9 million volumes. The library subscribes to 19,000 journals and 256 electronic databases, provides library instruction and tours to students, prospective students and parents, and serves as an instruc-

tional resource for faculty.

#### **Auburn People**

Auburn faculty and alumni are world-class achievers in practically every arena. Here are just a few examples:

- AU has graduated more than 210,000 students since it began in 1856. Currently, we have more than 193,000 alumni living around the world
- There are more than 94 Auburn clubs around the country who have raised more than \$220,000 for scholarships. Two clubs have endowments of more than \$100,000 and the Alumni Association Endowment stands at more than \$2.3 million.
- The Student Alumni Association, with membership of 2,700 students, recently established a student scholarship for it's rising senior members.
- The Auburn Alumni Association has more than 47,000 members and contributes more than \$95,000 each year toward professorships and other faculty awards.

### The Campus/City

Auburn's beautiful main campus--graced by greenery and open spaces and highlighted by historic Samford Park--is made up of 375

buildings spread across 1,875 acres. Buildings in the main campus area are within walking distance of each other. Residence halls are only a short walk from classrooms, dining and athletic facilities. Auburn is located in the Southeastern United States in east-central Alabama about 30 miles from the Georgia border.

One of the state's fastest growing cities, Auburn has a population of about 47,000. An adjacent twin-city, Opelika, has a population of about 30,000. Atlanta, Ga., is only 100 miles to the northeast via Interstate 85; Birmingham is 100 miles to the north via U.S. 280 or I-85/65; Montgomery is 50 miles to the east via I-85; and the Gulf beaches are about 200 miles away.

The university enjoys the advantages of security, seclusion and clean air and water. Auburn is a clean city with a mild climate that offers many cultural opportunities.



## **Auburn Administration**



DR. JAY GOGUE President

Jay Gogue began his tenure as Auburn University's 18th president on July 16, 2007.

The Waycross, Ga., native is a 1969 AU alumnus. He received his bachelor's and master's degrees in horticulture from AU and a doctorate in horticulture from Michigan State University in 1973.

Gogue arrived at AU with ample experience in the top ranks of University leadership. He was selected president of New Mexico State University in 2000 and, in 2003, named chancellor of the University of Houston System and president of the University of Houston.

Gogue worked for the National Park Service from 1973 to 1986, starting as a field research scientist and rising to the position of chief administrative scientist for several regions of the U.S. Park system.

He began his distinguished career in higher education administration in 1986 as associate director of the Office of University Research at Clemson University, where he also served as vice president for research and vice president/vice provost for agriculture and natural resources. Utah State University selected Gogue as provost in 1995.

Gogue and his wife, Susie, met in the 8th grade as classmates in their native Waycross. They were married during their undergraduate years at Auburn. Susie also earned her undergraduate and graduate degrees from AU. They are the parents of three children and have one grandchild.

He is a member of Phi Kappa Phi and Golden Key honor societies, Sigma Chi Fraternity, Sigma Xi scientific research society and the National Society of Scabbard and Blade, the honorary military society for all branches of service. Gogue previously served as an accreditation reviewer for the Pacific Northwest Association of Schools and Colleges.





Jay and Susie Gogue

## **Auburn Administration**



## **JAY JACOBS**

### **Director of Athletics**

Auburn Director of Athletics Jay Jacobs has a vision of leading Auburn Athletics to becoming the nation's preeminent Athletics Department. In his brief tenure at the helm of the Tigers' program, the department has prospered athletically, academically and financially.

Under Jacobs' leadership, Auburn Athletics has made major strides that have benefitted

Auburn student-athletes, coaches and fans.

Athletically, the Tigers have claimed seven national championships under Jacobs, including a school-record four titles in 2005-06, along with 11 Southeastern Conference titles. In 2007-08, Auburn had seven programs finish in the top 15 nationally, four of which were top 10 finishers, including two national runners up.

Auburn produced 102 All-American honors, 45 All-SEC performers, seven NCAA individual and relay champions and 27 Southeastern Conference champions in 2007-08. Four Tiger student-athletes were named SEC Athlete of the Year in their respective sports.

Academically, Auburn has earned five public recognitions by the NCAA for scoring in the 90th-100th percentile nationally in the Academic Progress Rate (APR). The APR, which is a formula based upon student-athletes' retention and eligibility, has honored the men's golf program in 2005, 2006 and 2007, and the football team in 2006.

In 2007-08, four Auburn student-athletes were Academic All-Americans, two were named SEC Scholar Athletes of the Year, 119 earned Academic All-SEC honors and swimmer Kristen Hastrup was named the female Southeastern Conference H. Boyd McWhorter Scholar-Athlete of the Year Award, which is the highest award a student-athlete can receive from the SEC. Hastrup and fellow swimmer Kara Denby also both received NCAA postgraduate scholarship awards from the NCAA. A total of 42 percent of Auburn student-athletes earned grade point averages of 3.0 or better during the Spring 2008 semester, including 176 student-athletes that were honored at the annual Tiger Torch Banquet.

Jacobs, who gained strong business expertise as the Senior Associate Athletics Director for Tigers Unlimited prior to his appointment as Director of Athletics, has initiated several successful business ventures for the Athletics Department.

In December 2005, Auburn signed a five-year contract with Under Armour Performance Apparel to be the official outfitter of the University's athletic teams. The five-year contract, worth over \$10.6 million in sponsorship, product and additional benefits, provides Auburn's athletic teams Under Armour uniforms,

cleats, apparel and accessories.

Auburn extended its multimedia rights contract with ISP Sports for an additional nine years following the end of the current agreement in 2007. The new terms include revenue to the Athletics Department of an average of more than \$5.8 million annually, more than double the previous contract of nearly \$2.4 million per year.

Under Jacobs' leadership, Auburn has also moved forward with numerous facility projects designed to benefit



Meagan, Angie, Jayne, Jay and Haley Jacobs



Tiger athletic programs and their fans.

The approval in June 2007 of a new \$92.5 million state-of-the-art basketball arena and practice facility ranks among Jacobs' most significant accomplishments. Groundbreaking for the new arena began in the summer of 2008 with the facility opening prior to the 2010-11 season.

The 243,792-square foot facility, which will be built on campus northwest of the existing Beard-Eaves-Memorial Coliseum on Roosevelt Drive, will have an approximate capacity of 9,600. It will include over 29,000 square feet of student-athlete space, a two-court practice facility, coaches' offices, the Auburn University Athletic Ticket Office, an AU Team Store, the relocated Lovelace Museum and two food courts, along with many other amenities.

The most recognizable completed project under Jacobs' watch has been the Jordan-Hare Stadium Phase 1C renovation, which was completed in August 2006. The renovations included new concessions and expanded restroom facilities on the west and east concourses along with a spacious plaza on the west side of the stadium.

Last football season, Auburn fans enjoyed a new \$2.9 million high definition (HD) video display scoreboard in the south end zone. The first of its kind in the Southeastern Conference, the HD display measures approximately 30 feet high by 74 feet wide.

In 2005-06, Auburn opened the new Hutsell-Rosen Track. Projects completed during the 2007-08 academic year include the City of Auburn/Auburn University Yarbrough Tennis Center, the Jack Key Golf Teaching Facility and an outdoor training pool located at the old Luther Young Tennis Complex.

For Jacobs, it was only fitting that he was named Auburn's 14th Director of Athletics on Dec. 22, 2004, after working in almost every area of the Auburn Athletics Department for the previous 20 years.

It was the final step for Jacobs in a career that had allowed him to gain a wide range of experience in collegiate athletics, from the perspective of a student-athlete, to the position of Senior Associate Athletics Director for Tigers Unlimited, Auburn's fund-raising arm.

Jacobs grew up just 20 miles from Auburn in LaFayette and made several trips a year to the campus to watch athletic events. Later, after moving to Jacksonville, Fla., where he attended high school, he returned to Auburn for college. After walking on the Auburn football team, he earned two letters as an offensive tackle in 1982 and 1983. As a senior, he started for the SEC Championship Tigers that finished the season ranked third nationally.

Not long after his career ended against Michigan in the 1984 Sugar Bowl, Jacobs started the journey that led him to being named Director of Athletics.

After one season as a coach at Lee-Scott Academy in Auburn, Jacobs returned to his alma mater in 1985 as the Assistant Strength and Conditioning Coach. After serving two seasons (1986-88) as a graduate assistant football coach, Jacobs was named Conditioning Coach, a position he held for three years (1988-91).

In 1991, he became an Assistant Athletics Director. Three years later, he was promoted to Associate Athletics Director for Operations, overseeing a variety of support functions in the Athletics Department.

As the Senior Associate Athletics Director in charge of Tigers Unlimited from 2001-05, Jacobs oversaw the fund-raising efforts that secured approximately \$60 million in gifts the last three years. He spearheaded a \$90 million capital campaign, the largest in Auburn athletics history.

Jacobs earned his undergraduate and master's degree in business administration from Auburn in 1985 and 1988, respectively. He is married to the former Angie Sapp of Dublin, Ga. The couple has three daughters, Haley, Meagan and Jayne.



## **Athletic Department Personnel**



**Lori Arthurs**Director, Athletics
Finance



Keith Bagwell
Director of
Facilities
Operations



Marka Blackerby Accountant III



Janie Boles
Director of Donor
Services and
Annual Giving



**Joyce Boles**Executive Secretary,
Football



**Nikki Borges**Associate Athletics
Director, Marketing
& Communications



Randy Byars Director, Facility Planning



**Dody Cadenhead** Athletics Program Assistant



**Kayron Campbell**Athletics Business
Assistant



Susan Canaan Compliance Coordinator



Rebecca Coan
Athletics
Development
Officer



**Linda Cochran** Eligibility, Student Services



Anita Cox Manager, Ticket Sales Office



**Kimberly Crabb**Gift Collections
Specialist



**Jean Davis**Executive Secretary,
Head Football
Coach



Latisha Durroh
Director of
Community
Relations/Spirit



Jeanetta Felton Facilities & Operations Admin. Specialist



Haven Fields
Athletics
Development
Officer



Steven Fifield Information Technology Specialist



Claudia Gleaton Recruiting Secretary



Mike Hales Coordinator, Athletics Marketing



Kay Hargrave Associate Athletics Director, Development



Ann Harper Athletics Business Assistant



Brenda Headley Receptionist, Football Complex



Cathie Helmbold Assistant Athletics Director, SASS



**Steven Herren**Director, External
Services



Bernard Hill
Associate Athletics
Director,
Compliance



**Dot Hill** Mail Room Clerk



Kymberly Holland Assistant Director of Athletics Development



Joe Mack Huey
Building
Maintenance



**Tim Jackson**Executive Associate
Athletics Director



Meredith Jenkins Sr. Associate AD, Senior Women's Administrator



Sandra Johns Athletics Business Assistant



Donna Kennedy Academic Counselor



**Eric Kleypas** Manager, Turf and Grounds



Sue Locklar
On-Campus
Recruiting
Coordinator



Dana Marquez
Equipment
Director



Amy Martin
Financial Associate,
Ticket Office



Judy Mask
Executive Assistant,
Facilities and
Operations



Mary Mask Athletics Business Assistant

## **Athletic Department Personnel**





Kathryn McCullough **Executive Secretary** for Donor Services and Annual Giving



Rich McGlynn Associate Athletics Director, Compliance



**Dede McKeller** Academic Counselor



**Brent McNeely** Director, Athletic **Facilities** 



Vicki Meetze Dir. of Development Operations and Programs



**Heather Michelini** Administrative Assistant, Compliance



**David Mines** Assistant Athletics Director, Internal Operations



Tina Minor Accounts Payable Specialist



Lisa Mullins Ticket Specialist



**Amy Myatt** Receptionist, Coliseum



**Stephen Naughton** Director, Ticket Office



**Hillary Nowland** Assistant Director of Donor Services and Annual Giving



**Cathy Ogletree** Academic Administrative Assistant



Wiley Page Information Technology Specialist



Kirsten Perkins Academic Counselor/ Learning Specialist



Kim Presley **Business Office** Supervisor



Mark Richard Senior Associate Athletics Director/ Team Support



Anne Riedel Athletics Program Assistant



Jeremy Roberts Director of Operational Support Services



Janice Robinson LifeSkills Coor./ Academic Counselor



**Dave Rosenblatt** Athletics Museum Coordinator



Kathleen Rourke Office Administrative Assistant



Kirk Sampson Assistant Athletics Director/ Media Relations



Jon Sirico Director, Marketing



**Troy Smith** Academic Counselor



Sarah Stalkamp Manager/Athletic Facilities & Operations



Virgil Starks Sr. Associate AD/ Student-Athlete Support Services



**Jeff Steele** Associate Athletics Director/ Facilities & Operations



Joy Stephenson Assistant Athletics Director, Admin. Operations



Ben Thomas Director, Athletic Events



**Tyler Trout** Creative Designer



Cindy Wall Assistant, Athletic Training



**Dr. Gary Waters** Faculty Athletics Representative



Jean Welsh Coordinator, Academic Compliance and Eligibility



Joe Whitt Assistant Athletics Director



**Bob Whittenburg** Ticket Office



**Terry Windle** Senior Associate Athletics Director



**Brett Wohlers** Academic Counselor



Jennifer Wright Accountant, **Business Office** 



**Helen Yates** Assistant Director of Athletic Development



## Athletic Department Personnel

## Security



Nance Bishop Alabama State Trooper



Joe McClellan Alabama State Trooper



Melvin Owens Auburn University



Ron Short Alabama State Trooper

## **University Pilots**



**Dustin Gossett** Pilot



**Chadd Kelley** Pilot



**Chris Long** Pilot



Matt Morgan Pilot



Ron Pilz Director, Air Transportation



Todd Storey Pilot

## **Grounds Crew**



Justin Sutton, Stan Czerkawski, Mindy Bowen, Mic

### Not pictured: Bradley Kirkland, George Johns

## **Technical Operations**



Front Row (L-R): Steve Bledsoe, Eddie Philpot, Roger Tate, Tommy Howard Back Row (L-R): Hal Bufford, Ira Hunt, Larry Hill, **Eddie Mackey** 

## - The NCAA Rules and You

Auburn University is committed to full compliance with all Southeastern Conference (SEC) and National Collegiate Athletics Association (NCAA) rules and regulations. Therefore, Auburn University is responsible for insuring its studentathletes, coaches, faculty and staff, alumni, donors, boosters and friends adhere to the rules of the SEC and NCAA.

The loyalty and support demonstrated by our fans, alumni and friends is unparalleled. Please help Auburn University position itself for greatness today and in the future by reviewing this summary of NCAA rules.

### Representatives of Athletic Interests.

A "representative of Auburn's athletic interests," or booster is anyone who:

Has ever participated in or is currently a member of any of the various athletic department support groups or Auburn Clubs nationwide.

Has made a donation to the athletics program;

Has helped arrange for summer and/or vacation employment for student-athletes or provided benefits to enrolled student-athletes;

Has assisted in the recruitment of prospective student-athletes; or

Has been involved, in any way, in the promotion of Auburn University's athletic program.

#### II. Recruiting.

Only coaches and athletic department staff can be involved in the recruiting process. Athletic representatives are prohibited from contacting a prospective student-athlete or members of his/her family by telephone, letter or in person for the purpose of encouraging participation in athletics at Auburn University. Please contact the coaching staff if you know of a prospect that may have the interest and ability to participate in intercollegiate athletics at Auburn University. The coach can then take appropriate action.

#### III. Prospective Student-Athlete.

A prospective student-athlete is a person who has started classes for the ninth (9th) grade. In addition, a student-athlete who has not started classes for the ninth grade becomes a prospective student-athlete if the institution provides such an individual (or the individual's relatives or friends) any

financial assistance or other benefits that the institution does not provide to prospective students generally.

#### IV. Extra Benefits.

An extra benefit is any special arrangement by an institutional employee or a representative of the institution's athletics interests to provide a studentathlete or his/her family a benefit not authorized by NCAA legislation. Extra benefits would include, but are not limited to:

Cash or loans in any amount

Co-signing or arranging a loan

Gifts or free services (e.g., airline ticket, restaurant meals, etc.)

Use of an automobile

Rent-free or reduced-cost housing

Money for, or a guarantee of, bail or bond

Employment of a student-athlete at a rate higher than the wages paid for similar work

Payment to a student-athlete for work not performed

Your commitment to helping Auburn University comply with the letter and the spirit of the rules and regulations of the SEC and the NCAA is greatly appreciated.

If you have any questions concerning SEC or NCAA rules which help govern Auburn Athletics, please contact the Auburn Compliance Office at (334) 844-9736.

### **Auburn University Athletic Department** Mission Statement



"The Department of Athletics, in keeping with the mission of the University, and in a spirit of inclusion, encouraging diversity and equitable treatment for all, will seek to abide by the rules, to manage its fiscal

affairs in a responsible manner, to educate its student-athletes, and to win championships, thereby bringing credit to Auburn and its people."

## City of Auburn



Auburn, Alabama was founded in 1836 by Judge John J. Harper of Harris County, Georgia. Envisioned as a religious, educational and cultural center, Auburn was incorporated as a town on Feb. 2, 1839. By 1856, Auburn University was chartered as the East Alabama Male College and has since become a thriving addition to the city.

With each year, "the loveliest village of the plains" continues to grow and improve. With a steadily increasing population of over 42,000, Auburn offers big-city appeal in a hometown atmosphere. Cultural activities, sporting events and educational opportunities are never in short supply. Auburn also boasts a newly expanded mall, Colonial University Village, a number of unique downtown shops and



over 100 restaurants, two bed and breakfasts, four campgrounds and 1,550 hotel rooms.

Mileage Chart

Athens, GA ......187

Atlanta, GA ......118

Baton Rouge, LA ......448

Birmingham, AL ......116

Dothan, AL ......122

Gainesville, FL ......327

Lexington, KY ......537

Miami, FL ......647

Mobile, AL ......235

Montgomery, AL ......55

Oxford, MS ......312

Shreveport, LA .......522

Starkville, MS .......235

Tampa, FL .......426 Tuscaloosa, AL ......157

Miles From Auburn To...

Geographically, the city of Auburn Auburn University meet at what is known as "Toomers Corner." Here the flourishing community expanding university create a warm,

friendly spirit that

only described "Auburn."

The bond between the city and university is exemplified along the streets of downtown Auburn where tribute is paid to Auburn University's greatest athletes. coaches and administrators. Known as Tiger Trail Auburn, this walk of fame consists of 38 granite plaques bearing the names

of those honored along the Trail. Each year new plaques are added as more Auburn women and men are recognized for their contributions to Auburn. The Tiger Trail is sponsored by the Auburn

> Chamber Commerce and funded by Auburn people. This tradition represents a connection between



the city of Auburn and Auburn University that will remain forever.

Truly, the city of Auburn is unique to the state of Alabama. Once the "Auburn Spirit" gets in your blood, you will never want to leave. Come to visit and stay a lifetime.

Some of the activities Auburn offers include:

#### CHEWACLASTATE PARK


A 696-acre park with a 26-acre lake, offers rustic cabins, tennis courts, nature trails and camping facilities.

### KIESEL PARK

Willed to the city by Dr. Goerge Kiesel, this property has been developed as a "nature park." A two and one-half mile walking and jogging trail winds in and around gurgling streams, over rolling, treecovered hills and through a wildflower meadow.

In an area known for big time sports and small town charm, a golfer's dream awaits. The Auburn area offers more than 162 holes of great golf: Auburn University Club, Auburn Links at Mill Creek; Grand National; Indian Pines Golf Complex; Moore's Mill Country Club, Pin Oaks Golf Club; Saugahatchee Country Club and the Driver's Club, a lighted driving range.

A 696-acre park with a 26-acre lake, offers rustic cabins, tennis courts, nature trails and camping facilities.





## **Auburn Media Relations**















Kirk Sampson

Chuck Gallina

Dan Froehlich

**Brad Gust** 

**Carol White** 

Matt Crouch

**Bob Grant** 









Amanda Dahl

Steve Sain

**Todd Van Emst** 

Kathy Harker

AUBURN MEDIA RELATIONS	HOME PHONE
KIRK SAMPSON, Asst. AD/Media Relations	(334) 887-0839
Football	sampska@auburn.edu
CHUCK GALLINA, Sports Information Director	(334) 502-0929
Men's Basketball, Equestrian, Men's Golf	gallica@.auburn.edu
DAN FROEHLICH, Associate Director	
Soccer, Baseball	froehdp@auburn.edu
BRAD GUST, Associate Director	(334) 501-2239
Football, Track and Field	gustbra@.auburn.edu
CAROL WHITE, Associate Director	(334) 750-0401
Football, Women's Basketball, Women's Golf	
MATT CROUCH, Assistant Director	(334) 740-4109
Volleyball, Swimming and Diving, Men's Tennis	
BOB GRANT, Assistant Director	
Football, Softball	
AMANDA DAHL, Media Relations Asst	
Cross Country, Gymnastics, Women's Tennis	. ,
STEVE SAIN, Video Contact	
TODD VAN EMST, Photographer	
Still photograph contact	
KATHY HARKER, Administrative Assistant	

## Mailing Address

P.O. Box 351 Auburn, AL 36831-0351

#### **Overnight Address**

Auburn Athletic Complex 392 South Donahue Drive Auburn, AL 36849

INTERNET: www.auburntigers.com

#### **Other Important Numbers**

Athletic Department: (334) 844-4750 Media Relations: (334) 844-9800 Media Relations, Fax: (334) 844-9807

Athletic Ticket Office: (334) 844-4040, (800) AUB-1957

Auburn Network: (334) 826-2929 Satellite Uplink: (334) 844-5707 SEC Media Relations: (205) 458-3010

## **Media Relations Working Policies**

The Auburn Media Relations staff appreciates your interest in Auburn and constantly strives to assist you in your coverage of the Tigers and to make your job easier and more enjoyable.

We have certain policies and procedures that we ask you to abide by. These policies and procedures are designed to take your needs as well as the needs of our players and coaches into consideration and create a good working situation for all.

As always, we seek your suggestions and will try to handle any special requests you may have.

### **Player Interviews**

Interviews with our players are encouraged. All player interviews must be arranged through the Media Relations Office.

This policy is not intended to limit media access to players. It is intended to ensure to the fullest degree possible that members of the media get needed interviews and that the interviews are conducted at the best time for the media representative and for the player. Players are usually available after practices on Sunday and Tuesday.

Players will be available following the Tuesday morning practice through prior arrangement with the Media Relations Office. Requests for players should be made to Brad Gust by 4 p.m. on Mondays prior to the Tuesday press session. All requests for Coach Tuberville should be made through Kirk Sampson. Please do not expect players to be available if you have not made arrangements for them to be there. In cases of conflicting circulation or coverage areas, priority will be given to media

outlets which request in advance.

Post-practice interviews may be arranged by contacting a member of the Media Relations staff. The player will be brought to the press workroom AFTER his football and academic obligations have been completed.

The Media Relations Office will make every effort to arrange telephone interviews, but player telephone numbers will not be given out. Because it would be difficult for players to distinguish legitimate media calls from calls from individuals claiming to represent the media, players are instructed not to conduct a telephone interview unless it is cleared through the Media Relations Office. When conducting telephone interviews, players will return calls at an agreed upon time.

All player interviews must be completed by Tuesday evening on game weeks.

## **Media Information**



PER SEC REGULATIONS, PLAYERS ARE NOT PERMITTED TO DO LIVE TELEVISION OR RADIO INTERVIEWS.

# Dorm Rooms, Apartments, Locker Rooms and Training Rooms

Players' rooms, apartments, the locker room and the training room are off-limits to everyone except staff. Interviews should be conducted in the press workroom or at other sites arranged by the Media Relations Office.

### **Football Practice**

The first 15 minutes of Auburn football practice will usually be open to the media. If you want to attend practice, contact Brad Gust to be sure that practices will be open on that particular day.

Television and still photographers are welcome to shoot any part of the practice that is open. All media representatives are asked and expected to stay in the area between practice fields for safety reasons.

### **Press Credentials**

Working press and photographer credentials for Auburn's home games will be handled by Auburn's Chuck Gallina.

All credential requests should be made by visiting Auburn's on-line credentialing website: www.sportssystems.com/auburn. All requests should be made as early as possible and should be limited to working press only. Requests made within seven days of the game will not be considered.

Pilots are not considered working media involved in coverage of the game and therefore will not be allowed in the press box. We will not be responsible for pilot tickets.

The credential authorizes the use by an accredited organization for news coverage of the game. Any unauthorized use of credentials subjects the bearer to ejection from the stadium and subjects the accredited organization to

## **SEC Media Services**

### **Weekly Coaches Teleconference**

The 12 SEC coaches will be featured on a weekly teleconference each Wednesday at 10 a.m.-11:30 a.m. (CT) beginning Aug. 27 through Nov. 26. Auburn head coach Tommy Tuberville will be available on the call each week at 11:10 a.m. (CT).

Media representatives wishing to participate in the teleconference should consult the SEC's weekly release or contact the SEC Media Relations Department for further details. revocation of its credentials for future Auburn athletic events. The accredited organization and bearer assume all risk incident to the performance by the bearer.

No online service will be allowed "real-time" transmission of Auburn's home football games. Only the Auburn Athletic Department or the Auburn Network will be allowed "real-time" transmission during home games. This includes any on-line media that provides continual on-line play-by-play, digital images, audio or video of an event.

## Credential and Access Guidelines for Media Covering Auburn Athletics

- \* Auburn's goal is to disseminate information as widely, uniformly and fairly as possible using normally accepted media standards.
- \* Media must meet the following guidelines in order to be granted credentials. Only media that meet the criteria will be considered for access to Auburn's press conferences and other media opportunities.
- \* The number of credentials issued is limited by available resources. Due to space and facility restrictions, access, seat assignments on press row as well as sideline photography will be made on a space available basis. In some situations, pool reporting may be necessary.

### **PRINT**

- 1. Daily newspapers are eligible to apply for credentials and access to media opportunities. The granting and number of credentials will be based on circulation of the newspaper on a space available basis.
- 2. Weekly newspapers should contact the Alabama Press Association to request credentials
- 3. Speciality publications that cover college football or sports in the host site of the two participating schools are eligible to be granted credentials on a space available basis.

### **TELEVISION**

- 1. Television stations that have nightly news broadcasts that include sports coverage are eligible to apply for credentials. All other stations will be filled on a space available basis.
- 2. Student television stations from the two participating schools are eligible to apply for credentials.

#### **RADIO**

- 1. National and regional networks are eligible to apply for credentials.
  - 2. Radio stations that employ a full-time

sports director and regularly air sports news are eligible to apply for credentials. Credentials will be granted on a space available basis.

#### INTERNET

- 1. Internet sites of the home and visiting school (as determined by the Media Relations Director) are eligible to apply for credentials.
- 2. The internet site that is the official online service of the national cable network that is televising the game will receive credentials in accordance with conference contractual obligation.
- 3. Auburn's policy is to issue credentials only to those organizations whose primary purpose is gathering news and disseminating it and for which other commercial activities are ancillary.
- 4. Other internet sites must meet each of the following guidelines in addition to meeting the above criteria to be eligible to apply for credentials and access as determined on a space available basis.

\*Web site must be a legal, corporate entity.

\*Web site must provide daily coverage of Auburn or the visiting team with its own fulltime staff of reporters, photographers and equipment.

\*Web site must travel to and cover all away games and all major post-season events.

\*Web site must be accredited by home university as working media.

#### INTERNET REAL-TIME POLICY

By acceptance and use of an Auburn media credential, the holder agrees to the following conditions as established by the Southeastern Conference:

- 1. The SEC and its member institutions grant a media organization a limited license to use certain gathered information on the media organization's own Internet or online site beginning at the start of an athletic event and up to the conclusion of such event, all subject to the following limitations and conditions:
- (a) No more than 10 still photographs may be used for news coverage of the game and other editorial purposes. Such still photographs must be used on a time-delayed basis, that is at least five (5) minutes after the happening of the event depicted by the still photograph.
  - (b) It is agreed that video tape is NOT to be

### **Important Dates**

Aug. 1 ... Upperclassmen & Freshmen Report

Aug. 2 . . . Football Fan Day

Aug. 6 . . . First Day in Full Pads

Aug. 30 . . Auburn vs. Louisiana-Monroe

## **Media Information**

used on an Internet or online site (except that video tape may be shown as part of a single, non-archived, online "simulcast" of a television station's regularly-scheduled news program.

(c) While a game is in progress, the use of textual statistical information is time-delayed and limited in amount (e.g., updates pertaining to score, injuries and national, conference or institutional record-breaking performances, a condensed half-time story) so that an organization's Internet or online game coverage does not undercut the authorized and rights-paying fee organization's rights to play-by-play accounts of the game and/or exclusivity as to such rights.

This policy is in effect for all Auburn sporting events including championships. The limitations for football are three per quarter and one at halftime.

3. Should any of these conditions be breached, the Auburn and/or the SEC will issue a written warning for the first violation. If this violation occurs during the last game of the institutions' regularly-scheduled season, the media organization may not be credentialed for the SEC Football Championship Game. A second violation of this policy will result in revocation of credentials to cover future football games hosted by the SEC and/or its member institutions.

## **Media Opportunities and Services**

### TUBERVILLE'S WEEKLY PRESS CONFERENCE

Coach Tuberville will meet with the media on Tuesday preceding a game in the auditorium of the Athletic Complex, at a time to be determined. Contact the Media Relations Office to find out what time the press conference will begin.

Requests for specific interviews with players or assistant coaches should be made to the Media Relations Office by 4 p.m. Monday preceding the press conference.

The Tuesday press conference will be available by teleconference to members who cannot be in Auburn on a particular Tuesday.

### TUBERVILLE'S WEEKLY TELECONFERENCE

Coach Tuberville will hold a teleconference each Sunday prior to games beginning Aug. 31. For additional information on the media-only teleconference, contact the Media Relations Office.

### INTERNET

Stats and news releases on Auburn Football and all Auburn athletic programs are available by accessing Auburn's web site at www.auburntigers.com.

### SATELLITE FEEDS

The Auburn Athletic Department operates a satellite feed on a weekly basis. These feeds include game footage, player and coach soundbites, and various features material and packages. Contact **Steve Sain** at (334) 844-9809 for specific information regarding the feed.

State-of-the-art satellite technology for media covering the Tigers is available through the AU Satellite Uplink Service. The uplink is connected to Jordan-Hare Stadium, Beard-Eaves-Memorial Coliseum and the Auburn Athletic Complex's studio by fiber optic cables. The Satellite Uplink Service may be reached by calling Deb Taylor at (334) 844-9369.

### **Gameday Media Facilities & Services**

### **PRESS BOX**

Jordan-Hare Stadium is equipped with power outlets and ethernet connections at every seat as well as telephone jacks near each seat. Wireless connections will also be provided with information available on gameday. If you want a private telephone line, call (205) 557-6000 in Alabama, or outside of Alabama, 1-800-285-4410, between the hours of 8:30-4:30 Monday through Friday. At the request of the telephone company, please allow two weeks for installation.

FAX service is also available. Quarterly playby-play, offensive and defensive statistics and quotes from players and coaches of both teams will be passed out as soon as they are compiled.

Stats and play-by-plays of Auburn games will be available on Auburn's web site, www.auburntigers.com within minutes of the conclusion of the game.

### PHOTOGRAPHIC SERVICES

Working press photography credentials will allow photographers to work from the photo deck or the sideline. Photo credentials will usually be issued only to those newspapers having Sunday editions, specialized publications and television stations.

Ethernet connections are available in the south end zone darkroom. Those wishing to use the facilities should make arrangements through Media Relations Director Kirk Sampson or Todd Van Emst.

#### **POST-GAME INTERVIEWS**

Coach Tuberville's post-game press conference following games in Jordan-Hare Stadium will be held in the media room adjacent to the Auburn dressing room in the south end zone. Auburn players will be made available to the media in a manner deemed most appropriate by Auburn Media Relations Director Kirk Sampson, with media needs always a foremost consideration.

Aubum University is committed to a policy of equal access for both male and female reporters and photographers.

All post-game interviews must be requested through Auburn Media Relations.

Coach Tuberville's post-game press conference may be viewed in the press box on Jordan-Hare Television, the stadium's in-house closed-circuit TV system. This may be especially helpful in tight deadline situations.

The visiting locker room and media room are located in the north end zone. Please contact Kirk Sampson or the visiting SID for information on visiting team interview policies and procedures.

### SIDELINE PATROL

In an effort to ensure the best possible working conditions for media photographers, uniformed security personnel will be patrolling the sidelines. Anyone holding a media pass who is not actively involved in coverage of the game will be escorted from the sideline. Similar procedures will be in effect in the press box.

#### **UNAUTHORIZED USE OF CREDENTIALS**

Press credentials will be issued to working press only. Press credentials are not transferable and use by anyone other than members of the working press is unauthorized. Press credentials used in an unauthorized manner will be revoked immediately. News organizations allowing unauthorized individuals to use credentials will have their credentials revoked for the remainder of the year.

All press credentials remain the property of the Auburn Athletic Department and must be returned on request.

### **VISITING RADIO INFORMATION**

The official radio broadcast network for the opposing team must be designated in writing by the visiting team's athletic director or sports information director. For information on radio lines, contact Mike Hubbard, President of the Auburn Network (334) 826-2929.

## **Media Information**



### Newspapers

Anniston Star

Joe Medley, Beat Writer jmedley@annistonstar.com

256-235-3576 Fax: 256-241-1991

Atlanta Journal-Constitution

Tony Barnhart, College FB Editor

tbarnhart@ajc.com

404-526-5331 Fax: 404-526-5977

Auburn Plainsman

Sports Editor

334-844-9104 Fax: 334-844-9114

**Birmingham News** 

Charles Goldberg, Beat Writer goldcrim@hotmail.com Kevin Scarbinsky, Columnist

205-325-2431 Fax: 205-325-2425

Columbus Ledger-Enquirer

David Ching, Beat Writer dching@ledger-enquirer.com

706-571-8500 Fax: 706-576-6290

**Decatur Daily** 

TBA, Beat Writer

256-353-4612 Fax: 256-340-2392

**Dothan Eagle** 

Jon Johnson, Sports Editor jjohnson@dothanealge.com

334-792-3141 Fax: 334-712-7979

Florence Times Daily

Gregg Dewalt, Sports Editor gregg.dewalt@timesdaily.com

256-766-3434 Fax: 256-740-4717

**Gadsden Times** 

Matthew Martin, Sports Editor matthew.martin@gadsdentimes.com Jimmy Smothers, Columnist jimmysmothers@yahoo.com

256-740-5748 Fax: 256-549-2105

**Huntsville Times** 

TBA. Beat Writer

256-532-4430 Fax: 256-532-4420

**Montgomery Advertiser** 

Jay G. Tate, Beat Writer advertiserjay@yahoo.com

334-261-1522 Fax: 334-261-1548

Mobile Register

Evan Woodbery, Beat Writer ewoodbery@yahoo.com Tommy Hicks, Columnist

800-239-1340 Fax: 251-219-5797

Opelika-Auburn News

Collin Mickle, Beat Writer cmickle@oanow.com

334-749-6271 Fax: 334-749-1228

Wire Services

**Associated Press** 

John Zenor jzenor@ap.org

334-262-5947 Fax: 334-265-7177 Radio

Tiger Communications (Auburn)

Drew Peacock, Sports Director

drew@thetiger.fm 334-887-9999

Fax: 334-826-9599

WANI 1400 AM (Auburn)

Ben Taylor, Sports Director btaylor@wani1400.com

334-826-2929 Fax: 334-826-9151

WEGL 91.1 FM (Auburn)

334-844-4114 Fax: 334-844-4118

WERC 960 AM (Birmingham)

THE PAUL FINEBAUM RADIO NETWORK

Pat Smith, Sports Director patsmith@mindspring.com

205-439-9600 Fax: 205-439-8390

WKKR 97.7 FM (Opelika)

Woody Ross, News Director

Fax: 334-749-1520 334-745-4657

WJOX 690 AM (Birmingham)

Ryan Haney, Sports Contact ryan.haney@citcomm.com

205-945-4656 Fax: 205-945-3999

WNSP 105.5 FM (Mobile)

Wayne Gardener, Sports Contact

wavne@wnsp.com

251-438-5460 Fax: 251-438-5462

Specialty

AUBURNUNDERCOVER.COM (espn.com)

Phillip Marshall, Editor pmarsh9485@msn.com

334-332-3002

INSIDE THE AUBURN TIGERS (autigers.com)

Mark Murphy, Editor

insideautigers@mindspring.com

Iason Caldwell

jc@tigerdesign.com

334-887-7100 Fax: 334-887-7175

RIVALS.COM (Auburnsports.com)

Bryan Matthews, Editor hrvan@rivals com

334-201-3301

Television

ABC 33/40 (Birmingham)

Mike Raita, Sports Director miker@abc3340.com

205-982-3988

Fax: 205-982-3942

WBRC (FOX Ch. 6) (Birmingham)

Rick Karle, Sports Director sports@wbrc.com

205-583-4345

Fax: 205-583-4356

WVTM (NBC Ch. 13) (Birmingham) Don Hawes, Sports Director

don.hawes@wvtm.com

205-558-7348 Fax: 205-323-3314 WIAT (CBS Ch. 42) (Birmingham)

Brad Radice, Sports Director

bradice@wiat.com

205-322-4200 Fax: 205-320-2722

WAAY (ABC Ch. 31) (Huntsville)

T. W. Starr, Sports Director

starr@waavtv.com

256-533-3131 Fax: 256-533-5191

WAFF (NBC Ch. 48) (Huntsville)

Scott Theisen, Sports Director

sports@waff.com

256-533-6397 Fax: 256-534-4101

WHNT (CBS Ch. 19) (Huntsville)

John Pearson, Sports Director

john.pearson@whnt.com

256-535-9287 Fax: 256-535-4503

WALA (FOX Ch. 10) (Mobile)

Eric Richey, Sports Director

erichev@fox10tv.com 251-434-1084 Fax: 251-434-1023

WKRG (CBS Ch. 5) (Mobile)

Randy Patrick, Sports Director

rpatick@wkrg.com

Fax: 251-662-3071 251-662-3003

WAKA (CBS Ch. 8) (Montgomery)

Dee Jackson, Sports Director

djackson@waka.com

334-420-3358 Fax: 334-244-7859

WNCF (ABC Ch. 32) (Montgomery)

David Wilkinson, Sports Director

dwilkinson@wncftv.com

334-270-3200 ext. 304 Fax: 334-271-6348

WSFA (NBC Ch. 12) (Montgomery)

Jeff Shearer, Sports Director

ishearer@wsfa.com

334-613-8299 Fax: 334-613-8303

WRBL (CBS Ch. 3) (Columbus)

Dan Edward, Sports Director

dedward@wrbl.com

706-324-6397

Fax: 706-323-0841

WTVM (NBC Ch. 9) (Columbus)

Dave Platta, Sports Director thenewsleader@wtvm.com

706-322-5734 Fax: 706-327-0179

**Auburn Radio Crew** 

Rod Bramblett (play-by-play)

bramblett@aunetwork.com (334) 826-2929

Stan White (color) stancwhite@hotmail.com

(205) 403-0099

**Quentin Riggins (sidelines)** 

griggins@charter.net

(334) 279-6719

**Andy Burcham (television)** 

aburcham@aunetwork.com (334) 826-2929



# **2008 Opponents' Directory**

### Louisiana-Monroe

### August 30 • Auburn, Ala.

Head CoachCharlie Weathe	rbie (Oklahoma State, 1977)
Career record	66-101 (15 years)
Record at ULM	21-37 (five years)
Series vs. Auburn	AU leads, 6-0
at Auburn	AU leads, 6-0
Football Contact	Adam Prendergast
Email	prendergast@ulm.edu
Cell	(318) 349-6825
Office	(318) 342-5463
SID Fax	(318) 342-5464
Press Box	(318) 342-5471

### **Southern Miss**

### September 6 • Auburn, Ala.

Head CoachLarry Fed	
Career record	First year
Record at USM	First year
Series vs. Auburn	AU leads, 16-5
at Auburn	AU leads, 14-4
at Neutral	AU leads, 2-1
Football Contact	Jack Duggan
Email	jack.duggan@usm.edu
Home	(601) 268-0257
	(601) 266-4503
SID Fax	(601) 266-4507
Press Box	(601) 266-5523

## Mississippi State

### September 13 • Starkville, Miss.

	Sylvester Croom (Alabama, 1975)
	17-30 (four years)
	AU leads, 56-23-2
at Auburn	AU leads, 25-6
at Starkville	AU leads, 10-4-1
at Neutral	AU leads, 21-13-1
Football Contact	Mike Nemeth
Email	nemeth@athletics.msstate.edu
Home	(662) 323-7780
Office	(662) 325-2703
SID Fax	(662) 325-2563
Press Box	(662) 325-3776

### **LSU**

### September 20 • Auburn, Ala.

Head Coach	Les Miles (Michigan, 1976)
	62-27 (seven years)
Record at LSU	34-6 (three years)
	LSU leads, 22-19-1
	AU leads, 9-5
at Baton Rouge	LSU leads, 13-5-1
	AU leads, 5-4
Football Contact	Michael Bonnette
Email	mbonnet@lsu.edu
Home	(225) 776-2702
Office	(225) 578-8226
SID Fax	(225) 578-1861
Press Box	(225) 578-6122

### **Tennessee**

### September 27 • Auburn, Ala.

TT 10 1	DI:II: E 1 (FE 1052)
	Phillip Fulmer (Tennessee, 1972)
Career record	147-45 (16 years)
Record at Tennesse	eSame
Series vs. Auburn	AU leads, 25-21-3
at Auburn	AU leads, 6-2-1
at Knoxville	UT leads, 14-8-2
at Neutral	AU leads, 11-5
Football Contact	Bud Ford
Email	bford@tennessee.edu
Home	(865) 922-1657
Office	(865) 974-1212
SID Fax	(865) 974-1269
Press Box	(865) 974-2937

### **Vanderbilt**

### October 4 • Nashville, Tenn.

Head Coach	Bobby Johnson (Clemson, 1973)
Career record	80-86 (14 years)
Record at VU	20-50 (six years)
Series vs. Auburn	AU leads, 20-19-1
at Auburn	AU leads, 8-0
at Nashville	VU leads, 10-7
at Neutral	VU leads, 9-5-1
Football Contact	Larry Leathers
Email	larry.leathers@vanderbilt.edu
Cell	(615) 480-8226
Office	(615) 343-6437
SID Fax	(615) 343-7064
Press Box	(615) 320-0436

### Arkansas

### October 11 • Auburn, Ala.

Commoll Collogo 1002)
Carroll College, 1982)
41-9 (four years)
First year
AU leads, 10-6-1
AU leads, 4-2-1
AU leads, 5-3
Tied, 1-1
Kevin Trainor
ktrainor@uark.edu
(479) 582-9046
(479) 575-2751
(479) 575-7481
(479) 575-6622

## **West Virginia**

### October 23 • Morgantown, W.V.

Head Coach	Bill Stewart (Fairmont State, 1979)
Career record	8-25 (three years)
Record at WVU	First year
Series vs. Auburn	First meeting
Football Contact	Mike Montoro
Email	mike.montoro@mail.wvu.edu
Cell	(304) 276-2605
Office	(304) 293-2821
SID Fax	(304) 293-4105
Press Box	(304) 293-3799

### **Ole Miss**

### November 1 • Oxford, Miss.

Head Coach Houston	Nutt (Oklahoma State, 1981)
	11-70 (15 years)
Record at Ole Miss	First year
Series vs. Auburn	AU leads, 24-8
at Auburn	AU leads, 11-2
at Oxford	AU leads, 8-1
at Neutral	Tied, 5-5
Football Contact	Langston Rogers
Email	lrogers@olemiss.edu
Home	(662) 236-3535
Office	(662) 915-7522
SID Fax	(662) 915-7006
Press Box	(662) 236-1931

### **Tennessee-Martin**

### November 8 • Auburn, Ala.

Head CoachJason Simpso	n (Southern Miss, 1994)
Career record	13-10 (two years)
Record at UTM	Same
Series vs. Auburn	First meeting
Football Contact	Joe Lofaro
Email	jlofaro@utm.edu
Cell	(731) 514-2905
Office	(731) 881-7632
SID Fax	(731) 881-7624
Press Box	(731) 881-7694

## Georgia

### November 15 • Auburn, Ala.

	Mark Richt (Miami, 1982)
	72-19 (seven years)
	AU leads, 53-50-8
	UGA leads, 13-9-2
	AU leads, 18-10
	UGA leads, 27-26-6
	Claude Felton
Email	cfelton@sports.uga.edu
	(706) 543-3910
Office	(706) 542-1621
SID Fax	(706) 542-9339
Press Box	(706) 542-7780

### Alabama

### November 29 • Tuscaloosa, Ala.

Head Coach	Nick Saban (Kent State, 1973)
Career record	98-48-1 (12 years)
Record at UA	7-6 (one year)
Series vs. Auburn	UA leads, 38-33-1
at Auburn	AU leads, 7-2
at Tuscaloosa	AU leads, 6-0
Neutral Sites	UA leads, 30-19-1
Football Contact	Jeff Purinton
Email	jpurinton@ia.ua.edu
Home	(205) 535-6889
Office	(205) 348-3631
SID Fax	(205) 348-8849
Press Box	(205) 348-6084

# 2008 Opponents' Schedules



Louisiana-Monroe		Tennessee		Ole Miss				
Aug. 30	at Auburn	Auburn, Ala.	Aug. 30	UAB	Knoxville, Tenn.	Aug. 30	MEMPHIS	Oxford, Miss.
Sept. 6	at Arkansas	Little Rock, Ark.	Sept. 6	at UCLA	Pasadena, Calif.	Sept. 6	at Wake Forest W	inston-Salem, N.C.
Sept. 13	ALABAMA A&M	Monroe, La.	Sept. 20	FLORIDA	Knoxville, Tenn.	Sept. 13	SAMFORD	Oxford, Miss.
Sept. 20	at Tulane	New Orleans, La.	Sept. 27	at Auburn	Auburn, Ala.	Sept. 20	VANDERBILT	Oxford, Miss.
Oct. 4	LOUISIANA-LAFAYET	TE Monroe, La.	Oct. 4	NORTHERN ILLINO	IS Knoxville, Tenn.	Sept. 27	at Florida	Gainesville, Fla.
Oct. 11	at Arkansas State	Jonesboro, Ark.	Oct. 11	at Georgia	Athens, Ga.	Oct. 4	SOUTH CAROLINA	Oxford, Miss.
Oct. 18	NORTH TEXAS	Monroe, La.	Oct. 18	MISSISSIPPI STATE	Knoxville, Tenn.	Oct. 18	at Alabama	Tuscaloosa, Ala.
Oct. 25	FLORIDA ATLANTIC	Monroe, La.	Oct. 25	ALABAMA	Knoxville, Tenn.	Oct. 25	at Arkansas	Fayetteville, Ark.
Nov. 1	TROY	Monroe, La.	Nov. 1	at South Carolina	Columbia, S.C.	Nov. 1	AUBURN	Oxford, Miss.
Nov. 8	at Middle Tennessee N	*	Nov. 8	WYOMING	Knoxville, Tenn.	Nov. 15	LOUISIANA-MONROI	
Nov. 15	at Ole Miss	Oxford, Miss.	Nov. 22	at Vanderbilt	Nashville, Tenn.	Nov. 22	at LSU	Baton Rouge, La.
Nov. 22	at Florida International	Miami, Fla.	Nov. 29	KENTUCKY	Knoxville, Tenn.	Nov. 28	MISSISSIPPI STATE	Oxford, Miss.
Southern Miss		Vanderbilt		Tennessee-Martin				
Aug. 30	LOUISIANA-LAFAYET	TE Hattiesburg, Miss.	Aug. 28	at Miami (Ohio)	Miami, Ohio	Aug. 30	at South Florida	Tampa, Fla.
Sept. 6	at Auburn	Auburn, Ala.	Sept. 4	SOUTH CAROLINA	Nashville, Tenn.	Sept. 6	BAKER	Martin, Tenn.
Sept. 13	at Arkansas State	Jonesboro, Ark.	Sept. 13	RICE	Nashville, Tenn.	Sept. 13	CONCORDIA	Martin, Tenn.
Sept. 20	MARSHALL	Hattiesburg, Miss.	Sept. 20	at Ole Miss	Oxford, Miss.	Sept. 20	at Austin Peay	Clarksville, Tenn.
Oct. 4	UTEP	Hattiesburg, Miss.	Oct. 4	AUBURN	Nashville, Tenn.	Sept. 28	at Murray State	Murray, Ky.
Oct. 11	BOISE STATE	Hattiesburg, Miss.	Oct. 11	at Mississippi State	Starkville, Miss.	Oct. 4	TENNESSEE STATE	Martin, Tenn.
Oct. 18	at Rice	Houston, Texas	Oct. 18	at Georgia	Athens, Ga.	Oct. 11	EASTERN ILLINOIS	Martin, Tenn.
Oct. 25	at Memphis	Memphis, Tenn.	Oct. 25	DUKE	Nashville, Tenn.	Oct. 16	at Tennessee Tech	Lubbock, Texas
Nov. 1	UAB	Hattiesburg, Miss.	Nov. 8	FLORIDA	Nashville, Tenn.	Oct. 25	JACKSONVILLE STAT	E Martin, Tenn.
Nov. 8	at UCF	Orlando, Fla.	Nov. 15	at Kentucky	Lexington, Ky.	Nov. 8	at Auburn	Auburn, Ala.
Nov. 15	EAST CAROLINA	Hattiesburg, Miss.	Nov. 22	TENNESSEE	Nashville, Tenn.	Nov. 15	at Southeast Missouri	Cape Girardeau, Mo.
		_	Nov. 29	at Wake Forest	Winston-Salem, N.C.	Nov. 22	EASTERN KENTUCKY	Martin, Tenn.
	Mississippi St			Aultanaan			Gaarnin	
Aug. 30	at Louisiana Tech	Ruston, La.		Arkansas			Georgia	· · · · · ·
Sept. 6	SOUTHEASTERN LA.	Starkville, Miss.	Aug. 30	WESTERN ILLINOIS	*	Aug. 30	GEORGIA SOUTHERN	
Sept. 13	AUBURN	Starkville, Miss.	Sept. 6	Louisiana-Monroe	Little Rock, Ark.	Sept. 6	CENTRAL MICHIGAN	*
Sept. 20	at Georgia Tech	Atlanta, Ga.	Sept. 13	at Texas	Austin, Texas	Sept. 13	at South Carolina	Columbia, S.C.
Sept. 27 Oct. 11	at LSU VANDERBILT	Baton Rouge, La.	Sept. 20 Oct. 4	ALABAMA FLORIDA	Fayetteville, Ark.	Sept. 20	at Arizona State ALABAMA	Tempe, Ariz. Athens, Ga.
Oct. 11	at Tennessee	Starkville, Miss. Knoxville, Tenn.	Oct. 11	at Auburn	Fayetteville, Ark. <b>Auburn, Ala.</b>	Sept. 27 Oct. 11	TENNESSEE	Athens, Ga.
Oct. 16	MIDDLE TENNESSEE	Starkville, Tenn.	Oct. 11	at Kentucky	Lexington, Ky.	Oct. 11	VANDERBILT	Athens, Ga.
Nov. 1	KENTUCKY	Starkville, Tenn.	Oct. 16	OLE MISS	Fayetteville, Ark.	Oct. 18	at LSU	Baton Rouge, La.
Nov. 15	at Alabama	Tuscaloosa, Ala.	Nov. 1	TULSA	Fayetteville, Ark.	Nov. 1	at Florida	Jacksonville, Fla.
Nov. 22	ARKANSAS	Starkville, Miss.	Nov. 8	at South Carolina	Columbia, S.C.	Nov. 8	at Kentucky	Lexington, Ky.
Nov. 28	at Ole Miss	Oxford, Miss.	Nov. 22	at Mississippi State	Starkville, Miss.	Nov. 15	at Auburn	Auburn, Ala.
1101.20	at Ole 17100	Carora, Iviioo.	Nov. 28	LSU	Little Rock, Ark.	Nov. 29	GEORGIA TECH	Athens, Ga.
	LSU			West Virgin	nia.		Alabama	
Aug. 30	APPALACHIAN STAT	· ·	Aug. 20			Aug. 20	Clemson	Atlanta, Ga.
Sept. 6	TROY	Baton Rouge, La.	Aug. 30	VILLANOVA at East Carolina	Morgantown, W.Va. Greenville, N.C.	Aug. 30	TULANE	Atlanta, Ga. Tuscaloosa, Ala.
Sept. 13	NORTH TEXAS	Baton Rouge, La.	Sept. 6		Boulder, Colo.	Sept. 6	WESTERN KENTUCK	
Sept. 20	at Auburn	Auburn, Ala.	Sept. 18	at Colorado MARSHALL		Sept. 13	at Arkansas	
Sept. 27	MISSISSIPPI STATE	Baton Rouge, La.	Sept. 27 Oct. 4	RUTGERS	Morgantown, W.Va. Morgantown, W.Va.	Sept. 20 Sept. 27	at Georgia	Fayetteville, Ark. Athens, Ga.
Oct. 11	at Florida	Gainesville, Fla.	Oct. 4	SYRACUSE	Morgantown, W.Va.	Oct. 4	KENTUCKY	Tuscaloosa, Ala.
Oct. 18	at South Carolina	Columbia, S.C.	Oct. 11		Morgantown, W.Va.	Oct. 4	OLE MISS	Tuscaloosa, Ala.
Oct. 25	GEORGIA	Baton Rouge, La.	Nov. 1	at Connecticut	Storrs, Conn.	Oct. 18	at Tennessee	Knoxville, Tenn.
Nov. 1	TULANE	Baton Rouge, La.	Nov. 8	CINCINNATI	Morgantown, W.Va.	Nov. 1	ARKANSAS STATE	Tuscaloosa, Ala.
Nov. 8	ALABAMA OLE MISS	Baton Rouge, La.	Nov. 22	at Louisville	Louisville, Ky.	Nov. 8	at LSU	Baton Rouge, La.
Nov. 22	OLE MISS	Baton Rouge, La.	Nov. 22 Nov. 28	at Pitt	Pittsburgh, Pa.	Nov. 15	MISSISSIPPI STATE	Tuscaloosa, Ala.
Nov. 28	at Arkansas	Little Rock, Ark.	Dec. 6	USF	Morgantown, W.Va.	Nov. 13	AUBURN	Tuscaloosa, Ala.
			200.0	-01		1.027		



## **Auburn ISP Sports Network**

The Auburn ISP Sports Network is the exclusive producer and marketer of Auburn sports programming and offers radio and television broadcasts, gameday publications, and Internet services to Auburn fans worldwide.

The network is responsible for all marketing and advertising opportunities associated with Auburn athletics. Such projects include radio and television broadcasts, coaches' televisions shows and pay-per view and cable telecasts for various sports. Additionally, the network is responsible for a myriad of signage, event marketing and promotional opportunities.

Auburn's award-winning gameday programs are published by the network, in concert with the Athletics Department. The official web site for Auburn sports, www.auburntigers.com, is coordinated by the Network in conjunction with CSTV.

For more information on the multimedia rights held by Auburn Network or for advertising opportunities, call (334) 826-2929, or visit them on the web at www.auburntigers.com.

#### **FOOTBALL RADIO AFFILIATES**

FOOTBALL RADIO AFFILIATES				
Town	Affiliate	Frequency		
Abbeville				
Alexander City				
Andalusia				
Atlanta, GA				
Auburn/Opelika				
Bainbridge, GA				
Birmingham				
Centre				
Colquitt, GA				
Columbus, GA				
Cullman				
Demopolis				
Dothan				
Evergreen				
Fairhope				
Foley				
Fort Payne				
Ft. Walton Beach, FL				
Gadsden				
Greenville				
Gulf Shores				
Guntersville				
Haleyville				
Hattiesburg, MS				
Huntsville				
Huntsville				
Jasper				
McComb, MS				
Mobile				
Montgomery				
Montgomery Moulton				
Nashville, TN				
Oneonta				
Panama City, FL				
Pensacola/Flomaton				
Roanoke/LaGrange				
Rome, GA				
Scottsboro				
Selma				
Selma				
Sheffield/Shoals Area				
Spartanburg, SC	WASC-AM	1530		
Talladega/Anniston/Oxford	WTDR-FM	92.7		
Tallapoosa, GA				
Thomasville				
Thomasville				
Troy				
Tuscaloosa				
Vernon				
Vernon	WJEC-FM	106.5		

### **Football Television Shows**


**The Auburn Football Review** featuring Coach Tommy Tuberville. The show airs on Sundays during football season on the following stations:

Market	Station	Ch
Birmingham	ABC 33/40	
Cullman	WCQT-TV	27
Dothan	WTVY-TV	4
Sheffield	WLLP-TV	
Huntsville	WZDX-TV	54
Jasper	WACN-TV	55
Mobile/Pensacola	WJTC-TV	44
Montgomery	WSFA-TV	12
Opelika	WSWS-TV	66
Columbus/Phenix City	WTVM-TV	9
Regional Cable	CSS	
Regional Cable	CSTV	
Regional Cable	Cox Sports TV	
Regional Cable	Fox Sports Net	
-	-	

**The Auburn Football Preview** gives an in-depth look at Saturday's game featuring assistant coaches. The show airs on Saturday's during football season on the following stations:

Market	Station	Ch.
Birmingham	ABC 33/40	
Huntsville	WZDX-TV	54
Jasper	WACN-TV	55
Mobile/Pensacola	WJTC-TV	44
Montgomery	WSFA-TV	12
Opelika	WSWS-TV	66
Columbus/Phenix City	WTVM-TV	9
Regional Cable	CSS	





The Auburn ISP Sports
Network publishes and
distributes Auburn's official gameday publications, including *Auburn*Football Illustrated.





Rod Bramblett Play-by-play



**Quentin Riggins** Sideline Reporter



Andy Burcham Lockerroom Host



Mike Hubbard President



Steve Witten General Sales Manager



Sam Brumbeloe Radio Operations



Mark Payne
Assistant G.M.



Wilbur Christy Regional Sales



Tim Pederson Marketing Assistant



Stan White Color Analyst



Paul Ellen Studio Host



Cole Cublic CSS Color Analyst



Jon Cole Assistant VP / GM



Audra Plummer Video Operations



**Bruce Chesnutt**Director of Engineering



**Drew King**Sr. Account Executive



John Mitchell
TV Production Assistant



**Ed Bagwell** Vending Director