

2024 AUBURN BASEBALI

AUBURN ATHLETICS COMMUNICATIONS: 392 SOUTH DONAHUE DRIVE || AUBURN, AL 36849 || AUBURNTIGERS.COM || @AUBURN_BASEBALL

2024 SCHEDULE							
Day	Date	Opponent	Time/Result				
FRI	FEB. 16	EASTERN KENTUCKY	W, 17-6 (7)				
SAT	FEB. 17	EASTERN KENTUCKY	W, 6-1				
SUN	FEB. 18	EASTERN KENTUCKY	W, 9-1				
TUE	FEB. 20	UAB	W, 7-2				
Fri Sat	Feb 23 Feb. 24	vs. #18 Iowa vs. Wichita State	W, 7-5 W, 19-8 (7)				
Sun	Feb. 25	vs. #10 Virginia	L, 4-6				
TUE	FEB. 27	SAMFORD	W, 12-3				
SAT	MAR. 2	UCONN	W, 8-1				
SAT	MAR. 2	UCONN	L, 4-8				
SUN	MAR. 3	UCONN	W, 8-2				
TUE	MAR. 5	AIR FORCE	CANCELED				
WED FRI	MAR. 6 MAR. 8	AIR FORCE AUSTIN PEAY	W, 8-4 W, 7-6				
SAT	MAR. 9	AUSTIN PEAY	L, 6-15				
SUN	MAR. 10	AUSTIN PEAY	W, 24-5 (7)				
Tue	Mar. 12	vs. Troy	W, 8-2				
Fri	Mar. 15	at #8 Vanderbilt*	L, 1-11 (8)				
Sat	Mar. 16	at #8 Vanderbilt*	L, 5-13				
Sun	Mar. 17	at #8 Vanderbilt*	L, 6-9				
Tue THU	Mar. 19	vs. South Alabama #1 ARKANSAS*	W, 2-1				
FRI	MAR. 21 MAR. 22	#1 ARKANSAS" #1 ARKANSAS*	L, 0-1 L, 5-6				
SAT	MAR. 23	#1 ARKANSAS*	W, 8-6				
TUE	MAR. 26	JACKSONVILLE STATE	W, 13-3 (7)				
Thu	Mar. 28	at #4 Texas A&M*	6 p.m.				
Fri	Mar. 29	at #4 Texas A&M*	6 p.m.				
Sat	Mar. 30	at #4 Texas A&M*	7 p.m.				
Tue	Apr. 2	at UAB	6 p.m.				
FRI SAT	APR. 5 APR. 6	TENNESSEE* TENNESSEE*	6 P.M. 3:30 P.M.				
SUN	APR. 7	TENNESSEE*	1 P.M.				
TUE	APR. 9	ALABAMA STATE	6 P.M.				
THU	APR. 11	KENTUCKY*	6:30 P.M.				
FRI	APR. 12	KENTUCKY*	6 P.M.				
SAT	APR. 13	KENTUCKY*	2 P.M.				
TUE	APR. 16	GEORGIA TECH	6 P.M.				
Fri Sat	Apr. 19	at Mississippi State*	6 p.m.				
Sun	Apr. 20 Apr. 21	at Mississippi State* at Mississippi State*	5 p.m. 1 p.m.				
TUE	APR. 23	FLORIDA A&M	3 P.M.				
Fri	Apr. 26	at LSU*	6:30 p.m.				
Sat	Apr. 27	at LSU*	6 p.m.				
Sun	Apr. 28	at LSU*	1 p.m.				
FRI	MAY 3	OLE MISS*	6 P.M.				
SAT	MAY 4	OLE MISS*	7 P.M.				
SUN	MAY 5	OLE MISS*	3 P.M.				
Tue	May 7	at Georgia Tech	5 p.m.				
Fri	May 10	at Missouri*	6 p.m.				
	May 11	at Missouri* at Missouri*	3 p.m.				
Sun Tue	May 12 May 14	vs. Samford	1 p.m. 6 p.m.				
THU	MAY 16	ALABAMA*	6 P.M.				
FRI	MAY 17	ALABAMA*	6 P.M.				
SAT	MAY 18	ALABAMA*	2 P.M.				
	OURNAME						
May 2	1-26	SEC Tournament	TBA				
	TOURNAM	IENT					
	1-June 3	NCAA Regionals	TBA				
June 7		NCAA Super Regionals	TBA				
June 1	4-24	College World Series	TBA				

Home games in **BOLD CAPS**

All home games at Plainsman Park | All times central

* SEC game



GAMES 25-27

COLLEGE STATION, TEXAS (Olsen Field at Blue Bell Park)



#21 AUBURN TIGERS (16-8, 1-5 SEC)

Head Coach: Butch Thompson (Birmingham-Southern, 1992) Career Record: 311-216-1 (10th season) | Record at Auburn: 272-195-1 (9th season)



****4 TEXAS A&M** AGGIES (22-3, 3-3 SEC)

Head Coach: Jim Schlossnagle (New Orleans, 1992)

Career Record: 815-443 (23rd season) | Record at Texas A&M: 104-50 (3rd Season)

» QUICK HITTERS

- This weekend marks Auburn's third straight series against a top-10 team to start SEC play.
- The team's last four SEC games have been decided by a combined seven runs.
- The Tigers are one of two teams in the country, joined by USC Upstate, that have hit at least 40 homers and stolen at least 50 bases this season - 44 home runs, 51 stolen bases.
- Cooper McMurray (36) and Ike Irish (34) rank fourth and fifth in the league, respectively, in RBI.
- Irish is riding a career-best, 11-game hitting streak and has driven in a run in 20 of 24 games.
- McMurray is 3-for-4 with two homers, eight RBI and has reached eight times the last two games.
- Cooper Weiss leads the country in stolen bases (21). He is the first Auburn player with 20 or more stolen bases since Jay Gonzalez (30) and Creede Simpson (25) in 2012.
- The pitching staff has turned in a 3.14 ERA with 53 strikeouts to 15 walks in 43.0 innings in five games since the beginning of last week.
- Auburn is 15-17 in the all-time series against Texas A&M, including 6-9 in College Station.
- The Tigers won the series in the last trip to Blue Bell Park from Mar. 25-27, 2022.

PITCHING MATCHUP						
AUBURN	TEXAS A&M					
THU JR RHP Conner McBride	(3-1, 2.38) vs. R-SO LHP Ryan Prager	(5-0, 1.67)				
FRI JR RHP Chase Allsup	(1-1, 6.59) vs. JR RHP Tanner Jones	(1-1, 4.70)				
SAT R-JR RHP Joseph Gonzalez	(2-1, 7.56) vs. SO LHP Justin Lamkin	(2-0, 1.48)				

GAME INFO

Date: Thursday-Saturday, March 28-30, 2024 Game Times: 6 p.m. | 6 p.m. | 7 p.m. CT Site: College Station, TX / Blue Bell Park (6,100) TV: SEC Network+ (Thu/Fri), SEC Network (Sat) **Talent:** Will Johnson (pxp), Boomer White (analyst) **Talent:** Derek Jones (pxp), Todd Walker (analyst) Radio: Wings 94.3 FM | AuburnTigers.com

Talent: Andy Burcham, Brad Law Live Stats: StatBroadcast.com Twitter Updates: @AuburnBaseball Postgame Recap: AuburnTigers.com Series History: Auburn trails, 15-17 Auburn: Auburn leads, 8-7 College Station: Auburn trails, 6-9 Neutral: Series tied, 1-1

Last Meeting: Auburn 6, Texas A&M 12 (4/7/23) Streak: L1

AUBURN 16-8, 1-5 SEC

Team Leaders Batting Average: SR OF Mason Maners (.364) Runs: SO C Ike Irish (29) 2R: Two tied (7) HR: R-IR IF Cooper McMurray (10) RBI: R-JR IF Cooper McMurray (36) Stolen Bases: GR IF Cooper Weiss (21-23)

TEXAS A&M 22-3, 3-3 SEC

Team Leaders Batting Average: SR C Jackson Appel (.373) JR OF Jace LaViolatte (35) Runs: Three tied (6) 2B: HR: Two tied (12) RBI: IR OF Braden Montgomery (40) Stolen Bases: SR IF **Ted Buton** (6-6)

POT	POTENTIAL STARTING LINEUP											
Pos.	#	Player	AVG	AB	R	Н	2B	3B	HR	RBI	SB-SBA	BB
С	18	Ike Irish	.340	94	29	32	7	1	8	34	4-4	14
1B	26	Cooper McMurray	.350	80	23	28	7	0	10	36	0-0	20
2B	5	Javon Hernandez	.228	57	12	13	1	1	0	5	7-7	10
3B	7	Deric Fabian	.217	69	12	15	2	0	5	21	3-3	15
SS	2	Cooper Weiss	.320	75	25	24	6	0	3	21	21-23	24
LF	21	Mason Maners	.364	77	24	28	5	2	5	11	5-5	13
CF	3	Chris Stanfield	.269	78	16	21	4	1	2	10	6-7	15
RF	27	Bobby Peirce	.220	82	20	18	2	2	4	16	2-3	10
DH	4	Carter Wright	.286	21	5	6	2	0	0	2	1-1	3



AUBURN'S RECORD WHEN...

AUBURN S RECORD WHEN		Under
	2024	Thompson
Overall	16-8	272-195-1
SEC	1-5	97-118
Non-Conference	15-3	<u> 153-58-1</u>
Postseason	0-0	22-21
Home	12-4	181-87-1
Away	0-3	60-82
Neutral	4-1	27-23
Current streak	W2 3-2	<u>W2</u> 3-2
Last 5 games Last 10 games		<u> </u>
	2-3	
Situational: AU scores first	7-4	172 66
Opp. scores first	9-4	172-66 100-129-1
AU scores 4+ runs	15-6	249-92-1
AU scores 3 runs or less	1-2	23-103
AU leads after 7 innings	15-0	222-18
8 innings	11-0	242-14
AU trails after 7 innings	0-7	21-147
8 innings	0-7	8-156
Game tied after 7 innings	1-1	24-26-1
8 innings	1-1	9-18-1
Extra Innings	0-0	13-20
1-run games	2-2	<u>56-51</u>
2-run games	2-1	7-20
3-run games	0-1	27-27
Games decided by 5+ runs	11-3	125-63
vs. LH Starter	6-4	80-60
vs. RH Starter	10-4	193-134-1
More hits than opponent	10-1	199-35
Fewer hits than opponent Hits are tied	4-7 2-0	<u>46-147</u> 24-14-1
AU has 10+ hits	10-2	166-70-1
Opp. has 10+ hits	3-6	65-121-1
Hit a home run	15-5	190-89-1
Opp. hits a home run	12-6	127-130-1
AU quality start	2-1	74-23
Opp. quality start	1-3	29-69
AU commits no errors	8-2	128-51
Opp. commits no error	4-2	79-98
By Day:		
Sunday	3-2	41-37-1
Monday	0-0	3-2
Tuesday	5-0	57-21
Wednesday	1-0	21-8
Thursday	0-1	9-19
Friday	3-2	69-44
Saturday Day Cames (first nitch before C.n.m.)	4-3	68-61
Day Games (first pitch before 6 p.m.) Night Games (first pitch after 6 p.m.)	9-5 7-3	145-105-1 127-90
Doubleheaders		32-20
By Month: February	7-1	57-16-1
March	9-7	96-54
April	0-0	58-60
May	0-0	43-50
June	0-0	16-12
By Jersey:		
White	0-0	60-33
Blue	4-2	60-42
Orange	4-2	58-40
Gray	1-1	33-44
Pinstripes	6-0	44-27-1
Cream Throwback	1-3	15-9

UNIVERSITY INFORMATION

Location	Auburn, Ala.
Enrollment	31,526
Founded	October 1, 1856
Nickname	Tigers
Colors	Burnt Orange and Navy Blue
President	Dr. Christopher B. Roberts
Athletics Director	John Cohen
Conference	Southeastern (SEC West)
Stadium / Capacity	Samford Stadium-Hitchcock Field
	at Plainsman Park / 4,403
Ticket Office Phone	855-282-2010

BASEBALL COACHING / SUPPORT STAFF

Head Coach	Butch Thompson (Bir	mingham-Southern, 1992)
Record at Auburn / S	easons	272-195-1 (.582) / 9th
Career Coaching Reco	ord / Seasons	311-216-1 (.590) / 10th
Assistant Coach	Karl Non	emaker (Vanderbilt, 2002)
Assistant Coach		Gabe Gross (Auburn, 2012)
Pitching Coach	Everett T	eaford (Georgia Southern)
Dir. of Player Developm	ent Scott Foxhall (C	ollege of Charleston, 1994)
Director of Operations	Greg I	Orye (Southern Miss, 1998)
Athletic Trainer	Anthony Sandersen (S	South Dakota State, 2004)
Strength & Conditioning	g Chris Joyner (Minnes	sota State - Mankato, 2001)

PROGRAM HISTORY

Modern Era Program Record (sin	ce 1949)	2,079-1,428-5 (.593)
College World Series Appearance	es / Last	6 / 2022
College World Series Record		4-12 (.250)
NCAA Regional Appearances/ La	ıst	24 / 2023
NCAA Regional Record		54-47 (.535)
NCAA Super Regional Appearance	ces / Last	4 / 2022
NCAA Super Regional Record		5-6 (.455)
Last Postseason Opponent	Arkansas / 202	22 College World Series
Result		Lost, 11-1

POSTSEASON HISTORY

College World Series Appearances: 6 (1967, 1976, 1994, 1997, 2019, 2022)

Super Regional Appearances: 4 (1999, 2018, 2019, 2022)

NCAA Regional Appearances: 24 (1963, 1967, 1976, 1978, 1987, 1989, 1993-95, 1997-2003, 2005, 2010, 2015, 2017, 2018, 2019, 2022, 2023)

NCAA Regional Titles: 8 (1967, 1976, 1994, 1997, 1999, 2018, 2019, 2022)

MEDIA RELATIONS

Baseball Contact: George Nunnelley, Asst. Director - Athletics Comm.

Cell: 502-609-9982

Email: gnunnelley@auburn.edu

Twitter: @gnunnelley Associate AD: Kirk Sampson







	2024 AUBURN BASEBALL ROSTER									
No.	Name	Pos.	CI.	B/T	Ht.	Wt.	Exp.	Hometown (Previous School)		
1	Caden Green	IF	Sr.	R/R	6-0	170		Tulsa, Okla. (Seminole State)		
2	Cooper Weiss	IF	Gr.	R/R	5-11	201	TR	Fort Myers, Fla. (Miami [OH])		
3	Chris Stanfield	OF	So.	R/R	6-2	195	1L	Tallahassee, Fla. (Chiles)		
4	Carter Wright	С	Sr.	R/R	5-10	200	1L	Blairsville, Ga. (Iowa Western)		
5	Javon Hernandez	IF	Sr.	R/R	5-7	171	TR	Danbury, Conn. (Jacksonville State)		
6	Cale Stricklin	С	Fr.	R/R	5-10	197	HS	Watkinsville, Ga. (North Oconee)		
7	Deric Fabian	IF	Jr.	R/R	6-3	190	TR	Ocala, Fla. (Florida)		
8	Eric Guevara	IF	Fr.	R/R	5-11	204	HS	Parque Lefevre, Pan. (Georgia Premier)		
10	Kaleb Freeman	IF/C	Jr.	B/R	6-0	202	JC	Flowery Branch, Ga. (St. John's River State)		
11	Gavin Miller	IF	So.	R/R	5-11	202	1L	Oakdale, Pa. (West Allegheny)		
12	Drew Nelson	LHP/OF	So.	L/L	5-11	206	1L	Troy, Ala. (Pike Liberal Arts)		
13	Ben Schorr	RHP	R-Jr.	R/R	6-1	209	2L	Columbus, Ga. (Columbus)		
14	Cade Belyeu	OF	Fr.	L/R	6-4	209	HS	Auburn, Ala. (Auburn)		
16	Cole Edwards	OF	Fr.	R/R	6-5	213	HS	Hoover, Ala. (Spain Park)		
18	lke Irish	C	So.	L/R	6-2	203	1L	Hudsonville, Mich. (St. Mary's Prep)		
19	Christian Hall	IF	Gr.	L/L	6-2	254	TR	Calera, Ala. (UAB)		
20	Dylan Watts	RHP	So.	R/R	6-2	187	JC	Enumclaw, Wash. (Tacoma CC)		
21	Mason Maners	OF	Sr.	L/R	6-0	191	TR	Vestavia Hills, Ala. (Jacksonville State)		
22	Hayden Murphy	RHP/IF	So.	R/R	6-3	191	1L	Chula, Ga. (Tiftarea Academy)		
23	Parker Carlson	RHP	Jr.	R/R	6-1	188	2L	Mobile, Ala. (Faith Academy)		
24	Carson Myers	LHP	Jr.	L/L	6-2	204	TR	Bowling Green, Ky. (UAB)		
25	Tanner Bauman	LHP	Sr.	L/L	6-4	225	1L	Jacksonville, Fla. (St. John's River State)		
26	Cooper McMurray	IF	R-Jr.	L/L	6-3	261	1L	Tulsa, Okla. (Kansas)		
27	Bobby Peirce	OF	Gr.	R/R	6-0	187	3L	Scottsdale, Ariz. (South Mountain)		
29	Christian Herberholz	RHP	R-Sr.	R/R	5-11	195	1L	Scottsboro, Ala. (Southern Union)		
32	Griffin Graves	LHP	Fr.	L/L	5-10	184	HS	Jackson, Tenn. (Trinity Christian)		
33	Will Cannon	RHP	Jr.	R/R	6-1	201	1L	Phenix City, Ala. (Northwest Florida State)		
38	Conner McBride	RHP	Jr.	R/R	6-1	205	JC	San Diego, Calif. (St. John's River State)		
40	Cam Tilly	RHP	Fr.	R/R	6-1	201	HS	Newburgh, Ind. (Castle)		
41	John Armstrong	RHP	Jr.	R/R	5-11	223	2L	Marietta, Ga. (Harrison)		
43	Alex Petrovic	RHP	Fr.	R/R	6-5	232	HS	Cypress, Texas (Concordia Lutheran)		
45	Joseph Gonzalez	RHP	R-Jr.		6-4	233	2L	Humacao, P.R. (Leadership Christian Academy)		
46	Chase Allsup	RHP	Jr.	R/R	6-2	235	2L	Dothan, Ala. (Dothan)		
47	Cameron Keshock	RHP	So.	R/R	6-5	224	1L	Spanish Fort, Ala. (Spanish Fort)		
49	Drew Sofield	LHP	Fr.	L/L	6-2	206	HS	Young Harris, Ga. (Towns County)		
51	Ty Mauldin	IF		L/R	5-11	187	RS	Trussville, Ala. (Snead State)		
52	Sam Robertson	IF	Fr.	R/R	6-2	176	HS	Oxford, Ala. (Oxford)		
53	Konner Keplinger	LHP	Fr.	R/L	6-0	183	HS	Morris, Ala. (Mortimer Jordan)		
54	Konner Copeland	LHP	5th	L/L	6-2	181	2L	Mobile, Ala. (Pensacola State)		
77	Zach Crotchfelt	LHP	Fr.	L/L	6-2	210	HS	Jackson, N.J. (Jackson Memorial)		

COACHES & STAFF

UALE	1E3 & 3 I ALL	
30	Butch Thompson	Head Coach
36	Karl Nonemaker	Assistant Coach
39	Gabe Gross	Assistant Coach
17	Everett Teaford	Pitching Coach
	Scott Foxhall	Director of Player Development
	Greg Drye	Director of Operations
	Sara Elizabeth Jackson	Special Assistant to the Head Coach
	Chris Joyner	Strength & Conditioning
	Anthony Sandersen	Athletic Trainer
	Wyn Grantham	Athletic Trainer Intern

PRONUNCIATION GUIDE

Tanner BAUMAN I	BOW-man (of a boat)
Cade BELYEU	Bah-LOO
Eric GUEVARA	Gwe-VAR-ah
JAVON Hernandez	JAY-von
Konner KEPLINGER	Kep-ling-ER
Cameron KESHOCK	KEY-shock
Mason MANERS	MAY-ners
Ben SCHORR	Shore
Cooper WEISS	WHY-ce (like 'ice')





30

BUTCH THOMPSON

HEAD COACH

THE AUBURN SKIPPER

- NIne College World Series appearances / 19 postseason appearances
- 2013 National Runner-up (Mississippi State)
- · 2001 National Champion (Birmingham-Southern)
- 2014 Baseball America/ABCA National Assistant Coach of the Year
- 2006 FCA Coach of the Year
- · Coached 21 pitchers who went on to pitch in the Major Leagues
- Recruited and coached 39 pitchers who were drafted out of college that weren't drafted out of high school

Butch Thompson enters his ninth season at the helm of the program in 2023, posting a record of 256-187-1 in his first eight seasons. He has led the program to the College World Series in two of the last four postseasons.

Butch Thompson was named Auburn's head baseball coach on October 22, 2015 and enters his ninth season with the Tigers in 2024.

Thompson has returned the Tigers to prominence in seven seasons on The Plains as he has guided the team to a 256-187-1 overall record and has advanced to the NCAA Tournament five of the last six postseasons, including three Super Regional appearances in the last five years and two trips to the College World Series in the last four postseasons.

Thompson, who spent three seasons as an assistant coach and recruiting coordinator at Auburn from 2006-08, returned to The Plains after seven seasons at Mississippi State as both associate head coach and pitching coach.

A native of Amory, Miss., Thompson has coached 33 Division I All-Americans and 46 all-conference performers. He has seen 21 of his former pitchers called up to Major League Baseball, including 15 since 2014. Thompson has also turned 39 pitchers who went undrafted out of high school into MLB draft picks.

Along with his pitching pedigree, Thompson is also considered one of the top recruiters in the country. Since 2003, he has secured 16 recruiting classes that were ranked in the top 10 by either Baseball America or Perfect Game, including the program record No. 4 class in 2017 and No. 5 class in 2022. His classes signed from 2006-08 at Auburn each ranked in the top 18 nationally.

In 31 years of coaching at the collegiate level, including 22 in the Southeastern Conference, Thompson has coached nine College World Series participants, including leading the Tigers to the program's first trip to the College World Series in 22 years in 2019 and taking the team back for the second time in three postseasons in 2022. Thompson became one of five active SEC coaches who have taken their program to a pair of College World Series in a three-year span. Thompson has also coached one national champion and a national runner-up, won nine conference championships and made 19 postseason appearances.

Thompson was named the 2006 Fellowship of Christian Athletes SEC Coach of the Year while at Auburn and the 2014 Baseball America and American Baseball Coaches Association (ABCA) National Assistant Coach of the Year while at Mississippi State.

During his tenure with the Tigers, Thompson led the team to three straight NCAA Tournament appearances from 2017-19 for the first time since 2001-03, including back-to-back super regionals in 2018 and 2019 for the first time in program history, and has now hosted back-to-back regionals for the first time in program history.

Auburn's second straight regional host bid in 2023 came thanks to a secondhalf run for the record books, and the Tigers became one of five programs in the country and two in the SEC to host each of the last two seasons.

Auburn posted a league-best 12-3 record in the final five weeks of conference play and finished the SEC season with 17 wins, the most since winning the SEC West in 2010. The Tigers finished top five in the league in back-to-back seasons for the first time since 2002-03. The 12-3 stretch was the program's best since also going 12-3 in the final 15 games of the 2010 season and the nine-game SEC winning streak at the end of the regular season and first game of the SEC Tournament was the team's longest since 1995.

Auburn has finished six of Thompson's eight seasons in the top 25, including three in the top 10. The No. 5 national ranking to finish 2022 was tied for the second highest mark in program history.

In seven seasons at MSU, Thompson made four NCAA regional trips, two Super Regionals, won the SEC Tournament and advanced to the College World Series



finishing as NCAA runner-up in 2013. In three of his last four seasons in Starkville, the Bulldogs' staff ERA finished no higher than 3.06. Thompson's 2013 pitching staff was one of two nationally to finish in the top 15 in ERA, strikeouts per nine innings and hits allowed per nine innings.

In addition to his experience at Auburn and Mississippi State, Thompson also spent four seasons at Georgia from 2002-05, including a trip to the College World Series in 2004. While there, he guided the development of future Major Leaguers Josh Fields, Mitchell Boggs and Brooks Brown.

Thompson launched his coaching career as pitching coach and top assistant at Huntingdon College (Ala.) in 1993, before returning to his alma mater in Birmingham, where he helped lead the Panthers to back-to-back Southern States Conference Championships and in 1995 coached BSC to its first NAIA World Series berth.

Thompson left BSC briefly to serve as head coach at Jefferson State Community College in Birmingham in 1997. While at ISCC, he was honored as the Regional Tournament Coach of the Year, the ABCA Alabama Junior College Coach of the Year and the Southeast Region Coach of the Year after guiding ISCC to a 39-21 mark, the AJCAA Region 22 State Championship and a thirdplace finish in the NJCAA Division II World Series.

He returned to Birmingham-Southern as top assistant the following season, beginning a four-year run during the most successful span in BSC baseball history. The Panthers won 196 games and four TranSouth Conference Championships and made three-consecutive appearances in the NAIA World Series. BSC's 2001 team posted a school-best 55-11 mark and captured the NAIA National Championship.

In 2002, Thompson joined the SEC baseball coaching fraternity as a pitching coach and recruiting coordinator at Georgia and has been a part of the league for the past 22 seasons.

Thompson currently serves as the large-school representative for the Alabama Baseball Coaches Association and is an All-American committee member representing the South region for the American Baseball Coaches Association.

Thompson prepped at Amory (Miss.) High School and later starred as a pitcher at Itawamba (Miss.) Community College from 1989-90. He is a member of both the ICC Athletic Hall of Fame (Class of 2014) and MACCC Hall of Fame (Class of 2021).

Thompson earned a Bachelor's Degree in History at BSC in 1992 and completed a Master's Degree in Sports Administration at UAB in 1996. He is married to the former Robin Ashe of Birmingham, Ala., and they are the parents of three daughters -- Anna, Olivia and Madelyn Gail -- and the grandparents of Mary Gail Moreman.





THE FUTURE OF PLAINMAN PARK

Auburn Athletics finalized plans for the previously approved \$30 million Plainsman Park renovation project last summer.

The renovations are highlighted by the additions of three new premium experiences – the Hall of Fame Club, First Base Club, and Home Plate Club – as well as a unique general admission space atop the War Eagle Wall in left field.



HALL OF FAME CLUB

A tribute to Auburn, Southeastern Conference and Major League Baseball great Frank Thomas, the Hall of Fame Club will add approximately 100 premium seats at field level and is open for the 2024 season. Divided between two tiered rows, these high-end leather seats will offer a dynamic field-level view behind home plate. Club members will have access to a 3,000-square foot climate-controlled club space featuring food, drinks, televisions, restrooms, and indoor seating.



FIRST BASE CLUB

A new three-story structure that will complement Plainsman Park's classic ballpark architecture, the expanded Plainsman Patio and First Base Club will provide a variety of new fan experience offerings, including indoor and outdoor viewing areas, new concession offerings, expanded restrooms, and more. The space will be completed for the 2025 season.

At inner-concourse level, the new covered Plainsman Patio space will provide expanded standing room space, while offering access to an all-new walk-in concession market.

The third level will feature an all-new upscale ballpark experience with the First Base Club. This area is expected to include approximately 200 new seats ranging in type from cushioned chairback seats to outdoor loge seating options, and will offer elevated food and beverage options, a climate-controlled indoor space, as well as private restrooms.



HOME PLATE CLUB

By relocating the existing press box to a new location on the third level of the First Base Club structure, a new high-end club experience will be developed atop the home plate grandstands. With one of the best views in the ballpark, this area is expected to include approximately 50 high-end seats and a climate-controlled environment with access to food, drinks, restrooms, and more premium amenities. This space will be completed prior to the 2025 season.



WAR EAGLE WALL

The experience Auburn fans love within the Tiger Terrace along the third base line will soon be expanded to provide access to a unique experience atop the War Eagle Wall in left field. A general admission space that will be completed for the 2025 season, this project will add a two-tiered terrace atop the wall to provide a one-of-a-kind experience in college baseball.

ENHANCED STUDENT EXPERIENCE

As Auburn University students continue to pack Plainsman Park, the first phase of renovations prior to the 2024 season will provide an enhancement to the current standing room area beyond the right-center field fence. This portion of the project will provide a multi-tiered, elevated platform to bring students closer to the action while providing expanded standing room capacity.

EXPANDED AND RENOVATED TEAM SPACES

The third phase of the project will include upgrades to the student athlete experience through renovated and expanded team spaces. These upgrades include a renovation and expansion of the Tim Hudson Locker Room, a new bullpen and pitching lab, new weight room and nutrition area, new team meeting room, and new coaches' offices. This phase of the project is scheduled to be completed throughout 2025-26.



NATIONAL POLLS

BASEBALL AMERICA

March 25

- 1. Arkansas*
- 2. Clemson
- 3. Oregon State
- 4. Florida
- 5. Texas A&M*
- 6. Tennessee³
- 7. Vanderbilt*
- 8. Virginia*
- 10. South Carolina
- 11. Duke
- 12. Florida State
- 13. Wake Forest
- 14. Dallas Baptist
- 15. Alabama³
- 16. UC Irvine
- 17. Mississippi State*
- 18. East Carolina
- 19. North Carolina
- 20. Virginia Tech
- 21. Oklahoma
- 22. Ole Miss*
- 23. Kentucky*
- 24. Georgia 25. NC State

- 9. LSU*
- 9. Virginia* 10. Dallas Baptist 11. Duke

1. Arkansas*

3. Clemson

6. Florida

2. Oregon State

4. Texas A&M*

5. Tennessee*

7. Vanderbilt*

8. LSU*

- 12. Wake Forest
- 13. Virginia Tech

Π1 RΔSFRΔII

March 25

- 14. North Carolina
- 15. East Carolina 16. Alabama*
- 17. Florida State
- 18. South Carolina
- 19. Costal Carolina
- 20. UC Irvice
- 21. Mississippi State*
- 22. NC State
- 23. Kansas State
- 24. Kentucky*
- 25. Oklahoma

USA TODAY

March 25

- 1. Arkansas*
- 2. Oregon State
- 3. Clemson
- 4. Texas A&M*
- 5. Tennessee*
- 6. Florida
- 7. LSU*
- 8. Virginia*
- 9. Vanderbilt*
- 10. Dallas Baptist
- 11. North Carolina
- 12. Wake Forest
- 13. Duke
- 14. South Carolina
- 15. Virginia Tech 16. East Carolina
- 17. Florida State
- 18. Alabama*
- 19. UC Irvine
- 20. Costal Carolina
- 21 Kentucky*
- 22. NC State
- 23. Mississippi State*
- 24. Georgia
- 25. TCU

PERFECT GAME

NCBWA Mar. 25

- 1. Arkansas*
- 2. Oregon State
- 3. Clemson
- 4. Texas A&M*
- 5. Tennessee*
- 6. Virginia*
- 7. LSU*
- 8. Florida
- 9. Vanderbilt*
- 10. Wake Forest
- 11. North Carolina
- 12. Dallas Baptist
- 13. Duke
- 14. East Carolina
- 15. Florida State
- 16. South Carolina 17. Alabama*
- 18. Virginia Tech
- 19. UC Irvine
- 20. Kentucky*
- 21. Coastal Carolina
- 22. Georgia*
- 23. Mississippi State*
- 24. Kansas State 25. N.C. State

March 25

- 1. Arkansas*
- 2. Clemson
- 3. Oregon State 4. Florida
- 5. Texas A&M*
- 6. Tennessee*
- 7. Dallas Baptist
- 8. Vanderbilt*
- 9. LSU*
- 10. Virginia*
- 11. Duke
- 12. Florida State
- 13. Wake Forest
- 14. North Carolina
- 15. Kentucky
- 16. Alabama*
- 17. Virginia Tech
- 18. South Carolina 19. East Carolina
- 20. UC Irvine
- 21. AUBURN
- 22. Costal Carolina
- 23. Oklahoma 24. Campbell
- 25. Kansas State

CB FOUNDATION

March 25

- 1. Arkansas*
- 2. Oregon State
- 3. Texas A&M³ 4. Tennessee*
- 5. Virginia*
- 6. Clemson
- 7. Wake Forest
- 8. LSU*
- 9. Vanderbilt*
- 10. Florida
- 11. Dallas Baptist
- 12. North Carolina
- 13. Duke
- 14. N.C. State
- 15. Florida State
- 16. East Carolina 17. South Carolina
- 18. Texas Tech
- 19. Kentucky*
- 20. Coastal Carolina
- 21. TCU
- 22. Georgia

6

- 23. Georgia Tech*
- 24. UC Irvine 25. Alabama*

SCOUTING THE AGGIES

NEWS & NOTES

- Texas A&M enters the weekend with a 22-3 overall record and 3-3 mark through two weekends of SEC play.
- Offensively, Texas A&M is hitting .295 as a team and are led by outfielders Jace LaViolette and Braden Montgomery. Both have homered 12 times, while Montgomery is second in the country in RBI (40).
- On the mound, the Aggies rank second in the country to Arkansas with a 2.85 staff ERA and have turned in a national-leading six shutouts already this season.

MIDWEEK RECAP

- · Auburn matched a season-high with four homers en route to run-ruling Jacksonville State 13-3 in seven innings Tuesday night at Plainsman Park.
- The Tigers also matched a season high with 14 strikeouts
- from four pitchers. • The team improved to 6-0 in midweek games and has outscored the opponent 50-15 this season.

CLOSE CALLS

- Auburn's four games last week were decided by a combined five runs - three one-run games, one two-run game.
- It marked the first time the team played in three straight one-run games since Mar. 22-26, 2022.
- The last four SEC games have been decided by a combined seven runs

- **BOMBS & BAGS** Auburn is one of two teams in the country, joined by USC Upstate, that has homered at least 40 times and stolen at
- least 50 bases this season. - Auburn: 44 HR, 51 SB
 - USC Upstate: 48 HR, 51 SB

IKE, IKE BABY

- · After becoming Auburn's 20th Freshman All-American in program history a season ago, including the program's first since 2018, Irish garnered Second Team Preseason
- All-America honors from the NCBWA. • Irish set Auburn's freshman doubles record (24) and led
- freshmen nationally in the category. • Irish, who is riding a career-best 11-game hitting streak dating back to Mar. 9, has homered in back-to-back games vs. Arkansas and Jacksonville State and is 4-for-8
- with five runs and five RBI during the span. • He has driven in a run in 20 of 24 games this season, inlcuding multiple runs in eight contests.

- 100-HIT CLUB • Irish collected his 100th career hit in his 68th career game played with a solo homer in the first inning of game
- two vs. UConn (March 2). · He became the fourth fastest player in program history
- to reach the milestone.
 - Scott Pratt (1998): 61 games - Todd Faulkner (1998-99): 63 games
 - Tim Hudson (1996-97): 66 games - Ike Irish (2023-pres): 68 games
 - Gabe Gross (1999-2000): 70 games - Tyler Johnstone (2005-06): 70 games

AUBURN IN THE POLLS

BA D1 CB NC PG USA Pre. 23 NR NR 25 15 NR 2/19 20 NR 24 22 14 2/26 19 23 20 20 14 22 3/4 18 19 19 20 13 20

3/11 17 18 19 20 12 19













FLARE FOR THE DRAMATIC

- Auburn has now won four games this season in which it has trailed entering the sixth inning
 - Feb. 23 vs. Iowa
 - Mar. 8 vs. Austin Peav
 - Mar. 19 vs. South Alabama
 - Mar. 23 vs. Arkansas
- The go-ahead runs in three of those four games have come on home runs.
 - Bobby Peirce vs. Iowa (7th)
 - Mason Maners vs. Austin Peay (9th)
 - Cooper McMurray vs. Arkansas (6th)

DIGGING THE LONG BALL

- After matching a season-high with four homers Tuesday, Auburn has homered in 20 of 24 games this season, including multiple homers 15 times.
- The team homered in 16 straight games to start the season, the longest season-openinghomer streak in program history.
- The team's 44 homers through 24 games are the most in the first 24 games of a season since 2009 (51), and the team ranks 21st in the country in the category.
- Two of the program's top six home run totals have come in the last three seasons 86 (2021) and 84 (2023) and Auburn is one of three SEC programs to have a player hit 20 or more home runs in each of the last two seasons DiChiara (22 in 2022), Ware (24 in 2023).

RUNNING AT A RECORD-SETTING RATE

- Cooper Weiss leads the country with 21 stolen bases and is the first Auburn player with 20 or more stolen bases in a season since Jay Gonzalez (30) and Creede Simpson (25) in 2012.
- Weiss has set Auburn's single-game record with four stolen bases twice this season - Feb.
 18 vs. EKU and Feb. 27 vs. Samford - and has stolen multiple bases in seven games.
- Auburn has stolen 51 bases through 24 games, marking the most stolen bases through 24 games since 2012 (57) and matching last season's total.

COOP KEEPS CRUSHING

- In 19 games since hitting a grand slam and driving in a career-high six runs vs. Wichita State on Feb. 24, Cooper McMurray is hitting .413 (26-for-63) with 7 2B, 9 HR and 34 RBI.
- McMurray has homered six times in the last 10 games since Mar. 10 and has accounted for six of Auburn's last 14 homers during the span.
- In 67 career games in an Auburn uniform, he has hit 24 homers and is the first player since Edouard Julien in 2018-19 to hit double digit home runs in back-to-back seasons.
- His 14 homers in 2023 were the third most by an Auburn newcomer in the BBCOR era -DiChiara (22 in 2022), Julien (17 in 2018).
- McMurray's .694 career slugging percentage currently ranks third in program history behind Frank Thomas (.722) and Bo Jackson (.715).

MAKING THE MOST OF IT

- Senior outfielder Mason Maners leads the team with a .364 average through 24 games played and 23 games started.
- Maners collected multiple hits in three of four games last week and has homered in back-to-back games vs. Arkansas and Jax State.
- Since going 3-for-4 in the series opener vs. UConn, Maners is hitting .429 (21-for-49) in the last 16 games.

ARMS APLENTY

• Auburn returned nearly 80 percent of its inning pitched from a season ago, including seven of its top eight innings guys.

CARLSON IS COMING ON STRONG

- Parker Carlson earned back-to-back wins in as many appearances against South Alabama and Arkansas lask week, matching his win total from his first 25 career appearances.
- The junior retired all six batters he faced and matched a career high with four strikeouts vs. South Alabama before stranding the potential tying and go-ahead runs in scoring position in the series finale vs. Arkansas.

MR. McBRIDE IS MAKING MOVES

- After making four straight midweek starts to begin the season, Conner McBride made his first career SEC start in the series opener vs. Arkansas and allowed one run in 4.0 innings.
- McBride leads the team with a 3-1 record and 2.38 ERA through five starts.

GONZO IS GOOD TO GO

- After pitching in just one game last season, Joseph Gonzalez returned to the starting rotation the first three weeks of the season and earned a win in his first two starts.
- Gonzalez was out of the rotation vs. Austin Peay to work on mechanical issues in his delivery but returned for the first two weekends of SEC play.

CANNON THE CLOSER

- Junior right-hander Will Cannon returned to the closer role after ranking tied for fifth in the SEC in the category a season ago.
- Cannon has finished the game in 22 of his 28 career appearances in an Auburn uniform.
- He was tabbed to the NCBWA Stopper of the Year Award Preseason Watch List, he earned his first save with 2.0 scoreless innings in the series finale vs. Arkansas.

BAUMAN A KEY TO THE BULLPEN

- After ranking second on the team in innings last season (53.0) and tied for third in appearances (22), Bauman leads the team with 10 appearance this season.
- His 32 appearances since the beginning of last season are the most by an Auburn pitcher.
- Eight of his 10 appearances this year have been scoreless outings.

TILLY TAKES THE HILL

- Freshman right hander Cam Tilly earned a win in three straight appearances against No. 18 Iowa, UConn and Austin Peay.
- Tilly turned in a season-high 4.0 innings against the Huskies and retired 10 of the final 11 batters he faced in the outing.
- Prior to arriving at Auburn, Tilly won gold with the USA Baseball U18 National Team at teh 2022 WBSC baseball World Cup.

TOP-RANKED TRANSFERS

- Auburn was tabbed by D1Baseball.com to have the No. 14 tranfer class in the country.
- The team's five transfers in the top 130 are tied for the sixth most in the nation.
 - Deric Fabian (Florida): No. 29
 - Mason Maners (Jax State): No. 77
 - Javon Hernandez (Jax State): No. 86
 - Cooper Weiss (Miami [OH]): No. 116
 - Carson Myers (UAB): No. 129
- Fabian, Maners, Hernandez and Weiss have made a combined 84 starts while Myers is second on the team with a 4.84 ERA and has been in the starting rotation five weekends.

STRENGTH OF SCHEDULE

- According to D1Baseball.com's preseason schedule analysis, Auburn will play a league-high 33 quad one games in 2024 home games vs. RPI 1-25, neutral site games vs. 1-40, road games vs. 1-60.
- Eight of Auburn's opponents are currently in the top 25, including three in the top five and six in the top nine.
- The team has played eight games against ranked opponents (3-5) and has 18 more on the schedule starting this weekend.
- The Tigers start SEC play with four straight series against top-10 teams at No. 8 Vanderbilt, vs. No. 1 Arkansas, at No. 4 Texas A&M, vs. No. 5 Tennessee and the first 21 league games are against teams currently ranked in the top 25.

THOMPSON'S TENURE

- Auburn has hosted back-to-back regionals for the first time in program history and has made a NCAA regional in five of the last six postseasons under Butch Thompson.
- Prior to Thompson's arrival in 2016, Auburn made five tournament appearances in 14 seasons from 2002-15.
- The Tigers have also finished top five in the league in back-to-back years for the first time since 2002-03.
- The team has finished .500 or better in SEC play in four of the last six years under Thompson, and one of the seasons with a sub-.500 SEC record ended in Omaha (2019).
- Prior to Thompson's arrival, the program had turned in just one such season (2010) in 12 years between 2004-15.





SECOND HALF SURGE

- Auburn went a league best 12-3 in the second half of SEC play last year, marking the program's best 15-game stretch in conference play since also going 12-3 in 2010.
- The Tigers won five straight SEC series for the first time since 2010 and were one of two teams (Vanderbilt) to win five straight SEC series at any point during the year.

.330+ HIT CLUB

• The Tigers' quartet of Irish (.361), Bryson Ware (.350), Peirce (.343) and Cole Foster (.336) became the program's first quartet of qualified hitters to hit .330 or higher in a season since 2010 and the SEC's first quartet to accomplish the feat since Kentucky did so in 2017.

CONGRATS GRADS

 Three Auburn players in Christian Hall, Bobby Peirce and Cooper Weiss have earned their bachelor's degree and will wear the SEC graduate patch throughout the season.

ASSISTANTS OF THE YEAR

- Auburn has three coaches on its current staff who have been named the ABCA National Assistant Coach of the Year in their careers.
 - Butch Thompson (2014)
 - Scott Foxhall (2021)
 - Karl Nonemaker (2022)

MLB EXPERIENCE ON STAFF

- The Tigers coaching staff includes three members with big league experience totaling a combined 19 years of experience.
 - Chris Joyner: 8 years
 - Gabe Gross: 7 years
 - Everett Teaford: 4 years

PACK OUT PLAINSMAN PARK

- Auburn's single-game attendance of 5,087 last Saturday vs. Arkansas was a new program record, and the series attendance of 13,503 was the second largest in program history.
- The Opening Day crowd of 4,403 was a program record for Opening Day and the 1,091 students in attendance was an all-time high.
- Auburn has set back-to-back attendance records with attendance totals of 129,948 (2023) and 127,947 (2022) the last two years.
- Prior to the 2022 season, the previous attendance record from 2004 was 111,627.
- The program has again sold out of season tickets for the fourth straight season and has sold a record number of season tickets.

MLB DRAFT HISTORY

- With Cole Foster and Bryson Ware being drafted in the third and eighth rounds, respectively, of last year's MLB Draft, it marked the fifth straight year Auburn had multiple top-10 round draft picks, the longest streak in program history.
- Foster and Ware became the highest-drafted inflied duo since 1979. Chase Isbell was also selected in the 15th round.
- Foster became the eighth Auburn player in the last eight years drafted in the top three rounds. Prior to Butch Thompson taking over in 2016, Auburn's last top-three-round pick came in 2007.
- It marked the 49th consecutive year the Tigers had at least one player selected, tied for the longest active streak in the SEC.

PATH TO THE PROS

- In eight years under Butch Thompson, Auburn has had 39 draft picks, including 18 in the top 10 rounds and 13 in the top five rounds.
- Both top-10 and top-five rounds totals are good for the most in an eight-year span in program history.

AUBURN IN THE NATIONAL AND SEC RANKINGS

(as of Mar. 27)

TΕΔΜ

Sacrifice bunts

IEAM			
Sacrifice flies Walks Home runs	TOTAL 17 152 44	NCAA 16 20 21	SEC 3 5 6
Stolen bases 46 CHASE ALLSUP Games started	TOTAL 6	22 NCAA 24	3 SEC 2
26 COOPER McMURRAY Runs batted in	TOTAL 36	NCAA 23	SEC 4
2 COOPER WEISS Stolen bases	TOTAL 21	NCAA 1	SEC 1

18

3







THE LAST TIME...

BATTING SUPERLATIVES

5 hits in a game 6 hits in a game

Reached base 6 times Reached base 7 times

4 runs in a game 5 runs in a game 6 runs in a game

10-game hitting streak 15-game hitting streak 20-game hitting streak 25-game hitting streak 30-game hitting streak

3 doubles in a game 4 doubles in a game

2 triples in a game 3 triples in a game

2 home runs in one game 3 home runs in one game

7 RBI in a game 8 RBI in a game 9 RBI in a game 10 RBI in a game

Grand slam home run Inside-the-park home run HR to begin game Two HR in one inning HR in consecutive at-bats HR in three consecutive at-bats
HR in three consecutive agmes
HR in three consecutive games
HR in three consecutive SEC games
HR in four consecutive games
Cooper McMurray (4/18-23/23)
HR in four consecutive SEC games
HR in four consecutive SEC games
HR in four consecutive SEC games
Time Immany (4/18-23/23)
HR in four consecutive SEC games

Mike Bianucci (5/2-9/08)
Time Immany (4/18-10/85) HR in five consecutive games Walk-off HR Pinch-hit HR

Pinch-hit grand slam HR in first at-bat of season HR in both games of DH

Hit from both sides of plate

Hit for the cycle

in same inning Two hits in same inning

Stole home Stole two bases in a game Stole three bases in a game

Stole four bases in a game Hit by a pitch 2 times in a game Hit by a pitch 3+ times in a game

Scored 20 or more runs Scored 25 or more runs Scored 30 or more runs

Scored 5 runs in an Inning Scored 6 runs in an Inning Scored 7 runs in an Inning Scored 8 runs in an Inning Scored 9 runs in an Inning Scored 10+ runs in an Inning Recorded 10+ hits in an Inning Scored in every inning

Recorded 15-19 hits Recorded 20 or more hits

Hit 3 or more home runs in an inning Hit 3 or more home runs in a game Hit 5 or more home runs in a game Hit 7 or more home runs in a game Hit back-to-back home runs Hit back-to-back-to-back home runs

Had 5 doubles Had 6 doubles Had 7 doubles Had 8 doubles Had 9+ doubles

Stole 5 bases in a game Stole 6 bases in a game Stole 7 bases in a game Stole 8 bases in a game

Walked 10+ times Did not strike out in a game Bobby Peirce at Georgia Tech [5-for-5] (4/11/23) Tyler Johnstone vs. Elon [6-for-7, 2B, 3B] (2/25/05)

Kason Howell vs. Florida State [4-5, 2 BB] (6/4/22) Brody Moore vs. Florida State [5-5, 2BB] (6/4/22)

Deric Fabian vs. Austin Peay (3/10/24) Sonny DiChiara vs. Florida State (6/4/22) Bryson Ware vs. Alabama A&M (2/24/21)

Ike Irish, 11 games (3/9-present) Bryson Ware, 18 games (3/14-4/14/23) A. Grier, 22 games, (5/31/15-3/22/16) Justin Fradejas, 27 games (3/23-5/7/10) Casey Dunn, 31 games (2/22 [G1]-4/15/97)

Cooper McMurray vs. Austin Peav (3/10/24) Ken Dempsey vs. Georgia (1971)

Kason Howell vs. #1 LSU (5/7/23)

Ike Irish vs. UConn (3/3/24)

Cole Foster vs. Southeastern (6/3/22) Justin Kirby vs. USC (2/26/23) Justin Bryant at Georgia (3/19/10) Cole Foster vs. Southeastern (6/3/22) Bob Berry vs. Huntington (4/15/82)

Cooper McMurray vs. Jax State (3/26/24) Kason Howell vs. Southeastern (3/11/23) Ryan Bliss vs. #11 Ole Miss (5/25/21) Cole Foster vs. Southeastern [1st] (6/3/22)
Ike Irish vs. UConn (3/3/24)

Mine United (3)2-3/60)
Tim Lemons (4/6-10/85)
Mason Maners vs. Austin Peay (3/8/24)
Cade Belyeu vs. Austin Peay (3/10/24)
Edouard Julien vs. BYU (51 - 3/3/18)
Steven Williams vs. Longwood (2/17/18)
Bryson Ware vs. Missouri (5/19/23)

Judd Ward [3B, 1B, HR, 2B] vs. Illinois-Chicago (G1 - 2/15/20)

Cole Foster [1st inn.] vs. Southeastern (6/3/22 Cooper McMurray [2B, HR] vs. Austin Peay [3rd] (3/10/24)

> Josh Hall vs. Kansas State (2/20/22 Cooper Weiss vs. Jax State (3/26/24) Cooper Weiss vs. #1 Arkansas (3/22/24) Cooper Weiss vs. Samford (2/27/24)

Chris Stanfield vs. Austin Peav (3/10/24) Dan Glevenyak at Alabama (4) (4/11/14)

> 24 vs. Austin Peav (3/10/24) 25 vs. Longwood (2/17/18) 33 vs. Alabama A&M (2/24/21)

5, vs. Jax State (5th) (3/26/24) 6, vs. #1 Arkansas (6th) (3/23/24) 7, vs. Jax State (4th) (3/26/24) 8, vs. Austin Peay (3rd) (3/10/24) 9, vs. Rhode Island (1st) (G1 - 3/5/22) 11, vs. Florida A&M (1st) (3/1/23) 11, vs. Furman (5th) (2/12/00

vs. Austin Peay (3/10/24) 15, vs. Austin Peay (3/10/24) 20, at Ole Miss (5/13/23)

3, vs. Florida A&M [1st] (3/1/23) 3, vs. #1 Arkansas (3/23/24) 5, at #2 South Carolina (4/30/23) 7, vs. Southeastern (6/3/22) B. Ware & I. Irish vs. Missouri (6th) (5/19/23) Bliss, Miller & Woley vs. Texas A&M (1st) (5/15/21)

> 5, vs. Missouri (5/23/23) 6, vs. Missouri (5/20/21 7, vs. Austin Peay (3/10/24 8, vs. Lipscomb (3/4/23 11, vs. Alabama A&M (2/24/21)

5, vs. #1 Arkansas (3/22/24) 6, vs. Eastern Kentucky (2/18/24)
7, vs. Presbyterian (5/8/12)
8, vs. Alcorn State (2/22/12)

16, vs. Wichita State (2/24/24) vs. Belmont (3/11/12)

PITCHING SUPERLATIVES

INDIVIDUAL

Casey Mize vs. Northeasterm (3/9/18) (combined) Mike Mueller [2.0], Lee Carter [1.0], Brandon Channell [1.0], Reid Price [1.0], Andrew Skinner [1.0], Arnold Nine-inning no-hitter Nine-inning no-hitter (combined) Hughey [1.0], Ken Clayton [1.0], Cory Dueitt [0.2], Sean Jones [0.1] vs. UAB (3/19/02)

Seven-inning no-hitter Jason Johnson vs. LaGrange College (4/30/91)

Eric Brandon vs. Murray State (3/2/02) Nine-inning perfect game Seven-inning perfect game Jason Johnson vs. LaGrange College (4/30/91)

Nine-inning one-hitter (individual) Keegan Thompson vs. Presbyterian (3/1/14) Tanner Burns [7.0], Cody Greenhill [2.0] vs. Chicago State (3/6/20) Kevin Davis [3.2], Jacob Milliman [1.1], vs. Radford Nine-inning one-hitter (combined) Five-inning one-hitter (2/22/15)

Nine-inning two-hitter Tanner Burns [9.0] vs. Cincinnati (3/1/19)

Complete game Drew Nelson vs. North Alabama [7] (3/28/23) Jack Owen vs. UTSA (3/9/19) K. Thompson vs. Arkansas & LSU (4/4 & 4/11/15) Complete game shutout Consecutive complete games

Struck out 10 batters 10 by Tommy Vail vs. Mississippi State (4/21/23) 11 by Jordan Armstrong vs. Yale (2/25/22) 12 by Casey Mize at Kentucky (3/23/18) Struck out 11 batters Struck out 12 batters Struck out 13 batters 13 by Casey Mize vs. Texas A&M (3/16/18) 15 by Tanner Burns vs. Cincinnati (3/1/19) Struck out 15 batters

TFAM

16, Bright [8], Sheehan [3], Burkhalter [5] vs. Stanford (6/20/22) 20, Fuller [4], Watson [4], Anderson [3], Greenhill [4], Skipper [3], Wade [2] vs. #9 Arkansas (4/5/19) es vs. Ga State, at Missouri (4/5-7/16) Struck out 15+ batters Struck out 20+ batters

Struck out 15 batters consecutive games vs. da State, at Missouri (4/5-7/16) 4-0 vs. Missouri (5/19/23) 16-0 / 12-0 [7] vs. Rhode Island (3/5/22) 2-0 vs. UT Martin / 6-0 vs. UTSA / 5-0 vs. UTSA (3/6-9/19) 4-0 vs. Missouri (5/19/23) ne road 3-0 at Missouri (5/19/23) Shut out an opponent Consecutive shutouts Three straight shutouts

Shut out an SEC opponent
Shut out an SEC opponent on the road
Consecutive SEC shutouts
Consecutive SEC shutouts on the road 5-0 and 4-0 at Miss. State (3/27-28/15) 5-0 and 4-0 at Miss. State (3/27-28/15)

1-0 vs. #1 Arkansas (3/21/24) vs. #24 Missouri (4/1/18) Was shut out Was held to one hit Was no hit vs. #13 Arkansas (5/25/17)

FIELDING SUPERLATIVES

Deric Fabian/Cooper McMurray vs. Austin Peay (3/9/24) Luke Jarvis vs. Presbyterian (3/11/17) 2 errors in a game 3 errors in a game 4 errors in a game Brett Burnham at Alabama (4/5/00)

3 double plays turned in a game vs. Eastern Kentucky (2/17/24) 4 double plays turned in a game 5 double plays turned in a game

Triple play (Auburn) Triple play (Opponent) vs. Memphis (5/22/78) at Florida [4th] (3/15/08)

at #1 Arkansas (4/3/21)

never

Threw a runner out at HP to end game Bryson Ware at Mississippi State (4/17/22)

MISC. SUPERLATIVES

Won 10 or more consecutive games Won 15 or more consecutive games 15 (2/24-3/22/19) 15 (2/24-3/22/19) Won 8 or more consecutive SEC games 9 (5/6-23/23) 5 (4/2-11/21) Lost 5 or more consecutive games

Home winning streak 21 (1964-66) 14 (1967/1995) Road winning streak Season-opening winning streak 17 (2/7-3/5/97)

7-6, vs. Georgia [11 inn] (3/23/23) Extra-innings victory Extra-innings loss 3-6, vs. Penn [11 inn] (6/2/23)

vs. Eastern Kentucky (2/16-18/24) Swept a 3-game series at Ole Miss (5/12-13/23) at Ole Miss (5/12-13/23) vs. Missouri (5/19-20/23) Swept a road series Swept a road SEC series Swept a SEC series Swept a 4-game series Rhode Island (3/4-6/22) Swept a doubleheader vs. Missouri (5/19/23)

Allowed 3 runs or fewer in a three-game series 2, vs. Chicago State (3/6-8/20) 3, vs. Rhode Island (3/4-6/22) 3, vs. Miss. State (3/27-29/15) Allowed 3 runs or fewer in a four-game series Allowed 3 runs or fewer in a SEC series Allowed 4 runs or fewer in a series 3, vs. UTSA (3/8-9/19) 4, vs. Georgia (4/23-25/15) 3, vs. Miss. State (3/27-29/15) 3, vs. Miss. State (3/27-29/15) Allowed 4 runs or fewer in a SEC series Allowed 3 runs or fewer in a road series Allowed 3 runs or fewer in a SEC road series

Overcome a deficit of 7+ runs 7 runs, [0-7] vs. Mississippi State (4/23/23)

Won a 1-0 game vs. Mercer (5/30/15) [NCAA Regional] vs. Ohio State (2/15/14) Lost a 1-0 game

vs. Austin Peay [9 inn.] (3/8/24) at Georgia Tech [10 inn.] (4/11/23) Walk-off win Walk-off loss





HITTER PROFILES

14 • CADE BELYEU OF

6-4 • 209 • FR • Auburn, AL • Auburn

- Made his second start of the season in LF vs. Jax State
- Hit a pinch-hit double and scored in the 6th vs. Arkansas Hit his first career HR vs. APSU (3/10) - a pinch-hit, tworun shot to right center
- Rated by PG as the No. 138 freshman entering the year

CAREER STATISTICS

YEAR AVG GP-GS AB 2024 .250 12-2 8 R H 2B 3B HR RBI 5 2 0 3 0-1

SEASON HIGHS CAREER HIGHS AB: 3, vs. APSU (3/9) 3, vs. APSU (3/9/24) R: 2, vs. Jax State (3/26) 2, vs. Jax State (3/26/24) H: 1, two times 1, two times 2B: 1, vs. Arkansas (3/23) 1, vs. Arkansas (3/23/24) HR: 1. vs. APSU (3/10) 1. vs. APSU (3/10/24) RBI: 2, vs. APSU (3/10) 2, vs. APSU (3/10/24)

16 • COLE EDWARDS

0F

6-5 • 213 • FR • Hoover, AL • Spain Park

Hit a single 110 mph off the bat in his first career at-bat vs. Samford (2/27)

CAREER STATISTICS

YEAR AVG GP-GS AB R H 2B 3B HR RBI .111 7-2 9 0 0 Π 0 n-n

SEASON HIGHS AB: 3, vs. UConn (3/2) R: 1. vs. APSU (3/9) H: 1. vs. Samford (2/27)

CAREER HIGHS 3, vs. UConn (3/2/24) 1. vs. APSU (3/9/24) 1. vs. Samford (2/27/24)

7 • DERIC FABIAN

IF

6-3 • 190 • JR • Ocala, FL • Florida

- Homered four times in five games from Mar. 3-10,
- going 8-for-17 with 10 RBI during the span Homered twice vs. Air Force and went 4-for-6 with three HR and six RBI in two games vs. UConn/Air Force
- Rated by D1 Baseball as the No. 29 transfer entering the season

CAREER STATISTICS

YEAR	AVG	GP-GS	AB	R	н	2B	3B	HR	RBI	SB-A
2022*	.218	46-43	142	25	31	4	0	4	22	4-4
2023*	.289	22-10	38	9	11	0	0	2	10	5-5
2024	.217	23-20	69	12	15	2	0	5	21	3-3
TOTAL	.230	91-73	249	46	57	6	0	11	53	12-12

SEASON HIGHS AB: 5, at Vandy (3/17) R: 4, vs. APSU (3/10) H: 3. two times 2B: 1, two times HR: 2. vs. Air Force (3/6)

CAREER HIGHS 5, four times 4. vs. APSU (3/10/24) 3. four times 2, vs. Florida A&M (3/2/22) 2, vs. Air Force (3/6/24) 4, two times

IF

IF

10 • KALEB FREEMAN

6-0 • 202 • JR • Flowery Branc, GA • St. John's River

- 2023 NJCAA DII Second Team All-America
- Led NJCAA in BB (71) and ranked second in 2B (29)

CAREER STATISTICS

RBI: 4, vs. APSU (3/10)

YEAR AVG GP-GS AB 2024 .000 4-0 4 R H 2B 3B HR RBI 4 0 0 0 0 0 0-0

SEASON HIGHS AB: 1. four times **RBI:** 1, vs. APSU (3/9)

CAREER HIGHS 1. four times 1, vs. APSU (3/9/24)

1 • CADEN GREEN

5-11 • 170 • SR • Tulsa, OK • Seminole State

- · Hit a solo HR in the seventh inning vs. Troy (3/12), marking the third HR of his career
- Started in 28 of 30 SEC games last season

CAREER STATISTICS

YEAR AVG GP-GS AB R H 2B 3B HR RBI SR-A .211 51-48 147 23 31 2023 4 0 2 21 2-3 0 14-6 TOTAL 204 65-54 162 26 33 4 Λ 3 23 2-3

SEASON HIGHS

AB: 3, vs. Troy (3/12) R: 1. three times H: 1. two times HR: 1, vs. Troy (3/12)

RBI: 2, vs. Troy (3/12)

AuburnBaseball

AuburnTigers

CAREER HIGHS 6, vs. Georgia Tech (3/14/23) 2. three times 2. five times 1, four times 1 three times 3, at Ole Miss (5/12/23)

19 • CHRISTIAN HALL

6-2 • 254 • SR • Calera, AL • UAB/UT Martin

- Hit a game-tying HR in the 8th inning of the walkoff win vs. APSU (3/8) - his 4th of the season
- Ranks top 10 among SEC players in career hits (196), home runs (34), RBI (138) and games played (186)

CAREER STATISTICS

YEAR	AVG	GP-GS	AB	R	Н	2B	3B	HR	RBI	SB-A
2020*	.368	15-15	57	13	21	2	0	2	9	0-0
2021*	.271	47-47	170	32	46	9	0	9	37	1-1
2022**	.370	53-50	189	38	70	9	2	11	48	0-0
2023**	.258	53-53	194	21	50	10	0	8	34	0-0
2024	.200	18-14	45	7	9	2	0	4	10	0-0
TOTAL	.299	186-179	655	111	196	32	2	34	138	1-1

SEASON HIGHS CAREER HIGHS AB: 5. vs. UConn (3/2) 5. 11 times R: 2, vs. EKU (2/18) 5, at Grambling (3/27/21) H: 2. two times 5, at Grambling (3/27/21) 2B: 1. two times 2, two times HR: 1. four times 2, three times RBI: 3, vs. Samford (2/27) 8, at Arkansas State (2/27/21)

5 • JAVON HERNANDEZ

5-7 • 171 • SR • Danbury, CT • Jax State

- Leads the team with a .389 AVG in SEC play
- Went 2-for-2 vs. Jax State, his 3rd multi-hit game Rated by D1 Baseball as the No. 20 third baseman and No. 87 transfer entering the season

CAREER STATISTICS

YEAR	AVG	GP-GS	AB	R	Н	2B	3B	HR	RBI	SB-A
2023*	.397	56-56	224	59	89	11	3	7	49	11-12
2024	.228	22-18	57	12	13	1	1	0	5	7-7
TOTAL	363	78-74	281	71	102	12	4	7	54	18-19

SEASON HIGHS AB: 5, vs. EKU (2/18) R: 2. vs. EKU (2/16) H: 3, at Vandy (3/17) 2B: 1, at Vandy (3/17)

RBI: 2, vs. UAB (2/20)

CAREER HIGHS

С

ΠF

6, vs. Bradley (3/3/23) 4. at Bellarmine (3/25/23) 5, vs. Jacksonville (4/15/23) 2, at Liberty (5/5/23) 1. seven times 4, two times

18 • **IKE IRISH**

6-2 • 203 • SO • Hudsonville, MI • St. Mary's Prep

- Riding an 11-game hitting streak dating back to 3/9 Went 2-for-4 with 3 RBI vs. Jax State Has driven in a run in 20 of 24 games this season
- Became the fourth fastest player in program history to record his 100th career hit (68 games)
- NCBWA Second Team Preseason All-America
- First Team Preseason All-SEC (DH/UTL)
 Rated by D1 Baseball as the No. 10 catcher through
- six weeks

CAREER STATISTICS

RBI: 4. two times

YEAR	AVG	GP-GS	AB	R	Н	2B	3B	HR	RBI	SB-A
2023	.361	58-58	238	48	88	24	1	6	50	3-3
2024	.340	24-24	94	29	32	7	1	8	34	4-4
TOTAL	.355	82-82	332	77	118	31	2	14	84	7-7

SEASON HIGHS **CAREER HIGHS** AB: 5, six times 6, vs. Georgia Tech (3/14/23) R: 4, vs. WSU (2/24) 4, vs. WSU (2/24) H: 4, vs. EKU (2/16) 4. three times 2B: 2, vs. Troy (3/12) 2, five times 2. vs. UConn (3/3/24) HR: 2. vs. UConn (3/3)

21 • MASON MANERS 0F

6-0 • 191 • SR • Vestavia Hills, AL • Jax State

- Has homered in back-to-back games
- Leads the team and ranks 13th in the SEC with a .364 AVG
- Hit a walkoff HR in the 9th inning vs. APSU (3/8)
- Hit a game-tying HR in the 7th inning vs. Iowa (2/23)
- Rated by D1 Baseball as the No. 63 outfielder and No. 78 transfer entering the season

CAREER STATISTICS

YEAR	AVG	6P-65	AB	R	н	2B	3R	HR	KRI	2R-Y
2021*	.294	15-9	34	8	10	1	0	0	4	1-1
2022*	.335	49-43	164	37	55	12	2	4	31	5-7
2023*	.346	57-57	217	63	75	12	3	12	45	4-4
2024	.364	24-23	77	24	28	5	2	5	11	5-5
TOTAL	341	145-132	492	132	168	30	7	21	91	15-17

SEASON HIGHS AB: 5. at Vandy (3/16) R: 3, vs. APSU (3/10) H: 3, vs. UConn (3/2)

2B: 1. five times HR: 1. five times RBI: 3, vs. Jax State (3/26) **CAREER HIGHS** 6. two times

3, four times 4, at North Alabama (4/28/22) 3, at Bellarmine (5/20/22) 2, two times 6, at Eastern Kentucky (5/8/22)

5, vs. North Alabama (3/28/23)

26 • COOPER McMURRAY

6-3 • 261 • R-JR • Tulsa, OK • Kansas

- · Hit a go-ahead, three-run homer in the 6th inning of the comeback win vs. Arkansas (3/23)
- Hit his 2nd grand slam of the season vs. Jax State
- Leads the team and ranks 5th in the league in RBI (36)
- First five games: .118 AVG (2-for-17), 1 HR, 2 RBI Last 19 games: 413 AVG (26-for-63), 7 2B, 9 HR, 34 RBI
- Rated by D1 Baseball as the No. 7 first baseman through six weeks

CAREER STATISTICS

ΙF

YEAR	AVG	GP-GS	AB	R	Н	2B	3B	HR	RBI	SB-A
2022*	.248	42-33	113	16	28	6	0	9	19	0-0
2023	.272	43-41	136	37	37	6	0	14	49	1-1
2024	.350	24-24	80	23	28	7	0	10	36	1-1
TOTAL	.283	109-98	329	76	93	19	0	33	104	1-1

SEASON HIGHS **CAREER HIGHS** AB: 5, vs. Troy (3/12) 6, vs. Oklahoma (4/23/22) R: 3. two times 3. four times **H:** 4, vs. APSU (3/10) 4, vs. APSU (3/10/24)

2B: 3, vs. APSU (3/10) 3, vs. APSU (3/10/24) HR: 1, 10 times 2, four times **RBI:** 6, vs. WSU (2/23) 6, vs. WSU (2/23/24)

11 • GAVIN MILLER

ΙF

5-11 • 202 • SO • Oakdale, PA • West Allegheny

- Hit his first career HR vs. APSU (3/10) a 5th inning grand slam - and drove in a team-high five in the game
- Started at 3B and doubles vs. Jax State (3/26)

CAREER STATISTICS

CARL		,,,,,,,,,,,	,							
YEAR	AVG	GP-GS	AB	R	Н	2B	3B	HR	RBI	SB-A
2023	.273	14-4	22	3	6	2	0	0	2	0-0
2024	.290	14-8	31	8	9	4	0	1	7	0-0
TOTAL	283	28-12	53	11	15	6	Π	1	9	n-n

SEASON HIGHS CAREER HIGHS **AB:** 5, vs. APSU (3/10) 5, two times R: 2, vs. APSU (3/10) 2. two times H: 2, two times 2, three times 2B: 1, four times 1 vs APSII (3/10/24) HR: 1. vs. APSU (3/10) **RBI:** 5, vs. APSU (3/10) 5, vs. APSU (3/10/24)

27 • BOBBY PEIRCE **OF**

6-0 • 187 • GR • Scottsdale, AZ • S. Mountain

- Named the Jax Classic MVP after hitting two HR, six RBI Hit a go-ahead, two-run HR vs. Iowa (2/23) and hit a
- HR for the second straight day vs. Wichita State (2/24) Second Team Preseason All-SEC (OF)
- Rated by D1 Baseball as the No. 44 outfielder entering the season

CAREER STATISTICS

YEAR	AVG	GP-GS	AB	R	Н	2B	3B	HR	RBI	SB-A
2021	.200	8/2	15	3	3	1	0	0	4	0-0
2022	.284	48-38	162	33	46	7	4	10	31	5-6
2023	.343	46-45	181	43	62	10	2	5	26	4-5
2024	.220	21-21	82	20	18	2	2	4	16	2-3
TOTAL	.293	123-106	440	99	129	20	8	19	77	11-14

SEASON HIGHS AB: 5, five times

5, 21 times R: 3, vs. WSU (2/24) 4. vs. LSU (5/7/23) H: 3. two times 5. at Georgia Tech (4/11/23) 2B: 1, two times 1, 19 times HR: 1. four times 1. 19 times RBI: 3, three times 3, seven times

3 · CHRIS STANFIELD

OF

CAREER HIGHS

6-2 • 195 • SO • Tallahassee, FL • Chiles

- Is 5-for-12 in the last three games
- Hit his 2nd homer of the season vs. lax State (3/26) Matched a career high with three hits vs. Troy (3/12)
- Reached four times (2 BB, 2 HBP) and scored three runs in the series finale vs. APSU (3/10)
- Rated by D1 Baseball as the No. 76 outfielder entering

CAREER STATISTICS

YEAR	AVG	GP-GS	AB	R	н	2B	3B	HR	RBI	SB-A
2023	.280	50-40	164	33	46	8	2	3	22	9-11
2024	.269	24-24	78	16	21	4	1	2	10	6-7
TOTAL	.277	74-64	242	49	67	12	3	5	32	15-18

SEASON HIGHS AB: 5. vs. Arkansas (3/22) R: 3, vs. APSU (3/10) H: 3, vs. Troy (3/12) **2B:** 1 four times HR: 1, two times

RBI: 4, vs. EKU (2/18)

CAREER HIGHS 6. two times 3. three times 3, two times 1, 12 times 1. five times 4, vs. EKU (2/18/24)



LHP

6 • CALE STRICKLIN

5-10 • 197 • FR • Watkinsville, GA • North Oconee

- Made his first start and recorded his first hit vs. WSU
- Started the middle game vs. UConn and walked
- Rated by PG as the No. 233 freshman entering the year

CAREER STATISTICS

H 2B 3B HR RBI YEAR AVG GP-GS AB R 2024 .333 3-2 3 2 1 0 0 0 0

SEASON HIGHS CAREED HIGHS AB: 2. vs. WSU (2/24) 2. vs. WSU (2/24/24) R: 2, vs. WSU (2/24) 2, vs. WSU (2/24/24) H: 1, vs. WSU (2/24) 1, vs. WSU (2/24/24)

2 • COOPER WEISS

5-11 • 201 • GR • Fort Myers, FL • Miami [OH]

- Has reached base 11 times in the last three games Leads the SEC and is 2nd in the NCAA in stolen bases
- His 21 SB are the most by an Auburn player since 2012 Has set the program record with four stolen bases twice
- this season vs. EKU (2/18) and vs. Samford (2/27) Rated by D1 Baseball as the No. 9 shortstop through
- 2023 MAC Defensive Player of the Year

CAREER STATISTICS

GP-GS	AB	R	н	2B	3B	HR	RBI	SB-A
15-12	43	13	16	5	0	2	14	5-6
44-44	144	27	30	6	4	3	24	1-2
32-19	72	15	16	2	1	1	12	2-2
53-53	201	48	61	15	1	12	46	17-18
23-23	75	25	24	6	0	3	21	21-23
167-151	536	128	147	34	6	21	117	46-51
	15-12 44-44 32-19 53-53 23-23	15-12 43 44-44 144 32-19 72 53-53 201 23-23 75	15-12 43 13 44-44 144 27 32-19 72 15 53-53 201 48 23-23 75 25	15-12 43 13 16 44-44 144 27 30 32-19 72 15 16 53-53 201 48 61 23-23 75 25 24	15-12 43 13 16 5 44-44 144 27 30 6 32-19 72 15 16 2 53-53 201 48 61 15 23-23 75 25 24 6	15-12 43 13 16 5 0 44-44 144 27 30 6 4 32-19 72 15 16 2 1 53-53 201 48 61 15 1 23-23 75 25 24 6 0	15-12 43 13 16 5 0 2 44-44 144 27 30 6 4 3 32-19 72 15 16 2 1 1 53-53 201 48 61 15 1 12 23-23 75 25 24 6 0 3	GP-GS AB R R 4 28 38 HR RBI 15-12 43 13 16 5 0 2 14 44-44 144 27 30 6 4 3 24 32-19 72 15 16 2 1 1 12 53-53 201 48 61 15 1 12 46 53-53 5 25 24 6 6 0 3 21 167-151 536 128 147 34 6 21 17

SEASON HIGHS CAREER HIGHS AB: 5, two times 6, three times R: 4, vs. Samford (2/27) 4, two times H: 3. three times 3. 12 times **2B:** 2, vs. APSU (3/10) 2, four times 2. at N. Kentucky (4/12/23) HR: 1. three times **RBI:** 4, vs. APSU (3/10) 6, at Georgia State (5/2/21)

4 • CARTER WRIGHT

5-10 • 200 • SR • Blairsville, GA • Iowa Western

- Hit a pinch-hit, go-ahead, two-run double in the 4th inning vs. Jax State (3/26) Has started five of the last 10 games since Mar. 10 and
- is 6-for-20 with 2 2B and five runs during the span
- Turned in multiple hits in back-to-back SEC games at Vanderbilt (3/17) and vs. Arkasas (3/22)

CAREER STATISTICS

YEAR	AVG	GP-GS	AB	R	н	2B	3B	HR	RBI	SB-A
2023	.226	20-7	31	3	7	0	0	0	7	0-0
2024	.286	8-5	21	5	6	2	0	0	2	1-1
TOTAL	.250	28-12	52	8	13	2	0	0	9	1-1

SEASON HIGHS AB: 5, vs. Arkansas (3/22) R: 2, at Vandy (3/17) H: 2. two times 2B: 1, two times

RBI: 2, vs. Jax State (3/26)

CAREER HIGHS 5, vs. Arkansas (3/22/24) 2, at Vandy (3/17/24) 2. three times 1, two times 2, three times

PITCHER PROFILES

46 • CHASE ALLSUP RHP

6-2 • 235 • JR • Dothan, AL • Dothan

- Leads the team with 32 Ks in 28.2 IP
- Matched a season high with 6.0 IP and turned in his
- second quality start vs. Arkansas (3/22) His 49 appearances are T-most among AU pitchers Rated by D1 Baseball as the No. 60 starting pitcher and by PG as the No. 82 junior entering the season

CAREER STATISTICS

C

YEAR	ERA	W-L	G/S	IP	н	R	ER	BB	K	BAA	
2022	3.38	1-0	23/0	29.1	24	15	11	17	36	.226	
2023	5.47	1-2	20/8	49.1	53	33	30	33	49	.273	
2024	6.59	1-1	6/6	28.2	34	24	21	9	32	.288	
TOTAL	5 20	3-3	49/14	107 1	111	72	62	59	117	266	

SEASON HIGHS CARFER HIGHS 7.0, vs. Missouri (5/19/23) IP: 6.0. two times H: 9, at Vandy (3/15) 6, vs. UConn (3/2/24) R: 7. at Vandy (3/15) 7. at Vandy (3/15/24) ER: 7. at Vandy (3/15) 7, at Vandy (3/15/24) K: 7, vs. APSU (3/8) 7, three times BB: 3. vs. Iowa (2/23) 4 two times PC: 97, vs. APSU (3/8) 101, vs. Missouri (5/19/23)

41 • JOHN ARMSTRONG

5-11 • 223 • JR • Marietta, GA • Harrison

- Struck out a season-high four batters in 2.1 IP vs. Ark
- Six of his eight appearances this season are scoreless His 49 appearances the last three seasons are tied with
- Allsup for the team most on the team

CAREER STATISTICS

YEAR	ERA	W-L	G/S	ΙP	Н	R	ER	BB	K	BAA
2022	4.26	1-0	19/0	19.0	20	13	9	11	21	.294
2023	5.40	6-2	22/1	36.2	38	27	22	20	34	.266
2024	1.84	0-1	8/0	14.2	9	4	3	6	18	.180
TOTAL	4.35	7-3	49/1	70.1	67	44	34	37	73	.257

SEASON HIGHS **CAREER HIGHS** IP: 3.0. vs. UConn (3/2) 3.1. two times **H:** 4, vs. APSU (3/8) 7, at Florida (4/1/23) R: 2, two times 7, at Florida (4/1/23) FR: 2 vs APSII (3/8) 4 two times 5, vs. Texas A&M (4/7/23) K: 4, vs. Arkansas (3/22) BB: 2, two times 4, vs. Vanderbilt (5/24/23) PC: 47 vs Arkansas (3/22) 65 vs Texas A&M (4/7/23)

25 • TANNER BAUMAN LHP

6-4 • 225 • SR • Jacksonville, FL • St. John's River

Turned in a pair of scoreless outings vs. Arkansas

- Matched a career high with 5 Ks in a season-high 2.1 scoreless IP vs. UConn (3/2)
- Eight of his team-high 10 outings this year are scoreless

BB

28 42

.260

CAREER STATISTICS **YEAR ERA W-L G/S IP H R ER**2023 5.77 4-1 22/3 53.0 53 35 34

2024	3.38	2-1	10/0	13.1	10	5	5	5	19	.200		
TOTAL	5.29	6-2	32/3	66.1	63	40	39	33	61	.248		
SEASO	N HIGH	IS							CA	REER H	IIGHS	
IP: 2.1,	vs. UCc	onn (3	/2)			4.1, vs. Texas A&M (4/6/23)						
H: 4, vs	. Virgir	nia (2/	(25)			7	7, vs.	South	easte	ern (3/1	0/23)	
R: 3, at	Vandy	(3/17)		6, vs. Texas A&M (4/6/23)							
ER: 3. a	t Vand	v (3/1	7)		6. vs. Texas A&M (4/6/23)							

K: 5, vs. UConn (3/2) 5, two times BB: 2. at Vandy (3/17) 3. three times PC: 53, at Vandy (3/17) 82, vs. Texas A&M (4/6/23)

33 • WILL CANNON RHP

6-1 • 201 • JR • Phenix City, AL • NW Florida State

- Turned in 3.0 scoreless IP in two appearances vs. Ark
- Earned his first save of the season in the series finale NCBWA Preseason Stopper of the Year Watch List
- T-4th in the SEC in games finished (15) and T-5th in

saves (5) in 2023 CAREER STATISTICS

YEAR	ERA	W-L	G/S	ΙP	Н	R	ER	BB	K	BAA
2023	4.41	3-2	23/3	49.0	54	27	24	28	44	.289
2024	4.09	0-0	8/0	11.0	11	5	5	4	16	.256
ΤΩΤΔΙ	4 35	3-7	31/3	EU U	65	32	29	32	60	283

SEASON HIGHS	CAREER HIGHS
IP: 2.0, three times	4.2, at Arkansas (3/19/23)
H: 4, at Vandy (3/17)	8, vs. Miss State (4/23/23)
R: 2, vs. lowa (2/23)	5, vs. Miss State (4/23/23)
ER: 2, vs. lowa (2/23)	5, vs. Miss State (4/23/23)
K: 3, two times	4, three times
BB: 2, vs. UConn (3/3)	3, three times
PC: 42, at Vandy (3/17)	77, at Florida (3/31/23)

23 • P. CARLSON

6-1 • 188 • JR • Mobile, Ala. • Faith Academy

- Earned a win in back-to-back appearances last week Retired all six batters and matched a career high with 4 Ks vs. South Alabama (3/19)
- Six of his seven appearances have been scoreless
- Holding opponents to a team-best .143 avg. against

LAREE	LAREER STATISTICS													
YEAR	ERA	W-L	G/S	ΙP	Н	R	ER	BB	K	BAA				
2022	8.59	1-1	5/0	7.1	8	7	7	3	10	.267				
2023	4.50	1-1	15/0	16.0	17	10	8	16	20	.266				
2024	0.90	2-0	7/0	10.0	5	1	1	3	11	.143				
TOTAL	4.32	4-2	27/0	33.1	30	18	16	22	41	.233				

SEASON HIGHS **CAREER HIGHS** IP: 2.0, two times 3.1, vs. Troy (4/25/23) H: 3. vs. Arkansas (3/23) 3. four times R: 1, vs. Arkansas (3/23) 3, two times ER: 1, vs. Arkansas (3/23) 3, vs. MTSU (3/13/22) K: 4, vs. S. Alabama (3/19) 4, two times BB: 1, three times 3, vs. Troy (4/25/23) PC: 42, at Vandy (3/15) 59, vs. Troy (4/25/23)

54 • K. COPELAND

6-2 • 181 • R-SR • Mobile, AL • Pensacola State

- Made his season debut Sunday vs. APSU (3/10)
- Earned a win in decisive games against No. 1 LSU and No. 2 South Carolina last season

CAREER	STAT	ISTI	cs

RHP

YEAR	ERA	W-L	G/S	IΡ	н	R	ER	BB	K	BAA
2022	4.20	3-0	9/2	15.0	20	11	7	8	19	.328
2023	7.52	4-2	17/6	40.2	60	36	34	12	39	.349
2024	18.00	0-0	1/0	1.0	2	2	2	2	3	.400
TOTAL	6.83	7-2	27/8	56.2	82	49	43	22	61	.345

SEASON HIGHS CAREER HIGHS IP: 1.0, vs. APSU (3/10) **H:** 2, vs. APSU (3/10) 5.1, vs. Missouri (5/19/23) 8, vs. Alabama (5/25/23)

5, vs. Georgia Tech (3/14/23) R: 2, vs. APSU (3/10) 5, vs. Georgia Tech (3/14/23) 8, vs. Kennesaw State (4/20/22) ER: 2, vs. APSU (3/10) K: 3, vs. APSU (3/10) BB: 2, vs. APSU (3/10) 3, at UAB (4/4/23) PC: 29, vs. APSU (3/10) 91, vs. Missouri (5/19/23)

77 • Z. CROTCHFELT LHP

6-3 • 215 • SO • Jackson, N.J. • Jackson Memorial

- Made his first appearance since Mar. 15 vs. Jax State and turned in a scoreless 7th with 2 Ks
- Rated by Perfect Game as the No. 49 sophomore entering the season

CAREER STATISTICS

YEAR	ERA	W-L	G/S	IP	н	R	ER	BB	K	BAA
2023	5.62	1-2	17/6	41.2	41	32	26	25	45	.253
2024	5.79	0-0	5/0	4.2	7	4	3	6	7	.333
TOTAL	5.63	1-2	22/6	46.1	48	36	29	31	52	.262

SEASON HIGHS **CAREER HIGHS** IP: 1.1, two times 5.0, vs. Southeastern (3/11/23) H: 3, vs. WSU (2/24) 6, vs. Georgia (3/25/23) R: 2, two times 6, at Arkansas (3/18/23) 4, three times ER: 2, vs. WSU (2/24) K: 3, vs. WSU (2/24) 5, two times 4. vs. Miss State (4/23/23) BB: 2, vs. WSU (2/24)

PC: 49, vs. WSU (2/24) 82, vs. Southeastern (3/11/23) 45 • J. GONZALEZ RHP

6-4 • 233 • R-JR • Humacao, PR • Leadership Christian

- Returned to the rotation the first two weekends of SEC play after missing a start vs. Austin Peay
- Earned a win in each of his first two starts of the season and in three straight dating back to 2023
- Rated by D1 Baseball as the No. 80 starting pitcher and by PG as the No. 7 senior entering the season

CAF	REE	R 51	ΓΑΤΙ	ST	CS
VE	'n	ED	۸ ۱	A/ I	-

YEAR	ERA	W-L	G/S	IP	н	R	ER	BB	K	BAA
2021	6.17	2-3	21/5	42.1	51	30	29	10	30	.293
2022	3.22	7-4	15/14	78.1	83	30	28	15	54	.276
2023	0.00	1-0	1/1	5.0	2	0	0	0	1	.125
2024	7.56	2-1	5/5	16.2	21	17	14	11	7	.304
TOTAL	4.49	12-8	42/25	142.1	157	77	71	36	92	.280

SEASON HIGHS IP: 5.0. vs. EKU (2/17) H: 8, at Vandy (3/17) R: 6, vs. UConn (3/2) **ER:** 6, vs. UConn (3/2) K: 3, vs. Arkansas (3/23)

BB: 3. two times

PC: 73, at Vandy (3/17)

CAREER HIGHS 9.0. vs. Vanderbilt (4/10/22) 9, two times 9, vs. Mississippi State (4/11/21) 9, vs. Mississippi State (4/11/21) 8, two times 5. at Arkansas (4/3/21) 110, at Mississippi State (4/16/22)





R ER BB



32 • GRIFFIN GRAVES LHP

5-10 • 184 • FR • Jackson, TN • Trinity Christian

- Earned the win and pitched 2.0 scoreless innings in his
- collegiate debut vs. UAB (2/20) Struck out a pair of batters in 0.2 IP vs. Air Force (3/6)

IP H

CAREER STATISTICS YEAR ERA W-L G/S

2024	3.00	1-0	3/0	3.0	4	2	1	3	4	.308			
SEASO	N HIGH	IS					CAREER HIGHS						
IP: 2.0	, vs. UA	B (2/2	0)				2.0, vs. UAB (2/20/24)						
H: 2, vs Air Forice (3/6) 2, vs. Air Force (3/6/24										rce (3/6/24)			
R: 2, v	s. Samf	ord (2,	(27)				2, vs. Samford (2/27/24)						
ER: 1, \	/s. Sam	ford (2	/27)				1, vs. Samford (2/27/24						
K: 2, tv	vo time	!S								2, two times			
BB: 2,	vs. Sam	ford (2/27)				2, vs. Samford (2/27/24)						
PC: 26	vs. UA	B (2/2	0)					26, v	s. UA	AB (2/20/24)			

29 • C. HERBERHOLZ

 RHP

5-11 • 195 • R-SR • Scottsboro, AL • Southern Union

- Is second on the team with 28 Ks in 19.1 IP
- Has made back-to-back midweek starts
- Struck out a career-high 7 in 4.0 IP vs. Jax State (3/26)
- Struck out the final six batters he faced and earned the 3.0-inning save in the series finale opening weekend
- Led Auburn with a 2.30 ERA in 10 appearances and five starts in SEC play last year

CAREER STATISTICS

YEAR ERA	W-L G/S	IP	Н	R	ER	BB	K	BAA
2020* 10.43	0-4 5/4	14.2	17	19	17	10	13	.288
2021* 13.50	0-0 1/0	0.2	0	1	1	1	1	.000
2023 4.18	1-3 17/8	47.1	51	26	22	22	41	.283
2024 5.12	1-1 7/3	19.1	22	12	11	5	28	.282
TOTAL 5.54	2-8 30/16	82.0	91	58	51	38	83	

SEASON HIGHS CAREER HIGHS IP: 4.0, vs. UConn (3/2) 5.0, two times **H:** 6, vs. UConn (3/2) 6, three times R: 3, vs. Jax State (3/26) 6, at N.C. State (2/23/20) 6, at N.C. State (2/23/20) ER: 3, vs. Jax State (3/26) **K:** 7, vs. Jax State (3/26) 7, vs. Jax State (3/26/24) BB: 2, vs. APSU (3/10) PC: 60, two times 92, at S. Carolina (4/29/23)

47 • C. KESHOCK RHP

6-5 • 224 • SO • Spanish Fort, Ala. • Spanish Fort

Turned in a clean 9th inning and ended the game vs. Samford (2/27) with a strikeout

R ER BB

IP H

2023 36.00 0-0 5/0 3.0 10 12 12

AREER STATISTICS YEAR ERA W-L G/S

2024 20.25	0-0	2/0	1.1		2	2		- 1	.555			
TOTAL 31.15	0-0	7/0	4.1	12	15	15	4	4	.480			
SEASON HIGH	1S							CA	REER H	IGHS		
IP: 1.0, vs. Sar	mford	(2/27)				1.1, at S. Carolina (4/30/23)						
H: 2, vs. APSU	J (3/9)					4, vs. Georgia (3/25/23)						
R: 3, vs. APSU	J (3/9)				7, vs. Georgia (3/25/23)							
ER: 3. vs. APS	U (3/9)					7. vs.	Geor	gia (3/2	25/23		

23) 1, four times K: 1. vs. Samford (2/27) BB: 2, vs. APSU (3/9) 2, vs. APSU (3/9/24) PC: 25. vs. APSU (3/9) 25, vs. APSU (3/9/24)

38 • CONNER McBRIDE

RHP

3 .526

6-1 • 205 • JR • San Diego, CA • St. John's River

- Made his first career SEC start vs. Arkansas (3/21) Made four midweek starts with three straight midweek
- wins all of 5.0 IP to start the season
- Earned his first win in an Auburn uniform vs. Samford 5.0 IP, 2 H, 1 R, 0 BB, 5 K (63 pitches/44 strikes)
- Allowed 2 R in 5.0 IP with 0 BB and 4 K vs. Air Force
- Allowed just one hit a solo HR in 5.0 IP vs. Troy

CAREER STATISTICS

YEAR	ERA	W-L	G/S	IP	Н	R	ER	BB	K	BAA
2024	2.38	3-1	5/5	22.2	16	6	6	6	19	.203
SEASO	N HIG	HS							CA	REER H

SEASON HIGHS	CAREER HIGHS
IP: 5.0, three times	5.0, three times
H: 7, vs. Air Forice (3/6)	7, vs. Air Force (3/6/24)
R: 2, vs. Air Forice (3/6)	2, vs. Air Forice (3/6/24)
ER: 2, vs. Air Forice (3/6)	2, vs. Air Forice (3/6/24)
K: 5, vs. Samford (2/27)	5, vs. Samford (2/27/24)
BB: 2, three times	2, three times
PC: 70, three times	70, three times

22 • HAYDEN MURPHY

6-3 • 191 • SO • Chula, GA • Tiftarea Academy

- Finished the run-rule victory vs. Wichita State (2/24) with a strikeout
- Finished the middle game vs. UConn with a scoreless IP

CAREER STATISTICS

YEAR	ERA	W-L	G/S	ΙP	н	R	ER	BB	K	BAA
2023	11.00	1-0	12/1	18.0	32	22	22	8	11	.386
2024	7.36	0-0	5/0	3.2	6	3	3	4	4	.400
TOTAL	10.38	1-0	17/1	21.2	38	25	25	12	15	.388

SEASON HIGHS **CAREER HIGHS** IP: 1.0, three times 3.1, vs. Samford (4/18/23) H: 2, two times 7, vs. Texas A&M (4/7/23) R: 2, at Vandy (3/15) 5, two times ER: 2, at Vandy (3/15) 5. two times K: 1, four times 2, five times **BB:** 2, vs. APSU (3/9) 2, three times 64, vs. Texas A&M (4/7/23) PC: 27. at Vandy (3/15)

24 • CARSON MYERS

LHP

- 6-2 204 JR Bowling Green, KY UAB
- Part of the starting rotation the first five weekends
- Turned in 1.2 IP in relief vs. Arkansas (3/23) Named SEC Co-Pitcher of the Week after throwing 6.0 scoreless innings with a career-high eight strikeouts
- opening weekend vs. EKU Second on the team in IP (17.2) and is T-3rd in Ks (13)
- Rated by D1 Baseball as the No. 129 transfer entering the season

CADEED STATISTICS

CULL										
YEAR	ERA	W-L	G/S	ΙP	Н	R	ER	BB	K	BAA
2022*	6.99	2-3	25/0	28.1	28	25	22	17	28	.259
2023*	3.52	3-5	14/13	71.2	60	30	28	34	70	.231
2024	4.84	1-2	6/5	22.1	23	12	12	12	16	.261
TOTAL	4 56	6-10	45/18	122 1	111	67	62	63	114	

SEASON HIGHS	CAREER HIGHS
IP: 6.0, vs. EKU (2/18)	8.0, at MTSU (5/14/23)
H: 7, vs. APSU (3/9)	10, at FIU (3/26/23)
R: 4, two times	7, vs. UTSA (4/30/23)
ER: 4, two times	7, vs. UTSA (4/30/23)
K: 8, vs. EKU (2/18)	8, vs. EKU (2/18/24)
BB: 4, vs. UConn (3/3)	5, at Charlotte (4/23/23)
PC: 82, vs. Virginia (2/25)	101, at Charlotte (4/23/23)

12 • DREW NELSON

LHP

5-11 • 206 • SO • Troy, AL • Pike Liberal Arts

- Made his season debut Sunday vs. APSU (3/10) 11 of his 18 appearances last year came vs SEC foes

CAREER STATISTICS

YEAR	ERA	W-L	G/S	IΡ	н	R	ER	BB	K	BAA
2023	6.34	3-3	18/5	32.2	26	24	23	20	32	.220
2024	0.00	0-0	1/0	0.2	1	0	0	1	1	.333
TOTAL	6.21	3-3	19/5	33.1	27	24	23	21	33	.223

SEASON HIGHS	CAREER HIGHS
IP: 0.2, vs. APSU (3/10)	7.0, vs. North Alabama (3/28/23)
H: 1, vs. APSU (3/10)	4, vs. USC (2/26/23)
R:	4, two times
ER:	4, two times
K: 1, vs. APSU (3/10)	7, vs. North Alabama (3/28/23)
BB: 1, vs. APSU (3/10)	3, four times
PC: 22, vs. APSU (3/10)	93, vs. North Alabama (3/28/23)

43 • ALEX PETROVIC RHP

6-5 • 232 • FR • Cypress, TX • Concordia Lutheran

- Struck out three batters in a scoreless IP vs. Jax State
- Turned in a season-high 3.0 IP with 4 Ks vs. USA (3/19) Allowed a HR to the first batter he faced but responded
- to retire the next eight batters on 24 pitches (19 strikes)

CAREER STATISTICS

YEAR	ERA	W-L	G/S	IP	Н	R	ER	BB	K	BAA
2024	1.80	0-0	3/0	5.0	5	2	1	2	9	.238

SEASON HIGHS	CAREER HIGHS
IP: 3.0, vs. S. Alabama (3/19)	3.0, vs. S. Alabama (3/19/24)
H: 2, vs. S. Alabama (3/19)	2, vs. S. Alabama (3/19/24)
R: 1, two times	1, two times
ER: 1, vs. S. Alabama (3/19)	1, vs. S. Alabama (3/19/24)
K: 4, vs. S. Alabama (3/19)	4, vs. S. Alabama (3/19/24)
BB: 1, vs. Austin Peay (3/9)	1, vs. Austin Peay (3/9/24)
PC: 37, vs. S. Alabama (3/19)	37, vs. S. Alabama (3/19/24)

40 · CAM TILLY

RHP

6-1 • 201 • FR • Newburgh, IN • Castle

- Earned a win in three straight outings from 2/23-3/10
- Struck out three batters in 2.0 scoreless IP and earned his first collegiate win in the comeback vs. lowa (2/23)
- Turned in a season-high 4.0 IP in the finale vs. UConn Pitched 2.2 scoreless IP in the opener vs. Arkansas (3/21)
- Rated by PG as the No. 74 incoming freshman
- Won gold with the USA Baseball U18 National Team at 2022 WBSC Baseball World Cup

CAREER STATISTICS

PC: 49, two times

RHP

YEAR	ERA	W-L	G/S	IP	Н	R	ER	BB	K	BAA
2024	6 14	3-N	7/0	14 2	13	10	10	5	11	237

SEASON HIGHS CAREER HIGHS IP: 4.0, vs. UConn (3/3) 4.0. vs. UConn (3/3/24) H: 6, at Vandy (3/16) R: 7, at Vandy (3/16) 6, at Vandy (3/16/24) 7, at Vandy (3/16/24) ER: 7. at Vandy (3/16) 7. at Vandy (3/16/24) **K:** 3, vs. lowa (2/23) **BB:** 3, at Vandy (3/16) 3, vs. Iowa (2/23/24) 3, at Vandy (3/16/24)

20 • DYLAN WATTS

49, two times **RHP**

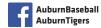
-2 • 187 • SO • Enumclaw, WA • Tacoma

- Has a 12-1 strikeout-to-walk ratio
- Turned in a scoreless 9th inning and earned his first career save vs. South Alabama (3/19)
- Turned in a 1-2-3 5th inning with 2 Ks vs. Jax State Turned in a 0.23 ERA in 14 app at Tacoma CC in 2023
- Named 2023 NWAC First Team All-Region

CAREER STATISTICS

YEAR ERA W-L G/S IP H 2024 3.48 0-0 7/0 10.1 14 **R ER** 7 4 BB BAA 1 12 .318 4

CAREER HIGHS SEASON HIGHS IP: 2.1, two times **H:** 6, vs. APSU (3/9) 2.1, two times 6, vs. APSU (3/9/24) R: 3, vs. APSU (3/9) 3, vs. APSU (3/9/24) ER: 2, at Vandy (3/16) K: 4, vs. APSU (3/9) 2, at Vandy (3/16/24) 4, vs. APSU (3/9/24) **BB:** 1, vs. UAB (2/20) 1, vs. UAB (2/20/24) PC: 45, vs. APSU (3/9) 45, vs. APSU (3/9/24)





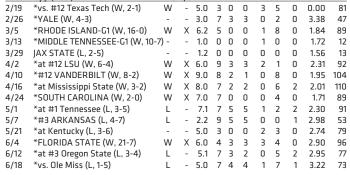
PITCHING CAREERS

	CHASE ALLSU	P'S AU	JBUF	RN A	PPE	AF	RAN	CES				
	- FRESHMAN YEAR										·	
<u>Date</u> 2/20	Opp (Res.) vs. Kansas State (W, 12-1)	DEC -	ŲS -	1.0	<u>н</u>	0	ER O	0 RR	3	HR 0	0.00	<u>NP</u> 14
2/25	YALE (W, 9-0)	-	-	1.0	0	0	0	2	2	0	0.00	25
3/2	UAB (W, 16-1)	-	-	1.0	0	0	0	1	2	0	0.00	20
3/9	vs. Tennessee Tech (W, 4-3)	- 7\	-	2.0	2	0	0	1	3	0	0.00	39
3/13 3/18	MIDDLE TENNESSEE-G1 (W, 10- #1 OLE MISS (W, 19-5)	-/) - -	-	1.1 1.1	3	1	0 2	1 2	3 2	0 1	0.00 2.35	35 49
3/26	at Texas A&M (L, 4-5 [11])	_	_	0.1	0	0	0	0	0	0	2.25	1
3/27	at Texas A&M (W, 13-9)	W	-	1.0	0	1	0	1	0	0	2.00	19
4/5	at UAB (W, 6-4)	S	-	2.1	2	1	1	0	2	1	2.38	34
4/12 4/19	SAMFORD (W, 4-1) ALABAMA STATE (W, 6-5 [10])	-	-	2.0	1 0	0	0	0 2	5 0	0	2.03 1.93	33 15
4/19	SOUTH CAROLINA (W, 6-3)	-	-	0.2	0	0	0	0	0	0	1.84	5
4/26	at Jax State (W, 8-4)	-	-	2.2	2	1	1	0	3	1	2.08	31
4/30	at #1 Tennessee (W, 8-6)	-	-	1.1	2	1	1	1	1	0	2.41	41
5/6	#3 ARKANSAS (L, 8-11)	-	-	1.2	1		0	1	0	0	2.21	21
5/8 5/14	#3 ARKANSAS (L, 4-7) ALABAMA (W, 6-4)	- S	-	0.2 2.0	1	1	1 0	2	0 2	0	2.57 2.35	22 21
5/17	at Samford (W, 8-4)	-	-	1.0	1	0	0	1	2	0	2.35	21
5/20	at Kentucky (W, 6-3)	-	_	1.0	1	1	1	0	1	1	2.52	14
5/21	at Kentucky (L, 3-6)	-	-	2.0	2	1	1	0	2	0	2.67	28
5/25	vs. Kentucky (L, 1-3)	-	-	1.0	0	0	0	0	3	0	2.57	20
6/12	at #3 Oregon State (L, 3-4)	-	-	0.2	1	1	1	1	0	0	2.83	11
6/21	vs. Arkansas (L, 1-11)	-	-	0.2	2	2	2	1	1	0	3.38	21
	- SOPHOMORE YEAR											
Date		DEC			<u>H</u>		ER			HR	ERA	NP 10
2/17 2/24	*INDIANA (W, 8-4) *USC (W, 5-3)	-	-	2.0 3.2	3 5	2	2 1	2	4	1 0	9.00 4.76	48 72
3/3	LIPSCOMB (W, 7-3)	- S	-	3.0	1	1	1	2	5	1	4.76	55
3/7	UAB (W, 4-1)	S	-	3.1	3	1	1	1	3	0	3.75	46
3/11	SOUTHEASTERN (L, 3-8)	-	-	1.0	4	2	2	0	2	0	4.85	23
3/14	GEORGIA TECH (W, 12-11 [12])	-	-	0.2	4	3	3	0	0	0	6.59	20
3/19	at #3 Arkansas (L, 0-5)	-	-	0.1	4	2	2	0 1	1	0	7.71	19
3/24 4/2	GEORGIA (W, 6-3) at #2 Florida (L, 8-17)	_	_	2.2	1	1	0	3	3	0	6.48 7.02	50 25
4/4	at UAB (L, 5-6)	-	_	1.0	1	0	0	0	1	0	6.62	13
4/7	TEXAS A&M (W, 10-9)	-	-	0.1	0	0	0	2	0	0	6.50	11
4/11	*at Georgia Tech (L, 8-12 [10])	-	-	3.0	5	6	6	4	3	2	8.14	74
4/16	at Alabama (L, 1-6)			0.1	1	0	0	1	0	0	8.02	12
4/22 4/30	MISS STATE (L, 10-11) at #2 South Carolina (L, 7-8)	-	-	2.0	3 1	3 1	3	2	4	1 0	8.49 7.62	49 64
5/5	*#1 LSU (L, 0-3)	L	_	4.0	3	2	2	2	1	1	7.20	72
5/12	*at Ole Miss (W, 16-4 [8])	-	-	2.1	4	3	2	1	1	0	7.24	52
5/19	*MISSOURI (W, 4-0)	W	Χ	7.0	3	0	0	2	7	0	5.95	101
5/24	*vs. Vanderbilt (L, 4-6)	L	-	5.0	3	3	3	4	2	0	5.89	81
2024	- JUNIOR YEAR											
Date	Opp (Res.)	DEC	QS									
	*EKU (W, 17-6 [7])	-	-								5.79	
2/23	*vs. #18 Iowa (W, 7-5) *UCONN (W, 8-1)	W	-	3.1 6.0	5 6	3 1	3 1	3 2	5 6	0 1	6.75	80 85
3/2 3/8	*AUSTIN PEAY (W, 7-6)	-	-	4.2	4		4	1	7	0	4.50 5.30	97
3/15	*at #8 Vanderbilt (L, 1-11)	L	-	4.0	9	7	7	2	4	1	7.15	90
3/22	*#1 ARKANSAS (L, 5-6)	-	Χ	6.0	5	4	3	1	5	1	6.59	87
	JOHN ARMSTRO	NC'S	A I I D	IIDN	۸D	DE	۸ D A	NCE				
2022 -	- FRESHMAN YEAR	INU 3 /	AUB	UKN	AP	PE	AKA	NCE	3			
Date		DEC	QS	ΙP	Н	R	ER	ВВ	50	HR	ERA	NP
2/18	vs. Oklahoma (L, 0-3)	-	-	1.0	0	0	0	0	1	0	0.00	8
2/19	vs. #12 Texas Tech (W, 2-1)	-	-	0.2	0	0	0	1	0	0	0.00	13
	YALE (W, 9-0)	-	-	0.2	0	0	0	0	2	0	0.00	9
2/25				0.2	1	0	0	0	1 2	0	0.00 0.00	12 16
2/26	YALE-G2 (L, 4-5 [10])	-		N 2	- 1	n			_	U	0.00	10
2/26 3/1	YALE-G2 (L, 4-5 [10]) ALABAMA STATE (W, 13-7)	-	-	0.2	1	0		0	1	0	0.00	5
2/26	YALE-G2 (L, 4-5 [10])	-		0.2 0.1 0.1	1 0	0 0 3	0	0 2	1 1	0	0.00	5 18
2/26 3/1 3/9 3/11 3/17	YALE-G2 (L, 4-5 [10]) ALABAMA STATE (W, 13-7) vs. Tennessee Tech (W, 4-3) MIDDLE TENNESSEE (L, 8-10) #1 OLE MISS (L, 6-13)	- - -	-	0.1 0.1 0.0	1 0 2	0 3 3	0 0 2	2 2	1 0	0	0.00 4.15	18 19
2/26 3/1 3/9 3/11 3/17 3/22	YALE-G2 (L, 4-5 [10]) ALABAMA STATE (W, 13-7) vs. Tennessee Tech (W, 4-3) MIDDLE TENNESSEE (L, 8-10) #1 OLE MISS (L, 6-13) vs. South Alabama (W, 13-12)	-	- - - -	0.1 0.1 0.0 0.1	1 0 2 0	0 3 3 0	0 0 2 0	2 2 0	1 0 0	0 0 0	0.00 4.15 3.86	18 19 4
2/26 3/1 3/9 3/11 3/17 3/22 3/29	YALE-G2 (L, 4-5 [10]) ALABAMA STATE (W, 13-7) vs. Tennessee Tech (W, 4-3) MIDDLE TENNESSEE (L, 8-10) #1 OLE MISS (L, 6-13) vs. South Alabama (W, 13-12) JAX STATE (L, 2-5)	- - - -	-	0.1 0.1 0.0 0.1 1.1	1 0 2 0 1	0 3 3 0 0	0 0 2 0 0	2 2 0 1	1 0 0 0	0 0 0 0	0.00 4.15 3.86 3.00	18 19 4 26
2/26 3/1 3/9 3/11 3/17 3/22 3/29 5/8	YALE-G2 (L, 4-5 [10]) ALABAMA STATE (W, 13-7) vs. Tennessee Tech (W, 4-3) MIDDLE TENNESSEE (L, 8-10) #1 OLE MISS (L, 6-13) vs. South Alabama (W, 13-12) JAX STATE (L, 2-5) #3 ARKANSAS (L, 4-7)	- - - - -	-	0.1 0.0 0.0 0.1 1.1 2.2	1 0 2 0 1	0 3 3 0 0	0 0 2 0 0	2 2 0 1	1 0 0 0 4	0 0 0 0	0.00 4.15 3.86 3.00 2.08	18 19 4 26 40
2/26 3/1 3/9 3/11 3/17 3/22 3/29 5/8 5/13	YALE-G2 (L, 4-5 [10]) ALABAMA STATE (W, 13-7) vs. Tennessee Tech (W, 4-3) MIDDLE TENNESSEE (L, 8-10) #1 OLE MISS (L, 6-13) vs. South Alabama (W, 13-12) JAX STATE (L, 2-5) #3 ARKANSAS (L, 4-7) ALABAMA (W, 3-2)	- - - -	-	0.1 0.0 0.1 1.1 2.2 2.2	1 0 2 0 1	0 3 0 0 0	0 0 2 0 0	2 2 0 1	1 0 0 0	0 0 0 0	0.00 4.15 3.86 3.00 2.08 1.59	18 19 4 26 40 29
2/26 3/1 3/9 3/11 3/17 3/22 3/29 5/8	YALE-G2 (L, 4-5 [10]) ALABAMA STATE (W, 13-7) vs. Tennessee Tech (W, 4-3) MIDDLE TENNESSEE (L, 8-10) #1 OLE MISS (L, 6-13) vs. South Alabama (W, 13-12) JAX STATE (L, 2-5) #3 ARKANSAS (L, 4-7)	- - - - - - W	-	0.1 0.0 0.0 0.1 1.1 2.2	1 0 2 0 1 0	0 3 3 0 0	0 0 2 0 0 0	2 2 0 1 1	1 0 0 0 4 3	0 0 0 0 0	0.00 4.15 3.86 3.00 2.08	18 19 4 26 40
2/26 3/1 3/9 3/11 3/17 3/22 3/29 5/8 5/13 5/17	YALE-G2 (L, 4-5 [10]) ALABAMA STATE (W, 13-7) vs. Tennessee Tech (W, 4-3) MIDDLE TENNESSEE (L, 8-10) #1 OLE MISS (L, 6-13) vs. South Alabama (W, 13-12) JAX STATE (L, 2-5) #3 ARKANSAS (L, 4-7) ALABAMA (W, 3-2) at Samford (W, 8-4)	- - - - - - W		0.1 0.0 0.1 1.1 2.2 2.2 2.1	1 0 2 0 1 0 1	0 3 0 0 0 0	0 0 2 0 0 0	2 2 0 1 1 0	1 0 0 0 4 3	0 0 0 0 0	0.00 4.15 3.86 3.00 2.08 1.59 1.32	18 19 4 26 40 29 29
2/26 3/1 3/9 3/11 3/17 3/22 3/29 5/8 5/13 5/17 5/20 5/21 6/4	YALE-G2 (L, 4-5 [10]) ALABAMA STATE (W, 13-7) vs. Tennessee Tech (W, 4-3) MIDDLE TENNESSEE (L, 8-10) #1 OLE MISS (L, 6-13) vs. South Alabama (W, 13-12) JAX STATE (L, 2-5) #3 ARKANSAS (L, 4-7) ALABAMA (W, 3-2) at Samford (W, 8-4) at Kentucky (L, 1-5) at Kentucky (L, 3-6) FLORIDA STATE (W, 21-7)	- - - - - W - -		0.1 0.0 0.1 1.1 2.2 2.2 2.1 0.2 0.0 2.0	1 0 2 0 1 0 1 1 1 3 3	0 3 3 0 0 0 0 0 0 2 1	0 0 2 0 0 0 0 0 0	2 0 1 1 0 0 1 1	1 0 0 4 3 3 2 0	0 0 0 0 0 0 0 0 0	0.00 4.15 3.86 3.00 2.08 1.59 1.32 1.26 2.51 2.76	18 19 4 26 40 29 29 10 11 24
2/26 3/1 3/9 3/11 3/17 3/22 3/29 5/8 5/13 5/17 5/20 5/21 6/4 6/11	YALE-G2 (L, 4-5 [10]) ALABAMA STATE (W, 13-7) vs. Tennessee Tech (W, 4-3) MIDDLE TENNESSEE (L, 8-10) #1 OLE MISS (L, 6-13) vs. South Alabama (W, 13-12) JAX STATE (L, 2-5) #3 ARKANSAS (L, 4-7) ALABAMA (W, 3-2) at Samford (W, 8-4) at Kentucky (L, 1-5) at Kentucky (L, 1-5) at Kentucky (L, 2-7) at #3 Oregon State (W, 7-5)	- - - - - - W - - -		0.1 0.0 0.1 1.1 2.2 2.2 2.1 0.2 0.0 2.0 1.0	1 0 2 0 1 0 1 1 1 3 0	0 3 3 0 0 0 0 0 0 2 1	0 0 2 0 0 0 0 0 0 2 1	2 0 1 1 0 0 1 1 1	1 0 0 4 3 2 0 0		0.00 4.15 3.86 3.00 2.08 1.59 1.32 1.26 2.51 2.76 2.60	18 19 4 26 40 29 29 10 11 24
2/26 3/1 3/9 3/11 3/17 3/22 3/29 5/8 5/13 5/17 5/20 5/21 6/4	YALE-G2 (L, 4-5 [10]) ALABAMA STATE (W, 13-7) vs. Tennessee Tech (W, 4-3) MIDDLE TENNESSEE (L, 8-10) #1 OLE MISS (L, 6-13) vs. South Alabama (W, 13-12) JAX STATE (L, 2-5) #3 ARKANSAS (L, 4-7) ALABAMA (W, 3-2) at Samford (W, 8-4) at Kentucky (L, 1-5) at Kentucky (L, 3-6) FLORIDA STATE (W, 21-7)	- - - - - W - -		0.1 0.0 0.1 1.1 2.2 2.2 2.1 0.2 0.0 2.0	1 0 2 0 1 0 1 1 1 3 3 0 2	0 3 3 0 0 0 0 0 0 2 1	0 0 2 0 0 0 0 0 0	2 0 1 1 0 0 1 1	1 0 0 4 3 3 2 0	0 0 0 0 0 0 0 0 0	0.00 4.15 3.86 3.00 2.08 1.59 1.32 1.26 2.51 2.76	18 19 4 26 40 29 29 10 11 24

					@ <i>[</i>	٩U	BU	RNI	BAS	SEB	ALL	A
	SOPHOMORE YEAR											
Date		DEC						BB			ERA	NP 40
2/17 2/21	INDIANA (W, 8-4) vs. North Alabama (W, 13-1)	_	-	3.1 1.1	0		0	1 0	3 2	0	0.00	48 18
2/24	USC (W. 5-3)	W	_	0.1	0	0	0	0	0	0	0.00	2
2/25	USC (W, 12-6)	W	-	1.2	1		3	3	1	0	4.05	34
3/3	LIPSCOMB (W, 7-3)	W	-	2.1	2	1	1	0	4	1	4.00	44
3/5	LIPSCOMB (W.4-3)	W	-	3.0	0	0	0	0	2	0	3.00	43
3/10	SOUTHEASTERN (W, 7-1)	S	-	3.1	0	0	0	1	1	0	2.35	46
3/14	GEORGIA TECH (W, 12-11 [12])	-	-	1.0	3	1	1	0	2	0	2.76	18
3/17 3/21	at #3 Arkansas (L, 2-7) vs. South Alabama (W, 6-5)	-	-	2.0	5	3	2	1	2	0 2	3.44 4.43	51 33
3/24	GEORGIA (W, 6-3)	W	-	2.2	5	0	0	1	0	0	3.91	39
4/1	*at #2 Florida (L, 5-12)	L	-	2.1	7	7	4	0	1	1	4.97	50
4/4	at UAB (L, 5-6)	-	-	0.0	1	0	0	0	0	0	4.97	2
4/7	TEXAS A&M (W, 10-9)	W	-	2.1	3	2	2	3	5	0	5.20	65
4/11	at Georgia Tech (L, 8-12 [10])	-	-	1.0	1	1	1	1	3	0	5.34	24
4/15	at Alabama (L, 2-4)	-	-	2.0	1		0	1	0	0	4.99	40
4/18 4/21	SAMFORD (W, 13-3 [8]) MISS STATE (W, 2-1)	S -	-	1.2	1	0	0 1	0 1	2	0	4.88 4.91	11 26
4/22	MISS STATE (W, 2-1) MISS STATE (L, 10-11)	L	-	0.1	1	2	2	0	0	1	5.40	7
5/6	#1 LSU (W, 8-6)	-	-	1.0	1	0	0	1	0	0	5.24	29
5/20	MISSOURI (W, 9-7)	-	-	0.1	1	0	0	1	0	0	5.19	10
5/24	vs. Vanderbilt (L, 4-6)	-	-	2.0	1	3	2	4	2	0	5.40	35
2024	- JUNIOR YEAR											
Date		DEC	QS	ΙP	Н	R	ER	ВВ	SO	HR	ERA	NP
2/17	EKU (W, 6-1)	-	-	1.2		0	0	2	2	0	0.00	28
2/23	vs. Iowa (W, 7-5)	-	-	2.2			0	0	2	0	0.00	33
2/25	vs. Virginia (L, 4-6)	- S	-	0.2			0	0	1	0	0.00	6
3/2 3/8	UCONN (W, 8-1) AUSTIN PEAY (W, 7-6)	-	-	3.0 2.2		0	0	1 0	2	0 1	0.00 1.69	37 39
3/12	vs. Troy (W, 8-2)	_	_	1.0		0	0	0	2	0	1.54	15
3/16	at #8 Vanderbilt (L, 5-13)	-	-	0.2		0	0	2	2	0	1.46	19
3/22	#1 ARKANSAS (L, 5-6)	L	-	2.1	3	2	1	1	4	1	1.84	47
	TANNER BAUM	ΔN'S 1	MIRI	IRN	ΔΡΙ	PF/	ΡΔ	NCF	5			
	JUNIOR YEAR											
	Opp (Res.)	DEC						BB			ERA	NP
2/17	INDIANA (W, 8-4)	W	-	2.2 3.2		2	1	1	3	0	3.38 4.26	52 52
2/24 3/3	USC (W, 5-3) *LIPSCOMB (W, 7-3)		-	3.2		1	1	1	5	1	3.60	73
3/10	*SOUTHEASTERN (W, 7-1)	_	_	4.0		1	1	1	3	0	3.21	75
3/14	GEORGIA TECH (W, 12-11 [12])	-	-	2.0		0	0	0	2	0	2.81	33
3/18	at #3 Arkansas (L, 3-9)	-	-	2.0	4	3	3	2	1	0	4.00	47
3/24	*GEORGIA (W, 6-3)	-	-	2.2		2	2	2	2	1	4.35	56
3/31	at #2 Florida (W, 10-1)	W	-	4.0		0	0	2	4	0	3.65	68
4/6 4/11	TEXAS A&M (L, 5-9) at Georgia Tech (L, 8-12 [10])	L -	-	4.1 0.0		6 0	6 0	3 1	4 0	2	4.97 4.97	82 5
4/14	at Alabama (W, 8-4)	_	_	1.2	2	4	4	3	2	0	5.87	56
4/16	at Alabama (L, 1-6)			1.2	2	2	2	0	1	0	6.12	29
4/21	MISS STATE (W, 2-1)	W	-	1.1	0	0	0	2	1	0	5.88	23
4/22	MISS STATE (L, 10-11)	-	-	0.1	0	2	2	2	0	0	6.35	12
4/28	at #2 South Carolina (W, 8-3)	-	-	3.0	4	1	1	1	2	0	6.08	49
4/30	at #2 South Carolina (L, 7-8)	-	-	0.1	1	1	1	0	0	1	6.27	14
5/5 5/12	vs. #1 LSU (L, 0-3) at Ole Miss (W,16-4 [8])	W	-	2.1 3.1	2	1	1 0	2	1 2	0	6.13 5.65	41 65
5/12	MISSOURI (W, 4-0)	-	-	2.0	0	0	0	0	0	0	5.40	26
5/20	MISSOURI (W, 9-7)	-	-	3.2	3	2	2	0	3	1	5.36	54
5/25	vs. Alabama (L, 4-7)	-	-	1.2	4	3	3	1	1	0	5.72	33
2024	- SENIOR YEAR											
Date	Opp (Res.)	DEC	QS	ΙP	Н	R	ER	ВВ	SO	HR	ERA	NP
2/16	EKU (W, 17-6 [7])	W	-	1.1		0	0	0	1	0	0.00	18
2/20	UAB (W, 7-2)	-	-	1.0	0	0	0	0	3	0	0.00	14
2/25	vs. #10 Virginia	-	-	2.0		2	2	0	1	0	4.15	26
3/2	UCONN (L, 4-8)	-	-	2.1		0	0	1	5	0	2.70	44
3/6	AIR FORCE (W, 8-4)	-	-	0.1		0	0	0	0	0	2.57	1
3/8 3/12	AUSTIN PEAY (W, 7-6) vs. Troy (W, 8-2)	W -	-	1.1 1.0	0		0	1 1	1 2	0	2.16 1.93	19 23
3/17	at #8 Vanderbilt (L, 6-9)	L	_	2.0	3	3	3	2	3	0	3.97	53
3/21	#1 ARKANSAS (L, 0-1)	-	-	1.1	1	0	0	0	1	0	3.55	24
3/22	#1 ARKANSAS (L, 5-6)	-	-	0.2	0		0	0	2	0	3.38	20
	VAUL L CANINO	WC A11					A B.I.					
2023 -	<u>WILL CANNOI</u> SOPHOMORE YEAR	Y'S AU	IBUF	KN AI	PPE	:AR	ANI	LES				
Date	Opp (Res.)	DEC	QS	ΙP	Н	R	ER	ВВ	SO	HR	ERA	NP
2/17	INDIANA (W, 8-4)	-	-	1.0			0	0	2	0	0.00	23
2/24	USC (W, 5-3)	S	-	1.1			0	1	1	0	0.00	26
2/25	USC (W, 12-6)	S	-	1.2			0	1	1	0	0.00	24
3/4	LIPSCOMB (W, 12-11)	W	-	2.0		1	1	2	2	0	1.50	36 4F
3/8	at Jacksonville State (W, 6-3)	S -	-	2.2 1.0		2	2	1	4	0	3.12	45 30
3/11 3/14	SOUTHEASTERN (L, 3-8) GEORGIA TECH (W, 12-11 [12])	-	-	2.1			1 0	1 0	3	1 0	3.72 3.00	30 41
3/19	at #3 Arkansas (L, 0-5)	-	-	4.2			0	2	4	0	2.16	58
3/23	GEORGIA (W, 7-6 [11])	W	-	3.0			1	2	3	0	2.29	50


A	2024 AUBURN BASEBA	LL G	iΑΜ	IE N	01	ΓE:	5					
3/31	*at #2 Florida (W, 10-1)	_	_	4.0	5	1	1	3	2	0	2.28	77
4/6	*TEXAS A&M (L, 5-9)	_	_	3.0		2	2	1	3	0	2.70	72
4/11	at Georgia Tech (L, 8-12 [10])	L	-	1.2	2	4	4	3	2	1	3.81	30
4/14	at Alabama (W, 8-4)	-	-	0.2	1	0	0	1	1	0	3.72	23
4/21	MISS STATE (W, 2-1)	S	-	1.0		0	0	1	0	0	3.60	15
4/23	MISS STATE (W, 12-11)	-	-	3.0		5 0	5 0	2	2	1 0	4.64 4.50	68
4/28 4/30	at #2 South Carolina (W, 8-3) *at #2 South Carolina (L, 7-8)	_	-	2.2	3	2	2	3	4	0	4.50	29 67
5/6	#1 LSU (W, 8-6)	S	-	3.0	2	2	2	2	3	1	4.76	63
5/12	at Ole Miss (W,8-2)	-	-	1.0	2	1	1	0	1	0	4.87	19
5/19	MISSOURI (W, 7-2)	-	-	1.0	0	0	0	0	1	0	4.75	14
5/20	MISSOURI (W, 9-7)	W	-	1.2	0	0	0	0	1	0	4.57	15
5/25	vs. Alabama (L, 4-7)	-	-	3.0	2	U	0	0	0	0	4.27	25
	JUNIOR YEAR	DEC	٥c	ID	ш	п	ED	DD	co	UП	ED A	ND
<u>Date</u> 2/17	Opp (Res.) EKU (W, 6-1)	DEC -	<u>-</u>	1.0		0	0	<u>BB</u>	30	<u>пк</u> 0	0.00	<u>NP</u> 28
2/23	vs. #18 Iowa (W, 7-5)	-	-	1.0	2	2	2	0	2	1	9.00	21
3/3	UCONN (W, 8-2)	-	-	1.0	1	0	0	2	1	0	6.00	29
3/6	AIR FORCE (W, 8-4)	-	-	1.0		1	1	0	2	0	6.75	21
3/12	vs. Troy (W, 8-2)	-	-	2.0		1	1	0	3	1	6.00	32
3/17 3/23	at #8 Vanderbilt (L, 6-9) #1 ARKANSAS (W, 8-6)	- S	-	2.0		1	0	0 1	2	0	5.63 4.09	42 26
	PARKER CARLSO	ON'S A	AUBI	JRN	ΔΡ	PE/	ΔRΔ	NCE	s			
	FRESHMAN YEAR	DEC							_	un	ED A	ND
2/23	Opp (Res.) TROY (W, 13-1)	DEC.	ŲS -	1.0	0	0	0	<u>BB</u> 0	1	<u>нк</u> 0	0.00	<u>NP</u> 8
2/26	YALE-G2 (L. 4-5 [10])	_	_	1.0		1	1	0	1	1	4.50	17
3/6	RHODE ISLAND (W, 14-1)	W	-	3.0	2	1	1	1	4	1	3.60	40
3/13	MIDDLE TENNESSEE-G1 (W, 10-	7) -	-	0.2		3	3	0	2	1	7.94	24
3/29	JAX STATE (L, 2-5)	L	-	1.2	1	2	2	2	2	0	8.59	34
	SOPHOMORE YEAR	DEC	٥٢	15		_			50		ED 4	ND
<u>Date</u> 2/19	Opp (Res.) INDIANA (L, 2-11)	DEC	- -	0.2	<u>н</u> 3	1 1	ER 1	0 BB	<u>50</u> 1	<u>нк</u> 0	ERA 13.50	<u>NP</u> 18
2/13	USC (T, 12-12)	-	-	0.2	0	0	0	0	1	0	9.00	6
3/1	FLORIDA A&M (W, 18-8)	-	-	1.0	2	3	1	2	3	0	9.00	27
3/5	LIPSCOMB (W.4-3)	-	-	0.1	0	0	0	1	1	0	7.71	10
3/10	SOUTHEASTERN (W, 7-1)	W	-	1.0	0	0	0	0	2	0	5.40	15
3/11	SOUTHEASTERN (L, 7-8)	-	-	0.2	1	0	0	1	0	0	4.50	18
3/17 3/25	at #3 Arkansas (L, 2-7) GEORGIA (L, 7-24 [8])	-	-	0.1 1.2	0	0	0	1	0	0	4.15 4.50	7 40
4/1	at #2 Florida (L, 5-12)	-	-	1.0	2	1	1	1	1	0	5.14	26
4/4	at UAB (L, 5-6)	-	-	1.1	1	0	0	0	2	0	4.32	27
4/7	TEXAS A&M (W, 10-9)	S	-	0.2	1	0	0	1	0	0	4.00	17
4/15	at Alabama (L, 2-4)	-	-	1.2	0	0	0	2	0	0	3.38	22
4/18 4/23	SAMFORD (W, 13-3 [8])	-	-	1.1 3.1	1	0	0	1	2	0	3.00	24 59
4/23	TROY (L, 7-8) at #2 South Carolina (L, 7-8)	L -	-	0.2	2	2	2	3 2	1	0	3.52 4.50	35
2024 -	JUNIOR YEAR											
Date	Opp (Res.)	DEC	QS	ΙP	Н	R	ER	ВВ	SO	HR	ERA	NP
2/27	SAMFORD (W, 12-3)	-	-	1.0	1	0	0	0	0	0	0.00	17
3/2	UCONN (L, 4-8)	-	-	1.0	0		0	1	1	0	0.00	20
3/6 3/9	AIR FORICE (W, 8-4) AUSTIN PEAY (L, 6-15)	-	-	1.0 1.1	0	0	0	0 1	1 1	0	0.00	15 22
3/15	at #8 Vanderbilt (L, 1-11)	-	-	2.0	1	0	0	1	3	0	0.00	42
3/19	vs. South Alabama (W, 2-1)	W	-	2.0	0	0	0	0	4	0	0.00	2
3/23	#1 ARKANSAS (W, 8-6)	W	-	1.2	3	1	1	0	1	0	0.90	24
202-	KONNER COPELA	ND'S	AUB	URN	ΑF	PE	AR/	ANCE	S			
	JUNIOR YEAR Opp (Res.)	DEC	QS	ΙP	Н	R	ER	ВВ	50	HR	ERA	NP
3/1	*ALABAMA STATE (W, 13-7)	-	-	2.1	5	1	0	2	1	0	0.00	52
4/1	at #12 LSU (L, 2-9)	-	-	0.1		0	0	0	0	0	0.00	1
4/15	at Mississippi State (L, 5-9)	-	-	0.1			0	0	1	0	0.00	3
4/20 4/26	*KENNESAW STATE (W, 14-1) at Jax State (W, 8-4)	W	-	4.0 1.1		0	0 2	1 1	8 1	0	0.00 2.16	68 25
4/26	at #1 Tennessee (W, 8-6)	W	-	2.0		1	1	0	2	1	2.16	25 41
5/6	#3 ARKANSAS (L, 8-11)	-	-	1.1			4	2	1	2	5.40	32
5/10	at Troy (W, 11-4)	-	-	0.2	1		0	0	1	0	5.11	12
6/3	SOUTHEASTERN (W, 19-7)	-	-	2.2	4	3	0	2	4	0	4.20	56
	SENIOR YEAR		. -			_						
<u>Date</u>		DEC				<u>R</u> 1	ER 1		<u>50</u>		2 4 5	<u>NP</u>
2/21 2/26	*vs. North Alabama (W, 13-1) USC (T, 12-12)	W	-	3.2			1 0	0	6 1	0	2.45 1.59	66 39
3/4	LIPSCOMB (W, 12-11)	-	-	0.2			4	0	0	1	7.11	20
3/8	*at Jacksonville State (W, 6-3)	-	-	5.0			0	1	6	0	3.97	65
3/14	GEORGIA TECH (W, 12-11 [12])	-	-	1.1	6	5	5	1	1	0	7.11	43
3/19	*at #3 Arkansas (L, 0-5)	L	-	2.2		3	3	1	2	1	7.63	48
3/25	GEORGIA (L, 7-24 [8])	-	-	1.0		3	3	1	1	0	8.82	24
4/2 4/4	at #2 Florida (L, 8-17) *at UAB (L, 5-6)	-	-	0.2		2	2	0	1 1	0	9.53 11.21	20 39
4/11	at Georgia Tech (L, 8-12 [10])	-	-	2.0		1	1	2	1	0	10.53	29
	AuburnBaseball											
	A . I The control											

4/23	MISS STATE (W, 12-11)	W	-	4.1		2	0	0	2	0	8.62	
4/29	at #2 South Carolina (W, 9-5)	W	-	4.0		2	2	0	4	1	8.04	
5/6	#1 LSU (W, 8-6)	-	-	0.2		2	2	1	2	0	8.48	2
5/12	at Ole Miss (W, 16-4 [8])	-	-	2.1		1	1	1	4	0	8.13	4
5/19	*MISSOURI (W, 7-2)	W	-	5.1	3	1	1	1	5	0	7.18	
5/25	*vs. Alabama (L, 4-7)	L	-	3.1	8	4	4	0	2	1	7.49	6
<u>2024 -</u> Date	- REDSHIRT SENIOR YEAR Opp (Res.)	DEC	ns	ΙP	н	D	FD	BB	sn	ΗД	ERA	Ν
3/10	AUSTIN PEAY (W, 24-5 [7])	-	-	1.0			2	2	3		18.00	- 2
	ZACH CROTCHFE	ELT'S	AUB	URN	ΑP	PE/	ARA	NCE	s			
<u>2023 -</u> Date	FRESHMAN YEAR Opp (Res.)	DEC	nc	ΙP	ш	D	ED	DD	c٥	uп	ERA	Ν
2/19	INDIANA (L, 2-11)	-	-	3.2		2	2	1	4	0	4.91	-
2/13	USC (T, 12-12)	_	_	3.2		4	4	2	3	0	7.36	
3/5	*LIPSCOMB (W.4-3)	_	_	4.0		2	2	3	4	1	6.35	
3/11	*SOUTHEASTERN (L, 3-8)	_	_	5.0		0	0	3	5	0	4.41	8
3/18	*at #3 Arkansas (L, 3-9)	L	_	4.0	5	6	3	1	5	1	4.87	8
3/25	*GEORGIA (L, 7-24 [8])	L	-	2.1	6	5	4	1	2	2	5.96	4
4/1	at #2 Florida (L, 5-12)	-	-	2.2	5	4	4	2	2	0	6.75	E
4/6	TEXAS A&M (L, 5-9)	-	-	1.0	1	1	1	1	1	1	6.84	
4/7	TEXAS A&M (L, 6-12)	-	-	2.0	2	1	0	2	1	0	6.35	:
4/15	at Alabama (L, 2-4)	-	-	3.0	2	0	0	1	4	0	5.74	:
4/18	*SAMFORD (W, 13-3 [8])	-	-	1.0	0	0	0	2	3	0	5.57	:
4/23	*MISS STATE (W, 12-11)	-	-	1.2	2	4	3	4	1	0	6.09	
5/6	#1 LSU (W, 8-6)	-	-	0.1	0	0	0	0	1	0	6.03	
5/13	at Ole Miss (W,13-5)	-	-	2.1	3	3	3	1	1	0	6.38	
5/19	MISSOURI (W, 7-2)	-	-	2.0	1	0	0	1	4	0	6.05	
5/23	vs. Missouri (W, 10-4)	S	-	2.1	1	0	0	0	4	0	5.71	
	SOPHMORE YEAR					_						
<u>Date</u>	• • • •	DEC		IP.			ER			HR	ERA	
2/17	EKU (W, 6-1)	-	-	1.1	2	0	0	0	2	0	0.0	
2/24	vs. Wichita State (W, 19-8 [7])	-	-	1.1		2	2	2	3		6.75	4
3/8	AUSTIN PEAY (W, 7-6)	-	-	0.1		0	0	1	0	0	6.00	
3/15	at #8 Vanderbilt (L, 1-11)	-	-	0.2 1.0		2	1 0	1 2	0	0	7.36 5.79	
3/26	JAX STATE (W, 13-3 [7])	-	-	1.0	U	U	U	2	2	U	5./5	
2021 -	<u>JOSEPH GONZAL</u> FRESHMAN YEAR	.EZ'S /	AUB	JRN	AP	PE/	ARA	NCE	<u>S</u>			
	Opp (Res.)	DEC	QS	ΙP	Н	R	ER	ВВ	SO	HR	ERA	١
2/20	PRESBYTERIAN (W, 6-1)	-	-	1.0	2	0	0	0	1	0	0.00	
2/24	ALABAMA A&M (W, 33-0)	-	-	1.0	0	0	0	0	2	0	0.00	
2/26	vs. #25 Oklahoma (L, 3-4 [10])	-	-	1.1	4	1	1	0	0	0	2.70	
3/9	*at UAB (W, 6-5)	-	-	5.0	1	1	1	0	7	0	2.16	-
3/14	LITTLE ROCK (L, 6-12)	-	-	0.2	2	1	1	0	0	0	3.00	
3/16	at Lipscomb (W, 9-7)	-	-	1.1	1	0	0	0	1	0	2.61	
3/19	at #4 Ole Miss (L, 0-1)	L	-	1.0	1	1	1	0	0	1	3.18	
3/27	*KENTUCKY (L, 4-6)	L	-	4.0	8	5	5	2	4	0	5.28	
4/3	*at #1 Arkansas (L, 5-6 [10])	-	-	5.0	2	2	2	5	1	0	4.87	
4/11	*#4 MISSISSIPPI STATE (L, 10-	19) L	-	0.2	7	9	9	1	9	0	8.57	4
4/17	*at Alabama (L, 9-10)	-	-	1.1	4	3	3	0	0	0	9.27	
4/21	JAX STATE (W, 8-7 [10])	-	-	3.1	3	0	0	0	3	0	8.06	
4/25	#10 FLORIDA (W, 10-8 [7])	W	-	2.2	3	2	2	1	0	0	7.94	
4/30	at #20 Georgia (W, 10-6 [14])	-	-	1.0	2	0	0	0	0	0	7.67	
5/1	at #20 Georgia (W, 9-7)	-	-	2.2	3	2	2	0	3	1	7.59	
5/7	LSU (L, 6-9)	-	-	3.1	3	1	1	0	4	0	7.13	
5/12	at Samford (L, 1-6)	-	-	1.0	0	0	0	1	1	0	6.94	
5/14	TEXAS A&M (W, 5-4)	-	-	1.0	0	0	0	0	0	0	6.75	
5/16	TEXAS A&M (W, 8-5)	W	-	3.2	3	2	1	0	3	0	6.37	4
5/22	at Missouri (L, 6-7)	-	-	1.0	2	0	0	0	0	0	6.21	
5/25	vs. #11 Ole Miss (L, 4-7)	-	-	0.1	0	0	0	0	0	0	6.17	
	SOPHOMORE YEAR		_		,	_						
Date 2/10	Opp (Res.)			IP E n							ERA	1
2/19	*vs. #12 Texas Tech (W, 2-1)	W	-	5.0	3	0	0	3	5	0	0.00	
2/26	*YALE (W, 4-3)	-	-	3.0	7	3	3	0	2	0	3.38	
3/5	*RHODE ISLAND-G1 (W, 16-0)	W	Х	6.2	5	0	0	1	8	0	1.84	
3/13	*MIDDLE TENNESSEE-G1 (W, 10	-7) -	-	1.0	0	0	0	1	0	0	1.72	
3/29	JAX STATE (L, 2-5)	-	-	1.2	0	0	0	0	0	0	1.56	
4/2	*at #12 LSU (W, 6-4)	W		6.0	9	3	3	2	1	0	2.31	. !
	*#12 VANDERBILT (W, 8-2)	W	Χ	9.0	8	2	1	0	8	0	1.95	10
4/10												
4/16	*at Mississippi State (W, 3-2)	W		8.0	7	2	2	0	6	2	2.01	
4/16 4/24	*at Mississippi State (W, 3-2) *SOUTH CAROLINA (W, 2-0)	W		7.0	7	0	0	0	4	0	1.71	
4/16 4/24 5/1	*at Mississippi State (W, 3-2) *SOUTH CAROLINA (W, 2-0) *at #1 Tennessee (L, 3-5)	W L	X -	7.0 7.1	7 7	0 5	0 5	0 1	4 2	0 2	1.71 2.30	1
4/16 4/24	*at Mississippi State (W, 3-2) *SOUTH CAROLINA (W, 2-0)	W	Χ	7.0	7	0	0	0	4	0	1.71	



2023 -	JUNIOR YEAR											
Date	Opp (Res.)	DEC	QS	ΙP	Н	R	ER	BB	50	HR	ERA	NP
2/18	*INDIANA (W, 6-1)	W	-	5.0	2	0	0	0	1	0	0.00	41





	- SENIOR YEAR	DEC C	۰۰ ۱۲			DD C		ED 4		1/18	SAMFORD (W, 13-3 [8])	W		3.1						0.05	41
<u>Date</u> 2/17	Opp (Res.) *EKU (W, 6-1)	DEC Q	•	<u>инк</u> 021			<u>) HR</u>	0.00		1/23 5/5	*TROY (L, 7-8) #1 LSU (L, 0-3)	-		2.0 1.0			0			11.57 0.90	57 11
	*vs. Wichita State (W, 19-8 [7])			021				3.00			at Ole Miss (W,13-5)	-					0			1.00	11
3/2	*UCONN (L, 4-8)			023 246		1 (30)/ 15	at the Miss (W,15-5)	-	-	U.Z		'	U	U	1 1	1.00	11
3/17	*at #8 Vanderbilt (L, 6-9)	_		183			0 0	2.70		n24 -	SOPHOMORE YEAR										
3/23	*#1 ARKANSAS (W, 8-6)							7.56			Opp (Res.)	DEC	กร	IP	H R	FR	BB	SO H	R	ERA	NP
3,23			5.					7.50	-		UAB (W, 7-2)	-	-		1 0					0.00	6
	GRIFFIN GRAV	/ES' AUB	JURN /	APPEA	RANC	ES					vs. Wichita State (W, 19-8 [7])	-	-	1.0						0.00	17
2024 -	- FRESHMAN YEAR								3	3/2	UCONN (L, 4-8)	-	-	1.0	2 0	0	0	1	0 (0.00	18
Date	Opp (Res.)	DEC Q	QS IP	HR	ER			ERA	<u>NP</u> 3	3/9	AUSTIN PEAY (L, 6-15)	-	-	0.1	0 1	1	2	0	0	3.37	14
	UAB (W, 7-2)			1 0				0.00	-	3/15	at #8 Vanderbilt (L, 1-11)	-	-	1.0	2 2	2	1	1	0	7.36	27
2/27	SAMFORD (W, 12-3)			1 2		2 (3.86	22												
3/6	AIR FORCE (W, 8-4)		- U.2	2 0	U	1 4	. 0	3.00	22	1024	JUNIOR YEAR	S' AU	BUR	N AP	PEAI	RAN	LES				
	CHRISTIAN HERBER	סיל וחשם	SALIBI	IDN AE	DEVI	VVICE	:c				Opp (Res.)	DEC	nc	ID	ц р	ED	BB	SO H	D	ERA	NP
2023 -	- REDSHIRT JUNIOR YEAR	KIIOLL J	AOD	JININ AL	LEA	MILL			-	2/18	*EKU (W, 9-1)	W	•	6.0			1			0.00	75
Date	Opp (Res.)	DEC Q	QS IF	HR	ER	BB SO) HR	ERA			*vs. #10 Virginia (L, 4-6)	L		4.1			3			1.74	82
2/19	INDIANA (L, 2-11)	-	- 1.	1 3 3	3	1 :	2 0	20.25	39 3	3/3	*UCONN (W, 8-2)	-	-	4.0	3 1	1	4	0	1	1.88	60
2/25	*USC (W, 12-6)		- 4.	0 5 3	2	1 4	1 1	8.44	68 3	3/9	*AUSTIN PEAY (L, 6-15)	L	- 3	3.0	7 4	4	0	3	2	3.63	56
3/4	*LIPSCOMB (W, 12-11)	-		0 6 4			2 2	9.72		3/16	*at #8 Vanderbilt (L, 5-13)	L		3.1			2			4.79	69
3/8	at Jacksonville State (W, 6-3)			1 1 1		0		9.35	-	3/23	#1 ARKANSAS (W, 8-6)	-	-	1.2	2 1	1	2	1	0 4	4.84	40
3/11	*SOUTHEASTERN (L, 7-8)	L ·		0 6 3			3 0	9.26	65		PREW MELCON										
3/18 3/23	at #3 Arkansas (L, 3-9) GEORGIA (W, 7-6 [11])			0 0 0 0 2 1			3 0	7.90 7.02	25 25 2	ככחנ	DREW NELSON FRESHMAN YEAR	'S AU	BUK	N AP	PEAI	KANU	<u>.E5</u>				
3/25	GEORGIA L. 7-24 [8])			021			2 0	6.75		Date	Opp (Res.)	DEC	nc	ID	ч Б	ED	BB	SO H	D	EDΛ	NP
4/1	at #2 Florida (L, 5-12)	-		0 2 2			3 0	6.10	_	2/19	*INDIANA (L, 2-11)		•	0.2			3			4.00	32
4/4	at UAB (L, 5-6)	L		142			1 0	6.26			USC (T, 12-12)	-		1.2						0.86	26
4/7	TEXAS A&M (W, 10-9)			1 2 2			1 1			3/11	SOUTHEASTERN (L, 7-8)	-		2.2			1			6.20	43
4/11	at Georgia Tech (L, 8-12 [10])		- 2.	0 0 0	0	1	1 0	5.93	32 3	3/17	at #3 Arkansas (L, 2-7)	-	-	1.2			1	5	0 1	12.15	30
4/16	*at Alabama (L, 1-6)	L ·		0 3 2			1 0	5.74		3/21	*vs. South Alabama (W, 6-5)	W		4.0			1			7.59	65
4/22	*MISS STATE (L, 10-11)			0 3 0			1 0	4.95		3/28	*NORTH ALABAMA (W, 14-1 [7])			7.0			1			5.09	93
4/29	at #2 South Carolina (W, 9-5)			0 3 1		4 6		4.69		1/2	at #2 Florida (L, 8-17)	L		1.0						6.27	29
5/7	*#1 LSU (W, 12-2 [8])	• • •		0 5 2 0 1 0		2 4		4.37 4.18		1/6 1/7	TEXAS ASM (L, 5-9)	-		0.2			0			6.05 5.40	9 39
5/13	*at Ole Miss (W, 13-5)		- 2.0	J 1 U	U	U	ı u	4.10		+// 1/15	TEXAS A&M (L, 6-12) *at Alabama (L, 2-4)	L		2.1 1.0						5.40 6.35	38
2024	- REDSHIRT SENIOR YEAR									1/18	SAMFORD (W, 13-3 [8])	-		1.2			0			5.92	23
	Opp (Res.)	DEC Q	QS IF	HR	ER	BB SO	HR	ERA			MISS STATE (L, 10-11)	-		1.0			2			6.39	19
2/18	EKU (W, 9-1)	- '	•	0 1 1				3.00			TROY (L, 7-8)	-		0.2			1			6.58	14
2/25	vs. #10 Virginia (L, 4-6)		- 2.	0 4 2	2	0 4	1 0	5.40	46 4	1/30	*at #2 South Carolina (L, 7-8)	-	-	0.0	1 1	1	0	0	0	6.92	3
3/2	UCONN (L, 4-8)	-		0 6 2		0 !				5/7	#1 LSU (W, 12-2 [8])	S		3.0			0			6.21	40
3/10	*AUSTIN PEAY (W, 24-5 [7])			2 2 2						5/13	at Ole Miss (W,13-5)	W		2.0			0			5.81	27
3/17	at #8 Vanderbilt (L, 6-9)			2 2 2			0 0	5.84			*MISSOURI (W, 9-7)	-		0.2			1			6.54	27
3/19 3/26	*vs. South Alabama (W, 2-1) *JAX STATE (W, 13-3 [7]			0 2 0		1 4		4.70 5.12	50 5 60	0/24	vs. Vanderbilt (L, 4-6)	-	-	1.0	2 U	U	0	1	0	6.34	19
3/20	JAX 31A12 (W, 13 3 [7]	• • •	4.0	, , ,	5	' '	'	3.12		ก24 -	SOPHOMORE YEAR										
	CAMERON KESHO	OCK'S A	UBUR	N APP	ARA	NCES					Opp (Res.)	DEC	QS	ΙP	H R	ER	ВВ	SO H	R	ERA	NP
2023 -	- FRESHMAN YEAR								3	3/10	AUSTIN PEAY (W, 24-5 [7])	-	-	0.2	1 0	0	1	1	0 (0.00	22
Date	Opp (Res.)	•	•					ERA													
2 /4	FLORIDA A&M (W, 18-8)	-		0 2 4		1 (0 0		10 8 2	0024	ALEX PETROVIO FRESHMAN YEAR	.′S AU	BUR	N AP	PEA	RAN	LES				
3/1				n 1 n	0	0	1 0	99.00	0 2												ND
3/11	SOUTHEASTERN (L, 7-8)			0 1 0 n 4 7				36.00	18 n			DEC	ns	ID	н р	FD	BB 1	SO H	D		
3/11 3/25	GEORGIA (L, 7-24 [8])		- 0.0	0 4 7	7	1 (0	36.00 99.00		Date	Opp (Res.)	DEC -									
3/11 3/25 4/30		-	- 0.0 - 1.1	0 4 7 1 2 0	7 0	1 0	0	36.00	19 3	Date B/9		-	-	1.0	1 1	0	1	2	0 (0.00 2.25	
3/11 3/25 4/30	GEORGIA (L, 7-24 [8]) at #2 South Carolina (L, 7-8)	-	- 0.0 - 1.1	0 4 7 1 2 0	7 0	1 0	0	36.00 99.00 42.43	19 3 13 3	Date 8/9 8/19	Opp (Res.) AUSTIN PEAY (L, 6-15)	-	-	1.0 3.0	1 1 1 1	0 1	1	2 4	0 (1	0.00	37
3/11 3/25 4/30 5/20	GEORGIA (L, 7-24 [8]) at #2 South Carolina (L, 7-8) MISSOURI (W, 9-7) - SOPHMORE YEAR		- 0.0 - 1.7 - 0.2	0 4 7 1 2 0 2 1 1	7 0 1	1 0	0 0 0 0 0 0 0 0 0 0 0 0 0 0 0 0 0 0 0 0	36.00 99.00 42.43 36.00	19 3 13 3 3	Date 8/9 8/19	Opp (Res.) AUSTIN PEAY (L, 6-15) vs. South Alabama (W, 2-1) JAX STATE (W, 13-3 [7]	- - -	-	1.0 3.0 1.0	1 1 1 1 2 0	0 1 0	1 0 1	2 4	0 (1	0.00 2.25	37
3/11 3/25 4/30 5/20 2024 Date	GEORGIA (L, 7-24 [8]) at #2 South Carolina (L, 7-8) MISSOURI (W, 9-7) - SOPHMORE YEAR Opp (Res.)	- ·	- 0.1 - 1.7 - 0.7	0 4 7 1 2 0 2 1 1	7 0 1	1 (0 ° 0 ° 0 ° 0 ° 0 ° 0 ° 0 ° 0 ° 0 ° 0) 0 0 0	36.00 99.00 42.43 36.00	19 3 13 3 3 NP	Date 8/9 8/19 8/26	Opp (Res.) AUSTIN PEAY (L, 6-15) vs. South Alabama (W, 2-1) JAX STATE (W, 13-3 [7]	- - -	-	1.0 3.0 1.0	1 1 1 1 2 0	0 1 0	1 0 1	2 4	0 (1	0.00 2.25	37
3/11 3/25 4/30 5/20 2024 Date 2/27	GEORGIA (L, 7-24 [8]) at #2 South Carolina (L, 7-8) MISSOURI (W, 9-7) - SOPHMORE YEAR Opp (Res.) SAMFORD (W, 12-3)	- ·	- 0.0 - 1.7 - 0.2 QS IF - 1.0	0 4 7 1 2 0 2 1 1 2 H R 0 0 0	7 0 1 ER 0	1 (0 0 0 0 0 0 0 0 0 0 0 0 0 0 0 0 0 0 0) 0 0 0 0 HR	36.00 99.00 42.43 36.00 ERA 0.00	19 3 13 3 3 NP 12 2	Date 3/9 3/19 3/26 2024 -	Opp (Res.) AUSTIN PEAY (L, 6-15) vs. South Alabama (W, 2-1) JAX STATE (W, 13-3 [7] BEN SCHORR'S REDSHIRT JUNIOR YEAR	- - - S AUB	- - - URN	1.0 3.0 1.0	1 1 1 1 2 0	0 1 0	1 0 1 ES	2 4 3	0 (1 0	0.00 2.25 1.80	37 30
3/11 3/25 4/30 5/20 2024 Date	GEORGIA (L, 7-24 [8]) at #2 South Carolina (L, 7-8) MISSOURI (W, 9-7) - SOPHMORE YEAR Opp (Res.)	- ·	- 0.0 - 1.7 - 0.2 QS IF - 1.0	0 4 7 1 2 0 2 1 1 2 H R 0 0 0	7 0 1 ER 0	1 (0 0 0 0 0 0 0 0 0 0 0 0 0 0 0 0 0 0 0) 0 0 0 0 HR	36.00 99.00 42.43 36.00	19 3 13 3 3 NP 12 2 25 <u>D</u>	Date 3/9 3/19 3/26 2024 -	Opp (Res.) AUSTIN PEAY (L, 6-15) vs. South Alabama (W, 2-1) JAX STATE (W, 13-3 [7]	- - - S AUB	- - - URN QS	1.0 3.0 1.0 I APP	1 1 1 1 2 0 EAR	0 1 0 ANCI ER	1 0 1 ES	2 4 3 50 H	0 (1 0	0.00 2.25 1.80 ERA	37 30
3/11 3/25 4/30 5/20 2024 Date 2/27	GEORGIA (L, 7-24 [8]) at #2 South Carolina (L, 7-8) MISSOURI (W, 9-7) - SOPHMORE YEAR Opp (Res.) SAMFORD (W, 12-3)	DEC Q	- 0.1 - 1.7 - 0.7 QS IF - 1.0 - 0.	0 4 7 1 2 0 2 1 1 P H R 0 0 0 1 2 3	7 0 1 ER 0 3	1 C C C C C C C C C C C C C C C C C C C) 0 0 0 0 HR	36.00 99.00 42.43 36.00 ERA 0.00	19 3 13 3 3 NP 12 2 25 <u>D</u>	Date 3/9 3/19 3/26 2024 -	Opp (Res.) AUSTIN PEAY (L, 6-15) vs. South Alabama (W, 2-1) JAX STATE (W, 13-3 [7] BEN SCHORR'S REDSHIRT JUNIOR YEAR Opp (Res.)	- - - S AUB DEC	- - - URN QS	1.0 3.0 1.0 I APP	1 1 1 1 2 0 EAR	0 1 0 ANCI ER	1 0 1 ES	2 4 3 50 H	0 (1 0	0.00 2.25 1.80 ERA	37 30 NP
3/11 3/25 4/30 5/20 2024: Date 2/27 3/9	GEORGIA (L, 7-24 [8]) at #2 South Carolina (L, 7-8) MISSOURI (W, 9-7) - SOPHMORE YEAR Opp (Res.) SAMFORD (W, 12-3) AUSTIN PEAY (L, 6-15) KONNER KEPLING - FRESHMAN YEAR	DEC Q	- 0.0 - 1.7 - 0.3 - 1.0 - 1.0 - 0.	0 4 7 1 2 0 2 1 1 2 H R 0 0 0 1 2 3	7 0 1 ER 0 3	1 0 0 0 0 0 0 0 0 0 0 0 0 0 0 0 0 0 0 0) 0 0 0 0 HR	36.00 99.00 42.43 36.00 ERA 0.00 20.25	19 3 3 3 3 3 3 12 2 2 2 2 5 0 3 3	Date 3/9 3/19 3/26 2024 - Date 3/10	Opp (Res.) AUSTIN PEAY (L, 6-15) vs. South Alabama (W, 2-1) JAX STATE (W, 13-3 [7] BEN SCHORR'S REDSHIRT JUNIOR YEAR Opp (Res.) AUSTIN PEAY (W, 24-5 [7]) CAM TILLY'S	- - S AUB DEC	- - URN QS -	1.0 3.0 1.0 I APP IP 0.1	1 1 1 1 2 0 EAR H R	0 1 0 ANCI ER 0	1 0 1 ES BB:	2 4 3 50 H	0 (1 0	0.00 2.25 1.80 ERA	37 30 NP
3/11 3/25 4/30 5/20 2024: Date 2/27 3/9	GEORGIA (L, 7-24 [8]) at #2 South Carolina (L, 7-8) MISSOURI (W, 9-7) - SOPHMORE YEAR Opp (Res.) SAMFORD (W, 12-3) AUSTIN PEAY (L, 6-15) KONNER KEPLING Opp (Res.) Opp (Res.)	DEC Q	- 0.0 - 1.7 - 0.7 - 1.0 - 0. AUBUR	0 4 7 1 2 0 2 1 1 2 H R 0 0 0 1 2 3	7 0 1 ER 0 3 EARA	1 C O O O O O O O O O O O O O O O O O O	0 0 1 0 1 0 0 HR 1 0 0 0 HR	36.00 99.00 42.43 36.00 ERA 0.00 20.25	19 3 3 3 3 3 4 12 2 2 2 5 D 3 3 1 1 1 1 1 1 1 1 1 1 1 1 1 1 1 1 1	Date 3/9 3/19 3/26 2024 - Date 3/10	Opp (Res.) AUSTIN PEAY (L, 6-15) vs. South Alabama (W, 2-1) JAX STATE (W, 13-3 [7] BEN SCHORR'S REDSHIRT JUNIOR YEAR Opp (Res.) AUSTIN PEAY (W, 24-5 [7]) CAM TILLY'S FRESHMAN YEAR	- - S AUB DEC - AUBU	- - URN QS -	1.0 3.0 1.0 I APP IP 0.1	1 1 1 1 2 0 EAR H R O 0	0 1 0 ANCI ER 0	1 0 1 ES BB 5	2 4 3 <u>SO H</u> 1	0 (1 0 0 (0.00 2.25 1.80 ERA 0.00	37 30 <u>NP</u> 3
3/11 3/25 4/30 5/20 2024 Date 2/27 3/9 2024 Date 2/24	GEORGIA (L, 7-24 [8]) at #2 South Carolina (L, 7-8) MISSOURI (W, 9-7) - SOPHMORE YEAR Opp (Res.) SAMFORD (W, 12-3) AUSTIN PEAY (L, 6-15) KONNER KEPLING - FRESHMAN YEAR Opp (Res.) vs. Wichita State (W, 19-8 [7])	DEC Q	- 0.1 - 1.7 - 0.3 OS IF - 1.0 - 0. AUBUR OS IF - 0.	0 4 7 1 2 0 2 1 1 2 H R 0 0 0 1 2 3 NAPP	7 0 1 ER 0 3 EARA ER 3	1 0 0 0 0 0 0 0 0 0 0 0 0 0 0 0 0 0 0 0) 0 1 0 1 0 1 0 1 0 1 0 1 0	36.00 99.00 42.43 36.00 ERA 0.00 20.25	19 3 3 3 3 3 4 5 5 5 5 5 5 5 5 5 5 5 5 5 5	Date 3/9 3/19 3/26 2024 - Date 3/10	Opp (Res.) AUSTIN PEAY (L, 6-15) vs. South Alabama (W, 2-1) JAX STATE (W, 13-3 [7] BEN SCHORR'S REDSHIRT JUNIOR YEAR Opp (Res.) AUSTIN PEAY (W, 24-5 [7]) CAM TILLY'S FRESHMAN YEAR Opp (Res.)	S AUB DEC AUBU	- - URN QS - RN /	1.0 3.0 1.0 I APP IP 0.1 APPE	1 1 1 1 2 0 EAR H R O 0	0 1 0 ANCI ER 0 NCE	1 0 1 ES BB:	2 4 3 <u>SO H</u> 1	0 (1 0 R 0 (0.00 2.25 1.80 ERA 0.00	37 30 <u>NP</u> 3
3/11 3/25 4/30 5/20 2024: Date 2/27 3/9	GEORGIA (L, 7-24 [8]) at #2 South Carolina (L, 7-8) MISSOURI (W, 9-7) - SOPHMORE YEAR Opp (Res.) SAMFORD (W, 12-3) AUSTIN PEAY (L, 6-15) KONNER KEPLING - FRESHMAN YEAR Opp (Res.) vs. Wichita State (W, 19-8 [7])	DEC Q	- 0.1 - 1.7 - 0.3 OS IF - 1.0 - 0. AUBUR OS IF - 0.	0 4 7 1 2 0 2 1 1 2 H R 0 0 0 1 2 3 NAPP	7 0 1 ER 0 3 EARA ER 3	1 0 0 0 0 0 0 0 0 0 0 0 0 0 0 0 0 0 0 0) 0 1 0 1 0 1 0 1 0 1 0 1 0	36.00 99.00 42.43 36.00 ERA 0.00 20.25	19 3 3 3 NP 12 2 2 2 5 D 3 3 NP 19 33 2 2	Date 3/9 3/19 3/26 2024 - Date 3/10 2024 - Date 2/16	Opp (Res.) AUSTIN PEAY (L, 6-15) vs. South Alabama (W, 2-1) JAX STATE (W, 13-3 [7] BEN SCHORR'S REDSHIRT JUNIOR YEAR Opp (Res.) AUSTIN PEAY (W, 24-5 [7]) CAM TILLY'S FRESHMAN YEAR Opp (Res.) EKU (W, 17-6 [7])	S AUB DEC AUBU DEC -	- - - QS - RN /	1.0 3.0 1.0 1 APP 0.1 APPE 1.0	1 1 1 1 2 0 EAR 0 0 0 ARA H R 2 1	0 1 0 ANCI ER 0 NCE	1 0 1 1 ES BB 5 0 S BB 5 0	2 4 3 <u>SO H</u> 1	0 (1 0 (R 0 (ERA 9.00	37 30 NP 3
3/11 3/25 4/30 5/20 2024: Date 2/27 3/9 2024: Date 2/24	GEORGIA (L, 7-24 [8]) at #2 South Carolina (L, 7-8) MISSOURI (W, 9-7) - SOPHMORE YEAR Opp (Res.) SAMFORD (W, 12-3) AUSTIN PEAY (L, 6-15) - FRESHMAN YEAR Opp (Res.) vs. Wichita State (W, 19-8 [7]) AUSTIN PEAY (L, 6-15)	DEC Q	- 0.1 - 1.1 - 0.3 QS IF - 1.0 - 0. AUBUR QS IF - 0.	0 4 7 1 2 0 2 1 1 0 0 0 1 2 3 NAPP	7 0 1 ER 0 3 EARA ER 3 0	1 (0 0 0 0 0 0 0 0 0 0 0 0 0 0 0 0 0 0 0) 0 1 0 1 0 1 0 1 0 1 0 1 0	36.00 99.00 42.43 36.00 ERA 0.00 20.25	19 3 13 3 NP 12 2 25 D 3 NP 19 19 2 33 2 2	Date 3/9 3/19 3/26 2024 - Date 3/10 2024 - Date 2/16 2/20	Opp (Res.) AUSTIN PEAY (L, 6-15) vs. South Alabama (W, 2-1) JAX STATE (W, 13-3 [7] BEN SCHORR'S REDSHIRT JUNIOR YEAR Opp (Res.) AUSTIN PEAY (W, 24-5 [7]) CAM TILLY'S FRESHMAN YEAR Opp (Res.) EKU (W, 17-6 [7]) UAB (W, 7-2)	- - S AUB DEC - AUBU DEC - -		1.0 3.0 1.0 1 APP 1P 0.1 APPE 1P 1.0 1.0	1 1 1 1 1 2 0 0	0 1 0 ANCI ER 0 NCES ER 1 0	1 0 1 1 ES BB 5 0 0 0 0	2 4 3 <u>SO H</u> 1 0 1	0 (1 0 0) R 0 (ERA 0.00 2.25 1.80 ERA 0.00	37 30 NP 3 NP 10 7
3/11 3/25 4/30 5/20 2024 · Date 2/27 3/9 2024 · Date 2/24 3/9	GEORGIA (L, 7-24 [8]) at #2 South Carolina (L, 7-8) MISSOURI (W, 9-7) - SOPHMORE YEAR Opp (Res.) SAMFORD (W, 12-3) AUSTIN PEAY (L, 6-15) KONNER KEPLINI - FRESHMAN YEAR Opp (Res.) vs. Wichita State (W, 19-8 [7]) AUSTIN PEAY (L, 6-15)	DEC Q	- 0.1 - 1.1 - 0.3 QS IF - 1.0 - 0. AUBUR QS IF - 0.	0 4 7 1 2 0 2 1 1 0 0 0 1 2 3 NAPP	7 0 1 ER 0 3 EARA ER 3 0	1 (0 0 0 0 0 0 0 0 0 0 0 0 0 0 0 0 0 0 0) 0 1 0 1 0 1 0 1 0 1 0 1 0	36.00 99.00 42.43 36.00 ERA 0.00 20.25	19 3 13 3 NP 12 2 25 D 3 NP 19 D 33 2 2 2 2 2	Date 3/9 3/19 3/26 2024 - Date 3/10 2024 - Date 2/16 2/20 2/23	Opp (Res.) AUSTIN PEAY (L, 6-15) vs. South Alabama (W, 2-1) JAX STATE (W, 13-3 [7] BEN SCHORR'S REDSHIRT JUNIOR YEAR Opp (Res.) AUSTIN PEAY (W, 24-5 [7]) CAM TILLY'S FRESHMAN YEAR Opp (Res.) EKU (W, 17-6 [7]) UAB (W, 7-2) vs. #18 lowa (W, 7-5)	- - S AUB DEC - AUBU DEC - - W		1.0 3.0 1.0 1 APP 0.1 APPE 1.0 1.0 2.0	1 1 1 1 1 1 2 0 0	0 1 0 ANCI 0 NCE 1 0	1 0 1 1 ES 0 0 0 0 0 0	2 4 3 <u>SO H</u> 1 0 1 3	R O (ERA 0.00 2.25 1.80 ERA 0.00	37 30 NP 3 NP 10 7 29
3/11 3/25 4/30 5/20 2024: Date 2/27 3/9 2024: Date 2/24 3/9	GEORGIA (L, 7-24 [8]) at #2 South Carolina (L, 7-8) MISSOURI (W, 9-7) - SOPHMORE YEAR Opp (Res.) SAMFORD (W, 12-3) AUSTIN PEAY (L, 6-15) - FRESHMAN YEAR Opp (Res.) vs. Wichita State (W, 19-8 [7]) AUSTIN PEAY (L, 6-15)	DEC Q	- 0.1 - 1.1 - 0.2 QS IF - 1.0 - 0. AUBUR QS IF - 0 0.	0 4 7 1 2 0 2 1 1 2 H R 0 0 0 1 2 3 NAPP 2 H R 2 4 3 2 0 3	7 0 1 1 ER 0 3 EARA ER 3 0 ARAN	1 (0 0 0 0 0 0 0 0 0 0 0 0 0 0 0 0 0 0 0) 0 0 1 0 1 0 1 0 1 0 1 0 1 0 1 0 1 0 1	36.00 99.00 42.43 36.00 ERA 0.00 20.25	19 3 13 3 NP 12 2 25 D 3 NP 19 D 33 2 2 2 2 3	Date 3/9 3/19 3/26 2024 - Date 2/16 2/20 2/23 3/3	Opp (Res.) AUSTIN PEAY (L, 6-15) vs. South Alabama (W, 2-1) JAX STATE (W, 13-3 [7] BEN SCHORR'S REDSHIRT JUNIOR YEAR Opp (Res.) AUSTIN PEAY (W, 24-5 [7]) CAM TILLY'S FRESHMAN YEAR Opp (Res.) EKU (W, 17-6 [7]) UAB (W, 7-2)	DEC - W W		1.0 3.0 1.0 1 APP 1P 0.1 1.0 1.0 2.0 4.0	1 1 1 1 1 1 2 0 0	0 1 0 ANCI ER 0 NCES ER 1 0 0	1 0 1 1 EES BB 5 0 0 0 0 0 1 1	2 4 3 <u>SO H</u> 1 0 1 3	R O (ERA 0.00 2.25 1.80 ERA 0.00	37 30 NP 3 NP 10 7
3/11 3/25 4/30 5/20 2024 - Date 2/27 3/9 2024 - Date 2/24 3/9	GEORGIA (L, 7-24 [8]) at #2 South Carolina (L, 7-8) MISSOURI (W, 9-7) - SOPHMORE YEAR Opp (Res.) SAMFORD (W, 12-3) AUSTIN PEAY (L, 6-15) - KONNER KEPLINI - FRESHMAN YEAR Opp (Res.) vs. Wichita State (W, 19-8 [7]) AUSTIN PEAY (L, 6-15) - CONNER McBRIII - FRESHMAN YEAR	DEC Q	- 0.1 - 1.1 - 0.2 QS IF - 1.0 - 0. AUBUR QS IF - 0 0. JBURN QS IF	0 4 7 1 2 0 2 1 1 2 H R 0 0 0 1 2 3 3 N APP	7 0 1 1 ER 0 3 3 EARA ER 3 0 ER ER	1 C O O O O O O O O O O O O O O O O O O) 0 0 1 0 1 0 1 1 0 1 1 0 1 1 1 1 1 1 1	36.00 99.00 42.43 36.00 ERA 0.00 20.25	19 3 13 3 NP 12 2 25 D 3 NP 29 2 19 33 2 20 2 3 NP 3	3/9 3/9 3/19 3/26 2024 - Date 3/10 2024 - Date 2/16 2/16 2/20 3/3 3/3	Opp (Res.) AUSTIN PEAY (L, 6-15) vs. South Alabama (W, 2-1) JAX STATE (W, 13-3 [7] BEN SCHORR'S REDSHIRT JUNIOR YEAR Opp (Res.) AUSTIN PEAY (W, 24-5 [7]) CAM TILLY'S FRESHMAN YEAR Opp (Res.) EKU (W, 17-6 [7]) UAB (W, 7-2) vs. #18 lowa (W, 7-5) UCONN (W, 8-2) AUSTIN PEAY (W, 24-5 [7])	DEC - W W		1.0 3.0 1.0 1 APP 1P 0.1 1.0 1.0 2.0 4.0 2.1	1 1 1 1 1 2 0 EAR H R 0 0 0 ARA H R 2 1 0 0 0 1 0 0 1 0 0 1 1 0 1 1 1 1 1 1	0 1 0 ANCI ER 0 NCES 1 0 0 1 1	1 0 1 1 EES BB 5 0 0 0 0 1 0 0 0 0 1 0 0 0 0 0 0 0 0 0	2 4 3 50 H 1 50 H 0 1 3 2 1	R O (ERA 0.00 0.00 0.00 0.00 ERA 9.00 4.50 2.25 2.25	37 30 NP 3 NP 10 7 29 49
3/11 3/25 4/30 5/20 2024 - Date 2/27 3/9 2024 - Date 2/24 3/9	GEORGIA (L, 7-24 [8]) at #2 South Carolina (L, 7-8) MISSOURI (W, 9-7) - SOPHMORE YEAR Opp (Res.) SAMFORD (W, 12-3) AUSTIN PEAY (L, 6-15) KONNER KEPLING - FRESHMAN YEAR Opp (Res.) vs. Wichita State (W, 19-8 [7]) AUSTIN PEAY (L, 6-15) CONNER McBRII - FRESHMAN YEAR Opp (Res.)	DEC Q DEC Q DEC Q DEC Q DEC Q DEC Q W	- 0.0.3 - 1.0.3 - 1.0.3 - 1.0.3 - 1.0.3 - 0.0 - 0.0 - 0.0 - 0.0 - 0.0 - 0.0 - 0.0 - 0.0 - 0.0 - 0.0 - 0.0 - 0.0 - 0.0 - 0.0 - 0.0	0 4 7 1 2 0 2 1 1 2 H R 0 0 0 1 2 3 3 NAPP 2 H R 2 4 3 2 0 3 4 APPE 4 H R 2 2 1 0 2 1	7 0 1 1 ER 0 3 3 EARA ER 3 0 ER 1 1 1	1 C O O O O O O O O O O O O O O O O O O	0 0 0 1 0 0 1 0 0 0 0 0 0 0 0 0 0 0 0 0	36.00 99.00 42.43 36.00 ERA 0.00 20.25 ERA 40.50 20.25	19 3 13 3 NP 12 2 25 0 3 NP 19 0 33 2 2 2 2 3 NP 59 3 63 3	3/9 3/19 3/26 3/26 3/26 3/10 2/23 3/3 3/10 3/16 2/23 3/3 3/16	Opp (Res.) AUSTIN PEAY (L, 6-15) vs. South Alabama (W, 2-1) JAX STATE (W, 13-3 [7] BEN SCHORR'S REDSHIRT JUNIOR YEAR Opp (Res.) AUSTIN PEAY (W, 24-5 [7]) CAM TILLY'S FRESHMAN YEAR Opp (Res.) EKU (W, 17-6 [7]) UAB (W, 7-2) vs. #18 lowa (W, 7-5) UCONN (W, 8-2) AUSTIN PEAY (W, 24-5 [7])	DEC - W W W -	0S - - RN 4	1.0 3.0 1.0 1 APP 1 D.1 1.0 1.0 2.0 4.0 2.1 1.2	1 1 1 1 1 2 0 EAR H R 0 0 0 ARA H R 2 1 0 0 1 0 1 0 1 1 1 1 1 1 1 1 1 1 1 1	0 1 0 ANCI ER 0 NCE ER 1 0 0 1 1 7	1 0 1 1 ESS BB 5 0 0 0 0 1 0 3 3	2 4 3 50 H 1 50 H 0 1 3 2 1	R O (ERA 0.00 ERA 0.00 ERA 9.00 4.50 2.25 2.25 2.61 7.50	37 30 NP 3 NP 10 7 29 49 37
3/11 3/25 4/30 5/20 2024 Date 2/27 3/9 2024 Date 2/24 3/9 2024 Date 2/24 3/9	GEORGIA (L, 7-24 [8]) at #2 South Carolina (L, 7-8) MISSOURI (W, 9-7) - SOPHMORE YEAR Opp (Res.) SAMFORD (W, 12-3) AUSTIN PEAY (L, 6-15) KONNER KEPLING - FRESHMAN YEAR Opp (Res.) vs. Wichita State (W, 19-8 [7]) AUSTIN PEAY (L, 6-15) CONNER McBRIG - FRESHMAN YEAR Opp (Res.) *UAB (W, 7-2) *SAMFORD (W, 12-3) *AIR FORCE (W, 8-4)	DEC Q DEC Q DEC Q DEC Q DEC Q V W W	- 0.0.3 - 1.0.3 QS IFF - 0.0 QS IFF - 0.0 UBURN QS IFF - 0.0	0 4 7 1 2 0 2 1 1 2 H R 0 0 0 0 1 2 3 3 NAPP 2 H R 2 4 3 2 0 3 4 APPE 4 H R 2 2 1 0 2 1 0 7 2	7 0 1 1 ER 0 3 SEARA ER 3 0 ER 1 1 2	1 C O O O O O O O O O O O O O O O O O O	0 0 0 1 0 1 0 0 1 1 0 0 0 0 1 0 0 0 0 1 0 0 0 1 1 0 0 0 1 1 0 0 1	36.00 99.00 42.43 36.00 ERA 0.00 20.25 ERA 40.50 20.25	19 3 13 3 NP 12 2 25 D 3 NP 19 2 33 2 2 2 3 3 NP 3 59 3 63 70	3/9 3/19 3/26 3/26 3/26 3/10 2/23 3/3 3/10 3/16 2/23 3/3 3/16	Opp (Res.) AUSTIN PEAY (L, 6-15) vs. South Alabama (W, 2-1) JAX STATE (W, 13-3 [7] BEN SCHORR'S REDSHIRT JUNIOR YEAR Opp (Res.) AUSTIN PEAY (W, 24-5 [7]) CAM TILLY'S FRESHMAN YEAR Opp (Res.) EKU (W, 17-6 [7]) UAB (W, 7-2) vs. #18 lowa (W, 7-5) UCONN (W, 8-2) AUSTIN PEAY (W, 24-5 [7]) at #8 Vanderbilt (L, 5-13) #1 ARKANSAS (I, 0-1)	DEC - WWWW	OS	1.0 3.0 1.0 1.0 1.0 1.0 1.0 1.0 2.0 4.0 2.1 1.2 2.2	1 1 1 1 1 1 2 0 0	0 1 0 ANCI ER 0 NCE ER 1 0 0 1 1 7 0	1 0 1 1 ES BB 5 0 0 0 0 0 1 0 0 3 1 1	2 4 3 SO H 1 0 1 3 2 1 2	R O (ERA 0.00 ERA 0.00 ERA 9.00 4.50 2.25 2.25 2.61 7.50	37 30 NP 3 NP 10 7 29 49 37 49
3/11 3/25 4/30 5/20 2024 Date 2/27 3/9 2024 Date 2/24 3/9 2024 Date 2/20 2/27 3/6 3/12	GEORGIA (L, 7-24 [8]) at #2 South Carolina (L, 7-8) MISSOURI (W, 9-7) - SOPHMORE YEAR Opp (Res.) SAMFORD (W, 12-3) AUSTIN PEAY (L, 6-15) KONNER KEPLINI - FRESHMAN YEAR Opp (Res.) vs. Wichita State (W, 19-8 [7]) AUSTIN PEAY (L, 6-15) CONNER McBRII - FRESHMAN YEAR Opp (Res.) *UAB (W, 7-2) *SAMFORD (W, 12-3) *AIR FORCE (W, 8-4) *vs. Troy (W, 8-2)	DEC Q DEC Q DEC Q DEC Q W W W	- 0.1 - 1.1 - 0.3 - 1.1 - 0.3 - 1.1 - 0.3 - 1.1 - 0.3 - 1.1 - 0.3	0 4 7 7 1 2 0 0 1 1 2 0 0 0 0 0 0 0 0 0 0 0 0 0	7 0 1 1 ER 0 3 3 EARAM ER 1 1 2 1	1 C O O O O O O O O O O O O O O O O O O	0 0 0 1 0 1 0 1 1 0 0 1 1 0 0 0 1 0 0 1 1 0 0 1	36.00 99.00 42.43 36.00 ERA 0.00 20.25 ERA 40.50 20.25 ERA 2.45 2.08 2.63 2.41	19 3 13 3 NP 12 2 25 0 3 NP 19 2 33 2 2 2 3 3 NP 3 3 59 3 3 63 70 70	3/9 3/19 3/26 3/26 3/26 3/10 0024 - 0024 - 002	Opp (Res.) AUSTIN PEAY (L, 6-15) vs. South Alabama (W, 2-1) JAX STATE (W, 13-3 [7] BEN SCHORR'S REDSHIRT JUNIOR YEAR Opp (Res.) AUSTIN PEAY (W, 24-5 [7]) CAM TILLY'S FRESHMAN YEAR Opp (Res.) EKU (W, 17-6 [7]) UAB (W, 7-2) vs. #18 lowa (W, 7-5) UCONN (W, 8-2) AUSTIN PEAY (W, 24-5 [7]) at #8 Vanderbilt (L, 5-13) #1 ARKANSAS (I, 0-1)	DEC - WWWW	OS	1.0 3.0 1.0 1.0 1.0 1.0 1.0 1.0 2.0 4.0 2.1 1.2 2.2	1 1 1 1 1 1 2 0 0	0 1 0 ANCI ER 0 NCE ER 1 0 0 1 1 7 0	1 0 1 1 ES BB 5 0 0 0 0 0 1 0 0 3 1 1	2 4 3 SO H 1 0 1 3 2 1 2	R O (ERA 0.00 ERA 0.00 ERA 9.00 4.50 2.25 2.25 2.61 7.50	37 30 NP 3 NP 10 7 29 49 37 49
3/11 3/25 4/30 5/20 2024 Date 2/27 3/9 2024 Date 2/24 3/9 2024 Date 2/20 2/27 3/6 3/12	GEORGIA (L, 7-24 [8]) at #2 South Carolina (L, 7-8) MISSOURI (W, 9-7) - SOPHMORE YEAR Opp (Res.) SAMFORD (W, 12-3) AUSTIN PEAY (L, 6-15) KONNER KEPLING - FRESHMAN YEAR Opp (Res.) vs. Wichita State (W, 19-8 [7]) AUSTIN PEAY (L, 6-15) CONNER McBRIG - FRESHMAN YEAR Opp (Res.) *UAB (W, 7-2) *SAMFORD (W, 12-3) *AIR FORCE (W, 8-4)	DEC Q DEC Q DEC Q DEC Q W W W	- 0.1 - 1.1 - 0.3 - 1.1 - 0.3 - 1.1 - 0.3 - 1.1 - 0.3 - 1.1 - 0.3	0 4 7 7 1 2 0 0 1 1 2 0 0 0 0 0 0 0 0 0 0 0 0 0	7 0 1 1 ER 0 3 3 EARAM ER 1 1 2 1	1 C O O O O O O O O O O O O O O O O O O	0 0 0 1 0 1 0 1 1 0 0 1 1 0 0 0 1 0 0 1 1 0 0 1	36.00 99.00 42.43 36.00 ERA 0.00 20.25 ERA 40.50 20.25	19 3 13 3 3 NP 12 2 25 0 3 NP 19 2 33 2 2 3 NP 33 2 3 NP 33 3 70 70 70 2 2	2024 - Oate 2/10 2024 - Oate 2/10 2024 - Oate 2/16 2/20 2/23 3/3 3/3 3/3 3/3 3/3 3/3 3/3 3/3 3/	Opp (Res.) AUSTIN PEAY (L, 6-15) vs. South Alabama (W, 2-1) JAX STATE (W, 13-3 [7] BEN SCHORR'S REDSHIRT JUNIOR YEAR Opp (Res.) AUSTIN PEAY (W, 24-5 [7]) CAM TILLY'S FRESHMAN YEAR Opp (Res.) EKU (W, 17-6 [7]) UAB (W, 7-2) vs. #18 lowa (W, 7-5) UCONN (W, 8-2) AUSTIN PEAY (W, 24-5 [7]) at #8 Vanderbilt (L, 5-13) #1 ARKANSAS (I, 0-1) DYLAN WATTS	DEC	OS	1.0 3.0 1.0 1.0 1.0 1.0 1.0 1.0 2.0 4.0 2.1 1.2 2.2	1 1 1 1 1 1 2 0 0 0 0 0 0 0 0 0 0 0 0 0	0 1 0 ANCI ER 0 0 1 1 7 0	1 0 1 1 ES BB : 0 0 0 0 1 1 0 3 1 1 ES	2 4 3 SO H 0 1 1 3 2 1 2 2	R R O (ERA 0.00 2.25 1.80 ERA 0.00 4.50 2.25 2.25 2.61 7.50 6.14	37 30 NP 3 NP 10 7 29 49 37 49 45
3/11 3/25 4/30 5/20 2024 Date 2/27 3/9 2024 Date 2/24 3/9 2024 Date 2/20 2/27 3/6 3/12	GEORGIA (L, 7-24 [8]) at #2 South Carolina (L, 7-8) MISSOURI (W, 9-7) - SOPHMORE YEAR Opp (Res.) SAMFORD (W, 12-3) AUSTIN PEAY (L, 6-15) KONNER KEPLING - FRESHMAN YEAR Opp (Res.) vs. Wichita State (W, 19-8 [7]) AUSTIN PEAY (L, 6-15) CONNER McBRII - FRESHMAN YEAR Opp (Res.) *UAB (W, 7-2) *SAMFORD (W, 12-3) *AIR FORCE (W, 8-4) *vs. Troy (W, 8-2) *#1 ARKANSAS (L, 0-1)	DEC Q	- 0.1 - 1.1 - 0.3 - 1.2 - 1.0 - 1.0 - 1.0 - 0.0 - 1.0 - 0.0 - 0.0 - 0.0 - 0.0 - 0.0 - 1.0 - 0.0	0 4 7 1 2 0 0 1 1 2 0 0 1 1 2 0 0 1 1 2 0 0 0 0	7 0 1 ER 0 3 EARAA ER 1 1 2 1 1	1 C O O O O O O O O O O O O O O O O O O	0 0 0 1 0 1 0 1 1 0 0 1 1 0 0 0 1 0 0 1 1 0 0 1	36.00 99.00 42.43 36.00 ERA 0.00 20.25 ERA 40.50 20.25 ERA 2.45 2.08 2.63 2.41	19 3 13 3 NP 12 2 25 D 3 NP 19 3 32 2 23 2 24 3 38 NP 33 3 NP 33 3 70 70 70 2 D	2024 - Oate 2/10 2024 - Oate 2/10 2024 - Oate 2/16 2/20 2/23 3/3 3/3 3/3 3/3 3/3 3/3 3/3 3/3 3/	Opp (Res.) AUSTIN PEAY (L, 6-15) vs. South Alabama (W, 2-1) JAX STATE (W, 13-3 [7] BEN SCHORR'S REDSHIRT JUNIOR YEAR Opp (Res.) AUSTIN PEAY (W, 24-5 [7]) CAM TILLY'S FRESHMAN YEAR Opp (Res.) EKU (W, 17-6 [7]) UAB (W, 7-2) vs. #18 lowa (W, 7-5) UCONN (W, 8-2) AUSTIN PEAY (W, 24-5 [7]) at #8 Vanderbilt (L, 5-13) #1 ARKANSAS (I, 0-1) DYLAN WATTS SOPHOMORE YEAR Opp (Res.)	DEC W W W T T T T T T T T T T T T T T T T		1.0 3.0 1.0 1.0 1.0 1.0 1.0 1.0 2.0 4.0 2.1 1.2 2.2	1 1 1 1 1 1 2 0 0 0 0 0 0 0 0 0 0 0 0 0	0 1 0 ANCI ER 0 0 1 1 7 0 ANC	1 0 1 1 ES BB : 0 0 0 0 1 1 0 3 1 1 ES BB : 5	2 4 3 SO H 1 0 1 3 2 1 2 2 2	0 (1 1 0 0 0 0 0 0 0 0 0 0 0 0 0 0 0 0 0	ERA 9.00 6.14 ERA 0.00 ERA 9.00 4.50 2.25 2.61 7.50 6.14	37 30 NP 3 10 7 29 49 37 49 45
3/11 3/25 4/30 5/20 2024 - Date 2/27 3/9 2024 - Date 2/24 3/9 2024 - Date 2/20 2/27 3/6 3/12 3/21	GEORGIA (L, 7-24 [8]) at #2 South Carolina (L, 7-8) MISSOURI (W, 9-7) - SOPHMORE YEAR Opp (Res.) SAMFORD (W, 12-3) AUSTIN PEAY (L, 6-15) KONNER KEPLINI - FRESHMAN YEAR Opp (Res.) vs. Wichita State (W, 19-8 [7]) AUSTIN PEAY (L, 6-15) CONNER McBRII - FRESHMAN YEAR Opp (Res.) *UAB (W, 7-2) *SAMFORD (W, 12-3) *AIR FORCE (W, 8-4) *vs. Troy (W, 8-2)	DEC Q	- 0.1 - 1.1 - 0.3 - 1.2 - 1.0 - 1.0 - 1.0 - 1.0 - 0.0 - 1.0 - 0.0 - 0.0 - 0.0 - 0.0 - 1.0 - 0.0	0 4 7 1 2 0 0 1 1 2 0 0 1 1 2 0 0 1 1 2 0 0 0 0	7 0 1 ER 0 3 EARAA ER 1 1 2 1 1	1 C O O O O O O O O O O O O O O O O O O	0 0 0 1 0 1 0 1 1 0 0 1 1 0 0 0 1 0 0 1 1 0 0 1	36.00 99.00 42.43 36.00 ERA 0.00 20.25 ERA 40.50 20.25 ERA 2.45 2.08 2.63 2.41	19 3 13 3 NP 12 2 25 D 3 NP 19 D 33 2 2 2 2 2 3 3 NP 70 70 70 2 D 2 2	2024 - 20	Opp (Res.) AUSTIN PEAY (L, 6-15) vs. South Alabama (W, 2-1) JAX STATE (W, 13-3 [7] BEN SCHORR'S REDSHIRT JUNIOR YEAR Opp (Res.) AUSTIN PEAY (W, 24-5 [7]) CAM TILLY'S FRESHMAN YEAR Opp (Res.) EKU (W, 17-6 [7]) UAB (W, 7-2) vs. #18 lowa (W, 7-5) UCONN (W, 8-2) AUSTIN PEAY (W, 24-5 [7]) at #8 Vanderbilt (L, 5-13) #1 ARKANSAS (I, 0-1) DYLAN WATTS	DEC W W W DEC C AUBU C C C C C C C C C C C C C C C C C C	0S - 0S	1.0 3.0 1.0 1.0 1.0 1.0 1.0 1.0 2.0 4.0 2.1 1.2 2.2	1 1 1 1 1 2 0	0 1 0 ANCI ER 1 0 0 1 1 7 0 ANCI	1 0 1 1 ES BB 1 0 0 0 0 1 1 0 3 1 1 ES BB 1 1	2 4 3 SO H 0 1 3 2 1 2 2 2	R	ERA 0.00 2.25 1.80 ERA 0.00 4.50 2.25 2.25 2.61 7.50 6.14	37 30 NP 3 NP 10 7 29 49 37 49 45
3/11 3/25 4/30 5/20 2024 Date 2/27 3/9 2024 Date 2/24 3/9 2024 Date 2/20 2/27 3/6 3/12 3/21	GEORGIA (L, 7-24 [8]) at #2 South Carolina (L, 7-8) MISSOURI (W, 9-7) - SOPHMORE YEAR Opp (Res.) SAMFORD (W, 12-3) AUSTIN PEAY (L, 6-15) KONNER KEPLING - FRESHMAN YEAR Opp (Res.) vs. Wichita State (W, 19-8 [7]) AUSTIN PEAY (L, 6-15) CONNER McBRII - FRESHMAN YEAR Opp (Res.) *UAB (W, 7-2) *SAMFORD (W, 12-3) *AIR FORCE (W, 8-4) *vs. Troy (W, 8-2) *#1 ARKANSAS (L, 0-1)	DEC Q DEC Q DEC Q DEC Q W W W W PHY'S AU	- 0.1 - 1.7 - 0.3 - 1.7 - 0.3 - 1.7 - 0.7 - 1.7 - 0.7	O 4 7 7 1 2 0 0 4 7 7 1 2 0 0 1 1 2 0 0 1 1 2 3 0 1 1 2 3 0 1 1 2 3 0 1 1 2 3 0 1 1 1 1 1 1 1 1 1 1 1 1 1 1 1 1 1 1	7 0 1 1 ER 0 3 3 EARAN ER 1 1 2 1 1 1 ARAN MARAN	1 C C C C C C C C C C C C C C C C C C C) 0 0 1 0 1 0 1 1 0 0 1 1 0 0 0 1 0 1 0	36.00 99.00 42.43 36.00 ERA 0.00 20.25 ERA 40.50 20.25 ERA 2.45 2.08 2.63 2.41	19 3 13 3 3 NP 12 2 25 0 3 NP 19 2 19 2 2 2 3 NP 70 70 70 2 2 2 2 2 2 2 2 2 2 2 2 2 2 2 2 2 2 2	2024 - 20	Opp (Res.) AUSTIN PEAY (L, 6-15) vs. South Alabama (W, 2-1) JAX STATE (W, 13-3 [7] BEN SCHORR'S REDSHIRT JUNIOR YEAR Opp (Res.) AUSTIN PEAY (W, 24-5 [7]) CAM TILLY'S FRESHMAN YEAR Opp (Res.) EKU (W, 17-6 [7]) UAB (W, 7-2) vs. #18 lowa (W, 7-5) UCONN (W, 8-2) AUSTIN PEAY (W, 24-5 [7]) at #8 Vanderbilt (L, 5-13) #1 ARKANSAS (I, 0-1) DYLAN WATTS OPP (Res.) UAB (W, 7-2)	DEC W W W DEC C AUBU C C C C C C C C C C C C C C C C C C	05 - RN 4 05 - - - - - - - - - - - - -	1.0 3.0 1.0 1 APP 0.1 1.0 1.0 2.0 4.0 2.1 1.2 2.2 1 APP	1 1 1 1 1 2 0 0	0 1 0 ANCI ER 1 0 0 1 1 1 7 0 ANCI	1 0 1 1 ES BB 1 0 0 0 0 1 1 0 3 1 1 ES BB 1 1	2 4 3 SO H 1 1 3 2 1 2 2 2 2 50 H 0 1	R	0.00 2.25 1.80 ERA 0.00 ESA 2.25 2.61 7.50 6.14	37 30 NP 3 NP 10 7 29 49 37 49 45 NP
3/11 3/25 4/30 5/20 2024 Date 2/27 3/9 2024 Date 2/24 3/9 2024 Date 2/20 2/27 3/6 3/12 3/21	GEORGIA (L, 7-24 [8]) at #2 South Carolina (L, 7-8) MISSOURI (W, 9-7) - SOPHMORE YEAR Opp (Res.) SAMFORD (W, 12-3) AUSTIN PEAY (L, 6-15) KONNER KEPLINI - FRESHMAN YEAR Opp (Res.) vs. Wichita State (W, 19-8 [7]) AUSTIN PEAY (L, 6-15) CONNER McBRII - FRESHMAN YEAR Opp (Res.) *UAB (W, 7-2) *SAMFORD (W, 12-3) *AIR FORCE (W, 8-4) *vs. Troy (W, 8-2) *#1 ARKANSAS (L, 0-1) HAYDEN MURPI - FRESHMAN YEAR Opp (Res.) INDIANA (L, 2-11)	DEC Q DEC Q DEC Q DEC Q W W W W PHY'S AU	- 0.1 - 1.7 - 0.2 - 1.7 - 0.3 - 1.6 - 1.6 - 0.6 - 0.6 - 0.6 - 0.6 - 0.6 - 0.6 - 0.7	0 4 7 7 1 2 0 0 1 1 2 0 0 1 1 2 0 0 1 1 2 0 0 1 1 2 0 0 1 1 2 0 0 1 1 2 0 0 1 1 2 0 1 1 1 1	7 0 1 1 ER 0 3 3 EARAN ER 1 1 2 1 1 1 MARAN ER 0	1 C C C C C C C C C C C C C C C C C C C) 0 0 1 0 1 0 0 1 0 0 0 0 0 0 0 0 0 0 0	BERA 0.00 20.25 ERA 40.50 20.25 ERA 2.45 2.0.8 2.63 2.41 2.25 ERA 0.00	19 3 13 3 3 NP 12 2 25 0 3 NP 19 3 30 2 30 2 30 3 NP 59 3 63 3 70 70 70 2 0 0 0 0 0 0 0 0 0 0 0 0 0 0 0 0 0 0	024 - 024 -	Opp (Res.) AUSTIN PEAY (L, 6-15) vs. South Alabama (W, 2-1) JAX STATE (W, 13-3 [7] BEN SCHORR'S REDSHIRT JUNIOR YEAR Opp (Res.) AUSTIN PEAY (W, 24-5 [7]) CAM TILLY'S FRESHMAN YEAR Opp (Res.) EKU (W, 17-6 [7]) UAB (W, 7-2) vs. #18 lowa (W, 7-5) UCONN (W, 8-2) AUSTIN PEAY (W, 24-5 [7]) at #8 Vanderbilt (L, 5-13) #1 ARKANSAS (I, 0-1) DYLAN WATTS SOPHOMORE YEAR Opp (Res.) UAB (W, 7-2) SAMFORD (W, 12-3) AIR FORCE (W, 8-4) AUSTIN PEAY (L, 6-15)			1.0 3.0 1.0 1.0 1.0 1.0 1.0 1.0 2.0 4.0 2.1 1.2 2.2 1 APF 1.0 1.0 2.1 1.2 2.2	1 1 1 1 1 1 2 0	0 1 0 ANCE ER 1 0 0 1 1 7 0 ANC ER 1 0 0	1 0 1 1 ES BBB 5 0 0 0 0 1 0 3 1 ES BBB 5 0 0 0 0 0 0 0 0 0 0 0 0 0 0 0 0 0	2 4 3 SO H 1 3 2 1 2 2 2 SO H 0 1 1 2 2 2	0 (1 1 0 0 1 1 1 1 1 1 1 1 1 1 1 1 1 1 1	ERA 0.00 2.25 1.80 ERA 0.00 ERA 4.50 6.14 ERA 9.00 6.14 ERA 4.91 3.38 4.91 3.00	37 30 NP 3 NP 10 7 29 49 37 49 45 NP 16 16 19 22 45
3/11 3/25 4/30 5/20 2024 Date 2/27 3/9 2024 Date 2/24 3/9 2024 Date 2/20 2/27 3/6 3/12 3/21 2023 - Date 2/19 2/26	GEORGIA (L, 7-24 [8]) at #2 South Carolina (L, 7-8) MISSOURI (W, 9-7) - SOPHMORE YEAR Opp (Res.) SAMFORD (W, 12-3) AUSTIN PEAY (L, 6-15) KONNER KEPLINI - FRESHMAN YEAR Opp (Res.) vs. Wichita State (W, 19-8 [7]) AUSTIN PEAY (L, 6-15) CONNER McBRII - FRESHMAN YEAR Opp (Res.) *UAB (W, 7-2) *SAMFORD (W, 12-3) *AIR FORCE (W, 8-4) *vs. Troy (W, 8-2) *#1 ARKANSAS (L, 0-1) HAYDEN MURPI - FRESHMAN YEAR Opp (Res.) INDIANA (L, 2-11) USC (T, 12-12)	DEC Q DEC Q DEC Q DEC Q W W W W PHY'S AU	- 0.1 - 1.1 - 0.3 - 1.1 - 0.3 - 1.0 - 0.3 - 1.0 - 0.3 - 0.1 - 0.3 - 0.1 - 1.1 - 0.1 - 0.1 - 0.1 - 0.1 - 0.1 - 0.1 - 0.1 - 0.1 - 0.1 - 0.1 - 0.1	0 4 7 7 1 2 0 0 1 1 2 0 0 1 1 2 0 0 1 1 2 0 0 1 1 2 0 0 1 1 2 0 0 1 1 2 0 0 1 1 2 0 0 1 1 2 0 1 1 1 1	7 0 1 1 ER 0 3 3 EARAN ER 1 1 1 1 1 AARAN ER 0 0	1 C CES CES CES CES CES) 0 0 1 0 0 1 0 0 0 0 0 0 0 0 0 0 0 0 0	BERA 0.00 20.25 ERA 40.50 20.25 ERA 2.45 2.08 2.41 2.25 ERA 0.00 0.00	19 3 13 3 NP 12 2 25 D 3 NP 19 D 33 2 2 3 NP 3 59 3 63 3 70 70 70 2 0 D 2 2 NP 9 3 21 3 3	2024 - 20	Opp (Res.) AUSTIN PEAY (L, 6-15) vs. South Alabama (W, 2-1) JAX STATE (W, 13-3 [7] BEN SCHORR'S REDSHIRT JUNIOR YEAR Opp (Res.) AUSTIN PEAY (W, 24-5 [7]) CAM TILLY'S FRESHMAN YEAR Opp (Res.) EKU (W, 17-6 [7]) UAB (W, 7-2) vs. #18 lowa (W, 7-5) UCONN (W, 8-2) AUSTIN PEAY (W, 24-5 [7]) at #8 Vanderbilt (L, 5-13) #1 ARKANSAS (I, 0-1) DYLAN WATTS SOPHOMORE YEAR Opp (Res.) UAB (W, 7-2) SAMFORD (W, 12-3) AIR FORCE (W, 8-4) AUSTIN PEAY (L, 6-15) at #8 Vanderbilt (L, 5-13)			1.0 3.0 1.0 1.0 1.0 1.0 1.0 1.0 2.0 4.0 2.1 1.2 2.2 1.2 2.2 1.0 1.0 1.0 2.1 1.2 2.2	1 1 1 1 1 2 0	0 1 0 ANCE : ER 1 0 0 1 1 7 0 ANC : ER 1 0 0 1 1 1 7 0	1 0 1 1 ES BB 1 0 0 0 1 1 0 3 1 1 ES BB 1 0 0 0 0 0 0 0 0 0 0 0 0 0 0 0 0 0	2 4 3 SO H 0 1 3 2 1 2 2 2 2 5 5 0 H 0 1 2 2 2 2 2 2 2 4 4 2 2 4 4 2 2 4 2 2 4 4 2 2 4 4 4 2 2 4	R	ERA 0.00 2.25 1.80 ERA 0.00 ERA 9.00 4.50 6.14 ERA 9.00 6.14 ERA 4.91 3.00 4.32	37 30 NP 3 10 7 29 49 37 49 45 NP 16 19 22 45 38
3/11 3/25 4/30 5/20 2024 Date 2/27 3/9 2024 Date 2/24 3/9 2024 Date 2/20 2/27 3/6 3/12 3/21 2023 Date 2/19 2/26 3/5	GEORGIA (L, 7-24 [8]) at #2 South Carolina (L, 7-8) MISSOURI (W, 9-7) - SOPHMORE YEAR Opp (Res.) SAMFORD (W, 12-3) AUSTIN PEAY (L, 6-15) KONNER KEPLING - FRESHMAN YEAR Opp (Res.) vs. Wichita State (W, 19-8 [7]) AUSTIN PEAY (L, 6-15) CONNER McBRII - FRESHMAN YEAR Opp (Res.) *UAB (W, 7-2) *SAMFORD (W, 12-3) *AIR FORCE (W, 8-4) *vs. Troy (W, 8-2) *#1 ARKANSAS (L, 0-1) HAYDEN MURPI - FRESHMAN YEAR Opp (Res.) INDIANA (L, 2-11) USC (T, 12-12) LIPSCOMB (W.4-3)	DEC Q	- 0.1 - 1.7 - 0.3 - 1.7 - 0.3 - 1.7 - 0.7	0 4 7 7 1 2 0 0 1 1 2 0 0 1 1 2 0 0 1 1 2 0 0 1 1 2 0 0 1 1 2 0 0 1 1 2 0 0 1 1 1 1	7 0 1 1 ER 0 3 3 EARAN ER 1 1 1 2 1 1 1 1 ARAN ER 0 0 1 1	1 C CES BB SC CES BB SC CES CES BB SC CES BB SC CES) 0 0 1 0 1 0 1 0 0 0 0 0 0 0 0 0 0 0 0	BERA 0.00 20.25 ERA 40.50 20.25 ERA 2.45 2.08 2.41 2.25 ERA 0.00 0.00 2.45	19 3 13 3 NP 12 2 25 D 3 3 NP 19 D 33 2 20 2 20 3 NP 33 3 NP 3 3	2024 - 20	Opp (Res.) AUSTIN PEAY (L, 6-15) vs. South Alabama (W, 2-1) JAX STATE (W, 13-3 [7] BEN SCHORR'S REDSHIRT JUNIOR YEAR Opp (Res.) AUSTIN PEAY (W, 24-5 [7]) CAM TILLY'S FRESHMAN YEAR Opp (Res.) EKU (W, 17-6 [7]) UAB (W, 7-2) vs. #18 lowa (W, 7-5) UCONN (W, 8-2) AUSTIN PEAY (W, 24-5 [7]) at #8 Vanderbilt (L, 5-13) #1 ARKANSAS (I, 0-1) DYLAN WATTS SOPHOMORE YEAR Opp (Res.) UAB (W, 7-2) SAMFORD (W, 12-3) AIR FORCE (W, 8-4) AUSTIN PEAY (L, 6-15) at #8 Vanderbilt (L, 5-13) vs. South Alabama (W, 2-1)			1.0 3.0 1.0 1 APP 0.1 1 P 0.1 1.0 2.0 4.0 2.1 1.2 2.2 1.0 1.0 1.2 1.0 1.0 1.0 1.0 1.0 1.0 1.0 1.0 1.0 1.0	1 1 1 1 1 1 1 1 1 1 1 1 1 1 1 1 1 1 1	0 1 0 ANCE : ER 1 0 0 1 1 1 7 0 ANC ER 1 0 0 1 1 1 7 0 0 2 0 1	1 0 1 1 ES BB 1 0 0 0 1 1 0 0 0 0 0 0 0 0 0 0 0 0	2 4 3 SO H 0 1 3 2 1 2 2 2 2 2 3 1 1 2 2 2 1 1 2 1 1 2 1 1 1 2 1 1 1 1	0 (R O (R	0.00 2.25 1.80 ERA 0.00 ERA 9.00 4.50 6.14 ERA 9.00 3.38 4.91 4.91 4.92 4.93 4.91	37 30 NP 3 10 7 29 49 45 16 19 22 45 38 12
3/11 3/25 4/30 5/20 2024 Date 2/27 3/9 2024 Date 2/24 3/9 2024 Date 2/20 3/21 2023 Date 2/27 3/6 3/12 3/21	GEORGIA (L, 7-24 [8]) at #2 South Carolina (L, 7-8) MISSOURI (W, 9-7) - SOPHMORE YEAR Opp (Res.) SAMFORD (W, 12-3) AUSTIN PEAY (L, 6-15) KONNER KEPLINI - FRESHMAN YEAR Opp (Res.) vs. Wichita State (W, 19-8 [7]) AUSTIN PEAY (L, 6-15) CONNER McBRII - FRESHMAN YEAR Opp (Res.) *UAB (W, 7-2) *SAMFORD (W, 12-3) *AIR FORCE (W, 8-4) *vs. Troy (W, 8-2) *#1 ARKANSAS (L, 0-1) HAYDEN MURPI - FRESHMAN YEAR Opp (Res.) INDIANA (L, 2-11) USC (T, 12-12) LIPSCOMB (W.4-3) SOUTHEASTERN (L, 3-8)	DEC Q IDEC Q IDEC Q W W W W L PHY'S AU	- 0.1	0 4 7 7 1 2 0 0 1 1 2 0 1 1 1 2 0 1 1 1 2 0 1 1 1 1	7 0 1 1 ER 0 3 3 EARA ER 1 1 2 1 1 1 ARAN ER 0 0 0 1 0 0 0 1 0 0 0 1 0 0 0 1 0 0 0 0 1 0	1 CCES BB SC 0 1 3 1 CCES BB SC 0 2 4 2 1 2 2 4 4 CCES) 0 0 1 0 1 0 1 0 1 0 1 0 1 0 1 0 1 1 0 1	BERA 0.00 20.25 ERA 40.50 20.25 ERA 2.45 2.45 2.63 2.41 2.25 ERA 0.00 0.00 0.245 2.08	19 3 13 3 NP 12 2 25 0 3 NP 29 33 NP 20 33 NP 20 33 NP 30 33 NP 30 30 30 NP 30 30 NP 30 30	2024 - 20	Opp (Res.) AUSTIN PEAY (L, 6-15) vs. South Alabama (W, 2-1) JAX STATE (W, 13-3 [7] BEN SCHORR'S REDSHIRT JUNIOR YEAR Opp (Res.) AUSTIN PEAY (W, 24-5 [7]) CAM TILLY'S FRESHMAN YEAR Opp (Res.) EKU (W, 17-6 [7]) UAB (W, 7-2) vs. #18 lowa (W, 7-5) UCONN (W, 8-2) AUSTIN PEAY (W, 24-5 [7]) at #8 Vanderbilt (L, 5-13) #1 ARKANSAS (I, 0-1) DYLAN WATTS SOPHOMORE YEAR Opp (Res.) UAB (W, 7-2) SAMFORD (W, 12-3) AIR FORCE (W, 8-4) AUSTIN PEAY (L, 6-15) at #8 Vanderbilt (L, 5-13)			1.0 3.0 1.0 1 APP 0.1 1 P 0.1 1.0 2.0 4.0 2.1 1.2 2.2 1.0 1.0 1.2 1.0 1.0 1.0 1.0 1.0 1.0 1.0 1.0 1.0 1.0	1 1 1 1 1 1 1 1 1 1 1 1 1 1 1 1 1 1 1	0 1 0 ANCE : ER 1 0 0 1 1 1 7 0 ANC ER 1 0 0 1 1 1 7 0 0 2 0 1	1 0 1 1 ES BB 1 0 0 0 1 1 0 3 1 1 ES BB 1 0 0 0 0 0 0 0 0 0 0 0 0 0 0 0 0 0	2 4 3 SO H 0 1 3 2 1 2 2 2 2 2 3 1 1 2 2 2 1 1 2 1 1 2 1 1 1 2 1 1 1 1	0 (R O (R	ERA 0.00 2.25 1.80 ERA 0.00 ERA 9.00 4.50 6.14 ERA 9.00 6.14 ERA 4.91 3.00 4.32	37 30 NP 3 10 7 29 49 45 16 19 22 45 38 12
3/11 3/25 4/30 5/20 2024 Date 2/27 3/9 2024 Date 2/24 3/9 2024 Date 2/20 3/6 3/12 3/21 2023 Date 2/19 2/26 3/5 3/11 3/21	GEORGIA (L, 7-24 [8]) at #2 South Carolina (L, 7-8) MISSOURI (W, 9-7) - SOPHMORE YEAR Opp (Res.) SAMFORD (W, 12-3) AUSTIN PEAY (L, 6-15) KONNER KEPLINI - FRESHMAN YEAR Opp (Res.) vs. Wichita State (W, 19-8 [7]) AUSTIN PEAY (L, 6-15) CONNER McBRII - FRESHMAN YEAR Opp (Res.) *UAB (W, 7-2) *SAMFORD (W, 12-3) *AIR FORCE (W, 8-4) *vs. Troy (W, 8-2) *#1 ARKANSAS (L, 0-1) HAYDEN MURPI - FRESHMAN YEAR Opp (Res.) INDIANA (L, 2-11) USC (T, 12-12) LIPSCOMB (W.4-3) SOUTHEASTERN (L, 3-8) vs. South Alabama (W, 6-5)	DEC Q IDEC Q IDEC Q W W W W L PHY'S AUI	- 0.1 - 1.7 - 0.3 - 1.7 - 0.3 - 1.7 - 0.3 - 1.7 - 0.3 - 1.7 - 0.3 - 0.3 - 0.3 - 1.7	0 4 7 7 1 2 0 0 1 1 2 0 1 1 1 2 0 1 1 1 1 1 1 1	7 0 1 1 ER 0 3 EARA ER 1 1 2 1 1 1 2 1 1 1 1 2 ER 0 0 0 1 0 0 2	1 C O O O O O O O O O O O O O O O O O O) 0 0 HR 1 0 0 0 0 0 HR 1 1 0 0 0 0 0 0 0 0 0 0 0 0 0 0 0 0 0	BERA 0.00 20.25 ERA 40.50 20.25 ERA 2.45 2.08 2.41 2.25 ERA 0.00 0.00 2.45 2.08 4.26	19 3 13 3 3 NP 12 2 25 0 3 NP 19 2 33 2 2 2 3 3 NP 59 3 3 63 70 70 2 70 2 0 0 0 0 0 0 0 0 0 0 0 0 0 0 0 0 0 0	2024 - 20	Opp (Res.) AUSTIN PEAY (L, 6-15) vs. South Alabama (W, 2-1) JAX STATE (W, 13-3 [7] BEN SCHORR'S REDSHIRT JUNIOR YEAR Opp (Res.) AUSTIN PEAY (W, 24-5 [7]) CAM TILLY'S FRESHMAN YEAR Opp (Res.) EKU (W, 17-6 [7]) UAB (W, 7-2) vs. #18 lowa (W, 7-5) UCONN (W, 8-2) AUSTIN PEAY (W, 24-5 [7]) at #8 Vanderbilt (L, 5-13) #1 ARKANSAS (I, 0-1) DYLAN WATTS SOPHOMORE YEAR Opp (Res.) UAB (W, 7-2) SAMFORD (W, 12-3) AIR FORCE (W, 8-4) AUSTIN PEAY (L, 6-15) at #8 Vanderbilt (L, 5-13) vs. South Alabama (W, 2-1)			1.0 3.0 1.0 1 APP 0.1 1 P 0.1 1.0 2.0 4.0 2.1 1.2 2.2 1.0 1.0 1.2 1.0 1.0 1.0 1.0 1.0 1.0 1.0 1.0 1.0 1.0	1 1 1 1 1 1 1 1 1 1 1 1 1 1 1 1 1 1 1	0 1 0 ANCE : ER 1 0 0 1 1 1 7 0 ANC ER 1 0 0 1 1 1 7 0 0 2 0 1	1 0 1 1 ES BB 1 0 0 0 0 1 1 0 0 0 0 0 0 0 0 0 0 0	2 4 3 SO H 0 1 3 2 1 2 2 2 2 2 3 1 1 2 2 2 1 1 2 1 1 2 1 1 1 2 1 1 1 1	0 (R O (R	0.00 2.25 1.80 ERA 0.00 ERA 9.00 4.50 6.14 ERA 9.00 3.38 4.91 4.91 4.92 4.93 4.91	37 30 NP 3 10 7 29 49 45 16 19 22 45 38 12
3/11 3/25 4/30 5/20 2024 Date 2/27 3/9 2024 Date 2/24 3/9 2024 Date 2/20 2/27 3/6 3/12 3/21 2023 Date 2/19 2/26 3/5 3/11 3/21 4/2	GEORGIA (L, 7-24 [8]) at #2 South Carolina (L, 7-8) MISSOURI (W, 9-7) - SOPHMORE YEAR Opp (Res.) SAMFORD (W, 12-3) AUSTIN PEAY (L, 6-15) KONNER KEPLINI - FRESHMAN YEAR Opp (Res.) vs. Wichita State (W, 19-8 [7]) AUSTIN PEAY (L, 6-15) CONNER McBRII - FRESHMAN YEAR Opp (Res.) *UAB (W, 7-2) *SAMFORD (W, 12-3) *AIR FORCE (W, 8-4) *vs. Troy (W, 8-2) *#1 ARKANSAS (L, 0-1) HAYDEN MURPI - FRESHMAN YEAR Opp (Res.) INDIANA (L, 2-11) USC (T, 12-12) LIPSCOMB (W.4-3) SOUTHEASTERN (L, 3-8) vs. South Alabama (W, 6-5) at #2 Florida (L, 8-17)	DEC Q	- 0.1 - 1.0 - 1.0 - 1.0 - 1.0 - 1.0 - 1.0 - 0.0 - 1.0 - 0.0 - 1.0	0 4 7 7 1 2 0 0 1 1 2 0 0 1 1 2 0 0 1 1 2 0 0 1 1 2 0 1 1 1 1	7 0 1 1 ER 0 3 3 EARAN ER 1 1 2 1 1 1 MARAN ER 0 0 1 0 2 5	1 C O O O O O O O O O O O O O O O O O O) 0 0 1 0 0 0 0 0 0 0 0 0 0 0 0 0 0 0 0	BERA 0.00 20.25 ERA 40.50 20.25 ERA 2.45 2.08 2.41 2.25 ERA 0.00 0.00 2.45 2.08 4.26 9.82	19 3 13 3 3 NP 12 2 25 0 3 NP 19 33 22 33 NP 59 3 63 3 70 70 70 2 0 0 0 0 0 0 0 0 0 0 0 0 0 0 0 0 0 0	2024 - 20	Opp (Res.) AUSTIN PEAY (L, 6-15) vs. South Alabama (W, 2-1) JAX STATE (W, 13-3 [7] BEN SCHORR'S REDSHIRT JUNIOR YEAR Opp (Res.) AUSTIN PEAY (W, 24-5 [7]) CAM TILLY'S FRESHMAN YEAR Opp (Res.) EKU (W, 17-6 [7]) UAB (W, 7-2) vs. #18 lowa (W, 7-5) UCONN (W, 8-2) AUSTIN PEAY (W, 24-5 [7]) at #8 Vanderbilt (L, 5-13) #1 ARKANSAS (I, 0-1) DYLAN WATTS SOPHOMORE YEAR Opp (Res.) UAB (W, 7-2) SAMFORD (W, 12-3) AIR FORCE (W, 8-4) AUSTIN PEAY (L, 6-15) at #8 Vanderbilt (L, 5-13) vs. South Alabama (W, 2-1)			1.0 3.0 1.0 1 APP 0.1 1 P 0.1 1.0 2.0 4.0 2.1 1.2 2.2 1.0 1.0 1.2 1.0 1.0 1.0 1.0 1.0 1.0 1.0 1.0 1.0 1.0	1 1 1 1 1 1 1 1 1 1 1 1 1 1 1 1 1 1 1	0 1 0 ANCE : ER 1 0 0 1 1 1 7 0 ANC ER 1 0 0 1 1 1 7 0 0 1 1 1 0 0 1 1 1 0 0 1 0 1	1 0 1 1 ES BB 1 0 0 0 0 1 1 0 0 0 0 0 0 0 0 0 0 0	2 4 3 SO H 0 1 3 2 1 2 2 2 2 2 3 1 1 2 2 2 1 1 2 1 1 2 1 1 1 2 1 1 1 1	0 (R O (R	0.00 2.25 1.80 ERA 0.00 ERA 9.00 4.50 6.14 ERA 9.00 3.38 4.91 4.91 4.92 4.93 4.91	37 30 NP 3 10 7 29 49 45 16 19 22 45 38 12
3/11 3/25 4/30 5/20 2024 Date 2/27 3/9 2024 Date 2/24 3/9 2024 Date 2/20 2/27 3/6 3/12 3/21 2/26 3/5 3/13 3/21 4/2 4/7	GEORGIA (L, 7-24 [8]) at #2 South Carolina (L, 7-8) MISSOURI (W, 9-7) - SOPHMORE YEAR Opp (Res.) SAMFORD (W, 12-3) AUSTIN PEAY (L, 6-15) KONNER KEPLINI - FRESHMAN YEAR Opp (Res.) vs. Wichita State (W, 19-8 [7]) AUSTIN PEAY (L, 6-15) CONNER McBRII - FRESHMAN YEAR Opp (Res.) *UAB (W, 7-2) *SAMFORD (W, 12-3) *AIR FORCE (W, 8-4) *vs. Troy (W, 8-2) *#1 ARKANSAS (L, 0-1) HAYDEN MURPI - FRESHMAN YEAR Opp (Res.) INDIANA (L, 2-11) USC (T, 12-12) LIPSCOMB (W.4-3) SOUTHEASTERN (L, 3-8) vs. South Alabama (W, 6-5)	DEC Q	- 0.1	0 4 7 7 1 2 0 0 1 1 2 0 0 1 1 2 0 0 1 1 2 0 0 1 1 2 0 0 1 1 2 0 0 1 1 2 0 0 1 1 1 1	7 0 1 1 ER 0 3 3 EARAN ER 1 1 1 2 1 1 1 CER 0 0 1 1 0 2 5 4	1 C O O O O O O O O O O O O O O O O O O	0 0 0 1 0 0 0 0 0 0 0 0 0 0 0 0 0 0 0 0	BERA 0.00 20.25 ERA 40.50 20.25 ERA 2.45 2.08 2.41 2.25 ERA 0.00 0.00 2.45 2.08 4.26	19 3 13 3 NP 12 2 25 0 3 NP 19 3 33 2 2 33 2 2 3 3 NP 3 59 3 63 3 70 70 2 2 2 NP 3 21 3 28 3 12 3 22 3 24 3 25 3 26 4	2024 - 20	Opp (Res.) AUSTIN PEAY (L, 6-15) vs. South Alabama (W, 2-1) JAX STATE (W, 13-3 [7] BEN SCHORR'S REDSHIRT JUNIOR YEAR Opp (Res.) AUSTIN PEAY (W, 24-5 [7]) CAM TILLY'S FRESHMAN YEAR Opp (Res.) EKU (W, 17-6 [7]) UAB (W, 7-2) vs. #18 lowa (W, 7-5) UCONN (W, 8-2) AUSTIN PEAY (W, 24-5 [7]) at #8 Vanderbilt (L, 5-13) #1 ARKANSAS (I, 0-1) DYLAN WATTS SOPHOMORE YEAR Opp (Res.) UAB (W, 7-2) SAMFORD (W, 12-3) AIR FORCE (W, 8-4) AUSTIN PEAY (L, 6-15) at #8 Vanderbilt (L, 5-13) vs. South Alabama (W, 2-1)			1.0 3.0 1.0 1 APP 0.1 1 P 0.1 1.0 2.0 4.0 2.1 1.2 2.2 1.0 1.0 1.2 1.0 1.0 1.0 1.0 1.0 1.0 1.0 1.0 1.0 1.0	1 1 1 1 1 1 1 1 1 1 1 1 1 1 1 1 1 1 1	0 1 0 ANCE : ER 1 0 0 1 1 1 7 0 ANC ER 1 0 0 1 1 1 7 0 0 1 1 1 0 0 1 1 1 0 0 1 0 1	1 0 1 1 ES BB 1 0 0 0 0 1 1 0 0 0 0 0 0 0 0 0 0 0	2 4 3 SO H 0 1 3 2 1 2 2 2 2 2 3 1 1 2 2 2 1 1 2 1 1 2 1 1 1 2 1 1 1 1	0 (R O (R	0.00 2.25 1.80 ERA 0.00 ERA 9.00 4.50 6.14 ERA 9.00 3.38 4.91 4.91 4.92 4.93 4.91	37 30 NP 3 10 7 29 49 45 16 19 22 45 38 12





SUPERLATIVES AND MISCELLANEOUS NOTES

STARTING PITCHER Chase Allsup 6 4-2 Joseph Gonzalez 5 3-2 Conner McBride 5 4-1 Carson Myers 5 2-3 Christian Herberholz 3 3-0 CATCHER Ike Irish 19 13-6 Carter Wright 3 2-1 Cale Stricklin 2 1-1 FIRST BASE Cooper McMurray 24 16-8 SECOND BASE Javon Hernandez 18 13-5 Deric Fabian 3 3-0 Caden Green 3 0-3
Chase Allsup 6 4-2 Joseph Gonzalez 5 3-2 Conner McBride 5 4-1 Carson Myers 5 2-3 Christian Herberholz 3 3-0 CATCHER Ike Irish 19 13-6 Carter Wright 3 2-1 Cale Stricklin 2 1-1 FIRST BASE Cooper McMurray 24 16-8 SECOND BASE Javon Hernandez 18 13-5 Deric Fabian 3 3-0
Joseph Gonzalez 5 3-2 Conner McBride 5 4-1 Carson Myers 5 2-3 Christian Herberholz 3 3-0 CATCHER Ike Irish 19 13-6 Carter Wright 3 2-1 Cale Stricklin 2 1-1 FIRST BASE Cooper McMurray 24 16-8 SECOND BASE Javon Hernandez 18 13-5 Deric Fabian 3 3-0
Conner McBride 5 4-1 Carson Myers 5 2-3 Christian Herberholz 3 3-0 CATCHER Ike Irish 19 13-6 Carter Wright 3 2-1 Cale Stricklin 2 1-1 FIRST BASE Cooper McMurray 24 16-8 SECOND BASE Javon Hernandez 18 13-5 Deric Fabian 3 3-0
Carson Myers 5 2-3 Christian Herberholz 3 3-0 CATCHER Ike Irish 19 13-6 Carter Wright 3 2-1 Cale Stricklin 2 1-1 FIRST BASE Cooper McMurray 24 16-8 SECOND BASE Javon Hernandez 18 13-5 Deric Fabian 3 3-0
CATCHER Ike Irish 19 13-6 Carter Wright 3 2-1 Cale Stricklin 2 1-1 FIRST BASE Cooper McMurray 24 16-8 SECOND BASE Javon Hernandez 18 13-5 Deric Fabian 3 3-0
CATCHER Ike Irish 19 13-6 Carter Wright 3 2-1 Cale Stricklin 2 1-1 FIRST BASE Cooper McMurray 24 16-8 SECOND BASE Javon Hernandez 18 13-5 Deric Fabian 3 3-0
Ike Irish 19 13-6 Carter Wright 3 2-1 Cale Stricklin 2 1-1 FIRST BASE Cooper McMurray 24 16-8 SECOND BASE Javon Hernandez 18 13-5 Deric Fabian 3 3-0
Carter Wright 3 2-1 Cale Stricklin 2 1-1 FIRST BASE Cooper McMurray 24 16-8 SECOND BASE Javon Hernandez 18 13-5 Deric Fabian 3 3-0
Cale Stricklin 2 1-1 FIRST BASE Cooper McMurray 24 16-8 SECOND BASE Javon Hernandez 18 13-5 Deric Fabian 3 3-0
FIRST BASE Cooper McMurray 24 16-8 SECOND BASE Javon Hernandez 18 13-5 Deric Fabian 3 3-0
Cooper McMurray 24 16-8 SECOND BASE Javon Hernandez 18 13-5 Deric Fabian 3 3-0
Cooper McMurray 24 16-8 SECOND BASE Javon Hernandez 18 13-5 Deric Fabian 3 3-0
SECOND BASE Javon Hernandez 18 13-5 Deric Fabian 3 3-0
Javon Hernandez 18 13-5 Deric Fabian 3 3-0
Deric Fabian 3 3-0
Cadan C
Caden Green 3 0-3
THIRD BASE
Deric Fabian 17 10-7
Gavin Miller 5 4-1 Caden Green 2 2-0
Caden dieen 2 2 0
SHORTSTOP
Cooper Weiss 23 15-8
Caden Green 1 1-0
LEFT FIELD
Mason Maners 22 15-7
Cade Belyeu 1 1-0 Bobby Peirce 1 0-1
BODDy Pelice I U-1
CENTER FIELD
Chris Stanfield 24 16-8
RIGHT FIELD
Bobby Peirce 20 14-6
lke Irish 3 2-1
Cade Belyeu 1 0-1
,
DESIGNATED HITTER
Christian Hall 14 9-5
Gavin Miller 3 2-1
Cole Edwards 2 2-0
Ike Irish 2 1-1
Carter Wright 2 1-1
Mason Maners 1 1-0

	2024 AUBURN & OPPONENT	HIGHS
TEAM BATTING	AUBURN	OPPONENT
Runs in a game	24, vs. APSU [7] (3/10)	15, APSU (3/9)
Runs in an inning	8, vs. APSU [3rd] (3/10)	6, UConn [1st] (3/2-Gm 2)
Most Hits in a game	15, vs. APSU (3/10)	17, Vandy (3/16-17))
Fewest Hits in a game	3, vs. UAB (2/20)	3, EKU (2/18)
Hits in an inning	6, vs. APSU [3rd] (3/10)	5, WSU [5th] (2/24)
2B in a game	7, vs. APSU (3/10)	4, two times
3B in a game	2, two times	1, five times
HR in a game	4, two times	2, five times
SB in a game	6, vs. EKU (2/18)	6, UConn (3/2-Gm 2)
LOB in a game	14, two times	15, APSU (3/9)
K in a game	17, vs. Arkansas (3/21)	14, two times
BB in a game	16, vs. WSU (2/24)	9, APSU (3/9)
TEAM PITCHING	AUBURN	OPPONENT
K in a game	14, two times	17, Arkansas (3/21)
BB in a game	9, vs. APSU (3/9)	16, WSU (2/24)
Pitchers used	7, vs. APSU (3/9)	9, two times
Total Quality Starts	3	4
TEAM FIELDING	AUBURN	OPPONENT
Errors in a game	7, vs. APSU (3/9)	3, two times
DP turned in a game	3, vs. EKU (2/17)	2, two times
IND. BATTING	AUBURN	OPPONENT
Hits in a game	4, two times	4, four times
Runs in a game	4, three times	4, Bay [APSU] (3/9)
2B in a game	3, McMurray vs. APSU (3/10)	2, two times
3B in a game	1, seven times	1, five times
HR in a game	2, two times	1, 23 times
RBI in a game	6, McMurray vs. WSU (2/24)	5, Voitik [APSU] (3/9)
XBH in a game	4, McMurray vs. APSU (3/10)	2, five times
SB in a game	4, Weiss two times	3, Tammaro [UConn] (3/2-Gm 2)
BB in a game	4, Weiss vs. Samford (2/27)	3, three times
HBP in a game	2, two times	2, two times
K in a game	4, Weiss vs. UConn (3/3)	3, eight times
Hitting Streak	9, Irish (2/18-3/3)	3, 14 times
Consec. G w/HR	2, five times	2, Malcolm [UConn] (3/2-3)
IND. PITCHING	AUBURN	
K by a starter	8, Myers vs. EKU (2/18)	12, Smight [ARK] (3/21)
K by a starter	6, Herberholz vs. EKU (2/18)	6, Van Emon [Uconn] (3/2-Gm 2)
BB by a starter	4, Myers vs. UConn (3/3)	5, Tygart [ARK] (3/22)
BB by a reliever	3, two times	4, Lawson [EKU] (2/16)
IP by a starter	6.0, three times	7.0, three times
IP by a reliever	4.0, Herberholz vs. UConn (3/2)	5.1, Van Emon [Uconn] (3/2-Gm 2)
MISCELLANEOUS	AURUDN	
Biggest comeback win	4, vs. Arkansas (3/23)	
Biggest blown lead loss		
Largest margin of victor		
Largest margin of defer		

_	STARTS BY	ORD	ER
	LEADOFF		
-	Cooper Weiss	17	11-6
	Mason Maners	4	2-2
	Javon Hernandez	3	3-0
	-ND CDOT		
	2ND SPOT lke Irish	16	10-6
	Mason Maners	3	3-0
	Cooper Weiss	3	1-2
	Deric Fabian	2	2-0
	3RD SPOT		
	Bobby Peirce	15	10-5
	Ike Irish Deric Fabian	8 1	6-2 0-1
	Delic i abiali	'	0-1
-	CLEANUP		
	Cooper McMurray	17	10-7
	Bobby Peirce	5 2	4-1
	Gavin Miller	2	2-0
	-TU CDOT		
	5TH SPOT Deric Fabian	9	6-3
	Cooper McMurray	7	6-1
	Chris Stanfield	5	2-3
	Gavin Miller	1	1-0
_	Bobby Peirce	1	0-1
	Carter Wright	1	1-0
	CTI CDOT		
	6TH SPOT Christian Hall	8	5-3
	Chris Stanfield	5	5-3 5-0
	Mason Maners	4	3-1
	Carter Wright	4	2-2
	Deric Fabian	1	0-1
)	Javon Hernandez	1	1-0
	Gavin Miller	1	0-1
	7TH SPOT		
	Chris Stanfield	9	7-2
	Mason Maners	9 5 3 2	2-3
	Cooper Weiss	3	3-0
	Deric Fabian	2	0-2
	Christian Hall	2	1-1
	Cole Edwards	1 1	1-0
	Javon Hernandez Gavin Miller	1	1-0 1-0
	Gaviii iviillei		10
	8TH SPOT		
	Mason Maners	7	6-1
	Christian Hall	4	3-1
-	Chris Stanfield	4	1-3
	Cade Belyeu Gavin Miller	2 2	1-1
	Cole Edwards	1	1-1 1-0
	Deric Fabian	i	1-0
	Caden Green	1	0-1
	Javon Hernandez	1	1-0
	Cale Stricklin	1	1-0
	oTU CDOT		
	9TH SPOT Javon Hernandez	12	7-5
	Caden Green	5	3-2
	Deric Fabian	4	4-0
	Gavin Miller	1	1-0
	Chris Stanfield	1	1-0
	Cale Stricklin	1	0-1



10, at Vanderbilt (3/15)

9, 19 times

Longest game, Time (9 inn) 3:45, vs. Arkansas (3/22) Shortest game, Time (9 inn) 2:11, vs. UConn (3/2 - Gm 1)

3:45, vs. Arkansas (3/22)

5,087, vs. Arkansas (3/23)

6,138, vs. Troy (3/12)

3,802, at Vandervilt (3/15-17)

Largest margin of defeat

Longest game, Time

Longest game, Innings

Largest crowd, Home

Largest crowd, Road

Largest crowd, Neutral



PITCHING NOTES

2024 BULLPEN BY NU	<u>IMBERS</u>
Total App	75
Saves/Opp	4/4
IR/IRS	50/16
BA Against	.258
ERA	4.40

SAVES	5/OPP
John Armstrong	1/1
Will Cannon	1/1
Christian Herberholz	1/1
Dylan Watts	1/1

INHERITED RUNNERS/S	CORE
John Armstrong	4/1
Tanner Bauman	12/1
Parker Carlson	4/1
Zach Crotchfet	4/3
Griffin Graves	1/1
Christian Herberholz	2/2
Konner Keplinger	2/0
Hayden Murphy	3/1
Carson Myers	2/0
Drew Nelson	1/1
Alex Petrovic	3/3
Ben Schorr	2/0
Cam Tilly	1/0
Dylan Watts	9/2

1ST BATTER FACED/RE	TIRED
John Armstrong	8/5
Tanner Bauman	10/9
Will Cannon	8/5
Parker Carlson	7/6
Konner Copeland	1/1
Zach Crotchfelt	5/1
Griffin Graves	3/2
Christian Herberholz	4/1
Konner Keplinger	2/2
Cameron Keshock	2/2
Hayden Murphy	5/2
Carson Myers	1/1
Drew Nelson	1/0
Alex Petrovic	3/1
Ben Schorr	1/1
Cam Tilly	7/6
Dylan Watts	7/5

RE	LIEF ERA
Drew Nelson	. 0.00
Ben Schorr	. 0.00
Parker Carlson	. 0.90
Alex Petrovic	. 1.80
John Armstrong	. 1.84
Griffin Graves	. 3.00
Tanner Bauman	. 3.38
Dylan Watts	. 3.48
Will Cannon	. 4.09
Carson Myers	. 5.40
Zach Crotchfelt	. 5.79
Cam Tilly	. 6.14
Christian Herberholz	. 6.52
Hayden Murphy	. 7.36
Konner Copeland	. 18.00
Konner Keplinger	. 20.25
Cameron Keshock	. 20.25

2024 Auburn Baseball Team Game-by-Game for Auburn (as of Mar 27, 2024) Pitching (All games)

Date	Opponent	ip	h	-	er	bb	SO	2b	3b	hr	W D	bk	hbp	dp	ibb	score	w-l	SV	ега
Feb 16	EKU	7.0	7	6	4	0	6	1	0	2	1 1	0	0	1 1	0	17-6	1-0	0	5.14
Feb 17	EKU	9.0	4	1	0	6	9	2	0	0	1	0	2	3	0	6-1	2-0	0	2.25
Feb 18	EKU	9.0	3	1	1	2	14	0	1	0	0	0	0	0	0	9-1	3-0	1	1.80
Feb 20	UAB	9.0	6	2	2	3	11	0	0	0	0	0	1	0	0	7-2	4-0	1	1.85
Feb 23	vs Iowa	9.0	9	5	5	3	12	1	1	1	1	0	1	0	0	7-5	5-0	1	2.51
Feb 24	vs Wichita State	7.0	10	8	8	5	6	2	0	1	3	0	5	1	0	19-8	6-0	1	3.60
Feb 25	vs Virginia	9.0	11	6	6	3	8	3	0	0	1	0	2	0	0	4-6	6-1	1	3.97
Feb 27	SAMFORD	9.0	4	3	2	2	7	1	0	0	1	0	0	0	0	12-3	7-1	1	3.71
Mar 02	UCONN	9.0	6	1	1	3	8	2	0	1	1	0	1	2	0	8-1	8-1	2	3.39
Mar 02	UCONN	9.0	12	8	8	3	12	1	0	2	2	0	1	0	0	4-8	8-2	2	3.87
Mar 03	UCONN	9.0	7	2	2	7	3	1	0	1	0	0	0	2	0	8-2	9-2	2	3.69
Mar 06	AIR FORCE	9.0	12	4	4	1	11	3	0	1	0	1	2	0	0	8-4	10-2	2	3.72
Mar 08	AUSTIN PEAY	9.0	9	6	6	3	11	0	0	1	1	0	1	0	0	7-6	11-2	2	3.90
Mar 09	AUSTIN PEAY	9.0	16	15	8	9	10	4	0	2	0	0	3	0	0	6-15	11-3	2	4.20
Mar 10	AUSTIN PEAY	7.0	6	5	4	5	8	1	0	1	3	0	2	0	0	24-5	12-3	2	4.26
Mar 12	vs Troy	9.0	4	2	2	3	9	0	0	2	0	0	1	1	0	8-2	13-3	2	4.11
*Mar 15	at Vanderbilt	7.2	13	11	10	5	8	2	1	1	3	0	0	0	0	1-11	13-4	2	4.51
*Mar 16	at Vanderbilt	8.0	17	13	13	7	8	4	1	1	3	0	3	0	0	5-13	13-5	2	5.04
*Mar 17	at Vanderbilt	8.0	17	9	7	5	5	2	0	0	0	0	2	1	0	6-9	13-6	2	5.18
Mar 19	vs South Alabama	9.0	5	1	1	1	13	2	0	1	0	0	0	0	0	2-1	14-6	3	4.96
*Mar 21	ARKANSAS	9.0	6	1	1	3	8	0	0	1	2	0	2	2	0	0-1	14-7	3	4.76
*Mar 22	ARKANSAS	9.0	8	6	4	2	11	0	0	2	0	0	2	1	0	5-6	14-8	3	4.72
*Mar 23	ARKANSAS	9.0	10	6	6	5	7	2	1	1	0	0	2	0	0	8-6	15-8	4	4.78
Mar 26	JACKSONVILLE ST	7.0	7	3	3	4	14	2	0	1	0	0	0	0	0	13-3	16-8	4	4.75
Totals		204.2	209	125	108	90	219	36	5	23	23	1	33	14	0	194-125	16-8	4	4.75

AUBURN STARTING PITCHER BREAKDOWN

Starter	GS	Quality Starts	Run Support	RS/ Start	Auburn Record
Allsup	6	2	25	4.2	4-2
Gonzalez	5		23	4.6	3-2
McBride	5		24	4.8	4-1
Myers	5	1	18	3.6	2-3
Herberholz	3		13	4.3	3-0

Auburn Ov	erall Ran	kings	Auburn SEC-Only Rankings							
Category	Rank	No.	Category	Rank	No.					
ERA	10th	4.75	ERA	10th	7.28					
Орр ВА	14th	.260	Орр ВА	13th	.323					
Hits Allowed	12th	209	Hits Allowed	14th	71					
Walks	6th	90	Walks	10th	27					
Strikeouts	13th	219	Strikeouts	T-11th	47					

AUBURN PITCHING BREAKDOWN																					
STARTERS	8-5	5.13	98.1	101	63	56	40	86	17	.263	HOME	12-4	3.65	138.0	123	70	56	58	150	16	.234
RELIEVERS	8-3	4.40	106.1	108	62	52	50	133	6	.258	ROAD	0-3	11.41	23.2	47	33	30	17	21	2	.398
TOTALS	16-8	4.75	204.2	209	125	108	90	219	23	.260	NEUT.	4-1	4.60	43.0	39	22	22	15	48	5	.244







HITTING NOTES

202	4 N	4UL	TI-	ніт	GAMES
	2	3			Total
Ike Irish	6	1	1	-	8
Mason Maners	7	1	-	-	8
Cooper McMurray	6	1	1	-	8
Cooper Weiss	5	3	-	-	8
Chris Stanfield	5	1	-	-	6
Deric Fabian	3	2	-	-	5
Javon Hernandez	2	1	-	-	3
Bobby Peirce	1	2	-	-	3
Christian Hall	2	-	-	-	2
Gavin Miller	2	-	-	-	2
Carter Wright	2	-	-	-	2

<u>N N</u>	<u>1UL</u>	<u> TI-</u>	<u>HIT</u>	GAMES 1
2	3	4	5+	Total
24	9	3	-	36
18	10	1	1	30
16	2	-	-	18
11	3	1	-	15
7	1	-	-	8
5	3	-	-	8
7	-	-	-	7
3	2	-	-	5
2	1	-	-	3
3	-	-	-	3
3	-	-	-	3
2	-	-	-	2
	2 24 18 16 11 7 5 7 3 2 3	24 9 18 10 16 2 11 3 7 1 5 3 7 - 3 2 2 1 3 - 3 -	2 3 4 24 9 3 18 10 1 16 2 - 11 3 1 7 1 - 5 3 - 7 3 2 - 2 1 - 3 - 3 - 3 - 2 1 - 3 - 3 - 4 - 5 3 - 6 - 7 - 8 - 9 - 9 - 9 - 9 - 9 - 9 - 9 - 9	18 10 1 1 16 2 11 3 1 - 7 1 5 3 7 3 2 2 1 3 3

202	4 N	4UL	TI-	RBI	GAMES
	2	3	4	5+	Total
Cooper McMurray	3	4	3	1	11
lke Irish	4	2	2	-	8
Deric Fabian	1	4	1	-	6
Cooper Weiss	2	2	1	-	5
Bobby Peirce	1	3	-	-	4
Christian Hall	2	1	-	-	3
Mason Maners	1	1	-	-	2
Cade Belyeu	1	-	-	-	1
Caden Green	1	-	-	-	1
Javon Hernandez	1	-	-	-	1
Gavin Miller	-	-	-	1	1
Chris Stanfield	-	-	1	-	1
Carter Wright	1	-	-	-	1

CAREER AURUR					C A 1 4 E C
CAREER AUBUR					
	2	_3_	4	5+	Total
Cooper McMurray	10	8	4	3	25
lke Irish	13	5	3	1	22
Bobby Peirce	9	7	-	-	16
Chris Stanfield	6	-	1	-	7
Deric Fabian	1	4	1	-	6
Caden Green	4	1	-	-	5
Cooper Weiss	2	2	1	-	5
Christian Hall	2	1	-	-	3
Carter Wright	3	-	-	-	3
Mason Maners	1	1	-	-	2
Gavin Miller	1	-	-	1	2
Cade Belyeu	1	-	-	-	1
Javon Hernandez	1	-	-	-	1

CARE	<u>ER AUBU</u>	RN STARTS
	Career	Consec.
Bobby Peirce	106	8
lke Irish	82	82
Cooper McMurra	ay 65	58
Chris Stanfield	64	41
Caden Green	54	-
Mason Maners	23	14
Cooper Weiss	23	8
Deric Fabian	20	-
Javon Hernande	z 18	7
Christian Hall	14	-
Gavin Miller	12	1
Carter Wright	12	-
Cade Belyeu	2	1
Cale Stricklin	2	-
Cole Edwards	2	-

TEAM NOTES							
	Auburn Ove	erall SEC R	lankings	I	Auburn S	EC-Only Ra	nkings
	Category	Rank	No.		Category	Rank	No.
	Avg.	12th	.280		Avg.	10th	.245
	Hits	13th	210		Hits	9th	48
	2B	10th	43		2B	T-4th	11
	HR	6th	44		HR	12th	5
	BB	5th	152	1	BB	T-8th	23

	2024 AUBURN HOME RUNS												
No.	Player (#)	Opponent (Date)	On	Οu	ıts Inn.	Pitcher							
1	Chris Stanfield (1)	EKU (2/16)	2	2	1	Milburn (L)							
2	Ike Irish (1)	EKU (2/16)	0	2	4	Lawson (R)							
3	Cooper McMurray (1)	EKU (2/17)	1	2	3	Hall (L)							
4	Bobby Peirce (1)	EKU (2/17)	0	1	8	Walton (R)							
5	Christian Hall (1)	EKU (2/18)	1	1	2	Yates (R)							
6	Ike Irish (2)	UAB (2/20)	0	0	3	Shelton (R)							
7	Mason Maners (1)	Iowa (2/23)	0	0	7	Whitlock (R)							
8	Bobby Peirce (2)	Iowa (2/23)	1	2	7	Whitlock (R)							
9	Christian Hall (2)	Iowa (2/23)	0	0	8	Voelker (R)							
10	Cooper McMurray (2)	Wichita State (2/24)	3	0	1	LaPour (R)							
11	Bobby Peirce (3)	Wichita State (2/24)	1	1	2	LaPour (R)							
12	Deric Fabian (1)	Virginia (2/25)	0	1	8	Tonas (L)							
13	Cooper McMurray (3)	Samford (2/27)	1	1	1	Malone (R)							
14	Christian Hall (3)	Samford (2/27)	2	1	3	Flood (R)							
15	Mason Maners (2)	Samford (2/27)	0	1	7	Manley (R)							
16	Cooper Weiss (1)	UConn (3/2 - Gm 1)	0	0	3	Coe (L)							
17	Bobby Peirce (4)	UConn (3/2 - Gm 1)	1	1	5	Ellisen (R)							
18	Ike Irish (3)	UConn (3/2 - Gm 2)	0	1	1	Cooke (R)							
19	Cooper McMurray (4)	UConn (3/2 - Gm 2)	1	1	1	Cooke (R)							
20	Deric Fabian (2)	UConn (3/3)	2	2	1	Quigley (R)							
21	Ike Irish (4)	UConn (3/3)	1	2	6	Carrea (R)							
22	Ike Irish (5)	UConn (3/3)	1	2	8	Sullivan (R)							
23	Cooper Weiss (2)	Air Force (3/6)	1	1	2	Davidson (R)							
24	Deric Fabian (3)	Air Force (3/6)	1	0	3	Dillinger (L)							
25	Deric Fabian (4)	Air Force (3/6)	0	1	6	Hebenstreit (L)							
26	Christian Hall (4)	Austin Peay (3/8)	0	2	8	Hampu (R)							
27	Mason Maners (3)	Austin Peay (3/8)	0	0	9	Hampu (R)							
28	Cooper Weiss (3)	Austin Peay (3/9)	1	0	1	Devine (R)							
29	Ike Irish (6)	Austin Peay (3/9)	1	0	1 8	Merriweather (L)							
30	Deric Fabian (5)	Austin Peay (3/10)	1	1	2	Robinson (L)							
31	Cooper McMurray (5)	Austin Peay (3/10)	1	2	3	Holt (L)							
32	Gavin Miller (1)	Austin Peay (3/10)	3	2	5	Scott (L)							
33	Cade Belyeu (1)	Austin Peay (3/10)	1	0	6	Oak (R)							
34	Caden Green (1)	Troy (3/12)	0	1	7	Schmidt (R)							
35	Cooper McMurray (6)	Troy (3/12)	1	1	8	Piperakis (L)							
36	Cooper McMurray (7)	Vanderbilt (3/16)	0	0	4	Cunningham (R)							
37	Cooper McMurray (8)	Vanderbilt (3/17)	0	0	5	Futrell (L)							
38	Mason Maners (4)	Arkansas (3/23)	0	0	6	Dossett (R)							
39	Cooper McMurray (9)	Arkansas (3/23)	2	2	6	Fisher (L)							
40	Ike Irish (7)	Arkansas (3/23)	0	1	8	Fisher (L)							
41	Ike Irish (8)	Jax State (3/26)	0	1	1	Morse (R)							
42	Chris Stanfield (2)	Jax State (3/26)	0	0	4	Hoppenjans (R)							
43	Mason Maners (5)	Jax State (3/26)	2	2	4	Adkinson (L)							
44	Cooper McMurray (10)	Jax State (3/26)	3	1	5	Derbyshire (R)							

	A	AUBURN (CAREER	HOME R	UN BREAI	KDOWN		
	1R	2R	3R	GS	Career	Home	Road	Last
Belyeu		1			1	1		3/10/24
Fabian	2	2	1		5	4	1	3/10/24
Green	2	1			3	1	2	3/12/24
Hall	2	1	1		4	3	1	3/8/24
Irish	9	4	1		14	11	3	3/26/24
McMurray	8	9	4	3	24	16	8	3/26/24
Maners	4		1		5	4	1	3/26/24
Miller				1	1	1		3/10/24
Peirce	12	6	1		19	7	12	3/2/24
Stanfield	2	2	1		5	3	2	3/26/24
Weiss	1	2			3	3		3/9/24

AUBU	RN HITT	ING S	TREAKS
	Current	'24	Career
Cade Belyeu	-	2	2
Cole Edwards	-	1	1
Deric Fabian	-	5	5
Caden Green	-	1	4
Christian Hall	-	2	2
J. Hernandez	1	3	3
lke Irish	11	11	11
Mason Maners	3	8	8
Ty Mauldin	-	1	1
C. McMurray	2	7	7
Gavin Miller	1	5	5
Bobby Peirce	-	3	11
Chris Stanfield	1 3	6	8
Cale Stricklin	-	1	1
Cooper Weiss	-	5	5
Carter Wright	1	2	2

AUBURN REAL	<u>CHED B</u>	<u>ASE S</u>	<u>TREAKS</u>
	urrent	'24	Career
Cade Belyeu	4	4	4
Cole Edwards	-	1	1
Deric Fabian	-	8	8
Caden Green	-	2	11
Christian Hall	-	10	10
J. Hernandez	4	4	4
lke Irish	12	12	25
Mason Maners	3	8	8
C. McMurray	3	16	28
Gavin Miller	1	5	5
Bobby Peirce	1	8	20
Sam Robertson	1	1	1
Chris Stanfield	7	7	15
Cale Stricklin	2	2	2
Cooper Weiss	3	10	10
Carter Wright	1	4	4

BUNT HITS Player No.
Mason Maners6
Javon Hernandez2
Cooper Weiss2
lke Irish1
Chris Stanfield1
TOTAL12
SAC RIINTS

JAC BUILTS
No.
3
3
2
1
1
1
13

	SAC FLIES
Plaver	No.
Ike irish	3
Cooper Weiss	3
Christian Hall	2
Chris Stanfield	2
Cade Belyeu	1
Deric Fabian	1
Caden Green	
Kaleb Freeman	
Javon Hernandez	1
Mason Maners	1
Cooper McMurray	1
TOTAL	17

	OUTFIELD ASSISTS
Plaver	No.
	4
Chris Stanfield.	1
TOTAL	5

	PINCH HITS
Player	No.
Cade Belyeu	2
Cole Edwards	1
Ty Mauldin	1
Gavin Miller	1
Carter Wright	1
TOTAL	6







	Hernandez Maners Irish Peirce McMurray Stanfield Weiss Miller Fabian Allsup Green Gonzalez Maners Irish Peirce McMurray Stanfield Weiss Hall Green Gonzalez Maners Irish Peirce McMurray Stanfield Weiss Hall Fabian Myers Maners Irish Peirce McMurray Stanfield Weiss Hall Fabian Myers Maners Weiss Irish Peirce McMurray Stanfield Miller Hernandez Fabian McMirde Weiss Irish Peirce McMurray Stanfield Miller Hernandez Fabian McMirde Hernandez Maners Green Allsup Maners Weiss Irish Peirce McMurray Stanfield Hall Hernandez Maners Stricklin Fabian Gonzalez Maners Stricklin Fabian Morray Stanfield Hall Fabian Maners Green Myers McMurray Stanfield Hall Fabian Maners Green Myers McMurray Stanfield Hall Stanfield Maners Hernandez McMirde Maners Hernandez McMirde Maners Miller McMurray Fabian Hall Stanfield Maners Edwards Hernandez Allsup McMirde McMirde Maners McMirde McMirde Maners Miller McMirde Miller Maners Stanfield Maners Stanfield Miller McMirde Miller McMirde Miller Maners Miller McMirde Miller McMirde Miller McMirde Miller Maners Stanfield Miller McMirde Miller McMirde Miller Maners Miller McMirde Miller McMirde Miller														
	DATE OPP 1 2 3 4 5 6 7 8 9 SF														
DATE	OPP	1							8	9	SP				
2/16	Eastern Kentucky	Hernandez	Maners	Irish	Peirce	McMurray	Stanfield	Weiss	Miller	Fabian	Allsup				
2/17	Eastern Kentucky	Hernandez	Maners	Irish	Peirce	McMurray	Stanfield	Weiss	Hall	Green	Gonzalez				
2/18	Eastern Kentucky	Hernandez	Maners	Irish	Peirce	McMurray	Stanfield	Weiss	Hall	Fabian	Myers				
2/20	UAB	Maners	Weiss	Irish	Peirce	McMurray	Stanfield	Miller	Hernandez	Fabian	McBride				
2/23	vs. Iowa	Weiss	Irish	Peirce	McMurray	Stanfield	Hall	Hernandez	Maners	Green	Allsup				
2/24	vs. Wichita State	Weiss	Irish	Peirce	McMurray	Stanfield	Hernandez	Maners	Stricklin	Fabian	Gonzalez				
2/25	vs. Virginia	Weiss	Irish	Peirce	McMurray	Stanfield	Hall	Fabian	Maners	Green	Myers				
2/27	Samford	Weiss	Irish	Peirce	McMurray	Fabian	Hall	Stanfield	Maners	Hernandez	McBride				
3/2	UConn	Weiss	Irish	Peirce	McMurray	Fabian	Stanfield	Maners	Edwards	Hernandez	Allsup				
3/2	UConn	Weiss	Irish	Peirce	McMurray	Fabian	Hall	Stanfield	Green	Stricklin	Gonzalez				
3/3	UConn	Weiss	Irish	Peirce	McMurray	Fabian	Hall	Stanfield	Maners	Hernandez	Myers				
3/6	Air Force	Weiss	Irish	Peirce	McMurray	Fabian	Hall	Stanfield	Maners	Miller	McBride				
3/8	Austin Peay	Weiss	Irish	Peirce	McMurray	Fabian	Hall	Stanfield	Maners	Hernandez	Allsup				
3/9	Austin Peay	Maners	Weiss	Irish	McMurray	Fabian	Hall	Stanfield	Belyeu	Hernandez	Myers				
3/10	Austin Peay	Weiss	Fabian	Irish	Miller	McMurray	Wright	Edwards	Maners	Stanfield	Herberholz				
3/12	vs. Troy	Maners	Fabian	Irish	Miller	McMurray	Wright	Hall	Stanfield	Green	McBride				
3/15	at Vanderbilt*	Weiss	Irish	Fabian	McMurray	Peirce	Miller	Maners	Stanfield	Green	Allsup				
3/16	at Vanderbilt*	Maners	Weiss	Irish	Peirce	McMurray	Fabian	Hall	Stanfield	Hernandez	Myers				
3/17	at Vanderbilt*	Weiss	Irish	Peirce	McMurray	Fabian	Wright	Maners	Stanfield	Hernandez	Gonzalez				
3/19	vs. South Alabama	Weiss	Irish	Peirce	McMurray	Fabian	Maners	Stanfield	Hall	Hernandez	Herberholz				
3/21	Arkansas*	Weiss	Irish	Peirce	McMurray	Fabian	Maners	Stanfield	Hall	Hernandez	McBride				
3/22	Arkansas*	Weiss	Irish	Peirce	McMurray	Stanfield	Wright	Maners	Miller	Hernandez	Allsup				
3/23	Arkansas*	Weiss	Irish	Peirce	McMurray	Wright	Maners	Stanfield	Fabian	Hernandez	Gonzalez				
3/26	Jacksonville State	Weiss	Irish	Peirce	McMurray	Miller	Maners	Stanfield	Belyeu	Hernandez	Herberholz				
3/28	at Texas A&M*														
3/29	at Texas A&M*														
3/30	at Texas A&M*														
4/2	at UAB														
4/5	Tennessee*														
4/6	Tennessee*														
4/7	Tennessee*														
4/9	Alabama State														
4/11	Kentucky*														
4/12	Kentucky*														

5/5

5/7

4/13 Kentucky* 4/16 Georgia Tech 4/19 at Mississippi State* 4/20 at Mississippi State* 4/21 at Mississippi State* 4/23 Florida A&M* 4/26 at LSU* 4/27 at LSU* 4/28 at LSU* 5/3 Ole Miss* 5/4 Ole Miss*

Ole Miss* at Georgia Tech

5/10 at Missouri* 5/11 at Missouri* 5/12 at Missouri* 5/14 vs. Samford 5/16 Alabama* 5/17 Alabama* 5/18 Alabama*



^{* -} SEC Game

^{# -} SEC Tournament

	2024 AUBURN BAS	EBALL GAME I	NOTES								
			AU	BURN 202	23 GAME-BY	-GAME ST	ARTERS				
DATE	OPP	SP	С	1B	2B	3B	SS	LF	CF	RF	DH
2/16	Eastern Kentucky	Allsup	Irish	McMurray	Hernandez	Fabian	Weiss	Maners	Stanfield	Peirce	Miller
2/17	Eastern Kentucky	Gonzalez	Irish	McMurray	Hernadez	Green	Weiss	Maners	Stanfeld	Peirce	Hall
2/18	Eastern Kentucky	Myers	Irish	McMurray	Hernadez	Fabian	Weiss	Maners	Stanfield	Peirce	Hall
2/20	UAB	McBride	Irish	McMurray	Hernadez	Fabian	Weiss	Maners	Stanfield	Perice	Miller
2/23	vs. lowa	Allsup	Irish	McMurray	Hernadez	Green	Weiss	Maners	Stanfield	Perice	Hall
2/24	vs. Wichita State	Gonzalez	Stricklin	McMurray	Hernadez	Fabian	Weiss	Maners	Stanfield	Perice	Irish
2/25	vs. Virginia	Myers	Irish	McMurray	Green	Fabian	Weiss	Maners	Stanfield	Perice	Hall
2/27	Samford	McBride	Irish	McMurray	Hernadez	Fabian	Weiss	Maners	Stanfield	Peirce	Hall
3/2	UConn	Allsup	Irish	McMurray	Hernandez	Fabian	Weiss	Maners	Stanfield	Peirce	Edwards
3/2	UConn	Gonzalez	Stricklin	McMurray	Green	Fabian	Weiss	Peirce	Stanfield	Irish	Hall
3/3	UConn	Myers	Irish	McMurray	Hernandez	Fabian	Weiss	Maners	Stanfield	Peirce	Hall
3/6	Air Force	McBride	Irish	McMurray	Fabian	Miller	Weiss	Maners	Stanfield	Peirce	Hall
3/8	Austin Peay	Allsup	Irish	McMurray	Hernandez	Fabian	Weiss	Maners	Stanfield	Peirce	Hall
3/9	Austin Peay	Myers	Irish	McMurray	Hernandez	Fabian	Weiss	Maners	Stanfield	Belyeu	Hall
3/10	Austin Peay	Herberholz	Wright	McMurray	Fabian	Miller	Weiss	Maners	Stanfield	Irish	Edwards
3/12	vs. Troy	McBride	Wright	McMurray	Fabian	Miller	Green	Maners	Stanfield	Irish	Hall
3/15	at Vanderbilt*	Allsup	Irish	McMurray	Green	Fabian	Weiss	Maners	Stanfield	Peirce	Miller
3/16	at Vanderbilt*	Myers	Irish	McMurray	Hernandez	Fabian	Weiss	Maners	Stanfield	Peirce	Hall
3/17	at Vanderbilt*	Gonzalez	Wright	McMurray	Hernandez	Fabian	Weiss	Maners	Stanfield	Peirce	Irish
3/19	vs. South Alabama	Herberholz	Irish	McMurray	Hernandez	Fabian	Weiss	Maners	Stanfield	Peirce	Hall
3/21	Arkansas*	McBride	Irish	McMurray	Hernandez	Fabian	Weiss	Maners	Stanfield	Perice	Hall
3/22	Arkansas*	Allsup	Irish	McMurray	Hernandez	Miller	Weiss	Maners	Stanfield	Peirce	Wright
3/23	Arkansas*	Gonzalez	Irish	McMurray	Hernandez	Fabian	Weiss	Maners	Stanfield	Peirce	Wright
3/26	Jacksonville State	Herberholz	Irish	McMurray	Hernandez	Miller	Weiss	Belyeu	Stanfield	Peirce	Maners
3/28	at Texas A&M*										
3/29	at Texas A&M*										
3/30	at Texas A&M*										
4/2	at UAB										
4/5	Tennessee*										
4/6	Tennessee*										
4/7	Tennessee*										
4/9	Alabama State										



^{4/11} Kentucky*

^{4/12} Kentucky*

^{4/13} Kentucky* 4/16 Georgia Tech

^{4/19} at Mississippi State*

^{4/20} at Mississippi State*

^{4/21} at Mississippi State*

^{4/23} Florida A&M*

^{4/26} at LSU*

^{4/27} at LSU*

^{4/28} at LSU*

^{5/3} Ole Miss* 5/4 Ole Miss*

^{5/5} Ole Miss*

^{5/7} at Georgia Tech

^{5/10} at Missouri*

^{5/11} at Missouri*

^{5/12} at Missouri*

^{5/14} vs. Samford 5/16 Alabama*

Alabama* 5/17 5/18 Alabama*

^{* -} SEC Game

^{# -} SEC Tournament



OVERALL STATS



2024 Auburn Baseball Overall Statistics for Auburn (as of Mar 26, 2024) (All games Sorted by Batting avg)



Record: 16-8 Home: 12-4 Away: 0-3 Neutral: 4-1 SEC: 1-5

Player	avg	gp-gs	ab	r	h	2b	3b	hr	rbi	tb	slg%	bb	hp	so	gdp	ob%	sf	sh	sb-att	ро	а	е	fld%
21 Maners, Mason	.364	24-23	77	24	28	5	2	5	11	52	.675	13	4	19	2	.474	1	3	5-5	37	0	1	.974
26 McMurray, Cooper	.350	24-24	80	23	28	7	0	10	36	65	.813	20	6	25	0	.505	1	0	0-0	163	6	4	.977
18 Irish, Ike	.340	24-24	94	29	32	7	1	8	34	65	.691	14	3	12	0	.430	3	1	4-4	182	12	2	.990
2 Weiss, Cooper	.320	23-23	75	25	24	6	0	3	21	39	.520	24	3	19	1	.486	3	5	21-23	16	48	1	.985
3 Stanfield, Chris	.269	24-24	78	16	21	4	1	2	10	33	.423	15	3	12	1	.398	2	1	6-7	47	1	1	.980
5 Hernandez, Javon	.228	22-18	57	12	13	1	1	0	5	16	.281	10	0	8	2	.338	1	2	7-7	27	41	2	.971
27 Peirce, Bobby	.220	21-21	82	20	18	2	2	4	16	36	.439	10	5	25	2	.340	0	0	2-3	60	4	1	.985
7 Fabian, Deric	.217	23-20	69	12	15	2	0	5	21	32	.464	15	1	19	2	.360	1	1	3-3	14	43	5	.919
19 Hall, Christian	.200	18-14	45	7	9	2	0	4	10	23	.511	14	0	14	1	.377	2	0	0-0	0	0	0	.000
51 Mauldin, Ty	.500	3-0	2	0	1	0	0	0	0	1	.500	0	0	0	0	.500	0	0	0-0	1	0	0	1.000
6 Stricklin, Cale	.333	3-2	3	2	1	0	0	0	0	1	.333	4	0	0	0	.714	0	0	0-0	17	1	0	1.000
11 Miller, Gavin	.290	14-8	31	8	9	4	0	1	7	16	.516	6	0	7	0	.405	0	0	0-0	7	8	1	.938
4 Wright, Carter	.286	8-5	21	5	6	2	0	0	2	8	.381	3	1	3	0	.400	0	0	1-1	26	1	0	1.000
14 Belyeu, Cade	.250	12-2	8	5	2	1	0	1	3	6	.750	2	3	3	0	.500	1	0	0-1	5	0	0	1.000
1 Green, Caden	.133	14-6	15	3	2	0	0	1	2	5	.333	1	1	4	0	.222	1	0	0-0	5	9	1	.933
16 Edwards, Cole	.111	7-2	9	1	1	0	0	0	0	1	.111	1	0	3	0	.200	0	0	0-0	0	0	1	.000
10 Freeman, Kaleb	.000	4-0	4	0	0	0	0	0	1	0	.000	0	0	1	0	.000	1	0	0-0	0	2	0	1.000
8 Guevara, Eric	.000	1-0	1	0	0	0	0	0	0	0	.000	0	0	1	0	.000	0	0	0-0	0	0	0	.000
52 Robertson, Sam	.000	5-0	0	2	0	0	0	0	0	0	.000	0	1	0	0	1.000	0	0	2-2	0	0	0	.000
Totals	.280	24	751	194	210	43	7	44	179	399	.531	152	31	175	11	.413	17	13	51-56	614	196	24	.971
Opponents	.260	24	803	125	209	36	5	23	120	324	.403	90	33	219	9	.356	6	7	29-35	577	183	26	.967

LOB - Team (194), Opp (200). DPs turned - Team (14), Opp (12). CI - Team (0), Opp (1). IBB - Team (2), Hall, C. 1, McMurray, C. 1. Picked off - Stanfield, C 1.

(All games Sorted by Earned run avg)

Player	era	w-l	app gs	cg	sho	sv	ip	h	r	er	bb	so	2b	3b	hr	b/avg	wp	hp	bk s	fa s	sha
38 McBride, Conner	2.38	3-1	5 5	0	0/0	0	22.2	16	6	6	6	19	2	0	3	.203	2	3	1	1	1
24 Myers, Carson	4.84	1-2	6 5	0	0/0	0	22.1	23	12	12	12	16	2	1	4	.261	0	3	0	1	0
29 Herberholz, Christia	5.12	1-1	7 3	0	0/0	1	19.1	22	12	11	5	28	6	1	3	.282	3	2	0	0	3
46 Allsup, Chase	6.59	1-1	6 6	0	0/0	0	28.2	34	24	21	9	32	5	1	5	.288	4	2	0	1	1
12 Nelson, Drew	0.00	0-0	1 0	0	0/0	0	0.2	1	0	0	1	1	0	0	0	.333	2	0	0	0	0
13 Schorr, Ben	0.00	0-0	1 0	0	0/0	0	0.1	0	0	0	0	1	0	0	0	.000	0	0	0	0	0
23 Carlson, Parker	0.90	2-0	7 0	0	0/0	0	10.0	5	1	1	3	11	2	0	0	.143	1	1	0	0	0
43 Petrovic, Alex	1.80	0-0	3 0	0	0/0	0	5.0	5	2	1	2	9	2	0	1	.238	0	0	0	0	0
41 Armstrong, John	1.84	0-1	8 0	0	0/0	1	14.2	9	4	3	6	18	0	0	2	.180	1	2	0	1	0
32 Graves, Griffin	3.00	1-0	3 0	0	0/0	0	3.0	4	2	1	3	4	1	0	0	.308	0	0	0	1	0
25 Bauman, Tanner	3.38	2-1	10 0	0	0/0	0	13.1	10	5	5	5	19	1	0	0	.200	0	2	0	0	1
20 Watts, Dylan	3.48	0-0	7 0	0	0/0	1	10.1	14	7	4	1	12	4	0	0	.318	0	2	0	1	0
33 Cannon, Will	4.09	0-0	8 0	0	0/0	1	11.0	11	5	5	4	16	1	0	2	.256	1	2	0	0	0
77 Crotchfelt, Zach	5.79	0-0	5 0	0	0/0	0	4.2	7	4	3	6	7	0	1	0	.333	2	1	0	0	0
40 Tilly, Cam	6.14	3-0	7 0	0	0/0	0	14.2	13	10	10	5	11	1	1	0	.232	5	4	0	0	0
22 Murphy, Hayden	7.36	0-0	5 0	0	0/0	0	3.2	6	3	3	4	4	0	0	0	.400	1	1	0	0	1
45 Gonzalez, Joseph	7.56	2-1	5 5	0	0/0	0	16.2	21	17	14	11	7	4	0	3	.304	0	6	0	0	0
54 Copeland, Konner	18.00	0-0	1 0	0	0/0	0	1.0	2	2	2	2	3	1	0	0	.400	0	0	0	0	0
47 Keshock, Cameron	20.25	0-0	2 0	0	0/0	0	1.1	2	3	3	2	1	2	0	0	.333	0	1	0	0	0
53 Keplinger, Konner	20.25	0-0	2 0	0	0/0	0	1.1	4	6	3	3	0	2	0	0	.500	1_	1	0	0	0
Totals	4.75	16-8	24 24	0	0/0	4	204.2	209	125	108	90	219	36	5	23	.260	23	33	1	6	7
Opponents	8.24	8-16	24 24	0	1/1	5	192.1	210	194	176	152	175	43	7	44	.280	19	31	10	17	13

PB - Team (4), Irish, I. 3, Wright, C. 1. Pickoffs - Team (0), Opp (1). SBA/ATT - Irish, I. (19-25), Stricklin, C (6-6), Myers, C. (6-6), Gonzalez, J. (5-5), Allsup, C. (5-5), McBride, C. (3-4), Wright, C. (4-4), Cannon, W. (2-3), Carlson, P. (1-3), Crotchfelt, Z (2-2), Herberholz, C (1-2), Murphy, H. (2-2), Tilly, C. (1-1), Bauman, T. (1-1), Watts, D. (0-1).







SEC STATS



2024 Auburn Baseball Conference statistics for Auburn (as of Mar 23, 2024) (SEC games only Sorted by Batting avg)



Record: 1-5 Home: 1-2 Away: 0-3 SEC: 1-5

Player	avg	gp-gs	ab	r	h	2b	3b	hr	rbi	tb	slg%	bb	hp	so	gdp	ob%	sf	sh	sb-att	ро	а	e fle	<u>d%</u>
5 Hernandez, Javon	.389	6-5	18	4	7	1	0	0	1	8	.444	1	0	3	1	.421	0	0	2-2	6	16	0 1.	.000
18 Irish, Ike	.348	6-6	23	6	8	3	0	1	5	14	.609	3	1	1	0	.444	0	0	2-2	44	3	0 1.	.000
26 McMurray, Cooper	.333	6-6	21	3	7	2	0	3	8	18	.857	4	2	11	0	.481	0	0	0-0	39	2	1 .9	976
4 Wright, Carter	.308	3-3	13	2	4	1	0	0	0	5	.385	0	0	3	0	.308	0	0	0-0	5	0	0 1.	.000
21 Maners, Mason	.300	6-6	20	1	6	1	0	1	1	10	.500	1	0	6	1	.333	0	3	0-0	13	0	1 .9	929
2 Weiss, Cooper	.300	6-6	20	4	6	1	0	0	3	7	.350	7	0	5	1	.464	1	0	5-6	6	13	0 1.	.000
3 Stanfield, Chris	.273	6-6	22	2	6	0	0	0	2	6	.273	2	0	3	1	.333	0	0	1-1	13	0	0 1.	.000
27 Peirce, Bobby	.120	6-6	25	2	3	1	0	0	1	4	.160	2	0	8	0	.185	0	0	1-1	16	1	0 1.	.000
7 Fabian, Deric	.000	6-5	17	0	0	0	0	0	0	0	.000	1	0	9	0	.056	0	0	0-0	5	10	1 .9	938
14 Belyeu, Cade	1.000	1-0	1	1	1	1	0	0	0	2	2.000	0	0	0	0	1.000	0	0	0-0	0	0	0 .0	000
19 Hall, Christian	.000	4-2	7	0	0	0	0	0	0	0	.000	2	0	5	0	.222	0	0	0-0	0	0	0 .0	000
11 Miller, Gavin	.000	2-2	5	0	0	0	0	0	0	0	.000	0	0	3	0	.000	0	0	0-0	0	1	0 1.	.000
1 Green, Caden	.000	3-1	3	0	0	0	0	0	0	0	.000	0	0	1	0	.000	0	0	0-0	0	1	1 .	500
16 Edwards, Cole	.000	1-0	1	0	0	0	0	0	0	0	.000	0	0	1	0	.000	0	0	0-0	0	0	0 .	000
Totals	.245	6	196	25	48	11	0	5	21	74	.378	23	3	59	4	.332	1	3	11-12	152	49	7 .	966
Opponents	.323	6	220	46	71	10	3	6	44	105	.477	27	11	47	1	.421	1	0	6-8	156	51	6 .	972

LOB - Team (46), Opp (61). DPs turned - Team (4), Opp (4). CI - Team (0), Opp (1).

(SEC games only Sorted by Earned run avg)

Player	era	w-l	app g	5 (g s	sho	sv	ip	h	r	er	bb	so	2b	3b	hr	b/avg	wp	hp	bk s	sfa s	<u>sha</u>
33 Cannon, Will	1.80	0-0	3)	0 0	0/0	1	5.0	5	1	1	1	5	0	0	0	.263	0	0	0	0	0
45 Gonzalez, Joseph	6.43	0-0	2	2	0 0	0/0	0	7.0	13	7	5	5	3	1	0	1	.394	0	2	0	0	0
46 Allsup, Chase	9.00	0-1	2	2	0 0	0/0	0	10.0	14	11	10	3	9	1	0	2	.318	1	0	0	0	0
24 Myers, Carson	9.00	0-1	2	L	0 0	0/0	0	5.0	8	5	5	4	3	1	1	1	.348	0	0	0	0	0
38 McBride, Conner	2.25	0-1	1	L	0 0	0/0	0	4.0	4	1	1	2	4	0	0	1	.286	1	1	0	0	0
23 Carlson, Parker	2.45	1-0	2)	0 0	0/0	0	3.2	4	1	1	1	4	2	0	0	.250	1	0	0	0	0
41 Armstrong, John	3.00	0-1	2)	0 0	0/0	0	3.0	4	2	1	3	6	0	0	1	.333	1	1	0	1	0
25 Bauman, Tanner	6.75	0-1	3)	0 0	0/0	0	4.0	4	3	3	2	6	0	0	0	.235	0	2	0	0	0
20 Watts, Dylan	7.71	0-0	1)	0 0	0/0	0	2.1	4	2	2	0	2	2	0	0	.364	0	1	0	0	0
77 Crotchfelt, Zach	13.50	0-0	1)	0 0	0/0	0	0.2	1	2	1	1	0	0	1	0	.333	0	0	0	0	0
40 Tilly, Cam	14.54	0-0	2)	0 0	0/0	0	4.1	6	7	7	4	4	1	1	0	.316	3	3	0	0	0
22 Murphy, Hayden	18.00	0-0	1)	0 0	0/0	0	1.0	2	2	2	1	1	0	0	0	.400	1	0	0	0	0
29 Herberholz,Christia	27.00	0-0	1 ()	0 0	0/0	0	0.2	2	2	2	0	0	2	0	0	.500	0	1	0	0	0
Totals	7.28	1-5	6	5	0	0/0	1	50.2	71	46	41	27	47	10	3	6	.323	8	11	0	1	0
Opponents	3.46	5-1	6	5	0	1/1	3	52.0	48	25	20	23	59	11	0	5	.245	5	3	1	1	3

PB - Team (2), Irish, I. 1, Wright, C. 1. SBA/ATT - Irish, I. (4-6), Wright, C. (2-2), Cannon, W. (1-2), Allsup, C. (2-2), Gonzalez, J. (1-1), Tilly, C. (1-1), Murphy, H. (1-1), McBride, C. (0-1).





GAME SUMMARY



2024 Auburn Baseball Games Summary for Auburn (as of Mar 27, 2024) (All games)



Score by innings	1	2	3	4	5	6	7	8	9	Total
Auburn	33	22	31	20	23	25	19	18	3	194
Opponents	21	16	7	15	17	16	10	14	9	125

		Record	when								
	•		Over	all	16-8				6 lead		14-1
			onferen onferen		1-5 15-3			• • • • • • • • • • • • • • • • • • • •	traili t	. J	2-7 0-0
			ne gam		12-4			After	7 leadi		11-0
			ay gam		0-3				traili		0-7
			eutral si ay gam		4-1 9-5			After	t 8 leadi		1-1 11-0
		Nig	ht gam	es	7-3				traili		0-6
			ft start		6-4				ti	ied	1-1
			ht start un gam		10-4 2-2			Hit O b	nome ru	ınc	1-3
			ın gam		2-1				home r	-	2-3
		5+Rı	ın gam	es	11-3			2+ h	nome ru	ıns	13-2
		Extr	a innin Shutou		0-0 0-1		Onnoi	nent 0 h	omo ri	ınc	4-2
			Silutou	its	0-1			1			10-3
		Scoring			1-2		•		2+ H		2-3
			3-5 ru 6-9 ru		0-4 10-2			Mad	e 0 erro	orc	8-2
			10+ ru		5-0				1 er		7-2
	_								2+ err	-	1-4
	Op	ponent	0-2 ru 3-5 ru		7-1 5-0		Or	an mad	م ۸ محت	orc	4-2
			6-9 ru	_	3-0 4-4		ΟĻ	p. mad	1 er		8-4
			10+ ru	_	0-3				2+ err	-	4-2
	Sco	rod in 1	let inni	20	10-6			Out bit	onnon	ont	10-1
		red in 1 pp. sco			6-4			Out-hit t-hit by			4-7
		So	cores fir	st	7-4				ts are t		2-0
		Opp. so	cores fir	st	9-4						
Record	when	team	scores								
Runs	0	1	2	3	4	5	6	7	_8	9	10+
W-L	0-1	0-1	1-0	0-0	0-2	0-2	1-2	3-0	5-0	1-0	5-0
Record	when	oppon	ent sc	ores:							
Runs	0 0-0	1 4-1	2 3-0	3 2-0	4 1-0	5 2-0	6 3-2	7 0-0	8 1-1	9	10+ 0-3
W-L	0-0	4-1	3-0	2-0	1-0	2-0	3-2	0-0	1-1	0-1	0-3
Record					_	_	_	•			
Inn.	1	2	3	4	5	6	7	8			

Record wh

Inn. 10-1 12-2 13-2 13-1 14-1 11-0 11-0 W-L 7-3

Record when trailing after:

2 2-5 5 3-5 8 Inn. 1 3-4 3-6 0-6 W-L

Record when tied after:

2 4-2 Inn. 1 0-2 1-1 6-1 2-1 0-0 0-0 W-L 1-1

Current winning streak: 2 Longest winning streak: 6 Longest losing streak: 3

Home attendance : 64204 (16 dates avg = 4012) Away attendance : 30513 (8 dates avg = 3814) Total attendance: 94717 (24 dates avg = 3946)











				Alls	up, Chase				
Year	avq qp-qs	ab r	h 2b 3	3b hr	rbi tb slg%	bb hbp s	so gdp ob%	sf sh sb-att po	a e fld%
2023	.000 0-0	0 0	0 0	0 0	0 0 .000	0 0	0 0 .000	0 0 0-0 0	0 1 .000
2024	.000 0-0	0 0	0 0	0 0	0 0 .000	0 0	0 0 .000	0 0 0-0 1	0 1 .500
TOTAL	.000 0-0	0 0	0 0	0 0	0 0 .000	0 0	0 0 .000	0 0 0-0 1	0 2 .333
Year	era w-l	app gs co	g sho s	sv ip	h r er	bb so	2b 3b hr	bf bavg wp hbp	bk sfa sha
2022	4.50 1-0	10 0 0	0 0/0	1 12.0	10 9 6	7 7	2 0 2	54 .238 2 3	3 0 2 0
2023	4.15 1-1	10 3 (0 0/1	0 21.2	21 13 10	17 20	1 1 2	108 .244 3 3	3 0 1 1
2024	9.00 0-1	2 2 0	0 0/0	0 10.0	14 11 10	3 9	1 0 2	47 .318 1 0	0 0 0
TOTAL	5.36 2-2	22 5 (0 0/1	1 43.2	45 33 26	27 36	4 1 6	209 .262 6 6	5 0 3 1
				Arms	trong, John				
<u>Year</u>	avg gp-gs	ab r	h 2b 3	3b hr	rbi tb slg%	bb hbp s	so gdp ob%	sf sh sb-att po	a e fld%
2022	.000 0-0	0 0	0 0	0 0	0 0 .000	0 0	0 0 .000	0 0 0-0 0	2 1 .667
2023	.000 0-0	0 0	0 0	0 0	0 0 .000	0 0	0 0 .000	0 0 0-0 1	0 0 1.000
TOTAL	.000 0-0	0 0	0 0	0 0	0 0 .000	0 0	0 0 .000	0 0 0-0 1	2 1 .750
Year	era w-l	app gs co	g sho s	sv ip	h r er	bb so	2b 3b hr	bf bavg wp hbp	bk sfa sha
2022	6.00 1-0	5 0 0	0 0/0	0 6.0	7 5 4	4 9	1 0 0	27 .318 1 0	0 1 0
2023	6.75 2-2		0 0/0	0 14.2		9 11	3 0 2	81 .385 1 5	5 2 2 0
2024	3.00 0-1		0 0/0	0 3.0	4 2 1	3 6	0 0 1	17 .333 1 1	
TOTAL	6.08 3-3	16 1 (0 0/0	0 23.2	36 22 16	16 26	4 0 3	125 .364 3 6	5 2 4 0
				Baum	nan, Tanner				
<u>Year</u>	avg gp-gs	ab r	h 2b 3	3b hr	rbi tb slg%	bb hbp s	so gdp ob%	sf sh sb-att po	a e fld%
2023	.000 0-0	0 0	0 0	0 0	0 0 .000	0 0	0 0 .000	0 0 0-0 1	3 1 .800
2024	.000 0-0	0 0	0 0	0 0	0 0 .000	0 0	0 0 .000	0 0 0-0 1	0 1 .500
TOTAL	.000 0-0	0 0	0 0	0 0	0 0 .000	0 0	0 0 .000	0 0 0-0 2	3 2 .714
Year	era w-l	app gs co	g sho s	sv ip	h r er	bb so	2b 3b hr	bf bavg wp hbp	bk sfa sha
2023	6.61 3-1	14 1 (0 0/1	1 32.2	30 24 24	19 23	6 0 5	152 .242 4 8	3 1 1 0
2024	6.75 0-1	3 0 0	0 0/0	0 4.0	4 3 3	2 6	0 0 0	21 .235 0 2	2 0 0 0
TOTAL	6.63 3-2	17 1 (0 0/1	1 36.2	34 27 27	21 29	6 0 5	173 .241 4 10) 1 1 0
				Car	nnon, Will				
Year	avg gp-gs	ab r	h 2b 3	3b hr	rbi tb slg%	bb hbp s	so gdp ob%	sf sh sb-att po	a e fld%
2023	.000 0-0	0 0	0 0	0 0	0 0 .000	0 0	0 0 .000	0 0 0-0 0	7 1 .875
2024	.000 0-0	0 0	0 0	0 0	0 0 .000	0 0	0 0 .000	0 0 0-0 1	0 0 1.000
TOTAL	.000 0-0	0 0	0 0	0 0	0 0 .000	0 0	0 0 .000	0 0 0-0 1	7 1 .889
<u>Year</u>	era w-l	app gs co	g sho s	sv ip	h r er	bb so	2b 3b hr	bf bavg wp hbp	bk sfa sha
2023	4.25 2-0	13 3 (0 0/0	2 29.2	30 14 14	17 25	9 0 2	136 .273 4 6	6 0 2 1
2024	1.80 0-0	3 0 0	0 0/0	1 5.0	5 1 1	1 5	0 0 0	20 .263 0 0	0 0 0
TOTAL	3.89 2-0	16 3 (0 0/0	3 34.2	35 15 15	18 30	9 0 2	156 .271 4 6	6 0 2 1









								Carl	son,	Par	ker													
Year	avq	ap-as	ab	r	h	2b	3b	hr	rbi	tb s	-la%	bb I	nbp	S0 (qdp	ob%	sf	sh	sb-at	+	po	а	Δ	fld%
2024	.000	0-0	0	0	0		0	0	0		.000	0	0	0	0	.000	0	0	0-0		0	2		.000
TOTAL	.000	0-0	0	0	0	-	0	0	0	-	.000	0	0	0	0	.000	0	0	0-0		0	2		.000
Year	era	W-l	арр	gs	cg	sho	SV	iţ	o h	ı	er	bb	S0	2b	3b	hr	b	of b	avg	wp	hbp	bk	sfa	sha
2023	6.00	0-0	6	0	0	0/0	1	6.0	8 (4	4	8	5	0	0	0	3	3.	320	0	0	0	0	0
2024	2.45	1-0	2	0	0	0/0	0	3.2		. 1	1	1	4	2	0	0	1	7.	250	1	0	0	0	0
TOTAL	4.66	1-0	8	0	0	0/0	1	9.2	2 12	! 5	5	9	9	2	0	0	5	0 .	293	1	0	0	0	0
							C	Cope	land	, Ko	nnei	ſ												
Year	avg	gp-gs	ab	r	h	2b	3b	hr	rbi	tb s	slg%	bb I	nbp	SO (gdp	ob%	sf	sh	sb-at	t	ро	а	е	fld%
Year	era	W -	app	qs	cq	sho	SV	ij	o h	ı	er	bb	S0	2b	3b	hr	b	of b	pavq	wp	hbp	bk	sfa	sha
2022	11.25	1-0	4	0	0	0/0	0	4.0				2	4	0	0		1		333	0	1	0	0	0
2023	6.00	3-1	8	2	0	0/0	0	21.0				5	21	6	0		9		286	0	3	0	1	0
TOTAL	6.84	4-1	12	2	0	0/0	0	25.0				7	25	6	0		11		293	0	4	0	1	0
								Crot	chfe	It, Z	ach													
Year	avg	gp-gs	ab	r	h	2b	3b	hr	rbi	tb s	slg%	bb I	nbp	SO (gdp	ob%	sf	sh	sb-at	t	ро	а	е	fld%
2023	.000	0-0	0	0	0	0	0	0	0	0	.000	0	0	0	0	.000	0	0	0-0		0	2	1	.667
TOTAL	.000	0-0	0	0	0	0	0	0	0	0	.000	0	0	0	0	.000	0	0	0-0		0	2	1	.667
Year	era	w-l	арр	gs	cg	sho	SV	iţ) h	ı	er	bb	S0	2b	3b	hr	b	of b	avg	wp	hbp	bk	sfa	sha
2023	7.59	1-2	10	3	0	0/0	0	21.	1 27	24	18	14	22	5	1	4	10	5.	300	1	1	0	0	0
2024	13.50	0-0	1	0	0	0/0	0	0.2				1	0	0	1	0			333	0	0	0	0	0
TOTAL	7.77	1-2	11	3	0	0/0	0	22.0	28	26	19	15	22	5	2	4	10	9.	301	1	1	0	0	0
							(Gonz	alez.	, Jos	seph													
Year	avg	gp-gs	ab	r	h	2b	3b	hr	rbi	tb s	slg%	bb I	nbp	S0 (gdp	ob%	sf	sh	sb-at	t	ро	а	е	fld%
2021	.000	0-0	0	0	0	0	0	0	0	0	.000	0	0	0	0	.000	0	0	0-0		0	3	1	.750
2022	.000	0-0	0	0	0	0	0	0	0	0	.000	0	0	0	0	.000	0	0	0-0		3	6	0 1	.000
2024	.000	0-0	0	0	0	0	0	0	0	0	.000	0	0	0	0	.000	0	0	0-0		2	0	0 1	.000
TOTAL	.000	0-0	0	0	0	0	0	0	0	0	.000	0	0	0	0	.000	0	0	0-0		5	9	1	.933
Year	era	W -	арр	gs	cg	sho	SV	İţ	<u>)</u> h	ı	er	bb	S0	2b	3b	hr	b	of b	avg	wp	hbp	bk	sfa	sha
2021	8.56	2-3	12	4	0	0/0	0	27.	1 38	27	26	9	15	6	1	2	13	0.	330	5	5	0	1	0
2022	3.20	4-2	7	7	1	0/1	0	45.0	50	17	16	5	24	8	0	5	19	0.	275	2	1	1	2	0
2024	6.43	0-0	2	2	0	0/0	0	7.0	13	7	5	5	3	1	0	1	4	0.	394	0	2	0	0	0
TOTAL	5.33	6-5	21	13	1	0/1	0	79.	1 101	51	47	19	42	15	1	8	36	0 .	306	7	8	1	3	0









								Gr	een,	, Ca	iden												
Year	avg	gp-gs	ab	r	h	2b	3b	hr	rbi	tb	slg%	hh	hbp	S 0	gdp	ob%	sf	sh	sb-att	ро	а	е	fld%
2023	.210		81	10	17	1	0	2	16	24	- "	11	3	22	2	.320	2	4	1-1	48	52	1	.990
2024	.000	3-1	3	0	0	0	0	0	0	0	.000	0	0	1	0	.000	0	0	0-0	0	1	1	.500
TOTAL	.202	31-29	84	10	17	1	0	2	16	24	.286	11	3	23	2	.310	2	4	1-1	48	53	2	.981
							Не	rbe	rhol	z,C	hristi	an											
Year	avg	gp-gs	ab	r	h	2b	3b	hr	rbi	tb	slg%	bb	hbp	S O	gdp	ob%	sf	sh	sb-att	ро	а	е	fld%
2023	.000	0-0	0	0	0	0	0	0	0	0	.000	0	0	0	0	.000	0	0	0-0	0	2	1	.667
2024	.000	0-0	0	0	0	0	0	0	0	0	.000	0	0	0	0	.000	0	0	0-0	0	0	1	.000
TOTAL	.000	0-0	0	0	0	0	0	0	0	0	.000	0	0	0	0	.000	0	0	0-0	0	2	2	.500
Year	era	W -	арр	gs	cg	sho	SV		р	h	r er	bb) SO	2 t	3 b	hr		bf	bavg	wp hbp	b k	sfa	a sha
2023	2.30	1-1	10	5	0	0/0	0	31.			10 8				7 0		13		.234	0 2		(
2024	27.00	0-0	1	0	0	0/0	0	0.		2	2 2				2 0			5	.500	0 1			
TOTAL	2.81	1-1	11	5	0	0/0	0	32.	0 2	8	12 10	15	5 27	(9 0) 2	13	35	.243	0 3	3 0	() 2
									Irish	ı, Ik	e												
Year	avg	gp-gs	ab	r	h	2b	3b	hr	rbi	tb	slg%	bb	hbp	S O	gdp	ob%	sf	sh	sb-att	ро	а	е	fld%
2023	.275	30-30	120	23	33	7	0	5	24	55	.458	12	4	25	3	.353	3	0	1-1	60	1	3	.953
2024	.348	6-6	23	6	8	3	0	1	5	14	.609	3	1	1	0	.444	0	0	2-2	44	3		1.000
TOTAL	.287	36-36	143	29	41	10	0	6	29	69	.483	15	5	26	3	.367	3	0	3-3	104	4	3	.973
							K	esh	ock,	, Ca	ım ero	n											
Year	avg	gp-gs	ab	r	h	2b	3b	hr	rbi	tb	slg%	bb	hbp	S O	gdp	ob%	sf	sh	sb-att	ро	а	е	fld%
Year	era	w-l	app	gs.	cq	sho	SV		р	h	r er	- bb) SO	21	o 3b	hr		bf	bavg	wp hbp) bk	sfa	a sha
2023	36.00	0-0	3	0	0	0/0	0	2.		7	8 8							16	.538	1 2		(
TOTAL	36.00	0-0	3	0	0	0/0	0	2.		7	8 8				1 0	0	1	16	.538	1 2		(0
							V	ιсΜι	ırra	у, С	Coope	r											
Year	avg	gp-gs	ab	r	h	2b	3b	hr	rbi	tb	slg%	bb	hbp	S O	gdp	ob%	sf	sh	sb-att	ро	а	е	fld%
2023	.310		84	22	26	4	0	11	35	63		25	2	32	0	.469	2	0	1-1	145	7	0	1.000
2024	.333	6-6	21	3	7	2	0	3	8	18	.857	4	2	11	0	.481	0	0	0-0	39	2	1	.976
TOTAL	.314	32-30	105	25	33	6	0	14	43	81	.771	29	4	43	0	.471	2	0	1-1	184	9	1	.995
								Mi	ller,	, Ga	avin												
Year	avg	gp-gs	ab	r	h	2b	3b	hr	rbi	tb	slg%	bb	hbp	S 0	gdp	ob%	sf	sh	sb-att	ро	а	е	fld%
2023	.111	8-1	9	0	1	1	0	0	0	2	.222	0	2	4	0	.273	0	0	0-0	1	3	0	1.000
2024	.000	2-2	5	0	0	0	0	0	0	0	.000	0	0	3	0	.000	0	0	0-0	0	1	0	1.000
TOTAL	.071	10-3	14	0	1	1	0	0	0	2	.143	0	2	7	0	.188	0	0	0-0	1	4	0	1.000









								Mur	phy	, На	ayde	1											
<u>Year</u>	avg	gp-gs	ab	r	h	2b	3b	hr	rbi	tb	slg%	bk	o hbj) S(gdp	ob%	sf s	sh st)-att	ро	а	е	fld%
Year	era	W - l	арр	gs	cg	sho	SV		ip	h	r	er b	ob	S0 :	2b 3	b hr	b	f bav	g v	vp hbp	bk	sfa	sha
2023	15.63	0-0	5	0	0	0/0	0	6.				1	4	7	3	0 3	34			2 0	0	1	0
2024	18.00	0-0	1	0	0	0/0	0	1.		2	2	2	1	1		0 0	6			1 0	0	0	0
TOTAL	15.95	0-0	6	0	0	0/0	0	7.	.1 1	14	13 1	3	5	8	3	0 3	40	.41	2	3 0	0	1	0
								Ne	Isoı	1, D	rew												
Year	avg	gp-gs	ab	r	h	2b	3b	hr	rbi	tb	slg%	bl	o hbj) S(gdp	ob%	sf s	sh st	o-att	ро	а	е	fld%
<u>Year</u>	era	W -	арр	gs	cg	sho	SV		ip	h	r	er t	o b	SO :	2b 3	b hr	b	f bav	g v	vp hbp	bk	sfa	sha
2023	8.10	1-2	10	2	0	0/0	1	13.	.1 1	10	12 1	2 ′	13	17	4	0 2	65	.21	3	1 3	1	2	0
TOTAL	8.10	1-2	10	2	0	0/0	1	13.	.1 1	0	12 1	2 ′	13	17	4	0 2	65	.21	3	1 3	1	2	0
								Pei	irce	, Bo	bby												
Year	avg	gp-gs	ab	r	h	2b	3b	hr	rbi		slg%		o hb			ob%	sf s)-att	ро	а		fld%
2021	.333	2-1	3	0	1	0	0	0	1	1	.333) (.333	0		0-0	0	0		.000
2022 2023		24-21 27-27	84 110	15 27	25 35	2	2	6	15 11	49 55				1 20 3 27		.344 .402	0 1		2-2 3-4	41	2		.977
2023	.120	6-6	25	21	3	6 1	1	4 0	1	55 4				5 27		.402	0)-4 -1	57 16	4 1		.968
TOTAL		59-55	222	44	64	9	3	10		109				7 5			1		6-7	114	7		.976
. •	.200				٠.		ŭ	. •									•				•	·	
								Sta	nfie	ld, (Chris)											
<u>Year</u>	avg	gp-gs	ab	r	h	2b	3b	hr	rbi	tb	slg%	bk	o hbj) S(gdp	ob%	sf s	sh st	att -	ро	а	е	fld%
2023	.248	29-25	101	21	25	4	0	1	9	32	.317	14	4	1 32	2 0	.342	1	2 4	-6	54	3	1	.983
2024	.273	6-6	22	2	6	0	0	0	2	6) (.333	0	0 1	l - 1	13	0		.000
TOTAL	.252	35-31	123	23	31	4	0	1	11	38	.309	16	6	1 35	5 1	.340	1	2 5	5-7	67	3	1	.986
								Wr	ight	i, Ca	arter				1								
										,					_								
Year	avg	gp-gs	ab	r	h	2b	3b	hr	rbi		slg%		o hb			ob%		sh st		ро	а		fld%
2023	.273	7-3	11	1	3	0	0	0	4	3				1 (.400			0-0	32	6		.000
2024	.308	3-3	13	2	4	1	0	0	0	5					3 0	.308	0		0-0	5	0		.000
TOTAL	.292	10-6	24	3	7	1	0	0	4	8	.333	2	2	1 3	3 0	.357	1	0 0)-0	37	6	U 1	.000





CAREER vs. TEXAS A&M



Individual Career History vs Texas A&M



								Allsu	p,C	has	е												
<u>Year</u>	avg	gp-gs	ab	r	h	2b	3b	hr rb	i tt	sl(g %	bb h	nbp	S0 (gdp	ob%	sf sh	sb-a	tt	ро	а	е	fld%
Year	era	w-l	app	as.	cq :	sho	SV	jp	h	r	er	bb	S0	2b	3b	hr	bf	bavg	wp	hbp	bk	sfa	sha
2022 2023 TOTAL	0.00 0.00 0.00	1-0 0-0	2 1 3	0 0 0	0	0/0 0/0 0/0	0 0 0	1.1 0.1 1.2	0 0 0	1 0 1	0 0	1 2 3	0 0 0	0 0 0	0 0 0	0 0	6 3 9	.000 .000 .000	0 0 0	1 0 1	0 0 0	2 0 2	0 0 0
							F	\rmstr	ong	, Jo	hn												
Year	avg	gp-gs	ab	r	h	2b	3b	hr rb	i tt	sl <u>e</u>	g%_	bb t	nbp	S0 (gdp	ob%	sf sh	sb-a	tt	ро	а	е	fld%
Year	era	w-l	арр	gs	cg :	sho	SV	ip	h	r	er	bb	SO	2b	3b	hr	bf	bavg	wp	hbp	bk	sfa	sha
2023 TOTAL	7.71 7.71	1-0 1-0	1	0		0/0 0/0	0	2.1 2.1	3	2	2	3	5 5	0	0	0	13 13	.300 .300	1	0	1 1	0	0
							[Bauma	an, T	anr	ner												
Year	avg	gp-gs	ab	r	h	2b	3b	hr rt	i tt	s Iç	g %	bb l	nbp	S0 (gdp	ob%	sf sh	sb-a	tt	ро	а	е	fld%
Year	era	W-l	арр	gs	cg :	sho	SV	ip	h	r	er	bb	S0	2b	3b	hr	bf	bavg	wp	hbp	bk	sfa	sha
2023 TOTAL	12.46 12.46	0-1 0-1	1 1	0		0/0 0/0	0	4.1 4.1	4 4	6 6	6 6	3 3	4 4	0	0	2 2	20 20	.250 .250	3	1 1	0 0	0	0
								Canr	non,	Wil													
Year	avg	gp-gs	ab	r	h	2b	3b	hr rb	i tt	s Ig	g%	bb h	nbp	S0 (gdp	ob%	sf sh	sb-a	tt	ро	а	е	fld%
<u>Year</u>	era	W - l	арр	gs	cg :	sho	SV	ip	h	r	er	bb	S0	2b	3 b	hr	bf	bavg	wp	hbp	bk	sfa	sha
2023 TOTAL	6.00 6.00	0-0 0-0	1	1		0/0 0/0	0	3.0 3.0	5 5	2	2	1	3	2	0	0	15 15	.357 .357	0	0	0	0	0
								Carlso	n, P	ark	er												
Year	avg	gp-gs	ab	r	h	2b	3b	hr rb	i tk	sl <u>e</u>	g%_	bb h	nbp	S0 (gdp	ob%	sf sh	sb-a	tt	ро	а	е	fld%
<u>Year</u>	era	w-l	арр	gs	cg :	sho	SV	ip	h	r	er	bb	S0	2b	3b	hr	bf	bavg	wp	hbp	bk	sfa	sha
2023	0.00	0-0	1	0	0	0/0	1	0.2	1	0	0	1	0	0	0	0	3	.500	0	0	0	0	0

TOTAL



0.00 0-0 1 0 0 0/0 1 0.2 1 0 0 1 0 0 0 0 3 .500 0 0 0 0



CAREER vs. TEXAS A&M



Individual Career History vs Texas A&M



								Crot	chf	elt,	Zac	h													
Year	avq	qp-qs	ab	r	h	2b	3b	hr	rbi	tb	slq9	6 bl	o hbi	n ·	SO 0	ıdp	ob%	sf	sh	sb-at	t	po	а	е	fld%
2023	.000	0-0	0	0	0		0	0	0	0				0	0	0	.000	0	0	0-0		0	1	1	.500
TOTAL	.000	0-0	0	0	0	0	0	0	0	0				0	0	0	.000	0	0	0-0		0	1	1	.500
<u>Year</u>	era	w-l	арр	gs	cg	sho	SV	i	р	h	r	er l	o b	S0	2b	3b	hr	b	of	bavg	wp	hbp	bk	sfa	sha
2023	3.00	0-0	2	0	0	0/0	0	3.	0	3	2	1	3	2	0	0	1	1	3	.300	0	0	0	0	0
TOTAL	3.00	0-0	2	0	0	0/0	0	3.	0	3	2	1	3	2	0	0	1	1	3	.300	0	0	0	0	0
							(onz	ale	z, J	oser	o h													
Year	avg	gp-gs	ab	r	h	2b	3b	hr	rbi	tb	slg%	6 bl	hb)	p :	so g	Jdp	ob%	sf	sh	sb-at	t	ро	а	е	fld%
2021	.000	0-0	0	0	0	0	0	0	0	0	.00	0 () (0	0	0	.000	0	0	0-0		0	1	0 -	1.000
TOTAL	.000	0-0	0	0	0	0	0	0	0	0	.00	0 () (0	0	0	.000	0	0	0-0		0	1	0 '	1.000
Year	era	w-l	арр	gs	cg	sho	SV	j	р	h	r	er l	o b	S0	2b	3b	hr	b	of	bavg	wp	hbp	bk	sfa	sha
2021	1.93	1-0	2	0	0	0/0	0	4.	2	3	2	1	0	3	1	0	0	1	9	.176	0	1	0	1	0
TOTAL	1.93	1-0	2	0	0	0/0	0	4.	2	3	2	1	0	3	1	0	0	1	9	.176	0	1	0	1	0
							Не	rbei	hol	z,C	hris	tian													
Year	avg	gp-gs	ab	r	h	2b	3b	hr	rbi	tb	slg%	6 bl	o hbj	р :	SO 0	Jdp	ob%	sf	sh	sb-at	t	ро	а	е	fld%
Year	era	w-l	app	gs	cg	sho	SV	i	р	h	r	er l	o b	S0	2b	3b	hr	b	of	bavg	wp	hbp	bk	sfa	sha
2023	7.71	0-0	1	0	0	0/0	0	2.	1	2	2	2	3	1	0	0	1	1	1	.250	0	0	0	0	0
TOTAL	7.71	0-0	1	0	0	0/0	0	2.	1	2	2	2	3	1	0	0	1	1	1	.250	0	0	0	0	0
									Irist	n, Ik	i.e														
<u>Year</u>	avg	gp-gs	ab	r	h	2b	3b	hr	rbi	tb	slg%	6 bl	hb)	p :	SO 0	ıdp	ob%	sf	sh	sb-at	t	ро	а	е	fld%
2023	.182	3-3	11	2	2	0	0	0	1	2	.182	2 3	3 (0	3	0	.357	0	0	0-0		8	0	1	.889
TOTAL	.182	3-3	11	2	2	0	0	0	1	2	.182	2 3	3 (0	3	0	.357	0	0	0-0		8	0	1	.889
							V	ιсΜι	ırra	у, С	Coop	er													
Year	avg	qp-qs	ab	r	h	2b	3b	hr	rbi	tb	slg9	6 bl	o hbi	p :	SO 0	ıdp	ob%	sf	sh	sb-at	t	ро	а	е	fld%
2023	.300	3-3	10	2	3		0	2	8		1.000			0	5	0	.333	1	0	0-0		21	1		1.000
TOTAL	.300	3-3	10	2	3		0	2	8		1.000		1 (0	5	0	.333	1	0	0-0		21	1		1.000
								Mi	ller	, Ga	avin														
Year	avq	qp-qs	ab	r	h	2b	3b	hr	rbi	th	slq9	6 bl	o hbi	p '	SO 0	ıdp	ob%	sf	sh	sb-at	t	po	а	е	fld%
2023	.000	2-0	2	0	0		0	0	0	0				0	2	0	.000	0	0	0-0	-	0	0	0	.000
TOTAL	.000	2-0	2	0	0		0	0	0	0				0	2	0	.000	0	0	0-0		0	0	0	.000





CAREER vs. TEXAS A&M



Individual Career History vs Texas A&M



								Mur	phy	, На	yde	า											
<u>Year</u>	avg	gp-gs	ab	r	h	2b	3b	hr	rbi	tb	slg%	bl	hbp	SC	o gdp	ob%	sf s	h sb-a	att	ро	а	е	fld%
<u>Year</u>	era	w-l	арр	gs	cg	sho	SV	i	р	h	r	er b	ob s	0 2	2b 3	b hr	bi	bavg	wp	hbp	bk	sfa	sha
2023 TOTAL	12.00 12.00	0-0 0-0	1 1	0	0	0/0 0/0	0	3. 3.		7 7	4 4	4 4	1 1	1 1		0 0 0 0	16 16		2		0	1 1	0
								Ne	Isor	1, D	rew												
Year	avg	gp-gs	ab	r	h	2b	3b	hr	rbi	tb	slg%	bl	hbp	SC	o gdp	ob%	sf s	h sb-a	att	ро	а	е	fld%
Year	era	W-l	арр	gs	cg	sho	SV	į	р	h	r	er t	ob s	0 2	2b 3	b hr	bi	bavg	wp	hbp	bk	sfa	sha
2023 TOTAL	0.00 0.00	0-0 0-0	2 2	0	0	0/0 0/0	0	3. 3.		1 1	0	0 0	3	3 3		0 0	12 12		1 1	0	0	1 1	0
								Pei	rce	Во	bby												
Year	avg	gp-gs	ab	r	h	2b	3b	hr	rbi	tb	slg%	bl	hbp	SC	o gdp	ob%	sf s	h sb-a	att	ро	а	е	fld%
2022 2023 TOTAL	.000 .250 .250	1-0 3-3 4-3	0 12 12	0 4 4	0 3 3	0 0 0	0 0 0	0 0 0	0 1 1	0 3 3	.000 .250 .250	1	1 1	3	0 0 3 0 3 0	.000 .357 .357		0 0-0 0 0-0 0 0-0)	0 10 10	0 2 2	0 1	.000 .000 .000
								Stai	nfiel	d, (Chris)											
<u>Year</u>	avg	gp-gs	ab	r	h	2b	3b	hr	rbi	tb	slg%	bl	hbp	SC	o gdp	ob%	sf s	h sb-a	att	ро	а	е	fld%
2023 TOTAL	.333 .333	3-2 3-2	9 9	2 2	3 3	1 1	0	0	3	4 4	.444 .444				3 0 3 0	.333 .333	0	0 0-0 0 0-0		3 3	1 1		.000
								Wr	ight	, Ca	arter												
Year	avg	gp-gs	ab	r	h	2b	3b	hr	rbi	tb			hbp			ob%		h sb-a		ро	а		fld%
2023 TOTAL	.333 .333	2-1 2-1	3	0	1 1	0	0	0	2 2	1 1	.333 .333				0 0	.250 .250	1 1	0 0-0		10 10	1 1		.000 .000



A

TV/RADIO ROSTER



1 CADEN GREEN



2 COOPER WEISS



3 CHRIS STANFIELD



4 CARTER WRIGHT



5 JAVON HERNANDEZ



6 CALE STRICKLIN



7 DERIC FABIAN




8 ERIC GUEVARA



10 KALEB FREEMAN



11 GAVIN MILLER



12 DREW NELSON



13 BEN SCHORR



14 CADE BELYEU



16 COLE EDWARDS



18 IKE IRISH



19 CHRISTIAN HALL



20 DYLAN WATTS



21 MASON MANERS



22 HAYDEN MURPHY



23 PARKER CARLSON



24 CARSON MYERS



25 TANNER BAUMAN




26 COOPER MCMURRAY



27 BOBBY PEIRCE



29 CHRISTIAN HERBERHOLZ



32 GRIFFIN GRAVES



33 WILL CANNON



38 CONNER MCBRIDE



40 CAM TILLY



41 JOHN ARMSTRONG



43 ALEX PETROVIC



45 JOSEPH GONZALEZ



46 CHASE ALLSUP



47 CAMERON KESHOCK



49 DREW SOFIELD



51 TY MAULDIN




52 SAM ROBERTSON



53 KONNER KEPLINGER



54 KONNER COPELAND



77 ZACH CROTCHFELT



30 BUTCH THOMPSON



1



39 GABE GROSS



17 EVERETT TEAFORD

