

2020 MEDIA GUIDE



THE AUBURN EXPERIENCE






FIRST-CLASS FACILITIES







HOME-FIELD ADVANTAGE







AUBURN UNIVERSITY

Department of Intercollegiate Athletics

www.AuburnTigers.com Facebook: AuburnSoccer Twitter: @AuburnSoccer Instagram: @AuburnSoccer

ADDRESS

Auburn Athletics Complex 392 South Donahue Drive Auburn, AL 36849

NUMBERS

Phone: 334-844-9800 Fax: 334-844-9807

EDITOR

George Nunnelley

COVER DESIGN

Morgan Smith

PHOTOGRAPHY

Shanna Lockwood Todd Van Emst Cat Wofford



TABLE OF CONTENTS

Schedule and Quick Facts Meet the Team	
2020 Roster	8
Seniors	9-12
Juniors	13-18
Sophomores	19-22
Freshmen	23-30
Coaching Staff	31-37
Support Staff	38-39
Coaching History	40-41
2019 in Review	42-43
2019 in Review Record Book	
	44-51
Record Book	 44-51 45
Record Book Team Records	 44-51 45 46-47
Team Records	44-51 45 46-47 48-49
Team Records	44-51 45 46-47 48-49 50-51
Record Book Team Records Individual Records - Season Individual Records - Career Yearly Leaders	44-51 45 46-47 48-49 50-51 42-56
Record Book Team Records Individual Records - Season Individual Records - Career Yearly Leaders Honors and Awards	44-51 45 46-47 48-49 50-51 42-56 53-54



All-Time Results by Year	61-69
1993-1996	
1997-2001	63
2001-2004	
2005-2007	65
2008-2010	66
2011-2014	67
2014-2017	68
2018-2019	69
All-Time Results by Opponent.	70-78
vs. A-C	
vs. C-F	71
vs. F-J	72
vs. K-M	73
vs. M-0	74
vs. 0-S	75
vs. S-T	76
vs. T-V	77
vs. V-Z	78
All-Time Results by Conference	<mark>79-</mark> 81
SEC History	82-87
Postseason History	88-93
SEC Tournament Results	89-91
NCAA Tournament Results	92-93
Radio/TV Snot Chart	94_95

MEDIA INFORMATION

Soccer Contact

George Nunnelley Cell Phone: 502-609-9982 Email: gnunnelley@auburn.edu

Interviews

All interviews for head coach Karen Hoppa, assistant coaches and student-athletes must be coordinated through the communications office. Requests should be submitted at least 24 hours in advance.

Credentials

If a media member plans to cover a home match at the Auburn Soccer Complex, please notify the communications office as soon as possible due to limited press box space.

COMMUNICATIONS STAFF

Associate Athletic Director

Kirk Sampson

Assistant Athletic Director

Shelly Poe

Assistant Directors of Communications

George Nunnelley Greg Ostendorf Taylor Shirey Wes Todd Cody Voga Kendra Willard



2020 AUBURN SOCCER SCHEDULE









TEXAS A&MBRYAN-COLLEGE STATION, TX









OLE MISS AUBURN, AL









KENTUCKY AUBURN, AL









ALABAMA AUBURN, AL





SPRING SCHEDULE TO BE DETERMINED

QUICK FACTS

University Information

Auburn, Ala. / 36831
Oct. 1, 1856
30,440
Tigers
Navy Blue and Burnt Orange
NCAA Division I
Southeastern Conference
Auburn Soccer Complex (1,500)
Dr. Jay Gogue (Auburn, 1969)
Allen Greene (Notre Dame, 1998)

Team Information

Letterwinners Returning/Lost	14/5
Starters Returning/Lost	
2019 Overall Record	
2019 Conference Record / Finish	4-6-0 / 10th

Auburn Program History

All-Time Record	297-213-53 (.575)
All-Time SEC Record	
NCAA Tournament Appearances	
NCAA Tournament Record	13-16 (.448)
SEC Tournament Appearances	24
SEC Tournament Record	13-21-5 (.397)

Staff Information

Head Coach	Karen Hoppa (UCF, 1990)
	308-207-50 (.589) / 28th season
	244-163-41 (.590) / 22nd season
Assistant Coach	Ben Madsen (Lincoln Memorial, 2003)
Assistant Coach	Nick Flohre (Indianapolis, 2003)
Director of Operations	Amy Reif (Auburn, 1998)



MEET THE 2020 TEAM



2020 AUBURN SOCCER ROSTER

By Number

No.	Name	Pos.	Ht.	Year	Hometown (High School/Last School)
0	Madeline Moore	D	5-9	Fr.	Winter Haven, Fla. (Winter Haven Senior)
00	Maddie Prohaska	GK	5-9	Fr.	West Chester, Ohio (Lakota West)
1	Hailey Whitaker	MF/F	5-1	Jr.	Birmingham, Ala. (Oak Mountain)
2	Riley Petcosky	D	5-5	So.	Vestal, N.Y. (Cedar Park)
3	Alyssa Malonson	D	5-3	Sr.	Spring, Texas (Klein)
4	Anna Haddock	MF	5-5	Fr.	Bowling Green, Ky. (Greenwood)
5	Brooke Berdan	D/MF	5-8	So.	Boulder, Colo. (Fairview)
6	Jolie Baltzegar	F	5-5	Fr.	Evans, Ga. (Greenbrier)
7	Abby Jacobs	F/MF	5-7	Jr.	Pensacola Beach, Fla. (Gulf Breeze)
8	Mallory Mooney	F	5-2	Fr.	Broomfield, Colo. (Broomfield)
9	Hannah Waesch	MF	5-5	Fr.	The Colony, Texas (The Colony)
10	Sammie Brown	MF	5-3	Fr.	Morgantown, W.V. (Morgantown)
11	Maggie Van Thullenar	GK	5-9	R-Fr.	Charleston, S.C. (Wando)
12	Sarah Houchin	D	5-8	Sr.	Coppell, Texas (Coppell)
13	Kylie Bechard	F/MF	5-2	R-Fr.	Columbus, Ga. (Harris County)
14	Sydney Richards	F/MF	5-7	So.	Plano, Texas (Plano Senior)
16	Rocio Sanders	F	5-4	Sr.	Satellite Beach, Fla. (Cocoa Beach)
17	Maddy Bondon	D	5-4	Fr.	Duluth, Ga. (Peachtree Ridge)
18	Audrey Poorman	MF	5-5	R-So.	Milwaukee, Wisc. (Divine Savior Holy Angels/Wisconsin)
19	Marissa Arias	F/MF	5-4	R-Fr.	San Antonio, Texas (Louis D. Brandeis)
20	Olivia Dedels	MF	5-6	Jr.	Lawrenceville, Ga. (Collins Hill)
21	Kori Locksley	MF/F	5-7	R-Jr.	Silver Spring, Md. (McDonogh)
22	M.E. Craven	D	6-2	Jr.	Alpharetta, Ga. (Lambert)
23	Olivia Candelino	F	5-5	Fr.	Jacksonville, Fla. (The Bolles School)
24	Makenna Garcia	GK	5-5	Fr.	Pflugerville, Texas (Hendrickson)
27	Analiese Anderson	D	5-7	Fr.	Atlanta, Ga. (The Providence School)
28	Dani Kaufman	GK	5-7	Gr.	Wilmette, III. (New Trier/Bucknell)
32	Maddie Simpson	F	5-7	Fr.	Wausau, Wisc. (DC Everest Senior)
48	Jaelyn Gadson	MF/D	5-4	R-Jr.	Hilton Head, S.C. (Bluffton)

	By Name	
No.	Name	Pos.
27	Analiese Anderson	GK
19	Marissa Arias	F/MF
6	Jolie Baltzegar	F
13	Kylie Bechard	F/MF
5	Brooke Berdan	D/MF
17	Maddy Bondon	D
10	Sammie Brown	MF
23	Olivia Candelino	F
22	M.E. Craven	D
20	Olivia Dedels	MF
48	Jaelyn Gadson	MF/D
24	Makenna Garcia	GK
4	Anna Haddock	MF
12	Sarah Houchin	D
7	Abby Jacobs	F/MF
21	Kori Locksley	MF/F
28	Dani Kaufman	GK
3	Alyssa Malonson	D
8	Mallory Mooney	F
0	Madeline Moore	D
2	Riley Petcosky	D
18	Audrey Poorman	MF
00	Maddie Prohaska	GK
14	Sydney Richards	F/MF
16	Rocio Sanders	F
32	Maddie Simpson	F
11	Maggie Van Thullen	
9	Hannah Waesch	MF
1	Hailey Whitaker	MF/F

By Class

Freshmen (15)

Analiese Anderson, Marissa Arias, Jolie Baltzegar, Kylie Bechard, Maddy Bondon, Sammie Brown, Olivia Candelino, Makenna Garcia, Anna Haddock, Mallory Mooney, Madeline Moore, Maddie Prohaska, Maddie Simpson, Maggie Van Thullenar, Hannah Waesch

Sophomores (4)

Brooke Berdan, Riley Petcosky, Audrey Poorman, Sydney Richards

Juniors (6)

M.E. Craven, Olivia Dedels, Jaelyn Gadson, Abby Jacobs, Kori Locksley, Hailey Whitaker

Seniors (4)

Sarah Houchin, Dani Kaufman, Alyssa Malonson, Rocio Sanders

By Position

Forwards (9)

Marissa Arias, Jolie Baltzegar, Kylie Bechard, Olivia Candelino, Abby Jacobs, Mallory Mooney, Sydney Richards, Rocio Sanders, Maddie Simpson

Midfielders (8)

Sammie Brown, Olivia Dedels, Jaelyn Gadson, Anna Haddock, Kori Locksley, Audrey Poorman, Hannah Waesch, Hailey Whitaker

Defenders (8)

Analiese Anderson, Brooke Berdan, Maddy Bondon, M.E. Craven, Sarah Houchin, Alyssa Malonson, Madeline Moore, Riley Petcosky

Goalkeepers (4)

Makenna Garcia, Dani Kaufman, Maddie Prohaska, Maggie Van Thullenar



12 Sara

Height: 5-8 **Position:** Defender

Class: Senior

High School: Coppell **Hometown:** Coppell, Texas

Sarah **HOUCHIN**

HONORS AND AWARDS

- TDS National Team of the Week (Sept. 4, 2019)
- SEC Academic Honor Roll (2017-19)

JUNIOR SEASON (2019)

- Played and started in all 19 games as a center back and team captain
- Logged a total of 1781 minutes, playing in all but 16 minutes throughout the season, including every minute of every match in the final 14 contests
- Played a key role in six shutouts during the season
- Scored the first goals of her Auburn career and ranked tied for fourth on the team with three goals on the year
- Recorded the first goal of her career in a brace against Maryland (8/30)
- Was named to the Top Drawer Soccer Team of the Week for her performance
- Scored her third goal of the season in a draw against Samford (9/15)
- Named the team's defensive MVP and Iron Woman for the second straight season

SOPHOMORE SEASON (2018)

- Played and started in all 20 contests during the season
- Tied for the team lead with 1,822 minutes played, going the distance in 18 of the team's 20 matches
- \bullet Registered three assists with one apiece coming vs. UAB (8/24), Georgia (10/7) and at Texas A&M (10/21)
- Played a major role as the center back in nine shutouts, tied for the fourth most in a single season in program history
- Played in every minute in the final 11 matches and only missed nine minutes of action in blowout wins vs. UAB and Alabama State

FRESHMAN SEASON (2017)

- Played and started in all 20 matches on the back line
- Logged 1,905 minutes of action, ranking third on the team
- Went the distance in 19 of the team's 20 matches
- Played a key role in helping Auburn to eight shutouts, including a program-record-matching five in SEC play
- Assisted on the game-winning goal at Alabama (10/10)
- \bullet Registered a pair of shots on the season, one at Duke (9/3) and the other vs. Florida (10/31) in the SEC Tournament

CLUB

• Played for Dallas Texans Club

HIGH SCHOOL

- Played for Coppell High School
- Netted 48 points by way of 32 goals and 16 assists during prep career
- Was a perfect 11-for-11 from the penalty spot
- Named a three-time All-American and All-State performer
- Also named the team defensive MVP during three seasons

- Daughter of Melanie and Kerry Houchin
- Has one brother, Chad
- Enrolled in the College of Liberal Arts



Season	GP-GS	Min.	G	Α	Pts	Shot	Shot%	SOG	SOG%	GW	PK-ATT
2017	20-20	1905	0	1	1	2	.000	0	.000	0	0-0
2018	20-20	1822	0	3	3	0	.000	0	.000	0	0-0
2019	19-19	1781	3	0	6	3	1.000	3	1.000	0	1-1
Totals	59-59	5508	3	4	10	5	.600	3	.600	0	1-1





Height: 5-7 **Position:** Goalkeeper

Class: Graduate
Previous School: Bucknell

Hometown: Wilmette, Ill.

Dani KAUFMAN

HONORS AND AWARDS

- Patriot League Goalkeeper of the Week (Sept. 28, 2017)
- Patriot League Academic Honor Roll (2016, 2018-19)

SENIOR SEASON AT BUCKNELL (2019)

- · Reserve goalkeeper
- Did not see game action
- Member of the Patriot League Academic Honor Roll

JUNIOR SEASON AT BUCKNELL (2018)

- Battled injuries and spent the season as the team's No. 2 goalkeeper
- Made one start and tallied four saves in a 5-1 loss at Saint Joseph's
- Member of the Patriot League Academic Honor Roll

SOPHOMORE SEASON AT BUCKNELL (2017)

- Bucknell's starting goalkeeper
- Started the first 19 games but was injured in the first half of the Patriot League Tournament semifinal victory over Boston University
- Finished with a 10-8 record, six solo shutouts (two shared), a 1.25 goals-against average and an .813 save percentage
- Six shutouts tied for fifth-most in a season in Bucknell history
- Recorded 100 saves, with a high of 13 vs. Saint Joseph's and 10 vs. Princeton
- Earned Patriot League Goalkeeper of the Week honors after a 1-0 win at Lafayette
- Part of a school-record streak of six straight shutout wins
- Went the distance in five of those contests
- Piled up 559 consecutive scoreless minutes in goal
- Led the Patriot League in saves per game and ranked third in save percentage

FRESHMAN SEASON AT BUCKNELL (2016)

- Saw action in three contests, including Mount St. Mary's, Iona and American
- Posted five saves and a perfect save percentage
- Landed a spot on the Patriot League Academic Honor Roll

HIGH SCHOOL

- Four-year varsity starter in goal at New Trier High School
- All-IHSSCA selection, All-Sectional and All-State selection
- Earned Topdrawersoccer.com All-America honors in 2015
- Named Pioneer Press All-Area Co-Player of the Year in 2015
- Led team to 3A Illinois State Championships in 2014 and 2015
- Did not allow a postseason goal during back-to-back title runs
- 2014 Pepsi Invitational Champion
- Helped her club team win the WAGS Tournament in 2013
- Disney Showcase and Presidents' Day Del Sol champion
- Played in the USYSA and won a USYSA Region II championship

- Daughter of David and Lyn Kaufman
- Has one brother, Aaron



Season	GP-GS	Min.	GA	GA Avg.	Saves	Save Pct.	W	L	Ţ	<u>Shutouts</u>
2016	3-0	69:05	0	0.00	5	1.000	0	0	0	0/2
2017	19-19	1651:27	23	1.25	100	0.813	10	8	0	6/2
2018	1-1	90:00	5	5.00	4	.444	0	1	0	0/0
2019	0-0	0:00	0	0.00	0	.000	0	0	0	0/0
Totals	23-20	1810:32	28	1.39	109	.796	10	9	0	6/4





Height: 5-3
Position: Defender
Class: Senior
High School: Klein

Hometown: Spring, Texas

Alyssa MALONSON

HONORS AND AWARDS

- All-SEC Freshman Team (2017)
- SEC Academic Honor Roll (2017-19)
- All-SEC Second Team (2018)
- U.S. National Team Training Camp (2019)
- SEC Preseason Watch List (2019)

JUNIOR SEASON (2019)

- Played and started on the back line in all 19 contests and has continued to play and start in every game since stepping foot on campus in 2017
- Logged 1,693 minutes of action and went the distance in 11 games
- Played a key role in six shutouts on the season
- Scored three points on one goal and one assist
- Assisted on the game-winning goal in a 1-0 win vs. Tennessee (9/26)
- Scored the game-winning goal in a 2-0 win vs. LSU (10/3)
- Put three of her five shots during the season on-frame

SOPHOMORE SEASON (2018)

- Played and started in all 20 games while earning All-SEC Second Team honors
- Led the team and ranked third in the SEC with eight assists
- Tied for the team lead with 1,822 minutes of action as a defender
- Five of her 12 shots on the season were on frame
- Recorded a pair of assists in games against UAB (8/24) and Texas A&M (10/4)
- Assisted on the game-winner at Cal State Fullerton (8/31)
- Played all 90 minutes and contributed to a pair of shutouts in California en route to being named to the Top Drawer Soccer National Team of the Week
- Fired off a season-high three shots, including two on goal, at Texas A&M (10/4)
- Played every minute in the final 11 contests of the season



FRESHMAN SEASON (2017)

- Played and started in all 20 matches as a forward and defender
- Totaled 1,712 minutes of action
- Tied for the team lead with six assists
- Helped the Tigers match a program record with five shutouts during SEC play
- Recorded a pair of assists in the season opener vs. South Alabama (8/18) and vs. North Dakota (8/27)
- Tallied 17 shots on the season, including eight on goal
- Assisted in back-to-back mathes vs. Alabama (10/10) and Florida (10/15) and was named the SEC Freshman of the Week
- Went the distance in both NCAA Tournament matches and registered a shot on goal vs. Hofstra (11/10)

CLUB

• Played for Challenge Soccer Club

HIGH SCHOOL

- Played for Klein High School
- Racked up 42 goals in 63 games played during prep career
- Totaled 20 assists as a forward and midfielder
- Tabbed an All-American and district MVP
- Honored as a three-time First Team All-District selection
- National Honor Society member

- Daughter of Jennifer and Michael Malonson
- Has two siblings, Maya and Jada
- Enrolled in the Ginn College of Engineering

<u>Season</u>	GP-GS	Min.	G	A	Pts	Shot	Shot%	SOG	SOG%	GW	PK-ATT
2017	20-20	1712	0	6	6	17	.000	8	.471	0	0-0
2018	20-20	1822	0	8	8	12	.000	5	.417	0	0-0
<u>2019</u>	19-19	1693	1	1	3	5	.200	3	.600	1	0-0
Totals	59-59	5227	1	15	17	34	.029	16	.471	1	0-0





Height: 5-4 **Position:** Forward Class: Senior

High School: Cocoa Beach Hometown: Satellite Beach, Fla.

Rocio **SANDERS**

HONORS AND AWARDS

SEC Academic Honor Roll (2017-18)

JUNIOR SEASON (2019)

- Played in 17 of the team's 19 contests and earned starts in the final three contests
- Registered four points on one goal and two assists
- All four of her points came during SEC play, ranked tied for third on the team
- Assisted on the game-winning goal against Tennessee (9/26)
- Scored the go-ahead goal in the second half and eventually assisted on the game-winner in double overtime in the Iron Bowl of Soccer in Tuscaloosa (10/27)
- Played a season-high 55 minutes against the Crimson Tide
- Also started in the regular-season finale vs. South Carolina (10/31) and SEC Tournament rematch against Alabama (11/3)

SOPHOMORE SEASON (2018)

- Played in all 20 contests and earned 14 starts
- Registered career highs in points (seven) and assists (three) and matcher her freshman total with two goals
- Logged 952 minutes of action on the pitch
- Fired off 25 shots on the season, including 12 on goal
- Registered points in the first three contests of the season
- Scored a goal and added an assist vs. UAB (8/24)
- Netted her second goal while firing off six shots, including three on frame, vs. Alabama State (9/16)
- Played a career-high 68 minutes at LSU (9/19)
- Saw 47 minutes of action in Auburn's NCAA Tournament contest vs. Minnesota (11/9)



FRESHMAN SEASON (2017)

- Played in 19 of Auburn's 20 matches and earned starts in five contests
- Logged 676 minutes of action as a midfielder and forward
- Totaled five points on two goals and an assist on the season
- Made her collegiate debut and registered her first point with an assist in the season opener vs. South Alabama (8/18)
- Her first collegiate goal was the equalizer in the 90th minute vs. Lipscomb (8/20)
- Netted her second goal of the season in the regular season finale at Vanderbilt (10/26)

CLUB

- Played for both Space Coast United and Orlando City clubs
- Reached the ECNL finals in Richmond in 2015
- Won the ECNL Southeastern Conference Championship in 2015

HIGH SCHOOL

- Played for two seasons at Cocoa Beach High School
- Secured 22 points by way of eight goals and six assists in 13 matches played

- Daughter of Diego Sanders and Ana De La Parra
- Has two siblings, Diego and Catalina
- Enrolled in the College of Education

<u>Season</u>	GP-GS	Min.	G	A	Pts	Shot	Shot%	SOG	SOG%	GW	PK-ATT
2017	19-5	676	2	1	5	12	.167	4	.333	0	0-0
2018	20-14	952	2	3	7	25	.080.	12	.480	0	1-1
<u>2019</u>	17-3	519	1	2	4	8	.125	4	.500	0	0-0
Totals	56-22	2147	5	6	16	45	.111	20	.444	0	1-1





Height: 6-2
Position: Defender
Class: Junior

High School: Lambert **Hometown:** Alpharetta, Ga.

M.E. CRAVEN

HONORS AND AWARDS

• SEC Academic Honor Roll (2018-19)

SOPHOMORE SEASON (2019)

- Played in 13 matches and made 10 starts on the back line
- Logged 1,007 minutes of action and played the entirety of five matches
- Contributed to six shutouts on the season
- Turned in a career-high seven shots on the season as a threat on corner kicks
- Played all 90 minutes and fired off a career-high three shots, including one on goal, against Southern Miss (9/13)
- Played all 110 minutes and helped turn in a shutout at Old Dominion (9/22)
- Also played all 90 minutes and helped lead the Tigers to a pair of shutouts against Tennessee (9/26) and LSU (10/3)
- Named the team's Barbara Camp Unsung Hero

FRESHMAN SEASON (2018)

- Played in seven matches and made five starts as a defender
- Logged 552 minutes and went the distance in four contests
- Recorded two shots, both on goal
- Made her collegiate debut and played 29 minutes at Texas A&M (10/4)
- Earned her first collegiate start and played all 90 minutes vs. Georgia (10/7)
- Contributed to back-to-back shutouts and played all 90 minutes at Missouri (10/14)
- Played all 110 minutes in the SEC Tournament vs. Florida (10/28)

CLUB

Played for United FA in the U.S. Soccer Development Academy



HIGH SCHOOL

- Three-year letterwinner for Scott Luthart at Lambert High School
- Played and started in 65 career games
- Registered 62 points on 19 goals and 24 assists as a primary defender
- Helped lead her team to the 2017 GHSA 7A State Championship
- Named Top Drawer All-American, NSCAA All-South Region and NSCAA All-State
- Lambert Female Athlete of the Year and County Player of the Year
- Also a four-year letterwinner in basketball and was named the Region Player of the Year, County Player of the Year and GHSA 7A All-State
- National Honor Society member

- Daughter of Jeff and Lynn Craven
- Has one brother, Will
- Enrolled in the College of Agriculture

Season	GP-GS	Min.	G	A	Pts	Shot	Shot%	SOG	SOG%	GW	PK-ATT
2018	7-5	552	0	0	0	2	.000	2	1.000	0	0-0
2019	13-10	1007	0	0	0	7	.000	1	.143	0	0-0
Totals	20-15	1559	0	0	0	9	.000	3	.333	0	0-0





Height: 5-6
Position: Midfielder
Class: Junior
High School: Collins Hill
Hometown: Lawrenceville, Ga.

Olivia **DEDELS**

HONORS AND AWARDS

SEC Academic Honor Roll (2018-19)

SOPHOMORE SEASON (2019)

- Played and started in all 19 contests
- Ranked fourth on the team with 1,523 minutes played
- Registered her first career point with an assist on the season
- As a holding midfielder, played a key role in the team's six shutouts
- · Fired off three shots on the year, all of which were on goal
- Assisted on the game-winning goal in double overtime at Kentucky (9/19)
- Logged a career-high 106 minutes and put a shot on-goal at Alabama (10/27)
- Played a total of 294 minutes in the final three contests of the season

FRESHMAN SEASON (2018)

- Played in 18 matches and earned five starts
- Logged 674 minutes of action on the pitch
- Saw time as both a midfielder and defender
- Made her collegiate debut and played 26 minutes in the season opener at Samford (8/16)
- Fired off her only shot of the season against Louisiana (8/26)
- Made her first collegiate start and played 69 minutes at South Carolina (9/28)
- Played all 90 minutes and contributed to a shutout vs. Georgia (10/7)
- ullet Earned the start and went the distance in the NCAA Tournament contest vs. Minnesota (11/9)

CLUB

- Played for Tophat SC in the U.S. Soccer Development Academy
- Two-time Top Drawer Spring All-Region of Southeast Alabama and Georgia honoree
- Named to the Spring State Stars Team of Georgia in 2016 and 2017



HIGH SCHOOL

- Played at Collins Hill High School
- Saw action in 61 career matches and earned 60 starts
- Scored a career best six goals with 14 assists as a junior
- Three-time all-county and all-region honoree
- Named Collins Hill Defensive MVP in 2015 and 2016
- Earned Collins Hill Team MVP honors in 2017
- Member of the National Society for High School Scholars

- Daughter of Allen and Brenda Dedels
- Has two siblings, Kelsey and Alex
- Third-generation Auburn student
- Enrolled in the College of Liberal Arts

Season	GP-GS	Min.	G	Α	Pts	Shot	Shot%	SOG	SOG%	GW	PK-ATT
2018	18-5	655	0	0	0	1	.000	0	.000	0	0-0
<u>2019</u>	19-19	1523	0	<u> </u>	<u> </u>	3	.000	3	1.000	0	0-0
Totals	37-24	2178	0	1	- 1	4	.000	3	.750	0	0-0



48 Jae

Height: 5-4 **Position:** Midfielder/Defender

Class: Redshirt Junior

High School: Bluffton

Hometown: Hilton Head, S.C.

Jaelyn **GADSON**

HONORS AND AWARDS

• SEC Academic Honor Roll (2017-19)

SOPHOMORE SEASON (2019)

- Played in all 19 contests and earned 15 starts on the back line
- Helped contribute to six shutouts on the year
- Logged a career-high 1,400 minutes on the pitch
- Made her first start of the season against Troy (9/8) and started the final 15 matches of the season
- Recorded an assist and a shot in the win against the Trojans
- Fired off a shot in the SEC opener at Kentucky (Sept. 19)
- Played every minute in three of the final four contests, logging 380 minutes during the span, including a career-high 108 minutes at Alabama (Oct. 27)

2018 SEASON

- Played and started in six contests before suffering an injury
- Recorded a career-high six points on two goals and two assists
- Played in 407 of a possible 540 minutes
- Scored the game-winning goal in a 2-1 win vs. South Florida (8/19)
- Got on the scoreboard for the second straight contest with a goal against UAB (8/24)
- Assisted on a pair of goals against Louisiana (8/26)
- Played all 90 minutes at Cal State Fullerton (8/31)

FRESHMAN SEASON (2017)

- Played in all 20 matches and started in the final eight contests
- Logged 1,081 minutes on the field
- Scored a pair of goals and assisted on another
- Registered her first point on an assist vs. High Point (9/8)
- Scored her first collegiate goal on a match-tying header in the 84th minute at Tennessee (9/21)
- ullet Earned her first start as a Tiger and scored the game-winner in a 4-2 win at Alabama (10/10)
- Went the distance in the regular season finale vs. Vanderbilt (10/26)



CLUB

Played for Club GSA

HIGH SCHOOL

- Four-year letterwinner at Bluffton High School
- Netted 62 career goals, including 25 during sophomore campaign
- Amassed 27 assists during prep career
- Named Team MVP and was voted the best offensive player on the team three times
- National Honor Society member

- Daughter of Robert and Jennifer Gadson
- Has two siblings, Kativa and Tae'Von
- Enrolled in the College of Science and Mathematics

Season	GP-GS	Min.	G	A	Pts	Shot	Shot%	SOG	SOG%	GW	PK-ATT
2017	20-8	1081	2	1	5	20	.100	5	.250	1	0-0
2018	6-6	407	2	2	6	4	.500	2	.500	1	0-0
2019	19-15	1400	0	1	1	3	.000	0	.000	0	0-0
Totals	45-29	2888	4	4	12	27	.148	7	.259	2	0-0





Height: 5-7 **Position:** Forward/Midfielder

Class: Junior

High School: Gulf Breeze **Hometown:** Pensacola Beach, Fla.

Abby JACOBS

HONORS AND AWARDS

• SEC Academic Honor Roll (2017-19)

SOPHOMORE SEASON (2019)

- Saw action in nine contests during the season
- Logged a season-high 25 minutes and fired off a shot in a 4-0 win against Maryland (8/30)
- Played 11 minutes and put a shot on goal in a 3-0 win vs. Troy (9/8)
- Saw time in seven remaining contests, including six in league play

FRESHMAN SEASON (2018)

- Played in four games throughout the season
- Made her collegiate debut and registered a shot in the season opener at Samford (8/16)
- Fired off five shots, including three on frame, and logged a season-high 31 minutes vs. Alabama State (9/16)

CLUB/ODP

- Played for Alabama FC
- Ranked third in the ECNL during the 2015-16 season
- Also competed for the Gulf Coast Texans in the Women's Premier League
- Helped the team advance to the national finals in 2017
- Earned a spot on the Region III ODP Team



HIGH SCHOOL

- Three-year letterwinner at Gulf Breeze High School
- Totaled 25 points on eight goals and nine assists
- Was a key piece of a defensive unit that allowed only eight goals in 59 career matches
- Led the team to three straight district championships and a pair of regional championship appearances
- Also played lacrosse and was a two-time regional finalist in track
- Graduated as an AP Scholar with Distinction
- National Honor Society member

- Daughter of Richard and Kimberly Jacobs
- Has two siblings, Annabel and Amelia
- Enrolled in the College of Sciences and Mathematics

Season	GP-GS	Min.	G	A	Pts	Shot	Shot%	SOG	SOG%	GW	PK-ATT
2018	4-0	48	0	0	0	6	.000	3	.500	0	0-0
2019	9-0	54	0	0	0	2	.000	1	.500	0	0-0
Total	13-0	102	0	0	0	8	.000	4	.500	0	0-0





Height: 5-7
Position: Midfielder/Forward
Class: Redshirt Junior

High School: McDonough **Hometown:** Silver Spring, Md.

Kori **LOCKSLEY**

HONORS AND AWARDS

- TDS National Team of the Week (Oct. 8, 2019)
- SEC Academic Honor Roll (2017-19)

SOPHOMORE SEASON (2019)

- Played in 17 of 19 contests and earned starts in four matches
- Registered career highs in nearly every category including goals (two), assists (two) and points (six)
- Tied for the team lead with two goals during conference play and ranked second with five points
- Turned in her first assist of the season and second of her career against Samford (9/15)
- Scored the first goal of her career, proving to be the game-winner, against Tennessee (9/26)
- Added her second goal in a span of three games against LSU (10/3)
- Was named to the Top Drawer Soccer Team of the Week for her performance
- Turned in a career-high three shots in the contest, hitting both the crossbar and post prior to her goal
- Made her first career start and played 65 minutes at Florida (10/18)
- Played a career-high 82 minutes and turned in an assist against Alabama (10/27)
- Named the team's Most Improved Player

FRESHMAN SEASON (2018)

- Saw action in six contests before missing the remainder of the season with any injury
- Logged 209 minutes on the pitch
- Assisted in the season opener at Samford (8/16)
- Played a career-high 47 minutes at Long Beach State (9/2)

2017 SEASON

- Appeared in four games before utilizing a medical redshirt
- Logged 81 minutes of action on the pitch
- Put a shot on frame vs. South Alabama (8/18) and registered another shot vs. North Dakota (8/27)



CLUB

• Played for Club Bethesda SC

HIGH SCHOOL

- Played for Our Lady of Good Counsel and McDonogh High Schools
- Totaled 39 goals during three-year run as a prep
- Tallied 44 assists to go along with goal total

- Daughter of Kia and Michael Locksley
- Father, Michael, is the head coach for the Maryland football team
- Has three siblings, Kai, Meiko and Michael Jr.
- All three brothers played Division I football (Kai/Texas, Meiko/New Mexico and Michael Jr./Illinois)
- Enrolled in the College of Agriculture

Season	GP-GS	Min.	G	A	Pts	Shot	Shot%	SOG	SOG%	GW	PK-ATT
2017	4-0	81	0	0	0	2	.000	1	.500	0	0-0
2018	6-0	192	0	1	1	0	.000	0	.000	0	0-0
2019	17-4	726	2	2	6	9	.222	3	.333	1	0-0
Totals	27-4	999	2	3	7	- 11	.182	4	.364	1	0-0



Height: 5-1 **Position:** Midfielder/Forward

Class: Junior

High School: Oak Mountain Hometown: Birmingham, Ala.

Hailey **WHITAKER**

HONORS AND AWARDS

• SEC Academic Honor Roll (2018-19)

SOPHOMORE SEASON (2019)

- Played in all 19 matches and earned a start in 17 contests
- Registered career highs in goals (three), assists (four) and points (10)
- Tied for the team lead with a pair of game-winning goals, one coming against Syracuse (9/5) and the other in double overtime at Kentucky (9/19)
- Led the team with three assists and seven points in conference play
- Also tied for the team lead with two goals in league action
- Tallied the second most shots on the season (32), with 13 being on frame
- Came off the bench and registered a career high four points in one goal and two assists in the Iron Bowl of Soccer at Alabama (10/27)

FRESHMAN SEASON (2018)

- Played in all 20 games as a freshman and started in 16 contests
- Totaled seven points on two goal and three assists
- Logged 1,094 minutes at all three levels of the field
- Made her collegiate debut and earned the start in the season opener at Samford (8/16)
- Scored her first collegiate goal and added an assist in a 4-1 win vs. Louisiana (8/26)
- Assisted in back-to-back games vs. Cincinnati (9/9) and Mississippi State (9/14)
- Scored the game-winning and lone goal in Coach Hoppa's 300th career win at Missouri (10/14)
- Fired off six shots and played 81 minutes vs. Florida in the SEC Tournament (10/28)

CLUB/ODP

- Played for Alabama FC
- Two-year ECNL club team captain
- Ranked in the top five in scoring in the ECNL Southeast Conference from 2015-16
- Participated in the London ODP and Costa Rica ODP International Trips
- Named a 2017 ODP All-Star



HIGH SCHOOL

- Played at Oak Mountain High School
- Saw action in 103 career contests and earned starts in 102
- Totaled 272 points on 107 goals and 58 assists
- Was the team's leading scorer from 2015-16 and in 2018
- Helped lead the Eagles to the 2015 AHSAA 7A State Championship
- Three-time All-County First Team and All-Metro Team honoree
- MVP of North vs. South All-Star Game
- Named 2017 AHSAA All-State First Team and 2018 Shelby County Player of the Year
- · National Honor Society member

- Daughter of Reggie and Marci Whitaker
- Has three siblings, Brandon, Cameron and Raegan
- Enrolled in the College of Sciences and Mathematics

Season	GP-GS	Min.	G	A	Pts	Shot	Shot%	SOG	SOG%	GW	PK-ATT
2018	20-16	1094	2	3	7	20	.100	6	.300	1	0-0
2019	19-17	1342	3	4	10	32	.094	13	.406	2	0-0
Totals	39-33	2436	5	7	17	52	.096	19	.365	3	0-0





Height: 5-8
Position: Defender
Class: Sophomore
High School: Fairview

Hometown: Boulder, Colo.

Brooke BERDAN

HONORS AND AWARDS

• SEC Academic Honor Roll (2019)

FRESHMAN SEASON (2019)

- Played in 18 of the team's 19 matches
- Earned five straight starts on the back line to finish the season and played every minute in each of those contests
- Made her collegiate debut and fired off a shot in the season opener at South Florida (8/22)
- Recorded her first collegiate point with an assist in the home opener against Syracuse (9/5)
- Helped contribute to six shutouts as both a holding midfielder and center back
- Her 771 minutes of action were the third most among Auburn freshmen


CLUB/ODP

- Key member of the renowned Colorado Rush of the U.S. Development Academy
- Selected for the U.S. U-16 Women's National Team in 2015
- Helped lead the Rush to the 2017 North American Cup Championship
- Has been invited to multiple id2 National Training Camps dating back to 2014
- Named to the 2015 ODP Region IV Team
- Named to the Top Drawer Soccer Top 150 on four occasions

HIGH SCHOOL

- Played two seasons at Fairview High School
- Led the team on the back line while also tallying 21 points on six goals and nine assists
- Earned the American Legion Award for outstanding courage, honor, leadership, patriotism, scholarship and service
- Multi-year member of the honor roll

- Daughter of Scott and Kris Berdan
- Has one sibling, Blake.



Season	GP-GS	Min.	G	A	Pts	Shot	Shot%	SOG	SOG%	GW	PK-ATT
2019	18-5	771	0	1	1	6	.000	0	.000	0	0-0
Totals	18-5	771	0	1	1	6	.000	0	.000	0	0-0



2 Rile

Height: 5-5
Position: Defender
Class: Sophomore
High School: Cedar Park

Hometown: Vestal, N.Y.

Riley **PETCOSKY**

HONORS AND AWARDS

SEC Academic Honor Roll (2019)

FRESHMAN SEASON (2019)

- Played in 18 matches and earned a start at outside back in the first four contests of the season
- Made her collegiate debut in the season opener at South Florida (8/22)
- Assisted on a pair of goals in a 4-0 win against Maryland (8/30)
- Played all 90 minutes in the team's contests against Virginia Tech (9/1)
- Saw action in all six of the Tigers shutouts on the season
- Fired off three shots on the year, including one on goal

CLUB

- Played for Lonestar SC of the U.S. Development Academy
- Starred on the defensive end while also taking free kicks and corner kicks
- Named a co-captain on the team in 2018
- Also competed in the Women's Premier League and ECNL

HIGH SCHOOL

- Played two seasons at Cedar Park High School
- Named First Team All-District in back-to-back season
- Was also a standout track athlete
- Member of the honor roll every semester of high school
- Member of the National Honor Society

- Daughter of David and Shannon Petcosky
- Has four siblings, Aubrey, Hailey, Elliot and Ethan



Season	GP-GS	Min.	G	A	Pts	Shot	Shot%	SOG	SOG%	GW	PK-ATT
2019	18-4	590	0	2	2	3	.000	1	.333	0	0-0
Totals	18-4	590	0	2	2	3	.000	1	.333	0	0-0



Height: 5-5
Position: Midfielder
Class: Redshirt Sophomore
Previous School: Wisconsin
Hometown: Milwaukee, Wisc.

Audrey POORMAN

HONORS AND AWARDS

• SEC Academic Honor Roll (2019)

FRESHMAN SEASON (2019)

- Saw action in three contests in her first season on the Plains
- Made her Auburn debut and fired off a pair of shots on goal against Maryland (8/30)
- Played a season-high 18 minutes in the contest
- Also saw the field in wins against Troy (9/8) and Tennessee (9/26)

2018 SEASON AT WISCONSIN

• Redshirted the season for the Badgers

CLUB

- Played for Christian Lavers and FC Wisconsin of the ECNL
- Was a three-time team captain for the squad
- Invited to the ECNL Player Development Program (Midwest) for the 2016-2017 season
- Competed in the ECNL National Playoffs as a sophomore
- Invited to play with the U-17 FC Wisconsin Eclipse team in the ECNL National Playoffs as a freshman

HIGH SCHOOL

- Was a track and field standout, earning an invitation to the USA Track and Field Hershey National Junior Olympic Track & Field Championship
- Earned High Honor Roll (1st Honors) all four years of high school and was a member of the National Honors Society

- Daughter of George and Mary Poorman
- Has two siblings, Freddy and Natalie
- Her dad played football at Notre Dame and was a member of the 1988 National Championship team



<u>Season</u>	GP-GS	Min.	G	<u> </u>	<u>Pts</u>	<u>Shot</u>	Shot%	SOG	SOG%	<u>GW</u>	<u>PK-ATT</u>
2019	3-0	30	0	0	0	2	.000	2	1.000	0	0-0
Totals	3-0	30	0	0	0	2	.000	2	1.000	0	0-0



14 Sydne

Height: 5-7 **Position:** Forward/Midfielder

Class: Sophomore

High School: Plano Senior

Hometown: Plano, Texas

Sydney **RICHARDS**

HONORS AND AWARDS

- SEC All-Freshman Team (2019)
- SEC Academic Honor Roll (2019)

FRESHMAN SEASON (2019)

- Ranking tied for second on the team with four goals
- Also ranked fourth on the team with nine points
- Played in all 19 contests and earned starts in 18 matches
- Tied for the team lead with a pair of game-winning goals
- Led Auburn freshmen by logging 1,324 minutes of action
- Made her Auburn debut and earned the start in the midfield in the season opener at South Florida (8/22)
- Scored her first collegiate goal in a two-goal performance against Troy (9/8, becoming the first Auburn freshman to record a brace since 2011
- Fired off a team-high six shots, including four on frame, in the win
- Scored her third goal in as many contests against Samford (9/15)
- Netted the game-winning goal in the 108th minute of the Iron Bowl of Soccer in Tuscalossa (10/27), also adding an assist in the contest
- 14 of her 27 shots on the season were on frame (.519)
- Named the team's Rookie of the Year at the annual banquet

CLUB/ODP

- Was a standout for FC Dallas for three seasons
- Scored 96 goals and added 46 assists
- Helped led the club to the 2017 U-16 ECNL National Championship by netting the equalizer in the championship match
- Finished in the top four in scoring in the Frontier Conference of the U.S. Development Academy in 2018
- Was invited to the ODP Region III National Training Camp and id2 National Training Camp.



HIGH SCHOOL

- Played at Plano Senior High School for two years
- Registered 67 points on 27 goals and 13 assists
- Named the MVP of her team in back-to-back seasons
- Earned 6A Second Team All-District honors as a freshman before being named First Team All-District and the District MVP as a sophomore
- Two-time Academic All-District honoree

- Daughter of Michael and Susan Richards
- Has one sibling, Taylor
- Was also a standout track athlete in middle school and served as the kicker on the football team

<u>Season</u>	GP-GS	Min.	G	<u> </u>	<u>Pts</u>	<u>Shot</u>	Shot%	<u>sog</u>	SOG%	GW	PK-ATT
2019	19-18	1324	4	1	9	27	.148	14	.519	2	0-0
	19-18						.148		_	2	0-0





Height: 5-7 Position: Defender Class: Freshman

High School: The Providence School

Hometown: Atlanta, Ga.

Analiese ANDERSON

CLUB

- Played for United SA and head coach Luis Torres in both the ECNL and US Development Academy
- Was a key contributor on the back line, helping lead United SA to 18 shutouts in 25 contests during the 2018-19 season
- The team made an appearance in the DA semifinals and received the Fair Play Award
- United SA also competed against the French U20 Women's National Team in the 2018 DA Winter Showcase, and Anderson received an international cap in the friendly

HIGH SCHOOL

- Did not compete for The Providence School due to DA restrictions
- Was a member of the National Honor Society and Spanish Honor Society

PERSONAL

- Daughter of Tim and Julie Anderson
- Has two siblings, Anne and Brialyn Anderson
- Her dad, Tim, played college baseball at Georgia Southern



Height: 5-4

Position: Forward/Midfielder

Class: Redshirt Freshman **High School:** Louis D. Brandeis **Hometown:** San Antonio, Texas

Marissa **ARIAS**

2019 SEASON

Did not see action

CLUB/ODP

- Played for Classics Elite Soccer Academy
- Invited to the id2 National Identification and Development Program on two occasions in 2015
- Invited to the ECNL Training Camp the following year
- Was one of 15 players named to the id2 National Team

HIGH SCHOOL

- Played at Louis D. Brandeis High School in San Antonio, Texas
- Totaled 190 points on 76 goals and 38 assists
- Set the single-season scoring record with 34 goals as a sophomore
- Three-time First Team All-District honoree and two-time San Antonio Express News Super Team selection
- Named the San Antonio Express News Newcomer of the Year and Texas Association of Soccer Coaches (TASCO) First Team All-State as a freshman
- Earned TASCO Second Team All-Region honors as a sophomore
- Three-time First Team Academic All-District honoree
- Member of the honor roll and National Honor Society

- Daughter of Joseph and Maria Arias
- Has two siblings, Alyssa and Joseph Xavier





Height: 5-5
Position: Forward
Class: Freshman
High School: Greenbrier HS

Hometown: Evans, Ga.

Jolie BALTZEGAR

Height: 5-2
Position: Forward
Class: Redshirt Freshman
High School: Harris County
Hometown: Columbus, Ga.

Kylie **BECHARD**

CLUB

- Competed for both Tophat SC and Armada FC
- Registered 115 points on 40 goals and 35 assists in three seasons with Tophat
- Named to the ODP Regional Team and ODP State Team while also earning an invite to a U.S. Soccer Training Camp

HIGH SCHOOL

- Competed for Greenbrier High School and head coach Wes Kendrick
- Turned in 200 points on 81 goals and 38 assists in her first three seasons
- Three-time First Team All-Region honoree
- Named the Region 6A Player of the Year on a pair of occasions

PERSONAL

- Daughter of Chris and Sarah Baltzegar
- Has four siblings, Alex, Charlie, Jack and Maddy

2019 SEASON

• Did not see action

CLUB

- Played for Alabama FC
- Totaled 78 goals and 31 assists in three seasons with the club while also serving as the team captain
- Was invited to the ECNL Integrated National Camp
- Named a ECNL Weekly Standout on Oct. 21, 2018
- Earned all-conference honors

HIGH SCHOOL

- Played at Harris County High School in Columbus, Georgia
- Turned in 288 points on 130 goals and 28 assists during her sophomore and junior seasons
- Along with being named a team captain in back-to-back seasons, she was also a two-time 1-AAAAA Offensive Player of the Year, two-time First Team All-Region selection and two-time Bi-City Player of the Year
- Member of the National Honor Society and received the Georgia Merit Award.

- Daughter of Jerome and Rhonda Bechard
- Has one sibling, Alex
- Her dad is a former professional hockey player, coach and general manager
- He played in Canada and the United States from 1985-2007 before transitioning to coaching



Mac Mac

Height: 5-4
Position: Defender
Class: Freshman

High School: Peachtree Ridge

Hometown: Duluth, Ga.

Maddy **BONDON**

Sa

Height: 5-3 **Position:** Midfielder

Class: Freshman

PreviousSchool: Morgantown **Hometown:** Morgantown, W.V.

Sammie **BROWN**

CLUB

- Competed for both Gwinnett Soccer Academy and Atlanta Fire United SA
- Played and started in all 90 matches she competed in at the club level in her last three seasons
- Was named a Top Drawer Soccer Spring State Star during both the 2017-18 and 2018-19 seasons

HIGH SCHOOL

- Competed for Peachtree Ridge High School and head coach Ashley Veljovic
- Two-time First Team All-Region honoree and the 2018 Region Midfielder of the Year
- Helped lead her team to a regional championship her sophomore year and was the team's leading goal scorer with 10 goals as a junior
- Was also a member of the school's flag football team during its inaugural season and led the Lions to a state championship, played in Mercedes Benz Stadium
- Member of the National Honor Society and Peachtree Ridge Leadership Team

PERSONAL

- Daughter of Morgan and Cassie Bondon
- Has one brother, Tim
- Her dad, Morgan, played college soccer at Marist

CLUB

Competed for FC Alliance Athletica

HIGH SCHOOL

- Played for Morgantown High School and head coach Sterlin Rivers
- Was named the 2019-20 Gatorade Player of the Year in West Virginia
- Helped lead the Mohigans to the 2019 AAA State Championship
- Two-time First Team All-State honoree and the 2018 West Virginia AAA Player of the Year
- Totaled 135 points on 41 goals and 53 assists
- Was also named a 2018-19 Top Drawer Soccer Fall Sate Star
- Earned the Ohio Valley Athletic Conference Academic Award

- Daughter of Joe and Nikki Brown
- Has two siblings, Gracie and Gabbie
- Her mom, Nikki, is the longtime head women's soccer coach at West Virginia and was an All-American player at Rochester she is the 13th winningest coach in the history of the sport
- Her dad, Joe, played college baseball at Ithica



H 23 Olivia

Height: 5-5
Position: Forward
Class: Freshman

High School: The Bolles School

Hometown: Jacksonville, Fla.

Olivia **CANDELINO**

CLUB

- Was a teammate of Jolie Baltzegar on Armada FC
- Named the 2017-18 ECNL Southeast Conference Player of the Year and an ECNL All-American after totaling 56 points on 18 goals and 20 assists on the season
- Earned an invite to the 2018 ECNL National Training Camp and was named to the 2018-19 ECNL Southeast All-Conference Team.

HIGH SCHOOL

- Competed for The Bolles School and head coach Matt Tracy
- Was named the 2019-20 Gatorade Player of the Year in Florida
- Registered 311 points on 108 goals and 95 assists in her career
- Led her team to three straight 2A State Championships while earning Florida Player of the Year honors from the Florida Times-Union and Florida Dairy Farmers in each of her last two seasons
- Also named a 2019 Allstate All-American and to the 2019 Top Drawer Soccer Winter All-Region Team
- Was a member of the Spanish Honor Society

PERSONAL

- Daughter of Anthony and Jennifer Candelino
- Has two siblings, Ross and Jillian
- Her dad, Anthony, was drafted by the Montreal Expos in the fourth round of the 1985 MLB Draft and went on to play basketball at Marquette after an injury



Height: 5-5
Position: Goalkeeper
Class: Freshman
High School: Hendrickson

Makenna GARCIA

Hometown: Pflugerville, Texas

CLUB

- Competed for Lonestar SC for 10 years and transitioned to the US Development Academy for the last two seasons
- Rated a four-start recruit and the No. 9 goalie in the country by Top Drawer Soccer
- Helped lead Lonestar SC to the 2019 National Championship, not allowing a goal in group play before coming up just short despite making 10 saves in the championship match
- Went on to be named to the Girls DA Playoffs Best XI
- Turned in 15 shutouts on the season and also pitched in with a pair of assists
- Finished each of the last two seasons ranked in the top six in the DA in goals against average

HIGH SCHOOL

- Competed for Hendrickson High School and head coach Rennie Rebe for one season prior to playing in the DA
- Helped lead her team to the 2017 Texas 6A State Championship and was named the State Tournament MVP after turning in back-to-back shutouts in the tournament
- Was also named Austin American Stateman's Newcomer of the Year
- Named Academic All-District and was the Academic Hawk Pride recipient

- Daughter of Lisa Woodring and the late Gary Woodring
- Has two siblings, Courtney and Kristen





Height: 5-5
Position: Midfielder
Class: Freshman
High School: Greenwood

Hometown: Bowling Green, Ky.

Anna **HADDOCK**

CLUB

- Competed for Tennessee SC
- Was a breakout star for the club during the 2017-18 season, totaling 20 goals and 11 assists in 27 matches
- Went on to be named the 2017-18 ECNL U17 Ohio Valley Conference Player of the Year and an ECNL All-American
- Named to the 2018-19 ECNL Ohio Valley Conference U18 All-Conference Team
- Earned a National Training Camp invite in each of her last two seasons

HIGH SCHOOL

- Competed for Greenwood High School and head coach Zac Lechler
- Earned back-to-back Kentucky Gatorade Player of the Year awards in 2018-19 and 2019-20
- Holds the Greenwood records for career goals (150) and assists (85)
- Four-time First Team All-State honoree
- Named a 2018 All-American by Allstate and the United Soccer Coaches
- Also named the 2018 United Soccer Coaches Kentucky Player of the Year and Miss Kentucky, among other awards
- Competed in the 2019 Top Drawer Soccer High School All-American Game and was named to the Best XI Team
- Served as the student body vice president

PERSONAL

- Daughter of Haynes and Dana Haddock
- Has one brother, Daniel



Height: 5-2
Position: Forward
Class: Freshman

High School: Broomfield **Hometown:** Broomfield, Colo.

Mallory **MOONEY**

CLUB

- Competed for the Colorado Rapids, appearing in seven games and earning two starts for the WPSL Team in 2019
- Named a two-time team captain
- Scored 23 goals in 22 contests for the Rapids and helped led the team to the 2019 ECNL Northwest Division Championship
- Named to the ECNL Northwest All-Conference Team
- Was invited to the ECNL PDP Camp in each of her last two seasons

HIGH SCHOOL

- Competed for Broomfield High School and head coach Jim Davidson
- Named the 2019-20 Gatorade Player of the Year in Colorado
- Registered 91 points on 37 goals and 17 assists during her sophomore and junior seasons
- Two-time CHSSCA First Team All-State performer and two-time Top Drawer Soccer Spring All-Region honoree
- Helped lead her team to a runner-up finish in the 2018 CHSSCA State Championship
- Named a 2019 Allstate All-American as well as the Front Range League and Boulder County Player of the Year
- Two-time member of the Academic All-State Team

- Daughter of Chris and Carrie Mooney
- Has three siblings, Megan, Madison and Michael
- Her mom and dad both ran cross country and track at Florida State
- All three of her siblings also run cross country and track at Division I universities





Height: 5-9
Position: Defender
Class: Freshman

High School: Winter Haven Senior

Hometown: Winter Haven, Fla.

Madeline **MOORE**

AUBÜRN HO

Height: 5-9
Position: Goalkeeper

Class: Freshman

High School: Lakota West **Hometown:** West Chester, Ohio

Maddie **PROHASKA**

CLUB

- Competed for the West Florida Flames of the US Development Academy
- Two-time team captain and a key member of the team's back line
- Was named an ODP State Team honoree
- Three-star recruit according to Top Drawer Soccer
- Previously earned an invite to PDP Camp

HIGH SCHOOL

- Did not compete at the high school level due to DA restrictions
- Is a two-time 3-v-3 national champion, a beach soccer national qualifier, a 2017 futsal southeast region champion and a 2019 futsal world champion
- Member of the National Honor Society and a student government representative
- Graduated in the top 10 percent of her class

PERSONAL

- Daughter of Chris and Angela Moore
- Has one sister, Elizabeth

CLUB

- Competed for Cincinnati DA and head coach David Robertson
- Played in 98 games, starting in nearly 90 percent of them
- Was invited to the U.S. Soccer U14 National Camp in 2015

HIGH SCHOOL

- Compteted for Laktoa West and head coach Brigit Reder for one season
- Started 19 of 24 games and helped lead the team to a 22-0-2 record
- Turned in eight shutout and 76 saves en route to an OHSAA State Championship
- Earned First Team All-Conference honors
- Also earned a varsity letter in basketball

- Daughter of Tom and Melissa Prohaska
- Has two siblings, Abby and Luke
- Her sister, Abby, plays basketball at Notre Dame



SP Mad

Height: 5-7
Position: Forward
Class: Freshman

High School: DC Everest Senior

Hometown: Wausau, Wisc.

Maddie **SIMPSON**

Man

Height: 5-9
Position: Goalkeeper
Class: Redshirt Freshman
High School: Wando

Hometown: Charleston, S.C.

Maggie **VAN THULLENAR**

CLUB

- Competed for Rush Wisconsin
- Was the team's leading scorer and team captain
- Named to the ODP Regional Team and ODP State Team
- Earned multiple invites to Region 2 ID Camps
- Was named to the 2019 Rush Select Team comprised of the club's top players from across the country

HIGH SCHOOL

- Competed for D.C. Everest and head coach Lucas Kollross
- Registered 82 goals and 22 assists
- Three-time All-State honoree, earning honorable mention honors in 2017, second team honors in 2018, and first team honors in 2019
- Also a three-time All-Conference player
- Named a 2018-19 Top Drawer Soccer Spring State Star

PERSONAL

- Daughter of Michael and Nicole Simpson
- Has four siblings, Jordan, Alex, Aidan and Bella

HONORS AND AWARDS

- SEC Community Service Team (2019)
- SEC Academic Honor Roll (2019)

2019 SEASON

Did not see action

CLUB

- Played for the Carolina Elite Soccer Association
- Competed in 14 contests and turned in four shutouts
- Also played for the Charleston Fleet of the Women's Premiere Soccer League in the summer of 2018

HIGH SCHOOL

- Played in 75 career matches at Wando High School in Charleston, SC
- Posted a 58-13-3 career record with 47 shutouts
- Didn't allow a goals against average higher than 0.64 in three seasons
- Turned in 154 saves as a sophomore
- Three-time all-state and all-region honoree
- Helped lead Wando to the 2017 AA State Championship and appeared on SportsCenter Top 10 for scoring in the championship match
- Named a Warrior Ambassador and a member of the honor roll

- Daughter of T.J. and Holly Van Thullenar
- Has one sibling, Ted



Han

Height: 5-5

Position: Midfielder

Class: Freshman

High School: The Colony **Hometown:** The Colony, Texas

Hannah WAESCH

CLUB

- Competed for the Solar Soccer Club of the US Development Academy
- Tabbed a four-star recruit and the No. 26 player in the country
- Totaled 119 points on 32 goals and 55 assists in 104 contests through her first three seasons in the DA
- Helped lead her team to a 37-1-1 record and the U17 National Championship during the 2018-19 season
- Captained the U15 team to the ECNL National Championship final in 2016-17
- Selected for the U.S. U18 Women's National Team training camp held in Bradenton, Florida
- Named United Soccer Coaches All-South Region

HIGH SCHOOL

- Competed for The Colony High School and head coach Tommy Ray for one season prior to joining the DA
- Was the only freshman to be named a varsity captain in program history
- Registered 42 points on 13 goals and 16 assists
- Went on to be named First Team All-District and the Midfielder of the Year

- Daughter of John and Tiffani Waesch
- Has one brother, Hagen
- Her dad, John, played college soccer at Brookhaven



COACHING STAFF





KAREN HOPPA HEAD COACH

22ND SEASON AT AUBURN 28TH SEASON OVERALL ALMA MATER: UCF, 1990

Since being named as the leader of the program in 1999, head coach Karen Hoppa has made her name synonymous with Auburn soccer.

Hoppa holds an overall record of 308-207-50 (.589) and became the 28th coach in the history of the sport and the eighth female head coach to amass 300 wins at the Division I level with 1-0 win at Missouri on Oct. 14, 2018. Her 308 wins are the 13th most among coaches who have patrolled the coaches box for 27 years or less.

In 21 seasons on The Plains, Hoppa has compiled a 244-163-41 (.590) record and has turned the Tigers into a perennial SEC power. The 244 wins over the past 21 years ranks as the fifth-highest clip in the SEC since 1999. She has accumulated seven SEC Western Division Championships, one regular season title and one conference tournament crown.

Hoppa has coached 66 All-SEC selections, including three SEC Player of the Year choices and two SEC Scholar-Athlete of the Year choices. Her tutelage and recruitment of top players have also led to national recognition as she has coached 14 All-Americans and 49 All-Region honorees in her tenure.

Hoppa's teams are a model of athletic success on the field and academic success off it. A consistent postseason entrant, Auburn has advanced to the SEC Tournament 19 consecutive times, the second-longest active streak in the conference, while maintaining one of the highest team GPAs on the Auburn campus, being eligible for the NSCAA Team Academic Award for 15 consecutive years.

Hoppa has also seen a quartet of her players earn CoSIDA Academic All-America recognition in Katy Frierson (2010 & 2011), Jenn Johnson (2007 & 2008), Erin Hinson (2003) and Casie Ramsier (2015 & 2016), while Frierson was named the NSCAA Scholar-Athlete of the Year in 2010.

Since the start of the 2001 season, two years after her arrival at Auburn, she has guided the program to 15 10-win seasons and an astounding 65-28-8 (.683) mark against SEC West teams. Hoppa has guided the Tigers to 16 NCAA Tournament appearances, including an appearance in 12 of the last 14 seasons.

Coach Hoppa Capsule

- » SEC Titles 1
- » SEC West Titles 7
- » SEC Tournament Titles 1
- » NCAA Appearances 17
- » NCAA Tournament Wins 13
- » 2002 SEC Coach of the Year
- » 1998 TAAC Coach of the Year
- » Olympic Development Program
- » NCAA Chair for Division I Women's Coaches

After entering the season as one of 13 programs to make five straight NCAA Tournament appearances, Hoppa and the Tigers ultimately fell short of the goal in 2019 but still advanced to the SEC Tournament for the 19th straight season. A big reason the team was able to advance to the postseason was a 3-2 win in double overtime of the Iron Bowl of Soccer at Alabama. The win marked Auburn's seventh straight and 12th in the last 13 meetings in the rivalry series.

Hoppa saw a pair of players in Bri Fold and Sydney Richards earn All-SEC accolades, while Folds was also named United Soccer Coaches All-Southeast Region for the second consecutive season and went on to be selected by the North Carolina Courage in the NWSL College Draft.

Hoppa and the 2018 Tigers went on an improbable run that saw a young team with 11 freshmen and redshirt freshmen get off to the best start in program history at 9-0-0. It was just the second time in program history the team went unblemished in non-conference play. The Tigers ultimately posted a winning record (12-6-2) for the 17th time in 20 season under Hoppa and recorded 10 or more wins for the 15th season in her tenure.

The Tigers saw at least three players earn All-SEC honors for the fifth straight season. Folds earned first-team recognition, marking the fourth consecutive year with a first-team honoree, and went on to become the sixth All-American in program history. Treva Aycock and Alyssa Malonson were named Second Team All-SEC.

The 2017 team posted an 8-7-5 record and advanced to the second round of the NCAA Tournament for the fourth straight season. Seniors Kristen Dodson and Caroline Bado earned First Team All-SEC honors, while Alyssa Malonson was named an all-freshman honoree. Dodson, Bado and Sarah Le Beau also earned United Soccer Coaches All-Southeast Region honors, and Taylor Troutman was named CoSIDA Academic All-District.

The Tigers' postseason history is highlighted by the program's first NCAA Quarterfinal appearance in 2016. Auburn defeated the likes of South Alabama, UConn and Florida to advance in the tournament.

Auburn smashed program records for wins and postseason success in consecutive years. In 2016, Auburn tallied 17 victories and reached the Elite Eight behind a program-high seven All-SEC honorees including first-team selections Kiana Clarke, Kristen Dodson and Casie Ramsier, second-team choices Sarah Le Beau and Brooke Ramsier, and all-freshman honorees Bri Folds and Karli Gutsche.

In 2015, the Tigers amassed 16 wins and reached the Sweet 16 for the first time in program history behind the standout play of All-SEC honorees Kala Faulkner and Casie Ramsier. Faulkner, who ended her career with 91 games played which was one off the school-best mark, paced a defense that posted nine shutouts on the year. Ramsier tied for the second-highest total of 12 goals in 2015. Freshman

Coac	hing Record Ye	ar-by-Year
Year	School	Record
1993	UCF	8-7-1
1994	UCF	13-5-1
1995	UCF	10-7-4
1996	UCF	13-7-1
1997	UCF	8-10-2
1998	UCF	12-8-0
1999	Auburn	6-13-0
2000	Auburn	13-7-0
2001	Auburn	11-8-1
2002	Auburn	15-5-2
2003	Auburn	14-4-3
2004	Auburn	15-4-2
2005	Auburn	8-12-1
2006	Auburn	11-6-3
2007	Auburn	10-8-2
2008	Auburn	12-9-2
2009	Auburn	10-9-3
2010	Auburn	11-8-2
2011	Auburn	15-7-2
2012	Auburn	13-11-1
2013	Auburn	8-9-4
2014	Auburn	12-7-3
2015	Auburn	16-6-1
2016	Auburn	17-7-0
2017	Auburn	8-7-5
2018	Auburn	12-6-2
2019	<u>Auburn</u>	7-10-2
	Overall	308-207-50
	at Auburn	244-163-41
	at UCF	64-44-9

goalkeeper Sarah Le Beau made 81 saves en route to being the top first-year goalie in the conference.

Auburn reached the NCAA Tournament in 2014, winning 11 games in the regular-season and finishing tied for 5th in the SEC. The Tigers were picked 11th by the SEC coaches in the preseason, but proved the voters wrong, notching their eighth 10-win season in the previous nine years.

Auburn capped its 2014 home schedule with its third-straight victory over cross-state rival Alabama, winning the Iron Bowl of Soccer trophy and essentially clinching its 13th NCAA Tournament appearance. The Tigers went on to face Florida Gulf Coast in the first round and advanced to round two with a 1-0 victory. It was the sixth time in its history that Auburn reached the second round of the NCAA Tournament.

The Tigers did not make the NCAA Tournament field in 2013, but Hoppa continued her streak of SEC Tournament appearances, stretching now to 13 years, going back to 2001. With six matches remaining in the regular-season, Auburn found themselves on the outside looking in, needing to record a point in each of the remaining matches to stay mathematically eligible for the postseason. The Tigers rattled off a win or a tie in each of the final six matches, which included three-straight ties, something Auburn had never done. The Orange and Blue made the 2013 SEC Tournament field and recorded a 1-0 win over LSU in overtime after a penalty kick found the back of the net from senior Bianca Sierra.



HOPPA VS. ALL OPPONENTS

				VO. / LEE					
Alabama		Davidson		Kansas	0-2-1	Old Dominion	1-0-1	Texas A&M	
Alabama A&M		Dayton	1-2-1	Kennesaw State	4-0-0	Ole Miss	7-12-3	Texas State	
Alabama State	1-0-0	Denver	1-0-0	Kentucky	11-7-3	Oregon	0-1-0	Texas Tech	4-1-0
Arizona State	0-2-0	Duke	1-6-0	Lipscomb	0-0-1	Pepperdine	0-2-0	Troy	3-0-0
Arkansas	14-5-2	Evansville	1-0-0	Louisiana-Lafayette		Pittsburgh		Tulsa	1-0-0
Auburn	3-0-0	Florida	10-18-1	Long Beach State	2-1-0	Portland State	2-0-0	Utah State	1-0-0
Barry	0-1-0	Florida Atlantic	9-1-0	LSU	15-6-3	Purdue	1-0-0	Vanderbilt	8-4-4
Baylor	1-0-0	Florida Gulf Coast	1-0-0	Lynn	0-0-1	Rice	1-1-0	Virginia	1-0-1
Belmont	1-0-0	Florida International	8-3-3	Marquette	2-1-0	Rhode Island	1-1-0	Wake Forest	0-1-0
Butler	0-1-0	Florida State	2-9-0	Maryland	1-1-0	Saint Louis	1-0-0	Washington	1-1-0
BYU	0-1-0	Furman	4-0-0	Massachusetts	1-1-1	Samford	11-2-2	West Virginia	1-2-0
California	0-2-0	Georgia	7-10-2	Memphis	2-0-0	San Diego State	0-1-0	Western Carolina	
Cal State-Fullerton	3-1-0	Georgia Southern	1-0-0	Mercer	5-0-1	Southeast Missouri State	1-0-0	William & Mary	2-1-0
Campbell	6-0-0	Georgia State	1-0-0	Miami	2-1-0	Southeastern Louisiana	1-0-0	Wisconsin	0-1-0
Centenary		George Washington	1-0-0	Middle Tennessee	2-0-0	South Alabama	8-0-1	UAB	7-1-0
Central Florida		Grambling State		Milwaukee		South Carolina	6-12-1	UC-Irvine	2-2-0
Chattanooga		Harvard		Minnesota	1-1-0	South Florida	1-2-0	UConn	1-0-0
Cincinnati		Hawai'i	0-1-0	Mississippi State	15-4-1	Southern Methodist	0-2-0	UNC Charlotte	2-1-0
Clemson	2-4-0	High Point	2-0-0	Missouri		Southern Mississippi	1-1-0	UNC Greensboro	1-1-0
College of Charleston	5-2-0	Hofstra		New Mexico	2-0-1	St. Mary's		UNLV	2-0-0
Colorado		Houston	0-1-0	Nicholls State	1-0-0	Stanford	0-2-0	USC	0-3-0
Colorado College	0-1-0	Illinois	1-1-0	North Carolina	0-3-1	Stetson	11-0-0	UTEP	1-1-0
Connecticut		Indiana	0-1-0	North Carolina State	1-0-0	Syracuse	1-1-0	UW-Milwaukee	1-2-0
Cornell	1-0-0	Iowa State	0-1-0	North Dakota	1-0-0	Tennessee	10-10-3	Virginia Tech	0-1-0
Creighton	1-0-0	Jacksonville	2-0-0	Northern Illinois	1-1-0	Tennessee Tech	1-0-0	Wright State	
Dartmouth		Jacksonville State	2-1-0	Oklahoma State	1-0-0	Texas	1-1-0	· ·	

Hoppa guided the 2012 Tigers to yet another appearance in the NCAA Tournament, as Auburn advanced to the second round for the second consecutive season. Picked to finish third in the division in the preseason, the Tigers posted a 5-2-0 record against SEC West opponents for a second place finish. Hoppa worked her SEC Tournament magic yet again, leading the Tigers to the championship match for the fifth time.

Highlighting the 2012 season was senior goalkeeper Amy Howard. Howard ended the year leading the nation in minutes played (2298:56) and eighth in total saves (130). It marked the first time an Auburn player finished the year as a national leader in any statistical category.

Howard also set the school record for career saves at 387, breaking the mark of 356 set by Allison Whitworth (2005-08). Howard's 387 career saves are the second-most in SEC history.

Already one of the most dominant programs in the SEC, Hoppa's program took another step forward in 2011 as it became the first SEC West team to win the league's automatic bid, posting two shutouts in three wins en route to the SEC Tournament championship.

A second round NCAA Tournament appearance followed as the team tied the school record for wins in a season (15) and had the second-highest goal (50) and assist (61) totals in program history. It also capped the illustrious career of star Frierson, who left owning six school records and who also became just the fifth player in league history to be named First Team All-SEC all four years of her career. King also capped her career by being voted a SEC Co-Defensive Player of the Year, Auburn's first since 2006.

The 2010 season saw Auburn win a seventh SEC Western Division Championship, the most by any school in the West as no other school has won more than four.

Finishing the year 11-8-2, 5-4-2 SEC, the club advanced to the NCAA Tournament as an at-large selection for a school-record fifth straight time. Again the accolades poured in at the end of the season as Frierson (eight goals, 12 assists, 28 points) and King (four goals, two assists, 10 points) were each named First Team All-SEC and defensive stalwart Sammy Towne was voted to the second team.

Frierson and King were also on the TopDrawerSoccer.com Team of the Season while Frierson was one of 15 players named to the semifinal list for the prestigious Hermann Trophy, a first for an Auburn student-athlete.

The 2009 season was the fourth straight NCAA Tournament appearance as the team was selected as an at-large team for the dance. Riding the deft scoring touch of First Team All-SEC midfielder Frierson (five goals, 10 assists, 20 points) and Second Team All-SEC forward Rebecca Howell (eight goals, one assist, 17 points), the team racked up 109 points, the second straight season Auburn had tallied at least 100 points offensively.

With a high-octane offense pacing the team, the defense relied on the work of Second Team All-SEC defender Towne and SEC All-Freshman goalkeeper Amy Howard to limit its opponents to just 27 goals in 22 matches for a 1.16 goals against average.

After a run to the semifinals in the SEC Tournament for the first time since the 2005 team appeared in the finals, the team then traveled to Tallahassee, Fla., for the NCAA Tournament before bowing out to California in a 2-1 overtime loss, finishing the season 10-9-3, 6-5-0 SEC.

Hoppa guided Auburn to its sixth SEC West Title in the last eight seasons in 2008, earning the school's third consecutive NCAA Tournament bid, and its second hosting opportunity, going 12-9-2 on the year, which included an incredible 9-3-0 mark at home and a 7-3-1 mark in conference play.

Freshman midfielder Frierson and senior goalkeeper Allison Whitworth both had historic seasons in 2008 as Frierson was named to the All-SEC First Team and the SEC Freshman of the Year while Whitworth was also named to the All-SEC First Team, was the conference's Scholar-Athlete of the Year and was Auburn's first-ever WPS Draft pick.

Frierson led the team in goals (nine) and points (25) while Whitworth established school records for saves in a season (132) and a career (356) before the FC Gold Pride selected her in the eighth round of its draft in St. Louis, Mo.

The 2007 season produced Auburn's sixth NCAA Tournament trip with a 10-8-2 mark and a runner-up finish in the SEC West. Sophomore forward Caitlin King had one of the finest seasons in program history, collecting 13 assists and finishing the year with 23 points.

The 13 assists tied a school record while her 23 points ranked eighth all-time. Whitworth also continued to blossom under the watchful eye of Hoppa, tying the school record for saves (102) for a second consecutive season and finishing with a 1.16 goals against average, seventh-best at Auburn.

Hoppa moved into elite company in the sport of women's soccer when she won her 150th career match on September 3, 2006, against William & Mary in a year in which the Tigers reclaimed what had been theirs for four straight seasons but eluded them in 2005 - the SEC Western Division Title and a trip to the NCAA Tournament. Keyed by a defense that allowed just 14 regular-season goals, the Tigers marched onto yet another SEC West title - the fifth under Hoppa.

Leading the backline was SEC Defensive Player of the Year Ronda Brooks (the first from an SEC West school) while Whitworth played the entire season between the pipes, following in the footsteps of Hoppa as a tenacious goalkeeper and leader on the field.

Despite battling injuries to key players throughout the course of the 2005 season, Hoppa guided the Tigers to within one win of their fifth consecutive trip to the NCAA Tournament and Auburn's first SEC Tournament title.

Auburn knocked off third-seeded Florida and seventh-seeded Kentucky in the first two rounds of the conference tournament before losing a heart-breaker to top-seeded Tennessee, 1-0.

At the conclusion of the tournament, Hoppa's players had picked up the Tournament MVP award (Brooks) and three more all-tournament selections (Ashley Eason, Jada Stewart, Kristin Stewart) to go along with the regular-season selections of Brooks to the All-SEC First Team, Eason to the second team and Jenn Johnson to the all-freshman team.



In 2004, Hoppa led the Tigers to its only undefeated season in SEC play with an Auburn-best 9-0-2 record, the team's fourth-consecutive SEC West title and fourth consecutive NCAA Tournament.

The team advanced to the second round of the NCAA Tournament for the third consecutive season, hosting the first and second rounds for the first time in school history at the Auburn Soccer Complex.

At the conclusion of the season, the Tigers found themselves ranked 19th in the NSCAA/adidas National Rankings and 13th in the final Soccer Buzz poll, the highest final ranking in school history.

Finishing out their senior seasons in 2004, Chrissy Culver, Megan Rivera, Sarah Steinmann and Jenn Walters each earned All-SEC honors and Rivera became the Tigers' first four-time All-American, owning every Auburn goalkeeper record and three SEC records at the conclusion of her career.

Hoppa led the Tigers to their first Southeastern Championship title in 2002, three seasons after the team finished at the bottom of the conference standings. For her efforts in leading the team to a school record 15-5-2 mark in 2002, she was named as the SEC Coach of the Year.

Hoppa helped lead her team to the second round of the NCAA Tournament two years in a row, which is also a feat never reached by an Auburn team. Early in the 2002 season, Hoppa achieved the 100th win of her career in a 4-0 win over South Alabama on Sept. 15. In 2003, Auburn finished 14-4-3 on the year including a second round appearance in the NCAA Tournament and ended the season with a No. 16 ranking. The ranking marked the first time Auburn was ranked at the conclusion of the season.

Hoppa kept busy away from Auburn as well in the summer of 2002. The head coaching veteran was named the United States National Team's Youth Goalkeeper Coordinator where her duties took her around the globe during the summer. Hoppa was a coach for the U19 National team in the inaugural FIFA Women's U19 World Championships helping lead the team, and 2004 Auburn senior Megan Rivera, to the World Championship title over host team Canada.

Hoppa led the Tigers to a 11-8-1 record in 2001, including an appearance in the championship match of the Southeastern Conference Tournament. Among the 11 victories were upsets over No. 6 Virginia, No. 16 Tennessee and No. 19 Georgia. The Tigers also received their first-ever national ranking, reaching No. 19 at one point in the season.

In 2000, her second season at Auburn, Hoppa led the Tigers to a then school record 13-7-0 record with 11 newcomers, a solid group of returners and only two seniors. In 2000 Hoppa became just the 12th person to be inducted into the University of Central Florida Athletic Hall of Fame for her accomplishments as both an All-America goalkeeper and an academic All-American.

Her offseason accomplishments did not end there either. Hoppa was then asked to join the Under-18 United States National Team in Bulgaria for the Albena Cup, a full national team tournament. She accepted the invitation and served as an assistant and goalkeeper coach for the U.S. Team that lost on penalty kicks in the championship game.

Hoppa also added assistant regional coach to her resume in 2000. She led the U16 Regional Team to an undefeated mark on a tour of Germany, Holland, Belgium and France in April and then traveled to Rhode Island, as an assistant coach for the U16 and U18 National team at the U.S. Soccer Festival. She then served as an assistant coach at the National Camp in California for U17 and U18 teams.

Prior to her coming to Auburn, Hoppa served as UCF's head coach from 1993-1998 and spent 1991 to 1993 as an assistant coach for the Golden Knights. All told, Hoppa spent a total of 12 years at UCF as a student-athlete, assistant coach and head coach.



She led the program to two NCAA tournament appearances as a player, including a trip to the Final Four in 1987, five Trans America Athletic Conference titles and a trip to the 1998 NCAA Tournament as a coach.

Hoppa posted a 64-44-9 record at UCF, winning five TAAC titles including four in a row from 1993-96. In her final season at UCF, Hoppa guided the squad to a 12-8 mark and a perfect 4-0 in the Trans America Athletic Conference en route to the school's first NCAA Tournament berth since 1991. For her efforts, Hoppa was named TAAC Coach of the Year.

Hoppa has also been very involved in the Olympic Development Program and various youth soccer programs in the United States. Prior to her appointment as the Region III head coach in February 2009, she spent two years as the assistant coach in the same Region.

In August of 2007, Hoppa took seven Alabama ODP players to Denmark to play in the Dana Cup in Hjorring, Denmark, with the Fortuna Club as she has been coaching the Alabama ODP team for the 1990 birth year for the past two seasons and has had four players selected to the Regional Pool and two to the National Pool.

In addition to her duties during the summer of 2002, she has spent time with the USYSA National teams, including preparing youth goalkeepers for international competition and assisting the team during the Adidas Cup in Orlando, Fla. From 1990 to 2001, Hoppa was also the head goalkeeper coach and regional staff coach for the USYS Region II ODP team.

A holder of a United States Soccer Federation (USSF) "A" coaching license, she served on the coaching staff of the Florida Youth Soccer Association from 1990 to 1999. In 1997 she was the head coach of the Florida Women's State Select team that won the Southern Regional.

Prior to becoming the head coach at Central Florida, Hoppa was an assistant for the Golden Knights for two seasons, 1991-93, and also served as an assistant for the nearby Lake Brantley High School boys' team during that same time.

Hoppa also served as an assistant for the girl's team at Lyman High School in Longwood, Fla., for two years (1989-91). The Lyman team won the state championship in Hoppa's second year.

Hoppa's success at Central Florida wasn't limited to the sidelines, however. She made a name for herself as a one of the greatest goalkeepers in UCF and NCAA history.

A three-year starter from 1987-90, Hoppa allowed just 30 goals (0.594) in 48 career games in assisting her squads to a 43-13-7 record during her tenure. During her four years, Central Florida made two NCAA appearances, advancing to the Final Four in 1987 and the quarterfinals in 1988. Her 30 goals allowed, 0.594 goals against average, and 30.5 shutouts are still UCF career records.

As a senior, Hoppa was named the 1990 Adidas/ISAA Goalkeeper of the Year, the NCAA Goalkeeper of the Year and was a finalist for the Hermann Award. She helped UCF to a 9-4-3 record, including a 2-2 tie with national power North Carolina.

As a junior, she was named to the 1989 Soccer America MVP Team after leading Central Florida to a 11-1-2 record. In 14 games, her team posted 11 shutouts and allowed just four goals all season.

An excellent student as well, Hoppa graduated Magna Cum Laude with a degree in psychology, a 3.7 grade point average, and was a finalist as a senior for the prestigious Honda Award. She was also recognized as an Adidas/ISAA Scholar-Athlete during her junior and senior years.

During her collegiate career Hoppa was inducted into several national honor societies including Golden Key, Omicron Delta Kappa, Phi Kappa Phi and Psi Chi. She also served on the 1991 College Student-Athlete Project: Women and Athletics Sub-Committee.

A three-sport standout at Naperville Central High School in Naperville, III., Hoppa earned All-America soccer honors and was a member of the National Youth Team in 1986. The Naperville native was also a member of the United States Olympic Festival's North squad in both 1987 and 1990. Along with her soccer success, Hoppa also competed on the softball and basketball squads.

In 1997, Hoppa returned to the field as a player, as a member of the Tampa Bay Extreme, a member of the United Systems of Independent Soccer Leagues (USISL) "W League." For two seasons, Hoppa was the starting goalkeeper for the Extreme.

Hoppa is a member of the National Soccer Coaches Association of America and served as a volunteer club coach with the Seminole Soccer Club for five years (1989-93). She was a member of the NCAA Regional Advisory Committee (1995-97), NSCAA Division I Women's Soccer Southeast Ratings Board (1996-98) and United Soccer Coaches Chair of NCAA Division I Women's Coaches (2017-20).

Hoppa (formerly Richter) married Scott Hoppa on Dec. 14, 2002. The couple resides in Auburn, Ala., and has a daughter, Bailey.





BEN MADSEN ASSISTANT COACH

9TH SEASON AT AUBURN 18TH SEASON OVERALL ALMA MATER: LINCOLN MEMORIAL, 2003

Ben Madsen was named assistant coach on Feb. 29, 2012. Madsen joined Auburn from Iowa State where he was an assistant coach for four years and served as the Cyclones' head assistant since 2009.

Since Madsen's arrival on The Plains, the Tigers have made consistent improvements along the defensive front and have had 11 all-conference selections and a two-time All-America performer in Kala Faulkner (2014 and 2015).

Auburn ranked in the top half of the SEC in both goals against average and shutout percentage from 2013-16. Before Madsen arrived, the Tigers were eighth in defense in 2011.

Madsen mentored a relatively new back line and graduate transfer goalkeeper in Kate Hart in 2019 and helped lead the unit to six shutouts on the season, including a pair in SEC play. All six shutouts came in the team's first 12 contests, and the Tigers were holding opponents to a 1.00 goals against average to that point in the season.

A year prior, Madsen and the Tigers turned in nine shutouts, tying the 2002 and 2015 squads for the fourth most in a single season in program history.

Madsen played an instrumental role in helping Sarah Le Beau cap off her career with the SEC record for consecutive starts by a goalkeeper (87). Her 87 career starts also tied the conference mark for starts by a goalkeeper. He also mentored Second Team All-SEC honoree Alysaa Malonson, who not only played a role in the nine shutouts, but also ranked third in the league in assists (8).

With the defensive unit's performance in 2018, five of the program's top eight shutout totals have come under Madsen's watch.

In 2017, Madsen helped guide the Tigers back line to eight shutouts, which is tied for the sixth most in program history,

and mentored a pair of All-SEC performers in first-team selection Caroline Bado and all-freshman honoree Alyssa Malonson. Bado was also named Third Team All-Southeast Regoin by the United Soccer Coaches and was joined on the team by Sarah Le Beau.

With the defensive unit's performance in 2017, four of the program's top six shutout totals have come under Madsen's watch. Additionally, five of the team's eight shutouts in 2017 came during conference play, which matched a SEC program record.

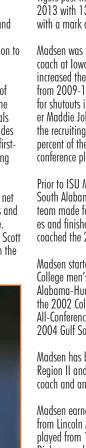
In 2016, Madsen guided a trio of All-SEC performers in Kiana Clarke, Karli Gutsche and Le Beau. In total, Auburn amassed seven shutouts, including four in SEC play and the NCAA Tournament.

Despite being focused on keeping opponents off the board, players who saw time along the back line combined for 14 points, including two game-winning goals, in 2016.

The Tigers set a program record with 17 wins in 2016, and much of that could be credited to keeping high-powered offenses off the board. In total, Auburn held the opposition to one goal or fewer in 17 matches.

In 2015, Madsen was instrumental in the development of All-SEC choice Sarah Le Beau. In 23 matches between the sticks, Le Beau ranked third in the SEC with a 0.987 goals against average, pacing the freshman to multiple accolades by the league. Madsen's tutelage of Le Beau paced the first-year keeper to post seven shutouts, ranking second among league foes.

In 2014, Madsen guided Alyse Scott, who started in the net for all 22 matches of Auburn's season, tallying 76 saves and only allowing 22 goals for a 0.96 goals against average. That GAA was the fourth-best average in the conference. Scott also garnered 10 shutouts in 2014, tying for the most in the SEC last season.





Working with defenders and goalkeepers, Madsen helped the Tigers post the most saves in the Southeastern Conference in 2013 with 135 and register the third-best saves percentage with a mark of 82.4.

Madsen was the recruiting coordinator and goalkeepers coach at lowa State and helped bring a recruiting class that increased the program's win total for three straight seasons from 2009-11. In 2011 the ISU club tied the program record for shutouts in a season with nine and he coached goalkeeper Maddie Jobe to two Big XII Player of the Week awards. On the recruiting trail his 2010 freshman class accounted for 92 percent of the team's points and scored every goal in Big XII conference play.

Prior to ISU Madsen was an assistant at the University of South Alabama from 2004-08. During his stay in Mobile the team made four Sun Belt Conference tournament appearances and finished as the conference runner-up in 2005. He also coached the 2004 First Team All-Sunbelt goalkeeper.

Madsen started his coaching career with the Lincoln College men's team from 2002-03 before moving on to Alabama-Huntsville from 2003-04. At Lincoln he trained the 2002 Collegiate Conference of Central Illinois First Team All-Conference goalkeeper while at UAH he recruited the 2004 Gulf South Conference Freshman of the Year.

Madsen has been very active in youth soccer acting as a Region II and Region III goalkeeper coach, a U14 girls head coach and an ODP assistant and co-head coach.

Madsen earned his bachelor's degree in physical education from Lincoln Memorial University in 2003, where he also played from 1998-01. He has a NSCAA Advanced National Diploma and a NSCAA National Goalkeeper Diploma.

Madsen and his wife, Ann, have a daughter, Margaret Kate (Maggie) and a son, Beckett.







NICK FLOHRE ASSISTANT COACH

2ND SEASON AT AUBURN 11TH SEASON OVERALL ALMA MATER: INDIANAPOLIS, 2003

The Auburn soccer program and head coach Karen Hoppa announced Nick Flohre as the Tigers new assistant coach overseeing the team's offense prior to the 2019 season.

Flohre came to The Plains after spending the previous three seasons as the head coach at Eastern Kentucky University, where he posted a career record of 32-18-9. The 32 wins mark the most during a three-year span in program history.

He recently completed his first season at Auburn in 2019 and led the Tigers' attack to registering 76 points on 26 goals and 24 assists. Under Flohre's tutelage, pair of Auburn's key attacking players in Bri Folds and Sydney Richards went on to earn All-SEC recognition, while Folds was named United Soccer Coaches Third Team All-Southeast Region.

Prior to arriving at Auburn, Flohre orchestrated one of the most dramatic turnarounds in the NCAA in his first year at EKU. He was named the 2016 Ohio Valley Conference Coach of the Year after leading the Colonels to a 13-4-0 overall record, 8-2 mark in conference play and a share of the first OVC regular season title in program history. The 13 wins not only set a program record, but were also nine more wins than the previous season.

Flohre led the Colonels to a .500 or better overall and conference record in each of his three seasons in charge. He took the team to three straight OVC semifinals, including a pair of championship games in 2016 and 2017, and coached a total of 12 OVC All-Conference performers.

The EKU soccer program was also successful in the classroom during Flohre's tenure. The team posted a 3.75 GPA during the 2017-18 academic year, which ranked third highest among Division I soccer teams in the country. He mentored the program's first CoSIDA Academic All-District First Team performer in 2018.

Prior to becoming the head coach at EKU, Flohre served as an assistant coach at Ohio State from 2014-15 and lowa during the 2012-13 seasons. He helped lead both programs to the NCAA Tournament.

The Buckeyes advanced to the Sweet 16 in 2015 and finished the season with a 13-7-3 record. Flohre helped a pair of Buckeyes earn All-Big Ten honors in 2015 and guided another to all-conference accolades the previous season.





In two years at lowa, Flohre helped guide the Hawkeyes to a 27-13-4 overall record, including a school record 15 victories in 2013. Iowa reached the Big Ten Championship game and advanced to the NCAA Tournament for the first time in program history in 2013.

Prior to breaking into collegiate soccer, Flohre served as the Girl's Assistant Director of Coaching at Ohio Elite Soccer Academy of the Elite Clubs National League (ENCL) from 2007-12. During his tenure, Flohre coached various U15-U18 ENCL teams, including the 2009 U.S. Youth Soccer Association U19 National Championship finalist and the 2010 National Championship third-place team. He coached seven players who went on to play for the U.S. National Team.

Flohre played collegiate soccer at the University of Indianapolis and graduated with a bachelor's degree in psychology in 2003. He is a native of Dayton, Ohio, and is married to Danielle Corrigan.





AMY REIF DIRECTOR OF OPERATIONS

3RD SEASON AT AUBURN
3RD SEASON OVERALL

ALMA MATER: AUBURN, 1998

Amy Reif joined the Auburn soccer program as the new director of operations in the spring of 2018.

Prior to making her way back to The Plains, Reif served as the head softball coach at Park University in Parkville, Mo., and left as the winningest coach in school history with a career record of 268-169.

A graduate of Auburn, Reif earned her bachelor's degree in 1998, her master's degree in 2000 and served as an assistant softball coach from 2000-04.

As the director of operations, Reif plays an important role in organizing the behind-the-scene efforts of the program that includes team travel and budget, among other aspects.

During her time at Park, Reif was named the 2008 Midlands Collegiate Athletic Conference (MCAC) Coach of the Year and led the Pirates to its first NAIA National Tournament in 2009. While winning both a MCAC regular season and tournament championship, she also led her teams to the single-season program record for wins on a pair of occasions.

Reif coached more than 40 all-conference honorees, including a pair of American Midwest Conference (AMC) Pitchers of the Year, an All-American and a Capital One Academic All-American. Reif's student-athletes also achieved a GPA of 3.0 or better and the NAIA's designation as a Scholar Team in each of her seasons at the helm of the program.

During her time with the Auburn softball program, Reif was named to the SEC Academic Honor Roll as a player and helped lead the Tigers to the first NCAA Regional in program history as a member of the coaching staff that was named the 2002 South Region Coaching Staff of the Year.

Reif also has experience serving as a production assistant at ESPN and a paralegal at Basri Law LLC in Liberty, Mo.

A native of Kansas City, Kan., Reif and her husband, Derek, who played baseball at Auburn from 1997-2000, have two sons, Storm and Cash.





SUPPORT STAFF



Allen GreeneDirector of Athletics



Monique Holland Senior Associate AD / SWA



Brant Ust Associate AD / Sport Admin



Cody Baker Producer, Creative Video



Matt Ball
Assistant AD for Compliance



Allison Batts
Academic Counselor



Dr. Julia CawthraSport Psychologist



Dr. Adrian FerreraDirector of Counseling &
Sport Psychology



Kevin Fuhrer Assistant Equipment Manager



Bob GrantAssistant Director of
Athletic Events



Ciara Gresham Marketing Graduate Assistant



Maddie Johnson Athletic Trainer



George NunnelleyAssistant Director of Communications



Marie Pesacreta
Assistant Sports Dietitian




Matt Smith
Assistant Strength and Conditioning Coach



SUPPORT STAFF









COACHING HISTORY



COACHING HISTORY



Steve Holeman



Bill Wilkins



Karen Hoppa

Auburn Coaching Records					
Coach	Seasons	Years	Record	Pct.	
Steve Holeman	1	1993	7-6-3	.531	
Bill Wilkins	5	1994-98	46-44-9	.465	
Karen Hoppa	21	1999-Present	244-163-41	<u>.590</u>	
AU Totals	27	1993-Present	297-213-53	.575	

YEAR-BY-YEAR RESULTS

Year	Coach	Overall	SEC	SEC Finish	NCAA	Goals	Assists	Pts	Shots	GAA	Saves	Shutouts
1993	Steve Holema	n 7-6-3 (.531)	0-2-0 (.000)	4th		42	17	101	258	1.81	108	5
1994	Bill Wilkins	11-6-3 (.625)	1-1-2 (.375)	3rd		42	36	120	299	1.84	110	5
1995	Bill Wilkins	11-7-2 (.605)	5-3-0 (.625)	T2nd, West		43	37	123	307	1.09	100	5
1996	Bill Wilkins	8-10-3 (.390)	3-3-2 (500)	2nd, West		29	33	111	261	1.89	133	3
1997	Bill Wilkins	11-9-1 (.548)	4-4-0 (.400)	T2nd, West		48	36	132	332	1.67	102	4
1998	Bill Wilkins	5-12-0 (.294)	2-6-0 (.250)	T4th, West		24	22	70	191	2.87	104	3
1999	Karen Hoppa	6-13-0 (.315)	1-8-0 (.111)	T5th, West		28	34	90	189	2.46	106	3
2000	Karen Hoppa	13-7-0 (.650)	3-6-0 (.333)	5th, West		56	68	180	346	1.51	97	8
2001	Karen Hoppa	11-8-1 (.575)	5-4-0 (.556)	1st, West	1st Rd	31	36	98	300	1.00	108	6
2002	Karen Hoppa	15-5-2 (.727)	6-1-2 (.778)	1st Overall	2nd Rd	46	52	144	305	0.79	81	9
2003	Karen Hoppa	14-4-3 (.738)	6-1-2 (.778)	1st, West	2nd Rd	32	45	109	247	0.68	92	12
2004	Karen Hoppa	15-4-2 (.762)	9-0-2 (.909)	1st, West	2nd Rd	35	29	99	281	0.73	73	8
2005	Karen Hoppa	8-12-1 (.405)	5-6-0 (.455)	2nd, West		27	29	83	248	1.24	127	6
2006	Karen Hoppa	11-6-3 (.625)	5-3-3 (.591)	1st, West	1st Rd	37	30	104	275	1.04	110	8
2007	Karen Hoppa	10-8-2 (.550)	6-5-0 (.545)	2nd, West	1st Rd	29	41	99	259	1.16	105	8
2008	Karen Hoppa	12-9-2 (.565)	7-3-1 (.681)	T1st, West	2nd Rd	41	53	135	333	0.97	143	10
2009	Karen Hoppa	10-9-3 (.523)	6-5-0 (.545)	3rd, West	1st Rd	35	39	109	355	1.16	126	6
2010	Karen Hoppa	11-8-2 (.571)	5-4-2 (.545)	1st, West	1st Rd	34	41	109	345	1.23	72	5
2011	Karen Hoppa	15-7-2 (.667)	5-5-1 (.500)	2nd, West	2nd Rd	50	61	161	378	1.26	95	8
2012	Karen Hoppa	13-11-1 (.540)	7-6-1 (.538)	2nd, West	2nd Rd	35	35	105	369	1.11	135	7
2013	Karen Hoppa	8-9-4 (.540)	3-5-3 (.409)	5th, West		27	31	85	258	1.27	86	8
2014	Karen Hoppa	12-7-3 (.545)	5-3-3 (.455)	T5th	2nd Rd	36	46	118	298	0.96	77	10
2015	Karen Hoppa	16-6-1 (.717)	7-4-0 (.636)	4th	Sweet 16	38	46	122	374	1.00	88	9
2016	Karen Hoppa	17-7-0 (.708)	9-2-0 (.818)	2nd	Elite Eight	47	55	149	357	1.08	78	7
2017	Karen Hoppa	8-7-5 (.525)	4-2-4 (.600)	6th	2nd Rd	25	30	80	276	1.13	80	8
2018	Karen Hoppa	12-6-2 (.650)	4-5-1 (.450)	9th	1st Rd	42	46	130	338	1.12	75	9
2019	Karen Hoppa	7-10-2 (.421)	4-6-0 (.400)	10th		26	24	76	229	1.45	76	6
Totals		297-213-53 (.575)	127-103-29 (.546)	7 SEC West Title	es 16 Apps.	985	1,052	3,042	8,008	1.32	2,687	186



2019 IN REVIEW



2019 IN REVIEW - STATS, SCHEDULE & AWARDS

SOG%

.440

.520

.400

.510

1.000

.333

.500

.440

.600

.333

.333

.000

.000

1.000

.260

.140

.800

1.000

.500

.440

.430

Save Pct. W .718

.724 .745 GW

0

1

2

0

1

0

0

0

0

0

0

0

0

0

7

10

102

102

7 2

10

SOG

17

13

13 14

3

3

4

12

3

3

1

0

0

3

4

1

4

2

102

105

	_		•	'		. ,	- • •
<u>Player</u>		GP	G	Α	Pts	SH	SH%
Bri Folds		16	6	3	15	38	.150
Jessie Gerow		19	4	2	10	25	.160
Hailey Whitaker		19	3	4	10	32	.090
Sydney Richards		19	4	1	9	27	.140
Sarah Houchin		19	3	0	6	3	1.000
Kori Locksley		17	2	2	6	9	.220
Rocio Sanders		17	1	2	4	8	.120
Angeline Daly		19	1	1	3	27	.030
Alyssa Malonson		19	1	1	3	5	.200
Caroline Peterson		19	0	3	3	9	.000
Riley Petcosky		18	0	2	2	3	.000
Brooke Berdan		18	0	1	1	6	.000
Jaelyn Gadson		19	0	1	1	3	.000
Olivia Dedels		19	0	1	1	3	.000
Treva Aycock		12	0	0	0	15	.000
M.E. Craven		13	0	0	0	7	.000
Silvana Poulter		13	0	0	0	5	.000
Audrey Poorman		3	0	0	0	2	.000
Abby Jacobs		9	0	0	0	2	.000
Total		19	26	24	76	229	.110
Opponents		19	29	27	85	239	.120
<u>Player</u>		GP	Min	utes	GA	GA A	Avg. Saves
<u>Kate Hart</u>		19	179	5:39	29	1.45	5 74
Total		19		5:39	29	1.45	
Opponents		19	179	5:39	26	1.30	76
Goals by Period	1st	2nd	0	T/20T	Total		
Auburn	15	9	0,	/2	26		
Opponents	13	14	2/	/0	29		
	_		_				
Shots by Period	<u>1st</u>	<u>2nd</u>		<u>T/20T</u>			
Auburn	108	107		0/4	229	1	'eam - Uni
Opponents	104	121	[(0/4	239	1	reva Ayco
Saves by Period	1st	2nd	U.	T/20T	Total		Bri Folds -
Auburn	33	42		<u>1/201 </u>	76		eam, SEC C
Opponents	37	37		/]	76		M-SEC, Uni
Орропеніз	37	37	1/	' 1	70		•
Corners by Period	1st	2nd	0	T/20T	Total		(ate Hart
Auburn	48	38		/0	87		arah Ho
Opponents	44	43	2/	/]	90	ŀ	Cori Locks
						Į.	Alyssa Ma
Fouls by Period	1st	2nd		T/20T	<u>Total</u>	S	ydney Ri
Auburn	61	80	3,	/5	149		Naggie V

ULI	- A		
<u>(-ATT</u>	<u>Date</u>	Opponent	Result
3-3	8/22	at No. 14 South Florida	L, 1-2
0-0	8/30	vs. Maryland	W, 4-0
0-0 0-0	9/1	vs. Virginia Tech	L, 1-3
1-1	9/5	SYRACUSE	W, 2-0
0-0	9/8	TROY	W, 3-0
0-0	9/13	SOUTHERN MISS	L, 0-2
0-0	9/15	SAMFORD	T, 3-3 (20T)
0-0 0-0	9/19	at Kentucky *	W, 2-1 (20T)
0-0	9/22	at Old Dominion	T, 0-0 (20T)
0-0	9/26	No. 18 TENNESSEE *	W, 1-0
0-0	9/29	at Ole Miss *	L, 0-1 (OT)
0-0 0-0	10/3	LSU *	W, 2-0
0-0	10/10	at Mississippi State *	L, 2-3
0-0	10/13	No. 13 TEXAS A&M *	L, 0-1
0-0	10/18	at No. 24 Florida *	L, 1-2
0-0	10/24	No. 6 ARKANSAS *	L, 0-5
4-4 2-2	10/27	at Alabama *	W, 3-2 (20T)
L-L	10/31	No. 7 SOUTH CAROLINA *	L, 0-2
<u>touts</u>	11/3	vs. Alabama !	L, 1-2 (OT)
6			
6		CAPS - Home Match	
6		* - SEC Match	
		! - SEC Tournament (Orange Beach	ı, Ala.)

eam - United Soccer Coaches Team Academic Award, NCAA Academic Progress Rate Public Recognition Award reva Aycock — SEC Preseason Watch List

Fri Folds — Hermann Trophy Preseason Watch List, SEC Preseason Watch List, TDS Preseason Best XI Third eam, SEC Offensive Player of teh Week (Sept. 9), TDS National Team of the Week (Sept. 10), Second Team II-SEC, United Soccer Coaches Third Team All-Southeast Region

Cate Hart — SEC Defensive Player of the Week (Oct. 7)

arah Houchin — TDS National Team of the Week (Sept. 4)

Cori Locksley — TDS National Team of the Week (Oct. 8)

.llyssa Malonson — SEC Preseason Watch List

ydney Richards — SEC All-Freshman Team

Maggie Van Thullenar — SEC Community Service Team

103

Opponents

98

5/3

209



RECORD BOOK



TEAM RECORDS

Gog	Is in a Season	G	oals Against Average in a Se	ason
1.	56		0.68	
2	50		0.79	
3.	48		0.96	
4	47		0.97	
5.	46		1.00	
6.	43		1.04	-
7.	42		1.08	
7.	42		1.09	-
	42	.		
10			1.10	
10.	41	2008 10	. 1.12	2018
Assis	sts in a Season	.	ıves in a Season	
1.	68	2000 1.	143	2008
2.	61	2011 2.	135	2012
3.	55	2016 3.	133	1996
4.	53	2008 4.	127	2005
5.	52	2002 5.	126	2009
6.	46	2018 6.	110	2006
	46		110	
	46		108	
9.	45	.	108	
10.	41			
10.	41		. 100	1777
	11	.	utouts in a Season	
Poin	ts in a Season	1.	12	2003
1.	180	2000 2.	10	
2.	161	2011	10	2008
3.	149	.	9	2018
4.	144	.	9	
5.	135		9	
6.		1997 7.	8	0017
7.	130		8	0010
8.	123		8	0011
9.	122		0	0007
			0	000/
10.	120	1774	8	
Shot	s in a Season		8 8	
1	378	2011	· · · · · · · · · · · · · · · · · · ·	
2.	374			
3.	369	.		
J. A				
4. c	357			
5.	355			
6.	346			
7.	345	.		
8.	338			
9.	333			
10.	332	1997		



INDIVIDUAL SEASON RECORDS

9. 10.

Shots in a Season

1. 16 Tammy Waine 2000 2. 13 Kristen Dodson 2016 3. 12 Casie Ramsier 2015 12 Sarah Steinmann 2003 12 Ginger Sellick 2000 12 Tiffany Smith 1993 8. 11 Jill Palmer 1996 9. 10 Jill Palmer 1997 10 Jill Palmer 1995 Assists in a Season 1. 13 Katy Frierson 2011 13 Katy Frierson 2000 4. 12 Kristen Dodson 2016 12 Brooke Ramsier 2016 12 Rebecca Howell 2008 8. 11 Brooke Ramsier 2015 11 Maggie Cauley 1994 10. 10 Kristen Dodson 2014 10 Katy Frierson 2009 10 Sarah Steinmann 2002 10 Kristen Dodson 2014 20 36 10 10	Goa	ls in a Seaso	n	
3. 12 Casie Ramsier 2015 12 Sarah Steinmann 2003 12 Ginger Sellick 2000 12 Tiffany Smith 1993 8. 11 Jill Palmer 1996 9. 10 Jill Palmer 1997 10 Jill Palmer 1997 Assists in a Season 1. 13 Katy Frierson 2011 13 Katy Frierson 2007 203 Kellie Evans 2000 4. 12 Kristen Dodson 2016 2016 202 2016 202 2016 202 2016 202 2016 202 2016 202 2016 202 2016 202 2016 202 2016 2016 202 2016 2016 202 2016 2016 202 2016 2016 202 2016 2016 202 2016 2016 202 2016 2015 2015 2015 2015 2015 2015 2015 2015 2015 2015 2014 202 2014	1.	16	Tammy Waine	2000
12 Casie Ramsier. 2015 12 Sarah Steinmann 2003 12 Ginger Sellick 2000 12 Tiffany Smith 1993 8. 11 Jill Palmer. 1996 9. 10 Jill Palmer. 1997 10 Jill Palmer. 1995 Assists in a Season 1. 13 Katy Frierson 2011 13 Caitlin King 2007 13 Kellie Evans 2000 4. 12 Kristen Dodson 2016 12 Brooke Ramsier 2016 12 Rebecca Howell 2008 8. 11 Brooke Ramsier 2015 11 Maggie Cauley 1994 10. Kristen Dodson 2014 10 Kristen Lindsay 2000 10 Kristen Lindsay 2000 10 Kristen Lindsay 2000 10 Kristen Schier 1994 Points in a Season 1. 38 Kristen Dodson	2.	13	Kristen Dodson	2016
12 Sarah Steinmann 2003 12 Ginger Sellick 2000 12 Tiffany Smith 1993 8. 11 Jill Palmer 1996 9. 10 Jill Palmer 1997 10 Jill Palmer 1995 Assists in a Season 1. 13 Katy Frierson 2011 13 Kellie Evans 2000 4. 12 Kristen Dodson 2016 12 Brooke Ramsier 2016 12 Rebecca Howell 2008 8. 11 Brooke Ramsier 2015 11 Maggie Cauley 1994 10. Kristen Dodson 2014 10 Kristen Dodson 2014 10 Kristen Lindsay 2000 10 Kristen Lindsay 2000 10 Kristen Schier 1994 Points in a Season 1. 38 Kristen Dodson 2016 2. 35 Tammy Waine 2000 3. 32	3.	12	Casie Ramsier	2016
12 Ginger Sellick 2000 12 Tiffany Smith 1993 8. 11 Jill Palmer 1996 9. 10 Jill Palmer 1997 10 Jill Palmer 1995 Assists in a Season 1. 13 Katy Frierson 2011 13 Katlin King 2007 13 Kellie Evans 2000 4 12 Kristen Dodson 2016 12 Brooke Ramsier 2016 12 Katy Frierson 2010 12 Rebecca Howell 2008 8 11 Brooke Ramsier 2015 11 Maggie Cauley 1994 10 Kristen Dodson 2014 10 Kristen Frierson 2009 10 Kristen Lindsay 2000 10 Kristen Schier 1994 Points in a Season 1 38 Kristen Dodson 2016 2 35 Tammy Waine 2000 3 32 Ginge		12	Casie Ramsier	2015
12 Tiffany Smith 1993 8. 11 Jill Palmer 1996 9. 10 Jill Palmer 1997 10 Jill Palmer 1995 Assists in a Season 1. 13 Katy Frierson 2011 13 Kellie Evans 2000 4. 12 Kristen Dodson 2016 12 Brooke Ramsier 2016 12 Rebecca Howell 2008 8. 11 Brooke Ramsier 2015 11 Maggie Cauley 1994 10. Kristen Dodson 2014 10 Katy Frierson 2009 10 Kristen Dodson 2014 10 Kristen Lindsay 2000 10 Kristen Schier 1994 Points in a Season 1. 38 Kristen Dodson 2016 2. 35 Tammy Waine 2000 3. 32 Ginger Sellick 2000 4. 31 Casie Ramsier 2016 <td< td=""><td></td><td>12</td><td>Sarah Steinmann</td><td>2003</td></td<>		12	Sarah Steinmann	2003
8. 11 Jill Palmer. 1996 9. 10 Jill Palmer. 1997 10 Jill Palmer. 1995 Assists in a Season 1. 13 Katy Frierson 2011 13 Kellie Evans 2000 4. 12 Kristen Dodson 2016 12 Brooke Ramsier 2010 12 Rebecca Howell 2008 8. 11 Brooke Ramsier 2015 11 Maggie Cauley 1994 10. Kristen Dodson 2014 10 Katy Frierson 2009 10 Kristen Lindsay 2000 10 Kristen Lindsay 2000 10 Maggie Cauley 1994 Points in a Season 1. 38 Kristen Dodson 2016 2. 35 Tammy Waine 2000 3. 32 Ginger Sellick 2000 4. 31 Casie Ramsier 2016 31 Katy Frierson 2011		12	Ginger Sellick	2000
8. 11 Jill Palmer. 1996 9. 10 Jill Palmer. 1997 10 Jill Palmer. 1995 Assists in a Season 1. 13 Katy Frierson 2011 13 Kellie Evans 2000 4. 12 Kristen Dodson 2016 12 Brooke Ramsier 2010 12 Rebecca Howell 2008 8. 11 Brooke Ramsier 2015 11 Maggie Cauley 1994 10. Kristen Dodson 2014 10 Katy Frierson 2009 10 Kristen Lindsay 2000 10 Kristen Lindsay 2000 10 Maggie Cauley 1994 Points in a Season 1. 38 Kristen Dodson 2016 2. 35 Tammy Waine 2000 3. 32 Ginger Sellick 2000 4. 31 Casie Ramsier 2016 31 Katy Frierson 2011		12	Tiffany Smith	1993
Assists in a Season 1. 13 Katy Frierson 2011 13 Caitlin King 2007 13 Kellie Evans 2000 4. 12 Kristen Dodson 2016 12 Brooke Ramsier 2016 12 Katy Frierson 2010 12 Rebecca Howell 2008 8. 11 Brooke Ramsier 2015 11 Maggie Cauley 1994 10. Kristen Dodson 2014 10 Katy Frierson 2009 10 Katy Frierson 2000 10 Kristen Lindsay 2000 10 Maggie Cauley 1997 10 Kristen Schier 1994 Points in a Season 1. 38 Kristen Dodson 2016 2. 35 Tammy Waine 2000 3. 32 Ginger Sellick 2000 4. 31 Casie Ramsier 2016 31 Katy Frierson 2011 31 Sarah Steinmann<	8.			
Assists in a Season 1. 13 Katy Frierson 2011 13 Caitlin King 2007 13 Kellie Evans 2000 4. 12 Kristen Dodson 2016 12 Brooke Ramsier 2010 12 Rebecca Howell 2008 8. 11 Brooke Ramsier 2015 11 Maggie Cauley 1994 10. Kristen Dodson 2014 10 Kristen Dodson 2014 10 Sarah Steinmann 2002 10 Kristen Lindsay 2000 10 Maggie Cauley 1997 10 Kristen Schier 1994 Points in a Season 1. 38 Kristen Dodson 2016 2. 35 Tammy Waine 2000 3. 32 Ginger Sellick 2000 4. 31 Casie Ramsier 2016 31 Sarah Steinmann 2003 7. 28 Brooke Ramsier 2016 <t< th=""><th>9.</th><th>10</th><th>Jill Palmer</th><th>1997</th></t<>	9.	10	Jill Palmer	1997
1. 13 Katy Frierson 2007 13 Kellie Evans 2000 4. 12 Kristen Dodson 2016 12 Brooke Ramsier 2016 12 Katy Frierson 2010 12 Rebecca Howell 2008 8. 11 Brooke Ramsier 2015 11 Maggie Cauley 1994 10. 10 Kristen Dodson 2014 10 Katy Frierson 2009 10 Sarah Steinmann 2002 10 Maggie Cauley 1997 10 Kristen Lindsay 2000 10 Maggie Cauley 1994 Points in a Season 1. 38 Kristen Schier 1994 Points in a Season 1. 38 Kristen Dodson 2016 2. 35 Tammy Waine 2000 3. 32 Ginger Sellick 2000 4. 31 Casie Ramsier 2016 3. 32 Ginger Sellick 201		10	Jill Palmer	1995
1. 13 Katy Frierson 2007 13 Kellie Evans 2000 4. 12 Kristen Dodson 2016 12 Brooke Ramsier 2016 12 Katy Frierson 2010 12 Rebecca Howell 2008 8. 11 Brooke Ramsier 2015 11 Maggie Cauley 1994 10. Kristen Dodson 2014 10 Katy Frierson 2009 10 Kristen Lindsay 2000 10 Maggie Cauley 1997 10 Kristen Schier 1994 Points in a Season 1. 38 Kristen Dodson 2016 2. 35 Tammy Waine 2000 3. 32 Ginger Sellick 2000 4. 31 Casie Ramsier 2016 3. 32 Ginger Sellick 2000 4. 31 Casie Ramsier 2016 31 Katy Frierson 2011 32 Gase Ramsier 2016	Assi	sts in a Seasc	on	
13 Cairlin King 2007 13 Kellie Evans 2000 4. 12 Kristen Dodson 2016 12 Brooke Ramsier 2010 12 Rebecca Howell 2008 8. 11 Brooke Ramsier 2015 11 Maggie Cauley 1994 10. Kristen Dodson 2014 10 Katy Frierson 2009 10 Kristen Lindsay 2000 10 Kristen Lindsay 2000 10 Maggie Cauley 1997 10 Kristen Schier 1994 Points in a Season 1. 38 Kristen Dodson 2016 2. 35 Tammy Waine 2000 3. 32 Ginger Sellick 2000 4. 31 Casie Ramsier 2016 31 Katy Frierson 2011 31 Sarah Steinmann 2003 7. 28 Brooke Ramsier 2016 28 Casie Ramsier 2016 28				2011
13 Kellie Evans 2000 4. 12 Kristen Dodson 2016 12 Brooke Ramsier 2010 12 Rebecca Howell 2008 8. 11 Brooke Ramsier 2015 11 Maggie Cauley 1994 10. 10 Kristen Dodson 2014 10 Katy Frierson 2009 10 Kristen Lindsay 2000 10 Maggie Cauley 1997 10 Kristen Schier 1994 Points in a Season 1. 38 Kristen Dodson 2016 2. 35 Tammy Waine 2000 3. 32 Ginger Sellick 2000 4. 31 Casie Ramsier 2016 31 Katy Frierson 2011 31 Sarah Steinmann 2003 7. 28 Brooke Ramsier 2015 28 Casie Ramsier 2015 28 Casie Ramsier 2015 28 Katy Frierson 2010			•	
4. 12 Kristen Dodson 2016 12 Brooke Ramsier 2010 12 Rebecca Howell 2008 8. 11 Brooke Ramsier 2015 11 Maggie Cauley 1994 10. 10 Kristen Dodson 2014 10 Katy Frierson 2009 10 Sarah Steinmann 2002 10 Kristen Lindsay 2000 10 Maggie Cauley 1997 10 Kristen Schier 1994 Points in a Season Kristen Dodson 2016 2 35 Tammy Waine 2000 3 32 Ginger Sellick 2000 4 31 Casie Ramsier 2016 31 Katy Frierson 2011 31 Sarah Steinmann 2003 7 28 Brooke Ramsier 2015 28 Casie Ramsier 2015 28 Casie Ramsier 2015 28 Katy Frierson 2010 10 27 Tatiana Cole				
12 Brooke Ramsier 2010 12 Rebecca Howell 2008 8. 11 Brooke Ramsier 2015 11 Maggie Cauley 1994 10. 10 Kristen Dodson 2014 10 Katy Frierson 2009 10 Sarah Steinmann 2002 10 Kristen Lindsay 2000 10 Maggie Cauley 1997 10 Kristen Schier 1994 Points in a Season 1. 38 Kristen Dodson 2016 2. 35 Tammy Waine 2000 3. 32 Ginger Sellick 2000 4. 31 Casie Ramsier 2016 31 Katy Frierson 2011 31 Sarah Steinmann 2003 7. 28 Brooke Ramsier 2016 28 Casie Ramsier 2015 28 Casie Ramsier 2015 28 Katy Frierson 2010 10. 27 Tatiana Coleman 2012	4			
12 Katy Frierson 2010 12 Rebecca Howell 2008 8. 11 Brooke Ramsier 2015 11 Maggie Cauley 1994 10. Kristen Dodson 2014 10 Katy Frierson 2009 10 Sarah Steinmann 2002 10 Kristen Lindsay 2000 10 Maggie Cauley 1997 10 Kristen Schier 1994 Points in a Season 1. 38 Kristen Dodson 2016 2. 35 Tammy Waine 2000 3. 32 Ginger Sellick 2000 4. 31 Casie Ramsier 2016 31 Katy Frierson 2011 31 Sarah Steinmann 2003 7. 28 Brooke Ramsier 2016 28 Casie Ramsier 2015 28 Katy Frierson 2010 10 27 Tatiana Coleman 2012				
12 Rebecca Howell 2008 8. 11 Brooke Ramsier 2015 11 Maggie Cauley 1994 10. 10 Kristen Dodson 2014 10 Katy Frierson 2009 10 Kristen Lindsay 2000 10 Maggie Cauley 1997 10 Kristen Schier 1994 Points in a Season 1 38 Kristen Dodson 2016 2 35 Tammy Waine 2000 3 32 Ginger Sellick 2000 4 31 Casie Ramsier 2016 31 Katy Frierson 2011 31 Sarah Steinmann 2003 7 28 Brooke Ramsier 2016 28 Casie Ramsier 2015 28 Casie Ramsier 2015 28 Katy Frierson 2010 10 27 Tatiana Coleman 2012				
8. 11 Brooke Ramsier 2015 11 Maggie Cauley 1994 10. 10 Kristen Dodson 2014 10 Sarah Steinmann 2002 10 Kristen Lindsay 2000 10 Maggie Cauley 1997 10 Kristen Schier 1994 Points in a Season 1. 38 Kristen Dodson 2016 2. 35 Tammy Waine 2000 3. 32 Ginger Sellick 2000 4. 31 Casie Ramsier 2016 31 Katy Frierson 2011 31 Sarah Steinmann 2003 7. 28 Brooke Ramsier 2016 28 Casie Ramsier 2016 28 Casie Ramsier 2015 28 Katy Frierson 2010 10 27 Tatiana Coleman 2012			•	
11 Maggie Cauley 1994 10 10 Kristen Dodson 2014 10 Katy Frierson 2009 10 Sarah Steinmann 2002 10 Maggie Cauley 1997 10 Kristen Schier 1994 Points in a Season 1 38 Kristen Dodson 2016 2 35 Tammy Waine 2000 3 32 Ginger Sellick 2000 4 31 Casie Ramsier 2016 31 Katy Frierson 2011 31 Sarah Steinmann 2003 7 28 Brooke Ramsier 2016 28 Casie Ramsier 2016 28 Casie Ramsier 2015 28 Katy Frierson 2010 10 27 Tatiana Coleman 2012	8.			
10. 10. Kristen Dodson 2014 10. Sarah Steinmann 2002 10. Kristen Lindsay 2000 10. Maggie Cauley 1997 10. Kristen Schier 1994 Points in a Season 1. 38. Kristen Dodson 2016 2. 35. Tammy Waine 2000 3. 32. Ginger Sellick 2000 4. 31. Casie Ramsier 2016 31. Katy Frierson 2011 31. Sarah Steinmann 2003 7. 28. Brooke Ramsier 2016 28. Casie Ramsier 2016 28. Casie Ramsier 2015 28. Katy Frierson 2010 10. 27. Tatiana Coleman 2012	•			
10 Katy Frierson 2009 10 Sarah Steinmann 2002 10 Kristen Lindsay 2000 10 Maggie Cauley 1997 10 Kristen Schier 1994 Points in a Season 1 38 Kristen Dodson 2016 2 35 Tammy Waine 2000 3 32 Ginger Sellick 2000 4 31 Casie Ramsier 2016 31 Katy Frierson 2011 31 Sarah Steinmann 2003 7 28 Brooke Ramsier 2016 28 Casie Ramsier 2016 28 Casie Ramsier 2015 28 Katy Frierson 2010 10 27 Tatiana Coleman 2012	10.		7	
10 Sarah Steinmann 2002 10 Kristen Lindsay 2000 10 Maggie Cauley 1997 10 Kristen Schier 1994 Points in a Season 1 38 Kristen Dodson 2016 2 35 Tammy Waine 2000 3 32 Ginger Sellick 2000 4 31 Casie Ramsier 2016 31 Katy Frierson 2011 31 Sarah Steinmann 2003 7 28 Brooke Ramsier 2016 28 Casie Ramsier 2016 28 Casie Ramsier 2015 28 Katy Frierson 2010 10 27 Tatiana Coleman 2012				
10 Kristen Lindsay 2000 10 Maggie Cauley 1997 10 Kristen Schier 1994 Points in a Season 1. 38 Kristen Dodson 2016 2. 35 Tammy Waine 2000 3. 32 Ginger Sellick 2000 4. 31 Casie Ramsier 2016 31 Katy Frierson 2011 31 Sarah Steinmann 2003 7. 28 Brooke Ramsier 2016 28 Casie Ramsier 2016 28 Casie Ramsier 2015 28 Katy Frierson 2010 10 27 Tatiana Coleman 2012			•	
10 Maggie Cauley 1997 10 Kristen Schier 1994 Points in a Season 1. 38 Kristen Dodson 2016 2. 35 Tammy Waine 2000 3. 32 Ginger Sellick 2000 4. 31 Casie Ramsier 2016 31 Katy Frierson 2011 31 Sarah Steinmann 2003 7. 28 Brooke Ramsier 2016 28 Casie Ramsier 2016 28 Casie Ramsier 2015 28 Katy Frierson 2010 10 27 Tatiana Coleman 2012				
Tolspan="2">Points in a Season 1. 38 Kristen Dodson 2016 2. 35 Tammy Waine 2000 3. 32 Ginger Sellick 2000 4. 31 Casie Ramsier 2016 31 Katy Frierson 2011 31 Sarah Steinmann 2003 7. 28 Brooke Ramsier 2016 28 Casie Ramsier 2015 28 Katy Frierson 2010 10. 27 Tatiana Coleman 2012			•	
1. 38 Kristen Dodson 2016 2. 35 Tammy Waine 2000 3. 32 Ginger Sellick 2000 4. 31 Casie Ramsier 2016 31 Katy Frierson 2011 31 Sarah Steinmann 2003 7. 28 Brooke Ramsier 2016 28 Casie Ramsier 2015 28 Katy Frierson 2010 10. 27 Tatiana Coleman 2012				
1. 38 Kristen Dodson 2016 2. 35 Tammy Waine 2000 3. 32 Ginger Sellick 2000 4. 31 Casie Ramsier 2016 31 Katy Frierson 2011 31 Sarah Steinmann 2003 7. 28 Brooke Ramsier 2016 28 Casie Ramsier 2015 28 Katy Frierson 2010 10. 27 Tatiana Coleman 2012	Poir	ıts in a Seaso	n	
3. 32 Ginger Sellick 2000 4. 31 Casie Ramsier 2016 31 Katy Frierson 2011 31 Sarah Steinmann 2003 7. 28 Brooke Ramsier 2016 28 Casie Ramsier 2015 28 Katy Frierson 2010 10. 27 Tatiana Coleman 2012				2016
3. 32 Ginger Sellick 2000 4. 31 Casie Ramsier 2016 31 Katy Frierson 2011 31 Sarah Steinmann 2003 7. 28 Brooke Ramsier 2016 28 Casie Ramsier 2015 28 Katy Frierson 2010 10. 27 Tatiana Coleman 2012	2.			
4. 31 Casie Ramsier 2016 31 Katy Frierson 2011 31 Sarah Steinmann 2003 7. 28 Brooke Ramsier 2016 28 Casie Ramsier 2015 28 Katy Frierson 2010 10. 27 Tatiana Coleman 2012				
31 Katy Frierson 2011 31 Sarah Steinmann 2003 7. 28 Brooke Ramsier 2016 28 Casie Ramsier 2015 28 Katy Frierson 2010 10 27 Tatiana Coleman 2012			•	
31 Sarah Steinmann 2003 7. 28 Brooke Ramsier 2016 28 Casie Ramsier 2015 28 Katy Frierson 2010 10. 27 Tatiana Coleman 2012				
7. 28 Brooke Ramsier 2016 28 Casie Ramsier 2015 28 Katy Frierson 2010 10. 27 Tatiana Coleman 2012				
28 Casie Ramsier 2015 28 Katy Frierson 2010 10 27 Tatiana Coleman 2012	7.			
28 Katy Frierson 2010 10. 27 Tatiana Coleman 2012				
10. 27Tatiana Coleman2012				
	10.		•	
271996				
27Maggie Cauley1994				

1.	99	Ginger Sellick	2000
		Casie Ramsier	
3.	90	Casie Ramsier	2016
4.	83	Sarah Steinmann	2002
5.	82	Caitlin King	2009
		Tiffany Smith	
		Sarah Steinmann	
8.	72	Katy Frierson	2011
		Tatiana Coleman	

Game-Winning Goals in a Season

e-winning c	oais in a Season	
6	Bri Folds	2018
6	Casie Ramsier	2016
6	Sarah Steinmann	2003
5	Kristen Dodson	2016
5	Casie Ramsier	2015
5	Jill Palmer	1998
5	Maggie Cauley	1995
4	Tori Ball	2011
4	Tatiana Coleman	2011
4	Katy Frierson	2010
4	Katy Frierson	2008
4	Sara Power	2002
4	Tammy Waine	2000
4	Tiffany Smith	1994
	6	6 Bri Folds 6 Casie Ramsier 6 Sarah Steinmann 5 Kristen Dodson 5 Casie Ramsier 5 Jill Palmer 5 Maggie Cauley 4 Tatiana Coleman 4 Tori Ball 4 Tatiana Coleman 4 Katy Frierson 4 Rebecca Howell 4 Katy Frierson 4 Chrissy Culver 4 Sara Power 4 Tammy Waine 4 Ginger Sellick 4 Tiffany Smith



Tammy Waine



INDIVIDUAL SEASON RECORDS

Cons	ecutive Matc	hes Scored in a Season	
1.	4	Bri Folds	2019
	4	Casie Ramsier	2016
	4	Casie Ramsier	2013
	4	Ana Cate	2011
	4	Tammy Waine	2000
	4	Ginger Sellick	2000
	4	Jill Palmer	1996
	4	Maggie Cauley	1994
	4	Sally Phipps	1994
	4	Tiffany Smith	1993
10.	3	Bri Folds	2018
	3	Kristen Dodson	2016
	3	Brooke Ramsier	2016
	3	Katy Frierson	2010
	3	Rebecca Howell	2009
	3	Katy Frierson	2008
	3	Rebecca Howell	2007
	3	Sarah Steinmann	2003
	3	Jill Palmer	1998
	3	Kristen Schier	1997
		Dawn Haeissig	
	3	Jill Palmer	1995
Save	s in a Season		
1.	132	Allison Whitworth	2008
2.	130	Amy Howard	2012
3.		Amy Howard	
4.	102	Allison Whitworth	2007
	102	Allison Whitworth	2006
	102	Megan Rivera	2001
7.		Theresa Campioli	
8.		Anna Fiser	
9.	97	Stacey Kramer	1993
10.		Mandi Risden	
Goal	koonor Minu	tos Dlavod in a Coason	
].		tes Played in a Season Amy Howard	2012
2		Sarah Le Beau	
3.		Sarah Le Beav	
3. 4.		Amy Howard	
4. 5.		Allyse Scott	
5. 6.		Allison Whitworth	
o. 7.		Megan Rivera	
7. 8.		Amy Howard	
o. 9.		Sarah Le Beau	
		Allison Whitworth	
10.	1848.09	//llicon ///hitworth	// // /

Goals	s Against A	verage in a Season	
1.	0.68	Megan Rivera	2003
2.	0.74	Megan Rivera	2004
3.	0.79	Megan Rivera	2002
4.	0.96	Alyse Scott	2014
5.	0.99	Sarah Le Beau	2015
6.	1.02	Allison Whitworth	2008
	1.02	Megan Rivera	2001
8.	1.08	Karina Micomonaco	1995
9.	1.09	Sarah Le Beau	2016
	1.09	Allison Whitworth	2006
Shuto	outs in a Se	eason	
1.	12	Megan Rivera	2003
2.	10	Alyse Scott	2014
3.	9	Megan Rivera	2002
4.	8	Sarah Le Beau	2017
	8	Allison Whitworth	2008
	8	Allison Whitworth	2007
7.	7	Sarah Le Beau	2018
	7	Sarah Le Beau	2015
	7	Amy Howard	2012
		Megan Rivera	
	7	Joell Giger	2000



Amy Howard



INDIVIDUAL CAREER RECORDS

Mata	hes Played	in a Career	
1.	-	Mary Coffed	2009-12
2.		Kala Faulkner	
3.	90	Brooke Ramsier	2013-16
	90	Casie Ramsier	2013-16
5.		Kiana Clarke	
		Tori Ball	
		Katy Frierson	
8.		Maddie Barnes	
		Julie King	
10.		Sarah Le Beau	
Mata	hes Started	l in a Career	
1.		Kala Faulkner	2012-15
2.		Casie Ramsier	
3.		Sarah Le Beau	
		Julie King	
5.		Katy Frierson	
6.		Ashley Eason	
7.		Jenn Johnson	
	84	Jenny Zarzour	2002-05
		Jenn Walters	
10.		Amy Howard	
	83	Ronda Brooks	2003-06
	83	Erin Hinson	2000-04
Goal	s in a Care	er	
1.	40	Jill Palmer	1995-98
2.	37	Casie Ramsier	2013-16
3.	33	Tammy Waine	1998-01
4.	31	Katy Frierson	2008-11
5.		Kristen Dodson	
	29	Sarah Steinmann	2001-04
7.	25	Maggie Cauley	1994-97
8.	24	Bri Folds	2016-19
9.	22	Rebecca Howell	2006-09
	22	Chrissy Culver	2001-04
	22	Tiffany Smith	1993-96

Assists	in a Career		
1.	42	Katy Frierson	2008-11
2.	34	Maggie Cauley	1994-97
3.	30	Kellie Evans	2000-03
4.	28	Kristen Dodson	2014-17
5.	26	Brooke Ramsier	2013-16
6.	25	Bri Folds	2016-19
	25	Caitlin King	2006-09
8.	23	Kristen Schier	1994-97
9.	22	Mary Coffed	2009-11
10.	21	Rebecca Howell	2006-09
Doints	in a Career		
		Katy Frierson	2008_11
2.		Jill Palmer	
3.		Casie Ramsier	
4.		Kristen Dodson	
5.		Maggie Cauley	
		Sarah Steinmann	
7.		Tammy Waine	
8.		Bri Folds	
9.	66	Kellie Evans	2000-04
10.	65	Rebecca Howell	2006-09
	65	Kristen Schier	1994-97
Shots i	n a Career		
1.		Casie Ramsier	2013-16
2.		Sarah Steinmann	
3.		Katy Frierson	
4.		Bri Folds	
5.		Jill Palmer	
6.		Caitlin King	
7.		Kristen Dodson	
8.	181	Mary Coffed	2009-12
9.	176	Rebecca Howell	2006-09
10.	167	Ginger Sellick	2000-01



Mary Coffed



INDIVIDUAL CAREER RECORDS

Gam	e-Winning Go	als in a Career	
1.		Casie Ramsier	2013-16
2.	11	Katy Frierson	2008-11
		Sarah Steinmann	
4.		Kristen Dodson	
5.	9	Bri Folds	2016-pres.
		Jill Palmer	•
	9	Maggie Cauley	1994-97
8.		Tori Ball	
	8	Tatiana Coleman	2011-12
	8	Chrissy Culver	2001-04
		age in a Career	
1.		Megan Rivera	
2.		Alyse Scott	
3.		Sarah Le Beau	
4.		Allison Whitworth	
5.		Anna Fiser	
6.		Amy Howard	
7.		Karina Minomonaco	
8.		Alicen Wright	
9.		Joell Giger	
10.	1.65	Meredith McPherson	1994-97
Cavo	s in a Career		
		Amy Howard	2009 12
2.		Allison Whitworth	
3.		Megan Rivera	
3. 4.		Sarah Le Beau	
4 . 5.		Meredith McPherson	
5. 6.		Karina Micomonaco	
o. 7.		Mandi Risden	
7. 8.		Alyse Scott	
0. 9.		Aiyse Scoil Anna Fiser	
9. 10.		Theresa Campioli	



Katy Frierson

Shutouts in a Career

1.	33	Megan Rivera	2001-04
2.	28	Sarah Le Beau	2014-18
3.	22	Amy Howard	2009-12
		Allison Whitworth	
5.	13	Alyse Scott	2012-16
		Meredith McPherson	
7.	7	Joell Giger	2000-01
		Kate Hart	
9.	5.5	Karina Micomonaco	1993-96
10.	5	Anna Fiser	2004-06

Consecutive Matches Started in a Career

١.	91	Kala Faulkner	2012-15
2.	90	Casie Ramsier	2013-16
3.	87	Sarah Le Beau	2014-18
4.	85	Katy Frierson	2008-11
		Ashley Eason	
6.	84	Jenn Johnson	2005-08
	84	Jenn Walters	2001-04
8.	83	Rhonda Brooks	2003-06
	83	Erin Hinson	2000-03
10.	82	Megan Rivera	2001-04



YEARLY LEADERS

Goals			1
1993	Tiffany Smith12	-	
1994	Maggie Cauley8		
1995	Jill Palmer10		
1996	Jill Palmer11		
1997	Jill Palmer10		
1998	Jill Palmer9		
1999	Tammy Waine 8	Militia	
2000	Tammy Waine16		
2001	Sarah Steinmann/Tammy Waine 5		
2002	Chrissy Culver9		
2003	Sarah Steinmann		
2004	Chrissy Culver8		
2005	Ronda Brooks/Kristin Stewart		
2006	Caitlin King/Kristin Stewart 5		
2007	Rebecca Howell		
2008	Katy Frierson		
2009	Rebecca Howell	2013	Haley
2010	Katy Frierson 8	2013	Kriste
2011	Ana Cate/Katy Frierson 9	2014	Brook
2012	Tatiana Coleman	2013	Kriste
2012	Casie Ramsier	2016	Bri Fo
2013	Tori Ball	2017	
2014	Casie Ramsier		Alysso
2013	Kristen Dodson	2019	Hailey
2017	Kristen Dodson	Dainta	
2017	Bri Folds	Points	T·((
2010		1993	Tiffan
2017	Bri Folds6	1994	Magg
A:		1995	Jill Pa
Assists		1996	Jill Pa
1993	Courtney Durham5	1997	Jill Pa
1994	Maggie Cauley11	1998	Jill Pa
1995	Maggie Cauley7	1999	lamm
1996	Maggie Cauley6	2000	Tamm
1997	Maggie Cauley	2001	Sarah
1998	Jill Palmer/Sarah Stoud	2002	Sarah
1999	Tammy Waine	2003	Sarah
2000	Kellie Evans	2004	Chriss
2001	Kellie Evans	2005	Kristin
2002	Sarah Steinmann 10	2006	Caitlir
2003	Chrissy Culver/Jac Schwarz8	2007	Caitlir
2004	Sarah Steinmann6	2008	Katy F
2005	Courtney Crandell5	2009	Katy F
2006	Jenny Zarzour 6	2010	Katy F
2007	Caitlin King13	2011	Katy F
2008	Rebecca Howell12	2012	Tatian
2009	Katy Frierson10	2013	Casie
2010	Katy Frierson12	2014	Kriste
2011	Katy Frierson	2015	Casie
2012	Tatiana Coleman	2016	Kriste



Brooke and Casie Ramsier

	DIOORE dila (Jusie Kui	lisiei	
2013	Haley Gerken6	2017	Kristen Dodson	. 20
2014	Kristen Dodson10	2018	Bri Folds	. 25
2015	Brooke Ramsier 11	2019	Bri Folds	. 15
2016	Kristen Dodson/Brooke Ramsier 12			
2017	Bri Folds/Alyssa Malonson 6	Shots		
2018	Alyssa Malonson 8	1993	Tiffany Smith	. 79
2019	Hailey Whitaker4	1994	Kristen Schier	53
		1995	Jill Palmer	46
Points		1996	Jill Palmer	. 40
1993	Tiffany Smith	1997	Jill Palmer	. 65
1994	Maggie Cauley 27	1998	Jill Palmer	
1995	Jill Palmer	1999	Tammy Waine	
1996	Jill Palmer	2000	Ginger Sellick	
1997	Jill Palmer	2001	Ginger Sellick	
1998	Jill Palmer	2002	Sarah Steinmann	
1999	Tammy Waine23	2003	Sarah Steinmann	
2000	Tammy Waine35	2004	Sarah Steinmann	
2001	Sarah Steinmann	2005	Courtney Crandell	
2002	Sarah Steinmann/Chrissy Culver 22	2006	Jenny Zarzour	
2003	Sarah Steinmann	2007	Caitlin King	
2004	Chrissy Culver	2008	Rebecca Howell	
2005	Kristin Stewart/Cournty Crandell 13	2009	Caitlin King	
2006	Caitlin King	2010	Katy Frierson	
2007	Caitlin King	2011	Katy Frierson	
2008	Katy Frierson	2012	Tatiana Coleman	
2009	Katy Frierson	2013	Casie Ramsier	
2010	Katy Frierson	2014	Casie Ramsier	
2011	Katy Frierson	2015	Casie Ramsier	
2012	Tatiana Coleman	2016	Casie Ramsier	
2013	Casie Ramsier	2017	Kristen Dodson	
2014	Kristen Dodson	2018	Bri Folds	
2015	Casie Ramsier	2019	Bri Folds	. 38
2016	Kristen Dodson			



YEARLY LEADERS

Goals Against Average (min. 10 GP)		Saves		Shuto	uts
1993	Stacey Kramer 1.89	1993	Stacey Kramer 97	1993	Stacey Kramer 4
1994	Karina Micomonaco 1.83	1994	Meredith McPherson	1994	Meredith McPherson4.5
1995	Karina Micomonaco1.08	1995	Karina Micomonaco 58	1995	M. McPherson/K. Micomonaco 2.5
1996	Karina Micomonaco1.82	1996	Meredith McPherson89	1996	M. McPherson/K. Micomonaco 1.5
1997	Meredith McPherson1.70	1997	Meredith McPherson85	1997	Meredith McPherson3
1998	Mandi Risden 3.08	1998	Mandi Risden 91	1998	Mandi Risden2
1999	Theresa Campioli2.47	1999	Theresa Campioli101	1999	Theresa Campioli
2000	Joell Giger1.41	2000	Joell Giger82	2000	Joell Giger7
2001	Megan Rivera 1.02	2001	Megan Rivera 102	2001	Megan Rivera 5
2002	Megan Rivera 0.79	2002	Megan Rivera63	2002	Megan Rivera 9
2003	Megan Rivera 0.68	2003	Megan Rivera 90	2003	Megan Rivera 12
2004	Megan Rivera 0.74	2004	Megan Rivera73	2004	Megan Rivera 7
2005	Anna Fiser1.18	2005	Anna Fiser100	2005	Anna Fiser5
2006	Allison Whitworth1.09	2006	Allison Whitworth102	2006	Allison Whitworth6
2007	Allison Whitworth1.16	2007	Allison Whitworth102	2007	Allison Whitworth8
2008	Allison Whitworth1.02	2008	Allison Whitworth132	2008	Allison Whitworth8
2009	Amy Howard1.19	2009	Amy Howard121	2009	Amy Howard5
2010	Amy Howard 1.23	2010	Amy Howard 72	2010	Amy Howard 5
2011	Amy Howard 1.33	2011	Amy Howard64	2011	Amy Howard5
2012	Amy Howard1.14	2012	Amy Howard130	2012	Amy Howard7
2013	Alyse Scott1.17	2013	Alicen Wright64	2013	Alicen Wright4
2014	Alyse Scott	2014	Alyse Scott76	2014	Alyse Scott10
2015	Sarah Le Beau 0.99	2015	Sarah Le Beau81	2015	Sarah Le Beau7
2016	Sarah Le Beau 1.09	2016	Sarah Le Beau73	2016	Sarah Le Beau 6
2017	Sarah Le Beau 1.13	2017	Sarah Le Beau79	2017	Sarah Le Beau8
2018	Sarah Le Beau 1.17	2018	Sarah Le Beau72	2018	Sarah Le Beau 7
2019	Kate Hart1.45	2019	Kate Hart74	2019	Kate Hart 6



Sarah Le Beau



HONORS & AWARDS



SEC AWARDS

AII-S	EC First Team	
1993	Noel Hydrick	Defender
1994	Maggie Cauley	Midfielder
	Kristen Schier	Midfielder
1995	Maggie Cauley	
1773	Kristen Schier	Midfioldor
1996		
1997	Noel Hydrick	w:4t;414°
	Kristen Schier	
2000	Ginger Sellick	Forward
2001	Megan Rivera	boaikeeper
2002	Sarah Steinmann	<u>F</u> orward
2003	Sarah Steinmann	
	Sandy Carnes	Detender
2004	Ronda Brooks	Defender
	Chrissy Culver	Forward
	Megan Rivera	Goalkeeper
2005	Ronda Brooks	Defender
2006	Ronda Brooks	
2008	Katy Frierson	
	Allison Whitworth	Goalkeener
2009	Katy Frierson	Midfielder
2010	Katy Frierson	Midfielder
2010	Julie King	Defender
2011	Katy Frierson	Midfielder
2011	Julie King	Nefender
2012	Tatiana Coleman	Forward
2012	Kala Faulkner	Dofondor
2015	Kala Faulkner	
2013	Casie Ramsier	
2016		
2010	Kiana Clarke	
	Kristen Dodson	
2017	Casie Ramsier	Widileidei
2017	Caroline Bado	Delelider
0010	Kristen Dodson	
2018	Bri Folds	Nidtielder
	EC Second Team	
1995	Jill Palmer	
1996	Jill Palmer	Forward
	Kristen Schier	Midfielder
1997	Meredith McPherson	Goalkeeper
	Jill Palmer	Forward
1998	Jill Palmer	Forward
2002	Megan Rivera	
	Sandy Carnes	Defender
2003	Megan Rivera	Goalkeener
2004	Sarah Steinmann	Forward
2001	Jenn Walters	Defender
2005	Ashley Eason	Nofondar
2003	Kristin Stewart	Forward
2000	Inny 7arzour	Midfioldor
2007	Jenny Zarzour	Eorward
ZUU/	Caitlin KingAllison Whitworth	I UIWUIU
2000	Pohocaa Howell	ouikeepel
2009	Rebecaa Howell	Data - 4
2010	Sammy Towne	Detender Delender
2010	Sammy Towne	beiender

2014	Casie Ramsier	
0015	Kala Faulkner	
2015	Sarah Le Beau	
2016	Sarah Le Beau	
	Brooke Ramsier	
2018	Treva Aycock	Forward
	Alyssa Malonson	Defender
2019	Bri Folds	Midfielder
	Honorable Mention	
2002	Sara Power	Midfielder
	A 1 4-1 14	
	Coach of the Year	
2002	Karen Hoppa H	ead Coach
CE C I	DI CALW	
2FC I	Player of the Year	
2002		
2006		
2011	Julie King	Defender
	- I (-I)/	
	Freshman of the Year	
2001		Goalkeeper
2008	Katy Frierson	Midfielder
	All-Freshman Team	16. 1.1
2003	Ronda Brooks	
2004	Lauren Stewart	
2005	Jenn Johnson	
2006	Gabi Rivera	
2008	Katy Frierson	Midtielder
	Julie King	Defender
2009	Amy Howard	Goalkeeper
2011	Tatiana Coleman	
2012	Kala Faulkner	
2013	Casie Ramsier	
2014	Kristen Dodson	Forward
2015	Sarah Le Beau	Goalkeeper
	Taylor Troutman	Forward
2016	Bri Folds	Forward
	Karli Gutsche	Defender
2017	Alyssa Malonson	Defender
2019	Sydney Richards	Forward
	All-Tournament Team	
1993	Noel Hydrick	Defender
1994	Maggie Cauley	Midtielder
1994	Kristen Schier	Midfielder
1995	Noel Hydrick	Defender
1995	Kristen Schier	Midfielder
1996		
	Noel Hydrick	Defender
2001	Megan Rivera0	Goalkeeper
	Megan Rivera	Goalkeeper

2005 Jada Stewart Midfielder

2001 2005 2005

2005 2009 2009 2011 2011 2011 2011	Kristin Stewart Katy Frierson Sammy Towne Ana Cate Katy Frierson (MVP) Amy Howard Julie King	Midfielder Defender Midfielder Midfielder Goalkeeper
2012 2012 2015	Tatiana Coleman Mary Nicholson Kala Faulkner	Forward Defender
2016	Brooke Ramsier Kiana Clarke Casie Ramsier	Midfielder Defender
CEC I	Dlawar of the Wool	
3EC 1 1995	Player of the Week Jill Palmer (Oct. 3)	Forward
1997	Jill Palmer (Oct. 10)	Forward
2000	Jill Palmer (Oct. 10) Tammy Waine (Sept. 11)	Forward
2002	Laura Snell (Sept. 2)	Goalkeeper
	Sara Power (Oct. 14)	Midfielder
2003	Sarah Steinmann (Sept. 7)	Forward
	Megan Rivera (Sept. 21) Sarah Steinmann (Oct. 19)	Goalkeeper
	Saran Steinmann (Uct. 19)	Dofondor
2004	Erin Hinson (Nov. 12) Chrissy Culver (Aug. 29)	Deleliael Forward
200 1	Jenn Walters (Sept. 5)	Defender
	Megan Rivera (Sept. 26)	Goalkeener
	Sara Power (Oct. 31)	Midfielder
2005	Sara Power (Oct. 31) Ronda Brooks (Oct. 17)	Defender
2006	Allison Whitworth (Aug. 28).	Goalkeeper
2007	Jenn Johnson (Sept. 23)	Detender
0000	Allison Whitworth (Oct. 14)	Goalkeeper
2008	Rebecca Howell (Sept. 27)	Forward
	Allison Whitworth (Aug. 25, 0	Ja. 27, Nov. 3)
2009	Rebecca Howell (Oct. 26)	Dogueed
2009	Kety Friercon (Sont & Moy	FOIWUIU 1) Midfioldor
2010	Ann Cate (Oct 17)	Midfielder
2011	Katy Frierson (Sept. 6, Nov. Ana Cate (Oct. 17) Tatiana Coleman (Aug. 29)	Forward
	Heather Havron (Sept. 26)	Defender
2012	Tori Rall (Aug. 20)	Detender
	Amy Howard (Sept. 10)	Goalkeeper
	Tatiana Coleman (Oct. 1)	Forward
2014	Tori Ball (Oct. 13) Kala Faulkner (Oct. 27)	Offense
	Kala Faulkner (Oct. 2/)	Detense
2015	Alyse Scott (Nov. 3)	Co-Detender
2013	Kala Faulkner (Sept. 8)	Dofonco
	Sarah Le Beau (Aug. 24) Casie Ramsier (Sept. 28)	Deletise
2016	Kristen Dodson (Sept. 26)	Offense
2010	Sarah Le Beau (Oct. 3)	Defense
	Casie Ramsier (Oct. 17)	Offense
2017	Sarah Le Beau (Sept. 18)	Defense
	Caroline Bado (Sept. 25)	Defense
007.0	Kristen Dodson (Oct. 16)	Ottense
2018	Sarah Le Beau (Sept. 4)	Goalkeeper



SEC AWARDS

2019 Bri Folds (Sept. 9)Offense	Meghan Dougherty 1997, 1998	Carol Mont
Kate Hart (Oct. 8)Goalkeeper	Dawn Dunbar	Gianna Montini
, ,	Kerry Dunn	Mary Nicholson
SEC Freshman of the Week	Patricia Eckert	Nicole Niro
2006 Caitlin KingOct. 2, Oct. 16	Kimberly Eisemann1999	Jill Palmer
2007 Ashley MarksSept. 9	Carlin Enaelbach1993	Ansley Peacock
2008 Katy Frierson Oct. 20, Oct. 27	Carlin Engelbach	Riley Petcosky
2009 Amy Howard Sept. 21, Oct. 26	Kala Faulkner 2013, 2014, 2015, 2016	Audrey Poorman
2011 Chandler HillenSept. 5	Anna Fiser	Sara Power
2013 Casie Ramsier Oct. 21, Oct. 28	Bri Folds 2017	Jenni Prescott
2014 Courtney SchellSept. 7	Stephanie Fransoso 2007, 2008, 2009	Whitney Printz
Kristen DodsonOct. 13	Katy Frierson2009, 2010, 2011	Adrienne Prosch
2015 Taylor TroutmanOct. 5	Jaelyn Gadson2018, 2019	Addie Ragsdale
2016 Bri FoldsOct. 10	Haley Gerken 2013, 2014, 2015, 2016	Summer Ragsdale
2017 Alyssa MalonsonOct. 16	Jessie Gerow	Morgan Ramby
CCC Calculum Arbbara a Calculum Vanna	Kellsie Gleason2014	Brooke Ramsier
SEC Scholar-Athlete of the Year	Bryana Gold2012	Casie Ramsier
2008 Allison Whitworth	Sandra Golden	Sydney Richards
2011 Katy Frierson	Aimee Golightly2011	Jessica Rightmer
2015 Casie Ramsier	Kelsey Grossman2004	Manda Risden
2016 Casie RamsierMidfielder	Katie Grunder	Gabi Rivera
CEC Postaraduato Cabolarchia	Karli Gutsche2015	Cami Rogers
SEC Postgraduate Scholarship 1997 Dawn DunbarDefender	Mary Louise Hall2000	Jill Sale Rocio Sanders
1777 Dawii DolibaiDelelidei	Kate Hart2019	
SEC Academic Honor Roll	Heather Havron	Erika Schansberg 1 Courtney Schell2
Monica Afanador 2007, 2008, 2009, 2010	Katie Hickman	Jac Schwarz
Stephanie Aikman	Chandler Hillen	Kristen Schier
Jessie Allan	Carrie Hinds	Niki Schier
Hannah Alspach	Erin Hinson	Alyse Scott2
Marissa Arias 2019	Britne Holderby2016	Emily Seebert1
Treva Aycock	Stacey Hopkins	Ginger Sellick
Tori Ball	Sarah Houchin	Sophie Simantel2
Maddie Barnes	Amy Howard	Tiffany Smith
Kristin Beals1993	Rebecca Howell2007, 2008, 2009, 2010	Dani Śolaru
Kylie Bechard 2019	Noel Hydrick	Samantha Solaru 2
Brooke Berdan 2019	Abby Jacobs	Kim Spence
Jennifer Black1999	Jenn Johnson	Jada Štewart
Loren Boak 1997, 1998	Nicole Jordan	Kristin Stewart
Lauren Brabson	Kara Kasten 2006, 2007, 2008, 2009	Jill Stockamore
Ashton Brock	Caitlin King2010	Sarah Stroud
Ronda Brooks 2005	Julie King 2010, 2011	Cathleen Sybert
Theresa Campioli2000, 2001, 2002	Ashley Kotero2014	Sophi <u>e</u> Taylor
Ana Cate	Kristen Lampe1993	Carly Thomas
Maggie Cauley	Sarah Le Beau 2014, 2015, 2016, 2017, 2018	Caitlin Torie
Kiana Clarke	Ellie Leek	Sammy Towne
Maddie Coates	Taryn Liss1995, 1996	Lydia Townsend
Mary Coffed	Kori Locksley	Taylor Troutman 2
Carolyn Cohen	Sydney Lurie	Maggie Van Thullenar
Courtney Crandell	Alyssa Malonson	Lindsay Wadkins
M.E. Craven	Alex Massey	Tara Wadsworth
Chrissy Culver	Abby Meadows2015, 2016, 2017, 2018	Tammy Waine Jenn Walters
Kristen Dodson	Meredith McPherson	Kasey Warren
Angeline Daly	Karina Micomonaco	Stacy Weiss
Olivia Dedels	Sophie Millor 2015, 2016, 2017, 2018	Hailey Whitaker
On via Doubles	Jordan Miller2012	Trulley Williakor

Carol Mont			1999	2000
Gianna Montini	•••••	•••••	2015	2018
Mary Nicholson	•••••	2010	2013,	2010
Nicole Niro				
Jill Palmer				
Ansley Peacock				
Riley Petcosky				
Audrey Poorman				
Sara Power				2005
Jenni Prescott				
Whitney Printz				
Adrienne Prosch				
Addie Ragsdale		2008,	2009,	2010
Summer Ragsdale		2005,	2006,	2007
Morgan Ramby				2018
Brooke Ramsier		2014.	2015.	2016
Casie Ramsier		2014.	2015.	2016
Sydney Richards		,	,	2019
Sydney Richards Jessica Rightmer		2010	2011	2012
Manda Risden		2010,	1998	1999
Gabi Rivera	•••••	2008	2009	2010
Cami Pogors	•••••	2000,	2007,	2010
Cami Rogers Jill Sale	•••••	•••••	1000	2017
JIII JUIE	•••••	 2017	1777,	2000
Rocio Sanders	1000	2017,	2010,	2017
Erika Schansberg	1999,	2000,	2001,	2002
Courtney Schell	2014,	2015,	2016,	201/
Jac Schwarz		2004,	2005,	2006
Jac Schwarz Kristen Schier		1995,	1996,	1997
Niki Schier Alyse Scott			2000,	2001
Alyse Scott	2013,	2014,	2015,	2016
Emily SeebertGinger SellickSophie Simantel	1997,	1998,	1999,	2000
Ginaer Sellick			2001.	2002
Sophie Simantel	2013.	2014.	2015.	2016
Tiffany Smith	,	,	,	1993
Tiffany Smith Dani Solaru			2017	2018
Samantha Solaru	2013	2014	2017,	2016
Kim Snanca	2010,	2011,	2013,	2010
Kim SpenceIada Stewart	•••••	2003	2011,	2012
Vrictin Ctowart	•••••	2005,	Z00 4 ,	2005
Kristin Stewart Jill Stockamore	•••••	100 <i>1</i>	1005	1007
JIII SIUCKUIIIUIE Carab Ctroud	•••••	1774,	2000	2001
Sarah Stroud	•••••	1777,	2000,	2001
Cathleen Sybert	•••••	2000,	2001,	2002
Sophie Taylor Carly Thomas Caitlin Torie		•••••		2017
Carly Thomas			2002,	2003
Caitlin Iorie		2010,	2011,	2012
Sammy Towne				2010
Sammy Towne Lydia Townsend Taylor Troutman			2010,	2011
Taylor Troutman	2015,	2016,	2017,	2018
Måggie Van Thullenar				2019
Lindsay Wadkins				2002
Tara Wadsworth			1994	1996
Tammy Waine		1999	2000	2002
Jenn Walters	•••••	1111,	2000,	2002
Kasey Warren	•••••	• • • • • • • • • • • • • • • • • • • •	2000, 2008	2007
Nusey Wallell	•••••	•••••	۷000,	2007
Stacy Weiss Hailey Whitaker	•••••	•••••	 2∩10	2000
nuney williaker	•••••		ZU10,	ZU17



NCAA AWARDS

Allison Whitworth	. 2005, 2006, 2007
Ashley Willis	2005
Gretchen Winter	
Emily Wise	2017
Jessica Wolfe	. 2010, 2011, 2012
Alicen Wright	
Jenny Zarzour	. 2004, 2005, 2006

CollegeSoccer360 Primetime Performer

2009 Amy Howard (Sept. 22, GK) Rebecca Howell (Oct. 26, F) 2010 Katy Frierson (Sept. 6, MF; Nov. 1, MF) Jordan Miller (Oct. 10, D) 2011 Katy Frierson (Nov. 9, MF) 2012 Tatiana Coleman (Oct. 2, F) 2014 Kristen Dodson (Oct. 14, F) Kala Faulkner (Oct. 28, D) 2015 Brooke Ramsier (Sept. 23, MF)

TDS National Player of the Week

Casie Ramsier (Sept. 29, MF)

2017 Kristen Dodson (Oct. 17, F)

ESPN National Player of the Week

2015 Casie Ramsier (Sept. 29, MF) 2016 Kristen Dodson (Sept. 27, F)

NSCAA National Player of the Week

2010 Katy Frierson (Sept. 8, MF) 2011 Katy Frierson (Nov. 9, MF) 2015 Casie Ramsier (Sept. 29, MF)

Hermann Trophy Watch List

2010 Katy Frierson 2011 Katy Frierson 2016 Casie Ramsier 2019 Bri Folds

Hermann Trophy Semifinalist

2010 Katy Frierson

NSCAA All-America

2002 Megan Rivera (3rd team, GK) 2004 Ronda Brooks (3rd team, D) 2010 Katy Frierson (2nd team, MF) 2011 Katy Frierson (3rd team, MF) 2015 Casie Ramsier (2nd team, MF) Kala Faulkner (3rd team, D) 2016 Casie Ramsier (3rd team, MF)

NSCAA Scholar All-America

2010 Katy Frierson (1st team) Julie King (1st team) 2011 Katy Frierson (1st team) Julie King (2nd team)

2014 Kala Faulkner (3rd team) 2015 Kala Faulkner (2nd team) Casie Ramsier (2nd team) 2016 Casie Ramsier (1st team) Kiana Clarke (3rd team)

NSCAA Scholar-Athlete of the Year

2010 Katy Frierson

NSCAA All-Region

1995 Noel Hydrick (1st team, D) Kristen Schier (1st team, MF) 1997 Kristen Schier (3rd team, MF) 2000 Ginger Sellick (2nd team, F) 2001 Megan Rivera (2nd team, GK) 2002 Megan Rivera (1st team, GK) Sarah Steinmann (1st team, F) Sandy Carnes (3rd team, D) 2003 Sandy Carnes (1st team, D) Megan Rivera (2nd team, GK) Sarah Steinmann (2nd team, F) 2004 Ronda Brooks (1st team, D)

Megan Rivera (1st team, GK) Chrissy Culver (2nd team, F) Sarah Steinmann (2nd team, F)

2005 Ronda Brooks (1st team, D) 2009 Katy Frierson (1st team, MF) 2010 Katy Frierson (1st team, MF)

Julie King (2nd team, D) Sammy Towne (3rd team, D) 2011 Katy Frierson (1st team, MF)

Julie King (1st team, D) 2012 Amy Howard (2nd team, GK) Kala Faulkner (3rd team, D)

2014 Kala Faulkner (2nd team, D)

2015 Kala Faulkner (1st team, D) Casie Ramsier (1st team, MF) Sarah Le Beau (2nd team, GK) 2016 Casie Ramsier (1st team, MF) Kiana Clarke (2nd team, D) Kristen Dodson (2nd team, F) Brooke Ramsier (3rd team, MF)

United Soccer Coaches All-America

2018 Bri Folds (3rd team, MF)

United Soccer Coaches All-Region

2017 Kristen Dodson (2nd team, F) Carolina Bado (3rd team, D) Sarah Le Beau (3rd team, GK)

2018 Bri Folds (1st team, MF)

2019 Bri Folds (3rd team, MF)

Soccer Buzz All-America

2001 Megan Rivera (3rd team, GK) 2002 Megan Rivera (2nd team, GK) Sarah Steinmann (HM, F)

2003 Sandy Carnes (HM, D) Megan Rivera (3rd team, GK)

2004 Ronda Brooks (2nd team, D) Megan Rivera (3rd team, GK)

Soccer Buzz Freshman All-America

2001 Megan Rivera (GK) 2002 Ashley Eason (3rd team, D)

Soccer Buzz All-Freshman

2000 Kellie Evans (Central, MF) 2001 Megan Rivera (Central, GK) 2002 Ashley Eason (Southeast, D) 2003 Ronda Brooks (Southeast, MF)

2006 Caitlin King (F)

Soccer Buzz All-Region

2000 Tammy Waine (3rd team, F) 2001 Kellie Evans (3rd team, MF)



Kala Faulkner



NCAA AWARDS

- Megan Rivera (1st team, GK) 2002 Sarah Steinmann (1st team, F) Megan Rivera (1st team, GK) Sandy Carnes (3rd team, D)
- 2003 Sandy Carnes (2nd team, D) Megan Rivera (1st team, G) Sarah Steinmann (2nd team, F)
- 2004 Ronda Brooks (1st team, D) Megan Rivera (1st team, GK) Sarah Steinmann (2nd team, F) Chrissy Culver (3rd team, F) Jenn Walters (3rd team, D)
- 2005 Ronda Brooks (1st team, D)
- 2006 Ronda Brooks (1st team, D)

Soccer Buzz Elite Team of the Week

- 2001 Gretchen Winter (Sept. 10, MF) Sandy Carnes (Nov. 12, D)
- 2002 Laura Snell (Sept. 2, GK) Sara Power (Oct. 14, MF)
- 2004 Jenn Walters (Week 2, D) Jenn Walters (Week 5, D)
- 2005 Ronda Brooks (Nov. 10, D)
- 2006 Allison Whitworth (Aug. 29 & Oct. 4, GK)
- 2007 Rebecca Howell (Oct. 15, F)
- 2008 Katy Frierson (Oct. 27, MF) Allison Whitworth (Oct. 27, GK)

Soccer America Preseason All-Ameirca

- 2010 Katy Frierson (MF)
- 2011 Katy Frierson (MF)

Soccer America All-Freshman

2001 Megan Rivera, GK

Soccer America Team of the Week

- 2001 Gretchen Winter (Sept. 10, MF)
- 2002 Laura Snell (Sept. 2, GK)
- Sara Power (Oct. 14, MF)
- 2004 Jenn Walters (Week 2, D) Megan Rivera (Week 5, GK)
- 2006 Allison Whitworth (Aug. 31, GK)
- 2007 Stephanie Fransoso (Oct. 15, F)
- 2008 Katy Frierson (Oct. 27, MF)
- 2009 Amy Howard (Sept. 22, GK)
- 2011 Bianca Sierra (Sept. 8, D) Ana Cate (Oct. 19, MF)

Soccer America Player of the Week

2009 Amy Howard, (Sept. 22)

Top Drawer Soccer Team of the Season

- 2010 Katy Frierson (1st team, MF) Julie King (2nd team, D)
- 2016 Casie Ramsier (2nd team, MF)



Megan Rivera

Top Drawer Soccer All-Rookie Team

2008 Katy Frierson (2nd team, MF)

Top Drawer Soccer Team of the the Week

- 2008 Katv Frierson (Oct. 27, MF)
- 2009 Amy Howard (Sept. 22, GK) Rebecca Howell (Oct. 26, F)
- 2010 Julie King (Sept. 13, D)
- 2011 Katy Frierson (Sept. 26, Nov. 7, MF) Julie King (Sept. 12, D)
- 2015 Kala Faulkner (Sept. 9, D) Brooke Ramsier (Sept. 22, MF) Casie Ramsier (Sept. 29, MF)
- 2016 Kristen Dodson (Sept. 27, Nov. 23, F) Karli Gutsche (Oct. 4, D) Brooke Ramsier (Oct. 11, Nov. 16, Nov. 23, MF)
- 2017 Hannah Alspach (Sept. 19, F) Caroline Bado (Sept. 26, D) Kristen Dodson (Oct. 17, F) Bri Folds (Nov. 14, MF)
- 2018 Bri Folds (Aug. 21, Aug. 28, MF) Alyssa Malonson (Sept. 4, D) Taylor Troutman (Sept. 18, D)

CoSIDA Academic All-America

- 1997 Dawn Dunbar (2nd team, D)
- 2003 Erin Hinson (2nd team, D)
- 2007 Jenn Johnson (2nd team, D)
- 2008 Jenn Johnson (2nd team, D) 2010 Katy Frierson (1st team, MF)
- 2011 Katy Frierson (1st team, MF)
- 2015 Casie Ramsier (1st team, MF) 2016 Casie Ramsier (2nd team, MF)

CoSIDA Academic All-District

- 2014 Casie Ramsier
- 2015 Casie Ramsier
- 2016 Casie Ramsier Samantha Solaru
- 2017 Taylor Troutman

ISAA All-America Scholar Athlete

- 1995 Kristen Schier (MF)
- 1997 Kristen Schier (MF)

AFLAC National Assistant Coach of the Year

2002 Matthew Mott



ALL-TIME LETTERWINNERS



ALL-TIME LETTERWINNERS

	- A -	
Afanador, Monica	Roswell, Ga	2007-10
Allan, Jessie	Crystal Lake, III	2002-05
Allen, Alexa	Buford, Ga	2012
Alspach, Hannah	Denton, Texas	2014-17
	Marietta, Ga	
, ,	•	
	- B -	
Ball, Tori	Mobile, Ala	2011-14
Bado, Caroline	Tampa, Fla	2017
Barnes, Maddie	McDonough, Ga	2010-13
Bast, Ashley	Pensacola, Fla	2000
Batson, Avery	Madison, Ala	2016-17
Beal, Logan	Plano, Texas	2012-15
Beals, Kristen	Janesville, Wis	1993
Bennett, Antoinette	Arlington, Texas	2012
	Boulder, Colo	
Black, Jennifer	Fayetteville, Ga	1998-99
	Wentworth Falls, Australia	
	Hinsdale, III	
Brabson, Lauren	Columbus, Ga	2005
	Longwood, Fla	
Brinegar, Skylar	Alpharetta, Ga	2008
Brock, Ashton	Dade City, Fla	2016-17
	Marietta, Ga	
	Commerce Township, Mich	
	Tampa, Fla	
,	1 /	
	- (-	
Cagle, Candace	Marietta, Ga	1999-01
Campioli, Theresa	Falls Church, Va	1999-02



Tori Ball

Carnos Sandy	Spring, Texas	2000 03
Cato Ana	Lithia, Fla	2000-03
Cauley Mannie	Littleton, Colo	199/1_97
	St. Louis, Mo	
	Davie, Fla	
	Orlando, Fla	
Coffed Mary	Atlanta, Ga	2019_12
Cohen Carolyn	Houston, Texas	2007 12
	Boca Raton, Fla	
	Des Moines, Iowa	
	Cumming, Ga	
	Marietta, Ga	
Corvor, Chinssy	, ou	
	- D -	
D'Arata, Bridaet	Naperville, III	1998-99
Dalv. Angeline	Ponte Vedra Beach, Fla	2018-19
	Lawrenceville, Ga	
	Longwood, Fla	
Delanev Christy	Plantation, Fla	1994
Dodson Kristen	Aurora, III	2014-17
Donaldson Natalie	Westminster, Calif	2012
	Falls Church, Va	
	Slidell, La.	
	Owens Cross Roads, Ala	
	Hoover, Ala	
20, 200	,	
	-E-	
Eason, Ashley	-	2002-05
	Memphis, Tenn	
Eckert, Tricia Eisemann, Kym	Memphis, Tenn Marietta, Ga Wauwatosa, Wis	1993 1996-98
Eckert, Tricia Eisemann, Kym	Memphis, Tenn Marietta, Ga Wauwatosa, Wis	1993 1996-98
Eckert, Tricia Eisemann, Kym Elliott, Ali	Memphis, Tenn Marietta, Ga Wauwatosa, Wis Corona, Calif	1993 1996-98 2011
Eckert, Tricia Eisemann, Kym Elliott, Ali Engelbach, Carlin	Memphis, Tenn Marietta, Ga Wauwatosa, Wis	1993 1996-98 2011 1993
Eckert, Tricia Eisemann, Kym Elliott, Ali Engelbach, Carlin	Memphis, Tenn	1993 1996-98 2011 1993
Eckert, Tricia Eisemann, Kym Elliott, Ali Engelbach, Carlin Evans, Kellie		1993 1996-98 2011 1993 2000-03
Eckert, Tricia		1993 2011 1993 2000-03
Eckert, Tricia		1993 2011 2000-03 2000-13
Eckert, Tricia		
Eckert, Tricia Eisemann, Kym Elliott, Ali Engelbach, Carlin Evans, Kellie Fallis, Jennifer Faulkner, Kala Fey, Kathy Fiser, Anna Folds, Bri Fransoso, Stephanie Frierson, Anna Frierson, Katy Gadson, Jaelyn Gandy-Cromer, Chelsea Garcia, Amanda		
Eckert, Tricia		
Eckert, Tricia		
Eckert, Tricia Eisemann, Kym Elliott, Ali Engelbach, Carlin Evans, Kellie Fallis, Jennifer Faulkner, Kala Fey, Kathy Fiser, Anna Folds, Bri Fransoso, Stephanie Frierson, Anna Frierson, Katy Gadson, Jaelyn Gandy-Cromer, Chelsea Garcia, Amanda Gerken, Haley Gerow, Jessie Giblin, Lindsay		



ALL-TIME LETTERWINNERS



Julie King

	Julie King	
Golden, Sandra	East Northport, N.Y Indianapolis, Ind Bellbrook, Ohio	2011 2004 2014, 16-17
	- H -	
Haessig, Dawn	St. Louis, Mo	1995-96
Hall, Mary	Birmingham, Ala	1999
Hamersly, Lizzie	Snellville, Ga	2006-09
Havron, Heather	Winter Park, Fla	2008-11
Hawkins, Lindsey	Clearwater, Fla	2000-01
Hickman, Katie	Lilburn, Ga	2017-18
Hillen, Chandler	Oceanside, Calif	2011
Hinds, Carrie	Tucson, Ariz	1993-96
Hinson, Erin	Birmingham, Ala	2000-03
Hoelscher, Kori	Wellington, Fla	2005-08
Holderby, Britne		
Hopkins, Stacey	Redmond, Wash	1998
Houchin, Sarah	Coppell, Texas	2017-19
Howard, Amy	Mandeville, La	2009-12
Howell, Rebecca	Satellite Beach, Fla	2006-09
Hydrick, Noel		
	- J -	
Jacobs, Abby	Pensacola Beach, Fla	2018-19
James, Trudi		
Johnson, Jenn	Loganville. Ga	2005-08
Jordan, Nicole		
	,,	

Kasten, Kara		- K -	
Kershaw, Meghan Kingwood, Texas 1993 King, Carifin St. Louis, Mo. 2006-09 King, Julie St. Louis, Mo. 2008-11 Kiss, Stella Kecsked, Hungary 2018 Knuston, Lisa Hoover, Ala 1993 Kotero, Ashley Coro DeCaza, Calif 2010-12, 2014 Kramer, Stacey Birmingham, Ala 1993 - L - Lampe, Kristen Middleton, Wis 1993 Le Beau, Sarah Crystal Lake, III 2015-18 Lee, Jen St. Charles, III 2003-04 Leek, Ellie Torfaen, Wales 2014-17 Lindsoy, Kristen Spring, Texas 2000 Lesk, Ellie Torfaen, Wales 2014-17 Lindsoy, Kristen Spring, Texas 2000 Locksley, Kori Silver Spring, Md 2017-19 Lurie, Sydney Johns Creek, Ga 2014 - M - Malonson, Alyssa Spring, Texas 2017 Marks, Ashley Atlanta, Ga 2007-10 Massey, Alex Kearney, Mo 2014-15 McDonnell, Bridget Springfield, Va 1993 McPherson, Meredith Englewood, Colo 1994-97 Meadows, Abby Auburn, Ala 2016-18 Merritt, Kelli Fenton, Mo 1999 Micromonaco, Karina Sault Ste. Marie, Ontario, Canada 1993-96 Milich, Sophie Katy, Texas 2016-18 Miller, Jordan Sault Ste. Marie, Ontario, Canada 1993-96 Milich, Sophie Katy, Texas 2016-18 Miller, Jordan Sault Ste. Marie, Ontario, Canada 1993-96 Milich, Sophie Sault Ste. Marie, Pottario, Canada 1993-96 Milich, Sophie Rair, Fenton, Mo 1999 Mont, Carol Rio Piedras, Puerto Rico 1996-99 Montini, Gianna Sault Ste. Marie, Puerto Rico 1996-99 Montini, Gianna San Diego, Calif 2015-18 - N - Petrosky, Riley Vestal, N.Y 2019 Peterson, Caroline Mission Hills, Kan 2011 Phipps, Sally Boca Raton, Fla 1994 Poorman, Audrey Milwaukee, Wisc 2019 Power, Sara Annandale, Va 2001-02, 04-05 Prentice, Tasha Flourtown, Pa 2010-02 Prescott, Jenni Wellington, Fla 2006-09	Kasten, Kara	Marietta. Ga	2005-08
King, Caitlin			
King, Julie	King, Caitlin	St. Louis, Mo	2006-09
Kiss, Stella. Kecsked, Hungary 2018 Knuston, Lisa. Hoover, Ala. 1993 Kotero, Ashley. Coro DeCaza, Calif. 2010-12, 2014 Kramer, Stacey. Birmingham, Ala. 1993 - L - Lampe, Kristen Middleton, Wis. 1993 Le Beau, Sarah. Crystal Lake, III. 2015-18 Lee, Jen St. Charles, III. 2003-04 Leek, Ellie. Torfaen, Wales 2014-17 Lindsay, Kristen Spring, Texas 2000 Liss, Taryn. Palm Beach Gardens, Fla. 1994-96 Locksley, Kori Silver Spring, Md. 2017-19 Lurie, Sydney. Johns Creek, Ga. 2014 - M - Malonson, Alyssa Spring, Texas 2017-19 Marks, Ashley. Atlanta, Ga. 2007-10 Massey, Alex. Kearney, Mo. 2014-15 McDonnell, Bridget Springfield, Va. 1993 McPherson, Meredith Englewood, Colo. 1994-97 Meadows, Abby. Auburn, Ala. 2016-18 Merritt, Kelli Fenton, Mo. 1999 Milch, Sophie Karty, Texas 2016-18 Miller, Jordan. Snellville, Ga. 2010, 2013 Mione, Michelle. Seminole, Fla. 2001 Mont, Carol. Rio Piedras, Puerto Rico 1996-99 Montini, Gianna Snellville, Ga. 2010, 2013 Mione, Michelle. Seminole, Fla. 2001 Mont, Carol. Rio Piedras, Puerto Rico 1996-99 Montini, Gianna Snellville, Mary 1995-98 Petrosky, Riley Vestal, N.Y. 2019 Peterson, Caroline. Mission Hills, Kan. 2019 Phipps, Sally. Boca Raton, Fla. 1994 Poorman, Audrey. Milwaukee, Wisc. 2019 Power, Sara Annandale, Va. 2001-02, 04-05 Prentice, Tasha. Pelourtown, Pa. 2010 Prescott, Jenni Wellington, Fla. 2006-09	King, Julie	St. Louis, Mo	2008-11
Notero, Ashley	Kiss, Stella	Kecsked, Hungary	2018
Coro DeCaza, Calif. 2010-12, 2014	Knuston, Lisa	Hoover, Ala	1993
Company			
Lampe, Kristen Middleton, Wis 1993 Le Beau, Sarah Crystal Lake, III 2015-18 Lee, Jen St. Charles, III 2003-04 Leek, Ellie Torfaen, Wales 2014-17 Lindsay, Kristen Spring, Texas 2000 Liss, Taryn Palm Beach Gardens, Fla 1994-96 Locksley, Kori Silver Spring, Md 2017-19 Lurie, Sydney Johns Creek, Ga 2014 - M - Malonson, Alyssa Spring, Texas 2017-19 Marks, Ashley Atlanta, Ga 2007-10 Massey, Alex Kearney, Mo 2014-15 McDonnell, Bridget Springfield, Va 1993 McPherson, Meredith Englewood, Colo 1994-97 Meadows, Abby Auburn, Ala 2016-18 Merritt, Kelli Fenton, Mo 1999 Micomonaco, Karina Sault Ste. Marie, Ontario, Canada 1993-96 Milch, Sophie Kary, Texas 2016-18 Miller, Jordan Snellville, Ga 2010, 2013 Mione, Michelle Seminole, Fla 2001 Mont, Carol Rio Piedras, Puerto Rico 1996-99 Montini, Gianna San Diego, Calif 2015-18 - N - Nicholson, Mary Birmingham, Ala 2008, 2010-12 Niro, Nicole Barrington, III 2014 - P - Patton, Tess Austin, Texas 2011 Palmer, Jill Walden, N.Y. 1995-98 Petcosky, Riley Vestal, N.Y. 2019 Peterson, Caroline Mission Hills, Kan 2019 Phipps, Sally Boca Raton, Fla 1994 Poorman, Audrey Miswaukee, Wisc 2019 Pourter, Silvana Cedar Knolls, N.J. 2017-19 Power, Sara Annandale, Va 2001-02, 04-05 Prentice, Tasha Flourtown, Pa 2010 Prescott, Jenni Wellington, Fla 2006-09			
Lampe, Kristen Middleton, Wis 1993 Le Beau, Sarah Crystal Lake, III 2015-18 Lee, Jen St. Charles, III 2003-04 Leek, Ellie Torfaen, Wales 2014-17 Lindsay, Kristen Spring, Texas 2000 Liss, Taryn Palm Beach Gardens, Fla 1994-96 Locksley, Kori Silver Spring, Md 2017-19 Lurie, Sydney Johns Creek, Ga 2014 - M - Malonson, Alyssa Spring, Texas 2017-19 Marks, Ashley Atlanta, Ga 2007-10 Massey, Alex Kearney, Mo 2014-15 McDonnell, Bridget Springfield, Va 1993 McPherson, Meredith Englewood, Colo 1994-97 Meadows, Abby Auburn, Ala 2016-18 Merritt, Kelli Fenton, Mo 1999 Micomonaco, Karina Sault Ste. Marie, Ontario, Canada 1993-96 Milch, Sophie Kary, Texas 2016-18 Miller, Jordan Snellville, Ga 2010, 2013 Mione, Michelle Seminole, Fla 2001 Mont, Carol Rio Piedras, Puerto Rico 1996-99 Montini, Gianna San Diego, Calif 2015-18 - N - Nicholson, Mary Birmingham, Ala 2008, 2010-12 Niro, Nicole Barrington, III 2014 - P - Patton, Tess Austin, Texas 2011 Palmer, Jill Walden, N.Y. 1995-98 Petcosky, Riley Vestal, N.Y. 2019 Peterson, Caroline Mission Hills, Kan 2019 Phipps, Sally Boca Raton, Fla 1994 Poorman, Audrey Miswaukee, Wisc 2019 Pourter, Silvana Cedar Knolls, N.J. 2017-19 Power, Sara Annandale, Va 2001-02, 04-05 Prentice, Tasha Flourtown, Pa 2010 Prescott, Jenni Wellington, Fla 2006-09	,		
Le Beau, Sarah		-	1000
Lee, Jen			
Leek, Ellie Torfaen, Wales 2014-17 Lindsay, Kristen Spring, Texas 2000 Liss, Taryn Palm Beach Gardens, Fla 1994-96 Locksley, Kori Silver Spring, Md 2017-19 Lurie, Sydney Johns Creek, Ga 2014 - M - Malonson, Alyssa Spring, Texas 2017-19 Marks, Ashley Atlanta, Ga 2007-10 Massey, Alex Kearney, Mo 2014-15 McDonnell, Bridget Springfield, Va 1993 McPherson, Meredith Englewood, Colo 1994-97 Meadows, Abby Auburn, Ala 2016-18 Merritt, Kelli Fenton, Mo 1999 Micomonaco, Karina Sault Ste. Marie, Ontario, Canada 1993-96 Milch, Sophie Katy, Texas 2016-18 Miller, Jordan Snellville, Ga 2010, 2013 Mione, Michelle Seminole, Fla 2001 Montini, Gianna San Diego, Calif. 2014 - P - Patton, Tess Austin, Texas 2011 <td></td> <td></td> <td></td>			
Lindsay, Kristen			
Liss, Taryn			
Cocksley, Kori			
- M - Malonson, Alyssa	Liss, Taryn	Palm Beach Gardens, Fla	1994-96
## ## ## ## ## ## ## ## ## ## ## ## ##			
Malonson, Alyssa Spring, Texas 2017-19 Marks, Ashley Atlanta, Ga 2007-10 Massey, Alex Kearney, Mo 2014-15 McDonnell, Bridget Springfield, Va 1993 McPherson, Meredith Englewood, Colo 1994-97 Meadows, Abby Auburn, Ala 2016-18 Merritt, Kelli Fenton, Mo 1999 Micomonaco, Karina Sault Ste. Marie, Ontario, Canada 1993-96 Milich, Sophie Katy, Texas 2016-18 Miller, Jordan Snellville, Ga 2010, 2013 Mione, Michelle Seminole, Fla 2001 Mont, Carol Rio Piedras, Puerto Rico 1996-99 Montini, Gianna San Diego, Calif 2015-18 - N - Nicholson, Mary Birmingham, Ala 2008, 2010-12 Niro, Nicole Barrington, Ill 2014 - P - Patton, Tess Austin, Texas 2011 Petrosky, Riley Vestal, N.Y. 2019 Peterson, Caroline Mission Hills, Kan 2019 <	Lurie, Sydney	Johns Creek, Ga	2014
Malonson, Alyssa Spring, Texas 2017-19 Marks, Ashley Atlanta, Ga 2007-10 Massey, Alex Kearney, Mo 2014-15 McDonnell, Bridget Springfield, Va 1993 McPherson, Meredith Englewood, Colo 1994-97 Meadows, Abby Auburn, Ala 2016-18 Merritt, Kelli Fenton, Mo 1999 Micomonaco, Karina Sault Ste. Marie, Ontario, Canada 1993-96 Milich, Sophie Katy, Texas 2016-18 Miller, Jordan Snellville, Ga 2010, 2013 Mione, Michelle Seminole, Fla 2001 Mont, Carol Rio Piedras, Puerto Rico 1996-99 Montini, Gianna San Diego, Calif 2015-18 - N - Nicholson, Mary Birmingham, Ala 2008, 2010-12 Niro, Nicole Barrington, Ill 2014 - P - Patton, Tess Austin, Texas 2011 Petrosky, Riley Vestal, N.Y. 2019 Peterson, Caroline Mission Hills, Kan 2019 <		- M -	
Marks, Ashley Atlanta, Ga 2007-10 Massey, Alex Kearney, Mo 2014-15 McDonnell, Bridget Springfield, Va 1993 McPherson, Meredith Englewood, Colo 1994-97 Meadows, Abby Auburn, Ala 2016-18 Merritt, Kelli Fenton, Mo 1999 Micomonaco, Karina Sault Ste. Marie, Ontario, Canada 1993-96 Milich, Sophie Katy, Texas 2016-18 Miller, Jordan Snellville, Ga 2010, 2013 Mione, Michelle Seminole, Fla 2001 Mont, Carol Rio Piedras, Puerto Rico 1996-99 Montini, Gianna San Diego, Calif 2015-18 - N - Nicholson, Mary Birmingham, Ala 2008, 2010-12 Niro, Nicole Barrington, Ill 2014 - P - Patton, Tess Austin, Texas 2011 Patton, Tess Vestal, N.Y. 1995-98 Petcosky, Riley Vestal, N.Y. 2019 Peterson, Caroline Mission Hills, Kan <td< td=""><td>Malonson Alvssa</td><td></td><td>2017-19</td></td<>	Malonson Alvssa		2017-19
Massey, Alex Kearney, Mo. 2014-15 McDonnell, Bridget Springfield, Va. 1993 McPherson, Meredith Englewood, Colo. 1994-97 Meadows, Abby Auburn, Ala. 2016-18 Merritt, Kelli Fenton, Mo. 1999 Micomonaco, Karina Sault Ste. Marie, Ontario, Canada 1993-96 Milich, Sophie Katy, Texas 2016-18 Miller, Jordan Snellville, Ga. 2010, 2013 Mione, Michelle Seminole, Fla. 2001 Mont, Carol Rio Piedras, Puerto Rico 1996-99 Montini, Gianna San Diego, Calif. 2015-18 - N - Nicholson, Mary Birmingham, Ala. 2008, 2010-12 Niro, Nicole Barrington, Ill. 2014 - P - Patton, Tess. Austin, Texas 2011 Palmer, Jill. Walden, N.Y. 1995-98 Petcosky, Riley Vestal, N.Y. 2019 Peterson, Caroline Mission Hills, Kan. 2019 Phipps, Sally Boca Raton, Fla. 1994 <	Marks Ashley	Atlanta Ga	2007-10
McDonnell, Bridget Springfield, Va. 1993 McPherson, Meredith Englewood, Colo. 1994-97 Meadows, Abby Auburn, Ala. 2016-18 Merritt, Kelli Fenton, Mo. 1999 Micomonaco, Karina Sault Ste. Marie, Ontario, Canada 1993-96 Milich, Sophie Katy, Texas 2016-18 Miller, Jordan Snellville, Ga 2010, 2013 Mione, Michelle Seminole, Fla 2001 Mont, Carol Rio Piedras, Puerto Rico 1996-99 Montini, Gianna San Diego, Calif. 2015-18 - N - Nicholson, Mary Birmingham, Ala 2008, 2010-12 Niro, Nicole Barrington, Ill 2014 - P - Patton, Tess Austin, Texas 2011 Palmer, Jill Walden, N.Y. 1995-98 Petcosky, Riley Vestal, N.Y. 2019 Peterson, Caroline Mission Hills, Kan 2019 Phipps, Sally Boca Raton, Fla 1994 Poorman, Audrey Milwaukee, Wisc	Marcov Alev	Kearney Mo	2014-15
McPherson, Meredith Englewood, Colo. 1994-97 Meadows, Abby. Auburn, Ala. 2016-18 Merritt, Kelli. Fenton, Mo. 1999 Micomonaco, Karina . Sault Ste. Marie, Ontario, Canada 1993-96 Milich, Sophie Katy, Texas 2016-18 Miller, Jordan Snellville, Ga. 2010, 2013 Mione, Michelle Seminole, Fla. 2001 Mont, Carol Rio Piedras, Puerto Rico 1996-99 Montini, Gianna San Diego, Calif. 2015-18 - N - Nicholson, Mary Birmingham, Ala. 2008, 2010-12 Niro, Nicole Barrington, Ill. 2014 - P - Patton, Tess. Austin, Texas 2011 Palmer, Jill. Walden, N.Y. 1995-98 Petcosky, Riley Vestal, N.Y. 2019 Peterson, Caroline Mission Hills, Kan. 2019 Phipps, Sally Boca Raton, Fla. 1994 Poorman, Audrey Milwaukee, Wisc. 2017 Power, Sara Annandale, Va. 20	McDonnell Rridget	Springfield Va	1993
Meadows, Abby Auburn, Ala 2016-18 Merritt, Kelli Fenton, Mo 1999 Micomonaco, Karina Sault Ste. Marie, Ontario, Canada 1993-96 Milich, Sophie Katy, Texas 2016-18 Miller, Jordan Snellville, Ga 2010, 2013 Mione, Michelle Seminole, Fla 2001 Mont, Carol Rio Piedras, Puerto Rico 1996-99 Montini, Gianna San Diego, Calif 2015-18 - N - Nicholson, Mary Birmingham, Ala 2008, 2010-12 Niro, Nicole Barrington, Ill 2014 - P - Patton, Tess Austin, Texas 2011 Palmer, Jill Walden, N.Y. 1995-98 Petcosky, Riley Vestal, N.Y. 2019 Peterson, Caroline Mission Hills, Kan 2019 Poorman, Audrey Mission Hills, Kan 2019 Poorman, Audrey Milwaukee, Wisc 2019 Poulter, Silvana Cedar Knolls, N.J. 2017-19 Power, Sara Annandale, Va 2001-02, 04-05 Prentice, Tasha Flourtow			
Merritt, Kelli Fenton, Mo. 1999 Micomonaco, Karina Sault Ste. Marie, Ontario, Canada 1993-96 Miller, Sophie Katy, Texas 2016-18 Miller, Jordan Snellville, Ga. 2010, 2013 Mione, Michelle Seminole, Fla. 2001 Mont, Carol Rio Piedras, Puerto Rico 1996-99 Montini, Gianna San Diego, Calif. 2015-18 - N - Nicholson, Mary Birmingham, Ala. 2008, 2010-12 Niro, Nicole Barrington, Ill. 2014 - P - Patton, Tess. Austin, Texas 2011 Palmer, Jill. Walden, N.Y. 1995-98 Petcosky, Riley Vestal, N.Y. 2019 Peterson, Caroline Mission Hills, Kan. 2019 Phipps, Sally Boca Raton, Fla. 1994 Poorman, Audrey Milwaukee, Wisc. 2019 Poulter, Silvana Cedar Knolls, N.J. 2017-19 Power, Sara Annandale, Va. 2001-02, 04-05 Prentice, Tasha Flourtown,			
Micomonaco, Karina . Sault Ste. Marie, Ontario, Canada			
Miller, Jordan Snellville, Ga 2016-18 Miller, Jordan Snellville, Ga 2010, 2013 Mione, Michelle Seminole, Fla 2001 Mont, Carol Rio Piedras, Puerto Rico 1996-99 Montini, Gianna San Diego, Calif 2015-18 - N - Nicholson, Mary Birmingham, Ala 2008, 2010-12 Niro, Nicole Barrington, Ill 2014 - P - Patton, Tess Austin, Texas 2011 Palmer, Jill Walden, N.Y. 1995-98 Petcosky, Riley Vestal, N.Y. 2019 Peterson, Caroline Mission Hills, Kan 2019 Phipps, Sally Boca Raton, Fla 1994 Poorman, Audrey Milwaukee, Wisc 2019 Poulter, Silvana Cedar Knolls, N.J. 2017-19 Power, Sara Annandale, Va 2001-02, 04-05 Prentice, Tasha Flourtown, Pa 2010 Prescott, Jenni Wellington, Fla 2006-09			
Miller, Jordan Snellville, Ga 2010, 2013 Mione, Michelle Seminole, Fla 2001 Mont, Carol Rio Piedras, Puerto Rico 1996-99 Montini, Gianna San Diego, Calif. 2015-18 - N - Nicholson, Mary Birmingham, Ala. 2008, 2010-12 Niro, Nicole Barrington, Ill. 2014 - P - Patton, Tess. Austin, Texas 2011 Palmer, Jill. Walden, N.Y. 1995-98 Petcosky, Riley Vestal, N.Y. 2019 Peterson, Caroline Mission Hills, Kan. 2019 Phipps, Sally Boca Raton, Fla 1994 Poorman, Audrey Milwaukee, Wisc. 2019 Poulter, Silvana Cedar Knolls, N.J. 2017-19 Power, Sara Annandale, Va. 2001-02, 04-05 Prentice, Tasha Flourtown, Pa. 2010 Prescott, Jenni Wellington, Fla 2006-09	Milich Sonhia	Katy Tevas	2016-18
Mione, Michelle Seminole, Fla 2001 Mont, Carol Rio Piedras, Puerto Rico 1996-99 Montini, Gianna San Diego, Calif. 2015-18 - N - Nicholson, Mary Birmingham, Ala 2008, 2010-12 Niro, Nicole Barrington, Ill 2014 - P - Patton, Tess Austin, Texas 2011 Palmer, Jill Walden, N.Y. 1995-98 Petcosky, Riley Vestal, N.Y. 2019 Peterson, Caroline Mission Hills, Kan 2019 Phipps, Sally Boca Raton, Fla 1994 Poorman, Audrey Milwaukee, Wisc 2019 Poulter, Silvana Cedar Knolls, N.J. 2017-19 Power, Sara Annandale, Va 2001-02, 04-05 Prentice, Tasha Flourtown, Pa 2010 Prescott, Jenni Wellington, Fla 2006-09	Miller Jordan	Snellville Ga	2010 2013
Nontini, Gianna			
- N - Nicholson, Mary Birmingham, Ala. 2008, 2010-12 Niro, Nicole Barrington, Ill. 2014 - P - Austin, Texas 2011 Palmer, Jill Walden, N.Y. 1995-98 Petcosky, Riley Vestal, N.Y. 2019 Peterson, Caroline Mission Hills, Kan. 2019 Phipps, Sally Boca Raton, Fla 1994 Poorman, Audrey Milwaukee, Wisc. 2019 Poulter, Silvana Cedar Knolls, N.J. 2017-19 Power, Sara Annandale, Va. 2001-02, 04-05 Prentice, Tasha Flourtown, Pa. 2010 Prescott, Jenni Wellington, Fla 2006-09			
- N - Nicholson, Mary Birmingham, Ala. 2008, 2010-12 Niro, Nicole Barrington, III. 2014 - P - Patton, Tess Austin, Texas 2011 Palmer, Jill Walden, N.Y. 1995-98 Petcosky, Riley Vestal, N.Y. 2019 Peterson, Caroline Mission Hills, Kan 2019 Phipps, Sally Boca Raton, Fla 1994 Poorman, Audrey Milwaukee, Wisc 2019 Poulter, Silvana Cedar Knolls, N.J 2017-19 Power, Sara Annandale, Va 2001-02, 04-05 Prentice, Tasha Flourtown, Pa 2010 Prescott, Jenni Wellington, Fla 2006-09			
Nicholson, Mary Birmingham, Ala 2008, 2010-12 Niro, Nicole Barrington, III 2014 P = Patton, Tess Austin, Texas 2011 Palmer, Jill Walden, N.Y. 1995-98 Petcosky, Riley Vestal, N.Y. 2019 Peterson, Caroline Mission Hills, Kan 2019 Phipps, Sally Boca Raton, Fla 1994 Poorman, Audrey Milwaukee, Wisc 2019 Poulter, Silvana Cedar Knolls, N.J 2017-19 Power, Sara Annandale, Va 2001-02, 04-05 Prentice, Tasha Flourtown, Pa 2010 Prescott, Jenni Wellington, Fla 2006-09	Monnin, olumu		2013 10
Nicholson, Mary Birmingham, Ala 2008, 2010-12 Niro, Nicole Barrington, III 2014 P = Patton, Tess Austin, Texas 2011 Palmer, Jill Walden, N.Y. 1995-98 Petcosky, Riley Vestal, N.Y. 2019 Peterson, Caroline Mission Hills, Kan 2019 Phipps, Sally Boca Raton, Fla 1994 Poorman, Audrey Milwaukee, Wisc 2019 Poulter, Silvana Cedar Knolls, N.J 2017-19 Power, Sara Annandale, Va 2001-02, 04-05 Prentice, Tasha Flourtown, Pa 2010 Prescott, Jenni Wellington, Fla 2006-09		N	
Patton, Tess	Nichalaan Manu		2000 2010 12
Patton, Tess			
Patton, Tess	NITO, NICOIE	Barringion, III	2014
Palmer, Jill		- P -	
Petcosky, Riley Vestal, N.Y. 2019 Peterson, Caroline Mission Hills, Kan. 2019 Phipps, Sally Boca Raton, Fla. 1994 Poorman, Audrey Milwaukee, Wisc. 2019 Poulter, Silvana Cedar Knolls, N.J. 2017-19 Power, Sara Annandale, Va. 2001-02, 04-05 Prentice, Tasha Flourtown, Pa. 2010 Prescott, Jenni Wellington, Fla. 2006-09	Patton, Tess	Austin, Texas	2011
Peterson, Caroline Mission Hills, Kan. 2019 Phipps, Sally Boca Raton, Fla. 1994 Poorman, Audrey Milwaukee, Wisc. 2019 Poulter, Silvana Cedar Knolls, N.J. 2017-19 Power, Sara Annandale, Va. 2001-02, 04-05 Prentice, Tasha Flourtown, Pa. 2010 Prescott, Jenni Wellington, Fla. 2006-09	Palmer, Jill	Walden, N.Y	1995-98
Phipps, Sally	Petcosky, Riley	Vestal, N.Y	2019
Poorman, Audrey	Peterson, Caroline	Mission Hills, Kan	2019
Poorman, Audrey	Phipps, Sally	Boca Raton, Fla	1994
Poulter, Silvana Cedar Knolls, N.J. 2017-19 Power, Sara Annandale, Va. 2001-02, 04-05 Prentice, Tasha Flourtown, Pa. 2010 Prescott, Jenni Wellington, Fla. 2006-09	Poorman, Audrey	Milwaukee, Wisc	2019
Power, Sara	Poulter, Silvana	Cedar Knolls, N.J	2017-19
Prentice, Tasha	Power, Sara	Annandale, Va	2001-02, 04-05
Prescott, JenniWellington, Fla2006-09			
Printz, Whitney	Prescott, Jenni	Wellington, Fla	2006-09
	Printz, Whitney	Hudson, Ohio	<u>1997-</u> 98



ALL-TIME LETTERWINNERS

Prosch, Adrienne	Birmingham, Ala	1997-00
	- R -	
Ragsdale, Addie	Birmingham, Ala	2007-10
Ragsdale, Summer	Birmingham, Ala	2005-07
Ramby, Morgan	Lebanon, Ohio	2018
Ramsier, Brooke		
Ramsier, Casie		
Richards, Sydney		
Rightmer, Jessica	Austin, Texas	2009-12
Risden, Mandi		
Rivera, Gabi		
Rivera, Megan		
Roberson, Haley		
Robertson, Becky		
Rogers, Cami	Prattville Ala	2018
Rush, Lacey	Germantown Tenn	2004
10511, 2400 1111111111111111111111111111111111		
	- S -	
Sale, Jill	Dallas, Texas	1996, 98-99
Sanders, Rocio	Orlando, Fla	2017-19
Schansberg, Erika	Janesville, Wis	1998-01
Schell, Courtney	St. Augustine, Fla	2014-17
Schier, Kristen		
Schier, Niki		
Schoeplein, Leslie		
Schwarz, Jac	Muskogee, Okla	2002-04, 06
Schweer, Christine	Birmingham, Ala	2009-10
Scott, Alyse	Marietta, Ga	2013-16
Seebert, Emily		
Sellick, Ginger		
Sierra, Bianca		
Simantel, Sophie	Orange Beach, Ala	2012-15
Smith, Somer		
Smith, Tiffany	Norcross, Ga	1993-96
Snell, Laura		
Solaru, Dani		
Solaru, Samantha		
Spence, Kim		
Spina, Jennifer	Brentwood, Tenn	1999
Spink, Meredith		
Stam, Megan		
Steinmann, Sarah		
Stewart, Jada		
Stewart, Kristin	Lilburn Go	2002 04-06
Stewart, Lauren	Lilburn Go	2004-05. 07
Stockamore, Jill	Boca Raton Fla	1993-96
Stroud, Sara		
Sybert, Cathleen		
, ,	,	,

Taylor, Sophie	Decatur, Ala Atlanta, Ga Royal Palm Beach, Fla Enterprise, Ala Toms River, N.J	2000-03 2009-10 2007-10 2008-11 2015-18
Van Ishoven, Charlotte	- V - Zoersel, Belgium - W -	2015
Wadsworth, Tara	= =	1002 01 04
Wadkins, Lindsey		
Wagnon, Taylor	Mulliou, N.J Atlanta Ga	2000-03
Waine, Tammy		1998_01
Walters, Jenn		
Warren, Kasey	Atlanta Ga	2004-08
Waters, Ashley	Marietta Ga	1993
Weiss, Stacy		
Wheeler, Jaime		
Whitaker, Hailey		
Whitworth, Allison		
Wilkerson, Kelley		
Willis, Ashley	Winter Haven, Fla	2002-05
Wilson, Denise	Mobile, Ala	1993-94
Winter, Gretchen	University Pace. Wash	1998-01
Wolfe, Jessica	Hazel Green, Ala	2010-12
Wright, Alicen	Chino Hills, Calif	2013
Yauch, Chelsea	- Y -	
Zarzour, Jenny	_	2002, 04-06



ALL-TIME RESULTS





1993 7-6-3 (0-2 SEC) Coach: Steve Holeman

<u>Date</u>	Opponent	Result		
Sept. 11	SPRING HILL	W, 4-0		
Sept. 14	at Mobile College	T, 2-2 (OT)		
Sept. 18	* Kentucky ¹	L, 0-2		
Sept. 19	* at Vanderbilt	L, 1-4		
Sept. 25	LAGRANGE COLLEGE	W, 6-0		
Sept. 29	at Huntingdon	T, 0-0 (OT)		
Oct. 1	at Florida Atlantic	L, 0-5		
Oct. 3	WEST FLORIDA	W, 5-0		
0ct. 7	at Georgia Southern	L, 1-2		
Oct. 13	at LaGrange College	W, 6-0		
Oct. 17	at Piedmont College	W, 6-1		
Oct. 23	at West Florida	T, 2-2 (OT)		
Oct. 24	at Spring Hill	W, 2-0		
Oct. 27	HUNTINGDON	L, 0-1		
Oct. 30	at Brewton-Parker	W, 9-1		
Nov. 6	Arkansas ²	L, 0-8		
1 - Nashville, Tenn.				

2 - SEC Tournament [Nashville, Tenn.]



1994 11-6-3 (1-1-2 SEC) Coach: Bill Wilkins SEC Tournament Runner-Up

<u>Date</u>		Opponent	Result
Sept. 3		MOBILE	W, 2-1
Sept. 4	*	VANDERBILT	L, 0-5
Sept. 9	*	KENTUCKY	W, 1-0
Sept. 11		at Wake Forest	W, 3-1
Sept. 13		at Clemson	L, 0-3
Sept. 17		South Alabama ¹	W, 4-2 (OT)
Sept. 18		Stetson ¹	W, 5-1

Sept. 23		Oral Roberts ²	W, 2-0
Sept. 24	*	at Arkansas	T, 2-2 (OT)
Sept. 27		GEORGIA SOUTHERN	W, 5-1
Oct. 1		FURMAN	W, 4-0
Oct. 7		TEXAS	T, 2-2 (OT)
Oct. 12	*	at Alabama	T, 0-0 (OT)
Oct. 15		at Georgia State³	W, 5-1
Oct. 16		Central Florida ³	L, 0-2
Oct. 19		at South Alabama	L, 0-1
Oct. 28		at Berry	L, 2-3
Oct. 29		Old Dominion ⁴	W, 3-0
Nov. 6		Alabama ⁵	W, 2-1 (OT)
Nov. 7		Vanderbilt ⁵	L, 0-4
1 -Emerald Coast Champ. [Panama City, Fla.]			
2 - Fayette	/ille	. Ark.	



3 - Comfort Inn/Georgia State Classic [Atlanta]

4 - Mt. Berry, Ga.

11-7-2 (5-3 SEC) Coach: Bill Wilkins SEC Tournament Semifinalist

<u>Date</u>		Opponent	Result
Sept. 2		SOUTH ALABAMA	W, 3-0
Sept. 3		#14 CLEMSON	L, 1-2 (OT)
Sept. 10	*	GEORGIA	L, 0-1
Sept. 15		at Texas	W, 2-1
Sept. 17		TCU ¹	W, 4-0
Sept. 22	*	MISSISSIPPI	W, 3-1
Sept. 24	*	MISSISSIPPI STATE	W, 4-0
Sept. 28		LYNN UNIV.	L, 0-2
Sept. 30		JACKSONVILLE STATE	W, 5-1
Oct. 1		WOFFORD	W, 5-0
Oct. 9		BERRY	T, 1-1 (OT)
Oct. 12	*	at LSU	L, 1-2
Oct. 15	*	Arkansas	W, 4-1
Oct. 20	*	at Georgia	L, 1-2
Oct. 22	*	at South Carolina	W, 2-1
Oct. 25	*	ALABAMA	W, 5-2
Oct. 27		#8 N.C. State ²	L, 0-3
Oct. 29		Florida State ²	W, 1-0

Nov. 2	FLORIDA (5-4 PKs) ³	T, 1-1
Nov. 3	ALABAMA ³	Ĺ, 0-1
1 - Austin,	Texas	,
2 - Athens,	Ga.	
3 - SEC Tou	rnament [Auhurn Ala]	



1996 8-10-3 (3-3-2 SEC) Coach: Bill Wilkins SEC Tournament Semifinalist

<u>Date</u>		<u>Opponent</u>	Result	
Aug. 30		at Clemson	L, 1-3	
Sept. 4		GEORGIA STATE	W, 4-0	
Sept. 6		New Mexico ¹	L, 2-3	
Sept. 7		Minnesota ¹	L, 0-2	
Sept. 13	*	MISSISSIPPI	W, 5-0	
Sept. 15	*	MISSISSIPPI STATE	T, 1-1 (OT)	
Sept. 20		TEXAS	T, 3-3 (OT)	
Sept. 22		SMU	L,1-2	
Sept. 27	*	at Vanderbilt	W, 2-1	
Sept. 29	*	at Kentucky	L, 0-5	
0ct. 7		MERCER	W, 1-0	
Oct. 10		at UAB	L, 2-3 (OT)	
Oct. 15		at Jacksonville State	W, 5-1	
Oct. 18	*	LSU	W, 5-2	
Oct. 20	*	at Arkansas	L,1-4	
Oct. 25	*	at Alabama	L,1-2	
Oct. 27	*	SOUTH CAROLINA	T, 1-1 (OT)	
Nov. 1		CENTRAL FLORIDA	L, 0-1	
Nov. 3		at South Alabama	W, 2-0	
Nov. 8		Kentucky ²	W, 2-1	
Nov. 9		Florida ²	L, 1-6	
1 - Minneapolis, Minn.				





1997 11-9-1 (4-4 SEC) Coach: Bill Wilkins SEC Tournament Quarterfinalists

Date		Opponent	Result		
Aug. 29		Cal St. Sacramento ¹	W, 3-2		
Aug. 31		St. Mary's ¹	W, 3-2		
Sept. 1		at Hawaii	T, 2-2		
Sept. 7		WYOMING	W, 7-0		
Sept. 9		at Mercer	W, 3-1		
Sept. 12	*	TENNESSEE	L, 2-3		
Sept. 14	*	GEORGIA	W, 1-0		
Sept. 23		at Troy State	W, 5-1		
Sept. 26	*	at Mississippi	W, 1-0		
Sept. 28	*	at Mississippi State	L, 0-1		
Oct. 3		#16 WAKE FOREST	L, 0-2		
Oct. 5		#25 TEXAS	L, 0-4		
Oct. 9		SOUTH ALABAMA	W, 4-0		
Oct. 17	*	Arkansas	W, 2-1		
Oct. 19	*	LSU	W, 7-1		
Oct. 24		UAB	L, 1-2		
Oct. 26	*	at Alabama	L, 2-3		
Oct. 28		JACKSONVILLE STATE	W, 3-2		
Oct. 31	*	at Florida	L, 0-4		
Nov. 2		at Central Florida	L, 2-3		
Nov. 6		Kentucky ²	L, 0-2		
1 - Honolulu, Hawaii					

2 - SEC Tournament [Gainesville, Fla.]



5-12-0 (2-6 SEC) Coach: Bill Wilkins

Date	Opponent	Result
Sept. 1	#16 CLEMSON	L, 0-10
Sept. 5	Arizona ¹	L. 1-2





6-13-0 (1-8 SEC) Coach: Karen Richter (Hoppa)

		'	,
<u>Date</u>		Opponent	Result
Sept. 3		at Texas State	W, 4-0
Sept. 5		at Houston	L, 1-5
Sept. 10	*	at Tennessee	L, 1-5
Sept. 12	*	at Georgia	L, 0-4
Sept. 15		at South Alabama	W, 7-2
Sept. 17		GEORGE WASHINGTON	W, 2-1
Sept. 21		JACKSONVILLE STATE	L, 0-1
Sept. 24	*	at Mississippi	L, 1-6
Sept. 26	*	at Mississippi State	L, 0-1
Oct. 1		at Oregon	L, 0-4
Oct. 3		at Portland State	W, 3-2 (OT)
Oct. 7	*	at Alabama	L, 1-3
Oct. 11		at Mercer	W, 5-0
Oct. 15	*	ARKANSAS	L, 0-3
Oct. 17	*	LSU	W, 3-0
Oct. 20	*	SOUTH CAROLINA	L, 0-1
Oct. 22	*	FLORIDA	L, 0-2
Oct. 28		FLORIDA STATE	L, 0-4
Oct. 31		UAB	L, 0-3



2000 13-7 (3-6 SEC) Coach: Karen Richter (Hoppa)

<u>Date</u>		Opponent	<u> Kesult</u>
Aug. 25		ALABAMA A&M	W, 11-0
Aug. 27		NICHOLLS STATE	W, 8-0
Sept. 1		UNC Charlotte ¹	W, 3-2 (OT)
Sept. 3		Dayton ¹	L, 1-3
Sept. 8		UTEP ²	W, 4-2
Sept. 10		#23 Marquette ²	W, 3-1
Sept. 15		at Jacksonville State	W, 3-1
Sept. 17		COL. OF CHARLESTON	W, 2-0
Sept. 22		at UAB	W, 2-0
Sept. 26		MERCER	W, 4-0
Sept. 29	*	VANDERBILT	L, 2-3 (OT)
Oct. 1	*	#12 KENTUCKY	L, 1-3
Oct. 6	*	MISSISSIPPI STATE	W, 3-0
Oct. 8	*	MISSISSIPPI	L, 0-4
Oct. 13	*	at Arkansas	L, 2-3
Oct. 15	*	at LSU	L, 0-1
Oct. 20	*	at South Carolina	W, 3-2 (OT)
Oct. 22	*	at #20 Florida	L, 0-6
Oct. 27		SOUTH ALABAMA	W, 1-0
Oct. 29	*	ALABAMA	W, 3-0
1 - Clemsor	1/N	like Classic[Clemson, S.C.]	

2 - UAB/Nike Classic [Birmingham, Ala.]



11-8-1 (5-4 SEC)

Coach: Karen Richter (Hoppa)
SEC Western Division Champions
SEC Tournament Runner-up
NCAA Tournament

Date	Opponent	Result
Aug. 31	GEORGIA STATE	W, 3-0



Sept. 2		UT-CHATTANOOGA	W, 6-0	
•		vs. St. Louis ¹	•	
Sept. 7			W, 2-1	
Sept. 9		at #6 Virginia ¹	W, 1-0	
Sept. 21		at #24 West Virginia	L, 1-2 (20T)	
Sept. 23		at Pittsburgh	T, 0-0 (20T)	
Sept. 28		#1 NORTH CAROLINA	L, 0-2	
Oct. 5	*	#16 TENNESSEE	W, 2-1	
Oct. 7	*	GEORGIA	L, 0-1	
Oct. 12	*	at Mississippi State	L, 1-2 (20T)	
Oct. 14	*	at Mississippi	L, 0-1	
Oct. 19	*	ARKANSAS	W, 2-0	
Oct. 21	*	LSU	W, 2-0	
Oct. 26	*	at Vanderbilt	W, 2-1	
Oct. 28	*	at Kentucky	L, 1-3	
Nov. 2	*	at Alabama	W, 2-1 (OT)	
Nov. 8		vs. #19 Georgia ²	W, 3-2	
Nov. 9		vs. Mississippi ²	W, 2-1	
Nov. 11		vs. #10 Florida²	L, 1-2	
Nov. 16		vs. #19 Florida State 3	L, 0-1	
1 - Univ. of Virginia Tournament (Charlottesville, Va.)				

- 2 SEC Tournament (Baton Rouge, La.)
- 3 NCAA Tournament (Clemson, S.C.)



2002 15-5-2 (6-1-2 SEC) Coach: Karen Richter (Hoppa) **SEC Champions**

SEC Western Division Champions NCAA Tournament Second Round

<u>Date</u>	Opponent	Result
Aug. 30	#17 WEST VIRGINIA	W, 2-0
Sept. 1	EVANSVILLE	W, 3-1
Sept. 5	at Furman	W, 2-0
Sept. 8	UAB	W, 3-0
Sept. 13	MIDDLE TENNESSEE	W, 5-0
Sept. 15	SOUTH ALABAMA	W, 4-0
Sept. 20	vs. Rhode Island ¹	L, 1-2
Sept. 22	at Massachusetts ¹	W, 6-2
Sept. 27	NEW MEXICO	W, 2-0
Sept. 29	vs. Arizona State ²	L, 0-1
Oct. 4	* at Tennessee	L, 2-4

Oct. 6	*	at Georgia	W, 1-0
Oct. 11	*	MISSISSIPPI STATE	W, 2-0
Oct. 13	*	MISSISSIPPI	W, 3-1
Oct. 18	*	at Arkansas	W, 2-1 (20T)
Oct. 20	*	at LSU	W, 3-2
Oct. 25	*	SOUTH CAROLINA	T, 1-1 (20T)
Oct. 27	*	FLORIDA	W, 1-0
Nov. 1	*	ALABAMA	T, 0-0 (20T)
Nov. 7		vs. LSU ³	L, 0-1
Nov. 15		vs. UCF ⁴	W, 2-0
Nov. 17		at Florida State ⁴	L, 1-2
1 - UMass T			

- 2 Athens, Ga.
- 3 SEC Tournament (Oxford, Miss.)
- 4 NCAA Tournament (Tallahassee, Fla.)



2003

14-4-3 (6-1-2 SEC) Coach: Karen Hoppa **SEC Western Division Champions NCAA Tournament Second Round**

<u>Date</u>		Opponent	Result
Aug. 29		at UAB	W, 3-0
Sept. 5		SEM0	W, 2-0
Sept. 7		ILLINOIS	W, 2-1 (OT)
Sept. 12		vs. #9 Pepperdine ¹	L, 0-4
Sept. 14		UNLV ¹	W, 4-0
Sept. 19		vs. Harvard ²	T, 0-0 (20T)
Sept. 21		at Dartmouth ²	W, 2-0
Sept. 26		SAMFORD	W, 1-0
Sept. 28		RICE	W, 2-0
Oct. 3	*	at South Carolina	T, 0-0 (20T)
Oct. 5	*	at #8 Florida	L, 0-1 (OT)
Oct. 10	*	VANDERBILT	W, 3-2
Oct. 12	*	KENTUCKY	T, 1-1 (20T)
Oct. 17	*	at Mississippi State	W, 1-0
Oct. 19	*	at #22 Mississippi	W, 2-1
Oct. 24	*	ARKANSAS	W, 2-0
Oct. 26	*	LSU	W, 2-0
Oct. 31	*	at Alabama	W, 2-1
Nov. 6		vs. Georgia³	L, 1-2 (20T)
Nov. 14		vs. Oklahoma State ⁴	W, 1-0

- at #6 Florida State4 L, 1-2 (20T) Nov. 16
- 1 UNLV Tournament (Las Vegas, Nev.)
- 2 Dartmouth Tournament (Hanover, N.H.)
- 3 SEC Tournament (Orange Beach, Ala.)
- 4 NCAA Tournament (Tallahassee, Fla.)



2004

15-4-2 (9-0-2 SEC)

Coach: Karen Hoppa SEC Western Division Champions NCAA Tournament Second Round

Date		Opponent	Result
Aug. 27		FURMAN	W, 3-0
Aug. 29		UAB	W, 3-1
Sept. 2		at Samford	W, 3-0
Sept. 5		at William & Mary	W, 2-1
Sept. 10		at Miami (Fla.)¹	W, 2-1
Sept. 11		vs. Indiana¹	L, 0-1
Sept. 19		#6 KANSAS	L, 0-1 (20T)
Sept. 24	*	SOUTH CAROLINA	W, 1-0
Sept. 26	*	#4 FLORIDA	W, 1-0
Oct. 1	*	at Vanderbilt	T, 1-1 (OT)
Oct. 3	*	at Kentucky	W, 3-0
Oct. 8	*	MISSISSIPPI STATE	W, 3-0
Oct. 10	*	MISSISSIPPI	W, 2-1 (OT)
Oct. 15	*	at Arkansas	W, 1-0
Oct. 17	*	at LSU	W, 2-1
Oct. 22	*	#8 TENNESSEE	W, 2-1
Oct. 24	*	at Georgia	T, 1-1 (20T)
Oct. 29	*	ALABAMA	W, 3-1
Nov. 4		vs. MISSISSIPPI ²	L, 0-3
Nov. 12		vs. CLEMSON ³	W, 2-0
Nov. 14		vs. #14 WASHINGTON ³	L, 0-1
1 - Univ. of	Mic	ami Tournament (Miami, Fla.)	

- 2 SEC Tournament (Auburn, Ala.)
- 3 NCAA Tourn. 1st and 2nd Rounds (Auburn, Ala.)





2005 8-12-1 (5-6-0 SEC) Coach: Karen Hoppa SEC Tournament Runner-Up

Date		<u>Opponent</u>	Result		
Aug. 26		at Rice	L, 1-2		
Aug. 28		at #16 Texas	L, 0-2		
Sept. 2		CAL STATE FULLERTON ¹	L, 1-2 (20T)		
Sept. 4		RHODE ISLAND ¹	W, 3-0		
Sept. 9		at New Mexico ²	T, 0-0 (20T)		
Sept. 11		vs. Arizona State ²	L, 1-4		
Sept. 16		MIAMI	L, 1-2		
Sept. 23	*	at South Carolina	W, 1-0		
Sept. 25	*	at #10 Florida	L, 1-2		
Sept. 30	*	#19 VANDERBILT	L, 0-1		
Oct. 2	*	KENTUCKY	W, 2-1		
0ct. 7	*	at Mississippi State	W, 5-0		
Oct. 9	*	at Mississippi	L, 0-1 (20T)		
Oct. 14	*	ARKANSAS	W, 2-1 (20T)		
Oct. 16	*	LSU	W, 2-0		
Oct. 21	*	at #17 Tennessee	L, 0-1		
Oct. 23	*	GEORGIA	L, 0-1		
Oct. 28	*	at Alabama	L, 3-6		
Nov. 3		vs. #17 Florida³	W, 2-1		
Nov. 4		vs. Kentucky³	W, 2-0		
Nov. 6		vs. #13 Tennessee ³	L, 0-1		
		ebok Classic			
2 - UNM Classic (Albuquerque, N.M.)					

3 - SEC Tournament (Orange Beach, Ala.)



11-6-3 (5-3-3 SEC) Coach: Karen Hoppa SEC Western Division Champions

NCAA Tournament					
Date		Opponent	Result		
Aug. 25		#15 TEXAS	W, 1-0		
Aug. 27		JACKSONVILLE STATE	W, 4-0		
Sept. 1		#22 DARTMOUTH ¹	W, 1-0 (OT)		
Sept. 3		WILLIAM & MARY ¹	W, 2-1 (20T)		
Sept. 8		vs. Portland State ²	W, 3-1		
Sept. 10		at Illinois²	L, 0-1		
Sept. 15		SAMFORD	W, 3-1		
Sept. 22	*	#18 FLORIDA	L, 1-3		
Sept. 24	*	SOUTH CAROLINA	L, 0-1		
Sept. 29	*	at Kentucky	W, 1-0 (OT)		
Oct. 1	*	at Vanderbilt	T, 0-0 (20T)		
Oct. 6	*	MISSISSIPPI	T, 0-0 (20T)		
Oct. 8	*	MISSISSIPPI STATE	W, 6-0		
Oct. 13	*	at LSU	W, 2-1		
Oct. 15	*	at Arkansas	T, 0-0 (20T)		
Oct. 20	*	at Georgia	L, 2-3 (OT)		
Oct. 22	*	#16 TENNESSEE	W, 2-1 (20T)		
Oct. 27	*	ALABAMA	W, 6-1		
Nov. 1		Tennessee ³	L, 2-5		
Nov. 10		vs. #21 California ⁴	L, 1-3		
	1 - Auburn Classic (Auburn, Ala.)				
2 - Univ. of Illinois Tournament (Champaign, Ill.)					

3 - SEC Tournament (Orange Beach, Ala.)4 - NCAA Tournament (Tallahassee, Fla.)



2007 10-8-2 (6-5-0 SEC) Coach: Karen Hoppa NCAA Tournament

		ITCAA IOOIIIGIIIG	7111
Date		Opponent	Result
Sept. 1		#26 Kansas¹	T, 1-1 (20T)
Sept. 3		at Hawai'i¹	L, 1-2 (OT)
Sept. 7		TROY	W, 1-0
Sept. 9		PITTSBURGH	W, 3-0
Sept. 15		at #11 Florida State	L, 0-3
Sept. 21		at Samford	W, 3-0
Sept. 23		LALAFAYETTE	W, 2-0
Sept. 28	*	KENTUCKY	W, 4-1
Sept. 30	*	VANDERBILT	W, 2-1
Oct. 5	*	at Mississippi	L, 1-2 (20T)
Oct. 7	*	at Mississippi State	W, 1-0
Oct. 12	*	#19 LSU	W, 2-0
Oct. 14	*	ARKANSAS	W, 2-0
Oct. 19	*	at Florida	L, 0-2
Oct. 21	*	at South Carolina	L, 0-1
Oct. 25	*	#20 GEORGIA	L, 2-3
Oct. 28	*	at #12 Tennessee	L, 0-3
Nov. 2	*	at Alabama	W, 1-0
Nov. 7		#25 LSU ²	T, 2-2 (20T)
		LSU advan	ces 4-2 on PKs
Nov. 16		Central Florida ³	L, 1-3
		Ka Oi Soccer Tournament (H	Ionalulu, Hawai'i)
		ment (Orange Beach, Ala.)	
3 - NCAA To	ourn	ament (Gainesville, Fla.)	





2008 12-9-2 (7-3-1 SEC) Coach: Karen Hoppa SEC Western Division Co-Champions NCAA Tournament

Date		Opponent	Result	
Aug. 22		GRAMBLING STATE	W, 9-0	
Aug. 24		UAB	W, 1-0	
Aug. 29		at Missouri	L, 0-1	
Aug. 31		at #25 Kansas	L, 1-2	
Sept. 5		vs. #6 Stanford ¹	L, 0-3	
Sept. 7		vs. #5 Virginia¹	T, 1-1	
Sept. 12		#4 FLORIDA STATE ²	L, 0-3	
Sept. 14		MARQUETTE ²	W, 1-0	
Sept. 19		SAMFORD	W, 3-0	
Sept. 26	*	at Kentucky	T, 0-0	
Sept. 28	*	at Vanderbilt	W, 3-2	
Oct. 3	*	MISSISSIPPI	L, 1-3	
Oct. 5	*	MISSISSIPPI STATE	W, 6-0	
Oct. 10	*	at #19 LSU	L, 1-2 (OT)	
Oct. 12	*	at Arkansas	W, 2-1	
Oct. 17	*	#8 FLORIDA	L, 0-1	
Oct. 19	*	SOUTH CAROLINA	W, 2-0	
Oct. 23	*	at Georgia	W, 1-0	
Oct. 26	*	TENNESSEE	W, 2-1 (20T)	
Oct. 31	*	ALABAMA	W, 4-0	
Nov. 5		vs. Tennessee ³	L, 1-2	
Nov. 14		BELMONT ⁴	W, 2-0	
Nov. 16		#6 FLORIDA STATE4	L, 0-1	
		ia Invitational (Athens, Ga.)		
		ssic (Auburn, Ala.)		
		ment (Orange Beach, Ala.)		
4 - NCAA Tournament (Auburn, Ala.)				



2009 10-9-3 (6-5-0 SEC) Coach: Karen Hoppa SEC Tournament Semifinals NCAA Tournament First Round

Date		Opponent	Result
Aug. 23		at Samford	T, 0-0 (20T)
Aug. 28		DAYTON	T, 1-1 (20T)
Aug. 30		SOUTH ALABAMA	W, 3-0
Sept. 4		KENNESAW STATE	W, 3-1
Sept. 11		MISSOURI	L, 1-2
Sept. 13		TEXAS TECH	W, 3-2
Sept. 18		at Duke	L, 1-2 (20T)
Sept. 20		vs. #1 North Carolina	T, 0-0 (20T)
Sept. 25	*	at Mississippi State	W, 5-1
Sept. 27	*	at Mississippi	L, 2-3 (20T)
Oct. 2	*	ARKANSAS	W, 2-1
Oct. 4	*	LSU	L, 0-2
Oct. 9	*	at #7 South Carolina	L, 0-1 (OT)
Oct. 11	*	at #14 Florida	L, 0-4
Oct. 16	*	VANDERBILT	W, 3-0
Oct. 18	*	KENTUCKY	L, 1-2
Oct. 22	*	at Tennessee	W, 3-1
Oct. 25	*	#19 GEORGIA	W, 2-0
Oct. 30	*	at Alabama	W, 2-0
Nov. 4		vs. #21 Mississippi ¹	W, 2-1
Nov. 6		vs. #12 LSU ¹	L, 0-1
Nov. 13		vs. California ²	L, 1-2 (OT)
1 - SEC Tou	ırna	ment (Orange Beach, Ala.)	
2 - NCAA To	ourn	ament (Tallahassee, Fla.)	



2010 11-8-2 (5-4-2 SEC) Coach: Karen Hoppa NCAA Tournament First Round

<u>Date</u>		Opponent	Result
Aug. 20		TENNESSEE TECH	W, 4-0
Aug. 27		at Marquette ¹	L, 0-3
Aug. 29		vs. Milwaukee ¹	W, 2-1
Sept. 3		#5 FLORIDA STATE	W, 3-2 (20T)
Sept. 5		WESTERN CAROLINA	W, 3-0
Sept. 10		at USC ²	L, 0-1 (OT)
Sept. 12		vs. Cal State Fullerton ²	W, 2-0
Sept. 17		SAMFORD	W, 2-0
Sept. 24	*	MISSISSIPPI STATE	W, 3-1
Sept. 26	*	MISSISSIPPI	L, 1-2
Oct. 1	*	at Arkansas	W, 3-2
Oct. 3	*	at LSU	L, 1-2
Oct. 8	*	#14 SOUTH CAROLINA	L, 1-3
Oct. 10	*	#6 FLORIDA	W, 1-0
Oct. 15	*	at Vanderbilt	T, 1-1
Oct. 17	*	at Kentucky	T, 1-1
Oct. 21	*	TENNESSEE	L, 0-1 (OT)
Oct. 24	*	at #20 Georgia	W, 2-1
Oct. 29	*	ALABAMA	W, 2-1 (OT)
Nov. 4		vs. Georgia ³	L, 1-2 (20T)
Nov. 12		vs. $\#25$ South Florida 4	L, 1-3
		Ailwaukee, Wis.)	
7 - Iroinn In	vito	itional (Los Angeles Calif)	

- 2 Trojan Invitational (Los Angeles, Calif.)
- 3 SEC Tournament (Orange Beach, Ala.)
- 4 NCAA Tournament (Tallahassee, Fla.)





2011 15-7-2 (5-5-1 SEC) Coach: Karen Hoppa SEC Tournament Champions NCAA Tournament Second Round

Onnonent

Date

<u>Date</u>		Upponent	<u> Kesuit</u>
Aug. 19		#18 WAKE FOREST	L, 1-4
Aug. 26		MIDDLE TENN. ST.	W, 4-1
Aug. 28		KENNESAW STATE	W, 4-0
Sept. 2		#5 DUKE	W, 1-0
Sept. 4		WRIGHT STATE	W, 1-0
Sept. 9		at Samford	W, 4-2
Sept. 16		vs. Colorado	T, 2-2 (20T)
Sept. 18		at Denver	W, 2-1
Sept. 23	*	KENTUCKY	W, 4-1
Sept. 25	*	VANDERBILT	W, 3-0
Sept. 30	*	at Ole Miss	W, 3-2
Oct. 2	*	at Mississippi State	L, 0-2
Oct. 7	*	at #11 Florida	L, 2-3 (OT)
Oct. 9	*	at South Carolina	L, 1-3
Oct. 14	*	#18 LSU	W, 3-1
Oct. 16	*	ARKANSAS	W, 3-0
Oct. 20	*	GEORGIA	T, 0-0 (20T)
Oct. 23	*	at #24 Tennessee	L, 0-2
Oct. 28	*	at Alabama	L, 2-3
Nov. 2		vs. LSU ¹	W, 3-0
Nov. 4		vs. Tennessee ¹	W, 2-0
Nov. 6		vs. #23 Florida¹	W, 3-2
Nov. 12		UTAH STATE ²	W, 2-1
Nov. 18		vs. #18 Maryland³	L, 0-1
1 - SEC Tou	rna	ment (Orange Beach, Ala.)	AL A

- 2 NCAA Tournament First Round (Auburn, Ala.)
- 3 NCAA Tournament Second Round (Stillwater, Okla.)



2012 13-11-1 (7-6-0 SEC) Coach: Karen Hoppa NCAA Tournament Second Round

INCAA	-	Juliumem Jeco	iiu kooiiu
Date		Opponent	Result
Aug. 17		GEORGIA STATE	W, 1-0
Aug. 19		HIGH POINT	W, 4-1
Aug. 24		at #8 Pepperdine	L, 1-2
Aug. 26		at UC Irvine	L, 0-1
Aug. 31		SAMFORD	W, 2-0
Sept. 2		WILLIAM & MARY	L, 0-2
Sept. 8		TEXAS TECH	W, 2-1
Sept. 14	*	#13 MISSOURI	L, 0-2
Sept. 16	*	#13 FLORIDA	L, 1-2 (OT)
Sept. 21	*	at LSU	W, 3-1
Sept. 23	*	at #7 Texas A&M	L, 0-2
Sept. 28	*	SOUTH CAROLINA	W, 4-2
Sept. 30	*	OLE MISS	W, 1-0
Oct. 5	*	MISSISSIPPI STATE	W, 2-0
Oct. 7	*	#25 TENNESSEE	L, 0-1
Oct. 12	*	at Georgia	W, 1-0
Oct. 14	*	at Arkansas	L, 0-1
Oct. 19	*	at Vanderbilt	W, 4-1
Oct. 21	*	at Kentucky	L, 1-2
Oct. 25	*	ALABAMA	W, 4-3 (20T)
Oct. 31		#19 Tennessee ¹	T, 0-0
Nov. 2		#12 Texas A&M1	W, 2-0
Nov. 4		#10 Florida¹	L, 0-3
Nov. 9		at Washington ²	W, 2-1
Nov. 15		at #2 BYU³	L, 0-1
1 - SEC Tour	rna	ment (Orange Beach, AL)	

2 - NCAA Tournament (Seattle, Wash.)

3 - NCAA Tournament (Provo, Utah)



2013 8-9-4 (3-5-3 SEC) Coach: Karen Hoppa

<u>Date</u>		Opponent		Result
Aug. 23		CLEMSON	T,	0-0 (20T)
Aug. 25		at #3 Florida State		L, 1-4
Aug. 30		at Samford		L, 0-1
Sept. 6		MERCER		W, 2-0
Sept. 8		TROY		W, 3-0
Sept. 13		COLLEGE OF CHARLESTO	N	W, 3-0
Sept. 15		LONG BEACH STATE		W, 3-0
Sept. 20	*	KENTUCKY		L, 0-1
Sept. 22		SOUTHERN MISS		W, 6-0
Sept. 27	*	at South Carolina		L, 1-2
Sept. 29	*	at Ole Miss		L, 0-7
Oct. 4	*	TEXAS A&M		L, 1-3
Oct. 6	*	at Florida		L, 0-3
Oct. 11	*	GEORGIA	T,	0-0 (20T)
Oct. 18	*	at Tennessee	T,	1-1 (20T)
Oct. 20	*	at Missouri	T,	1-1 (20T)
Oct. 25	*	ARKANSAS		W, 3-1
Oct. 27	*	VANDERBILT		W, 2-1
Oct. 31	*	at Alabama		W, 1-0
Nov. 4		vs. LSU ¹		W, 1-0
Nov. 6		vs. Texas A&M¹		L, 0-1
1 OF C T				

1 - SEC Tournament



2014 12-7-3 (5-3-3 SEC) Coach: Karen Hoppa NCAA Tournament Second Round

Date	Opponent	Result
Aug. 22	at Clemson	L, 1-2
Aug. 24	at Furman	W, 2-1
Aug. 29	UC IRVINE ¹	W, 3-0



Aug. 31		GEORGIA SOUTHERN ¹	W, 3-0
Sept. 5		vs. Memphis ²	W, 3-0
Sept. 7		vs. Minnesota ²	W, 3-1
Sept. 12		SAMFORD	L, 1-2
Sept. 14		MILWAUKEE	W, 2-0
Sept. 21	*	#14 SOUTH CAROLIN	A L, 1-2 (OT)
Sept. 26	*	at Vanderbilt	T, 0-0 (20T)
Sept. 28	*	at Kentucky	L, 1-2
Oct. 3	*	OLE MISS	T, 2-2 (20T)
Oct. 5	*	TENNESSEE	T, 0-0 (20T)
Oct. 10	*	#25 MISSOURI	W, 3-2
Oct. 17	*	at #8 Texas A&M	L, 1-3
Oct. 19	*	at Arkansas	W, 2-1 (20T)
Oct. 23	*	MISSISSIPPI STATE	W, 2-0
Oct. 26	*	ALABAMA	W, 1-0 (OT)
Oct. 30	*	at LSU	W, 2-0
Nov. 5		vs. #20 Kentucky³	L, 1-2
Nov. 15		at Florida Gulf Coast ⁴	W, 1-0
Nov. 21		vs. #16 Texas Tech ⁵	L, 1-2
1 - Auburn	Soc	cer Classic (Auburn, Ala.)	

- 2 Rebel Soccer Classic (Oxford, Miss.)
- 3 SEC Tournament (Orange Beach, Ala.)
- 4 NCAA Tournament First Round (Ft. Myers, Fla.)
- 5 NCAA Tournament Second Round (Gainesville, Fla.)



2015 16-6-1 (7-4-0 SEC) Coach: Karen Hoppa NCAA Tournament Sweet 16

<u>Date</u>		Opponent	Result
Aug. 21		at UC Irvine	W, 1-0
Aug. 23		at Long Beach State	W, 1-0 (20T)
Aug. 28		UAB	W, 4-0
Aug. 30		FURMAN	W, 2-0
Sept. 4		SAMFORD ¹	W, 2-0
Sept. 6		OLD DOMINION ¹	W, 1-0
Sept. 11	*	at Missouri	L, 1-2
Sept. 13		SOUTH ALABAMA	W, 2-1
Sept. 20	*	at Tennessee	W, 3-1
Sept. 25	*	#24 LSU	W, 3-2 (20T)
Sept. 27	*	#9 FLORIDA	W, 3-2

Oct. 1	*	at Alabama	W, 2-1 (OT)
Oct. 8	*	at $\#10$ South Carolina	L, 0-2
Oct. 11	*	#17 TEXAS A&M	W, 2-0
Oct. 16	*	at #21 Ole Miss	L, 0-2
Oct. 23	*	KENTUCKY	W, 2-1
Oct. 25	*	GEORGIA	L, 0-1
Oct. 29	*	at Mississippi State	W, 3-0
Nov. 4		vs. #16 South Carolina	² T, 2-2
		Auburn advance	es 5-3 on PKs
Nov. 6		vs. #6 Florida²	L, 0-2
Nov. 14		SOUTHEASTERN LOUISIA	ANA ³ W, 1-0
Nov. 20		vs. #15 Texas Tech4	W, 3-2 (OT)
Nov. 22		at #1 Florida State ⁵	L, 0-2
1 - Auburn S	Soc	cer Classic (Auburn, Ala.)	·
2 - SEC Tou	rna	ment (Orange Beach, Ala.)	
3 - NCAA To	urn	ament First Round (Auburn, A	la.)



4 - NCAA Tournament Second Round (Talahassee, Fla.) 5 - NCAA Tournament Sweet 16 (Talahassee, Fla.)

2016 17-7-0 (9-2-0 SEC) Coach: Karen Hoppa **NCAA Tournament Elite 8**

<u>Date</u>	<u> </u>	<u> Result</u>
Aug. 19	#14 CLEMSON	L, 0-2
Aug. 21	at South Alabama W,	1-0 (20T)
Aug. 26	CAL STATE FULLERTON	W, 2-0
Aug. 28	at Samford	W, 4-3
Sept. 2	IOWA STATE ¹	L, 0-1
Sept. 4	USC ¹	L, 0-2
Sept. 9	* VANDERBILT	W, 2-1
Sept. 11	BAYLOR	W, 1-0
Sept. 18	* #14 SOUTH CAROLINA	L, 0-1
Sept. 22	* at #12 Florida	W, 3-0
Sept. 25	* at Georgia	W, 4-2
Sept. 30	* MISSOURI	W, 1-0
Oct. 6	* at Kentucky	W, 2-1
Oct. 9	* MISSISSIPPI STATE	W, 3-0
Oct. 14	* #12 ARKANSAS	W, 3-2
Oct. 20	* at LSU	W, 2-1
Oct. 23	* at Texas A&M	L, 1-2
Oct. 27	* TENNESSEE	W, 3-1

Nov. 2	vs. Tennessee ²	W, 3-1
Nov. 4	vs. #19 Arkansas²	L, 1-3
Nov. 12	SOUTH ALABAMA ³	W, 4-0
Nov. 18	vs. #13 UConn ⁴	W, 4-1
Nov. 20	at #9 Florida4	W, 3-1
Nov. 25	at #7 USC ⁵	L, 0-1

- 1 Auburn Soccer Classic (Auburn, Ala.)
- 2 SEC Tournament (Orange Beach, Ala.)
- 3 NCAA Tournament First Round (Auburn, Ala.)
- 4 NCAA Tournament Second and Third Rounds (Gainesville, Fla.)
- 5 NCAA Tournament Quarterfinals (Los Angeles, Calif.)



2017 8-7-5 (4-2-4 SEC) Coach: Karen Hoppa **NCAA Tournament Second Round**

Date	_	Opponent	Result				
Aug. 18		SOUTH ALABAMA	W, 3-0				
Aug. 20		LIPSCOMB	T, 2-2 (20T)				
Aug. 25		at #13 Clemson	L, 1-2 (20T)				
Aug. 27		NORTH DAKOTA	W, 2-0				
Sept. 1		vs. #9 North Carolina	L, 0-5				
Sept. 3		at #13 Duke	L, 0-2				
Sept. 8		HIGH POINT	W, 3-1				
Sept. 15	*	#22 TEXAS A&M	W, 1-0				
Sept. 21	*	at #21 Tennessee	T, 1-1 (20T)				
Sept. 24	*	KENTUCKY	W, 3-0				
Sept. 29	*	at Mississippi State	T, 0-0 (20T)				
Oct. 5	*	ARKANSAS	L, 0-2				
Oct. 10	*	at Alabama	W, 4-2				
Oct. 15	*	#10 FLORIDA	W, 1-0				
Oct. 19	*	at Ole Miss	T, 2-2 (20T)				
Oct. 22	*	LSU	T, 0-0 (20T)				
Oct. 26	*	at Vanderbilt	L, 1-2				
Oct. 31		vs. $\#17 \text{ Florida}^2$	L, 0-1				
Nov. 10		HOFSTRA ³	W,1-0				
Nov. 17		at #1 Stanford4	L, 0-2				
		cer Classic (Auburn, Ala.)					
2 - SEC Tournament (Orange Beach, Ala.) 3 - NCAA Tournament First Round (Auburn, Ala.)							

- 3 NCAA lournament First Round (Auburn, Ala.)
- 4 NCAA Tournament Second Round (Palo Alto, Calif.)





2018 12-6-2 (4-5-1 SEC) Coach: Karen Hoppa NCAA Tournament First Round

<u>Date</u>		<u>Opponent</u>	Result				
Aug. 16		at Samford	W, 4-0				
Aug. 19		#18 USF	W, 2-1				
Aug. 24		UAB	W, 6-0				
Aug. 26		LOUISIANA	W, 4-1				
Aug. 31		at Cal State Fullerton	W, 2-0				
Sept. 2		at Long Beach State	W, 1-0				
Sept. 9		CINCINNATI	W, 3-1				
Sept. 14	*	MISSISSIPPI STATE	W, 3-0				
Sept. 16		ALABAMA STATE	W, 7-0				
Sept. 19	*	at LSU	T, 0-0 (20T)				
Sept. 23	*	OLE MISS	L, 2-3				
Sept. 28	*	at #14 South Carolina	L, 0-3				
Oct. 4	*	at #6 Texas A&M	L, 2-4				
Oct. 7	*	GEORGIA	W, 1-0				
Oct. 14	*	at Missouri	W, 1-0				
Oct. 18	*	#12 VANDERBILT	L, 0-3				
Oct. 21	*	at Arkansas	L, 1-3				
Oct. 25	*	ALABAMA	W, 2-1				
Oct. 28		vs. Florida¹	T, 1-1 (20T)				
Florida advances 2-1 on PKs							
Nov. 9		MINNESOTA ²	L, 0-2				
1 - SEC Tournament (Orange Beach, Ala.)							

2 - NCAA Tournament First Round (Auburn, Ala.)



2019 7-10-2 (4-6-0 SEC) Coach: Karen Hoppa SEC Tournament First Round

<u>Date</u>		Opponent	Result
Aug. 22		at #14 South Florida	L, 1-2
Aug. 30		vs. Maryland	W, 4-0
Sept. 1		vs. Virginia Tech	L, 1-3
Sept. 5		SYRACUSE	W, 2-0
Sept. 8		TROY	W, 3-0
Sept. 13		SOUTHERN MISS	L, 0-2
Sept. 15		SAMFORD	T, 3-3 (20T)
Sept. 19	*	at Kentucky	W, 2-1 (20T)
Sept. 22		at Old Dominion	T, 0-0 (20T)
Sept. 26	*	#18 TENNESSEE	W, 1-0
Sept. 29	*	at Ole Miss	L, 0-1 (OT)
Oct. 3	*	LSU	W, 2-0
Oct. 10	*	at Mississippi State	L, 2-3
Oct. 13	*	#13 TEXAS A&M	L, 0-1
Oct. 18	*	at #24 Florida	L, 1-2
Oct. 24	*	#6 ARKANSAS	L, 0-5
Oct. 27	*	at Alabama	W, 3-2 (20T)
Oct. 31	*	#7 SOUTH CAROLINA	L, 0-2
Nov. 3		vs. Alabama¹	L, 1-2 (OT)
1 - SEC Tou	rnaı	ment (Orange Beach, Ala.)	



ALL-TIME SERIES RESULTS BY OPPONENT

Alabama (18-	8-2)					Oct. 17, 1997	W			2-1	Auburn
Oct. 12, 1994	•		T	0-0 (OT)	Tuscaloosa, Ala.	Oct. 16, 1998		L		1-3	Fayetteville, Ark.
Nov. 6, 1994	W			2-1 (OT)	Fayetteville, Ark.	Oct. 15, 1999		L		0-3	Auburn
Oct. 25, 1995	W			5-2	Auburn	Oct. 13, 2000		L		2-3	Fayetteville, Ark.
Nov. 3, 1995	••	ı		0-1	Auburn	Oct. 19, 2001	W			2-0	Auburn
Oct. 25, 1996		Ī		1-2	Tuscaloosa, Ala.	Oct. 18, 2002	W			2-1 (20T)	Fayetteville, Ark.
·		L		2-3	•	Oct. 24, 2003	W			2-0	Auburn
Oct. 26, 1997		L			Tuscaloosa, Ala.	Oct. 15, 2004	W			1-0	Fayetteville, Ark.
Oct. 25, 1998		L		2-3	Auburn	Oct. 14, 2005	W			2-1 (20T)	Auburn
Oct. 7, 1999	147	L		1-3	Tuscaloosa, Ala.	i i	VV		т		
Oct. 29, 2000	W			3-0	Auburn	Oct. 15, 2006	147		ı	0-0 (20T)	Fayetteville, Ark.
Nov. 2, 2001	W			2-1 (OT)	Tuscaloosa, Ala.	Oct. 14, 2007	W			2-0	Auburn
Nov. 1, 2002			T	0-0 (20T)	Auburn	Oct. 12, 2008	W			2-1	Fayetteville, Ark.
Oct. 31, 2003	W			2-1	Tuscaloosa, Ala.	Oct. 2, 2009	W			2-1	Auburn
Oct. 29, 2004	W			3-1	Auburn	Oct. 1, 2010	W			3-2	Fayetteville, Ark.
Oct. 28, 2005		L		3-6	Tuscaloosa, Ala.	Oct. 16, 2011	W			3-0	Auburn
Oct. 27, 2006	W			6-1	Auburn	Oct. 14, 2012		L		0-1	Fayetteville, Ark.
Oct. 28, 2007	W			1-0	Tuscaloosa, Ala.	Oct. 25, 2013	W			3-1	Auburn
Oct. 31, 2008	W			4-0	Auburn	Oct. 19, 2014	W			2-1 (20T)	Fayetteville, Ark.
Oct. 30, 2009	W			2-0	Tuscaloosa, Ala.	Oct. 14, 2016	W			3-2	Auburn
Oct. 29, 2010	W			2-1 (OT)	Auburn	Nov. 4, 2016		ı		1-3	Orange Beach, Ala. ^
Oct. 18, 2011	**	ı		2-3	Tuscaloosa, Ala.	Oct. 5, 2017		Ī		0-2	Auburn
Oct. 25, 2012	W	L		4-3 (20T)	Auburn	Oct. 21, 2018		Ī		1-3	Fayetteville, Ark.
Oct. 31, 2013	W			1-0	Tuscaloosa, Ala.	Oct. 24, 2019		ī		0-5	Auburn
·					•	Oct. 2 1, 2017		_		0 3	Auboili
Oct. 26, 2014	W			1-0 (OT)	Auburn	Baylor (1-0-0)					
Oct. 1, 2015	W			2-1 (20T)	Tuscaloosa, Ala.		W			1-0	Auburn
Oct. 10, 2017	W			4-2	Tuscaloosa, Ala.	Sept. 11, 2016	VV			1-0	AUDUIII
Oct. 25, 2018	W			2-1	Auburn	Dolmont /1 0 /	٥١				
Oct. 27, 2019	W			3-2 (20T)	Tuscaloosa, Ala.	Belmont (1-0-0	•			0.0	4 l *
Nov. 3, 2019		L		1-2 (OT)	Orange Beah, Ala. ^	Nov. 14, 2008	W			2-0	Auburn *
Alabama A&N	۱ (۱-0-	0)				Berry (0-1-1)					
	`W	-		11-0	Auburn	Oct. 28, 1994		L		2-3	Mount Berry, Ga.
g. 20, 2000						Oct. 9, 1995			T	1-1 (OT)	Auburn
Alabama State	e (1 - 0-	-0)				ŕ				, ,	
Sept. 16, 2018	W	-,		7-0	Auburn	BYU (0-1-0)					
30pi. 10, 2010	**			7 0	Aubulii	Nov. 15, 2012		L		0-1	Provo, Utah *
Arizona (0-1-0	0)										
Sept. 5, 1998		L		1-2	Laramie, Wy.	Brewton-Parke	er (1-0	0-0)			
						Oct. 30, 1993	W			9-1	Mt. Vernon, Ga.
Arizona State	(0-2-0))				_					
Sept. 29, 2002		Ĺ		0-1	Athens, Ga.	California (0-2	(-0)				
Sept. 11, 2005		L		1-4	Albuquerque, N.M.	Nov. 10, 2006		L		1-3	Tallahassee, Fla. *
,						Nov. 13, 2009		L		1-2 (OT)	Tallahassee, Fla. *
Arkansas (15-	10-2)										
Nov. 6, 1993	-	L		0-8	Nashville, Tenn.	Cal State Fulle	rton (3-1	-0)		
Sept. 24, 1994			T	2-2 (OT)	Fayetteville, Ark.	Sept. 2, 2005		L		1-2 (20T)	Auburn
Oct. 15, 1995	W			4-1	Auburn	Sept. 12, 2010	W			2-0	Los Angeles, Calif.
Oct. 20, 1996		L		1-4	Fayetteville, Ark.	Aug. 26, 2016	W			2-0	Auburn



ALL-TIME SERIES RESULTS BY OPPONENT

Aug. 31, 2018	W			2-0	Fullerton, Calif.	Evansville (1-	.0-0)			
g. 0.1, 20.0						Sept. 1, 2002	W		3-1	Auburn
Cal State Sacra	men	to (ˈ	1-0-(• .				
Aug. 29, 1997	W			3-2	Honolulu, Hawaii	Florida (9-18	-2)			
						Nov. 2, 1995			T 1-1 (5-4 PKs)	Auburn
Central Florida	l-0)				Nov. 9, 1996		L	1-6	Lexington, Ky.	
Oct. 16, 1994		L		0-2	Atlanta, Ga.	Oct. 31, 1997		L	0-4	Gainesville, Fla.
Nov. 1, 1996		L		0-1	Auburn	Oct. 22, 1999		L	0-2	Auburn
Nov. 2, 1997		L		2-3	Orlando, Fla.	Oct. 22, 2000		L	0-6	Gainesville, Fla.
Nov. 15, 2002	W			2-0	Tallahassee, Fla. *	Nov. 11, 2001		L	1-2	Baton Rouge, La.
Nov. 16, 2007		L		1-3	Gainesville, Fla. *	Oct. 27, 2002	W		1-0	Auburn
Chambarta (1.0)	۸۱					Oct. 5, 2003	111	L	0-1 (OT)	Gainesville, Fla.
Charlotte (1-0-	•			0 0 (OT)	CI CC	Sept. 26, 2004	W		1-0	Auburn
Sept. 1, 2000	W			3-2 (OT)	Clemson, S.C.	Sept. 10, 2005	147	L	1-2	Gainesville, Fla.
Clamson /1 7 1	١					Nov. 3, 2005	W		2-1	Orange Beach, Ala. ^
Clemson (1-7-1)			0-3	Clamson C C	Sept. 22, 2006		L	1-3	Auburn
Sept. 13, 1994 Sept. 3, 1995		L			Clemson, S.C.	Oct. 19, 2007		L	0-2	Gainesville, Fla.
1 '		L		1-2 (OT) 1-3	Auburn Clemson, S.C.	Oct. 17, 2008		L	0-1	Auburn
Aug. 30, 1996 Sept. 1, 1998		L		0-10	Auburn	Oct. 11, 2009	14/	L	0-4	Gainesville, Fla.
Nov. 12, 2004	W	L		2-0	Auburn *	Oct. 10, 2010	W		1-0	Auburn Cainearille, Fla
Aug. 8, 2013	VV		Ţ	0-0 (20T)	Auburn	Oct. 7, 2011 Nov. 6, 2011	W	L	2-3 (OT) 3-2	Gainesville, Fla.
Aug. 22, 2014		ı	1	1-2	Clemson, S.C.	Sept. 16, 2012	VV	ı	1-2 (OT)	Orange Beach, Ala. ^ Auburn
Aug. 19, 2016		Ī		0-2	Auburn	Nov. 4, 2012		L	0-3	Orange Beach, Ala. ^
Aug. 25, 2017		Ī		1-2 (20T)	Clemson, S.C.	Oct. 6, 2013		L I	0-3	Gainesville, Fla.
110g. 23, 2017		-		1 2 (201)	cionison, s.c.	Sept. 27, 2015	W	_	3-2	Auburn
College of Chai	lest	on (2-0-	0)		Nov. 6, 2015	**	ı		Orange Beach, Ala.
Sept. 17, 2000	W	٠ ر		2-0	Auburn	Sept. 22, 2016	W	L	3-0	Gainesville, Fla.
Sept. 13, 2013	W			3-0	Auburn	Nov. 20, 2016	W		3-1	Gainesville, Fla. *
1 /						Oct. 15, 2017	W		1-0	Auburn
Colorado (0-0-	1)					Oct. 31, 2017		ı		Orange Beach, Ala.
Sept. 16, 2011	•		T	2-2 (20T)	Denver, Colo.	Oct. 28, 2018		_		Orange Beach, Ala.
. ,				. ,	,	Oct. 18, 2019		L	1-2	Gainesville, Fla.
Dartmouth (2-0)-0)					,				,
Sept. 21, 2003	W			2-0	Hanover, N.H.	Florida Atlant	tic (0-1	-0)		
Sept. 1, 2006	W			1-0 (OT)	Auburn	Oct. 1, 1993	•	Ĺ	0-5	Boca Raton, Fla.
Dayton (0-1-1)						Florida Gulf (Coast (1-0-	0)	
Sept. 3, 2000		L		1-3	Clemson, S.C.	Nov. 15, 2014	W		1-0	Fort Myers, Fla. *
Aug. 28, 2009			T	1-1	Auburn					
						Florida State	(2-10-	0)		
Denver (1-0-0)				0.1	D 61	Oct. 29, 1995	W		1-0	Athens, Ga.
Sept. 18, 2011	W			2-1	Denver, Colo.	Nov. 1, 1998		L	1-6	Auburn
D.J., /1 0 0\						Oct. 28, 1999		L	0-4	Auburn
Duke (1-2-0)				1 0 (001)	D L MC	Nov. 16, 2001		L	0-1	Clemson, S.C. *
Sept. 18, 2009	14/	L		1-2 (20T)	Durham, N.C.	Nov. 17, 2002		L	1-2	Tallahassee, Fla. *
Sept. 2, 2011	W	ı		1-0	Auburn	Nov. 16, 2003		L	1-2 (20T)	Tallahassee, Fla. *
Sept. 3, 2017		L		0-2	Durham, N.C.	Sept. 15, 2007		L	0-3	Tallahassee, Fla.



ALL-TIME SERIES RESULTS BY OPPONENT

Sept. 12, 2008		L		0-3	Auburn	Sept. 4, 1996	W		4-0	Auburn
Nov. 16, 2008		L		0-1	Auburn *	Aug. 31, 2001	W		3-0	Auburn
Sept. 3, 2010	W			3-2 (20T)	Auburn	Aug. 17, 2012	W		1-0	Auburn
Aug. 25, 2013		L		1-4	Tallahassee, Fla.	3 ,				
Nov. 22, 2015		L		0-2	Tallahassee, Fla. *	Grambling Sta	te (1-	0-0)		
,					,	Aug. 22, 2008	Ŵ	,	9-0	Auburn
Furman (5-0-0))					3 ,				
Oct. 1, 1994	W			4-0	Auburn	Harvard (0-0-1)			
Sept. 5, 2002	W			2-0	Greenville, S.C.	Sept. 19, 2003	•	Ţ	0-0 (20T)	Hanover, N.H.
Aug. 27, 2004	W			3-0	Auburn	' '			` '	,
Aug. 24, 2014	W			2-1	Greenville, S.C.	Hawaii (0-1-1)				
Aug. 30, 2015	W			2-0	Auburn	Sept. 1, 1997		Ţ	2-2	Honolulu, Hawaii
						Sept. 3, 2007		L	1-2 (OT)	Honolulu, Hawaii
George Washi	nator	ı (1.	-0-0)			' '			` '	,
Sept. 17, 1999	W	•	•	2-1	Auburn	High Point (2-0	0-0)			
1 /						Aug. 19, 2012	Ŵ		4-1	Auburn
Georgia (9-11	-3)					Sept. 8, 2017	W		3-1	Auburn
Sept. 10, 1995	•	L		0-1	Auburn	' '				
Oct. 20, 1995		L		1-2	Athens, Ga.	Hofstra (1-0-0))			
Sept. 14, 1997	W			1-0	Auburn	Nov. 10, 2017	W		1-0	Auburn *
Sept. 18, 1998		L		1-4	Athens, Ga.	,				
Sept. 12, 1999		L		0-4	Athens, Ga.	Houston (0-1-0))			
Oct. 7, 2001		L		0-1	Auburn	Sept. 5, 1999	•	L	1-5	Houston, Texas
Nov. 8, 2001	W			3-2	Baton Rouge, La.	' '				•
Oct. 6, 2002	W			1-0	Athens, Ga.	Huntingdon (0	-1-1)			
Nov. 6, 2003		L		1-2 (20T)	Orange Beach, Ala. ^	Sept. 29, 1993	•	T	0-0 (OT)	Montgomery, Ala.
Oct. 24, 2004			T	1-1 (20T)	Athens, Ga.	Oct. 27, 1993		L	0-1	Auburn
Oct. 23, 2005		L		0-1	Auburn	·				
Oct. 20, 2006		L		2-3 (OT)	Athens, Ga.	Illinois (1-1-0)				
Oct. 25, 2007		L		2-3	Auburn	Sept. 7, 2003	W		2-1 (OT)	Auburn
Oct. 23, 2008	W			1-0	Athens, Ga.	Sept. 10, 2006		L	0-1	Champaign, III.
Oct. 25, 2009	W			2-0	Auburn	, ,				, ,
Oct. 24, 2010	W			2-1	Athens, Ga.	Indiana (0-1-0)			
Nov. 4, 2010		L		1-2 (20T)	Orange Beach, Ala. ^	Sept. 11, 2004	•	L	0-1	Miami, Fla.
Oct. 20, 2011			T	0-0 (20T)	Auburn					
Oct. 12, 2012	W			1-0	Athens, Ga.	Iowa State (0-	1-0)			
Oct. 11, 2013			Ţ	0-0 (20T)	Auburn	Sept. 2, 2016	•	L	0-1	Auburn
Oct. 25, 2015		L		0-1	Auburn					
Sept. 25, 2016	W			4-2	Athens, Ga.	Jacksonville St	ate (5	5-2-0)		
Oct. 7, 2018	W			1-0	Auburn	Sept. 30, 1995	W	•	5-1	Auburn
						Oct. 15, 1996	W		5-1	Jacksonville, Ala.
Georgia South	ern (2	2-1-	-0)			Oct. 28, 1997	W		3-2	Auburn
Oct. 7, 1993	•	L	-	1-2	Statesboro, Ga.	Oct. 1, 1998		L	1-2	Jacksonville, Ala.
Sept. 27, 1994	W			5-1	Auburn	Sept. 21, 1999		L	0-1	Auburn
Aug. 31, 2014	W			3-0	Auburn	Sept. 15, 2000	W		3-1	Jacksonville, Ala.
						Aug. 27, 2006	W		4-0	Auburn
Georgia State	(4-0-	0)								
Oct. 15, 1994	W			5-1	Atlanta, Ga.					



Kansas (0-2-1)				0.1 (0.07)		Aug. 26, 2018	W		4-1	Auburn
Sept. 19, 2004		L	-	0-1 (20T)	Auburn	Lang Bagah G	tato (2	1 0\		
Sept. 1, 2007			T	1-1 (20T)	Honolulu, Hawaii	Long Beach St	iale (2-	1-0)	1 2 /OT\	Aubura
Aug. 31, 2008		L		1-2	Lawrence, Kan.	Sept. 15, 2013	14/	L	1-2 (OT)	Auburn
v	//	۰ ۵۱				Aug. 23, 2015	W		1-0 (20T)	Long Beach, Calif.
Kennesaw Stat	•	U-U)		0.7		Sept. 2, 2018	W		1-0	Long Beach, Calif.
Aug. 19, 2005	W			2-1	Auburn	1011/10 0 2\				
Aug/ 19, 2006	W			4-2	Kennesaw, Ga.	LSU (18-8-3)			1.0	Datas Davis La
Sept. 4, 2009	W			3-1	Auburn	Oct. 12, 1995	147	L	1-2	Baton Rouge, La.
Aug. 28, 2011	W			4-0	Auburn	Oct. 18, 1996	W		5-2	Auburn
	- 01					Oct. 19, 1997	W		7-1	Auburn
Kentucky (12-1	1-3)					Oct. 18, 1998	147	L	0-2	Baton Rouge, La.
Sept. 18, 1993		L		0-2	Nashville, Tenn.	Oct. 17, 1999	W		3-0	Auburn
Sept. 9, 1994	W			1-0	Auburn	Oct. 15, 2000		L	0-1	Baton Rouge, La.
Sept. 29, 1996		L		0-5	Lexington, Ky.	Oct. 21, 2001	W		2-0	Auburn
Nov. 8, 1996	W			2-1	Lexington, Ky.	Oct. 20, 2002	W		3-2	Baton Rouge, La.
Nov. 6, 1997		L		0-2	Gainesville, Fla.	Nov. 7, 2002		L	0-1	Oxford, Miss.
Sept. 13, 1998		L		0-3	Lexington, Ky.	Oct. 26, 2003	W		2-0	Auburn
Oct. 1, 2000		L		1-3	Auburn	Oct. 17, 2004	W		2-1	Baton Rouge, La.
Oct. 28, 2001		L		1-3	Lexington, Ky.	Oct. 16, 2005	W		2-0	Auburn
Oct. 12, 2003			Ţ	1-1 (20T)	Auburn	Oct. 13, 2006	W		2-1	Baton Rouge, La.
Oct. 3, 2004	W			3-0	Lexington, Ky.	Oct. 12, 2007	W		2-0	Auburn
Oct. 2, 2005	W			2-1	Auburn	Nov. 7, 2007		Ţ	2-2	Orange Beach, Ala. ^
Nov. 4, 2005	W			2-0	Orange Beach, Ala. ^	Oct. 10, 2008		L	1-2 (OT)	Baton Rouge, La.
Sept. 29, 2006	W			1-0 (OT)	Lexington, Ky.	Oct. 4, 2009		L	0-2	Auburn
Sept. 28, 2007	W			4-1	Auburn	Nov. 6, 2009		L	0-1	Orange Beach, Ala. ^
Sept. 26, 2008			Ţ	0-0 (20T)	Lexington, Ky.	Oct. 3, 2010		L	1-2	Baton Rouge, La.
Oct. 18, 2009		L		1-2	Auburn	Oct. 14, 2011	W		3-1	Auburn
Oct. 17, 2010			T	1-1 (20T)	Lexington, Ky.	Nov. 2, 2011	W		3-0	Orange Beach, Ala. ^
Sept. 23, 2011	W			4-1	Auburn	Sept. 21, 2012	W		3-1	Baton Rouge, La.
Oct. 21, 2012		L		1-2	Lexington, Ky.	Nov. 4, 2013	W		1-0 (OT)	,
Sept. 20, 2013		L		0-1	Auburn	Oct. 30, 2014	W		2-0	Baton Rouge, La.
Sept. 28, 2014		L		1-2	Lexington, Ky.	Sept. 25, 2015	W		3-2 (20T)	Auburn
Nov. 5, 2014		L		1-2	Orange Beach, Ala. ^	Oct. 20, 2016	W		2-1	Baton Rouge, La.
Oct. 23, 2015	W			2-1	Auburn	Oct. 22, 2017		Ţ	0-0 (20T)	Auburn
Oct. 6, 2016	W			2-1	Lexington, Ky.	Sept. 19, 2018		T	0-0 (20T)	Baton Rouge, La.
Sept. 24, 2017	W			3-0	Auburn	Oct. 3, 2019	W		2-0	Auburn
Sept. 19, 2019	W			2-1 (20T)	Lexington, Ky.					
						Lynn Universi	ty (0-1-	-0)		
LaGrange Colle	ege (2	2-0-	-0)			Sept. 28, 1995		L	0-2	Auburn
Sept. 25, 1993	W		•	6-0	Auburn					
Oct. 13, 1993	W			6-0	LaGrange, Ga.	Massachusett	s (1-0-	0)		
•					<i>,</i>	Sept. 22, 2002	W		6-2	Amherst, Mass.
Lipscomb (0-0-	·1)									
Aug. 20, 2017	•		Ţ	2-2	Auburn	Marquette (2:	-1-0)			
· .						Sept. 10, 2000	Ŵ		3-1	Birmingham, Ala.
Louisiana-Lafa	yette	(2-	0-0)		Sept. 14, 2008	W		1-0	Auburn
Sept. 23, 2007	W	-	,	2-0	Auburn	Aug. 27, 2010		L	0-3	Milwaukee, Wis.
• •						I				



Manufaced (0.1	۸۱				Sept. 24, 2010	W			3-1	Auburn
Maryland (0-1	-0)	1	0-1	Stillwater, Okla. *	Oct. 2, 2011	VV	ı		0-2	Starkville, Miss.
Nov. 18, 2011	147	L		•	Oct. 5, 2012	W	L		2-0	Auburn
Aug. 30, 2019	W		4-0	Athens, Ga.	Oct. 23, 2014	W			2-0	Auburn
Mamphia /1 0	۸۱				Oct. 29, 2015	W			3-0	Starkville, Miss.
Memphis (1-0-	•		0.0	0 (1 11:	Oct. 9, 2016	W			3-0 3-0	Auburn
Sept. 5, 2014	W		3-0	Oxford, Miss.	'	VV		т		
// 0.0\					Sept. 29, 2017	147		T	0-0 (20T)	Starkville, Miss.
Mercer (6-0-0)					Sept. 14, 2018	W			3-0	Auburn
Oct. 7, 1996	W		1-0	Auburn	Oct. 10, 2019		L		2-3	Starkville, Miss.
Sept. 9, 1997	W		3-1	Macon, Ga.	M:: /2 /	11				
Oct. 4, 1998	W		3-2	Auburn	Missouri (3-4-	1)			0.1	C I I M
Oct. 11, 1999	W		5-0	Macon, Ga.	Aug. 29, 2008		L		0-1	Columbia, Mo.
Sept. 26, 2000	W		4-0	Auburn	Sept. 11, 2009		L		1-2	Auburn
Sept. 6, 2013	W		3-0	Auburn	Sept. 14, 2012		L	_	0-2	Auburn
					Oct. 20, 2013			I	1-1 (20T)	Columbia, Mo.
Miami (1-1-0)					Oct. 10, 2014	W			3-2	Auburn
Sept. 10, 2004	W		2-1	Miami, Fla.	Sept. 11, 2015		L		1-2	Columbia, Mo.
Sept. 16, 2005		L	1-2	Auburn	Sept. 30, 2016	W			1-0	Auburn
					Oct. 14, 2018	W			1-0	Columbia, Mo.
Middle Tennes	see (2-0-0)								
Sept. 13, 2002	W		5-0	Auburn	Mobile (1-0-1))				
Aug. 26, 2011	W		4-1	Auburn	Sept. 14, 1993			T	2-2 (OT)	Mobile, Ala.
					Sept. 3, 1994	W			2-1	Auburn
Milwaukee (2-	0-0)									
Aug. 29, 2010	W		2-1	Milwaukee, Wis.	New Mexico (1	l-1-1)				
Sept. 14, 2014	W		2-0	Auburn	Sept. 6, 1996		L		2-3	Minneapolis, Minn.
					Sept. 27, 2002	W			2-0	Auburn
Minnesota (1-2	2-0)				Sept. 9, 2005			T	0-0 (20T)	Albuquerque, N.M.
Sept. 7, 1996	•	L	0-2	Minneapolis, Minn.			_			
Sept. 7, 2014	W		3-1	Oxford, Miss.	Nicholls State	(1-0-0)			
Nov. 9, 2018		L	0-2	Auburn *	Aug. 27, 2000	W			8-0	Auburn
	_				N .1 4 10	/A A	- \			
Mississippi Sta	te (1	7-5-2)			North Carolina	a (U-Z-	1)		0.0	
Sept. 24, 1995	W		4-0	Auburn	Sept. 28, 2001		L	_	0-2	Auburn
Sept. 15, 1996		Ţ	1-1 (OT)	Auburn	Sept. 20, 2009			T	0-0 (20T)	Durham, N.C.
Sept. 28, 1997		L	0-1	Starkville, Miss.	Sept. 1, 2017		L		0-5	Durham, N.C.
Sept. 25, 1998	W		2-1 (OT)	Auburn		6	/ 0 :			
Sept. 26, 1999		L	0-1	Starkville, Miss.	North Carolina	a State	(0-	1-0		
Oct. 6, 2000	W		3-0	Auburn	Oct. 27, 1995		L		0-3	Athens, Ga.
Oct. 12, 2001		L	1-2 (20T)	Starkville, Miss.						
Oct. 11, 2002	W		2-0	Auburn	North Dakota	(1-0-0)			
Oct. 17, 2003	W		1-0	Starkville, Miss.	Aug. 27, 2017	W			2-0	Auburn
Oct. 8, 2004	W		3-0	Auburn		_				
Oct. 7, 2005	W		5-0	Starkville, Miss.	Oklahoma Sta	te (1 - 0)-0)			
Oct. 8, 2006	W		6-0	Auburn	Nov. 14, 2003	W			1-0	Tallahassee, Fla.*
Oct. 7, 2007	W		1-0	Starkville, Miss.						
Oct. 5, 2008	W		6-0	Áuburn						
Sept. 25, 2009	W		5-1	Starkville, Miss.						



Old Dominion	(2-0-	.0)				Pittsburgh (1-	.0-1)				
Oct. 29, 1994	W	-,		3-0	Mt. Berry, Ga.	Sept. 23, 2001	• .,		Τ	0-0 (20T)	Pittsburgh, Pa.
Sept. 6, 2015	W			1-0	Auburn	Sept. 9, 2007	W		•	3-0	Auburn
Sept. 22, 2019	•••		Ţ	0-0 (20T)	Norfolk, Va.						
30p.: 22, 2017			·	0 0 (201)	monony ru.	Portland State	e (2-0-	0)			
Ole Miss (11-1	3-3)					Oct. 3, 1999	W	- /		3-2 (OT)	Portland, Ore.
Sept. 22, 1995	W			3-1	Auburn	Sept. 8, 2006	W			3-1	Champaign, III.
Sept. 13, 1996	W			5-0	Auburn	30pi. 0, 2000	••			0 1	champaigh, in.
Sept. 26, 1997	W			1-0	Oxford, Miss.	Rhode Island	(1-1-0	1			
Sept. 27, 1998	W			2-1 (OT)	Auburn	Sept. 20, 2002	(7		1-2	Amherst, Mass.
Sept. 24, 1999	**	ı		1-6	Oxford, Miss.	Sept. 4, 2005	W	_		3-0	Auburn
Oct. 8, 2000		i		0-4	Auburn	30μι. 1 , 2003	**			5 0	Aubuiii
Oct. 14, 2001		ŀ		0-1	Oxford, Miss.	Rice (1-1-0)					
Nov. 9, 2001	W	L		2-1	Baton Rouge, La.	Sept. 28, 2003	W			2-0	Auburn
0ct. 13, 2002	W			3-1	Auburn	Aug. 26, 2005	VV	ı		1-2	Houston, Texas
Oct. 19, 2003	W			2-1	Oxford, Miss.	Aug. 20, 2003		L		1-2	HUUSHUH, HEAUS
Oct. 17, 2003 Oct. 10, 2004	W			2-1 (OT)	Oxioiu, Miss. Auburn	St. Louis (1-0-	۰0۱				
·	VV			0-3			•			2-1	Charlottocuillo Va
Nov. 4, 2004		L			Auburn ^	Sept. 7, 2001	W			Z-1	Charlottesville, Va.
Oct. 9, 2005		L	т	0-1 (20T)	Oxford, Miss.	C+ Marsula /1	۸ ۸۱				
Oct. 6, 2006			T	0-0 (20T)	Auburn	St. Mary's (1-	-			2.0	Hanalulu Hanne
Oct. 5, 2007		L		1-2 (20T)	Oxford, Miss.	Aug. 31, 1997	W			3-2	Honolulu, Hawaii
Oct. 3, 2008		L		1-3	Auburn	Caracterial /11 4	2 21				
Sept. 27, 2009	147	L		2-3 (20T)	Oxford, Miss.	Samford (11-2	-			1.0	Al
Nov. 4, 2009	W			2-1	Orange Beach, Ala. ^	Sept. 26, 2003	W			1-0	Auburn
Sept. 26, 2010	147	L		1-2	Auburn	Sept. 2, 2004	W			3-0	Birmingham, Ala.
Sept. 30, 2011	W			3-2	Oxford, Miss.	Sept. 15, 2006	W			3-1	Auburn
Sept. 30, 2012	W			1-0	Auburn	Sept. 21, 2007	W			3-0	Birmingham, Ala.
Sept. 29, 2013		L	-	0-7	Oxford, Miss.	Sept. 19, 2008	W		_	3-0	Auburn
Oct. 3, 2014			Ţ	2-2 (20T)	Auburn	Aug. 23, 2009			T	0-0 (20T)	Birmingham, Ala.
Oct. 16, 2015		L	_	0-2	Oxford, Miss.	Sept. 17, 2010	W			2-0	Auburn
Oct. 19, 2017			ı	2-2 (20T)	Oxford, Miss.	Sept. 9, 2011	W			4-2	Birmingham, Ala.
Sept. 23, 2018		L		2-3	Auburn	Aug. 31, 2012	W			2-0	Auburn
Sept. 29, 2019		L		0-1 (OT)	Oxford, Miss.	Aug. 30, 2013		L		0-1	Birmingham, Ala.
						Sept. 12, 2014		L		1-2	Auburn
Oral Roberts (1	1-0-0)				Sept. 4, 2015	W			2-0	Auburn
Sept. 23, 1994	W			2-0	Fayetteville, Ark.	Aug. 28, 2016	W			4-3	Birmingham, Ala.
						Aug. 16, 2018	W			4-0	Birmingham, Ala.
Oregon (0-1-0)					Sept. 15, 2019			T	3-3 (20T)	Auburn
Oct. 1, 1999		L		0-4	Eugene, Ore.						
						South Alabam	ıa (13-	1-0)		
Pepperdine (0-	-2-0)					Sept. 17, 1994	W			4-2 (OT)	Panama City, Fla.
Sept. 12, 2003		L		0-4	Las Vegas, Nevada	Oct. 19, 1994		L		0-1	Mobile, Ala.
Sept. 24, 2012		L		1-2	Malibu, Calif.	Sept. 2, 1995	W			3-0	Auburn
						Nov. 3, 1996	W			2-0	Mobile, Ala.
Piedmont Colle	ege (1-0-	-0)			Oct. 9, 1997	W			4-0	Auburn
Oct. 17, 1993	W		•	6-1	Demorest, Ga.	Oct. 21, 1998	W			4-0	Auburn
						Sept. 15, 1999	W			7-2	Mobile, Ala.
						Oct. 27, 2000	W			1-0	Auburn



Cont 15 2002	W		4-0	Auburn	Cautharn Mica	/1 1 (11		
Sept. 15, 2002 Aug. 30, 2009	W		3-0	Auburn Auburn	Southern Miss	•	וי	/ 0	Ah
•	W		2-1	Auburn	Sept. 22, 2013	W		6-0	
Sept. 13, 2015					Sept. 13, 2019		L	0-2	Auburn
Aug. 21, 2016	W		1-0 (20T)	Mobile, Ala.	C11 C1 /	·			
Nov. 12, 2016	W		4-0	Auburn *	Southern Cal (U-3-U)	١.	0.7 (07)	
Aug. 18, 2017	W		3-0	Auburn	Sept. 10, 2010		L	0-1 (OT)	=
Caralla Carallana	// 1	2 4\			Sept. 4, 2016		L	0-2	
South Carolina		3-4)			Nov. 25, 2016		L	0-1	Los Angeles, Calif. *
Oct. 22, 1995	W		2-1	Columbia, S.C.		1			
Oct. 27, 1996			T 1-1 (OT)	Auburn	Spring Hill (2-	0-0)			
Sept. 20, 1998		L	1-5	Auburn	Sept. 11, 1993	W		4-0	
Oct. 20, 1999		L	0-1	Auburn	Oct. 24, 1993	W		2-0	Mobile, Ala.
Oct. 20, 2000	W		3-2 (OT)	Columbia, S.C.					
Oct. 25, 2002			T 1-1 (20T)	Auburn	Stanford (0-2-	0)			
Oct. 3, 2003			T 0-0 (20T)	Columbia, S.C.	Sept. 5, 2008	-	L	0-3	Athens, Ga.
Sept. 24, 2004	W		1-0	Auburn	Nov. 17, 2017		L	0-2	Palo Alto, Calif *
Sept. 23, 2005	W		1-0	Columbia, S.C.	·				,
Sept. 24, 2006		L	0-1	Auburn	Stetson (1-0-0)			
Oct. 25, 2007		L	0-1	Columbia, S.C.	Sept. 18, 1994	W		5-1	Panama City, Fla.
Oct. 19, 2008	W		2-0	Auburn					
Oct. 9, 2009		L	0-1 (OT)	Columbia, S.C.	Syracuse (1-0-	.0)			
Oct. 8, 2010		Ī	1-3	Auburn	Sept. 5, 2019	W		2-0	Auburn
Oct. 9, 2011		Ī	1-3	Columbia, S.C.	30pi. 3, 2017			2 0	71050111
Sept. 28, 2012	W		4-2	Auburn	Tennessee (10	-11-4)			
Sept. 27, 2013		Ι	1-2	Columbia, S.C.	Sept. 12, 1997	,	ı	2-3	Auburn
Sept. 21, 2014		Ī	2-1 (OT)	Auburn	Sept. 10, 1999		Ī	1-5	
Oct. 8, 2015		Ī	0-2	Columbia, S.C.	Oct. 5, 2001	W	_	2-1	,
Nov. 4, 2015		-		Orange Beach, Ala.	Oct. 4, 2002	**	ı	2-4	
Sept. 18, 2016		ı	0-1	Auburn	Oct. 22, 2004	W	_	2-1	,
Sept. 28, 2018		Ī	0-3	Columbia, S.C.	Oct. 21, 2005	VV	ı	0-1	Knoxville, Tenn.
Oct. 31, 2019		ı	0-2	Auburn	Nov. 6, 2005		L	0-1	Orange Beach, Ala. ^
00. 01, 2017		L	0 2	Aubulli	•	W	L		•
South Florida (1_2_	٥١			Oct. 22, 2006	VV		2-1 (20T)	
Nov. 12, 2010	1-2-	٠ _,	1-3	Tallahassee, Fla. *	Nov. 1, 2006		L	2-5	,
•	W	L	2-1	·	Oct. 28, 2007	14/	L	0-3	,
Aug. 19, 2018	VV			Auburn	Oct. 26, 2008	W		2-1 (20T)	
Aug. 22, 2019		L	1-2	Tampa, Fla.	Nov. 5, 2008	14/	L	1-2	,
CMII /O 1 O\					Oct. 22, 2009	W		3-1	Knoxville, Tenn.
SMU (0-1-0)			1.0	A 1	Oct. 21, 2010		L	0-1	Auburn
Sept. 22, 1996		L	1-2	Auburn	Oct. 23, 2011		L	0-2	•
C	• _ •		/1 0 0\		Nov. 4, 2011	W		2-0	•
Southeastern L		lana			0ct. 7, 2012		L	0-1	Auburn
Nov. 14, 2015	W		1-0	Auburn *	Oct. 31, 2012			T 0-0	,
C .1	c	/= 4	2 01		0ct. 18, 2013			T 1-1 (20T)	•
Southeast Mo.		e (I -(•	_	Oct. 5, 2014			T 0-0 (20T)	
Sept. 5, 2003	W		2-0	Auburn	Sept. 20, 2015	W		3-1	Knoxville, Tenn.
					Oct. 27, 2016	W		3-1	Auburn
					Nov. 2, 2016	W		3-1	Orange Beach, Ala. ^
					Sept. 21, 2017			T 1-1	Knoxville, Tenn.



Sept. 26, 2019	W			1-0	Auburn	Sept. 22, 2000	W			2-0	Birmingham, Ala.
36pt. 20, 2017	VV			1 0	Aubulii	Sept. 8, 2002	W			3-0	Auburn
Tennessee Tech	11-0	1-01				Aug. 29, 2003	W			3-0	Birmingham, Ala.
Aug. 20, 2010	W	,-0,		4-0	Auburn	Aug. 29, 2004	W			3-1	Auburn
Aug. 20, 2010	VV			4-0	AUDUIII	Aug. 24, 2008	W			1-0	Auburn
Toyas (2 2 2)						Aug. 24, 2006 Aug. 28, 2015	W			4-0	Auburn
Texas (2-2-2)			т ,)) (NT\	٨ه	· ,					
Oct. 7, 1994	14/		T :	2-2 (OT)	Auburn	Aug. 24, 2018	W			6-0	Auburn
Sept. 15, 1995	W		T (2-1	Austin, Texas	IIC I	۸۱				
Sept. 20, 1996			T :	3-3 (OT)	Auburn	UC Irvine (2-1-	-0)			0.1	1 · C !·(
Oct. 5, 1997		L		0-4	Auburn	Aug. 26, 2012		L		0-1	Irvine, Calif.
Aug. 28, 2005		L		0-2	Austin, Texas	Aug. 29, 2014	W			3-0	Auburn
Aug. 25, 2006	W			1-0	Auburn	Aug. 23, 2015	W			1-0	Irvine, Calif.
Taxaa A 0 AA / 2	7 (1)					UCana /1 0 0\					
Texas A&M (3-	/-0)			0.0	C II	UConn (1-0-0)				4.1	C · · · · · · · · · · · · · · · · · · ·
Sept. 23, 2012		L		0-2	College Station, Texas	Nov. 18, 2016	W			4-1	Gainesville, Fla. *
Nov. 2, 2012	W			2-0	Orange Beach, Ala. ^						
Oct. 4, 2013		L		1-3	Auburn	UNLV (1-0-0)					
Nov. 6, 2013		L		0-1	Orange Beach, Ala. ^	Sept. 14, 2003	W			4-0	Las Vegas, Nev.
Oct. 17, 2014		L		1-3	College Station, Texas				_		
Oct. 11, 2015	W			2-0	Auburn	UT-Chattanoog	ya (1-	-0-0)		
Oct. 23, 2016		L		1-2	College Station, Texas	Sept. 2, 2001	W			6-0	Auburn
Sept. 15, 2017	W			1-0	Auburn						
Oct. 4, 2018		L		2-4	College Station, Texas	Utah State (1-0	0-0)				
Oct. 13, 2019		L		0-1	Auburn	Nov. 12, 2011	Ŵ			2-1	Auburn*
T (1 · · ·	/1 0	. 01				UTED /1 A A\					
Texas Christian	•	-0)				UTEP (1-0-0)				4.0	D
Texas Christian Sept. 17, 1995	(1-0 W	-0)		4-0	Austin, Texas	UTEP (1-0-0) Sept. 8, 2000	W			4-2	Birmingham, Ala.
Sept. 17, 1995	W	-0)		4-0	Austin, Texas	Sept. 8, 2000				4-2	Birmingham, Ala.
Sept. 17, 1995 Texas State (1-	0-0))-0)			·	Sept. 8, 2000 Vanderbilt (10		ı			
Sept. 17, 1995	W)-0)		4-0 4-0	Austin, Texas San Marcos, Texas	Sept. 8, 2000 Vanderbilt (10 Sept. 18, 1993		L		1-4	Nashville, Tenn.
Sept. 17, 1995 Texas State (1- Sept. 3, 1999	0-0) W)-0)			·	Sept. 8, 2000 Vanderbilt (10 Sept. 18, 1993 Sept. 4, 1994		L		1-4 0-5	Nashville, Tenn. Auburn
Sept. 17, 1995 Texas State (1-Sept. 3, 1999 Texas Tech (3-1	0-0) W)-0)		4-0	San Marcos, Texas	Sept. 8, 2000 Vanderbilt (10 Sept. 18, 1993 Sept. 4, 1994 Nov. 7, 1994	-8-4)	L L		1-4 0-5 0-4	Nashville, Tenn. Auburn Fayetteville, Ark.
Sept. 17, 1995 Texas State (1-Sept. 3, 1999 Texas Tech (3-1Sept. 13, 2009	0-0) W)-0)		4-0 3-2	San Marcos, Texas Auburn	Sept. 8, 2000 Vanderbilt (10) Sept. 18, 1993 Sept. 4, 1994 Nov. 7, 1994 Sept. 27, 1996		L L		1-4 0-5 0-4 2-1	Nashville, Tenn. Auburn Fayetteville, Ark. Nashville, Tenn.
Sept. 17, 1995 Texas State (1-Sept. 3, 1999 Texas Tech (3-1Sept. 13, 2009 Sept. 8, 2012	0-0) W) -0)		4-0 3-2 2-1	San Marcos, Texas Auburn Auburn	Sept. 8, 2000 Vanderbilt (10 Sept. 18, 1993 Sept. 4, 1994 Nov. 7, 1994 Sept. 27, 1996 Sept. 11, 1998	-8-4)			1-4 0-5 0-4 2-1 0-6	Nashville, Tenn. Auburn Fayetteville, Ark. Nashville, Tenn. Nashville, Tenn.
Sept. 17, 1995 Texas State (1-Sept. 3, 1999 Texas Tech (3-1Sept. 13, 2009 Sept. 8, 2012 Nov. 21, 2014	0-0) W) -0)		4-0 3-2 2-1 1-2	San Marcos, Texas Auburn Auburn Gainesville, Fla. *	Sept. 8, 2000 Vanderbilt (10 Sept. 18, 1993 Sept. 4, 1994 Nov. 7, 1994 Sept. 27, 1996 Sept. 11, 1998 Sept. 29, 2000	-8-4) W	L L L		1-4 0-5 0-4 2-1 0-6 2-3 (OT)	Nashville, Tenn. Auburn Fayetteville, Ark. Nashville, Tenn. Nashville, Tenn. Auburn
Sept. 17, 1995 Texas State (1-Sept. 3, 1999 Texas Tech (3-1Sept. 13, 2009 Sept. 8, 2012	0-0) W) -0)	;	4-0 3-2 2-1	San Marcos, Texas Auburn Auburn	Sept. 8, 2000 Vanderbilt (10 Sept. 18, 1993 Sept. 4, 1994 Nov. 7, 1994 Sept. 27, 1996 Sept. 11, 1998 Sept. 29, 2000 Oct. 26, 2001	- 8-4) W W	L L L		1-4 0-5 0-4 2-1 0-6 2-3 (OT) 2-1	Nashville, Tenn. Auburn Fayetteville, Ark. Nashville, Tenn. Nashville, Tenn. Auburn
Texas State (1-Sept. 3, 1999 Texas Tech (3-1Sept. 13, 2009 Sept. 8, 2012 Nov. 21, 2014 Nov. 20, 2015	0-0) W	L		4-0 3-2 2-1 1-2	San Marcos, Texas Auburn Auburn Gainesville, Fla. *	Sept. 8, 2000 Vanderbilt (10 Sept. 18, 1993 Sept. 4, 1994 Nov. 7, 1994 Sept. 27, 1996 Sept. 11, 1998 Sept. 29, 2000 Oct. 26, 2001 Oct. 10, 2003	-8-4) W	 	T	1-4 0-5 0-4 2-1 0-6 2-3 (OT) 2-1 3-2	Nashville, Tenn. Auburn Fayetteville, Ark. Nashville, Tenn. Nashville, Tenn. Auburn Nashville, Tenn.
Sept. 17, 1995 Texas State (1-Sept. 3, 1999 Texas Tech (3-1Sept. 13, 2009 Sept. 8, 2012 Nov. 21, 2014 Nov. 20, 2015 Troy (4-0-0)	0-0) W I-0) W W	L		4-0 3-2 2-1 1-2 3-2 (OT)	San Marcos, Texas Auburn Auburn Gainesville, Fla. * Tallahassee, Fla. *	Sept. 8, 2000 Vanderbilt (10) Sept. 18, 1993 Sept. 4, 1994 Nov. 7, 1994 Sept. 27, 1996 Sept. 11, 1998 Sept. 29, 2000 Oct. 26, 2001 Oct. 10, 2003 Oct. 1, 2004	- 8-4) W W		Ī	1-4 0-5 0-4 2-1 0-6 2-3 (OT) 2-1 3-2 1-1 (2OT)	Nashville, Tenn. Auburn Fayetteville, Ark. Nashville, Tenn. Nashville, Tenn. Auburn Nashville, Tenn.
Texas State (1-Sept. 3, 1999 Texas Tech (3-1Sept. 13, 2009 Sept. 8, 2012 Nov. 21, 2014 Nov. 20, 2015 Troy (4-0-0) Sept. 23, 1997	W 0-0) W I-0) W W	L		4-0 3-2 2-1 1-2 3-2 (OT) 5-1	San Marcos, Texas Auburn Auburn Gainesville, Fla. * Tallahassee, Fla. *	Sept. 8, 2000 Vanderbilt (10 Sept. 18, 1993 Sept. 4, 1994 Nov. 7, 1994 Sept. 27, 1996 Sept. 11, 1998 Sept. 29, 2000 Oct. 26, 2001 Oct. 10, 2003 Oct. 1, 2004 Sept. 30, 2005	- 8-4) W W		Ī	1-4 0-5 0-4 2-1 0-6 2-3 (OT) 2-1 3-2 1-1 (2OT) 0-1	Nashville, Tenn. Auburn Fayetteville, Ark. Nashville, Tenn. Nashville, Tenn. Auburn Nashville, Tenn. Auburn
Sept. 17, 1995 Texas State (1-Sept. 3, 1999 Texas Tech (3-1Sept. 13, 2009 Sept. 8, 2012 Nov. 21, 2014 Nov. 20, 2015 Troy (4-0-0) Sept. 23, 1997 Sept. 7, 2007	W 0-0) W I-0) W W	L		4-0 3-2 2-1 1-2 3-2 (OT) 5-1 1-0	San Marcos, Texas Auburn Auburn Gainesville, Fla. * Tallahassee, Fla. * Troy, Ala. Auburn	Sept. 8, 2000 Vanderbilt (10 Sept. 18, 1993 Sept. 4, 1994 Nov. 7, 1994 Sept. 27, 1996 Sept. 11, 1998 Sept. 29, 2000 Oct. 26, 2001 Oct. 10, 2003 Oct. 1, 2004 Sept. 30, 2005 Oct. 1, 2006	- 8-4) W W W		T T	1-4 0-5 0-4 2-1 0-6 2-3 (OT) 2-1 3-2 1-1 (2OT) 0-1 0-0 (2OT)	Nashville, Tenn. Auburn Fayetteville, Ark. Nashville, Tenn. Auburn Nashville, Tenn. Auburn Nashville, Tenn. Auburn Nashville, Tenn. Auburn
Sept. 17, 1995 Texas State (1-Sept. 3, 1999 Texas Tech (3-1Sept. 13, 2009 Sept. 8, 2012 Nov. 21, 2014 Nov. 20, 2015 Troy (4-0-0) Sept. 23, 1997 Sept. 7, 2007 Sept. 8, 2013	W 0-0) W W W W W	L		4-0 3-2 2-1 1-2 3-2 (OT) 5-1 1-0 3-0	San Marcos, Texas Auburn Auburn Gainesville, Fla. * Tallahassee, Fla. * Troy, Ala. Auburn Auburn	Sept. 8, 2000 Vanderbilt (10) Sept. 18, 1993 Sept. 4, 1994 Nov. 7, 1994 Sept. 27, 1996 Sept. 11, 1998 Sept. 29, 2000 Oct. 26, 2001 Oct. 10, 2003 Oct. 1, 2004 Sept. 30, 2005 Oct. 1, 2006 Sept. 30, 2007	- 8-4) W W W		T	1-4 0-5 0-4 2-1 0-6 2-3 (OT) 2-1 3-2 1-1 (2OT) 0-1 0-0 (2OT) 2-1	Nashville, Tenn. Auburn Fayetteville, Ark. Nashville, Tenn. Auburn Nashville, Tenn. Auburn Nashville, Tenn. Auburn Nashville, Tenn. Auburn Nashville, Tenn.
Sept. 17, 1995 Texas State (1-Sept. 3, 1999 Texas Tech (3-1Sept. 13, 2009 Sept. 8, 2012 Nov. 21, 2014 Nov. 20, 2015 Troy (4-0-0) Sept. 23, 1997 Sept. 7, 2007	W 0-0) W I-0) W W	L		4-0 3-2 2-1 1-2 3-2 (OT) 5-1 1-0	San Marcos, Texas Auburn Auburn Gainesville, Fla. * Tallahassee, Fla. * Troy, Ala. Auburn	Sept. 8, 2000 Vanderbilt (10 Sept. 18, 1993 Sept. 4, 1994 Nov. 7, 1994 Sept. 27, 1996 Sept. 11, 1998 Sept. 29, 2000 Oct. 26, 2001 Oct. 10, 2003 Oct. 1, 2004 Sept. 30, 2005 Oct. 1, 2006 Sept. 30, 2007 Sept. 28, 2008	-8-4) W W W		Ī	1-4 0-5 0-4 2-1 0-6 2-3 (OT) 2-1 3-2 1-1 (2OT) 0-1 0-0 (2OT) 2-1 3-2	Nashville, Tenn. Auburn Fayetteville, Ark. Nashville, Tenn. Auburn
Texas State (1-Sept. 3, 1999 Texas Tech (3-1Sept. 13, 2009 Sept. 8, 2012 Nov. 21, 2014 Nov. 20, 2015 Troy (4-0-0) Sept. 23, 1997 Sept. 7, 2007 Sept. 8, 2013 Sept. 8, 2019	W 0-0) W W W W W	L		4-0 3-2 2-1 1-2 3-2 (OT) 5-1 1-0 3-0	San Marcos, Texas Auburn Auburn Gainesville, Fla. * Tallahassee, Fla. * Troy, Ala. Auburn Auburn	Sept. 8, 2000 Vanderbilt (10 Sept. 18, 1993 Sept. 4, 1994 Nov. 7, 1994 Sept. 27, 1996 Sept. 11, 1998 Sept. 29, 2000 Oct. 26, 2001 Oct. 10, 2003 Oct. 1, 2004 Sept. 30, 2005 Oct. 1, 2006 Sept. 30, 2007 Sept. 28, 2008 Oct. 16, 2009	- 8-4) W W W		T T	1-4 0-5 0-4 2-1 0-6 2-3 (OT) 2-1 3-2 1-1 (2OT) 0-1 0-0 (2OT) 2-1 3-2 3-0	Nashville, Tenn. Auburn Fayetteville, Ark. Nashville, Tenn. Auburn
Texas State (1-Sept. 3, 1999 Texas Tech (3-1Sept. 13, 2009 Sept. 8, 2012 Nov. 21, 2014 Nov. 20, 2015 Troy (4-0-0) Sept. 23, 1997 Sept. 7, 2007 Sept. 8, 2013 Sept. 8, 2019 UAB (7-4-0)	W 0-0) W W W W W	L		4-0 3-2 2-1 1-2 3-2 (OT) 5-1 1-0 3-0 3-0	San Marcos, Texas Auburn Auburn Gainesville, Fla. * Tallahassee, Fla. * Troy, Ala. Auburn Auburn Auburn	Sept. 8, 2000 Vanderbilt (10) Sept. 18, 1993 Sept. 4, 1994 Nov. 7, 1994 Sept. 27, 1996 Sept. 27, 2000 Oct. 26, 2001 Oct. 10, 2003 Oct. 1, 2004 Sept. 30, 2005 Oct. 1, 2006 Sept. 30, 2007 Sept. 28, 2008 Oct. 16, 2009 Oct. 15, 2010	-8-4) W W W W W		T T	1-4 0-5 0-4 2-1 0-6 2-3 (OT) 2-1 3-2 1-1 (2OT) 0-1 0-0 (2OT) 2-1 3-2 3-0 1-1 (2OT)	Nashville, Tenn. Auburn Fayetteville, Ark. Nashville, Tenn. Auburn
Texas State (1-Sept. 3, 1999 Texas Tech (3-1Sept. 13, 2009 Sept. 8, 2012 Nov. 21, 2014 Nov. 20, 2015 Troy (4-0-0) Sept. 23, 1997 Sept. 7, 2007 Sept. 8, 2013 Sept. 8, 2019 UAB (7-4-0) Oct. 10, 1996	W 0-0) W W W W W	L		3-2 2-1 1-2 3-2 (OT) 5-1 1-0 3-0 3-0	San Marcos, Texas Auburn Auburn Gainesville, Fla. * Tallahassee, Fla. * Troy, Ala. Auburn Auburn Auburn Auburn	Sept. 8, 2000 Vanderbilt (10 Sept. 18, 1993 Sept. 4, 1994 Nov. 7, 1994 Sept. 27, 1996 Sept. 11, 1998 Sept. 29, 2000 Oct. 26, 2001 Oct. 10, 2003 Oct. 1, 2004 Sept. 30, 2005 Oct. 1, 2006 Sept. 30, 2007 Sept. 28, 2008 Oct. 16, 2009 Oct. 15, 2010 Sept. 25, 2011	-8-4) W W W W W W		T T	1-4 0-5 0-4 2-1 0-6 2-3 (OT) 2-1 3-2 1-1 (2OT) 0-0 (2OT) 2-1 3-2 3-0 1-1 (2OT) 3-0	Nashville, Tenn. Auburn Fayetteville, Ark. Nashville, Tenn. Auburn
Texas State (1-Sept. 3, 1999 Texas Tech (3-1Sept. 13, 2009 Sept. 8, 2012 Nov. 21, 2014 Nov. 20, 2015 Troy (4-0-0) Sept. 23, 1997 Sept. 7, 2007 Sept. 8, 2013 Sept. 8, 2019 UAB (7-4-0)	W 0-0) W W W W W	L L		3-2 2-1 1-2 3-2 (OT) 5-1 1-0 3-0 3-0	San Marcos, Texas Auburn Auburn Gainesville, Fla. * Tallahassee, Fla. * Troy, Ala. Auburn Auburn Auburn	Sept. 8, 2000 Vanderbilt (10 Sept. 18, 1993 Sept. 4, 1994 Nov. 7, 1994 Sept. 27, 1996 Sept. 11, 1998 Sept. 29, 2000 Oct. 26, 2001 Oct. 10, 2003 Oct. 1, 2004 Sept. 30, 2005 Oct. 1, 2006 Sept. 30, 2007 Sept. 28, 2008 Oct. 16, 2009 Oct. 15, 2010 Sept. 25, 2011 Oct. 19, 2012	-8-4) W W W W W W W		T T	1-4 0-5 0-4 2-1 0-6 2-3 (OT) 2-1 3-2 1-1 (2OT) 0-1 0-0 (2OT) 2-1 3-2 3-0 1-1 (2OT) 3-0 4-1	Nashville, Tenn. Auburn Fayetteville, Ark. Nashville, Tenn. Auburn
Texas State (1-Sept. 3, 1999 Texas Tech (3-1Sept. 13, 2009 Sept. 8, 2012 Nov. 21, 2014 Nov. 20, 2015 Troy (4-0-0) Sept. 23, 1997 Sept. 7, 2007 Sept. 8, 2013 Sept. 8, 2019 UAB (7-4-0) Oct. 10, 1996	W 0-0) W W W W W	L L L		3-2 2-1 1-2 3-2 (OT) 5-1 1-0 3-0 3-0	San Marcos, Texas Auburn Auburn Gainesville, Fla. * Tallahassee, Fla. * Troy, Ala. Auburn Auburn Auburn Auburn	Sept. 8, 2000 Vanderbilt (10 Sept. 18, 1993 Sept. 4, 1994 Nov. 7, 1994 Sept. 27, 1996 Sept. 11, 1998 Sept. 29, 2000 Oct. 26, 2001 Oct. 10, 2003 Oct. 1, 2004 Sept. 30, 2005 Oct. 1, 2006 Sept. 30, 2007 Sept. 28, 2008 Oct. 16, 2009 Oct. 15, 2010 Sept. 25, 2011	-8-4) W W W W W W		T T	1-4 0-5 0-4 2-1 0-6 2-3 (OT) 2-1 3-2 1-1 (2OT) 0-1 0-0 (2OT) 2-1 3-2 3-0 1-1 (2OT) 3-0 4-1 2-1	Nashville, Tenn. Auburn Fayetteville, Ark. Nashville, Tenn. Auburn
Texas State (1-Sept. 3, 1999 Texas Tech (3-1Sept. 13, 2009 Sept. 8, 2012 Nov. 21, 2014 Nov. 20, 2015 Troy (4-0-0) Sept. 23, 1997 Sept. 7, 2007 Sept. 8, 2013 Sept. 8, 2019 UAB (7-4-0) Oct. 10, 1996 Oct. 24, 1997	W 0-0) W W W W W	L L L L		3-2 2-1 1-2 3-2 (OT) 5-1 1-0 3-0 3-0	San Marcos, Texas Auburn Auburn Gainesville, Fla. * Tallahassee, Fla. * Troy, Ala. Auburn Auburn Auburn Auburn Auburn	Sept. 8, 2000 Vanderbilt (10 Sept. 18, 1993 Sept. 4, 1994 Nov. 7, 1994 Sept. 27, 1996 Sept. 11, 1998 Sept. 29, 2000 Oct. 26, 2001 Oct. 10, 2003 Oct. 1, 2004 Sept. 30, 2005 Oct. 1, 2006 Sept. 30, 2007 Sept. 28, 2008 Oct. 16, 2009 Oct. 15, 2010 Sept. 25, 2011 Oct. 19, 2012	-8-4) W W W W W W W		T T	1-4 0-5 0-4 2-1 0-6 2-3 (OT) 2-1 3-2 1-1 (2OT) 0-1 0-0 (2OT) 2-1 3-2 3-0 1-1 (2OT) 3-0 4-1	Nashville, Tenn. Auburn Fayetteville, Ark. Nashville, Tenn. Auburn



Sept. 9, 2016 Oct. 26, 2017 Oct. 18, 2018	W L L	2-1 1-2 0-3	Auburn Nashville, Tenn. Auburn
Virginia (1-0- Sept. 9, 2001 Sept. 7, 2008	1) W	1-0 1-1 (20T)	Charlottesville, Va. Athens, Ga.
Virginia Tech (Sept. 1, 2019	(0-1-0) L	1-3	Athens, Ga.
Wake Forest (Sept. 11, 1994 Oct. 3, 1997 Aug. 19, 2011	1-2-0) W L L	3-1 0-2 1-4	Winston-Salem, N.C. Auburn Auburn
Washington (1 Nov. 14, 2004 Nov. 9, 2012	I -1-0) W	0-1 2-1	Auburn * Seattle, Wash. *
West Florida (0ct. 3, 1993	1-0-1) W	5-0 2-2 OT	Auburn Pensacola, Fla.
West Virginia Sept. 21, 2001 Aug. 30, 2002	(1-1-0) W	1-2 (OT) 2-0	Morgantown, W.V. Auburn
Western Carol Sept. 5, 2010	ina (1-0-0) W	3-0	Auburn
William & Ma Sept. 5, 2004 Sept. 3, 2006 Sept. 2, 2012	ry (2-1-0) W W	2-1 2-1 (20T) 0-2	Williamsburg, Va. Auburn Auburn
Wright State (Sept. 4, 2011	1-0-0) W	1-0	Auburn
Wofford (1-0- 0ct. 1, 1995	0) W	5-0	Auburn
Wyoming (2-0 Sept. 7, 1997 Sept. 6, 1998	W W	7-0 2-0	Auburn Laramie, Wy.
^ - SEC Tournament			

^{^ -} SEC Tournament

^{* -} NCAA Tournament



ALL-TIME SERIES RESULTS BY CONFERENCE

SEC (141-126-32)	SEC	(14)	1-12	6-32)
------------------	-----	------	------	-------

Home: 78-41-12 /	'/ Away:	49-66-17	//	/ Neutral: 12-20-3	3
------------------	----------	----------	----	--------------------	---

	/	., , ,		
<u>Opponent</u>	Overall	Home	Away	Neutral
Alabama	18-8-2	9-2-1	8-5-1	1-1-0
Arkansas	15-10-2	10-3-0	5-5-2	0-2-0
Florida	9-18-2	5-4-1	2-9-0	2-5-1
Georgia	9-11-3	3-5-2	5-4-1	1-2-0
Kentucky	12-11-3	6-3-1	5-5-2	1-3-0
LSU	18-8-3	10-1-1	6-5-1	2-2-1
Mississippi State	17-5-2	12-0-1	5-5-1	0-0-0
Missouri	3-4-1	2-2-0	1-2-1	0-0-0
Ole Miss	11-13-3	6-5-2	3-8-1	2-0-0
South Carolina	6-13-4	3-7-2	3-6-1	0-0-1
Tennessee	10-11-4	6-3-1	2-5-2	2-3-1
Texas A&M	3-7-0	2-2-0	0-4-0	1-1-0
Vanderbilt	10-8-4	6-4-0	4-3-4	0-1-0

American (5-8-0)

Home: 2-2-0 /	//	' Away: 0-3-0	//	′ Neutral	: 3-3-0
---------------	----	---------------	----	-----------	---------

//	, ,,			
<u>Opponent</u>	Overall	Home	Away	Neutral
Central Florida	1-4-0	0-1-0	0-1-0	1-2-0
Cincinnati	1-0-0	1-0-0	0-0-0	0-0-0
UConn	1-0-0	0-0-0	0-0-0	1-0-0
Houston	0-1-0	0-0-0	0-1-0	0-0-0
Memphis	1-0-0	0-0-0	0-0-0	1-0-0
South Florida	1-2-0	1-0-0	0-1-0	0-1-0
SMU	0-1-0	0-1-0	0-0-0	0-0-0

Atlantic 10 (3-2-1)

Home: 1-0-1 /	//	′ Away: 1-0-0 /	$^{\prime}/$	' Neutra	 :	1-2-0
---------------	----	-----------------	--------------	----------	------------	-------

Opponent	Overall	Home	Away	Neutral	
Dayton	0-1-1	0-0-1	0-0-0	0-1-0	
George Washinton	1-0-0	1-0-0	0-0-0	0-0-0	
Massachusetts	1-0-0	0-0-0	1-0-0	0-0-0	
Rhode Island	1-1-0	1-0-0	0-0-0	0-1-0	
St. Louis	1-0-0	0-0-0	0-0-0	1-0-0	

ACC (9-26-4)

Home: 5-11-1 // Away: 3-11-1 // Neutral: 1-4-2

	-1 /	/		
<u>Opponent</u>	Overall	Home	Away	Neutral
Clemson	1-7-1	1-3-1	0-4-0	0-0-0
Duke	1-2-0	1-0-0	0-2-0	0-0-0
Florida State	2-10-0	1-4-0	0-5-0	1-1-0
Miami	1-1-0	0-1-0	1-0-0	0-0-0
North Carolina	0-2-1	0-1-0	0-0-0	0-1-1
North Carolina State	0-1-0	0-0-0	0-0-0	0-1-0
Pittsburgh	1-0-1	1-0-0	0-0-1	0-0-0
Syracuse	1-0-0	1-0-0	0-0-0	0-0-0

Virginia	1-0-1	0-0-0	1-0-0	0-0-1
Virginia Tech	0-1-0	0-0-0	0-0-0	0-1-0
Wake Forest	1-2-0	0-2-0	1-0-0	0-0-0

Atlantic Sun (6-0-1)

Home: 3-0-1 // A	lway: 2-0-0 // N	eutral: 1-0-0		
<u>Opponent</u>	Overall	Home	Away	Neutral
FGCU	1-0-0	0-0-0	1-0-0	0-0-0
Kennesaw St.	4-0-0	3-0-0	1-0-0	0-0-0
Lipscomb	0-0-1	0-0-1	0-0-0	0-0-0
Stetson	1-0-0	0-0-0	0-0-0	1-0-0

Big 10 (3-5-0) Home: 1-1-0 // Away: 0-2-0 // Neutral: 2-2-0

потте: 1-1-0 / / <i>1</i>	4Way: U-Z-U // N	euirai: Z-Z-U		
<u>Opponent</u>	Overall	Home	Away	Neutral
Illinois	1-1-0	1-0-0	0-1-0	0-0-0
Indiana	0-1-0	0-0-0	0-0-0	0-1-0

 Indiana
 0-1-0
 0-0-0
 0-0-0
 0-1-0

 Maryland
 1-1-0
 0-0-0
 0-0-0
 1-1-0

 Minnesota
 1-2-0
 0-1-0
 0-1-0
 1-0-0

Big 12 (9-7-3)

Home: 5-3-2 // Av	/ay: 1-3-0 // N	eutral: 3-1-1		
<u>Opponent</u>	Overall	Home	Away	Neutral
Baylor	1-0-0	1-0-0	0-0-0	0-0-0
Iowa State	0-1-0	0-1-0	0-0-0	0-0-0
Kansas	0-2-1	0-1-0	0-1-0	0-0-1
Oklahoma State	1-0-0	0-0-0	0-0-0	1-0-0
Texas	2-2-2	1-1-2	1-1-0	0-0-0
TCU	1-0-0	0-0-0	0-0-0	1-0-0
Texas Tech	3-1-0	2-0-0	0-0-0	1-1-0
West Virginia	1-1-0	1-0-0	0-1-0	0-0-0

Big East (3-1-0)

Home: 1-0-0 //	Away: 1-1-0 // N	eutral: 1-0-0		
<u>Opponent</u>	Overall	Home	Away	Neutral
Denver	1-0-0	0-0-0	1-0-0	0-0-0
Marquette	2-1-0	1-0-0	0-1-0	1-0-0

Big Sky (4-0-0)

Home: 1-0-0 // Away: 1-0-0 // Neutral: 2-0-0						
<u>Opponent</u>	Overall	Home	Away	Neutral		
Cal State Sacramento	1-0-0	0-0-0	0-0-0	1-0-0		
North Dakota	1-0-0	1-0-0	0-0-0	0-0-0		
Portland State	2-0-0	0-0-0	1-0-0	1-0-0		



ALL-TIME SERIES RESULTS BY CONFERENCE

Big South (2-0-0)

Home: 2-0-0	// Aw	ay: 0-0-0	// No	eutral: 0-0	-0
-------------	-------	-----------	-------	-------------	----

<u>Opponent</u>	Overall	Home	Away	Neutral
High Point	2-0-0	2-0-0	0-0-0	0-0-0

Big West (7-3-0)

Home: 2-2-0 // Away: 4-1-0 // Neutral: 1-0-0					
Overall	Home	Away	Neutral		
3-1-0	1-1-0	1-0-0	1-0-0		
2-1-0	0-1-0	2-0-0	0-0-0		
2-1-0	1-0-0	1-1-0	0-0-0		
	Overall 3-1-0 2-1-0	Overall Home 3-1-0 1-1-0 2-1-0 0-1-0	Overall Home Away 3-1-0 1-1-0 1-0-0 2-1-0 0-1-0 2-0-0		

CAA (5-1-0)

Home: 4-1-0	// Awav:	1-0-0 /	/ Neutral:	0-0-0

, ,	, ,,			
<u>Opponent</u>	Overall	Home	Away	Neutral
Coll. of Charleston	2-0-0	2-0-0	0-0-0	0-0-0
Hofstra	1-0-0	1-0-0	0-0-0	0-0-0
William & Mary	2-1-0	1-1-0	1-0-0	0-0-0

C-USA (16-8-2)

Home: 11-3-0 /	// Away: 2-4-2 /	/ Neutral: 3-1-0
----------------	------------------	------------------

<u>Opponent</u>	Overall	Home	Away	Neutral
Charlotte	1-0-0	0-0-0	0-0-0	1-0-0
Florida Atlantic	0-1-0	0-0-0	0-1-0	0-0-0
MTSU	2-0-0	2-0-0	0-0-0	0-0-0
New Mexico	1-1-1	1-0-0	0-0-1	0-1-0
Old Dominion	2-0-1	1-0-0	0-0-1	1-0-0
Rice	1-1-0	1-0-0	0-1-0	0-0-0
Southern Miss	1-1-0	1-1-0	0-0-0	0-0-0
UAB	7-4-0	5-2-0	2-2-0	0-0-0
UTEP	1-0-0	0-0-0	0-0-0	1-0-0

Horizon (4-0-0)

Home: 3-0-0	// Away:	1-0-0 //	/ Neutral:	0-0-0
-------------	----------	----------	------------	-------

<u>Opponent</u>	Overall	Home	Away	Neutral
Belmont	1-0-0	1-0-0	0-0-0	0-0-0
Milwaukee	2-0-0	1-0-0	1-0-0	0-0-0
Wright State	1-0-0	1-0-0	0-0-0	0-0-0

Ivy League (2-0-1)

Home:	1-0-0	// Awav.	1-0-0 /	// Neutral: 0-0-1
HOHIO.	100	// Away.	100/	/ Hooliul. O O I

Opponent	Overall	Home	Away	Neutral
Dartmouth	2-0-0	1-0-0	1-0-0	0-0-0
Harvard	0-0-1	0-0-0	0-0-0	0-0-1

Missouri Valley (1-0-0)

Home: 1-0-0	// Awd	ıy: 0-0-0	// Neutral: 0-0-0)

Opponent	Overall	Home	Away	Neutral
Evansville	1-0-0	1-0-0	0-0-0	0-0-0

Mountain West (4-1-1)

Home: 2-0-0	// Away: 2-1-1	// Neutral: 0-0-0
-------------	----------------	-------------------

/ /	' ' '			
Opponent	Overall	Home	Away	Neutral
Hawaii	0-1-1	0-0-0	0-1-1	0-0-0
UNLV	1-0-0	0-0-0	1-0-0	0-0-0
Utah State	1-0-0	1-0-0	0-0-0	0-0-0
Wyoming	2-0-0	1-0-0	1-0-0	0-0-0

Ohio Valley (7-2-0)

Home: 5-1-0 // Away: 2-1-0 // Neutral: 0-0-0					
<u>Opponent</u>	Overall	Home	Away	Neutral	
Jacksonville St.	5-2-0	3-1-0	2-1-0	0-0-0	
SEM0	1-0-0	1-0-0	0-0-0	0-0-0	
Tennesse Tech	1-0-0	1-0-0	0-0-0	0-0-0	

Pac-12 (1-12-0)

Home:	0-2-0	// Away:	1-4-0	//	Neutral:	0-6-0

<u>Opponent</u>	Overall	Home	Away	Neutral
Arizona	0-1-0	0-0-0	0-0-0	0-1-0
Arizona State	0-2-0	0-0-0	0-0-0	0-2-0
California	0-2-0	0-0-0	0-0-0	0-2-0
Colorado	0-0-1	0-0-0	0-0-0	0-0-1
Oregon	0-1-0	0-0-0	0-1-0	0-0-0
Southern Cal	0-3-0	0-1-0	0-2-0	0-0-0
Stanford	0-2-0	0-0-0	0-1-0	0-1-0
Washington	1-1-0	0-1-0	1-0-0	0-0-0

Southern (25-2-2)

Home: 16-1-1 // Away: 9-1-1 // Neutral: 0-6	ne· 16-1-1 //	Δwαv· 9-1-1 //	/ Neutral: N-N-	Ŋ.
---	---------------	----------------	-----------------	----

Opponent	Overall	Home	Away	Neutral
Furman	5-0-0	3-0-0	2-0-0	0-0-0
Mercer	6-0-0	4-0-0	2-0-0	0-0-0
Samford	11-2-2	6-1-1	5-1-1	0-0-0
UT Chattanooga	1-0-0	1-0-0	0-0-0	0-0-0
Western Carolina	1-0-0	1-0-0	0-0-0	0-0-0
Wofford	1-0-0	1-0-0	0-0-0	0-0-0

Southland (2-0-0)

Home: 1-0-0 //	′ Away:	0-0-0 //	Neutral: 0-0-0
----------------	---------	----------	----------------

Opponent	Overall	Home	Away	Neutral
Nicholls State	1-0-0	1-0-0	0-0-0	0-0-0
SLU	1-0-0	1-0-0	0-0-0	0-0-0



ALL-TIME SERIES RESULTS BY CONFERENCE

Summit League (1-0-0)

Home: 0-0-0 // Away: 0-0-0 // Neutral: 1-0-0

<u>Opponent</u>	Overall	Home	Away	Neutral
Oral Roberts	1-0-0	0-0-0	0-0-0	1-0-0

Sun Belt (26-2-0)

Home: 19-0-0 // Away: 6-2-0 // Neutral: 1-0-0

Opponent	Overall	, Home	Away	Neutral
Ga. Southern	2-1-0	2-0-0	0-1-0	0-0-0
Georgia State	4-0-0	3-0-0	1-0-0	0-0-0
LaLafayette	2-0-0	2-0-0	0-0-0	0-0-0
South Alabama	13-1-0	9-0-0	3-1-0	1-0-0
Texas State	1-0-0	0-0-0	1-0-0	0-0-0
Troy	4-0-0	3-0-0	1-0-0	0-0-0

SWAC (3-0-0)

Home: 3-0-0 // Away: 0-0-0 // Neutral: 0-0-0

<u>Opponent</u>	Overall	Home	Away	Neutral
Alabama A&M	1-0-0	1-0-0	0-0-0	0-0-0
Alabama State	1-0-0	1-0-0	0-0-0	0-0-0
Grambling State	1-0-0	1-0-0	0-0-0	0-0-0

West Coast (1-3-0)

Home: 0-0-0 // Away: 0-2-0 // Neutral: 1-1-0

Opponent	Overall	Home	Away	Neutral			
BYU	0-1-0	0-0-0	0-1-0	0-0-0			
Pepperdine	0-2-0	0-0-0	0-1-0	0-1-0			
St. Mary's	1-0-0	0-0-0	0-0-0	1-0-0			

Other (8-3-4)

Home: 4-2-1 // Away: 4-1-2 // Neutral: 0-0-1

<u>Opponent</u>	Overall	Home	Away	Neutral
Berry College	0-1-1	0-0-1	0-1-0	0-0-0
Brewton-Parker	1-0-0	0-0-0	1-0-0	0-0-0
Huntingdon	0-1-1	0-1-0	0-0-1	0-0-0
LaGrange	2-0-0	1-0-0	1-0-0	0-0-0
Lynn	0-1-0	0-1-0	0-0-0	0-0-0
U of Mobile	1-0-1	1-0-0	0-0-0	0-0-1
Piedmont	1-0-0	0-0-0	1-0-0	0-0-0
Spring Hill	2-0-0	1-0-0	1-0-0	0-0-0
West Florida	1-0-1	1-0-0	0-0-1	0-0-0



SEC HISTORY



<u>1993</u>	SEC		(OVERALL			
	W	L	Ţ		W	L	T	
Vanderbilt	2	0	0		11	8	0	
Kentucky	1	1	0		13	7	0	
Auburn	0	2	0		7	6	3	
Arkansas	0	0	0		10	10	0	

Tournament Champion: Vanderbilt Regular Season Champion: Vanderbilt

1994	SE	<u>C</u>		OVERALL
	W	L	T	W L T
Vanderbilt	4	0	0	17 4 0
Alabama	2	1	1	13 5 1
Auburn	1	1	2	11 6 3
Kentucky	1	3	0	10 9 0
Arkansas	0	3	1	7 11 2

Tournament Champion: Vanderbilt Regular Season Champion: Vanderbilt

1995	SE	C		OVERALL				
EAST	W	L	T	W	L	T		
Vanderbilt	7	1	0	14	7	0		
Florida	6	1	1	14	5	1		
Kentucky	6	2	0	17	7	0		
Georgia	3	3	2	10	5	3		
South Carolina	0	7	1	8	10	2		
WEST								
Alabama	6	2	0	11	9	0		
LSU	5	3	0	11	8	1		
Auburn	5	3	0	12	7	1		
Arkansas	3	5	0	5	13	1		
Mississippi St.	1	7	0	7	10	0		
Ole Miss	0	8	0	6	12	0		

Tournament Champion: Kentucky Regular Season Champion: Kentucky

1996	SE	<u>C</u>		OVERAL			
EAST	W	L	T	W	L	T	
Florida	8	0	0	22	3	0	
Georgia	6	2	0	14	7	0	
Kentucky	6	2	0	13	6	2	
Vanderbilt	5	3	0	12	9	1	
Tennessee	3	5	0	6	13	1	
South Carolina	2	5	1	10	7	2	
WEST			_		_		
Arkansas	4	3	1	11	7	3	
Auburn	3	3	2	8	10	3	
Alabama	3	4	1	9	8	2	
Mississippi St.	2	6	0	11	8	0	
LSU	2	6	0	11	8	0	
Ole Miss	1	7	0	9	9	1	

Tournament Champion: Florida Regular Season Champion: Florida

1997	SEC			OVERALL			
EAST	W	L	T	W	L	T	
Vanderbilt	7	1	0	14	8	0	
Florida	7	1	0	20	3	1	
Kentucky	6	2	0	9	12	1	
Georgia	5	3	0	15	6	1	
Tennessee	2	6	0	11	8	0	
South Carolina	2	6	0	8	11	0	
WEST							
Alabama	7	1	0	14	6	0	
Auburn	4	4	0	11	9	1	
Ole Miss	4	4	0	11	9	0	
Mississippi St.	2	6	0	11	8	1	
Arkansas	2	6	0	6	12	1	
LSU	0	8	0	0	18	0	

Tournament Champion: Florida Regular Season Champion: Florida

1998	SEC	<u> </u>		OVERALL			
EAST	W	L	Ţ	W	L	Ţ	
Florida	8	0	0	26	1	0	
Vanderbilt	6	2	0	17	6	0	
Kentucky	5	3	0	9	9	3	
Tennessee	5	3	0	12	8	0	
Georgia	4	4	0	14	6	1	
South Carolina	4	4	0	11	7	1	
WEST							
Alabama	6	2	0	13	7	1	
Ole Miss	3	5	0	9	7	2	
LSU	3	5	0	8	11	2	
Arkansas	2	6	0	6	11	0	
Auburn	2	6	0	5	12	0	
Mississippi St.	0	8	0	3	14	1	

Tournament Champion: Florida Regular Season Champion: Florida

1999	SE	C		OVERALL				
EAST	W	L	T	W	L	T		
Florida	9	0	0	21	2	0		
Kentucky	8	1	0	16	3	2		
South Carolina	6	3	0	14	5	0		
Vanderbilt	6	3	0	9	10	1		
Georgia	5	4	0	13	6	2		
Tennessee	5	4	0	8	11	1		
WEST								
Ole Miss	4	5	0	14	9	0		
Arkansas	4	5	0	7	12	0		
Alabama	3	6	0	6	14	0		
LSU	2	7	0	4	15	1		
Mississippi St.	1	8	0	4	16	0		
Auburn	1	8	0	6	13	0		

Tournament Champion: Florida Regular Season Champion: Florida



2000	SE	C		OVERALL			
EAST	W	L	T	W	L	T	
Florida	9	0	0	16	8	0	
Tennessee	7	2	0	12	8	0	
Kentucky	6	3	0	15	6	0	
Vanderbilt	5	4	0	12	9	0	
Georgia	4	4	1	11	9	2	
South Carolina	1	8	0	4	16	0	
WEST							
Ole Miss	5	3	1	13	6	1	
LSU	5	4	0	15	6	0	
Arkansas	3	5	1	7	11	3	
Mississippi St.	3	5	1	8	11	1	
Auburn	3	6	0	13	7	0	
Alabama	1	8	0	6	14	0	

Tournament Champion: Florida Regular Season Champion: Florida

2001	SE	<u>C</u>		(OVERALL			
EAST	W	L	T	1	N	L	T	
Florida	8	1	0	4	21	4	1	
Georgia	7	2	0		13	6	1	
Tennessee	7	2	0		11	6	1	
Kentucky	5	4	0		12	8	1	
Vanderbilt	4	5	0	-	7	10	0	
South Carolina	2	6	1	{	3	7	3	
WEST								
Mississippi St.	5	4	0	1	13	8	0	
Auburn	5	4	0	1	11	8	1	
Ole Miss	4	5	0	Ī	10	10	1	
Alabama	2	6	1		10	7	1	
Arkansas	2	7	0	(6	14	0	
LSU	1	6	2	,	7	8	3	

Tournament Champion: Florida Regular Season Champion: Florida

2002	SE	C		OVER/			
EAST	W	L	T	W	L	T	
Tennessee	6	2	1	18	5	1	
Florida	5	3	1	10	10	2	
South Carolina	4	3	2	13	6	2	
Kentucky	4	4	0	11	9	0	
Georgia	4	5	0	8	11	1	
Vanderbilt	2	5	2	5	9	2	
WEST							
Auburn	6	1	2	15	6	2	
Ole Miss	5	3	1	13	5	2	
LSU	2	3	3	12	5	3	
Arkansas	3	5	1	7	12	1	
Alabama	2	5	2	12	6	2	
Mississippi St.	2	6	1	6	13	1	

Tournament Champion: Tennessee Regular Season Champion: Auburn

2003	SE	SEC			OVERALL			
EAST	W	L	T		W	L	T	
Tennessee	7	1	1		17	5	2	
Florida	6	2	1		19	4	2	
Kentucky	4	3	2		6	9	4	
Georgia	4	5	0		13	10	0	
South Carolina	3	4	2		10	8	3	
Vanderbilt	3	4	2		8	7	3	
WEST								
Auburn	6	1	2		14	4	3	
Ole Miss	4	3	2		15	6	2	
Alabama	2	5	2		9	8	2	
Arkansas	3	6	0		7	10	2	
Mississippi St.	2	5	2		9	8	3	
LSU	2	7	0		10	9	1	

Tournament Champion: Tennessee Regular Season Champion: Tennessee

2004	SEC	<u> </u>		OVERALL				
EAST	W	L	T	W	L	Ţ		
Tennessee	10	1	0	17	5	2		
Florida	7	2	2	16	4	3		
Vanderbilt	5	2	4	7	7	5		
Kentucky	3	7	1	6	12	1		
Georgia	2	6	3	4	9	5		
South Carolina	2	7	2	8	10	2		
WEST								
Auburn	9	0	2	15	4	2		
Mississippi St.	5	5	1	9	9	3		
Alabama	5	6	0	10	11	0		
Ole Miss	4	5	2	9	10	2		
Arkansas	2	7	2	6	11	2		
LSU	2	8	1	8	11	1		

Tournament Champion: Florida Regular Season Champion: Tennessee

2005	SE	C		0٧	ERA	LL	
EAST	W	L	T	W	L	T	
Tennessee	10	1	0	15	6	2	
Florida	8	2	1	13	6	1	
Vanderbilt	8	2	1	16	3	3	
Georgia	6	4	1	12	6	2	
Kentucky	3	5	3	8	6	7	
South Carolina	2	9	0	6	12	0	
WEST							
Ole Miss	8	1	2	14	5	2	
Auburn	5	6	0	8	12	1	
LSU	3	7	1	8	10	2	
Arkansas	3	8	0	6	12	0	
Alabama	2	7	2	8	8	2	
Mississippi St.	2	8	1	4	11	4	

Tournament Champion: Tennessee Regular Season Champion: Tennessee



2006	SE	C		OVERALL				
EAST	W	L	T	W	L	T		
Florida	7	1	3	14	6	5		
Kentucky	6	3	2	14	7	3		
Tennessee	6	3	2	12	7	4		
Vanderbilt	6	3	2	10	4	7		
South Carolina	5	2	4	11	6	5		
Georgia	5	6	0	10	9	0		
WEST								
Auburn	5	3	3	11	6	3		
Ole Miss	4	2	5	8	7	5		
LSU	4	4	3	9	8	3		
Arkansas	3	6	2	10	7	2		
Alabama	1	10	0 (5	14	0		
Mississippi St.	1	10	0 (2	16	0		

Tournament Champion: Kentucky Regular Season Champion: Florida

<u>2007</u>	SE	<u>C</u>		OVERALL
EAST	W	L	T	W L T
Florida	9	2	0	17 5 3
Georgia	8	1	2	18 4 2
Tennessee	8	2	1	15 5 2
South Carolina	5	4	2	14 6 3
Kentucky	4	6	1	10 7 3
Vanderbilt	3	6	2	6 10 3
WEST				
LSU	5	2	4	12 5 7
Auburn	6	5	0	10 8 2
Ole Miss	4	4	3	7 8 5
Mississippi St.	2	8	1	6 12 1
Alabama	2	8	1	9 10 1
Arkansas	1	9	1	8 11 1

Tournament Champion: Florida Regular Season Champion: Florida

2008	SE	C		OVERALL				
EAST	W	L	Ţ	W	L	Ţ		
Florida	11	0	0	19	4	1		
Georgia	7	3	1	11	11	1		
South Carolina	5	4	2	11	7	4		
Tennessee	5	5	1	10	11	2		
Vanderbilt	3	7	1	9	8	2		
Kentucky	3	7	1	5	12	2		
WEST								
LSU	7	3	1	14	4	2		
Auburn	7	3	1	12	9	2		
Ole Miss	5	5	1	7	10	3		
Alabama	4	6	1	9	9	2		
Arkansas	4	7	0	11	8	0		
Mississippi St.	0	11	0	5	15	0		

Tournament Champion: Tennessee Regular Season Champion: Florida

<u>2009</u>	SE	SEC			OVERALL				
EAST	W	L	T		W	Ĺ	T		
Florida	8	1	2		16	6	2		
South Carolina	7	3	1		19	3	2		
Georgia	7	4	0		15	6	1		
Vanderbilt	5	6	0		11	8	1		
Tennessee	4	5	2		8	9	3		
Kentucky	2	8	1		5	10	4		
WEST									
LSU	8	2	1		15	4	5		
Ole Miss	7	2	2		13	6	2		
Auburn	6	5	0		10	9	3		
Arkansas	2	7	2		8	7	4		
Alabama	2	8	1		6	11	1		
Mississippi St.	1	8	2		9	8	2		

Tournament Champion: South Carolina Regular Season Champion: Florida

2010	SE	<u>C</u>		0	ERA	LL	
EAST	W	L	T	W	L	Ţ	
Florida	9	1	1	19	2	3	
South Carolina	8	2	1	15	6	4	
Tennessee	7	3	1	10	9	1	
Georgia	5	3	3	11	6	4	
Kentucky	4	5	2	10	7	3	
Vanderbilt	4	5	2	8	10	2	
WEST							
Auburn	5	4	2	11	8	2	
LSU	4	4	3	8	8	5	
Ole Miss	3	5	3	7	9	4	
Alabama	3	6	2	8	8	2	
Arkansas	2	7	2	5	11	3	
Mississippi St.	1	1(0 (8	12	0	

Tournament Champion: Florida Regular Season Champion: Florida

2011	SEC	<u> </u>		OVERALL				
EAST	W	L	Ţ	W	L	Ţ		
South Carolina	9	2	0	16	7	0		
Tennessee	7	4	0	15	7	0		
Florida	7	4	0	17	8	0		
Georgia	6	3	2	13	7	2		
Kentucky	6	5	0	13	7	1		
Vanderbilt	2	9	0	8	11	0		
WEST								
LSU	8	3	0	13	8	1		
Auburn	5	5	1	15	7	2		
Alabama	4	5	2	10	9	3		
Ole Miss	4	7	0	8	10	1		
Mississippi St.	3	7	1	6	10	3		
Arkansas	2	9	0	4	14	0		

Tournament Champion: Auburn

Regular Season Champion: South Carolina



2012	SEC	OVERALL
EAST	WLT	W L T
Florida	11 2 0	19 5 1
Tennessee	9 3 1	14 5 3
Kentucky	8 4 1	14 7 1
Missouri	8 5 0	14 7 1
South Carolina	3 7 3	7 10 4
Georgia	3 8 2	7 11 2
Vanderbilt	2 7 4	5 10 5
WEST		
Texas A&M	10 2 1	19 5 1
Auburn	7 6 0	13 11 1
Arkansas	6 6 1	9 10 1
LSU	5 6 2	9 8 4
Ole Miss	5 8 0	13 9 0
Alabama	3 8 2	8 9 2
Mississippi St.	2 101	9 10 1

Tournament Champion: Florida Regular Season Champion: Florida

2013	SE	C		OVERALL
	W	L	T	W L T
Florida	9	2	0	18 4 1
Texas A&M	9	2	0	18 4 1
South Carolina	8	2	1	19 3 2
Ole Miss	7	3	1	16 5 2
Kentucky	7	4	0	14 6 1
Georgia	5	5	1	12 7 1
LSU	5	5	1	9 9 2
Arkansas	5	6	0	14 8 0
Missouri	4	4	3	8 9 3
Auburn	3	5	3	8 9 4
Alabama	4	7	0	6 12 0
Tennessee	3	5	3	8 7 4
Vanderbilt	1	9	1	4 12 3
Mississippi St.	0	11	0	3 15 0

Tournament Champion: Texas A&M

Regular Season Champions: Florida and Texas A&M

2014	SE	C		OVERALL			
	W	L	T	W	L	T	
Texas A&M	9	1	1	22	2	2	
Florida	9	2	0	17	4	2	
Kentucky	8	3	0	16	7	1	
Missouri	6	4	1	12	7	3	
South Carolina	5	3	3	14	6	5	
Auburn	5	3	3	12	7	3	
Alabama	5	4	2	10	7	3	
Georgia	5	5	1	10	8	2	
Arkansas	4	4	3	9	7	6	
Tennessee	4	6	1	10	10	2	
Ole Miss	3	4	4	8	6	5	
Vanderbilt	2	7	2	7	10	2	
LSU	1	9	1	5	13	2	
Mississippi St.	0	11	0	3	15	0	

Tournament Champion: Texas A&M Regular Season Champion: Texas A&M

<u>2015</u>	SE	<u>C</u>		OVERALL			
	W	L	T	W	L	T	_
Florida	9	2	1	19	4	1	
Missouri	7	2	2	9	5	5	
Ole Miss	7	4	0	14	5	4	
Auburn	7	5	0	16	6	1	
South Carolina	6	3	2	12	5	3	
Texas A&M	7	4	1	17	6	2	
LSU	5	5	2	13	6	4	
Vanderbilt	4	4	3	9	8	4	
Georgia	4	7	0	5	12	1	
Kentucky	3	5	3	9	7	4	
Tennessee	3	5	3	7	5	6	
Mississippi State	3	6	2	5	10	3	
Arkansas	2	8	1	6	11	1	
Alabama	2	9	0	5	12	2	

Tournament Champion: Florida Regular Season Champion: Florida

2016	SE	<u>C</u>		OVERALL			
	W	L	T	W	L	Ţ	
South Carolina	11	0	0	21	1	1	
Auburn	9	2	0	17	7	0	
Arkansas	8	3	0	18	5	1	
Florida	8	3	0	17	4	1	
Missouri	6	4	1	11	7	2	
Tennessee	5	5	1	11	9	1	
Texas A&M	5	5	1	12	8	2	
Vanderbilt	5	5	1	9	9	1	
Alabama	4	5	2	9	8	2	
Ole Miss	4	7	0	9	11	0	
Georgia	3	8	0	6	11	1	
LSU	2	8	1	7	11	1	
Kentucky	1	7	3	5	9	4	
Mississippi State	1	10	0 (6	12	0	

Tournament Champion: Florida

Regular Season Champion: South Carolina

2017	SEC				OVERALL			
	W	L	T		W	L	Ţ	
South Carolina	9	0	1		19	3	1	
Texas A&M	9	1	0		18	2	2	
Florida	7	3	0		17	7	0	
Vanderbilt	6	3	1		13	7	2	
Tennessee	6	3	1		15	4	2	
Auburn	4	2	4		8	7	5	
Alabama	4	5	1		12	8	1	
Arkansas	4	5	1		11	11	2	
Ole Miss	3	5	2		10	7	3	
Missouri	3	7	0		8	12	1	
Kentucky	3	7	0		8	12	0	
Mississippi St.	2	5	3		9	5	4	
LSU	1	6	3		8	7	3	
Georgia	0	9	1		4	12	2	

Tournament Champion: Texas A&M Regular Season Champion: South Carolina



2018	SEC			OVERALL	
	W	L	T	W L T	
Vanderbilt	8	1	1	16 4 1	
Tennessee	7	2	1	16 2 3	
Arkansas	6	3	1	14 5 4	
Ole Miss	6	3	1	13 8 1	
South Carolina	6	3	1	14 6 1	
Texas A&M	6	3	1	17 5 1	
LSU	5	4	1	13 7 4	
Florida	4	4	2	7 10 4	
Auburn	4	5	1	12 6 2	
Missouri	3	6	1	6 11 2	
Alabama	2	6	2	8 8 3	
Mississippi St.	2	6	2	9 7 2	
Georgia	1	6	3	4 9 5	
Kentucky	1	9	0	5 14 0	

Tournament Champion: LSU

Regular Season Champion: Vanderbilt

2019	SE	<u>C</u>		OVERALL
	W	L	T	W L T
Arkansas	8	1	1	17 4 2
South Carolina	7	0	3	19 2 3
Texas A&M	7	2	1	14 5 3
Florida	6	3	1	11 9 1
Vanderbilt	6	3	1	14 5 2
Georgia	4	3	3	8 7 4
Alabama	4	4	2	10 7 3
Ole Miss	3	4	3	10 7 3
Mississippi St.	3	4	3	8 8 3
Auburn	4	6	0	7 10 2
Tennessee	3	5	2	9 6 3
LSU	1	7	2	3 12 3
Kentucky	1	8	1	6 10 3
Missouri	1	8	1	7 10 1

Tournament Champion: South Carolina Regular Season Champion: Arkansas



POSTSEASON HISTORY



AUBURN AT THE SEC TOURNAMENT

	Nov. o Nashvi #4	93 5, 199 lle, Ten Seed	3 nn.	
Auburn Arkansas	1	2	0 - -	F 0 8
	Nov. 6 Fayetter #3	94 5, 199 ville, A Seed	4 rk.	
Auburn Alabama	1	2	0 1 0	F 2 1
	Nov. 7 Fayette	7, 199. ⁄ille, A	4 rk.	
Auburn Vanderbilt	1	2	0	F 0 4
	Nov. 2 Aubui #4	95 2, 199 rn, Ala Seed	5	
Auburn Florida	1	2 urn advance	0 0 0	F]]
	Nov. 3	3, 199. rn, Ala	5	, 54
Auburn Alabama	1	2	0	F 0 1
	Nov. 8 Lexing #4	96 3, 1996 ton, K Seed	6 y.	
Auburn Kentucky	1	2	0 - -	F 2 1

	Nov. 9 Lexingt			
Auburn	1	2	0	F
Florida			-	6
	Nov. 6 Gainesv #4 S	97 , 199 ville, F Seed	7 la.	
	1	2	0	F
Auburn Kentucky			-	0 2
, ,	20 Nov. 8 Baton Ro #6 S	01 , 200 ouge, Seed	1 La.	
Auburn	1 1	2 2 1	0	F
Georgia	i	1	-	3 2
	Nov. 9 Baton Ro			
Auburn	1 1	2	0	F
Ole Miss	i	Ö	-	2 1
	Nov. 1 Baton Ro			
Auburn	1 0	2	0	F
Florida	1	i	-	2
	20 Nov. 7 Oxford #1 S	02 , 200 I, Miss Seed	2 s.	
A 1	1	2	0	F
Auburn LSU	0	0 1	-	0 1

N Ora	200 Nov. 6, nge Be #2 S	03 , 200 each, eed	3 Ala.	
Auburn Georgia	1 0 0 20	2 	0 0 1	F/20T 1 2
N Ora	200 Nov. 4, nge Be #2 S	, 200 each, ieed	4 Ala.	
Auburn Ole Miss	1 0 1	2 0 2	0 - -	F 0 3
N Ora	200 Nov. 3, nge Be #6 S	05 , 200. each, ieed	5 Ala.	
Auburn Florida	1]]	2 1 0	0 - -	F 2
N Ora	Nov. 4, nge Be #6 S	, 200. each, ieed	5 Ala.	
Auburn Kentucky	1 1 0	2 1 0	0 - -	F 2 0
N Ora	Nov. 6, nge Be #6 S	, 200. each, ieed	5 Ala.	
Auburn Tennessee	1 0 0	2 0 1	0 - -	F 0 1
N Ora	200 Nov. 1, nge Be #6 S	06 , 2000 each, ieed	6 Ala.	
Auburn Tennessee	1 1 2	2 1 3	0 - -	F 2 5



AUBURN AT THE SEC TOURNAMENT

l Ora	20 Nov. 7, nge Be #5 S	07 200 each, eed	7 Ala.		
Auburn LSU	1 0 0 LS	2 2 2 5U advanc	O O oes on PKs	F 2 2 , 4-2	
l Ora	200 Nov. 5, nge Be #3 S	08 2000 each, eed	8 Ala.		
Auburn Tennessee	1 0 1	2 1	0 - -	F 1 2	
n Ora	200 Nov. 4, nge Be #6 S	09 200 each, eed	9 Ala.		
Auburn Ole Miss	1 1 0	2 1	0 -	F 2 1	
1	Nov. 6,	200	9		
Auburn LSU	1 0 0	2 0 1	0 - -	F 0 1	
2010 Nov. 4, 2010 Orange Beach, Ala. #5 Seed					
Auburn Georgia	1 1 0	2 0 1	0 0	F/20T 1 2	
2011 Nov. 2, 2011 Orange Beach, Ala. #7 Seed					
Auburn LSU	1 1 0	2 2 0	0 -	F 3 0	

Nov. 4	, 201	1			
1 1 0	2 1 0	0 - -	F 2 0		
Nov. 6	, 201	1			
1 2 1	2 1	0 - -	F 3 2		
ange Bo	each,	2 Ala.			
1 0 0 Audu	2 0 0 orn advand	O 0 0 ces on PKs	F 0 0 0 5, 5-3		
Nov. 2	, 201	2			
1 0 0	2 2 0	0 - -	F 2 0		
Nov. 4	, 201	2			
1 0 2	2 0 1	0 - -	F 0 3		
2013 Nov. 4, 2013 Orange Beach, Ala. #10 Seed					
1 0 0	2 0 0	0 1	F 1 0		
Nov. 6, 2013					
1 0 1	2 0 0	0 -	F 0 1		
	Nov. 6 Nov. 6 1 2 1 2 1 2 1 2 1 0 Nov. 2 1 0 0 Nov. 4 1 0 0 Nov. 6 1 0 0 Nov. 6 1 0 0 Nov. 6	2	Nov. 6, 2011 1 2 0 2 1 - 1 1 - 2012 Oct. 31, 2012 range Beach, Ala. #6 Seed 1 2 0 0 0 0 0 0 0 Audurn advances on PKs Nov. 2, 2012 1 2 0 0 2 - 0 0 0 - Nov. 4, 2012 1 2 0 0 0 - 2 1 - 2013 Nov. 4, 2013 range Beach, Ala. #10 Seed 1 2 0 0 0 - 0 0 - 0 0 0 - 0 0 0 - 0 0 0 - 0 0 0 0		

N Orai	20 lov. 5 nge Bo #6 5	14 , 201 each, eed	4 Ala.			
Auburn Kentucky	1 0 2	2 1 0	0 - -	F 1 2		
N Orai	2015 Nov. 4, 2015 Orange Beach, Ala. #4 Seed					
Auburn South Carolina	1 0 1 Aubu	2 2 1 urn advano	O 0 0 ces on PKs	F 2 2 5, 5-3		
٨	lov. 6	, 201	5			
Auburn Florida	1 0 2	2 0 0	0 - -	F 0 2		
N Orai	20 lov. 2 nge Be #2 S	each,	6 Ala.			
Auburn Tennessee	1 0 0	2 3 1	0 - -	F 3		
٨	lov. 4	, 201	6			
Auburn Arkansas	1 0 1	2 1 2	0 - -	F 1 3		
O Orai	20 ct. 31 nge Be #6 S	each,	7 Ala.			
Auburn Florida	1 0 1	2 0 0	0	F 0 1		



AUBURN AT THE SEC TOURNAMENT

2018 Oct. 28, 2018 Orange Beach, Ala. #9 Seed

Auburn 0 1 0 1
Florida 1 0 0 1
Florida advances on PKs, 2-1

2019 Nov. 3, 2019 Orange Beach, Ala. #10 Seed

	1	2	0	F
Auburn	1	0	0	1
Alabama	1	0	1	2

Auburn Records at the SEC Tournament

	vs. Florida (2011), vs. Tennessee (2016)
Most Goals Allowed	
	0 (5x), vs. Kentucky (2005), vs. LSU (2011), vs. Tennessee (2011),
	vs. Tennessee (2012), vs. Texas A&M (2012)
Most Goals Scored in 1st Halt	
Most Goals Allowed in 1st Halt	2 (4x), vs. lennessee (2006), vs. Horida (2012),
	vs. Kentucky (2014), vs. Florida (2015)
Most Goals Scored in 2nd Half	
Most Goals Allowed in 2nd Half	
Most Goals Scored in a Defeat	
Most Goals Allowed in a Victory	2 (3x), vs. Georgia (2001),
	vs. Florida (2011), vs. South Carolina (2015)
Largest Margin of Victory	
Largest Margin of Defeat	8, vs. Arkansas (1993)
Quickest Goal Scored in 1st Halt	2:38, Mary Cotted vs. Ole Miss (2009)
Quickest Goal Allowed in 1st Half	0:17, vs. Ole Miss (2004)
	46:54, Michelle Mione vs. Ole Miss (2001)
Quickest Goal Allowed in 2nd Half	47:22, vs. Florida (2001)
	8, Casie Ramsier (2016)
	4, Casie Ramsier (2016)
	2 (11x), last Bri Folds/Brooke Ramsier (2016)
Most Saves in a Tournament	21, Anna Fiser (2005)
	2 (5x), Sara Power vs. Georgia (2001), Caitlin King vs. LSU (2007),
	Tori Ball vs. Texas A&M (2012), Brooke Ramsier vs. South Carolina (2015)
Most Saves in a Game	12, Megan Rivera vs. Georgia (2003)





AUBURN AT THE NCAA TOURNAMENT

2001 Nov. 16, 2001 Clemson, S.C. NCAA First Round	2006 Nov. 10, 2006 Tallahassee, Fla. NCAA First Round	2011 Nov, 12, 2011 Auburn, Ala. NCAA First Round
Auburn 0 0 - 0 + 1 1 1 2 1 1 1 1 1 1 1 1 1 1 1 1 1 1 1	1 2 0 F Auburn 0 1 − 1 #21 California 2 1 − 3	1 2 0 F Auburn 1 1 - 2 Utah State 0 1 - 1
2002 Nov. 15, 2002 Tallahassee, Fla. NCAA First Round	2007 Nov. 16, 2007 Gainesville, Fla. NCAA First Round	Nov. 18, 2011 Stillwater, Okla. NCAA Second Round
Auburn 2 0 F UCF 2 0 - 2 0 0 - 0	1 2 0 F Auburn 0 1 - 1 UCF 2 1 - 3	Auburn 0 0 - 0 Maryland 0 1 - 1
Nov. 17, 2002 Tallahassee, Fla. NCAA Second Round	2008 Nov. 14, 2008 Auburn, Ala.	Nov. 9, 2012 Seattle, Wash. NCAA First Round
Auburn 0 1 - 1 Florida State 1 1 - 2	NCAA First Round	Auburn 2 0 F Belmont 1 0 - 1
2003 Nov. 14, 2003 Tallahassee, Fla.	Auburn 1 2 0 F Auburn 1 1 - 2 Belmont 0 0 - 0	Nov. 15, 2012 Provo, Utah NCAA Second Round
NCAA First Round	Nov. 16, 2008 Auburn, Ala. NCAA Second Round	1 2 0 F Auburn 0 0 - 0 #2 BYU 0 1 - 1
Auburn 1 0 - 1 Oklahoma State 0 0 - 0	1 2 0 F Auburn 0 0 - 0 #6 Florida State 1 0 - 1	<u>2014</u>
Nov. 16, 2003 Tallahassee, Fla. NCAA Second Round	2009 Nov. 13, 20 <u>0</u> 9	Nov. 15, 2014 Fort Myers, Fla. NCAA First Round
Auburn 1 2 0 F/20T #6 Florida State 0 1 1 2	Tallahassee, Fla. NCAA First Round 1 2 0 F	1 2 0 F Auburn 1 0 - 1 Florida Gulf Coast 0 0 - 0
2004 Nov. 12, 2004	Aubyrn Ö T Ö T California 1 O 1 2	Nov. 16, 2014 Gainesville, Fla. NCAA Second Round
Auburn, Ala. NCAA First Round	2010 Nov. 12, 2010 Tallahassee, Fla. NCAA First Round	1 2 0 F Auburn 1 0 - 0 #16 Texas Tech 1 1 - 2
Auburn 0 2 - 2 Clemson 0 0 - 0	1 2 O F	
Nov. 14, 2004 Auburn, Ala. NCAA Second Round	Auburn 0 1 - 1 #25 USF 1 2 - 3	
Auburn 0 0 0 - 0 + 14 Washington 1 0 - 1		



AUBURN AT THE NCAA TOURNAMENT

	20	15				
No Au	v. 14 Jburi	I, 201 n, Ala st Ro	15 1			
NCA	A Fir	rst Ro	und			
Auburn .]]	2 0 0	0	F 1 0		
SE Louisiana	0 v 20	O	-	U		
No Talla NCAA	shas Sec	see, Fond R	la. ound			
Auburn #15 Texas Tech	1 2 1	2 0 1	0 1 0	F 3 2		
No Tallo NC	v. 22 ghas AA S	2, 20 i see, F weet	15 la. 16			
Auburn #2 Florida State	1 0 2	2 0 0	0 - -	F 0 2		
	20	16				
No Au	v. 12 Jburi	2, 201 n, Ala rst Ro	16			
NČĀ	A Fir	st Ro	und			
Auburn South Alabama	1 1 0	2 3 0	0 - -	F 4 0		
No	v. 18	3, 20 i ille, <u>E</u>	6			
NCAA	Sec	ond R	ound			
Auburn #13 UConn	1 3	2 1 0	0	F 4 1		
	v, 20), 20 1	16	•		
AL NCA	ıburi AA S), 201 n, Ala weet	1. 16			
Auburn	1]	2	0	F 3		
#9 Florida	Ó	ĺ	-	1		
Nov. 25, 2016 Los Angeles, Calif. NCAA Elite Eight						
Auburn	1 0	2 0 0	0	F 0		
#3 USC	1	Ŏ	-	ĭ		

2017 Nov, 10, 2017 Auburn, Ala. NCAA First Round					2018 Nov. 9, 2018 Auburn, Ala. NCAA First Round				
Auburn Hofstra	1 0 0	2 1 0	0 -	F 1 0	Auburn Minnesota	1 0 0	2 0 2	0 -	F 0 2
No Pa NCAA	ov. 17 lo Alto A Seco	7, 201 o, Ca ond R	17 lif. ound						
Auburn #1 Stanford	1 0 0	2 0 2	0 - -	F 0					

Auburn Records at the NCAA Tournament								
Most Goals Scored								
vs. Belmont (2008), vs. FGCU (2014), vs. SE Louisiana (2015), vs. South Alabama (2016)								
Most Goals Scored in 1st Half								
Most Goals Scored in 2nd Halt 3 vs. South Alabama (2016)								
Most Goals Allowed in 2nd Half 2 (3x), vs. USF (2010), at Stanford (2017), vs. Minnesota (2018) Most Goals Scored in a Defeat								
Most Goals Scored in a Defeat								
Largest Margin of Victory								
Largest Margin of Defeat								
Quickest Goal Scored in 2nd Halt								
Quickest Goal Allowed in 2nd Half								
Most Shots Allowed								
Fewest Shots Taken								
Fewest Shots Allowed								
Fewest Corners Taken 0 vs. FGC11 (2014)								
Fewest Corners Allowed								
Fewest Saves								
vs. SE Louisiana (2015), vs. South Alabama (2016) Most Fouls Committed								
Most Fouls Committed								
Most Shots in 1st Half								
Most Shots Allowed in 1st Half 11 vs. Florida State (2015)								
Fewest Shots Allowed in 1st Half0 (2x), vs. Utah State (2011), vs. South Alabama (2016) Most Shots in 2nd Half								
Fewest Shots in 2nd Half								
Fewest Shots Allowed in 2nd Half								
Consecutive Minutes Without Allowing a Goal150:31, vs. UConn (2016), vs. Florida (2016) Record Attendance at Auburn								
Record Attendance at Other Venue								



SPOT CHART



TV/RADIO SPOT CHART



Madeline MOORE D » Fr.



Maddie PROHASKA GK » Fr.



Hailey
WHITAKER
MF/F » Jr.



Riley
PETCOSKY
D » So.



Alyssa MALONSON D » Sr.



Anna **HADDOCK** MF » Fr.



Brooke

BERDAN

D » So.



Jolie BALTZEGAR F » Fr.



Abby **JACOBS** F/MF » Jr.



Mallory
MOONEY
F » Fr.



Hannah **WAESCH** MF » Fr.



Sammie **BROWN** MF » Fr.



Maggie **VAN THULLENAR** GK » R-Fr.



Sarah **HOUCHIN** D » Sr.



Kylie **BECHARD** F/MF » R-Fr.



Sydney **RICHARDS** F/MF » So.



Rocio **SANDERS** F » Sr.



Maddy **BONDON**D » Fr.



Audrey POORMAN MF » R-So.



Marissa **ARIAS** F/MF » R-Fr.



Olivia **DEDELS**MF » Jr.



Kori **LOCKSLEY** MF/F » R-Jr.



M.E. **CRAVEN** D » Jr.



Olivia **CANDELINO**F » Fr.



Makenna **GARCIA** GK » Fr.



Analiese

ANDERSON

D » Fr.



Dani **KAUFMAN** GK » Gr.



Maddie
SIMPSON
F » Fr.



Jaelyn **GADSON** MF/D » R-Jr.



Karen HOPPA 22nd season



Ben MADSEN 9th season



Nick **FLOHRE** 2nd season



Amy **REIF** 3rd season