

# **2024 AUBURN BASEBALI**

AUBURN ATHLETICS COMMUNICATIONS: 392 SOUTH DONAHUE DRIVE || AUBURN, AL 36849 || AUBURNTIGERS.COM || @AUBURN\_BASEBALL

20	24 SCH	EDULE	
	Date	Opponent	Time/Result
FRI	FEB. 16	EASTERN KENTUCKY	W, 17-6 (7)
SAT	FEB. 17	EASTERN KENTUCKY	W, 6-1
SUN	FEB. 18	EASTERN KENTUCKY	W, 9-1
TUE	FEB. 20	UAB vs. #18 lowa	W, 7-2
Fri Sat	Feb 23 Feb. 24	vs. #18 10wa vs. Wichita State	W, 7-5 W. 19-8 (7)
Sun	Feb. 25	vs. #10 Virginia	L, 4-6
TUE	FEB. 27	SAMFORD	W, 12-3
SAT	MAR. 2	UCONN	W, 8-1
SAT	MAR. 2	UCONN	L, 4-8
SUN	MAR. 3	UCONN	W, 8-2
TUE	MAR. 5	AIR FORCE	CANCELED
WED FRI	MAR. 6 MAR. 8	AIR FORCE AUSTIN PEAY	W, 8-4 W, 7-6
SAT	MAR. 8 MAR. 9	AUSTIN PEAY	vv, 7-6 L, 6-15
SUN	MAR. 10	AUSTIN PEAY	W, 24-5 (7)
Tue	Mar. 12	vs. Troy	W, 8-2
Fri	Mar. 15	at #8 Vanderbilt*	L, 1-11 (8)
Sat	Mar. 16	at #8 Vanderbilt*	L, 5-13
Sun	Mar. 17	at #8 Vanderbilt*	L, 6-9
Tue	Mar. 19	vs. South Alabama	W, 2-1
THU	MAR. 21	#1 ARKANSAS*	L, 0-1
FRI SAT	MAR. 22 MAR. 23	#1 ARKANSAS* #1 ARKANSAS*	L, 5-6 W, 8-6
TUE	MAR. 23 MAR. 26	IACKSONVILLE STATE	6 P.M.
Thu	Mar. 28	at #4 Texas A&M*	6 p.m.
Fri	Mar. 29	at #4 Texas A&M*	6 p.m.
Sat	Mar. 30	at #4 Texas A&M*	7 p.m.
Tue	Apr. 2	at UAB	6 p.m.
FRI	APR. 5	TENNESSEE*	6 P.M.
SAT	APR. 6	TENNESSEE*	3:30 P.M.
SUN	APR. 7	TENNESSEE*	1 P.M.
TUE THU	APR. 9 APR. 11	ALABAMA STATE KENTUCKY*	6 P.M. 6:30 P.M.
FRI	APR. 12	KENTUCKY*	6 P.M.
SAT	APR. 13	KENTUCKY*	2 P.M.
TUE	APR. 16	GEORGIA TECH	6 P.M.
Fri	Apr. 19	at Mississippi State*	6 p.m.
Sat	Apr. 20	at Mississippi State*	5 p.m.
Sun	Apr. 21	at Mississippi State*	1 p.m.
TUE	APR. 23	FLORIDA A&M	3 P.M.
Fri	Apr. 26	at LSU* at LSU*	6:30 p.m.
Sat Sun	Apr. 27 Apr. 28	at LSU*	6 p.m.
FRI	MAY 3	OLE MISS*	1 p.m. <b>6 P.M.</b>
SAT	MAY 4	OLE MISS*	7 P.M.
SUN	MAY 5	OLE MISS*	3 P.M.
Tue	May 7	at Georgia Tech	5 p.m.
Fri	May 10	at Missouri*	6 p.m.
Sat	May 11	at Missouri*	3 p.m.
Sun	May 12	at Missouri*	1 p.m.
Tue	May 14	vs. Samford	6 p.m.
THU	MAY 16	ALABAMA*	6 P.M.
FRI	MAY 17	ALABAMA*	6 P.M.
SAT	MAY 18	ALABAMA*	2 P.M.
SEC T May 2	OURNAME 1-26	NT SEC Tournament	TBA
NCAA	TOURNAM	IENT	
	1-June 3	NCAA Regionals	TBA
June 7		NCAA Super Regionals	TBA
June 1		College World Series	TBA
		ome comes in BOLD CADE	

Home games in **BOLD CAPS** 

All home games at Plainsman Park | All times central \* SEC game



#### GAME 24 AUBURN, ALA. (Samford Stadium-Hitchcock Field at Plainsman Park)



### **#21 AUBURN** TIGERS (15-8, 1-5 SEC)

Head Coach: Butch Thompson (Birmingham-Southern, 1992)

Career Record: 310-216-1 (10th season) | Record at Auburn: 271-195-1 (9th season)



VS.

### JAX STATE GAMECOCKS (9-14, 0-3 C-USA)

Head Coach: Steve Bieser (Southeast Missouri, 1989)

Career Record: 335-236-1 (12th season) | Record at Jax State: 9-14 (1st Season)

### » QUICK HITTERS

- Auburn is 5-0 and is outscoring the opponent 37-12 in midweek games this season.
- The Tigers have turned in a 2.20 ERA in midweek games and haven't allowed more than four runs.
- The pitching staff led the league with a 3.00 ERA in four games last week.
- Christian Herberholz will make his second straight midweek start tomorrow.
- The redshirt senior has turned in a 3.53 ERA in 10 starts in his Auburn career.
- Cooper McMurray has accounted for four of the team's last six home runs.
- McMurray leads the team and ranks fifth in the SEC with 32 RBI, the most by an Auburn player through 23 games since 2016 (Niko Buentello - 34 RBI).
- Ike Irish is riding a career-best-matching 10-game hitting streak and has driven in a run in 19 of 23 games this season.
- Cooper Weiss continues to lead the league and rank second in the country in stolen bases (19).
- The team's 47 stolen bases through 23 games matches last season's total.
- Auburn leads the all-time series vs. Jacksonville State 25-18, including 19-15 at home.
- The Tigers have won five of the seven meetings in the series under head coach Butch Thompson.
- Each of the last four meetings have been decided by four runs or less.

### PITCHING MATCHUP

**AUBURN IAX STATE** 

TUE | R-SR RHP Christian Herberholz (0-1, 4.70) vs. JR RHP Colby Morse (1-0, 3.27)

### **GAME INFO**

Date: Tuesday, March 26, 2024

Game Time: 6 p.m. CT

Site: Auburn, Ala. / Plainsman Park (4,403)

TV: SEC Network+

Talent: Brit Bowen (pxp), Steve Smith (analyst)

Radio: Wings 94.3 FM | AuburnTigers.com

Talent: Andy Burcham, Paul Ellen Live Stats: StatBroadcast.com

Twitter Updates: @AuburnBaseball

Postgame Recap: AuburnTigers.com

Series History: Auburn leads, 25-18

Auburn: Auburn leads, 19-15

lacksonville: Auburn leads, 6-2

Neutral: Auburn trails, 0-1

Last Meeting: Auburn 6, Jax State 3 (3/8/23)

Streak: W2

#### **AUBURN** 15-8, 1-5 SEC

**Team Leaders** 

Batting Average: SR OF Mason Maners (.370)

Runs: SO C Ike Irish (27)

2R: Two tied (7)

HR: R-IR IF Cooper McMurray (9)

RBI: R-JR IF Cooper McMurray (32)

Stolen Bases: GR IF Cooper Weiss (19-21)

#### IAX STATE 9-14, 0-3 C-USA

#### **Team Leaders**

Batting Average: JR OF Logan Walters (.303) SO IF Caleb Johnson (22) Runs: Two tied (7) 2B: HR: JR IF Brennen Norton (10) RBI: IR IF Brennen Norton (21) Stolen Bases: JR OF **Drew Collins** (11-11)

DOTENTIAL STADTING LINELID

ı	POTENTIAL STARTING LINEUP												
ľ	Pos.	#	Player	AVG	AB	R	Н	2B	3B	HR	RBI	SB-SBA	ВВ
l	С	18	lke Irish	.333	90	27	30	7	1	7	31	3-3	14
l	1B	26	Cooper McMurray	.342	79	21	27	7	0	9	32	0-0	17
l	2B	5	Javon Hernandez	.200	55	11	11	1	1	0	5	6-6	10
l	3B	7	Deric Fabian	.221	68	12	15	2	0	5	21	3-3	15
l	SS	2	Cooper Weiss	.329	73	23	24	6	0	3	21	19-21	21
l	LF	21	Mason Maners	.370	73	23	27	5	2	4	8	5-5	13
l	CF	3	Chris Stanfield	.257	74	15	19	4	1	1	9	6-7	15
l	RF	27	Bobby Peirce	.228	79	19	18	2	2	4	16	2-3	9
l	DH	4	Carter Wright	.250	20	4	5	1	0	0	0	1-1	3



### AUBURN'S RECORD WHEN...

AUBURN'S RECURD WHEN		
		Under
Overall	<b>2024</b> 15-8	<b>Thompson</b> 271-195-1
SEC	1-5	97-118
Non-Conference	14-3	152-58-1
Postseason	0-0	22-21
Home	11-4	180-87-1
Away	0-3	60-82
Neutral	4-1	27-23
Current streak	W1	W1
Last 5 games	2-3	2-3
Last 10 games	4-6	4-6
Situational:		
AU scores first	7-4	172-66
Opp. scores first	8-4	99-129-1
AU scores 4+ runs	14-6	248-92-1
AU scores 3 runs or less	1-2	23-103
AU leads after 7 innings	14-0	221-18
8 innings	11-0	242-14
AU trails after 7 innings	0-7	21-147
8 innings	0-7	<u>8-156</u>
Game tied after 7 innings	1-1	24-26-1
8 innings	1-1	9-18-1
Extra Innings	0-0	13-20
1-run games	2-2	<u>56-51</u>
2-run games	2-1	7-20
3-run games	0-1	27-27
Games decided by 5+ runs	10-3	124-63
vs. LH Starter	6-4	80-60
vs. RH Starter	9-4	192-134-1
More hits than opponent	9-1	198-35
Fewer hits than opponent	4-7	46-147
Hits are tied	2-0	24-14-1
AU has 10+ hits	9-2 3-6	<u>165-70-1</u> 65-121-1
Opp. has 10+ hits Hit a home run		189-89-1
Opp. hits a home run	11-6	126-130-1
AU quality start	2-1	74-23
Opp. quality start	1-3	29-69
AU commits no errors	7-2	127-51
Opp. commits no error	4-2	79-98
P P		
By Day: Sunday	3-2	41-37-1
Monday	0-0	3-2
Tuesday	4-0	56-21
Wednesday	1-0	21-8
Thursday	0-1	9-19
Friday	3-2	69-44
Saturday	4-3	68-61
Day Games (first pitch before 6 p.m.)	9-5	145-105-1
Night Games (first pitch after 6 p.m.)	6-3	126-90
Doubleheaders	1-1	32-20
By Month:		
February	7-1	57-16-1
March	8-7	95-54
April	0-0	58-60
May	0-0	43-50
June	0-0	16-12
By Jersey:		
White	0-0	60-33
Blue	4-2	60-42
Orange	4-2	58-40
Gray	1-1	33-44
Pinstripes	5-0	43-27-1
Cream Throwback	1-3	15-9

### **UNIVERSITY INFORMATION**

Location	Auburn, Ala.
Enrollment	31,526
Founded	October 1, 1856
Nickname	Tigers
Colors	Burnt Orange and Navy Blue
President	Dr. Christopher B. Roberts
Athletics Director	John Cohen
Conference	Southeastern (SEC West)
Stadium / Capacity	Samford Stadium-Hitchcock Field
	at Plainsman Park / 4,403
Ticket Office Phone	855-282-2010

## **BASEBALL COACHING / SUPPORT STAFF**

Head Coach	Butch Thompson (Bir	mingham-Southern, 1992)
Record at Auburn /	' Seasons	271-195-1 (.581) / 9th
Career Coaching Re	cord / Seasons	310-216-1 (.589) / 10th
Assistant Coach	Karl Non	emaker (Vanderbilt, 2002)
Assistant Coach		Gabe Gross (Auburn, 2012)
Pitching Coach	Everett T	eaford (Georgia Southern)
Dir. of Player Develop	oment Scott Foxhall (Co	ollege of Charleston, 1994)
Director of Operations	<b>s</b> Greg D	Orye (Southern Miss, 1998)
Athletic Trainer	Anthony Sandersen (S	South Dakota State, 2004)
Strength & Condition	ing Chris Joyner (Minnes	sota State - Mankato, 2001)

### **PROGRAM HISTORY**

) 2,078-1,428-5 (.593)
t 6 / 2022
4-12 (.250)
24 / 2023
54-47 (.535)
st 4 / 2022
5-6 (.455)
sas / 2022 College World Series
Lost, 11-1

### **POSTSEASON HISTORY**

**College World Series Appearances: 6** (1967, 1976, 1994, 1997, 2019, 2022)

**Super Regional Appearances: 4** (1999, 2018, 2019, 2022)

**NCAA Regional Appearances: 24** (1963, 1967, 1976, 1978, 1987, 1989, 1993-95, 1997-2003, 2005, 2010, 2015, 2017, 2018, 2019, 2022, 2023)

NCAA Regional Titles: 8 (1967, 1976, 1994, 1997, 1999, 2018, 2019, 2022)

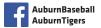
### **MEDIA RELATIONS**

**Baseball Contact:** George Nunnelley, Asst. Director - Athletics Comm.

Cell: 502-609-9982

Email: gnunnelley@auburn.edu

Twitter: @gnunnelley
Associate AD: Kirk Sampson







			2024	, AUBL	JRN BA	SEBA	ALL RO	STER
No.	Name	Pos.	CI.	B/T	Ht.	Wt.	Exp.	Hometown (Previous School)
1	Caden Green	IF	Sr.	R/R	6-0	170		Tulsa, Okla. (Seminole State)
2	Cooper Weiss	IF	Gr.	R/R	5-11	201	TR	Fort Myers, Fla. (Miami [OH])
3	Chris Stanfield	OF	So.	R/R	6-2	195	1L	Tallahassee, Fla. (Chiles)
4	Carter Wright	С	Sr.	R/R	5-10	200	1L	Blairsville, Ga. (Iowa Western)
5	Javon Hernandez	IF	Sr.	R/R	5-7	171	TR	Danbury, Conn. (Jacksonville State)
6	Cale Stricklin	С	Fr.	R/R	5-10	197	HS	Watkinsville, Ga. (North Oconee)
7	Deric Fabian	IF	Jr.	R/R	6-3	190	TR	Ocala, Fla. (Florida)
8	Eric Guevara	IF	Fr.	R/R	5-11	204	HS	Parque Lefevre, Pan. (Georgia Premier)
10	Kaleb Freeman	IF/C	Jr.	B/R	6-0	202	JC	Flowery Branch, Ga. (St. John's River State)
11	Gavin Miller	IF	So.	R/R	5-11	202	1L	Oakdale, Pa. (West Allegheny)
12	Drew Nelson	LHP/OF	So.	L/L	5-11	206	1L	Troy, Ala. (Pike Liberal Arts)
13	Ben Schorr	RHP	R-Jr.	R/R	6-1	209	2L	Columbus, Ga. (Columbus)
14	Cade Belyeu	OF	Fr.	L/R	6-4	209	HS	Auburn, Ala. (Auburn)
16	Cole Edwards	OF	Fr.	R/R	6-5	213	HS	Hoover, Ala. (Spain Park)
18	lke Irish	C	So.	L/R	6-2	203	1L	Hudsonville, Mich. (St. Mary's Prep)
19	Christian Hall	IF	Gr.	L/L	6-2	254	TR	Calera, Ala. (UAB)
20	Dylan Watts	RHP	So.	R/R	6-2	187	JC	Enumclaw, Wash. (Tacoma CC)
21	Mason Maners	OF	Sr.	L/R	6-0	191	TR	Vestavia Hills, Ala. (Jacksonville State)
22	Hayden Murphy	RHP/IF	So.	R/R	6-3	191	1L	Chula, Ga. (Tiftarea Academy)
23	Parker Carlson	RHP	Jr.	R/R	6-1	188	2L	Mobile, Ala. (Faith Academy)
24	Carson Myers	LHP	Jr.	L/L	6-2	204	TR	Bowling Green, Ky. (UAB)
25	Tanner Bauman	LHP	Sr.	L/L	6-4	225	1L	Jacksonville, Fla. (St. John's River State)
26	Cooper McMurray	IF	R-Jr.	L/L	6-3	261	1L	Tulsa, Okla. (Kansas)
27	Bobby Peirce	OF	Gr.	R/R	6-0	187	3L	Scottsdale, Ariz. (South Mountain)
29	Christian Herberholz	RHP	R-Sr.	R/R	5-11	195	1L	Scottsboro, Ala. (Southern Union)
32	Griffin Graves	LHP	Fr.	L/L	5-10	184	HS	Jackson, Tenn. (Trinity Christian)
33	Will Cannon	RHP	Jr.	R/R	6-1	201	1L	Phenix City, Ala. (Northwest Florida State)
38	Conner McBride	RHP	Jr.	R/R	6-1	205	JC	San Diego, Calif. (St. John's River State)
40	Cam Tilly	RHP	Fr.	R/R	6-1	201	HS	Newburgh, Ind. (Castle)
41	John Armstrong	RHP	Jr.	R/R	5-11	223	2L	Marietta, Ga. (Harrison)
43	Alex Petrovic	RHP	Fr.	R/R	6-5	232	HS	Cypress, Texas (Concordia Lutheran)
45	Joseph Gonzalez	RHP	R-Jr.		6-4	233	2L	Humacao, P.R. (Leadership Christian Academy)
46	Chase Allsup	RHP	Jr.	R/R	6-2	235	2L	Dothan, Ala. (Dothan)
47	Cameron Keshock	RHP	So.	R/R	6-5	224	1L	Spanish Fort, Ala. (Spanish Fort)
49	Drew Sofield	LHP	Fr.	L/L	6-2	206	HS	Young Harris, Ga. (Towns County)
51	Ty Mauldin	IF		L/R	5-11	187	RS	Trussville, Ala. (Snead State)
52	Sam Robertson	IF	Fr.	R/R	6-2	176	HS	Oxford, Ala. (Oxford)
53	Konner Keplinger	LHP	Fr.	R/L	6-0	183	HS	Morris, Ala. (Mortimer Jordan)
54	Konner Copeland	LHP	5th	L/L	6-2	181	2L	Mobile, Ala. (Pensacola State)
77	Zach Crotchfelt	LHP	Fr.	L/L	6-2	210	HS	Jackson, N.J. (Jackson Memorial)

### **COACHES & STAFF**

UALE	IEJ & JIAFF	
30	Butch Thompson	Head Coach
36	Karl Nonemaker	Assistant Coach
39	Gabe Gross	Assistant Coach
17	Everett Teaford	Pitching Coach
	Scott Foxhall	Director of Player Development
	Greg Drye	Director of Operations
	Sara Elizabeth Jackson	Special Assistant to the Head Coach
	Chris Joyner	Strength & Conditioning
	Anthony Sandersen	Athletic Trainer
	Wyn Grantham	Athletic Trainer Intern

## **PRONUNCIATION GUIDE**

Tanner BAUMAN I	BOW-man (of a boat)
Cade BELYEU	Bah-LOO
Eric GUEVARA	Gwe-VAR-ah
JAVON Hernandez	JAY-von
Konner KEPLINGER	Kep-ling-ER
Cameron KESHOCK	KEY-shock
Mason MANERS	MAY-ners
Ben SCHORR	Shore
Cooper WEISS	WHY-ce (like 'ice')





**30** 

### **BUTCH THOMPSON**

### **HEAD COACH**

### THE AUBURN SKIPPER

- NIne College World Series appearances / 19 postseason appearances
- 2013 National Runner-up (Mississippi State)
- · 2001 National Champion (Birmingham-Southern)
- 2014 Baseball America/ABCA National Assistant Coach of the Year
- 2006 FCA Coach of the Year
- · Coached 21 pitchers who went on to pitch in the Major Leagues
- Recruited and coached 39 pitchers who were drafted out of college that weren't drafted out of high school

Butch Thompson enters his ninth season at the helm of the program in 2023, posting a record of 256-187-1 in his first eight seasons. He has led the program to the College World Series in two of the last four postseasons.

Butch Thompson was named Auburn's head baseball coach on October 22, 2015 and enters his ninth season with the Tigers in 2024.

Thompson has returned the Tigers to prominence in seven seasons on The Plains as he has guided the team to a 256-187-1 overall record and has advanced to the NCAA Tournament five of the last six postseasons, including three Super Regional appearances in the last five years and two trips to the College World Series in the last four postseasons.

Thompson, who spent three seasons as an assistant coach and recruiting coordinator at Auburn from 2006-08, returned to The Plains after seven seasons at Mississippi State as both associate head coach and pitching coach.

A native of Amory, Miss., Thompson has coached 33 Division I All-Americans and 46 all-conference performers. He has seen 21 of his former pitchers called up to Major League Baseball, including 15 since 2014. Thompson has also turned 39 pitchers who went undrafted out of high school into MLB draft picks.

Along with his pitching pedigree, Thompson is also considered one of the top recruiters in the country. Since 2003, he has secured 16 recruiting classes that were ranked in the top 10 by either Baseball America or Perfect Game, including the program record No. 4 class in 2017 and No. 5 class in 2022. His classes signed from 2006-08 at Auburn each ranked in the top 18 nationally.

In 31 years of coaching at the collegiate level, including 22 in the Southeastern Conference, Thompson has coached nine College World Series participants, including leading the Tigers to the program's first trip to the College World Series in 22 years in 2019 and taking the team back for the second time in three postseasons in 2022. Thompson became one of five active SEC coaches who have taken their program to a pair of College World Series in a three-year span. Thompson has also coached one national champion and a national runner-up, won nine conference championships and made 19 postseason appearances.

Thompson was named the 2006 Fellowship of Christian Athletes SEC Coach of the Year while at Auburn and the 2014 Baseball America and American Baseball Coaches Association (ABCA) National Assistant Coach of the Year while at Mississippi State.

During his tenure with the Tigers, Thompson led the team to three straight NCAA Tournament appearances from 2017-19 for the first time since 2001-03, including back-to-back super regionals in 2018 and 2019 for the first time in program history, and has now hosted back-to-back regionals for the first time in program history.

Auburn's second straight regional host bid in 2023 came thanks to a secondhalf run for the record books, and the Tigers became one of five programs in the country and two in the SEC to host each of the last two seasons.

Auburn posted a league-best 12-3 record in the final five weeks of conference play and finished the SEC season with 17 wins, the most since winning the SEC West in 2010. The Tigers finished top five in the league in back-to-back seasons for the first time since 2002-03. The 12-3 stretch was the program's best since also going 12-3 in the final 15 games of the 2010 season and the nine-game SEC winning streak at the end of the regular season and first game of the SEC Tournament was the team's longest since 1995.

Auburn has finished six of Thompson's eight seasons in the top 25, including three in the top 10. The No. 5 national ranking to finish 2022 was tied for the second highest mark in program history.

In seven seasons at MSU, Thompson made four NCAA regional trips, two Super Regionals, won the SEC Tournament and advanced to the College World Series



finishing as NCAA runner-up in 2013. In three of his last four seasons in Starkville, the Bulldogs' staff ERA finished no higher than 3.06. Thompson's 2013 pitching staff was one of two nationally to finish in the top 15 in ERA, strikeouts per nine innings and hits allowed per nine innings.

In addition to his experience at Auburn and Mississippi State, Thompson also spent four seasons at Georgia from 2002-05, including a trip to the College World Series in 2004. While there, he guided the development of future Major Leaguers Josh Fields, Mitchell Boggs and Brooks Brown.

Thompson launched his coaching career as pitching coach and top assistant at Huntingdon College (Ala.) in 1993, before returning to his alma mater in Birmingham, where he helped lead the Panthers to back-to-back Southern States Conference Championships and in 1995 coached BSC to its first NAIA World Series berth.

Thompson left BSC briefly to serve as head coach at Jefferson State Community College in Birmingham in 1997. While at ISCC, he was honored as the Regional Tournament Coach of the Year, the ABCA Alabama Junior College Coach of the Year and the Southeast Region Coach of the Year after guiding ISCC to a 39-21 mark, the AJCAA Region 22 State Championship and a thirdplace finish in the NJCAA Division II World Series.

He returned to Birmingham-Southern as top assistant the following season, beginning a four-year run during the most successful span in BSC baseball history. The Panthers won 196 games and four TranSouth Conference Championships and made three-consecutive appearances in the NAIA World Series. BSC's 2001 team posted a school-best 55-11 mark and captured the NAIA National Championship.

In 2002, Thompson joined the SEC baseball coaching fraternity as a pitching coach and recruiting coordinator at Georgia and has been a part of the league for the past 22 seasons.

Thompson currently serves as the large-school representative for the Alabama Baseball Coaches Association and is an All-American committee member representing the South region for the American Baseball Coaches Association.

Thompson prepped at Amory (Miss.) High School and later starred as a pitcher at Itawamba (Miss.) Community College from 1989-90. He is a member of both the ICC Athletic Hall of Fame (Class of 2014) and MACCC Hall of Fame (Class of 2021).

Thompson earned a Bachelor's Degree in History at BSC in 1992 and completed a Master's Degree in Sports Administration at UAB in 1996. He is married to the former Robin Ashe of Birmingham, Ala., and they are the parents of three daughters -- Anna, Olivia and Madelyn Gail -- and the grandparents of Mary Gail Moreman.





### THE FUTURE OF PLAINMAN PARK

Auburn Athletics finalized plans for the previously approved \$30 million Plainsman Park renovation project last summer.

The renovations are highlighted by the additions of three new premium experiences – the Hall of Fame Club, First Base Club, and Home Plate Club – as well as a unique general admission space atop the War Eagle Wall in left field.



### HALL OF FAME CLUB

A tribute to Auburn, Southeastern Conference and Major League Baseball great Frank Thomas, the Hall of Fame Club will add approximately 100 premium seats at field level and is open for the 2024 season. Divided between two tiered rows, these high-end leather seats will offer a dynamic field-level view behind home plate. Club members will have access to a 3,000-square foot climate-controlled club space featuring food, drinks, televisions, restrooms, and indoor seating.



### **FIRST BASE CLUB**

A new three-story structure that will complement Plainsman Park's classic ballpark architecture, the expanded Plainsman Patio and First Base Club will provide a variety of new fan experience offerings, including indoor and outdoor viewing areas, new concession offerings, expanded restrooms, and more. The space will be completed for the 2025 season.


At inner-concourse level, the new covered Plainsman Patio space will provide expanded standing room space, while offering access to an all-new walk-in concession market.

The third level will feature an all-new upscale ballpark experience with the First Base Club. This area is expected to include approximately 200 new seats ranging in type from cushioned chairback seats to outdoor loge seating options, and will offer elevated food and beverage options, a climate-controlled indoor space, as well as private restrooms.



### **HOME PLATE CLUB**

By relocating the existing press box to a new location on the third level of the First Base Club structure, a new high-end club experience will be developed atop the home plate grandstands. With one of the best views in the ballpark, this area is expected to include approximately 50 high-end seats and a climate-controlled environment with access to food, drinks, restrooms, and more premium amenities. This space will be completed prior to the 2025 season.



### **WAR EAGLE WALL**

The experience Auburn fans love within the Tiger Terrace along the third base line will soon be expanded to provide access to a unique experience atop the War Eagle Wall in left field. A general admission space that will be completed for the 2025 season, this project will add a two-tiered terrace atop the wall to provide a one-of-a-kind experience in college baseball.

### **ENHANCED STUDENT EXPERIENCE**

As Auburn University students continue to pack Plainsman Park, the first phase of renovations prior to the 2024 season will provide an enhancement to the current standing room area beyond the right-center field fence. This portion of the project will provide a multi-tiered, elevated platform to bring students closer to the action while providing expanded standing room capacity.

### **EXPANDED AND RENOVATED TEAM SPACES**

The third phase of the project will include upgrades to the student athlete experience through renovated and expanded team spaces. These upgrades include a renovation and expansion of the Tim Hudson Locker Room, a new bullpen and pitching lab, new weight room and nutrition area, new team meeting room, and new coaches' offices. This phase of the project is scheduled to be completed throughout 2025-26.



### **NATIONAL POLLS**

#### **BASEBALL AMERICA**

March 25

- 1. Arkansas\*
- 2. Clemson
- 3. Oregon State 4. Florida
- 5. Texas A&M\*
- 6. Tennessee<sup>3</sup>
- 7. Vanderbilt\*
- 8. Virginia\*
- 9. LSU\*
- 10. South Carolina
- 11. Duke
- 12. Florida State
- 13. Wake Forest
- 14. Dallas Baptist
- 15. Alabama<sup>3</sup>
- 16. UC Irvine
- 17. Mississippi State\*

**NCBWA** 

Mar. 25

- 18. East Carolina
- 19. North Carolina
- 20. Virginia Tech
- 21. Oklahoma
- 22. Ole Miss\*
- 23. Kentucky\*
- 24. Georgia
- 25. NC State

1. Arkansas\*

3. Clemson

6. Virginia\*

7. LSU\*

8. Florida

13. Duke

2. Oregon State

4. Texas A&M\*

5. Tennessee\*

9. Vanderbilt\*

10. Wake Forest

11. North Carolina

12. Dallas Baptist

14. East Carolina

15. Florida State

18. Virginia Tech

21. Coastal Carolina

24. Kansas State

25. N.C. State

23. Mississippi State\*

**AUBURN IN THE POLLS** 

Pre. 23 NR NR 25 15 NR

3/4 18 19 19 20 13 20 3/11 17 18 19 20 12 19

3/18 NR 23 23 NR 17 24

3/25 NR NR NR NR 21 NR

2/19 20 NR 24 22 14 2/26 19 23 20 20 14 22

BA D1 CB NC PG USA

17. Alabama\*

19. UC Irvine

22. Georgia\*

20. Kentucky\*

16. South Carolina

#### **Π1 RΔSFRΔII**

March 25

- 1. Arkansas\*
- 2. Oregon State
- 3. Clemson
- 4. Texas A&M\*
- 5. Tennessee\*
- 6. Florida 7. Vanderbilt\*
- 8. LSU\*
- 9. Virginia\*
- 10. Dallas Baptist
- 11. Duke
- 12. Wake Forest
- 13. Virginia Tech
- 14. North Carolina
- 15. East Carolina
- 16. Alabama\*
- 17. Florida State 18. South Carolina
- 19. Costal Carolina
- 20. UC Irvice
- 21. Mississippi State\*

**PERFECT GAME** 

March 25

- 22. NC State
- 23. Kansas State
- 24. Kentucky\* 25. Oklahoma

1. Arkansas\*

2. Clemson

4. Florida

9. LSU\*

11. Duke

3. Oregon State

5. Texas A&M\*

6. Tennessee\*

8. Vanderbilt\*

10. Virginia\*

7. Dallas Baptist

12. Florida State

13. Wake Forest

15. Kentucky

16. Alabama\*

20. UC Irvine 21. AUBURN

23. Oklahoma

24. Campbell

25. Kansas State

17. Virginia Tech

19. East Carolina

18. South Carolina

22. Costal Carolina

14. North Carolina

#### **USA TODAY**

March 25

- 1. Arkansas\*
- 2. Oregon State
- 3. Clemson
- 4. Texas A&M\*
- 5. Tennessee\*
- 6. Florida
- 7. LSU\*
- 8. Virginia\*
- 9. Vanderbilt\*
- 10. Dallas Baptist 11. North Carolina
- 12. Wake Forest
- 13. Duke
- 14. South Carolina
- 15. Virginia Tech
- 16. East Carolina 17. Florida State
- 18 Alahama\*
- 19. UC Irvine
- 20. Costal Carolina
- 21 Kentucky\*
- 22. NC State
- 23. Mississippi State\*
- 24. Georgia
- 25. TCU

### **CB FOUNDATION**

March 25

- 1. Arkansas\*

- 4. Tennessee\*
- 5. Virginia\*

- 14. N.C. State

- 17. South Carolina
- 18. Texas Tech
- 19. Kentucky\*
- 21. TCU
- 23. Georgia Tech\*
- 24. UC Irvine

- 2. Oregon State
- 3. Texas A&M<sup>3</sup>
- 6. Clemson
- 7. Wake Forest
- 8 | 5113
- 9. Vanderbilt\*
- 10. Florida 11. Dallas Baptist
- 12. North Carolina
- 13. Duke
- 15. Florida State
- 16. East Carolina

- 20. Coastal Carolina
- 22. Georgia
- 25. Alabama\*

## - Auburn: 40 HR, 47 SB

**NEWS & NOTES** 

SCOUTING THE GAMECOCKS

home runs through 23 games.

**WEEKEND RECAP** 

**CLOSE CALLS** 

seven runs

**BOMBS & BAGS** 

• Jacksonville State enters the week with a 9-14 record

• Former Auburn director of player development Aaron

Everett is in his first year as the team's pitching coach.

• On the mound, lacksonville State has a 7.27 ERA with

• Auburn went toe-to-toe with No. 1 Arkansas last weekend

with the three games being decided by a combined four

· Auburn came back from a four-run deficit in the finale,

• Auburn's four games last week were decided by a combined

• It marked the first time the team played in three straight

• The last four SEC games have been decided by a combined

· Auburn entered the week one of eight teams in the

country, including the only power five program, with 40+

five runs - three one-run games, one two-run game.

116 walks and 152 strikeouts in 199.1 innings pitched.

runs - two one-run games, one two-run game.

highlighted by a six-run sixth inning.

one-run games since Mar. 22-26, 2022.

• Offensively, the Gamecocks are hitting .245 with 32

the team has won six of its last nine games.

after getting swept at Louisiana Tech. Prior to last week

- Campbell: 54 HR, 45 SB
- Coastal Carolina: 52 HR, 40 SB

home runs and 40+ stolen bases this season.

- Dallas Baptist: 47 HR, 40 SB
- Memphis: 42 HR, 48 SB
- Morehead State: 48 HR: 44 SB
- Samford: 40 HR, 40 SB - USC Upstate: 48 HR, 51 SB

## **MR. ALL-AMERICA**

- · After becoming Auburn's 20th Freshman All-American in program history a season ago, including the program's first since 2018, Irish garnered Second Team Preseason
- All-America honors from the NCBWA. • Irish set Auburn's freshman doubles record (24) and led freshmen nationally in the category.
- He started his sophomore season by going 4-for-5 with a homer and four RBI in the opener vs. EKU and is second on the team in homers (seven) and RBI (32).
- Irish has driven in a run in 19 of 23 games this season.

### 100-HIT CLUB

- · Irish collected his 100th career hit in his 68th career game played with a solo homer in the first inning of game two vs. UConn (March 2).
- · He became the fourth fastest player in program history to reach the milestone.
  - Scott Pratt (1998): 61 games
  - Todd Faulkner (1998-99): 63 games
  - Tim Hudson (1996-97): 66 games
  - Ike Irish (2023-pres): 68 games - Gabe Gross (1999-2000): 70 games
  - Tyler Johnstone (2005-06): 70 games

### AuburnBaseball AuburnTigers



#### **FLARE FOR THE DRAMATIC**

- Auburn has now won four games this season in which it has trailed entering the sixth inning
  - Feb. 23 vs. lowa
  - Mar. 8 vs. Austin Peav
  - Mar. 19 vs. South Alabama
  - Mar. 23 vs. Arkansas
- The go-ahead runs in three of those four games have come on home runs.
  - Bobby Peirce vs. Iowa (7th)
  - Mason Maners vs. Austin Peay (9th)
  - Cooper McMurray vs. Arkansas (6th)

#### **DIGGING THE LONG BALL**

- Auburn has homered in 19 of 23 games this season, including multiple homers 14 times.
- The team homered in 16 straight games to start the season, the longest season-openinghomer streak in program history.
- The team's 40 homers through 23 games are the most in the first 23 games of a season since 2009 (48), and the team ranks 25th in the country in the category.
- Two of the program's top six home run totals have come in the last three seasons 86 (2021) and 84 (2023) and Auburn is one of three programs to have a player hit 20 or more home runs in each of the last two seasons DiChiara (22 in 2022), Ware (24 in 2023).

### **RUNNING AT A RECORD-SETTING RATE**

- Graduate transfer Cooper Weiss has set Auburn's single-game record with four stolen bases twice this season - Feb. 18 vs. EKU and Feb. 27 vs. Samford.
- Weiss ranks second in the country with 19 stolen bases in 21 attempts, tied for the most stolen bases by an Auburn player since 2012.
- Auburn has stolen 47 bases through 23 games, marking the most stolen bases through 23 games since 2012 (57) and matching last season's total.
- The 47 stolen bases are already three shy of being the most in a season since 2019.

### **COOP KEEPS CRUSHING**

- Since hitting a grand slam and driving in a career-high six runs vs. Wichita State on Feb.
   24, Cooper McMurray is hitting .403 (25-for-62) with 7 2B, 8 HR, and 30 RBI in 18 games.
- McMurray has accounted for four of Auburn's last six homers and has hit 23 homers in his first 66 games in an Auburn uniform.
- He went 4-for-4 with 3 2B, 1 HR and 4 RBI in the finale vs. Austin Peay and became the first player since Cole Foster in 2022 to record four extra-base hits in a game.
- His 14 homers in 2023 were the third most by an Auburn newcomer in the BBCOR era -DiChiara (22 in 2022), Julien (17 in 2018).
- Eleven of McMurray's homers last year came in conference play, tied for the eighth most in the league, and he became Auburn's first player since 2010 with three multi-homer SEC performances.

#### **MAKING THE MOST OF IT**

- Senior outfielder Mason Maners leads the team with a .370 average through 23 games played and 22 games started.
- Maners collected multiple hits in three of four games last week and is tied for the team lead with eight multi-hit games this season.
- Since going 3-for-4 in the series opener vs. UConn, Maners is hitting .444 (20-for-45) in the last 15 games.

#### **ARMS APLENTY**

 Auburn returned nearly 80 percent of its inning pitched from a season ago, including seven of its top eight innings guys.

#### **CARLSON IS COMING ON STRONG**

- Parker Carlson earned back-to-back wins in as many appearances against South Alabama and Arkansas lask week, matching his win total from his first 25 career appearances.
- The junior retired all six batters he faced and matched a career high with four strikeouts vs. South Alabama before stranding the potential tying and go-ahead runs in scoring position in the series finale vs. Arkansas.

### MR. McBRIDE IS MAKING MOVES

- After making four straight midweek starts to begin the season, Conner McBride made his first career SEC start in the series opener vs. Arkansas and allowed one run in 4.0 innings.
- McBride leads the team with a 3-1 record and 2.38 ERA through five starts.

### **GONZO IS GOOD TO GO**

- After pitching in just one game last season, Joseph Gonzalez returned to the starting rotation the first three weeks of the season and earned a win in his first two starts.
- Gonzalez was out of the rotation vs.
   Austin Peay to work on mechanical issues in his delivery but returned for the first two weekends of SEC play.

#### **CANNON THE CLOSER**

- Junior right-hander Will Cannon returned to the closer role after ranking tied for fifth in the SEC in the category a season ago.
- Cannon has finished the game in 22 of his 28 career appearances in an Auburn uniform.
- He was tabbed to the NCBWA Stopper of the Year Award Preseason Watch List, he earned his first save with 2.0 scoreless innings in the series finale vs. Arkansas.

### **BAUMAN A KEY TO THE BULLPEN**

- After ranking second on the team in innings last season (53.0) and tied for third in appearances (22), Bauman leads the team with 10 appearance this season.
- His 32 appearances since the beginning of last season are the most by an Auburn pitcher.
- Eight of his 10 appearances this year have been scoreless outings.

#### TILLY TAKES THE HILL

- Freshman right hander Cam Tilly earned a win in three straight appearances against No. 18 Iowa, UConn and Austin Peay.
- Tilly turned in a season-high 4.0 innings against the Huskies and retired 10 of the final 11 batters he faced in the outing.
- Prior to arriving at Auburn, Tilly won gold with the USA Baseball U18 National Team at teh 2022 WBSC baseball World Cup.

#### **TOP-RANKED TRANSFERS**

- Auburn was tabbed by D1Baseball.com to have the No. 14 tranfer class in the country.
- The team's five transfers in the top 130 are tied for the sixth most in the nation.
  - Deric Fabian (Florida): No. 29
  - Mason Maners (Jax State): No. 77
  - Javon Hernandez (Jax State): No. 86
  - Cooper Weiss (Miami [OH]): No. 116
  - Carson Myers (UAB): No. 129
- Fabian, Maners, Hernandez and Weiss have made a combined 81 starts while Myers is second on the team with a 4.84 ERA and has been in the starting rotation five weekends.

#### STRENGTH OF SCHEDULE

- According to D1Baseball.com's preseason schedule analysis, Auburn will play a league-high 33 quad one games in 2024 home games vs. RPI 1-25, neutral site games vs. 1-40, road games vs. 1-60.
- Eight of Auburn's opponents are currently in the top 25, including three in the top five and six in the top nine.
- The team has played eight games against ranked opponents (3-5) and has 18 more on the schedule.
- The Tigers start SEC play with four straight series against top-10 teams at No. 8 Vanderbilt, vs. No. 1 Arkansas, at No. 4 Texas A&M, vs. No. 5 Tennessee and the first 21 league games are against teams currently ranked in the top 25.

#### THOMPSON'S TENURE

- Auburn has hosted back-to-back regionals for the first time in program history and has made a NCAA regional in five of the last six postseasons under Butch Thompson.
- Prior to Thompson's arrival in 2016, Auburn made five tournament appearances in 14 seasons from 2002-15.
- The Tigers have also finished top five in the league in back-to-back years for the first time since 2002-03.
- The team has finished .500 or better in SEC play in four of the last six years under Thompson, and one of the seasons with a sub-.500 SEC record ended in Omaha (2019).
- Prior to Thompson's arrival, the program had turned in just one such season (2010) in 12 years between 2004-15.





### SECOND HALF SURGE

- Auburn went a league best 12-3 in the second half of SEC play last year, marking the program's best 15-game stretch in conference play since also going 12-3 in 2010.
- The Tigers won five straight SEC series for the first time since 2010 and were one of two teams (Vanderbilt) to win five straight SEC series at any point during the year.

#### .330+ HIT CLUB

• The Tigers' quartet of Irish (.361), Bryson Ware (.350), Peirce (.343) and Cole Foster (.336) became the program's first quartet of qualified hitters to hit .330 or higher in a season since 2010 and the SEC's first quartet to accomplish the feat since Kentucky did so in 2017.

#### **CONGRATS GRADS**

 Three Auburn players in Christian Hall, Bobby Peirce and Cooper Weiss have earned their bachelor's degree and will wear the SEC graduate patch throughout the season.

#### **ASSISTANTS OF THE YEAR**

- Auburn has three coaches on its current staff who have been named the ABCA National Assistant Coach of the Year in their careers.
  - Butch Thompson (2014)
  - Scott Foxhall (2021)
  - Karl Nonemaker (2022)

### **MLB EXPERIENCE ON STAFF**

- The Tigers coaching staff includes three members with big league experience totaling a combined 19 years of experience.
  - Chris Joyner: 8 years
  - Gabe Gross: 7 years
  - Everett Teaford: 4 years

#### PACK OUT PLAINSMAN PARK

- Auburn's single-game attendance of 5,087 last Saturday vs. Arkansas was a new program record, and the series attendance of 13,503 was the second largest in program history.
- The Opening Day crowd of 4,403 was a program record for Opening Day and the 1,091 students in attendance was an all-time high.
- Auburn has set back-to-back attendance records with attendance totals of 129,948 (2023) and 127,947 (2022) the last two years.
- Prior to the 2022 season, the previous attendance record from 2004 was 111,627.
- The program has again sold out of season tickets for the fourth straight season and has sold a record number of season tickets.

#### **MLB DRAFT HISTORY**

- With Cole Foster and Bryson Ware being drafted in the third and eighth rounds, respectively, of last year's MLB Draft, it marked the fifth straight year Auburn had multiple top-10 round draft picks, the longest streak in program history.
- Foster and Ware became the highest-drafted inflied duo since 1979. Chase Isbell was also selected in the 15th round.
- Foster became the eighth Auburn player in the last eight years drafted in the top three rounds. Prior to Butch Thompson taking over in 2016, Auburn's last top-three-round pick came in 2007.
- It marked the 49th consecutive year the Tigers had at least one player selected, tied for the longest active streak in the SEC.

#### **PATH TO THE PROS**

- In eight years under Butch Thompson, Auburn has had 39 draft picks, including 18 in the top 10 rounds and 13 in the top five rounds.
- Both top-10 and top-five rounds totals are good for the most in an eight-year span in program history.

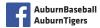
# AUBURN IN THE NATIONAL AND SEC RANKINGS

(as of Mar. 25)

#### TΕΔΜ

Sacrifice bunts

Sacrifice flies Stolen bases Walks Home runs	<b>TOTAL</b> 16 47 144 40	NCAA 17 25 25 25	<b>SEC</b> 2 3 6 7
<b>46 CHASE ALLSUP</b> Games started	<b>TOTAL</b> 6	NCAA 22	SEC 2
2 COOPER WEISS	TOTAL	NCAA	SEC







### THE LAST TIME...

#### **BATTING SUPERLATIVES**

5 hits in a game 6 hits in a game

Reached base 6 times Reached base 7 times

4 runs in a game 5 runs in a game 6 runs in a game

10-game hitting streak 15-game hitting streak 20-game hitting streak 25-game hitting streak 30-game hitting streak

3 doubles in a game 4 doubles in a game

2 triples in a game 3 triples in a game

2 home runs in one game 3 home runs in one game

7 RBI in a game 8 RBI in a game 9 RBI in a game 10 RBI in a game

**Grand slam home run** Inside-the-park home run HR to begin game Two HR in one inning HR in consecutive at-bats HR in three consecutive at-bats HR in consecutive games HR in three consecutive games HR in three consecutive SEC games HR in four consecutive games HR in four consecutive SEC games HR in five consecutive games Walk-off HR

Pinch-hit HR Pinch-hit grand slam HR in first at-bat of season HR in both games of DH

Hit for the cycle

Hit from both sides of plate in same inning Two hits in same inning

Stole home Stole two bases in a game Stole three bases in a game

Stole four bases in a game Hit by a pitch 2 times in a game Hit by a pitch 3+ times in a game

Scored 20 or more runs Scored 25 or more runs Scored 30 or more runs

Scored 5 runs in an Inning Scored 6 runs in an Inning Scored 7 runs in an Inning Scored 8 runs in an Inning Scored 9 runs in an Inning Scored 10+ runs in an Inning Recorded 10+ hits in an Inning Scored in every inning

Recorded 15-19 hits Recorded 20 or more hits

Hit 3 or more home runs in an inning Hit 3 or more home runs in a game Hit 5 or more home runs in a game Hit 7 or more home runs in a game Hit back-to-back home runs Hit back-to-back-to-back home runs

Had 5 doubles Had 6 doubles Had 7 doubles Had 8 doubles Had 9+ doubles

Stole 5 bases in a game Stole 6 bases in a game Stole 7 bases in a game Stole 8 bases in a game

Walked 10+ times Did not strike out in a game Bobby Peirce at Georgia Tech [5-for-5] (4/11/23) Tyler Johnstone vs. Elon [6-for-7, 2B, 3B] (2/25/05)

Kason Howell vs. Florida State [4-5, 2 BB] (6/4/22) Brody Moore vs. Florida State [5-5, 2BB] (6/4/22)

Deric Fabian vs. Austin Peay (3/10/24) Sonny DiChiara vs. Florida State (6/4/22) Bryson Ware vs. Alabama A&M (2/24/21)

Bobby Peirce, 11 games (3/28-4/15/23) Bryson Ware, 18 games (3/14-4/14/23) A. Grier, 22 games, (5/31/15-3/22/16) Justin Fradejas, 27 games (3/23-5/7/10) Casey Dunn, 31 games (2/22 [G1]-4/15/97)

Cooper McMurray vs. Austin Peav (3/10/24) Ken Dempsey vs. Georgia (1971)

Kason Howell vs. #1 LSU (5/7/23)

Ike Irish vs. UConn (3/3/24) Cole Foster vs. Southeastern (6/3/22)

Justin Kirby vs. USC (2/26/23) Justin Bryant at Georgia (3/19/10) Cole Foster vs. Southeastern (6/3/22) Bob Berry vs. Huntington (4/15/82)

Gavin Miller vs. Austin Peay (2/24/24)
Kason Howell vs. Southeastern (3/11/23)
Ryan Bliss vs. #11 0le Miss (5/25/21)
Cole Foster vs. Southeastern [1st] (6/3/22)
[Ke Irish vs. UConn (3/3/24) Edouard Julien (2/20-22/19)
Edouard Julien (2/20-22/19)
Cooper McMurray at #8 Vanderbilt (3/16-17/24)
Bryson Ware (5/23-25/23)
Ike Irish (5/12-19/23)
Cooper McMurray (4/18-23/23)
Mike Bianucci (5/2-9/08) Mine United (3)2-3/60)
Tim Lemons (4/6-10/85)
Mason Maners vs. Austin Peay (3/8/24)
Cade Belyeu vs. Austin Peay (3/10/24)
Edouard Julien vs. BYU (51 - 3/3/18)
Steven Williams vs. Longwood (2/17/18)
Bryson Ware vs. Missouri (5/19/23)

Judd Ward [3B, 1B, HR, 2B] vs. Illinois-Chicago (G1 - 2/15/20)

Cole Foster [1st inn.]

vs. Southeastern (6/3/22 Cooper McMurray [2B, HR] vs. Austin Peay [3rd] (3/10/24)

Josh Hall vs. Kansas State (2/20/22) Cooper Weiss vs. Air Force (3/6/24) Cooper Weiss vs. #1 Arkansas (3/22/24) Cooper Weiss vs. Samford (2/27/24)

Chris Stanfield vs. Austin Peav (3/10/24) Dan Glevenyak at Alabama (4) (4/11/14)

> 24 vs. Austin Peav (3/10/24) 25 vs. Longwood (2/17/18) 33 vs. Alabama A&M (2/24/21)

5, vs. Samford (3rd) (2/27/24) 6, vs. #1 Arkansas (6th) (3/23/24) 7, vs. Austin Peay (5th) (3/10/24) 8, vs. Austin Peay (3rd) (3/10/24) 9, vs. Rhode Island (1st) (G1 - 3/5/22) 11, vs. Florida A&M (1st) (3/1/23) 11, vs. Furman (5th) (2/12/00 vs. Austin Peay (3/10/24)

15, vs. Austin Peay (3/10/24) 20, at Ole Miss (5/13/23)

3, vs. Florida A&M [1st] (3/1/23) 3, vs. #1 Arkansas (3/23/24) 5, at #2 South Carolina (4/30/23) 7, vs. Southeastern (6/3/22 B. Ware & I. Irish vs. Missouri (6th) (5/19/23 Bliss, Miller & Woley vs. Texas A&M (1st) (5/15/21)

> 5, vs. Missouri (5/23/23) 6, vs. Missouri (5/20/21 7, vs. Austin Peay (3/10/24 8, vs. Lipscomb (3/4/23 11, vs. Alabama A&M (2/24/21)

5, vs. #1 Arkansas (3/22/24) 6, vs. Eastern Kentucky (2/18/24)
7, vs. Presbyterian (5/8/12)
8, vs. Alcorn State (2/22/12)

**16, vs. Wichita State (2/24/24)** vs. Belmont (3/11/12)

#### **PITCHING SUPERLATIVES**

INDIVIDUAL

Casey Mize vs. Northeasterm (3/9/18) (combined) Mike Mueller [2.0], Lee Carter [1.0], Brandon Channell [1.0], Reid Price [1.0], Andrew Skinner [1.0], Arnold Nine-inning no-hitter Nine-inning no-hitter (combined) Hughey [1.0], Ken Clayton [1.0], Cory Dueitt [0.2], Sean Jones [0.1] vs. UAB (3/19/02)

Seven-inning no-hitter Jason Johnson vs. LaGrange College (4/30/91)

Eric Brandon vs. Murray State (3/2/02) Nine-inning perfect game Seven-inning perfect game Jason Johnson vs. LaGrange College (4/30/91)

Nine-inning one-hitter (individual) Keegan Thompson vs. Presbyterian (3/1/14) Tanner Burns [7.0], Cody Greenhill [2.0] vs. Chicago State (3/6/20) Kevin Davis [3.2], Jacob Milliman [1.1], vs. Radford Nine-inning one-hitter (combined) Five-inning one-hitter (2/22/15)

Nine-inning two-hitter Tanner Burns [9.0] vs. Cincinnati (3/1/19)

Complete game Drew Nelson vs. North Alabama [7] (3/28/23) Jack Owen vs. UTSA (3/9/19) K. Thompson vs. Arkansas & LSU (4/4 & 4/11/15) Complete game shutout Consecutive complete games

Struck out 10 batters 10 by Tommy Vail vs. Mississippi State (4/21/23) 11 by Jordan Armstrong vs. Yale (2/25/22) 12 by Casey Mize at Kentucky (3/23/18) Struck out 11 batters Struck out 12 batters Struck out 13 batters 13 by Casey Mize vs. Texas A&M (3/16/18) 15 by Tanner Burns vs. Cincinnati (3/1/19) Struck out 15 batters

TFAM

16, Bright [8], Sheehan [3], Burkhalter [5] vs. Stanford (6/20/22) 20, Fuller [4], Watson [4], Anderson [3], Greenhill [4], Skipper [3], Wade [2] vs. #9 Arkansas (4/5/19) es vs. Ga State, at Missouri (4/5-7/16) Struck out 15+ batters Struck out 20+ batters

Struck out 15 batters consecutive games vs. da State, at Missouri (4/5-7/16) 4-0 vs. Missouri (5/19/23) 16-0 / 12-0 [7] vs. Rhode Island (3/5/22) 2-0 vs. UT Martin / 6-0 vs. UTSA / 5-0 vs. UTSA (3/6-9/19) 4-0 vs. Missouri (5/19/23) ne road 3-0 at Missouri (5/19/23) Shut out an opponent Consecutive shutouts Three straight shutouts

Shut out an SEC opponent
Shut out an SEC opponent on the road
Consecutive SEC shutouts
Consecutive SEC shutouts on the road 5-0 and 4-0 at Miss. State (3/27-28/15) 5-0 and 4-0 at Miss. State (3/27-28/15)

**1-0 vs. #1 Arkansas (3/21/24)** vs. #24 Missouri (4/1/18) Was shut out Was held to one hit Was no hit vs. #13 Arkansas (5/25/17)

FIELDING SUPERLATIVES

Deric Fabian/Cooper McMurray vs. Austin Peay (3/9/24) Luke Jarvis vs. Presbyterian (3/11/17) 2 errors in a game 3 errors in a game 4 errors in a game Brett Burnham at Alabama (4/5/00)

3 double plays turned in a game vs. Eastern Kentucky (2/17/24) 4 double plays turned in a game at #1 Arkansas (4/3/21) 5 double plays turned in a game never

Triple play (Auburn) Triple play (Opponent) vs. Memphis (5/22/78) at Florida [4th] (3/15/08)

Threw a runner out at HP to end game Bryson Ware at Mississippi State (4/17/22)

MISC. SUPERLATIVES

Won 10 or more consecutive games Won 15 or more consecutive games 15 (2/24-3/22/19) 15 (2/24-3/22/19) Won 8 or more consecutive SEC games 9 (5/6-23/23) 5 (4/2-11/21) Lost 5 or more consecutive games

Home winning streak 21 (1964-66) 14 (1967/1995) Road winning streak Season-opening winning streak 17 (2/7-3/5/97)

7-6, vs. Georgia [11 inn] (3/23/23) Extra-innings victory Extra-innings loss 3-6, vs. Penn [11 inn] (6/2/23)

vs. Eastern Kentucky (2/16-18/24) Swept a 3-game series at Ole Miss (5/12-13/23) at Ole Miss (5/12-13/23) vs. Missouri (5/19-20/23) Swept a road series Swept a road SEC series Swept a SEC series Swept a 4-game series Rhode Island (3/4-6/22) Swept a doubleheader vs. Missouri (5/19/23)

Allowed 3 runs or fewer in a three-game series 2, vs. Chicago State (3/6-8/20) 3, vs. Rhode Island (3/4-6/22) 3, vs. Miss. State (3/27-29/15) Allowed 3 runs or fewer in a four-game series Allowed 3 runs or fewer in a SEC series Allowed 4 runs or fewer in a series 3, vs. UTSA (3/8-9/19) 4, vs. Georgia (4/23-25/15) 3, vs. Miss. State (3/27-29/15) 3, vs. Miss. State (3/27-29/15) Allowed 4 runs or fewer in a SEC series Allowed 3 runs or fewer in a road series Allowed 3 runs or fewer in a SEC road series

Overcome a deficit of 7+ runs 7 runs, [0-7] vs. Mississippi State (4/23/23)

Won a 1-0 game vs. Mercer (5/30/15) [NCAA Regional] vs. Ohio State (2/15/14) Lost a 1-0 game

vs. Austin Peay [9 inn.] (3/8/24) at Georgia Tech [10 inn.] (4/11/23) Walk-off win Walk-off loss





## HITTER PROFILES

#### 14 • CADE BELYEU OF

6-4 • 209 • FR • Auburn, AL • Auburn

- Both hits this season are extra-base hits
- Hit a pinch-hit double and scored in the 6th vs. Arkansas
- Hit his first career HR vs. APSU (3/10) a pinch-hit, tworun shot to right center Rated by PG as the No. 138 freshman entering the year

CA	ιR	EΕ	R S	ST	ΑT	IST	ГΙС	S

YEAR AVG GP-GS AB R H 2B 3B HR RBI 2024 .333 11-1 6 3 2 1 0 1 3

SEASON HIGHS	CAREER HIGHS
<b>AB:</b> 3, vs. APSU (3/9)	3, vs. APSU (3/9/24)
R: 1, three times	1, three times
H: 1, two times	1, two times
2B: 1, vs. Arkansas (3/23)	1, vs. Arkansas (3/23/24)
HR: 1, vs. APSU (3/10)	1, vs. APSU (3/10/24)
<b>RBI:</b> 2, vs. APSU (3/10)	2, vs. APSU (3/10/24)

### 16 • COLE EDWARDS

OF

6-5 • 213 • FR • Hoover, AL • Spain Park

Hit a single 110 mph off the bat in his first career at-bat vs. Samford (2/27)

### CAREER STATISTICS

YEAR	AVG	GP-GS	AB	R	н	2B	3B	HR	RBI	SB-A	
2024	.111	7-2	9	1	1	Ω	Ω	0	Ω	0-0	

2024	.1111	7-2	9	- 1	- 1	U	U	U	U	0-0	
SEAS0	N HIGH	S							CA	REER HIG	HS
<b>AB:</b> 3, \	vs. UCor	nn (3/2)						3, \	s. UC	onn (3/2/	24)

(24)R: 1. vs. APSU (3/9) 1. vs. APSU (3/9/24) H: 1, vs. Samford (2/27) 1. vs. Samford (2/27/24)

### 7 • DERIC FABIAN

ΙF

6-3 • 190 • JR • Ocala, FL • Florida

- Homered four times in five games from Mar. 3-10, going 8-for-17 with 10 RBI during the span
- Homered twice vs. Air Force and went 4-for-6 with three HR and six RBI in two games vs. UConn/Air Force
- Rated by D1 Baseball as the No. 29 transfer entering the season

#### CAREER STATISTICS

YEAR	AVG	GP-GS	AB	R	н	2B	3B	HR	RBI	SB-A
2022*	.218	46-43	142	25	31	4	0	4	22	4-4
2023*	.289	22-10	38	9	11	0	0	2	10	5-5
2024	.221	22-20	68	12	15	2	0	5	21	3-3
TOTAL	.230	90-73	248	46	57	6	0	11	53	12-12

SEASON HIGHS	CAREER HIGHS
AB: 5, at Vandy (3/17)	5, four times
R: 4, vs. APSU (3/10)	4, vs. APSU (3/10/24)
H: 3, two times	3, four times
2B: 1, two times	2, vs. Florida A&M (3/2/22)
HR: 2, vs. Air Force (3/6)	2, vs. Air Force (3/6/24)
RBI: 4, vs. APSU (3/10)	4, two times

#### 10 • KALEB FREEMAN ΙF

6-0 • 202 • JR • Flowery Branc, GA • St. John's River

- 2023 NJCAA DII Second Team All-America
- Led NJĆAA in BB (71) and ranked second in 2B (29)

#### CAREER STATISTICS

YEAR	AVG	GP-GS	AB	R	н	2B	3B	HR	RBI	SB-A
2024	.000	4-0	4	0	0	0	0	0	1	0-0

SEASON HIGHS **CAREER HIGHS** AB: 1. four times 1. four times 1, vs. APSU (3/9/24) RBI: 1, vs. APSU (3/9)

### 1 • CADEN GREEN

5-11 • 170 • SR • Tulsa, OK • Seminole State

- · Hit a solo HR in the seventh inning vs. Troy (3/12), marking the third HR of his career
- Started in 28 of 30 SEC games last season

### **CAREER STATISTICS**

YEAR	AVG	GP-GS	AB	R	н	2B	3B	HR	RBI	SB-A
2023	.211	51-48	147	23	31	4	0	2	21	2-3
2024	.133	13-6	15	3	2	0	0	1	2	0-0
TOTAL	.204	64-54	162	26	33	4	0	3	23	2-3

#### SEASON HIGHS

AB: 3, vs. Troy (3/12) R: 1. three times H: 1. two times HR: 1, vs. Troy (3/12)

RBI: 2, vs. Troy (3/12)

CAREER HIGHS 6, vs. Georgia Tech (3/14/23) 2. three times 2. five times 1, four times 1. three times 3, at Ole Miss (5/12/23)

### 19 • CHRISTIAN HALL

6-2 • 254 • SR • Calera, AL • UAB/UT Martin

- Hit a game-tying HR in the 8th inning of the walkoff win vs. APSU (3/8) - his 4th of the season
- Hit a 3-run HR on his 23rd birthday vs. Samford (2/27)
- Ranks top 10 among SEC players in career hits (196), home runs (34), RBI (138) and games played (186)

#### CAREER STATISTICS YEAR AVG GP-GS AB 2020\* .368 15-15 57 R H 2B 3B HR RBI SR-A 13 21 Ω 0-0 47-47 170 .271 46 1-1 2022\*\* .370 53-50 189 38 70 9 11 48 0-0 2023\*\* .258 53-53 194 21 50 0 0-0 10 8 34 2024 .200 18-14 45 0-0 TOTAL .299 186-179 655 111 196 32 34 138 1-1

SEASON HIGHS	CAREER HIGHS
AB: 5, vs. UConn (3/2)	5, 11 times
R: 2, vs. EKU (2/18)	5, at Grambling (3/27/21)
H: 2, two times	5, at Grambling (3/27/21)
2B: 1, two times	2, two times
HR: 1, four times	2, three times
RBI: 3. vs. Samford (2/27)	8. at Arkansas State (2/27/21)

#### **5 • JAVON HERNANDEZ** IF

5-7 • 171 • SR • Danbury, CT • Jax State

- Leads the team with a .389 AVG in SEC play
- Rated by D1 Baseball as the No. 20 third baseman and No. 87 transfer entering the season

#### CAREER STATISTICS

YEAR	AVG	GP-GS	AB	R	Н	2B	3B	HR	RBI	SB-A
2023*	.397	56-56	224	59	89	11	3	7	49	11-12
2024	.200	21-17	55	11	11	1	1	0	5	6-6
TOTAL	.358	77-73	279	70	100	12	4	7	54	17-18

#### SEASON HIGHS **AB:** 5, vs. EKU (2/18)

R: 2. vs. EKU (2/16) H: 3, at Vandy (3/17) 2B: 1, at Vandy (3/17) RBI: 2, vs. UAB (2/20)

### **CAREER HIGHS**

6, vs. Bradley (3/3/23) 4. at Bellarmine (3/25/23) 5, vs. Jacksonville (4/15/23) 2, at Liberty (5/5/23) 1. seven times 4, two times

### 18 • **IKE IRISH**

6-2 • 203 • SO • Hudsonville, MI • St. Mary's Prep

- Riding a 10-game hitting streak (.351 AVG)
- Has driven in a run in 19 of 23 games this season and is sixth in the league in the category
- Became the fourth fastest player in program history to record his 100th career hit (68 games) NCBWA Second Team Preseason All-America
- First Team Preseason All-SEC (DH/UTL)
  Rated by D1 Baseball as the No. 14 catcher and by PG as
- the No. 3 sophomore/No. 6 prospect for the 2025 draft

#### CAREER STATISTICS

YEAR	AVG	GP-GS	AB	R	Н	2B	3B	HR	RBI	SB-A
2023	.361	58-58	238	48	88	24	1	6	50	3-3
2024	.333	23-23	90	27	30	7	1	7	31	3-3
TOTAL	.354	81-81	328	75	116	31	2	13	81	6-6

### SEASON HIGHS

**CAREER HIGHS** AB: 5, six times 6, vs. Georgia Tech (3/14/23) 4, vs. WSU (2/24) R: 4, vs. WSU (2/24) H: 4, vs. EKU (2/16) 4. three times 2B: 2, vs. Troy (3/12) 2, five times 2. vs. UConn (3/3/24) HR: 2. vs. UConn (3/3) RBI: 4. two times 5, vs. North Alabama (3/28/23)

#### 0F 21 • MASON MANERS

6-0 • 191 • SR • Vestavia Hills, AL • Jax State

- Leads the team and ranks 12th in the SEC with a .370 AVG
- Collected multiple hits in three of four games last week Hit a walkoff HR in the 9th inning vs. APSU (3/8)
- Hit a game-tying HR in the 7th inning vs. Iowa (2/23)
- Rated by D1 Baseball as the No. 63 outfielder and No. 78 transfer entering the season

#### CAREER STATISTICS

YEAR	AVG	GP-GS	AB	R	Н	2B	3B	HR	RBI	SB-A
2021*	.294	15-9	34	8	10	1	0	0	4	1-1
2022*	.335	49-43	164	37	55	12	2	4	31	5-7
2023*	.346	57-57	217	63	75	12	3	12	45	4-4
2024	.370	23-22	73	23	27	5	2	4	8	5-5
TOTAL	.342	144-131	488	131	167	30	7	20	88	15-17

#### SEASON HIGHS AB: 5. at Vandy (3/16)

R: 3, vs. APSU (3/10) H: 3, vs. UConn (3/2) 2B: 1. five times HR: 1. four times RBI: 2, vs. UConn (3/2)

**CAREER HIGHS** 6. two times 3, four times 4, at North Alabama (4/28/22) 3, at Bellarmine (5/20/22) 2, two times

# 6, at Eastern Kentucky (5/8/22)

10

### 26 • COOPER McMURRAY

6-3 • 261 • R-JR • Tulsa, OK • Kansas

- · Hit a go-ahead, three-run homer in the 6th inning of the comeback win vs. Arkansas (3/23)
- Leads the team and ranks 5th in the league in RBI (32)
- First five games: .118 AVG (2-for-17), 1 HR, 2 RBI Last 18 games: 403 AVG (25-for-62), 7 2B, 8 HR, 30 RBI
- Rated by D1 Baseball as the No. 24 first baseman entering the season

#### CAREER STATISTICS

ΙF

YEAR	AVG	GP-GS	AB	R	н	2B	3B	HR	RBI	SB-A
2022*	.248	42-33	113	16	28	6	0	9	19	0-0
2023	.272	43-41	136	37	37	6	0	14	49	1-1
2024	.342	23-23	79	21	27	7	0	9	32	0-0
TOTAL	.280	108-97	328	74	92	19	Ω	32	100	1-1

SEASON HIGHS	CAREER HIGHS
AB: 5, vs. Troy (3/12)	6, vs. Oklahoma (4/23/22)
R: 3, two times	3, four times
H: 4, vs. APSU (3/10)	4, vs. APSU (3/10/24)
2B: 3, vs. APSU (3/10)	3, vs. APSU (3/10/24)
HR: 1, nine times	2, four times
RBI: 6, vs. WSU (2/23)	6, vs. WSU (2/23/24)

### 11 • GAVIN MILLER

5-11 • 202 • SO • Oakdale, PA • West Allegheny

- Hit his first career HR vs. APSU (3/10) a 5th inning
- grand slam and drove in a team-high five in the game Turned in multiple hits in back-to-back games and went 7-for-16 with 3 2B, 1 HR, 6 RBI from 3/2-12

#### CAREER STATISTICS

YEAR	AVG	GP-GS	AB	R	Н	2B	3B	HR	RBI	SB-A
2023	.273	14-4	22	3	6	2	0	0	2	0-0
2024	.276	13-7	29	8	8	3	0	1	7	0-0
TOTAL	.275	27-11	51	11	14	5	0	1	9	0-0

#### CAREER HIGHS SEASON HIGHS **AB:** 5, vs. APSU (3/10) 5, two times R: 2, vs. APSU (3/10)

2, two times H: 2, two times 2, three times 2B: 1, two times 1, four times 1 vs APSII (3/10/24) HR: 1. vs. APSU (3/10) RBI: 5, vs. APSU (3/10) 5, vs. APSU (3/10/24)

#### 27 • BOBBY PEIRCE 0F

6-0 • 187 • GR • Scottsdale, AZ • S. Mountain

- Named the Jax Classic MVP after hitting two HR, six RBI Hit a go-ahead, two-run HR vs. Iowa (2/23) and hit a
- HR for the second straight day vs. Wichita State (2/24) Second Team Preseason All-SEC (OF)
- Rated by D1 Baseball as the No. 44 outfielder entering the season

#### CAREER STATISTICS

YEAR	AVG	GP-GS	AB	R	Н	2B	3B	HR	RBI	SB-A
2021	.200	8/2	15	3	3	1	0	0	4	0-0
2022	.284	48-38	162	33	46	7	4	10	31	5-6
2023	.343	46-45	181	43	62	10	2	5	26	4-5
2024	.228	20-20	79	19	18	2	2	4	16	2-3
TOTAL	.295	122-105	437	98	129	20	8	19	77	11-14

#### **SEASON HIGHS** AB: 5, five times

5, 21 times R: 3, vs. WSU (2/24) 4. vs. LSU (5/7/23) H: 3. two times 5. at Georgia Tech (4/11/23) 2B: 1, two times 1, 19 times HR: 1. four times 1. 19 times RBI: 3, three times 3, seven times

### 3 · CHRIS STANFIELD

**OF** 

**CAREER HIGHS** 

6-2 • 195 • SO • Tallahassee, FL • Chiles

- Went 3-for-8 in the last two games vs. Arkansas
- Matched a career high with three hits vs. Troy (3/12) Reached four times (2 BB, 2 HBP) and scored three runs
- in the series finale vs. APSU (3/10)
- Rated by D1 Baseball as the No. 76 outfielder entering the season

#### CAREER STATISTICS

YEAR	AVG	GP-GS	AB	R	н	2B	3B	HR	RBI	SB-A
2023	.280	50-40	164	33	46	8	2	3	22	9-11
2024	.257	23-23	74	15	19	4	1	1	9	6-7
TOTAL	.273	73-63	238	48	65	12	3	4	31	15-18

#### SEASON HIGHS

AB: 5, vs. Arkansas (3/22) R: 3. vs. APSU (3/10) H: 3. vs. Trov (3/12) **2B:** 1, four times HR: 1, vs. EKU (2/16) RBI: 4. vs. EKU (2/18)

6, two times 3. three times 3. two times 1, 12 times 1 four times 4, vs. EKU (2/18/24)

**CAREER HIGHS** 





ΙF

### 6 • CALE STRICKLIN

5-10 • 197 • FR • Watkinsville, GA • North Oconee

- Made his first start and recorded his first hit vs. WSU
- Started the middle game vs. UConn and walked
- Rated by PG as the No. 233 freshman entering the year

CAREER STATISTICS

H 2B 3B HR RBI YEAR AVG GP-GS AB R 2024 .333 2-2 3 2 1 0 0 0 0

SEASON HIGHS CAREED HIGHS AB: 2. vs. WSU (2/24) 2. vs. WSU (2/24/24) R: 2, vs. WSU (2/24) 2, vs. WSU (2/24/24) H: 1, vs. WSU (2/24) 1, vs. WSU (2/24/24)

### 2 • COOPER WEISS

5-11 • 201 • GR • Fort Myers, FL • Miami [OH]

- · Went 3-for-5 and reached eight times in the last two games vs. Arkansas
- Leads the SEC and is 2nd in the NCAA in stolen bases
- His 19 SB are the most by an Auburn player since 2012 Has set the program record with four stolen bases twice
- this season vs. EKU (2/18) and vs. Samford (2/27) Rated by D1 Baseball as the No. 28 shortstop and No. 117 transfer entering the season
- 2023 MAC Defensive Player of the Year

CAREER STATISTICS

YEAR	AVG	GP-GS	AB	R	Н	2B	3B	HR	RBI	SB-A
2020*	.372	15-12	43	13	16	5	0	2	14	5-6
2021*	.208	44-44	144	27	30	6	4	3	24	1-2
2022*	.222	32-19	72	15	16	2	1	1	12	2-2
2023**	.303	53-53	201	48	61	15	1	12	46	17-18
2024	.329	22-22	73	23	24	6	0	3	21	19-21
TOTAL	.275	166-150	534	126	147	34	6	21	117	44-49

SEASON HIGHS	CAREER HIGHS
AB: 5, two times	6, three times
R: 4, vs. Samford (2/27)	4, two times
H: 3, three times	3, 12 times
<b>2B:</b> 2, vs. APSU (3/10)	2, four times
HR: 1, three times	2, at N. Kentucky (4/12/23)
<b>RBI:</b> 4, vs. APSU (3/10)	6, at Georgia State (5/2/21)

### 4 • CARTER WRIGHT

5-10 • 200 • SR • Blairsville, GA • Iowa Western

- Has started five of the last nine games since Mar. 10 and is 5-for-19 with a 2B and four runs during the span
- Turned in multiple hits in back-to-back SEC games at Vanderbilt (3/17) and vs. Arkasas (3/22)

CAREER STATISTICS

YEAR	AVG	GP-GS	AB	R	н	2B	3B	HR	RBI	SB-A
2023	.226	20-7	31	3	7	0	0	0	7	0-0
2024	.250	7-5	20	4	5	1	0	0	0	1-1
TOTAL	.235	27-12	51	7	12	1	0	0	7	1-1

SEASON HIGHS CAREER HIGHS AB: 5. vs. Arkansas (3/22) 5. vs. Arkansas (3/22/24) R: 2, at Vandy (3/17) 2, at Vandy (3/17/24) H: 2, two times 2, three times 2B: 1. vs. Arkansas (3/22) 1. vs. Arkansas (3/22/24) RBI: 2, two times

### PITCHER PROFILES

#### 46 • CHASE ALLSUP RHP

6-2 • 235 • JR • Dothan, AL • Dothan

- Leads the team with 32 Ks in 28.2 IP
- Matched a season high with 6.0 IP and turned in his
- second quality start vs. Arkansas (3/22) His 49 appearances are T-most among AU pitchers Rated by D1 Baseball as the No. 60 starting pitcher and
- by PG as the No. 82 junior entering the season

**CAREER STATISTICS** 

C

YEAR	ERA	W-L	G/S	IP	н	R	ER	BB	K	BAA	
2022	3.38	1-0	23/0	29.1	24	15	11	17	36	.226	
2023	5.47	1-2	20/8	49.1	53	33	30	33	49	.273	
2024	6.59	1-1	6/6	28.2	34	24	21	9	32	.288	
TOTAL	5.20	3-3	49/14	107.1	111	72	62	59	117	.266	

SEASON HIGHS **CAREER HIGHS** 7.0, vs. Missouri (5/19/23) IP: 6.0. two times H: 9, at Vandy (3/15) 6, vs. UConn (3/2/24) R: 7. at Vandy (3/15) 7. at Vandy (3/15/24) ER: 7, at Vandy (3/15) 7, at Vandy (3/15/24) K: 7, vs. APSU (3/8) 7, three times BB: 3. vs. Iowa (2/23) 4 two times PC: 97, vs. APSU (3/8) 101, vs. Missouri (5/19/23)

### 41 • JOHN ARMSTRONG

5-11 • 223 • JR • Marietta, GA • Harrison

- Struck out a season-high four batters in 2.1 IP vs. Ark
- Six of his eight appearances this season are scoreless His 49 appearances the last three seasons are tied with
- Allsup for the team most on the team

CAPEED STATISTICS

YEAR	ERA	W-L	G/S	ΙP	Н	R	ER	BB	K	BAA
2022	4.26	1-0	19/0	19.0	20	13	9	11	21	.294
2023	5.40	6-2	22/1	36.2	38	27	22	20	34	.266
2024	1.84	0-1	8/0	14.2	9	4	3	6	18	.180
TOTAL	4.35	7-3	49/1	70.1	67	44	34	37	73	.257

SEASON HIGHS **CAREER HIGHS** IP: 3.0. vs. UConn (3/2) 3.1. two times **H:** 4, vs. APSU (3/8) 7, at Florida (4/1/23) R: 2, two times 7, at Florida (4/1/23) FR: 2 vs APSII (3/8) 4 two times 5, vs. Texas A&M (4/7/23) K: 4, vs. Arkansas (3/22) BB: 2, two times 4, vs. Vanderbilt (5/24/23) PC: 47 vs Arkansas (3/22) 65 vs Texas A&M (4/7/23)

#### 25 • TANNER BAUMAN LHP

6-4 • 225 • SR • Jacksonville, FL • St. John's River

Turned in a pair of scoreless outings vs. Arkansas

- Matched a career high with 5 Ks in a season-high 2.1 scoreless IP vs. UConn (3/2)
- Eight of his team-high 10 outings this year are scoreless

BB

28 42

.260

3. three times 82, vs. Texas A&M (4/6/23)

CAREER STATISTICS **YEAR ERA W-L G/S IP H R ER**2023 5.77 4-1 22/3 53.0 53 35 34

BB: 2, at Vandy (3/17)

PC: 53, at Vandy (3/17)

2024 3.38	2-1 10/0	13.1	10	5	5	5	19	.200	
TOTAL 5.29	6-2 32/3	66.1	63	40	39	33	61	.248	
SEASON HIG	HS						CA	REER HIGH	s
IP: 2.1, vs. UC	onn (3/2)				4.1, \	/s. Tex	as A	&M (4/6/23	(
H: 4, vs. Virgi	nia (2/25)			7	7, VS.	South	easte	ern (3/10/23	)
R: 3, at Vand	y (3/17)				6, ۱	/s. Tex	as A	&M (4/6/23	)
ER: 3, at Van	dy (3/17)				6, ۱	/s. Tex	as A	&M (4/6/23	)
K: 5, vs. UCor	ın (3/2)							5, two time	S

#### 33 • WILL CANNON RHP

6-1 • 201 • JR • Phenix City, AL • NW Florida State

- Turned in 3.0 scoreless IP in two appearances vs. Ark
- Earned his first save of the season in the series finale NCBWA Preseason Stopper of the Year Watch List
- T-4th in the SEC in games finished (15) and T-5th in saves (5) in 2023

### CAREER STATISTICS

YEAR	ERA	W-L	G/S	ΙP	н	R	ER	BB	K	BAA
2023	4.41	3-2	23/3	49.0	54	27	24	28	44	.289
2024	4.09	0-0	8/0	11.0	11	5	5	4	16	.256
TOTA	L 4.35	3-2	31/3	60.0	65	32	29	32	60	.283

SEASON HIGHS	CAREER HIGHS
IP: 2.0, three times	4.2, at Arkansas (3/19/23)
H: 4, at Vandy (3/17)	8, vs. Miss State (4/23/23)
R: 2, vs. lowa (2/23)	5, vs. Miss State (4/23/23)
ER: 2, vs. Iowa (2/23)	5, vs. Miss State (4/23/23)
K: 3, two times	4, three times
BB: 2, vs. UConn (3/3)	3, three times
PC: 42, at Vandy (3/17)	77, at Florida (3/31/23)

### 23 • P. CARLSON

6-1 • 188 • JR • Mobile, Ala. • Faith Academy

- Earned a win in back-to-back appearances last week Retired all six batters and matched a career high with 4 Ks vs. South Alabama (3/19)
- Six of his seven appearances have been scoreless
- Holding opponents to a team-best .143 avg. against

LAKEE	CAREER STATISTICS												
YEAR	ERA	W-L	G/S	IP	Н	R	ER	BB	K	BAA			
2022	8.59	1-1	5/0	7.1	8	7	7	3	10	.267			
2023	4.50	1-1	15/0	16.0	17	10	8	16	20	.266			
2024	0.90	2-0	7/0	10.0	5	1	1	3	11	.143			
TOTAL	4.32	4-2	27/0	33.1	30	18	16	22	41	.233			

TOTAL 4.32	4-2 27/0	33.1	30	18	16	22	41	.233	
SEASON HIGH	HS						CAF	REER HI	GHS
IP: 2.0, two ti	imes					3.1,	vs. Tro	oy (4/25	/23)
H: 3, vs. Arka	nsas (3/23)						3	3, four ti	mes
R: 1, vs. Arkar	nsas (3/23)							3, two ti	mes
ER: 1, vs. Arka	ansas (3/23)					3, v	5. MT	SU (3/13	/22)
K: 4, vs. S. Ala	abama (3/19)						4	4, two ti	mes
BB: 1, three ti	mes					3, 1	vs. Tro	oy (4/25	/23)
PC: 42, at Var	1dy (3/15)					59,	vs. Tr	oy (4/25	/23)

### 54 • K. COPELAND

6-2 • 181 • R-SR • Mobile, AL • Pensacola State

- Made his season debut Sunday vs. APSU (3/10)
- Earned a win in decisive games against No. 1 LSU and No. 2 South Carolina last season

CAREER	STAT	IST	ICS

RHP

YEAR	ERA	W-L	G/S	IP	н	R	ER	BB	K	BAA
2022	4.20	3-0	9/2	15.0	20	11	7	8	19	.328
2023	7.52	4-2	17/6	40.2	60	36	34	12	39	.349
2024	18.00	0-0	1/0	1.0	2	2	2	2	3	.400
TOTAL	6.83	7-2	27/8	56.2	82	49	43	22	61	.345

### **SEASON HIGHS CAREER HIGHS IP:** 1.0, vs. APSU (3/10) **H:** 2, vs. APSU (3/10) 5.1, vs. Missouri (5/19/23) 8, vs. Alabama (5/25/23)

5, vs. Georgia Tech (3/14/23) R: 2, vs. APSU (3/10) ER: 2, vs. APSU (3/10) K: 3, vs. APSU (3/10) 5, vs. Georgia Tech (3/14/23) 8, vs. Kennesaw State (4/20/22) BB: 2, vs. APSU (3/10) 3, at UAB (4/4/23) PC: 29, vs. APSU (3/10) 91, vs. Missouri (5/19/23)

#### 77 • Z. CROTCHFELT LHP

6-3 • 215 • SO • Jackson, N.J. • Jackson Memorial

- Struck out a season high three batters in 1.1 IP vs. Wichita State (2/24)
- Rated by Perfect Game as the No. 49 sophomore entering the season

### CAREER STATISTICS

YEAR	ERA	W-L	G/S	IP	н	R	ER	BB	K	BAA
2023	5.62	1-2	17/6	41.2	41	32	26	25	45	.253
2024	7.36	0-0	4/0	3.2	7	4	3	4	5	.389
TOTAL	5.76	1-2	21/6	45.1	48	36	29	29	50	.267

#### SEASON HIGHS **CAREER HIGHS** IP: 1.1, two times 5.0, vs. Southeastern (3/11/23) H: 3, vs. WSU (2/24) 6, vs. Georgia (3/25/23) R: 2, two times 6, at Arkansas (3/18/23) 4, three times ER: 2, vs. WSU (2/24)

K: 3, vs. WSU (2/24) 5, two times 4. vs. Miss State (4/23/23) BB: 2, vs. WSU (2/24) PC: 49, vs. WSU (2/24) 82, vs. Southeastern (3/11/23)

#### 45 • J. GONZALEZ RHP

6-4 • 233 • R-JR • Humacao, PR • Leadership Christian

- Returned to the rotation the first two weekends of SEC play after missing a start vs. Austin Peay
- Earned a win in each of his first two starts of the season and in three straight dating back to 2023
- Rated by D1 Baseball as the No. 80 starting pitcher and by PG as the No. 7 senior entering the season

CA	R	Е	ΕF	l	S	TΑ	T	IS	ΤI	CS	5
VE	۸	n		_	n	^		M			•

YEAR	ERA	W-L	G/S	IP	н	R	ER	ВВ	К	BAA
2021	6.17	2-3	21/5	42.1	51	30	29	10	30	.293
2022	3.22	7-4	15/14	78.1	83	30	28	15	54	.276
2023	0.00	1-0	1/1	5.0	2	0	0	0	1	.125
2024	7.56	2-1	5/5	16.2	21	17	14	11	7	.304
TOTAL	4.49	12-8	42/25	142.1	157	77	71	36	92	.280

SEASON HIGHS IP: 5.0. vs. EKU (2/17)

H: 8, at Vandy (3/17) R: 6, vs. UConn (3/2) **ER:** 6, vs. UConn (3/2) K: 3, vs. Arkansas (3/23) BB: 3. two times PC: 73, at Vandy (3/17)

CAREER HIGHS 9.0. vs. Vanderbilt (4/10/22) 9, two times 9, vs. Mississippi State (4/11/21) 9, vs. Mississippi State (4/11/21) 8, two times 5. at Arkansas (4/3/21) 110, at Mississippi State (4/16/22)





ID II D ED DD K DAA



#### 32 • GRIFFIN GRAVES LHP

5-10 • 184 • FR • Jackson, TN • Trinity Christian

- Earned the win and pitched 2.0 scoreless innings in his
- collegiate debut vs. UAB (2/20) Struck out a pair of batters in 0.2 IP vs. Air Force (3/6)

## CAREER STATISTICS

TEAR	EKA	44-F	u/s	IP	п	ĸ	EK	DD	I.	DAA	
2024	3.00	1-0	3/0	3.0	4	2	1	3	4	.308	
SEASO	N HIGI	HS							CAI	REER H	110
<b>IP:</b> 2.0								2.0, \	s. UA	AB (2/2	

2, vs. Air Force (3/6/24) H: 2. vs Air Forice (3/6) R: 2, vs. Samford (2/27) 2, vs. Samford (2/27/24) ER: 1, vs. Samford (2/27) 1, vs. Samford (2/27/24) K: 2, two times 2, two times **BB:** 2, vs. Samford (2/27) 2, vs. Samford (2/27/24) PC: 26, vs. UAB (2/20) 26, vs. UAB (2/20/24)

#### 29 • C. HERBERHOLZ RHP

5-11 • 195 • R-SR • Scottsboro, AL • Southern Union

- Is second on the team with 21 Ks in 15.1 IP
- Turned in 3.0 scoreless in a midweek start vs. USA
- Struck out the final six batters he faced and earned the
- 3.0-inning save in the series finale opening weekend Pitched a season-high 4.0 innings with 5 Ks vs. UConn Led Auburn with a 2.30 ERA in 10 appearances and five

starts in SEC play last year

### CAREER STATISTICS

YEAR ERA	W-L G/S	IP F	l R	ER	BB	K	BAA
2020* 10.43	0-4 5/4	14.2 17	7 19	17	10	13	.288
2021* 13.50	0-0 1/0	0.2	) 1	1	1	1	.000
2023 4.18	1-3 17/8	47.1 5	1 26	22	22	41	.283
2024 4.70	0-1 6/2	15.1 17	7 9	8	4	21	.274
TOTAL 5.54	1-8 29/15	78.0 86	5 55	48	37	76	

#### CAREER HIGHS **SEASON HIGHS IP:** 4.0, vs. UConn (3/2) **H:** 6, vs. UConn (3/2) 5.0, two times 6, three times 6, at N.C. State (2/23/20) R: 2, four times ER: 2. three times 6, at N.C. State (2/23/20) **K:** 6, vs. EKU (2/18) 6, two times BB: 2, vs. APSU (3/10) 4, two times PC: 60, vs. APSU (3/10) 92, at S. Carolina (4/29/23)

#### 47 • C. **KESHOCK** RHP

6-5 • 224 • SO • Spanish Fort, Ala. • Spanish Fort

Turned in a clean 9th inning and ended the game vs. Samford (2/27) with a strikeout

### CAREER STATISTICS

TEAR ERA	WV-L	u/3	IP	п	ĸ	EK	DD	I.	DAA
2023 36.00	0-0	5/0	3.0	10	12	12	2	3	.526
2024 20.25	0-0	2/0	1.1	2	3	3	2	1	.333
TOTAL 31.15	0-0	7/0	4.1	12	15	15	4	4	.480
SEASON HIGH	uc							CVI	DEED L

CAREER HIGHS IP: 1.0, vs. Samford (2/27) 1.1, at S. Carolina (4/30/23) H: 2. vs. APSU (3/9) 4. vs. Georgia (3/25/23) R: 3, vs. APSU (3/9) 7, vs. Georgia (3/25/23) 7, vs. Georgia (3/25/23 ER: 3, vs. APSU (3/9) K: 1. vs. Samford (2/27) 1. four times 2, vs. APSU (3/9/24) BB: 2, vs. APSU (3/9) PC: 25, vs. APSU (3/9) 25, vs. APSU (3/9/24)

### 38 • CONNER McBRIDE

RHP

6-1 • 205 • JR • San Diego, CA • St. John's River

- Made his first career SEC start vs. Arkansas (3/21) Made four midweek starts with three straight midweek
- wins all of 5.0 IP to start the season
- Earned his first win in an Auburn uniform vs. Samford 5.0 IP, 2 H, 1 R, 0 BB, 5 K (63 pitches/44 strikes)
- Allowed 2 R in 5.0 IP with 0 BB and 4 K vs. Air Force
- Allowed just one hit a solo HR in 5.0 IP vs. Troy

### CAREER STATISTICS

YEAR	ERA	W-L	G/S	ΙP	Н	R	ER	ВВ	К	BAA
2024	2.38	3-1	5/5	22.2	16	6	6	6	19	.203

SEASON HIGHS	CAREER HIGHS
IP: 5.0, three times	5.0, three times
H: 7, vs. Air Forice (3/6)	7, vs. Air Force (3/6/24)
R: 2, vs. Air Forice (3/6)	2, vs. Air Forice (3/6/24)
ER: 2, vs. Air Forice (3/6)	2, vs. Air Forice (3/6/24)
K: 5, vs. Samford (2/27)	5, vs. Samford (2/27/24)
BB: 2, three times	2, three times
PC: 70, three times	70, three times

#### 22 • HAYDEN MURPHY RHP

6-3 • 191 • SO • Chula, GA • Tiftarea Academy

- Finished the run-rule victory vs. Wichita State (2/24) with a strikeout
- Finished the middle game vs. UConn with a scoreless IP

#### CAREER STATISTICS

YEAR	ERA	W-L	G/S	ΙP	н	R	ER	BB	K	BAA
2023	11.00	1-0	12/1	18.0	32	22	22	8	11	.386
2024	7.36	0-0	5/0	3.2	6	3	3	4	4	.400
TOTAL	.10.38	1-0	17/1	21.2	38	25	25	12	15	.388

SEASON HIGHS **CAREER HIGHS** IP: 1.0, three times 3.1, vs. Samford (4/18/23) H: 2, two times 7, vs. Texas A&M (4/7/23) R: 2, at Vandy (3/15) 5, two times ER: 2, at Vandy (3/15) 5. two times K: 1, four times 2, five times **BB:** 2, vs. APSU (3/9) 2, three times 64, vs. Texas A&M (4/7/23) PC: 27. at Vandy (3/15)

#### 24 • CARSON MYERS LHP

6-2 • 204 • JR • Bowling Green, KY • UAB

- Part of the starting rotation the first five weekends
- Turned in 1.2 IP in relief vs. Arkansas (3/23) Named SEC Co-Pitcher of the Week after throwing 6.0 scoreless innings with a career-high eight strikeouts
- opening weekend vs. EKU Second on the team in IP (17.2) and is T-3rd in Ks (13)
- Rated by D1 Baseball as the No. 129 transfer entering the season

#### CAREER STATISTICS

YEAR	ERA	W-L	G/S	ΙP	Н	R	ER	BB	К	BAA
2022*	6.99	2-3	25/0	28.1	28	25	22	17	28	.259
2023*	3.52	3-5	14/13	71.2	60	30	28	34	70	.231
2024	4.84	1-2	6/5	22.1	23	12	12	12	16	.261
TOTAL	4.56	6-10	45/18	122.1	111	67	62	63	114	

SEASON HIGHS	CAREER HIGHS
IP: 6.0, vs. EKU (2/18)	8.0, at MTSU (5/14/23)
H: 7, vs. APSU (3/9)	10, at FIU (3/26/23)
R: 4, two times	7, vs. UTSA (4/30/23
ER: 4, two times	7, vs. UTSA (4/30/23
K: 8, vs. EKU (2/18)	8, vs. EKU (2/18/24)
BB: 4, vs. UConn (3/3)	5, at Charlotte (4/23/23)
PC: 82, vs. Virginia (2/25)	101, at Charlotte (4/23/23)

### 12 • DREW NELSON

5-11 • 206 • SO • Troy, AL • Pike Liberal Arts

- Made his season debut Sunday vs. APSU (3/10) 11 of his 18 appearances last year came vs SEC foes

### CAREER STATISTICS

YEAR	ERA	W-L	G/S	IΡ	н	R	ER	BB	K	BAA
2023	6.34	3-3	18/5	32.2	26	24	23	20	32	.220
2024	0.00	0-0	1/0	0.2	1	0	0	1	1	.333
TOTAL	6.21	3-3	19/5	33.1	27	24	23	21	33	.223

SEASON HIGHS	CAREER HIGHS
IP: 0.2, vs. APSU (3/10)	7.0, vs. North Alabama (3/28/23)
H: 1, vs. APSU (3/10)	4, vs. USC (2/26/23)
R:	4, two times
ER:	4, two times
K: 1, vs. APSU (3/10)	7, vs. North Alabama (3/28/23)
BB: 1, vs. APSU (3/10)	3, four times
PC: 22, vs. APSU (3/10)	93, vs. North Alabama (3/28/23)

#### 43 • ALEX PETROVIC RHP

6-5 • 232 • FR • Cypress, TX • Concordia Lutheran

- Has made his first two career appearances vs. Austin Peay (3/9) and South Alabama (3/19)
- Turned in a season-high 3.0 IP with 4 Ks vs. USA (3/19) Allowed a HR to the first batter he faced but responded
- to retire the next eight batters on 24 pitches (19 strikes)

#### CAREER STATISTICS

YEAR										
2024	2.25	0-0	2/0	4.0	3	2	1	1	6	.188

#### SEASON HIGHS **CAREER HIGHS** IP: 3.0. vs. S. Alabama (3/19) 3 ft vs. S. Alahama (3/19/24) H: 2, vs. S. Alabama (3/19) 2, vs. S. Alabama (3/19/24) R: 1, two times 1, two times

1. vs. S. Alabama (3/19/24) ER: 1. vs. S. Alabama (3/19) K: 4, vs. S. Alabama (3/19) 4, vs. S. Alabama (3/19/24) 1, vs. Austin Peay (3/9/24) BB: 1, vs. Austin Peay (3/9) PC: 37. vs. S. Alabama (3/19) 37. vs. S. Alabama (3/19/24)

### 40 · CAM TILLY

RHP

6-1 • 201 • FR • Newburgh, IN • Castle

- Earned a win in three straight outings from 2/23-3/10
- Struck out three batters in 2.0 scoreless IP and earned his first collegiate win in the comeback vs. lowa (2/23) Turned in a season-high 4.0 IP in the finale vs. UConn
- Pitched 2.2 scoreless IP in the opener vs. Arkansas (3/21)
- Rated by PG as the No. 74 incoming freshman
- Won gold with the USA Baseball U18 National Team at 2022 WBSC Baseball World Cup

#### CAREER STATISTICS

PC: 49, two times

YEAR	ERA	W-L	G/S	ΙP	Н	R	ER	BB	K	BAA
2024	6.14	3-0	7/0	14.2	13	10	10	5	11	.232

#### **SEASON HIGHS CAREER HIGHS** IP: 4.0, vs. UConn (3/3) 4.0. vs. UConn (3/3/24) H: 6, at Vandy (3/16) R: 7, at Vandy (3/16) 6, at Vandy (3/16/24) 7, at Vandy (3/16/24) ER: 7. at Vandy (3/16) 7. at Vandy (3/16/24) **K:** 3, vs. lowa (2/23) **BB:** 3, at Vandy (3/16) 3, vs. Iowa (2/23/24) 3, at Vandy (3/16/24)

### 20 • DYLAN WATTS

49, two times **RHP** 

-2 • 187 • SO • Enumclaw, WA • Tacoma

- Turned in a scoreless 9th inning and earned his first
- career save vs. South Alabama (3/19) Turned in a season-high 2.1 IP in back-to-back
- appearances vs. Austin Peay and Vandy Turned in a 0.23 ERA in 14 app at Tacoma CC in 2023 Named 2023 NWAC First Team All-Region

### CAREER STATISTICS

LHP

YEAR	ERA	W-L	G/S	ΙP	н	R	ER	ВВ	K	BAA
2024	3.86	0-0	6/0	9.1	14	7	4	1	10	.341

2024 3.86 0-0 6/0	9.1 14	/ 4	1 10 .341
SEASON HIGHS			CAREER HIGHS
IP: 2.1, two times			2.1, two times
H: 6, vs. APSU (3/9)			6, vs. APSU (3/9/24)
R: 3, vs. APSU (3/9)			3, vs. APSU (3/9/24)
ER: 2, at Vandy (3/16)			2, at Vandy (3/16/24)
K: 4, vs. APSU (3/9)			4, vs. APSU (3/9/24)
BB: 1, vs. UAB (2/20)			1, vs. UAB (2/20/24)
PC: 45, vs. APSU (3/9)			45, vs. APSU (3/9/24)



### PITCHING CAREERS

Date	- FRESHMAN YEAR	'S AU	BUF	RN A	PPE	ΑF	RAN	CES				
2/20	Opp (Res.)	DEC	QS	ΙP	Н	R	ER	ВВ	SO	HR	ERA	N
	vs. Kansas State (W, 12-1)	-	-	1.0	0	0	0	0	3	0	0.00	1
2/25	YALE (W, 9-0)	-	-	1.0	0	0	0	2	2	0	0.00	2
3/2	UAB (W, 16-1)	-	-	1.0		0	0	1	2	0	0.00	2
3/9	vs. Tennessee Tech (W, 4-3)	- 7\	-	2.0		0	0	1	3	0	0.00	3
3/13 3/18	MIDDLE TENNESSEE-G1 (W, 10-7 #1 OLE MISS (W, 19-5)	/) -	-	1.1 1.1	3	1	0	1 2	3	0 1	0.00 2.35	3 4
3/16	at Texas A&M (L, 4-5 [11])	-	-	0.1	0	0	0	0	0	0	2.25	4
3/20 3/27	at Texas A&M (W, 13-9)	W	-	1.0	0	1	0	1	0	0	2.23	1
4/5	at UAB (W, 6-4)	S	_	2.1	2	1	1	0	2	1	2.38	3
4/12	SAMFORD (W, 4-1)	-	_	2.0	1		0	0	5	0	2.03	3
4/19	ALABAMA STATE (W, 6-5 [10])	_	_	0.2	0	0	0	2	0	0	1.93	1
4/22	SOUTH CAROLINA (W, 6-3)	-	_	0.2	0	0	0	0	0	0	1.84	
4/26	at Jax State (W, 8-4)	_	_	2.2	2	1	1	0	3	1	2.08	3
4/30		-	-	1.1	2	1	1	1	1	0	2.41	4
5/6	#3 ARKANSAS (L, 8-11)	-	-	1.2	1	0	0	1	0	0	2.21	2
5/8	#3 ARKANSAS (L, 4-7)	-	-	0.2	1	1	1	2	0	0	2.57	2
5/14	ALABAMA (W, 6-4)	S	-	2.0	1	0	0	0	2	0	2.35	2
5/17	at Samford (W, 8-4)	-	-	1.0	1	0	0	1	2	0	2.25	2
5/20	at Kentucky (W, 6-3)	-	-	1.0	1	1	1	0	1	1	2.52	1
5/21	at Kentucky (L, 3-6)	-	-	2.0	2	1	1	0	2	0	2.67	2
5/25	vs. Kentucky (L, 1-3)	-	-	1.0	0	0	0	0	3	0	2.57	2
6/12	at #3 Oregon State (L, 3-4)	-	-	0.2	1	1	1	1	0	0	2.83	1
5/21	vs. Arkansas (L, 1-11)	-	-	0.2	2	2	2	1	1	0	3.38	2
2023 -	- SOPHOMORE YEAR											
Date	Opp (Res.)	DEC			Н		ER			HR	ERA	N
2/17	*INDIANA (W, 8-4)	-	-	2.0	3	2	2	2	4	1	9.00	4
2/24	*USC (W, 5-3)	-	-	3.2	5	1	1	2	2	0	4.76	7
3/3	LIPSCOMB (W, 7-3)	S	-	3.0	1	1	1	2	5	1	4.15	5
3/7	UAB (W, 4-1)	S	-	3.1	3	1	1	1	3	0	3.75	4
3/11	SOUTHEASTERN (L, 3-8)	-	-	1.0	4	2	2	0	2	0	4.85	2
3/14	GEORGIA TECH (W, 12-11 [12])	-	-	0.2	4	3	3	0	0	0	6.59	2
3/19	at #3 Arkansas (L, 0-5)	-	-	0.1	4	2	2	0	1	0	7.71	1
3/24	GEORGIA (W, 6-3)	-	-	2.2	1	1	0	1	3	0	6.48	5
4/2	at #2 Florida (L, 8-17)	-	-	0.0	1	1	1	3	0	0	7.02	2
4/4	at UAB (L, 5-6)	-	-	1.0	1	0	0	0	1	0	6.62	1
4/7	TEXAS A&M (W, 10-9)	-	-	0.1	0	0	0	2	0	0	6.50	1
4/11	*at Georgia Tech (L, 8-12 [10])	-	-	3.0	5	6	6	4	3	2	8.14	7
4/16	at Alabama (L, 1-6)		_	0.1	1		0	1	0	0	8.02	1
4/22	MISS STATE (L, 10-11)	-	-	2.0	3 1	3	3	2	4	1 0	8.49	4 6
4/30 5/5	at #2 South Carolina (L, 7-8) *#1 LSU (L, 0-3)	L	-	4.0	3	2	2	2	1	1	7.62 7.20	7
5/12	*at Ole Miss (W, 16-4 [8])	-	-	2.1	4	3	2	1	1	0	7.24	5
5/12	*MISSOURI (W, 4-0)	W	X	7.0	-	0	0	2	7	0	5.95	10
5/24	*vs. Vanderbilt (L, 4-6)	L	-	5.0	3	3	3	4	2	0	5.89	8
2024	HIAHOD VE A D											
	- <u>JUNIOR YEAR</u> Opp (Res.)	DEC	OS	ΙP	Н	R	ER	ВВ	SO	HR	ERA	N
	*EKU (W, 17-6 [7])	-	-								5.79	
2/23	*vs. #18 lowa (W, 7-5)	_	-	3.1		3	3	3	5	0	6.75	8
	*UCONN (W, 8-1)	W		6.0		1				1	4.50	8
3/2		_	-	4.2				1		0	5.30	9
3/2 3/8	"AUSTIN PEAY (W. /-b)							2	4	1	7.15	
3/8	*AUSTIN PEAY (W, 7-6)  *at #8 Vanderbilt (L, 1-11)	L	-	4.0	9	7			-			9
3/8 3/15	*at #8 Vanderbilt (L, 1-11)  *#1 ARKANSAS (L, 5-6)			4.0 6.0		7 4	3	1	5	1	6.59	
3/8 3/15	*at #8 Vanderbilt (L, 1-11) *#1 ARKANSAS (L, 5-6)	L -	Χ	6.0	5	4	3	1	5			9
3/8 3/15 3/22	*at #8 Vanderbilt (L, 1-11)	L -	Χ	6.0	5	4	3	1	5			
3/8 3/15 3/22 2022 - Date	*at #8 Vanderbilt (L, 1-11)  *#1 ARKANSAS (L, 5-6)    OHN ARMSTRO! - FRESHMAN YEAR   Opp (Res.)	L -	X AUB QS	6.0 <b>JRN</b> IP	5 <b>AP</b> H	4 <b>PE</b> / R	3 ARA ER	1 . <b>NCE</b> .BB	5 <b><u>s</u></b>	1 HR	6.59 ERA	8 N
3/8 3/15 3/22 2022 - Date 2/18	*at #8 Vanderbilt (L, 1-11)  *#1 ARKANSAS (L, 5-6)    OHN ARMSTROI - FRESHMAN YEAR   Opp (Res.)   vs. Oklahoma (L, 0-3)	L - <b>NG'S A</b> DEC -	X AUB QS -	6.0 JRN  IP  1.0	5 <b>AP</b> H 0	4 PE/ R 0	3 <b>ARA</b> ER 0	1 NCE BB 0	5 <b>S</b> 50 1	1 HR 0	6.59 ERA 0.00	8 N
3/8 3/15 3/22 2022 - Date 2/18 2/19	*at #8 Vanderbilt (L, 1-11)  *#1 ARKANSAS (L, 5-6)    OHN ARMSTROI - FRESHMAN YEAR   Opp (Res.) vs. Oklahoma (L, 0-3) vs. #12 Texas Tech (W, 2-1)	L - NG'S A DEC -	X <b>AUB</b> I QS - -	6.0 JRN  IP  1.0  0.2	5 <b>AP</b> H 0	4 PE/ R 0 0	3 ARA ER 0 0	1 NCE BB 0 1	5 <u><b>S</b></u> 50 1	1 HR 0 0	ERA 0.00 0.00	8 N
3/8 3/15 3/22 2022 - Date 2/18 2/19 2/25	*at #8 Vanderbilt (L, 1-11)  *#1 ARKANSAS (L, 5-6)    OHN ARMSTROP - FRESHMAN YEAR Opp (Res.) vs. Oklahoma (L, 0-3) vs. #12 Texas Tech (W, 2-1) YALE (W, 9-0)	L - NG'S # DEC - - -	X <u>QS</u> - - -	6.0 JRN  IP  1.0  0.2  0.2	5 <b>AP</b> H 0 0	PE/ R 0 0	3 ARA ER 0 0 0	1 NCE BB 0 1 0	5 50 1 0 2	HR 0 0	ERA 0.00 0.00 0.00	8 N 1
3/8 3/15 3/22 2022 - Date 2/18 2/19 2/25 2/26	*at #8 Vanderbilt (L, 1-11)  *#1 ARKANSAS (L, 5-6)    IOHN ARMSTROP - FRESHMAN YEAR   Opp (Res.) vs. Oklahoma (L, 0-3) vs. #12 Texas Tech (W, 2-1) YALE (W, 9-0) YALE-G2 (L, 4-5 [10])	L - NG'S & DEC - - -	X QS - - - -	IP 1.0 0.2 0.2 0.2	5 AP H 0 0 0 1	## PE	3 ARA ER 0 0 0 0	BB 0 1 0	5 50 1 0 2 1	HR 0 0 0	ERA 0.00 0.00 0.00 0.00	8 N 1
3/8 3/15 3/22 2022 - Date 2/18 2/19 2/25 2/26 3/1	*at #8 Vanderbilt (L, 1-11)  *#1 ARKANSAS (L, 5-6)    OHN ARMSTROI - FRESHMAN YEAR   Opp (Res.) vs. Oklahoma (L, 0-3) vs. #12 Texas Tech (W, 2-1) YALE (W, 9-0) YALE-GZ (L, 4-5 [10]) ALABAMA STATE (W, 13-7)	L - NG'S A DEC - - - -	X QS - - - -	IP 1.0 0.2 0.2 0.2 0.2	5 AP 0 0 0 1 1	## PE	3 ER 0 0 0 0	BB 0 1 0 0	5 50 1 0 2 1 2	HR 0 0 0 0	ERA 0.00 0.00 0.00 0.00 0.00	8 N 1
3/8 3/15 3/22 2022 - Date 2/18 2/19 2/25 2/26 3/1 3/9	*at #8 Vanderbilt (L, 1-11)  *#1 ARKANSAS (L, 5-6)    OHN ARMSTROI - FRESHMAN YEAR   Opp (Res.)  vs. Oklahoma (L, 0-3) vs. #12 Texas Tech (W, 2-1) YALE (W, 9-0) YALE-G2 (L, 4-5 [10]) ALABAMA STATE (W, 13-7) vs. Tennessee Tech (W, 4-3)	L - NG'S A DEC - - - - -	X QS - - - - -	IP 1.0 0.2 0.2 0.2 0.2 0.2	5 AP 0 0 0 1 1	# PE	3 ER 0 0 0 0	BB 0 1 0 0 0	5 50 1 0 2 1 2	HR 0 0 0 0	ERA 0.00 0.00 0.00 0.00 0.00 0.00	N 1 1 1 1 1
2022 - Date 2/18 2/25 2/26 3/1 3/9 3/11	*at #8 Vanderbilt (L, 1-11)  *#1 ARKANSAS (L, 5-6)    OHN ARMSTROI - FRESHMAN YEAR   Opp (Res.)   vs. Oklahoma (L, 0-3)   vs. #12 Texas Tech (W, 2-1)   YALE (W, 9-0)   YALE-G2 (L, 4-5 [10])   ALABAMA STATE (W, 13-7)   vs. Tennessee Tech (W, 4-3)   MIDDLE TENNESSEE (L, 8-10)	L - NG'S A DEC - - - - - -	QS - - - - - -	IP 1.0 0.2 0.2 0.2 0.2 0.1 0.1	5 AP 0 0 0 1 1 1	R 0 0 0 0 0 0 3	3 ER 0 0 0 0 0	BB 0 1 0 0 0 0	5 <u>\$50</u> 1 0 2 1 2 1 1	HR 0 0 0 0 0 0 0 0 0 0	ERA 0.00 0.00 0.00 0.00 0.00 0.00 0.00	NI 1 1 1 1 1 1 1 1 1 1 1 1 1 1 1 1 1 1 1
2022 - Date 2/18 2/25 2/26 3/1 3/9 3/11 3/17	*at #8 Vanderbilt (L, 1-11)  *#1 ARKANSAS (L, 5-6)    OHN ARMSTROI - FRESHMAN YEAR   Opp (Res.) vs. Oklahoma (L, 0-3) vs. #12 Texas Tech (W, 2-1) YALE (W, 9-0) YALE-G2 (L, 4-5 [10]) ALABAMA STATE (W, 13-7) vs. Tennessee Tech (W, 4-3) MIDDLE TENNESSEE (L, 8-10) #1 OLE MISS (L, 6-13)	L - NG'S A DEC - - - - - -	QS	IP 1.0 0.2 0.2 0.2 0.2 0.1 0.1	5 AP 0 0 0 1 1 0 2	## R 0 0 0 0 0 0 0 3 3 3	3 ER 0 0 0 0 0 0 0	BB 0 1 0 0 0 0 2 2	5 50 1 0 2 1 2 1 1 0	HR 0 0 0 0 0 0	ERA 0.00 0.00 0.00 0.00 0.00 0.00 0.00 4.15	NI 1 1 1 1 1 1 1 1 1 1 1 1 1 1 1 1 1 1 1
2022 - 2022 - Date 2/18 2/19 2/25 2/26 3/1 3/9 3/11 3/17	*at #8 Vanderbilt (L, 1-11)  *#1 ARKANSAS (L, 5-6)    OHN ARMSTROI - FRESHMAN YEAR   Opp (Res.) vs. Oklahoma (L, 0-3) vs. #12 Texas Tech (W, 2-1) YALE (W, 9-0) YALE-G2 (L, 4-5 [10]) ALABAMA STATE (W, 13-7) vs. Tennessee Tech (W, 4-3) MIDDLE TENNESSEE (L, 8-10) #1 OLE MISS (L, 6-13) vs. South Alabama (W, 13-12)	L - NG'S & DEC - - - - - - -	QS	IP 1.0 0.2 0.2 0.2 0.2 0.1 0.1 0.0 0.1	5 AP 0 0 1 1 0 2 0	R 0 0 0 0 0 3 3 0	3 ER 0 0 0 0 0 0 0 0 2 0 0	1 BB 0 1 0 0 0 0 2 2 0 0	5 50 1 0 2 1 2 1 1 0 0	HR 0 0 0 0 0 0	ERA 0.00 0.00 0.00 0.00 0.00 0.00 0.00 4.15 3.86	N 1 1 1 1 1 1 1 1 1 1 1 1 1 1 1 1 1 1 1
2022 - Date 2/18 2/19 3/11 3/17 3/17 3/17 3/17 3/17 3/17 3/17	*at #8 Vanderbilt (L, 1-11)  *#1 ARKANSAS (L, 5-6)    OHN ARMSTROI - FRESHMAN YEAR   Opp (Res.) vs. 0klahoma (L, 0-3) vs. #12 Texas Tech (W, 2-1) YALE (W, 9-0) YALE-G2 (L, 4-5 [10]) ALABAMA STATE (W, 13-7) vs. Tennessee Tech (W, 4-3) MIDDLE TENNESSEE (L, 8-10) #1 OLE MISS (L, 6-13) vs. South Alabama (W, 13-12) JAX STATE (L, 2-5)	L 	X QS - - - - - - - -	6.0 JRN  IP  1.0  0.2  0.2  0.2  0.1  0.1  0.0  0.1  1.1	5  AP  0 0 1 1 0 2 0 1	R 0 0 0 0 3 3 0 0	3 ER 0 0 0 0 0 0 0 0 0	BB 0 1 0 0 0 0 2 2 0 1	5 50 1 0 2 1 2 1 1 0 0 0	HR 0 0 0 0 0 0 0 0 0 0 0 0 0 0 0 0 0 0 0	ERA 0.00 0.00 0.00 0.00 0.00 0.00 0.00 4.15 3.86 3.00	NI 1 1 1 1 1 1 2
2022 - Date Date Date 2/18 2/2/25 2/26 3/1 3/9 3/11 3/17 3/8/22	*at #8 Vanderbilt (L, 1-11)  *#1 ARKANSAS (L, 5-6)    OHN ARMSTROF  -FRESHMAN YEAR   Opp (Res.)   vs. Oklahoma (L, 0-3)   vs. #12 Texas Tech (W, 2-1)   YALE (W, 9-0)   YALE-G2 (L, 4-5 [10])   ALABAMA STATE (W, 13-7)   vs. Tennessee Tech (W, 4-3)   MIDDLE TENNESSEE (L, 8-10)   #1 OLE MISS (L, 6-13)   vs. South Alabama (W, 13-12)   JAX STATE (L, 2-5)   #3 ARKANSAS (L, 4-7)	L	QS	6.0 JRN  IP  1.0  0.2  0.2  0.2  0.1  0.1  0.0  1.1  2.2	5 AP 0 0 1 1 0 2 0 1 0	R 0 0 0 0 3 3 0 0	3 ER 0 0 0 0 0 0 0 2 0 0	1 BB 0 1 0 0 0 0 2 2 0 1 1 1	5 50 1 0 2 1 2 1 1 0 0 0 4	HR 0 0 0 0 0 0 0 0 0 0 0 0 0 0 0 0 0 0 0	ERA 0.00 0.00 0.00 0.00 0.00 0.00 4.15 3.86 3.00 2.08	NI 1 1 1 1 1 2 4
2022: 2022: Date 2/18 2/19 2/25 2/26 3/1 3/17	*at #8 Vanderbilt (L, 1-11)  *#1 ARKANSAS (L, 5-6)    OHN ARMSTROI  -FRESHMAN YEAR   Opp (Res.)   vs. Oklahoma (L, 0-3)   vs. #12 Texas Tech (W, 2-1)   YALE (W, 9-0)   YALE-G2 (L, 4-5 [10])   ALABAMA STATE (W, 13-7)   vs. Tennessee Tech (W, 4-3)   MIDDLE TENNESSEE (L, 8-10)   #1 OLE MISS (L, 6-13)   vs. South Alabama (W, 13-12)   JAX STATE (L, 2-5)   #3 ARKANSAS (L, 4-7)   ALABAMA (W, 3-2)	L W	X QS - - - - - - - - - - -	6.0 JRN  IP  1.0  0.2  0.2  0.2  0.1  0.1  0.0  0.1  1.1  2.2  2.2	5  AP  0 0 1 1 0 2 0 1 0 1 0 1	# R 0 0 0 0 0 3 3 0 0 0 0 0 0 0 0 0 0 0 0	3 ER 0 0 0 0 0 0 0 0 0 0 0 0 0 0 0 0 0 0	1 BB 0 1 0 0 0 0 2 2 0 1 1 0 0 0	5 50 1 0 2 1 2 1 1 0 0 0 4 3	HR 0 0 0 0 0 0 0 0 0 0 0 0 0 0 0 0 0 0 0	ERA 0.00 0.00 0.00 0.00 0.00 0.00 4.15 3.86 3.00 2.08 1.59	NI 1 1 1 1 1 2 4 2
2022: 2022: Date 2/18 2/19 2/25 2/26 3/1 3/17	*at #8 Vanderbilt (L, 1-11)  *#1 ARKANSAS (L, 5-6)    OPHN ARMSTROI  -FRESHMAN YEAR  -FRESHMAN	L W	X QS - - - - - - - - - - - -	IP 1.0 0.2 0.2 0.2 0.1 0.1 0.0 0.1 1.1 2.2 2.2	5  AP  H  0  0  1  1  0  2  0  1  1  1  1  1  1  1  1  1  1  1  1	# PE	3 ER 0 0 0 0 0 0 0 0 0 0 0 0 0 0 0 0 0 0	BB 0 1 0 0 0 0 2 2 0 1 1 0 0 0 0 0	5 50 1 0 2 1 1 0 0 0 4 3 3	HR 0 0 0 0 0 0 0 0 0 0 0 0 0 0 0 0 0 0 0	ERA 0.00 0.00 0.00 0.00 0.00 0.00 0.00 4.15 3.86 3.00 2.08 1.59 1.32	8 NI 1 1 1 1 1 1 2 4 2 2 2
3/8 3/15 3/15 3/22 Date 2/18 2/19 2/25 2/26 3/1 3/17 3/22 3/29 5/8 5/13 7/7	*at #8 Vanderbilt (L, 1-11)  *#1 ARKANSAS (L, 5-6)    OPEN ARMSTROID	L WW	X QS - - - - - - - - - - - - -	IP 1.0 0.2 0.2 0.2 0.1 0.1 0.0 0.1 1.1 2.2 2.2 2.1 0.2	5  AP  H  0  0  1  1  2  0  1  1  1  1  1  1  1  1  1  1  1  1	R 0 0 0 0 3 3 0 0 0 0	3 ER 0 0 0 0 0 0 0 0 0 0 0 0 0 0 0 0 0 0	BB 0 1 0 0 0 2 2 0 1 1 0 0 0 0 0 0 0 0 0 0	5 50 1 0 2 1 2 1 1 0 0 4 3 3 2	HR 0 0 0 0 0 0 0 0 0 0 0 0 0 0 0 0 0 0 0	6.59  ERA 0.00 0.00 0.00 0.00 0.00 0.00 4.15 3.86 3.00 2.08 1.59 1.32	NI 1 1 1 1 1 2 4 2 2 1 1
3/8 3/15 3/15 2/18 2/19 2/25 2/26 3/8/11 3/17 3/29 5/8 3/17 5/17 5/20 5/21	*at #8 Vanderbilt (L, 1-11)  *#1 ARKANSAS (L, 5-6)    DHN ARMSTROIF   FRESHMAN YEAR   Opp (Res.)   vs. Oklahoma (L, 0-3)   vs. #12 Texas Tech (W, 2-1)   YALE (W, 9-0)   YALE-GZ (L, 4-5 [10])   ALABAMA STATE (W, 13-7)   vs. Tennessee Tech (W, 4-3)   MIDDLE TENNESSEE (L, 8-10)   #1 OLE MISS (L, 6-13)   vs. South Alabama (W, 13-12)   JAX STATE (L, 2-5)   #3 ARKANSAS (L, 4-7)   ALABAMA (W, 3-2)   at Samford (W, 8-4)   at Kentucky (L, 1-5)   at Kentucky (L, 3-6)	L	X QS - - - - - - - - - - - - -	IP 1.0 0.2 0.2 0.2 0.1 0.1 1.1 2.2 2.1 0.2 0.0	5 AP H 0 0 1 1 0 2 0 1 1 0 1 1 0 1 1 0 1 1 0 1 1 1 0 1 1 1 1 1 1 1 1 1 1 1 1 1	R 0 0 0 0 3 3 0 0 0 0 0 2	3 ER 0 0 0 0 0 0 0 0 0 0 0 0 0 0 0 0 0 0	1 BB 0 1 0 0 0 0 2 2 0 1 1 0 0 0 0 1 1	5 50 1 0 2 1 1 0 0 0 4 3 3 2 0	HR 0 0 0 0 0 0 0 0 0 0 0 0 0 0 0 0 0 0 0	6.59  ERA 0.00 0.00 0.00 0.00 0.00 4.15 3.86 3.00 2.08 1.59 1.32 1.26 2.51	NI 1 1 1 1 1 1 1 1 2 4 2 2 1 1 1 1 1 1 1 1
20022 - 20022	*at #8 Vanderbilt (L, 1-11)  *#1 ARKANSAS (L, 5-6)    IOHN ARMSTROIF   FRESHMAN YEAR   Opp (Res.)   vs. Oklahoma (L, 0-3)   vs. #12 Texas Tech (W, 2-1)   YALE (W, 9-0)   YALE-G2 (L, 4-5 [10])   ALABAMA STATE (W, 13-7)   vs. Tennessee Tech (W, 4-3)   MIDDLE TENNESSEE (L, 8-10)   #1 OLE MISS (L, 6-13)   vs. South Alabama (W, 13-12)   JAX STATE (L, 2-5)   #3 ARKANSAS (L, 4-7)   ALABAMA (W, 3-2)   at Samford (W, 8-4)   at Kentucky (L, 1-5)   at Kentucky (L, 1-5)   at Kentucky (L, 3-6)   FLORIDA STATE (W, 21-7)	L	X QS - - - - - - - - - - - - -	IP 1.0 0.2 0.2 0.2 0.1 0.1 1.1 2.2 2.2 2.1 0.2 0.0 2.0 2.0 2.0 2.0 2.0 2.0 2.0 2.0	5 AP 0 0 1 1 0 2 0 1 1 1 1 3 3	4 R 0 0 0 0 0 0 0 0 0 0 0 2 1	3 ER 0 0 0 0 0 0 0 0 0 0 0 0 0 0 0 0 0 0	1 BB 0 1 0 0 0 0 1 1 1 0 0 0 1 1 1	5 50 1 0 2 1 1 0 0 0 4 3 3 2 0 0	HR 0 0 0 0 0 0 0 0 0 0 0 0 0 0 0 0 0 0 0	ERA 0.00 0.00 0.00 0.00 0.00 0.00 0.00 4.15 3.86 3.00 2.08 1.59 1.32 1.26 2.51 2.76	N 1 1 1 1 1 1 2 4 2 2 1 1 2 2 1 2 2 1 2 2 1 2 2 1 2 2 1 2 2 1 1 2 2 1 1 2 2 1 1 2 2 1 1 2 2 1 1 2 2 1 1 2 2 1 1 2 2 1 1 2 2 1 1 2 2 1 1 1 2 2 1 1 1 2 2 1 1 1 2 2 1 1 1 2 2 1 1 1 2 2 1 1 1 2 2 1 1 1 2 2 1 1 1 2 2 1 1 1 2 2 1 1 1 2 2 1 1 1 2 2 1 1 1 2 2 1 1 1 2 2 1 1 1 1 2 2 1 1 1 1 2 1
20022 - Date 22/19 22/25 22/26 33/1 33/9 33/17 3/22 55/13 55/17 5/20 6/4 6/11	*at #8 Vanderbilt (L, 1-11)  *#1 ARKANSAS (L, 5-6)    IOHN ARMSTROIT   FRESHMAN YEAR   Opp (Res.)   Vs. Oklahoma (L, 0-3)   Vs. #12 Texas Tech (W, 2-1)   YALE (W, 9-0)   YALE-G2 (L, 4-5 [10])   ALABAMA STATE (W, 13-7)   Vs. Tennessee Tech (W, 4-3)   MIDDLE TENNESSEE (L, 8-10)   #1 OLE MISS (L, 6-13)   Vs. South Alabama (W, 13-12)   JAX STATE (L, 2-5)   #3 ARKANSAS (L, 4-7)   ALABAMA (W, 3-2)   at Samford (W, 8-4)   at Kentucky (L, 3-6)   FLORIDA STATE (W, 21-7)   at #3 Oregon State (W, 7-5)	L	X QS - - - - - - - - - - - - -	6.0 JRN  IP  1.0  0.2  0.2  0.2  0.1  0.1  1.1  2.2  2.1  0.2  0.0  2.0  1.0	5 API 0 0 1 1 1 0 2 0 1 1 1 1 1 1 1 1 1 1 1 1 1	4 R 0 0 0 0 0 0 0 0 0 0 0 0 0 0 0 0 0 0	3 ER 0 0 0 0 0 0 0 0 0 0 0 0 0 0 0 0 0 0	1 BB 0 1 0 0 0 0 2 2 0 0 1 1 1 0 0 0 1 1 1 1	5 SO 1 0 2 1 1 0 0 4 3 3 2 0 0 0	HR 0 0 0 0 0 0 0 0 0 0 0 0 0 0 0 0 0 0 0	ERA 0.00 0.00 0.00 0.00 0.00 0.00 4.15 3.86 3.00 2.08 1.59 1.32 1.26 2.51 2.76	8 NI 1 1 1 1 1 1 1 1 1 1 1 1 1 1 1 1 1 1
2022 - Date Date 2/18 2/19 2/25 3/1 3/17 3/17 3/13 3/22 5/8 5/13 6/4 6/11	*at #8 Vanderbilt (L, 1-11)  *#1 ARKANSAS (L, 5-6)    IOHN ARMSTROI   FRESHMAN YEAR   Opp (Res.)   Vs. Oklahoma (L, 0-3)   vs. #12 Texas Tech (W, 2-1)   YALE (W, 9-0)   YALE-G2 (L, 4-5 [10])   ALABAMA STATE (W, 13-7)   vs. Tennessee Tech (W, 4-3)   MIDDLE TENNESSEE (L, 8-10)   #1 OLE MISS (L, 6-13)   vs. South Alabama (W, 13-12)   JAX STATE (L, 2-5)   #3 ARKANSAS (L, 4-7)   ALABAMA (W, 3-2)   at Samford (W, 8-4)   at Kentucky (L, 1-5)   at Kentucky (L, 3-6)   FLORIDA STATE (W, 21-7)   at #3 Oregon State (W, 7-5)   at #3 Oregon State (L, 3-4)	L	X QS - - - - - - - - - - - - -	6.0  JRN  IP  1.0  0.2  0.2  0.2  0.1  0.1  1.1  2.2  2.1  0.2  0.0  2.0  1.0  0.0  0	5 AP 0 0 0 1 1 1 0 2 0 1 1 1 1 3 0 2 2	4 R 0 0 0 0 0 0 0 0 0 0 0 0 0 0 0 0 0 0	3 ER 0 0 0 0 0 0 0 0 0 0 0 0 0 0 0 0 0 0	1 BB 0 1 0 0 0 0 2 2 0 0 1 1 0 0 0 1 1 1 0 0 0 1 1 1 0 0 0 0 1 1 1 0	5 SO 1 0 2 1 1 0 0 4 3 3 2 0 0 0 0	HR 0 0 0 0 0 0 0 0 0 0 0 0 0 0 0 0 0 0 0	ERA 0.00 0.00 0.00 0.00 0.00 4.15 3.86 3.00 1.59 1.32 1.26 2.51 2.76 2.50 2.50	8 NI 1 1 1 1 1 1 2 4 2 2 1 1 1 2 1 1
8/8 8/15 8/22 2/18 2/19 2/25 2/26 8/1 8/9 8/17 8/22 5/6/13 5/17 6/20 6/4	*at #8 Vanderbilt (L, 1-11)  *#1 ARKANSAS (L, 5-6)    IOHN ARMSTROIT   FRESHMAN YEAR   Opp (Res.)   Vs. Oklahoma (L, 0-3)   Vs. #12 Texas Tech (W, 2-1)   YALE (W, 9-0)   YALE-G2 (L, 4-5 [10])   ALABAMA STATE (W, 13-7)   Vs. Tennessee Tech (W, 4-3)   MIDDLE TENNESSEE (L, 8-10)   #1 OLE MISS (L, 6-13)   Vs. South Alabama (W, 13-12)   JAX STATE (L, 2-5)   #3 ARKANSAS (L, 4-7)   ALABAMA (W, 3-2)   at Samford (W, 8-4)   at Kentucky (L, 3-6)   FLORIDA STATE (W, 21-7)   at #3 Oregon State (W, 7-5)	L	X QS - - - - - - - - - - - - -	6.0 JRN  IP  1.0  0.2  0.2  0.2  0.1  0.1  1.1  2.2  2.1  0.2  0.0  2.0  1.0	5 AP 0 0 0 1 1 1 0 2 0 1 1 1 1 3 0 2 2	4 R 0 0 0 0 0 0 0 0 0 0 0 0 0 0 0 0 0 0	3 ER 0 0 0 0 0 0 0 0 0 0 0 0 0 0 0 0 0 0	1 BB 0 1 0 0 0 0 2 2 0 0 1 1 1 0 0 0 1 1 1 1	5 SO 1 0 2 1 1 0 0 4 3 3 2 0 0 0	HR 0 0 0 0 0 0 0 0 0 0 0 0 0 0 0 0 0 0 0	ERA 0.00 0.00 0.00 0.00 0.00 0.00 4.15 3.86 3.00 2.08 1.59 1.32 1.26 2.51 2.76	8 NI 1 1 1 1 1 1 1 1 1 1 1 1 1 1 1 1 1 1
8/8 8/15 8/22 Date 2/18 2/19 2/25 2/26 8/1 8/17 8/22 9/25 5/20 6/13 6/21 6/21 6/21 6/21	*at #8 Vanderbilt (L, 1-11)  *#1 ARKANSAS (L, 5-6)    IOHN ARMSTROI   FRESHMAN YEAR   Opp (Res.)   Vs. Oklahoma (L, 0-3)   vs. #12 Texas Tech (W, 2-1)   YALE (W, 9-0)   YALE-G2 (L, 4-5 [10])   ALABAMA STATE (W, 13-7)   vs. Tennessee Tech (W, 4-3)   MIDDLE TENNESSEE (L, 8-10)   #1 OLE MISS (L, 6-13)   vs. South Alabama (W, 13-12)   JAX STATE (L, 2-5)   #3 ARKANSAS (L, 4-7)   ALABAMA (W, 3-2)   at Samford (W, 8-4)   at Kentucky (L, 1-5)   at Kentucky (L, 3-6)   FLORIDA STATE (W, 21-7)   at #3 Oregon State (W, 7-5)   at #3 Oregon State (L, 3-4)	L	X QS - - - - - - - - - - - - -	6.0  JRN  IP  1.0  0.2  0.2  0.1  0.1  0.0  1.1  2.2  2.1  0.0  2.0  1.0  0.2  1.0	5 API 0 0 1 1 1 0 2 0 1 1 1 1 3 3 0 2 4	4 R 0 0 0 0 0 0 0 0 0 0 0 0 0 0 0 0 0 0	3 ER 0 0 0 0 0 0 0 0 0 0 0 0 0 0 0 0 0 0	1 NCE BB 0 0 0 0 2 2 0 1 1 0 0 0 1 1 0 0 0 1 1 0 0 0 1 1 0 0 0 1 1 1 1 1 1 1 1 1 1 1 1 1	5 50 1 0 2 1 1 0 0 4 3 2 0 0 0 0 1 1	HR 0 0 0 0 0 0 0 0 0 0 0 0 0 0 0 1	ERA 0.00 0.00 0.00 0.00 0.00 0.00 0.00 4.15 3.86 1.59 1.32 1.26 2.51 2.76 2.50 4.26	N 1 1 1 1 1 2 4 2 2 1 1 2 2 1 1 2 2 1

				@ <i>[</i>	٩U	BU	RNI	BAS	SEB/	ALL	A
2/17   INDIANA (W, 8-4)	_	_	3.1	0	0	0	1	3	0	0.00	48
2/21 vs. North Alabama (W, 13-1)	-	-	1.1	1		0	0	2	0	0.00	18
2/24 USC (W, 5-3)	W	-	0.1	0	0	0	0	0	0	0.00	2
2/25 USC (W, 12-6)	W	-	1.2	1	3	3	3	1	0	4.05	34
3/3 LIPSCOMB (W, 7-3)	W	-	2.1	2	1	1	0	4	1	4.00	44
3/5 LIPSCOMB (W.4-3) 3/10 SOUTHEASTERN (W, 7-1)	W S	-	3.0 3.1	0	0	0	0 1	2	0	3.00 2.35	43 46
3/14 GEORGIA TECH (W, 12-11 [12])	-	-	1.0	3	1	1	0	2	0	2.76	18
3/17 at #3 Arkansas (L, 2-7)	-	_	2.0	5	3	2	1	2	0	3.44	51
3/21 vs. South Alabama (W, 6-5)	-	-	2.0	2	3	3	1	1	2	4.43	33
3/24 GEORGIA (W, 6-3)	W	-	2.2	5	0	0	1	0	0	3.91	39
4/1 *at #2 Florida (L, 5-12)	L -	-	2.1	7	7	4	0	1 0	1	4.97	50
4/4 at UAB (L, 5-6) 4/7 TEXAS A&M (W, 10-9)	W	_	0.0 2.1	1	0	0	0	5	0	4.97 5.20	2 65
4/11 at Georgia Tech (L, 8-12 [10])	-	_	1.0	1	1	1	1	3	0	5.34	24
4/15 at Alabama (L, 2-4)	-	-	2.0	1	0	0	1	0	0	4.99	40
4/18 SAMFORD (W, 13-3 [8])	S	-	0.2	1		0	0	2	0	4.88	11
4/21 MISS STATE (W, 2-1)		-	1.2	1	1	1	1	3	0	4.91	26
4/22 MISS STATE (L, 10-11)	L -	-	0.1 1.0	1	2	2	0 1	0	1 0	5.40 5.24	7 29
5/6 #1 LSU (W, 8-6) 5/20 MISSOURI (W, 9-7)	-	_	0.1	1	0	0	1	0	0	5.24	29 10
5/24 vs. Vanderbilt (L, 4-6)	_	_	2.0	1	3	2	4	2	0	5.40	35
2024 - JUNIOR YEAR Date Opp (Res.)	DEC	QS	ΙP	Н	R	ER	ВВ	50	HR	ERA	NP
2/17 EKU (W, 6-1)	-	-	1.2	0	0	0	2	2	0	0.00	28
2/23 vs. lowa (W, 7-5)	-	-	2.2			0	0	2	0	0.00	33
2/25 vs. Virginia (L, 4-6)	-	-	0.2		0	0	0	1	0	0.00	6
3/2 UCONN (W, 8-1) 3/8 AUSTIN PEAY (W, 7-6)	S -	-	3.0		0 2	0	1	2	0 1	0.00 1.69	37 39
3/8 AUSTIN PEAY (W, 7-6) 3/12 vs. Troy (W, 8-2)	_	-	1.0		0	0	0	2	0	1.54	39 15
3/16 at #8 Vanderbilt (L, 5-13)	-	_	0.2		0	0	2	2	0	1.46	19
3/22 #1 ARKANSAS (L, 5-6)	L	-	2.1	3	2	1	1	4	1	1.84	47
TANNER BAUM	ΔN'S Δ	IIRI	IDN	ΔD	DF/	DΔ	NCE				
2023 - JUNIOR YEAR	AIT 3 /	·OD	JKIY /			III		_			
Date Opp (Res.)	DEC						BB			ERA	NP
2/17 INDIANA (W, 8-4)	W	-	2.2		2	1	1	3	0	3.38	52
2/24 USC (W, 5-3) 3/3 *LIPSCOMB (W, 7-3)	_	-	3.2 3.2		1	1	1	3 5	1	4.26 3.60	52 73
3/10 *SOUTHEASTERN (W, 7-1)	_	_	4.0		1	1	1	3	0	3.21	75
3/14 GEORGIA TECH (W, 12-11 [12])	-	-	2.0		0	0	0	2	0	2.81	33
3/18 at #3 Arkansas (L, 3-9)	-	-	2.0	4	3	3	2	1	0	4.00	47
3/24 *GEORGIA (W, 6-3)	-	-	2.2		2	2	2	2	1	4.35	56
3/31 at #2 Florida (W, 10-1) 4/6 TEXAS A&M (L, 5-9)	W	-	4.0 4.1		0 6	0	2	4	0	3.65	68
4/6 TEXAS A&M (L, 5-9) 4/11 at Georgia Tech (L, 8-12 [10])	L -	-	0.0		0	6 0	1	0	2	4.97 4.97	82 5
4/14 at Alabama (W, 8-4)	_	_	1.2	2	4	4	3	2	0	5.87	56
4/16 at Alabama (L, 1-6)			1.2	2	2	2	0	1	0	6.12	29
4/21 MISS STATE (W, 2-1)	W	-	1.1	0	0	0	2	1	0	5.88	23
4/22 MISS STATE (L, 10-11)	-	-	0.1	0	2	2	2	0	0	6.35	12
4/28 at #2 South Carolina (W, 8-3) 4/30 at #2 South Carolina (L, 7-8)	-	-	3.0 0.1	4	1	1	1	2	0 1	6.08 6.27	49 14
5/5 vs. #1 LSU (L, 0-3)	-	-	2.1	2	1	1	2	1	0	6.13	41
5/12 at Ole Miss (W,16-4 [8])	W	_	3.1	3	0	0	0	2	0	5.65	65
5/19 MISSOURI (W, 4-0)	-	-	2.0	0	0	0	0	0	0	5.40	26
5/20 MISSOURI (W, 9-7)	-	-	3.2	3	2	2	0	3	1	5.36	54
5/25 vs. Alabama (L, 4-7)	-	-	1.2	4	3	3	1	1	0	5.72	33
2024 - SENIOR YEAR	D=-	o-			_					ED :	
Date Opp (Res.) 2/16 EKU (W, 17-6 [7])	DEC W	QS -	1.1		<u>R</u> 0	ER 0	<u>BB</u>	<u>50</u> 1	HR 0	0.00	<u>NP</u> 18
2/16 EKU (W, 17-6 [/]) 2/20 UAB (W, 7-2)	-	-	1.1		0	0	0	3	0	0.00	18
2/25 vs. #10 Virginia	_	_	2.0		2	2	0	1	0	4.15	26
3/2 UCONN (L, 4-8)	-	-	2.1			0	1	5	0	2.70	44
3/6 AIR FORCE (W, 8-4)	-	-	0.1		0	0	0	0	0	2.57	1
3/8 AUSTIN PEAY (W, 7-6)	W	-	1.1	0		0	1	1	0	2.16	19
3/12 vs. Troy (W, 8-2) 3/17 at #8 Vanderbilt (L, 6-9)	- L	-	1.0 2.0	2	3	0	1	2	0	1.93 3.97	23 53
3/21 #1 ARKANSAS (L, 0-1)	-	-	1.1	1		0	0	1	0	3.55	24
3/22 #1 ARKANSAS (L, 5-6)	-	-	0.2	0	0	0	0	2	0	3.38	20
		D		יחר	Λ Γ	ΔΝΙ	.Ec				
	U'C A11		Miv.		.AK	MINI	3				
WILL CANNOI 2023 - SOPHOMORE YEAR	N'S AU	BUF									
WILL CANNOI  2023 - SOPHOMORE YEAR  Date Opp (Res.)	DEC	QS	ΙP	Н	R			50		ERA	NP
WILL CANNOI  2023 - SOPHOMORE YEAR  Date	DEC -	QS -	1P 1.0	<u>Н</u>	R 0	0	0	2	0	0.00	23
<u>WILL CANNOI</u> 2023 - SOPHOMORE YEAR  Date Opp (Res.) 2/17 INDIANA (W, 8-4) 2/24 USC (W, 5-3)	DEC - S	QS - -	1.0 1.1	1 2	R 0 0	0	0 1	2 1	0	0.00 0.00	23 26
WILL CANNOI 2023 - SOPHOMORE YEAR Date Opp (Res.) 2/17 INDIANA (W, 8-4) 2/24 USC (W, 5-3) 2/25 USC (W, 12-6)	DEC - S S	QS -	1.0 1.1 1.2	H 1 2 2	R 0 0	0	0 1 1	2 1 1	0	0.00 0.00 0.00	23 26 24
<u>WILL CANNOI</u> 2023 - SOPHOMORE YEAR  Date Opp (Res.) 2/17 INDIANA (W, 8-4) 2/24 USC (W, 5-3)	DEC - S	<u>QS</u> - - -	1.0 1.1	H 1 2 2 2	R 0 0	0 0 0	0 1	2 1	0 0 0	0.00 0.00	23 26
WILL CANNOI 2023 - SOPHOMORE YEAR Date Opp (Res.) 2/17 INDIANA (W, 8-4) 2/24 USC (W, 5-3) 2/25 USC (W, 12-6) 3/4 LIPSCOMB (W, 12-11)	DEC - S S W	<u>QS</u> - - - -	1.0 1.1 1.2 2.0	H 1 2 2 2 3	R 0 0 0	0 0 0 1	0 1 1 2	2 1 1 2	0 0 0	0.00 0.00 0.00 1.50	23 26 24 36
WILL CANNOI  2023 - SOPHOMORE YEAR  Date Opp (Res.) 2/17 INDIANA (W, 8-4) 2/24 USC (W, 5-3) 2/25 USC (W, 12-6) 3/4 LIPSCOMB (W, 12-11) 3/8 at Jacksonville State (W, 6-3) 3/11 SOUTHEASTERN (L, 3-8) 3/14 GEORGIA TECH (W, 12-11 [12])	DEC - S S W S	<u>QS</u> - - - -	1.0 1.1 1.2 2.0 2.2 1.0 2.1	H 1 2 2 2 3 4 1	R 0 0 1 2 3	0 0 0 1 2 1 0	0 1 1 2 1 1 0	2 1 1 2 4 1 3	0 0 0 0 0 1	0.00 0.00 0.00 1.50 3.12 3.72 3.00	23 26 24 36 45 30 41
WILL CANNOI  2023 - SOPHOMORE YEAR  Date Opp (Res.) 2/17 INDIANA (W, 8-4) 2/24 USC (W, 5-3) 2/25 USC (W, 12-6) 3/4 LIPSCOMB (W, 12-11) 3/8 at Jacksonville State (W, 6-3) 3/11 SOUTHEASTERN (L, 3-8) 3/14 GEORGIA TECH (W, 12-11 [12]) 3/19 at #3 Arkansas (L, 0-5)	DEC - S - S - W	QS - - - - - -	1.0 1.1 1.2 2.0 2.2 1.0 2.1 4.2	H 1 2 2 2 3 4 1 2	R 0 0 1 2 3 0	0 0 1 2 1 0	0 1 1 2 1 1 0 2	2 1 2 4 1 3 4	0 0 0 0 0 1 0	0.00 0.00 0.00 1.50 3.12 3.72 3.00 2.16	23 26 24 36 45 30 41 58
WILL CANNOI  2023 - SOPHOMORE YEAR  Date Opp (Res.) 2/17 INDIANA (W, 8-4) 2/24 USC (W, 5-3) 2/25 USC (W, 12-6) 3/4 LIPSCOMB (W, 12-11) 3/8 at Jacksonville State (W, 6-3) 3/11 SOUTHEASTERN (L, 3-8) 3/14 GEORGIA TECH (W, 12-11 [12]) 3/19 at #3 Arkansas (L, 0-5) 3/23 GEORGIA (W, 7-6 [11])	DEC - S S W S W	QS - - - - - - -	1.0 1.1 1.2 2.0 2.2 1.0 2.1 4.2 3.0	H 1 2 2 2 3 4 1 2 1	R 0 0 1 2 3 0 0	0 0 1 2 1 0 0	0 1 1 2 1 1 0 2	2 1 1 2 4 1 3 4 3	0 0 0 0 0 1 0	0.00 0.00 1.50 3.12 3.72 3.00 2.16 2.29	23 26 24 36 45 30 41 58
WILL CANNOI  2023 - SOPHOMORE YEAR  Date Opp (Res.) 2/17 INDIANA (W, 8-4) 2/24 USC (W, 5-3) 2/25 USC (W, 12-6) 3/4 LIPSCOMB (W, 12-11) 3/8 at Jacksonville State (W, 6-3) 3/11 SOUTHEASTERN (L, 3-8) 3/14 GEORGIA TECH (W, 12-11 [12]) 3/19 at #3 Arkansas (L, 0-5)	DEC - S - S - W	QS - - - - - -	1.0 1.1 1.2 2.0 2.2 1.0 2.1 4.2	H 1 2 2 3 4 1 2 1 5	R 0 0 1 2 3 0	0 0 1 2 1 0	0 1 1 2 1 1 0 2	2 1 2 4 1 3 4	0 0 0 0 0 1 0	0.00 0.00 0.00 1.50 3.12 3.72 3.00 2.16	23 26 24 36 45 30 41 58

	2024 AUBURN BASEBA											
1/11	at Georgia Tech (L, 8-12 [10])	L	-	1.2			4	3	2	1	3.81	30
1/14	at Alabama (W, 8-4)	-	-	0.2			0	1	1	0	3.72	23
1/21	MISS STATE (W, 2-1)	S	-	1.0		0	0	1	0	0	3.60	15
1/23	MISS STATE (W, 12-11)	-	-	3.0			5	2	2	1	4.64	68
1/28	at #2 South Carolina (W, 8-3)	-	-	1.0			0	0	0	0	4.50	29
1/30	*at #2 South Carolina (L, 7-8)	-	-	2.2		2	2	3	4	0	4.66	67
5/6	#1 LSU (W, 8-6)	S	-	3.0			2	2	3	1	4.76	63
5/12	at Ole Miss (W,8-2)	-	-		2	1	1	0	1	0	4.87	19
5/19	MISSOURI (W, 7-2)	-	-	1.0			0	0	1	0	4.75	14
5/20	MISSOURI (W, 9-7)	W	-	1.2			0	0	1	0	4.57	15
5/25	vs. Alabama (L, 4-7)	-	-	3.0	2	0	0	0	0	0	4.27	25
2024 -	JUNIOR YEAR											
Date	Opp (Res.)	DEC	QS	ΙP	Н	R	ER	ВВ	50	HR	ERA	NP
2/17	EKU (W, 6-1)	-	-	1.0	0	0	0	1	3	0	0.00	28
2/23	vs. #18 Iowa (W, 7-5)	-	-	1.0	2	2	2	0	2	1	9.00	21
3/3	UCONN (W, 8-2)	-	-	1.0	1	0	0	2	1	0	6.00	29
3/6	AIR FORCE (W, 8-4)	-	-	1.0	2	1	1	0	2	0	6.75	21
3/12		-	-	2.0	1	1	1	0	3	1	6.00	32
3/17	at #8 Vanderbilt (L, 6-9)	-	-	2.0	4	1	1	0	2	0	5.63	42
3/23	#1 ARKANSAS (W, 8-6)	S	-	2.0	0	0	0	1	2	0	4.09	26
	PARKER CARLSO	איכ /	IIIRI	IDN	۸D	DE/	1 D 1	NCE	<b>c</b>			
2022 -	FRESHMAN YEAR	-14 J F	ופט	JICIN A	n[		-IRM	.vcE	_			
Date	Opp (Res.)	DEC	QS	ΙP	Н	R	ER	ВВ	50	HR	ERA	NP
2/23	TROY (W, 13-1)	-	-	1.0		0	0	0	1	0	0.00	8
	YALE-G2 (L, 4-5 [10])	-	-	1.0		1	1	0	1	1	4.50	17
3/6	RHODE ISLAND (W, 14-1)	W	-	3.0		1	1	1	4	1	3.60	40
3/13	MIDDLE TENNESSEE-G1 (W, 10-		-	0.2			3	0	2	1	7.94	24
3/29	JAX STATE (L, 2-5)	,, L	-	1.2			2	2	2	0	8.59	34
ברחי	SOPHOMORE YEAR											
2023 - Date	Opp (Res.)	DEC	QS	ΙP	Н	R	ER	ВВ	50	HR	ERA	NP
2/19	INDIANA (L, 2-11)	-	-	0.2	3	1	1	0	1	0	13.50	18
2/26	USC (T, 12-12)	-	-	0.1		0	0	0	1	0	9.00	6
3/1	FLORIDA A&M (W, 18-8)	-	-	1.0	2	3	1	2	3	0	9.00	27
3/5	LIPSCOMB (W.4-3)	-	-	0.1		0	0	1	1	0	7.71	10
3/10	SOUTHEASTERN (W, 7-1)	W	-	1.0	0		0	0	2	0	5.40	15
3/11	SOUTHEASTERN (L, 7-8)	-	_	0.2		0	0	1	0	0	4.50	18
3/17	at #3 Arkansas (L, 2-7)	_	_	0.1	0	0	0	1	0	0	4.15	7
3/25	GEORGIA (L, 7-24 [8])	_	_	1.2	3	1	1	1	3	0	4.50	40
1/1	at #2 Florida (L, 5-12)		-	1.0	2	1	1	1	1	0	5.14	26
+/ I 1/4	at UAB (L, 5-6)	_	_	1.1	1		0	0	2	0	4.32	27
		- S	-	0.2		0	0	1	0	0	4.32	
1/7 1/15	TEXAS A&M (W, 10-9)		-									17 22
1/15	at Alabama (L, 2-4)	-	-	1.2	0	0	0	2	0	0	3.38	22
1/18	SAMFORD (W, 13-3 [8])	-	-	1.1	1		0	1	2	0	3.00	24
1/23 1/30	TROY (L, 7-8) at #2 South Carolina (L, 7-8)	L -	-	3.1 0.2	1	2	2	3	3 1	0	3.52 4.50	59 35
					-	-	-	_	•	-		
2024 - Date	JUNIOR YEAR Opp (Res.)	DEC	05	ΙP	Н	R	ER	BR	รถ	HR	ERA	NP
2/27	SAMFORD (W, 12-3)	-	-	1.0		0	0	0	0	0	0.00	17
3/2	UCONN (L, 4-8)	_	_	1.0	0		0	1	1	0	0.00	20
3/6	AIR FORICE (W, 8-4)	_	_	1.0		0	0	0	1	0	0.00	15
3/9	AUSTIN PEAY (L, 6-15)	-	-	1.1		0	0	1	1	0	0.00	22
3/3 3/15	at #8 Vanderbilt (L, 1-11)	-	-	2.0		0	0	1	3	0	0.00	42
3/15 3/19	vs. South Alabama (W, 2-1)	W	_	2.0	0	0	0	0	4	0	0.00	42
3/19 3/23	#1 ARKANSAS (W, 8-6)	W	-	1.2	3	1	1	0	1	0	0.90	24
, _3										J	2.50	
2022 -	KONNER COPELA JUNIOR YEAR	ND'S	AUB	URN	AF	PE	AR/	ANCE	5			
Date	Opp (Res.)	DEC	QS					ВВ			ERA	NP
3/1	*ALABAMA STATE (W, 13-7)	-	-	2.1	5	1	0	2	1	0	0.00	52
1/1	at #12 LSU (L, 2-9)	-	-	0.1	0	0	0	0	0	0	0.00	1
1/15	at Mississippi State (L, 5-9)	-	-	0.1	0	0	0	0	1	0	0.00	3
1/20	*KENNESAW STATE (W, 14-1)	W	-	4.0	2	0	0	1	8	0	0.00	68
1/26	at Jax State (W, 8-4)	W	-	1.1	3	2	2	1	1	0	2.16	25
1/30	at #1 Tennessee (W, 8-6)	W	-	2.0		1	1	0	2	1	2.61	41
5/6	#3 ARKANSAS (L, 8-11)	-	-	1.1		4	4	2	1	2	5.40	32
5/10	at Troy (W, 11-4)	-	-	0.2			0	0	1	0	5.11	12
5/3	SOUTHEASTERN (W, 19-7)	-	-	2.2			0	2	4	0	4.20	56
2022 -	SENIOR YEAR											
Date	Opp (Res.)	DEC	QS	ΙP	Н	R	ER	ВВ	50	HR	ERA	NP
2/21	*vs. North Alabama (W, 13-1)	W	-	3.2		1	1	0	6	0	2.45	66
2/26	USC (T, 12-12)	-	-	2.0		0	0	0	1	0	1.59	39
3/4	LIPSCOMB (W, 12-11)	-	-	0.2			4	0	0	1	7.11	20
3/8	*at Jacksonville State (W, 6-3)	-	-	5.0			0	1	6	0	3.97	65
3/14	GEORGIA TECH (W, 12-11 [12])	-	-	1.1			5	1	1	0	7.11	43
3/19	*at #3 Arkansas (L, 0-5)	L	_	2.2			3	1	2	1	7.63	48
3/25	GEORGIA (L, 7-24 [8])	-	_	1.0		3	3	1	1	0	8.82	24
1/2 1/2	at #2 Florida (L, 8-17)	_	_	0.2		2	2	0	1	0	9.53	20
+/2 1/4	*at UAB (L, 5-6)	_	-	0.2			4	3	1	0	11.21	39
+/4 1/11	at Georgia Tech (L, 8-12 [10])	-	-	2.0		1	1	2	1	0	10.53	29
		W	-	4.1			0	0	2	0	8.62	56
	MISSSIAIENN 17.111		-	→. I	ے	4	U	U		U	0.02	סכ
1/23	MISS STATE (W, 12-11)				1	7	7	0	1	1	Q 0.4	EC
/23 /29	at #2 South Carolina (W, 9-5)	W	-	4.0	1	2	2	0	4	1	8.04	56


5/6	#1 LSU (W, 8-6)	_	_	0.2	3	2	2	1	2	0	8.48	24
5/12	at Ole Miss (W, 16-4 [8])	-	-	2.1	4	1	1	1	4	0	8.13	45
5/19	*MISSOURI (W, 7-2)	W	-	5.1	3	1	1	1	5	0	7.18	91
5/25	*vs. Alabama (L, 4-7)	L	-	3.1	8	4	4	0	2	1	7.49	65
<u> 2024 - </u>	REDSHIRT SENIOR YEAR											
Date	Opp (Res.)	DEC	QS	IP			ER				ERA	NP
3/10	AUSTIN PEAY (W, 24-5 [7])	-	-	1.0	2	2	2	2	3	0	18.00	29
	ZACH CROTCHF	ELT'S	AUB	URN	ΑP	PE	ARA	NCE	S			
	FRESHMAN YEAR					_						
<u>Date</u> 2/19	Opp (Res.) INDIANA (L, 2-11)	DEC -	QS -		<u>Н</u>	<u>R</u>	ER 2	<u>BB</u>	<u>50</u>	<u>HR</u>	ERA 4.91	<u>NP</u> 56
2/26	USC (T, 12-12)	-	-	3.2		4	4	2	3	0	7.36	62
3/5	*LIPSCOMB (W.4-3)	-	-	4.0		2	2	3	4	1	6.35	76
3/11 3/18	*SOUTHEASTERN (L, 3-8) *at #3 Arkansas (L, 3-9)	L	-	5.0 4.0		0 6	0	3 1	5 5	0 1	4.41 4.87	82 80
3/25	*GEORGIA (L, 7-24 [8])	Ĺ	_	2.1		5	4	1	2	2	5.96	47
4/1	at #2 Florida (L, 5-12)	-	-	2.2		4	4	2	2	0	6.75	60
4/6 4/7	TEXAS A&M (L, 5-9) TEXAS A&M (L, 6-12)	-	-	1.0 2.0	1	1	1	1	1	1	6.84 6.35	15 34
4/15	at Alabama (L, 2-4)	-	-	3.0		0	0	1	4	0	5.74	34
4/18	*SAMFORD (W, 13-3 [8])	-	-	1.0		0	0	2	3	0	5.57	29
4/23	*MISS STATE (W, 12-11)	-	-	1.2 0.1	2	4	3	4 0	1	0	6.09 6.03	52 5
5/6 5/13	#1 LSU (W, 8-6) at Ole Miss (W,13-5)	-	-	2.1	3	3	3	1	1	0	6.38	35
5/19	MISSOURI (W, 7-2)	-	-	2.0	1	0	0	1	4	0	6.05	35
5/23	vs. Missouri (W, 10-4)	S	-	2.1	1	0	0	0	4	0	5.71	37
2024 -	SOPHMORE YEAR											
Date		DEC	QS	ΙP	Н	R	ER	ВВ	50	HR	ERA	NP
2/17	EKU (W, 6-1)	-	-	1.1	2	0	0	0	2	0	0.0	22 49
2/24 3/8	vs. Wichita State (W, 19-8 [7]) AUSTIN PEAY (W, 7-6)	-	-	1.1 0.1	э 1	0	0	1	0	0	6.75 6.00	14
3/15	at #8 Vanderbilt (L, 1-11)	-	-	0.2	1	2	1	1	0	0	7.36	16
	JOSEPH GONZAI	E7'C /	\IID	HDM	۸ ۵	DE	A D A	NCE	_			
2021 -	FRESHMAN YEAR	_EZ 3 /	4UB	UKIN	AF	P E/	MRM	NCE	3			
Date	Opp (Res.)	DEC	QS				ER		SO	HR	ERA	NP
2/20 2/24	PRESBYTERIAN (W, 6-1) ALABAMA A&M (W, 33-0)	-	-	1.0 1.0	2	0	0	0	1	0	0.00	12 11
2/24	vs. #25 Oklahoma (L, 3-4 [10])	-	-	1.1	4	1	1	0	0	0	2.70	25
3/9	*at UAB (W, 6-5)	-	-	5.0	1	1	1	0	7	0	2.16	60
3/14 3/16	LITTLE ROCK (L, 6-12) at Lipscomb (W, 9-7)	-	-	0.2 1.1	2	1	1	0	0 1	0	3.00 2.61	12 17
3/19	at #4 Ole Miss (L, 0-1)	L	-	1.0	1	1	1	0	0	1	3.18	16
3/27	*KENTUCKY (L, 4-6)	L	-	4.0	8	5	5	2	4	0	5.28	71
4/3	*at #1 Arkansas (L, 5-6 [10])  *#4 MISSISSIPPI STATE (L, 10-	- 10\ I	-	5.0 0.2	2 7	2 9	2 9	5 1	1 9	0	4.87 8.57	86 44
4/11 4/17	*at Alabama (L, 9-10)	13) L -	-	1.1	4	3	3	0	0	0	9.27	29
4/21	JAX STATE (W, 8-7 [10])	-	-	3.1	3	0	0	0	3	0	8.06	55
4/25	#10 FLORIDA (W, 10-8 [7]) at #20 Georgia (W, 10-6 [14])	W	-	2.2 1.0	3	2	2 0	1	0	0	7.94 7.67	43 16
4/30 5/1	at #20 Georgia (W, 10-8 [14])	-	-	2.2	3	2	2	0	3	1	7.59	29
5/7	LSU (L, 6-9)	-	-	3.1	3	1	1	0	4	0	7.13	51
5/12 5/14	at Samford (L, 1-6) TEXAS A&M (W, 5-4)	-	-	1.0 1.0	0	0	0	1 0	1 0	0	6.94 6.75	12 9
5/16	TEXAS AGM (W, 8-5)	W	-	3.2	3	2	1	0	3	0	6.37	40
5/22	at Missouri (L, 6-7)	-	-	1.0	2	0	0	0	0	0	6.21	14
5/25	vs. #11 Ole Miss (L, 4-7)	-	-	0.1	0	0	0	0	0	0	6.17	3
2022 -												
	SOPHOMORE YEAR											
Date	Opp (Res.)	DEC			Н		ER		50		ERA	NP
2/19	Opp (Res.)  *vs. #12 Texas Tech (W, 2-1)	W	-	5.0	3	0	0	3	5	0	0.00	81
2/19 2/26	Opp (Res.)											_
2/19 2/26 3/5 3/13	Opp (Res.)  *vs. #12 Texas Tech (W, 2-1)  *YALE (W, 4-3)  *RHODE ISLAND-G1 (W, 16-0)  *MIDDLE TENNESSEE-G1 (W, 10	W - W	- X -	5.0 3.0 6.2 1.0	3 7 5 0	0 3 0 0	0 3 0 0	3 0 1 1	5 2 8 0	0 0 0 0	0.00 3.38 1.84 1.72	81 47 89 12
2/19 2/26 3/5 3/13 3/29	Opp (Res.)  *vs. #12 Texas Tech (W, 2-1)  *YALE (W, 4-3)  *RHODE ISLAND-G1 (W, 16-0)  *MIDDLE TENNESSEE-G1 (W, 10 JAX STATE (L, 2-5)	W - W I-7) - -	- X -	5.0 3.0 6.2 1.0 1.2	3 7 5 0	0 3 0 0	0 3 0 0	3 0 1 1 0	5 2 8 0	0 0 0 0	0.00 3.38 1.84 1.72 1.56	81 47 89 12 13
2/19 2/26 3/5 3/13	Opp (Res.)  *vs. #12 Texas Tech (W, 2-1)  *YALE (W, 4-3)  *RHODE ISLAND-G1 (W, 16-0)  *MIDDLE TENNESSEE-G1 (W, 10	W - W	- X -	5.0 3.0 6.2 1.0	3 7 5 0	0 3 0 0	0 3 0 0	3 0 1 1	5 2 8 0	0 0 0 0	0.00 3.38 1.84 1.72	81 47 89 12
2/19 2/26 3/5 3/13 3/29 4/2 4/10 4/16	Opp (Res.)  *vs. #12 Texas Tech (W, 2-1)  *YALE (W, 4-3)  *RHODE ISLAND-G1 (W, 16-0)  *MIDDLE TENNESSEE-G1 (W, 10-0)  JAX STATE (L, 2-5)  *at #12 LSU (W, 6-4)  *#12 VANDERBILT (W, 8-2)  *at Mississippi State (W, 3-2)	W - W 1-7) - - W W W	- X - X X X	5.0 3.0 6.2 1.0 1.2 6.0 9.0 8.0	3 7 5 0 9 8 7	0 0 0 0 3 2 2	0 3 0 0 0 3 1 2	3 0 1 1 0 2 0	5 2 8 0 0 1 8 6	0 0 0 0 0 0	0.00 3.38 1.84 1.72 1.56 2.31 1.95 2.01	81 47 89 12 13 92 104 110
2/19 2/26 3/5 3/13 3/29 4/2 4/10 4/16 4/24	Opp (Res.)  *vs. #12 Texas Tech (W, 2-1)  *YALE (W, 4-3)  *RHODE ISLAND-G1 (W, 16-0)  *MIDDLE TENNESSEE-G1 (W, 10-1)  JAX STATE (L, 2-5)  *at #12 LSU (W, 6-4)  *#12 VANDERBILT (W, 8-2)  *at Mississippi State (W, 3-2)  *SOUTH CAROLINA (W, 2-0)	W - W - V - V - V - V - V - V - V - V -	- X - X X X X	5.0 3.0 6.2 1.0 1.2 6.0 9.0 8.0 7.0	3 7 5 0 9 8 7	0 3 0 0 0 3 2 2	0 3 0 0 0 3 1 2	3 0 1 1 0 2 0 0	5 2 8 0 0 1 8 6 4	0 0 0 0 0 0 0	0.00 3.38 1.84 1.72 1.56 2.31 1.95 2.01 1.71	81 47 89 12 13 92 104 110 89
2/19 2/26 3/5 3/13 3/29 4/2 4/10 4/16	Opp (Res.)  *vs. #12 Texas Tech (W, 2-1)  *YALE (W, 4-3)  *RHODE ISLAND-G1 (W, 16-0)  *MIDDLE TENNESSEE-G1 (W, 10-0)  JAX STATE (L, 2-5)  *at #12 LSU (W, 6-4)  *#12 VANDERBILT (W, 8-2)  *at Mississippi State (W, 3-2)	W - W 1-7) - - W W W	- X - X X X	5.0 3.0 6.2 1.0 1.2 6.0 9.0 8.0	3 7 5 0 9 8 7	0 0 0 0 3 2 2	0 3 0 0 0 3 1 2	3 0 1 1 0 2 0	5 2 8 0 0 1 8 6	0 0 0 0 0 0	0.00 3.38 1.84 1.72 1.56 2.31 1.95 2.01	81 47 89 12 13 92 104 110
2/19 2/26 3/5 3/13 3/29 4/2 4/10 4/16 4/24 5/1 5/7 5/21	Opp (Res.)  *vs. #12 Texas Tech (W, 2-1)  *YALE (W, 4-3)  *RHODE ISLAND-G1 (W, 16-0)  *MIDDLE TENNESSEE-G1 (W, 10-1)  JAX STATE (L, 2-5)  *at #12 LSU (W, 6-4)  *#12 VANDERBILT (W, 8-2)  *at Mississippi State (W, 3-2)  *SOUTH CAROLINA (W, 2-0)  *at #1 Tennessee (L, 3-5)  *#3 ARKANSAS (L, 4-7)  *at Kentucky (L, 3-6)	W - W - W W W W W L L	- X - X X X X	5.0 3.0 6.2 1.0 1.2 6.0 9.0 8.0 7.0 7.1 2.2 5.0	3 7 5 0 9 8 7 7 7 9 3	0 3 0 0 0 3 2 2 0 5 5	0 3 0 0 3 1 2 0 5	3 0 1 1 0 2 0 0 0 1 0 2	5 2 8 0 1 8 6 4 2 0 3	0 0 0 0 0 0 2 0 2	0.00 3.38 1.84 1.72 1.56 2.31 1.95 2.01 1.71 2.30 2.98 2.74	81 47 89 12 13 92 104 110 89 91 53 79
2/19 2/26 3/5 3/13 3/29 4/2 4/10 4/16 4/24 5/1 5/7 5/21 6/4	Opp (Res.)  *vs. #12 Texas Tech (W, 2-1)  *YALE (W, 4-3)  *RHODE ISLAND-G1 (W, 16-0)  *MIDDLE TENNESSEE-G1 (W, 10-0)  *A #12 LSU (W, 6-4)  *#12 VANDERBILT (W, 8-2)  *at #12 LSU (W, 6-4)  *#14 VANDERBILT (W, 8-2)  *at #15 CAROLINA (W, 2-0)  *at #17 Ennessee (L, 3-5)  *#3 ARKANSAS (L, 4-7)  *at Kentucky (L, 3-6)  *FLORIDA STATE (W, 21-7)	W - W - W - W W W L L - W W	- X X X X X X X X X X X X X X X X X X X	5.0 3.0 6.2 1.0 1.2 6.0 9.0 8.0 7.0 7.1 2.2 5.0 6.0	3 7 5 0 9 8 7 7 9 3 4	0 3 0 0 0 3 2 2 0 5 5 0 3	0 3 0 0 0 3 1 2 0 5 0 3	3 0 1 1 1 0 0 0 0 0 1 1 0 2 3 3	5 2 8 0 0 1 8 6 4 2 0 3 4	0 0 0 0 0 0 0 2 0 2 1 0	0.00 3.38 1.84 1.72 1.56 2.31 1.95 2.01 1.71 2.30 2.98 2.74 2.90	81 47 89 12 13 92 104 110 89 91 53 79 96
2/19 2/26 3/5 3/13 3/29 4/2 4/10 4/16 4/24 5/1 5/7 5/21	Opp (Res.)  *vs. #12 Texas Tech (W, 2-1)  *YALE (W, 4-3)  *RHODE ISLAND-G1 (W, 16-0)  *MIDDLE TENNESSEE-G1 (W, 10-1)  JAX STATE (L, 2-5)  *at #12 LSU (W, 6-4)  *#12 VANDERBILT (W, 8-2)  *at Mississippi State (W, 3-2)  *SOUTH CAROLINA (W, 2-0)  *at #1 Tennessee (L, 3-5)  *#3 ARKANSAS (L, 4-7)  *at Kentucky (L, 3-6)	W - W - W W W W W L L	- X - X X X X	5.0 3.0 6.2 1.0 1.2 6.0 9.0 8.0 7.0 7.1 2.2 5.0	3 7 5 0 9 8 7 7 7 9 3	0 3 0 0 0 3 2 2 0 5 5	0 3 0 0 3 1 2 0 5	3 0 1 1 0 2 0 0 0 1 0 2	5 2 8 0 1 8 6 4 2 0 3	0 0 0 0 0 0 2 0 2	0.00 3.38 1.84 1.72 1.56 2.31 1.95 2.01 1.71 2.30 2.98 2.74	81 47 89 12 13 92 104 110 89 91 53 79
2/19 2/26 3/5 3/13 3/29 4/2 4/10 4/16 4/24 5/1 5/7 5/21 6/4 6/12 6/18	Opp (Res.)  *vs. #12 Texas Tech (W, 2-1)  *YALE (W, 4-3)  *RHODE ISLAND-G1 (W, 16-0)  *MIDDLE TENNESSEE-G1 (W, 10  JAX STATE (L, 2-5)  *at #12 LSU (W, 6-4)  *#12 VANDERBILT (W, 8-2)  *At Wississippi State (W, 3-2)  *SOUTH CAROLINA (W, 2-0)  *at #1 Tennessee (L, 3-5)  *#3 ARKANSAS (L, 4-7)  *at Kentucky (L, 3-6)  *FLORIDA STATE (W, 21-7)  *at #3 Oregon State (L, 3-4)  *vs. Ole Miss (L, 1-5)	W - W - W - W W W L L - W L	- X X X X X X X X X X X X X X X X	5.0 3.0 6.2 1.0 1.2 6.0 9.0 8.0 7.0 7.1 2.2 5.0 6.0 5.1	3 7 5 0 9 8 7 7 7 9 3 4 7	0 3 0 0 0 3 2 2 0 5 0 3 3 3	0 3 0 0 0 3 1 2 0 5 5 0 3 2	3 0 1 1 0 2 0 0 0 1 0 2 3 0	5 2 8 0 0 1 8 6 4 2 0 3 4 5	0 0 0 0 0 0 0 2 0 2 1 0 0 2	0.00 3.38 1.84 1.72 1.56 2.31 1.95 2.01 1.71 2.30 2.98 2.74 2.90 2.95	81 47 89 12 13 92 104 110 89 91 53 79 96 77
2/19 2/26 3/5 3/13 3/29 4/2 4/10 4/16 4/24 5/1 5/7 5/21 6/4 6/12 6/18	Opp (Res.)  *vs. #12 Texas Tech (W, 2-1)  *YALE (W, 4-3)  *RHODE ISLAND-G1 (W, 16-0)  *MIDDLE TENNESSEE-G1 (W, 10-1)  JAX STATE (L, 2-5)  *at #12 LSU (W, 6-4)  *#12 VANDERBILT (W, 8-2)  *at Mississippi State (W, 3-2)  *SOUTH CAROLINA (W, 2-0)  *at #1Tennessee (L, 3-5)  *#3 ARKANSAS (L, 4-7)  *at Kentucky (L, 3-6)  *FLORIDA STATE (W, 21-7)  *at #3 Oregon State (L, 3-4)  *vs. Ole Miss (L, 1-5)	W - W W W W L L L L L L	X X	5.0 3.0 6.2 1.0 1.2 6.0 9.0 8.0 7.0 7.1 2.2 5.0 6.0 5.1 5.0	3 7 5 0 9 8 7 7 9 3 4 7	0 3 0 0 0 3 2 2 0 5 0 3 3 4	0 3 0 0 0 3 1 2 0 5 0 3 2 4	3 0 1 1 0 2 0 0 0 1 0 2 3 0 1	5 2 8 0 0 1 8 6 4 2 0 3 4 5 7	0 0 0 0 0 0 2 0 2 1 0 0 2 1	0.00 3.38 1.84 1.72 1.56 2.31 1.95 2.01 1.71 2.30 2.98 2.74 2.90 2.95 3.22	81 47 89 12 13 92 104 110 89 91 53 79 96 77 73
2/19 2/26 3/5 3/13 3/29 4/2 4/10 4/16 4/24 5/1 5/7 5/21 6/4 6/12 6/18	Opp (Res.)  *vs. #12 Texas Tech (W, 2-1)  *YALE (W, 4-3)  *RHODE ISLAND-G1 (W, 16-0)  *MIDDLE TENNESSEE-G1 (W, 10  JAX STATE (L, 2-5)  *at #12 LSU (W, 6-4)  *#12 VANDERBILT (W, 8-2)  *At Wississippi State (W, 3-2)  *SOUTH CAROLINA (W, 2-0)  *at #1 Tennessee (L, 3-5)  *#3 ARKANSAS (L, 4-7)  *at Kentucky (L, 3-6)  *FLORIDA STATE (W, 21-7)  *at #3 Oregon State (L, 3-4)  *vs. Ole Miss (L, 1-5)	W - W - W - W W W L L - W L	X X	5.0 3.0 6.2 1.0 1.2 6.0 9.0 8.0 7.0 7.1 2.2 5.0 6.0 5.1 5.0	3 7 5 0 9 8 7 7 9 3 4 7 7	0 3 0 0 0 3 2 2 0 5 0 3 3 4	0 3 0 0 0 3 1 2 0 5 5 0 3 2	3 0 1 1 0 2 0 0 0 1 0 2 3 0 1	5 2 8 0 0 1 8 6 4 2 0 3 4 5 7	0 0 0 0 0 0 2 0 2 1 0 0 2 1	0.00 3.38 1.84 1.72 1.56 2.31 1.95 2.01 1.71 2.30 2.98 2.74 2.90 2.95	81 47 89 12 13 92 104 110 89 91 53 79 96 77
2/19 2/26 3/5 3/13 3/29 4/2 4/10 4/16 4/24 5/1 5/7 5/21 6/4 6/12 6/18 2023 - Date 2/18	Opp (Res.)  *vs. #12 Texas Tech (W, 2-1)  *YALE (W, 4-3)  *RHODE ISLAND-G1 (W, 16-0)  *MIDDLE TENNESSEE-G1 (W, 10-0)  *at #12 LSU (W, 6-4)  *#12 VANDERBILT (W, 8-2)  *at Mississippi State (W, 3-2)  *SOUTH CAROLINA (W, 2-0)  *at #1 Tennessee (L, 3-5)  *#3 ARKANSAS (L, 4-7)  *at Kentucky (L, 3-6)  *FLORIDA STATE (W, 21-7)  *at #3 Oregon State (L, 3-4)  *vs. Ole Miss (L, 1-5)  JUNIOR YEAR  Opp (Res.)  *INDIANA (W, 6-1)	W - W W W W L L L L L L L L L L L L	- - X - - X X X X - - - X	5.0 3.0 6.2 1.0 1.2 6.0 9.0 8.0 7.0 7.1 2.2 5.0 6.0 5.1 5.0	3 7 5 0 9 8 7 7 9 3 4 7 7	0 3 0 0 0 3 2 2 0 5 0 3 3 4	0 0 0 3 1 2 0 5 5 0 3 2 4	3 0 1 1 0 2 0 0 0 1 0 2 3 0 1 1 8 BB	5 2 8 0 1 8 6 4 2 0 3 4 5 7	0 0 0 0 0 0 2 1 0 0 2 1 1	0.00 3.38 1.84 1.72 1.56 2.31 1.95 2.01 1.71 2.30 2.98 2.74 2.90 2.95 3.22	81 47 89 12 13 92 104 110 89 91 53 79 96 77 73
2/19 2/26 3/5 3/13 3/29 4/2 4/10 4/16 4/24 5/1 5/7 6/4 6/12 6/18 2023 - Date 2/18	Opp (Res.)  *vs. #12 Texas Tech (W, 2-1)  *YALE (W, 4-3)  *RHODE ISLAND-G1 (W, 16-0)  *MIDDLE TENNESSEE-G1 (W, 10  JAX STATE (L, 2-5)  *at #12 LSU (W, 6-4)  *#12 VANDERBILT (W, 8-2)  *at Mississippi State (W, 3-2)  *SOUTH CAROLINA (W, 2-0)  *at #1 Tennessee (L, 3-5)  *#3 ARKANSAS (L, 4-7)  *at Kentucky (L, 3-6)  *FLORIDA STATE (W, 21-7)  *at #3 Oregon State (L, 3-4)  *vs. Ole Miss (L, 1-5)  JUNIOR YEAR  Opp (Res.)	W - W - V - V - V - V - V - V - V - V -	X X	5.0 3.0 6.2 1.0 1.2 6.0 9.0 8.0 7.0 7.1 2.2 5.0 6.0 5.1 5.0	3 7 5 0 9 8 7 7 9 3 4 7 7	0 0 0 0 3 2 0 5 0 3 4 R	0 3 0 0 3 1 2 0 5 5 0 3 2 4 ER	3 0 1 1 0 0 0 0 0 1 0 2 3 0 1 1 1 8 BB	5 2 8 0 0 1 8 6 4 2 0 3 4 5 7	0 0 0 0 0 0 2 1 0 0 2 1 1	0.00 3.38 1.84 1.72 1.56 2.31 1.95 2.01 1.71 2.30 2.98 2.74 2.90 2.95 3.22	81 47 89 12 13 92 104 110 89 91 53 79 96 77 73





															`	PAUL	OIXI	·	JLD	~	U
2/24	*vs. Wichita State (W, 19-8 [7])	W	- 4	4.0 2	2 3	3	2 2	1	3.00	70											
3/2	*UCONN (L, 4-8)	L		0.2 4			1 0			30		- SOPHOMORE YEAR	DEC	0.5	ı.D			D CO		ED 4	ND
3/17 3/23	*at #8 Vanderbilt (L, 6-9) *#1 ARKANSAS (W, 8-6)	-			3 3		3 0		2.70 7.56		2/20	Opp (Res.) UAB (W, 7-2)	DEC	ŲS		<u>HRE</u> 10		<u>в su</u> 0 1		0.00	<u>NP</u> 6
3/23	#1 ARRANSAS (VV, 6-0)			3.2	) <del>4</del>	4	2 3	'	7.50	00	2/24	vs. Wichita State (W, 19-8 [7])	-	-				1 1		0.00	17
	GRIFFIN GRAVI	ES' AUE	BURN	I AP	PEAR	ANCE	s				3/2	UCONN (L, 4-8)	_	-		2 0		0 1		0.00	18
2024 -	- FRESHMAN YEAR										3/9	AUSTIN PEAY (L, 6-15)	-	-	0.1	0 1	1	2 0	0	3.37	14
Date	Opp (Res.)	DEC (	•						ERA		3/15	at #8 Vanderbilt (L, 1-11)	-	-	1.0	2 2	2	1 1	0	7.36	27
2/20	UAB (W, 7-2)				1 0		0 2											_			
2/27 3/6	SAMFORD (W, 12-3) AIR FORCE (W, 8-4)				1 2		2 0		3.86 3.00		2024	<u>CARSON MYER</u> - JUNIOR YEAR	5' AU	IBUI	RN AP	PEAR	ANCE	<u>5</u>			
3/0	AIR FURCE (W, 8-4)	-	- 0	.2 2	2 0	U	1 2	U	5.00	22	Date		DEC	ns	IP	HRE	R R	R SN	HR	ERA	NP
	CHRISTIAN HERBER	RHOLZ'S	aUI	BUR	N APP	EAR	ANCE	S			2/18	*EKU (W, 9-1)	W			2 0		1 8		0.00	75
2023 -	REDSHIRT JUNIOR YEAR							_			2/24	*vs. #10 Virginia (L, 4-6)	L	-	4.1	3 2	2	3 2	0	1.74	82
Date	Opp (Res.)	DEC (	•						ERA	NP	3/3	*UCONN (W, 8-2)	-	-		3 1		4 0	1	1.88	60
2/19	INDIANA (L, 2-11)	-			3 3		1 2		20.25	39	3/9	*AUSTIN PEAY (L, 6-15)	L			7 4		0 3	_	3.63	56
2/25	*USC (W, 12-6)	-			5 3		1 4				3/16	*at #8 Vanderbilt (L, 5-13)	L	-		6 4		2 2		4.79 4.84	69 40
3/4 3/8	*LIPSCOMB (W, 12-11) at Jacksonville State (W, 6-3)	-			5 4 1 1		1 2 0 1		9.72 9.35	13	3/23	#1 ARKANSAS (W, 8-6)	-	-	1.2	2 1	1	2 1	0	4.84	40
3/11	*SOUTHEASTERN (L, 7-8)	Ĺ		0.1 3.0 £			1 3		9.26			DREW NELSON	ı'S AU	BUF	RN AP	PEAR/	NCE	s			
3/18	at #3 Arkansas (L, 3-9)	-		2.0 (			0 3		7.90		2023	- FRESHMAN YEAR						-			
3/23	GEORGIA (W, 7-6 [11])	-	- 3	3.0 2	2 1	1	0 0	0	7.02	25	Date	Opp (Res.)	DEC		ΙP	HRE	R B	B 50	HR	ERA	NP
3/25	GEORGIA L, 7-24 [8])	-		2.0 2			1 2		6.75		2/19	*INDIANA (L, 2-11)	L	-		2 4		3 0		54.00	32
4/1	at #2 Florida (L, 5-12)	-		2.0 5			1 3		6.10	33	2/26	USC (T, 12-12)	-	-		4 4		0 1		30.86	26
4/4 4/7	at UAB (L, 5-6) TEXAS A&M (W, 10-9)	L		2.1 4	2 2		2 1 3 1		6.26 6.39	32 47	3/11	SOUTHEASTERN (L, 7-8) at #3 Arkansas (L, 2-7)	-	-		2 2 0 0		1 3 1 5	-	16.20 12.15	43 30
4/11	at Georgia Tech (L, 8-12 [10])	-		2.1 <i>2</i> 2.0 (			ວ 1 1		5.93	32	3/1/	*vs. South Alabama (W, 6-5)	W	-				1 2		7.59	65
4/16	*at Alabama (L, 1-6)	L			3 2		3 4		5.74		3/28	*NORTH ALABAMA (W, 14-1 [7])		Χ	7.0			1 7		5.09	93
4/22	*MISS STATE (L, 10-11)	-			3 0		1 4	. 0	4.95	78	4/2	at #2 Florida (L, 8-17)	L	-	1.0	1 3		3 1		6.27	29
4/29	at #2 South Carolina (W, 9-5)	-	- 4	1.0	3 1	1	4 6	0	4.69	92	4/6	TEXAS A&M (L, 5-9)	-	-	0.2	1 0	0	0 1	0	6.05	9
5/7	*#1 LSU (W, 12-2 [8])	W			5 2						4/7	TEXAS A&M (L, 6-12)	-	-		0 0		3 2		5.40	39
5/13	*at Ole Miss (W, 13-5)	-	- 2	2.0	1 0	0	0 0	0	4.18	20	4/15	*at Alabama (L, 2-4)	L	-				3 1		6.35	38
2024	- REDSHIRT SENIOR YEAR										4/18	SAMFORD (W, 13-3 [8]) MISS STATE (L, 10-11)	-	-		1 0		0 1 2 1	0 1	5.92 6.39	23 19
Date	Opp (Res.)	DEC (	วร	IP F	l R E	R B	B SO	HR	ERA	NP		TROY (L, 7-8)	_	_				1 0	0	6.58	14
2/18	EKU (W, 9-1)	-	•		1 1				3.00			*at #2 South Carolina (L, 7-8)	-	-		1 1		0 0	0	6.92	3
2/25	vs. #10 Virginia (L, 4-6)	-	- 2	2.0 4	1 2	2	0 4	. 0	5.40	46	5/7	#1 LSU (W, 12-2 [8])	S	-	3.0	1 0	0	0 3	0	6.21	40
3/2	UCONN (L, 4-8)	-			5 2		0 5				5/13	at Ole Miss (W,13-5)	W			2 0		0 1		5.81	27
3/10	*AUSTIN PEAY (W, 24-5 [7])	-			2 2		2 2				5/20	*MISSOURI (W, 9-7)	-	-				1 2		6.54	27
3/17 3/19	at #8 Vanderbilt (L, 6-9) *vs. South Alabama (W, 2-1)	-		0.2 2	2 2		0 0 1 4		5.84 4.70	17 50	5/24	vs. Vanderbilt (L, 4-6)	-	-	1.0	2 0	U	0 1	0	6.34	19
5/15	VS. SOUTH AIADAINA (VV, 2-1)	-	- 3	).U 2	2 0	U	1 4	U	4.70	30	2024	- SOPHOMORE YEAR									
	CAMERON KESHO	OCK'S A	UBU	RN A	PPEA	RAN	CES				Date	Opp (Res.)	DEC	QS	ΙP	HRE	R B	B 50	HR	ERA	NP
2023 -	FRESHMAN YEAR										3/10	AUSTIN PEAY (W, 24-5 [7])	-	-	0.2	1 0	0	1 1	0	0.00	22
•	Opp (Res.)	DEC (	•						ERA												
3/1	FLORIDA A&M (W, 18-8)	-			2 4		1 0		99.00 36.00		2024	ALEX PETROVI	C'S AL	JBU	RN AF	PEAR	ANCE	<u>S</u>			
3/11 3/25	SOUTHEASTERN (L, 7-8) GEORGIA (L, 7-24 [8])	-		1.0 ·	1 U 1 7		0 1 1 0	_	99.00	8 18		- FRESHMAN YEAR Opp (Res.)	DEC	ns	ID	HRE	D R	B SU	ΗD	ERA	NP
4/30	at #2 South Carolina (L, 7-8)	_		1.1 2			0 1	_	42.43	19	3/9	AUSTIN PEAY (L, 6-15)	-	-				1 2		0.00	26
5/20	MISSOURI (W, 9-7)	-			1 1		0 1		36.00	13	3/19	vs. South Alabama (W, 2-1)	-	-				0 4		2.25	37
2024	- SOPHMORE YEAR											BEN SCHORR'	S AUE	BUR	N APF	PEARA	NCES	!			
Date	Opp (Res.)	DEC (										- REDSHIRT JUNIOR YEAR	D.F.C					D 60		A	
2/27 3/9	SAMFORD (W, 12-3) AUSTIN PEAY (L, 6-15)				0 0		0 1 2 0		0.00 20.25			Opp (Res.) AUSTIN PEAY (W, 24-5 [7])	DEC	<u>ŲS</u> -		<u>HRE</u> 00					<u>NP</u>
5/5	AUSTIN PEAT (L, 6-15)	-	- (	J.1 2	2 3	5	2 (	U	20.23	23	3/10	AUSTIN PEAT (W, 24-5 [/])	-	-	0.1	0 0	U	U I	U	0.00	5
	KONNER KEPLING	GER'S A	UBU	RN/	APPE/	RAN	ICES					CAM TILLY'S	AUBL	JRN	APPE	ARAN	CES				
2024 -	- FRESHMAN YEAR										2024	- FRESHMAN YEAR									
	Opp (Res.)	DEC (							ERA		Date	Opp (Res.)	DEC	QS		HRE					
	vs. Wichita State (W, 19-8 [7])	-							40.50		2/16	EKU (W, 17-6 [7])	-	-		2 1				9.00	10
3/9	AUSTIN PEAY (L, 6-15)	-	- (	J.Z (	ט א	U	3 C	U	20.25	33	2/20	UAB (W, 7-2) vs. #18 Iowa (W, 7-5)	W	-		0 0		0 1 0 3		4.50 2.25	7 29
	CONNER McBRID	DE'S AU	BUR	N AI	PEAF	RANC	ES				3/3	UCONN (W, 8-2)	W			3 1				2.25	49
<u> 2024</u> -	- FRESHMAN YEAR										1 '	AUSTIN PEAY (W, 24-5 [7])				1 1				2.61	37
Date	Opp (Res.)	DEC (							ERA		3/16	at #8 Vanderbilt (L, 5-13)	-	-	1.2	6 7	7	3 2		7.50	49
2/20	*UAB (W, 7-2)	-							2.45		3/21	#1 ARKANSAS (I, 0-1)	-	-	2.2	0 0	0	1 2	0	6.14	45
2/27	*SAMFORD (W, 12-3)								2.08			DV/ 441 14/4 TT	c:				NCEC				
3/6 3/12	*AIR FORCE (W, 8-4) *vs. Troy (W, 8-2)				72 11						2024	DYLAN WATT	S' AUI	BUR	N API	EARA	NCES	1			
	*#1 ARKANSAS (L, 0-1)								2.41			- <u>SOPHOMORE YEAR</u> Opp (Res.)	DEC	ns	IP	HRF	R R	R SN	HR	ERA	NP
3,2.		_				•	-			, 0		UAB (W, 7-2)	-			2 1				9.00	16
	HAYDEN MURPH	HY'S AU	BUR	N A	PPEAR	RANC	ES				2/27	SAMFORD (W, 12-3)	-	-	1.2	0 0	0	0 1	0	3.38	19
	FRESHMAN YEAR										3/6	AIR FORCE (W, 8-4)	-	-		1 1				4.91	22
Date	Opp (Res.)	DEC (							ERA		3/9	AUSTIN PEAY (L, 6-15)	-	-						3.00	
2/19	INDIANA (L, 2-11) USC (T, 12-12)	-			1 0 1 0		0 0 1 0		0.00	9 21	3/16	at #8 Vanderbilt (L, 5-13) vs. South Alabama (W, 2-1)	- C	-		4 2 1 0				4.32 3.86	38 12
2/26 3/5	LIPSCOMB (W.4-3)	-			1 U 3 1		0 0		2.45		3/13	vs. Journ Alabania (VV, Z-I)	J	-	1.0	ıU	U	ا ن	U	۵۵.د	12
3/11	SOUTHEASTERN (L, 3-8)	-			1 0		0 0			12											
3/21	vs. South Alabama (W, 6-5)	-	- 2	2.0	3 2		1 0	1	4.26	32											
4/2	at #2 Florida (L, 8-17)	-		1.0			2 2														
4/7	TEXAS A&M (L, 6-12)	-			7 4		1 1		10.45												
4/16 4/18	at Alabama (L, 1-6) SAMFORD (W, 13-3 [8])	W			1 1		1 2 0 2		10.64 10.05												
4/18	*TROY (L, 7-8)								11.57												
5/5	#1 LSU (L, 0-3)	-			0 0		0 2		10.90												
5/13	at Ole Miss (W,13-5)	-	- (	).2 ·	1 1	1	0 0	1	11.00	11											
- ,																					







### **SUPERLATIVES AND MISCELLANEOUS NOTES**

STARTS BY	POSITI	ON
STARTING PITCH	ER	
Chase Allsup Joseph Gonzalez Conner McBride Carson Myers Christian Herberho	6 5 5 5	4-2 3-2 4-1 2-3 2-0
CATCHER		
Ike Irish Carter Wright Cale Stricklin	18 3 2	12-6 2-1 1-1
FIRST BASE Cooper McMurray	23	15-8
SECOND BASE		
Javon Hernandez Deric Fabian Caden Green	17 3 3	12-5 3-0 0-3
THIRD BASE	47	40.7
Deric Fabian Gavin Miller Caden Green	17 4 2	10-7 3-1 2-0
SHORTSTOP		
Cooper Weiss Caden Green	22 1	14-8 1-0
LEFT FIELD		
Mason Maners Bobby Peirce	22 1	15-7 0-1
CENTER FIELD Chris Stanfield	23	15-8
RIGHT FIELD		
Bobby Peirce Ike Irish Cade Belyeu	19 3 1	13-6 2-1 0-1
DESIGNATED HIT		
Christian Hall Gavin Miller	14 3	9-5 2-1
Cole Edwards Ike Irish	2 2	2-0 1-1

2

1-1

Biggest blown lead loss

Largest margin of victory

Largest margin of defeat

Longest game, Time (9 inn)

Shortest game, Time (9 inn)

Longest game, Time

Longest game, Innings

Largest crowd, Home Largest crowd, Road

Largest crowd, Neutral

Carter Wright

	2024 AUBURN & OPPONENT	HIGHS
TEAM BATTING	AUBURN	OPPONENT
Runs in a game	24, vs. APSU [7] (3/10)	15, APSU (3/9)
Runs in an inning	8, vs. APSU [3rd] (3/10)	6, UConn [1st] (3/2-Gm 2)
Most Hits in a game	15, vs. APSU (3/10)	17, Vandy (3/16-17))
Fewest Hits in a game	3, vs. UAB (2/20)	3, EKU (2/18)
Hits in an inning	6, vs. APSU [3rd] (3/10)	5, WSU [5th] (2/24)
2B in a game	7, vs. APSU (3/10)	4, two times
3B in a game	2, two times	1, five times
HR in a game	4, vs. APSU (3/10)	2, five times
SB in a game	6, vs. EKU (2/18)	6, UConn (3/2-Gm 2)
LOB in a game	14, two times	15, APSU (3/9)
K in a game	17, vs. Arkansas (3/21)	14, EKU (2/18)
BB in a game	16, vs. WSU (2/24)	9, APSU (3/9)
TEAM PITCHING	AUBURN	OPPONENT
K in a game	14, vs. EKU (2/18)	17, Arkansas (3/21)
BB in a game	9, vs. APSU (3/9)	16, WSU (2/24)
Pitchers used	7, vs. APSU (3/9)	9. two times
Total Quality Starts	3	4
Total Quality Starts	,	4
TEAM FIELDING	AUBURN	OPPONENT
Errors in a game	7, vs. APSU (3/9)	3, two times
DP turned in a game	3, vs. EKU (2/17)	2, two times
IND. BATTING	AUBURN	OPPONENT
Hits in a game	4, two times	4, four times
Runs in a game	4, three times	4, Bay [APSU] (3/9)
2B in a game	3, McMurray vs. APSU (3/10)	2, two times
3B in a game	1, seven times	1, five times
HR in a game	2, two times	1, 22 times
RBI in a game	6, McMurray vs. WSU (2/24)	5, Voitik [APSU] (3/9)
XBH in a game	4, McMurray vs. APSU (3/10)	2, four times
SB in a game	4, Weiss two times	3, Tammaro [UConn] (3/2-Gm 2)
BB in a game	4, Weiss vs. Samford (2/27)	3, three times
HBP in a game	2, two times	2, two times
K in a game	4, Weiss vs. UConn (3/3)	3, eight times
Hitting Streak	9, Irish (2/18-3/3)	3, 14 times
Consec. G w/HR	2, five times	2, Malcolm [UConn] (3/2-3)
IND. PITCHING	AUBURN	
K by a starter	8, Myers vs. EKU (2/18)	12, Smight [ARK] (3/21)
K by a reliever	6, Herberholz vs. EKU (2/18)	6, Van Emon [Uconn] (3/2-Gm 2)
BB by a starter	4, Myers vs. UConn (3/3)	5, Tygart [ARK] (3/22)
BB by a reliever	3, two times	4, Lawson [EKU] (2/16)
IP by a starter	6.0, three times	7.0, three times
IP by a reliever	4.0, Herberholz vs. UConn (3/2)	5.1, Van Emon [Uconn] (3/2-Gm 2)
J, a relievel	,	s, ran Emon (scom) (s/2 din2)
MISCELLANEOUS	AUBURN	
Biggest comeback win	4, vs. Arkansas (3/23)	

4, at Vanderbilt (3/17)

10, at Vanderbilt (3/15)

3:45, vs. Arkansas (3/22)

3:45, vs. Arkansas (3/22)

2:11, vs. UConn (3/2 - Gm 1)

5,087, vs. Arkansas (3/23)

6,138, vs. Troy (3/12)

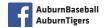
3,802, at Vandervilt (3/15-17)

19, vs. APSU (3/10)

9, 19 times

	LEADOFF		
٠	Cooper Weiss	16	10-6
	Mason Maners	4	2-2
	Javon Hernandez	3	3-0
	, , , , , , , , , , , , , , , , , , , ,	_	5 0
	2ND SPOT		
	Ike Irish	15	9-6
	Mason Maners	3	3-0
	Cooper Weiss	3	1-2
	Deric Fabian	2	2-0
	3RD SPOT		
	Bobby Peirce	14	9-5
	Ike Irish	8	6-2
	Deric Fabian	1	0-1
	CLEANUP		
	Cooper McMurray	16	9-7
	Bobby Peirce	5	4-1
	Gavin Miller	2	2-0
	5TH SPOT		
١	Deric Fabian	9	6-3
	Cooper McMurray	7 5	6-1
	Chris Stanfield Bobby Peirce	5 1	2-3
	Carter Wright	1	0-1 1-0
•	Carter Wright	'	1-0
	6TH SPOT		
	Christian Hall	8	5-3
	Chris Stanfield	5	5-0
	Carter Wright	4	2-2
	Mason Maners Deric Fabian	3 1	2-1 0-1
	Javon Hernandez	1	1-0
	Gavin Miller	1	0-1
	7TH SPOT		
	Chris Stanfield	8	6-2
	Mason Maners Cooper Weiss	5 3	2-3 3-0
	Deric Fabian	2	0-2
	Christian Hall	2	1-1
٠	Cole Edwards	1	1-0
	Javon Hernandez	1	1-0
	Gavin Miller	1	1-0
	OTH CDOT		
	8TH SPOT Mason Maners	7	6-1
	Christian Hall	4	3-1
	Chris Stanfield	4	1-3
	Gavin Miller	2	1-1
	Cade Belyeu	1	0-1
	Cole Edwards	1	1-0
	Deric Fabian	1	1-0
	Caden Green	1	0-1
	Javon Hernandez	1	1-0
	Cale Stricklin	1	1-0
	9TH SPOT		
	Javon Hernandez	11	6-5
	Caden Green	5	3-2
	Deric Fabian	4	4-0
	Gavin Miller	1	1-0
	Chris Stanfield	1 1	1-0
	Cale Stricklin	I	0-1

STARTS BY ORDER







## **PITCHING NOTES**

2024 BULLPEN BY NU	<u>JMBERS</u>
Total App	72
Saves/Opp	4/4
IR/IRS	50/16
BA Against	.260
ERA	4.53

SAVES	OPP
John Armstrong	1/1
Will Cannon	1/1
Christian Herberholz	1/1
Dylan Watts	1/1

INHERITED RUNNERS/S	CORED
John Armstrong	4/1
Tanner Bauman	12/1
Parker Carlson	4/1
Zach Crotchfet	4/3
Griffin Graves	1/1
Christian Herberholz	2/2
Konner Keplinger	2/0
Hayden Murphy	3/1
Carson Myers	2/0
Drew Nelson	1/1
Alex Petrovic	3/3
Ben Schorr	2/0
Cam Tilly	1/0
Dylan Watts	9/2

1ST BATTER FACED/RI	TIRED
John Armstrong	8/5
Tanner Bauman	10/9
Will Cannon	8/5
Parker Carlson	7/6
Konner Copeland	1/1
Zach Crotchfelt	4/1
Griffin Graves	3/2
Christian Herberholz	4/1
Konner Keplinger	2/2
Cameron Keshock	2/2
Hayden Murphy	5/2
Carson Myers	1/1
Drew Nelson	1/0
Alex Petrovic	2/1
Ben Schorr	1/1
Cam Tilly	7/6
Dylan Watts	6/4

RE	LIEF ERA
Drew Nelson	. 0.00
Ben Schorr	. 0.00
Parker Carlson	. 0.90
John Armstrong	. 1.84
Alex Petrovic	. 2.25
Griffin Graves	. 3.00
Tanner Bauman	
Dylan Watts	. 3.86
Will Cannon	. 4.09
Carson Myers	. 5.40
Cam Tilly	. 6.14
Christian Herberholz	. 6.52
Zach Crotchfelt	. 7.36
Hayden Murphy	. 7.36
Konner Copeland	. 18.00
Konner Keplinger	. 20.25
Cameron Keshock	. 20.25

## 2024 Auburn Baseball Team Game-by-Game for Auburn (as of Mar 23, 2024) Pitching (All games)

Date	Opponent	ip	<u>h</u>	Г	er	bb	50	2b	3b	hr	wp		hbp	dp.	ibb	score	w-l	SV	era
Feb 16	EKU	7.0	7	6	4	0	6	1	0	2	1	0	0	1	0	17-6	1-0	0	5.14
Feb 17	EKU	9.0	4	1	0	6	9	2	0	0	1	0	2	3	0	6-1	2-0	0	2.25
Feb 18	EKU	9.0	3	1	1	2	14	0	1	0	0	0	0	0	0	9-1	3-0	1	1.80
Feb 20	UAB	9.0	6	2	2	3	11	0	0	0	0	0	1	0	0	7-2	4-0	1	1.85
Feb 23	vs lowa	9.0	9	5	5	3	12	1	1	1	1	0	1	0	0	7-5	5-0	1	2.51
Feb 24	vs Wichita State	7.0	10	8	8	5	6	2	0	1	3	0	5	1	0	19-8	6-0	1	3.60
Feb 25	vs Virginia	9.0	11	6	6	3	8	3	0	0	1	0	2	0	0	4-6	6-1	1	3.97
Feb 27	SAMFORD	9.0	4	3	2	2	7	1	0	0	1	0	0	0	0	12-3	7-1	1	3.71
Mar 02	UCONN	9.0	6	1	1	3	8	2	0	1	1	0	1	2	0	8-1	8-1	2	3.39
Mar 02	UCONN	9.0	12	8	8	3	12	1	0	2	2	0	1	0	0	4-8	8-2	2	3.87
Mar 03	UCONN	9.0	7	2	2	7	3	1	0	1	0	0	0	2	0	8-2	9-2	2	3.69
Mar 06	AIR FORCE	9.0	12	4	4	1	11	3	0	1	0	1	2	0	0	8-4	10-2	2	3.72
Mar 08	AUSTIN PEAY	9.0	9	6	6	3	11	0	0	1	1	0	1	0	0	7-6	11-2	2	3.90
Mar 09	AUSTIN PEAY	9.0	16	15	8	9	10	4	0	2	0	0	3	0	0	6-15	11-3	2	4.20
Mar 10	AUSTIN PEAY	7.0	6	5	4	5	8	1	0	1	3	0	2	0	0	24-5	12-3	2	4.26
Mar 12	vs Troy	9.0	4	2	2	3	9	0	0	2	0	0	1	1	0	8-2	13-3	2	4.11
*Mar 15	at Vanderbilt	7.2	13	11	10	5	8	2	1	1	3	0	0	0	0	1-11	13-4	2	4.51
*Mar 16	at Vanderbilt	8.0	17	13	13	7	8	4	1	1	3	0	3	0	0	5-13	13-5	2	5.04
*Mar 17	at Vanderbilt	8.0	17	9	7	5	5	2	0	0	0	0	2	1	0	6-9	13-6	2	5.18
Mar 19	vs South Alabama	9.0	5	1	1	1	13	2	0	1	0	0	0	0	0	2-1	14-6	3	4.96
*Mar 21	ARKANSAS	9.0	6	1	1	3	8	0	0	1	2	0	2	2	0	0-1	14-7	3	4.76
*Mar 22	ARKANSAS	9.0	8	6	4	2	11	0	0	2	0	0	2	1	0	5-6	14-8	3	4.72
*Mar 23	ARKANSAS	9.0	10	6	6	5	7	2	1	1	0	0	2	0	0	8-6	15-8	4	4.78
Totals		197.2	202	122	105	86	205	34	5	22	23	1	33	14	0	181-122	15-8	4	4.78

### **AUBURN STARTING PITCHER BREAKDOWN**

Starter	GS	Quality Starts	Run Support	RS/ Start	Auburn Record
Allsup	6	2	25	4.2	4-2
Gonzalez	5		23	4.6	3-2
McBride	5		24	4.8	4-1
Myers	5	1	18	3.6	2-3
Herberholz	2		5	2.5	2-0

Auburn Ov	rerall Ran	kings	Auburn SEC-Only Rankings						
Category	Rank	No.	Category	Rank	No.				
ERA	10th	4.78	ERA	10th	7.28				
Орр ВА	14th	.260	Орр ВА	13th	.323				
Hits Allowed	13th	202	Hits Allowed	14th	71				
Walks	8th	86	Walks	10th	27				
Strikeouts	13th	205	Strikeouts	T-11th	47				

						A	UBU	RN F	PITCH	HING E	BREAK	DOW	N								
	W-L	ERA	IP	Н	R	ER	ВВ	K	HR	AVG		W-L	ERA	IP	Н	R	ER	ВВ	K	HR	AVG
STARTERS	7-5	5.06	94.1	96	60	53	39	79	16	.261	HOME	11-4	3.64	131.0	116	67	53	54	136	15	.233
RELIEVERS	8-3	4.53	103.1	106	62	52	47	126	6	.260	ROAD	0-3	11.41	23.2	47	33	30	17	21	2	.398
TOTALS	15-8	4.78	197.2	202	122	105	86	205	22	.260	NEUT.	4-1	4.60	43.0	39	22	22	15	48	5	.244







## **HITTING NOTES**

202	4 N	4UL	JI-	ніт	GAMES
	2	3	4	5+	Total
Mason Maners	7	1	-	-	8
Cooper McMurray	6	1	1	-	8
Cooper Weiss	5	3	-	-	8
lke Irish	5	1	1	-	7
Deric Fabian	3	2	-	-	5
Chris Stanfield	4	1	-	-	5
Bobby Peirce	1	2	-	-	3
Christian Hall	2	-	-	-	2
Javon Hernandez	1	1	-	-	2
Gavin Miller	2	-	-	-	2
Carter Wright	2	-	-	-	2

CAREER AUBUR	N۸	1UL	<u>II-</u>	HIT	GAMES
	2	3	4	5+	Total
lke Irish	23	9	3	-	35
Bobby Peirce	18	10	1	1	30
Chris Stanfield	15	2	-	-	17
Cooper McMurray	11	3	1	-	15
Mason Maners	7	1	-	-	8
Cooper Weiss	5	3	-	-	8
Caden Green	7	-	-	-	7
Deric Fabian	3	2	-	-	5
Gavin Miller	3	-	-	-	3
Carter Wright	3	-	-	-	3
Christian Hall	2	-	-	-	2
Javon Hernandez	1	1	-	-	2

202	4 N	4UL	TI-	RBI	GAMES
	2	3	4	5+	Total
Cooper McMurray	3	4	2	1	10
lke Irish	4	1	2	-	7
Deric Fabian	1	4	1	-	6
Cooper Weiss	2	2	1	-	5
Bobby Peirce	1	3	-	-	4
Christian Hall	2	1	-	-	3
Cade Belyeu	1	-	-	-	1
Caden Green	1	-	-	-	1
Javon Hernandez	1	-	-	-	1
Mason Maners	1	-	-	-	1
Gavin Miller	-	-	-	1	1
Chris Stanfield	-	-	1	-	1

<b>CAREER AUBUR</b>	NΝ	1UL	<u>TI-</u>	RBI	GAMES
	2	3	4	5+	Total
Cooper McMurray	10	8	3	3	24
lke Irish	13	4	3	1	21
Bobby Peirce	9	7	-	-	16
Chris Stanfield	6	-	1	-	7
Deric Fabian	1	4	1	-	6
Caden Green	4	1	-	-	5
Cooper Weiss	2	2	1	-	5
Christian Hall	2	1	-	-	3
Gavin Miller	1	-	-	1	2
Carter Wright	2	-	-	-	2
Cade Belyeu	1	-	-	-	1
Javon Hernandez	1	-	-	-	1
Mason Maners	1	-	-	-	1

CARE	ER AUBU	RN STARTS
	Career	Consec.
Bobby Peirce	105	7
Ike Irish	81	81
Cooper McMurra	ay 64	57
Chris Stanfield	63	40
Caden Green	54	-
Mason Maners	22	13
Cooper Weiss	22	7
Deric Fabian	20	1
Javon Hernande	z 17	6
Christian Hall	14	-
Carter Wright	12	2
Gavin Miller	11	-
Cale Stricklin	2	-
Cole Edwards	2	-
Cade Belyeu	1	-

TEAM NOTES						
	Auburn Ove	erall SEC R	ankings	Au	ıburn SEC-Only R	ankings
	Category	Rank	No.	Cate	gory Rank	No.
	Avg.	12th	.276	Avg	. 10th	.245
	Hits	14th	200	Hits	9th	48
	2B	10th	41	2B	T-4th	11
	HR	7th	40	HR	12th	5
	BB	6th	144	ВВ	T-8th	23

	2024 AUBURN HOME RUNS							
No.	Player (#)	Opponent (Date)	0n	Outs	Inn	. Pitcher		
1	Chris Stanfield (1)	EKU (2/16)	2	2	1	Milburn (L)		
2	Ike Irish (1)	EKU (2/16)	0	2	4	Lawson (R)		
3	Cooper McMurray (1)	EKU (2/17)	1	2	3	Hall (L)		
4	Bobby Peirce (1)	EKU (2/17)	0	1	8	Walton (R)		
5	Christian Hall (1)	EKU (2/18)	1	1	2	Yates (R)		
6	Ike Irish (2)	UAB (2/20)	0	0	3	Shelton (R)		
7	Mason Maners (1)	Iowa (2/23)	0	0	7	Whitlock (R)		
8	Bobby Peirce (2)	Iowa (2/23)	1	2	7	Whitlock (R)		
9	Christian Hall (2)	Iowa (2/23)	0	0	8	Voelker (R)		
10	Cooper McMurray (2)	Wichita State (2/24)	3	0	1	LaPour (R)		
11	Bobby Peirce (3)	Wichita State (2/24)	1	1	2	LaPour (R)		
12	Deric Fabian (1)	Virginia (2/25)	0	1	8	Tonas (L)		
13	Cooper McMurray (3)	Samford (2/27)	1	1	1	Malone (R)		
14	Christian Hall (3)	Samford (2/27)	2	1	3	Flood (R)		
15	Mason Maners (2)	Samford (2/27)	0	1	7	Manley (R)		
16	Cooper Weiss (1)	UConn (3/2 - Gm 1)	0	0	3	Coe (L)		
17	Bobby Peirce (4)	UConn (3/2 - Gm 1)	1	1	5	Ellisen (R)		
18	Ike Irish (3)	UConn (3/2 - Gm 2)	0	1	1	Cooke (R)		
19	Cooper McMurray (4)	UConn (3/2 - Gm 2)	1	1	1	Cooke (R)		
20	Deric Fabian (2)	UConn (3/3)	2	2	1	Quigley (R)		
21	Ike Irish (4)	UConn (3/3)	1	2	6	Carrea (R)		
22	Ike Irish (5)	UConn (3/3)	1	2	8	Sullivan (R)		
23	Cooper Weiss (2)	Air Force (3/6)	1	1	2	Davidson (R)		
24	Deric Fabian (3)	Air Force (3/6)	1	0	3	Dillinger (L)		
25	Deric Fabian (4)	Air Force (3/6)	0	1	6	Hebenstreit (L)		
26	Christian Hall (4)	Austin Peay (3/8)	0	2	8	Hampu (R)		
27	Mason Maners (3)	Austin Peay (3/8)	0	0	9	Hampu (R)		
28	Cooper Weiss (3)	Austin Peay (3/9)	1	0	1	Devine (R)		
29	Ike Irish (6)	Austin Peay (3/9)	1	0	8	Merriweather (L)		
30	Deric Fabian (5)	Austin Peay (3/10)	1	1	2	Robinson (L)		
31	Cooper McMurray (5)	Austin Peay (3/10)	1	2	3	Holt (L)		
32	Gavin Miller (1)	Austin Peay (3/10)	3	2	5	Scott (L)		
33	Cade Belyeu (1)	Austin Peay (3/10)	1	0	6	Oak (R)		
34	Caden Green (1)	Troy (3/12)	0	1	7	Schmidt (R)		
35	Cooper McMurray (6)	Troy (3/12)	1	1	8	Piperakis (L)		
36	Cooper McMurray (7)	Vanderbilt (3/16)	0	0	4	Cunningham (R)		
37	Cooper McMurray (8)	Vanderbilt (3/17)	0	0	5	Futrell (L)		
38	Mason Maners (4)	Arkansas (3/23)	0	0	6	Dossett (R)		
39	Cooper McMurray (9)	Arkansas (3/23)	2	2	6	Fisher (L)		
40	Ike Irish (7)	Arkansas (3/23)	0	1	8	Fisher (L)		

AUBURN CAREER HOME RUN BREAKDOWN									
	1R	2R	3R	GS	Career	Home	Road	Last	
Belyeu		1			1	1		3/10/24	
Fabian	2	2	1		5	4	1	3/10/24	
Green	2	1			3	1	2	3/12/24	
Hall	2	1	1		4	3	1	3/8/24	
Irish	8	4	1		13	10	3	3/23/24	
McMurray	8	9	4	2	23	15	8	3/23/24	
Maners	4				4	3	1	3/23/24	
Miller				1	1	1		3/10/24	
Peirce	12	6	1		19	7	12	3/2/24	
Stanfield	1	2	1		4	2	2	2/16/24	
Weiss	1	2			3	3		3/9/24	

AUBUR	N HITT	ING S	TREAKS
	urrent	'24	Career
Cade Belyeu	2	2	2
Cole Edwards	-	1	1
Deric Fabian	-	5	5
Caden Green	-	1	4
Christian Hall	-	2	2
J. Hernandez	-	3	3
lke Irish	10	10	10
Mason Maners	2	8	8
Ty Mauldin	-	1	1
C. McMurray	1	7	7
Gavin Miller	-	5	5
Bobby Peirce	-	3	11
Chris Stanfield	2	6	8
Cale Stricklin	-	1	1
Cooper Weiss	2	5	5
Carter Wright	-	2	2

AUBURN REAC	HED B	ASE S	<u>TREAKS</u>
Cı	ırrent	'24	Career
Cade Belyeu	3	3	3
Cole Edwards	-	1	1
Deric Fabian	-	8	8
Caden Green	-	2	11
Christian Hall	-	10	10
J. Hernandez	3	3	3
lke Irish	11	11	25
Mason Maners	2	8	8
C. McMurray	2	16	28
Gavin Miller	-	5	5
Bobby Peirce	-	8	20
Sam Robertson	1	1	1
Chris Stanfield	6	6	15
Cale Stricklin	2	2	2
Cooper Weiss	2	10	10
Carter Wright	-	4	4

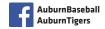
B	<u>UNT HITS</u>
Plaver	No.
Mason Maners	
Javon Hernandez	2
Cooper Weiss	2
Ike Irish	1
Chris Stanfield	1
TOTAL	12

	SAC BUNTS
Plaver	No.
Cooper Weiss	5
Mason Maners	3
Deric Fabian	1
Javon Hernandez	1
lke irish	1
Chris Stanfield	1
TOTAL	12

	SAC FLIES
Player	No.
Cooper Weiss	3
Christian Hall	2
Ike irish	2
Chris Stanfield	
Cade Belyeu	1
Deric Fabian	
Caden Green	1
Kaleb Freeman	1
Javon Hernandez	1
Mason Maners	1
Cooper McMurray	1
TOTAL	16

- 0011	ILLD AJJIJIJ
Player	No.
Bobby Peirce	
Chris Stanfield	1
TOTAL	5
	PINCH HITS
Plaver	No.
Player Cade Belyeu	
Cade Belyeu Cole Edwards	2 1
Cade Belyeu Cole Edwards	2 1
Cade Belyeu	2 1
Cade Belyeu Cole Edwards Ty Mauldin	2 1 1

OUTFIELD ASSISTS







									@AUE	BURNBASEB	ALL 🙆
			AUBURI	N 2023 G <i>A</i>	AME-BY-GA	ME START	ING LINEU	PS			
DATE	OPP	1	2	3	4	5	6	7	8	9	SP
2/16	Eastern Kentucky	Hernandez	Maners	Irish	Peirce	McMurray	Stanfield	Weiss	Miller	Fabian	Allsup
2/17	Eastern Kentucky	Hernandez	Maners	Irish	Peirce	McMurray	Stanfield	Weiss	Hall	Green	Gonzalez
2/18	Eastern Kentucky	Hernandez	Maners	Irish	Peirce	McMurray	Stanfield	Weiss	Hall	Fabian	Myers
2/20	UAB	Maners	Weiss	Irish	Peirce	McMurray	Stanfield	Miller	Hernandez	Fabian	McBride
2/23	vs. Iowa	Weiss	Irish	Peirce	McMurray	Stanfield	Hall	Hernandez	Maners	Green	Allsup
2/24	vs. Wichita State	Weiss	Irish	Peirce	McMurray	Stanfield	Hernandez	Maners	Stricklin	Fabian	Gonzalez
2/25	vs. Virginia	Weiss	Irish	Peirce	McMurray	Stanfield	Hall	Fabian	Maners	Green	Myers
2/27	Samford	Weiss	Irish	Peirce	McMurray	Fabian	Hall	Stanfield	Maners	Hernandez	McBride
3/2	UConn	Weiss	Irish	Peirce	McMurray	Fabian	Stanfield	Maners	Edwards	Hernandez	Allsup
3/2	UConn	Weiss	Irish	Peirce	McMurray	Fabian	Hall	Stanfield	Green	Stricklin	Gonzalez
3/3	UConn	Weiss	Irish	Peirce	McMurray	Fabian	Hall	Stanfield	Maners	Hernandez	Myers
3/6	Air Force	Weiss	Irish	Peirce	McMurray	Fabian	Hall	Stanfield	Maners	Miller	McBride
3/8	Austin Peay	Weiss	Irish	Peirce	McMurray	Fabian	Hall	Stanfield	Maners	Hernandez	Allsup
3/9	Austin Peay	Maners	Weiss	Irish	McMurray	Fabian	Hall	Stanfield	Belyeu	Hernandez	Myers
3/10	Austin Peay	Weiss	Fabian	Irish	Miller	McMurray	Wright	Edwards	Maners	Stanfield	Herberholz
3/12	vs. Troy	Maners	Fabian	Irish	Miller	McMurray	Wright	Hall	Stanfield	Green	McBride
3/15	at Vanderbilt*	Weiss	Irish	Fabian	McMurray	Peirce	Miller	Maners	Stanfield	Green	Allsup
3/16	at Vanderbilt*	Maners	Weiss	Irish	Peirce	McMurray	Fabian	Hall	Stanfield	Hernandez	Myers
3/17	at Vanderbilt*	Weiss	Irish	Peirce	McMurray	Fabian	Wright	Maners	Stanfield	Hernandez	Gonzalez
3/19	vs. South Alabama	Weiss	Irish	Peirce	McMurray	Fabian	Maners	Stanfield	Hall	Hernandez	Herberholz
3/21	Arkansas*	Weiss	Irish	Peirce	McMurray	Fabian	Maners	Stanfield	Hall	Hernandez	McBride
3/22	Arkansas*	Weiss	Irish	Peirce	McMurray	Stanfield	Wright	Maners	Miller	Hernandez	Allsup
3/23	Arkansas*	Weiss	Irish	Peirce	McMurray	Wright	Maners	Stanfield	Fabian	Hernandez	Gonzalez
3/26	Jacksonville State										
3/28	at Texas A&M*										
3/29	at Texas A&M*										
3/30	at Texas A&M*										
4/2	at UAB										
4/5	Tennessee*										
4/6	Tennessee*										
4/7	Tennessee*										
4/9	Alabama State										
4/11	Kentucky*										
4/17											

5/18 Alabama\* \* - SEC Game

4/12

5/4

5/5

5/7

Kentucky\* 4/13 Kentucky\* 4/16 Georgia Tech 4/19 at Mississippi State\* 4/20 at Mississippi State\* 4/21 at Mississippi State\* 4/23 Florida A&M\* 4/26 at LSU\* 4/27 at LSU\* 4/28 at LSU\* 5/3 Ole Miss\*

Ole Miss\*

Ole Miss\* at Georgia Tech

5/10 at Missouri\* 5/11 at Missouri\* 5/12 at Missouri\* 5/14 vs. Samford 5/16 Alabama\* 5/17 Alabama\*

# - SEC Tournament



	2024 AUBURN BAS	EBALL GAME I	NUIES								
			AU	IBURN 202	23 GAME-BY	-GAME ST	ARTERS				
DATE	OPP	SP	С	1B	2B	3B	SS	LF	CF	RF	DH
2/16	Eastern Kentucky	Allsup	Irish	McMurray	Hernandez	Fabian	Weiss	Maners	Stanfield	Peirce	Miller
2/17	Eastern Kentucky	Gonzalez	Irish	McMurray	Hernadez	Green	Weiss	Maners	Stanfeld	Peirce	Hall
2/18	Eastern Kentucky	Myers	Irish	McMurray	Hernadez	Fabian	Weiss	Maners	Stanfield	Peirce	Hall
2/20	UAB	McBride	Irish	McMurray	Hernadez	Fabian	Weiss	Maners	Stanfield	Perice	Miller
2/23	vs. Iowa	Allsup	Irish	McMurray	Hernadez	Green	Weiss	Maners	Stanfield	Perice	Hall
2/24	vs. Wichita State	Gonzalez	Stricklin	McMurray	Hernadez	Fabian	Weiss	Maners	Stanfield	Perice	Irish
2/25	vs. Virginia	Myers	Irish	McMurray	Green	Fabian	Weiss	Maners	Stanfield	Perice	Hall
2/27	Samford	McBride	Irish	McMurray	Hernadez	Fabian	Weiss	Maners	Stanfield	Peirce	Hall
3/2	UConn	Allsup	Irish	McMurray	Hernandez	Fabian	Weiss	Maners	Stanfield	Peirce	Edwards
3/2	UConn	Gonzalez	Stricklin	McMurray	Green	Fabian	Weiss	Peirce	Stanfield	Irish	Hall
3/3	UConn	Myers	Irish	McMurray	Hernandez	Fabian	Weiss	Maners	Stanfield	Peirce	Hall
3/6	Air Force	McBride	Irish	McMurray	Fabian	Miller	Weiss	Maners	Stanfield	Peirce	Hall
3/8	Austin Peay	Allsup	Irish	McMurray	Hernandez	Fabian	Weiss	Maners	Stanfield	Peirce	Hall
3/9	Austin Peay	Myers	Irish	McMurray	Hernandez	Fabian	Weiss	Maners	Stanfield	Belyeu	Hall
3/10	Austin Peay	Herberholz	Wright	McMurray	Fabian	Miller	Weiss	Maners	Stanfield	Irish	Edwards
3/12	vs. Troy	McBride	Wright	McMurray	Fabian	Miller	Green	Maners	Stanfield	Irish	Hall
3/15	at Vanderbilt*	Allsup	Irish	McMurray	Green	Fabian	Weiss	Maners	Stanfield	Peirce	Miller
3/16	at Vanderbilt*	Myers	Irish	McMurray	Hernandez	Fabian	Weiss	Maners	Stanfield	Peirce	Hall
3/17	at Vanderbilt*	Gonzalez	Wright	McMurray	Hernandez	Fabian	Weiss	Maners	Stanfield	Peirce	Irish
3/19	vs. South Alabama	Herberholz	Irish	McMurray	Hernandez	Fabian	Weiss	Maners	Stanfield	Peirce	Hall
3/21	Arkansas*	McBride	Irish	McMurray	Hernandez	Fabian	Weiss	Maners	Stanfield	Perice	Hall
3/22	Arkansas*	Allsup	Irish	McMurray	Hernandez	Miller	Weiss	Maners	Stanfield	Peirce	Wright
3/23	Arkansas*	Gonzalez	Irish	McMurray	Hernandez	Fabian	Weiss	Maners	Stanfield	Peirce	Wright
3/26	Jacksonville State										
3/28	at Texas A&M*										
3/29	at Texas A&M*										
3/30	at Texas A&M*										
4/2	at UAB										
4/5	Tennessee*										
4/6	Tennessee*										
4/7	Tennessee*										

<sup>4/9</sup> Alabama State



<sup>4/11</sup> Kentucky\* 4/12 Kentucky\*

<sup>4/13</sup> Kentucky\*

<sup>4/16</sup> Georgia Tech

<sup>4/19</sup> at Mississippi State\*

<sup>4/20</sup> at Mississippi State\*

<sup>4/21</sup> at Mississippi State\*

<sup>4/23</sup> Florida A&M\*

<sup>4/26</sup> at LSU\*

<sup>4/27</sup> at LSU\*

<sup>4/28</sup> at LSU\*

<sup>5/3</sup> Ole Miss\*

<sup>5/4</sup> Ole Miss\*

<sup>5/5</sup> Ole Miss\* 5/7 at Georgia Tech

<sup>5/10</sup> at Missouri\*

<sup>5/11</sup> at Missouri\*

<sup>5/12</sup> at Missouri\*

<sup>5/14</sup> vs. Samford 5/16 Alabama\*

<sup>5/17</sup> Alabama\*

<sup>5/18</sup> Alabama\*

<sup>\* -</sup> SEC Game

<sup># -</sup> SEC Tournament



### **OVERALL STATS**



### 2024 Auburn Baseball Overall Statistics for Auburn (as of Mar 23, 2024) (All games Sorted by Batting avg)



Record: 15-8 Home: 11-4 Away: 0-3 Neutral: 4-1 SEC: 1-5

Player	avg	gp-gs	ab	r	h	2b	3b	hr	rbi	tb	slg%	bb	hp	so	gdp	ob%	sf	sh	sb-att	ро	а	е	fld%
21 Maners, Mason	.370	23-22	73	23	27	5	2	4	8	48	.658	13	4	18	2	.484	1	3	5-5	37	0	1	.974
26 McMurray, Cooper	.342	23-23	79	21	27	7	0	9	32	61	.772	17	6	25	0	.485	1	0	0-0	161	6	4	.977
18 Irish, Ike	.333	23-23	90	27	30	7	1	7	31	60	.667	14	3	12	0	.431	2	1	3-3	170	11	2	.989
2 Weiss, Cooper	.329	22-22	73	23	24	6	0	3	21	39	.534	21	3	18	1	.480	3	5	19-21	16	48	1	.985
3 Stanfield, Chris	.257	23-23	74	15	19	4	1	1	9	28	.378	15	3	11	1	.394	2	1	6-7	46	1	1	.979
27 Peirce, Bobby	.228	20-20	79	19	18	2	2	4	16	36	.456	9	5	23	2	.344	0	0	2-3	59	4	1	.984
7 Fabian, Deric	.221	22-20	68	12	15	2	0	5	21	32	.471	15	1	18	2	.365	1	1	3-3	14	43	5	.919
5 Hernandez, Javon	.200	21-17	55	11	11	1	1	0	5	14	.255	10	0	8	2	.318	1	1	6-6	25	39	2	.970
19 Hall, Christian	.200	18-14	45	7	9	2	0	4	10	23	.511	14	0	14	1	.377	2	0	0-0	0	0	0	.000
51 Mauldin, Ty	.500	2-0	2	0	1	0	0	0	0	1	.500	0	0	0	0	.500	0	0	0-0	0	0	0	.000
14 Belyeu, Cade	.333	11-1	6	3	2	1	0	1	3	6	1.000	1	2	2	0	.500	1	0	0-1	5	0	0	1.000
6 Stricklin, Cale	.333	2-2	3	2	1	0	0	0	0	1	.333	4	0	0	0	.714	0	0	0-0	15	1	0	1.000
11 Miller, Gavin	.276	13-7	29	8	8	3	0	1	7	14	.483	6	0	6	0	.400	0	0	0-0	7	8	1	.938
4 Wright, Carter	.250	7-5	20	4	5	1	0	0	0	6	.300	3	1	3	0	.375	0	0	1-1	26	1	0	1.000
1 Green, Caden	.133	13-6	15	3	2	0	0	1	2	5	.333	1	1	4	0	.222	1	0	0-0	5	9	1	.933
16 Edwards, Cole	.111	7-2	9	1	1	0	0	0	0	1	.111	1	0	3	0	.200	0	0	0-0	0	0	1	.000
10 Freeman, Kaleb	.000	4-0	4	0	0	0	0	0	1	0	.000	0	0	1	0	.000	1	0	0-0	0	2	0	1.000
52 Robertson, Sam	.000	5-0	0	2	0	0	0	0	0	0	.000	0	1	0	0	1.000	0	0	2-2	0	0	0	.000
Totals	.276	23	724	181	200	41	7	40	166	375	.518	144	30	166	11	.409	16	12	47-52	593	193	24	.970
Opponents	.260	23	776	122	202	34	5	22	117	312	.402	86	33	205	9	.356	6	7	28-33	559	179	25	.967


LOB - Team (187), Opp (193). DPs turned - Team (14), Opp (12). CI - Team (0), Opp (1). IBB - Team (1), Hall, C. 1. Picked off - Stanfield, C 1.

### (All games Sorted by Earned run avg)

Player	era	w-l	app gs	сg	sho	sv	ip	h	r	er	bb	so	2b	3b	hr	b/avg	wp	hp	bk s	sfa s	sha
38 McBride, Conner	2.38	3-1	5 5	0	0/0	0	22.2	16	6	6	6	19	2	0	3	.203	2	3	1	1	1
24 Myers, Carson	4.84	1-2	6 5	0	0/0	0	22.1	23	12	12	12	16	2	1	4	.261	0	3	0	1	0
46 Allsup, Chase	6.59	1-1	6 6	0	0/0	0	28.2	34	24	21	9	32	5	1	5	.288	4	2	0	1	1
12 Nelson, Drew	0.00	0-0	1 0	0	0/0	0	0.2	1	0	0	1	1	0	0	0	.333	2	0	0	0	0
13 Schorr, Ben	0.00	0-0	1 0	0	0/0	0	0.1	0	0	0	0	1	0	0	0	.000	0	0	0	0	0
23 Carlson, Parker	0.90	2-0	7 0	0	0/0	0	10.0	5	1	1	3	11	2	0	0	.143	1	1	0	0	0
41 Armstrong, John	1.84	0-1	8 0	0	0/0	1	14.2	9	4	3	6	18	0	0	2	.180	1	2	0	1	0
43 Petrovic, Alex	2.25	0-0	2 0	0	0/0	0	4.0	3	2	1	1	6	2	0	1	.188	0	0	0	0	0
32 Graves, Griffin	3.00	1-0	3 0	0	0/0	0	3.0	4	2	1	3	4	1	0	0	.308	0	0	0	1	0
25 Bauman, Tanner	3.38	2-1	10 0	0	0/0	0	13.1	10	5	5	5	19	1	0	0	.200	0	2	0	0	1
20 Watts, Dylan	3.86	0-0	6 0	0	0/0	1	9.1	14	7	4	1	10	4	0	0	.341	0	2	0	1	0
33 Cannon, Will	4.09	0-0	8 0	0	0/0	1	11.0	11	5	5	4	16	1	0	2	.256	1	2	0	0	0
29 Herberholz, Christia	4.70	0-1	6 2	0	0/0	1	15.1	17	9	8	4	21	4	1	2	.274	3	2	0	0	3
40 Tilly, Cam	6.14	3-0	7 0	0	0/0	0	14.2	13	10	10	5	11	1	1	0	.232	5	4	0	0	0
22 Murphy, Hayden	7.36	0-0	5 0	0	0/0	0	3.2	6	3	3	4	4	0	0	0	.400	1	1	0	0	1
77 Crotchfelt, Zach	7.36	0-0	4 0	0	0/0	0	3.2	7	4	3	4	5	0	1	0	.389	2	1	0	0	0
45 Gonzalez, Joseph	7.56	2-1	5 5	0	0/0	0	16.2	21	17	14	11	7	4	0	3	.304	0	6	0	0	0
54 Copeland, Konner	18.00	0-0	1 0	0	0/0	0	1.0	2	2	2	2	3	1	0	0	.400	0	0	0	0	0
53 Keplinger, Konner	20.25	0-0	2 0	0	0/0	0	1.1	4	6	3	3	0	2	0	0	.500	1	1	0	0	0
47 Keshock, Cameron	20.25	0-0	2 0	0	0/0	0	1.1	2	3	3	2	1	2	0	0	.333	0	1	0	0	0
Totals	4.78	15-8	23 23	0	0/0	4	197.2	202	122	105	86	205	34	5	22	.260	23	33	1	6	7
Opponents	7.87	8-15	23 23	0	1/1	5	186.1	200	181	163	144	166	41	7	40	.276	18	30	9	16	12

PB - Team (4), Irish, I. 3, Wright, C. 1. Pickoffs - Team (0), Opp (1). SBA/ATT - Irish, I. (18-23), Stricklin, C (6-6), Myers, C. (6-6), Gonzalez, J. (5-5), Allsup, C. (5-5), Wright, C. (4-4), McBride, C. (3-4), Carlson, P. (1-3), Cannon, W. (2-3), Murphy, H. (2-2), Crotchfelt, Z (2-2), Bauman, T. (1-1), Tilly, C. (1-1), Watts, D. (0-1).







## **MIDWEEK STATS**



### 2024 Auburn Baseball Overall Statistics for Auburn (as of Mar 25, 2024) (Midweek Games Sorted by Batting avg)



Record: 5-0 Home: 3-0 Away: 0-0 Neutral: 2-0 SEC: 0-0

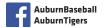
Player	avg	gp-gs	ab	r	h	2b	3b	hr	rbi	tb	slg%	bb	hp	so g	gdp	ob%	sf	sh	sb-att	ро	а	e fld%
27 Peirce, Bobby	.429	4-4	14	5	6	0	1	0	1	8	.571	3	2	4	1	.579	0	0	0-1	18	0	0 1.000
21 Maners, Mason	.375	5-5	16	6	6	1	1	1	1	12	.750	5	1	4	0	.545	0	0	1-1	9	0	0 1.000
18 Irish, Ike	.316	5-5	19	4	6	3	0	1	6	12	.632	1	1	4	0	.348	2	1	0-0	42	2	0 1.000
11 Miller, Gavin	.300	4-3	10	2	3	1	0	0	1	4	.400	4	0	2	0	.500	0	0	0-0	3	4	0 1.000
26 McMurray, Cooper	.278	5-5	18	5	5	1	0	2	6	12	.667	1	3	3	0	.391	1	0	0-0	33	0	0 1.000
3 Stanfield, Chris	.278	5-5	18	3	5	2	0	0	1	7	.389	3	0	2	0	.381	0	0	3-4	11	0	0 1.000
2 Weiss, Cooper	.273	4-4	11	5	3	0	0	1	3	6	.545	6	1	3	0	.556	0	1	8-8	1	3	0 1.000
19 Hall, Christian	.250	4-4	12	2	3	1	0	1	4	7	.583	3	0	5	0	.375	1	0	0-0	0	0	0 .000
7 Fabian, Deric	.118	5-5	17	3	2	0	0	2	6	8	.471	4	1	4	0	.304	1	0	1-1	3	12	0 1.000
5 Hernandez, Javon	.000	4-3	7	0	0	0	0	0	2	0	.000	3	0	3	1	.300	0	1	2-2	3	7	1 .909
16 Edwards, Cole	.500	2-0	2	0	1	0	0	0	0	1	.500	0	0	0	0	.500	0	0	0-0	0	0	0 .000
1 Green, Caden	.333	3-1	3	1	1	0	0	1	2	4	1.333	0	0	0	0	.250	1	0	0-0	2	4	0 1.000
4 Wright, Carter	.000	2-1	3	1	0	0	0	0	0	0	.000	2	0	0	0	.400	0	0	0-0	10	0	0 1.000
10 Freeman, Kaleb	.000	1-0	1	0	0	0	0	0	0	0	.000	0	0	0	0	.000	0	0	0-0	0	0	0 .000
52 Robertson, Sam	.000	2-0	0	0	0	0	0	0	0	0	.000	0	0	0	0	.000	0	0	0-0	0	0	0 .000
14 Belyeu, Cade	.000	2-0	0	0	0	0	0	0	0	0	.000	1	0	0	0	1.000	0	0	0-0	0	0	0 .000
Totals	.272	5	151	37	41	9	2	9	33	81	.536	36	9	34	2	.426	6	3	15-17	135	36	2 .988
Opponents	.191	5	162	12	31	6	0	4	12	49	.302	10	4	51	1	.251	3	1	4-4	120	46	8 .954

LOB - Team (48), Opp (33). DPs turned - Team (1), Opp (2).

### (Midweek Games Sorted by Earned run avg)

Player	era	w-l	app gs	cg	sho	sv	ip	h	r	er	bb	so	2b	3b	hr	b/avg	wp	hp	bk s	fa s	ha
23 Carlson, Parker	0.00	1-0	3 (	0	0/0	0	4.0	1	0	0	0	5	0	0	0	.077	0	1	0	0	0
38 McBride, Conner	2.41	3-0	4 4	0	0/0	0	18.2	12	5	5	4	15	2	0	2	.185	1	2	1	1	1
20 Watts, Dylan	3.86	0-0	4 (	0	0/0	1	4.2	4	2	2	1	4	1	0	0	.235	0	0	0	1	0
29 Herberholz,Christia	0.00	0-0	1 1	0	0/0	0	3.0	2	0	0	1	4	0	0	0	.182	0	0	0	0	0
25 Bauman, Tanner	0.00	0-0	3 (	0	0/0	0	2.1	2	0	0	1	5	0	0	0	.222	0	0	0	0	0
41 Armstrong, John	0.00	0-0	1 (	0	0/0	0	1.0	0	0	0	0	2	0	0	0	.000	0	0	0	0	0
40 Tilly, Cam	0.00	0-0	1 (	0	0/0	0	1.0	0	0	0	0	1	0	0	0	.000	0	0	0	0	0
47 Keshock, Cameron	0.00	0-0	1 (	0	0/0	0	1.0	0	0	0	0	1	0	0	0	.000	0	0	0	0	0
22 Murphy, Hayden	0.00	0-0	1 (	0	0/0	0	0.1	1	0	0	0	1	0	0	0	.500	0	0	0	0	0
32 Graves, Griffin	3.00	1-0	3 (	0	0/0	0	3.0	4	2	1	3	4	1	0	0	.308	0	0	0	1	0
43 Petrovic, Alex	3.00	0-0	1 (	0	0/0	0	3.0	2	1	1	0	4	1	0	1	.182	0	0	0	0	0
33 Cannon, Will	6.00	0-0	2 (	0	0/0	0	3.0	3	2	2	0	5	1	0	1	.250	0	1	0	0	0
Totals	2.20	5-0	5 5	0	0/0	1	45.0	31	12	11	10	51	6	0	4	.191	1	4	1	3	1
Opponents	6.97	0-5	5 5	0	0/0	0	40.0	41	37	31	36	34	9	2	9	.272	6	9	0	6	3

SBA/ATT - Irish, I. (4-4), McBride, C. (3-3), Cannon, W. (1-1).





### **GAME SUMMARY**



### 2024 Auburn Baseball Games Summary for Auburn (as of Mar 23, 2024) (All games)



Score by innings	1	2	3	4	5	6	7	8	9	Total
Auburn	32	22	31	13	18	25	19	18	3	181
Opponents	19	16	6	15	17	16	10	14	9	122

	Op	Non-Control Non-Co	when Over onferen onferen ay gam eutral s ay gam iht start un gam un gam un gam ca innin Shutou 10-2 ru 10-2 ru 10-2 ru 10-1 ru 10-1 ru 10-1 ru	all ce ce ses es er es	15-8 1-5 14-3 11-4 0-3 4-1 9-5 6-3 6-4 9-4 2-2 2-1 10-3 0-0 0-1 1-2 0-4 10-2 4-0 7-1 4-0 4-4 0-3		Oppon	After  After  After  Hit 0 h 1  ent 0 h 1  Made  p. made	ome ru home r 2+ H e 0 erro 1 erro 2+ erro e 0 erro 1 erro 2+ erro	ng ed ng ng ed ng ng ed ns un ns un Rs ors ors ors	13-1 2-7 0-0 11-0 0-7 1-1 11-0 0-6 1-1 1-3 2-3 12-2 4-2 9-3 2-3 7-2 7-2 1-4 4-2 7-4 4-2
		pp. sco So	1st inni red in 1 cores fii cores fii	.st st	9-6 5-4 7-4 8-4		Out	Out-hit -hit by Hit	oppone oppone s are ti	ent	9-1 4-7 2-0
<b>Record</b> Runs W-L	0 0-1	1 0-1	scores 2 1-0	3 0-0	4 0-2	5 0-2	6 1-2	7 3-0	8 5-0	9 1-0	10+ 4-0
<b>Record</b> Runs W-L	0 0-0	oppor 1 4-1	n <b>ent sc</b> 2 3-0	ores: 3 1-0	4 1-0	5 2-0	6 3-2	7 0-0	8 1-1	9 0-1	10+ 0-3
<b>Record</b> Inn. W-L	1 7-3	leadir 2 10-1	n <b>g afte</b> 3 12-2	r: 4 12-2	5 12-1	6 13-1	7 11-0	8 11-0			
Record Inn. W-L	1 2-4	trailin 2 1-5	<b>1-5 afte</b>	4 3-6	5 3-5	6 2-7	7 0-7	8 0-6			

Record when tied after: Inn. 1

2 4-2 3 2-1 4 5 6 7 0-0 0-2 0-0 1-1 6-1 1-1 W-L

Current winning streak: 1 Longest winning streak: 6 Longest losing streak: 3

Home attendance : 60024 ( 15 dates avg = 4001 ) Away attendance : 30513 ( 8 dates avg = 3814 ) Total attendance: 90537 ( 23 dates avg = 3936 )







## **CAREER vs. JAX STATE**



# Individual Career History vs Jacksonville State



								Alls	up,	Ch	ıase	,													
Year	avq	qp-qs	ab	r	h	2b	3b	hr	rbi	th	slgs	0/.	bb h	hh	S0 0	qdp	ob%	sf	sh	sb-at	++	po	а	Δ.	fld%
2022	.000	0-0	0	0	0	0	0	0	0	0	.00		0	0	0	0	.000	0	0	0-0		0	1		.000
TOTAL	.000	0-0	0	0	0	0	0	0	0	0	.00		0	0	0	0	.000	0	0	0-0		0	1		.000
Year	era	W -	арр	gs	cg	sho	SV	ip	)	h	r	er	bb	S0	2b	3b	hr	t	bf	bavg	wp	hbp	bk	sfa	sha
2022	3.38	0-0	1	0	0	0/0	0	2.2		2	1	1	0	3	1	0	1		0	.222	0	0	0	1	0
TOTAL	3.38	0-0	1	0	0	0/0	0	2.2	2	2	1	1	0	3	1	0	1	1	0	.222	0	0	0	1	0
							F	4rms	troi	ng,	Joh	nn													
Year	avg	gp-gs	ab	r	h	2b	3b	hr	rbi	tb	slg	%	bb h	nbp	S0 (	gdp	ob%	sf	sh	sb-at	tt	ро	а	е	fld%
Year	era	W -	app	gs	cg	sho	SV	ip	)	h	r	er	bb	S0	2b	3b	hr	ł	bf	bavg	wp	hbp	bk	sfa	sha
2022	0.00	0-0	1	0	0	0/0	0	1.1		1	0	0	1	0	0	0	0		6	.250	0	0	0	0	1
TOTAL	0.00	0-0	1	0	0	0/0	0	1.1		1	0	0	1	0	0	0	0		6	.250	0	0	0	0	1
								Car	nno	n,\	Will														
Year	avg	gp-gs	ab	r	h	2b	3b	hr	rbi	tb	slg	%	bb h	nbp	S0 (	gdp	ob%	sf	sh	sb-at	tt	ро	а	е	fld%
Year	era	W-l	app	qs	cq	sho	SV	ip	)	h	r	er	bb	SO	2b	3b	hr	ŀ	bf	bavq	wp	hbp	bk	sfa	sha
2023	6.75	0-0	1	0	0	0/0	1	2.2	)	3	2	2	1	4	2	0	0	1	2	.273	1	0	0	0	0
TOTAL	6.75	0-0	1	0	0	0/0	1	2.2	2	3	2	2	1	4	2	0	0	1	2	.273	1	0	0	0	0
								Carls	son	, Pa	arke	er.													
Year	avg	gp-gs	ab	r	h	2b	3b	hr	rbi	tb	slg	%	bb h	nbp	S0 (	gdp	ob%	sf	sh	sb-at	tt	ро	а	е	fld%
Year	era	w-l	арр	qs	ca	sho	SV	ip	<b>1</b>	h	r	er	bb	S0	2b	3b	hr	ŀ	bf	bavq	wp	hbp	bk	sfa	sha
2022	10.80	0-1	1	0	0	0/0	0	1.2		1	2	2	2	2	1	0	0			.167	2	0	0	0	0
TOTAL	10.80		1	0	0	0/0	0	1.2		1	2	2	2	2	1	0	0			.167	2	0	0	0	0
							C	opel	anc	l K	onr	ner													
								. O P C I	anc	1, 1	OIII	101													
Year	avg	gp-gs	ab	r	h	2b	3b		rbi	tb	slg			nbp		gdp	ob%		sh	sb-at	tt	ро	а		fld%
2022 TOTAL	.000	0-0 0-0	0	0	0	0	0	0	0	0	.00		0 0	0	0	0	.000	0	0	0-0 0-0		0 0	1 1		.000
TOTAL	.000	0-0	U	U	U	U	U	U	U	U	.00	U	U	U	U	U	.000	U	U	0-0		U	ı	UI	.000
Year	era	W - l	app	gs	сg	sho	SV	ip		h	r	er	bb	S0	2b	3b	hr			bavg	wp	hbp	bk	sfa	sha
2022	13.50	1-0	1	0	0	0/0	0	1.1		3	2	2	1	1	1	0	0		8	.500	0	0	0	0	1
2023 TOTAL	0.00 2.84	0-0 1-0	1 2	1 1	0	0/0 0/0	0	5.0 6.1		2 5	0 2	0 2	1 2	6 7	0 1	0	0		8	.118 .217	0	0	0	0	0 1
IVIAL	2.04	1-0	4	'	U	370	U	0.1	'	•	_	_	_	,	- 1	U	U			.211	U	U	U	U	'





## **CAREER vs. JAX STATE**



# Individual Career History vs Jacksonville State



							(	Gon:	zale	z, J	oseph	า											
Year	avq	ap-as	ab	r	h	2b	3b	hr	rbi	th	slq%	bb	hbp	SO	adp	ob%	sf	sh	sb-at	t t	po	а	e fld%
2022	.000		0		0		0	0	0	0	.000	0	0	0	0	.000	0	0	0-0		0	1	0 1.000
TOTAL	.000		0		0		0	0	0	0		0	0	0	0	.000	0	0			0	1	0 1.000
Year	era	w-l	арр	gs	cg	sho	SV		ip	h	r ei	r bb	S0	2	b 3t	hr		bf	bavg	wp	hbp	bk	sfa sha
2021	0.00	0-0	1	0	0	0/0	0	3	.1	3	0 0	0	3		0 (	0	1	15	.200	0	0	0	0 0
2022	0.00	0-0	1	0	0	0/0	0	1	.2	0	0 0	0	0		0 (	0		5	.000	0	0	0	0 1
TOTAL	0.00	0-0	2	0	0	0/0	0	5	.0	3	0 0	0	3		0 (	0	2	20	.158	0	0	0	0 1
								Gr	een	, Ca	iden												
Year	avg	gp-gs	ab	r	h	2b	3b	hr	rbi	tb	slg%	bb	hbp	S O	gdp	ob%	sf	sh	sb-at	tt	ро	а	e fld%
2023	.250	1-1	4	1	1	0	0	0	0	1	.250	0	0	0	0	.250	0	0	1-1		2	0	0 1.000
TOTAL	.250	1-1	4	1	1	0	0	0	0	1	.250	0	0	0	0	.250	0	0	1-1		2	0	0 1.000
							Нє	erbe	rho	Iz,C	hristi	an											
Year	avg	gp-gs	ab	r	h	2b	3b	hr	rbi	tb	slg%	bb	hbp	S0	gdp	ob%	sf	sh	sb-at	tt	ро	а	e fld%
														0	. 0.								
Year	era		app	gs	cg	sho	S V 0		ip	h	1 0				b 3b 1 (				bavg	wp 4	hbp	bk	sfa sha
2023 TOTAL	0.00 0.00	0-0 0-0	1 1	0 0	0	0/0 0/0	0		.1 .1	1 1	1 0				1 (			3	.333	1 1	0	0	0 0
									Irisl	n Ik	Δ				I								
									ا دا ۱۱	1, 118					l								
Year	avg		ab	r	h		3b	hr	rbi	tb			hbp	S 0		ob%	sf.	sh.		tt	ро	a	e fld%
2023	.400	1-1	5		2		0	0	2	3		0	0	1	0	.400	0	0	0-0		5	0	0 1.000
TOTAL	.400	1-1	5	0	2	1	0	0	2	3	.600	0	0	1	0	.400	0	0	0-0		5	0	0 1.000
								Pe	irce	, Bc	bby												
Year	avg	gp-gs	ab	r	h	2b	3b	hr	rbi	tb	slg%	bb	hbp	S0	gdp	ob%	sf	sh	sb-at	tt	ро	а	e fld%
2022	.500	1-1	4	0	2	0	0	0	1	2	.500	1	0	0	0	.600	0	0	0-1		3	0	0 1.000
2023	.000	1-0	1		0		0	0	0	0	.000	0	0	0	0	.000	0	0	0-0		0	0	0 .000
TOTAL	.400	2-1	5	0	2	0	0	0	1	2	.400	1	0	0	0	.500	0	0	0-1		3	0	0 1.000
								Sta	nfie	ld, (	Chris												
Year	avg	gp-gs	ab	r	h	2b	3b	hr	rbi	tb	slg%	bb	hbp	SO	gdp	ob%	sf	sh	sb-at	tt	ро	а	e fld%
2023	.500	1-1	4	0	2	0	0	0	2	2	.500	0	1	2	0	.600	0	0	1-1		2	0	0 1.000
TOTAL	.500	1-1	4	0	2	0	0	0	2	2	.500	0	1	2	0	.600	0	0	1-1		2	0	0 1.000
								Wr	igh	t, Ca	arter												
Year	avg	gp-gs	ab	r	h	2b	3b	hr	rbi	tb	slg%	bb	hbp	S0	gdp	ob%	sf	sh	sb-at	tt	ро	а	e fld%
2023	.000	1-1	3	0	0	0	0	0	0	0	.000	0	0	2	0	.000	0	0	0-0		8	1	0 1.000
TOTAL	.000	1-1	3	0	0	0	0	0	0	0	.000	0	0	2	0	.000	0	0	0-0		8	1	0 1.000





### **TV/RADIO ROSTER**



1 CADEN GREEN



2 COOPER WEISS



3 CHRIS STANFIELD



4 CARTER WRIGHT



5 JAVON HERNANDEZ



6 CALE STRICKLIN



7 DERIC FABIAN



8 ERIC GUEVARA



10 KALEB FREEMAN



11 GAVIN MILLER



12 DREW NELSON



13 BEN SCHORR



14 CADE BELYEU



16 COLE EDWARDS



18 IKE IRISH



19 CHRISTIAN HALL



20 DYLAN WATTS



21 MASON MANERS



22 HAYDEN MURPHY



23 PARKER CARLSON



24 CARSON MYERS



25 TANNER BAUMAN




26 COOPER MCMURRAY



**27** BOBBY PEIRCE



**29** CHRISTIAN HERBERHOLZ



32 GRIFFIN GRAVES



33 WILL CANNON



**38** CONNER MCBRIDE



**40** CAM TILLY



41 JOHN ARMSTRONG



43 ALEX PETROVIC



45 JOSEPH GONZALEZ



**46** CHASE ALLSUP



47 CAMERON KESHOCK



49 DREW SOFIELD



**51** TY MAULDIN



**52** SAM ROBERTSON



**53** KONNER KEPLINGER



**54** KONNER COPELAND



77 ZACH CROTCHFELT



**30** BUTCH THOMPSON



**36** KARL NONEMAKER



**39** GABE GROSS



17 EVERETT TEAFORD