

#WarEagle | 17 All-Americans • Two SEC Tournament Championships • 2015, 2016 Women's College World Series

Softball Contact | Taylor Shirey • @taylor\_shirey14 • trs0010@auburn.edu • (C) 334-750-0710

Auburn Athletics Communications | 392 South Donahue Drive • Auburn, AL 36830 • AuburnTigers.com • @AuburnSoftball

#### **2024 SCHEDULE/RESULTS**

Date		Opponent Time/Netwo	ork/Result
Feb. 9	!	(RV)/#23 VIRGINIA TECH	L, 1-8 (8)
Feb. 9	!	BELMONT	W, 6-1
Feb. 10	!	(RV)/#23 VIRGINIA TECH	T, 5-5 (6)
Feb. 14	\$	vs. (RV) Wichita State	W, 8-6 (8)
Feb. 15	\$	vs. UC Davis	W, 6-3
Feb. 15	\$	vs. #13/16 Utah	W, 1-0
Feb. 23	۸	SEMO	W, 8-0 (5)
Feb. 24	۸	UNI	L, 2-4
Feb. 24	۸	SEMO	W, 13-5 (5)
Feb. 25	۸	UNI	W, 1-0
Feb. 29		GEORGIA STATE	W, 8-0 (6)
March 2	&	(RV)/(RV) NORTHWESTERN	W, 1-0
March 2	&	USC UPSTATE	W, 10-4
March 3	&	NORTH TEXAS	W, 8-0 (6)
March 3	&	USC UPSTATE	W, 8-4
March 8	*	at #12/12 Missouri	L, 2-5
March 9	*	at #12/12 Missouri	L, 0-5
March 10	*	at #12/12 Missouri	W, 4-0
March 16	*	#20/20 ARKANSAS	L, 1-6
March 16		#20/20 ARKANSAS	L, 1-5
March 17	*	#20/20 ARKANSAS	W, 2-1
March 19	*	at Troy	W, 4-3 (10)
March 22		at #12/14 Texas A&M	L, 1-5
March 23		at #12/14 Texas A&M	L, 2-3
March 24		at #12/14 Texas A&M	L, 6-14 (5)
March 29		#4/4 TENNESSEE	L, 1-5
March 30		#4/4 TENNESSEE	L, 4-8
March 31		#4/4 TENNESSEE	W, 4-1
April 3		SAMFORD	W, 8-0 (5)
April 5	%	LOUISIANA TECH	W, 9-1 (5)
April 5	%	GEORGIA TECH	W, 4-3
April 6	%	LOUISIANA TECH	W, 5-0
April 6	%	GEORGIA TECH	L, 9-10
April 9	*	UAB	W, 9-0 (5)
April 12	*	at #6/6 LSU	W, 3-2
April 13	*	at #6/6 LSU	L, 0-2
April 14	*	at #6/6 LSU	W, 3-1
April 20	*	#24/23 KENTUCKY	L, 2-5
April 20	*	#24/23 KENTUCKY	L, 1-2
April 22	*	#24/23 KENTUCKY	W, 4-1
April 26	*	at Ole Miss	W, 2-1 (11)
April 27	*	at Ole Miss	L,2-4
April 28	*	at Ole Miss	L, 2-7
May 2	*	#17/16 ALABAMA	W, 4-3
May 3	*	#17/16 ALABAMA	L, 0-2 (11)
May 4	*	#17/16 ALABAMA	W, 3-0
May 8	#	#14/14 GEORGIA	L, 5-6 (14)
May 17	<b>#</b>	,	.M. (ESPNU)
May 18	@	vs. #12/14 Florida State/Chattar	
May 23-2	-	NCAA SUPER REGIONAL	TBA
May 30-Ju		WOMEN'S COLLEGE WORLD S	
1 10, 50 50			LINES IDA

**BOLD** indicates home contest | All times listed in Central and subject to change

\* - Southeastern Conference Game | ! - Tiger Invite (Auburn, Ala.) \$ - Puerto Vallarta College Challenge (Puerto Vallarta, Mexico) ^ - Plainsman Invitational (Auburn, Ala.) | & - Jane B. Moore Memorial (Auburn, Ala.) % - War Eagle Classic (Auburn, Ala.) | # - SEC Tournament (Auburn, Ala.) @ - Tallahassee Regional (Tallahassee, Fla.)

NCAA REGIONAL

#### **AUBURN TIGERS** RECORD: 27-19-1 (9-15 SEC) RANKINGS: NR NFCA | RV USA Softball | NR DI Softball | NR Softball America HEAD COACH: Mickey Dean (Elon, 1987) CAREER RECORD: 711-300-1 (18th Season) RECORD AT AUBURN: 233-128-1 (7th Season) **UCF KNIGHTS** RECORD: 30-23 (12-15 Big 12) RANKINGS: NR NFCA | RV USA Softball | NR DI Softball | NR Softball America HEAD COACH: Cindy Ball-Malone (Pacific, 2002) CAREER RECORD: 314-219-2 (10th Season) RECORD AT UCF: 99-116 (4th Season) **FLORIDA STATE SEMINOLES RECORD:** 43-14 (19-5 ACC) RANKINGS: #12 NFCA | #14 USA Softball | #18 DI Softball | #16 Softball America HEAD COACH: Lonni Alameda (Oklahoma, 1993) CAREER RECORD: 916-370-3 (21st Season) RECORD AT FLORIDA STATE: 759-212-2 (16th Season) CHATTANOOGA MOCS RECORD: 42-14 (16-5 SoCon) RANKINGS: NR NFCA | NR USA Softball | NR DI Softball | NR Softball America HEAD COACH: Frank Reed (Western Colorado) CAREER RECORD: 758-535 (23rd Season) RECORD AT GEORGIA: 758-535 (23rd Season) **FIRST PITCH** TELEVISION: ESPNU/ESPN+ LOCATION: Tallahassee, Florida

TALENT: Mark Neely and Carol Bruggeman

**RADIO:** Brit Bowen and JJ Jackson WEGL 91.1 FM Auburn Sports Network

STADIUM: JoAnne Graf Field (1,000)

#### WEATHER FORECAST

FRIDAY: 87 Degrees - Scattered Thunderstorms (50%) SATURDAY: 85 Degrees - Scattered Thunderstorms (70%) **SUNDAY:** 86 Degrees - Scattered Thunderstorms (50%)

#### **LEADING OFF**

- For the 19th time in program history, Auburn softball is going dancing with a NCAA Tournament berth. Making its fourth overall appearance in the Tallahassee Regional, JoAnne Garf Field is familiar territory for the Tigers. In his final regional appearance as head coach of the Tigers, Mickey Dean's first regional trip at the helm of the Tigers also came in Tallahassee.
- Auburn is looking to make a return to the Super Regional round for the first time since 2017. Auburn has never advanced to Super Regionals as an unseeded team.
- Her strikeout numbers continue to climb as Maddie Penta secured her 900th career strikeout on Saturday, May 3. She is just the second pitcher in program history to reach the milestone, joining Anna Thompson (200-10). She enters the weekend ranked fourth among all active Division I student-athletes in career strikeouts.
- Battle tested heading into Regionals, Auburn boasts the second toughest schedule in the country behind only its SEC counterpart LSU. Auburn's opponents hold a .642 winning percentage this season, just slightly behind LSU's opponent mark of .643.

**BY THE NUMBERS** 

For the first time in program history, Auburn has

recorded multiple perfect games in the same season with two. The Tiger staff combined for a fiveinning perfect game on April 3 versus Samford.



Behind a 2-1 victory over Arkansas. Maddie Penta became Auburn

softball's winningest pitcher with her 68th career wins. She currently has 74 career victories.



Maddie Penta is just 20 strikeouts shy of recording her 250th of her senior campaign. It

would be her third straight 250+ strikeout season.









igvee AuburnTigers.com 🛛 💥 @AuburnSoftball | @AuburnTigers

/AuburnSoftball /AuburnTigers

#### **TEAM SCHEDULE AND MEDIA AVAILABILITY » WEEK OF MAY 17-19** TUESDAY WEDNESDAY THURSDAY FRIDAY SATURDAY SUNDAY MONDAY May 13 May 14 May 15 May 16 May 17 May 18 May 19 PRACTICE PRACTICE TRAVEL DAY PRACTICE GAME GAME GAME vs. FSU/Chattanooga TBA vs. UCF TBA vs. TBD 4 p.m. 11 a.m. 1 p.m. INTERVIEWS BY REQUEST MEDIA AVAILABILITY INTERVIEWS POSTGAME INTERVIEWS POSTGAME NO MEDIA INTERVIEWS BY REQUEST INTERVIEWS POSTGAME

AUBURN ATHLETICS COMMUNICATIONS

#### AUBURNTIGERS.COM

For updated game notes, statistics and latest information on Auburn softball and Auburn Athletics, visit AuburnTigers.com.

#### **INTERVIEW POLICY**

Coach Dean, assistant coaches and select studentathletes are available for interviews by contacting Taylor Shirey in the communications office. Média availabilities will be conducted in person at approximately 2:30 p.m. CT prior to Tuesday or Wednesday practices throughout the season unless otherwise specified. Specific interview request should be made at least 24 hours in advance to ensure availability. Additional requests will be granted based on student-athlete availability throughout the week.

All student-athlete interview request must be submitted to Taylor Shirey of the communications office.

Postgame interviews with Coach Dean and requested players will be conducted in-person following a brief cool-down period. Interview will be conduct outside Gregg E. Heim Player Development Center.

#### CREDENTIALS

Media members wishing to cover Auburn softball should contact Taylor Shirey at least 24 hours prior to each home contest. All credentials will be issues on a game-by-game basis. No passes will be issued in advance. Credentials will be available for pick up on game days at Media Will Call located at the main entrance of Jane B. Moore Field. Windows inside the press box will be open at all times, regardless of

weather. Please dress accordingly. Limited field access will be granted for photography and videography.

#### GAME DAY / PRESS SERVICES

Press releases, statistics and game information will be available each week via AuburnTigers.com/Softball. Media members may request to be added to email lists to automatically receive up-to-date information on Auburn softball. Notes and statistics will be available digitally. A limited number of printed copies of game notes, statistics, lineups and final box scores will be available on game days. Wireless internet is available in the press box. Contact Taylor Shirey for password information. Video highlights will also be posted to ImagenCloud.

The pressbox at Jane B. Moore Field will be open to working media for one hour following the conclusion of the dame.

#### VIDEO SERVICES

FTP feeds of select Auburn softball highlights are available for the media. A number of studio and satellite services may be arranged for electronic media by emailing T.J. Johnson at tdj0023@auburn.edu.

#### PHOTOGRAPHY

For photos of Auburn softball or Auburn Athletics, contact Taylor Shirey via email at trs0010@auburn. edu. Credentials to shoot Auburn softball will be issues to only accredited photographers on assignment. Photographers may only shoot in the designated areas.

# **GAMEDAY EXPERIENCE: JANE B. MOORE FIELD**

» Jane B. Moore Field enters its 26th season hosting the Auburn softball program. On April, 26, 2003, the Auburn Softball Complex was renamed Jane B. Moore Field in honor of Dr. Jane Moore who served more than 20 years as a member of Auburn's Committee on Intercollegiate Athletics. The complex holds dimensions of 201 feet at the corners and 220 feet in straight-away center field.



# QUICK FACTS

#### UNIVERSITY INFORMATION

City	Auburn. Ala.
Founded	1856
Enrollment	33,015
Nickname	Tigers
Colors	Burnt Orange & Navy Blue
Affiliation	NCAA Division I
Conference	Southeastern (SEC)
Stadium (Capacity)	Jane B. Moore Field (2,316)
President	Dr. Christopher B. Roberts
Athletics Director	John Cohen

# **TEAM INFORMATION**

Letterwinners Returning/Lost	15/9
Starters Returning/Lost	4/5
Pitchers Returning/Lost	5/0
Newcomers	7
2023 Overall Record	43-19
2023 Conference Record/Finish	15-9/3rd

# **PROGRAM HISTORY**

First Year of Softball	1997
All-Time Record	_ 1,000-640-3 (.610)
at Jane B. Moore Field (1998-	-Pr.)545-213-2 (.718)
at AU City Complex (1997-98)_	18-18 (.500)
Total Home Record	563-231-2 (.709)
All-Time SEC Record	343-380 (.474)
SEC Tournament Appearances	23
SEC Tournament Record	22-28 (.440)
NCAA Tournament Appearance	s19
NCAA Tournament Record	26-30 (.464)

# STAFF INFORMATION

Head Coach	Mickey Dean (Elon, 1987)
Career Softball Record_	_711-300-1 (.703) / 18th Season
Record at Auburn	233-128-1 (.645) / 7th Season
Associate Head Coach	Emily Carosone
Assistant Coach	Eugene Lenti
Assistant Coach	Hannah Sparks
Video Analyst	Savanna Parker
Director of Operations	Leisa Lee

# MEDIA INFORMATION

Sr. Associate AD/Co	mmunications _ Kirk Sampson			
Assistant Director/Softball Contact _ Taylor Shire				
Email	trs0010@auburn.edu			
Phone	334-750-0710			
Mailing Address	Auburn Athletics Complex			
	392 S. Donahue Dr.			
Website	AuburnTigers.com			
Facebook	_Facebook.com/AuburnSoftball			
X/Instagram	@AuburnSoftball			

# NCAA REGIONAL | MAY 17-19

TBA

# @AuburnSoftball | #WarEagle

# **2024 AUBURN SOFTBALL**

# **2024 ROSTER**

# NUMERICAL ROSTER

No.	Name	Pos.	Ht.	B/T	Year	Hometown (High School/Previous School)
1	Thalia Martin	UTL	5-6	R/R	Fr.	Lilburn, Ga. (Brookwood)
3	Icess Tresvik	UTL	5-9	R/R	Jr.	Wilmington, N.C. (North Carolina A&T)
4	Emmah Rolfe	RHP	5-10	R/R	So.	Madison, Ala. (Bob Jones)
5	Mariah Penta	UTL	5-9	R/R	Fr.	Chesapeake City, Md. (Bohemia Manor)
9	Maddie Penta	RHP	6-2	R/R	Sr.	Chesapeake City, Md. (Bohemia Manor)
10	Makayla Packer	UTL	5-8	R/R	Sr.	Chattanooga, Tenn. (Baylor School)
11	Aubrie Lisenby	C/INF	5-7	R/R	Jr.	Huntsville, Ala. (Bob Jones)
13	Nelia Peralta	INF	5-6	R/R	Jr.	Wellington, Fla. (Wellington)
15	Skylar Elkins	C/UTL	5-8	R/R	So.	Locust Grove, Ga. (Locust Grove)
16	KK McCrary	OF	5-8	R/R	Sr.	Murfreesboro, Tenn. (Tennessee)
7	Chalea Clemmons	1B/LHP	6-1	L/L	Fr.	Alabaster, Ala. (Thompson)
8	Riley McNemar	INF	5-5	R/R	Jr.	Galena, Kan. (Galena)
20	Abbey Smith	OF	5-8	L/R	Jr.	Austin, Texas (James Bowie)
22	Anna Wohlers	С	5-9	L/R	Jr.	Davenport, Iowa (DePaul)
23	Axe Milanowski	INF	5-6	R/R	So.	Dothan, Ala. (Houston Academy)
4	Malayna Tamborra	RHP	5-9	R/R	Fr.	Marietta, Ga. (Mount Paran Christian School)
81	Millie Roberts	C/INF	5-7	R/R	So.	Owensboro, Ky. (Daviess County)
34	Amelia Lech	C/UTL	5-10	R/R	Jr.	Thousand Oaks, Calif. (Maryland)
36	Kyla Stroud	INF	5-7	R/R	Fr.	Covington, Ga. (Newton)
55	Shelby Lowe	LHP	5-9	R/L	Sr.	Carrollton, Ala. (Pickens Academy)
6	Annabelle Widra	UTL/RHP	5-7	L/R	Jr.	Hoover, Ala. (Michigan)
9	Rose Roach	INF	5-6	L/R	Jr.	Elburn, III. (Kaneland)
				,		

#### **COACHING STAFF**

HEAD COACH | MICKEY DEAN (SEVENTH SEASON) ASSOCIATE HEAD COACH | EMILY CAROSONE (FIRST AS ASSOCIATE HC | SIXTH OVERALL) ASSISTANT COACH | EUGENE LENTI (FIFTH SEASON) ASSISTANT COACH | HANNAH SPARKS (FIRST SEASON) VIDEO ANALYST | SAVANNA PARKER (FIRST SEASON) DIRECTOR OF OPERATIONS | LEISA LEE (FIFTH SEASON) **GRADUATE ASSISTANT | ABBY TAYLOR GRADUATE ASSISTANT | HUNTER SEGARS** 

# SUPPORT STAFF

SPORT ADMINISTRATOR   CASEY PAGE		
ATHLETIC TRAINER   OLIVIA KIM		
STRENGTH & CONDITIONING   BRYAN "PK" KARKOSKA		
EQUIPMENT   BRAD RAPACZ		
COMMUNICATIONS   TAYLOR SHIREY		

# **ALPHABETICAL** ROSTER Pos. No. Name

110.	Nume	1 05.
17	Chalea Clemmons	1B/LHP
15	Skylar Elkins	C/UTL
34	Amelia Lech	C/UTL
11	Aubrie Lisenby	C/INF
55	Shelby Lowe	LHP
1	Thalia Martin	UTL
16	KK McCrary	INF
18	Riley McNemar	INF
23	Axe Milanowski	INF
10	Makayla Packer	UTL
9	Maddie Penta	RHP
5	Mariah Penta	UTL
13	Nelia Peralta	INF
99	Rose Roach	INF
31	Millie Roberts	C/INF
4	Emmah Rolfe	RHP
20	Abbey Smith	OF
36	Kyla Stroud	INF
24	Malayna Tamborra	RHP
3	Icess Tresvik	UTL
66	Annabelle Widra U	TL/RHP
22	Anna Wohlers	С

#### **FRESHMEN (5)**

Chalea Clemmons, Thalia Martin, Mariah Penta, Kyla Stroud, Malayna Tamborra

**SOPHOMORES (4)** Skylar Elkins, Axe Milanowski, Millie Roberts, Emmah Rolfe

# **BY CLASS**

#### JUNIORS (9)

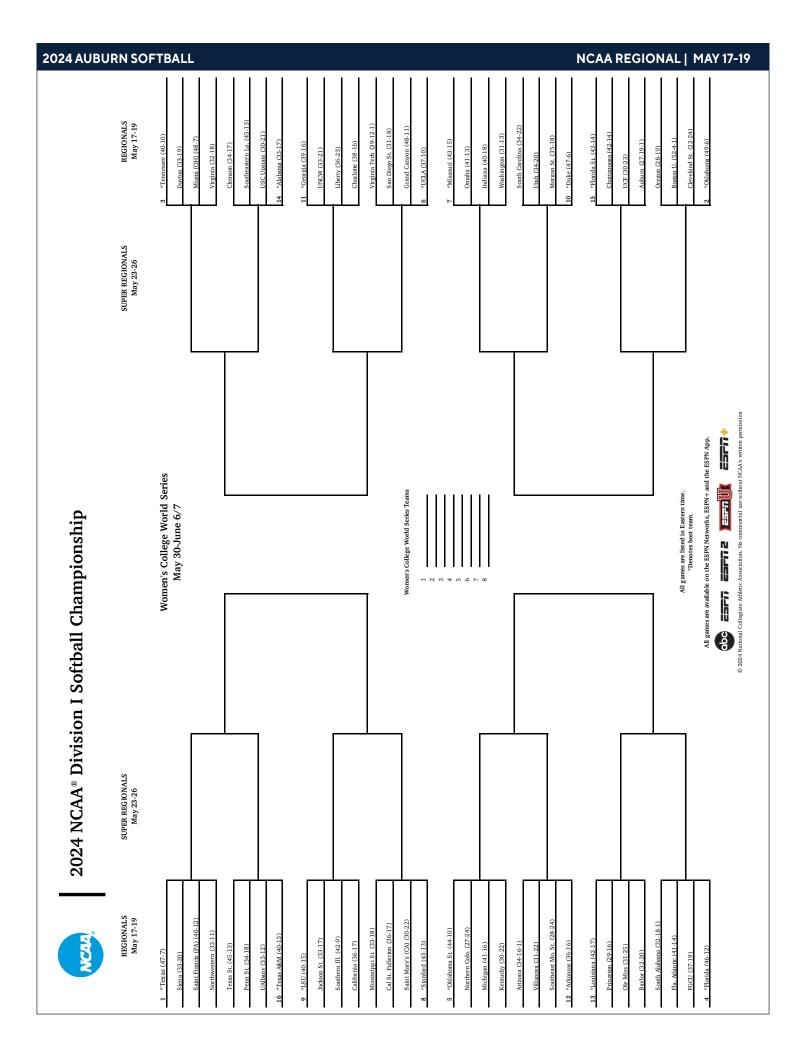
Amelia Lech, Aubrie Lisenby, Nelia Peralta, Riley McNemar, Rose Roach, Abbey Smith, Icess Tresvik, Annabelle Widra, Anna Wohlers

#### **SENIORS (4)**

Shelby Lowe. KK McCrary, Makayla Packer, Maddie Penta

#### **PRONUNCIATION GUIDE**

Emily CAROSONE	
CHALEA Clemmons	chay-LEE
Amelia LECH	leck
Aubrie LISENBY	liz-IN-bee
THALIA Martin	ta-LEE-uh
KK MCCRARY	muh-CRAIR-ee
Riley MCNEMAR	mick-KNEE-mer
Axe MILANOWSKI	mil-an-OW-skee
NELIA Peralta	NELL-ee-uh
KYLA Stroud	KYE-la
MALAYNA Tamborra	muh-LANE-na
ICESS Tresvik	EYE-sis
Annabelle WIDRA	WEE-dra
Anna WOHLERS	WOOL-ers



# @AuburnSoftball | #WarEagle

# AUBURN'S NCAA REGIONAL ALL-TIME RESULTS

Date

5/20 5/21 5/22

**Date** 5/19 5/20 5/21

**Date** 5/18 5/19 5/19

Date 5/17 5/18 5/18 5/18 5/19

**Date** 5/21 5/22

**Date** 5/20 5/21 5/21

Date 5/19 5/20 5/20 5/21 5/12

	2002 • TALLAHASSEE		
Date			rn Pitcher (Record)
5/16	Florida State	L, 2-1	Keyes (21-11)
5/17	FAU	L, 4-2	Keyes (21-12)
	2004 • STANFORD, C	ALIF. • NO. 2 SI	EED
Date	Opponent		rn Pitcher (Record)
5/20	Hofstra	L, 1-0 (9)	Keyes (27-11)
5/20	Fresno State	L, 3-1 (10)	Keyes (27-12)
	2005 • AUBURN, A		
Date	Opponent		rn Pitcher (Record)
5/20	Florida State Florida A&M	L, 5-0 W, 11-2 (6)	Currie (24-10)
5/21 5/21	Florida State	L, 2-0	DiPietro (23-7) Currie (24-11)
5/21	FIONUA State	L, 2-0	Cume (24-11)
	2006 • TUCSON, A	RIZ. • NO. 2 SEE	D
Date	Opponent	Result Aubu	rn Pitcher (Record)
5/18	Ohio State	L, 1-0 (10)	Currie (18-13)
5/19	Marist	W, 14-0 (5)	Currie (19-13)
5/19	Ohio State	W, 4-0	DiPietro (16-7)
5/20	Arizona	L, 4-2	Currie (19-14)
200	08 • COLLEGE STATIO	N TEXAS . NO	25550
Date	Opponent		rn Pitcher (Record)
5/16	Louisiana Tech	L, 1-0 (12)	
5/17	Stephen F. Austin		Schmalz (8-3)
5/17	Louisiana Tech	L, 2-1	Schmalz (8-4)
,			. ,
	2009 • ATLANTA, (		
Date	Opponent	Result Aubu	rn Pitcher (Record)
5/15	lowa	W, 1-0	Thompson (15-15)
5/16	Georgia Tech	L, 1-4	Thompson (15-16)
5/17	Boston University	L, 0-5	Thompson (15-17)
	2010 • ATLANTA, C	GA. • NO. 3 SEE	D
Date	Opponent		rn Pitcher (Record)
5/21	Oregon	L, 1-0	Thompson (17-10)
5/22	Jacksonville State	W, 15-1	Loree (4-5)
5/22	Georgia Tech	L, 4-1	Bunner (7-9)
	2011 • SEATTLE, WA		
Date	Opponent		rn Pitcher (Record)
5/19	BYU		Bunner (16-7)
5/20	Portland State	W, 2-1	Schmalz (15-6)
5/20	BYU	L, 4-3	Loree (9-7)
			_
Data	2012 • AUSTIN, TEX		
Date	<b>Opponent</b> Houston	L, 2-1	rn Pitcher (Record)
5/18 5/19	Texas	L, 2-1 L, 6-1	Schmalz (9-8) Schmalz (9-9)
5/17	ICAd3	L, U 1	
2	2014 • MINNEAPOLIS,		
Date	Opponent		rn Pitcher (Record)
5/16	North Dakota St.	L, 5-2	Davis (20-11)
5/17	Green Bay	W, 9-1 (5)	Mavromat (3-2)
5/17	North Dakota St.	W, 1-0	Davis (21-11)
5/18	Minnesota	W, 4-3 (8)	Davis (22-11)
5/18	Minnesota	L, 8-6	Davis (22-12)
	2015 • AUBURN, A	LA. • NO. 1 SEE	D
Date	Opponent		rn Pitcher (Record)
5/15	Tennessee Tech	W, 4-1	Davis (22-2)
5/16	South Alabama	W, 1-0	Harper (12-4)
5/17	South Alabama	W, 7-4	Walters (18-3)

# 2016 • AUBURN, ALA. • NO. 1 SEED

Opponent	Result	Auburn Pitcher (Record)
Jacksonville State	W, 2-1	Walters (10-3)
USC Upstate	W, 6-1	Carlson (16-1)
Jacksonville State	W, 14-2	(5) Harper (7-2)

# 2017 • AUBURN, ALA. • NO. 1 SEED

Result Aubur	n Pitcher (Record)
W, 11-0 (5)	Martin (19-5)
W, 4-3 (9)	Martin (20-5)
W, 8-2	Carlson (27-4)
	W, 11-0 (5) W, 4-3 (9)

#### 2018 • TALLAHASSEE, FLA. • NO. 2 SEED

Opponent	Result Aubu	rn Pitcher (Record)
Kennesaw State	W, 5-2	Carlson (21-6)
Florida State	L, 2-1 (8)	Carlson (21-7)
Jacksonville State	L, 3-2	Martin (15-7)

#### 2019 • TUCSON, ARIZ. • NO. 2 SEED

Opponent	Result Aubur	Result Auburn Pitcher (Record)	
Colorado State	W, 10-5	Swindle (11-8)	
Arizona	L, 2-1	Handley (6-4)	
Colorado State	W, 8-0 (5)	Harris (11-6)	
Arizona	L, 12-3	Harris (11-7)	

#### 2021 • TALLAHASSEE, FLA. • NO. 2 SEED

Opponent	Result	Auburn Pitcher (Record)
UCF	L, 4-5	Lowe (13-10)
Kennesaw State	L. 0-1	Lowe (13-11)

#### 2022 • CLEMSON, S.C. • NO. 2 SEED

Opponent	Result	Auburn Pitcher (Record)
Louisiana	W, 4-3	Penta (24-9)
Clemson	L, 0-1	Penta (24-10)
Louisiana	L, 3-4	Dismukes (6-4)

#### 2023 • CLEMSON, S.C. • NO. 2 SEED

Opponent	Result Aubur	n Pitcher (Record)
Cal State Fullerton	W, 12-2 (5)	Penta (26-5)
Clemson	L, 0-7	Penta (26-6)
Cal State Fullerton	W, 5-0	Lowe (6-6)
Clemson	W, 5-2	Penta (27-6)
Clemson	L, 5-1	Penta (27-7)

# NCAA REGIONAL | MAY 17-19

# AUBURN'S NCAA REGIONAL RECORD BOOK

# HITTING

# At Bats 38, vs. Cal (5/20/17) Runs 15, vs. Jacksonville State (5/22/10) Hits 18, vs. Jacksonville State (5/22/10) RBI 14, vs. Marist (5/19/06) Doubles 4 (2x), last vs. Green Bay (5/17/14) Triples 1 (7x), last vs. UCF (5/21/21) Home Runs 3, vs. Jacksonville State (5/22/10) Sacrifice Hits 3, vs. Portland State (5/22/10) Sacrifice Flies 2 (2x), last vs. Cal State Fullerton (5/19/23) Stolen Bases 5 (2x), last vs. Cal State Fullerton (5/20/23)

TEAM

#### PITCHING

Innings	10.0, vs. Ohio State (10/18/06)
Strikeouts	17, vs. Fresno State (5/20/04)
	17, vs. Hofstra (5/20/04)
Hits	14, vs. Arizona (5/19/19)
Runs	12, vs. Arizona (5/19/19)
Earned Runs	8, vs. Arizona (5/19/19)

# INDIVIDUAL

HITTING	
At Bats	5 (10x), last Kasey Cooper vs. Cal (5/21/17)
Runs	3 (4x), last Kasey Cooper vs. Cal (5/21/17)
Hits	4 (5x), last Alyssa Rivera vs. Colorado State (5/17/19)
RBI	4 (5x), last Bri Ellis vs. Cal State Fullerton (5/19/23)
Doubles	2, Kelsey Cartwright vs. Jacksonville State (5/22/10)
Triples	1 (7x), last Alyssa Rivera vs. UCF (5/21/21)
Home Runs	2, Bri Ellis vs. Louisiana (5/20/22)
Sacrifice Hits	2 (2x), Ashley Griffin vs. Ohio State (5/19/06)
Sacrifice Flies _ 1	I (9x), last L. Garcia and M. Packer vs. Cal State Fullerton (5/19/23)
Stolen Bases	2 (6x), last A. Smith and M. Packer vs. Cal State Fullerton (5/20/23)

# PITCHING

Innings	10.0, Holly Currie vs. Ohio State (5/18/06)
Strikeouts	17, Kristen Keyes vs. Fresno State (5/20/04)
	17, Kristen Keyes vs. Hofstra (5/20/04)
Hits Allowed	10, Lexi Davis vs. Minnesota (5/18/14)
Runs Allowed	8, Lexi Davis vs. Minnesota (5/18/14)
Earned Runs Allowed	7, Lexi Davis vs. Minnesota (5/18/14)
Walks Allowed	5, Lexie Handley vs. Arizona (5/18/19)

Arizona	0-3
Boston University	
BYU	
Cal	2-0
Cal State Fullerton	2-0
Clemson	1-3
Colorado State	2-0
ETSU	1-0
Florida Atlantic	0-1
Florida A&M	1-0
Florida State	0-4
Fresno State	0-1
Georgia Tech	0-2
Green Bay	
Hofstra	0-1
Houston	0-1
lowa	
Jacksonville State	
Kennesaw State	1-1
Louisiana	1-1
Louisiana Tech	0-2
Marist	1-0
Minnesota	
North Dakota State	1-1
Ohio State	1-1
Oregon	0-1
Portland State	1-0
South Alabama	2-0
Stephen F. Austin	1-0
Tennessee Tech	1-0
Texas	0-1
UCF	0-1
USC Upstate	1-0
Total	23-28

**AUBURN VS. TEAMS** 

# **AUBURN AS SEEDS**

No.1	10-2
No. 2	14-22
No. 3	2-4
No. 4	0-2

# @AuburnSoftball | #WarEagle

#### **INSIDE THE MATCHUP**

AUBURN	VALUE
Batting Average	.249
Hits	291
Runs per Game	4.1
Extra-Base Hits	83
RBI	176
Slugging Percentage	.396
On-Base Percentage	.358
Stolen Bases	6/-81
ERA	2.47
Shutouts	11
Walks	90
Strikeouts	345
Batting Average Against	.222
Fielding Percentage	.976
UCF	VALUE
Batting Average	.306
Hits	430
Runs per Game	5.2
Extra-Base Hits	121
RBI	252
Slugging Percentage	.452
On-Base Percentage	.368
Stolen Bases	71-85
ERA	3.16
Shutouts	7
Walks	144
Strikeouts	239
Batting Average Against	.241
Fielding Percentage	.979 .
FLORIDA STATE	VALUE
Batting Average	.339
Hits	519
Runs per Game	7.6
Extra-Base Hits	195
RBI	395
Slugging Percentage	.589
On-Base Percentage	.424
Stolen Bases	82-96
ERA	3.67
Shutouts	12
Walks	154
Strikeouts	248
Batting Average Against	.263
Fielding Percentage	.968
CHATTANOOGA	VALUE
Batting Average	.304
Hits	30 <del>4</del> 

SKYLAR ELKINS, SO., C

AMELIA LECH, JR., C/UTL

Plainsman Invitational All-

Tournament Team
PV College Challenge All-

MADDIE PENTA, SR., RHP

SHELBY LOWE, SR., LHP

MAKAYLA PACKER, SR., OF • War Eagle Classic All-Tournament

 Jane B. Moore Memorial All-Tournament Team

Tuition Giveaway

Team

Tournament Team

Tournament Team

· Jane B. Moore Memorial All-

• SB America First Base Rankings -March [No. 6]

Tiger Invite All-Tournament Team

• 2024 AUSPY Awards - Female Athlete of the Year

SEC Community Service Team
 College Football Playoff
Foundation Go Teach Dr. Pepper

Batting Average	.304
Hits	447
Runs per Game	5.4
Extra-Base Hits	145
RBI	276
Slugging Percentage	.482
On-Base Percentage	.388
Stolen Bases	53-66
ERA	2.81

ERA	2.81
Shutouts	12
Walks	203
Strikeouts	360
Batting Average Against	.223
Fielding Percentage	.968

PROBABLE AUBURN STARTERS															
POS.	NO.	NAME	CL.	В/Т	AVG.	GP-GS	AB	R	н	2B	3B	HR	RBI	SLG%	OB%
С	22	Anna Wohlers	Jr.	L/R	.302	47-47	126	26	38	8	0	5	19	.484	.405
1B	23	Axe Milanowski	So.	R/R	.250	34-7	36	5	9	2	0	0	1	.306	.325
2B	99	Rose Roach	Jr.	L/R	.188	32-32	80	4	15	0	0	0	7	.188	.275
3B	66	Annabelle Widra	Jr.	L/R	.247	45-34	77	12	19	1	0	2	9	.338	.301
SS	13	Nelia Peralta	Jr.	R/R	.234	45-45	128	12	30	3	1	2	24	.320	.353
LF	16	KK McCrary	Sr.	R/R	.285	46-46	123	29	35	2	1	9	16	.537	.451
CF	10	Makayla Packer	Sr.	R/R	.278	47-47	115	23	32	5	4	2	15	.443	.425
RF	3	Icess Tresvik	Jr.	R/R	.301	47-47	136	24	41	3	0	4	17	.412	.381
DP	34	Amelia Lech	Jr.	R/R	.233	47-46	103	16	24	5	0	12	36	.631	.400
											_				
POS.				ERA		APP-GS			IP		R	ER			AVG.
RHP	9	Maddie Penta	Sr.		14-10	31-27	14-7	7 1	182.1		65	46			.183
LHP	55	Shelby Lowe	Sr.	2.79	8-5	23-14	3-C	0 (	77.2	68	34	31	18	73	.233
RHP	66	Annabelle Widra	Jr.	2.90	5-3	20-5	1-	1 1	38.2	40	24	16	3	35	.253
RHP	24	Malayna Tamborra	Fr.	6.16	0-0	20 J 9-0	0-0		19.1		18	17			.233
RHP	4	Emmah Rolfe	So.	8.75	0-1	7-1	0-0	-	8.0		10	10	-		.344

#### 2024 AUBURN HONOR ROLL

#### MADDIE PENTA, SR., RHP Second Team All-SEC SB America Pitcher Rankings -May [No. 18] • 2024 AUSPY Awards - Female Athlete of the Year • War Eagle Classic All-Tournament Team • SB America Pitcher Rankings -April [No. 18] • Wilson/NFCA National Pitcher of the Week • D1 Softball National Pitcher of the Week • SEC Pitcher of the Week SB America Pitcher Rankings -March [No. 2] • Jane B. Moore Memorial All-Tournament Team Plainsman Invitational All-Tournament Team · PV College Challenge All-Tournament Team • USA Softball Collegiate Player of the Year Watchlist Softball America Preseason First Team All-American Preseason All-SEC Team D1 Softball D100 Players - No. 9 Softball America Preseason Player Rankings - No. 9 • Softball America Preseason Pitcher Rankings - No. 3

#### NELIA PERALTA, JR., INF · Jane B. Moore Memorial All-

Tournament Team Plainsman Invitational All-Tournament Team Preseason All-SEC Team

ICESS TRESVIK, JR., UTL • War Eagle Classic All-Tournament Team Tiger Invite All-Tournament Team

ANNABELLE WIDRA, JR., UTL Plainsman Invitational All-Tournament Team

ANNA WOHLERS, JR., UTL War Eagle Classic All-Tournament Team · Jane B. Moore Memorial All-Tournament Team

#### PLAYER TO WATCH: MADDIE PENTA

» All-American and reigning SEC Pitcher of the Year, Maddie Penta has added another title to her impressive list of accolades - the winningest pitcher in Auburn softball history. Behind her 2-1 win over No. 20 Arkansas on March 17, Penta surpassed Kaylee Carlson for the program record with her 68th career victory. Penta is just 20 strikeouts away from being the first pitcher in program history to record three straight seasons of 250+ strikeouts.



# NCAA REGIONAL | MAY 17-19

# NOTEBOOK

#### FIRST PITCH

» In a full circle moment, Mickey Dean leads the Tigers into his final postseason run as head coach in the same place he coached his first NCAA Regional game as Auburn's head coach as Auburn earned a postseason berth into the Tallahassee Regional, hosted by 15thseeded Florida State.

» Making its 19th NCAA Tournament appearance, Auburn faces UCF on Friday at 1 p.m. CT on ESPNU. The winner takes on either the host Seminoles or Chattanooga in the winner's bracket on Saturday at 12:05 p.m. ČT. The loser bracket contest is slated for Saturday at 2:35 p.m. CT

» The winner of the Tallahassee Regional will advance to face the winner of the Norman Regional in the NCAA Super Regional round. The Norman Regional, hosted by two-seeded Oklahoma, also features Oregon, Boston University and Cleveland State. » Mark Neely and Carol Bruggeman will have the call for every game of the Tallahassee Regional. Additional television networks for the remaining weekend games will be announced.

» Brit Bowen and JJ Jackson will provide radio coverage on WEGL 91.1 FM and the Auburn Sports Network.

» Auburn holds a 23-28 record in NCAA Regional action and has won Regional titles in 2015, 2016 and 2017. Auburn has never advanced to the NCAA Super Regional round as an unseeded team.

» This is the fourth time Auburn has appeared in the Tallahassee Regional. Three of the four appearances have come during the Dean era. Auburn's last appearance in the Tallahassee Regional came in 2021 with the senior trio of Maddie Penta, Shelby Lowe and Makayla Packer competing that season as freshmen. Auburn dropped a pair of one-run games to UCF and Kennesaw State that season.

#### INSIDE THE SERIES: TALLAHASSEE REGIONAL UCF

» Auburn leads the all-time series versus UCF with a 2-1 record. The Tigers lone loss in the series came in the teams' last meeting at the 2021 Tallahassee Regional as the Knights held on for a 5-4 victory. » Both of Auburn wins in the series have come via shutouts.

#### FLORIDA STATE

» Auburn trails in the all-time series to Florida State with an 11-18 record. In games played in Tallahassee, that mark falls to 4-8. Auburn has never beaten Florida State in an NCAA Regional, holding an 0-4 record

» The two teams are meeting for the first time since the 2021 regular season. Auburn and Florida State split a pair of games at Jane B. Moore Field. » Auburn last road win over Florida State came in the 2015 regular season with Auburn taking a 10-4 win.

#### CHATTANOOGA

» The Tigers hold a 6-2 advantage in the series versus Chattanooga. If the two teams match-up, it'll be the first time they have ever faced each other in postseason play.

» Auburn last faced Chattanooga in 2022, taking a

pair of win in Auburn as the Tigers outscored the Mocs . 19-4 in the season sweep.

#### LOW TIDE

» Claiming in stakes at bragging right for yet another year, Auburn used a gem of a performance from Annabelle Widra to knock off Alabama and claim a second straight series win.

» In her first complete game shutout in SEC play, Widra limited the Tide to four hits with help of a season high seven strikeouts to clinch the win. » It was Auburn's first series win over Alabama at Jane B. Moore Field since 2018. It marked the first time Auburn has won back-to-back series over the Tide since 2017 and 2018. In his tenure, Mickey Dean won three our of the four series meetings versus Alabama.

#### PITCH SLAPPED

» The Tigers have Ole Miss's number when it comes to record setting pitching performances. In the series opener, Maddie Penta and Shelby Lowe combined for 20 strikeouts to set the program's single game record. The previous record of 19 was also set at Ole Miss back in 2008. Auburn's 20 strikeouts are the most by a Division I team in a single game this season. » Penta set a career high with 18 strikeouts, which tied Anna Thompson for the program's individual single game record. Thompson accomplished her feat at Middle Tennessee in 2009.

» Penta's 18 strikeouts are the mots by an SEC pitcher this season. Adding her 15 strikeout performance versus Louisiana Tech, Penta has two of the top four strikeout performances this season by a SEC pitcher. » Nationally, Penta's 18 strikeouts are tied with Standford's NiJaree Canady for the second most by any Division I pitcher this season. Canady also struck out 18 versus Georgia on March 3. Maryland's Courtney Wyche holds the season high with 19 strikeouts versus Penn State.

» Maddie Penta is the first SEC pitcher with 18 strikeouts in any game since Kentucky's Stephanie Schoonover struck out 18 versus North Texas on Feb. 18, 2003. She is the first SEC pitcher to strike out 18 in a conference game since Alabama's Alexis Osorio recorded 18 versus Auburn on May 5, 2017.

#### WELCOME TO THE PENTA-GON

» Returning for her final season on The Plains after an All-American performance in 2023, Maddie Penta enters her senior campaign with a long list of preseason accolades and poised for a repeat recordsetting performance.

» Over the course of January, Penta was showered with multiple preseason honors that included a spot on the USA Softball Collegiate Player of the Year Watchlist. Penta was also selected to the Preseason All-SEC Team and was named a Preseason All-American by Softball America.

» The final chapter in Penta's historic career has seen records and milestones set. Penta took the next step in that legacy as she joined Anna Thompson, Holly Currie and Kristen Keyes as the only athletes in program history to record 700 career strikeouts with her double-digit effort versus Wichita State on Feb. 14. » The right-hander recorded her fifth no-hitter of her

collegiate career on Feb. 25, 2024 versus UNI, holding the Panthers to just two base runners with help of 11 strikeouts. She now holds the second most no-hitters in school history.

» On Feb. 29, Penta accomplished one of the hardest feats for a pitcher, tossing a perfect game. It was just the third in Auburn softball history as Penta joined Kaylee Carlson (2017) and Holly Currie (2005) as the only pitchers to claim perfection.

» For her efforts, Penta won her program-record sixth SEC Pitcher of the Week honor of her career and was also tabbed Wilson/NFCA and D1 Softball National Pitcher of the Week. Softball America ranked Penta the No. 2 pitcher in the country after the first month of the season. Softball America listed her as the No. 18 pitcher in the country for th month of March.

» Her sixth shutout of the season came on the road at No. 12 Missouri and brought her one step closer to cementing her name as an Auburn legend. With 67 wins to her credit, she has tied Kaylee Carlson for the program record.

» The record-breaking performance also came in SEC action as Penta topped No. 20 Arkansas for a 2-1 win in the Sunday finale to record her 68th career victory to become the winningest pitcher to ever wear the Orange and Blue.

» On March 19 at Troy, Penta set another Auburn career record as she surpassed Holly Currie (2004-07) for most career starts as she step into the circle for her 106th collegiate start.

» Behind seven strikeouts at Texas A&M on March 23, Penta became just the second pitcher in Auburn softball history to surpass 800 career strikeouts, joining Anna Thompson.

» Striking out five in three inning, Penta tossed three flawless inning in a start versus Samford on April 3 to combine with Shelby Lowe and Annabelle Widra for the fourth perfect game in program history. Penta is now the only pitcher in program history to participate in multiple perfect games. Penta combined with Lowe for another no-hitter on April 9 versus UAB.

» Penta set a career high with 18 strikeouts in the series opener at Ole Miss on April 26, which tied Anna Thompson for the program's individual single game record. Thompson accomplished her feat at Middle Tennessee in 2009.

» Behind four strikeouts in a relief appearance versus Alabama on May 3, Penta joined Anna Thompson as the only two Tiger pitchers to record 900 career strikeouts. Thompson holds the program record with 1,078.

» She earned her third consecutive All-SEC honor last week as she joined Mary Petrie (3) and Kasey Cooper (4) as the only athletes in program history to win three or more All-SEC accolades. Penta is the only pitcher in the trio.

» Penta is just 20 strikeouts shy of becoming the first pitcher in program history to record three consecutive seasons of 250+ strikeouts.

» Currently ranked in the top eight in 15 career

pitching categories, she's in a league of her own.

#### PENTA IN AUBURN'S CAREER RECORD BOOK 1st

1st	Wins	74
1st	Starts	119
T1st	Combined Shutouts	19

# **SCORE BY INNING**

# @AuburnSoftball | #WarEagle

2nd	Opponent Batting Average	.179
2nd	Most Strikeouts/7 Inn.	9.26
2nd	Strikeouts	907
2nd	Innings Pitched	686.0
2nd	Most At Bats Against	2464
T2nd	Most Batters Faced	2752
3rd	Earned Run Average	1.76
3rd	Shutouts	20
3rd	Strikeouts Looking	165
3rd	Complete Games	52
3rd	Appearances	137
8th	Fewest Walks Allowed/7 Inn.	2.14

#### NCAA DIVISION I ACTIVE CAREER STRIKEOUT LEADERS

1. Payton Gottshall	Tennessee	1,064
2. Kamryn Meyer	Omaha	1,019
3. Tori Kniesche	South Dakota State	e 919
4. Maddie Penta	Auburn	907
5. Olivia Lackie	South Alabama	889

#### MISSED CALL TO BATON ROUGE

» In a masterful performance from Shelby Lowe, Auburn clinched its first SEC series of the season with a 3-1 win at No. 6 LSU on April 14.

» Dealing with injury since her freshman campaign, it was just Lowe's third seven-inning complete game in three seasons and her first in SEC since May 2, 2021 versus Tennessee.

» It was Auburn's first series win in Baton Rouge since 2015 and marked the first time Auburn has won back-to-back series over LSU since the 2015 and 2016 seasons.

#### DOWN GO THE LADY VOLS

» On Sunday. March 31, Auburn played spoiler as the Tigers took down No. 4 Tennessee and snapped the Lady Vols' 20-game winning streak, which was the nation's longest active win streak in the country at the time.

» The win was Auburn's first over Tennessee since defeating the Lady Vols in the 2019 SEC Tournament in College Station, Texas, which allowed Auburn to advance to the semifinals. Tennessee had won eight straight games in the series before Sunday. Auburn is now 3-1 on Sunday in SEC play.

» The win was also Auburn's first over a top-five opponent since the Tigers took down No. 5 Tennessee 3-0 in Knoxville on April 7, 2019.

#### BETTER THE SECOND TIME AROUND

 » Cementing herself as the ace of the staff, Maddie Penta has found herself having to face the same opponent multiple times over a weekend.
 » A trend that has carried over since her junior campaign, Penta has proven to be more dominate in her second start versus an opponent and nearly

impossible to beat. » Versus opponents that Auburn has faced multiple times in a weekend this season, Penta is 0-5 in her first start but when facing those same opponents in a second time she boasts an undefeated record at 4-0.

#### PENTA VERSUS SAME OPPONENT IN '24

ERA Record Runs Allowed Home Runs Allowed Opp. Batting Avg. Walks	First Starts 3.69 0-6 26 10 .225 10	Second Starts 1.39 4-0 10 1 .175 11
Strikeouts	39	38

#### MS. STEAL YOUR BASE

» After four consecutive seasons of double-digit steals, Makayla Packer is chasing down an Auburn record and a fourth season of base-running havoc

# NOTEBOOK

#### could seal the deal.

 » Despite turning in her lowest stolen bases number of her career with 14 last season, Packer still ranked in the top 15 in steals across the SEC. Packer also joined elite company with the 50th stolen base of her career, a mark only two other Tigers have ever reached.
 » Packer needs a 20+ stolen base season, a feat she's done once before as a freshman to take down Shannon Anderson's career stolen base mark that has stood since 2004.

» Standing 15-for-17 on the base paths heading into the postseason, Packer holds an .882 stolen base percentage this season to rank tied for fifth in Auburn single season history. She also is tied for the highest stolen base percentage in program history and also stands second overall in total stolen bases. Packer needs eight additional steals to become Auburn's alltime leader in stolen bases.

#### AUBURN'S CAREER STOLEN BASES

- . 73 Shannon Anderson (73-83) 2002-04
- 2. 66 Makayla Packer (66-75) 2021-Pr.

#### AUBURN'S CAREER STOLEN BASE PCT. .880 Makayla Packer (66-75) 2021-Pr.

2002-04

2014-18

1. .880 Makayla Packer (66-75) .880 Shannon Anderson (73-83)

3. .875 Victoria Draper (56-64)

#### PORTAL POWER

» Auburn dipped into the transfer portal over the offseason to bulk up its offense with the addition of Amelia Lech (Maryland) and Anna Wohlers (DePaul). » The powerful combo combined for 62 runs, 96 hits, 56 extra-base hits including 28 home runs and 85 RBI during their 2023 campaigns.

» Coming off the best season of her career to date, Lech was honored as a NFCA Midwest All-Region Team member last season. Wohlers as a two-time All-BIG EAST selection in her two seasons at DePaul. » The dynamic duo is currently living up to their hype as they have combined for 42 runs scored, 62 hits, 55 RBI and 30 extra-base hits through the first 47 games. » Earning All-Tournament team honors over three of Auburn's five tournament weekends, Lech leads the team with 36 RBI. Twelve of her 24 hits have been home runs. She currently ranks eighth in the SEC in home runs per game (0.26), 11th in total home runs (12), 15th in walks per game (0.550 and in slugging percentage (.631).

» Softball America ranked Lech as the No. 6 first base in the country through the first month of the season. » Wohlers enters the postseason with a team-leading .302 batting average. She ranks second on the team in both runs scored (26) and hits (38) while leading the team with eight doubles. Her .889 OPS ranks third on the team.

#### NEW KIDS ON THE BLOCK

» Touted as a top-25 recruiting class by Extra Inning Softball, a talented group of freshmen look to leave their mark on The Plains. The group features high school All-Americans, three second-generation student-athletes and some of the nation's top ranked position players.

#### CHALEA CLEMMONS

- No. 5 first baseman (Extra Inning SB)
- High school All-American
- Tied the 6A state record for strikeouts in a season (314)

#### THALIA MARTIN

- No. 15 overall recruit (Extra Inning SB)
- No. 3 third baseman (Extra Inning SB)
- Minority Softball Prospects All-American

#### MARIAH PENTA

• A top-15 recruit (Extra Inning SB)

- Second-generation D1 softball athlete (Mother,
- Susan, was a pitcher at Delaware) Younger sister to All-American Maddie Penta

#### KYLA STROUD

- No. 12 overall recruit (Extra Inning SB)
- No. 3 corner infielder (Extra Inning SB)
- Two-time USA All-American
- Father, Horace, was a member of the Auburn football team in the late '80s

#### MALAYNA TAMBORRA

- No. 10 overall recruit (Extra Inning SB) GADC Pitcher of the Year
- Mother, Stacy, begin her softball career at Oklahoma before transferring to Florida State

#### HOME ON THE PLAINS

» The friendly confines of Jane B. Moore Field has been too friendly for opposing teams in recent seasons.

» Since taking over the program in 2018, Mickey Dean has led the Tigers to at least 18 home wins in six of his seven seasons. The only exception was the shortened 2020 campaign as the Tigers finished 11-2 at Jane B. Moore Field before the season was suspended.

» Dean currently holds the second-highest winning percentage in home games by a head coach and has also recorded the second most overall home wins.

CAREER WINNING PERCENTAGE AT HOME					
Clint Myers	.877	(122-17)			
Mickey Dean	.781	(155-43-1)			
Tina Deese	.643	(259-144)			

» Dean isn't the only one that shines when on their home turf. Auburn ace Maddie Penta has lost just seven games at Jane B. Moore Field since during the 2023 and 2024 seasons.

» Penta is 25-7 at Jane B. Moore Field with help of an undefeated performance at home last season. In 2023, Penta became the only Tiger in program history to make at least 20 home appearances and not suffer a loss in a season.

» During her 25-7 performance over the last two seasons, Penta has held a 1.16 earned run average behind 10 shutouts and has struck out 297 in her 40 home appearances the last two seasons.

#### THE CAT IN THE HAT: MICKEY DEAN ERA

» Entering his seventh season on the Plains, Mickey Dean is coming off his best season at Auburn and looks to continue to build off the foundation of set during the 2023 campaign.

» On March 26, Dean announced that he will not return to the program for the 2025 season as he is stepping down from his coaching duties to focus on an off-the-field role within the athletics department. » With three 40-win seasons to his credit, including back-to-back seasons of 40+ wins in 2022 and 2023, Dean has brought sustained success while adding to his impressive lists of accomplishments:

#### MICKEY DEAN AUBURN HIGHLIGHTS

.

- The 15 straight wins to open the season were the most in SEC history among first-year head coaches
- All five members of the 2019 senior class was drafted in the 2019 National Pro Fastpitch Draft
- First Auburn freshman pitcher in program history to earn All-SEC honors (Shelby Lowe)
- Maddie Penta earned the program's first NFCA/ Division I National Pitcher of the Week honor on March 9, 2022
- Bri Ellis became the first Auburn Tiger to win SEC Freshman of the Year in 20 years
- Bri Ellis earned the first Louisville Slugger/NFCA Division I National Player of the Week honor on

# NCAA REGIONAL | MAY 17-19

# NOTEBOOK

#### Feb. 28, 2023

- 200th Victory at Auburn: Auburn 10, No. 19 South Carolina, 0 on April 30, 2023.
- Milestone victories in 2023: first series win over LSU since 2017; first series win at Alabama since 2017; first series sweep of Missouri in school history
- Maddie Penta selected 2023 SEC Pitcher of the Year - first Auburn student-athlete it ever win the award
- Maddie Penta named NFCA First-Team All-American to become the first pitcher in program history to win first-team accolades
- Maddie Penta tosses just the third perfect game in program history and the first since 2017 with her flawless outing versus Georgia State on Feb. 29 2024
- Maddie Penta set the program record for most SEC Pitcher of the Week selections with six.
- 700th Career Victory: Auburn 4, No. 4 Tennessee 1 on March 31, 2024.
- 1,000th Win in Auburn Softball History: Auburn 3, No. 17Alabama 0 on May 4, 2024

#### PACK THE PLAINS

» With the addition of a brand new outfield deck behind left field, one of the greatest environments in college softball is getting even better.

» Since Mickey Dean took over the helm in 2018, Auburn is just one of five programs in the country to surpass 310,000+ accumulated attendance, joining Alabama, LSU, Arizona and Arkansas. Auburn ranks fifth among the group with an attendance average mark of 1,614 fans per game.

» With 31 home games under its belt, including a complete series sellout versus Alabama, Auburn ranks seventh in the country in accumulated attendance with 54,441 fans visiting Jane B. Moore Field. It's average attendance mark of 1,823 is also good for 10th in the country.

#### IT JUST MEANS MORE ... WINS

» Since the expansion of the SEC with the additions of Missouri and Texas A&M in 2014, Auburn has cemented itself as one of the winningest programs in the SEC.

» Winning 40 or more games in eight of the last 10 seasons, Auburn ranks sixth in the SEC with 438 wins in the last decade. Florida (535), Alabama (482), Tennessee (463), LSU (450) and Georgia (445) wrap up the top five. Auburn is one of six programs in the SEC to surpass 430+ wins since 2014.

#### **K-KOUNTER**

» One of the top coaches when it comes to developing pitchers, Auburn during the Mickey Dean era has been a strikeout powerhouse.

» Since 2018, Auburn is just one of 10 teams in the country to record 2,400 or more strikeouts. Auburn ranks ninth in the nation with 2,434 strikeouts in that span while ranking third in the SEC behind only Alabama and Mississippi State.

#### **TOTAL STRIKEOUTS SINCE 2018**

Washington UCLA Oklahoma Michigan Alabama Virginia Tech Louisiana Mississippi State Auburn Florida Tennessee Georgia	2,844 2,834 2,813 2,700 2,685 2,652 2,524 2,462 2,462 2,442 2,400 2,378 2,367
	, · · ·

# **RECORD WATCH**

#### SEASON RECORD TRACKER

#### **STOLEN BASE PERCENTAGE (MIN. 15 ATTEMPTS)** .905 Shannon Anderson (19-21) 4 2003 5. .882 Makayla Packer (15-17) 2024 .882 Ashlev Griffin (15-17) 2005 .882 Chris Steiner (15-17) 1999 8. .867 Caitlin Stangl (13-15) 2011 .867 Sara Dean (13-15) 2004 Emily Carosone (13-15) 867 2013 TRIPLES 6 **Tiffany Howard** 2015 1. 2. 2024 4 Makayla Packer Kendall Veach 2017 4 **Tiffany Howard** 4 2016 4 Sara Dean 2005 MOST STOLEN BASES Makayla Packer (21-25) 2022 3. 21 21 Shannon Anderson (21-23) 2002 5. 20 Abbey Smith (20-22) 2023 Kim Blair (19-23) 1998 6. 19 19 Shannon Anderson (19-21) 2003 19 Icess Tresvik (19-22) 2024 **OPPONENT BATTING AVERAGE (MIN. 100 IP)** 2006 .183 Holly Currie (219.0 IP) 8. 9. .183 Maddie Penta (182.1 IP) 2024 10. .184 Holly Currie (208.1 IP) 2005 STRIKEOUTS/7 INN. (MIN. 100 IP) 8. 9.14 Hollie Currie (219.0 IP) 2006 9. 8.83 Maddie Penta (182.1 IP) 2024 10. Hollie Currie (124.2 IP) 8.70 2007 SHUTOUTS Maddie Penta 2023 4 8 5. 7 **Beth DiPietro** 2005 7 Maddie Penta 2024 CTDIKEOUTC

10.	230	Maddie Penta	2024
9.	236	Anna Thompson	2008
8.	250	Holly Currie	2005
SIRIF	LEOUIS		

# **CAREER RECORD TRACKER**

#### HIGHEST STOLEN BASE PCT. (MIN. 30 ATT.)

1.	.880	Makayla Packer (66-75)	2021-Pr.				
2.	.880	2002-04					
3.	.875	Victoria Draper (56-64)	2014-18				
4.	.850	Abbey Smith (34-40)	2022-Pr.				
5.	.846	Marcella Passarelli (33-39)	1998-01				
TRIPLE	S						
1.	11	Tiffany Howard	2013-16				
2.	10	Makayla Packer	2021-Pr.				
НІТ ВҮ РІТСН							
3.	40	Justus Perry	2017-21				
4.	27	Morgan Estell	2011-15				
	27	Makayla Packer	2021-Pr.				

#### » The one common factor in Auburn's recent success in the circle is from an All-American performance by Maddie Penta. Penta has accounted for 37% of Auburn's strikeout totals since 2018.

» With 230 strikeouts to her credit through 31 appearances, Penta already has more total strikeouts than 162 Division I programs this season, including Power 5 teams like Arizona State (228), Oregon State (223), Wisconsin (211), Kansas (209), Minnesota (195), Oregon (191), Arizona (190), Texas Tech (182), Iowa State (182), Purdue (175), Nebraska (170), Iowa (162) and Houston (127).

#### COMING IN CLUTCH

» When the pressure is on, these Tigers come up clutch at the plate.

» The latest addition to list is junior Annabelle Widra. She toled her first late-inning heroics of her career as her RBI in the fifth inning put the Tigers in front in their comeback effort over No. 24 Kentucky.

» With her game-tying and game-winning solo home runs in Auburn's marathon win at Ole Miss, Icess Tresvik took over as the team leader with seven career game-tying or game-winning RBI in the fifth inning or later.

#### CAREER GAME-TYING & GAME-WINNING RBI IN 5TH INNING OR LATER

	GAME-TYING RBI	GAME-WINNING RBI	тот.
Anna Wohlers	-	3	6
Icess Tresvik	5	2	7
Makayla Pack	er 1	3	4
Nelia Peralta	-	3	3
Amelia Lech	1	2	3
Rose Roach	-	2	2
Mariah Penta	1	-	1
Axe Milanows	ki 1	-	1
Annabelle Wi	dra -	1	1

#### **MS. PACK-MAN & THE ANGEL IN THE OUTFIELD**

» Earning the nicknames of Ms. PACK-Man and the Angel in the Outfield for their home run robs, diving plays and outfield assists throughout their careers, Makayla Packer and Icess Tresvik have earned their spots on the list of Auburn softball's great outfielders, joining the likes of Tiffany Howard, Alyssa Rivera and Morgan Estell.

» The duo are quickly climbing the ranks in Auburn's record book for most outfield assist in a Tiger career.

#### CAREER OUTFIELD ASSISTS

CAREER OUTFIELD ASSISTS							
7.	10	Marcella Passarelli	1998-01				
8.	9	Taryn Gray	2006-09				
	9	Shannon Anderson	2002-04				
	9	Sarah Orozco	1999-01				
	9	Makayla Packer	2021-Pr.				
12.	8	Tyler King	2020-21				
	8	Icess Tresvik	2023-Pr.				

# **MILESTONE TRACKER**

MILESTONE	PLAYER	HAS	NEEDS
1,000 Strikeout	s Maddie Penta	907	93
500 Strikeouts	Shelby Lowe	464	36
150 Hits	Makayla Packer	137	13
150 Hits	Nelia Peralta	129	21
100 RBI	Nelia Peralta	89	11
100 Runs Score	d Nelia Peralta	75	25
70 Stolen Bases	Makayla Packer	66	4

# @AuburnSoftball | #WarEagle

# **RECORD WATCH**

							_
STOLE	N BAS	ES		GAM	ES STAR	TED	
1.	73	Shannon Anderson (73-83)	2002-04	1.	119	Maddie Penta	20
2.	66	Makayla Packer (66-75)	2021-Pr.	2.	105	Holly Currie	20
3.	56	Victoria Draper (56-64)	2014-18				
				9.	80	Makayla Martin	20
7.	35	Chris Steiner (35-42)	1997-99	10.	71	Shelby Lowe	20
8.	34	Lauren Walton (34-47)	2004-07				
	34	Abbey Smith (34-39)	2022-Pr.	1	PLETE C		
				1.	64	Kristen Keyes	20
EARNE	D RUI	N AVERAGE (MIN. 350 IP)		2.	54	Anna Thompson	20
1.	1.60	Makayla Martin (485.1 IP)	2016-19	3.	52	Maddie Penta	20
2.	1.61	Kaylee Carlson (520.2 IP)	2016-18				
3.	1.76	Maddie Penta (686.0 IP)	2021-Pr.		E FINISH		
4.	1.77	Kristen Keyes (637.0 IP)	2002-04	7	35	Holly Currie	20
					35	Lexi Davis	2
7.	2.01	Holly Currie (644.0 IP)	2004-07	9.	34	Kristen Keyes	20
8.	2.25	Shelby Lowe (413.1 IP)	2021-Pr.	10.	32	Beth DiPietro	20
9.	2.24	Angel Bunner (459.0 IP)	2008-12		32	Shelby Lowe	20
		BATTING AVERAGE (MIN.	350 ID)	SHUT	OUTS		
1.		Anna Thompson (713.0 IP)	2007-10	1.	23	Holly Currie	20
1. <b>2</b> .		Maddie Penta (686.0 IP)	2007-10 2021-Pr.		23	Kristen Keyes	20
<b>z</b> . 3.	.179	Kristen Keyes (637.0 IP)	2021-Pr. 2002-04	3.	20	Maddie Penta	20
	.101	Kilsten Keyes (057.0 fr )	2002 04				
7.	.219	Makayla Martin (485.1 IP)	2016-19	СОМ	BINED S	HUTOUTS	
8.	.219	Shelby Lowe (413.2 IP)	2021-Pr.	1.	19	Kaylee Carlson	20
9.	.226	Angel Bunner (459.0 IP)	2008-12		19	Maddie Penta	20
				3.	17	Makayla Martin	20
FEWES	T WA	LKS ALLOWED/7 INN. (MI	N. 350 IP)		17	Ashlee Swindle	20
1.	1.29	Shelby Lowe (413.2 IP)	2021-Pr.	5.	16	Shelby Lowe	20
2.	1.59	Angel Bunner (459.0 IP)	2008-12				
3.	1.64	Kaylee Carlson (520.2 IP)	2016-18	INNI	NGS PIT	CHED	
4.	1.98	Makayla Martin (485.1 IP)	2016-19	1.	713.0	Anna Thompson	20
6.	2.11	Lauren Schmalz (351.1 IP)	2008-12	2.	686.0	D Maddie Penta	20
7.	2.13	Jaime Rasmussen (371.2 IP)	1999-01				
8.	2.14	Maddie Penta (686.0 IP)	2021-Pr.	FEWE	EST HITS	5 ALLOWED (MIN. 350 IP	)
9.	2.35	Anna Thompson (713.0 IP)	2007-10	2.	340	Shelby Lowe (413.1 IP)	20
				3.	350	Beth DiPietro (418.0 IP)	20
STRIKE		5/7 INN. (MIN. 350 IP)		4.	375	Jenee Loree (480.2 IP)	20
1.	10.58	3 Anna Thompson (713.0 IP)	2007-10				
2.	9.26	Maddie Penta (686.0 IP)	2021-Pr.	1		IS ALLOWED (MIN. 350 I	•
3.	8.50		2004-07	2.	153	Shelby Lowe (413.1 IP)	20
4.	7.99	Kristen Keyes (637.0 IP)	2002-04	3.		Kaylee Carlson (520.2 IP)	20
5.	7.86	Shelby Lowe (413.1 IP)	2021-Pr.	4.	158	Lauren Schmalz (351.1 IP)	20
6.	6.99	Jenee Loree (480.2 IP)	2009-12	5.	164	Beth DiPietro (418.0 IP)	20
							4151 3
WINS 1.	74	Maddie Penta (74-36)	2021-Pr.	4.	133 EAR	NED RUNS ALLOWED (N Shelby Lowe (413.1 IP)	20 20
1. 2.	67	Kaylee Carlson (67-14)	2021-P1.	5.	147	Angel Bunner (459.0 IP)	20
۷.	0/	Raylee Calison (07-14)	2010-10	6.		Jaime Rasmussen (371.2 IP)	19
SAVES				7.	149	Jennifer Lofton (418.0 IP)	19
2.	11	Kristen Keyes	2002-04	/.	147		17
Ζ.	11	Holly Currie	2002-04 2004-07	FFW	FST WAI	LKS ALLOWED (MIN. 350	IP)
4.	8	Lauren Schmalz	2004-07	1.	76	Shelby Lowe (413.1 IP)	20
	8	Kaylee Carlson	2016-18	2.	104	Angel Bunner (459.0 IP)	20
	8	Beth DiPietro	2004-06	3.		Lauren Schmalz (351.1 IP)	20
7.	7	Mary Petrie	1998-01	0.	100		
7.	7	Shelby Lowe	2021-Pr.	STRIK	EOUTS		
	,	Sileiby Lowe	2021-51.	1.	1078		20
APPEA	RANC	ES		2.	907	Maddie Penta	20
1.	151	Anna Thompson	2007-10	3.	782	Holly Currie	20
2.	143	Holly Currie	2007-10	4.	727	Kristen Keyes	20
2. 3.	137	Maddie Penta	2004 0/ 2021-Pr.	5.	480	Jenee Loree	20
				6.	464	Shelby Lowe	20
7.	117	Marcy Harper	2013-16				
	117	Jenee Loree	2009-12				
9.	113	Shelby Lowe	2021-Pr.	1			

CH				
	STRIK	EOUTS L	OOKING	
2021-Pr.	2.	184	Kristen Keyes	2002-04
2004-07	3.	165	Maddie Penta	2021-Pr.
	4.	153	Holly Currie	2004-07
2016-19	5.	131	Denisse Montalvo	1997-99
2021-Pr.	6.	110	Jenee Loree	2009-12
	7. 8.	106 98	Angel Bunner Marcy Harper	2008-12 2013-16
2002-04	9.	94	Lauren Schmalz	2008-12
2007-10		94	Shelby Lowe	2021-Pr.
2021-Pr.			·	
		BATTER		
	1.	2895	Anna Thompson	2007-10
2004-07	2.	2752	Holly Currie	2004-07
2013-16 2002-04		2752	Maddie Penta	2021-Pr.
2002-04	мозт	AT BATS	AGAINST	
2004 00 2021-Pr.	1.	2895	Anna Thompson	2007-10
	2.	2461	Maddie Penta	2021-Pr.
2004-07				
2002-04	1		DING PCT. (MIN. 400 C	•
2021-Pr.	1. 2.		<b>Ibrie Lisenby (527-44-3)</b> zabeth Eisterhold (1414-152-9)	2022-Pr. 2009-12
	3.		de Rhodes (1305-44-12)	2007-12
2016-18	4.		ourtney Shea (510-58-6)	2015-18
2021-Pr.				
2016-19				
2017-20				
2021-Pr.				
2007-10				
2021-Pr.				
IP)				
2021-Pr.				
) 2004-06 2009-12				
2009-12				
O IP)				
2021-Pr.				
P) 2016-18				
P) 2008-12				
) 2004-06				
) (MIN. 350 IP)				
2021-Pr.				
2008-12				
, P) 1999-01				
P) 1999-01				
350 IP) 2021-Pr.				
2008-12				
2008-12				
2007-10				
2021-Pr.				
2004-07 2002-04				
2002-04 2009-12				
2021-Pr.				

# NCAA REGIONAL | MAY 17-19

#### AUBURN'S SEC RANKINGS

T

AUBURN'S SEC RANKINGS	
Home Runs per Game0.87On-Base Percentage.358Scoring4.11Shutouts11Slugging Percentage.396Stolen Bases per Game1.43Strikeout-to-Walk Ratio3.83Total Stolen Bases67Triples per Game0.13W/L Percentage.585Walks170	
INDIVIDUAL SEC RANKINGS	13.
11. Home Runs 15. Walks per Game	0.26 12 0.55 0.631
SHELBY LOWE3.Walks Allowed per Seven Innings4.Strikeout-to-Walk Ratio7.Hit Batters16.Strikeouts per Seven Innings	1.62 No. 4.06 Virg 4 6.6 Gai
<i>KK MCCRARY</i> 6. Walks per Game 21. Home Runs	0.74 9 <b>Stil</b>
MAKAYLA PACKER1. Sacrifice Bunts per Game3. Triples per Game9. Stolen Bases9. Hit by Pitch per Game11. Hit by Pitch	.21 No. .21 Ker 0.09 0.21 No. 10 Wa
<ol> <li>Shutouts</li> <li>Complete Games</li> </ol>	230 Sta 8.8 No. 27 Mis 182.1 7 Bat 14 No. 3.97 Cal 1.77 4.61 Dui 14 No. 31 Sou
ICESS TRESVIK 3. Stolen Bases 4. Stolen Bases per Game C ANNA WOHLERS 22. Hit by Pitch	19 Ath 0.40 No. 7 Fay No.
	Ariz Ariz No. Bay

# **AUBURN IN THE SEC...**

#### **2024 SEC STANDINGS**

ANK	SCHOOL	SEC RECORD	PCT.	OVERALL RECORD	PCT.
	Tennessee #	19-5	.792	40-10	.800
	Florida \$	17-7	.708	46-12	.793
	Texas A&M	15-9	.625	40-13	.755
	Arkansas	14-10	.583	36-16	.692
	Missouri	13-11	.542	43-15	.741
	LSU	12-12	.500	40-15	.727
	Georgia	12-12	.500	39-16	.709
	Mississippi State	12-12	.500	33-18	.647
	Alabama	10-14	.417	33-17	.660
).	AUBURN	9-15	.375	27-19-1	.585
	South Carolina	8-16	.333	34-22	.607
•	Kentucky	8-16	.333	30-22	.577
	Ole Miss	7-17	.292	31-25	.554

# - SEC Regular Season Champs | \$ - SEC Tournament Champs

#### 2024 NCAA SOFTBALL REGIONALS - SEC LAYOUT

#### Knoxville Regional No. 3 seed Tennessee vs. Dayton /irginia vs. Miami (Ohio)

**Gainesville Regional** No. 4 seed Florida vs. Florida Gulf Coast South Alabama vs. Florida Atlantic

Stillwater Regional No. 5 seed Oklahoma State vs. Northern Colorado Kentucky vs. Michigan

#### Columbia Regional

No. 7 seed Missouri vs. Omaha Washington vs. Indiana

#### Stanford Regional

No. 8 seed Stanford vs. Saint Mary's (Calif.) Mississippi State vs. Cal State Fullerton

Baton Rouge Regional No. 9 seed LSU vs. Jackson State California vs. Southern Illinois

#### Durham Regional

No. 10 seed Duke vs. Morgan State South Carolina vs. Utah

#### Athens Regional

No. 11 seed Georgia vs. UNC Wilmington Charlotte vs. Liberty

#### Fayetteville Regional

No. 12 seed Arkansas vs. Southeast Missouri State Arizona vs. Villanova

#### \_afayette Regional

No. 13 seed Louisiana vs. Princeton Baylor vs. Ole Miss

#### **Tuscaloosa Regional**

No. 14 seed Alabama vs. USC Upstate Clemson vs. Southeastern Louisiana

#### **Tallahassee Regional**

No. 15 seed Florida State vs. Chattanooga Auburn vs. UCF

#### **Bryan-College Station Regional**

No. 16 seed Texas A&M vs. Albany Texas State vs. Penn State

# @AuburnSoftball | #WarEagle

RECORD 47-7 49-6 40-10 44-10 46-12 37-10 46-6 43-13 43-15 40-15 36-16 40-13 39-16 43-14 31-13 42-17 38-12-1 33-17 34-16-1 33-18

34-17 28-19 48-7

	A	UBUR
AUBURN'S NCAA RANKIN	GS	NEC
AUBURN'S NCAA RANKIN Batting Average Double Plays per Game Doubles per Game Earned Run Average Fielding Percentage Hit Batters Home Runs per Game On-Base Percentage Scoring Shutouts Slugging Percentage Stolen Bases per Game Strikeout-to-Walk Ratio Total Stolen Bases Triples per Game W/L Percentage Walks	.249 (230) .40 (50) 36 (279) 0.77 (277) 2.47 (32) .976 (16) 18 (39) 0.87 (62) .358 (123) 4.11 (160) 11 (40) .396 (146) 1.43 (51) 3.83 (5) 67 (61) 0.13 (194) .585 (95)	NFC           RK.         TE.           1.         Tex.           2.         Okil           3.         Ten           4.         Duk           5.         Okil           6.         UC           7.         Floi           8.         Stai           9.         Tex.           10.         Mis           11.         LSU           13.         Wa           14.         Gee           15.         Vir.
INDIVIDUAL NCAA RANKIN	170 (64) IGS	16. Ark 17. Ariz 18. Mis
		19. Ala
SHELBY LOWE 43. Strikeout-to-Walk Ratio	4.06	20. Lou 21. Cal 22. Bos
KK MCCRARY 26. Walks per Game	0.74	23. Cle 24. Mia 25. Texa
MAKAYLA PACKER 27. Sacrifice Bunts per Game	.21	RV: North
<ul> <li>MADDIE PENTA</li> <li>8. Strikeouts</li> <li>15. Shutouts</li> <li>16. Strikeouts per Seven Innings</li> <li>30. Hits Allowed per Seven Innings</li> <li>38. Innings Pitched</li> <li>41. Starts</li> <li>47. Strikeout-to-Walk Ratio</li> <li>47. Earned Run Average</li> </ul>	230 7 8.8 4.61 182.1 27 3.97 1.77	Kentucky Canyon, B
ACTIVE D1 CAREER LEADE	RS	
SHELBY LOWE 16. Strikeouts per Seven Innings	7.86	
MAKAYLA PACKER 47. Triples	10	
<ul> <li>MADDIE PENTA</li> <li>Games Started</li> <li>Strikeouts</li> <li>Strikeouts per Seven Innings</li> <li>Wins</li> <li>Innings Pitched</li> <li>Shutouts</li> <li>Earned Run Average</li> <li>Appearances</li> <li>Complete Games</li> </ul>	119 907 9.26 74 686.0 20 1.76 137 52	

# RN ACROSS THE COUNTRY...

NFCA COACH	IES POLL		USA SOFTBAL	L POLL
. TEAM	RECORD	RK.	TEAM	RECO
Texas (24)	47-7	1.	Texas (23)	4
Oklahoma (9)	49-6	2.	Oklahoma (2)	49
Tennessee	40-10	3.	Tennessee	40
Duke	46-6	4.	Oklahoma State	44
Oklahoma State	44-10	5.	Florida	46
UCLA	37-10	6.	UCLA	37
Florida	46-12	7.	Duke	40
Stanford	43-13	8.	Stanford	43
Texas A&M	40-13	9.	Missouri	43
Missouri	43-15	10.	LSU	40
LSU	40-15	11.	Arkansas	36
Florida State	43-14	12.	Texas A&M	40
Washington	31-13	13.	Georgia	39
Georgia	39-16	14.	Florida State	43
Virginia Tech	38-12-1	15.	Washington	31
Arkansas	36-16	16.	Louisiana	42
Arizona	34-16-1	17.	Virginia Tech	38-1
Mississippi State	33-18	18.	Alabama	33
Alabama	33-17	19.	Arizona	34-1
Louisiana	42-17	20.	Mississippi State	33
Cal	36-17	21.	Clemson	34
Boston Universit	ty 52-4-1	22.	Oregon	28
Clemson	34-17	23.	Miami-Ohio	4
Miami	48-7	24.	Texas State	45
Texas State	45-13	25.	Northwestern	33

hwestern, Oregon, **y,** South Carolina, Grand Baylor, **Utah** 

# 45-13 33-11 RV: California, Boston, Kentucky, South Carolina, AUBURN, Michigan, Baylor, Charlotte, UCF

WK14

NR

# **D1 SOFTBALL POLL**

RK.		RECORD
1.	Texas	45-6
2.	Tennessee	40-9
3.	Oklahoma State	44-9
4.	Oklahoma	46-6
5.	UCLA	34-10
6.	Stanford	42-12
7.	Duke	44-6
8.	Florida	43-12
9.	Arkansas	36-15
10.	Missouri	40-14
11.	Texas A&M	39-12
12.	LSU	38-14
13.	Georgia	38-15
14.	Washington	31-12
15.	Mississippi State	33-17
16.	Arizona	33-15-1
17.	Louisiana	40-16
18.	Florida State	41-13
19.	Virginia Tech	39-11-1
20.	Alabama	33-16
21.	Boston University	49-4-1
22.	Oregon	28-18
23.	Northwestern	33-10
24.	Cal	36-16
25.	Texas State	42-13

UPDATED MAY 6

24

#### SOFTBALL AMERICA POLL

RK.		RECORD
1.	Texas	45-6
2.	Tennessee	40-9
3.	Oklahoma State	44-9
4.	Oklahoma	46-6
5.	Duke	44-6
6.	UCLA	34-10
7.	Stanford	42-12
8.	Missouri	40-14
9.	Florida	43-12
10.	Texas A&M	39-12
11.	Arkansas	36-15
12.	Louisiana	40-16
13.	LSU	38-14
14.	Georgia	38-15
15.	Washington	31-12
16.	Florida State	41-13
17.	Texas State	42-13
18.	Virginia Tech	39-11-1
19.	Mississippi State	33-17
20.	Northwestern	33-10
21.	Miami (OH)	45-7
22.	Arizona	33-15-1
23.	Boston University	49-4-1
24.	Alabama	33-16
25.	Charlotte	36-16

WK NFCA USA D1 SA RPI PRE 19 20 19 20 --WK1 25 24 25 NR --WK2 RV 24 NR 24 --WK3 RV 25 NR NR \_\_\_ WK4 25 24 25 NR 17 RV RV WK5 25 NR 19 WK6 25 RV NR NR 24 RV WK7 RV NR NR 24

**AU IN THE POLLS** 

	11.0	11.0			27
WK8	RV	RV	NR	NR	21
WK9	RV	RV	NR	NR	22
WK10	RV	RV	NR	RV	15
WK11	RV	RV	NR	NR	19
WK12	NR	RV	NR	NR	22
WK13	RV	RV	NR	NR	24

RV

----

---

UPDATED MAY 5

# NCAA REGIONAL | MAY 17-19

# UNDER COACH DEAN...

UNDERCO	JACH DEA	N
	2024	AT AUBURN
Overall	27-19-1	233-128-1
Home	19-11-1	155-43-1
Away	5-8	43-59
Neutral	3-0	35-26
vs. SEC	7-14	61-82
Series Game One	3-5	21-29
Series Game Two	0-8	16-32
Series Game Three	6-2	26-22
vs. Non-Conference	18-4-1	170-45-1
Day Games	19-16-1	171-96-1
Night Games	8-3	62-32
Extra Innings	3-3	11-16
vs. Left-Handed Starters	3-4	22-21
vs. Right-Handed Starters		211-107-1
Starter receives decision	19-15	180-103
Reliever receives decision		53-25
Starter goes 5+ innings	18-11	145-61
		86-67-1
Starter goes less than 5 inn	22-6-1	180-33-1
Scoring First		
Opponent Scores First	5-13	53-95
Leading after 5 innings	17-0-1	154-12-1
Trailing after 5 innings	4-15	14-90
Tied after 5 innings	1-3	13-19
Leading after 6 innings	16-0	146-6
Trailing after 6 innings	0-15	4-95
Tied after 6 inning	4-3	15-16
vs. Ranked Opponents	9-14	45-89
vs. Top-10 Opponents	3-3	11-35
Shutouts	11-3	92-32
One-Run Games	9-4	38-52
Two-Run Games	2-4	30-16
Scoring 0-2 Runs	5-15	25-94
Scoring 3-5 Runs	10-2-1	78-26-1
Scoring 6-9 Runs	10-2	90-8
Scoring 10+ Runs	2-0	40-0
Opponent Scores 0-2 Run	s 19-3	183-28
Opponent Scores 3-5 Run		42-49-1
Opponent Scores 6-9 Run	s 1-5	8-39
Opponent Scores 10+ Runs		0-12
Out-Hit Opponent	19-4	189-17
Out-Hit by Opponent	7-14	30-101
Hits are Tied	1-1-1	14-10-1
Without Hitting a Homer	12-11	70-76
Hitting a Homer	15-8-1	163-52-1
Opponent Doesn't Hit a Hom	er 19-2	167-46
Opponent Hits a Homer	8-17-1	66-82-1
Errorless	19-7	132-38
Committing One Error	7-7	66-49
Committing 2+ errors	1-5-1	35-41-1
Opponent is errorless	9-10	64-60
	IERSEY	54 00
White	5-4	54-29
Navy	5-8-1	63-41-1
Orange	11-2	51-22
	3-3	
Gray Pinstring		30-19 32-15
Pinstripe	3-1	32-15
Pink	0-0	3-0
Teal	0-1	0-1
		F 1
Monday	1-0	5-1
Tuesday	2-0	5-1
Wednesday	2-1	24-5
Thursday	4-0	16-4
Friday	6-5	66-32
Saturday	5-10-1	61-57-1
Sunday	7-3	56-28
_ ·	IONTH	
February	8-2-1	92-18-1
March	8-9	77-38-0
April	9-6	48-43
May	2-2	17-29
June	0-0	0-0

# **AUBURN BY THE NUMBERS**

9-16

# **VERSUS CONFERENCE** SEC

Alabama	2-1
Arkansas Georgia	1-2
Kentucky	1-2
LSU	2-1
Missouri	1-2
Ole Miss	1-2
Tennessee Texas A&M	1-2
Texas A&M	0-3
ACC	1-2-1
Florida State	0-0
Georgia Tech Virginia Tech	1-1
Virginia Tech	0-1-1
AMERICAN	3-0
North Texas	1-0
Wichita State	1-0
UAB	1-0
BIG SOUTH	2-0
USC Upstate	2-0
BIGTEN	1-0
Northwestern	1-0
BIGTWELVE	0-0
UCF	0-0
BIG WEST	1-0
UC Davis	1-0
CONFERENCE USA	2-0
Louisiana Tech	
MISSOURI VALLEY	2-1
Belmont Northern Iowa	1-0
Northern Iowa	1-1
OHIO VALLEY	2-0
Southeast Missouri State	2-0
SOUTHERN	1-0
Chattanooga	
Samford	1-0
SUN BELT Georgia State	<b>2-0</b>
Georgia State Troy	1-0
PAC 12	1-0
Utah	1-0

# **COME FROM BEHIND WINS [7]**

DATE	OPPONENT	DEFICIT(S)	FINAL
March 2	USC Upstate	1-4	W, 10-4
March 3	USC Upstate	2-4	W, 8-4
April 5	Georgia Tech	0-3	W, 4-3
April 12	LSU	1-2	W, 3-2
April 14	LSU	0-1	W, 3-1
April 22	Kentucky	0-1	W, 4-1
April 26	Ole Miss	0-1	W, 2-1

#### WALK-OFF WINS [7]

DATE	OPPONENT	SCORE (I	NN.) GW PLAY
Feb. 15	Utah	1-0 (7)	Packer BB, RBI
Feb. 23	SEMO	8-0 (5)	Widra HR, RBI
Feb. 24	SEMO	13-5 (5)	E7F, Tresvik scored
Feb. 29	Georgia State	8-0 (6)	Clemmons 1B, RBI
March 3	North Texas	8-0 (6)	Mar. Penta HR, 3 RBI
March 3	USC Upstate	8-4 (7)	Packer HR, 4 RBI
April 5	Louisiana Tech	9-1 (5)	Widra 1B, RBI

RECORD 3-17 3-13 \_\_\_\_\_\_4-21 \_\_11-19 2-7 7-26 6-12 8-18 \_3-11 3-19 13-17 16-17 13-19 \_6-18 15-15 12-15 \_4-6 \_9-13 7-12 5-10 5-13-1 \_3-1 7-3 4-10 2-7

171-339-1

#### **AUBURN VS. RANKED OPPONENTS**

	2024 R	ESULTS			BREAKI	OOWN
DATE	OPPONENT	RANKING*	RESULT	YEAR	RECORD	RANKING
Feb. 15	Utah	13	W, 1-0	1997	2-6	1
March 8	Missouri	12	L. 2-5	1998	1-11	2
March 9	Missouri	12	L, 0-5	1999	0-8-1	3
March 10	Missouri	12	W, 4-0	2000	4-14	4
March 16	Arkansas	20	L, 1-6	2001	2-12	5
March 16	Arkansas	20	L, 1-5	2002	5-13 1-15	6
March 17	Arkansas	20	W, 2-1	2003	1-15	7
March 22	Texas A&M	12	L, 1-5	2004	8-8	8
March 23	Texas A&M	12	L, 2-3	2006	5-12	9
March 24	Texas A&M	12	L, 6-14 (5)	2007	0-12	10
March 29	Tennessee	4	L, 1-5	2008	5-14	11
March 30	Tennessee	4	L, 4-8	2009	3-15	12
March 31	Tennessee	4	W, 4-1	2010	2-17	13
April 12	LSU	6	W, 3-2	2011	7-14	14
April 13	LSU	6	L, 0-2	2012	4-14 2-10	15
April 14	LSU	6	W, 3-1	2013	2-10 10-14	16
April 20	Kentucky	24	L, 2-5	2014	22-9	17
April 21	Kentucky	24	L, 1-2	2016	19-11	18
April 22	Kentucky	24	L, 4-1	2017	13-10	19
May 2	Alabama	17	W, 4-3	2018	9-11	20
May 3	Alabama	17	L, O-2 (11)	2019	7-17	21
May 4	Alabama	17	3-0	2020	2-7	22
May 8	Georgia	14	5-6 (14)	2021	6-16	23
				2022	5-13	24
				2023	7-10 9-14	25
*RANK	INGS FROM N	NFCA COACH	ES POLL	TOTAL	171-339-1	TOTAL

# @AuburnSoftball | #WarEagle

# AUBURN HITTING BY THE NUMBERS

# HITTING

HITTING	
Clemmons Records Hit	5-3-1
Clemmons Records Multi-Hit Game	0-0
Clemmons Hits Home Run	0-0
Elkins Records Hit	7-3
Elkins Records Multi-Hit Game	1-0
Elkins Hits Home Run	2-0
Lech Records Hit	12-7-1
Lech Records Multi-Hit Game	3-1
Lech Hits Home Run	7-3-1
Lisenby Records Hit	2-3
Lisenby Records Multi-Hit Game	
Lisenby Hits Home Run	0-0
Martin Records Hit	1-0
Martin Records Multi-Hit Game	0-0
Martin Hits Home Run	0-0
McCrary Records Hit	17-8-1
McCrary Records Multi-Hit Game	
McCrary Hits Home Run	
McNemar Records Hit	0-1
McNemar Records Multi-Hit Game	
McNemar Hits Home Run	0-0
Milanowski Records Hit	4-2
Milanowski Records Multi-Hit Game	
Milanowski Hits Home Run	0-0
Packer Records Hit	18-5-1
Packer Records Multi-Hit Game	
Packer Records Home Run	2-0
Penta, Mariah Records Hit	8-3
Penta, Mariah Records Hit	8-3
Penta, Mariah Records Hit Penta, Mariah Multi-Hit Game	8-3 1-0
Penta, Mariah Records Hit Penta, Mariah Multi-Hit Game Penta, Mariah Hits Home Run	8-3 1-0 2-1
Penta, Mariah Records Hit Penta, Mariah Multi-Hit Game Penta, Mariah Hits Home Run Peralta Records Hit	8-3 1-0 2-1 16-8
Penta, Mariah Records Hit Penta, Mariah Multi-Hit Game Penta, Mariah Hits Home Run Peralta Records Hit Peralta Records Multi-Hit Game	8-3 1-0 2-1 16-8
Penta, Mariah Records Hit Penta, Mariah Multi-Hit Game Penta, Mariah Hits Home Run Peralta Records Hit	8-3 1-0 2-1 16-8 5-1
Penta, Mariah Records Hit Penta, Mariah Multi-Hit Game Penta, Mariah Hits Home Run Peralta Records Hit Peralta Records Multi-Hit Game Roach Records Hit Roach Records Multi-Hit Game	8-3 1-0 2-1 16-8 5-1 2-0 5-5-1 1-2
Penta, Mariah Records Hit Penta, Mariah Multi-Hit Game Penta, Mariah Hits Home Run Peralta Records Hit Peralta Records Multi-Hit Game Roach Records Hit Roach Records Multi-Hit Game	8-3 1-0 2-1 16-8 5-1 2-0 5-5-1 1-2
Penta, Mariah Records Hit Penta, Mariah Multi-Hit Game Penta, Mariah Hits Home Run Peralta Records Hit Peralta Records Multi-Hit Game Roach Records Hit Roach Records Multi-Hit Game Roach Hits Home Run	8-3 1-0 2-1 16-8 5-1 2-0 5-5-1 1-2 0-0
Penta, Mariah Records Hit Penta, Mariah Multi-Hit Game Penta, Mariah Hits Home Run Peralta Records Hit Peralta Records Multi-Hit Game Roach Records Hit Roach Records Multi-Hit Game Roach Hits Home Run Roberts Records Hit	8-3 1-0 2-1 16-8 5-1 2-0 5-5-1 1-2 0-0 2-1
Penta, Mariah Records Hit Penta, Mariah Multi-Hit Game Penta, Mariah Hits Home Run Peralta Records Hit Peralta Records Multi-Hit Game Roach Records Hit Roach Records Multi-Hit Game Roberts Records Hit Roberts Records Multi-Hit Game	8-3 1-0 2-1 16-8 5-1 2-0 5-5-1 1-2 0-0 2-1
Penta, Mariah Records Hit Penta, Mariah Multi-Hit Game Penta, Mariah Hits Home Run Peralta Records Hit Peralta Records Multi-Hit Game Roach Records Hit Roach Records Multi-Hit Game Roach Hits Home Run Roberts Records Hit	8-3 1-0 2-1 16-8 5-1 2-0 5-5-1 1-2 0-0 2-1 0-0 0-0 0-0
Penta, Mariah Records Hit Penta, Mariah Multi-Hit Game Penta, Mariah Hits Home Run Peralta Records Hit Peralta Records Multi-Hit Game Roach Records Hit Roach Records Multi-Hit Game Roberts Records Hit Roberts Records Multi-Hit Game Roberts Records Multi-Hit Game Roberts Records Multi-Hit Game Roberts Hits Home Run Smith Records Hit	8-3 1-0 2-1 16-8 5-1 2-0 5-5-1 1-2 0-0 2-1 0-0 0-0 3-2
Penta, Mariah Records Hit Penta, Mariah Multi-Hit Game Penta, Mariah Hits Home Run Peralta Records Hit Peralta Records Multi-Hit Game Roach Records Hit Roach Records Multi-Hit Game Roberts Records Hit Roberts Records Multi-Hit Game Roberts Hits Home Run Smith Records Hit Smith Records Multi-Hit Game	8-3 1-0 2-1 16-8 5-1 2-0 5-5-1 1-2 0-0 2-1 0-0 0-0 3-2
Penta, Mariah Records Hit Penta, Mariah Multi-Hit Game Penta, Mariah Hits Home Run Peralta Records Hit Peralta Records Multi-Hit Game Roach Records Hit Roach Records Multi-Hit Game Roberts Records Hit Roberts Records Multi-Hit Game Roberts Records Multi-Hit Game Roberts Records Multi-Hit Game Roberts Hits Home Run Smith Records Hit	8-3 1-0 2-1 16-8 5-1 2-0 5-5-1 1-2 0-0 2-1 0-0 0-0 0-0 3-2 1-0
Penta, Mariah Records Hit         Penta, Mariah Multi-Hit Game         Penta, Mariah Hits Home Run         Peralta Records Hit         Peralta Records Multi-Hit Game         Peralta Records Multi-Hit Game         Peralta Records Multi-Hit Game         Roach Records Hit         Roach Records Multi-Hit Game         Roberts Records Multi-Hit Game         Roberts Records Hit         Roberts Records Multi-Hit Game         Smith Records Hit         Smith Records Hit         Smith Records Multi-Hit Game         Smith Records Hit         Smith Records Hit         Smith Records Multi-Hit Game         Smith Records Hit         Smith Records Hit         Smith Records Multi-Hit Game         Smith Records Hit	8-3 1-0 2-1 16-8 5-1 2-0 5-5-1 1-2 0-0 2-1 0-0 0-0 0-0 3-2 1-0 0-0
Penta, Mariah Records Hit Penta, Mariah Multi-Hit Game Peralta Records Hit Peralta Records Multi-Hit Game Peralta Hits Home Run Roach Records Hit Roach Records Multi-Hit Game Roberts Records Hit Roberts Records Multi-Hit Game Roberts Hits Home Run Smith Records Hit Smith Records Hit Smith Records Hit Smith Records Hit Smith Records Hit Smith Hits Home Run Stroud Records Hit Stroud Records Multi-Hit Game	8-3 1-0 2-1 16-8 5-1 2-0 5-5-1 1-2 0-0 2-1 0-0 0-0 3-2 1-0 0-0 0-0 0-0 0-0 0-0 0-0 0-0
Penta, Mariah Records Hit Penta, Mariah Multi-Hit Game Peralta Records Hit Peralta Records Multi-Hit Game Peralta Hits Home Run Roach Records Hit Roach Records Multi-Hit Game Roberts Records Hit Roberts Records Multi-Hit Game Roberts Hits Home Run Smith Records Hit Smith Records Hit Smith Records Hit Smith Records Hit Smith Records Hit Smith Hits Home Run Stroud Records Hit Stroud Records Multi-Hit Game	8-3 1-0 2-1 16-8 5-1 2-0 5-5-1 1-2 0-0 2-1 0-0 0-0 0-0 3-2 1-0 0-0 0-0 0-0 0-0 0-0 0-0 0-0
Penta, Mariah Records Hit Penta, Mariah Multi-Hit Game Peralta Records Hit Peralta Records Multi-Hit Game Peralta Hits Home Run Roach Records Hit Roach Records Multi-Hit Game Roberts Records Hit Roberts Records Multi-Hit Game Smith Records Hit Smith Records Hit Smith Records Hit Smith Records Hit Smith Records Hit Smith Records Hit Stroud Records Hit Stroud Records Hit Stroud Records Multi-Hit Game Stroud Records Hit Stroud Hits Home Run Tresvik Records Hit	8-3           1-0           2-1           16-8           5-1           2-0           5-5-1           1-2           0-0           2-1           0-0           3-2           1-0           0-0
Penta, Mariah Records Hit Penta, Mariah Multi-Hit Game Peralta Records Hit Peralta Records Multi-Hit Game Peralta Hits Home Run Roach Records Hit Roach Records Multi-Hit Game Roberts Records Multi-Hit Game Roberts Records Multi-Hit Game Smith Records Hit Smith Records Hit Smith Records Multi-Hit Game Smith Records Hit Stroud Records Hit Stroud Records Multi-Hit Game Stroud Records Multi-Hit Game Stroud Records Multi-Hit Game Stroud Hits Home Run Tresvik Records Multi-Hit Game Tresvik Records Multi-Hit Game	8-3 1-0 2-1 16-8 5-1 2-0 5-5-1 1-2 0-0 0-0 0-0 0-0 0-0 0-0 0-0 0
Penta, Mariah Records Hit Penta, Mariah Multi-Hit Game Perata, Mariah Hits Home Run Peralta Records Hit Peralta Records Multi-Hit Game Roach Records Hit Roach Records Multi-Hit Game Roberts Records Multi-Hit Game Roberts Records Multi-Hit Game Roberts Hits Home Run Smith Records Hit Smith Records Hit Smith Records Multi-Hit Game Smith Records Hit Stroud Records Hit Stroud Records Hit Stroud Records Hit Tresvik Records Hit Tresvik Records Multi-Hit Game Tresvik Records Multi-Hit Game Tresvik Records Hit Tresvik Hits Home Run	8-3           1-0           2-1           16-8           5-1           2-0           5-5-1           1-2           0-0           2-1           0-0           0-0           0-0           0-0           0-0           0-0           0-0           0-0           0-0           0-0           0-0           0-0           0-0           0-0           0-0           0-0           0-0           0-0           0-0           0-10           0-10           0-10           0-10           0-10           0-10           0-10
Penta, Mariah Records Hit Penta, Mariah Multi-Hit Game Perata, Mariah Hits Home Run Peralta Records Hit Peralta Records Multi-Hit Game Peralta Hits Home Run Roach Records Multi-Hit Game Roach Records Multi-Hit Game Roberts Records Hit Roberts Records Multi-Hit Game Smith Records Hit Smith Records Multi-Hit Game Smith Records Hit Stroud Records Hit Stroud Records Hit Stroud Records Hit Tresvik Records Multi-Hit Game Tresvik Records Multi-Hit Game Multi-Hit Game Stroud Records Hit Tresvik Records Hit Tresvik Records Multi-Hit Game Tresvik Hits Home Run Widra Records Hit	8-3           1-0           2-1           16-8           5-1           2-0           5-5-1           1-2           0-0           2-1           0-0           3-2           1-0           0-17-13           5-4           1-2           6-6
Penta, Mariah Records Hit Penta, Mariah Multi-Hit Game Peralta Records Hit Peralta Records Multi-Hit Game Peralta Hits Home Run Roach Records Multi-Hit Game Roach Records Multi-Hit Game Roberts Records Hit Roberts Records Multi-Hit Game Smith Records Multi-Hit Game Smith Records Multi-Hit Game Smith Records Hit Smith Hits Home Run Stroud Records Hit Stroud Records Hit Tresvik Records Hit Tresvik Records Hit Tresvik Hits Home Run Widra Records Hit Widra Records Multi-Hit Game Widra Records Multi-Hit Game Widra Records Multi-Hit Game	8-3           1-0           2-1           16-8           5-1           2-0           5-5-1           1-2           0-0           2-1           0-0           3-2           1-0           0-17-13           5-4           1-2           6-6           4-2
Penta, Mariah Records Hit Penta, Mariah Multi-Hit Game Peralta Records Hit Peralta Records Multi-Hit Game Peralta Hits Home Run Roach Records Hit Roach Records Multi-Hit Game Roberts Records Multi-Hit Game Roberts Records Multi-Hit Game Smith Records Multi-Hit Game Smith Records Multi-Hit Game Smith Records Hit Smith Hits Home Run Stroud Records Hit Stroud Records Hit Stroud Records Hit Tresvik Records Multi-Hit Game Tresvik Records Hit Tresvik Records Hit Widra Records Hit Widra Records Multi-Hit Game Widra Hits Home Run	8-3           1-0           2-1           16-8           5-1           2-0           5-5-1           1-2           0-0           2-1           0-0           3-2           1-0           0-0  <
Penta, Mariah Records Hit         Penta, Mariah Multi-Hit Game         Penta, Mariah Hits Home Run         Peralta Records Hit         Peralta Records Multi-Hit Game         Peralta Hits Home Run         Roach Records Hit         Roach Records Multi-Hit Game         Roach Records Multi-Hit Game         Roberts Records Multi-Hit Game         Roberts Records Multi-Hit Game         Smith Records Multi-Hit Game         Smith Records Multi-Hit Game         Smith Records Multi-Hit Game	8-3           1-0           2-1           16-8           5-1           2-0           5-5-1           1-2           0-0           2-1           0-0           0-17-13           5-4           1-2           6-6           4-2
Penta, Mariah Records Hit         Penta, Mariah Multi-Hit Game         Penta, Mariah Hits Home Run         Peralta Records Hit         Peralta Records Multi-Hit Game         Peralta Records Multi-Hit Game         Peralta Records Multi-Hit Game         Peralta Hits Home Run         Roach Records Hit         Roach Records Multi-Hit Game         Roberts Records Multi-Hit Game         Roberts Records Multi-Hit Game         Smith Records Multi-Hit Game         Smith Records Multi-Hit Game         Stroud Records Hit         Stroud Hits Home Run         Tresvik Records Multi-Hit Game         Tresvik Records Multi-Hit Game         Widra Records Hit         Widra Records Multi-Hit Game         Widra Records Multi-Hit Game	8-3           1-0           2-1           16-8           5-1           2-0           5-5-1           1-2           0-0           2-1           0-0           3-2           1-0           0-0

### LEADING OFF

McCrary	12-9
Packer	0-1
Peralta	3-2-1
Roach	5-2
Wohlers	7-5

HOME RUNS					
CAREER DINGERS	SOLO	2R	3R	GS	TOTAL
Lech, Amelia	12	9	3	3	28
Wohlers, Anna	18	4	3		25
Tresvik, Icess	14	8		1	23
Peralta, Nelia	13	7		1	21
Packer, Makayla	8	4		2	14
McCrary, KK	7	2	1		10
Widra, Annabelle	4	2			6
Lisenby, Aubrie	1	2	1		4
Penta, Mariah		1	1	1	3
Elkins, Skylar	1	1			2
McNemar, Riley		1			1
Milanowski, Axe			1		1

#### 2024 BREAKDOWN

Total41
At Jane B. Moore Field 30
On the Road9
At Neutral Sites2
vs. RHP 40
vs. LHP1
w/0 Outs13
w/1 Out12
w/2 Outs16
Solo22
Two Run 12
Three Run3
Grand Slam4
Back-to-Back Jacks1
Pinch-Hit Homer1
Walk-Off2
Opponent Total 51
Last HR Given Up vs. Georgia (5/8/24)
Consecutive Games w/o HR (Season Long) 0 (4)

...

# 2024 TOUCH'EM ALL TRACKER

PLAYER	DATE	OPPONENT	ON-BASE	OUTS
1. A. Lech	Feb. 9	Virginia Tech	0	1
2. K. McCrary	Feb. 9	Belmont	0	0
3. K. McCrary	Feb. 10	Virginia Tech	0	0
4. A. Lech	Feb. 10	Virginia Tech	1	2
5. A. Lech	Feb. 15	UC Davis	3	2
6. A. Lech	Feb. 15	UC Davis	1	1
7. A. Widra	Feb. 23	SEMO	0	0
8. A. Widra	Feb. 23	SEMO	0	2
9. A. Lech	Feb. 24	SEMO	0	0
10. N. Peralta	Feb. 24	SEMO	3	1
11. Mar. Penta	Feb. 24	SEMO	1	2
12. S. Elkins	March 2	USC Upstate	1	1
13. N. Peralta	March 2	USC Upstate	1	2
14. K. McCrary	March 3	North Texas	1	2
15. A. Wohlers	March 3	North Texas	1	2
16. Mar. Penta	March 3	North Texas	2	1
17. S. Elkins	March 3	USC Upstate	0	0
18. M. Packer	March 3	USC Upstate	3	0
19. A. Lech	March 10	Missouri	0	0
20. A. Lech	March 10	Missouri	1	0
21. A. Wohlers	March 19	Troy	0	1
22. A. Wohlers	March 23	Texas A&M	0	2
23. A. Lech	March 23	Texas A&M	0	2
24. Mar. Penta	March 24	Texas A&M	3	1
25. K. McCrary	March 30	Tennessee	0	1
26. K. McCrary	March 30	Tennessee	0	2
27. I. Tresvik		Tennessee	1	1
28. A. Lech	April 3	Samford	2	2
29. K. McCrary	April 3	Samford	1	2
30. A. Wohlers	April 5	Louisiana Tech	0	1
31. K. McCrary	April 5	Louisiana Tech	0	1

()						
		ONE		C	DN-BAS	
		rgia T rgia T			1 0	0
		ucky			0	0
	Kentucky			õ	2	
	Olel				0	2
37. I. Tresvik April 26	Ole Miss			0	0	
	Ole Miss			0	1	
,	Alabama			1	2	
	Alab				0	0
41. K. McCrary May 8	Geo	rgia			2	2
MULTIPLE-HIT GAMES	2	3	4	5+	2024	CAREER
	7	2	-	J+ -	9	25
Anna Wohlers	6	2	-	-	8	39
Makayla Packer	8	-	-	-	8	31
KK McCrary	5	2	-	-	7	15
Nelia Peralta	6	-	-	-	6	32
Annabelle Widra	5	1	-	-	6	15
Amelia Lech Rose Roach	4 2	- 1	-	-	4 3	16 5
Axe Milanowski	2	-	-	-	2	2
Mariah Penta	2	_	_	-	1	1
Skylar Elkins	1	_	_	_	1	1
Abbey Smith	1	-	-	-	1	2
Aubrie Lisenby	-	-	-	-	-	6
TEAM	48	8	0	0	56	190
MULTIPLE-RBI GAMES	2	3	4	5+	2024	CAREER
Amelia Lech	5	3	-	1	9	23
Nelia Peralta	5	-	-	1	6	23
Icess Tresvik	4	1	-	-	5	23
KK McCrary	4	1	-	-	5	9
Skylar Elkins	4	-	-	-	4	4
Mariah Penta	1 3	2	1	-	4 4	4
Makayla Packer Anna Wohlers	3 2	-	1	-	4 3	15 22
Annabelle Widra	2	-	-	-	3	7
Rose Roach	-	1	_	-	1	5
Aubrie Lisenby	-	1	-	-	1	8
Riley McNemar	-	÷.	_	-	_	2
		-	-	-		
Axe Milanowski	-	-	-	-	-	2
Axe Milanowski TEAM	- 31	- 10	2	2	45	2 147
Axe Milanowski TEAM HITTING STREAKS	- 31	- 10 JRRE	2	2	45 2024	2
Axe Milanowski TEAM	- 31	- 10	2	2	45	2 147 CAREER
Axe Milanowski TEAM HITTING STREAKS Makayla Packer	- 31	- 10 JRRE 2	2	2	- 45 2024 6 6 5	2 147 CAREER 9
Axe Milanowski TEAM HITTING STREAKS Makayla Packer Icess Tresvik Amelia Lech Anna Wohlers	- 31	- 10 JRRE 2 1 	2	2	- 45 2024 6 5 5	2 147 CAREER 9 6 5 5 5
Axe <sup>M</sup> ilanowski TEAM HITTING STREAKS Makayla Packer Icess Tresvik Amelia Lech Anna Wohlers KK McCrary	- 31	- 10 2 1  1	2	2	- 45 2024 6 5 5 5	2 147 CAREER 9 6 5 5 5 5
Axe Milanowski TEAM HITTING STREAKS Makayla Packer Icess Tresvik Amelia Lech Anna Wohlers KK McCrary Rose Roach	- 31	- 10 2 1  1 	2	2	- 45 2024 6 5 5 5 4	2 147 CAREER 9 6 5 5 5 5 5 5
Axe Milanowski TEAM HITTING STREAKS Makayla Packer Icess Tresvik Amelia Lech Anna Wohlers KK McCrary Rose Roach Chalea Clemmons	- 31	- 10 2 1  1 	2	2	- 45 2024 6 5 5 5 4 3	2 147 CAREER 9 6 5 5 5 5 5 5 3
Axe Milanowski TEAM HITTING STREAKS Makayla Packer Icess Tresvik Amelia Lech Anna Wohlers KK McCrary Rose Roach Chalea Clemmons Nelia Peralta	- 31	- 10 2 1  1 	2	2	<b>45</b> <b>2024</b> 6 6 5 5 5 4 3 3	2 147 CAREER 9 6 5 5 5 5 5 5 3 11
Axe Milanowski TEAM HITTING STREAKS Makayla Packer Icess Tresvik Amelia Lech Anna Wohlers KK McCrary Rose Roach Chalea Clemmons Nelia Peralta Mariah Penta	- 31	- 10 2 1  1 	2	2	<b>45</b> <b>2024</b> 6 5 5 5 4 3 3 3	2 147 CAREER 9 6 5 5 5 5 5 5 3 11 3
Axe Milanowski TEAM HITTING STREAKS Makayla Packer Icess Tresvik Amelia Lech Anna Wohlers KK McCrary Rose Roach Chalea Clemmons Nelia Peralta Mariah Penta Skylar Elkins	- 31	- 10 2 1  1 	2	2	<b>45</b> <b>2024</b> 6 5 5 5 4 3 3 3 3 3	2 147 CAREER 9 5 5 5 5 5 3 11 3 3 3
Axe Milanowski TEAM HITTING STREAKS Makayla Packer Icess Tresvik Amelia Lech Anna Wohlers KK McCrary Rose Roach Chalea Clemmons Nelia Peralta Mariah Penta	- 31	- 10 2 1  1  2  2	2	2	<b>45</b> <b>2024</b> 6 5 5 5 4 3 3 3	2 147 CAREER 9 6 5 5 5 5 5 5 3 11 3
Axe Milanowski TEAM HITTING STREAKS Makayla Packer Icess Tresvik Amelia Lech Anna Wohlers KK McCrary Rose Roach Chalea Clemmons Nelia Peralta Mariah Penta Skylar Elkins Axe Milanowski	- 31	- <b>IO</b> <b>JRREE</b> 2 1  1  2   2  	2	2	<b>45</b> <b>2024</b> 6 5 5 5 4 3 3 3 3 3 3	2 147 CAREER 9 6 5 5 5 5 5 3 11 3 3 3 3
Axe Milanowski TEAM HITTING STREAKS Makayla Packer Icess Tresvik Amelia Lech Anna Wohlers KK McCrary Rose Roach Chalea Clemmons Nelia Peralta Mariah Penta Skylar Elkins Axe Milanowski Aubrie Lisenby Annabelle Widra Abbey Smith	- 31	- <b>10</b> <b>JRREE</b> 2 1  1  2  	2	2	<b>45</b> <b>2024</b> 6 5 5 5 4 3 3 3 3 3 2 2 2 2	2 147 CAREER 9 6 5 5 5 5 5 3 11 3 3 3 4 4 4 4 4
Axe Milanowski TEAM HITTING STREAKS Makayla Packer Icess Tresvik Amelia Lech Anna Wohlers KK McCrary Rose Roach Chalea Clemmons Nelia Peralta Mariah Penta Skylar Elkins Axe Milanowski Aubrie Lisenby Annabelle Widra Abbey Smith Thalia Martin	- 31	- 10 IRRE 2 1  1  2  2  1	2	2	- <b>45</b> <b>2024</b> 6 6 5 5 5 4 3 3 3 3 2 2 2 1	2 147 CAREER 9 6 5 5 5 5 5 3 11 3 3 3 4 4 4 4 4 1
Axe Milanowski TEAM HITTING STREAKS Makayla Packer Icess Tresvik Amelia Lech Anna Wohlers KK McCrary Rose Roach Chalea Clemmons Nelia Peralta Mariah Penta Skylar Elkins Axe Milanowski Aubrie Lisenby Annabelle Widra Abbey Smith Thalia Martin Millie Roberts	- 31	- 10 /RRE 2 1  1  2  2  1  1	2	2	- <b>45</b> <b>2024</b> 6 6 5 5 4 3 3 3 3 2 2 2 1 1	2 147 CAREER 9 6 5 5 5 5 5 3 11 3 3 4 4 4 4 4 1 1
Axe Milanowski TEAM HITTING STREAKS Makayla Packer Icess Tresvik Amelia Lech Anna Wohlers KK McCrary Rose Roach Chalea Clemmons Nelia Peralta Mariah Penta Skylar Elkins Axe Milanowski Aubrie Lisenby Annabelle Widra Abbey Smith Thalia Martin	- 31	- 10 /RRE 2 1  1  2  2  1  1	2	2	- <b>45</b> <b>2024</b> 6 6 5 5 5 4 3 3 3 3 2 2 2 1	2 147 CAREER 9 6 5 5 5 5 5 3 11 3 3 3 4 4 4 4 4 1
Axe Milanowski TEAM HITTING STREAKS Makayla Packer Icess Tresvik Amelia Lech Anna Wohlers KK McCrary Rose Roach Chalea Clemmons Nelia Peralta Mariah Penta Skylar Elkins Axe Milanowski Aubrie Lisenby Annabelle Widra Abbey Smith Thalia Martin Millie Roberts	- 31 CL	- 10 /RRE 2 1  1  2  2  1  1	2	2	- <b>45</b> <b>2024</b> 6 6 5 5 4 3 3 3 3 2 2 2 1 1	2 147 CAREER 9 6 5 5 5 5 5 3 11 3 3 4 4 4 4 4 1 1
Axe Milanowski TEAM HITTING STREAKS Makayla Packer Icess Tresvik Amelia Lech Anna Wohlers KK McCrary Rose Roach Chalea Clemmons Nelia Peralta Mariah Penta Skylar Elkins Axe Milanowski Aubrie Lisenby Annabelle Widra Abbey Smith Thalia Martin Millie Roberts Riley McNemar	- 31 CL	- 10 JRRE 2 1  1  2  1  1  1  1  2  1  2  	2	2	- 45 2024 6 5 5 4 3 3 3 2 2 2 1 1 1 2024 15	2 147 CAREER 9 6 5 5 5 5 3 11 3 3 3 4 4 4 4 1 1 1 1 1 CAREER 15
Axe Milanowski TEAM HITTING STREAKS Makayla Packer Icess Tresvik Amelia Lech Anna Wohlers KK McCrary Rose Roach Chalea Clemmons Nelia Peralta Mariah Penta Skylar Elkins Axe Milanowski Aubrie Lisenby Annabelle Widra Abbey Smith Thalia Martin Millie Roberts Riley McNemar REACHED BASE Makayla Packer Amelia Lech	- 31 CL	- 10 IRRE 2 1  1  2  1  1  1  1  1  1  1  1  1  2  1  1  2  1  	2	2	- 45 2024 6 5 5 4 3 3 3 2 2 2 1 1 1 2024 15 13	2 147 CAREER 9 6 5 5 5 5 3 11 3 3 4 4 4 4 1 1 1 1 1 <b>CAREER</b> 8 5 5 5 5 5 5 5 3 11 1 3 3 4 4 4 4 1 1 1 1 1 1 1 1 1 1
Axe Milanowski TEAM HITTING STREAKS Makayla Packer Icess Tresvik Amelia Lech Anna Wohlers KK McCrary Rose Roach Chalea Clemmons Nelia Peralta Mariah Penta Skylar Elkins Axe Milanowski Aubrie Lisenby Annabelle Widra Abbey Smith Thalia Martin Millie Roberts Riley McNemar <b>REACHED BASE</b> Makayla Packer Amelia Lech Nelia Peralta	- 31 CL	- 10 IRRE 2 1  1  2  2  1  1  1  1  1  1  1  2  1  2  1  2  1  2  1  	2	2	- 45 2024 6 5 5 4 3 3 3 2 2 2 1 1 1 2024 1 1 1 1 1 1 1 1 1 1 1 1 1	2 147 CAREER 9 6 5 5 5 5 3 11 3 3 3 4 4 4 1 1 1 1 1 5 15 13 29
Axe Milanowski TEAM HITTING STREAKS Makayla Packer Icess Tresvik Amelia Lech Anna Wohlers KK McCrary Rose Roach Chalea Clemmons Nelia Peralta Mariah Penta Skylar Elkins Axe Milanowski Aubrie Lisenby Annabelle Widra Abbey Smith Thalia Martin Millie Roberts Riley McNemar REACHED BASE Makayla Packer Amelia Lech Nelia Peralta KK McCrary	- 31 CL	- 10 IRRE 2 1  1  2  1  1  1  1  1  1  1  1  1  1  1  2  1  1  2  1  1  2  1  1  2  1  1  1  2  1  1  2  1  	2	2	<b>45</b> <b>2024</b> 6 6 5 5 5 4 3 3 3 2 2 2 2 1 1 1 1 1 <b>2024</b> 1 1 1 11 10	2 147 CAREER 9 6 5 5 5 3 11 3 3 3 4 4 4 4 1 1 1 1 1 1 5 13 29 10
Axe Milanowski TEAM HITTING STREAKS Makayla Packer Icess Tresvik Amelia Lech Anna Wohlers KK McCrary Rose Roach Chalea Clemmons Nelia Peralta Mariah Penta Skylar Elkins Axe Milanowski Aubrie Lisenby Annabelle Widra Abbey Smith Thalia Martin Millie Roberts Riley McNemar REACHED BASE Makayla Packer Amelia Lech Nelia Peralta KK McCrary Anna Wohlers	- 31 CL	- 10 JRRE 2 1  2  2  1  1  2  1  1  2  1  2  1  2  1  2  2  1  2  	2	2	- 45 2024 6 5 5 4 3 3 3 2 2 2 1 1 1 1 2024 1 1 1 1 1 1 1 1 1 1 1 1 1	2 147 CAREER 9 6 5 5 5 5 3 11 3 3 3 4 4 4 4 1 1 1 1 1 1 5 13 29 10 8
Axe Milanowski TEAM HITTING STREAKS Makayla Packer Icess Tresvik Amelia Lech Anna Wohlers KK McCrary Rose Roach Chalea Clemmons Nelia Peralta Mariah Penta Skylar Elkins Axe Milanowski Aubrie Lisenby Annabelle Widra Abbey Smith Thalia Martin Millie Roberts Riley McNemar REACHED BASE Makayla Packer Amelia Lech Nelia Peralta KK McCrary Anna Wohlers Rose Roach	- 31 CL	- 10 JRREE 2 1  2  2  1  1  2  1  2  1  2  2  1  2  2  1  2  2  1  2  1  2  2  1  2  2  1  2  1  2  1  2  1  2  1  2  1  2  1  2  1   2  1   2  2    2   2     2  2     2 1   2 1   2 1     2 1  2 1  2 1 2 1  2 1 2 1  2 1  2 1  2 1  2 1  2 1  2 1  2 1                      	2	2	- 45 2024 6 5 5 4 3 3 3 2 2 2 1 1 1 2024 1 1 10 8 7	2 147 CAREER 9 6 5 5 5 5 3 11 3 3 3 4 4 4 4 1 1 1 1 1 1 5 13 29 10 8 10
Axe Milanowski TEAM HITTING STREAKS Makayla Packer Icess Tresvik Amelia Lech Anna Wohlers KK McCrary Rose Roach Chalea Clemmons Nelia Peralta Mariah Penta Skylar Elkins Axe Milanowski Aubrie Lisenby Annabelle Widra Abbey Smith Thalia Martin Millie Roberts Riley McNemar REACHED BASE Makayla Packer Amelia Lech Nelia Peralta KK McCrary Anna Wohlers Rose Roach Icess Tresvik	- 31 CL	- 10 JRRE 2 1  2  2  1  1  2  1  1  2  1  2  1  2  1  2  2  1  2  	2	2	- 45 2024 6 5 5 4 3 3 3 2 2 2 1 1 1 1 2024 1 1 1 1 1 1 1 1 1 1 1 1 1	2 147 CAREER 9 6 5 5 5 5 3 11 3 3 3 4 4 4 4 1 1 1 1 1 1 5 13 29 10 8
Axe Milanowski TEAM HITTING STREAKS Makayla Packer Icess Tresvik Amelia Lech Anna Wohlers KK McCrary Rose Roach Chalea Clemmons Nelia Peralta Mariah Penta Skylar Elkins Axe Milanowski Aubrie Lisenby Annabelle Widra Abbey Smith Thalia Martin Millie Roberts Riley McNemar REACHED BASE Makayla Packer Amelia Lech Nelia Peralta KK McCrary Anna Wohlers Rose Roach	- 31 CL	- <b>10</b> <b>JRREE</b> 2 1  1  2  1  1  1  1  1  1  2  1  1  2  1  1  2  1  1  2  1  2  1  1  2  1  1  2  1  1  1  1   1  1  1  1  1  1  1  1  1  1  1  1  1  1   1   1   1   1    1   1   1    1     1   1   1           	2	2	- <b>45</b> <b>2024</b> 6 5 5 4 3 3 3 2 2 2 1 1 1 <b>2024</b> 1 1 1 <b>2024</b> 6 7 7	2 147 CAREER 9 6 5 5 5 5 3 11 3 3 4 4 4 4 4 1 1 1 1 1 <b>CAREER</b> 15 13 29 10 8 10 7
Axe Milanowski TEAM HITTING STREAKS Makayla Packer Icess Tresvik Amelia Lech Anna Wohlers KK McCrary Rose Roach Chalea Clemmons Nelia Peralta Mariah Penta Skylar Elkins Axe Milanowski Aubrie Lisenby Annabelle Widra Abbey Smith Thalia Martin Millie Roberts Riley McNemar REACHED BASE Makayla Packer Amelia Lech Nelia Peralta KK McCrary Anna Wohlers Rose Roach Icess Tresvik Chalea Clemmons	- 31 CL	- <b>10</b> <b>JRREE</b> 2 1  1  2  1  1  1  1  1  1  2  1  1  2  1  1  2  1  1  2  1  2  1  1  2  1  1  2  1  1  1  1   1  1  1  1  1  1  1  1  1  1  1  1  1  1   1   1   1   1    1   1   1    1     1   1   1           	2	2	- 45 2024 6 6 5 5 4 3 3 3 2 2 2 1 1 1 1 2024 6 6 5 5 5 4 3 3 3 2 2 2 2 1 1 1 1 1 1 1 1 1 1 1 1 1	2 147 CAREER 9 6 5 5 5 5 3 11 3 3 3 4 4 4 1 1 1 1 1 5 13 29 10 8 10 7 4
Axe Milanowski TEAM HITTING STREAKS Makayla Packer Icess Tresvik Amelia Lech Anna Wohlers KK McCrary Rose Roach Chalea Clemmons Nelia Peralta Mariah Penta Skylar Elkins Axe Milanowski Aubrie Lisenby Annabelle Widra Abbey Smith Thalia Martin Millie Roberts Riley McNemar REACHED BASE Makayla Packer Amelia Lech Nelia Peralta KK McCrary Anna Wohlers Rose Roach Icess Tresvik Chalea Clemmons Mariah Penta	- 31 CL	- 10 IRRE 2 1       -	2	2	- <b>45</b> <b>2024</b> 6 6 5 5 4 3 3 3 2 2 2 1 1 1 <b>2024</b> 6 5 5 4 3 3 3 2 2 2 1 1 1 <b>1</b> <b>1</b> <b>1</b> <b>1</b> <b>1</b> <b>1</b>	2 147 CAREER 9 6 5 5 5 3 11 3 3 4 4 4 4 1 1 1 1 1 5 13 29 10 8 10 7 4 4 3 3 3
Axe Milanowski TEAM HITTING STREAKS Makayla Packer Icess Tresvik Amelia Lech Anna Wohlers KK McCrary Rose Roach Chalea Clemmons Nelia Peralta Mariah Penta Skylar Elkins Axe Milanowski Aubrie Lisenby Annabelle Widra Abbey Smith Thalia Martin Mille Roberts Riley McNemar REACHED BASE Makayla Packer Amelia Lech Nelia Peralta KK McCrary Anna Wohlers Rose Roach Icess Tresvik Chalea Clemmons Mariah Penta Skylar Elkins Axe Milanowski Aubrie Lisenby	- 31 CL	- 10 IRRE 2 1  2  2  1  1  1  1  1  1  1  1  1   1   1   1   1   1   1   1   1   1   1   1    1     1     1     1  	2	2	- <b>45</b> <b>2024</b> 6 6 5 5 5 4 3 3 3 2 2 2 1 1 1 <b>2024</b> 6 6 5 5 5 4 3 3 3 2 2 2 2 1 1 1 <b>1</b> <b>0</b> <b>0</b> <b>1</b> <b>1</b> <b>1</b> <b>1</b> <b>1</b> <b>1</b> <b>1</b> <b>1</b>	2 147 CAREER 9 6 5 5 5 5 3 11 3 3 3 4 4 4 4 1 1 1 1 5 13 29 10 8 10 7 4 4 3 3 8
Axe Milanowski TEAM HITTING STREAKS Makayla Packer Icess Tresvik Amelia Lech Anna Wohlers KK McCrary Rose Roach Chalea Clemmons Nelia Peralta Mariah Penta Skylar Elkins Axe Milanowski Aubrie Lisenby Annabelle Widra Abbey Smith Thalia Martin Millie Roberts Riley McNemar REACHED BASE Makayla Packer Amelia Lech Nelia Peralta KK McCrary Anna Wohlers Rose Roach Icess Tresvik Chalea Clemmons Mariah Penta Skylar Elkins Axe Milanowski Aubrie Lisenby Annabelle Widra	- 31 CL	- 10 IRRE 2 1  2  1  1  1  1  1  1  1  1  1  1  1  1  1   1   1   1  1  1  1  1  1  1  1  1  1  1  1  1  1 1  1 1  1 1  1 1  1 1  1 1  1 1  1 1  1 1  1 1  1 1  1  1       	2	2	- <b>45</b> <b>2024</b> 6 6 5 5 5 4 3 3 3 2 2 2 1 1 1 <b>2024</b> 6 5 5 5 4 3 3 3 2 2 2 2 1 1 1 <b>1</b> <b>0</b> <b>6</b> <b>5</b> <b>5</b> <b>5</b> <b>5</b> <b>5</b> <b>5</b> <b>5</b> <b>5</b>	2 147 CAREER 9 6 5 5 5 3 11 3 3 4 4 4 1 1 1 1 1 1 1 5 13 29 10 8 10 7 4 4 3 3 8 10 7 4 4 3 3 8 4 4 4 3 3 4 4 4 4 5 5 5 5 5 5 5 5 5 5 5
Axe Milanowski TEAM HITTING STREAKS Makayla Packer Icess Tresvik Amelia Lech Anna Wohlers KK McCrary Rose Roach Chalea Clemmons Nelia Peralta Mariah Penta Skylar Elkins Axe Milanowski Aubrie Lisenby Annabelle Widra Abbey Smith Thalia Martin Millie Roberts Riley McNemar REACHED BASE Makayla Packer Amelia Lech Nelia Peralta KK McCrary Anna Wohlers Rose Roach Icess Tresvik Chalea Clemmons Mariah Penta Skylar Elkins Axe Milanowski Aubrie Lisenby Annabelle Widra Abbey Smith	- 31 CL	- 10 IRRE 2 1  2  2  1  1  1  1  1  1  1  1  1   1   1   1   1   1   1   1   1   1   1   1    1     1     1     1  	2	2	- <b>45</b> <b>2024</b> 6 6 5 5 5 4 3 3 3 2 2 2 1 1 1 1 <b>2024</b> 6 5 5 5 4 3 3 3 2 2 2 2 1 1 1 1 1 1 1 1 1 1 1 1 1	2 147 CAREER 9 6 5 5 5 3 11 3 3 4 4 4 1 1 1 1 CAREER 15 13 29 10 8 10 7 4 4 3 3 8 10 7 4 5 5 5 5 5 5 5 5 5 5 5 5 5
Axe Milanowski TEAM HITTING STREAKS Makayla Packer Icess Tresvik Amelia Lech Anna Wohlers KK McCrary Rose Roach Chalea Clemmons Nelia Peralta Mariah Penta Skylar Elkins Axe Milanowski Aubrie Lisenby Annabelle Widra Abbey Smith Thalia Martin Millie Roberts Riley McNemar REACHED BASE Makayla Packer Amelia Lech Nelia Peralta KK McCrary Anna Vohlers Rose Roach Icess Tresvik Chalea Clemmons Mariah Penta Skylar Elkins Axe Milanowski Aubrie Lisenby Annabelle Widra Abbey Smith Mariah Penta Skylar Elkins Axe Milanowski Aubrie Lisenby Annabelle Widra Abbey Smith Millie Roberts	- 31 CL	- 10 IRRE 2 1  2  2  1  2  1  2  1  	2	2	- <b>45</b> <b>2024</b> 6 6 5 5 5 4 3 3 3 2 2 2 1 1 1 <b>2024</b> 6 5 5 5 4 3 3 3 2 2 2 1 1 1 <b>2024</b> 6 5 5 5 4 3 3 3 2 2 2 2 1 1 1 <b>1</b> <b>1</b> <b>1</b> <b>1</b> <b>1</b> <b>1</b>	2 147 CAREER 9 6 5 5 5 3 11 3 3 4 4 4 4 1 1 1 1 CAREER 15 13 29 10 8 10 7 4 3 3 8 4 5 5 5 5 5 5 5 5 5 5 5 5 5
Axe Milanowski TEAM HITTING STREAKS Makayla Packer Icess Tresvik Amelia Lech Anna Wohlers KK McCrary Rose Roach Chalea Clemmons Nelia Peralta Mariah Penta Skylar Elkins Axe Milanowski Aubrie Lisenby Annabelle Widra Abbey Smith Thalia Martin Millie Roberts Rose Roach Icess Tresvik Chalea Clemmons Mariah Penta Skylar Elkins Axe Milanowski Aubrie Lisenby Annabelle Widra Akylar Elkins Axe Milanowski Aubrie Lisenby Annabelle Widra Akylar Elkins Axe Milanowski Aubrie Lisenby Annabelle Widra Abbey Smith Millie Roberts Thalia Martin	- 31 CL	- 10 IRRE 2 1  2  1  1  1  1  1  1  1  1  1  1  1  1  1   1   1   1  1  1  1  1  1  1  1  1  1  1  1  1  1 1  1 1  1 1  1 1  1 1  1 1  1 1  1 1  1 1  1 1  1 1  1  1       	2	2	- <b>45</b> <b>2024</b> 6 6 5 5 5 4 3 3 3 2 2 2 1 1 1 <b>2024</b> 6 5 5 5 4 3 3 3 2 2 2 1 1 1 <b>2024</b> 6 5 5 5 4 3 3 3 2 2 2 1 1 1 <b>1</b> <b>1</b> <b>1</b> <b>1</b> <b>1</b> <b>1</b>	2 147 CAREER 9 6 5 5 5 3 11 3 3 4 4 4 1 1 1 CAREER 15 13 29 10 8 10 7 4 4 3 3 29 10 8 10 7 4 4 3 29 10 8 10 7 4 4 3 29 10 8 10 7 4 4 3 29 10 8 10 7 4 4 10 7 10 8 10 7 10 8 10 7 10 10 10 10 10 10 10 10 10 10
Axe Milanowski TEAM HITTING STREAKS Makayla Packer Icess Tresvik Amelia Lech Anna Wohlers KK McCrary Rose Roach Chalea Clemmons Nelia Peralta Mariah Penta Skylar Elkins Axe Milanowski Aubrie Lisenby Annabelle Widra Abbey Smith Thalia Martin Millie Roberts Riley McNemar REACHED BASE Makayla Packer Amelia Lech Nelia Peralta KK McCrary Anna Vohlers Rose Roach Icess Tresvik Chalea Clemmons Mariah Penta Skylar Elkins Axe Milanowski Aubrie Lisenby Annabelle Widra Abbey Smith Mariah Penta Skylar Elkins Axe Milanowski Aubrie Lisenby Annabelle Widra Abbey Smith Millie Roberts	- 31 CL	- 10 IRRE 2 1  2  1  2  1  1  1  1  1  1  1  1  1  1   1   1   1   1   1   1   1   1   1    1   1    1    1     1   	2	2	- <b>45</b> <b>2024</b> 6 6 5 5 5 4 3 3 3 2 2 2 1 1 1 <b>2024</b> 6 5 5 5 4 3 3 3 2 2 2 1 1 1 <b>2024</b> 6 5 5 5 4 3 3 3 2 2 2 2 1 1 1 <b>1</b> <b>1</b> <b>1</b> <b>1</b> <b>1</b> <b>1</b>	2 147 CAREER 9 6 5 5 5 3 11 3 3 4 4 4 4 1 1 1 1 CAREER 15 13 29 10 8 10 7 4 3 3 8 4 5 5 5 5 5 5 5 5 5 5 5 5 5

# 2024 RESULTS

# OVERALL RECORD: 27-19-1 | SEC: 9-15 | HOME: 19-11-1 | AWAY: 5-8 | NEUTRAL: 3-0

Date		Opponent	W/L	SCORE	INNINGS	OVERALL	SEC	PITCHER OF RECORD	ATTENDANCE	TIME
Feb. 9	!	<b>VIRGINIA TECH</b>	L	1-8	(8)	0-1-0	0-0-0	M. Penta (L, 0-1)	1,825	2:29
Feb. 9	!	BELMONT	W	6-1	7	1-1-0	0-0-0	A. Widra (W, 1-0)	1,825	2:06
Feb. 10	ļ	<b>VIRGINIA TECH</b>	Т	5-5	6	1-1-1	0-0-0	NONE	1,790	5:18
Feb. 14	@	vs. Wichita State	W	8-6	(8)	2-1-1	0-0-0	M. Penta (W, 1-1)	564	3:47
Feb. 15	@	vs. UC Davis	W	6-3	7	3-1-1	0-0-0	S. Lowe (W, 1-0)	579	1:55
Feb.15	@	vs. #13 Utah	W	1-0	7	4-1-1	0-0-0	M. Penta (W, 2-1)	589	2:12
Feb. 23	#	SEMO	W	8-0	5	5-1-1	0-0-0	S. Lowe (W, 2-0)	1,533	1:18
Feb. 24	#	UNI	L	2-4	7	5-2-1	0-0-0	M. Penta (L, 2-2)	1,709	2:07
Feb. 24	#	SEMO	W	13-5	5	6-2-1	0-0-0	A. Widra (W, 2-0)	1,709	2:05
Feb. 25	#	UNI	W	1-0	7	7-2-1	0-0-0	M. Penta (W, 3-2)	1,518	1:35
Feb. 29		GEORGIA STATE	W	8-0	6	8-2-1	0-0-0	M. Penta (W, 4-2)	1,399	1:45
March 2	\$	NORTHWESTERN	W	1-0	7	9-2-1	0-0-0	M. Penta (W, 5-2)	1,814	1:52
March 2	\$	USC UPSTATE	W	10-4	7	10-2-1	0-0-0	A. Widra (W, 3-0)	1,814	1:54
March 3	\$	NORTH TEXAS	W	8-0	6	11-2-1	0-0-0	M. Penta (W, 6-2)	1,637	1:43
March 3	Ś	USC UPSTATE	W	8-4	7	12-2-1	0-0-0	S. Lowe (W, 3-0)	1,637	1:54
March 8	*	at #12 Missouri	L	2-5	7	12-3-1	0-1-0	M. Penta (L, 6-3)	1,935	2:10
March 9	*	at #12 Missouri	L	0-5	7	12-4-1	0-2-0	A. Widra (L, 3-1)	2,222	2:00
March 10	*	at #12 Missouri	Ŵ	4-0	, 7	13-4-1	1-2-0	M. Penta (W, 7-3)	2,086	2:20
March 16	*	#20 ARKANSAS-1	L	1-6	, 7	13-5-1	1-3-0	M. Penta (L, 7-4)	1,845	1:50
March 16	*	#20 ARKANSAS-2	L	1-5	, 7	13-6-1	1-4-0	S. Lowe (L, 3-1)	1,845	2:22
March 17	*	#20 ARKANSAS	Ŵ	2-1	, 7	14-6-1	2-4-0	M. Penta (W, 8-4)	1,620	1:52
March 19		at Troy	Ŵ	4-3	(10)	15-6-1	2-4-0	S. Lowe (W, 4-1)	937	3:20
March 22	*	at #12 Texas A&M	L	1-5	7	15-7-1	2-5-0	S. Lowe (L, 4-2)	1,924	2:00
March 23		at #12 Texas A&M	L	2-3	7	15-8-1	2-6-0	5. Lowe (L, 4-2) M. Penta (L, 8-5)	1,898	1:49
March 24		at #12 Texas A&M	L	2-3 6-14	5	15-9-1	2-7-0	E. Rolfe (L, 0-1)	1,687	2:01
March 29		#4 TENNESSEE	L	1-5	7	15-10-1	2-8-0	M. Penta (L, 8-6)	1,967	2:20
March 30		#4 TENNESSEE	L	4-8	7	15-11-1	2-8-0	S. Lowe (L, 4-3)	2,056	2:20
March 31		#4 TENNESSEE	W	4-0 4-1	7	16-11-1	3-9-0	M. Penta (W, 9-6)	1,775	2:06
April 3		SAMFORD	W	8-0	5	17-11-1	3-9-0	M. Penta (W, 10-6)	1,671	1:34
April 5		LOUISIANA TECH	W	8-0 9-1	5	17-11-1	3-9-0	S. Lowe (W, 5-3)		1:34
			W	9-1 4-3	5	19-11-1	3-9-0	A. Widra (W, 4-1)	1,820	2:14
April 5		GEORGIA TECH							1,820	
April 6		LOUISIANA TECH	W	5-0	7	20-11-1	3-9-0	M. Penta (W, 11-6)	1,942	2:05
April 6		GEORGIA TECH	L	9-10	7	20-12-1	3-9-0	A. Widra (L, 4-2)	1,942	2:25
April 9	*	UAB	W	9-0	5	21-12-1	3-9-0	M. Penta (W, 12-6)	1,508	1:31
April 12	*	at #6 LSU	W	3-2	7	22-12-1	4-9-0	M. Penta (W, 13-6)	2,140	2:09
April 13		at #6 LSU	L	0-2	7	22-13-1	4-10-0	M. Penta (L, 13-7)	2,655	1:39
April 14	*	at #6 LSU	W	3-1	7	23-13-1	5-10-0	S. Lowe (W, 6-3)	2,621	2:05
April 20	*	#24 KENTUCKY	L	2-5	7	23-14-1	5-11-0	M. Penta (L, 13-8)	1,913	2:19
April 21	*	#24 KENTUCKY	L	1-2	7	23-15-1	5-12-0	M. Penta (L, 13-9)	1,826	1:57
April 22	*	#24 KENTUCKY	W	4-1	7	24-15-1	6-12-0	S. Lowe (W, 7-3)	1,733	2:08
April 26	*	at Ole Miss	W	2-1	(11)	25-15-1	7-12-0	S. Lowe (W, 8-3)	400	4:00
April 27	*	at Ole Miss	L	2-4	7	25-16-1	7-13-0	A. Widra (L, 4-3)	400	2:26
April 28	*	at Ole Miss	L	2-7	7	25-17-1	7-14-0	S. Lowe (L, 8-4)	400	2:04
May 2	*	#17 ALABAMA	W	4-3	7	26-17-1	8-14-0	M. Penta (W, 14-9)	2,316	2:12
May 3	*	#17 ALABAMA	L	0-2	(11)	26-18-1	8-15-0	M. Penta (L, 14-10)	2,316	3:23
May 4	*	#17 ALABAMA	W	3-0	7	27-18-1	9-15-0	A. Widra (W, 5-3	2,316	2:00
May 8	%	#14 GEORGIA	L	5-6	(14)	27-19-1	9-15-0	S. Lowe (L, 8-5)	2,086	4:21

() EXTRA INNINGS GAME | \* - Southeastern Conference Game | ! - Tiger Invite (Auburn, Alabama) | @ - PV College Challenge (Puerto Vallarta, Mexico) # - Plainsman Invitational (Auburn, Alabama) | \$ - Jane B. Moore Memorial Tournament (Auburn, Ala.) | % - SEC Tournament (Auburn, Ala.)

# **2024 OVERALL STATISTICS**



# 2024 Auburn Softball Overall Statistics for Auburn (as of May 13, 2024) (All games Sorted by Batting avg)



Record: 27-19-1 Home: 19-11-1 Away: 5-8 Neutral: 3-0 SEC: 9-15

Player	avg	gp-gs	ab	r	h	2b 3	3b h	r	rbi	tb	slg%	bb	hp	so	gdp	ob%	sf	sh	sb-att	ро	а	е	fld%
22 Anna Wohlers	.302	47-47	126	26	38	8	0	5	19	61	.484	17	7	32	1	.405	3	0	6-6	130	58	5	.974
3 Icess Tresvik	.301	47-47	136	24	41	3	0	4	17	56	.412	18	0	33	3	.381	1	1	19-22	57	6	0	1.000
16 KK McCrary	.285	46-46	123	29	35	2	1	9	16	66	.537	34	5	23	1	.451	2	2	6-6	41	0	0	1.000
10 Makayla Packer	.278	47-47	115	23	32	5	4	2	15	51	.443	20	10	30	1	.425	1	10	15-17	73	3	1	.987
13 Nelia Peralta	.234	45-45	128	12	30	3	1	2	24	41	.320	21	3	15	5	.353	1	1	5-6	75	63	9	.939
34 Amelia Lech	.233	47-46	103	16	24	5	0 1	2	36	65	.631	26	4	33	2	.400	2	1	0-0	168	7	2	.989
17 Chalea Clemmons	.346	16-6	26	1	9	1	0	0	1	10	.385	2	0	7	0	.393	0	0	0-1	0	0	0	.000
15 Skylar Elkins	.282	29-13	39	7	11	1	0	2	9	18	.462	2	2	12	0	.349	0	0	2-2	96	4	2	.980
23 Axe Milanowski	.250	34-7	36	5	9	2	0	0	1	11	.306	3	1	9	0	.325	0	1	0-0	85	0	0	1.000
66 Annabelle Widra	.247	37-31	77	12	19	1	0	2	9	26	.338	5	1	19	0	.301	0	3	3-5	25	35	2	.968
5 Mariah Penta	.207	33-23	58	7	12	4	0	3	15	25	.431	3	2	11	1	.266	1	1	1-1	9	4	1	.929
20 Abbey Smith	.194	43-10	31	13	6	0	0	0	1	6	.194	1	0	4	0	.219	0	5	4-5	30	0	0	1.000
99 Rose Roach	.188	32-32	80	4	15	0	0	0	7	15	.188	10	0	14	0	.275	1	9	2-4	50	50	6	.943
31 Millie Roberts	.150	20-3	20	0	3	0	0	0	0	3	.150	2	0	9	0	.227	0	1	0-0	0	1	0	1.000
1 Thalia Martin	.143	31-1	7	7	1	0	0	0	0	1	.143	0	1	2	0	.250	0	0	2-3	0	0	0	.000
11 Aubrie Lisenby	.122	22-18	41	2	5	0	0	0	4	5	.122	5	0	7	0	.208	2	1	0-0	128	12	2	.986
18 Riley McNemar	.071	34-3	14	5	1	1	0	0	2	2	.143	1	0	1	1	.125	1	0	2-3	7	3	0	1.000
36 Kyla Stroud	.000	7-0	7	0	0	0	0	0	0	0	.000	0	0	5	0	.000	0	0	0-0	0	0	0	.000
24 Malayna Tamborra	.000	2-0	1	0	0	0	0	0	0	0	.000	0	0	0	0	.000	0	0	0-0	0	4	0	1.000
Totals	.249	47	1168	193	291	36	64	1	176	462	.396	170	36	266	15	.358	15	36	67-81	978	282	31	.976
Opponents	.222	47	1221	151	271	38	4 5	1	136	470	.385	90	18	345	13	.284	5	16	24-32	950	374	45	.967

LOB - Team (283), Opp (222). DPs turned - Team (19), Opp (22). IBB - Team (2), A. Lech 1, K. McCrary 1, Opp (4).

# (All games Sorted by Earned run avg)

Player	era	w-l	app g	s d	g	sho	sv	ip	h	r	er	bb	so	2b	3b	hr	b/avg	wp	hp	bk st	ia s	sha
9 Maddie Penta	1.77	14-10	31 2	71	4	7/2	1	182.1	120	65	46	58	230	20	3	20	.183	15	10	0	2	8
55 Shelby Lowe	2.79	8-5	23 1	4	3	0/3	0	77.2	68	34	31	18	73	3	1	14	.233	1	4	0	1	4
66 Annabelle Widra	2.90	5-3	20	5	1	1/2	1	38.2	40	24	16	3	35	7	0	10	.253	2	2	0	1	1
24 Malayna Tamborra	6.16	0-0	9	0	0	0/0	0	19.1	32	18	17	5	2	7	0	5	.376	0	1	0	1	1
4 Emmah Rolfe	8.75	0-1	7	1	0	0/0	0	8.0	11	10	10	6	5	1	0	2	.344	1	1	0	0	2
Totals	2.47	27-19	47 4	7	18	11/3	2	326.0	271	151	115	90	345	38	4	51	.222	19	18	0	5	16
Opponents	3.65	19-27	47 4	7	14	3/1	2	316.2	291	193	165	170	266	36	6	41	.249	25	36	0	15	36

PB - Team (8), S. Elkins 4, A. Lisenby 2, A. Wohlers 2, Opp (10). SBA/ATT - M. Penta (14-17), A. Lisenby (9-13), S. Elkins (8-11), A. Wohlers (7-8), A. Widra (4-6), S. Lowe (4-5), E. Rolfe (2-3), M. Tamborra (0-1).

# **2023 CONFERENCE STATISTICS**



# 2024 Auburn Softball Conference statistics for Auburn (as of May 06, 2024) (SEC games only Sorted by Batting avg)



Record: 9-15 Home: 5-7 Away: 4-8 SEC: 9-15

Player	avg	gp-gs	ab	r	h	2b 3	3b	hr	rbi	tb	slg%	bb	hp	so g	jdp	ob%	sf	sh	sb-att	ро	а	е	fld%
16 KK McCrary	.262	23-23	61	11	16	2	1	3	4	29	.475	20	1	15	0	.446	1	1	3-3	20	0	0	1.000
3 Icess Tresvik	.243	24-24	70	6	17	1	0	3	5	27	.386	5	0	22	2	.293	0	1	6-8	31	4	0	1.000
22 Anna Wohlers	.214	24-24	70	4	15	4	0	1	6	22	.314	2	3	26	1	.260	2	0	1-1	84	23	2	.982
34 Amelia Lech	.204	24-23	54	7	11	2	0	6	11	31	.574	11	1	16	0	.348	0	0	0-0	79	4	1	.988
99 Rose Roach	.189	21-21	53	2	10	0	0	0	3	10	.189	6	0	11	0	.267	1	5	2-2	33	35	5	.932
13 Nelia Peralta	.186	24-24	70	2	13	2	1	0	7	17	.243	8	1	5	3	.278	0	0	4-5	47	36	3	.965
10 Makayla Packer	.150	24-24	60	4	9	2	1	1	3	16	.267	9	6	20	0	.320	0	6	7-8	43	2	1	.978
17 Chalea Clemmons	.375	5-1	8	0	3	0	0	0	0	3	.375	0	0	3	0	.375	0	0	0-0	0	0	0	.000
23 Axe Milanowski	.350	17-6	20	2	7	2	0	0	1	9	.450	1	1	5	0	.409	0	1	0-0	52	0	0	1.000
31 Millie Roberts	.250	10-0	8	0	2	0	0	0	0	2	.250	1	0	3	0	.333	0	0	0-0	0	0	0	.000
15 Skylar Elkins	.214	11-5	14	1	3	0	0	0	0	3	.214	0	0	7	0	.214	0	0	1-1	30	1	1	.969
20 Abbey Smith	.200	22-9	20	4	4	0	0	0	1	4	.200	1	0	2	0	.238	0	2	0-1	25	0	0	1.000
66 Annabelle Widra	.184	20-17	38	4	7	0	0	0	4	7	.184	2	0	8	0	.225	0	2	1-2	17	20	1	.974
11 Aubrie Lisenby	.167	7-5	12	0	2	0	0	0	0	2	.167	2	0	2	0	.286	0	0	0-0	28	3	0	1.000
5 Mariah Penta	.143	15-11	28	2	4	0	0	1	4	7	.250	1	2	5	1	.226	0	1	0-0	5	1	1	.857
18 Riley McNemar	.143	16-0	7	2	1	1	0	0	0	2	.286	0	0	0	0	.143	0	0	2-3	2	1	0	1.000
1 Thalia Martin	.000	16-0	1	3	0	0	0	0	0	0	.000	0	0	1	0	.000	0	0	0-1	0	0	0	.000
36 Kyla Stroud	.000	1-0	1	0	0	0	0	0	0	0	.000	0	0	1	0	.000	0	0	0-0	0	0	0	.000
24 Malayna Tamborra	.000	1-0	0	0	0	0	0	0	0	0	.000	0	0	0	0	.000	0	0	0-0	0	1	0	1.000
Totals	.208	24	595	54	124	16	3 1	15	49	191	.321	69	15	152	7	.305	4	19	27-35	499	148	15	.977
Opponents	.240	24	633	88	152	18	1 3	34	84	274	.433	55	8	143	9	.308	3	7	13-16	507	197	16	.978

LOB - Team (141), Opp (119). DPs turned - Team (13), Opp (12). IBB - Team (1), A. Lech 1, Opp (3).

# (SEC games only Sorted by Earned run avg)

I						1						1									
Player	era	w-l	app gs	cg	sho	sv	ip	h	r	er	bb	so	2b	3b	hr	b/avg	wp	hp	bk si	as	ha
55 Shelby Lowe	2.61	3-4	11 9	2	0/0	0	48.1	36	18	18	11	34	1	0	11	.206	0	3	0	0	1
9 Maddie Penta	2.97	5-8	16 12	7	1/0	0	87.1	78	44	37	35	92	12	1	15	.236	5	4	0	1	3
66 Annabelle Widra	1.56	1-2	93	1	1/0	0	18.0	17	12	4	2	12	3	0	4	.233	1	1	0	1	1
24 Malayna Tamborra	6.72	0-0	5 0	0	0/0	0	8.1	16	9	8	2	2	2	0	3	.410	0	0	0	1	0
4 Emmah Rolfe	8.08	0-1	4 0	0	0/0	0	4.1	5	5	5	5	3	0	0	1	.313	1	0	0	0	2
Totals	3.03	9-15	24 24	10	2/0	0	166.1	152	88	72	55	143	18	1	34	.240	7	8	0	3	7
Opponents	1.95	15-9	24 24	8	3/1	1	169.0	124	54	47	69	152	16	3	15	.208	11	15	0	4	19

PB - Team (4), S. Elkins 2, A. Lisenby 1, A. Wohlers 1, Opp (7). SBA/ATT - M. Penta (9-10), A. Wohlers (5-6), A. Lisenby (4-5), S. Elkins (4-5), S. Lowe (3-3), M. Tamborra (0-1), E. Rolfe (0-1), A. Widra (1-1).

# @AuburnSoftball | #WarEagle

			2024	4 TEAM HITTING LE	EADERS			
	BATTING AVERAGE			SLUGGING PCT.			ON BASE PCT.	
1. 2. 3. 4. 5.	Anna Wohlers Icess Tresvik KK McCrary Makayla Packer Nelia Peralta	.302 .301 .285 .278 .234	1. 2. 3. 4. 5.	Amelia Lech KK McCrary Anna Wohlers Makayla Packer Icess Tresvik	.631 .537 .484 .443 .412	1. 2. 3. 4. 5.	KK McCrary Makayla Packer Anna Wohlers Amelia Lech Icess Tresvik	.451 .425 .405 .400 .381
1. 2. 3. 4. 5.	RUNS SCORED KK McCrary Anna Wohlers Icess Tresvik Makayla Packer Amelia Lech	29 26 24 23 16	1. 2. 3. 4. 5.	HITS Icess Tresvik Anna Wohlers KK McCrary Makayla Packer Nelia Peralta	41 38 35 32 30	1. 2. 3. 4. 5.	RUNS BATTED IN Amelia Lech Nelia Peralta Anna Wohlers Icess Tresvik KK McCrary	36 24 19 17 16
1. 2. 4. 5.	DOUBLES Anna Wohlers Amelia Lech Makayla Packer Mariah Penta Two tied at TOTAL BASES	8 5 4 3	1. 2.	TRIPLES Makayla Packer KK McCrary Nelia Peralta WALKS	4 1 1	1. 2. 3. 4. 5	HOME RUNS Amelia Lech KK McCrary Anna Wohlers Icess Tresvik Mariah Penta	12 9 5 4 3
1. 2. 3. 4. 5.	KK McCrary Amelia Lech Anna Wohlers Icess Tresvik Makayla Packer	66 65 61 56 51	1. 2. 3. 4. 5.	KK McCrary Amelia Lech Nelia Peralta Makayla Packer Icess Tresvik SAC FLIES	34 26 21 20 18	1. 2. 3. 4. 5.	HIT BY PITCH Makayla Packer Anna Wohlers KK McCrary Amelia Lech Nelia Peralta STOLEN BASES	10 7 5 4 3
1. 2. 3. 4. 5.	SAC BUNTS Makayla Packer Rose Roach Abbey Smith Annabelle Widra KK McCrary	10 9 5 3 2	1. 2. 4.	Anna Wohlers Aubrie Lisenby KK McCrary Amelia Lech Six tied at	3 2 2 2 1	1. 2. 3. 5.	STOLEN BASES Icess Tresvik Makayla Packer Anna Wohlers KK McCrary Nelia Peralta	19 15 6 5
			2024	TEAM PITCHING L	EADERS	5		
	ERA			OPP. BATTING AVG.			WIN-LOSS PCT.	
1. 2.	Maddie Penta Shelby Lowe	1.77 2.79	1. 2.	Maddie Penta Shelby Lowe	.183 .233	1. 2.	Shelby Lowe Maddie Penta	.615 .583
	WINS			SAVES			INNINGS PITCHED	
1. 2. 3.	Maddie Penta Shelby Lowe Annabelle Widra	14 8 5	1.	Annabelle Widra Maddie Penta SO LOOKING	1	1. 2.	Maddie Penta Shelby Lowe	182.1 77.2
1. 2. 3. 4. 5.	STRIKEOUTS Maddie Penta Shelby Lowe Annabelle Widra Emmah Rolfe Malayna Tamborra	230 73 35 5 2	1. 2. 3. 4. 5.	Maddie Penta Shelby Lowe Annabelle Widra Emmah Rolfe Malayna Tamborra GAMES FINISHED	40 16 11 2 1	1. 2. 3. 4. 5.	APPEARANCES Maddie Penta Shelby Lowe Annabelle Widra Malayna Tamborra Emmah Rolfe	31 23 20 9 7
1. 2. 3. 4.	GAMES STARTED Maddie Penta Shelby Lowe Annabelle Widra Emmah Rolfe	27 14 5 1	1. 2. 3. 4. 5.	Annabelle Widra Shelby Lowe Emmah Rolfe Malayna Tamborra Maddie Penta	11 6 5 4 3	1. 2. 4. 5.	GAMES IN RELIEF Annabelle Widra Malayna Tamborra Shelby Lowe Emmah Rolfe Maddie Penta	15 9 9 6 4
			2024	4 TEAM FIELDING		5		
1.	FIELDING PCT. Icess Tresvik KK McCrary Axe Milanowski Abbey Smith Riley McNemar	1.000 1.000 1.000 1.000 1.000	1. 2. 3. 4. 5.	PUTOUTS Amelia Lech Anna Wohlers Aubrie Lisenby Skylar Elkins Axe Milanowski	168 130 128 96 85	1. 2. 3. 4. 5.	ASSISTS Nelia Peralta Anna Wohlers Rose Roach Annabelle Widra Maddie Penta	63 58 50 35 21

# NCAA REGIONAL | MAY 17-19

AUBURN HITTING BY OPPONENT													
OPPONENT	G	W-L-T	AVG.	R	н	2B	3B	HR	BB	SO	SB-ATT	SLG	ОВР
Virginia Tech	2	0-1-1	.250	6	13	1	0	3	8	15	3-3	.442	.361
Belmont	1	1-0	.292	6	7	3	0	1	5	4	1-1	.542	.491
Wichita State	1	1-0	.192	8	5	0	0	0	11	9	3-4	.192	.475
UC Davis	1	1-0	.348	6	8	1	0	2	5	3	0-2	.652	.464
Utah	1	1-0	.333	1	8	0	0	0	7	8	0-0	.333	.500
UNI	2	1-1	.190	3	8	0	0	0	5	17	5-6	.190	.306
Georgia State	1	1-0	.400	8	8	1	0	0	6	2	4-4	.450	.500
Northwestern	1	1-0	.091	1	2	0	0	0	4	9	0-0	.091	.231
USC Upstate	2	2-0	.333	18	17	1	0	4	7	2	1-1	.588	.417
North Texas	1	1-0	.391	8	9	0	1	3	1	4	1-2	.870	.400
Missouri	3	1-2	.224	6	17	3	1	2	5	24	3-3	.368	.280
Arkansas	3	1-2	.233	4	17	1	0	0	6	18	2-2	.247	.296
Troy	1	1-0	.257	4	9	1	1	1	5	10	1-1	.429	.409
Texas A&M	3	0-3	.235	9	16	1	0	3	7	13	0-1	.382	.333
Tennessee	3	1-2	.184	9	14	3	2	3	5	12	1-2	.395	.271
Samford	1	1-0	.368	8	7	1	1	2	5	4	4-4	.842	.520
Louisiana Tech	2	2-0	.391	14	18	2	0	2	5	5	9-10	.565	.436
Georgia Tech	2	1-1	.309	13	17	5	0	2	8	8	0-0	.509	.397
UAB	1	1-0	.368	9	7	1	0	0	6	0	4-4	.421	.536
LSU	2	2-1	.164	6	12	2	0	0	9	22	8-9	.192	.274
Kentucky	3	2-1	.095	7	6	1	0	2	14	17	5-6	.206	.284
Ole Miss	3	1-2	.253	6	22	3	0	3	12	24	3-4	.391	.343
Alabama	3	2-1	.253	7	20	2	0	2	11	22	5-8	.354	.344
Georgia UCF	1	0-1	.174	5	8	2	0	1	4	7	0-0	.283	.278

UCF

Florida State

Chattanooga

				AUE	URN HIT	TING BY	MONTH						
MONTH	G	W-L-T	AVG.	R	н	2B	3B	HR	BB	so	SB-ATT	SLG	OBP
February	11	8-2-1	.284	59	73	7	0	11	56	65	20-24	.440	.423
March	17	8-9	.238	59	101	10	5	16	40	92	9-12	.399	.322
April	15	9-6	.246	63	89	15	1	11	59	80	33-37	.384	.361
May	4	2-2	.224	12	28	4	0	3	15	29	5-8	.328	.319
June													

				AL	JBURN HI	ITTING B	Y SITE						
SITE	G	W-L-T	AVG.	R	н	2B	3B	HR	BB	so	SB-ATT	SLG	OBP
Home	31	19-11-1	.257	147	194	25	4	30	109	153	49-57	.419	.360
Away	13	5-8	.224	31	76	10	2	9	38	93	15-18	.345	.321
Neutral	3	3-0	.288	15	21	1	0	2	23	20	3-6	.384	.480

# @AuburnSoftball | #WarEagle

				AUBUR	N PITCH	ING BY O	PPONEN	Т					
OPPONENT	G/CG	W-L-S	ERA	IP	н	R	ER	2B	3B	HR	К	BB	BAA
Virginia Tech	2/0	0-1-0	2.50	14.0	16	13	5	4	0	3	19	4	.276
Belmont	1/0	1-0-0	1.00	7.0	9	1	1	2	0	0	7	0	.300
Wichita State	1/0	1-0-0	4.38	8.0	8	6	5	0	0	2	12	2	.235
UC Davis	1/0	1-0-1	3.00	7.0	9	3	3	2	1	0	9	0	.310
Utah	1/1	1-0-0	0.00	7.0	6	0	0	0	0	0	5	2	.214
SEMO	1/0	2-0-0	3.50	10.0	6	5	5	3	0	0	11	4	.171
UNI	2/2	1-1-0	0.50	14.0	2	4	1	0	0	1	21	2	.043
Georgia State	1/1	1-0-0	0.00	6.0	0	0	0	0	0	0	13	0	.000
Northwestern	1/1	1-0-0	0.00	7.0	4	0	0	1	1	0	10	1	.167
USC Upstate	2/0	2-0-0	2.00	14.0	10	8	4	0	0	3	8	3	.200
North Texas	1/1	1-0-0	0.00	6.0	2	0	0	2	0	0	11	0	.105
Missouri	3/1	1-2-0	1.47	19.0	19	10	4	5	0	3	14	2	.250
Arkansas	3/1	1-2-0	4.00	21.0	21	12	12	1	0	6	13	5	.266
Troy	1/0	1-0-0	1.40	10.0	7	3	2	1	1	1	16	2	.194
Texas A&M	3/1	0-3-0	9.00	16.1	21	22	21	5	0	8	12	7	.309
Tennessee	3/1	1-2-0	4.00	21.0	23	14	12	1	0	7	18	9	.267
Samford	1/0	1-0-0	0.00	5.0	0	0	0	0	0	0	10	0	.000
Louisiana Tech	2/2	2-0-0	0.58	12.0	6	1	1	0	0	0	21	2	.143
Georgia Tech	2/0	1-1-1	5.50	14.0	22	13	11	3	0	5	12	4	.373
UAB	1/0	1-0-0	0.00	5.0	0	0	0	0	0	0	7	1	.000
LSU	3/2	2-1-0	1.75	20.0	15	5	5	3	0	2	11	5	.208
Kentucky	3/2	1-2-0	1.67	21.0	14	8	5	0	0	3	22	8	.184
Ole Miss	3/0	1-2-0	2.43	23.0	20	12	8	1	1	4	29	10	.230
Alabama	3/2	2-1-0	1.40	25.0	19	5	5	2	0	1	24	9	.213
Georgia	1/0	0-1-0	2.56	13.2	11	6	5	2	0	2	10	8	.220
UCF	,												

UCF

Florida State

Chattanooga

				AUBU	JRN PITC	HING BY	MONTH						
MONTH	G/CG	W-L-S	ERA	IP	н	R	ER	2B	3B	HR	К	BB	BAA
February	11/4	8-2-1	1.92	73.0	56	32	20	11	1	6	97	14	.201
March	17/6	8-9-0	3.37	114.1	108	69	55	16	2	28	102	29	.247
April	15/6	9-6-1	2.10	100.0	77	39	30	7	1	14	112	30	.210
May	4/2	2-2-0	1.81	38.2	30	11	10	4	0	3	34	17	.216
June													

				AUI	BURN PIT	CHING B	BY SITE						
SITE	G/CG	W-L-S	ERA	IP	н	R	ER	2B	3B	HR	K	BB	BAA
Home	31/13	19-11-1	2.17	215.2	165	90	67	21	1	31	237	60	.209
Away	13/4	5-8-0	3.17	88.1	83	52	40	15	2	18	82	26	.245
Neutral	3/1	3-0-1	2.55	22.0	23	9	8	2	1	2	26	4	.253

# NCAA REGIONAL | MAY 17-19

# THE LAST TIME A TEAM...

BATTING	
Did not strikeout in a game	vs. UAB (4/9/2024)
Hit two grand slams in a game	at Arkansas (4/15/2016)
Hit three home runs in a game	vs. #4 Tennessee (3/30/2024)
Hit four home runs in a game	vs. Ole Miss (3/31/2023)
Hit five home runs in a game	vs. Indiana State (2/28/2016)
All nine starters scored in a game	at Mississippi State (3/24/2019)
Scored 10+ runs	10, vs. USC Upstate (3/2/2024)
Scored 15+ runs	
Scored 20+ runs	
Scored 20+ runs in consecutive games	21, 23 at Arkansas (4/16/2016-4/17/2016)
Scored 25+ runs	28 vs. Butler (2/13/2016)
Scored in every inning	vs. UAB (5 inn.) (4/9/2024)
Had 20+ hits	20 at Arkansas (4/16/2016)
Had 25+ hits	26 vs. Butler (2/13/2016)
Drew 10+ walks	11, vs. Wichita State (2/14/2024)
Drew 15+ walks	16 vs. UL-Lafayette (5/22/2015)
Stole 5+ bases	6, vs. Louisiana Tech (April 6, 2024)
Stole 7+ bases	7, vs. North Dakota State (2/25/23)
Scored 8+ runs in an inning	8 in 3rd inn. vs. SEMO (2/24/2024)
Scored 10+ runs in an inning	12 in 6th inn. vs. Texas A&M (3/17/2019)
Scored 15+ runs in an inning	15 in 1st inn. vs. Butler (2/13/2015)

#### PITCHING

Shut out team in entire series	Outscored Arkansas 54-0 (3 games) (4/15-17/2016)
Shutout win	3-0 vs. #17 Alabama (5/4/2024)
Back-to-back shutouts	8-0 (6 inn.) vs. Georgia State (2/29/2024)
	1-0, vs. Northwestern (3/2/2024)
Three consecutive shutouts	1-0 vs. UNI (2/25/2024)
	8-0 (6 inn.) vs. Georgia State (2/29/2024)
	1-0, vs. Northwestern (3/2/2024
Six consecutive shutouts	4-0 vs. North Dakota State (2/26/2023),
	7-0 vs. Merrimack (2/25/2023),
	9-0 vs. North Dakota State (6 inn.) (2/25/2023),
	9-0 vs. Brown (5 inn.) (2/24/2023)
12-0 vs. M	errimack (5 inn.) (2/24/2023), 11-0, at Troy (3/1/2023)
Was shut out	0-2 vs. #17 Alabama (11) (5/3/2024)
Was shut out at home	0-2 vs. #17 Alabama (11) (5/3/2024)
Was no-hit	0-2 at #6 LSU (4/13/2024)
Perfect game against	6-0 vs. #1 Washington (2/11/2010)
Walked 10+ batters	12 at #13 Tennessee (4/30/2016)
FIELDING	

Made 5 errors	5 at #8 Kentucky (3/27/2022)
Made 6+ errors	7 vs. South Carolina (3/19/2022)

#### WINS & LOSSES

Began season with at least 15 straight win	s2018
Won at least 10 straight games	16 (2/11/2023-3/3/2023)
Won at least 15 straight games	16 (2/11/2023-3/3/2023)
Road win vs. ranked SEC foe	3-1 at #6 LSU (4/14/2024)
Win vs. ranked team	3-0 vs. #17 Alabama (5/4/2024)
Five-game winning streak vs. ranked foes	(3/17-3/25/2018)
Win vs. No. 1 ranked team	3-2 vs. #1 Oklahoma (2/9/2017)
Win vs. Top 5 team	4-1 vs. #4 Tennessee (3/31/2024)
Win vs. Top 10 team	3-1 at #6 LSU (4/14/2024)
Home series win vs. ranked SEC team_	2-1 vs. #17 Alabama (5/2/2024-5/4/2024)
Home series sweep vs. ranked SEC team	3-0 vs. #18 Kentucky (3/23-3/25/2018)
Road series win vs. ranked SEC team	_2-1 at #6 LSU (4/13/2024-4/14/2024)
Road series sweep vs. ranked SEC team_	3-0 at #18 Georgia (3/31-2017-4/2/2017)
Won in extra innings	2-1 (11 inn.) at Ole Miss (4/26/2024)
Lost in extra innings	5-6 (14 inn.) vs. #14 Georgia (5/8/2024)
	4 (5 inn.) at #12 Texas A&M (3/24/2024)
Won when trailing after 6 innings	vs. Texas A&M (3/11/22)
Overcame 5+ run deficit to win Traile	d 7-0, won 8-7 (10 inn.) vs. UNCW (2/14/2020)

# THE LAST TIME AN INDIVIDUAL...

# BATTING Had 4 hits \_ Had 5+ hits Had 4 runs 4, Aubrie Lisenby & Jessie Blaine vs. Niagara (4/15/2022) 5, Jade Rhodes at Arkansas (4/16/2016) 4, Alyssa Rivera vs. UNCW (2/15/2020) 5, Kim Blair vs. Alabama A&M (2/14/1999) Had 5+ runs 4, Bri Ellis at South Carolina (3/0/2024) Annabelle Widra vs. Louisiana Tech (4/5/2024) Makayla Packer vs. USC Upstate (3/3/2024) Makayla Packer vs. USC Upstate (3/3/2024) Tannon Snow vs. Alabama State (2/14/2020) Had 4 walks Had walk-off hit Had walk-off home run Had walk-off grand slam Had walk-off sac fly

#### PITCHING

Threw no-hitter	Maddie Penta (6.0) vs. Georgia State (2/29/2024)
Combined no-hitter	M. Penta (4.0) & S. Lowe (1.0) vs. UAB (4/9/2024)
Threw 7-inn. no-hitter	Maddie Penta (7.0) vs. UNI (2/25/2024)
Threw extra-inn. no-hitter	Kristen Keyes vs. Georgia Tech (10.0 IP) (4/23/2003)
Threw perfect game	Maddie Penta (6.0) vs. Georgia State (2/29/2024)
Threw combined perfect game	_ M. Penta (3.0), S. Lowe (1.0), A. Widra (1.0) vs. Samford (4/3/2024)
Threw one-hitter	Maddie Penta (7.0) vs. Mississippi State (5/7/2023)
Combined one-hitter	M. Penta (4.0) and A. Widra (1.0) at Samford (3/29/2023)
Threw CG shutout	Annabelle Widra (7.0) vs. #17 Alabama (5/4/2024)
Had 10+ K's	18, Maddie Penta at Ole Miss (4/26/2024)
Had 11+ K's	18, Maddie Penta at Ole Miss (4/26/2024)
Had 13+ K's	18, Maddie Penta at Ole Miss (4/26/2024)
Had 15+ K's	18, Maddie Penta at Ole Miss (4/26/2024)
Had 18+ K's	18, Maddie Penta at Ole Miss (4/26/2024)

# **ALL-TIME PERFECT GAMES & NO-HITTERS**

PEF	RFECT GAMES	
1.	Holly Currie vs. College of Charleston	2/11/05
2.	Kaylee Carlson vs. Ohio State	
3.	Maddie Penta vs. Georgia State	2/29/24
4.	Kaylee Carlson vs. Ohio State Maddie Penta vs. Georgia State Maddie Penta/Shelby Lowe/Annabelle Widra vs. Samford (5 inn.)	_4/3/24
	-HITTERS	2/2/ /07
1.	Brenda Espinoza vs. Jacksonville State Denisse Montalvo/Mary Petrie vs. AA&M Kristen Keves vs. Georgia Tech	_2/20/9/
2. 3.	Denisse Montaivo/Mary Petrie vs. AA&M	_2/14/99
4.	Holly Currie vs. College of Charleston	_2/11/05
5.	Holly Currie vs. Mercer Holly Currie vs. Missouri Beth DiPietro vs. Florida Holly Currie vs. Tennessee Tech	_2/18/06
6.	Holly Currie vs. Missouri	_3/24/00
7.	Beth DiPietro Vs. Florida	_3/28/00
8.	Holly Currie vs. lennessee lecn	4/3/00
9.	Holly Currie vs. Ole Miss	5/0/00
10.	Holly Currie vs. Marist Holly Currie vs. Georgia State Jenee Loree vs. Texas A&M-CC Jenee Loree vs. Austin Peay Anna Thompson vs. Louisiana Tech	_5/19/06
11.	Holly Currie vs. Georgia State	-2/14/07
12.	Jenee Loree vs. lexas A&M-CC	2/0/09
13.	Jenee Loree vs. Austin Peay	_2/21/09
14.	Anna I nompson vs. Louisiana iecn	3/5/10
15.	Jenee Loree vs. IPFW	2/11/12
10.	Jenee Loree vs. Presbyterian	3/11/12
1/.	Marcy Harper vs. Savannan State	3/14/13
19.	Lexi Davis vs. IPFW	3/14/14
20.	Marcy Harper vs. Savannah State	3/15/14
21.	Lexi Davis vs. IPFW         Marcy Harper vs. Savannah State         Marcy Harper vs. Appalachian State         Rachel Walters vs. Samford         Makayla Martin/Ashlee Swindle vs. Yale         Kaylee Carlson vs. Ohio State	2/11/10
22.	Rachel Walters vs. Samford	3/16/16
23.	Makayla Martin/Ashlee Swindle vs. Yale	_ 2/25/1/
24.	Kaylee Carlson vs. Ohio State	3/18/17
25.	Makayla Martin vs. Maryland	2/18/18
20.	Maddie Penta vs. Southeast Missouri State	2/13/21
27.	Maddie Penta vs. IUPUI	2/2//21
28.	Shelby Lowe vs. St. John's	2/11/22
29.	Makayla Martin vs. Maryland Makayla Martin vs. Maryland Maddie Penta vs. Southeast Missouri State Maddie Penta vs. IUPUI Shelby Lowe vs. St. John's Maddie Penta /KK Dismukes vs. North Carolina A&T Annabelle Widra vs. Brown	3/4/22
3U.	Annabelle vvldra vs. Brown	_2/24/23
3I.	Annabelle Widra vs. Brown Maddie Penta vs. North Dakota State Maddie Penta at South Carolina	_2/25/23
32.	Maddie Penta at South Carolina	_4/30/23
33.	Sheiby Lowe/Annabelle Widra vs. SEMO	_2/23/24
34.	Maddie Penta vs. UNI	2/25/24

4/9/24

34. Maddie Penta vs. UNI 35. Maddie Penta/Shelby Lowe vs. UAB \_

\_

# @AuburnSoftball | #WarEagle

STARTERS SUMMARY											
PLAYER	GS	Ρ	С	1B	2B	3B	SS	LF	CF	RF	DP
Makayla Packer	47	-	-	-	-	-	-	-	47	-	-
Icess Tresvik	47	-	-	-	-	-	-	-	-	47	-
Anna Wohlers	47	-	17	-	-	29	-	-	-	-	1
Amelia Lech	46	-	-	40	-	-	-	-	-	-	6
KK McCrary	46	-	-	-	-	-	-	37	-	-	9
Nelia Peralta	45	-	-	-	-	-	45	-	-	-	-
Annabelle Widra	34	5	-	-	8	17	1	-	-	-	3
Rose Roach	32	-	-	-	32	-	-	-	-	-	-
Maddie Penta	27	27	-	-	-	-	-	-	-	-	-
Mariah Penta	23	-	-	-	4	-	1	-	-	-	18
Aubrie Lisenby	18	-	17	-	-	-	-	-	-	-	1
Shelby Lowe	14	14	-	-	-	-	-	-	-	-	-
Skylar Elkins	13	-	13	-	-	-	-	-	-	-	-
Abbey Smith	10	-	-	-	-	-	-	10	-	-	-
Axe Milanowski	7	-	-	7	-	-	-	-	-	-	-
Chalea Clemmons	6	-	-	-	-	-	-	-	-	-	6
Millie Roberts	3	-	-	-	-	1	-	-	-	-	2
Riley McNemar	3	-	-	-	3	-	-	-	-	-	-
Emmah Rolfe	1	1	-	-	-	-	-	-	-	-	-
Thalia Martin	1	-	-	-	-	-	-	-	-	-	1

# STARTERS BATTING ORDER

PLAYER	1ST	2ND	3RD	4TH	5TH	6TH	7TH	8TH	9TH
Makayla Packer	1	11	11	2	11	4	5	2	-
Icess Tresvik	-	6	11	1	10	16	1	2	-
Anna Wohlers	12	1	16	8	6	3	1	-	-
Amelia Lech	-	-	-	15	10	10	7	4	-
KK McCrary	21	20	2	2	-	1	-	-	-
Nelia Peralta	6	2	6	16	6	6	1	-	2
Annabelle Widra	-	-	-	-	-	-	-	9	22
Rose Roach	7	5	-	-	-	-	11	2	7
Mariah Penta	-	1	-	-	1	4	12	1	4
Aubrie Lisenby	-	-	-	-	-	1	4	13	-
Skylar Elkins	-	-	-	-	-	-	2	9	1
Abbey Smith	-	1	-	-	-	-	-	1	8
Axe Milanowski	-	-	-	-	2	-	2	3	-
Chalea Clemmons	-	-	-	3	1	-	1	1	-
Millie Roberts	-	-	1	-	-	2	-	-	-
Riley McNemar	-	-	-	-	-	-	-	-	2
Thalia Martin	-	-	-	-	-	-	-	-	1

# NCAA REGIONAL | MAY 17-19

# **GAME-BY-GAME STARTERS (BATTING ORDER)**

DATE	NO. (#)	RECORD	OPPONENT	1	2	3	4	5	6	7	8	9
Feb. 9	1	0-1	Virginia Tech	Peralta	McCrary	Roberts	Lech	Tresvik	Lisenby	Wohlers	Packer	Widra
Feb. 9	1	1-0	Belmont	McCrary	Penta	Tresvik	Lech	Clemmons	Wohlers	Packer	Lisenby	McNemar
Feb. 10	1	0-0-1	Virginia Tech	Peralta	McCrary	Tresvik	Clemmons	Wohlers	Lech	Lisenby	Packer	Roach
Feb. 14	1	1-0	Wichita State	Peralta	McCrary	Tresvik	Clemmons	Wohlers	Lech	Packer	Elkins	Roach
Feb. 15	1	1-0	UC Davis	Peralta	McCrary	Tresvik	Clemmons	Wohlers	Lech	Packer	Lisenby	Roach
Feb. 15	1	1-0	Utah	Peralta	McCrary	Tresvik	Wohlers	Lech	Roberts	Packer	Elkins	Roach
Feb. 23	1	1-0	SEMO	McCrary	Tresvik	Wohlers	Lech	Packer	Roberts	Lisenby	Widra	McNemar
Feb. 24	1	0-1	UNI	Peralta	McCrary	Tresvik	Wohlers	Lech	Packer	Elkins	Widra	Martin
Feb. 24	1	1-0	SEMO	McCrary	Tresvik	Wohlers	Lech	Packer	Peralta	Lisenby	Widra	Penta
Feb. 25	1	1-0	UNI	McCrary	Tresvik	Wohlers	Lech	Packer	Peralta	Penta	Elkins	Widra
Feb. 29	1	1-0	Georgia State	McCrary	Tresvik	Wohlers	Lech	Peralta	Packer	Roach	Lisenby	Penta
March 2	2	2-0	Northwestern	McCrary	Tresvik	Wohlers	Lech	Peralta	Packer	Roach	Lisenby	Penta
March 2	1	1-0	USC Upstate	McCrary	Tresvik	Wohlers	Lech	Peralta	Packer	Roach	Elkins	Widra
March 3	1	1-0	North Texas	McCrary	Packer	Wohlers	Lech	Peralta	Tresvik	Clemmons	Lisenby	Roach
March 3	1	1-0	USC Upstate	McCrary	Packer	Wohlers	Lech	Peralta	Tresvik	Penta	Elkins	Roach
March 8	2	1-1	Missouri	McCrary	Packer	Wohlers	Lech	Peralta	Tresvik	Penta	Elkins	Roach
March 9	1	0-1	Missouri	McCrary	Packer	Peralta	Wohlers	Lech	Tresvik	Roach	Lisenby	Penta
March 10	1	1-0	Missouri	McCrary	Packer	Peralta	Wohlers	Lech	Tresvik	Roach	Lisenby	Smith
March 16	2	1-1	Arkansas	McCrary	Packer	Peralta	Wohlers	Lech	Tresvik	Roach	Lisenby	Smith
March 16	1	0-1	Arkansas	McCrary	Packer	Peralta	Wohlers	Lech	Tresvik	Roach	Elkins	Smith
March 17	1	1-0	Arkansas	Roach	Smith	Wohlers	McCrary	Packer	Peralta	Tresvik	Lech	Widra
March 19	1	1-0	Troy	Roach	Wohlers	McCrary	Peralta	Packer	Tresvik	Lech	Smith	Widra
March 22	1	0-1	Texas A&M	McCrary	Roach	Wohlers	Tresvik	Packer	Lech	Peralta	Widra	Smith
March 23	1	0-1	Texas A&M	Packer	Roach	Wohlers	Peralta	Tresvik	McCrary	Lech	Widra	Smith
March 24	1	0-1	Texas A&M	Wohlers	Roach	Tresvik	Packer	Lech	Peralta	Elkins	Widra	Smith
March 29	1	0-1	Tennessee	Wohlers	McCrary	Packer	Peralta	Lech	Tresvik	Penta	Lisenby	Smith
March 30	1	0-1	Tennessee	Wohlers	McCrary	Packer	Peralta	Lech	Tresvik	Penta	Widra	Smith
March 31	1	1-0	Tennessee	Wohlers	McCrary	Packer	Peralta	Tresvik	Lech	Lisenby	Penta	Widra
April 3	1	1-0	Samford	Wohlers	McCrary	Packer	Peralta	Lech	Tresvik	Penta	Lisenby	Widra
April 5	1	1-0	Louisiana Tech	Wohlers	McCrary	Packer	Peralta	Tresvik	Lech	Penta	Elkins	Widra
April 5	1	1-0	Georgia Tech	Wohlers	McCrary	Packer	Peralta	Tresvik	Lech	Penta	Lisenby	Widra
April 6	2	2-0	Louisiana Tech	Wohlers	McCrary	Packer	Peralta	Tresvik	Lech	Penta	Lisenby	Widra
April 6	1	1-1	Georgia Tech	Wohlers	McCrary	Packer	Peralta	Tresvik	Lech	Penta	Elkins	Widra
April 9	1	1-0	UAB	Wohlers	McCrary	Packer	Peralta	Tresvik	Penta	Lech	Lisenby	Widra
April 12	1	1-0	LSU	Wohlers	McCrary	Packer	Peralta	Tresvik	Penta	Roach	Lech	Widra
April 13	2	1-1	LSU	Wohlers	McCrary	Packer	Peralta	Tresvik	Penta	Roach	Lech	Widra
April 14	1	1-0	LSU	Roach	McCrary	Wohlers	Peralta	Packer	Tresvik	Penta	Milanowski	Widra
April 20	1	0-1	Kentucky	Roach	McCrary	Wohlers	Peralta	Packer	Tresvik	Lech	Milanowski	Widra
April 21	2	0-2	Kentucky	Roach	McCrary	Wohlers	Peralta	Packer	Tresvik	Lech	Milanowski	Widra
April 22	1	1-0	Kentucky	Roach	Peralta	Wohlers	McCrary	Penta	Lech	Packer	Tresvik	Widra
April 26	1	0-1	Ole Miss	Roach	Peralta	McCrary	Wohlers	Packer	Penta	Lech	Tresvik	Widra
April 27	1	0-1	Ole Miss	McCrary	Roach	Peralta	Wohlers	Packer	Tresvik	Penta	Lech	Elkins
April 28	1	0-1	Ole Miss	McCrary	Roach	Peralta	Packer	Wohlers	Tresvik	Lech	Clemmons	Widra
May 2	1	1-0	Alabama	McCrary	Packer	Tresvik	Lech	Wohlers	Peralta	Milanowski	Roach	Widra
May 3	2	1-1	Alabama	McCrary	Packer	Tresvik	Lech	Wohlers	Peralta	Milanowski	Roach	Widra
May 4	1	1-0	Alabama	McCrary	Packer	Tresvik	Lech	Milanowski	Wohlers	Roach	Widra	Peralta
May 8	2	1-1	Georgia	McCrary	Packer	Tresvik	Lech	Milanowski	Wohlers	Roach	Widra	Peralta

# @AuburnSoftball | #WarEagle

# **GAME-BY-GAME STARTERS (POSITION)**

DATE	NO. (#)	RECORD	OPPONENT	С	1B	2B	3B	SS	LF	CF	RF	DP
Feb. 9	1	0-1	Virginia Tech	Wohlers	Lech	Widra	Roberts	Peralta	McCrary	Packer	Tresvik	Lisenby
Feb. 9	1	1-0	Belmont	Lisenby	Lech	McNemar	Wohlers	Penta	McCrary	Packer	Tresvik	Clemmons
Feb. 10	1	0-0-1	Virginia Tech	Lisenby	Lech	Roach	Wohlers	Peralta	McCrary	Packer	Tresvik	Clemmons
Feb. 14	1	1-0	Wichita State	Elkins	Lech	Roach	Wohlers	Peralta	McCrary	Packer	Tresvik	Clemmons
Feb. 15	2	1-0-1	UC Davis	Lisenby	Lech	Roach	Wohlers	Peralta	McCrary	Packer	Tresvik	Clemmons
Feb. 15	1	1-0	Utah	Elkins	Lech	Roach	Wohlers	Peralta	McCrary	Packer	Tresvik	Roberts
Feb. 23	1	1-0	SEMO	Lisenby	Lech	McNemar	Wohlers	Widra	McCrary	Packer	Tresvik	Roberts
Feb. 24	1	0-1	UNI	Elkins	Lech	Widra	Wohlers	Peralta	McCrary	Packer	Tresvik	Martin
Feb. 24	1	1-0	SEMO	Lisenby	Lech	Penta	Wohlers	Peralta	McCrary	Packer	Tresvik	Widra
Feb. 25	1	1-0	UNI	Elkins	Lech	Penta	Wohlers	Peralta	McCrary	Packer	Tresvik	Widra
Feb. 29	1	1-0	Georgia State	Lisenby	Lech	Roach	Wohlers	Peralta	McCrary	Packer	Tresvik	Penta
March 2	2	2-0	Northwestern	Lisenby	Lech	Roach	Wohlers	Peralta	McCrary	Packer	Tresvik	Penta
March 2	1	1-0	USC Upstate	Elkins	Lech	Roach	Wohlers	Peralta	McCrary	Packer	Tresvik	Widra
March 3	3	2-0-1	North Texas	Lisenby	Lech	Roach	Wohlers	Peralta	McCrary	Packer	Tresvik	Clemmons
March 3	1	1-0	USC Upstate	Elkins	Lech	Roach	Wohlers	Peralta	McCrary	Packer	Tresvik	Penta
March 8	2	1-1	Missouri	Elkins	Lech	Roach	Wohlers	Peralta	McCrary	Packer	Tresvik	Penta
March 9	3	2-1	Missouri	Lisenby	Lech	Roach	Wohlers	Peralta	McCrary	Packer	Tresvik	Penta
March 10	1	1-0	Missouri	Lisenby	Lech	Roach	Wohlers	Peralta	Smith	Packer	Tresvik	McCrary
March 16	2	1-1	Arkansas	Lisenby	Lech	Roach	Wohlers	Peralta	Smith	Packer	Tresvik	McCrary
March 16	1	0-1	Arkansas	Elkins	Lech	Roach	Wohlers	Peralta	Smith	Packer	Tresvik	McCrary
March 17	1	1-0	Arkansas	Wohlers	Lech	Roach	Widra	Peralta	Smith	Packer	Tresvik	McCrary
March 19	2	2-0	Troy	Wohlers	Lech	Roach	Widra	Peralta	Smith	Packer	Tresvik	McCrary
March 22	3	2-1	Texas A&M	Wohlers	Lech	Roach	Widra	Peralta	Smith	Packer	Tresvik	McCrary
March 23	4	2-2	Texas A&M	Wohlers	Lech	Roach	Widra	Peralta	Smith	Packer	Tresvik	McCrary
March 24	1	0-1	Texas A&M	Elkins	Lech	Roach	Widra	Peralta	Smith	Packer	Tresvik	Wohlers
March 29	1	0-1	Tennessee	Lisenby	Lech	Penta	Wohlers	Peralta	Smith	Packer	Tresvik	McCrary
March 30	1	0-1	Tennessee	Wohlers	Lech	Penta	Widra	Peralta	Smith	Packer	Tresvik	McCrary
March 31	1	1-0	Tennessee	Lisenby	Lech	Widra	Wohlers	Peralta	McCrary	Packer	Tresvik	Penta
April 3	2	2-0	Samford	Lisenby	Lech	Widra	Wohlers	Peralta	McCrary	Packer	Tresvik	Penta
April 5	1	1-0	Louisiana Tech	Elkins	Lech	Widra	Wohlers	Peralta	McCrary	Packer	Tresvik	Penta
April 5	3	3-0	Georgia Tech	Lisenby	Lech	Widra	Wohlers	Peralta	McCrary	Packer	Tresvik	Penta
April 6	4	4-0	Louisiana Tech	Lisenby	Lech	Widra	Wohlers	Peralta	McCrary	Packer	Tresvik	Penta
April 6	1	0-1	Georgia Tech	Elkins	Lech	McNemar	Wohlers	Peralta	McCrary	Packer	Tresvik	Penta
April 9	5	5-0	UAB	Lisenby	Lech	Widra	Wohlers	Peralta	McCrary	Packer	Tresvik	Penta
April 12	1	1-0	LSU	Wohlers	Lech	Roach	Widra	Peralta	McCrary	Packer	Tresvik	Penta
April 13	2	1-1	LSU	Wohlers	Lech	Roach	Widra	Peralta	McCrary	Packer	Tresvik	Penta
April 14	1	1-0	LSU	Wohlers	Milanowski	Roach	Widra	Peralta	McCrary	Packer	Tresvik	Penta
April 20	1	0-1	Kentucky	Wohlers	Milanowski	Roach	Widra	Peralta	McCrary	Packer	Tresvik	Lech
April 21	2	0-2	Kentucky	Wohlers	Milanowski	Roach	Widra	Peralta	McCrary	Packer	Tresvik	Lech
April 22	3	2-1	Kentucky	Wohlers	Lech	Roach	Widra	Peralta	McCrary	Packer	Tresvik	Penta
April 26	4	3-1	Ole Miss	Wohlers	Lech	Roach	Widra	Peralta	McCrary	Packer	Tresvik	Penta
April 27	3	1-2	Ole Miss	Elkins	Lech	Roach	Wohlers	Peralta	McCrary	Packer	Tresvik	Penta
April 28	1	0-1	Ole Miss	Wohlers	Lech	Roach	Widra	Peralta	McCrary	Packer	Tresvik	Clemmons
May 2	3	1-2	Alabama	Wohlers	Milanowski	Roach	Widra	Peralta	McCrary	Packer	Tresvik	Lech
May 3	4	1-3	Alabama	Wohlers	Milanowski	Roach	Widra	Peralta	McCrary	Packer	Tresvik	Lech
May 4	1	1-0	Alabama	Elkins	Milanowski	Roach	Wohlers	Peralta	McCrary	Packer	Tresvik	Lech
May 8	5	1-4	Georgia	Wohlers	Milanowski	Roach	Widra	Peralta	McCrary	Packer	Tresvik	Lech

# NCAA REGIONAL | MAY 17-19

202	4 TEAM G	AME HIGHS
BATTING		
At-Bats	46	vs. Georgia (May 8, 2024)
Runs scored	13	vs. SEMO (Feb. 24, 2024)
Hits	10	FOURTIMES
RBI	11	vs. SEMO (Feb. 24, 2024)
Doubles	3	vs. Belmont (Feb. 9, 2024)
	3	vs. Georgia Tech (April 5, 2024)
Triples	1	SIX TIMES
Home Runs	3	vs. SEMO (Feb. 24, 2024)
	3	vs. North Texas (March 3, 2024)
	3	vs. Tennessee (March 30, 2024)
Total Bases	20	vs. North Texas (March 3, 2024)
Walks	11	vs. Wichita State (Feb. 14, 2024)
Strikeouts	12	vs. Virginia Tech (Feb. 9, 2024)
Sac Hits	3	at LSU (April 12, 2024)
	3	vs. Alabama (May 2, 2024)
Sac Flies	2	vs. Georgia State (Feb. 29, 2024)
	2	vs. Louisiana Tech (April 5, 2024)
	2	at Ole Miss (April 27, 2024)
Stolen Bases	6	vs. Louisiana Tech (April 6, 2024)
Hit By Pitch	4	at Troy (March 19, 2024)
Caught Stealing	2	vs. UC Davis (Feb. 15, 2024)
Runners Left on Base	13	vs. Utah (Feb. 15, 2024)
	13	at Ole Miss (April 26,2024)
Hit into DP	2	vs. Utah (Feb. 15, 2024)
	2	at Texas A&M (March 22, 2024)
FIELDING		
Putouts	41	vs. Georgia (May 8, 2024)
Assists	12	vs. USC Upstate (March 3, 2024)
	12	vs. Georgia (May 8, 2024)
Errors	3	vs. Virginia Tech (Feb. 10, 2024)
	3	vs. UNI (Feb. 24, 2024)
	3	at Ole Miss (April 27, 2024)
Passed Balls	1	EIGHT TIMES
DPs Turned	3	vs. Arkansas (March 16, 2024)
DITCHING		
PITCHING	10 0	Vic Coordia (Marco 2024)
Innings Pitched Runs Allowed	13.2	vs. Georgia (May 8, 2024) at Taxas A&M (March 24, 2024)
Runs Allowed Earned Runs	14 13	at Texas A&M (March 24, 2024)
	13	at Texas A&M (March 24, 2024)
Walks Allowed Strikeouts	8 20	vs. Georgia (May 8, 2024) at Ole Miss (April 26, 2024)
Hits Allowed		
Doubles Allowed	15 3	vs. Georgia Tech (April 6, 2024) FOUR TIMES
	3	
Triples Allowed Homers Allowed	4	FOURTIMES
Wild Pitches	4	FOUR TIMES vs. Wichita State (Feb. 14, 2024)
WING FILCHES	2	vs. Wichita State (Feb. 14, 2024) vs. Utah (Feb. 15, 2024)
	2	vs. Otali (Feb. 15, 2024)

2

2

2

Hit Batters

vs. Tennessee (March 31, 2024)

vs. USC Upstate (March 3, 2024)

at Ole Miss (April 26, 2024)

# 2024 INDIVIDUAL GAME HIGHS

# BATTING

At-Bats	6	FIVE TIMES
Runs scored	3	SIXTIMES
Hits	3	EIGHTTIMES
RBI	6	A. Lech vs. UC Davis (Feb. 15, 2024)
Doubles	2	A. Wohlers at LSU (April 14, 2024)
Triples	1	SIX TIMES
Home Runs	2	FIVE TIMES
Total Bases	9	A. Widra vs. SEMO (Feb. 23, 2023)
	9	K. McCrary vs. Tennessee (March 30, 2024)
	9	I. Tresvik at Ole Miss (April 26, 2024)
Walks	3	FOURTIMES
Strikeouts	3	FOURTIMES
Sac Hits	2	A. Smith at Troy (March 19, 2024)
	2	R. Roach at Ole Miss (April 27, 2024)
	2	M. Packer vs. Georgia (May 8, 2024)
Sac Flies	2	A. Lisenby vs. Georgia State (Feb. 29, 2024)
Stolen Bases	3	I. Tresvik vs. Louisiana Tech (April 6, 2024)
Hit By Pitch	2	S. Elkins vs. Wichita State (Feb. 14, 2024)
	2	A. Wohlers at Troy (March 19, 2024)
Caught Stealing	1	FOURTEEN TIMES
Runners Left on Base	5	N. Peralta vs. Utah (Feb.15, 2024)
	5	R. Roach at Texas A&M (March 22, 2024)
		· · · · · · · · · · · · · · · · · · ·
FIELDING		
Putouts	15	A. Wohlers at Troy (March 19, 2024)
	15	A. Lisenby vs. Louisiana Tech (April 6, 2024)
Assists	5	A. Wohlers vs. SEMO (Feb. 24, 2024)
	5	A. Wohlers vs. USC Upstate (March 3, 2024)
Errors	2	N. Peralta vs. Virginia Tech (Feb. 10, 2024)
	2	R. Roach at Missouri (March 9, 2024)
	2	A. Wohlers at Ole Miss (April 27, 2024)
Passed Balls	1	EIGHTTIMES
PITCHING		
Innings Pitched	9.0	M. Penta at Ole Miss (April 26, 2024)
	9.0	M. Penta vs. Georgia (May 8, 2024)
Runs Allowed	6	M. Penta vs. Arkansas (March 16, 2024)
Earned Runs	6	M. Penta vs. Arkansas (March 16, 2024)
Walks Allowed	6	M. Penta vs. Georgia (May 8, 2024)
Strikeouts	18	M. Penta at Ole Miss (April 26, 2024)
Hits Allowed	9	M. Tamborra vs. Georgia Tech (April 6, 2024)
Doubles Allowed	3	M. Tamborra vs. SEMO (Feb. 24, 2024)
	3	A. Widra at Missouri (March 9, 2024)
Triples Allowed	1	FOURTIMES
Homers Allowed	3	S. Lowe vs. Arkansas (March 16, 2024)
	3	M. Penta vs. Tennessee (March 29, 2024)
	3	S. Lowe vs. Tennessee (March 30, 2024)
Wild Pitches	2	M. Penta vs. Wichita State (Feb. 14, 2024)
	2	M. Penta vs. Utah (Feb. 15, 2024)
	2	M. Penta vs. Tennessee (March 31, 2024)
Hit Batters	1	EIGHTEEN TIMES

# @AuburnSoftball | #WarEagle

#### HEAD COACH MICKEY DEAN

Mickey Dean enters his seventh season as the head coach of the Auburn softball program. In 17 years at the collegiate level, Dean has coached 12 NCAA Tournament teams, including one super regional participant, and won nine conference championships. He is one of four active head coaches to led three different programs to the NCAA Tournament.

A native of Elkton, Va., Dean has guided 84 all-conference players, 47 all-region honorees and nine all-Americans, including 2017 National Player of the Year, Megan Good, and 2023 SEC Pitcher of the Year, Maddie Penta. He has also been touted as the conference coach of the year eight times.

During his time on the Plains, Dean has guided the Tigers to a 206-109 overall record behind three 40-win seasons to become the second winningest coach in Auburn softball history. He has guided the Tigers to five NCAA Regional appearances. Dean's resume at Auburn also includes seven NFCA All-Region selections, eight All-SEC selections and one NFCA All-American. During his tenure, Bri Ellis became the program's first undisputed SEC Freshman of the Year while Maddie Penta earned the program's first SEC Pitcher of the Year honor.

On March 26, 2024, Dean announced he would step down as head coach of the Tigers following the conclusion of the 2024 season.

In his latest season on the Plains, Dean led Auburn to its best season during his tenure. Behind a second straight 40-win season, Auburn closed 2023 with a 43-19 record, its most wins in a season under Dean. Auburn finished conference action with a 15-9 record to finish third in SEC play, its first winning record under head and its highest league finish since 2017. The Tigers also earned their first series win over LSU and first series win at Alabama since 2017 and their first sweep of Missouri in school history. Auburn earned its ninth consecutive NCAA Regional appearance and forced the "if necessary" game at No. 10 Clemson.

Dean reached a coaching milestone during his sixth season at the helm of the Tigers, picking up his 200th victory on the Plains in Auburn's 10-0 victory at South Carolina on April 30.

Offensively, Auburn ranked in the top five in the SEC in runs scored (323) and home runs (64). Nelia Peralta was the heart of Auburn's offense during the 2023 as she led the Tigers in hits (54), runs scored (39), walks (43), batting average (.329) and on-base percentage (.479). Peralta was the first Tiger to record 50 or more hits in a season since 2019 and her efforts were rewarded with an All-SEC Second Team and NFCA All-Southeast Region Third Team honors. Denver Bryant joined Peralta as an All-SEC Second Team member after tuning in a .322 batting average in SEC play.

It was in the circle where a star was born as Maddie Penta put on an all-American performance during her breakout junior season. Penta became just the 16th NFCA All-American in school history and was the first Tiger pitcher to ever earn first-team accolades.

The SEC leader in wins with 27 to tie the program's single-season record, Penta was

dominating throughout the season. The first SEC Pitcher of the Year in program history, Penta ranked second nationally with 303 strikeouts to her credit, which shattered Auburn's junior strikeout record. She is just the second pitcher in program history to record 300 strikeouts in a season, joining Kristen Keyes (2004).

She closed her junior season ranked in the top 10 in 11 Auburn single-season pitching categories, which included finishing first or tied for first in wins, games started and combined shutouts in a season. She also sits in the top 10 in 20 Auburn career pitching categories, including wins, strikeouts, earned run average, innings pitched and shutouts.

Dean came to Auburn in 2018 after five seasons as the head coach at James Madison. During his five-year stint at James Madison, Dean complied a record of 237-56 (.809). He amassed five 40-win seasons, including the final two campaigns with 52 and 50 victories, respectively. The Dukes broke 104 program records, including over 40 pitching records while boasting one of the nation's top staffs under Dean's guidance.

Prior to his reign in Harrisonburg, Va., Dean spent six seasons as the head coach at Radford where he took the Highlanders to their first-ever NCAA Tournament appearances in 2009 and 2010. On October 20, 2023, Radford Athletics inducted Dean into its Hall of Fame.

Before taking the position at Radford, Dean served as an assistant coach at Akron (2001-02), Indiana (2002-04) and Longwood (2005-06).

In addition to his collegiate coaching experience, Dean has also worked on the professional and international level.

He was the pitching coach for the Venezuelan National Team (2002-08) and the head coach for the Chicago Bandits (2004-10) that finished as the National Pro Fastpitch regular season champions five times and won the title in 2008.

Dean was named NPF Manager of the Year three times and coached world-renowned pitcher Jennie Finch, who was the NPF's Co-Pitcher of the Year in 2005 and has a gold and silver medal from her two Team USA Olympic appearances.

A 1987 graduate of Elon University, Dean was a pitcher on the baseball team where he was a four-year letterwinner.

Dean and his wife, Liz, and have two adult children: Isaac and Eli.



#### QUICK FACTS

Hometown/Birthplace	Elkton, Va.
College	Elon '87
Family	wife, Liz, children: Isaac, Eli

#### COACHING RECORDS

Head Coaching Career	17th Season
Career Record	711-300-1 (.703)
NCAA Regionals	13
NCAA Super Regionals	1
Conference Championships	9

#### COACHING CAPSULES

2018-Pr.	Auburn - Head Coach	233-128-1
2013-17	James Madison - Head Coach	237-56
2007-12	Radford - Head Coach	241-116

	YEAR-BY-YEAR RESULT	S
2024	Auburn	27-19-1
2023	Auburn	43-19
2022	Auburn	40-17
2021	Auburn	27-22
2020*	Auburn	16-11
2019	Auburn	39-21
2018	Auburn	41-17
2017	James Madison	52-8
2016	James Madison	50-6
2015	James Madison	48-10
2014	James Madison	45-15
2013	James Madison	42-17
2012	Radford	34-21
2011	Radford	38-21
2010	Radford	38-17
2009	Radford	41-15
2008	Radford	46-15
2007	Radford	44-27

#### AUBURN COACHING HIGHLIGHTS

- Six NCAA Regional appearances (2018, 2019, 2021, 2022, 2023, 2024)
- Two All-American honoree

.

- Seven National Pro Fastpitch Draft selections
- Two Finalists for Schutt Sports/NFCA Freshman of the Year
- Two Finalists for USA Softball Collegiate Player of the Year
- Seven NFCA All-Region selections
- SEC Pitcher of the Year [Maddie Penta]
- SEC Freshman of the Year [Bri Ellis]
- Nine All-SEC Team selections
- Three SEC All-Defensive Team selections
- Six SEC All-Freshman/All-Newcomer Team selections
- Four SEC All-Tournament Team selections Two National Player/Pitcher of the Week honors
- Twenty-five SEC Weekly honors

# NCAA REGIONAL | MAY 17-19

	PLAYER C
THALIA MARTIN	1
UTILITY Fr.   5-6   R/R	

Lilburn, Georgia | Brookwood

# PLAYER CAPSULES

SEASON HIGH		CAREER HIGH
1 (7x), last vs. UAB (4/9/24)	AB	1 (7x), last vs. UAB (4/9/24)
1 (&x), last vs. Alabama (5/4/24)	R	1 (&x), last vs. Alabama (5/4/24)
1, vs. Belmont (2/9/24)	н	1, vs. Belmont (2/9/24)
	2B	
	3B	
	HR	
	RBI	

# **2024 SEASON HIGHLIGHTS**

Primarily has been used off the bench as a pinch runner ... made her collegiate debut as a pinch hitter versus Virginia Tech (2/9) ... recorded first collegiate hit versus Belmont (2/9) ... earned her first collegiate start as the designated player versus UNI (2/24) ... scored the game-tying run in Auburn's comeback bid in the series opener at No. 6 LSU (4/12)

	GAME BY GAME BATTING																	
Date Feb 09 Feb 09 Feb 14 Feb 15 Feb 25 Feb 24 Feb 25 Feb 29 Mar 02 Mar 02 Mar 03 Mar 08	Opponent VIRGINIA TECH BELMONT vs Wichita State vs UC Davis vs Utah UNI GEORGIA STATE NORTHWESTERN USC UPSTATE USC UPSTATE at Mizzou	Pos ph ph pr pr *dh pr pr pr pr ph pr	AB F 1 (0 1 (0 0 (0 1 (0 0 (0 0 (0 0 (0 0 (0	R H	RBI 0 0 0 0 0 0 0 0 0 0 0 0 0 0 0 0 0 0	2B 3B 0 0 0 0 0 0 0 0 0 0 0 0 0 0 0 0 0 0 0	HR 0 0 0 0 0 0 0 0 0 0 0 0 0 0 0 0 0 0 0	BB 0 0 0 0 0 0 0 0 0 0 0 0 0 0 0 0 0	SB 0 0 0 0 0 0 0 0 0 0 0 0 0 0 0 0 0 0 0	CS HBP 0 0 0 0 0 0 0 0 0 0 0 0 0 0 0 0 0 0 0	SAC 0 0 0 0 0 0 0 0 0 0 0 0 0 0 0 0 0		GDP 0 0 0 0 0 0 0 0 0 0 0 0 0 0	K 0 1 0 0 0 0 0 0 0 0 0 0 0	PO 0 0 0 0 0 0 0 0 0 0 0 0 0 0 0 0 0 0 0			Avg .000 .500 .333 .333 .250 .250 .250 .250 .250 .200 .200 .200
Mar 09 Mar 16 Mar 16 Mar 24 Mar 29 Mar 31 Apr 05 Apr 05 Apr 06 Apr 09 Apr 12 Apr 20 Apr 21 Apr 22 Apr 27 Apr 28	at Mizzou ARKANSAS-1 ARKANSAS-2 at Texas A&M TENNESSEE GEORGIA TECH LOUISIANA TECH UAB at LSU KENTUCKY KENTUCKY KENTUCKY at Ole Miss at Ole Miss at Ole Miss	ph pr pr pr pr pr pr ph pr pr pr pr pr pr										000000000000000000000000000000000000000						.167 .167 .167 .167 .167 .167 .167 .143 .143 .143 .143 .143 .143 .143
May 02 May 03 May 04 <u>May 08</u> Totals	Alabama Alabama Alabama Georgia	pr pr pr 1gs		) 0 ) 0 ) 0 ) 0	0 0 0 0	0 0 0 0 0 0 0 0	0 0 0 0	0 0 0 0	0 0 0 2	$ \begin{array}{cccccccccccccccccccccccccccccccccccc$	0 0 0 0	0 0 0 0	0 0 0 0	0 0 0 2	0 0 0 0	0 0 0 0	0 0 0 0	.143 .143 .143 .143 .143

On base pct. .250 • Slugging pct. .143

Μ	ARTI	IN'S C	VERALL	. CAR	EER	ST/	ATS																	
Y	EAR	AVG	GP-GS	AB	R	Н	2B	3B	HR	RBI	ТВ	SLG%	BB	HBP	SO	GDP	OB%	SF	SH	SB-ATT	PO	Α	Е	FLD%
20	)24	.143	31-1	7	7	1	0	0	0	0	1	.143	0	1	2	0	.250	0	0	2-3	0	0	0	.000
тс	TAL	.143	31-1	7	7	1	0	0	0	0	1	.143	0	1	2	0	.250	0	0	2-3	0	0	0	.000

# @AuburnSoftball | #WarEagle

# ICESS TRESVIK



UTILITY Jr. | 5-9 | R/R Wilmington, North Carolina | North Carolina A&T

	SEASON HIGH		CAREER HIGH
	6, vs. Georgia (5/8/24)	AB	6, vs. Georgia (5/8/24)
	3, vs. Georgia Tech (4/6/24)	R	_3 (2x), last vs. Georgia Tech (4/6/24)
	3 (2x), last at Ole Miss (4/26/24)	H	3 (4x), last at Ole Miss (4/26/24)
	1 (3x), last at Ole Miss (4/28/24)	2B	1 (7x), last at Ole Miss (4/28/24)
		3B	
Г	2, at Ole Miss (4/26/24)	HR	2 (2x), last at Ole Miss (4/26/24)
	3, vs UAB (4/9/24)	RBI	5, vs. Chattanooga (3/4/22)

# **2024 SEASON HIGHLIGHTS**

**PLAYER CAPSULES** 

Ranks third in the SEC in total stolen bases and fourth in stolen bases per game (0.40) ... her 19 stolen bases are tied for sixth in single season history ... has six assists from right field, which is tied for the fourth most outfield assists in a single season ... Tiger Invite All-Tournament Team ... made a home run robbing grab over the fence to protect Maddie Penta's no-hitter versus UNI (2/25) ... robbed her second home run of the season versus USC Upstate (3/2) ... drove in the game-tying run in Auburn's comeback win over USC Upstate (3/3) ... been dubbed by coach Dean as the "Angel in the Outfield" ... scored the game-winning run by dodging a tag at th plate in Auburn's extra-inning affair at Troy (3/19) ... stole three bases in the first inning versus Louisiana Tech (4/6) ... tied her career high in runs scored (3) and hits (3) versus Georgia Tech (4/6) ... War Eagle Classic All-Tournament Team ... set a season high with three RBI versus UAB (4/9) ... in her first multi-home run game at Auburn, slugged two solo homers to drive in the game-tying and game-winning runs in Auburn's comeback win at Ole Miss (4/26)

# GAME BY GAME BATTING

Date Feb 09	Opponent VIRGINIA TECH	Pos *of	AB 4	R Q	H 2	RBI 0	2B 0	3B 0	HR 0	BB 0	SB Q	0	0	AC Q	0	GDP 0	K Q	PO 1	A 0	E Q	Avg .500
Feb 09 Feb 10	BELMONT VIRGINIA TECH	*of *of	4	1	2	0	1	0	0	0	1	0	0	0	0	0	0	1	00	0	.500
Feb 14	vs Wichita State	*of/dh	3	ó	ŏ	1	ŏ	ŏ	ŏ	2	ŏ	ŏ	ŏ	ŏ	ŏ	ŏ	2	1	ŏ	ŏ	.308
Feb 15	vs UC Davis	*of	3	ŏ	Ŏ	ò	0	ŏ	0	0	ŏ	Ō	Õ	ŏ	ŏ	ŏ	ō	1	0	0	.250
Feb 15	vs Utah	*of	4	0	1	0	0	0	0	0	Q	0	0	0	0	1	1	0	0	0	.250
Feb 23	SEMO	*of	3	2	2	0	0	0	0	0	1	0	0	0	0	0	0	3	0	0	.304 .308
Feb 24 Feb 24	UNI SEMO	*of *of	3	2	1	0	0	ő	0	1	2	0	0	0	0	0	1	2	0	0	.308
Feb 25	UNI	*of	3	ō	1	ŏ	ŏ	ŏ	ŏ	ò	ŏ	Ĭ	ŏ	ŏ	ŏ	ŏ	ò	1	ŏ	ŏ	.312
Feb 29	GEORGIA STATE	*of	Ž	1	1	Ō	Õ	Õ	Õ	Ĩ	1	Ó	Õ	Õ	Õ	Õ	Õ	1	1	Õ	.324
Mar 02	NORTHWESTERN	*of	3	0	0	0	0	0	0	0	0	0	0	0	0	0	2	1	0	0	.297
Mar 02 Mar 03	UŚC UPSTÁTE NORTH TEXAS	*of *of	1	1	0	0	0	0	0	2	0	0	0	0	0	0	0	4	0	0	.289 .293
Mar 03	USC UPSTATE	*of	3	0	1	1	ŏ	ŏ	ő	ő	Ő	0	ŏ	ŏ	ő	ŏ	0	1	ŏ	ő	295
Mar 08	at Mizzou	*of	ž	ŏ	Ó	ò	ŏ	ŏ	ŏ	ŏ	ŏ	ŏ	ŏ	ŏ	ŏ	ŏ	ĭ	1	ŏ	ŏ	.295 .277
Mar 09	at Mizzou	*of	3	0	1	0	0	0	0	0	0	0	0	0	0	0	1	3	0	0	.280
Mar 10	at Mizzou	*of	3	0	1	0	0	0	0	0	0	0	0	0	0	0	1	0	0	0	.283 .268
Mar 16 Mar 16	ARKANSAS-1 ARKANSAS-2	*of *of	3	0	0	0	0	ő	ő	1	0	0	0	0	ő	Ó		1	1	ő	.200
Mar 17	ARKANSAS	*of	3	ŏ	ó	ŏ	ŏ	ŏ	ŏ	ö	1	ŏ	ŏ	ŏ	ŏ	ŏ	ŏ	1	ö	ŏ	.262
Mar 19	at Troy	*of	4	Ĭ	Ž	Ŏ	Ĭ	Ŏ	Ŏ	Ĭ	Ó	Ŏ	Ŏ	Ŏ	Ŏ	Ŏ	Ĭ	Ż	Ŏ	Õ	.277
Mar 22	at <u>T</u> exas A&M	*of	3	0	1	0	0	0	0	0	0	1	0	0	0	0	1	1	0	0	.279
Mar 23 Mar 24	at Texas A&M at Texas A&M	*of *of	3	0	0	0	0	0	0	0	0	0	0	0	0	0	0	0	0	0	.268 .270
Mar 29	TENNESSEE	*of	3	ŏ	1	ŏ	ŏ	ŏ	ŏ	ŏ	ŏ	ŏ	ŏ	ŏ	ŏ	ŏ	Ő	2	ŏ	ŏ	.273
Mar 30	TENNESSEE	*of		ĭ	1	ž	ŏ	ŏ	ĭ	ŏ	ŏ	ŏ	ŏ	ŏ	ŏ	ŏ	ŏ	ō	ŏ	Õ	.275
Mar 31	TENNESSEE	*of	3	0	0	1	0	0	0	0	Q	0	0	0	0	0	1	1	1	0	.265
Apr 03	SAMFORD	*of	0	0	0	0	0	0	0	2	1	0	0	0	0	0	0	0	0	0	.265
Apr 05 Apr 05	LOUISIANA TECH GEORGIA TECH	*of *of	2 2	1	1	1	0	0	0	1	2	0	0	0	0	0	0	0	0	0	.271
Apr 06	LOUISIANA TECH	*of	2	1	ź	2	ŏ	ŏ	ŏ	ò	3	ŏ	ŏ	ŏ	1	ŏ	ŏ	1	ŏ	ŏ	.292
Apr 06	GEORGIA TECH	*of	4	3	3	2	Õ	Õ	1	Õ	Ō	Ō	Õ	Õ	Ó	Õ	Õ	1	1	0	.312
Apr 09	UAB	*of	2	1	1	3	0	0	0	0	2	0	0	0	0	0	0	1	0	0	.316 .313
Apr 12 Apr 13	at LSU at LSU	*of *of	4	0	0	0	0	0	0	0	0	0	0	0	0	0	0 2	0	0	0	.313
Apr 13	at LSU	*of	2	1	1	ŏ	ŏ	ŏ	ŏ	1	1	ŏ	ŏ	ŏ	ŏ	ŏ	Ő	ŏ	ŏ	ŏ	.304
Apr 20	KENTUCKY	*of	2	ò	Ó	ŏ	ŏ	ŏ	ŏ	1	ò	ŏ	ŏ	ŏ	ŏ	ŏ	ž	Ž	ŏ	ŏ	.302
Apr 21	KENTUCKY	*of	1	0	0	0	0	0	0	1	Q	0	0	0	0	0	1	3	0	0	.299
Apr 22	KENTUCKY	*of	2	0	0	0	00	0	0	Q	1	0	0	0	0	0	20	3	00	0	.294 .310
Apr 26 Apr 27	at Ole Miss at Ole Miss	*of *of	4	2	0	0	ŏ	ő	0	0	6	Ő	ő	ò	ŏ	ŏ	2	4	ő	0	.302
Apr 28	at Ole Miss	*of	3	ĭ	2	ŏ	ĭ	ŏ	ŏ	ŏ	ŏ	ŏ	ŏ	ŏ	ŏ	ŏ	1	ź	ĭ	ŏ	.311
May 02	ALABAMA	*of	3	1	1	Õ	Ó	Õ	Õ	Ĭ	Ĭ	Ŏ	ŏ	Ŏ	Ŏ	Ŏ	1	3	Ó	Õ	.311
May 03	ALABAMA	*of	5	0	2	0	0	0	0	0	1	1	0	0	0	Q	1	4	1	0	.315
May 04 May 08	ALABAMA GEORGIA	*of *of	3	8	0	0	0	0	0	0	0	0	0	00	0	1	2	02	0	0	.308 .301
Totals	GLORGIA	47gs	136	24	41	17	3	-ŏ	4	18	19	3	ŏ	Ť	Ť	3	33	57	6	0	.301
		J -																			

On base pct. .381 • Slugging pct. .412

TRESV	/IK'S C	VERAL	L CAF	REEF	R STA	\TS																		
YEAR	AVG	<b>GP-GS</b>	AB	R	Н	2B	3B	HR	RBI	ТВ	SLG%	6 B	B⊦	IBP	SO	GDP	OB%	SF	SH S	B-ATT	PO	Α	Ε	FLD%
2022*	.323	44-44	124	22	40	3	0	10	31	73	.694	7	7	0	48	0	.351	3	0	8-10	68	11	3	.963
2023	.234	60-51	124	24	29	4	0	9	22	60	.484	19	7	0	29	3	.333	1	0	7-7	76	3	0	1.000
2024	.301	47-47	136	24	41	3	0	4	17	56	.412	18	3	0	33	3	.381	1	1	19-22	57	6	0	1.000
TOTAL	.272	151-142	404	70	110	10	0	23	70	189	.468	4	4	0	110	6	.340	5	1	34-39	201	20	3	.987
YEAR	ERA	W-L	APP	GS	i C	G :	SHO	S٧	IP	Н	R	ER	BB	SC	) 2	<u>B 3B</u>	HR	BF	BAV	<u>'G WF</u>	HBP	BK	SFA	SHA
2022*	5.10	3-5	9	8	(1)	3	0/0	0	35.2	30	32	26	29	52	<u>2</u> 2	1 O	8	N/A	.22	6 11	4	0	1	2
2023	12.92	0-1	4	1	C	)	0/1	0	4.1	10	9	8	0	4	2	2 0	1	24	.43	50	0	0	1	0
2024	0.00	0-0	0	0	C	)	0/0	0	0.0	0	0	0	0	0	0	0 0	0	0	.00	0 0	0	0	0	0
TOTAL	5.95	3-6	13	9	3	3	0/1	0	40.0	40	41	34	29	56	5 6	5 0	9	24	.25	6 11	4	0	2	2
										*STAT	S FROM	NORT	H CA	ROLIN	IA A&1	-								

# NCAA REGIONAL | MAY 17-19

	PL	AYER CAPSULES	
		SEASON HIGH	CAREER HIGH
	EMMAH	2.0 (2x), last at Ole Miss (4/27/24)IP	3.1, vs. Pitt (2/11/23)
	ROLFE	3 (3x), last at Texas A&M (3/24/24)H	7, vs. Pitt (2/11/23)
		5, at Texas A&M (3/24/24) R	5, at Texas A&M (3/24/24)
23 63	RIGHT-HANDED PITCHER	5, at Texas A&M (3/24/24) ER	5, at Texas A&M (3/24/24)
State 19	So.   5-10   R/R	3, at Ole Miss (4/27/24) BB	3 (3x), last at Ole Miss (4/27/24)
OPPRINT IT	Madison, Alabama   Bob Jones	2, at Ole Miss (4/27/24) SO	5, vs. Merrimack (2/25/23)
		41, at Ole Miss (4/27/24) Pitches	58, vs. Pitt (2/11/23)

# 2024 SEASON HIGHLIGHTS

# **GAME BY GAME PITCHING**

Date Feb 09	Opponent BELMONT	GS *	⊪ 2.0	∺ 3	R 1	ER 1	BB <b>0</b>	SO 1	2B 1	3B 0	HR 0	WP 0	ВК <b>0</b>	HBP 0	IBB 0	Score 6-1	W-L 0-0	Sv O	ERA <b>3.50</b>	NP 36
Feb 14	vs Wichita State		0.2	3	4	4	0	1	0	0	1	0	0	1	0	8-6	0-0	0	13.12	20
Mar 09	at Mizzou		1.0	1	0	0	0	0	0	0	0	0	0	0	0	0-5	0-0	0	9.55	11
Mar 22	at Texas A&M		0.1	0	0	0	0	0	0	0	0	0	0	0	0	1-5	0-0	0	8.75	4
Mar 24	at Texas A&M		1.0	3	5	5	2	1	0	0	1	0	0	0	0	6-14	0-1	0	14.00	26
Apr 06	GEORGIA TECH		1.0	0	0	0	1	0	0	0	0	0	0	0	0	9-10	0-1	0	11.67	11
Apr 27	at Ole Miss		2.0	1	0	0	3	2	0	0	0	1	0	0	0	2-4	0-1	0	8.75	41
Totals		1	8.0	11	10	10	6	5	1	0	2	1	0	1	0	32-45	0-1	0	8.75	-

ROLF	E'S OV	ERALL	CARE	ER ST	ATS																		
YEAR	ERA	W-L	APP	GS	CG	SHO	S۷	IP	Н	R	ER	BB	SO	2B	3B	HR	BF	BAVG	WP	HBP	BK	SFA	SHA
2023	5.62	1-0	11	1	0	0/2	0	18.2	23	17	15	14	13	3	0	2	91	.311	5	0	0	3	0
2024	8.75	0-1	7	1	0	0/0	0	8.0	11	10	10	6	5	1	0	2	41	.344	1	1	0	0	2
TOTAL	6.56	1-1	18	2	0	0/2	0	26.2	34	27	25	20	18	4	0	4	132	.321	6	1	0	3	2

# @AuburnSoftball | #WarEagle

#### PLAYER CAPSULES MARIAH PENTA 5 SEASON H 3 (9x), last at 2, vs. Georgia 1 (4x), last vs. 1 (3x), last at 1 (3x), last at

	SEASON HIGH		CAREER HIGH
	3 (9x), last at Ole Miss (4/26/24)	AB	3 (9x), last at Ole Miss (4/26/24)
	2, vs. Louisiana Tech (4/5/24)	R	2, vs. Louisiana Tech (4/5/24)
	2, vs. Georgia State (2/29/24)	Н	2, vs. Georgia State (2/29/24)
	1 (4x), last vs. UAB (4/9/24)	2B	1 (4x), last vs. UAB (4/9/24)
		3B	
or	1 (3x), last at Texas A&M (3/24/24)	HR	1 (3x), last at Texas A&M (3/24/24)
	4, at Texas A&M (3/24/24)	RBI	4, at Texas A&M (3/24/24)

# **2024 SEASON HIGHLIGHTS**

Made her collegiate debut as starting shortstop versus Belmont (2/9) ... first collegiate hit was a two-run homer versus SEMO (2/24) ... added a sacrifice fly to close the game with a career high three RBI ... slugged a pinch-hit, three-run homer vs. North Texas to walk off the game in six innings ... coming off the bench in place of an injured Rose Roach, slugged her first collegiate grand slam and set a career high in RBI (4) at Texas A&M (3/24) ... drove in Auburn's game-winning RBI with a double in the sixth frame in the Tigers' comeback win over Georgia Tech (4/5)

# GAME BY GAME BATTING

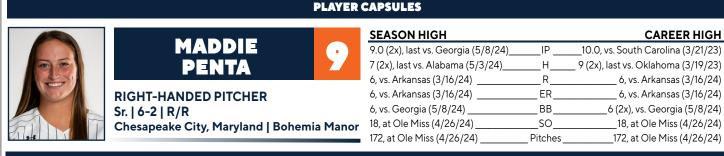
Date Feb 09 Feb 14 Feb 15 Feb 23 Feb 24	Opponent BELMONT vs Wichita State vs UC Davis SEMO SEMO	Pos *ss ph/2b pr ss *2b	AB 3 0 0 0	R 0 0 0 1	H 0 0 0 1	RBI 0 0 0 0 3	2B 0 0 0 0	3B 0 0 0 0	HR 0 0 0 0	BB 0 1 0 0	SB 0 0 0 0	CS 0 0 0 0	HBP 3 0 0 0 0	SAC 0 0 0 0	SF 0 0 0 0	GDP 0 0 0 0	× 1 0 0 0	PO 0 1 0 0 3	A 2 0 0 0 0	E 0 0 0 0	Avg .000 .000 .000 .000 .250
Feb 25 Feb 29 Mar 02 Mar 03 Mar 03 Mar 08	UNI GEORGIA STATE NORTHWESTERN NORTH TEXAS USC UPSTATE at Mizzou	*2b *dh *dh ph *dh *dh	2 3 2 1 2 2	0 1 0 1 0	0 2 0 1 0 0	0 1 0 3 0	0 1 0 0 0		0 0 1 0	000000000000000000000000000000000000000	000000000000000000000000000000000000000	0 0 0 0 0		000000000000000000000000000000000000000	0 0 0 0 0	0 0 0 0 0	1 0 2 0 1	0 0 0 0 0	1 0 0 0 0	0 0 0 0 0	.167 .333 .273 .333 .286 .250
Mar 09 Mar 19 Mar 24 Mar 29 Mar 30 Mar 31	at Mizzou at Troy at Texas A&M TENNESSEE TENNESSEE TENNESSEE	*dh ph 2b *2b *2b *2b *4h	1 1 2 3 1 3	0 0 1 0 0	0 0 1 0 0	0 0 4 0 0	000000000000000000000000000000000000000		0 0 1 0 0	000000000000000000000000000000000000000	000000000000000000000000000000000000000	000000000000000000000000000000000000000			0 0 0 0 0	0 0 0 1 0	1 1 1 0 0	0 0 3 1	0 0 0 0 1	0 0 0 0 1	.235 .222 .250 .217 .208 .185
Apr 03 Apr 05 Apr 05 Apr 06 Apr 06	SAMFORD LOUISIANA TECH GEORGIA TECH LOUISIANA TECH GEORGIA TECH	*dh *dh *dh *dh *dh	52 33 32 20	02000	0 1 1 0	0 0 1 0	0 1 1 0	000000	000000000000000000000000000000000000000	000000000000000000000000000000000000000	000000000000000000000000000000000000000	000000000000000000000000000000000000000		0 0 0 0 0	0 0 0 0	0000000	000000	0000000	0 0 0 0 0	0 0 0 0 0	.172 .188 .200 .189 .205
Apr 09 Apr 12 Apr 13 Apr 14 Apr 20 Apr 21	UAB at LSU at LSU at LSU KENTUCKY KENTUCKY	*dh *dh *dh ph/dh ph	2 3 1 0		1 0 0 0	2 0 0 0 0 0	1 0 0 0 0	000000000000000000000000000000000000000	0 0 0 0 0	000000000000000000000000000000000000000	000000	0 0 0 0 0	0 0 0 1 0	0 0 0 0 0	0 0 0 0 0	0 0 0 0 0	0 1 0 0 0	0 0 0 0 0	0 0 0 0 0	0 0 0 0 0	.220 .227 .213 .208 .208 .224
Apr 22 Apr 26 Apr 27 May 03 <u>May 08</u> Totals	KENTUCKY at Ole Miss at Ole Miss ALABAMA GEORGIA	*dh *dh ph <u>ph</u> 23gs	2 3 2 1 1 58	0 0 1 0 0 7	0 1 0 0 0 12	0 0 0 0 15	0 0 0 0 4	0 0 0 0 0	0 0 0 0 3	0 1 0 0 0 3	0 0 0 0 1	0 0 0 0 0	1 0 0 0 2	0 1 0 0 1	0 0 0 0 1	0 0 0 0 1	0 1 0 0 11	0 0 0 0 9	0 0 0 0 4	0 0 0 0 1	.216 .222 .214 .211 .207 .207

On base pct. .266 • Slugging pct. .431

PENT	4'S OV	ERALL C	CARE	ER S	TAT	S																	
YEAR	AVG	GP-GS	AB	R	Η	2B	3B	HR	RBI	ΤВ	SLG%	BB	HBP	SO	GDP	OB%	SF	SH	SB-ATT	PO	Α	Е	FLD%
2024	.207	33-23	58	7	12	4	0	3	15	25	.431	3	2	11	1	.266	1	1	1-1	9	4	1	.929
TOTAL	.207	33-23	58	7	12	4	0	3	15	25	.431	3	2	11	1	.266	1	1	1-1	9	4	1	.929

# NCAA REGIONAL | MAY 17-19

CAREER HIGH



# **2024 SEASON HIGHLIGHTS**

2024 AUSPY award winner for Female Student-Athlete of the Year ... first SEC Pitcher of the Year in program history ... a three-time First Team All-SEC selection .... holds a 25-6 record at Jane B. Moore Field since 2022 ... looking to become the first pitcher in program history to record three straight seasons of 250+ strikeouts .. stands in the top seven in 15 Auburn career pitching categories ... ranks eighth in the country in total strikeouts ... the SEC leader in total strikeouts ... also ranks in the top five in the SEC in starts, strikeouts per seven innings (8.8), innings pitched, shutouts, strikeout-to-walk ratio (3.97) and complete games ... currently ranks in the top 10 in four Auburn single-season records ... ranks third among all active Division I players in career starts, fourth in career strikeouts, 12th in career wins, 16th in career shutouts and 19th career ERA ... with 10 strikeouts versus Wichita State (2/14) became just the fourth pitcher in program history to record 700 career strikeouts ... went the distance in Auburn's shutout victory versus No. 13 Utah (2/15) to record the 14th complete-game shutout of her career ... PV College Challenge All-Tournament Team ... behind 11 strikeouts, tossed the fifth no-hitter of her collegiate career versus UNI (2/25) ... now holds the second most no-hitters in program history ... Plainsman Invite All-Tournament Team ... behind a season-high 13 strikeouts, recorded just the third perfect game in school history versus Georgia State (2/29) to join Kaylee Carlson (2017) and Holly Currie (2005) ... Jane B. Moore Memorial All-Tournament Team ... SEC Pitcher of the Week (3/4) ... has won SEC Pitcher of the Week a program-record six times ... Wilson/NFCA National Pitcher of the Week (3/5) ... D1 Softball National Pitcher of the Week (3/5) ... Softball America March Pitching Rankings - No. 2 ... holding No. 12 Missouri's (3/10) offense to just four hits, recorded her sixth shutout of the season ... behind her 2-1 victory versus No. 20 Arkansas, surpass Kaylee Carlson for Auburn softball's program record with 68 career victories ... made the 106th start of her career on March 19 at Troy to set Auburn's program record ... behind seven strikeouts in a start at No. 12 Texas A&M (3/23), became just the second pitcher in program history to record 800 career strikeouts ... snapped No. 4 Tennessee's 20-game win streak, the longest streak in the country, with a complete game effort versus the Lady Vols (3/31) ... Softball America April Pitching Rankings - No. 18 ... tossed three flawless frames and struck out five versus Samford (4/3) to combined with Shelby Lowe and Annabelle Widra for a perfect game ... the only pitcher in program history to be a part of multiple perfect games ... set season high with 15 strikeouts versus Louisiana Tech (4/6) ... War Eagle Classic All-Tournament Team ... combined with Shelby Lowe to no-hit UAB (4/9) ... tied Auburn's single-game record for an individual with 18 strikeouts at Ole Miss ... Anna Thompson first set the record on Feb. 20, 2009 at Middle Tennessee ... combined with Shelby Lowe for 20 strikeouts in the game to set Auburn's single game record ... recorded her 900th career strikeout versus Alabama (5/3) to join Anna Thompson as the only two pitchers in program history to hit the milestone

Feb 09 Feb 10 Feb 14 Feb 25 Feb 24 Feb 25 Feb 29 Mar 02 Mar 02 Mar 02 Mar 03 Mar 08 Mar 10 Mar 10 Mar 10 Mar 17 Mar 10 Mar 17 Mar 23 Mar 23 Mar 24 Mar 23 Mar 24 Mar 29 Mar 31 Apr 03 Apr 05 Apr 06 Apr 09 Apr 12 Apr 20 Apr 21 Apr 26 Apr 28 Apr 28 May 02 May 03	Opponent VIRGINIA TECH VIRGINIA TECH vs Wichita State vs Utah UNI GEORGIA STATE NORTHWESTERN NORTH TEXAS at Mizzou at Mizzou at Mizzou at Mizzou at Mizzou at Mizzou at Texas A&M at Texas A&M at Texas A&M at Texas A&M TENNESSEE SAMFORD GEORGIA TECH LOUISIANA TECH UAB at LSU at LSU KENTUCKY KENTUCKY KENTUCKY KENTUCKY At Ole Miss at Ole Miss at Ole Miss ALABAMA ALABAMA GEORGIA		IP 7.0 4.1 7.0 7.0 7.0 7.0 6.0 7.0 6.0 7.0 6.0 7.0 6.0 7.0 6.0 7.0 8.0 7.0 8.0 7.0 6.0 7.0 8.0 7.0 8.0 7.0 8.0 7.0 8.0 7.0 8.0 7.0 8.0 7.0 7.0 7.0 7.0 7.0 7.0 7.0 7.0 7.0 7	86336200426466654650520164274573							WP 1022000010000011100020011000000111	BK + 0 0 0 0 0 0 0 0 0 0 0 0 0 0 0 0 0 0 0	$ \begin{array}{c} \text{IBP} & 1 \\ 1 \\ 1 \\ 0 \\ 0 \\ 0 \\ 0 \\ 0 \\ 1 \\ 1 \\$	000000000000000000000000000000000000000	Score 1-8 5-6 1-2-0 8-0 4-0 2-5 2-0 6-1 4-0 3-0 2-5 2-1 2-1 2-2 4-0 2-5 2-1 2-2 5 2-1 2-2 5 2-1 2-2 5 2-2 5 2-2 5 2-2 5 2-2 5 2-2 5 2-2 5 5 5 6 1 2-4 0 2-2 5 5 6 1 2-4 0 2-2 5 5 5 6 1 2-4 0 2-2 5 5 5 6 1 2-4 0 2-2 5 5 5 6 1 2-4 0 2-2 5 5 5 6 1 2-4 0 2-5 5 5 5 6 1 2-4 0 2-5 5 5 5 6 1 2-4 0 2-5 5 5 5 5 5 5 6 1 2-4 0 2-5 5 5 5 5 5 5 5 5 5 5 5 5 5 5 5 5 5 5	$ \begin{array}{c} \mathbb{W} \cdot \mathbb{L} \\ 0 \cdot 1 & 1 \\ 2 \cdot 2 \cdot 2 & 3 \cdot 4 \\ 5 \cdot 6 \cdot 6 & 7 \cdot 7 \cdot 8 \\ 8 \cdot 8 \cdot 5 \cdot 6 & 6 \cdot 6 \cdot 6 \\ 6 \cdot 6 & 6 \cdot 6 \cdot 6 \\ 1 \cdot 1 & 1 \cdot 3 \cdot 3 \cdot 9 \\ 1 \cdot 1 & 1 \cdot 3 \cdot 3 \cdot 9 \\ 1 \cdot 1 & 1 \cdot 3 \cdot 3 \cdot 9 \\ 1 \cdot 1 & 1 \cdot 3 \cdot 3 \cdot 9 \\ 1 \cdot 1 & 1 \cdot 3 \cdot 3 \cdot 9 \\ 1 \cdot 1 & 1 \cdot 3 \cdot 3 \cdot 9 \\ 1 \cdot 1 & 1 \cdot 3 \cdot 3 \cdot 9 \\ 1 \cdot 1 & 1 \cdot 3 \cdot 3 \cdot 9 \\ 1 \cdot 1 & 1 \cdot 3 \cdot 3 \cdot 9 \\ 1 \cdot 1 & 1 \cdot 3 \cdot 3 \cdot 9 \\ 1 \cdot 1 & 1 \cdot 3 \cdot 3 \cdot 9 \\ 1 \cdot 1 & 1 \cdot 3 \cdot 3 \cdot 9 \\ 1 \cdot 1 & 1 \cdot 3 \cdot 3 \cdot 9 \\ 1 \cdot 1 & 1 \cdot 3 \cdot 3 \cdot 9 \\ 1 \cdot 1 & 1 \cdot 3 \cdot 3 \cdot 9 \\ 1 \cdot 1 & 1 \cdot 3 \cdot 3 \cdot 9 \\ 1 \cdot 1 & 1 \cdot 3 \cdot 3 \cdot 9 \\ 1 \cdot 1 & 1 \cdot 3 \cdot 3 \cdot 3 \cdot 9 \\ 1 \cdot 1 & 1 \cdot 3 \cdot 3 \cdot 3 \cdot 9 \\ 1 \cdot 1 & 1 \cdot 3 \cdot 3 \cdot 3 \cdot 9 \\ 1 \cdot 1 & 1 \cdot 3 \cdot 3 \cdot 3 \cdot 9 \\ 1 \cdot 1 & 1 \cdot 3 \cdot 3 \cdot 3 \cdot 9 \\ 1 \cdot 1 & 1 \cdot 3 \cdot 3 \cdot 3 \cdot 3 \cdot 3 \\ 1 \cdot 1 & 1 \cdot 3 \cdot 3 \cdot 3 \cdot 3 \\ 1 \cdot 1 & 1 \cdot 3 \cdot 3 \cdot 3 \cdot 3 \\ 1 \cdot 1 & 1 \cdot 3 \cdot 3 \cdot 3 \cdot 3 \\ 1 \cdot 1 & 1 \cdot 3 \cdot 3 \cdot 3 \cdot 3 \\ 1 \cdot 1 & 1 \cdot 3 \cdot 3 \cdot 3 \cdot 3 \\ 1 \cdot 1 & 1 \cdot 3 \cdot 3 \cdot 3 \cdot 3 \\ 1 \cdot 1 & 1 \cdot 3 \cdot 3 \cdot 3 \cdot 3 \\ 1 \cdot 1 & 1 \cdot 3 \cdot 3 \cdot 3 \cdot 3 \\ 1 \cdot 1 & 1 \cdot 3 \cdot 3 \cdot 3 \cdot 3 \\ 1 \cdot 1 & 1 \cdot 3 \cdot 3 \cdot 3 \cdot 3 \\ 1 \cdot 1 & 1 \cdot 3 \cdot 3 \cdot 3 \cdot 3 \\ 1 \cdot 1 & 1 \cdot 3 \cdot 3 \cdot 3 \cdot 3 \\ 1 \cdot 1 & 1 \cdot 3 \cdot 3 \cdot 3 \cdot 3 \\ 1 \cdot 1 & 1 \cdot 3 \cdot 3 \cdot 3 \cdot 3 \cdot 3 \\ 1 \cdot 1 & 1 \cdot 3 \cdot 3 \cdot 3 \cdot 3 \cdot 3 \\ 1 \cdot 1 & 1 \cdot 3 \cdot 3 \cdot 3 \cdot 3 \cdot 3 \\ 1 \cdot 1 & 1 \cdot 3 \cdot 3 \cdot 3 \cdot 3 \cdot 3 \\ 1 \cdot 1 & 1 \cdot 3 \cdot 3 \cdot 3 \cdot 3 \cdot 3 \\ 1 \cdot 1 & 1 \cdot 3 \cdot 3 \cdot 3 \cdot 3 \cdot 3 \\ 1 \cdot 1 & 1 \cdot 3 \cdot 3 \cdot 3 \cdot 3 \cdot 3 \\ 1 \cdot 1 & 1 \cdot 3 \cdot 3 \cdot 3 \cdot 3 \cdot 3 \\ 1 \cdot 1 & 1 \cdot 3 \cdot 3 \cdot 3 \cdot 3 \cdot 3 \cdot 3 \\ 1 \cdot 1 & 1 \cdot 3 \\ 1 \cdot 1 & 1 \cdot 3 \\ 1 \cdot 1 & 1 \cdot 3 \cdot$	Sv 0 00000000000000000000000000000000000	ERA         NP           2.00         105           1.86         113           1.56         113           1.12         103           1.09         108           0.90         97           0.78         76           0.67         112           0.60         78           0.80         101           1.31         76           0.80         101           1.32         136           1.46         92           1.70         46           1.87         119           1.82         126           1.77         36           1.64         111           1.59         60           1.57         36           1.60         74           1.67         59           1.68         102           1.63         172           1.73         55           1.78         107           1.82         99           1.77         163
Totals		27	182.1	120	65	46	58 230	20	3	20	15	Ŏ	10	3 1	06-94	14-10	1	1.77 -

PENT	a's ov	ERALL	CARE	ER ST	ATS																		
YEAR	ERA	W-L	APP	GS	CG	SHO	S٧	IP	Н	R	ER	BB	SO	2B	3B	HR	BF	BAVG	WP	HBP	BK	SFA	SHA
2021	2.78	9-9	21	20	6	3/1	0	88.0	69	42	35	44	105	5	0	8	384	.211	2	9	0	2	2
2022	1.76	24-10	42	35	15	2/6	1	195.0	128	62	49	53	269	19	3	15	785	.181	10	13	0	4	8
2023	1.33	27-7	43	37	17	8/10	3	220.2	124	50	42	55	303	12	5	16	851	.160	8	15	0	1	7
2024	1.77	14-10	31	27	14	7/2	1	182.1	120	65	46	58	230	20	3	20	732	.183	15	10	0	2	68
TOTAL	1.76	74-36	137	119	52	20/19	5	686.0	441	219	172	210	907	56	11	59	2752	.179	35	47	0	9	25

# **PLAYER CAPSULES**

# @AuburnSoftball | #WarEagle



SE	ASON HIGH		CAREER HIGH
4 (7	7x), last vs. Georgia (5/8/24)	_AB_	5, vs. South Carolina (3/19/22)
2 (	5x), last vs. Kentucky (4/22/24)	R	3 (3x), last vs. Syracuse (2/27/22)
2(	8x), last vs. Georgia (5/8/24)	_н_	3 (4x), last at Georgia (3/11/23)
2, v	vs. Georgia (5/8/24)	28_	2, vs. Georgia (5/8/24)
1 (4	lx), last vs. Samford (3/3/24)	3B_	1 (10x), last vs. Samford (3/3/24)
1(2	2x), last vs. Kentucky (4/22/24)	_HR_	1 (14x), last vs. Kentucky (4/22/24)
4, \	vs. USC Upstate (3/3/24)	_RBI	_4 (2x), last vs. USC Upstate (3/3/24)

# **2024 SEASON HIGHLIGHTS**

**PLAYER CAPSULES** 

Tied for the highest career stolen base percentage mark in program history at .880 ... ranks second in program history in career stolen bases and career triples and tied for fourth in career hit by pitches ... just the second player in program history to record double-digit triples in a career ... has recorded double-digit stolen bases in every season of her collegiate career ... leads the SEC in sacrifice bunts per game (.21), third in triples per game (.09), ninth in stolen bases (15) and hit by pitch per game (.21) and 11th in hit by pitch ... stands tied for second in Auburn softball single season history with four triples and tied for fifth with a .882 stolen base percentage this season ... drew the walk-off walk in Auburn's win versus No. 13 Utah (2/15) ... walked off Auburn's comeback win over USC Upstate with a grand slam ... was her first home run since April 27, 2022 ... Jane B. Moore Memorial All-Tournament Team ... her diving catch in center field versus No. 20 Arkansas (3/16) was No. 8 on SportsCenter's Top 10 ... scoring a crucial insurance run in the sixth inning to help secure Auburn's 4-1 win over No. 4 Tennessee (3/31), recorded the 100th run of her collegiate career ... War Eagle Classic All-Tournament Team ... recently accepted into the Harrison School of Pharmacy ... slugged the game-tying home run and went on to score the go-ahead run in Auburn's comeback win over sus #14 Georgia (5/8)

## GAME BY GAME BATTING

Prio 09         VIRCINIA TECH         rof         r	Date	Opponent	Pos	AB	R	Н	RBI	2B	3B	HR	BB	SB	CS F	HBP (	SAC	SF	GDP	К	PO	А	Е	Ava
Feb 09       BELMONT       •of       1       0																			2		ō	
Feb 14       vs Wichita State       "of       2       1       0       0       1       0       0       1       3       0       0       1333         Feb 15       vs UCDavis       "of       2       0				4														1				
Feb 14       vs Wichita State       "of       2       1       0       0       1       0       0       1       3       0       0       1333         Feb 15       vs UCDavis       "of       2       0					Ų	Ų						Ŭ							Ŭ,			
Feb 15vs Utah*of200100000011300273Feb 23SEMO*of1000 <td></td> <td></td> <td></td> <td>2</td> <td>1</td> <td>1</td> <td></td> <td></td> <td></td> <td></td> <td>1</td> <td></td> <td></td> <td>Q</td> <td></td> <td></td> <td></td> <td>Q</td> <td></td> <td></td> <td></td> <td></td>				2	1	1					1			Q				Q				
Feb 15vs Utah*of200100000011300273Feb 23SEMO*of1000 <td></td> <td></td> <td></td> <td>2</td> <td>1</td> <td></td> <td></td> <td></td> <td></td> <td></td> <td>1</td> <td></td> <td>0</td> <td>1</td> <td></td> <td></td> <td></td> <td>1</td> <td>3</td> <td></td> <td></td> <td>.143</td>				2	1						1		0	1				1	3			.143
Feb 15       vs Utah       'of       2       0       1       0       0       0       0       0       1       1       3       0       273         Feb 23       SEMO       'of       3       0       1       0 <th< td=""><td>Feb 1</td><td>5 vs UC Davis</td><td>*of</td><td>2</td><td>0</td><td>2</td><td>0</td><td>0</td><td>0</td><td>0</td><td>1</td><td>0</td><td>1</td><td>0</td><td>0</td><td>0</td><td>0</td><td>0</td><td>2</td><td>0</td><td>0</td><td>.333</td></th<>	Feb 1	5 vs UC Davis	*of	2	0	2	0	0	0	0	1	0	1	0	0	0	0	0	2	0	0	.333
Feb 23       SEMO       *of       1       0       1       0       0       1       0       0       1       0       0       1       1       0       0       0       0       0       0       1       1       0 <th< td=""><td>Feb 1</td><td>5 vs Utah</td><td>*of</td><td>2</td><td>0</td><td>0</td><td>1</td><td>0</td><td>0</td><td>0</td><td>2</td><td>0</td><td>0</td><td>0</td><td>0</td><td>0</td><td>1</td><td>1</td><td>3</td><td>0</td><td>0</td><td>.273</td></th<>	Feb 1	5 vs Utah	*of	2	0	0	1	0	0	0	2	0	0	0	0	0	1	1	3	0	0	.273
Feb 24       UN       *of       3       0       1       0       0       0       0       0       0       0       0       1       1       0       267         Feb 25       UN       *of       2       1       1       0       0       0       1       0       0       0       1       1       0       2.76         Feb 29       GEORGIA STATE       *of       2       1       1       0       0       0       1       0 <th< td=""><td></td><td></td><td></td><td>1</td><td>Õ</td><td></td><td>Ó</td><td>Ō</td><td></td><td></td><td>1</td><td>Õ</td><td></td><td>Ō</td><td></td><td>Õ</td><td>Ó</td><td>Ó</td><td>Ĩ</td><td></td><td></td><td></td></th<>				1	Õ		Ó	Ō			1	Õ		Ō		Õ	Ó	Ó	Ĩ			
Feb 24       SEMO       *of       1       2       0       1       0       0       1       0       0       0       1       0       0       0       1       0       0       0       1       0       0       0       1       0       0       0       1       0       0       0       1       0       0       0       1       0       0       0       1       0       0       0       1       0 <th< td=""><td></td><td></td><td></td><td>ż</td><td></td><td>ĭ</td><td></td><td></td><td></td><td></td><td>ó</td><td></td><td></td><td></td><td></td><td></td><td></td><td></td><td>1</td><td>ĭ</td><td></td><td></td></th<>				ż		ĭ					ó								1	ĭ		
Feb 25       UNI       *of       2       1       1       0       0       1       0       0       1       1       0       0       278         Mar 02       NORTHWESTERN       *of       3       0				1		4	1				1			1					2			
Feb 29       GEORGIA STATE       'of       2       1       2       0       0       0       1       0				5	4	1	4				4	1		4	1			1	4			
Mar 02         NORTHWESTERN         'of         3         0				2																		
Mar 03       NORTH TEXAS       *of       3       2       2       0       0       1       0       0       0       0       0       0       0       1       1       0				2	1							1										
Mar 03       NORTH TEXAS       *of       3       2       2       0       0       1       0       0       0       0       0       0       0       1       1       0				3	Q	Q	Q					0				0			0			
Mar 03       USC UPSTATE       *of       4       2       2       4       0       0       1       0			*of		1	1	1	0	0	0	0	1	0	0	0	1	0	0	1	0	0	
Mar 03       USC UPSTATE       *of       4       2       2       4       0       0       1       0	Mar 03	3 NORTH TEXAS	*of	3	2	2	0	0	1	0	0	0	0	0	0	0	0	1	2	0	0	.357
Mar 08       at Mizzou       *of       1       1       0       0       0       1       1       0       0       2       0       333         Mar 08       at Mizzou       *of       3       0       1       1       0       0       0       0       0       0       0       0       1       0       0       1       0       0       1       0       0       1       0       0       1       0	Mar 0		*of	4	2	2	4	Ô	0	1	Ó	Ó	Ó	Ô	Ó	Ó	Ó	0	1		Ó	375
Mar 10         at Mizzou         *of         3         0         1         1         0         1         0         0         1         0         0         1         0         0         1         0         0         1         0         0         1         0         0         1         0				1	1		Ó			Ó	Ĭ	Ĭ			Ĭ				Ż			
Mar 10         at Mizzou         *of         3         0         1         1         0         1         0         0         1         0         0         1         0         0         1         0         0         1         0         0         1         0         0         1         0				2	ò						ò	ó			ó			ĭ	2	ĭ		333
Mar 16       ARKANSAS-1       *of       3       0					<u> </u>	1	1		1			1			1			1		6		
Mar 16       ARKANSAS-2       *of       4       0       1       0				2					4			4						4	ğ	N N		.333
Mar 17       ARKANSAS       *of       2       0       1       0						Ų												Ų	4			
Mar 19       at Troy       * of       4       1       1       0       1       0       1       0						1					Q							1	1	Q		.304
Mar 22       at Texás A&M       *of       2       0				2	0	1	0		0		1							1	1			
Mar 23       at Texas A&M       *of       2       0	Mar 19	9 at Troy	*of		1	1	1	0	1	0	1	0	0	0	0	0		2	1			
Mar 23       at Texas A&M       *of       2       0	Mar 2	2 at Texas A&M	*of	2	0	0	0	0	0	0	0	0	0	0	1	0	0	0	3	0	0	.296
Mar 29       TENNESSEE       *of       3       0       0       0       0       1       1       0       0       0       0       2       7       0       0       262         Mar 30       TENNESSEE       *of       3       1       1       0       1       0				2	Õ	Õ	Õ	Õ	Õ	Õ	1	Õ	Õ	Õ	Ó	Õ	Õ	Õ	1	Õ	Õ	
Mar 29       TENNESSEE       *of       3       0       0       0       0       1       1       0       0       0       0       2       7       0       0       262         Mar 30       TENNESSEE       *of       3       1       1       0       1       0		4 at Texas A&M		2							ò			ĭ				ĭ	ò	ŏ		276
Mar 30       TENNESSEE       *of       2       0       1       1       0				2							1	1		6				2				
Mar 31       TENNESSEE       *of       3       1       1       0       1       0       0       0       0       0       0       0       1       1       0       2.58         Apr 03       SAMFORD       *of       2       1       1       2       0       1       0       0       0       1       0       0       0       1       0       0       0       1       0       0       0       1       0       0       0       1       0       0       0       1       0       0       0       1       0				5							4			1				4				
Apr 03       SAMFORD       *of       2       1       1       2       0       1       0       0       1       0       0       1       0       0       1       0       0       1       0       0       1       0       0       1       0       0       1       0       0       1       0       0       1       0       0       1       0       0       1       0       0       1       0       0       1       0       0       1       0       0       0       0       0       1       0					U I	ų		U U											2			
Apr 06       LOUISIANA TECH       *of       3       2       2       0       0       0       1       0				3	1	1	Ŭ	1	Ų					Ų				1	1			
Apr 06       LOUISIANA TECH       *of       3       2       2       0       0       0       1       0	Apr 03	3 SAMFORD		2	1	1	2		1			0		1	Q			1				
Apr 06       LOUISIANA TECH       *of       3       2       2       0       0       0       1       0	Apr 05			2	1	2						1			1			0	2			
Apr 06       LOUISIANA TECH       *of       3       2       2       0       0       0       1       0	Apr 05	5 GEORGIA TECH	*of	3	1	1	0	0	0	0	0	0	0	0	0	0	0	1	2	0	0	
Apr 09       UAB       *of       1       1       0	Apr 06	5 LOUISIANA TECH	*of	3	2	2	0	0	0	0	0	1	0	0	0	0	0	0	0	0	0	.303
Apr 09       UAB       *of       1       1       0	Apr 06	GEORGIA TECH	*of	Ă.		2	Ž	1	Õ	Õ	Õ	Ó	Õ	Ō	Õ	Õ	Õ	Õ	- Š	Õ		
Apr 12       at LSU       *of       3       0       0       0       0       1       1       0       0       0       2       1       0       0       2       1       0       0       2       1       0       0       2       1       0       0       2       1       0       0       2       1       0       0       2       1       0       0       2       1       0       0       2       1       0       0       2       1       0       0       2       1       0       0       2       1       0       0       2       1       0       0       2       1       0       0       0       2       0       0       2       1       2       0       0       2       1       0       0       0       1       1       0       0       0       0       2       1       2       0       0       1       1       1       0       0       0       1       0       1       0       1       1       1       1       1       1       1       1       1       1       1       1       1       1       <	Anr 00			1	ĭ		ō	Ó			Ĭ	ŏ				ŏ						
Apr 13       at LSU       *of       1       0       0       0       1       0       0       1       0       0       1       0       0       1       0       0       1       0       0       1       0       0       1       0       0       1       0       0       1       0       0       1       0       0       1       0       0       1       1       0       0       1       1       0       0       1       1       0       0       1       1       0       0       1       1       1       0       0       1       1       1       0       0       1       0       0       1       1       1       0       0       0       1       0       1       1       1       0       0       0       1       1       1       0       0       0       1       0       1       1       1       0       0       0       1       0       1       1       1       0       0       0       1       0       1       1       1       0       0       0       1       1       1       1       1       <	Apr 12			2	ò						i	1						ž	ĭ			208
Apr 14       at LSU       *of       1       0       0       0       0       1       0       1       1       0       0       0       2       0       0       291         Apr 20       KENTUCKY       *of       1       0       0       0       0       0       0       1       1       1       0       0       0       2       0       0       291         Apr 20       KENTUCKY       *of       1       0       0       0       0       0       0       0       0       0       0       0       0       1       1       1       0       0       0       287         Apr 21       KENTUCKY       *of       3       0       0       0       0       0       0       0       0       0       0       0       0       20       283         Apr 22       KENTUCKY       *of       3       0       1       0       0       0       0       0       0       0       0       1       0       2       0       283         Apr 23       at Ole Miss       *of       3       0       1       0       0       0 <td></td> <td></td> <td></td> <td>1</td> <td></td> <td></td> <td></td> <td></td> <td></td> <td></td> <td>- 1</td> <td>4</td> <td></td> <td>1</td> <td></td> <td></td> <td></td> <td>4</td> <td>2</td> <td></td> <td></td> <td></td>				1							- 1	4		1				4	2			
Apr 20       KENTUCKY       *of       1       0       0       0       0       1       1       1       1       0       0       0       287         Apr 21       KENTUCKY       *of       3       0	Apr 13											0			0			4	4			
Apr 21       KENTÜCKY       *of       3       0	Apr 14										U U		Ų					Ų	2			
Apr 22       KENTUCKY       *of       2       2       1       2       0       1       1       1       0       0       0       0       2       0       0       283         Apr 26       at Ole Miss       *of       4       0       1       0       1       0       0       0       0       1       2       0       0       283         Apr 26       at Ole Miss       *of       3       0       1       0       0       0       0       1       2       0       0       283         Apr 27       at Ole Miss       *of       3       0	Apr 20	) KENTUCKY		1			Q				1	1	1	1				1	3	Q		.287
Apr 26       at Ole Miss       *of       4       0       1       0       0       0       0       1       0       0       0       1       0       0       0       1       0       0       0       1       0       0       0       1       0       0       0       1       0       0       0       1       0       0       0       0       0       1       1       0	Apr 21	KENTUCKY				0				0	0	0						1		1		
Apr 26       at Ole Miss       *of       4       0       1       0       0       0       0       1       0       0       0       1       0       0       0       1       0       0       0       1       0       0       0       1       0       0       0       1       0       0       0       1       0       0       0       0       0       1       1       0	Apr 22	2 KENTUCKY	*of	2	2	1	2	0	0	1	1	1	0	0	0	0	0	0	2	0	0	.283
Apr 27       at Ole Miss       *of       3       0       1       0       1       0       0       2       0       0       2       0       0       2       0       0       2       0       0       2       0       0       2       0       0       2	Apr 26	6 at Ole Miss	*of	4	0	1	0	1	0	0	0	0	0	1	0	0	0	1	2	0	0	.281
Apr 28       at Ole Miss       *of       3       0       1       1       0       0       275       May 02       ALABAMA       *of       3       0       1       0       0       1       0       0       276       May 03       ALABAMA       *of       4       0       0       0       0       0       0       0       0       1       0       0       276         May 03       ALABAMA       *of       4       0       0       0       0       0       0       0       0       0       0       2       0       0       2       2       0       0       0	Apr 27	7 at Ole Miss		3		1		Ó	Õ	Õ	Õ	Õ	Õ	Ó	Õ	Õ		Ó				
May 02         ALABAMA         *of         3         0         1         0         0         0         0         1         0         1         276           May 03         ALABAMA         *of         4         0         0         0         0         0         1         0         1         276           May 03         ALABAMA         *of         4         0         0         0         0         0         1         0         0         2266           May 04         ALABAMA         *of         2         0         1         0         0         270           May 08         GEORGIA         *of         2         0         1         0         0         270           May 08         GEORGIA         *of         4         2         2         0         0         0         0         1         1         0         278	Anr 28	at Ole Miss		ă		ò												ĭ	ĭ			275
Maý 03 ALABAMA *of 4 0 0 0 0 0 0 0 0 0 1 0 2 2 0 0 .266 May 04 ALABAMA *of 2 0 1 0 0 0 0 1 0 0 0 0 1 1 0 0 .270 May 08 GEORGIA *of 4 1 2 0 2 0 0 0 0 0 1 2 0 0 1 3 0 0 .278				š		1									1			1	1			
May 04 ALABAMA *of 2 0 1 0 0 0 1 0 0 0 0 0 1 1 0 0 .270 May 08 GEORGIA *of 4 1 2 0 2 0 0 0 0 0 1 2 0 0 1 3 0 0 .278	May 0			4		4									1			2	5			.210
<u>May 08 GEORGIA</u> *of 4 1 2 0 2 0 0 0 0 1 2 0 0 1 3 0 0 .278				4		1					1				4			4	4			
<u>May us GEORGIA ^of 4 1 2 0 2 0 0 0 0 1 2 0 0 1 3 0 0 .278</u> Totals 47gs 115 23 32 15 5 4 2 20 15 2 10 10 1 1 30 73 3 1 .278				4	U I									0								.270
iotais 4/gs 115 23 32 15 5 4 2 20 15 2 10 10 1 1 30 73 3 1 .278				4	1			<u>-2</u>		<u> </u>		0		1		<u> </u>	<u> </u>	1	<u> </u>	<u> </u>	<u> </u>	.2/8
	l otals		4/gs	115	23	32	15	5	4	2	20	15	2	10	10	1	1	30	73	3	1	.278

On base pct. .425 • Slugging pct. .443

PACK	ER'S O	VERALL		REER	R ST/	ATS																	
YEAR	AVG	GP-GS	AB	R	H	2B	3B	HR	RBI	ТВ	SLG%	BB	HBP	SO	GDP	OB%	SF	SH	SB-ATT	PO	Α	Е	FLD%
2021	.303	45-38	99	19	30	3	1	3	15	44	.444	10	3	27	1	.384	0	5	16-16	51	2	1	.981
2022	.324	50-49	136	43	44	6	3	9	20	83	.610	16	13	32	0	.442	0	2	21-25	64	2	2	.971
2023	.307	55-47	101	24	31	3	2	0	7	38	.376	7	1	35	1	.355	1	4	14-17	62	2	1	.985
2024	.278	47-47	115	23	32	5	4	2	15	51	.443	20	10	30	1	.425	1	10	15-17	73	3	1	.987
TOTAL	.304	197-181	451	109	137	17	10	14	57	216	.479	53	27	124	3	.407	2	21	66-75	250	9	5	.981

# 2024 AUBURN SOFTBALL NCAA REGIONAL | MAY 17-19 PLAYER CAPSULES



# **2024 SEASON HIGHLIGHTS**

Currently holds the highest career fielding percentage in program history with a .995 mark ... has committed just three errors behind the dish in her collegiate career ... was behind the plate for Auburn's no-hitter versus SEMO (2/23) ... caught Maddie Penta's perfect game vs. Georgia State (2/29) and totaled a season high three RBI ... made a diving tag at the plate in the seventh inning to help preserve Auburn's 1-0 win over Northwestern (3/2) ... started behind the dish in Auburn's combined perfect game versus Samford (4/3) and the no-hitter versus UAB (4/9)

# GAME BY GAME BATTING

Date Feb 09 Feb 10 Feb 15 Feb 23 Feb 24 Feb 24 Feb 29 Mar 02 Mar 00 Mar 10 Mar 10 Mar 30 Mar 30 Mar 31 Apr 05 Apr 06 Apr 09 Apr 12	Opponent VIRGINIA TECH BELMONT VIRGINIA TECH vs UC Davis SEMO UNI SEMO GEORGIA STATE NORTHWESTERN NORTH TEXAS at Mizzou ARKANSAS-1 TENNESSEE TENNESSEE TENNESSEE TENNESSEE SAMFORD GEORGIA TECH LOUISIANA TECH GEORGIA TECH UAB at LSU	Pos *dh *c *c *c *c *c *c *c *c *c *c *c *c *c	AB 303221213222132223210	R 0 0 0 1 0 0 0 0 0 0 0 0 0 0 0 0 0 0 0	$\begin{array}{c} H \\ 1 \\ 0 \\ 0 \\ 1 \\ 0 \\ 0 \\ 0 \\ 0 \\ 0 \\ 0$	RBI 0 0 0 0 0 0 0 0 0 0 0 0 0 0 0 0 0 0 0	2B 0 0 0 0 0 0 0 0 0 0 0 0 0 0 0 0 0 0 0	3B 0 0 0 0 0 0 0 0 0 0 0 0 0 0 0 0 0 0 0		BB 0 1 0 0 0 0 0 0 0 0 0 0 0 0 0 0 0 0 0	SB 0 0 0 0 0 0 0 0 0 0 0 0 0 0 0 0 0 0 0		HBP 5 0 0 0 0 0 0 0 0 0 0 0 0 0 0 0 0 0 0 0		SF 0 0 0 0 0 0 0 0 0 0 0 0 0 0 0 0 0 0 0	GDP 0 0 0 0 0 0 0 0 0 0 0 0 0 0 0 0 0 0 0	K20000010200110000000000000000000000000	PO 6997034109376606495050	A 0 0 0 1 1 1 0 0 0 2 2 0 1 1 0 1 1 2 0 0 0 0		Avg .333 .167 .125 .200 .182 .154 .143 .118 .105 .095 .087 .083 .111 .138 .129 .121 .143 .132 .125 .122 .125 .125 .095 .087 .125 .095 .125 .125 .095 .121 .138 .129 .122 .122 .122 .122 .122
<u>Apr 12</u> Totals	at LSU	 18gs	<u>0</u> 41	0	0	0	0	0	0	0 5	0	0	0	0	0	0	0	0 128	0	0	. <u>122</u> .122

On base pct. .208 • Slugging pct. .122

LI	SEN	BY'S (	OVERALI	L CAF	REEF	R ST/	ATS																	
Y	EAR	AVG	GP-GS	AB	R	Н	2B	3B	HR	RBI	ТВ	SLG%	BB	HBP	SO	GDP	OB%	SF	SH	SB-ATT	PO	Α	Е	FLD%
20	)22	.269	50-40	104	14	28	6	0	2	18	40	.385	13	1	13	1	.353	1	1	1-1	212	14	1	.996
20	023	.234	48-37	94	8	22	2	0	2	9	30	.319	11	2	18	1	.324	1	3	1-2	187	18	0	1.000
20	024	.122	22-18	41	2	5	0	0	0	4	5	.122	5	0	7	0	.208	2	1	0-0	128	12	2	.986
тс	DTAL	.230	120-95	239	24	55	8	0	4	31	76	.314	29	3	38	2	.316	4	5	2-3	527	44	3	.995

# @AuburnSoftball | #WarEagle

#### **PLAYER CAPSULES SEASON HIGH** CAREER HIGH NELIA 6, vs. Georgia (5/8/24) \_ \_6, vs. Georgia (5/8/24) AB DERAL 2 (2x), last vs. Georgia Tech (4/6/24) \_\_\_\_ R\_ \_ 3, vs. Brown (2/24/23) 2 (6x), last vs. Louisiana Tech (4/6/24) H 3 (2x), last at Mississippi State (3/24/22) 1 (3x), last vs. Samford (4/3/24)\_\_\_\_ 2B\_2 (3x), last at Mississippi State (3/24/22) INFIELD 1, vs. Tennessee (3/31/24)\_\_\_\_ \_\_\_1 (3x), last vs. Indiana (2/11/23) 3B Jr. | 5-6| R/R 1 (2x), last vs. USC Upstate (2/3/24)\_HR\_ \_ 2 (2x), last at Florida (4/7/23) Wellington, Florida | Wellington 5, vs. SEMO (2/24/24)\_ RBI \_5, vs. SEMO (2/24/24)

# **2024 SEASON HIGHLIGHTS**

First hit of the 2024 season was the 100th of her collegiate career ... set a career high with five RBI with help of her first career grand slam versus SEMO (2/24) ... Plainsman Invite All-Tournament Team ... Jane B. Moore Memorial All-Tournament Team .. went 2-for-3 and drove in both runs in Auburn's 2-1 win versus No. 20 Arkansas (3/17) ... her first triple of th season plated a crucial insurance run on Auburn's 4-1 victory over No. 4 Tennessee (3/31)

		TIN	G																		
Date Feb 09	Opponent VIRGINIA TECH	BB 0	SB 0	CS 0	HBP S/	АС 0	SF 0	GDP 1	К 1	PO 1	A 0	E 0	Avg .333								
Feb 09	VIRGINIA TECH	*ss *ss	3 3	0	1	0 0	0	0	0	1	Ő	Ő	0	Ő	Ő	Ó	Ó	1	1	2	.167
Feb 14	vs Wichita State	*SS	5	ŏ	ĭ	ž	ŏ	ŏ	ŏ	Ó	ŏ	ŏ	ŏ	ŏ	ŏ	ŏ	1	1	1	2 0	.182
Feb 15	vs UC Davis	*ss	4	Ĭ	Ż	ō	ŏ	ŏ	ŏ	ŏ	ŏ	Ŏ	ŏ	ŏ	Ŏ	Ŏ	Ó	Ó	Ż	Ŏ	.267
Feb 15	vs Utah	*ss	3	0	0	0	Ó	Ó	Ó	1	Ó	Ó	Ó	Ó	Ó	Ó	2	1	0	1	.222
Feb 24	UNI	*ss	3	0	0	0	0	0	0	0	0	0	0	0	0	1	0	1	2	1	.190
Feb 24	SEMO	*ss	2	2	2	5	0	0	1	1	1	0	0	Q	0	0	0	2	Q	Q	.261
Feb 25		*SS	2	0	0	1	0	0	0	0	0	0	0	1	0	0	2	1	1	1	.240
Feb 29	GEORGIA STATE	*SS	2	0	1	2 0	0	0	0	2	0	0	0	0	0	0	0	0	0	0 0	.259 .250
Mar 02 Mar 02	NORTHWESTERN USC UPSTATE	*ss *ss	3	1	0	2	0	0	1	2	0	0	0	0	0	0	0	2 0	1	0	.250
Mar 02	NORTH TEXAS	- 35 *SS	2	Ó	2	Ő	ŏ	ŏ	Ó	1	ŏ	ŏ	ŏ	ŏ	ŏ	ŏ	ŏ	ŏ	2	ŏ	.200
Mar 03	USC UPSTATE	*ss	2	ŏ	ō	ŏ	ŏ	ŏ	ŏ	1	ŏ	ŏ	ŏ	ŏ	ŏ	ŏ	ŏ	š	2	ŏ	.286
Mar 08	at Mizzou	*ss	3	Ŏ	Ĭ	1	Ŏ	Ŏ	Ŏ	Ó	Ŏ	Ŏ	Ŏ	Ŏ	Ŏ	Ŏ	Ŏ	Ž	3	Ŏ	.289
Mar 09	at Mizzou	*ss	3	0	0	0	0	0	0	0	0	0	0	0	0	0	0	0	1	0	.268
Mar 10	at Mizzou	*ss	4	0	Q	0	0	0	0	0	0	0	0	0	0	0	0	2	1	0	.244
Mar 16	ARKANSAS-1	*ss	3	0	1	0	0	0	0	0	0	0	0	0	0	Q	1	1	3	0	.250
Mar 16	ARKANSAS-2	*SS	2	0	0	0	0	0	0	2	0	0	0	0	0	1	0	5	1	0	.240
Mar 17 Mar 19	ARKANSAS at Trov	*ss *ss	3	0	2	2 0	0	0	0	0	1	0	0	0 0	0	0	0 2	0 3	2	0 0	.264
Mar 19 Mar 22	at Texas A&M	\$\$ *SS	4	0	1	0	0	0	0	0	0	0	0	0	0	0	2	2	ა 1	0	.263
Mar 23	at Texas A&M	*SS	2	ŏ	Ó	ŏ	ŏ	ŏ	ŏ	ŏ	ŏ	ŏ	ŏ	ŏ	ŏ	ŏ	ŏ	2	1	ŏ	.258
Mar 24	at Texas A&M	*ss	3	Ĭ	ž	ŏ	Ĭ	ŏ	ŏ	ŏ	ŏ	ŏ	ŏ	ŏ	ŏ	ŏ	Ĭ	1	2	ŏ	.277
Mar 29	TENNESSEE	*ss	2	Ó	0	1	Ó	Õ	Ő	Ō	Ŏ	Õ	1	Ŏ	Ő	Ō	Ó	2	1	Õ	.269
Mar 30	TENNESSEE	*ss	3	1	1	0	1	0	0	0	0	0	0	0	0	0	0	2	3	1	.271
Mar 31	TENNESSEE	*ss	1	0	1	1	0	1	0	2	0	0	0	0	0	0	0	4	2	0	.282
Apr 03	SAMFORD	*SS	2	1	1	1	1	0	0	1	0	0	0	0	0	0	0	0	1	0	.288
Apr 05	LOUISIANA TECH GEORGIA TECH	*SS	3	0	0	0	0	0	0	0	0	0	0	0	0	0	0	2 2	0	0	.284 .286
Apr 05 Apr 06	LOUISIANA TECH	*SS *SS	3	0	2	1	0	0	0	0	0	0	0	0	0	0	0	0	1	Ó	.200
Apr 06	GEORGIA TECH	*SS	2	2	ō	Ó	ŏ	ŏ	ŏ	2	ŏ	ŏ	ŏ	ŏ	ŏ	ŏ	ŏ	2	4	ŏ	.293
Apr 09	UAB	*ss	2	1	Ĭ	Ž	ŏ	ŏ	ŏ	1	ŏ	Ŏ	ŏ	ŏ	Ŏ	ŏ	ŏ	Ō	1	ŏ	.298
Apr 12	at LSU	*ss	3	0	1	1	Ó	Ó	Ó	1	2	Ó	Ó	Ó	Ó	Ó	Ó	3	1	Ó	.299
Apr 13	at LSU	*ss	3	0	0	0	0	0	0	0	0	0	0	0	0	0	0	2 2	3	0	.289
Apr 14	at LSU	*ss	3	0	1	0	0	0	0	0	0	0	0	0	0	0	1	2	Q	Q	.290
Apr 20	KENTUCKY	*ss	4	0	0	0	0	0	0	0	0	0	0	0	0	0	0	2	1	1	.278
Apr 21	KENTUCKY	*SS	3	0	0	0	0	0	0	0	0	0	0	0	0	0	0	1	2	0	.270
Apr 22 Apr 26	KENTUCKY at Ole Miss	*SS *SS	3	0	0	0	0	0	0	0	0	0	0	0	0	0	0	2	3 0	0 0	.262
Apr 20	at Ole Miss	- 35 *SS	4	ŏ	1	ŏ	ŏ	ŏ	ŏ	Ó	ŏ	ŏ	ŏ	ŏ	ŏ	ŏ	ŏ	1	ŏ	1	.250
Apr 28	at Ole Miss	*ss	3	ŏ	ò	ŏ	ŏ	ŏ	ŏ	ŏ	ŏ	ĭ	ŏ	ŏ	ŏ	ŏ	ĭ	2	3	ò	.243
May 02	ALABAMA	*ss	Ĩ	ŏ	Ŏ	Ŏ	ŏ	Ŏ	ŏ	Ž	1	Ó	ŏ	ŏ	Ŏ	Ŏ	Ó	2	ŏ	Ŏ	.241
May 03	ALABAMA	*ss	4	0	Ó	Ó	Ó	Ó	Ó	0	0	Ó	Ó	Ó	Ó	1	Ó	0	1	Ó	.233
May 04	ALABAMA	*ss	2	0	1	1	0	0	0	0	0	0	0	0	0	0	0	4	1	0	.238
<u>May 08</u>	GEORGIA	<u>*ss</u>	6	0	1	0	0	0	0	0	<u> <u> </u></u>	0	0	0	0	<u> <u> </u></u>	0	6		0	.234
Totals		45gs	128	12	30	24	3	1	2	21	5	1	3	1	1	5	15	75	63	9	.234

On base pct. .353 • Slugging pct. .320

PERAL	PERALTA'S OVERALL CAREER STATS																						
YEAR	AVG	GP-GS	AB	R	Н	2B	3B	HR	RBI	ТВ	SLG%	BB	HBP	SO	GDP	OB%	SF	SH	SB-ATT	PO	Α	Е	FLD%
2022	.313	53-52	144	24	45	15	1	10	42	92	.639	21	1	22	3	.394	4	1	1-1	49	76	19	.868
2023	.329	62-62	164	39	54	7	2	9	23	92	.561	43	5	21	1	.479	1	0	4-7	71	75	8	.948
2024	.234	45-45	128	12	30	3	1	2	24	41	.320	21	3	15	5	.353	1	1	5-6	75	63	9	.939
TOTAL	.296	160-159	436	75	129	25	4	21	88	225	.516	85	9	58	9	.416	6	2	10-14	195	214	36	.919

14

# NCAA REGIONAL | MAY 17-19

PL
SKYLAR Elkins
CATCHER / UTILITY So.   5-8  R/R Locust Grove, Georgia   Locust Grove

# **PLAYER CAPSULES**

SEASON HIGH		CAREER HIGH
4, vs. Georgia Tech (4/6/24)	_AB	4, vs. Georgia Tech (4/6/24)
3, vs. Wichita State (2/14/24)	_R_	3, vs. Wichita State (2/14/24)
2, vs. USC Upstate (3/3/24)	_н_	2, vs. USC Upstate (3/3/24)
1, vs. Belmont (2/9/24)	_28_	1, vs. Belmont (2/9/24)
	_3B_	
$1/2\nu$ last $\nu$ LISC Linetate $(2/2/24)$		$1(2y)$ least $y_{2}$   ISC   least $2/2/24$

1 (2x), last vs. USC Upstate (3/3/24) \_HR\_1(2x), last vs. USC Upstate (3/3/24) 2 (4x), last vs. Georgia Tech (4/6/24)\_RBI\_2 (4x), last vs. Georgia Tech (4/6/24)

# **2024 SEASON HIGHLIGHTS**

First collegiate hit was two-run double versus Belmont (2/9) ... earned her first collegiate start behind the dish versus Wichita State (2/14) and scored a career high three runs ... was behind the dish for Auburn's no-hitter versus UNI (2/25) ... hit her first collegiate home run versus USC Upstate (3/2) while also recording her first multi-hit contest of her career ... Jane B. Moore Memorial All-Tournament Team ... stole home to score a crucial insurance run help clinch the series win at No. 6 LSU (4/14)

# GAME BY GAME BATTING

Date	Opponent	Pos	AB	R	Н	RBI	2B	3B	HR	BB	SB	CS		SAC		GDP	Κ	PO	А	E	Avg
Feb 09	VIRGINIA TECH	pr	0	0	0	0	0	0	0	0	0	0	0	0	0	0	0	0	0	0	.00Ŭ
Feb 09	BELMONT	Ċ	1	0	1	2	1	0	0	0	0	0	0	0	0	0	0	1	0	0	1.000
Feb 10	VIRGINIA TECH	pr	0	0	0	0	0	0	0	0	0	0	0	0	0	0	0	0	0	0	1.000
Feb 14	vs Wichita State	*Ċ	1	3	1	2	0	0	0	0	1	0	2	0	0	0	0	11	0	0	1.000
Feb 15	vs UC Davis	ph/dh	2	0	0	0	0	0	0	0	0	0	0	0	0	0	1	0	0	0	.500
Feb 15	vs Utah	*c	1	0	1	0	0	0	0	1	0	0	0	0	0	0	0	6	0	0	.600
Feb 24	UNI	*с	2	0	0	0	0	0	0	0	0	0	0	0	0	0	1	9	1	1	.429
Feb 24	SEMO	ph	1	0	0	0	0	0	0	0	0	0	0	0	0	0	1	0	0	0	.375
Feb 25	UNI	*ċ	2	0	0	0	0	0	0	0	0	0	0	0	0	0	1	11	0	0	.300
Mar 02	USC UPSTATE	*с	3	1	1	2	0	0	1	0	0	0	0	0	0	0	0	6	0	0	.308
Mar 03	USC UPSTATE	*с	3	1	2	1	0	0	1	0	0	0	0	0	0	0	0	3	2	0	.375
Mar 08	at Mizzou	*с	2	0	0	0	0	0	0	0	0	0	0	0	0	0	1	5	1	0	.333
Mar 16	ARKANSAS-1	ph	1	0	0	0	0	0	0	0	0	0	0	0	0	0	1	0	0	0	.316
Mar 16	ARKANSAS-2	*Ċ	3	0	1	0	0	0	0	0	0	0	0	0	0	0	2	4	0	0	.318
Mar 19	at Troy	ph	1	0	0	0	0	0	0	0	0	0	0	0	0	0	0	0	0	0	.304
Mar 23	at Texas A&M	ph	1	0	0	0	0	0	0	0	0	0	0	0	0	0	0	0	0	0	.292
Mar 24	at Texas A&M	*Ċ	3	0	1	0	0	0	0	0	0	0	0	0	0	0	0	2	0	1	.296
Mar 30	TENNESSEE	С	0	0	0	0	0	0	0	0	0	0	0	0	0	0	0	1	0	0	.296
Apr 03	SAMFORD	С	0	0	0	0	0	0	0	0	0	0	0	0	0	0	0	5	0	0	.296
Apr 05	LOUISIANA TECH	*с	2	0	0	0	0	0	0	1	0	0	0	0	0	0	1	7	0	0	.276
Apr 05	GEORGIA TECH	С	1	0	0	0	0	0	0	0	0	0	0	0	0	0	0	2	0	0	.267
Apr 06	GEORGIA TECH	*с	4	0	1	2	0	0	0	0	0	0	0	0	0	0	0	2	0	0	.265
Apr 09	UAB	ph/c	1	0	1	0	0	0	0	0	0	0	0	0	0	0	0	2	0	0	.286
Apr 14	at LSU	pr	0	1	0	0	0	0	0	0	1	0	0	0	0	0	0	0	0	0	.286
Apr 26	at Ole Miss	ph/c	2	0	1	0	0	0	0	0	0	0	0	0	0	0	1	5	0	0	.297
Apr 27	at Ole Miss	*C	2	0	0	0	0	0	0	0	0	0	0	0	0	0	2	5	0	0	.282
May 03	ALABAMA	pr	0	0	0	0	0	0	0	0	0	0	0	0	0	0	0	0	0	0	.282
May 04	ALABAMA	*C	0	0	0	0	0	0	0	0	0	0	0	0	0	0	0	8	0	0	.282
<u>May 08</u>	GEORGIA	pr/c	0	1	0	0	0	0	0	0	0	0	0	0	0	0	0	1	0	0	.282
Totals		13gs	39	7	11	9	1	0	2	2	2	0	2	0	0	0	12	96	4	2	.282

On base pct. .349 • Slugging pct. .462

ELKINS' OVERALL CAREER STATS YEAR AVG GP-GS AB R H 2B 3B HR RBI TB SLG% BB HBP SO GDP OB% SF SH SB-ATT PO A E FLD%																							
YEAR	AVG	GP-GS	AB	R	Н	2B	3B	HR	RBI	ΤВ	SLG%	BB	HBP	SO	GDP	OB%	SF	SH	SB-ATT	PO	Α	Ε	FLD%
2023	.000	36-0	4	11	0	0	0	0	0	0	.000	2	0	1	0	.333	0	0	3-3	19	0	0	1.000
2024	.282	29-13	39	7	11	1	0	2	9	18	.462	2	2	12	0	.349	0	0	2-2	96	4	2	.980
TOTAL	.256	65-13	43	18	11	1	0	2	9	18	.419	4	2	13	0	.347	0	0	5-5	115	4	2	.983

# @AuburnSoftball | #WarEagle

CAREER HIGH

\_6, vs. Georgia (5/8/24)

\_3, vs. Samford (4/3/24)

1, vs. Tennessee (3/29/24)

#### **PLAYER CAPSULES SEASON HIGH** KK 6, vs. Georgia (5/8/24) AB MCCRARY 3, vs. Samford (4/3/24)\_ R 3 (2x), last at Ole Miss (4/26/24) Н 3 (2x), last at Ole Miss (4/26/24) 1 (2x), last vs. Arkansas (3/17/24) \_1 (13x), last vs. Arkansas (3/17/24) INFIELD 2B 1, vs. Tennessee (3/29/24) 3B Sr. | 5-8| R/R 2, vs. Tennessee (3/30/24) HR 2, vs. Tennessee (3/30/24) Murfreesboro, Tennessee | Tennessee 3, vs. Georgia (5/8/24) \_ RBI \_3 (5x), last vs. Georgia (5/8/24)

# **2024 SEASON HIGHLIGHTS**

Ranks sixth in the SEC in walks per game (0.74) ... Tiger Invite All-Tournament Team ... playing her former team, recorded a career high in hits, turning in her first multi-home run game of her career, versus No. 4 Tennessee (3/30) ... also slugged her first collegiate triple in the series versus the Lady Vols (3/29) ... went 2-for-2 with a home run while matching her season high in RBI (2) and setting a career high in runs scored (3) versus Samford (4/3) ... tied her career high in RBI with a three-run homer versus #14 Georgia (5/8)

# GAME BY GAME BATTING

Apr 20       KENTUCKY       *of       2       0       1       0	DateOpponentFeb 09VIRGINIA TECHFeb 09BELMONTFeb 10VIRGINIA TECHFeb 11vs Wichita StateFeb 12vs UC DavisFeb 13sEMOFeb 24SEMOFeb 25UNIFeb 25UNIFeb 26GEORGIA STATEMar 02NORTHWESTERNMar 02USC UPSTATEMar 03NORTH TEXASMar 04AttizzouMar 05at MizzouMar 10at MizzouMar 16ARKANSAS-1Mar 16ARKANSAS-2Mar 17ARKANSASMar 29TENNESSEEMar 30TENNESSEEMar 31TENNESSEEMar 03SAMFORDApr 05GEORGIA TECHApr 06LOUISIANA TECHApr 06LOUISIANA TECHApr 07UABApr 12at LSUApr 13at LSUApr 14at LSUApr 13at LSUApr 13at LSU	Pos *of *of *of *of *of *of *of *of *of *of	AB       R0         10       110         13322221       1200001         110000021       13200         110000021       13200         1100000000000000000000000000000000000	$\begin{array}{c ccccccccccccccccccccccccccccccccccc$	3B         HR         BB           0         1         2           0         0         2           0         0         2           0         0         1           0         0         1           0         0         1           0         0         1           0         0         1           0         0         1           0         0         1           0         0         1           0         0         1           0         0         1           0         0         0           0         0         1           0         0         0           0         0         1           0         0         0           0         0         1           0         0         0           0         0         1           0         0         0           0         0         0           0         0         0           0         0         0           0         0         0	SB         CS         HBP         SAC           0         0         0         0           0         0         0         0           0         0         0         0           0         0         0         0           0         0         0         0         0           0         0         0         0         0           0         0         0         0         0           0         0         0         0         0           0         0         0         0         0           0         0         0         0         0           0         0         0         0         0           0         0         0         0         0           0         0         0         0         0           0         0         0         0         0         0           0         0         0         0         0         0           0         0         0         0         0         0           0         0         0         0         0         0      <	SF GDP         K         PO           0         0         3           1         0         0         2           0         0         0         2           0         0         0         0         2           0         0         0         0         2           0         0         0         0         0           0         0         0         0         0           0         0         0         0         0           0         0         0         0         0           0         0         0         1         0           0         0         0         1         0           0         0         0         1         0           0         0         0         1         0           0         0         0         1         0           0         0         0         0         0           0         0         0         0         0           0         0         0         0         0           0         0         0         0         0 </th <th><math display="block"> \begin{array}{c ccccc} A &amp; E &amp; Avg \\ 0 &amp; 0 &amp; .000 \\ 0 &amp; 0 &amp; .143 \\ 0 &amp; 0 &amp; .222 \\ 0 &amp; 0 &amp; .200 \\ 0 &amp; 0 &amp; .313 \\ 0 &amp; 0 &amp; .333 \\ 0 &amp; 0 &amp; .364 \\ 0 &amp; 0 &amp; .333 \\ 0 &amp; 0 &amp; .364 \\ 0 &amp; 0 &amp; .333 \\ 0 &amp; 0 &amp; .364 \\ 0 &amp; 0 &amp; .273 \\ 0 &amp; 0 &amp; .273 \\ 0 &amp; 0 &amp; .275 \\ 0 &amp; 0 &amp; .265 \\ 0 &amp; 0 &amp; .255 \\ 0 &amp; 0 &amp; .268 \\ 0 &amp; 0 &amp; .288 \\ 0 &amp; 0 &amp; .279 \\ 0 &amp; 0 &amp; .289 \\ 0 &amp; 0 &amp; </math></th>	$ \begin{array}{c ccccc} A & E & Avg \\ 0 & 0 & .000 \\ 0 & 0 & .143 \\ 0 & 0 & .222 \\ 0 & 0 & .200 \\ 0 & 0 & .313 \\ 0 & 0 & .333 \\ 0 & 0 & .364 \\ 0 & 0 & .333 \\ 0 & 0 & .364 \\ 0 & 0 & .333 \\ 0 & 0 & .364 \\ 0 & 0 & .273 \\ 0 & 0 & .273 \\ 0 & 0 & .275 \\ 0 & 0 & .275 \\ 0 & 0 & .275 \\ 0 & 0 & .275 \\ 0 & 0 & .275 \\ 0 & 0 & .275 \\ 0 & 0 & .275 \\ 0 & 0 & .275 \\ 0 & 0 & .275 \\ 0 & 0 & .275 \\ 0 & 0 & .275 \\ 0 & 0 & .275 \\ 0 & 0 & .275 \\ 0 & 0 & .275 \\ 0 & 0 & .275 \\ 0 & 0 & .275 \\ 0 & 0 & .275 \\ 0 & 0 & .275 \\ 0 & 0 & .265 \\ 0 & 0 & .255 \\ 0 & 0 & .255 \\ 0 & 0 & .255 \\ 0 & 0 & .255 \\ 0 & 0 & .255 \\ 0 & 0 & .255 \\ 0 & 0 & .255 \\ 0 & 0 & .255 \\ 0 & 0 & .268 \\ 0 & 0 & .288 \\ 0 & 0 & .279 \\ 0 & 0 & .289 \\ 0 & 0 & $
Apr 14       at LSU       *of       2       0       1       0       0       0       2       0       0       0       2       0       0       0       2       0       0       2       0       0       0       2       0       <	Mar 31 TENNESSEE Apr 03 SAMFORD Apr 05 LOUISIANA TECH Apr 05 GEORGIA TECH Apr 06 LOUISIANA TECH Apr 06 GEORGIA TECH Apr 09 UAB Apr 12 at LSU	*of *of *of/dh *of *of/dh *of/dh	$\begin{array}{cccc} 3 & 1 \\ 2 & 3 \\ 3 & 2 \\ 3 & 0 \\ 4 & 1 \\ 3 & 0 \\ 1 & 1 \\ 3 & 1 \\ \end{array}$	$\begin{array}{cccccccccccccccccccccccccccccccccccc$	$ \begin{array}{cccccccccccccccccccccccccccccccccccc$	$\begin{array}{cccccccccccccccccccccccccccccccccccc$	$ \begin{array}{cccccccccccccccccccccccccccccccccccc$	$\begin{array}{cccccccccccccccccccccccccccccccccccc$

On base pct. .451 • Slugging pct. .537

McCR	ARY'S	OVERA	LL CA	RE	ER S	TATS	5																
YEAR	AVG	GP-GS	AB	R	Н	2B	3B	HR	RBI	ΤВ	SLG%	BB	HBP	SO	GDP	OB%	SF	SH	SB-ATT	PO	Α	Ε	FLD%
2020*	.259	17-12	27	2	7	2	0	2	9	15	.556	8	2	10	0	.447	1	1	0-0	0	12	2	.857
2021*	.167	19-13	30	2	5	0	0	0	2	5	.167	10	0	8	0	.375	0	0	0-0	1	3	0	1.000
2023	.260	54-42	123	13	32	9	0	1	19	44	.358	5	1	14	1	.295	0	3	7-7	18	0	1	.947
2024	.285	46-46	123	29	35	2	1	9	16	66	.537	34	5	23	1	.451	2	2	6-6	41	0	0	1.000
TOTAL	.261	136-113	303	46	79	13	1	12	46	130	.429	57	8	54	2	.388	3	6	13-13	60	15	3	.962
											*STATS FR	ΟΜ ΤΕΙ	NNESSE	E									

# NCAA REGIONAL | MAY 17-19



# **2024 SEASON HIGHLIGHTS**

First collegiate hit was a pinch-hit single versus Virginia Tech (2/9) ... earned first collegiate start as DP versus Belmont (2/9) ... knocked a pinch-hit single to center to walk-off Auburn's perfect game versus Georgia State (2/29) in six innings

					GAN	1E B	Y G <i>i</i>	١ME	BAT	TIN	G							
Date Feb 09 Feb 09 Feb 10 Feb 14 Feb 15 Feb 23 Feb 29 Mar 02 Mar 03 Mar 03 Mar 09 Apr 03 Apr 26 Apr 27 Apr 28 May 03 Totals	Opponent VIRGINIA TECH BELMONT VIRGINIA TECH vs Wichita State vs UC Davis SEMO GEORGIA STATE USC UPSTATE NORTH TEXAS USC UPSTATE at Mizzou SAMFORD at Ole Miss at Ole Miss at Ole Miss ALABAMA	Pos ph *dh *dh *dh ph ph ph *dh ph ph/dh ph ph ph *dh ph sh *dh ph	AB 133311121212 11213126	R 0 0 0 0 0 0 0 0 0 0 0 0 0 0 0 0 0 0 0	H 1 0 0 0 1 1 1 0 0 0 1 1 1 0 0 0 1 1 1 0 9	RBI 0 0 0 0 0 1 0 0 0 0 0 0 0 0 0 0 0	2B 0 1 0 0 0 0 0 0 0 0 0 0 0 0 0 0 0 0 0	3B 000000000000000000000000000000000000		BB 0 1 0 0 0 0 0 0 0 0 0 0 0 0 0 0 0 0 0	SB 000000000000000000000000000000000000	CS F 0 0 0 0 0 0 0 0 0 0 0 0 0 0 0 0 0 0 0	IBP         SAC           0         0           0         0           0         0           0         0           0         0           0         0           0         0           0         0           0         0           0         0           0         0           0         0           0         0           0         0           0         0           0         0	SF 000000000000000000000000000000000000	GDP 0 0 0 0 0 0 0 0 0 0 0 0 0 0 0 0 0 0 0	K001110000111000011177		Avg 1.000 .500 .429 .300 .273 .250 .308 .357 .375 .375 .375 .375 .375 .375 .375

On base pct. .393 • Slugging pct. .385

# GAME BY GAME PITCHING

CLEM	MON	S' OVER	ALL C	ARE	ER ST	ATS																	
YEAR	AVG	GP-GS	AB	R	H 2	B 3B	HR	RBI	ΤВ	SLG%	S BB	B HE	BP S	0	GDP	OB%	SF	SH SB	-ATT	PO	Α	Ε	FLD%
2024	.346	16-6	26	1	9	1 0	0	1	10	.385	2	C	)	7	0	.393	0	0 (	D-1	0	0	0	.000
TOTAL	.346	16-6	26	1	9	10	0	1	10	.385	2	C	)	7	0	.393	0	0	D-1	0	0	0	.000
YEAR	ERA	W-L	APP	GS	CG	SHO	SV	IP	н	R	ER	BB	SO	2B	3B	HR	BF	BAVG	WP	HBP	BK	SFA	SHA
2024	0.00	0-0	0	0	0	0/0	0	0.0	0	0	0	0	0	0	0	0	0	.000	0	0	0	0	0

2024 AUBURN S	OFTBALL											@/	Aubu	rnSo	ftball	#\	VarE	agle
					PLA	YER C	CAPSU	ILES										
	MC INFIELD Jr.   5-5  R/R Galena, Kansa			2	1	8	2 (5x), 1 (5x), I 1, at OI 1, at OI	ON HIC last at O ast vs. Te e Miss (4 e Miss (4 ast vs. U,	le Miss ennesse 1/28/24 1/28/24	e (3/31 l) l)	/24)	R H 2B 3B HR_	1 (1 1	3x), la _1 (7x), (3x),	st vs. T last at last at 1, at	Ole M ennes Ole M Ole M Arkar	1iss (4) see (3 1iss (4) 1iss (4) isas (4)	HIGH (28/24) (31/24) (28/24) (28/24) (28/24) (10/22) (10/22)
Started at second her first start since				ting he Is beer	er retu n used	rn to t   as a p	he fie binch r		r missi this se			2023 0	due to	o a sh	oulde	er inj	ury	it was
Feb 09BELMOFeb 10VIRGINFeb 14vs WiclFeb 23SEMOFeb 24UNIFeb 24SEMOFeb 25UNIFeb 29GEOROMar 02USC UMar 03NORTHMar 03USC UMar 03USC UMar 10at MizzMar 10at MizzMar 11ARKANMar 12at TroxMar 30TENNEMar 30TENNEMar 31TENNEMar 31TENNEApr 03SAMFOApr 03GEORO	VIA TECH DNT VIA TECH IA TECH IA TECH IA State GIA STATE IWESTERN PSTATE ITEXAS PSTATE OU OU VSAS-1 VSAS	Pos pr *2b pr/dh pr *2b pr ph pr pr pr pr pr pr pr pr pr pr pr pr pr	AB 0 2 0 0 1 0 0 0 0 0 0 0 0 0 0 0 0 0 0 0	R 0 0 0 0 0 0 0 0 0 0 0 0 0 0 0 0 0 0 0	H         RBI           0         0	2B 0 0 0 0 0 0 0 0 0 0 0 0 0 0 0 0 0 0 0		IR         BB           0         0	SB 0 0 0 0 0 0 0 0 0 0 0 0 0 0 0 0 0 0 0				GDP 0 1 0 0 0 0 0 0 0 0 0 0 0 0 0 0 0 0 0		PO 4 0 0 0 0 0 0 0 0 0 0 0 0 0	A 0 1 0 0 0 0 0 0 0 0 0 0 0 0 0 0 0 0 0		Avg .000 .000 .000 .000 .000 .000 .000 .0

On base pct. .125 • Slugging pct. .143

McNE	MAR'	S OVERA		ARE	ER S	STAT	S																
YEAR	AVG	GP-GS	AB	R	Н	2B	3B	HR	RBI	ΤВ	SLG%	BB	HBP	SO	GDP	OB%	SF	SH	SB-ATT	PO	Α	Ε	FLD%
2022	.316	25-2	19	6	6	2	0	1	5	11	.579	1	0	7	1	.350	0	1	0-0	6	3	1	.900
2023	.000	6-0	0	2	0	0	0	0	0	0	.000	0	0	0	0	.000	0	0	0-0	0	0	0	.000
2024	.071	34-3	14	5	1	1	0	0	2	2	.143	1	0	1	1	.125	1	0	2-3	7	3	0	1.000
TOTAL	.212	65-5	33	13	7	3	0	1	7	13	.394	2	0	8	2	.250	1	1	2-3	13	6	1	.950

# NCAA REGIONAL | MAY 17-19

		PLAYER	CAPSULES		
			SEASON HIGH		CAREER HIGH
	ABBEY	20	3 (3x), last vs. Arkansas (3/17/24)	AB	3 (6x), last vs. Arkansas (3/17/24)
	SMITH		1 (13x), last at LSU (4/14/24)	R	2 (3x), last vs. Pitt (2/11/23)
As M			2, at Missouri (3/10/24)	H	2 (2x), last at Missouri (3/10/24)
	OUTFIELD			2B	
MAR ANY	Jr.   5-8   L/R			3B	
	Austin, Texas   James Bowie			HR	
			1, at Texas A&M (3/24/24)	RBI	1, at Texas A&M (3/24/24)

**2024 SEASON HIGHLIGHTS** 

Holds a career .850 stolen base percentage, the fourth highest mark in program history ... also stands tied for eighth in program history with 34 stolen bases ... made her first start of the season as a left fielder at Missouri (3/10) ... drew a bases-loaded walk at Texas A&M (2/24) to pick up her first collegiate RBI

# GAME BY GAME BATTING

Date Feb 09 Feb 10 Feb 14 Feb 15 Feb 23 Feb 24 Feb 24 Feb 24 Feb 24 Feb 24 Feb 29 Mar 02 Mar 03 Mar 03 Mar 03 Mar 03 Mar 03 Mar 03 Mar 03 Mar 16 Mar 16 Mar 16 Mar 16 Mar 16 Mar 29 Mar 22 Mar 23 Mar 24 Mar 29 Mar 30 Apr 05 Apr 06 Apr 06 Apr 09 Apr 12 Apr 14	Opponent BELMONT VIRGINIA TECH vs Wichita State vs UC Davis vs Utah SEMO UNI GEORGIA STATE NORTH WESTERN USC UPSTATE NORTH TEXAS USC UPSTATE at Mizzou at Mizzou at Mizzou at Mizzou at Mizzou at Mizzou at Texas A&M at Texas A&M at Texas A&M at Texas A&M at Texas A&M at Texas A&M at TENNESSEE TENNESSEE TENNESSEE TENNESSEE TENNESSEE SAMFORD GEORGIA TECH LOUISIANA TECH GEORGIA TECH UAB at LSU	Pos of pr/of pr/of pr/of of of of of of pr/of pr/of pr/of pr/of *of *of *of *of *of *of *of *of *of *	AB 1020110001011000323321212100000100	R = 1 = 1 = 0 = 0 = 0 = 0 = 0 = 0 = 0 = 0	$\begin{array}{c} H \\ 0 \\ 0 \\ 1 \\ 0 \\ 1 \\ 0 \\ 0 \\ 0 \\ 0 \\ 0$	RBI 0 0 0 0 0 0 0 0 0 0 0 0 0 0 0 0 0 0 0	2B 0 0 0 0 0 0 0 0 0 0 0 0 0 0 0 0 0 0 0	3B 000000000000000000000000000000000000	H0000000000000000000000000000000000000		SB 0000010000100000000000000000000000000		HBP 000000000000000000000000000000000000	SAC 000000000000000000000000000000000000	SF000000000000000000000000000000000000	GDP 0 0 0 0 0 0 0 0 0 0 0 0 0 0 0 0 0 0 0	K0000000000100010001000100000000000000	$\begin{array}{c} PO \\ 0 \\ 1 \\ 0 \\ 0 \\ 0 \\ 0 \\ 1 \\ 0 \\ 0 \\ 0$			Avg .000 .000 .333 .500 .400 .400 .400 .400 .400 .250 .250 .250 .250 .250 .250 .250 .2
Mar 31 Apr 03	TENNESSEE SAMFORD	pr	Ŏ	1	0 0	0 0	0 0	0 0	0 0	0 0	0 0	0 0	Ŭ 0	0 0	0 0	0 0	Ŭ 0	0 0	0 0	0	.214 .214
Apr 06 Apr 06	LOUISIANA TECH	pr/of	Õ	1 0 1	Ŏ	Õ	0 0	Õ	Ő	Ŏ	Ĭ	Õ	Ŏ	Ő	Õ	Õ	Ŏ	1	Õ	0	.214 .214
Apr 09 Apr 12	at LSU	pr/of		1 0 1	Ŏ	Ŏ	Õ	Ŏ	Ŏ	Ŏ		Ŏ	Ŏ	Ĭ	Ŏ	Ŏ	Ŏ	Ō	Õ	Ō	.207
Apr 21 Apr 22	KENTUCKY KENTUCKY	ph pr/of	1	0	0	0 0	0	0	0 0	0	0 0	0 0	0 0	0	0	0	0 0	0	0	0	.200 .200
Apr 26 Apr 27 Apr 28	at Ole Miss at Ole Miss at Ole Miss	pr/of ph pr/of	0 1 0	0 0 0	0 0 0	0 0 0	0 0 0	0 0 0	0 0 0	0 0 0	0 0 0	0 0 0	0 0 0	0 0 0	0 0 0	0 0 0	0 0 0	2 0 0	0 0 0	0 0 0	.200 .194 .194
May 02 May 03 May 04	ALABAMA ALABAMA ALABAMA	pr/of pr/of of	0 0 0	0 0 0	0 0 0	0 0 0	0 0 0	0 0 0	0 0 0	0 0 0	0 0 0	1 0 0	0 0	0 0 0	0 0 0	0 0 0	0 0 0	0 2 1	0 0 0	0 0 0	.194 .194 .194
May 08 Totals	GEORGIA	pr/of 10gs	0 31	0 13	0 6	<u>0</u> 1	0 0	Ŭ 0	0 0	<u>0</u> 1	<u>0</u> 4	<u>0</u> 1	Ŭ 0	0 5	Ŭ 0	0 0	<u>0</u> 4	<u>0</u> 30	0 0	Ŭ 0	. <u>194</u> .194

On base pct. .219 • Slugging pct. .194

SMITH	i's ov	ERALL C	ARE	ER S	TAT	S																	
YEAR	AVG	GP-GS	AB	R	Н	2B	3B	HR	RBI	ΤВ	SLG%	BB	HBP	SO	GDP	OB%	SF	SH	SB-ATT	PO	Α	Е	FLD%
2022	.313	38-5	16	16	5	0	0	0	0	5	.313	3	0	6	0	.421	0	0	10-13	4	0	0	1.000
2023	.304	59-3	23	29	7	0	0	0	0	7	.304	2	0	3	0	.360	0	1	20-22	20	1	0	1.000
2024	.194	43-10	31	13	6	0	0	0	1	6	.194	1	0	4	0	.219	0	5	4-5	30	0	0	1.000
TOTAL	.257	140-18	70	58	18	0	0	0	1	18	.257	6	0	13	0	.316	0	6	34-40	54	1	0	1.000

# @AuburnSoftball | #WarEagle

		PLAYER	CAPSULES		
00	ANNA WOHLERS	22	<b>SEASON HIGH</b> 5, at Ole Miss (4/26/24) 3, vs. USC Upstate (3/2/24) 3 (2x). Jast vs. Georgia Tech (4/6/24)		
1 - A	CATCHER Jr.   5-9  L/R		2, at LSU (4/12/24)	_28_	2 (3x), last at LSU (4/12/24) (5x), last at Georgetown (5/7/23)
	Davenport, Iowa   DePaul		1 (5x), last vs. Georgia Tech (4/6/24) 3, vs. North Texas (3/3/24)		_2 (2x), last vs. Portland State (2/19/23) _ 5, vs. Northern Kentucky (2/26/23)
	30	34 SEASO			

**2024 SEASON HIGHLIGHTS** 

Matched her career high in runs versus USC Upstate (3/2) ... knocked her first home run in an Auburn uniform versus North Texas (3/3), closing the game with a season high three RBI ... matched her career high in hits versus USC Upstate (3/3) and Georgia Tech (4/6) ... Jane B. Moore Memorial All-Tournament Team ... War Eagle Classic All-Tournament Team ... knocked a pair of doubles and scored the go-ahead run in the seventh in Auburn's comeback win to open the series at No. 6 LSU (4/12)

# GAME BY GAME BATTING

Mar 29       TENNESSEE       *3b       3       1       1       0       0       0       0       0       1       0       0       0       1       0	Date Feb 09 Feb 10 Feb 14 Feb 15 Feb 24 Feb 24 Feb 24 Feb 24 Feb 25 Feb 24 Feb 25 Feb 29 Mar 02 Mar 02 Mar 03 Mar 03 Mar 00 Mar 10 Mar 16 Mar 17 Mar 22 Mar 23 Mar 24	Opponent VIRGINIA TECH BELMONT VIRGINIA TECH vs Wichita State vs UC Davis vs Utah SEMO UNI GEORGIA STATE NORTHWESTERN USC UPSTATE NORTH TEXAS USC UPSTATE NORTH TEXAS USC UPSTATE at Mizzou at Mizzou at Mizzou at Mizzou at Texas A&M at Texas A&M at Texas A&M at Texas A&M	Pos *c *3b *3b *3b *3b *3b *3b *3b *3b *3b *3b	AB 3222143331321233233233333333	R01102201110100100000101100000001011000000	0 10 00 0 1 00 0 0 0 1 3 2 0 0 0 1 1 0 1 0	2B 0 1 0 0 0 0 0 0 0 0 0 0 0 0 0 0 0 0 0	3B 00 00 00 00 00 00 00 00 00 00 00 00 00	$\begin{array}{c} \mathbb{H}^{\mathbb{R}} \\ 0 \\ 0 \\ 0 \\ 0 \\ 0 \\ 0 \\ 0 \\ 0 \\ 0 \\$	BB 0 1 1 2 0 0 0 0 0 0 0 0 0 0 0 0 0 0 0 0	SB 0 0 0 0 0 0 0 0 0 0 0 0 0 0 0 0 0 0 0	HBP S 1000000000000000000000000000000000000		GDP 0 0 0 0 0 0 0 0 0 0 0 0 0 0 0 0 0 0 0	×101000011110000002200010101	$\begin{array}{c} P0 \\ 10 \\ 12 \\ 11 \\ 21 \\ 11 \\ 21 \\ 10 \\ 00 \\ 00 \\ 10 \\ 01 \\ 02 \\ 11 \\ 14 \\ 15 \\ 37 \\ 0 \\ 0 \end{array}$	A 0 4 0 2 0 3 0 4 5 2 1 0 1 2 5 0 1 1 1 1 0 0 1	Avg 333 400 286 333 357 353 350 304 292 296 310 300 312 371 342 349 348 353 353 350 353 350 351 350 351 350 333
	Apr 03 Apr 05 Apr 06 Apr 06 Apr 06 Apr 09 Apr 12 Apr 13 Apr 14 Apr 20 Apr 21 Apr 22 Apr 26 Apr 27	SAMFORD LOUISIANA TECH GEORGIA TECH LOUISIANA TECH GEORGIA TECH UAB at LSU at LSU at LSU KENTUCKY KENTUCKY KENTUCKY KENTUCKY at Ole Miss at Ole Miss	*3b *3b *3b *3b *3b *3b *c/3b *c *c *c *c *c *c *c/3b *3b	33223243433	$\begin{array}{cccccccccccccccccccccccccccccccccccc$	0 1 0 2 1 0 0 0 0 0 0 0 0 0 0 1	0 1 0 0 1 0 2 0 0 0 0 1 0 0			0 1 1 1 0 0 0 1 0 1 0 0 0	200000000000000000000000000000000000000				0 0 0 0 0 0 0 0 2 2 1 0 1 0 2 1	1 0 0 2 0 4 1 5 9 8 4 13 0	00301111002023	.329 .342 .333 .325 .349 .353 .360 .348 .333 .333 .324 .327 .312 .309

On base pct. .405 • Slugging pct. .484

WOHL	ERS'	S OVERA	LL C	ARE	ER S	TAT	S																
YEAR	AVG	GP-GS	AB	R	Н	2B	3B	HR	RBI	ΤВ	SLG%	BB	HBP	SO	GDP	OB%	SF	SH	SB-ATT	PO	Α	Е	FLD%
2022*	.318	52-52	151	30	48	12	3	8	37	90	.596	19	6	38	0	.408	3	0	1-1	103	38	5	.966
2023*	.364	51-51	151	34	55	15	2	12	38	110	.728	15	8	31	0	.446	1	0	0-0	96	58	10	.939
2024	.302	47-47	126	26	38	8	0	5	19	61	.484	17	7	32	1	.405	3	0	6-6	130	58	5	.974
TOTAL	.329	150-150	428	90	141	35	5	25	94	261	.610	51	21	101	1	.420	7	0	7-7	329	154	20	.960

# NCAA REGIONAL | MAY 17-19

#### **PLAYER CAPSULES** SEASON HIGH CAREER HIGH AXE 6, vs. Georgia (5/8/24) AB \_6, vs. Georgia (5/8/24) 4 MILANOWSKI 1 (10x), last vs. Alabama (5/4/24) 1(5x), last vs. Alabama (5/4/24) R 2 (2x), last vs. Alabama (5/4/24) Н 2 (2x), last vs. Alabama (5/4/24) 1 (2x), last vs. Alabama (5/4/24)\_ 2B 1 (3x), last vs. Alabama (5/4/24) INFIELD 3B So. | 5-6| R/R \_1, at Troy (3/1/23) HR Dothan, Alabama | Houston Academy 1, at LSU (4/12/24) RBI 3, at Troy (3/1/23)

**2024 SEASON HIGHLIGHTS** 

Primarily been used as a defensive specialist at first base ... drove in the game-tying run on a infield single at No. 6 LSU (4/12) ... earned her first career start in SEC play taking over first base in the series finale in Baton Rouge (4/14) ... totaled five hits across the Alabama series (5/2-5/4) with the help of two multi-hit performances

				G	AME B	Y GAN	1E BAT	TING	Ì								
Date Feb 09 Feb 14 Feb 23 Feb 24 Feb 24 Feb 25 Feb 29 Mar 02 Mar 03 Mar 03 Mar 10 Mar 19 Mar 22 Mar 29 Mar 31 Apr 03 Apr 06 Apr 06 Apr 09	Opponent BELMONT vs Wichita State vs UC Davis SEMO UNI SEMO UNI GEORGIA STATE USC UPSTATE NORTH TEXAS at Mizzou at Mizzou GEORGIA TECH LOUISIANA TECH GEORGIA TECH UAB	Pos ph/1b 1b pr/1b 1b ph 1b ph/1b 1b 1b 1b 1b 1b 1b 1b 1b 1b 1b 1b 1b 1	AB 1 2 0 0 1 0 0 1 1 0 1 1 0 1 1 0 1 0 1 0 1 0 1 0 1 0 1 0 0 1 0 0 1 0 0 1 0 0 1 0 0 1 0 0 1 0 0 1 0 0 1 0 0 1 0 1 0 1 0 1 0 1 0 1 0 1 0 1 0 1 0 1 0 1 0 1 0 1 0 1 0 1 1 0 1 0 1 0 1 1 0 1 0 1 1 0 1 1 0 1 1 0 1 1 0 1 1 1 0 1 1 1 0 1 1 1 1 1 1 1 1 1 1 1 1 1	G R 010000000000000000000000000000000000	AME         B           H         RBI           0         0		IE         BAT           BB         HR           0         0		SB     CS       0     0		C SF 0	GDP 0 0 0 0 0 0 0 0 0 0 0 0 0 0 0 0 0 0 0	$\ \ \ \ \ \ \ \ \ \ \ \ \ \ \ \ \ \ \ $	PO 23000021210232340011122	A 0 0 0 0 0 0 0 0 0 0 0 0 0 0 0 0 0 0 0		Avg .000 .000 .000 .000 .000 .000 .000 .0
Apr 06 Apr 09	GEORGIA TECH UAB	1b	0	0	0 0 1 0	Ő	ÕÕ	•	ÕÕ	) Õ	Õ Õ	Ó		2	Ŏ	Ŏ	.167 .231
Apr 12 Apr 13 Apr 14 Apr 20	at LSU at LSU at LSU KENTUCKY	1b 1b *1b *1b	1 1 2 2	00000	$     \begin{array}{ccc}       1 & 1 \\       0 & 0 \\       0 & 0 \\       0 & 0     \end{array} $	0 0 0	0 0 0 0 0 0 0 0	0 0 1 0		) 0 ) 0 ) 0	0 0 0 0 0 0	0 0 0	0 1 2 1	5 2 6 2	00000	0 0 0	.286 .267 .235 .211
Apr 21 Apr 22 Apr 28 May 02 May 03	KENTÜČKY KENTÜČKY at Ole Miss ALABAMA ALABAMA	*1b 1b 1b *1b *1b	1 0 1 2 4	0 0 1	0 0 0 0 1 0 2 0	0 0 1 0	0 0 0 0 0 0 0 0 0 0	0 0 0 0		) 0 ) 0 ) 0	0 0 0 0 0 0 1 0 0 0	0 0 0 0	0 0 0 0	7 2 2 3 8	0 0 0 0	0 0 0 0	.200 .200 .190 .217 .259
May 03 May 04 May 08 Totals	ALABAMA ALABAMA GEORGIA	*1b *1b 7gs	3 6 36	0 1 0 5	2 0 2 0 0 0 9 1	0 1 0 2	0 0 0 0 0 0	0 0 3		) 0 ) 0 ) 1	0 0 0 0 1 0	0 0 0	0 0 1 9	4 12 85	0 0 0	0 0 0	.300 .250 .250

On base pct. .325 • Slugging pct. .306

MILA	NOWS	KI'S OVI	ERAL	LCA	RE	ER ST	TATS	i.															
YEAF	AVG	GP-GS	AB	R	Н	2B	3B	HR	RBI	ΤВ	SLG%	BB	HBP	SO	GDP	OB%	SF	SH	SB-ATT	PO	Α	Е	FLD%
2023	.250	22-1	12	5	3	1	0	1	6	7	.583	4	1	7	0	.471	0	0	2-2	27	3	1	.968
2024	.250	34-7	36	5	9	2	0	0	1	11	.306	3	1	9	0	.325	0	1	0-0	85	0	0	1.000
TOTA	.250	56-8	48	10	12	3	0	1	7	18	.375	7	2	16	0	.368	0	1	2-2	112	3	1	.991

24 AUBURN	SOFTBAI	LL											@A	uburn	Softba	all   #	War	Eagle
						PL	AYER (	APSU	LES									
	Fr.   5-	TA T-HANI -9   R/R	ALAY MBO DED PIT 2 gia   Mou		4	stian S	chool	9, vs. G 5, vs. G 5, vs. G 1 (5x), la 1 (2x), la	enness eorgia eorgia eorgia ist vs. C st vs. Te	GH ee (3/30, Tech (4/4 Tech (4/4 Tech (4/4 Georgia Te ennessee ee (3/30,	6/24) 6/24) 6/24) ech (4/6 (3/30/2	5/24)_ 4)	H R ER BB SO	1 (5x), la 1 (2x)	9, vs. Ge 5, vs. Ge 5, vs. Ge st vs. Ge ), last vs.	Tenne eorgia eorgia eorgia eorgia Tenne	ssee (3 Tech (4 Tech (4 Tech (4 Tech (4 ssee (3	4/6/24 4/6/24 4/6/24 4/6/24 8/30/24
					20	24 SE	ASON	HIGH	ILIGH	ITS								
ade her colleg oreless frame								elmon	t (2/9	) in h	er SEC	deb	ut at N	lo. 12 N	1issou	ri (3/8	8), tos	ssed a
					J													
					G	GAME	BY GA	ME B	ATTI	NG								
Mar 03 USC Mar 24 at Tex Mar 30 TENN	ent UPSTATE UPSTATE (as A&M IESSEE RGIA TECH		Pos ph p/dh p 0gs	AB 1 0 0 0 0	R 0 0 0 0 0	H RB 0 0 0 0 0 0 0 0 0 0 0 0 0 0		3B H 0 0 0 0 0 0 0	n n	SB ( 0 0 0 0 0 0	CS HBP 0 0 0 0 0 0 0 0 0 0 0 0 0 0	0 0 0	SF ( 0 0 0 0 0	0 0 0	K PO 0 0 0 0 0 0 0 0 0 0 0 0	A 0 1 0 1 2 4	E 0 0 0 0 0	Avg .000 .000 .000 .000
On base pct00	0 • Sluggi	ng pctC	000															
					G	AME	BY GA	ME PI'	ГСНІ	NG								
Aar 08 at Miz Aar 16 ARKA Aar 22 at Tex Aar 24 at Tex Aar 30 TENN	ONT ) JPSTATE		1 2 4 1 2 0 0 0 0 0 0 0 0 0 0 0 0 0 0 0 0 0 0	IP       F         1.0       1         2.0       3         1.0       2         2.0       2         0.2       2         0.1       3         1.1       7         1.0       9         1.1       32	3 3 2 2 2 3 4 3 4 5	ER 0 1 0 2 3 5 17	BB         SC           0         0           1         0           0         1           0         1           0         0           1         0           0         0           1         0           0         0           1         1           0         0           5         2	3 0 0 1 1	3B 0 0 0 0 0 0 0 0 0 0 0	0 0 0	IP         BK           0         0           0         0           0         0           0         0           0         0           0         0           0         0           0         0           0         0           0         0           0         0           0         0	HBP 0 1 0 0 0 0 0 0 1		Score 6-1 13-5 8-4 2-5 1-6 1-5 6-14 4-8 <u>9-10</u> 50-58	W-L 0-0 0-0 0-0 0-0 0-0 0-0 0-0 0-0 0-0 0	Sv 0 0 0 0 0 0 0 0 0 0	ERA 0.00 7.00 3.50 2.80 3.94 5.73 5.48 6.16	12 36 42 20 26 15 75 58
AMBORRA'S C EAR AVG GP 024 .000 2	<b>-GS AB</b> -0 1	<b>R H</b> 0 0	<b>2B 3B</b> 0 0	0	0	0.0	000	0 (	) (		.000	) ()	0	0-0	0	<b>A</b>	0	FLD9
	-0 1	0 0	0 0	0	Ť		000		) (		.000		0	0-0	0	1		1.00
	/-L APP	GS C	CG SHO			H F			SO	2B 3					HBP		SFA	SH
024 6.16 0	-0 9 <b>-0 9</b>		0 0/0 0 0/0	0		32 18 32 18		5 5	2 2	7 ( 7 (		93 <b>93</b>	.376 .376		1 1	0	1	

2024 AUBURN SOFTBALL	NCAA REGIONAL   MAY 17-19
PLAYER	R CAPSULES
	SEASON HIGH         CAREER HIGH           2 (3x), last vs. SEMO (2/23/24)         AB         2 (3x), last vs. SEMO (2/23/24)           R         1 (2x), last at Troy (3/1/23)           1 (3x), last vs. Kentucky (4/22/24)         H         1 (2x), last at Troy (3/1/23)           2 (3x), last vs. Kentucky (4/22/24)         H         1 (2x), last vs. Kentucky (4/22/24)           2 B         1, vs. St. John's (2/10/23)         3B           HR         RBI         1 (4x), last vs. Villanova (2/18/23)
	GAME BATTING
Date         Opponent         Pos         AB         R         H         RBI         2B           Feb 09         VIRGINIA TECH         *3b         2         0         0         0         0           Feb 15         vs Utah         *dh         2         0         1         0         0           Feb 24         UNI         ph         1         0         0         0         0           Feb 23         GEORGIA STATE         ph         1         0         0         0         0           Mar 09         at Mizzou         ph/3b         0         0         0         0         0           Mar 22         at Texas A&M         ph         1         0         0         0         0           Mar 23         at Texas A&M         ph         1         0         0         0         0           Mar 29         TENNESSEE         ph         1         0         0         0         0         0           Apr 06         LOUISIANA TECH         ph         1         0         0         0         0         0         0         0         0         0         0         0         0         0 </td <td><math display="block"> \begin{smallmatrix} 0 &amp; 0 &amp; 0 &amp; 1 &amp; 0 &amp; 0 &amp; 0 &amp; 0 &amp; 0 &amp; 0 &amp;</math></td>	$ \begin{smallmatrix} 0 & 0 & 0 & 1 & 0 & 0 & 0 & 0 & 0 & 0 &$
ROBERTS'OVERALL CAREER STATS           YEAR         AVG         GP-GS         AB         AB         2B         BB         HR         RBI         TB         SLG%           2023         .235         .25-0         .17         .2         .4         .1         .0         .0         .4         .5         .294           2024         .150         .20-3         .20         .0         .3         .0         .0         .0         .3         .150	BB         HBP         SO         GDP         OB%         SF         SH         SB-ATT         PO         A         E         FLD%           3         0         6         0         .333         1         0         1-1         1         0         0         1.000           2         0         9         0         .227         0         1         0-0         0         1         0         1.000
TOTAL .189 45-3 37 2 7 1 0 0 4 8 .216	5 0 15 0 .279 1 1 1-1 1 1 0 1.000

# @AuburnSoftball | #WarEagle

# CATC Jr. | 5 Thou

PLAYER	CAPSULES
	SEASON H
	$\frac{1}{2}$ $\frac{1}{2}$



CATCHER/UTILITY
Jr.   5-10   R/R
Thousand Oaks, California   Maryland

EQ.

AMEL

	CAREER HIGH
_AB_	4 (8x), vs. Georgia (5/8/24)
R	3 (2x), last vs. SEMO (2/24/24)
H	3 (2x), last vs. North Dakota (3/17/23)
_2B_	2 (3x), last vs. Michigan State (4/2/23)
_3B_	
_HR_	2 (2x), last at Missouri (3/20/24)
_RBI_	6, vs. UC Davis (2/15/24)
	R H 2B 3B HR

# **2024 SEASON HIGHLIGHTS**

Tiger Invite All-Tournament Team ... PV College Challenge All-Tournament Team ... Plainsman Invite All-Tournament Team ... Twelve of her 24 hits this season have been home runs ... ranks 8th in the SEC in home runs per game (0.26), 11th on total home runs and 15th in both walks per game (0.55) an slugging percentage ... recorded the first multi-home run game of her career and set a career high with six RBI vs. UC Davis (2/15) ... first Tiger to record 6+ RBI in a game since Alyssa Rivera in 2020 ... Softball America March First Base Rankings - No. 6 ... knocked a pair of home runs and drove in three of Auburn's four runs in its Sunday win at No. 12 Missouri (3/10) ... knocked an RBI double in the sixth inning versus Georgia Tech (4/5) to tie the game in Auburn's comeback win

# GAME BY GAME BATTING

Date Feb 09 Feb 09	Opponent VIRGINIA TECH BELMONT	Pos *1b *1b	AB 4 1	R 1 1	H RBI 1 1 0 0	2B 0 0	0		BB SB 0 0 1 0	0	HBP SAC	0	SDP 0 0	K F 3 1	0 A 5 (0 3 (0	0	
Feb 10 Feb 14	VIRGINIA TECH vs Wichita State	*1b *1b *1b	3	0	1 2 0 0 2 6	0	0	0	0 0 1 0	0			0	1	3 (	) Õ	
Feb 15 Feb 15	vs UC Davis vs Utah	*1b	3 2 3	0	ī 0	0	0	0	0 0 1 0	0	1 Č	Ō	0	1	4 (	Ŏ	
Feb 23 Feb 24	SEMO UNI	*1b *1b	3	0 0	1 2 1 1	1	0	0	0 0 0 0	0 0	0 0	Ō	0 0	0	2 ( 7 (		
Feb 24 Feb 25	SEMO UNI	*1b *1b	1	3 0	1 2 0 0	0	0	1	2 0 2 0	0	0 0		0	0	3 1 4 0		
Feb 29	GEORGIA STATE	*1b *1b	2	Ō	ŏŏ	Õ	Õ	ŏ	1 Ŭ	Õ	ÕČ	Ō	Õ	Ó	2 0	) Õ	
Mar 02 Mar 02	NORTHWESTERN USC UPSTATE	*1b	2	0	0 0 2 3	0 1	0	0	1 0 0 0	0	0 0	Ō	0	Ó	6 ( 2 (	) Ī	
Mar 03 Mar 03	NORTH TEXAS	*1b *1b	2 2	0	0 0	0	0	0	0 0	0	0 0	0	0	0	5 1 9 (		
Mar 08 Mar 09	at Mizzou at Mizzou	*1b *1b	3	Ŏ	1 1 0 0	1	Ŏ	Ŏ	0 0 0 0	Ŏ	Ŏ Ċ	Ŏ	Ó	22	3 1 3 (	1	
Mar 10	at Mizzou	*1b	3	2	Ž 3	Ŏ	Ŏ	Ž	Õ Õ	Ő	ŎČ	Ŏ	Ŏ	1	$\frac{5}{5}$ (	ŏ	
Mar 16 Mar 16	ARKANSAS-1 ARKANSAS-2	*1b *1b	3	0	0 0	0	0	0	0 0 0	0	0 0		0	3	7 1 2 0		
Mar 17 Mar 19	ARKANSAS at Troy	*1b *1b	2 2	0 0	0 0 0 0	0 0	0 0	0 0	0 0 2 0	0 0	0 0		0 0	Ó	7030	, Č	
Mar 22	at Texas A&M	*1Ď	0	ŏ	õ õ	Õ	Ŏ	Ŏ	ŌŎ	Õ	1 Č	Ō	Õ	Ó	ÕČ	Ŏ	
Mar 23 Mar 24	at Texas A&M at Texas A&M	*1b *1b	2	1	1 1 0 0	0	0	1 0	1 0 1 0	0			0 0	0	3 1 4 (		
Mar 29 Mar 30	TENNÉSSÉE TENNESSEE	*1b *1b	3	0	0 0	0	0		0 0	0	0 0		0	1	2 0		
Mar 31	TENNESSEE	*1b	3	Ŏ	1 1	Ĭ	Ŏ	Ŏ	Õ Õ	Ő	ŎČ	Ŏ	Ŏ	Ŏ	8 Č	ŏ	
Apr 03 Apr 05	SAMFORD LOUISIANA TECH	*1b *1b	1	1	1 3 0 1	0	0	1 0	1 0 0 0	0	0 0		0 0	0 2	3 ( 1 (		
Apr 05 Apr 06	GEORGIA TECH LOUISIANA TECH	*1b *1b/dh	3	0	1 2	1 0	0	0	0 0 1 0	0	0 0		0	1	5 (		
Apr 06	GEORGIA TECH	*1b	3	Ō	o o	Õ	Ŏ	ŏ	Ó Ŏ	Õ	ÓČ	Ō	Õ	3	Ğ Ö	ŏ	
Apr 09 Apr 12	UAB at LSU	*1b *1b	0 2	0 0	0 0 0 0	0	0 0		2 0 0 0	0	0 0		0 0	0 0	3 ( 3 (		
Apr 13 Apr 14	at LSU at LSU	*1b ph/dh	1	0	0 0	0	0	0	0 0	0	0 0		0	1	6 ( 0 (		
Apr 20	KENTUCKY	*ḋh/1b	03	Ŏ	Ŏ Ŏ	Ŏ	Ŏ	Ŏ	3 Ŏ	Ő	Ő Č	Ō	Ŏ	Ó	ŏČ	Ŏ	
Apr 21 Apr 22	KENTUCKY KENTUCKY	*dh *1b	Ž	0	0 1	Ŏ	0	0	0 0 1 0	0 0	0 0	Ō	Ŏ	0	Š Č	ŏ	
Apr 26 Apr 27	at Ole Miss at Ole Miss	*1b *1b	3	0	0 0 2 0	0	0	0	2 0	0	0 0		0	0	3 ( 4 1	0	
Apr 28	at Ole Miss	*1b *dh	2 2 3	Ŏ	1 0	Ŏ	Ŏ	Ŏ		Ŏ		Ō	ŏ	Ŏ	600	) Ŏ	
May 02 May 03	ALABAMA	*dh	3	ļ	1 2 0 0	Õ	0	Ó	1 Ŏ	Õ	Õ Č	Õ	Ŏ	1	ŏČ	Ŏ	
May 04 May 08	ALABAMA GEORGIA	*dh *dh	2 4	1 0	1 1 0 1	0	0	1 0	1 0 0 0	0	0 0		0 0	0	0 0		
Totals		46gs	103	16 2	4 36	5	Ō	1Ž 2	26 Ŏ	Ŏ	4 1	Ż	Ž	33 16	8 7	Ž	

On base pct. .400 • Slugging pct. .631

LECH'	S OVE	ERALL C	AREE	R ST	TATS																		
YEAR	AVG	GP-GS	AB	R	Н	2B	3B	HR	RBI	ТВ	SLG%	BB	HBP	SO	GDP	OB%	SF	SH	SB-ATT	PO	Α	Ε	FLD%
2022*	.103	29-9	39	3	4	2	0	0	4	6	.154	4	0	10	0	.186	0	0	0-0	8	0	1	.889
2023*	.285	57-53	144	28	41	11	0	16	47	100	.694	32	1	48	0	.411	3	0	2-3	81	5	1	.989
2024	.233	47-46	103	16	24	5	0	12	36	65	.631	26	4	33	2	.400	2	1	0-0	168	7	2	.989
TOTAL	.241	133-108	286	49	69	18	0	28	87	171	.598	62	5	91	2	.380	5	1	2-3	257	12	4	.985
											*STATS FR	ОМ МА	RYLAN	D									

### 2024 AUBURN SOFTBALL NCAA REGIONAL | MAY 17-19 **PLAYER CAPSULES** SEASON HIGH CAREER HIGH **KYLA** 36 1 (7x), last at Ole Miss (4/27/24) AB 1 (7x), last at Ole Miss (4/27/24) STROUD R\_ Н INFIELD 2B 3B Fr. | 5-7 | R/R HR\_ Covington, Georgia | Newton RBI

# **2024 SEASON HIGHLIGHTS**

Made her collegiate debut as a pinch hitter versus Belmont (2/9)

# GAME BY GAME BATTING

Date Feb 09	Opponent BELMONT	Pos <b>2b</b>	AB 1	R 0	H 0	rbi 0	2B <b>0</b>	3B 0	HR 0	BB 0	SB 0	CS 0	HBP :	SAC 0	SF ( 0	GDP 0	К 1	PO 0	A 0	E 0	Avg .000
Feb 23	SEMO	ph	1	0	0	0	0	0	0	0	0	0	0	0	0	0	1	0	0	0	.000
Feb 24 Feb 29	SEMO GEORGIA STATE	pn ph	1	0	0	0	0	0	0	0	0	0	0	0	0	0	1	0	0	0	.000 .000
Apr 06	LOUISIANA TECH	ph	1	ŏ	ŏ	ŏ	ŏ	ŏ	ŏ	ŏ	ŏ	ŏ	ŏ	ŏ	ŏ	ŏ	Ó	ŏ	ŏ	ŏ	.000
Apr 09	UAB at Ole Miss	ph	1	0	0	0	0	0	0	0	0	0	0	0	0	0	0	0	0	0	.000 .000
<u>Apr 27</u> Totals		pn Ogs	7	0	0	0	0	0	0	0	0	0	0	0	0	0	5	0	0	0	.000

On base pct. .000 • Slugging pct. .000

STRO	JD'S C	OVERALI		REEF	R ST/	ATS																	
YEAR	AVG	GP-GS	AB	R	Η	2B	3B	HR	RBI	ΤB	SLG%	BB	HBP	SO	GDP	OB%	SF	SH	SB-ATT	PO	Α	Е	FLD%
2024	.000	7-0	7	0	0	0	0	0	0	0	.000	0	0	5	0	.000	0	0	0-0	0	0	0	.000
TOTAL	.000	7-0	7	0	0	0	0	0	0	0	.000	0	0	5	0	.000	0	0	0-0	0	0	0	.000

# PLAYER CAPSULES

@AuburnSoftball | #WarEagle

		SEASON HIGH		CAREER HIGH
	SHELBY 📃	7.0 (2x), last vs. Kentucky (4/22/24)_	IP	7.1, at Ole Miss (4/23/21)
		8, vs. Georgia (5/8/24)	H	9, vs. Kentucky (4/16/21)
4-		4 (4x), last vs. Georgia (5/8/24)	R	7, at Arkansas (4/8/22)
	LEFT-HANDED PITCHER	4 (4x), last vs. Georgia (5/8/24)	ER	7, at Arkansas (4/8/22)
	Sr.   5-9  R/L	2 (6x), last vs. Georgia (5/8/24)	BB	4, at Kentucky (3/25/22)
	Carrollton, Alabama   Pickens Academy	7, vs. SEMO (2/23/24)	SO	13, vs. ULM (2/25/22)
		122, vs. Kentucky (4/22/24)	_ Pitches	125, vs. Kentucky (4/16/21)

# **2024 SEASON HIGHLIGHTS**

Ranks in the top 10 in 15 career pitching categories ... ranks third in the SEC in walks allowed per seven innings (1.62), fourth in strikeout-to-walk ratio (4.06) and seventh in fewest hit batters ... behind season-high seven strikeouts, recorded the 400th strikeout of her career in a start versus SEMO (2/23) ... went three hitless innings against the Redhawks to combine with Annabelle Widra for the first no-hitter of the 2024 season ... tossed two scoreless innings of relief to earn the win in Auburn's extra-inning thriller at Troy ... tossed a perfect inning of relief, striking out three, versus Samford (4/3) to combine with Maddie Penta and Annabelle Widra for the fourth perfect game in program history ... combined with Maddie Penta to no hit UAB (4/9) ... in her first complete seven-inning SEC game since her freshman campaign, earned a 3-1 victory over No. 6 LSU (4/14) to secure Auburn's first series win of the season and its first series win in Baton Rouge since 2015 ... turned in her second complete-game victory in SEC play in Auburn's 4-1 win versus No. 24 Kentucky (4/22) .... in her last four starts, has allowed just four runs over 22.1 innings while striking out 15 ... combined with Maddie Penta to record 20 strikeouts at Ole Miss (4/26) to set the program's single game record

# GAME BY GAME PITCHING

Date Feb 09	Opponent VIRGINIA TECH	GS	∣P 1.0	H 5	R ⊿	ER 1	BB O	SO 2	2B 0	3B	HR 1	WP	BK	HBP	IBB 0	Score 1-8	₩-L <b>0-0</b>	Sv 0	ERA 28.00	NP 25
Feb 09	BELMONT		2.0	2	Ō	Ō	ň	1	ő	ň	0	ň	ň	ň	ŏ	6-1	0-0	ŏ	9.33	32
Feb 15	vs UC Davis	*	5.0	5	2	2	ŏ	5	1	1	ŏ	ŏ	ŏ	ŏ	ŏ	6-3	1-0	ŏ	5.25	63
Feb 23	SEMO	*	3.0	ň	0	ō	1	7	0	0	ň	ŏ	ň	ŏ	ŏ	8-0	2-0	ŏ	3.82	38
Feb 24	SEMO	*	2.1	š	ž	ž	1	2	ŏ	ŏ	ŏ	ĭ	ŏ	ŏ	ŏ	13-5	2-0	ŏ	4.20	33
Mar 02	USC UPSTATE	*	1.0	1	3	ō	2	2	ŏ	ŏ	ŏ	ó	ŏ	ŏ	ŏ	10-4	2-0	ŏ	3.91	33
Mar 03	USC UPSTATE		1.1	Ż	ŏ	ŏ	ō	1	ŏ	ŏ	ŏ	ŏ	ŏ	ŏ	ŏ	8-4	<u>3</u> -0	ŏ	3.57	20
Mar 09	at Mizzou		3.2	1	ŏ	ŏ	ŏ	Ż	ŏ	ŏ	ŏ	ŏ	ŏ	ŏ	ŏ	0-5	3-0	Ŏ	2.90	42
Mar 16	ARKANSAS-2	*	4.0	4	Ă	Ă	ľ.	3	ŏ	Ŏ	3	Ŏ	Õ	Ŏ	Ŏ	1-5	3-1	ŏ	3.60	71
Mar 19	at Troy		2.0	2	Ó	Ó	Ó	4	Ŏ	Ŏ	Ŏ	Ŏ	Ŏ	Ŏ	Ŏ	4-3	4-1	Ŏ	3.32	31
Mar 22	at Texas A&M	*	5.0	3	3	- 3	1	3	Õ	Õ	Ž	Ŏ	Ō	Õ	Õ	1-5	4-2	Ŏ	3.46	77
Mar 30	TENNESSEE	*	2.1	4	4	4	0	4	Ó	Ó	3	Ó	Ó	Ó	Ó	4-8	4-3	Ó	4.07	42
Apr 03	SAMFORD		1.0	0	0	0	0	3	0	0	0	0	0	0	0	8-0	4-3	0	3.95	13
Apr 05	LOUISIANA TECH	*	5.0	4	1	1	1	6	0	0	0	0	0	1	0	9-1	5-3	0	3.62	74
60 rgA	UAB		1.0	0	0	0	0	2	0	0	0	0	0	0	0	9-0	5-3	0	3.53	15
Apr 12	at LSU	*	4.1	5	2	2	1	0	0	0	1	0	0	1	0	3-2	5-3	0	3.50	72
Apr 14	at LSU	*	7.0	3	1	1	2	5	1	0	0	0	0	1	0	3-1	6-3	0	3.16	104
Apr 20	KENTUCKY	*	4.0	3	0	0	2	6	0	0	0	0	0	0	0	2-5	6-3	0	2.93	76
Apr 22	KENTUCKY	*	7.0	5	1	1	2	4	0	0	1	0	0	0	0	4-1	7-3	0	2.71	122
Apr 26	at Ole Miss		2.0	0	0	0	0	2	0	0	0	0	0	1	0	2-1	8-3	0	2.62	24
Apr 28	at Ole Miss	*	3.0	5	3	3	0	1	0	0	1	0	0	0	0	2-7	8-4	0	2.82	38
May 03	ALABAMA	*	6.0	3	Q	Q	2	4	Q	0	0	0	0	0	Q	0-2	8-4	0	2.59	85
<u>May 08</u>	GEORGIA		4.2	8	4	4	2	4	1	0	2	Q	0	0	1	5-6	8-5	0	2.79	76
Totals		14	77.2	68	34	31	18	73	3	1	14	1	0	4	1	109-77	8-5	0	2.79	-

LOWE	LOWE'S OVERALL CAREER STATS																						
YEAR	ERA	W-L	APP	GS	CG	SHO	S٧	IP	Н	R	ER	BB	SO	2B	3B	HR	BF	BAVG	WP	HBP	BK	SFA	SHA
2021	1.48	13-11	20	26	15	3/1	1	165.2	130	42	35	28	179	24	1	9	650	.216	3	7	0	2	10
2022	2.81	9-3	29	19	4	3/2	5	92.1	77	44	37	19	129	10	1	16	383	.218	5	6	0	1	3
2023	2.70	6-6	31	12	1	1/10	1	77.2	65	33	30	11	83	16	1	11	320	.217	3	4	0	2	3
2024	2.79	8-5	23	14	3	0/3	0	72.2	68	34	31	18	73	3	1	14	319	.233	1	4	0	1	4
TOTAL	2.25	36-25	113	71	23	7/16	7	413.1	340	153	133	76	464	53	4	50	1672	.219	12	21	0	6	20

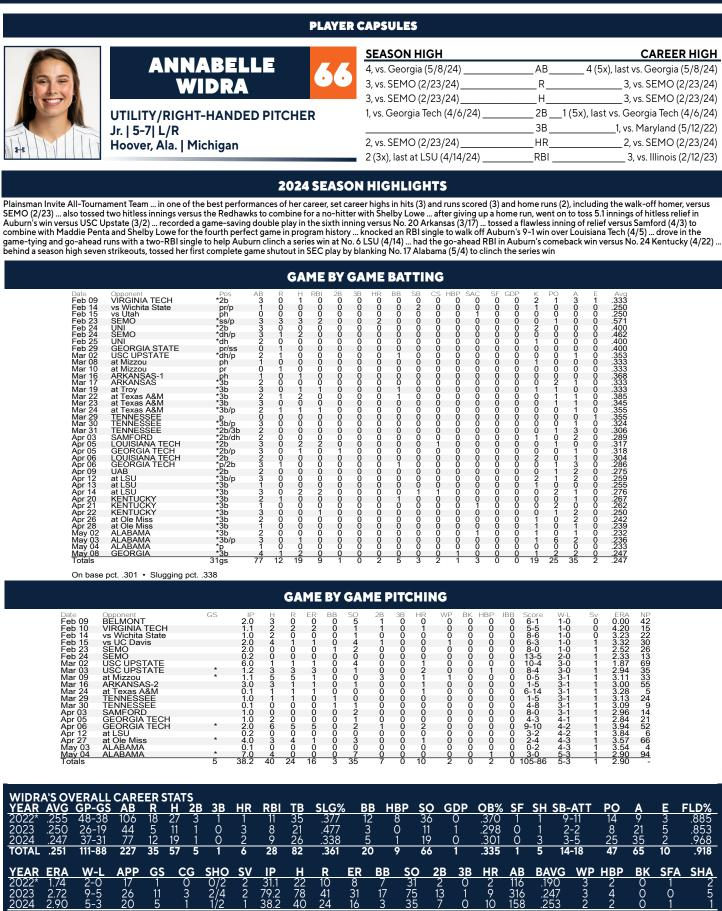
OTAL 2.57

Δ

3/8

149.2 16-8

# NCAA REGIONAL | MAY 17-19



**\*STATS FROM MICHIGAN** 

(

.253

2024 AUBURN SOFTBALL									@Aub	urnSo	tball   ‡	‡Warl	Eagle
			PL/	YER C	APSULI	ES							
INFIELD Jr.   5-6   L Elburn, Illin	2	1 (4x), last	(3/19/24) <u>-</u> vs. Kentuc insas (3/16	cky (4/20) /24)	/24)	_R2 _H _2B1(6x	CAREER HIGH          6, at Troy (3/19/24)          2 (3x), last vs. Merrimack (2/25/23)          3, vs. Arkansas (3/16/24)          1 (6x), last vs. South Carolina (5/12/23)						
		3, vs. Wicl	hita State (	2/15/24)		RBI	3, vs. Wichita State (2/15/24)						
<b>2024 SEASON HIGHLIGHTS</b> Drove in a career high three RBI, including the go-ahead RBI in the eighth inning in Auburn's extra-inning win versus Wichita State (2/15) went a perfect 3-for-3 at the plate, setting a career high in hits, versus No. 20 Arkansas (3/16) missed nine games due to injury made her return from injury in the series opener at No. 6 LSU (4/12)													
			GAME	BY GA	ME BA	TTING							
DateOpponentFeb 10VIRGINIA TECHFeb 14vs Wichita StateFeb 15vs UC DavisFeb 15vs UtahFeb 29GEORGIA STATEMar 02USC UPSTATEMar 03NORTH WESTERNMar 04USC UPSTATEMar 03USC UPSTATEMar 04at MizzouMar 10at MizzouMar 16ARKANSAS-1Mar 16ARKANSAS-2Mar 17ARKANSASMar 19at TroyMar 23at Texas A&MMar 24at Exas A&MMar 20KENTUCKYApr 20KENTUCKYApr 21at Ole MissApr 22at Ole MissApr 23at Ole MissApr 24at Ole MissApr 25at Ole MissApr 26at Ole MissApr 27at Ole MissApr 28at Ole MissApr 29ALABAMAMay 03ALABAMAMay 04ALABAMAMay 08GEORGIATotalsTotals	Pos *2b *2b *2b *2b *2b *2b *2b *2b *2b *2b	AB R0 220000000000000000000000000000000000	$ \begin{array}{c} 1 \\ 0 \\ 0 \\ 0 \\ 0 \\ 0 \\ 0 \\ 0 \\ 0 \\ 0 \\ 0$		3B       HR         0       0 <td< td=""><td>BB       SE         1       0         1       0         0       0</td><td></td><td>BP         SAC           0         0</td><td>SF         GDF           0         0         0</td><td>0 0 0 0 0 0 0 0 0 0 0 0 0 0 0 0 0 0 0</td><td>PO A 1 1 3 2 0 0 1 1 0 2 0 2 4 2 2 2 2 2 1 0 4 4 4 0 1 1 0 0 2 1 2 1 2 2 2 6</td><td>0</td><td>Avg .500 .500 .250 .273 .385 .357 .312 .278 .333 .333 .333 .333 .400 .375 .316 .317 .318 .318 .304 .286 .264 .237 .226 .212 .226 .212 .212 .206 .211 .205 .200 .205 .200 .218</td></td<>	BB       SE         1       0         1       0         0       0		BP         SAC           0         0	SF         GDF           0         0         0	0 0 0 0 0 0 0 0 0 0 0 0 0 0 0 0 0 0 0	PO A 1 1 3 2 0 0 1 1 0 2 0 2 4 2 2 2 2 2 1 0 4 4 4 0 1 1 0 0 2 1 2 1 2 2 2 6	0	Avg .500 .500 .250 .273 .385 .357 .312 .278 .333 .333 .333 .333 .400 .375 .316 .317 .318 .318 .304 .286 .264 .237 .226 .212 .226 .212 .212 .206 .211 .205 .200 .205 .200 .218

On base pct. .275 • Slugging pct. .188

ROAC	ROACH'S OVERALL CAREER STATS																						
YEAR	AVG	GP-GS	AB	R	Н	2B	3B	HR	RBI	ΤВ	SLG%	BB	HBP	SO	GDP	OB%	SF	SH	SB-ATT	PO	Α	Ε	FLD%
2022	.271	35-11	48	12	13	2	0	0	5	15	.313	1	1	5	0	.300	0	0	2-3	17	22	5	.886
2023	.245	47-13	53	14	13	4	0	0	10	17	.321	4	0	9	0	.293	1	2	9-10	29	24	4	.930
<u>2024</u>	.188	32-32	80	4	15	0	0	0	7	15	.188	10	0	14	0	.275	1	9	2-4	50	50	6	.943
TOTAL	.2227	114-56	181	30	41	6	0	0	22	47	.260	15	1	28	0	.286	2	11	13-17	96	96	15	.928



Thalia <mark>MARTIN</mark> UTL | Fr.



lcess TRESVIK UTL | Jr.



Emmah ROLFE RHP | So.



Mariah <mark>PENTA</mark> UTL | Fr.



Maddie <mark>PENTA</mark> RHP | Sr.



Makayla <mark>PACKER</mark> UTL | Sr.



Aubrie LISENBY C/INF | Jr.



Nelia <mark>PERALTA</mark> INF | Jr.



Skylar <mark>ELKINS</mark> C/UTL | So.



KK MCCRARY INF | Sr.



Chalea CLEMMONS 1B/LHP | Fr.



Riley MCNEMAR INF | Jr.



Abbey <mark>SMITH</mark> OF | Jr.



Anna WOHLERS C | Jr.



Axe MILANOWSKI INF | So.



Malayna <mark>TAMBORRA</mark> RHP | Fr.



Millie ROBERTS C/INF | So.



Amelia LECH C/UTL | Jr.



Kyla <mark>STROUD</mark> INF | Fr.



Shelby LOWE LHP | Sr.



Annabelle WIDRA UTL/RHP | Jr.



Rose ROACH INF | Jr.



Mickey DEAN Seventh Season



Emily CAROSONE Fourth Season



Eugene LENTI Fifth Season



Hannah <mark>SPARKS</mark> First Season



LEISA LEE Fifth Season