

# **2024 AUBURN BASEBAL**

AUBURN ATHLETICS COMMUNICATIONS: 392 SOUTH DONAHUE DRIVE || AUBURN, AL 36849 || AUBURNTIGERS.COM || @AUBURN\_BASEBALL

20	24 SCH	EDULE	
Day	Date	Opponent	Time/Result
FRI	FEB. 16	EASTERN KENTUCKY	W, 17-6 (7)
SAT	FEB. 17	<b>EASTERN KENTUCKY</b>	W, 6-1
SUN	FEB. 18	EASTERN KENTUCKY	W, 9-1
TUE	FEB. 20	UAB	W, 7-2
Fri	Feb 23	vs. #18 Iowa	W, 7-5
Sat Sun	Feb. 24 Feb. 25	vs. Wichita State vs. #10 Virginia	W, 19-8 (7) L, 4-6
TUE	FEB. 27	SAMFORD	W, 12-3
SAT	MAR. 2	UCONN	W, 8-1
SAT	MAR. 2	UCONN	L, 4-8
SUN	MAR. 3	UCONN	W, 8-2
TUE	MAR. 5	AIR FORCE	CANCELED
WED FRI	MAR. 6 MAR. 8	AIR FORCE AUSTIN PEAY	W, 8-4 W, 7-6
SAT	MAR. 9	AUSTIN PEAY	vv, /-6 L, 6-15
SUN	MAR. 10	AUSTIN PEAY	W, 24-5 (7)
Tue	Mar. 12	vs. Troy	W, 8-2
Fri	Mar. 15	at #8 Vanderbilt*	L, 1-11 (8)
Sat	Mar. 16	at #8 Vanderbilt*	L, 5-13
Sun	Mar. 17	at #8 Vanderbilt*	L, 6-9
Tue	Mar. 19 <b>MAR. 21</b>	vs. South Alabama #1 ARKANSAS*	W, 2-1
THU FRI	MAR. 21 MAR. 22	#1 ARKANSAS"	L, 0-1 L, 5-6
SAT	MAR. 22 MAR. 23	#1 ARKANSAS*	W, 8-6
TUE	MAR. 26	JACKSONVILLE STATE	W, 13-3 (7)
Thu	Mar. 28	at #4 Texas A&M*	L, 7-9
Fri	Mar. 29	at #4 Texas A&M*	L, 8-12
Sat	Mar. 30	at #4 Texas A&M*	L, 9-10 (12)
Wed	Apr. 3	at UAB	W, 10-4
FRI SAT	APR. 5 APR. 6	#4 TENNESSEE* #4 TENNESSEE*	6 P.M. 3:30 P.M.
SUN	APR. 7	#4 TENNESSEE*	1 P.M.
TUE	APR. 9	ALABAMA STATE	6 P.M.
THU	APR. 11	KENTUCKY*	6:30 P.M.
FRI	APR. 12	KENTUCKY*	6 P.M.
SAT	APR. 13	KENTUCKY*	2 P.M.
<b>TUE</b> Fri	<b>APR. 16</b> Apr. 19	GEORGIA TECH at Mississippi State*	<b>6 P.M.</b> 6 p.m.
Sat	Apr. 13	at Mississippi State*	5 p.m.
Sun	Apr. 21	at Mississippi State*	1 p.m.
TUE	APR. 23	FLORIDA A&M	3 P.M.
Fri	Apr. 26	at LSU*	6:30 p.m.
Sat	Apr. 27	at LSU*	6 p.m.
Sun	Apr. 28	at LSU*	1 p.m.
FRI	MAY 3	OLE MISS*	6 P.M.
SAT	MAY 4	OLE MISS*	7 P.M.
<b>SUN</b> Tue	MAY 5 May 7	OLE MISS* at Georgia Tech	<b>3 P.M.</b> 5 p.m.
Fri	May 10	at Missouri*	6 p.m.
Sat	May 11	at Missouri*	3 p.m.
Sun	May 12	at Missouri*	1 p.m.
Tue	May 14	vs. Samford	6 p.m.
THU	MAY 16	ALABAMA*	6 P.M.
FRI	MAY 17	ALABAMA*	6 P.M.
SAT	MAY 18	ALABAMA*	2 P.M.
SEC T May 2	OURNAME 1-26	NT SEC Tournament	TBA
NCAA	TOURNAM	IENT	
May 3	1-June 3	NCAA Regionals	TBA
June 7		NCAA Super Regionals	TBA
June 1	4-24	College World Series	TBA
	Н	nme games in ROLD CADS	

Home games in **BOLD CAPS** 

All home games at Plainsman Park | All times central

\* SEC game



#### **GAMES 29-31** AUBURN, ALA. (Samford Stadium-Hitchcock Field at Plainsman Park)



### AUBURN TIGERS (17-11, 1-8 SEC)

Head Coach: Butch Thompson (Birmingham-Southern, 1992) Career Record: 312-219-1 (10th season) | Record at Auburn: 273-198-1 (9th season)



VS.

### #4 TENNESSEE VOLUNTEERS (24-5, 5-4 SEC)

Head Coach: Tony Vitello (Missouri, 2002)

Career Record: 259-104 (7th season) | Record at Tennessee: 259-104 (7th season)

### » QUICK HITTERS

- Tuesday marked Auburn's fifth win this season when trailing entering the sixth inning or later.
- · Auburn's last seven SEC games have been decided by a combined 14 runs, including three onerun games and two two-run games.
- Ike Irish and Cooper McMurray have combined to drive in 87 runs through 28 games, tied for the second most combined RBI in the country this season.
- The duo is hitting .500 (24-for-48) with 17 runs, seven homers and 30 RBI in the last six games.
- As a team, the Tigers are hitting .321 with 55 runs on 71 hits, including 16 homers, in the span.
- The team has homered multiple times in six straight games for the second time this season and has homered multiple times in 19 of 28 games this year.
- Tennessee marks Auburn's fourth straight top-10 opponent to start SEC play, including its third opponent ranked No. 4 or higher.
- Auburn leads the all-time series against Tennessee 97-41, including a 51-19 mark at home.
- The Tigers are 9-3 against the Volunteers under head coach Butch Thompson.

PITCHING MATCHUP						
AUBURN	TENNESSEE					
FRI   SO RHP Dylan Watts	(0-0, 2.77) vs. JR RHP <b>AJ Causey</b>	(5-1, 3.53)				
SAT   TBA	vs. JR RHP <b>Drew Beam</b>	(3-1, 4.06)				
SUN I TRA	vs TRA					

### **GAME INFO**

Date: Friday-Sunday, April 5-7, 2024 Game Times: 6 p.m. | 3:30 p.m. | 1 p.m. CT Site: Auburn, AL / Plainsman Park (4,403)

TV: SEC Network+

Talent (Fri): || Jackson (pxp), Mark Fuller (analyst) Talent (Sat): JJ Jackson (pxp), Gregg Olson (analyst) Talent (Sun): Lyn Rollins (pxp), Steve Smith (analyst)

Radio: Wings 94.3 FM | AuburnTigers.com

Talent: Andy Burcham, Brad Law Live Stats: StatBroadcast.com Twitter Updates: @AuburnBaseball Postgame Recap: AuburnTigers.com Series History: Auburn leads, 97-41 Auburn: Auburn leads, 51-19 Knoxville: Auburn leads, 40-21 Neutral: Auburn leads, 1-0

#### **AUBURN** 17-11, 1-8 SEC

**Team Leaders** Batting Average: JR IF Cooper McMurray (.371) Runs: SO C Ike Irish (35) 2R: SO C Ike Irish (9) HR: IR IF Cooper McMurray (11) RBI: SO C Ike Irish (45) Stolen Bases: GR IF Cooper Weiss (24-27)

#### TENNESSEE 24-5, 5-4 SEC

# **Team Leaders**

Batting Average: R-SO OF Kavares Tears (.413) R-SO OF Kavares Tears (40) Runs: JR IF Blake Burke (16) 2B: HR: Four tied (10) RBI: SO OF **Dylan Dreiling** (37) Stolen Bases: FR IF Dean Curley (5-5)

POT	POTENTIAL STARTING LINEUP											
Pos.	#	Player	AVG	AB	R	Н	2B	3B	HR	RBI	SB-SBA	BB
С	18	Ike Irish	.363	113	35	41	9	1	10	45	4-4	15
1B	26	Cooper McMurray	.371	97	26	36	8	0	11	42	0-0	22
2B	1	Caden Green	.222	27	5	6	0	0	2	3	0-0	1
3B	8	Eric Guevara	.000	3	0	0	0	0	0	0	0-0	2
SS	2	Cooper Weiss	.319	94	29	30	7	0	3	23	24-27	27
LF	21	Mason Maners	.340	94	29	32	6	2	6	14	5-5	14
CF	3	Chris Stanfield	.281	96	17	27	5	1	2	11	6-7	15
RF	27	Bobby Peirce	.227	97	23	22	2	2	5	19	2-3	13
DH	14	Cade Belyeu	.313	16	7	5	3	0	1	3	0-1	2



### AUBURN'S RECORD WHEN...

Under           December         2024         Thompsom           December         17-11         273-198-1           SEC         1-6         15-3         154-58-1           Non-Conference         16-3         154-58-1           Postseason         0-0         22-21           Horm         12-4         1818-27-1           Horm         4-1         27-23           Current streak         1-3         1-3           Last 5 games         2-3         2-2           Last 10 games         4-6         4-6           Stwationals	AUBURN'S RECURD WHEN		
Deverall   17-11   273-j98-1     SEC			Under
SEC   1-8   97-121     Non-Conference   16-3   154-58-1     Postseason   0-0   22-21     Home   12-4   181-87-1     Away   1-6   61-85     Neutral   4-1   27-23     Current streak   13   L3     Last 5 games   2-3   2-3     Last 10 games   4-6   4-6     Situational:     AU scores first   8-5   173-67     Opp. scores first   9-6   100-131-1     AU scores 4+ runs   16-9   250-95-1     AU scores 3 runs or less   1-2   23-103     AU leads after 7 innings   15-0   222-18     8 innings   17-0   243-14     AU trails after 7 innings   1-7   22-147     8 innings   0-7   8-156     Game tied after 7 innings   1-1   24-26-1     8 innings   0-7   8-156     Game tied after 7 innings   1-1   24-26-1     8 innings   0-1   13-21     1-run games   2-3   56-52     2-run games   2-2   7-21     3-run games   2-2   7-21     3-run games   2-3   126-63     3-run games   0-1   27-27     Games decided by 5+ runs   12-3   126-63     vs. LH Starter   6-6   80-62     vs. RH Starter   11-5   194-135-1     More hits than opponent   11-2   200-36     Hits are tied   2-0   24-14-1     AU has 10+ hits   11-4   167-72-1     Opp. has 10- hits	Overall		
Non-Conference   16-3   154-58-1     Postseason   0-0   22-21     Home   12-4   181-87-1     Away   1-6   61-85     Neutral   4-1   27-23     Current streak   13   1.3     Last 5 games   2-3   2-3     Last 10 games   4-6   4-6      Situational:	-		
Postseason			
Home			
Away			
Neutral			
Current streak         L3         L3           Last 10 games         2-3         2-3           Last 10 games         4-6         4-6           Situational:         Situational:         Situational:           AU scores first         9-6         100-131-1           AU scores 4 runs         16-9         250-95-1           AU scores 3 runs or less         1-2         23-103           AU leads after 7 innings         15-0         222-18           8 innings         1-7         243-14           AU trails after 7 innings         1-7         22-147           8 innings         0-7         8-156           Game tied after 7 innings         1-1         24-26-1           8 innings         1-1         9-18-1           Extra Innings         0-1         13-21           1-run games         2-3         56-52           2-run games         0-1         27-27           Games decided by 5+ runs         12-3         126-63           vs. LH Starter         16-6         80-62           vs. RH Starter         11-5         194-135-1           More hits than opponent         11-2         200-36           Fewer hits than opponent         4-9			
Last 5 games	-		
Last 10 games	Last 5 games	2-3	2-3
AU scores first   9-6   100-131-1   AU scores 4+ runs   16-9   250-95-1   AU scores 3 runs or less   1-2   23-103   AU leads after 7 innings   15-0   222-18   8 innings   12-0   243-14   AU trails after 7 innings   1-7   22-147   8 innings   1-7   22-147   8 innings   1-7   22-147   8 innings   1-7   22-147   8 innings   1-1   24-26-1   8 innings   1-1   24-26-1   8 innings   1-1   9-18-1   Extra Innings   1-1   9-18-1   Extra Innings   1-1   9-18-1   Extra Innings   1-1   3-12-1   1-run games   2-2   7-21   3-run games   2-2   7-21   3-run games   2-2   7-27   Games decided by 5+ runs   12-3   126-63   vs. LH Starter   6-6   80-62   vs. RH Starter   11-5   194-135-1   More hits than opponent   11-2   200-36   Fewer hits than opponent   4-9   46-149   Hits are tied   2-0   24-14-1   AU has 10+ hits   11-4   167-72-1   Opp. has 10+ hits   11-4   167-72-1   Opp. hits a home run   16-8   191-92-1   Opp. opp. hits a home run   12-9   127-133-1   AU quality start   2-1   74-23   Opp. quality start   1-3   29-69   AU commits no error   4-3   79-99    By Day:  Sunday   3-2   41-37-1   Monday   0-0   3-2   Tuesday   6-0   58-21   Wednesday   1-0   21-8   Thursday   0-2   9-20   Friday   3-3   69-45   Saturday   3-4   4-6   Saturday   3-5   45-105-1   Night Games (first pitch before 6 p.m.)   9-5   145-105-1   Night Games (first pitch before 6 p.m.)   9-5   145-105-1   Night Games (first pitch before 6 p.m.)   9-5   145-105-1   Night Games (first pitch after 6 p.m.)   9-5   145-105-1   Night Games (first pitch after 6 p.m.)   9-5   145-105-1   Night Games (first pitch after 6 p.m.)   9-5   145-105-1   Night Games (first pitch after 6 p.m.)   9-5   145-105-1   Night Games (first pitch after 6 p.m.)   9-5   145-105-1   Night Games (first pitch after 6 p.m.)   9-5   145-105-1   Night Games (first pitch after 6 p.m.)   9-5   145-105-1   Night Games (first pitch after 6 p.m.)   9-5   145-105-1   Night Games (first pitch after 6 p.m.)   9-5   145-105-1   Night Games (first pitch after 6 p.m.)   9-5   145-105-1   Night Games	Last 10 games	4-6	4-6
AU scores first   9-6   100-131-1   AU scores 4+ runs   16-9   250-95-1   AU scores 3 runs or less   1-2   23-103   AU leads after 7 innings   15-0   222-18   8 innings   12-0   243-14   AU trails after 7 innings   1-7   22-147   8 innings   1-7   22-147   8 innings   1-7   22-147   8 innings   1-7   22-147   8 innings   1-1   24-26-1   8 innings   1-1   24-26-1   8 innings   1-1   9-18-1   Extra Innings   1-1   9-18-1   Extra Innings   1-1   9-18-1   Extra Innings   1-1   3-12-1   1-run games   2-2   7-21   3-run games   2-2   7-21   3-run games   2-2   7-27   Games decided by 5+ runs   12-3   126-63   vs. LH Starter   6-6   80-62   vs. RH Starter   11-5   194-135-1   More hits than opponent   11-2   200-36   Fewer hits than opponent   4-9   46-149   Hits are tied   2-0   24-14-1   AU has 10+ hits   11-4   167-72-1   Opp. has 10+ hits   11-4   167-72-1   Opp. hits a home run   16-8   191-92-1   Opp. opp. hits a home run   12-9   127-133-1   AU quality start   2-1   74-23   Opp. quality start   1-3   29-69   AU commits no error   4-3   79-99    By Day:  Sunday   3-2   41-37-1   Monday   0-0   3-2   Tuesday   6-0   58-21   Wednesday   1-0   21-8   Thursday   0-2   9-20   Friday   3-3   69-45   Saturday   3-4   4-6   Saturday   3-5   45-105-1   Night Games (first pitch before 6 p.m.)   9-5   145-105-1   Night Games (first pitch before 6 p.m.)   9-5   145-105-1   Night Games (first pitch before 6 p.m.)   9-5   145-105-1   Night Games (first pitch after 6 p.m.)   9-5   145-105-1   Night Games (first pitch after 6 p.m.)   9-5   145-105-1   Night Games (first pitch after 6 p.m.)   9-5   145-105-1   Night Games (first pitch after 6 p.m.)   9-5   145-105-1   Night Games (first pitch after 6 p.m.)   9-5   145-105-1   Night Games (first pitch after 6 p.m.)   9-5   145-105-1   Night Games (first pitch after 6 p.m.)   9-5   145-105-1   Night Games (first pitch after 6 p.m.)   9-5   145-105-1   Night Games (first pitch after 6 p.m.)   9-5   145-105-1   Night Games (first pitch after 6 p.m.)   9-5   145-105-1   Night Games	Situational.		
Opp. scores first         9-6         100-131-1           AU scores 4+ runs         16-9         250-95-1           AU scores 3 runs or less         1-2         23-103           AU leads after 7 innings         15-0         222-18           8 innings         12-0         243-14           AU trails after 7 innings         1-7         22-147           8 innings         0-7         8-156           Game tied after 7 innings         1-1         24-26-1           8 innings         1-1         9-1         13-21           Extra Innings         0-1         13-21           1-run games         2-3         56-52           2-run games         2-2         7-21           3-run games         0-1         27-27           3-run games         0-1         27-22           Yell Starter         11-2         20-36		8-5	173-67
AU scores 4+ runs AU scores 3 runs or less AU leads after 7 innings B innings AU leads after 7 innings B in	-		
AU scores 3 runs or less			
AU leads after 7 innings       15-0       222-18         8 innings       12-0       243-14         AU trails after 7 innings       1-7       224-14         8 innings       0-7       8-156         Game tied after 7 innings       1-1       24-26-1         8 innings       1-1       9-18-1         Extra Innings       0-1       13-21         1-run games       2-3       56-52         2-run games       2-2       7-21         3-run games       0-1       27-27         Games decided by 5+ runs       12-3       126-63         vs. LH Starter       6-6       80-62         vs. RH Starter       11-5       194-135-1         More hits than opponent       11-2       200-36         Fewer hits than opponent       4-9       46-149         Hits are tied       2-0       24-14-1         AU has 10+ hits       11-4       167-72-1         Opp. has 10+ hits       3-9       65-124-1         Hit a home run       16-8       191-92-1         Opp. hits a home run       12-9       127-133-1         AU commits no error       8-3       128-52         Opp. commits no error       4-3       79-9			
8 innings       12-0       243-14         AU trails after 7 innings       1-7       22-147         8 innings       1-1       24-26-1         8 innings       1-1       24-26-1         8 innings       1-1       9-18-1         Extra Innings       0-1       13-21         1-run games       2-3       56-52         2-run games       0-1       27-27         3-run games       0-1       27-27         Games decided by 5+ runs       12-3       126-63         vs. LH Starter       6-6       80-62         vs. RH Starter       11-5       194-135-1         More hits than opponent       11-2       200-36         Fewer hits than opponent       11-2       200-3         Hit a home run       16-8	-	15-0	
AU trails after 7 innings   1-7   22-147   8 innings   0-7   8-156   Game tied after 7 innings   1-1   24-26-1   8 innings   1-1   9-18-1   Extra Innings   1-1   9-18-1   Extra Innings   0-1   13-21   1-run games   2-3   56-52   2-run games   2-2   7-21   3-run games   0-1   27-27   Games decided by 5+ runs   12-3   126-63   vs. LH Starter   6-6   80-62   vs. RH Starter   11-5   194-135-1   More hits than opponent   11-2   200-36   Fewer hits than opponent   4-9   46-149   Hits are tied   2-0   24-14-1   AU has 10+ hits   11-4   167-72-1   Opp. has 10+ hits   11-4   167-72-1   Opp. hits a home run   16-8   191-92-1   Opp. hits a home run   12-9   127-133-1   AU quality start   2-1   74-23   Opp. quality start   2-1   74-23   Opp. quality start   1-3   29-69   AU commits no error   4-3   79-99   Py Day:  Sunday   3-2   41-37-1   Monday   3-2   41-37-1   Monday   3-2   41-37-1   Monday   3-2   41-37-1   Monday   3-3   69-45   Saturday   4-4   68-62   Day Games (first pitch before 6 p.m.)   9-5   145-105-1   Night Games (first pitch before 6 p.m.)   9-5   145-105-1   Night Games (first pitch before 6 p.m.)   9-5   145-105-1   Night Games (first pitch after 6 p.m.)   9-5   145-105-1   Night Games (first pitch after 6 p.m.)   9-5   145-105-1   Night Games (first pitch after 6 p.m.)   9-5   145-105-1   Night Games (first pitch after 6 p.m.)   9-5   145-105-1   Night Games (first pitch after 6 p.m.)   9-5   145-105-1   Night Games (first pitch after 6 p.m.)   9-5   145-105-1   Night Games (first pitch after 6 p.m.)   9-5   145-105-1   Night Games (first pitch after 6 p.m.)   9-5   145-105-1   Night Games (first pitch after 6 p.m.)   9-5   145-105-1   Night Games (first pitch after 6 p.m.)   9-5   145-105-1   Night Games (first pitch after 6 p.m.)   9-5   145-105-1   Night Games (first pitch after 6 p.m.)   9-5   145-105-1   Night Games (first pitch after 6 p.m.)   9-5   145-105-1   Night Games (first pitch after 6 p.m.)   9-5   145-105-1   Night Games (first pitch after 6 p.m.)   9-5   145-105-1   Night Games (first			243-14
8 innings       0-7       8-156         Game tied after 7 innings       1-1       24-26-1         8 innings       1-1       9-18-1         Extra Innings       0-1       13-21         1-run games       2-3       56-52         2-run games       0-1       27-27         3-run games       0-1       27-27         Games decided by 5+ runs       12-3       126-63         vs. LH Starter       6-6       80-62         vs. RH Starter       11-5       194-135-1         More hits than opponent       11-2       200-36         Fewer hits than opponent       4-9       46-149         Hits are tied       2-0       24-14-1         AU has 10+ hits       11-4       167-72-1         Opp. has 10+ hits       3-9       65-124-1         Hit a home run       16-8       191-92-1         Opp. hits a home run       12-9       127-133-1         AU quality start       2-1       74-23         Opp. quality start       2-1       74-23         Opp. quality start       2-3       128-52         Opp. commits no error       4-3       79-99         By Day:       Sunday       3-2       41-3	AU trails after 7 innings	1-7	
8 innings       1-1       9-18-1         Extra Innings       0-1       13-21         1-run games       2-3       56-52         2-run games       0-1       27-27         3-run games       0-1       27-27         Games decided by 5+ runs       12-3       126-63         vs. LH Starter       6-6       80-63         vs. RH Starter       11-5       194-135-1         More hits than opponent       11-2       200-36         Fewer hits than opponent       4-9       46-149         Hits are tied       2-0       24-14-1         AU has 10+ hits       11-4       167-72-1         Opp. has 10+ hits       3-9       65-124-1         Hit a home run       16-8       191-92-1         Opp. hits a home run       12-9       127-133-1         AU quality start       2-1       74-23         Opp. quality start       1-3       29-69         AU commits no errors       8-3       128-52         Opp. commits no error       4-3       79-99         By Day:       Sunday       3-2       41-37-1         Monday       0-0       3-2         Tuesday       6-0       58-21		0-7	<u>8-156</u>
Extra Innings       0-1       13-21         1-run games       2-3       56-52         2-run games       0-1       27-27         3-run games       0-1       27-27         Games decided by 5+ runs       12-3       126-63         vs. LH Starter       6-6       80-62         vs. RH Starter       11-5       194-135-1         More hits than opponent       11-2       200-36         Fewer hits than opponent       4-9       46-149         Hits are tied       2-0       24-14-1         AU has 10+ hits       11-4       167-72-1         Opp. has 10+ hits       3-9       65-124-1         Hit a home run       16-8       191-92-1         Opp. hits a home run       12-9       127-133-1         AU quality start       2-1       74-23         Opp. quality start       1-3       29-69         AU commits no errors       8-3       128-52         Opp. commits no error       4-3       79-99         By Day:       Sunday       3-2       41-37-1         Monday       3-2       41-37-1         Monday       3-2       41-37-1         Monday       0-0       3-2      <	Game tied after 7 innings		
1-run games     2-3     56-52       2-run games     2-2     7-21       3-run games     0-1     27-27       Games decided by 5+ runs     12-3     126-63       vs. LH Starter     6-6     80-62       vs. RH Starter     11-5     194-135-1       More hits than opponent     11-2     200-36       Fewer hits than opponent     4-9     46-149       Hits are tied     2-0     24-14-1       AU has 10+ hits     11-4     167-72-1       Opp. has 10+ hits     3-9     65-124-1       Hit a home run     16-8     191-92-1       Opp. hits a home run     12-9     127-133-1       AU quality start     2-1     74-23       AU commits no errors     8-3     128-52       Opp. commits no errors     8-3     128-52       Opp. commits no error     4-3     79-99       By Day:     3-2     41-37-1       Monday     3-2     41-37-1       Monday     3-2     41-37-1       Monday     3-2     9-2       Fiday     3-3     69-45       Saturday     3-3     69-45       Saturday     3-3     69-45       Saturday     3-4     4-6     68-62       Day Games	8 innings	1-1	9-18-1
2-run games       2-2       7-21         3-run games       0-1       27-27         Games decided by 5+ runs       12-3       126-63         vs. LH Starter       6-6       80-62         vs. RH Starter       11-5       194-135-1         More hits than opponent       11-2       200-36         Fewer hits than opponent       4-9       46-149         Hits are tied       2-0       24-14-1         AU has 10+ hits       11-4       167-72-1         Opp. has 10+ hits       3-9       65-124-1         Hit a home run       16-8       191-92-1         Opp. hits a home run       12-9       127-133-1         AU quality start       2-1       74-23         Opp. quality start       1-3       29-69         AU commits no errors       8-3       128-52         Opp. commits no error       4-3       79-99         By Day:       Sunday       3-2       41-37-1         Monday       0-0       3-2         Tuesday       6-0       58-21         Wednesday       1-0       21-8         Thursday       6-0       58-21         Wednesday       1-0       21-8			
3-run games       0-1       27-27         Games decided by 5+ runs       12-3       126-63         vs. LH Starter       6-6       80-62         vs. RH Starter       11-5       194-135-1         More hits than opponent       11-2       200-36         Fewer hits than opponent       4-9       46-149         Hits are tied       2-0       24-14-1         AU has 10+ hits       11-4       167-72-1         Opp. has 10+ hits       3-9       65-124-1         Hit a home run       16-8       191-92-1         Opp. hits a home run       12-9       127-133-1         AU quality start       2-1       74-23         Opp. quality start       1-3       29-69         AU commits no errors       8-3       128-52         Opp. commits no error       4-3       79-99         By Day:       Sunday       3-2       41-37-1         Monday       3-2       41-37-1         Monday       0-0       3-2         Tuesday       6-0       58-21         Wednesday       1-0       21-8         Thursday       9-2       9-20         Friday       3-3       69-45         S			
Games decided by 5+ runs vs. LH Starter cf. 6.6 dec. 80-62 vs. RH Starter dorshits than opponent lines are tied lits are tied lits are tied lits are tied lits and lits and lits and lits are tied lits and lits and lits are tied lite are are tied lite are are tied lite are are are are lite are tied lite are are are lite are lite are are lite ar			
vs. LH Starter         6-6         80-62           vs. RH Starter         11-5         194-135-1           More hits than opponent         11-2         200-36           Fewer hits than opponent         4-9         46-149           Hits are tied         2-0         24-14-1           AU has 10+ hits         11-4         167-72-1           Opp. has 10+ hits         3-9         65-124-1           Hit a home run         16-8         191-92-1           Opp. publity start         2-1         74-23           Opp. quality start         1-3         29-69           AU commits no errors         8-3         128-52           Opp. commits no error         8-3         128-52           Opp. commits no error         4-3         79-99           By Day:         Sunday         3-2         41-37-1           Monday         3-2         41-37-1           Tiday         3-3         69-45           Saturday         4-4         68-62			
vs. RH Starter         11-5         194-135-1           More hits than opponent         11-2         200-36           Fewer hits than opponent         4-9         46-149           Hits are tied         2-0         24-14-1           AU has 10+ hits         11-4         167-72-1           Opp. has 10+ hits         3-9         65-124-1           Hit a home run         16-8         191-92-1           Opp. hits a home run         12-9         127-133-1           AU quality start         2-1         74-23           Opp. quality start         1-3         29-69           AU commits no errors         8-3         128-52           Opp. commits no error         4-3         79-99           By Day:         Sunday         3-2         41-37-1           Monday         3-2         41-37-1           Monday         3-2         41-37-1           Monday         0-0         3-2           Tuesday         6-0         58-21           Wednesday         1-0         21-8           Thursday         9-2         9-20           Friday         3-3         69-45           Saturday         4-4         68-62			
More hits than opponent         11-2         200-36           Fewer hits than opponent         4-9         46-149           Hits are tied         2-0         24-14-1           AU has 10+ hits         11-4         167-72-1           Opp. has 10+ hits         3-9         65-124-1           Hit a home run         16-8         191-92-1           Opp. hits a home run         12-9         127-133-1           AU quality start         2-1         74-23           Opp. quality start         1-3         29-69           AU commits no errors         8-3         128-52           Opp. commits no error         4-3         79-99           By Day:         Sunday         3-2         41-37-1           Monday         3-2         41-37-1           Monday         0-0         3-2           Tuesday         6-0         58-21           Wednesday         1-0         21-8           Wednesday         1-0         21-8           Thursday         0-2         9-20           Friday         3-3         69-45           Saturday         4-4         68-62           Day Games (first pitch before 6 p.m.)         9-5         145-105-1	-		
Fewer hits than opponent       4-9       46-149         Hits are tied       2-0       24-14-1         AU has 10+ hits       11-4       167-72-1         Opp. has 10+ hits       3-9       65-124-1         Hit a home run       16-8       191-92-1         Opp. hits a home run       12-9       127-133-1         AU quality start       2-1       74-23         Opp. quality start       1-3       29-69         AU commits no errors       8-3       128-52         Opp. commits no error       4-3       79-99         By Day:       Sunday       3-2       41-37-1         Monday       3-2       41-37-1         Monday       0-0       3-2         Tuesday       6-0       58-21         Wednesday       1-0       21-8         Thursday       0-2       9-20         Friday       3-3       69-45         Saturday       4-4       68-62         Day Games (first pitch before 6 p.m.)       9-5       145-105-1         Night Games (first pitch after 6 p.m.)       8-6       128-93         Doubleheaders       1-1       32-20         By Month:       February       7-1       57			
Hits are tied       2-0       24-14-1         AU has 10+ hits       11-4       167-72-1         Opp. has 10+ hits       3-9       65-124-1         Hit a home run       16-8       191-92-1         Opp. hits a home run       12-9       127-133-1         AU quality start       2-1       74-23         Opp. quality start       1-3       29-69         AU commits no errors       8-3       128-52         Opp. commits no error       4-3       79-99         By Day:       Sunday       3-2       41-37-1         Monday       3-2       41-37-1         Monday       0-0       3-2         Tuesday       6-0       58-21         Wednesday       1-0       21-8         Thursday       0-2       9-20         Friday       3-3       69-45         Saturday       4-4       68-62         Day Games (first pitch before 6 p.m.)       9-5       145-105-1         Night Games (first pitch after 6 p.m.)       8-6       128-93         Doubleheaders       1-1       32-20         By Month:       **       **       57-16-1         March       9-10       96-57      <			
AU has 10+ hits       11-4       167-72-1         Opp. has 10+ hits       3-9       65-124-1         Hit a home run       16-8       191-92-1         Opp. hits a home run       12-9       127-133-1         AU quality start       2-1       74-23         Opp. quality start       1-3       29-69         AU commits no errors       8-3       128-52         Opp. commits no error       4-3       79-99         By Day:       Sunday       3-2       41-37-1         Monday       0-0       3-2         Tuesday       6-0       58-21         Wednesday       1-0       21-8         Wednesday       1-0       21-8         Thursday       0-2       9-20         Friday       3-3       69-45         Saturday       4-4       68-62         Day Games (first pitch before 6 p.m.)       9-5       145-105-1         Night Games (first pitch after 6 p.m.)       9-5       145-105-1         Night Games (first pitch after 6 p.m.)       8-6       128-93         Doubleheaders       1-1       32-20         By Month:       February       7-1       57-16-1         March       9-10			
Opp. has 10+ hits         3-9         65-124-1           Hit a home run         16-8         191-92-1           Opp. hits a home run         12-9         127-133-1           AU quality start         2-1         74-23           Opp. quality start         1-3         29-69           AU commits no errors         8-3         128-52           Opp. commits no error         4-3         79-99           By Day:         Sunday         3-2         41-37-1           Monday         0-0         3-2           Tuesday         6-0         58-21           Wednesday         1-0         21-8           Thursday         0-2         9-20           Friday         3-3         69-45           Saturday         4-4         68-62           Day Games (first pitch before 6 p.m.)         9-5         145-105-1           Night Games (first pitch after 6 p.m.)         8-6         128-93           Doubleheaders         1-1         32-20           By Month:         February         7-1         57-16-1           March         9-10         96-57           April         1-0         59-60           May         0-0         43-50 <td></td> <td></td> <td></td>			
Hit a home run 16-8 191-92-1 Opp. hits a home run 12-9 127-133-1 AU quality start 2-1 74-23 Opp. quality start 1-3 29-69 AU commits no errors 8-3 128-52 Opp. commits no error 4-3 79-99  By Day: Sunday 3-2 41-37-1 Monday 0-0 3-2 Tuesday 6-0 58-21 Wednesday 1-0 21-8 Thursday 0-2 9-20 Friday 3-3 69-45 Saturday 4-4 68-62 Day Games (first pitch before 6 p.m.) 9-5 145-105-1 Night Games (first pitch after 6 p.m.) 8-6 128-93 Doubleheaders 1-1 32-20  By Month: February 7-1 57-16-1 March 9-10 96-57 April 1-0 59-60 May 0-0 43-50 June 0-0 16-12  By Jersey: White 0-0 60-33 Blue 4-3 60-43 Orange 4-3 58-41 Gray 1-2 33-45 Pinstripes 6-0 44-27-1			
Opp. hits a home run       12-9       127-133-1         AU quality start       2-1       74-23         Opp. quality start       1-3       29-69         AU commits no errors       8-3       128-52         Opp. commits no error       4-3       79-99         By Day:         Sunday       3-2       41-37-1         Monday       0-0       3-2         Tuesday       6-0       58-21         Wednesday       1-0       21-8         Thursday       0-2       9-20         Friday       3-3       69-45         Saturday       4-4       68-62         Day Games (first pitch before 6 p.m.)       9-5       145-105-1         Night Games (first pitch after 6 p.m.)       8-6       128-93         Doubleheaders       1-1       32-20         By Month:         February       7-1       57-16-1         March       9-10       96-57         April       1-0       59-60         May       0-0       43-50         June       0-0       16-12         By Jersey:       White       0-0       60-33         Blue       4-3			
AU quality start       2-1       74-23         Opp. quality start       1-3       29-69         AU commits no errors       8-3       128-52         Opp. commits no error       4-3       79-99         By Day:         Sunday       3-2       41-37-1         Monday       0-0       3-2         Tuesday       6-0       58-21         Wednesday       1-0       21-8         Thursday       0-2       9-20         Friday       3-3       69-45         Saturday       4-4       68-62         Day Games (first pitch before 6 p.m.)       9-5       145-105-1         Night Games (first pitch after 6 p.m.)       8-6       128-93         Doubleheaders       1-1       32-20         By Month:       February       7-1       57-16-1         March       9-10       96-57         April       1-0       59-60         May       0-0       43-50         June       0-0       16-12         By Jersey:       White       0-0       60-33         Blue       4-3       60-43         Orange       4-3       58-41			
Opp. quality start       1-3       29-69         AU commits no errors       8-3       128-52         Opp. commits no error       4-3       79-99         By Day:         Sunday       3-2       41-37-1         Monday       0-0       3-2         Tuesday       6-0       58-21         Wednesday       1-0       21-8         Thursday       0-2       9-20         Friday       3-3       69-45         Saturday       4-4       68-62         Day Games (first pitch before 6 p.m.)       9-5       145-105-1         Night Games (first pitch after 6 p.m.)       8-6       128-93         Doubleheaders       1-1       32-20         By Month:         February       7-1       57-16-1         March       9-10       96-57         April       1-0       59-60         May       0-0       43-50         June       0-0       16-12         By Jersey:         White       0-0       60-33         Blue       4-3       60-43         Orange       4-3       58-41         Gray       1-2			
By Day:       3-2       41-37-1         Sunday       3-2       41-37-1         Monday       0-0       3-2         Tuesday       6-0       58-21         Wednesday       1-0       21-8         Thursday       0-2       9-20         Friday       3-3       69-45         Saturday       4-4       68-62         Day Games (first pitch before 6 p.m.)       9-5       145-105-1         Night Games (first pitch after 6 p.m.)       8-6       128-93         Doubleheaders       1-1       32-20         By Month:       February       7-1       57-16-1         March       9-10       96-57         April       1-0       59-60         May       0-0       43-50         June       0-0       16-12         By Jersey:       White       0-0       60-33         Blue       4-3       60-43         Orange       4-3       58-41         Gray       1-2       33-45         Pinstripes       6-0       44-27-1		1-3	
By Day:         Sunday       3-2       41-37-1         Monday       0-0       3-2         Tuesday       6-0       58-21         Wednesday       1-0       21-8         Thursday       0-2       9-20         Friday       3-3       69-45         Saturday       4-4       68-62         Day Games (first pitch before 6 p.m.)       9-5       145-105-1         Night Games (first pitch after 6 p.m.)       8-6       128-93         Doubleheaders       1-1       32-20         By Month:         February       7-1       57-16-1         March       9-10       96-57         April       1-0       59-60         May       0-0       43-50         June       0-0       16-12         By Jersey:         White       0-0       60-33         Blue       4-3       60-43         Orange       4-3       58-41         Gray       1-2       33-45         Pinstripes       6-0       44-27-1	AU commits no errors	8-3	128-52
Sunday       3-2       41-37-1         Monday       0-0       3-2         Tuesday       6-0       58-21         Wednesday       1-0       21-8         Thursday       0-2       9-20         Friday       3-3       69-45         Saturday       4-4       68-62         Day Games (first pitch before 6 p.m.)       9-5       145-105-1         Night Games (first pitch after 6 p.m.)       8-6       128-93         Doubleheaders       1-1       32-20         By Month:         February       7-1       57-16-1         March       9-10       96-57         April       1-0       59-60         May       0-0       43-50         June       0-0       16-12         By Jersey:       White       0-0       60-33         Blue       4-3       60-43         Orange       4-3       58-41         Gray       1-2       33-45         Pinstripes       6-0       44-27-1	Opp. commits no error	4-3	79-99
Sunday       3-2       41-37-1         Monday       0-0       3-2         Tuesday       6-0       58-21         Wednesday       1-0       21-8         Thursday       0-2       9-20         Friday       3-3       69-45         Saturday       4-4       68-62         Day Games (first pitch before 6 p.m.)       9-5       145-105-1         Night Games (first pitch after 6 p.m.)       8-6       128-93         Doubleheaders       1-1       32-20         By Month:         February       7-1       57-16-1         March       9-10       96-57         April       1-0       59-60         May       0-0       43-50         June       0-0       16-12         By Jersey:       White       0-0       60-33         Blue       4-3       60-43         Orange       4-3       58-41         Gray       1-2       33-45         Pinstripes       6-0       44-27-1	By Nav:		
Monday       0-0       3-2         Tuesday       6-0       58-21         Wednesday       1-0       21-8         Thursday       0-2       9-20         Friday       3-3       69-45         Saturday       4-4       68-62         Day Games (first pitch before 6 p.m.)       9-5       145-105-1         Night Games (first pitch after 6 p.m.)       8-6       128-93         Doubleheaders       1-1       32-20         By Month:         February       7-1       57-16-1         March       9-10       96-57         April       1-0       59-60         May       0-0       43-50         June       0-0       16-12         By Jersey:       White       0-0       60-33         Blue       4-3       60-43         Orange       4-3       58-41         Gray       1-2       33-45         Pinstripes       6-0       44-27-1		3-2	41-37-1
Tuesday       6-0       58-21         Wednesday       1-0       21-8         Thursday       0-2       9-20         Friday       3-3       69-45         Saturday       4-4       68-62         Day Games (first pitch before 6 p.m.)       9-5       145-105-1         Night Games (first pitch after 6 p.m.)       8-6       128-93         Doubleheaders       1-1       32-20         By Month:         February       7-1       57-16-1         March       9-10       96-57         April       1-0       59-60         May       0-0       43-50         June       0-0       16-12         By Jersey:       White       0-0       60-33         Blue       4-3       60-43         Orange       4-3       58-41         Gray       1-2       33-45         Pinstripes       6-0       44-27-1	·		
Wednesday         1-0         21-8           Thursday         0-2         9-20           Friday         3-3         69-45           Saturday         4-4         68-62           Day Games (first pitch before 6 p.m.)         9-5         145-105-1           Night Games (first pitch after 6 p.m.)         8-6         128-93           Doubleheaders         1-1         32-20           By Month:           February         7-1         57-16-1           March         9-10         96-57           April         1-0         59-60           May         0-0         43-50           June         0-0         16-12           By Jersey:         White         0-0         60-33           Blue         4-3         60-43           Orange         4-3         58-41           Gray         1-2         33-45           Pinstripes         6-0         44-27-1			
Thursday         0-2         9-20           Friday         3-3         69-45           Saturday         4-4         68-62           Day Games (first pitch before 6 p.m.)         9-5         145-105-1           Night Games (first pitch after 6 p.m.)         8-6         128-93           Doubleheaders         1-1         32-20           By Month:           February         7-1         57-16-1           March         9-10         96-57           April         1-0         59-60           May         0-0         43-50           June         0-0         16-12           By Jersey:         White         0-0         60-33           Blue         4-3         60-43           Orange         4-3         58-41           Gray         1-2         33-45           Pinstripes         6-0         44-27-1			
Friday       3-3       69-45         Saturday       4-4       68-62         Day Games (first pitch before 6 p.m.)       9-5       145-105-1         Night Games (first pitch after 6 p.m.)       8-6       128-93         Doubleheaders       1-1       32-20         By Month:         February       7-1       57-16-1         March       9-10       96-57         April       1-0       59-60         May       0-0       43-50         June       0-0       16-12         By Jersey:       White       0-0       60-33         Blue       4-3       60-43         Orange       4-3       58-41         Gray       1-2       33-45         Pinstripes       6-0       44-27-1		0-2	
Day Games (first pitch before 6 p.m.)       9-5       145-105-1         Night Games (first pitch after 6 p.m.)       8-6       128-93         Doubleheaders       1-1       32-20         By Month:         February       7-1       57-16-1         March       9-10       96-57         April       1-0       59-60         May       0-0       43-50         June       0-0       16-12         By Jersey:       White       0-0       60-33         Blue       4-3       60-43         Orange       4-3       58-41         Gray       1-2       33-45         Pinstripes       6-0       44-27-1	Friday	3-3	69-45
Night Games (first pitch after 6 p.m.)         8-6         128-93           Doubleheaders         1-1         32-20           By Month:           February         7-1         57-16-1           March         9-10         96-57           April         1-0         59-60           May         0-0         43-50           June         0-0         16-12           By Jersey:         White         0-0         60-33           Blue         4-3         60-43           Orange         4-3         58-41           Gray         1-2         33-45           Pinstripes         6-0         44-27-1		4-4	68-62
By Month:       February     7-1     57-16-1       March     9-10     96-57       April     1-0     59-60       May     0-0     43-50       June     0-0     16-12       By Jersey:     White     0-0     60-33       Blue     4-3     60-43       Orange     4-3     58-41       Gray     1-2     33-45       Pinstripes     6-0     44-27-1	Day Games (first pitch before 6 p.m.)	9-5	145-105-1
By Month:       February     7-1     57-16-1       March     9-10     96-57       April     1-0     59-60       May     0-0     43-50       June     0-0     16-12       By Jersey:     White     0-0     60-33       Blue     4-3     60-43       Orange     4-3     58-41       Gray     1-2     33-45       Pinstripes     6-0     44-27-1			
February         7-1         57-16-1           March         9-10         96-57           April         1-0         59-60           May         0-0         43-50           June         0-0         16-12           By Jersey:           White         0-0         60-33           Blue         4-3         60-43           Orange         4-3         58-41           Gray         1-2         33-45           Pinstripes         6-0         44-27-1	Doubleheaders	1-1	32-20
February         7-1         57-16-1           March         9-10         96-57           April         1-0         59-60           May         0-0         43-50           June         0-0         16-12           By Jersey:           White         0-0         60-33           Blue         4-3         60-43           Orange         4-3         58-41           Gray         1-2         33-45           Pinstripes         6-0         44-27-1	By Month:		
March         9-10         96-57           April         1-0         59-60           May         0-0         43-50           June         0-0         16-12           By Jersey:           White         0-0         60-33           Blue         4-3         60-43           Orange         4-3         58-41           Gray         1-2         33-45           Pinstripes         6-0         44-27-1		7-1	57-16-1
April     1-0     59-60       May     0-0     43-50       June     0-0     16-12       By Jersey:       White     0-0     60-33       Blue     4-3     60-43       Orange     4-3     58-41       Gray     1-2     33-45       Pinstripes     6-0     44-27-1		9-10	_
May     0-0     43-50       June     0-0     16-12       By Jersey:       White     0-0     60-33       Blue     4-3     60-43       Orange     4-3     58-41       Gray     1-2     33-45       Pinstripes     6-0     44-27-1			
By Jersey:     White     0-0     60-33       Blue     4-3     60-43       Orange     4-3     58-41       Gray     1-2     33-45       Pinstripes     6-0     44-27-1		0-0	
White         0-0         60-33           Blue         4-3         60-43           Orange         4-3         58-41           Gray         1-2         33-45           Pinstripes         6-0         44-27-1	June	0-0	16-12
Blue     4-3     60-43       Orange     4-3     58-41       Gray     1-2     33-45       Pinstripes     6-0     44-27-1			
Orange         4-3         58-41           Gray         1-2         33-45           Pinstripes         6-0         44-27-1			
Gray         1-2         33-45           Pinstripes         6-0         44-27-1			
Pinstripes 6-0 44-27-1			_
	Cream Infowdack	1-3	15-9

## **UNIVERSITY INFORMATION**

Location	Auburn, Ala.
Enrollment	31,526
Founded	October 1, 1856
Nickname	Tigers
Colors	Burnt Orange and Navy Blue
President	Dr. Christopher B. Roberts
Athletics Director	John Cohen
Conference	Southeastern (SEC West)
Stadium / Capacity	Samford Stadium-Hitchcock Field
	at Plainsman Park / 4,403
Ticket Office Phone	855-282-2010

### BASEBALL COACHING / SUPPORT STAFF

Head Coach	Butch Thompson (Bir	mingham-Southern, 1992)
Record at Auburn	/ Seasons	273-198-1 (.579) / 9th
Career Coaching R	ecord / Seasons	312-219-1 (.587) / 10th
Assistant Coach	Karl Non	emaker (Vanderbilt, 2002)
Assistant Coach		Gabe Gross (Auburn, 2012)
Pitching Coach	Everett T	eaford (Georgia Southern)
Dir. of Player Develo	pment Scott Foxhall (Co	ollege of Charleston, 1994)
Director of Operation	<b>ns</b> Greg D	Orye (Southern Miss, 1998)
Athletic Trainer	Anthony Sandersen (S	South Dakota State, 2004)
Strength & Condition	ning Chris Joyner (Minnes	sota State - Mankato, 2001)

### **PROGRAM HISTORY**

Modern Era Program Record (sin	ce 1949)	2,080-1,431-5 (.592)
<b>College World Series Appearance</b>	es / Last	6 / 2022
College World Series Record		4-12 (.250)
NCAA Regional Appearances/ La	st	24 / 2023
NCAA Regional Record		54-47 (.535)
<b>NCAA Super Regional Appearance</b>	es / Last	4 / 2022
NCAA Super Regional Record		5-6 (.455)
Last Postseason Opponent	Arkansas / 202	2 College World Series
Result		Lost, 11-1

### **POSTSEASON HISTORY**

**College World Series Appearances: 6** (1967, 1976, 1994, 1997, 2019, 2022)

Super Regional Appearances: 4 (1999, 2018, 2019, 2022)

**NCAA Regional Appearances: 24** (1963, 1967, 1976, 1978, 1987, 1989, 1993-95, 1997-2003, 2005, 2010, 2015, 2017, 2018, 2019, 2022, 2023)

NCAA Regional Titles: 8 (1967, 1976, 1994, 1997, 1999, 2018, 2019, 2022)

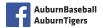
### **MEDIA RELATIONS**

**Baseball Contact:** George Nunnelley, Asst. Director - Athletics Comm.

Cell: 502-609-9982

Email: gnunnelley@auburn.edu

Twitter: @gnunnelley
Associate AD: Kirk Sampson







	2024 AUBURN BASEBALL ROSTER									
No.	Name	Pos.	CI.	B/T	Ht.	Wt.	Exp.	Hometown (Previous School)		
1	Caden Green	IF	Sr.	R/R	6-0	170		Tulsa, Okla. (Seminole State)		
2	Cooper Weiss	IF	Gr.	R/R	5-11	201	TR	Fort Myers, Fla. (Miami [OH])		
3	Chris Stanfield	OF	So.	R/R	6-2	195	1L	Tallahassee, Fla. (Chiles)		
4	Carter Wright	С	Sr.	R/R	5-10	200	1L	Blairsville, Ga. (Iowa Western)		
5	Javon Hernandez	IF	Sr.	R/R	5-7	171	TR	Danbury, Conn. (Jacksonville State)		
6	Cale Stricklin	С	Fr.	R/R	5-10	197	HS	Watkinsville, Ga. (North Oconee)		
7	Deric Fabian	IF	Jr.	R/R	6-3	190	TR	Ocala, Fla. (Florida)		
8	Eric Guevara	IF	Fr.	R/R	5-11	204	HS	Parque Lefevre, Pan. (Georgia Premier)		
10	Kaleb Freeman	IF/C	Jr.	B/R	6-0	202	JC	Flowery Branch, Ga. (St. John's River State)		
11	Gavin Miller	IF	So.	R/R	5-11	202	1L	Oakdale, Pa. (West Allegheny)		
12	Drew Nelson	LHP/OF	So.	L/L	5-11	206	1L	Troy, Ala. (Pike Liberal Arts)		
13	Ben Schorr	RHP	R-Jr.	R/R	6-1	209	2L	Columbus, Ga. (Columbus)		
14	Cade Belyeu	OF	Fr.	L/R	6-4	209	HS	Auburn, Ala. (Auburn)		
16	Cole Edwards	OF	Fr.	R/R	6-5	213	HS	Hoover, Ala. (Spain Park)		
18	lke Irish	С	So.	L/R	6-2	203	1L	Hudsonville, Mich. (St. Mary's Prep)		
19	Christian Hall	IF	Gr.	L/L	6-2	254	TR	Calera, Ala. (UAB)		
20	Dylan Watts	RHP	So.	R/R	6-2	187	JC	Enumclaw, Wash. (Tacoma CC)		
21	Mason Maners	OF	Sr.	L/R	6-0	191	TR	Vestavia Hills, Ala. (Jacksonville State)		
22	Hayden Murphy	RHP/IF	So.	R/R	6-3	191	1L	Chula, Ga. (Tiftarea Academy)		
23	Parker Carlson	RHP	Jr.	R/R	6-1	188	2L	Mobile, Ala. (Faith Academy)		
24	Carson Myers	LHP	Jr.	L/L	6-2	204	TR	Bowling Green, Ky. (UAB)		
25	Tanner Bauman	LHP	Sr.	L/L	6-4	225	1L	Jacksonville, Fla. (St. John's River State)		
26	Cooper McMurray	IF	R-Jr.	L/L	6-3	261	1L	Tulsa, Okla. (Kansas)		
27	Bobby Peirce	OF	Gr.	R/R	6-0	187	3L	Scottsdale, Ariz. (South Mountain)		
29	Christian Herberholz	RHP	R-Sr.	R/R	5-11	195	1L	Scottsboro, Ala. (Southern Union)		
32	Griffin Graves	LHP	Fr.	L/L	5-10	184	HS	Jackson, Tenn. (Trinity Christian)		
33	Will Cannon	RHP	Jr.	R/R	6-1	201	1L	Phenix City, Ala. (Northwest Florida State)		
38	Conner McBride	RHP	Jr.	R/R	6-1	205	JC	San Diego, Calif. (St. John's River State)		
40	Cam Tilly	RHP	Fr.	R/R	6-1	201	HS	Newburgh, Ind. (Castle)		
41	John Armstrong	RHP	Jr.	R/R	5-11	223	2L	Marietta, Ga. (Harrison)		
43	Alex Petrovic	RHP	Fr.	R/R	6-5	232	HS	Cypress, Texas (Concordia Lutheran)		
45	Joseph Gonzalez	RHP	R-Jr.		6-4	233	2L	Humacao, P.R. (Leadership Christian Academy)		
46	Chase Allsup	RHP	Jr.	R/R	6-2	235	2L	Dothan, Ala. (Dothan)		
47	Cameron Keshock	RHP	So.	R/R	6-5	224	1L	Spanish Fort, Ala. (Spanish Fort)		
49	Drew Sofield	LHP	Fr.	L/L	6-2	206	HS	Young Harris, Ga. (Towns County)		
51	Ty Mauldin	IF		L/R	5-11	187	RS	Trussville, Ala. (Snead State)		
52	Sam Robertson	IF	Fr.	R/R	6-2	176	HS	Oxford, Ala. (Oxford)		
53	Konner Keplinger	LHP	Fr.	R/L	6-0	183	HS	Morris, Ala. (Mortimer Jordan)		
54	Konner Copeland	LHP	5th	L/L	6-2	181	2L	Mobile, Ala. (Pensacola State)		
77	Zach Crotchfelt	LHP	Fr.	L/L	6-2	210	HS	Jackson, N.J. (Jackson Memorial)		

### **COACHES & STAFF**

UALE	1E3 & 3 I ALL	
30	Butch Thompson	Head Coach
36	Karl Nonemaker	Assistant Coach
39	Gabe Gross	Assistant Coach
17	Everett Teaford	Pitching Coach
	Scott Foxhall	Director of Player Development
	Greg Drye	Director of Operations
	Sara Elizabeth Jackson	Special Assistant to the Head Coach
	Chris Joyner	Strength & Conditioning
	Anthony Sandersen	Athletic Trainer
	Wyn Grantham	Athletic Trainer Intern

# **PRONUNCIATION GUIDE**

Tanner BAUMAN I	BOW-man (of a boat)
Cade BELYEU	Bah-LOO
Eric GUEVARA	Gwe-VAR-ah
JAVON Hernandez	JAY-von
Konner KEPLINGER	Kep-ling-ER
Cameron KESHOCK	KEY-shock
Mason MANERS	MAY-ners
Ben SCHORR	Shore
Cooper WEISS	WHY-ce (like 'ice')





**30** 

### **BUTCH THOMPSON**

### **HEAD COACH**

### THE AUBURN SKIPPER

- NIne College World Series appearances / 19 postseason appearances
- 2013 National Runner-up (Mississippi State)
- · 2001 National Champion (Birmingham-Southern)
- 2014 Baseball America/ABCA National Assistant Coach of the Year
- 2006 FCA Coach of the Year
- · Coached 21 pitchers who went on to pitch in the Major Leagues
- Recruited and coached 39 pitchers who were drafted out of college that weren't drafted out of high school

Butch Thompson enters his ninth season at the helm of the program in 2023, posting a record of 256-187-1 in his first eight seasons. He has led the program to the College World Series in two of the last four postseasons.

Butch Thompson was named Auburn's head baseball coach on October 22, 2015 and enters his ninth season with the Tigers in 2024.

Thompson has returned the Tigers to prominence in seven seasons on The Plains as he has guided the team to a 256-187-1 overall record and has advanced to the NCAA Tournament five of the last six postseasons, including three Super Regional appearances in the last five years and two trips to the College World Series in the last four postseasons.

Thompson, who spent three seasons as an assistant coach and recruiting coordinator at Auburn from 2006-08, returned to The Plains after seven seasons at Mississippi State as both associate head coach and pitching coach.

A native of Amory, Miss., Thompson has coached 33 Division I All-Americans and 46 all-conference performers. He has seen 21 of his former pitchers called up to Major League Baseball, including 15 since 2014. Thompson has also turned 39 pitchers who went undrafted out of high school into MLB draft picks.

Along with his pitching pedigree, Thompson is also considered one of the top recruiters in the country. Since 2003, he has secured 16 recruiting classes that were ranked in the top 10 by either Baseball America or Perfect Game, including the program record No. 4 class in 2017 and No. 5 class in 2022. His classes signed from 2006-08 at Auburn each ranked in the top 18 nationally.

In 31 years of coaching at the collegiate level, including 22 in the Southeastern Conference, Thompson has coached nine College World Series participants, including leading the Tigers to the program's first trip to the College World Series in 22 years in 2019 and taking the team back for the second time in three postseasons in 2022. Thompson became one of five active SEC coaches who have taken their program to a pair of College World Series in a three-year span. Thompson has also coached one national champion and a national runner-up, won nine conference championships and made 19 postseason appearances.

Thompson was named the 2006 Fellowship of Christian Athletes SEC Coach of the Year while at Auburn and the 2014 Baseball America and American Baseball Coaches Association (ABCA) National Assistant Coach of the Year while at Mississippi State.

During his tenure with the Tigers, Thompson led the team to three straight NCAA Tournament appearances from 2017-19 for the first time since 2001-03, including back-to-back super regionals in 2018 and 2019 for the first time in program history, and has now hosted back-to-back regionals for the first time in program history.

Auburn's second straight regional host bid in 2023 came thanks to a secondhalf run for the record books, and the Tigers became one of five programs in the country and two in the SEC to host each of the last two seasons.

Auburn posted a league-best 12-3 record in the final five weeks of conference play and finished the SEC season with 17 wins, the most since winning the SEC West in 2010. The Tigers finished top five in the league in back-to-back seasons for the first time since 2002-03. The 12-3 stretch was the program's best since also going 12-3 in the final 15 games of the 2010 season and the nine-game SEC winning streak at the end of the regular season and first game of the SEC Tournament was the team's longest since 1995.

Auburn has finished six of Thompson's eight seasons in the top 25, including three in the top 10. The No. 5 national ranking to finish 2022 was tied for the second highest mark in program history.

In seven seasons at MSU, Thompson made four NCAA regional trips, two Super Regionals, won the SEC Tournament and advanced to the College World Series



finishing as NCAA runner-up in 2013. In three of his last four seasons in Starkville, the Bulldogs' staff ERA finished no higher than 3.06. Thompson's 2013 pitching staff was one of two nationally to finish in the top 15 in ERA, strikeouts per nine innings and hits allowed per nine innings.

In addition to his experience at Auburn and Mississippi State, Thompson also spent four seasons at Georgia from 2002-05, including a trip to the College World Series in 2004. While there, he guided the development of future Major Leaguers Josh Fields, Mitchell Boggs and Brooks Brown.

Thompson launched his coaching career as pitching coach and top assistant at Huntingdon College (Ala.) in 1993, before returning to his alma mater in Birmingham, where he helped lead the Panthers to back-to-back Southern States Conference Championships and in 1995 coached BSC to its first NAIA World Series berth.

Thompson left BSC briefly to serve as head coach at Jefferson State Community College in Birmingham in 1997. While at ISCC, he was honored as the Regional Tournament Coach of the Year, the ABCA Alabama Junior College Coach of the Year and the Southeast Region Coach of the Year after guiding ISCC to a 39-21 mark, the AJCAA Region 22 State Championship and a thirdplace finish in the NJCAA Division II World Series.

He returned to Birmingham-Southern as top assistant the following season, beginning a four-year run during the most successful span in BSC baseball history. The Panthers won 196 games and four TranSouth Conference Championships and made three-consecutive appearances in the NAIA World Series. BSC's 2001 team posted a school-best 55-11 mark and captured the NAIA National Championship.

In 2002, Thompson joined the SEC baseball coaching fraternity as a pitching coach and recruiting coordinator at Georgia and has been a part of the league for the past 22 seasons.

Thompson currently serves as the large-school representative for the Alabama Baseball Coaches Association and is an All-American committee member representing the South region for the American Baseball Coaches Association.

Thompson prepped at Amory (Miss.) High School and later starred as a pitcher at Itawamba (Miss.) Community College from 1989-90. He is a member of both the ICC Athletic Hall of Fame (Class of 2014) and MACCC Hall of Fame (Class of 2021).

Thompson earned a Bachelor's Degree in History at BSC in 1992 and completed a Master's Degree in Sports Administration at UAB in 1996. He is married to the former Robin Ashe of Birmingham, Ala., and they are the parents of three daughters -- Anna, Olivia and Madelyn Gail -- and the grandparents of Mary Gail Moreman.





### THE FUTURE OF PLAINMAN PARK

Auburn Athletics finalized plans for the previously approved \$30 million Plainsman Park renovation project last summer.

The renovations are highlighted by the additions of three new premium experiences – the Hall of Fame Club, First Base Club, and Home Plate Club – as well as a unique general admission space atop the War Eagle Wall in left field.



### HALL OF FAME CLUB

A tribute to Auburn, Southeastern Conference and Major League Baseball great Frank Thomas, the Hall of Fame Club will add approximately 100 premium seats at field level and is open for the 2024 season. Divided between two tiered rows, these high-end leather seats will offer a dynamic field-level view behind home plate. Club members will have access to a 3,000-square foot climate-controlled club space featuring food, drinks, televisions, restrooms, and indoor seating.



### **FIRST BASE CLUB**

A new three-story structure that will complement Plainsman Park's classic ballpark architecture, the expanded Plainsman Patio and First Base Club will provide a variety of new fan experience offerings, including indoor and outdoor viewing areas, new concession offerings, expanded restrooms, and more. The space will be completed for the 2025 season.


At inner-concourse level, the new covered Plainsman Patio space will provide expanded standing room space, while offering access to an all-new walk-in concession market.

The third level will feature an all-new upscale ballpark experience with the First Base Club. This area is expected to include approximately 200 new seats ranging in type from cushioned chairback seats to outdoor loge seating options, and will offer elevated food and beverage options, a climate-controlled indoor space, as well as private restrooms.



### **HOME PLATE CLUB**

By relocating the existing press box to a new location on the third level of the First Base Club structure, a new high-end club experience will be developed atop the home plate grandstands. With one of the best views in the ballpark, this area is expected to include approximately 50 high-end seats and a climate-controlled environment with access to food, drinks, restrooms, and more premium amenities. This space will be completed prior to the 2025 season.



### **WAR EAGLE WALL**

The experience Auburn fans love within the Tiger Terrace along the third base line will soon be expanded to provide access to a unique experience atop the War Eagle Wall in left field. A general admission space that will be completed for the 2025 season, this project will add a two-tiered terrace atop the wall to provide a one-of-a-kind experience in college baseball.

### **ENHANCED STUDENT EXPERIENCE**

As Auburn University students continue to pack Plainsman Park, the first phase of renovations prior to the 2024 season will provide an enhancement to the current standing room area beyond the right-center field fence. This portion of the project will provide a multi-tiered, elevated platform to bring students closer to the action while providing expanded standing room capacity.

### **EXPANDED AND RENOVATED TEAM SPACES**

The third phase of the project will include upgrades to the student athlete experience through renovated and expanded team spaces. These upgrades include a renovation and expansion of the Tim Hudson Locker Room, a new bullpen and pitching lab, new weight room and nutrition area, new team meeting room, and new coaches' offices. This phase of the project is scheduled to be completed throughout 2025-26.



### **NATIONAL POLLS**

#### **BASEBALL AMERICA**

Apr. 1

- 1. Arkansas\*
- 2. Clemson
- 3. Texas A&M\*
- 4. Florida
- 5. Tennessee\*
- 6. Vanderbilt\*
- 7. Duke
- 8. Florida State
- 9. Oregon State
- 10. Dallas Baptist
- 11. Alabama<sup>3</sup>
- 12. Virginia\*
- 13. North Carolina
- 14. UC Irvine
- 15. South Carolina
- 16. East Carolina
- 17. Virginia Tech
- 18. Kentucky\*
- 19. Mississippi State\*
- 20. Oregon
- 21. N.C. State
- 22. Nebraska
- 23. UC Santa Barbara

**NCBWA** 

- 24. Costal Carolina
- 25. LSU\*

#### D<sub>1</sub> BASEBALL

- 1. Arkansas\*
- 2. Clemson
- 3. Texas A&M\*
- 4. Tennessee\*
- 5. Oregon State
- 6. Florida
- 7. Vanderbilt\*
- 8. Dallas Baptist
- 9 Duke
- 10. North Carolina
- 11. Virginia Tech
- 12. East Carolina
- 13. Alabama\*
- 14. Florida State
- 15. Virginia\*
- 16. UC Irvine
- 17. Kentucky\*
- 18. LSU\*
- 19. N.C. State
- 20. Costal Carolina
- 21 Wake Forest
- 22. South Carolina
- 23. Mississippi State\*
- 24. Nebraska
- 25. UCF

#### **USA TODAY**

Apr. 1

- 1. Arkansas\*
- 2. Clemson
- 3. Texas A&M\*
- 4. Tennessee\*
- 5. Oregon State
- 6. Vanderbilt\*
- 7. North Carolina
- 8. Dallas Baptist
- 9 Florida
- 10. Duke 11. Virginia\*
- 12. Florida State
- 13. East Carolina
- 14. Alabama\*
- 15. Virginia Tech
- 16. Kentucky\*
- 17. UC Irvine 18. LSU\*
- 19. South Carolina
- 20. N.C. State
- 21. Costal Carolina
- 22. Wake Forest
- 23. Nebraska
- 24. Georgia
- 25. TCU

#### Apr. 1

- Apr. 1 1. Arkansas\*
- 2. Clemson
- 3. Texas A&M\*
- 4. Tennessee\*
- 5. Oregon State
- 6. Vanderbilt\*
- 7. North Carolina
- 8. Dallas Baptist
- 9. Duke
- 10. Florida 11. Virginia
- 12. Florida State
- 13. East Carolina
- 14. Alabama\*
- 15. Kentucky
- 16. Virginia Tech
- 17. UC Irvine
- 18. I SU\*
- 19. N.C. State
- 20. South Carolina
- 21. Wake Forest 22. Coastal Carolina

25. Indiana State

- 23. Nebraska
- 24. T(I)

### **PERFECT GAME**

- 1. Arkansas\*
- 2. Clemson
- 3. Texas A&M\*
- 4. Oregon State
- 5. Tennessee\*
- 6. Florida 7. Dallas Baptist
- 8. Vanderbilt\*
- 9. Duke
- 10. North Carolina
- 11. Florida State
- 12. Kentucky\*
- 13. Virginia\*
- 14. Virginia Tech
- 15. Alabama\*
- 16. LSU\*
- 17. Indiana State
- 18. Fast Carolina
- 19. UC Irvine
- 20. UCF
- 21. N.C. State
- 22. Costal Carolina 23. South Carolina
- 24. Wake Forest 25. Nebraska

### **CB FOUNDATION**

Apr. 1

- 1. Arkansas\*
- 2. Texas A&M\*
- 3. Tennessee\*
- 4. Clemson
- 5. Oregon State 6. Vanderbilt\*
- 7. Virginia\*
- 8. North Carolina 9. Dallas Baptist
- 10. Duke
- 11. LSU\*
- 12. Florida State
- 13. N.C. State
- 14. Wake Forest
- 15. Florida
- 16. East Carolina 17. Kentucky\*
- 18. South Carolina
- 19. UC Irvine
- 20. Coastal Carolina
- 21. TCU
- 22. Alabama\* 23. Georgia
- 24. Virginia Tech 25. Creighton

## **SCOUTING THE VOLUNTEERS**

**NEWS & NOTES** 

- Tennessee enters the weekend with a 24-5 overall record and 5-4 mark in SEC play.
- The Volunteers are coming off back-to-back series wins vs. Ole Miss and Georgia.
- Offensively, Tennessee leads the SEC and ranks sixth in the country with a .332 average, led by Kavares Tears' .413 clip. Blake Burke ranks second in the country in doubles (16) and is one of four Volunteers with 10 homers.
- On the mound, Tennessee is fifth in the league and 12th in the country with a 3.73 ERA. The staff has registered 262 strikeouts with 90 walks in 241.0 innings.

### **MIDWEEK RECAP**

- · Auburn's bullpen turned in 6.1 scoreless innings while the offense exploded for seven runs in the eighth inning of a 10-4 win at UAB.
- The Tigers improved to 7-0 in midweek games with the win.

### **CLOSE BUT NO CIGAR**

- Auburn's run differential in the last seven SEC games is
- -10, but the Tigers are 1-6 during the span.
- · All seven games have been decided by four runs or less, including three one-run games and two two-run games.

- **BOMBS & BAGS** • Auburn entered the week one of four teams in the country, including two Power Five programs, that has homered at
- least 50 times and stolen at least 50 bases this season.
  - Auburn: 51 HR, 51 SB
  - Campbell: 58 HR, 50 SB
- North Carolina: 51 HR, 52 SB - USC Upstate: 58 HR, 55 SB

- **BATMAN & ROBIN** · Ike Irish and Cooper McMurray are hitting a combined .500 (24-for-48) with 17 runs, three doubles, seven homers
- and 30 RBI in the last six games. • The duo is the only pair of teammates in the league of one of three in the country with 40+ RBI this season.

- **GOLDEN BOY** • Irish was on of 45 player named to the Golden Spikes
- Award Midseason Watch List this week. · He is Auburn's third straight representative on the midseason list, joining Sonny DiChiara (2022) and Bryson Ware (2023) and is the eighth player under head coach
- Butch Thompson to make the list. • Irish is one of five catchers to make the list, including the only catcher from the SEC.

- **IKE, IKE BABY** • Irish is riding a career-best 15-game hitting streak dating back to Mar. 9 and is hitting .400 (24-for-60) with 18 runs, seven doubles, five homers and 27 RBI during the streak.
- He has a hit in 25 of 28 games and has driven in at least one run in 24 of 28 games this season. · The sophomore catcher has multiple hits in five of the
- last six games and has driven in 16 runs in the span. • In his first 86 career games, Irish has multiple hits on 39 occasions, including 11 this season.

#### **AUBURN IN THE POLLS** BA D1 CB NC PG USA

Pre. 23 NR NR 25 15 NR 2/19 20 NR 24 22 14 2/26 19 23 20 20 14 22 3/4 18 19 19 20 13 20 3/11 17 18 19 20 12 19 3/18 NR 23 23 NR 17 24

3/25 NR NR NR NR 21 NR

4/1 NR NR NR NR NR









#### 100-HIT CLUB

- Irish collected his 100th career hit in his 68th career game played on Mar. 2 vs. UConn.
- He became the fourth fastest player in program history to reach the milestone.
  - Scott Pratt (1998): 61 games
  - Todd Faulkner (1998-99): 63 games
  - Tim Hudson (1996-97): 66 games
  - Ike Irish (2023-pres): 68 games
  - Gabe Gross (1999-2000): 70 games
  - Tyler Johnstone (2005-06): 70 games

#### **COOP KEEPS CRUSHING**

- In 23 games since hitting a grand slam and driving in a career-high six runs vs. Wichita State on Feb. 24, Cooper McMurray is hitting .425 (34-for-80) with 8 2B, 10 HR and 40 RBI.
- McMurray has homered seven times in the last 14 games since Mar. 10.
- In 71 career games in an Auburn uniform, he has hit 25 homers and is the first player since Edouard Julien in 2018-19 to hit double digit home runs in back-to-back seasons.
- His 14 homers in 2023 were the third most by an Auburn newcomer in the BBCOR era -DiChiara (22 in 2022), Julien (17 in 2018).
- McMurray's .695 career slugging percentage currently ranks third in program history behind Frank Thomas (.722) and Bo Jackson (.715).

### **FLARE FOR THE DRAMATIC**

- After the come-from-behind win at UAB, Auburn has now won five games this season in which it has trailed entering the sixth inning
  - Feb. 23 vs. Iowa
  - Mar. 8 vs. Austin Peay
  - Mar. 19 vs. South Alabama
  - Mar. 23 vs. Arkansas
  - Apr. 3 at UAB
- The go-ahead runs in four of those five games have come on home runs.
  - Bobby Peirce vs. Iowa (7th)
  - Mason Maners vs. Austin Peay (9th)
  - Cooper McMurray vs. Arkansas (6th)
  - Bobby Peirce at UAB (8th)

### **DIGGING THE LONG BALL**

- Auburn has homered multiple times in six straight games for the second time this season and has multiple homers in 19 of 28 games this year.
- The team homered in 16 straight games to start the season, the longest season-openinghomer streak in program history, and has a long ball in 24 of 28 games.
- The team's 53 homers through 28 games are the most in the first 28 games of a season since 2009 (59), and the team ranks 16th in the country in the category.
- Two of the program's top six home run totals have come in the last three seasons 86 (2021) and 84 (2023) and Auburn is one of three SEC programs to have a player hit 20 or more home runs in each of the last two seasons DiChiara (22 in 2022), Ware (24 in 2023).

#### **RUNNING AT A RECORD-SETTING RATE**

- Cooper Weiss leads the SEC and is tied for the national lead with 24 stolen bases.
- He is the first Auburn player with 20 or more stolen bases in a season since Jay Gonzalez (30) and Creede Simpson (25) in 2012.
- Weiss has set Auburn's single-game record with four stolen bases twice this season Feb. 18 vs. EKU and Feb. 27 vs. Samford and has stolen multiple bases in eight games.
- Auburn has stolen 55 bases through 28 games, marking the most stolen bases through 28 games since 2012 (59) and surpassing the total from the last three seasons.

#### MASON'S MAKING THE MOST OF IT

- Senior outfielder Mason Maners is third on the team to McMurray and Irish with a .348 average in his first 27 games at Auburn.
- Maners is riding a six-game hitting streak and homered in three straight games from Mar. 23-28, driving in seven during the span.
- Since going 3-for-4 in the series opener vs. UConn, Maners is hitting .393 (24-for-61) in the last 19 games.

#### **PUSHING ALL THE RIGHT BUTTONS**

- Since the series finale vs. Arkansas on Mar. 23, Auburn pinch-hitters are 7-for-9 with three doubles, two homers and four RBI.
  - Mar. 23 vs. Arkansas: Belyeu 2B
  - Mar. 26 vs. Jax State: Wright 2B
  - Mar. 29 at Texas A&M: Miller 1B
  - Mar. 30 at Texas A&M: Hall HR
  - Mar. 30 at Texas A&M: Belyeu 1B
  - Mar. 30 at Texas A&M: Miller HR
  - Apr. 3 at UAB: Belyeu 2B
- Cade Belyeu has a hit, including a homer and two doubles, in his last four pinch-hit opportunities. He is 4-for-5 with a walk and two HBPs as a pinch-hitter this season.

### **ARMS APLENTY**

 Auburn returned nearly 80 percent of its inning pitched from a season ago, including seven of its top eight innings guys.

#### **CARLSON IS COMING ON STRONG**

- Parker Carlson earned back-to-back wins in as many appearances against South Alabama and Arkansas on Mar. 19 and 23, matching his win total from his first 25 career appearances.
- The junior is tied for second on the team with 10 relief appearances and hasn't allowed more than a run in any outing.
- Eight of his 10 appearances this season are scoreless.

### MR. McBRIDE IS MAKING MOVES

- After making four straight midweek starts to begin the season, Conner McBride has entered the weekend rotation the last two weeks vs. Arkansas and Texas A&M.
- McBride leads the team with a 3-1 record and 4.21 ERA through six starts.

#### GONZO IS GOOD TO GO

- After pitching in just one game last season, Joseph Gonzalez returned to the starting rotation the first three weeks of the season and earned a win in his first two starts.
- Gonzalez was out of the rotation vs. Austin Peay to work on mechanical issues in his delivery but returned for the first three weekends of SEC play.

#### **CANNON THE CLOSER**

- Junior right-hander Will Cannon returned to the closer role after ranking tied for fifth in the SEC in the category a season ago.
- Cannon has finished the game in 23 of his 29 relief appearances in an Auburn uniform.
- He was tabbed to the NCBWA Stopper of the Year Award Preseason Watch List, he earned his first save with 2.0 scoreless innings in the series finale vs. Arkansas.

#### **BAUMAN A KEY TO THE BULLPEN**

- After ranking second on the team in innings last season (53.0) and tied for third in appearances (22), Bauman leads the team with 12 appearance this season.
- His 34 appearances since the beginning of last season are the most by an Auburn pitcher.
- Nine of his 12 appearances this year have been scoreless outings.

### TILLY TAKES THE HILL

- Freshman right hander Cam Tilly earned a win in three straight appearances against No. 18 Iowa, UConn and Austin Peay.
- Tilly turned in a season-high 4.0 innings against the Huskies and retired 10 of the final 11 batters he faced in the outing.
- Prior to arriving at Auburn, Tilly won gold with the USA Baseball U18 National Team at teh 2022 WBSC baseball World Cup.

### WATTS IS A WINNER

- Sophomore Dylan Watts turned in a seasonhigh 2.2 scoreless innings in the series opener at Texas A&M, retiring eighth of the nine batters he faced in the outing.
- Watts has turned in 15 strikeouts to one walk in his first eight appearances and 13.0 IP.
- He hasn't allowed a run in his last three appearances and 4.2 innings.

### **TOP-RANKED TRANSFERS**

- Auburn was tabbed by D1Baseball.com to have the No. 14 tranfer class in the country.
- The team's five transfers in the top 130 are tied for the sixth most in the nation.
  - Deric Fabian (Florida): No. 29
  - Mason Maners (Jax State): No. 77
  - Javon Hernandez (Jax State): No. 86
  - Cooper Weiss (Miami [OH]): No. 116
  - Carson Myers (UAB): No. 129
- Fabian, Maners, Hernandez and Weiss have made a combined 96 starts while Myers is second on the team with a 4.74 ERA and has been in the starting rotation five weekends.







#### STRENGTH OF SCHEDULE

- According to D1Baseball.com's preseason schedule analysis, Auburn was scheduled to play a league-high 33 quad one games in 2024
- home games vs. RPI 1-25, neutral site games vs. 1-40, road games vs. 1-60.
- All of Auburn's first four SEC foes are currently ranked in the top six and three more are ranked in the top 20.

#### **THOMPSON'S TENURE**

- Auburn has hosted back-to-back regionals for the first time in program history and has made a NCAA regional in five of the last six postseasons under Butch Thompson.
- Prior to Thompson's arrival in 2016, Auburn made five tournament appearances in 14 seasons from 2002-15.
- The Tigers have also finished top five in the league in back-to-back years for the first time since 2002-03.
- The team has finished .500 or better in SEC play in four of the last six years under Thompson, and one of the seasons with a sub-.500 SEC record ended in Omaha (2019).
- Prior to Thompson's arrival, the program had turned in just one such season (2010) in 12 years between 2004-15.

#### **SECOND HALF SURGE**

- Auburn went a league best 12-3 in the second half of SEC play last year, marking the program's best 15-game stretch in conference play since also going 12-3 in 2010.
- The Tigers won five straight SEC series for the first time since 2010 and were one of two teams (Vanderbilt) to win five straight SEC series at any point during the year.

### .330+ HIT CLUB

• The Tigers' quartet of Irish (.361), Bryson Ware (.350), Peirce (.343) and Cole Foster (.336) became the program's first quartet of qualified hitters to hit .330 or higher in a season since 2010 and the SEC's first quartet to accomplish the feat since Kentucky did so in 2017.

### **CONGRATS GRADS**

 Three Auburn players in Christian Hall, Bobby Peirce and Cooper Weiss have earned their bachelor's degree and will wear the SEC graduate patch throughout the season.

### **ASSISTANTS OF THE YEAR**

- Auburn has three coaches on its current staff who have been named the ABCA National Assistant Coach of the Year in their careers.
  - Butch Thompson (2014)
  - Scott Foxhall (2021)
  - Karl Nonemaker (2022)

#### **MLB EXPERIENCE ON STAFF**

- The Tigers coaching staff includes three members with big league experience totaling a combined 19 years of experience.
  - Chris Joyner: 8 years - Gabe Gross: 7 years
  - Everett Teaford: 4 years

### **PACK OUT PLAINSMAN PARK**

- Auburn's single-game attendance of 5,087 on Mar. 23 vs. Arkansas was a new program record, and the series attendance of 13,503 was the second largest in program history.
- The Opening Day crowd of 4,403 was a program record for Opening Day and the 1,091 students in attendance was an all-time high.
- Auburn has set back-to-back attendance records with attendance totals of 129,948 (2023) and 127,947 (2022) the last two years.
- Prior to the 2022 season, the previous attendance record from 2004 was 111,627.
- The program has again sold out of season tickets for the fourth straight season and has sold a record number of season tickets.

#### **MLB DRAFT HISTORY**

- With Cole Foster and Bryson Ware being drafted in the third and eighth rounds, respectively, of last year's MLB Draft, it marked the fifth straight year Auburn had multiple top-10 round draft picks, the longest streak in program history.
- Foster and Ware became the highest-drafted inflied duo since 1979. Chase Isbell was also selected in the 15th round.
- Foster became the eighth Auburn player in the last eight years drafted in the top three rounds. Prior to Butch Thompson taking over in 2016, Auburn's last top-three-round pick came in 2007.
- It marked the 49th consecutive year the Tigers had at least one player selected, tied for the longest active streak in the SEC.


### PATH TO THE PROS

- In eight years under Butch Thompson, Auburn has had 39 draft picks, including 18 in the top 10 rounds and 13 in the top five rounds.
- Both top-10 and top-five rounds totals are good for the most in an eight-year span in program history.

# AUBURN IN THE NATIONAL AND SEC RANKINGS

(as of Apr. 4)

TEAM  Home runs Sacrifice flies Slugging percentage	<b>TOTAL</b> 53 18 .532	<b>NCAA</b> 16 23 25	<b>SEC</b> 6 3 5
<b>46 CHASE ALLSUP</b> Games started	<b>TOTAL</b> 7	<b>NCAA</b> 25	<b>SEC</b> 2
<b>18 IKE IRISH</b> Runs batted in	<b>TOTAL</b> 45	NCAA 4	SEC 2
26 COOPER McMURRAY Runs batted in	<b>TOTAL</b> 42	NCAA 11	SEC 3
2 COOPER WEISS Stolen bases	<b>TOTAL</b> 24	NCAA 1	SEC 1







never

### THE LAST TIME...

#### **BATTING SUPERLATIVES**

5 hits in a game 6 hits in a game

Reached base 6 times Reached base 7 times

4 runs in a game 5 runs in a game 6 runs in a game

10-game hitting streak 15-game hitting streak 20-game hitting streak 25-game hitting streak 30-game hitting streak

3 doubles in a game 4 doubles in a game

2 triples in a game 3 triples in a game

2 home runs in one game 3 home runs in one game

7 RBI in a game 8 RBI in a game 9 RBI in a game 10 RBI in a game

**Grand slam home run** Inside-the-park home run HR to begin game Two HR in one inning HR in consecutive at-bats HR in three consecutive at-bats HR in consecutive games HR in three consecutive games HR in three consecutive SEC games HR in four consecutive games
HR in four consecutive SEC games HR in five consecutive games Walk-off HR

Pinch-hit HR Pinch-hit grand slam HR in first at-bat of season HR in both games of DH

Hit for the cycle

Hit from both sides of plate in same inning

Stole home Stole two bases in a game Stole three bases in a game Stole four bases in a game

Hit by a pitch 2 times in a game Hit by a pitch 3+ times in a game

Scored 20 or more runs Scored 25 or more runs Scored 30 or more runs

Scored 5 runs in an Inning Scored 6 runs in an Inning Scored 7 runs in an Inning Scored 8 runs in an Inning Scored 9 runs in an Inning Scored 10+ runs in an Inning Recorded 10+ hits in an Inning Scored in every inning

Recorded 15-19 hits Recorded 20 or more hits

Hit 3 or more home runs in an inning Hit 3 or more home runs in a game Hit 5 or more home runs in a game Hit 7 or more home runs in a game Hit back-to-back home runs Hit back-to-back-to-back home runs

Had 5 doubles Had 6 doubles Had 7 doubles Had 8 doubles Had 9+ doubles

Stole 5 bases in a game Stole 6 bases in a game Stole 7 bases in a game Stole 8 bases in a game

Walked 10+ times Did not strike out in a game Bobby Peirce at Georgia Tech [5-for-5] (4/11/23) Tyler Johnstone vs. Elon [6-for-7, 2B, 3B] (2/25/05)

Kason Howell vs. Florida State [4-5, 2 BB] (6/4/22) Brody Moore vs. Florida State [5-5, 2BB] (6/4/22)

Deric Fabian vs. Austin Peay (3/10/24) Sonny DiChiara vs. Florida State (6/4/22) Bryson Ware vs. Alabama A&M (2/24/21)

Ike Irish, 15 games (3/9-present) Ike Irish, 15 games (3/9-present)) A. Grier, 22 games, (5/31/15-3/22/16) Justin Fradejas, 27 games (3/23-5/7/10) Casey Dunn, 31 games (2/22 [G1]-4/15/97)

Cooper McMurray vs. Austin Peav (3/10/24) Ken Dempsey vs. Georgia (1971)

Kason Howell vs. #1 LSU (5/7/23)

Ike Irish vs. UConn (3/3/24)

Cole Foster vs. Southeastern (6/3/22) Justin Kirby vs. USC (2/26/23) Justin Bryant at Georgia (3/19/10) Cole Foster vs. Southeastern (6/3/22) Bob Berry vs. Huntington (4/15/82)

Ike Irish at #4 Texas A&M (3/29/24)

Kason Howell vs. Southeastern (3/11/23)

Ryan Bliss vs. #11 Ole Miss (5/25/21)

Cole Foster vs. Southeastern [1st] (6/3/22)

Ike Irish vs. #1 Arkansas/Jax State (3/23-26/24)

Edouard Julien (2/20-22/19)

Christian Hall at #4 Texas A&M/UAB (3/30-4/3/24)

Ike Irish (3/32-29/24)

Ike Irish (3/23-29/24)

Mike Bianucci (5/2-9/08)

Tim Lemons (4/6-10/85)

Mason Maners vs. Austin Peay (3/8/24)

Christian Hall/Gavin Miller at #4 Texas A&M (3/30/24)

Edouard Julien vs. BYU (61-3/3/18)

Edouard Julien vs. BYU (G1 - 3/3/18) Steven Williams vs. Longwood (2/17/18) Bryson Ware vs. Missouri (5/19/23)

Judd Ward [3B, 1B, HR, 2B] vs. Illinois-Chicago (G1 - 2/15/20)

Cole Foster [1st inn.] vs. Southeastern (6/3/22 Two hits in same inning Cade Belyeu [2B, 2B]/Bobby Peirce (HR, 1B] at UAB [8th] (4/3/24)

> Josh Hall vs. Kansas State (2/20/22 Cooper Weiss vs. Jax State (3/26/24) Cooper Weiss at UAB (4/3/24) Cooper Weiss vs. Samford (2/27/24)

Chris Stanfield vs. Austin Peav (3/10/24) Dan Glevenyak at Alabama (4) (4/11/14)

> 24 vs. Austin Peav (3/10/24) 25 vs. Longwood (2/17/18) 33 vs. Alabama A&M (2/24/21)

5, vs. Jax State (5th) (3/26/24) 6, vs. #1 Arkansas (6th) (3/23/24) 7, at UAB (8th) (4/3/24) 8, vs. Austin Peay (3rd) (3/10/24) 9, vs. Rhode Island (1st) (G1 - 3/5/22) 11, vs. Florida A&M (1st) (3/1/23) 11, vs. Furman (5th) (2/12/00 vs. Austin Peay (3/10/24)

17, at #4 Texas A&M (3/30/24) 20, at Ole Miss (5/13/23)

3, vs. Florida A&M [1st] (3/1/23) 3, at #4 Texas A&M (3/30/24) 5, at #2 South Carolina (4/30/23) 7, vs. Southeastern (6/3/22 B. Ware & I. Irish vs. Missouri (6th) (5/19/23 Bliss, Miller & Woley vs. Texas A&M (1st) (5/15/21)

> 5. vs. Missouri (5/23/23) 6, vs. Missouri (5/20/21 7, vs. Austin Peay (3/10/24 8, vs. Lipscomb (3/4/23 11, vs. Alabama A&M (2/24/21)

5, vs. #1 Arkansas (3/22/24) **6, vs. Eastern Kentucky (2/18/24)**7, vs. Presbyterian (5/8/12)
8, vs. Alcorn State (2/22/12)

**16, vs. Wichita State (2/24/24)** vs. Belmont (3/11/12)

#### **PITCHING SUPERLATIVES**

INDIVIDUAL

Casey Mize vs. Northeasterm (3/9/18) (combined) Mike Mueller [2.0], Lee Carter [1.0], Brandon Channell [1.0], Reid Price [1.0], Andrew Skinner [1.0], Arnold Nine-inning no-hitter Nine-inning no-hitter (combined) Hughey [1.0], Ken Clayton [1.0], Cory Dueitt [0.2], Sean Jones [0.1] vs. UAB (3/19/02)

Seven-inning no-hitter Jason Johnson vs. LaGrange College (4/30/91)

Eric Brandon vs. Murray State (3/2/02) Nine-inning perfect game Seven-inning perfect game Jason Johnson vs. LaGrange College (4/30/91)

Nine-inning one-hitter (individual) Keegan Thompson vs. Presbyterian (3/1/14) Tanner Burns [7.0], Cody Greenhill [2.0] vs. Chicago State (3/6/20) Kevin Davis [3.2], Jacob Milliman [1.1], vs. Radford Nine-inning one-hitter (combined) Five-inning one-hitter (2/22/15)

Nine-inning two-hitter Tanner Burns [9.0] vs. Cincinnati (3/1/19)

Complete game Drew Nelson vs. North Alabama [7] (3/28/23) Jack Owen vs. UTSA (3/9/19) K. Thompson vs. Arkansas & LSU (4/4 & 4/11/15) Complete game shutout Consecutive complete games

Struck out 10 batters 10 by Tommy Vail vs. Mississippi State (4/21/23) 11 by Jordan Armstrong vs. Yale (2/25/22) 12 by Casey Mize at Kentucky (3/23/18) Struck out 11 batters Struck out 12 batters Struck out 13 batters 13 by Casey Mize vs. Texas A&M (3/16/18) 15 by Tanner Burns vs. Cincinnati (3/1/19) Struck out 15 batters

TFAM

16, Bright [8], Sheehan [3], Burkhalter [5] vs. Stanford (6/20/22) 20, Fuller [4], Watson [4], Anderson [3], Greenhill [4], Skipper [3], Wade [2] vs. #9 Arkansas (4/5/19) es vs. Ga State, at Missouri (4/5-7/16) Struck out 15+ batters Struck out 20+ batters

Struck out 15 batters consecutive games vs. da State, at Missouri (4/5-7/16) 4-0 vs. Missouri (5/19/23) 16-0 / 12-0 [7] vs. Rhode Island (3/5/22) 2-0 vs. UT Martin / 6-0 vs. UTSA / 5-0 vs. UTSA (3/6-9/19) 4-0 vs. Missouri (5/19/23) ne road 3-0 at Missouri (5/19/23) Shut out an opponent Consecutive shutouts Three straight shutouts Shut out an SEC opponent
Shut out an SEC opponent on the road
Consecutive SEC shutouts
Consecutive SEC shutouts on the road 5-0 and 4-0 at Miss. State (3/27-28/15) 5-0 and 4-0 at Miss. State (3/27-28/15)

**1-0 vs. #1 Arkansas (3/21/24)** vs. #24 Missouri (4/1/18) Was shut out Was held to one hit Was no hit vs. #13 Arkansas (5/25/17)

FIELDING SUPERLATIVES

Deric Fabian/Cooper McMurray vs. Austin Peay (3/9/24) Luke Jarvis vs. Presbyterian (3/11/17) 2 errors in a game 3 errors in a game 4 errors in a game Brett Burnham at Alabama (4/5/00)

3 double plays turned in a game vs. Eastern Kentucky (2/17/24) 4 double plays turned in a game at #1 Arkansas (4/3/21) 5 double plays turned in a game

Triple play (Auburn) Triple play (Opponent) vs. Memphis (5/22/78) at Florida [4th] (3/15/08)

Threw a runner out at HP to end game Bryson Ware at Mississippi State (4/17/22)

MISC. SUPERLATIVES

Won 10 or more consecutive games Won 15 or more consecutive games 15 (2/24-3/22/19) 15 (2/24-3/22/19) Won 8 or more consecutive SEC games 9 (5/6-23/23) 5 (4/2-11/21) Lost 5 or more consecutive games

Home winning streak 21 (1964-66) 14 (1967/1995) Road winning streak Season-opening winning streak 17 (2/7-3/5/97)

7-6, vs. Georgia [11 inn] (3/23/23) Extra-innings victory Extra-innings loss 9-10, at #4 Texas A&M [12 inn] (3/30/24)

vs. Eastern Kentucky (2/16-18/24) Swept a 3-game series at Ole Miss (5/12-13/23) at Ole Miss (5/12-13/23) vs. Missouri (5/19-20/23) Swept a road series Swept a road SEC series Swept a SEC series Swept a 4-game series Rhode Island (3/4-6/22) Swept a doubleheader vs. Missouri (5/19/23)

Allowed 3 runs or fewer in a three-game series 2, vs. Chicago State (3/6-8/20) 3, vs. Rhode Island (3/4-6/22) 3, vs. Miss. State (3/27-29/15) Allowed 3 runs or fewer in a four-game series Allowed 3 runs or fewer in a SEC series Allowed 4 runs or fewer in a series 3, vs. UTSA (3/8-9/19) Allowed 4 runs or fewer in a SEC series Allowed 3 runs or fewer in a road series 4, vs. Georgia (4/23-25/15) 3, vs. Miss. State (3/27-29/15) Allowed 3 runs or fewer in a SEC road series 3, vs. Miss. State (3/27-29/15)

Overcome a deficit of 7+ runs 7 runs, [0-7] vs. Mississippi State (4/23/23)

Won a 1-0 game vs. Mercer (5/30/15) [NCAA Regional] vs. Ohio State (2/15/14) Lost a 1-0 game

vs. Austin Peay [9 inn.] (3/8/24) at #4 Texas A&M [12 inn.] (3/30/24) Walk-off win Walk-off loss





# HITTER PROFILES

#### 14 • CADE BELYEU OF

6-4 • 209 • FR • Auburn, AL • Auburn

- Is 4-for-5 with two 2B, HR, BB, 2 HBP as a pinch hitter Came off the bench and hit two doubles in the 8th
- inning of Auburn's comeback win at UAB (4/3) Hit his first career HR vs. APSU (3/10) - a pinch-hit, tworun shot to right center

#### CAREER STATISTICS

**YEAR AVG GP-GS AB** 2024 .313 15-3 16 H 2B 3B HR RBI R 3 0 0-1

**SEASON HIGHS CAREER HIGHS** AB: 5, at Texas A&M (3/29) 5, at Texas A&M (3/29/24) R: 2, vs. Jax State (3/26) 2, vs. Jax State (3/26/24) **H:** 2, at UAB (4/3) 2, at UAB (4/3/24) 2B: 2, at UAB (4/3) 2, at UAB (4/3/24) HR: 1. vs. APSU (3/10) 1. vs. APSU (3/10/24) RBI: 2, vs. APSU (3/10) 2, vs. APSU (3/10/24)

### 16 • COLE EDWARDS

OF

6-5 • 213 • FR • Hoover, AL • Spain Park

Hit a single 110 mph off the bat in his first career at-bat vs. Samford (2/27)

### CAREER STATISTICS

YEAR AVG GP-GS AB R H 2B 3B HR RBI .111 7-2 9 0 0 Π 0

CAREER HIGHS SEASON HIGHS **AB:** 3, vs. UConn (3/2) 3, vs. UConn (3/2/24) R: 1. vs. APSU (3/9) 1. vs. APSU (3/9/24) H: 1. vs. Samford (2/27) 1. vs. Samford (2/27/24)

### 7 • DERIC FABIAN

ΙF

6-3 • 190 • JR • Ocala, FL • Florida

- Homered four times in five games from Mar. 3-10, going 8-for-17 with 10 RBI during the span Homered twice vs. Air Force and went 4-for-6 with
- three HR and six RBI in two games vs. UConn/Air Force

### CAREER STATISTICS

YEAR	AVG	GP-GS	AB	R	н	2B	3B	HR	RBI	SB-A
2022*	.218	46-43	142	25	31	4	0	4	22	4-4
2023*	.289	22-10	38	9	11	0	0	2	10	5-5
2024	.219	26-21	73	13	16	2	0	5	21	3-3
TOTAL	229	94-74	253	47	58	6	Π	11	53	12-12

SEASON HIGHS AB: 5, at Vandy (3/17)

R: 4. vs. APSU (3/10) H: 3, two times 2B: 1. two times HR: 2. vs. Air Force (3/6)

RBI: 4. vs. APSU (3/10)

**CAREER HIGHS** 5. four times 4. vs. APSU (3/10/24) 3, four times 2. vs. Florida A&M (3/2/22) 2. vs. Air Force (3/6/24)

4. two times

ΙF

### 1 • CADEN GREEN

5-11 • 170 • SR • Tulsa, OK • Seminole State

- Hit a solo HR with two outs in the 5th inning of the series finale at Texas A&M. his second of the season
- Collected a hit in all three games and went 3-for-7 in the series at A&M

#### **CAREER STATISTICS**

YEAR	AVG	GP-GS	AB	R	н	2B	3B	HR	RBI	SB-A
2023	.211	51-48	147	23	31	4	0	2	21	2-3
2024	.222	18-9	27	5	6	0	0	2	3	0-0
TOTAL	.213	69-57	174	28	37	4	0	4	24	2-3

**SEASON HIGHS** 

**CAREER HIGHS** AB: 5, at UAB (4/3) 6, vs. Georgia Tech (3/14/23) R: 1. five times 2. three times 2, five times H: 1, six times 2R: -1. four times HR: 1, two times 1, four times RBI: 2, vs. Troy (3/12) 3, at Ole Miss (5/12/23)

#### 8 • ERIC GUEVARA ΙF

5-11 • 204 • FR • Panama • Georgia Premier

- Made his first career start at UAB, less than six month removed from tearing his ACL on Oct. 5
- Went 0-for-2 with a pair of walks

AuburnBaseball

AuburnTigers

Got his first at-bat a week prior vs. Jax State (3/26)

### CAREER STATISTICS

YEAR AVG GP-GS AB H 2B 3B HR RBI .000 3 0 0 0 2-1 0 0 0 0-0

SEASON HIGHS AB: 2, at UAB (4/3)

H:

CARFER HIGHS 2, at UAB (4/3/24)

# 19 • CHRISTIAN HALL

6-2 • 254 • SR • Calera, AL • UAB/UT Martin

- Has homered in back-to-back games at Texas A&M (pinch-hit HR in 8th) and at UAB (solo HR in 6th)
- Hit a game-tying HR in the 8th inning of the walkoff win vs. APSU (378)
- Ranks top 10 among SEC players in career hits (197), home runs (35) and games played (188)

# CAREER STATISTICS

YEAR	AVG	GP-GS	AB	R	Н	2B	3B	HR	RBI	SB-A
2020*	.368	15-15	57	13	21	2	0	2	9	0-0
2021*	.271	47-47	170	32	46	9	0	9	37	1-1
2022**	.370	53-50	189	38	70	9	2	11	48	0-0
2023**	.258	53-53	194	21	50	10	0	8	34	0-0
2024	.220	21-15	50	10	11	2	0	6	12	0-0
TOTAL	.300	189-180	660	114	198	32	2	36	140	1-1

**SEASON HIGHS CAREER HIGHS** 5, 11 times AB: 5, vs. UConn (3/2) 5. at Grambling (3/27/21) R: 2. vs. EKU (2/18) H: 2, two times 5, at Grambling (3/27/21) 2B: 1. two times 2, two times HR: 1, six times 2, three times

8. at Arkansas State (2/27/21)

ΙF

CAREER HIGHS

С

### 5 • IAVON HERNANDEZ

5-7 • 171 • SR • Danbury, CT • Jax State

- Hitting .250 (8-for-32) in SEC play
- Collected his third multi-hit game of the season vs. Jax State (3/26), going 2-for-2 in the game

#### CAREER STATISTICS

RBI: 3. vs. Samford (2/27)

YEAR	AVG	GP-GS	AB	R	Н	2B	3B	HR	RBI	SB-A
2023*	.397	56-56	224	59	89	11	3	7	49	11-12
2024	.197	25-21	71	12	14	2	1	0	5	7-8
TOTAL	.349	81-77	295	71	103	13	4	7	54	18-20

SEASON HIGHS AB: 6. at Texas A&M (3/30)

6. two times R: 2, vs. EKU (2/16) 4, at Bellarmine (3/25/23) 5, vs. Jacksonville (4/15/23) H: 3, at Vandy (3/17) 2. at Liberty (5/5/23) 2B: 1. two times 1, seven times 4, two times

RBI: 2. vs. UAB (2/20)

18 • IKE IRISH

6-2 • 203 • SO • Hudsonville, MI • St. Mary's Prep

- Riding a 15-game hitting streak dating back to 3/9
- Ranks 2nd in the SEC and 4th in the NCAA in RBI (45) Has multiple hits in five of the last six games, hitting .481 (13-for-27) w/ 11 R, 2 2B, 4 HR, 16 RBI during span
- Has a hit in 25 of 28 games and has driven in a run in 24 of 28 games this season Became the fourth fastest player in program history to
- record his 100th career hit (68 games)
- Golden Spikes Award Midseason Watch List Rated by D1 Baseball as the No. 10 catcher

### CAREER STATISTICS

YEAR	AVG	GP-GS	AB	R	Н	2B	3B	HR	RBI	SB-A
2023	.361	58-58	238	48	88	24	1	6	50	3-3
2024	.363	28-28	113	35	41	9	1	10	45	4-4
TOTAL	.362	86-86	351	83	127	33	2	16	95	7-7

SEASON HIGHS CAREER HIGHS AB: 6, at Texas A&M (3/30) 6. two times R: 4, vs. WSU (2/24) 4, vs. WSU (2/24) H: 4, vs. EKU (2/16) 4. three times 2B: 2, vs. Troy (3/12) 2, five times HR: 2, vs. UConn (3/3) 2, vs. UConn (3/3/24) RBI: 5. at Texas A&M (3/29) 5. two times

#### 21 • MASON MANERS OF

6-0 • 191 • SR • Vestavia Hills, AL • lax State

- Is riding a seven-game hitting streak
- Homered in three straight games from 3/23-28 Hit a walkoff HR in the 9th inning vs. APSU (3/8) Hit a game-tying HR in the 7th inning vs. Iowa (2/23)

- Rated by D1 Baseball as the No. 75 outfielder

#### CAREER STATISTICS

YEAR	AVG	GP-GS	AB	R	Н	2B	3B	HR	RBI	SB-A
2021*	.294	15-9	34	8	10	1	0	0	4	1-1
2022*	.335	49-43	164	37	55	12	2	4	31	5-7
2023*	.346	57-57	217	63	75	12	3	12	45	4-4
2024	.340	28-27	94	29	32	6	2	6	14	5-5
TOTAL	.338	149-136	509	137	172	31	7	22	94	15-17

#### CAREER HIGHS SEASON HIGHS AB: 5, two times 6, two times R: 3, vs. APSU (3/10) 3 fourtimes H: 3. vs. UConn (3/2) 4. at North Alabama (4/28/22)

2B: 1, six times 3, at Bellarmine (5/20/22) HR: 1. six times 2. two times 6, at Eastern Kentucky (5/8/22) RBI: 3, two times

10

### 26 • COOPER McMURRAY

6-3 • 261 • R-JR • Tulsa, OK • Kansas

- Is hitting .524 (11-for-21) with a .621 OBP and 3 HR, 14 RBI in the last six games
- Has hit seven HR in the last 14 games Ranks T-3rd in the league in RBI (42) First five games: .118 AVG (2-for-17), 1 HR, 2 RBI
- Last 22 games: 425 AVG (34-for-80), 8 2B, 10 HR, 40 RBI
- Rated by D1 Baseball as the No. 7 first baseman

#### CAREER STATISTICS

ΙF

YEAR	AVG	GP-GS	AB	R	Н	2B	3B	HR	RBI	SB-A
2022*	.248	42-33	113	16	28	6	0	9	19	0-0
2023	.272	43-41	136	37	37	6	0	14	49	1-1
2024	.371	28-28	97	26	36	8	0	11	42	0-0
TOTAL	.292	113-102	346	79	101	20	Ω	34	110	1-1

CAREER HIGHS SEASON HIGHS 6, vs. Oklahoma (4/23/22) AB: 5, two times R: 3, two times 3 four times H: 4, vs. APSU (3/10) 4. vs. APSU (3/10/24) 2B: 3, vs. APSU (3/10) 3, vs. APSU (3/10/24) HR: 1. 11 times 2 four times **RBI:** 6, vs. WSU (2/23) 6, vs. WSU (2/23/24)

### 11 • GAVIN MILLER

5-11 • 202 • SO • Oakdale, PA • West Allegheny

- Hit a game-tying, pinch-hit homer in the 9th inning of
- the series finale at Texas A&M (3/30) Hit his first career HR vs. APSU (3/10) a 5th inning grand slam - and drove in a team-high five in the game Has a hit in his last three pinch-hit PAs - 2B, 1B, HR

#### CAREER STATISTICS

RBI: 5, vs. APSU (3/10)

YEAR	AVG	GP-GS	AB	R	н	2B	3B	HR	RBI	SB-A
2023	.273	14-4	22	3	6	2	0	0	2	0-0
2024	.324	16-8	34	10	11	4	0	2	8	0-0
TOTAL	.304	30-12	56	13	17	6	0	2	10	0-0

SEASON HIGHS **CAREER HIGHS** AB: 5. vs. APSU (3/10) 5, two times R: 2, vs. APSU (3/10) 2, two times H: 2, two times 2, three times **2B:** 1 four times 1. six times HR: 1, two times 1, two times

### 27 • BOBBY PEIRCE

0F

5, vs. APSU (3/10/24)

6-0 • 187 • GR • Scottsdale, AZ • S. Mountain

- Has multiple hits in back-to-back games
- Hit a go-ahead, two-run homer in the 8th at UAB Matched a career high with three RBI in the game Named the Jax Classic MVP after hitting two HR, six RBI
- Hit a go-ahead, two-run HR vs. Iowa (2/23) and hit a HR for the second straight day vs. Wichita State (2/24)

#### CAREER STATISTICS

YEAR	AVG	GP-GS	AB	R	Н	2B	3B	HR	RBI	SB-A
2021	.200	8/2	15	3	3	1	0	0	4	0-0
2022	.284	48-38	162	33	46	7	4	10	31	5-6
2023	.343	46-45	181	43	62	10	2	5	26	4-5
2024	.227	25-25	97	23	22	2	2	5	19	2-3
TOTAL	292	127-110	455	102	133	20	8	20	80	11-14

**CAREER HIGHS** SEASON HIGHS AB: 5, six times 5. 22 times R: 3, vs. WSU (2/24) 4, vs. LSU (5/7/23) H: 3, two times 5, at Georgia Tech (4/11/23) 2B: 1, two times 1, 20 times HR: 1, five times 1, 20 times RBI: 3, four times 3, eight times

#### 3 • CHRIS STANFIELD 0F

6-2 • 195 • SO • Tallahassee, FL • Chiles

- Had multiple hits in five straight games from 3/23-30, hitting .455 (10-for-22) during the span
- His eight hits last weekend were T-2nd in the SEC Reached base in a season high 10 straight games
- entering the week Is third on the team with a .324 average in SEC play Hit his 2nd homer of the season vs. lax State (3/26)

### Matched a career high with three hits vs. Troy (3/12) CAREER STATISTICS

YEAR	AVG	GP-GS	AB	R	н	2B	3B	HR	RBI	SB-A
2023	.280	50-40	164	33	46	8	2	3	22	9-11
2024	.281	28-28	96	17	27	5	1	2	11	6-7
TOTAL	701	70 CO	260	EΠ	72	10	2		22	1E 10

#### CAREER HIGHS SEASON HIGHS **AB:** 6, at Texas A&M (3/30) 6, three times R: 3, vs. APSU (3/10) 3. three times H: 3. vs. Trov (3/12) 3. two times

2B: 1, five times 1. 13 times HR: 1. two times 1 five times 4, vs. EKU (2/18/24) RBI: 4, vs. EKU (2/18)



### 6 • CALE STRICKLIN

5-10 • 197 • FR • Watkinsville, GA • North Oconee

- Made his SEC debut in the finale at A&M and went 1-for-2 with a HBP and 2 R in the game
- Has reached base in seven of 10 PA 2 H, 4 BB, HBP

CAREER STATISTICS

YEAR AVG GP-GS AB R H 2B 3B HR RBI 2024 .400 4-3 5 4 2 0 0 0 0

SEASON HIGHS CAREER HIGHS AB: 2. two times 2. two times R: 2, two times 2, two times H: 1, two times 1, two times

### 2 • COOPER WEISS

ΙF

- 5-11 201 GR Fort Myers, FL Miami [OH] • Has reached base 20 times in the last six games, good for a .541 on-base percentage
- Leads the SEC and is T-1st in the NCAA in stolen bases
- His 24 SB are the most by an Auburn player since 2012 Is second among actice SEC players in stolen bases (49)
- Has set the program record with four stolen bases twice this season vs. EKU (2/18) and vs. Samford (2/27)
- Rated by D1 Baseball as the No. 9 shortstop

YEAR AV	G GP-GS	AB	R	н	2B	3B	HR	RBI	SB-A
2020* .37	2 15-12	43	13	16	5	0	2	14	5-6
2021* .20	8 44-44	144	27	30	6	4	3	24	1-2
2022* .22	2 32-19	72	15	16	2	1	1	12	2-2
2023** .30	3 53-53	201	48	61	15	1	12	46	17-18
2024 .3	9 27-27	94	29	30	7	0	3	23	24-27
TOTAL .27	6 171-155	555	132	153	35	6	21	119	49-55

SEASON HIGHS **CAREER HIGHS** AB: 7, at Texas A&M (3/30) 7, at Texas A&M (3/30/24) R: 4, vs. Samford (2/27) 4, two times H: 3. four times 3. 13 times **2B:** 2, vs. APSU (3/10) 2, four times 2. at N. Kentucky (4/12/23) HR: 1, three times RBI: 4, vs. APSU (3/10) 6, at Georgia State (5/2/21)

### 4 • CARTER WRIGHT

5-10 • 200 • SR • Blairsville, GA • Iowa Western

- Hit a pinch-hit, go-ahead, two-run double in the 4th inning last Tuesday vs. Jax State (3/26)
  Turned in multiple hits in back-to-back SEC games at
- Vanderbilt (3/17) and vs. Arkasas (3/22)

CAREER STATISTICS

YEAR	AVG	GP-GS	AB	R	н	2B	3B	HR	RBI	SB-A	
2023	.226	20-7	31	3	7	0	0	0	7	0-0	
2024	.214	11-6	28	5	6	2	0	0	3	1-1	
TOTAL	.220	31-13	59	8	13	2	0	0	10	1-1	

SEASON HIGHS

5, vs. Arkansas (3/22/24) AB: 5, vs. Arkansas (3/22) R: 2, at Vandy (3/17) 2. at Vandy (3/17/24) H: 2, two times 2B: 1, two times RBI: 2, vs. Jax State (3/26)

# PITCHER PROFILES

#### 46 • CHASE ALLSUP RHP

6-2 • 235 • JR • Dothan, AL • Dothan

- · Has been in the starting rotation all seven weekends
- Leads the team with 37 Ks in 33.1 IP

3-4 50/15 112.0 118

- Matched a season high with 6.0 IP and turned in his second quality start vs. Arkansas (3/22)
- His 50 appearances are 2nd most among AU pitchers

CAREER STATISTICS **YEAR ERA W-L G/S IP H R ER** 2022 3.38 1-0 23/0 29.1 24 15 11 BB 17 36 .226 5.47 1-2 20/8 49.1 53 33 30 33 49 .273 2024 7 በ2 1-2 7/7 33.1 41 29 26 10 37 297

SEASON HIGHS **CAREER HIGHS** IP: 6.0, two times 7.0, vs. Missouri (5/19/23) H: 9, at Vandy (3/15) 6, vs. UConn (3/2/24) R: 7, at Vandy (3/15) 7, at Vandy (3/15/24) ER: 7. at Vandy (3/15) 7, at Vandy (3/15/24) K: 7, vs. APSU (3/8) 7, three times BB: 3, vs. lowa (2/23) 4, two times PC: 97. vs. APSU (3/8) 101, vs. Missouri (5/19/23)

77 67 60 122 .269

#### 41 • JOHN ARMSTRONG RHP

5-11 • 223 • JR • Marietta, GA • Harrison

- Struck out a season-high four batters in 2.1 IP vs. Ark
- Made a pair of appearances at Texas A&M
- Ranks 2nd on the team w/ 10 appearances this season His 51 career appearances are the most among AU

**CAREER STATISTICS** 

**TOTAL 5.38** 

YEAR	ERA	W-L	G/S	ΙP	Н	R	ER	BB	K	BAA
2022	4.26	1-0	19/0	19.0	20	13	9	11	21	.294
2023	5.40	6-2	22/1	36.2	38	27	22	20	34	.266
2024	2.08	0-1	10/0	17.1	12	5	4	8	22	.197
TOTAL	4.32	7-3	51/1	73.0	70	45	35	39	77	.257

SEASON HIGHS **CAREER HIGHS** IP: 3.0. vs. UConn (3/2) 3.1. two times **H:** 4, vs. APSU (3/8) 7, at Florida (4/1/23) R: 2, two times 7, at Florida (4/1/23) FR: 2 vs APSII (3/8) 4 two times 5, vs. Texas A&M (4/7/23) K: 4, vs. Arkansas (3/22) BB: 2, two times 4, vs. Vanderbilt (5/24/23) PC: 47 vs Arkansas (3/22) 65 vs Texas A&M (4/7/23)

#### 25 • TANNER BAUMAN LHP

6-4 • 225 • SR • Jacksonville, FL • St. John's River

- Leads the team and is T-6th in the league with 12 apps
- Has pitched twice in each of the last two series
- Matched a career high with 5 Ks in a season-high 2.1 scoreless IP vs. UConn (3/2)
- Holding opponents to a team-best .196 avg. against

**CAREER STATISTICS** 

**CAREER HIGHS** 

2, three times

1, two times

2. three times

YEAR	ERA	W-L	G/S	IP	н	R	ER	BB	K	BAA	
2023	5.77	4-1	22/3	53.0	53	35	34	28	42	.260	
2024	4.61	2-1	12/0	13.2	10	7	7	7	19	.196	
TOTAL	5.54	6-2	34/3	66.2	63	42	41	35	61	.247	

SEASON HIGHS **CAREER HIGHS** IP: 2.1, vs. UConn (3/2) 4.1, vs. Texas A&M (4/6/23) H: 4. vs. Virginia (2/25) 7. vs. Southeastern (3/10/23) R: 3, at Vandy (3/17) 6, vs. Texas A&M (4/6/23) ER: 3, at Vandy (3/17) 6, vs. Texas A&M (4/6/23) K: 5. vs. UConn (3/2) 5. two times BB: 2, at Vandy (3/17) 3, three times 82, vs. Texas A&M (4/6/23) PC: 53, at Vandy (3/17)

#### 33 • WILL CANNON RHP

6-1 • 201 • JR • Phenix City, AL • NW Florida State

- Matched a season high with 2.0 IP at Texas A&M Turned in 3.0 scoreless IP in two appearances vs. Ark
- Earned his first save of the season in the series finale NCBWA Preseason Stopper of the Year Watch List

CAREER STATISTICS

YEAR	ERA	W-L	G/S	ΙP	Н	R	ER	BB	K	BAA
2023	4.41	3-2	23/3	49.0	54	27	24	28	44	.289
2024	5.54	0-0	9/0	13.0	15	8	8	7	17	.288
TOTAL	1 CE	2.7	22/2	C2 N	co	) E	22	20	C1	200

SEASON HIGHS **CAREER HIGHS** IP: 2.0. four times 4.2. at Arkansas (3/19/23) H: 4, two times 8, vs. Miss State (4/23/23) R: 3, at Texas A&M (3/30) 5, vs. Miss State (4/23/23) ER: 3, at Texas A&M (3/30) 5. vs. Miss State (4/23/23) K: 3, two times 4, three times BB: 3, at Texas A&M (3/30) 3, four times 77. at Florida (3/31/23) PC: 58. at Texas A&M (3/30)

### 23 • P. CARLSON

6-1 • 188 • JR • Mobile, Ala. • Faith Academy

- Earned a win in back-to-back appearances vs. South Alabama (3/19) and Arkansas (3/23)
- Retired all six batters and matched a career high with 4 Ks vs. South Alabama (3/19)
- All but two of his appearances have been scoreless
- T-2nd on the team with 10 appearances, including nine of them in the last month

CAREER STATISTICS

YEAR	ERA	W-L	G/S	ΙP	н	R	ER	BB	K	BAA
2022	8.59	1-1	5/0	7.1	8	7	7	3	10	.267
2023	4.50	1-1	15/0	16.0	17	10	8	16	20	.266
2024	1.32	2-1	10/0	13.2	10	2	2	6	15	.200
TOTAL	4.14	4-3	30/0	37.0	35	19	17	25	45	.243

101712 1111 13 30/0 3710	 	.,			
SEASON HIGHS				CAF	REER HIGHS
IP: 2.0, three times			3.1, v	s. Tro	oy (4/25/23)
H: 3, two times				- 3	3, five times
R: 1, two times				3	3, two times
ER: 1, two times			3, vs	. MTS	SU (3/13/22)
K: 4, vs. S. Alabama (3/19)				4	1, two times
<b>BB:</b> 2, at UAB (4/3)			3, v	s. Tro	oy (4/25/23)
PC: 42, at Vandy (3/15)			59, v	s. Tro	oy (4/25/23)

### 54 • K. COPELAND

LHP

6-2 • 181 • R-SR • Mobile, AL • Pensacola State

- Made his season debut Sunday vs. APSU (3/10)
- Earned a win in decisive games against No. 1 LSU and No. 2 South Carolina last season

CAPEED STATISTICS

YEAF	R ERA	W-L	G/S	ΙP	Н	R	ER	BB	K	BAA
2022	4.20	3-0	9/2	15.0	20	11	7	8	19	.328
2023	7.52	4-2	17/6	40.2	60	36	34	12	39	.349
2024	18.00	0-0	1/0	1.0	2	2	2	2	3	.400
TOTA	L 6.83	7-2	27/8	56.2	82	49	43	22	61	.345

SEASON HIGHS **CAREER HIGHS IP:** 1.0, vs. APSU (3/10) 5.1, vs. Missouri (5/19/23) 8, vs. Alabama (5/25/23) 5, vs. Georgia Tech (3/14/23) **H:** 2, vs. APSU (3/10) **R:** 2, vs. APSU (3/10) ER: 2, vs. APSU (3/10) 5, vs. Georgia Tech (3/14/23) 8, vs. Kennesaw State (4/20/22) 3, at UAB (4/4/23) K: 3, vs. APSU (3/10) **BB:** 2, vs. APSU (3/10) PC: 29, vs. APSU (3/10) 91, vs. Missouri (5/19/23)

### 77 • Z. CROTCHFELT

LHP

6-3 • 215 • SO • Jackson, N.J. • Jackson Memorial

- Earned his first win of the season in a season-high 1.2
- scoreless inning at UAB retired 5 of 6 batters faced Made his first appearance since Mar. 15 vs. Jax State and turned in a scoreless 7th with 2 Ks

CAREER STATISTICS

YEAR	ERA	W-L	G/S	IP	н	R	ER	BB	K	BAA
2023	5.62	1-2	17/6	41.2	41	32	26	25	45	.253
2024	4.26	1-0	6/0	6.1	7	4	3	6	9	.269
TOTAL	5.44	2-2	23/6	48.0	48	36	29	31	54	.255

**SEASON HIGHS CAREER HIGHS** IP: 1.2, at UAB (4/3) 5.0. vs. Southeastern (3/11/23) **H:** 3, vs. WSU (2/24) 6, vs. Georgia (3/25/23) R: 2, two times 6, at Arkansas (3/18/23) **ER:** 2, vs. WSU (2/24) **K:** 3, vs. WSU (2/24) 4, three times 5, two times BB: 2, vs. WSU (2/24) 4, vs. Miss State (4/23/23) 82. vs. Southeastern (3/11/23) PC: 49, vs. WSU (2/24)

### 45 • **J. GONZALEZ**

 $\mathsf{RHP}$ 

CAREER HIGHS

6-4 • 233 • R-IR • Humacao, PR • Leadership Christian

- Returned to the rotation the first three weekends of SEC play after missing a start vs. Austin Peay
  Earned a win in each of his first two starts of the
- season and in three straight dating back to 2023


**CAREER STATISTICS** 

YEAR	ERA	W-L	G/S	IΡ	н	R	ER	BB	K	BAA
2021	6.17	2-3	21/5	42.1	51	30	29	10	30	.293
2022	3.22	7-4	15/14	78.1	83	30	28	15	54	.276
2023	0.00	1-0	1/1	5.0	2	0	0	0	1	.125
2024	7.91	2-1	6/6	19.1	26	22	17	13	8	.313
TOTAL	4.59	12-8	43/26	145.0	162	82	74	38	93	.282

SEASON HIGHS **IP:** 5.0, vs. EKU (2/17) H: 8, at Vandy (3/17) R: 6, vs. UConn (3/2) **ER:** 6, vs. UConn (3/2)

9.0. vs. Vanderbilt (4/10/22) 9, two times 9, vs. Mississippi State (4/11/21) 9, vs. Mississippi State (4/11/21) K: 3, vs. Arkansas (3/23) 8, two times BB: 3. two times 5. at Arkansas (4/3/21) PC: 73, at Vandy (3/17) 110, at Mississippi State (4/16/22)





ID H D FD RR K RAA



#### 32 • GRIFFIN GRAVES LHP

5-10 • 184 • FR • Jackson, TN • Trinity Christian

- Earned the win and pitched 2.0 scoreless innings in his
- collegiate debut vs. UAB (2/20) Struck out a pair of batters in 0.2 IP vs. Air Force (3/6)

#### CAREER STATISTICS VEAD EDA W-I C/S

ILAN		44-F	4/3	115	•••	- n	LIN	-		חחח	
2024	3.00	1-0	3/0	3.0	4	2	1	3	4	.308	
SEASO	N HIGI	HS					CA	REER H	IGHS		
IP: 2.0	vs. UA	AB (2/2	20)			2.0, v	/s. U/	AB (2/20	0/24		
H: 2, vs	Air Fo	rice (3	/6)					2, vs. /	Air Fo	orce (3/6	6/24
R: 2, vs	. Sami	ford (2,	/27)				2	, vs. S	amfo	rd (2/2	7/24

4) ER: 1, vs. Samford (2/27) 1, vs. Samford (2/27/24) K: 2, two times 2, two times **BB:** 2, vs. Samford (2/27) 2, vs. Samford (2/27/24) **PC**: 26, vs. UAB (2/20) 26, vs. UAB (2/20/24)

#### 29 • C. HERBERHOLZ RHP

5-11 • 195 • R-SR • Scottsboro, AL • Southern Union

- Is second on the team with 21 Ks in 22.0 IP
- Has made three straight midweek starts
- Struck out a career-high 7 in 4.0 IP vs. Jax State (3/26)
- Struck out the final six batters he faced and earned the 3.0-inning save in the series finale opening weekend
- Led Auburn with a 2.30 ERA in 10 appearances and five starts in SEC play last year

#### CAREER STATISTICS

YEAR ERA	W-L	G/S	IP	Н	R	ER	BB	K	BAA
2020* 10.43	0-4	5/4	14.2	17	19	17	10	13	.288
2021* 13.50	0-0	1/0	0.2	0	1	1	1	1	.000
2023 4.18	1-3	17/8	47.1	51	26	22	22	41	.283
2024 6.14	1-1	8/4	22.0	27	16	15	8	31	.300
TOTAL 5.85	2-8	31/17	84.2	96	62	55	41	86	

CAREER HIGHS
5.0, two times
6, three times
6, at N.C. State (2/23/20)
6, at N.C. State (2/23/20)
7, vs. Jax State (3/26/24)
4, two times
92, at S. Carolina (4/29/23)

#### 47 • C. KESHOCK RHP

6-5 • 224 • SO • Spanish Fort, Ala. • Spanish Fort

Turned in a clean 9th inning and ended the game vs. Samford (2/27) with a strikeout

# CAREER STATISTICS VFAR ERA W-L G/S

ILAK LKA	44-F	4/3	11	• • •	r	LIN	00	11	חחח	
2023 36.00	0-0	5/0	3.0	10	12	12	2	3	.526	
2024 20.25	0-0	2/0	1.1	2	3	3	2	1	.333	
TOTAL 31.15	0-0	7/0	4.1	12	15	15	4	4	.480	
SEASON HIGH		(2 (27)							REER H	

IP: 1.0, vs. Samford (2/27) 1.1, at S. Carolina (4/30/23) H: 2. vs. APSU (3/9) 4. vs. Georgia (3/25/23) R: 3, vs. APSU (3/9) 7, vs. Georgia (3/25/23) ER: 3, vs. APSU (3/9) 7, vs. Georgia (3/25/23 K: 1. vs. Samford (2/27) 1. four times 2, vs. APSU (3/9/24) BB: 2, vs. APSU (3/9) PC: 25, vs. APSU (3/9) 25, vs. APSU (3/9/24)

### 38 • CONNER McBRIDE

RHP

6-1 • 205 • JR • San Diego, CA • St. John's River

- Made his first career SEC start vs. Arkansas (3/21)
- Made four midweek starts with three straight midweek wins - all of 5.0 IP - to start the season
- Earned his first win in an Auburn uniform vs. Samford 5.0 IP, 2 H, 1 R, 0 BB, 5 K (63 pitches/44 strikes)
- Allowed 2 R in 5.0 IP with 0 BB and 4 K vs. Air Force
- Allowed just one hit a solo HR in 5.0 IP vs. Troy

### CAREER STATISTICS

YEAR	ERA	W-L	G/S	ΙP	Н	R	ER	ВВ	К	BAA
2024	4.21	3-1	6/6	25.2	22	12	12	8	22	.237

#### **SEASON HIGHS** CAREER HIGHS IP: 5.0, three times 5.0, three times H: 7, vs. Air Forice (3/6) 7, vs. Air Force (3/6/24) R: 6. at Texas A&M (3/28) 6. at Texas A&M (3/28/24)

ER: 6, at Texas A&M (3/28) 6, at Texas A&M (3/28/24) K: 5, vs. Samford (2/27) 5, vs. Samford (2/27/24) BB: 2. four times 2. four times PC: 70, four times 70, four times

### 22 • HAYDEN MURPHY

RHP

- 6-3 191 SO Chula, GA Tiftarea Academy Retired all six batters in 2.0 scoreless innings at UAB
- (4/3), his first appearance since Mar. 15 Also finished a pair of games against Wichita State (2/24) and UConn (3/2)

#### CAREER STATISTICS

YEAR	ERA	W-L	G/S	ΙP	Н	R	ER	BB	K	BAA
2023	11.00	1-0	12/1	18.0	32	22	22	8	11	.386
2024	4.76	0-0	6/0	5.2	6	3	3	4	6	.286
TOTAL	9.51	1-0	18/1	23.2	38	25	25	12	17	.365

CAREER HIGHS
3.1, vs. Samford (4/18/23)
7, vs. Texas A&M (4/7/23)
5, two times
5, two times
2, six times
2, three times
54, vs. Texas A&M (4/7/23)

### 24 • CARSON MYERS

LHP

LHP

6-2 • 204 • JR • Bowling Green, KY • UAB

- Part of the starting rotation the first five weekends Turned in 1.2 IP in relief vs. Arkansas (3/23) and 2.1 at
- Texas A&M (3/30) Named SEC Co-Pitcher of the Week after throwing 6.0 scoreless innings with a career-high eight strikeouts opening weekend vs. EKU
- Third on the team in IP (24.2)

CAREER STATISTICS										
YEAR	ERA	W-L	G/S	ΙP	Н	R	ER	ВВ	K	BAA
2022*	6.99	2-3	25/0	28.1	28	25	22	17	28	.259
2023*	3.52	3-5	14/13	71.2	60	30	28	34	70	.231
2024	4.74	1-2	7/5	24.2	26	13	13	13	18	.265
TOTAL	4 55	6-10	46/18	124 2	114	68	63	64	116	

SEASON HIGHS	CAREER HIGHS
IP: 6.0, vs. EKU (2/18)	8.0, at MTSU (5/14/23)
H: 7, vs. APSU (3/9)	10, at FIU (3/26/23)
R: 4, two times	7, vs. UTSA (4/30/23
ER: 4, two times	7, vs. UTSA (4/30/23
K: 8, vs. EKU (2/18)	8, vs. EKU (2/18/24
BB: 4, vs. UConn (3/3)	5, at Charlotte (4/23/23
PC: 82, vs. Virginia (2/25)	101, at Charlotte (4/23/23)

### 12 • DREW NELSON

5-11 • 206 • SO • Troy, AL • Pike Liberal Arts

- Made his season debut Sunday vs. APSU (3/10) 11 of his 18 appearances last year came vs SEC foes

### CAREER STATISTICS

PC: 22, vs. APSU (3/10)

YEAR	ERA	W-L	G/S	ΙP	Н	R	ER	BB	K	BAA
2023	6.34	3-3	18/5	32.2	26	24	23	20	32	.220
2024	0.00	0-0	1/0	0.2	1	0	0	1	1	.333
TOTAL	6.21	3-3	19/5	33.1	27	24	23	21	33	.223

SEASON HIGHS	CAREER HIGHS
IP: 0.2, vs. APSU (3/10)	7.0, vs. North Alabama (3/28/23)
H: 1, vs. APSU (3/10)	4, vs. USC (2/26/23)
R:	4, two times
ER:	4, two times
K: 1, vs. APSU (3/10)	7, vs. North Alabama (3/28/23)
BB: 1. vs. APSU (3/10)	3. four times

93, vs. North Alabama (3/28/23)

#### 43 • ALEX PETROVIC RHP

6-5 • 232 • FR • Cypress, TX • Concordia Lutheran

- Made his SEC debut at Texas A&M (3/29)
- Turned in 1.1 scoreless innings with 2 Ks at UAB (4/3)
- Struck out three batters in a scoreless IP vs. Jax State Turned in a season-high 3.0 IP with 4 Ks vs. USA (3/19)
- Allowed a HR to the first batter he faced but responded to retire the next eight batters on 24 pitches (19 strikes)

#### CAREER STATISTICS

YEAR ERA W-L G/S IP H R ER BB 2024 3.52 0-0 5/0 7.2 10 4 3 2 13 .286

#### CAREER HIGHS SEASON HIGHS IP: 3.0, vs. S. Alabama (3/19) 3.0, vs. S. Alabama (3/19/24) H: 5, at Texas A&M (3/29) 5, at Texas A&M (3/29/24) R: 2. at Texas A&M (3/29) 2. at Texas A&M (3/29/24) ER: 2, at Texas A&M (3/29) 2, at Texas A&M (3/29/24) **K:** 4, vs. S. Alabama (3/19) 4, vs. S. Alabama (3/19/24) BB: 1. vs. Austin Peav (3/9) 1. vs. Austin Peav (3/9/24) PC: 46, at Texas A&M (3/29) 46, at Texas A&M (3/29/24)

### 13 • BEN SCHORR

RHP

6-1 • 209 • R-JR • Columbus, GA • Columbus

- All three of his appearances have come since Mar. 10
- Made his SEC debut at Texas A&M (3/29) and appeared for the second time in as many days against the Aggies

YEAR	ERA	W-L	G/S	IΡ	Н	R	ER	BB	K	BAA
2024	3.86	0-1	3/0	2.1	2	1	1	0	2	.250
SEASO	N HIC						CVI	DEED I		

CAREER HIGHS
1.1, at Texas A&M (3/30/24)
2, at Texas A&M (3/30/24)
1, at Texas A&M (3/30/24)
1, at Texas A&M (3/30/24)
1, two times
==
20, at Texas A&M (3/30/24)

### 40 · CAM TILLY

RHP

6-1 • 201 • FR • Newburgh, IN • Castle

- Earned a win in three straight outings from 2/23-3/10
- Struck out three batters in 2.0 scoreless IP and earned his first collegiate win in the comeback vs. lowa (2/23)
- Turned in a season-high 4.0 IP in the finale vs. UConn Pitched 2.2 scoreless IP in the opener vs. Arkansas (3/21)
- Won gold with the USA Baseball U18 National Team at 2022 WBSC Baseball World Cup

#### CAREER STATISTICS

YEAR ERA W-L G/S IP H R ER BB K 2024 7.31 3-0 9/0 16.0 15 14 13 8 13 8 13

SEASON HIGHS	CAREER HIGHS
IP: 4.0, vs. UConn (3/3)	4.0, vs. UConn (3/3/24)
<b>H:</b> 6, at Vandy (3/16)	6, at Vandy (3/16/24)
R: 7, at Vandy (3/16)	7, at Vandy (3/16/24)
<b>ER:</b> 7, at Vandy (3/16)	7, at Vandy (3/16/24)
<b>K:</b> 3, vs. lowa (2/23)	3, vs. Iowa (2/23/24)
BB: 3, at Vandy (3/16)	3, at Vandy (3/16/24)
PC: 49, two times	49, two times

### 20 • DYLAN WATTS

RHP

6-2 • 187 • SO • Enumclaw, WA • Tacoma

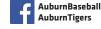
- Will make his first career start Friday
- Has a 15-1 strikeout-to-walk ratio
- Turned in a season-high 2.2 scoreless IP at Texas A&M
- Turned in a scoreless 9th inning and earned his first
- career save vs. South Alabama (3/19) Turned in a 0.23 ERA in 14 app at Tacoma CC in 2023
- Named 2023 NWAC First Team All-Region

#### CAREER STATISTICS

 
 YEAR
 ERA
 W-L
 G/S
 IP
 H
 R
 ER

 2024
 2.77
 0-0
 8/0
 13.0
 15
 7
 4
 IP H R ER BB K BAA

SEASON HIGHS	CAREER HIGHS
P: 2.2, at Texas A&M (3/28)	2.2, at Texas A&M (3/28/24)
<b>4:</b> 6, vs. APSU (3/9)	6, vs. APSU (3/9/24)
R: 3, vs. APSU (3/9)	3, vs. APSU (3/9/24)
ER: 2, at Vandy (3/16)	2, at Vandy (3/16/24)
(: 4, vs. APSU (3/9)	4, vs. APSU (3/9/24)
<b>3B:</b> 1, vs. UAB (2/20)	1, vs. UAB (2/20/24)
PC: 45, vs. APSU (3/9)	45, vs. APSU (3/9/24)





# PITCHING CAREERS

Date	FRESHMAN YEAR	P'S AU	IBUF	KN A	PPE	:AH	KAN	LES				
		DEC						BB			ERA	NP
2/20 2/25	vs. Kansas State (W, 12-1) YALE (W, 9-0)	_	-	1.0 1.0	0	0	0	0 2	3 2	0	0.00	14 25
3/2	UAB (W, 16-1)	_	_	1.0	0	0	0	1	2	0	0.00	20
3/9	vs. Tennessee Tech (W, 4-3)	-	-	2.0	2	0	0	1	3	0	0.00	39
3/13	MIDDLE TENNESSEE-G1 (W, 10-	7) -	-	1.1	3	1	0	1	3	0	0.00	35
3/18	#1 OLE MISS (W, 19-5)	-	-	1.1	2	4	2	2	2	1	2.35	49
3/26	at Texas A&M (L, 4-5 [11])	-	-	0.1	0	0	0	0	0	0	2.25	1
3/27 4/5	at Texas A&M (W, 13-9) at UAB (W, 6-4)	W S	_	1.0 2.1	0	1	0 1	1 0	0	0 1	2.00 2.38	19 34
4/12	SAMFORD (W, 4-1)	-	-	2.0	1	0	0	0	5	0	2.03	33
4/19	ALABAMA STATE (W, 6-5 [10])	_	-	0.2	0	0	0	2	0	0	1.93	15
4/22	SOUTH CAROLINA (W, 6-3)	-	-	0.2	0	0	0	0	0	0	1.84	5
4/26	at Jax State (W, 8-4)	-	-	2.2	2	1	1	0	3	1	2.08	31
4/30	at #1 Tennessee (W, 8-6)	-	-	1.1	2	1	1	1	1	0	2.41	41
5/6	#3 ARKANSAS (L, 8-11)	-	-	1.2	1	0	0	1	0	0	2.21	21
5/8 5/14	#3 ARKANSAS (L, 4-7) ALABAMA (W, 6-4)	- S	-	0.2 2.0	1 1	1	1 0	2	0 2	0	2.57 2.35	22 21
5/17	at Samford (W, 8-4)	-	_	1.0	1	0	0	1	2	0	2.25	21
5/20	at Kentucky (W, 6-3)	_	-	1.0	1	1	1	0	1	1	2.52	14
5/21	at Kentucky (L, 3-6)	-	-	2.0	2	1	1	0	2	0	2.67	28
5/25	vs. Kentucky (L, 1-3)	-	-	1.0	0	0	0	0	3	0	2.57	20
6/12	at #3 Oregon State (L, 3-4)	-	-	0.2	1	1	1	1	0	0	2.83	11
6/21	vs. Arkansas (L, 1-11)	-	-	0.2	2	2	2	1	1	0	3.38	21
	SOPHOMORE YEAR					_						
Date_	Opp (Res.)	DEC		<u>IP</u>			ER_				ERA	<u>NP</u>
2/17 2/24	*INDIANA (W, 8-4) *USC (W, 5-3)	_	-	2.0 3.2	3 5	2	2	2	4 2	1 0	9.00 4.76	48 72
2/2 <del>4</del> 3/3	LIPSCOMB (W, 7-3)	- S	-	3.0	1	1	1	2	5	1	4.76	55
3/7	UAB (W, 4-1)	S	_	3.1	3	1	1	1	3	0	3.75	46
3/11	SOUTHEASTERN (L, 3-8)	-	-	1.0	4	2	2	0	2	0	4.85	23
3/14	GEORGIA TECH (W, 12-11 [12])	-	-	0.2	4	3	3	0	0	0	6.59	20
3/19	at #3 Arkansas (L, 0-5)	-	-	0.1	4	2	2	0	1	0	7.71	19
3/24	GEORGIA (W, 6-3)	-	-	2.2	1	1	0	1	3	0	6.48	50
4/2 4/4	at #2 Florida (L, 8-17)	-	-	0.0	1	1	1 0	3	0 1	0	7.02 6.62	25 13
4/4 4/7	at UAB (L, 5-6) TEXAS A&M (W, 10-9)	-	-	0.1	0	0	0	2	0	0	6.50	11
4/11	*at Georgia Tech (L, 8-12 [10])	_	_	3.0	5	6	6	4	3	2	8.14	74
4/16	at Alabama (L, 1-6)			0.1	1	0	0	1	0	0	8.02	12
4/22	MISS STATE (L, 10-11)	-	-	2.0	3	3	3	2	4	1	8.49	49
4/30	at #2 South Carolina (L, 7-8)	-	-	2.2	1	1	0	3	3	0	7.62	64
5/5	*#1 LSU (L, 0-3)	L	-	4.0	3	2	2	2	1	1	7.20	72
5/12 5/19	*at Ole Miss (W, 16-4 [8]) *MISSOURI (W, 4-0)	W	- X	2.1 7.0	4	3	2	1 2	1 7	0	7.24 5.95	52 101
را رر	*vs. Vanderbilt (L, 4-6)	L	-	5.0	3	3	3	4	2	0		81
5/24	vs. vaac.b (2, . o)	_							_	U	5.89	01
5/24 2024 .		_							_	U	5.89	01
2024 -	JUNIOR YEAR				Н	R	FR	RR				
2024 - Date	· JUNIOR YEAR Opp (Res.)	DEC -			<u>Н</u>	<u>R</u> 5	<u>ER</u>	BB 0		HR 2	ERA 5.79	NP 81
2024 -	JUNIOR YEAR		QS - -	ΙP					50	HR	ERA	<u>NP</u>
2024 - Date 2/16 2/23	JUNIOR YEAR Opp (Res.) *EKU (W, 17-6 [7]) *vs. #18 Iowa (W, 7-5) *UCONN (W, 8-1)	DEC -	QS -	IP 4.2	5	5	3	0	<u>50</u> 5 5 6	HR 2	ERA 5.79	NP 81 80 85
2024 - Date 2/16 2/23 3/2 3/8	UNIOR YEAR Opp (Res.) *EKU (W, 17-6 [7]) *vs. #18 lowa (W, 7-5) *UCONN (W, 8-1) *AUSTIN PEAY (W, 7-6)	DEC - - W -	QS - - X -	IP 4.2 3.1 6.0 4.2	5 5 6 4	5 3 1 4	3 3 1 4	0 3 2 1	50 5 5 6 7	HR 2 0 1 0	ERA 5.79 6.75 4.50 5.30	NP 81 80 85 97
2024 - Date 2/16 2/23 3/2 3/8 3/15	UNIOR YEAR Opp (Res.) *EKU (W, 17-6 [7]) *vs. #18 lowa (W, 7-5) *UCONN (W, 8-1) *AUSTIN PEAY (W, 7-6) *at #8 Vanderbilt (L, 1-11)	DEC - - W - L	QS - - X -	IP 4.2 3.1 6.0 4.2 4.0	5 6 4 9	5 3 1 4 7	3 3 1 4 7	0 3 2 1 2	50 5 5 6 7 4	HR 2 0 1 0 1	ERA 5.79 6.75 4.50 5.30 7.15	NP 81 80 85 97 90
2024 - Date 2/16 2/23 3/2 3/8 3/15 3/22	UNIOR YEAR Opp (Res.)  *EKU (W, 17-6 [7])  *vs. #18 lowa (W, 7-5)  *UCONN (W, 8-1)  *AUSTIN PEAY (W, 7-6) *at #8 Vanderbit (L, 1-11)  ##1 ARKANSAS (L, 5-6)	DEC - - W - L	QS - - X - - X	IP 4.2 3.1 6.0 4.2 4.0 6.0	5 6 4 9 5	5 3 1 4 7 4	3 3 1 4 7 3	0 3 2 1 2	50 5 5 6 7 4 5	HR 2 0 1 0 1 1 1	ERA 5.79 6.75 4.50 5.30 7.15 6.59	NP 81 80 85 97 90 87
2024 - Date 2/16 2/23 3/2 3/8 3/15 3/22	UNIOR YEAR Opp (Res.) *EKU (W, 17-6 [7]) *vs. #18 Iowa (W, 7-5) *UCONN (W, 8-1) *AUSTIN PEAY (W, 7-6) *at #8 Vanderbilt (L, 1-11) *#1 ARKANSAS (L, 5-6) *at #4 Texas A&M (L, 8-12)	DEC W - L - L	QS - X - - X	IP 4.2 3.1 6.0 4.2 4.0 6.0 4.2	5 6 4 9 5 7	5 3 1 4 7 4 5	3 3 1 4 7 3 5	0 3 2 1 2 1	50 5 6 7 4 5	HR 2 0 1 0 1	ERA 5.79 6.75 4.50 5.30 7.15	NP 81 80 85 97 90 87
2024 - Date 2/16 2/23 3/2 3/8 3/15 3/22 3/29	UNIOR YEAR Opp (Res.) *EKU (W, 17-6 [7]) *vs. #18 Iowa (W, 7-5) *UCONN (W, 8-1) *AUSTIN PEAY (W, 7-6) *at #8 Vanderbilt (L, 1-11) *#1 ARKANSAS (L, 5-6) *at #4 Texas A&M (L, 8-12)	DEC W - L - L	QS - X - - X	IP 4.2 3.1 6.0 4.2 4.0 6.0 4.2	5 6 4 9 5 7	5 3 1 4 7 4 5	3 3 1 4 7 3 5	0 3 2 1 2 1	50 5 6 7 4 5	HR 2 0 1 0 1 1 1	ERA 5.79 6.75 4.50 5.30 7.15 6.59	NP 81 80 85 97 90 87
2024 - Date 2/16 2/23 3/2 3/8 3/15 3/22 3/29 2022 - Date	UNIOR YEAR Opp (Res.)  *EKU (W, 17-6 [7])  *vs. #18 lowa (W, 7-5)  *UCONN (W, 8-1)  *AUSTIN PEAY (W, 7-6)  *at #8 Vanderbilt (L, 1-11)  *#1 ARKANSAS (L, 5-6)  *at #4 Texas A&M (L, 8-12)  IOHN ARMSTRO FRESHMAN YEAR Opp (Res.)	DEC W - L - L	OS - X - X - X - AUB	IP 4.2 3.1 6.0 4.2 4.0 6.0 4.2 URN	5 6 4 9 5 7 <b>AP</b>	5 1 4 7 4 5 <b>PE</b>	3 1 4 7 3 5 <b>ARA</b>	0 3 2 1 2 1 1 <b>NCE</b>	50 5 5 6 7 4 5 5	HR 2 0 1 0 1 1 2 HR	5.79 6.75 4.50 5.30 7.15 6.59 7.02	NP 81 80 85 97 90 87 76
2024 - Date 2/16 2/23 3/2 3/8 3/15 3/22 3/29 2022 - Date 2/18	UNIOR YEAR  Opp (Res.)  *EKU (W, 17-6 [7])  *vs. #18 lowa (W, 7-5)  *UCONN (W, 8-1)  *AUSTIN PEAY (W, 7-6)  *at #8 Vanderbilt (L, 1-11)  *#1 ARKANSAS (L, 5-6)  *at #4 Texas A&M (L, 8-12)  IOHN ARMSTRO  FRESHMAN YEAR  Opp (Res.)  vs. Oklahoma (L, 0-3)	DEC - W - L - L NG'S /	QS - X - X - AUBI	IP 4.2 3.1 6.0 4.2 4.0 6.0 4.2 URN IP 1.0	5 6 4 9 5 7 <b>AP</b>	5 3 1 4 7 4 5 <b>PE</b> /	3 1 4 7 3 5 <b>ARA</b> ER	0 3 2 1 2 1 1 <b>NCE</b> BB	50 5 6 7 4 5 5 <b>s</b>	HR 2 0 1 0 1 1 2 2 HR 0	ERA 5.79 6.75 4.50 5.30 7.15 6.59 7.02	NP 81 80 85 97 90 87 76
2024 - Date 2/16 2/23 3/2 3/8 3/15 3/22 3/29 2022 - Date 2/18 2/19	UNIOR YEAR Opp (Res.) *EKU (W, 17-6 [7]) *vs. #18 Iowa (W, 7-5) *UCONN (W, 8-1) *AUSTIN PEAY (W, 7-6) *at #8 Vanderbilt (L, 1-11) *#1 ARKANSAS (L, 5-6) *at #4 Texas A&M (L, 8-12)  IOHN ARMSTRO FRESHMAN YEAR Opp (Res.) vs. Oklahoma (L, 0-3) vs. #12 Texas Tech (W, 2-1)	DEC - W - L - L NG'S A		P   4.2   3.1   6.0   4.2   4.0   6.0   4.2   URN     IP   1.0   0.2	5 6 4 9 5 7 <b>AP</b> H 0 0	5 3 1 4 7 4 5 <b>PE</b> / 0 0	3 3 1 4 7 3 5 <b>ARA</b> 0 0	0 3 2 1 2 1 1 <b>NCE</b> BB 0 1	50 5 6 7 4 5 5 <b>S</b>	HR 2 0 1 1 1 2 2 HR 0 0 0	ERA 5.79 6.75 4.50 5.30 7.15 6.59 7.02 ERA 0.00	NP 81 80 85 97 90 87 76 NP 8 13
2024 - Date 2/16 2/23 3/2 3/8 3/15 3/22 3/29 2022 - Date 2/18 2/19 2/25	UNIOR YEAR Opp (Res.) *EKU (W, 17-6 [7]) *vs. #18 Iowa (W, 7-5) *UCONN (W, 8-1) *AUSTIN PEAY (W, 7-6) *at #8 Vanderbilt (L, 1-11) *#1 ARKANSAS (L, 5-6) *at #4 Texas A&M (L, 8-12)  IOHN ARMSTRO FRESHMAN YEAR Opp (Res.) vs. Oklahoma (L, 0-3) vs. #12 Texas Tech (W, 2-1) YALE (W, 9-0)	DEC	QS X	IP 4.2 3.1 6.0 4.2 4.0 6.0 4.2 URN IP 1.0 0.2 0.2	5 6 4 9 5 7 <b>AP</b> H 0 0	5 3 1 4 7 4 5 <b>PE</b> / 0 0	3 3 1 4 7 3 5 <b>ARA</b> 0 0	0 3 2 1 2 1 1 1 <b>NCE</b> BB 0 1	50 5 6 7 4 5 5 <b>S</b> <b>S</b> 0 2	HR 2 0 0 1 1 1 2 2 HR 0 0 0 0	ERA 5.79 6.75 4.50 5.30 7.15 6.59 7.02 ERA 0.00 0.00	NP 81 80 85 97 90 87 76 NP 8 13
2024 - Date 2/16 2/23 3/2 3/8 3/15 3/22 3/29 2022 - Date 2/18 2/19 2/25 2/26	JUNIOR YEAR	DEC - L DEC	QS - X - X - X - X - X - X - X - X - X -	IP 4.2 3.1 6.0 4.2 4.0 6.0 4.2 URN IP 1.0 0.2 0.2 0.2	5 6 4 9 5 7 <b>AP</b> H 0 0 0	5 3 1 4 7 4 5 <b>PE</b> / 0 0 0	3 1 4 7 3 5 <b>ARA</b> 0 0 0	0 3 2 1 2 1 1 1 <b>NCE</b> BB 0 1 0	50 5 5 6 7 4 5 5 5 <b>S</b> <b>S</b> 0 1 0 2 1	HR 2 0 1 1 1 1 2 2 HR 0 0 0 0 0	ERA 5.79 6.75 4.50 5.30 7.15 6.59 7.02  ERA 0.00 0.00 0.00 0.00	NP 81 80 85 97 90 87 76 NP 8 13 9
2024 - Date 2/16 2/23 3/2 3/8 3/15 3/22 2/26 2/18 2/19 2/25 2/26 3/1	UNIOR YEAR  Opp (Res.)  *EKU (W, 17-6 [7])  *vs. #18 lowa (W, 7-5)  *UCONN (W, 8-1)  *AUSTIN PEAY (W, 7-6)  *at #8 Vanderbilt (L, 1-11)  *#1 ARKANSAS (L, 5-6)  *at #4 Texas A&M (L, 8-12)  IOHN ARMSTRO  FRESHMAN YEAR  Opp (Res.)  vs. Oklahoma (L, 0-3)  vs. #12 Texas Tech (W, 2-1)  YALE-GZ (L, 4-5 [10])  ALABAMA STATE (W, 13-7)	DEC	QS X	IP 4.2 3.1 6.0 4.2 4.0 6.0 4.2 URN IP 1.0 0.2 0.2	5 6 4 9 5 7 <b>AP</b> H 0 0	5 3 1 4 7 4 5 <b>PE</b> / 0 0	3 3 1 4 7 3 5 <b>ARA</b> 0 0	0 3 2 1 2 1 1 1 <b>NCE</b> BB 0 1	50 5 6 7 4 5 5 <b>S</b> <b>S</b> 0 2	HR 2 0 0 1 1 1 2 2 HR 0 0 0 0	ERA 5.79 6.75 4.50 5.30 7.15 6.59 7.02 ERA 0.00 0.00	NP 81 80 85 97 90 87 76 NP 8 13 9 12 16
2024 - Date	JUNIOR YEAR	DEC	OS - X - X - X - X - X - X - X - X - X -	IP 4.2 3.1 6.0 4.2 4.0 6.0 4.2 URN IP 1.0 0.2 0.2 0.2 0.2	5 6 4 9 5 7 <b>AP</b> 0 0 1 1	5 3 1 4 7 4 5 <b>PE</b> 0 0 0 0	3 3 1 4 7 3 5 <b>ARA</b> 0 0 0 0	0 3 2 1 2 1 1 1 <b>NCE</b> BB 0 1 0 0	50 5 6 7 4 5 5 <b>S</b> <b>S</b> <b>O</b> 1 0 2 1 2	HR 2 0 1 1 1 2 2 HR 0 0 0 0 0	ERA 5.79 6.75 4.50 5.30 7.15 6.59 7.02  ERA 0.00 0.00 0.00 0.00 0.00	NP 81 80 85 97 90 87 76 NP 8 13 9
2024 - Date 2/16 2/23 3/2 3/2 3/2 3/29 2022 - Date 2/18 2/19 2/25 3/1 3/9 3/11 3/17	JUNIOR YEAR	DEC - L DEC	OS X	P   4.2   3.1   6.0   4.2   4.0   6.0   4.2   URN     IP   1.0   0.2   0.2   0.1   0.1   0.0	5 6 4 9 5 7 <b>AP</b> H 0 0 1 1	5 3 1 4 7 4 5 <b>PE</b> R 0 0 0 0 0 0 3 3 3	3 3 1 4 7 3 5 <b>ARA</b> 0 0 0 0 0 0 0	0 3 2 1 2 1 1 1 <b>NCE</b> BB 0 1 0 0 0 0 2 2	50 5 6 7 4 5 5 <b>S</b> <b>S</b> 0 2 1 2 1 1 0	HR 2 0 1 1 1 2 2 HR 0 0 0 0 0 0 0	ERA 5.79 6.75 4.50 5.30 7.15 6.59 7.02 ERA 0.00 0.00 0.00 0.00	NP 81 80 85 97 90 87 76 NP 8 13 9 12 16 5 18 19
2024 - Date 2/16 2/23 3/8 3/15 3/22 3/8 2/26 2/18 2/19 2/25 2/26 3/1 3/17 3/17 3/22	JUNIOR YEAR Opp (Res.)  *EKU (W, 17-6 [7])  *vs. #18 lowa (W, 7-5)  *UCONN (W, 8-1)  *AUSTIN PEAY (W, 7-6)  *at #8 Vanderbilt (L, 1-11)  *#1 ARKANSAS (L, 5-6)  *at #4 Texas A&M (L, 8-12)  JOHN ARMSTRO FRESHMAN YEAR Opp (Res.)  vs. Oklahoma (L, 0-3)  vs. #12 Texas Tech (W, 2-1)  YALE (W, 9-0)  YALE-G2 (L, 4-5 [10])  ALABAMA STATE (W, 13-7)  vs. Tennessee Tech (W, 4-3)  MIDDLE TENNESSEE (L, 8-10)  #1 OLE MISS (L, 6-13)  vs. South Alabama (W, 13-12)	DEC	QS	P   4.2   3.1   6.0   4.2   4.0   6.0   4.2   URN	5 6 4 9 5 7 <b>AP</b> H 0 0 0 1 1 1 0 2 0	5 1 4 7 4 5 <b>PE</b> R 0 0 0 0 0 3 3	3 3 1 4 7 3 5 <b>ARA</b> 0 0 0 0 0 0 0 0	0 3 2 1 2 1 1 1 <b>NCE</b> BB 0 0 0 0 0 2 2	50 5 6 7 4 5 5 <b>S</b> <b>S</b> 0 2 1 2 1 1 0 0	HR 2 0 1 1 0 1 1 1 2 2 HR 0 0 0 0 0 0 0 0 0 0 0 0 0 0 0 0 0 0	ERA 5.79 6.75 4.50 5.30 7.15 6.59 7.02 ERA 0.00 0.00 0.00 0.00 0.00 0.00 0.00 0.	NP 81 80 85 97 90 87 76 NP 8 13 9 12 16 5 18 19 4
2024 - Date 2/16 2/23 3/8 3/15 3/22 3/8 2/18 2/19 2/25 2/26 3/1 3/17 3/17 3/22 3/29	UNIOR YEAR Opp (Res.) *EKU (W, 17-6 [7]) *vs. #18 lowa (W, 7-5) *UCONN (W, 8-1) *AUSTIN PEAY (W, 7-6) *at #8 Vanderbilt (L, 1-11) *#1 ARKANSAS (L, 5-6) *at #4 Texas A&M (L, 8-12)  IOHN ARMSTRO FRESHMAN YEAR Opp (Res.) vs. Oklahoma (L, 0-3) vs. #12 Texas Tech (W, 2-1) YALE (W, 9-0) YALE-G2 (L, 4-5 [10]) ALABAMA STATE (W, 13-7) vs. Tennessee Tech (W, 4-3) MIDDLE TENNESSEE (L, 8-10) #1 OLE MISS (L, 6-13) vs. South Alabama (W, 13-12) JAX STATE (L, 2-5)	DEC	QS	IP 4.2 3.1 6.0 4.2 4.0 6.0 4.2 URN IP 1.0 0.2 0.2 0.2 0.1 0.1 0.0 0.1 1.1	5 6 4 9 5 7 <b>AP</b> H 0 0 0 1 1 1 0 2 0 1	5 3 1 4 7 4 5 PE R 0 0 0 0 0 3 3 0 0	3 3 1 4 7 3 5 5 <b>ARA</b> ER 0 0 0 0 0 0 2 0 0 0 0 0 0 0 0 0 0 0 0	0 3 2 1 2 1 1 1 <b>NCE</b> BB 0 0 0 0 0 2 2 0 1	50 5 6 7 4 5 5 5 <b>S</b> <b>S</b> 0 2 1 2 1 1 0 0 0 0	HR 2 0 1 1 0 1 1 1 2 2 HR 0 0 0 0 0 0 0 0 0 0 0 0 0 0 0 0 0 0	ERA 5.79 6.75 4.50 5.30 7.15 6.59 7.02 ERA 0.00 0.00 0.00 0.00 0.00 0.00 0.00 0.	NP 81 80 85 97 90 87 76 NP 8 13 9 12 16 5 18 19 4 26
2024 - Date 2/16 3/2 3/2 3/8 3/15 3/22 2/18 2/19 2/18 2/19 3/11 3/9 3/11 3/9 3/11 3/22 3/29	UNIOR YEAR  Opp (Res.)  *EKU (W, 17-6 [7])  *vs. #18 lowa (W, 7-5)  *UCONN (W, 8-1)  *AUSTIN PEAY (W, 7-6)  *at #8 Vanderbilt (L, 1-11)  *#1 ARKANSAS (L, 5-6)  *at #4 Texas A6M (L, 8-12)  IOHN ARMSTRO  FRESHMAN YEAR  Opp (Res.)  vs. Oklahoma (L, 0-3)  vs. #12 Texas Tech (W, 2-1)  YALE (W, 9-0)  YALE-G2 (L, 4-5 [10])  ALABAMA STATE (W, 13-7)  vs. Tennessee Tech (W, 4-3)  MIDDLE TENNESSEE (L, 8-10)  #1 OLE MISS (L, 6-13)  vs. South Alabama (W, 13-12)  JAX STATE (L, 2-5)  #3 ARKANSAS (L, 4-7)	DEC	QS	P   4.2   3.1   6.0   4.2   4.0   6.0   4.2   URN	5 6 4 9 5 7 <b>AP</b> 0 0 1 1 1 0 2 0 1 0	5 3 1 4 7 4 5 <b>PE</b> / R 0 0 0 0 0 3 3 0 0 0	3 3 1 4 7 7 3 5 5 <b>ARA</b> ER 0 0 0 0 0 0 0 0 0 0 0 0 0 0 0 0 0 0 0	0 3 2 1 2 1 1 1 <b>NCE</b> BB 0 0 0 0 0 0 2 2 0 1 1	50 5 6 7 4 5 5 5 <b>S</b> <b>S</b> 0 2 1 1 2 1 1 0 0 0 4	HR 2 0 1 1 1 1 2 2 HR 0 0 0 0 0 0 0 0 0 0 0 0 0 0 0 0 0 0	ERA 5.79 6.75 4.50 5.30 7.15 6.59 7.02 ERA 0.00 0.00 0.00 0.00 0.00 0.00 0.00 0.	NP 81 80 85 97 90 87 76 NP 8 13 9 12 16 5 18 19 4 26 40
2024 - Date 2/16 3/15 3/29 2022 - Date 2/18 3/13 3/9 3/11 3/17 3/17 3/17 5/18 5/18 5/18 5/18 5/18	JUNIOR YEAR   Opp (Res.)	DEC U W - L L L L L L L L L L L L L L L L L L	QS X	P   4.2   3.1   6.0   4.2   4.0   6.0   4.2   URN	5 6 4 9 5 7 <b>AP</b> 0 0 0 1 1 1 0 2 0 1	5 3 1 4 7 4 5 <b>PE</b> /R 0 0 0 0 3 3 0 0 0 0	3 3 1 4 7 7 3 5 5 ARA ER 0 0 0 0 0 2 0 0 0 0 0 0 0 0 0 0 0 0 0	0 3 2 1 2 1 1 1 NCE BB 0 0 0 0 0 0 2 2 0 1 1 0	\$\frac{50}{5}\$ \$\frac{5}{6}\$ \$\frac{7}{4}\$ \$\frac{5}{5}\$ \$\frac{5}{2}\$ \$\frac{1}{1}\$ \$0\$ \$0\$ \$4\$ \$3\$	HR 2 0 1 1 0 1 1 1 2 2	ERA 5.79 6.75 4.50 5.30 7.15 6.59 7.02 ERA 0.00 0.00 0.00 0.00 0.00 0.00 4.15 3.86 3.00 2.08 1.59	NP 81 80 85 97 90 87 76 NP 8 13 9 12 16 5 18 19 4 26 40 29
2024 - Date Date 2/216 2/23 3/2 3/8 3/15 3/22 3/8 2/19 2/25 2/18 2/19 3/11 3/17 3/22 3/29 3/10 3/7 3/7 3/7 3/7 3/7 3/7 3/7 3/7 3/7 3/7	JUNIOR YEAR Opp (Res.)  *EKU (W, 17-6 [7])  *vs. #18 lowa (W, 7-5)  *UCONN (W, 8-1)  *AUSTIN PEAY (W, 7-6)  *at #8 Vanderbilt (L, 1-11)  *#1 ARKANSAS (L, 5-6)  *at #4 Texas A&M (L, 8-12)  **JOHN ARMSTRO  FRESHMAN YEAR Opp (Res.)  vs. 0klahoma (L, 0-3)  vs. #12 Texas Tech (W, 2-1)  YALE (W, 9-0)  YALE-G2 (L, 4-5 [10])  ALABAMA STATE (W, 13-7)  vs. Tennessee Tech (W, 4-3)  MIDDLE TENNESSEE (L, 8-10)  #1 OLE MISS (L, 6-13)  vs. South Alabama (W, 13-12)  JAX STATE (L, 2-5)  #3 ARKANSAS (L, 4-7)  ALABAMA (W, 3-2)  at Samford (W, 8-4)	DEC	QS	P   4.2   3.1   6.0   4.2   4.0   6.0   4.2   URN	5 6 4 9 5 7 <b>AP</b> 0 0 1 1 1 0 2 0 1 0	5 3 1 4 7 4 5 <b>PE</b> / R 0 0 0 0 0 3 3 0 0 0	3 3 1 4 7 7 3 5 5 <b>ARA</b> ER 0 0 0 0 0 0 0 0 0 0 0 0 0 0 0 0 0 0 0	0 3 2 1 2 1 1 1 <b>NCE</b> BB 0 0 0 0 0 0 2 2 0 1 1	50 5 6 7 4 5 5 5 <b>S</b> <b>S</b> 0 2 1 1 2 1 1 0 0 0 4	HR 2 0 1 1 1 1 2 2 HR 0 0 0 0 0 0 0 0 0 0 0 0 0 0 0 0 0 0	ERA 5.79 6.75 4.50 5.30 7.15 6.59 7.02 ERA 0.00 0.00 0.00 0.00 0.00 0.00 0.00 4.15 3.86 3.00 2.08 1.59 1.32	NP 81 80 85 97 90 87 76 NP 8 13 9 12 16 5 18 19 4 26 40
2024 - Date	JUNIOR YEAR   Opp (Res.)	DEC L DEC W W W W W W	OS	IP 4.2 3.1 6.0 4.2 4.0 6.0 4.2 URN IP 1.0 0.2 0.2 0.2 0.1 0.1 0.1 1.1 2.2 2.2 2.1	5 6 4 9 5 7 <b>AP</b> H 0 0 1 1 1 0 2 0 1 1	5 3 1 4 7 4 5 <b>PE</b> /R 0 0 0 0 0 3 3 0 0 0 0 0	3 3 1 4 7 7 3 5 5 ARA ER 0 0 0 0 0 2 0 0 0 0 0 0 0 0 0 0 0 0 0	0 3 2 1 1 1 1 <b>NCE</b> BB 0 0 0 0 0 2 2 0 1 1 0 0	SO 5 5 6 7 4 5 5 5 SO 1 0 2 1 1 1 0 0 0 4 3 3	HR 2 0 1 1 1 1 2 2 HR 0 0 0 0 0 0 0 0 0 0 0 0 0 0 0 0 0 0	ERA 5.79 6.75 4.50 5.30 7.15 6.59 7.02 ERA 0.00 0.00 0.00 0.00 0.00 0.00 4.15 3.86 3.00 2.08 1.59	NP 81 80 85 97 90 87 76 NP 8 13 9 12 16 5 18 19 4 4 26 40 29 29
2024 - Date 2/16 2/23 3/2 3/8 8/8 29 2022 - Date 2/18 3/17 3/17 3/29 2/25 3/1 3/17 3/29 5/8 5/17 5/20 5/21	UNIOR YEAR Opp (Res.) *EKU (W, 17-6 [7]) *vs. #18 lowa (W, 7-5) *UCONN (W, 8-1) *AUSTIN PEAY (W, 7-6) *at #8 Vanderbilt (L, 1-11) *#1 ARKANSAS (L, 5-6) *at #4 Texas AGM (L, 8-12)  IOHN ARMSTRO FRESHMAN YEAR Opp (Res.) vs. Oklahoma (L, 0-3) vs. #12 Texas Tech (W, 2-1) YALE (W, 9-0) YALE-G2 (L, 4-5 [10]) ALABAMA STATE (W, 13-7) vs. Tennessee Tech (W, 4-3) MIDDLE TENNESSEE (L, 8-10) #1 OLE MISS (L, 6-13) vs. South Alabama (W, 13-12) JAX STATE (L, 2-5) #3 ARKANSAS (L, 4-7) ALABAMA (W, 3-2) at Samford (W, 8-4) at Kentucky (L, 1-5)	DEC	OS X	IP 4.2 3.1 6.0 4.2 4.0 6.0 4.2 URN IP 1.0 0.2 0.2 0.1 0.1 1.1 2.2 2.2 2.1 0.2	5 5 6 4 9 5 7 <b>AP</b> H 0 0 0 1 1 1 0 2 0 1 1 1 1 1	5 3 1 4 7 4 5 <b>PE</b> /R 0 0 0 0 0 3 3 0 0 0 0 0 0	3 3 1 4 7 3 5 5 ARA  ER 0 0 0 0 0 0 0 0 0 0 0 0 0 0 0 0 0 0 0	0 3 2 1 1 1 1 1 1 0 0 0 0 2 2 0 1 1 1 0 0 0 0	50 5 5 6 7 4 5 5 5 <b>S</b> 0 2 1 2 1 1 0 0 0 4 3 3 2 1 2 1 2 1 2 1 1 0 0 0 0 0 0 0 0 0 0 0	HR 2 0 1 1 0 1 1 1 2 2 2 2 2 2 2 2 2 2 2 2	ERA 5.79 6.75 4.50 5.30 7.15 6.59 7.02 ERA 0.00 0.00 0.00 0.00 0.00 0.00 4.15 3.86 3.00 2.08 1.59 1.32	NP 81 80 85 97 90 87 76 NP 8 13 9 12 16 5 18 19 4 26 40 29 29 10
2024 - Date 2/16 3/15 3/15 3/15 3/15 3/15 3/15 3/15 3/15	JUNIOR YEAR	DEC L W L DEC		IP 4.2 3.1 6.0 4.2 4.0 6.0 4.2 URN 1P 1.0 0.2 0.2 0.1 1.1 2.2 2.2 2.2 2.2 0.1 1.0 0.0 0.0 1.0 1.0 1.0 1.0 1.0 1.0	5 5 6 4 9 5 7 <b>AP</b> H 0 0 0 1 1 1 1 3 3 0	5 3 1 4 7 4 5 <b>PE</b> /R 0 0 0 0 0 3 3 0 0 0 0 0 2 1 0	3 3 1 4 7 3 5 <b>ARA</b> 0 0 0 0 0 0 0 0 0 0 0 0 0 0 0 0 0 0 0	0 3 2 1 1 1 1 NCE BB 0 1 0 0 0 0 2 2 2 0 1 1 1 0 0 0 0 1 1 0 0 0 1 1 1 0	50 5 5 6 7 4 5 5 5 5 5 5 5 5 5 5 1 0 2 1 1 1 0 0 0 4 3 3 3 2 0 0 0 0	HR 2 0 1 1 0 1 1 1 2 2 2 2 2 2 2 2 2 2 2 2	ERA 5.79 6.75 4.50 5.30 7.15 6.59 7.02 ERA 0.00 0.00 0.00 0.00 0.00 0.00 4.15 3.86 3.00 2.08 1.59 1.32 1.26 2.51 2.76 2.60	NP 81 80 85 97 90 87 76 NP 8 13 9 12 16 5 18 19 4 26 40 29 29 10 11 24 15
2024 - Date   2/18   2/18   2/18   3/29   2022 - Date   2/18   2/18   3/1   3/9   3/1   3/9   3/1   3/9   3/1   3/9   5/8   5/17   5/20   5/21   6/14   6/12	JUNIOR YEAR Opp (Res.)  *EKU (W, 17-6 [7])  *vs. #18 lowa (W, 7-5)  *UCONN (W, 8-1)  *AUSTIN PEAY (W, 7-6)  *at #8 Vanderbilt (L, 1-11)  *#1 ARKANSAS (L, 5-6)  *at #4 Texas A&M (L, 8-12)  **IDHN ARMSTRO  FRESHMAN YEAR  Opp (Res.)  vs. Oklahoma (L, 0-3)  vs. #12 Texas Tech (W, 2-1)  YALE (W, 9-0)  YALE-G2 (L, 4-5 [10])  ALABAMA STATE (W, 13-7)  vs. Tennessee Tech (W, 4-3)  MIDDLE TENNESSEE (L, 8-10)  #1 OLE MISS (L, 6-13)  vs. South Alabama (W, 13-12)  JAX STATE (L, 2-5)  #3 ARKANSAS (L, 4-7)  ALABAMA (W, 3-2)  at Samford (W, 8-4)  at Kentucky (L, 1-5)  at Kentucky (L, 3-6)  FLORIDA STATE (W, 21-7)  at #3 Oregon State (W, 7-5)  at #3 Oregon State (W, 7-5)  at #3 Oregon State (L, 3-4)	DEC	QS	IP 4.2 4.0 6.0 4.2 URN 1P 1.0 0.2 0.2 0.1 0.1 2.2 2.1 0.2 0.0 0.1 1.1 2.2 2.1 0.0 0.0 1.0 0.0 0	5 6 4 9 5 7 <b>AP</b> H 0 0 0 1 1 1 1 3 3 0 2	5 3 1 4 7 4 5 <b>PE</b> /R 0 0 0 0 0 0 3 3 0 0 0 0 0 2 1 0 0	3 3 1 4 7 7 3 5 5 <b>ER</b> 0 0 0 0 0 0 0 0 0 0 0 0 0 0 0 0 0 0 0	0 3 2 1 2 1 1 1 <b>NCE</b> BB 0 0 0 0 2 2 2 0 1 1 1 0 0 0 0 1 1 0 0 1 1 1 0 0 0 0	50 5 6 7 4 5 5 5 5 8 9 1 0 2 1 2 1 1 0 0 0 4 3 3 2 0 0 0 0 0 0 0 0 0 0 0 0 0 0 0 0 0	HR 2 0 1 1 1 2 2 HR 0 0 0 0 0 0 0 0 0 0 0 0 0 0 0 0 0 0	ERA 5.79 6.75 4.50 5.30 7.15 6.59 7.02 ERA 0.00 0.00 0.00 0.00 0.00 0.00 0.00 0.	NP 81 80 85 97 90 87 76 NP 8 13 9 12 16 5 18 19 4 26 40 29 29 10 11 24 15 9
2024 - Date 2/16 2/23 3/2 3/8 3/25 2/26 2/18 2/18 3/15 3/22 2/25 2/26 3/1 3/15 3/15 5/17 5/20 6/16 6/12	JUNIOR YEAR	DEC W	QS	IP 4.2 3.1 6.0 4.2 4.0 6.0 4.2 URN 1P 1.0 0.2 0.2 0.1 1.1 2.2 2.2 2.2 2.2 0.1 1.0 0.0 0.0 1.0 1.0 1.0 1.0 1.0 1.0	5 5 6 4 9 5 7 <b>AP</b> H 0 0 0 1 1 1 1 3 3 0	5 3 1 4 7 4 5 <b>PE</b> /R 0 0 0 0 0 3 3 0 0 0 0 0 2 1 0	3 3 1 4 7 3 5 <b>ARA</b> 0 0 0 0 0 0 0 0 0 0 0 0 0 0 0 0 0 0 0	0 3 2 1 2 1 1 1 NCE BB 0 0 0 0 2 2 0 1 1 0 0 0 0 1 1 0 0 1 1 1 1	50 5 5 6 7 4 5 5 5 5 5 5 5 5 5 5 1 0 2 1 1 1 0 0 0 4 3 3 3 2 0 0 0 0	HR 2 0 1 1 1 1 2 2	ERA 5.79 6.75 4.50 5.30 7.15 6.59 7.02 ERA 0.00 0.00 0.00 0.00 0.00 0.00 4.15 3.86 3.00 2.08 1.59 1.32 1.26 2.51 2.76 2.60	NP 81 80 85 97 90 87 76 NP 8 13 9 12 16 5 18 19 4 26 40 29 29 10 11 24 15
2024 - Date Date Date 2/23 3/2 3/8 3/8 3/15 3/29 2022 - Date 2/19 2/25 3/1 3/7 3/7 3/7 5/20 6/4 6/11 66/21	JUNIOR YEAR Opp (Res.)  *EKU (W, 17-6 [7])  *vs. #18 lowa (W, 7-5)  *UCONN (W, 8-1)  *AUSTIN PEAY (W, 7-6)  *at #8 Vanderbilt (L, 1-11)  *#1 ARKANSAS (L, 5-6)  *at #4 Texas A&M (L, 8-12)  **IDHN ARMSTRO  FRESHMAN YEAR  Opp (Res.)  vs. Oklahoma (L, 0-3)  vs. #12 Texas Tech (W, 2-1)  YALE (W, 9-0)  YALE-G2 (L, 4-5 [10])  ALABAMA STATE (W, 13-7)  vs. Tennessee Tech (W, 4-3)  MIDDLE TENNESSEE (L, 8-10)  #1 OLE MISS (L, 6-13)  vs. South Alabama (W, 13-12)  JAX STATE (L, 2-5)  #3 ARKANSAS (L, 4-7)  ALABAMA (W, 3-2)  at Samford (W, 8-4)  at Kentucky (L, 1-5)  at Kentucky (L, 3-6)  FLORIDA STATE (W, 21-7)  at #3 Oregon State (W, 7-5)  at #3 Oregon State (W, 7-5)  at #3 Oregon State (L, 3-4)	DEC W	QS	IP 4.2 4.0 6.0 4.2 URN 1P 1.0 0.2 0.2 0.1 0.1 2.2 2.1 0.2 0.0 0.1 1.1 2.2 2.1 0.0 0.0 1.0 0.0 0	5 6 4 9 5 7 <b>AP</b> H 0 0 0 1 1 1 1 3 3 0 2	5 3 1 4 7 4 5 <b>PE</b> /R 0 0 0 0 0 0 3 3 0 0 0 0 0 2 1 0 0	3 3 1 4 7 7 3 5 5 <b>ER</b> 0 0 0 0 0 0 0 0 0 0 0 0 0 0 0 0 0 0 0	0 3 2 1 2 1 1 1 <b>NCE</b> BB 0 0 0 0 2 2 2 0 1 1 1 0 0 0 0 1 1 0 0 1 1 1 0 0 0 0	50 5 6 7 4 5 5 5 5 8 9 1 0 2 1 2 1 1 0 0 0 4 3 3 2 0 0 0 0 0 0 0 0 0 0 0 0 0 0 0 0 0	HR 2 0 1 1 1 2 2 HR 0 0 0 0 0 0 0 0 0 0 0 0 0 0 0 0 0 0	ERA 5.79 6.75 4.50 5.30 7.15 6.59 7.02 ERA 0.00 0.00 0.00 0.00 0.00 0.00 0.00 0.	NP 81 80 85 97 90 87 76 NP 8 13 9 12 16 5 18 19 4 4 26 40 29 29 10 11 24 15 9
2024 - Date   2/16   2/23   3/8   3/23   3/8   3/25   3/29   2022 - Date   2/18   2/18   2/19   3/1   3/9   3/1   3/1   3/1   3/2   3/2   3/2   3/2   6/2   6/2   6/2   6/2   0   0   0   0   0   0   0   0   0	JUNIOR YEAR Opp (Res.)  *EKU (W, 17-6 [7])  *vs. #18 lowa (W, 7-5)  *UCONN (W, 8-1)  *AUSTIN PEAY (W, 7-6)  *at #8 Vanderbilt (L, 1-11)  *#1 ARKANSAS (L, 5-6)  *at #4 Texas A&M (L, 8-12)  **IDHN ARMSTRO  FRESHMAN YEAR Opp (Res.)  vs. Oklahoma (L, 0-3)  vs. #12 Texas Tech (W, 2-1)  YALE (W, 9-0)  YALE-G2 (L, 4-5 [10])  ALABAMA STATE (W, 13-7)  vs. Tennessee Tech (W, 4-3)  MIDDLE TENNESSEE (L, 8-10)  #1 OLE MISS (L, 6-13)  vs. South Alabama (W, 13-12)  JAX STATE (L, 2-5)  #3 ARKANSAS (L, 4-7)  ALABAMA (W, 3-2)  at Samford (W, 8-4)  at Kentucky (L, 1-5)  at Kentucky (L, 1-6)  FLORIDA STATE (W, 21-7)  at #3 Oregon State (W, 7-5)  at #3 Oregon State (L, 3-4)  vs. Arkansas (L, 1-11)  **SOPHOMORE YEAR Opp (Res.)	DEC	OS	IP 4.2 3.1 6.0 4.2 4.0 6.0 4.2 0.2 0.2 0.2 0.2 0.1 0.1 0.0 1.1 2.2 2.1 0.2 0.0 1.0 1.0 1.0 1.0 1.0 1.0 1.0 1.0 1.0	5 6 4 9 5 7 <b>AP</b> H 0 0 0 1 1 1 1 1 3 3 0 2 4 H	5 3 1 4 7 4 5 R 0 0 0 0 0 0 3 3 0 0 0 0 0 0 2 1 0 0 4 R	3 3 1 4 7 3 5 ER 0 0 0 0 0 0 0 0 0 0 0 0 0 0 0 0 0 0	0 3 2 1 1 1 1 1 0 0 0 0 2 2 2 0 1 1 1 0 0 0 1 1 1 1	50 5 5 6 7 4 5 5 5 8 9 1 0 2 1 1 0 0 0 4 3 3 2 0 0 0 0 0 0 0 0 0 0 0 0 0 0 0 0 0	HR 2 0 0 1 1 1 2 2 HR 0 0 0 0 0 0 0 0 0 0 0 0 0 0 1 1 HR	ERA 5.79 6.75 4.50 5.30 7.15 6.59 7.02 ERA 0.00 0.00 0.00 0.00 0.00 0.00 0.00 4.15 3.86 3.00 2.08 1.26 2.51 2.76 2.50 4.26	NP 81 80 85 97 90 87 76 NP 8 13 9 12 16 5 18 19 4 26 40 29 10 11 24 15 9 9
2024 - Date 2/18 3/15 3/29 2022 - Date 2/18 3/15 3/15 3/15 3/15 3/15 3/15 3/15 3/15	UNIOR YEAR	DEC	OS	IP 4.2 3.1 6.0 4.2 4.0 6.0 6.0 6.0 0.2 0.2 0.2 0.1 0.1 0.0 0.1 1.1 2.2 2.2 2.1 0.0 0.0 1.0 0.0 1.0 0.0 1.0 0.0 1.0 0.0 1.0 0.0 1.0 0.0 0	5 6 4 9 5 7 <b>AP</b> H 0 0 0 1 1 1 1 1 3 3 0 2 4	5 3 1 4 7 4 5 PE R 0 0 0 0 0 0 3 3 0 0 0 0 0 2 1 0 0 4	3 3 1 4 7 3 5 ARA ER 0 0 0 0 0 0 0 0 0 0 0 0 0 0 0 0 0 0	0 3 2 1 1 1 1 1 0 0 0 0 0 2 2 2 0 1 1 0 0 0 0	50 5 5 6 7 4 5 5 5 8 0 0 0 0 0 0 0 0 0 0 0 0 0 0 0 0	HR 2 0 0 1 1 1 2 2 HR 0 0 0 0 0 0 0 0 0 0 0 0 0 0 0 0 1 1	ERA 5.79 6.75 4.50 5.30 7.15 6.59 7.02 ERA 0.00 0.00 0.00 0.00 0.00 0.00 2.08 1.59 1.32 1.26 2.51 2.76 2.60 2.50 4.26	NP 81 80 85 97 76 NP 8 13 9 12 16 5 18 19 4 4 29 29 10 11 24 15 9 24

					@ <i>[</i>	٩U	BUI	RNI	BAS	SEB/	ALL	Ą
2/25	USC (W, 12-6)	W	-	1.2	1	3	3	3	1	0	4.05	34
3/3	LIPSCOMB (W, 7-3)	W	-	2.1	2	1		0	4	1	4.00	44
3/5	LIPSCOMB (W.4-3)	W	-	3.0	0	0	0	0	2	0	3.00	43
3/10	SOUTHEASTERN (W, 7-1)	S	-	3.1	0	0	0	1	1	0	2.35	46
3/14	GEORGIA TECH (W, 12-11 [12])	-	-	1.0	3	1		0	2	0	2.76	18
3/17	at #3 Arkansas (L, 2-7)	-	-	2.0	5	3	2	1	2	0	3.44	51
3/21	vs. South Alabama (W, 6-5)	-	-	2.0	2	3	3	1	1	2	4.43	33
3/24	GEORGIA (W, 6-3)	W	-	2.2	5	0	0	1	0	0	3.91	39
4/1	*at #2 Florida (L, 5-12)	L	-	2.1	7	7	4	0	1	1	4.97	50
4/4	at UAB (L, 5-6)	-	-	0.0	1		0	0	0	0	4.97	2
4/7	TEXAS A&M (W, 10-9)	W	-	2.1	3	2	2	3	5	0	5.20	65
4/11	at Georgia Tech (L, 8-12 [10])	-	-	1.0	1	1		1	3	0	5.34	24
4/15	at Alabama (L, 2-4)	-	-	2.0	1		0	1	0	0	4.99	40
4/18	SAMFORD (W, 13-3 [8])	S	-	0.2	1		0	0	2	0	4.88	11
4/21	MISS STATE (W, 2-1)	-	-	1.2	1	1		1	3	0	4.91	26
4/22	MISS STATE (L, 10-11)	L	-	0.1	1	2	2	0	0	1	5.40	7
5/6	#1 LSU (W, 8-6)	-	-	1.0	1		0	1	0	0	5.24	29
5/20	MISSOURI (W, 9-7)	-	-	0.1	1		0	1	0	0	5.19	10
5/24	vs. Vanderbilt (L, 4-6)	-	-	2.0	1	3	2	4	2	0	5.40	35
2024	HINIOD VEAD											
	- JUNIOR YEAR	DEC	٥٢	ΙP	ы	п	ED	חח	co	UП	EDA	ND
<u>Date</u> 2/17	Opp (Res.) EKU (W, 6-1)	DEC		1.2		0	0	2	2	<u>пк</u> 0	0.00	<u>NP</u> 28
		-	-	2.2				0	2	0	0.00	33
2/23	vs. Iowa (W, 7-5) vs. Virginia (L, 4-6)	-	-	0.2		0	0	0	1	0	0.00	55 6
2/25 3/2	UCONN (W, 8-1)	5	-	3.0		0	0	1	2	0	0.00	ь 37
3/8	AUSTIN PEAY (W, 7-6)	-	-	2.2		2	2	0	3	1	1.69	39
3/12	vs. Troy (W, 8-2)	-	-	1.0				0	2	0	1.54	35 15
3/16	at #8 Vanderbilt (L, 5-13)	-	-	0.2			0	2	2	0	1.46	19
3/22	#1 ARKANSAS (L, 5-6)	Ĺ		2.1		2	1	1	4	1	1.84	47
3/22	at #4 Texas A&M (L, 8-12)	-	-	1.0		1		1	2	0	2.30	27
3/30	at #4 Texas AGM (L, 6-12)	_	_	1.2		0	0	1	2	0	2.08	27
3/30	de 11 1 1 (2, 3 10 [12])					Ü	Ü	•	-	Ü	2.00	
	TANNER BAUMA	N'S A	UBL	JRN /	ΑPI	PE/	ARA	NCE	S			
2023 -	JUNIOR YEAR											
Date	Opp (Res.)	DEC	QS	ΙP	Н	R	ER	BB	50	HR	ERA	NP
2/17	INDIANA (W, 8-4)	W	-	2.2	1	2	1	1	3	0	3.38	52
2/24	USC (W, 5-3)	-	-	3.2	1	2	2	3	3	0	4.26	52
3/3	*LIPSCOMB (W, 7-3)	-	-	3.2	4	1	1	1	5	1	3.60	73
3/10	*SOUTHEASTERN (W, 7-1)	-	-	4.0	7	1	1	1	3	0	3.21	75
3/14	GEORGIA TECH (W, 12-11 [12])	-	-	2.0	3	0	0	0	2	0	2.81	33
3/18	at #3 Arkansas (L, 3-9)	-	-	2.0	4	3	3	2	1	0	4.00	47
3/24	*GEORGIA (W, 6-3)	-	-	2.2		2	2	2	2	1	4.35	56
3/31	at #2 Florida (W, 10-1)	W	-	4.0	1	0	0	2	4	0	3.65	68
4/6	TEXAS A&M (L, 5-9)	L	-	4.1	4	6	6	3	4	2	4.97	82
4/11	at Georgia Tech (L, 8-12 [10])	-	-	0.0		0	0	1	0	0	4.97	5
4/14	at Alabama (W, 8-4)	-	-	1.2	2	4	4	3	2	0	5.87	56
4/16	at Alabama (L, 1-6)			1.2	2	2	2	0	1	0	6.12	29
4/21	MISS STATE (W, 2-1)	W	-	1.1	0	0	0	2	1	0	5.88	23
4/22	MISS STATE (L, 10-11)	-	-	0.1	0	2		2	0	0	6.35	12
4/28	at #2 South Carolina (W, 8-3)	-	-	3.0	4	1	1	1	2	0	6.08	49
4/30	at #2 South Carolina (L, 7-8)	-	-	0.1	1	1	1	0	0	1	6.27	14
5/5	vs. #1 LSU (L, 0-3)	-	-	2.1	2	1		2	1	0	6.13	41
5/12	at Ole Miss (W,16-4 [8])	W	-	3.1	3	0	0	0	2	0	5.65	65
5/19	MISSOURI (W, 4-0)	-	-	2.0	0	0	0	0	0	0	5.40	26
5/20	MISSOURI (W, 9-7)	-	-	3.2	3	2	2	0	3	1	5.36	54
5/25	vs. Alabama (L, 4-7)	-	-	1.2	4	3	3	1	1	0	5.72	33
2024	CENIOD VEAD											
	- SENIOR YEAR	D=-				_					ED 4	NIC
	Opp (Res.)	DEC	ŲS					BB			ERA	<u>NP</u>
2/16 2/20	EKU (W, 17-6 [7])	W	-	1.1			0	0 n	1	0 n	0.00 n nn	18 14

ı													
	2024 -	SENIOR YEAR											
	Date	Opp (Res.)	DEC	QS	ΙP	Н	R	ER	BB	50	HR	ERA	NP
	2/16	EKU (W, 17-6 [7])	W	-	1.1	0	0	0	0	1	0	0.00	18
	2/20	UAB (W, 7-2)	-	-	1.0	0	0	0	0	3	0	0.00	14
	2/25	vs. #10 Virginia	-	-	2.0	4	2	2	0	1	0	4.15	26
	3/2	UCONN (L, 4-8)	-	-	2.1	0	0	0	1	5	0	2.70	44
	3/6	AIR FORCE (W, 8-4)	-	-	0.1	0	0	0	0	0	0	2.57	1
	3/8	AUSTIN PEAY (W, 7-6)	W	-	1.1	0	0	0	1	1	0	2.16	19
	3/12	vs. Troy (W, 8-2)	-	-	1.0	2	0	0	1	2	0	1.93	23
	3/17	at #8 Vanderbilt (L, 6-9)	L	-	2.0	3	3	3	2	3	0	3.97	53
	3/21	#1 ARKANSAS (L, 0-1)	-	-	1.1	1	0	0	0	1	0	3.55	24
	3/22	#1 ARKANSAS (L, 5-6)	-	-	0.2	0	0	0	0	2	0	3.38	20
	3/28	at #4 Texas A&M (L, 9-7)	-	-	0.1	0	2	2	2	0	0	4.61	21
	3/30	at #4 Texas A&M (L, 10-9 [12])	-	-	0.0	0	0	0	0	0	0	4.61	6
ı													

	WILL CANNON'S AUBURN APPEARANCES												
2023 -	SOPHOMORE YEAR												
Date	Opp (Res.)	DEC	QS	ΙP	Н	R	ER	BB	50	HR	ERA	NP	
2/17	INDIANA (W, 8-4)	-	-	1.0	1	0	0	0	2	0	0.00	23	
2/24	USC (W, 5-3)	S	-	1.1	2	0	0	1	1	0	0.00	26	
2/25	USC (W, 12-6)	S	-	1.2	2	0	0	1	1	0	0.00	24	
3/4	LIPSCOMB (W, 12-11)	W	-	2.0	2	1	1	2	2	0	1.50	36	
3/8	at Jacksonville State (W, 6-3)	S	-	2.2	3	2	2	1	4	0	3.12	45	
3/11	SOUTHEASTERN (L, 3-8)	-	-	1.0	4	3	1	1	1	1	3.72	30	
3/14	GEORGIA TECH (W, 12-11 [12])	-	-	2.1	1	0	0	0	3	0	3.00	41	
3/19	at #3 Arkansas (L, 0-5)	-	-	4.2	2	0	0	2	4	0	2.16	58	
3/23	GEORGIA (W, 7-6 [11])	W	-	3.0	1	1	1	2	3	0	2.29	50	
3/31	*at #2 Florida (W, 10-1)	-	-	4.0	5	1	1	3	2	0	2.28	77	
4/6	*TEXAS A&M (L, 5-9)	-	-	3.0	5	2	2	1	3	0	2.70	72	
4/11	at Georgia Tech (L, 8-12 [10])	L	-	1.2	2	4	4	3	2	1	3.81	30	
4/14	at Alabama (W, 8-4)	-	-	0.2	1	0	0	1	1	0	3.72	23	
4/21	MISS STATE (W, 2-1)	S	-	1.0	0	0	0	1	0	0	3.60	15	

2024 AUBURN BASEBALL GAME NOTES

	2024 AUBURN BASEBA	LL G	AME	NU	IES																	
4/23 4/28	MISS STATE (W, 12-11) at #2 South Carolina (W, 8-3)	-		.0 8 .0 1	5 0	5 2	2 2	1 0	4.64 4.50	68 29	5/19 5/25	*MISSOURI (W, 7-2) *vs. Alabama (L, 4-7)	W L	-			1 1 4 4		5 2	0 1	7.18 7.49	91 65
4/30 5/6	*at #2 South Carolina (L, 7-8) #1 LSU (W, 8-6)	- S			2 2		3	0 1	4.66 4.76	67 63	2024	- REDSHIRT SENIOR YEAR										
5/12 5/19	at Ole Miss (W,8-2) MISSOURI (W, 7-2)	-	- 1. - 1.	0 2 0 0		1 ( 0 (		0 0	4.87 4.75	19 14	<u>Date</u> 3/10	Opp (Res.) AUSTIN PEAY (W, 24-5 [7])	DEC -	QS -			R ER 2 2				ERA 18.00	<u>NP</u> 29
5/20 5/25	MISSOURI (W, 9-7) vs. Alabama (L, 4-7)	W		2 0 .0 2		0 0		0	4.57 4.27	15 25		ZACH CROTCHFE	LT'S A	AUBI	JRN	API	PEAR	NCE	s			
			٥.	0 2	Ü		, ,	Ü	1.27	23		FRESHMAN YEAR										
2024 <u>Date</u>	- JUNIOR YEAR Opp (Res.)	DEC	QS I	<u>Р Н</u>	R E	R BE	3 50	HR	ERA	NP	<u>Date</u> 2/19	Opp (Res.) INDIANA (L, 2-11)	DEC_	QS -	3.2		R ER 2 2			<u>HR</u> 0	4.91	<u>NP</u> 56
2/17 2/23	EKU (W, 6-1) vs. #18 lowa (W, 7-5)	-		0 0.	0 2	0 · 2 (			0.00 9.00	28 21	2/26 3/5	USC (T, 12-12) *LIPSCOMB (W.4-3)	-	-	3.2		4 4 2 2			0 1	7.36 6.35	62 76
3/3	UCONN (W, 8-2)	-	- 1.	.0 1	0	0 2	2 1	0	6.00	29	3/11	*SOUTHEASTERN (L, 3-8)	-	-	5.0	3	0 0	3	5	0	4.41	82
3/6 3/12	AIR FORCE (W, 8-4) vs. Troy (W, 8-2)	-			1 1	1 (			6.75 6.00	21 32	3/18	*at #3 Arkansas (L, 3-9) *GEORGIA (L, 7-24 [8])	L	-	4.0 2.1					1 2	4.87 5.96	80 47
3/17	at #8 Vanderbilt (L, 6-9)	-	- 2	.0 4	1	1 (	) 2	0	5.63	42	4/1	at #2 Florida (L, 5-12)	-	-	2.2	5	4 4	2	2	0	6.75	60
3/21 3/23	ARKANSAS (L, 0-1) ARKANSAS (W, 8-6)	- S		.0 1 .0 0		0 0			5.00 4.09	16 26	4/6 4/7	TEXAS A&M (L, 5-9) TEXAS A&M (L, 6-12)	-	-	2.0		1 1 1 0		1 1	1 0	6.84 6.35	15 34
3/30	at #4 Texas A&M (L, 9-10 [12])	-	- 2	.0 4	3	3 3	3 1	1	5.54	58	4/15 4/18	at Alabama (L, 2-4) *SAMFORD (W, 13-3 [8])	-	-	3.0 1.0					0	5.74 5.57	34 29
2022	PARKER CARLSO	N'S A	UBUR	N AP	PEAF	ANC	<u>ES</u>				4/23	*MISS STATE (W, 12-11)	-	-	1.2	2	4 3	4	1	0	6.09	52
Date	- FRESHMAN YEAR Opp (Res.)	DEC	QS I	<u>Р Н</u>	R E	R BE	3 50	HR	ERA	NP	5/6 5/13	#1 LSU (W, 8-6) at Ole Miss (W,13-5)	-	-		0 3			1 1	0 0	6.03 6.38	5 35
2/23 2/26	TROY (W, 13-1) YALE-G2 (L, 4-5 [10])	-		.0 0 n 2	0 1	0 0		0 1	0.00 4.50	8 17	5/19 5/23	MISSOURI (W, 7-2) vs. Missouri (W, 10-4)	- S	-	2.0 2.1	1			4 4	0	6.05 5.71	35 37
3/6	RHODE ISLAND (W, 14-1)	W	- 3	.0 2	1	1	1 4	1	3.60	40	'	, , ,	3		2.1		0 0	Ü	7	Ü	3.71	٥,
3/13 3/29	MIDDLE TENNESSEE-G1 (W, 10-7 JAX STATE (L, 2-5)	7) - L			3 2	3 (2 2			7.94 8.59	24 34	2024 Date	<u>- SOPHMORE YEAR</u> Opp (Res.)	DEC	QS	ΙP	Н	R ER	ВВ	SO	HR	ERA	NP
วกวว	- SOPHOMORE YEAR										2/17 2/24	EKU (W, 6-1) vs. Wichita State (W, 19-8 [7])	-	-		2	0 0 2 2		2	0	0.0 6.75	22 49
Date	Opp (Res.)	DEC	•						ERA	NP	3/8	AUSTIN PEAY (W, 7-6)	-	-	0.1	1	0 0	1	0	0	6.00	14
2/19 2/26	INDIANA (L, 2-11) USC (T, 12-12)	-	- 0.1 - 0.	2 3 1 0		1 ( 0 (			13.50 9.00	18 6	3/15	at #8 Vanderbilt (L, 1-11) JAX STATE (W, 13-3 [7])	-	-	0.2 1.0		2 1 0 0		0 2	0	7.36 5.79	16 19
3/1	FLORIDA A&M (W, 18-8)	-	- 1.0 - 0.		3		2 3	0	9.00 7.71	27 10	4/3	at UAB (W, 10-4)	W	-			0 0		2	0	4.26	20
3/5 3/10	LIPSCOMB (W.4-3) SOUTHEASTERN (W, 7-1)	W	- 1.0		0	0 (		0	5.40	15		JOSEPH GONZAL	EZ'S A	UBU	JRN	APF	PEAR/	NCE	<u>s</u>			
3/11 3/17	SOUTHEASTERN (L, 7-8) at #3 Arkansas (L, 2-7)	-	- 0.1 - 0.			o .	1 O	0	4.50 4.15	18 7	2021 - Date	FRESHMAN YEAR Opp (Res.)	DEC	05	ΙP	Н	R ER	BB	50	HR	ERA	NP
3/25	GEORGIA (L, 7-24 [8])	-	- 1.3	2 3	1	1 '	1 3	0	4.50	40	2/20	PRESBYTERIAN (W, 6-1)	-	-	1.0	2	0 0	0	1	0	0.00	12
4/1 4/4	at #2 Florida (L, 5-12) at UAB (L, 5-6)	-	- 1.0 - 1.		1 0	1 °		0 0	5.14 4.32	26 27	2/24 2/26	ALABAMA A&M (W, 33-0) vs. #25 Oklahoma (L, 3-4 [10])	-				0 0 1 1		2 0	0 0	0.00 2.70	11 25
4/7 4/15	TEXAS A&M (W, 10-9) at Alabama (L, 2-4)	S -	- 0.1 - 1.1			0 <sup>2</sup>		0	4.00 3.38	17 22	3/9 3/14	*at UAB (W, 6-5) LITTLE ROCK (L, 6-12)	-		5.0 0.2	1 2	1 1 1 1		7 0	0	2.16 3.00	60 12
4/18	SAMFORD (W, 13-3 [8])	-	- 1.	1 1	0	0	1 2	0	3.00	24	3/16	at Lipscomb (W, 9-7)	-	-	1.1	1	0 0	0	1	0	2.61	17
4/23 4/30	TROY (L, 7-8) at #2 South Carolina (L, 7-8)	L -		1 1 2 2	2	2 2		0	3.52 4.50	59 35	3/19	at #4 Ole Miss (L, 0-1) *KENTUCKY (L, 4-6)	L L		1.0 4.0		1 1 5 5		0 4	1 0	3.18 5.28	16 71
2024	- JUNIOR YEAR										4/3 4/11	*at #1 Arkansas (L, 5-6 [10]) *#4 MISSISSIPPI STATE (L, 10-1	- ۵۱ ا		5.0 0.2		2 2 9 9		1 9	0	4.87 8.57	86 44
Date	Opp (Res.)	DEC	QS II						ERA	NP	4/17	*at Alabama (L, 9-10)	- -	-	1.1	4	3 3	0	0	0	9.27	29
2/27 3/2	SAMFORD (W, 12-3) UCONN (L, 4-8)	-	- 1.0 - 1.0	0 1		0 (	) 0 I 1	0	0.00	17 20	4/21 4/25	JAX STATE (W, 8-7 [10]) #10 FLORIDA (W, 10-8 [7])	W	-	3.1 2.2	3	0 0 2 2		3	0	8.06 7.94	55 43
3/6 3/9	AIR FORICE (W, 8-4) AUSTIN PEAY (L, 6-15)	-	- 1.0 - 1.			0 0	) 1 I 1	0	0.00	15 22	4/30 5/1	at #20 Georgia (W, 10-6 [14]) at #20 Georgia (W, 9-7)	-		1.0	2	0 0 2 2		0	0 1	7.67 7.59	16 29
3/15	at #8 Vanderbilt (L, 1-11)	-	- 2.0	0 1	0	0 .	1 3	0	0.00	42	5/7	LSU (L, 6-9)		-	3.1	3	1 1	0		0	7.13	
	vs. South Alabama (W, 2-1) #1 ARKANSAS (W, 8-6)		- 2.0 - 1.1						0.00 0.90	2 24	5/12 5/14	at Samford (L, 1-6) TEXAS A&M (W, 5-4)	-				0 0		1 0	0	6.94 6.75	12 9
3/28	at #4 Texas A&M (L, 7-9)		- 2.0	0 3	1	1 .	1 2	0	1.50	36	5/16	TEXAS A&M (W, 8-5) at Missouri (L, 6-7)	W	-	3.2	3	2 1	0	3	0	6.37	40
3/30 4/3	at #4 Texas A&M (L,9-10 [12]) at UAB (W,10-4)	-	- 0. - 1.				0 2	0 0	1.46 1.32	4 24		vs. #11 Ole Miss (L, 4-7)	-				0 0		0 0	0 0	6.21 6.17	14 3
	KONNER COPELA	ND'S A	UBUR	N AF	PPEA	RANG	ES				2022 -	SOPHOMORE YEAR										
2022 · Date	- JUNIOR YEAR							ЦD	ERA	NP	<u>Date</u> 2/19	Opp (Res.) *vs. #12 Texas Tech (W, 2-1)	DEC W				R ER		<u>50</u>	HR 0	ERA 0.00	<u>NP</u> 81
3/1	*ALABAMA STATE (W, 13-7)	-	- 2	.1 5	1	0 2	2 1	0	0.00	52	2/26	*YALE (W, 4-3)	-	-	3.0	7	3 3	0	2	0	3.38	47
4/1 4/15	at #12 LSU (L, 2-9) at Mississippi State (L, 5-9)	-			0 0		) 0 ) 1		0.00	1 3	3/5	*RHODE ISLAND-G1 (W, 16-0)  *MIDDLE TENNESSEE-G1 (W, 10-	-7) -				0 0		8	0 0	1.84 1.72	89 12
4/20	*KENNESAW STATE (W, 14-1)		- 4	.0 2	0 2	0 '	l 8 l 1	0	0.00 2.16	68 25	3/29 4/2	JAX STATE (L, 2-5) *at #12 LSU (W, 6-4)	W	-	1.2	0	0 0	0	0 1	0 0	1.56 2.31	13 92
4/26 4/30	at #1 Tennessee (W, 8-6)		- 2	.0 3	1	1 (	) 2	1	2.61	41	4/10	*#12 VANDERBILT (W, 8-2)	W	Χ	9.0	8	2 1	0	8	0	1.95	
5/6 5/10	#3 ARKANSAS (L, 8-11) at Troy (W, 11-4)	-			4 0		2 1 ) 1		5.40 5.11	32 12	4/16 4/24	*at Mississippi State (W, 3-2) *SOUTH CAROLINA (W, 2-0)	W				2 2 0 0		6 4	2 0	2.01 1.71	110 89
6/3	SOUTHEASTERN (W, 19-7)	-				0 2				56	5/1	*at #1 Tennessee (L, 3-5)	L	-	7.1	7	5 5	1	2	2	2.30	91
2023	- SENIOR YEAR										5/7 5/21	*#3 ARKANSAS (L, 4-7) *at Kentucky (L, 3-6)	L -				5 5 0 0		0 3	1 0	2.98 2.74	53 79
<u>Date</u> 2/21	Opp (Res.)  *vs. North Alabama (W, 13-1)	DEC W			R E				2.45	<u>NP</u> 66	6/4 6/12	*FLORIDA STATE (W, 21-7) *at #3 Oregon State (L, 3-4)	W L				3 3 3 2		4 5	0 2	2.90 2.95	96 77
2/26	USC (T, 12-12)	-	- 2	.0 3	0	0 0	) 1	0	1.59	39	6/18	*vs. Ole Miss (L, 1-5)	Ĺ				4 4		7	1		73
3/4 3/8	LIPSCOMB (W, 12-11) *at Jacksonville State (W, 6-3)	-			4 0				7.11 3.97	20 65	2023 -	JUNIOR YEAR										
3/14 3/19	GEORGIA TECH (W, 12-11 [12]) *at #3 Arkansas (L, 0-5)	- L	- 1	.1 6	5 3	5	l 1	0	7.11 7.63	43 48		Opp (Res.) *INDIANA (W, 6-1)	DEC W				R ER				ERA 0.00	<u>NP</u> 41
3/25	GEORGIA (L, 7-24 [8])	-	- 1	.0 3	3	3 .	1 1	0	8.82	24	'		٧V	-	ں.ر	_	J U	U	1	U	0.00	41
4/2 4/4	at #2 Florida (L, 8-17) *at UAB (L, 5-6)	-			2 4		1 1		9.53 11.21	20 39		- SENIOR YEAR Opp (Res.)	DEC	QS	<u>I</u> P	Н	R ER	<u>B</u> B	50	<u>H</u> R	ERA	NP
4/11 4/23	at Georgia Tech (L, 8-12 [10]) MISS STATE (W, 12-11)	- W	- 2.	.0 4	1 2	1 2	2 1	0	10.53	29 56	2/17	*EKU (W, 6-1)	W	- -	5.0	2	1 0	3	2 2	0	0.00	69 70
4/29	at #2 South Carolina (W, 9-5)		- 4.	.0 1	2	2 (	) 4	1	8.04	56	2/24 3/2	*UCONN (L, 4-8)	L	-	0.2	4	6 6	1	0	1	8.38	30
5/6 5/12	#1 LSU (W, 8-6) at Ole Miss (W, 16-4 [8])	-				2 · 1 ·		0 0	8.48 8.13	24 45	3/17 3/23	*at #8 Vanderbilt (L, 6-9) *#1 ARKANSAS (W, 8-6)	-	-			3 1 4 4		0	0 1	2.70 7.56	73 68
								-		-	1 .,	, ,,						_	-			





#### **GRIFFIN GRAVES' AUBURN APPEARANCES**

2024 -	FRESHMAN YEAR											
Date	Opp (Res.)	DEC	QS	ΙP	Н	R	ER	BB	50	HR	ERA	NP
2/20	UAB (W, 7-2)	W	-	2.0	1	0	0	0	2	0	0.00	26
2/27	SAMFORD (W, 12-3)	-	-	0.1	1	2	1	2	0	0	3.86	22
3/6	AIR FORCE (W, 8-4)	-	-	0.2	2	0	0	1	2	0	3.00	22

# CHRISTIAN HERBERHOLZ'S AUBURN APPEARANCES

2023 -	REDSHIRT JUNIOR YEAR											
Date	Opp (Res.)	DEC	QS	ΙP	Н	R	ER	BB	50	HR	ERA	NP
2/19	INDIANA (L, 2-11)	-	-	1.1	3	3	3	1	2	0	20.25	39
2/25	*USC (W, 12-6)	-	-	4.0	5	3	2	1	4	1	8.44	68
3/4	*LIPSCOMB (W, 12-11)	-	-	3.0	6	4	4	1	2	2	9.72	60
3/8	at Jacksonville State (W, 6-3)	-	-	0.1	1	1	0	0	1	0	9.35	13
3/11	*SOUTHEASTERN (L, 7-8)	L	-	3.0	6	3	3	1	3	0	9.26	65
3/18	at #3 Arkansas (L, 3-9)	-	-	2.0	0	0	0	0	3	0	7.90	25
3/23	GEORGIA (W, 7-6 [11])	-	-	3.0	2	1	1	0	0	0	7.02	25
3/25	GEORGIA L, 7-24 [8])	-	-	2.0	2	2	1	1	2	0	6.75	25
4/1	at #2 Florida (L, 5-12)	-	-	2.0	5	0	0	1	3	0	6.10	33
4/4	at UAB (L, 5-6)	L	-	2.1	4	2	2	2	1	0	6.26	32
4/7	TEXAS A&M (W, 10-9)	-	-	2.1	2	2	2	3	1	1	6.39	47
4/11	at Georgia Tech (L, 8-12 [10])	-	-	2.0	0	0	0	1	1	0	5.93	32
4/16	*at Alabama (L, 1-6)	L	-	4.0	3	2	2	3	4	0	5.74	55
4/22	*MISS STATE (L, 10-11)	-	-	5.0	3	0	0	1	4	0	4.95	78
4/29	at #2 South Carolina (W, 9-5)	-	-	4.0	3	1	1	4	6	0	4.69	92
5/7	*#1 LSU (W, 12-2 [8])	W	-	5.0	5	2	1	2	4	1	4.37	90
5/13	*at Ole Miss (W, 13-5)	-	-	2.0	1	0	0	0	0	0	4.18	20

<u> 2024 -</u>	REDSHIRT SENIOR YEAR											
Date	Opp (Res.)	DEC	QS	ΙP	Н	R	ER	BB	50	HR	ERA	NP
2/18	EKU (W, 9-1)	-	-	3.0	1	1	1	1	6	0	3.00	48
2/25	vs. #10 Virginia (L, 4-6)	-	-	2.0	4	2	2	0	4	0	5.40	46
3/2	UCONN (L, 4-8)	-	-	4.0	6	2	2	0	5	1	5.00	59
3/10	*AUSTIN PEAY (W, 24-5 [7])	-	-	2.2	2	2	1	2	2	1	4.63	60
3/17	at #8 Vanderbilt (L, 6-9)	-	-	0.2	2	2	2	0	0	0	5.84	17
3/19	*vs. South Alabama (W, 2-1)	-	-	3.0	2	0	0	1	4	0	4.70	50
3/26	*JAX STATE (W, 13-3 [7]	W	-	4.0	5	3	3	1	7	1	5.12	60
4/3	*at UAB (W, 10-4)	-	-	2.2	5	4	4	3	3	0	6.14	74

### **CAMERON KESHOCK'S AUBURN APPEARANCES**

<u> 2023 -</u>	FRESHMAN YEAR											
Date	Opp (Res.)	DEC	QS	ΙP	Н	R	ER	BB	50	HR	ERA	NP
3/1	FLORIDA A&M (W, 18-8)	-	-	0.0	2	4	4	1	0	0	99.00	10
3/11	SOUTHEASTERN (L, 7-8)	-	-	1.0	1	0	0	0	1	0	36.00	8
3/25	GEORGIA (L, 7-24 [8])	-	-	0.0	4	7	7	1	0	0	99.00	18
4/30	at #2 South Carolina (L, 7-8)	-	-	1.1	2	0	0	0	1	0	42.43	19
5/20	MISSOURI (W, 9-7)	-	-	0.2	1	1	1	0	1	0	36.00	13
2024	CODUMODE VEAD											
2024 -	SOPHMORE YEAR											
Date	Opp (Res.)	DEC	QS	IP	Н	R	ER	BB	50	HR	ERA	NP
2/27	SAMFORD (W, 12-3)	-	-	1.0	0	0	0	0	1	0	0.00	12
3/9	AUSTIN PEAY (L, 6-15)	-	-	0.1	2	3	3	2	0	0	20.25	25

#### **KONNER KEPLINGER'S AUBURN APPEARANCES**

<u> 2024 - </u>	<u>FRESHMAN YEAR</u>											
Date	Opp (Res.)	DEC	QS	ΙP	Н	R	ER	BB	50	HR	ERA	NP
2/24	vs. Wichita State (W, 19-8 [7])	-	-	0.2	4	3	3	0	0	0	40.50	19
3/9	AUSTIN PEAY (L, 6-15)	-	-	0.2	0	3	0	3	0	0	20.25	33

### **CONNER McBRIDE'S AUBURN APPEARANCES**

2024 -	FRESHMAN YEAR											
Date	Opp (Res.)	DEC	QS	ΙP	Н	R	ER	BB	50	HR	ERA	NP
2/20	*UAB (W, 7-2)	-	-	3.2	2	1	1	2	4	0	2.45	59
2/27	*SAMFORD (W, 12-3)	W	-	5.0	2	1	1	0	5	0	2.08	63
3/6	*AIR FORCE (W, 8-4)	W	-	5.0	7	2	2	0	4	1	2.63	70
3/12	*vs. Troy (W, 8-2)	W	-	5.0	1	1	1	2	2	1	2.41	70
3/21	*#1 ARKANSAS (L, 0-1)	L	-	4.0	4	1	1	2	4	1	2.25	70
3/28	*at #4 Texas A&M (L, 7-9)	-	-	3.0	6	6	6	2	3	2	4.21	70

#### **HAYDEN MURPHY'S AUBURN APPEARANCES**

<u> 2023 - </u>	FRESHMAN YEAR											
Date	Opp (Res.)	DEC	QS	ΙP	Н	R	ER	BB	50	HR	ERA	NP
2/19	INDIANA (L, 2-11)	-	-	0.2	1	0	0	0	0	0	0.00	9
2/26	USC (T, 12-12)	-	-	1.1	1	0	0	1	0	0	0.00	21
3/5	LIPSCOMB (W.4-3)	-	-	1.2	3	1	1	0	0	0	2.45	28
3/11	SOUTHEASTERN (L, 3-8)	-	-	0.2	1	0	0	0	0	0	2.08	12
3/21	vs. South Alabama (W, 6-5)	-	-	2.0	3	2	2	1	0	1	4.26	32
4/2	at #2 Florida (L, 8-17)	-	-	1.0	3	5	5	2	2	2	9.82	22
4/7	TEXAS A&M (L, 6-12)	-	-	3.0	7	4	4	1	1	0	10.45	64
4/16	at Alabama (L, 1-6)	-	-	0.2	1	1	1	1	2	0	10.64	18
4/18	SAMFORD (W, 13-3 [8])	W	-	3.1	6	3	3	0	2	0	10.05	41
4/23	*TROY (L, 7-8)	-	-	2.0	5	5	5	2	2	2	11.57	57
5/5	#1 LSU (L, 0-3)	-	-	1.0	0	0	0	0	2	0	10.90	11
5/13	at Ole Miss (W,13-5)	-	-	0.2	1	1	1	0	0	1	11.00	11
<u> 2024 - </u>	SOPHOMORE YEAR											

DEC QS IP H R ER BB SO HR ERA NP

- - 0.1 1 0 0 0 1 0 0.00 6

#### Date Opp (Res.) 2/20 UAB (W, 7-2)

AuburnBaseball

AuburnTigers

3/2 3/9 3/15	vs. Wichita State (W, 19-8 [7]) UCONN (L, 4-8) AUSTIN PEAY (L, 6-15) at #8 Vanderbilt (L, 1-11) at UAB (W, 10-4)	-	- - -	1.0 2 0.1 0 1.0 2	2 0 0 1 2 2	0 1 2	0 2 1	1 0 1	0	0.00 3.37	18 14 27	
2024	CARSON MYERS	5' AL	JBUF	N APF	PEAF	RANG	ES					

2024	- JUNIUR YEAR											
Date	Opp (Res.)	DEC	QS	ΙP	Н	R	ER	BB	50	HR	ERA	NP
2/18	*EKU (W, 9-1)	W	Χ	6.0	2	0	0	1	8	0	0.00	75
2/24	*vs. #10 Virginia (L, 4-6)	L	-	4.1	3	2	2	3	2	0	1.74	82
3/3	*UCONN (W, 8-2)	-	-	4.0	3	1	1	4	0	1	1.88	60
3/9	*AUSTIN PEAY (L, 6-15)	L	-	3.0	7	4	4	0	3	2	3.63	56
3/16	*at #8 Vanderbilt (L, 5-13)	L	-	3.1	6	4	4	2	2	1	4.79	69
3/23	#1 ARKANSAS (W, 8-6)	-	-	1.2	2	1	1	2	1	0	4.84	40
3/30	at #4 Texas A&M (L, 9-10 [12])	-	-	2.1	3	1	1	1	2	0	4.74	49

#### DREW NELSON'S AUBURN APPEARANCES

ı		DKEW NELSON	3 AU	DUR	IN MI		MI	KHIN	LES				
	2023 -	FRESHMAN YEAR											
	Date	Opp (Res.)	DEC	QS	ΙP	Н	R	ER	BB	50	HR	ERA	NP
	2/19	*INDIANA (L, 2-11)	L	-	0.2	2	4	4	3	0	1	54.00	32
	2/26	USC (T, 12-12)	-	-	1.2	4	4	4	0	1	0	30.86	26
	3/11	SOUTHEASTERN (L, 7-8)	-	-	2.2	2	2	1	1	3	0	16.20	43
	3/17	at #3 Arkansas (L, 2-7)	-	-	1.2	0	0	0	1	5	0	12.15	30
	3/21	*vs. South Alabama (W, 6-5)	W	-	4.0	1	0	0	1	2	0	7.59	65
	3/28	*NORTH ALABAMA (W, 14-1 [7])	W	Χ	7.0	3	1	1	1	7	0	5.09	93
	4/2	at #2 Florida (L, 8-17)	L	-	1.0	1	3	3	3	1	0	6.27	29
	4/6	TEXAS A&M (L, 5-9)	-	-	0.2	1	0	0	0	1	0	6.05	9
	4/7	TEXAS A&M (L, 6-12)	-	-	2.1	0	0	0	3	2	0	5.40	39
	4/15	*at Alabama (L, 2-4)	L	-	1.0	2	3	3	3	1	0	6.35	38
	4/18	SAMFORD (W, 13-3 [8])	-	-	1.2	1	0	0	0	1	0	5.92	23
	4/22	MISS STATE (L, 10-11)	-	-	1.0	1	2	2	2	1	1	6.39	19
	4/23	TROY (L, 7-8)	-	-	0.2	1	1	1	1	0	0	6.58	14
	4/30	*at #2 South Carolina (L, 7-8)	-	-	0.0	1	1	1	0	0	0	6.92	3
	5/7	#1 LSU (W, 12-2 [8])	S	-	3.0	1	0	0	0	3	0	6.21	40
	5/13	at Ole Miss (W,13-5)	W	-	2.0	2	0	0	0	1	0	5.81	27
	5/20	*MISSOURI (W, 9-7)	-	-	0.2	1	3	3	1	2	1	6.54	27
	5/24	vs. Vanderbilt (L, 4-6)	-	-	1.0	2	0	0	0	1	0	6.34	19
	2024 -	SOPHOMORE YEAR											
	Date	Opp (Res.)	DEC	QS	ΙP	Н	R	ER	BB		HR	ERA	NP
	3/10	AUSTIN PEAY (W, 24-5 [7])	-	-	0.2	1	0	0	1	1	0	0.00	22

### **ALEX PETROVIC'S AUBURN APPEARANCES**

	<u> 2024 - </u>	<u>FRESHMAN YEAR</u>											
	Date	Opp (Res.)	DEC	QS	ΙP	Н	R	ER	BB	50	HR	ERA	NP
	3/9	AUSTIN PEAY (L, 6-15)	-	-	1.0	1	1	0	1	2	0	0.00	26
	3/19	vs. South Alabama (W, 2-1)	-	-	3.0	1	1	1	0	4	1	2.25	37
	3/26	JAX STATE (W, 13-3 [7]	-	-	1.0	2	0	0	1	3	0	1.80	30
	3/29	at #4 Texas A&M (L, 8-12)	-	-	1.1	5	2	2	0	2	2	4.26	46
	4/3	at UAB (W, 10-4)	-	-	1.1	0	0	0	0	2	0	3.52	21
ı													

### **BEN SCHORR'S AUBURN APPEARANCES**

2024 -	- REDSHIRT JUNIOR YEAR											
Date	Opp (Res.)	DEC	QS	ΙP	Н	R	ER	BB	50	HR	ERA	NP
3/10	AUSTIN PEAY (W, 24-5 [7])	-	-	0.1	0	0	0	0	1	0	0.00	3
3/29	at #4 Texas A&M (L, 8-12)	-	-	0.2	0	0	0	0	0	0	0.00	5
3/30	at #4 Texas A&M (L, 9-10 [12])	L	-	1.1	2	1	1	0	1	0	3.86	20

### **CAM TILLY'S AUBURN APPEARANCES**

2024 -	FRESHMAN YEAR											
Date	Opp (Res.)	DEC	QS	ΙP	Н	R	ER	BB	50	HR	ERA	NP
2/16	EKU (W, 17-6 [7])	-	-	1.0	2	1	1	0	0	0	9.00	10
2/20	UAB (W, 7-2)	-	-	1.0	0	0	0	0	1	0	4.50	7
2/23	vs. #18 Iowa (W, 7-5)	W	-	2.0	1	0	0	0	3	0	2.25	29
3/3	UCONN (W, 8-2)	W	-	4.0	3	1	1	1	2	0	2.25	49
3/10	AUSTIN PEAY (W, 24-5 [7])	W	-	2.1	1	1	1	0	1	0	2.61	37
3/16	at #8 Vanderbilt (L, 5-13)	-	-	1.2	6	7	7	3	2	0	7.50	49
3/21	#1 ARKANSAS (I, 0-1)	-	-	2.2	0	0	0	1	2	0	6.14	45
3/29	at #4 Texas A&M (L, 8-12)	-	-	0.1	2	4	3	1	0	1	7.80	21
3/30	at #4 Texas A&M (L, 9-10 [12])	-	-	1.0	0	0	0	2	2	0	7.31	25

### **DYLAN WATTS' AUBURN APPEARANCES**

ı	<u> 2024 -</u>	<u>SOPHOMORE YEAR</u>											
	Date	Opp (Res.)	DEC	QS	ΙP	Н	R	ER	BB	SO	HR	ERA	NP
	2/20	UAB (W, 7-2)	-	-	1.0	2	1	1	1	0	0	9.00	16
	2/27	SAMFORD (W, 12-3)	-	-	1.2	0	0	0	0	1	0	3.38	19
	3/6	AIR FORCE (W, 8-4)	-	-	1.0	1	1	1	0	2	0	4.91	22
	3/9	AUSTIN PEAY (L, 6-15)	-	-	2.1	6	3	0	0	4	0	3.00	45
	3/16	at #8 Vanderbilt (L, 5-13)	-	-	2.1	4	2	2	0	2	0	4.32	38
	3/19	vs. South Alabama (W, 2-1)	S	-	1.0	1	0	0	0	1	0	3.86	12
	3/26	JAX STATE (W, 13-3 [7]	-	-	1.0	0	0	0	0	2	0	3.48	15
	3/28	at #4 Texas A&M (L, 7-9)	-	-	2.2	1	0	0	0	3	0	2.77	31



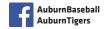
### **SUPERLATIVES AND MISCELLANEOUS NOTES**

STARTS BY	POSITI	ON
CTARTING RITCH	ED.	
STARTING PITCH Chase Allsup	<b>EK</b> 7	4-3
Joseph Gonzalez	6	3-3
Conner McBride	6	3-3 4-2
Carson Myers	5	2-3
Christian Herberh		2-3 4-0
Cillistiali Herbelli	012 4	4-0
CATCHER		
Ike Irish	22	14-8
Cale Stricklin	3	1-2
Carter Wright	3	2-1
FIRST BASE		
Cooper McMurray	28	17-11
SECOND BASE		
Javon Hernandez	21	13-8
Deric Fabian	3	3-0
Caden Green	4	1-3
Cauen Green	4	1-5
THIRD BASE		
Deric Fabian	18	10-8
Gavin Miller	5	4-1
Caden Green	4	2-2
Eric Guevara	1	1-0
SHORTSTOP		
Cooper Weiss	28	16-11
Caden Green	1	1-0
I FET FIELD		
LEFT FIELD	25	16-9
Mason Maners		1-1
Cade Belyeu Bobby Peirce	2 1	0-1
BODDY Pelice	'	U-1
CENTER FIELD		
Chris Stanfield	28	17-11
RIGHT FIELD		
Bobby Peirce	24	15-9
Ike Irish	3	2-1
Cade Belyeu	1	0-1
DESIGNATED HIT	TFP	
Christian Hall	15	10-5
lke Irish	3	1-2
Gavin Miller	3	2-1
Carter Wright	3	1-2
Cole Edwards	2	2-0
Mason Maners	2	1-1
	-	

2024 AUBURN & OPPONENT HIGHS						
TEAM BATTING	AUBURN	OPPONENT				
Runs in a game	24, vs. APSU [7] (3/10)	15, APSU (3/9)				
Runs in an inning	8, vs. APSU [3rd] (3/10)	6, UConn [1st] (3/2-Gm 2)				
Most Hits in a game	17, at Texas A&M (3/30)	17, Vandy (3/16-17))				
Fewest Hits in a game	3, vs. UAB (2/20)	3, EKU (2/18)				
Hits in an inning	7, at UAB [8th] (4/3)	5, WSU [5th] (2/24)				
2B in a game	7, vs. APSU (3/10)	5, Texas A&M (3/29)				
3B in a game	2, two times	1, five times				
HR in a game	4, two times	5, Texas A&M (3/29)				
SB in a game	6, vs. EKU (2/18)	6, UConn (3/2-Gm 2)				
LOB in a game	14, two times	15, two times				
K in a game	17, vs. Arkansas (3/21)	14, two times				
BB in a game	16, vs. WSU (2/24)	9, two times				
TEAM PITCHING	AUBURN	OPPONENT				
K in a game	14, two times	17, Arkansas (3/21)				
BB in a game	9, two times	16, WSU (2/24)				
Pitchers used	8, at Texas A&M (3/30)	9, two times				
Total Quality Starts	3	4				
TEAM FIELDING	AUBURN	OPPONENT				
Errors in a game	7, vs. APSU (3/9)	3, two times				
DP turned in a game	3, vs. EKU (2/17)	2, two times				
IND. BATTING	AUBURN	OPPONENT				
Hits in a game	4, two times	4, four times				
Runs in a game	4, three times	4, two times				
2B in a game	3, McMurray vs. APSU (3/10)	2, two times				
3B in a game	1, seven times	1, five times				
HR in a game	2, two times	2, Montgomery [TAMU] (3/29)				
RBI in a game	6, McMurray vs. WSU (2/24)	5, Voitik [APSU] (3/9)				
XBH in a game	4, McMurray vs. APSU (3/10)	3, Montgomery [TAMU] (3/29)				
SB in a game	4, Weiss two times	3, Tammaro [UConn] (3/2-Gm 2)				
BB in a game	4, Weiss vs. Samford (2/27)	3, five times				
HBP in a game	2, two times	2, two times				
K in a game	4, three times	3, 11 times				
Hitting Streak	15, Irish (current)	3, 18 times				
Consec. G w/HR	4, Irish (3/23-29)	3, Montgomery [TAMU] (3/28-30)				
IND. PITCHING	AUBURN					
K by a starter	8, Myers vs. EKU (2/18)	12, Smight [ARK] (3/21)				
K by a reliever	6, Herberholz vs. EKU (2/18)	6, Van Emon [Uconn] (3/2-Gm 2)				
BB by a starter	4, Myers vs. UConn (3/3)	5, Tygart [ARK] (3/22)				
BB by a reliever	3, three times	4, Lawson [EKU] (2/16)				
IP by a starter	6.0, three times	7.0, three times				
IP by a reliever	4.0, Herberholz vs. UConn (3/2)	5.1, Van Emon [Uconn] (3/2-Gm 2)				

MISCELLANEOUS	AUBURN
Biggest comeback win	4, vs. Arkansas (3/23)
Biggest blown lead loss	4, at Vanderbilt (3/17)
Largest margin of victory	19, vs. APSU (3/10)
Largest margin of defeat	10, at Vanderbilt (3/15)
Longest game, Time	4:46, at Texas A&M (3/30)
Longest game, Time (9 inn)	3:25, two times
Shortest game, Time (9 inn)	2:11, vs. UConn (3/2 - Gm 1)
Longest game, Innings	12, at Texas A&M (3/30)
Largest crowd, Home	5,087, vs. Arkansas (3/23)
Largest crowd, Road	6,664, at Texas A&M (3/29)
Largest crowd, Neutral	6,138, vs. Troy (3/12)

STARTS B	ORD	ER
LEADOFF		
Cooper Weiss	19	11-8
Mason Maners	6	3-3
Javon Hernandez	3	3-0
2ND SPOT	10	10.0
lke Irish	18	10-8 2-3
Cooper Weiss	5	
Mason Maners Deric Fabian	3 2	3-0 2-0
	۷	Z-U
Bobby Peirce	16	10-6
Ike Irish	10	7-3
Deric Fabian	1	0-1
Cooper McMurray	1	0-1
CLEANUP		
Cooper McMurray		11-9
Bobby Peirce	5	4-1
Gavin Miller	2	2-0
Chris Stanfield	1	0-1
<u>5TH SPOT</u> Deric Fabian	9	6-3
Chris Stanfield	8	6-3 3-5
Cooper McMurray	7	6-1
lavon Hernandez	1	0-1
Gavin Miller	1	1-0
Bobby Peirce	1	0-1
Carter Wright	1	1-0
6TH SPOT		
Christian Hall	8	5-3
Mason Maners	6	3-3
Chris Stanfield	5 4	5-0 2-2
Carter Wright Javon Hernandez	2	2-2 1-1
Deric Fabian	1	0-1
Gavin Miller	1	0-1
Bobby Peirce	1	1-0
7TH SPOT		
Chris Stanfield	9	7-2
Mason Maners	5	2-3
Christian Hall	5 3 3	2-1
Cooper Weiss Deric Fabian	3 2	3-0 0-2
Cade Belyeu	1	0-2 0-1
Cole Edwards	1	1-0
Javon Hernandez	1	1-0
Gavin Miller	1	1-0
Bobby Peirce	1	0-1
Carter Wright	1	0-1
8TH SPOT		
Mason Maners	7	6-1
Christian Hall Chris Stanfield	4	3-1
Caden Green	4 3	1-3 0-3
Cade Belyeu	2	1-1
Gavin Miller	2	1-1
Cole Edwards	1	1-0
Deric Fabian	1	1-0
Eric Guevara	1	1-0
Javon Hernandez	1	1-0
Bobby Peirce Cale Stricklin	1 1	0-1 1-0
	•	
Javon Hernandez	13	7-6
Caden Green	6	7-6 4-2
Deric Fabian	5	4-1
Cale Stricklin	2	0-2
Gavin Miller	1	1-0
Chris Stanfield	1	1-0







# **PITCHING NOTES**

2024 BULLPEN BY NU	MBERS
Total App	93
Saves/Opp	4/4
IR/IRS	73/23
BA Against	.260
ERA	4.51
SΔVI	ES/OPP
John Armstrong	1/1

SA\	<u>VES/OPP</u>
John Armstrong	1/1
Will Cannon	1/1
Christian Herberholz	1/1
Dylan Watts	1/1

INHERITED RUNNERS/S	CORED
John Armstrong	8/3
Tanner Bauman	15/2
Will Cannon	2/1
Parker Carlson	10/3
Zach Crotchfet	5/3
Griffin Graves	1/1
Christian Herberholz	2/2
Konner Keplinger	2/0
Hayden Murphy	3/1
Carson Myers	2/0
Drew Nelson	1/1
Alex Petrovic	3/3
Ben Schorr	5/0
Cam Tilly	2/0
Dylan Watts	12/3

1ST BATTER FACED/R	ETIRED
John Armstrong	10/6
Tanner Bauman	12/10
Will Cannon	9/5
Parker Carlson	10/9
Konner Copeland	1/1
Zach Crotchfelt	6/2
Griffin Graves	3/2
Christian Herberholz	4/1
Konner Keplinger	2/2
Cameron Keshock	2/2
Hayden Murphy	6/3
Carson Myers	2/2
Drew Nelson	1/0
Alex Petrovic	5/2
Ben Schorr	3/3
Cam Tilly	9/8
Dylan Watts	8/6

	ELIEF ERA
Drew Nelson	
Parker Carlson	1.46
John Armstrong	2.08
Dylan Watts	2.77
Griffin Graves	3.00
Alex Petrovic	3.52
Ben Schorr	3.86
Zach Crotchfelt	4.26
Carson Myers	4.50
Tanner Bauman	4.61
Hayden Murphy	4.76
Will Cannon	5.54
Christian Herberholz	6.52
Cam Tilly	7.31
Konner Copeland	18.00
Konner Keplinger	20.25
Cameron Keshock	20.25

# 2024 Auburn Baseball Team Game-by-Game for Auburn (as of Apr 03, 2024) Pitching (All games)

Date	Opponent	ip	h	Г	er	bb	SO	2b	3b	hr	w p	bk	hbp	dp	ibb	score	w-l	SV	ега
Feb 16	EKU	7.0	7	6	4	0	6	1	0	2	1	0	0	1	0	17-6	1-0	0	5.14
Feb 17	EKU	9.0	4	1	0	6	9	2	0	0	1	0	2	3	0	6-1	2-0	0	2.25
Feb 18	EKU	9.0	3	1	1	2	14	0	1	0	0	0	0	0	0	9-1	3-0	1	1.80
Feb 20	UAB	9.0	6	2	2	3	11	0	0	0	0	0	1	0	0	7-2	4-0	1	1.85
Feb 23	vs Iowa	9.0	9	5	5	3	12	1	1	1	1	0	1	0	0	7-5	5-0	1	2.51
Feb 24	vs Wichita State	7.0	10	8	8	5	6	2	0	1	3	0	5	1	0	19-8	6-0	1	3.60
Feb 25	vs Virginia	9.0	11	6	6	3	8	3	0	0	1	0	2	0	0	4-6	6-1	1	3.97
Feb 27	SAMFORD	9.0	4	3	2	2	7	1	0	0	1	0	0	0	0	12-3	7-1	1	3.71
Mar 02	UCONN	9.0	6	1	1	3	8	2	0	1	1	0	1	2	0	8-1	8-1	2	3.39
Mar 02	UCONN	9.0	12	8	8	3	12	1	0	2	2	0	1	0	0	4-8	8-2	2	3.87
Mar 03	UCONN	9.0	7	2	2	7	3	1	0	1	0	0	0	2	0	8-2	9-2	2	3.69
Mar 06	AIR FORCE	9.0	12	4	4	1	11	3	0	1	0	1	2	0	0	8-4	10-2	2	3.72
Mar 08	AUSTIN PEAY	9.0	9	6	6	3	11	0	0	1	1	0	1	0	0	7-6	11-2	2	3.90
Mar 09	AUSTIN PEAY	9.0	16	15	8	9	10	4	0	2	0	0	3	0	0	6-15	11-3	2	4.20
Mar 10	AUSTIN PEAY	7.0	6	5	4	5	8	1	0	1	3	0	2	0	0	24-5	12-3	2	4.26
Mar 12	vs Troy	9.0	4	2	2	3	9	0	0	2	0	0	1	1	0	8-2	13-3	2	4.11
*Mar 15	at Vanderbilt	7.2	13	11	10	5	8	2	1	1	3	0	0	0	0	1-11	13-4	2	4.51
*Mar 16	at Vanderbilt	8.0	17	13	13	7	8	4	1	1	3	0	3	0	0	5-13	13-5	2	5.04
*Mar 17	at Vanderbilt	8.0	17	9	7	5	5	2	0	0	0	0	2	1	0	6-9	13-6	2	5.18
Mar 19	vs South Alabama	9.0	5	1	1	1	13	2	0	1	0	0	0	0	0	2-1	14-6	3	4.96
*Mar 21	ARKANSAS	9.0	6	1	1	3	8	0	0	1	2	0	2	2	0	0-1	14-7	3	4.76
*Mar 22	ARKANSAS	9.0	8	6	4	2	11	0	0	2	0	0	2	1	0	5-6	14-8	3	4.72
*Mar 23	ARKANSAS	9.0	10	6	6	5	7	2	1	1	0	0	2	0	0	8-6	15-8	4	4.78
Mar 26	JACKSONVILLE ST	7.0	7	3	3	4	14	2	0	1	0	0	0	0	0	13-3	16-8	4	4.75
*Mar 28	at Texas A&M	8.0	10	9	9	5	8	3	0	2	0	0	2	0	0	7-9	16-9	4	4.95
*Mar 29	at Texas A&M	8.0	16	12	.10	3	9	5	0	5	0	0	0	0	0	8-12	16-10	4	5.18
*Mar 30	at Texas A&M	11.1	16	10	8	9	9	3	0	2	0	0	1	2	1	9-10	16-11	4	5.24
Apr 03	at UAB	9.0	6	4	4	5	11	1	0	0	2	0	1	1	0	10-4	17-11	4	5.19
Totals		241.0	257	160	139	112	256	48	5	32	25	1	37	17	1	228-160	17-11	4	5.19

### **AUBURN STARTING PITCHER BREAKDOWN**

Starter	GS	Quality Starts	Run Support	RS/ Start	Auburn Record
Allsup	7	2	26	3.7	4-3
Gonzalez	6		26	4.3	3-3
McBride	6		24	4.0	4-2
Myers	5	1	18	3.6	2-3
Herberholz	4		15	3.8	3-0

Auburn Ove	erall Ra	nkings	Auburn SEC-Only Rankings							
Category	Rank	No.	Category	Rank	No.					
ERA	10th	5.19	ERA	12th	7.85					
Орр ВА	14th	.269	Орр ВА	13th	.331					
Hits Allowed	14th	257	Hits Allowed	14th	113					
Walks	9th	112	Walks	10th	44					
Strikeouts	12th	256	Strikeouts	T-11th	73					

AUBURN PITCHING BREAKDOWN																						
STARTERS	8-6	5.98	111.1	124	83	74	48	98	22	.279	HOME	12-4	3.65	138.0	123	70	56	58	150	16	.234	
RELIEVERS	9-5	4.51	129.2	133	77	65	64	158	10	.260	ROAD	1-6	9.15	60.0	95	68	61	39	58	11	.351	
TOTALS	17-11	5.19	241.0	257	160	139	112	256	32	.269	NEUT.	4-1	4.60	43.0	39	22	22	15	48	5	.244	







# **HITTING NOTES**

					C A 14EC
202	41	10F			GAMES
		3	4	5+	Total
lke Irish	7	3	1	-	11
Cooper McMurray	8	2	1	-	11
Cooper Weiss	6	4	-	-	10
Chris Stanfield	8	1	-	-	9
Mason Maners	7	1	-	-	8
Deric Fabian	3	2	-	-	5
Bobby Peirce	3	2	-	-	5
Javon Hernandez	2	1	-	-	3
Christian Hall	2	-	-	-	2
Gavin Miller	2	-	-	-	2
Carter Wright	2	-	-	-	2
Cade Belyeu	1	-	-	-	1

CAREER AUBUR	N N	1UL	TI-	ніт	GAMES
-	2	3	4	5+	Total
lke Irish	25	11	3	-	39
Bobby Peirce	20	10	1	1	32
Chris Stanfield	19	2	-	-	21
Cooper McMurray	13	4	1	-	18
Cooper Weiss	6	4	-	-	10
Mason Maners	7	1	-	-	8
Caden Green	7	-	-	-	7
Deric Fabian	3	2	-	-	5
Javon Hernandez	2	1	-	-	3
Gavin Miller	3	-	-	-	3
Carter Wright	3	-	-	-	3
Christian Hall	2	-	-	-	2
Cade Belyeu	1	-	-	-	1

202	4 N	4UL	TI-	RBI	GAMES
	2	3	4	5+	Total
Cooper McMurray	6	4	3	1	14
lke Irish	5	3	2	1	11
Deric Fabian	1	4	1	-	6
Cooper Weiss	3	2	1	-	6
Bobby Peirce	1	4	-	-	5
Christian Hall	2	1	-	-	3
Mason Maners	1	2	-	-	3
Cade Belyeu	1	-	-	-	1
Caden Green	1	-	-	-	1
Javon Hernandez	1	-	-	-	1
Gavin Miller	-	-	-	1	1
Chris Stanfield	-	-	1	-	1
Carter Wright	1	-	-	-	1

CAREER AUBUR	N M	1UL	JI-	RBI	GAMES
	2	3	4	5+	Total
Cooper McMurray	13	8	4	3	28
lke Irish	14	6	3	2	25
Bobby Peirce	9	8	-	-	17
Chris Stanfield	6	-	1	-	7
Deric Fabian	1	4	1	-	6
Cooper Weiss	2	3	1	-	6
Caden Green	4	1	-	-	5
Christian Hall	2	1	-	-	3
Mason Maners	1	2	-	-	3
Carter Wright	3	-	-	-	3
Gavin Miller	1	-	-	1	2
Cade Belyeu	1	-	-	-	1
Javon Hernandez	1	-	-	-	1

CARE	ER AUBU	RN STARTS
	Career	Consec.
Bobby Peirce	110	12
lke Irish	86	86
Cooper McMurr	ay 69	62
Chris Stanfield	68	45
Caden Green	57	2
Mason Maners	27	18
Cooper Weiss	27	12
Deric Fabian	21	-
Javon Hernande	z 21	-
Christian Hall	15	1
Carter Wright	13	-
Gavin Miller	12	-
Cade Belyeu	3	-
Cale Stricklin	3	-
Cole Edwards	2	-
Eric Guevara	1	1

TEAM NOTES						
	Auburn Ove	erall SEC R Rank	lankings No.	Aub	nkings No.	
	Avg.	8th	.286	Avg.	8th	.270
	Hits 2B	9th 8th	261 52	Hits 2B	T-5th T-5th	86 16
	HR BB	6th 7th	53 166	HR BB	T-11th 12th	12 31

		2024 AUBURN HOM	E RUNS			
No.	Player (#)	Opponent (Date)			s Inn	. Pitcher
1	Chris Stanfield (1)	EKU (2/16)	2	2	1	Milburn (L)
2	Ike Irish (1)	EKU (2/16)	0	2	4	Lawson (R)
3	Cooper McMurray (1)	EKU (2/17)	1	2	3	Hall (L)
4	Bobby Peirce (1)	EKU (2/17)	0	1	8	Walton (R)
5	Christian Hall (1)	EKU (2/18)	1	1	2	Yates (R)
6	Ike Irish (2)	UAB (2/20)	0	0	3	Shelton (R)
7	Mason Maners (1)	Iowa (2/23)	0	0	7	Whitlock (R)
8	Bobby Peirce (2)	Iowa (2/23)	1	2	7	Whitlock (R)
9	Christian Hall (2)	Iowa (2/23)	0	0	8	Voelker (R)
10	Cooper McMurray (2)	Wichita State (2/24)	3	0	1	LaPour (R)
11	Bobby Peirce (3)	Wichita State (2/24)	1	1	2	LaPour (R)
12	Deric Fabian (1)	Virginia (2/25)	0	1	8	Tonas (L)
13	Cooper McMurray (3)	-	1	1	1	Malone (R)
14	Christian Hall (3)	Samford (2/27)	2	1	3	Flood (R)
15	Mason Maners (2)	Samford (2/27)	0	1	7	Manley (R)
16	Cooper Weiss (1)	UConn (3/2 - Gm 1)	0	0	3	Coe (L)
17	Bobby Peirce (4)	UConn (3/2 - Gm 1)	1	1	5	Ellisen (R)
18	Ike Irish (3)	UConn (3/2 - Gm 2)	0	1	1	Cooke (R)
19	Cooper McMurray (4)		1	1	1	Cooke (R)
20	Deric Fabian (2)	UConn (3/3)	2	2	1	Quigley (R)
21	Ike Irish (4)	UConn (3/3)	1	2	6	Carrea (R)
22	Ike Irish (5)	UConn (3/3)	1	2	8	Sullivan (R)
23	Cooper Weiss (2)	Air Force (3/6)	1	1	2	Davidson (R)
24	Deric Fabian (3)	Air Force (3/6)	1	0	3	Dillinger (L)
25	Deric Fabian (4)	Air Force (3/6)	0	1	6	Hebenstreit (L)
26	Christian Hall (4)	Austin Peay (3/8)	0	2	8	Hampu (R)
27	Mason Maners (3)	Austin Peay (3/8)	0	0	9	Hampu (R)
28	Cooper Weiss (3)	Austin Peay (3/9)	1	0	1	Devine (R)
29	Ike Irish (6)	Austin Peay (3/9)	1	0		Merriweather (L)
30	Deric Fabian (5)		1	1	2	Robinson (L)
31	Cooper McMurray (5)	Austin Peay (3/10)	1	2	3	Holt (L)
32	Gavin Miller (1)	Austin Peay (3/10)	3	2	5	Scott (L)
33	, ,		1	0	6	Oak (R)
	Cade Belyeu (1)	Austin Peay (3/10)		1	7	1 1
34	Caden Green (1)	Troy (3/12)	0 1			Schmidt (R)
35	Cooper McMurray (6)			1	8	Piperakis (L)
36	Cooper McMurray (7)		0	0		Cunningham (R)
37	Cooper McMurray (8)	, , ,	0	0	5	Futrell (L)
38	Mason Maners (4)	Arkansas (3/23)	0	0	6	Dossett (R)
39	Cooper McMurray (9)	1 1	2	2	6	Fisher (L)
40	Ike Irish (7)	Arkansas (3/23)	0	1	8	Fisher (L)
41	Ike Irish (8)	Jax State (3/26)	0	1	1	Morse (R)
42	Chris Stanfield (2)	Jax State (3/26)	0	0	4	Hoppenjans (R)
43	Mason Maners (5)	Jax State (3/26)	2	2	4	Adkinson (L)
44	Cooper McMurray (10)		3	1	5	Derbyshire (R)
45	Mason Maners (6)	Texas A&M (3/28)	2	2	4	Prager (L)
46	Ike Irish (9)	Texas A&M (3/28)	0	2	7	Aschenbeck (L)
47	Cooper McMurray (11)		0	0	2	Jones (R)
48	Ike Irish (10)	Texas A&M (3/29)	3	1	9	Smith (R)
49	Caden Green (2)	Texas A&M (3/30)	0	2	5	Rudis (R)
50	Christian Hall (5)	Texas A&M (3/30)	0	0	8	Cortes (R)
51	Gavin Miller (2)	Texas A&M (3/30)	0	0	9	Sdao (L)
52	Christian Hall (6)	UAB (4/3)	0	1	6	Ingram (R)
53	Bobby Peirce (5)	UAB (4/3)	1	0	8	Ballard (R)

AUBURN CAREER HOME RUN BREAKDOWN										
	1R	2R	3R	GS	Career	Home	Road	Last		
Belyeu		1			1	1		3/10/24		
Fabian	2	2	1		5	4	1	3/10/24		
Green	3	1			4	1	3	3/30/24		
Hall	4	1	1		6	3	3	4/3/24		
Irish	10	4	1	1	16	11	5	3/29/24		
McMurray	9	9	4	3	25	16	9	3/29/24		
Maners	4		2		6	4	2	3/28/24		
Miller	1			1	2	1	1	3/30/24		
Peirce	12	7	1		20	7	13	4/3/24		
Stanfield	2	2	1		5	3	2	3/26/24		
Weiss	1	2			3	3		3/9/24		

AUBURN HITTING STREAKS									
(	urrent	'24	Career						
Cade Belyeu	2	2	2						
Cole Edwards	-	1	1						
Deric Fabian	1	5	5						
Caden Green	4	4	4						
Christian Hall	2	2	2						
J. Hernandez	-	3	3						
lke Irish	15	15	15						
Mason Maners	7	8	8						
Ty Mauldin	-	1	1						
C. McMurray	6	7	7						
Gavin Miller	3	5	5						
Bobby Peirce	2	3	11						
Chris Stanfield	-	6	8						
Cale Stricklin	1	1	1						
Cooper Weiss	3	5	5						
Carter Wright	-	2	2						

AUBURN REAC	<u>:HED B</u>	ASE S	<u>TREAKS</u>
C	urrent	'24	Career
Cade Belyeu	2	4	4
Cole Edwards	-	1	1
Deric Fabian	2	8	8
Caden Green	4	3	11
Christian Hall	3	10	10
J. Hernandez	-	6	6
Ike Irish	16	16	25
Mason Maners	7	8	8
C. McMurray	7	16	28
Gavin Miller	3	5	5
Bobby Peirce	2	8	20
Sam Robertson	1	1	1
Chris Stanfield	-	10	15
Cale Stricklin	3	3	3
Cooper Weiss	7	10	10
Carter Wright	-	4	4

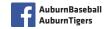
	<b>BUNT HITS</b>
Plaver	No.
Mason Maners	8
Javon Hernandez	2
Cooper Weiss	2
Caden Green	1
Ike Irish	1
Chris Stanfield	1
TOTAL	15

Ĺ
i
l
l
L
l

	SAC FLIES
Player	No.
Ike irish	3
Cooper Weiss	3
Christian Hall	2
Cooper McMurray	2
Chris Stanfield	2
Cade Belyeu	1
Deric Fabian	1
Caden Green	1
Kaleb Freeman	1
Javon Hernandez	1
Mason Maners	1
TOTAL	18

	OUTFIELD ASSISTS
Plaver	No.
Bobby Peirce	4
	1
TOTAL	5
	PINCH HITS

Player	No.
Cade Belyeu	4
Gavin Miller	3
Cole Edwards	1
Christian Hall	1
Ty Mauldin	
Carter Wright	1
TOTAL	11







	@AUBURNBASEBA								ALL 💍		
			AUBUR	N 2023 GA	ME-BY-GA	ME STARTI	ING LINEU	PS			
DATE	OPP	1	2	3	4	5	6	7	8	9	SP
2/16	Eastern Kentucky	Hernandez	Maners	Irish	Peirce	McMurray	Stanfield	Weiss	Miller	Fabian	Allsup
2/17	Eastern Kentucky	Hernandez	Maners	Irish	Peirce	McMurray	Stanfield	Weiss	Hall	Green	Gonzalez
2/18	Eastern Kentucky	Hernandez	Maners	Irish	Peirce	McMurray	Stanfield	Weiss	Hall	Fabian	Myers
2/20	UAB	Maners	Weiss	Irish	Peirce	McMurray	Stanfield	Miller	Hernandez	Fabian	McBride
2/23	vs. Iowa	Weiss	Irish	Peirce	McMurray	Stanfield	Hall	Hernandez	Maners	Green	Allsup
2/24	vs. Wichita State	Weiss	Irish	Peirce	McMurray	Stanfield	Hernandez	Maners	Stricklin	Fabian	Gonzalez
2/25	vs. Virginia	Weiss	Irish	Peirce	McMurray	Stanfield	Hall	Fabian	Maners	Green	Myers
2/27	Samford	Weiss	Irish	Peirce	McMurray	Fabian	Hall	Stanfield	Maners	Hernandez	McBride
3/2	UConn	Weiss	Irish	Peirce	McMurray	Fabian	Stanfield	Maners	Edwards	Hernandez	Allsup
3/2	UConn	Weiss	Irish	Peirce	McMurray	Fabian	Hall	Stanfield	Green	Stricklin	Gonzalez
3/3	UConn	Weiss	Irish	Peirce	McMurray	Fabian	Hall	Stanfield	Maners	Hernandez	Myers
3/6	Air Force	Weiss	Irish	Peirce	McMurray	Fabian	Hall	Stanfield	Maners	Miller	McBride
3/8	Austin Peay	Weiss	Irish	Peirce	McMurray	Fabian	Hall	Stanfield	Maners	Hernandez	Allsup
3/9	Austin Peay	Maners	Weiss	Irish	McMurray	Fabian	Hall	Stanfield	Belyeu	Hernandez	Myers
3/10	Austin Peay	Weiss	Fabian	Irish	Miller	McMurray	Wright	Edwards	Maners	Stanfield	Herberholz
3/12	vs. Troy	Maners	Fabian	Irish	Miller	McMurray	Wright	Hall	Stanfield	Green	McBride
3/15	at Vanderbilt*	Weiss	Irish	Fabian	McMurray	Peirce	Miller	Maners	Stanfield	Green	Allsup
3/16	at Vanderbilt*	Maners	Weiss	Irish	Peirce	McMurray	Fabian	Hall	Stanfield	Hernandez	Myers
3/17	at Vanderbilt*	Weiss	Irish	Peirce	McMurray	Fabian	Wright	Maners	Stanfield	Hernandez	Gonzalez
3/19	vs. South Alabama	Weiss	Irish	Peirce	McMurray	Fabian	Maners	Stanfield	Hall	Hernandez	Herberholz
3/21	Arkansas*	Weiss	Irish	Peirce	McMurray	Fabian	Maners	Stanfield	Hall	Hernandez	McBride
3/22	Arkansas*	Weiss	Irish	Peirce	McMurray	Stanfield	Wright	Maners	Miller	Hernandez	Allsup
3/23	Arkansas*	Weiss	Irish	Peirce	McMurray	Wright	Maners	Stanfield	Fabian	Hernandez	Gonzalez
3/26	Jacksonville State	Weiss	Irish	Peirce	McMurray	Miller	Maners	Stanfield	Belyeu	Hernandez	Herberholz
3/28	at Texas A&M*	Weiss	Irish	Peirce	McMurray	Stanfield	Maners	Wright	Green	Hernandez	McBride
3/29	at Texas A&M*	Maners	Weiss	Irish	McMurray	Stanfield	Hernandez	Belyeu	Peirce	Fabian	Allsup
3/30	at Texas A&M*	Weiss	Irish	McMurray	Stanfield	Hernandez	Maners	Peirce	Green	Stricklin	Gonzalez
4/3	at UAB	Maners	Weiss	Irish	McMurray	Stanfield	Peirce	Hall	Guevara	Green	Herberholz
4/5	Tennessee*				•						
4/6	Tennessee*										
4/7	Tennessee*										
4/9	Alabama State										
4/11	Kentucky*										
4/12	Kentucky*										
4/13	Kentucky*										
4/16	Georgia Tech										
4/10	-+ Mi!!! C+-+-*										

4/19 at Mississippi State\* 4/20 at Mississippi State\* 4/21 at Mississippi State\* 4/23 Florida A&M\* 4/26 at LSU\*



<sup>4/27</sup> at LSU\* 4/28 at LSU\*

<sup>5/3</sup> Ole Miss\*

<sup>5/4</sup> Ole Miss\*

<sup>5/5</sup> Ole Miss\*

<sup>5/7</sup> at Georgia Tech

<sup>5/10</sup> at Missouri\*

<sup>5/11</sup> at Missouri\*

<sup>5/12</sup> at Missouri\*

<sup>5/14</sup> vs. Samford 5/16 Alabama\*

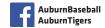
<sup>5/17</sup> Alabama\*

<sup>5/18</sup> Alabama\*

<sup>\* -</sup> SEC Game

<sup># -</sup> SEC Tournament

	AUBURN 2023 GAME-BY-GAME STARTERS										
DATE	OPP	SP	С	1B	2B	3B	SS	LF	CF	RF	DH
2/16	Eastern Kentucky	Allsup	Irish	McMurray	Hernandez	Fabian	Weiss	Maners	Stanfield	Peirce	Miller
2/17	Eastern Kentucky	Gonzalez	Irish	McMurray	Hernadez	Green	Weiss	Maners	Stanfeld	Peirce	Hall
2/18	Eastern Kentucky	Myers	Irish	McMurray	Hernadez	Fabian	Weiss	Maners	Stanfield	Peirce	Hall
2/20	UAB	McBride	Irish	McMurray	Hernadez	Fabian	Weiss	Maners	Stanfield	Perice	Miller
2/23	vs. Iowa	Allsup	Irish	McMurray	Hernadez	Green	Weiss	Maners	Stanfield	Perice	Hall
2/24	vs. Wichita State	Gonzalez	Stricklin	McMurray	Hernadez	Fabian	Weiss	Maners	Stanfield	Perice	Irish
2/25	vs. Virginia	Myers	Irish	McMurray	Green	Fabian	Weiss	Maners	Stanfield	Perice	Hall
2/27	Samford	McBride	Irish	McMurray	Hernadez	Fabian	Weiss	Maners	Stanfield	Peirce	Hall
3/2	UConn	Allsup	Irish	McMurray	Hernandez	Fabian	Weiss	Maners	Stanfield	Peirce	Edwards
3/2	UConn	Gonzalez	Stricklin	McMurray	Green	Fabian	Weiss	Peirce	Stanfield	Irish	Hall
3/3	UConn	Myers	Irish	McMurray	Hernandez	Fabian	Weiss	Maners	Stanfield	Peirce	Hall
3/6	Air Force	McBride	Irish	McMurray	Fabian	Miller	Weiss	Maners	Stanfield	Peirce	Hall
3/8	Austin Peay	Allsup	Irish	McMurray	Hernandez	Fabian	Weiss	Maners	Stanfield	Peirce	Hall
3/9	Austin Peay	Myers	Irish	McMurray	Hernandez	Fabian	Weiss	Maners	Stanfield	Belyeu	Hall
3/10	Austin Peay	Herberholz	Wright	McMurray	Fabian	Miller	Weiss	Maners	Stanfield	Irish	Edwards
3/12	vs. Troy	McBride	Wright	McMurray	Fabian	Miller	Green	Maners	Stanfield	Irish	Hall
3/15	at Vanderbilt*	Allsup	Irish	McMurray	Green	Fabian	Weiss	Maners	Stanfield	Peirce	Miller
3/16	at Vanderbilt*	Myers	Irish	McMurray	Hernandez	Fabian	Weiss	Maners	Stanfield	Peirce	Hall
3/17	at Vanderbilt*	Gonzalez	Wright	McMurray	Hernandez	Fabian	Weiss	Maners	Stanfield	Peirce	Irish
3/19	vs. South Alabama	Herberholz	Irish	McMurray	Hernandez	Fabian	Weiss	Maners	Stanfield	Peirce	Hall
3/21	Arkansas*	McBride	Irish	McMurray	Hernandez	Fabian	Weiss	Maners	Stanfield	Perice	Hall
3/22	Arkansas*	Allsup	Irish	McMurray	Hernandez	Miller	Weiss	Maners	Stanfield	Peirce	Wright
3/23	Arkansas*	Gonzalez	Irish	McMurray	Hernandez	Fabian	Weiss	Maners	Stanfield	Peirce	Wright
3/26	Jacksonville State	Herberholz	Irish	McMurray	Hernandez	Miller	Weiss	Belyeu	Stanfield	Peirce	Maners
3/28	at Texas A&M*	McBride	Irish	McMurray	Hernandez	Green	Weiss	Maners	Stanfield	Peirce	Wright
3/29	at Texas A&M*	Allsup	Irish	McMurray	Hernandez	Fabian	Weiss	Belyeu	Stanfield	Peirce	Maners
3/30	at Texas A&M*	Gonzalez	Stricklin	McMurray	Hernandez	Green	Weiss	Maners	Stanfield	Peirce	Irish
4/3	at UAB	Herberholz	Irish	McMurray	Green	Guevara	Weiss	Maners	Stanfield	Peirce	Hall
4/5	Tennessee*										
4/6	Tennessee*										
4/7	Tennessee*										





<sup>4/9</sup> Alabama State

<sup>4/11</sup> Kentucky\*

<sup>4/12</sup> Kentucky\*

<sup>4/13</sup> Kentucky\*

<sup>4/16</sup> Georgia Tech

<sup>4/19</sup> at Mississippi State\*

<sup>4/20</sup> at Mississippi State\*

<sup>4/21</sup> at Mississippi State\*

<sup>4/23</sup> Florida A&M\*

<sup>4/26</sup> at LSU\*

<sup>4/27</sup> at LSU\*

<sup>4/28</sup> at LSU\*

<sup>5/3</sup> Ole Miss\*

<sup>5/4</sup> Ole Miss\* 5/5 Ole Miss\*

<sup>5/7</sup> at Georgia Tech

<sup>5/10</sup> at Missouri\*

<sup>5/11</sup> at Missouri\*

<sup>5/12</sup> at Missouri\*

<sup>5/14</sup> vs. Samford 5/16 Alabama\*

<sup>5/17</sup> Alabama\*

<sup>5/18</sup> Alabama\*

<sup>\* -</sup> SEC Game

<sup># -</sup> SEC Tournament



### **OVERALL STATS**



### 2024 Auburn Baseball Overall Statistics for Auburn (as of Apr 03, 2024) (All games Sorted by Batting avg)



Record: 17-11 Home: 12-4 Away: 1-6 Neutral: 4-1 SEC: 1-8

Player	avg	gp-gs	ab	r	h	2b	3b h	r	rbi	tb	slg%	bb	hp	so 9	gdp	ob%	sf	sh	sb-att	ро	а	е	fld%
26 McMurray, Cooper	.371	28-28	97	26	36	8	0 1	1	42	77	.794	22	6	28	0	.504	2	0	0-0	193	11	4	.981
18 Irish, Ike	.363	28-28	113	35	41	9	1 1	0	45	82	.726	15	4	15	0	.444	3	1	4-4	207	14	2	.991
21 Maners, Mason	.340	28-27	94	29	32	6	2	6	14	60	.638	14	4	25	2	.442	1	3	5-5	41	0	1	.976
2 Weiss, Cooper	.319	27-27	94	29	30	7	0	3	23	46	.489	27	3	24	1	.472	3	5	24-27	23	55	1	.987
3 Stanfield, Chris	.281	28-28	96	17	27	5	1 :	2	11	40	.417	15	3	17	2	.388	2	1	6-7	59	1	2	.968
27 Peirce, Bobby	.227	25-25	97	23	22	2	2 .	5	19	43	.443	13	5	29	2	.348	0	0	2-3	66	4	1	.986
19 Hall, Christian	.220	21-15	50	10	11	2	0	6	12	31	.620	15	1	16	1	.397	2	0	0-0	0	0	0	.000
7 Fabian, Deric	.219	26-21	73	13	16	2	0	5	21	33	.452	16	1	20	2	.363	1	1	4-4	16	44	5	.923
5 Hernandez, Javon	.197	25-21	71	12	14	2	1 (	0	5	18	.254	10	1	9	3	.301	1	2	7-8	29	51	3	.964
51 Mauldin, Ty	.500	3-0	2	0	1	0	0	0	0	1	.500	0	0	0	0	.500	0	0	0-0	1	0	0	1.000
6 Stricklin, Cale	.400	4-3	5	4	2	0	0	0	0	2	.400	4	1	0	0	.700	0	0	0-0	22	2	0	1.000
11 Miller, Gavin	.324	16-8	34	10	11	4	0	2	8	21	.618	6	0	8	0	.425	0	0	0-0	7	8	1	.938
14 Belyeu, Cade	.313	15-3	16	7	5	3	0	1	3	11	.688	2	3	7	0	.455	1	0	0-1	6	0	0	1.000
1 Green, Caden	.222	18-9	27	5	6	0	0	2	3	12	.444	1	1	5	0	.267	1	1	0-0	8	15	2	.920
4 Wright, Carter	.214	11-6	28	5	6	2	0	0	3	8	.286	3	1	5	0	.313	0	0	1-1	32	2	0	1.000
16 Edwards, Cole	.111	7-2	9	1	1	0	0	0	0	1	.111	1	0	3	0	.200	0	0	0-0	0	0	1	.000
10 Freeman, Kaleb	.000	5-0	5	0	0	0	0	0	1	0	.000	0	0	2	0	.000	1	0	0-0	0	2	0	1.000
8 Guevara, Eric	.000	2-1	3	0	0	0	0	0	0	0	.000	2	0	1	0	.400	0	0	0-0	0	1	1	.500
52 Robertson, Sam	.000	5-0	0	2	0	0	0	0	0	0	.000	0	1	0	0	1.000	0	0	2-2	0	0	0	.000
Totals	.286	28	914	228	261	52	7 5	3 2	210	486	.532	166	35	214	13	.408	18	14	55-62	723	233	28	.972
Opponents	.269	28	956	160	257	48	5 3	2 1	154	411	.430	112	37	256	11	.364	9	7	33-40	694	216	30	.968

LOB - Team (226), Opp (238). DPs turned - Team (17), Opp (14). CI - Team (0), Opp (1). IBB - Team (2), McMurray, C. 1, Hall, C. 1, Opp (1). Picked off - Stanfield, C 1.

### (All games Sorted by Earned run avg)

Player	era	w-l	app gs	cg	sho	sv	ip	h	r	er	bb	so	2b	3b	hr	b/avg	wp	hp	bk s	fa s	sha
38 McBride, Conner	4.21	3-1	6 6	0	0/0	0	25.2	22	12	12	8	22	4	0	5	.237	2	3	1	2	1
24 Myers, Carson	4.74	1-2	7 5	0	0/0	0	24.2	26	13	13	13	18	2	1	4	.265	0	3	0	1	0
29 Herberholz, Christia	6.14	1-1	8 4	0	0/0	1	22.0	27	16	15	8	31	7	1	3	.300	5	2	0	0	3
46 Allsup, Chase	7.02	1-2	7 7	0	0/0	0	33.1	41	29	26	10	37	9	1	7	.297	4	2	0	2	1
12 Nelson, Drew	0.00	0-0	1 0	0	0/0	0	0.2	1	0	0	1	1	0	0	0	.333	2	0	0	0	0
23 Carlson, Parker	1.32	2-1	10 0	0	0/0	0	13.2	10	2	2	6	15	2	0	0	.200	1	1	0	0	0
41 Armstrong, John	2.08	0-1	10 0	0	0/0	1	17.1	12	5	4	8	22	1	0	2	.197	1	2	0	1	0
20 Watts, Dylan	2.77	0-0	8 0	0	0/0	1	13.0	15	7	4	1	15	5	0	0	.288	0	2	0	2	0
32 Graves, Griffin	3.00	1-0	3 0	0	0/0	0	3.0	4	2	1	3	4	1	0	0	.308	0	0	0	1	0
43 Petrovic, Alex	3.52	0-0	5 0	0	0/0	0	7.2	10	4	3	2	13	2	0	3	.286	0	0	0	0	0
13 Schorr, Ben	3.86	0-1	3 0	0	0/0	0	2.1	2	1	1	0	2	1	0	0	.250	0	0	0	0	0
77 Crotchfelt, Zach	4.26	1-0	6 0	0	0/0	0	6.1	7	4	3	6	9	0	1	0	.269	2	2	0	0	0
25 Bauman, Tanner	4.61	2-1	12 0	0	0/0	0	13.2	10	7	7	7	19	1	0	0	.196	0	5	0	0	1
22 Murphy, Hayden	4.76	0-0	6 0	0	0/0	0	5.2	6	3	3	4	6	0	0	0	.286	1	1	0	0	1
33 Cannon, Will	5.54	0-0	9 0	0	0/0	1	13.0	15	8	8	7	17	1	0	3	.288	1	2	0	0	0
40 Tilly, Cam	7.31	3-0	9 0	0	0/0	0	16.0	15	14	13	8	13	2	1	1	.238	5	4	0	0	0
45 Gonzalez, Joseph	7.91	2-1	6 6	0	0/0	0	19.1	26	22	17	13	8	5	0	4	.313	0	6	0	0	0
54 Copeland, Konner	18.00	0-0	1 0	0	0/0	0	1.0	2	2	2	2	3	1	0	0	.400	0	0	0	0	0
47 Keshock, Cameron	20.25	0-0	2 0	0	0/0	0	1.1	2	3	3	2	1	2	0	0	.333	0	1	0	0	0
53 Keplinger, Konner	20.25	0-0	2 0	0	0/0	0	1.1	4	6	3	3	0	2	0	0	.500	1	1	0	0	0
Totals	5.19	17-11	28 28	0	0/0	4	241.0	257	160	139	112	256	48	5	32	.269	25	37	1	9	7
Opponents	8.05	11-17	28 28	0	1/1	5	231.1	261	228	207	166	214	52	7	53	.286	21	35	10	18	14

PB - Team (4), Irish, I. 3, Wright, C. 1. Pickoffs - Team (0), Opp (1). SBA/ATT - Irish, I. (21-28), Stricklin, C (7-7), Myers, C. (6-6), Gonzalez, J. (5-5), Wright, C. (5-5), Allsup, C. (5-5), Cannon, W. (3-4), Herberholz, C (2-4), McBride, C. (3-4), Carlson, P. (1-3), Murphy, H. (2-2), Tilly, C. (2-2), Crotchfelt, Z (2-2), Watts, D. (1-2), Bauman, T. (1-1).







### **SEC STATS**



### 2024 Auburn Baseball Conference statistics for Auburn (as of Apr 01, 2024) (SEC games only Sorted by Batting avg)



Record: 1-8 Home: 1-2 Away: 0-6 SEC: 1-8

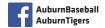
Player	avg	gp-gs	ab	r	h	2b	3b	hr	rbi	tb	slg%	bb	hp	so	gdp	ob%	sf	sh	sb-att	ро	а	e fld%
18 Irish, Ike	.421	9-9	38	11	16	4	0	3	14	29	.763	4	1	3	0	.488	0	0	2-2	58	4	0 1.000
26 McMurray, Cooper	.394	9-9	33	5	13	3	0	4	12	28	.848	6	2	14	0	.500	1	0	0-0	63	6	1 .986
3 Stanfield, Chris	.324	9-9	37	3	12	1	0	0	3	13	.351	2	0	6	1	.359	0	0	1-1	22	0	0 1.000
21 Maners, Mason	.281	9-9	32	4	9	1	0	2	4	16	.500	1	0	10	1	.303	0	3	0-0	17	0	1 .944
2 Weiss, Cooper	.273	9-9	33	6	9	2	0	0	3	11	.333	10	0	10	1	.432	1	0	5-7	10	17	0 1.000
5 Hernandez, Javon	.250	9-8	32	4	8	2	0	0	1	10	.313	1	1	4	2	.294	0	0	2-3	8	26	1 .971
4 Wright, Carter	.200	6-4	20	2	4	1	0	0	1	5	.250	0	0	5	0	.200	0	0	0-0	11	1	0 1.000
27 Peirce, Bobby	.139	9-9	36	4	5	1	0	0	1	6	.167	4	0	11	0	.225	0	0	1-1	22	1	0 1.000
7 Fabian, Deric	.048	8-6	21	0	1	0	0	0	0	1	.048	1	0	10	0	.091	0	0	0-0	6	11	1 .944
6 Stricklin, Cale	.500	1-1	2	2	1	0	0	0	0	1	.500	0	1	0	0	.667	0	0	0-0	5	1	0 1.000
1 Green, Caden	.300	6-3	10	2	3	0	0	1	1	6	.600	0	0	2	0	.300	0	1	0-0	2	6	2 .800
14 Belyeu, Cade	.286	3-1	7	2	2	1	0	0	0	3	.429	0	0	4	0	.286	0	0	0-0	1	0	0 1.000
11 Miller, Gavin	.250	4-2	8	2	2	0	0	1	1	5	.625	0	0	4	0	.250	0	0	0-0	0	1	0 1.000
19 Hall, Christian	.125	6-2	8	2	1	0	0	1	1	4	.500	2	1	5	0	.364	0	0	0-0	0	0	0 .000
10 Freeman, Kaleb	.000	1-0	1	0	0	0	0	0	0	0	.000	0	0	1	0	.000	0	0	0-0	0	0	0 .000
16 Edwards, Cole	.000	1-0	1	0	0	0	0	0	0	0	.000	0	0	1	0	.000	0	0	0-0	0	0	0 .000
Totals	.270	9	319	49	86	16	0	12	42	138	.433	31	6	90	5	.344	2	4	11-14	234	77	9 .972
Opponents	.331	9	341	77	113	21	3	15	75	185	.543	44	14	73	3	.424	4	0	9-11	246	76	9 .973

LOB - Team (68), Opp (92). DPs turned - Team (6), Opp (5). CI - Team (0), Opp (1). IBB - Team (0), Opp (1).

### (SEC games only Sorted by Earned run avg)

Player	era	w-l	app gs	cg	sho	sv	ip	h	r	er	bb	so	2b	3b	hr l	b/avg	wp	hp	bk s	sfa s	sha
33 Cannon, Will	5.14	0-0	4 0	0	0/0	1	7.0	9	4	4	4	6	0	0	1	.321	0	0	0	0	0
24 Myers, Carson	7.36	0-1	3 1	0	0/0	0	7.1	11	6	6	5	5	1	1	1	.333	0	0	0	0	0
45 Gonzalez, Joseph	7.45	0-0	3 3	0	0/0	0	9.2	18	12	8	7	4	2	0	2	.383	0	2	0	0	0
38 McBride, Conner	9.00	0-1	2 2	0	0/0	0	7.0	10	7	7	4	7	2	0	3	.357	1	1	0	1	0
46 Allsup, Chase	9.20	0-2	3 3	0	0/0	0	14.2	21	16	15	4	14	5	0	4	.328	1	0	0	1	0
23 Carlson, Parker	3.00	1-1	4 0	0	0/0	0	6.0	8	2	2	2	6	2	0	0	.296	1	0	0	0	0
41 Armstrong, John	3.18	0-1	4 0	0	0/0	0	5.2	7	3	2	5	10	1	0	1	.304	1	1	0	1	0
20 Watts, Dylan	3.60	0-0	2 0	0	0/0	0	5.0	5	2	2	0	5	3	0	0	.263	0	1	0	1	0
13 Schorr, Ben	4.50	0-1	2 0	0	0/0	0	2.0	2	1	1	0	1	1	0	0	.286	0	0	0	0	0
25 Bauman, Tanner	10.38	0-1	5 0	0	0/0	0	4.1	4	5	5	4	6	0	0	0	.222	0	5	0	0	0
43 Petrovic, Alex	13.50	0-0	1 0	0	0/0	0	1.1	5	2	2	0	2	0	0	2	.556	0	0	0	0	0
77 Crotchfelt, Zach	13.50	0-0	1 0	0	0/0	0	0.2	1	2	1	1	0	0	1	0	.333	0	0	0	0	0
40 Tilly, Cam	15.88	0-0	4 0	0	0/0	0	5.2	8	11	10	7	6	2	1	1	.308	3	3	0	0	0
22 Murphy, Hayden	18.00	0-0	1 0	0	0/0	0	1.0	2	2	2	1	1	0	0	0	.400	1	0	0	0	0
29 Herberholz, Christia	27.00	0-0	1 0	0	0/0	0	0.2	2	2	2	0	0	2	0	0	.500	0	1	0	0	0
Totals	7.85	1-8	9 9	0	0/0	1	78.0	113	77	68	44	73	21	3	15	.331	8	14	0	4	0
Opponents	4.50	8-1	9 9	0	1/1	3	82.0	86	49	41	31	90	16	0	12	.270	6	6	1	2	4

PB - Team (2), Wright, C. 1, Irish, I. 1. SBA/ATT - Irish, I. (5-7), Cannon, W. (2-3), Wright, C. (3-3), Tilly, C. (2-2), Allsup, C. (2-2), McBride, C. (0-1), Gonzalez, J. (1-1), Watts, D. (1-1), Murphy, H. (1-1), Stricklin, C (1-1).





### **GAME SUMMARY**



### 2024 Auburn Baseball Games Summary for Auburn (as of Apr 03, 2024) (All games)



Score by innings	1	2	3	4	5	6	7	8	9	EX	Total
Auburn	35	26	31	24	24	32	20	28	8	0	228
Opponents	27	18	13	21	20	24	11	16	9	1	160

Record when Overall Conference Non-Conference Home games Away games Neutral site Day games Night games vs Left starter vs Right starter 1-Run games 2-Run games 5+Run games Extra innings	17-11 1-8 16-3 12-4 1-6 4-1 10-5 7-6 6-6 11-5 2-3 2-2 12-3 0-1	After 6 leading trailing tied After 7 leading trailing tied After 8 leading trailing trailing trailing tied Hit 0 home runs 1 home run 2+ home runs	14-1 3-10 0-0 11-0 1-10 1-1 12-0 0-9 1-1 1-3 2-3 14-5
Shutouts Scoring 0-2 runs 3-5 runs	0-1 1-2 0-4	Opponent 0 home runs 1 home run 2+ HRs	5-2 10-3 2-6
6-9 runs 10+ runs	10-5 6-0 7-1	Made 0 errors 1 error 2+ errors	8-3 7-4 2-4
Opponent 0-2 runs 3-5 runs 6-9 runs 10+ runs	6-0 4-5 0-5	Opp. made 0 errors 1 error 2+ errors	4-3 9-5 4-3
Scored in 1st inning Opp. scored in 1st Scores first Opp. scores first	11-6 7-6 8-5 9-6	Out-hit opponent Out-hit by opponent Hits are tied	11-2 4-9 2-0

### **Record when team scores:**

Runs W-L								
Decor	d when	onnoi	ant sc	oraci				

Runs	0	1	2	3	4	5	6	7	8	9	10+
W-L	0-0	4-1	3-0	2-0	2-0	2-0	3-2	0-0	1-1	0-2	0-5

# Record when leading after:

inn.	1	2	3	4	5	6	/	8
W-L	7-3	10-2	12-2	13-2	13-1	14-1	11-0	12-0

## Record when trailing after:

Inn.	1	2	3	4	5	6	7	8
W-L	3-6	2-7	3-8	4-9	4-8	3-10	1-10	0-9

### Record when tied after:

Inn.	1	2	3	4	5	6	7	8
W-L	7-2	5-2	2-1	0-0	0-2	0-0	1-1	1-1

Current winning streak: 1 Longest winning streak: 6 Longest losing streak: 3

Home attendance : 64204 ( 16 dates avg = 4012 ) Away attendance : 50705 ( 12 dates avg = 4225 ) Total attendance: 114909 ( 28 dates avg = 4103 )











								Alls	up,	Chas	se												
Year	avg (	ap-as	ab	r	h	2b	3b	hr	rbi	tb sl	g%	bb h	adr	SO 0	ıdp	ob%	sf s	h sb-a	itt	DO	а	е	fld%
2023	.000	0-0	0	0	0	0	0	0	0		000	0	0	0	0	.000		0 0-0		0	0	1	.000
2024	.000	0-0	0	0	0	0	0	0	0		000	0	0	0	0	.000		0 0-0		1	0	1	.500
TOTAL	.000	0-0	0	0	0	0	0	0	0		000	0	0	0	0	.000		0 0-0		1	0		.333
Year	era	w-l	app	gs	cq	sho	SV	ip	h	r	er	bb	SO	2b	3b	hr	bf	bavq	wp	hbp	bk	sfa	sha
2022		1-0	10	0	0	0/0	1	12.0	10	9	6	7	7	2	0	2	54		2	3	0	2	0
2023		1-1	10	3	0	0/1	0	21.2	21	13	10	17	20	1	1	2	108		3	3	0	1	1
2024		0-2	3	3	0	0/0	0	14.2	21	16	15	4	14	5	0	4	69		1	0	0	1	0
TOTAL	5.77	2-3	23	6	0	0/1	1	48.1	52	38	31	28	41	8	1	8	231	.271	6	6	0	4	1
							F	4rms	tron	g, Jo	ohn												
Year	avq (	qp-qs	ab	r	h	2b	3b	hr	rbi	tb sl	n%	bb h	nhn	SO 0	ıdp	ob%	sf s	h sb-a	tt	ро	а	е	fld%
2022	.000	0-0	0	0	0	0	0	0	0		000	0	0	0	0	.000		0 0-0		0	2	1	.667
2023	.000	0-0	0	0	0	0	0	0	0		000	0	0	0	0	.000		0 0-0		1	0		.000
2024	.000	0-0	0	0	0	0	0	0	0		000	0	0	0	0	.000		0 0-0		1	0		.000
TOTAL	.000	0-0	0	0	0	0	0	0	0		000	0	0	0	0	.000		0 0-0		2	2		.800
			_			-		•	•				-	-	•		-			_	_		
Year	era	W -	app	gs	cg	sho	SV	ip	h	r	er	bb	S0	2b	3b	hr	bf		wp	hbp	bk	sfa	sha
2022		1-0	5	0	0	0/0	0	6.0	7	5	4	4	9	1	0	0	27		1	0	0	1	0
2023		2-2	9	1	0	0/0	0	14.2	25	15	11	9	11	3	0	2	81		1	5	2	2	0
2024		0-1	4	0	0	0/0	0	5.2	7	3	2	5	10	1	0	1	30		1	1	0	1	0
TOTAL	5.81	3-3	18	1	0	0/0	0	26.1	39	23	17	18	30	5	0	3	138	.355	3	6	2	4	0
							[	Baum	an,	Tan	ner												
Year	avq	gp-gs	ab	r	h	2b	3b	hr	rbi	tb sl	g%	bb h	nbp	SO 0	ıdp	ob%	sf s	h sb-a	itt	ро	а	е	fld%
2023	.000	0-0	0	0	0	0	0	0	0		000	0	0	0	0	.000		0 0-0		1	3	1	.800
2024	.000	0-0	0	0	0	0	0	0	0		000	0	0	0	0	.000		0 0-0		1	0	1	.500
TOTAL	.000	0-0	0	0	0	0	0	0	0		000	0	0	0	0	.000		0 0-0		2	3		.714
Year	era	W -	app	gs	cg	sho	SV	ip	h	r	er	bb	S0	2b	3b	hr	bf		wp	hbp	bk	sfa	
2023		3-1	14	1	0	0/1	1	32.2	30	24	24	19	23	6	0	5	152		4	8	1	1	0
2024		0-1	5	0	0	0/0	0	4.1	4	5	5	4	6	0	0	0	27		0	5	0	0	0
TOTAL	7.05	3-2	19	1	0	0/1	1	37.0	34	29	29	23	29	6	0	5	179	.239	4	13	1	1	0
								Car	nor	ı, Wi													
Year	avg (	gp-gs	ab	r	h	2b	3b	hr	rbi	tb sl	g%	bb h	nbp	so g	jd p	ob%	sf s	h sb-a	tt	ро	а	е	fld%
2023	.000	0-0	0	0	0	0	0	0	0	0 .0	000	0	0	0	0	.000	0	0 0-0	)	0	7	1	.875
2024	.000	0-0	0	0	0	0	0	0	0	0 .0	000	0	0	0	0	.000	0	0 0-0	)	1	0	0 1	.000
TOTAL	.000	0-0	0	0	0	0	0	0	0		000	0	0	0	0	.000		0 0-0		1	7		.889
Vaar	0.50	1		~ ~		000		1	L	_		la la		2 h	21-	h -	L- E	hau-		bbs	la la	ofe	o b o
Year 2002	era	W-I	app	gs	cg	sho	SV	ip	h	<u> </u>	er	<u>bb</u>	S0	2b	3b	hr_	bf		wp	hbp	<u>bk</u>	sfa	
2023		2-0	13	3	0	0/0	2	29.2	30	14	14	17	25	9	0	2	136		4	6	0	2	1
2024		0-0	4	0	0	0/0	1	7.0	9	4	4	4	6	0	0	1	32		0	0	0	0	0
TOTAL	4.42	2-0	17	3	0	0/0	3	36.2	39	18	18	21	31	9	0	3	168	.283	4	6	0	2	1









	Carlson, Parker																							
Year	avq	gp-gs	ab	r	h	2b	3b	hr	rbi	tb s	Ia %	bb I	hhn	S0 (	gdp	ob%	sf :	sh st	att		ро	а	е	fld%
2024	.000	0-0	0	0	0		0	0	0		000	0	0	0	0	.000	0		)-0		0	2		.000
TOTAL	.000	0-0	0	0	0		0	0	0		000	0	0	0	0	.000	0		)-0		0	2		.000
<u>Year</u>	era	W -	арр	gs	cg	sho	SV	ip	h	r	er	bb	S0	2b	3b	hr	b	f bav	g.	wp	hbp	bk	sfa	sha
2023	6.00	0-0	6	0	0	0/0	1	6.0	8	4	4	8	5	0	0	0	33	.32	0	0	0	0	0	0
2024	3.00	1-1	4	0	0	0/0	0	6.0		2	2	2	6	2	0	0	29			1	0	0	0	0
TOTAL	4.50	1-1	10	0	0	0/0	1	12.0	16	6	6	10	11	2	0	0	62	2 .30	8	1	0	0	0	0
							С	opel	and,	Ko	nner	-												
Year	avg	gp-gs	ab	r	h	2b	3b	hr	rbi	tb s	lg%	bb I	hbp	SO (	gdp	ob%	sf :	sh st	att_		ро	а	е	fld%
Year	era	W-l	арр	gs	cg	sho	SV	ip	h	r	er	bb	S0	2b	3b	hr	b	f bav	g.	wp	hbp	bk	sfa	sha
2022	11.25	1-0	4	0	0	0/0	0	4.0	5	5	5	2	4	0	0	3	18	3 .33	3	0	1	0	0	0
2023	6.00	3-1	8	2	0	0/0	0	21.0	24	16	14	5	21	6	0	2	93	.28	6	0	3	0	1	0
TOTAL	6.84	4-1	12	2	0	0/0	0	25.0	29	21	19	7	25	6	0	5	111	.29	3	0	4	0	1	0
								Croto	chfe	It, Za	ach													
<u>Year</u>	avg	gp-gs	ab	r	h	2b	3b	hr	rbi	tb s	lg%	bb I	hbp	S0 (	gdp	ob%	sf :	sh st	)-att		ро	а	е	fld%
2023	.000	0-0	0	0	0	0	0	0	0	0 .	000	0	0	0	0	.000	0	0 (	0-0		0	2	1	.667
TOTAL	.000	0-0	0	0	0	0	0	0	0	0 .	000	0	0	0	0	.000	0	0 (	0-0		0	2	1	.667
<u>Year</u>	era	W-l	арр	gs	cg	sho	SV	ip	h	r	er	bb	SO	2b	3b	hr	b	f bav	'g	wp	hbp	bk	sfa	sha
2023	7.59	1-2	10	3	0	0/0	0	21.1		24	18	14	22	5	1	4	105			1	1	0	0	0
2024	13.50	0-0	1	0	0	0/0	0	0.2		2	1	1	0	0	1	0	4			0	0	0	0	0
TOTAL	7.77	1-2	11	3	0	0/0	0	22.0	28	26	19	15	22	5	2	4	109	.30	1	1	1	0	0	0
							(-	onza	alez,	Jos	seph													
Year	avg	gp-gs	ab	r	h	2b	3b	hr	rbi	tb s	lg%	bb I	hbp	S0 (	gdp	ob%	sf :	sh st	att-		ро	а	е	fld%
2021	.000	0-0	0	0	0	0	0	0	0	0 .	000	0	0	0	0	.000	0	0 (	0-0		0	3	1	.750
2022	.000	0-0	0	0	0	0	0	0	0	0 .	000	0	0	0	0	.000	0	0 (	0-0		3	6	0 1	.000
2024	.000	0-0	0	0	0	0	0	0	0	0 .	000	0	0	0	0	.000	0	0 (	0-0		3	0	0 1	.000
TOTAL	.000	0-0	0	0	0	0	0	0	0	0 .	000	0	0	0	0	.000	0	0 (	0-0		6	9	1	.938
Year	era	W-l	арр	gs	cg	sho	SV	ip	h	r	er	bb	S0	2b	3b	hr	b	f bav	g.	wp	hbp	bk	sfa	sha
2021	8.56	2-3	12	4	0	0/0	0	27.1	38	27	26	9	15	6	1	2	130	.33	0	5	5	0	1	0
2022	3.20	4-2	7	7	1	0/1	0	45.0		17	16	5	24	8	0	5	190	.27	5	2	1	1	2	0
2024	7.45	0-0	3	3	0	0/0	0	9.2		12	8	7	4	2	0	2	56			0	2	0	0	0
TOTAL	5.49	6-5	22	14	1	0/1	0	82.0	106	56	50	21	43	16	1	9	376	.30	8	7	8	1	3	0









								Gr	een	, Ca	aden													
Year	avq	qp-qs	ab	r	h	2b	3b	hr	rbi	th	slq%	hh	hbp	S.O.	gdp	ob%	sf	sh	sb-att	r	0	а	е	fld%
2023	.210	28-28	81	10	17	1	0	2	16	24	-	11	3	22	2	.320	2	4	1-1			52	1	.990
2024	.300	6-3	10	2	3	0	0	1	1	6	.600	0	0	2	0	.300	0	1	0-0		2	6	2	.800
TOTAL	.220	34-31	91	12	20	1	0	3	17	30	.330	11	3	24	2	.318	2	5	1-1	5	0	58	3	.973
							Не	rbe	rhol	z,C	hristi	an												
Year	avg	gp-gs	ab	r	h	2b	3b	hr	rbi	tb	slg%	bb	hbp	SO	gdp	ob%	sf	sh	sb-att	ŗ	0	а	е	fld%
2023	.000	0-0	0	0	0	0	0	0	0	0	.000	0	0	0	0	.000	0	0	0-0		0	2	1	.667
2024	.000	0-0	0	0	0	0	0	0	0	0	.000	0	0	0	0	.000	0	0	0-0		0	0	1	.000
TOTAL	.000	0-0	0	0	0	0	0	0	0	0	.000	0	0	0	0	.000	0	0	0-0		0	2	2	.500
Year	era	W - l	арр	gs	cg	sho	SV		ip	h	r ei	r bb	) SO	21	o 3b	hr		bf	bavg	wp h	nbp	bk	sfa	a sha
2023	2.30	1-1	10	5	0	0/0	0	31.			10 8				7 0		13		.234	0	2	0	0	
2024	27.00	0-0	1	0	0	0/0	0	0.		2	2 2				2 0				.500	0	1	0	0	
TOTAL	2.81	1-1	11	5	0	0/0	0	32.	.0 2	28	12 10	) 15	5 27		9 0	) 2	13	5	.243	0	3	0	0	) 2
									Irist	٦, Ik	се													
Year	avg	gp-gs	ab	r	h	2b	3b	hr	rbi	tb	slg%	bb	hbp	S O	gdp	ob%	sf	sh	sb-att	ŗ	0	а	е	fld%
2023	.275	30-30	120	23	33	7	0	5	24	55	.458	12	4	25	3	.353	3	0	1-1	6	0	1	3	.953
2024	.421	9-9	38	11	16	4	0	3	14	29	.763	4	1	3	0	.488	0	0	2-2	5	8	4	0 '	1.000
TOTAL	.310	39-39	158	34	49	11	0	8	38	84	.532	16	5	28	3	.385	3	0	3-3	11	8	5	3	.976
							K	esh	ock	, Ca	amero	n												
Year	avg	gp-gs	ab	r	h	2b	3b	hr	rbi	tb	slg%	bb	hbp	S O	gdp	ob%	sf	sh	sb-att	ŗ	0	а	е	fld%
Year	era	w-l	app	qs	cq	sho	SV		ip	h	r ei	r bb	) SO	21	o 3b	hr		bf	bavq	wp h	nbp	bk	sfa	a sha
2023	36.00	0-0	3	0	0	0/0	0	2.	.0	7	8 8	3 1	1 2		1 0	0	1	6	.538	1	2	0	0	) 0
TOTAL	36.00	0-0	3	0	0	0/0	0	2.	.0	7	8 8	3 1			1 0	0	1	6	.538	1	2	0	0	0
							M	ιсΜι	ırra	у, (	Coope	er												
Year	avg	gp-gs	ab	r	h	2b	3b	hr	rbi	tb	slg%	bb	hbp	S O	gdp	ob%	sf	sh	sb-att	ŗ	0	а	е	fld%
2023	.310	26-24	84	22	26	4	0	11	35	63	.750	25	2	32	0	.469	2	0	1-1	14	5	7	0	1.000
2024	.394	9-9	33	5	13	3	0	4	12	28	.848	6	2	14	0	.500	1	0	0-0	6	3	6	1	.986
TOTAL	.333	35-33	117	27	39	7	0	15	47	91	.778	31	4	46	0	.477	3	0	1-1	20	8	13	1	.995
								Mi	ller	, Ga	avin													
Year	avg	gp-gs	ab	r	h	2b	3b	hr	rbi	tb	slg%	bb	hbp	S0	gdp	ob%	sf	sh	sb-att	ŗ	0	а	е	fld%
2023	.111	8-1	9	0	1	1	0	0	0	2	.222	0	2	4	0	.273	0	0	0-0		1	3	0	1.000
2024	.250	4-2	8	2	2	0	0	1	1	5	.625	0	0	4	0	.250	0	0	0-0		0	1	0 '	1.000
TOTAL	.176	12-3	17	2	3	1	0	1	1	7	.412	0	2	8	0	.263	0	0	0-0		1	4	0 1	1.000









								Murp	ohy,	На	yden												
Year	avg	gp-gs	ab	r	h	2b	3b	hr	rbi	tb	slg%	bb	hbp	S0	gdp	ob%	sf s	h sb-a	ıtt	ро	а	е	fld%
Year	era	W -	арр	gs	cg	sho	SV	i	p I	٦	r er	bb	S0	2b	3 b	hr	bf	bavg	wp	hbp	bk	sfa	sha
2023	15.63	0-0	5	0	0	0/0	0	6.	1 1:	2 1	1 11	4	7	3	(	3	34	.414	2	0	0	1	0
2024	18.00	0-0	1	0	0	0/0	0	1.			2 2	1	1	0	C	0	6	.400	1	0	0	0	0
TOTAL	15.95	0-0	6	0	0	0/0	0	7.	1 14	4 1	3 13	5	8	3	(	3	40	.412	3	0	0	1	0
								Ne	lson	, Dr	rew												
Year	avg	gp-gs	ab	r	h	2b	3b	hr	rbi	tb	slg%	bb	hbp	S0	gdp	ob%	sf s	h sb-a	ıtt	ро	а	е	fld%
Year	era	W - l	арр	gs	cg	sho	SV	i	p I	٦	r er	bb	S0	2b	3 b	hr	bf	bavg	wp	hbp	bk	sfa	sha
2023	8.10	1-2	10	2	0	0/0	1	13.	1 10	0 1	2 12	13	17	4	(	2	65	.213	1	3	1	2	0
TOTAL	8.10	1-2	10	2	0	0/0	1	13.	1 10	0 1	2 12	13	17	4	(	2	65	.213	1	3	1	2	0
								Pei	rce,	Во	bby												
											ĺ												
Year	avg	gp-gs	ab	r	h	2b	3b	hr	rbi		slg%		hbp		gdp	ob%	sf s			ро	а		fld%
2021	.333	2-1	3	0	1	0	0	0	1	1	.333	0	0	0	0	.333		0 0-0		0	0		.000
2022		24-21	84	15	25	2	2	6	15	49	.583	5	1	20	3	.344		0 2-2		41	2		.977
2023 2024	.139	27-27 9-9	110 36	27 4	35 5	6 1	1 0	4 0	11 1	55 6	.500 .167	10 4	6 0	27 11	1	.402 .225		0 3-4 0 1-1		57 22	4		.968 .000
TOTAL		62-58	233	46	66	9	3	10	28	-	.476	19	7	58	4	.354		0 6-7		120	1 7		.977
TOTAL	.200	02-30	200	70	00	3	J	10	20		.470	13	,	50	7	.004	'	0 0-1		120	'	J	.511
								Star	nfiel	d, C	Chris												
Year	avg	gp-gs	ab	r	h	2b	3b	hr	rbi	tb	slg%	bb	hbp	S O	gdp	ob%	sf s	h sb-a	ıtt	ро	а	е	fld%
2023	.248	29-25	101	21	25	4	0	1	9	32	.317	14	1	32	0	.342	1	2 4-6	6	54	3	1	.983
2024	.324	9-9	37	3	12	1	0	0	3	13	.351	2	0	6	1	.359	0	0 1-1	l	22	0	0 1	.000
TOTAL	.268	38-34	138	24	37	5	0	1	12	45	.326	16	1	38	1	.346	1	2 5-7	7	76	3	1	.988
								Wri	ght,	Са	rter												
Year	avq	ap-as	ab	r	h	2b	3b	hr	rbi	tb	sla%	bb	hbp	S O	adp	ob%	sf s	h sb-a	ıtt	ро	а	е	fld%
2023	.273	7-3	11	1	3	0	0	0	4	3	.273	2	1	0	0	.400		0 0-0		32	6		.000
2024	.200	6-4	20	2	4	1	0	0	1	5	.250	0	0	5	0	.200		0 0-0		11	1		.000
TOTAL	.226	13-7	31	3	7	1	0	0	5	8	.258	2	1	5	0	.286		0 0-0		43	7		.000







## **CAREER vs. TENNESSEE**



## **Individual Career History** vs Tennessee



								Alls	up, (	Chas	se													
<u>Year</u>	avg	gp-gs	ab	r	h	2b	3b	hr	bi	b sl	g %	bb h	nbp	SO (	gdp	ob%	sf	sh	sb-at	tt	ро	а	е	fld%
Year	era	w-l	арр	qs	cq	sho	SV	ip	h	r	er	bb	S0	2b	3b	hr	b	of b	avg	wp	hbp	bk	sfa	sha
2022 TOTAL	6.75 6.75	0-0 0-0	1	0	0	0/0 0/0	0	1.1	2 2	1	1	1	1	0	0	0			333 333	1	0	0	0	0
TOTAL	0.75	0-0	'	0	U	0/0	U	1.1	2	- 1	1	ı	ı	U	0	U		Ι.	333	1	U	0	U	U
							С	opela	and,	Kor	nner	-												
Year	avg	gp-gs	ab	r	h	2b	3b	hr	bi	b sl	g %	bb l	nbp	S0 (	gdp	ob%	sf	sh	sb-at	tt	ро	а	е	fld%
Year	ега	w-l	арр	gs	cg	sho	SV	ip	h	r	er	bb	S0	2b	3b	hr	b	of b	avg	wp	hbp	bk	sfa	sha
2022	4.50	1-0	1	0	0	0/0	0	2.0	3	1	1	0	2	0	0	1			375	0	0	0	0	0
TOTAL	4.50	1-0	1	0	0	0/0	0	2.0	3	1	1	0	2	0	0	1		8 .	375	0	0	0	0	0
							(-	onza	lez,	Jos	eph													
Year	avg	gp-gs	ab	r	h	2b	3b	hr	bi	b sl	g %	bb h	nbp	S0 (	gdp	ob%	sf	sh	sb-at	tt	ро	а	е	fld%
2022	.000	0-0	0	0	0	0	0	0	0	0.0	00	0	0	0	0	.000	0	0	0-0		0	1	0 1	.000
TOTAL	.000	0-0	0	0	0	0	0	0	0	0 .0	00	0	0	0	0	.000	0	0	0-0		0	1	0 1	.000
Year	era	w-l	арр	gs	cg	sho	SV	ip	h	r	er	bb	S0	2b	3b	hr	b	of b	avg	wp	hbp	bk	sfa	sha
2022	6.14	0-1	1	1	0	0/0	0	7.1	7	5	5	1	2	1	0	2			250	1	0	0	1	0
TOTAL	6.14	0-1	1	1	0	0/0	0	7.1	7	5	5	1	2	1	0	2	3	0 .	250	1	0	0	1	0
								Peir	ce, B	obb	У													
<u>Year</u>	avq	ap-as	ab	r	h	2b	3b	hr	bi	b sl	g %	bb h	าbp	S0 (	qbp	ob%	sf	sh	sb-at	tt	po	а	е	fld%
											9 70	00 1			9 - 0									
2022 TOTAL	.231 .231	3-3 3-3	13 13	2			0	2 2	5	9 .6	92	0	0	6	0	.231	0	0	0-0		11	0	0 1	.000





### TV/RADIO ROSTER



1 CADEN GREEN



2 COOPER WEISS



3 CHRIS STANFIELD



4 CARTER WRIGHT



5 JAVON HERNANDEZ



6 CALE STRICKLIN



7 DERIC FABIAN



8 ERIC GUEVARA



10 KALEB FREEMAN



11 GAVIN MILLER



12 DREW NELSON



13 BEN SCHORR



14 CADE BELYEU



16 COLE EDWARDS



18 IKE IRISH



19 CHRISTIAN HALL



**20** DYLAN WATTS



21 MASON MANERS



22 HAYDEN MURPHY



23 PARKER CARLSON



24 CARSON MYERS



25 TANNER BAUMAN



26 COOPER MCMURRAY



**27** BOBBY PEIRCE



**29** CHRISTIAN HERBERHOLZ



32 GRIFFIN GRAVES



33 WILL CANNON



**38** CONNER MCBRIDE



40 CAM TILLY



41 JOHN ARMSTRONG



43 ALEX PETROVIC



45 JOSEPH GONZALEZ



**46** CHASE ALLSUP



47 CAMERON KESHOCK



49 DREW SOFIELD



**51** TY MAULDIN



**52** SAM ROBERTSON



**53** KONNER KEPLINGER



**54** KONNER COPELAND



77 ZACH CROTCHFELT



**30** BUTCH THOMPSON



36 KARL NONEMAKER



**39** GABE GROSS



17 EVERETT TEAFORD

