

2024 AUBURN BASEBALL

AUBURN ATHLETICS COMMUNICATIONS: 392 SOUTH DONAHUE DRIVE || AUBURN, AL 36849 || AUBURNTIGERS.COM || @AUBURN_BASEBALL

20	24 SCH	EDULE	
Day	Date	Opponent	Time/Result
FRI	FEB. 16	EASTERN KENTUCKY	W, 17-6 (7)
SAT	FEB. 17	EASTERN KENTUCKY	W, 6-1
SUN	FEB. 18	EASTERN KENTUCKY	W, 9-1
TUE	FEB. 20	UAB	W, 7-2
Fri	Feb 23	vs. #18 Iowa	W, 7-5
Sat	Feb. 24	vs. Wichita State	W, 19-8 (7)
Sun	Feb. 25	vs. #10 Virginia	L, 4-6
TUE	FEB. 27	SAMFORD	W, 12-3
SAT SAT	MAR. 2 MAR. 2	UCONN UCONN	W, 8-1
SUN	MAR. 2 MAR. 3	UCONN	L, 4-8 W, 8-2
TUE	MAR. 5	AIR FORCE	CANCELED
WED	MAR. 6	AIR FORCE	W, 8-4
FRI	MAR. 8	AUSTIN PEAY	W, 7-6
SAT	MAR. 9	AUSTIN PEAY	L, 6-15
SUN	MAR. 10	AUSTIN PEAY	W, 24-5 (7)
Tue	Mar. 12	vs. Troy	W, 8-2
Fri	Mar. 15	at #8 Vanderbilt*	L, 1-11 (8)
Sat	Mar. 16	at #8 Vanderbilt*	L, 5-13
Sun	Mar. 17	at #8 Vanderbilt*	L, 6-9
Tue	Mar. 19	vs. South Alabama	W, 2-1
THU	MAR. 21	#1 ARKANSAS*	L, 0-1
FRI	MAR. 22	#1 ARKANSAS*	L, 5-6
SAT TUE	MAR. 23 MAR. 26	#1 ARKANSAS* ACKSONVILLE STATE	W, 8-6 W, 13-3 (7)
Thu	Mar. 28	at #4 Texas A&M*	L, 7-9
Fri	Mar. 29	at #4 Texas A&M*	L, 8-12
Sat	Mar. 30	at #4 Texas A&M*	L, 9-10 (12)
Wed	Apr. 3	at UAB	W, 10-4
FRI	APR. 5	#4 TENNESSEE*	W, 9-5
SAT	APR. 6	#4 TENNESSEE*	L, 2-12 (7)
SUN	APR. 7	#4 TENNESSEE*	L, 5-19 (7)
TUE	APR. 9	ALABAMA STATE	L, 2-3
THU	APR. 11	#8 KENTUCKY*	6:30 P.M.
FRI	APR. 12	#8 KENTUCKY*	6 P.M.
SAT TUE	APR. 13	#8 KENTUCKY*	2 P.M.
Fri	APR. 16 Apr. 19	GEORGIA TECH at Mississippi State*	6 P.M.
Sat	Apr. 20	at Mississippi State*	6 p.m. 5 p.m.
Sun	Apr. 20	at Mississippi State*	1 p.m.
TUE	APR. 23	FLORIDA A&M	3 P.M.
Fri	Apr. 26	at LSU*	6:30 p.m.
Sat	Apr. 27	at LSU*	6 p.m.
Sun	Apr. 28	at LSU*	1 p.m.
FRI	MAY 3	OLE MISS*	6 P.M.
SAT	MAY 4	OLE MISS*	7 P.M.
SUN	MAY 5	OLE MISS*	3 P.M.
Tue	May 7	at Georgia Tech	5 p.m.
Fri	May 10	at Missouri*	6 p.m.
C - +			
Sat	May 11	at Missouri*	3 p.m.
Sat Sun		at Missouri* at Missouri*	3 p.m. 1 p.m.
Sun Tue	May 11 May 12 May 14	at Missouri* vs. Samford	1 p.m. 6 p.m.
Sun Tue THU	May 11 May 12 May 14 MAY 16	at Missouri* vs. Samford ALABAMA *	1 p.m. 6 p.m. 6 P.M.
Sun Tue THU FRI	May 11 May 12 May 14 MAY 16 MAY 17	at Missouri* vs. Samford ALABAMA* ALABAMA*	1 p.m. 6 p.m. 6 P.M. 6 P.M.
Sun Tue THU	May 11 May 12 May 14 MAY 16	at Missouri* vs. Samford ALABAMA *	1 p.m. 6 p.m. 6 P.M.
Sun Tue THU FRI SAT	May 11 May 12 May 14 MAY 16 MAY 17	at Missouri* vs. Samford ALABAMA* ALABAMA* ALABAMA*	1 p.m. 6 p.m. 6 P.M. 6 P.M.
Sun Tue THU FRI SAT	May 11 May 12 May 14 MAY 16 MAY 17 MAY 18 OURNAME	at Missouri* vs. Samford ALABAMA* ALABAMA* ALABAMA*	1 p.m. 6 p.m. 6 P.M. 6 P.M.
Sun Tue THU FRI SAT SEC T May 2	May 11 May 12 May 14 MAY 16 MAY 17 MAY 18 OURNAME	at Missouri* vs. Samford ALABAMA* ALABAMA* ALABAMA* NT SEC Tournament	1 p.m. 6 p.m. 6 P.M. 6 P.M. 2 P.M.
Sun Tue THU FRI SAT SEC T May 2 NCAA	May 11 May 12 May 14 MAY 16 MAY 17 MAY 18 OURNAME 1-26	at Missouri* vs. Samford ALABAMA* ALABAMA* ALABAMA* NT SEC Tournament	1 p.m. 6 p.m. 6 P.M. 6 P.M. 2 P.M.
Sun Tue THU FRI SAT SEC T May 2 NCAA	May 11 May 12 May 14 MAY 16 MAY 17 MAY 18 OURNAME 1-26 TOURNAM 1-June 3	at Missouri* vs. Samford ALABAMA* ALABAMA* ALABAMA* NT SEC Tournament IENT	1 p.m. 6 p.m. 6 P.M. 6 P.M. 2 P.M. TBA
Sun Tue THU FRI SAT SEC T May 2 NCAA May 3	May 11 May 12 May 14 MAY 16 MAY 17 MAY 18 OURNAME 1-26 TOURNAM 1-June 3 '-10	at Missouri* vs. Samford ALABAMA* ALABAMA* ALABAMA* NT SEC Tournament IENT NCAA Regionals	1 p.m. 6 p.m. 6 P.M. 6 P.M. 2 P.M. TBA

Home games in **BOLD CAPS**

All home games at Plainsman Park | All times central

* SEC game



GAMES 33-35 AUBURN, ALA. (Sam	ford	l Stad	ium	-Hi	itcho	ock:	Field	at Pla	ainsman	Park)
	ח	C ///								
AUBURN TIGE										
Head Coach: Butch Thompso										,
Career Record: 313-222-1 (10)th s	eason) R (eco	rd at	Aub	urn: 2	74-201	-1 (9th sea	ason)
#8 KENTUCKY Head Coach: Nick Mingione Career Record: 245-155 (8th	(Em	bry-Ri	ddle	, 20	00)	-				on)
» QUICK HITTERS										
 Kentucky represents Auburn's fifth consect 	itive	- ton-	10 n	nnı	nnen	it to	start	SFC n	ılav	
										016
 Auburn is the first SEC program to play five consecutive top-10 teams since Georgia in 2016. The Tigers' first four SEC opponents are a combined 34-14 (.708) in league play. 										
• The opponents' 34 combined conference wi								-		
 Including Kentucky, Auburn's first five SEC op 										league.
 The team's eight SEC games from Mar. 17-A 						y a c	ombi	ined si	ix runs.	
 Auburn hit .293 and scored 52 runs on 85 hi 										
 Ike Irish (47) and Cooper McMurray (46) ran 					rd in	the	leagu	ue in F	RBI.	
 Their 93 combined RBI are the third most ir 	n the	e coun	try.							
 The program recently set single-game atter 	ndar	nce ree	ord	s ir	n thr	ee-s	traigl	ht hon	ne SEC co	ontests:
Mar. 23 vs. Arkansas (5,087), Apr. 5 vs. Tenne	esse	e (5,1	9),	Ар	r. 6 v	s. T	ennes	ssee (S	5,566).	
• Auburn leads the all-time series against Ke	ntu	cky 81	-51,	inc	ludi	ng a	39-2	3 reco	rd at hon	ne.
• The Tigers are looking for their first series v						-				
		3		-						
PITCHING MATCHUP										
						к	ENTI	ICKV		
AUBURN THU SO RHP Dylan Watts (0-0, 5.6	5) v:	s. GR R	HP	Tre	y Poc		ENTU	JCKY	(3	-0, 3.38)
					-	ser		JCKY		-0, 3.38) -2, 3.59)
THU SO RHP Dylan Watts (0-0, 5.6	1) v:		HP	Don	ninic	oser Nim	an	JCKY	(6	
THU SO RHP Dylan Watts (0-0, 5.6 FRI JR RHP Chase Allsup (1-2, 7.1	1) v:	s. GR L s. JR RI	HP	Don Ias	ninic on M	oser Nim	an	JCKY	(6	-2, 3.59) -0, 2.62)
THU SO RHP Dylan Watts (0-0, 5.6 FRI JR RHP Chase Allsup (1-2, 7.1 SAT TBA (1-2, 7.1)	1) v:	s. GR L s. JR RI	HP D HP M	Don Aaso U:	ninic on M	oser Nim	an	JCKY	(6 (7	-2, 3.59) -0, 2.62)
THU SO RHP Dylan Watts (0-0, 5.6 FRI JR RHP Chase Allsup (1-2, 7.1 SAT TBA (DAME INFO GAME INFO Date: Thursday-Saturday, April 11-13, 2024	1) v:	s. GR L s. JR RI Al Tear	HP I HP M JB	Dom Aaso UR ade	ninic on M N	oser Nim oore	an		(6 (7	-2, 3.59) -0, 2.62) -10 SEC
THU SO RHP Dylan Watts (0-0, 5.6 FRI JR RHP Chase Allsup (1-2, 7.1 SAT TBA (Date: Thursday-Saturday, April 11-13, 2024 Game Times: 6:30 p.m. 6 p.m. 2 p.m. CT Site: Auburn, AL / Plainsman Park (4,403)	1) v:	s. GR L s. JR RI Al Tear	HP C HP M JB n Le	Dom Aaso UR ade	ninic on M	oser Nim oore	an	SC	(6 (7 18-14, 2-	-2, 3.59) -0, 2.62) -10 SEC h (.363)
THU SO RHP Dylan Watts (0-0, 5.6 FRI JR RHP Chase Allsup (1-2, 7.1 SAT TBA (1-2, 7.1) GAME INFO Date: Thursday-Saturday, April 11-13, 2024 Game Times: 6:30 p.m. 6 p.m. 2 p.m. CT Site: Auburn, AL / Plainsman Park (4,403) TV: ESPNU / SEC Network+	1) v: v:	s. GR L s. JR RI AU Tear Batt	HP C HP M JB n Le	Dom Aaso UR ade	ninic on M N	oser Nim oore	an	SC	(6 (7 18-14, 2- 0 C Ike Iris 50 C Ike Ir	-2, 3.59) -0, 2.62) -10 SEC h (.363)
THU SO RHP Dylan Watts (0-0, 5.6 FRI JR RHP Chase Allsup (1-2, 7.1 SAT TBA (1-2, 7.1) Date: Thursday-Saturday, April 11-13, 2024 (3-2) Game Times: 6:30 p.m. 6 p.m. 2 p.m. CT (3-2) Site: Auburn, AL / Plainsman Park (4,403) (4,403) TV: ESPNU / SEC Network+ Talent (Thu): Derek Jones (pxp), Todd Walker (analyse)	1) v: v:	s. GR L s. JR RI Al Tear Batt Runs	HP C HP M JB n Le	Dom Aaso UR ade	ninic on M N	oser Nim oore	an	SC	(6 (7 18-14, 2- 0 C Ike Iris 50 C Ike Ir	-2, 3.59) -0, 2.62) -10 SEC h (.363) ish (38) tied (9)
THU SO RHP Dylan Watts (0-0, 5.6 FRI JR RHP Chase Allsup (1-2, 7.1 SAT TBA (1-2, 7.1) Date: Thursday-Saturday, April 11-13, 2024 (3-2) Game Times: 6:30 p.m. 6 p.m. 2 p.m. CT (3-2) Site: Auburn, AL / Plainsman Park (4,403) (1-2) TV: ESPNU / SEC Network+ Talent (Thu): Derek Jones (pxp), Todd Walker (analyst Talent (Fri/Sat): Graham Doty (pxp), John Cohen	1) v: v:	s. GR L s. JR RI AU Tear Batt Run: 2B: HR: RBI:	HP C HP M JB n Le ing A S:	Don Mase UR ade Ave	ninic on M N ers rage:	oser Nim oore	an R-JR I	SC SC	(6 (7 18-14, 2- 0 C Ike Iris 50 C Ike Ir Two 50 C Ike I r 50 C Ike Ir	-2, 3.59) -0, 2.62) -10 SEC h (.363) ish (38) tied (9) rray (12) ish (47)
THU SO RHP Dylan Watts (0-0, 5.6 FRI JR RHP Chase Allsup (1-2, 7.1 SAT TBA (1-2, 7.1) GAME INFO (1-2, 7.1) Date: Thursday-Saturday, April 11-13, 2024 (3-2) Game Times: 6:30 p.m. 6 p.m. 2 p.m. CT (3-2) Site: Auburn, AL / Plainsman Park (4,403) (4.403) YV: ESPNU / SEC Network+ Talent (Thu): Derek Jones (pxp), Todd Walker (analyst) Talent (Fri/Sat): Graham Doty (pxp), John Cohen (analyst), Steven Smith (analyst)	1) v: v:	s. GR L s. JR RI AU Tear Batt Run: 2B: HR:	HP C HP M JB n Le ing A S:	Don Mase UR ade Ave	ninic on M N ers rage:	oser Nim oore	an R-JR I	SC SC	(6 (7 18-14, 2 -) C Ike Iris 50 C Ike Ir Two 50 C Ike Ir	-2, 3.59) -0, 2.62) -10 SEC h (.363) ish (38) tied (9) rray (12) ish (47)
THU SO RHP Dylan Watts (0-0, 5.6 FRI JR RHP Chase Allsup (1-2, 7.1 SAT TBA (1-2, 7.1 GAME INFO (1-2, 7.1 Date: Thursday-Saturday, April 11-13, 2024 (3-0, 5.6 Game Times: 6:30 p.m. 6 p.m. 2 p.m. CT (3-0, 5.6 Site: Auburn, AL / Plainsman Park (4,403) (4,403) YY: ESPNU / SEC Network+ Talent (Thu): Derek Jones (pxp), Todd Walker (analyst) Talent (Fri/Sat): Graham Doty (pxp), John Cohen (analyst), Steven Smith (analyst) Radio: Wings 94.3 FM AuburnTigers.com	1) v: v:	s. GR L s. JR RI AU Tear Batt Run: 2B: HR: RBI: Stole	HP C HP M JB n Le ing A s:	Don Maso UR ade Ave	ninic on M R S S S S:	oser Nim oore	an R-JR I	SC SC	(6 (7 18-14, 2 - 0 C Ike Iris 50 C Ike Ir Two 50 C Ike Ir 50 C Ike Ir 50 C Ike Ir 50 C Ike Ir	-2, 3.59) -0, 2.62) 10 SEC h (.363) ish (38) tied (9) rray (12) ish (47) (24-27)
THU SO RHP Dylan Watts (0-0, 5.6 FRI JR RHP Chase Allsup (1-2, 7.1 SAT TBA (1-2, 7.1 GAME INFO (1-2, 7.1 Date: Thursday-Saturday, April 11-13, 2024 (3-2, 7.1 Game Times: 6:30 p.m. 6 p.m. 2 p.m. CT (3-2, 7.1 Site: Auburn, AL / Plainsman Park (4,403) (4,403) TV: ESPNU / SEC Network+ Talent (Thu): Derek Jones (pxp), Todd Walker (analyst) Talent (Fri/Sat): Graham Doty (pxp), John Cohen (analyst), Steven Smith (analyst) Radio: Wings 94.3 FM AuburnTigers.com Talent: Andy Burcham, Brad Law (1-2, 7.1	1) v: v:	s. GR L s. JR RI AU Tear Batt Run: 2B: HR: RBI: Stole	HP C HP M JB n Le ing A s:	Don Maso UR ade Ave	ninic on M N ers rage:	oser Nim oore	an R-JR I	SC SC	(6 (7 18-14, 2 - 0 C Ike Iris 50 C Ike Ir Two 50 C Ike Ir 50 C Ike Ir 50 C Ike Ir 50 C Ike Ir	-2, 3.59) -0, 2.62) -10 SEC h (.363) ish (38) tied (9) rray (12) ish (47)
THU SO RHP Dylan Watts (0-0, 5.6 FRI JR RHP Chase Allsup (1-2, 7.1 SAT TBA (1-2, 7.1 GAME INFO (1-2, 7.1 Date: Thursday-Saturday, April 11-13, 2024 (3-2, 7.1 Game Times: 6:30 p.m. 6 p.m. 2 p.m. CT (3-2, 7.1 Site: Auburn, AL / Plainsman Park (4,403) (1-2, 7.1 TV: ESPNU / SEC Network+ Talent (Thu): Derek Jones (pxp), Todd Walker (analyst) Talent (Fri/Sat): Graham Doty (pxp), John Cohen (analyst), Steven Smith (analyst) Radio: Wings 94.3 FM AuburnTigers.com Talent: Andy Burcham, Brad Law Live Stats: StatBroadcast.com States (2-2, 2-2, 2-2, 2-2, 2-2, 2-2, 2-2, 2-2	1) v: v:	s. GR L s. JR RI AU Tear Batt Run: 2B: HR: RBI: Stole	HP C HP M JBL n Le ing A S:	Dom Mase UR ade Ave	ninic on M N ers rage: s:	oser Nim oore	an R-JR I	SC SC	(6 (7 18-14, 2 - 0 C Ike Iris 50 C Ike Ir Two 50 C Ike Ir 50 C Ike Ir 50 C Ike Ir 50 C Ike Ir	-2, 3.59) -0, 2.62) 10 SEC h (.363) ish (38) tied (9) rray (12) ish (47) (24-27)
THU SO RHP Dylan Watts (0-0, 5.6 FRI JR RHP Chase Allsup (1-2, 7.1 SAT TBA (1-2, 7.1 GAME INFO Date: Thursday-Saturday, April 11-13, 2024 Game Times: 6:30 p.m. 6 p.m. 2 p.m. CT Site: Auburn, AL / Plainsman Park (4,403) TV: ESPNU / SEC Network+ Talent (Thu): Derek Jones (pxp), Todd Walker (analyst) Talent (Fri/Sat): Graham Doty (pxp), John Cohen (analyst), Steven Smith (analyst) Radio: Wings 94.3 FM AuburnTigers.com Talent: Andy Burcham, Brad Law Live Stats: StatBroadcast.com Twitter Updates: @AuburnBaseball	1) v: v:	s. GR L s. JR RI Fear Batt Run: 2B: HR: 2B: HR: Stole KI	HP C HP M JB n Le n Le S: N n Le	Dom Maso UR ade Ave	ninic on M N ers rage: s:	oser Nim oore	an R-JR I	SC 9 IF Coop 1F Coo p	(6 (7 18-14, 2 - 0 C Ike Iris 50 C Ike Ir Two 50 C Ike Ir 50 C Ike Ir 50 C Ike Ir 50 C Ike Ir	-2, 3.59) -0, 2.62) -10 SEC h (.363) ish (38) tied (9) rray (12) ish (47) (24-27) 11-1 SEC
THU SO RHP Dylan Watts (0-0, 5.6 FRI JR RHP Chase Allsup (1-2, 7.1 SAT TBA (1-2, 7.1 GAME INFO Date: Thursday-Saturday, April 11-13, 2024 Game Times: 6:30 p.m. 6 p.m. 2 p.m. CT Site: Auburn, AL / Plainsman Park (4,403) TV: ESPNU / SEC Network+ Talent (Thu): Derek Jones (pxp), Todd Walker (analyst) Talent (Fri/Sat): Graham Doty (pxp), John Cohen (analyst), Steven Smith (analyst) Radio: Wings 94.3 FM AuburnTigers.com Talent: Andy Burcham, Brad Law Live Stats: StatBroadcast.com Twitter Updates: @AuburnBaseball Postgame Recap: AuburnTigers.com	1) v: v:	s. GR L s. JR RI Fear Batt Run: 2B: HR: 2B: HR: Stole KI	HP I HP M JB N Le ing A S: N N Le ing A	Dom Maso UR ade Ave	ninic on M N rrs rage: s: S: CK	oser Nim oore	an R-JR I	SC 9 IF Coop 1F Coo p	(6 (7 18-14, 2 - 0 C Ike Iris 50 C Ike Ir Two 50 C Ike Ir Two 50 C Ike Ir 50 C Ike Ir 50 C Ike Ir 9 C Ike Ir 9 C Ike Ir 9 C Ike Ir 9 C Ike Ir 1 C Ike 1 C Ike Ir 1 C 	-2, 3.59) -0, 2.62) -10 SEC h (.363) ish (38) tied (9) rray (12) ish (47) (24-27) 11-1 SEC
THU SO RHP Dylan Watts (0-0, 5.6 FRI JR RHP Chase Allsup (1-2, 7.1 SAT TBA (1-2, 7.1 GAME INFO (1-2, 7.1 Date: Thursday-Saturday, April 11-13, 2024 (3-2, 7.1 Game Times: 6:30 p.m. 6 p.m. 2 p.m. CT (3-2, 7.1 Site: Auburn, AL / Plainsman Park (4,403) (1-2, 7.1 TV: ESPNU / SEC Network+ (1-2, 7.1 Talent (Thu): Derek Jones (pxp), Todd Walker (analyst) (1-2, 7.1 Radio: Wings 94.3 FM AuburnTigers.com (1-2, 7.1 Talent: Andy Burcham, Brad Law (1-2, 7.1 Live Stats: StatBroadcast.com Twitter Updates: @AuburnBaseball Postgame Recap: AuburnTigers.com (1-2, 7.1	1) v: v:	s. GR L s. JR RI Fear Batt Runs 2B: HR: Stole KI Tear Batt Runs 225:	HP I HP M JB N Le ing A S: N N Le ing A	Dom Maso UR ade Ave	ninic on M N rrs rage: s: S: CK	oser Nim oore	an R-JR I GR	SC S IF Coop IF Coo p	(6 (7 18-14, 2- 0 C Ike Iris 50 C Ike Iris 50 C Ike Ir Two ber McMur 50 C Ike Ir per Weiss 27-5, 1 Nick Lope Two t Two t	-2, 3.59) -0, 2.62) -10 SEC h (.363) ish (38) tied (9) rray (12) ish (47) (24-27) l1-1 SEC isd (32) tied (32) tied (13)
THU SO RHP Dylan Watts (0-0, 5.6 FRI JR RHP Chase Allsup (1-2, 7.1 SAT TBA (1-2, 7.1 GAME INFO (1-2, 7.1 Date: Thursday-Saturday, April 11-13, 2024 (3) Game Times: 6:30 p.m. 6 p.m. 2 p.m. CT (3) Site: Auburn, AL / Plainsman Park (4,403) (4) TV: ESPNU / SEC Network+ Talent (Thu): Derek Jones (pxp), Todd Walker (analyst) Talent (Fri/Sat): Graham Doty (pxp), John Cohen (analyst), Steven Smith (analyst) Radio: Wings 94.3 FM AuburnTigers.com Talent: Andy Burcham, Brad Law Live Stats: StatBroadcast.com Twitter Updates: @AuburnBaseball Postgame Recap: Auburn leads, 81-51 Auburn: Auburn leads, 39-23 Lexington: Auburn leads, 39-23 Lexington: Auburn leads, 36-25	1) v: v:	s. GR L s. JR RI Tear Batt Run: 2B: HR: Stole Tear Batt Run: 2B: HR: Batt Run: 2B: HR: HR: Batt Run: Complete Stole Run: Complete Stole Run: Run: Complete Stole Run: Complete Stole Run: Run: Run: Run: Run: Run: Run: Run: Run: Run: Run: Run: Run: Run: Run: Run: Run: Run: Run: Run: Run: Run: Run: Run: Run: Run: Run: Run: Run: Run: Run: Run: Run: Run: Run: Run: Run: Run: Run: Run: Run: Run: Run: Run: Run: Run: Run: Run: Run: Run: Run: Run: Run: Run: Run: Run: Run: Run: Run: Run: Run: Run: Run: Run: Run: Run: Run: Run: Run: Run: Run: Run: Run: Run: Run: Run: Run: Run: Run: Run: Run: Run: Run: Run: Run: Run: Run: Run: Run: Run: Run: Run: Run: Run: Run: Run: Run: Run: Run: Run: Run: Run: Run: Run: Run: Run: Run: Run: Run: Run: Run: Run: Run: Run: Run: Run: Run: Run: Run: Run: Run: Run: Run: Run: Run: Run: Run: Run: Run: Run: Run: Run: Run: Run: Run: Run: Run: Run: Run: Run: Run: Run: Run: Run: Run: Run: Run: Run: Run: Run: Run: Run: Run: Run: Run: Run: Run: Run: Run: Run: Run: Run: Run: Run: Run: Run: Run: Run: Run: Run: Run: Run: Run: Run: Run: Run: Run: Run: Run: Run: Run: Run: Run: Run: Run: Run: Run: Run: Run: Run: Run: Run: Run: Run: Run: Run: Run: Run: Run: Run: Run: Run: Run: Run: Run: Run: Run: Run: Run: Run: Run: Run: Run: Run: Run: Run: Run: Run: Run: Run: Run: Run: Run: Run: Run: Run: Run: Run: Run: Run: Run: Run: Run: Run: Run: Run: Run: Run: Run: Run: Run: Run: Run: Run: Run: Run: Run: Run: Run: Run: Run: Run: Run: Run: Run: Run: Run: Run: Run: Run: Run: Run: Run: Run: Run: R	HP I HP M JB N Le ing A S: N N Le ing A	Dom Maso UR ade Ave	ninic on M N rrs rage: s: S: CK	oser Nim oore	an R-JR I GR	SC SC IF Coop IF Coop GR IF GR IF R	(6 (7 18-14, 2- 0 C Ike Iris 50 C Ike Iris 50 C Ike Ir Two oer McMur 50 C Ike Ir per Weiss 27-5, 1 Nick Lope Two t Two t Two t	-2, 3.59) -0, 2.62) -10 SEC h (.363) ish (38) tied (9) rray (12) ish (47) (24-27) l1-1 SEC ised (32) tied (32) tied (13) Ison (6)
THU S0 RHP Dylan Watts (0-0, 5.6 FRI JR RHP Chase Allsup (1-2, 7.1 SAT TBA (1-2, 7.1 GAME INFO (1-2, 7.1 Date: Thursday-Saturday, April 11-13, 2024 (3-0, 5.6 Game Times: 6:30 p.m. 6 p.m. 2 p.m. CT (3-0, 5.6 Site: Auburn, AL / Plainsman Park (4,403) (1-2, 7.1 TV: ESPNU / SEC Network+ Talent (Thu): Derek Jones (pxp), Todd Walker (analyst) Talent (Thu): Derek Jones (pxp), Todd Walker (analyst) Talent (Fri/Sat): Graham Doty (pxp), John Cohen (analyst), Steven Smith (analyst) Radio: Wings 94.3 FM AuburnTigers.com Talent: Andy Burcham, Brad Law Live Stats: StatBroadcast.com Twitter Updates: @AuburnBaseball Postgame Recap: Auburn leads, 81-51 Auburn: Auburn leads, 81-51 Auburn: Auburn leads, 39-23 Lexington: Auburn leads, 36-25 Neutral: Auburn leads, 4-1 Set State auburn leads, 4-1	1) v: v:	s. GR L s. JR RI Tear Batt Run: 2B: HR: RBI: Stole Tear Batt Run: 2B: HR: RBI:	HP I HP M JB n Le ing / s: en B s: n Le ing /	Don Mase UR ade Ave	s: CCK	oser Nim oore	an R-JR I GR G	SC SIF Coop IF Coop GR IF GR IF R JR IF R	(6 (7 18-14, 2- 0 C Ike Iris 50 C Ike Iris 50 C Ike Ir Two oer McMur 50 C Ike Ir per Weiss 27-5, 1 Nick Lope Two t Two t Two t Syan Nicho Emilien Pi	-2, 3.59) -0, 2.62) -10 SEC h (.363) ish (38) tied (9) rray (12) ish (47) (24-27) 11-1 SEC z (.396) ied (32) tied (32) tied (13) Ison (6) itre (34)
THU SO RHP Dylan Watts (0-0, 5.6 FRI JR RHP Chase Allsup (1-2, 7.1 SAT TBA (1-2, 7.1 GAME INFO (1-2, 7.1 Date: Thursday-Saturday, April 11-13, 2024 (3) Game Times: 6:30 p.m. 6 p.m. 2 p.m. CT (3) Site: Auburn, AL / Plainsman Park (4,403) (4) TV: ESPNU / SEC Network+ Talent (Thu): Derek Jones (pxp), Todd Walker (analyst) Talent (Fri/Sat): Graham Doty (pxp), John Cohen (analyst), Steven Smith (analyst) Radio: Wings 94.3 FM AuburnTigers.com Talent: Andy Burcham, Brad Law Live Stats: StatBroadcast.com Twitter Updates: @AuburnBaseball Postgame Recap: Auburn leads, 81-51 Auburn: Auburn leads, 39-23 Lexington: Auburn leads, 39-23 Lexington: Auburn leads, 36-25	1) v: v:	s. GR L s. JR RI Tear Batt Run: 2B: HR: Stole Tear Batt Run: 2B: HR: Batt Run: 2B: HR: HR: Batt Run: Complete Stole Run: Complete Stole Run: Run: Complete Stole Run: Complete Stole Run: Run: Run: Run: Run: Run: Run: Run: Run: Run: Run: Run: Run: Run: Run: Run: Run: Run: Run: Run: Run: Run: Run: Run: Run: Run: Run: Run: Run: Run: Run: Run: Run: Run: Run: Run: Run: Run: Run: Run: Run: Run: Run: Run: Run: Run: Run: Run: Run: Run: Run: Run: Run: Run: Run: Run: Run: Run: Run: Run: Run: Run: Run: Run: Run: Run: Run: Run: Run: Run: Run: Run: Run: Run: Run: Run: Run: Run: Run: Run: Run: Run: Run: Run: Run: Run: Run: Run: Run: Run: Run: Run: Run: Run: Run: Run: Run: Run: Run: Run: Run: Run: Run: Run: Run: Run: Run: Run: Run: Run: Run: Run: Run: Run: Run: Run: Run: Run: Run: Run: Run: Run: Run: Run: Run: Run: Run: Run: Run: Run: Run: Run: Run: Run: Run: Run: Run: Run: Run: Run: Run: Run: Run: Run: Run: Run: Run: Run: Run: Run: Run: Run: Run: Run: Run: Run: Run: Run: Run: Run: Run: Run: Run: Run: Run: Run: Run: Run: Run: Run: Run: Run: Run: Run: Run: Run: Run: Run: Run: Run: Run: Run: Run: Run: Run: Run: Run: Run: Run: Run: Run: Run: Run: Run: Run: Run: Run: Run: Run: Run: Run: Run: Run: Run: Run: Run: Run: Run: Run: Run: Run: Run: Run: Run: Run: Run: Run: Run: Run: Run: Run: Run: Run: Run: Run: Run: Run: Run: Run: Run: Run: Run: Run: Run: Run: Run: Run: Run: Run: Run: Run: Run: Run: Run: Run: Run: Run: Run: Run: Run: Run: Run: Run: Run: Run: Run: Run: Run: Run: Run: Run: Run: Run: Run: Run: R	HP I HP M JB n Le ing / s: en B s: n Le ing /	Don Mase UR ade Ave	s: CCK	oser Nim oore	an R-JR I GR G	SC SIF Coop IF Coop GR IF GR IF R JR IF R	(6 (7 18-14, 2- 0 C Ike Iris 50 C Ike Iris 50 C Ike Ir Two oer McMur 50 C Ike Ir per Weiss 27-5, 1 Nick Lope Two t Two t Two t	-2, 3.59) -0, 2.62) -10 SEC h (.363) ish (38) tied (9) rray (12) ish (47) (24-27) 11-1 SEC z (.396) ied (32) tied (32) tied (13) Ison (6) itre (34)
THU SO RHP Dylan Watts (0-0, 5.6 FRI JR RHP Chase Allsup (1-2, 7.1 SAT TBA (1-2, 7.1 GAME INFO (1-2, 7.1 Date: Thursday-Saturday, April 11-13, 2024 (300) Game Times: 6:30 p.m. 6 p.m. 2 p.m. CT (300) Site: Auburn, AL / Plainsman Park (4,403) (4,403) TV: ESPNU / SEC Network+ Talent (Thu): Derek Jones (pxp), Todd Walker (analyst) Talent (Fri/Sat): Graham Doty (pxp), John Cohen (analyst), Steven Smith (analyst) Radio: Wings 94.3 FM AuburnTigers.com Talent: Andy Burcham, Brad Law Live Stats: StatBroadcast.com Twitter Updates: @AuburnBaseball Postgame Recap: Auburn leads, 81-51 Auburn: Auburn leads, 39-23 Lexington: Auburn leads, 36-25 Neutral: Auburn leads, 4-1	1) v: v:	s. GR L s. JR RI Tear Batt Run: 2B: HR: RBI: Stole Tear Batt Run: 2B: HR: RBI:	HP I HP M JB n Le ing / s: en B s: n Le ing /	Don Mase UR ade Ave	s: CCK	oser Nim oore	an R-JR I GR G	SC SIF Coop IF Coop GR IF GR IF R JR IF R	(6 (7 18-14, 2- 0 C Ike Iris 50 C Ike Iris 50 C Ike Ir Two oer McMur 50 C Ike Ir per Weiss 27-5, 1 Nick Lope Two t Two t Two t Syan Nicho Emilien Pi	-2, 3.59) -0, 2.62) -10 SEC h (.363) ish (38) tied (9) rray (12) ish (47) (24-27) 11-1 SEC z (.396) ied (32) tied (32) tied (13) Ison (6) itre (34)
THU SO RHP Dylan Watts (0-0, 5.6 FRI JR RHP Chase Allsup (1-2, 7.1 SAT TBA (D-0, 5.6 GAME INFO (D-0, 5.6 Date: Thursday-Saturday, April 11-13, 2024 Game Times: 6:30 p.m. 6 p.m. 2 p.m. CT Site: Auburn, AL / Plainsman Park (4,403) TV: ESPNU / SEC Network+ Talent (Thu): Derek Jones (pxp), Todd Walker (analyst) Radio: Wings 94.3 FM AuburnTigers.com Talent: Andy Burcham, Brad Law Live Stats: StatBroadcast.com Twitter Updates: @AuburnBaseball Postgame Recap: Auburn leads, 81-51 Auburn: Auburn leads, 39-23 Lexington: Auburn leads, 36-25 Neutral: Auburn leads, 4-1 Last Meeting: Auburn 1, Kentucky 3 (5/25/22) POTEINTIAL STARTING LINEUP Pos. # Player	1) vs vs	s. GR L s. JR RI Tear Batt Run: 2B: HR: RBI: Stole Tear Batt Run: 2B: HR: RBI:	HP I HP M JB n Lee s: en B ing / s: n Lee s: en B	Don Mase UR ade Ave	s: CICC S: S: S: S: S: S: S: S: S: S:	oser Nim oore	an R-JR I GR G	SC IF Coop IF Coop GR IF R IF R JR IF R IF Em	(6 (7 18-14, 2- 0 C Ike Iris 50 C Ike Iris 50 C Ike Ir Two oer McMur 50 C Ike Ir per Weiss 27-5, 1 Nick Lope Two t Two t Two t Syan Nicho Emilien Pi	-2, 3.59) -0, 2.62) -10 SEC h (.363) ish (38) tied (9) rray (12) ish (47) (24-27) l1-1 SEC z (.396) ied (32) tied (13) lson (6) itre (34) a (16-21)
THU SO RHP Dylan Watts (0-0, 5.6 FRI JR RHP Chase Allsup (1-2, 7.1 SAT TBA (1-2, 7.1 GAME INFO (1-2, 7.1 Date: Thursday-Saturday, April 11-13, 2024 (3-0, 5.6 Game Times: 6:30 p.m. 6 p.m. 2 p.m. CT (3-0, 5.6 Site: Auburn, AL / Plainsman Park (4,403) (1-2, 7.1 TV: ESPNU / SEC Network+ Talent (Thu): Derek Jones (pxp), Todd Walker (analyst) Talent (Thu): Derek Jones (pxp), Todd Walker (analyst) Talent (Fri/Sat): Graham Doty (pxp), John Cohen (analyst), Steven Smith (analyst) Radio: Wings 94.3 FM AuburnTigers.com Talent: Andy Burcham, Brad Law Live Stats: StatBroadcast.com Twitter Updates: @AuburnBaseball Postgame Recap: Auburn leads, 81-51 Auburn: Auburn leads, 39-23 Lexington: Auburn leads, 39-23 Lexington: Auburn leads, 36-25 Neutral: Auburn leads, 4-1 Last Meeting: Auburn 1, Kentucky 3 (5/25/22) POTENTIAL STARTING LINEUP POTENTIAL STARTING LINEUP	1) vs vs st)	s. GR L s. JR RI Tear Batt Run: 2B: HR: RBI: Stole Tear Batt RUN: 2B: HR: RBI: Stole	HP I HP M JBI n Le ing A S: En B En B En B	Dom Mase Ave ase Ave ase	s: CICC S: S: S: S: S: S: S: S: S: S:	oser Nim oore	an R-JR I GR GR	SC IF Coop IF Coop GR IF R IF R JR IF R IF Em	(6 (7 18-14, 2- 0 C Ike Iris 50 C Ike Iris 50 C Ike Ir Two 50 C Ike Ir For McMur 50 C Ike Ir per Weiss 27-5, 1 Nick Lope Two t Two t Two t Two t Two t San Nicho Emilien Pitre	-2, 3.59) -0, 2.62) -10 SEC h (.363) ish (38) tied (9) rray (12) ish (47) (24-27) l1-1 SEC z (.396) ied (32) tied (13) lson (6) itre (34) a (16-21)

Pos.	#	Player	AVG	AB	R	Η	2 B	3B	HR	RBI	SB-SBA	BB
С	4	Carter Wright	.265	34	5	9	3	0	0	4	1-1	4
1B	26	Cooper McMurray	.351	111	29	39	9	0	12	46	0-0	23
2B	8	Eric Guevara	.077	13	0	1	0	0	0	0	0-0	3
ЗB	11	Gavin Miller	.317	41	12	13	4	0	З	9	0-0	6
SS	2	Cooper Weiss	.309	110	31	34	7	0	3	23	24-27	27
LF	21	Mason Maners	.318	107	32	34	8	2	6	14	5-5	17
CF	3	Chris Stanfield	.279	104	18	29	5	1	2	12	6-7	16
RF	14	Cade Belyeu	.296	27	9	8	4	1	2	6	0-1	2
DH	19	Christian Hall	.220	59	11	13	2	0	6	14	0-0	16



AUBURN'S RECORD WHEN...

		Under
	2024	
Overall	18-14	274-201-1
SEC	2-10	98-123
Non-Conference	16-4	154-59-1
Postseason	0-0	22-21
Home	13-7	182-90-1
Away	1-6	61-85
Neutral	4-1	27-23
Current streak	L3	<u>L3</u>
Last 5 games	<u>2-3</u> 4-6	2-3
Last 10 games	4-0	4-6
Situational:		
AU scores first	8-7	173-69
Opp. scores first	10-7	101-132-1
AU scores 4+ runs	17-10	<u>251-96-1</u>
AU scores 3 runs or less	1-4	23-105
AU leads after 7 innings	16-0	223-18
<u>8 innings</u>	13-0	244-14
AU trails after 7 innings	1-9	22-149
8 innings	0-8	8-157
Game tied after 7 innings	1-2	24-27-1
8 innings	1-1	9-18-1
Extra Innings	0-1	13-21
1-run games	<u>2-4</u> 2-2	56-53
2-run games	0-1	7-21
<u>3-run games</u> Games decided by 5+ runs	12-5	<u> </u>
vs. LH Starter	6-7	80-63
vs. RH Starter	12-7	195-137-1
More hits than opponent	12-2	201-36
Fewer hits than opponent	4-12	46-152
Hits are tied	2-0	24-14-1
AU has 10+ hits	12-4	168-72-1
Opp. has 10+ hits	4-11	66-126-1
Hit a home run	17-9	192-93-1
Opp. hits a home run	13-12	128-136-1
AU quality start	2-1	74-23
Opp. quality start	1-4	29-70
_AU commits no errors	9-4	129-53
Opp. commits no error	5-4	80-100
By Day:		
Sunday	3-3	41-38-1
Monday	0-0	3-2
Tuesday	6-1	58-22
Wednesday	1-0	21-8
Thursday	0-2	9-20
Friday	4-3	70-45
Saturday	4-5	68-63
Day Games (first pitch before 6 p.m.)	9-7	<u>145-107-1</u>
Night Games (first pitch after 6 p.m.)	9-7	129-94
Doubleheaders	1-1	32-20
By Month		
By Month: February	7-1	57-16-1
March	9-10	96-57
April	2-3	60-63
May	0-0	43-50
June	0-0	16-12
By Jersey:		
White	0-0	60-33
Blue	5-3	61-43
Orange	4-4	58-42
Gray	<u>1-2</u> 6-1	33-45
Pinstripes Cream Throwback	<u> </u>	<u>44-28-1</u> 15-10
	1-4	13-10

UNIVERSITY INFORMATION

Location	Auburn, Ala.
Enrollment	31,526
Founded	October 1, 1856
Nickname	Tigers
Colors	Burnt Orange and Navy Blue
President	Dr. Christopher B. Roberts
Athletics Director	John Cohen
Conference	Southeastern (SEC West)
Stadium / Capacity	Samford Stadium-Hitchcock Field
	at Plainsman Park / 4,403
Ticket Office Phone	855-282-2010

BASEBALL COACHING / SUPPORT STAFF

Head Coach But	ch Thompson (E	Birmingham-Southern, 1992)
Record at Auburn / Seas	ons	274-201-1 (.577) / 9th
Career Coaching Record /	/ Seasons	313-222-1 (.585) / 10th
Assistant Coach	Karl No	onemaker (Vanderbilt, 2002)
Assistant Coach		Gabe Gross (Auburn, 2012)
Pitching Coach	Everet	t Teaford (Georgia Southern)
Dir. of Player Development	Scott Foxhall	(College of Charleston, 1994)
Director of Operations	Gre	g Drye (Southern Miss, 1998)
Athletic Trainer Anth	10ny Sandersen	(South Dakota State, 2004)
Strength & Conditioning Cl	hris Joyner (Minr	iesota State - Mankato, 2001)

PROGRAM HISTORY

Modern Era Program Record (sir	1ce 1949)	2,081-1,434-5 (.592)
College World Series Appearance	es / Last	6 / 2022
College World Series Record		4-12 (.250)
NCAA Regional Appearances/ La	ast	24 / 2023
NCAA Regional Record		54-47 (.535)
NCAA Super Regional Appearan	ces / Last	4 / 2022
NCAA Super Regional Record		5-6 (.455)
Last Postseason Opponent	Arkansas /	2022 College World Series
Result		Lost, 11-1

POSTSEASON HISTORY

College World Series Appearances: 6 (1967, 1976, 1994, 1997, 2019, 2022)

Super Regional Appearances: 4 (1999, 2018, 2019, 2022)

NCAA Regional Appearances: 24 (1963, 1967, 1976, 1978, 1987, 1989, 1993-95, 1997-2003, 2005, 2010, 2015, 2017, 2018, 2019, 2022, 2023)

NCAA Regional Titles: 8 (1967, 1976, 1994, 1997, 1999, 2018, 2019, 2022)

MEDIA RELATIONS

Baseball Contact: George Nunnelley, Asst. Director - Athletics Comm. Cell: 502-609-9982 Email: gnunnelley@auburn.edu Twitter: @gnunnelley Associate AD: Kirk Sampson





2024 AUBURN BASEBALL ROSTER

No.	Name	Pos.	CI.	B/T	Ht.	Wt.	Exp.	Hometown (Previous School)
1	Caden Green	IF	Sr.	R/R	6-0	170	1L	Tulsa, Okla. (Seminole State)
2	Cooper Weiss	IF	Gr.	R/R	5-11	201	TR	Fort Myers, Fla. (Miami [OH])
3	Chris Stanfield	OF	So.	R/R	6-2	195	1L	Tallahassee, Fla. (Chiles)
4	Carter Wright	С	Sr.	R/R	5-10	200	1L	Blairsville, Ga. (Iowa Western)
5	Javon Hernandez	IF	Sr.	R/R	5-7	171	TR	Danbury, Conn. (Jacksonville State)
6	Cale Stricklin	С	Fr.	R/R	5-10	197	HS	Watkinsville, Ga. (North Oconee)
7	Deric Fabian	IF	Jr.	R/R	6-3	190	TR	Ocala, Fla. (Florida)
8	Eric Guevara	IF	Fr.	R/R	5-11	204	HS	Parque Lefevre, Pan. (Georgia Premier)
10	Kaleb Freeman	IF/C	Jr.	B/R	6-0	202	JC	Flowery Branch, Ga. (St. John's River State)
11	Gavin Miller	IF	So.	R/R	5-11	202	1L	Oakdale, Pa. (West Allegheny)
12	Drew Nelson	LHP/OF	So.	L/L	5-11	206	1L	Troy, Ala. (Pike Liberal Arts)
13	Ben Schorr	RHP	R-Jr.	R/R	6-1	209	2L	Columbus, Ga. (Columbus)
14	Cade Belyeu	OF	Fr.	L/R	6-4	209	HS	Auburn, Ala. (Auburn)
16	Cole Edwards	OF	Fr.	R/R	6-5	213	HS	Hoover, Ala. (Spain Park)
18	lke Irish	С	So.	L/R	6-2	203	1L	Hudsonville, Mich. (St. Mary's Prep)
19	Christian Hall	IF	Gr.	L/L	6-2	254	TR	Calera, Ala. (UAB)
20	Dylan Watts	RHP	So.	R/R	6-2	187	JC	Enumclaw, Wash. (Tacoma CC)
21	Mason Maners	OF	Sr.	L/R	6-0	191	TR	Vestavia Hills, Ala. (Jacksonville State)
22	Hayden Murphy	RHP/IF	So.	R/R	6-3	191	1L	Chula, Ga. (Tiftarea Academy)
23	Parker Carlson	RHP	Jr.	R/R	6-1	188	2L	Mobile, Ala. (Faith Academy)
24	Carson Myers	LHP	Jr.	L/L	6-2	204	TR	Bowling Green, Ky. (UAB)
25	Tanner Bauman	LHP	Sr.	L/L	6-4	225	1L	Jacksonville, Fla. (St. John's River State)
26	Cooper McMurray	IF	R-Jr.	L/L	6-3	261	1L	Tulsa, Okla. (Kansas)
27	Bobby Peirce	OF	Gr.	R/R	6-0	187	3L	Scottsdale, Ariz. (South Mountain)
29	Christian Herberholz	RHP	R-Sr.	R/R	5-11	195	1L	Scottsboro, Ala. (Southern Union)
32	Griffin Graves	LHP	Fr.	L/L	5-10	184	HS	Jackson, Tenn. (Trinity Christian)
33	Will Cannon	RHP	Jr.	R/R	6-1	201	1L	Phenix City, Ala. (Northwest Florida State)
38	Conner McBride	RHP	Jr.	R/R	6-1	205	JC	San Diego, Calif. (St. John's River State)
40	Cam Tilly	RHP	Fr.	R/R	6-1	201	HS	Newburgh, Ind. (Castle)
41	John Armstrong	RHP	Jr.	R/R	5-11	223	2L	Marietta, Ga. (Harrison)
43	Alex Petrovic	RHP	Fr.	R/R	6-5	232	HS	Cypress, Texas (Concordia Lutheran)
45	Joseph Gonzalez	RHP	R-Jr.	R/R	6-4	233	2L	Humacao, P.R. (Leadership Christian Academy)
46	Chase Allsup	RHP	Jr.	R/R	6-2	235	2L	Dothan, Ala. (Dothan)
47	Cameron Keshock	RHP	So.	R/R	6-5	224	1L	Spanish Fort, Ala. (Spanish Fort)
49	Drew Sofield	LHP	Fr.	L/L	6-2	206	HS	Young Harris, Ga. (Towns County)
51	Ty Mauldin	IF	R-Jr.	L/R	5-11	187	RS	Trussville, Ala. (Snead State)
52	Sam Robertson	IF	Fr.	R/R	6-2	176	HS	Oxford, Ala. (Oxford)
53	Konner Keplinger	LHP	Fr.	R/L	6-0	183	HS	Morris, Ala. (Mortimer Jordan)
54	Konner Copeland	LHP	5th	L/L	6-2	181	2L	Mobile, Ala. (Pensacola State)
77	Zach Crotchfelt	LHP	Fr.	L/L	6-2	210	HS	Jackson, N.J. (Jackson Memorial)

COACHES & STAFF

30 36 39 17	Butch Thompson Karl Nonemaker Gabe Gross Everett Teaford Scott Foxhall Greg Drye Sara Elizabeth Jackson Chris Joyner	Head Coach Assistant Coach Assistant Coach Pitching Coach Director of Player Development Director of Operations Special Assistant to the Head Coach Strength & Conditioning
	Sara Elizabeth Jackson	Special Assistant to the Head Coach
	Anthony Sandersen Wyn Grantham	Athletic Trainer Athletic Trainer Intern

PRONUNCIATION GUIDE

Tanner BAUMAN B	OW-man (of a boat)
Cade BELYEU	Bah-LOO
Eric GUEVARA	Gwe-VAR-ah
JAVON Hernandez	JAY-von
Konner KEPLINGER	Kep-ling-ER
Cameron KESHOCK	KEY-shock
Mason MANERS	MAY-ners
Ben SCHORR	Shore
Cooper WEISS	WHY-ce (like 'ice')





2024 AUBURN BASEBALL GAME NOTES

BUTCH THOMPSON 30

HEAD COACH

THE AUBURN SKIPPER

- NIne College World Series appearances / 19 postseason appearances
- 2013 National Runner-up (Mississippi State)
- 2001 National Champion (Birmingham-Southern)
- 2014 Baseball America/ABCA National Assistant Coach of the Year
- 2006 FCA Coach of the Year
- · Coached 21 pitchers who went on to pitch in the Major Leagues

• Recruited and coached 39 pitchers who were drafted out of college that weren't drafted out of high school

Butch Thompson enters his ninth season at the helm of the program in 2023, posting a record of 256-187-1 in his first eight seasons. He has led the program to the College World Series in two of the last four postseasons.

Butch Thompson was named Auburn's head baseball coach on October 22, 2015 and enters his ninth season with the Tigers in 2024.

Thompson has returned the Tigers to prominence in seven seasons on The Plains as he has guided the team to a 256-187-1 overall record and has advanced to the NCAA Tournament five of the last six postseasons, including three Super Regional appearances in the last five years and two trips to the College World Series in the last four postseasons.

Thompson, who spent three seasons as an assistant coach and recruiting coordinator at Auburn from 2006-08, returned to The Plains after seven seasons at Mississippi State as both associate head coach and pitching coach.

A native of Amory, Miss., Thompson has coached 33 Division I All-Americans and 46 all-conference performers. He has seen 21 of his former pitchers called up to Major League Baseball, including 15 since 2014. Thompson has also turned 39 pitchers who went undrafted out of high school into MLB draft picks.

Along with his pitching pedigree, Thompson is also considered one of the top recruiters in the country. Since 2003, he has secured 16 recruiting classes that were ranked in the top 10 by either Baseball America or Perfect Game, including the program record No. 4 class in 2017 and No. 5 class in 2022. His classes signed from 2006-08 at Auburn each ranked in the top 18 nationally.

In 31 years of coaching at the collegiate level, including 22 in the Southeastern Conference, Thompson has coached nine College World Series participants, including leading the Tigers to the program's first trip to the College World Series in 22 years in 2019 and taking the team back for the second time in three postseasons in 2022. Thompson became one of five active SEC coaches who have taken their program to a pair of College World Series in a three-year span. Thompson has also coached one national champion and a national runner-up, won nine conference championships and made 19 postseason appearances.

Thompson was named the 2006 Fellowship of Christian Athletes SEC Coach of the Year while at Auburn and the 2014 Baseball America and American Baseball Coaches Association (ABCA) National Assistant Coach of the Year while at Mississippi State.

During his tenure with the Tigers, Thompson led the team to three straight NCAA Tournament appearances from 2017-19 for the first time since 2001-03, including back-to-back super regionals in 2018 and 2019 for the first time in program history, and has now hosted back-to-back regionals for the first time in program history.

Auburn's second straight regional host bid in 2023 came thanks to a secondhalf run for the record books, and the Tigers became one of five programs in the country and two in the SEC to host each of the last two seasons.

Auburn posted a league-best 12-3 record in the final five weeks of conference play and finished the SEC season with 17 wins, the most since winning the SEC West in 2010. The Tigers finished top five in the league in back-to-back seasons for the first time since 2002-03. The 12-3 stretch was the program's best since also going 12-3 in the final 15 games of the 2010 season and the nine-game SEC winning streak at the end of the regular season and first game of the SEC Tournament was the team's longest since 1995.

Auburn has finished six of Thompson's eight seasons in the top 25, including three in the top 10. The No. 5 national ranking to finish 2022 was tied for the second highest mark in program history.

In seven seasons at MSU, Thompson made four NCAA regional trips, two Super Regionals, won the SEC Tournament and advanced to the College World Series



finishing as NCAA runner-up in 2013. In three of his last four seasons in Starkville, the Bulldogs' staff ERA finished no higher than 3.06. Thompson's 2013 pitching staff was one of two nationally to finish in the top 15 in ERA, strikeouts per nine innings and hits allowed per nine innings.

In addition to his experience at Auburn and Mississippi State, Thompson also spent four seasons at Georgia from 2002-05, including a trip to the College World Series in 2004. While there, he guided the development of future Major Leaguers Josh Fields, Mitchell Boggs and Brooks Brown.

Thompson launched his coaching career as pitching coach and top assistant at Huntingdon College (Ala.) in 1993, before returning to his alma mater in Birmingham, where he helped lead the Panthers to back-to-back Southern States Conference Championships and in 1995 coached BSC to its first NAIA World Series berth.

Thompson left BSC briefly to serve as head coach at Jefferson State Community College in Birmingham in 1997. While at JSCC, he was honored as the Regional Tournament Coach of the Year, the ABCA Alabama Junior College Coach of the Year and the Southeast Region Coach of the Year after guiding JSCC to a 39-21 mark, the AJCAA Region 22 State Championship and a thirdplace finish in the NJCAA Division II World Series.

He returned to Birmingham-Southern as top assistant the following season, beginning a four-year run during the most successful span in BSC baseball history. The Panthers won 196 games and four TranSouth Conference Championships and made three-consecutive appearances in the NAIA World Series. BSC's 2001 team posted a school-best 55-11 mark and captured the NAIA National Championship.

In 2002, Thompson joined the SEC baseball coaching fraternity as a pitching coach and recruiting coordinator at Georgia and has been a part of the league for the past 22 seasons.

Thompson currently serves as the large-school representative for the Alabama Baseball Coaches Association and is an All-American committee member representing the South region for the American Baseball Coaches Association.

Thompson prepped at Amory (Miss.) High School and later starred as a pitcher at Itawamba (Miss.) Community College from 1989-90. He is a member of both the ICC Athletic Hall of Fame (Class of 2014) and MACCC Hall of Fame (Class of 2021).

Thompson earned a Bachelor's Degree in History at BSC in 1992 and completed a Master's Degree in Sports Administration at UAB in 1996. He is married to the former Robin Ashe of Birmingham, Ala., and they are the parents of three daughters -- Anna, Olivia and Madelyn Gail -- and the grandparents of Mary Gail Moreman.



THE FUTURE OF PLAINMAN PARK

Auburn Athletics finalized plans for the previously approved \$30 million Plainsman Park renovation project last summer.

The renovations are highlighted by the additions of three new premium experiences – the Hall of Fame Club, First Base Club, and Home Plate Club – as well as a unique general admission space atop the War Eagle Wall in left field.



HALL OF FAME CLUB

A tribute to Auburn, Southeastern Conference and Major League Baseball great Frank Thomas, the Hall of Fame Club will add approximately 100 premium seats at field level and is open for the 2024 season. Divided between two tiered rows, these high-end leather seats will offer a dynamic field-level view behind home plate. Club members will have access to a 3,000-square foot climate-controlled club space featuring food, drinks, televisions, restrooms, and indoor seating.



FIRST BASE CLUB

A new three-story structure that will complement Plainsman Park's classic ballpark architecture, the expanded Plainsman Patio and First Base Club will provide a variety of new fan experience offerings, including indoor and outdoor viewing areas, new concession offerings, expanded restrooms, and more. The space will be completed for the 2025 season.


At inner-concourse level, the new covered Plainsman Patio space will provide expanded standing room space, while offering access to an all-new walk-in concession market.

The third level will feature an all-new upscale ballpark experience with the First Base Club. This area is expected to include approximately 200 new seats ranging in type from cushioned chairback seats to outdoor loge seating options, and will offer elevated food and beverage options, a climatecontrolled indoor space, as well as private restrooms.



HOME PLATE CLUB

By relocating the existing press box to a new location on the third level of the First Base Club structure, a new high-end club experience will be developed atop the home plate grandstands. With one of the best views in the ballpark, this area is expected to include approximately 50 high-end seats and a climatecontrolled environment with access to food, drinks, restrooms, and more premium amenities. This space will be completed prior to the 2025 season.



WAR EAGLE WALL

The experience Auburn fans love within the Tiger Terrace along the third base line will soon be expanded to provide access to a unique experience atop the War Eagle Wall in left field. A general admission space that will be completed for the 2025 season, this project will add a two-tiered terrace atop the wall to provide a one-of-a-kind experience in college baseball.

ENHANCED STUDENT EXPERIENCE

As Auburn University students continue to pack Plainsman Park, the first phase of renovations prior to the 2024 season will provide an enhancement to the current standing room area beyond the right-center field fence. This portion of the project will provide a multi-tiered, elevated platform to bring students closer to the action while providing expanded standing room capacity.

EXPANDED AND RENOVATED TEAM SPACES

The third phase of the project will include upgrades to the student athlete experience through renovated and expanded team spaces. These upgrades include a renovation and expansion of the Tim Hudson Locker Room, a new bullpen and pitching lab, new weight room and nutrition area, new team meeting room, and new coaches' offices. This phase of the project is scheduled to be completed throughout 2025-26.





NATIONAL POLLS

BASEBALL AMERICA	D1 BASEBALL	USA TODAY
April 8	April 8	April 8
1. Arkansas*	1. Arkansas*	1. Arkansas*
2. Clemson	2. Clemson	2. Clemson
3. Texas A&M*	3. Texas A&M*	3. Texas A&M*
4. Tennessee*	4. Tennessee*	4. Tennessee*
5. Vanderbilt*	5. Oregon State	5. Oregon State
6. Duke	6. Vanderbilt	6. Vanderbilt*
7. Florida State	7. Duke	7. Duke
8. Oregon State	8. Kentucky	8. Kentucky*
9. Virginia*	9. East Carolina	9. Florida State
10. Kentucky*	10. Florida State	10. Virginia*
11. UC Irvine	11. Virginia*	11. East Carolina
12. East Carolina	12. UC Irvine	12. North Carolina
13. Dallas Baptist	13. North Carolina	13. Dallas Baptist
14. North Carolina	14. Wake Forest	14. UC Irvine
15. Mississippi State*	15. Dallas Baptist	15. Wake Forest
16. Alabama*	16. Virginia Tech	16. Virginia Tech
17. Oregon	17. UCF	17. Alabama*
18. Wake Forest	18. Oregon	18. Florida
19. UCF	19. Louisiana	19. UCF
20. Virginia Tech	20. Costal Carolina	20. Costal Carolina
21. Nebraska	21. Oklahoma State	21. Nebraska
22. Costal Carolina	22. Mississippi State*	22. Oregon
23. Oklahoma State	23. Nebraska	23. Mississippi State*
24. Louisiana	24. Florida	24. Louisiana
25. South Carolina	25. Alabama*	25. Oklahoma State
NCBWA		
Apr. 8	April 8 1. Arkansas*	Apr. 8 1. Arkansas*
1. Arkansas*		
2. Clemson	2. Clemson	2. Clemson
3. Texas A&M*	3. Texas A&M*	3. Texas A&M*
4. Tennessee*	4. Oregon State	4. Tennessee*
5. Oregon State	5. Tennessee*	5. Oregon State
6. Vanderbilt*	6. Vanderbilt*	6. Vanderbilt*
7. Duke	7. Duke	7. Virginia*
8. Kentucky*	8. Florida State	8. Duke
9. Virginia*	9. Kentucky*	9. Florida State
10. East Carolina	10. Virginia*	10. Dallas Baptist
11. Florida State	11. Dallas Baptist	11. North Carolina
12. Dallas Baptist	12. North Carolina	12. Wake Forest
13. North Carolina	17 East Carolina	13. Kentucky*
	13. East Carolina	
14. UC Irvine		
14. UC Irvine 15. Wake Forest	14. UC Irvine	14. East Carolina
15. Wake Forest	14. UC Irvine 15. Wake Forest	14. East Carolina 15. UC Irvine
15. Wake Forest 16. UCF	14. UC Irvine 15. Wake Forest 16. Florida	14. East Carolina 15. UC Irvine 16. Coastal Carolina
15. Wake Forest 16. UCF 17. Coastal Carolina	14. UC Irvine 15. Wake Forest 16. Florida 17. UCF	14. East Carolina 15. UC Irvine 16. Coastal Carolina 16. LSU*
15. Wake Forest 16. UCF 17. Coastal Carolina 18. Virginia Tech	14. UC Irvine 15. Wake Forest 16. Florida 17. UCF 18. Indiana State	 14. East Carolina 15. UC Irvine 16. Coastal Carolina 16. LSU* 18. South Carolina
15. Wake Forest 16. UCF 17. Coastal Carolina 18. Virginia Tech 19. Oregon	14. UC Irvine 15. Wake Forest 16. Florida 17. UCF 18. Indiana State 19. Virginia Tech	 14. East Carolina 15. UC Irvine 16. Coastal Carolina 16. LSU* 18. South Carolina 19. Creighton
15. Wake Forest 16. UCF 17. Coastal Carolina 18. Virginia Tech 19. Oregon 20. Nebraska	14. UC Irvine 15. Wake Forest 16. Florida 17. UCF 18. Indiana State 19. Virginia Tech 20. Oklahoma State	 14. East Carolina 15. UC Irvine 16. Coastal Carolina 16. LSU* 18. South Carolina 19. Creighton 20. UCF
15. Wake Forest 16. UCF 17. Coastal Carolina 18. Virginia Tech 19. Oregon 20. Nebraska 21. Louisiana	14. UC Irvine 15. Wake Forest 16. Florida 17. UCF 18. Indiana State 19. Virginia Tech 20. Oklahoma State 21. Louisiana	 14. East Carolina 15. UC Irvine 16. Coastal Carolina 16. LSU* 18. South Carolina 19. Creighton 20. UCF 21. Florida
15. Wake Forest 16. UCF 17. Coastal Carolina 18. Virginia Tech 19. Oregon 20. Nebraska 21. Louisiana 22. Alabama*	 14. UC Irvine 15. Wake Forest 16. Florida 17. UCF 18. Indiana State 19. Virginia Tech 20. Oklahoma State 21. Louisiana 22. Costal Carolina 	 14. East Carolina 15. UC Irvine 16. Coastal Carolina 16. LSU* 18. South Carolina 19. Creighton 20. UCF 21. Florida 22. N.C. State
15. Wake Forest 16. UCF 17. Coastal Carolina 18. Virginia Tech 19. Oregon 20. Nebraska 21. Louisiana 22. Alabama* 23. Mississippi State	 14. UC Irvine 15. Wake Forest 16. Florida 17. UCF 18. Indiana State 19. Virginia Tech 20. Oklahoma State 21. Louisiana 22. Costal Carolina 23. Mississippi State* 	 14. East Carolina 15. UC Irvine 16. Coastal Carolina 16. LSU* 18. South Carolina 19. Creighton 20. UCF 21. Florida 22. N.C. State 23. Alabama*
15. Wake Forest 16. UCF 17. Coastal Carolina 18. Virginia Tech 19. Oregon 20. Nebraska 21. Louisiana 22. Alabama* 23. Mississippi State 24. Florida	 14. UC Irvine 15. Wake Forest 16. Florida 17. UCF 18. Indiana State 19. Virginia Tech 20. Oklahoma State 21. Louisiana 22. Costal Carolina 23. Mississippi State* 24. Alabama* 	 14. East Carolina 15. UC Irvine 16. Coastal Carolina 16. LSU* 18. South Carolina 19. Creighton 20. UCF 21. Florida 22. N.C. State 23. Alabama* 24. Texas Tech
15. Wake Forest 16. UCF 17. Coastal Carolina 18. Virginia Tech 19. Oregon 20. Nebraska 21. Louisiana 22. Alabama* 23. Mississippi State	 14. UC Irvine 15. Wake Forest 16. Florida 17. UCF 18. Indiana State 19. Virginia Tech 20. Oklahoma State 21. Louisiana 22. Costal Carolina 23. Mississippi State* 	 14. East Carolina 15. UC Irvine 16. Coastal Carolina 16. LSU* 18. South Carolina 19. Creighton 20. UCF 21. Florida 22. N.C. State 23. Alabama*
15. Wake Forest 16. UCF 17. Coastal Carolina 18. Virginia Tech 19. Oregon 20. Nebraska 21. Louisiana 22. Alabama* 23. Mississippi State 24. Florida	 14. UC Irvine 15. Wake Forest 16. Florida 17. UCF 18. Indiana State 19. Virginia Tech 20. Oklahoma State 21. Louisiana 22. Costal Carolina 23. Mississippi State* 24. Alabama* 	 14. East Carolina 15. UC Irvine 16. Coastal Carolina 16. LSU* 18. South Carolina 19. Creighton 20. UCF 21. Florida 22. N.C. State 23. Alabama* 24. Texas Tech
15. Wake Forest 16. UCF 17. Coastal Carolina 18. Virginia Tech 19. Oregon 20. Nebraska 21. Louisiana 22. Alabama* 23. Mississippi State 24. Florida	 14. UC Irvine 15. Wake Forest 16. Florida 17. UCF 18. Indiana State 19. Virginia Tech 20. Oklahoma State 21. Louisiana 22. Costal Carolina 23. Mississippi State* 24. Alabama* 	 14. East Carolina 15. UC Irvine 16. Coastal Carolina 16. LSU* 18. South Carolina 19. Creighton 20. UCF 21. Florida 22. N.C. State 23. Alabama* 24. Texas Tech
15. Wake Forest 16. UCF 17. Coastal Carolina 18. Virginia Tech 19. Oregon 20. Nebraska 21. Louisiana 22. Alabama* 23. Mississippi State 24. Florida	 14. UC Irvine 15. Wake Forest 16. Florida 17. UCF 18. Indiana State 19. Virginia Tech 20. Oklahoma State 21. Louisiana 22. Costal Carolina 23. Mississippi State* 24. Alabama* 	 14. East Carolina 15. UC Irvine 16. Coastal Carolina 16. LSU* 18. South Carolina 19. Creighton 20. UCF 21. Florida 22. N.C. State 23. Alabama* 24. Texas Tech
15. Wake Forest 16. UCF 17. Coastal Carolina 18. Virginia Tech 19. Oregon 20. Nebraska 21. Louisiana 22. Alabama* 23. Mississippi State 24. Florida	 14. UC Irvine 15. Wake Forest 16. Florida 17. UCF 18. Indiana State 19. Virginia Tech 20. Oklahoma State 21. Louisiana 22. Costal Carolina 23. Mississippi State* 24. Alabama* 	 14. East Carolina 15. UC Irvine 16. Coastal Carolina 16. LSU* 18. South Carolina 19. Creighton 20. UCF 21. Florida 22. N.C. State 23. Alabama* 24. Texas Tech
15. Wake Forest 16. UCF 17. Coastal Carolina 18. Virginia Tech 19. Oregon 20. Nebraska 21. Louisiana 22. Alabama* 23. Mississippi State 24. Florida	 14. UC Irvine 15. Wake Forest 16. Florida 17. UCF 18. Indiana State 19. Virginia Tech 20. Oklahoma State 21. Louisiana 22. Costal Carolina 23. Mississippi State* 24. Alabama* 	 14. East Carolina 15. UC Irvine 16. Coastal Carolina 16. LSU* 18. South Carolina 19. Creighton 20. UCF 21. Florida 22. N.C. State 23. Alabama* 24. Texas Tech
15. Wake Forest 16. UCF 17. Coastal Carolina 18. Virginia Tech 19. Oregon 20. Nebraska 21. Louisiana 22. Alabama* 23. Mississippi State 24. Florida	 14. UC Irvine 15. Wake Forest 16. Florida 17. UCF 18. Indiana State 19. Virginia Tech 20. Oklahoma State 21. Louisiana 22. Costal Carolina 23. Mississippi State* 24. Alabama* 	 14. East Carolina 15. UC Irvine 16. Coastal Carolina 16. LSU* 18. South Carolina 19. Creighton 20. UCF 21. Florida 22. N.C. State 23. Alabama* 24. Texas Tech
15. Wake Forest 16. UCF 17. Coastal Carolina 18. Virginia Tech 19. Oregon 20. Nebraska 21. Louisiana 22. Alabama* 23. Mississippi State 24. Florida 25. LSU*	 14. UC Irvine 15. Wake Forest 16. Florida 17. UCF 18. Indiana State 19. Virginia Tech 20. Oklahoma State 21. Louisiana 22. Costal Carolina 23. Mississippi State* 24. Alabama* 	 14. East Carolina 15. UC Irvine 16. Coastal Carolina 16. LSU* 18. South Carolina 19. Creighton 20. UCF 21. Florida 22. N.C. State 23. Alabama* 24. Texas Tech
15. Wake Forest 16. UCF 17. Coastal Carolina 18. Virginia Tech 19. Oregon 20. Nebraska 21. Louisiana 22. Alabama* 23. Mississippi State 24. Florida 25. LSU*	14. UC Irvine 15. Wake Forest 16. Florida 17. UCF 18. Indiana State 19. Virginia Tech 20. Oklahoma State 21. Louisiana 22. Costal Carolina 23. Mississippi State* 24. Alabama* 25. Nebraska	 14. East Carolina 15. UC Irvine 16. Coastal Carolina 16. LSU* 18. South Carolina 19. Creighton 20. UCF 21. Florida 22. N.C. State 23. Alabama* 24. Texas Tech
15. Wake Forest 16. UCF 17. Coastal Carolina 18. Virginia Tech 19. Oregon 20. Nebraska 21. Louisiana 22. Alabama* 23. Mississippi State 24. Florida 25. LSU* AUBURN IN THE POLLS BA D1 CB NC PG USA	14. UC Irvine 15. Wake Forest 16. Florida 17. UCF 18. Indiana State 19. Virginia Tech 20. Oklahoma State 21. Louisiana 22. Costal Carolina 23. Mississippi State* 24. Alabama* 25. Nebraska	 14. East Carolina 15. UC Irvine 16. Coastal Carolina 16. LSU* 18. South Carolina 19. Creighton 20. UCF 21. Florida 22. N.C. State 23. Alabama* 24. Texas Tech
15. Wake Forest 16. UCF 17. Coastal Carolina 18. Virginia Tech 19. Oregon 20. Nebraska 21. Louisiana 22. Alabama* 23. Mississippi State 24. Florida 25. LSU* AUBURN IN THE POLLS <u>BA D1 CB NC PC USA</u> Pre. 23 NR NR 25 15 NR	14. UC Irvine 15. Wake Forest 16. Florida 17. UCF 18. Indiana State 19. Virginia Tech 20. Oklahoma State 21. Louisiana 22. Costal Carolina 23. Mississippi State* 24. Alabama* 25. Nebraska	 14. East Carolina 15. UC Irvine 16. Coastal Carolina 16. LSU* 18. South Carolina 19. Creighton 20. UCF 21. Florida 22. N.C. State 23. Alabama* 24. Texas Tech
15. Wake Forest 16. UCF 17. Coastal Carolina 18. Virginia Tech 19. Oregon 20. Nebraska 21. Louisiana 22. Alabama* 23. Mississippi State 24. Florida 25. LSU* AUBURN IN THE POLLS <u>BA D1 CB NC PC USA</u> Pre. 23 NR NR 25 15 NR 2/19 20 NR 24 22 14	14. UC Irvine 15. Wake Forest 16. Florida 17. UCF 18. Indiana State 19. Virginia Tech 20. Oklahoma State 21. Louisiana 22. Costal Carolina 23. Mississippi State* 24. Alabama* 25. Nebraska	 14. East Carolina 15. UC Irvine 16. Coastal Carolina 16. LSU* 18. South Carolina 19. Creighton 20. UCF 21. Florida 22. N.C. State 23. Alabama* 24. Texas Tech
15. Wake Forest 16. UCF 17. Coastal Carolina 18. Virginia Tech 19. Oregon 20. Nebraska 21. Louisiana 22. Alabama* 23. Mississippi State 24. Florida 25. LSU* AUBURN IN THE POLLS <u>BA D1 CB NC PC USA</u> Pre. 23 NR NR 25 15 NR 2/19 20 NR 24 22 14 2/26 19 23 20 20 14 22	14. UC Irvine 15. Wake Forest 16. Florida 17. UCF 18. Indiana State 19. Virginia Tech 20. Oklahoma State 21. Louisiana 22. Costal Carolina 23. Mississippi State* 24. Alabama* 25. Nebraska	 14. East Carolina 15. UC Irvine 16. Coastal Carolina 16. LSU* 18. South Carolina 19. Creighton 20. UCF 21. Florida 22. N.C. State 23. Alabama* 24. Texas Tech
15. Wake Forest 16. UCF 17. Coastal Carolina 18. Virginia Tech 19. Oregon 20. Nebraska 21. Louisiana 22. Alabama* 23. Mississippi State 24. Florida 25. LSU* AUBURN IN THE POLLS BA D1 CB NC PG USA Pre. 23 NR NR 25 15 NR 2/19 20 NR 24 22 14 2/26 19 23 20 20 14 22 3/4 18 19 19 20 13 20	14. UC Irvine 15. Wake Forest 16. Florida 17. UCF 18. Indiana State 19. Virginia Tech 20. Oklahoma State 21. Louisiana 22. Costal Carolina 23. Mississippi State* 24. Alabama* 25. Nebraska	 14. East Carolina 15. UC Irvine 16. Coastal Carolina 16. LSU* 18. South Carolina 19. Creighton 20. UCF 21. Florida 22. N.C. State 23. Alabama* 24. Texas Tech
15. Wake Forest 16. UCF 17. Coastal Carolina 18. Virginia Tech 19. Oregon 20. Nebraska 21. Louisiana 22. Alabama* 23. Mississippi State 24. Florida 25. LSU* AUBURN IN THE POLLS <u>BA D1 CB NC PC USA</u> Pre. 23 NR NR 25 15 NR 2/19 20 NR 24 22 14 2/26 19 23 20 20 14 22	14. UC Irvine 15. Wake Forest 16. Florida 17. UCF 18. Indiana State 19. Virginia Tech 20. Oklahoma State 21. Louisiana 22. Costal Carolina 23. Mississippi State* 24. Alabama* 25. Nebraska	 14. East Carolina 15. UC Irvine 16. Coastal Carolina 16. LSU* 18. South Carolina 19. Creighton 20. UCF 21. Florida 22. N.C. State 23. Alabama* 24. Texas Tech
15. Wake Forest 16. UCF 17. Coastal Carolina 18. Virginia Tech 19. Oregon 20. Nebraska 21. Louisiana 22. Alabama* 23. Mississippi State 24. Florida 25. LSU* AUBURN IN THE POLLS BA D1 CB NC PG USA Pre. 23 NR NR 25 15 NR 2/19 20 NR 24 22 14 2/26 19 23 20 20 14 22 3/4 18 19 19 20 13 20	14. UC Irvine 15. Wake Forest 16. Florida 17. UCF 18. Indiana State 19. Virginia Tech 20. Oklahoma State 21. Louisiana 22. Costal Carolina 23. Mississippi State* 24. Alabama* 25. Nebraska	 14. East Carolina 15. UC Irvine 16. Coastal Carolina 16. LSU* 18. South Carolina 19. Creighton 20. UCF 21. Florida 22. N.C. State 23. Alabama* 24. Texas Tech
15. Wake Forest 16. UCF 17. Coastal Carolina 18. Virginia Tech 19. Oregon 20. Nebraska 21. Louisiana 22. Alabama* 23. Mississippi State 24. Florida 25. LSU* AUBURN IN THE POLLS BA D1 CB NC PC USA Pre. 23 NR NR 25 15 NR 2/19 20 NR 24 22 14 2/26 19 23 20 20 14 22 3/4 18 19 19 20 13 20 3/11 17 18 19 20 12 19	14. UC Irvine 15. Wake Forest 16. Florida 17. UCF 18. Indiana State 19. Virginia Tech 20. Oklahoma State 21. Louisiana 22. Costal Carolina 23. Mississippi State* 24. Alabama* 25. Nebraska	 14. East Carolina 15. UC Irvine 16. Coastal Carolina 16. LSU* 18. South Carolina 19. Creighton 20. UCF 21. Florida 22. N.C. State 23. Alabama* 24. Texas Tech

NEWS & NOTES

SCOUTING THE WILDCATS

· Kentucky enters the weekend in a tie with Arkansas for first in the league (11-1). The Wildcats have posted a 27-5 overall record and have won 15 of the last 17 games.

 Offensively, the Wildcats are hitting .287 as a team and have raised that average to .316 in SEC play, the second highest mark in the league. Seven of their nine everyday starters are hitting .310 or higher in league play.

• On the mound, Kentucky boasts the third-best ERA in the league (3.61) and has lowered the mark to 3.09 in SEC games, good for second best in the conference.

OPPONENTS COMBINED RECORD IN SEC PLAY

- Missouri: 36-12
- Ole Miss: 35-13
- Auburn: 34-14
- LSU: 31-17
- Alabama: 29-19
- Georgia: 27-21
- South Carolina: 23-25
- Mississippi State: 22-26
- Florida: 21-27
- Texas A&M: 20-28
- Kentucky: 16-32
- Vanderbilt: 15-33
- Tennessee: 14-34
- Arkansas: 12-36

GOING THROUGH A GAUNTLET

 Auburn first five opponents in SEC play have been ranked in the top 10, marking the first time a SEC team has played five straight top-10 opponents since 2016

• The Tigers' first five opponents are the top five teams in

the league standings and have the five lowest team ERAs.

• Four of the five are also the best hitting teams in SEC play.

CLOSE BUT NO CIGAR

• Auburn's run differential in eight SEC games from Mar. 17-Apr. 5 was -6, but the Tigers went 2-6 during the span.

 All eight games were decided by four runs or less, including three one-run games and two two-run games.

BOMBS & BAGS

• Auburn entered the week one of five teams in the country, including two Power Five programs, that has homered at least 50 times and stolen at least 50 bases this season.

- Auburn: 57 HR, 56 SB
- Austin Peay: 72 HR, 50 SB
- Campbell: 68 HR, 51 SB
- North Carolina: 56 HR, 57 SB
- USC Upstate: 60 HR, 58 SB

BATMAN & ROBIN

· Ike Irish and Cooper McMurray are hitting a combined .425 (31-for-73) with 23 runs, five doubles, nine homers and 36 RBI in the last 10 games.

• The duo has driven in a combined 93 runs this season, good for the third most in the country, and have 192 RBI in 90 games since the beginning of last season.







GOLDEN BOY

Irish was on of 45 player named to the Golden Spikes Award Midseason Watch List.
He is Auburn's third straight representative on the midseason list, joining Sonny DiChiara (2022) and Bryson Ware (2023) and is the eighth player under head coach Butch Thompson to make the list.

• Irish is one of five catchers to make the list, including the only catcher from the SEC.

IKE, IKE BABY

Irish went on a career-best 16-game hitting streak from Mar. 9-Apr. 5 and hit .422 (27-for-64) with 20 runs, seven doubles, six homers and 29 RBI during the streak.

• He has a hit in 27 of 31 games played and has driven in at least one run in 25 of 31 games played this season.

• The sophomore catcher ranks top 10 in the league in runs (38), hits (45), total bases (89) and RBI (47).

• In his first 89 career games, Irish has multiple hits on 40 occasions, including 12 this season.

100-HIT CLUB

Irish collected his 100th career hit in his 68th career game played on Mar. 2 vs. UConn.
He became the fourth fastest player in program history to reach the milestone.

- Scott Pratt (1998): 61 games
- Todd Faulkner (1998-99): 63 games
- Tim Hudson (1996-97): 66 games
- Ike Irish (2023-pres): 68 games
- Gabe Gross (1999-2000): 70 games
- Tyler Johnstone (2005-06): 70 games

COOP KEEPS CRUSHING

In 27 games since hitting a grand slam and driving in a career-high six runs vs. Wichita State on Feb. 24, Cooper McMurray is hitting .394 (37-for-94) with 9 2B, 11 HR and 44 RBI.
In 75 career games in an Auburn uniform, he has hit 26 homers and has driven in 95 runs.
McMurray is the first player since Edouard lulien in 2018-19 to hit double digit home runs

in back-to-back seasons. • His 14 homers in 2023 were the third most

by an Auburn newcomer in the BBCOR era -DiChiara (22 in 2022), Julien (17 in 2018).

• McMurray's .695 career slugging percentage currently ranks third in program history behind Frank Thomas (.722) and Bo Jackson (.715).

FLARE FOR THE DRAMATIC

• After the come-from-behind win at UAB, Auburn has now won five games this season in which it has trailed entering the sixth inning

- Feb. 23 vs. Iowa
- Mar. 8 vs. Austin Peay
- Mar. 19 vs. South Alabama
- Mar. 23 vs. Arkansas
- Apr. 3 at UAB

• The go-ahead runs in four of those five games have come on home runs.

- Bobby Peirce vs. Iowa (7th)
- Mason Maners vs. Austin Peay (9th)
- Cooper McMurray vs. Arkansas (6th)
- Bobby Peirce at UAB (8th)

DIGGING THE LONG BALL

• Auburn has homered multiple times in 21 of 32 games this season, including eight of the last 10 contests.

• The team homered in 16 straight games to start the season, the longest season-opening-homer streak in program history, and has a long ball in 26 of 32 games.

• The team's 57 homers through 32 games are the most in the first 32 games of a season since 2009 (69), and the team ranks 19th in the country in the category.

• Two of the program's top six home run totals have come in the last three seasons - 86 (2021) and 84 (2023) - and Auburn is one of three SEC programs to have a player hit 20 or more home runs in each of the last two seasons - DiChiara (22 in 2022), Ware (24 in 2023).

RUNNING AT A RECORD-SETTING RATE

• Cooper Weiss leads the SEC and is third in the country with 24 stolen bases.

• He is the first Auburn player with 20 or more stolen bases in a season since Jay Gonzalez (30) and Creede Simpson (25) in 2012.

• Weiss has set Auburn's single-game record with four stolen bases twice this season - Feb. 18 vs. EKU and Feb. 27 vs. Samford - and has stolen multiple bases in eight games.

• Auburn has stolen 57 bases through 32 games, marking the most stolen bases through 32 games since 2012 (62) and surpassing the total from the last three seasons.

MASON'S MAKING THE MOST OF IT

• Senior outfielder Mason Maners is third on the team to McMurray and Irish with a .318 average in his first 31 games at Auburn.

• Maners went on a seven-game hitting streak from Mar. 22-Apr. 5 and homered in three straight games from Mar. 23-28, driving in seven during the span.

• Since going 3-for-4 in the series opener vs. UConn, Maners is hitting .342 (27-for-79) in the last 24 games.

PUSHING ALL THE RIGHT BUTTONS

• Since the series finale vs. Arkansas on Mar. 23, Auburn pinch-hitters are 7-for-10 with three doubles, two homers and four RBI.

- Mar. 23 vs. Arkansas: Belyeu 2B
- Mar. 26 vs. Jax State: Wright 2B
- Mar. 29 at Texas A&M: Miller 1B
- Mar. 30 at Texas A&M: Hall HR
- Mar. 30 at Texas A&M: Belyeu 1B
- Mar. 30 at Texas A&M: Miller HR
- Apr. 3 at UAB: Belyeu 2B

• Cade Belyeu has a hit, including a homer and two doubles, in his last four pinch-hit opportunities. He is 4-for-5 with a walk and two HBPs as a pinch-hitter this season.

CARLSON IS COMING ON STRONG

Parker Carlson earned back-to-back wins in as many appearances against South Alabama and Arkansas on Mar. 19 and 23, matching his win total from his first 25 career appearances.
The junior is tied for second on the team with 10 relief appearances and hasn't allowed more than a run in any outing.

• Eight of his 10 appearances this season are scoreless.

MR. McBRIDE IS MAKING MOVES

• After making four straight midweek starts to begin the season, Conner McBride has entered the weekend rotation the last two weeks vs. Arkansas and Texas A&M.

• McBride leads the team with three wins this season and is second in ERA while ranking third in innings pitched.

THE STRONG ARM OF ARMSTRONG

• John Armstrong turned in a career-best outing in the series opener vs. Tennessee, striking out six batters in 4.0 scoreless innings en route to earning his first SEC save.

• Armstrong has turned in a 1.61 ERA in 12 appearances with 28 strikeouts and 10 walks in 22.1 innings.

• He leads the team with a 1.86 ERA in SEC play.

GONZO IS GOOD TO GO

 After pitching in just one game last season, Joseph Gonzalez returned to the starting rotation the first three weeks of the season and earned a win in his first two starts.

• Gonzalez was out of the rotation vs. Austin Peay to work on mechanical issues in his delivery but returned for the first four weekends of SEC play.

CANNON THE CLOSER

• Junior right-hander Will Cannon returned to the closer role after ranking tied for fifth in the SEC in the category a season ago.

• Cannon has finished the game in 23 of his 29 relief appearances in an Auburn uniform.

• He was tabbed to the NCBWA Stopper of the Year Award Preseason Watch List, he earned his first save with 2.0 scoreless innings in the series finale vs. Arkansas.

BAUMAN A KEY TO THE BULLPEN

• After ranking second on the team in innings last season (53.0) and tied for third in appearances (22), Bauman leads the team with 14 appearance this season.

His 36 appearances since the beginning of last season are the most by an Auburn pitcher.
Ten of his 14 appearances this year have been scoreless outings.



A

2024 AUBURN BASEBALL GAME NOTES

TILLY TAKES THE HILL

• Freshman right hander Cam Tilly earned a win in three straight appearances against No. 18 Iowa, UConn and Austin Peay.

• Tilly turned in a season-high 4.0 innings against the Huskies and retired 10 of the final 11 batters he faced in the outing.

• Prior to arriving at Auburn, Tilly won gold with the USA Baseball U18 National Team at teh 2022 WBSC baseball World Cup.

WATTS IS A WINNER

• Sophomore Dylan Watts turned in a seasonhigh 2.2 scoreless innings in the series opener at Texas A&M, retiring eight of the nine batters he faced in the outing.

• Watts has turned in 18 strikeouts to one walk in his first nine appearances and 14.1 IP.

• Watts made his first career start in the series opener vs. Tennessee after making eight straight relief appearances to begin the season.

TOP-RANKED TRANSFERS

Auburn was tabbed by D1Baseball.com to have the No. 14 tranfer class in the country.
The team's five transfers in the top 130 are tied for the sixth most in the nation.

- Deric Fabian (Florida): No. 29
- Mason Maners (Jax State): No. 77
- Javon Hernandez (Jax State): No. 86
- Cooper Weiss (Miami [OH]): No. 116
- Carson Myers (UAB): No. 129

 Fabian, Maners, Hernandez and Weiss have made a combined 106 starts while Myers leads the team with a 4.13 ERA and is second in innings pitched (28.1).

STRENGTH OF SCHEDULE

 According to D1Baseball.com's preseason schedule analysis, Auburn was scheduled to play a league-high 33 quad one games in 2024
 home games vs. RPI 1-25, neutral site games vs. 1-40, road games vs. 1-60.

• All of Auburn's first five SEC foes have been ranked in the top 10, becoming the first SEC program since Georgia in 2016 to take on five straight top 10 opponents.

THOMPSON'S TENURE

 Auburn has hosted back-to-back regionals for the first time in program history and has made a NCAA regional in five of the last six postseasons under Butch Thompson.

• Prior to Thompson's arrival in 2016, Auburn made five tournament appearances in 14 seasons from 2002-15.

• The Tigers have also finished top five in the league in back-to-back years for the first time since 2002-03.

• The team has finished .500 or better in SEC play in four of the last six years under Thompson, and one of the seasons with a sub-.500 SEC record ended in Omaha (2019).

• Prior to Thompson's arrival, the program had turned in just one such season (2010) in 12 years between 2004-15.

SECOND HALF SURGE

• Auburn went a league best 12-3 in the second half of SEC play last year, marking the program's best 15-game stretch in conference play since also going 12-3 in 2010.

• The Tigers won five straight SEC series for the first time since 2010 and were one of two teams (Vanderbilt) to win five straight SEC series at any point during the year.

.330+ HIT CLUB

• The Tigers' quartet of Irish (.361), Bryson Ware (.350), Peirce (.343) and Cole Foster (.336) became the program's first quartet of qualified hitters to hit .330 or higher in a season since 2010 and the SEC's first quartet to accomplish the feat since Kentucky did so in 2017.

CONGRATS GRADS

• Three Auburn players in Christian Hall, Bobby Peirce and Cooper Weiss have earned their bachelor's degree and will wear the SEC graduate patch throughout the season.

ASSISTANTS OF THE YEAR

• Auburn has three coaches on its current staff who have been named the ABCA National Assistant Coach of the Year in their careers.

- Butch Thompson (2014)
- Scott Foxhall (2021)
- Karl Nonemaker (2022)

MLB EXPERIENCE ON STAFF

• The Tigers coaching staff includes three members with big league experience totaling a combined 19 years of experience.

- Chris Joyner: 8 years
- Gabe Gross: 7 years
- Everett Teaford: 4 years

PACK OUT PLAINSMAN PARK

• Auburn set three attendance records from Mar. 23-Apr. 6 with the recent A-Day crowd of 5,566 now holding the top spot.

• The three-day attendance of 15,158 also marked a single-series record, surpassing the previous mark by approximately 1,500.

• The Opening Day crowd of 4,403 was a program record for Opening Day and the 1,091 students in attendance was an all-time high.

• Auburn has set back-to-back attendance records with attendance totals of 129,948 (2023) and 127,947 (2022) the last two years.

• Prior to the 2022 season, the previous attendance record from 2004 was 111,627.

• The program has again sold out of season tickets for the fourth straight season and has sold a record number of season tickets.

MLB DRAFT HISTORY

• With Cole Foster and Bryson Ware being drafted in the third and eighth rounds, respectively, of last year's MLB Draft, it marked the fifth straight year Auburn had multiple top-10 round draft picks, the longest streak in program history.

• Foster and Ware became the highestdrafted inflied duo since 1979. Chase Isbell was also selected in the 15th round.

• Foster became the eighth Auburn player in the last eight years drafted in the top three rounds. Prior to Butch Thompson taking over in 2016, Auburn's last top-three-round pick came in 2007.

• It marked the 49th consecutive year the Tigers had at least one player selected, tied for the longest active streak in the SEC.

PATH TO THE PROS

In eight years under Butch Thompson, Auburn has had 39 draft picks, including 18 in the top 10 rounds and 13 in the top five rounds.
Both top-10 and top-five rounds totals are good for the most in an eight-year span in program history.

AUBURN IN THE NATIONAL AND SEC RANKINGS

(as of Apr. 10)

TEAM			
Home runs Sacrifice flies	TOTAL 57 20	NCAA 19 22	SEC 5 2
18 IKE IRISH	TOTAL	NCAA	SEC
Runs batted in	47	9	2
26 COOPER McMURRAY	TOTAL	NCAA	SEC
Runs batted in	46	15	3
2 COOPER WEISS	TOTAL	NCAA	SEC
Stolen bases	24	3	1
Sacrifice bunts	6	25	3





THE LAST TIME...

BATTING SUPERLATIVES 5 hits in a game 6 hits in a game

Reached base 6 times Reached base 7 times

4 runs in a game 5 runs in a game 6 runs in a game

10-game hitting streak 15-game hitting streak 20-game hitting streak 25-game hitting streak 30-game hitting streak

3 doubles in a game 4 doubles in a game

2 triples in a game 3 triples in a game

2 home runs in one game 3 home runs in one game

7 RBI in a game 8 RBI in a game 9 RBI in a game 10 RBI in a game

Grand slam home run Inside-the-park home run HR to begin game Two HR in one inning HR in consecutive at-bats HR in three consecutive at-bats HR in consecutive games HR in three consecutive games HR in three consecutive SEC games HR in four consecutive games HR in four consecutive SEC games HR in five consecutive games Walk-off HR Pinch-hit HR Pinch-hit grand slam HR in first at-bat of season HR in both games of DH

Hit for the cycle

Hit from both sides of plate in same inning

Stole home Stole two bases in a game Stole three bases in a game Stole four bases in a game

Hit by a pitch 2 times in a game Hit by a pitch 3+ times in a game

Scored 20 or more runs Scored 25 or more runs Scored 30 or more runs

Scored 5 runs in an Inning Scored 6 runs in an Inning Scored 7 runs in an Inning Scored 8 runs in an Inning Scored 9 runs in an Inning Scored 10+ runs in an Inning Recorded 10+ hits in an Inning Scored in every inning

Recorded 15-19 hits Recorded 20 or more hits

Hit 3 or more home runs in an inning Hit 3 or more home runs in a game Hit 5 or more home runs in a game Hit 7 or more home runs in a game Hit back-to-back home runs Hit back-to-back-to-back home runs

Had 5 doubles Had 6 doubles Had 7 doubles Had 8 doubles Had 9+ doubles

Stole 5 bases in a game Stole 6 bases in a game Stole 7 bases in a game Stole 8 bases in a game

Walked 10+ times Did not strike out in a game

> AuburnBaseball AuburnTigers

Cole Foster [1st inn vs. Southeastern (6/3/22 Two hits in same inning Cade Belyeu [2B, 2B]/Bobby Peirce (HR, 1B] at UAB [8th] (4/3/24

3, vs. Florida A&M [1st] (3/1/23) 3, at #4 Texas A&M (3/30/24) 5, at #2 South Carolina (4/30/23) 7, vs. Southeastern (6/3/22) B. Ware & I. Irish vs. Missouri (6th) (5/19/23) Bliss, Miller & Woley vs. Texas A&M (1st) (5/15/21)

> 5. vs. Missouri (5/23/23) 6, vs. Missouri (5/20/21 7, vs. Austin Peay (3/10/24 8, vs. Lipscomb (3/4/23 11, vs. Alabama A&M (2/24/21)

5, vs. #1 Arkansas (3/22/24) 6, vs. Eastern Kentucky (2/18/24) 7, vs. Presbyterian (5/8/12) 8, vs. Alcorn State (2/22/12)

16, vs. Wichita State (2/24/24) vs. Belmont (3/11/12)

5	PITCHING SUPERLATIVES	
Bobby Peirce at Georgia Tech [5-for-5] (4/1 Tyler Johnstone vs. Elon [6-for-7, 2B, 3B] (2/2	/23) INDIVIDUAL	Casey Mize vs. Northeasterm (3/9/18) Mike Mueller [2.0], Lee Carter [1.0],
Kason Howell vs. Florida State [4-5, 2 BB] (6/ Brody Moore vs. Florida State [5-5, 2BB] (6/-	/22) Brandon Channe	II [1.0], Reid Price [1.0], Andrew Skinner [1.0], Arnold Ken Clayton [1.0], Cory Dueitt [0.2], Sean Jones [0.1] vs. UAB (3/19/02)
Deric Fabian vs. Austin Peay (3/10 Sonny DiChiara vs. Florida State (6/4 Bryson Ware vs. Alabama A&M (2/2	/22) Seven-inning no-hitter	Jason Johnson vs. LaGrange College (4/30/91)
Ike Irish, 16 games (3/9-4/	Nine-inning perfect gameSeven-inning perfect game	Eric Brandon vs. Murray State (3/2/02) Jason Johnson vs. LaGrange College (4/30/91)
lke Irish, 16 games (3/9-4/) A. Grier, 22 games, (5/31/15-3/2 Justin Fradejas, 27 games (3/23-5/ Casey Dunn, 31 games (2/22 [G1]-4/1	 /16) Nine-inning one-hitter (individual) /10) Nine-inning one-hitter (combined) /97) 	Keegan Thompson vs. Presbyterian (3/1/14) Tanner Burns [7.0], Cody Greenhill [2.0] vs. Chicago State (3/6/20) Kavin David [2.2], Jacob Millimas [1.1] vs. Dadford
Cooper McMurray vs. Austin Peay (3/10 Ken Dempsey vs. Georgia	971)	Kevin Davis [3.2], Jacob Milliman [1.1], vs. Radford (2/22/15)
Kason Howell vs. #1 LSU (5/	/23) ever Complete game	Tanner Burns [9.0] vs. Cincinnati (3/1/19) Drew Nelson vs. North Alabama [7] (3/28/23)
Deric Fabian vs. Air Force (3/6	(24) Complete game shutout Consecutive complete games	Jack Owen vs. UTSA (3/9/19) K. Thompson vs. Arkansas & LSU (4/4 & 4/11/15)
Cole Foster vs. Southeastern (6/ Justin Kirby vs. USC (2/2 Justin Bryant at Georgia (3/1	 Struck out 10 batters Struck out 11 batters Struck out 12 batters 	10 by Tommy Vail vs. Mississippi State (4/21/23) 11 by Jordan Armstrong vs. Yale (2/25/22) 12 by Casey Mize at Kentucky (3/23/18)
Cole Foster vs. Southeastern (6/ Bob Berry vs. Huntington (4/1)	(82) Struck out 15 batters	13 by Casey Mize vs. Texas A&M (3/16/18) 15 by Tanner Burns vs. Cincinnati (3/1/19)
Ike Irish at #4 Texas A&M (3/2 Kason Howell vs. Southeastern (3/1 Ryan Bliss vs. #11 Ole Miss (5/2 Cole Foster vs. Southeastern [1st] (6/ Ike Irish vs. #1 Arkansas/Jax State (3/23-2 ats	(23) Struck out 15+ batters (21) (22) Struck out 20+ batters (24)	16, Bright [8], Sheehan [3], Burkhalter [5] vs. Stanford (6/20/22) 20, Fuller [4], Watson [4], Anderson [3], Greenhill [4], Skipper [3], Wade [2] vs. #9 Arkansas (4/5/19) s vs. Ga State, at Missouri (4/5-7/16)
Christian Hall at #4 Texas ASM/UAB (3/30-4/) tes lke Irish (3/23-2 games lke Irish (3/23-2 es lke Irish (3/23-2 es Mike Bianucci (5/2-5	 (24) Shut out an opponent (24) Consecutive shutouts (24) Three straight shutouts 2-0 vs. (24) Shut out an SEC opponent 	4-0 vs. Missouri (5/19/23) 16-0 / 12-0 [7] vs. Rhode Island (3/5/22) UT Martin / 6-0 vs. UTSA (5-0 vs. UTSA (3/6-9/19) 4-0 vs. Missouri (5/19/23) 3-0 at Missouri (5/21/21)
: Tim Lemons (4/6-11) Mason Maners vs. Austin Peay (3/6 Christian Hall/Gavin Miller at #4 Texas A5M (3/3 Edouard Julien vs. BYU (G1 - 3) Steven Williams vs. Longwood (2/1 Bryson Ware vs. Missouri (5/1)	/24) Consecutive SEC shutouts on the road (24) Was shut out /18) Was held to one hit /18) Was no hit	5-0 and 4-0 at Miss. State (3/27-28/15) 5-0 and 4-0 at Miss. State (3/27-28/15) 1-0 vs. #1 Arkansas (3/21/24) vs. #24 Missouri (4/1/18) vs. #13 Arkansas (5/25/17)
Judd Ward [3B, 1B, HR, 2B] vs. Illinois-Chicago (G1 - 2/1	(20) FIELDING SUPERLATIVES 2 errors in a game Deric	Fabian/Cooper McMurray vs. Austin Peay (3/9/24)
Cole Foster [1st vs. Southeastern (6/	/22)	Luke Jarvis vs. Presbyterian (3/11/17) Brett Burnham at Alabama (4/5/00)
le Belyeu [2B, 2B]/Bobby Peirce (HR, 1B] at UAB [8th] (4/ Josh Hall vs. Kansas State (2/2)	4 double plays turned in a game	vs. Eastern Kentucky (2/17/24) at #1 Arkansas (4/3/21) never
Cooper Weiss vs. Jax State (3/26 Cooper Weiss at UAB (4/3 Cooper Weiss vs. Samford (2/23	(24) Triple play (Auburn)	vs. Memphis (5/22/78) at Florida [4th] (3/15/08)
me Chris Stanfield vs. Austin Peay (3/10 Dan Glevenyak at Alabama (4) (4/1	(24) Threw a runner out at HP to end game	Bryson Ware at Mississippi State (4/17/22)
24 vs. Austin Peay (3/10	MISC. SUPERLATIVES	15 (2/24-3/22/19)
25 vs. Longwood (2/1 33 vs. Alabama A&M (2/2	 (18) Won 15 or more consecutive games (21) Won 8 or more consecutive SEC games Lost 5 or more consecutive games 	15 (2/24-3/22/19) 9 (5/6-23/23) 5 (4/2-11/21)
5, vs. #4 Tennessee (1st) (4/! 6, vs. #1 Arkansas (6th) (3/2 7, at UAB (8th) (4/ 8, vs. Austin Peay (3rd) (3/1	(24) Home winning streak (24) Road winning streak	21 (1964-66) 14 (1967/1995) 17 (2/7-3/5/97)
9, vs. Rhode Island (1st) (G1 - 3/ 11, vs. Florida A&M (1st) (3/ g 11, vs. Furman (5th) (2/) y 4, vs. Furman (5th) (2/)	/22) Extra-innings victory /00) Extra-innings loss	7-6, vs. Georgia [11 inn] (3/23/23) 9-10, at #4 Texas A&M [12 inn] (3/30/24)
vs. Austin Peay (3/10 17, at #4 Texas A&M (3/3 20, at Ole Miss (5/1	Swept a 3-game series Y24) Swept a road series Y23) Swept a road SEC series	vs. Eastern Kentucky (2/16-18/24) at Ole Miss (5/12-13/23) at Ole Miss (5/12-13/23) wr. Microsof (5 (10-20/23)
n inning 3, vs. Florida AGM [1st] (3/ game 3, at #4 Texas AGM (3/30 game 5. at #2 South Carolina (4/3)	(24) Swept a doubleheader	vs. Missouri (5/19-20/23) Rhode Island (3/4-6/22) vs. Missouri (5/19/23)

Allowed 3 runs or fewer in a three-game series Allowed 3 runs or fewer in a four-game series Allowed 3 runs or fewer in a SEC series Allowed 4 runs or fewer in a series Allowed 4 runs or fewer in a SEC series Allowed 3 runs or fewer in a road series Allowed 3 runs or fewer in a SEC road series

Overcome a deficit of 7+ runs

Won a 1-0 game Lost a 1-0 game

Walk-off win Walk-off loss 2, vs. Chicago State (3/6-8/20) 3, vs. Rhode Island (3/4-6/22) 3, vs. Miss. State (3/27-29/15) 3, vs. UTSA (3/8-9/19) 4, vs. Georgia (4/23-25/15) 3, vs. Miss. State (3/27-29/15) 3, vs. Miss. State (3/27-29/15)

7 runs, [0-7] vs. Mississippi State (4/23/23)

vs. Mercer (5/30/15) [NCAA Regional] vs. Ohio State (2/15/14)

vs. Austin Peay [9 inn.] (3/8/24) at #4 Texas A&M [12 inn.] (3/30/24)



2024 AUBURN BASEBALL GAME NOTES

HITTER PROFILES

14 · CADE BELYEU

6-4 • 209 • FR • Auburn, AL • Auburn

- Is 4-for-5 with two 2B, HR, BB, 2 HBP as a pinch hitter
- Has an extra-base hit in four straight games
- Hit a three-run HR in AU's five-run 1st inning vs. Tenn
- Came off the bench and hit two doubles in the 8th inning of Auburn's comeback win at UAB (4/3)
- Hit his first career HR vs. APSU (3/10) a pinch-hit, tworun shot to right center

CAREER STATISTICS													
YEAR	AVG	GP-GS	AB	R	н	2B	зB	HR	RBI	SB-A			
2024	.296	18-6	27	9	8	4	1	2	6	0-1			
SEASO	N HIG	HS							CA	REER HI	GHS		
AB: 5, at Texas A&M (3/29) 5, at Texas A&M (3/2													
R: 2, vs	s. Jax S	State (3/	26)				2	2, vs.	Jax St	ate (3/26	/24)		
H: 2, at	UAB	(4/3)							2, at	UAB (4/3	/24)		
2 B: 2, a	at UAE	3 (4/3)							2, at	UAB (4/3	/24)		
HR: 1, 1	tir ow:	mes								1, two ti	imes		
RBI: 3,	vs. Te	nnessee	(4/5)				3	, vs. 1	Tenne	ssee (4/5	/24)		

16 • COLE EDWARDS

6-5 • 213 • FR • Hoover, AL • Spain Park

Hit a single 110 mph off the bat in his first career at-bat vs. Samford (2/27)

CAREER STATISTICS												
YEAR	AVG	GP-GS	AB	R	н	2B	зB	HR I	RBI	SB-A		
2024	.111	7-2	9	1	1	0	0	0	0	0-0		
SEASO	N HIG	HS							CA	REER HI	GHS	
AB: 3,	vs. UC	onn (3/2)					3, v	/s. U(Conn (3/2	/24)	
R: 1, vs	. APS	U (3/9)						1,	vs. A	PSU (3/9	/24)	
H: 1, vs	. Sam	ford (2/2	27)					1, vs. 9	Samf	ord (2/27	/24)	

7 • DERIC FABIAN

6-3 • 190 • JR • Ocala, FL • Florida

Homered twice vs. Air Force and went 4-for-6 with three HR and six RBI in two games vs. UConn/Air Force

						-				
CAREE	R STA	TISTICS	5							
YEAR	AVG	GP-GS	AB	R	н	2B	зB	HR	RBI	SB-A
2022*	.218	46-43	142	25	31	4	0	4	22	4-4
2023*	.289	22-10	38	9	11	0	0	2	10	5-5
2024	.213	29-22	75	13	16	2	0	5	21	4-4
TOTAL	.227	97-75	255	47	58	6	0	11	53	13-13
SEASO	N HIG	HS							C/	AREER
AB: 5, 3	at Van	dy (3/17	7)							5, four
R: 4, vs	. APS	U (3/10)						4,	vs. AF	PSU (3/1
H: 3, tv	vo tim	es								3, four
2 B: 1, t	wo tin	nes		2, vs. Florida A&M (3/2/22)						
HR: 2,	vs. Air	Force (3/6)					2, vs	. Air F	orce (3)
RBI: 4.	vs. AF	PSU (3/1	0)							4, two

1 · CADEN GREEN

5-11 • 170 • SR • Tulsa, OK • Seminole State

- Injured his shoulder in the finale vs. Tennessee
- Collected a hit in all three games, including a HR in the finale, and went 3-for-7 in the series at Texas A&M

CAREE	R STA	TISTICS	;								
YEAR	AVG	GP-GS	AB	R	н	2B	зB	HR	RBI	SB-A	
2023	.211	51-48	147	23	31	4	0	2	21	2-3	
2024	.219	20-11	32	5	7	0	0	2	3	0-0	
TOTAL	.212	71-59	179	28	38	4	0	4	24	2-3	
SEASO								C/	REER HIG	HS	
AB: 5, 3	at UAE	3 (4/3)					6, vs	. Geo	orgia T	ech (3/14/	23)
R: 1, fiv	/e tim	es							i	2, three tin	nes
H: 1, se	ven ti	mes								2, five tin	nes
2B:										1, four tin	nes
HR: 1, 1	tir ow:	nes								1, four tin	nes
RBI: 2,	vs. Tr	oy (3/12))			3, at	t Ole N	/iss (5/12/	23)		

8 • ERIC GUEVARA

5-11 • 204 • FR • Panama • Georgia Premier

- Collected his first career hit vs. Alabama State (4/9)
- Made his first career start at UAB (4/3), less than six months removed from tearing his ACL on Oct. 5
- Got his first at-bat a week prior vs. Jax State (3/26)

CAREE	CAREER STATISTICS														
YEAR	AVG	GP-GS	AB	R	н	2B	зB	HR	RBI	SB-A					
2024	.077	5-4	13	0	1	0	0	0	0	0-0					
SEASO	N HIG	HS							C/	REER H	IGHS				
AB: 4,	vs. Tei	nnessee	(4/5)				4	, vs. 1	Tenne	ssee (4/	5/24)				
AB: 1, \	/s. Ala	bama St	ate (4	/9)			1, vs.	Alab	ama S	tate (4/	9/24)				

19 • CHRISTIAN HALL

- 6-2 254 SR Calera, AL UAB/UT Martin
- Homered in back-to-back games at Texas A&M (pinch-
- hit HR in 8th) and at UAB (solo HR in 6th) Hit a game-tying HR in the 8th inning of the walkoff
- win vs. APSU (3/8) Ranks top 10 among SEC players in career hits (200), home runs (36) and games played (192)

CAREER STATISTICS

OF

0F

IF

IF

IF

YEAR	AVG	GP-GS	AB	R	н	2B	зB	HR	RBI	SB-A	
2020*	.368	15-15	57	13	21	2	0	2	9	0-0	
2021*	.271	47-47	170	32	46	9	0	9	37	1-1	
2022**	.370	53-50	189	38	70	9	2	11	48	0-0	
2023**	.258	53-53	194	21	50	10	0	8	34	0-0	
2024	.220	24-18	59	11	13	2	0	6	14	0-0	
TOTAL	.299	192-183	669	115	200	32	2	36	142	1-1	
SEASO	N HIG	HS							C/	AREER HIGH	
AB: 5, \	/s. UC	onn (3/2	2)							5, 11 time	
R: 2, vs	. EKU	(2/18)					5	5, at (Gramb	oling (3/27/21	
H: 2, th	ree ti	mes				5, at Grambling (3/27/21)					
2 B: 1, t	wo tin	nes								2, two time	
HR: 1, 9	ix tim	ies								2, three time	
RBI: 3,	vs. Sa	amford (2/27)			8	3, at A	Arkar	isas S	tate (2/27/21	

5 • JAVON HERNANDEZ

- 5-7 171 SR Danbury, CT Jax State
- Collected his third multi-hit game of the season vs. Jax State (3/26), going 2-for-2 in the game

			5									
CAREE	R STA	TISTICS	5									
YEAR	AVG	GP-GS	AB	R	н	2B	зB	HR	RBI	SB-A		
2023*	.397	56-56	224	59	89	11	3	7	49	11-12		
2024	.189	27-22	74	12	14	2	1	0	5	7-8		
TOTAL	346	103	13	4	7	54	18-20					
SEASO	N HIG	HS							C/	AREER H	IIG	
AB: 6,	at Tex	as A&M	(3/30))		6, two tim						
R: 2, v	s. EKU	(2/16)					4,	at B	ellarn	nine (3/2	5/	
H: 3, a	t Vand	ly (3/17)					5, ۱	/s. Jai	ckson	ville (4/1	5/	
2 B: 1, t	wo tin	nes					2	, at Li	berty (5/	5/		
HR:										1, seven t	tin	
RBI: 2,	vs. U/	AB (2/20))							4, two 1	tin	

18 • IKE IRISH

6-2 • 203 • SO • Hudsonville, MI • St. Mary's Prep

- Missed Tuesday's game with a hand injury
- Went on a 16-game hitting streak from 3/9-4/5, hitting .422 (27-for-60) with 20 R, 7 2B, 6 HR, 29 RBI
- Leads the team with a .408 average in SEC play
- Ranks 2nd in the SEC and 9th in the NCAA in RBI (47) Has a hit in 27 of 31 games played and has driven in a
- run in 25 of 31 games played this season Became the fourth fastest player in program history to
- record his 100th career hit (68 games) Golden Spikes Award Midseason Watch List Rated by D1 Baseball as the No. 10 catcher

CAREER STATISTICS

AVG	GP-GS	AB	R	н	2B	3B	HR	RBI	SB-A	
.361	58-58	238	48	88	24	1	6	50	3-3	
.363	31-31	124	38	45	9	1	11	47	5-5	
.362	89-89	362	86	131	33	2	17	97	8-8	
	.361 .363	.361 58-58 .363 31-31	.361 58-58 238 .363 31-31 124	.361 58-58 238 48 .363 31-31 124 38	.361 58-58 238 48 88 .363 31-31 124 38 45	.361 58-58 238 48 88 24 .363 31-31 124 38 45 9	.361 58-58 238 48 88 24 1 .363 31-31 124 38 45 9 1	.361 58-58 238 48 88 24 1 6 .363 31-31 124 38 45 9 1 11	.361 58-58 238 48 88 24 1 6 50 .363 31-31 124 38 45 9 1 11 47	AVG CP-CS AB R H 2B 3B HR HB SB-A 361 58-58 238 48 88 24 1 6 50 3-3 .363 31-31 124 38 45 9 1 11 47 5-5 .362 89-89 362 86 131 33 2 17 97 8-8

SEASON HIGHS AB: 6, at Texas A&M (3/30) R: 4, vs. WSU (2/24) H: 4, vs. EKU (2/16)

RBI: 5. at Texas A&M (3/29)

2B: 2, vs. Troy (3/12)

HR: 2, vs. UConn (3/3)

CAREER HIGHS 6. two times 4, vs. WSU (2/24) 4. three times 2, five times 2, vs. UConn (3/3/24) 5. two times

OF

CAREER HIGHS

4. at North Alabama (4/28/22)

6, at Eastern Kentucky (5/8/22)

3, at Bellarmine (5/20/22)

6, two times

3. four times

2. two times

21 • MASON MANERS

6-0 • 191 • SR • Vestavia Hills. AL • lax State

- Went on an 8-game hitting streak from 3/22-4/5
- Homered in three straight games from 3/23-28 Hit a walkoff HR in the 9th inning vs. APSU (3/8)
- Hit a game-tying HR in the 7th inning vs. Iowa (2/23)

 Rated by DI Baseball as the No. 75 outhelder 														
CAREER STATISTICS YEAR AVG GP-GS AB R H 2B 3B HR RBI SE														
YEAR	AVG	GP-GS	AB	R	н	2B	зB	HR	RBI	SB-A				
2021*	.294	15-9	34	8	10	1	0	0	4	1-1				
2022*	.335	49-43	164	37	55	12	2	4	31	5-7				
2023*	.346	57-57	217	63	75	12	3	12	45	4-4				
2024	.318	32-31	107	32	34	8	2	6	14	5-5				
TOTAL	.333	153-140	522	140	174	33	7	22	94	15-17				

SEASON HIGHS

- AB: 5, three times
- R: 3, vs. APSU (3/10) H: 3. vs. UConn (3/2) 2B: 2, vs. Tennessee (4/5) HR: 1 six times RBI: 3, two times

26 • COOPER McMURRAY

6-3 • 261 • R-JR • Tulsa, OK • Kansas

- Recently went on a nine-game hitting streak from 3/23-4/7 with 18 RBI during the span
- Hit a 3-run HR in the first inning of the finale vs. Tenn
- Ranks T-3rd in the league in RBI (46) Has 95 RBI in his first 75 games at Auburn
- First five games: .118 AVG (2-for-17), 11 HR, 2 RBI Last 22 games: 394 AVG (37-for-94), 9 2B, 11 HR, 44 RBI Rated by D1 Baseball as the No. 7 first baseman

IF

IF

С

LAREE	RSIP	ATTSTIC:	2								
YEAR	AVG	GP-GS	AB	R	н	2B	3B	HR	RBI	SB-A	
2022*	.248	42-33	113	16	28	6	0	9	19	0-0	
2023	.272	43-41	136	37	37	6	0	14	49	1-1	
2024	.351	32-32	111	29	39	9	0	12	46	0-0	
TOTAL	.289	117-106	360	82	104	21	0	35	114	1-1	
SEASO	N HIG	HS							C/	AREER HI	GHS
AB: 5, 1	two tii	mes					6,	vs. C)klaho	ma (4/23	/22)
R: 3, tv	vo tim	ies								3, four ti	mes
H: 4, vs	s. APS	U (3/10))					4,	vs. AF	PSU (3/10	/24
2B: 3, v	/s. AP	SU (3/10))					З,	vs. AF	PSU (3/10	/24
HR: 1, 1	12 tim	es								2, four ti	mes
RBI: 6.	vs. W	SU (2/2	3)					6	. vs. W	/SU (2/23	/24)

11 • GAVIN MILLER

5-11 • 202 • SO • Oakdale, PA • West Allegheny

IF

- Hit a solo HR in the 6th of the finale vs. Tenn
- Hit a game-tying, pinch-hit homer in the 9th inning of the series finale at Texas A&M (3/30)
- Hit his first career HR vs. APSU (3/10) a 5th inning grand slam - and drove in a team-high five in the game

CAREER STATISTICS

YEAR	AVG	GP-GS	AB	R	н	2B	3B	HR	RBI	SB-A	
2023	.273	14-4	22	3	6	2	0	0	2	0-0	
2024	.317	19-10	41	12	13	4	0	3	9	0-0	
TOTAL	.302	33-14	63	15	19	6	0	3	11	0-0	
SEASO	N HIG	HS							C/	AREER H	IGHS
AB: 5, 1	vs. AP	SU (3/10))							5, two t	imes
R: 2, vs	s. APS	U (3/10)								2, two t	imes
H: 2, tv	vo tirr	ies								2, three t	imes
2 B: 1, f	our tir	nes							1, six t	imes	
HR: 1, 1	three 1							1, three t	imes		
RBI: 5,	vs. Al	PSU (3/1	0)					5,	vs. AF	PSU (3/10	J/24)

27 • BOBBY PEIRCE 0F

6-0 • 187 • GR • Scottsdale, AZ • S. Mountain

- Missed the last three games with a hand injur
- Hit a go-ahead, two-run homer in the 8th at UAB
- Matched a career high with three RBI in the game
- Named the Jax Classic MVP after hitting two HR, six RBI Hit a go-ahead, two-run HR vs. Iowa (2/23) and hit a
- HR for the second straight day vs. Wichita State (2/24)

CAREE	R STA	TISTICS	5							
YEAR	AVG	GP-GS	AB	R	н	2B	зB	HR	RBI	SB-A
2021	.200	8/2	15	3	3	1	0	0	4	0-0
2022	.284	48-38	162	33	46	7	4	10	31	5-6
2023	.343	46-45	181	43	62	10	2	5	26	4-5
2024	.232	26-26	99	24	23	2	2	5	20	2-3
TOTAL	.293	128-111	457	103	134	20	8	20	81	11-14
SEASO	N HIG	HS							C/	AREER HIGH
AB: 5, 1	six tin	ıes								5, 22 time

4, vs. LSU (5/7/23) R: 3, vs. WSU (2/24) H: 3, two times 5, at Georgia Tech (4/11/23) 2B: 1, two times 1, 20 times HR: 1, five times 1, 20 times RBI: 3, four times 3, eight times

3 • CHRIS STANFIELD 0F

6-2 • 195 • SO • Tallahassee, FL • Chiles

- Had multiple hits in five straight games from 3/23-30,

 - Is third on the team with a .342 average since 3/22 Is third on the team with a .342 average since 3/22 Is third on the team with a .326 average in SEC play
- Hit his 2nd homer of the season vs. Jax State (3/26)
- Matched a career high with three hits vs. Troy (3/12)

CAREER STATISTICS

YEAR	AVG	GP-GS	AB	R	н	2B	зB	HR	RBI	SB-A
2023	.280	50-40	164	33	46	8	2	3	22	9-11
2024	.279	31-31	104	18	29	5	1	2	12	6-7
TOTAL	.280	81-71	268	51	75	13	3	5	34	15-18
SEASO	N HIG	HS							C/	AREER
AB: 6 3	at Tex	as A&M	(3/30	1)						6 three

SEASON MIGHS	CAREER INGING
AB: 6, at Texas A&M (3/30)	6, three times
R: 3, vs. APSU (3/10)	3, three times
H: 3, vs. Troy (3/12)	3, two times
2B: 1, five times	1, 13 times
HR: 1, two times	1, five times
RBI: 4, vs. EKU (2/18)	4, vs. EKU (2/18/24)

@AuburnBaseball



10



5-10 • 197 • FR • Watkinsville, GA • North Oconee

- Made his SEC debut in the finale at A&M and went 1-for-2 with a HBP and 2 R in the game
- Has reached base in seven of 10 PA 2 H, 4 BB, HBP CAREER STATISTICS

YEAR	AVG	GP-GS	AB	R	н	2B	зB	HR	RBI	SB-A	
2024	.400	4-3	5	4	2	0	0	0	0	0-0	
SEASO AB: 2, 7 R: 2, tv H: 1, tv	two tin vo tim	mes les							C/	2, two t 2, two t 2, two t 1. two t	ime ime

2 • COOPER WEISS

5-11 • 201 • GR • Fort Myers, FL • Miami [OH]

- Leads the SEC and is 3rd in the NCAA in stolen bases
- His 24 SB are the most by an Auburn player since 2012 Is second among actice SEC players in stolen bases (49)
- Has set the program record with four stolen bases twice
- this season vs. EKU (2/18) and vs. Samford (2/27) Rated by D1 Baseball as the No. 9 shortstop

CAREER STATISTICS

CAREER											
YEAR A	VG	GP-GS	AB	R	н	2B	зB	HR	RBI	SB-A	
2020* .3	372	15-12	43	13	16	5	0	2	14	5-6	
2021* .2	08	44-44	144	27	30	6	4	3	24	1-2	
2022* .2	22	32-19	72	15	16	2	1	1	12	2-2	
2023** .3	03	53-53	201	48	61	15	1	12	46	17-18	
2024 .3	09	31-31	110	31	34	7	0	3	23	24-27	
TOTAL .2	275	175-159	571	134	157	35	6	21	119	49-55	
SEASON I	HIG	HS							C.	AREER HI	GHS
AB: 7, at 1	Геха	as A&M	(3/30))			7,	at Te	xas A	&M (3/30	/24)
R: 4, vs. S	am	lford (2/	27)							4, two t	imes
H: 3, four	tim	ies								3, 13 t	imes
2B: 2, vs.	AP:	SU (3/10)							2, four t	imes
HR: 1, thre	ee t	imes					2, 3	at N.	Kenti	ucky (4/12	/23)
RBI: 4, vs	. Af	PSU (3/1	0)				6, a	at Ge	orgia	State (5/2	2/21)

4 • CARTER WRIGHT

5-10 • 200 • SR • Blairsville, GA • Iowa Western

- Started back-to-back games at catcher Went 2-for-3 with a 2B and RBI in the finale vs. Tenn Hit a pinch-hit, go-ahead, two-run double in the 4th
- inning vs. Jax State (3/26) Turned in multiple hits in back-to-back SEC games at
- Vanderbilt (3/17) and vs. Arkasas (3/22)

CAREER STATISTICS

YEAR	AVG	GP-GS	AB	R	н	2B	3B	HR	RBI	SB-A	
2023	.226	20-7	31	3	7	0	0	0	7	0-0	
2024	.265	13-8	34	5	9	3	0	0	4	1-1	
TOTAL	246	33-15	65	8	16	3	0	0	11	1-1	
SEASO	N HIG	HS							C/	REER HIG	GHS
AB: 5,	vs. Arl	kansas (B	3/22)				5	, vs. /	Arkan	sas (3/22/	(24)
R: 2, a	t Vand	ly (3/17)						2,	at Va	ndy (3/17/	(24)

AB: 5, vs. Arkansas (3/22)	5, vs. Arkansas (3/22/24)
R: 2, at Vandy (3/17)	2, at Vandy (3/17/24)
H: 2, three times	2, four times
2B: 1, three times	1, three times
RBI: 2, vs. Jax State (3/26)	2, three times

PITCHER PROFILES

RHP

RHP

46 • CHASE ALLSUP

С

IF

Γ

6-2 • 235 • JR • Dothan, AL • Dothan

- Has been in the starting rotation seven of eight weeks
- Leads the team with 41 Ks in 38.0 IP Matched a season high with 6.0 IP and turned in his second quality start vs. Arkansas (3/22)
- His 51 appearances are 2nd most among AU pitchers

CAREE	R STA	TISTIC	s							
YEAR	ERA	W-L	G/S	IP	н	R	ER	BB	К	BAA
2022	3.38	1-0	23/0	29.1	24	15	11	17	36	.226
2023	5.47	1-2	20/8	49.1	53	33	30	33	49	.273
2024	7.11	1-2	8/7	38.0	48	33	30	12	41	.302
TOTAL	5.48	3-4	51/15	116.2	125	81	71	62	126	.272
SEASO	N HIG	HS							CA	REER HIGH
IP: 6.0	, two t	imes					7.0), vs.	Misso	uri (5/19/2
H: 9, a	t Vand	y (3/15	5)					6, ۱	/s. UC	onn (3/2/2
R: 7, at	: Vand	y (3/15	i)					7, 3	at Var	idy (3/15/2
ER: 7, a	at Van	dy (3/1	5)					7, 3	at Var	idy (3/15/2
K: 7, vs	. APSI	J (3/8))						7	, three tim
BB: 3,	vs. low	a (2/2	3)							4, two tim
PC: 97,	vs. AF	SU (3,	/8)				10	1, vs.	Misso	uri (5/19/2

41 • JOHN ARMSTRONG

5-11 • 223 • IR • Marietta, GA • Harrison

- Turned in a career-high 4.0 IP with 6 Ks and earned his
- first career SEC save vs. Tennessee (4/5)
- Retired 12 of the 14 batter he faced in the outing
- Ranks 2nd on the team w/ 12 appearances this season His 53 career appearances are the most among AU pitchers

CARE	R STA	TISTIC	S							
YEAR	ERA	W-L	G/S	IP	н	R	ER	BB	К	BAA
2022	4.26	1-0	19/0	19.0	20	13	9	11	21	.294
2023	5.40	6-2	22/1	36.2	38	27	22	20	34	.266
2024	1.61	0-1	12/0	22.1	13	5	4	10	28	.169
TOTAL	4.04	7-3	53/1	78.0	71	45	35	41	83	.247
SEASO	ON HIG	HS							CA	REER
IP: 4.0	, vs. Te	nness	ee (4/	5)			4.0,	vs. Te	ennes	see (4/
H: 4, v	s. APSI	J (3/8)					7, 1	at Flo	rida (4
R: 2, t	wo tim	es						7, 1	at Flo	rida (4
ER: 2,	vs. APS	5U (3/8	3)							4, two
K: 6, v	s. Tenn	essee	(4/5)				6,	vs. Te	ennes	see (4/
BB: 2,	two tin	nes					4, 1	/s. Va	nderb	oilt (5/2
PC: 55	, vs. Te	nness	ee (4/5	5)			65,	vs. Te	xas A	&M (4)

25 • TANNER BAUMAN

6-4 • 225 • SR • Jacksonville, FL • St. John's River

Leads the team and is T-7th in the SEC with 14 apps Turned in a scoreless IP with three Ks vs. Ala State Matched a career high with 5 Ks in a season-high 2.1 scoreless IP vs. UConn (3/2)

CAREE	R STA	TISTIC	:s								
YEAR	ERA	W-L	G/S	IP	н	R	ER	BB	к	BAA	
2023	5.77	4-1	22/3	53.0	53	35	34	28	42	.260	
2024	6.00	2-1	14/0	15.0	13	10	10	8	22	.224	
TOTAL	5.82	6-2	36/3	68.0	66	45	44	36	64	.252	
SEASO	N HIG	HS							CA	REER HI	GHS
IP: 2.1,	vs. UC	onn (3	/2)				4.1,	vs. Te	xas A	&M (4/6	/23)
H: 4, v:	s. Virgi	nia (2/	25)				7, vs.	South	easte	ern (3/10	/23)
R: 3, tv	wo tim	es					6,	vs. Te	xas A	&M (4/6	/23)
ER: 3, 1	two tin	ıes					6, 1	vs. Te	xas A	&M (4/6	/23)
K: 5, vs	s. UCor	ın (3/2	2)							5, two ti	mes
BB: 2, a	at Van	dy (3/1	7)						3	, three ti	mes
PC: 53,	at Var	ndy (3)	(17)				82,	vs. Te	xas A	&M (4/6	/23)

33 • WILL CANNON

6-1 • 201 • JR • Phenix City, AL • NW Florida State

- Made his first start of the season vs. Tennessee Matched a season high with 2.0 IP at Texas A&M
- Turned in 3.0 scoreless IP in two appearances vs. Ark Earned his first save of the season in the series finale
- NCBWA Preseason Stopper of the Year Watch List

	vi ic.	Jeaso		PPC	. 01	une i	cui	vuic	II LISC	
STA	TISTIC	s								
ERA	W-L	G/S	IP	н	R	ER	BB	К	BAA	
4.41	3-2	23/3	49.0	54	27	24	28	44	.289	
8.79	0-1	10/1	14.1	18	14	14	9	18	.305	
5.40	3-3	33/4	63.1	72	41	38	37	62	.293	
HIGH	IS							CA	REER H	
our ti	mes					4.2	2, at A	rkans	sas (3/19	
o time	es				8, vs. Miss State (4/23)					
Tenn	essee	(4/7)				6,	vs. Te	ennes	see (4/7	
. Ten	nesse	e (4/7)				6,	vs. Te	ennes	see (4/7	
o time	25							4	, three t	
Texa	s A&N	1 (3/30))						3, four t	
it Tex	as A&	M (3/3			77, a	t Flor	ida (3/3			
	STA RA 4.41 3.79 5.40 HIGI our ti 0 time Tenn time Texa	STATISTIC RA W-L 4.41 3-2 3.79 0-1 6.40 3-3 HIGHS our times times Tennessee times Tennessee times Tennessee	STATISTICS RA W-L G/S 4.41 3-2 23/3 3.79 0-1 10/1 4.40 3-3 33/4 HIGHS our times test to times test 4/7) Tennessee (4/7) test times test 4/7)	STATISTICS RA W-L C/S IP 4.41 3-2 23/3 49.0 8.79 0-1 10/1 14.1 4.0 3-3 33/4 63.1 HICHS Jourtimes Image: Comparison of the compari	STATISTICS IRA W-L G/S IP H 4.41 3-2 23/3 49.0 54 3.79 0-1 10/1 14.1 18 4.40 3-3 33/4 63.1 72 HIGHS Our times Utimes Utimes Utimes Tennessee (4/7) Texas A&M (3/30)	STATISTICS RA W-L G/S IP H R 4.41 3-2 23/3 49.0 54 27 3.79 0-1 10/1 14.1 18 14 4.40 3-3 33/4 63.1 72 41 HIGHS Utimes Utimes Utimes Utimes Utimes Utimes Tennessee (4/7) Texas A&M (3/30)	STATISTICS IRA W-L G/S IP H R ER 4.41 3-2 23/3 49.0 54 27 24 3.79 0-1 10/1 14.1 14 44 38 HIGHS our times 4.3 4.4 38 4.3 38 HIGHS our times 8.1 14 4.1 38 4.1 14 14 4.0 3-3 33/4 63.1 72 41 38 HIGHS 0ur times 4.3 50 50 50 50 50 50 50 50 50 50 50 50 50 50 50 50 50 50 50 50 50 50 50 50 50 50 50 50 50 50 50 50 50 50 50 50 50 50 50 50 50 50 50 50 </td <td>STATISTICS RA W-L G/S IP H R ER BB 4.41 3-2 23/3 49.0 54 27 24 28 3.79 0-1 10/1 14.1 18 14 4 9 4.40 3-3 33/4 63.1 72 41 38 37 HIGHS our times 4.2, at A 9. vs. Mit 5, vs. Mit 5, vs. Te Tennessee (4/7) 6, vs. Te 6, vs. Te 5, vs. Te 5, vs. Te times Texas A6M (3/30) 54 5, vs. Te 5, vs. Te</td> <td>RA W-L G/S IP H R ER BB K 4.41 3-2 23/3 49.0 54 27 24 28 44 3.79 0-1 10/1 14.1 18 14 9 18 4.40 3-3 33/4 63.1 72 41 38 37 62 HIGHS CA our times 4.2, at Arkans times 6, vs. Tennes Tennessee (4/7) 6, vs. Tennes times 4 Texas AGM (3/30) 4</td>	STATISTICS RA W-L G/S IP H R ER BB 4.41 3-2 23/3 49.0 54 27 24 28 3.79 0-1 10/1 14.1 18 14 4 9 4.40 3-3 33/4 63.1 72 41 38 37 HIGHS our times 4.2, at A 9. vs. Mit 5, vs. Mit 5, vs. Te Tennessee (4/7) 6, vs. Te 6, vs. Te 5, vs. Te 5, vs. Te times Texas A6M (3/30) 54 5, vs. Te 5, vs. Te	RA W-L G/S IP H R ER BB K 4.41 3-2 23/3 49.0 54 27 24 28 44 3.79 0-1 10/1 14.1 18 14 9 18 4.40 3-3 33/4 63.1 72 41 38 37 62 HIGHS CA our times 4.2, at Arkans times 6, vs. Tennes Tennessee (4/7) 6, vs. Tennes times 4 Texas AGM (3/30) 4	

23 • P. CARLSON

- 6-1 188 JR Mobile, Ala. Faith Academy Earned a win in back-to-back appearances vs. South
- Alabama (3/19) and Arkansas (3/23)
- Retired all six batters and matched a career high with 4 Ks vs. South Alabama (3/19) T-2nd on the team with 11 appearances, including 10 of

@AUBURNBASEBALL

RHF

them in the last month

CAREER STATISTICS IP R ER YEAR ERA W-L G/S н BB к BAA 2022 8.59 1-1 5/0 7.1 8 10 .267 2023 4.50 1-1 15/0 16.0 17 10 8 16 20 .266 3.77 2-1 11/0 14.1 13 2024 15 .232 6 9 TOTAL 5.02 4-3 31/0 37.2 38 24 21 28 45 .253 SEASON HIGHS CAREER HIGHS IP: 2.0. three times 3.1. vs. Trov (4/25/23) H: 3, three times 3, six times R: 5, vs. Tennessee (4/7) 5, vs. Tennessee (4/7/24) ER: 4, vs. Tennessee (4/7) 4. vs. Tennessee (4/7/24) K: 4, vs. S. Alabama (3/19) 4, two times BB: 3, vs. Tennessee (4/7) 3. two times PC: 42, at Vandy (3/15) 59, vs. Troy (4/25/23)

54 • K. COPELAND LHP

6-2 • 181 • R-SR • Mobile, AL • Pensacola State

Made his season debut Sunday vs. APSU (3/10) Earned a win in decisive games against No. 1 LSU and No. 2 South Carolina last season

CAREER STATISTICS IP YEAR ERA W-L G/S н R ER BB К BAA 4.20 3-0 9/2 15.0 20 11 19 2022 7 8 .328 2023 7.52 4-2 17/6 40.2 60 36 34 12 39 .349 2024 18.00 0-0 1/0 1.0 .400 2 2 2 З 7-2 27/8 56.2 82 49 43 61 TOTAL 6.83 22 .345 SEASON HIGHS CAREER HIGHS IP: 1.0, vs. APSU (3/10) 5.1, vs. Missouri (5/19/23) H: 2, vs. APSU (3/10) 8, vs. Alabama (5/25/23) R: 2, vs. APSU (3/10) ER: 2, vs. APSU (3/10) 5, vs. Georgia Tech (3/14/23) 5, vs. Georgia Tech (3/14/23) K: 3, vs. APSU (3/10) 8, vs. Kennesaw State (4/20/22) BB: 2, vs. APSU (3/10) 3. at UAB (4/4/23)

PC: 29, vs. APSU (3/10) 91, vs. Missouri (5/19/23) 77 • Z. CROTCHFELT LHP

6-3 • 215 • SO • Jackson, N.J. • Jackson Memorial

- Suffered the loss vs. Alabama State
- Earned his first win of the season in a season-high 1.2 scoreless inning at UAB - retired 5 of 6 batters faced Made his first appearance since Mar. 15 vs. Jax State

(3/26) and turned in a scoreless 7th with 2 Ks

/EAR	ERA	W-L	G/S	IP	н	R	ER	BB	к	BAA
2023	5.62	1-2		41.2	41	32	26	25	45	.253
2024	6.14	1-1	7/0	7.1	10	6	5	6	10	.323
TOTAL	5.69	2-3	24/6	49.0	51	38	31	31	55	.264
SEASO	N HIGI	HS							CA	REER
IP: 1.2,	at UAI	3 (4/3))			5.	0, vs.	Sout	heast	ern (3
H: 3, tv	o tim	es						6, vs.	Georg	gia (3/
R: 2, th	ree tir	nes					e	5, at A	rkans	as (3/
ER: 2, v	s. WS	U (2/2	4)						4	, three
K: 3, vs	. WSU	(2/24)							5, two
BB: 2, v	s. WS	U (2/2	4)				4, \	s. Mis	s Sta	te (4/
PC: 49,	vs. W	SU (2/	24)			8	2. vs.	Sout	heast	ern (3

45 • J. GONZALEZ

6-4 • 233 • R-IR • Humacao, PR • Leadership Christian

- Returned to the rotation the first three weekends of SEC play after missing a start vs. Austin Peay Earned a win in each of his first two starts of the
- season and in three straight dating back to 2023

CA	RE	ER	ST	ATI	STI	CS
			-			

PC: 73. at Vandy (3/17)

YEAR	ERA	W-L	G/S	IP	н	R	ER	BB	К	BAA		
2021	6.17	2-3	21/5	42.1	51	30	29	10	30	.293		
2022	3.22	7-4	15/14	78.1	83	30	28	15	54	.276		
2023	0.00	1-0	1/1	5.0	2	0	0	0	1	.125		
2024	9.28	2-1	7/6	21.1	31	27	22	14	10	.330		
TOTAL	. 4.84	12-8	44/26	147.0	167	87	79	39	95	.285		
SEASON HIGHS CAREER HIGHS												
IP: 5.0	, vs. Ek	(U (2/	17)			9.0, vs. Vanderbilt (4/10/22)						
H: 8, a	t Vand	y (3/17	7)							9, two time		
R: 6, v	s. UCor	nn (3/2	2)			9, v	s. Mis	ssissi	opi St	ate (4/11/21		
ER: 6, vs. UConn (3/2) 9, vs. Mississippi State (4/11/21)												
K: 3, v:	s. Arka	nsas (3/23)							8, two time		
BB: 3,	two tir	nes						5, at	Arkar	1sas (4/3/21		

RHP





LHP

RHP

LHP

RHP

32 • GRIFFIN GRAVES

5-10 • 184 • FR • Jackson, TN • Trinity Christian

- Earned the win and pitched 2.0 scoreless innings in his collegiate debut vs. UAB (2/20) Struck out a pair of batters in 0.2 IP vs. Air Force (3/6)

CAREER STATISTICS												
YEAR	ERA	W-L	G/S	IP	н	R	ER	BB	к	BAA		
2024	3.00	1-0	3/0	3.0	4	2	1	3	4	.308		
SEASO	N HIGI	HS							CAI	REERH	IIGHS	
IP: 2.0	, vs. UA	AB (2/2	20)					2.0, \	/s. UA	AB (2/2	0/24)	
H: 2, v:	s Air Fo	rice (3	/6)					2, vs. /	Air Fo	rce (3/	6/24)	
R: 2, v	s. Sami	ford (2	/27)				2	2, vs. S	amfo	rd (2/2	7/24)	
ER: 1, \	s. Sam	ford (2	2/27)				1	l, vs. S	amfo	rd (2/2	7/24)	
K: 2, t\	vo time	es								2, two	times	
BB: 2,	vs. San	nford (2/27)				2	2, vs. S	amfo	rd (2/2	7/24)	
PC: 26	vs. UA	B (2/2	0)					26, \	/s. UA	AB (2/2	0/24)	

29 • C. HERBERHOLZ

5-11 • 195 • R-SR • Scottsboro, AL • Southern Union

- Is second on the team with 31 Ks in 22.0 IP
- Has made three straight midweek starts
- Struck out a career-high 7 in 4.0 IP vs. Jax State (3/26)
- Struck out the final six batters he faced and earned the 3.0-inning save in the series finale opening weekend Led Auburn with a 2.30 ERA in 10 appearances and five

starts in SEC play last year

CAREER STATISTICS											
YEAR ER	A W-L	G/S	IP	Н	R	ER	BB	К	BAA		
2020* 10.4	3 0-4	5/4	14.2	17	19	17	10	13	.288		
2021* 13.5	0-0	1/0	0.2	0	1	1	1	1	.000		
2023 4.1	3 1-3	17/8	47.1	51	26	22	22	41	.283		
2024 5.0) 1-1	9/5	27.0	30	16	15	8	35	.278		
TOTAL 5.5	2 2-8	32/18	89.2	99	62	55	41	90			
SEASON H	GHS							CA	REER HIGHS		
IP: 5.0, vs.	Alabama	a State	e (4/9)					5.0	, three times		
H: 6, vs. UC	onn (3/2	2)						6	, three times		
R: 4, at UA	B (4/3)					6,	at N.	C. Sta	te (2/23/20)		
ER: 4, at U/	AB (4/3)					6,	at N.	C. Sta	te (2/23/20)		
K: 7, vs. Jax	K: 7, vs. Jax State (3/26) 7, vs. Jax State (3/26/24)										
BB: 3, at U/	AB (4/3)								4, two times		
PC: 74, at UAB (4/3) 92, at S. Carolina (4/29/23)											

92, at S. Carolina (4/29/23)

RHP

RHP

47 • C. KESHOCK

6-5 • 224 • SO • Spanish Fort, Ala. • Spanish Fort

Turned in a clean 9th inning and ended the game vs. Samford (2/27) with a strikeout

CADEED STATISTICS

LAREER JIA	113110										
YEAR ERA	W-L	G/S	IP	н	R	ER	BB	К	BAA		
2023 36.00	0-0	5/0	3.0	10	12	12	2	З	.526		
2024 20.25	0-0	2/0	1.1	2	3	3	2	1	.333		
TOTAL 31.15	0-0	7/0	4.1	12	15	15	4	4	.480		
SEASON HIG	HS							CA	REER H	IIGHS	
IP: 1.0, vs. Sa	mford	(2/27)				1.1,	at S. C	aroli	na (4/3	0/23)	
IP: 1.0, vs. Samford (2/27) 1.1, at S. Carolina (4/30/23) H: 2, vs. APSU (3/9) 4, vs. Georgia (3/25/23)											
R: 3, vs. APSI	J (3/9)						7, vs.	Georg	gia (3/2	5/23)	
ER: 3, vs. APS	5U (3/9	9)					7, vs.	Geor	gia (3/2	25/23	
K: 1, vs. Samford (2/27) 1, four times											
BB: 2, vs. APS	5U (3/9	3)					2, v	s. AF	PSU (3/	9/24)	
PC: 25, vs. AF	SU (3/	9)					25, v	s. AF	PSU (3/	9/24)	

38 • CONNER McBRIDE

- 6-1 205 JR San Diego, CA St. John's River
- Made his first career SEC start vs. Arkansas (3/21) Made four midweek starts with three straight midweek
- wins all of 5.0 IP to start the season Earned his first win in an Auburn uniform vs. Samford -5.0 IP, 2 H, 1 R, 0 BB, 5 K (63 pitches/44 strikes)

- Allowed 2 R in 5.0 IP with 0 BB and 4 K vs. Air Force Allowed just one hit - a solo HR - in 5.0 IP vs. Troy

CAREE	R STA	TISTIC	s
VEAD	EDA	10/1	C / C

YEAR	ERA	WV-L	6/5	IP	н	ĸ	ER	BB	ĸ	BAA	
2024	5.60	3-2	7/7	27.1	26	17	17	10	24	.257	
SEASO	N HIGI	HS							CA	REER H	IIGHS
IP: 5.0	three	times							5.0	, three	times
H: 7, vs	. Air F	orice (3	/6)					7, vs.	Air Fo	orce (3/	6/24)
R: 6, at	t Texas	A&M	(3/28)				6, 8	at Tex	as A&	M (3/2	8/24)
ER: 6, a	at Texa	as A&M	(3/28)			6, 8	at Tex	as A&	M (3/2	8/24)
K: 5, vs	. Sami	ford (2)	/27)				5	5, vs. S	Samfo	ord (2/2	7/24)
BB: 2, 1	five tin	nes								2, five	times
PC: 70,	four ti	imes							71	0, four	times

22 • HAYDEN MURPHY

6-3 • 191 • SO • Chula, GA • Tiftarea Academy

RHP

LHP

- Turned in a scoreless IP vs. Alabama State (4/9) Retired all six batters in 2.0 scoreless innings at UAB (4/3), his first appearance since Mar. 15
- Also finished a pair of games against Wichita State (2/24) and UConn (3/2)

CAREER STATISTICS

CHILLE		119110									
YEAR	ERA	W-L	G/S	IP	н	R	ER	BB	К	BAA	
2023	11.00	1-0	12/1	18.0	32	22	22	8	11	.386	
2024	4.05	0-0	7/0	6.2	7	4	3	5	7	.292	
TOTAL	. 9.12	1-0	19/1	24.2	39	26	25	13	18	.364	
SEASO	N HIGI	HS							CA	REER H	IIGHS
IP: 2.0	, at UA	B (4/3)				3.1	l, vs. S	amfo	ord (4/1	8/23)
H: 2, t	wo time	es					7,	vs. Te	xas A	6M (4/	7/23)
R: 2, a	t Vandy	y (3/15)							5, two	times
ER: 2,	at Vand	dy (3/1	5)							5, two	times
K: 2, a	t UAB (4/3)								2, six	times
BB: 2,	vs. APS	5U (3/9	a)						2	three	times
PC: 27	at Var	ndy (3/	15)				64,	vs. Te	xas A	&M (4/	7/23)

24 • CARSON MYERS

6-2 • 204 • JR • Bowling Green, KY • UAB

- Part of the starting rotation the first five weekends Earned his first SEC win in 3.2 scoreless IP in relief in
- the opener vs. Tennessee (4/5)
- Retired the last five batters he faced in the outing Named SEC Co-Pitcher of the Week after throwing 6.0 scoreless innings with a career-high eight strikeouts opening weekend vs. EKU
- Third on the team in IP (24.2)

CAREER STATISTICS												
YEAR	ERA	W-L	G/S	IP	н	R	ER	BB	К	BAA		
2022*	6.99	2-3	25/0	28.1	28	25	22	17	28	.259		
2023*	3.52	3-5	14/13	71.2	60	30	28	34	70	.231		
2024	4.74	1-2	7/5	24.2	26	13	13	13	18	.265		
2024	4.13	2-2	8/5	28.1	29	13	13	16	22	.264		
TOTAL	4.42	7-10	47/18	128.1	117	68	63	67	120			
SEASO	N HIG	HS							CA	REER H	IGHS	
IP: 6.0	, vs. Ek	(U (2/	18)					8.0, ;	at MT	SU (5/1	4/23)	
H: 7, vs	. APSI	J (3/9)					10	D, at F	IU (3/2	6/23)	
R: 4, tv	vo tim	es						7, v	s. UTS	5A (4/3	0/23)	
ER: 4, 1	two tin	nes						7, vs. UTSA (4/30/23)				
K: 8, vs	s. EKU	(2/18)						8,	vs. El	KU (2/18	8/24)	
BB: 4, v	vs. UCo	onn (3	/3)				5	i, at C	harlot	te (4/2	3/23)	
PC : 82,	vs. Vi	rginia	(2/25)				101	I, at C	harlot	te (4/2	3/23)	
17	۰D	RE	W	NEI	5	UN				ΙH	Ρ	

5-11 • 206 • SO • Troy, AL • Pike Liberal Arts Made his season debut Sunday vs. APSU (3/10) 11 of his 18 appearances last year came vs SEC foes CAREER STATISTICS
 YEAR
 ERA
 W-L
 G/S
 IP
 H
 R
 ER
 BB

 2023
 6.34
 3-3
 18/5
 32.2
 26
 24
 23
 20
 К BAA

2025	0.54	5-5	10/5	32.2	20	24	25	20	52	.220	
2024	0.00	0-0	1/0	0.2	1	0	0	1	1	.333	
TOTAL	6.21	3-3	19/5	33.1	27	24	23	21	33	.223	
SEASO	N HIGH	s							CA	REER I	IIGHS
IP: 0.2,	vs. APS	SU (3,	/10)			7.0,	vs. No	orth A	laban	na (3/2	28/23)
H: 1, vs	. APSU	(3/10)					4,	vs. U	SC (2/2	26/23)
R:										4, two	times
ER:										4, two	times
K: 1, vs.	. APSU	(3/10)			7,	vs. No	orth A	laban	na (3/2	28/23)
BB: 1, v	s. APSL	J (3/1	0)						1	3, four	times
PC: 22,	vs. APS	5U (3/	'10)			93, 1	vs. No	orth A	laban	na (3/2	28/23)

43 • ALEX PETROVIC RHP

6-5 • 232 • FR • Cypress, TX • Concordia Lutheran

- Made his SEC debut at Texas A&M (3/29)
- Turned in 1.1 scoreless innings with 2 Ks at UAB (4/3)
- Struck out three batters in a scoreless IP vs. Jax State Turned in a season-high 3.0 IP with 4 Ks vs. USA (3/19)
- Allowed a HR to the first batter he faced but responded to retire the next eight batters on 24 pitches (19 strikes)

CAREER STATISTICS
 YEAR
 ERA
 W-L
 G/S
 IP
 H

 2024
 5.79
 0-0
 6/0
 9.1
 14
 IP H R ER BB K BAA 7 2 15 .326 6

13 • BEN SCHORR 6-1 • 209 • R-JR • Columbus, GA • Columbus Has made multiple appearances the last two weekends

All five of his appearances have come since Mar. 10 Made his SEC debut at Texas A & M (3/29) and appeared for the second time in as many days against the Aggies

RHP

YEAR	ERA	W-L	G/S	IP	н	R	ER	BB	к	BAA
2024	3.00	0-1	5/0	3.0	2	1	1	0	2	.200
SEASO	N HIG	HS							CAI	REER HIGH
IP: 1.1,	at Tex	as A&N	4 (3/30	I)			1.1, a	t Texa	is A&	M (3/30/24
H: 2, a	t Texas	s A&M	(3/30)				2, a	t Texa	as A&	M (3/30/24
R: 1, at	t Texas	A&M ((3/30)				1, a	t Texa	as A&	M (3/30/24
ER: 1, a	at Texa	is A&M	(3/30)				1, a	t Texa	as A&	M (3/30/24
K: 1, tv	vo time	es								1, two time
BB:										
PC: 20	. at Tex	kas A&	M (3/3	0)			20. a	t Texa	as A&	M (3/30/24
			V =1 =	- /			- , -			(
10					/					חחח
1 4 1		7 A 1 1								RHP

40 · CAM TILLY

6-1 • 201 • FR • Newburgh, IN • Castle

- Earned a win in three straight outings from 2/23-3/10 Struck out three batters in 2.0 scoreless IP and earned
- his first collegiate win in the comeback vs. Iowa (2/23) Turned in a season-high 4.0 IP in the finale vs. UConn
- Pitched 2.2 scoreless IP in the opener vs. Arkansas (3/21) Won gold with the USA Baseball U18 National Team at 2022 WBSC Baseball World Cup

CAREER STATISTICS												
YEAR	ERA	W-L	G/S	IP	н	R	ER	BB	К	BAA		
2024	6.88	3-0	10/0	17.0	16	14	13	9	15	.239		
SEASO	N HIG	HS							CAI	REER H	IIGHS	
IP: 4.0	, vs. U0	Conn (3/3)					4.0, v	s. UC	onn (3/	3/24)	
H: 6, at Vandy (3/16) 6, at Vandy (3/16/24										6/24)		
R: 7, at	: Vandy	(3/16	5)					7, a	t Van	dy (3/1	6/24)	
ER: 7, a	at Vano	dy (3/1	6)					7, a	t Van	dy (3/1	6/24)	
K: 3, vs	s. Iowa	(2/23))					З, \	/s. lov	va (2/2	3/24)	
BB: 3, a	at Vani	dy (3/1	16)					3, a	t Van	dy (3/1	6/24)	
PC: 49, two times 49, two time										times		

20 • DYLAN WATTS RHP

6-2 • 187 • SO • Enumclaw, WA • Tacoma

- Made his first career start last Friday vs. Tenn
- Has a 18-1 strikeout-to-walk ratio
- Turned in a season-high 2.2 scoreless IP at Texas A&M Turned in a scoreless 9th inning and earned his first career save vs. South Alabama (3/19)
- Turned in a 0.23 ERA in 14 app at Tacoma CC in 2023
- Named 2023 NWAC First Team All-Region

CAREER STATISTICS

YEAR	ERA	W-L	G/S	IP	н	R	ER	BB	к	BAA	
2024	5.65	0-0	9/1	14.1	21	12	9	1	18	.339	
SEASO	N HIG	HS							CA	REER H	HIGHS
IP: 2.2,	at Tex	as A&	M (3/2	8)			2.2, a	at Tex	as A8	·M (3/2	8/24)
H: 6, tv	vo tim	es								6, two	times
R: 5, vs	s. Tenn	lessee	(4/5)				5,	vs. Te	ennes	see (4/	5/24)
ER: 5, 1	/s. Ten	nessee	e (4/5)				5,	vs. Te	ennes	see (4/	5/24)
K: 4, v	5. APSI	J (3/9)						4,	vs. AF	2 SU (3/	9/24)
BB: 1, \	s. UAE	3 (2/20)					1, 1	vs. UA	AB (2/2	0/24)
PC: 45,	vs. AF	SU (3/	9)					45,	vs. AF	PSU (3/	9/24)

nes (24) (24) 24) SEASON HIGHS . 24) IP: 3.0, vs. S. Alabama (3/19) nes H: 5, at Texas A&M (3/29) nes R: 3. vs. Tennessee (4/7) ER: 3, vs. Tennessee (4/7) K: 4, vs. S. Alabama (3/19) BB: 1. vs. Austin Peav (3/9) PC: 46, at Texas A&M (3/29)

CAREER HIGHS 3.0, vs. S. Alabama (3/19/24) 5, at Texas A&M (3/29/24) 3. vs. Tennessee (4/7/24) 3, vs. Tennessee (4/7/24) 4, vs. S. Alabama (3/19/24) 1. vs. Austin Peav (3/9/24) 46, at Texas A&M (3/29/24)



DITCHING CAREERS

PI	TCHING CAREER	15										
2022 -	CHASE ALLSU FRESHMAN YEAR	P'S AU	IBUF	RN A	PPE	AF	RAN	CES				
Date	Opp (Res.)	DEC	QS		Н			BB			ERA	NP
2/20	vs. Kansas State (W, 12-1)	-	-	1.0	0	0	0	0	3	0	0.00	14
2/25 3/2	YALE (W, 9-0) UAB (W, 16-1)	-	-	1.0 1.0	0 0	0 0	0 0	2	2 2	0 0	0.00 0.00	25 20
3/9	vs. Tennessee Tech (W, 4-3)	-	_	2.0	2	0	0	1	3	0	0.00	39
3/13	MIDDLE TENNESSEE-G1 (W, 10-	-7) -	-	1.1	3	1	0	1	3	Ō	0.00	35
3/18	#1 OLE MISS (W, 19-5)	-	-	1.1	2	4	2	2	2	1	2.35	49
3/26	at Texas A&M (L, 4-5 [11])	-	-	0.1	0	0	0	0	0	0	2.25	1
3/27	at Texas A&M (W, 13-9)	W	-	1.0	0	1	0	1	0	0	2.00	19
4/5 4/12	at UAB (W, 6-4) SAMFORD (W, 4-1)	S -	-	2.1 2.0	2 1	1 0	1 0	0 0	2 5	1 0	2.38 2.03	34 33
4/19	ALABAMA STATE (W, 6-5 [10])	-	-	0.2	Ö	0	0	2	0	0	1.93	15
4/22	SOUTH CAROLINA (W, 6-3)	-	-	0.2	0	0	0	0	0	0	1.84	5
4/26	at Jax State (W, 8-4)	-	-	2.2	2	1	1	0	3	1	2.08	31
4/30	at #1 Tennessee (W, 8-6)	-	-	1.1	2	1	1	1	1	0	2.41	41
5/6 5/8	#3 ARKANSAS (L, 8-11) #3 ARKANSAS (L, 4-7)	-	2	1.2 0.2	1 1	0 1	0 1	1 2	0 0	0 0	2.21 2.57	21 22
5/14	ALABAMA (W, 6-4)	S	-	2.0	1	0	0	0	2	0	2.35	21
5/17	at Samford (W, 8-4)	-	-	1.0	1	0	Ō	1	2	Ō	2.25	21
5/20	at Kentucky (W, 6-3)	-	-	1.0	1	1	1	0	1	1	2.52	14
5/21	at Kentucky (L, 3-6)	-	-	2.0	2	1	1	0	2	0	2.67	28
5/25	vs. Kentucky (L, 1-3)	-	-	1.0	0	0	0	0	3	0	2.57	20
6/12 6/21	at #3 Oregon State (L, 3-4) vs. Arkansas (L, 1-11)	-	-	0.2 0.2	1 2	1 2	1 2	1 1	0 1	0 0	2.83 3.38	11 21
0/21	VS. AIKalisas (L, I-II)	_	-	0.2	2	2	2	'	'	0	J.J0	21
<u> 2023 -</u>	SOPHOMORE YEAR											
Date	Opp (Res.)	DEC		IP	Н			BB			ERA	NP
2/17	*INDIANA (W, 8-4)	-	-	2.0	3	2	2	2	4	1	9.00	48
2/24 3/3	*USC (W, 5-3) LIPSCOMB (W, 7-3)	- S	-	3.2 3.0	5 1	1 1	1 1	2 2	2 5	0 1	4.76 4.15	72 55
3/7	UAB (W, 4-1)	S	_	3.1	3	1	1	1	3	Ö	3.75	46
3/11	SOUTHEASTERN (L, 3-8)	-	-	1.0	4	2	2	0	2	Ő	4.85	23
3/14	GEORGIA TECH (W, 12-11 [12])	-	-	0.2	4	З	3	0	0	0	6.59	20
3/19	at #3 Arkansas (L, 0-5)	-	-	0.1	4	2	2	0	1	0	7.71	19
3/24	GEORGIA (W, 6-3)	-	-	2.2	1	1	0	1	3	0	6.48	50
4/2	at #2 Florida (L, 8-17)	-	-	0.0	1	1	1	3	0	0	7.02	25
4/4 4/7	at UAB (L, 5-6) TEXAS A&M (W, 10-9)	-	-	1.0 0.1	1 0	0 0	0 0	0 2	1 0	0 0	6.62 6.50	13 11
4/11	*at Georgia Tech (L, 8-12 [10])	-	2	3.0	5	6	6	4	3	2	8.14	74
4/16	at Alabama (L, 1-6)			0.1	1	Ö	Ő	1	0	Ō	8.02	12
4/22	MISS STATE (L, 10-11)	-	-	2.0	З	3	3	2	4	1	8.49	49
4/30	at #2 South Carolina (L, 7-8)	-	-	2.2	1	1	0	З	З	0	7.62	64
5/5	*#1LSU (L, 0-3)	L	-	4.0	3	2	2	2	1	1	7.20	72
5/12 5/19	*at Ole Miss (W, 16-4 [8]) *MISSOURI (W, 4-0)	Ŵ	- X	2.1 7.0	4 3	3 0	2 0	1 2	1 7	0 0	7.24 5.95	52 101
5/24	*vs. Vanderbilt (L, 4-6)	L	-	5.0	3	3	3	4	2	0	5.89	81
<u>2024 -</u> Date	- <u>JUNIOR YEAR</u> Opp (Res.)	DEC	QS	IP	н	D	ER	BB	٢N	HR	ERA	NP
2/16	*EKU (W, 17-6 [7])	-	-	4.2	5	5	3	0	5	2	5.79	81
2/23	*vs. #18 lowa (W, 7-5)	-	-	3.1	5	3	3	3	5	0	6.75	80
3/2	*UCONN (W, 8-1)	W	Х	6.0	6	1	1	2	6	1	4.50	85
3/8	*AUSTIN PEAY (W, 7-6)	-	-	4.2	4	4	4	1	7	0	5.30	97
3/15	*at #8 Vanderbilt (L, 1-11)	L	-	4.0	9	7		2	4	1	7.15	90
3/22 3/29	*#1 ARKANSAS (L, 5-6) *at #4 Texas A&M (L, 8-12)	L	-	6.0 4.2	5 7	4 5	3 5	1 1	5 5	1 2	6.59 7.02	87 76
4/6	#4 TENNESSEE (L, 2-12 [7])	-	-	4.2		4	4	2	4	2	7.11	80
2022	JOHN ARMSTRO FRESHMAN YEAR	NG'S /	AUB	URN	AP	PE/	ARA	NCE	S			
Date	Opp (Res.)	DEC	OS	IP	Н	R	ER	BB	SO	HR	ERA	NP
2/18	vs. Oklahoma (L, 0-3)	-	-	1.0	0	0	0	0	1	0	0.00	8
2/19	vs. #12 Texas Tech (W, 2-1)	-	-	0.2	0	0	0	1	0	0	0.00	13
2/25	YALE (W, 9-0)	-	-	0.2	0	0	0	0	2	0	0.00	9
2/26	YALE-G2 (L, 4-5 [10])	-	-	0.2	1	0	0	0	1	0	0.00	12
3/1 3/9	ALABAMA STATE (W, 13-7) vs. Tennessee Tech (W, 4-3)	-	2	0.2 0.1	1 1	0 0	0 0	0 0	2 1	0 0	0.00 0.00	16 5
3/11	MIDDLE TENNESSEE (L, 8-10)	-	_	0.1	0	3	0	2	1	0	0.00	18
3/17	#1 OLE MISS (L, 6-13)	-	-	0.0	2	3	2	2	0	Ő	4.15	19
3/22	vs. South Alabama (W, 13-12)	-	-	0.1	0	0	0	0	0	0	3.86	4
3/29	JAX STATE (L, 2-5)	-	-	1.1	1	0	0	1	0	0	3.00	26
5/8	#3 ARKANSAS (L, 4-7)	-	-	2.2	0	0	0	1	4	0	2.08	40
5/13 5/17	ALABAMA (W, 3-2) at Samford (W, 8-4)	W	2	2.2 2.1	1 1	0 0	0 0	0 0	3 3	0 0	1.59 1.32	29 29
5/1/	at Samford (VV, 8-4) at Kentucky (L, 1-5)	-	-	2.1 0.2	1	U 0	0	0	3	0	1.32	29 10
5/21	at Kentucky (L, 3-6)	-	-	0.0	3	2	2	1	0	0	2.51	11
	FLORIDA STATE (W, 21-7)	-	-	2.0	3	1	1	1	0	0	2.76	24
6/4	at #3 Oregon State (W, 7-5)	-	-	1.0	0	0	0	1	0	0	2.60	15
6/4 6/11		-	-	0.2	2	0	0	0	0	0	2.50	9
6/11 6/12	at #3 Oregon State (L, 3-4)							1		1		
6/11	at #3 Oregon State (L, 3-4) vs. Arkansas (L, 1-11)	-	-	1.0	4	4	4		1		4.26	24
6/11 6/12 6/21	vs. Arkansas (L, 1-11)	-	-	1.0	4	4	4	I	I	ı	4.26	24
6/11 6/12 6/21		- DEC			4 H			BB			4.26 ERA	24 NP
6/11 6/12 6/21 <u>2023 -</u> <u>Date</u> 2/17	vs. Arkansas (L, 1-11) - <u>SOPHOMORE YEAR</u> <u>Opp (Res.)</u> INDIANA (W, 8-4)	- DEC -	<u>QS</u> -	IP 3.1	H	R 0	ER 0	<u>BB</u>	<u>50</u> 3	HR 0	ERA 0.00	<u>NP</u> 48
6/11 6/12 6/21 <u>2023 -</u> <u>Date</u> 2/17 2/21	vs. Arkansas (L, 1-11) <u>SOPHOMORE YEAR</u> <u>Opp (Res.)</u> INDIANA (W, 8-4) vs. North Alabama (W, 13-1)	- DEC -	<u>QS</u> - -	IP 3.1 1.1	<u>Н</u> 0 1	R 0 0	<u>ER</u> 0 0	<u>BB</u> 1 0	<u>50</u> 3 2	HR 0 0	ERA 0.00 0.00	<u>NP</u> 48 18
6/11 6/12 6/21 <u>2023 -</u> <u>Date</u> 2/17 2/21 2/24	vs. Arkansas (L, 1-11) <u>SOPHOMORE YEAR</u> <u>Opp (Res.)</u> INDIANA (W, 8-4) vs. North Alabama (W, 13-1) USC (W, 5-3)	- DEC - - W	<u>QS</u> - - -	IP 3.1 1.1 0.1	H 0 1 0	R 0 0 0	<u>ER</u> 0 0 0	BB 1 0 0	<u>50</u> 3 2 0	HR 0 0 0	ERA 0.00 0.00 0.00	NP 48 18 2
6/11 6/12 6/21 <u>2023 -</u> <u>Date</u> 2/17 2/21	vs. Arkansas (L, 1-11) <u>SOPHOMORE YEAR</u> <u>Opp (Res.)</u> INDIANA (W, 8-4) vs. North Alabama (W, 13-1)	- DEC -	<u>QS</u> - -	IP 3.1 1.1	<u>Н</u> 0 1	R 0 0	<u>ER</u> 0 0	<u>BB</u> 1 0	<u>50</u> 3 2	HR 0 0	ERA 0.00 0.00	<u>NP</u> 48 18

W - 3.0 0 0 0 0 2 43 LIPSCOMB (W 4-3) Π 3/5 3.00 SOUTHEASTERN (W. 7-1) 3/10 S - 3.1 0 0 0 1 1 Ω 2.35 46 GEORGIA TECH (W, 12-11 [12]) - 10 3 1 Π 2 Π 3/14 -1 2.76 18 -- 2.0 3/17 at #3 Arkansas (L. 2-7) 53 2 1 2 0 3.44 51 vs. South Alabama (W, 6-5) 3/21 - 2.0 2 3 З 1 1 2 4.43 33 GEORGIA (W, 6-3) w - 2.2 0 3/24 50 0 1 0 3.91 39 -4/1 *at #2 Florida (L, 5-12) L 2.1 7 7 4 0 4.97 50 1 1 4/4 at UAB (L, 5-6) - 0.0 1 0 0 0 0 0 4.97 2 4/7 TEXAS A&M (W, 10-9) W -2.1 32 2 5 0 5.20 65 3 4/11 at Georgia Tech (L, 8-12 [10]) - 1.0 1 1 1 1 3 0 5.34 24 --4/15 at Alabama (L, 2-4) 2.0 10 0 0 0 4.99 40 1 SAMFORD (W, 13-3 [8]) S -0.2 100 0 2 0 4.88 11 4/18 4/21 MISS STATE (W, 2-1) - 1.2 З 0 4.91 26 -1 1 1 1 4/22 MISS STATE (L, 10-11) L - 0.1 1 2 2 0 0 5.40 1 7 5/6 #1 LSU (W. 8-6) -- 1.0 1 0 0 1 0 n 5.24 29 5/20 MISSOURI (W, 9-7) -- 0.1 1 0 0 1 0 0 5.19 10 5/24 vs. Vanderbilt (L. 4-6) _ - 2.0 13 2 4 2 Π 5.40 35 2024 - JUNIOR YEAR DEC QS IP H R ER BB SO HR Date Opp (Res.) FRA NP EKU (W. 6-1) 1.2 0 0 0 0.00 2/17 2 2 0 28 ----2/23 vs. Iowa (W, 7-5) 2.2 1 0 0 0 2 0 0.00 33 vs. Virginia (L, 4-6) 0.2 0 0 0 0 0.00 2/25 -0 1 6 3/2 UCONN (W, 8-1) S -3.0 0 0 0 2 0 0.00 37 1 3/8 AUSTIN PEAY (W, 7-6) -2.2 4 2 2 0 3 1 1.69 39 -3/12 vs. Troy (W, 8-2) --1.0 0 0 0 0 2 0 1.54 15 at #8 Vanderbilt (L, 5-13) 3/16 _ -0.2 1 0 0 2 2 0 1.46 19 3/22 #1 ARKANSAS (L, 5-6) L -2.1 3 2 4 1.84 47 1 1 1 at #4 Texas A&M (L, 8-12) -1.0 2 1 2 0 2.30 27 3/29 -1 1 _ 3/30 at #4 Texas A&M (L, 9-10 [12]) -1.2 1 0 0 1 2 0 2.08 27 -S 4/5 #4 TENNESSEE (W, 9-5) 4.0 1 0 0 1 6 0 1.69 55 4/9 ALABAMA STATE (L. 2-3) --1.0 0 0 0 1 Π Π 1.61 15 TANNER BAUMAN'S AUBURN APPEARANCES 2023 - JUNIOR YEAR DEC QS IP H R ER BB SO HR ERA NP Date Opp (Res.) INDIANA (W, 8-4) W 2.2 1 2 0 3.38 52 2/17 -1 1 3 USC (W, 5-3) 3.2 1 2 2 3 0 4.26 52 2/24 -З -*LIPSCOMB (W, 7-3) -3.2 4 1 1 3.60 73 3/3 1 5 1 3/10 *SOUTHEASTERN (W, 7-1) -4.0 7 1 1 3 0 3.21 75 1 GEORGIA TECH (W, 12-11 [12]) -3/14 -2.0 3 0 0 0 2 0 2.81 33 at #3 Arkansas (L, 3-9) _ -2.0 4 3 1 0 4.00 3/18 3 2 47 3/24 *GEORGIA (W, 6-3) -2.2 4 2 2 2 2 4.35 1 56 3/31 at #2 Florida (W, 10-1) W - 4.0 1 0 0 2 4 0 3.65 68 - 4.1 4 6 4/6 TEXAS A&M (L, 5-9) L 6 3 4 2 4.97 82 at Georgia Tech (L, 8-12 [10]) - 0.0 0 0 0 4/11 1 0 0 4.97 5 -1.2 2 4 4 1.2 2 2 2 2 4/14 at Alabama (W, 8-4) _ - 1.2 З 2 0 5.87 56 ---1 4/16 at Alabama (L, 1-6) Π Ω 6.12 29 -MISS STATE (W. 2-1) w 1.1 0 0 0 4/21 2 1 0 5.88 23 MISS STATE (L, 10-11) 4/22 -- 0.1 0 2 2 2 0 Ω 6.35 17 at #2 South Carolina (W. 8-3) - 3.0 4 1 4/28 1 1 2 0 6.08 49 at #2 South Carolina (L, 7-8) -0.1 1 1 0 6.27 4/30 -1 0 14 1 vs. #1 LSU (L, 0-3) - 2.1 0 41 5/5 2 1 1 6.13 1 2 5/12 at Ole Miss (W,16-4 [8]) W -3.1 300 Π 2 0 5.65 65 5/19 MISSOURI (W, 4-0) - 2.0 0 0 0 0 0 0 5.40 26 -5/20 -MISSOURI (W, 9-7) 3.2 2 0 3 5.36 54 32 1 _ 1.2 4 3 3 5/25 vs. Alabama (L, 4-7) 1 1 0 5.72 33 2024 - SENIOR YEAR Opp (Res.) DEC QS IP H R ER BB SO HR ERA NP Date EKU (W, 17-6 [7]) 2/16 W 1.1 0 0 0 0 1 0 0.00 18 2/20 UAB (W, 7-2) -_ 1.0 0 0 0 Π З Π 0.00 14 2/25 vs. #10 Virginia --20422 Π 1 Ω 4.15 26 3/2 UCONN (L, 4-8) --21000 1 5 Π 2.70 44 AIR FORCE (W, 8-4) 3/6 --0.1 0 0 0 0 0 Ω 2.57 1 AUSTIN PEAY (W, 7-6) 3/8 W -1.1 0 0 0 1 1 0 2.16 19 3/12 vs. Trov (W. 8-2) -1.0 2 0 0 2 0 1.93 23 -1 at #8 Vanderbilt (L, 6-9) L -3.97 3/17 2.0 3 3 3 2 3 0 53 3/21 #1 ARKANSAS (L, 0-1) --1.1 1 0 0 0 1 0 3.55 24 3/22 #1 ARKANSAS (L, 5-6) -0.2 0 0 0 0 2 0 3.38 20 3/28 at #4 Texas A&M (L, 9-7) --0.1 0 2 2 2 0 0 4.61 21 at #4 Texas A&M (L, 10-9 [12]) --0.0 0 0 0 3/30 0 0 0 4.61 6 #4 TENNESSEE (L, 2-12 [7]) -- 0.1 2 3 4/6 3 1 0 2 6.43 19 ALABAMA STATE (L, 2-3) _ -0 0 4/9 1.0 1 0 0 3 6.00 23 WILL CANNON'S AUBURN APPEARANCES 2023 - SOPHOMORE YEAR Date Opp (Res.) DEC QS IP H R ER BB SO HR ERA NP 2/17 INDIANA (W. 8-4) 1.0 1 0 0 0 2 0 0.00 23 2/24 USC (W. 5-3) S -1.1 2 0 0 1 1 Ω 0.00 26 1.2 2 0 0 2/25 USC (W. 12-6) S -1 1 Π 0.00 74 3/4 LIPSCOMB (W. 12-11) W -2.0 2 1 2 2 0 1.50 36 1 at lacksonville State (W, 6-3) 3/8 S -2.2 3 2 2 4 0 3.12 45 1 SOUTHEASTERN (L, 3-8) -1.0 4 3 1 3.72 30 3/11 1 1 -1 GEORGIA TECH (W, 12-11 [12]) --2.1 1 0 0 0 З 0 3.00 41 3/14 3/19 at #3 Arkansas (L, 0-5) -4.2 2 0 0 4 0 2.16 58 2 W -1 1 3 0 2.29 3/23 GEORGIA (W, 7-6 [11]) 3.0 1 2 50 *at #2 Florida (W, 10-1) -2 3/31 -4.0 5 1 1 З 0 2.28 77 *TEXAS A&M (L, 5-9) 2.70 4/6 -3.0 5 2 2 1 3 0 72 4/11 at Georgia Tech (L, 8-12 [10]) L -1.2 2 4 4 З 2 3.81 30 1 4/14 at Alabama (W, 8-4) -0.2 1 0 0 1 1 0 3.72 23

ZA

@AUBURNBASEBALL

4/21

MISS STATE (W, 2-1)

MISS STATE (W. 12-11)

S -

_



4.64 68

1

0 1 0 0 3.60 15

5 2 2

1.0 0 0

3.0 8 5

2024 AUBURN BASEBALL GAM	IE NOTES
--------------------------	----------

A

4/28 4/30 5/6 5/12 5/19 5/20 5/25	at #2 South Carolina (W, 8-3) *at #2 South Carolina (L, 7-8) #1 LSU (W, 8-6) at Ole Miss (W,8-2) MISSOURI (W, 7-2) MISSOURI (W, 9-7) vs. Alabama (L, 4-7)	- - - - W -		1.0 2.2 3.0 1.0 1.0 1.2 3.0	2 0 0	0 2 1 0 0	0 2 1 0 0	0 3 0 0 0	0 4 1 1 1 0	0 0 1 0 0 0	4.50 4.66 4.76 4.87 4.75 4.57 4.27	29 67 63 19 14 15 25
2024 - <u>Date</u> 2/17	- JUNIOR YEAR <u>Opp (Res.)</u> EKU (W, 6-1)	DEC -	<u>QS</u> -	IP 1.0		R O	<u>ER</u> 0	<u>BB</u>	<u>50</u> 3	HR 0	ERA 0.00	<u>NP</u> 28
2/23 3/3	vs. #18 lowa (W, 7-5) UCONN (W, 8-2)	-	-	1.0 1.0	1	2	2	0 2	2	1 0	9.00 6.00	21 29
3/6 3/12	AIR FORCE (W, 8-4) vs. Troy (W, 8-2)	-	-	1.0 2.0	1	1	1	0	2 3 2	0 1	6.75 6.00	21 32
3/17 3/21	at #8 Vanderbilt (L, 6-9) ARKANSAS (L, 0-1)	- - S	-	2.0 1.0	1	1 0 0	1 0 0	0	2 1 2	0 0 0	5.63 5.00 4.09	42 16
3/23 3/30 4/7	ARKANSAS (W, 8-6) at #4 Texas A&M (L, 9-10 [12]) *#4 TENNESSEE (L, 5-19 [7])	- L	-	2.0 2.0 1.1		U 3 6	U 3 6	1 3 2	2 1 1	0 1 2	4.09 5.54 8.79	26 58 36
4/7	PARKER CARLS								-	2	0.75	50
<u>2022 -</u> Date	FRESHMAN YEAR Opp (Res.)	DEC						BB	_	HR	ERA	NP
2/23 2/26	TROY (W, 13-1) YALE-G2 (L, 4-5 [10])	-	-	1.0 1.0		0 1	0 1	0 0	1 1	0 1	0.00 4.50	8 17
3/6 3/13	RHODE ISLAND (W, 14-1) MIDDLE TENNESSEE-G1 (W, 10-	W 7) -	-	3.0 0.2		1 3	1 3	1 0	4 2	1 1	3.60 7.94	40 24
3/29	JAX STATE (L, 2-5)	Ĺ	-	1.2	1	2	2	2	2	0	8.59	34
Date		DEC	QS	IP					50		ERA	NP
2/19 2/26	INDIANA (L, 2-11) USC (T, 12-12)	-	-	0.2 0.1	3 0	1 0	1 0	0 0	1 1	0 0	13.50 9.00	18 6
3/1 3/5	FLORIDA A&M (W, 18-8) LIPSCOMB (W.4-3)	2	-	1.0 0.1	2 0	3 0	1 0	2 1	3 1	0 0	9.00 7.71	27 10
3/10	SOUTHEASTERN (W, 7-1)	W	-	1.0	0	0	0	0	2	0	5.40	15
3/11 3/17	SOUTHEASTERN (L, 7-8) at #3 Arkansas (L, 2-7)	-	-	0.2 0.1	1 0	0 0	0 0	1 1	0 0	0 0	4.50 4.15	18 7
3/25 4/1	GEORGIA (L, 7-24 [8]) at #2 Florida (L, 5-12)	-	-	1.2 1.0	3 2	1 1	1 1	1 1	3 1	0 0	4.50 5.14	40 26
4/1	at UAB (L, 5-6)	-	-	1.0	2	0	0	0	2	0	4.32	20
4/7 4/15	TEXAS A&M (W, 10-9) at Alabama (L, 2-4)	S -	-	0.2 1.2	1 0	0 0	0 0	1 2	0 0	0 0	4.00 3.38	17 22
4/18	SAMFORD (W, 13-3 [8])	-	-	1.1	1	0	0	1	2	0	3.00	24
4/23 4/30	TROY (L, 7-8) at #2 South Carolina (L, 7-8)	L -	-	3.1 0.2	1 2	2 2	2 2	3 2	3 1	0 0	3.52 4.50	59 35
<u>2024 -</u> Date	- <u>JUNIOR YEAR</u> Opp (Res.)	DEC	QS	IP	н	R	ER	BB	50	HR	ERA	NP
2/27	SAMFORD (W, 12-3)	-	-	1.0	1	0	0	0	0	0	0.00	17
3/2 3/6	UCONN (L, 4-8) AIR FORICE (W, 8-4)	-	-	1.0 1.0	0 0	0 0	0 0	1 0	1 1	0 0	0.00 0.00	20 15
3/9 3/15	AUSTIN PEAY (L, 6-15) at #8 Vanderbilt (L, 1-11)	-	2	1.1 2.0	0 1	0 0	0 0	1 1	1 3	0 0	0.00 0.00	22 42
3/19	vs. South Alabama (W, 2-1)	W	-	2.0	0	0	0	0	4	0	0.00	2
3/23 3/28	#1 ARKANSAS (W, 8-6) at #4 Texas A&M (L, 7-9)	W L	-	1.2 2.0	3 3	1 1	1 1	0 1	1 2	0 0	0.90 1.50	24 36
3/30	at #4 Texas A&M (L,9-10 [12])	-	-	0.1	1	0	0	0	0	0	1.46	4
4/3 4/7	at UAB (W,10-4) #4 TENNESSEE (L, 5-19 [7])	-	-	1.1 0.2	1 3	0 5	0 4	2 3	2 0	0 1	1.32 3.77	24 26
2022 -	KONNER COPELA	ND'S	AUB	URN	AF	PE	AR/	NCE	<u>s</u>			
Date 3/1		DEC -		IP 2.1		R 1	ER 0	<u>BB</u> 2	<u>50</u> 1	HR 0	ERA 0.00	<u>NP</u> 52
4/1	at #12 LSU (L, 2-9)	-	-	0.1	0	0	0	0	0	0	0.00	1
4/15 4/20	at Mississippi State (L, 5-9) *KENNESAW STATE (W, 14-1)	w	2	0.1 4.0		0 0	0 0	0 1	1 8	0 0	0.00 0.00	3 68
4/26	at Jax State (W, 8-4)	W	-	1.1	З	2 1	2	1	1	0	2.16 2.61	25
4/30 5/6	at #1 Tennessee (W, 8-6) #3 ARKANSAS (L, 8-11)	-	-	2.0 1.1		4	4	0 2	2 1	1 2	5.40	41 32
5/10 6/3	at Troy (W, 11-4) SOUTHEASTERN (W, 19-7)	-	-	0.2 2.2		0 3	0 0	0 2	1 4	0 0	5.11 4.20	12 56
<u>2023 -</u> Date	SENIOR YEAR Opp (Res.)	DEC	QS	IP	н	P	ER	RR	50	нр	ERA	NP
2/21	*vs. North Alabama (W, 13-1)	W	-	3.2	З	1	1	0	6	0	2.45	66
2/26 3/4	USC (T, 12-12) LIPSCOMB (W, 12-11)	-	-	2.0 0.2		0 4	0 4	0 0	1 0	0 1	1.59 7.11	39 20
3/8	*at Jacksonville State (W, 6-3)	-	-	5.0	2	0	0	1	6	0	3.97	65
3/14 3/19	GEORGIA TECH (W, 12-11 [12]) *at #3 Arkansas (L, 0-5)	- L	-	1.1 2.2		5 3	5 3	1 1	1 2	0 1	7.11 7.63	43 48
3/25 4/2	GEORGIA (L, 7-24 [8]) at #2 Florida (L, 8-17)	-	-	1.0 0.2	3	3 2	3 2	1 0	1 1	0 0	8.82 9.53	24 20
4/4	*at UAB (L, 5-6)	-	-	0.2	2	4	4	3	1	0	11.21	39
4/11 4/23	at Georgia Tech (L, 8-12 [10]) MISS STATE (W, 12-11)	w	-	2.0 4.1	4 3	1 2	1 0	2 0	1 2	0 0	10.53 8.62	29 56
4/29	at #2 South Carolina (W, 9-5)	W	-	4.0	1	2	2	0	4	1	8.04	56
5/6 5/12	#1 LSU (W, 8-6) at Ole Miss (W, 16-4 [8])	-	-	0.2 2.1	4	2 1	2 1	1 1	2 4	0 0	8.48 8.13	24 45
5/19 5/25	*MISSOURI (W, 7-2) *vs. Alabama (L, 4-7)	W L	-	5.1 3.1	3 8	1 4	1 4	1 0	5 2	0 1	7.18 7.49	91 65
	AuhumBasehall	-		5.1	5	,	T	5	-			55

2024 - REI	SHIRT SENIOR YEAR
Date On	(Dec)

2024 -	REDSHIRT SEINIUR YEAR											
Date	Opp (Res.)	DEC	QS	IP	Н	R	ER	BB	SO	HR	ERA	NP
3/10	AUSTIN PEAY (W, 24-5 [7])	-	-	1.0	2	2	2	2	3	0	18.00	29

ZACH CROTCHFELT'S AUBURN APPEARANCES

2022	ZACH CROTCHFE	LI'S/	AOR	URN	AP	PE/	ARA	NCE	5			
	- FRESHMAN YEAR					_			_			
Date	Opp (Res.)	DEC						BB			ERA	NP
2/19	INDIANA (L, 2-11)	-	-	3.2		2	2	1	4	0	4.91	56
2/26	USC (T, 12-12)	-	-	3.2		4	4	2	3	0	7.36	62
3/5	*LIPSCOMB (W.4-3)	-	-	4.0		2	2	3	4	1	6.35	76
3/11	*SOUTHEASTERN (L, 3-8)	-	-	5.0		0	0	3	5	0	4.41	82
3/18	*at #3 Arkansas (L, 3-9)	L	-	4.0		6	3	1	5	1	4.87	80
3/25	*GEORGIA (L, 7-24 [8])	L -	-	2.1		5 4	4 4	1	2	2	5.96	47
4/1	at #2 Florida (L, 5-12)	-	-	2.2	5	4	4	2 1	2 1	0 1	6.75	60 15
4/6 4/7	TEXAS A&M (L, 5-9) TEXAS A&M (L, 6-12)	-	-	1.0 2.0		1	0	2	1	0	6.84 6.35	15 34
4/7	at Alabama (L, 2-4)	-	-	3.0		0	0	2	4	0	б.35 5.74	34 34
4/18	*SAMFORD (W, 13-3 [8])	_	_	1.0		0	0	2	3	0	5.57	29
4/23	*MISS STATE (W, 12-11)	-	_	1.2		4	3	4	1	0	6.09	52
5/6	#1 LSU (W, 8-6)	-	-	0.1		0	0	0	1	0	6.03	5
5/13	at Ole Miss (W,13-5)	-	-	2.1		3	3	1	1	Ō	6.38	35
5/19	MISSOURI (W, 7-2)	-	-	2.0		0	0	1	4	Ō	6.05	35
5/23	vs. Missouri (W, 10-4)	S	-	2.1	1	0	0	0	4	Ō	5.71	37
<u>2024 -</u>	- SOPHMORE YEAR											
Date	Opp (Res.)	DEC	QS	IP	Н	R	ER	BB	SO	HR	ERA	NP
2/17	EKU (W, 6-1)	-	-	1.1	2	0	0	0	2	0	0.0	22
2/24	vs. Wichita State (W, 19-8 [7])	-	-	1.1	3	2	2	2	3	0	6.75	49
3/8	AUSTIN PEAY (W, 7-6)	-	-	0.1		0	0	1	0	0	6.00	14
3/15	at #8 Vanderbilt (L, 1-11)	-	-	0.2		2	1	1	0	0	7.36	16
3/26	JAX STATE (W, 13-3 [7])	-	-	1.0		0	0	2	2	0	5.79	19
4/3	at UAB (W, 10-4)	W	-	1.2		0	0	0	2	0	4.26	20
4/9	ALABAMA STATE (L, 2-3)	L	-	1.0	3	2	2	0	1	2	6.14	20
		F7/C /						NCE	_			
2021 -	JOSEPH GONZAL FRESHMAN YEAR	.62 37	100	URN	AP	PE/	ARA	NUE	2			
Date	Opp (Res.)	DEC	ns	IP	н	R	ER	BB	SO	HR	ERA	NP
2/20	PRESBYTERIAN (W, 6-1)	-	-	1.0	2	0	0	0	1	0	0.00	12
2/24	ALABAMA A&M (W. 33-0)	-	-	1.0	0	0	0	0	2	Ō	0.00	11
2/26	vs. #25 Oklahoma (L, 3-4 [10])	-	-	1.1	4	1	1	0	0	Ō	2.70	25
3/9	*at UAB (W, 6-5)	-	-	5.0	1	1	1	Ő	7	Ő	2.16	60
3/14	LITTLE ROCK (L, 6-12)	-	-	0.2	2	1	1	Ō	0	Ō	3.00	12
3/16	at Lipscomb (W, 9-7)	-	-	1.1	1	0	0	0	1	0	2.61	17
3/19	at #4 Ole Miss (L, 0-1)	L	-	1.0	1	1	1	0	0	1	3.18	16
3/27	*KENTUCKY (L, 4-6)	L	-	4.0	8	5	5	2	4	0	5.28	71
4/3	*at #1 Arkansas (L, 5-6 [10])	-	-	5.0	2	2	2	5	1	0	4.87	86
4/11	*#4 MISSISSIPPI STATE (L, 10-	19) L	-	0.2	7	9	9	1	9	0	8.57	44
4/17	*at Alabama (L, 9-10)	-	-	1.1	4	З	3	0	0	0	9.27	29
4/21	JAX STATE (W, 8-7 [10])	-	-	3.1	З	0	0	0	З	0	8.06	55
4/25	#10 FLORIDA (W, 10-8 [7])	W	-	2.2	3	2	2	1	0	0	7.94	43
4/30	at #20 Georgia (W, 10-6 [14])	-	-	1.0	2	0	0	0	0	0	7.67	16
5/1	at #20 Georgia (W, 9-7)	-	-	2.2	3	2	2	0	3	1	7.59	29
5/7	LSU (L, 6-9)	-	-	3.1	3	1	1	0	4	0	7.13	51
5/12	at Samford (L, 1-6)	-	-	1.0	0	0	0	1	1	0	6.94	12
5/14	TEXAS A&M (W, 5-4)	-	-	1.0	0	0	0	0	0	0	6.75	9
5/16	TEXAS A&M (W, 8-5) at Missouri (L, 6-7)	W	-	3.2	3	2	1	0	3	0	6.37	40 14
5/22				10	2			0	~	0 0		
E / 2E		-	-	1.0	2	0	0	0	0		6.21	
5/25	vs. #11 Ole Miss (L, 4-7)	-	-	1.0 0.1	2 0	0 0	0 0	0 0	0 0	U	6.21 6.17	3
	vs. #11 Ole Miss (L, 4-7)		-							U		
<u>2022 -</u>	vs. #11 Ole Miss (L, 4-7) - SOPHOMORE YEAR	-		0.1	0	0	0	0	0		6.17	3
<u>2022 -</u> Date	vs. #11 Ole Miss (L, 4-7) - <u>SOPHOMORE YEAR</u> <u>Opp (Res.)</u>	- DEC		0.1 IP	O H	0 R	0 ER	0 BB	0		6.17 ERA	3 NP
<u>2022 -</u> Date 2/19	vs. #11 Ole Miss (L, 4-7) - <u>SOPHOMORE YEAR</u> <u>Opp (Res.)</u> *vs. #12 Texas Tech (W, 2-1)	-	QS	0.1 IP 5.0	0	0	0	0	0	HR	6.17 ERA 0.00	3
<u>2022 -</u> Date	vs. #11 Ole Miss (L, 4-7) - <u>SOPHOMORE YEAR</u> <u>Opp (Res.)</u>	- DEC	Q5 -	0.1 IP	0 <u>H</u> 3	0 R 0	0 <u>ER</u> 0	0 <u>BB</u> 3	0 <u>50</u>	HR 0	6.17 ERA	3 <u>NP</u> 81
<u>2022 -</u> <u>Date</u> 2/19 2/26	vs. #11 Ole Miss (L, 4-7) <u>SOPHOMORE YEAR</u> <u>Opp (Res.)</u> *vs. #12 Texas Tech (W, 2-1) *YALE (W, 4-3) *RHODE ISLAND-G1 (W, 16-0) *MIDDLE TENNESSEE-G1 (W, 10	- DEC W - W	QS - -	0.1 IP 5.0 3.0	0 <u>H</u> 3 7	0 R 0 3	0 <u>ER</u> 0 3	0 BB 3 0	0 <u>50</u> 5 2	HR 0 0	6.17 ERA 0.00 3.38	3 <u>NP</u> 81 47
2022 - Date 2/19 2/26 3/5 3/13 3/29	vs. #11 Ole Miss (L, 4-7) - <u>SOPHOMORE YEAR</u> <u>Opp (Res.)</u> *vs. #12 Texas Tech (W, 2-1) *YALE (W, 4-3) *RHODE ISLAND-G1 (W, 16-0) *MIDDLE TENNESSEE-G1 (W, 10 JAX STATE (L, 2-5)	- DEC W - W -7) -	QS - - X - -	0.1 IP 5.0 3.0 6.2 1.0 1.2	0 H 3 7 5 0	0 R 0 3 0 0 0	0 ER 0 3 0 0 0	0 BB 3 0 1 1 0	0 5 2 8 0 0	HR 0 0 0 0	6.17 ERA 0.00 3.38 1.84 1.72 1.56	3 NP 81 47 89 12 13
2022 - Date 2/19 2/26 3/5 3/13 3/29 4/2	vs. #11 Ole Miss (L, 4-7) <u>SOPHOMORE YEAR</u> Opp (Res.) *vs. #12 Texas Tech (W, 2-1) *YALE (W, 4-3) *RHODE ISLAND-C1 (W, 16-0) *MIDDLE TENNESSEE-G1 (W, 10 JAX STATE (L, 2-5) *at #12 LSU (W, 6-4)	- W - W -7) - - W	<u>QS</u> - X - X - X	0.1 IP 5.0 3.0 6.2 1.0 1.2 6.0	0 H 3 7 5 0 0 9	0 R 0 3 0 0 0 3 3	0 ER 0 3 0 0 0 3	0 BB 3 0 1 1 0 2	0 5 2 8 0 0 1	HR 0 0 0 0 0 0	6.17 ERA 0.00 3.38 1.84 1.72 1.56 2.31	3 <u>NP</u> 81 47 89 12 13 92
2022 - Date 2/19 2/26 3/5 3/13 3/29 4/2 4/10	vs. #11 Ole Miss (L, 4-7) - <u>SOPHOMORE YEAR</u> Opp (Res.) *vs. #12 Texas Tech (W, 2-1) *YALE (W, 4-3) *RHODE ISLAND-C1 (W, 16-0) *MIDDLE TENNESSEE-C1 (W, 10 JAX STATE (L, 2-5) *at #12 LSU (W, 6-4) *#12 VANDERBILT (W, 8-2)	- W - W -7) - - W W	QS - - X - - - X X X	0.1 IP 5.0 3.0 6.2 1.0 1.2 6.0 9.0	0 H 3 7 5 0 9 8	0 R 0 3 0 0 0 3 2	0 ER 0 3 0 0 0 3 1	0 BB 3 0 1 1 0 2 0	0 5 2 8 0 1 8	HR 0 0 0 0 0 0 0	6.17 ERA 0.00 3.38 1.84 1.72 1.56 2.31 1.95	3 NP 81 47 89 12 13 92 104
2022 - Date 2/19 2/26 3/5 3/13 3/29 4/2 4/10 4/16	vs. #11 Ole Miss (L, 4-7) - <u>SOPHOMORE YEAR</u> <u>Opp (Res.)</u> *Vs. #12 Texas Tech (W, 2-1) *YALE (W, 4-3) *RHODE ISLAND-G1 (W, 16-0) *MIDDLE TENNESSEE-G1 (W, 10 JAX STATE (L, 2-5) *at #12 LSU (W, 6-4) *#12 VANDERBILT (W, 8-2) *at Mississippi State (W, 3-2)	- DEC W - W -7) - - W W W	QS - - - - - - - - - - - - - - - - - - -	0.1 IP 5.0 3.0 6.2 1.0 1.2 6.0 9.0 8.0	0 H 3 7 5 0 9 8 7	0 R 0 3 0 0 0 3 2 2 2	0 ER 0 3 0 0 0 3 1 2	0 BB 3 0 1 1 0 2 0 0	0 5 2 8 0 1 8 6	HR 0 0 0 0 0 0 0 2	6.17 ERA 0.00 3.38 1.84 1.72 1.56 2.31 1.95 2.01	3 NP 81 47 89 12 13 92 104 110
2022 - Date 2/19 2/26 3/5 3/13 3/29 4/2 4/10 4/16 4/24	vs. #11 Ole Miss (L, 4-7) - SOPHOMORE YEAR Opp (Res.) *vs. #12 Texas Tech (W, 2-1) *YALE (W, 4-3) *RHODE ISLAND-G1 (W, 16-0) *MIDDLE TENNESSEE-G1 (W, 10 JAX STATE (L, 2-5) *at #12 LSU (W, 6-4) ##12 VANDERBILT (W, 8-2) *at Mississippi State (W, 3-2) *SOUTH CAROLINA (W, 2-0)	- W - - -7) - - W W W W W	Q5 - - - - - - - - - - - - - - - - - - -	0.1 IP 5.0 3.0 6.2 1.0 1.2 6.0 9.0 8.0 7.0	0 H 3 7 5 0 9 8 7 7 7	0 R 0 3 0 0 0 3 2 2 0	0 ER 0 3 0 0 0 3 1 2 0	0 BB 3 0 1 1 0 2 0 0 0 0	0 5 2 8 0 1 8 6 4	HR 0 0 0 0 0 0 0 2 0	6.17 0.00 3.38 1.84 1.72 1.56 2.31 1.95 2.01 1.71	3 NP 81 47 89 12 13 92 104 110 89
2022 - Date 2/19 2/26 3/5 3/13 3/29 4/2 4/10 4/16 4/24 5/1	vs. #11 Ole Miss (L, 4-7) - <u>SOPHOMORE YEAR</u> <u>Opp (Res.)</u> *Vs. #12 Texas Tech (W, 2-1) *YALE (W, 4-3) *RHODE ISLAND-G1 (W, 16-0) *MIDDLE TENNESSEE-G1 (W, 10 JAX STATE (L, 2-5) *at #12 LSU (W, 6-4) *#12 VANDERBILT (W, 8-2) *at Mississippi State (W, 3-2) *SOUTH CAROLINA (W, 2-0) *at #1 Tennessee (L, 3-5)	- W - - -7) - - W W W W W L	QS - - - - - - - - - - - - - - - - - - -	0.1 IP 5.0 3.0 6.2 1.0 1.2 6.0 9.0 8.0 7.0 7.1	0 H 3 7 5 0 9 8 7 7 7 7	0 R 0 3 0 0 0 3 2 2 0 5	0 ER 0 3 0 0 0 3 1 2 0 5	0 BB 3 0 1 1 0 2 0 0 0 0 1	0 5 2 8 0 0 1 8 6 4 2	HR 0 0 0 0 0 0 0 2 0 2	6.17 ERA 0.00 3.38 1.84 1.72 1.56 2.31 1.95 2.01 1.71 2.30	3 NP 81 47 89 12 13 92 104 110 89 91
2022 - Date 2/19 2/26 3/5 3/13 3/29 4/2 4/10 4/16 4/24 5/1 5/7	vs. #11 Ole Miss (L, 4-7) <u>SOPHOMORE YEAR</u> Opp (Res.) *vs. #12 Texas Tech (W, 2-1) *YALE (W, 4-3) *RHODE ISLAND-C1 (W, 16-0) *MIDDLE TENNESSEE-G1 (W, 10 JAX STATE (L, 2-5) *at #12 LSU (W, 6-4) *#12 VANDERBILT (W, 8-2) *at Mississippi State (W, 3-2) *SOUTH CAROLINA (W, 2-0) *at #1 Tennessee (L, 3-5) *#3 ARKANSAS (L, 4-7)	- W - W -7) - - W W W W W U L L	05 - - - - - - - - - - - - - - - - - - -	0.1 IP 5.0 3.0 6.2 1.0 1.2 6.0 9.0 8.0 7.0 7.1 2.2	0 H 3 7 5 0 9 8 7 7 7 9	0 R 0 3 0 0 3 2 0 5 5	0 ER 0 3 0 0 0 3 1 2 0 5 5	0 BB 3 0 1 1 0 2 0 0 0 0 0 0 1 0	0 5 2 8 0 1 8 6 4 2 0	HR 0 0 0 0 0 0 2 0 2 1	6.17 ERA 0.00 3.38 1.84 1.72 1.56 2.31 1.95 2.01 1.71 2.30 2.98	3 NP 81 47 89 12 13 92 104 110 89 91 53
2022 - Date 2/19 2/26 3/5 3/13 3/29 4/2 4/10 4/10 4/10 4/10 4/16 4/24 5/1 5/7 5/21	vs. #11 Ole Miss (L, 4-7) - SOPHOMORE YEAR Opp (Res.) *vs. #12 Texas Tech (W, 2-1) *VALE (W, 4-3) *RHODE ISLAND-G1 (W, 16-0) *MIDDLE TENNESSEE-G1 (W, 10 JAX STATE (L, 2-5) *at #12 VANDERBILT (W, 8-2) *#12 VANDERBILT (W, 8-2) *at Mississippi State (W, 3-2) *SOUTH CAROLINA (W, 2-0) *at #1 Tennessee (L, 3-5) *#3 ARKANSAS (L, 4-7) *at Kentucky (L, 3-6)	- W - W -7) - - W W W W W U L L L -	05 - - - - - - - - - - - - - - - - - - -	0.1 IP 5.0 3.0 6.2 1.0 1.2 6.0 9.0 8.0 7.0 7.1 2.2 5.0	0 H 3 7 5 0 9 8 7 7 7 9 3	0 R 0 3 0 0 3 2 0 5 5 0	0 ER 0 3 0 0 0 3 1 2 0 5 5 0	0 BB 3 0 1 1 0 2 0 0 0 0 0 1 0 2 0 0 2 0 0 2 0 0 0 0 0 0 0 0 0 0 0 0 0	0 5 2 8 0 1 8 6 4 2 0 3	HR 0 0 0 0 0 0 0 2 0 2 1 0	6.17 ERA 0.00 3.38 1.84 1.72 1.56 2.31 1.95 2.01 1.71 2.30 2.98 2.74	3 81 47 89 12 13 92 104 110 89 91 53 79
2022 - Date 2/19 2/26 3/5 3/13 3/29 4/2 4/10 4/10 4/10 4/10 4/16 5/1 5/7 5/21 6/4	vs. #11 Ole Miss (L, 4-7) - SOPHOMORE YEAR Opp (Res.) *vs. #12 Texas Tech (W, 2-1) *YALE (W, 4-3) *RHODE ISLAND-G1 (W, 16-0) MIDDLE TENNESSEE-G1 (W, 10 JAX STATE (L, 2-5) *at #12 VANDERBILT (W, 8-2) *at Mississippi State (W, 3-2) *SOUTH CAROLINA (W, 2-0) *at #1 Tennessee (L, 3-5) *#3 ARKANSAS (L, 4-7) *at Kentucky (L, 3-6) *FLORIDA STATE (W, 21-7)	- W - -7) - - W W W W L L L - W	05 - - - - - - - - - - - - - - - - - - -	0.1 IP 5.0 3.0 6.2 1.0 1.2 6.0 9.0 8.0 7.1 2.2 5.0 6.0	0 H 3 7 5 0 9 8 7 7 9 3 4	0 R 0 3 0 0 3 2 0 5 5 0 3	0 ER 0 3 0 0 0 3 1 2 0 5 5 0 3	0 BB 3 0 1 1 0 2 0 0 0 0 1 0 2 3	0 5 2 8 0 1 8 6 4 2 0 3 4	HR 0 0 0 0 0 0 0 0 2 0 2 1 0 0	6.17 ERA 0.00 3.38 1.84 1.72 1.56 2.31 1.75 2.01 1.71 2.30 2.98 2.74 2.90	3 81 47 89 12 13 92 104 110 89 91 53 79 96
2022 - Date 2/19 2/26 3/5 3/13 3/29 4/2 4/10 4/16 4/24 5/1 5/7 5/21 6/4 6/12	vs. #11 Ole Miss (L, 4-7) - <u>SOPHOMORE YEAR</u> <u>Opp (Res.)</u> *vs. #12 Texas Tech (W, 2-1) *YALE (W, 4-3) *RHODE ISLAND-G1 (W, 16-0) *MIDDLE TENNESSEE-G1 (W, 10 JAX STATE (L, 2-5) *at #12 LSU (W, 6-4) *#12 VANDERBILT (W, 8-2) *at Missispip State (W, 3-2) *SOUTH CAROLINA (W, 2-0) *at #1 Tennessee (L, 3-5) *#3 ARKANSAS (L, 4-7) *at Kentucky (L, 3-6) *FLORIDA STATE (W, 21-7) *at #3 Oregon State (L, 3-4)	- W - -7) - - W W W W L L L - W L	05 - - - - X X X X - - - - - X X - - - -	0.1 IP 5.0 3.0 6.2 1.0 1.2 6.0 9.0 8.0 7.1 2.2 5.0 6.0 5.1	0 H 3 7 5 0 9 8 7 7 9 8 7 7 9 3 4 7	0 R 0 3 0 0 3 2 0 5 5 0 3 3 3	0 ER 0 3 0 0 0 3 1 2 0 5 5 0 3 2	0 BB 3 0 1 1 0 2 0 0 0 0 0 1 0 2 3 0 0 0 0 0 0 0 0 0 0 0 0 0	0 5 2 8 0 1 8 6 4 2 0 3 4 5	HR 0 0 0 0 0 0 0 0 2 1 0 2 1 0 0 2	6.17 ERA 0.00 3.38 1.84 1.72 1.56 2.31 1.95 2.01 1.71 2.90 2.98 2.74 2.90 2.95	3 NP 81 47 89 12 13 92 104 110 89 91 53 79 96 77
2022 - Date 2/19 2/26 3/5 3/13 3/29 4/2 4/10 4/10 4/10 4/10 4/16 5/1 5/7 5/21 6/4	vs. #11 Ole Miss (L, 4-7) - SOPHOMORE YEAR Opp (Res.) *vs. #12 Texas Tech (W, 2-1) *YALE (W, 4-3) *RHODE ISLAND-G1 (W, 16-0) MIDDLE TENNESSEE-G1 (W, 10 JAX STATE (L, 2-5) *at #12 VANDERBILT (W, 8-2) *at Mississippi State (W, 3-2) *SOUTH CAROLINA (W, 2-0) *at #1 Tennessee (L, 3-5) *#3 ARKANSAS (L, 4-7) *at Kentucky (L, 3-6) *FLORIDA STATE (W, 21-7)	- W - -7) - - W W W W L L L - W	05 - - - - - - - - - - - - - - - - - - -	0.1 IP 5.0 3.0 6.2 1.0 1.2 6.0 9.0 8.0 7.1 2.2 5.0 6.0	0 H 3 7 5 0 9 8 7 7 9 8 7 7 9 3 4 7	0 R 0 3 0 0 3 2 0 5 5 0 3	0 ER 0 3 0 0 0 3 1 2 0 5 5 0 3	0 BB 3 0 1 1 0 2 0 0 0 0 1 0 2 3	0 5 2 8 0 1 8 6 4 2 0 3 4	HR 0 0 0 0 0 0 0 0 2 0 2 1 0 0	6.17 ERA 0.00 3.38 1.84 1.72 1.56 2.31 1.75 2.01 1.71 2.30 2.98 2.74 2.90	3 81 47 89 12 13 92 104 110 89 91 53 79 96
2022 - Date 2/19 2/26 3/5 3/13 3/29 4/2 4/10 4/16 4/24 5/1 5/7 5/21 6/12 6/18	vs. #11 Ole Miss (L, 4-7) - SOPHOMORE YEAR Opp (Res.) *vs. #12 Texas Tech (W, 2-1) *VALE (W, 4-3) *RHODE ISLAND-G1 (W, 16-0) *MIDDLE TENNESSEE-G1 (W, 10 JAX STATE (L, 2-5) *at #12 LSU (W, 6-4) *#12 VANDERBILT (W, 8-2) *at Mississippi State (W, 3-2) *SOUTH CAROLINA (W, 2-0) *at #1 Tennessee (L, 3-5) *#3 ARKANSAS (L, 4-7) *at Kentucky (L, 3-6) *FLORIDA STATE (W, 21-7) *at #3 Oregon State (L, 3-4) *vs. Ole Miss (L, 1-5)	- W - -7) - - W W W W L L L - W L	05 - - - - X X X X - - - - - X X - - - -	0.1 IP 5.0 3.0 6.2 1.0 1.2 6.0 9.0 8.0 7.1 2.2 5.0 6.0 5.1	0 H 3 7 5 0 9 8 7 7 9 8 7 7 9 3 4 7	0 R 0 3 0 0 3 2 0 5 5 0 3 3 3	0 ER 0 3 0 0 0 3 1 2 0 5 5 0 3 2	0 BB 3 0 1 1 0 2 0 0 0 0 0 1 0 2 3 0 0 0 0 0 0 0 0 0 0 0 0 0	0 5 2 8 0 1 8 6 4 2 0 3 4 5	HR 0 0 0 0 0 0 0 0 2 1 0 2 1 0 0 2	6.17 ERA 0.00 3.38 1.84 1.72 1.56 2.31 1.95 2.01 1.71 2.90 2.98 2.74 2.90 2.95	3 NP 81 47 89 12 13 92 104 110 89 91 53 79 96 77
2022 - Date 2/19 2/26 3/5 3/13 3/29 4/2 4/10 4/16 4/24 5/1 5/7 5/21 6/4 6/12 6/18 2023 -	vs. #11 Ole Miss (L, 4-7) - SOPHOMORE YEAR Opp (Res.) *vs. #12 Texas Tech (W, 2-1) *YALE (W, 4-3) *RHODE ISLAND-G1 (W, 16-0) *MIDDLE TENNESSEE-G1 (W, 10 JAX STATE (L, 2-5) *at #12 LSU (W, 6-4) *#12 VANDERBILT (W, 8-2) *at Mississippi State (W, 3-2) *SOUTH CAROLINA (W, 2-0) *at #1 Tennessee (L, 3-5) *#3 ARKANSAS (L, 4-7) *at & H1 Tennessee (L, 3-5) *FLORIDA STATE (W, 21-7) *at & Oregon State (L, 3-4) *vs. Ole Miss (L, 1-5) -JUNIOR YEAR	- W - -7) - - W W W W W U L L - W L L L	05 - - - - - - - - - - - - - - - - - - -	0.1 IP 5.0 3.0 6.2 1.0 1.2 6.0 9.0 8.0 7.0 7.1 2.2 5.0 6.0 5.1 5.0	0 H 375009877793477 7793477	0 R 0 3 0 0 3 2 0 5 5 0 3 3 4	0 ER 0 3 0 0 0 3 1 2 0 5 5 0 3 2 4	0 BB 3 0 1 1 0 2 0 0 1 0 2 3 0 1 1 1 0 1 1 0 1 1 0 1 1 0 1 1 0 1 1 0 1 1 1 0 0 0 1 1 1 0 0 0 1 1 0 0 0 0 1 1 0 0 0 0 1 1 0 0 0 0 1 1 0 0 0 1 1 0 0 0 0 1 1 0 0 0 1 1 0 0 0 1 1 0 0 0 1 1 0 0 0 1 1 0 0 0 0 1 1 0 0 0 0 1 1 0 0 0 1 1 0 0 0 0 1 1 0 0 0 0 1 0 0 0 1 0 0 0 0 0 1 0 0 0 0 0 0 0 0 0 0 0 0 0	0 5 2 8 0 1 8 6 4 2 0 3 4 5 7	HR 0 0 0 0 0 0 0 0 0 2 1 0 0 2 1	6.17 ERA 0.00 3.38 1.84 1.72 1.56 2.31 1.95 2.01 1.71 2.90 2.98 2.74 2.90 2.95 3.22	3 NP 81 47 89 12 13 92 104 110 89 91 53 79 96 77 73
2022 - Date 2/19 2/26 3/5 3/13 3/29 4/2 4/10 4/16 4/24 5/1 5/7 5/21 6/4 6/12 6/18 2023 - Date	vs. #11 Ole Miss (L, 4-7) - <u>SOPHOMORE YEAR</u> <u>Opp (Res.)</u> *vs. #12 Texas Tech (W, 2-1) *YALE (W, 4-3) *RHODE ISLAND-G1 (W, 16-0) *MIDDLE TENNESSEE-G1 (W, 10 JAX STATE (L, 2-5) *at #12 LSU (W, 6-4) *#12 VANDERBILT (W, 8-2) *at Missisippi State (W, 3-2) *at Missisippi State (W, 3-2) *SOUTH CAROLINA (W, 2-0) *at #1 Tennessee (L, 3-5) *#3 ARKANSAS (L, 4-7) *at Kentucky (L, 3-6) *FLORIDA STATE (W, 21-7) *at #3 Oregon State (L, 3-4) *vs. Ole Miss (L, 1-5) -JUNIOR YEAR Opp (Res.)	- W - W -7) - - - W W W L L L L L DEC	05 - - - - - - - - - - - - - - - - - - -	0.1 IP 5.0 3.0 6.2 1.0 1.2 6.0 9.0 7.1 2.2 5.0 6.0 5.1 5.0 IP	0 H 375009877793477 H	0 R 0 3 0 0 0 3 2 0 5 5 0 3 3 4 R	0 ER 0 3 0 0 0 3 1 2 0 5 5 0 3 2 4 ER	0 BB 3 0 1 0 0 0 0 1 0 2 3 0 1 BB	0 5 2 8 0 1 8 6 4 2 0 3 4 5 7 50	HR 0 0 0 0 0 0 0 2 0 2 1 0 0 2 1 1 0 0 2 1 1 HR	6.17 ERA 0.00 3.38 1.84 1.72 1.56 2.31 1.71 2.30 2.98 2.74 2.90 2.95 3.22 ERA	3 NP 81 47 89 12 13 92 104 110 89 91 53 79 96 77 73 80 77 73
2022 - Date 2/19 2/26 3/5 3/13 3/29 4/2 4/10 4/16 4/24 5/1 5/7 5/21 6/4 6/12 6/18 2023 -	vs. #11 Ole Miss (L, 4-7) - SOPHOMORE YEAR Opp (Res.) *vs. #12 Texas Tech (W, 2-1) *YALE (W, 4-3) *RHODE ISLAND-G1 (W, 16-0) *MIDDLE TENNESSEE-G1 (W, 10 JAX STATE (L, 2-5) *at #12 LSU (W, 6-4) *#12 VANDERBILT (W, 8-2) *at Mississippi State (W, 3-2) *SOUTH CAROLINA (W, 2-0) *at #1 Tennessee (L, 3-5) *#3 ARKANSAS (L, 4-7) *at & H1 Tennessee (L, 3-5) *FLORIDA STATE (W, 21-7) *at & Oregon State (L, 3-4) *vs. Ole Miss (L, 1-5) -JUNIOR YEAR	- W - -7) - - W W W W W U L L - W L L L	05 - - - - - - - - - - - - - - - - - - -	0.1 IP 5.0 3.0 6.2 1.0 1.2 6.0 9.0 8.0 7.0 7.1 2.2 5.0 6.0 5.1 5.0	0 H 375009877793477 H	0 R 0 3 0 0 3 2 0 5 5 0 3 3 4	0 ER 0 3 0 0 0 3 1 2 0 5 5 0 3 2 4	0 BB 3 0 1 1 0 2 0 0 1 0 2 3 0 1 1 0 1 1 0 1 1 0 1 1 0 1 1 0 1 1 0 1 1 0 1 1 0 0 0 1 1 0 0 0 0 1 1 0 0 0 0 0 1 1 0 0 0 0 0 1 1 0 0 0 0 1 1 0 0 0 0 1 1 0 0 0 1 1 0 0 0 0 1 1 0 0 0 0 1 1 0 0 0 0 1 0 0 0 0 1 0 0 0 1 0 0 0 0 1 0 0 0 0 0 0 0 0 0 0 0 0 0	0 5 2 8 0 1 8 6 4 2 0 3 4 5 7	HR 0 0 0 0 0 0 0 0 0 2 1 0 0 2 1	6.17 ERA 0.00 3.38 1.84 1.72 1.56 2.31 1.95 2.01 1.71 2.90 2.98 2.74 2.90 2.95 3.22	3 NP 81 47 89 12 13 92 104 110 89 91 53 79 96 77 73
2022 - Date 2/19 2/26 3/5 3/13 3/29 4/2 4/10 4/16 4/24 5/1 5/7 5/21 6/4 5/7 5/21 6/12 6/12 6/18 2023 - Date 2/18	vs. #11 Ole Miss (L, 4-7) - <u>SOPHOMORE YEAR</u> <u>Opp (Res.)</u> *vs. #12 Texas Tech (W, 2-1) *VALE (W, 4-3) *RHODE ISLAND-G1 (W, 16-0) *MIDDLE TENNESSEE-G1 (W, 10 JAX STATE (L, 2-5) *at #12 USU (W, 6-4) *#12 VANDERBILT (W, 8-2) *at Mississippi State (W, 3-2) *SOUTH CAROLINA (W, 2-0) *at #1 Tennessee (L, 3-5) *#3 ARKANSAS (L, 4-7) *at Kentucky (L, 3-6) *FLORIDA STATE (W, 21-7) *at #3 Oregon State (L, 3-4) *vs. Ole Miss (L, 1-5) -JUNIOR YEAR <u>Opp (Res.)</u> *INDIANA (W, 6-1)	- W - W -7) - - - W W W L L L L L DEC	05 - - - - - - - - - - - - - - - - - - -	0.1 IP 5.0 3.0 6.2 1.0 1.2 6.0 9.0 7.1 2.2 5.0 6.0 5.1 5.0 IP	0 H 375009877793477 H	0 R 0 3 0 0 0 3 2 0 5 5 0 3 3 4 R	0 ER 0 3 0 0 0 3 1 2 0 5 5 0 3 2 4 ER	0 BB 3 0 1 0 0 0 0 1 0 2 3 0 1 BB	0 5 2 8 0 1 8 6 4 2 0 3 4 5 7 50	HR 0 0 0 0 0 0 0 2 0 2 1 0 0 2 1 1 0 0 2 1 1 HR	6.17 ERA 0.00 3.38 1.84 1.72 1.56 2.31 1.71 2.30 2.98 2.74 2.90 2.95 3.22 ERA	3 NP 81 47 89 12 13 92 104 110 89 91 53 79 96 77 73 80 77 73
2022 - Date 2/19 2/26 3/5 3/13 3/29 4/2 4/10 4/16 4/24 5/1 5/7 5/21 6/4 5/7 5/21 6/12 6/18 2023 - Date 2/18	vs. #11 Ole Miss (L, 4-7) - <u>SOPHOMORE YEAR</u> <u>Opp (Res.)</u> *vs. #12 Texas Tech (W, 2-1) *YALE (W, 4-3) *RHODE ISLAND-G1 (W, 16-0) *MIDDLE TENNESSEE-G1 (W, 10 JAX STATE (L, 2-5) *at #12 LSU (W, 6-4) *#12 VANDERBILT (W, 8-2) *at Missispip State (W, 3-2) *at Missispip State (W, 3-2) *SOUTH CAROLINA (W, 2-0) *at #1 Tennessee (L, 3-5) *#3 ARKANSAS (L, 4-7) *at Kentucky (L, 3-6) *FLORIDA STATE (W, 21-7) *at #3 Oregon State (L, 3-4) *vs. Ole Miss (L, 1-5) -JUNIOR YEAR Opp (Res.)	- W W -7) - - W W W W U L L - W U L L W W	05 - - - - - - - - - - - - - - - - - - -	0.1 IP 5.0 3.0 6.2 1.0 1.2 6.0 9.0 8.0 7.0 7.1 2.2 5.0 6.0 5.1 5.0 IP 5.0	0 H 375009877793477 H 2	0 R 0 3 0 0 3 2 2 0 5 5 0 3 3 4 R 0	0 ER 0 3 0 0 3 1 2 0 5 5 0 3 2 4 ER 0	0 BB 3 0 1 0 0 0 0 1 0 2 3 0 1 BB	0 5 2 8 0 1 8 6 4 2 0 3 4 5 7 50 1	HR 0 0 0 0 0 0 0 0 2 1 0 0 2 1 1 0 0 2 1 1 0 0 2 1	6.17 ERA 0.00 3.38 1.84 1.72 1.56 2.31 1.71 2.30 2.98 2.74 2.90 2.95 3.22 ERA	3 NP 81 47 89 12 13 92 104 110 89 91 53 79 96 77 73 80 77 73
2022 - Date 2/19 2/26 3/5 3/13 3/29 4/2 4/10 4/16 4/24 5/1 5/7 5/21 6/4 6/12 6/18 2023 - Date 2/18 2024	vs. #11 Ole Miss (L, 4-7) -SOPHOMORE YEAR Opp (Res.) *vs. #12 Texas Tech (W, 2-1) *VALE (W, 4-3) *RHODE ISLAND-G1 (W, 16-0) MIDDLE TENNESSEE-G1 (W, 10 JAX STATE (L, 2-5) *at #12 LSU (W, 6-4) *#12 VANDERBILT (W, 8-2) *at Mississippi State (W, 3-2) *SOUTH CAROLINA (W, 2-0) *at #1 Tennessee (L, 3-5) *#3 ARKANSAS (L, 4-7) *at & H1 Tennessee (L, 3-6) *FLORIDA STATE (W, 21-7) *at #3 Oregon State (L, 3-4) *vs. Ole Miss (L, 1-5) -JUNIOR YEAR Opp (Res.) *INDIANA (W, 6-1) - SENIOR YEAR	- W - W -7) - - - W W W L L L L L DEC	05 - - - - - - - - - - - - - - - - - - -	0.1 IP 5.0 3.0 6.2 1.0 1.2 6.0 9.0 8.0 7.0 7.1 2.2 5.0 6.0 5.1 5.0 IP 5.0	0 H 375009877793477 H 2 H	0 R 0 3 0 0 3 2 2 0 5 5 0 3 3 4 R 0	0 ER 0 3 0 0 3 1 2 0 5 5 0 3 2 4 ER 0	0 BB 3 0 1 1 0 2 0 0 0 0 1 0 2 3 0 1 1 BB 0 0 1 1 0 0 0 0 0 0 0 0 0 0 0 0 0	0 5 2 8 0 1 8 6 4 2 0 3 4 5 7 50 1	HR 0 0 0 0 0 0 0 0 2 1 0 0 2 1 1 0 0 2 1 1 0 0 2 1	6.17 0.00 3.38 1.84 1.72 1.56 2.31 1.71 2.30 2.95 3.22 ERA 0.00	3 <u>NP</u> 47 89 12 13 92 104 110 89 91 53 79 96 77 73 <u>NP</u> 41
2022 - Date 2/19 2/26 3/5 3/3 3/29 4/2 4/10 4/16 4/24 5/1 5/7 5/21 6/4 6/12 6/18 2023 - Date 2/18 2024 - Date 2/18	vs. #11 Ole Miss (L, 4-7) -SOPHOMORE YEAR Opp (Res.) *vs. #12 Texas Tech (W, 2-1) *YALE (W, 4-3) *RHODE ISLAND-G1 (W, 16-0) MIDDLE TENNESSEE-G1 (W, 10 JAX STATE (L, 2-5) *at #12 LSU (W, 6-4) *#12 VANDERBILT (W, 8-2) *at Missispip State (W, 3-2) *SOUTH CAROLINA (W, 2-0) *at #1 Tennessee (L, 3-5) *#3 ARKANSAS (L, 4-7) *at Kentucky (L, 3-6) *FLORIDA STATE (W, 21-7) *at #3 Oregon State (L, 3-4) *vs. Ole Miss (L, 1-5) -JUNIOR YEAR Opp (Res.) *INDIANA (W, 6-1) - SENIOR YEAR Opp (Res.)	- <u>DEC</u> W W W W W L L <u>DEC</u>	05 - - - - - - - - - - - - - - - - - - -	0.1 IP 5.0 3.0 6.2 1.0 1.2 6.0 9.0 8.0 7.0 7.1 2.2 5.0 6.0 5.1 5.0 IP 5.0 IP	0 H 3 7 5 0 0 9 8 7 7 7 9 3 4 7 7 H 2 H 2	0 R 0 3 0 0 3 2 0 5 5 0 3 3 4 R 0 R	0 ER 0 3 0 0 3 1 2 0 5 5 0 3 2 4 ER 0 ER	0 BB 3 0 1 1 0 2 0 0 0 0 1 0 2 3 0 1 1 BB 0 BB BB	0 5 2 8 0 1 8 6 4 2 0 3 4 5 7 50 1 50	HR 0 0 0 0 0 0 0 0 0 0 2 1 0 0 2 1 0 0 2 1 1 0 0 1 1 HR 0 1 1 1 0 0 0 0 0 0 0 0 0 0 0 0 0 0 0	6.17 0.00 3.38 1.84 1.72 1.56 2.31 1.71 2.30 2.98 2.74 2.90 2.95 3.22 ERA 0.000	3 NP 81 47 89 12 13 92 104 110 89 91 53 96 77 73 NP 41 NP
2022 - Date 2/19 2/26 3/5 3/33 3/29 4/2 4/10 4/16 4/24 5/1 5/7 5/21 6/12 6/18 2023 - Date 2/18 2024 2/17	vs. #11 Ole Miss (L, 4-7) - <u>SOPHOMORE YEAR</u> <u>Opp (Res.)</u> *vs. #12 Texas Tech (W, 2-1) *YALE (W, 4-3) *RHODE ISLAND-G1 (W, 16-0) *MIDDLE TENNESSEE-G1 (W, 10 JAX STATE (L, 2-5) *at #12 LSU (W, 6-4) *#12 VANDERBILT (W, 8-2) *at Mississippi State (W, 3-2) *SOUTH CAROLINA (W, 2-0) *at #1 Tennessee (L, 3-5) *#3 ARKANSAS (L, 4-7) *at Kentucky (L, 3-6) *FLORIDA STATE (W, 21-7) *at #3 Oregon State (L, 3-4) *vs. Ole Miss (L, 1-5) -JUNIOR YEAR <u>Opp (Res.)</u> *EKU (W, 6-1)	- <u>DEC</u> W - W W W W U L L U DEC W W W	<u>os</u> - - - - - - - - - - - - - - - - - - -	0.1 IP 5.0 3.0 6.2 1.0 1.2 6.0 9.0 7.1 2.2 5.0 6.0 5.1 5.0 IP 5.0 IP 5.0	0 H 3 7 5 0 0 9 8 7 7 7 9 3 4 7 7 H 2 H 2 2	0 R 0 3 0 0 3 2 0 5 5 0 3 3 4 R 0 R 1	0 ER 0 3 0 0 3 1 2 0 5 5 0 3 2 4 ER 0 ER 0	0 BB 3 0 1 1 0 2 0 0 0 0 1 0 2 3 0 1 1 BB 0 BB 3 3 3 3 3 3 3 3 3 3 1 1 1 1 1 1 1 1 1 1 1 1 1	0 5 2 8 0 1 8 6 4 2 0 3 4 5 7 50 1 50 2 2	HR 0 0 0 0 0 0 2 2 1 0 0 2 1 0 0 2 1 1 0 0 2 1 1 0 0 0 0	6.17 ERA 0.00 3.38 1.84 1.72 1.56 2.31 1.95 2.01 1.71 2.30 2.98 2.74 2.90 2.95 3.22 ERA 0.00 ERA	3 <u>NP</u> 81 47 89 12 13 92 104 110 89 91 53 79 96 77 73 <u>NP</u> 41 <u>NP</u> 69
2022 - Date 2/19 2/26 3/5 3/13 3/29 4/2 4/10 4/16 4/24 5/1 5/7 5/21 6/4 5/7 5/21 6/12 6/18 2023 - Date 2/18 2024 - Date 2/17 2/24	vs. #11 Ole Miss (L, 4-7) - SOPHOMORE YEAR Opp (Res.) *vs. #12 Texas Tech (W, 2-1) *VALE (W, 4-3) *RHODE ISLAND-G1 (W, 16-0) *MIDDLE TENNESSEE-G1 (W, 10 JAX STATE (L, 2-5) *at #12 VANDERBILT (W, 8-2) *at Mississippi State (W, 3-2) *SOUTH CAROLINA (W, 2-0) *at #1 Tennessee (L, 3-5) *#3 ARKANSAS (L, 4-7) *at Kentucky (L, 3-6) *FLORIDA STATE (W, 21-7) *at #3 Oregon State (L, 3-4) *vs. Ole Miss (L, 1-5) -JUNIOR YEAR Opp (Res.) *EKU (W, 6-1) -SENIOR YEAR (W, 6-1) -SENIOR YEAR (W, 6-1) *EKU (W, 6-1)	- - - - - - - - - - - - - -	05 - - - - - - - - - - - - - - - - - - -	0.1 IP 5.0 6.2 1.0 1.2 6.0 9.0 7.1 2.2 5.0 6.0 5.1 5.0 IP 5.0 IP 5.0 4.0	0 H 375009877793477 H 224	0 R 0 3 0 0 3 2 0 5 5 0 3 3 4 R 0 R 1 3	0 ER 0 3 0 0 3 1 2 0 5 5 0 3 2 4 ER 0 3	BB 3 0 1 1 0 2 0 0 0 0 0 0 0 0 0 0 0 0 0 1 0 0 0 1 8 BB 0 0 8 BB 3 2 2	0 5 2 8 0 1 8 6 4 2 0 3 4 5 7 50 1 50 2 2 2 2 2	HR 0 0 0 0 0 0 0 0 0 0 0 0 2 0 0 2 1 0 0 2 1 1 0 0 1 1	6.17 ERA 0.00 3.38 1.84 1.72 1.56 2.31 1.71 2.30 2.95 3.22 ERA 0.00 5.00 ERA	3 NP 81 47 12 13 92 104 89 91 100 89 91 100 89 91 77 73 96 77 73 89 96 77 73 89 96 77 73 89 96 77 73 89 96 77 79 96 70 70 89 96 70 70 89 97 70 89 90 89 91 89 91 89 91 101 101 89 91 101 101 101 89 91 101 101 101 101 101 101 101
2022 - Date 2/19 2/26 3/53 3/29 4/2 4/10 4/16 4/24 5/1 5/7 5/21 6/4 6/12 6/18 2023 - Date 2/18 2024 Date 2/17 2/24 3/2	vs. #11 Ole Miss (L, 4-7) - SOPHOMORE YEAR Opp (Res.) *vs. #12 Texas Tech (W, 2-1) *YALE (W, 4-3) *RHODE ISLAND-G1 (W, 16-0) *MIDDLE TENNESSEE-G1 (W, 10 JAX STATE (L, 2-5) *at #12 LSU (W, 6-4) ##12 VANDERBILT (W, 8-2) *at Mississippi State (W, 3-2) *SOUTH CAROLINA (W, 2-0) *at #1 Tennessee (L, 3-5) *#3 ARKANSAS (L, 4-7) *at #1 Tennessee (L, 3-5) *#3 ARKANSAS (L, 4-7) *at & HTennessee (L, 3-6) *FLORIDA STATE (W, 21-7) *at & Gregon State (L, 3-4) *vs. Ole Miss (L, 1-5) -JUNIOR YEAR Opp (Res.) *INDIANA (W, 6-1) - SENIOR YEAR Opp (Res.) *EKU (W, 6-1) *vs. Wichita State (W, 19-8 [7]) *UCONN (L, 4-8)	- W - W - - - - - - - - W W W L L L DEC W W L L L U U U U U U U U U U U U U U U	05 - - - - - - - - - - - - - - - - - - -	0.1 IP 5.0 3.0 6.2 1.0 1.2 6.0 7.0 7.1 2.2 5.0 5.0 IP 5.0 IP 5.0 0.2 1.0 5.0 0.2 1.2 5.0 5.0 5.0 5.0 5.0 0.2 1.2 5.0 5.0 5.0 5.0 5.0 5.0 5.0 5.0	0 H 375009877793477 H 2248	0 R 0 3 0 0 3 2 0 5 5 0 3 3 4 R 0 R 1 3 6	0 ER 0 3 0 0 0 3 1 2 0 5 5 0 3 2 4 ER 0 3 6 1 4	0 BB 3 0 1 1 0 2 0 0 0 0 1 0 2 3 0 1 1 0 2 3 0 1 1 0 2 0 0 0 0 0 0 0 0 0 0 0 0 0	0 5 2 8 0 1 8 6 4 2 0 3 4 5 7 50 1 50 2 2 0	HR 0 0 0 0 0 0 0 0 0 0 0 0 0 0 0 2 0 0 2 1 1 0 0 0 2 1 1 1 1	6.17 ERA 0.00 3.38 1.84 1.72 1.56 2.31 1.71 2.30 2.95 3.22 ERA 0.000 8.38	3 NP 81 47 89 12 13 92 104 104 89 91 53 79 96 77 73 NP 41 NP 69 70 30 30 30 30 30 40 40 40 40 40 40 40 40 40 4
2022 - Date 2/19 2/26 3/5 3/39 4/2 4/10 4/16 4/24 5/1 5/7 5/21 6/4 6/12 6/18 2023 - Date 2/18 2024 - Date 2/17 2/24 3/2 3/17	vs. #11 Ole Miss (L, 4-7) - SOPHOMORE YEAR Opp (Res.) *vs. #12 Texas Tech (W, 2-1) *VALE (W, 4-3) *RHODE ISLAND-G1 (W, 16-0) *MIDDLE TENNESSEE-G1 (W, 10 JAX STATE (L, 2-5) *at #12 LSU (W, 6-4) *#12 VANDERBILT (W, 8-2) *at Mississippi State (W, 3-2) *SOUTH CAROLINA (W, 2-0) *at #1 Tennessee (L, 3-5) *#3 ARKANSAS (L, 4-7) *at Kentucky (L, 3-6) *FLORIDA STATE (W, 21-7) *at #3 Oregon State (L, 3-4) *vs. Ole Miss (L, 1-5) -JUNIOR YEAR Opp (Res.) *EKU (W, 6-1) *SENIOR YEAR Opp (Res.) *EKU (W, 6-1) *US Wichita State (W, 19-8 [7]) *UCONN (L, 4-8) *at #8 Vanderbilt (L, 6-9) *at #4 Texas A&M (L, 9-10 [12])	- - - - - - - - - - - - - -	05 - - - - - - - - - - - - - - - - - - -	0.1 IP 5.0 3.0 6.2 1.0 9.0 8.0 7.0 7.0 7.1 2.2 5.0 6.0 5.0 IP 5.0 IP 5.0 4.0 0.2 3.1 5.0 2.2 3.1 5.0 4.0 0.2 5.0 1.2 5.0 5.0 5.0 1.2 5.0 5.0 5.0 5.0 5.0 5.0 5.0 5.0	0 H 375009877793477 H 2 4855	0 R 0 3 0 0 0 3 2 0 5 5 0 3 3 4 R 0 R 1 3 6 3 4 5 5 0 3 4 8 8 1 3 6 1 3 6 1 3 6 1 3 1 3 1 3 1 3 1 3 1 3 1 3 1 3 1 3 1 3 1 3 1 3 1 3 1 3 1 3 1 3 1 3 1 3 1 3 1 3 1 3 1 3 1 3 1 3 1 3 1 3 1 3 1 3 1 3 1 3 1 3 1 3 1 3 1 3 1 3 1 3 1 3 1 3 1 3 1 3 1 3 1 3 1 3 1 3 1 3 1 3 1 3 1 3 1 3 1 3 1 3 1 3 1 3 1 3 1 3 1 3 1 3 1 3 1 3 1 3 1 3 1 3 1 3 1 3 1 3 1 3 1 3 1 3 1 3 1 3 1 3 1 3 1 3 1 3 1 3 1 3 1 3 1 3 1 3 1 3 1 3 1 3 1 3 1 3 1 3 1 3 1 3 1 3 1 3 1 3 1 3 1 3 1 3 1 3 1 3 1 3 1 3 1 3 1 3 1 3 1 3 1 3 1 3 1 3 1 3 1 3 1 3 1 3 1 3 1 3 1 1 3 1 1 1 1 1 1 1 1 1 1 1 1 1	0 ER 0 3 0 0 0 3 1 2 0 5 5 0 3 2 4 ER 0 3 6 1 4 3 6 1 4 3	BB 3 0 1 1 0 2 2 0 0 0 0 0 0 0 0 1 0 0 0 0 0	0 5 2 8 0 1 8 6 4 2 0 3 4 5 7 50 1 50 2 2 0 0	HR 0 0 0 0 0 0 0 0 0 0 0 0 0 0 0 0 0 0 0	6.17 0.00 3.38 1.84 1.72 1.56 2.31 1.71 2.30 2.98 2.74 2.90 2.95 3.22 ERA 0.00 3.00 8.38 2.70	3 NP 81 47 89 12 13 92 104 110 89 91 53 96 77 73 NP 41 NP 69 70 030 73
2022 - Date 2/19 2/26 3/5 3/33 3/29 4/2 4/10 4/16 4/24 5/1 5/7 5/21 6/4 6/12 6/18 2023 - Date 2/18 2024 2/17 2/24 3/2 3/17 3/23	vs. #11 Ole Miss (L, 4-7) - SOPHOMORE YEAR Opp (Res.) *vs. #12 Texas Tech (W, 2-1) *YALE (W, 4-3) *RHODE ISLAND-G1 (W, 16-0) MIDDLE TENNESSEE-G1 (W, 10 JAX STATE (L, 2-5) *at #12 LSU (W, 6-4) *#12 VANDERBILT (W, 8-2) *at Mississippi State (W, 3-2) *SOUTH CAROLINA (W, 2-0) *at #1 Tennessee (L, 3-5) *#3 ARKANSAS (L, 4-7) *at Kentucky (L, 3-6) *FLORIDA STATE (W, 21-7) *at #3 Oregon State (L, 3-4) *vs. Ole Miss (L, 1-5) -JUNIOR YEAR Opp (Res.) *EKU (W, 6-1) *SENIOR YEAR Opp (Res.) *EKU (W, 6-1) *UCONN (L, 4-8) *at #8 Vanderbilt (L, 6-9) *#1 ARKANSAS (W, 8-6)	- - - - - - - - - - - - - -	05 - - - - - - - - - - - - - - - - - - -	0.1 IP 5.0 3.0 6.2 1.0 6.0 9.0 8.0 7.0 5.0 5.0 IP 5.0 IP 5.0 4.0 0.2 3.1 3.2 5.0 1.2 5.0 5.0 1.2 5.0 5.0 1.2 5.0 5.0 5.0 1.2 5.0 5.0 5.0 5.0 5.0 5.0 5.0 5.0	0 H 375009877793477 H 2 4855	0 R 0 3 0 0 0 3 2 0 5 5 0 3 3 4 R 0 R 1 3 6 3 4 R	0 ER 0 3 0 0 0 3 1 2 0 5 5 0 3 2 4 ER 0 3 6 1 4	0 BB 3 0 1 1 0 2 0 0 0 0 1 0 2 3 0 1 1 0 2 3 0 1 1 0 2 0 0 0 0 0 0 0 0 0 0 0 0 0	0 5 2 8 0 0 1 8 6 4 2 0 3 4 5 7 50 1 50 2 2 0 0 3	HR 0 0 0 0 0 0 0 0 0 0 0 0 0 0 0 0 0 0 0	6.17 0.00 3.38 1.84 1.72 1.56 2.31 1.95 2.01 1.71 2.30 2.98 2.74 2.90 2.95 3.22 ERA 0.00 8.270 7.56	3 NP 81 47 89 12 13 92 104 100 89 91 53 79 96 77 73 NP 41 NP 69 70 30 89 77 73 69 73 69 73 69 73 69 73 69 73 69 73 73 89 73 73 73 73 73 73 73 73 73 73





2/20	Opp (Dec.)	DEC	00	IP	ш	п	ГD	пп	50	υп	ERA	NP
	<u>Opp (Res.)</u> UAB (W, 7-2)	W	<u></u>	2.0	1		0	0	2	<u>пк</u> 0	0.00	26
2/27	SAMFORD (W, 12-3)	-	-	0.1	1		1	2	Ō	0	3.86	22
/6	AIR FORCE (W, 8-4)	-	-	0.2	2	0	0	1	2	0	3.00	22
	CHRISTIAN HERBEI	2HUI 2	'ς Δ		RN							
	- REDSHIRT JUNIOR YEAR									-		
) <u>ate</u> :/19	<u> Opp (Res.)</u> INDIANA (L, 2-11)	DEC	<u>QS</u>	<u>IP</u> 1.1	<u>н</u> З	<u>R</u> 3	<u>ER</u> 3	<u>BB</u>	<u>50</u> 2	<u>HR</u> 0	ERA 20.25	<u>NP</u> 39
/25	*USC (W, 12-6)	-	_	4.0		3	2	1	4	1	8.44	68
/4	*LIPSCOMB (W, 12-11)	-	-	3.0		4	4	1	2	2	9.72	60
/8	at Jacksonville State (W, 6-3)	-	-	0.1	1	1	0	0	1	0	9.35	13
1/11	*SOUTHEASTERN (L, 7-8)	L	-	3.0		3	3	1	3	0	9.26	65
/18	at #3 Arkansas (L, 3-9)	-	-	2.0	-	-	0	0	3	0	7.90	25
/23	GEORGIA (W, 7-6 [11])	-	-	3.0 2.0	_	1 2	1 1	0 1	0 2	0 0	7.02	25
/25	GEORGIA L, 7-24 [8]) at #2 Florida (L, 5-12)	-	_	2.0		2	0	1	2	0	6.75 6.10	25 33
/4	at UAB (L, 5-6)	L	-	2.1		2	2	2	1	0	6.26	32
/7	TEXAS A&M (W, 10-9)	-	-	2.1	2	2	2	3	1	1	6.39	47
/11	at Georgia Tech (L, 8-12 [10])	-	-	2.0			0	1	1	0	5.93	32
/16	*at Alabama (L, 1-6)	L	-	4.0		2	2	3	4	0	5.74	55
/22	*MISS STATE (L, 10-11) at #2 South Carolina (W. 9-5)	-	-	5.0 4.0		U 1	0 1	1 4	4 6	0 0	4.95 4.69	78 92
6/29	*#1 LSU (W, 12-2 [8])	Ŵ	-	4.0 5.0		2	1	2	4	1	4.69	90
/13	*at Ole Miss (W, 13-5)	-	-	2.0			0	0	0	0	4.18	20
074 -	- REDSHIRT SENIOR YEAR											
)ate	Opp (Res.)	DEC	QS				ER		S0		ERA	NP
/18	EKU (W, 9-1)	-	-	3.0	1	1	1	1	6	0	3.00	48
/25	vs. #10 Virginia (L, 4-6)	-	2	2.0 4.0		2 2	2 2	0 0	4 5	0 1	5.40	46
/2 /10	UCONN (L, 4-8) *AUSTIN PEAY (W, 24-5 [7])	-	-	2.2	-		2	2	2	1	5.00 4.63	59 60
/17	at #8 Vanderbilt (L, 6-9)	-	-	0.2	_	_	2	Ō	Ō	0	5.84	17
/19	*vs. South Alabama (W, 2-1)	-	-	3.0	2	0	0	1	4	0	4.70	50
/26	*JAX STATE (W, 13-3 [7]	W	-	4.0		3	З	1	7	1	5.12	60
./3	*at UAB (W, 10-4)	-	2	2.2 5.0		4	4 0	3 0	3 4	0 0	6.14 5.00	74 66
/9	ALABAMA STATE (L, 2-3)	-	-	5.0	Э	U	U	U	4	U	5.00	60
077		OCK'S	AUE	URN	A	PPE	AR/	ANCI	ES			
loza - late	- <u>FRESHMAN YEAR</u> Opp (Res.)	DEC	ns	ID	н	P	ER	RR	SO	ΗР	ERA	NF
/1	FLORIDA A&M (W, 18-8)	-	-	0.0			4	1	0		99.00	10
/11	SOUTHEASTERN (L, 7-8)	-	-	1.0	1	0	0	0	1	0	36.00	8
/25	GEORGIA (L, 7-24 [8])	-	-	0.0		7	7	1	0		99.00	18
/30 /20	at #2 South Carolina (L, 7-8) MISSOURI (W, 9-7)	-	-	1.1 0.2		0 1	0 1	0 0	1 1		42.43 36.00	19 13
					-		-	-		-		
	- <u>SOPHMORE YEAR</u> Opp (Res.)	DEC	nc	ID	ц	D	FD	BB	٢N	μр	ERA	NF
/27	SAMFORD (W, 12-3)	-	-	1.0			0	0	1	0	0.00	12
/9	AUSTIN PEAY (L, 6-15)	-	-	0.1		3	3	2	0		20.25	25
	KONNER KEPLIN	GER'S	AUE	BURN		PPI	EAR	ANC	ES			
	- FRESHMAN YEAR	DEC	~~						60		FD 4	NID
)ate	Opp (Res.)		QS -	IP								
)ate /24	Opp (Res.) vs. Wichita State (W, 19-8 [7])		<u>QS</u> - -	IP 0.2 0.2	4	3	<u>ER</u> 3 0	BB 0 3	<u>50</u> 0 0	0	ERA 40.50 20.25	19
)ate /24	<u>Орр (Res.)</u> vs. Wichita State (W, 19-8 [7]) AUSTIN PEAY (L, 6-15)	-	-	0.2 0.2	4 0	3	3 0	0 3	0	0	40.50	19
0 <u>ate</u> /24 /9 024 -	Opp (Res.) vs. Wichita State (W, 19-8 [7]) AUSTIN PEAY (L, 6-15) <u>CONNER McBRI</u> - FRESHMAN YEAR	- - DE'S A	UBL	0.2 0.2 JRN	4 0 API	3 3 PE/	3 0 ARA	0 3 NCE	0 0 5	0	40.50 20.25	19 33
0ate /24 /9 024 - 0ate	Opp (Res.) vs. Wichita State (W, 19-8 [7]) AUSTIN PEAY (L, 6-15) <u>CONNER McBRI</u> FRESHMAN YEAR Opp (Res.)	- - DE'S A	- - - UBI	0.2 0.2 JRN /	4 0 API H	3 3 PE/	3 0 ARA ER	0 3 NCE! BB	0 0 5 50	0 0 HR	40.50 20.25 ERA	19 33 NP
0ate /24 /9 024 - 0ate /20	Opp (Res.) vs. Wichita State (W, 19-8 [7]) AUSTIN PEAY (L, 6-15) CONNER McBRI FRESHMAN YEAR Opp (Res.) *UAB (W, 7-2)	- - DE'S A	UBL	0.2 0.2 JRN	4 0 API <u>H</u> 2	3 3 PE/ R 1	3 0 ARA ER 1	0 3 NCE	0 0 5	0	40.50 20.25	19 33 NP 59
0ate /24 /9 024 0ate /20 /27 /6	Opp (Res.) vs. Wichita State (W, 19-8 [7]) AUSTIN PEAY (L, 6-15) CONNER McBRI - FRESHMAN YEAR Opp (Res.) *UAB (W, 7-2) *SAMFORD (W, 12-3) *AIR FORCE (W, 8-4)	- - DE'S A DEC -	- - UBL 05 -	0.2 0.2 JRN / IP 3.2	4 0 API H 2 2	3 3 PE/ R 1 1	3 0 ARA ER 1 1	0 3 NCE: BB 2 0 0	0 0 5 50 4 5 4	0 0 HR 0 1	40.50 20.25 ERA 2.45	19 33 NF 59 63
Date /24 /9 024 Date /20 /27 /6 /12	Opp (Res.) vs. Wichita State (W, 19-8 [7]) AUSTIN PEAY (L, 6-15) CONNER McBRI FRESHMAN YEAR Opp (Res.) *UAB (W, 7-2) *SAMFORD (W, 12-3) *AIR FORCE (W, 8-4) *vs. Troy (W, 8-2)	- - - - - - - - - - - - - - - - - - -	- UBL QS - - - -	0.2 0.2 JRN / IP 3.2 5.0 5.0 5.0	4 0 <u>API</u> 2 2 7 1	3 3 PE/ 1 1 2 1	3 0 ARA 1 1 2 1	0 3 NCE: BB 2 0 0 2	0 0 5 50 4 5 4 5 4 2	0 0 HR 0 1 1	40.50 20.25 ERA 2.45 2.08 2.63 2.41	19 33 NF 59 63 70 70
024 /9 024 0ate /20 /27 /6 /12 /21	Opp (Res.) vs. Wichita State (W, 19-8 [7]) AUSTIN PEAY (L, 6-15) CONNER McBRI FRESHMAN YEAR Opp (Res.) *UAB (W, 7-2) *SAMFORD (W, 12-3) *AIR FORCE (W, 8-4) *vs. Troy (W, 8-2) *#1 ARKANSAS (L, 0-1)	- DE'S A DEC - W W W U L	- UBL QS - - - - -	0.2 0.2 JRN / JRN / 3.2 5.0 5.0 5.0 4.0	4 0 <u>A</u> PI 2 2 7 1 4	3 3 PE/ 1 1 2 1	3 0 ER 1 1 2 1 1	0 3 NCE: BB 2 0 0 2 2 2	0 0 5 5 4 5 4 2 4 2 4	0 0 HR 0 1 1 1	40.50 20.25 ERA 2.45 2.08 2.63 2.41 2.25	19 33 NP 59 63 70 70 70
024 /9 024 0ate /20 /27 /6 /12 /21 /28	Opp (Res.) vs. Wichita State (W, 19-8 [7]) AUSTIN PEAY (L, 6-15) CONNER McBRI FRESHMAN YEAR Opp (Res.) *UAB (W, 7-2) *SAMFORD (W, 12-3) *AIR FORCE (W, 8-4) *vs. Troy (W, 8-2) *#1 ARKANSAS (L, 0-1) *at #4 Texas A&M (L, 7-9)	- - - - - - - - - - - - - - - - - - -	 	0.2 0.2 JRN / JRN / 3.2 5.0 5.0 5.0 5.0 4.0 3.0	4 0 <u>A</u> PI 2 7 1 4 6	3 3 PE/ 1 1 2 1 1 6	3 0 ER 1 1 2 1 1 5	0 3 NCE! BB 2 0 0 2 2 2 2	0 0 5 5 4 5 4 2 4 2 4 3	0 0 HR 0 1 1 1 2	40.50 20.25 ERA 2.45 2.08 2.63 2.41 2.25 4.21	19 33 NP 59 63 70 70 70 70 70
late /24 /9 024 · iate /20 /27 /6 /12 /21 /28	Opp (Res.) vs. Wichita State (W, 19-8 [7]) AUSTIN PEAY (L, 6-15) CONNER McBRI FRESHMAN YEAR Opp (Res.) *UAB (W, 7-2) *SAMFORD (W, 12-3) *AIR FORCE (W, 8-4) *vs. Troy (W, 8-2) *#1 ARKANSAS (L, 0-1) *#4 TENNESSEE (L, 2-12 [7])	- - - - - - - - - - W W W U L - L	<u>UBL</u> 05 - - - - - - - - -	0.2 0.2 JRN / JRN / 3.2 5.0 5.0 5.0 5.0 4.0 3.0 1.2	4 0 <u>A</u> PI 2 7 1 4 6 4	3 3 PE 1 1 2 1 5	3 0 ARA 1 1 2 1 1 2 5	0 3 NCE BB 2 0 0 2 2 2 2 2	0 0 5 4 5 4 2 4 3 2	0 0 HR 0 1 1 1	40.50 20.25 ERA 2.45 2.08 2.63 2.41 2.25 4.21	19 33 NP 59 63 70 70 70 70 70
ate /24 /9 /20 /20 /27 /6 /12 /21 /28 /6	Opp (Res.) vs. Wichita State (W, 19-8 [7]) AUSTIN PEAY (L, 6-15) CONNER McBRI - FRESHMAN YEAR Opp (Res.) *UAB (W, 7-2) *SAMFORD (W, 12-3) *AIR FORCE (W, 8-4) *vs. Troy (W, 8-2) *#1 ARKANSAS (L, 0-1) *at #4 TEXAS AGM (L, 7-9) *#4 TENNESSEE (L, 2-12 [7]) HAYDEN MURP	- - - - - - - - - - W W W U L - L	<u>UBL</u> 05 - - - - - - - - -	0.2 0.2 JRN / JRN / 3.2 5.0 5.0 5.0 5.0 4.0 3.0 1.2	4 0 <u>A</u> PI 2 7 1 4 6 4	3 3 PE 1 1 2 1 5	3 0 ARA 1 1 2 1 1 2 5	0 3 NCE BB 2 0 0 2 2 2 2 2	0 0 5 4 5 4 2 4 3 2	0 0 HR 0 1 1 1 2	40.50 20.25 ERA 2.45 2.08 2.63 2.41 2.25 4.21	19 33 NP 59 63 70 70 70 70 70
Date //24 //9 /20 //27 //27 //27 //27 //21 //28 //28 //23 -/23 -/23 -/23 -/23 -/23 -/23 -/23	Opp (Res.) vs. Wichita State (W, 19-8 [7]) AUSTIN PEAY (L, 6-15) CONNER McBRI - FRESHMAN YEAR Opp (Res.) *UAB (W, 7-2) *SAMFORD (W, 12-3) *AIR FORCE (W, 8-4) *vs. Troy (W, 8-2) *#1 ARKANSAS (L, 0-1) *at #4 TENNESSEE (L, 2-12 [7]) HAYDEN MURP - FRESHMAN YEAR Opp (Res.)	- DE'S A DEC - W W U L - L HY'S A DEC	 	0.2 0.2 JRN / JRN / 3.2 5.0 5.0 5.0 5.0 5.0 3.0 1.2 JRN /	4 0 <u>H</u> 2 7 1 4 6 4 API	3 3 PE / 1 1 2 1 5 PE / R	3 0 ARA 1 1 2 1 1 6 5 ARA ER	0 3 NCE: 2 0 0 2 2 2 2 2 2 2 2 2 8 BB	0 0 5 5 4 5 4 2 4 2 4 3 2 5 5 5	0 0 HR 0 1 1 1 2 1 HR	40.50 20.25 ERA 2.45 2.08 2.63 2.41 2.25 4.21 5.60 ERA	19 33 59 63 70 70 70 70 70 70 70 80 80 80 80 80 80 80 80 80 80 80 80 80
ate /24 /9 024 /20 /27 /6 /27 /27 /27 /27 /27 /21 /28 /6 /23 - /20 /21 /29 /21 /21 /27 /27 /27 /27 /24 /24 /24 /24 /24 /24 /24 /24 /24 /24	Opp (Res.) vs. Wichita State (W, 19-8 [7]) AUSTIN PEAY (L, 6-15) CONNER McBRI FRESHMAN YEAR Opp (Res.) *UAB (W, 7-2) *SAMFORD (W, 12-3) *AIR FORCE (W, 8-4) *vs. Troy (W, 8-2) *#1 ARKANSAS (L, 0-1) *at #4 Texas A&M (L, 7-9) *#4 TENNESSEE (L, 2-12 [7]) HAYDEN MURP FRESHMAN YEAR Opp (Res.) INDIANA (L, 2-11)	- DE'S A DEC - W W W U L L L HY'S A DEC		0.2 0.2 JRN / JRN / 3.2 5.0 5.0 5.0 4.0 3.0 1.2 JRN / IP 0.2	4 0 H 2 7 1 4 6 4 4 1	3 3 PE 1 1 2 1 1 6 5 PE	3 0 ARA 1 1 1 2 1 1 6 5 ARA ER 0	0 3 NCE: 2 0 0 2 2 2 2 2 2 2 2 2 2 2 8 BB 0	0 0 5 5 4 5 4 2 4 2 4 3 2 5 5 0 0	0 0 1 1 1 2 1 HR 0	40.50 20.25 20.25 2.08 2.63 2.41 2.25 4.21 5.60 ERA 0.00	19 33 59 63 70 70 70 70 70 70 70 9
ate /24 /9 /20 /20 /27 /6 /12 /21 /28 /21 /28 /21 /28 /21 /28 /21 /28 /21 /21 /28 /21 /22	Opp (Res.) vs. Wichita State (W, 19-8 [7]) AUSTIN PEAY (L, 6-15) CONNER MCBRI •FRESHMAN YEAR Opp (Res.) *UAB (W, 7-2) *SAMFORD (W, 12-3) *AIR FORCE (W, 8-4) *vs. Troy (W, 8-2) *#1 ARKANSAS (L, 0-1) *#4 TENNESSEE (L, 2-12 [7]) HAYDEN MURP •FRESHMAN YEAR Opp (Res.) INDIANA (L, 2-11) USC (T, 12-12)	DE'S A DEC - W W U L L L HY'S A - L		0.2 0.2 JRN / JRN / 3.2 5.0 5.0 5.0 4.0 3.0 1.2 JRN / 1.2 JRN / 1.2	4 0 H 2 7 1 4 6 4 H 1 1	3 3 PE 1 1 2 1 1 5 PE 0 0 0	3 0 ER 1 1 2 1 1 5 NRA ER 0 0	0 3 NCE BB 2 0 0 2 2 2 2 2 2 2 2 2 2 0 0 0 2 2 2 2 2 0 0 0 2 2 2 2 0 0 0 1	5 5 5 5 5 5 5 5 5 0 0 0 0	0 0 HR 0 1 1 1 1 2 1 HR 0 0	40.50 20.25 20.25 2.08 2.63 2.41 2.25 4.21 5.60 ERA 0.00 0.00	19 33 59 63 70 70 70 70 70 70 70 70 70 21
ate /24 /9 024 /20 /27 /20 /27 /27 /27 /27 /27 /27 /27 /20 /27 /20 /27 /21 /28 ./6 /21 /28 ./6 /23 ./5	Opp (Res.) vs. Wichita State (W, 19-8 [7]) AUSTIN PEAY (L, 6-15) CONNER McBRI - FRESHMAN YEAR Opp (Res.) *UAB (W, 7-2) *SAMFORD (W, 12-3) *AIR FORCE (W, 8-4) *vs. Troy (W, 8-2) *#1 ARKANSAS (L, 0-1) *at #4 TENNESSEE (L, 2-12 [7]) HAYDEN MURP FRESHMAN YEAR Opp (Res.) INDIANA (L, 2-11) USC (T, 12-12) LIPSCOMB (W.4-3)	- DE'S A DEC - W W W U L L L HY'S A DEC		0.2 0.2 0.2 JRN / 3.2 5.0 5.0 5.0 5.0 4.0 3.0 1.2 JRN / .2 I.1 1.2	4 0 H 2 7 1 4 6 4 H 1 3	3 3 R 1 1 2 1 6 5 E <i>I</i> 3 7 E 7 1 0 0	3 0 ARA 1 1 2 1 1 2 1 1 5 ARA 0 E R 0 0 1	0 3 NCE 8 0 0 2 2 2 2 2 2 2 2 2 2 0 0 0 2 2 2 2	<u>5</u> <u>5</u> <u>5</u> <u>5</u> <u>5</u> <u>5</u> <u>5</u> <u>5</u> <u>5</u> <u>5</u>	HR 0 1 1 1 2 1 HR 0 0 0	40.50 20.25 20.25 2.08 2.63 2.41 2.25 4.21 5.60 ERA 0.00 0.00 2.45	19 33 59 63 70 70 70 70 70 70 70 70 20 21 28
ate /24 /9 024 /20 /27 /2 /27 /2 /27 /2 /27 /27 /27 /27 /2	Opp (Res.) vs. Wichita State (W, 19-8 [7]) AUSTIN PEAY (L, 6-15) CONNER McBRI FRESHMAN YEAR Opp (Res.) *UAB (W, 7-2) *SAMFORD (W, 12-3) *AIR FORCE (W, 8-4) *vs. Troy (W, 8-2) *#1 ARKANSAS (L, 0-1) *at #4 TEXAS AGM (L, 7-9) *#4 TENNESSEE (L, 2-12 [7]) HAYDEN MURP FRESHMAN YEAR Opp (Res.) INDIANA (L, 2-11) USC (T, 12-12) LIPSCOMB (W.4-3) SOUTHEASTERN (L, 3-8)	DE'S A DEC - - - - - - - - - - - - - - -		0.2 0.2 JRN / JRN / 3.2 5.0 5.0 5.0 4.0 3.0 1.2 JRN / 1.2 JRN / 1.2	4 0 H 2 7 1 4 6 4 H 1 3 1	3 3 R 1 1 2 1 1 6 5 PE / 0 0 1 0	3 0 ARA 1 1 2 1 1 2 1 1 5 ARA 0 0 1 0	0 3 NCE BB 2 0 0 2 2 2 2 2 2 2 2 2 2 8 BB 0 1	0 0 5 5 4 5 4 2 4 2 4 3 2 5 5 5 0 0 0 0 0 0	0 0 HR 0 1 1 1 1 2 1 HR 0 0	40.50 20.25 20.25 2.08 2.63 2.41 2.25 4.21 5.60 ERA 0.00 0.00 0.00 0.2.45 2.08	19 33 33 59 63 70 70 70 70 70 70 70 70 70 70 20 21
ate /24 /9 /20 /20 /27 /6 /12 /21 /28 /6 023 /19 /26 /11 /21	Opp (Res.) vs. Wichita State (W, 19-8 [7]) AUSTIN PEAY (L, 6-15) CONNER McBRI - FRESHMAN YEAR Opp (Res.) *UAB (W, 7-2) *SAMFORD (W, 12-3) *AIR FORCE (W, 8-4) *vs. Troy (W, 8-2) *#1 ARKANSAS (L, 0-1) *at #4 TENNESSEE (L, 2-12 [7]) HAYDEN MURP FRESHMAN YEAR Opp (Res.) INDIANA (L, 2-11) USC (T, 12-12) LIPSCOMB (W.4-3)	DEC DEC W W W L L L HY'S A DEC - - -	0 0 0 0 0 0 0 0 0 0 0 0 0 0 0 0 0 0 0	0.2 0.2 0.2 JRN / 3.2 5.0 5.0 5.0 5.0 3.0 1.2 JRN / 1.2 0.2 1.1 1.2 0.2	4 0 H 2 7 1 4 6 4 H 1 3 1 3	3 3 R 1 1 2 1 1 6 5 PE / 0 0 1 0 2	3 0 RRA 1 1 2 1 1 2 1 1 5 NRA 0 0 1 0 2	0 3 BB 2 0 0 2 2 2 2 2 2 2 2 0 0 1 0 1 2 2 2	5 5 5 5 5 5 5 5 5 5 5 5 5 5 5 5 5 5 5	HR 0 1 1 1 2 1 HR 0 0 0 0 0	40.50 20.25 20.25 2.08 2.63 2.41 2.25 4.21 5.60 ERA 0.00 0.00 0.00 0.2.45 2.08	19 33 33 59 63 70 70 70 70 70 70 70 20 20 21 28 21 28 12
Date /24 /9 024 /20 /27 /12 /27 /12 /27 /12 /27 /27 /12 /27 /27 /27 /27 /27 /27 /27 /2	Opp (Res.) vs. Wichita State (W, 19-8 [7]) AUSTIN PEAY (L, 6-15) CONNER McBRI -FRESHMAN YEAR Opp (Res.) *UAB (W, 7-2) *SAMFORD (W, 12-3) *AIR FORCE (W, 8-4) *vs. Troy (W, 8-2) *#1 ARKANSAS (L, 0-1) *at #4 Texas A&M (L, 7-9) *#4 TENNESSEE (L, 2-12 [7]) HAYDEN MURP -FRESHMAN YEAR Opp (Res.) INDIANA (L, 2-11) USC (T, 12-12) LIPSCOMB (W.4-3) SOUTHEASTERN (L, 3-8) vs. South Alabama (W, 6-5) at #2 Florida (L, 8-17) TEXAS A&M (L, 6-12)	DE'S A DEC W W W U L L L HY'S A DEC - - - - - - - - - -		0.2 0.2 0.2 1P 3.2 5.0 5.0 5.0 5.0 5.0 5.0 5.0 5.0 5.0 2.0 2.0 1.2 1.1 1.2 0.2 2.0 1.0 3.0	4 0 H 2 7 1 4 6 4 H 1 3 3 7	3 3 PE 1 1 2 1 1 2 1 1 5 PE 8 0 0 1 0 2 5 4	3 0 ARA 1 1 2 1 1 6 5 5 ARA 0 0 1 0 2 5 4	0 3 BB 2 0 0 2 2 2 2 2 2 2 2 1 0 1 2 1 1 2 1	5 5 5 5 5 5 5 5 5 5 5 5 5 5 5 5 5 5 5	HR 0 0 1 1 1 2 1 0 0 0 0 0 0 0 0 0 0	40.50 20.25 2.08 2.63 2.41 2.25 4.21 5.60 ERA 0.00 0.00 0.245 2.08 4.26 4.26 2.08 4.26 2.08 4.26 2.08 4.26 2.08 4.26 2.08 2.03 2.03 2.03 2.03 2.04 2.03 2.04 2.05 2.04 2.05 2.04 2.05 2.05 2.05 2.05 2.05 2.05 2.05 2.05	19 33 33 59 63 70 70 70 70 70 70 70 70 20 21 28 12 28 12 32 22 64
Date /24 /9 024 /20 /27 /6 /12 /27 /27 /26 /12 /28 /12 /27 /27 /20 /27 /20 /27 /20 /27 /20 /27 /20 /27 /20 /27 /20 /27 /20 /27 /20 /27 /20 /27 /20 /27 /20 /27 /20 /27 /20 /27 /20 /27 /20 /27 /20 /27 /20 /27 /20 /27 /20 /27 /20 /27 /20 /27 /20 /27 /20 /27 /20 /27 /20 /27 /20 /27 /20 /27 /20 /27 /20 /27 /20 /27 /20 /27 /20 /20 /27 /20 /20 /20 /20 /20 /20 /20 /20	Opp (Res.) vs. Wichita State (W, 19-8 [7]) AUSTIN PEAY (L, 6-15) CONNER McBRI FRESHMAN YEAR Opp (Res.) *UAB (W, 7-2) *SAMFORD (W, 12-3) *AIR FORCE (W, 8-4) **JAR FORCE (W, 8-4) *#1 ARKANSAS (L, 0-1) *#4 TENNESSEE (L, 2-12 [7]) HAYDEN MURP FRESHMAN YEAR Opp (Res.) INDIANA (L, 2-11) USC (T, 12-12) LIPSCOMB (W.4-3) SOUTHEASTERN (L, 3-8) vs. South Alabama (W, 6-5) at #2 Florida (L, 8-17) TEXAS AGM (L, 6-12) at Alabama (L, 1-6)		05 05 05 05 05 05 05 05 05 05 05 05 05 0	0.2 0.2 0.2 JRN / 3.2 5.0 5.0 5.0 5.0 5.0 5.0 5.0 5.0 1.2 1.2 1.2 1.2 1.2 1.2 0.2 2.0 2.0 2.0 3.0 0.2	4 0 H 2 7 1 4 6 4 H 1 3 3 7 1 3 7 1	3 3 1 1 2 1 1 2 1 1 2 1 1 5 PE/ 0 0 1 0 2 5 4 1	3 0 ER 1 1 2 1 1 2 1 1 5 KRA 0 0 1 0 2 5 4 1	0 3 BB 2 0 0 2 2 2 2 2 2 2 2 0 0 1 0 1 2 1 1	5 5 5 5 5 5 5 5 5 5 5 5 5 5 5 5 5 5 5	HR 0 0 1 1 1 2 1 1 0 0 0 0 0 0 0 0 0 0 0 0	40.50 20.25 20.25 2.08 2.63 2.41 2.25 4.21 5.60 0.00 0.00 0.00 2.45 2.08 4.26 9.82 10.45	NP 59 63 70 70 70 70 49 21 28 12 22 22 64 18
Date /24 /9 024 /20 /27 /20 /27 /20 /27 /20 /27 /20 /27 /20 /27 /20 /27 /20 /27 /20 /27 /20 /27 /20 /27 /20 /27 /20 /27 /20 /27 /20 /27 /20 /27 /20 /27 /20 /27 /20 /27 /20 /27 /20 /27 /20 /27 /20 /27 /20 /27 /20 /27 /20 /27 /20 /27 /20 /27 /20 /27 /20 /27 /20 /27 /20 /27 /20 /27 /20 /27 /20 /27 /20 /27 /20 /27 /20 /27 /20 /27 /20 /27 /20 /27 /20 /27 /20 /27 /20 /27 /20 /27 /20 /27 /20 /27 /20 /27 /20 /27 /20 /27 /20 /27 /20 /27 /20 /27 /20 /27 /20 /27 /20 /27 /26 /21 /27 /26 /21 /27 /27 /26 /21 /27 /27 /26 /21 /27 /27 /26 /21 /27 /21 /27 /26 /21 /21 /27 /26 /21 /21 /27 /21 /26 /21 /21 /21 /27 /21 /26 /21 /21 /21 /21 /21 /26 /21 /21 /21 /21 /21 /21 /21 /21	Opp (Res.) vs. Wichita State (W, 19-8 [7]) AUSTIN PEAY (L, 6-15) CONNER McBRI FRESHMAN YEAR Opp (Res.) *UAB (W, 7-2) *SAMFORD (W, 12-3) *AIR FORCE (W, 8-4) *V.5. Troy (W, 8-2) *#1 ARKANSAS (L, 0-1) *#4 TENNESSEE (L, 2-12 [7]) HAYDEN MURP FRESHMAN YEAR Opp (Res.) INDIANA (L, 2-11) USC (T, 12-12) LIPSCOMB (W.4-3) SOUTHEASTERN (L, 3-8) vs. South Alabama (W, 6-5) at # 2 Florida (L, 8-17) TEXAS A&M (L, 6-12) at Alabama (L, 1-6) SAMFORD (W, 13-3 [8])	DE'S A DEC W W W L L L HY'S A - - - - - - - - - - - - - - - - - - -	05 05 05 05 05 05 05 05 05 05 05 05 05 0	0.2 0.2 0.2 JRN / 3.2 5.0 5.0 5.0 4.0 3.0 1.2 JRN / 1.2 0.2 2.0 1.0 1.0 3.0 0.2 3.1	4 0 H 2 2 7 1 4 6 4 H 1 3 3 7 1 6	3 3 1 1 2 1 1 2 1 1 2 1 1 2 5 8 0 0 1 0 2 5 4 1 3	3 0 ARA 1 1 2 1 1 2 1 1 5 ARA 0 0 1 0 2 5 4 1 3	0 3 BB 2 0 0 2 2 2 2 2 2 2 2 2 2 2 2 0 1 0 1 2 1 1 0	5 5 5 5 5 5 5 5 5 5 5 5 5 5 5 5 5 5 5	HR 0 0 1 1 1 2 1 1 0 0 0 0 0 0 0 0 0 0 0 0	40.50 20.25 2.45 2.03 2.41 2.25 4.21 5.60 ERA 0.00 0.00 2.45 2.08 4.26 9.82 10.65 10.64 10.05	NP 59 63 70 70 70 70 49 21 28 12 28 12 22 22 22 64 18 41
bate //24 //9 024 //20 //27 //6 //12 //27 //16 //28 //6 //12 //28 //12 //28 //26 //12 //29 //27 //12 //27 //12 //27 //12 //27 //20 //27 //20 //27 //20 //27 //20 //27 //20 //27 //20 //27 //20 //27 //20 //27 //20 //27 //20 //27 //20 //27 //20 //27 //20 //27 //20 //27 //28 //28 //28 //28 //28 //28 //28 //29 //28 //28 //29 //28 //28 //29 //28 //29 //28 //29 //28 //29 //28 //29 //28 //12 //29 //29 //28 //12 //29 //29 //29 //29 //28 //29 //29 //28 //12 //12 //29 //12 //12 //12 //12 //12 //12 //27 //12 //12 //27 //12 //12 //12 //12 //12 //12 //12 //12 //12 //12 //12 //12 //12 //12 //12 //12 //12 //12 //12 //21 //12 //21 //12 //12 //12 //12 //12 //12 //12 //12 //12 //12 //12 //12 //12 //12 //12 //12 //12 //12 //12 //12 //12 //12 //12 //12 //12 //12 //12 //12 //12 //12 //12 //12 //12 //12 //12 //12 //12 //12 //12 //12 //12 //12 //12 //12 //12 //12 //12 //12 //12 //12 //12 //12 //12 //12 //12 //12 //12 //12 //12 //12 //12 //12 //12 //12 //12 //12 //12 //12 //12 //12 //12 //12 //12 //12 //12 //12 //12 //12 //12 //12 //12 //12 //12 //12 //12 //12 //12 //12 //12 //12 //12 //12 //12 //12 //12 //12 //12 //12 //12 //12 //12 //12 //12 //12 //12 //12 //12 //12 //12 //12 //12 //12 //12 //12 //12 //12 //12 //12 //12 //12 //12 //12 //12 //12 //12 //12 //12 //12 //12 //12 //12 //12 //12 //12 //12 //12 //12 //12 //12 //12 //12 //12 //12 //12 //12 //12 //12 //12 //12 //12 //12 //12 //12 //12 //12 //12 //12 //12 //12 //12 //12 //12 //12 //12 //12 //12 //12 //12 //12 //12 //12 //12 //12 //12 //12 //12 //12 //12 //12 //12 //12 //12 //12 //12 //12 //12 //12 //12 //12 //12 //12 //12 //12 //12 //12 //12 //12 //12 //12 //12 //12 //12 //12 //12 //12 //12 //12 //12 //12 //12 //12 //12 //2 //	Opp (Res.) vs. Wichita State (W, 19-8 [7]) AUSTIN PEAY (L, 6-15) CONNER McBRI •FRESHMAN YEAR Opp (Res.) *UAB (W, 7-2) *SAMFORD (W, 12-3) *AIR FORCE (W, 8-4) *vs. Troy (W, 8-2) *#1 ARKANSAS (L, 0-1) *#4 TENNESSEE (L, 2-12 [7]) HAYDEN MURP •FRESHMAN YEAR Opp (Res.) INDIANA (L, 2-11) USC (T, 12-12) LIPSCOMB (W-4-3) SOUTHEASTERN (L, 3-8) vs. South Alabama (W, 6-5) at #2 Florida (L, 8-17) TEXAS AGM (L, 1-6) SAMFORD (W, 13-3 [8]) *TROY (L, 7-8)		 	0.2 0.2 0.2 JRN 3.2 5.0 5.0 5.0 4.0 3.0 1.2 JRN 1.2 0.2 2.0 1.0 3.0 0.2 3.0 3.0 3.0 3.0 2.0 3.0 3.0 3.0 3.0 3.0 3.0 3.0 3.0 3.0 3	4 0 H 2 2 7 1 4 6 4 H 1 3 3 7 1 6 5	3 3 PE 1 1 2 1 1 6 5 PE 8 0 0 1 0 2 5 4 1 3 5	3 0 ER 1 2 1 1 2 1 1 5 5 KRA 0 0 1 0 2 5 4 1 3 5	0 3 BB 2 0 0 2 2 2 2 2 2 2 2 2 2 8B 0 1 0 1 2 1 1 0 2	5 5 5 5 5 5 5 5 5 5 5 5 5 5 5 5 5 5 5	HR 0 0 1 1 1 2 1 1 0 0 0 0 0 1 2 0 0 2	40.50 20.25 2.45 2.45 2.63 2.41 2.25 4.21 5.60 ERA 0.00 0.00 2.45 2.08 4.26 9.82 10.45 10.45 10.65 11.57	NP 59 63 700 700 700 700 700 700 700 700 700 70
bate //24 //9 //20 //20 //27 //21 //28 //6 //12 //28 //6 //12 //28 //19 //26 //27 //19 //26 //27 //27 //27 //27 //27 //27 //20 //27 //20 //27 //27 //20 //27 //27 //27 //27 //27 //27 //27 //27 //27 //27 //27 //27 //27 //27 //27 //27 //27 //27 //27 //27 //27 //27 //27 //27 //27 //27 //27 //27 //27 //27 //27 //27 //27 //27 //27 //27 //27 //27 //27 //27 //27 //27 //27 //27 //27 //27 //27 //27 //27 //27 //27 //27 //27 //27 //27 //27 //27 //27 //27 //27 //27 //27 //27 //27 //27 //27 //27 //27 //27 //27 //27 //27 //27 //27 //27 //27 //27 //27 //27 //19 //27 //12 //27 //12 //27 //12 //27 //12 //27 //12 //26 //27 //12 //26 //27 //12 //26 //26 //27 //12 //26 //26 //26 //27 //26 //27 //26 //26 //26 //26 //26 //26 //26 //26 //26 //26 //26 //26 //26 //26 //26 //26 //26 //26 //26 //26 //26 //26 //26 //26 //26 //26 //26 //26 //26 //26 //26 //26 //26 //26 //26 //26 //26 //26 //26 //26 //26 //26 //26 //26 //26 //26 //26 //26 //26 //26 //26 //26 //26 //26 //26 //26 //26 //26 //26 //26 //26 //26 //26 //26 //26 //26 //26 //26 //26 //26 //26 //26 //26 //26 //26 //26 //26 //26 //26 //26 //26 //26 //26 //26 //26 //26 //26 //26 //26 //26 //26 //26 //26 //26 //26 //26 //26 //26 //26 //26 //26 //26 //26 //26 //26 //26 //26 //26 //26 //26 //26 //26 //26 //26 //26 //26 //26 //26 //26 //26 //26 //26 //26 //26 //26 //26 //26 //26 //26 //26 //26 //26 //26 //26 //26 //26 //26 //26 //26 //26 //26 //26 //26 //26 //26 //26 //26 //26 //26 //26 //26 //26 //26 //26 //26 //26 //26 //26 //26 //26 //26 //26 //26 //26 //26 //26 //26 //26 //26 //26 //26 //26 //26 //26 //26 //26 //26 //26 //26 //26 //26 //26 //26 //26 //26 //26 //26 //26 //26 //26 //26 //26 //26 //26 //26 //26 //26 //26 //26 //26 //26 //26 //26 //26 //2	Opp (Res.) vs. Wichita State (W, 19-8 [7]) AUSTIN PEAY (L, 6-15) CONNER McBRI FRESHMAN YEAR Opp (Res.) *UAB (W, 7-2) *SAMFORD (W, 12-3) *AIR FORCE (W, 8-4) *V.5. Troy (W, 8-2) *#1 ARKANSAS (L, 0-1) *#4 TENNESSEE (L, 2-12 [7]) HAYDEN MURP FRESHMAN YEAR Opp (Res.) INDIANA (L, 2-11) USC (T, 12-12) LIPSCOMB (W.4-3) SOUTHEASTERN (L, 3-8) vs. South Alabama (W, 6-5) at # 2 Florida (L, 8-17) TEXAS A&M (L, 6-12) at Alabama (L, 1-6) SAMFORD (W, 13-3 [8])	DE'S A DEC W W W L L L HY'S A - - - - - - - - - - - - - - - - - - -	05 05 05 05 05 05 05 05 05 05 05 05 05 0	0.2 0.2 0.2 JRN / 3.2 5.0 5.0 5.0 4.0 3.0 1.2 JRN / 1.2 0.2 2.0 1.0 1.0 3.0 0.2 3.1	4 0 <u>API</u> 2 2 7 1 4 6 4 <u>H</u> 1 3 3 7 1 6 5 0	3 3 PE R 1 2 1 1 6 5 PE R 0 0 1 0 2 5 4 1 3 5 0	3 0 ARA 1 1 2 1 1 2 1 1 5 ARA 0 0 1 0 2 5 4 1 3 5 0	0 3 BB 2 0 0 2 2 2 2 2 2 2 2 2 2 2 2 0 1 0 1 2 1 1 0	5 5 5 5 5 5 5 5 5 5 5 5 5 5 5 5 5 5 5	HR 0 0 1 1 1 2 1 1 0 0 0 0 0 1 2 0 0 2	40.50 20.25 2.08 2.63 2.41 2.25 4.21 5.60 ERA 0.00 0.00 0.245 2.08 4.26 9.82 10.45 10.64 10.64 10.57 10.90	NP 59 63 70 70 70 70 70 70 70 70 70 70 70 70 70
Date //24 //9 024 //20 //27 //27 //27 //27 //27 //26 //28 //20 //20 //20 //20 //20 //20 //27 //27 //27 //27 //27 //27 //27 //27 //27 //27 //27 //27 //27 //27 //27 //27 //27 //27 //27 //27 //27 //27 //27 //27 //27 //27 //27 //27 //27 //27 //27 //27 //27 //27 //27 //27 //27 //27 //27 //27 //27 //27 //27 //27 //27 //27 //27 //27 //27 //27 //27 //27 //27 //27 //27 //27 //27 //27 //27 //27 //27 //27 //27 //27 //27 //27 //27 //27 //27 //27 //27 //27 //27 //27 //27 //27 //27 //27 //27 //27 //27 //27 //27 //27 //27 //27 //27 //27 //27 //27 //27 //27 //27 //27 //27 //26 //25 //11 //21 //26 //7 //26 //7 //26 //7 //26 //7 //26 //7 //18 //25 //13 //5 //13 //5 //13 //5 //13 //5 //13 //5 //13 //5 //13 //5 //13 //5 //13 //5 //13 //5 //13 //5 //13 //5 //13 //5 //13 //5 //13	Opp (Res.) vs. Wichita State (W, 19-8 [7]) AUSTIN PEAY (L, 6-15) CONNER McBRI FRESHMAN YEAR Opp (Res.) *UAB (W, 7-2) *SAMFORD (W, 12-3) *AIR FORCE (W, 8-4) *V.5. Troy (W, 8-2) *#1 ARKANSAS (L, 0-1) *#4 TENNESSEE (L, 2-12 [7]) HAYDEN MURP FRESHMAN YEAR Opp (Res.) INDIANA (L, 2-11) USC (T, 12-12) LIPSCOMB (W.4-3) SOUTHEASTERN (L, 3-8) vs. South Alabama (W, 6-5) at Alabama (L, 1-6) SAMFORD (W, 13-3 [8]) *TROY (L, 7-8) #1 LSU (L, 0-3) at Ole Miss (W,13-5)	DE'S A DEC - - - - - - - - - - - - - - - - - - -	 	0.2 0.2 0.2 JRN / 3.0 5.0 5.0 5.0 5.0 5.0 5.0 1.2 JRN / 1.2 0.2 2.0 1.0 3.0 0.2 2.0 1.0 3.0 0.2 2.0 1.0 3.0 1.0	4 0 <u>API</u> 2 2 7 1 4 6 4 <u>H</u> 1 3 3 7 1 6 5 0	3 3 PE R 1 2 1 1 6 5 PE R 0 0 1 0 2 5 4 1 3 5 0	3 0 ARA 1 1 2 1 1 2 1 1 5 ARA 0 0 1 0 2 5 4 1 3 5 0	BB CE BB 0 0 2 2 2 2 2 2 2 2 2 BB 0 1 0 0 1 1 0 0 2 0 0	5 5 5 5 5 5 5 5 5 5 5 5 5 5 5 5 5 5 5	HR 0 0 1 1 1 2 1 1 2 1 0 0 0 0 1 2 0 0 0 2 0	40.50 20.25 2.08 2.63 2.41 2.25 4.21 5.60 ERA 0.00 0.00 0.245 2.08 4.26 9.82 10.45 10.64 10.64 10.57 10.90	NP 59 63 70 70 70 70 70 70 70 70 70 70 70 70 70
Date //24 //9 //27 //6 //12 //27 //6 //12 //27 //27 //27 //27 //27 //27 //27	Opp (Res.) vs. Wichita State (W, 19-8 [7]) AUSTIN PEAY (L, 6-15) CONNER McBRI -FRESHMAN YEAR Opp (Res.) Opp (Res.) *UAB (W, 7-2) *SAMFORD (W, 12-3) *MIR FORCE (W, 8-4) **ITARKANSAS (L, 0-1) *#1 ARKANSAS (L, 0-1) *#4 TENNESSEE (L, 2-12 [7]) HAYDEN MURP FRESHMAN YEAR Opp (Res.) INDIANA (L, 2-11) USC (T, 12-12) LIPSCOMB (W.4-3) SOUTHEASTERN (L, 3-8) vs. South Alabama (W, 6-5) at #2 Florida (L, 8-17) TEXAS A&M (L, 6-12) at Alabama (L, 1-6) SAMFORD (W, 13-3 [8]) *TROY (L, 7-8) #1 LSU (L, 0-3) at Ole Miss (W,13-5) SOPHOMORE YEAR Opp (Res.)	DE'S A DEC - - - - - - - - - - - - - - - - - - -	005 	0.2 0.2 0.2 JRN / 3.2 5.0 5.0 5.0 5.0 5.0 1.2 JRN / 1.2 JRN / 1.2 0.2 2.0 1.0 3.0 0.2 3.1 2.0 1.0 0.2 1.1 2.0 1.0 1.0 2.0 1.0 1.0 2.0 2.0 1.0 2.0 2.0 1.0 2.0 2.0 1.0 2.0 2.0 2.0 2.0 2.0 2.0 2.0 2.0 2.0 2	40 <u>API</u> H 2 2 7 1 4 6 4 <u>API</u> H 1 1 3 1 3 3 7 1 6 5 0 1 H	3 3 R 1 2 1 1 2 1 1 2 1 1 2 1 1 2 1 1 2 1 1 2 1 1 2 1 1 2 1 1 5 R 0 0 1 0 2 5 R 0 0 1 0 1 0 1 0 1 0 1 0 1 0 1 0 1 0 1 0 1 0 1 0 1 0 1 0 1 0 1 0 1 0 1 0 1 0 1 0 1 0 1 0 1 0 1 0 1 0 1 0 1 0 1 0 1 0 1 0 1 0 1 0 1 0 1 0 1 0 1 0 1 0 1 0 1 0 1 0 1 0 1 0 1 0 1 0 1 0 1 0 1 0 1 0 1 0 1 0 1 0 1 0 1 0 1 0 1 0 1 0 1 0 1 0 1 0 1 0 1 0 1 0 1 0 1 0 1 0 1 0 1 0 1 0 1 0 1 0 1 0 1 0 1 0 1 0 1 0 1 0 1 0 1 0 1 0 1 0 1 0 1 0 1 0 1 0 1 0 1 0 1 0 1 0 1 0 1 0 1 0 1 0 1 0 1 0 1 0 1 0 1 0 1 0 1 0 1 0 1 0 1 0 1 0 1 0 1 0 1 1 1 1 1 1 1 1 1 1 1 1 1	3 0 ER 1 1 2 1 1 5 5 ER 0 0 1 0 2 5 4 1 3 5 0 1 0 2 5 4 1 3 5 0 1 0 2 5 4 1 1 2 5 5 8 8 8 8 8 8 9 8 9 8 9 9 9 9 9 9 9 9	BB 2 2 2 2 2 2 2 2 2 2 2 2 2 3 0 0 1 0 1 2 0 1 2 0 0	50 50 50 50 50 50 50 50 50 50 50 50 50 5	HR 0 0 1 1 1 2 1 0 0 0 0 0 0 0 1 2 0 0 0 1 2 0 0 0 1 1 1 1	40.50 20.25 2.08 2.63 2.41 2.25 4.21 5.60 ERA 0.00 0.00 0.245 2.08 4.26 9.82 10.45 10.64 10.64 10.57 10.90	NP 59 63 70 70 70 70 49 21 28 12 32 22 22 64 18 41 57 11 11
Date //24 //9 0224 //20 //27 //20 //27 //27 //20 //27 //20 //20	Opp (Res.) vs. Wichita State (W, 19-8 [7]) AUSTIN PEAY (L, 6-15) CONNER McBRI -FRESHMAN YEAR Opp (Res.) *UAB (W, 7-2) *SAMFORD (W, 12-3) *AIR FORCE (W, 8-4) *vs. Troy (W, 8-2) *#1 ARKANSAS (L, 0-1) *at #4 TENNESSEE (L, 2-12 [7]) HAYDEN MURP -FRESHMAN YEAR Opp (Res.) INDIANA (L, 2-11) USC (T, 12-12) LIPSCOMB (W.4-3) SOUTHEASTERN (L, 3-8) vs. South Alabama (W, 6-5) at #2 Florida (L, 8-17) TEXAS AGM (L, 6-12) at Alabama (L, 1-6) SAMFORD (W, 13-3 [8]) *TROY (L, 7-8) *11 LSU (L, 0-3) at Ole Miss (W,13-5) - SOPHOMORE YEAR Opp (Res.) UAB (W, 7-2)	DEC DESA DEC - - - - - - - - - - - - - - - - - - -		0.2 0.2 0.2 JRN / 3.2 5.0 5.0 5.0 4.0 3.0 1.2 JRN / IP 0.2 1.1 1.2 0.2 2.0 0 0.2 3.0 1.0 3.0 0.2 3.0 1.0 0.2 3.1 2.0 0.2 3.0 1.0 0.2 3.0 1.0 0.2 0.2 0.2 0.2 0.2 0.0 1.2 0.0 0.0 0.0 0.0 0.0 0.0 0.0 0.0 0.0 0	4 0 H 2 2 7 1 4 6 4 H 1 1 3 1 3 3 7 1 6 5 0 1 H 1	3 3 R 1 1 2 1 1 2 1 1 2 1 1 2 1 1 2 1 1 2 1 1 2 1 1 2 1 1 2 1 1 2 1 1 2 1 1 2 1 1 2 1 1 2 1 1 2 1 1 2 1 1 2 1 1 2 1 1 2 1 1 2 1 1 2 1 1 2 1 1 2 1 1 2 1 1 2 1 1 2 1 1 2 1 1 2 1 1 2 1 1 2 1 1 2 1 1 2 1 1 2 1 1 1 2 1 1 1 2 1 1 1 2 1 1 1 2 1 1 1 2 1 1 1 2 1 1 1 2 1 1 1 2 1 1 1 1 2 1 1 1 1 1 2 1 1 1 1 1 2 1 1 1 1 1 2 1 1 1 1 1 2 1 1 1 1 1 1 1 1 1 1 1 1 1	3 0 ER 1 2 1 1 6 5 8 RA 0 0 1 0 2 5 4 1 3 5 0 1 0 2 5 4 1 3 5 0 1 0 2 5 4 1 0 0 2 5 4 1 0 0 0 1 0 0 0 0 0 0 0 0 0 0 0 0 0 0	BB 2 0 0 2 2 2 2 2 2 2 2 2 2 0 0 1 0 0 1 1 0 2 0 0 0 0 0 0 0 0 0 0 0	5 5 5 5 5 5 5 5 5 5 5 5 5 5 5 5 5 5 5	HR 0 0 1 1 1 2 1 1 1 2 1 0 0 0 0 1 2 0 0 1 2 0 0 1 1 2 0 0 1 1 2 0 0 0 1 1 2 0 0 0 1 1 1 0 0 0 0	40.50 20.25 20.25 2.08 2.63 2.41 2.25 4.21 5.60 ERA 0.00 0.00 0.00 2.45 2.08 4.26 9.82 10.45 10.64 10.05 11.57 10.90 11.00 ERA 0.000	NP 59 63 70 70 70 70 70 70 70 70 70 70 70 70 70
Date //24 //9 //27 //6 //12 //27 //6 //12 //27 //27 //27 //27 //27 //27 //27	Opp (Res.) vs. Wichita State (W, 19-8 [7]) AUSTIN PEAY (L, 6-15) CONNER McBRI FRESHMAN YEAR Opp (Res.) *UAB (W, 7-2) *SAMFORD (W, 12-3) *AIR FORCE (W, 8-4) *vs. Troy (W, 8-2) *#1 ARKANSAS (L, 0-1) *at #4 TENNESSEE (L, 2-12 [7]) HAYDEN MURP FRESHMAN YEAR Opp (Res.) INDIANA (L, 2-11) USC (T, 12-12) LIPSCOMB (W.4-3) SOUTHEASTERN (L, 3-8) vs. South Alabama (W, 6-5) at #2 Florida (L, 8-17) TEXAS AGM (L, 6-12) at Alabama (L, 1-6) SAMFORD (W, 13-3 [8]) *TROY (L, 7-8) *11 LSU (L, 0-3) at Ole Miss (W,13-5) SOPHOMORE YEAR Opp (Res.) UAB (W, 7-2)	DE'S A DEC W W W L L HY'S A DEC - - - - - - - - - - - - - - - - - - -	QS QS QS QS QS	0.2 0.2 0.2 JRN / 3.2 5.0 5.0 5.0 5.0 5.0 1.2 JRN / 1.2 JRN / 1.2 0.2 2.0 1.0 3.0 0.2 3.1 2.0 1.0 0.2 1.1 2.0 1.0 1.0 2.0 1.0 1.0 2.0 2.0 1.0 2.0 2.0 1.0 2.0 2.0 1.0 2.0 2.0 2.0 2.0 2.0 2.0 2.0 2.0 2.0 2	40 <u>API</u> <u>H</u> 2271464 <u>H</u> 113133716501 <u>H</u> 11	3 3 PE R 1 1 2 1 1 6 5 PE R 0 0 1 0 2 5 4 1 3 5 0 1 R 0 0	3 0 RA 1 1 2 1 1 5 RA 0 0 1 0 2 5 4 1 0 2 5 4 1 3 5 0 1 0 2 5 4 1 0 0 0 0 0 0 0 0 0 0 0 0 0 0 0 0 0 0	O 3 BB 2 0 0 0 2 2 2 2 BB 0 1 0 1 1 0 1 1 0 0 1 1 0 2 0 0 1 0 0 0 0 0 0 0 0 0	5 5 5 5 5 5 5 5 5 5 5 5 5 5 5 5 5 5 5	HR 0 0 1 1 1 2 1 0 0 0 0 0 0 0 1 2 0 0 0 1 2 0 0 0 1 1 1 1	40.50 20.25 2.08 2.63 2.41 2.25 4.21 5.60 ERA 0.00 0.00 0.00 0.245 2.08 4.26 9.82 10.45 10.64 10.64 10.65 11.57 10.90 11.00	NP 59 63 70 70 70 70 70 70 70 70 70 70 70 70 70

AuburnBaseball

AuburnTigers

4/3	at #8 Vanderbilt (L, 1-11) at UAB (W, 10-4) ALABAMA STATE (L, 2-3)	-	-	2.0 0	0 (0	0	0	2	Ō	7.36 4.76 4.05	18	

@AUBURNBASEBALL

CADSON MVEDS' AURIDN ADDEADANCES

2024 - JUNIOR YEAR Date Opp (Res.) DEC OS IP H R BB SO IR ERA NF 2/18 *EKU (W, 9-1) W X 6.0 2 0 0 1 8 0 0.00 75 2/18 *EKU (W, 9-1) W X 6.0 2 0 0 1 8 0 0.00 75 2/24 *vs. #10 Virginia (L, 4-6) L - 4.1 3 2 2 3 2 0 1.74 82 3/3 *UCONN (W, 8-2) - - 4.0 3 1 4 0 1 1.88 60 3/9 *AUSTIN PEAY (L, 6-15) L - 3.0 7 4 4 0 3 2 3.63 56 3/16 *at #8 Vanderbill (L, 5-13) L - 3.1 6 4 4 2 2 1 4.79 <td< th=""></td<>
2/18 *EKU (W, 9-1) W X 6.0 2 0 1 8 0 0.00 75 2/24 *vs. #10 Virginia (L, 4-6) L - 4.1 3 2 2 3 2 0 1.74 82 3/3 *UCONN (W, 8-2) - - 4.0 3 1 1 4 0 1 1.88 60 3/3 *UCONN (W, 8-2) - - 3.0 7 4 0 1 1.88 60 3/9 *AUSTIN PEAY (L, 6-15) L - 3.0 7 4 0 3 2 3.63 56 3/16 *at #8 Vanderbilt (L, 5-13) L - 3.1 6 4 2 2 1 4.79 65 3/23 #1 ARKANSAS (W, 8-6) - 1.2 2 1 2 0 4.84 40 3/30 at #4 Texas A& (L, 9-10 [12]) - 2.1 3
2/24 *vs. #10 Virginia (L, 4-6) L - 4.1 3 2 2 3 2 0 1.74 82 3/3 *UCONN (W, 8-2) - - 4.0 3 1 1 4 0 1 1.88 60 3/9 *AUSTIN PEAV (L, 6-15) L - 3.0 7 4 4 0 1 1.88 60 3/16 *at #8 Vanderbilt (L, 5-13) L - 3.1 6 4 2 2 1 4.79 65 3/23 #1 ARKANSAS (W, 8-6) - 1.2 2 1 1 4.84 40 3/30 at #4 Texas A&M (L, 9-10 [12]) - 2.1 3 1 1 2 0 4.74 45
3/3 *UCONN (W, 8-2) - - 4.0 3 1 1 4 0 1 1.88 60 3/9 *AUSTIN PEAY (L, 6-15) L - 3.0 7 4 4 0 1 1.88 60 3/16 *at #8 Vanderbilt (L, 5-13) L - 3.1 6 4 2 2 1 4.79 69 3/23 #1 ARKANSAS (W, 8-6) - - 1.2 2 1 1 2 0 4.84 40 3/30 at #4 Texas A&M (L, 9-10 [12]) - - 2.1 3 1 1 1 2 0 4.74 49
3/9 *AUSTIN PEAY (L, 6-15) L - 3.0 7 4 4 0 3 2 3.63 56 3/16 *at #8 Vanderbilt (L, 5-13) L - 3.1 6 4 4 2 2 1 4.79 65 3/23 #1 ARKANSAS (W, 8-6) - - 1.2 2 1 1 2 0 4.84 40 3/30 at #4 Texas A&M (L, 9-10 [12]) - 2.1 3 1 1 1 2 0 4.74 45
3/16 *at #8 Vanderbilt (L, 5-13) L - 3.1 6 4 4 2 2 1 4.79 65 3/23 #1 ARKANSAS (W, 8-6) - - 1.2 2 1 1 2 1 0 4.84 40 3/30 at #4 Texas A&M (L, 9-10 [12]) - 2 1 1 1 2 0 4.74 45
3/23 #1 ARKANSAS (W, 8-6) 1.2 2 1 1 2 1 0 4.84 40 3/30 at #4 Texas A&M (L, 9-10 [12]) 2.1 3 1 1 1 2 0 4.74 49
3/30 at #4 Texas A&M (L, 9-10 [12]) 2.1 3 1 1 1 2 0 4.74 49
4/5 #4 TENNESSEE (W, 9-5) W - 3.2 3 0 0 3 4 0 4.13 63
DREW NELSON'S AUBURN APPEARANCES
2023 - FRESHMAN YEAR
Date Opp (Res.) DEC QS IP H R ER BB SO HR ERA NF
2/19 *INDIANA (L, 2-11) L - 0.2 2 4 4 3 0 1 54.00 32
2/26 USC (T, 12-12) 1.2 4 4 4 0 1 0 30.86 26
3/11 SOUTHEASTERN (L, 7-8) 2.2 2 2 1 1 3 0 16.20 43
3/17 at #3 Arkansas (L, 2-7) 1.2 0 0 0 1 5 0 12.15 30
3/21 *vs. South Alabama (W, 6-5) W - 4.0 1 0 0 1 2 0 7.59 65
3/28 *NORTH ALABAMA (W, 14-1 [7]) W X 7.0 3 1 1 1 7 0 5.09 93
4/2 at #2 Florida (L, 8-17) L - 1.0 1 3 3 3 1 0 6.27 29
4/6 TEXAS A&M (L, 5-9) 0.2 1 0 0 0 1 0 6.05 9
4/7 TEXAS A&M (L, 6-12) 2.1 0 0 0 3 2 0 5.40 39
4/15 *at Alabama (L, 2-4) L - 1.0 2 3 3 3 1 0 6.35 38
4/18 SAMFORD (W, 13-3 [8]) 1.2 1 0 0 0 1 0 5.92 23
4/22 MISS STATE (L, 10-11) 1.0 1 2 2 2 1 1 6.39 19
4/23 TROY (L, 7-8) 0.2 1 1 1 1 0 0 6.58 14
4/30 *at #2 South Carolina (L, 7-8) 0.0 1 1 1 0 0 0 6.92 3
5/7 #1LSU (W, 12-2 [8]) S - 3.0 1 0 0 0 3 0 6.21 40
5/13 at Ole Miss (W,13-5) W - 2.0 2 0 0 0 1 0 5.81 27
5/20 *MISSOURI (W, 9-7) 0.2 1 3 3 1 2 1 6.54 27
5/24 vs. Vanderbilt (L, 4-6) 1.0 2 0 0 0 1 0 6.34 19
2024 - SOPHOMORE YEAR
Date Opp (Res.) DEC QS IP H R ER BB SO HR ERA NF
3/10 AUSTIN PEAY (W, 24-5 [7]) 0.2 1 0 0 1 1 0 0.00 22

ALEX PETROVIC'S AUBURN APPEARANCES 2024 - FRESHMAN YEAR

2024 -	FRESHMAN YEAR											
Date	Opp (Res.)	DEC	QS	IP	Н	R	ER	BB	SO	HR	ERA	NP
3/9	AUSTIN PEAY (L, 6-15)	-	-	1.0	1	1	0	1	2	0	0.00	26
3/19	vs. South Alabama (W, 2-1)	-	-	3.0	1	1	1	0	4	1	2.25	37
3/26	JAX STATE (W, 13-3 [7]	-	-	1.0	2	0	0	1	3	0	1.80	30
3/29	at #4 Texas A&M (L, 8-12)	-	-	1.1	5	2	2	0	2	2	4.26	46
4/3	at UAB (W, 10-4)	-	-	1.1	0	0	0	0	2	0	3.52	21
4/7	#4 TENNESSEE (L, 5-19 [7])	-	-	1.2	4	3	3	0	2	2	5.79	32

BEN SCHORR'S AUBURN APPEARANCES


<u>- REDSHIRT JUNIOR YEAR</u>											
Opp (Res.)	DEC	QS	IP	Н	R	ER	BB	SO	HR	ERA	NP
AUSTIN PEAY (W, 24-5 [7])	-	-	0.1	0	0	0	0	1	0	0.00	3
at #4 Texas A&M (L, 8-12)	-	-	0.2	0	0	0	0	0	0	0.00	5
at #4 Texas A&M (L, 9-10 [12])	L	-	1.1	2	1	1	0	1	0	3.86	20
#4 TENNESSEE (L, 2-12 [7])	-	-	0.1	0	0	0	0	0	0	3.37	5
#4 TENNESSEE (L, 5-19 [7])	-	-	0.1	0	0	0	0	0	0	3.00	5
	Opp (Res.) AUSTIN PEAY (W, 24-5 [7]) at #4 Texas AGM (L, 8-12) at #4 Texas AGM (L, 9-10 [12]) #4 TENNESSEE (L, 2-12 [7])	Opp (Res.) DEC AUSTIN PEAY (W, 24-5 [7]) - at #4 Texas A6M (L, 8-12) - at #4 Texas A6M (L, 9-10 [12]) L #4 TENNESSEE (L, 2-12 [7]) -	Opp (Res.) DEC QS AUSTIN PEAY (W, 24-5 [7]) - - at #4 Texas A5M (L, 8-12) - - at #4 Texas A5M (L, 9-10 [12]) L - #4 TENNESSEE (L, 2-12 [7]) - -	Opp (Res.) DEC QS IP AUSTIN PEAY (W, 24-5 [7]) - - 0.1 at #4 Texas AGM (L, 8-12) - - 0.2 at #4 Texas AGM (L, 9-10 [12]) L - 1.1 #4 TENNESSEE (L, 2-12 [7]) - 0.1 -	Opp (Res.) DEC QS IP H AUSTIN PEAY (W, 24-5 [7]) - 0.1 0 at #4 Texas A5M (L, 8-12) - 0.2 0 at #4 Texas A5M (L, 9-10 [12]) L - 1.1 2 #4 TENNESSEE (L, 2-12 [7]) - 0.1 0 0	Opp (Res.) DEC QS IP H R AUSTIN PEAY (W, 24-5 [7]) - - 0.1 0 0 at #4 Texas A6M (L, 8-12) - - 0.2 0 0 at #4 Texas A6M (L, 9-10 [12]) L - 1.1 2 1.1 2 #4 TENNESSEE (L, 2-12 [7]) - 0 0 0 0	Opp (Res.) DEC QS IP H R ER AUSTIN PEAY (W, 24-5 [7]) - 0.1 0 0 0 at #4 Texas AGM (L, 8-12) - 0.2 0 0 0 at #4 Texas AGM (L, 9-10 [12]) L - 0.1 1 1 1 #4 TENNESSEE (L, 2-12 [7]) - 0.1 0 0 0	Opp (Res.) DEC QS IP H R ER BB AUSTIN PEAY (W, 24-5 [7]) - - 0.1 0 0 0 at #4 Texas AGM (L, 8-12) - - 0.2 0 0 0 at #4 Texas AGM (L, 9-10 [12]) L - 1.1 2 1 1 0 0 0 #4 TENNESSEE (L, 2-12 [7]) - - 0.1 0 0 0	Opp (Res.) DEC QS IP H R ER BB SO AUSTIN PEAY (W, 24-5 [7]) - - 0.1 0 0 0 1 at #4 Texas A6M (L, 8-12) - - 0.2 0 0 0 0 0 0 1 at #4 Texas A6M (L, 9-10 [12]) L - 1.1 2 1 1 0 1 #4 TENNESSEE (L, 2-12 [7]) - 0.1 0 0 0 0 0 0	Opp (Res.) DEC QS IP H R ER BB SO HR AUSTIN PEAY (W, 24-5 [7]) - - 0.1 0 0 0 1 0 at #4 Texas A6M (L, 8-12) - - 0.2 0 0 0 0 0 0 0 0 0 0 0 0 0 0 0 0 0 0 0 0 0 0 0 0 0 0 0 0 0 0 0 0 0 0 0 0 0 0 0 0 0 0 0 0 0 0 0 0 0 0 0 0 0 0 0 0 0 0 0 0 0 0 0 0 0 0 0 0 0 0 0 0 0 0 0 0 0 0 <	Opp (Res.) DEC QS IP H R BB SO HR ERA AUSTIN PEAY (W, 24-5 [7]) - - 0.1 0 0 0 1 0 0.00 at #4 Texas A6M (L, 8-12) - - 0.2 0 0 0 0 0 0 0 0 0 0 0 0 0 0 0 0 0 0 0 0 0 0 0 0 0 0 0 0 0 0 0 0 0 0 0 0 0 0 0 0 0 0 0 0 0 0 0 0 0 0 3.87 #4 TENNESSEE (L, 2-12 [7]) - - 0.1 0 0 0 0 3.37

<u>CAM TILLY'S AUBURN APPEARANCES</u> 2024 - FRESHMAN YEAR

<u>2024 -</u>	FRESHMAN YEAR											
Date	Opp (Res.)	DEC	QS	IP	Н	R	ER	BB	SO	HR	ERA	NP
2/16	EKU (W, 17-6 [7])	-	-	1.0	2	1	1	0	0	0	9.00	10
2/20	UAB (W, 7-2)	-	-	1.0	0	0	0	0	1	0	4.50	7
2/23	vs. #18 Iowa (W, 7-5)	W	-	2.0	1	0	0	0	3	0	2.25	29
3/3	UCONN (W, 8-2)	W	-	4.0	3	1	1	1	2	0	2.25	49
3/10	AUSTIN PEAY (W, 24-5 [7])	W	-	2.1	1	1	1	0	1	0	2.61	37
3/16	at #8 Vanderbilt (L, 5-13)	-	-	1.2	6	7	7	3	2	0	7.50	49
3/21	#1 ARKANSAS (I, 0-1)	-	-	2.2	0	0	0	1	2	0	6.14	45
3/29	at #4 Texas A&M (L, 8-12)	-	-	0.1	2	4	З	1	0	1	7.80	21
3/30	at #4 Texas A&M (L, 9-10 [12])	-	-	1.0	0	0	0	2	2	0	7.31	25
4/7	#4 TENNESSEE (L, 5-19 [7])	-	-	1.0	1	0	0	1	2	0	6.88	31

DYLAN WATTS' AUBURN APPEARANCES


<u> 2024 -</u>	SOPHOMORE YEAR											
Date	Opp (Res.)	DEC	QS	IP	Н	R	ER	BB	SO	HR	ERA	NP
2/20	UAB (W, 7-2)	-	-	1.0	2	1	1	1	0	0	9.00	16
2/27	SAMFORD (W, 12-3)	-	-	1.2	0	0	0	0	1	0	3.38	19
3/6	AIR FORCE (W, 8-4)	-	-	1.0	1	1	1	0	2	0	4.91	22
3/9	AUSTIN PEAY (L, 6-15)	-	-	2.1	6	3	0	0	4	0	3.00	45
3/16	at #8 Vanderbilt (L, 5-13)	-	-	2.1	4	2	2	0	2	0	4.32	38
3/19	vs. South Alabama (W, 2-1)	S	-	1.0	1	0	0	0	1	0	3.86	12
3/26	JAX STATE (W, 13-3 [7]	-	-	1.0	0	0	0	0	2	0	3.48	15
3/28	at #4 Texas A&M (L, 7-9)	-	-	2.2	1	0	0	0	3	0	2.77	31
4/5	*#4 TENNESSEE (W, 9-5)	-	-	1.1	6	5	5	0	3	2	5.65	30



SUPERLATIVES AND MISCELLANEOUS NOTES

STARTS BY	Positi	ON		STARTS BY ORDER					
STARTING PITCH	ER		TEAM BATTING	AUBURN	OPPONENT	LEADOFF			
Chase Allsup	7	4-3		24, vs. APSU [7] (3/10)	19, Tennessee (4/7)	Cooper Weiss	20	11-9	
Conner McBride	7	4-3		8, vs. APSU [3rd] (3/10)	7, Tennessee [2nd] (4/7)	Mason Maners	9	4-5	
Joseph Gonzalez	6	3-3				Javon Hernandez	3	3-0	
Christian Herberho		4-1	Most Hits in a game	17, at Texas A&M (3/30)	17, Vandy (3/16-17))				
Carson Myers	5	2-3	Fewest Hits in a game	3, two times	3, EKU (2/18)	2ND SPOT			
Will Cannon	1	0-1	5	7, at UAB [8th] (4/3)	5, WSU [5th] (2/24)	Ike Irish	19	10-9	
	1		2B in a game	7, vs. APSU (3/10)	6, Tennessee (4/7)	Cooper Weiss	8	3-5	
Dylan Watts	1	1-0	3B in a game	2, two times	1, five times	Mason Maners	3	3-0	
			HR in a game	4, two times	6, two times	Deric Fabian	2	2-0	
CATCHER			SB in a game	6, vs. EKU (2/18)	6, UConn (3/2-Gm 2)				
lke Irish	24	15-9		14. two times	15. two times	3RD SPOT	4.5	40.6	
Carter Wright	5	2-3	LOB in a game	,	-/	Bobby Peirce	16	10-6	
Cale Stricklin	3	1-2	3	17, vs. Arkansas (3/21)	14, two times	Ike Irish	12	8-4	
			BB in a game	16, vs. WSU (2/24)	9, two times	Cooper McMurray	3	0-3	
FIRST BASE						Deric Fabian	1	0-1	
Cooper McMurray	32	18-14	TEAM PITCHING	AUBURN	OPPONENT				
coopermentantay	52	10 11	K in a game	14, two times	17, Arkansas (3/21)	CLEANUP			
SECOND BASE						Cooper McMurray		12-10	
	22	42.0	BB in a game	9, two times	16, WSU (2/24)	Bobby Peirce	5	4-1	
Javon Hernandez	22	13-9	Pitchers used	8, at Texas A&M (3/30)	9, two times	Gavin Miller	3	2-1	
Caden Green	6	2-4	Total Quality Starts	3	5	Chris Stanfield	2	0-2	
Deric Fabian	3	3-0							
Eric Guevara	1	0-1	TEAM FIELDING	AUBURN	OPPONENT	<u>5TH SPOT</u>			
				7, vs. APSU (3/9)	3, two times	Deric Fabian	9	6-3	
THIRD BASE						Chris Stanfield	9	3-6	
Deric Fabian	19	10-9	DP turned in a game	3, vs. EKU (2/17)	2, two times	Cooper McMurray	7	6-1	
Gavin Miller	6	4-2				Bobby Peirce	2	1-1	
	ь 4	4-2 2-2	IND. BATTING	AUBURN	OPPONENT	Christian Hall	1	0-1	
Caden Green			Hits in a game	4, two times	4, four times	Javon Hernandez	1	0-1	
Eric Guevara	3	2-1	Runs in a game	4, three times	4, three times	Mason Maners	1	0-1	
			3	3, McMurray vs. APSU (3/10)	2. three times	Gavin Miller	1	1-0	
<u>SHORTSTOP</u>					/	Carter Wright	1	1-0	
Cooper Weiss	31	17-14	3B in a game	1, seven times	1, five times				
Caden Green	1	1-0	HR in a game	2, two times	2, four times	6TH SPOT			
			RBI in a game	6, McMurray vs. WSU (2/24)	7, Stark [UT] (4/7)	Christian Hall	10	6-4	
LEFT FIELD			XBH in a game	4, McMurray vs. APSU (3/10)	3, two times	Mason Maners	6	3-3	
	29	17-12	SB in a game	4. Weiss two times	3, Tammaro [UConn] (3/2-Gm 2)	Chris Stanfield	5	5-0	
Mason Maners						Carter Wright	4	2-2	
Cade Belyeu	2	1-1		4, Weiss vs. Samford (2/27)	3, five times	Javon Hernandez	2	1-1	
Bobby Peirce	1	0-1	HBP in a game	2, two times	2, three times	Gavin Miller	2	0-2	
			K in a game	4, three times	4, Bargo [UT] (4/5)	Cade Belyeu	1	0-2	
CENTER FIELD			Hitting Streak	16, Irish (3/9-4/5)	3, 21 times	Deric Fabian	1	0-1	
Chris Stanfield	31	17-14	Consec. G w/HR	4, Irish (3/23-29)	3, two times		1	1-0	
Cade Belyeu	1	1-0	consec. o w/nk	4, 11511 (5/25-25)	S, two times	Bobby Peirce	1	1-0	
caue beiyeu	'	10							
RIGHT FIELD			IND. PITCHING	AUBURN		7TH SPOT	10	7-3	
	25	45.0	K by a starter	8, Myers vs. EKU (2/18)	12, Smight [ARK] (3/21)	Chris Stanfield			
Bobby Peirce	25	16-9	K by a reliever	6, two times	6, two times	Mason Maners	5	2-3	
lke Irish	4	2-2	BB by a starter	4, Myers vs. UConn (3/3)	5, Tygart [ARK] (3/22)	Cade Belyeu	3	1-2	
Cade Belyeu	3	0-3	BB by a reliever	3, five times	4, Lawson [EKU] (2/16)	Christian Hall	3	2-1	
			1 '			Cooper Weiss	3	3-0	
DESIGNATED HIT	TER		IP by a starter	6.0, three times	7.0, four times	Deric Fabian	2	0-2	
Christian Hall	18	11-7	IP by a reliever	4.0, two times	5.1, Van Emon [Uconn] (3/2-Gm 2)	Carter Wright	2	0-2	
Gavin Miller	4	2-2	1			Cole Edwards	1	1-0	
lke Irish	3	1-2	MISCELLANEOUS	AUBURN		Javon Hernandez	1	1-0	
			Biggest comeback win	4, vs. Arkansas (3/23)		Gavin Miller	1	1-0	
Carter Wright	3	1-2	55			Bobby Peirce	1	0-1	
Cole Edwards	2	2-0	Biggest blown lead loss	4, at Vanderbilt (3/17)					
Mason Maners	2	1-1	Largest margin of victory			8TH SPOT			
			Largest margin of defeat	: 14, vs. Tennessee (4/7)		Mason Maners	7	6-1	
			Longest game, Time	4:46, at Texas A&M (3/30)		Christian Hall	4	3-1	
			Longest game, Time (9 in			Chris Stanfield	4	1-3	
			Shortest game, Time (9 i			Caden Green	3	0-3	
						Eric Guevara	З	2-1	
			Longest game, Innings	12, at Texas A&M (3/30)		Cade Belyeu	2	1-1	
			Largest crowd, Home	5,566, vs. Tennessee (4/6)		Javon Hernandez	2	1-1	
			Largest crowd, Road	6,664, at Texas A&M (3/29)		Gavin Miller	2	1-1	
			Largest crowd, Neutral	6,138, vs. Troy (3/12)		Cole Edwards	1	1-0	
				-,,, (-, -)		Deric Fabian	1	1-0	
			1			Bobby Peirce	1	0-1	
			1			Cale Stricklin	1	1-0	
			1			Carter Wright	1	0-1	
			1				•	0.1	
			1			9TH SPOT			
			1			Javon Hernandez	13	7-6	
			1			Caden Green	8	7-6 5-3	
			1			Deric Fabian	6	5-5 4-2	
			1						
			1			Cale Stricklin	2	0-2	
			1			Eric Guevara Gavin Miller	1 1	0-1	
						· · · · · · · · · · · · · · · · · · ·		1-0	
						Chris Stanfield	1	1-0	

AuburnBaseball AuburnTigers



PITCHING NOTES

2024 BULLPEN BY NUMBERS 07

1/1

Total App	107
Saves/Opp	5/5
IR/IRS	77/25
BA Against	270
ERA	5.08
S/	VES/OPP
John Armstrong	2/2
Will Cannon	1/1

Christian Herberholz.....

emption	• / •
Dylan Watts	1/1
INHERITED RUNNERS/S	CORED
John Armstrong	9/4
Tanner Bauman	15/2
Will Cannon	2/1
Parker Carlson	10/3
Zach Crotchfet	5/3
Griffin Graves	1/1
Christian Herberholz	2/2
Konner Keplinger	2/0
Hayden Murphy	3/1
Carson Myers	2/0
Drew Nelson	1/1
Alex Petrovic	3/3
Ben Schorr	7/0
Cam Tilly	3/1
Dylan Watts	12/3

1ST BATTER FACED/R	ETIRED
Chase Allsup	1/0
John Armstrong	12/8
Tanner Bauman	14/12
Will Cannon	9/5
Parker Carlson	11/10
Konner Copeland	1/1
Zach Crotchfelt	7/2
Joseph Gonzalez	1/0
Griffin Graves	3/2
Christian Herberholz	4/1
Konner Keplinger	2/2
Cameron Keshock	2/2
Hayden Murphy	7/4
Carson Myers	3/2
Drew Nelson	1/0
Alex Petrovic	6/3
Ben Schorr	5/5
Cam Tilly	10/8
Dylan Watts	8/6

REL	EF ERA
Drew Nelson	0.00
John Armstrong	1.61
Carson Myers	2.35
Dylan Watts	2.77
Griffin Graves	3.00
Ben Schorr	3.00
Parker Carlson	3.77
Hayden Murphy	4.05
Will Cannon	5.54
Alex Petrovic	5.79
Tanner Bauman	6.00
Zach Crotchfelt	6.14
Christian Herberholz	6.52
Cam Tilly	6.88
Chase Allsup	7.71
Konner Copeland	18.00
Konner Keplinger	20.25
Cameron Keshock	20.25
Joseph Gonzalez	22.50

	2024 Auburn Baseball
Team	Game-by-Game for Auburn (as of Apr 10, 2024)
	Pitching (All games)

Date	Opponent	ip	h	г	er	bb	SO	2b	3b	hr	WD	bk	hbp	dp	ibb	score	w -	sv	era
Feb 16	EKU	7.0	7	6	4	0	6	1	0	2	1	0	0	1	0	17-6	1-0	0	5.14
Feb 17	EKU	9.0	4	1	0	6	9	2	0	0	1	0	2	3	0	6-1	2-0	0	2.25
Feb 18	EKU	9.0	3	1	1	2	14	0	1	0	0	0	0	0	0	9-1	3-0	1	1.80
Feb 20	UAB	9.0	6	2	2	3	11	0	0	0	0	0	1	0	0	7-2	4-0	1	1.85
Feb 23	vs Iowa	9.0	9	5	5	3	12	1	1	1	1	0	1	0	0	7-5	5-0	1	2.51
Feb 24	vs Wichita State	7.0	10	8	8	5	6	2	0	1	3	0	5	1	0	19-8	6-0	1	3.60
Feb 25	vs Virginia	9.0	11	6	6	3	8	3	0	0	1	0	2	0	0	4-6	6-1	1	3.97
Feb 27	SAMFORD	9.0	4	3	2	2	7	1	0	0	1	0	0	0	0	12-3	7-1	1	3.71
Mar 02	UCONN	9.0	6	1	1	3	8	2	0	1	1	0	1	2	0	8-1	8-1	2	3.39
Mar 02	UCONN	9.0	12	8	8	3	12	1	0	2	2	0	1	0	0	4-8	8-2	2	3.87
Mar 03	UCONN	9.0	7	2	2	7	3	1	0	1	0	0	0	2	0	8-2	9-2	2	3.69
Mar06	AIR FORCE	9.0	12	4	4	1	11	3	0	1	0	1	2	0	0	8-4	10-2	2	3.72
Mar 08	AUSTIN PEAY	9.0	9	6	6	3	11	0	0	1	1	0	1	0	0	7-6	11-2	2	3.90
Mar 09	AUSTIN PEAY	9.0	16	15	8	9	10	4	0	2	0	0	3	0	0	6-15	11-3	2	4.20
Mar 10	AUSTIN PEAY	7.0	6	5	4	5	8	1	0	1	3	0	2	0	0	24-5	12-3	2	4.26
Mar 12	vs Troy	9.0	4	2	2	3	9	0	0	2	0	0	1	1	0	8-2	13-3	2	4.11
*Mar 15	at Vanderbilt	7.2	13	11	10	5	8	2	1	1	3	0	0	0	0	1-11	13-4	2	4.51
*Mar 16	at Vanderbilt	8.0	17	13	13	7	8	4	1	1	3	0	3	0	0	5-13	13-5	2	5.04
*Mar 17	at Vanderbilt	8.0	17	9	7	5	5	2	0	0	0	0	2	1	0	6-9	13-6	2	5.18
Mar 19	vs South Alabama	9.0	5	1	1	1	13	2	0	1	0	0	0	0	0	2-1	14-6	3	4.96
*Mar 21	ARKANSAS	9.0	6	1	1	3	8	0	0	1	2	0	2	2	0	0-1	14-7	3	4.76
*Mar 22	ARKANSAS	9.0	8	6	4	2	11	0	0	2	0	0	2	1	0	5-6	14-8	3	4.72
*Mar 23	ARKANSAS	9.0	10	6	6	5	7	2	1	1	0	0	2	0	0	8-6	15-8	4	4.78
Mar 26	JACKSONVILLE ST	7.0	7	3	3	4	14	2	0	1	0	0	0	0	0	13-3	16-8	4	4.75
*Mar 28	at Texas A&M	8.0	10	9	9	5	8	3	0	2	0	0	2	0	0	7-9	16-9	4	4.95
*Mar 29	at Texas A&M	8.0	16	12	.10	3	9	5	0	5	0	0	0	0	0	8-12	16-10	4	5.18
*Mar 30	at Texas A&M	11.1	16	10	8	9	9	3	0	2	0	0	1	2	1	9-10	16-11	4	5.24
Apr 03	at UAB	9.0	6	4	4	5	11	1	0	0	2	0	1	1	0	10-4	17-11	4	5.19
*Apr 05	TENNESSEE	9.0	10	5	5	4	13	2	0	2	1	0	0	1	0	9-5	18-11	5	5.18
*Apr 06	TENNESSEE	7.0	13	12	12	5	6	3	0	6	1	0	0	0	0	2-12	18-12	5	5.46
*Apr 07	TENNESSEE	7.0	16	19	18	7	7	6	0	6	1	0	4	1	0	5-19	18-13	5	5.93
Apr 09	ALABAMA STATE	9.0	8	3	2	2	9	1	0	2	1	0	0	1	0	2-3	18-14	5	5.80
Totals		273.0	304	199	176	130	291	60	5	48	29	1	41	20	1	246-199	18-14	5	5.80

AUBURN STARTING PITCHER BREAKDOWN

Starter	GS	Quality Starts	Run Support	RS/ Start	Auburn Record	Auburn Ov	erall Rar	nkings	Auburn SE	C-Only Ra	nkings
Allsup	7	2	26	3.7	4-3	Category	Rank	Ňo.	Category	Rank	No.
McBride	7		24	3.4	4-3	ERA	12th	5.80	ERA	14th	9.18
Gonzalez	6		26	4.3	3-3						
Herberholz	5		16	3.2	4-1	Орр ВА	14th	.278	Орр ВА	14th	.341
Myers	5	1	18	3.6	2-3	Hits Allowed	14th	304	Hits Allowed	14th	152
Cannon	1		3	3.0	0-1	Walks	10th	130	Walks	T-11th	60
Watts	1		5	5.0	1-0	Strikeouts	12th	291	Strikeouts	11th	99
				A	UBURN PIT	CHING BREA	AKDOV	VN			

STARTERS	8-8	6.71	120.2	140	99	90	52	108	28	.287	HOME	13-6	4.92	170.0	170	109	93	76	185	32	.256
RELIEVER	5 10-6	5.08	152.1	164	100	86	78	183	20	.270	ROAD	1-6	9.15	60.0	95	68	61	39	58	11	.351
TOTALS	18-14	5.80	273.0	304	199	176	130	291	48	.278	NEUT.	4-1	4.60	43.0	39	22	22	15	48	5	.244



HITTING NOTES

-					C A 145C
2	024 N 2	<u>1UL</u> 3	<u>ш</u> 4		GAMES Total
lke Irish	7	4	1	-	12
Cooper McMurr		2	1	-	11
Cooper Weiss	7	4	-	-	11
Mason Maners	8	1	-	-	9
Chris Stanfield	8	1	-	-	9
Deric Fabian	3	2	-	-	5
Bobby Peirce Javon Hernande	3 ez 2	2 1	-	-	5 3
Christian Hall	2 Z 3	-	-	-	3
Carter Wright	3	-	_	-	3
Gavin Miller	2	-	-	-	2
Cade Belyeu	1	-	-	-	1
CAREER AUBL	<u>JRN N</u> 2	<u>1UL</u> 3	.TI - 4		GAMES Total
lke Irish	25	12	3	<u> </u>	40
Bobby Peirce	20	10	1	1	32
Chris Stanfield	19	2	-	-	21
Cooper McMurr	ay 13	4	1	-	18
Cooper Weiss	7	4	-	-	11
Mason Maners	8	1	-	-	9
Caden Green	7	-	-	-	7
Deric Fabian	3	2	-	-	5
Javon Hernande Gavin Miller		1	-	-	3
Carter Wright	3 4	-	-	-	3 4
Christian Hall	4	-	-	-	4
Cade Belyeu	1	-	_	-	1
cuuc Deiyeu	·				•
2					GAMES
	2	3	4		Total
Cooper McMurr Ike Irish	ay 6 6	5 3	3 2	1 1	15 12
Deric Fabian	1	5 4	2	-	6
Cooper Weiss	3	2	1	_	6
Bobby Peirce	1	4	-	-	5
Christian Hall	3	1	_	-	4
Mason Maners	1	2	-	-	3
Cade Belyeu	1	1	-	-	2
Caden Green	1	-	-	-	1
Javon Hernande	ez 1	-	-	-	1
Gavin Miller	-	-	-	1	1
Chris Stanfield	-	-	1	-	1 1
Carter Wright	1	-	-	-	I
CAREER AUBL	JRN N	۱UL	τŀ	RBI	GAMES
<u></u>	2	3	4		Total
Cooper McMurr	ay 13 15	9	4	3	29
lke Irish Bobby Peirce		c	2		
DODDY FEILE		6	3	2	26 17
Chris Stanfield	9	8	-	2 - -	17
Chris Stanfield Deric Fabian					
	9 6	8 -	- 1		17 7
Deric Fabian	9 6 1	8 - 4	- 1 1		17 7 6
Deric Fabian Cooper Weiss	9 6 1 2	8 - 4 3	- 1 1		17 7 6 5 4
Deric Fabian Cooper Weiss Caden Green Christian Hall Mason Maners	9 6 1 2 4 3 1	8 - 3 1 1 2	- 1 1		17 7 6 5 4 3
Deric Fabian Cooper Weiss Caden Green Christian Hall Mason Maners Carter Wright	9 6 1 2 4 3 1 3	8 - 3 1 2 -	- 1 1		17 7 6 5 4 3 3
Deric Fabian Cooper Weiss Caden Green Christian Hall Mason Maners Carter Wright Cade Belyeu	9 6 1 2 4 3 1 3 1	8 - 3 1 1 2	- 1 1		17 7 6 5 4 3 3 2
Deric Fabian Cooper Weiss Caden Green Christian Hall Mason Maners Carter Wright Cade Belyeu Gavin Miller	9 6 1 2 4 3 1 3 1 1	8 - 3 1 1 2 - 1 -	- 1 1 - - - -	- - - - - - - 1	17 7 6 5 4 3 3 2 2
Deric Fabian Cooper Weiss Caden Green Christian Hall Mason Maners Carter Wright Cade Belyeu	9 6 1 2 4 3 1 3 1 1	8 - 3 1 2 -	- 1 1		17 7 6 5 4 3 3 2
Deric Fabian Cooper Weiss Caden Green Christian Hall Mason Maners Carter Wright Cade Belyeu Gavin Miller Javon Hernande	9 6 1 2 4 3 1 3 1 1 2 2 4 3 1 3 1 2 2 1	8 - 4 3 1 1 2 - 1 -	- 1 1 - - - -	- - - - 1	17 7 6 5 4 3 3 2 2
Deric Fabian Cooper Weiss Caden Green Christian Hall Mason Maners Carter Wright Cade Belyeu Gavin Miller Javon Hernande	9 6 1 2 4 3 1 3 1 1 2 2 1 2 2 1 2 2 1 2 2 2 1	8 - 4 3 1 1 2 - 1 - - AU	- 1 1 - - - -	- - - - 1 -	17 7 6 5 4 3 2 2 1
Deric Fabian Cooper Weiss Caden Green Christian Hall Mason Maners Carter Wright Cade Belyeu Gavin Miller Javon Hernander CAR Bobby Peirce	9 6 1 2 4 3 1 3 1 1 2 2 1 2 2 1 2 2 1 2 2 1 2 2 1 2 2 3 1 2 3 1 2 3 1 2 3 1 2 3 1 2 3 1 2 3 1 2 4 3 1 2 4 3 1 2 5 5 1 1 2 5 5 1 1 2 5 5 5 1 1 2 5 5 5 5	8 - 4 3 1 2 - 1 - - AU eer	- 1 1 - - - -	- - - - 1 -	17 7 6 5 4 3 2 2 2 1 5 5 5 7 7 5
Deric Fabian Cooper Weiss Caden Green Christian Hall Mason Maners Carter Wright Cade Belyeu Gavin Miller Javon Hernander Experied Bobby Peirce Ike Irish	9 6 1 2 4 3 1 3 1 1 2 2 1 2 2 7 8 8 8 8 8 8 8 8 8 8 8 8 8 8 8 8 8	8 - 4 3 1 - 1 - - - AU eer 111 89	- 1 1 - - - -	- - - - 1 -	17 7 6 5 4 3 2 2 1 5 TARTS
Deric Fabian Cooper Weiss Caden Green Christian Hall Mason Maners Carter Wright Cade Belyeu Gavin Miller Javon Hernande CAF Bobby Peirce Ike Irish Cooper McMu	9 6 1 2 4 3 1 3 1 1 3 1 1 2 2 4 3 1 3 1 2 2 4 3 1 2 2 4 3 1 2 2 4 3 1 2 2 4 3 1 2 2 4 3 1 2 2 4 3 1 2 7 1 2 8 10 1 2 1 2 10 1 2 10 10 10 10 10 10 10 10 10 10 10 10 10	8 - 4 3 1 - 1 - - - AU 89 73	- 1 1 - - - -	- - - - 1 -	17 7 6 5 4 3 3 2 2 1 5 5 5 6 6 6
Deric Fabian Cooper Weiss Caden Green Christian Hall Mason Maners Carter Wright Cade Belyeu Gavin Miller Javon Hernande Bobby Peirce Ike Irish Cooper McMu Chris Stanfiel	9 6 1 2 4 3 1 3 1 1 3 1 1 2 2 4 3 1 3 1 2 2 4 3 1 2 2 4 3 1 2 2 4 3 1 2 2 4 3 1 2 2 4 3 1 2 2 4 3 1 2 7 1 2 8 10 1 2 1 2 10 1 2 10 10 10 10 10 10 10 10 10 10 10 10 10	8 4 3 1 2 - 1 - - 111 89 73 71	- 1 1 - - - -	- - - - 1 -	17 7 6 5 4 3 2 2 1 5 TARTS
Deric Fabian Cooper Weiss Caden Green Christian Hall Mason Maners Carter Wright Cade Belyeu Gavin Miller Javon Hernande CAF Bobby Peirce Ike Irish Cooper McMu	9 6 1 2 4 3 1 3 1 1 2 7 8 7 8 7 8 7 8 7 8 7 8 7 8 7 8 7 8 7	8 - 4 3 1 - 1 - - - AU 89 73	- 1 1 - - - -	- - - - 1 -	17 7 6 5 4 3 2 2 1 5 TARTS Consec. - - 66 3
Deric Fabian Cooper Weiss Caden Green Christian Hall Mason Maners Carter Wright Cade Belyeu Gavin Miller Javon Hernander Bobby Peirce Ike Irish Cooper McMu Chris Stanfiel Caden Green	9 6 1 2 4 3 1 3 1 1 2 7 8 7 8 7 8 7 8 7 8 7 8 7 8 7 8 7 8 7	8 4 3 1 2 - 1 - 1 1 11 89 73 71 59	- 1 1 - - - -	- - - - 1 -	17 7 6 5 4 3 2 2 1 5 5 5 5 7 5 6 6 3 3 -
Deric Fabian Cooper Weiss Caden Green Christian Hall Mason Maners Carter Wright Cade Belyeu Gavin Miller Javon Hernander Bobby Peirce Ike Irish Cooper McMu Chris Stanfiel Caden Green Mason Maner	9 6 1 2 4 3 1 3 1 1 2 7 8 7 8 7 8 7 8 7 8 7 8 7 8 7 8 7 8 7	8 4 3 1 2 - 1 - - 1 11 89 73 71 59 31	- 1 1 - - - -	- - - - 1 -	17 7 6 5 4 3 2 2 1 5 5 5 7 5 6 6 3 3 - 2 2 2 1 5 5 7 6 6 3 3 - 2 2
Deric Fabian Cooper Weiss Caden Green Christian Hall Mason Maners Carter Wright Cade Belyeu Gavin Miller Javon Hernander Bobby Peirce Ike Irish Cooper McMu Chris Stanfiel Caden Green Mason Maner Cooper Weiss	9 6 1 2 4 3 1 3 1 1 2 7 7 8 7 7 8 7 7 8 7 7 8 7 7 8 7 7 8 7 7 8 7 7 9 7 8 7 7 9 7 7 8 7 7 7 7	8 4 3 1 2 - 1 - 1 1 - 5 9 73 71 59 31 31	- 1 1 - - - -	- - - - 1 -	17 7 6 5 4 3 2 2 1 5 TARTS 5 5 5 6 6 6 3 - - 6 6 6 3 - - 2 2 1 6 6 3 - - - - - - - - - - - - - - - - -
Deric Fabian Cooper Weiss Caden Green Christian Hall Mason Maners Carter Wright Cade Belyeu Gavin Miller Javon Hernande Bobby Peirce Ike Irish Cooper McMu Chris Stanfiel Caden Green Mason Maner Cooper Weiss Deric Fabian Javon Hernand Christian Hall	9 6 1 2 4 3 1 3 1 1 2 7 7 8 7 7 8 7 7 8 7 7 8 7 7 8 7 7 8 7 7 8 7 7 9 7 8 7 7 9 7 7 8 7 7 7 7	8 4 3 1 2 - 1 - - 111 89 73 71 59 31 31 22	- 1 1 - - - -	- - - - 1 -	17 7 6 5 4 3 2 2 1 5 5 5 5 5 5 5 5 5 5 5 5 5 5 5 5 5
Deric Fabian Cooper Weiss Caden Green Christian Hall Mason Maners Carter Wright Cade Belyeu Gavin Miller Javon Hernande Bobby Peirce Ike Irish Cooper McMu Chris Stanfiel Caden Green Mason Maner Cooper Weiss Deric Fabian Javon Hernand Christian Hall Carter Wright	9 6 1 2 4 3 1 3 1 1 2 7 7 8 7 7 8 7 7 8 7 7 8 7 7 8 7 7 8 7 7 8 7 7 8 7 7 8 7 7 8 7 7 8 7 7 8 7 7 8 7 7 8 7 7 8 7 7 8 7 8 7 8 7 8 7 7 8 7 7 8 7 7 8 7 7 8 7 7 8 7 7 8 7 7 8 7 7 8 7 7 8 7 7 8 7 7 8 7 7 8 7 7 8 7 7 8 7 7 7 7 7 8 7 7 7 7 7 7 7 7 7 7 7 7 7 7 7 7 7 7 7 7	8 4 3 1 2 - 1 - 1 - 1 1 2 - 1 1 89 73 71 59 31 31 22 22 18 15	- 1 1 - - - -	- - - - 1 -	17 7 6 5 4 3 2 2 1 5 5 5 5 7 5 6 6 3 - 2 2 1 6 6 3 - 2 2 1 6 6 3 - 2 2 1 5 5 4 3 - 2 1 5 5 4 3 5 5 4 3 2 2 1 1 5 5 5 4 3 5 5 5 4 3 5 5 5 5 5 5 5 5 5 5
Deric Fabian Cooper Weiss Caden Green Christian Hall Mason Maners Carter Wright Cade Belyeu Gavin Miller Javon Hernander Bobby Peirce Ike Irish Cooper McMuu Chris Stanfiel Caden Green Mason Maner Cooper Weiss Deric Fabian Javon Hernand Christian Hall Carter Wright Gavin Miller	9 6 1 2 4 3 1 3 1 1 2 7 7 8 7 7 8 7 7 8 7 7 8 7 7 8 7 7 8 7 7 8 7 7 8 7 7 8 7 7 8 7 7 8 7 7 8 7 7 8 7 7 8 7 7 8 7 7 8 7 8 7 8 7 8 7 7 8 7 7 8 7 7 8 7 7 8 7 7 8 7 7 8 7 7 8 7 7 8 7 7 8 7 7 8 7 7 8 7 7 8 7 7 8 7 7 8 7 7 7 7 7 8 7 7 7 7 7 7 7 7 7 7 7 7 7 7 7 7 7 7 7 7	8 4 3 1 2 - 1 - 1 - 1 1 - 1 - 1 111 89 73 71 59 31 31 22 21 8 15 14	- 1 1 - - - -	- - - - 1 -	17 7 6 5 4 3 2 2 1 5 5 5 7 5 6 6 3 - - 22 16 - - 22 16 - - 1 2 2 2 2 1 5 5 4 3 3 2 2 1 5 5 4 3 3 2 2 2 1 1 5 5 4 3 3 2 2 2 1 1 5 5 5 5 5 5 5 5 5 5 5 5 5 5 5
Deric Fabian Cooper Weiss Caden Green Christian Hall Mason Maners Carter Wright Cade Belyeu Gavin Miller Javon Hernander Bobby Peirce Ike Irish Cooper McMu Chris Stanfiel Caden Green Mason Maner Cooper Weiss Deric Fabian Javon Hernand Christian Hall Carter Wright Gavin Miller Cade Belyeu	9 6 1 2 4 3 1 3 1 1 2 7 7 8 7 7 8 7 7 8 7 7 8 7 7 8 7 7 8 7 7 8 7 7 8 7 7 8 7 7 8 7 7 8 7 7 8 7 7 8 7 7 8 7 7 8 7 7 8 7 8 7 8 7 8 7 7 8 7 7 8 7 7 8 7 7 8 7 7 8 7 7 8 7 7 8 7 7 8 7 7 8 7 7 8 7 7 8 7 7 8 7 7 8 7 7 8 7 7 7 7 7 8 7 7 7 7 7 7 7 7 7 7 7 7 7 7 7 7 7 7 7 7	8 4 3 1 2 - 1 - 1 1 - 1 - 1 111 89 73 71 59 31 31 22 218 15 14 6	- 1 1 - - - -	- - - - 1 -	17 7 6 5 4 3 2 2 1 5 5 5 5 5 5 5 5 5 5 5 5 5 5 5 5 5
Deric Fabian Cooper Weiss Caden Green Christian Hall Mason Maners Carter Wright Cade Belyeu Gavin Miller Javon Hernande Bobby Peirce Ike Irish Cooper McMu Chris Stanfiel Caden Green Mason Maner Cooper Weiss Deric Fabian Javon Hernand Christian Hall Carter Wright Gavin Miller Cade Belyeu Eric Guevara	9 6 1 2 4 3 1 3 1 1 2 7 7 8 7 7 8 7 7 8 7 7 8 7 7 8 7 7 8 7 7 8 7 7 8 7 7 8 7 7 8 7 7 8 7 7 8 7 7 8 7 7 8 7 7 8 7 7 8 7 8 7 8 7 8 7 7 8 7 7 8 7 7 8 7 7 8 7 7 8 7 7 8 7 7 8 7 7 8 7 7 8 7 7 8 7 7 8 7 7 8 7 7 8 7 7 8 7 7 7 7 7 8 7 7 7 7 7 7 7 7 7 7 7 7 7 7 7 7 7 7 7 7	8 4 3 1 2 - 1 - 1 - 1 1 - 1 1 1 89 73 71 59 31 31 222 18 15 14 6 4	- 1 1 - - - -	- - - - 1 -	17 7 6 5 4 3 2 2 1 5TARTS 5 5 5 6 6 6 3 - - 2 2 6 6 6 3 - - 2 2 1 6 6 5 3 - - 1 2 2 1 6 5 3 - - 1 2 2 1 1 5 5 5 4 3 2 2 1 1 5 5 5 4 3 2 2 1 1 5 5 5 5 5 5 5 5 5 5 5 5 5 5 5 5
Deric Fabian Cooper Weiss Caden Green Christian Hall Mason Maners Carter Wright Cade Belyeu Gavin Miller Javon Hernander Bobby Peirce Ike Irish Cooper McMu Chris Stanfiel Caden Green Mason Maner Cooper Weiss Deric Fabian Javon Hernand Christian Hall Carter Wright Gavin Miller Cade Belyeu	9 6 1 2 4 3 1 3 1 1 2 7 7 8 7 7 8 7 7 8 7 7 8 7 7 8 7 7 8 7 7 8 7 7 8 7 7 8 7 7 8 7 7 8 7 7 8 7 7 8 7 7 8 7 7 8 7 7 8 7 8 7 8 7 8 7 7 8 7 7 8 7 7 8 7 7 8 7 7 8 7 7 8 7 7 8 7 7 8 7 7 8 7 7 8 7 7 8 7 7 8 7 7 8 7 7 8 7 7 7 7 7 8 7 7 7 7 7 7 7 7 7 7 7 7 7 7 7 7 7 7 7 7	8 4 3 1 2 - 1 - 1 1 - 1 - 1 111 89 73 71 59 31 31 22 218 15 14 6	- 1 1 - - - -	- - - - 1 -	17 7 6 5 4 3 2 2 1 5 5 5 5 5 5 5 5 5 5 5 5 5 5 5 5 5

					OTES				
ТЕАМ NOT	TES								
	Auburn	Overalls	EC Danking	-	A.,	EC	Omby I	Dankings	
	Category		EC Ranking: nk No.		tegory		uniy i lank	Rankings No.	
	Avg.	101			/g.		7th	.269	
	Hits	T-9			ts		-6th	109	
	2B HR	T-7 5t		2E HI			6th -9th	21 16	
	BB	T-8		BE			I3th	37	
Ne	Distan (++)		2024 AUE Opponent (BURN HON			ts Ini	- Di	teho
<u>No.</u> 1	Player (#) Chris Stanfie	eld (1)	EKU (2/16)	Date)	2	2	<u>1 1</u>	n. Pi Milbu	rn (L)
2	lke Irish (1)		EKU (2/16)		0	2	4	Lawso	
3	Cooper McM		EKU (2/17)		1	2	3		all (L)
4	Bobby Peirce		EKU (2/17)		0	1 1	8	Walto	• •
5 6	Christian Hal Ike Irish (2)	()	EKU (2/18) UAB (2/20)		1 0	0	2 3	Shelto	es (R) on (R)
7	Mason Mane	ers (1)	lowa (2/23)		0	0	7	Whitlo	
8	Bobby Peirce		lowa (2/23)		1	2	7	Whitlo	
9	Christian Ha		lowa (2/23)		0	0	8	Voelk	
10 11	Cooper McM				3 1	0 1	1 2	LaPo	
11 12	Bobby Peirce Deric Fabian		Wichita Sta Virginia (2/2		1 0	1	2	LaPo Ton	ur (R) as (L)
13	Cooper McM	• •			1	1	1	Malor	
14	Christian Ha	, , , , ,	Samford (2/		2	1	З		od (R)
15	Mason Mane		Samford (2/		0	1	7	Manle	1 1 1
16 17	Cooper Weis		UConn (3/2		0	0	3		oe (L)
17 18	Bobby Peirce Ike Irish (3)	(4)	UConn (3/2 UConn (3/2		1 0	1 1	5 1		en (R) ke (R)
18	Cooper McM	urrav (4)			1	1	1		(R) (R)
20	Deric Fabian	, . ,	UConn (3/3)		2	2	1	Quigle	
21	lke Irish (4)		UConn (3/3))	1	2	6	Carre	ea (R)
22	lke Irish (5)	(-)	UConn (3/3)		1	2	8	Sulliva	
23 24	Cooper Weis		Air Force (3)		1 1	1 0	2 3	Davidso	
24	Deric Fabian Deric Fabian	1.1	Air Force (3) Air Force (3)		0	1	5	Dilling Hebenstre	
26	Christian Hal	· · ·	Austin Peay		0	2	8	Hamp	
27	Mason Mane		, Austin Peay		0	0	9	Hamp	
28	Cooper Weis	s (3)	Austin Peay		1	0	1		1e (R)
29	Ike Irish (6)	(5)	Austin Peay		1	0	8	Merriweath	
30 31	Deric Fabian Cooper McM		Austin Peay		1 1	1 2	2 3	Robins H	on (L) olt (L)
32	Gavin Miller		Austin Peay		3	2	5		ott (L)
33	Cade Belyeu		Austin Peay		1	0	6		ak (R)
34	Caden Green	(1)	Troy (3/12)		0	1	7	Schmi	dt (R)
35	Cooper McM				1	1	8	Piperal	
36 37	Cooper McM				0 0	0 0	4 5	Cunningha	
38	Mason Mane		Arkansas (3		0	0	5	Dosse	ell (L) tt (R)
39	Cooper McM				2	2	6		ier (L)
40	lke Irish (7)		Arkansas (3	/23)	0	1	8		ier (L)
41	lke Irish (8)	>	Jax State (3,		0	1	1		se (R)
42 43	Chris Stanfie Mason Mane		Jax State (3, Jax State (3,		0 2	0 2	4 4	Hoppenjai Adkins	
45 44	Cooper McM				2	2	4 5	Derbyshi	
45	Mason Mane		Texas A&M		2	2	4	,	er (L)
46	lke Irish (9)		Texas A&M	(3/28)	0	2	7	Aschenbe	
47	Cooper McM				0	0	2	•	es (R)
48	Ike Irish (10)		Texas A&M		3	1	9		th (R)
49 50	Caden Green Christian Hal	· / ·	Texas A&M Texas A&M	(-)/	0 0	2 0	5 8		lis (R) es (R)
50	Gavin Miller		Texas A&M		0	0	° 9		ao (L)
52	Christian Hal	. ,	UAB (4/3)	, , , , , , , , , , , , , , , , , , , ,	0	1	6		m (R)
53	Bobby Peirce		UAB (4/3)		1	0	8	Balla	rd (R)
54	lke Irish (11)	(-)	Tennessee (0	2	1	Cause	
55	Cade Belyeu	. ,	Tennessee (2	2	1	Cause	
56 57	Cooper McM Gavin Miller		Tennessee (Tennessee (2 0	0 0	1 6	Sechri	ist (L) ad (R)
57						-			au (R)
			CAREER						
yeu	1R	2 R 1	3R 1	GS 	Care 2				ad
pian	2	2	1		5				1
en	3	1			4				3
11	4	1	1		6				3
sh	11	4	1	1	17				5
Murray	9	9	5	3	26				9
iners	4		2		6				2
ller irce	2 12	7			3				1 3
	2	2	1		2				<u> </u>
nfield								-	

AUBUR	N HIT	TING ST	REAKS
C	urrent	: '24	Career
Cade Belyeu	5	5	5
Cole Edwards	-	1	1
Deric Fabian	-	5	5
Caden Green	-	5	5
Eric Guevara	1	1	1
Christian Hall	-	3	3
J. Hernandez Ike Irish	-	3	3
Mason Maners	I	16 8	16 8
Ty Mauldin	_	1	1
C. McMurray	-	-	9
Gavin Miller	2	5	5
Bobby Peirce	3	3	11
Chris Stanfield	-	6	8
Cale Stricklin	1	1	1
Cooper Weiss	2	5	5
Carter Wright	2	2	2
AUBURN READ	HED	BASE ST	REAKS
Cade Belyeu	urren 5	: <u>'24</u> 5	<u>Lareer</u> 5
Cole Edwards	- -	5	5
Deric Fabian	-	8	8
Caden Green	6	6	11
Eric Guevara	1	1	1
Christian Hall	1	10	10
I. Hernandez	-	6	6
lke Irish	1	17	25
Mason Maners	11	11	11
C. McMurray	-	16	28
Gavin Miller	2	5	5
Bobby Peirce	3	8	20
Sam Robertson		1	1
Chris Stanfield	3	10	15
Cale Stricklin	3	3	3
Cooper Weiss	2	10	10
Carter Wright	2	4	4
Plaver		BUN	IT HITS
Mason Maners			
			0
			2
Cooper Weiss			
<u>Cooper Weiss</u> Javon Hernandez			2
<u>Cooper Weiss</u> Javon Hernandez Caden Green			2 1
<u>Cooper Weiss</u> Javon Hernandez Caden Green Ike Irish			2 1 1
<u>Cooper Weiss</u> Javon Hernandez Caden Green			2 1 1 1
Cooper Weiss Javon Hernandez Caden Green Ike Irish Chris Stanfield			2 1 1 1
Cooper Weiss Javon Hernandez Caden Green Ike Irish Chris Stanfield TOTAL		SAC	2 1 1 1 16 BUNTS
Cooper Weiss Javon Hernandez Caden Green Ike Irish Chris Stanfield TOTAL Plaver		SAC	2 1 1 16 BUNTS No.
Cooper Weiss Javon Hernandez Caden Green Ike Irish Chris Stanfield TOTAL Player Cooper Weiss		SAC	2 1 1 16 BUNTS <u>No.</u>
Cooper Weiss Javon Hernandez Caden Green Ike Irish Chris Stanfield TOTAL Player Cooper Weiss Mason Maners		SAC	2 1 1 16 BUNTS No. 6
Cooper Weiss Javon Hernandez Caden Green Ike Irish Chris Stanfield TOTAL Player Cooper Weiss Mason Maners Javon Hernandez		SAC	2 1 1 16 BUNTS No. 6 6
Cooper Weiss Javon Hernandez Caden Green Ike Irish Chris Stanfield TOTAL Player Cooper Weiss Mason Maners Javon Hernandez Deric Fabian		SAC	2 1 1 16 BUNTS No. 6 6
Cooper Weiss Javon Hernandez Caden Green Ike Irish Chris Stanfield TOTAL TOTAL Player Cooper Weiss Mason Maners Javon Hernandez Deric Fabian Caden Green		SAC	2
Cooper Weiss Javon Hernandez Caden Green Ike Irish Chris Stanfield TOTAL Player Cooper Weiss Javon Hernandez Deric Fabian Caden Green Ike irish		SAC	2 1 1 BUNTS BUNTS No. 3 6 3 6 3 6 3 1 1
Cooper Weiss Javon Hernandez Caden Green Ike Irish Chris Stanfield TOTAL TOTAL Player Cooper Weiss Mason Maners Javon Hernandez Deric Fabian Caden Green		SAC	2 1 1 16 BUNTS No. 6 6 6 6
Cooper Weiss Javon Hernandez Caden Green Ike Irish Chris Stanfield TOTAL Player Cooper Weiss Javon Hernandez Deric Fabian Caden Green Ike irish Chris Stanfield TOTAL		SAC	2
Cooper Weiss Javon Hernandez Caden Green Ike Irish Chris Stanfield TOTAL Player Cooper Weiss Mason Maners Javon Hernandez Deric Fabian Caden Green Ike Irish Chris Stanfield TOTAL		SAC	2 1 1 BUNTS No 6 6
Cooper Weiss Javon Hernandez Caden Green Ike Irish TOTAL Player Cooper Weiss Mason Maners Javon Hernandez Deric Fabian Caden Green Ike irish Chris Stanfield TOTAL Player		SAC	2
Cooper Weiss Javon Hernandez Caden Green Ike Irish TOTAL Player Cooper Weiss Mason Maners Javon Hernandez Deric Fabian Caden Green Ike irish Player Ike irish		SAC	2
Cooper Weiss Javon Hernandez Caden Green Ike Irish Total Player Cooper Weiss Mason Maners Javon Hernandez Deric Fabian Caden Green Ike irish Chris Stanfield Total Player Ike irish Cooper McMurray		SAC	2
Cooper Weiss Javon Hernandez Caden Green Ike Irish Chris Stanfield TOTAL Player Cooper Weiss Mason Maners Javon Hernandez Deric Fabian Caden Green Ike irish Chris Stanfield TOTAL Player Ike irish Cooper McMurray Chris Stanfield		SAC	2
Cooper Weiss Javon Hernandez Caden Green Ike Irish TOTAL Player Cooper Weiss Mason Maners Javon Hernandez Deric Fabian Caden Green Ike irish Chris Stanfield TOTAL Player Ike irish Cooper McMurray Chris Stanfield Cooper Weiss		SAC	2
Cooper Weiss Javon Hernandez Caden Green Ike Irish Total Player Cooper Weiss Javon Hernandez Deric Fabian Caden Green Ike irish Total Player Ike irish Cooper McMurray Chris Stanfield Cooper Weiss Christian Hall		SAC	2
Cooper Weiss Javon Hernandez Caden Green Ike Irish Chris Stanfield TOTAL Player Cooper Weiss Javon Hernandez Deric Fabian Caden Green Ike irish Chris Stanfield TOTAL Player Ike irish Cooper McMurray Chris Stanfield Cooper McMurray Chris Stanfield Cooper McMurray Chris Stanfield Cooper Weiss Christian Hall Cade Belyeu		SAC	2
Cooper Weiss Javon Hernandez Caden Green Ike Irish Chris Stanfield TOTAL Player Cooper Weiss Mason Maners Javon Hernandez Deric Fabian Caden Green Ike irish Chris Stanfield TOTAL Player Ike irish Cooper McMurray Chris Stanfield Cooper McMurray Chris Stanfield Cooper Weiss Christian Hall Cooper Weiss Christian Hall Cade Belyeu Deric Fabian		SAC	2
Cooper Weiss Javon Hernandez Caden Green Ike Irish Chris Stanfield TOTAL Mason Maners Javon Hernandez Deric Fabian Caden Green Ike irish Chris Stanfield Cooper McMurray Chris Stanfield Cooper Weiss Chris Stanfield Cooper Weiss Christian Hall Cade Belyeu Deric Fabian Caden Green		SAC	2
Cooper Weiss Javon Hernandez Caden Green Ike Irish TOTAL Player Cooper Weiss Javon Hernandez Deric Fabian Caden Green Ike Irish Cooper McMurray Chris Stanfield Cooper McMurray Chris Stanfield Cooper McMurray Chris Stanfield Cooper McMurray Chris Stanfield Cooper McMurray Chris Stanfield Cooper Weiss Christan Hall Cade Belyeu Deric Fabian Caden Green Kaleb Freeman		SAC	2
Cooper Weiss Javon Hernandez Caden Green Ike Irish Chris Stanfield TOTAL Player Cooper Weiss Javon Hernandez Deric Fabian Caden Green Ike irish Cooper McMurray. Chris Stanfield TOTAL Player Ike irish Cooper McMurray. Chris Stanfield Cooper McMurray. Chris Stanfield Cooper McMurray. Chris Stanfield Cooper McMurray. Chris Stanfield Cooper McMurray. Chris Stanfield Cooper McMurray. Chris Stanfield Cade Belyeu Deric Fabian Caden Green Kaleb Freeman Javon Hernandez		SAC	2
Cooper Weiss Javon Hernandez Caden Green Ike Irish TOTAL Player Cooper Weiss Javon Hernandez Deric Fabian Caden Green Ike Irish Cooper McMurray Chris Stanfield Cooper McMurray Chris Stanfield Cooper McMurray Chris Stanfield Cooper McMurray Chris Stanfield Cooper McMurray Chris Stanfield Cooper Weiss Christian Hall Cade Belyeu Deric Fabian Caden Green Kaleb Freeman		SAC	2
Cooper Weiss Javon Hernandez Caden Green Ike Irish TOTAL Player Cooper Weiss Javon Hernandez Deric Fabian Caden Green Ike irish Cooper McMurray. Chris Stanfield TOTAL Player Ike irish Cooper McMurray. Chris Stanfield Cooper McMurray. Chris Stanfield Cooper McMurray. Chris Stanfield Cooper McMurray. Chris Stanfield Cooper McMurray. Chris Stanfield Cooper McMurray. Chris Stanfield Cooper McMurray. Chris Stanfield Cade Belyeu Deric Fabian Caden Green Kaleb Freeman Javon Hernandez Mason Maners TOTAL	/	SAC	2
Cooper Weiss Javon Hernandez Caden Green Ike Irish TOTAL Player Cooper Weiss Mason Maners Javon Hernandez Deric Fabian Caden Green Ike irish Chris Stanfield TOTAL Player Ike irish Cooper McMurray Chris Stanfield Cooper Weiss Cooper Weiss Christian Hall Cooper Weiss Christian Hall Cooper Weiss Christian Hall Caden Belyeu Deric Fabian Caden Green Kaleb Freeman Javon Hernandez Mason Maners TOTAL	·····	SAC SAC	2
Cooper Weiss Javon Hernandez Caden Green Ike Irish TOTAL Player Cooper Weiss Mason Maners Javon Hernandez Deric Fabian Caden Green Ike irish Chris Stanfield TOTAL Player Ike irish Cooper McMurray Chris Stanfield Cooper Weiss Cooper Weiss Christian Hall Cooper Weiss Christian Hall Cooper Weiss Christian Hall Caden Belyeu Deric Fabian Caden Green Kaleb Freeman Javon Hernandez Mason Maners TOTAL	·····	SAC SAC	2
Cooper Weiss Javon Hernandez Caden Green Ike Irish Total Total Player Cooper Weiss Mason Maners Javon Hernandez Deric Fabian Caden Green Ike irish Chris Stanfield Cooper McMurray Chris Stanfield Cooper McMurray Chris Stanfield Cooper McMurray Chris Stanfield Cooper Weiss Christ n Hall Cade Belyeu Deric Fabian Cade Belyeu Deric Fabian Cade Belyeu Javon Hernandez Mason Maners Total Total		SAC SAC	2
Cooper Weiss Javon Hernandez Caden Green Ike Irish Chris Stanfield TOTAL Player Cooper Weiss Javon Hernandez Deric Fabian Caden Green Ike irish Cooper McMurray Chris Stanfield Cooper McMurray Chris Stanfield Cooper McMurray Chris Stanfield Cooper McMurray Chris Stanfield Cooper McMurray Chris Stanfield Cade Belyeu Deric Fabian Caden Green Kaleb Freeman Javon Hernandez Mason Maners TOTAL		SAC	2
Cooper Weiss Javon Hernandez Caden Green Ike Irish Total Total Player Cooper Weiss Mason Maners Javon Hernandez Deric Fabian Caden Green Ike irish Chris Stanfield Cooper McMurray Chris Stanfield Cooper McMurray Chris Stanfield Cooper McMurray Chris Stanfield Cooper Weiss Christ n Hall Cade Belyeu Deric Fabian Cade Belyeu Deric Fabian Cade Belyeu Javon Hernandez Mason Maners Total Total		SAC	2
Cooper Weiss Javon Hernandez Caden Green Ike Irish TOTAL Player Cooper Weiss Mason Maners Javon Hernandez Deric Fabian Caden Green Ike irish Chris Stanfield TOTAL Player Ike irish Cooper McMurray Chris Stanfield Cooper McMurray Chris Stanfield Cooper Weiss Christian Hall Cooper Weiss Christian Hall Caden Belyeu Deric Fabian Caden Green Kaleb Freeman Javon Hernandez Mason Maners TOTAL Player Bobby Peirce Chris Stanfield TOTAL		SAC	2
Cooper Weiss Javon Hernandez Caden Green Ike Irish TOTAL Player Cooper Weiss Mason Maners Javon Hernandez Deric Fabian Caden Green Ike irish Chris Stanfield TOTAL Player Ike irish Mall Cooper McMurra Cooper McMurra McMurra Cooper McMurra Cooper McMura Cooper McMurra Cooper McMurr		SAC SAC	2 1 1 1 1 1 1 1 1 1 1 1 1 1
Cooper Weiss Javon Hernandez Caden Green Ike Irish TOTAL Player Cooper Weiss Mason Maners Javon Hernandez Deric Fabian Caden Green Ike irish Chris Stanfield TOTAL Player Ike irish Cooper McMurray Chris Stanfield Cooper McMurray Chris Stanfield Cooper Weiss Christian Hall Cooper Weiss Christian Hall Caden Belyeu Deric Fabian Caden Green Kaleb Freeman Javon Hernandez Mason Maners TOTAL Player Bobby Peirce Chris Stanfield TOTAL		SAC SAC	2 1 1 1 1 1 1 1 1 1 1 1 1 1

Plaver	No.
Cade Belyeu	4
Gavin Miller	
Cole Edwards	1
Christian Hall	1
Ty Mauldin	1
Carter Wright	1
Plaver Cade Belyeu Gavin Miller Cole Edwards Christian Hall Ty Mauldin Carter Wright TOTAL	11
1	



Weiss

1

2

3

З



3/9/24

@AUBURNBASEBALL

A

			AUBUR	N 2023 GA	ME-BY-GA	ME START	ING LINEU	PS			
DATE	OPP	1	2	3	4	5	6	7	8	9	SP
2/16	Eastern Kentucky	Hernandez	Maners	Irish	Peirce	McMurray	Stanfield	Weiss	Miller	Fabian	Allsup
2/17	Eastern Kentucky	Hernandez	Maners	Irish	Peirce	McMurray	Stanfield	Weiss	Hall	Green	Gonzalez
2/18	Eastern Kentucky	Hernandez	Maners	Irish	Peirce	McMurray	Stanfield	Weiss	Hall	Fabian	Myers
2/20	UAB	Maners	Weiss	Irish	Peirce	McMurray	Stanfield	Miller	Hernandez	Fabian	McBride
2/23	vs. Iowa	Weiss	Irish	Peirce	McMurray	Stanfield	Hall	Hernandez	Maners	Green	Allsup
2/24	vs. Wichita State	Weiss	Irish	Peirce	McMurray	Stanfield	Hernandez	Maners	Stricklin	Fabian	Gonzalez
2/25	vs. Virginia	Weiss	Irish	Peirce	McMurray	Stanfield	Hall	Fabian	Maners	Green	Myers
2/27	Samford	Weiss	Irish	Peirce	McMurray	Fabian	Hall	Stanfield	Maners	Hernandez	McBride
3/2	UConn	Weiss	Irish	Peirce	McMurray	Fabian	Stanfield	Maners	Edwards	Hernandez	Allsup
3/2	UConn	Weiss	Irish	Peirce	McMurray	Fabian	Hall	Stanfield	Green	Stricklin	Gonzalez
3/3	UConn	Weiss	Irish	Peirce	McMurray	Fabian	Hall	Stanfield	Maners	Hernandez	Myers
3/6	Air Force	Weiss	Irish	Peirce	McMurray	Fabian	Hall	Stanfield	Maners	Miller	McBride
3/8	Austin Peay	Weiss	Irish	Peirce	McMurray	Fabian	Hall	Stanfield	Maners	Hernandez	Allsup
3/9	Austin Peay	Maners	Weiss	Irish	McMurray	Fabian	Hall	Stanfield	Belyeu	Hernandez	Myers
3/10	Austin Peay	Weiss	Fabian	Irish	Miller	McMurray	Wright	Edwards	Maners	Stanfield	Herberholz
3/12	vs. Troy	Maners	Fabian	Irish	Miller	McMurray	Wright	Hall	Stanfield	Green	McBride
3/15	at Vanderbilt*	Weiss	Irish	Fabian	McMurray	Peirce	Miller	Maners	Stanfield	Green	Allsup
3/16	at Vanderbilt*	Maners	Weiss	Irish	Peirce	McMurray	Fabian	Hall	Stanfield	Hernandez	Myers
3/17	at Vanderbilt*	Weiss	Irish	Peirce	McMurray	Fabian	Wright	Maners	Stanfield	Hernandez	Gonzalez
3/19	vs. South Alabama	Weiss	Irish	Peirce	McMurray	Fabian	Maners	Stanfield	Hall	Hernandez	Herberholz
3/21	Arkansas*	Weiss	Irish	Peirce	McMurray	Fabian	Maners	Stanfield	Hall	Hernandez	McBride
3/22	Arkansas*	Weiss	Irish	Peirce	McMurray	Stanfield	Wright	Maners	Miller	Hernandez	Allsup
3/23	Arkansas*	Weiss	Irish	Peirce	McMurray	Wright	Maners	Stanfield	Fabian	Hernandez	Gonzalez
3/26	Jacksonville State	Weiss	Irish	Peirce	McMurray	Miller	Maners	Stanfield	Belyeu	Hernandez	Herberholz
3/28	at Texas A&M*	Weiss	Irish	Peirce	McMurray	Stanfield	Maners	Wright	Green	Hernandez	McBride
3/29	at Texas A&M*	Maners	Weiss	Irish	McMurray	Stanfield	Hernandez	Belyeu	Peirce	Fabian	Allsup
3/30	at Texas A&M*	Weiss	Irish	McMurray	Stanfield	Hernandez	Maners	Peirce	Green	Stricklin	Gonzalez
4/3	at UAB	Maners	Weiss	Irish	McMurray	Stanfield	Peirce	Hall	Guevara	Green	Herberholz
4/5	Tennessee*	Maners	Weiss	Irish	McMurray	Peirce	Hall	Belyeu	Guevara	Green	Watts
4/6	Tennessee*	Maners	Weiss	Irish	McMurray	Stanfield	Hall	Belyeu	Hernandez	Fabian	McBride
4/7	Tennessee*	Weiss	Irish	McMurray	Stanfield	Maners	Miller	Wright	Guevara	Green	Cannon
4/9	Alabama State	Maners	Weiss	McMurray	Miller	Hall	Belyeu	Stanfield	Wright	Guevara	Herberholz
4/11	Kentucky*								-		
4/47	, Kaustus alus *										

- 4/12 Kentucky*
- 4/13 Kentucky*4/16 Georgia Tech
- 4/19 at Mississippi State*
- 4/20 at Mississippi State*
- 4/21 at Mississippi State*
- 4/23 Florida A&M* 4/26 at LSU*
- 4/26 at LSU* 4/27 at LSU*
- 4/27 at LSU*
- 4/28 at LSU* 5/3 Ole Miss*
- 5/4 Ole Miss*
- 5/5 Ole Miss*
- 5/7 at Georgia Tech
- 5/10 at Missouri*
- 5/11 at Missouri*
- 5/12 at Missouri*
- 5/14 vs. Samford
- 5/16 Alabama*
- 5/17 Alabama* 5/18 Alabama*
- * SEC Game

- SEC Tournament





2024 AUBURN BASEBALL GAME NOTES

			AU	BURN 202	23 GAME-BY	-GAME ST	ARTERS				
DATE	OPP	SP	С	1B	2B	зB	SS	LF	CF	RF	DH
2/16	Eastern Kentucky	Allsup	Irish	McMurray	Hernandez	Fabian	Weiss	Maners	Stanfield	Peirce	Miller
2/17	Eastern Kentucky	Gonzalez	Irish	McMurray	Hernadez	Green	Weiss	Maners	Stanfeld	Peirce	Hall
2/18	Eastern Kentucky	Myers	Irish	McMurray	Hernadez	Fabian	Weiss	Maners	Stanfield	Peirce	Hall
2/20	UAB	McBride	Irish	McMurray	Hernadez	Fabian	Weiss	Maners	Stanfield	Perice	Miller
2/23	vs. Iowa	Allsup	Irish	McMurray	Hernadez	Green	Weiss	Maners	Stanfield	Perice	Hall
2/24	vs. Wichita State	Gonzalez	Stricklin	McMurray	Hernadez	Fabian	Weiss	Maners	Stanfield	Perice	Irish
2/25	vs. Virginia	Myers	Irish	McMurray	Green	Fabian	Weiss	Maners	Stanfield	Perice	Hall
2/27	Samford	McBride	Irish	McMurray	Hernadez	Fabian	Weiss	Maners	Stanfield	Peirce	Hall
3/2	UConn	Allsup	Irish	McMurray	Hernandez	Fabian	Weiss	Maners	Stanfield	Peirce	Edwards
3/2	UConn	Gonzalez	Stricklin	McMurray	Green	Fabian	Weiss	Peirce	Stanfield	Irish	Hall
3/3	UConn	Myers	Irish	McMurray	Hernandez	Fabian	Weiss	Maners	Stanfield	Peirce	Hall
3/6	Air Force	McBride	Irish	McMurray	Fabian	Miller	Weiss	Maners	Stanfield	Peirce	Hall
3/8	Austin Peay	Allsup	Irish	McMurray	Hernandez	Fabian	Weiss	Maners	Stanfield	Peirce	Hall
3/9	Austin Peay	Myers	Irish	McMurray	Hernandez	Fabian	Weiss	Maners	Stanfield	Belyeu	Hall
3/10	Austin Peay	Herberholz	Wright	McMurray	Fabian	Miller	Weiss	Maners	Stanfield	Irish	Edwards
3/12	vs. Troy	McBride	Wright	McMurray	Fabian	Miller	Green	Maners	Stanfield	Irish	Hall
3/15	at Vanderbilt*	Allsup	Irish	McMurray	Green	Fabian	Weiss	Maners	Stanfield	Peirce	Miller
3/16	at Vanderbilt*	Myers	Irish	McMurray	Hernandez	Fabian	Weiss	Maners	Stanfield	Peirce	Hall
3/17	at Vanderbilt*	Gonzalez	Wright	McMurray	Hernandez	Fabian	Weiss	Maners	Stanfield	Peirce	Irish
3/19	vs. South Alabama	Herberholz	Irish	McMurray	Hernandez	Fabian	Weiss	Maners	Stanfield	Peirce	Hall
3/21	Arkansas*	McBride	Irish	McMurray	Hernandez	Fabian	Weiss	Maners	Stanfield	Perice	Hall
3/22	Arkansas*	Allsup	Irish	McMurray	Hernandez	Miller	Weiss	Maners	Stanfield	Peirce	Wright
3/23	Arkansas*	Gonzalez	Irish	McMurray	Hernandez	Fabian	Weiss	Maners	Stanfield	Peirce	Wright
3/26	Jacksonville State	Herberholz	Irish	McMurray	Hernandez	Miller	Weiss	Belyeu	Stanfield	Peirce	Maners
3/28	at Texas A&M*	McBride	Irish	McMurray	Hernandez	Green	Weiss	Maners	Stanfield	Peirce	Wright
3/29	at Texas A&M*	Allsup	Irish	McMurray	Hernandez	Fabian	Weiss	Belyeu	Stanfield	Peirce	Maners
3/30	at Texas A&M*	Gonzalez	Stricklin	McMurray	Hernandez	Green	Weiss	Maners	Stanfield	Peirce	Irish
4/3	at UAB	Herberholz	Irish	McMurray	Green	Guevara	Weiss	Maners	Stanfield	Peirce	Hall
4/5	Tennessee*	Watts	Irish	McMurray	Green	Guevara	Weiss	Maners	Belyeu	Peirce	Hall
4/6	Tennessee*	McBride	Irish	McMurray	Hernandez	Fabian	Weiss	Maners	Stanfield	Belyeu	Hall
4/7	Tennessee*	Cannon	Wright	McMurray	Green	Guevara	Weiss	Maners	Stanfield	Irish	Miller
4/9	Alabama State	Herberholz	Wright	McMurray	Guevara	Miller	Weiss	Maners	Stanfield	Belyeu	Hall
4/11	Kentucky*										

- 4/12 Kentucky* 4/13 Kentucky* 4/16 Georgia Tech 4/19 at Mississippi State* 4/20 at Mississippi State* 4/21 at Mississippi State* 4/23 Florida A&M*
- 4/26 at LSU* 4/27 at LSU* 4/28 at LSU* 5/3 Ole Miss* 5/4 Ole Miss* 5/5 Ole Miss* 5/7 at Georgia Tech 5/10 at Missouri*
- 5/11 at Missouri* 5/12 at Missouri*
- 5/14 vs. Samford
- 5/16 Alabama*
- 5/17 Alabama*
- 5/18 Alabama*

* - SEC Game

- SEC Tournament



OVERALL STATS



2024 Auburn Baseball Overall Statistics for Auburn (as of Apr 09, 2024) (All games Sorted by Batting avg)



Record: 18-14 Home: 13-7 Away: 1-6 Neutral: 4-1 SEC: 2-10

Player	avg	gp-gs	ab	r	h	2b	Зb	hr	rbi	tb	slg%	bb	hp	so	gdp	ob%	sf	sh	sb-att	ро	а	е	fld%
18 Irish, Ike	.363	31-31	124	38	45	9	1	11	47	89	.718	16	4	18	0	.442	3	1	5-5	229	17	2	.992
26 McMurray, Cooper	.351	32-32	111	29	39	9	0	12	46	84	.757	23	6	31	0	.476	3	0	0-0	219	14	4	.983
21 Maners, Mason	.318	32-31	107	32	34	8	2	6	14	64	.598	17	4	30	2	.426	1	3	5-5	50	0	1	.980
2 Weiss, Cooper	.309	31-31	110	31	34	7	0	3	23	50	.455	27	3	28	1	.448	3	6	24-27	25	59	1	.988
3 Stanfield, Chris	.279	31-31	104	18	29	5	1	2	12	42	.404	16	3	19	2	.381	3	1	6-7	67	1	2	.971
27 Peirce, Bobby	.232	26-26	99	24	23	2	2	5	20	44	.444	15	5	29	2	.361	0	0	2-3	68	4	1	.986
19 Hall, Christian	.220	24-18	59	11	13	2	0	6	14	33	.559	16	1	22	1	.385	2	0	0-0	0	0	0	.000
7 Fabian, Deric	.213	29-22	75	13	16	2	0	5	21	33	.440	16	1	21	2	.355	1	1	4-4	18	44	5	.925
5 Hernandez, Javon	.189	27-22	74	12	14	2	1	0	5	18	.243	10	1	10	3	.291	1	2	7-8	29	51	3	.964
51 Mauldin, Ty	.500	3-0	2	0	1	0	0	0	0	1	.500	0	0	0	0	.500	0	0	0-0	1	0	0	1.000
6 Stricklin, Cale	.400	4-3	5	4	2	0	0	0	0	2	.400	4	1	0	0	.700	0	0	0-0	22	2	0	1.000
11 Miller, Gavin	.317	19-10	41	12	13	4	0	3	9	26	.634	6	1	9	0	.417	0	0	0-0	7	9	1	.941
14 Belyeu, Cade	.296	18-6	27	9	8	4	1	2	6	20	.741	2	3	10	0	.394	1	0	0-1	10	0	0	1.000
4 Wright, Carter	.265	13-8	34	5	9	3	0	0	4	12	.353	4	1	5	0	.359	0	0	1-1	47	4	0	1.000
1 Green, Caden	.219	20-11	32	5	7	0	0	2	3	13	.406	1	2	6	0	.278	1	1	0-0	8	19	3	.900
16 Edwards, Cole	.111	7-2	9	1	1	0	0	0	0	1	.111	1	0	3	0	.200	0	0	0-0	0	0	1	.000
8 Guevara, Eric	.077	5-4	13	0	1	0	0	0	0	1	.077	3	0	6	1	.250	0	0	0-0	4	5	2	.818
10 Freeman, Kaleb	.000	5-0	5	0	0	0	0	0	1	0	.000	0	0	2	0	.000	1	0	0-0	0	2	0	1.000
52 Robertson, Sam	.000	6-0	0	2	0	0	0	0	0	0	.000	0	1	0	0	1.000	0	0	3-3	0	0	0	.000
Totals	.280	32	1031	246	289	57	8	57	225	533	.517	177	37	249	14	.398	20	15	57-64	819	257	30	.973
Opponents	.278	32	1094	199	304	60	5	48	190	518	.473	130	41	291	13	.373	9	9	33-42	787	243	32	.970

LOB - Team (248), Opp (265). DPs turned - Team (20), Opp (16). CI - Team (0), Opp (1). IBB - Team (3), Irish, I. 1, Hall, C. 1, McMurray, C. 1, Opp (1). Picked off - Stanfield, C 1.

(All games Sorted by Earned run avg)

Player	era	w-l	app gs	cg	sho	sv	ip	h	r	er	bb	so	2b	3b	hr l	b/avg	wp	hp	bk s	fa s	ha
24 Myers, Carson	4.13	2-2	8 5	0	0/0	0	28.1	29	13	13	16	22	2	1	4	.264	0	3	0	1	0
29 Herberholz,Christia	5.00	1-1	95	0	0/0	1	27.0	30	16	15	8	35	8	1	3	.278	5	2	0	0	3
38 McBride, Conner	5.60	3-2	77	0	0/0	0	27.1	26	17	17	10	24	5	0	7	.257	2	3	1	2	1
46 Allsup, Chase	7.11	1-2	87	0	0/0	0	38.0	48	33	30	12	41	11	1	9	.302	4	2	0	2	1
12 Nelson, Drew	0.00	0-0	1 0	0	0/0	0	0.2	1	0	0	1	1	0	0	0	.333	2	0	0	0	0
41 Armstrong, John	1.61	0-1	12 0	0	0/0	2	22.1	13	5	4	10	28	1	0	2	.169	1	2	0	1	1
13 Schorr, Ben	3.00	0-1	50	0	0/0	0	3.0	2	1	1	0	2	1	0	0	.200	1	0	0	0	0
32 Graves, Griffin	3.00	1-0	3 0	0	0/0	0	3.0	4	2	1	3	4	1	0	0	.308	0	0	0	1	0
23 Carlson, Parker	3.77	2-1	11 0	0	0/0	0	14.1	13	7	6	9	15	4	0	1	.232	2	1	0	0	0
22 Murphy, Hayden	4.05	0-0	70	0	0/0	0	6.2	7	4	3	5	7	0	0	0	.292	1	1	0	0	1
20 Watts, Dylan	5.65	0-0	91	0	0/0	1	14.1	21	12	9	1	18	7	0	2	.339	1	2	0	2	0
43 Petrovic, Alex	5.79	0-0	60	0	0/0	0	9.1	14	7	6	2	15	4	0	5	.326	0	1	0	0	0
25 Bauman, Tanner	6.00	2-1	14 0	0	0/0	0	15.0	13	10	10	8	22	1	0	2	.224	1	5	0	0	1
77 Crotchfelt, Zach	6.14	1-1	70	0	0/0	0	7.1	10	6	5	6	10	0	1	2	.323	2	2	0	0	1
40 Tilly, Cam	6.88	3-0	10 0	0	0/0	0	17.0	16	14	13	9	15	2	1	1	.239	5	5	0	0	0
33 Cannon, Will	8.79	0-1	10 1	0	0/0	1	14.1	18	14	14	9	18	1	0	5	.305	1	3	0	0	0
45 Gonzalez, Joseph	9.28	2-1	76	0	0/0	0	21.1	31	27	22	14	10	7	0	5	.330	0	7	0	0	0
54 Copeland, Konner	18.00	0-0	1 0	0	0/0	0	1.0	2	2	2	2	3	1	0	0	.400	0	0	0	0	0
47 Keshock, Cameron	20.25	0-0	20	0	0/0	0	1.1	2	3	3	2	1	2	0	0	.333	0	1	0	0	0
53 Keplinger, Konner	20.25	0-0	20	0	0/0	0	1.1	4	6	3	3	0	2	0	0	.500	1	1	0	0	0
Totals	5.80	18-14	32 32	0	0/0	5	273.0	304	199	176	130	291	60	5	48	.278	29	41	1	9	9
Opponents	7.68	14-18	32 32	1	1/1	6	262.1	289	246	224	177	249	57	8	57	.280	23	37	10	20	15

PB - Team (4), Irish, I. 3, Wright, C. 1, Opp (1). Pickoffs - Team (0), Opp (1). SBA/ATT - Irish, I. (21-30), Myers, C. (6-7), Stricklin, C (7-7), Gonzalez, J. (5-5), McBride, C. (3-5), Wright, C. (5-5), Allsup, C. (5-5), Herberholz, C (2-4), Cannon, W. (3-4), Carlson, P. (1-3), Murphy, H. (2-2), Tilly, C. (2-2), Watts, D. (1-2), Crotchfelt, Z (2-2), Bauman, T. (1-1).





SEC STATS



2024 Auburn Baseball Conference statistics for Auburn (as of Apr 07, 2024) (SEC games only Sorted by Batting avg)



Record: 2-10 Home: 2-4 Away: 0-6 SEC: 2-10

Player	avg	gp-gs	ab	r	h	2b	Зb	hr	rbi	tb	slg%	bb	hp	so g	jdp	ob%	sf	sh	sb-att	ро	а	e f	ld%
18 Irish, Ike	.408	12-12	49	14	20	4	0	4	16	36	.735	5	1	6	0	.473	0	0	3-3	80	7	0	1.000
26 McMurray, Cooper	.372	12-12	43	8	16	4	0	5	16	35	.814	7	2	17	0	.463	2	0	0-0	79	9	1	.989
3 Stanfield, Chris	.326	11-11	43	4	14	1	0	0	3	15	.349	2	0	8	1	.356	0	0	1-1	29	0	0	1.000
2 Weiss, Cooper	.273	12-12	44	8	12	2	0	0	3	14	.318	10	0	13	1	.400	1	1	5-7	12	20	0	1.000
21 Maners, Mason	.268	12-12	41	7	11	3	0	2	4	20	.488	3	0	14	1	.318	0	3	0-0	22	0	1	.957
5 Hernandez, Javon	.229	11-9	35	4	8	2	0	0	1	10	.286	1	1	5	2	.270	0	0	2-3	8	26	1	.971
27 Peirce, Bobby	.158	10-10	38	5	6	1	0	0	2	7	.184	6	0	11	0	.273	0	0	1-1	24	1	0	1.000
7 Fabian, Deric	.043	10-7	23	0	1	0	0	0	0	1	.043	1	0	11	0	.083	0	0	0-0	8	11	1	.950
6 Stricklin, Cale	.500	1-1	2	2	1	0	0	0	0	1	.500	0	1	0	0	.667	0	0	0-0	5	1	0	1.000
14 Belyeu, Cade	.286	5-3	14	3	4	2	0	1	3	9	.643	0	0	7	0	.286	0	0	0-0	4	0	0	1.000
1 Green, Caden	.267	8-5	15	2	4	0	0	1	1	7	.467	0	1	3	0	.313	0	1	0-0	2	10	3	.800
4 Wright, Carter	.261	7-5	23	2	6	2	0	0	2	8	.348	0	0	5	0	.261	0	0	0-0	18	1	0	1.000
11 Miller, Gavin	.250	6-3	12	3	3	0	0	2	2	9	.750	0	0	4	0	.250	0	0	0-0	0	1	0	1.000
19 Hall, Christian	.214	8-4	14	3	3	0	0	1	3	6	.429	2	1	9	0	.353	0	0	0-0	0	0	0	.000
8 Guevara, Eric	.000	2-2	7	0	0	0	0	0	0	0	.000	0	0	3	1	.000	0	0	0-0	1	2	0	1.000
10 Freeman, Kaleb	.000	1-0	1	0	0	0	0	0	0	0	.000	0	0	1	0	.000	0	0	0-0	0	0	0	.000
16 Edwards, Cole	.000	1-0	1	0	0	0	0	0	0	0	.000	0	0	1	0	.000	0	0	0-0	0	0	0	.000
Totals	.269	12	405	65	109	21	0	16	56	178	.440	37	7	118	6	.338	3	5	12-15	303	93	10	.975
Opponents	.341	12	446	113	152	32	3	29	109	277	.621	60	18	99	4	.436	4	0	9-13	312	98	10	.976

LOB - Team (81), Opp (112). DPs turned - Team (8), Opp (6). CI - Team (0), Opp (1). IBB - Team (1), Irish, I. 1, Opp (1).

(SEC games only Sorted by Earned run avg)

Player	era	w-l	app gs	cg	sho	sv	ip	h	r	er	bb	so	2b	Зb	hr l	b/avg	wp	hp	bk s	fa s	sha
41 Armstrong, John	1.86	0-1	5 C	0	0/0	1	9.2	8	3	2	6	16	1	0	1	.222	1	1	0	1	0
24 Myers, Carson	4.91	1-1	4 1	0	0/0	0	11.0	14	6	6	8	9	1	1	1	.311	0	0	0	0	0
46 Allsup, Chase	8.84	0-2	4 3	0	0/0	0	19.1	28	20	19	6	18	7	0	6	.329	1	0	0	1	0
45 Gonzalez, Joseph	10.03	0-0	4 3	0	0/0	0	11.2	23	17	13	8	6	4	0	3	.397	0	3	0	0	0
13 Schorr, Ben	3.38	0-1	4 C	0	0/0	0	2.2	2	1	1	0	1	1	0	0	.222	1	0	0	0	0
23 Carlson, Parker	8.10	1-1	5 C	0	0/0	0	6.2	11	7	6	5	6	4	0	1	.333	2	0	0	0	0
20 Watts, Dylan	9.95	0-0	3 1	0	0/0	0	6.1	11	7	7	0	8	5	0	2	.379	1	1	0	1	0
33 Cannon, Will	10.80	0-1	51	0	0/0	1	8.1	12	10	10	6	7	0	0	3	.343	0	1	0	0	0
38 McBride, Conner	12.46	0-2	33	0	0/0	0	8.2	14	12	12	6	9	3	0	5	.389	1	1	0	1	0
40 Tilly, Cam	13.50	0-0	5 C	0	0/0	0	6.2	9	11	10	8	8	2	1	1	.300	3	4	0	0	0
77 Crotchfelt, Zach	13.50	0-0	1 0	0	0/0	0	0.2	1	2	1	1	0	0	1	0	.333	0	0	0	0	0
43 Petrovic, Alex	15.00	0-0	2 0	0	0/0	0	3.0	9	5	5	0	4	2	0	4	.529	0	1	0	0	0
25 Bauman, Tanner	15.43	0-1	6 C	0	0/0	0	4.2	6	8	8	5	6	0	0	2	.286	0	5	0	0	0
22 Murphy, Hayden	18.00	0-0	1 0	0	0/0	0	1.0	2	2	2	1	1	0	0	0	.400	1	0	0	0	0
29 Herberholz,Christia	27.00	0-0	1 0	0	0/0	0	0.2	2	2	2	0	0	2	0	0	.500	0	1	0	0	0
Totals	9.18	2-10	12 12	0	0/0	2	101.0	152	113	103	60	99	32	3	29	.341	11	18	0	4	0
Opponents	4.85	10-2	12 12	1	1/1	3	104.0	109	65	56	37	118	21	0	16	.269	8	7	1	3	5

PB - Team (2), Wright, C. 1, Irish, I. 1. SBA/ATT - Irish, I. (5-9), Wright, C. (3-3), Cannon, W. (2-3), McBride, C. (0-2), Tilly, C. (2-2), Allsup, C. (2-2), Gonzalez, J. (1-1), Myers, C. (0-1), Watts, D. (1-1), Murphy, H. (1-1), Stricklin, C (1-1).





GAME SUMMARY



2024 Auburn Baseball Games Summary for Auburn (as of Apr 10, 2024) (All games)



Score L Auburn Oppone	-	ngs	1 43 30	2 29 32	3 31 20	4 26 24	5 24 23	6 34 26	7 22 16	8 28 17	9 9 10	EX 0 1		otal 246 199
	F	Non-Co Hon Awa Ne Da Nig vs Le	Over onferen onferen ay gam eutral si ay gam ht gam eft start	all ce ce es es te es es es er	18-1 2-1 16- 13- 1- 4- 10- 8- 6-	0 4 7 6 1 7 7 7				After	tı tı tı tı tı	eadin railin railin railin railin railin railin	a a a a a a a a a a a a a a a a a a a	15-2 3-12 0-0 12-0 1-10 1-2 13-0 0-10 1-1
		1-R้เ 2-Rเ 5+Rเ	ht start un gam un gam un gam a innin	es es es gs	12- 2- 12- 0-	4 2 5 1				2+	hom home	ne ru e run	n s	1-5 2-3 15-6
	:		3-5 ru	ns ns	0- 1-	4 5		Орј			hon 2 [.]	ne ru + HR	n .s	5-2 10-3 3-9
	0.7		6-9 ru 10+ ru	ns	11- 6-	0					1	error erro error	r	9-4 7-6 2-4
	ΟĻ		3-5 ru 6-9 ru 10+ ru	ns ns	7- 7- 4-	1 5				o. mao	1	erro	r	5-4 9-7 4-3
	0	Opp. so	red in 1 cores fir cores fir	st st st	12- 8- 8- 10-	6 7		(C Out·	Dut-hit -hit by Hi	opp	onen onen e tie	it	12-2 4-12 2-0
Record Runs W-L	when 0 0-1	team : 1 0-1	scores 2 1-2	3 0-0	2 0-	1 -2	5 0-3	6 1-		7 3-1	۶ -5		9 2-1	10+ 6-0
Record Runs W-L	when 0 0-0	oppon 1 4-1	2 3-0	ores: 3 2-1	2 2-	1 -0	5 3-0	6 3-		7 0-0	8 1-		9 0-2	10+ 0-7
Record Inn. W-L		2		4		5 2	6 15-2		, -0	8 13-0				
Record Inn. W-L	when 1 3-6	2	g after 3 3-10	4	5 4-	5 10	6 3-12		, 10	8 0-10				
Record Inn. W-L	1	2	3	4 0-0	5 0-	5 -2	6 0-0		, 2	8 1-1				
Current Longest Longest	winnir	ng strea	ık: 6											
Home a Away at Total at	ttendaı tendar tendan	nce : 8 nce : 50 nce: 133	2840 (0705 (3545 (20 da 12 da 32 da	ates a ates a tes a	avg avg = vg =	= 41 = 42 = 417	.42) 25) 73)						



23



SEC CAREER STATS



Individual Career History (conference-only)



							Alls	Jp, (Chas	е												
Year	avo	ap-as	ab	r	h 2b	3b	hr i	bi	tb slo	n %	bb ł	adr	S0 (adp	ob%	sf sł	n sb-at	t	ро	а	е	fld%
2023	.000	<u>9993</u> 0-0	0	0	0 0	0	0	0		00	0	0	0	0	.000	0 (0	0	1	.000
2024	.000	0-0	0	Ő	0 0	Ő	0 0	0		00	0 0	0	0	Ő	.000	0 0			1	1		.667
TOTAL	.000	0-0	0	0	0 0	0	0	0		00	0	0	0	0	.000	0 (1	1		.500
Year	era	W -	app	gs	cg sho	SV	ip	h	r	er	bb	S0	2b	3b	hr	bf	bavg	wp	hbp	bk	sfa	sha
2022	4.50	1-0	10	0	0 0/0	1	12.0	10	9	6	7	7	2	0	2	54	.238	2	3	0	2	0
2023	4.15	1-1	10	3	0 0/1	0	21.2	21	13	10	17	20	1	1	2	108	.244	3	3	0	1	1
2024	8.84	0-2	4	3	0 0/0	0	19.1	28	20	19	6	18	7	0	6	92	.329	1	0	0	1	0
TOTAL	5.94	2-3	24	6	0 0/1	1	53.0	59	42	35	30	45	10	1	10	254	.277	6	6	0	4	1
						ŀ	\rms†	ron	g, Jo	hn												
Year	avg	gp-gs	ab	r	h 2b	3b	hr i	bi	tb sl	g %	bb ł	nbp	S0 (gdp	ob%	sf sł	n sb-at	t	ро	а	е	fld%
2022	.000	0-0	0	0	0 0	0	0	0	0.0	00	0	0	0	0	.000	0 (0-0		0	2		.667
2023	.000	0-0	0	0	0 0	0	0	0	0.0	00	0	0	0	0	.000	0 (0-0		1	0	01	.000.
2024	.000	0-0	0	0	0 0	0	0	0		00	0	0	0	0	.000	0 (2	0		.000
TOTAL	.000	0-0	0	0	0 0	0	0	0	0.0	00	0	0	0	0	.000	0 (0-0		3	2	1	.833
Year	era	W -	app	gs	cg sho	SV	ip	h	r	er	bb	S0	2b	3b	hr	bf	bavg	wp	hbp	bk	sfa	sha
2022	6.00	1-0	5	0	0 0/0	0	6.0	7	5	4	4	9	1	0	0	27	.318	1	0	0	1	0
2023	6.75	2-2	9	1	0 0/0	0	14.2	25	15	11	9	11	3	0	2	81	.385	1	5	2	2	0
2024	1.86	0-1	5	0	0 0/0	1	9.2	8	3	2	6	16	1	0	1	44	.222	1	1	0	1	0
TOTAL	5.04	3-3	19	1	0 0/0	1	30.1	40	23	17	19	36	5	0	3	152	.325	3	6	2	4	0
							Baum	an,	Tanr	ner												
Year	avg	gp-gs	ab	r	h 2b	3b	hr i	bi	tb sl	g %	bb ł	nbp	S0 (gdp	ob%	sf st	n sb-at	t	ро	а	е	fld%
2023	.000	0-0	0	0	0 0	0	0	0	0.0	00	0	0	0	0	.000	0 (0-0		1	3	1	.800
2024	.000	0-0	0	0	0 0	0	0	0	0.0	00	0	0	0	0	.000	0 (0-0		1	0	1	.500
TOTAL	.000	0-0	0	0	0 0	0	0	0	0.0	00	0	0	0	0	.000	0 (0-0		2	3	2	.714
Year	era	W -	арр	gs	cg sho	SV	ip	h	r	er	bb	SO	2b	3b	hr	bf	bavg	wp	hbp	bk	sfa	sha
2023	6.61	3-1	14	1	0 0/1	1	32.2	30	24	24	19	23	6	0	5	152	.242	4	8	1	1	0
2024	15.43	0-1	6	0	0 0/0	0	4.2	6	8	8	5	6	0	0	2	31	.286	0	5	0	0	0
TOTAL	7.71	3-2	20	1	0 0/1	1	37.1	36	32	32	24	29	6	0	7	183	.248	4	13	1	1	0
							Can	non	, Wil													
Year	avg	gp-gs	ab	r	h 2b	3b	hr i	bi	tb slo	g %	bb ł	nbp	S0 (gdp	ob%	sf st	n sb-at	t	ро	а	е	fld%
2023	.000	0-0	0	0	0 0	0	0	0	0.0	00	0	0	0	0	.000	0 () 0-0		0	7	1	.875
2024	.000	0-0	0	0	0 0	0	0	0		00	0	0	0	0	.000	0 (1	0		.000
TOTAL	.000	0-0	0	0	0 0	0	0	0	0.0	00	0	0	0	0	.000	0 (0-0		1	7	1	.889
Year	era	W -	app	gs	cg sho	SV	ip	h	r	er	bb	SO	2b	3b	hr	bf	bavg	wp	hbp	bk	sfa	sha
2023	4.25	2-0	13	3	0 0/0	2	29.2	30	14	14	17	25	9	0	2	136	.273	4	6	0	2	1
2024	10.80	0-1	5	1	0 0/0	1	8.1	12	10	10	6	-0	0	0	3	42	.343	0	1	0	0	0
TOTAL	5.68	2-1	18	4	0 0/0	3	38.0	42	24	24	23	32	9	0	5	178	.290	4	7	0	2	1



SEC CAREER STATS



Individual Career History (conference-only)

								Carl	son,	Pa	arke	ſ												
Year	avq	gp-gs	ab	r	h	2b	3b	hr	rbi	th	slq%	6 F	ob h	hn	S0 0	dp	ob%	sf s	h sb-a	++	po	а	е	fld%
2024	.000	<u>99-95</u> 0-0	0	0	0		0	0	0	0	.000		0	0	<u> </u>	0	.000.		0 0-0		0	2		.000
TOTAL	.000	0-0	0	0	0		0	0	0	0	.000		0	0	0	0	.000		0 0-0		0	2		.000
Year	era	w -1	app	qs	сq	sho	SV	ip) h	1	r	er	bb	S O	2b	3b	hr	bf	bavq	wp	hbp	bk	sfa	sha
2023	6.00	0-0	6	0	0	0/0	1	6.0			4	4	8	5	0	0	0	33	.320	0		0	0	0
2024	8.10	1-1	5	0	0	0/0	0	6.2			7	6	5	6	4	0	1	38	.333	2		0	0	0
TOTAL	7.11	1-1	11	0	0	0/0	1	12.2	2 19) 1	1	10	13	11	4	0	1	71	.328	2	0	0	0	0
							С	opel	and	, K	onn	er												
Year	avg	gp-gs	ab	r	h	2b	3b	hr	rbi	tb	slg%	6 t	ob h	bp	so g	dp	ob%	sf s	h sb-a	tt	ро	а	е	fld%
Year	era	w -1	app	qs	сq	sho	SV	ip) h	1	r	er	bb	S O	2b	3b	hr	bf	bavq	wp	hbp	bk	sfa	sha
2022	11.25	1-0	4	0	0	0/0	0	4.0			5	5	2	4	0	0	3	18	.333	0	1	0	0	0
2023	6.00	3-1	8	2	0	0/0	0	21.0				14	5	21	6	0	2	93	.286	0	3	0	1	0
TOTAL	6.84	4-1	12	2	0	0/0	0	25.0				19	7	25	6	0	5	111	.293	0	4	0	1	0
								Crot	chfe	lt,	Zac	h												
Year	avg	gp-gs	ab	r	h	2b	3b	hr	rbi	tb	slg%	6 t	ob h	bp	so g	dp	ob%	sf s	h sb-a	tt	ро	а	е	fld%
2023	.000	0-0	0	0	0	0	0	0	0	0	.000)	0	0	0	0	.000	0	0 0-0		0	2	1	.667
TOTAL	.000	0-0	0	0	0	0	0	0	0	0	.000	D	0	0	0	0	.000	0	0 0-0		0	2	1	.667
Year	era	W - I	app	gs	сg	sho	SV	ip) h	1	r	er	bb	SO	2b	3b	hr	bf	bavg	wp	hbp	bk	sfa	sha
2023	7.59	1-2	10	3	0	0/0	0	21.1	27	2	24	18	14	22	5	1	4	105	.300	1	1	0	0	0
2024	13.50	0-0	1	0	0	0/0	0	0.2	2 1		2	1	1	0	0	1	0	4	.333	0	0	0	0	0
TOTAL	7.77	1-2	11	3	0	0/0	0	22.0	28	2	26	19	15	22	5	2	4	109	.301	1	1	0	0	0
							(-) onz	alez	, Jo	osep	bh												
Year	avg	gp-gs	ab	r	h	2b	3b	hr	rbi	tb	slg%	6 t	ob h	bp	so g	dp	ob%	sf s	h sb-a	tt	ро	а	е	fld%
2021	.000	0-0	0	0	0	0	0	0	0	0	.000)	0	0	0	0	.000	0	0 0-0		0	3	1	.750
2022	.000	0-0	0	0	0	0	0	0	0	0	.000)	0	0	0	0	.000	0	0 0-0		3	6		.000
2024	.000	0-0	0	0	0	0	0	0	0	0	.000	0	0	0	0	0	.000	0	0 0-0		4	0	01	.000
TOTAL	.000	0-0	0	0	0	0	0	0	0	0	.000	0	0	0	0	0	.000	0	0 0-0		7	9	1	.941
Year	era	W -	app	gs	сg	sho	SV	ip) h	1	r	er	bb	SO	2b	3b	hr	bf	bavg	wp	hbp	bk	sfa	sha
2021	8.56	2-3	12	4	0	0/0	0	27.1	38	3 2	27 2	26	9	15	6	1	2	130	.330	5	5	0	1	0
2022	3.20	4-2	7	7	1	0/1	0	45.0	50) 1	17 [·]	16	5	24	8	0	5	190	.275	2	1	1	2	0
2024	10.03	0-0	4	3	0	0/0	0	11.2	23	3 1	17	13	8	6	4	0	3	69	.397	0	3	0	0	0
TOTAL	5.89	6-5	23	14	1	0/1	0	84.0) 111	6	61 (55	22	45	18	1	10	389	.313	7	9	1	3	0



SEC CAREER STATS





Individual Career History (conference-only)

				Green, Caden																			
Year	avq	qp-qs	ab	r	h	2b	3b	hr	rbi	tb	slg%	hh	hbp	S O	qdp	ob%	sf	sh	sb-att	po	а	e	fld%
2023		28-28	81	10	17	1	0	2	16	24	.296	11	3	22	2	.320	2	4	1-1	48	52	1	
2024	.267	8-5	15	2	4	0	0	1	1	7	.467	0	1	3	0	.313	0	1	0-0	2	10	3	
TOTAL	.219	36-33	96	12	21	1	0	3	17	31	.323	11	4	25	2	.319	2	5	1-1	50	62	4	.966
							He	erbei	hol:	z,Cl	hristia	an											
Year	avg	gp-gs	ab	r	h	2b	3b	hr	rbi	tb	slg%	bb	hbp	S O	gdp	ob%	sf	sh	sb-att	ро	а	е	fld%
2023	.000	0-0	0	0	0	0	0	0	0	0	.000	0	0	0	0	.000	0	0	0-0	0	2	1	
2024	.000	0-0	0	0	0	0	0	0	0	0	.000	0	0	0	0	.000	0	0	0-0	0	0	1	
TOTAL	.000	0-0	0	0	0	0	0	0	0	0	.000	0	0	0	0	.000	0	0	0-0	0	2	2	.500
Year	era	W -	app	gs	сg	sho	SV	i	р	h	r er	bb	S0	21	o 3b	hr		bf	bavg	wp hbp	bk	sfá	<u>a sha</u>
2023	2.30	1-1	10	5	0	0/0	0	31.			10 8						13		.234	0 2	0		0 2
2024	27.00	0-0	1	0	0	0/0	0	0.		2	2 2								.500	0 1	0		0 0
TOTAL	2.81	1-1	11	5	0	0/0	0	32.	0 2	8 '	12 10	15	27	ę	9 0	2	13	5	.243	0 3	0	(0 2
									Irish	, Ik	е												
Year	avg	gp-gs	ab	r	h	2b	3b	hr	rbi	tb	slg%	bb	hbp	S O	gdp	ob%	sf	sh	sb-att	ро	а	е	fld%
2023	.275	30-30	120	23	33	7	0	5	24	55	.458	12	4	25	3	.353	3	0	1-1	60	1	3	.953
2024	.408	12-12	49	14	20	4	0	4	16	36	.735	5	1	6	0	.473	0	0	3-3	80	7	0	1.000
TOTAL	.314	42-42	169	37	53	11	0	9	40	91	.538	17	5	31	3	.387	3	0	4-4	140	8	3	.980
							N	IcMu	irra	y, C	Coope	r											
Year	avg	gp-gs	ab	r	h	2b	3b	hr	rbi	tb	slg%	bb	hbp	S O	gdp	ob%	sf	sh	sb-att	ро	а	е	fld%
2023	.310	26-24	84	22	26	4	0	11	35	63	.750	25	2	32	0	.469	2	0	1-1	145	7	0	1.000
2024	.372	12-12	43	8	16	4	0	5	16	35	.814	7	2	17	0	.463	2	0	0-0	79	9	1	.989
TOTAL	.331	38-36	127	30	42	8	0	16	51	98	.772	32	4	49	0	.467	4	0	1-1	224	16	1	.996
								Mi	ller,	Ga	ivin												
Year	avg	gp-gs	ab	r	h	2b	3b	hr	rbi	tb	slg%	bb	hbp	S O	gdp	ob%	sf	sh	sb-att	ро	а	e	fld%
2023	.111	8-1	9	0	1	1	0	0	0	2	.222	0	2	4	0	.273	0	0	0-0	1	3	0	1.000
2024	.250	6-3	12	3	3		0	2	2	9	.750	0	0	4	0	.250	0	0	0-0	0	1		1.000
TOTAL	.190	14-4	21	3	4	1	0	2	2	11	.524	0	2	8	0	.261	0	0	0-0	1	4	0	1.000
								Mur	ohy,	На	iyden												
Year	avg	gp-gs	ab	r	h	2b	3b	hr	rbi	tb	slg%	bb	hbp	SO	gdp	ob%	sf	sh	sb-att	ро	а	e	fld %
Year	era	w-l	app	qs	сq	sho	SV	i	р	h	r er	bb	s0	21	o 3b	hr		bf	bavq	wp hbp	bk	sfa	a sha
2023	15.63	0-0	5	0	0	0/0	0	6.			11 11				3 0				.414	2 0	0		1 0
2024	18.00	0-0	1	0	0	0/0	0	1.		2	2 2)))				.400	1 0	0		0 0
	15.95		6	0	0	0/0	0	7.			13 13					3				3 0	0		1 0



@AUBURNBASEBALL

SEC CAREER STATS



Individual Career History (conference-only)

Nelson, Drew

Year	avg	gp-gs	ab	r	h	2b	3b	hr	rbi	tb	slg%	bb	hbp	S0	gdp	ob%	sf	sh	sb-att	p	0	а	е	fld%
Year	era	W -	app	gs	сg	sho	SV	i	р	h	r er	bb	S0	2b	3b	hr	t	of k	bavg	wp h	nbp	bk	sfa	sha
2023	8.10	1-2	10	2	0	0/0	1	13.	1 1	0	12 12	13	17	4	0	2	6	5.	.213	1	3	1	2	0
TOTAL	8.10	1-2	10	2	0	0/0	1	13.	1 1	0	12 12	13	17	4	0	2	6	5.	.213	1	3	1	2	0
					Peirce, Bobby																			
					r circe, bobby																			
Year	avg	gp-gs	ab	r	h	2b	3b	hr	rbi	tb	slg%	bb	hbp	SO	gdp	ob%	sf	sh	sb-att	р	0	а	е	fld%
2021	.333	2-1	3	0	1	0	0	0	1	1	.333	0	0	0	0	.333	0	0	0-0		0	0	0	.000
2022	.298	24-21	84	15	25	2	2	6	15	49	.583	5	1	20	3	.344	0	0	2-2	4	1	2	1	.977
2023	.318	27-27	110	27	35	6	1	4	11	55	.500	10	6	27	1	.402	1	0	3-4	5	7	4	2	.968
2024	.158	10-10	38	5	6	1	0	0	2	7	.184	6	0	11	0	.273	0	0	1-1	2	24	1	01	.000
TOTAL	.285	63-59	235	47	67	9	3	10	29	112	.477	21	7	58	4	.360	1	0	6-7	12	22	7	3	.977
								Star	nfie	ld, (Chris													
Year	avg	gp-gs	ab	r	h	2b	3b	hr	rbi	tb	slg%	bb	hbp	SO	gdp	ob%	sf	sh	sb-att	р	0	а	е	fld%
2023	.248	29-25	101	21	25	4	0	1	9	32	.317	14	1	32	0	.342	1	2	4-6	5	4	3	1	.983
2024	.326	11-11	43	4	14	1	0	0	3	15	.349	2	0	8	1	.356	0	0	1-1	2	9	0	01	.000
TOTAL	.271	40-36	144	25	39	5	0	1	12	47	.326	16	1	40	1	.346	1	2	5-7	8	3	3	1	.989
					Wright, Carter																			
									<u>. g</u>	100														
Year	avg	gp-gs	ab	r	h	2b	3b	hr	rbi	tb	slg%	bb	hbp	S O	gdp	ob%	sf	sh	sb-att	р	0	а	е	fld%
2023	.273	7-3	11	1	3	0	0	0	4	3	.273	2	1	0	0	.400	1	0	0-0	3	2	6	01	.000
2024	.261	7-5	23	2	6	2	0	0	2	8	.348	0	0	5	0	.261	0	0	0-0	1	8	1	01	.000
TOTAL	.265	14-8	34	3	9	2	0	0	6	11	.324	2	1	5	0	.316	1	0	0-0	5	0	7	01	.000.



2 COOPER WEISS

10 KALEB FREEMAN

A

19 CHRISTIAN HALL

11

TV/RADIO ROSTER

4 CARTER WRIGHT

12 DREW NELSON

21 MASON MANERS



1 CADEN GREEN



8 ERIC GUEVARA



18 IKE IRISH



25 TANNER BAUMAN



40 CAM TILLY

H

49 DREW SOFIELD

Ħ

26 COOPER MCMURRAY

14

41 JOHN ARMSTRONG





20 DYLAN WATTS



3 CHRIS STANFIELD

Ħ

11 GAVIN MILLER



43 ALEX PETROVIC

18

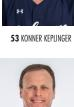


18



52 SAM ROBERTSON





39 GABE GROSS



45 JOSEPH GONZALEZ







5 JAVON HERNANDEZ

















46 CHASE ALLSUP



54 KONNER COPELAND



17 EVERETT TEAFORD





16 COLE EDWARDS



24 CARSON MYERS



38 CONNER MCBRIDE

10

47 CAMERON KESHOCK



77 ZACH CROTCHFELT



30 BUTCH THOMPSON



36 KARL NONEMAKER





































@AuburnBaseball









