

2024 AUBURN BASEBALL

AUBURN ATHLETICS COMMUNICATIONS: 392 SOUTH DONAHUE DRIVE || AUBURN, AL 36849 || AUBURNTIGERS.COM || @AUBURN_BASEBALL

20	24 SCH	EDULE	
Day	Date	Opponent	Time/Result
FRI	FEB. 16	EASTERN KENTUCKY	W, 17-6 (7)
SAT	FEB. 17	EASTERN KENTUCKY	W, 6-1
SUN	FEB. 18	EASTERN KENTUCKY	W, 9-1
TUE	FEB. 20	UAB	W, 7-2
Fri Sat	Feb 23 Feb. 24	vs. #18 Iowa vs. Wichita State	W, 7-5 W, 19-8 (7)
Sun	Feb. 25	vs. #10 Virginia	L, 4-6
TUE	FEB. 27	SAMFORD	W, 12-3
SAT	MAR. 2	UCONN	W, 8-1
SAT	MAR. 2	UCONN	L, 4-8
SUN	MAR. 3	UCONN	W, 8-2
TUE	MAR. 5	AIR FORCE	CANCELED
WED FRI	MAR. 6 MAR. 8	AIR FORCE AUSTIN PEAY	W, 8-4
SAT	MAR. 8 MAR. 9	AUSTIN PEAY	W, 7-6 L, 6-15
SUN	MAR. 10	AUSTIN PEAY	W, 24-5 (7)
Tue	Mar. 12	vs. Troy	W, 8-2
Fri	Mar. 15	at #8 Vanderbilt*	L, 1-11 (8)
Sat	Mar. 16	at #8 Vanderbilt*	L, 5-13
Sun	Mar. 17	at #8 Vanderbilt*	L, 6-9
Tue	Mar. 19	vs. South Alabama	W, 2-1
THU	MAR. 21	#1 ARKANSAS*	L, 0-1
FRI SAT	MAR. 22 MAR. 23	#1 ARKANSAS* #1 ARKANSAS*	L, 5-6 W, 8-6
TUE	MAR. 26	IACKSONVILLE STATE	W, 13-3 (7)
Thu	Mar. 28	at #4 Texas A&M*	L, 7-9
Fri	Mar. 29	at #4 Texas A&M*	L, 8-12
Sat	Mar. 30	at #4 Texas A&M*	L, 9-10 (12)
Wed	Apr. 3	at UAB	W, 10-4
FRI	APR. 5	#4 TENNESSEE*	W, 9-5
SAT	APR. 6	#4 TENNESSEE*	L, 2-12 (7)
SUN TUE	APR. 7 APR. 9	#4 TENNESSEE* ALABAMA STATE	L, 5-19 (7) L, 2-3
THU	APR. 11	#8 KENTUCKY*	L, 5-6
FRI	APR. 12	#8 KENTUCKY*	L, 1-9
SAT	APR. 13	#8 KENTUCKY*	L, 8-13
TUE	APR. 16	GEORGIA TECH	W, 12-8
Fri	Apr. 19	at Mississippi State*	L, 1-8
Sun	Apr. 21	at Mississippi State*	L, 1-3 (7)
Sun TUE	Apr. 21	at Mississippi State* FLORIDA A&M	L, 3-4 (8)
Fri	APR. 23 Apr. 26	at LSU*	W, 11-1 (7) L, 0-5
Sat	Apr. 27	at LSU*	L, 0-3 L, 2-3
Sun	Apr. 28	at LSU*	W, 7-5
FRI	MAY 3	OLE MISS*	6 P.M.
SAT	MAY 4	OLE MISS*	7 P.M.
SUN	MAY 5	OLE MISS*	3 P.M.
Tue	May 7	at Georgia Tech	5 p.m.
Fri	May 10	at Missouri*	6 p.m.
	May 11	at Missouri*	3 p.m.
Sun	May 12	at Missouri*	1 p.m.
Tue THU	May 14	vs. Samford ALABAMA*	6 p.m.
FRI	MAY 16 MAY 17	ALABAMA*	6 P.M. 6 P.M.
SAT	MAY 17	ALABAMA*	2 P.M.
SEC T	OURNAME	NT	
May 2	1-26	SEC Tournament	TBA
NCAA	TOURNAM	IENT	
	1-June 3	NCAA Regionals	TBA
June 7		NCAA Super Regionals	TBA
June 1	4-24	College World Series	TBA

Home games in BOLD CAPS

All home games at Plainsman Park | All times central

* SEC game



GAMES 44-46 AUBURN, ALA. (Samford Stadium-Hitchcock Field at Plainsman Park)



AUBURN TIGERS (21-22, 3-18 SEC)

Head Coach: Butch Thompson (Birmingham-Southern, 1992) **Career Record:** 316-230-1 (10th season) | **Record at Auburn:** 277-209-1 (9th season)

OLE MISS REBELS (23-21, 7-14 SEC)
Head Coach: Mike Bianco (LSU, 1989)

Career Record: 1,002-606-1 (27th season) | Record at Ole Miss: 902-535-1 (24th season)

» QUICK HITTERS

- Auburn's last five SEC games have been decided by a combined 11 runs.
- Four of the last five games and 10 games in league play have been one- or two-run contests.
- The Tigers' league opponents have a combined 65-37 conference record, two games clear of Missouri for the best combined opponents' record in conference play.
- Auburn's starting rotation of Dylan Watts, Tanner Bauman and Carson Myers have turned in a 3.95 ERA with 23 strikeouts and six walks in 27.1 innings the last two weekends.
- The pitching staff turned in a 3.86 ERA with 43 strikeouts and 11 walks in four games last week.
- The strikeout total was good for second in the league while the ERA was fourth.
- The Tigers haven't committed an error in the last five-plus games and 43 innings in the field.
- Cooper McMurray paces the team in all three major offensive categories .329 AVG, 12 HR, 49 RBI.
- Auburn trails the all-time series against Ole Miss, 92-97-1, but is 52-38 against the Rebels at home.
- The Tigers have won five of the last six series against Ole Miss at Plainsman Park.
- Auburn outscored the Rebels 37-11 in a three-game sweep in Oxford last season.

PITCHING MATCHUP						
AUBURN	OLE MISS					
FRI SO RHP Dylan Watts	(0-2, 5.13) vs. JR RHP Riley Maddox	(2-6, 6.42)				
SAT SR LHP Tanner Bauman	(2-2, 4.72) vs. SO LHP Liam Doyle	(2-2, 5.90)				
SUN JR LHP Carson Myers	(2-3, 4.22) vs. JR RHP Mason Nichols	(4-0, 3.14)				

GAME INFO

Date: Friday-Sunday, May 3-5, 2024
Game Times: 6 p.m. | 7 p.m. | 3 p.m. CT
Site: Auburn, AL / Plainsman Park (4,403)
TV: SEC Network+ (Fri) / SEC Network (Sat-Sun)
Talent (+): JJ Jackson (pxp), Gregg Olson (analyst)
Talent (N): Dave Neal (pxp), Gregg Olson (analyst)
Radio: Wings 94.3 FM | AuburnTigers.com
Talent: Andy Burcham, Brad Law
Live Stats: StatBroadcast.com
Twitter Updates: @AuburnBaseball
Postgame Recap: AuburnTigers.com
Series History: Auburn trails, 92-97-2
Auburn: Auburn leads, 52-38

Neutral: Auburn trails, 4-5 Last Meeting: Auburn 13, Ole Miss 5 (5/13/24)

Oxford: Auburn trails, 36-54-1

Streak: W3

AUBURN 21-22, 3-18 SEC

Team Leaders
Batting Average: R-JR IF Cooper McMurray (.329)
Runs: SO C Ike Irish (38)
2B: R-JR IF Cooper McMurray (12)
HR: R-JR IF Cooper McMurray (12)
RBI: R-JR IF Cooper McMurray (49)
Stolen Bases: GR IF Cooper Weiss (26-31)

Team Leaders Batting Average: SR OF Ethan Lege (.323) Runs: SR OF Jackson Ross (42) 2B: SR OF Ethan Lege (11) HR: SO IF Andrew Fischer (15) RBI: SO IF Andrew Fischer (41) Stolen Bases: SR OF Ethan Groff (14-14)

POT	POTENTIAL STARTING LINEUP											
Pos.	#	Player	AVG	AB	R	Н	2B	3B	HR	RBI	SB-SBA	BB
С	6	Cale Stricklin	.296	27	7	8	1	0	0	5	0-0	5
1B	26	Cooper McMurray	.329	146	33	48	12	0	12	49	0-0	37
2B	1	Caden Green	.256	43	6	11	2	0	2	7	0-0	1
3B	7	Deric Fabian	.228	101	18	23	3	0	5	24	5-5	18
SS	2	Cooper Weiss	.281	153	35	43	10	0	5	32	26-31	31
LF	21	Mason Maners	.289	121	34	35	8	2	6	14	5-5	19
CF	3	Chris Stanfield	.266	139	22	37	6	1	2	15	7-9	19
RF	14	Cade Belyeu	.304	56	18	17	4	1	3	10	2-3	9
DH	18	lke Irish	.326	141	38	46	9	1	11	48	5-5	17



AUBURN'S RECORD WHEN...

AUBURN 5 RECORD WHEN		Under
	2024	Thompson
Overall	21-22	277-209-1
SEC	3-18	99-131
Non-Conference	18-4	<u> 156-59-1</u>
Postseason	0-0	22-21
Home	15-10	<u> 184-93-1</u>
Away	2-11	62-90
Neutral	4-1	27-23
Current streak	W1	<u>W1</u>
Last 5 games Last 10 games	2-3 2-8	2-3 2-8
Last 10 gaines	<u> </u>	<u>Z-0</u>
Situational:	44.40	476 70
AU scores first	11-10	176-72
Opp. scores first	10-12	101-137-1
AU scores 4+ runs AU scores 3 runs or less	20-12 1-10	<u>254-98-1</u>
AU leads after 7 innings	19-0	<u>23-111</u> 226-18
8 innings	15-0	246-14
AU trails after 7 innings	1-15	22-155
8 innings	0-14	8-163
Game tied after 7 innings	1-4	24-29-1
8 innings	1-2	9-19-1
Extra Innings	0-2	13-22
1-run games	2-7	56-56
2-run games	3-3	8-22
3-run games	0-1	27-27
Games decided by 5+ runs	13-9	127-69
vs. LH Starter	7-9	81-65
vs. RH Starter	14-13	<u> 197-143-1</u>
More hits than opponent	15-2	204-36
Fewer hits than opponent	4-20	46-160
Hits are tied	2-0	24-14-1
AU has 10+ hits	15-4	171-72-1
Opp. has 10+ hits	5-17	67-132-1
Hit a home run	19-11 15-18	<u>194-95-1</u> 130-142-1
Opp. hits a home run AU quality start	2-2	74-24
Opp. quality start	1-8	29-74
AU commits no errors	12-8	132-57
Opp. commits no error	7-8	82-104
By Day: Sunday	4-5	42-40-1
Monday	0-0	3-2
Tuesday	8-1	60-22
Wednesday	1-0	21-8
Thursday	0-3	9-21
Friday	4-6	70-48
Saturday	4-7	68-65
Day Games (first pitch before 6 p.m.)	11-10	147-110-1
Night Games (first pitch after 6 p.m.)	10-12	130-99
Doubleheaders	1-3	32-22
By Month:		
February	7-1	<u>57-16-1</u>
March	9-10	96-57
_April	5-11	63-71
May	0-0	43-50
June	0-0	16-12
By Jersey:		
White	1-0	61-33
Blue	5-6	61-46
Orange	5-6 1-4	59-44
Gray Pinstripes	7-1	33-47 45-28-1
Cream Throwback		<u>45-26-1</u> 15-11
CICAIII IIIIOWDACK	1-3	13-11

UNIVERSITY INFORMATION

Location	Auburn, Ala.
Enrollment	31,526
Founded	October 1, 1856
Nickname	Tigers
Colors	Burnt Orange and Navy Blue
President	Dr. Christopher B. Roberts
Athletics Director	John Cohen
Conference	Southeastern (SEC West)
Stadium / Capacity	Samford Stadium-Hitchcock Field
	at Plainsman Park / 4,403
Ticket Office Phone	855-282-2010

BASEBALL COACHING / SUPPORT STAFF

Head Coach	Butch Thompson (Bir	mingham-Southern, 1992)
Record at Auburn	/ Seasons	277-209-1 (.570) / 9th
Career Coaching Re	ecord / Seasons	316-230-1 (.579) / 10th
Assistant Coach	Karl None	emaker (Vanderbilt, 2002)
Assistant Coach	1	Gabe Gross (Auburn, 2012)
Pitching Coach	Everett T	eaford (Georgia Southern)
Dir. of Player Develop	pment Scott Foxhall (Co	ollege of Charleston, 1994)
Director of Operation	ı s Greg 🛭	Orye (Southern Miss, 1998)
Athletic Trainer	Anthony Sandersen (S	South Dakota State, 2004)
Strength & Condition	ing Chris Joyner (Minnes	ota State - Mankato, 2001)

PROGRAM HISTORY

Modern Era Program Record (sin	ce 1949)	2,084-1,442-5 (.591)
College World Series Appearance	es / Last	6 / 2022
College World Series Record		4-12 (.250)
NCAA Regional Appearances/ La	ıst	24 / 2023
NCAA Regional Record		54-47 (.535)
NCAA Super Regional Appearance	ces / Last	4 / 2022
NCAA Super Regional Record		5-6 (.455)
Last Postseason Opponent	Arkansas / 2	022 College World Series
Result		Lost, 11-1

POSTSEASON HISTORY

College World Series Appearances: 6 (1967, 1976, 1994, 1997, 2019, 2022)

Super Regional Appearances: 4 (1999, 2018, 2019, 2022)

NCAA Regional Appearances: 24 (1963, 1967, 1976, 1978, 1987, 1989, 1993-95, 1997-2003, 2005, 2010, 2015, 2017, 2018, 2019, 2022, 2023)

NCAA Regional Titles: 8 (1967, 1976, 1994, 1997, 1999, 2018, 2019, 2022)

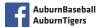
MEDIA RELATIONS

Baseball Contact: George Nunnelley, Asst. Director - Athletics Comm.

Cell: 502-609-9982

Email: gnunnelley@auburn.edu

Twitter: @gnunnelley Associate AD: Kirk Sampson







			2024	, AUBL	JRN BA	SEBA	ALL RO	STER
No.	Name	Pos.	CI.	B/T	Ht.	Wt.	Exp.	Hometown (Previous School)
1	Caden Green	IF	Sr.	R/R	6-0	170		Tulsa, Okla. (Seminole State)
2	Cooper Weiss	IF	Gr.	R/R	5-11	201	TR	Fort Myers, Fla. (Miami [OH])
3	Chris Stanfield	OF	So.	R/R	6-2	195	1L	Tallahassee, Fla. (Chiles)
4	Carter Wright	С	Sr.	R/R	5-10	200	1L	Blairsville, Ga. (Iowa Western)
5	Javon Hernandez	IF	Sr.	R/R	5-7	171	TR	Danbury, Conn. (Jacksonville State)
6	Cale Stricklin	С	Fr.	R/R	5-10	197	HS	Watkinsville, Ga. (North Oconee)
7	Deric Fabian	IF	Jr.	R/R	6-3	190	TR	Ocala, Fla. (Florida)
8	Eric Guevara	IF	Fr.	R/R	5-11	204	HS	Parque Lefevre, Pan. (Georgia Premier)
10	Kaleb Freeman	IF/C	Jr.	B/R	6-0	202	JC	Flowery Branch, Ga. (St. John's River State)
11	Gavin Miller	IF	So.	R/R	5-11	202	1L	Oakdale, Pa. (West Allegheny)
12	Drew Nelson	LHP/OF	So.	L/L	5-11	206	1L	Troy, Ala. (Pike Liberal Arts)
13	Ben Schorr	RHP	R-Jr.	R/R	6-1	209	2L	Columbus, Ga. (Columbus)
14	Cade Belyeu	OF	Fr.	L/R	6-4	209	HS	Auburn, Ala. (Auburn)
16	Cole Edwards	OF	Fr.	R/R	6-5	213	HS	Hoover, Ala. (Spain Park)
18	lke Irish	C	So.	L/R	6-2	203	1L	Hudsonville, Mich. (St. Mary's Prep)
19	Christian Hall	IF	Gr.	L/L	6-2	254	TR	Calera, Ala. (UAB)
20	Dylan Watts	RHP	So.	R/R	6-2	187	JC	Enumclaw, Wash. (Tacoma CC)
21	Mason Maners	OF	Sr.	L/R	6-0	191	TR	Vestavia Hills, Ala. (Jacksonville State)
22	Hayden Murphy	RHP/IF	So.	R/R	6-3	191	1L	Chula, Ga. (Tiftarea Academy)
23	Parker Carlson	RHP	Jr.	R/R	6-1	188	2L	Mobile, Ala. (Faith Academy)
24	Carson Myers	LHP	Jr.	L/L	6-2	204	TR	Bowling Green, Ky. (UAB)
25	Tanner Bauman	LHP	Sr.	L/L	6-4	225	1L	Jacksonville, Fla. (St. John's River State)
26	Cooper McMurray	IF	R-Jr.	L/L	6-3	261	1L	Tulsa, Okla. (Kansas)
27	Bobby Peirce	OF	Gr.	R/R	6-0	187	3L	Scottsdale, Ariz. (South Mountain)
29	Christian Herberholz	RHP	R-Sr.	R/R	5-11	195	1L	Scottsboro, Ala. (Southern Union)
32	Griffin Graves	LHP	Fr.	L/L	5-10	184	HS	Jackson, Tenn. (Trinity Christian)
33	Will Cannon	RHP	Jr.	R/R	6-1	201	1L	Phenix City, Ala. (Northwest Florida State)
38	Conner McBride	RHP	Jr.	R/R	6-1	205	JC	San Diego, Calif. (St. John's River State)
40	Cam Tilly	RHP	Fr.	R/R	6-1	201	HS	Newburgh, Ind. (Castle)
41	John Armstrong	RHP	Jr.	R/R	5-11	223	2L	Marietta, Ga. (Harrison)
43	Alex Petrovic	RHP	Fr.	R/R	6-5	232	HS	Cypress, Texas (Concordia Lutheran)
45	Joseph Gonzalez	RHP	R-Jr.		6-4	233	2L	Humacao, P.R. (Leadership Christian Academy)
46	Chase Allsup	RHP	Jr.	R/R	6-2	235	2L	Dothan, Ala. (Dothan)
47	Cameron Keshock	RHP	So.	R/R	6-5	224	1L	Spanish Fort, Ala. (Spanish Fort)
49	Drew Sofield	LHP	Fr.	L/L	6-2	206	HS	Young Harris, Ga. (Towns County)
51	Ty Mauldin	IF		L/R	5-11	187	RS	Trussville, Ala. (Snead State)
52	Sam Robertson	IF	Fr.	R/R	6-2	176	HS	Oxford, Ala. (Oxford)
53	Konner Keplinger	LHP	Fr.	R/L	6-0	183	HS	Morris, Ala. (Mortimer Jordan)
54	Konner Copeland	LHP	5th	L/L	6-2	181	2L	Mobile, Ala. (Pensacola State)
77	Zach Crotchfelt	LHP	Fr.	L/L	6-2	210	HS	Jackson, N.J. (Jackson Memorial)

COACHES & STAFF

UALE	1E3 & 3 I AFF	
30	Butch Thompson	Head Coach
36	Karl Nonemaker	Assistant Coach
39	Gabe Gross	Assistant Coach
17	Everett Teaford	Pitching Coach
	Scott Foxhall	Director of Player Development
	Greg Drye	Director of Operations
	Sara Elizabeth Jackson	Special Assistant to the Head Coach
	Chris Joyner	Strength & Conditioning
	Anthony Sandersen	Athletic Trainer
	Wyn Grantham	Athletic Trainer Intern

PRONUNCIATION GUIDE

Tanner BAUMAN I	BOW-man (of a boat)
Cade BELYEU	Bah-LOO
Eric GUEVARA	Gwe-VAR-ah
JAVON Hernandez	JAY-von
Konner KEPLINGER	Kep-ling-ER
Cameron KESHOCK	KEY-shock
Mason MANERS	MAY-ners
Ben SCHORR	Shore
Cooper WEISS	WHY-ce (like 'ice')





30

BUTCH THOMPSON

HEAD COACH

THE AUBURN SKIPPER

- NIne College World Series appearances / 19 postseason appearances
- 2013 National Runner-up (Mississippi State)
- · 2001 National Champion (Birmingham-Southern)
- 2014 Baseball America/ABCA National Assistant Coach of the Year
- 2006 FCA Coach of the Year
- · Coached 21 pitchers who went on to pitch in the Major Leagues
- Recruited and coached 39 pitchers who were drafted out of college that weren't drafted out of high school

Butch Thompson enters his ninth season at the helm of the program in 2023, posting a record of 256-187-1 in his first eight seasons. He has led the program to the College World Series in two of the last four postseasons.

Butch Thompson was named Auburn's head baseball coach on October 22, 2015 and enters his ninth season with the Tigers in 2024.

Thompson has returned the Tigers to prominence in seven seasons on The Plains as he has guided the team to a 256-187-1 overall record and has advanced to the NCAA Tournament five of the last six postseasons, including three Super Regional appearances in the last five years and two trips to the College World Series in the last four postseasons.

Thompson, who spent three seasons as an assistant coach and recruiting coordinator at Auburn from 2006-08, returned to The Plains after seven seasons at Mississippi State as both associate head coach and pitching coach.

A native of Amory, Miss., Thompson has coached 33 Division I All-Americans and 46 all-conference performers. He has seen 21 of his former pitchers called up to Major League Baseball, including 15 since 2014. Thompson has also turned 39 pitchers who went undrafted out of high school into MLB draft picks.

Along with his pitching pedigree, Thompson is also considered one of the top recruiters in the country. Since 2003, he has secured 16 recruiting classes that were ranked in the top 10 by either Baseball America or Perfect Game, including the program record No. 4 class in 2017 and No. 5 class in 2022. His classes signed from 2006-08 at Auburn each ranked in the top 18 nationally.

In 31 years of coaching at the collegiate level, including 22 in the Southeastern Conference, Thompson has coached nine College World Series participants, including leading the Tigers to the program's first trip to the College World Series in 22 years in 2019 and taking the team back for the second time in three postseasons in 2022. Thompson became one of five active SEC coaches who have taken their program to a pair of College World Series in a three-year span. Thompson has also coached one national champion and a national runner-up, won nine conference championships and made 19 postseason appearances.

Thompson was named the 2006 Fellowship of Christian Athletes SEC Coach of the Year while at Auburn and the 2014 Baseball America and American Baseball Coaches Association (ABCA) National Assistant Coach of the Year while at Mississippi State.

During his tenure with the Tigers, Thompson led the team to three straight NCAA Tournament appearances from 2017-19 for the first time since 2001-03, including back-to-back super regionals in 2018 and 2019 for the first time in program history, and has now hosted back-to-back regionals for the first time in program history.

Auburn's second straight regional host bid in 2023 came thanks to a secondhalf run for the record books, and the Tigers became one of five programs in the country and two in the SEC to host each of the last two seasons.

Auburn posted a league-best 12-3 record in the final five weeks of conference play and finished the SEC season with 17 wins, the most since winning the SEC West in 2010. The Tigers finished top five in the league in back-to-back seasons for the first time since 2002-03. The 12-3 stretch was the program's best since also going 12-3 in the final 15 games of the 2010 season and the nine-game SEC winning streak at the end of the regular season and first game of the SEC Tournament was the team's longest since 1995.

Auburn has finished six of Thompson's eight seasons in the top 25, including three in the top 10. The No. 5 national ranking to finish 2022 was tied for the second highest mark in program history.

In seven seasons at MSU, Thompson made four NCAA regional trips, two Super Regionals, won the SEC Tournament and advanced to the College World Series



finishing as NCAA runner-up in 2013. In three of his last four seasons in Starkville, the Bulldogs' staff ERA finished no higher than 3.06. Thompson's 2013 pitching staff was one of two nationally to finish in the top 15 in ERA, strikeouts per nine innings and hits allowed per nine innings.

In addition to his experience at Auburn and Mississippi State, Thompson also spent four seasons at Georgia from 2002-05, including a trip to the College World Series in 2004. While there, he guided the development of future Major Leaguers Josh Fields, Mitchell Boggs and Brooks Brown.

Thompson launched his coaching career as pitching coach and top assistant at Huntingdon College (Ala.) in 1993, before returning to his alma mater in Birmingham, where he helped lead the Panthers to back-to-back Southern States Conference Championships and in 1995 coached BSC to its first NAIA World Series berth.

Thompson left BSC briefly to serve as head coach at Jefferson State Community College in Birmingham in 1997. While at ISCC, he was honored as the Regional Tournament Coach of the Year, the ABCA Alabama Junior College Coach of the Year and the Southeast Region Coach of the Year after guiding ISCC to a 39-21 mark, the AJCAA Region 22 State Championship and a thirdplace finish in the NJCAA Division II World Series.

He returned to Birmingham-Southern as top assistant the following season, beginning a four-year run during the most successful span in BSC baseball history. The Panthers won 196 games and four TranSouth Conference Championships and made three-consecutive appearances in the NAIA World Series. BSC's 2001 team posted a school-best 55-11 mark and captured the NAIA National Championship.

In 2002, Thompson joined the SEC baseball coaching fraternity as a pitching coach and recruiting coordinator at Georgia and has been a part of the league for the past 22 seasons.

Thompson currently serves as the large-school representative for the Alabama Baseball Coaches Association and is an All-American committee member representing the South region for the American Baseball Coaches Association.

Thompson prepped at Amory (Miss.) High School and later starred as a pitcher at Itawamba (Miss.) Community College from 1989-90. He is a member of both the ICC Athletic Hall of Fame (Class of 2014) and MACCC Hall of Fame (Class of 2021).

Thompson earned a Bachelor's Degree in History at BSC in 1992 and completed a Master's Degree in Sports Administration at UAB in 1996. He is married to the former Robin Ashe of Birmingham, Ala., and they are the parents of three daughters -- Anna, Olivia and Madelyn Gail -- and the grandparents of Mary Gail Moreman.





THE FUTURE OF PLAINMAN PARK

Auburn Athletics finalized plans for the previously approved \$30 million Plainsman Park renovation project last summer.

The renovations are highlighted by the additions of three new premium experiences – the Hall of Fame Club, First Base Club, and Home Plate Club – as well as a unique general admission space atop the War Eagle Wall in left field.



HALL OF FAME CLUB

A tribute to Auburn, Southeastern Conference and Major League Baseball great Frank Thomas, the Hall of Fame Club will add approximately 100 premium seats at field level and is open for the 2024 season. Divided between two tiered rows, these high-end leather seats will offer a dynamic field-level view behind home plate. Club members will have access to a 3,000-square foot climate-controlled club space featuring food, drinks, televisions, restrooms, and indoor seating.



FIRST BASE CLUB

A new three-story structure that will complement Plainsman Park's classic ballpark architecture, the expanded Plainsman Patio and First Base Club will provide a variety of new fan experience offerings, including indoor and outdoor viewing areas, new concession offerings, expanded restrooms, and more. The space will be completed for the 2025 season.


At inner-concourse level, the new covered Plainsman Patio space will provide expanded standing room space, while offering access to an all-new walk-in concession market.

The third level will feature an all-new upscale ballpark experience with the First Base Club. This area is expected to include approximately 200 new seats ranging in type from cushioned chairback seats to outdoor loge seating options, and will offer elevated food and beverage options, a climate-controlled indoor space, as well as private restrooms.



HOME PLATE CLUB

By relocating the existing press box to a new location on the third level of the First Base Club structure, a new high-end club experience will be developed atop the home plate grandstands. With one of the best views in the ballpark, this area is expected to include approximately 50 high-end seats and a climate-controlled environment with access to food, drinks, restrooms, and more premium amenities. This space will be completed prior to the 2025 season.



WAR EAGLE WALL

The experience Auburn fans love within the Tiger Terrace along the third base line will soon be expanded to provide access to a unique experience atop the War Eagle Wall in left field. A general admission space that will be completed for the 2025 season, this project will add a two-tiered terrace atop the wall to provide a one-of-a-kind experience in college baseball.

ENHANCED STUDENT EXPERIENCE

As Auburn University students continue to pack Plainsman Park, the first phase of renovations prior to the 2024 season will provide an enhancement to the current standing room area beyond the right-center field fence. This portion of the project will provide a multi-tiered, elevated platform to bring students closer to the action while providing expanded standing room capacity.

EXPANDED AND RENOVATED TEAM SPACES

The third phase of the project will include upgrades to the student athlete experience through renovated and expanded team spaces. These upgrades include a renovation and expansion of the Tim Hudson Locker Room, a new bullpen and pitching lab, new weight room and nutrition area, new team meeting room, and new coaches' offices. This phase of the project is scheduled to be completed throughout 2025-26.



NATIONAL POLLS

BASEBALL AMERICA

April 29

- 1. Texas A&M*
- 2. Arkansas*
- 3. Tennessee*
- 4. Clemson
- 5. Florida State
- 6. East Carolina
- 7. North Carolina
- 8. Duke
- 9. Kentucky*
- 10. Virginia*
- 11. Oregon State
- 12. UC Irvine
- 13. NC State
- 14. Vanderbilt*
- 15. Wake Forest
- 16. Oklahoma State
- 17. Alabama*
- 18. South Carolina
- 19. Oklahoma
- 20. West Virginia
- 21. Oregon
- 22. Louisiana
- 23. Mississippi State*
- 24. Indiana State
- 25. UC Santa Barbara

D₁ BASEBALL

April 29

- 1. Texas A&M*
- 2. Arkansas*
- 3. Tennessee* 4. Clemson
- 5. Fast Carolina
- 6. Oregon State
- 7. Florida State
- 8. Kentuckv*
- 9. UC Irvine
- 10. Duke 11. Virginia*
- 12. North Carolina
- 13. Wake Forest
- 14. Oklahoma State
- 15. South Carolina
- 16. Mississippi State*
- 17. Vanderbilt*
- 18. Louisiana
- 19. Georgia
- 20. NC State 21 Arizona
- 22. Oklahoma 23. Alabama*
- 24. Indiana State

1. Texas A&M*

3. Tennessee*

5. East Carolina

6. Florida State

7. Oregon State

14. Indiana State

15. Alabama*

19. Georgia

20. Louisiana

22. San Diego

25. NC State

16. Vanderbilt*

17. UC Santa Barbara

18. Oklahoma State

21. South Carolina

23. Mississippi State*

24. UNC Wilmington

2. Arkansas*

4. Clemson

PERFECT GAME

April 29

25. Utah

USA TODAY

April 29

- 1. Texas A&M*
- 2. Arkansas*
- 3. Tennessee*
- 4. Clemson
- 5. East Carolina
- 6. Florida State
- 7. Oregon State
- 8. Kentucky* 9. Duke
- 10. Virginia* 10. UC Irvine
- 12. North Carolina
- 13. Vanderbilt*
- 14. South Carolina
- 15. Wake Forest
- 16. Oklahoma State
- 17. Alabama*
- 18 Georgia 19. Louisiana
- 20. NC State
- 21. Mississippi State*
- 22. Indiana State
- 23. Oklahoma
- 24. Arizona
- 25. Dallas Baptist

NEWS & NOTES

SCOUTING THE REBELS

- Ole Miss enters the weekend with a 23-21 overall record and 7-14 mark in SEC play, including a 2-7 record on the road in league play.
- Offensively, the Rebels rank 13th in the league with
- a .264 team average, led by Ethan Lege's .323. Andrew Fischer leads the way with 15 homers and 41 RBI.
- On the mound, Ole Miss is 13th in the SEC with a 6.19 staff ERA and has struck out 416 batters with 193 walks in 371.0 innings of work.

OPPONENTS COMBINED RECORD IN SEC PLAY

- Auburn: 65-37
- Missouri: 63-39
- Alabama: 61-41
- Ole Miss: 60-42
- South Carolina: 60-42
- Florida: 55-47
- Georgia: 53-49
- LSU: 50-52
- Vanderbilt: 46-56
- Texas A&M: 45-57
- Kentucky: 41-61
- Mississippi State: 40-62
- Tennessee: 38-64
- Arkansas: 36-66

CB FOUNDATION Apr. 29

- 1. Texas A&M*
- 2. Arkansas* 3. Tennessee*
- 4. Oregon State
- 5. Clemson
- 6. Florida State
- 7. East Carolina
- 8. Virginia*
- 9. Vanderbilt*
- 10. Kentucky* 11. South Carolina
- 12. Duke
- 13. Wake Forest
- 14. North Carolina
- 15. North Carolina State
- 16. UC Irvine 17. Dallas Baptist
- 18. Alabama*
- 19. Georgia
- 20. Oklahoma State 21. Indiana State
- 22. Oklahoma 23. Coastal Carolina
- 24. Louisiana
- 25. Mississippi State*

GOING THROUGH A GAUNTLET

 Auburn's first five opponents in SEC play were ranked in the top 10, marking the first time a SEC team has played five straight top-10 opponents since 2016, and the first six opponents are the top six teams in the league.

CLOSE BUT NO CIGAR

- Auburn's run differential in eight SEC games from Mar. 17-
- Apr. 5 was -6, but the Tigers went 2-6 during the span.
- All eight games were decided by four runs or less. • The run differential in the last five SEC games is -7, but the
- team has managed to win one game. • Eight of the team's 18 SEC losses and two of the three league wins have been one- or two-run contests.

BOMBS & BAGS

• With 63 home runs and 66 strolen bases, Auburn enters the weekend one of 22 teams in the country, including two in the Southeastern Conference, that has homered at least 60 times and stolen at least 60 bases this season.

YOUTH MOVEMENT

- · Auburn started four true freshmen against Georgia Tech on Apr. 16 - Cade Belyeu (LF), Eric Guevara (3B), Cole Edwards (RF) and Cale Stricklin (C) - and have had at least two true freshmen in the starting lineup in 11 of the last 12 games.
- The Tigers quartet went a combined 5-for-13 with six runs and five RBI against the Yellow Jackets.
- The four freshmen starting the same game were the most since May 17, 2018 at LSU - Steven Williams (RF), Edouard Julien (DH), Judd Ward (LF) and Tanner Burns (SP). is season.

NCBWA Apr. 29

- 1. Texas A&M³
- 2. Arkansas*
- 3. Tennessee* 4. Clemson
- 5. East Carolina
- 6. Florida State
- 7. Oregon State
- 8. Kentucky*
- 9. North Carolina
- 11. UC Irvine
- 12. Duke
- 13. Vanderbilt*

- 17. Georgia
- 19. Alabama* 20. Indiana State
- 22. NC State

8. Duke 9. Virginia*

- 10. Virginia* 10. UČ Irvine 11. Kentucky*
 - 12. North Carolina 13. Wake Forest
- 14. South Carolina 15. Wake Forest
- 16. Oklahoma State
- 18. Mississippi State*
- 21. Louisiana
- 23. Arizona 24. Oklahoma

25. UC Santa Barbara

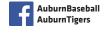
AUBURN IN THE POLLS BA D1 CB NC PG USA

Pre. 23 NR NR 25 15 NR 2/19 20 NR 24 22 14 2/26 19 23 20 20 14 22 3/4 18 19 19 20 13 20 3/11 17 18 19 20 12 19 3/18 NR 23 23 NR 17 24

3/25 NR NR NR NR 21 NR

4/1 NRNRNRNRNRNR 4/8 NRNRNRNRNRNRNR 4/15 NR NR NR NR NR 4/22 NR NR NR NR NR NR 4/29NRNRNRNRNRNRNR









PITCHING BACK ON POINT

- Auburn pitchers turned in a 3.86 ERA in four games last week, registering 43 strikeouts with 11 walks in 32.2 innings.
- The 43 strikeouts were second most in the league and the ERA was good for fourth best.
- Marking the third straight week with the same rotation, Watts, Bauman and Myers have turned in a combined 3.95 ERA with 23 strikeouts and six walks in 27.1 innings the last two weekends.

CARLSON'S COMING ON STRONG

- Parker Carlson has appeared in five of the last eight games played and hasn't allowed a run in 6.0 innings of work during the span.
- After entering the game with a three-run lead and the bases loaded with nobody out in the series finale at LSU, Carlson turned in 3.0 scoreless innings to earn his first save of the season and second of his career.
- He leads the team with 17 relief appearances and is tied for sixth in the conference with 10 appearances during SEC play.

A WELCOME RETURN

- Ike Irish missed four games last week with an ankle injury but is expected to return this weekend against Ole Miss.
- Irish leads the team with a .318 average and is tied for the team lead with 17 RBI in 17 league games.
- He went on a career-best 16-game hitting streak from Mar. 9-Apr. 5 and hit .422 (27-for-64) with 20 runs, seven doubles, six homers and 29 RBI during the streak.

100-HIT CLUB

- Irish collected his 100th career hit in his 68th career game played on Mar. 2 vs. UConn.
- He became the fourth fastest player in program history to reach the milestone.
 - Scott Pratt (1998): 61 games
 - Todd Faulkner (1998-99): 63 games
 - Tim Hudson (1996-97): 66 games
 - Ike Irish (2023-pres): 68 games
 - Gabe Gross (1999-2000): 70 games
 - Tyler Johnstone (2005-06): 70 games

TRIPLE (CROWN) THREAT

- Cooper McMurray is the only player to play all 43 games this season and leads the team in all three major offensive categories - .329 AVG, 12 HR, 49 RBI.
- In 86 career games in an Auburn uniform, he has hit 26 homers and has driven in 98 runs.
- McMurray is the first player since Edouard Julien in 2018-19 to hit double digit home runs in back-to-back seasons.
- His 14 homers in 2023 were the third most by an Auburn newcomer in the BBCOR era -DiChiara (22 in 2022), Julien (17 in 2018).
- McMurray's .642 career slugging percentage currently ranks fifth in program history.

CALE + CARTER

- Filling in for the injured lke Irish, Cale Stricklin and Carter Wright have caught the last 13 games and are hitting a combined .333 (15-for-45) during the span.
- The duo has committed just one throwing error and have caught four base stealers in the 13-game stretch.

BIG EFFORT OUTTA BELYEU

- Cade Belyeu has reached base in 15 straight games dating back to Mar. 30 and leads the team with a .349 average (15-for-43) to go along with 13 runs during the stretch.
- Belyeu ranks second on the team with a .289 average in SEC play and is third on the team in RBI (seven) and tied for third in homers (two) in league games.

RAPID RECOVERY

- Freshman infielder Eric Guevara underwent ACL surgery on Oct. 11 and returned to the field as a pinch hitter vs. Jax State less than six months later on Mar. 26.
- He collected his first hit vs. Alabama State on Apr. 9 and went 3-for-5 with his first career home run and two RBI in the series finale against Kentucky on Apr. 13.
- Originally from Panama, Guevara arrived on The Plains last fall from Georgia and was tabbed the No. 259 overall player in the 2023 signing class, according to Perfect Game.

RUNNING AT A RECORD-SETTING RATE

- Cooper Weiss leads the SEC and 15th in the country with 26 stolen bases.
- He is the first Auburn player with 20 or more stolen bases in a season since Jay Gonzalez (30) and Creede Simpson (25) in 2012.
- Weiss has set Auburn's single-game record with four stolen bases twice this season Feb. 18 vs. EKU and Feb. 27 vs. Samford and has stolen multiple bases in eight games.

TILLY CAN TWIRL IT

- Cam Tilly turned in two scoreless outings against Florida A&M and LSU last week, setting season highs in strikeouts in both.
- He retired all six batters he faced with four strikeouts vs. Florirda A&M before turning in 3.0 scoreless with seven strikeouts at LSU.
- Tilly's seven strikeouts at LSU were the most by an Auburn reliever this season.

CONGRATS GRADS

- Tanner Bauman, Konner Copeland, Christian Herberholz and Mason Maners will earn their bachelor's degrees this weekend.
- Christian Hall, Bobby Peirce and Cooper Weiss have also already earned their bachelor's degrees and have worn the SEC graduate patch throughout the season.

STRENGTH OF SCHEDULE

- According to D1Baseball.com's preseason schedule analysis, Auburn was scheduled to play a league-high 33 quad one games in 2024 home games vs. RPI 1-25, neutral site games vs. 1-40, road games vs. 1-60.
- The Tigers have the No. 2 strength of schedule in the latest NCAA RPI update.

PACK OUT PLAINSMAN PARK

- Auburn set three attendance records from Mar. 23-Apr. 6 with the A-Day crowd of 5,566 now holding the top spot in program history.
- The three-day attendance of 15,158 vs. Tennessee also marked a single-series record, surpassing the previous mark by approximately 1,500.
- The Opening Day crowd of 4,403 was a program record for Opening Day and the 1,091 students in attendance was an all-time high.
- Auburn has set back-to-back attendance records with attendance totals of 129,948 (2023) and 127,947 (2022) the last two years, and the current total of 104,946 through 25 home games is just outside the top five.
- Prior to the 2022 season, the previous attendance record from 2004 was 111,627.
- The program again sold out of season tickets for the fourth straight season and has sold a record number of season tickets.

THOMPSON'S TENURE

- Auburn has hosted back-to-back regionals for the first time in program history and has made a NCAA regional in five of the last six postseasons under Butch Thompson.
- Prior to Thompson's arrival in 2016, Auburn made five tournament appearances in 14 seasons from 2002-15.
- The Tigers have also finished top five in the league in back-to-back years for the first time since 2002-03.
- The team has finished .500 or better in SEC play in four of the last six years under Thompson, and one of the seasons with a sub-.500 SEC record ended in Omaha (2019).
- Prior to Thompson's arrival, the program had turned in just one such season (2010) in 12 years between 2004-15.

ASSISTANTS OF THE YEAR

- Auburn has three coaches on its current staff who have been named the ABCA National Assistant Coach of the Year in their careers.
 - Butch Thompson (2014)
 - Scott Foxhall (2021)
 - Karl Nonemaker (2022)

MLB EXPERIENCE ON STAFF

- The Tigers coaching staff includes three members with big league experience totaling a combined 19 years of experience.
 - Chris Joyner: 8 years
 - Gabe Gross: 7 years
 - Everett Teaford: 4 years







THE LAST TIME...

BATTING SUPERLATIVES

5 hits in a game 6 hits in a game

Reached base 6 times Reached base 7 times

4 runs in a game 5 runs in a game 6 runs in a game

10-game hitting streak 15-game hitting streak 20-game hitting streak 25-game hitting streak 30-game hitting streak

3 doubles in a game 4 doubles in a game

2 triples in a game 3 triples in a game

2 home runs in one game 3 home runs in one game

7 RBI in a game 8 RBI in a game 9 RBI in a game 10 RBI in a game

Grand slam home run Inside-the-park home run HR to begin game Two HR in one inning HR in consecutive at-bats HR in three consecutive at-bats HR in consecutive games HR in three consecutive games HR in three consecutive SEC games HR in four consecutive games
HR in four consecutive SEC games

HR in five consecutive games Walk-off HR Pinch-hit HR Pinch-hit grand slam HR in first at-bat of season HR in both games of DH

Hit for the cycle

Hit from both sides of plate in same inning Stole home Stole two bases in a game

Stole three bases in a game Stole four bases in a game

Hit by a pitch 2 times in a game Hit by a pitch 3+ times in a game

Scored 20 or more runs Scored 25 or more runs Scored 30 or more runs

Scored 5 runs in an Inning Scored 6 runs in an Inning Scored 7 runs in an Inning Scored 8 runs in an Inning Scored 9 runs in an Inning Scored 10+ runs in an Inning Recorded 10+ hits in an Inning Scored in every inning

Recorded 15-19 hits Recorded 20 or more hits

Hit 3 or more home runs in an inning Hit 3 or more home runs in a game Hit 5 or more home runs in a game Hit 7 or more home runs in a game Hit back-to-back home runs Hit back-to-back-to-back home runs

Had 5 doubles Had 6 doubles Had 7 doubles Had 8 doubles Had 9+ doubles

Stole 5 bases in a game Stole 6 bases in a game Stole 7 bases in a game Stole 8 bases in a game

Walked 10+ times Did not strike out in a game

AuburnBaseball

AuburnTigers

Bobby Peirce at Georgia Tech [5-for-5] (4/11/23) Tyler Johnstone vs. Elon [6-for-7, 2B, 3B] (2/25/05)

Kason Howell vs. Florida State [4-5, 2 BB] (6/4/22) Brody Moore vs. Florida State [5-5, 2BB] (6/4/22)

Deric Fabian vs. Austin Peay (3/10/24) Sonny DiChiara vs. Florida State (6/4/22) Bryson Ware vs. Alabama A&M (2/24/21)

lke Irish, 16 games (3/9-4/5/24) Ike Irish, 16 games (3/9-4/5/24) A. Grier, 22 games, (5/31/15-3/22/16) Justin Fradejas, 27 games (3/23-5/7/10) Casey Dunn, 31 games (2/22 [G1]-4/15/97)

Cooper McMurray vs. Austin Peav (3/10/24) Ken Dempsey vs. Georgia (1971)

Kason Howell vs. #1 LSU (5/7/23)

Cooper Weiss vs. Georgia Tech (4/16/24) Cole Foster vs. Southeastern (6/3/22)

Justin Kirby vs. USC (2/26/23) Justin Bryant at Georgia (3/19/10) Cole Foster vs. Southeastern (6/3/22) Bob Berry vs. Huntington (4/15/82)

Ike Irish at #4 Texas A&M (3/29/24)

Kason Howell vs. Southeastern (3/11/23)

Ryan Bliss vs. #11 Ole Miss (5/25/21)

Cole Foster vs. Southeastern [1st] (6/3/22)

Ike Irish vs. #1 Arkansas/Jax State (3/23-26/24)

Edouard Julien (2/20-22/19)

Christian Hall at #4 Texas A&M/UAB (3/30-4/3/24)

Ike Irish (3/23-29/24)

Ike Irish (3/23-29/24)

Mike Bianucci (5/2-9/08)

Tim Lemons (4/6-10/85)

Mason Maners vs. Austin Peay (3/8/24)

Christian Hall/Gavin Miller at #4 Texas A&M (3/30/24)

Edouard Julien vs. BYU (61-3/3/18)

Edouard Julien vs. BYU (C1 - 3/3/18) Steven Williams vs. Longwood (2/17/18) Bryson Ware vs. Missouri (5/19/23)

Judd Ward [3B, 1B, HR, 2B] vs. Illinois-Chicago (G1 - 2/15/20)

Cole Foster [1st inn.] vs. Southeastern (6/3/22 Two hits in same inning Cade Belyeu [2B, 2B]/Bobby Peirce (HR, 1B] at UAB [8th] (4/3/24)

> Josh Hall vs. Kansas State (2/20/22 Cooper Weiss vs. Jax State (3/26/24) Cooper Weiss at UAB (4/3/24) Cooper Weiss vs. Samford (2/27/24)

Cade Belyeu vs. #8 Kentucky (4/13/24) Dan Glevenyak at Alabama (4) (4/11/14)

> 24 vs. Austin Peav (3/10/24) 25 vs. Longwood (2/17/18) 33 vs. Alabama A&M (2/24/21)

5, at LSU (1st) (4/28/24) 6, vs. #1 Arkansas (6th) (3/23/24) 7, at UAB (8th) (4/3/24) 8, vs. Florida A&M (3rd) (4/23/24) 9, vs. Rhode Island (1st) (G1 - 3/5/22) 11, vs. Florida A&M (1st) (3/1/23) 11, vs. Furman (5th) (2/12/00 vs. Austin Peay (3/10/24)

17, at #4 Texas A&M (3/30/24) 20, at Ole Miss (5/13/23)

3, vs. Florida A&M [1st] (3/1/23) 3, at #4 Texas A&M (3/30/24) 5, at #2 South Carolina (4/30/23) 7, vs. Southeastern (6/3/22 B. Ware & I. Irish vs. Missouri (6th) (5/19/23 Bliss, Miller & Woley vs. Texas A&M (1st) (5/15/21)

> 5, vs.Florida A&M (4/23/24) 6, vs. Troy (3/12/24) 7, vs. Austin Peay (3/10/24) 8, vs. Lipscomb (3/4/23 11, vs. Alabama A&M (2/24/21)

5, vs. #1 Arkansas (3/22/24) 6, vs. Eastern Kentucky (2/18/24)
7, vs. Presbyterian (5/8/12)
8, vs. Alcorn State (2/22/12)

12, vs. Florida A&M (4/23/24) vs. Belmont (3/11/12)

PITCHING SUPERLATIVES

INDIVIDUAL Casey Mize vs. Northeasterm (3/9/18) (combined) Mike Mueller [2.0], Lee Carter [1.0], Brandon Channell [1.0], Reid Price [1.0], Andrew Skinner [1.0], Arnold Nine-inning no-hitter Nine-inning no-hitter (combined) Hughey [1.0], Ken Clayton [1.0], Cory Dueitt [0.2], Sean Jones [0.1] vs. UAB (3/19/02)

Seven-inning no-hitter Jason Johnson vs. LaGrange College (4/30/91)

Eric Brandon vs. Murray State (3/2/02) Nine-inning perfect game Seven-inning perfect game Jason Johnson vs. LaGrange College (4/30/91)

Nine-inning one-hitter (individual) Keegan Thompson vs. Presbyterian (3/1/14) Tanner Burns [7.0], Cody Greenhill [2.0] vs. Chicago State (3/6/20) Kevin Davis [3.2], Jacob Milliman [1.1], vs. Radford Nine-inning one-hitter (combined) Five-inning one-hitter (2/22/15)

Nine-inning two-hitter Tanner Burns [9.0] vs. Cincinnati (3/1/19)

Complete game Drew Nelson vs. North Alabama [7] (3/28/23) Jack Owen vs. UTSA (3/9/19) K. Thompson vs. Arkansas & LSU (4/4 & 4/11/15) Complete game shutout Consecutive complete games

Struck out 10 batters 10 by Tommy Vail vs. Mississippi State (4/21/23) 11 by Jordan Armstrong vs. Yale (2/25/22) 12 by Casey Mize at Kentucky (3/23/18) Struck out 11 batters Struck out 12 batters Struck out 13 batters 13 by Casey Mize vs. Texas A&M (3/16/18) 15 by Tanner Burns vs. Cincinnati (3/1/19) Struck out 15 batters

TFAM Struck out 15+ batters

16, Bright [8], Sheehan [3], Burkhalter [5] vs. Stanford (6/20/22) vs. statiou (6/20/22) 20, Fuller [4], Watson [4], Anderson [3], Greenhill [4], Skipper [3], Wade [2] vs. #9 Arkansas (4/5/19) es vs. Ga State, at Missouri (4/5-7/16) Struck out 20+ batters Struck out 15 batters consecutive games vs. da State, at Missouri (4/5-7/16) 4-0 vs. Missouri (5/19/23) 16-0 / 12-0 [7] vs. Rhode Island (3/5/22) 2-0 vs. UT Martin / 6-0 vs. UTSA / 5-0 vs. UTSA (3/6-9/19) 4-0 vs. Missouri (5/19/23) ne road 3-0 at Missouri (5/19/23) Shut out an opponent Consecutive shutouts Three straight shutouts

Shut out an SEC opponent
Shut out an SEC opponent on the road
Consecutive SEC shutouts
Consecutive SEC shutouts on the road 5-0 and 4-0 at Miss. State (3/27-28/15) 5-0 and 4-0 at Miss. State (3/27-28/15)

o-5 at LSU (4/26/24) vs. #24 Missouri (4/1/18) Was shut out Was held to one hit vs. #13 Arkansas (5/25/17) Was no hit

FIELDING SUPERLATIVES

Deric Fabian/Cooper McMurray vs. Austin Peay (3/9/24) Luke Jarvis vs. Presbyterian (3/11/17) 2 errors in a game 3 errors in a game 4 errors in a game Brett Burnham at Alabama (4/5/00)

3 double plays turned in a game vs. Eastern Kentucky (2/17/24) 4 double plays turned in a game at #1 Arkansas (4/3/21) 5 double plays turned in a game

Triple play (Auburn) Triple play (Opponent) vs. Memphis (5/22/78) at Florida [4th] (3/15/08)

never

Threw a runner out at HP to end game Bryson Ware at Mississippi State (4/17/22)

MISC. SUPERLATIVES

Won 10 or more consecutive games Won 15 or more consecutive games 15 (2/24-3/22/19) 15 (2/24-3/22/19) Won 8 or more consecutive SEC games 9 (5/6-23/23) Lost 5 or more consecutive games 6 (4/6-13/24)

Home winning streak 21 (1964-66) 14 (1967/1995) Road winning streak Season-opening winning streak 17 (2/7-3/5/97)

7-6, vs. Georgia [11 inn] (3/23/23) **3-4, at Mississippi State [8 inn] (4/21/24)** Extra-innings victory Extra-innings loss

vs. Eastern Kentucky (2/16-18/24) Swept a 3-game series at Ole Miss (5/12-13/23) at Ole Miss (5/12-13/23) vs. Missouri (5/19-20/23) Swept a road series Swept a road SEC series Swept a SEC series Swept a 4-game series Rhode Island (3/4-6/22) Swept a doubleheader vs. Missouri (5/19/23)

Allowed 3 runs or fewer in a three-game series 2, vs. Chicago State (3/6-8/20) 3, vs. Rhode Island (3/4-6/22) 3, vs. Miss. State (3/27-29/15) Allowed 3 runs or fewer in a four-game series Allowed 3 runs or fewer in a SEC series Allowed 4 runs or fewer in a series 3, vs. UTSA (3/8-9/19) Allowed 4 runs or fewer in a SEC series Allowed 3 runs or fewer in a road series 4, vs. Georgia (4/23-25/15) 3, vs. Miss. State (3/27-29/15) Allowed 3 runs or fewer in a SEC road series 3, vs. Miss. State (3/27-29/15)

Overcome a deficit of 7+ runs 7 runs, [0-7] vs. Mississippi State (4/23/23)

Won a 1-0 game vs. Mercer (5/30/15) [NCAA Regional] vs. Ohio State (2/15/14) Lost a 1-0 game

Walk-off win vs. Austin Peay [9 inn.] (3/8/24) at LSU [9 inn.] (4/27/24) Walk-off loss



HITTER PROFILES

14 • CADE BELYEU

OF

ΙF

6-4 • 209 • FR • Auburn, AL • Auburn

- Collected his first career 3-hit game and matched a season high with 3 RBI in the finale at LSU (4/28)
- Has reached in 15 straight going back to Mar. 30 Homered in back-to-back SEC series vs. Tennessee
- (4/5) and Kentucky (4/13)
- Came off the bench and hit two doubles in the 8th inning of Auburn's comeback win at UAB (4/3)

CAREER STATISTICS

YEAR AVG GP-GS AB R H 2B 3B HR RBI 2024 .304 28-16 56 18 17 4 1 3 10 2-3

CAREER HIGHS SEASON HIGHS AB: 5, at Texas A&M (3/29) 5, at Texas A&M (3/29/24) R: 2, four times H: 3. at LSU (4/28)

2, four times 3. at LSU (4/28/24) **2B:** 2, at UAB (4/3) 2, at UAB (4/3/24) HR: 1, three times 1, three times RBI: 3, two times 3, two times

16 • COLE EDWARDS

6-5 • 213 • FR • Hoover, AL • Spain Park

• Went 1-for-2 with a BB and R vs. Ga Tech (4/16)

CAREER STATISTICS

YEAR AVG GP-GS AB R H 2B 3B HR RBI 2024 .167 9-3 12 2 2 0 0 0 0 0 0-0

SEASON HIGHS CAREER HIGHS AB: 3. vs. UConn (3/2) 3. vs. UConn (3/2/24) R: 1. two times 1. two times H: 1. two times 1. two times

7 • DERIC FABIAN

6-3 • 190 • JR • Ocala, FL • Florida

• Went 2-for-5 with a stolen base in two games at LSU

CAREER STATISTICS

YEAR	AVG	GP-GS	AB	R	н	2B	3B	HR	RBI	SB-A	
2022*	.218	46-43	142	25	31	4	0	4	22	4-4	
2023*	.289	22-10	38	9	11	0	0	2	10	5-5	
2024	.228	38-29	101	18	23	3	0	5	24	5-5	
TOTAL	.227	109-84	286	52	65	7	0	11	56	14-14	

SEASON HIGHS

CAREER HIGHS AB: 5, three times 5. six times R: 4, vs. APSU (3/10) 4, vs. APSU (3/10/24) H: 3. two times 3. four times 2. vs. Florida A&M (3/2/22) 2B: 1. three times HR: 2, vs. Air Force (3/6) 2, vs. Air Force (3/6/24) RBI: 4. vs. APSU (3/10) 4, two times

10 • KALEB FREEMAN

- 6-0 202 JR Flowery Branch, GA St. John's River • His first career hit was a 5th inning HR at State (4/21)
- Drove in a pair of runs vs. Florida A&M (4/23)

CAREER STATISTICS

YEAR AVG GP-GS AB R H 2B 3B HR RBI 2024 .118 10-4 17 3 2 1 0 1 4

0-0

AB: 4. at LSU (4/26) R: 2. vs. Florida A&M (4/23) H: 1, two times 2B: 1, vs. Florida A&M (4/23)

HR: 1, at Miss. State (4/21)

RBI: 2, vs. Florida A&M (4/23)

CAREER HIGHS 4. at LSU (4/26/24) 2, vs. Florida A&M (4/23/24) 1, two times 2. vs. Florida A&M (4/23) 1, at Miss. State (4/21/24) 2, vs. Florida A&M (4/23)

ΙF

1 • CADEN GREEN

5-11 • 170 • SR • Tulsa, OK • Seminole State

Went 2-for-4 with 2 2B and 3 RBI in finale at LSU Returned to the lineup on 4/23 vs. Florida A&M for the first time since 4/7 and is 4-for-11 with 4 RBI in

CAREER STATISTICS

three game since

YEAR	AVG	GP-GS	AB	R	н	2B	3B	HR	RBI	SB-A
2023	.211	51-48	147	23	31	4	0	2	21	2-3
2024	.256	23-14	43	6	11	2	0	2	7	0-0
TOTAL	.221	74-62	190	29	42	6	0	4	28	2-3

SEASON HIGHS

AB: 5, at UAB (4/3) R: 1. six times **H:** 2, at LSU (4/28) 2B: 2, at LSU (4/28) HR: 1, two times **RBI:** 3, at LSU (4/28)

CAREER HIGHS 6, vs. Georgia Tech (3/14/23)

2. three times 2, six times 2, at LSU (4/28/24) 1, four times 3, two times

8 • ERIC GUEVARA

5-11 • 204 • FR • Panama • Georgia Premier

- Drove in the winning run in the 7th vs. Florida A&M
- Collected a season-high three RBI vs. Ga Tech (4/16)
- Went 3-for-5 with a 2B, HR and two RBI in the series finale vs. Kentucky (4/13) his first two career XBH
- Made his first career start at UAB (4/3), less than six months removed from tearing his ACL on Oct. 5
- Got his first at-bat a week prior vs. Jax State (3/26)

CAREER STATISTICS

YEAR AVG GP-GS AB R H 2B 3B HR RBI .171 14-11 35 3 6 0

SEASON HIGHS CAREER HIGHS AB: 5, vs. Kentucky (4/13) 5, vs. Kentucky (4/13/24) R: 2, vs. Kentucky (4/13) 2, vs. Kentucky (4/13/24) H: 3, vs. Kentucky (4/13) 3. vs. Kentucky (4/13/24) 2B: 1, vs. Kentucky (4/13) 1, vs. Kentucky (4/13/24) HR: 1, vs. Kentucky (4/13) 1. vs. Kentucky (4/13/24) RBI: 3. vs. Georgia Tech (4/16) 3. vs. Georgia Tech (4/16/24)

19 • CHRISTIAN HALL

6-2 • 254 • SR • Calera, AL • UAB/UT Martin

- Started the last five games at DH
- Hit his seventh homer of the season vs. Florida A&M, ranking third on the team in the category
- Hit a game-tying HR in the 8th inning of the walkoff win vs. APSÚ (3/8)
- Ranks top 10 among SEC players in career hits (205), home runs (37) and games played (199)

CAREER STATISTICS

YEAR	AVG	GP-GS	AB	R	Н	2B	3B	HR	RBI	SB-A
2020*	.368	15-15	57	13	21	2	0	2	9	0-0
2021*	.271	47-47	170	32	46	9	0	9	37	1-1
2022**	.370	53-50	189	38	70	9	2	11	48	0-0
2023**	.258	53-53	194	21	50	10	0	8	34	0-0
2024	.232	34-25	82	17	19	2	0	7	17	0-0
TOTAL	.298	202-190	692	121	206	32	2	37	145	1-1

SEASON HIGHS AB: 5, two times

5, 12 times R: 2. vs. EKU (2/18) 5, at Grambling (3/27/21) 5, at Grambling (3/27/21) H: 2, four times 2B: 1, two times 2, two times HR: 1 seven times 2 three times RBI: 3, vs. Samford (2/27) 8, at Arkansas State (2/27/21)

5 • JAVON HERNANDEZ

5-7 • 171 • SR • Danbury, CT • Jax State

- Started three of last six SEC games at 2B
- Collected his third multi-hit game of the season vs. Jax State (3/26), going 2-for-2 in the game

CAPEED STATISTICS

CARLER STATISTICS												
	YEAR	AVG	GP-GS	AB	R	Н	2B	3B	HR	RBI	SB-A	
	2023*	.397	56-56	224	59	89	11	3	7	49	11-12	
	2024	.171	32-25	82	12	14	2	1	0	5	7-8	
	TOTAL	.337	88-81	306	71	103	13	4	7	54	18-20	

SEASON HIGHS

CAREER HIGHS AB: 6, at Texas A&M (3/30) 6, two times R: 2, vs. EKU (2/16) 4, at Bellarmine (3/25/23) 5, vs. Jacksonville (4/15/23) H: 3, at Vandy (3/17) 2B: 1, two times 2, at Liberty (5/5/23) 1. seven times RBI: 2, vs. UAB (2/20) 4, two times

18 • **IKE IRISH**

6-2 • 203 • SO • Hudsonville, MI • St. Mary's Prep

- Injured his ankle in the series finale at Miss. State
- Was in and out of the lineup the four games from Apr. 9-13 after injuring his hand vs. Tennessee (4/7)
- Went on a 16-game hitting streak from 3/9-4/5, hitting .422 (27-for-60) with 20 R, 7 2B, 6 HR, 29 RBI
- Became the fourth fastest player in program history to record his 100th career hit (68 games)
- Golden Spikes Award Midseason Watch List
- Rated by D1 Baseball as the No. 10 catcher

CAREER STATISTICS

RBI: 5, at Texas A&M (3/29)

YEAR	AVG	GP-GS	AB	R	н	2B	3B	HR	RBI	SB-A
2023	.361	58-58	238	48	88	24	1	6	50	3-3
2024	.326	37-35	141	38	46	9	1	11	48	5-5
TOTAL	.348	95-93	379	86	132	33	2	17	98	8-8

SEASON HIGHS CAREER HIGHS AB: 6. at Texas A&M (3/30) 6. two times R: 4. vs. WSU (2/24) 4. vs. WSU (2/24) H: 4, vs. EKU (2/16) 4, three times 2B: 2, vs. Troy (3/12) 2, five times HR: 2. vs. UConn (3/3) 2. vs. UConn (3/3/24)

21 • MASON MANERS

6-0 • 191 • SR • Vestavia Hills, AL • Jax State

- · Missed six games with a hand injury from 4/13-23
- before returning and playing all 3 games at LSU Homered in three straight games from 3/23-28 Hit a walkoff HR in the 9th inning vs. APSU (3/8) Hit a game-tying HR in the 7th inning vs. lowa (2/23)

- Rated by D1 Baseball as the No. 75 outfielder

CAREER STATISTICS

ΙF

ΠE

CAREER HIGHS

IF

YEAR	AVG	GP-GS	AB	R	Н	2B	3B	HR	RBI	SB-A
2021*	.294	15-9	34	8	10	1	0	0	4	1-1
2022*	.335	49-43	164	37	55	12	2	4	31	5-7
2023*	.346	57-57	217	63	75	12	3	12	45	4-4
2024	.306	34-33	111	34	34	8	2	6	14	5-5
2024	.289	37-35	121	34	35	8	2	6	14	5-5
TOTAL	326	158-144	536	147	175	33	7	22	94	15-17

SEASON HIGHS

CAREER HIGHS 6, two times AB: 5, four times R: 3, vs. APSU (3/10) 3. four times **H:** 3, vs. UConn (3/2) 4, at North Alabama (4/28/22) 2B: 2, vs. Tennessee (4/5) 3, at Bellarmine (5/20/22) HR: 1, six times 2, two times

RBI: 3. two times 6, at Eastern Kentucky (5/8/22)

26 • COOPER McMURRAY

6-3 • 261 • R-IR • Tulsa, OK • Kansas

- Went 2-for-2 and reach in all five PA vs. Florida A&M
- 18 RBI during a nine-game hitting streak from 3/23-4/7 Has 98 RBI in his first 86 games at Auburn First five gms: .118 AVG (2-for-17), 1 HR, 2 RBI

- Last 38 gms: 357 AVG (46-for-129), 12 2B, 11 HR, 47 RBI Rated by D1 Baseball as the No. 7 first baseman

YEAR	AVG	GP-GS	AB	R	Н	2B	3B	HR	RBI	SB-A
2022*	.248	42-33	113	16	28	6	0	9	19	0-0
2023	.272	43-41	136	37	37	6	0	14	49	1-1
2024	.329	43-43	146	33	48	12	0	12	49	0-0
TOTAL	286	179_117	395	86	112	2/	Π	35	117	1_1

SEASON HIGHS **CAREER HIGHS** AB: 5, three times 6, vs. Oklahoma (4/23/22) R: 3, two times 3, four times 4, vs. APSU (3/10/24) H: 4, vs. APSU (3/10) **2B:** 3, vs. APSU (3/10)

3, vs. APSU (3/10/24) HR: 1, 12 times 2. four times **RBI:** 6, vs. WSU (2/23) 6, vs. WSU (2/23/24)

11 • GAVIN MILLER

ΙF

5-11 • 202 • SO • Oakdale, PA • West Allegheny

- Is hitting .269 (7-for-26) in nine league games
- Hit a game-tying, pinch-hit homer in the 9th inning of the series finale at Texas A&M (3/30)
- Hit his first career HR vs. APSU (3/10) a 5th inning grand slam - and drove in a team-high five in the game

CAREER STATISTICS

YEAR	AVG	GP-GS	AB	R	Н	2B	3B	HR	RBI	SB-A
2023	.273	14-4	22	3	6	2	0	0	2	0-0
2024	.288	24-14	59	14	17	5	0	3	9	0-0
TOTAL	.284	38-18	81	17	23	7	0	3	11	0-0

CAREER HIGHS SEASON HIGHS AB: 5, two times 5, three times R: 2, vs. APSU (3/10) 2. two times H: 2, three times 2, four times 2B: 1. five times 1, seven times HR: 1, three times 1, three times RBI: 5, vs. APSU (3/10) 5, vs. APSU (3/10/24)

27 • BOBBY PEIRCE

0F

6-0 • 187 • GR • Scottsdale, AZ • S. Mountain

- Out of starting lineup in 12 of last 13 games (hand)
- Hit a go-ahead, two-run homer in the 8th at UAB
- Matched a career high with three RBI in the game Hit a go-ahead, two-run HR in 7th vs. Iowa (2/23)

CAREER STATISTICS

YEAR	AVG	GP-GS	AB	R	Н	2B	3B	HR	RBI	SB-A
2021	.200	8/2	15	3	3	1	0	0	4	0-0
2022	.284	48-38	162	33	46	7	4	10	31	5-6
2023	.343	46-45	181	43	62	10	2	5	26	4-5
2024	.224	34-28	107	25	24	2	2	5	20	4-5
TOTAL	.290	136-113	465	104	135	20	8	20	81	13-16

SEASON HIGHS AB: 5, six times R: 3. vs. WSU (2/24)

H: 3, two times 2B: 1. two times HR: 1. five times RBI: 3, four times

5, two times

CAREER HIGHS 5. 22 times 4. vs. LSU (5/7/23) 5, at Georgia Tech (4/11/23) 1, 20 times 1, 20 times 3, eight times





3 • CHRIS STANFIELD OF

6-2 • 195 • SO • Tallahassee, FL • Chiles

- Went 4-for-13 with a 2B and RBI at LSU, highlighted by match a career high with 3 hits in the finale
- Is hitting .294 (20-for-68) in 20 games since Mar. 23 Matched a career high with three hits vs. Troy (3/12)

CAREER STATISTICS

RBI: 4. vs. EKU (2/18)

YEAR	AVG	GP-GS	AB	R	н	2B	3B	HR	RBI	SB-A
2023	.280	50-40	164	33	46	8	2	3	22	9-11
2024	.266	42-41	139	22	37	6	1	2	15	7-9
TOTAL	.274	92-81	303	55	83	14	3	5	37	16-20

SEASON HIGHS	CAREER HIGHS
AB: 6, at Texas A&M (3/30)	6, three times
R: 3, vs. APSU (3/10)	3, three times
H: 3, two times	3, three times
2B: 1, six times	1, 14 times
HR: 1 two times	1 five times

6 • CALE STRICKLIN

C

4, vs. EKU (2/18/24)

5-10 • 197 • FR • Watkinsville, GA • North Oconee

- Started 8 of last 11 games at catcher
- Went 3-for-6 in two game at MSU and collected his first multi-hit game vs. Ga Tech (4/16) Made his SEC debut in the finale at A&M and went
- 1-for-2 with a HBP and 2 R in the game
- Is reaching base at a .457 clip in 35 PAs

CAREER STATISTICS

YEAR	AVG	GP-GS	AB	R	Н	2B	3B	HR	RBI	SB-A
2024	.296	12-11	27	7	8	1	0	0	5	0-0

SEASON HIGHS	CAREER HIGHS
AB: 4, three times	4, three times
R: 2, three times	2, three times
H: 3, at Miss. State (4/19)	3, at Miss. State (4/19/24)
2B: 1, vs. Georgia Tech (4/16)	1, vs. Georgia Tech (4/16/24)
RBI: 2, two times	2, two times

2 • COOPER WEISS

5-11 • 201 • GR • Fort Myers, FL • Miami [OH]

- Turned in his first multi-HR game at Auburn and matched a season high with 4 RBI vs. Ga Tech (4/16)
- Matched a career high with 3 H in the opener vs. UK
- Leads the SEC and is 15th in the NCAA in stolen bases His 26 SB are the most by an Auburn player since 2012
- Is second among actice SEC players in stolen bases (51)
- Has set the program record with four stolen bases twice this season vs. EKU (2/18) and vs. Samford (2/27)
- Rated by D1 Baseball as the No. 9 shortstop

CAREER STATISTICS

YEAR	AVG	GP-GS	AB	R	н	2B	3B	HR	RBI	SB-A
2020*	.372	15-12	43	13	16	5	0	2	14	5-6
2021*	.208	44-44	144	27	30	6	4	3	24	1-2
2022*	.222	32-19	72	15	16	2	1	1	12	2-2
2023**	.303	53-53	201	48	61	15	1	12	46	17-18
2024	.281	42-42	153	35	43	10	0	5	32	26-31
TOTAL	.270	186-170	614	138	166	38	6	23	128	51-59

CAREER HIGHS
7, at Texas A&M (3/30/24)
4, two times
3, 14 times
2, four times
2, two times
6, at Georgia State (5/2/21)

4 • CARTER WRIGHT

5-10 • 200 • SR • Blairsville, GA • Iowa Western

- Went 2-for-5 with a 2B and RBI in finale at LSU (4/28)
- Is hitting .391 (9-for-23) in nince games since Apr. 7 Went 2-for-3 with two doubles vs. Florida A&M (4/23)
- Went 2-for-5 with a pair of pinch hits in the series at MSU
- Hit a pinch-hit, go-ahead, two-run double in the 4th inning vs. Jax State (3/26)

CAREER STATISTICS

YEAR	AVG	GP-GS	AB	R	н	2B	3B	HR	RBI	SB-A
2023	.226	20-7	31	3	7	0	0	0	7	0-0
2024	.294	20-11	51	8	15	6	0	0	6	2-2
TOTAL	.268	40-18	82	11	22	6	Π	Ω	13	7-7

CAREER HIGHS SEASON HIGHS

AB: 5, two times	5, two times
R: 2, two times	2, two times
H: 2, five times	2, six times
2B: 2, vs. Florida A&M (4/23)	2, vs. Florida A&M (4/23/24)
RRI: 2 vs. lax State (3/26)	2 three times

PITCHER PROFILES

46 • CHASE ALLSUP

6-2 • 235 • JR • Dothan, AL • Dothan

- Struck out a career high eight in 5.0 IP vs. Florida A&M
- Leads the team with 51 Ks (career high) in 46.0 IP
- Matched a season high with 6.0 IP and turned in his second quality start vs. Arkansas (3/22)
- His 53 appearances are 2nd most among AU pitchers

CAREER STATISTICS

YEAR	ERA	W-L	G/S	IP	н	R	ER	BB	K	BAA	
2022	3.38	1-0	23/0	29.1	24	15	11	17	36	.226	
2023	5.47	1-2	20/8	49.1	53	33	30	33	49	.273	
2024	6.85	2-3	10/9	46.0	57	38	35	13	51	.298	
ΤΩΤΔΙ	5 49	4-5	53/17	124 2	134	86	76	63	136	273	

10	TAL 5.49	4-5 53/1/	124.2 134	86	/b	63	136	.2/3
SE	ASON HIGH	IS					CAI	REER HIGHS
IP:	6.0, two til	mes			7.0	, VS.	Misso	uri (5/19/23)
H:	9, at Vandy	(3/15)				9, a	at Van	dy (3/15/24)
R:	7, at Vandy				7, a	at Van	dy (3/15/24)	
ER	:7, at Vand	y (3/15)				7, a	at Van	dy (3/15/24)
K:	8, vs. Florid	la A&M (4/2	:3)		VS.	Flori	da A&	M (4/23/24)
BB	: 3, vs. lowa	a (2/23)						4, two times
PC	97, vs. APS	SU (3/8)			101	, VS.	Misso	uri (5/19/23)

41 • JOHN ARMSTRONG

RHP

LHP

5-11 • 223 • IR • Marietta, GA • Harrison

- Earned the win in the finale at LSU (4/28)
- Turned in a career-high 4.0 IP with 6 Ks and earned his first career SEC save vs. Tennessee (4/5)
- Retired 12 of the 14 batter he faced in the outing
- Ranks 2nd on the team w/ 16 appearances this season His 57 career appearances are most among AU pitchers

CAREER STATISTICS YEAR ERA W-L G/S IP H R ER BB 2022 4.26 1-0 19/0 19.0 20 13 9 .294 5.40 6-2 22/1 36.2 38 27 22 .266 2024 3.54 1-1 16/0 28.0 27 12 11 15 36 TOTAL 4.52 8-3 57/1 83.2 85 52 42 46 91

SEASON HIGHS	CAREER HIGHS
IP: 4.0, vs. Tennessee (4/5)	4.0, vs. Tennessee (4/5/24)
H: 5, at Miss. State (4/21)	7, at Florida (4/1/23)
R: 3, two times	7, at Florida (4/1/23)
ER: 3, two times	4, two times
K: 6, vs. Tennessee (4/5)	6, vs. Tennessee (4/5/24)
BB: 2, four times	4, vs. Vanderbilt (5/24/23)
PC: 55, vs. Tennessee (4/5)	65, vs. Texas A&M (4/7/23)

25 • TANNER BAUMAN

6-4 • 225 • SR • Jacksonville, FL • St. John's River

- · Has turned in a 3.09 ERA in 11.2 IP the last three weeks as a starting pitcher
- Matched a career high with 5 Ks and 4.1 IP at LSU (4/27)
- Tied for the team lead with 17 appearances

CAREER STATISTICS

YEAR	ERA	W-L	G/S	ΙP	н	R	ER	BB	K	BAA	
2023	5.77	4-1	22/3	53.0	53	35	34	28	42	.260	
2024	4.72	2-2	17/3	26.2	27	15	14	12	32	.262	
TOTAL	5.42	6-3	39/6	79.2	80	50	48	40	74	.261	

SEASON HIGHS	CAREER HIGHS
IP: 4.1, at LSU (4/27)	4.1, two times
H: 6, at Miss. State (4/21)	7, vs. Southeastern (3/10/23)
R: 3, two times	6, vs. Texas A&M (4/6/23)
ER: 3, two times	6, vs. Texas A&M (4/6/23)
K: 5, two times	5, three times
BB: 2, two times	3, three times
PC: 80, at LSU (4/27)	82, vs. Texas A&M (4/6/23)

33 • WILL CANNON

6-1 • 201 • JR • Phenix City, AL • NW Florida State

- Escaped a two on, nobody out jam in the 6th inning of the finale at LSU (4/28)
- Turned in 2.1 perfect IP in the opener vs. Kentucky
- NCBWA Preseason Stopper of the Year Watch List

CAREER STATISTICS

YEAR	ERA	W-L	G/S	ΙP	н	R	ER	BB	K	BAA
2023	4.41	3-2	23/3	49.0	54	27	24	28	44	.289
2024	8.66	0-1	13/1	17.2	22	17	17	11	19	.306
TOTAL	5.54	3-3	36/4	66.2	76	44	41	39	63	.293

SEASUN HIGHS
IP: 2.1, vs. Kentucky (4/11)
H: 4, two times
R: 6, vs. Tennessee (4/7)
ER: 6, vs. Tennessee (4/7)
K: 3, two times
BB: 3, at Texas A&M (3/30)
PC: 58, at Texas A&M (3/30)

CAREER HIGHS 4.2, at Arkansas (3/19/23)

RHP

8, vs. Miss State (4/23/23) 6, vs. Tennessee (4/7/24) 6, vs. Tennessee (4/7/24) 4, three times 3 four times 77, at Florida (3/31/23)

23 · P. CARLSON

RHP

6-1 • 188 • JR • Mobile, Ala. • Faith Academy

- Turned in 3.0 scoreless IP and earned the save in the finale at LSU (4/28)
- Entered the game with the bases loaded and nobody out in the 7th and limited the damage to one run
- Pitched in 5 of the last 8 games, all scoreless outings -6.0 IP, 3 H, 0 R, 0 BB, 4 K, .158 B/AVG Tied for the team lead with 17 appearances and leads
- the team with 10 appearances in SEC play
- All but four of his appearances have been scoreless

CAREER STATISTICS YEAR ERA W-L G/S IP H R ER BB 1-1 5/0 1-1 5/0 7.1 8 7 7 3 1-1 15/0 16.0 17 10 8 16 2023 4.50 20 .266 2-1 17/0 21.1 18 9 3.38

TOTAL 4.63	4-3 37/0	44.2	43	26	23	28	49	.247	
SEASON HIGH	IS						CAI	REER HI	GHS
IP: 3.0, at LSL	J (4/28)			3.1,	vs. Tr	oy (4/25	/23)		
H: 3, three tim	nes	3, six time:					mes		
R: 5, vs. Tenno	essee (4/7)			5, vs. Tennessee (4/7/24					
ER: 4, vs. Teni	4, vs. Tennessee (4/7/24					/24			
K: 4, vs. S. Ala	abama (3/19)	4, two tim					mes		
DD. 2 vs Ton	000000 (4/7)					7 +			

54 • K. COPELAND

LHP

59, vs. Troy (4/25/23)

6-2 • 181 • R-SR • Mobile, AL • Pensacola State

- Made his season debut Sunday vs. APSU (3/10)
- Earned a win in decisive games against No. 1LSU and No. 2 South Carolina last season

CAREER STATISTICS

PC: 43, at LSU (4/28)

YEAR	EKA	VV-L	u/5	IP	н	ĸ	EK	ВВ	K	BAA
2022	4.20	3-0	9/2	15.0	20	11	7	8	19	.328
2023	7.52	4-2	17/6	40.2	60	36	34	12	39	.349
2024	18.00	0-0	1/0	1.0	2	2	2	2	3	.400
ΤΩΤΔΙ	6.83	7-2	27/8	56.2	87	49	43	22	61	34

SEASON HIGHS **CAREER HIGHS** IP: 1.0, vs. APSU (3/10) 5.1, vs. Missouri (5/19/23) H: 2, vs. APSU (3/10) 8, vs. Alabama (5/25/23)

R: 2, vs. APSU (3/10) ER: 2, vs. APSU (3/10) 5, vs. Georgia Tech (3/14/23) 5, vs. Georgia Tech (3/14/23) K: 3, vs. APSU (3/10) 8, vs. Kennesaw State (4/20/22) BB: 2, vs. APSU (3/10) 3. at UAB (4/4/23) 91, vs. Missouri (5/19/23) PC: 29, vs. APSU (3/10)

77 • Z. CROTCHFELT

LHP

6-3 • 215 • SO • Jackson, N.J. • Jackson Memorial

- Has appeared just three times since Mar. 15
- Earned his first win of the season in a season-high 1.2 scoreless inning at UAB - retired 5 of 6 batters faced
- Made his first appearance since Mar. 15 vs. Jax State (3/26) and turned in a scoreless 7th with 2 Ks

CAREER STATISTICS

YEAR	ERA	W-L	G/S	IΡ	н	R	ER	BB	K	BAA
2023	5.62	1-2	17/6	41.2	41	32	26	25	45	.253
2024	6.14	1-1	7/0	7.1	10	6	5	6	10	.323
TOTAL	5.69	2-3	24/6	49.0	51	38	31	31	55	.264

SEASON HIGHS CAREER HIGHS 5.0, vs. Southeastern (3/11/23) IP: 1.2, at UAB (4/3) 6, vs. Georgia (3/25/23) H: 3, two times R: 2, three times 6, at Arkansas (3/18/23) ER: 2, vs. WSU (2/24) 4, three times

K: 3, vs. WSU (2/24) 5, two times BB: 2. vs. WSU (2/24) 4. vs. Miss State (4/23/23) PC: 49. vs. WSU (2/24) 82, vs. Southeastern (3/11/23)

45 • **J. GONZALEZ**

RHP

6-4 • 233 • R-IR • Humacao, PR • Leadership Christian

- Started vs. Ga Tech and turned in 3.2 innings (4/16)
- Earned a win in each of his first two starts of the season and in three straight dating back to 2023

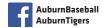
CAREER STATISTICS

YEAR	ERA	W-L	G/S	IP	н	R	ER	BB	K	BAA
2021	6.17	2-3	21/5	42.1	51	30	29	10	30	.293
2022	3.22	7-4	15/14	78.1	83	30	28	15	54	.276
2023	0.00	1-0	1/1	5.0	2	0	0	0	1	.125
2024	9.72	2-1	8/7	25.0	37	32	27	16	13	.333
TOTAL	5.02	12-8	45/27	150.2	173	92	84	41	98	.287

SEASON HIGHS IP: 5.0, vs. EKU (2/17) **H:** 8, at Vandy (3/17) **R:** 6, vs. UConn (3/2)

ER: 6, vs. UConn (3/2) K: 3. two times BB: 3, two times PC: 73, at Vandy (3/17)

CAREER HIGHS 9.0, vs. Vanderbilt (4/10/22) 9, two times 9, vs. Mississippi State (4/11/21) 9, vs. Mississippi State (4/11/21) 8, two times 5, at Arkansas (4/3/21) 110, at Mississippi State (4/16/22)





32 • GRIFFIN GRAVES

LHP

5-10 • 184 • FR • Jackson, TN • Trinity Christian

- Made his first app since 3/6 in the series finale vs. UK
- Earned the win and pitched 2.0 scoreless innings in his collegiate debut vs. UAB (2/20)

CAREER STATISTICS

YEAR	ERA	W-L	G/S	IΡ	Н	R	ER	BB	K	BAA
2024	6.23	1-0	4/0	4.1	5	4	3	5	7	.278

SEASON HIGHS	CAREER HIGHS
IP: 2.0, vs. UAB (2/20)	2.0, vs. UAB (2/20/24)
H: 2, two times	2, vs. Air Force (3/6/24)
R: 3, at Miss. State (4/19)	3, at Miss. State (4/19/24)
ER: 3, at Miss. State (4/19)	3, at Miss. State (4/19/24)
K: 3, vs. Kentucky (4/13)	3, vs. Kentucky (4/13/23)
BB: 2, two times	2, two times
PC: 28, vs. Kentucky (4/13)	28, vs. Kentucky (4/13/24)

29 • C. HERBERHOLZ RHP

5-11 • 195 • R-SR • Scottsboro, AL • Southern Union

- Is second on the team with 37 Ks in 29.2 IP
- Turned in 5.0 scoreless IP vs. Ala. State (4/9)
- Struck out a career-high 7 in 4.0 IP vs. Jax State (3/26)
- Struck out the final six batters he faced and earned the 3.0-inning save in the series finale opening weekend
- Led Auburn with a 2.30 ERA in 10 appearances and five starts in SEC play last year

CAREER STATISTICS

YEAR ERA	W-L	G/S	IP	Н	R	ER	BB	K	BAA
2020* 10.43	0-4	5/4	14.2	17	19	17	10	13	.288
2021* 13.50	0-0	1/0	0.2	0	1	1	1	1	.000
2023 4.18	1-3	17/8	47.1	51	26	22	22	41	.283
2024 5.46	1-2	12/5	29.2	33	19	18	10	37	.277
TOTAL 5.65	2-9	35/18	92.1	102	65	58	43	92	

SEASON HIGHS	CAREER HIGHS
IP: 5.0, vs. Alabama State (4/9)	5.0, three times
H: 6, vs. UConn (3/2)	6, three times
R: 4, at UAB (4/3)	6, at N.C. State (2/23/20)
ER: 4, at UAB (4/3)	6, at N.C. State (2/23/20)
K: 7, vs. Jax State (3/26)	7, vs. Jax State (3/26/24)
BB: 3, at UAB (4/3)	4, two times
PC: 74, at UAB (4/3)	92, at S. Carolina (4/29/23)

47 • C. KESHOCK RHP

6-5 • 224 • SO • Spanish Fort, Ala. • Spanish Fort

Made his first appearance since Mar. 9 vs. Ga Tech and turned in a clean 8th inning with a strikeout

CAREER STATISTICS

.526	
.222	
.429	
	.222

SEASON HIGHS	CAREER HIGHS
IP: 1.0, two times	1.1, at S. Carolina (4/30/23)
H: 2, vs. APSU (3/9)	4, vs. Georgia (3/25/23)
R: 3, vs. APSU (3/9)	7, vs. Georgia (3/25/23)
ER: 3, vs. APSU (3/9)	7, vs. Georgia (3/25/23
K: 1, two times	1, five times
BB: 2, vs. APSU (3/9)	2, vs. APSU (3/9/24)
PC: 25, vs. APSU (3/9)	25, vs. APSU (3/9/24)

38 • CONNER McBRIDE

RHP

6-1 • 205 • JR • San Diego, CA • St. John's River

- Turned in 4.2 IP with 7 Ks vs. Kentucky (4/12)
- Made four midweek starts with three straight midweek wins - all of 5.0 IP - to start the season
- Earned his first win in an Auburn uniform vs. Samford -5.0 IP, 2 H, 1 R, 0 BB, 5 K (63 pitches/44 strikes)
- Allowed 2 R in 5.0 IP with 0 BB and 4 K vs. Air Force
- Allowed just one hit a solo HR in 5.0 IP vs. Troy

CAREER STATISTICS

YEAR	ERA	W-L	G/S	ΙP	Н	R	ER	BB	K	BAA
2024	5.56	3-3	10/7	34.0	34	23	21	17	33	.270

SEASON HIGHS	CAREER HIGHS
IP: 5.0, three times	5.0, three times
H: 7, vs. Air Forice (3/6)	7, vs. Air Force (3/6/24)
R: 6, at Texas A&M (3/28)	6, at Texas A&M (3/28/24)
ER: 6, at Texas A&M (3/28)	6, at Texas A&M (3/28/24)
K: 7, vs. Kentucky (4/12)	7, vs. Kentucky (4/12/24)
BB: 4, at Miss. State (4/19)	4, at Miss. State (4/19/24)
PC : 75, vs. Kentucky (4/12)	75, vs. Kentucky (4/12/24)

22 • HAYDEN MURPHY

6-3 • 191 • SO • Chula, GA • Tiftarea Academy

- Has allowed one earned run in his last five apps, 7.0 IP
- Matched a season high with 2.0 IP in the opener at MSU Earned the win in 1.1 IP vs. Ga Tech, entering in a onerun game and turning in a clean 6th inning
- Retired all six batters in 2.0 scoreless innings at UAB (4/3), his first appearance since Mar. 15

CAREER STATISTICS

YEAR	ERA	W-L	G/S	ΙP	н	R	ER	ВВ	К	BAA
2023	11.00	1-0	12/1	18.0	32	22	22	8	11	.386
2024	3.38	1-0	10/0	10.2	11	5	4	8	10	.282
TOTAL	8.16	2-0	22/1	28.2	43	27	26	16	21	.352

TUTAL 8.16	2-0	22/1	28.2	43	2/	26	16	21	.352				
SEASON HIGHS CAREER HIGHS													
IP: 2.0, two times 3.1, vs. Samford (4/18/2													
H: 2, three tim	ıes				7, vs. Texas A&M (4/7/23)								
R: 2, at Vandy	(3/15)				5, two times							
ER: 2, at Vand	y (3/1	5)			5, two times								
K: 2, two time					2, seven times								
BB: 2, two tim			2, three times										
PC : 28, at Mis	s. Sta	te (4/1	64, vs. Texas A&M (4/7/23)										

24 • CARSON MYERS LHP

6-2 • 204 • JR • Bowling Green, KY • UAB

- Leads the team in ERA (4.22) and is 2nd in IP (42.2) Made his first start since SEĆ Opening Weekend at MSU and allowed one run a season-high 6.0 IP
- Earned his first SEC win in 3.2 scoreless IP in relief in the opener vs. Tennessee (4/5)
- Named SEC Co-Pitcher of the Week after throwing 6.0 scoreless innings with a career-high eight strikeouts opening weekend vs. EKU

CAPEED STATISTICS

CULL		11311								
YEAR	ERA	W-L	G/S	ΙP	Н	R	ER	ВВ	K	BAA
2022*	6.99	2-3	25/0	28.1	28	25	22	17	28	.259
2023*	3.52	3-5	14/13	71.2	60	30	28	34	70	.231
2024	4.22	2-3	11/7	42.2	43	20	20	20	30	.261
TOTAL	4.42	7-11	50/20	142.2	131	75	70	71	128	

SEASON HIGHS	CAREER HIGHS
IP: 6.0, two times	8.0, at MTSU (5/14/23)
H: 7, vs. APSU (3/9)	10, at FIU (3/26/23)
R: 4, three times	7, vs. UTSA (4/30/23)
ER: 4, three times	7, vs. UTSA (4/30/23)
K: 8, vs. EKU (2/18)	8, vs. EKU (2/18/24)
BB: 4, vs. UConn (3/3)	5, at Charlotte (4/23/23)
PC: 89, at Miss. State (4/21)	101, at Charlotte (4/23/23)

12 • DREW NELSON

LHP

5-11 • 206 • SO • Troy, AL • Pike Liberal Arts

Made his first appearance since Mar. 10 vs. Georgia Tech (4/16) and turned in a scoreless 7th with two Ks 11 of his 18 appearances last year came vs SEC foes

ID U D ED DD

CAREER STATISTICS

TEAR	EKA	WV-L	u/s	IP	п	ĸ	EK	DD	I.	DAA	
2023	6.34	3-3	18/5	32.2	26	24	23	20	32	.220	
2024	0.00	0-0	2/0	1.2	2	0	0	1	3	.286	
TOTAL	6.03	3-3	20/5	34.1	28	24	23	21	35	.224	
SEAS0	N HIGH	łS							CA	REER HI	GHS

IP: 1.0, vs. Georgia Tech (4/16)	7.0, vs. North Alabama (3/28/23)
H: 1, two times	4, vs. USC (2/26/23)
R:	4, two times
ER:	4, two times
K: 2, vs. Georgia Tech (4/16)	7, vs. North Alabama (3/28/23)
BB: 1, vs. APSU (3/10)	3, four times
PC: 22, vs. APSU (3/10)	93, vs. North Alabama (3/28/23)

43 • ALEX PETROVIC

6-5 • 232 • FR • Cypress, TX • Concordia Lutheran

- Made his SEC debut at Texas A&M (3/29)
- Turned in 1.1 scoreless innings with 2 Ks at UAB (4/3) Struck out three batters in a scoreless IP vs. Jax State
- Turned in a season-high 3.0 IP with 4 Ks vs. USA (3/19) Allowed a HR to the first batter he faced but responded to retire the next eight batters on 24 pitches (19 strikes)

CAREER STATISTICS

YEAR	ERA	W-L	G/S	IP	н	R	ER	BB	K	BAA
2024	5.73	0-0	7/0	11.0	15	8	7	3	17	.313

SEASON HIGHS **CAREER HIGHS** IP: 3.0, vs. S. Alabama (3/19) 3.0, vs. S. Alabama (3/19/24) H: 5. at Texas A&M (3/29) 5. at Texas A&M (3/29/24) R: 3, vs. Tennessee (4/7) 3, vs. Tennessee (4/7/24) ER: 3, vs. Tennessee (4/7) 3, vs. Tennessee (4/7/24)

K: 4. vs. S. Alabama (3/19) 4. vs. S. Alabama (3/19/24) BB: 1, vs. Austin Peay (3/9) 1, vs. Austin Peay (3/9/24) PC: 46, at Texas A&M (3/29) 46, at Texas A&M (3/29/24)

13 • BEN SCHORR

6-1 • 209 • R-IR • Columbus, GA • Columbus

- Made multiple appearances in three straight series vs.
 - Texas A&M, Tennessee and Kentucky All seven of his appearances have come since Mar. 10
 - Made his SEC debut at Texas A&M (3/29) and appeared for the second time in as many days against the Aggies

CAREER STATISTICS YEAR ERA W-L G/S IP H R ER BB K BAA

BB: 1, vs. Kentucky (4/13)

RHP

2024	9.82	0-1	7/0	3.2	5	4	4	1	2	.357	
SEASO	N HIGH	IS							CAF	REER HI	GHS
IP: 1.1,	at Texa	ıs A&N	ا (3/30) <mark>ا</mark>)			1.1, at	Texa	s A&	M (3/30	/24)
H: 2, t	wo time	!S								2, two ti	imes
R: 2, v	s. Kentı	ıcky (4	1/13)				2,	vs. Ke	ntuc	ky (4/13	/24)
ER: 2,	vs. Kent	tucky ((4/13)				2,	vs. Ke	ntuc	ky (4/13	/24)
K: 1. tv	vo time	S								1. two ti	imes

PC: 20, at Texas A&M (3/30) 20, at Texas A&M (3/30/24) 40 • CAM TILLY

RHP

1, vs. Kentucky (4/13/24)

6-1 • 201 • FR • Newburgh, IN • Castle

- Struck out a season high seven in 3.0 scoreless IP at LSU
- His 7 Ks were the most by an Auburn reliever this year Notched 4 Ks in 2.0 perfect innings vs. Florida A&M (4/23)
- Earned a win in three straight outings from 2/23-3/10
- Struck out three batters in 2.0 scoreless IP and earned his first collegiate win in the comeback vs. lowa (2/23) Won gold with the USA Baseball U18 National Team at

2022 WBSC Baseball World Cup

LAKEE	KOIA	113110									
YEAR	ERA	W-L	G/S	ΙP	Н	R	ER	BB	K	BAA	
2024	6 75	3_1	13 / 0	22.2	วก	10	17	12	26	227	

SEASON HIGHS	CAREER HIGHS
IP: 4.0, vs. UConn (3/3)	4.0, vs. UConn (3/3/24)
H: 6, at Vandy (3/16)	6, at Vandy (3/16/24)
R: 7, at Vandy (3/16)	7, at Vandy (3/16/24)
ER: 7, at Vandy (3/16)	7, at Vandy (3/16/24)
K: 7, at LSU (4/27)	7, at LSU (4/27/24)
BB: 3, at Vandy (3/16)	3, at Vandy (3/16/24)
PC: 5. at LSU (4/27)	57. at LSU (4/27/24)

20 • DYLAN WATTS

RHP

6-2 • 187 • SO • Enumclaw, WA • Tacoma

- Has started four straight series openers
- Allowed 2 R on 3 H with a season high 9 Ks at LSU
- His 9 Ks were the most by an Auburn pitcher this year
- Has a 29-3 strikeout-to-walk ratio
 Turned in a scoreless 9th inning and earned his first
 career save vs. South Alabama (3/19)
- Turned in a 0.23 ERA in 14 app at Tacoma CC in 2023
- Named 2023 NWAC First Team All-Region

CAREER STATISTICS

YEAR	ERA	W-L	G/S	ΙP	н	R	ER	BB	K	BAA
2024	5.13	0-2	12/4	26.1	34	20	15	3	29	.315
SEASO	N HIG	HS							CAI	REER H

HIGHS IP: 5.2, at LSU (4/26) 5.2, at LSU (4/26/24) H: 6, two times 6, two times R: 5, vs. Tennessee (4/5) 5. vs. Tennessee (4/5/24) ER: 5, vs. Tennessee (4/5) 5, vs. Tennessee (4/5/24) K: 9. at LSU (4/26) 9, at LSU (4/26/24) BB: 1. three times 1. two times PC: 80, at LSU (4/26) 80, at LSU (4/26/24)

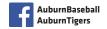




PITCHING CAREERS

ate O /20 vs /25 Y. /25 Y. /27 U /27 at /26 at /27 at /27 at /27 at /27 at /27 at /27 vs /27	CHASE ALLSUE RESHMAN YEAR RESHMAN YEAR RESHMAN YEAR RESHMAN YEAS S. Kansas State (W, 12-1) ALE (W, 9-0) IAB (W, 16-1) S. Tennessee Tech (W, 4-3) MIDDLE TENNESSEE-G1 (W, 10-61) TEXAS AGM (L, 4-5 [11]) TEXAS AGM (W, 13-9) TEXAS AGM (W, 13-9) TEXAS AGM (W, 13-9) TEXAS AGM (W, 6-4) AMFORD (W, 4-1) LABAMA STATE (W, 6-5 [10]) OUTH CAROLINA (W, 6-3) T JAX STATE (W, 8-4) THENDESSEE (W, 8-6) ARKANSAS (L, 8-11) ARKANSAS (L, 4-7) LABAMA (W, 6-4) TEXAMAN (W, 6-3) TEXAMAN (W, 6-3) TEXAMAN (W, 6-3) TEXAMAN (W, 6-3) TEXAMAN (W, 8-4) TEXAMAN (DEC	0S	IP 1.0 1.0 1.0 2.0 1.1 1.1 0.1 1.0 2.1 2.0 0.2 1.1 1.2 0.2 2.2 1.1 1.2 0.2 2.0 1.0 1.0 0.2	H 0 0 0 0 2 3 2 0 0 2 1 0 0 2 2 1 1 1 1 1 2 0	R EF	R BI O	3 SOO 3 SOO SOO SOO SOO SOO SOO 3 SOO SOO	0 0 0 0 0 1 0 0 1 0 0	ERA 0.00 0.00 0.00 0.00 2.35 2.25 2.00 2.38 2.03 1.93 1.84 2.08	NP 14 25 20 39 35 49 1 19 34 33 15	Date 2/17 2/21 2/24 2/25 3/3 3/5 3/10 3/14 3/17 3/21 3/24 4/1	Opp (Res.) INDIANA (W, 8-4) vs. North Alabama (W, 13-1) USC (W, 5-3) USC (W, 12-6) LIPSCOMB (W, 7-3) LIPSCOMB (W.4-3) SOUTHEASTERN (W, 7-1) GEORGIA TECH (W, 12-11 [12]) at #3 Arkansas (L, 2-7) vs. South Alabama (W, 6-5) GEORGIA (W, 6-3) *at #2 Florida (L, 5-12)	- W W		3.1 1.1 0.1 1.2 2.1 3.0 3.1 1.0 2.0 2.0 2.2 2.1	0 1 0 1 2 0 0 3 5 2 5 7	R ER 0 0 0 0 0 0 3 3 1 1 0 0 0 1 1 1 3 2 3 3 0 0 7 4	1 0 0 3 0 0 1 0 1 1 1	3 2 0 1 4 2 1 2 2 1 0 1	0 0 0 0 1 0 0 0 0 2 0	0.00 0.00 0.00 4.05 4.00 3.00 2.35 2.76 3.44 4.43 3.91 4.97 4.97
/20 vs. /25 Y. /2 U. /29 vs. /38 M /18 # /26 af /27 af /27 af /27 af /28 A /29 Si /26 af /30 af /30 af /30 af /30 af /30 af /31 vs. /31 vs. /32 vs. /32 vs. /32 vs. /33 Li /37 U /11 Si /14 G /19 af /19 af /24 *I /3 Li /3 Li /11 Si /14 G /19 af /19 af /14 G /19 af /14 G /19 af /14 G	S. Kansas State (W, 12-1) ALE (W, 9-0) IAB (W, 16-1) S. Tennessee Tech (W, 4-3) MIDDLE TENNESSEE-G1 (W, 10-1) IT DLE MISS (W, 19-5) IT TEXAS A&M (L, 4-5 [11]) IT TEXAS A&M (L, 4-5 [11]) IT TEXAS A&M (W, 13-9) IT UAB (W, 6-4) AMFORD (W, 4-1) ILABAMA STATE (W, 6-5 [10]) OUTH CAROLINA (W, 6-3) IT JAX STATE (W, 8-6) IT ARKANSAS (L, 8-11) IT ARKANSAS (L, 8-11) IT ARKANSAS (L, 4-7) ILABAMA (W, 6-4) IT Samford (W, 8-4) IT KENTUCKY (W, 6-3) IT KENTUCKY (L, 1-3) IT KENTUCKY (L, 1-3) IT HAD OPPHOMORE YEAR IT OPPHOMORE YEAR IT OPPHOMORE YEAR INDIANA (W, 8-4) USC (W, 5-3) IPSCOMB (W, 7-3)			1.0 1.0 2.0 1.1 1.1 0.1 1.0 2.1 2.0 0.2 2.2 1.1 1.2 0.2 2.0 1.0 1.0 2.0 1.0	0 0 0 2 3 2 0 0 2 1 1 0 2 2 1 1 1 1 1 1 2 0	O (C O (C))))))))))	D	3 3 3 3 3 3 3 3 3 3 3 3 3 3 3 3 3 3 3	0 0 0 0 0 1 0 0 1 0 0	0.00 0.00 0.00 0.00 0.00 2.35 2.25 2.00 2.38 2.03 1.93	14 25 20 39 35 49 1 19 34 33	2/24 2/25 3/3 3/5 3/10 3/14 3/17 3/21 3/24	USC (W, 5-3) USC (W, 12-6) LIPSCOMB (W, 7-3) LIPSCOMB (W.4-3) SOUTHEASTERN (W, 7-1) GEORGIA TECH (W, 12-11 [12]) at #3 Arkansas (L, 2-7) vs. South Alabama (W, 6-5) GEORGIA (W, 6-3)	W W S - - W		0.1 1.2 2.1 3.0 3.1 1.0 2.0 2.0 2.2	0 1 2 0 0 3 5 2 5 7	0 0 3 3 1 1 0 0 0 0 1 1 3 2 3 3 0 0	0 3 0 0 1 0 1 1 1	0 1 4 2 1 2 2 1 0	0 0 1 0 0 0 0 2 0	0.00 4.05 4.00 3.00 2.35 2.76 3.44 4.43 3.91 4.97
/25 Y./2 U y/9 vs//13 M //13 M //13 M //14 S.//12 S.//12 S.//12 S.//12 G at ws//14 A //17 at ws//14 vs//14 vs//17 vs//17 vs//17 x x //17 X x //11 S.//17 U y/11 S.//14 G //19 G //14	ALE (W, 9-0) IAB (W, 16-1) S. Tennessee Tech (W, 4-3) MIDDLE TENNESSEE-G1 (W, 10-1) IT OLE MISS (W, 19-5) IT TEXAS A&M (L, 4-5 [11]) IT TEXAS A&M (W, 13-9) IT UAB (W, 6-4) AMFORD (W, 4-1) AMFORD (W, 4-1) ALABAMA STATE (W, 6-5 [10]) OUTH CAROLINA (W, 6-3) IT JAX STATE (W, 8-6) IT ARKANSAS (L, 8-11) IT SARKANSAS (L, 4-7) ILABAMA (W, 6-4) IT SAMFORD (W, 6-3) IT KENTUCKY (L, 1-3) IT HAD OPPHOMORE YEAR IT SAMFORD (W, 8-4) USC (W, 5-3) IPSCOMB (W, 7-3)	77)		1.0 1.0 2.0 1.1 1.1 0.1 1.0 2.1 2.0 0.2 2.2 1.1 1.2 0.2 2.0 1.0 1.0 1.0 1.0 1.0 1.0 1.0 1	0 0 2 3 2 0 0 2 1 0 0 2 2 1 1 1 1 1 1 2 0	0 (0 (0 (0 (0 (0 (0 (0 (0 (0 (0 (0 (0 (0	0	2 2 2 2 2 1 2 2 2 2 2 2 2 2 2 2 2 2 2 2	0 0 0 0 1 0 0 1 0 0	0.00 0.00 0.00 0.00 2.35 2.25 2.00 2.38 2.03 1.93	25 20 39 35 49 1 19 34 33	2/25 3/3 3/5 3/10 3/14 3/17 3/21 3/24	USC (W, 12-6) LIPSCOMB (W, 7-3) LIPSCOMB (W.4-3) SOUTHEASTERN (W, 7-1) GEORGIA TECH (W, 12-11 [12]) at #3 Arkansas (L, 2-7) vs. South Alabama (W, 6-5) GEORGIA (W, 6-3)	W W S - - W	- 3	1.2 2.1 3.0 3.1 1.0 2.0 2.0 2.2 2.1	1 2 0 0 3 5 2 5 7	3 3 1 1 0 0 0 0 1 1 3 2 3 3 0 0	3 0 0 1 0 1 1 1	1 4 2 1 2 2 1 0 1	0 1 0 0 0 0 2 0	4.05 4.00 3.00 2.35 2.76 3.44 4.43 3.91 4.97
/2 U y y y y y y y y y y y y y y y y y y	IAB (W, 16-1) s. Tennessee Tech (W, 4-3) IIDDLE TENNESSEE-G1 (W, 10-6) IT Exas A6M (L, 4-5 [11]) IT Exas A6M (W, 13-9) IT UAB (W, 6-4) AMFORD (W, 4-1) ABAMA STATE (W, 6-5 [10]) OUTH CAROLINA (W, 6-3) I Jax State (W, 8-4) I #1 Tennessee (W, 8-6) I ARKANSAS (L, 8-11) I ARKANSAS (L, 4-7) I ABAMA (W, 6-4) I Samford (W, 8-4) I Kentucky (W, 6-3) I Kentucky (L, 3-6) I Kentucky (L, 3-6) I #3 Oregon State (L, 3-4) I #3 OREGON (W, 8-4) I #3	77)		1.0 2.0 1.1 1.1 0.1 1.0 2.1 2.0 0.2 2.2 1.1 1.2 0.2 2.0 1.0 1.0 2.0 1.0 2.0	0 2 3 2 0 0 2 1 0 0 2 2 1 1 1 1 1 1 1 2 0	0 (0 (1 (1 (1 (1 (1 (1 (1 (1 (1 (1 (1 (1 (1	00 00 00 00 00 00 11 11 11 11 10 11 11 1	1 2 1 3 1 3 2 2 0 0 1 0 0 2 0 0 0 3 1 1 1 0	0 0 0 1 0 0 1 0 0 0	0.00 0.00 0.00 2.35 2.25 2.00 2.38 2.03 1.93 1.84	20 39 35 49 1 19 34 33	3/3 3/5 3/10 3/14 3/17 3/21 3/24	LIPSCOMB (W, 7-3) LIPSCOMB (W.4-3) SOUTHEASTERN (W, 7-1) GEORGIA TECH (W, 12-11 [12]) at #3 Arkansas (L, 2-7) vs. South Alabama (W, 6-5) GEORGIA (W, 6-3)	W S - - W	- 3	2.1 3.0 3.1 1.0 2.0 2.0 2.2 2.1	2 0 0 3 5 2 5 7	1 1 0 0 0 0 1 1 3 2 3 3 0 0	0 0 1 0 1 1 1	4 2 1 2 2 1 0 1	1 0 0 0 0 2 0 1	4.00 3.00 2.35 2.76 3.44 4.43 3.91 4.97
/9 vs. /13 M /18 # /26 at /27 at /5 at /12 S /19 A /22 Si /26 at /30 at /21 at /21 at /21 s /21 S /22 vs. /22 at /21 S /21 S /22 Us. /23 S /24 S /24 S /14 G /17 G /14 G /19 at /19 G	s. Tennessee Tech (W, 4-3) MIDDLE TENNESSEE-G1 (W, 10-5) HIDDLE MISS (W, 19-5) IT CLE MISS (W, 19-5) IT TEXAS AGM (L, 4-5 [11]) IT TEXAS AGM (W, 13-9) IT UAB (W, 6-4) AMFORD (W, 4-1) ILABAMA STATE (W, 6-5 [10]) OUTH CAROLINA (W, 6-3) IT JAX STATE (W, 8-6) IT ARKANSAS (L, 8-11) ARKANSAS (L, 8-11) ARKANSAS (L, 4-7) ALABAMA (W, 6-4) IT SAMFORD (W, 8-4) IT KENTUCKY (L, 1-3) IT KENTUCKY (L, 1-3) IT KENTUCKY (L, 1-11) DPHOMORE YEAR AND (M, 8-4) USC (W, 5-3) IPSCOMB (W, 7-3)	77)		2.0 1.1 1.1 0.1 1.0 2.1 2.0 0.2 2.2 1.1 1.2 0.2 2.0 1.0 1.0 2.0 1.0 2.0	2 3 2 0 0 2 1 0 0 2 2 1 1 1 1 1 1 1 1 2 0	0 (1 1 1 1 1 1 1 1 1 1 1 1 1 1 1 1 1 1 1	D	1 3 1 3 2 2 0 0 1 0 5 2 0 5 2 0 0 3 1 1	0 0 1 0 0 1 0 0 0 0	0.00 0.00 2.35 2.25 2.00 2.38 2.03 1.93 1.84	39 35 49 1 19 34 33	3/5 3/10 3/14 3/17 3/21 3/24	LIPSCOMB (W.4-3) SOUTHEASTERN (W, 7-1) GEORGIA TECH (W, 12-11 [12]) at #3 Arkansas (L, 2-7) vs. South Alabama (W, 6-5) GEORGIA (W, 6-3)	W S - - W	- :	3.0 3.1 1.0 2.0 2.0 2.2 2.1	0 0 3 5 2 5 7	0 0 0 0 1 1 3 2 3 3 0 0	0 1 0 1 1 1	2 1 2 2 1 0 1	0 0 0 0 2 0	3.00 2.35 2.76 3.44 4.43 3.91 4.97
/13 M /18 # /26 at /26 at /27 at /5 at /12 S /12 S /26 at /30 at /6 # /30 at /6 # /14 A /17 at /20 at /21 at /21 v /22 at /21 v /23 S /24 T /24 T /3 L /11 S /11 S /11 S /11 G /11 G /11 G /11 G /11 G /11 G	MIDDLE TENNESSEE-G1 (W, 10-E1 OLE MISS (W, 19-5) t Texas A6M (L, 4-5 [11]) t Texas A6M (L, 4-5 [11]) t Texas A6M (W, 13-9) t UAB (W, 6-4) AMFORD (W, 4-1) .LABAMA STATE (W, 6-5 [10]) OUTH CAROLINA (W, 6-3) t Jax State (W, 8-4) t #1 Tennessee (W, 8-6) E3 ARKANSAS (L, 8-11) E3 ARKANSAS (L, 4-7) .LABAMA (W, 6-4) t Samford (W, 8-4) t Kentucky (L, 3-6) s. Kentucky (L, 1-3) t #3 Oregon State (L, 3-4) s. Arkansas (L, 1-11) DPHOMORE YEAR IPP (RES.) INDIANA (W, 8-4) USC (W, 5-3) IPSCOMB (W, 7-3)	77)		1.1 1.1 0.1 1.0 2.1 2.0 0.2 2.2 1.1 1.2 0.2 2.0 1.0 1.0 2.0 1.0	3 2 0 0 2 1 0 0 2 2 1 1 1 1 1 1 2 0	1 (4 2 0 0 0 1 1 1 1 1 1 1 1 1 1 1 1 1 1 1 1	0 2 0 1 1 0 0 1 1 1 0	1 3 2 2 0 0 1 0 0 2 0 5 2 0 0 3 1 1	0 1 0 0 1 0 0 0 0	0.00 2.35 2.25 2.00 2.38 2.03 1.93 1.84	35 49 1 19 34 33	3/10 3/14 3/17 3/21 3/24	SOUTHEASTERN (W, 7-1) GEORGIA TECH (W, 12-11 [12]) at #3 Arkansas (L, 2-7) vs. South Alabama (W, 6-5) GEORGIA (W, 6-3)	S - - - W	- :	3.1 1.0 2.0 2.0 2.2 2.1	0 3 5 2 5 7	0 0 1 1 3 2 3 3 0 0	1 0 1 1 1 0	1 2 2 1 0	0 0 0 2 0	2.35 2.76 3.44 4.43 3.91 4.97
/18 ##/26 af //27 af //27 af //27 af //28 af //29 si //29 si //29 af /	ET OLE MISS (W, 19-5) It Texas A&M (L, 4-5 [11]) It Texas A&M (L, 4-5 [11]) It Texas A&M (W, 13-9) It UAB (W, 6-4) AMFORD (W, 4-1) LLABAMA STATE (W, 6-5 [10]) OUTH CAROLINA (W, 6-3) It Jax State (W, 8-4) It #1 Tennessee (W, 8-6) If ARKANSAS (L, 8-11) IF ARKANSAS (L, 4-7) LLABAMA (W, 6-4) It Samford (W, 8-4) It Kentucky (L, 3-6) It Kentucky (L, 3-6) It Kentucky (L, 3-6) It Kentucky (L, 3-1) It #3 Oregon State (L, 3-4) It #3 Oregon State (L, 3-4) IT WONDONE YEAR IT DOPHOMORE YEAR INDIANA (W, 8-4) USC (W, 5-3) IPSCOMB (W, 7-3)	W S		1.1 0.1 1.0 2.1 2.0 0.2 2.2 1.1 1.2 0.2 2.0 1.0 1.0 2.0	2 0 0 2 1 0 0 2 2 1 1 1 1 1 1 2 0	4 2 0 0 0 1 1 0 0 0 0 0 1 1 0 0 0 0 1	2 : 0 : 0 : 0 : 0 : 0 : 0 : 0 : 0 : 0 :	2 2 0 0 11 0 0 2 0 5 0 0 0 0 0 3 1 1 1 0	1 0 0 0 1 0 0 0 1	2.35 2.25 2.00 2.38 2.03 1.93 1.84	49 1 19 34 33 15	3/14 3/17 3/21 3/24	GEORGIA TECH (W, 12-11 [12]) at #3 Arkansas (L, 2-7) vs. South Alabama (W, 6-5) GEORGIA (W, 6-3)	- - - W	- ; - ; - ;	1.0 2.0 2.0 2.2 2.1	3 5 2 5 7	1 1 3 2 3 3 0 0	0 1 1 1 0	2 2 1 0 1	0 0 2 0	2.76 3.44 4.43 3.91 4.97
/26 at //27 at //27 at //25 at //12 S. //19 A //22 Si //26 at //30 at //21 at //20 at //21 at //21 vs //25 vs //12 at //25 vs //125 vs //25 vs //12 at //25 vs //125 vs //25 vs //125 vs //25	t Texas A&M (L, 4-5 [11]) t Texas A&M (W, 13-9) t UAB (W, 6-4) AMFORD (W, 4-1) LLABAMA STATE (W, 6-5 [10]) OUTH CAROLINA (W, 6-3) t Jax State (W, 8-4) t #1 Tennessee (W, 8-6) t3 ARKANSAS (L, 8-11) t3 ARKANSAS (L, 4-7) LLABAMA (W, 6-4) t Samford (W, 8-4) t Kentucky (W, 6-3) t Kentucky (L, 3-6) s. Kentucky (L, 1-3) t #3 Oregon State (L, 3-4) s. Arkansas (L, 1-11) DPHOMORE YEAR IPP (Res.) INDIANA (W, 8-4) USC (W, 5-3) IPSCOMB (W, 7-3)	S DEC		0.1 1.0 2.1 2.0 0.2 2.2 1.1 1.2 0.2 2.0 1.0 1.0 2.0 0.2	0 0 2 1 0 0 2 2 1 1 1 1 1 1 2 0	0 (0 1 (0 0 (0 0 (0 1 (1 0 (0 1 (1 0 (0 1 (1)))	D D D D D D D D D D	0 0 1 0 2 2 0 5 2 0 0 0 0 3 1 1	0 0 1 0 0 0 0	2.25 2.00 2.38 2.03 1.93 1.84	1 19 34 33 15	3/17 3/21 3/24	at #3 Arkansas (L, 2-7) vs. South Alabama (W, 6-5) GEORGIA (W, 6-3)		- :	2.0 2.0 2.2 2.1	5 2 5 7	3 2 3 3 0 0	1 1 1 0	2 1 0 1	0 2 0 1	3.44 4.43 3.91 4.97
/27 at a file a	t Texas A&M (W, 13-9) t UAB (W, 6-4) AMFORD (W, 4-1) .LABAMA STATE (W, 6-5 [10]) OUTH CAROLINA (W, 6-3) t Jax State (W, 8-4) t #1 Tennessee (W, 8-6) t3 ARKANSAS (L, 8-11) t3 ARKANSAS (L, 4-7) .LABAMA (W, 6-4) t Samford (W, 8-4) t Kentucky (K, 6-3) t Kentucky (L, 3-6) s. Kentucky (L, 1-3) t #3 Oregon State (L, 3-4) s. Arkansas (L, 1-11) DPHOMORE YEAR INDIANA (W, 8-4) USC (W, 5-3) IPSCOMB (W, 7-3)	S DEC		1.0 2.1 2.0 0.2 0.2 2.2 1.1 1.2 0.2 2.0 1.0 1.0 2.0 1.0	0 2 1 0 0 2 2 1 1 1 1 1 2 0	1 (1 (1 (1 (1 (1 (1 (1 (1 (1 (1 (1 (1 (1	D	1 0 2 2 5 5 2 0 0 0 0 3 1 1	0 1 0 0 0	2.00 2.38 2.03 1.93 1.84	19 34 33 15	3/21 3/24	vs. South Alabama (W, 6-5) GEORGIA (W, 6-3)		- 1 - 1	2.0 2.2 2.1	2 5 7	3 3 0 0	1 1 0	1 0 1	2 0 1	4.43 3.91 4.97
/5 ari	t UAB (W, 6-4) AMFORD (W, 4-1) LABAMA STATE (W, 6-5 [10]) OUTH CAROLINA (W, 6-3) t Jax State (W, 8-4) t #1 Tennessee (W, 8-6) 3 ARKANSAS (L, 8-11) 3 ARKANSAS (L, 4-7) LABAMA (W, 6-4) t Samford (W, 8-4) t Kentucky (L, 3-6) 5. Kentucky (L, 1-3) t #3 Oregon State (L, 3-4) 5. Arkansas (L, 1-11) DPHOMORE YEAR Ipp (Res.) INDIANA (W, 8-4) USC (W, 5-3) IPSCOMB (W, 7-3)	- - - - - - S - - - -		2.1 2.0 0.2 0.2 2.2 1.1 1.2 0.2 2.0 1.0 1.0 2.0 1.0	2 1 0 2 2 1 1 1 1 1 2 0	1 0 0 0 0 0 1 1 0 0 0 0 0 1 1 1 1 1 1 1	1 1 1 1 1 1 1 1 1 1	D 2 D 5 2 0 D 0 D 3 1 1	1 0 0 0	2.38 2.03 1.93 1.84	33 15	3/24	GEORGIA (W, 6-3)		- :	2.2 2.1	5 7	0 0	1	0 1	0 1	4.97
/19 A A //22 S //26 a //26 //26 a //26 a //26 //26 a //27	LABAMA STATE (W, 6-5 [10]) OUTH CAROLINA (W, 6-3) t Jax State (W, 8-4) t #1 Tennessee (W, 8-6) E3 ARKANSAS (L, 8-11) E3 ARKANSAS (L, 4-7) LABAMA (W, 6-4) t Samford (W, 8-4) t Kentucky (W, 6-3) t Kentucky (L, 1-3) t #3 Oregon State (L, 3-4) s. Arkansas (L, 1-11) DPHOMORE YEAR IPP (RES.) INDIANA (W, 8-4) USC (W, 5-3) IPSCOMB (W, 7-3)	- - - - - -		0.2 0.2 2.2 1.1 1.2 0.2 2.0 1.0 1.0 2.0 1.0	0 0 2 2 1 1 1 1 1 2	0 (0 1 1 0 (0 1 0 0 (0 1 1	D 1 1 1 1 1 1 1 1 1	2 0 0 0 0 3 1 1	0 0 1	1.93 1.84	15	1/1	*at #2 Florida (I 5-12)	L				7 4				
/22 Si /26 at /30 at /30 at /30 at /4	OUTH CAROLINA (W, 6-3) t Jax State (W, 8-4) t #1Tennessee (W, 8-6) e3 ARKANSAS (L, 8-11) e3 ARKANSAS (L, 4-7) e1 ABAMA (W, 6-4) t Samford (W, 8-4) t Kentucky (W, 6-3) t Kentucky (L, 3-6) s. Kentucky (L, 1-3) t #3 Oregon State (L, 3-4) es. Arkansas (L, 1-11) e1 ABAMA (W, 8-4) USC (W, 5-3) IPSCOMB (W, 7-3)	- - - - - -	- - - - - - - -	0.2 2.2 1.1 1.2 0.2 2.0 1.0 2.0 1.0 0.2	0 2 2 1 1 1 1 1 2	0 (1 1 0 (1 1 0 (1 0 (1 1 0 (1	0 1 1 0 1 1	0 0 0 3 1 1 1 0	0	1.84		4/1	at 112 1 101144 (L, J-12)			2.0				_	_	4 97
/26 at	t Jax State (W, 8-4) t #1 Tennessee (W, 8-6) t3 ARKANSAS (L, 8-11) t3 ARKANSAS (L, 4-7) LLABAMA (W, 6-4) t Samford (W, 8-4) t Kentucky (W, 6-3) t Kentucky (L, 3-6) s. Kentucky (L, 1-3) t #3 Oregon State (L, 3-4) s. Arkansas (L, 1-11) DPHOMORE YEAR IPP (Res.) INDIANA (W, 8-4) USC (W, 5-3) IPSCOMB (W, 7-3)	- - - - - -		2.2 1.1 1.2 0.2 2.0 1.0 1.0 2.0 1.0	2 1 1 1 1 1 2 0	1 0 0 0 1 0 0 0 1 1 0 0 0 1 1 1 1 1 1 1	1 1 0 1	0 3 1 1 1 0	1			4/4	at UAB (L, 5-6)	-				0 0		U	0	1.37
/30 at // // // // // // // // // // // // //	t #1 Tennessee (W, 8-6) t3 ARKANSAS (L, 8-11) t3 ARKANSAS (L, 4-7) tABAMA (W, 6-4) t Samford (W, 8-4) t Kentucky (W, 6-3) t Kentucky (L, 1-6) s. Kentucky (L, 1-3) t #3 Oregon State (L, 3-4) s. Arkansas (L, 1-11) DPHOMORE YEAR Ipp (Res.) INDIANA (W, 8-4) USC (W, 5-3) IPSCOMB (W, 7-3)	- - - - - -		1.1 1.2 0.2 2.0 1.0 1.0 2.0 1.0	2 1 1 1 1 1 2 0	1 0 0 1 0 0 0 0 1 1 0 0 0 1 1 1 1 1 1 1	1 0 1 :	1 1 1 0		2.08	5	4/7	TEXAS A&M (W, 10-9)	W				2 2		5	0	5.20
/6 # #/8 # #/14 A	#3 ARKANSAS (L, 8-11) #3 ARKANSAS (L, 4-7) LLABAMA (W, 6-4) t Samford (W, 8-4) t Kentucky (W, 6-3) t Kentucky (L, 3-6) s. Kentucky (L, 1-3) t #3 Oregon State (L, 3-4) s. Arkansas (L, 1-11) DPHOMORE YEAR Ipp (Res.) INDIANA (W, 8-4) USC (W, 5-3) IPSCOMB (W, 7-3)	- - - - - -	- - - - -	1.2 0.2 2.0 1.0 1.0 2.0 1.0	1 1 1 1 1 2 0	0 (1 (0 (0 (1 (D 1 :	1 0	0		31	4/11	at Georgia Tech (L, 8-12 [10])	-				1 1			0	5.34
/8 #/14 A A A A A A A A A A A A A A A A A A A	RESTARKANSAS (L, 4-7) LABAMA (W, 6-4) t Samford (W, 8-4) t Kentucky (W, 6-3) t Kentucky (L, 3-6) S. Kentucky (L, 1-3) t #3 Oregon State (L, 3-4) S. Arkansas (L, 1-11) DPHOMORE YEAR IPP (Res.) INDIANA (W, 8-4) USC (W, 5-3) IPSCOMB (W, 7-3)	- - - - - -	- - - - -	0.2 2.0 1.0 1.0 2.0 1.0 0.2	1 1 1 1 2 0	1 0 0 0 0 1 0	1 :			2.41	41	4/15	at Alabama (L, 2-4)	-				0 0		0	0	4.99
14 A 17 at 17 at 120 at 121 at 125 vs 12 at 121 vs 123 - SC 14	LABAMA (W, 6-4) t Samford (W, 8-4) t Kentucky (W, 6-3) t Kentucky (L, 3-6) s. Kentucky (L, 1-3) t #3 Oregon State (L, 3-4) s. Arkansas (L, 1-11) DPHOMORE YEAR Ipp (Res.) INDIANA (W, 8-4) USC (W, 5-3) IPSCOMB (W, 7-3)	- - - - - -	- - - - -	2.0 1.0 1.0 2.0 1.0 0.2	1 1 1 2 0	0 (0 1			2.21	21	4/18	SAMFORD (W, 13-3 [8])	S				0 0				4.88
17 at	t Samford (W, 8-4) t Kentucky (W, 6-3) t Kentucky (L, 3-6) s. Kentucky (L, 1-3) t #3 Oregon State (L, 3-4) s. Arkansas (L, 1-11) DPHOMORE YEAR Ipp (Res.) INDIANA (W, 8-4) USC (W, 5-3) IPSCOMB (W, 7-3)	- - - - - -	-	1.0 1.0 2.0 1.0 0.2	1 1 2 0	0 (2.57	22	4/21	MISS STATE (W, 2-1)	L				1 1			0	4.91
20 at 21 at 225 vs 221 vs 221 vs 223 - SC 224 * te 0 11 Si 11 Si 114 G 119 at 224 G	t Kentucky (W, 6-3) t Kentucky (L, 3-6) s. Kentucky (L, 1-3) t #3 Oregon State (L, 3-4) s. Arkansas (L, 1-11) DPHOMORE YEAR IPP (Res.) INDIANA (W, 8-4) USC (W, 5-3) IPSCOMB (W, 7-3)		-	1.0 2.0 1.0 0.2	1 2 0	1		0 2 1 2		2.35 2.25	21 21	4/22 5/6	MISS STATE (L, 10-11)	L				2 2 0 0		0	1 0	5.40 5.24
21 at 225 vs 23 - SQ 23 - SQ 24 * te O 11 Sq U11 Sq 114 G 119 at 24 G 24 G	t Kentucky (L, 3-6) s. Kentucky (L, 1-3) t #3 Oregon State (L, 3-4) s. Arkansas (L, 1-11) DPHOMORE YEAR Ipp (Res.) INDIANA (W, 8-4) USC (W, 5-3) IPSCOMB (W, 7-3)		-	2.0 1.0 0.2	2 0			0 1		2.25	14	5/20	#1 LSU (W, 8-6) MISSOURI (W, 9-7)	-				0 0		0	0	5.19
25 vs 12 ai 21 vs 23 - SG ite O 17 *I 24 *I 3 Li 3 Li 11 Si 11 G 11 G	s. Kentucky (L, 1-3) t #3 Oregon State (L, 3-4) s. Arkansas (L, 1-11) OPHOMORE YEAR Ipp (Res.) INDIANA (W, 8-4) USC (W, 5-3) IPSCOMB (W, 7-3)		-	1.0 0.2	0				0	2.52	28	5/24	vs. Vanderbilt (L, 4-6)	_				3 2			0	5.40
12 at 21 vs 23 - S0 tte 0 17 *1 24 *1 11 S1 11 G1 G	t #3 Oregon State (L, 3-4) s. Arkansas (L, 1-11) DPHOMORE YEAR Ipp (Res.) INDIANA (W, 8-4) USC (W, 5-3) IPSCOMB (W, 7-3)		-	0.2		n r	-		_	2.57	20	3/24	vs. validerblit (L, 4-0)		- 1	2.0	'	J 2	4	2	U	3.40
21 vs 23 - SC ate O 17 *I 24 *I 3 LI 7 U 11 S 14 G 19 at 24 G	s. Arkansas (L, 1-11) DPHOMORE YEAR Ipp (Res.) INDIANA (W, 8-4) USC (W, 5-3) IPSCOMB (W, 7-3)				- 1					2.83	11	2024	- JUNIOR YEAR									
23 - SC te 0 17 *1 24 *1 3 L 17 U 11 S 14 G 19 at 24 G	OPHOMORE YEAR IPP (Res.) INDIANA (W, 8-4) USC (W, 5-3) IPSCOMB (W, 7-3)			0.2		2 2			0	3.38	21	Date	Opp (Res.)	DEC	05	ΙP	н	R ER	BB	50 F	ΗR	ERA
te 0 17 *1 24 *1 3 L 17 U 11 S 11 G 11 G	pp (Res.) INDIANA (W, 8-4) USC (W, 5-3) IPSCOMB (W, 7-3)			0.2	-		_			5.50		2/17	EKU (W, 6-1)	-				0 0			0	0.00
te O 17 *1 24 *1 3 L1 7 U 11 S 14 G 19 at	pp (Res.) INDIANA (W, 8-4) USC (W, 5-3) IPSCOMB (W, 7-3)											2/23	vs. Iowa (W, 7-5)	-				0 0		2		0.00
17 *1 24 *1 3 L 7 U 11 S 14 G 19 at 24 G	UNDIANA (W, 8-4) USC (W, 5-3) IPSCOMB (W, 7-3)		QS	ΙP	Н	R_EF	R_B	<u>s</u> so	HR	ERA	NP	2/25	vs. Virginia (L, 4-6)	-				0 0				0.00
24 *I 3 LI 7 U 11 SI 14 G 19 a1 24 G	USC (W, 5-3) IPSCOMB (W, 7-3)	-							1		48	3/2	UCONN (W, 8-1)	S				0 0				0.00
7 U 11 S 14 G 19 at 24 G		-	-	3.2	5	1	1	2 2	0	4.76	72	3/8	AUSTIN PEAY (W, 7-6)	-	-	2.2	4	2 2	0	3	1	1.69
11 Si 14 G 19 at 24 G	IAR (W. 4-1)	S	-	3.0	1	1	1	2 5	1	4.15	55	3/12	vs. Troy (W, 8-2)	-	-	1.0	0	0 0	0	2	0	1.54
14 G 19 at 24 G		S	-			1		1 3		3.75	46	3/16	at #8 Vanderbilt (L, 5-13)	-				0 0			0	1.46
19 at 24 G	OUTHEASTERN (L, 3-8)	-				2 2		0 2		4.85	23	3/22	#1 ARKANSAS (L, 5-6)	L	-	2.1	3	2 1	1	4	1	1.84
24 G	EORGIA TECH (W, 12-11 [12])	-	-			3 3		0 0		6.59	20	3/29	at #4 Texas A&M (L, 8-12)	-				1 1			0	2.30
	t #3 Arkansas (L, 0-5)	-	-			2 2				7.71	19	3/30	at #4 Texas A&M (L, 9-10 [12])	-				0 0			0	2.08
	EORGIA (W, 6-3)	-	-			1 (1 3		6.48	50	4/5	#4 TENNESSEE (W, 9-5)	S				0 0		6	0	1.69
	t #2 Florida (L, 8-17)	-				1		3 0		7.02	25	4/9	ALABAMA STATE (L, 2-3)	-				0 0			0	1.61
	t UAB (L, 5-6)	-				0 0		0 1		6.62	13	4/13	#8 KENTUCKY (L, 8-13)	-				3 3		2		2.70
	EXAS A&M (W, 10-9)	-	-	0.1				2 0		6.50	11	4/22	at Mississippi State (L, 1-3 [7])	-				1 1			0	2.77
	at Georgia Tech (L, 8-12 [10])	-	-		5			4 3		8.14	74	4/26	at LSU (L, 0-5)	-				3 3			1	3.67
	t Alabama (L, 1-6)					0 0		1 (8.02 8.49	12 49	4/28	at LSU (W, 7-5)	W	-	1.0	1	0 0	1	2	0	3.54
	IISS STATE (L, 10-11) t #2 South Carolina (L, 7-8)	-				3 3		2 4 3 3		7.62	49 64		TANNER BAUM	A NI'C A	HDII	DN /	۸DD	EADA	NICES			
	#1 LSU (L, 0-3)	-							1	7.82	72	2022	- JUNIOR YEAR	AN 5 A	UBU	KIN P	APP	EAKA	INCES	ī		
	at Ole Miss (W, 16-4 [8])	-				3 2			0	7.24	52	Date	Opp (Res.)	DEC	ns	IP	н	R ER	BB	sn i	HR.	ERA
	MISSOURI (W, 4-0)	W		7.0				2 7		5.95	101	2/17	INDIANA (W. 8-4)		-			2 1		3	0	3.38
	vs. Vanderbilt (L, 4-6)	L				3 3			0	5.89	81	2/24	USC (W, 5-3)	-	_			2 2		3		4.26
	13. 1446.5 (2,)	_		5.0	_					5.05	٥.	3/3	*LIPSCOMB (W, 7-3)	_	_			1 1				
24 - IU	JNIOR YEAR											3/10	*SOUTHEASTERN (W, 7-1)	-				1 1			0	3.21
te O	lpp (Res.)	DEC	QS	ΙP	Н	R EF	R BI	3 SO	HR	ERA	NP	3/14	GEORGIA TECH (W, 12-11 [12])	-				0 0			0	2.81
16 *	EKU (W, 17-6 [7])	-	-	4.2	5	5	3	0 5	2	5.79	81	3/18	at #3 Arkansas (L, 3-9)	-	-	2.0	4	3 3	2	1	0	4.00
	vs. #18 Iowa (W, 7-5)	-	-	3.1	5	3	3	3 5	0	6.75	80	3/24	*GEORGIA (W, 6-3)	-				2 2			1	4.35
2 *1	UCONN (W, 8-1)	W	Χ	6.0	6	1	1	2 6	1	4.50	85	3/31	at #2 Florida (W, 10-1)	W	-	4.0	1	0 0	2	4	0	3.65
8 */	AUSTIN PEAY (W, 7-6)	-	-	4.2	4	4 4	4	1 7	0	5.30	97	4/6	TEXAS A&M (L, 5-9)	L	-	4.1	4	6 6	3	4	2	4.97
15 *;	at #8 Vanderbilt (L, 1-11)	L	-	4.0	9	7	7	2 4	. 1	7.15	90	4/11	at Georgia Tech (L, 8-12 [10])	-	-	0.0	0	0 0	1	0	0	4.97
	#1 ARKANSAS (L, 5-6)	-				4		1 5		6.59	87	4/14	at Alabama (W, 8-4)	-				4 4		2	0	5.87
	at #4 Texas A&M (L, 8-12)	L				5 5		1 5		7.02	76	4/16	at Alabama (L, 1-6)					2 2		1	0	6.12
	4 TENNESSEE (L, 2-12 [7])	-				4 4				7.11	80	4/21	MISS STATE (W, 2-1)	W				0 0			0	5.88
	#8 KENTUCKY (L, 1-9)	L				4 4				7.46	72	4/22	MISS STATE (L, 10-11)	-				2 2		0	0	6.35
ا* دُک	FLORIDA A&M (W, 11-1 [7])	W	-	5.0	2	1	1	1 8	0	6.85	80	4/28	at #2 South Carolina (W, 8-3)	-				1 1			0	6.08
	IOURI ABAGETTA	NC'C -	ur.	ID.	A			EC				4/30	at #2 South Carolina (L, 7-8)	-				1 1			1	6.27
ים כי	JOHN ARMSTROI RESHMAN YEAR	NU'S A	UBI	JKN.	APP	EAR	ANC	<u>c</u> 5				5/5	vs. #1 LSU (L, 0-3)	١٨/				1 1 n n		1	0	6.13
		DEC	חר	ΙD	ш	D E1	יח כ	ם כר	μп	ED v	VID	5/12	at Ole Miss (W,16-4 [8]) MISSOURI (W, 4-0)	W				0 0			0	5.65
	Ipp (Res.) s. Oklahoma (L, 0-3)	חבר				0 (3 SU 0 1		0.00	<u>NP</u> 8	5/19 5/20	MISSOURI (W, 4-u) MISSOURI (W, 9-7)	-				2 2			0 1	5.40 5.36
	s. #12 Texas Tech (W. 2-1)	-				0 (8 13	5/20	vs. Alabama (L, 4-7)	-				3 3			0	
	'ALE (W, 9-0)	-				0 (10 02		0.00	9	3/25	vo. Aldudilid (L, 4-/)	-	-	1.2	4	5 د	- 1	1	U	5.72
	'ALE-G2 (L, 4-5 [10])	-				0 (0 1		0.00	12	2024	- SENIOR YEAR									
	LABAMA STATE (W, 13-7)	_				0 (0 2		0.00	16	Date		DEC	ns	ΙÞ	н	R ER	RR	รก เ	4P	ERA
	s. Tennessee Tech (W, 4-3)	_				0 (0 1		0.00	5	2/16	орр (Res.) EKU (W, 17-6 [7])							1	0	0.00
	MIDDLE TENNESSEE (L, 8-10)	_				3 (2 1		0.00	18	2/10	UAB (W, 7-2)	-				0 0				0.00
1 1/4	1 OLE MISS (L, 6-13)	_				3 2		2 0		4.15	19	2/25	vs. #10 Virginia	_				2 2		1	0	4.15
	s. South Alabama (W, 13-12)	_	_			0 (0 0		3.86	4	3/2	UCONN (L, 4-8)	_				0 0			0	2.70
17 #		_	_			0 (1 0		3.00	26	3/6	AIR FORCE (W, 8-4)	_	_			0 0		0	0	2.57
17 # 22 vs			_			0 (1 4		2.08	40	3/8	AUSTIN PEAY (W, 7-6)	W	_			0 0		1	0	2.16
17 # 22 vs 29 J <i>A</i>	AX STATE (L, 2-5)	_				0 (0 3		1.59								_ 0				1.93
17 # 22 vs 29 J <i>A</i> 8 #	AX STATE (L, 2-5) 13 ARKANSAS (L, 4-7)	- W	-						U		74	3/17	vs. Trov (W. 8-2)	-	_				1	2	U	
17 # 22 vs 29 JA 8 # 13 A	AX STATE (L, 2-5) ‡3 ARKANSAS (L, 4-7) "LABAMA (W, 3-2)	W	-	2.1	1	u i		u a	n		29 29	3/12	vs. Troy (W, 8-2) at #8 Vanderbilt (L. 6-9)	- I		1.0	2	0 0		2	0	
17 # 22 vs 29 J <i>A</i> 8 # 13 A 17 at	AX STATE (L, 2-5) t3 ARKANSAS (L, 4-7) .LABAMA (W, 3-2) t Samford (W, 8-4)	- W -	-	2.1 0.2				0 3 0 2		1.32	29	3/17	at #8 Vanderbilt (L, 6-9)	L -	-	1.0 2.0	2 3	0 0 3 3	2	3	0	3.97
17 # 22 vs 29 JA 8 # 13 A 17 at	AX STATE (L, 2-5) F3 ARKANSAS (L, 4-7) JLABAMA (W, 3-2) t Samford (W, 8-4) t Kentucky (L, 1-5)	- W - -	-	0.2	1	0 0	0 1	0 2	0	1.32 1.26	29 10	3/17 3/21	at #8 Vanderbilt (L, 6-9) #1 ARKANSAS (L, 0-1)	- L -	-	1.0 2.0 1.1	2 3 1	0 0 3 3 0 0	2 0	3 1	0	3.97 3.55
17 # 22 vs 29 JA 8 # 13 A 17 at 20 at 21 at	AX STATE (L, 2-5) t3 ARKANSAS (L, 4-7) .LABAMA (W, 3-2) t Samford (W, 8-4) t Kentucky (L, 1-5) t Kentucky (L, 3-6)	- W - - -	-	0.2 0.0	1 3	0 0	D 1 2	0 2 1 0	0	1.32 1.26 2.51	29 10 11	3/17 3/21 3/22	at #8 Vanderbilt (L, 6-9) #1 ARKANSAS (L, 0-1) #1 ARKANSAS (L, 5-6)	_ L - -	-	1.0 2.0 1.1 0.2	2 3 1 0	0 0 3 3 0 0 0 0	2 0 0	3 1 2	0 0 0	3.97 3.55 3.38
17 ## 22 vs 29 JA 8 ## 13 A 17 af 20 af 21 af 4 F	AX STATE (L, 2-5) F3 ARKANSAS (L, 4-7) JLABAMA (W, 3-2) t Samford (W, 8-4) t Kentucky (L, 1-5)	- W - - - -	-	0.2 0.0 2.0	1 3 3	0 0	0 2 1	0 2	0 0	1.32 1.26	29 10	3/17 3/21	at #8 Vanderbilt (L, 6-9) #1 ARKANSAS (L, 0-1)	L - -	-	1.0 2.0 1.1 0.2 0.1	2 3 1 0	0 0 3 3 0 0	2 0 0 2	3 1	0	3.97 3.55

6/21	vs. Arkansas (L, 1-11)	-	-	1.0	4	4	4	1	1	1	4.26	24
2023 -	SOPHOMORE YEAR											
Date	Opp (Res.)	DEC	QS	ΙP	Н	R	ER	BB	SO	HR	ERA	NP
2/17	INDIANA (W, 8-4)	-	-	3.1	0	0	0	1	3	0	0.00	48
2/21	vs. North Alabama (W, 13-1)	_	_	1.1	1	0	0	0	2	0	0.00	18
,			_									
2/24	USC (W, 5-3)	W		0.1	0	0	0	0	0	0	0.00	2
2/25	USC (W, 12-6)	W	-	1.2	1	3	3	3	1	0	4.05	34
3/3	LIPSCOMB (W, 7-3)	W	-	2.1	2	1	1	0	4	1	4.00	44
3/5	LIPSCOMB (W.4-3)	W	_	3.0	0	0	0	0	2	0	3.00	43
3/10	SOUTHEASTERN (W, 7-1)	S	_	3.1	0	0	0	1	1	0	2.35	46
3/14	GEORGIA TECH (W, 12-11 [12])	-	_	1.0	3	1	1	0	2	0	2.76	18
			_									
3/17	at #3 Arkansas (L, 2-7)	-	-	2.0	5	3	2	1	2	0	3.44	51
3/21	vs. South Alabama (W, 6-5)	-	-	2.0	2	3	3	1	1	2	4.43	33
3/24	GEORGIA (W, 6-3)	W	-	2.2	5	0	0	1	0	0	3.91	39
4/1	*at #2 Florida (L, 5-12)	L	-	2.1	7	7	4	0	1	1	4.97	50
4/4	at UAB (L, 5-6)	-	-	0.0	1	0	0	0	0	0	4.97	2
4/7	TEXAS A&M (W, 10-9)	W	_	2.1	3	2	2	3	5	0	5.20	65
4/11	at Georgia Tech (L, 8-12 [10])	-	_	1.0	1	1	1	1	3	0	5.34	24
4/15	at Alabama (L, 2-4)	-	-	2.0	1	0	0	1	0	0	4.99	40
4/18	SAMFORD (W, 13-3 [8])	S	-	0.2	1	0	0	0	2	0	4.88	11
4/21	MISS STATE (W, 2-1)	-	-	1.2	1	1	1	1	3	0	4.91	26
4/22	MISS STATE (L, 10-11)	L	-	0.1	1	2	2	0	0	1	5.40	7
5/6	#1 LSU (W, 8-6)	-	-	1.0	1	0	0	1	0	0	5.24	29
5/20	MISSOURI (W, 9-7)	-	_	0.1	1	0	0	1	0	0	5.19	10
5/24	vs. Vanderbilt (L, 4-6)	_	_	2.0	1	3	2	4	2	0	5.40	35
3/21	vs. variacione (E, 4 0)			2.0	•	,	-		-	Ü	3. 10	33
2024	HINIOD VEAD											
	- JUNIOR YEAR	D.F.C	0.5			_						
Date	Opp (Res.)	DEC	QS				ER		50		ERA	NP
2/17	EKU (W, 6-1)	-	-	1.2	0	0	0	2	2	0	0.00	28
2/23	vs. lowa (W, 7-5)	-	-	2.2	1	0	0	0	2	0	0.00	33
2/25	vs. Virginia (L, 4-6)	-	-	0.2	0	0	0	0	1	0	0.00	6
3/2	UCONN (W, 8-1)	S	_	3.0		0	0	1	2	0	0.00	37
3/8	AUSTIN PEAY (W, 7-6)	-	_	2.2		2	2	0	3	1	1.69	39
3/12	vs. Troy (W, 8-2)	-	-	1.0		0	0	0	2	0	1.54	15
3/16	at #8 Vanderbilt (L, 5-13)	-	-	0.2		0	0	2	2	0	1.46	19
3/22	#1 ARKANSAS (L, 5-6)	L	-	2.1	3	2	1	1	4	1	1.84	47
3/29	at #4 Texas A&M (L, 8-12)	-	-	1.0	2	1	1	1	2	0	2.30	27
3/30	at #4 Texas A&M (L, 9-10 [12])	-	_	1.2	1	0	0	1	2	0	2.08	27
4/5	#4 TENNESSEE (W, 9-5)	S	_	4.0	1	0	0	1	6	0	1.69	55
4/9	ALABAMA STATE (L, 2-3)	-	_	1.0		0	0	1	0	0	1.61	15
		_	_			3				1		
4/13	#8 KENTUCKY (L, 8-13)			1.0			3	2	2		2.70	33
4/22	at Mississippi State (L, 1-3 [7])	-	-	2.2		1	1	2	3	0	2.77	53
4/26	at LSU (L, 0-5)	-	-	1.0	4	3	3	0	2	1	3.67	24
	at LSU (L, 0-5) at LSU (W, 7-5)	W	-	1.0 1.0		3	3	0 1	2	1 0	3.67 3.54	24 27
4/26		W	-									
4/26				1.0	1	0	0	1	2			
4/26 4/28	at LSU (W, 7-5)			1.0	1	0	0	1	2			
4/26 4/28	at LSU (W, 7-5) TANNER BAUM		\UB(1.0 JRN /	1 AP I	0 PE /	0	1 NCE :	2	0		
4/26 4/28 2023 - Date	at LSU (W, 7-5) TANNER BAUM/ JUNIOR YEAR Opp (Res.)	AN'S A	QS	1.0 JRN /	1 API H	0 PE /R	0 ARA ER	1 NCE : BB	2 5 50	0 HR	3.54 ERA	27 NP
4/26 4/28 2023 - Date 2/17	at LSU (W, 7-5) TANNER BAUMA JUNIOR YEAR Opp (Res.) INDIANA (W, 8-4)	AN'S A	\UB(1.0 JRN / IP 2.2	1 API H 1	0 PE/ R 2	0 ARA ER 1	1 NCE: BB 1	2 5 50 3	0 HR 0	3.54 ERA 3.38	27 NP 52
4/26 4/28 2023 - Date 2/17 2/24	at LSU (W, 7-5) TANNER BAUM/ JUNIOR YEAR Opp (Res.) INDIANA (W, 8-4) USC (W, 5-3)	DEC W	QS - -	1.0 JRN 1 IP 2.2 3.2	1 API H 1	0 PE# R 2 2	0 ARA ER 1 2	1 NCE: BB 1 3	2 5 50 3 3	0 HR 0 0	3.54 ERA 3.38 4.26	27 NP 52 52
4/26 4/28 2023 - Date 2/17 2/24 3/3	at LSU (W, 7-5) TANNER BAUM/ - JUNIOR YEAR Opp (Res.) INDIANA (W, 8-4) USC (W, 5-3) *LIPSCOMB (W, 7-3)	AN'S A	QS	1.0 JRN / IP 2.2 3.2 3.2	1 API H 1 1 4	0 R 2 2	0 ARA ER 1 2 1	1 NCE: BB 1 3 1	50 3 3 5	0 HR 0 0	3.54 ERA 3.38 4.26 3.60	27 NP 52 52 73
4/26 4/28 2023 - Date 2/17 2/24 3/3 3/10	at LSU (W, 7-5) TANNER BAUM/ JUNIOR YEAR Opp (Res.) INDIANA (W, 8-4) USC (W, 5-3) *LIPSCOMB (W, 7-3) *SOUTHEASTERN (W, 7-1)	DEC W	QS - -	1.0 JRN / IP 2.2 3.2 3.2 4.0	1 API H 1 1 4 7	0 R 2 2 1	0 ARA ER 1 2 1 1	1 NCE: BB 1 3 1 1	50 3 3 5 3	HR 0 0 1	3.54 ERA 3.38 4.26 3.60 3.21	NP 52 52 73 75
4/26 4/28 2023 - Date 2/17 2/24 3/3	at LSU (W, 7-5) TANNER BAUM/ JUNIOR YEAR Opp (Res.) INDIANA (W, 8-4) USC (W, 5-3) *LIPSCOMB (W, 7-3) *SOUTHEASTERN (W, 7-1) GEORGIA TECH (W, 12-11 [12])	DEC W	QS - -	1.0 JRN / IP 2.2 3.2 3.2	1 API H 1 1 4 7	0 R 2 2	0 ARA ER 1 2 1	1 NCE: BB 1 3 1	50 3 3 5	0 HR 0 0	3.54 ERA 3.38 4.26 3.60	27 NP 52 52 73
4/26 4/28 2023 - Date 2/17 2/24 3/3 3/10	at LSU (W, 7-5) TANNER BAUM/ JUNIOR YEAR Opp (Res.) INDIANA (W, 8-4) USC (W, 5-3) *LIPSCOMB (W, 7-3) *SOUTHEASTERN (W, 7-1)	DEC W	QS - -	1.0 JRN / IP 2.2 3.2 3.2 4.0	1 API 1 1 4 7 3	0 R 2 2 1	0 ARA ER 1 2 1 1	1 NCE: BB 1 3 1 1	50 3 3 5 3	HR 0 0 1	3.54 ERA 3.38 4.26 3.60 3.21	NP 52 52 73 75
4/26 4/28 2023 - Date 2/17 2/24 3/3 3/10 3/14	at LSU (W, 7-5) TANNER BAUM/ JUNIOR YEAR Opp (Res.) INDIANA (W, 8-4) USC (W, 5-3) *LIPSCOMB (W, 7-3) *SOUTHEASTERN (W, 7-1) GEORGIA TECH (W, 12-11 [12])	DEC W - - -	QS - - - - -	1.0 JRN / IP 2.2 3.2 3.2 4.0 2.0	1 <u>API</u> 1 1 4 7 3 4	0 R 2 2 1 1	0 ARA ER 1 2 1 1 0	BB 1 3 1 1 0	50 3 3 5 3 2	0 HR 0 0 1 0	3.54 ERA 3.38 4.26 3.60 3.21 2.81	NP 52 52 73 75 33
2023 - Date 2/17 2/24 3/3 3/10 3/14 3/18 3/24	at LSU (W, 7-5) TANNER BAUMA JUNIOR YEAR Opp (Res.) INDIANA (W, 8-4) USC (W, 5-3) *LIPSCOMB (W, 7-3) *SOUTHEASTERN (W, 7-1) GEORGIA TECH (W, 12-11 [12]) at #3 Arkansas (L, 3-9) *GEORGIA (W, 6-3)	DEC W - - - - -	QS - - - - -	1.0 IP 2.2 3.2 4.0 2.0 2.0 2.2	1 API 1 1 4 7 3 4 4	R 2 2 1 1 0 3 2	ER 1 2 1 1 0 3 2	BB 1 3 1 1 0 2	2 <u>\$50</u> 3 3 5 3 2 1 2	0 HR 0 0 1 0 0 0	3.54 ERA 3.38 4.26 3.60 3.21 2.81 4.00 4.35	NP 52 52 73 75 33 47 56
2023 - Date 2/17 2/24 3/3 3/10 3/14 3/18 3/24 3/31	at LSU (W, 7-5) TANNER BAUMA JUNIOR YEAR Opp (Res.) INDIANA (W, 8-4) USC (W, 5-3) *LIPSCOMB (W, 7-3) *SOUTHEASTERN (W, 7-1) GEORGIA TECH (W, 12-11 [12]) at #3 Arkansas (L, 3-9) *GEORGIA (W, 6-3) at #2 Florida (W, 10-1)	DEC W W	OS	1.0 JRN 1 1P 2.2 3.2 4.0 2.0 2.0 2.2 4.0	1 API 1 1 4 7 3 4 4 1	R 2 2 1 1 0 3 2 0	0 ARA ER 1 2 1 1 0 3 2 0	BB 1 3 1 1 0 2 2 2 2 2	50 3 3 5 3 2 1 2 4	HR 0 0 1 0 0 0	3.54 ERA 3.38 4.26 3.60 3.21 2.81 4.00 4.35 3.65	NP 52 52 73 75 33 47 56 68
2023 - Date 2/17 2/24 3/3 3/10 3/14 3/18 3/24 3/31 4/6	at LSU (W, 7-5) TANNER BAUM/ -JUNIOR YEAR Opp (Res.) INDIANA (W, 8-4) USC (W, 5-3) *LIPSCOMB (W, 7-3) *SOUTHEASTERN (W, 7-1) GEORGIA TECH (W, 12-11 [12]) at #3 Arkansas (L, 3-9) *GEORGIA (W, 6-3) at #2 Florida (W, 10-1) TEXAS AGM (L, 5-9)	DEC W - - - - - W L	OS	1.0 JRN / IP 2.2 3.2 4.0 2.0 2.0 2.2 4.0 4.0 4.1	1 H 1 1 4 7 3 4 4 1 4	R 2 2 1 1 0 3 2 0 6	0 ARA ER 1 2 1 1 0 3 2 0 6	1 BB 1 3 1 1 0 2 2 2 3 3	50 3 3 5 3 2 1 2 4	0 HR 0 0 1 0 0 0 1 1 0 0 2	3.54 ERA 3.38 4.26 3.60 3.21 2.81 4.00 4.35 3.65 4.97	NP 52 52 73 75 33 47 56 68 82
2023 - Date 2/17 2/24 3/3 3/10 3/14 3/18 3/24 3/31 4/6 4/11	TANNER BAUMA JUNIOR YEAR Opp (Res.) INDIANA (W, 8-4) USC (W, 5-3) *LIPSCOMB (W, 7-3) *SOUTHEASTERN (W, 7-1) GEORGIA TECH (W, 12-11 [12]) at #3 Arkansas (L, 3-9) *GEORGIA (W, 6-3) at #2 Florida (W, 10-1) TEXAS AGM (L, 5-9) at Georgia Tech (L, 8-12 [10])	DEC W - - W L -	OS	1.0 IP 2.2 3.2 4.0 2.0 2.0 2.2 4.0 4.1 0.0	1 H 1 1 4 7 3 4 4 1 4 0	R 2 2 1 1 0 3 2 0 6 0	0 ARA ER 1 2 1 1 0 3 2 0 6 0	1 BB 1 3 1 1 0 2 2 2 3 1 1	50 3 3 5 3 2 1 2 4 4 0	0 HR 0 0 1 0 0 1 0 0 2 0	3.54 ERA 3.38 4.26 3.60 3.21 2.81 4.00 4.35 3.65 4.97 4.97	NP 52 52 73 75 33 47 56 68 82 5
2023 - Date 2/17 2/24 3/3 3/10 3/14 3/18 3/24 3/31 4/6 4/11 4/14	TANNER BAUMA JUNIOR YEAR Opp (Res.) INDIANA (W, 8-4) USC (W, 5-3) *LIPSCOMB (W, 7-3) *SOUTHEASTERN (W, 7-1) CEORGIA TECH (W, 12-11 [12]) at #3 Arkansas (L, 3-9) *GEORGIA (W, 6-3) at #2 Florida (W, 10-1) TEXAS A&M (L, 5-9) at Georgia Tech (L, 8-12 [10]) at Alabama (W, 8-4)	DEC W - - W L -	OS	1.0 IP 2.2 3.2 3.2 4.0 2.0 2.2 4.0 4.1 0.0 1.2	1 H 1 1 4 7 3 4 1 4 0 2	R 2 2 1 1 0 3 2 0 6 0 4	0 ARA ER 1 2 1 1 0 3 2 0 6 0 4	BB 1 3 1 1 0 2 2 2 3 1 3	50 3 3 5 3 2 1 2 4 4 0 2	0 HR 0 0 1 0 0 0 1 0 0 2 0	3.54 ERA 3.38 4.26 3.60 3.21 4.00 4.35 3.65 4.97 4.97 5.87	27 NP 52 52 73 75 33 47 56 68 82 5 56
2023 - Date 2/17 2/24 3/3 3/10 3/14 3/18 3/24 3/31 4/6 4/11 4/14 4/16	at LSU (W, 7-5) TANNER BAUMA JUNIOR YEAR Opp (Res.) INDIANA (W, 8-4) USC (W, 5-3) *LIPSCOMB (W, 7-3) *SOUTHEASTERN (W, 7-1) CEORGIA TECH (W, 12-11 [12]) at #3 Arkansas (L, 3-9) *GEORGIA (W, 6-3) at #2 Florida (W, 10-1) TEXAS AGM (L, 5-9) at Georgia Tech (L, 8-12 [10]) at Alabama (W, 8-4) at Alabama (L, 1-6)	DEC W - W L - 	OS	1.0 P 2.2 3.2 4.0 2.0 2.2 4.0 0.0 1.2 1.2 1.2	1 H 1 1 4 7 3 4 1 4 0 2	R 2 2 1 1 0 3 2 0 6 0 4 2	0 ARA ER 1 2 1 1 0 3 2 0 6 0 4 2	1 BB 1 3 1 1 0 2 2 2 3 1 3 0 0	50 3 3 5 3 2 1 2 4 4 0 2	0 HR 0 0 1 0 0 1 0 2 0 0	3.54 3.38 4.26 3.60 3.21 2.81 4.00 4.35 3.65 4.97 4.97 5.87 6.12	NP 52 52 73 75 66 88 82 5 56 29
2023 - Date 2/17 2/24 3/3 3/10 3/14 3/18 3/24 3/31 4/6 4/11 4/14	TANNER BAUMA JUNIOR YEAR Opp (Res.) INDIANA (W, 8-4) USC (W, 5-3) *LIPSCOMB (W, 7-3) *SOUTHEASTERN (W, 7-1) CEORGIA TECH (W, 12-11 [12]) at #3 Arkansas (L, 3-9) *GEORGIA (W, 6-3) at #2 Florida (W, 10-1) TEXAS A&M (L, 5-9) at Georgia Tech (L, 8-12 [10]) at Alabama (W, 8-4)	DEC W - - W L -	OS	1.0 IP 2.2 3.2 3.2 4.0 2.0 2.2 4.0 4.1 0.0 1.2	1 H 1 1 4 7 3 4 1 4 0 2	R 2 2 1 1 0 3 2 0 6 0 4	0 ARA ER 1 2 1 1 0 3 2 0 6 0 4	BB 1 3 1 1 0 2 2 2 3 1 3	50 3 3 5 3 2 1 2 4 4 0 2	0 HR 0 0 1 0 0 0 1 0 0 2 0	3.54 ERA 3.38 4.26 3.60 3.21 4.00 4.35 3.65 4.97 4.97 5.87	27 NP 52 52 73 75 33 47 56 68 82 5 56
2023 - Date 2/17 2/24 3/3 3/10 3/14 3/18 3/24 3/31 4/6 4/11 4/14 4/16	at LSU (W, 7-5) TANNER BAUMA JUNIOR YEAR Opp (Res.) INDIANA (W, 8-4) USC (W, 5-3) *LIPSCOMB (W, 7-3) *SOUTHEASTERN (W, 7-1) CEORGIA TECH (W, 12-11 [12]) at #3 Arkansas (L, 3-9) *GEORGIA (W, 6-3) at #2 Florida (W, 10-1) TEXAS AGM (L, 5-9) at Georgia Tech (L, 8-12 [10]) at Alabama (W, 8-4) at Alabama (L, 1-6)	DEC W - W L - 	OS	1.0 P 2.2 3.2 4.0 2.0 2.2 4.0 0.0 1.2 1.2 1.2	1 H 1 1 4 7 3 4 1 4 0 2	R 2 2 1 1 0 3 2 0 6 0 4 2	0 ARA ER 1 2 1 1 0 3 2 0 6 0 4 2	1 BB 1 3 1 1 0 2 2 2 3 1 3 0 0	50 3 3 5 3 2 1 2 4 4 0 2	0 HR 0 0 1 0 0 1 0 2 0 0	3.54 3.38 4.26 3.60 3.21 2.81 4.00 4.35 3.65 4.97 4.97 5.87 6.12	NP 52 52 73 75 66 88 82 5 56 29
4/26 4/28 2023 - Date 2/17 2/24 3/3 3/10 3/14 3/18 3/24 3/31 4/6 4/11 4/14 4/16 4/21	at LSU (W, 7-5) TANNER BAUMA JUNIOR YEAR Opp (Res.) INDIANA (W, 8-4) USC (W, 5-3) *LIPSCOMB (W, 7-3) *SOUTHEASTERN (W, 7-1) GEORGIA TECH (W, 12-11 [12]) at #3 Arkansas (L, 3-9) *GEORGIA (W, 6-3) at #2 Florida (W, 10-1) TEXAS AGM (L, 5-9) at Georgia Tech (L, 8-12 [10]) at Alabama (W, 8-4) at Alabama (W, 10-1) MISS STATE (W, 2-1) MISS STATE (L, 10-11)	DEC W - W L - W	OS	1.0 IP 2.2 3.2 4.0 2.0 2.2 4.0 0.0 1.2 1.1	1 H 1 1 4 7 3 4 4 1 4 0 2 0	R 2 2 1 1 0 3 2 0 6 0 4 2 0	0 ARA 1 2 1 1 0 3 2 0 6 0 4 2 0	1 BB 1 3 1 1 0 2 2 2 3 1 3 0 2 2	50 3 3 5 3 2 1 2 4 4 0 2 1 1	0 HR 0 0 0 0 1 0 0 2 0 0 0 0	3.54 3.88 4.26 3.60 3.21 2.81 4.00 4.35 3.65 4.97 5.87 6.12 5.88 6.35	27 NP 52 52 73 75 68 82 5 56 29 23
2023 - Date 2/17 2/24 3/3 3/10 3/14 3/18 3/24 3/31 4/6 4/11 4/14 4/16 4/21 4/22 4/28	at LSU (W, 7-5) TANNER BAUM/ JUNIOR YEAR Opp (Res.) INDIANA (W, 8-4) USC (W, 5-3) *LIPSCOMB (W, 7-3) *SOUTHEASTERN (W, 7-1) GEORGIA TECH (W, 12-11 [12]) at #3 Arkansas (L, 3-9) *GEORGIA (W, 6-3) at #2 Florida (W, 10-1) TEXAS AGM (L, 5-9) at Georgia Tech (L, 8-12 [10]) at Alabama (W, 8-4) at Alabama (L, 1-6) MISS STATE (W, 2-1) MISS STATE (L, 10-11) at #2 South Carolina (W, 8-3)	DEC W W L W W W	OS	1.0 IP 2.2 3.2 3.2 4.0 2.0 2.0 4.1 0.0 1.2 1.1 0.1 3.0	1 H 1 1 4 7 3 4 4 1 4 0 2 2 0 0 4	R 2 2 1 1 0 3 2 0 6 0 4 2 0 2 1	0 ARA ER 1 2 1 1 0 3 2 0 6 0 4 2 0 2 1 1 1 1 1 1 1 1 1 1 1 1 1	1 BB 1 3 1 1 0 2 2 2 3 1 3 0 2 2 2 1 1	2 SO 3 3 5 3 2 4 4 0 2 1 1 0 2	0 HR 0 0 1 0 0 0 1 0 0 0 0 0 0 0 0 0 0 0 0	3.54 ERA 3.38 4.26 3.60 3.21 2.81 4.00 4.35 3.65 4.97 4.97 5.87 6.18 6.35 6.08	NP 52 52 73 75 33 47 56 68 82 5 56 29 23 12 49
2023 - Date 2/17 2/24 3/3 3/10 3/14 3/18 3/24 3/31 4/6 4/11 4/16 4/21 4/22 4/28 4/30	at LSU (W, 7-5) TANNER BAUMA JUNIOR YEAR Opp (Res.) INDIANA (W, 8-4) USC (W, 5-3) *LIPSCOMB (W, 7-3) *SOUTHEASTERN (W, 7-1) GEORGIA TECH (W, 12-11 [12]) at #3 Arkansas (L, 3-9) *GEORGIA (W, 6-3) at #2 Florida (W, 10-1) TEXAS A6M (L, 5-9) at Georgia Tech (L, 8-12 [10]) at Alabama (W, 8-4) at Alabama (W, 8-4) miss STATE (W, 2-1) miss STATE (W, 2-1) miss STATE (L, 10-11) at #2 South Carolina (W, 8-3) at #2 South Carolina (L, 7-8)	DEC W W L W W W	QS	1.0 IP 2.2 3.2 3.2 4.0 2.0 2.0 4.1 0.0 1.2 1.1 0.1 3.0 0.1	1 1 1 1 4 7 3 4 4 1 4 0 2 2 0 0 4 1	R 2 2 1 1 0 3 2 0 6 0 4 2 0 2 1 1	0 ARA ER 1 2 1 1 0 3 2 0 6 0 4 2 0 2 1 1 1 1 1 1 1 1 1 1 1 1 1	1 BB 1 3 1 1 0 2 2 2 3 3 1 3 0 2 2 2 1 0	50 3 3 5 3 2 1 2 4 4 0 2 1 1 0 2 0	0 HR 0 0 0 1 0 0 0 0 0 0 0 0 0 1 1	3.54 ERA 3.38 4.26 3.60 3.21 2.81 4.00 4.35 3.65 4.97 4.97 5.87 6.12 5.88 6.35 6.08 6.27	NP 52 52 73 75 33 47 56 68 82 5 56 29 23 12 49 14
2023 - Date 2/17 2/24 3/3 3/10 3/14 3/18 3/24 3/31 4/6 4/11 4/14 4/16 4/21 4/22 4/28 4/30 5/5	at LSU (W, 7-5) TANNER BAUMA JUNIOR YEAR Opp (Res.) INDIANA (W, 8-4) USC (W, 5-3) *LIPSCOMB (W, 7-3) *SOUTHEASTERN (W, 7-1) GEORGIA TECH (W, 12-11 [12]) at #3 Arkansas (L, 3-9) *GEORGIA (W, 6-3) at #2 Florida (W, 10-1) TEXAS AGM (L, 5-9) at Georgia Tech (L, 8-12 [10]) at Alabama (W, 8-4) at Alabama (L, 1-6) MISS STATE (W, 2-1) MISS STATE (W, 2-1) at #2 South Carolina (W, 8-3) at #2 South Carolina (L, 7-8) vs. #1 LSU (L, 0-3)	DEC W W L W	OS	1.0 IP 2.2 3.2 4.0 2.0 2.1 1.1 0.1 3.0 0.1 2.1 2.1	1 H 1 1 4 7 3 4 4 1 4 0 2 2 0 0 4 1 2	R 2 2 1 1 0 3 2 0 6 0 4 2 0 2 1 1 1 1	0 ARA ER 1 2 1 1 0 3 2 0 6 0 4 2 0 2 1 1 1 1	1 BB 1 3 1 1 0 2 2 2 3 3 1 3 0 2 2 1 0 2 2	50 3 3 5 3 2 1 2 4 4 0 2 1 1 0 2 0 1	0 HR 0 0 1 0 0 0 0 0 0 0 0 0 0 1 0 0	3.54 3.38 4.26 3.60 3.21 4.00 4.35 3.65 4.97 5.87 6.12 5.88 6.35 6.08 6.27 6.13	27 NP 52 52 73 75 33 47 56 68 82 5 56 29 23 12 49 14 41
2023 - Date 2/17 2/24 3/3 3/10 3/14 3/18 3/24 3/31 4/6 4/11 4/16 4/21 4/22 4/28 4/30 5/5 5/12	at LSU (W, 7-5) TANNER BAUM/ LJUNIOR YEAR Opp (Res.) INDIANA (W, 8-4) USC (W, 5-3) *LIPSCOMB (W, 7-3) *SOUTHEASTERN (W, 7-1) GEORGIA TECH (W, 12-11 [12]) at #3 Arkansas (L, 3-9) *GEORGIA (W, 6-3) at #2 Florida (W, 10-1) TEXAS A&M (L, 5-9) at Georgia Tech (L, 8-12 [10]) at Alabama (W, 8-4) at Alabama (U, 1-6) MISS STATE (W, 2-1) MISS STATE (L, 10-11) at #2 South Carolina (W, 8-3) at #2 South Carolina (L, 7-8) vs. #1 LSU (L, 0-3) at Ole Miss (W,16-4 [8])	DEC W W L W W W W W	OS	1.0 IP 2.2 3.2 4.0 2.0 2.1 1.1 0.1 3.0 0.1 2.1 3.1 3.1	1 H 1 1 4 7 3 4 4 1 4 0 2 2 0 0 4 1 2 3	R 2 2 1 1 0 3 2 0 6 0 4 2 0 2 1 1 0 0	0 ARA ER 1 2 1 1 0 3 2 0 6 0 4 2 0 2 1 1 1 0 0	1 BB 1 3 1 1 0 2 2 2 3 3 1 3 0 2 2 2 1 0 2 2 0 0	50 3 3 5 3 2 1 2 4 4 0 2 1 1 0 2 0 1 2	0 HR 0 0 1 0 0 0 0 0 0 0 0 0 0 0 0 0 0 0 0	3.54 3.38 4.26 3.60 3.21 4.00 4.35 3.65 4.97 4.97 4.97 5.88 6.35 6.08 6.27 6.13 5.65	27 NP 52 52 73 75 56 68 82 5 56 29 23 12 49 14 41 65
2023 - Date 2/17 2/24 3/3 3/10 3/14 3/18 3/24 3/31 4/6 4/11 4/16 4/21 4/22 4/28 4/30 5/5 5/12 5/19	at LSU (W, 7-5) TANNER BAUMA [JUNIOR YEAR Opp (Res.) INDIANA (W, 8-4) USC (W, 5-3) *LIPSCOMB (W, 7-3) *SOUTHEASTERN (W, 7-1) GEORGIA TECH (W, 12-11 [12]) at #3 Arkansas (L, 3-9) *GEORGIA (W, 6-3) at #2 Florida (W, 10-1) TEXAS AEM (L, 5-9) at Georgia Tech (L, 8-12 [10]) at Alabama (L, 1-6) MISS STATE (W, 2-1) MISS STATE (L, 10-11) at #2 South Carolina (W, 8-3) at #2 South Carolina (L, 7-8) vs. #1 LSU (L, 0-3) at Ole Miss (W, 16-4 [8]) MISSOURI (W, 4-0)	DEC W W L W W W W W W W W W	OS	1.0 JRN A IP 2.2 3.2 4.0 2.0 2.0 2.2 4.0 1.2 1.1 0.1 3.0 0.1 2.1 3.1 2.0	1 H 1 1 4 7 3 4 4 1 4 0 2 2 0 0 4 1 2 3 0	R 2 2 1 1 0 3 2 0 6 0 4 2 0 2 1 1 1 0 0	0 ARA ER 1 2 1 1 0 3 2 0 6 0 4 2 2 1 1 1 0 0 0 0 0	1 BB 1 3 1 1 0 2 2 2 3 3 1 0 2 2 2 1 0 0 2 0 0 0	50 3 3 5 3 2 1 2 4 4 0 2 1 1 0 2 0 1 2 0	0 HR 0 0 0 1 0 0 0 0 0 0 0 0 0 0 0 0 0 0 0	3.54 3.38 4.26 3.60 3.21 2.81 4.00 4.35 3.65 4.97 4.97 5.87 6.12 5.88 6.35 6.08 6.27 6.13 5.65 5.40	27 NP 52 52 73 75 56 68 82 5 56 29 23 12 49 14 41 65 26
2023 - Date 2/17 2/24 3/3 3/10 3/14 3/18 3/24 3/31 4/6 4/11 4/16 4/21 4/22 4/28 4/30 5/5 5/12	at LSU (W, 7-5) TANNER BAUM/ LJUNIOR YEAR Opp (Res.) INDIANA (W, 8-4) USC (W, 5-3) *LIPSCOMB (W, 7-3) *SOUTHEASTERN (W, 7-1) GEORGIA TECH (W, 12-11 [12]) at #3 Arkansas (L, 3-9) *GEORGIA (W, 6-3) at #2 Florida (W, 10-1) TEXAS A&M (L, 5-9) at Georgia Tech (L, 8-12 [10]) at Alabama (W, 8-4) at Alabama (U, 1-6) MISS STATE (W, 2-1) MISS STATE (L, 10-11) at #2 South Carolina (W, 8-3) at #2 South Carolina (L, 7-8) vs. #1 LSU (L, 0-3) at Ole Miss (W,16-4 [8])	DEC W W L W W W W W	OS	1.0 IP 2.2 3.2 4.0 2.0 2.1 1.1 0.1 3.0 0.1 2.1 3.1 3.1	1 H 1 1 4 7 3 4 4 1 4 0 2 2 0 0 4 1 2 3	R 2 2 1 1 0 3 2 0 6 0 4 2 0 2 1 1 0 0	0 ARA ER 1 2 1 1 0 3 2 0 6 0 4 2 0 2 1 1 1 0 0	1 BB 1 3 1 1 0 2 2 2 3 3 1 3 0 2 2 2 1 0 2 2 0 0	50 3 3 5 3 2 1 2 4 4 0 2 1 1 0 2 0 1 2	0 HR 0 0 1 0 0 0 0 0 0 0 0 0 0 0 0 0 0 0 0	3.54 3.38 4.26 3.60 3.21 4.00 4.35 3.65 4.97 4.97 4.97 5.88 6.35 6.08 6.27 6.13 5.65	27 NP 52 52 73 75 56 68 82 5 56 29 23 12 49 14 41 65
2023 - Date 2/17 2/24 3/3 3/10 3/14 3/18 3/24 3/31 4/6 4/11 4/16 4/21 4/22 4/28 4/30 5/5 5/12 5/19	at LSU (W, 7-5) TANNER BAUMA [JUNIOR YEAR Opp (Res.) INDIANA (W, 8-4) USC (W, 5-3) *LIPSCOMB (W, 7-3) *SOUTHEASTERN (W, 7-1) GEORGIA TECH (W, 12-11 [12]) at #3 Arkansas (L, 3-9) *GEORGIA (W, 6-3) at #2 Florida (W, 10-1) TEXAS AEM (L, 5-9) at Georgia Tech (L, 8-12 [10]) at Alabama (L, 1-6) MISS STATE (W, 2-1) MISS STATE (L, 10-11) at #2 South Carolina (W, 8-3) at #2 South Carolina (L, 7-8) vs. #1 LSU (L, 0-3) at Ole Miss (W, 16-4 [8]) MISSOURI (W, 4-0)	DEC W W L W W W W W W W W W	OS	1.0 JRN A IP 2.2 3.2 4.0 2.0 2.0 2.2 4.0 1.2 1.1 0.1 3.0 0.1 2.1 3.1 2.0	1 H 1 1 4 7 3 4 4 1 4 0 2 2 0 0 4 1 2 3 0	R 2 2 1 1 0 3 2 0 6 0 4 2 0 2 1 1 1 0 0	0 ARA ER 1 2 1 1 0 3 2 0 6 0 4 2 2 1 1 1 0 0 0 0 0	1 BB 1 3 1 1 0 2 2 2 3 3 1 0 2 2 2 1 0 0 2 0 0 0	50 3 3 5 3 2 1 2 4 4 0 2 1 1 0 2 0 1 2 0	0 HR 0 0 0 1 0 0 0 0 0 0 0 0 0 0 0 0 0 0 0	3.54 3.38 4.26 3.60 3.21 2.81 4.00 4.35 3.65 4.97 4.97 5.87 6.12 5.88 6.35 6.08 6.27 6.13 5.65 5.40	27 NP 52 52 73 75 56 68 82 5 56 29 23 12 49 14 41 65 26
2023 - Date 2/17 2/24 3/3 3/10 3/14 3/18 3/24 3/31 4/6 4/11 4/16 4/21 4/22 4/28 4/30 5/5 5/12 5/12 5/12 5/25	TANNER BAUMA JUNIOR YEAR Opp (Res.) INDIANA (W, 8-4) USC (W, 5-3) *LIPSCOMB (W, 7-3) *SOUTHEASTERN (W, 7-1) GEORGIA TECH (W, 12-11 [12]) at #3 Arkansas (L, 3-9) *GEORGIA (W, 6-3) at #2 Florida (W, 10-1) TEXAS AGM (L, 5-9) at Georgia Tech (L, 8-12 [10]) at Alabama (W, 8-4) at Alabama (L, 1-6) MISS STATE (W, 2-1) MISS STATE (W, 2-1) MISS STATE (W, 10-11) at #2 South Carolina (W, 8-3) at #2 South Carolina (W, 8-3) at #2 South Carolina (L, 7-8) vs. #1 LSU (L, 0-3) at Ole Miss (W, 16-4 [8]) MISSOURI (W, 4-0) MISSOURI (W, 9-7) vs. Alabama (L, 4-7)	DEC W W L W W W	OS	1.0 JRN A IP 2.2 3.2 4.0 2.0 2.0 2.2 4.0 1.2 1.1 0.1 3.0 0.1 2.1 3.1 2.0 3.2	1 H 1 1 4 7 3 4 4 1 4 0 2 2 0 0 4 1 2 3 0 3 0 3 0 3	R 2 2 1 1 0 3 2 0 6 0 4 2 0 2 1 1 1 0 0 2	0 ARA ER 1 2 1 1 0 3 2 0 6 0 4 2 2 0 1 1 1 0 0 2	1 BB 1 3 1 1 0 2 2 2 3 1 3 0 2 2 1 0 0 0 0 0 0	2 50 3 3 5 3 2 4 4 0 2 1 1 0 2 0 1 2 0 3 3	0 HR 0 0 0 1 0 0 0 0 0 0 0 0 0 0 1 0 0 0 1 0 0 0 1 1 0 0 0 0 1 1 0 0 0 0 1 1 0 0 0 1 1 0 0 0 1 1 0 0 0 1 1 0 0 0 1 1 0 0 0 1 1 0 0 0 1 1 0 0 0 1 1 0 0 0 0 1 1 0 0 0 0 1 1 0 0 0 0 1 1 0 0 0 0 1 1 0 0 0 0 1 1 0 0 0 0 1 1 0 0 0 0 1 1 0 0 0 0 1 1 0 0 0 0 1 1 0 0 0 0 1 1 0 0 0 0 1 1 0 0 0 0 1 1 0 0 0 0 1 1 0 0 0 0 1 1 0 0 0 0 0 1 1 0 0 0 0 0 1 1 0 0 0 0 0 0 1 1 0	3.54 3.38 4.26 3.60 3.21 2.81 4.00 4.35 3.65 4.97 4.97 5.87 6.12 5.88 6.35 6.08 6.27 6.13 5.65 5.40 5.36	NP 52 52 73 756 68 82 5 566 29 23 12 49 14 41 65 26 54
2023 - Date 2/17 2/24 3/3 3/10 3/14 3/18 3/24 3/31 4/6 4/11 4/16 4/21 4/22 4/28 4/30 5/5 5/12 5/12 5/12 5/25	at LSU (W, 7-5) TANNER BAUMA [JUNIOR YEAR Opp (Res.) INDIANA (W, 8-4) USC (W, 5-3) *LIPSCOMB (W, 7-3) *SOUTHEASTERN (W, 7-1) GEORGIA TECH (W, 12-11 [12]) at #3 Arkansas (L, 3-9) *GEORGIA (W, 6-3) at #2 Florida (W, 10-1) TEXAS AGM (L, 5-9) at Georgia Tech (L, 8-12 [10]) at Alabama (W, 8-4) at Alabama (L, 1-6) MISS STATE (W, 2-1) MISS STATE (L, 10-11) at #2 South Carolina (W, 8-3) at #2 South Carolina (L, 7-8) vs. #1 LSU (L, 0-3) at Ole Miss (W, 16-4 [8]) MISSOURI (W, 4-0) MISSOURI (W, 9-7)	DEC W W L W W W	OS	1.0 JRN A IP 2.2 3.2 4.0 2.0 2.0 2.2 4.0 1.2 1.1 0.1 3.0 0.1 2.1 3.1 2.0 3.2	1 H 1 1 4 7 3 4 4 1 4 0 2 2 0 0 4 1 2 3 0 3 0 3 0 3	R 2 2 1 1 0 3 2 0 6 0 4 2 0 2 1 1 1 0 0 2 3	0 ARA 1 2 1 1 0 3 2 0 6 0 4 2 0 2 1 1 1 0 0 2 1 1 1 0 0 2 1 1 1 1 1 1 1 1 1 1 1 1 1	1 BB 1 3 1 1 0 2 2 2 3 1 3 0 2 2 1 0 0 0 0 0 0	2 50 3 3 5 3 2 4 4 0 2 1 1 0 2 0 1 2 0 3 3	0 HR 0 0 0 1 0 0 0 0 0 0 0 0 0 0 1 0 0 0 1 0 0 0 1 1 0 0 0 0 1 1 0 0 0 0 1 1 0 0 0 1 1 0 0 0 1 1 0 0 0 1 1 0 0 0 1 1 0 0 0 1 1 0 0 0 1 1 0 0 0 1 1 0 0 0 0 1 1 0 0 0 0 1 1 0 0 0 0 1 1 0 0 0 0 1 1 0 0 0 0 1 1 0 0 0 0 1 1 0 0 0 0 1 1 0 0 0 0 1 1 0 0 0 0 1 1 0 0 0 0 1 1 0 0 0 0 1 1 0 0 0 0 1 1 0 0 0 0 1 1 0 0 0 0 1 1 0 0 0 0 0 1 1 0 0 0 0 0 1 1 0 0 0 0 0 0 1 1 0	3.54 3.38 4.26 3.60 3.21 2.81 4.00 4.35 3.65 4.97 4.97 5.87 6.12 5.88 6.35 6.08 6.27 6.13 5.65 5.40 5.36	NP 52 52 73 75 33 47 56 68 82 5 56 29 23 12 49 14 41 65 26 54 33
2023 - Date 2/17 2/24 3/3 3/10 3/14 3/18 3/24 3/31 4/6 4/11 4/16 4/21 4/22 4/28 4/30 5/5 5/12 5/19 5/20 5/25 2024 - Date	at LSU (W, 7-5) TANNER BAUM/ UNIOR YEAR Opp (Res.) INDIANA (W, 8-4) USC (W, 5-3) *LIPSCOMB (W, 7-3) *SOUTHEASTERN (W, 7-1) GEORGIA TECH (W, 12-11 [12]) at #3 Arkansas (L, 3-9) *GEORGIA (W, 6-3) at #2 Florida (W, 10-1) TEXAS ASM (L, 5-9) at Georgia Tech (L, 8-12 [10]) at Alabama (W, 8-4) at Alabama (U, 1-6) MISS STATE (W, 2-1) MISS STATE (L, 10-11) at #2 South Carolina (W, 8-3) at #2 South Carolina (W, 8-3) at #2 South Carolina (W, 8-3) at Ole Miss (W,16-4 [8]) MISSOURI (W, 4-0) MISSOURI (W, 9-7) vs. Alabama (L, 4-7) SENIOR YEAR Opp (Res.)	DEC W	OS	1.0 IP 2.2 3.2 4.0 2.0 2.0 2.1 0.0 1.2 1.1 3.0 0.1 2.1 3.1 2.0 3.2 1.2	1 1 1 1 4 7 3 4 4 1 4 0 2 2 0 0 4 1 2 3 4 4 1 1 1 1 1 1 1 1 1 1 1 1 1 1 1 1 1	R 2 2 1 1 0 3 2 0 6 0 4 2 0 2 1 1 1 0 0 2 3 R	0 ARA 1 2 1 0 3 2 0 6 0 4 2 0 2 1 1 1 0 2 0 6 0 4 2 1 1 1 0 2 1 1 1 1 1 1 1 1 1 1 1 1 1	1 BB 1 3 1 1 0 2 2 2 3 1 3 0 2 2 2 1 0 0 0 1 1 BB	2 SO 3 3 5 3 2 4 4 0 2 1 1 0 2 0 1 2 0 3 1 2 5 5 6 7 8 7 8 8 8 9 9 9 9 9 9 9 9 9 9 9 9 9	HR 0 0 0 1 0 0 0 0 0 0 0 0 0 1 0 0 0 0 1 0 0 0 0 1 0	3.54 3.38 4.26 3.60 3.21 4.00 4.35 3.65 4.97 4.97 6.12 5.88 6.35 6.08 6.27 6.13 5.65 5.40 5.36 5.72	NP 52 73 75 33 47 56 68 82 5 56 29 23 12 49 14 41 65 54 33 NP
2023 - Date 2/17 2/24 3/3 3/10 3/14 3/18 3/24 3/31 4/6 4/11 4/14 4/16 4/21 4/22 4/28 4/30 5/5 5/12 5/19 5/20 5/25	TANNER BAUMA JUNIOR YEAR Opp (Res.) INDIANA (W, 8-4) USC (W, 5-3) *LIPSCOMB (W, 7-3) *SOUTHEASTERN (W, 7-1) GEORGIA TECH (W, 12-11 [12]) at #3 Arkansas (L, 3-9) *GEORGIA (W, 6-3) at #2 Florida (W, 10-1) TEXAS AGM (L, 5-9) at Georgia Tech (L, 8-12 [10]) at Alabama (W, 8-4) at Alabama (L, 1-6) MISS STATE (W, 2-1) MISS STATE (W, 2-1) at #2 South Carolina (W, 8-3) at #2 South Carolina (L, 7-8) vs. #1 LSU (L, 0-3) at Ole Miss (W, 16-4 [8]) MISSOURI (W, 4-0) MISSOURI (W, 9-7) vs. Alabama (L, 4-7) -SENIOR YEAR	DEC W W L W W W W	OS	1.0 IP 2.2 3.2 4.0 2.0 2.0 4.1 0.0 1.2 1.1 0.1 3.0 0.1 2.1 3.1 2.0 3.2 1.2	1 1 1 1 4 7 3 4 4 1 4 0 2 2 0 0 4 1 2 3 4 4 1 1 1 1 1 1 1 1 1 1 1 1 1 1 1 1 1	R 2 2 1 1 0 3 2 0 6 0 4 2 0 2 1 1 1 0 0 2 3	0 ARA 1 2 1 1 0 3 2 0 6 0 4 2 0 2 1 1 1 0 0 2 1 1 1 0 0 2 1 1 1 1 1 1 1 1 1 1 1 1 1	1 BB 1 3 1 1 0 2 2 2 3 3 1 1 3 0 2 2 2 1 0 0 2 0 0 0 1 1	2 SO 3 3 5 3 2 4 4 0 2 1 1 0 2 0 1 2 0 3 1	HR 0 0 0 1 0 0 0 0 0 0 0 0 0 0 0 1 0	3.54 3.38 4.26 3.60 3.21 4.00 4.35 3.65 4.97 6.12 5.88 6.35 6.08 6.27 6.13 5.65 5.40 5.36 5.72	NP 52 52 73 75 33 47 56 68 82 5 56 29 23 12 49 14 41 65 26 54 33
2023 - Date 2/17 2/24 3/3 3/10 3/14 3/18 3/24 3/31 4/6 4/11 4/16 4/21 4/22 4/28 4/30 5/5 5/12 5/19 5/20 5/25 2024 - Date	at LSU (W, 7-5) TANNER BAUMA JUNIOR YEAR Opp (Res.) INDIANA (W, 8-4) USC (W, 5-3) *LIPSCOMB (W, 7-3) *SOUTHEASTERN (W, 7-1) GEORGIA TECH (W, 12-11 [12]) at #3 Arkansas (L, 3-9) *GEORGIA (W, 6-3) at #2 Florida (W, 10-1) TEXAS AGM (L, 5-9) at Georgia Tech (L, 8-12 [10]) at Alabama (L, 1-6) MISS STATE (W, 2-1) MISS STATE (W, 2-1) MISS STATE (L, 10-11) at #2 South Carolina (W, 8-3) at #2 South Carolina (L, 7-8) vs. #1 LSU (L, 0-3) at Ole Miss (W, 16-4 [8]) MISSOURI (W, 4-0) MISSOURI (W, 9-7) vs. Alabama (L, 4-7) SENIOR YEAR Opp (Res.) EKU (W, 17-6 [7])	DEC W	OS	1.0 IP 2.2 3.2 4.0 2.0 2.0 2.1 0.0 1.2 1.1 3.0 0.1 2.1 3.1 2.0 3.2 1.2	1 H 1 1 4 7 3 4 4 1 1 2 2 0 0 4 1 2 3 4 4 1 1 0 3 4 1 1 1 1 1 1 1 1 1 1 1 1 1 1 1 1 1 1	R 2 2 1 1 0 3 2 0 6 0 4 2 0 2 1 1 1 0 0 2 3 R	0 ARA 1 2 1 0 3 2 0 6 0 4 2 0 2 1 1 1 0 2 0 6 0 4 2 1 1 1 0 2 1 1 1 1 1 1 1 1 1 1 1 1 1	1 BB 1 3 1 1 0 2 2 2 3 1 3 0 2 2 2 1 0 0 0 1 1 BB	2 SO 3 3 5 3 2 4 4 0 2 1 1 0 2 0 1 2 0 3 1 2 5 5 6 7 8 7 8 8 8 9 9 9 9 9 9 9 9 9 9 9 9 9	HR 0 0 0 1 0 0 0 0 0 0 0 0 0 1 0 0 0 0 1 0 0 0 0 1 0	3.54 3.38 4.26 3.60 3.21 4.00 4.35 3.65 4.97 4.97 6.12 5.88 6.35 6.08 6.27 6.13 5.65 5.40 5.36 5.72	NP 52 73 75 33 47 56 68 82 5 56 29 23 12 49 14 41 65 54 33 NP
2023 - Date 2/17 2/24 3/3 3/10 3/14 3/18 3/24 3/31 4/6 4/11 4/16 4/21 4/28 4/30 5/5 5/12 5/19 5/20 5/25 2024 - Date 2/16 2/20	TANNER BAUMA UNIOR YEAR Opp (Res.) INDIANA (W, 8-4) USC (W, 5-3) **LIPSCOMB (W, 7-3) **SOUTHEASTERN (W, 7-1) CEORGIA TECH (W, 12-11 [12]) at #3 Arkansas (L, 3-9) *GEORGIA (W, 6-3) at #2 Florida (W, 10-1) TEXAS A6M (L, 5-9) at Georgia Tech (L, 8-12 [10]) at Alabama (W, 8-4) at Alabama (W, 8-4) at Alabama (W, 2-1) MISS STATE (W, 2-1) MISS STATE (W, 2-1) at #2 South Carolina (W, 8-3) at #2 South Carolina (L, 7-8) vs. #1 LSU (L, 0-3) at Ole Miss (W, 16-4 [8]) MISSOURI (W, 4-0) MISSOURI (W, 9-7) vs. Alabama (L, 4-7) **SENIOR YEAR Opp (Res.) EKU (W, 17-6 [7]) UAB (W, 7-2)	DEC W W L W W W	OS	1.0 IP 2.2 3.2 4.0 2.0 2.0 2.1 1.1 0.1 3.0 0.1 2.1 3.1 2.0 3.2 1.2 IP 1.1 1.0	1 H 1 1 4 7 3 4 4 1 4 0 2 2 0 0 4 1 2 3 4 4 1 0 0 3 4 1 1 0 1 0 1 1 1 1 1 1 1 1 1 1 1 1 1 1	R 2 1 1 0 3 2 0 6 0 4 2 0 2 1 1 1 0 0 2 3 8 8 8 8 8 8 8 8 8 8 8 8 8 8 8 8 8 8	0 ARA ER 1 2 1 1 0 3 2 0 6 0 4 2 0 2 1 1 1 0 0 2 3 3 ER 0 0	BBB 1 3 1 1 0 0 2 2 2 3 3 1 1 0 0 2 2 2 1 0 0 0 1 1 BBB 0 0	2 50 3 3 5 3 2 4 4 0 2 1 1 2 0 1 2 0 3 1 2 1 2 3 1 3 1 1 2 1 3 1 1 2 1 3 3 1 3 1 3 1 3 1 3 1 3 1 3 1 3 1 3 1 3 1 3 1 3 1 3 1 3 1 3 1 3 1 3 3 3 1 3 3 3 1 3 3 3 3 3 3 3 3 3 3 3 3 3	HR 0 0 0 1 0 0 0 0 0 0 0 0 0 0 0 0 0 0 0	3.54 ERA 3.38 4.26 3.60 3.21 2.81 4.00 4.35 3.65 4.97 4.97 5.87 6.12 5.88 6.35 6.08 6.27 6.13 5.65 5.40 5.36 5.72 ERA 0.00 0.00	NP 52 52 73 75 33 47 56 68 82 29 23 12 49 14 41 65 52 54 33 NP 18
2023 - Date 2/17 2/24 3/3 3/10 3/14 3/18 3/24 3/31 4/6 4/11 4/14 4/16 4/21 4/22 4/28 4/30 5/5 5/12 5/19 5/20 5/25 2024 - Date 2/16 2/20 2/25	TANNER BAUMA JUNIOR YEAR Opp (Res.) INDIANA (W, 8-4) USC (W, 5-3) *LIPSCOMB (W, 7-3) *SOUTHEASTERN (W, 7-1) GEORGIA TECH (W, 12-11 [12]) at #3 Arkansas (L, 3-9) *GEORGIA (W, 6-3) at #2 Florida (W, 10-1) TEXAS AGM (L, 5-9) at Georgia Tech (L, 8-12 [10]) at Alabama (W, 8-4) at Alabama (L, 1-6) MISS STATE (W, 2-1) MISS STATE (W, 2-1) MISS STATE (W, 2-1) MISS STATE (L, 10-11) at #2 South Carolina (W, 8-3) at #2 South Carolina (L, 7-8) vs. #1 LSU (L, 0-3) at 0le Miss (W, 16-4 [8]) MISSOURI (W, 4-0) MISSOURI (W, 4-0) MISSOURI (W, 4-7) vs. Alabama (L, 4-7) SENIOR YEAR Opp (Res.) EKU (W, 17-6 [7]) UAB (W, 7-2) vs. #10 Virginia	DEC W W L W W	OS	1.0 IP 2.2 3.2 4.0 2.0 2.0 4.1 0.0 1.2 1.2 1.1 3.0 0.1 3.1 2.0 3.2 1.2 IP 1.1 1.0 2.0	1 H 1 1 4 7 3 4 4 1 4 0 2 2 0 0 4 1 2 3 4 4 1 1 2 3 4 4 1 1 2 3 4 4 1 1 4 1 1 1 1 1 1 1 1 1 1 1 1 1 1	R 2 2 1 1 0 3 2 0 6 0 4 2 0 2 1 1 1 0 0 2 3 R 0 0 2	0 ARA ER 1 2 1 1 0 3 2 0 6 0 4 2 0 2 1 1 1 0 0 2 1 1 1 0 0 2 1 1 1 0 0 2 1 1 1 1 1 0 0 0 0 0 0 0 0 0 0 0 0 0	BB 1 3 1 1 0 0 2 2 2 3 3 1 3 0 0 2 2 1 0 0 0 1 1 BB 0 0 0 0	50 3 3 5 3 2 1 1 2 4 4 4 0 2 1 1 1 0 2 0 3 1 1 5 0 1 3 1	HR 0 0 0 1 0 0 0 0 1 0 0 0 0 0 0 0 0 0 0	ERA 3.38 4.26 3.60 3.21 4.00 4.35 3.65 4.97 5.87 6.12 5.88 6.35 6.08 6.27 6.13 5.65 5.40 5.36 5.72 ERA 0.00 0.00 4.15	NP 52 52 73 75 66 88 82 25 56 29 23 12 49 41 65 54 33 38 NP 18 14 26
2023 - Date 2/17 2/24 3/3 3/10 3/14 3/18 3/24 4/11 4/16 4/21 4/22 4/28 4/30 5/5 5/12 5/19 5/20 5/25 2024 - Date 2/16 2/20 2/25 3/2	at LSU (W, 7-5) TANNER BAUM/ LJUNIOR YEAR Opp (Res.) INDIANA (W, 8-4) USC (W, 5-3) *LIPSCOMB (W, 7-3) *SOUTHEASTERN (W, 7-1) CEORGIA TECH (W, 12-11 [12]) at #3 Arkansas (L, 3-9) *GEORGIA (W, 6-3) at #2 Florida (W, 10-1) TEXAS AGM (L, 5-9) at Georgia Tech (L, 8-12 [10]) at Alabama (W, 8-4) at Alabama (L, 1-6) MISS STATE (W, 2-1) MISS STATE (W, 2-1) MISS STATE (W, 2-1) MISS STATE (W, 10-11) at #2 South Carolina (W, 8-3) at #2 South Carolina (L, 7-8) vs. #1 LSU (L, 0-3) at Ole Miss (W, 16-4 [8]) MISSOURI (W, 4-0) MISSOURI (W, 9-7) vs. Alabama (L, 4-7)	DEC W W W W W	OS	1.0 IP 2.2 3.2 4.0 2.0 2.0 2.1 1.1 0.1 2.1 3.1 2.0 3.2 1.2 IP 1.1 1.0 2.0 2.1	1 H 1 1 4 7 3 4 4 1 1 4 0 2 2 0 0 4 1 2 3 4 4 0 1 0 4 0 1 0 1 0 1 0 1 0 1 0 1 0 1	PEA R 2 2 1 1 0 0 3 2 0 6 0 4 2 0 2 1 1 1 0 0 2 3 R 0 0 2 0	0 ARA ER 1 1 0 3 2 0 6 0 4 2 0 2 1 1 1 0 0 2 3 3 ER 0 0 2 0 0 0 2 0 0 0 0 0 0 0 0 0 0 0 0 0	1 BB 1 3 1 1 1 0 2 2 2 2 3 1 1 3 0 0 2 2 2 1 1 0 0 0 1 1 BB 0 0 0 1 1	5 50 3 3 5 3 2 4 4 0 0 2 1 1 0 2 0 3 1 1 2 0 1 1 2 0 1 1 1 1 1 1 1 1 1 1 1 1 1	HR 0 0 0 1 0 0 0 0 0 1 0 0 0 0 0 0 0 0 0	3.54 ERA 3.38 4.26 3.60 3.21 4.00 4.35 3.65 4.97 6.12 5.88 6.35 6.08 6.27 6.13 5.65 5.40 5.36 5.72 ERA 0.00 0.00 4.15 2.70	27 NP 52 52 73 75 68 82 56 68 82 56 29 23 12 49 41 65 26 54 33 NP 18 18 19 19 19 19 19 19 19 19 19 19
2023 - Date 2/17 2/24 3/3 3/10 3/14 3/18 3/24 3/31 4/6 4/11 4/16 4/21 4/22 4/28 4/30 5/5 5/12 5/19 5/20 5/25 2024 - Date 2/16 2/20 2/25 3/2 3/6	TANNER BAUM/ JUNIOR YEAR Opp (Res.) INDIANA (W, 8-4) USC (W, 5-3) *LIPSCOMB (W, 7-3) *SOUTHEASTERN (W, 7-1) GEORGIA TECH (W, 12-11 [12]) at #3 Arkansas (L, 3-9) *GEORGIA (W, 6-3) at #2 Florida (W, 10-1) TEXAS A&M (L, 5-9) at Georgia Tech (L, 8-12 [10]) at Alabama (W, 8-4) at Alabama (U, 16-6) MISS STATE (W, 2-1) MISS STATE (U, 10-11) at #2 South Carolina (W, 8-3) at #2 South Carolina (L, 7-8) vs. #1 LSU (L, 0-3) at Ole Miss (W, 16-4 [8]) MISSOURI (W, 4-0) MISSOURI (W, 9-7) vs. Alabama (L, 4-7) SENIOR YEAR Opp (Res.) EKU (W, 17-6 [7]) UAB (W, 7-2) vs. #10 Virginia UCONN (L, 4-8) AIR FORCE (W, 8-4)	MAN'S A DEC W W L W W	QS	1.0 JRN J 1P 2.2 3.2 4.0 2.0 2.0 4.1 0.1 3.0 1.2 1.1 2.0 3.2 1.2 IP 1.1 1.0 1.0 1.0 1.0 1.0 1.0 1.	1 H 1 1 4 7 3 4 4 1 4 0 2 2 0 0 4 1 2 3 0 3 4 H 0 0 4 0 0	PE/ R 2 2 1 1 0 3 2 0 6 0 4 2 0 2 1 1 1 0 0 2 3 R 0 0 2 0 0	0 ARA ER 1 2 1 1 1 0 3 2 0 6 0 4 2 0 2 1 1 1 0 0 2 3 ER 0 0 2 0 0	1 BB 1 3 1 1 1 0 0 2 2 2 3 3 1 1 3 0 0 2 2 2 1 0 0 0 1 1 BB B 0 0 0 1 1 0 0 0 1 1 0 0	50 3 3 5 3 2 1 2 4 4 0 0 2 1 1 0 2 0 3 1 1 5 0 1 5 0	HR 0 0 0 1 0 0 0 0 0 0 0 0 0 0 0 0 0 0 0	8.54 8.38 4.26 3.60 3.21 4.00 4.35 3.65 4.97 4.97 6.12 5.88 6.35 6.08 6.27 6.13 5.65 5.40 5.36 5.72 ERA 0.00 0.00 4.15 2.70 2.57	NP 52 52 73 75 668 82 5 56 529 23 12 49 14 165 54 33 NP 18 14 26 44 1 1
2023 - Date 2/17 2/24 3/3 3/10 3/14 3/18 3/24 3/31 4/6 4/11 4/16 4/21 4/22 4/28 4/30 5/5 5/12 5/19 5/20 5/25 2024 - Date 2/16 2/20 3/2 3/6 3/8	TANNER BAUM/	MAN'S A DEC W W L W W W W W - W W - W W - W W - W	QS	1.0 IP 2.2 3.2 4.0 2.0 2.0 4.1 0.0 1.2 1.1 3.0 2.1 3.1 2.0 3.2 1.2 IP 1.1 1.0 2.0 2.1 1.1 1.0 1.1 1.0 1.1 1.0 1.1 1.1 1.0 1.1	1 H 1 1 4 7 3 4 4 1 4 0 2 2 0 0 4 1 2 3 0 3 4 H 0 0 4 0 0 0	PE/ R 2 2 1 1 1 0 3 2 0 6 0 4 2 0 2 1 1 1 0 0 2 3 R 0 0 2 0 0 0	0 ARA ER 1 2 1 1 0 3 2 0 6 0 4 2 2 0 0 0 2 1 1 1 1 0 0 0 2 3 3 ER 0 0 0 0 0 0 0 0 0 0 0 0 0 0 0 0 0 0 0	1 BB 1 3 1 1 1 0 0 2 2 2 3 3 1 3 3 0 0 2 2 2 1 0 0 0 1 1 BB 0 0 0 1 1 0 1 1 0 1 1	50 33 55 32 14 44 02 11 10 22 03 11 50 11 50 11 50	HR 0 0 0 1 0 0 0 0 0 0 0 0 0 0 0 0 0 0 0	ERA 3.38 4.26 3.60 3.21 2.81 4.00 4.35 3.65 4.97 4.97 5.87 6.12 5.88 6.35 6.08 6.27 5.40 5.36 5.72 ERA 0.00 0.00 4.15 2.70 2.57 2.16	NP 52 52 73 75 68 82 5 66 68 82 49 14 41 65 26 54 33 NP 18 14 26 44 11 19
2023 - Date 2/17 2/24 3/3 3/10 3/14 3/18 3/24 3/31 4/6 4/11 4/14 4/16 4/21 5/5 5/19 5/20 5/25 2024 - Date 2/16 2/20 2/25 3/2 3/6 3/8 3/12	TANNER BAUMA JUNIOR YEAR Opp (Res.) INDIANA (W, 8-4) USC (W, 5-3) *LIPSCOMB (W, 7-3) *SOUTHEASTERN (W, 7-1) GEORGIA TECH (W, 12-11 [12]) at #3 Arkansas (L, 3-9) *GEORGIA (W, 6-3) at #2 Florida (W, 10-1) TEXAS AEM (L, 5-9) at Georgia Tech (L, 8-12 [10]) at Alabama (L, 1-6) MISS STATE (W, 2-1) MISS STATE (W, 2-1) MISS STATE (L, 10-11) at #2 South Carolina (W, 8-3) at #2 South Carolina (L, 7-8) vs. #1 LSU (L, 0-3) at Ole Miss (W, 16-4 [8]) MISSOURI (W, 4-0) MISSOURI (W, 9-7) vs. Alabama (L, 4-7) SENIOR YEAR Opp (Res.) EKU (W, 17-6 [7]) UAB (W, 7-2) vs. #10 Virginia UCONN (L, 4-8) AUSTIN PEAY (W, 7-6) vs. Troy (W, 8-2)	DEC W W L W	OS	1.0 IP 2.2 3.2 4.0 2.0 2.0 4.1 0.0 1.2 1.1 0.1 3.0 3.2 1.2 IP 1.1 1.0 2.0 2.1 1.1 1.0 1.1 1.0 1.1 1.0	1 H 1 1 4 7 3 4 4 1 4 0 2 2 0 0 4 1 2 3 0 3 4 H 0 0 4 0 0 0 2	R 2 2 1 1 0 3 2 0 6 0 4 2 0 2 1 1 1 0 0 2 3 R 0 0 0 0	0 ARA ER 1 2 1 1 1 0 3 2 0 6 0 4 2 2 0 0 2 3 3 ER 0 0 0 0 0 0	1 BBB 1 3 1 1 1 0 2 2 2 3 3 1 3 0 0 2 2 1 1 0 0 0 1 1 0 0 0 1 1 0 1 1 1 1	50 33 53 2 1 2 4 4 0 2 0 1 1 2 0 3 1 5 0 1 1 5 0 0 1 1 5 0 1 5 0 1 5 0 1 0 1	HR 0 0 0 1 1 0 0 0 0 0 0 0 0 0 0 0 0 0 0	3.54 ERA 3.38 4.26 3.60 3.21 2.81 4.00 4.35 3.65 4.97 4.97 5.87 6.12 5.88 6.35 6.08 6.27 6.13 5.65 5.40 5.36 5.72 ERA 0.00 0.00 4.15 2.70 2.57 2.16 1.93	NP 52 52 73 75 668 82 5 569 29 14 411 65 54 33 NP 18 14 26 44 11 19 23
2023 - Date 2/17 2/24 3/3 3/10 3/14 3/18 3/24 3/31 4/6 4/11 4/16 4/21 4/22 4/28 4/30 5/5 5/12 5/19 5/20 5/25 2024 - Date 2/16 2/20 3/2 3/6 3/8	TANNER BAUM/	MAN'S A DEC W W L W W W W W - W W - W W - W W - W	QS	1.0 IP 2.2 3.2 4.0 2.0 2.0 4.1 0.0 1.2 1.1 3.0 2.1 3.1 2.0 3.2 1.2 IP 1.1 1.0 2.0 2.1 1.1 1.0 1.1 1.0 1.1 1.0 1.1 1.1 1.0 1.1	1 H 1 1 4 7 3 4 4 1 4 0 2 2 0 0 4 1 2 3 0 3 4 H 0 0 4 0 0 0 2	PE/ R 2 2 1 1 1 0 3 2 0 6 0 4 2 0 2 1 1 1 0 0 2 3 R 0 0 2 0 0 0	0 ARA ER 1 2 1 1 0 3 2 0 6 0 4 2 2 0 0 0 2 1 1 1 0 0 0 2 3 3 ER 0 0 0 0 0 0 0 0 0 0 0 0 0 0 0 0 0 0 0	1 BB 1 3 1 1 1 0 0 2 2 2 3 3 1 3 3 0 0 2 2 2 1 0 0 0 1 1 BB 0 0 0 1 1 0 1 1 0 1 1	50 33 55 32 14 44 02 11 10 22 03 11 50 11 50 11 50	HR 0 0 0 1 0 0 0 0 0 0 0 0 0 0 0 0 0 0 0	ERA 3.38 4.26 3.60 3.21 2.81 4.00 4.35 3.65 4.97 4.97 5.87 6.12 5.88 6.35 6.08 6.27 5.40 5.36 5.72 ERA 0.00 0.00 4.15 2.70 2.57 2.16	NP 52 52 73 75 68 82 5 66 68 82 49 14 41 65 26 54 33 NP 18 14 26 44 11 19
2023 - Date 2/17 2/24 3/3 3/10 3/14 3/18 3/24 3/31 4/6 4/11 4/14 4/16 4/21 5/5 5/19 5/20 5/25 2024 - Date 2/16 2/20 2/25 3/2 3/6 3/8 3/12	TANNER BAUMA JUNIOR YEAR Opp (Res.) INDIANA (W, 8-4) USC (W, 5-3) *LIPSCOMB (W, 7-3) *SOUTHEASTERN (W, 7-1) GEORGIA TECH (W, 12-11 [12]) at #3 Arkansas (L, 3-9) *GEORGIA (W, 6-3) at #2 Florida (W, 10-1) TEXAS AEM (L, 5-9) at Georgia Tech (L, 8-12 [10]) at Alabama (L, 1-6) MISS STATE (W, 2-1) MISS STATE (W, 2-1) MISS STATE (L, 10-11) at #2 South Carolina (W, 8-3) at #2 South Carolina (L, 7-8) vs. #1 LSU (L, 0-3) at Ole Miss (W, 16-4 [8]) MISSOURI (W, 4-0) MISSOURI (W, 9-7) vs. Alabama (L, 4-7) SENIOR YEAR Opp (Res.) EKU (W, 17-6 [7]) UAB (W, 7-2) vs. #10 Virginia UCONN (L, 4-8) AUSTIN PEAY (W, 7-6) vs. Troy (W, 8-2)	DEC W W L W	OS	1.0 IP 2.2 3.2 4.0 2.0 2.0 4.1 0.0 1.2 1.1 0.1 3.0 3.2 1.2 IP 1.1 1.0 2.0 2.1 1.1 1.0 1.1 1.0 1.1 1.0	1 H 1 1 4 7 3 4 4 1 4 0 2 2 0 0 4 1 2 3 0 3 4 H 0 0 4 0 0 0 2	R 2 2 1 1 0 3 2 0 6 0 4 2 0 2 1 1 1 0 0 2 3 R 0 0 0 0	0 ARA ER 1 2 1 1 1 0 3 2 0 6 0 4 2 2 0 2 1 1 1 0 0 2 3 3 ER 0 0 2 0 0 0 0 0	1 BBB 1 3 1 1 1 0 2 2 2 3 3 1 3 0 0 2 2 1 1 0 0 0 1 1 0 0 0 1 1 0 1 1 1 1	50 33 53 2 1 2 4 4 0 2 0 1 1 2 0 3 1 5 0 1 1 5 0 0 1 1 5 0 1 5 0 1 5 0 1 0 1	HR 0 0 0 1 1 0 0 0 0 0 0 0 0 0 0 0 0 0 0	3.54 ERA 3.38 4.26 3.60 3.21 2.81 4.00 4.35 3.65 4.97 4.97 5.87 6.12 5.88 6.35 6.08 6.27 6.13 5.65 5.40 5.36 5.72 ERA 0.00 0.00 4.15 2.70 2.57 2.16 1.93	NP 52 52 73 75 668 82 5 569 29 14 411 65 54 33 NP 18 14 26 44 11 19 23
2023 - Date 2/17 2/24 3/3 3/18 3/24 3/31 4/6 4/11 4/14 4/16 4/21 4/22 4/28 5/5 5/12 5/19 5/20 5/25 2/26 2/16 2/26 3/2 3/6 3/8 3/12 3/17 3/21	at LSU (W, 7-5) TANNER BAUM/ LJUNIOR YEAR Opp (Res.) INDIANA (W, 8-4) USC (W, 5-3) *LIPSCOMB (W, 7-3) *SOUTHEASTERN (W, 7-1) CEORGIA TECH (W, 12-11 [12]) at #3 Arkansas (L, 3-9) *GEORGIA (W, 6-3) at #2 Florida (W, 10-1) TEXAS AGM (L, 5-9) at Georgia Tech (L, 8-12 [10]) at Alabama (W, 8-4) at Alabama (L, 1-6) MISS STATE (W, 2-1) MISS STATE (W, 2-1) MISS STATE (W, 2-1) MISS STATE (W, 10-11) at #2 South Carolina (W, 8-3) at #2 South Carolina (L, 7-8) vs. #1 LSU (L, 0-3) at Ole Miss (W, 16-4 [8]) MISSOURI (W, 4-0) MISSOURI (W, 9-7) vs. Alabama (L, 4-7)	DEC W W L W W W W	QS	1.0 IP 2.2 3.2 4.0 2.0 2.2 4.0 1.2 1.2 1.1 3.1 2.0 3.2 1.2 IP 1.1 1.0 2.0 2.1 1.1 1.0 2.0 2.1 2.1	1 1 1 4 7 3 4 4 4 1 1 4 0 0 2 2 0 0 0 4 4 1 2 2 0 0 0 0 4 4 0 0 0 0 0 0 0 0 0 0 0 0	R 2 2 2 1 1 1 0 3 3 2 0 0 6 0 0 4 2 2 0 0 0 0 0 0 0 3 3	0 ER 1 2 1 1 1 0 3 2 0 6 0 0 4 2 0 2 1 1 1 1 0 0 2 3 ER 0 0 0 0 3 3	BB 1 3 1 1 0 0 2 2 2 3 3 1 1 0 0 2 2 0 0 1 1 0 0 0 1 1 0 0 1 1 1 2 2 0 0 1 1 1 2 2 1 1 1 2 2 1 1 1 2 2 1 1 1 2 1 1 1 2 1	2 50 33 53 21 24 44 02 11 10 20 31 11 50 11 50 12 33	HR 0 0 0 1 1 0 0 0 0 0 0 0 0 0 0 0 0 0 0	3.54 ERA 3.38 4.26 3.60 3.21 4.00 4.35 3.65 4.97 5.87 6.12 5.88 6.35 6.08 6.27 6.13 5.65 5.40 5.36 5.72 ERA 0.00 4.15 2.70 2.57 2.16 1.93 3.97 3.55	NP 52 52 73 35 47 566 68 82 29 23 12 49 41 65 54 33 38 NP 18 14 26 44 1 1 1 1 25 53 53 53
2023 - Date 2/17 2/24 3/3 3/10 3/14 3/18 3/24 4/11 4/16 4/21 4/22 4/28 4/30 5/5 5/12 5/19 5/20 5/25 2024 - Date 2/16 2/20 3/6 3/8 3/12 3/17 3/21 3/22	TANNER BAUM/ JUNIOR YEAR	DEC W W W W W W W W W	OS	1.0 JRN J 1P 2.2 3.2 4.0 2.0 2.0 4.1 0.0 1.2 1.1 0.1 3.0 3.1 2.0 3.2 1.2 IP 1.1 1.0 2.0 2.1 1.1 1.0 2.0 2.1 1.1 1	1 1 1 4 7 3 4 4 4 1 1 4 0 0 2 2 0 0 0 4 4 1 2 2 3 3 4 4 0 0 0 0 0 0 0 0 0 0 0 0 0 0 0 0	R 2 2 2 1 1 1 0 0 3 2 0 0 6 0 0 4 2 2 0 0 0 0 0 0 0 0 3 3 0 0 0 0 0 0 0 0	0 ER 1 2 1 1 0 0 3 2 0 6 6 0 4 2 0 2 1 1 1 0 0 2 3 ER 0 0 0 0 0 0 0 0 0 0 0 0 0 0 0 0 0 0	BB 1 3 1 1 0 2 2 2 3 3 1 3 0 0 2 2 2 1 1 0 0 0 1 1 1 2 0 0 0 0 1 1 1 2 0 0 0 0	50 3 3 5 3 2 1 1 2 4 4 0 2 2 1 1 1 0 2 0 3 1 5 0 1 2 3 1 2 3 1 2	HR 0 0 0 1 1 0 0 0 0 0 0 0 0 0 0 0 0 0 0	3.54 ERA 3.38 4.26 3.60 3.21 4.00 4.35 3.65 4.97 4.97 6.12 5.88 6.35 6.08 6.27 6.13 5.65 5.40 5.36 5.72 ERA 0.00 0.00 0.00 4.15 2.70 2.57 2.16 1.93 3.97 3.55 3.38	NP 52 52 73 75 66 88 82 55 66 29 23 12 49 41 65 26 54 33 NP 18 14 19 23 35 24 20
2023 - Date 2/17 2/24 3/3 3/18 3/24 3/31 4/6 4/11 4/14 4/16 4/21 4/22 4/28 5/5 5/12 5/19 5/20 5/25 2/26 2/16 2/26 3/2 3/6 3/8 3/12 3/17 3/21	at LSU (W, 7-5) TANNER BAUM/ LJUNIOR YEAR Opp (Res.) INDIANA (W, 8-4) USC (W, 5-3) *LIPSCOMB (W, 7-3) *SOUTHEASTERN (W, 7-1) CEORGIA TECH (W, 12-11 [12]) at #3 Arkansas (L, 3-9) *GEORGIA (W, 6-3) at #2 Florida (W, 10-1) TEXAS AGM (L, 5-9) at Georgia Tech (L, 8-12 [10]) at Alabama (W, 8-4) at Alabama (L, 1-6) MISS STATE (W, 2-1) MISS STATE (W, 2-1) MISS STATE (W, 2-1) MISS STATE (W, 10-11) at #2 South Carolina (W, 8-3) at #2 South Carolina (L, 7-8) vs. #1 LSU (L, 0-3) at Ole Miss (W, 16-4 [8]) MISSOURI (W, 4-0) MISSOURI (W, 9-7) vs. Alabama (L, 4-7)	DEC W W W W W W W W W	OS	1.0 IP 2.2 3.2 4.0 2.0 2.0 2.1 1.1 3.0 3.1 2.1 3.1 2.0 1.2 1.2 1.1 1.0 1.0 1.1 1.1	1 1 1 4 7 3 4 4 4 1 1 4 0 0 2 2 0 0 0 4 4 1 2 2 0 0 0 0 4 4 0 0 0 0 0 0 0 0 0 0 0 0	R 2 2 2 1 1 1 0 0 3 2 0 0 6 0 0 4 2 2 0 0 0 0 0 0 0 0 0 0 0 0 0 0 0	0 ARA ER 1 2 1 1 1 0 3 2 0 6 0 0 4 2 0 2 1 1 1 1 0 0 2 3 ER 0 0 0 0 0 3 0 0 0 0 3 0	BB 1 3 1 1 1 0 2 2 2 2 3 3 1 3 0 0 2 2 2 1 0 0 0 1 1 0 0 1 1 1 1 2 0 0 0 0	5 50 3 3 5 3 2 1 2 4 4 0 2 0 1 1 2 0 3 1 1 5 0 1 1 5 0 1 1 5 0 1 1 1 5 0 1 1 1 1	HR 0 0 0 1 1 0 0 0 0 0 0 0 0 0 0 0 0 0 0	3.54 ERA 3.38 4.26 3.60 3.21 4.00 4.35 3.65 4.97 5.87 6.12 5.88 6.35 6.08 6.27 6.13 5.65 5.40 5.36 5.72 ERA 0.00 4.15 2.70 2.57 2.16 1.93 3.97 3.55	27 NP 52 52 73 75 68 82 56 68 82 29 23 12 49 41 65 54 33 NP 18 19 19 19 19 19 19 19 19 19 19





_
U ΔV

4/9																							
	ALABAMA STATE (L, 2-3)			1 በ	1	n	0 0	2	0	6.00	23 4	4/7	#4 TENNESSEE (L, 5-19 [7])	_	_	n ɔ	3 5		2	0	1	3.77	26
4/13	*#8 KENTUCKY (L, 8-13)	_	_		3			3		5.21	-	4/12	#8 KENTUCKY (L, 1-9)	_			2 2			0	1	4.70	31
4/21	*at Mississippi State (L, 1-3[7])						1 1			4.84		4/16	GEORGIA TECH (W, 12-8)	_			1 (0	4.41	19
	*at LSU (L, 2-3)									4.72		4/19	at Mississippi State (L, 1-8)	_			0 0			1	0	4.24	9
7/2/	at 250 (2, 2 5)			7.1	,	_			2	7.72		4/21	at Mississippi State (L, 3-4 [8])	_			0 0			0	0	4.00	5
	WILL CANNON	ι'ς ΔΙ	IRIIE	ον σ	PPF/	ΔΡΔΙ	NCES					4/26	at LSU (L, 0-5)	_			1 (0	0	3.93	9
2023	- SOPHOMORE YEAR												at LSU (W, 7-5)	S					2			3.38	43
	Opp (Res.)	DEC	os	ΙP	Н	R EF	R BB	SO	HR	ERA		.,		_				_	_	-	_		
	INDIANA (W, 8-4)	-	-		1			2		0.00	23		KONNER COPELA	ND'S	AUB	URN	APP	EAR	ANCE	ES			
2/24	USC (W, 5-3)	S	-	1.1	2	0 1	0 1	1	0	0.00	26 2	2022 -	IUNIOR YEAR										
	USC (W, 12-6)	S	-	1.2	2			1	0	0.00	24 i	Date	Opp (Res.)	DEC	QS	ΙP	н Б	R ER	ВВ	50	HR	ERA	NP
3/4	LIPSCOMB (W, 12-11)	W	-	2.0	2	1	1 2	2	0	1.50	36	3/1	*ALABAMA STATE (W, 13-7)	-	-	2.1	5	1 0	2	1	0	0.00	52
3/8	at Jacksonville State (W, 6-3)	S	-	2.2	2 3	2	2 1	4	0	3.12	45 4	4/1	at #12 LSU (L, 2-9)	-	-	0.1	0 0	0 0	0	0	0	0.00	1
3/11	SOUTHEASTERN (L, 3-8)	-	-	1.0	4	3	1 1	1	1	3.72	30 4	4/15	at Mississippi State (L, 5-9)	-	-	0.1	0 0	0 0	0	1	0	0.00	3
3/14	GEORGIA TECH (W, 12-11 [12])	-	-	2.1	l 1	0 1	0 0	3	0	3.00	41 4	4/20	*KENNESAW STATE (W, 14-1)	W	-	4.0	2 (0 0	1	8	0	0.00	68
3/19	at #3 Arkansas (L, 0-5)	-	-	4.2	2	0 1	0 2	4	0	2.16	58	4/26	at Jax State (W, 8-4)	W	-	1.1	3 2	2 2	1	1	0	2.16	25
3/23	GEORGIA (W, 7-6 [11])	W	-	3.0	1	1	1 2	3	0	2.29	50 4	4/30	at #1 Tennessee (W, 8-6)	W	-	2.0	3 .	1 1	0	2	1	2.61	41
3/31	*at #2 Florida (W, 10-1)	-	-	4.0	5	1	1 3	2	0	2.28	77 !	5/6	#3 ARKANSAS (L, 8-11)	-	-	1.1	2 4	1 4	2	1	2	5.40	32
4/6	*TEXAS A&M (L, 5-9)	-	-	3.0	5	2	2 1	3	0	2.70	72 !	5/10	at Troy (W, 11-4)	-	-	0.2	1 (0 0	0	1	0	5.11	12
4/11	at Georgia Tech (L, 8-12 [10])	L	-	1.2	2	4	4 3	2	1	3.81	30 (6/3	SOUTHEASTERN (W, 19-7)	-	-	2.2	4 3	3 0	2	4	0	4.20	56
4/14	at Alabama (W, 8-4)	-	-	0.2	1	0 1	0 1	1	0	3.72	23												
4/21	MISS STATE (W, 2-1)	S	-	1.0	0 0	0 1	0 1	0	0	3.60	15	2023 -	SENIOR YEAR										
4/23	MISS STATE (W, 12-11)	-	-	3.0	8	5	5 2	2	1	4.64	68 <u>I</u>	Date	Opp (Res.)	DEC	QS	ΙP	H F	R ER	BB	50	HR	ERA	NP
4/28	at #2 South Carolina (W, 8-3)	-	-	1.0	1	0 1	0 0	0	0	4.50	29	2/21	*vs. North Alabama (W, 13-1)	W	-	3.2	3 .	1 1	0	6	0	2.45	66
4/30	*at #2 South Carolina (L, 7-8)	-	-	2.2	3	2	2 3	4	0	4.66	67	2/26	USC (T, 12-12)	-	-	2.0	3 0	0 (0	1	0	1.59	39
5/6	#1 LSU (W, 8-6)	S	-	3.0	2	2	2 2	3	1	4.76	63	3/4	LIPSCOMB (W, 12-11)	-	-	0.2	4 4	1 4	0	0	1	7.11	20
5/12	at Ole Miss (W,8-2)	-	-	1.0	2	1	1 0	1	0	4.87	19	3/8	*at Jacksonville State (W, 6-3)	-	-	5.0	2 (0 (1	6	0	3.97	65
5/19	MISSOURI (W, 7-2)	-	-	1.0	0	0	0 0	1	0	4.75	14	3/14	GEORGIA TECH (W, 12-11 [12])	-	-	1.1	6 5	5 5	1	1	0	7.11	43
5/20	MISSOURI (W, 9-7)	W	-	1.2	0			1		4.57	15	3/19	*at #3 Arkansas (L, 0-5)	L	-	2.2	3 3	3		2		7.63	48
5/25	vs. Alabama (L, 4-7)	-	-	3.0	2	0 1	0 0	0	0	4.27	25	3/25	GEORGIA (L, 7-24 [8])	-	-		3 3			1	0	8.82	24
											4	4/2	at #2 Florida (L, 8-17)	-	-		4 2				0	9.53	20
	- JUNIOR YEAR										4	4/4	*at UAB (L, 5-6)	-	-		2 4			1		11.21	39
	Opp (Res.)	DEC	QS				R BB					4/11	at Georgia Tech (L, 8-12 [10])	-	-		4			1		10.53	29
2/17	EKU (W, 6-1)	-	-	1.0	0 (0 (0 1	3	0	0.00	28 4	4/23	MISS STATE (W, 12-11)	W	-	4.1	3 2	2 0	0	2	0	8.62	56
2/23	vs. #18 Iowa (W, 7-5)	-	-	1.0	1 2	2	2 0	2	1	9.00	21 4	4/29	at #2 South Carolina (W, 9-5)	W	-	4.0	1 2	2 2	0	4	1	8.04	56
3/3	UCONN (W, 8-2)	-	-	1.0	1	0 (0 2	1	0	6.00	29 !	5/6	#1 LSU (W, 8-6)	-	-	0.2	3 2	2 2	1	2	0	8.48	24
3/6	AIR FORCE (W, 8-4)	-	-	1.0	1 2	1	1 0	2	0	6.75	21 !	5/12	at Ole Miss (W, 16-4 [8])	-	-	2.1	4	1 1	1	4	0	8.13	45
3/12	vs. Troy (W, 8-2)	-	-		1					6.00		5/19	*MISSOURI (W, 7-2)	W	-		3 .			5	0	7.18	91
3/17	at #8 Vanderbilt (L, 6-9)	-	-) 4					5.63		5/25	*vs. Alabama (L, 4-7)	L	-	3.1	8 4	1 4	0	2	1	7.49	65
3/21	ARKANSAS (L, 0-1)	-	-		1		0 0			5.00	16												
3/23	ARKANSAS (W, 8-6)	S	-		0 0				0	4.09	1 -		REDSHIRT SENIOR YEAR										
3/30	at #4 Texas A&M (L, 9-10 [12])	-	-) 4			1		5.54	-	Date	Opp (Res.)										NP
4/7	*#4 TENNESSEE (L, 5-19 [7])	L	-		3			1		8.79		3/10	AUSTIN PEAY (W, 24-5 [7])	-	-	1.0	2 2	2 2	2	3	0	18.00	29
4/11	#8 KENTUCKY (L, 5-6)	-	-		0			0		7.56	28												
	at Mississippi State (L, 3-4 [8])	-	-	U.L	3	۷ .	2 0	0	0	8.64	11		ZACH CROTCHFE	LI'S #	MRI	JKN.	APPI	:AK/	ANLE	:5			
4/21	• • • • • • • • • • • • • • • • • • • •			1.0		1			0	0.00	20 .	2022											
	at LSU (W, 7-5)	-	-	1.0	1	1	1 2		0	8.66	1 -		FRESHMAN YEAR	DEC) ED		_ cn	uп	EDΛ	ND
	at LSU (W, 7-5)	- ON'S /	- ΔIIRI				1 2	1	0	8.66	<u> </u>	Date	FRESHMAN YEAR Opp (Res.)		QS	ΙP	н Б		ВВ			ERA	NP 56
4/28	at LSU (W, 7-5) PARKER CARLSO	- ON'S /	- AUB				1 2	1	0	8.66		<u>Date</u> 2/19	FRESHMAN YEAR Opp (Res.) INDIANA (L, 2-11)	DEC -		IP 3.2	H F	2 2	BB 1	4	0	4.91	56
4/28 2022	at LSU (W, 7-5) PARKER CARLSO FRESHMAN YEAR			URN	APP	EAR	1 2 ANCI	1 ES				Date 2/19 2/26	FRESHMAN YEAR Opp (Res.) INDIANA (L, 2-11) USC (T, 12-12)		QS	IP 3.2 3.2	H F	2 2	BB 1 2	4 3	0	4.91 7.36	56 62
4/28 2022 Date	at LSU (W, 7-5) PARKER CARLSO - FRESHMAN YEAR Opp (Res.)			URN IP	APP	EAR R EI	1 2 ANCE	: 1 : S	HR	ERA	NP :	Date 2/19 2/26 3/5	FRESHMAN YEAR Opp (Res.) INDIANA (L, 2-11) USC (T, 12-12) *LIPSCOMB (W.4-3)		QS	IP 3.2 3.2 4.0	H F 3 2 4 4 4 3 2	2 2 1 4 2 2	BB 1 2 3	4 3 4	0 0 1	4.91 7.36 6.35	56 62 76
4/28 2022 · Date 2/23	at LSU (W, 7-5) PARKER CARLSO - FRESHMAN YEAR Opp (Res.) TROY (W, 13-1)	DEC -	QS -	<u>URN</u> IP 1.0	АРР Н	R EF	1 2 ANCE R BB 0 0	50 1	HR 0	ERA 0.00	NP 3	Date 2/19 2/26 3/5 3/11	FRESHMAN YEAR Opp (Res.) INDIANA (L, 2-11) USC (T, 12-12) *LIPSCOMB (W.4-3) *SOUTHEASTERN (L, 3-8)	-	QS - - -	IP 3.2 3.2 4.0 5.0	H F 3 2 4 4 4 3 2 3 0	2 2 1 4 2 2 0 0	BB 1 2 3 3	4 3 4 5	0 0 1 0	4.91 7.36 6.35 4.41	56 62
2022 Date 2/23 2/26	at LSU (W, 7-5) PARKER CARLS(FRESHMAN YEAR Opp (Res.) TROY (W, 13-1) YALE-G2 (L, 4-5 [10])	DEC - -	QS - -	URN IP 1.0 1.0	H 0 0 2	R EF 0 1	1 2 ANCE R BB 0 0 1 0	50 1	HR 0 1	ERA 0.00 4.50	NP :	Date 2/19 2/26 3/5 3/11 3/18	FRESHMAN YEAR Opp (Res.) INDIANA (L, 2-11) USC (T, 12-12) *LIPSCOMB (W.4-3) *SOUTHEASTERN (L, 3-8) *at #3 Arkansas (L, 3-9)		QS - - -	IP 3.2 3.2 4.0 5.0 4.0	H F 3 2 4 4 4 3 2 3 0 5 6	2 2 1 4 2 2 0 0 5 3	BB 1 2 3 3 1	4 3 4 5 5	0 0 1 0	4.91 7.36 6.35 4.41 4.87	56 62 76 82 80
2022 Date 2/23 2/26 3/6	at LSU (W, 7-5) PARKER CARLS(-FRESHMAN YEAR Opp (Res.) TROY (W, 13-1) YALE-G2 (L, 4-5 [10]) RHODE ISLAND (W, 14-1)	DEC - - W	QS - -	<u>IP</u> 1.0 1.0 3.0	H 0 0 1 2 1 2 1 2	R EF 0 1 1	1 2 ANCE R BB 0 0 1 0 1 1	50 1 1 1 4	HR 0 1	ERA 0.00 4.50 3.60	NP 3 17 17 140 13	Date 2/19 2/26 3/5 3/11 3/18 3/25	FRESHMAN YEAR Opp (Res.) INDIANA (L, 2-11) USC (T, 12-12) *LIPSCOMB (W.4-3) *SOUTHEASTERN (L, 3-8) *at #3 Arkansas (L, 3-9) *GEORGIA (L, 7-24 [8])	-	QS - - -	IP 3.2 3.2 4.0 5.0 4.0 2.1	H F 3 2 4 4 4 3 2 5 6 5	2 2 1 4 2 2 2 0 5 3 5 4	BB 1 2 3 3 1	4 3 4 5 5 2	0 0 1 0 1 2	4.91 7.36 6.35 4.41 4.87 5.96	56 62 76 82 80 47
2022 Date 2/23 2/26 3/6 3/13	at LSU (W, 7-5) PARKER CARLS(FRESHMAN YEAR Opp (Res.) TROY (W, 13-1) YALE-G2 (L, 4-5 [10]) RHODE ISLAND (W, 14-1) MIDDLE TENNESSEE-G1 (W, 10-	DEC - - W	QS - - - -	1P 1.0 1.0 3.0 0.2	H 0 0 2 2 2 3	R EI 0 1 1 1 3	1 2 ANCE R BB 0 0 1 0 1 1 3 0	50 1 1 1 4 2	HR 0 1 1	ERA 0.00 4.50 3.60 7.94	NP 3 17 17 140 124 14	Date 2/19 2/26 3/5 3/11 3/18 3/25 4/1	FRESHMAN YEAR Opp (Res.) INDIANA (L, 2-11) USC (T, 12-12) *LIPSCOMB (W.4-3) *SOUTHEASTERN (L, 3-8) *at #3 Arkansas (L, 3-9) *GEORGIA (L, 7-24 [8]) at #2 Florida (L, 5-12)	-	QS - - -	IP 3.2 3.2 4.0 5.0 4.0 2.1 2.2	H F 3 2 4 4 4 3 2 3 6 5 6 5 4	2 2 1 4 2 2 0 0 5 3 5 4 1 4	BB 1 2 3 3 1 1 2	4 3 4 5 5 2 2	0 0 1 0 1 2	4.91 7.36 6.35 4.41 4.87 5.96 6.75	56 62 76 82 80 47 60
2022 Date 2/23 2/26 3/6 3/13	at LSU (W, 7-5) PARKER CARLS(-FRESHMAN YEAR Opp (Res.) TROY (W, 13-1) YALE-G2 (L, 4-5 [10]) RHODE ISLAND (W, 14-1)	DEC - - W -7) -	QS - - - -	1P 1.0 1.0 3.0 0.2	H 0 0 2 2 2 3	R EI 0 1 1 1 3	1 2 ANCE R BB 0 0 1 0 1 1	50 1 1 1 4 2	HR 0 1 1	ERA 0.00 4.50 3.60	NP 8 17 40 140 144 144 144 144 144 144 144 144	Date 2/19 2/26 3/5 3/11 3/18 3/25	FRESHMAN YEAR Opp (Res.) INDIANA (L, 2-11) USC (T, 12-12) *LIPSCOMB (W.4-3) *SOUTHEASTERN (L, 3-8) *at #3 Arkansas (L, 3-9) *GEORGIA (L, 7-24 [8]) at #2 Florida (L, 5-12) TEXAS A&M (L, 5-9)	-	QS - - -	IP 3.2 4.0 5.0 4.0 2.1 2.2 1.0	H F 3 2 4 4 4 3 2 5 6 5 4 1 1	2 2 1 4 2 2 0 0 5 3 5 4 1 4	BB 1 2 3 3 1 1 2 1	4 3 4 5 5 2	0 0 1 0 1 2	4.91 7.36 6.35 4.41 4.87 5.96	56 62 76 82 80 47
2022 : Date 2/23 2/26 3/6 3/13 3/29	at LSU (W, 7-5) PARKER CARLS(FRESHMAN YEAR Opp (Res.) TROY (W, 13-1) YALE-G2 (L, 4-5 [10]) RHODE ISLAND (W, 14-1) MIDDLE TENNESSEE-G1 (W, 10-	DEC - - W -7) -	QS - - - -	1P 1.0 1.0 3.0 0.2	H 0 0 2 2 2 3	R EI 0 1 1 1 3	1 2 ANCE R BB 0 0 1 0 1 1 3 0	50 1 1 1 4 2	HR 0 1 1	ERA 0.00 4.50 3.60 7.94	NP 3 17 40 3 40 44 34 44	Date 2/19 2/26 3/5 3/11 3/18 3/25 4/1 4/6	FRESHMAN YEAR Opp (Res.) INDIANA (L, 2-11) USC (T, 12-12) *LIPSCOMB (W.4-3) *SOUTHEASTERN (L, 3-8) *at #3 Arkansas (L, 3-9) *GEORGIA (L, 7-24 [8]) at #2 Florida (L, 5-12)	-	QS - - -	IP 3.2 4.0 5.0 4.0 2.1 2.2 1.0 2.0	H F 3 2 4 4 4 3 2 3 6 5 6 5 4	2 2 1 4 2 2 0 0 5 3 5 4 1 4 1 1	BB 1 2 3 3 1 1 2 1 2 1 2	4 3 4 5 5 2 2	0 0 1 0 1 2 0	4.91 7.36 6.35 4.41 4.87 5.96 6.75 6.84	56 62 76 82 80 47 60
2022 Date 2/23 2/26 3/6 3/13 3/29 2023	PARKER CARLSO PARKER CARLSO FRESHMAN YEAR Opp (Res.) TROY (W, 13-1) YALE-G2 (L, 4-5 [10]) RHODE ISLAND (W, 14-1) MIDDLE TENNESSEE-G1 (W, 10- JAX STATE (L, 2-5)	DEC - - W -7) - L	QS - - - -	1P 1.0 1.0 3.0 0.2 1.2	H 0 0 2 2 3 2 1	R EF 0 1 1 1 3 2	1 2 ANCE R BB 0 0 1 0 1 1 3 0	50 1 1 1 4 2 2	HR 0 1 1 1 0	ERA 0.00 4.50 3.60 7.94	NP 3 17 40 3 40 44 34 44 44	Date 2/19 2/26 3/5 3/11 3/18 3/25 4/1 4/6 4/7	FRESHMAN YEAR Opp (Res.) INDIANA (L, 2-11) USC (T, 12-12) *LIPSCOMB (W.4-3) *SOUTHEASTERN (L, 3-8) *at #3 Arkansas (L, 3-9) *GEORGIA (L, 7-24 [8]) at #2 Florida (L, 5-12) TEXAS A&M (L, 5-9) TEXAS A&M (L, 6-12)	-	QS - - - - - - -	IP 3.2 3.2 4.0 5.0 4.0 2.1 2.2 1.0 2.0 3.0	H F 3 2 4 4 4 3 5 6 5 4 1 1 2 1	2 2 1 4 2 2 0 0 5 3 5 4 1 1 1 0	BB 1 2 3 3 1 1 2 1 2 1 1	4 3 4 5 5 2 2 1	0 0 1 0 1 2 0 1	4.91 7.36 6.35 4.41 4.87 5.96 6.75 6.84 6.35	56 62 76 82 80 47 60 15
2022 Date 2/23 2/26 3/6 3/13 3/29 2023 Date	at LSU (W, 7-5) PARKER CARLSO - FRESHMAN YEAR Opp (Res.) TROV (W, 13-1) YALE-G2 (L, 4-5 [10]) RHODE ISLAND (W, 14-1) MIDDLE TENNESSEE-G1 (W, 10- JAX STATE (L, 2-5) - SOPHOMORE YEAR	DEC - - W -7) - L	QS - - - - -	IP 1.0 1.0 3.0 0.2 1.2	H 0 0 2 2 3 2 1	R EI	ANCE R BB 0 0 1 0 1 1 3 0 2 2	50 1 1 1 4 2 2	HR 0 1 1 1 0 HR	ERA 0.00 4.50 3.60 7.94 8.59	NP 8 17 17 140 140 140 140 140 140 140 140 140 140	Date 2/19 2/26 3/5 3/11 3/18 3/25 4/1 4/6 4/7 4/15	FRESHMAN YEAR Opp (Res.) INDIANA (L, 2-11) USC (T, 12-12) *LIPSCOMB (W.4-3) *SOUTHEASTERN (L, 3-8) *at #3 Arkansas (L, 3-9) *GEORGIA (L, 7-24 [8]) at #2 Florida (L, 5-12) TEXAS AGM (L, 5-9) TEXAS AGM (L, 5-12) at Alabama (L, 2-4)	-	QS - - - - - - -	IP 3.2 4.0 5.0 4.0 2.1 2.2 1.0 2.0 3.0 1.0	H F 3 2 4 4 4 3 5 6 5 4 1 1 2 2 2 2 1	2 2 4 4 2 2 0 0 5 3 5 4 1 1 1 0 0 0	BB 1 2 3 3 1 1 2 1 2 1 2	4 3 4 5 5 2 2 1 1	0 0 1 0 1 2 0 1 0 0	4.91 7.36 6.35 4.41 4.87 5.96 6.75 6.84 6.35 5.74	56 62 76 82 80 47 60 15 34 34
2022 Date 2/23 2/26 3/6 3/13 3/29 2023 Date 2/19	at LSU (W, 7-5) PARKER CARLS(- FRESHMAN YEAR Opp (Res.) TROV (W, 13-1) YALE-G2 (L, 4-5 [10]) RHODE ISLAND (W, 14-1) MIDDLE TENNESSEE-G1 (W, 10- JAX STATE (L, 2-5) - SOPHOMORE YEAR Opp (Res.)	DEC - - W -7) - L	QS - - - - - -	IP 1.0 1.0 3.0 0.2 1.2	H 0 0 2 2 2 3 1 H	R EI 0 1 1 1 3 2 R EI	1 2 R BB 0 0 1 0 1 1 3 0 2 2 R BB 1 0	50 1 1 1 4 2 2 2	HR 0 1 1 1 0 HR 0	ERA 0.00 4.50 3.60 7.94 8.59	NP 3 40 4 4 4 4 4 4 4 4 4 4 4 4 4 4 4 4 4	Date 2/19 2/26 3/5 3/11 3/18 3/25 4/1 4/6 4/7 4/15 4/18	FRESHMAN YEAR Opp (Res.) INDIANA (L, 2-11) USC (T, 12-12) *LIPSCOMB (W.4-3) *SOUTHEASTERN (L, 3-8) *at #3 Arkansas (L, 3-9) *GEORGIA (L, 7-24 [8]) at #2 Florida (L, 5-12) TEXAS AGM (L, 5-9) TEXAS AGM (L, 6-12) at Alabama (L, 2-4) *SAMFORD (W, 13-3 [8])	-	QS - - - - - - -	IP 3.2 3.2 4.0 5.0 4.0 2.1 2.2 1.0 2.0 3.0 1.0	H F 3 2 4 4 4 4 3 3 6 5 6 5 4 1 1 1 2 1 2 1 2 1 2 1 2 1 2 1 2 1 2 1	2 2 1 4 2 2 0 0 5 3 5 4 1 4 1 1 0 0 0 0	BB 1 2 3 3 1 1 2 1 2 1 2 4	4 3 4 5 2 2 1 1 4 3	0 0 1 0 1 2 0 1 0 0	4.91 7.36 6.35 4.41 4.87 5.96 6.75 6.84 6.35 5.74 5.57	56 62 76 82 80 47 60 15 34 34 29
2022 Date 2/23 2/26 3/6 3/13 3/29 2023 Date 2/19 2/26	at LSU (W, 7-5) PARKER CARLS(FRESHMAN YEAR Opp (Res.) TROY (W, 13-1) YALE-G2 (L, 4-5 [10]) RHODE ISLAND (W, 14-1) MIDDLE TENNESSEE-G1 (W, 10- JAX STATE (L, 2-5) SOPHOMORE YEAR Opp (Res.) INDIANA (L, 2-11) USC (T, 12-12)	DEC - - W -7) - L	QS - - - - - QS	IP 1.0 1.0 3.0 0.2 1.2 IP 0.2 0.1	H 0 0 2 2 3 2 1 H 3 0	R EF 0 1 1 1 3 2 R EF 1 0 1	1 2 RANCE R BB 0 0 1 0 1 1 3 0 2 2 R BB 1 0 0 0	50 1 1 4 2 2 50 1 1 1 1 1 1 1 1 1	HR 0 1 1 1 0 HR 0	ERA 0.00 4.50 3.60 7.94 8.59 ERA 13.50	NP 8 17 40 24 4 4 4 4 4 4 4 4 4 4 4 4 4 4 4 4 4	Date 2/19 2/26 3/5 3/11 3/18 3/25 4/1 4/6 4/7 4/15 4/18 4/23	FRESHMAN YEAR Opp (Res.) INDIANA (L, 2-11) USC (T, 12-12) *LIPSCOMB (W.4-3) *SOUTHEASTERN (L, 3-8) *at #3 Arkansas (L, 3-9) *GEORGIA (L, 7-24 [8]) at #2 Florida (L, 5-12) TEXAS AGM (L, 5-9) TEXAS AGM (L, 6-12) at Alabama (L, 2-4) *SAMFORD (W, 13-3 [8]) *MISS STATE (W, 12-11) #1 LSU (W, 8-6)	-	QS - - - - - - -	IP 3.2 3.2 4.0 5.0 4.0 2.1 2.2 1.0 2.0 3.0 1.2 0.1	H F 3 2 4 4 4 3 3 2 5 6 5 4 1 1 2 2 0 0 0 0 0 0 0 0 0 0 0 0 0 0 0 0	2 2 1 4 2 2 0 0 5 3 5 4 1 1 1 0 0 0 0 0	BB 1 2 3 3 1 1 1 2 1 2 1 2 4 0 0	4 3 4 5 2 2 1 1 4 3	0 0 1 0 1 2 0 1 0 0 0	4.91 7.36 6.35 4.41 4.87 5.96 6.75 6.84 6.35 5.74 5.57 6.09	56 62 76 82 80 47 60 15 34 34 29
2022 Date 2/26 3/6 3/13 3/29 2023 Date 2/19 2/26 3/1	at LSU (W, 7-5) PARKER CARLS(FRESHMAN YEAR Opp (Res.) TROY (W, 13-1) YALE-G2 (L, 4-5 [10]) RHODE ISLAND (W, 14-1) MIDDLE TENNESSEE-G1 (W, 10- JAX STATE (L, 2-5) SOPHOMORE YEAR Opp (Res.) INDIANA (L, 2-11)	DEC - - W -7) - L	QS - - - - - QS - -	IP 1.0 0.2 1.2 IP 0.2 0.1 1.0	H 0 0 2 2 3 1 1 H 3	R EF 0 1 1 1 3 2 R EF 1 0 1	ANCE R BB 0 0 1 0 1 1 3 0 2 2 R BB 1 0 0 0 1 2	50 1 1 1 4 2 2 2	HR 0 0 0 0 0 0 0 0 0 0 0 0 0 0 0 0 0 0 0	ERA 0.00 4.50 3.60 7.94 8.59 ERA 13.50 9.00	NP 8 17 40 24 4 4 4 4 4 4 4 4 4 4 4 4 4 4 4 4 4	Date 2/19 2/26 3/5 3/11 3/18 3/25 4/1 4/6 4/7 4/15 4/18 4/23 5/6	FRESHMAN YEAR Opp (Res.) INDIANA (L, 2-11) USC (T, 12-12) *LIPSCOMB (W.4-3) *SOUTHEASTERN (L, 3-8) *at #3 Arkansas (L, 3-9) *GEORGIA (L, 7-24 [8]) at #2 Florida (L, 5-12) TEXAS A6M (L, 5-9) TEXAS A6M (L, 6-12) at Alabama (L, 2-4) *SAMFORD (W, 13-3 [8]) *MISS STATE (W, 12-11)	-	OS	IP 3.2 3.2 4.0 5.0 4.0 2.1 2.2 1.0 2.0 3.0 1.2 0.1 2.1	H F 3 2 4 4 4 3 5 6 5 4 1 1 2 2 0 0 0 0 2 4 4	2 2 2 2 2 2 2 3 4 4 4 4 4 4 1 1 1 1 0 0 0 0 0 0 0 0 0 0	BB 1 2 3 3 3 1 1 1 2 1 1 2 1 1 2 4 0 0 1 1	4 3 4 5 2 2 1 1 4 3 1	0 0 1 0 1 2 0 1 0 0 0	4.91 7.36 6.35 4.41 4.87 5.96 6.75 6.84 6.35 5.74 5.57 6.09 6.03	56 62 76 82 80 47 60 15 34 34 29 52 5
2022 Date 2/26 3/6 3/13 3/29 2023 Date 2/19 2/26 3/1 3/5	at LSU (W, 7-5) PARKER CARLSO - FRESHMAN YEAR Opp (Res.) TROY (W, 13-1) YALE-G2 (L, 4-5 [10]) RHODE ISLAND (W, 14-1) MIDDLE TENNESSEE-G1 (W, 10- JAX STATE (L, 2-5) - SOPHOMORE YEAR Opp (Res.) INDIANA (L, 2-11) USC (T, 12-12) FLORIDA A&M (W, 18-8)	DEC - L DEC	QS	IP 1.0 0.2 0.1 1.0 0.1 1.0 0.1	H 0 0 2 2 3 1 1 H 3 0 2	R EF 1 0 1 3 3 0 1 1	ANCE ANCE BB 0 0 1 0 1 1 1 3 0 2 2 2 1 0 1 1 0 0 1 2 0 1	SO 1 1 1 4 4 2 2 2 1 1 1 1 1 3	HR 0 0 0 0 0 0 0 0 0 0 0 0 0 0 0 0 0 0 0	ERA 0.00 4.50 3.60 7.94 8.59 ERA 13.50 9.00	NP 8 3 17 40 24 4 4 4 4 4 4 4 4 4 4 4 4 4 4 4 4 4	Date 2/19 2/26 3/5 3/11 3/18 3/25 4/1 4/6 4/7 4/15 4/18 4/23 5/6 5/13	FRESHMAN YEAR Opp (Res.) INDIANA (L, 2-11) USC (T, 12-12) *LIPSCOMB (W.4-3) *SOUTHEASTERN (L, 3-8) *at #3 Arkansas (L, 3-9) *GEORGIA (L, 7-24 [8]) at #2 Florida (L, 5-12) TEXAS A6M (L, 5-12) at Alabama (L, 2-4) *SAMFORD (W, 13-3 [8]) *MISS STATE (W, 12-11) #1 LSU (W, 8-6) at Ole Miss (W,13-5)	-	OS	IP 3.2 3.2 4.0 5.0 4.0 2.1 2.2 1.0 3.0 1.2 0.1 2.1 2.0	H F 3 2 4 4 4 3 3 6 5 6 5 4 1 1 1 2 2 0 0 0 0 2 4 4 0 0 0 3 3 3 3 3 3 3 3 3 3 3 3 3 3 3	2 2 2 4 4 4 2 2 2 2 3 3 5 5 4 4 4 4 1 1 1 1 0 0 0 0 0 0 0 0 0 0 0 0	BB 1 2 3 3 1 1 1 2 1 1 2 1 1 2 2 4 0 0 1 1 1	4 5 5 2 1 1 4 3 1	0 0 1 0 1 2 0 1 0 0 0 0	4.91 7.36 6.35 4.41 4.87 5.96 6.75 6.84 6.35 5.74 5.57 6.09 6.03 6.38	56 62 76 82 80 47 60 15 34 34 29 52 5
2022 Date 2/23 2/26 3/6 3/13 3/29 2023 Date 2/19 2/26 3/1 3/5 3/10	at LSU (W, 7-5) PARKER CARLSO -FRESHMAN YEAR Opp (Res.) TROY (W, 13-1) YALE-G2 (L, 4-5 [10]) RHODE ISLAND (W, 14-1) MIDDLE TENNESSEE-G1 (W, 10- JAX STATE (L, 2-5) -SOPHOMORE YEAR Opp (Res.) INDIANA (L, 2-11) USC (T, 12-12) FLORIDA A&M (W, 18-8) LIPSCOMB (W.4-3)	DEC W -7) - L DEC	QS	IP 1.0 1.0 3.0 0.2 1.2 IP 0.2 0.1 1.0 0.1 1.0	H 0 0 2 2 3 3 1 1 H 3 0 2 0 0	R EF 1 0 1 3 0 1 0 1 0 1 0 1 0 1 0 1 0 1 0 1	1 2 ANCE R BB 0 0 0 11 0 11 1 13 0 2 2 2 11 0 0 0 11 2 0 1 0 0 0 0	SO 1 1 1 4 4 2 2 2 1 1 1 1 1 1 1 1 1 1 1 1	HR 0 1 1 1 0 0 0 0 0 0	ERA 0.00 4.50 3.60 7.94 8.59 ERA 13.50 9.00 9.00 7.71	NP 8 3 17 40 24 4 4 4 4 4 4 4 4 4 4 4 4 4 4 4 4 4	Date 2/19 2/26 3/5 3/11 3/18 3/25 4/1 4/6 4/7 4/15 4/18 4/23 5/6 5/13 5/19	FRESHMAN YEAR Opp (Res.) INDIANA (L, 2-11) USC (T, 12-12) *LIPSCOMB (W.4-3) *SOUTHEASTERN (L, 3-8) *at #3 Arkansas (L, 3-9) *GEORGIA (L, 7-24 [8]) at #2 Florida (L, 5-12) TEXAS AGM (L, 5-12) at Alabama (L, 2-4) *SAMFORD (W, 13-3 [8]) *MISS STATE (W, 12-11) #1 LSU (W, 8-6) at Ole Miss (W,13-5) MISSOURI (W, 7-2)	- - - - - - - - - -	OS	IP 3.2 3.2 4.0 5.0 4.0 2.1 2.2 1.0 3.0 1.2 0.1 2.1 2.0	H F F 3 2 4 4 4 4 3 3 2 5 6 6 5 4 1 1 2 2 0 0 0 0 1 3 3 1 1 0 0 0 1 1 1 1 1 1 1 1	2 2 2 4 4 4 2 2 2 2 3 3 5 5 4 4 4 4 1 1 1 1 0 0 0 0 0 0 0 0 0 0 0 0	BB 1 2 3 3 1 1 1 2 1 1 2 1 1 2 2 4 0 0 1 1 1	4 3 4 5 5 2 2 1 1 4 3 1 1 4	0 0 1 0 1 2 0 1 0 0 0 0	4.91 7.36 6.35 4.41 4.87 5.96 6.75 6.84 6.35 5.74 5.57 6.09 6.03 6.38 6.05	56 62 76 82 80 47 60 15 34 29 52 5
2022 - Date 2/23 3/6 3/13 3/29 2023 - Date 2/19 2/26 3/1 3/5 3/10 3/11	at LSU (W, 7-5) PARKER CARLSO -FRESHMAN YEAR Opp (Res.) TROV (W, 13-1) YALE-G2 (L, 4-5 [10]) RHODE ISLAND (W, 14-1) MIDDLE TENNESSEE-G1 (W, 10- JAX STATE (L, 2-5) -SOPHOMORE YEAR Opp (Res.) INDIANA (L, 2-11) USC (T, 12-12) FLORIDA A&M (W, 18-8) LIPSCOMB (W.4-3) SOUTHEASTERN (W, 7-1)	DEC W -7) - L DEC	QS 	IP	H 0 0 0 2 2 3 2 1 1 H 3 0 2 0 0 0	R EF 1 0 1 1 1 3 2 2 2 2 2 2 2 2 2 2 2 2 2 2 2 2	1 2 ANCE ANCE BB 0 0 0 1 0 1 1 1 3 0 2 2 BB 1 0 0 0 1 2 0 1 0 0 0 1 0 0 0 1	SO 1 1 1 4 4 2 2 2 1 5 5 0 1 1 1 1 1 1 1 1 1 1 1 1 1 1 1 1	HR 0 1 1 1 0 0 0 0 0 0 0 0	ERA 0.00 4.50 3.60 7.94 8.59 ERA 13.50 9.00 9.00 7.71 5.40	NP 8 17 40 24 4 4 4 4 4 4 4 4 4 4 4 4 4 4 4 4 4	Date 2/19 2/26 3/5 3/11 3/18 3/25 4/1 4/6 4/7 4/15 4/18 4/23 5/6 5/13 5/19 5/23	FRESHMAN YEAR Opp (Res.) INDIANA (L, 2-11) USC (T, 12-12) *LIPSCOMB (W.4-3) *SOUTHEASTERN (L, 3-8) *at #3 Arkansas (L, 3-9) *GEORGIA (L, 7-24 [8]) at #2 Florida (L, 5-12) TEXAS AGM (L, 5-12) at Alabama (L, 2-4) *SAMFORD (W, 13-3 [8]) *MISS STATE (W, 12-11) #1 LSU (W, 8-6) at Ole Miss (W,13-5) MISSOURI (W, 7-2)	- - - - - - - - - -	OS	IP 3.2 3.2 4.0 5.0 4.0 2.1 2.2 1.0 3.0 1.2 0.1 2.1 2.0	H F F 3 2 4 4 4 4 3 3 2 5 6 6 5 4 1 1 2 2 0 0 0 0 1 3 3 1 1 0 0 0 1 1 1 1 1 1 1 1	2 2 2 4 4 4 2 2 2 2 3 3 5 5 4 4 4 4 1 1 1 1 0 0 0 0 0 0 0 0 0 0 0 0	BB 1 2 3 3 1 1 1 2 1 1 2 1 1 2 2 4 0 0 1 1 1	4 3 4 5 5 2 2 1 1 4 3 1 1 4	0 0 1 0 1 2 0 1 0 0 0 0	4.91 7.36 6.35 4.41 4.87 5.96 6.75 6.84 6.35 5.74 5.57 6.09 6.03 6.38 6.05	56 62 76 82 80 47 60 15 34 29 52 5
2022 Date 2/23 2/26 3/6 3/13 3/29 2023 Date 2/19 2/26 3/1 3/5 3/10 3/11 3/17	at LSU (W, 7-5) PARKER CARLS(-FRESHMAN YEAR Opp (Res.) TROV (W, 13-1) YALE-G2 (L, 4-5 [10]) RHODE ISLAND (W, 14-1) MIDDLE TENNESSEE-G1 (W, 10- JAX STATE (L, 2-5) -SOPHOMORE YEAR Opp (Res.) INDIANA (L, 2-11) USC (T, 12-12) FLORIDA AGM (W, 18-8) LIPSCOMB (W.4-3) SOUTHEASTERN (W, 7-1) SOUTHEASTERN (L, 7-8)	DEC W -7) - L DEC	QS	IP 1.0 1.0 3.0 0.2 1.2 IP 0.2 0.1 1.0 0.1 1.0 0.2 0.1	H 0 0 0 0 2 0 2 2 3 2 1 1 1 H 3 0 2 0 0 1	R EF 1 0 1 3 0 1 0 1 0 1 0 1 0 1 0 1 0 1 0 1	1 2 ANCE BB 0 0 1 0 1 1 1 1 3 0 2 2 8 BB 1 0 0 0 1 2 0 1 0 0 1 0 0 1 0 0 1 0 0 1 0 0 1 0 0 0 1 0 0 0 1 0 0 0 1 0 0 0 1 0 0 0 1 0 0 0 1 0 0 0 1 0 0 0 0 0 1 0 0 0 1 0 0 0 0 0 1 0 0 0 0 0 1 0 0 0 0 0 0 0 0 0 1 0 0 0	SO 1 1 1 1 4 4 2 2 2 SO 1 1 1 1 2 0 0 0	HR 0 1 1 1 0 0 0 0 0 0 0 0 0	ERA 0.00 4.50 3.60 7.94 8.59 ERA 13.50 9.00 7.71 5.40 4.50	NP 8 17 40 24 4 4 4 4 4 4 4 4 4 4 4 4 4 4 4 4 4	Date 2/19 2/26 3/5 3/11 3/18 3/25 4/1 4/6 4/7 4/15 4/18 4/23 5/6 5/13 5/19 5/23	FRESHMAN YEAR Opp (Res.) INDIANA (L, 2-11) USC (T, 12-12) *LIPSCOMB (W.4-3) *SOUTHEASTERN (L, 3-8) *at #3 Arkansas (L, 3-9) *GEORGIA (L, 7-24 [8]) at #2 Florida (L, 5-12) TEXAS A&M (L, 5-9) TEXAS A&M (L, 6-12) at Alabama (L, 2-4) *SAMFORD (W, 13-3 [8]) *MISS STATE (W, 12-11) #1 LSU (W, 8-6) at Ole Miss (W,13-5) MISSOURI (W, 7-2) vs. Missouri (W, 10-4)	- - - L L - - - - - - - - - - - - - - -	OS	IP 3.2 4.0 5.0 4.0 2.1 2.2 1.0 2.0 1.2 2.1 2.1 2.1 2.1 2.1	H F F F F F F F F F F F F F F F F F F F	2 2 2 4 4 4 4 4 2 2 2 2 0 0 0 0 0 0 0 0	BB 1 2 3 3 1 1 1 2 1 1 2 1 1 2 2 4 0 0 1 1 1	4 3 4 5 5 2 2 1 1 4 3 1 1 4 4 4	0 0 1 0 1 2 0 1 0 0 0 0 0 0	4.91 7.36 6.35 4.41 4.87 5.96 6.75 6.84 6.35 5.74 5.57 6.09 6.03 6.38 6.05	56 62 76 82 80 47 60 15 34 34 29 52 5 35 35
2022 Date 2/23 2/26 3/6 3/13 3/29 2023 Date 2/19 2/19 2/19 3/5 3/10 3/11 3/17 3/25	at LSU (W, 7-5) PARKER CARLS(FRESHMAN YEAR Opp (Res.) TROY (W, 13-1) YALE-G2 (L, 4-5 [10]) RHODE ISLAND (W, 14-1) MIDDLE TENNESSEE-G1 (W, 10- JAX STATE (L, 2-5) SOPHOMORE YEAR Opp (Res.) INDIANA (L, 2-11) USC (T, 12-12) FLORIDA AGM (W, 18-8) LIPSCOMB (W.4-3) SOUTHEASTERN (W, 7-1) SOUTHEASTERN (L, 7-8) at #3 Arkansas (L, 2-7)	DEC W -7) - L DEC	QS	IP 1.0 1.0 3.0 0.2 1.2 IP 0.2 0.1 1.0 0.1 1.0 0.2 0.1 1.0 1.0 1.0 1.0 1.0 1.0 1.0 1.0 1.0	H 0 0 0 0 2 0 2 2 2 3 2 1 H 3 0 2 0 0 1	R EF 1 0 1 1 3 2 2 1 1 1 1 3 3 0 1 1 0 1 1 1 1 1 1 1 1 1 1	1 2 2 ANCE BB BB 0 0 0 0 1 1 0 0 0 0 1 1 0 0 0 0 1	SO 1 1 1 1 4 4 2 2 2 SO 1 1 1 1 2 0 0 0	HR 0 1 1 1 0 0 0 0 0 0 0 0 0 0 0	ERA 0.00 4.50 3.60 7.94 8.59 ERA 13.50 9.00 9.00 9.00 4.50 4.15	NP 8 1 17 40 24 4 4 4 4 4 4 4 4 4 4 4 4 4 4 4 4 4	Date 2/19 2/26 3/5 3/11 3/18 3/25 4/1 4/6 4/7 4/15 4/18 4/23 5/6 5/13 5/19 5/23	FRESHMAN YEAR Opp (Res.) INDIANA (L, 2-11) USC (T, 12-12) *LIPSCOMB (W.4-3) *SOUTHEASTERN (L, 3-8) *at #3 Arkansas (L, 3-9) *GEORGIA (L, 7-24 [8]) at #2 Florida (L, 5-12) TEXAS A6M (L, 5-9) TEXAS A6M (L, 5-9) *SAMFORD (W, 13-3 [8]) *MISS STATE (W, 12-11) #1 LSU (W, 8-6) at Ole Miss (W,13-5) MISSOURI (W, 7-2) vs. Missouri (W, 10-4)	- - - L L - - - - - - - - - - - - - - -	OS OS	IP 3.2 4.0 5.0 4.0 2.1 2.2 1.0 3.0 1.2 0.1 2.1 2.0 2.1	H F F F F F F F F F F F F F F F F F F F	2 2 2 4 4 4 4 2 2 2 0 0 0 0 0 0 0 0 0 0	BB 1 2 3 3 1 1 1 2 2 1 1 2 2 4 4 0 0 1 1 0 0 BB	4 3 4 5 5 2 2 1 1 4 3 1 1 4 4 4	0 0 1 0 1 2 0 0 0 0 0 0 0	4.91 7.36 6.35 4.41 4.87 5.96 6.75 6.84 6.35 5.74 6.09 6.03 6.38 6.05 5.71	56 62 76 82 80 47 60 15 34 34 29 52 5 35 35
2022 Date 2/23 2/26 3/6 3/13 3/29 2023 Date 2/19	at LSU (W, 7-5) PARKER CARLSO - FRESHMAN YEAR Opp (Res.) TROY (W, 13-1) YALE-G2 (L, 4-5 [10]) RHODE ISLAND (W, 14-1) MIDDLE TENNESSEE-G1 (W, 10- JAX STATE (L, 2-5) - SOPHOMORE YEAR Opp (Res.) INDIANA (L, 2-11) USC (T, 12-12) FLORIDA AGM (W, 18-8) LIPSCOMB (W.4-3) SOUTHEASTERN (W, 7-1) SOUTHEASTERN (L, 7-8) at #3 Arkansas (L, 2-7) GEORGIA (L, 7-24 [8])	DEC L DEC W	QS	IP 1.0 1.2 1.2 1.0 1.0 1.0 1.0 1.0 1.0 1.0 1.0 1.0 1.0	H 0 0 0 0 2 0 2 2 2 3 3 2 1 1 H 3 0 0 0 1 0 0 3	R EF 1 0 1 1 3 2 2 1 1 1 1 1 1 1 1 1 1 1 1 1 1 1	1 2 ANCE R BB 0 0 0 1 0 1 1 1 2 2 2 R BB 0 0 0 1 0 0 1 1 2 0 1 0 0 0 1 1 2 1 1 1 1 1 1 1	SO 1 1 1 1 4 4 2 2 2 1 SO 1 1 1 1 2 0 0 0 3 1 1	HR 0 1 1 1 0 0 0 0 0 0 0 0 0 0 0	ERA 0.00 4.50 3.60 7.94 8.59 ERA 13.50 9.00 9.00 7.71 5.40 4.50 4.50	NP 8 3 4 4 4 4 4 4 4 4 4 4 4 4 4 4 4 4 4 4	Date 2/19 2/26 3/5 3/11 3/18 3/25 4/1 4/6 4/7 4/15 5/6 5/13 5/19 5/23 2024 - Date	FRESHMAN YEAR Opp (Res.) INDIANA (L, 2-11) USC (T, 12-12) *LIPSCOMB (W.4-3) *SOUTHEASTERN (L, 3-8) *at #3 Arkansas (L, 3-9) *GEORGIA (L, 7-24 [8]) at #2 Florida (L, 5-12) TEXAS A6M (L, 5-12) TEXAS A6M (L, 6-12) at Alabama (L, 2-4) *SAMFORD (W, 13-3 [8]) *MISS STATE (W, 12-11) #1 LSU (W, 8-6) at Ole Miss (W,13-5) MISSOURI (W, 7-2) vs. Missouri (W, 10-4) *SOPHMORE YEAR Opp (Res.)	- - - L L - - - - - - - - - - - - - - -	OS OS	IP 3.2 4.0 5.0 4.0 2.1 2.2 1.0 2.0 3.0 1.2 0.1 2.1 2.1 1P 1.1	H F F	2 2 2 2 2 2 2 2 3 5 3 5 4 4 4 1 1 1 1 0 0 0 0 0 0 0 0 0 0 0 0 0	BB 1 2 3 3 1 1 1 2 2 1 1 2 2 4 4 0 0 1 1 1 0 0 BB 0 0	4 3 4 5 5 2 2 1 1 4 3 1 1 1 4 4 4 5	0 0 1 0 1 2 0 0 0 0 0 0 0 0 0	4.91 7.36 6.35 4.41 4.87 5.96 6.75 6.84 6.35 5.74 5.57 6.09 6.03 6.38 6.05 5.71	56 62 76 82 80 47 60 15 34 34 29 52 5 35 35 37
2022 Date 2/23 3/6 3/13 3/29 2023 Date 2/19 2/26 3/1 3/5 3/10 3/11 3/17 3/25 4/1	at LSU (W, 7-5) PARKER CARLSO -FRESHMAN YEAR Opp (Res.) TROY (W, 13-1) YALE-G2 (L, 4-5 [10]) RHODE ISLAND (W, 14-1) MIDDLE TENNESSEE-G1 (W, 10- JAX STATE (L, 2-5) -SOPHOMORE YEAR Opp (Res.) INDIANA (L, 2-11) USC (T, 12-12) FLORIDA A& (W, 18-8) LIPSCOMB (W.4-3) SOUTHEASTERN (W, 7-1) SOUTHEASTERN (L, 7-8) at #3 Arkansas (L, 2-7) GEORGIA (L, 7-24 [8]) at #2 Florida (L, 5-12)	DEC	QS	IP 1.0 1.2 1.2 1.0 0.1 1.0 0.2 0.1 1.2 1.0 1.1	H 0 0 0 2 2 3 2 1 1 H 3 0 2 0 0 1 0 3 2	R EF 1 1 1 3 2 2 2 2 2 2 2 2 2 2 2 2 2 2 2 2	1 2 ANCE R BB 0 0 1 0 1 1 1 3 0 2 2 2 R BB 0 0 1 0 0 1 1 2 0 1 1 1 1 1 1 1 0 0 0	SO 1 1 1 1 4 4 2 2 2 1 SO 1 1 1 1 2 0 0 0 3 1 1	HR 0 1 1 1 0 0 0 0 0 0 0 0 0 0 0 0 0 0 0	ERA 0.00 4.50 3.60 7.94 8.59 ERA 13.50 9.00 9.00 7.71 5.40 4.50 4.15 4.50 5.14	NP 8 17 40 24 44 44 44 44 44 44 44 44 44 44 44 44	Date 2/19 2/26 3/5 3/11 3/18 3/25 4/1 4/6 4/7 4/15 5/6 5/13 5/19 5/23 2024 - Date 2/17	FRESHMAN YEAR Opp (Res.) INDIANA (L, 2-11) USC (T, 12-12) *LIPSCOMB (W.4-3) *SOUTHEASTERN (L, 3-8) *at #3 Arkansas (L, 3-9) *GEORGIA (L, 7-24 [8]) at #2 Florida (L, 5-12) TEXAS AGM (L, 5-9) TEXAS AGM (L, 5-12) at Alabama (L, 2-4) *SAMFORD (W, 13-3 [8]) *MISS STATE (W, 12-11) #1 LSU (W, 8-6) at Ole Miss (W,13-5) MISSOURI (W, 7-2) vs. Missouri (W, 10-4) *SOPHMORE YEAR Opp (Res.) EKU (W, 6-1)	- - - L L - - - - - - - - - - - - - - -	OS OS -	IP 3.2 4.0 5.0 4.0 2.1 2.2 1.0 2.0 3.0 1.2 0.1 2.1 2.0 2.1	H F F 2 C	2 2 2 2 2 2 2 2 2 2 2 2 2 2 2 2 2 2 2	BB 1 2 3 3 1 1 1 2 2 1 1 2 2 4 4 0 0 1 1 1 0 0 BB 0 2	4 3 4 5 5 2 2 1 1 4 3 1 1 1 4 4 4 5	0 0 1 0 1 2 0 0 0 0 0 0 0 0 0 0 0 0	4.91 7.36 6.35 4.41 4.87 5.96 6.75 6.84 6.35 5.74 5.57 6.09 6.03 6.38 6.05 5.71	56 62 76 82 80 47 60 15 34 29 52 5 35 35 37
2022 Date 2/23 2/26 3/6 3/13 3/29 2023 Date 2/19 2/26 3/1 3/5 3/10 3/17 3/17 3/17 4/1 4/4	at LSU (W, 7-5) PARKER CARLSO -FRESHMAN YEAR Opp (Res.) TROY (W, 13-1) YALE-G2 (L, 4-5 [10]) RHODE ISLAND (W, 14-1) MIDDLE TENNESSEE-G1 (W, 10- JAX STATE (L, 2-5) -SOPHOMORE YEAR Opp (Res.) INDIANA (L, 2-11) USC (T, 12-12) FLORIDA A& (W, 18-8) LIPSCOMB (W.4-3) SOUTHEASTERN (W, 7-1) SOUTHEASTERN (L, 7-8) at #3 Arkansas (L, 2-7) GEORGIA (L, 7-24 [8]) at #2 Florida (L, 5-12) at UAB (L, 5-6)	DEC	QS	IP	H 0 0 2 0 2 3 1 1 H 3 0 2 0 0 1 0 3 2 1	R EF 1 1 1 3 2 2 2 2 2 2 2 2 2 2 2 2 2 2 2 2	1 2 ANCE	SO 1 1 1 1 4 4 2 2 2 1 SO 0 0 3 1 1 2	HR 0 1 1 1 0 0 0 0 0 0 0 0 0 0 0 0 0 0 0	ERA 0.00 4.50 3.60 7.94 8.59 ERA 13.50 9.00 7.71 5.40 4.50 4.15 4.50 5.14 4.32	NP 8 17 40 24 4 4 4 4 4 4 4 4 4 4 4 4 4 4 4 4 4	Date 2/19 2/26 3/5 3/5 3/11 3/18 3/25 4/1 4/6 4/7 4/15 5/6 5/13 5/19 5/23 2024 - Date 2/17 2/24	FRESHMAN YEAR Opp (Res.) INDIANA (L, 2-11) USC (T, 12-12) *LIPSCOMB (W.4-3) *SOUTHEASTERN (L, 3-8) *at #3 Arkansas (L, 3-9) *GEORGIA (L, 7-24 [8]) at #2 Florida (L, 5-12) TEXAS A6M (L, 5-12) at Alabama (L, 2-4) *SAMFORD (W, 13-3 [8]) *MISS STATE (W, 12-11) #1 LSU (W, 8-6) at Ole Miss (W,13-5) MISSOURI (W, 7-2) vs. Missouri (W, 10-4) *SOPHMORE YEAR Opp (Res.) EKU (W, 6-1) vs. Wichita State (W, 19-8 [7])	- - - L L - - - - - - - - - - - - - - -	OS OS	IP 3.2 4.0 5.0 4.0 2.1 2.2 1.0 2.0 3.0 1.2 0.1 2.1 2.0 2.1 IP 1.1 0.1	H F F 2 C 3 2 2 3 2 3 2 3 3 3 3 3 3 3 3 3 3 3	2 2 2 2 2 2 2 2 2 2 2 2 2 2 2 2 2 2 2	BB 1 2 3 3 3 1 1 1 2 2 1 1 2 2 4 4 0 0 1 1 1 0 0 BBB 0 2 2 1 1	4 3 4 5 5 2 2 1 1 1 4 3 1 1 4 4 4 5 5 2 2 3 1 3 1 3 1 3 1 3 1 3 1 3 1 3 1 3 1	0 0 1 0 1 2 0 0 0 0 0 0 0 0 0 0 0 0 0	4.91 7.36 6.35 4.41 4.87 5.96 6.75 6.84 6.35 5.74 5.57 6.09 6.03 6.38 6.05 5.71	56 62 76 82 80 47 60 15 34 34 29 52 5 35 35 37 NP 22 49
2022 Date 2/23 3/6 3/13 3/29 2023 2023 2019 2/19 2/26 3/1 3/5 3/10 3/11 3/17 3/25 4/1 4/4 4/7 4/15	at LSU (W, 7-5) PARKER CARLSO -FRESHMAN YEAR Opp (Res.) TROV (W, 13-1) YALE-G2 (L, 4-5 [10]) RHODE ISLAND (W, 14-1) MIDDLE TENNESSEE-G1 (W, 10- JAX STATE (L, 2-5) -SOPHOMORE YEAR Opp (Res.) INDIANA (L, 2-11) USC (T, 12-12) FLORIDA A&M (W, 18-8) LIPSCOMB (W.4-3) SOUTHEASTERN (W, 7-1) SOUTHEASTERN (L, 7-8) at #3 Arkansas (L, 2-7) GEORGIA (L, 7-24 [8]) at #2 Florida (L, 5-12) at UAB (L, 5-6) TEXAS A&M (W, 10-9)	DECC L DECC W S S	QS	IP 1.00 1.20 1.20 1.20 1.20 1.20 1.20 1.20	H 0 0 2 2 3 2 1 1	R EF 1 1 1 3 2 2 2 2 2 2 2 2 2 2 2 2 2 2 2 2	1 2 ANCE R BB 0 0 0 1 0 0 1 1 1 1 1 1 0 0 0 1 1 0 0 1 1 1 1 1 1 1 1 1 1 1 1 1 1 0 0 0 2 2 2	SO	HR 0 1 1 1 0 0 0 0 0 0 0 0 0 0 0 0 0 0 0	ERA 0.00 4.50 3.60 7.94 8.59 ERA 13.50 9.00 9.00 7.71 5.40 4.50 4.15 4.50 5.14 4.32 4.00	NP 8 17 40 24 4 4 4 4 4 4 4 4 4 4 4 4 4 4 4 4 4	Date 2/19 2/26 3/5 3/5 3/11 3/18 3/25 4/1 4/6 4/15 5/6 5/13 5/6 5/13 5/23 2024 - Date 2/17 2/24 3/8 3/15	FRESHMAN YEAR Opp (Res.) INDIANA (L, 2-11) USC (T, 12-12) *LIPSCOMB (W.4-3) *SOUTHEASTERN (L, 3-8) *at #3 Arkansas (L, 3-9) *GEORGIA (L, 7-24 [8]) at #2 Florida (L, 5-12) TEXAS A6M (L, 5-9) TEXAS A6M (L, 5-12) at Alabama (L, 2-4) *SAMFORD (W, 13-3 [8]) *MISS STATE (W, 12-11) #1 LSU (W, 8-6) at Ole Miss (W,13-5) MISSOURI (W, 7-2) vs. Missouri (W, 10-4) *SOPHMORE YEAR Opp (Res.) EKU (W, 6-1) vs. Wichita State (W, 19-8 [7]) AUSTIN PEAY (W, 7-6)	- - - L L - - - - - - - - - - - - - - -	OS	IP 3.2 4.0 5.0 4.0 2.1 2.2 1.0 2.0 3.0 1.2 0.1 2.1 2.1 1.1 0.1 0.2	H F F 2 C 3 2 1 1 C	2 2 2 2 2 2 2 2 2 2 2 2 2 2 2 2 2 2 2	BB 1 2 3 3 3 1 1 1 2 2 1 1 2 2 4 4 0 0 1 1 1 0 0 BBB 0 2 2 1 1 1 1	4 3 4 5 5 2 2 1 1 1 4 3 1 1 1 4 4 4 5 0 0 0 0 0 0 0 0 0 0 0 0 0 0 0 0	0 0 1 0 1 2 0 0 0 0 0 0 0 0 0 0 0 0 0 0	4.91 7.36 6.35 4.41 4.87 5.96 6.75 6.84 6.35 5.74 5.57 6.09 6.03 6.38 6.05 5.71 ERA 0.0 6.75 6.00	56 62 76 82 80 47 60 15 34 34 29 5 5 35 35 37 NP 22 49 14
2022 2/23 2/26 3/6 3/13 3/29 2023 Date 2/19 2/26 3/1 3/13 3/17 3/17 3/25 4/1 4/4 4/7 4/15 4/18	at LSU (W, 7-5) PARKER CARLS(-FRESHMAN YEAR Opp (Res.) TROY (W, 13-1) YALE-G2 (L, 4-5 [10]) RHODE ISLAND (W, 14-1) MIDDLE TENNESSEE-G1 (W, 10- JAX STATE (L, 2-5) -SOPHOMORE YEAR Opp (Res.) INDIANA (L, 2-11) USC (T, 12-12) FLORIDA AGM (W, 18-8) LIPSCOMB (W.4-3) SOUTHEASTERN (W, 7-1) SOUTHEASTERN (L, 7-8) at #3 Arkansas (L, 2-7) GEORGIA (L, 7-24 [8]) at #2 Florida (L, 5-12) at UAB (L, 5-6) TEXAS AGM (W, 10-9) at Alabama (L, 2-4)	DECC L DECC	QS	IP 1.00 1.00 1.20 1.20 1.10 1.10 1.10 1.10	H 0 0 2 2 3 2 1 1 0 1 1 0 1 1	R EF 1 0 1 1 1 1 3 2 2 2 2 2 2 2 2 2 2 2 2 2 2 2	1 2 ANCE R BB 0 0 0 1 0 0 1 1 1 1 1 1 0 0 0 1 1 0 0 1 1 1 1 1 1 1 1 1 1 1 1 1 1 0 0 0 2 2 2	SO	HR 0 1 1 1 0 0 0 0 0 0 0 0 0 0 0 0 0 0 0	ERA 0.00 4.50 3.60 7.94 8.59 ERA 13.50 9.00 7.71 5.40 4.50 4.15 4.50 5.14 4.00 3.38	NP 8 17 40 24 4 4 4 4 4 4 4 4 4 4 4 4 4 4 4 4 4	Date 2/19 2/26 3/5 3/5 3/11 3/18 3/25 4/1 4/6 4/15 5/6 5/13 5/6 5/13 5/23 2024 - Date 2/17 2/24 3/8 3/15	FRESHMAN YEAR Opp (Res.) INDIANA (L, 2-11) USC (T, 12-12) *LIPSCOMB (W.4-3) *SOUTHEASTERN (L, 3-8) *at #3 Arkansas (L, 3-9) *GEORGIA (L, 7-24 [8]) at #2 Florida (L, 5-12) TEXAS A&M (L, 5-9) TEXAS A&M (L, 6-12) at Alabama (L, 2-4) *SAMFORD (W, 13-3 [8]) *MISS STATE (W, 12-11) #1 LSU (W, 8-6) at Ole Miss (W,13-5) MISSOURI (W, 7-2) vs. Missouri (W, 10-4) SOPHMORE YEAR Opp (Res.) EKU (W, 6-1) vs. Wichita State (W, 19-8 [7]) AUSTIN PEAY (W, 7-6) at #8 Vanderbilt (L, 1-11)	- - - L L - - - - - - - - - - - - - - -	OS	IP 3.2 4.0 5.0 4.0 2.1 2.2 1.0 2.0 3.0 1.2 0.1 2.1 2.1 1.1 0.1 0.1 1.1 0.2 1.0	H F F C C C C C C C C C C C C C C C C C	2 2 2 4 4 4 2 2 2 2 2 3 0 0 0 5 5 5 4 4 4 4 1 1 1 1 0 0 0 0 0 0 0 0 0 0 0 0	BB 1 2 3 3 3 1 1 1 2 2 1 1 2 2 4 4 0 0 1 1 1 0 0 BBB 0 2 2 1 1 1 1	4 3 4 5 5 2 2 1 1 1 4 3 1 1 1 4 4 4 SO 0 2 3 0 0 2	0 0 1 0 1 2 0 0 0 0 0 0 0 0 0 0 0 0 0	4.91 7.36 6.35 4.41 5.96 6.75 6.84 6.35 5.74 5.57 6.09 6.03 6.38 6.05 5.71	56 62 76 82 80 47 60 15 34 34 29 52 5 35 37 NP 22 49 14
2022 - Date 2/19 2/26 3/1 3/29 2023 - Date 2/19 2/26 3/1 3/5 3/10 3/11 3/17 3/25 4/1 4/4 4/15 4/18 4/23	at LSU (W, 7-5) PARKER CARLSO -FRESHMAN YEAR Opp (Res.) TROY (W, 13-1) YALE-G2 (L, 4-5 [10]) RHODE ISLAND (W, 14-1) MIDDLE TENNESSEE-G1 (W, 10- JAX STATE (L, 2-5) -SOPHOMORE YEAR Opp (Res.) INDIANA (L, 2-11) USC (T, 12-12) FLORIDA A&M (W, 18-8) LIPSCOMB (W.4-3) SOUTHEASTERN (W, 7-1) SOUTHEASTERN (L, 7-8) at #3 Arkansas (L, 2-7) GEORGIA (L, 7-24 [8]) at #2 Florida (L, 5-12) at UAB (L, 5-6) TEXAS A&M (W, 10-9) at Alabama (L, 2-4) SAMFORD (W, 13-3 [8]) TROY (L, 7-8)	DEC	0S 	IP 1.00 1.00 1.20 1.20 1.10 1.10 1.11 1.20 1.20	H 0 0 0 2 2 2 3 3 1 1 3 0 2 0 0 1 0 3 2 1 1 0 1 1 1 1	R EF 1 0 1 1 1 1 3 2 2 2 2 2 2 2 2 2 2 2 2 2 2 2	1 2 ANCE ANCE BB 0 0 0 11 1 1 1 1 1 1 1 1 1 1 1 1 1 1 1	SO 1 1 1 1 4 4 2 2 2 1 SO 0 0 3 1 1 2 0 0 0 2 2 3 3	HR 0 1 1 1 0 0 0 0 0 0 0 0 0 0 0 0 0 0 0	ERA 0.00 4.50 3.60 7.94 8.59 ERA 13.50 9.00 9.00 7.71 5.40 4.50 5.14 4.50 5.14 4.32 4.00 3.38 3.00	NP 8 1 1 1 1 1 1 1 1 1 1 1 1 1 1 1 1 1 1	Date 2/19 2/26 3/5 3/11 3/18 3/25 4/1 4/6 4/75 4/18 4/23 5/6 5/13 5/19 5/23 2024 - Date 2/17 2/24 3/8 3/15 3/26	FRESHMAN YEAR Opp (Res.) INDIANA (L, 2-11) USC (T, 12-12) *LIPSCOMB (W.4-3) *SOUTHEASTERN (L, 3-8) *at #3 Arkansas (L, 3-9) *GEORGIA (L, 7-24 [8]) at #2 Florida (L, 5-12) TEXAS A6M (L, 5-9) TEXAS A6M (L, 5-9) TEXAS A6M (L, 5-9) at Alabama (L, 2-4) *SAMFORD (W, 13-3 [8]) *MISS STATE (W, 12-11) #1 LSU (W, 8-6) at Ole Miss (W,13-5) MISSOURI (W, 7-2) vs. Missouri (W, 10-4) *OPHMORE YEAR Opp (Res.) EKU (W, 6-1) vs. Wichita State (W, 19-8 [7]) AUSTIN PEAV (W, 7-6) at #8 Vanderbilt (L, 1-11) JAX STATE (W, 13-3 [7])		OS	IP 3.2 4.0 5.0 4.0 2.1 2.2 1.0 2.0 3.0 1.2 0.1 2.1 2.1 1.1 0.1 0.2 1.0 1.2	H F F C C C C C C C C C C C C C C C C C	2 2 2 4 4 4 2 2 2 2 2 3 0 0 0 5 5 5 4 4 4 1 1 1 1 0 0 0 0 0 0 0 0 0 0 0 0 0	BB 1 2 3 3 3 1 1 1 2 2 1 2 4 4 0 0 1 1 1 0 0 BB 0 2 1 1 2 2	4 3 4 5 5 2 2 1 1 1 4 4 3 1 1 1 1 4 4 4 SO 0 2 2 2	0 0 1 0 1 2 0 0 0 0 0 0 0 0 0 0 0 0 0 0	4.91 7.36 6.35 4.41 4.87 5.96 6.75 6.84 6.35 5.74 6.09 6.03 6.38 6.05 5.71 ERA 0.0 6.75 6.70 6.75	56 62 76 82 80 47 60 15 34 29 52 5 35 37 NP 22 49 14 16 19
2022 Date 2/23 3/6 3/13 3/29 2023 Date 2/19 2/26 3/1 3/1 3/1 3/1 3/1 3/1 4/4 4/7 4/15 4/18 4/18 4/23 4/30	at LSU (W, 7-5) PARKER CARLSO -FRESHMAN YEAR Opp (Res.) TROV (W, 13-1) YALE-G2 (L, 4-5 [10]) RHODE ISLAND (W, 14-1) MIDDLE TENNESSEE-G1 (W, 10- JAX STATE (L, 2-5) -SOPHOMORE YEAR Opp (Res.) INDIANA (L, 2-11) USC (T, 12-12) FLORIDA A&M (W, 18-8) LIPSCOMB (W.4-3) SOUTHEASTERN (W, 7-1) SOUTHEASTERN (L, 7-8) at #3 Arkansas (L, 2-7) GEORGIA (L, 7-24 [8]) at #2 Florida (L, 5-12) at UAB (L, 5-6) TEXAS A&M (W, 10-9) at Alabama (L, 2-4) SAMFORD (W, 13-3 [8]) TROY (L, 7-8) at #2 South Carolina (L, 7-8)	DEC	0S 	IP 1.00 1.00 1.20 1.20 1.10 1.10 1.11 1.20 1.20	H 0 0 0 2 2 2 3 3 1 1 3 0 2 0 0 1 0 3 2 1 1 0 1 1 1 1	R EF 1 0 1 1 1 1 3 2 2 2 2 2 2 2 2 2 2 2 2 2 2 2	1 2 ANCE ANCE BB 0 0 0 0 11 1 1 1 1 1 1 1 1 1 1 1 1 1 1	SO 1 1 1 1 4 4 2 2 2 1 SO 0 0 3 1 1 2 0 0 0 2 2 3 3	HR 0 1 1 1 0 0 0 0 0 0 0 0 0 0 0 0 0 0 0	ERA 0.00 4.50 3.60 7.94 8.59 ERA 13.50 9.00 7.71 5.40 4.50 4.15 4.50 5.14 4.32 4.00 3.38 3.00 3.52	NP 8 1 1 1 1 1 1 1 1 1 1 1 1 1 1 1 1 1 1	Date 2/19 2/26 3/5 3/11 3/18 3/25 4/1 4/6 4/7 4/15 5/6 5/13 5/19 Date 2/17 2/24 3/15 3/26 4/3 3/15 3/26 4/3	PRESHMAN YEAR Opp (Res.) INDIANA (L, 2-11) USC (T, 12-12) *LIPSCOMB (W.4-3) *SOUTHEASTERN (L, 3-8) *at #3 Arkansas (L, 3-9) *GEORGIA (L, 7-24 [8]) at #2 Florida (L, 5-12) TEXAS A6M (L, 5-12) at Alabama (L, 2-4) *SAMFORD (W, 13-3 [8]) *MISS STATE (W, 12-11) #1 LSU (W, 8-6) at Ole Miss (W,13-5) MISSOURI (W, 7-2) vs. Missouri (W, 10-4) *SOPHMORE YEAR Opp (Res.) EKU (W, 6-1) vs. Wichita State (W, 19-8 [7]) AUSTIN PEAY (W, 7-6) at #8 Vanderbilt (L, 1-11) JAX STATE (W, 13-3 [7]) at UAB (W, 10-4) ALABAMA STATE (L, 2-3)		OS	IP 3.2 4.0 5.0 4.0 2.1 2.2 1.0 2.0 3.0 1.2 2.1 2.1 2.1 1.1 0.1 1.1 0.1 1.0 1.0 1.0	H F F 2 C 3 2 2 1 C C C 3 3 2 2 2 C C C C C C C C C C C C	2 2 2 4 4 4 4 4 5 5 5 5 4 4 4 1 1 1 1 0 0 0 0 0 0 0 0 0 0 0 0 0	BB 1 2 3 3 3 1 1 1 2 2 1 1 2 2 4 4 0 0 1 1 1 0 0 0 0 0 0 0 0 0 0 0 0 0	4 3 4 5 5 2 2 1 1 1 4 4 4 SO 2 3 0 0 2 2 1 1	0 0 1 0 1 2 0 0 0 0 0 0 0 0 0 0 0 0 0 0	4.91 7.36 6.35 4.41 4.87 5.96 6.75 6.84 6.35 5.77 6.09 6.03 6.75 6.05 5.71 0.0 6.75 6.05 5.71	56 62 76 82 80 47 60 15 34 34 32 52 5 35 35 37 NP 22 49 14 16 19 20
2022 Date 2/23 2/26 3/6 3/13 3/29 2023 Date 2/19 2/26 3/1 3/1 3/1 3/1 3/13 3/25 3/10 3/11 3/17 4/1 4/4 4/7 4/15 4/18 4/23 4/30 2024	at LSU (W, 7-5) PARKER CARLS(-FRESHMAN YEAR Opp (Res.) TROY (W, 13-1) YALE-G2 (L, 4-5 [10]) RHODE ISLAND (W, 14-1) MIDDLE TENNESSEE-G1 (W, 10- JAX STATE (L, 2-5) -SOPHOMORE YEAR Opp (Res.) INDIANA (L, 2-11) USC (T, 12-12) FLORIDA A&M (W, 18-8) LIPSCOMB (W.4-3) SOUTHEASTERN (L, 7-8) at #3 Arkansas (L, 2-7) GEORGIA (L, 7-24 [8]) at #2 Florida (L, 5-12) at UAB (L, 5-6) TEXAS A&M (W, 10-9) at Alabama (L, 2-4) SAMFORD (W, 13-3 [8]) TROY (L, 7-8) at #2 South Carolina (L, 7-8) - UNIOR YEAR	DEC	0S	IP 1.0 1.0 1.2 1.2 1.1 1.0 0.2 1.2 1.1 3.1 0.2	H 0 0 0 2 2 3 2 1 1 0 0 1 1 1 2 2	R EF 1 1 1 3 2 2 R EF 1 0 0 1 1 1 1 1 1 1 1 1 1 1 1 1 1 1 1	1 2 BB 0 0 0 11 1 11 1 1 1 1 1 1 1 1 1 1 1	SO 0 3 1 2 0 0 2 3 3 1 1 1 1 1 1 1 1 1 1 1 1 1 1 1 1 1	HR 0 1 1 1 1 0 0 0 0 0 0 0 0 0 0 0 0 0 0	ERA 0.00 4.50 3.60 7.94 8.59 ERA 13.50 9.00 7.71 5.40 4.50 4.15 4.50 5.14 4.32 4.00 3.38 3.00 3.52 4.50	NP 8 17 40 24 4 4 4 4 4 4 4 4 4 4 4 4 4 4 4 4 4	Date 2/19 2/26 3/11 3/18 3/25 4/1 4/6 4/7 4/15 5/6 5/13 5/19 5/23 2024 - Date 2/17 2/24 4/3 4/9 4/3 4/9	FRESHMAN YEAR Opp (Res.) INDIANA (L, 2-11) USC (T, 12-12) *LIPSCOMB (W.4-3) *SOUTHEASTERN (L, 3-8) *at #3 Arkansas (L, 3-9) *GEORGIA (L, 7-24 [8]) at #2 Florida (L, 5-12) TEXAS AGM (L, 5-9) TEXAS AGM (L, 5-12) at Alabama (L, 2-4) *SAMFORD (W, 13-3 [8]) *MISS STATE (W, 12-11) #1 LSU (W, 8-6) at Ole Miss (W,13-5) MISSOURI (W, 7-2) vs. Missouri (W, 10-4) *SOPHMORE YEAR Opp (Res.) EKU (W, 6-1) vs. Wichita State (W, 19-8 [7]) AUSTIN PEAY (W, 7-6) at #8 Vanderbilt (L, 1-11) JAX STATE (W, 13-3 [7]) at UAB (W, 10-4) ALABAMA STATE (L, 2-3)		OS	IP 3.2 4.0 5.0 4.0 2.1 2.2 1.0 2.0 3.0 1.2 2.1 2.1 2.1 1.1 0.1 1.1 0.1 1.0 1.0 1.0	H F F 2 C 3 2 2 1 C C C 3 3 2 2 2 C C C C C C C C C C C C	2 2 2 4 4 4 4 4 5 5 5 5 4 4 4 1 1 1 1 0 0 0 0 0 0 0 0 0 0 0 0 0	BB 1 2 3 3 3 1 1 1 2 2 1 1 2 2 4 4 0 0 1 1 1 0 0 0 0 0 0 0 0 0 0 0 0 0	4 3 4 5 5 2 2 1 1 1 4 4 4 SO 2 3 0 0 2 2 1 1	0 0 1 0 1 2 0 0 0 0 0 0 0 0 0 0 0 0 0 0	4.91 7.36 6.35 4.41 4.87 5.96 6.75 6.84 6.35 5.77 6.09 6.03 6.75 6.05 5.71 0.0 6.75 6.05 5.71	56 62 76 82 80 47 60 15 34 34 32 52 5 35 35 37 NP 22 49 14 16 19 20
2022 2022 2/23 2/26 3/6 3/13 3/29 2023 2026 2/19 2/26 3/1 3/13 3/13 3/13 3/13 3/13 3/14 4/1 4/4 4/7 4/15 4/18 4/23 4/30 2024 Date	at LSU (W, 7-5) PARKER CARLS(-FRESHMAN YEAR Opp (Res.) TROY (W, 13-1) YALE-G2 (L, 4-5 [10]) RHODE ISLAND (W, 14-1) MIDDLE TENNESSEE-G1 (W, 10- JAX STATE (L, 2-5) -SOPHOMORE YEAR Opp (Res.) INDIANA (L, 2-11) USC (T, 12-12) FLORIDA A6M (W, 18-8) LIPSCOMB (W.4-3) SOUTHEASTERN (W, 7-1) SOUTHEASTERN (L, 7-8) at #3 Arkansas (L, 2-7) GEORGIA (L, 7-24 [8]) at #2 Florida (L, 5-12) at UAB (L, 5-6) TEXAS A6M (W, 10-9) at Alabama (L, 2-4) SAMFORD (W, 13-3 [8]) TROY (L, 7-8) at #2 South Carolina (L, 7-8) -JUNIOR YEAR Opp (Res.)	DEC	QS	IP 1.0 1.0 1.2 1.2 1.1 1.0 0.2 1.2 1.1 3.1 0.2 IP	H 0 0 0 1 2 2 3 2 1 1 3 0 2 2 0 0 1 1 0 0 1 1 1 1 2 1 1 1 1 2	R EF 1 1 1 1 1 1 1 1 1 1 1 1 1 1 1 1 1 1	1 2 ANCE R BB 0 0 0 11 0 11 1 1 13 0 2 2 2 R BB 0 0 0 0 1 1 1 1 1 1 1 1 1 0 0 0 0 1 1 0 0 0 0 1 0 0 0 0 1 0 0 0 0 1 0 0 0 0 1 0 0 0 0 1 0 0 0 0 1 0 0 0 0 1 0 0 0 0 1 0 0 0 0 1 0 0 0 0 1 0 0 0 0 1 0 0 0 0 1 0 0 0 0 1 0 0 0 0 1 0 0 0 0 1 0 0 0 0 1 0 0 0 0 0 0 1 0	SO S	HR 0 1 1 1 0 0 0 0 0 0 0 0 0 0 0 0 0 0 0	ERA 0.00 4.50 3.60 7.94 8.59 ERA 13.50 9.00 9.00 7.71 5.40 4.50 4.15 4.50 5.14 4.32 4.00 3.38 3.00 3.52 4.50 ERA	NP 8 17 40 24 4 4 4 4 4 4 4 4 4 4 4 4 4 4 4 4 4	Date 2/19 2/26 3/5 3/5 3/11 3/18 3/25 4/1 4/6 4/15 5/6 5/13 5/6 5/13 5/23 3/26 4/3 3/8 3/15 3/26 4/3 4/9 2021 -	FRESHMAN YEAR Opp (Res.) INDIANA (L, 2-11) USC (T, 12-12) *LIPSCOMB (W.4-3) *SOUTHEASTERN (L, 3-8) *at #3 Arkansas (L, 3-9) *GEORGIA (L, 7-24 [8]) at #2 Florida (L, 5-12) TEXAS A&M (L, 5-9) TEXAS A&M (L, 5-9) TEXAS A&M (L, 5-9) at Alabama (L, 2-4) *SAMFORD (W, 13-3 [8]) *MISS STATE (W, 12-11) #1 LSU (W, 8-6) at Ole Miss (W,13-5) MISSOURI (W, 7-2) vs. Missouri (W, 10-4) *SOPHMORE YEAR Opp (Res.) EKU (W, 6-1) vs. Wichita State (W, 19-8 [7]) AUSTIN PEAY (W, 7-6) at #8 Vanderbilt (L, 1-11) JAX STATE (W, 13-3 [7]) at UAB (W, 10-4) ALABAMA STATE (L, 2-3) [OSEPH GONZAL FRESHMAN YEAR	W L	OS	IP 3.2 4.0 5.0 4.0 2.1 2.2 1.0 2.0 1.2 0.1 2.1 2.0 1.1 1.1 0.1 0.2 1.0 1.2 1.0 1.0 1.2 1.0 1.0 1.2	H F F F C C C C C C C C C C C C C C C C	2 2 2 1 4 2 2 2 2 2 2 3 3 3 3 3 3 3 3 3 3 3 3 3	BB 1 2 3 3 3 1 1 1 2 2 1 1 2 2 4 4 0 0 1 1 1 1 0 0 0 0 0 0 0 0 0 0 0 0	4 3 4 5 5 2 2 1 1 4 4 3 1 1 1 4 4 4 50 2 2 1 1 1 5 5 5 5 5 5 5 5 6 6 6 6 6 6 6 6 6	0 0 1 1 2 0 0 0 0 0 0 0 0 0 0 0 0 0 0 0	4.91 7.36 6.35 4.41 5.96 6.75 6.84 6.35 5.74 5.57 6.09 6.03 6.05 5.71 ERA 0.05 6.00 7.36 5.79 4.26 6.14	56 62 76 82 80 47 60 15 34 29 52 5 35 37 NP 22 49 11 16 19 20 20
2022 Date 2/23 3/6 3/13 3/29 2023 Date 2/19 2/26 3/1 3/5 3/10 3/17 3/25 4/1 4/4 4/7 4/15 4/18 4/23 4/30 2024 Date 2/27	at LSU (W, 7-5) PARKER CARLSO -FRESHMAN YEAR Opp (Res.) TROY (W, 13-1) YALE-G2 (L, 4-5 [10]) RHODE ISLAND (W, 14-1) MIDDLE TENNESSEE-G1 (W, 10- JAX STATE (L, 2-5) -SOPHOMORE YEAR Opp (Res.) INDIANA (L, 2-11) USC (T, 12-12) FLORIDA A&M (W, 18-8) LIPSCOMB (W.4-3) SOUTHEASTERN (W, 7-1) SOUTHEASTERN (L, 7-8) at #3 Arkansas (L, 2-7) GEORGIA (L, 7-24 [8]) at #2 Florida (L, 5-12) at UAB (L, 5-6) TEXAS A&M (W, 10-9) at Alabama (L, 2-4) SAMFORD (W, 13-3 [8]) TROY (L, 7-8) at #2 South Carolina (L, 7-8) -JUNIOR YEAR Opp (Res.) SAMFORD (W, 12-3)	DEC	0S 	IP 1.0 1.0 1.0 1.0 1.0 1.0 1.0 1.0 1.0 1.0	H 0 0 0 1 2 2 3 3 2 1 1 1 0 0 1 1 1 2 1 1 2 1 1 1 1 2 1 1 1 1	R EF 1 0 1 1 1 1 3 2 2 R EF 1 0 1 1 1 1 1 1 1 1 1 1 1 1 1 1 1 1 1	ANCE ANCE ANCE ANCE BB 0 0 0 0 11 0 11 1 1 1 13 0 0 0 0 0 0 0 0 0 0 11 2 0 0 1 1 11 1 1 11 1 1 0 0 0 0 1 12 2 3 22 2 28 BB 0 0 0	SO 0 0 0 0 0 0 0 0 0 0 0 0 0 0 0 0 0 0 0	HR 0 1 1 1 0 0 0 0 0 0 0 0 0 0 0 0 0 0 0	ERA 0.00 4.50 3.60 7.94 8.59 ERA 13.50 9.00 9.00 7.71 5.40 4.50 5.14 4.32 4.00 3.38 3.00 3.52 4.50 ERA 0.00	NP 18 40 24 4 4 4 4 4 4 4 4 4 4 4 4 4 4 4 4 4	Date 2/19 2/26 3/5 3/11 3/18 3/25 4/1 4/6 4/75 4/18 4/23 5/6 5/13 5/19 5/23 2024 - Date 2/17 2/24 4/3 4/9 2021 - Date	FRESHMAN YEAR Opp (Res.) INDIANA (L, 2-11) USC (T, 12-12) *LIPSCOMB (W.4-3) *SOUTHEASTERN (L, 3-8) *at #3 Arkansas (L, 3-9) *GEORGIA (L, 7-24 [8]) at #2 Florida (L, 5-12) TEXAS A6M (L, 5-12) at Alabama (L, 2-4) *SAMFORD (W, 13-3 [8]) *MISS STATE (W, 12-11) #1 LSU (W, 8-6) at Ole Miss (W,13-5) MISSOURI (W, 7-2) vs. Missouri (W, 10-4) *SOPHMORE YEAR Opp (Res.) EKU (W, 6-1) vs. Wichita State (W, 19-8 [7]) AUSTIN PEAY (W, 7-6) at #8 Vanderbilt (L, 1-11) JAX STATE (W, 13-3 [7]) at UAB (W, 10-4) ALABAMA STATE (L, 2-3) **IDSEPH GONZAL FRESHMAN YEAR Opp (Res.)	W L	OS	IP 3.2 4.0 5.0 2.1 2.2 1.0 2.0 3.0 1.2 0.1 2.1 2.1 2.1 1.1 0.1 0.1 0.2 1.0 1.0 IRN	H F F F F F F F F F F F F F F F F F F F	2 2 2 1 4 2 2 2 2 2 2 2 2 3 3 3 3 3 3 3 3 3 3 3	BB 1 2 3 3 3 1 1 1 2 1 1 2 4 0 0 1 1 1 0 0 0 0 0 0 0 0 0 0 0 0 0 0	4 3 4 5 5 2 2 1 1 4 3 1 1 1 4 4 4 5 0 0 2 2 1 1 1 2 3 0 0 0 0 0 0 0 0 0 0 0 0 0 0 0 0 0 0	0 0 1 1 2 0 0 0 0 0 0 0 0 0 0 0 0 0 0 0	4.91 7.36 6.35 4.41 4.87 5.96 6.75 6.84 6.35 5.74 6.09 6.03 6.75 5.71 ERA 0.0 6.75 6.70 4.26 6.14	56 62 76 82 80 47 60 15 34 32 52 5 35 35 37 NP 22 49 16 19 20 20
2022 Date 2/23 3/6 3/13 3/29 2023 Date 2/19 2/26 3/1 3/5 3/10 3/11 3/17 3/17 4/4 4/7 4/15 4/18 4/23 4/30 2024 2024 2024 2024 2024 2024 2024 20	at LSU (W, 7-5) PARKER CARLSO -FRESHMAN YEAR Opp (Res.) TROY (W, 13-1) YALE-G2 (L, 4-5 [10]) RHODE ISLAND (W, 14-1) MIDDLE TENNESSEE-G1 (W, 10- JAX STATE (L, 2-5) -SOPHOMORE YEAR Opp (Res.) INDIANA (L, 2-11) USC (T, 12-12) FLORIDA A&M (W, 18-8) LIPSCOMB (W.4-3) SOUTHEASTERN (W, 7-1) SOUTHEASTERN (L, 7-8) at #3 Arkansas (L, 2-7) GEORGIA (L, 7-24 [8]) at #2 Florida (L, 5-6) TEXAS A&M (W, 10-9) at Alabama (L, 2-4) SAMFORD (W, 13-3 [8]) TROY (L, 7-8) at #2 South Carolina (L, 7-8) -JUNIOR YEAR Opp (Res.) SAMFORD (W, 12-3) UCONN (L, 4-8)	DEC	05 	IP 0.2 0.1 1.0 0.2 1.2 1.0 1.1 0.2 1.2 1.1 3.1 0.2 IP 1.0 1.0 1.0 1.1 1.0 1.1 1.0 1.1 1.0 1.1 1.1	H H 0 0 2 2 3 1 1 3 0 2 0 0 1 1 0 1 1 2 1 1 1 2 1 1 1 2 1 1 1 2 1 1 1 1	R EF 1 1 1 1 3 3 2 2 2 2 2 2 2 2 2 2 2 2 2 2	ANCE R BB O O O O O O O O O O O O O	SO 0 1 1 1 1 4 4 2 2 2 2 1 SO 0 0 3 1 1 2 2 0 0 0 2 2 1 3 3 1 1 1 1 1 1 1 1 1 1 1 1 1 1 1	HR 0 0 0 0 0 0 0 0 0 0 0 0 0 0 0 0 0 0 0	ERA 0.00 4.50 3.60 7.94 8.59 ERA 13.50 9.00 7.71 5.40 4.50 4.15 4.50 5.14 4.32 4.00 3.38 3.00 3.52 4.50 ERA 0.00 0.00	NP 8 17 40 24 4 4 4 4 4 4 4 4 4 4 4 4 4 4 4 4 4	Date 2/19 2/26 2/19 3/5 3/11 3/18 3/25 4/1 4/6 4/7 4/15 5/6 5/3 5/19 5/23 2024 - Date 2/24 3/8 3/15 4/9 2021 - Date 2/20	FRESHMAN YEAR Opp (Res.) INDIANA (L, 2-11) USC (T, 12-12) *LIPSCOMB (W.4-3) *SOUTHEASTERN (L, 3-8) *at #3 Arkansas (L, 3-9) *GEORGIA (L, 7-24 [8]) at #2 Florida (L, 5-12) TEXAS AGM (L, 5-9) TEXAS AGM (L, 5-12) at Alabama (L, 2-4) *SAMFORD (W, 13-3 [8]) *MISS STATE (W, 12-11) #1 LSU (W, 8-6) at 0le Miss (W,13-5) MISSOURI (W, 7-2) vs. Missouri (W, 10-4) *SOPHMORE YEAR Opp (Res.) EKU (W, 6-1) vs. Wichita State (W, 19-8 [7]) AUSTIN PEAY (W, 7-6) at #8 Vanderbilt (L, 1-11) JAX STATE (W, 13-3 [7]) at UAB (W, 10-4) *IOSEPH GONZAL FRESHMAN YEAR Opp (Res.) PRESBYTERIAN (W, 6-1)	W L	QS	IP 3.2 4.0 5.0 4.0 2.1 2.2 1.0 2.0 3.0 1.2 2.1 2.1 2.0 1.0 1.1 1.1 0.1 0.1 0.1 1.0 1.0 1.0 1	H F F C C C C C C C C C C C C C C C C C	2 2 2 2 2 2 2 2 2 2 2 2 2 2 2 2 2 2 2	BB 1 2 3 3 1 1 1 2 2 1 1 2 2 4 4 0 0 1 1 1 0 0 0 0 0 0 0 0 0 0 0 0 0	4 3 4 5 5 2 2 1 1 1 4 3 1 1 1 4 4 4 4 5 0 0 2 2 1 1 1 5 5 5 0 1	0 0 1 1 0 1 2 0 0 0 0 0 0 0 0 0 0 0 0 0	4.91 7.36 6.35 4.41 4.87 5.96 6.75 6.84 6.03 6.38 6.05 5.71 0.0 6.75 6.00 7.36 6.00 7.36 6.14	56 62 76 82 80 47 60 15 34 34 32 52 5 35 35 37 NP 22 49 20 20 20 NP 12
2022 Date 2/23 3/6 3/13 3/29 2023 Date 2/19 2/26 3/1 3/5 3/10 3/1 3/15 4/1 4/4 4/7 4/15 4/18 4/23 4/30 2024 Date 2024 2025 2026 2026 2027 2027 2027 2027 2027 2027	at LSU (W, 7-5) PARKER CARLSO -FRESHMAN YEAR Opp (Res.) TROY (W, 13-1) YALE-G2 (L, 4-5 [10]) RHODE ISLAND (W, 14-1) MIDDLE TENNESSEE-G1 (W, 10- JAX STATE (L, 2-5) -SOPHOMORE YEAR Opp (Res.) INDIANA (L, 2-11) USC (T, 12-12) FLORIDA A&M (W, 18-8) LIPSCOMB (W.4-3) SOUTHEASTERN (W, 7-1) SOUTHEASTERN (W, 7-1) SOUTHEASTERN (L, 7-8) at #3 Arkansas (L, 2-7) GEORGIA (L, 7-24 [8]) at #2 Florida (L, 5-12) at UAB (L, 5-6) TEXAS A&M (W, 10-9) at Alabama (L, 2-4) SAMFORD (W, 13-3 [8]) TROY (L, 7-8) at #2 South Carolina (L, 7-8) -JUNIOR YEAR Opp (Res.) SAMFORD (W, 12-3) UCONN (L, 4-8) AIR FORICE (W, 8-4)	DEC	05 	IP 1.0 0.2 1.2 1.0 1.1 1.0 0.2 1.1 1.1 0.2 1.1 1.1 0.2 1.1 1.1 1.1 0.2 1.1 1.1 1.1 0.2 1.1 1.1 1.1 0.2 1.1 1.1 1.1 0.2 1.1 1.1 1.1 1.1 0.2 1.1 1.1 1.1 1.1 0.2 1.1 1.1 1.1 1.1 0.2 1.1 1.1 1.1 1.1 1.1 1.1 1.1 1.1 1.1 1	H H 3 0 1 1 1 1 1 1 2 1 1 1 0 0 0 1 1 1 1 1 1	R EF 1 1 1 3 3 2 2 R EF 1 0 0 1 1 1 1 1 1 1 1 1 1 1 1 1 1 1 1	A BB BB C C C C C C C	SO 1 1 1 4 4 2 2 2 1 5 0 0 1 1 1 2 0 0 0 2 3 3 1 1 1 1 5 0 0 1 1 1 1 1 1 1 1 1 1 1 1 1	HR 0 1 1 1 1 0 0 0 0 0 0 0 0 0 0 0 0 0 0	ERA 0.00 4.50 3.60 7.94 8.59 ERA 13.50 9.00 7.71 5.40 4.50 4.15 4.50 5.14 4.32 4.00 3.38 3.00 3.52 4.50 ERA 0.00 0.00 0.000	NP 8 17 20 15 12 15 12 15 15 17 20 17 20 17 20 17 20 17 20 17 20 17 20 17 20 17 20 17 20 17 20 17 20 17 20 17 20 17 20 17 20 17 20 17 20 1	Date 2/19 2/26 2/19 2/26 3/5 3/11 3/18 3/25 4/1 4/6 4/7 4/15 4/18 4/23 5/6 5/13 5/19 5/23 2024 - Date 2/24 3/8 3/15 3/26 2/24 2/20 2/24	PRESHMAN YEAR Opp (Res.) INDIANA (L, 2-11) USC (T, 12-12) *LIPSCOMB (W.4-3) *SOUTHEASTERN (L, 3-8) *at #3 Arkansas (L, 3-9) *GEORGIA (L, 7-24 [8]) at #2 Florida (L, 5-12) TEXAS A6M (L, 5-12) at Alabama (L, 2-4) *SAMFORD (W, 13-3 [8]) *MISS STATE (W, 12-11) #1 LSU (W, 8-6) at 0le Miss (W,13-5) MISSOURI (W, 7-2) vs. Missouri (W, 10-4) *SOPHMORE YEAR Opp (Res.) EKU (W, 6-1) vs. Wichita State (W, 19-8 [7]) AUSTIN PEAY (W, 7-6) at #8 Vanderbilt (L, 1-11) JAX STATE (W, 13-3 [7]) at UAB (W, 10-4) *IOSEPH GONZAL FRESHMAN YEAR Opp (Res.) PRESBYTERIAN (W, 6-1) ALABAMA AGM (W, 33-0)	W L	QS	IP 3.2 4.0 4.0 2.1 2.2 1.0 2.0 1.2 1.2 1.1 1.1 0.1 1.1 0.1 1.0 1.0 1.2 1.0 1.0 1.0 1.0 1.0 1.0 1.0 1.0 1.0 1.0	H F F F F F F F F F F F F F F F F F F F	2 2 2 1 4 2 2 2 2 2 2 2 2 2 2 2 2 2 2 2	BB 1 2 3 3 1 1 1 2 2 1 1 2 2 4 4 0 0 1 1 1 2 2 1 1 2 2 0 0 1 1 1 2 2 0 0 0 0	4 3 4 5 5 2 2 1 1 1 4 4 3 1 1 1 4 4 4 5 0 2 2 1 1 1 5 5 0 1 2 1 1 2 1 1 1 1 1 1 1 1 1 1 1 1 1 1	0 0 1 1 2 0 0 0 0 0 0 0 0 0 0 0 0 0 0 0	4.91 7.36 6.35 4.41 4.87 5.96 6.85 5.74 5.57 6.09 6.03 6.38 6.05 5.71 ERA 0.00 6.75 6.00 7.36 6.14	56 62 76 82 80 47 60 15 34 34 29 52 5 35 37 NP 22 49 14 16 19 20 20 NP 12
2022 Date 2/23 2/26 3/6 3/13 3/29 2023 Date 2/19 2/26 3/1 3/5 3/10 3/11 3/17 3/25 3/10 4/4 4/7 4/15 4/18 4/23 4/30 2024 Date 2/27 3/2 3/2 3/3 3/3 3/3 3/3 3/3 3/3 3/3 3/3	at LSU (W, 7-5) PARKER CARLSO -FRESHMAN YEAR Opp (Res.) TROV (W, 13-1) YALE-G2 (L, 4-5 [10]) RHODE ISLAND (W, 14-1) MIDDLE TENNESSEE-G1 (W, 10- JAX STATE (L, 2-5) -SOPHOMORE YEAR Opp (Res.) INDIANA (L, 2-11) USC (T, 12-12) FLORIDA A&M (W, 18-8) LIPSCOMB (W.4-3) SOUTHEASTERN (W, 7-1) SOUTHEASTERN (L, 7-8) at #3 Arkansas (L, 2-7) GEORGIA (L, 7-24 [8]) at #2 Florida (L, 5-12) at UAB (L, 5-6) TEXAS A&M (W, 10-9) at Alabama (L, 2-4) SAMFORD (W, 13-3 [8]) TROY (L, 7-8) at #2 South Carolina (L, 7-8) -JUNIOR YEAR Opp (Res.) SAMFORD (W, 12-3) UCONN (L, 4-8) AIR FORICE (W, 8-4) AUSTIN PEAY (L, 6-15)	DEC	QS	IP 0.2 0.1 1.0 0.2 1.2 1.1 3.1 0.2 1.0 1.0 1.0 1.0 1.0 1.0 1.0 1.0 1.0 1.0	H 0 0 0 0 2 2 3 2 1 1 3 0 0 0 1 1 0 0 1 1 1 1 2 1 1 1 0 0 0 0	R EF 1 1 3 2	A	SO 0 1 1 1 1 4 4 2 2 2 1 SO 0 0 3 1 1 2 2 0 0 0 2 2 3 3 1 1 1 1 1 1 1 1 1 1 1 1 1 1 1 1	HR 0 0 0 0 0 0 0 0 0 0 0 0 0 0 0 0 0 0 0	ERA 0.00 4.50 3.60 7.94 8.59 ERA 13.50 9.00 7.71 5.40 4.50 4.15 4.50 4.15 4.50 5.14 4.32 4.00 3.38 3.00 3.52 4.50 ERA 0.00 0.00 0.00 0.000	NP 8 17 40 24 4 4 4 4 4 4 4 4 4 4 4 4 4 4 4 4 4	Date 2/19 2/26 3/11 3/18 3/25 4/1 4/6 4/7 4/15 5/6 5/3 5/13 5/19 5/23 2024 - Date 3/2 4/9 4/9 2021 - Date 2/2 2/26	PRESHMAN YEAR Opp (Res.) INDIANA (L, 2-11) USC (T, 12-12) *LIPSCOMB (W.4-3) *SOUTHEASTERN (L, 3-8) *at #3 Arkansas (L, 3-9) *GEORGIA (L, 7-24 [8]) at #2 Florida (L, 5-12) TEXAS A6M (L, 5-12) at Alabama (L, 2-4) *SAMFORD (W, 13-3 [8]) *MISS STATE (W, 12-11) #1 LSU (W, 8-6) at Ole Miss (W,13-5) MISSOURI (W, 7-2) vs. Missouri (W, 10-4) *SOPHMORE YEAR Opp (Res.) EKU (W, 6-1) vs. Wichita State (W, 19-8 [7]) AUSTIN PEAY (W, 7-6) at #8 Vanderbilt (L, 1-11) JAX STATE (W, 13-3 [7]) at UAB (W, 10-4) ALABAMA STATE (L, 2-3) *IOSEPH GONZAL FRESHMAN YEAR Opp (Res.) PRESBYTERIAN (W, 6-1) ALABAMA A6M (W, 33-0) vs. #25 Oklahoma (L, 3-4 [10])	W L	OS	IP 3.2 3.2 4.0 5.0 4.0 2.1 2.2 1.0 1.2 2.1 2.1 2.1 1.1 0.1 1.1 0.1 1.2 1.0 1.2 1.0 1.2 1.0 1.2 1.0 1.1 1.1 1.1 1.1 1.1 1.1 1.1 1.1 1.1	H F F F F F F F F F F F F F F F F F F F	2 2 2 4 4 4 2 2 2 2 2 2 2 3 3 3 3 3 3 3	BB 1 2 3 3 1 1 1 2 2 1 1 2 2 4 4 0 0 1 1 1 1 2 2 0 0 0 0 0 0 0 0 0 0 0 0	4 3 4 5 5 2 2 1 1 1 4 4 4 5 5 0 0 2 2 2 1 1 5 5 0 1 2 0	0 0 1 1 2 0 0 0 0 0 0 0 0 0 0 0 0 0 0 0	4.91 7.36 6.35 4.41 4.87 5.96 6.85 6.75 6.09 6.03 6.38 6.05 5.71 ERA 0.0 6.75 6.00 7.36 5.79 4.26 6.14	56 62 76 82 80 47 60 15 34 29 52 5 35 37 NP 22 49 14 16 19 20 20
2022 2032 2/26 3/6 3/13 3/29 2023 2026 3/1 3/10 3/11 3/17 3/25 3/10 3/13 3/25 4/4 4/7 4/15 4/18 4/23 4/30 2024 2/27 3/2 3/2 3/3 6 3/1 3/1 3/1 3/1 3/1 3/1 3/1 3/1 3/1 3/1	at LSU (W, 7-5) PARKER CARLS(-FRESHMAN YEAR Opp (Res.) TROY (W, 13-1) YALE-G2 (L, 4-5 [10]) RHODE ISLAND (W, 14-1) MIDDLE TENNESSEE-G1 (W, 10- JAX STATE (L, 2-5) -SOPHOMORE YEAR Opp (Res.) INDIANA (L, 2-11) USC (T, 12-12) FLORIDA A6M (W, 18-8) LIPSCOMB (W.4-3) SOUTHEASTERN (W, 7-1) SOUTHEASTERN (L, 7-8) at #3 Arkansas (L, 2-7) GEORGIA (L, 7-24 [8]) at #2 Florida (L, 5-12) at UAB (L, 5-6) TEXAS A6M (W, 10-9) at Alabama (L, 2-4) SAMFORD (W, 13-3 [8]) TROY (L, 7-8) at #2 South Carolina (L, 7-8) -JUNIOR YEAR Opp (Res.) SAMFORD (W, 12-3) UCONN (L, 4-8) AIR FORICE (W, 8-4) AUSTIN PEAY (L, 6-15) at #8 Vanderbilt (L, 1-11)	DEC	QS	IP 0.2 0.1 1.0 0.2 0.1 1.0 0.2 0.1 1.0 0.2 1.1 1.0 0.2 1.1 1.0 0.2 1.1 1.1 0.2 1.1 1.0 1.0 1.0 1.0 1.0 1.0 1.0 1.0 1.0	H 0 0 2 0 2 2 3 2 1 1 3 0 2 0 0 0 1 1 0 0 1 1 1 2 1 0 0 1	R EF 1 1 1 1 1 1 1 1 1 1 1 1 1 1 1 1 1 1	1 2 ANCE R BB 0 0 0 0 1 1 0 1 1 1 1 1 1 1 1 1 1 1	SO	HR 0 0 0 0 0 0 0 0 0 0 0 0 0 0 0 0 0 0 0	ERA 0.00 4.50 3.60 7.94 8.59 ERA 13.50 9.00 7.71 5.40 4.50 4.15 4.50 5.14 4.00 3.38 3.00 3.52 4.50 ERA 0.00 0.00 0.00 0.000 0.000	NP 8 17 40 24 4 4 4 4 4 4 4 4 4 4 4 4 4 4 4 4 4	Date 2/19 2/26 3/5 1/1 3/18 3/15 3/15 4/1 4/6 4/15 4/18 4/23 5/6 5/13 5/23 2024 - Date 2/17 3/8 3/15 3/26 4/3 4/9 2021 - Date 2/20 2/24 2/26 3/9	FRESHMAN YEAR Opp (Res.) INDIANA (L, 2-11) USC (T, 12-12) *LIPSCOMB (W.4-3) *SOUTHEASTERN (L, 3-8) *at #3 Arkansas (L, 3-9) *GEORGIA (L, 7-24 [8]) at #2 Florida (L, 5-12) TEXAS AGM (L, 5-9) TEXAS AGM (L, 5-12) at Alabama (L, 2-4) *SAMFORD (W, 13-3 [8]) *MISS STATE (W, 12-11) #1 LSU (W, 8-6) at Ole Miss (W,13-5) MISSOURI (W, 7-2) vs. Missouri (W, 10-4) *SOPHMORE YEAR Opp (Res.) EKU (W, 6-1) vs. Wichita State (W, 19-8 [7]) AUSTIN PEAY (W, 7-6) at #8 Vanderbilt (L, 1-11) JAX STATE (W, 13-3 [7]) at UAB (W, 10-4) ALABAMA STATE (L, 2-3) PRESBYTERIAN (W, 6-1) ALABAMA AGM (W, 33-0) vs. #25 Oklahoma (L, 3-4 [10]) *at UAB (W, 6-5) *at UAB (W, 6-5) *at UAB (W, 6-5)	W L	OS	IP 3.2 3.2 4.0 4.0 2.1 2.2 1.0 1.2 2.1 2.1 2.1 2.1 2.1 1.1 1.1 0.2 1.0 1.2 1.0 IP 1.0 1.0 IP 1.0 1.0 1.1 5.0	H F F F C C C C C C C C C C C C C C C C	2 2 2 2 4 4 4 2 2 2 2 2 2 3 5 5 4 4 4 4 1 1 1 1 0 0 0 0 0 0 0 0 0 0 0 0	BB 1 2 3 3 3 1 1 1 2 2 1 1 2 2 4 4 0 0 1 1 1 1 2 2 1 1 2 2 0 0 0 0 0 0 0 0	4 3 4 5 5 2 2 1 1 1 4 4 3 1 1 1 1 4 4 4 4 50 0 2 2 1 1 2 5 50 7	0 0 1 1 0 0 1 1 2 0 0 0 0 0 0 0 0 0 0 0	4.91 7.36 6.35 4.41 4.87 5.96 6.85 6.85 6.09 6.03 6.38 6.05 5.71 6.00 7.36 6.20 7.36 6.14	56 62 76 82 80 47 60 15 34 29 52 5 35 35 37 NP 22 49 11 16 19 20 20 NP 12 11 25 60 60 15 16 16 16 16 16 16 16 17 17 18 18 18 18 18 18 18 18 18 18 18 18 18
2022 Date 2/23 3/6 3/13 3/29 2023 Date 2/19 3/5 3/10 3/11 3/5 3/10 3/11 3/25 4/1 4/4 4/7 4/15 4/30 2024 Date 2/27 3/2 3/3 3/3 3/3 3/3 3/3 3/3 3/3 3/3 3/3	at LSU (W, 7-5) PARKER CARLSO -FRESHMAN YEAR Opp (Res.) TROY (W, 13-1) YALE-G2 (L, 4-5 [10]) RHODE ISLAND (W, 14-1) MIDDLE TENNESSEE-G1 (W, 10- JAX STATE (L, 2-5) -SOPHOMORE YEAR Opp (Res.) INDIANA (L, 2-11) USC (T, 12-12) FLORIDA A&M (W, 18-8) LIPSCOMB (W.4-3) SOUTHEASTERN (W, 7-1) SOUTHEASTERN (L, 7-8) at #3 Arkansas (L, 2-7) GEORGIA (L, 7-24 [8]) at #2 Florida (L, 5-12) at UAB (L, 5-6) TEXAS A&M (W, 10-9) at Alabama (L, 2-4) SAMFORD (W, 13-3 [8]) TROY (L, 7-8) at #2 South Carolina (L, 7-8) - UNIOR YEAR Opp (Res.) SAMFORD (W, 12-3) UCONN (L, 4-8) AIR FORICE (W, 8-4) AUSTIN PEAY (L, 6-15) at #8 Vanderbilt (L, 1-11) vs. South Alabama (W, 2-1)	DECC W	QS	IP 0.2 0.1 1.0 0.2 0.1 1.2 1.1 3.1 0.2 IP 1.0 0.2 1.0 1.0 1.0 1.0 1.0 1.0 1.0 1.0 1.0 1.0	H	R EF 1 1 1 1 3 2 2 R EF 1 0 0 1 1 1 1 1 1 1 1 1 1 1 1 1 1 1 1	ANCE	SO 0 0 1 1 1 1 2 2 2 0 0 0 3 3 1 1 2 2 0 0 0 1 1 1 1 1 1 1 1 1 1 1 1 1	HR 0 0 0 0 0 0 0 0 0 0 0 0 0 0 0 0 0 0 0	ERA 0.00 4.50 3.60 7.94 8.59 ERA 13.50 9.00 9.00 4.50 4.15 4.50 5.14 4.32 4.00 3.38 3.00 3.52 4.50 ERA 0.00 0.00 0.00 0.00 0.00 0.00	NP	Date 2/19 2/26 3/51 3/11 3/18 3/25 4/1 4/6 4/7 4/15 5/6 5/13 5/6 5/13 3/26 4/3 4/9 2021 - Date 2/20 2/24 3/8 3/15 3/26 3/9 3/14	FRESHMAN YEAR Opp (Res.) INDIANA (L, 2-11) USC (T, 12-12) *LIPSCOMB (W.4-3) *SOUTHEASTERN (L, 3-8) *at #3 Arkansas (L, 3-9) *GEORGIA (L, 7-24 [8]) at #2 Florida (L, 5-12) TEXAS A6M (L, 5-12) at Alabama (L, 2-4) *SAMFORD (W, 13-3 [8]) *MISS STATE (W, 12-11) #1 LSU (W, 8-6) at Ole Miss (W,13-5) MISSOURI (W, 7-2) vs. Missouri (W, 10-4) *SOPHMORE YEAR Opp (Res.) EKU (W, 6-1) vs. Wichita State (W, 19-8 [7]) AUSTIN PEAY (W, 7-6) at #8 Vanderbilt (L, 1-11) JAX STATE (W, 13-3 [7]) at UAB (W, 10-4) ALABAMA STATE (L, 2-3) *DSEPH GONZAL FRESHMAN YEAR Opp (Res.) PRESBYTERIAN (W, 6-1) ALABAMA A6M (W, 33-0) vs. #25 Oklahoma (L, 3-4 [10]) *at UAB (W, 6-5) LITTLE ROCK (L, 6-12)	W L	OS	IP 3.2 3.2 4.0 5.0 4.0 2.1 2.2 1.0 2.1 2.0 2.1 2.1 2.0 1.1 1.1 0.1 1.0 1.0 1.0 1.0 1.0 1.0 1	H F F F C C C C C C C C C C C C C C C C	2 2 2 4 4 4 2 2 2 2 2 1 0 0 0 0 0 0 0 0 0 0 0 0 0 0	BB 1 2 3 3 3 1 1 1 2 1 1 2 2 1 1 2 2 4 4 0 0 0 0 0 0 0 0 0 0 0 0 0 0 0 0	4 3 4 5 5 2 2 1 1 1 4 4 3 1 1 1 1 4 4 4 5 0 0 2 2 1 1 2 0 7 0 7 0	0 0 1 1 0 0 0 0 0 0 0 0 0 0 0 0 0 0 0 0	4.91 7.36 6.35 4.41 4.87 5.96 6.75 6.84 6.35 5.77 6.09 6.03 6.75 6.75 6.74 0.05 6.73 6.73 6.71 0.00 6.73 6.14	56 62 76 82 80 47 60 15 34 29 52 5 35 35 37 NPP 22 49 10 11 11 20 20 20 12 11 12 12 12 16 16 16 16 16 16 16 16 16 16 16 16 16
2022 Date 2/23 2/26 3/6 3/13 3/29 2023 Date 2/19 2/19 2/36 3/1 3/5 3/10 3/17 3/25 4/1 4/4 4/7 4/15 4/30 2024 2024 2024 2025 3/6 3/9 3/9 3/9 3/1 3/1 3/1 3/1 3/1 3/1 3/1 3/1 3/1 3/1	at LSU (W, 7-5) PARKER CARLSO -FRESHMAN YEAR Opp (Res.) TROY (W, 13-1) YALE-G2 (L, 4-5 [10]) RHODE ISLAND (W, 14-1) MIDDLE TENNESSEE-G1 (W, 10- JAX STATE (L, 2-5) -SOPHOMORE YEAR Opp (Res.) INDIANA (L, 2-11) USC (T, 12-12) FLORIDA A6M (W, 18-8) LIPSCOMB (W.4-3) SOUTHEASTERN (W, 7-1) SOUTHEASTERN (L, 7-8) at #3 Arkansas (L, 2-7) GEORGIA (L, 7-24 [8]) at #2 Florida (L, 5-12) at UAB (L, 5-6) TEXAS A6M (W, 10-9) at Alabama (L, 2-4) SAMFORD (W, 13-3 [8]) TROY (L, 7-8) at #2 South Carolina (L, 7-8) -JUNIOR YEAR Opp (Res.) SAMFORD (W, 12-3) UCONN (L, 4-8) AIR FORICE (W, 8-4) AUSTIN PEAY (L, 6-15) at #8 Vanderbilt (L, 1-11) vs. South Alabama (W, 2-1) #1 ARKANSAS (W, 8-6)	DEC	QS	IP 1.0 0.2 0.1 1.0 0.2 1.1 0.2 1.1 0.2 1.1 0.2 1.1 0.2 1.2 1.1 0.2 1.2 1.1 0.2 1.2 1.1 0.2 1.2 1.1 0.2 1.2 1.1 0.2 1.2 1.1 0.2 1.2 1.1 0.2 1.2 1.2 1.3 1.3 1.2 0.2 1.2 1.3 1.3 1.3 1.3 1.3 1.3 1.3 1.3 1.3 1.3	H H 3 0 2 2 3 1 1 1 0 0 1 1 1 2 H H 0 0 0 0 3 3 2 1 1 1 1 0 0 0 0 1 1 0 0 3 3 1 1 1 1 1 2 1 1 1 1 2 1 1 1 1 1 1 1	R EF 1 1 3 2 R EF 1 0 0 1 1 1 1 1 1 1 1 1 1 1 1 1 1 1 1	ANCE Representation	SO 0 1 1 1 4 4 2 2 2 2 0 0 0 3 1 1 2 2 0 0 0 2 2 3 3 1 1 1 1 1 1 1 1 1 1 1 1 1 1 1 1	HR 0 1 1 1 1 0 0 0 0 0 0 0 0 0 0 0 0 0 0	ERA 0.00 4.50 3.60 7.94 8.59 ERA 13.50 9.00 7.71 5.40 4.50 5.14 4.32 4.00 3.38 3.00 3.52 4.50 ERA 0.00 0.00 0.00 0.00 0.00 0.00 0.00 0.	NP 8 17 40 24 34 8 8 6 9 17 10 15 18 7 40 26 27 17 22 24 59 35 NP 17 20 15 22 42 22 42 24	Date 2/19 2/26 3/11 3/18 3/25 4/1 4/6 4/7 4/15 5/19 5/23 2024 - Date 2/24 3/8 3/15 3/16 2/26 2/26 3/9 3/14 3/16	PRESHMAN YEAR Opp (Res.) INDIANA (L, 2-11) USC (T, 12-12) *LIPSCOMB (W.4-3) *SOUTHEASTERN (L, 3-8) *at #3 Arkansas (L, 3-9) *GEORGIA (L, 7-24 [8]) at #2 Florida (L, 5-12) TEXAS A6M (L, 5-12) at Alabama (L, 2-4) *SAMFORD (W, 13-3 [8]) *MISS STATE (W, 12-11) #1 LSU (W, 8-6) at Ole Miss (W,13-5) MISSOURI (W, 7-2) vs. Missouri (W, 10-4) *SOPHMORE YEAR Opp (Res.) EKU (W, 6-1) vs. Wichita State (W, 19-8 [7]) AUSTIN PEAY (W, 7-6) at #8 Vanderbilt (L, 1-11) JAX STATE (W, 13-3 [7]) at UAB (W, 10-4) ALABAMA STATE (L, 2-3) PRESBYTERIAN (W, 6-1) ALABAMA A6M (W, 33-0) vs. #25 Oklahoma (L, 3-4 [10]) *at UAB (W, 6-5) LITTLE ROCK (L, 6-12) at Lipscomb (W, 9-7)		OS	IP 3.2 4.0 5.0 4.0 2.1 2.2 1.0 2.1 2.1 2.1 2.1 2.1 2.1 1.1 1.1 0.2 1.2 1.0 1.2 1.0 1.2 1.0 1.0 1.2 1.0 1.0 1.1 1.0 1.0 1.1 1.0 1.0 1.1 1.0 1.0	H F F F C C C C C C C C C C C C C C C C	2 2 2 4 4 4 2 2 2 2 2 3 6 5 6 4 4 4 1 1 1 1 0 0 0 0 0 0 0 0 0 0 0 0 0	BB 1 2 3 3 1 1 1 2 2 1 1 2 2 4 4 0 0 1 1 1 1 0 0 0 0 0 0 0 0 0 0 0 0	4 3 4 5 5 2 2 1 1 1 4 4 3 1 1 1 1 4 4 4 4 5 0 0 2 2 1 1 1 2 0 0 7 0 1 1 1 1 1 2 1 1 1 1 1 1 1 1 1 1 1 1 1	0 0 1 1 0 1 2 0 0 0 0 0 0 0 0 0 0 0 0 0	4.91 7.36 6.35 4.41 4.87 5.96 6.85 5.74 6.09 6.03 6.38 6.05 5.71 6.00 6.75 6.00 7.36 6.74 4.26 6.14	56 62 76 82 80 47 60 15 34 32 52 5 35 35 37 NP 22 49 20 20 20 12 11 25 60 12 17
2022 Date 2/23 2/26 3/13 3/29 2023 Date 2/19 2/26 3/1 3/5 3/10 3/1 3/7 3/7 4/15 4/14 4/7 4/15 4/18 4/30 2024 Date 2/27 3/2 3/3 3/3 3/3 3/1 3/1 3/1 3/1 3/1	at LSU (W, 7-5) PARKER CARLSO -FRESHMAN YEAR Opp (Res.) TROY (W, 13-1) YALE-G2 (L, 4-5 [10]) RHODE ISLAND (W, 14-1) MIDDLE TENNESSEE-G1 (W, 10- JAX STATE (L, 2-5) -SOPHOMORE YEAR Opp (Res.) INDIANA (L, 2-11) USC (T, 12-12) FLORIDA A&M (W, 18-8) LIPSCOMB (W.4-3) SOUTHEASTERN (W, 7-1) SOUTHEASTERN (L, 7-8) at #3 Arkansas (L, 2-7) GEORGIA (L, 7-24 [8]) at #2 Florida (L, 5-12) at UAB (L, 5-6) TEXAS A&M (W, 10-9) at Alabama (L, 2-4) SAMFORD (W, 13-3 [8]) TROY (L, 7-8) at #2 South Carolina (L, 7-8) -JUNIOR YEAR Opp (Res.) SAMFORD (W, 12-3) UCONN (L, 4-8) AIR FORICE (W, 8-4) AUSTIN PEAY (L, 6-15) at #8 Vanderbilt (L, 1-11) vs. South Alabama (W, 2-1) #1 ARKANSAS (W, 8-6) at #4 Texas A&M (L, 7-9)	DEC	QS	IP 1.0 0.2 0.1 1.0 0.2 1.2 1.1 0.2 1.2 1.1 0.2 1.2 1.1 0.2 1.0 1.0 1.0 1.0 1.0 1.0 1.0 1.0 1.0 1.0	H H 3 0 2 2 3 1 1 1 0 0 1 1 1 2 2 H 1 0 0 0 3 3 3	R EF 1 1 3 2 1 1 1 1 3 2 1 1 1 1 1 1 1 1 1 1	R	SO 0 1 1 1 4 4 2 2 2 1 SO 0 0 3 1 1 2 0 0 0 1 1 1 1 1 1 1 1 1 1 1 1 1 1	HR 0 0 1 1 1 1 0 0 0 0 0 0 0 0 0 0 0 0 0	ERA 0.00 4.50 3.60 7.94 8.59 ERA 13.50 9.00 7.71 5.40 4.50 4.15 4.50 4.15 4.50 3.38 3.00 3.52 4.50 ERA 0.00 0.00 0.00 0.00 0.00 0.00 0.00 0.	NP 8 17 40 24 4 4 4 4 4 4 4 4 4 4 4 4 4 4 4 4 4	Date 2/19 2/26 3/11 3/18 3/25 4/1 4/6 4/7 4/15 5/6 5/3 5/13 5/19 5/23 2024 - Date 2/24 3/8 3/15 2/24 3/8 3/15 3/26 4/3 4/9 2021 - Date 2/20 2/24 2/26 3/9 3/14 3/16 3/19	PRESHMAN YEAR Opp (Res.) INDIANA (L, 2-11) USC (T, 12-12) *LIPSCOMB (W.4-3) *SOUTHEASTERN (L, 3-8) *at #3 Arkansas (L, 3-9) *GEORGIA (L, 7-24 [8]) at #2 Florida (L, 5-12) TEXAS A6M (L, 5-12) at Alabama (L, 2-4) *SAMFORD (W, 13-3 [8]) *MISS STATE (W, 12-11) #1 LSU (W, 8-6) at Ole Miss (W,13-5) MISSOURI (W, 7-2) vs. Missouri (W, 10-4) *SOPHMORE YEAR Opp (Res.) EKU (W, 6-1) vs. Wichita State (W, 19-8 [7]) AUSTIN PEAY (W, 7-6) at #8 Vanderbilt (L, 1-11) JAX STATE (W, 13-3 [7]) at UAB (W, 10-4) *IOSEPH GONZAL FRESHMAN YEAR Opp (Res.) PRESBYTERIAN (W, 6-1) ALABAMA A6M (W, 33-0) vs. #25 Oklahoma (L, 3-4 [10]) *at UAB (W, 6-5) LITTLE ROCK (L, 6-12) at #4 Ole Miss (L, 0-1)		OS	IP 3.2 4.0 4.0 4.0 4.0 1.2 1.0 1.1 1.0 1.0 1.0 1.1 5.0 1.0 1.1 5.0 1.1 1.0 1.0 1.1 1.0 1.0 1.1 1.0 1.0 1	H F F F F F F F F F F F F F F F F F F F	2 2 2 4 4 4 4 4 5 5 6 6 6 6 6 6 6 6 6 6 6 6 6	BB 1 2 3 3 1 1 1 2 2 1 1 2 2 4 4 0 0 1 1 1 0 0 0 0 0 0 0 0 0 0 0 0 0	4 3 4 5 5 2 2 1 1 1 4 4 3 1 1 1 1 4 4 4 4 5 5 5 2 2 1 1 1 1 1 2 2 2 1 1 1 1 1 1 1	0 0 1 1 2 0 0 0 0 0 0 0 0 0 0 0 0 0 0 0	4.91 7.36 6.35 4.41 4.87 5.96 6.85 5.74 5.57 6.09 6.03 6.38 6.05 5.71 6.00 7.36 5.79 4.26 6.14 ERA 0.00 0.00 2.70 2.16 3.00 3.18	56 62 76 82 80 47 60 15 34 34 29 52 5 35 37 NP 22 49 14 16 19 20 20 NP 12 11 25 60 11 11 25 60 11 11 11 11 11 11 11 11 11 11 11 11 11
2022 Date 2/23 2/26 3/6 3/13 3/29 2023 Date 2/19 2/26 3/1 3/5 3/10 3/11 3/17 3/25 4/14 4/4 4/7 4/15 4/18 4/23 4/30 2024 Date 2/27 3/2 3/6 3/1 3/15 3/10 3/11 3/17 3/15 4/18 4/18 4/23 4/30 2024 Date 3/2 3/3 3/3 3/3 3/3 3/3 3/3 3/3	at LSU (W, 7-5) PARKER CARLSO -FRESHMAN YEAR Opp (Res.) TROV (W, 13-1) YALE-G2 (L, 4-5 [10]) RHODE ISLAND (W, 14-1) MIDDLE TENNESSEE-G1 (W, 10- JAX STATE (L, 2-5) -SOPHOMORE YEAR Opp (Res.) INDIANA (L, 2-11) USC (T, 12-12) FLORIDA A&M (W, 18-8) LIPSCOMB (W.4-3) SOUTHEASTERN (W, 7-1) SOUTHEASTERN (L, 7-8) at #3 Arkansas (L, 2-7) GEORGIA (L, 7-24 [8]) at #2 Florida (L, 5-12) at UAB (L, 5-6) TEXAS A&M (W, 10-9) at Alabama (L, 2-4) SAMFORD (W, 13-3 [8]) TROY (L, 7-8) at #2 South Carolina (L, 7-8) -JUNIOR YEAR Opp (Res.) SAMFORD (W, 12-3) UCONN (L, 4-8) AIR FORICE (W, 8-4) AUSTIN PEAY (L, 6-15) at #8 Vanderbilt (L, 1-11) vs. South Alabama (W, 2-1) #1 ARKANSAS (W, 8-6) at #4 Texas A&M (L, 7-9)	DEC W W L	OS	IP 0.2 0.1 1.0 0.2 1.2 1.1 3.1 0.2 1.1 2.0 1.0 1.0 1.0 1.0 1.0 1.0 1.0 1.0 1.0 1	H 1 3 0 2 2 2 3 1 1 1 0 0 1 1 1 2 2 H 1 0 0 0 1 3 3 1 1	R EI 1 1 3 2 R EI 1 0 0 1 1 1 1 1 1 1 1 1 1 1 1 1 1 1 1	A	SO 0 1 1 1 4 4 2 2 2 SO 0 1 1 1 1 3 4 4 1 1 2 2 0 0 0 0 1 1 1 1 3 4 4 1 1 2 0 0 0 0 0 0 0 0 0 0 0 0 0 0 0 0 0	HR 0 0 1 1 1 1 0 0 0 0 0 0 0 0 0 0 0 0 0	ERA 0.00 4.50 3.60 7.94 8.59 ERA 13.50 9.00 7.71 5.40 4.50 4.15 4.50 5.14 4.32 4.00 3.38 3.00 3.52 4.50 ERA 0.00 0.00 0.00 0.00 0.00 0.00 0.00 0.	NP 8 17 40 24 4 4 4 4 4 4 4 4 4 4 4 4 4 4 4 4 4	Date 2/19 2/26 3/318 3/18 3/25 4/1 4/6 4/7 4/15 5/6 5/3 5/19 5/23 2024 - Date 2/27 2/24 3/8 3/15 3/26 3/9 3/27 2/24 3/9 3/15 3/26 3/9 3/14 3/16 3/19 3/27	PRESHMAN YEAR Opp (Res.) INDIANA (L, 2-11) USC (T, 12-12) *LIPSCOMB (W.4-3) *SOUTHEASTERN (L, 3-8) *at #3 Arkansas (L, 3-9) *GEORGIA (L, 7-24 [8]) at #2 Florida (L, 5-12) TEXAS A6M (L, 5-12) at Alabama (L, 2-4) *SAMFORD (W, 13-3 [8]) *MISS STATE (W, 12-11) #1 LSU (W, 8-6) at Ole Miss (W,13-5) MISSOURI (W, 7-2) vs. Missouri (W, 10-4) *SOPHMORE YEAR Opp (Res.) EKU (W, 6-1) vs. Wichita State (W, 19-8 [7]) AUSTIN PEAY (W, 7-6) at #8 Vanderbilt (L, 1-11) JAX STATE (W, 13-3 [7]) at UAB (W, 10-4) *GOPHMORE YEAR Opp (Res.) PRESBYTERIAN (W, 6-1) ALABAMA STATE (L, 2-3) *IOSEPH GONZAL FRESHMAN YEAR Opp (Res.) PRESBYTERIAN (W, 6-1) ALABAMA A6M (W, 33-0) vs. #25 Oklahoma (L, 3-4 [10]) *at UAB (W, 6-5) LITTLE ROCK (L, 6-12) at #4 Ole Miss (L, 0-1) *KENTUCKY (L, 4-6)		OS	IP 3.2 3.2 4.0 4.0 2.1 2.2 1.0 1.2 2.0 2.1 1.1 1.1 0.1 0.2 1.0 1.2 1.0 1.2 1.0 1.0 1.1 1.0 1.0 1.0 1.1 1.0 4.0 4.0	H F F F F F F F F F F F F F F F F F F F	2 2 2 4 4 4 4 2 2 2 2 2 3 6 5 6 6 6 6 6 6 6 6 6 6 6 6 6 6 6 6 6	BB 1 2 3 3 1 1 1 2 2 1 1 2 2 4 4 0 0 1 1 1 1 2 2 1 1 2 2 1 1 2 2 1 1 1 1	4 3 4 5 5 2 2 1 1 1 4 4 4 5 0 0 2 2 2 1 1 2 0 7 0 1 0 4	0 0 1 1 2 0 0 0 0 0 0 0 0 0 0 0 0 0 0 0	4.91 7.36 6.35 4.41 4.87 5.96 6.84 6.35 5.77 6.09 6.03 6.38 6.05 5.71 ERA 0.0 6.75 6.00 7.36 5.79 4.26 6.14	56 62 76 82 80 47 60 15 34 29 52 5 35 37 NP 22 49 14 16 19 20 20 NP 12 11 25 60 11 25 60 11 11 11 11 11 11 11 11 11 11 11 11 11
2022 2/26 3/6 3/13 3/29 2/26 3/19 2/26 3/10 3/11 3/5 3/10 3/11 3/17 3/25 4/18 4/4 4/7 4/15 4/18 4/23 4/30 2024 Date 2/27 3/6 3/9 3/15 3/16 3/16 3/17 3/17 3/17 3/17 3/17 3/17 3/17 3/17	at LSU (W, 7-5) PARKER CARLSO -FRESHMAN YEAR Opp (Res.) TROY (W, 13-1) YALE-G2 (L, 4-5 [10]) RHODE ISLAND (W, 14-1) MIDDLE TENNESSEE-G1 (W, 10- JAX STATE (L, 2-5) -SOPHOMORE YEAR Opp (Res.) INDIANA (L, 2-11) USC (T, 12-12) FLORIDA A&M (W, 18-8) LIPSCOMB (W.4-3) SOUTHEASTERN (W, 7-1) SOUTHEASTERN (L, 7-8) at #3 Arkansas (L, 2-7) GEORGIA (L, 7-24 [8]) at #2 Florida (L, 5-12) at UAB (L, 5-6) TEXAS A&M (W, 10-9) at Alabama (L, 2-4) SAMFORD (W, 13-3 [8]) TROY (L, 7-8) at #2 South Carolina (L, 7-8) -JUNIOR YEAR Opp (Res.) SAMFORD (W, 12-3) UCONN (L, 4-8) AIR FORICE (W, 8-4) AUSTIN PEAY (L, 6-15) at #8 Vanderbilt (L, 1-11) vs. South Alabama (W, 2-1) #1 ARKANSAS (W, 8-6) at #4 Texas A&M (L, 7-9)	DEC W W L	OS	IP 0.2 0.1 1.0 0.2 1.2 1.1 3.1 0.2 1.1 2.0 1.0 1.0 1.0 1.0 1.0 1.0 1.0 1.0 1.0 1	H H 3 0 2 2 3 1 1 1 0 0 1 1 1 2 2 H 1 0 0 0 3 3 3	R EI 1 1 3 2 R EI 1 0 0 1 1 1 1 1 1 1 1 1 1 1 1 1 1 1 1	A	SO 0 1 1 1 4 4 2 2 2 1 SO 0 0 3 1 1 2 0 0 0 1 1 1 1 1 1 1 1 1 1 1 1 1 1	HR 0 0 1 1 1 1 0 0 0 0 0 0 0 0 0 0 0 0 0	ERA 0.00 4.50 3.60 7.94 8.59 ERA 13.50 9.00 7.71 5.40 4.50 4.15 4.50 4.15 4.50 3.38 3.00 3.52 4.50 ERA 0.00 0.00 0.00 0.00 0.00 0.00 0.00 0.	NP 8 17 40 24 4 4 4 4 4 4 4 4 4 4 4 4 4 4 4 4 4	Date 2/19 2/26 3/11 3/18 3/25 4/1 4/6 4/7 4/15 5/6 5/3 5/13 5/19 5/23 2024 - Date 2/24 3/8 3/15 2/24 3/8 3/15 3/26 4/3 4/9 2021 - Date 2/20 2/24 2/26 3/9 3/14 3/16 3/19	PRESHMAN YEAR Opp (Res.) INDIANA (L, 2-11) USC (T, 12-12) *LIPSCOMB (W.4-3) *SOUTHEASTERN (L, 3-8) *at #3 Arkansas (L, 3-9) *GEORGIA (L, 7-24 [8]) at #2 Florida (L, 5-12) TEXAS A6M (L, 5-12) at Alabama (L, 2-4) *SAMFORD (W, 13-3 [8]) *MISS STATE (W, 12-11) #1 LSU (W, 8-6) at Ole Miss (W,13-5) MISSOURI (W, 7-2) vs. Missouri (W, 10-4) *SOPHMORE YEAR Opp (Res.) EKU (W, 6-1) vs. Wichita State (W, 19-8 [7]) AUSTIN PEAY (W, 7-6) at #8 Vanderbilt (L, 1-11) JAX STATE (W, 13-3 [7]) at UAB (W, 10-4) *IOSEPH GONZAL FRESHMAN YEAR Opp (Res.) PRESBYTERIAN (W, 6-1) ALABAMA A6M (W, 33-0) vs. #25 Oklahoma (L, 3-4 [10]) *at UAB (W, 6-5) LITTLE ROCK (L, 6-12) at #4 Ole Miss (L, 0-1)		OS	IP 3.2 3.2 4.0 4.0 2.1 2.2 1.0 1.2 2.0 2.1 1.1 1.1 0.1 0.2 1.0 1.2 1.0 1.2 1.0 1.0 1.1 1.0 1.0 1.0 1.1 1.0 4.0 4.0	H F F F F F F F F F F F F F F F F F F F	2 2 2 4 4 4 4 2 2 2 2 2 3 6 5 6 6 6 6 6 6 6 6 6 6 6 6 6 6 6 6 6	BB 1 2 3 3 1 1 1 2 2 1 1 2 2 4 4 0 0 1 1 1 0 0 0 0 0 0 0 0 0 0 0 0 0	4 3 4 5 5 2 2 1 1 1 4 4 4 5 0 0 2 2 2 1 1 2 0 7 0 1 0 4	0 0 1 1 2 0 0 0 0 0 0 0 0 0 0 0 0 0 0 0	4.91 7.36 6.35 4.41 4.87 5.96 6.85 5.74 5.57 6.09 6.03 6.38 6.05 5.71 6.00 7.36 5.79 4.26 6.14 ERA 0.00 0.00 2.70 2.16 3.00 3.18	56 62 76 82 80 47 60 15 34 34 29 52 5 35 37 NP 22 49 14 16 19 20 20 NP 12 11 25 60 11 11 25 60 11 11 11 11 11 11 11 11 11 11 11 11 11

	2024 AUBURN BASEBA	ALL (JAN	1E N	101	ΓE:	5							
4/11	*#4 MISSISSIPPI STATE (L, 10-1	9) I	_	0.2	7	9	9	1	9	0	8.57	44	4/9	*ALABAMA
4/17	*at Alabama (L, 9-10)	J, L	_	1.1	4		3	0	0	0	9.27	29	4/16	GEORGIA TE
4/21	JAX STATE (W, 8-7 [10])	_	_		3		0	0	3	0	8.06	55	4/21	at Mississip
4/25	#10 FLORIDA (W, 10-8 [7])	W	_	2.2		2	2	1	0	0	7.94	43	4/27	at LSU (L, 2-
4/30	at #20 Georgia (W, 10-6 [14])	-	_	1.0		0	0	0	0	0	7.67	16	',	(-, -
5/1	at #20 Georgia (W, 9-7)	_	_	2.2	3	2	2	0	3	1	7.59	29		
5/7	LSU (L, 6-9)	-	-	3.1	3	1	1	0	4	0	7.13	51	2023 -	FRESHMAN
5/12	at Samford (L, 1-6)	-	-	1.0	0	0	0	1	1	0	6.94	12	Date	Opp (Res.)
5/14	TEXAS A&M (W, 5-4)	-	-	1.0	0	0	0	0	0	0	6.75	9	3/1	FLORIDA AS
5/16	TEXAS A&M (W, 8-5)	W	-	3.2	3	2	1	0	3	0	6.37	40	3/11	SOUTHEAST
5/22	at Missouri (L, 6-7)	-	-	1.0	2	0	0	0	0	0	6.21	14	3/25	GEORGIA (L,
5/25	vs. #11 Ole Miss (L, 4-7)	-	-	0.1	0	0	0	0	0	0	6.17	3	4/30	at #2 South
													5/20	MISSOURI (\
	SOPHOMORE YEAR Opp (Res.)	DEC	ns	ΙP	н	D	FD	BB	SN	HD	ERA	NP	2024	- SOPHMORE
2/19	*vs. #12 Texas Tech (W, 2-1)	W	-	5.0	3	0	0	3	5	0	0.00	81	Date	
2/26	*YALE (W, 4-3)	-	_		7		3	0	2	0	3.38	47	2/27	SAMFORD (\
3/5	*RHODE ISLAND-G1 (W, 16-0)	W	Χ	6.2	5	0	0	1	8	0	1.84	89	3/9	AUSTIN PEA
3/13	*MIDDLE TENNESSEE-G1 (W, 10-	-7) -	-	1.0	0	0	0	1	0	0	1.72	12	3/16	GEORGIA TE
3/29	JAX STATE (L, 2-5)	-	-	1.2	0	0	0	0	0	0	1.56	13		
4/2	*at #12 LSU (W, 6-4)	W	Χ	6.0	9	3	3	2	1	0	2.31	92		
4/10	*#12 VANDERBILT (W, 8-2)	W		9.0		2	1	0	8	0	1.95	104	2024 -	- FRESHMAN
4/16	*at Mississippi State (W, 3-2)	W		8.0	7	2	2	0	6	2	2.01	110	<u>Date</u>	
4/24	*SOUTH CAROLINA (W, 2-0)	W		7.0		0	0	0	4	0	1.71	89	2/24	vs. Wichita S
5/1	*at #1 Tennessee (L, 3-5)	L	-	7.1	7	5	5	1	2	2	2.30	91	3/9	AUSTIN PEA
5/7	*#3 ARKANSAS (L, 4-7)	L	-	2.2	9	5	5	0	0	1	2.98	53		
5/21	*at Kentucky (L, 3-6)	-	-	5.0		0	0	2	3	0	2.74	79 0.c	2024	EDECLIMANI
6/4 6/12	*FLORIDA STATE (W, 21-7) *at #3 Oregon State (L, 3-4)	W L		6.0 5.1	4	3	3 2	3	4 5	0 2	2.90 2.95	96 77	2024 · Date	Opp (Res.)
6/12 6/18	*vs. Ole Miss (L, 1-5)	Ĺ	-	5.0		4	4	1	7	1	3.22	73	2/20	*UAB (W, 7-
0/10	V3. Ole IVII33 (L, 1-3)	_		5.0	,	7	7	'	,	'	3.22	/3	2/20	*SAMFORD
2023 -	JUNIOR YEAR												3/6	*AIR FORCE
Date	Opp (Res.)	DEC	05	ΙP	Н	R	ER	ВВ	SO	HR	ERA	NP	3/12	*vs. Troy (W
2/18	*INDIANA (W, 6-1)	W		5.0	2		0	0	1	0	0.00	41	3/21	*#1 ARKANS
	, , ,												3/28	*at #4 Texas
2024 -	REDSHIRT JUNIOR YEAR												4/6	*#4 TENNES
	Opp (Res.)	DEC	QS	ΙP	Н	R	ER	BB	50	HR	ERA	NP	4/12	#8 KENTUC
2/17	*EKU (W, 6-1)	W	-	5.0		1	0	3	2	0	0.00	69	4/19	at Mississip _l
2/24	*vs. Wichita State (W, 19-8 [7])	W	-	4.0		3	3	2	2	1	3.00	70	4/27	at LSU (L, 2-
3/2	*UCONN (L, 4-8)	L	-	0.2			6	1	0	1	8.38	30		
3/17	*at #8 Vanderbilt (L, 6-9)	-	-	3.1		3	1	3	0	0	2.70	73	2022	EDECLIMANI
	*#1 ARKANSAS (W, 8-6) *at #4 Texas A&M (L, 9-10 [12])		-	3.2 2.2		5	4	2	3 1	1 1	7.56 7.91	68 72	Date	FRESHMAN Opp (Res.)
4/7	#4 TENNESSEE (L, 5-19 [7])	_	-	2.2		5	5	1	2	1	9.28	48	2/19	INDIANA (L,
4/16	*GEORGIA TECH (W, 12-8)	_	-	3.2			5	2	3	0	9.72	66	2/13	USC (T, 12-12
7/10	deorda reen (vv, 12 v)			3.2	U	,	,	2	,	U	3.72	00	3/5	LIPSCOMB (
		-C! AI	UBUI	RN A	PPE	ΑF	RAN	CES					3/11	SOUTHEAST
	GRIFFIN GRAV	E5 A											3/21	
	FRESHMAN YEAR			ID	ш	п	ED	DD	$c \circ$	LID	EDΛ	ND		vs. South Ala
Date	FRESHMAN YEAR Opp (Res.)	DEC		<u>IP</u>							ERA 0.00	<u>NP</u> 26	4/2	at #2 Florida
Date 2/20	FRESHMAN YEAR Opp (Res.) UAB (W, 7-2)		QS	2.0	1	0	0	0	2	0	0.00	26	4/2 4/7	at #2 Florida TEXAS A&M
Date 2/20 2/27	FRESHMAN YEAR Opp (Res.) UAB (W, 7-2) SAMFORD (W, 12-3)	DEC W	QS -	2.0 0.1	1 1	0 2	0 1	0 2	2 0	0	0.00 3.86	26 22	4/2 4/7 4/16	at #2 Florida TEXAS A&M at Alabama
Date 2/20 2/27 3/6	FRESHMAN YEAR Opp (Res.) UAB (W, 7-2) SAMFORD (W, 12-3) AIR FORCE (W, 8-4)	DEC W	QS - -	2.0	1 1	0 2 0	0	0	2	0	0.00	26	4/2 4/7	at #2 Florida TEXAS A&M
Date 2/20 2/27 3/6 4/13	FRESHMAN YEAR Opp (Res.) UAB (W, 7-2) SAMFORD (W, 12-3) AIR FORCE (W, 8-4) #8 KENTUCKY (L, 8-13)	DEC W	QS - - - -	2.0 0.1 0.2	1 1 2 1	0 2 0 2	0 1 0	0 2 1	2 0 2 3	0 0 0 1	0.00 3.86 3.00	26 22 22	4/2 4/7 4/16 4/18	at #2 Florida TEXAS A&M at Alabama SAMFORD (\
Date 2/20 2/27 3/6 4/13	FRESHMAN YEAR Opp (Res.) UAB (W, 7-2) SAMFORD (W, 12-3) AIR FORCE (W, 8-4)	DEC W	QS - - - -	2.0 0.1 0.2 1.1	1 1 2 1	0 2 0 2	0 1 0 2	0 2 1 2	2 0 2 3	0 0 0 1	0.00 3.86 3.00 6.23	26 22 22 28	4/2 4/7 4/16 4/18 4/23	at #2 Florida TEXAS A&M at Alabama SAMFORD (\ *TROY (L, 7-
Date 2/20 2/27 3/6 4/13 4/19	FRESHMAN YEAR Opp (Res.) UAB (W, 7-2) SAMFORD (W, 12-3) AIR FORCE (W, 8-4) #8 KENTUCKY (L, 8-13) at Mississippi State (L, 1-8) CHRISTIAN HERBER	DEC W - - -	<u>QS</u> - - - - -	2.0 0.1 0.2 1.1 0.0	1 1 2 1 2	0 2 0 2 3	0 1 0 2 3	0 2 1 2 1	2 0 2 3 0	0 0 0 1	0.00 3.86 3.00 6.23	26 22 22 28	4/2 4/7 4/16 4/18 4/23 5/5 5/13	at #2 Florida TEXAS A&M at Alabama SAMFORD (\ *TROY (L, 7- #1 LSU (L, 0 at Ole Miss (
Date 2/20 2/27 3/6 4/13 4/19	FRESHMAN YEAR Opp (Res.) UAB (W, 7-2) SAMFORD (W, 12-3) AIR FORCE (W, 8-4) #8 KENTUCKY (L, 8-13) at Mississippi State (L, 1-8) CHRISTIAN HERBER REDSHIRT JUNIOR YEAR	DEC W - 	QS - - - - -	2.0 0.1 0.2 1.1 0.0	1 1 2 1 2	0 2 0 2 3	0 1 0 2 3	0 2 1 2 1	2 0 2 3 0	0 0 0 1 0	0.00 3.86 3.00 6.23 12.46	26 22 22 28 12	4/2 4/7 4/16 4/18 4/23 5/5 5/13	at #2 Florida TEXAS A&M at Alabama SAMFORD (\ *TROY (L, 7- #1 LSU (L, 0 at Ole Miss (
Date 2/20 2/27 8/6 4/13 4/19 2023 -	FRESHMAN YEAR Opp (Res.) UAB (W, 7-2) SAMFORD (W, 12-3) AIR FORCE (W, 8-4) #8 KENTUCKY (L, 8-13) at Mississippi State (L, 1-8) CHRISTIAN HERBER REDSHIRT JUNIOR YEAR Opp (Res.)	DEC W - - - - -	QS - - - - - - QS	2.0 0.1 0.2 1.1 0.0	1 1 2 1 2 RN	0 2 0 2 3 AP	0 1 0 2 3 PEA	0 2 1 2 1 NRAN BB	2 0 2 3 0	0 0 0 1 0	0.00 3.86 3.00 6.23 12.46	26 22 22 28 12	4/2 4/7 4/16 4/18 4/23 5/5 5/13 2024	at #2 Florida TEXAS A&M at Alabama SAMFORD (V *TROY (L, 7- #1 LSU (L, 0 at Ole Miss (V -SOPHOMORI Opp (Res.)
Date 2/20 2/27 3/6 4/13 4/19 2023 - Date 2/19	FRESHMAN YEAR Opp (Res.) UAB (W, 7-2) SAMFORD (W, 12-3) AIR FORCE (W, 8-4) #8 KENTUCKY (L, 8-13) at Mississippi State (L, 1-8) CHRISTIAN HERBER REDSHIRT JUNIOR YEAR Opp (Res.) INDIANA (L, 2-11)	DEC W - 	QS - - - - -	2.0 0.1 0.2 1.1 0.0	1 1 2 1 2 RN	0 2 0 2 3 AP	0 1 0 2 3 PEA ER	0 2 1 2 1 ARAN BB	2 0 2 3 0	0 0 0 1 0	0.00 3.86 3.00 6.23 12.46 ERA 20.25	26 22 22 28 12 NP 39	4/2 4/7 4/16 4/18 4/23 5/5 5/13 2024 Date 2/20	at #2 Florida TEXAS A6M at Alabama SAMFORD (v *TROY (L, 7- #1 LSU (L, 0 at Ole Miss (v -SOPHOMORI Opp (Res.) UAB (W, 7-2
Date 2/20 2/27 8/6 4/13 4/19 2023 - Date 2/19 2/25	FRESHMAN YEAR Opp (Res.) UAB (W, 7-2) SAMFORD (W, 12-3) AIR FORCE (W, 8-4) #8 KENTUCKY (L, 8-13) at Mississippi State (L, 1-8) CHRISTIAN HERBER REDSHIRT JUNIOR YEAR Opp (Res.) INDIANA (L, 2-11) *USC (W, 12-6)	DEC W - - - - :	OS - - - - - - - - - - -	2.0 0.1 0.2 1.1 0.0 UBUI IP 1.1 4.0	1 1 2 1 2 RN 5	0 2 0 2 3 AP	0 1 0 2 3 PEA	0 2 1 2 1 NRAN BB	2 0 2 3 0	0 0 0 1 0	0.00 3.86 3.00 6.23 12.46 ERA 20.25 8.44	26 22 22 28 12 NP 39 68	4/2 4/7 4/16 4/18 4/23 5/5 5/13 2024 - Date 2/20 2/24	at #2 Florida TEXAS A6M at Alabama SAMFORD (\(\)*TROY (L, 7- #1 LSU (L, 0 at Ole Miss (\) - SOPHOMORI Opp (Res.) UAB (W, 7-2 vs. Wichita S
Date 2/20 2/27 3/6 4/13 4/19 2023 - Date 2/19 2/25 3/4	FRESHMAN YEAR Opp (Res.) UAB (W, 7-2) SAMFORD (W, 12-3) AIR FORCE (W, 8-4) #8 KENTUCKY (L, 8-13) at Mississippi State (L, 1-8) CHRISTIAN HERBER REDSHIRT JUNIOR YEAR Opp (Res.) INDIANA (L, 2-11)	DEC W - - - - :	os - - - - - - QS - -	2.0 0.1 0.2 1.1 0.0	1 1 2 1 2 RN H 3 5	0 2 0 2 3 AP R 3 3	0 1 0 2 3 PEA ER 3 2	0 2 1 2 1 ARAN BB 1	2 0 2 3 0 10 10 50 2 4	0 0 0 1 0 5 HR 0	0.00 3.86 3.00 6.23 12.46 ERA 20.25	26 22 22 28 12 NP 39	4/2 4/7 4/16 4/18 4/23 5/5 5/13 2024 Date 2/20	at #2 Florida TEXAS A6M at Alabama SAMFORD (v *TROY (L, 7- #1 LSU (L, 0 at Ole Miss (v -SOPHOMORI Opp (Res.) UAB (W, 7-2
Date 2/20 2/27 3/6 4/13 4/19 2023 - Date 2/19 2/25 3/4 3/8	FRESHMAN YEAR Opp (Res.) UAB (W, 7-2) SAMFORD (W, 12-3) AIR FORCE (W, 8-4) #8 KENTUCKY (L, 8-13) at Mississippi State (L, 1-8) CHRISTIAN HERBER REDSHIRT JUNIOR YEAR Opp (Res.) INDIANA (L, 2-11) *USC (W, 12-6) *LIPSCOMB (W, 12-11)	DEC W - 2HOL2 DEC - 	<u> </u>	2.0 0.1 0.2 1.1 0.0 UBUI IP 1.1 4.0 3.0	1 1 2 1 2 RN 5 6 1	0 2 0 2 3 AP R 3 3	0 1 0 2 3 PEA ER 3 2 4	0 2 1 2 1 ARAN BB 1 1	2 0 2 3 0 1CES 50 2 4 2	0 0 0 1 0 HR 0 1 2	0.00 3.86 3.00 6.23 12.46 ERA 20.25 8.44 9.72	26 22 22 28 12 12 NP 39 68 60	4/2 4/7 4/16 4/18 4/23 5/5 5/13 2024 Date 2/20 2/24 3/2	at #2 Florida TEXAS A6M at Alabama SAMFORD (V *TROY (L, 7- #1LSU (L, 0 at Ole Miss (SOPHOMORI) Opp (Res.) UAB (W, 7-2 vs. Wichita S UCONN (L, 4
Date 2/20 2/27 3/6 4/13 4/19 2023 - Date 2/19 2/25 3/4 3/8 3/11	FRESHMAN YEAR Opp (Res.) UAB (W, 7-2) SAMFORD (W, 12-3) AIR FORCE (W, 8-4) #8 KENTUCKY (L, 8-13) at Mississippi State (L, 1-8) CHRISTIAN HERBER REDSHIRT JUNIOR YEAR Opp (Res.) INDIANA (L, 2-11) *USC (W, 12-6) *LIPSCOMB (W, 12-11) at Jacksonville State (W, 6-3)	DEC W - EHOLZ DEC - 	QS	2.0 0.1 0.2 1.1 0.0 UBUI IP 1.1 4.0 3.0 0.1	1 1 2 1 2 RN 4 3 5 6 1 6	0 2 0 2 3 AP R 3 4 1 3	0 1 0 2 3 PEA ER 3 2 4 0	0 2 1 2 1 ARAN BB 1 1 1	2 0 2 3 0 1 1 50 2 4 2 1	0 0 0 1 0 HR 0 1 2	0.00 3.86 3.00 6.23 12.46 ERA 20.25 8.44 9.72 9.35	26 22 28 12 12 NP 39 68 60 13	4/2 4/7 4/16 4/18 4/23 5/5 5/13 2024 - Date 2/20 2/24 3/2 3/9	at #2 Florida TEXAS A&M at Alabama SAMFORD (V. 7- *TROY (L, 7- #1 LSU (L, 0 at Ole Miss (**SOPHOMORI Opp (Res.) UAB (W, 7-2 vs. Wichita S UCONN (L, 4 AUSTIN PEA
Date 2/20 2/27 3/6 4/13 4/19 2023 - Date 2/19 2/25 3/4 3/8 3/11 3/18	FRESHMAN YEAR Opp (Res.) UAB (W, 7-2) SAMFORD (W, 12-3) AIR FORCE (W, 8-4) #8 KENTUCKY (L, 8-13) at Mississippi State (L, 1-8) CHRISTIAN HERBER REDSHIRT JUNIOR YEAR Opp (Res.) INDIANA (L, 2-11) *USC (W, 12-6) *LIPSCOMB (W, 12-11) at Jacksonville State (W, 6-3) *SOUTHEASTERN (L, 7-8)	DEC W - - - - 2 HOLZ DEC - - - -	0S 	2.0 0.1 0.2 1.1 0.0 UBUI IP 1.1 4.0 3.0 0.1 3.0	1 1 2 1 2 RN 4 3 5 6 1 6 0	0 2 0 2 3 AP R 3 4 1 3	0 1 0 2 3 PEA 5 2 4 0 3	0 2 1 2 1 ARAN BB 1 1 1 0	2 0 2 3 0 1 1 5 5 2 4 2 1 3	0 0 1 0 5 HR 0 1 2 0	0.00 3.86 3.00 6.23 12.46 ERA 20.25 8.44 9.72 9.35 9.26	26 22 28 12 NP 39 68 60 13 65	4/2 4/7 4/16 4/18 4/23 5/5 5/13 2024: Date 2/20 2/24 3/2 3/9 3/15	at #2 Florida TEXAS A6M at Alabama SAMFORD (\(\) *TROY (L, 7- #1 LSU (L, 0 at Ole Miss (\) - SOPHOMORI Opp (Res.) - UAB (W, 7-2 vs. Wichita S UCONN (L, 4 AUSTIN PEA at #8 Vande at UAB (W, 1
Date 2/20 2/27 3/6 4/13 4/19 2023 - Date 2/19 2/25 3/4 3/8 3/11 3/18 3/23	FRESHMAN YEAR Opp (Res.) UAB (W, 7-2) SAMFORD (W, 12-3) AIR FORCE (W, 8-4) #8 KENTUCKY (L, 8-13) at Mississippi State (L, 1-8) CHRISTIAN HERBER REDSHIRT JUNIOR YEAR Opp (Res.) INDIANA (L, 2-11) *USC (W, 12-6) *LIPSCOMB (W, 12-11) at Jacksonville State (W, 6-3) *SOUTHEASTERN (L, 7-8) at #3 Arkansas (L, 3-9)	DEC L L	OS	2.0 0.1 0.2 1.1 0.0 UBUI IP 1.1 4.0 3.0 0.1 3.0 2.0	1 1 2 1 2 RN 4 3 5 6 1 6 0 2	0 2 0 2 3 AP R 3 4 1 3 0 1	0 1 0 2 3 PEA ER 3 2 4 0 3 0	0 2 1 2 1 1 ARAN 8B 1 1 1 1 0 1	2 0 2 3 0 10ESS 50 2 4 2 1 3 3	0 0 0 1 0 1 2 0 0	0.00 3.86 3.00 6.23 12.46 ERA 20.25 8.44 9.72 9.35 9.26 7.90	26 22 28 12 12 NP 39 68 60 13 65 25	4/2 4/7 4/16 4/18 4/23 5/5 5/13 2024 Date 2/20 2/24 3/2 3/2 3/9 3/15 4/3	at #2 Florida TEXAS A6M at Alabama SAMFORD (V *TROY (L, 7- #1 LSU (L, 0 at Ole Miss (V -SOPHOMORI Opp (Res.) UAB (W, 7-2 vs. Wichita 8 UCONN (L, 4 AUSTIN PEA at #8 Vande
Date 2/20 2/27 3/6 4/13 4/19 2023 - Date 2/19 2/25 3/4 3/8 3/11 3/18 3/23 3/25	FRESHMAN YEAR Opp (Res.) UAB (W, 7-2) SAMFORD (W, 12-3) AIR FORCE (W, 8-4) #8 KENTUCKY (L, 8-13) at Mississippi State (L, 1-8) CHRISTIAN HERBER REDSHIRT JUNIOR YEAR Opp (Res.) INDIANA (L, 2-11) *USC (W, 12-6) *LIPSCOMB (W, 12-11) at Jacksonville State (W, 6-3) *SOUTHEASTERN (L, 7-8) at #3 Arkansas (L, 3-9) GEORGIA (W, 7-6 [11])	DEC L L	QS	2.0 0.1 0.2 1.1 0.0 UBUI 1P 1.1 4.0 0.1 3.0 2.0 2.0 2.0	1 1 2 1 2 RN 4 3 5 6 1 6 0 2 2 5	0 2 0 2 3 AP R 3 4 1 3 0 1 2 0	0 1 0 2 3 PEA 5 2 4 0 3 0 1	0 2 1 2 1 1 ARAM 1 1 1 0 1 0	2 0 2 3 0 10 10 50 2 4 2 1 3 3 0	0 0 0 1 0 HR 0 1 2 0 0 0	0.00 3.86 3.00 6.23 12.46 ERA 20.25 8.44 9.72 9.35 9.26 7.90 7.02	26 22 28 12 NP 39 68 60 13 65 25 25	4/2 4/7 4/16 4/18 4/23 5/5 5/13 2024: Date 2/20 2/24 3/2 3/9 3/15 4/3 4/9	at #2 Florida TEXAS A6M at Alabama **TROY (L, 7- #1 LSU (L, 0 at Ole Miss (-*SOPHOMORI Opp (Res.) UAB (W, 7-2 vs. Wichita S UCONN (L, 4 AUSTIN PEA at #8 Vande at UAB (W, 1 ALABAMA S
Date 2/20 2/27 8/6 4/13 4/19 2023 - Date 2/19 5/8/8 8/8/8/8/8/8/8/8/8/8/8/8/8/8/8/8/8	FRESHMAN YEAR Opp (Res.) UAB (W, 7-2) SAMFORD (W, 12-3) AIR FORCE (W, 8-4) #8 KENTUCKY (L, 8-13) at Mississippi State (L, 1-8) CHRISTIAN HERBER REDSHIRT JUNIOR YEAR Opp (Res.) INDIANA (L, 2-11) *USC (W, 12-6) *LIPSCOMB (W, 12-11) at Jacksonville State (W, 6-3) *SOUTHEASTERN (L, 7-8) at #3 Arkansas (L, 3-9) GEORGIA (W, 7-6 [11]) GEORGIA L, 7-24 [8]) at #2 Florida (L, 5-12) at UAB (L, 5-6)	DEC L L L	OS O	2.0 0.1 0.2 1.1 0.0 UBUI 1P 1.1 4.0 3.0 0.1 3.0 2.0 2.0 2.0 2.1	1 1 2 1 2 RN 4	0 2 0 2 3 AP R 3 4 1 3 0 1 2 0 2	0 1 0 2 3 PEA 3 2 4 0 3 0 1 1 0 2	0 2 1 2 1 1 ARAN 1 1 1 0 0 1 1 0 1 2	2 3 0 10 50 2 4 2 1 3 3 0 2 3 1	0 0 0 1 0 1 2 0 0 0 0 0 0	0.00 3.86 3.00 6.23 12.46 20.25 8.44 9.72 9.35 9.26 7.90 7.02 6.75 6.10 6.26	26 22 28 12 8 12 NP 39 68 60 13 65 25 25 25 33 32	4/2 4/7 4/16 4/18 4/23 5/5 5/13 2024 Date 2/20 2/24 3/2 3/9 3/15 4/3 4/9 4/16	at #2 Florida TEXAS A6M at Alabama SAMFORD () *TROY (L, 7- #1 LSU (L, 0 at Ole Miss () SOPHOMORI Opp (Res.) UAB (W, 7-2 vs. Wichita S UCONN (L, 4 AUSTIN PEA at #8 Vandæ at UAB (W, 1 ALABAMA S GEORGIA TE
Date 2/20 2/27 3/6 4/13 4/19 2023 - 2/25 3/4 8/18 8/11 8/19 2/25 8/14 4/4 4/7	FRESHMAN YEAR Opp (Res.) UAB (W, 7-2) SAMFORD (W, 12-3) AIR FORCE (W, 8-4) #8 KENTUCKY (L, 8-13) at Mississippi State (L, 1-8) CHRISTIAN HERBER REDSHIRT JUNIOR YEAR Opp (Res.) INDIANA (L, 2-11) *USC (W, 12-6) *LIPSCOMB (W, 12-11) at Jacksonville State (W, 6-3) *SOUTHEASTERN (L, 7-8) at #3 Arkansas (L, 3-9) GEORGIA (W, 7-6 [11]) GEORGIA L, 7-24 [8]) at #2 Florida (L, 5-12) at UAB (L, 5-6) TEXAS AGM (W, 10-9)	DECC L L L L L L L	0S	2.0 0.1 0.2 1.1 0.0 UBUI 1.1 4.0 3.0 0.1 3.0 2.0 2.0 2.0 2.1 2.1	1 1 2 1 2 RN 4 2 5 6 1 6 0 2 2 5 4 2	0 2 0 2 3 AP R 3 4 1 3 0 1 2 0 2 2	0 1 0 2 3 PEA 3 2 4 0 3 0 1 1 0 2 2	0 2 1 2 1 1 ARAN 1 1 1 0 0 1 1 2 3	2 3 0 10 2 4 2 1 3 0 2 3 1 1	0 0 0 1 0 5 HR 0 1 2 0 0 0 0 0 0 0	0.00 3.86 3.00 6.23 12.46 20.25 8.44 9.72 9.35 9.26 7.90 6.75 6.10 6.26 6.39	26 22 22 28 12 12 NP 39 68 60 13 65 25 25 25 25 33 32 47	4/2 4/7 4/16 4/18 4/23 5/5 5/13 2024 Date 2/20 2/24 3/2 3/9 3/15 4/3 4/9 4/16 4/19	at #2 Florida TEXAS A6M at Alabama SAMFORD (V *TROY (L, 7- #1LSU (L, 0 at Ole Miss (SOPHOMORI) UAB (W, 7-2 vs. Wichita S UCONN (L, 4 AUSTIN PEA at #8 Vande at UAB (W, 1 ALABAMA S GEORGIA TE at Mississipp
Date 2/20 2/27 3/6 4/13 4/19 2/225 2/27 3/6 4/13 3/25 2/29 3/25 3/25 3/25 3/25 3/25 3/25 3/25 3/25	FRESHMAN YEAR Opp (Res.) UAB (W, 7-2) SAMFORD (W, 12-3) AIR FORCE (W, 8-4) #8 KENTUCKY (L, 8-13) at Mississippi State (L, 1-8) CHRISTIAN HERBER REDSHIRT JUNIOR YEAR Opp (Res.) INDIANA (L, 2-11) *USC (W, 12-6) *LIPSCOMB (W, 12-11) at Jacksonville State (W, 6-3) *SOUTHEASTERN (L, 7-8) at #3 Arkansas (L, 3-9) GEORGIA (W, 7-6 [11]) GEORGIA L, 7-24 [8]) at #2 Florida (L, 5-12) at UAB (L, 5-6) TEXAS AGM (W, 10-9) at Georgia Tech (L, 8-12 [10])	DECC L L L L	QS	2.0 0.1 0.2 1.1 0.0 UBUI 1P 1.1 4.0 3.0 0.1 3.0 2.0 2.0 2.0 2.1 2.1 2.0	1 1 2 1 2 RN 4 3 5 6 1 6 0 2 2 5 4 2	0 2 0 2 3 AP R 3 4 1 3 0 1 2 0 2 2	0 1 0 2 3 PEA 3 2 4 0 3 0 1 1 1 0 2 2	0 2 1 2 1 1 BB 1 1 1 0 0 1 1 2 3 1	2 3 0 10 50 2 4 2 1 3 0 2 3 1 1 1	0 0 0 1 0 5 HR 0 1 2 0 0 0 0 0 0 0 1 0	0.00 3.86 3.00 6.23 12.46 20.25 8.44 9.72 9.35 9.26 7.90 7.02 6.75 6.10 6.26 6.39 5.93	26 22 22 28 12 12 NP 39 68 60 13 65 25 25 25 25 33 32 47 32	4/2 4/7 4/16 4/18 4/23 5/5 5/13 2024: Date 2/20 2/24 3/2 3/9 3/15 4/3 4/9 4/16 4/19 4/26	at #2 Florida TEXAS A6M at Alabama AMFORD () *TROY (L, 7- #1 LSU (L, 0 at Ole Miss () - SOPHOMORI Opp (Res.) UAB (W, 7-2 vs. Wichita S UCONN (L, 4 AUSTIN PEA at #8 Vande at UAB (W, 1 ALABAMA S GEORGIA TE at Mississipi at LSU (L, 0-
Date 2/20 2/27 3/6 4/13 4/19 2023 - Date 2/19 2/19 2/19 2/19 2/19 2/19 2/19 2/19	FRESHMAN YEAR Opp (Res.) UAB (W, 7-2) SAMFORD (W, 12-3) AIR FORCE (W, 8-4) #8 KENTUCKY (L, 8-13) at Mississippi State (L, 1-8) CHRISTIAN HERBER REDSHIRT JUNIOR YEAR Opp (Res.) INDIANA (L, 2-11) *USC (W, 12-6) *LIPSCOMB (W, 12-11) at Jacksonville State (W, 6-3) *SOUTHEASTERN (L, 7-8) at #3 Arkansas (L, 3-9) GEORGIA (W, 7-6 [11]) GEORGIA L, 7-24 [8]) at #2 Florida (L, 5-12) at UAB (L, 5-6) TEXAS AGM (W, 10-9) at Georgia Tech (L, 8-12 [10]) *at Alabama (L, 1-6)	DEC W	0S 	2.0 0.1 0.2 1.1 0.0 UBUI 1P 1.1 4.0 3.0 0.1 3.0 2.0 2.0 2.0 2.1 2.1 2.0 4.0	1 1 2 1 2 1 2 8 8 1 6 0 2 2 5 4 2 0 3	0 2 0 2 3 AP R 3 4 1 3 0 1 2 0 2 2 0	0 1 0 2 3 PEA 3 2 4 0 3 0 1 1 0 2 2 0 2	0 2 1 2 1 1 8BB 1 1 1 0 0 1 1 2 3 1 3	2 3 0 2 4 2 1 3 3 0 2 3 1 1 1 4	0 0 0 1 0 1 2 0 0 0 0 0 0 0 0	0.00 3.86 3.00 6.23 12.46 20.25 8.44 9.72 9.35 9.35 9.26 7.90 7.02 6.75 6.10 6.26 9.59 5.93	26 22 22 28 12 NP 39 68 60 13 65 25 25 25 33 32 47 32 55	4/2 4/7 4/16 4/18 4/23 5/5 5/13 2024- Date 2/20 2/24 3/2 3/9 3/15 4/3 4/9 4/16 4/19 4/26	at #2 Florida TEXAS A6M at Alabama SAMFORD (), *TROY (L, 7- #1 LSU (L, 0 at Ole Miss () SOPHOMORI Opp (Res.) UAB (W, 7-2 vs. Wichita 9 UCONN (L, 4 AUSTIN PEA at #8 Vanda at UAB (W, 1 ALABAMA 5 GEORGIA TE at Mississipi at LSU (L, 0-
Date 2/20 2/27 3/6 4/13 4/19 2023 - Date 2/27 3/6 4/13 4/19 2/25 3/6 4/13 3/4 4/19 2/25 4/11 4/16 4/22	FRESHMAN YEAR Opp (Res.) UAB (W, 7-2) SAMFORD (W, 12-3) AIR FORCE (W, 8-4) #8 KENTUCKY (L, 8-13) at Mississippi State (L, 1-8) CHRISTIAN HERBER REDSHIRT JUNIOR YEAR Opp (Res.) INDIANA (L, 2-11) *USC (W, 12-6) *LIPSCOMB (W, 12-11) at Jacksonville State (W, 6-3) *SOUTHEASTERN (L, 7-8) at #3 Arkansas (L, 3-9) GEORGIA (W, 7-6 [11)) GEORGIA L, 7-24 [8]) at #2 Florida (L, 5-12) at UAB (L, 5-6) TEXAS AGM (W, 10-9) at Georgia Tech (L, 8-12 [10]) *at Alabama (L, 1-6) *MISS STATE (L, 10-11)	DEC W	0S 	2.0 0.1 0.2 1.1 0.0 UBUI 1.1 4.0 3.0 0.1 3.0 2.0 2.0 2.0 2.1 2.1 2.0 4.0 5.0	1 1 2 1 2 1 3 5 6 1 6 0 2 2 5 4 2 0 3 3	0 2 0 2 3 AP 8 3 4 1 3 0 1 2 0 2 0 2 0	0 1 0 2 3 PEA 3 2 4 0 3 0 1 1 0 2 2 0 2	0 2 1 2 1 1 1 1 0 0 1 1 1 2 3 1 3 1 3	2 3 0 2 3 0 2 4 2 1 3 3 0 2 3 1 1 1 1 4 4 4	0 0 0 1 0 1 2 0 0 0 0 0 0 0 0 0	0.00 3.86 3.00 6.23 12.46 20.25 9.35 9.26 7.90 6.75 6.10 6.26 6.39 5.74 4.95	26 22 22 28 12 39 68 60 13 65 25 25 25 33 32 47 32 55 78	4/2 4/7 4/16 4/18 4/23 5/5 5/13 2024 2/24 3/2 3/9 3/15 4/3 4/16 4/19 4/26	at #2 Florida TEXAS A6M at Alabama SAMFORD (V. 7- #1LSU (L, 0 at Ole Miss (SOPHOMORI Opp (Res.) UAB (W, 7-2 Vs. Wichita S UCONN (L, 4 AUSTIN PEA at #8 Vande at UAB (W, 1 ALABAMA S GEORGIA TE at Mississipj at LSU (L, 0-
Date 2/20 2/27 8/6 4/13 8/6 4/13 8/14 19 2023 - 2/27 8/6 8/4 8/14 19 2023 - 2/27 8/27 8/27 8/27 8/27 8/27 8/27 8/27	FRESHMAN YEAR Opp (Res.) UAB (W, 7-2) SAMFORD (W, 12-3) AIR FORCE (W, 8-4) #8 KENTUCKY (L, 8-13) at Mississippi State (L, 1-8) CHRISTIAN HERBER REDSHIRT JUNIOR YEAR Opp (Res.) INDIANA (L, 2-11) *USC (W, 12-6) *LIPSCOMB (W, 12-11) at Jacksonville State (W, 6-3) *SOUTHEASTERN (L, 7-8) at #3 Arkansas (L, 3-9) GEORGIA (W, 7-6 [11]) GEORGIA L, 7-24 [8]) at #2 Florida (L, 5-12) at UAB (L, 5-6) TEXAS AGM (W, 10-9) at Georgia Tech (L, 8-12 [10]) **at Alabama (L, 1-6) *MISS STATE (L, 10-11) at #2 South Carolina (W, 9-5)	DEC	0S	2.0 0.1 0.2 1.1 0.0 UBUI 1P 1.1 4.0 3.0 0.1 3.0 2.0 2.0 2.0 2.1 2.1 2.0 4.0 5.0	1 1 2 1 2 RN 4 2 5 6 1 6 0 2 2 5 4 2 0 3 3 3 3 3 3 3 3 3 3 3 3 3 3 3 3 3 3	0 2 0 2 3 AP 8 3 4 1 3 0 1 2 0 2 0 2 0	0 1 0 2 3 PEA 3 2 4 0 3 0 1 1 1 0 2 2 0 2 0 1	0 2 1 2 1 1 1 1 0 0 1 1 1 2 3 1 1 3 1 4	2 3 0 2 3 0 2 4 2 1 3 0 2 3 1 1 1 4 4 4 6	0 0 0 1 0 5 HR 0 1 2 0 0 0 0 0 0 0 1 0	0.00 3.86 3.00 6.23 12.46 20.25 9.35 9.26 7.90 7.02 6.75 6.10 6.26 6.39 5.93 5.93 4.95 4.69	26 22 22 28 12 8 60 13 65 25 25 25 25 33 32 47 32 55 78 92	4/2 4/7 4/16 4/18 4/23 5/5 5/13 2024 - Date 2/20 2/24 3/2 3/9 3/15 4/3 4/9 4/16 4/19 4/26	at #2 Florida TEXAS A6M at Alabama SAMFORD (V *TROY (L, 7- #1LSU (L, 0 at Ole Miss (SOPHOMORI Opp (Res.) UAB (W, 7-2 vs. Wichita 5 UCONN (L, 4 AUSTIN PEA at #8 Vande at UAB (W, 1 ALABAMA S GEORGIA TE at Mississipj at LSU (L, 0-
Date	FRESHMAN YEAR Opp (Res.) UAB (W, 7-2) SAMFORD (W, 12-3) AIR FORCE (W, 8-4) #8 KENTUCKY (L, 8-13) at Mississippi State (L, 1-8) CHRISTIAN HERBER REDSHIRT JUNIOR YEAR Opp (Res.) INDIANA (L, 2-11) *USC (W, 12-6) *USC (W, 12-6) *SOUTHEASTERN (L, 7-8) at #3 Arkansas (L, 3-9) GEORGIA (W, 7-6 [11]) GEORGIA L, 7-24 [8]) at #2 Florida (L, 5-12) at UAB (L, 5-6) TEXAS A&M (W, 10-9) at Georgia Tech (L, 8-12 [10]) *AILBAND (L, 1-6) *MISS STATE (L, 10-11) at #2 SOUTH CAROLINIA (L, 9-5) *#1 LSU (W, 12-2 [8])	DEC L L W	0S	2.0 0.1 0.2 1.1 0.0 UBUI 11 4.0 3.0 0.1 3.0 2.0 2.0 2.0 2.1 2.1 2.0 4.0 5.0 4.0 5.0	1 1 2 1 2 1 3 5 6 1 6 0 2 2 5 4 2 0 3 3 3 5 5	0 2 0 2 3 4 1 3 0 1 2 0 2 2 0 2 0 2	0 1 0 2 3 PEA 3 2 4 0 3 0 1 1 0 2 2 0 2 0 1 1 1 0 1	0 2 1 2 1 1 8BB 1 1 1 0 0 1 1 1 2 3 1 3 1 4 2	2 0 2 3 0 2 4 2 1 3 0 2 3 1 1 1 4 4 4 6 4	0 0 0 1 0 1 2 0 0 0 0 0 0 0 1 0 0	0.00 3.86 3.00 6.23 12.46 20.25 9.35 9.26 7.90 7.02 6.39 5.93 5.74 4.69 4.69 4.37	26 22 22 28 12 8 68 60 13 65 25 25 25 25 33 32 47 32 55 78 92 90	4/2 4/7 4/16 4/18 4/23 5/5 5/13 2024 - Date 2/20 2/24 3/2 3/9 3/15 4/3 4/19 4/16 4/19 4/26	at #2 Florida TEXAS AGM at Alabama SAMFORD () *TROY (L, 7- #1 LSU (L, 0 at Ole Miss () - SOPHOMORI Opp (Res.) UAB (W, 7-2 vs. Wichita S UCONN (L, 4 AUSTIN PEA AUSTIN PEA AUSTIN PEA AUSTIN PEA THE AUSTIN PEA AUSTIN PEA AUSTIN PEA OFF (RES.) - JUNIOR YEA Opp (Res.) *EKU (W, 9- *vs. #10 Virg.
Date 2/20 2/27 3/6 4/13 3/6 4/19 2/2023 - Date 2/19 2/25 3/6 4/1 4/4 4/7 4/11 4/16 4/22 4/29 5/7	FRESHMAN YEAR Opp (Res.) UAB (W, 7-2) SAMFORD (W, 12-3) AIR FORCE (W, 8-4) #8 KENTUCKY (L, 8-13) at Mississippi State (L, 1-8) CHRISTIAN HERBER REDSHIRT JUNIOR YEAR Opp (Res.) INDIANA (L, 2-11) *USC (W, 12-6) *LIPSCOMB (W, 12-11) at Jacksonville State (W, 6-3) *SOUTHEASTERN (L, 7-8) at #3 Arkansas (L, 3-9) GEORGIA (W, 7-6 [11]) GEORGIA L, 7-24 [8]) at #2 Florida (L, 5-12) at UAB (L, 5-6) TEXAS AGM (W, 10-9) at Georgia Tech (L, 8-12 [10]) **at Alabama (L, 1-6) *MISS STATE (L, 10-11) at #2 South Carolina (W, 9-5)	DEC	0S	2.0 0.1 0.2 1.1 0.0 UBUI 1P 1.1 4.0 3.0 0.1 3.0 2.0 2.0 2.0 2.1 2.1 2.0 4.0 5.0	1 1 2 1 2 1 3 5 6 1 6 0 2 2 5 4 2 0 3 3 3 5 5	0 2 0 2 3 4 1 3 0 1 2 0 2 2 0 2 0 2	0 1 0 2 3 PEA 3 2 4 0 3 0 1 1 1 0 2 2 0 2 0 1	0 2 1 2 1 1 1 1 0 0 1 1 1 2 3 1 1 3 1 4	2 3 0 2 3 0 2 4 2 1 3 0 2 3 1 1 1 4 4 4 6	0 0 0 1 0 5 HR 0 1 2 0 0 0 0 0 0 0 1 0	0.00 3.86 3.00 6.23 12.46 20.25 9.35 9.26 7.90 7.02 6.75 6.10 6.26 6.39 5.93 5.93 4.95 4.69	26 22 22 28 12 8 60 13 65 25 25 25 25 33 32 47 32 55 78 92	4/2 4/7 4/16 4/18 4/23 5/5 5/13 2024: Date 2/20 2/24 3/2 3/9 3/15 4/3 4/9 4/16 4/19 4/26 2024: Date 2/18 2/24 3/3	at #2 Florida TEXAS A6M at Alabama AMFORD () *TROY (L, 7- #1 LSU (L, 0 at Ole Miss () SOPHOMORI Opp (Res.) UAB (W, 7-2 vs. Wichita S UCONN (L, 4 AUSTIN PEA AUSTIN PEA at #8 Vande at UAB (W, 1 ALABAMA S GEORGIA TE at Mississipi at LSU (L, 0- JUNIOR YEA Opp (Res.) *EKU (W, 9- *vs. #10 Virg *UCONN (W
Date 2/20 2/27 3/6 4/13 4/19 2023 - Date 2/19 2/25 3/4 3/8 3/13 3/18 3/18 3/23 3/25 4/1 4/4 4/1 4/16 4/22 4/29 5/7 5/13	FRESHMAN YEAR Opp (Res.) UAB (W, 7-2) SAMFORD (W, 12-3) AIR FORCE (W, 8-4) #8 KENTUCKY (L, 8-13) at Mississippi State (L, 1-8) CHRISTIAN HERBER REDSHIRT JUNIOR YEAR Opp (Res.) INDIANA (L, 2-11) *USC (W, 12-6) *LIPSCOMB (W, 12-11) at Jacksonville State (W, 6-3) *SOUTHEASTERN (L, 7-8) at #3 Arkansas (L, 3-9) GEORGIA (W, 7-6 [11]) GEORGIA L, 7-24 [8]) at #2 Florida (L, 5-12) at UAB (L, 5-6) TEXAS AGM (W, 10-9) at Georgia Tech (L, 8-12 [10]) *at Alabama (L, 1-6) *MISS STATE (L, 10-11) at #2 South Carolina (W, 9-5) *#1 LSU (W, 12-2 [8]) *at Ole Miss (W, 13-5)	DEC L L W	0S	2.0 0.1 0.2 1.1 0.0 UBUI 11 4.0 3.0 0.1 3.0 2.0 2.0 2.0 2.1 2.1 2.0 4.0 5.0 4.0 5.0	1 1 2 1 2 1 3 5 6 1 6 0 2 2 5 4 2 0 3 3 3 5 5	0 2 0 2 3 4 1 3 0 1 2 0 2 2 0 2 0 2	0 1 0 2 3 PEA 3 2 4 0 3 0 1 1 0 2 2 0 2 0 1 1 1 0 1	0 2 1 2 1 1 8BB 1 1 1 0 0 1 1 1 2 3 1 3 1 4 2	2 0 2 3 0 2 4 2 1 3 0 2 3 1 1 1 4 4 4 6 4	0 0 0 1 0 1 2 0 0 0 0 0 0 0 1 0 0	0.00 3.86 3.00 6.23 12.46 20.25 9.35 9.26 7.90 7.02 6.39 5.93 5.74 4.69 4.69 4.37	26 22 22 28 12 8 68 60 13 65 25 25 25 25 33 32 47 32 55 78 92 90	4/2 4/7 4/16 4/18 4/23 5/5 5/13 2024- Date 2/20 2/24 3/2 3/9 3/15 4/3 4/9 4/16 4/19 4/26 2024- Date 2/18 2/24 3/3 3/9	at #2 Florida TEXAS A6M at Alabama SAMFORD (\(\) *TROY (\(\), 7- #1 LSU (\(\), 0 at Ole Miss (\(\) - SOPHOMORI Opp (Res.) UAB (\(\), 7-2 vs. Wichita S UCONN (\(\), 4 AUSTIN PEA at #8 Vande at UAB (\(\), 1 ALABAMA S GEORGIA TE at Mississipi at LSU (\(\), 0
Date 2/20 2/27 3/6 4/13 3/6 4/19 2023 - Date 2/19 2/25 3/4 3/1 3/18 3/13 3/123 3/123 4/1 4/4 4/14 4/15 4/22 4/29 5/7 5/13	FRESHMAN YEAR Opp (Res.) UAB (W, 7-2) SAMFORD (W, 12-3) AIR FORCE (W, 8-4) #8 KENTUCKY (L, 8-13) at Mississippi State (L, 1-8) CHRISTIAN HERBER REDSHIRT JUNIOR YEAR Opp (Res.) INDIANA (L, 2-11) *USC (W, 12-6) *LIPSCOMB (W, 12-11) at Jacksonville State (W, 6-3) *SOUTHEASTERN (L, 7-8) at #3 Arkansas (L, 3-9) GEORGIA (W, 7-6 [11]) GEORGIA L, 7-24 [8]) at #2 Florida (L, 5-12) at UAB (L, 5-6) TEXAS AGM (W, 10-9) at Georgia Tech (L, 8-12 [10]) *at Alabama (L, 1-6) *MISS STATE (L, 10-11) at #2 South Carolina (W, 9-5) *#1 LSU (W, 12-2 [8]) *at Ole Miss (W, 13-5) REDSHIRT SENIOR YEAR	DEC W L L W W	05 	2.0 0.1 0.2 1.1 0.0 UBUI 1.1 4.0 3.0 0.1 3.0 2.0 2.0 2.0 2.1 2.1 2.0 4.0 5.0 4.0 5.0 4.0 5.0	1 1 2 1 2 1 3 5 6 1 6 0 2 2 5 4 2 0 3 3 5 1	0 2 0 2 3 4 1 3 0 1 2 0 2 0 1 2 0	PEA 3 2 4 0 3 0 1 1 0 2 2 0 1 1 0 0 1 1 0 0	0 2 1 2 1 1 8BB 1 1 0 0 1 1 2 3 1 3 1 4 2 0	2 3 0 2 4 2 1 3 0 2 3 1 1 1 4 4 6 4 0	0 0 0 1 0 1 2 0 0 0 0 0 0 0 0 0 0 0 0 0	0.00 3.86 3.00 6.23 12.46 20.25 8.44 9.72 9.35 9.26 6.75 6.10 6.26 6.39 3.574 4.95 4.69 4.37 4.18	26 22 22 28 12 8 9 68 60 61 3 65 25 25 25 25 33 47 32 55 78 92 90 20	4/2 4/7 4/16 4/18 4/23 5/5 5/13 2024 Date 2/20 2/24 3/2 3/9 3/15 4/3 4/9 4/16 4/19 4/26 2024 Date 2/18 2/24 3/3 3/9 3/16	at #2 Florida TEXAS A6M at Alabama SAMFORD () *TROY (L, 7- #1 LSU (L, 0 at Ole Miss () SOPHOMORI Opp (Res.) UAB (W, 7-2 vs. Wichita 9 UCONN (L, 4 AUSTIN PEA at #8 Vande QPP (Res.) LUNIOR YEA Opp (Res.) *EKU (W, 9- *vs. #10 Virg. *UCONN (W *AUSTIN PE *at #8 Vande *at #8 Vande *at #8 Vande *at Washin PEA *at Washin PEA *AUSTIN
Date 2/20 2/27 3/6 2/27 3/6 4/13 4/19 2023 - Date 2/19 2/25 3/4 3/8 3/11 3/23 3/25 4/1 4/4 4/7 4/16 4/22 4/29 5/7 5/13 2024 - Date	FRESHMAN YEAR Opp (Res.) UAB (W, 7-2) SAMFORD (W, 12-3) AIR FORCE (W, 8-4) #8 KENTUCKY (L, 8-13) at Mississippi State (L, 1-8) CHRISTIAN HERBER REDSHIRT JUNIOR YEAR Opp (Res.) INDIANA (L, 2-11) *USC (W, 12-6) *LIPSCOMB (W, 12-11) at Jacksonville State (W, 6-3) *SOUTHEASTERN (L, 7-8) at #3 Arkansas (L, 3-9) GEORGIA (W, 7-6 [11]) GEORGIA L, 7-24 [8]) at #2 Florida (L, 5-12) at UAB (L, 5-6) TEXAS AGM (W, 10-9) at Georgia Tech (L, 8-12 [10]) *at Alabama (L, 1-6) *MISS STATE (L, 10-11) at #2 South Carolina (W, 9-5) *#1 LSU (W, 12-2 [8]) *at Ole Miss (W, 13-5)	DEC W	05 	2.0 0.1 0.2 1.1 0.0 UBUI 1.1 4.0 3.0 0.1 3.0 2.0 2.0 2.0 2.0 4.0 5.0 4.0 5.0 2.0	1 1 2 1 2 1 3 5 6 1 6 0 2 2 5 4 2 0 3 3 5 1 1 1 1 1 1 1 1 1 1 1 1 1 1 1 1 1	0 2 0 2 3 4 1 3 0 1 2 0 2 2 0 1 2 0 1 2 0 1 2	PEA 3 2 4 0 3 0 1 1 0 2 2 0 1 1 0 0	0 2 1 2 1 1 8BB 1 1 0 0 1 1 2 3 1 3 1 4 2 0	2 3 0 2 4 2 1 3 0 2 3 1 1 1 4 4 6 4 0 0	0 0 0 1 0 1 2 0 0 0 0 0 0 0 0 0 0 0 0 0	0.00 3.86 3.00 6.23 12.46 20.25 9.35 9.26 7.90 6.75 6.10 6.26 6.39 5.93 4.49 4.95 4.69 4.37 4.18	26 22 22 28 12 8 68 60 13 65 25 25 25 25 33 32 47 32 55 78 92 90	4/2 4/7 4/16 4/18 4/23 5/5 5/13 2024 Date 2/20 2/24 3/2 3/9 3/15 4/3 4/9 4/16 4/19 4/26 2024 Date 2/18 2/24 3/3 3/9 3/16 3/23	at #2 Florida TEXAS A6M at Alabama AMFORD (V. 7- #1 LSU (L, 0 at Ole Miss (SOPHOMORI) Opp (Res.) UAB (W, 7-2 vs. Wichita S UCONN (L, 4 AUSTIN PEA at #8 Vande JUNIOR YEA Opp (Res.) *EKU (W, 9- *vs. #10 Virg *AUSTIN PE *at #8 Vande #1 ARKANS.
Date 2/20 2/27 3/6 4/13 3/6 4/19 2023 - Date 2/19 2/25 3/4 3/8 3/8 3/13 3/25 4/1 4/4 4/7 4/16 4/22 4/29 5/7 5/13 2024 - Date 2/18	FRESHMAN YEAR Opp (Res.) UAB (W, 7-2) SAMFORD (W, 12-3) AIR FORCE (W, 8-4) #8 KENTUCKY (L, 8-13) at Mississippi State (L, 1-8) CHRISTIAN HERBER REDSHIRT JUNIOR YEAR Opp (Res.) INDIANA (L, 2-11) *USC (W, 12-6) *LIPSCOMB (W, 12-11) at Jacksonville State (W, 6-3) *SOUTHEASTERN (L, 7-8) at #3 Arkansas (L, 3-9) GEORGIA (W, 7-6 [11]) GEORGIA L, 7-24 [8]) at #2 Florida (L, 5-12) at UAB (L, 5-6) TEXAS AGM (W, 10-9) at Georgia Tech (L, 8-12 [10]) *at Alabama (L, 1-6) *MISS STATE (L, 10-11) at #2 South Carolina (W, 9-5) *#1 LSU (W, 12-2 [8]) *at Ole Miss (W, 13-5) REDSHIRT SENIOR YEAR Opp (Res.)	DEC W L L W W	05 	2.0 0.1 0.2 1.1 0.0 UBUI 1.1 4.0 3.0 0.1 3.0 2.0 2.0 2.0 2.1 2.1 2.0 4.0 5.0 4.0 5.0 4.0 5.0	1 1 2 1 2 1 2 8 8 8 1 6 0 2 2 5 4 2 0 3 3 5 1 1 1 1 1 1 1 1 1 1 1 1 1 1 1 1 1	0 2 0 2 3 4 1 3 0 1 2 0 2 0 1 2 0 1 2 0 1 2	0 1 0 2 3 PEA 3 2 4 0 3 0 1 1 0 2 2 0 2 0 1 1 0 0 1	0 2 1 2 1 1 1 0 0 0 1 1 1 2 3 1 3 1 4 2 0	2 3 0 2 4 2 1 3 0 2 3 1 1 1 4 4 6 4 0	0 0 0 1 0 1 2 0 0 0 0 0 0 0 0 1 0 0 0 0	0.00 3.86 3.00 6.23 12.46 20.25 8.44 9.72 9.35 9.26 6.75 6.10 6.26 6.39 3.574 4.95 4.69 4.37 4.18	26 22 22 28 12 NP 39 68 60 13 65 25 25 25 25 33 32 47 32 90 20	4/2 4/7 4/16 4/18 4/23 5/5 5/13 2024 Date 2/20 2/24 3/2 3/9 3/15 4/3 4/19 4/16 4/19 4/26 2024: Date 2/18 2/24 3/3 3/9 3/16 3/23 3/30	at #2 Florida TEXAS A6M at Alabama SAMFORD (V. 7- #1 LSU (L, 0 at Ole Miss (SOPHOMORI Opp (Res.) UAB (W, 7-2 vs. Wichita S UCONN (L, 4 AUSTIN PEA at #8 Vande GEORGIA TE at Mississipi at LSU (L, 0- "EKU (W, 9- "vs. #10 Virg. "UCONN (W "AUSTIN PE "at #8 Vande "AUSTIN PE "at #8 Vande "AUSTIN PE "at #8 Vande "AUSTIN PE "at #8 Vande "AUSTIN PE "at #8 Vande "AUSTIN PE "at #8 Vande "AUSTIN PE "at #8 Vande "AUSTIN PE "at #8 Vande "AUSTIN PE "at #8 Vande "AUSTIN PE "at #8 Vande
Date 2/20 2/27 2/27 3/6 4/13 3/6 4/19 2023 - Date 2/19 2/25 3/4 8/3/18 8/3/18 8/3/3/8 8/3/3/8 8/4/1 4/16 4/4/2 5/7 5/13 2024 - Date Date 2/18	FRESHMAN YEAR Opp (Res.) UAB (W, 7-2) SAMFORD (W, 12-3) AIR FORCE (W, 8-4) #8 KENTUCKY (L, 8-13) at Mississippi State (L, 1-8) CHRISTIAN HERBER REDSHIRT JUNIOR YEAR Opp (Res.) INDIANA (L, 2-11) *USC (W, 12-6) *LIPSCOMB (W, 12-11) at Jacksonville State (W, 6-3) *SOUTHEASTERN (L, 7-8) at #3 Arkansas (L, 3-9) GEORGIA (W, 7-6 [11]) GEORGIA L, 7-24 [8]) at #2 Florida (L, 5-12) at UAB (L, 5-6) TEXAS AGM (W, 10-9) at Georgia Tech (L, 8-12 [10]) *at Alabama (L, 1-6) *MISS STATE (L, 10-11) at #2 South Carolina (W, 9-5) *#1 LSU (W, 12-2 [8]) *at Ole Miss (W, 13-5) REDSHIRT SENIOR YEAR Opp (Res.) EKU (W, 9-1) vs. #10 Virginia (L, 4-6)	DEC W	05 	2.0 0.1 0.2 1.1 0.0 IP 1.1 4.0 3.0 2.0 3.0 2.0 2.0 4.0 5.0 2.0 5.0 2.0	1 1 2 1 2 1 2 8 8 8 1 6 0 2 2 5 4 2 0 3 3 3 5 1 1 1 1 1 1 1 1 1 1 1 1 1 1 1 1	0 2 0 2 3 4 1 3 0 1 2 0 2 2 0 1 2 0 1 2 0 1 2	PEA 3 2 4 0 0 1 1 0 2 2 0 0 1 1 0 0 ER 1	0 2 1 2 1 1 1 1 0 0 1 1 1 2 3 1 3 1 4 2 0 0 8 8 8 8 8 8 8 8 8 9 8 9 8 9 8 9 8 9	2 3 0 2 4 2 1 3 0 2 3 1 1 1 4 4 6 4 0	0 0 0 1 0 1 2 0 0 0 0 0 0 0 0 1 0 0 0 1 0 0 0 0	0.00 3.86 3.00 6.23 12.46 20.25 8.44 9.72 9.26 6.75 6.10 6.39 5.74 4.95 4.69 4.97 4.18	26 22 22 28 12 NP 39 68 60 13 65 25 25 25 25 33 32 47 32 55 78 92 90 20	4/2 4/7 4/16 4/18 4/23 5/5 5/13 2024- Date 2/20 2/24 3/2 3/9 3/15 4/3 4/9 4/16 4/19 4/26 2024- Date 2/18 2/24 3/3 3/9 3/16 3/23 3/30 4/5	at #2 Florida TEXAS AGM at Alabama AMFORD () *TROY (L, 7- #1 LSU (L, 0 at Ole Miss () SOPHOMORI Opp (Res.) UAB (W, 7-2 vs. Wichita S UCONN (L, 4 AUSTIN PEA at #8 Vande at LSU (L, 0- *JUNIOR YEA Opp (Res.) *UCONN (W, 9- *Vs. #10 Virg *UCONN (W *AUSTIN PE *at #8 Vande at H8 Vande at LSU (L, 0- *JUNIOR YEA Opp (Res.) *EKU (W, 9- *vs. #10 Virg *UCONN (W *AUSTIN PE *at #8 Vande at #8 Vande at H8 Vande
Date 2/20 2/27 3/6 3/6 4/13 4/19 2023 - Date 2/19 2/25 3/4 3/18 3/13 3/13 3/18 3/23 3/25 4/1 4/4 4/7 4/11 4/16 4/22 4/29 5/7 5/13 2024 - Date Date Date Date Date Date Date Date	FRESHMAN YEAR Opp (Res.) UAB (W, 7-2) SAMFORD (W, 12-3) AIR FORCE (W, 8-4) #8 KENTUCKY (L, 8-13) at Mississippi State (L, 1-8) CHRISTIAN HERBER REDSHIRT JUNIOR YEAR Opp (Res.) INDIANA (L, 2-11) *USC (W, 12-6) *USC (W, 12-6) *SOUTHEASTERN (L, 7-8) at #3 Arkansas (L, 3-9) GEORGIA (W, 7-6 [11]) GEORGIA L, 7-24 [8]) at #2 Florida (L, 5-12) at UAB (L, 5-6) TEXAS AGM (W, 10-9) at Georgia Tech (L, 8-12 [10]) *at Alabama (L, 1-6) *MISS STATE (L, 10-11) at #2 South Carolina (W, 9-5) *#1 LSU (W, 12-2 [8]) *at Ole Miss (W, 13-5) REDSHIRT SENIOR YEAR Opp (Res.) EKU (W, 9-1)	DEC W	05 	2.0 0.1 0.2 1.1 0.0 UBUI 14.0 3.0 0.1 3.0 2.0 2.0 2.0 2.0 4.0 5.0 4.0 5.0 2.0	1 1 2 1 2 1 2 8 8 8 8 9 1 8 9 1 8 9 1 9 1 9 1 9 1 1 1 1	0 2 0 2 3 4 1 3 0 1 2 0 2 2 0 1 2 1 2	PEA 3 2 4 0 0 1 1 0 2 2 0 0 1 1 0 0 ER 1 2	0 2 1 2 1 1 1 1 0 0 1 1 1 2 3 1 3 1 4 2 0 0	2 3 0 2 4 2 1 3 3 0 2 3 1 1 1 4 4 6 4 0 0	0 0 0 1 1 0 1 2 0 0 0 0 0 0 0 0 0 0 0 0	0.00 3.86 3.00 6.23 12.46 20.25 9.35 9.26 7.90 7.02 6.75 6.10 6.26 6.39 5.93 5.93 4.49 4.95 4.69 4.37 4.18	26 22 22 28 12 NP 39 68 60 13 65 25 25 25 25 33 32 47 32 90 20 20	4/2 4/7 4/16 4/18 4/23 5/5 5/13 2024 Date 2/20 2/24 3/2 3/9 3/15 4/3 4/19 4/16 4/19 4/26 2024: Date 2/18 2/24 3/3 3/9 3/16 3/23 3/30	at #2 Florida TEXAS A6M at Alabama SAMFORD (V *TROY (L, 7- #1LSU (L, 0 at Ole Miss (SOPHOMORI Opp (Res.) UAB (W, 7-2 vs. Wichita S UCONN (L, 4 AUSTIN PEA at #8 Vande at UAB (W, 1 ALABAMA S GEORGIA TE at Mississipi at LSU (L, 0- *UNIOR YEA Opp (Res.) *EKU (W, 9- *vs. #10 Virg *UCONN (W *AUSTIN PE *at #8 Vand #1 ARKANS. at #4 Texas
Date 2/20 2/27 3/6 4/13 4/19 2023 - Date 2/19 2/25 3/4 3/8 3/13 3/13 3/13 3/25 4/1 4/4 4/15 5/7 5/13 2024 - Date 2/18 2/25 3/2 3/10	FRESHMAN YEAR Opp (Res.) UAB (W, 7-2) SAMFORD (W, 12-3) AIR FORCE (W, 8-4) #8 KENTUCKY (L, 8-13) at Mississippi State (L, 1-8) CHRISTIAN HERBER REDSHIRT JUNIOR YEAR Opp (Res.) INDIANA (L, 2-11) *USC (W, 12-6) *LIPSCOMB (W, 12-11) at Jacksonville State (W, 6-3) *SOUTHEASTERN (L, 7-8) at #3 Arkansas (L, 3-9) GEORGIA (W, 7-6 [11]) GEORGIA L, 7-24 [8]) at #2 Florida (L, 5-12) at UAB (L, 5-6) TEXAS A6M (W, 10-9) at Georgia Tech (L, 8-12 [10]) *at Alabama (L, 1-6) *MISS STATE (L, 10-11) at #2 South Carolina (W, 9-5) *#1 LSU (W, 12-2 [8]) *at Ole Miss (W, 13-5) REDSHIRT SENIOR YEAR Opp (Res.) EKU (W, 9-1) vs. #10 Virginia (L, 4-6) UCONN (L, 4-8)	DEC W	QS	2.0 0.1 0.2 1.1 0.0 1.1 4.0 3.0 0.1 3.0 2.0 2.0 2.0 4.0 5.0 4.0 5.0 2.0 2.0 4.0 5.0 4.0 5.0 4.0 4.0 5.0 4.0 4.0 4.0 4.0 4.0 4.0 4.0 4.0 4.0 4	1 1 2 1 2 1 3 5 6 1 6 0 2 2 5 4 2 0 3 3 5 1 1 1 4 6 1 1 1 1 1 1 1 1 1 1 1 1 1 1 1	0 2 0 2 3 4 1 3 0 1 2 0 2 2 0 1 2 0 1 2 0 1 2 0 1 2 0 1 2 0 1 2 0 1 2 0 1 2 0 1 2 0 1 2 0 1 2 0 1 2 0 1 2 0 1 2 0 1 2 0 1 2 0 1 2 0 1 2 1 2	PEA BER 3 2 4 0 1 1 0 2 2 0 1 1 0 ER 1 2 2	BB 1 0 0 0 BB 1 0 0 0	2 3 0 2 4 2 1 3 3 0 2 3 1 1 1 4 4 6 6 4 0 0 5 0 6 6 6 6 6 7 6 7 6 7 6 7 6 7 6 7 6 7 6	0 0 0 1 1 0 1 1 2 0 0 0 0 0 0 0 0 0 1 0 0 0 0	0.00 3.86 3.00 6.23 12.46 20.25 8.44 9.72 9.26 6.75 6.10 6.26 6.39 5.74 4.95 4.69 4.37 4.18 ERA 5.40 5.40 5.40 5.40	26 22 22 28 12 NP 68 60 13 65 25 25 25 25 25 33 32 92 90 20 NP 48 46 59	4/2 4/7 4/16 4/18 4/23 5/5 5/13 2024: Date 2/20 2/24 3/2 3/9 3/15 4/3 4/9 4/16 4/19 4/26 2024: Date 2/18 2/24 3/3 3/9 3/16 3/23 3/30 4/5 4/11	at #2 Florida TEXAS A6M at Alabama SAMFORD (\(\) *TROY (\(\), 7- #1 LSU (\(\), 0 at Ole Miss (\(\) - SOPHOMORI Opp (Res.) UAB (\(\), 7-2 vs. Wichita S UCONN (\(\), 4 AUSTIN PEA at #8 Vande at UAB (\(\), 1 ALABAMA S GEORGIA TE at Mississipi at LSU (\(\), 0- - JUNIOR YEA Opp (Res.) *EKU (\(\), 9- *EKU (\(\), 9- *EKU (\(\), 9- *UCONN (\(\) *AUSTIN PE *at #8 Vand #1 ARKANS. at #4 TEXAS #4 TEXNES: #8 KENTCU
Date 2/20 2/27 3/6 4/13 4/19 2023 - Date 2/19 2/25 3/4 3/8 3/13 3/25 4/1 4/4 4/15 6/17 5/13 2024 - Date 2/18 2/25 3/10 3/17	FRESHMAN YEAR Opp (Res.) UAB (W, 7-2) SAMFORD (W, 12-3) AIR FORCE (W, 8-4) #8 KENTUCKY (L, 8-13) at Mississippi State (L, 1-8) CHRISTIAN HERBER REDSHIRT JUNIOR YEAR Opp (Res.) INDIANA (L, 2-11) *USC (W, 12-6) *LIPSCOMB (W, 12-11) at Jacksonville State (W, 6-3) *SOUTHEASTERN (L, 7-8) at #3 Arkansas (L, 3-9) GEORGIA (W, 7-6 [11]) GEORGIA L, 7-24 [8]) at #2 Florida (L, 5-12) at UAB (L, 5-6) TEXAS AGM (W, 10-9) at Georgia Tech (L, 8-12 [10]) *at Alabama (L, 1-6) *MISS STATE (L, 10-11) at #2 South Carolina (W, 9-5) *#1 LSU (W, 12-2 [8]) *at Ole Miss (W, 13-5) REDSHIRT SENIOR YEAR Opp (Res.) EKU (W, 9-1) vs. #10 Virginia (L, 4-6) UCONN (L, 4-8) *AUSTIN PEAY (W, 24-5 [7])	DEC	OS	2.0 0.1 0.2 1.1 0.0 1P 1.1 4.0 3.0 0.1 3.0 2.0 2.0 2.0 4.0 5.0 2.0 2.0 4.0 2.0 4.0 4.0 2.0 2.0	1 1 2 1 2 1 3 5 6 1 6 0 2 2 5 4 2 0 3 3 5 1 1 1 4 6 1 1 1 1 1 1 1 1 1 1 1 1 1 1 1	0 2 0 2 3 AP R 3 3 4 1 3 0 1 2 0 2 2 0 1 2 0 R 1 2 2 2 2	PEA 3 2 4 0 3 0 1 1 0 2 2 0 0 1 1 0 0 ER 1 2 2 1	0 2 1 2 1 1 1 0 0 1 1 1 2 3 1 1 4 2 0 0	2 3 0 2 4 2 1 3 3 0 2 3 1 1 1 4 4 6 4 0 5 0 5 0 5 0 5 0 5 0 5 0 5 0 5 0 5 0	HR 0 0 0 1 1 0 0 0 0 0 0 0 0 0 0 0 0 0 0	0.00 3.86 3.00 6.23 12.46 20.25 8.44 9.72 9.35 9.26 6.75 6.10 6.26 6.39 5.74 4.95 4.69 4.37 4.18	26 22 22 28 12 39 68 60 13 65 25 25 25 25 25 33 32 47 32 90 20 86 86 86 86 86 86 86 86 86 86 86 86 86	4/2 4/7 4/16 4/18 4/23 5/5 5/13 2024 Date 2/20 2/24 3/2 3/9 3/15 4/3 4/9 4/16 4/19 4/26 2024 Date 2/18 2/24 3/3 3/9 3/16 3/23 3/30 4/5 4/11 4/21	at #2 Florida TEXAS A6M at Alabama SAMFORD () *TROY (L, 7- #1 LSU (L, 0 at Ole Miss () SOPHOMORI Opp (Res.) UAB (W, 7-2 vs. Wichita S UCONN (L, 4 AUSTIN PEA at #8 Vanda at H8 Vanda at UAB (W, 1 ALABAMA S GEORGIA TE at Mississipi at LSU (L, 0- "LUNIOR YEA Opp (Res.) "EKU (W, 9- "Vs. #10 Virg *UCONN (W *AUSTIN PE *at #8 Vand #1 ARKANS. at #4 TEXAS. at #4 TEXAS. #8 KENTCU! *at Mississipi *at Wississipi #1 SU (L, 0- "EXILOR (W, 10- "SU (W, 10- "
Date 2/20 2/27 3/6 4/13 3/6 4/19 2023 - Date 2/19 2/25 3/4 3/8 3/13 3/18 3/23 3/12 4/14 4/16 4/22 4/29 5/7 5/13 2024 - Date 2/18 2/25 3/2 3/10 3/17 3/19	FRESHMAN YEAR Opp (Res.) UAB (W, 7-2) SAMFORD (W, 12-3) AIR FORCE (W, 8-4) #8 KENTUCKY (L, 8-13) at Mississippi State (L, 1-8) CHRISTIAN HERBER REDSHIRT JUNIOR YEAR Opp (Res.) INDIANA (L, 2-11) *USC (W, 12-6) *LIPSCOMB (W, 12-11) at Jacksonville State (W, 6-3) *SOUTHEASTERN (L, 7-8) at #3 Arkansas (L, 3-9) GEORGIA (W, 7-6 [11]) GEORGIA L, 7-24 [8]) at #2 Florida (L, 5-12) at UAB (L, 5-6) TEXAS AGM (W, 10-9) at Georgia Tech (L, 8-12 [10]) *at Alabama (L, 1-6) *MISS STATE (L, 10-11) at #2 South Carolina (W, 9-5) *#1 LSU (W, 12-2 [8]) *at Ole Miss (W, 13-5) REDSHIRT SENIOR YEAR Opp (Res.) EKU (W, 9-1) vs. #10 Virginia (L, 4-6) UCONN (L, 4-8) *AUSTIN PEAY (W, 24-5 [7]) at #8 Vanderbilt (L, 6-9)	DEC W	05 	2.0 0.1 0.2 1.1 0.0 1P 1.1 4.0 3.0 0.1 3.0 2.0 2.0 2.0 4.0 5.0 2.0 2.0 4.0 4.0 2.0 4.0 2.0 4.0 2.0	1 1 2 1 2 1 3 5 6 1 6 0 2 2 5 4 2 0 3 3 5 5 1 1 4 6 1 1 4 6 1 1 4 6 1 1 1 1 1 1 1 1	0 2 0 2 3 AP R 3 3 4 1 3 0 1 2 0 2 2 0 1 2 0 R 1 2 2 2 0 0	PEA 3 2 4 0 3 0 1 1 0 2 2 0 2 0 1 1 0 0 ER 1 2 2 1 2	0 2 1 2 1 8BB 1 1 0 0 1 1 1 2 3 3 1 4 2 0 0 0 0 0 0 0 0 0 0 0 0 0 0 0 0 0 0	2 3 0 2 4 2 1 3 3 0 2 3 1 1 1 4 4 6 4 0 5 0 6 4 0 0 5 0 0 0 0 0 0 0 0 0 0 0 0 0 0 0 0	HR 0 0 0 1 1 0 0 0 1 1 0 0 0 1 1 0 0 0 1 1 0 0 0 1 1 0 0 0 1 1 1 0 0 0 1 1 1 0 0 0 1 1 1 0 0 0 1 1 1 0 0 0 1 1 1 0 0 0 1 1 1 0 0 0 1 1 1 1 0 0 0 0 1 1 1 1 0 0 0 0 1 1 1 1 0 0 0 0 1 1 1 1 1 0 0 0 0 1 1 1 1 1 0 0 0 0 1 1 1 1 1 0 0 0 0 1 1 1 1 1 0 0 0 0 0 1 1 1 1 1 1 0 0 0 0 1	0.00 3.86 3.00 6.23 12.46 20.25 8.44 9.72 9.35 9.26 7.90 6.75 6.10 6.26 6.39 5.74 4.95 4.69 4.37 4.18 ERA 3.00 5.40 5.40 5.40 5.84	26 22 22 28 12 39 68 60 13 65 25 25 25 25 33 32 47 32 90 20 NP 48 46 60 17	4/2 4/7 4/16 4/18 4/23 5/5 5/13 2024 Date 2/20 2/24 3/2 3/9 3/15 4/3 4/9 4/16 4/19 4/26 2024 Date 2/18 2/24 3/3 3/9 3/16 3/23 3/30 4/5 4/11 4/21	at #2 Florida TEXAS A6M at Alabama SAMFORD () *TROY (L, 7- #1 LSU (L, 0 at Ole Miss () SOPHOMORI Opp (Res.) UAB (W, 7-2 vs. Wichita S UCONN (L, 4 AUSTIN PEA at #8 Vanda at H8 Vanda at UAB (W, 1 ALABAMA S GEORGIA TE at Mississipi at LSU (L, 0- "LUNIOR YEA Opp (Res.) "EKU (W, 9- "Vs. #10 Virg *UCONN (W *AUSTIN PE *at #8 Vand #1 ARKANS. at #4 TEXAS. at #4 TEXAS. #8 KENTCU! *at Mississipi *at Wississipi #1 SU (L, 0- "EXILOR (W, 10- "SU (W, 10- "
Date 2/20 2/27 3/36 4/13 4/19 2023 - Date 2/19 2/25 3/4 3/8 3/23 3/25 4/1 4/4 4/19 4/16 4/22 4/29 5/7 5/13	FRESHMAN YEAR Opp (Res.) UAB (W, 7-2) SAMFORD (W, 12-3) AIR FORCE (W, 8-4) #8 KENTUCKY (L, 8-13) at Mississippi State (L, 1-8) CHRISTIAN HERBER REDSHIRT JUNIOR YEAR Opp (Res.) INDIANA (L, 2-11) *USC (W, 12-6) *LIPSCOMB (W, 12-11) at Jacksonville State (W, 6-3) *SOUTHEASTERN (L, 7-8) at #3 Arkansas (L, 3-9) GEORGIA (W, 7-6 [11]) GEORGIA L, 7-24 [8]) at #2 Florida (L, 5-12) at UAB (L, 5-6) TEXAS AGM (W, 10-9) at Georgia Tech (L, 8-12 [10]) **at Alabama (L, 1-6) *MISS STATE (L, 10-11) at #2 South Carolina (W, 9-5) *#1 LSU (W, 12-2 [8]) *at Ole Miss (W, 13-5) REDSHIRT SENIOR YEAR Opp (Res.) EKU (W, 9-1) vs. #10 Virginia (L, 4-6) UCONN (L, 4-8) *AUSTIN PEAY (W, 24-5 [7]) at #8 Vanderbilt (L, 6-9) *vs. South Alabama (W, 2-1)	DEC W	05 	2.0 0.1 0.2 1.1 0.0 1P 1.1 4.0 3.0 0.1 3.0 2.0 2.0 2.0 4.0 5.0 4.0 2.0 5.0 4.0 2.0 5.0 4.0 5.0 3.0 4.0 5.0 5.0 4.0 5.0 5.0 6.0 6.0 6.0 6.0 6.0 6.0 6.0 6	1 1 2 1 2 1 3 5 6 1 6 0 2 2 5 4 2 0 3 3 5 1 1 4 6 1 1 4 6 1 1 1 4 6 1 1 1 1 1 1 1	0 2 0 2 3 4 1 3 0 1 2 0 2 2 0 2 0 1 2 0 0 1 2 0 0 1 2 0 0 1 2 0 0 1 2 0 0 0 1 0 0 0 0	PEA 3 2 4 0 0 3 0 1 1 0 2 2 0 0 1 1 1 0 0 ER 1 2 2 0 1 2 0 0 1 1 1 0 0 0 0 0 0 0 0 0	BB 1 0 0 1 1 2 3 1 1 4 2 0 0 BB 1 0 0 2 0 1	2 3 0 2 4 2 1 3 3 0 2 3 1 1 1 1 4 4 6 4 0 5 0 4 5 0 0 4 0 0 0 0 0 0 0 0 0 0 0	HR 0 0 0 1 1 0 0 0 1 1 0 0 0 1 1 0 0 0 0	0.00 3.86 3.00 6.23 12.46 20.25 9.35 9.26 7.90 7.00 6.75 6.10 6.26 6.39 5.93 4.95 4.95 4.95 4.69 4.37 4.18	26 22 22 28 12 NP 39 68 60 13 65 25 25 25 25 33 32 47 32 90 20 20 NP 48 46 59 20 17 50 50 50 50 50 50 50 50 50 50 50 50 50	4/2 4/7 4/16 4/18 4/23 5/5 5/13 2024 Date 2/20 2/24 3/2 3/9 3/15 4/3 4/9 4/16 4/19 4/26 2024 Date 2/18 2/24 3/3 3/9 3/16 3/23 3/30 4/5 4/11 4/21	at #2 Florida TEXAS A6M at Alabama SAMFORD () *TROY (L, 7- #1 LSU (L, 0 at Ole Miss () SOPHOMORI Opp (Res.) UAB (W, 7-2 vs. Wichita S UCONN (L, 4 AUSTIN PEA at #8 Vanda at H8 Vanda at UAB (W, 1 ALABAMA S GEORGIA TE at Mississipi at LSU (L, 0- "LUNIOR YEA Opp (Res.) "EKU (W, 9- "Vs. #10 Virg *UCONN (W *AUSTIN PE *at #8 Vand #1 ARKANS. at #4 TEXAS. at #4 TEXAS. #8 KENTCU! *at Mississipi *at Wississipi #1 SU (L, 0- "EXILOR (W, 10- "SU (W, 10- "

4/9	*ALABAMA STATE (L, 2-3)	-	-	5.0	3	0	0	0	4	0	5.00	66
4/16	GEORGIA TECH (W, 12-8)	-	-	1.1		2	2	1	2	1		30
4/21	at Mississippi State (L, 3-4 [8])			0.2		1		1		0		13
4/27	at LSU (L, 2-3)	-	-	0.2	U	0	0	0	0	0	5.46	8
2023 -	<u>CAMERON KESHO</u> FRESHMAN YEAR	CK'S	AUB	URN	AF	PE	AR/	ANCE	<u>:S</u>			
	Opp (Res.)	DEC	QS	ΙP	Н	R	ER	ВВ	50	HR	ERA	NP
	FLORIDA A&M (W, 18-8)	-					4	1	0		99.00	10
/11 /25		-	-	1.0 0.0			0 7	0 1	1 0		36.00 99.00	8 18
/30		-	-	1.1			0	0			42.43	19
/20	MISSOURI (W, 9-7)	-	-	0.2	1	1	1	0	1		36.00	13
	SOPHMORE YEAR											
	Opp (Res.)	DEC	QS								ERA	NP 12
/2/ /9	SAMFORD (W, 12-3) AUSTIN PEAY (L, 6-15)	-	-	1.0 0.1			0	0	1 0	0 N	0.00 20.25	12 25
3/16	GEORGIA TECH (W, 12-8)	-	-	1.0			0	0	1	0	11.57	20
	KONNER KEPLING	ER'S	AUE	BURN	AF	PE	AR	ANCI	ES			
	FRESHMAN YEAR Opp (Res.)	DEC	ns	ΙĐ	н	R	FR	RR	รก	HR	ERA	NP
	vs. Wichita State (W, 19-8 [7])	-	-	0.2				0			40.50	19
3/9		-	-	0.2			0	3	0		20.25	33
	CONNER McBRID	E'S A	UBL	JRN /	ΔPF	PEA	RAI	NCES	5			
	FRESHMAN YEAR Opp (Res.)	DEC	05	ΙP	Н	R	ER	ВВ	SΩ	HR	ERA	NP
	*UAB (W, 7-2)	-	-	3.2		1	1	2	4	0	2.45	59
2/27	*SAMFORD (W, 12-3)	W	-	5.0			1	0	5	0	2.08	63
/6	*AIR FORCE (W, 8-4)	W		5.0 5.0			2 1	0	4 2	1 1	2.63 2.41	70 70
/12 /21	*vs. Troy (W, 8-2) *#1 ARKANSAS (L, 0-1)	VV L					1	2	4	1	2.41	70 70
/28	*at #4 Texas A&M (L, 7-9)	-					6	2	3	2		70
/6	*#4 TENNESSEE (L, 2-12 [7])	L	-	1.2			5	2	2	1		49
/12	#8 KENTUCKY (L, 1-9)	-	-	4.2			2	2	7	1	5.34	75
/19 /27	at Mississippi State (L, 1-8) at LSU (L, 2-3)	- L	-	1.1 0.2			1	4	1	0	5.40 5.56	40 13
+/ 2/							-	-		U	5.50	13
2023 -	HAYDEN MURPI FRESHMAN YEAR	IY'S A	UBL	JRN /	APF	PEA	RAI	NCES	5			
	Opp (Res.)	DEC		IP								NP
	INDIANA (L, 2-11)	-	-	0.2 1.1			0	0 1	0	0	0.00	9 21
2/26 3/5	USC (T, 12-12) LIPSCOMB (W.4-3)	-	-	1.1			1	0	0	0	2.45	28
3/11		-	-	0.2			0	0	0	0	2.08	12
/21	vs. South Alabama (W, 6-5)	-	-	2.0			2	1	0	1	4.26	32
					2	5	5		_			52
1/2	at #2 Florida (L, 8-17)	-	-	1.0	-	_	_	2	2	2	9.82	22
1/2 1/7	TEXAS A&M (L, 6-12)	-	-	3.0	7	4	4	1	1	0	10.45	22 64
1/2 1/7 1/16	TEXAS A&M (L, 6-12) at Alabama (L, 1-6)	-	-	3.0	7	4	4	1 1	1 2	0 0	10.45 10.64	22 64 18
1/2 1/7 1/16 1/18	TEXAS A&M (L, 6-12) at Alabama (L, 1-6) SAMFORD (W, 13-3 [8])		-	3.0 0.2 3.1	7 1 6	4 1 3	4 1 3	1 1 0	1 2 2	0 0 0	10.45 10.64 10.05	22 64 18 41
1/2 1/7 1/16 1/18 1/23	TEXAS A&M (L, 6-12) at Alabama (L, 1-6)	-		3.0	7 1 6 5	4 1 3 5	4	1 1	1 2	0 0	10.45 10.64 10.05 11.57	22 64 18
/2 /7 /16 /18 /23 /5	TEXAS A&M (L, 6-12) at Alabama (L, 1-6) SAMFORD (W, 13-3 [8]) *TROY (L, 7-8)	-	-	3.0 0.2 3.1 2.0	7 1 6 5 0	4 1 3 5	4 1 3 5	1 1 0 2	1 2 2 2	0 0 0 2	10.45 10.64 10.05 11.57	22 64 18 41 57
1/2 1/7 1/16 1/18 1/23 1/5 1/13	TEXAS A&M (L, 6-12) at Alabama (L, 1-6) SAMFORD (W, 13-3 [8]) *TROY (L, 7-8) #1 LSU (L, 0-3) at Ole Miss (W,13-5)	- W - -	-	3.0 0.2 3.1 2.0 1.0 0.2	7 1 6 5 0 1	4 1 3 5 0 1	4 1 3 5 0 1	1 0 2 0	1 2 2 2 2 0	0 0 0 2 0 1	10.45 10.64 10.05 11.57 10.90 11.00	22 64 18 41 57 11
./2 ./7 ./16 ./18 ./23 ./5 ./13 /5 ./13	TEXAS A&M (L, 6-12) at Alabama (L, 1-6) SAMFORD (W, 13-3 [8]) *TROY (L, 7-8) #1 LSU (L, 0-3) at Ole Miss (W,13-5) • SOPHOMORE YEAR Opp (Res.)	- W - -	- - - - -	3.0 0.2 3.1 2.0 1.0 0.2	7 1 6 5 0 1	4 1 3 5 0 1	4 1 3 5 0 1	1 0 2 0 0	1 2 2 2 2 0	0 0 2 0 1	10.45 10.64 10.05 11.57 10.90 11.00	22 64 18 41 57 11 11
1/2 1/7 1/16 1/18 1/23 1/5 1/13 1024 -	TEXAS A&M (L, 6-12) at Alabama (L, 1-6) SAMFORD (W, 13-3 [8]) *TROY (L, 7-8) #1 LSU (L, 0-3) at Ole Miss (W,13-5)	- W - -	-	3.0 0.2 3.1 2.0 1.0 0.2	7 1 6 5 0 1	4 1 3 5 0 1	4 1 3 5 0 1	1 0 2 0	1 2 2 2 2 0	0 0 0 2 0 1	10.45 10.64 10.05 11.57 10.90 11.00	22 64 18 41 57 11 11 NP
1/2 1/7 1/16 1/18 1/23 5/5 5/13 2024 - Date 2/20	TEXAS AGM (L, 6-12) at Alabama (L, 1-6) SAMFORD (W, 13-3 [8]) *TROY (L, 7-8) #1 LSU (L, 0-3) at Ole Miss (W,13-5) ** SOPHOMORE YEAR Opp (Res.) UAB (W, 7-2) vs. Wichita State (W, 19-8 [7]) UCONN (L, 4-8)	- W - - -	- - - - - QS	3.0 0.2 3.1 2.0 1.0 0.2	7 1 6 5 0 1 H	4 1 3 5 0 1 R	4 1 3 5 0 1	1 0 2 0 0 0	1 2 2 2 2 0	0 0 2 0 1 HR	10.45 10.64 10.05 11.57 10.90 11.00 ERA 0.00	22 64 18 41 57 11 11 NP
4/2 4/7 4/16 4/18 4/23 5/5 5/13 2024 - 2/20 2/24 3/2 3/9	TEXAS AGM (L, 6-12) at Alabama (L, 1-6) SAMFORD (W, 13-3 [8]) *TROY (L, 7-8) #1 LSU (L, 0-3) at Ole Miss (W,13-5) ** SOPHOMORE YEAR Opp (Res.) UAB (W, 7-2) vs. Wichita State (W, 19-8 [7]) UCONN (L, 4-8) AUSTIN PEAY (L, 6-15)	- W - - - - DEC - - -	- - - - QS - - -	3.0 0.2 3.1 2.0 1.0 0.2 IP 0.1 1.0 1.0	7 1 6 5 0 1 H 1 1 2 0	4 1 3 5 0 1 R 0 0 0	4 1 3 5 0 1 ER 0 0 0	1 0 2 0 0 0 8B 0 1 0 2	1 2 2 2 2 0 50 1 1 1 0	0 0 2 0 1 1 HR 0 0	10.45 10.64 10.05 11.57 10.90 11.00 ERA 0.00 0.00 0.00 3.37	22 64 18 41 57 11 11 NP 6 17 18 14
4/2 4/7 4/16 4/18 4/23 5/5 5/13 2024 - Date 2/20 2/24 3/2 3/9 3/15	TEXAS A&M (L, 6-12) at Alabama (L, 1-6) SAMFORD (W, 13-3 [8]) *TROY (L, 7-8) #1 LSU (L, 0-3) at Ole Miss (W,13-5) ** **SOPHOMORE YEAR Opp (Res.) UAB (W, 7-2) vs. Wichita State (W, 19-8 [7]) UCONN (L, 4-8) AUSTIN PEAY (L, 6-15) at #8 Vanderbilt (L, 1-11)	- W - - - - DEC - - - -	- - - - - - - - -	3.0 0.2 3.1 2.0 1.0 0.2 IP 0.1 1.0 0.1 1.0	7 1 6 5 0 1 1 1 2 0 2	4 1 3 5 0 1 R 0 0 1 2	4 1 3 5 0 1 1 ER 0 0 0 1 2	1 0 2 0 0 0 8B 0 1 0 2 1	1 2 2 2 2 0 50 1 1 1 0	0 0 2 0 1 1 HR 0 0 0	10.45 10.64 10.05 11.57 10.90 11.00 ERA 0.00 0.00 0.00 3.37 7.36	22 64 18 41 57 11 11 NP 6 17 18 14 27
1/2 1/7 1/16 1/18 1/23 5/5 5/13 2024 - 2/20 2/24 3/2 3/9 3/15 1/3	TEXAS A&M (L, 6-12) at Alabama (L, 1-6) SAMFORD (W, 13-3 [8]) *TROY (L, 7-8) #1 LSU (L, 0-3) at Ole Miss (W,13-5) ** **SOPHOMORE YEAR Opp (Res.) UAB (W, 7-2) vs. Wichita State (W, 19-8 [7]) UCONN (L, 4-8) AUSTIN PEAY (L, 6-15) at #8 Vanderbilt (L, 1-11) at UAB (W, 10-4)	- W - - - - - - - -	 	3.0 0.2 3.1 2.0 1.0 0.2 IP 0.1 1.0 0.1 1.0 0.1 1.0 2.0	7 1 6 5 0 1 H 1 1 2 0 2	4 1 3 5 0 1 R 0 0 0 1 2 0	4 1 3 5 0 1 1 ER 0 0 0 1 2 0	1 0 2 0 0 0 BB 0 1 0 2 1 0	1 2 2 2 2 0 0 50 1 1 1 0 1 2	0 0 2 0 1 1 HR 0 0 0 0	10.45 10.64 10.05 11.57 10.90 11.00 ERA 0.00 0.00 0.00 3.37 7.36 4.76	22 64 18 41 57 11 11 NP 6 17 18 14 27 18
4/2 4/16 4/18 4/23 5/5 5/13 2024 - 2/20 2/24 8/2 8/9 8/15 4/3	TEXAS A&M (L, 6-12) at Alabama (L, 1-6) SAMFORD (W, 13-3 [8]) *TROY (L, 7-8) #1 LSU (L, 0-3) at Ole Miss (W,13-5) *SOPHOMORE YEAR Opp (Res.) UAB (W, 7-2) vs. Wichita State (W, 19-8 [7]) UCONN (L, 4-8) AUSTIN PEAY (L, 6-15) at #8 Vanderbilt (L, 1-11) at UAB (W, 10-4) ALABAMA STATE (L, 2-3)	- W - - - - - - - - -	- - - - - - - - -	3.0 0.2 3.1 2.0 1.0 0.2 IP 0.1 1.0 0.1 1.0 0.1 1.0 0.1	7 1 6 5 0 1 H 1 1 2 0 2 0 1	4 1 3 5 0 1 R 0 0 0 1 2 0 1	4 1 3 5 0 1 1 ER 0 0 0 1 2 0 0	1 0 2 0 0 1 0 2 1 0 1	1 2 2 2 2 0 50 1 1 1 0 1 2 1	0 0 2 0 1 1 HR 0 0 0 0 0	10.45 10.64 10.05 11.57 10.90 11.00 ERA 0.00 0.00 0.00 3.37 7.36 4.76 4.05	22 64 18 41 57 11 11 NP 6 17 18 14 27 18 18
4/2 4/7 4/16 4/18 4/23 5/5 5/13 2024 - Date 2/20 2/24 3/2 3/9 3/15 4/3 4/9 4/16	TEXAS A&M (L, 6-12) at Alabama (L, 1-6) SAMFORD (W, 13-3 [8]) *TROY (L, 7-8) #1 LSU (L, 0-3) at Ole Miss (W,13-5) ** **SOPHOMORE YEAR Opp (Res.) UAB (W, 7-2) vs. Wichita State (W, 19-8 [7]) UCONN (L, 4-8) AUSTIN PEAY (L, 6-15) at #8 Vanderbilt (L, 1-11) at UAB (W, 10-4)	- W - - - - - - - -	- - - - - - - - - - -	3.0 0.2 3.1 2.0 1.0 0.2 IP 0.1 1.0 0.1 1.0 0.1 1.0 2.0	7 1 6 5 0 1 H 1 1 2 0 2 0 1	4 1 3 5 0 1 R 0 0 0 1 2 0	4 1 3 5 0 1 1 ER 0 0 0 1 2 0	1 0 2 0 0 0 BB 0 1 0 2 1 0	1 2 2 2 2 0 0 50 1 1 1 0 1 2	0 0 2 0 1 1 HR 0 0 0 0	10.45 10.64 10.05 11.57 10.90 11.00 ERA 0.00 0.00 0.00 3.37 7.36 4.76	22 64 18 41 57 11 11 NP 6 17 18 14 27 18
4/2 4/7 4/16 4/18 4/23 5/5 5/13 2024 - 2/20 2/24 8/2 8/2 8/3 4/3 4/9 4/16 4/19	TEXAS AGM (L, 6-12) at Alabama (L, 1-6) SAMFORD (W, 13-3 [8]) *TROY (L, 7-8) #1 LSU (L, 0-3) at Ole Miss (W,13-5) ** **SOPHOMORE YEAR Opp (Res.) UAB (W, 7-2) vs. Wichita State (W, 19-8 [7]) UCONN (L, 4-8) AUSTIN PEAY (L, 6-15) at #8 Vanderbilt (L, 1-11) at UAB (W, 10-4) ALABAMA STATE (L, 2-3) GEORGIA TECH (W, 12-8)	- W - - - - - - - - - - W		3.0 0.2 3.1 2.0 1.0 0.2 IP 0.1 1.0 0.1 1.0 0.1 1.0 0.1	7 1 6 5 0 1 1 1 2 0 2 0 1 1 2	4 1 3 5 0 1 R 0 0 0 1 2 0 1	4 1 3 5 0 1 ER 0 0 0 1 2 0 0	1 0 2 0 0 0 1 0 2 1 0 1 0	1 2 2 2 2 0 1 1 1 0 1 2 1 2	0 0 2 0 1 1 HR 0 0 0 0 0 0	10.45 10.64 10.05 11.57 10.90 11.00 ERA 0.00 0.00 3.37 7.36 4.76 4.05 4.70	22 64 18 41 57 11 11 NP 6 17 18 14 27 18 18 14
4/2 4/7 4/16 4/18 4/23 5/5 5/13 2024 - 2/20 2/20 2/20 8/9 8/15 4/3 4/9 4/16 4/19	TEXAS A&M (L, 6-12) at Alabama (L, 1-6) SAMFORD (W, 13-3 [8]) *TROY (L, 7-8) #1 LSU (L, 0-3) at Ole Miss (W,13-5) ** **SOPHOMORE YEAR Opp (Res.) UAB (W, 7-2) vs. Wichita State (W, 19-8 [7]) UCONN (L, 4-8) AUSTIN PEAY (L, 6-15) at #8 Vanderbilt (L, 1-11) at UAB (W, 10-4) ALABAMA STATE (L, 2-3) GEORGIA TECH (W, 12-8) at Mississippi State (L, 1-8) at LSU (L, 0-5)	- W W	- - - - - - - - - - - - - - - -	3.0 0.2 3.1 2.0 1.0 0.2 IP 0.1 1.0 0.1 1.0 2.0 1.0 2.0 1.0	7 1 6 5 0 1 1 2 0 2 0 1 1 2	4 1 3 5 0 1 R 0 0 0 1 2 0 1	4 1 3 5 0 1 1 ER 0 0 0 1 2 0 0 1	BB 0 1 0 2 1 0 1 0 2 1 0 2 1	1 2 2 2 2 0 1 1 1 0 1 2 1 2	0 0 2 0 1 1 HR 0 0 0 0 0 0	10.45 10.64 10.05 11.57 10.90 11.00 ERA 0.00 0.00 0.00 3.37 7.36 4.76 4.76 4.70 3.72	22 64 18 41 57 11 11 NP 6 17 18 14 27 18 18 14 28
1/2 1/7 1/16 1/18 1/23 1/5 1/13 1/20 1/24 1/24 1/24 1/16 1/19 1/26	TEXAS AGM (L, 6-12) at Alabama (L, 1-6) SAMFORD (W, 13-3 [8]) *TROY (L, 7-8) #1 LSU (L, 0-3) at Ole Miss (W,13-5) *SOPHOMORE YEAR Opp (Res.) UAB (W, 7-2) vs. Wichita State (W, 19-8 [7]) UCONN (L, 4-8) AUSTIN PEAY (L, 6-15) at #8 Vanderbilt (L, 1-11) at UAB (W, 10-4) ALABAMA STATE (L, 2-3) GEORGIA TECH (W, 12-8) at Mississippi State (L, 1-8) at LSU (L, 0-5)	DEC W W S' AL	OS	3.0 0.2 3.1 2.0 0.2 1.0 0.2 1.0 0.1 1.0 0.1 1.0 2.0 1.0 1.0 2.0 1.0 1.0 1.0 1.0 1.0 1.0 1.0 1.0 1.0 1	7 1 6 5 0 1 1 1 2 0 1 1 2 1	4 1 3 5 0 1 R 0 0 1 1 0 0	4 1 3 5 0 1 1 ER 0 0 0 1 2 0 0 1 0 0	BB 0 1 0 2 1 0 2 1 0 2 1 0	1 2 2 2 2 2 0 1 1 1 0 1 2 1 2 1 0	0 0 2 0 1 1 HR 0 0 0 0 0 0 1 0 0	10.45 10.64 10.05 11.57 10.90 11.00 ERA 0.00 0.00 0.00 3.37 7.36 4.76 4.70 3.72 3.37	22 64 18 41 57 11 11 11 NP 6 17 18 14 27 18 18 14 28 16
1/2 1/7 1/16 1/18 1/23 1/5 1/13 1/20 1/24 1/20 1/15 1/16 1/19 1/26	TEXAS A&M (L, 6-12) at Alabama (L, 1-6) SAMFORD (W, 13-3 [8]) *TROY (L, 7-8) #1 LSU (L, 0-3) at Ole Miss (W,13-5) ** **SOPHOMORE YEAR Opp (Res.) UAB (W, 7-2) vs. Wichita State (W, 19-8 [7]) UCONN (L, 4-8) AUSTIN PEAY (L, 6-15) at #8 Vanderbilt (L, 1-11) at UAB (W, 10-4) ALABAMA STATE (L, 2-3) GEORGIA TECH (W, 12-8) at Mississippi State (L, 1-8) at LSU (L, 0-5)	DEC W W S' AL	OS	3.0 0.2 3.1 2.0 1.0 0.2 IP 0.1 1.0 0.1 1.0 2.0 1.0 2.0 1.0	7 1 6 5 0 1 1 1 2 0 1 1 2 1	4 1 3 5 0 1 R 0 0 0 1 1 0 0 0 1 1 0 0 0 1 1 0 0 0 0	4 1 3 5 0 1 1 ER 0 0 0 1 2 0 0 1 0 0	BB 0 1 0 2 1 0 2 1 0 2 1 0	1 2 2 2 2 2 0 1 1 1 0 1 2 1 2 1 0	0 0 0 2 0 1 1 0 0 0 0 0 0 0	10.45 10.64 10.05 11.57 10.90 11.00 ERA 0.00 0.00 0.00 3.37 7.36 4.76 4.70 3.72 3.37	22 64 18 41 57 11 11 11 NP 6 17 18 14 27 18 18 14 28 16
4/2 4/7 4/16 4/18 4/23 5/5 5/13 2/20 2/24 2/20 2/24 8/2 8/9 4/15 4/16 4/19 4/26	TEXAS AGM (L, 6-12) at Alabama (L, 1-6) SAMFORD (W, 13-3 [8]) *TROY (L, 7-8) #1 LSU (L, 0-3) at Ole Miss (W,13-5) ** SOPHOMORE YEAR Opp (Res.) UAB (W, 7-2) vs. Wichita State (W, 19-8 [7]) UCONN (L, 4-8) AUSTIN PEAY (L, 6-15) at #8 Vanderbilt (L, 1-11) at UAB (W, 10-4) ALABAMA STATE (L, 2-3) GEORGIA TECH (W, 12-8) at Mississippi State (L, 1-8) at LSU (L, 0-5) ** CARSON MYER UNION YEAR Opp (Res.)	- W		3.0 0.2 3.1 2.0 0.2 IP 0.1 1.0 0.1 1.0 2.0 1.0 2.0 1.0	7 1 6 5 0 1 1 1 2 0 2 1 1 2 1 2 1	4 1 3 5 0 1 R 0 0 0 1 1 0 0 0 1 1 0 0 0 1 1 0 0 0 0	4 1 3 5 0 1 1 0 0 1 2 0 0 1 0 0	BB 0 1 0 2 1 0 0 2 1 1 0 0 2 1 1 CES BB	1 2 2 2 2 2 0 1 1 1 0 1 2 1 2 1 0	0 0 0 2 0 1 0 0 0 0 0 0 0 0 0 0 0 0 0 0	10.45 10.64 10.05 11.57 10.90 11.00 ERA 0.00 0.00 0.00 3.37 7.36 4.76 4.05 4.70 3.72 3.37	22 64 18 41 57 11 11 NP 6 17 18 14 27 18 18 14 28 16
4/2 4/7 4/17 4/18 4/23 5/5 5/13 2024 - 2/20 2/20 2/24 8/9 8/15 4/19 4/16 4/19 2/24 4/16 4/19 4/16 4/19 4/18 8/3	TEXAS A&M (L, 6-12) at Alabama (L, 1-6) SAMFORD (W, 13-3 [8]) *TROY (L, 7-8) #1 LSU (L, 0-3) at Ole Miss (W,13-5) ** **SOPHOMORE YEAR Opp (Res.) UAB (W, 7-2) vs. Wichita State (W, 19-8 [7]) UCONN (L, 4-8) AUSTIN PEAY (L, 6-15) at #8 Vanderbilt (L, 1-11) at UAB (W, 10-4) ALABAMA STATE (L, 2-3) GEORGIA TECH (W, 12-8) at Mississippi State (L, 1-8) at LSU (L, 0-5) ** **CARSON MYER Opp (Res.) ** **EKU (W, 9-1) **vs. #10 Virginia (L, 4-6) ** **UCONN (W, 8-2)	- W W W W W DEC W L	OS X	3.0 0.2 3.1 2.0 1.0 0.2 1.0 0.1 1.0 1.0 1.0 1.0 1.0 1.0 1.0 1.0	7 1 6 5 0 1 H 1 1 2 0 2 1 PPE H 2 3 3	4 1 3 5 0 1 0 0 1 2 0 1 1 0 0 2 1	4 1 3 5 0 1 1 ER 0 0 0 1 2 0 0 0 1 0 0 0 1 0 0 0 1	1 1 0 2 0 0 0 0 0 0 0 0 0 0 0 0 0 0 0 0	1 2 2 2 2 0 0 50 1 1 1 2 1 2 1 0 0 50 8 2 0	0 0 0 2 0 1 1 0 0 0 0 0 0 0 0 0 0 0 0 0	10.45 10.64 10.05 11.57 10.90 11.00 ERA 0.00 0.00 3.37 7.36 4.76 4.05 4.70 3.72 3.37 ERA 0.00 1.74 1.88	22 64 18 41 57 11 11 11 NP 6 17 18 14 27 18 14 28 16 NP 75 82 60
1/2 1/16 1/18 1/23 1/5 1/13 0024 1/20 1/24 1/2 1/16 1/19 1/16 1/19 1/16 1/19 1/16 1/19 1/16 1/19 1/16 1/19 1/16 1/19 1/16 1/19 1/16 1/17 1/17 1/17 1/17 1/17 1/17 1/17	TEXAS AGM (L, 6-12) at Alabama (L, 1-6) SAMFORD (W, 13-3 [8]) *TROY (L, 7-8) #1 LSU (L, 0-3) at Ole Miss (W,13-5) ** **SOPHOMORE YEAR Opp (Res.) UAB (W, 7-2) vs. Wichita State (W, 19-8 [7]) UCONN (L, 4-8) AUSTIN PEAY (L, 6-15) at #8 Vanderbilt (L, 1-11) at UAB (W, 10-4) ALABAMA STATE (L, 2-3) GEORGIA TECH (W, 12-8) at Mississippi State (L, 1-8) at LSU (L, 0-5) ** **EKU (W, 9-1) **vs. #10 Virginia (L, 4-6) **UCONN (W, 8-2) ** AUSTIN PEAY (L, 6-15)	- W	OS	3.0 0.2 3.1 2.0 1.0 0.2 1.0 0.1 1.0 0.1 1.0 2.0 1.0 1.0 1.0 1.0 1.0 1.0 1.0 1.0 1.0 1	7 1 6 5 0 1 H 1 1 2 0 2 1 PPE H 2 3 3 7	4 1 3 5 0 1 2 0 1 1 0 0 1 2 0 1 4	4 1 3 5 0 1 1 2 0 0 1 2 0 0 1 0 0 1 2 0 0 1 0 0 1 0 0 0 0	1 1 0 2 0 0 0 0 0 0 0 0 0 0 0 0 0 0 0 0	1 2 2 2 2 0 0 50 1 1 1 2 1 2 1 0 0 SO 8 2 0 3	0 0 0 2 0 1 1 0 0 0 0 0 0 0 0 0 0 0 0 0	10.45 10.64 10.05 11.57 10.90 11.00 ERA 0.00 0.00 0.00 3.37 7.36 4.76 4.70 3.72 3.37 ERA 0.00 1.74 1.88 3.63	22 64 18 41 57 11 11 NP 6 17 18 14 27 18 14 28 16 NP 75 82 60 56
1/2 1/7 1/16 1/18 1/18 1/23 1/5 1/13 1/24 1/24 1/24 1/3 1/15 1/16 1/19 1/16 1/18 1/19 1/16 1/18 1/19 1/16 1/18 1/19 1/16 1/18 1/19 1/18 1/18 1/18 1/18 1/18 1/18	TEXAS AGM (L, 6-12) at Alabama (L, 1-6) SAMFORD (W, 13-3 [8]) *TROY (L, 7-8) #1 LSU (L, 0-3) at Ole Miss (W,13-5) *SOPHOMORE YEAR Opp (Res.) UAB (W, 7-2) vs. Wichita State (W, 19-8 [7]) UCONN (L, 4-8) AUSTIN PEAY (L, 6-15) at #8 Vanderbilt (L, 1-11) at UAB (W, 10-4) ALABAMA STATE (L, 2-3) GEORGIA TECH (W, 12-8) at Mississippi State (L, 1-8) at LSU (L, 0-5) *EKU (W, 9-1) *vs. #10 Virginia (L, 4-6) *UCONN (W, 8-2) *AUSTIN PEAY (L, 6-15) *at #8 Vanderbilt (L, 5-13)	- W W W W W DEC W L L - L L	OS X	3.0 0.2 3.1 2.0 1.0 0.2 IP 0.1 1.0 0.1 1.0 2.0 1.0 1.0 1.0 1.0 1.0 1.0 1.0 1.0 1.0 1	7 1 6 5 0 1 H 1 1 2 0 2 0 1 1 2 1 PPE H 2 3 3 7 6	4 1 3 5 0 1 1 0 0 0 1 1 0 0 0 1 1 4 4 4 4 4 4 4	4 1 3 5 0 1 1 2 0 0 1 2 0 0 1 0 0 0 1 2 0 0 0 1 0 0 0 0	1 1 0 2 0 0 0 1 1 0 0 2 1 1 0 0 2 1 1 0 0 2 1 1 0 0 2 1 1 0 0 2 1 1 0 0 0 0	1 2 2 2 2 0 0 50 1 1 1 0 1 2 1 2 1 0 0 50 8 2 0 3 2 2	0 0 0 1 0 0 0 0 1 1 2 1 1	10.45 10.64 10.05 11.57 10.90 11.00 ERA 0.00 0.00 3.37 7.36 4.76 4.05 4.70 3.72 3.37 ERA 0.00 1.74 1.88 3.63 4.79	222 644 188 411 577 111 111 NPP 6 177 188 184 128 16 NPP 75 82 60 66 69
1/2 1/16 1/16 1/18 1/23 1/5 1/13 1/20 1/24 1/24 1/24 1/15 1/15 1/15 1/15 1/18 1/18 1/18 1/18	TEXAS AGM (L, 6-12) at Alabama (L, 1-6) SAMFORD (W, 13-3 [8]) *TROY (L, 7-8) #1 LSU (L, 0-3) at Ole Miss (W,13-5) *SOPHOMORE YEAR Opp (Res.) UAB (W, 7-2) vs. Wichita State (W, 19-8 [7]) UCONN (L, 4-8) AUSTIN PEAY (L, 6-15) at #8 Vanderbilt (L, 1-11) at UAB (W, 10-4) ALABAMA STATE (L, 2-3) GEORGIA TECH (W, 12-8) at Mississippi State (L, 1-8) at LSU (L, 0-5) *CARSON MYER Opp (Res.) *EKU (W, 9-1) *vs. #10 Virginia (L, 4-6) *UCONN (W, 8-2) *AUSTIN PEAY (L, 6-15) *at #8 Vanderbilt (L, 5-13) #1 ARKANSAS (W, 8-6)	- W	OS	3.0 0.2 3.1 2.0 1.0 0.2 1.0 0.1 1.0 0.1 1.0 2.0 1.0 1.0 1.0 1.0 1.0 1.0 1.0 1.0 1.0 1	7 1 6 5 0 1 H 1 1 2 0 2 1 PPE H 2 3 3 7	4 1 3 5 0 1 2 0 1 1 0 0 1 2 0 1 4	4 1 3 5 0 1 1 2 0 0 1 2 0 0 1 0 0 1 2 0 0 1 0 0 1 0 0 0 0	1 1 0 2 0 0 0 0 0 0 0 0 0 0 0 0 0 0 0 0	1 2 2 2 2 0 0 50 1 1 1 2 1 2 1 0 0 SO 8 2 0 3	0 0 0 2 0 1 1 0 0 0 0 0 0 0 0 0 0 0 0 0	10.45 10.64 10.05 11.57 10.90 11.00 ERA 0.00 0.00 0.00 3.37 7.36 4.76 4.70 3.72 3.37 ERA 0.00 1.74 1.88 3.63 4.79 4.84	22 64 18 41 57 11 11 NP 6 17 18 14 27 18 14 28 16 NP 75 82 60 69 40
1/2 1/16 1/16 1/18 1/23 1/5 1/13 1/20 1/24 1/2 1/2 1/16 1/19 1/16 1/19 1/16 1/18 1/18 1/18 1/18 1/18 1/18 1/18	TEXAS AGM (L, 6-12) at Alabama (L, 1-6) SAMFORD (W, 13-3 [8]) *TROY (L, 7-8) #1 LSU (L, 0-3) at Ole Miss (W,13-5) *SOPHOMORE YEAR Opp (Res.) UAB (W, 7-2) vs. Wichita State (W, 19-8 [7]) UCONN (L, 4-8) AUSTIN PEAY (L, 6-15) at #8 Vanderbilt (L, 1-11) at UAB (W, 10-4) ALABAMA STATE (L, 2-3) GEORGIA TECH (W, 12-8) at Mississippi State (L, 1-8) at LSU (L, 0-5) *EKU (W, 9-1) *vs. #10 Virginia (L, 4-6) *UCONN (W, 8-2) *AUSTIN PEAY (L, 6-15) *at #8 Vanderbilt (L, 5-13)	- W W W W L L L	OS	3.0 0.2 3.1 2.0 1.0 0.2 1.0 1.0 0.1 1.0 2.0 1.0 1.0 4.1 4.0 4.1 4.0 3.1 1.2	7 1 6 5 0 1 H 1 1 2 0 2 0 1 1 2 1 PPE H 2 3 3 7 6 2	4 1 3 5 0 1 1 0 0 0 1 1 0 0 0 1 1 4 4 1 4 1 1 1 1	ER 0 0 0 1 2 0 0 0 1 0 0 0 0 1 4 4 4 1 1 4 4 1 1	1 1 0 2 0 0 0 BBB 0 1 0 2 1 1 0 0 2 1 1 0 0 2 1 1 0 0 2 1 1 0 0 2 1 1 0 0 0 0	1 2 2 2 2 0 0 50 1 1 1 0 1 2 1 2 1 0 0 50 8 2 0 3 2 1 1	0 0 0 2 0 1 0 0 0 0 0 0 0 0 0 0 0 0 0 0	10.45 10.64 10.05 11.57 10.90 11.00 ERA 0.00 0.00 3.37 7.36 4.76 4.05 4.70 3.72 3.37 ERA 0.00 1.74 1.88 3.63 4.79	222 644 188 411 577 111 111 NPP 6 177 188 184 128 16 NPP 75 82 60 66 69
4/2 4/7 4/18 4/18 4/23 5/5 5/13 2024 - 2/20 2/24 8/2 8/3 8/16 4/16 4/16 4/16 4/16 8/2/24 8/2 8/3 8/3 8/3 8/3 8/3 8/3 8/3 8/3 8/3 8/3	TEXAS AGM (L, 6-12) at Alabama (L, 1-6) SAMFORD (W, 13-3 [8]) *TROY (L, 7-8) #1 LSU (L, 0-3) at Ole Miss (W,13-5) ** **SOPHOMORE YEAR Opp (Res.) UAB (W, 7-2) vs. Wichita State (W, 19-8 [7]) UCONN (L, 4-8) AUSTIN PEAY (L, 6-15) at #8 Vanderbilt (L, 1-11) at UAB (W, 10-4) ALABAMA STATE (L, 2-3) GEORGIA TECH (W, 12-8) at Mississippi State (L, 1-8) at LSU (L, 0-5) ** **EKU (W, 9-1) ** **Vs. #10 Virginia (L, 4-6) ** **UCONN (W, 8-2) ** **AUSTIN PEAY (L, 6-15) ** *at #8 Vanderbilt (L, 5-13) #1 ARKANSAS (W, 8-6) ** #1 TEXNESSEE (W, 9-5) #8 KENTCUKY (L, 5-6) ** #8 KENTCUKY (L, 5-6) **	- W W W W L L L W L W L W L W L W L W L W L W L W L W L W L W L W L W L W L W L W L W L	OS	IP 0.1 1.0 2.0 1.0 1.0 1.0 1.0 1.0 1.0 1.0 1.0 1.0 1	7 1 6 5 0 1 H 1 1 2 0 2 0 1 1 2 1 PPI	4 1 3 5 0 1 R 0 0 0 1 2 0 1 1 0 0 EAF R 0 2 1 4 4 1 1 0 2	ER 0 0 0 1 2 0 0 0 0 0 0 0 0 0 0 0 0 0 0 0	1 1 0 2 0 0 0 0 0 0 0 0 0 0 0 0 0 0 0 0	1 2 2 2 2 0 50 1 1 1 0 0 50 8 2 0 3 2 1 2 4 2	0 0 0 2 0 0 0 0 0 0 0 0 0 0 0 0 0 0 0 0	10.45 10.64 10.05 11.57 10.90 11.00 ERA 0.00 0.00 0.00 3.37 7.36 4.70 3.72 3.37 ERA 0.00 1.74 1.88 3.63 4.79 4.84 4.74 4.13	22 64 18 411 11 11 11 NP 6 17 18 18 14 27 75 82 60 56 69 40 49 49 63 72
4/2 4/7 4/16 4/18 4/23 5/5 5/13 2024 - Date 2/20 2/24 3/2 3/9 3/15 4/3 4/19 4/19	TEXAS A&M (L, 6-12) at Alabama (L, 1-6) SAMFORD (W, 13-3 [8]) *TROY (L, 7-8) #1 LSU (L, 0-3) at Ole Miss (W,13-5) ** **SOPHOMORE YEAR Opp (Res.) UAB (W, 7-2) vs. Wichita State (W, 19-8 [7]) UCONN (L, 4-8) AUSTIN PEAY (L, 6-15) at #8 Vanderbilt (L, 1-11) at UAB (W, 10-4) ALABAMA STATE (L, 2-3) GEORGIA TECH (W, 12-8) at Mississippi State (L, 1-8) at LSU (L, 0-5) ** **CARSON MYER Opp (Res.) ** **EKU (W, 9-1) **vs. #10 Virginia (L, 4-6) ** **UCONN (W, 8-2) ** **AUSTIN PEAY (L, 6-15) ** *at #8 Vanderbilt (L, 5-13) ** #1 ARKANSAS (W, 8-6) at #4 Texas A&M (L, 9-10 [12]) #4 TENNESSEE (W, 9-5)	- W W W W L L L W L W L W L W L W L W L W L W L W L W L W L W L W L W L W L W L W L W L	OS	3.0 0.2 3.1 2.0 1.0 0.2 1.0 1.0 2.0 1.0 1.0 1.0 1.0 1.0 1.0 1.0 1.0 1.0 1	7 1 6 5 0 1 H 1 1 2 0 2 0 1 1 2 1 PPI	4 1 3 5 0 0 1 2 0 1 1 0 0 2 1 4 4 1 1 0	4 1 3 5 0 1 1 ER 0 0 0 1 2 0 0 0 0 1 2 0 0 0 1 0 0 0 1 1 0 0 0 1 1 0 0 1	1 1 0 2 0 0 0 0 1 0 0 0 1 0 0 0 0 1 0 0 0 0	1 2 2 2 0 0 50 1 1 1 0 0 1 2 1 0 0 50 8 2 0 3 2 1 2 4	0 0 0 2 0 0 0 0 0 0 0 0 0 0 0 0 0 0 0 0	10.45 10.64 10.05 11.57 10.90 11.00 ERA 0.00 0.00 3.37 7.36 4.76 4.05 4.70 3.72 3.37 ERA 0.00 1.74 1.88 3.63 4.79 4.84 4.74 4.13	22 64 18 41 57 11 11 11 11 NPP 6 17 18 14 28 16 16 NPP 75 82 60 56 69 40 49 63





DDEW	NIEI	CONIC	AHRHDN	ADDEAD	ANCEC

Date Date	2023 -	FRESHMAN YEAR											
2/26 USC (T, 12-12)	Date	Opp (Res.)	DEC	QS	ΙP	Н	R	ER	BB	50	HR	ERA	NP
3/11 SOUTHEASTERN (L, 7-8) 2.2 2 2 1 1 1 3 0 16.20 43 3/17 at #3 Arkansas (L, 2-7) 0 1.2 0 0 0 0 1 5 0 12.15 30 3/21 *vs. South Alabama (W, 6-5) W - 4.0 1 0 0 0 1 2 0 7.59 65 3/28 *NORTH ALABAMA (W, 14-1 [7]) W X 7.0 3 1 1 1 7 0 5.09 93 4/2 at #2 Florida (L, 8-17) L 10 1 0 0 0 1 1 0 6.05 9 4/6 TEXAS A6M (L, 5-9) 0.2 1 0 0 0 0 1 0 6.05 9 4/7 TEXAS A6M (L, 6-12) 0.2 1 0 0 0 0 1 0 6.05 9 4/15 *at Alabama (L, 2-4) L - 1.0 1 0 0 0 0 1 0 0 6.35 38 4/18 SAMFORD (W, 13-3 [8]) 12 1 0 0 0 0 1 1 0 6.35 38 4/18 TROY (L, 7-8) - 0.2 1 0 0 0 0 1 1 0 6.35 38 4/22 MISS STATE (L, 10-11) - 10 1 0 0 0 0 1 1 0 6.59 4/30 TROY (L, 7-8) - 0.2 1 1 1 0 0 0 0 6.58 14 4/30 *at #2 South Carolina (L, 7-8) - 0.2 1 1 1 0 0 0 6.59 3 5/7 #1 LSU (W, 12-2 [8]) S - 0.0 1 1 1 0 0 0 6.21 40 5/13 at Ole Miss (W,13-5) W - 2.0 2 0 0 0 1 0 1 0 5.81 27 5/20 *MISSOURI (W, 9-7) - 0 0.2 1 3 3 3 1 2 1 6.54 27 5/24 vs. Vanderbilt (L, 4-6) - 0 0 0 0 0 0 0 0 0 0 0 0 0 0 0 0 0 0	2/19	*INDIANA (L, 2-11)	L	-	0.2	2	4	4	3	0	1	54.00	32
3/17 at #3 Arkansas (L, 2-7) 0.2 0 0 0 0 1 5 0 12.15 30 3/21 *vs. South Alabama (W, 6-5) W - 4.0 1 0 0 0 1 2 0 7.59 65 3/28 *NORTH ALABAMA (W, 14-1 [7]) W X 7.0 3 1 1 1 1 7 0 5.09 93 4/2 at #2 Florida (L, 8-17) L - 1.0 1 3 3 3 3 1 0 0 6.07 29 4/6 TEXAS A6M (L, 5-9) - 0.2 1 0 0 0 3 2 0 5.40 39 4/7 TEXAS A6M (L, 6-12) 2.1 0 0 0 3 2 0 5.40 39 4/15 *at Alabama (L, 2-4) L - 1.0 2 3 3 3 1 0 0 6.35 38 4/18 SAMFORD (W, 13-3 [8]) - 0 1.2 1 0 0 0 0 1 0 0 5.92 23 4/22 MISS STATE (L, 10-11) - 0 1.0 1 2 2 2 2 1 1 1 6.39 19 4/23 TROY (L, 7-8) - 0.2 1 1 1 1 1 0 0 0 6.92 3 5/7 #1LSU (W, 12-2 [8]) S - 3.0 1 0 0 0 0 3 0 6.21 40 5/13 at Ole Miss (W,13-5) W - 2.0 2 0 0 0 1 0 0 5.81 27 5/20 *MISSOURI (W, 9-7) - 0 0.2 1 3 3 3 1 2 1 6.54 27 5/24 vs. Vanderbilt (L, 4-6) - 0 10 0 0 0 0 0 0 0 0 0 0 0 0 0 0 0 0	2/26	USC (T, 12-12)	-	-	1.2	4	4	4	0	1	0	30.86	26
3/21 *vs. South Alabama (W, 6-5)	3/11	SOUTHEASTERN (L, 7-8)	-	-	2.2	2	2	1	1	3	0	16.20	43
3/28 *NORTH ALABAMA (W, 14-1 [7]) W X 7.0 3 1 1 1 7 0 5.09 93 4/2 at #2 Florida (L, 8-17) L - 1.0 1 3 3 3 3 1 0 0 6.27 29 4/6 TEXAS A6M (L, 5-9) - 0.2 1 0 0 0 1 0 0 5.09 93 4/7 TEXAS A6M (L, 5-12) - 0.0 0 0 0 0 0 0 0 0 0 0 0 0 0 0 0 0 0	3/17	at #3 Arkansas (L, 2-7)	-	-	1.2	0	0	0	1	5	0	12.15	30
4/2 at #2 Florida (L, 8-17) L - 1.0 1 3 3 3 1 0 6.27 29 4/6 TEXAS A6M (L, 5-9) - - 0.2 1 0 0 0 1 0 6.05 9 4/7 TEXAS A6M (L, 6-12) - - 2.1 0 0 0 3 2 0 5.40 39 4/15 *at Alabama (L, 2-4) L - 1.0 2 3 3 3 1 0 6.35 38 4/18 SAMFORD (W, 13-3 [8]) - - 1.2 1 0 0 0 1 0 6.35 38 4/22 MISS STATE (L, 10-11) - - 1.0 1 2 2 2 1 1 1 0 0 6.58 14 4/30 *at #2 South Carolina (L, 7-8) - - 0.2 1 1 1 0 0 6.92 3 5/7 #1 LSU (W, 12-2 [8]) S - 3.0	3/21	*vs. South Alabama (W, 6-5)	W	-	4.0	1	0	0	1	2	0	7.59	65
4/6 TEXAS AGM (L, 5-9) - - - 0.2 1 0 0 1 0 6.05 9 4/7 TEXAS AGM (L, 6-12) - - - 2.1 0 0 0 3 2 0 5.40 39 4/15 *at Alabama (L, 2-4) L - 1.0 2 3 3 3 1 0 6.35 38 4/18 SAMFORD (W, 13-3 [8]) - - 1.2 1 0 0 0 1 0 5.92 23 4/22 MISS STATE (L, 10-11) - 1.0 1 2 2 2 1 1 0 0 6.39 19 4/23 TROY (L, 7-8) - - 0.0 1 1 1 0 0 6.58 14 4/30 *at #2 South Carolina (L, 7-8) - - 0.0 1 1 1 0 0 6.92 3 <td>3/28</td> <td></td> <td>W</td> <td>Χ</td> <td></td> <td>3</td> <td>1</td> <td>1</td> <td>1</td> <td>7</td> <td>0</td> <td>5.09</td> <td>93</td>	3/28		W	Χ		3	1	1	1	7	0	5.09	93
4/7 TEXAS AGM (L, 6-12) - - - 2.1 0 0 3 2 0 5.40 39 4/15 *at Alabama (L, 2-4) L - 1.0 2 3 3 3 1 0 6.35 38 4/18 SAMFORD (W, 13-3 [8]) - - 1.2 1 0 0 0 1 0 5.92 23 4/22 MISS STATE (L, 10-11) - - 1.0 1 2 2 2 1 1 6.59 19 4/23 TROY (L, 7-8) - 0.2 1 1 1 0 0 6.58 14 4/30 *at #2 South Carolina (L, 7-8) - - 0.0 1 1 1 0 0 6.58 14 4/30 *at #2 South Carolina (L, 7-8) - - 0.0 1 1 0 0 6.92 3 5/7 #1 LSU (W, 12-2 [8])	4/2	at #2 Florida (L, 8-17)	L	-	1.0	1	3	3	3	1	0	6.27	29
4/15 *at Alabama (L, 2-4) L - 1.0 2 3 3 1 0 6.35 38 4/18 SAMFORD (W, 13-3 [8]) - - 1.2 1 0 0 0 1 0 5.92 23 4/22 MISS STATE (L, 10-11) - - 1.0 1 2 2 2 1 1 6.39 19 4/23 TROY (L, 7-8) - - 0.0 1 1 1 0 0 6.92 3 5/7 #1 LSU (W, 12-2 [8]) S - 3.0 1 0 0 0 0 6.92 3 5/13 at Ole Miss (W,13-5) W - 2.0 2 0 0 0 5 5.81 27 5/20 *MISSOURI (W, 9-7) - - 0.0 1 3 3 1 2 1 6.54 27 5/24 vs. Vanderbilt (L, 4-6) - - 1.0 2 0 0 0 0 6.34			-	-	0.2	1	0	0	0	1	0	6.05	9
4/18 SAMFORD (W, 13-3 [8]) - - - 1.2 1 0 0 0 1 0 5.92 23 4/22 MISS STATE (L, 10-11) - - 1.0 1 2 2 2 1 1 6.39 19 4/23 TROY (L, 7-8) - - 0.2 1 1 1 0 0 6.592 3 4/30 *at #2 South Carolina (L, 7-8) - - 0.0 1 1 1 0 0 0 6.592 3 5/7 #1 LSU (W, 12-2 [8]) 5 - 3.0 1 0 0 0 0 6.21 40 5/13 at Ole Miss (W,13-5) W - 2.0 2 0 0 0 1 0 5.81 27 5/20 *MISSOURI (W, 9-7) - - 0.0 2 0 0 0 1 0 6.54 27 5/24 vs. Vanderbilt (L, 4-6) - - 1.0 2 0 0	4/7	TEXAS A&M (L, 6-12)	-	-	2.1	0	0	0	3	2	0	5.40	39
4/22 MISS STATE (L, 10-11) - - - 1.0 1 2 2 2 1 1 6.39 19 4/23 TROY (L, 7-8) - - 0.0 1 1 1 0 0 6.58 14 4/30 *at #2 South Carolina (L, 7-8) - - 0.0 1 1 1 0 0 0 6.92 3 5/7 #1 LSU (W, 12-2 [8]) S - 3.0 1 0 0 0 3 0 6.21 40 5/13 at Ole Miss (W,13-5) W - 2.0 2 0 0 0 1 0 5.81 27 5/20 *MISSOURI (W, 9-7) - - 0.2 1 3 3 1 2 1 6.54 27 5/24 vs. Vanderbilt (L, 4-6) - 1.0 2 0 0 0 1 0 6.34 19 2024 - SOPHOMORE YEAR Date Opp (Res.) DEC 0S IP			L	-	1.0	2	3	3	3	1	0	6.35	38
4/23 TROY (L, 7-8) - - - 0.2 1 1 1 0 0 6.58 14 4/30 *at #2 South Carolina (L, 7-8) - - 0.0 1 1 1 0 0 0 6.92 3 5/7 #1 LSU (W, 12-2 [8]) S - 3.0 1 0 0 0 3 0 6.21 40 5/30 at Ole Miss (W,13-5) W - 2.0 2 0 0 0 1 0 5.81 27 5/20 *MISSOURI (W, 9-7) - - 0.2 1 3 3 1 2 1 6.54 27 5/24 vs. Vanderbilt (L, 4-6) - 1.0 2 0 0 0 1 0 6.34 19 2024 - SOPHOMORE YEAR Date Opp (Res.) DEC 0S			-	-	1.2	1	0	0	_	1	0	5.92	
4/30 *at #2 South Carolina (L, 7-8) - - - 0.0 1 1 1 0 0 0 6.92 3 5/7 #1 LSU (W, 12-2 [8]) S - 3.0 1 0 0 0 3 0 6.21 40 5/13 at Ole Miss (W,13-5) W - 2.0 2 0 0 0 1 0 5.81 27 5/20 *MISSOURI (W, 9-7) - - 0.2 1 3 3 1 2 1 6.34 19 5/24 vs. Vanderbilt (L, 4-6) - - 1.0 2 0 0 0 1 0 6.34 19 2024 - SOPHOMORE YEAR Date Opp (Res.) DEC 0S 1P H R R BB SO HR NP 3/10 AUSTIN PEAY (W, 24-5 [7]) - - 0.2 1 0 0 0 0 0 0 0 0 0 0 0 0 0 0	4/22	MISS STATE (L, 10-11)	-	-	1.0	1	2	2	2	1	1	6.39	19
5/7 #1 LSU (W, 12-2 [8]) S - 3.0 1 0 0 0 3 0 6.21 40 5/13 at Ole Miss (W,13-5) W - 2.0 2 0 0 0 1 0 5.81 27 5/20 *MISSOURI (W, 9-7) - - 0.2 1 3 3 1 2 1 6.54 27 5/24 vs. Vanderbilt (L, 4-6) - - 1.0 2 0 0 0 1 0 6.34 19 2024 - SOPHOMORE YEAR Date Opp (Res.) DEC QS IP H R R BB SO HR ERA NP 3/10 AUSTIN PEAY (W, 24-5 [7]) - - 0.2 1 0 0 1 1 0 0.00 22	4/23	TROY (L, 7-8)	-	-	0.2	1	1	1	1	0	0	6.58	14
5/13 at Ole Miss (W,13-5)	4/30	*at #2 South Carolina (L, 7-8)	-	-	0.0	1	1	1	0	0	0	6.92	3
5/20 *MISSOURI (W, 9-7) - - - 0.2 1 3 3 1 2 1 6.54 27 5/24 vs. Vanderbilt (L, 4-6) - - 1.0 2 0 0 0 1 0 6.34 19 2024 - SOPHOMORE YEAR Date Opp (Res.) DEC QS IP H R R BB SO HR ERA NP 3/10 AUSTIN PEAY (W, 24-5 [7]) - - 0.2 1 0 0 1 1 0 0.00 22	5/7	#1 LSU (W, 12-2 [8])	S	-	3.0	1	0	0	0	3	0	6.21	40
5/24 vs. Vanderbilt (L, 4-6) - - 1.0 2 0 0 0 1 0 6.34 19 2024 - SOPHOMORE YEAR Date Opp (Res.) DEC QS IP H R ER BB SO HR ERA NP 3/10 AUSTIN PEAY (W, 24-5 [7]) - - 0.2 1 0 0 1 1 0 0.00 22	5/13	at Ole Miss (W,13-5)	W	-	2.0	2	0	0	0	1	0	5.81	27
2024 - SOPHOMORE YEAR Date Opp (Res.) DEC QS IP H R ER BB SO HR ERA NP 3/10 AUSTIN PEAY (W, 24-5 [7]) 0.2 1 0 0 1 1 0 0.000 22	5/20	*MISSOURI (W, 9-7)	-	-	0.2	1	3	3	1	2	1	6.54	27
Date Opp (Res.) DEC QS IP H R ER BB SO HR ERA NP 3/10 AUSTIN PEAY (W, 24-5 [7]) 0.2 1 0 0 1 1 0 0 0.00 1 1 0 0.00 22	5/24	vs. Vanderbilt (L, 4-6)	-	-	1.0	2	0	0	0	1	0	6.34	19
Date Opp (Res.) DEC QS IP H R ER BB SO HR ERA NP 3/10 AUSTIN PEAY (W, 24-5 [7]) 0.2 1 0 0 1 1 0 0 0.00 1 1 0 0.00 22													
3/10 AUSTIN PEAY (W, 24-5 [7]) 0.2 1 0 0 1 1 0 0.00 22													
			DEC	QS		Н	R	ER	BB	50	HR		
4/16 GEORGIA TECH (W, 12-8) 1.0 1 0 0 0 2 0 0.00 15			-	-		1	0				0		
	4/16	GEORGIA TECH (W, 12-8)	-	-	1.0	1	0	0	0	2	0	0.00	15

ALEX PETROVIC'S AUBURN APPEARANCES

2024 -	<u>- FRESHMAN YEAR</u>											
Date	Opp (Res.)	DEC	QS	ΙP	Н	R	ER	BB	SO	HR	ERA	NP
3/9	AUSTIN PEAY (L, 6-15)	-	-	1.0	1	1	0	1	2	0	0.00	26
3/19	vs. South Alabama (W, 2-1)	-	-	3.0	1	1	1	0	4	1	2.25	37
3/26	JAX STATE (W, 13-3 [7]	-	-	1.0	2	0	0	1	3	0	1.80	30
3/29	at #4 Texas A&M (L, 8-12)	-	-	1.1	5	2	2	0	2	2	4.26	46
4/3	at UAB (W, 10-4)	-	-	1.1	0	0	0	0	2	0	3.52	21
4/7	#4 TENNESSEE (L, 5-19 [7])	-	-	1.2	4	3	3	0	2	2	5.79	32
4/13	#8 KENTUCKY (L, 8-13)	-	-	1.2	1	1	1	1	2	0	5.73	30

BEN SCHORR'S AUBURN APPEARANCES

2024	- REDSHIRT JUNIOR YEAR												
Date	Opp (Res.)	DEC	QS	ΙP	Н	R	ER	BB	50	HR	ERA	NP	
3/10	AUSTIN PEAY (W, 24-5 [7])	-	-	0.1	0	0	0	0	1	0	0.00	3	
3/29	at #4 Texas A&M (L, 8-12)	-	-	0.2	0	0	0	0	0	0	0.00	5	
3/30	at #4 Texas A&M (L, 9-10 [12])	L	-	1.1	2	1	1	0	1	0	3.86	20	
4/6	#4 TENNESSEE (L, 2-12 [7])	-	-	0.1	0	0	0	0	0	0	3.37	5	
4/7	#4 TENNESSEE (L, 5-19 [7])	-	-	0.1	0	0	0	0	0	0	3.00	5	
4/12	#8 KENTUCKY (L, 1-9)	-	-	0.1	1	1	1	0	0	1	5.40	11	
4/13	#8 KENtUCKY (L, 8-13)	-	-	0.1	2	2	2	1	0	1	9.82	19	

CAM TILLY'S AUBURN APPEARANCES

2024 -	- FRESHMAN YEAR											
Date	Opp (Res.)	DEC	QS	ΙP	Н	R	ER	BB	50	HR	ERA	NP
2/16	EKU (W, 17-6 [7])	-	-	1.0	2	1	1	0	0	0	9.00	10
2/20	UAB (W, 7-2)	-	-	1.0	0	0	0	0	1	0	4.50	7
2/23	vs. #18 Iowa (W, 7-5)	W	-	2.0	1	0	0	0	3	0	2.25	29
3/3	UCONN (W, 8-2)	W	-	4.0	3	1	1	1	2	0	2.25	49
3/10	AUSTIN PEAY (W, 24-5 [7])	W	-	2.1	1	1	1	0	1	0	2.61	37
3/16	at #8 Vanderbilt (L, 5-13)	-	-	1.2	6	7	7	3	2	0	7.50	49
3/21	#1 ARKANSAS (I, 0-1)	-	-	2.2	0	0	0	1	2	0	6.14	45
3/29	at #4 Texas A&M (L, 8-12)	-	-	0.1	2	4	3	1	0	1	7.80	21
3/30	at #4 Texas A&M (L, 9-10 [12])	-	-	1.0	0	0	0	2	2	0	7.31	25
4/7	#4 TENNESSEE (L, 5-19 [7])	-	-	1.0	1	0	0	1	2	0	6.88	31
4/13	#8 KENTUCKY (L, 8-13)	-	-	0.2	2	4	4	2	0	0	8.66	26
4/23	FLORIDA A&M (W, 11-1 [7])	-	-	2.0	0	0	0	0	4	0	7.78	23
4/27	at LSU (L, 2-3)	-	-	3.0	2	0	0	2	7	0	6.75	57

DYLAN WATTS' AUBURN APPEARANCES

2024 -	- SOPHOMORE YEAR											
Date	Opp (Res.)	DEC	QS	ΙP	Н	R	ER	BB	50	HR	ERA	NP
2/20	UAB (W, 7-2)	-	-	1.0	2	1	1	1	0	0	9.00	16
2/27	SAMFORD (W, 12-3)	-	-	1.2	0	0	0	0	1	0	3.38	19
3/6	AIR FORCE (W, 8-4)	-	-	1.0	1	1	1	0	2	0	4.91	22
3/9	AUSTIN PEAY (L, 6-15)	-	-	2.1	6	3	0	0	4	0	3.00	45
3/16	at #8 Vanderbilt (L, 5-13)	-	-	2.1	4	2	2	0	2	0	4.32	38
3/19	vs. South Alabama (W, 2-1)	S	-	1.0	1	0	0	0	1	0	3.86	12
3/26	JAX STATE (W, 13-3 [7]	-	-	1.0	0	0	0	0	2	0	3.48	15
3/28	at #4 Texas A&M (L, 7-9)	-	-	2.2	1	0	0	0	3	0	2.77	31
4/5	*#4 TENNESSEE (W, 9-5)	-	-	1.1	6	5	5	0	3	2	5.65	30
4/11	*#8 KENTUCKY (L, 5-6)	-	-	2.1	5	4	2	1	1	0	5.94	63
4/19	*at Mississippi State (L, 1-8)	L	-	4.0	5	2	2	1	1	1	5.66	45
4/26	*at LSU (L, 0-5)	L	-	5.2	3	2	2	0	9	2	5.13	80



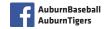


SUPERLATIVES AND MISCELLANEOUS NOTES

STARTS BY I	POSIT	ION
STARTING PITCHE	R	
Chase Allsup	9	5-4
Joseph Gonzalez	7	4-3
Conner McBride	7	4-3
Carson Myers	7	3-4
Christian Herberho		4-1
Dylan Watts	4	1-3
Tanner Bauman	3	0-3
Will Cannon	1	0-1
CATCHER		
lke Irish	24	15-9
Cale Stricklin	11	2-9
Carter Wright	8	4-4
FIRST BASE		
Cooper McMurray	43	21-22
SECOND BASE		
Javon Hernandez	25	13-12
Caden Green	9	4-5
Deric Fabian Eric Guevara	8	4-4
Eric Guevara	1	0-1
THIRD BASE		
Deric Fabian	21	10-11
Eric Guevara	10	4-6
Gavin Miller	8	5-3
Caden Green	4	2-2
SHORTSTOP		
Cooper Weiss	42	20-22
Caden Green	1	1-0
LEFT FIELD		
Mason Maners	33	18-15
Cade Belyeu	7	3-4
Kaleb Freeman	2	0-2
Bobby Peirce	1	0-1
CENTER FIELD		
Chris Stanfield	41	20-21
Cade Belyeu	2	1-1
RIGHT FIELD		45.44
Bobby Peirce	27	16-11
Cade Belyeu	7	1-6
lke Irish	7	2-5 1-0
Cole Edwards Kaleb Freeman	1 1	1-0 1-0
Kalen Lieeiliali	ı	1-0
DESIGNATED HITT		
Christian Hall	25	14-11
Gavin Miller	6 4	2-4
Ike Irish Carter Wright	4 3	1-3 1-2
Cole Edwards	2	2-0
Mason Maners	2	2-0 1-1
Valab Francis	1	0.1

	2024 AUBURN & OPPONENT I	HIGHS
TEAM BATTING	AUBURN	OPPONENT
Runs in a game	24, vs. APSU [7] (3/10)	19, Tennessee (4/7)
Runs in an inning	8, three times	7, Tennessee [2nd] (4/7)
Most Hits in a game	17, at Texas A&M (3/30)	17, Vandy (3/16-17))
Fewest Hits in a game	2, two times	2, Florida A&M (4/23)
Hits in an inning	7, at UAB [8th] (4/3)	5, WSU [5th] (2/24)
2B in a game	7, vs. APSU (3/10)	6, Tennessee (4/7)
3B in a game	2, two times	1, five times
HR in a game	4, two times	6, three times
SB in a game	6, vs. EKU (2/18)	6, UConn (3/2-Gm 2)
LOB in a game	14, two times	15, two times
K in a game	17, vs. Arkansas (3/21)	14, two times
BB in a game	16, vs. WSU (2/24)	9, two times
TEAM PITCHING	AUBURN	OPPONENT
K in a game	14, two times	17, Arkansas (3/21)
BB in a game	9, three times	16, WSU (2/24)
Pitchers used	8, at Texas A&M (3/30)	9, two times
Total Quality Starts	4	9
TEAM EIEI DING	AUDUDAI	ODDONENT
TEAM FIELDING	7, vs. APSU (3/9)	OPPONENT 3, two times
Errors in a game DP turned in a game	3, vs. EKU (2/17)	2, two times
Dr tuilleu III a gaille	3, V3. LNO (2/1/)	2, two times
IND. BATTING	AUBURN	OPPONENT
Hits in a game	4, two times	4, four times
Runs in a game	4, three times	4, three times
2B in a game	3, McMurray vs. APSU (3/10)	2, three times
3B in a game	1, eight times	1, five times
HR in a game	2, three times	2, six times
RBI in a game	6, McMurray vs. WSU (2/24)	7, Stark [UT] (4/7)
XBH in a game	4, McMurray vs. APSU (3/10)	3, two times
SB in a game	4, Weiss two times	3, Tammaro [UConn] (3/2-Gm 2)
BB in a game	4, Weiss vs. Samford (2/27)	3, six times
HBP in a game	2, three times	2, three times
K in a game	4, five times	4, Bargo [UT] (4/5)
Hitting Streak	16, Irish (3/9-4/5)	3, 34 times
Consec. G w/HR	4, Irish (3/23-29)	3, three times
IND. PITCHING	AUBURN	
K by a starter	9, Watts at LSU (4/26)	12, Smight [ARK] (3/21)
K by a reliever	7, Tilly at LSU (4/27)	6, two times
BB by a starter	4, Myers vs. UConn (3/3)	5, two times
BB by a reliever	4, McBride at MSU (4/19)	4, Lawson [EKU] (2/16)
IP by a starter	6.0, four times	7.0, five times
IP by a reliever	4.2, McBride vs. UK (4/12)	5.1, Van Emon [Uconn] (3/2-Gm 2)
MISCELLANEOUS	AUBURN	
Biggest comeback win	4, vs. Arkansas (3/23)	
Biggest blown lead loss		
Largest margin of victor		
Largest margin of defea	,	
Longest game, Time	4:46, at Texas A&M (3/30)	
Longest game, Time (9		
Shortest game, Time (9		
Longest game, Innings	12, at Texas A&M (3/30)	
Largest crowd, Home	5,566, vs. Tennessee (4/6)	
Largost crowd Doad	12 2E7 at Micc State (4/10)	

STARTS BY	ORD	<u>ER</u>
LEADOFF Cooper Weiss Mason Maners Javon Hernandez Chris Stanfield	29 9 3 2	13-16 4-5 3-0 1-1
AND SPOT lke Irish Cooper Weiss Mason Maners Christian Hall Deric Fabian Cooper McMurray Kaleb Freeman	22 8 5 3 2 2	10-12 3-5 4-1 2-1 2-0 0-2 0-1
RD SPOT Bobby Peirce Ike Irish Cooper McMurray Deric Fabian Gavin Miller	17 12 12 1 1	10-7 8-4 3-9 0-1 0-1
CLEANUP Cooper McMurray Covin Miller Bobby Peirce Cade Belyeu Christian Hall Chris Stanfield Mason Maners Cale Stricklin Carter Wright	22 5 4 2 2 1 1	12-10 2-3 4-1 2-2 1-1 0-2 0-1 0-1 1-0
chi spot Chris Stanfield Deric Fabian Cooper McMurray Christian Hall Bobby Peirce Mason Maners Gavin Miller Cade Belyeu Javon Hernandez Ike Irish Cooper Weiss Carter Wright	12 9 7 3 3 2 2 1 1 1	4-8 6-3 6-1 1-2 1-2 2-0 0-1 0-1 0-1 0-1 1-0
Christian Hall Christian Hall Chris Stanfield Mason Maners Carter Wright Cade Belyeu Javon Hernandez Gavin Miller Deric Fabian Kaleb Freeman Eric Guevara Bobby Peirce Cale Stricklin Cooper Weiss	10 8 6 5 4 2 2 1 1 1 1	6-4 5-3 3-3 2-3 0- 1-1 0-2 0-1 1-0 1-0 0-1 1-0
TH SPOT Chris Stanfield Deric Fabian Mason Maners Cade Belyeu Christian Hall Cooper Weiss Carter Wright Kaleb Freeman Eric Guevara Cole Edwards Javon Hernandez Gavin Miller Bobby Peirce Cale Stricklin	11 55 4 3 3 3 2 2 1 1 1	7-4 1-4 2-3 2-2 2-1 3-0 1-2 0-2 1-0 1-0 0-1
ATH SPOT Mason Maners Eric Guevara Chris Stanfield Deric Fabian Caden Green Christian Hall Cade Belyeu Cole Edwards Javon Hernandez Gavin Miller Bobby Peirce Cale Stricklin Carter Wright	7 5 5 4 4 3 2 2 2 1 1	6-1 2-4 2-3 1-4 1-3 3-1 1-2 2-0 1-1 1-1 1-1 0-1
eTH SPOT Javon Hernandez Caden Green Cale Stricklin Deric Fabian Eric Guevara Gavin Miller Chris Stanfield	16 10 7 6 2 1	7-9 6-4 1-6 4-2 1-1 1-0



Kaleb Freeman

0-1

Largest crowd, Road

Largest crowd, Neutral

1



13,357, at Miss. State (4/19)

6,138, vs. Troy (3/12)



PITCHING NOTES

2024 BULLPEN BY N	<u>UMBERS</u>
Total App	140
Saves/Opp	6/7
IR/IRS	102/38
BA Against	.277 5.62
ERA	5.02
	/ES/OPP
John Armstrong Will Cannon	2/2 1/2
Parker Carlson	1/2
Christian Herberholz	1/1
Dylan Watts	1/1
INHERITED RUNNERS	SCORED
John Armstrong	13/6
Tanner Bauman	15/2
Will Cannon	4/1
Parker Carlson	19/6
Zach Crotchfet	5/3
Griffin Graves	2/2
Christian Herberholz	5/4
Konner Keplinger	2/0
Hayden Murphy	4/2
Carson Myers	4/2
Drew Nelson	1/1
Alex Petrovic Ben Schorr	4/3
Cam Tilly	9/2 3/1
Dylan Watts	12/3
1ST BATTER FACED/I	DETIDEN
Chase Allsup	1/0
John Armstrong	16/10
Tanner Bauman	14/12
Will Cannon	12/7
Parker Carlson	17/14
Konner Copeland	1/1
Zach Crotchfelt	7/2
Joseph Gonzalez	1/0
Griffin Graves	5/2
Christian Herberholz	7/2
Konner Keplinger	2/2
Cameron Keshock Conner McBride	3/3
	3/2 10/6
Hayden Murphy Carson Myers	4/2
Drew Nelson	2/1
Alex Petrovic	7/4
Ben Schorr	7/5
Cam Tilly	13/9
Dylan Watts	8/6
REL	JEF ERA
Drew Nelson	0.00
Dylan Watts	2.77
Carson Myers	3.00
Parker Carlson	3.38
Hayden Murphy	3.38
John Armstrong	3.54
Conner McBride	5.40
Alex Petrovic	5.73
Tanner Bauman	6.00
Will Cannon	6.06
Zach Crotchfelt Cam Tilly	6.14 6.75
Christian Herberholz	5.75 7.30
Chase Allsup	7.30 7.71
Ben Schorr	9.82
Cameron Keshock	11.57
Griffin Graves	12.46
Konner Copeland	18.00

2024 Auburn Baseball Team Game-by-Game for Auburn (as of Apr 29, 2024)
Pitching (All games)

Date	Opponent	ip	h	г	er	bb	50	2b	3b	hr	w p	bk	hbp	dp	ibb	score	w-l	SV	ега
Feb 16	EKU	7.0	7	6	4	0	6	1	0	2	1	0	0	1	0	17-6	1-0	0	5.14
Feb 17	EKU	9.0	4	1	0	6	9	2	0	0	1	0	2	3	0	6-1	2-0	0	2.25
Feb 18	EKU	9.0	3	1	1	2	14	0	1	0	0	0	0	0	0	9-1	3-0	1	1.80
Feb 20	UAB	9.0	6	2	2	3	11	0	0	0	0	0	1	0	0	7-2	4-0	1	1.85
Feb 23	vs lowa	9.0	9	5	5	3	12	1	1	1	1	0	1	0	0	7-5	5-0	1	2.51
Feb 24	vs Wichita State	7.0	10	8	8	5	6	2	0	1	3	0	5	1	0	19-8	6-0	1	3.60
Feb 25	vs Virginia	9.0	11	6	6	3	8	3	0	0	1	0	2	0	0	4-6	6-1	1	3.97
Feb 27	SAMFORD	9.0	4	3	2	2	7	1	0	0	1	0	0	0	0	12-3	7-1	1	3.71
Mar 02	UCONN	9.0	6	1	1	3	8	2	0	1	1	0	1	2	0	8-1	8-1	2	3.39
Mar 02	UCONN	9.0	12	8	8	3	12	1	0	2	2	0	1	0	0	4-8	8-2	2	3.87
Mar 03	UCONN	9.0	7	2	2	7	3	1	0	1	0	0	0	2	0	8-2	9-2	2	3.69
Mar 06	AIR FORCE	9.0	12	4	4	1	11	3	0	1	0	1	2	0	0	8-4	10-2	2	3.72
Mar 08	AUSTIN PEAY	9.0	9	6	6	3	11	0	0	1	1	0	1	0	0	7-6	11-2	2	3.90
Mar 09	AUSTIN PEAY	9.0	16	15	8	9	10	4	0	2	0	0	3	0	0	6-15	11-3	2	4.20
Mar 10	AUSTIN PEAY	7.0	6	5	4	5	8	1	0	1	3	0	2	0	0	24-5	12-3	2	4.26
Mar 12	vs Troy	9.0	4	2	2	3	9	0	0	2	0	0	1	1	0	8-2	13-3	2	4.11
*Mar 15	at Vanderbilt	7.2	13	11	10	5	8	2	1	1	3	0	0	0	0	1-11	13-4	2	4.51
*Mar 16	at Vanderbilt	8.0	17	13	13	7	8	4	1	1	3	0	3	0	0	5-13	13-5	2	5.04
*Mar 17	at Vanderbilt	8.0	17	9	7	5	5	2	0	0	0	0	2	1	0	6-9	13-6	2	5.18
Mar 19	vs South Alabama	9.0	5	1	1	1	13	2	0	1	0	0	0	0	0	2-1	14-6	3	4.96
*Mar 21	ARKANSAS	9.0	6	1	1	3	8	0	0	1	2	0	2	2	0	0-1	14-7	3	4.76
*Mar 22	ARKANSAS	9.0	8	6	4	2	11	0	0	2	0	0	2	1	0	5-6	14-8	3	4.72
*Mar 23	ARKANSAS	9.0	10	6	6	5	7	2	1	1	0	0	2	0	0	8-6	15-8	4	4.78
Mar 26	JACKSONVILLE ST	7.0	7	3	3	4	14	2	0	1	0	0	0	0	0	13-3	16-8	4	4.75
*Mar 28	at Texas A&M	8.0	10	9	9	5	8	3	0	2	0	0	2	0	0	7-9	16-9	4	4.95
*Mar 29	at Texas A&M	8.0	16	12	.10	3	9	5	0	5	0	0	0	0	0	8-12	16-10	4	5.18
*Mar 30	at Texas A&M	11.1	16	10	8	9	9	3	0	2	0	0	1	2	1	9-10	16-11	4	5.24
Apr 03	at UAB	9.0	6	4	4	5	11	1	0	0	2	0	1	1	0	10-4	17-11	4	5.19
*Apr 05	TENNESSEE	9.0	10	5	5	4	13	2	0	2	1	0	0	1	0	9-5	18-11	5	5.18
*Apr 06	TENNESSEE	7.0	13	12	12	5	6	3	0	6	1	0	0	0	0	2-12	18-12	5	5.46
*Apr 07	TENNESSEE	7.0	16	19	18	7	7	6	0	6	1	0	4	1	0	5-19	18-13	5	5.93
Apr 09	ALABAMA STATE	9.0	8	3	2	2	9	1	0	2	1	0	0	1	0	2-3	18-14	5	5.80
*Apr 11	KENTUCKY	9.0	10	6	4	3	3	3	0	1	0	0	1	0	0	5-6	18-15	5	5.74
*Apr 12	KENTUCKY	9.0	14	9	9	2	9	3	0	6	2	0	2	0	0	1-9	18-16	5	5.85
*Apr 13	KENTUCKY	9.0	13	13	13	9	9	2	0	4	1	0	0	0	0	8-13	18-17	5	6.06
Apr 16	GEORGIA TECH	9.0	10	8	8	3	10	1	0	2	1	0	0	0	0	12-8	19-17	5	6.12
*Apr 19	at Mississippi State	8.0	10	8	6	8	4	4	0	1	1	0	2	2	0	1-8	19-18	5	6.13
*Apr 21	at Mississippi State	6.0	11	3	2	3	5	0	0	0	0	0	0	0	0	1-3	19-19	5	6.07
*Apr 21	at Mississippi State	7.2	9	4	4	2	5	2	0	0	2	0	0	0	1	3-4	19-20	5	6.04
Apr 23	FLORIDA A&M	7.0	2	1	1	1	12	1	0	0	1	0	0	0	0	11-1	20-20	5	5.94
*Apr 26	at LSU	8.0	9	5	5	1	12	2	0	2	0	0	1	0	0	0-5	20-21	5	5.94
*Apr 27	at LSU	8.2	10	3	3	5	13	2	0	2	0	0	1	0	2	2-3	20-22	5	5.87
*Apr 28	at LSU	9.0	8	5	5	4	6	1	0	1	0	0	0	0	0	7-5	21-22	6	5.85
Totals		363.1	410	264	236	171	379	81	5	67	37	1	48	22	4	297-264	21-22	6	5.85

AUBURN STARTING PITCHER BREAKDOWN

Starter	GS	Quality Starts	Run Support	RS/ Start	Auburn Record
Allsup	9	2	34	3.8	5-4
Gonzalez	7		34	4.9	4-3
McBride	7		24	3.4	4-3
Myers	7	2	27	3.9	3-4
Herberholz	5		16	3.2	4-1
Watts	4		6	1.5	1-3
Bauman	3		9	3.0	0-3
Cannon	1		3	3.0	0-1

Auburn Ove	erall Ra	nkings	Auburn SEC	-Only I	Rankings
Category	Rank	No.	Category	Rank	No.
ERA	12th	5.85	ERA	13th	7.90
Opp BA	14th	.282	Орр ВА	14th	.331
Hits Allowed	14th	410	Hits Allowed	14th	246
Walks	8th	171	Walks	12th	97
Strikeouts	13th	379	Strikeouts	14th	165

						Α	UBU	RN F	PITCH	IING B	REAKI	DOW	N								
	W-L	ERA	IP	Н	R	ER	ВВ	K	HR	AVG		W-L	ERA	IP	Н	R	ER	ВВ	K	HR	AVG
STARTERS	9-12	6.23	166.0	191	127	115	63	148	37	.287	HOME	15-10	5.41	213.0	219	146	128	94	228	45	.262
RELIEVERS	12-10	5.52	197.1	219	137	121	108	231	30	.278	ROAD	2-11	7.21	107.1	152	96	86	62	103	17	.333
TOTALS	21-22	5.85	363.1	410	264	236	171	379	67	.282	NEUT.	4-1	4.60	43.0	39	22	22	15	48	5	.244



Konner Keplinger...... 20.25 Joseph Gonzalez 22.50





HITTING NOTES

202	4 1	1UL	JI-	ніт	GAMES
	2	3	4	5+	Total
Cooper McMurray	10	3	1	-	14
Cooper Weiss	8	5	-	-	13
lke Irish	7	4	1	-	12
Chris Stanfield	9	2	-	-	11
Mason Maners	8	1	-	-	9
Deric Fabian	5	2	-	-	7
Bobby Peirce	3	2	-	-	5
Carter Wright	5	-	-	-	5
Christian Hall	4	-	-	-	4
Javon Hernandez	2	1	-	-	3
Gavin Miller	3	-	-	-	3
Cale Stricklin	1	1	-	-	2
Cade Belyeu	1	1	-	-	2
Caden Green	1	-	-	-	1
Eric Guevara	-	1	-	-	1

CAREER AUBUR	N N	1UL	II-	HIT	GAMES
	2	3	4	5+	Total
lke Irish	25	12	3	-	40
Bobby Peirce	20	10	1	1	32
Chris Stanfield	20	3	-	-	23
Cooper McMurray	15	5	1	-	21
Cooper Weiss	8	5	-	-	13
Mason Maners	8	1	-	-	9
Caden Green	8	-	-	-	8
Deric Fabian	5	2	-	-	7
Carter Wright	6	-	-	-	6
Christian Hall	4	-	-	-	4
Gavin Miller	4	-	-	-	4
Javon Hernandez	2	1	-	-	3
Cade Belyeu	1	1	-	-	2
Cale Stricklin	1	1	-	-	2
Eric Guevara	-	1	-	-	1

	_				
202	<u>4 N</u>	<u> 1UL</u>	<u> II-</u>	<u>RBI</u>	<u>GAMES</u>
	2	3	4	5+	Total
Cooper McMurray	6	5	3	1	15
lke Irish	6	3	2	1	12
Cooper Weiss	4	3	2	-	9
Deric Fabian	2	4	1	-	7
Bobby Peirce	1	4	-	-	5
Christian Hall	3	1	-	-	4
Cade Belyeu	1	2	-	-	3
Mason Maners	1	2	-	-	3
Caden Green	1	1	-	-	2
Eric Guevara	1	1	-	-	2
Cale Stricklin	2	-	-	-	2
Kaleb Freeman	1	-	-	-	1
Javon Hernandez	1	-	-	-	1
Gavin Miller	-	-	-	1	1
Chris Stanfield	-	-	1	-	1
Carter Wright	1	-	-	-	1

CAREER AUBUR	NΝ	1UL	JI-	RBL	GAMES
	2	3	4	5+	Total
Cooper McMurray	13	9	4	3	29
lke Irish	15	6	3	2	26
Bobby Peirce	9	8	-	-	17
Cooper Weiss	4	3	2	-	9
Deric Fabian	2	4	1	-	7
Chris Stanfield	6	-	1	-	7
Caden Green	4	2	-	-	6
Christian Hall	3	1	-	-	4
Mason Maners	1	2	-	-	3
Cade Belyeu	1	2	-	-	3
Carter Wright	3	-	-	-	3
Eric Guevara	1	1	-	-	2
Gavin Miller	1	-	-	1	2
Cale Stricklin	2	-	-	-	2
Kaleb Freeman	1	-	-	-	1
Javon Hernandez	1	-	-	-	1

CAREE	R AUB	URN STARTS
	areer	
Bobby Peirce	113	-
lke Irish	93	-
Cooper McMurra	y 84	77
Chris Stanfield	81	4
Caden Green	62	2
Cooper Weiss	42	27
Mason Maners	35	2
Deric Fabian	29	-
Christian Hall	25	5
Javon Hernandez	25	-
Gavin Miller	18	-
Carter Wright	18	1
Cade Belyeu	16	9
Eric Guevara	11	1
Cale Stricklin	11	-
Kaleb Freeman	4	-
Cole Edwards	3	-

TEAM NOTES	ļ					
	Auburn Ove	erall SEC R Rank	lankings No.	Auburn S Category	EC-Only Ra Rank	nkings No.
	Avg. Hits 2B	12th 14th T-9th	.268 368 74	Avg. Hits 2B	13th 13th 10th	.238 163 31
	HR BB	9th 9th	63 230	HR BB	13th 11th	19 73

		2024 AUBURN HO	ME RUNS			
No.	Player (#)	Opponent (Date)		Outs	Inn	
1	Chris Stanfield (1)	EKU (2/16)	2	2	1	Milburn (L)
2	lke Irish (1)	EKU (2/16)	0	2	4	Lawson (R)
3	Cooper McMurray (1)	EKU (2/17)	1	2	3	Hall (L)
4	Bobby Peirce (1)	EKU (2/17)	0	1	8	Walton (R)
5	Christian Hall (1)	EKU (2/18)	1	1	2	Yates (R)
6	lke Irish (2)	UAB (2/20)	0	0	3	Shelton (R)
7	Mason Maners (1)	lowa (2/23)	0	0	7	Whitlock (R)
8	Bobby Peirce (2)	lowa (2/23)	1	2	7	Whitlock (R)
9	Christian Hall (2)	Iowa (2/23)	0	0	8	Voelker (R)
10	Cooper McMurray (2)	Wichita State (2/24)	3	0	1	LaPour (R)
11	Bobby Peirce (3)	Wichita State (2/24)	1	1	2	LaPour (R)
12	Deric Fabian (1)	Virginia (2/25)	0	1	8	Tonas (L)
13	Cooper McMurray (3)	Samford (2/27)	1	1	1	Malone (R)
14	Christian Hall (3)	Samford (2/27)	2	1	3	Flood (R)
15	Mason Maners (2)	Samford (2/27)	0	1	7	Manley (R)
16	Cooper Weiss (1)	UConn (3/2 - Gm 1)	0	0	3	Coe (L)
17	Bobby Peirce (4)	UConn (3/2 - Gm 1)	1	1	5	Ellisen (R)
18	lke Irish (3)	UConn (3/2 - Gm 2)	0	1	1	Cooke (R)
19	Cooper McMurray (4)	UConn (3/2 - Gm 2)	1	1	1	Cooke (R)
20	Deric Fabian (2)	UConn (3/3)	2	2	1	Quigley (R)
21	lke Irish (4)	UConn (3/3)	1	2	6	Carrea (R)
22	lke Irish (5)	UConn (3/3)	1	2	8	_Sullivan (R)
23	Cooper Weiss (2)	Air Force (3/6)	1	1	2	Davidson (R)
24	Deric Fabian (3)	Air Force (3/6)	1	0	3	Dillinger (L)
25	Deric Fabian (4)	Air Force (3/6)	0	1	6	Hebenstreit (L)
26	Christian Hall (4)	Austin Peay (3/8)	0	2	8	Hampu (R)
27	Mason Maners (3)	Austin Peay (3/8)	0	0	9	Hampu (R)
28	Cooper Weiss (3)	Austin Peay (3/9)	1	0	1	Devine (R)
29	Ike Irish (6)	Austin Peay (3/9)	1	0		Merriweather (L)
30	Deric Fabian (5)	Austin Peay (3/10)	1	1	2	Robinson (L)
31	Cooper McMurray (5)		1	2	3	Holt (L)
32	Gavin Miller (1)	Austin Peay (3/10)	3	2	5	Scott (L)
33	Cade Belyeu (1)	Austin Peay (3/10)	1	0	6	Oak (R)
34	Caden Green (1)	Troy (3/12)	0	1	7	Schmidt (R)
35	Cooper McMurray (6)		1	1	8	Piperakis (L)
36	Cooper McMurray (7)	Vanderbilt (3/16)	0	0	4	Cunningham (R)
37	Cooper McMurray (8)		0	0	5	Futrell (L)
38	Mason Maners (4)	Arkansas (3/23)	0	0	6	Dossett (R)
39	Cooper McMurray (9)		2	2	6	Fisher (L)
40	lke Irish (7)	Arkansas (3/23)	0	1	8	Fisher (L)
41	Ike Irish (8)	Jax State (3/26)	0	1	1	Morse (R)
42	Chris Stanfield (2)	Jax State (3/26)	0	0	4	Hoppenjans (R)
43	Mason Maners (5)	Jax State (3/26)	2	2	4	Adkinson (L)
44 45	Cooper McMurray (10)		3	1	5 4	Derbyshire (R)
45 46	Mason Maners (6)	Texas A&M (3/28)	2	2	7	Prager (L)
46 47	Ike Irish (9) Cooper McMurray (11)	Texas A&M (3/28)	0	2 0	2	Aschenbeck (L)
47			3	1	9	Jones (R) Smith (R)
48 49	Ike Irish (10)	Texas A&M (3/29)	0	2	5	
50	Caden Green (2) Christian Hall (5)	Texas A&M (3/30)	0	0	8	Rudis (R) Cortes (R)
50 51	Gavin Miller (2)	Texas A&M (3/30)	0	0	9	1. 1
51	Christian Hall (6)	Texas A&M (3/30) UAB (4/3)	0	1	6	Sdao (L)
53		UAB (4/3) UAB (4/3)	U 1	0	8	Ingram (R)
53 54	Bobby Peirce (5)	1 1 1 1 1		2	1	Ballard (R)
55	lke Irish (11)	Tennessee (4/5)	0	2	1	Causey (R)
56	Cade Belyeu (2)	Tennessee (4/5)	2 2	0	1	Causey (R)
56 57	Cooper McMurray (12)		0	0	6	Sechrist (L)
	Gavin Miller (3)	Tennessee (4/7)		0	2	Snead (R)
58	Cade Belyeu (3)	Kentucky (4/13)	0	-	_	Moore (R)
59	Eric Guevara (1)	Kentucky (4/13)	0	0	9	Hummel (R)
60	Cooper Weiss (4)	Georgia Tech (4/16)	2	2	1	Kovala (R)
61 62	Cooper Weiss (5) Kaleb Freeman (1)	Georgia Tech (4/16) Miss. State (4/21)	0	0	6 5	King (R) Cijntje (R)
63	Christian Hall (7)	Florida A&M (4/23)	0	0	5 7	Tease (R)
دن	Ciiiistidii Fidii (/)	1 1011ud AGIVI (4/23)	U	U	/	rease (R)

	AUBURN CAREER HOME RUN BREAKDOWN														
	1R	2R	3R	GS	Career	Home	Road	Last							
Belyeu	1	1	1		3	3		4/13/24							
Fabian	2	2	1		5	4	1	3/10/24							
Freeman	1				1		1	4/21/24							
Green	3	1			4	1	3	3/30/24							
Guevara	1				1	1		4/13/24							
Hall	5	1	1		7	4	3	4/23/24							
Irish	11	4	1	1	17	12	5	4/5/24							
McMurray	9	9	5	3	26	17	9	4/7/24							
Maners	4		2		6	4	2	3/28/24							
Miller	2			1	3	2	1	4/7/24							
Peirce	12	7	1		20	7	13	4/3/24							
Stanfield	2	2	1		5	3	2	3/26/24							
Weiss	2	2	1		5	5		4/16/24							

AUBUR	N HITT	ING S	TREAKS
Cı	ırrent	'24	Career
Cade Belyeu	1	5	5
Cole Edwards	1	1	1
Deric Fabian	2	5	5
Kaleb Freeman	-	1	1
Caden Green	3	5	5
Eric Guevara	-	2	2
Christian Hall	1	3	3
J. Hernandez	-	3	3
lke Irish	-	16	16
Mason Maners	-	8	8
Ty Mauldin	-	1	1
C. McMurray	-	9	9
Gavin Miller	-	5	5
Bobby Peirce	-	3	11
Chris Stanfield	1	6	8
Cale Stricklin	-	2	2
Cooper Weiss	1	5	5
Carter Wright	1	2	2

_AUBURN REA	<u>CHED B</u>	ASE S	<u> TREAKS</u>
	urrent	'24	Career
Cade Belyeu	15	15	15
Cole Edwards	1	1	1
Deric Fabian	2	8	8
Kaleb Freeman	-	3	3
Caden Green	9	9	11
Eric Guevara	-	5	5
Christian Hall	2	10	10
J. Hernandez	-	6	6
lke Irish	1	17	25
Mason Maners	-	13	13
Ty Mauldin	-	1	1
C. McMurray	2	16	28
Gavin Miller	-	5	5
Bobby Peirce	5	8	20
Sam Robertsor	1 1	1	1
Chris Stanfield	1	10	15
Cale Stricklin	-	4	4
Cooper Weiss	2	10	10
Carter Wright	1	4	4


	BUNT HITS
Plaver	No.
Mason Maners	8
Cooper Weiss	
Javon Hernandez	2
Deric Fabian	1
Caden Green	1
lke Irish	1
Chris Stanfield	1
TOTAL	18
	SAC BUNTS

	MC BUILTS
Player	No.
Cooper Weiss	7
Mason Maners	3
Javon Hernandez	2
Deric Fabian	1
Caden Green	
lke irish	1
Chris Stanfield	1
TOTAL	16

<u>LIES</u>
No.
5
5
3
3
3
1
1
1
1
1
1
24

	OUTFIELD ASSISTS
Plaver	No.
Bobby Peirce	4
Cade Belyeu	1
Chris Stanfield	1
TOTAL	6
	DINCH LITE

	PINCH HITS
Player	No.
Cade Belyeu	4
Gavin Miller	3
Carter Wright	3
Christian Hall	2
Cole Edwards	1
Ty Mauldin	1
TOTAL	14
	-







			AUBURI	N 2023 GA	ME-BY-GA	ME STARTI	ING LINEU	PS			
DATE	ODD	1	2	3	4	5	6	7	8	9	SP
2/16	Eastern Kentucky	Hernandez	Maners	s Irish	Peirce	McMurray	Stanfield	Weiss	Miller	Fabian	Allsup
2/17	Eastern Kentucky	Hernandez	Maners	Irish	Peirce	McMurray	Stanfield	Weiss	Hall	Green	Gonzalez
2/18	Eastern Kentucky	Hernandez	Maners	Irish	Peirce	McMurray	Stanfield	Weiss	Hall	Fabian	Myers
2/20	UAB	Maners	Weiss	Irish	Peirce	McMurray	Stanfield	Miller	Hernandez	Fabian	McBride
2/23	vs. Iowa	Weiss	Irish	Peirce	McMurray	Stanfield	Hall	Hernandez	Maners	Green	Allsup
2/24	vs. Wichita State	Weiss	Irish	Peirce	McMurray ,	Stanfield	Hernandez	Maners	Stricklin	Fabian	Gonzalez
2/25	vs. Virginia	Weiss	Irish	Peirce	McMurray ,	Stanfield	Hall	Fabian	Maners	Green	Myers
2/27	Samford	Weiss	Irish	Peirce	McMurray	Fabian	Hall	Stanfield	Maners	Hernandez	McBride
3/2	UConn	Weiss	Irish	Peirce	McMurray	Fabian	Stanfield	Maners	Edwards	Hernandez	Allsup
3/2	UConn	Weiss	Irish	Peirce	McMurray	Fabian	Hall	Stanfield	Green	Stricklin	Gonzalez
3/3	UConn	Weiss	Irish	Peirce	McMurray	Fabian	Hall	Stanfield	Maners	Hernandez	Myers
3/6	Air Force	Weiss	Irish	Peirce	McMurray	Fabian	Hall	Stanfield	Maners	Miller	McBride
3/8	Austin Peay	Weiss	Irish	Peirce	McMurray	Fabian	Hall	Stanfield	Maners	Hernandez	Allsup
3/9	Austin Peay	Maners	Weiss	Irish	McMurray	Fabian	Hall	Stanfield	Belyeu	Hernandez	Myers
3/10	Austin Peay	Weiss	Fabian	Irish	Miller	McMurray	Wright	Edwards	Maners	Stanfield	Herberholz
3/12	vs. Troy	Maners	Fabian	Irish	Miller	McMurray	Wright	Hall	Stanfield	Green	McBride
3/15	at Vanderbilt*	Weiss	Irish	Fabian	McMurray	Peirce	Miller	Maners	Stanfield	Green	Allsup
3/16	at Vanderbilt*	Maners	Weiss	Irish	Peirce	McMurray	Fabian	Hall	Stanfield	Hernandez	Myers
3/17	at Vanderbilt*	Weiss	Irish	Peirce	McMurray	Fabian	Wright	Maners	Stanfield	Hernandez	Gonzalez
3/19	vs. South Alabama	Weiss	Irish	Peirce	McMurray	Fabian	Maners	Stanfield	Hall	Hernandez	Herberholz
3/21	Arkansas*	Weiss	Irish	Peirce	McMurray	Fabian	Maners	Stanfield	Hall	Hernandez	McBride
3/22	Arkansas*	Weiss	Irish	Peirce	McMurray	Stanfield	Wright	Maners	Miller	Hernandez	Allsup
3/23	Arkansas*	Weiss	Irish	Peirce	McMurray	Wright	Maners	Stanfield	Fabian	Hernandez	Gonzalez
3/26	Jacksonville State	Weiss	Irish	Peirce	McMurray	Miller	Maners	Stanfield	Belyeu	Hernandez	Herberholz
3/28	at Texas A&M*	Weiss	Irish	Peirce	McMurray	Stanfield	Maners	Wright	Green	Hernandez	McBride
3/29	at Texas A&M*	Maners	Weiss	Irish	McMurray	Stanfield	Hernandez	Belyeu	Peirce	Fabian	Allsup
3/30	at Texas A&M*	Weiss	Irish	McMurray	Stanfield	Hernandez	Maners	Peirce	Green	Stricklin	Gonzalez
4/3	at UAB	Maners	Weiss	Irish	McMurray	Stanfield	Peirce	Hall	Guevara	Green	Herberholz
4/5	Tennessee*	Maners	Weiss	Irish	McMurray	Peirce	Hall	Belyeu	Guevara	Green	Watts
4/6	Tennessee*	Maners	Weiss	Irish	McMurray	Stanfield	Hall	Belyeu	Hernandez	Fabian	McBride
4/7	Tennessee*	Weiss	Irish	McMurray	Stanfield	Maners	Miller	Wright	Guevara	Green	Cannon
4/9	Alabama State	Maners	Weiss	McMurray	Miller	Hall	Belyeu	Stanfield	Wright	Guevara	Herberholz
4/11	Kentucky*	Weiss	Irish	McMurray	Miller	Maners	Belyeu	Stanfield	Fabian	Stricklin	Watts
4/12	Kentucky*	Weiss	McMurray	Miller	Maners	Peirce	Stanfield	Fabian	Guevara	Stricklin	Allsup
4/13	Kentucky*	Weiss	McMurray	Peirce	Hall	Belyeu	Stanfield	Fabian	Guevara	Stricklin	Bauman
4/16	Georgia Tech	Weiss	Hall	McMurray	Belyeu	Stanfield	Guevara	Fabian	Edwards	Stricklin	Gonzalez
4/19	at Mississippi State*	Weiss	Irish	McMurray	Miller	Stanfield	Belyeu	Guevara	Fabian	Stricklin	Watts
4/21	at Mississippi State*	Weiss	Irish	McMurray	Belyeu	Stanfield	Stricklin	Freeman	Fabian	Hernandez	Bauman
4/21	at Mississippi State*	Weiss	Hall	McMurray	Belyeu	Irish	Wright	Freeman	Guevara	Hernandez	Myers
4/23	Florida A&M*	Weiss	Hall	McMurray	Belyeu	Miller	Freeman	Wright	Stanfield	Green	Allsup
4/26	at LSU*	Weiss	Freeman	McMurray .	Stricklin	Hall	Stanfield	Guevara	Belyeu	Hernandez	Watts
4/27	at LSU*	Stanfield	Maners	McMurray	Hall	Weiss	Belyeu	Stricklin	Fabian	Green	Bauman
4/28	at LSU*	Stanfield	Maners	McMurray	Wright	Hall	Weiss	Belyeu	Green	Guevara	Myers
5/3	Ole Miss*			,	-			•			•
E / A	Olo Micc*										

^{5/4} Ole Miss*





^{5/5} Ole Miss*

^{5/7} at Georgia Tech

^{5/10} at Missouri*

^{5/11} at Missouri*

^{5/12} at Missouri*

^{5/14} vs. Samford 5/16 Alabama*

^{5/17} Alabama*

^{5/18} Alabama*

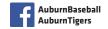
^{* -} SEC Game

^{# -} SEC Tournament



			AU	BURN 202	23 GAME-BY	-GAME ST	ARTERS				
DATE	ODD	SP	C	1B	2B	3B	SS	LF	CF	RF	DH
2/16	Eastern Kentucky	Allsup	L		Hernandez	Fabian	Weiss	Maners	Stanfield	Peirce	Miller
2/17	Eastern Kentucky	Gonzalez	Irish	McMurray	Hernadez	Green	Weiss	Maners	Stanfeld	Peirce	Hall
2/18	Eastern Kentucky	Myers	Irish	McMurray	Hernadez	Fabian	Weiss	Maners	Stanfield	Peirce	Hall
2/20	UAB	McBride	Irish	McMurray	Hernadez	Fabian	Weiss	Maners	Stanfield	Perice	Miller
2/23	vs. Iowa	Allsup	Irish	McMurray	Hernadez	Green	Weiss	Maners	Stanfield	Perice	Hall
2/24	vs. Wichita State	Gonzalez	Stricklin	McMurray	Hernadez	Fabian	Weiss	Maners	Stanfield	Perice	Irish
2/25	vs. Virginia	Myers	Irish	McMurray	Green	Fabian	Weiss	Maners	Stanfield	Perice	Hall
2/27	Samford	McBride	Irish	McMurray	Hernadez	Fabian	Weiss	Maners	Stanfield	Peirce	Hall
3/2	UConn	Allsup	Irish	McMurray		Fabian	Weiss	Maners	Stanfield	Peirce	Edwards
3/2	UConn	Gonzalez	Stricklin	McMurray	Green	Fabian	Weiss	Peirce	Stanfield	Irish	Hall
3/3	UConn	Myers	Irish	,	Hernandez	Fabian	Weiss	Maners	Stanfield	Peirce	Hall
3/6	Air Force	McBride	Irish	McMurray	Fabian	Miller	Weiss	Maners	Stanfield	Peirce	Hall
3/8	Austin Peav	Allsup	Irish	McMurray	Hernandez	Fabian	Weiss	Maners	Stanfield	Peirce	Hall
3/9	Austin Peay	Myers	Irish	McMurray		Fabian	Weiss	Maners	Stanfield	Belyeu	Hall
3/10	•	Herberholz	Wright	McMurray	Fabian	Miller	Weiss	Maners	Stanfield	Irish	Edwards
	Austin Peay vs. Troy	McBride		,		Miller		Maners	Stanfield	Irish	
3/12 3/15	at Vanderbilt*	Allsup	Wright Irish	McMurray McMurray	Fabian Green	Fabian	Green Weiss	Maners	Stanfield	Peirce	Hall Miller
3/15	at Vanderbilt*	•	Irish	,		Fabian	Weiss	Maners	Stanfield	Peirce	Hall
		Myers		McMurray	Hernandez						
3/17	at Vanderbilt*	Gonzalez	Wright	McMurray	Hernandez	Fabian	Weiss	Maners	Stanfield	Peirce	Irish
3/19	vs. South Alabama	Herberholz	Irish	McMurray	Hernandez	Fabian	Weiss	Maners	Stanfield	Peirce	Hall
3/21	Arkansas*	McBride	Irish	McMurray	Hernandez	Fabian	Weiss	Maners	Stanfield	Perice	Hall
3/22	Arkansas*	Allsup	Irish	McMurray	Hernandez	Miller	Weiss	Maners	Stanfield	Peirce	Wright
3/23	Arkansas*	Gonzalez	Irish	McMurray	Hernandez	Fabian	Weiss	Maners	Stanfield	Peirce	Wright
3/26	Jacksonville State	Herberholz	Irish	McMurray	Hernandez	Miller	Weiss	Belyeu	Stanfield	Peirce	Maners
3/28	at Texas A&M*	McBride	Irish	McMurray	Hernandez	Green	Weiss	Maners	Stanfield	Peirce	Wright
3/29	at Texas A&M*	Allsup	Irish	McMurray	Hernandez	Fabian	Weiss	Belyeu	Stanfield	Peirce	Maners
3/30	at Texas A&M*	Gonzalez	Stricklin	McMurray	Hernandez	Green	Weiss	Maners	Stanfield	Peirce	Irish
4/3	at UAB	Herberholz	Irish	McMurray	Green	Guevara	Weiss	Maners	Stanfield	Peirce	Hall
4/5	Tennessee*	Watts	Irish	McMurray	Green	Guevara	Weiss	Maners	Belyeu	Peirce	Hall
4/6	Tennessee*	McBride	Irish	,	Hernandez	Fabian	Weiss	Maners	Stanfield	Belyeu	Hall
4/7	Tennessee*	Cannon	Wright	McMurray	Green	Guevara	Weiss	Maners	Stanfield	Irish	Miller
4/9	Alabama State	Herberholz	Wright	McMurray	Guevara	Miller	Weiss	Maners	Stanfield	Belyeu	Hall
4/11	Kentucky*	Watts	Stricklin	McMurray	Fabian	Miller	Weiss	Maners	Stanfield	Belyeu	Irish
4/12	Kentucky*	Allsup	Stricklin	McMurray	Fabian	Guevara	Weiss	Maners	Stanfield	Peirce	Miller
4/13	Kentucky*	Bauman	Stricklin	McMurray	Fabian	Guevara	Weiss	Belyeu	Stanfield	Peirce	Hall
4/16	Georgia Tech	Gonzalez	Stricklin	McMurray	Fabian	Guevara	Weiss	Belyeu	Stanfield	Edwards	Hall
4/19	at Mississippi State*	Watts	Stricklin	McMurray	Fabian	Guevara	Weiss	Belyeu	Stanfield	Irish	Miller
4/21	at Mississippi State*	Bauman	Stricklin	McMurray	Hernandez	Fabian	Weiss	Belyeu	Stanfield	Irish	Freeman
4/21	at Mississippi State*	Myers	Wright	McMurray	Hernandez	Guevara	Weiss	Freeman	Belyeu	Irish	Hall
4/23	Florida A&M*	Allsup	Wright	McMurray	Green	Miller	Weiss	Belyeu	Stanfield	Freeman	Hall
4/26	at LSU*	Watts	Stricklin	McMurray	Hernandez	Guevara	Weiss	Freeman	Stanfield	Belyeu	Hall
4/27	at LSU*	Bauman	Stricklin	McMurray	Green	Fabian	Weiss	Maners	Stanfield	Belyeu	Hall
4/28	at LSU*	Myers	Wright	McMurray	Green	Guevara	Weiss	Maners	Stanfield	Belyeu	Hall
5/3	Ole Miss*		-								
5/4	Ole Miss*										

^{5/4} Ole Miss*





^{5/5} Ole Miss*

^{5/7} at Georgia Tech 5/10 at Missouri*

^{5/11} at Missouri*

^{5/12} at Missouri*

^{5/14} vs. Samford

^{5/16} Alabama*

^{5/17} Alabama* 5/18 Alabama*

^{* -} SEC Game

^{# -} SEC Tournament



OVERALL STATS



2024 Auburn Baseball Overall Statistics for Auburn (as of Apr 28, 2024) (All games Sorted by Batting avg)



Record: 21-22 Home: 15-10 Away: 2-11 Neutral: 4-1 SEC: 3-18

Player	avg	gp-gs	ab	r	h	2b	3b	hr	rbi	tb	slg%	bb	hp	so	gdp	ob%	sf	sh	sb-att	ро	а	е	fld%
26 McMurray, Cooper	.329	43-43	146	33	48	12	0	12	49	96	.658	37	6	45	0	.474	3	0	0-0	303	18	4	.988
18 Irish, Ike	.326	37-35	141	38	46	9	1	11	48	90	.638	17	4	24	1	.406	3	1	5-5	233	18	2	.992
21 Maners, Mason	.289	37-35	121	34	35	8	2	6	14	65	.537	19	6	33	3	.408	1	3	5-5	62	0	1	.984
2 Weiss, Cooper	.281	42-42	153	35	43	10	0	5	32	68	.444	31	4	41	1	.404	5	7	26-31	37	84	2	.984
3 Stanfield, Chris	.266	42-41	139	22	37	6	1	2	15	51	.367	19	4	33	2	.359	5	1	7-9	78	1	2	.975
19 Hall, Christian	.232	34-25	82	17	19	2	0	7	17	42	.512	25	1	28	1	.405	3	0	0-0	0	0	0	.000
7 Fabian, Deric	.228	38-29	101	18	23	3	0	5	24	41	.406	18	1	30	2	.347	1	1	5-5	26	60	5	.945
27 Peirce, Bobby	.224	34-28	107	25	24	2	2	5	20	45	.421	16	5	31	2	.352	0	0	4-5	75	4	1	.988
5 Hernandez, Javon	.171	32-25	82	12	14	2	1	0	5	18	.220	10	1	12	4	.266	1	2	7-8	33	62	3	.969
51 Mauldin, Ty	.500	3-0	2	0	1	0	0	0	0	1	.500	0	0	0	0	.500	0	0	0-0	1	0	0	1.000
14 Belyeu, Cade	.304	28-16	56	18	17	4	1	3	10	32	.571	9	8	19	0	.459	1	0	2-3	31	1	0	1.000
6 Stricklin, Cale	.296	12-11	27	7	8	1	0	0	5	9	.333	5	3	4	0	.457	0	0	0-0	79	7	1	.989
4 Wright, Carter	.294	20-11	51	8	15	6	0	0	6	21	.412	5	1	7	0	.368	0	0	2-2	75	12	0	1.000
11 Miller, Gavin	.288	24-14	59	14	17	5	0	3	9	31	.525	7	1	15	2	.373	0	0	0-0	9	9	2	.900
1 Green, Caden	.256	23-14	43	6	11	2	0	2	7	19	.442	1	3	7	0	.313	1	1	0-0	14	23	3	.925
8 Guevara, Eric	.171	14-11	35	3	6	1	0	1	7	10	.286	6	0	11	1	.293	0	0	0-0	9	14	2	.920
16 Edwards, Cole	.167	9-3	12	2	2	0	0	0	0	2	.167	2	0	4	1	.286	0	0	0-0	2	0	1	.667
10 Freeman, Kaleb	.118	10-4	17	3	2	1	0	1	4	6	.353	3	0	6	0	.238	1	0	0-0	3	2	0	1.000
52 Robertson, Sam	.000	6-0	0	2	0	0	0	0	0	0	.000	0	1	0	0	1.000	0	0	3-3	0	0	0	.000
Totals	.268	43	1374	297	368	74	8	63	272	647	.471	230	49	350	20	.386	25	16	66-76	1090	355	34	.977
Opponents	.282	43	1452	264	410	81	5	67	250	702	.483	171	48	379	14	.374	11	15	42-58	1063	330	38	.973


LOB - Team (335), Opp (343). DPs turned - Team (22), Opp (23). CI - Team (0), Opp (1). IBB - Team (5), McMurray, C. 3, Irish, I. 1, Hall, C. 1, Opp (4). Picked off - Stanfield, C 1.

(All games Sorted by Earned run avg)

Player	era	w-l	app gs	cg	sho	sv	ip	h	r	er	bb	so	2b	3b	hr	b/avg	wp	hp	bk s	sfa s	sha
24 Myers, Carson	4.22	2-3	11 7	0	0/0	0	42.2	43	20	20	20	30	4	1	6	.261	1	3	0	1	0
38 McBride, Conner	5.56	3-3	10 7	0	0/0	0	34.0	34	23	21	17	33	6	0	8	.270	3	4	1	2	2
46 Allsup, Chase	6.85	2-3	10 9	0	0/0	0	46.0	57	38	35	13	51	14	1	12	.298	5	2	0	2	1
12 Nelson, Drew	0.00	0-0	2 0	0	0/0	0	1.2	2	0	0	1	3	0	0	0	.286	3	0	0	0	0
23 Carlson, Parker	3.38	2-1	17 0	0	0/0	1	21.1	18	9	8	9	19	5	0	2	.225	3	3	0	1	0
22 Murphy, Hayden	3.38	1-0	10 0	0	0/0	0	10.2	11	5	4	8	10	2	0	1	.282	1	1	0	0	1
41 Armstrong, John	3.54	1-1	16 0	0	0/0	2	28.0	27	12	11	15	36	2	0	4	.250	2	3	0	1	1
25 Bauman, Tanner	4.72	2-2	17 3	0	0/0	0	26.2	27	15	14	12	32	1	0	4	.262	1	6	0	0	3
20 Watts, Dylan	5.13	0-2	12 4	0	0/0	1	26.1	34	20	15	3	29	9	0	5	.315	1	4	0	3	1
29 Herberholz,Christia	5.46	1-2	12 5	0	0/0	1	29.2	33	19	18	10	37	9	1	4	.277	6	2	0	0	3
43 Petrovic, Alex	5.73	0-0	7 0	0	0/0	0	11.0	15	8	7	3	17	5	0	5	.313	0	1	0	0	1
77 Crotchfelt, Zach	6.14	1-1	7 0	0	0/0	0	7.1	10	6	5	6	10	0	1	2	.323	2	2	0	0	1
40 Tilly, Cam	6.75	3-1	13 0	0	0/0	0	22.2	20	18	17	13	26	5	1	1	.227	5	5	0	0	0
33 Cannon, Will	8.66	0-1	13 1	0	0/0	1	17.2	22	17	17	11	19	2	0	5	.306	1	3	0	0	0
45 Gonzalez, Joseph	9.72	2-1	8 7	0	0/0	0	25.0	37	32	27	16	13	8	0	5	.333	0	7	0	0	0
13 Schorr, Ben	9.82	0-1	7 0	0	0/0	0	3.2	5	4	4	1	2	1	0	2	.357	2	0	0	0	1
47 Keshock, Cameron	11.57	0-0	3 0	0	0/0	0	2.1	2	3	3	2	2	2	0	0	.222	0	1	0	0	0
32 Graves, Griffin	12.46	1-0	5 0	0	0/0	0	4.1	7	7	6	6	7	3	0	1	.350	0	0	0	1	0
54 Copeland, Konner	18.00	0-0	1 0	0	0/0	0	1.0	2	2	2	2	3	1	0	0	.400	0	0	0	0	0
53 Keplinger, Konner	20.25	0-0	2 0	0	0/0	0	1.1	4	6	3	3	0	2	0	0	.500	1	1	0	0	0
Totals	5.85	21-22	43 43	0	0/0	6	363.1	410	264	236	171	379	81	5	67	.282	37	48	1	11	15
Opponents	6.86	22-21	43 43	1	2/2	9	354.1	368	297	270	230	350	74	8	63	.268	33	49	11	25	16

PB - Team (5), Irish, I. 3, Wright, C. 2, Opp (4). Pickoffs - Team (1), Wright, C. 1, Opp (1). SBA/ATT - Irish, I. (21-30), Stricklin, C (15-18), Myers, C. (7-10), McBride, C. (5-9), Wright, C. (6-7), Allsup, C. (5-6), Gonzalez, J. (6-6), Herberholz, C (3-5), Cannon, W. (3-4), Carlson, P. (2-4), Bauman, T. (2-4), Watts, D. (2-3), Tilly, C. (2-2), Crotchfelt, Z (2-2), Murphy, H. (2-2), Armstrong, J (1-1).







SEC STATS



2024 Auburn Baseball Conference statistics for Auburn (as of Apr 28, 2024) (SEC games only Sorted by Batting avg)



Record: 3-18 Home: 2-7 Away: 1-11 SEC: 3-18

Player	avg	gp-gs	ab	r	h	2b	3b	hr	rbi	tb	slg%	bb	hp	so	gdp	ob%	sf	sh	sb-att	ро	а	е	fld%
18 Irish, Ike	.318	17-16	66	14	21	4	0	4	17	37	.561	6	1	12	1	.384	0	0	3-3	84	8	0	1.000
14 Belyeu, Cade	.289	13-11	38	9	11	2	0	2	7	19	.500	4	3	16	0	.400	0	0	2-2	22	1	0	1.000
26 McMurray, Cooper	.278	21-21	72	9	20	5	0	5	17	40	.556	17	2	30	0	.419	2	0	0-0	142	12	1	.994
3 Stanfield, Chris	.268	20-19	71	6	19	2	0	0	5	21	.296	4	1	20	1	.312	1	0	2-3	39	0	0	1.000
2 Weiss, Cooper	.228	21-21	79	9	18	4	0	0	5	22	.278	12	1	24	1	.326	3	2	5-8	23	36	1	.983
21 Maners, Mason	.218	17-16	55	9	12	3	0	2	4	21	.382	5	2	17	2	.306	0	3	0-0	34	0	1	.971
5 Hernandez, Javon	.186	16-12	43	4	8	2	0	0	1	10	.233	1	1	7	3	.222	0	0	2-3	12	37	1	.980
7 Fabian, Deric	.159	18-13	44	4	7	1	0	0	2	8	.182	3	0	17	0	.213	0	0	1-1	16	25	1	.976
27 Peirce, Bobby	.152	17-12	46	6	7	1	0	0	2	8	.174	7	0	13	0	.264	0	0	3-3	31	1	0	1.000
1 Green, Caden	.304	10-7	23	2	7	2	0	1	4	12	.522	0	1	4	0	.333	0	1	0-0	7	14	3	.875
4 Wright, Carter	.270	13-7	37	4	10	3	0	0	4	13	.351	0	0	7	0	.270	0	0	1-1	37	6	0	1.000
11 Miller, Gavin	.269	10-6	26	4	7	1	0	2	2	14	.538	1	0	10	1	.296	0	0	0-0	2	1	1	.750
6 Stricklin, Cale	.250	8-8	20	3	5	0	0	0	3	5	.250	1	3	4	0	.375	0	0	0-0	53	5	1	.983
19 Hall, Christian	.233	16-9	30	7	7	0	0	1	5	10	.333	8	1	14	0	.400	1	0	0-0	0	0	0	.000
8 Guevara, Eric	.125	9-8	24	2	3	1	0	1	3	7	.292	2	0	8	1	.192	0	0	0-0	6	10	0	1.000
10 Freeman, Kaleb	.111	4-3	9	1	1	0	0	1	1	4	.444	2	0	4	0	.273	0	0	0-0	3	0	0	1.000
16 Edwards, Cole	.000	2-0	2	0	0	0	0	0	0	0	.000	0	0	1	1	.000	0	0	0-0	0	0	0	.000
Totals	.238	21	685	93	163	31	0	19	82	251	.366	73	16	208	11	.323	7	6	19-24	526	173	14	.980
Opponents	.331	21	744	169	246	51	3	46	160	441	.593	97	25	165	5	.422	6	6	16-27	546	171	15	.980

LOB - Team (149), Opp (183). DPs turned - Team (10), Opp (11). CI - Team (0), Opp (1). IBB - Team (3), McMurray, C. 2, Irish, I. 1, Opp (4).

(SEC games only Sorted by Earned run avg)

Player	era	w-l	арро	qs	cq	sho	sv	ip	h	r	er	bb	so	2b	3b	hr	b/avg	wp	hp	bk s	sfa s	sha
24 Myers, Carson	4.62	1-2	7	3	0	0/0	0	25.1	28	13	13	12	17	3	1	3	.280	1	0	0	0	0
20 Watts, Dylan	6.38	0-2	6	4	0	0/0	0	18.1	24	15	13	2	19	7	0	5	.320	1	3	0	2	1
25 Bauman, Tanner	6.61	0-2	9	3	0	0/0	0	16.1	20	13	12	9	16	0	0	4	.303	0	6	0	0	2
46 Allsup, Chase	9.27	0-3	5	4	0	0/0	0	22.1	35	24	23	6	20	9	0	9	.350	1	0	0	1	0
22 Murphy, Hayden	4.50	0-0	3	0	0	0/0	0	4.0	5	2	2	4	2	2	0	0	.313	1	0	0	0	0
41 Armstrong, John	5.28	1-1	9	0	0	0/0	1	15.1	22	10	9	11	24	2	0	3	.328	2	2	0	1	0
23 Carlson, Parker	5.68	1-1	10	0	0	0/0	1	12.2	15	9	8	5	10	5	0	2	.283	3	2	0	1	0
38 McBride, Conner	9.39	0-3	6	3	0	0/0	0	15.1	22	18	16	13	18	4	0	6	.361	2	2	0	1	1
33 Cannon, Will	10.03	0-1	8	1	0	0/0	1	11.2	16	13	13	8	8	1	0	3	.333	0	1	0	0	0
45 Gonzalez, Joseph	10.03	0-0	4	3	0	0/0	0	11.2	23	17	13	8	6	4	0	3	.397	0	3	0	0	0
13 Schorr, Ben	10.80	0-1	6	0	0	0/0	0	3.1	5	4	4	1	1	1	0	2	.385	2	0	0	0	1
43 Petrovic, Alex	11.57	0-0	3	0	0	0/0	0	4.2	10	6	6	1	6	3	0	4	.455	0	1	0	0	1
40 Tilly, Cam	12.19	0-1	7	0	0	0/0	0	10.1	13	15	14	12	15	5	1	1	.289	3	4	0	0	0
29 Herberholz, Christia	13.50	0-1	3	0	0	0/0	0	2.0	4	3	3	1	0	3	0	0	.400	1	1	0	0	0
77 Crotchfelt, Zach	13.50	0-0	1	0	0	0/0	0	0.2	1	2	1	1	0	0	1	0	.333	0	0	0	0	0
32 Graves, Griffin	33.75	0-0	2	0	0	0/0	0	1.1	3	5	5	3	3	2	0	1	.429	0	0	0	0	0
Totals	7.90	3-18	21	21	0	0/0	3	175.1	246	169	154	97	165	51	3	46	.331	17	25	0	6	6
Opponents	3.96	18-3	21	21	1	2/2	6	182.0	163	93	80	73	208	31	0	19	.238	16	16	1	7	6

PB - Team (2), Wright, C. 1, Irish, I. 1, Opp (2). Pickoffs - Team (1), Wright, C. 1. SBA/ATT - Stricklin, C (7-10), Irish, I. (5-9), McBride, C. (2-6), Wright, C. (4-5), Myers, C. (1-4), Bauman, T. (1-3), Allsup, C. (2-3), Cannon, W. (2-3), Tilly, C. (2-2), Watts, D. (2-2), Gonzalez, J. (1-1), Armstrong, J (1-1), Murphy, H. (1-1), Carlson, P. (1-1).



GAME SUMMARY



2024 Auburn Baseball Games Summary for Auburn (as of Apr 29, 2024) (All games)



Score by innings	1	2	3	4	5	6	7	8	9	EX	Total
Auburn	56	31	47	34	25	40	25	29	10	0	297
Opponents	32	35	31	37	30	34	28	21	15	1	264

Record when			
Overall	21-22	After 6 leading	18-3
Conference	3-18	trailing	3-17
Non-Conference	18-4	tied	0-2
Home games	15-10	After 7 leading	14-0
Away games	2-11	trailing	1-15
Neutral site	4-1	tied	1-3
Day games	12-10	After 8 leading	15-0
Night games	9-12	trailing	0-15
vs Left starter	7-9	tied	1-2
vs Right starter	14-13		
1-Run games	2-7	Hit 0 home runs	2-11
2-Run games	3-3	1 home run	3-4
5+Run games	13-9	2+ home runs	16-7
Extra innings Shutouts	0-2 0-2	Oppoport O homo rups	6-4
Silutouts	0-2	Opponent 0 home runs 1 home run	11-5
Scoring 0-2 runs	1-9	2+ HRs	4-13
3-5 runs	0-7	21 1113	7-13
6-9 runs	12-6	Made 0 errors	12-8
10+ runs	8-0	1 error	7-10
10	0 0	2+ errors	2-4
Opponent 0-2 runs	8-1	= 1 0.1010	
3-5 runs	8-5	Opp. made 0 errors	7-8
6-9 runs	5-8	1 error	10-10
10+ runs	0-8	2+ errors	4-4
Scored in 1st inning	14-7	Out-hit opponent	15-2
Opp. scored in 1st	8-7	Out-hit by opponent	4-20
Scores first	11-10	Hits are tied	2-0
Opp. scores first	10-12		

Docord	whon	toom	scores:
кесога	wnen	team	scores:

Runs W-L	_		_	_	-	-	_	_
Docore	d whom	 ont co	04001					

Record when opponent scores:

Runs	0	1	2	3	4	5	6	7	8	9	10+
W-L	0-0	5-1	3-0	2-3	2-1	4-1	3-3	0-0	2-2	0-3	0-8

Record when leading after:

Record when trailing after:

Inn.	1	2	3	4	5	6	7	8
W-I	3-7	2-12	3-14	4-15	4-14	3-17	1-15	0-15

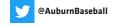
Record when tied after:

Inn.	1	2	3	4	5	6	7	8
W-L	8-11	6-7	2-5	0-2	0-4	0-2	1-3	1-2

Current winning streak: 1 Longest winning streak: 6 Longest losing streak: 6

Home attendance : 104946 (25 dates avg = 4197) Away attendance : 123158 (18 dates avg = 6842) Total attendance: 228104 (43 dates avg = 5304)











					Allsup,	Chase							
Year	avg gp-	-os ab r	h 2b	3b	hr rbi	tb slg%	bb hbp	so adp	ob%	sf sh sb-a	att po	а	e fld%
2023	.000 0-	3	0 0	0	0 0	0 .000	0 0	0 0	.000	0 0 0-0		0	1 .000
2024	.000 0-		0 0	0	0 0	0 .000	0 0	0 0	.000	0 0 0-0		2	1 .750
TOTAL	.000 0-		0 0	0	0 0	0 .000	0 0	0 0	.000	0 0 0-0		2	2 .600
Year	era w-	l app gs	cg sho	SV	ip h	ı r er	bb so	o 2b 31	o hr	bf bavg	wp hbp	bk	sfa sha
2022	4.50 1-0		0 0/0	1	12.0 10		7 7) 2	54 .238	2 3	0	2 0
2023	4.15 1-		0 0/1	0	21.2 21		17 20		1 2	108 .244	3 3	0	1 1
2024	9.27 0-	3 5 4	0 0/0	0	22.1 35	24 23	6 20) 9 (9	107 .350	1 0	0	1 0
TOTAL	6.27 2-	4 25 7	0 0/1	1	56.0 66	46 39	30 47		1 13	269 .289	6 6	0	4 1
				F	Armstror	ng, John							
Year	avg gp-	-gs ab r	h 2b	3b	hr rbi	tb slg%	bb hbp	so gdp	ob%	sf sh sb-a	att po	а	e fld%
2022	.000 0-		0 0	0	0 0	0 .000	0 0	0 0	.000	0 0 0-0	· ·	2	1 .667
2023	.000 0-		0 0	0	0 0	0 .000	0 0	0 0	.000	0 0 0-0		0	0 1.000
2024	.000 0-		0 0	0	0 0	0 .000	0 0	0 0	.000	0 0 0-0		0	0 1.000
TOTAL	.000 0-		0 0	0	0 0	0 .000	0 0	0 0	.000	0 0 0-0		2	1 .833
Year	era w-		cg sho	SV	ip t		bb so			bf bavg	wp hbp	bk	sfa sha
2022	6.00 1-0		0 0/0	0	6.0 7		4 9			27 .318	1 0	0	1 0
2023	6.75 2-2		0 0/0	0	14.2 25		9 11		2	81 .385	1 5	2	2 0
2024	5.28 1-		0 0/0	1	15.1 22		11 24		3 5	81 .328	2 2 4 7	0	1 0
TOTAL	6.00 4-	3 23 1	0 0/0	1	36.0 54	30 24	24 44	+ 0 () 5	189 .351	4 7	2	4 0
					Bauman	Tanner							
Year	avg gp-	-qs ab r	h 2b	3b	hr rbi	tb slq%	bb hbp	so gdp	ob%	sf sh sb-a	att po	а	e fld%
2023	.000 0-	-0 0 0	0 0	0	0 0	0 .000	0 0	0 0	.000	0 0 0-0) 1	3	1 .800
2024	.000 0-	-0 0 0	0 0	0	0 0	0 .000	0 0	0 0	.000	0 0 0-0) 1	2	1 .750
TOTAL	.000 0-	-0 0 0	0 0	0	0 0	0 .000	0 0	0 0	.000	0 0 0-0		5	2 .778
Vaar	0.50		00 000	0.1	in h		hh oc	26 21		hf have	مطط ميي	la la	ofo obo
Year	era w-		cg sho 0 0/1	SV 4	32.2 30		bb sc			bf bavg 152 .242	wp hbp	bk 1	sfa sha
2023 2024	6.61 3- 6.61 0-2		0 0/1 0 0/0	1			19 23 9 16		5 4	152 .242 83 .303	4 8 0 6	1	1 0 0 2
TOTAL	6.61 3-		0 0/0	1	16.1 20 49.0 50		28 39) 4	235 .263	4 14	1	1 2
TOTAL	0.01 5-	3 23 4	0 0/1	'	43.0 30	7 37 30	20 33	, , ,	, ,	200 .200	7 17	'	1 2
					Canno	n, Will							
Year	avg gp-	-gs ab r	h 2b	3b	hr rbi	tb slg%	bb hbp	so gdp	ob%	sf sh sb-a	att po	а	e fld%
2023	.000 0-	-0 0 0	0 0	0	0 0	0 .000	0 0	0 0	.000	0 0 0-0	0 0	7	1 .875
2024	.000 0-	-0 0 0	0 0	0	0 0	0 .000	0 0	0 0	.000	0 0 0-0) 2	0	0 1.000
TOTAL	.000 0-	-0 0 0	0 0	0	0 0	0 .000	0 0	0 0	.000	0 0 0-0) 2	7	1 .900
Year	era w-	l app gs	cg sho	SV	ip h	ı r er	bb so	o 2b 31	o hr	bf bavg	wp hbp	bk	sfa sha
2023	4.25 2-		0 0/0	2	29.2 30		17 25			136 .273	4 6	0	2 1
2023	10.03 0-		0 0/0	1	11.2 16		8 8) 3	57 .333	0 1	0	0 0
TOTAL	5.88 2-		0 0/0	3	41.1 46		25 33) 5	193 .291	4 7	0	2 1
IOIAL	J.00 Z-	. 41 4	3 0/0	J	71.1 40	, 21 21	20 00	, 10 (, ,	100 .201	7 /	U	١ ـ









							Carls	on,	Park	er													
Year	avq	ap-as	ab	r	h 2b	3b	hr	rbi	tb slq	%	bb ht	n	so q	dp	ob%	sf :	sh	sb-at	t	po	а	е	fld%
2024	.000	0-0	0	0	0 0	0	0	0	0 .00		0	0	0	0	.000	0	0	0-0		0	3		.000
TOTAL	.000	0-0	0	0	0 0	0	0	0	0 .00	00	0	0	0	0	.000	0	0	0-0		0	3	0 1	.000
Year	era	w-l	арр	gs	cg sho	SV	ip	h	r	er	bb	SO	2b	3b	hr	b	fk	bavg	wp	hbp	bk	sfa	sha
2023	6.00	0-0	6	0	0 0/0	1	6.0	8		4	8	5	0	0	0	33		.320	0	0	0	0	0
2024	5.68	1-1	10	0	0 0/0	1	12.2	15		8	5	10	5	0	2	6		.283	3	2	0	1	0
TOTAL	5.79	1-1	16	0	0 0/0	2	18.2	23	13	12	13	15	5	0	2	94	4	.295	3	2	0	1	0
						(3onza	ılez,	Jose	ph													
Year	avg	gp-gs	ab	r	h 2b	3b	hr	rbi	tb slg	%	bb hb	р	so g	dp	ob%	sf	sh	sb-at	t	ро	а	е	fld%
2021	.000	0-0	0	0	0 0	0	0	0	0 .00		0	0	0	0	.000	0	0	0-0		0	3		.750
2022	.000	0-0	0	0	0 0	0	0	0	0 .00		0	0	0	0	.000	0	0	0-0		3	6		.000
2024	.000	0-0	0	0	0 0	0	0	0	0 .00		0	0	0	0	.000	0	0	0-0		4	0		.000
TOTAL	.000	0-0	0	0	0 0	0	0	0	0 .00)0	0	0	0	0	.000	0	0	0-0		7	9	1	.941
Year	era	W - l	app	gs	cg sho	SV	ip	h		er	bb	SO	2b	3b	hr	b		bavg	wp	hbp	bk	sfa	sha
2021	8.56	2-3	12	4	0 0/0	0	27.1	38		26	9	15	6	1	2	130		.330	5	5	0	1	0
2022	3.20	4-2	7	7	1 0/1	0	45.0	50		16	5	24	8	0	5	190		.275	2	1	1	2	0
2024	10.03	0-0	4	3	0 0/0	0	11.2	23		13	8	6	4	0	3	69		.397	0	3	0	0	0
TOTAL	5.89	6-5	23	14	1 0/1	0	84.0	111	61	55	22	45	18	1	10	389	9	.313	7	9	1	3	U
							Gre	en,(Cader	1													
Year	avg	gp-gs	ab	r	h 2b	3b	hr	rbi	tb slg	%	bb ht	р	so g	dp	ob%	sf	sh	sb-at	t	ро	а	е	fld%
2023	.210	28-28	81	10	17 1	0	2	16	24 .29	96	11	3	22	2	.320	2	4	1-1		48	52	1	.990
2024	.304	10-7	23	2	7 2	0	1		12 .52		0	1	4	0	.333	0	1	0-0		7	14		.875
TOTAL	.231	38-35	104	12	24 3	0	3	20	36 .34	16	11	4	26	2	.322	2	5	1-1		55	66	4	.968
						Нє	erbert	nolz	,Chris	stiar	1												
Year	avg	gp-gs	ab	r	h 2b	3b	hr	rbi	tb slg	%	bb ht) p	so g	dp	ob%	sf :	sh	sb-at	t	ро	а	е	fld%
2023	.000	0-0	0	0	0 0	0	0	0	0 .00	00	0	0	0	0	.000	0	0	0-0		0	2	1	.667
2024	.000	0-0	0	0	0 0	0	0	0	0 .00	00	0	0	0	0	.000	0	0	0-0		0	1	1	.500
TOTAL	.000	0-0	0	0	0 0	0	0	0	0 .00	00	0	0	0	0	.000	0	0	0-0		0	3	2	.600
Year	era	w-l	арр	gs	cg sho	SV	ip	h	r	er	bb	SO	2b	3b	hr	b	f b	bavg	wp	hbp	bk	sfa	sha
2023	2.30	1-1	10	5	0 0/0	0	31.1	26	10	8	15	27	7	0	2	130	0 .	.234	0	2	0	0	2
2024	13.50	0-1	3	0	0 0/0	0	2.0	4	3	3	1	0	3	0	0	12		.400	1	1	0	0	0
TOTAL	2.97	1-2	13	5	0 0/0	0	33.1	30	13	11	16	27	10	0	2	142	2	.248	1	3	0	0	2
							Ir	ish,	lke														
Year	avg	gp-gs	ab	r	h 2b	3b	hr	rbi	tb slg	%	bb ht	р	so g	dp	ob%	sf :	sh	sb-at	t	ро	а	е	fld%
2023	.275	30-30	120	23	33 7	0	5	24	55 .45	58	12	4	25	3	.353	3	0	1-1		60	1	3	.953
2024	.318	17-16	66	14	21 4	0	4	17	37 .56	31	6	1	12	1	.384	0	0	3-3		84	8	0 1	.000
TOTAL	.290	47-46	186	37	54 11	0	9	41	92 .49	95	18	5	37	4	.363	3	0	4-4		144	9	3	.981











							N	1cM	urra	ıy, (Coope	r												
Year	avo	qp-qs	ab	r	h	2b	3b	hr	rbi	tb	slq%	bb	hbp	S0	gdp	ob%	sf	sh	sb-ati	t r	00	а	е	fld%
2023		26-24	84	22	26		0	11	35	63		25	2	32	0	.469	2	0	1-1		15	7		.000
2024	.278	21-21	72	9	20		0	5	17	40		17	2	30	0	.419	2	0	0-0			12	1	.994
TOTAL	.295	47-45	156	31	46	9	0	16	52	103	.660	42	4	62	0	.447	4	0	1-1	28	37	19	1	.997
								M	iller	, G:	avin													
Year	avg	gp-gs	ab	r	h	2b	3b	hr	rbi	tb	slg%	bb	hbp	S0	gdp	ob%	sf	sh	sb-at	t p	00	а	е	fld%
2023	.111	8-1	9	0	1	1	0	0	0	2	.222	0	2	4	0	.273	0	0	0-0		1	3	0 1	.000
2024	.269	10-6	26	4	7	1	0	2	2	14	.538	1	0	10	1	.296	0	0	0-0		2	1	1	.750
TOTAL	.229	18-7	35	4	8	2	0	2	2	16	.457	1	2	14	1	.289	0	0	0-0		3	4	1	.875
								Mur	phy	, H	ayden													
Year	avg	gp-gs	ab	r	h	2b	3b	hr	rbi	tb	slg%	bb	hbp	S 0	gdp	ob%	sf	sh	sb-at	t p	00	а	е	fld%
2024	.000	0-0	0	0	0	0	0	0	0	C	.000	0	0	0	0	.000	0	0	0-0		1	0	0 1	.000
TOTAL	.000	0-0	0	0	0	0	0	0	0	C	.000	0	0	0	0	.000	0	0	0-0		1	0	0 1	.000
Year	era	W-l	арр	gs	cg	sho	SV		ip	h	r er	bb) S0	2 t) 3t	hr		bf	bavg	wp h	nbp	bk	sfa	sha
2023	15.63	0-0	5	0	0	0/0	0	6	.1 '	12	11 11	2	1 7	• 3	3 (3	3	34	.414	2	0	0	1	0
2024	4.50	0-0	3	0	0	0/0	0	4		5	2 2					0		20	.313	1	0	0	0	0
TOTAL	11.32	0-0	8	0	0	0/0	0	10	.1 '	17	13 13	8	3 9	1 (5 () 3	į	54	.378	3	0	0	1	0
								Ne	lso	n, [Drew													
Year	avg	gp-gs	ab	r	h	2b	3b	hr	rbi	tb	slg%	bb	hbp	SO	gdp	ob%	sf	sh	sb-at	t p	00	а	е	fld%
Year	era	w-l	арр	gs	cg	sho	SV		ip	h	r er	bb) SO	21) 3k	hr		bf	bavg	wp h	nbp	bk	sfa	sha
2023	8.10	1-2	10	2	0	0/0	1	13	.1 '	10	12 12	13	3 17		1 () 2	6	35	.213	1	3	1	2	0
TOTAL	8.10	1-2	10	2	0	0/0	1	13	.1 '	10	12 12	13	3 17	. 4	1 (2	6	35	.213	1	3	1	2	0
								Pe	irce	, В	obby													
Year	avg	qp-qs	ab	r	h	2b	3b	hr	rbi	tb	slq%	bb	hbp	S0	gdp	ob%	sf	sh	sb-ati	t p	00	а	е	fld%
2021	.333	2-1	3	0	1	0	0	0	1	1	- ''	0	0	0	0	.333	0	0	0-0		0	0	0	.000
2022	.298	24-21	84	15	25	2	2	6	15	49	.583	5	1	20	3	.344	0	0	2-2	4	11	2	1	.977
2023	.318	27-27	110	27	35	6	1	4	11	55	.500	10	6	27	1	.402	1	0	3-4	5	57	4	2	.968
2024	.152	17-12	46	6	7	1	0	0	2	8	.174	7	0	13	0	.264	0	0	3-3	3	31	1	0 1	.000
TOTAL	.280	70-61	243	48	68	9	3	10	29	113	3 .465	22	7	60	4	.355	1	0	8-9	12	29	7	3	.978
								Sta	nfie	ld,	Chris													
Year	avg	gp-gs	ab	r	h	2b	3b	hr	rbi	tb	slg%	bb	hbp	S0	gdp	ob%	sf	sh	sb-at	t p	00	а	е	fld%
2023	.248	29-25	101	21	25	4	0	1	9	32	2 .317	14	1	32	0	.342	1	2	4-6	5	54	3	1	.983
2024	000	00 40	7.4	6	19	2	0	0	_	0.4	.296		1	20	1	.312	1	0	2-3	,		_	^ 4	000
	.268	20-19	71	Ö	13		U	U	5	21	.290	4		20	- 1	.512	- 1	U	2-3		39	0	0 1	.000









				Wright, Carter																	
Year	avg gp-gs	ab	r	h	2b	3b	hr	rbi	tb	slg%	bb	hbp	S0	gdp	ob%	sf	sh	sb-att	ро	а	e fld%
2023	.273 7-3	11	1	3	0	0	0	4	3	.273	2	1	0	0	.400	1	0	0-0	32	6	0 1.000
2024	.270 13-7	37	4	10	3	0	0	4	13	.351	0	0	7	0	.270	0	0	1-1	37	6	0 1.000
TOTAL	271 20-10	48	5	13	3	0	0	8	16	333	2	1	7	0	308	1	0	1-1	69	12	0.1.000





CAREER STATS vs. OLE MISS



Individual Career History vs Ole Miss



	Allsup, Chase																						
Year	avg	ap-as	ab	r	h	2b	3b	hr r	bi th	s sl	n %	bb h	nhn	S0 (ndn	ob%	cf cl	n sb-a	tt	ро	а	۵	fld%
rear	avg	90 93	40			20	30		DI II) 31	9 70	00 1	тор	30 (jup	0.070	31 31	1 30 0		ро	u		110/0
Year	era	W -	app	gs	cg	sho	SV	ip	h	r	er	bb	S0	2b	3b	hr	bf	bavg	wp	hbp	bk	sfa	sha
2022	13.50	0-0	1	0	0	0/0	0	1.1	2	4	2	2	2	0	0	1	11	.250	0	1	0	0	0
2023	7.71	0-0	1	1	0	0/0	0	2.1	4	3	2	1	1	0	0	0	14	.333	0	1	0	0	0
TOTAL	9.82	0-0	2	1	0	0/0	0	3.2	6	7	4	3	3	0	0	1	25	.300	0	2	0	0	0
							F	Armst	rong	, Jc	hn												
Year	avg	gp-gs	ab	r	h	2b	3b	hr r	bi tt	s sl	g%	bb h	nbp	S0 (jdp	ob%	sf sl	n sb-a	tt	ро	а	е	fld%
2022	.000	0-0	0	0	0	0	0	0	0 0	0. (00	0	0	0	0	.000	0 (0-0)	0	0	1	.000
TOTAL	.000	0-0	0	0	0	0	0	0	0 (0. (000	0	0	0	0	.000	0 (0-0)	0	0	1	.000
Year	era	w-l	арр	gs	cg	sho	SV	ip	h	r	er	bb	S0	2b	3b	hr	bf	bavg	wp	hbp	bk	sfa	sha
2022	99.00	0-0	1	0	0	0/0	0	0.0	2	3	2	2	0	0	0	0	4	1.000	1	0	0	0	0
TOTAL	99.00	0-0	1	0	0	0/0	0	0.0	2	3	2	2	0	0	0	0	4	1.000	1	0	0	0	0
Bauman, Tanner																							
							Į.	<u>Jauiii</u>	all, I	апп	ilei												
Year	avg	gp-gs	ab	r	h	2b	3b	hr r	bi tt	s I	g%	bb h	nbp	SO (gdp	ob%	sf sl	n sb-a	itt	ро	а	е	fld%
Year	era	W -	app	gs	cg	sho	SV	ip	h	r	er	bb	SO	2b	3b	hr	bf	bavg	wp	hbp	bk	sfa	sha
2023	0.00	1-0	1	0	0	0/0	0	3.1	3	0	0	0	2	1	0	0	15	.214	0	1	0	0	0
TOTAL	0.00	1-0	1	0	0	0/0	0	3.1	3	0	0	0	2	1	0	0	15	.214	0	1	0	0	0
								Can	non,	Wi													
Year	avg	gp-gs	ab	r	h	2b	3b	hr r	bi th	s I	g %	bb h	nbp	so g	gdp	ob%	sf sl	n sb-a	itt	ро	а	е	fld%
Year	era	w-l	арр	qs	cq	sho	SV	ip	h	r	er	bb	SO	2b	3b	hr	bf	bavg	wp	hbp	bk	sfa	sha
2023	9.00	0-0	1	0	0	0/0	0	1.0	2	1	1	0	1	0	0	0	5	.500	2	0	0	1	0
TOTAL	9.00	0-0	1	0	0	0/0	0	1.0	2	1	1	0	1	0	0	0	5	.500	2	0	0	1	0
							(-	onza	le7	lns	enh												
								701124	102, 3	, 0 0	Орп												
Year	avg	gp-gs	ab	r	h	2b	3b		bi tt		g %		nbp		gdp	ob%	sf sl			ро	а		fld%
2022	.000	0-0	0	0	0	0	0	0	0 (00	0	0	0		.000	0 (1	1		.000
TOTAL	.000	0-0	0	0	0	0	0	0	0 (0. (000	0	0	0	0	.000	0 (0-0)	1	1	0 1	.000
Year	era	W -	арр	gs	cg	sho	SV	ip	h	r	er	bb	S0	2b	3b	hr	bf	bavg	wp	hbp	bk	sfa	sha
2021	6.75	0-1	2	0	0	0/0	0	1.1	1	1	1	0	0	0	0	1	5	.200	0	0	0	0	0
2022	7.20	0-1	1	1	0	0/0	0	5.0	7	4	4	1	7	1	0	1	24	.333	0	2	0	0	0
TOTAL	7.11	0-2	3	1	0	0/0	0	6.1	8	5	5	1	7	1	0	2	29	.308	0	2	0	0	0





CAREER STATS vs. OLE MISS



Individual Career History vs Ole Miss



								Gre	een	, Ca	den													
Year	avq	ap-as	ab	r	h	2b	3b	hr	rbi	tb	sla%	bb	hbp	S0	adp	ob%	sf	sh	sb-at	+	po	а	0	fld%
2023	.455	3-3	11	2	5		0	0	4	5	.455	3	1 1	4	<u>gup</u>	.600	0	0	0-0	l .	7	8		1.000
TOTAL	.455	3-3	11	2	5		0	0	4	5	.455		1	4	0	.600	0	0	0-0		7	8		1.000
							Шо	rhor	·h o l	7.0	hriot	ion												
							не	rber	ПОП	Z,C	<u>hrist</u>	ian												
Year	avg	gp-gs	ab	r	h	2b	3b	hr	rbi	tb	slg%	bb	hbp	S0	gdp	ob%	sf	sh	sb-at	t	ро	а	е	fld%
Year	era	w -l	app	qs	cq	sho	SV	i	р	h	r e	er bb	so.	2b	3 t	hr		bf	bavq	wp	hbp	bk	sfa	sha
2023	0.00	0-0	1	1	0	0/0	0	2.		1		0 0							.143	0	0	0	0	0
TOTAL	0.00	0-0	1	1	0	0/0	0	2.		1		0 0							.143	0	0	0	0	0
									rish	า, Ik	е													
Vaas	0110	~~ ~~	o lo			26	26	h.c	ele !	t la	0100/	la la	la la sa		مامم	a h 0/	o f	a la	ob ot					6140/
Year 2023	.462	gp-gs 3-3	13	r 5	6	2b 0	3b 0	<u>hr</u>	rbi 5	12		1	hbp 1	2	gdp 0	.533	sf 0	sh 0	sb-at	Į	<u>ро</u>	0 0	е 0	.000
TOTAL	.462	3-3	13		6		0	2	5		.923	1	1	2	0	.533	0	0	0-0		0	0		.000
					_																			
							M	сΜι	ırra	у, С	oop	<u>er</u>												
Year	avg	gp-gs	ab	r	h	2b	3b	hr	rbi	tb	slg%	bb	hbp	SO	gdp	ob%	sf	sh	sb-at	t	ро	а	е	fld%
2023	.214	3-3	14	5	3		0	1	6	6	.429	3	0	2	0	.333	1	0	1-1		15	0	0 1	1.000
TOTAL	.214	3-3	14	5	3	0	0	1	6	6	.429	3	0	2	0	.333	1	0	1-1		15	0	0 1	1.000
								Mur	ohy	, На	ıyder	1												
Year	avg	gp-gs	ab	r	h	2b	3b	hr	rbi	tb	slg%	bb	hbp	S0	gdp	ob%	sf	sh	sb-at	t	ро	а	е	fld%
														0.1	0.1									
Year 2023	13.50	W - I	арр 1	gs 0	с <u>д</u>	0/0	0 0	0.	р 2	h 1		<u>n bb</u> 1 0						bf 3	.333	w p	hbp 0	<u>bk</u>	sfa 0	<u>sha</u> 0
TOTAL	13.50		1	0	0	0/0	0	0.		1		1 0						3	.333	0	0	0	0	0
								NI.		- D														
								Ne	loal	1, υ	rew													
Year	avg	gp-gs	ab	r	h	2b	3b	hr	rbi	tb	slg%	bb	hbp	S0	gdp	ob%	sf	sh	sb-at	t	ро	а	е	fld%
Year	era	w -l	app	qs	ca	sho	SV	i	р	h	r e	er bb	S0	2b	3 t	hr		bf	bavq	qw	hbp	bk	sfa	sha
2023	0.00	1-0	1	0	0	0/0	0	2.		2		0 0						8	.250	0	0	0	0	0
TOTAL	0.00	1-0	1	0	0	0/0	0	2.		2		0 0						8	.250	0	0	0	0	0
								Pei	rce	, Bo	bby													
Voor	2112	~~ ~~	o lo			26	26					la la	la la sa		مام	a b 0/	o f	a b	oh ot					6140/
Year 2021	1.000	gp-gs 1-0	<u>ab</u> 1	r	h	2b 0	3b 0	<u>hr</u>	rbi 1		slg% 1.000	0 0	hbp 0	S 0	gdp 0	0b% 1.000	0	sh 0	sb-at	l	<u>ро</u>	0 0		.000
2021	.200	2-1	5	0	1	0	0	0	1	1	.200	0	0	2	0	.200	0	0	0-0		2	0		.000.
2023	.471	3-3	17	3	8		0	0	1	9	.529	1	0	3	0	.500	0	0	0-0		9	0		1.000
TOTAL	.435	6-4	23	3	10	1	0	0	3	11	.478	1	0	5	0	.458	0	0	0-0		11	0	0 1	1.000





CAREER STATS vs. OLE MISS



Individual Career History vs Ole Miss



<u>Year</u>	avg gp-gs	ab r	h	2b 3b	hr rbi	tb slg%	bb hbp	so gdp	ob%	sf sh sb-att	ро	a e fld%
2023 TOTAL	.267 3-3 .267 3-3									0 0 0-0 0 0 0-0		

Stanfield, Chris



A

TV/RADIO ROSTER



1 CADEN GREEN



2 COOPER WEISS



3 CHRIS STANFIELD



4 CARTER WRIGHT



5 JAVON HERNANDEZ



6 CALE STRICKLIN



7 DERIC FABIAN




8 ERIC GUEVARA



10 KALEB FREEMAN



11 GAVIN MILLER



12 DREW NELSON



13 BEN SCHORR



14 CADE BELYEU



16 COLE EDWARDS



18 IKE IRISH



19 CHRISTIAN HALL



20 DYLAN WATTS



21 MASON MANERS



22 HAYDEN MURPHY



23 PARKER CARLSON



24 CARSON MYERS



25 TANNER BAUMAN



26 COOPER MCMURRAY



27 BOBBY PEIRCE



29 CHRISTIAN HERBERHOLZ



32 GRIFFIN GRAVES



33 WILL CANNON



38 CONNER MCBRIDE



40 CAM TILLY



41 JOHN ARMSTRONG




43 ALEX PETROVIC



45 JOSEPH GONZALEZ



46 CHASE ALLSUP



47 CAMERON KESHOCK



49 DREW SOFIELD



51 TY MAULDIN



52 SAM ROBERTSON



53 KONNER KEPLINGER



54 KONNER COPELAND



77 ZACH CROTCHFELT



30 BUTCH THOMPSON



36 KARL NONEMAKER



39 GABE GROSS



17 EVERETT TEAFORD

