

# **2024 AUBURN BASEBALL**

AUBURN ATHLETICS COMMUNICATIONS: 392 SOUTH DONAHUE DRIVE || AUBURN, AL 36849 || AUBURNTIGERS.COM || @AUBURN\_BASEBALL

20	24 SCH	EDULE	
Day	Date	Opponent	Time/Result
FRI	FEB. 16	EASTERN KENTUCKY	W, 17-6 (7)
SAT	FEB. 17	<b>EASTERN KENTUCKY</b>	W, 6-1
SUN	FEB. 18	<b>EASTERN KENTUCKY</b>	W, 9-1
TUE	FEB. 20	UAB	W, 7-2
Fri	Feb 23	vs. #18 Iowa	W, 7-5
Sat	Feb. 24	vs. Wichita State	W, 19-8 (7)
Sun	Feb. 25	vs. #10 Virginia	L, 4-6
TUE	FEB. 27	SAMFORD	W, 12-3
SAT SAT	MAR. 2 MAR. 2	UCONN UCONN	W, 8-1 L, 4-8
SUN	MAR. 3	UCONN	W, 8-2
TUE	MAR. 5	AIR FORCE	CANCELED
WED	MAR. 6	AIR FORCE	W, 8-4
FRI	MAR. 8	AUSTIN PEAY	W, 7-6
SAT	MAR. 9	AUSTIN PEAY	L, 6-15
SUN	MAR. 10	AUSTIN PEAY	W, 24-5 (7)
Tue	Mar. 12	vs. Troy	W, 8-2
Fri	Mar. 15	at #8 Vanderbilt*	L, 1-11 (8)
Sat Sun	Mar. 16 Mar. 17	at #8 Vanderbilt* at #8 Vanderbilt*	L, 5-13 L, 6-9
Tue	Mar. 17	vs. South Alabama	W, 2-1
THU	MAR. 21	#1 ARKANSAS*	L, 0-1
FRI	MAR. 22	#1 ARKANSAS*	L, 5-6
SAT	MAR. 23	#1 ARKANSAS*	W, 8-6
TUE	MAR. 26	JACKSONVILLE STATE	W, 13-3 (7)
Thu	Mar. 28	at #4 Texas A&M*	L, 7-9
Fri	Mar. 29	at #4 Texas A&M*	L, 8-12
Sat	Mar. 30	at #4 Texas A&M*	L, 9-10 (12)
Wed	Apr. 3	at UAB	W, 10-4
FRI SAT	APR. 5 APR. 6	#4 TENNESSEE* #4 TENNESSEE*	W, 9-5 L, 2-12 (7)
SUN	APR. 7	#4 TENNESSEE*	L, 5-12 (/) L, 5-19 (7)
TUE	APR. 9	ALABAMA STATE	L, 2-3
THU	APR. 11	#8 KENTUCKY*	L, 5-6
FRI	APR. 12	#8 KENTUCKY*	L, 1-9
SAT	APR. 13	#8 KENTUCKY*	L, 8-13
TUE	APR. 16	GEORGIA TECH	W, 12-8
Fri	Apr. 19	at Mississippi State*	L, 1-8
Sun Sun	Apr. 21 Apr. 21	at Mississippi State* at Mississippi State*	L, 1-3 (7) L, 3-4 (8)
TUE	APR. 23	FLORIDA A&M	3 P.M.
Fri	Apr. 26	at LSU*	6:30 p.m.
Sat	Apr. 27	at LSU*	6 p.m.
Sun	Apr. 28	at LSU*	1 p.m.
FRI	MAY 3	OLE MISS*	6 P.M.
SAT	MAY 4	OLE MISS*	7 P.M.
SUN	MAY 5	OLE MISS*	3 P.M.
Tue	May 7	at Georgia Tech	5 p.m.
Fri	May 10	at Missouri*	6 p.m.
Sat	May 11	at Missouri*	3 p.m.
Sun	May 12	at Missouri*	1 p.m.
Tue	May 14	vs. Samford	6 p.m.
THU	MAY 16	ALABAMA*	6 P.M.
FRI SAT	MAY 17 MAY 18	ALABAMA* ALABAMA*	6 P.M. 2 P.M.
			2 P.M.
SEC T May 2	OURNAME 1-26	NT SEC Tournament	ТВА
	TOURNAM		
	1-June 3	NCAA Regionals	TBA
June 7		NCAA Super Regionals	TBA
June 1	4-24	College World Series	TBA
	Но	ome games in <b>BOLD CAPS</b>	

All home games at Plainsman Park  $\mid$  All times central

\* SEC game



# GAME 40 AUBURN, ALA. (Samford Stadium-Hitchcock Field at Plainsman Park)



# **AUBURN TIGERS** (19-20, 2-16 SEC)

**Head Coach:** Butch Thompson (Birmingham-Southern, 1992)

Career Record: 314-228-1 (10th season) | Record at Auburn: 275-207-1 (9th season)



# FLORIDA A&M RATTLERS (20-19, 15-3 SWAC)

Head Coach: Jamie Shouppe (Florida State, 1985)

Career Record: 259-287 (11th season) | Record at Florida A&M: 259-287 (11th season)

### » QUICK HITTERS

- Auburn is 8-1 in midweek games and is outscoring the opponents 74-30.
- The Tigers have turned in a 3.19 ERA with 95 strikeouts in 79.0 innings in the midweek.
- Auburn is 12-3 against non-conference competition at home this season and 17-4 overall.
- The team is outscoring its non-conference opponents 193-94.
- Auburn's starting pitchers turned in a 2.70 ERA four earned runs in 13.1 IP at Mississippi State.
- Chase Allsup is set to make his first midweek start since Apr. 11, 2023 at Georgia Tech.
- Carson Myers matched a season high with 6.0 innings pitched in the finale against the Bulldogs, marking his second and the team's fourth quality start of the season.
- Cale Stricklin has caught six of the last seven games and is hitting .375 with three runs, a double and five RBI during the span.
- Auburn is one of 11 teams in the country, including two from the Southeastern Conference, with at least 60 homers and 60 stolen bases this season.
- · Auburn is 5-0 all-time against Florida A&M with all games taking place at Plainsman Park.
- The Tigers have outscored the Rattlers 55-23 in the all-time series and have scored 11 or more runs in four of the previous five matchups, including 18 runs a season ago.

# **PITCHING MATCHUP**

AUBURN FLORIDA A&M

(1-3, 7.46) vs. TBA

TUE | JR RHP Chase Allsup

# **GAME INFO**

Date: Tuesday, April 23, 2024 Game Time: 3 p.m. CT

Site: Auburn, AL / Plainsman Park (4,403)

TV: SEC Network+

**Talent:** JJ Jackson (pxp), Mark Fuller (analyst) **Radio:** Wings 94.3 FM | AuburnTigers.com

Talent: Andy Burcham, Brad Law
Live Stats: StatBroadcast.com
Twitter Updates: @AuburnBaseball
Postgame Recap: AuburnTigers.com
Series History: Auburn leads, 5-0
Auburn: Auburn leads, 5-0

Tallahassee: N/A Neutral: N/A

Last Meeting: Auburn 18, Florida A&M 8 (3/1/23)

Streak: W5

# AUBURN

Team Leaders

Batting Average: R-JR IF Cooper McMurray (.341)
Runs: SO C Ike Irish (38)
2B: R-JR IF Cooper McMurray (11)
HR: R-JR IF Cooper McMurray (12)
RBI: Two tied (48)
Stolen Bases: GR IF Cooper Weiss (25-29)

19-20, 2-16 SEC

# **FLORIDA A&M** 20-19, 15-3 SWAC

Team Leaders

Batting Average: SR OF Ty Jackson (.373)
Runs: JR OF Janmikell Bastardo (37)
2B: GR IF Adam Haidermota (12)
HR: GR IF Sebastian Greico (9)
RBI: GR IF Sebastian Greico (44)
Stolen Bases: SR IF True Fontenot (5-6)

POTENTIAL STARTING LINEUP												
Pos.	#	Player	AVG	AB	R	Н	2B	3B	HR	RBI	SB-SBA	BB
С	6	Cale Stricklin	.381	21	7	8	1	0	0	5	0-0	5
1B	26	Cooper McMurray	.341	135	31	46	11	0	12	48	0-0	31
2B	7	Deric Fabian	.219	96	17	21	3	0	5	24	4-4	18
3B	8	Eric Guevara	.179	28	3	5	1	0	1	6	0-0	6
SS	2	Cooper Weiss	.293	140	33	41	9	0	5	29	25-29	29
LF	10	Kaleb Freeman	.100	10	1	1	0	0	1	2	0-0	2
CF	3	Chris Stanfield	.258	124	20	32	5	1	2	13	6-7	18
RF	14	Cade Belyeu	.273	44	15	12	4	1	3	7	1-2	7
DH	19	Christian Hall	.239	71	14	17	2	0	6	16	0-0	20



# AUBURN'S RECORD WHEN...

		Under
	2024	Thompson
Overall	19-20	275-207-1
SEC	2-16	98-129
Non-Conference	17-4	155-59-1
Postseason	0-0	22-21
Home	14-10	183-93-1
Away	1-9	61-88
Neutral	4-1	27-23
Current streak	L3	L3
Last 5 games	1-4	1-4
Last 10 games	1-9	1-9
Situational:		
AU scores first	9-9	174-71
Opp. scores first	10-11	101-136-1
AU scores 4+ runs	18-12	<u> 252-98-1</u>
AU scores 3 runs or less	1-8	23-109
AU leads after 7 innings	17-0	224-18
8 innings	14-0	245-14
AU trails after 7 innings	1-14	22-154
8 innings	0-13	8-162
Game tied after 7 innings	1-3	24-28-1
8 innings	1-1	9-18-1
Extra Innings	0-2 2-6	13-22
1-run games 2-run games	2-b 2-3	<u>56-55</u> 7-22
3-run games	0-1	27-27
Games decided by 5+ runs	12-8	126-68
vs. LH Starter	6-8	80-64
vs. RH Starter	13-12	196-142-1
More hits than opponent	13-2	202-36
Fewer hits than opponent	4-18	46-158
Hits are tied	2-0	24-14-1
AU has 10+ hits	13-4	169-72-1
Opp. has 10+ hits	5-16	<u>67-131-1</u>
Hit a home run	18-11	<u> 193-95-1</u>
Opp. hits a home run	14-16	129-140-1
AU quality start	2-2	74-24
Opp. quality start	1-6	<u>29-72</u> 130-55
AU commits no errors Opp. commits no error	<u>10-6</u> 5-7	80-103
орр. сопшись по епо	5-7	00-103
By Day:		
Sunday	3-5	41-40-1
Monday	0-0	3-2
Tuesday	7-1	59-22
Wednesday	1-0	21-8
Thursday	0-3	9-21
Friday	4-5	70-47
Saturday	4-6	68-64
Day Games (first pitch before 6 p.m.)  Night Games (first pitch after 6 p.m.)	9-10	145-110-1
Doubleheaders	10-10 1-3	<u>130-97</u> 32-22
Doublefieaders	1-2	JZ-ZZ
By Month:		
February	7-1	<u>57-16-1</u>
March	9-10	96-57
April	3-9	61-69
May	0-0	43-50
June	0-0	16-12
By Jersey:		
White	0-0	60-33
Blue	5-5	61-45
Orange	4-6	58-44
Gray	1-3	33-46
Pinstripes	7-1	45-28-1
Cream Throwback	1-5	15-11

# **UNIVERSITY INFORMATION**

Location	Auburn, Ala.
Enrollment	31,526
Founded	October 1, 1856
Nickname	Tigers
Colors	Burnt Orange and Navy Blue
President	Dr. Christopher B. Roberts
Athletics Director	John Cohen
Conference	Southeastern (SEC West)
Stadium / Capacity	Samford Stadium-Hitchcock Field
	at Plainsman Park / 4,403
Ticket Office Phone	855-282-2010

# **BASEBALL COACHING / SUPPORT STAFF**

Head Coach Record at Auburn / S	1 ,	mingham-Southern, 1992) 275-207-1 (.570) / 9th
Career Coaching Reco		314-228-1 (.579) / 10th
Assistant Coach	Karl Non	emaker (Vanderbilt, 2002)
Assistant Coach		Gabe Gross (Auburn, 2012)
Pitching Coach	Everett 7	Teaford (Georgia Southern)
Dir. of Player Developm	<b>nent</b> Scott Foxhall (C	ollege of Charleston, 1994)
Director of Operations		Drye (Southern Miss, 1998)
Athletic Trainer	Anthony Sandersen (	South Dakota State, 2004)
Strength & Conditionin	<b>g</b> Chris Joyner (Minne	sota State - Mankato, 2001)

# **PROGRAM HISTORY**

Modern Era Program Record (sin	ce 1949)	2,082-1,440-5 (.591)
<b>College World Series Appearance</b>	es / Last	6 / 2022
College World Series Record		4-12 (.250)
NCAA Regional Appearances/ La	ıst	24 / 2023
NCAA Regional Record		54-47 (.535)
NCAA Super Regional Appearance	ces / Last	4 / 2022
NCAA Super Regional Record		5-6 (.455)
Last Postseason Opponent	Arkansas / 202	22 College World Series
Result		Lost, 11-1

# **POSTSEASON HISTORY**

**College World Series Appearances: 6** (1967, 1976, 1994, 1997, 2019, 2022)

**Super Regional Appearances: 4** (1999, 2018, 2019, 2022)

**NCAA Regional Appearances: 24** (1963, 1967, 1976, 1978, 1987, 1989, 1993-95, 1997-2003, 2005, 2010, 2015, 2017, 2018, 2019, 2022, 2023)

NCAA Regional Titles: 8 (1967, 1976, 1994, 1997, 1999, 2018, 2019, 2022)

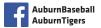
# **MEDIA RELATIONS**

**Baseball Contact:** George Nunnelley, Asst. Director - Athletics Comm.

Cell: 502-609-9982

Email: gnunnelley@auburn.edu

Twitter: @gnunnelley
Associate AD: Kirk Sampson







	2024 AUBURN BASEBALL ROSTER										
No.	Name	Pos.	CI.	B/T	Ht.	Wt.	Exp.	Hometown (Previous School)			
1	Caden Green	IF	Sr.	R/R	6-0	170		Tulsa, Okla. (Seminole State)			
2	Cooper Weiss	IF	Gr.	R/R	5-11	201	TR	Fort Myers, Fla. (Miami [OH])			
3	Chris Stanfield	OF	So.	R/R	6-2	195	1L	Tallahassee, Fla. (Chiles)			
4	Carter Wright	С	Sr.	R/R	5-10	200	1L	Blairsville, Ga. (Iowa Western)			
5	Javon Hernandez	IF	Sr.	R/R	5-7	171	TR	Danbury, Conn. (Jacksonville State)			
6	Cale Stricklin	С	Fr.	R/R	5-10	197	HS	Watkinsville, Ga. (North Oconee)			
7	Deric Fabian	IF	Jr.	R/R	6-3	190	TR	Ocala, Fla. (Florida)			
8	Eric Guevara	IF	Fr.	R/R	5-11	204	HS	Parque Lefevre, Pan. (Georgia Premier)			
10	Kaleb Freeman	IF/C	Jr.	B/R	6-0	202	JC	Flowery Branch, Ga. (St. John's River State)			
11	Gavin Miller	IF	So.	R/R	5-11	202	1L	Oakdale, Pa. (West Allegheny)			
12	Drew Nelson	LHP/OF	So.	L/L	5-11	206	1L	Troy, Ala. (Pike Liberal Arts)			
13	Ben Schorr	RHP	R-Jr.	R/R	6-1	209	2L	Columbus, Ga. (Columbus)			
14	Cade Belyeu	OF	Fr.	L/R	6-4	209	HS	Auburn, Ala. (Auburn)			
16	Cole Edwards	OF	Fr.	R/R	6-5	213	HS	Hoover, Ala. (Spain Park)			
18	lke Irish	C	So.	L/R	6-2	203	1L	Hudsonville, Mich. (St. Mary's Prep)			
19	Christian Hall	IF	Gr.	L/L	6-2	254	TR	Calera, Ala. (UAB)			
20	Dylan Watts	RHP	So.	R/R	6-2	187	JC	Enumclaw, Wash. (Tacoma CC)			
21	Mason Maners	OF	Sr.	L/R	6-0	191	TR	Vestavia Hills, Ala. (Jacksonville State)			
22	Hayden Murphy	RHP/IF	So.	R/R	6-3	191	1L	Chula, Ga. (Tiftarea Academy)			
23	Parker Carlson	RHP	Jr.	R/R	6-1	188	2L	Mobile, Ala. (Faith Academy)			
24	Carson Myers	LHP	Jr.	L/L	6-2	204	TR	Bowling Green, Ky. (UAB)			
25	Tanner Bauman	LHP	Sr.	L/L	6-4	225	1L	Jacksonville, Fla. (St. John's River State)			
26	Cooper McMurray	IF	R-Jr.	L/L	6-3	261	1L	Tulsa, Okla. (Kansas)			
27	Bobby Peirce	OF	Gr.	R/R	6-0	187	3L	Scottsdale, Ariz. (South Mountain)			
29	Christian Herberholz	RHP	R-Sr.	R/R	5-11	195	1L	Scottsboro, Ala. (Southern Union)			
32	Griffin Graves	LHP	Fr.	L/L	5-10	184	HS	Jackson, Tenn. (Trinity Christian)			
33	Will Cannon	RHP	Jr.	R/R	6-1	201	1L	Phenix City, Ala. (Northwest Florida State)			
38	Conner McBride	RHP	Jr.	R/R	6-1	205	JC	San Diego, Calif. (St. John's River State)			
40	Cam Tilly	RHP	Fr.	R/R	6-1	201	HS	Newburgh, Ind. (Castle)			
41	John Armstrong	RHP	Jr.	R/R	5-11	223	2L	Marietta, Ga. (Harrison)			
43	Alex Petrovic	RHP	Fr.	R/R	6-5	232	HS	Cypress, Texas (Concordia Lutheran)			
45	Joseph Gonzalez	RHP	R-Jr.		6-4	233	2L	Humacao, P.R. (Leadership Christian Academy)			
46	Chase Allsup	RHP	Jr.	R/R	6-2	235	2L	Dothan, Ala. (Dothan)			
47	Cameron Keshock	RHP	So.	R/R	6-5	224	1L	Spanish Fort, Ala. (Spanish Fort)			
49	Drew Sofield	LHP	Fr.	L/L	6-2	206	HS	Young Harris, Ga. (Towns County)			
51	Ty Mauldin	IF		L/R	5-11	187	RS	Trussville, Ala. (Snead State)			
52	Sam Robertson	IF	Fr.	R/R	6-2	176	HS	Oxford, Ala. (Oxford)			
53	Konner Keplinger	LHP	Fr.	R/L	6-0	183	HS	Morris, Ala. (Mortimer Jordan)			
54	Konner Copeland	LHP	5th	L/L	6-2	181	2L	Mobile, Ala. (Pensacola State)			
77	Zach Crotchfelt	LHP	Fr.	L/L	6-2	210	HS	Jackson, N.J. (Jackson Memorial)			

# **COACHES & STAFF**

UALE	IEJ & JIAFF	
30	Butch Thompson	Head Coach
36	Karl Nonemaker	Assistant Coach
39	Gabe Gross	Assistant Coach
17	Everett Teaford	Pitching Coach
	Scott Foxhall	Director of Player Development
	Greg Drye	Director of Operations
	Sara Elizabeth Jackson	Special Assistant to the Head Coach
	Chris Joyner	Strength & Conditioning
	Anthony Sandersen	Athletic Trainer
	Wyn Grantham	Athletic Trainer Intern

# **PRONUNCIATION GUIDE**

Tanner BAUMAN I	BOW-man (of a boat)
Cade BELYEU	Bah-LOO
Eric GUEVARA	Gwe-VAR-ah
JAVON Hernandez	JAY-von
Konner KEPLINGER	Kep-ling-ER
Cameron KESHOCK	KEY-shock
Mason MANERS	MAY-ners
Ben SCHORR	Shore
Cooper WEISS	WHY-ce (like 'ice')





**30** 

# **BUTCH THOMPSON**

# **HEAD COACH**

### THE AUBURN SKIPPER

- NIne College World Series appearances / 19 postseason appearances
- 2013 National Runner-up (Mississippi State)
- · 2001 National Champion (Birmingham-Southern)
- 2014 Baseball America/ABCA National Assistant Coach of the Year
- 2006 FCA Coach of the Year
- · Coached 21 pitchers who went on to pitch in the Major Leagues
- Recruited and coached 39 pitchers who were drafted out of college that weren't drafted out of high school

Butch Thompson enters his ninth season at the helm of the program in 2023, posting a record of 256-187-1 in his first eight seasons. He has led the program to the College World Series in two of the last four postseasons.

Butch Thompson was named Auburn's head baseball coach on October 22, 2015 and enters his ninth season with the Tigers in 2024.

Thompson has returned the Tigers to prominence in seven seasons on The Plains as he has guided the team to a 256-187-1 overall record and has advanced to the NCAA Tournament five of the last six postseasons, including three Super Regional appearances in the last five years and two trips to the College World Series in the last four postseasons.

Thompson, who spent three seasons as an assistant coach and recruiting coordinator at Auburn from 2006-08, returned to The Plains after seven seasons at Mississippi State as both associate head coach and pitching coach.

A native of Amory, Miss., Thompson has coached 33 Division I All-Americans and 46 all-conference performers. He has seen 21 of his former pitchers called up to Major League Baseball, including 15 since 2014. Thompson has also turned 39 pitchers who went undrafted out of high school into MLB draft picks.

Along with his pitching pedigree, Thompson is also considered one of the top recruiters in the country. Since 2003, he has secured 16 recruiting classes that were ranked in the top 10 by either Baseball America or Perfect Game, including the program record No. 4 class in 2017 and No. 5 class in 2022. His classes signed from 2006-08 at Auburn each ranked in the top 18 nationally.

In 31 years of coaching at the collegiate level, including 22 in the Southeastern Conference, Thompson has coached nine College World Series participants, including leading the Tigers to the program's first trip to the College World Series in 22 years in 2019 and taking the team back for the second time in three postseasons in 2022. Thompson became one of five active SEC coaches who have taken their program to a pair of College World Series in a three-year span. Thompson has also coached one national champion and a national runner-up, won nine conference championships and made 19 postseason appearances.

Thompson was named the 2006 Fellowship of Christian Athletes SEC Coach of the Year while at Auburn and the 2014 Baseball America and American Baseball Coaches Association (ABCA) National Assistant Coach of the Year while at Mississippi State.

During his tenure with the Tigers, Thompson led the team to three straight NCAA Tournament appearances from 2017-19 for the first time since 2001-03, including back-to-back super regionals in 2018 and 2019 for the first time in program history, and has now hosted back-to-back regionals for the first time in program history.

Auburn's second straight regional host bid in 2023 came thanks to a secondhalf run for the record books, and the Tigers became one of five programs in the country and two in the SEC to host each of the last two seasons.

Auburn posted a league-best 12-3 record in the final five weeks of conference play and finished the SEC season with 17 wins, the most since winning the SEC West in 2010. The Tigers finished top five in the league in back-to-back seasons for the first time since 2002-03. The 12-3 stretch was the program's best since also going 12-3 in the final 15 games of the 2010 season and the nine-game SEC winning streak at the end of the regular season and first game of the SEC Tournament was the team's longest since 1995.

Auburn has finished six of Thompson's eight seasons in the top 25, including three in the top 10. The No. 5 national ranking to finish 2022 was tied for the second highest mark in program history.

In seven seasons at MSU, Thompson made four NCAA regional trips, two Super Regionals, won the SEC Tournament and advanced to the College World Series



finishing as NCAA runner-up in 2013. In three of his last four seasons in Starkville, the Bulldogs' staff ERA finished no higher than 3.06. Thompson's 2013 pitching staff was one of two nationally to finish in the top 15 in ERA, strikeouts per nine innings and hits allowed per nine innings.

In addition to his experience at Auburn and Mississippi State, Thompson also spent four seasons at Georgia from 2002-05, including a trip to the College World Series in 2004. While there, he guided the development of future Major Leaguers Josh Fields, Mitchell Boggs and Brooks Brown.

Thompson launched his coaching career as pitching coach and top assistant at Huntingdon College (Ala.) in 1993, before returning to his alma mater in Birmingham, where he helped lead the Panthers to back-to-back Southern States Conference Championships and in 1995 coached BSC to its first NAIA World Series berth.

Thompson left BSC briefly to serve as head coach at Jefferson State Community College in Birmingham in 1997. While at ISCC, he was honored as the Regional Tournament Coach of the Year, the ABCA Alabama Junior College Coach of the Year and the Southeast Region Coach of the Year after guiding ISCC to a 39-21 mark, the AJCAA Region 22 State Championship and a thirdplace finish in the NJCAA Division II World Series.

He returned to Birmingham-Southern as top assistant the following season, beginning a four-year run during the most successful span in BSC baseball history. The Panthers won 196 games and four TranSouth Conference Championships and made three-consecutive appearances in the NAIA World Series. BSC's 2001 team posted a school-best 55-11 mark and captured the NAIA National Championship.

In 2002, Thompson joined the SEC baseball coaching fraternity as a pitching coach and recruiting coordinator at Georgia and has been a part of the league for the past 22 seasons.

Thompson currently serves as the large-school representative for the Alabama Baseball Coaches Association and is an All-American committee member representing the South region for the American Baseball Coaches Association.

Thompson prepped at Amory (Miss.) High School and later starred as a pitcher at Itawamba (Miss.) Community College from 1989-90. He is a member of both the ICC Athletic Hall of Fame (Class of 2014) and MACCC Hall of Fame (Class of 2021).

Thompson earned a Bachelor's Degree in History at BSC in 1992 and completed a Master's Degree in Sports Administration at UAB in 1996. He is married to the former Robin Ashe of Birmingham, Ala., and they are the parents of three daughters -- Anna, Olivia and Madelyn Gail -- and the grandparents of Mary Gail Moreman.





# THE FUTURE OF PLAINMAN PARK

Auburn Athletics finalized plans for the previously approved \$30 million Plainsman Park renovation project last summer.

The renovations are highlighted by the additions of three new premium experiences – the Hall of Fame Club, First Base Club, and Home Plate Club – as well as a unique general admission space atop the War Eagle Wall in left field.



# HALL OF FAME CLUB

A tribute to Auburn, Southeastern Conference and Major League Baseball great Frank Thomas, the Hall of Fame Club will add approximately 100 premium seats at field level and is open for the 2024 season. Divided between two tiered rows, these high-end leather seats will offer a dynamic field-level view behind home plate. Club members will have access to a 3,000-square foot climate-controlled club space featuring food, drinks, televisions, restrooms, and indoor seating.



# **FIRST BASE CLUB**

A new three-story structure that will complement Plainsman Park's classic ballpark architecture, the expanded Plainsman Patio and First Base Club will provide a variety of new fan experience offerings, including indoor and outdoor viewing areas, new concession offerings, expanded restrooms, and more. The space will be completed for the 2025 season.


At inner-concourse level, the new covered Plainsman Patio space will provide expanded standing room space, while offering access to an all-new walk-in concession market.

The third level will feature an all-new upscale ballpark experience with the First Base Club. This area is expected to include approximately 200 new seats ranging in type from cushioned chairback seats to outdoor loge seating options, and will offer elevated food and beverage options, a climate-controlled indoor space, as well as private restrooms.



# **HOME PLATE CLUB**

By relocating the existing press box to a new location on the third level of the First Base Club structure, a new high-end club experience will be developed atop the home plate grandstands. With one of the best views in the ballpark, this area is expected to include approximately 50 high-end seats and a climate-controlled environment with access to food, drinks, restrooms, and more premium amenities. This space will be completed prior to the 2025 season.



# **WAR EAGLE WALL**

The experience Auburn fans love within the Tiger Terrace along the third base line will soon be expanded to provide access to a unique experience atop the War Eagle Wall in left field. A general admission space that will be completed for the 2025 season, this project will add a two-tiered terrace atop the wall to provide a one-of-a-kind experience in college baseball.

# **ENHANCED STUDENT EXPERIENCE**

As Auburn University students continue to pack Plainsman Park, the first phase of renovations prior to the 2024 season will provide an enhancement to the current standing room area beyond the right-center field fence. This portion of the project will provide a multi-tiered, elevated platform to bring students closer to the action while providing expanded standing room capacity.

# **EXPANDED AND RENOVATED TEAM SPACES**

The third phase of the project will include upgrades to the student athlete experience through renovated and expanded team spaces. These upgrades include a renovation and expansion of the Tim Hudson Locker Room, a new bullpen and pitching lab, new weight room and nutrition area, new team meeting room, and new coaches' offices. This phase of the project is scheduled to be completed throughout 2025-26.



# **NATIONAL POLLS**

#### **BASEBALL AMERICA**

April 22

- 1. Texas A&M\*
- 2. Arkansas\*
- 3. Tennessee\*
- 4. Clemson
- 5. Duke
- 6. Florida State
- 7. Kentucky\*
- 8. East Carolina
- 9. Vanderbilt\*
- 10. Wake Forest
- 11. Virginia\*
- 12. North Carolina
- 13. Oregon State
- 14. UC Irvine
- 15. Costal Carolina
- 16. Oklahoma
- 17. NC State
- 18. Oregon
- 19. Oklahoma State
- 20. Alabama\*
- 21. West Virginia
- 22. South Carolina
- 23. Arizona
- 24. Indiana State

**NCBWA** 

Apr. 22

25. Louisiana

1. Texas A&M<sup>3</sup>

3. Tennessee\*

2. Arkansas\*

4. Clemson

6. Kentucky\*

7. East Carolina

8. Florida State

9. Wake Forest

10. Vanderbilt\*

11. Oregon State

13. Coastal Carolina

14. North Carolina

19. South Carolina

22. Indiana State

25. Oklahoma State

12. Virginia\*

15. UC Irvine

16. Louisiana

20. Oklahoma

23. Alabama\*

24. N.C. State

17. Arizona

18. Oregon

21. Georgia

5. Duke

#### D<sub>1</sub> BASEBALL

April 22

- 1. Texas A&M\*
- 2. Arkansas\*
- 3. Tennessee\*
- 4. Kentucky\*
- 5. Clemson
- 6. Duke
- 7. East Carolina
- 8. Wake Forest
- 9. Oregon State 10. Florida State
- 11. Vanderbilt\*
- 12. UC Irvine
- 13. Costal Carolina
- 14. Virginia\*
- 15. North Carolina
- 16. Arizona
- 17. Louisiana
- 18. Oklahoma
- 19. Oklahoma State
- 20. Georgia
- 21 NC State
- 22. Oregon
- 23. Alabama\*

1. Texas A&M\*

3. Tennessee\*

6. East Carolina

7. Wake Forest

10. Florida State

11. Oregon State

12. Costal Carolina

14. Indiana State

15. North Carolina

20. UC Santa Barbara

22. Oklahoma State

24. UNC Wilmington

8. Kentucky\* 9. Vanderbilt\*

13. Virginia\*

16. UC Irvine

17. Arizona

18. Georgia

19. Alabama\*

21. Louisiana

23. Oklahoma

25. NC State

2. Arkansas\*

4. Clemson

5. Duke

- 24. South Carolina 25. Indiana State

**PERFECT GAME** 

April 22

#### 8. Vanderbilt\* 9. Florida State 10. Oregona State

1. Texas A&M\*

3. Tennessee\*

2. Arkansas\*

4. Clemson

6. Duke

5. Kentucky\*

7. East Carolina

- 11. Wake Forest
- 12. Virginia\*
- 13. UC Irvine
- 14. North Carolina

**USA TODAY** 

April 22

- 15. Costal Carolina
- 16. Louisiana
- 17. Georgia
- 18. Oklahoma
- 18. Alabama\*
- 20. Arizona
- 21. South Carolina
- 22. Oklahoma State
- 23. NC State 24. Oregon
- 25. Inidiana State

Apr. 22

- 4. Clemson
- 5. Vanderbilt\*
- 6. Duke
- 7. Kentucky\*
  - 8. Oregon State
  - 9. Virginia\*

  - 13. North Carolina
  - 14. South Carolina
  - 15. Coastal Carolina
  - 16. Dallas Baptist 17. N.C. State
  - 18. UC Irvine

  - 19. Georgia

  - 21. Oklahoma

  - 24. Indiana State
  - 25. Creighton

# **CB FOUNDATION**

- 1. Texas A&M\*
- 2. Arkansas\*
- 3. Tennessee\*

- 10. Wake Forest
- 10. Florida State
- 12. East Carolina

- 20. Alabama\*
- 22. Texas Tech
- 23. Louisiana

# **GOING THROUGH A GAUNTLET**

**NEWS & NOTES** 

**SCOUTING THE RATTLERS** 

straight weekend series.

Διιhιιτη: 58-23

Alabama: 54-27

• Ole Miss: 51-30

• Missouri: 48-33

• South Carolina: 44-37

• LSU: 47-34

• Florida: 39-42

• Georgia: 38-43

• Texas A&M: 35-46

• Vanderbilt: 34-47

• Tennessee: 32-49

• Kentucky: 30-51 • Mississippi State: 29-52 • Arkansas: 27-54

batting .373 with six home runs.

• Florida A&M enters the week with a 20-19 overall record

• Florida A&M is hitting .299 as a team, led by Ty Jackson

• On the mound, the Rattlers have turned in a 5.83 ERA

with 163 walks and 261 strikeouts in 324.1 innings.

**OPPONENTS COMBINED RECORD IN SEC PLAY** 

and leads the SWAC with a 15-3 record in league play.

• The Rattlers come into the week after winning four

- · Auburn's first five opponents in SEC play were ranked in the top 10, marking the first time a SEC team has played five straight top-10 opponents since 2016
- The Tigers' first six opponents are the top six teams in the league standings and have the six lowest team ERAs.
- Five of the six are also in the top seven in the league in hitting in SEC play.

# **CLOSE BUT NO CIGAR**

- Auburn's run differential in eight SEC games from Mar. 17-Apr. 5 was -6, but the Tigers went 2-6 during the span.
- All eight games were decided by four runs or less, including three one-run games and two two-run games.
- · The losses in the doubleheader at Mississippi State Saturday marked the team's sixth and seventh one or tworun losses in SEC play.

# **BOMBS & BAGS**

• With 62 home runs and 62 strolen bases through 39 games, Auburn enters the week one of 11 teams in the country, including two in the Southeastern Conference, that has homered at least 60 times and stolen at least 60 bases this season.

### **YOUTH MOVEMENT**

- Auburn started four true freshmen against Georgia Tech last Tuesday - Cade Belyeu (LF), Eric Guevara (3B), Cole Edwards (RF) and Cale Stricklin (C).
- The Tigers quartet went a combined 5-for-13 with six runs and five RBI.
- The four freshmen starting the same game were the most since May 17, 2018 at LSU - Steven Williams (RF), Edouard Julien (DH), Judd Ward (LF) and Tanner Burns (SP).

# **AUBURN IN THE POLLS** BA D1 CB NC PG USA

Pre. 23 NR NR 25 15 NR 2/19 20 NR 24 22 14 2/26 19 23 20 20 14 22 3/4 18 19 19 20 13 20 3/11 17 18 19 20 12 19

3/18 NR 23 23 NR 17 24 3/25 NR NR NR NR 21 NR

4/1 NRNRNRNRNRNR 4/8 NR NR NR NR NR NR 4/15 NR NR NR NR NR NR 4/22 NR NR NR NR NR









# THE LAST TIME...

#### **BATTING SUPERLATIVES**

5 hits in a game 6 hits in a game

Reached base 6 times Reached base 7 times

4 runs in a game 5 runs in a game 6 runs in a game

10-game hitting streak 15-game hitting streak 20-game hitting streak 25-game hitting streak 30-game hitting streak

3 doubles in a game 4 doubles in a game

2 triples in a game 3 triples in a game

2 home runs in one game 3 home runs in one game

7 RBI in a game 8 RBI in a game 9 RBI in a game 10 RBI in a game

**Grand slam home run** Inside-the-park home run HR to begin game Two HR in one inning HR in consecutive at-bats HR in three consecutive at-bats HR in consecutive games HR in three consecutive games HR in three consecutive SEC games HR in four consecutive games
HR in four consecutive SEC games HR in five consecutive games Walk-off HR

Pinch-hit HR Pinch-hit grand slam HR in first at-bat of season HR in both games of DH

Hit for the cycle

Hit from both sides of plate in same inning Stole home

Stole two bases in a game Stole three bases in a game Stole four bases in a game

Hit by a pitch 2 times in a game Hit by a pitch 3+ times in a game

Scored 20 or more runs Scored 25 or more runs Scored 30 or more runs

Scored 5 runs in an Inning Scored 6 runs in an Inning Scored 7 runs in an Inning Scored 8 runs in an Inning Scored 9 runs in an Inning Scored 10+ runs in an Inning Recorded 10+ hits in an Inning Scored in every inning

Recorded 15-19 hits Recorded 20 or more hits

Hit 3 or more home runs in an inning Hit 3 or more home runs in a game Hit 5 or more home runs in a game Hit 7 or more home runs in a game Hit back-to-back home runs Hit back-to-back-to-back home runs

Had 5 doubles Had 6 doubles Had 7 doubles Had 8 doubles Had 9+ doubles

Stole 5 bases in a game Stole 6 bases in a game Stole 7 bases in a game Stole 8 bases in a game

Walked 10+ times Did not strike out in a game Bobby Peirce at Georgia Tech [5-for-5] (4/11/23) Tyler Johnstone vs. Elon [6-for-7, 2B, 3B] (2/25/05)

Kason Howell vs. Florida State [4-5, 2 BB] (6/4/22) Brody Moore vs. Florida State [5-5, 2BB] (6/4/22)

Deric Fabian vs. Austin Peay (3/10/24) Sonny DiChiara vs. Florida State (6/4/22) Bryson Ware vs. Alabama A&M (2/24/21)

lke Irish, 16 games (3/9-4/5/24) Ike Irish, 16 games (3/9-4/5/24) A. Grier, 22 games, (5/31/15-3/22/16) Justin Fradejas, 27 games (3/23-5/7/10) Casey Dunn, 31 games (2/22 [G1]-4/15/97)

Cooper McMurray vs. Austin Peav (3/10/24) Ken Dempsey vs. Georgia (1971)

Kason Howell vs. #1 LSU (5/7/23)

Cooper Weiss vs. Georgia Tech (4/16/24) Cole Foster vs. Southeastern (6/3/22)

Justin Kirby vs. USC (2/26/23) Justin Bryant at Georgia (3/19/10) Cole Foster vs. Southeastern (6/3/22) Bob Berry vs. Huntington (4/15/82)

Ike Irish at #4 Texas A&M (3/29/24)
Kason Howell vs. Southeastern (3/11/23)
Ryan Bliss vs. #11 Ole Miss (5/25/21)
Cole Foster vs. Southeastern [1st] (6/3/22)
Ike Irish vs. #1 Arkansas/Jax State (3/23-26/24) Ike Irish vs. #1 Arkansas/Jax State (3/23-26/24)
Edouard Julien (2/20-22/19)
Christian Hall at #4 Texas A&M/UAB (3/30-4/3/24)
Ike Irish (3/26-29/24)
Ike Irish (3/23-29/24)
Mike Bianucci (5/2-9/08)
Tim Lemons (4/6-10/85)
Mason Maners vs. Austin Peay (3/8/24)
Christian Hall/Gavin Miller at #4 Texas A&M (3/30/24)
Edouard Julien vs. BYU (61-3/3/18)

Edouard Julien vs. BYU (G1 - 3/3/18) Steven Williams vs. Longwood (2/17/18) Bryson Ware vs. Missouri (5/19/23)

Judd Ward [3B, 1B, HR, 2B] vs. Illinois-Chicago (G1 - 2/15/20)

Cole Foster [1st inn.] vs. Southeastern (6/3/22 Two hits in same inning Cade Belyeu [2B, 2B]/Bobby Peirce (HR, 1B] at UAB [8th] (4/3/24)

> Josh Hall vs. Kansas State (2/20/22 Cooper Weiss vs. Jax State (3/26/24) Cooper Weiss at UAB (4/3/24) Cooper Weiss vs. Samford (2/27/24)

Cade Belyeu vs. #8 Kentucky (4/13/24) Dan Glevenyak at Alabama (4) (4/11/14)

> 24 vs. Austin Peav (3/10/24) 25 vs. Longwood (2/17/18) 33 vs. Alabama A&M (2/24/21)

5, vs. #8 Kentucky (3rd) (4/13/24) 6, vs. #1 Arkansas (6th) (3/23/24) 7, at UAB (8th) (4/3/24) 8, vs. Georgia Tech (1st) (4/16/24) 9, vs. Rhode Island (1st) (G1 - 3/5/22) 11, vs. Florida A&M (1st) (3/1/23) 11, vs. Furman (5th) (2/12/00 vs. Austin Peay (3/10/24)

17, at #4 Texas A&M (3/30/24) 20, at Ole Miss (5/13/23)

3, vs. Florida A&M [1st] (3/1/23) **3, at #4 Texas A&M (3/30/24)** 5, at #2 South Carolina (4/30/23) 7, vs. Southeastern (6/3/22 B. Ware & I. Irish vs. Missouri (6th) (5/19/23 Bliss, Miller & Woley vs. Texas A&M (1st) (5/15/21)

> 5. vs. Missouri (5/23/23) 6, vs. Missouri (5/20/21 7, vs. Austin Peay (3/10/24 8, vs. Lipscomb (3/4/23 11, vs. Alabama A&M (2/24/21)

5, vs. #1 Arkansas (3/22/24) 6, vs. Eastern Kentucky (2/18/24)
7, vs. Presbyterian (5/8/12)
8, vs. Alcorn State (2/22/12)

**16, vs. Wichita State (2/24/24)** vs. Belmont (3/11/12)

#### **PITCHING SUPERLATIVES**

#### INDIVIDUAL

Casey Mize vs. Northeasterm (3/9/18) (combined) Mike Mueller [2.0], Lee Carter [1.0], Brandon Channell [1.0], Reid Price [1.0], Andrew Skinner [1.0], Arnold Nine-inning no-hitter Nine-inning no-hitter (combined) Hughey [1.0], Ken Clayton [1.0], Cory Dueitt [0.2], Sean Jones [0.1] vs. UAB (3/19/02)

Seven-inning no-hitter Jason Johnson vs. LaGrange College (4/30/91)

Eric Brandon vs. Murray State (3/2/02) Nine-inning perfect game Seven-inning perfect game Jason Johnson vs. LaGrange College (4/30/91)

Nine-inning one-hitter (individual) Keegan Thompson vs. Presbyterian (3/1/14) Tanner Burns [7.0], Cody Greenhill [2.0] vs. Chicago State (3/6/20) Kevin Davis [3.2], Jacob Milliman [1.1], vs. Radford Nine-inning one-hitter (combined) Five-inning one-hitter (2/22/15)

Nine-inning two-hitter Tanner Burns [9.0] vs. Cincinnati (3/1/19)

Complete game Drew Nelson vs. North Alabama [7] (3/28/23) Jack Owen vs. UTSA (3/9/19) K. Thompson vs. Arkansas & LSU (4/4 & 4/11/15) Complete game shutout Consecutive complete games

Struck out 10 batters 10 by Tommy Vail vs. Mississippi State (4/21/23) 11 by Jordan Armstrong vs. Yale (2/25/22) 12 by Casey Mize at Kentucky (3/23/18) Struck out 11 batters Struck out 12 batters Struck out 13 batters 13 by Casey Mize vs. Texas A&M (3/16/18) 15 by Tanner Burns vs. Cincinnati (3/1/19) Struck out 15 batters

TFAM

16, Bright [8], Sheehan [3], Burkhalter [5] vs. Stanford (6/20/22) 20, Fuller [4], Watson [4], Anderson [3], Greenhill [4], Skipper [3], Wade [2] vs. #9 Arkansas (4/5/19) es vs. Ga State, at Missouri (4/5-7/16) Struck out 15+ batters Struck out 20+ batters

Struck out 15 batters consecutive games vs. da State, at Missouri (4/5-7/16) 4-0 vs. Missouri (5/19/23) 16-0 / 12-0 [7] vs. Rhode Island (3/5/22) 2-0 vs. UT Martin / 6-0 vs. UTSA / 5-0 vs. UTSA (3/6-9/19) 4-0 vs. Missouri (5/19/23) ne road 3-0 at Missouri (5/19/23) Shut out an opponent Consecutive shutouts Three straight shutouts Shut out an SEC opponent
Shut out an SEC opponent on the road
Consecutive SEC shutouts
Consecutive SEC shutouts on the road 5-0 and 4-0 at Miss. State (3/27-28/15) 5-0 and 4-0 at Miss. State (3/27-28/15)

**1-0 vs. #1 Arkansas (3/21/24)** vs. #24 Missouri (4/1/18) Was shut out Was held to one hit Was no hit vs. #13 Arkansas (5/25/17)

### FIELDING SUPERLATIVES

Deric Fabian/Cooper McMurray vs. Austin Peay (3/9/24) Luke Jarvis vs. Presbyterian (3/11/17) 2 errors in a game 3 errors in a game 4 errors in a game Brett Burnham at Alabama (4/5/00)

3 double plays turned in a game vs. Eastern Kentucky (2/17/24) 4 double plays turned in a game at #1 Arkansas (4/3/21) 5 double plays turned in a game never

Triple play (Auburn) Triple play (Opponent) vs. Memphis (5/22/78) at Florida [4th] (3/15/08)

Threw a runner out at HP to end game Bryson Ware at Mississippi State (4/17/22)

MISC. SUPERLATIVES

Won 10 or more consecutive games Won 15 or more consecutive games 15 (2/24-3/22/19) 15 (2/24-3/22/19) Won 8 or more consecutive SEC games 9 (5/6-23/23) Lost 5 or more consecutive games 6 (4/6-13/24)

Home winning streak 21 (1964-66) 14 (1967/1995) Road winning streak Season-opening winning streak 17 (2/7-3/5/97)

7-6, vs. Georgia [11 inn] (3/23/23) **3-4, at Mississippi State [8 inn] (4/21/24)** Extra-innings victory Extra-innings loss

vs. Eastern Kentucky (2/16-18/24) Swept a 3-game series at Ole Miss (5/12-13/23) at Ole Miss (5/12-13/23) vs. Missouri (5/19-20/23) Swept a road series Swept a road SEC series Swept a SEC series Swept a 4-game series Rhode Island (3/4-6/22) Swept a doubleheader vs. Missouri (5/19/23)

Allowed 3 runs or fewer in a three-game series 2, vs. Chicago State (3/6-8/20) 3, vs. Rhode Island (3/4-6/22) 3, vs. Miss. State (3/27-29/15) Allowed 3 runs or fewer in a four-game series Allowed 3 runs or fewer in a SEC series Allowed 4 runs or fewer in a series 3, vs. UTSA (3/8-9/19) 4, vs. Georgia (4/23-25/15) 3, vs. Miss. State (3/27-29/15) 3, vs. Miss. State (3/27-29/15) Allowed 4 runs or fewer in a SEC series Allowed 3 runs or fewer in a road series Allowed 3 runs or fewer in a SEC road series

Overcome a deficit of 7+ runs 7 runs, [0-7] vs. Mississippi State (4/23/23)

Won a 1-0 game vs. Mercer (5/30/15) [NCAA Regional] vs. Ohio State (2/15/14) Lost a 1-0 game

vs. Austin Peay [9 inn.] (3/8/24) at Mississippi State [8 inn.] (4/21/24) Walk-off win Walk-off loss





# HITTER PROFILES

# 14 • CADE BELYEU

6-4 • 209 • FR • Auburn, AL • Auburn

- Eight of his first 12 hits are for extra bases
- Homered in back-to-back SEC series vs. Tennessee (4/5) and Kentucky (4/13)
- Came off the bench and hit two doubles in the 8th inning of Auburn's comeback win at UAB (4/3)

#### CAREER STATISTICS

YEAR	AVG	GP-GS	AB	R	н	2B	3B	HR	RBI	SB-A
2024	.273	24-12	44	15	12	4	1	3	7	1-2

SEASON HIGHS	CAREER HIGHS
AB: 5, at Texas A&M (3/29)	5, at Texas A&M (3/29/24)
R: 2, three times	2, three times
H: 2, at UAB (4/3)	2, at UAB (4/3/24)
<b>2B:</b> 2, at UAB (4/3)	2, at UAB (4/3/24)
HR: 1, three times	1, three times
RBI: 3, vs. Tennessee (4/5)	3, vs. Tennessee (4/5/24)

# 16 • COLE EDWARDS

OF

OF

6-5 • 213 • FR • Hoover, AL • Spain Park

Made his first start in RF vs. Ga Tech (4/16) and went 1-for-2 with a BB and run

### CAREER STATISTICS

YEAR	AVG	GP-GS	AB	R	Н	2B	3B	HR	RBI	SB-A
2024	.167	9-3	12	2	2	0	0	0	0	0-0

SEASON HIGHS	CAREER HIGHS
AB: 3, vs. UConn (3/2)	3, vs. UConn (3/2/24)
R: 1, two times	1, two times
H: 1, two times	1, two times

# 7 • DERIC FABIAN

ΙF

**CAREER HIGHS** 

5. six times

3, four times

4. two times

ΙF

6-3 • 190 • IR • Ocala, FL • Florida

- Turned in multiple hits in two of three games vs. Kentucky, his first multi-hit games since Mar. 10 Homered twice vs. Air Force and went 4-for-6 with
- three HR and six RBI in two games vs. UConn/Air Force

### CAREER STATISTICS

YEAR	AVG	GP-GS	AB	R	Н	2B	3B	HR	RBI	SB-A
2022*	.218	46-43	142	25	31	4	0	4	22	4-4
2023*	.289	22-10	38	9	11	0	0	2	10	5-5
2024	.231	33-26	91	17	21	3	0	5	24	4-4
ΤΩΤΔΙ	228	104-81	276	51	63	7	Π	11	56	13-13

#### **SEASON HIGHS** AB: 5, three times

4. vs. APSU (3/10/24) R: 4, vs. APSU (3/10) H: 3, two times 2B: 1. three times 2. vs. Florida A&M (3/2/22) HR: 2. vs. Air Force (3/6) 2. vs. Air Force (3/6/24) RBI: 4. vs. APSU (3/10)

#### 10 • KALEB FREEMAN IF/C

6-0 • 202 • JR • Flowery Branch, GA • St. John's River

Made back-to-back starts in the final two games at MSU

His first career hit was a 5th inning HR vs. State

#### CAREER STATISTICS

YEAR	AVG	GP-GS	AB	R	Н	2B	3B	HR	RBI	SB-A
2024	.100	8-2	10	1	1	0	0	1	2	0-0

SEASON HIGHS	CAREER HIGHS
AB: 3, at Miss. State (4/21)	3, at Miss. State (4/21/24
R: 1, at Miss. State (4/21)	1, at Miss. State (4/21/24
H: 1, at Miss. State (4/21)	1, at Miss. State (4/21/24)
HR: 1, at Miss. State (4/21)	1, at Miss. State (4/21/24
DDI-1 A Alman	4 4 4!

# 1 • CADEN GREEN

5-11 • 170 • SR • Tulsa, OK • Seminole State

Injured his shoulder in the finale vs. Tennessee and has missed the last eight games

#### CAREER STATISTICS

YEAR	AVG	GP-GS	AB	R	Н	2B	3B	HR	RBI	SB-A
2023	.211	51-48	147	23	31	4	0	2	21	2-3
2024	.219	20-11	32	5	7	0	0	2	3	0-0
TOTAL	.212	71-59	179	28	38	4	0	4	24	2-3

#### SEASON HIGHS

CAREER HIGHS AB: 5, at UAB (4/3) 6, vs. Georgia Tech (3/14/23) R: 1, five times 2. three times H: 1. seven times 2. five times 1, four times HR: 1. two times 1. four times 3, at Ole Miss (5/12/23) RBI: 2, vs. Troy (3/12)

# 8 • ERIC GUEVARA

5-11 • 204 • FR • Panama • Georgia Premier

- Drove in a season-high three runs vs. Ga Tech (4/16) Went 3-for-5 with a 2B, HR and two RBI in the series
- finale vs. Kentucky (4/13) his first two career XBH Collected his first career hit vs. Alabama State (4/9)
- Made his first career start at UAB (4/3), less than six months removed from tearing his ACL on Oct. 5
- Got his first at-bat a week prior vs. Jax State (3/26)

#### CAREER STATISTICS

**YEAR AVG GP-GS AB R H** 2024 .179 11-9 28 3 5 R H 2B 3B HR RBI 0

SEASON HIGHS	CAREER HIGHS
AB: 5, vs. Kentucky (4/13)	5, vs. Kentucky (4/13/24)
R: 2, vs. Kentucky (4/13)	2, vs. Kentucky (4/13/24)
H: 3, vs. Kentucky (4/13)	3, vs. Kentucky (4/13/24)
2B: 1, vs. Kentucky (4/13)	1, vs. Kentucky (4/13/24)
HR: 1, vs. Kentucky (4/13)	1, vs. Kentucky (4/13/24)
RBI: 3, vs. Georgia Tech (4/16)	3, vs. Georgia Tech (4/16/24)

# 19 • CHRISTIAN HALL

6-2 • 254 • SR • Calera, AL • UAB/UT Martin

- Accounted for both of Auburn's hits in finale at MSU Homered in back-to-back games at Texas A&M (pinch-hit HR in 8th) and at UAB (solo HR in 6th)
- Hit a game-tying HR in the 8th inning of the walkoff
- win vs. APSU (3/8) Ranks top 10 among SEC players in career hits (204), home runs (36) and games played (198)

#### CAPEED STATISTICS

YEAR	AVG	GP-GS	AB	R	Н	2B	3B	HR	RBI	SB-A
2020*	.368	15-15	57	13	21	2	0	2	9	0-0
2021*	.271	47-47	170	32	46	9	0	9	37	1-1
2022**	.370	53-50	189	38	70	9	2	11	48	0-0
2023**	.258	53-53	194	21	50	10	0	8	34	0-0
2024	.239	30-21	71	14	17	2	0	6	16	0-0
TOTAL	.300	198-186	681	118	204	32	2	36	144	1-1

#### **SEASON HIGHS CAREER HIGHS** AB: 5, two times 5, 12 times R: 2. vs. EKU (2/18) 5, at Grambling (3/27/21) 5, at Grambling (3/27/21) H: 2, four times

2B: 1, two times 2, two times HR: 1 six times 2 three times RBI: 3, vs. Samford (2/27) 8, at Arkansas State (2/27/21)

#### 5 • JAVON HERNANDEZ IF

5-7 • 171 • SR • Danbury, CT • Jax State

- Started two of three games at Miss. State at 2B Collected his third multi-hit game of the season vs. Jax
- State (3/26), going 2-for-2 in the game

#### CAREER STATISTICS

YEAR	AVG	GP-GS	AB	R	н	2B	3B	HR	RBI	SB-A
2023*	.397	56-56	224	59	89	11	3	7	49	11-12
2024	.175	31-24	80	12	14	2	1	0	5	7-8
TOTAL	.339	87-80	304	71	103	13	4	7	54	18-20

SEASUN HIGHS	CAREER HIGHS
<b>AB:</b> 6, at Texas A&M (3/30)	6, two times
R: 2, vs. EKU (2/16)	4, at Bellarmine (3/25/23)
H: 3, at Vandy (3/17)	5, vs. Jacksonville (4/15/23)
2B: 1, two times	2, at Liberty (5/5/23)
HR:	1, seven times
<b>RBI:</b> 2, vs. UAB (2/20)	4, two times

# 18 • IKE IRISH

6-2 • 203 • SO • Hudsonville, MI • St. Mary's Prep

- Started all three games at MSU in RF after being held out of the starting lineup the three games prior
- Went on a 16-game hitting streak from 3/9-4/5, hitting .422 (27-for-60) with 20 R, 7 2B, 6 HR, 29 RBI
- Became the fourth fastest player in program history to
- record his 100th career hit (68 games)
- Golden Spikes Award Midseason Watch List
- Rated by D1 Baseball as the No. 10 catcher

#### CAREER STATISTICS

YE/	٩R	AVG	GP-GS	AB	R	н	2B	3B	HR	RBI	SB-A	
202	23	.361	58-58	238	48	88	24	1	6	50	3-3	
202	24	.326	37-35	141	38	46	9	1	11	48	5-5	
TO:	TAL	.348	95-93	379	86	132	33	2	17	98	8-8	

# SEASON HIGHS

AB: 6, at Texas A&M (3/30) R: 4, vs. WSU (2/24) H: 4. vs. EKU (2/16) 2B: 2, vs. Troy (3/12) HR: 2, vs. UConn (3/3) RBI: 5. at Texas A&M (3/29)

#### **CAREER HIGHS** 6, two times 4. vs. WSU (2/24) 4. three times 2, five times

2, vs. UConn (3/3/24) 5. two times

# 21 • MASON MANERS

6-0 • 191 • SR • Vestavia Hills, AL • Jax State

- Missed the last five games with a hand injury
  - Reached base in four of eight PAs vs. Kentucky
  - Homered in three straight games from 3/23-28
- Hit a walkoff HR in the 9th inning vs. APSU (3/8) Hit a game-tying HR in the 7th inning vs. lowa (2/23)
- Rated by D1 Baseball as the No. 75 outfielder

#### CAREER STATISTICS

ΙF

YEAR	AVG	GP-GS	AB	R	Н	2B	3B	HR	RBI	SB-A
2021*	.294	15-9	34	8	10	1	0	0	4	1-1
2022*	.335	49-43	164	37	55	12	2	4	31	5-7
2023*	.346	57-57	217	63	75	12	3	12	45	4-4
2024	.306	34-33	111	34	34	8	2	6	14	5-5
TOTAL	.331	155-142	526	142	174	33	7	22	94	15-17

SEASON HIGHS **CAREER HIGHS** AB: 5, three times 6, two times R: 3, vs. APSU (3/10) 3 four times H: 3. vs. UConn (3/2) 4. at North Alabama (4/28/22) 2B: 2, vs. Tennessee (4/5) 3, at Bellarmine (5/20/22) HR: 1 six times 2. two times 6, at Eastern Kentucky (5/8/22) RBI: 3, two times

# 26 • COOPER McMURRAY

6-3 • 261 • R-JR • Tulsa, OK • Kansas

- 18 RBI during a nine-game hitting streak from 3/23-4/7 Hit a 3-run HR in the first inning of the finale vs. Tenn

- Has 97 RBI in his first 82 games at Auburn First five gms: .118 AVG (2-for-17), 1 HR, 2 RBI
- Last 22 gms: 373 AVG (44-for-118), 11 2B, 11 HR, 46 RBI
- Rated by D1 Baseball as the No. 7 first baseman

#### CAREER STATISTICS

YEAR	AVG	GP-GS	AB	R	Н	2B	3B	HR	RBI	SB-A
2022*	.248	42-33	113	16	28	6	0	9	19	0-0
2023	.272	43-41	136	37	37	6	0	14	49	1-1
2024	.341	39-39	135	31	46	11	0	12	48	0-0
ΤΩΤΔΙ	289	124-113	384	24	111	23	Ω	35	116	1_1

SEASON HIGHS	CAREER HIGHS
AB: 5, three times	6, vs. Oklahoma (4/23/22
R: 3, two times	3, four times
H: 4, vs. APSU (3/10)	4, vs. APSU (3/10/24
<b>2B:</b> 3, vs. APSU (3/10)	3, vs. APSU (3/10/24
HR: 1, 12 times	2, four times
RBI: 6. vs. WSU (2/23)	6. vs. WSU (2/23/24)

# 11 • GAVIN MILLER

5-11 • 202 • SO • Oakdale, PA • West Allegheny

- Went 3-for-9 in a pair of games vs. Kentucky
- Is hitting .269 (7-for-26) in nine league games Hit a game-tying, pinch-hit homer in the 9th inning of the series finale at Texas A&M (3/30)
- Hit his first career HR vs. APSU (3/10) a 5th inning grand slam - and drove in a team-high five in the game

### **CAREER STATISTICS**

YEAR	AVG	GP-GS	AB	R	Н	2B	3B	HR	RBI	SB-A
2023	.273	14-4	22	3	6	2	0	0	2	0-0
2024	.309	23-13	55	13	17	5	0	3	9	0-0
TOTAL	.299	37-17	77	16	23	7	0	3	11	0-0

**CAREER HIGHS SEASON HIGHS** AB: 5, two times 5, three times R: 2, vs. APSU (3/10) 2. two times H: 2, three times 2, four times 2B: 1. five times 1, seven times HR: 1, three times 1, three times RBI: 5, vs. APSU (3/10) 5, vs. APSU (3/10/24)

# 27 • BOBBY PEIRCE

0F

6-0 • 187 • GR • Scottsdale, AZ • S. Mountain

- Out of starting lineup in 8 of last 10 games (hand)
- Hit a go-ahead, two-run homer in the 8th at UAB
- Matched a career high with three RBI in the game Hit a go-ahead, two-run HR in 7th vs. Iowa (2/23)

# CAREER STATISTICS

TEAR	AVU	UP-U3	AD	ĸ	п	2D	30	пк	KDI	3D-F
2021	.200	8/2	15	3	3	1	0	0	4	0-0
2022	.284	48-38	162	33	46	7	4	10	31	5-6
2023	.343	46-45	181	43	62	10	2	5	26	4-5
2024	.224	32-28	107	25	24	2	2	5	20	4-5
TOTAL	.290	134-113	465	104	135	20	8	20	81	13-16

#### SEASON HIGHS AB: 5, six times R: 3. vs. WSU (2/24)

H: 3, two times 2B: 1, two times HR: 1. five times RBI: 3, four times

#### **CAREER HIGHS** 5. 22 times 4. vs. LSU (5/7/23) 5, at Georgia Tech (4/11/23) 1, 20 times

1, 20 times 3, eight times





# 3 • CHRIS STANFIELD

6-2 • 195 • SO • Tallahassee, FL • Chiles

- Is hitting .283 (15-for-53) in 16 games since Mar. 23
- Hit his 2nd homer of the season vs. Jax State (3/26)
- Matched a career high with three hits vs. Troy (3/12)

CAREER STATISTICS

YEAR	AVG	GP-GS	AB	R	Н	2B	3B	HR	RBI	SB-A
2023	.280	50-40	164	33	46	8	2	3	22	9-11
2024	.258	38-37	124	20	32	5	1	2	13	6-7
TOTAL	.271	88-77	288	53	78	13	3	5	35	15-18

**SEASON HIGHS CAREER HIGHS AB:** 6, at Texas A&M (3/30) **R:** 3, vs. APSU (3/10) 6, three times 3. three times 3, two times H: 3, vs. Troy (3/12) 2B: 1, five times 1, 13 times 1. five times HR: 1. two times RBI: 4, vs. EKU (2/18) 4, vs. EKU (2/18/24)

# 6 • CALE STRICKLIN

C

#### 5-10 • 197 • FR • Watkinsville, GA • North Oconee

- Started 6 of last 7 games at C and is 6-for-16 with 5 RBI Went 3-for-6 in two game at MSU and collected his first multi-hit game vs. Ga Tech (4/16)
- Made his SEC debut in the finale at AGM and went 1-for-2 with a HBP and 2 R in the game
- Is reaching base at a .552 clip in 29 PAs

CAREER STATISTICS												
YEAR	AVG	GP-GS	AB	R	Н	2B	3B	HR	RBI	SB-A		
2024	.381	10-9	21	7	8	1	0	0	5	0-0		
SEASO	N HIG	HS				r/	DFFD HI					

SEASON HIGHS	CAREER HIGHS
AB: 4, three times	4, three times
R: 2, three times	2, three times
H: 3, at Miss. State (4/19)	3, at Miss. State (4/19/24)
<b>2B:</b> 1, vs. Georgia Tech (4/16)	1, vs. Georgia Tech (4/16/24)
RBI: 2, two times	2, two times

# 2 • COOPER WEISS

ΙF

#### 5-11 • 201 • GR • Fort Myers, FL • Miami [OH]

- Turned in his first multi-HR game at Auburn and matched a season high with 4 RBI vs. Ga Tech (4/16) Matched a career high with 3 H in the opener vs. UK
- Leads the SEC and is 0th in the NCAA in stolen bases
- His 25 SB are the most by an Auburn player since 2012 Is second among actice SEC players in stolen bases (50)
- Has set the program record with four stolen bases twice this season - vs. EKU (2/18) and vs. Samford (2/27) Rated by D1 Baseball as the No. 9 shortstop

CAREER STATISTICS

YEAR	AVG	GP-GS	AB	R	н	2B	3B	HR	RBI	SB-A	
2020*	.372	15-12	43	13	16	5	0	2	14	5-6	
2021*	.208	44-44	144	27	30	6	4	3	24	1-2	
2022*	.222	32-19	72	15	16	2	1	1	12	2-2	
2023**	.303	53-53	201	48	61	15	1	12	46	17-18	
2024	.293	38-38	140	33	41	9	0	5	29	25-29	
TOTAL	.273	182-166	601	136	164	37	6	23	125	50-57	

CAREER HIGHS SEASON HIGHS AB: 7, at Texas A&M (3/30) 7, at Texas A&M (3/30/24) R: 4, vs. Samford (2/27) 4, two times H: 3. five times 3. 14 times 2B: 2. vs. APSU (3/10) 2. four times HR: 2, vs. Georgia Tech (4/16) 2, two times RBI: 4, two times 6, at Georgia State (5/2/21)

# 4 • CARTER WRIGHT

5-10 • 200 • SR • Blairsville, GA • Iowa Western

- Went 2-for-5 with a pair of pinch hits in the series at MSU
- Hit a pinch-hit, go-ahead, two-run double in the 4th inning vs. Jax State (3/26) Turned in multiple hits in back-to-back SEC games at
- Vanderbilt (3/17) and vs. Arkasas (3/22)

CAREER STATISTICS

YEAR	AVG	GP-GS	AB	R	Н	2B	3B	HR	RBI	SB-A
2023	.226	20-7	31	3	7	0	0	0	7	0-0
2024	.262	17-9	42	5	11	3	0	0	5	1-1
TOTAL	.247	37-16	73	8	18	3	0	0	12	1-1

SEASON HIGHS AB: 5, vs. Arkansas (3/22) R: 2, at Vandy (3/17) H: 2. three times

2, at Vandy (3/17/24) 2. four times 2B: 1 three times 1 three times RBI: 2, vs. lax State (3/26) 2, three times

# PITCHER PROFILES

# 46 • CHASE ALLSUP

RHP

# 6-2 • 235 • JR • Dothan, AL • Dothan

- Has been in the starting rotation eight of 10 weeks
- Leads the team with 43 Ks in 41.0 IP
- Matched a season high with 6.0 IP and turned in his second quality start vs. Arkansas (3/22)
- His 52 appearances are 2nd most among AU pitchers

#### CAPEED STATISTICS

YEAR	ERA	W-L	G/S	ΙP	Н	R	ER	ВВ	K	BAA
2022	3.38	1-0	23/0	29.1	24	15	11	17	36	.226
2023	5.47	1-2	20/8	49.1	53	33	30	33	49	.273
2024	7.46	1-3	9/8	41.0	55	37	34	12	43	.316
TOTAL	5.64	3-5	52/16	119.2	132	85	75	62	128	.278

SEASON HIGHS **CAREER HIGHS** IP: 6.0. two times 7.0. vs. Missouri (5/19/23) H: 9. at Vandy (3/15) 9. at Vandy (3/15/24) R: 7, at Vandy (3/15) 7, at Vandy (3/15/24) ER: 7. at Vandy (3/15) 7. at Vandy (3/15/24) K: 7, vs. APSU (3/8) 7, three times BB: 3. vs. lowa (2/23) 4. two times PC: 97. vs. APSU (3/8) 101. vs. Missouri (5/19/23)

# 41 • JOHN ARMSTRONG

#### 5-11 • 223 • IR • Marietta, GA • Harrison

- Turned in a career-high 4.0 IP with 6 Ks and earned his first career SEC save vs. Tennessee (4/5) Retired 12 of the 14 batter he faced in the outing
- Ranks 3rd on the team w/ 14 appearances this season
- His 55 career appearances are most among AU pitchers

CAREER STATISTICS

YEAR	ERA	W-L	G/S	ΙP	Н	R	ER	BB	К	BAA
2022	4.26	1-0	19/0	19.0	20	13	9	11	21	.294
2023	5.40	6-2	22/1	36.2	38	27	22	20	34	.266
2024	2.77	0-1	14/0	26.0	22	9	8	14	32	.227
TOTAL	4.30	7-3	55/1	81.2	80	49	39	45	87	.260

SEASON HIGHS **CAREER HIGHS** IP: 4.0, vs. Tennessee (4/5) 4.0. vs. Tennessee (4/5/24) H: 5, at Miss. State (4/21) 7, at Florida (4/1/23) R: 3, vs. Kentucky (4/13) 7, at Florida (4/1/23) ER: 3. vs. Kentucky (4/13) 4. two times K: 6, vs. Tennessee (4/5) 6, vs. Tennessee (4/5/24) BB: 2. four times 4, vs. Vanderbilt (5/24/23) PC: 55, vs. Tennessee (4/5) 65, vs. Texas A&M (4/7/23)

# 25 • TANNER BAUMAN

6-4 • 225 • SR • Jacksonville, FL • St. John's River

- Has turned in a 2.45 ERA in 7.1 IP the last two weeks as a starting pitcher Leads the team and is T-11th in the SEC with 16 apps
- Matched a career high with 5 Ks in a season-high 2.1 scoreless IP vs. UConn (3/2)

#### CAREER STATISTICS

YEAR	ERA	W-L	G/S	IP	н	R	ER	BB	K	BAA	
2023	5.77	4-1	22/3	53.0	53	35	34	28	42	.260	
2024	4.84	2-2	16/2	22.1	22	13	12	10	27	.253	
TOTAL	5.50	6-3	38/5	75.1	75	48	46	38	69	.258	

**CAREER HIGHS** SEASON HIGHS 4.1, vs. Texas A&M (4/6/23) **IP:** 4.0, vs. Kentucky (4/13) **H:** 6, at Miss. State (4/21) 7, vs. Southeastern (3/10/23) 6, vs. Texas A&M (4/6/23) R: 3, two times ER: 3, two times 6, vs. Texas A&M (4/6/23) K: 5, vs. UConn (3/2) 5, two times BB: 2, at Vandy (3/17) 3, three times PC: 63. at Miss. State (4/21) 82. vs. Texas A&M (4/6/23)

#### 33 • WILL CANNON RHP

# 6-1 • 201 • JR • Phenix City, AL • NW Florida State

- Turned in 2.1 perfet IP in the opener vs. Kentucky
- Made his first start of the season vs. Tennessee (4/7)
- Turned in 3.0 scoreless IP in two appearances vs. Ark Earned his first save of the season in the series finale

# NCBWA Preseason Stopper of the Year Watch List

# CAREER STATISTICS

**CAREER HIGHS** 

5. vs. Arkansas (3/22/24)

YEAR	ERA	W-L	G/S	IΡ	н	R	ER	BB	K	BAA
2023	4.41	3-2	23/3	49.0	54	27	24	28	44	.289
2024	8.64	0-1	12/1	16.2	21	16	16	9	18	.304
TOTAL	5.48	3-3	35/4	65.2	75	43	40	37	62	.293

#### SEASON HIGHS IP: 2.1, vs. Kentucky (4/11) H: 4 two times R: 6, vs. Tennessee (4/7)

ER: 6, vs. Tennessee (4/7) K: 3 two times **BB:** 3, at Texas A&M (3/30) PC: 58, at Texas A&M (3/30)

#### **CAREER HIGHS** 4.2, at Arkansas (3/19/23) 8 vs Miss State (4/23/23) 6, vs. Tennessee (4/7/24) 6, vs. Tennessee (4/7/24) 4. three times 3, four times 77, at Florida (3/31/23)

# 23 • P. CARLSON

# 6-1 • 188 • JR • Mobile, Ala. • Faith Academy

- Pitched in 3 of 4 games last week, turning in 2.2 scoreless IP and allowing just on baserunner
- Ranks 2nd on the team with 15 appearances, 11 of which have come since Mar. 15
- His 15 appearances and 18.0 IP are career highs
- All but four of his appearances have been scoreless

#### **CAREER STATISTICS**

YEAR	ERA	W-L	G/S	IΡ	н	R	ER	BB	K	BAA
2022	8.59	1-1	5/0	7.1	8	7	7	3	10	.267
2023	4.50	1-1	15/0	16.0	17	10	8	16	20	.266
2024	4.00	2-1	15/0	18.0	16	9	8	9	16	.232
TOTAL	5.01	4-3	35/0	41.1	41	26	23	28	46	.252

SEASON HIGHS **CAREER HIGHS** IP: 2.0. three times 3.1. vs. Trov (4/25/23) H: 3, three times 3, six times R: 5, vs. Tennessee (4/7) 5, vs. Tennessee (4/7/24) ER: 4, vs. Tennessee (4/7) 4. vs. Tennessee (4/7/24) K: 4, vs. S. Alabama (3/19)

4, two times **BB:** 3, vs. Tennessee (4/7) 3, two times PC: 42, at Vandy (3/15) 59, vs. Troy (4/25/23)

# 54 • K. COPELAND

LHP

# 6-2 • 181 • R-SR • Mobile, AL • Pensacola State

- Made his season debut Sunday vs. APSU (3/10)
- Earned a win in decisive games against No. 1LSU and No. 2 South Carolina last season

#### CAREER STATISTICS

YEAR	ERA	W-L	G/S	IΡ	н	R	ER	BB	K	BAA
2022	4.20	3-0	9/2	15.0	20	11	7	8	19	.328
2023	7.52	4-2	17/6	40.2	60	36	34	12	39	.349
2024	18.00	0-0	1/0	1.0	2	2	2	2	3	.400
TOTAL	6.83	7-2	27/8	56.2	82	49	43	22	61	.345

#### SEASON HIGHS CAPEED HIGHS IP: 1.0, vs. APSU (3/10) 5.1, vs. Missouri (5/19/23) H: 2, vs. APSU (3/10) 8, vs. Alabama (5/25/23)

5, vs. Georgia Tech (3/14/23) 5, vs. Georgia Tech (3/14/23) R: 2, vs. APSU (3/10) ER: 2, vs. APSU (3/10) K: 3, vs. APSU (3/10) 8, vs. Kennesaw State (4/20/22) BB: 2, vs. APSU (3/10) 3. at UAB (4/4/23) PC: 29, vs. APSU (3/10) 91, vs. Missouri (5/19/23)

# 77 • Z. CROTCHFELT

LHP

### 6-3 • 215 • SO • Jackson, N.J. • Jackson Memorial

- Has appeared just three times since Mar. 15
- Earned his first win of the season in a season-high 1.2 scoreless inning at UAB - retired 5 of 6 batters faced
- Made his first appearance since Mar. 15 vs. Jax State (3/26) and turned in a scoreless 7th with 2 Ks

#### CAREER STATISTICS

YEAR	ERA	W-L	G/S	ΙP	н	R	ER	ВВ	К	BAA
2023	5.62	1-2	17/6	41.2	41	32	26	25	45	.253
2024	6.14	1-1	7/0	7.1	10	6	5	6	10	.323
TOTAL	5.69	2-3	24/6	49.0	51	38	31	31	55	.264

# SEASON HIGHS **CAREER HIGHS**

5.0. vs. Southeastern (3/11/23) IP: 1.2, at UAB (4/3) 6, vs. Georgia (3/25/23) H: 3, two times R: 2, three times 6, at Arkansas (3/18/23) ER: 2, vs. WSU (2/24) K: 3, vs. WSU (2/24) 4, three times 5, two times BB: 2, vs. WSU (2/24) 4, vs. Miss State (4/23/23) 82. vs. Southeastern (3/11/23) PC: 49, vs. WSU (2/24)

# 45 • **J. GONZALEZ**

 $\mathsf{RHP}$ 

# 6-4 • 233 • R-JR • Humacao, PR • Leadership Christian

- Started vs. Ga Tech and turned in 3.2 innings
- Returned to the rotation the first three weekends of SEC play after missing a start vs. Austin Peay Earned a win in each of his first two starts of the
- season and in three straight dating back to 2023

# **CAREER STATISTICS**

/EAR	ERA	W-L	G/S	ΙP	Н	R	ER	BB	K	BAA
2021	6.17	2-3	21/5	42.1	51	30	29	10	30	.293
2022	3.22	7-4	15/14	78.1	83	30	28	15	54	.276
2023	0.00	1-0	1/1	5.0	2	0	0	0	1	.125
2024	9.72	2-1	8/7	25.0	37	32	27	16	13	.333
ΙΑΤΩΊ	5 02	12-8	45/27	150.2	173	92	84	41	98	287

### SEASON HIGHS

IP: 5.0, vs. EKU (2/17) H: 8, at Vandy (3/17) **R:** 6, vs. UConn (3/2) ER: 6, vs. UConn (3/2) K: 3. two times BB: 3. two times PC: 73, at Vandy (3/17)

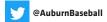
#### 9.0, vs. Vanderbilt (4/10/22) 9. two times 9, vs. Mississippi State (4/11/21)

**CAREER HIGHS** 

9, vs. Mississippi State (4/11/21) 8. two times 5, at Arkansas (4/3/21)

110, at Mississippi State (4/16/22)





#### 32 • GRIFFIN GRAVES LHP

5-10 • 184 • FR • Jackson, TN • Trinity Christian

- Made his first app since 3/6 in the series finale vs. UK
- Earned the win and pitched 2.0 scoreless innings in his collegiate debut vs. UAB (2/20)

#### CAREER STATISTICS **YEAR ERA W-L G/S IP H** 2024 6.23 1-0 4/0 4.1 5 **R ER** 4 3 BB

SEASON HIGHS	CAREER HIGHS
IP: 2.0, vs. UAB (2/20)	2.0, vs. UAB (2/20/24)
H: 2, two times	2, vs. Air Force (3/6/24)
R: 3, at Miss. State (4/19)	3, at Miss. State (4/19/24)
ER: 3, at Miss. State (4/19)	3, at Miss. State (4/19/24)
K: 3, vs. Kentucky (4/13)	3, vs. Kentucky (4/13/23)
BB: 2, two times	2, two times
PC: 28, vs. Kentucky (4/13)	28, vs. Kentucky (4/13/24)

#### 29 • C. HERBERHOLZ $\mathsf{RHP}$

5-11 • 195 • R-SR • Scottsboro, AL • Southern Union

- Is second on the team with 37 Ks in 29.0 IP
- Turned in 5.0 scoreless IP vs. Ala. State (4/9)
- Struck out a career-high 7 in 4.0 IP vs. Jax State (3/26)
- Struck out the final six batters he faced and earned the 3.0-inning save in the series finale opening weekend
- Led Auburn with a 2.30 ERA in 10 appearances and five starts in SEC play last year

### CAREER STATISTICS

YEAR ERA	W-L G	/S IP	н	R	ER	BB	K	BAA
2020* 10.43	0-4 5	/4 14.2	17	19	17	10	13	.288
2021* 13.50	0-0 1	/0 0.2	0	1	1	1	1	.000
2023 4.18	1-3 17	/8 47.1	51	26	22	22	41	.283
2024 5.59	1-2 11	/5 29.0	33	19	18	10	37	.282
TOTAL 5.69	2-9 34	/18 91.2	102	65	58	43	92	

SEASON HIGHS	CAREER HIGHS
IP: 5.0, vs. Alabama State (4/9)	5.0, three times
H: 6, vs. UConn (3/2)	6, three times
R: 4, at UAB (4/3)	6, at N.C. State (2/23/20)
ER: 4, at UAB (4/3)	6, at N.C. State (2/23/20)
K: 7, vs. Jax State (3/26)	7, vs. Jax State (3/26/24)
BB: 3, at UAB (4/3)	4, two times
PC: 74. at UAB (4/3)	92. at S. Carolina (4/29/23)

#### 47 • C. KESHOCK RHP

6-5 • 224 • SO • Spanish Fort, Ala. • Spanish Fort

Made his first appearance since Mar. 9 vs. Ga Tech and turned in a clean 8th inning with a strikeout

### CAREER STATISTICS

ERA	W-L	G/S	IP	н	R	ER	BB	K	BAA
36.00	0-0	5/0	3.0	10	12	12	2	3	.526
11.57	0-0	3/0	2.1	2	3	3	2	2	.222
L 25.31	0-0	8/0	5.1	12	15	15	4	5	.429
	36.00 11.57	36.00	36.00	36.00 0-0 5/0 3.0 11.57 0-0 3/0 2.1	36.00 0-0 5/0 3.0 10 11.57 0-0 3/0 2.1 2	36.00 0-0 5/0 3.0 10 12 11.57 0-0 3/0 2.1 2 3	36.00	36.00	ERA         W-L         G/S         IP         H         R         ER         BB         K           36.00         0-0         5/0         3.0         10         12         12         2         3           11.57         0-0         3/0         2.1         2         3         3         2         2           L25.31         0-0         8/0         5.1         12         15         15         4         5

SEASON HIGHS	CAREER HIGHS
IP: 1.0, two times	1.1, at S. Carolina (4/30/23)
H: 2, vs. APSU (3/9)	4, vs. Georgia (3/25/23)
R: 3, vs. APSU (3/9)	7, vs. Georgia (3/25/23)
ER: 3, vs. APSU (3/9)	7, vs. Georgia (3/25/23
K: 1, two times	1, five times
BB: 2, vs. APSU (3/9)	2, vs. APSU (3/9/24)
PC: 25, vs. APSU (3/9)	25, vs. APSU (3/9/24)

# 38 • CONNER McBRIDE

6-1 • 205 • JR • San Diego, CA • St. John's River

- Turned in 4.2 IP with 7 Ks vs. Kentucky (4/12)
- Made four midweek starts with three straight midweek wins - all of 5.0 IP - to start the season
- Earned his first win in an Auburn uniform vs. Samford 5.0 IP, 2 H, 1 R, 0 BB, 5 K (63 pitches/44 strikes)
- Allowed 2 R in 5.0 IP with 0 BB and 4 K vs. Air Force
- Allowed just one hit a solo HR in 5.0 IP vs. Troy

#### CAREER STATISTICS

IP H R ER BB YEAR ERA W-L G/S 5.40 3-2 9/7 33.1 31 22 20 16 32 .254

### SI

SEASON HIGHS	CAREER HIGHS
IP: 5.0, three times	5.0, three times
H: 7, vs. Air Forice (3/6)	7, vs. Air Force (3/6/24)
R: 6, at Texas A&M (3/28)	6, at Texas A&M (3/28/24)
ER: 6, at Texas A&M (3/28)	6, at Texas A&M (3/28/24)
K: 7, vs. Kentucky (4/12)	7, vs. Kentucky (4/12/24)
<b>BB:</b> 4, at Miss. State (4/19)	4, at Miss. State (4/19/24)
PC: 75, vs. Kentucky (4/12)	75, vs. Kentucky (4/12/24)

# 22 • HAYDEN MURPHY

6-3 • 191 • SO • Chula, GA • Tiftarea Academy

- Has allowed one earned run in his last four
- appearances and 6.0 IP Matched a season high with 2.0 IP in the opener at MSU
- Earned the win in 1.1 IP vs. Ga Tech, entering in a one-
- run game and turning in a clean 6th inning Retired all six batters in 2.0 scoreless innings at UAB (4/3), his first appearance since Mar. 15

#### CAREER STATISTICS

YEAR	ERA	W-L	G/S	IP	н	R	ER	BB	K	BAA
2023	11.00	1-0	12/1	18.0	32	22	22	8	11	.386
2024	3.72	1-0	9/0	9.2	10	5	4	7	10	.286
TOTAL	8.46	2-0	21/1	27.2	42	27	26	15	21	.356

SEASON HIGHS	CAREER HIGHS
JEAJUN HIUHJ	
IP: 2.0, two times	3.1, vs. Samford (4/18/23)
H: 2, three times	7, vs. Texas A&M (4/7/23)
R: 2, at Vandy (3/15)	5, two times
ER: 2, at Vandy (3/15)	5, two times
K: 2, two times	2, seven times
BB: 2, two times	2, three times
PC: 28, at Miss. State (4/19)	64, vs. Texas A&M (4/7/23)

#### 24 • CARSON MYERS LHP

6-2 • 204 • JR • Bowling Green, KY • UAB

- Leads the team in ERA (3.72) and is 2nd in IP (38.2)
- Made his first start since SEC Opening Weekend at MSU and allowed one run a season-high 6.0 IP
- Earned his first SEC win in 3.2 scoreless IP in relief in the opener vs. Tennessee (4/5)
- Named SEC Co-Pitcher of the Week after throwing 6.0 scoreless innings with a career-high eight strikeouts opening weekend vs. EKU

#### CAREER STATISTICS

YEAR	ERA	W-L	G/S	IP	Н	R	ER	BB	K	BAA
2022*	6.99	2-3	25/0	28.1	28	25	22	17	28	.259
2023*	3.52	3-5	14/13	71.2	60	30	28	34	70	.231
2024	3.72	2-3	10/6	38.2	38	16	16	19	29	.257
TOTAL	4.28	7-11	49/19	138.2	126	71	66	70	127	

SEASON HIGHS	CAREER HIGHS
IP: 6.0, two times	8.0, at MTSU (5/14/23)
H: 7, vs. APSU (3/9)	10, at FIU (3/26/23)
R: 4, two times	7, vs. UTSA (4/30/23)
ER: 4, two times	7, vs. UTSA (4/30/23)
K: 8, vs. EKU (2/18)	8, vs. EKU (2/18/24)
BB: 4, vs. UConn (3/3)	5, at Charlotte (4/23/23)
PC: 89, at Miss. State (4/21)	101, at Charlotte (4/23/23)

#### 12 • DREW NELSON LHP

5-11 • 206 • SO • Troy, AL • Pike Liberal Arts

- Made his first appearance since Mar. 10 vs. Georgia Tech and turned in a scoreless 7th with two Ks
- 11 of his 18 appearances last year came vs SEC foes

#### CAREER STATISTICS

RHP

YEAR	ERA	W-L	G/S	ΙP	н	R	ER	BB	K	BAA
2023	6.34	3-3	18/5	32.2	26	24	23	20	32	.220
2024	0.00	0-0	2/0	1.2	2	0	0	1	3	.286
TOTAL	6.03	3-3	20/5	34.1	28	24	23	21	35	.224

SEASON HIGHS	CAREER HIGHS
IP: 1.0, vs. Georgia Tech (4/16)	7.0, vs. North Alabama (3/28/23)
H: 1, two times	4, vs. USC (2/26/23)
R:	4, two times
ER:	4, two times
V. 2 vs. Coordin Toch (4/16)	7 vs North Alahama (2/20/22)

BB: 1. vs. APSU (3/10) 3. four times 93. vs. North Alabama (3/28/23) PC: 22. vs. APSU (3/10)

#### 43 • ALEX PETROVIC RHP

6-5 • 232 • FR • Cypress, TX • Concordia Lutheran

- Made his SEC debut at Texas A&M (3/29)
  Turned in 1.1 scoreless innings with 2 Ks at UAB (4/3)
  Struck out three batters in a scoreless IP vs. Jax State
  Turned in a season-high 3.0 IP with 4 Ks vs. USA (3/19)
  Allowed a HR to the first batter he faced but responded to retire the next eight batters on 24 pitches (19 strikes)

#### CAREER STATISTICS

PC: 46. at Texas A&M (3/29)

YEAR	ERA	W-L	G/S	ΙP	Н	R	ER	ВВ	K	BAA
2024	5.73	0-0	7/0	11.0	15	8	7	3	17	.313

#### SEASON HIGHS **CAREER HIGHS** IP: 3.0. vs. S. Alabama (3/19) 3.0. vs. S. Alabama (3/19/24) H: 5, at Texas A&M (3/29) 5, at Texas A&M (3/29/24) R: 3, vs. Tennessee (4/7) 3, vs. Tennessee (4/7/24) ER: 3. vs. Tennessee (4/7) 3. vs. Tennessee (4/7/24) K: 4, vs. S. Alabama (3/19) 4, vs. S. Alabama (3/19/24) BB: 1, vs. Austin Peay (3/9) 1, vs. Austin Peay (3/9/24)

# 13 • BEN SCHORR

6-1 • 209 • R-IR • Columbus, GA • Columbus

- Made multiple appearances in three straight series vs.
- Texas A&M, Tennessee and Kentucky All seven of his appearances have come since Mar. 10
- Made his SEC debut at Texas A&M (3/29) and appeared for the second time in as many days against the Aggies

#### CAREER STATISTICS YEAR ERA W-L G/S IP H R ER BB K BAA

RHP

2024	9.82	0-1	7/0	3.2	5	4	4	1	2	.357	
SEASO	N HIGH	IS							CAF	REER H	IGHS
IP: 1.1,	at Texa	ıs A&N	ا (3/30) <mark>ا</mark>	)			1.1, at	Texa	s A&	M (3/30	)/24)
H: 2, t	wo time	!S								2, two t	imes
R: 2. v	s. Kentu	ickv (4	1/13)				2.	vs. Ke	ntuc	kv (4/13	3/24)

ER: 2, vs. Kentucky (4/13) 2, vs. Kentucky (4/13/24) K: 1, two times 1, two times 1, vs. Kentucky (4/13/24) **BB:** 1, vs. Kentucky (4/13) PC: 20, at Texas A&M (3/30) 20, at Texas A&M (3/30/24)

# 40 • CAM TILLY

RHP

RHP

6-1 • 201 • FR • Newburgh, IN • Castle

- Earned a win in three straight outings from 2/23-3/10
  - Struck out three batters in 2.0 scoreless IP and earned his first collegiate win in the comeback vs. lowa (2/23)
- Turned in a season-high 4.0 IP in the finale vs. UConn Pitched 2.2 scoreless IP in the opener vs. Arkansas (3/21)
- Won gold with the USA Baseball U18 National Team at 2022 WBSC Baseball World Cup

#### CAREER STATISTICS

YEAR	ERA	W-L	G/S	ΙP	Н	R	ER	BB	K	BAA
2024	8.66	3-1	11/0	17.2	18	18	17	11	15	.254

SEASON HIGHS	CAREER HIGHS
IP: 4.0, vs. UConn (3/3)	4.0, vs. UConn (3/3/24)
H: 6, at Vandy (3/16)	6, at Vandy (3/16/24)
R: 7, at Vandy (3/16)	7, at Vandy (3/16/24)
ER: 7, at Vandy (3/16)	7, at Vandy (3/16/24)
<b>K:</b> 3, vs. lowa (2/23)	3, vs. Iowa (2/23/24)
BB: 3, at Vandy (3/16)	3, at Vandy (3/16/24)
PC: 49, two times	49, two times

# 20 • DYLAN WATTS

RHP

6. two times

6-2 • 187 • SO • Enumclaw, WA • Tacoma

- Has started three straight series openers
- Has a 20-3 strikeout-to-walk ratio
- Pitched a season-high 4.0 innings at MSU (4/19)
- Turned in a scoreless 9th inning and earned his first career save vs. South Alabama (3/19)
  Turned in a 0.23 ERA in 14 app at Tacoma CC in 2023
- Named 2023 NWAC First Team All-Region

#### CAREER STATISTICS

YEAR	ERA	W-L	G/S	IP	Н	R	ER	BB	K	BAA
2024	5.66	0-1	11/3	20.2	31	18	13	3	20	.352

#### **SEASON HIGHS CAREER HIGHS** IP: 4.0, at Miss. State (4/19) 2.2, at Texas A&M (3/28/24) H: 6. two times R: 5, vs. Tennessee (4/5) 5, vs. Tennessee (4/5/24) ER: 5, vs. Tennessee (4/5) 5, vs. Tennessee (4/5/24)

4, vs. APSU (3/9/24) K: 4, vs. APSU (3/9) BB: 1, three times 1, two times PC: 63, vs. Kentucky (4/11) 63, vs. Kentucky (4/11/24)





46. at Texas A&M (3/29/24)

# PITCHING CAREERS

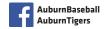
PI	TCHING CAREER	6										
2022	CHASE ALLSUI	P'S AU	IBUF	RN A	PPI	ΑI	RAN	CES				
	- <u>FRESHMAN YEAR</u> Opp (Res.)	DEC	ns	ID	н	D	FD	RR	sn	ΗР	ERA	NP
2/20		-	-	1.0	0	0	0	0	3	0	0.00	14
2/25	YALE (W, 9-0)	_	_	1.0	0	0	0	2	2	0	0.00	25
3/2	UAB (W, 16-1)	_	_	1.0	0	0	0	1		0	0.00	20
3/9	vs. Tennessee Tech (W, 4-3)	_	_	2.0	2	0	0	1	3	0	0.00	39
3/13	MIDDLE TENNESSEE-G1 (W, 10-		_	1.1	3	1	0	1		0	0.00	35
3/18	#1 OLE MISS (W, 19-5)	´ -	-	1.1	2	4	2	2	2	1	2.35	49
3/26	at Texas A&M (L, 4-5 [11])	-	-	0.1	0	0	0	0	0	0	2.25	1
3/27	at Texas A&M (W, 13-9)	W	-	1.0	0	1	0	1	0	0	2.00	19
4/5	at UAB (W, 6-4)	S	-	2.1	2	1	1	0	2	1	2.38	34
4/12	SAMFORD (W, 4-1)	-	-	2.0	1	0	0	0	5	0	2.03	33
4/19	ALABAMA STATE (W, 6-5 [10])	-	-	0.2	0	0	0	2	0	0	1.93	15
4/22	SOUTH CAROLINA (W, 6-3)	-	-	0.2	0	0	0	0	0	0	1.84	5
4/26	at Jax State (W, 8-4)	-	-	2.2	2	1	1	0	3	1	2.08	31
4/30		-	-	1.1	2	1	1	1	1	0	2.41	41
5/6	#3 ARKANSAS (L, 8-11)	-	-	1.2	1		0	1		0	2.21	21
5/8	#3 ARKANSAS (L, 4-7)	-	-	0.2	1	1	1	2	0	0	2.57	22
5/14	ALABAMA (W, 6-4)	S	-	2.0	1	0	0	0	2	0	2.35	21
5/17	at Samford (W, 8-4)	-	-	1.0	1	0	0 1	1	2 1	0 1	2.25	21
5/20	at Kentucky (W, 6-3)	-	-	1.0		1	1	0			2.52	14
5/21	at Kentucky (L, 3-6)	_	-	2.0 1.0	2	0	0	0	3	0	2.67	28 20
5/25	vs. Kentucky (L, 1-3)			0.2	1	1	1	1		0	2.57 2.83	11
6/12 6/21	at #3 Oregon State (L, 3-4) vs. Arkansas (L, 1-11)	-	-	0.2	2	2	2	1	1	0	3.38	21
0/21	VS. AIRAIISAS (L, 1-11)	-	-	0.2	2	2	2	'	'	U	3.36	21
2023 -	- SOPHOMORE YEAR											
Date		DEC			<u>H</u>		ER			HR	ERA	NP 40
2/17	*INDIANA (W, 8-4)	-	-	2.0	3	2	2	2		1	9.00	48
2/24	*USC (W, 5-3)	-	-	3.2	5	1	1	2		0	4.76	72
3/3	LIPSCOMB (W, 7-3)	S S	-		1	1	1	2	5	1	4.15 3.75	55 4C
3/7	UAB (W, 4-1)	-	-	3.1	3 4	1	1	1 0	3 2	0		46
3/11	SOUTHEASTERN (L, 3-8)	-		1.0	4	3	3	0		0	4.85	23
3/14 3/19	GEORGIA TECH (W, 12-11 [12]) at #3 Arkansas (L, 0-5)	_	-	0.2	4	2	2	0	0 1	0	6.59 7.71	20 19
3/24	GEORGIA (W, 6-3)	_	-	2.2	1	1	0	1	3	0	6.48	50
3/2 <del>4</del> 4/2	at #2 Florida (L, 8-17)	-	-	0.0	1	1	1	3		0	7.02	25
4/4	at UAB (L, 5-6)	_	_	1.0	1	0	0	0	1	0	6.62	13
4/7	TEXAS A&M (W, 10-9)	_	_	0.1	0	0	0	2	0	0	6.50	11
4/11	*at Georgia Tech (L, 8-12 [10])	_	-	3.0	5	6	6	4	3	2	8.14	74
4/16	at Alabama (L, 1-6)			0.1	1	0	0	1	0	0	8.02	12
4/22	MISS STATE (L, 10-11)	-	-	2.0	3	3	3	2	4	1	8.49	49
4/30	at #2 South Carolina (L, 7-8)	-	-	2.2	1	1	0	3	3	0	7.62	64
5/5	*#1 LSU (L, 0-3)	L	-	4.0	3	2	2	2	1	1	7.20	72
5/12	*at Ole Miss (W, 16-4 [8])	-	-	2.1	4	3	2	1	1	0	7.24	52
5/19	*MISSOURI (W, 4-0)	W	Χ	7.0	3	0	0	2	7	0	5.95	101
5/24	*vs. Vanderbilt (L, 4-6)	L	-	5.0	3	3	3	4	2	0	5.89	81
2024 -	- JUNIOR YEAR											
	Opp (Res.)	DEC	QS	ΙP	Н	R	ER	ВВ	SO	HR	ERA	NP
2/16	*EKU (W, 17-6 [7])	-	-	4.2	5	5	3	0	5	2	5.79	81
2/23	*vs. #18 Iowa (W, 7-5)	-	-	3.1	5	3	3	3	5	0	6.75	80
3/2	*UCONN (W, 8-1)	W	Χ	6.0	6	1	1	2	6	1	4.50	85
3/8	*AUSTIN PEAY (W, 7-6)	-	-	4.2	4	4	4	1	7	0	5.30	97
3/15	*at #8 Vanderbilt (L, 1-11)	L	-	4.0	9	7	7	2	4	1	7.15	90
3/22	*#1 ARKANSAS (L, 5-6)	-	Χ	6.0	5	4	3	1	5	1	6.59	87
3/29	*at #4 Texas A&M (L, 8-12)	L	-	4.2	7		5	1		2	7.02	76
4/6	#4 TENNESSEE (L, 2-12 [7])	-	-	4.2	7		4	2	4	2	7.11	80
4/12	*#8 KENTUCKY (L, 1-9)	L	-	3.0	7	4	4	0	2	3	7.46	72
	JOHN ARMSTRO	NG'S	AUB	URN	ΑP	PE	ARA	NCE	S			
	FRESHMAN YEAR					_						
Date		DEC					ER			HR	ERA	<u>NP</u>
2/18	vs. Oklahoma (L, 0-3)	-	-	1.0	0	0	0	0	1	0	0.00	8
2/19	vs. #12 Texas Tech (W, 2-1)	-	-	0.2		0	0	1	0	0	0.00	13
2/25	YALE (W, 9-0)	-	-	0.2	0	0	0	0	2	0	0.00	9 12
2/26	YALE-G2 (L, 4-5 [10])		-	0.2	1		0	0	1	0	0.00	12
3/1	ALABAMA STATE (W, 13-7)	-	-	0.2	1	0	0	0	2	0	0.00	16
3/9 3/11	vs. Tennessee Tech (W, 4-3)	-	-	0.1 0.1	1	0	0	0 2	1 1	0	0.00	5 10
	MIDDLE TENNESSEE (L, 8-10) #1 OLE MISS (L, 6-13)	-	-		2	3	2	2				18 19
3/17 3/22	vs. South Alabama (W, 13-12)	_	-	0.0	0	0	0	0	0	0	4.15 3.86	4
3/22	JAX STATE (L, 2-5)	_	-	1.1	1	0	0	1	0	0	3.86	26
5/8	#3 ARKANSAS (L, 4-7)	_	-	2.2	0	0	0	1	4	0	2.08	40
5/8 5/13	#3 ARKANSAS (L, 4-7) ALABAMA (W, 3-2)	W	_	2.2	1		0	0	3	0	1.59	29
5/13	at Samford (W, 8-4)	- VV	-	2.2	1	0	0	0	3	0	1.32	29
5/20	at Kentucky (L, 1-5)	_	-	0.2	1		0	0	2	0	1.26	10
5/20	at Kentucky (L, 1-5) at Kentucky (L, 3-6)	_	-	0.0	3	2	2	1	0	0	2.51	11
6/4	FLORIDA STATE (W, 21-7)	_	-	2.0	3	1	1	1	0	0	2.76	24
J/ T	at #3 Oregon State (W, 7-5)	_	-	1.0	0	0	0	1		0	2.60	15
6/11					0				U	J		
6/11 6/12		_			7			Π	Ω	Π		9
6/11 6/12 6/21	at #3 Oregon State (W, 7-3) at #3 Oregon State (L, 3-4) vs. Arkansas (L, 1-11)	-	-	0.2	2 4	0	0	0 1	0 1	0 1	2.50 4.26	9 24

					@ <i>[</i>	٩U	BU	RNI	BAS	SEB	ALL	
	- SOPHOMORE YEAR					_						
<u>Date</u> 2/17	Opp (Res.) INDIANA (W, 8-4)	DEC -	<u>QS</u> -	<u>IP</u> 3.1		<u>R_</u> 0	ER 0	<u>BB</u>	<u>50</u> 3	<u>HR</u> 0	0.00	<u>NP</u> 48
2/1/	vs. North Alabama (W, 13-1)	-	-	1.1	1		0	0	2	0	0.00	18
2/24	USC (W, 5-3)	W	-	0.1	0		0	0	0	0	0.00	2
2/25	USC (W, 12-6)	W	-	1.2	1		3	3	1	0	4.05	34
3/3	LIPSCOMB (W, 7-3)	W	-	2.1	2	1	1	0	4	1	4.00	44
3/5 3/10	LIPSCOMB (W.4-3) SOUTHEASTERN (W, 7-1)	W S	_	3.0	0	0	0	0 1	2	0	3.00 2.35	43 46
3/14	GEORGIA TECH (W, 12-11 [12])	-	-	1.0	3	1	1	0	2	0	2.76	18
3/17	at #3 Arkansas (L, 2-7)	-	-	2.0	5	3	2	1	2	0	3.44	51
3/21	vs. South Alabama (W, 6-5)	-	-	2.0	2	3	3	1	1	2	4.43	33
3/24 4/1	GEORGIA (W, 6-3) *at #2 Florida (L, 5-12)	W L	_	2.2	5 7	0 7	0	1 0	0 1	0	3.91 4.97	39 50
4/4	at UAB (L, 5-6)	-	_	0.0	1		0	0	0	0	4.97	2
4/7	TEXAS A&M (W, 10-9)	W	-	2.1	3	2	2	3	5	0	5.20	65
4/11	at Georgia Tech (L, 8-12 [10])	-	-	1.0	1		1	1	3	0	5.34	24
4/15 4/18	at Alabama (L, 2-4) SAMFORD (W, 13-3 [8])	- S	-	2.0	1		0	1 0	0	0	4.99 4.88	40 11
4/21	MISS STATE (W, 2-1)	-	_	1.2	1		1	1	3	0	4.91	26
4/22	MISS STATE (L, 10-11)	L	-	0.1	1	2	2	0	0	1	5.40	7
5/6	#1 LSU (W, 8-6)	-	-	1.0	1		0	1	0	0	5.24	29
5/20 5/24	MISSOURI (W, 9-7) vs. Vanderbilt (L, 4-6)	-	-	0.1 2.0	1	0	0	1 4	0	0	5.19 5.40	10 35
				2.0	•	J	2	4	2	U	3.40	33
	- <u>JUNIOR YEAR</u> Opp (Res.)	DEC	QS	ΙP	Н	R	ER	ВВ	50	HR	ERA	NP
2/17	EKU (W, 6-1)	-	-	1.2			0	2	2	0	0.00	28
2/23 2/25	vs. Iowa (W, 7-5) vs. Virginia (L, 4-6)	-	-	2.2 0.2		0	0	0	2 1	0	0.00	33 6
3/2	UCONN (W, 8-1)	- S	-	3.0		0	0	1	2	0	0.00	37
3/8	AUSTIN PEAY (W, 7-6)	-	-	2.2		2	2	0	3	1	1.69	39
3/12	vs. Troy (W, 8-2)	-	-	1.0		0	0	0	2	0	1.54	15
3/16 3/22	at #8 Vanderbilt (L, 5-13)	- L	-	0.2 2.1		0	0 1	2	2 4	0 1	1.46	19
3/22	#1 ARKANSAS (L, 5-6) at #4 Texas A&M (L, 8-12)	-	-	1.0		1	1	1	2	0	1.84 2.30	47 27
3/30	at #4 Texas A&M (L, 9-10 [12])	-	-	1.2			0	1	2	0	2.08	27
4/5	#4 TENNESSEE (W, 9-5)	S	-	4.0			0	1	6	0	1.69	55
4/9 4/13	ALABAMA STATE (L, 2-3) #8 KENTUCKY (L, 8-13)	-	-	1.0 1.0		0	0	1 2	0	0 1	1.61	15
4/13	at Mississippi State (L, 1-3 [7])	-	-	2.2		1	1	2	3	0	2.70 2.77	33 53
	TANNER BAUM	AN'S A	MIRI	JRN	AP	PE <i>F</i>	\RA	NCE!	5			
2023 -									_			
2023 - Date	- JUNIOR YEAR	DEC				R		ВВ	_	HR	ERA	NP
<u>Date</u> 2/17	- JUNIOR YEAR Opp (Res.) INDIANA (W, 8-4)	DEC W	QS -	1P 2.2	<u>Н</u>	2	ER 1	BB 1	<u>50</u>	0	3.38	52
Date 2/17 2/24	- JUNIOR YEAR Opp (Res.) INDIANA (W, 8-4) USC (W, 5-3)	DEC	QS	IP 2.2 3.2	H 1	2	ER 1 2	BB 1 3	50 3 3	0	3.38 4.26	52 52
Date 2/17 2/24 3/3	- JUNIOR YEAR Opp (Res.) INDIANA (W, 8-4) USC (W, 5-3) *LIPSCOMB (W, 7-3)	DEC W -	QS -	IP 2.2 3.2 3.2	H 1 1 4	2 2 1	ER 1 2 1	BB 1 3 1	50 3 3 5	0 0 1	3.38 4.26 3.60	52 52 73
Date 2/17 2/24	- JUNIOR YEAR Opp (Res.) INDIANA (W, 8-4) USC (W, 5-3)	DEC W	QS -	IP 2.2 3.2	H 1 1 4 7	2	ER 1 2	BB 1 3	50 3 3	0	3.38 4.26	52 52
Date 2/17 2/24 3/3 3/10 3/14 3/18	- JUNIOR YEAR Opp (Res.) INDIANA (W, 8-4) USC (W, 5-3) *LIPSCOMB (W, 7-3) *SOUTHEASTERN (W, 7-1) GEORGIA TECH (W, 12-11 [12]) at #3 Arkansas (L, 3-9)	DEC W -  	QS - - - -	IP 2.2 3.2 3.2 4.0 2.0 2.0	H 1 1 4 7 3 4	2 2 1 1 0 3	ER 1 2 1 1 0 3	BB 1 3 1 1 0 2	50 3 3 5 3 2 1	0 0 1 0 0	3.38 4.26 3.60 3.21 2.81 4.00	52 52 73 75 33 47
Date 2/17 2/24 3/3 3/10 3/14 3/18 3/24	- JUNIOR YEAR Opp (Res.) INDIANA (W, 8-4) USC (W, 5-3) *LIPSCOMB (W, 7-3) *SOUTHEASTERN (W, 7-1) GEORGIA TECH (W, 12-11 [12]) at #3 Arkansas (L, 3-9) *GEORGIA (W, 6-3)	DEC W -  	QS - - - - - -	1P 2.2 3.2 3.2 4.0 2.0 2.0 2.2	H 1 1 4 7 3 4 4	2 1 1 0 3 2	ER 1 2 1 1 0 3 2	BB 1 3 1 1 0 2 2	50 3 3 5 3 2 1 2	0 0 1 0 0 0	3.38 4.26 3.60 3.21 2.81 4.00 4.35	52 52 73 75 33 47 56
Date 2/17 2/24 3/3 3/10 3/14 3/18 3/24 3/31	- JUNIOR YEAR Opp (Res.) INDIANA (W, 8-4) USC (W, 5-3) *LIPSCOMB (W, 7-3) *SOUTHEASTERN (W, 7-1) GEORGIA TECH (W, 12-11 [12]) at #3 Arkansas (L, 3-9) *GEORGIA (W, 6-3) at #2 Florida (W, 10-1)	DEC W -   - W	QS - - - - - -	1P 2.2 3.2 3.2 4.0 2.0 2.0 2.2 4.0	H 1 1 4 7 3 4 4 1	2 2 1 1 0 3 2	ER 1 2 1 1 0 3 2	BB 1 3 1 1 0 2 2 2	50 3 3 5 3 2 1 2 4	0 0 1 0 0 0 1	3.38 4.26 3.60 3.21 2.81 4.00 4.35 3.65	52 52 73 75 33 47 56 68
Date 2/17 2/24 3/3 3/10 3/14 3/18 3/24	- JUNIOR YEAR Opp (Res.) INDIANA (W, 8-4) USC (W, 5-3) *LIPSCOMB (W, 7-3) *SOUTHEASTERN (W, 7-1) GEORGIA TECH (W, 12-11 [12]) at #3 Arkansas (L, 3-9) *GEORGIA (W, 6-3)	DEC W -  	QS - - - - - -	1P 2.2 3.2 3.2 4.0 2.0 2.0 2.2	H 1 1 4 7 3 4 4	2 1 1 0 3 2	ER 1 2 1 1 0 3 2	BB 1 3 1 1 0 2 2	50 3 3 5 3 2 1 2	0 0 1 0 0 0	3.38 4.26 3.60 3.21 2.81 4.00 4.35	52 52 73 75 33 47 56
Date 2/17 2/24 3/3 3/10 3/14 3/18 3/24 3/31 4/6 4/11 4/14	- JUNIOR YEAR Opp (Res.) INDIANA (W, 8-4) USC (W, 5-3) **LIPSCOMB (W, 7-3) *SOUTHEASTERN (W, 7-1) GEORGIA TECH (W, 12-11 [12]) at #3 Arkansas (L, 3-9) *GEORGIA (W, 6-3) at #2 Florida (W, 10-1) TEXAS A&M (L, 5-9) at Georgia Tech (L, 8-12 [10]) at Alabama (W, 8-4)	DEC  W W L -	QS - - - - - - -	1P 2.2 3.2 4.0 2.0 2.0 2.2 4.0 4.1 0.0 1.2	H 1 1 4 7 3 4 4 1 4 0 2	2 2 1 1 0 3 2 0 6 0 4	ER 1 2 1 1 0 3 2 0 6 0 4	BB 1 3 1 1 0 2 2 2 3 1 3	SO 3 3 5 3 2 1 2 4 4 0 2	0 0 1 0 0 0 1 0 2 0	3.38 4.26 3.60 3.21 2.81 4.00 4.35 3.65 4.97 4.97 5.87	52 52 73 75 33 47 56 68 82 5
Date 2/17 2/24 3/3 3/10 3/14 3/18 3/24 3/31 4/6 4/11 4/14 4/16	- JUNIOR YEAR Opp (Res.) INDIANA (W, 8-4) USC (W, 5-3) *LIPSCOMB (W, 7-3) *SOUTHEASTERN (W, 7-1) GEORGIA TECH (W, 12-11 [12]) at #3 Arkansas (L, 3-9) *GEORGIA (W, 6-3) at #2 Florida (W, 10-1) TEXAS A&M (L, 5-9) at Georgia Tech (L, 8-12 [10]) at Alabama (W, 8-4) at Alabama (L, 1-6)	DEC W -   W L - 	QS	IP 2.2 3.2 4.0 2.0 2.0 2.2 4.0 4.1 0.0 1.2 1.2	H 1 1 4 7 3 4 4 1 4 0 2 2	2 2 1 1 0 3 2 0 6 0 4 2	ER 1 2 1 1 0 3 2 0 6 0 4 2	BB 1 3 1 1 0 2 2 2 3 1 1 3 0 0	SO 3 3 5 3 2 1 2 4 4 0 2	0 0 1 0 0 0 1 0 2 0 0	3.38 4.26 3.60 3.21 2.81 4.00 4.35 3.65 4.97 4.97 5.87 6.12	52 52 73 75 33 47 56 68 82 5 56 29
Date 2/17 2/24 3/3 3/10 3/14 3/18 3/24 3/31 4/6 4/11 4/14 4/16 4/21	- JUNIOR YEAR Opp (Res.) INDIANA (W, 8-4) USC (W, 5-3) *LIPSCOMB (W, 7-3) *SOUTHEASTERN (W, 7-1) GEORGIA TECH (W, 12-11 [12]) at #3 Arkansas (L, 3-9) *GEORGIA (W, 6-3) at #2 Florida (W, 10-1) TEXAS A&M (L, 5-9) at Georgia Tech (L, 8-12 [10]) at Alabama (W, 8-4) at Alabama (L, 1-6) MISS STATE (W, 2-1)	DEC W -   - W L -  W	QS	IP 2.2 3.2 4.0 2.0 2.0 2.2 4.0 4.1 0.0 1.2 1.2 1.1	H 1 1 4 7 3 4 4 1 4 0 2 2 0	2 2 1 1 0 3 2 0 6 0 4 2 0	ER 1 2 1 1 0 3 2 0 6 0 4 2 0 0	BB 1 3 1 1 1 0 2 2 2 3 1 1 3 0 2 2	50 3 3 5 3 2 1 2 4 4 0 2 1 1	0 0 1 0 0 0 1 0 2 0 0	3.38 4.26 3.60 3.21 2.81 4.00 4.35 3.65 4.97 4.97 5.87 6.12 5.88	52 52 73 75 33 47 56 68 82 5 56 29 23
Date 2/17 2/24 3/3 3/10 3/14 3/18 3/24 3/31 4/6 4/11 4/14 4/16	- JUNIOR YEAR Opp (Res.) INDIANA (W, 8-4) USC (W, 5-3) *LIPSCOMB (W, 7-3) *SOUTHEASTERN (W, 7-1) GEORGIA TECH (W, 12-11 [12]) at #3 Arkansas (L, 3-9) *GEORGIA (W, 6-3) at #2 Florida (W, 10-1) TEXAS A&M (L, 5-9) at Georgia Tech (L, 8-12 [10]) at Alabama (W, 8-4) at Alabama (L, 1-6)	DEC W -   W L - 	QS	IP 2.2 3.2 4.0 2.0 2.0 2.2 4.0 4.1 0.0 1.2 1.2	H 1 1 4 7 3 4 4 1 4 0 2 2	2 2 1 1 0 3 2 0 6 0 4 2	ER 1 2 1 1 0 3 2 0 6 0 4 2	BB 1 3 1 1 0 2 2 2 3 1 1 3 0 0	SO 3 3 5 3 2 1 2 4 4 0 2	0 0 1 0 0 0 1 0 2 0 0	3.38 4.26 3.60 3.21 2.81 4.00 4.35 3.65 4.97 4.97 5.87 6.12	52 52 73 75 33 47 56 68 82 5 56 29
Date 2/17 2/24 3/3 3/10 3/14 3/18 3/24 3/31 4/6 4/11 4/16 4/21 4/22 4/28 4/30	- JUNIOR YEAR Opp (Res.) INDIANA (W, 8-4) USC (W, 5-3) *LIPSCOMB (W, 7-3) *SOUTHEASTERN (W, 7-1) GEORGIA TECH (W, 12-11 [12]) at #3 Arkansas (L, 3-9) *GEORGIA (W, 6-3) at #2 Florida (W, 10-1) TEXAS A&M (L, 5-9) at Georgia Tech (L, 8-12 [10]) at Alabama (W, 8-4) at Alabama (L, 1-6) MISS STATE (W, 2-1) MISS STATE (L, 10-11) at #2 South Carolina (W, 8-3) at #2 South Carolina (L, 7-8)	DEC W W L W	OS	1P 2.2 3.2 4.0 2.0 2.0 2.2 4.0 0.0 1.2 1.1 0.1 3.0 0.1	H 1 1 4 7 3 4 4 1 4 0 2 2 0 0 4 1	2 2 1 1 0 3 2 0 6 0 4 2 0 2 1 1	ER 1 2 1 1 0 3 2 0 6 0 4 2 0 2 1 1	BB 1 3 1 1 0 2 2 2 3 3 1 3 0 2 2 2 1 0 0	SO 3 3 5 3 2 1 2 4 4 0 2 1 1 0 2 0	0 0 1 0 0 0 1 0 0 0 0 0 0 0 0 0 0	3.38 4.26 3.60 3.21 2.81 4.00 4.35 3.65 4.97 4.97 5.87 6.12 5.88 6.35 6.08 6.27	52 52 73 75 33 47 56 68 82 5 56 29 23 12 49
Date 2/17 2/24 3/3 3/10 3/14 3/18 3/24 3/31 4/6 4/11 4/14 4/16 4/21 4/22 4/28 4/30 5/5	- JUNIOR YEAR Opp (Res.) INDIANA (W, 8-4) USC (W, 5-3) **LIPSCOMB (W, 7-3) **SOUTHEASTERN (W, 7-1) GEORGIA TECH (W, 12-11 [12]) at #3 Arkansas (L, 3-9) *GEORGIA (W, 6-3) at #2 Florida (W, 10-1) TEXAS A&M (L, 5-9) at Georgia Tech (L, 8-12 [10]) at Alabama (W, 8-4) at Alabama (L, 1-6) MISS STATE (W, 2-1) MISS STATE (W, 2-1) at #2 South Carolina (W, 8-3) at #2 South Carolina (L, 7-8) vs. #1 LSU (L, 0-3)	DEC W W L W	<u>QS</u>	1P 2.2 3.2 4.0 2.0 2.0 2.2 4.0 1.2 1.1 0.1 3.0 0.1 2.1	H 1 1 4 7 3 4 4 1 4 0 2 2 0 0 4 1 2	2 2 1 1 0 3 2 0 6 0 4 2 0 2 1 1 1 1	ER 1 2 1 1 0 3 2 0 6 0 4 2 0 2 1 1 1 1	BB 1 3 1 1 0 2 2 2 3 3 1 3 0 2 2 2 1 0 0 2 2	50 3 3 5 3 2 1 2 4 4 0 2 1 1 0 2 0 1	0 0 1 0 0 0 1 0 2 0 0 0 0 0 0 0 0 0 0 0	3.38 4.26 3.60 3.21 2.81 4.00 4.35 3.65 4.97 4.97 5.87 6.12 5.88 6.35 6.08 6.27 6.13	52 52 73 75 33 47 56 68 82 5 56 29 23 12 49 14
Date 2/17 2/24 3/3 3/10 3/14 3/18 3/24 3/31 4/6 4/11 4/14 4/16 4/21 4/22 4/28 4/30 5/5 5/12	-JUNIOR YEAR Opp (Res.) INDIANA (W, 8-4) USC (W, 5-3) *LIPSCOMB (W, 7-3) *SOUTHEASTERN (W, 7-1) GEORGIA TECH (W, 12-11 [12]) at #3 Arkansas (L, 3-9) *GEORGIA (W, 6-3) at #2 Florida (W, 10-1) TEXAS A&M (L, 5-9) at Georgia Tech (L, 8-12 [10]) at Alabama (W, 8-4) at Alabama (L, 1-6) MISS STATE (W, 2-1) MISS STATE (W, 2-1) MISS STATE (L, 10-11) at #2 South Carolina (W, 8-3) at #2 South Carolina (L, 7-8) vs. #1 LSU (L, 0-3) at Ole Miss (W,16-4 [8])	DECC W W L W W W W	OS	2.2 3.2 4.0 2.0 2.0 2.2 4.0 0.1 1.2 1.1 0.1 3.0 0.1 2.1 3.1	H 1 1 4 7 3 4 4 1 4 0 2 2 0 0 4 1 2 3	2 2 1 1 0 3 2 0 6 0 4 2 0 2 1 1 1 0 2 0 0	ER 1 2 1 1 0 3 2 0 6 0 4 2 0 2 1 1 1 0	BB 1 3 1 1 0 2 2 2 3 1 3 0 2 2 1 1 0 2 2 0 0	50 3 3 5 3 2 1 2 4 4 0 2 1 1 0 2 0 1 2 0 1	0 0 1 0 0 0 1 0 0 0 0 0 0 0 0 0 0 0 0 0	3.38 4.26 3.60 3.21 2.81 4.00 4.35 3.65 4.97 4.97 5.87 6.12 5.88 6.35 6.08 6.27 6.13 5.65	52 52 73 75 33 47 56 68 82 5 56 29 23 12 49 14 41 65
Date 2/17 2/24 3/3 3/10 3/14 3/18 3/24 3/31 4/6 4/11 4/14 4/16 4/21 4/22 4/28 4/30 5/5	- JUNIOR YEAR Opp (Res.) INDIANA (W, 8-4) USC (W, 5-3) **LIPSCOMB (W, 7-3) **SOUTHEASTERN (W, 7-1) GEORGIA TECH (W, 12-11 [12]) at #3 Arkansas (L, 3-9) *GEORGIA (W, 6-3) at #2 Florida (W, 10-1) TEXAS A&M (L, 5-9) at Georgia Tech (L, 8-12 [10]) at Alabama (W, 8-4) at Alabama (L, 1-6) MISS STATE (W, 2-1) MISS STATE (W, 2-1) at #2 South Carolina (W, 8-3) at #2 South Carolina (L, 7-8) vs. #1 LSU (L, 0-3)	DEC W W L W	<u>QS</u>	1P 2.2 3.2 4.0 2.0 2.0 2.2 4.0 1.2 1.1 0.1 3.0 0.1 2.1	H 1 1 4 7 3 4 4 1 4 0 2 2 0 0 4 1 2	2 2 1 1 0 3 2 0 6 0 4 2 0 2 1 1 1 1	ER 1 2 1 1 0 3 2 0 6 0 4 2 0 2 1 1 1 1	BB 1 3 1 1 0 2 2 2 3 3 1 3 0 2 2 2 1 0 0 2 2	50 3 3 5 3 2 1 2 4 4 0 2 1 1 0 2 0 1	0 0 1 0 0 0 1 0 2 0 0 0 0 0 0 0 0 0 0 0	3.38 4.26 3.60 3.21 2.81 4.00 4.35 3.65 4.97 4.97 5.87 6.12 5.88 6.35 6.08 6.27 6.13	52 52 73 75 33 47 56 68 82 5 56 29 23 12 49 14
Date 2/17 2/24 3/3 3/10 3/14 3/18 3/24 3/31 4/6 4/11 4/16 4/21 4/22 4/28 4/30 5/5 5/12 5/19	- JUNIOR YEAR Opp (Res.) INDIANA (W, 8-4) USC (W, 5-3) *LIPSCOMB (W, 7-3) *SOUTHEASTERN (W, 7-1) GEORGIA TECH (W, 12-11 [12]) at #3 Arkansas (L, 3-9) *GEORGIA (W, 6-3) at #2 Florida (W, 10-1) TEXAS A&M (L, 5-9) at Georgia Tech (L, 8-12 [10]) at Alabama (W, 8-4) at Alabama (W, 8-4) at Alabama (L, 1-6) MISS STATE (W, 2-1) MISS STATE (L, 10-11) at #2 South Carolina (W, 8-3) at #2 South Carolina (L, 7-8) vs. #1 LSU (L, 0-3) at Ole Miss (W, 16-4 [8]) MISSOURI (W, 4-0)	DECC W W L W W W W	OS	1P 2.22 3.22 4.00 2.0 2.2 4.0 0.1 1.2 1.1 0.1 3.0 0.1 2.1 3.1 2.0	H 1 1 4 7 3 4 4 1 4 0 2 2 0 0 4 1 2 3 0	2 1 1 0 3 2 0 6 0 4 2 0 2 1 1 1 0 0 0 0 0 0 0	ER 1 2 1 1 0 3 2 0 6 0 4 2 0 2 1 1 1 0 0 0	BB 1 3 1 1 0 2 2 2 3 3 1 3 0 0 2 2 1 1 0 0 2 0 0 0	50 3 3 5 3 2 1 2 4 4 0 2 1 1 0 2 0 1 2 0 1	0 0 1 0 0 0 1 0 0 0 0 0 0 0 0 0 0 0 0 0	3.38 4.26 3.60 3.21 2.81 4.00 4.35 3.65 4.97 4.97 5.87 6.12 5.88 6.35 6.35 6.27 6.13 5.65 5.40	52 52 73 75 33 47 56 68 82 5 56 29 23 12 49 14 41 65 26
Date 2/17 2/24 3/3 3/10 3/14 3/18 3/24 3/31 4/6 4/11 4/16 4/21 4/22 4/28 4/30 5/5 5/12 5/19 5/20 5/25	-JUNIOR YEAR Opp (Res.) INDIANA (W, 8-4) USC (W, 5-3) **LIPSCOMB (W, 7-3) **SOUTHEASTERN (W, 7-1) GEORGIA TECH (W, 12-11 [12]) at #3 Arkansas (L, 3-9) **GEORGIA (W, 6-3) at #2 Florida (W, 10-1) TEXAS A&M (L, 5-9) at Georgia Tech (L, 8-12 [10]) at Alabama (W, 8-4) at Alabama (L, 1-6) MISS STATE (W, 2-1) MISS STATE (W, 2-1) MISS STATE (L, 10-11) at #2 South Carolina (W, 8-3) at #2 South Carolina (L, 7-8) vs. #1 LSU (L, 0-3) at Ole Miss (W, 16-4 [8]) MISSOURI (W, 4-0) MISSOURI (W, 9-7) vs. Alabama (L, 4-7) - SENIOR YEAR	DECC W W L W W	OS	1P 2.2 3.2 4.0 2.0 2.0 2.2 4.0 0.0 1.2 1.1 3.0 0.1 2.1 3.1 2.0 3.2 1.2	H 1 1 4 7 3 4 4 1 4 0 2 2 0 0 4 1 2 3 4 4 3 4 3 4 4 3 4 4 3 4 3 4 4 4 4 4	2 1 1 0 3 2 0 6 0 4 2 0 2 1 1 0 0 2 3 3	ER 1 2 1 1 0 0 6 0 4 2 0 2 1 1 1 0 0 2 3	BB 1 3 1 1 0 2 2 2 3 1 3 0 2 2 1 0 0 0 1	SO 3 3 5 3 2 1 2 4 4 0 2 1 1 0 2 0 1 2 0 1 2 0 1 1 1 1 2 0 1 1 1 1 1 1 1 1 1 1 1 1 1	0 0 1 0 0 0 1 0 0 0 0 0 0 0 0 1 0 0 0 0	3.38 4.26 3.60 3.21 4.00 4.35 3.65 4.97 6.12 5.88 6.35 6.08 6.27 6.13 5.65 5.40 5.36	52 52 73 75 33 47 56 68 82 29 23 12 49 14 41 65 54 33
Date 2/17 2/24 3/3 3/10 3/14 3/18 3/24 3/31 4/6 4/11 4/16 4/21 4/22 4/28 4/30 5/5 5/12 5/19 5/20 5/25 2024 Date	- JUNIOR YEAR Opp (Res.) INDIANA (W, 8-4) USC (W, 5-3) *LIPSCOMB (W, 7-3) *SOUTHEASTERN (W, 7-1) GEORGIA TECH (W, 12-11 [12]) at #3 Arkansas (L, 3-9) *GEORGIA (W, 6-3) at #2 Florida (W, 10-1) TEXAS A&M (L, 5-9) at Georgia Tech (L, 8-12 [10]) at Alabama (W, 8-4) at Alabama (W, 8-4) at Alabama (W, 8-4) at Alabama (L, 1-6) MISS STATE (W, 2-1) MISS STATE (L, 10-11) at #2 South Carolina (W, 8-3) at #2 South Carolina (L, 7-8) vs. #1 LSU (L, 0-3) at Ole Miss (W, 16-4 [8]) MISSOURI (W, 4-0) MISSOURI (W, 9-7) vs. Alabama (L, 4-7) - SENIOR YEAR Opp (Res.)	DEC W W L W W DEC DEC	OS OS OS	1P 2.2 3.2 4.0 2.0 2.0 2.2 4.0 4.1 0.0 1.2 1.1 3.0 0.1 2.1 2.0 3.1 2.0 1.2	H 1 1 4 7 3 4 4 1 4 0 2 2 0 0 4 1 2 3 4 4 1 1 1 1 1 1 1 1 1 1 1 1 1 1 1 1 1	2 1 1 0 3 2 0 6 0 4 2 0 2 1 1 0 0 2 3 8 7 8 8 8 8 8 8 8 8 8 8 8 8 8 8 8 8 8	ER 1 2 1 1 1 0 0 6 0 4 2 1 1 1 0 0 2 3 ER	BB 1 3 1 1 0 2 2 2 3 1 3 0 2 2 1 0 0 0 1 BBB	SO 3 3 5 3 2 1 2 4 4 0 2 1 1 0 2 0 1 2 0 3 1 5 5 6 7 8 9 9 9 9 9 9 9 9 9 9 9 9 9	0 0 1 0 0 0 0 0 0 0 0 0 1 0 0 0 0 1 0	3.38 4.26 3.60 3.21 4.00 4.35 3.65 4.97 4.97 6.12 5.88 6.35 6.08 6.27 5.40 5.36 5.40 5.36 5.72	52 52 73 75 33 47 56 68 82 5 56 29 23 12 49 14 41 65 54 33
Date 2/17 2/24 3/3 3/10 3/14 3/18 3/24 3/31 4/6 4/11 4/16 4/21 4/22 4/28 4/30 5/5 5/12 5/19 5/20 5/25	-JUNIOR YEAR Opp (Res.) INDIANA (W, 8-4) USC (W, 5-3) **LIPSCOMB (W, 7-3) **SOUTHEASTERN (W, 7-1) GEORGIA TECH (W, 12-11 [12]) at #3 Arkansas (L, 3-9) **GEORGIA (W, 6-3) at #2 Florida (W, 10-1) TEXAS A&M (L, 5-9) at Georgia Tech (L, 8-12 [10]) at Alabama (W, 8-4) at Alabama (L, 1-6) MISS STATE (W, 2-1) MISS STATE (W, 2-1) MISS STATE (L, 10-11) at #2 South Carolina (W, 8-3) at #2 South Carolina (L, 7-8) vs. #1 LSU (L, 0-3) at Ole Miss (W, 16-4 [8]) MISSOURI (W, 4-0) MISSOURI (W, 9-7) vs. Alabama (L, 4-7) - SENIOR YEAR	DECC W W L W W	OS	1P 2.2 3.2 4.0 2.0 2.0 2.2 4.0 0.0 1.2 1.1 3.0 0.1 2.1 3.1 2.0 3.2 1.2	H 1 1 4 7 3 4 4 1 1 4 0 2 2 0 0 0 4 1 2 3 0 3 4 H 0 0 0 0 0 0 0 0 0 0 0 0 0 0 0 0 0 0 0	2 1 1 0 3 2 0 6 0 4 2 0 2 1 1 1 0 0 2 3 8 8 8 8 8 8 8 8 8 8 8 8 8 8 8 8 8 8	ER 1 2 1 1 0 0 6 0 4 2 0 2 1 1 1 0 0 2 3	BB 1 3 1 1 0 2 2 2 3 1 3 0 2 2 1 0 0 0 1	SO 3 3 5 3 2 1 2 4 4 0 2 1 1 0 2 0 1 2 0 1 2 0 1 1 0 1 0 1 0 1 0 1 0 1 0 1 0 1 0 1 0 0 1 0 1 0 0 1 0 0 1 0 0 0 1 0 0 0 0 0 0 0 0 0 0 0 0 0	0 0 1 0 0 0 1 0 0 0 0 0 0 0 0 1 0 0 0 0	3.38 4.26 3.60 3.21 4.00 4.35 3.65 4.97 6.12 5.88 6.35 6.08 6.27 6.13 5.65 5.40 5.36	52 52 73 75 33 47 56 68 82 5 56 29 23 12 49 14 41 65 54 33
Date 2/17 2/24 3/3 3/10 3/14 3/18 3/24 3/31 4/6 4/11 4/14 4/16 4/21 4/22 4/28 4/30 5/5 5/12 5/19 5/20 5/25 Date 2/16 2/20 2/25	-JUNIOR YEAR Opp (Res.) INDIANA (W, 8-4) USC (W, 5-3) *LIPSCOMB (W, 7-3) *SOUTHEASTERN (W, 7-1) GEORGIA TECH (W, 12-11 [12]) at #3 Arkansas (L, 3-9) *GEORGIA (W, 6-3) at #2 Florida (W, 10-1) TEXAS A&M (L, 5-9) at Georgia Tech (L, 8-12 [10]) at Alabama (W, 8-4) at Alabama (L, 1-6) MISS STATE (W, 2-1) MISS STATE (L, 10-11) at #2 South Carolina (W, 8-3) at #2 South Carolina (L, 7-8) vs. #1 LSU (L, 0-3) at Ole Miss (W,16-4 [8]) MISSOURI (W, 4-0) MISSOURI (W, 9-7) vs. Alabama (L, 4-7)  -SENIOR YEAR Opp (Res.) EKU (W, 17-6 [7]) UAB (W, 7-2) vs. #10 Virginia	W W L W W	<u>os</u>	IP 2.2 3.2 4.0 2.0 2.2 4.0 0.1 1.2 1.1 0.1 3.0 0.1 2.1 2.1 2.1 3.1 2.0 3.2 1.2	H 1 1 4 7 3 4 4 1 1 4 0 2 2 0 0 4 1 2 3 0 3 4 H H 0 0 4	2 2 1 1 0 3 2 0 6 0 4 2 0 2 1 1 1 0 0 2 3 3 8 8 8 8 8 8 8 8 8 8 8 8 8 8 8 8 8	ER 1 2 1 1 0 3 2 0 6 6 0 4 2 0 2 1 1 1 0 0 2 3 ER 0 0 2	BB 1 3 1 1 0 2 2 2 2 3 1 1 3 0 0 2 2 2 1 0 0 0 1 1 BBB 0 0 0 0	50 3 3 5 3 2 1 2 4 4 0 2 1 1 0 2 0 3 1 2 0 1 2 0 1 1 1 2 0 1 1 1 1 1 1 1 1 1	0 0 1 0 0 0 0 0 0 0 0 0 0 0 1 0 0 0 0 0	3.38 4.26 3.60 3.21 4.00 4.35 3.65 4.97 5.87 6.12 5.88 6.35 5.40 5.55 5.40 0.00 4.15	52 52 73 75 33 47 56 68 82 5 56 29 23 12 49 14 41 65 52 54 33
Date 2/17 2/24 3/3 3/10 3/14 3/18 3/24 3/31 4/6 4/11 4/16 4/21 4/22 4/28 4/30 5/5 5/12 5/19 5/20 5/25 2024 Date 2/16 2/20 3/2 3/2	-JUNIOR YEAR Opp (Res.) INDIANA (W, 8-4) USC (W, 5-3) **LIPSCOMB (W, 7-3) **SOUTHEASTERN (W, 7-1) GEORGIA TECH (W, 12-11 [12]) at #3 Arkansas (L, 3-9) **GEORGIA (W, 6-3) at #2 Florida (W, 10-1) TEXAS A&M (L, 5-9) at Georgia Tech (L, 8-12 [10]) at Alabama (W, 8-4) at Alabama (L, 1-6) MISS STATE (W, 2-1) MISS STATE (W, 2-1) MISS STATE (L, 10-11) at #2 South Carolina (W, 8-3) at #2 South Carolina (L, 7-8) vs. #1 LSU (L, 0-3) at Ole Miss (W, 16-4 [8]) MISSOURI (W, 4-0) MISSOURI (W, 9-7) vs. Alabama (L, 4-7) - SENIOR YEAR Opp (Res.) EKU (W, 17-6 [7]) UAB (W, 7-2) vs. #10 Virginia UCONN (L, 4-8)	DEC   W   -	0S	IP 2.2 3.2 4.0 2.0 2.0 2.2 4.0 1.2 1.1 0.1 3.0 0.1 2.1 2.0 3.2 1.2 IP 1.1 1.0 2.0 2.1	H 1 1 4 7 3 4 4 1 1 4 0 0 2 2 0 0 4 1 2 3 0 3 4 H 0 0 4 0	2 2 1 1 0 3 2 0 6 0 4 2 0 2 1 1 1 0 0 2 3 8 8 8 8 8 8 8 8 8 8 8 8 8 8 8 8 8 8	ER 1 2 1 1 0 3 2 0 6 6 0 4 2 0 2 1 1 1 0 0 2 3 ER 0 0 2 0 0	BB 1 3 1 1 0 2 2 2 2 3 3 1 3 3 0 0 2 2 1 0 0 0 1 1 BBB 0 0 0 0 1 1	50 3 3 5 3 2 1 2 4 4 0 2 1 1 0 2 0 3 1 2 0 1 2 0 1 1 1 2 0 1 1 1 1 1 1 1 1 1	0 0 1 0 0 0 0 0 0 0 0 0 1 0 0 0 0 1 0	3.38 4.26 3.60 3.21 4.00 4.35 3.65 4.97 6.12 5.88 6.35 6.08 5.40 5.36 5.72 ERA 0.00 0.415 2.70	52 52 73 75 66 88 82 5 56 29 23 12 49 14 41 65 52 54 33 33 12 49 14 41 41 65 54 49 14 41 41 41 41 41 41 41 41 41 41 41 41
Date 2/17 2/24 3/3 3/10 3/14 3/18 3/24 3/31 4/6 4/11 4/16 4/21 4/22 4/28 4/30 5/5 5/12 5/19 5/20 5/25 2024 Date 2/16 2/20 2/25 3/2 3/6	- JUNIOR YEAR Opp (Res.) INDIANA (W, 8-4) USC (W, 5-3) *LIPSCOMB (W, 7-3) *SOUTHEASTERN (W, 7-1) GEORGIA TECH (W, 12-11 [12]) at #3 Arkansas (L, 3-9) *GEORGIA (W, 6-3) at #2 Florida (W, 10-1) TEXAS A&M (L, 5-9) at Georgia Tech (L, 8-12 [10]) at Alabama (W, 8-4) at Alabama (W, 8-4) at Alabama (W, 8-4) at Alabama (L, 1-6) MISS STATE (W, 2-1) MISS STATE (L, 10-11) at #2 South Carolina (W, 8-3) at #2 South Carolina (L, 7-8) vs. #1 LSU (L, 0-3) at Ole Miss (W, 16-4 [8]) MISSOURI (W, 4-0) MISSOURI (W, 9-7) vs. Alabama (L, 4-7) - SENIOR YEAR Opp (Res.) EKU (W, 17-6 [7]) UAB (W, 7-2) vs. #10 Virginia UCONN (L, 4-8) AIR FORCE (W, 8-4)	W W L W W	<u>os</u>	IP 2.2 3.2 4.0 2.0 2.0 2.1 1.0 1.2 1.2 1.2 1.2 1.2 1.2 1.2 1.2 1.2 1.2	H 1 1 4 7 3 4 4 1 4 0 2 2 0 0 4 1 2 3 0 3 4 H 0 0 4 0 0	2 2 1 1 0 3 2 0 6 0 4 2 0 2 1 1 1 0 0 2 3 3 8 8 8 8 8 8 8 8 8 8 8 8 8 8 8 8 8	ER 1 2 1 1 0 3 2 0 6 6 0 4 2 0 2 1 1 1 0 0 2 3 ER 0 0 2	BB 1 3 1 1 0 2 2 2 2 3 1 1 3 0 0 2 2 2 1 0 0 0 1 1 BBB 0 0 0 0	50 3 3 5 3 2 1 2 4 4 0 2 1 1 0 2 0 3 1 2 0 1 2 0 1 1 1 2 0 1 1 1 1 1 1 1 1 1	0 0 1 0 0 0 0 0 0 0 0 0 0 0 1 0 0 0 0 0	3.38 4.26 3.60 3.21 4.00 4.35 3.65 4.97 6.12 5.88 6.35 6.08 5.40 5.36 5.72 ERA 0.00 0.00 4.15 2.70 2.57	52 52 73 75 33 47 56 68 82 5 56 29 23 12 49 41 65 26 54 33 NP 18 14 14 14 14 14 14 14 14 14 14 14 14 14
Date 2/17 2/24 3/3 3/10 3/14 3/18 3/24 3/31 4/6 4/11 4/16 4/21 4/22 4/28 4/30 5/5 5/12 5/19 5/20 5/25 2024 Date 2/16 2/20 3/2 3/2	-JUNIOR YEAR Opp (Res.) INDIANA (W, 8-4) USC (W, 5-3) **LIPSCOMB (W, 7-3) **SOUTHEASTERN (W, 7-1) GEORGIA TECH (W, 12-11 [12]) at #3 Arkansas (L, 3-9) **GEORGIA (W, 6-3) at #2 Florida (W, 10-1) TEXAS A&M (L, 5-9) at Georgia Tech (L, 8-12 [10]) at Alabama (W, 8-4) at Alabama (L, 1-6) MISS STATE (W, 2-1) MISS STATE (W, 2-1) MISS STATE (L, 10-11) at #2 South Carolina (W, 8-3) at #2 South Carolina (L, 7-8) vs. #1 LSU (L, 0-3) at Ole Miss (W, 16-4 [8]) MISSOURI (W, 4-0) MISSOURI (W, 9-7) vs. Alabama (L, 4-7) - SENIOR YEAR Opp (Res.) EKU (W, 17-6 [7]) UAB (W, 7-2) vs. #10 Virginia UCONN (L, 4-8)	DEC   W   -	0S	IP 2.2 3.2 4.0 2.0 2.0 2.1 1.0 1.2 1.2 1.2 1.2 1.2 1.2 1.2 1.2 1.2 1.2	H 1 1 4 7 3 4 4 1 4 0 2 2 0 0 4 1 2 3 0 3 4 H 0 0 4 0 0 0	2 2 1 1 0 3 2 0 6 0 4 2 0 2 1 1 1 0 0 2 3 8 8 0 0 0 0 0 0 0 0 0 0 0 0 0 0 0 0 0	ER 1 2 1 1 1 0 3 2 0 6 0 4 2 0 2 1 1 1 1 0 0 2 3 ER 0 0 0 0 0 0 0 0	BB 1 3 1 1 0 0 2 2 2 3 3 1 1 3 0 0 2 2 2 1 1 0 0 0 1 1 BB 0 0 0 0 1 1 0 0	SO 3 3 5 3 2 1 1 0 2 0 1 2 0 3 1 5 5 1 1 5 1 1 1 1 1 1 1 1 1 1 1 1 1	0 0 1 0 0 0 0 0 0 0 0 0 1 0 0 0 0 1 0	3.38 4.26 3.60 3.21 4.00 4.35 3.65 4.97 6.12 5.88 6.35 6.08 5.40 5.36 5.72 ERA 0.00 0.415 2.70	52 52 73 75 56 68 82 5 56 29 23 12 49 41 65 26 54 33 NP 18 14 26 44
Date 2/17 2/24 3/3 3/10 3/14 3/18 3/24 3/31 4/6 4/11 4/14 4/16 4/21 4/22 4/28 4/30 5/5 5/12 5/19 5/20 5/25 2024 Date 2/16 2/20 2/25 3/2 3/6 3/8 3/12 3/17	-JUNIOR YEAR Opp (Res.) INDIANA (W, 8-4) USC (W, 5-3) *LIPSCOMB (W, 7-3) *SOUTHEASTERN (W, 7-1) GEORGIA TECH (W, 12-11 [12]) at #3 Arkansas (L, 3-9) *GEORGIA (W, 6-3) at #2 Florida (W, 10-1) TEXAS A6M (L, 5-9) at Georgia Tech (L, 8-12 [10]) at Alabama (W, 8-4) at Alabama (L, 1-6) MISS STATE (W, 2-1) MISS STATE (W, 2-1) MISS STATE (L, 10-11) at #2 South Carolina (W, 8-3) at #2 South Carolina (L, 7-8) vs. #1 LSU (L, 0-3) at 0le Miss (W,16-4 [8]) MISSOURI (W, 4-0) MISSOURI (W, 9-7) vs. Alabama (L, 4-7)  -SENIOR YEAR Opp (Res.) EKU (W, 17-6 [7]) UAB (W, 7-2) vs. #10 Virginia UCONN (L, 4-8) AIR FORCE (W, 8-4) AUSTIN PEAY (W, 7-6) vs. Troy (W, 8-2) at #8 Vanderbilt (L, 6-9)	DEC   W   -	OS	IP 2.2 3.2 4.0 2.0 2.0 4.1 0.0 1.2 1.1 3.0 0.1 2.1 3.1 1.1 1.0 2.0 2.1 1.1 1.0 2.0 2.1 1.1 1.0 2.0 2.1	H 1 1 4 7 3 4 4 1 1 4 0 2 2 0 0 4 1 2 3 0 3 4 H 0 0 4 0 0 0 2 3	2 2 1 1 0 3 2 0 6 0 4 2 0 2 1 1 1 0 0 2 3 8 8 8 8 8 8 8 8 8 8 8 8 8 8 8 8 8 8	ER 1 2 1 1 0 3 2 0 6 0 4 2 0 2 1 1 1 0 0 2 3 ER 0 0 2 0 0 0 3	BB 1 3 1 1 0 2 2 2 2 3 1 3 0 2 2 1 0 0 1 1 BBB 0 0 1 1 1 2	50 3 3 5 3 2 1 2 4 4 0 0 2 1 1 1 0 0 3 1 1 50 1 2 3	0 0 1 0 0 0 0 0 0 0 0 0 1 0 0 0 1 0	3.38 4.26 3.60 3.21 4.00 4.35 3.65 4.97 5.87 6.12 5.88 6.35 5.40 5.36 5.72 ERA 0.00 4.15 2.70 2.57 2.16 1.93 3.97	52 52 73 75 56 68 82 29 23 12 49 14 41 65 26 54 33 NP 18 14 26 44 19 23 53
Date 2/17 2/24 3/3 3/10 3/14 3/18 3/24 3/31 4/6 4/11 4/14 4/16 4/21 4/22 4/28 4/30 5/5 5/12 5/19 5/20 5/25 2024 Date 2/16 2/20 2/25 3/2 3/6 3/8 3/12 3/17 3/21	-JUNIOR YEAR Opp (Res.) INDIANA (W, 8-4) USC (W, 5-3) **LIPSCOMB (W, 7-3) **SOUTHEASTERN (W, 7-1) GEORGIA TECH (W, 12-11 [12]) at #3 Arkansas (L, 3-9) **GEORGIA (W, 6-3) at #2 Florida (W, 10-1) TEXAS A&M (L, 5-9) at Georgia Tech (L, 8-12 [10]) at Alabama (W, 8-4) at Alabama (L, 1-6) MISS STATE (W, 2-1) MISS STATE (W, 2-1) MISS STATE (L, 10-11) at #2 South Carolina (W, 8-3) at #2 South Carolina (L, 7-8) vs. #1 LSU (L, 0-3) at 0le Miss (W, 16-4 [8]) MISSOURI (W, 9-7) vs. Alabama (L, 4-7) - SENIOR YEAR Opp (Res.) EKU (W, 17-6 [7]) UAB (W, 7-2) vs. #10 Virginia UCONN (L, 4-8) AIR FORCE (W, 8-4) AUSTIN PEAY (W, 7-6) vs. Troy (W, 8-2) at #8 Vanderbilt (L, 6-9) #1 ARKANSAS (L, 0-1)	W W W W	OS	IP 2.2 3.2 3.2 4.0 2.0 2.0 2.2 4.0 0.1 1.2 1.1 3.1 2.0 3.2 1.2 IP 1.1 1.0 2.0 2.1 1.1 1.0 2.0 1.1 1.1 1.0 1.1 1.1 1.0 1.1 1.1 1.0 1.1 1.1	H 1 1 4 7 3 4 4 4 1 1 4 0 2 2 0 0 4 1 2 3 0 3 4 H 0 0 4 0 0 0 0 2 3 1	2 2 1 0 3 2 0 6 0 4 2 0 2 1 1 1 0 0 2 3 3 8 8 0 0 0 0 0 0 0 0 0 0 0 0 0 0 0 0	ER 1 2 1 1 0 3 2 0 6 0 4 2 0 2 1 1 1 0 0 2 3 ER 0 0 2 0 0 0 3 0	BB 1 3 1 1 1 0 2 2 2 2 3 3 1 3 0 0 2 2 2 0 0 0 1 1 0 0 0 1 1 1 1 2 0 0	50 3 3 5 3 2 1 2 4 4 0 0 2 1 1 1 0 0 3 1 1 50 1 2 3 1	0 0 1 0 0 0 0 0 0 0 0 0 0 1 0 0 0 0 0 0	3.38 4.26 3.60 3.21 4.00 4.35 3.65 4.97 6.12 5.88 6.35 6.03 5.65 5.40 0.00 4.15 2.70 2.57 2.16 1.93 3.97 3.97 3.55	52 52 73 75 66 88 82 5 56 29 23 12 49 14 41 65 26 54 33 33 12 49 14 41 65 26 49 14 41 15 41 41 41 41 41 41 41 41 41 41 41 41 41
Date 2/17 2/24 3/3 3/10 3/14 3/18 3/24 3/31 4/6 4/11 4/16 4/21 4/22 4/28 4/30 5/5 5/12 5/19 5/20 5/25 2024 Date 2/16 2/20 3/6 3/8 3/12 3/17 3/21 3/22	- JUNIOR YEAR Opp (Res.) INDIANA (W, 8-4) USC (W, 5-3) *LIPSCOMB (W, 7-3) *SOUTHEASTERN (W, 7-1) GEORGIA TECH (W, 12-11 [12]) at #3 Arkansas (L, 3-9) *GEORGIA (W, 6-3) at #2 Florida (W, 10-1) TEXAS A&M (L, 5-9) at Georgia Tech (L, 8-12 [10]) at Alabama (W, 8-4) at Alabama (W, 8-4) at Alabama (L, 1-6) MISS STATE (W, 2-1) MISS STATE (L, 10-11) at #2 South Carolina (W, 8-3) at #2 South Carolina (L, 7-8) vs. #1 LSU (L, 0-3) at Ole Miss (W, 16-4 [8]) MISSOURI (W, 9-7) vs. Alabama (L, 4-7) -SENIOR YEAR Opp (Res.) EKU (W, 17-6 [7]) UAB (W, 7-2) vs. #10 Virginia UCONN (L, 4-8) AIR FORCE (W, 8-4) AUSTIN PEAY (W, 7-6) vs. Troy (W, 8-2) at #8 Vanderbilt (L, 6-9) #1 ARKANSAS (L, 0-1) #1 ARKANSAS (L, 5-6)	DEC W W W W W W W W W	OS	IP   2.2   3.2   4.0   2.0   2.2   4.0   4.1   0.1   3.0   0.1   2.1   3.1   2.0   3.2   1.2   IP   1.1   1.0   2.0   0.1   1.1   0.2   1.0   0.1   1.1   0.2   1.0   0.1   1.1   0.2   0.2	H 1 1 4 7 3 4 4 1 4 0 2 2 0 0 4 1 2 3 0 3 4 H 0 0 4 0 0 0 2 3 1 0	2 2 1 1 0 3 2 0 6 0 4 2 2 1 1 1 0 0 2 3 3 8 0 0 0 0 0 0 0 0 0 0 0 0 0 0 0 0 0	ER 1 2 1 1 0 3 2 0 6 6 0 4 2 2 1 1 1 0 0 2 3 ER 0 0 0 0 3 0 0 0	BB 1 3 1 1 1 0 0 2 2 2 3 3 1 1 3 3 0 0 2 2 2 1 1 0 0 0 1 1 1 1 2 0 0 0 0 0	50 3 5 3 5 3 2 1 2 4 4 0 2 0 1 1 0 2 0 3 1 5 0 1 5 0 1 5 0 1 5 0 1 5 0 1 5 0 1 5 0 1 5 0 1 5 0 1 5 0 1 5 0 1 5 0 1 5 0 1 5 0 1 2 3 1 5 1 5 0 1 2 3 1 3 1	0 0 1 0 0 0 0 0 0 0 0 0 0 0 0 0 0 0 0 0	3.38 4.26 3.60 3.21 4.00 4.35 3.65 4.97 6.12 5.88 6.35 6.08 5.40 5.36 5.72 ERA 0.00 0.00 0.00 4.15 2.70 2.57 2.16 1.93 3.97 3.93 3.93 3.93 3.93 3.93 3.93 3	52 52 73 75 668 82 56 29 23 12 49 14 41 65 26 54 33 NP 18 14 26 44 1 19 23 53 24 20
Date 2/17 2/24 3/3 3/10 3/14 3/18 3/24 3/31 4/6 4/11 4/14 4/16 4/21 4/22 4/28 4/30 5/5 5/12 5/19 5/20 5/25 2024 Date 2/16 2/20 2/25 3/2 3/6 3/8 3/12 3/17 3/21	-JUNIOR YEAR Opp (Res.) INDIANA (W, 8-4) USC (W, 5-3) **LIPSCOMB (W, 7-3) **SOUTHEASTERN (W, 7-1) GEORGIA TECH (W, 12-11 [12]) at #3 Arkansas (L, 3-9) **GEORGIA (W, 6-3) at #2 Florida (W, 10-1) TEXAS A&M (L, 5-9) at Georgia Tech (L, 8-12 [10]) at Alabama (W, 8-4) at Alabama (L, 1-6) MISS STATE (W, 2-1) MISS STATE (W, 2-1) MISS STATE (L, 10-11) at #2 South Carolina (W, 8-3) at #2 South Carolina (L, 7-8) vs. #1 LSU (L, 0-3) at 0le Miss (W, 16-4 [8]) MISSOURI (W, 9-7) vs. Alabama (L, 4-7) - SENIOR YEAR Opp (Res.) EKU (W, 17-6 [7]) UAB (W, 7-2) vs. #10 Virginia UCONN (L, 4-8) AIR FORCE (W, 8-4) AUSTIN PEAY (W, 7-6) vs. Troy (W, 8-2) at #8 Vanderbilt (L, 6-9) #1 ARKANSAS (L, 0-1)	W W W W	OS	IP 2.2 3.2 3.2 4.0 2.0 2.0 2.2 4.0 0.1 1.2 1.1 3.1 2.0 3.2 1.2 IP 1.1 1.0 2.0 2.1 1.1 1.0 2.0 1.1 1.1 1.0 1.1 1.1 1.0 1.1 1.1 1.0 1.1 1.1	H 1 1 4 7 3 4 4 4 1 1 4 0 2 2 0 0 4 1 2 3 0 3 4 H 0 0 4 0 0 0 0 2 3 1	2 2 1 1 0 3 2 0 6 0 4 2 2 1 1 1 0 0 2 3 3 8 8 8 8 8 8 8 8 8 8 8 8 8 8 8 8 8	ER 1 2 1 1 0 3 2 0 6 0 4 2 0 2 1 1 1 0 0 2 3 ER 0 0 2 0 0 0 3 0	BB 1 3 1 1 1 0 2 2 2 2 3 3 1 3 0 0 2 2 2 0 0 0 1 1 0 0 0 1 1 1 1 2 0 0	50 3 3 5 3 2 1 2 4 4 0 0 2 1 1 1 0 0 3 1 1 50 1 2 3 1	0 0 1 0 0 0 0 0 0 0 0 0 0 1 0 0 0 0 0 0	3.38 4.26 3.60 3.21 4.00 4.35 3.65 4.97 6.12 5.88 6.35 6.03 5.65 5.40 0.00 4.15 2.70 2.57 2.16 1.93 3.97 3.97 3.55	52 52 73 75 66 88 82 5 56 29 23 12 49 14 41 65 26 54 33 33 12 49 14 41 65 26 49 14 41 15 41 41 41 41 41 41 41 41 41 41 41 41 41
Date 2/17 2/24 3/3 3/10 3/14 3/18 3/24 3/31 4/6 4/11 4/14 4/16 4/21 4/22 4/28 4/30 5/5 5/12 5/19 5/20 5/25 2024 2/16 2/20 2/25 3/2 3/6 3/12 3/17 3/21 3/22 3/28 3/30 4/6	-JUNIOR YEAR Opp (Res.) INDIANA (W, 8-4) USC (W, 5-3) *LIPSCOMB (W, 7-3) *SOUTHEASTERN (W, 7-1) GEORGIA TECH (W, 12-11 [12]) at #3 Arkansas (L, 3-9) *GEORGIA (W, 6-3) at #2 Florida (W, 10-1) TEXAS A6M (L, 5-9) at Georgia Tech (L, 8-12 [10]) at Alabama (W, 8-4) at Alabama (L, 1-6) MISS STATE (W, 2-1) MISS STATE (W, 2-1) MISS STATE (L, 10-11) at #2 South Carolina (W, 8-3) at #2 South Carolina (L, 7-8) vs. #1 LSU (L, 0-3) at 0le Miss (W,16-4 [8]) MISSOURI (W, 4-0) MISSOURI (W, 9-7) vs. Alabama (L, 4-7)	DEC W W L W W L	OS	IP 2.2 3.2 4.0 2.0 2.0 2.2 4.0 0.1 1.2 1.1 3.0 0.1 2.1 3.1 1.0 2.0 2.1 1.0 1.0 1.0 0.1 1.0 0.1 1.0 0.1 0.1 0	H 1 1 4 7 7 3 4 4 4 1 1 4 4 0 0 2 2 2 0 0 0 4 1 1 2 2 3 3 3 4 4 0 0 0 0 0 0 2 2 3 3 1 0 0 0 0 2 2	2 2 1 1 0 3 2 0 6 0 4 2 0 2 1 1 1 0 0 2 3 0 0 0 0 0 0 0 0 0 0 0 0 0 0 0 0	ER 1 2 1 1 1 0 3 2 0 6 0 4 2 2 0 2 1 1 1 1 0 0 2 3 8 ER 0 0 0 0 3 0 0 0 2 0 3 0 0 2 0 3	BB 1 3 1 1 1 0 0 2 2 2 3 3 1 3 0 0 2 2 1 1 0 0 0 1 1 1 1 2 0 0 0 0 1 1 1 2 0 0 0 1 1 1 1	50 3 3 5 3 2 1 1 0 2 0 1 1 2 0 1 3 1 5 0 1 3 1 5 0 1 1 5 0 1 1 1 1 1 1 1 1 1 1 1 1 1	0 0 1 0 0 0 0 0 0 0 0 0 0 0 0 0 0 0 0 0	3.38 4.26 3.60 3.21 4.00 4.35 3.65 4.97 5.87 6.12 5.88 6.35 5.40 5.36 5.72 ERA 0.00 4.15 2.70 2.57 2.16 4.91 3.97 3.97 3.55 3.38 4.61 4.91 4.91 4.91 4.91 4.91 4.91 4.91 4.9	52 52 73 75 56 68 82 29 23 12 49 14 41 65 26 54 33 NP 18 14 26 44 1 19 23 53 24 20 21 66 66 66 67 68 68 68 68 68 68 68 68 68 68 68 68 68
Date 2/17 2/24 3/3 3/10 3/14 3/18 3/24 3/31 4/6 4/11 4/14 4/16 4/21 4/22 4/28 4/30 5/5 5/12 5/19 5/20 5/25 2024 Date 2/16 3/8 3/12 3/27 3/21 3/22 3/28 3/30 4/6 4/9	-JUNIOR YEAR Opp (Res.) INDIANA (W, 8-4) USC (W, 5-3) **LIPSCOMB (W, 7-3) **SOUTHEASTERN (W, 7-1) GEORGIA TECH (W, 12-11 [12]) at #3 Arkansas (L, 3-9) **GEORGIA (W, 6-3) at #2 Florida (W, 10-1) TEXAS A&M (L, 5-9) at Georgia Tech (L, 8-12 [10]) at Alabama (W, 8-4) at Alabama (L, 1-6) MISS STATE (W, 2-1) MISS STATE (W, 2-1) MISS STATE (L, 10-11) at #2 South Carolina (W, 8-3) at #2 South Carolina (L, 7-8) vs. #1 LSU (L, 0-3) at 0le Miss (W,16-4 [8]) MISSOURI (W, 4-0) MISSOURI (W, 9-7) vs. Alabama (L, 4-7)	DEC W W L W W	OS	IP 2.2 3.2 3.2 4.0 2.0 2.0 2.2 4.0 0.1 1.2 1.1 3.1 2.0 0.1 3.1 2.0 1.2 1.1 1.0 2.0 2.1 1.1 1.0 2.0 1.1 1.1 1.0.2 0.1 1.1 1.0.2 0.1 1.0 1.0	H 1 1 4 4 7 7 3 3 4 4 4 1 1 4 0 0 2 2 2 0 0 0 4 4 1 2 2 3 3 0 0 0 0 0 2 2 3 3 1 1 0 0 0 0 2 2 1 1	2 2 1 1 0 3 2 0 6 0 4 2 0 2 1 1 1 0 0 2 3 0 0 0 0 0 0 0 0 0 0 0 0 0 0 0 0	ER 1 2 1 1 1 0 3 2 0 6 0 4 2 2 0 2 1 1 1 0 0 2 3 ER 0 0 2 0 0 3 0 0 2 0 3 0	BB 1 3 1 1 1 0 2 2 2 2 3 1 1 3 3 0 0 2 2 0 1 1 0 0 1 1 1 2 0 0 0 2 0 1 0 0 1 1 0 0 0 1 1 0 0 0 1 1 0 0 0 1 1 0 0 0 0 1 1 0 0 0 0 1 1 0 0 0 0 0 1 1 0 0 0 0 0 0 1 0	50 3 3 5 3 2 4 4 0 2 0 1 2 0 3 1 5 0 1 2 0 1 3 1 5 0 1 1 5 0 1 1 5 0 1 1 1 5 0 0 1 1 1 2 0 0 0 0 0 0 0 0 0 0 0 0 0	0 0 1 0 0 0 0 0 0 0 0 0 0 0 0 0 0 0 0 0	3.38 4.26 3.60 3.21 4.00 4.35 5.87 6.12 5.88 6.35 6.27 6.13 5.65 5.40 0.00 4.15 2.70 2.57 2.16 1.93 3.97 3.55 3.38 4.61 4.61 4.61 4.61 6.43 6.43 6.43 6.43 6.43 6.43	52 52 73 75 56 68 82 29 23 12 49 14 41 65 26 54 33 82 49 14 41 19 23 23 53 24 20 21 66 29 29 29 29 29 29 29 29 29 20 20 20 20 20 20 20 20 20 20 20 20 20
Date 2/17 2/24 3/3 3/10 3/14 3/18 3/24 3/31 4/6 4/11 4/14 4/16 4/21 4/22 4/28 4/30 5/5 5/12 5/19 5/20 5/25 2024 2/16 2/20 2/25 3/2 3/6 3/12 3/17 3/21 3/22 3/28 3/30 4/6	-JUNIOR YEAR Opp (Res.) INDIANA (W, 8-4) USC (W, 5-3) *LIPSCOMB (W, 7-3) *SOUTHEASTERN (W, 7-1) GEORGIA TECH (W, 12-11 [12]) at #3 Arkansas (L, 3-9) *GEORGIA (W, 6-3) at #2 Florida (W, 10-1) TEXAS A6M (L, 5-9) at Georgia Tech (L, 8-12 [10]) at Alabama (W, 8-4) at Alabama (L, 1-6) MISS STATE (W, 2-1) MISS STATE (W, 2-1) MISS STATE (L, 10-11) at #2 South Carolina (W, 8-3) at #2 South Carolina (L, 7-8) vs. #1 LSU (L, 0-3) at 0le Miss (W,16-4 [8]) MISSOURI (W, 4-0) MISSOURI (W, 9-7) vs. Alabama (L, 4-7)	DEC W W L W W L	OS	IP 2.2 3.2 4.0 2.0 2.0 2.2 4.0 0.1 1.2 1.1 3.0 0.1 2.1 3.1 1.0 2.0 2.1 1.0 1.0 1.0 0.1 1.0 0.1 1.0 0.1 0.1 0	H 1 1 4 7 7 3 4 4 4 1 1 4 4 0 0 2 2 2 0 0 0 4 1 1 2 2 3 3 3 4 4 0 0 0 0 0 0 2 2 3 3 1 0 0 0 0 2 2	2 2 1 1 0 3 2 0 6 0 4 2 0 2 1 1 1 0 0 2 3 0 0 0 0 0 0 0 0 0 0 0 0 0 0 0 0	ER 1 2 1 1 1 0 3 2 0 6 0 4 2 2 0 2 1 1 1 1 0 0 2 3 8 ER 0 0 0 0 3 0 0 0 2 0 3 0 0 2 0 3	BB 1 3 1 1 1 0 0 2 2 2 3 3 1 3 0 0 2 2 1 1 0 0 0 1 1 1 1 2 0 0 0 0 1 1 1 2 0 0 0 1 1 1 1	50 3 3 5 3 2 1 1 0 2 0 1 1 2 0 1 3 1 5 0 1 3 1 5 0 1 1 5 0 1 1 1 1 1 1 1 1 1 1 1 1 1	0 0 1 0 0 0 0 0 0 0 0 0 0 0 0 0 0 0 0 0	3.38 4.26 3.60 3.21 4.00 4.35 3.65 4.97 5.87 6.12 5.88 6.35 5.40 5.36 5.72 ERA 0.00 4.15 2.70 2.57 2.16 4.91 3.97 3.97 3.55 3.38 4.61 4.91 4.91 4.91 4.91 4.91 4.91 4.91 4.9	52 52 73 75 668 82 56 629 23 12 49 14 41 65 26 54 33 NP 18 42 19 23 53 24 20 21 6 6 6 7 7 8 7 8 7 8 7 8 7 8 8 8 8 8 8 8

# 2024 AUBURN BASEBALL GAME NOTES

2/24 USC (W, 5-3) 2/25 USC (W, 12-6) 3/4 LIPSCOMB (W, 12-11) 3/8 at Jacksonville State (W, 6-3) 3/1 SOUTHEASTERN (L, 3-8) 3/14 GEORGIA TECH (W, 12-11 [12]) 3/19 at #3 Arkansas (L, 0-5) 3/23 GEORGIA (W, 7-6 [11]) 3/31 *at #2 Florida (W, 10-1) 4/6 **TEXAS A6M (L, 5-9) 4/11 at Georgia Tech (L, 8-12 [10]) 4/14 at Alabama (W, 8-4) 4/21 MISS STATE (W, 2-1) 5/20 MISSOURI (W, 8-6) 5/12 at Ole Miss (W,8-2) 5/19 MISSOURI (W, 9-7) 5/25 vs. Alabama (L, 4-7) 3/20 C	B SO HR ERA NP 0 2 0 0.00 23 1 1 0 0.00 26 1 1 0 0.00 24 2 2 0 1.50 36 1 4 0 3.12 45 1 1 1 3.72 30 0 3 0 3.00 41 2 4 0 2.16 58 2 3 0 2.29 50 3 2 0 2.28 77 1 3 0 2.70 72 3 2 1 3.81 30 1 1 0 3.72 23 1 0 3.60 15 2 2 1 4.64 68 0 0 0 4.50 29 3 4 0 4.66 67 2 3 1 4.76 68 0 0 0 4.50 29 3 4 0 4.66 67 2 3 1 4.76 68 0 1 0 4.75 14 0 1 0 4.57 15 0 0 0 0 4.27 25  B SO HR ERA NP 1 3 0 0.00 28 0 2 1 9.00 21 2 1 0 6.00 29 0 2 0 6.75 21 0 3 1 6.00 32 0 2 0 5.63 42	R BB SO HR 0 0 2 0 0 1 1 0 0 1 1 0 1 2 2 0 2 1 4 0 1 1 2 3 0 1 3 2 0 2 1 3 0 1 3 2 0 2 1 3 0 1 3 2 1 0 1 1 0 0 5 2 2 1 0 0 0 0 0 5 2 2 1 0 0 0 0 0 2 3 4 0 2 1 3 0 1 1 0 0 5 2 2 1 0 0 0 0 0 0 1 0
2/17 INDIANA (W, 8-4) 2/24 USC (W, 5-3) 5 - 1.1 2 0 0 1 1 2/25 USC (W, 12-6) 3/4 LIPSCOMB (W, 12-11) 3/8 at Jacksonville State (W, 6-3) 5 - 2.2 3 2 1 1 2 2 3/11 SOUTHEASTERN (L, 3-8) 3/11 SOUTHEASTERN (L, 3-8) 3/14 GEORGIA TECH (W, 12-11 [12]) 3/19 at #3 Arkansas (L, 0-5) 3/23 GEORGIA (W, 7-6 [11]) 3/19 at #3 Arkansas (L, 0-5) 3/24 GEORGIA (W, 7-6 [11]) 3/19 at #3 Florida (W, 10-1) 4/6 *TEXAS A&M (L, 5-9) 4/11 at Georgia Tech (L, 8-12 [10]) 4/14 at Alabama (W, 8-4) 4/21 MISS STATE (W, 2-1) 4/28 at #2 South Carolina (W, 8-3) 4/30 *at #2 South Carolina (W, 8-3) 4/30 *at #2 South Carolina (W, 8-3) 4/30 *at #2 South Carolina (W, 8-3) 5 - 2.2 3 2 2 2 3 4 5/6 #1 LSU (W, 8-6) 5/12 at Ole Miss (W, 8-2) 5/19 MISSOURI (W, 7-2) 5/20 MISSOURI (W, 9-7) 5/25 vs. Alabama (L, 4-7)  2024 - JUNIOR YEAR  Date Opp (Res.)  DEC QS IP H R ER BB SO 2/17 EKU (W, 6-1) 2/23 vs. #18 lowa (W, 7-5) 3/3 UCONN (W, 8-2) 3/17 at #8 Vanderbilt (L, 6-9) 3/21 ARKANSAS (U, 8-6) 5 2 .2 0 0 0 1 2 3/23 ARKANSAS (W, 8-6) 5 5 .2 0 0 0 0 1 2 3/23 ARKANSAS (W, 8-6) 5 5 .2 0 0 0 0 1 2 3/23 ARKANSAS (W, 8-6) 5 5 .2 0 0 0 0 1 2 3/23 ARKANSAS (W, 8-6) 5 5 .2 0 0 0 0 1 2 3/23 ARKANSAS (W, 8-6) 5 5 .2 0 0 0 0 1 2 3/23 ARKANSAS (W, 8-6) 5 5 .2 0 0 0 0 1 2 3/23 ARKANSAS (W, 8-6) 5 5 .2 0 0 0 0 1 2 3/24 *#4 TENNESSEE (L, 5-19 [7]) 4/7 *#4 TENNESSEE (L, 5-19 [7]) 4/7 *#4 TENNESSEE (L, 5-19 [7])	0 2 0 0.00 23 1 1 0 0.00 26 1 1 0 0.00 24 2 2 0 1.50 36 1 4 0 3.12 45 1 1 1 3.72 30 0 3 0 3.00 41 2 4 0 2.16 58 2 3 0 2.29 50 3 2 0 2.28 77 1 3 0 2.70 72 3 2 1 3.81 30 1 1 0 3.72 23 1 0 3.60 15 2 2 1 4.64 68 0 0 0 4.50 29 3 4 0 4.66 67 2 3 1 4.76 63 0 0 0 4.57 15 0 0 0 4.27 25 8 SO HR ERA NP 1 0 4.27 25 8 SO HR ERA NP 1 3 0 0.00 28 0 2 1 9.00 21 2 1 0 6.00 29 0 2 0 6.75 21 0 3 1 6.00 32 0 2 0 5.63 42	0 0 2 0 0 1 1 0 0 1 1 0 0 1 1 0 1 2 2 0 2 1 4 0 1 1 1 1 1 0 0 3 0 0 2 4 0 1 3 2 0 2 1 3 0 4 3 2 1 0 1 1 0 0 0 1 0 0 0 1 0 0 0 2 3 4 0 1 1 0 0 0 0 0 0 2 3 4 0 0 1 0 0 0 0 0 0 2 3 1 1 0 1 0
2/24   USC (W, 5-3)	1 1 0 0.00 26 1 1 0 0.00 24 2 2 0 1.50 36 1 4 0 3.12 45 1 1 1 3.72 30 0 3 0 3.00 41 2 4 0 2.16 58 2 3 0 2.29 50 3 2 0 2.28 77 3 2 0 2.28 77 3 2 1 3.81 30 1 1 0 3.72 23 1 0 0 3.60 15 2 2 1 4.64 68 0 0 0 4.50 29 3 4 0 4.66 67 2 3 1 4.76 63 0 1 0 4.57 15 0 1 0 4.57 15 0 0 0 0 4.27 25  B SO HR ERA NP 1 3 0 0.00 28 0 2 1 9.00 21 2 1 0 6.00 29 0 2 0 6.75 21 0 3 1 6.00 32 0 2 0 5.63 42	0 1 1 0 0 1 1 0 0 1 1 1 0 0 1 1 1 0 0 0 3 0 0 0 0
2/25   USC (W, 12-6)   S	1 1 0 0.00 24 2 2 0 1.50 36 1 4 0 3.12 45 1 1 1 3.72 30 0 3 0 3.00 41 2 4 0 2.16 58 2 3 0 2.29 50 3 2 0 2.28 77 1 3 0 2.70 72 3 1 0 3.72 23 1 0 0 3.60 15 2 2 1 3.60 15 2 2 1 4.64 68 0 0 0 4.50 29 3 4 0 4.66 67 2 3 1 4.76 63 0 1 0 4.87 19 0 1 0 4.57 15 0 1 0 4.57 15 0 0 0 0 4.27 25  B SO HR ERA NP 1 3 0 0.00 28 0 2 1 9.00 21 2 1 0 6.00 29 0 2 0 6.75 21 0 3 1 6.00 32 0 2 0 5.63 42	0 1 1 0 0 1 2 2 0 0 2 1 4 0 0 0 0 0 0 0 0 0 0 0 0 0 0 0 0 0 0
3/4 LIPSCOMB (W, 12-11)	2 2 0 1.50 36 1 4 0 3.12 45 1 1 1 3.72 30 0 3 0 3.00 41 2 4 0 2.16 58 2 3 0 2.29 50 3 2 0 2.28 77 1 3 0 2.70 72 3 2 1 3.81 30 1 1 0 3.72 23 1 0 0 3.60 15 2 2 1 4.64 68 0 0 0 4.50 29 3 4 0 4.66 67 2 3 1 4.76 63 0 1 0 4.57 19 0 1 0 4.57 15 0 0 0 0 4.27 25  B SO HR ERA NP 1 3 0 0.00 28 0 2 1 9.00 21 2 1 0 6.00 29 0 2 0 6.75 21 0 3 1 6.00 32 0 2 0 5.63 42	2 1 4 0 1 1 1 1 0 0 3 0 1 2 4 0 1 2 3 0 1 3 2 0 2 1 3 0 4 3 2 1 0 1 1 0 0 5 2 2 1 0 0 0 0 0 5 2 2 1 0 0 0 0 2 3 4 0 2 2 3 1 1 0 1 0 0 0 1 0 0 0 1 0
3/11 SOUTHEASTERN (L, 3-8) - 1.0 4 3 1 1 1 1 3/14 GEORGIA TECH (W, 12-11 [12]) - 2.1 1 0 0 0 0 3 3/19 at #3 Arkansas (L, 0-5) - 4.2 2 0 0 0 2 4 3/23 GEORGIA (W, 7-6 [11]) W - 3.0 1 1 1 2 3/3/31 *at #2 Florida (W, 10-1) - 4.0 5 1 1 3 2 4/6 *TEXAS AGM (L, 5-9) - 3.0 5 2 2 1 3 2 4/11 at Georgia Tech (L, 8-12 [10]) L - 1.2 2 4 4 3 2 4/11 at Georgia Tech (L, 8-12 [10]) L - 1.2 2 4 4 3 2 4/14 at Alabama (W, 8-4) - 0.2 1 0 0 1 1 4/21 MISS STATE (W, 2-1) S - 1.0 0 0 0 1 1 0 4/30 *at #2 South Carolina (W, 8-3) - 1.0 1 0 0 0 0 1 0 4/30 *at #2 South Carolina (W, 8-3) - 1.0 1 0 0 0 0 0 1 0 4/30 *at #2 South Carolina (L, 7-8) - 2.2 3 2 2 2 3 4 5/6 #1 LSU (W, 8-6) S - 3.0 2 2 2 2 2 3 4 5/6 #1 LSU (W, 8-6) S - 3.0 2 0 0 0 0 0 1 5/20 MISSOURI (W, 7-2) - 1.0 0 0 0 0 0 0 1 5/20 MISSOURI (W, 9-7) W - 1.2 0 0 0 0 0 0 1 5/25 vs. Alabama (L, 4-7) - 3.0 2 0 0 0 0 0 0 0 0 0 0 0 0 0 0 0 0 0 0	1 1 1 3.72 30 0 3 0 3.00 41 2 4 0 2.16 58 2 3 0 2.29 50 3 2 0 2.28 77 1 3 0 2.70 72 3 2 1 3.81 30 1 1 0 3.72 23 1 0 0 3.60 15 2 2 1 4.64 68 0 0 4.50 29 3 4 0 4.66 67 2 3 1 4.76 63 0 1 0 4.87 19 0 1 0 4.57 15 0 0 0 4.27 25   B SO HR ERA NP 1 3 0 0.00 28 0 2 1 9.00 21 2 1 0 6.00 29 0 2 0 6.75 21 0 3 1 6.00 32 0 2 0 5.63 42	1 1 1 1 1 1 1 1 1 1 1 1 1 1 1 1 1 1 1
3/14 GEORGIA TECH (W, 12-11 [12]) 2.1 1 0 0 0 3 3 3/19 at #3 Arkansas (L, 0-5) 4.2 2 0 0 2 4 4 3/23 GEORGIA (W, 7-6 [11]) W - 3.0 1 1 1 1 2 3 3/31 *at #2 Florida (W, 10-1) 4.0 5 1 1 3 2 4/6 *TEXAS AGM (L, 5-9) 3.0 5 2 2 1 3 4/11 at Georgia Tech (L, 8-12 [10]) L - 1.2 2 4 4 3 2 4 4/14 at Alabama (W, 8-4) 0.2 1 0 0 1 1 4/21 MISS STATE (W, 2-1) S - 1.0 0 0 0 1 1 0 4/23 MISS STATE (W, 2-11) 3.0 8 5 5 2 2 1 3 4/24 MISS STATE (W, 2-11) 3.0 8 5 5 2 2 2 4/25 MISS STATE (W, 2-11) 3.0 8 5 5 5 2 2 4/26 MISS STATE (W, 2-11) 3.0 8 5 5 5 2 2 5 5/6 #1 LSU (W, 8-6) S - 1.0 1 0 0 0 0 0 0 0 0 0 0 0 0 0 0 0 0 0	0 3 0 3.00 41 2 4 0 2.16 58 2 3 0 2.29 50 3 2 0 2.28 77 1 3 0 2.70 72 3 2 1 3.81 30 1 1 0 3.72 23 1 0 0 3.60 15 2 2 1 4.64 68 0 0 0 4.50 29 3 4 0 4.66 67 2 3 1 4.76 63 0 1 0 4.57 19 0 1 0 4.57 15 0 0 0 4.57 15 0 0 0 4.27 25   B SO HR ERA NP 1 3 0 0.00 28 0 2 1 9.00 21 2 1 0 6.00 29 0 2 0 6.75 21 0 3 1 6.00 32 0 2 0 5.63 42	0 0 3 0 0 2 4 0 1 2 3 0 1 3 2 0 2 1 3 0 4 3 2 1 0 1 1 0 0 5 2 2 1 0 0 0 0 0 2 3 4 0 2 2 3 4 0 0 0 1 0 0 0 1 0 0 0 1 0
3/19 at #3 Arkansas (L, 0-5)	2 4 0 2.16 58 2 3 0 2.29 50 3 2 0 2.28 77 1 3 0 2.70 72 3 3 2 1 3.81 30 1 1 0 3.72 23 1 0 0 3.60 15 2 2 1 4.64 68 0 0 0 4.50 29 3 4 0 4.66 67 2 3 1 4.76 63 0 1 0 4.87 19 0 1 0 4.57 15 0 0 0 0 4.27 25  B SO HR ERA NP 1 3 0 0.00 28 0 2 1 9.00 21 2 1 0 6.00 29 0 2 0 6.75 21 0 3 1 6.00 32 0 2 0 5.63 42	0
3/23 GEORGIA (W, 7-6 [11])	2 3 0 2.29 50 3 2 0 2.28 77 1 3 0 2.70 72 3 2 1 3.81 30 1 1 0 3.72 23 1 0 0 3.60 15 2 2 1 4.64 68 0 0 0 4.50 29 3 4 0 4.66 67 2 3 1 4.76 63 0 1 0 4.87 19 0 1 0 4.57 15 0 0 0 0 4.27 25   B SO HR ERA NP 1 3 0 0.00 28 0 2 1 9.00 21 2 1 0 6.00 29 0 2 0 6.75 21 0 3 1 6.00 32 0 2 0 5.63 42	1 2 3 0 1 3 2 0 2 1 3 0 4 3 2 1 0 0 1 0 0 5 2 2 1 0 0 0 0 0 2 3 4 0 2 3 4 0 2 3 4 0 0 0 1 0 0 0 1 0 0 0 1 0 0 0 0 0 0 0 0 0
3/31 *at #2 Florida (W, 10-1)	3 2 0 2.28 77 1 3 0 2.70 72 3 2 1 3.81 30 1 1 0 3.72 23 1 0 0 3.60 15 2 2 1 4.64 68 0 0 0 4.50 29 3 4 0 4.66 67 2 3 1 4.76 63 0 1 0 4.87 19 0 1 0 4.57 15 0 0 0 4.27 25  B SO HR ERA NP 1 3 0 0.00 28 0 2 1 9.00 21 2 1 0 6.00 29 0 2 0 6.75 21 0 3 1 6.00 32 0 2 0 5.63 42	1 3 2 0 2 1 3 0 4 3 2 1 0 1 1 0 0 5 2 2 1 0 0 0 0 0 2 3 4 0 2 2 3 1 1 0 1 0 0 0 1 0 0 0 1 0 0 0 1 0 0 0 0 0 0 0 0 0
4/6 *TEXAS AGM (L, 5-9)	1 3 0 2.70 72 3 2 1 3.81 30 1 1 0 3.72 23 1 0 0 3.60 15 2 2 1 4.64 68 0 0 0 4.50 29 3 4 0 4.66 67 2 3 1 4.76 63 0 1 0 4.75 14 0 1 0 4.57 15 0 0 0 0 4.27 25   B SO HR ERA NP 1 3 0 0.00 28 0 2 1 9.00 21 2 1 0 6.00 29 0 2 0 6.75 21 0 3 1 6.00 32 0 2 0 5.63 42	2 1 3 0 4 3 2 1 0 1 1 0 0 5 2 2 1 1 0 0 0 5 2 2 1 1 0 0 0 2 3 4 0 2 2 3 1 1 0 1 0 0 0 1 0 0 0 1 0
4/11       at Georgia Tech (L, 8-12 [10])       L       -       1.2       2       4       4       3       2         4/14       at Alabama (W, 8-4)       -       -       0.2       1       0       0       1       1         4/21       MISS STATE (W, 2-1)       S       -       1.0       0       0       0       1       0         4/23       MISS STATE (W, 12-11)       -       -       3.0       8       5       5       2       2         4/28       at #2 South Carolina (W, 8-3)       -       -       1.0       1       0 <td< td=""><td>3 2 1 3.81 30 1 1 0 3.72 23 1 0 0 3.60 15 2 2 1 4.64 68 0 0 4.50 29 3 4 0 4.66 67 2 3 1 4.76 63 0 1 0 4.87 19 0 1 0 4.57 15 0 0 0 4.27 25 8 SO HR ERA NP 1 3 0 0.00 28 0 2 1 9.00 21 2 0 6.00 32 0 2 0 6.75 21 0 3 1 6.00 32 0 2 0 5.63 42</td><td>4 3 2 1 0 1 1 0 0 5 2 2 1 0 0 0 0 2 3 4 0 2 2 3 1 1 0 1 0 0 0 1 0 0 0 1 0 0 0 0 0 0 0 0 0   R BB SO HR 0 1 3 0 2 0 2 1 0 2 1 0 1 0 2 0 1 0 3 1 1 0 2 0</td></td<>	3 2 1 3.81 30 1 1 0 3.72 23 1 0 0 3.60 15 2 2 1 4.64 68 0 0 4.50 29 3 4 0 4.66 67 2 3 1 4.76 63 0 1 0 4.87 19 0 1 0 4.57 15 0 0 0 4.27 25 8 SO HR ERA NP 1 3 0 0.00 28 0 2 1 9.00 21 2 0 6.00 32 0 2 0 6.75 21 0 3 1 6.00 32 0 2 0 5.63 42	4 3 2 1 0 1 1 0 0 5 2 2 1 0 0 0 0 2 3 4 0 2 2 3 1 1 0 1 0 0 0 1 0 0 0 1 0 0 0 0 0 0 0 0 0   R BB SO HR 0 1 3 0 2 0 2 1 0 2 1 0 1 0 2 0 1 0 3 1 1 0 2 0
4/14       at Alabama (W, 8-4)       -       -       0.2       1       0       0       1       1         4/21       MISS STATE (W, 2-1)       S       -       1.0       0       0       0       1       0         4/23       MISS STATE (W, 12-11)       -       -       3.0       8       5       5       2       2         4/28       at #2 South Carolina (W, 8-3)       -       -       1.0       1       0       0       0         4/30       *at #2 South Carolina (L, 7-8)       -       -       2.2       3       2       2       2       3       5       5       2       3.0       2       2       2       3       2       2       2       3       3       1       0       <	1 0 0 3.60 15 2 2 1 4.64 68 0 0 0 4.50 29 3 4 0 4.66 67 2 3 1 4.76 63 0 1 0 4.87 19 0 1 0 4.57 14 0 1 0 4.57 15 0 0 0 4.27 25  B SO HR ERA NP 1 3 0 0.00 28 0 2 1 9.00 21 2 1 0 6.00 29 0 2 0 6.75 21 0 3 1 6.00 32 0 2 0 5.63 42	0 1 0 0 0 5 2 2 1 1 0 0 0 0 2 3 4 0 0 0 0 0 0 0 0 0 0 0 0 0 0 0 0 0 0
4/23       MISS STATE (W, 12-11)       -       -       3.0       8       5       5       2       2         4/28       at #2 South Carolina (W, 8-3)       -       -       1.0       1       0       0       0       0         4/30       *at #2 South Carolina (L, 7-8)       -       -       2.2       3       2       2       3       4         5/6       #1 LSU (W, 8-6)       S       -       3.0       2       2       2       3       4         5/12       at Ole Miss (W, 8-2)       -       -       1.0       0 </td <td>2 2 1 4.64 68 0 0 0 4.50 29 3 4 0 4.66 67 2 3 1 4.76 63 0 1 0 4.87 19 0 1 0 4.57 15 0 0 0 4.27 25 B SO HR ERA NP 1 3 0 0.00 28 0 2 1 9.00 21 2 1 0 6.00 29 0 2 0 6.75 21 0 3 1 6.00 32 0 2 0 5.63 42</td> <td>5</td>	2 2 1 4.64 68 0 0 0 4.50 29 3 4 0 4.66 67 2 3 1 4.76 63 0 1 0 4.87 19 0 1 0 4.57 15 0 0 0 4.27 25 B SO HR ERA NP 1 3 0 0.00 28 0 2 1 9.00 21 2 1 0 6.00 29 0 2 0 6.75 21 0 3 1 6.00 32 0 2 0 5.63 42	5
4/28       at #2 South Carolina (W, 8-3)       -       -       1.0       1       0	0 0 0 4.50 29 3 4 0 4.66 67 2 3 1 4.76 63 0 1 0 4.87 19 0 1 0 4.57 14 0 1.57 12 0 0 0 4.27 25  B SO HR ERA NP 1 3 0 0.00 28 0 2 1 9.00 21 2 1 0 6.00 29 0 2 0 6.75 21 0 3 1 6.00 32 0 2 0 5.63 42	0 0 0 0 0 2 3 4 0 2 2 3 1 1 0 1 0 0 0 0 0 0 0 0 0 0 0 0 0 0 0
4/30 *at #2 South Carolina (L, 7-8) - 2.2 3 2 2 3 4 5 5 6 #1 LSU (W, 8-6) S - 3.0 2 2 2 2 2 3 5 5 7 2 3 0 2 2 2 2 2 3 3 4 5 5 7 2 3 0 2 2 2 2 2 3 3 4 5 7 2 3 1 0 8 Miss (W, 8-2) S - 1.0 2 1 1 0 1 0 1 5 7 2 0 0 0 0 0 1 5 7 2 0 0 0 0 0 1 5 7 2 0 0 0 0 0 0 1 5 7 2 0 0 0 0 0 0 1 5 7 2 0 0 0 0 0 0 0 0 0 0 0 0 0 0 0 0 0 0	3 4 0 4.66 67 2 3 1 4.76 63 0 1 0 4.87 19 0 1 0 4.57 15 0 0 0 4.27 25   B SO HR ERA NP 1 3 0 0.00 28 0 2 1 9.00 21 2 1 0 6.00 29 0 2 0 6.75 21 0 3 1 6.00 32 0 2 0 5.63 42	2 3 4 0 2 2 3 1 1 0 1 0 0 0 1 0 0 0 1 0
5/6         #1 LSU (W, 8-6)         S         -         3.0         2         2         2         2         2         3.0         1         2         2         1         1         0         1         5/12         at Ole Miss (W, 8-2)         -         -         1.0         2         1         1         0 </td <td>2 3 1 4.76 63 0 1 0 4.87 19 0 1 0 4.57 15 0 1 0 4.57 25 8 SO HR ERA NP 1 3 0 0.00 28 0 2 1 9.00 21 2 1 0 6.00 29 0 2 0 6.75 21 0 3 1 6.00 32 0 2 0 5.63 42</td> <td>2 2 3 1 1 0 1 0 0 0 1 0 0 0 1 0 0 0 0 0 0 0 0 0 0 0 0 0 1 3 0 2 0 2 1 0 2 1 0 1 0 2 0 1 0 3 1 1 0 2 0</td>	2 3 1 4.76 63 0 1 0 4.87 19 0 1 0 4.57 15 0 1 0 4.57 25 8 SO HR ERA NP 1 3 0 0.00 28 0 2 1 9.00 21 2 1 0 6.00 29 0 2 0 6.75 21 0 3 1 6.00 32 0 2 0 5.63 42	2 2 3 1 1 0 1 0 0 0 1 0 0 0 1 0 0 0 0 0 0 0 0 0 0 0 0 0 1 3 0 2 0 2 1 0 2 1 0 1 0 2 0 1 0 3 1 1 0 2 0
5/12       at Ole Miss (W,8-2)       -       -       1.0       2       1       1       0       1         5/19       MISSOURI (W, 7-2)       -       -       -       1.0       1       3       3       1       0       0       0       0       0       0       0       <	0 1 0 4.87 19 0 1 0 4.75 14 0 1 0 4.57 15 0 0 0 0 4.27 25 B SO HR ERA NP 1 3 0 0.00 28 0 2 1 9.00 21 2 1 0 6.00 29 0 2 0 6.75 21 0 3 1 6.00 32 0 2 0 5.63 42	1 0 1 0 0 0 1 0 0 0 1 0 0 0 0 0 0 0 0 0 R BB SO HR 0 1 3 0 2 0 2 1 0 2 1 0 1 0 2 0 1 0 3 1 1 0 2 0
5/19         MISSOURI (W, 7-2)         -         -         1.0         1         3         2         0         0         0         0         1         3         0         0         0         0         1         3         0         0         0         1         3         0         0         0         1         3         0         0         0         1         3         0         0         0         1         3         3         1	0 1 0 4.75 14 0 1 0 4.57 15 0 0 0 0 4.27 25 B SO HR ERA NP 1 3 0 0.00 28 0 2 1 9.00 21 2 1 0 6.00 29 0 2 0 6.75 21 0 3 1 6.00 32 0 2 0 5.63 42	0 0 1 0 0 0 1 0 0 0 0 0 R BB SO HR 0 1 3 0 2 0 2 1 0 2 0 1 0 2 0 1 0 3 1 1 0 2 0
5/20 MISSOURI (W, 9-7)	0 1 0 4.57 15 0 0 0 4.27 25 B SO HR ERA NP 1 3 0 0.00 28 0 2 1 9.00 21 2 1 0 6.00 29 0 2 0 6.75 21 0 3 1 6.00 32 0 2 0 5.63 42	0 0 1 0 0 0 0 0 0 0 0 0 0 0 0 0 0 0 0 0
5/25         vs. Alabama (L, 4-7)         -         -         3.0         2         0         0         0           2024 - JUNIOR YEAR           Date         Opp (Res.)         DEC         QS         IP         H         R         ER         BB         SO           2/17         EKU (W, 6-1)         -         -         1.0         0         0         0         1         3           2/23         vs. #18 lowa (W, 7-5)         -         -         1.0         2         2         0         2         1         3           3/3         UCONN (W, 8-2)         -         -         1.0         1         0         0         0         2         1         1         0         0         2         1         3         3/12         vs. Troy (W, 8-2)         -         -         2.0         1         1         1         0         0         3         3/21         AKANSAS (W, 8-6)         -         -         2.0         4         1         1         0         0         0         1         3/23         ARKANSAS (W, 8-6)         S         -         2.0         0         0         0         1         2         3/3 <t< td=""><td>0 0 0 4.27 25  B SO HR ERA NP 1 3 0 0.00 28 0 2 1 9.00 21 2 1 0 6.00 29 0 2 0 6.75 21 0 3 1 6.00 32 0 2 0 5.63 42</td><td>R BB SO HR 1 3 0 2 0 2 1 0 2 1 0 1 0 2 0 1 0 3 1 1 0 2 0</td></t<>	0 0 0 4.27 25  B SO HR ERA NP 1 3 0 0.00 28 0 2 1 9.00 21 2 1 0 6.00 29 0 2 0 6.75 21 0 3 1 6.00 32 0 2 0 5.63 42	R BB SO HR 1 3 0 2 0 2 1 0 2 1 0 1 0 2 0 1 0 3 1 1 0 2 0
Date         Opp (Res.)         DEC         QS         IP         H         R         ER         BB         SO           2/17         EKU (W, 6-1)         -         -         -         1.0         0         0         0         1         3           2/23         vs. #18 lowa (W, 7-5)         -         -         -         1.0         2         2         2         0         2           3/3         UCONN (W, 8-2)         -         -         1.0         1         0         0         2         1           3/12         vs. Troy (W, 8-2)         -         -         2.0         1         1         1         0         0         3           3/17         at #8 Vanderbilt (L, 6-9)         -         -         2.0         4         1         1         0         0         2           3/21         ARKANSAS (L, 0-1)         -         -         2.0         4         1         1         0	1     3     0     0.00     28       0     2     1     9.00     21       2     1     0     6.00     29       0     2     0     6.75     21       0     3     1     6.00     32       0     2     0     5.63     42	0 1 3 0 2 0 2 1 0 2 1 0 1 0 2 0 1 0 3 1 1 0 2 0
Date         Opp (Res.)         DEC         QS         IP         H         R         ER         BB         SO           2/17         EKU (W, 6-1)         -         -         -         1.0         0         0         0         1         3           2/23         vs. #18 lowa (W, 7-5)         -         -         -         1.0         2         2         2         0         2           3/3         UCONN (W, 8-2)         -         -         1.0         1         0         0         2         1           3/12         vs. Troy (W, 8-2)         -         -         2.0         1         1         1         0         0         3           3/17         at #8 Vanderbilt (L, 6-9)         -         -         2.0         4         1         1         0         0         2           3/21         ARKANSAS (L, 0-1)         -         -         2.0         4         1         1         0	1     3     0     0.00     28       0     2     1     9.00     21       2     1     0     6.00     29       0     2     0     6.75     21       0     3     1     6.00     32       0     2     0     5.63     42	0 1 3 0 2 0 2 1 0 2 1 0 1 0 2 0 1 0 3 1 1 0 2 0
2/17 EKU (W, 6-1) - 1.0 0 0 0 1 3 2/23 vs. #18 lowa (W, 7-5) - 1.0 2 2 2 0 2 3/3 UCONN (W, 8-2) - 1.0 1 0 0 2 1 3/6 AIR FORCE (W, 8-4) - 1.0 2 1 1 1 0 2 3/12 vs. Troy (W, 8-2) - 2.0 1 1 1 0 3 3/17 at #8 Vanderbilt (L, 6-9) - 2.0 4 1 1 0 2 3/21 ARKANSAS (L, 0-1) - 1.0 1 0 0 0 1 3/23 ARKANSAS (W, 8-6) S - 2.0 0 0 0 1 2 3/30 at #4 Texas AGM (L, 9-10 [12]) - 2.0 4 3 3 3 1 4/7 *#4 TENNESSEE (L, 5-19 [7]) L - 1.1 3 6 6 2 1	1     3     0     0.00     28       0     2     1     9.00     21       2     1     0     6.00     29       0     2     0     6.75     21       0     3     1     6.00     32       0     2     0     5.63     42	0 1 3 0 2 0 2 1 0 2 1 0 1 0 2 0 1 0 3 1 1 0 2 0
2/23     vs. #18 lowa (W, 7-5)     -     -     1.0     2     2     2     0     0       3/3     UCONN (W, 8-2)     -     -     -     1.0     1     0     0     2     1       3/6     AIR FORCE (W, 8-4)     -     -     -     1.0     2     1     1     0     2       3/17     at #8 Vanderbilt (L, 6-9)     -     -     2.0     4     1     1     0     2       3/21     ARKANSAS (L, 0-1)     -     -     2.0     4     1     1     0     0     0     1       3/23     ARKANSAS (W, 8-6)     S     -     2.0     0     0     0     1     1       3/30     at #4 Texas A6m (L, 9-10 [12])     -     -     2.0     4     3     3     3     1       4/7     *#4 TENNESSEE (L, 5-19 [7])     L     -     1.1     3     6     6     2     1	2 1 0 6.00 29 0 2 0 6.75 21 0 3 1 6.00 32 0 2 0 5.63 42	0 2 1 0 1 0 2 0 1 0 3 1 1 0 2 0
3/6 AIR FORCE (W, 8-4) - 1.0 2 1 1 0 2 3 3/12 vs. Troy (W, 8-2) - 2.0 1 1 1 0 3 3/17 at #8 Vanderbilt (L, 6-9) - 2.0 4 1 1 0 0 2 3/17 ARKANSAS (L, 0-1) - 1.0 1 0 0 0 1 3/23 ARKANSAS (W, 8-6) S - 2.0 0 0 0 1 3 3 3 3 3 3 3/30 at #4 Texas AGM (L, 9-10 [12]) - 2.0 0 0 0 0 3 3 3 3 3 4 4/7 *#4 TENNESSEE (L, 5-19 [7]) L - 1.1 3 6 6 6 2 1	0 2 0 6.75 21 0 3 1 6.00 32 0 2 0 5.63 42	1 0 2 0 1 0 3 1 1 0 2 0
3/12 vs. Troy (W, 8-2) - 2.0 1 1 1 0 3 3/17 at #8 Vanderbilt (L, 6-9) - 2.0 4 1 1 0 0 2 3/21 ARKANSAS (L, 0-1) - 1.0 1 0 0 0 1 3/23 ARKANSAS (W, 8-6) S - 2.0 0 0 0 1 2 3/30 at #4 Texas A6M (L, 9-10 [12]) - 2.0 4 3 3 3 1 4/7 *#4 TENNESSEE (L, 5-19 [7]) L - 1.1 3 6 6 6 2 1	0 3 1 6.00 32 0 2 0 5.63 42	1 0 3 1 1 0 2 0
3/17 at #8 Vanderbilt (L, 6-9) - 2.0 4 1 1 0 0 2 3/21 ARKANSAS (L, 0-1) - 1.0 1 0 0 0 1 3/23 ARKANSAS (W, 8-6) S - 2.0 0 0 0 1 2 3/30 at #4 Texas A&& (L, 9-10 [12]) - 2.0 4 3 3 3 3 1 4/7 *#4 TENNESSEE (L, 5-19 [7]) L - 1.1 3 6 6 6 2 1	0 2 0 5.63 42	1 0 2 0
3/21 ARKANSAS (L, 0-1) 1.0 1 0 0 0 1 1 3/23 ARKANSAS (W, 8-6) S - 2.0 0 0 0 1 2 3/30 at #4 Texas A6M (L, 9-10 [12]) 2.0 4 3 3 3 1 1 4/7 *#4 TENNESSEE (L, 5-19 [7]) L - 1.1 3 6 6 2 1		
3/23 ARKANSAS (W, 8-6) S - 2.0 0 0 0 1 2 3/30 at #4 Texas A6M (L, 9-10 [12]) - 2.0 4 3 3 3 1 4/7 *#4 TENNESSEE (L, 5-19 [7]) L - 1.1 3 6 6 2 1	a 1 0 F00 1C	
3/30 at #4 Texas AGM (L, 9-10 [12]) 2.0 4 3 3 3 1 1 4/7 *#4 TENNESSEE (L, 5-19 [7]) L - 1.1 3 6 6 2 1		
4/7 *#4 TENNESSEE (L, 5-19 [7]) L - 1.1 3 6 6 2 1		
4/11 #8 KENTUCKY (L, 5-6) 2.1 0 0 0 0		
	0 0 0 8.64 11	2 0 0 0
PARKER CARLSON'S AUBURN APPEARANCES	·EC	
2022 - FRESHMAN YEAR	<u>E5</u>	ANCEC
Date Opp (Res.)  DEC QS IP H R ER BB SO	B SO HR ERA NP	RANCES
2/23 TROY (W, 13-1) 1.0 0 0 0 1	0 1 0 0.00 8	
,		R BB SO HR
		R BB SO HR 0 0 1 0 1 0 1 1
	0 2 1 7.94 24	R BB SO HR 0 0 1 0 1 0 1 1 1 1 4 1
3/29 JAX STATE (L, 2-5) L - 1.2 1 2 2 2 2		R BB SO HR 0 0 1 0 1 0 1 1 1 1 4 1 3 0 2 1
2023 - SOPHOMORE YEAR		R BB SO HR 0 0 1 0 1 0 1 1 1 1 4 1 3 0 2 1
Date Opp (Res.) DEC QS IP H R ER BB SO	2 2 0 8.59 34	R BB SO HR 0 0 1 0 1 0 1 1 1 1 4 1 3 0 2 1 2 2 2 0
	2 2 0 8.59 34 B SO HR ERA NP	R BB SO HR 0 0 1 0 1 0 1 1 1 1 4 1 3 0 2 1 2 2 2 0  R BB SO HR
	2 2 0 8.59 34 B SO HR ERA NP 0 1 0 13.50 18	R BB SO HR 0 0 1 0 1 0 1 1 1 1 4 1 3 0 2 1 2 2 2 0  R BB SO HR 1 0 1 0
	2 2 0 8.59 34 B SO HR ERA NP 0 1 0 13.50 18 0 1 0 9.00 6	R BB SO HR 0 0 1 0 1 0 1 1 1 1 4 1 3 0 2 1 2 2 2 0   R BB SO HR 1 0 1 0 0 0 1 0
	B SO HR ERA NP 0 1 0 13.50 18 0 1 0 9.00 6 2 3 0 9.00 27	R BB SO HR 0 0 1 0 1 0 1 1 1 1 4 1 3 0 2 1 2 2 2 0  R BB SO HR 1 0 1 0 1 0 1 0 1 2 3 0
	2 2 0 8.59 34  B SO HR ERA NP 0 1 0 13.50 18 0 1 0 9.00 6 2 3 0 9.00 27 1 1 0 7.71 10	R BB SO HR 0 0 1 0 1 0 1 1 3 0 2 1 2 2 2 0  R BB SO HR 1 0 1 0 0 0 1 0 0 1 2 3 0 0 1 1 0
3/17 at #3 Arkansas (L, 2-7) 0.1 0 0 0 1 0	2 2 0 8.59 34  B SO HR ERA NP 0 1 0 13.50 18 0 1 0 9.00 6 2 3 0 9.00 27 1 1 0 7.71 10 0 2 0 5.40 15	R BB SO HR 0 0 1 0 1 0 1 1 3 0 2 1 2 2 2 0  R BB SO HR 1 0 1 0 0 1 0 0 1 0 0 1 0 0 1 0 0 1 0 0 1 2 3 0 0 1 1 0 0 0 2 0
	2 2 0 8.59 34  B SO HR ERA NP 0 1 0 13.50 18 0 1 0 9.00 6 2 3 0 9.00 27 1 1 0 7.71 10 0 2 0 5.40 15 1 0 0 4.50 18 1 0 0 4.15 7	R BB SO HR 0 0 1 0 1 0 1 1 3 0 2 1 2 2 2 0  R BB SO HR 1 0 1 0 0 0 1 0 1 2 3 0 0 1 0 0 1 0 0 0 2 0 0 1 0 0 0 1 0 0
3/25 GEORGIA (L, 7-24 [8]) 1.2 3 1 1 1 3	B SO HR ERA NP 0 1 0 13.50 18 0 1 0 9.00 6 2 3 0 9.00 27 1 1 0 7.71 10 0 2 0 5.40 15 1 0 0 4.50 18 1 0 0 4.50 40	R BB SO HR 0 0 1 0 1 0 1 1 3 0 2 1 2 2 2 0  R BB SO HR 1 0 1 0 0 0 1 0 1 2 3 0 0 1 1 0 0 0 2 0 0 1 0 0 0 1 0 0 1 0 0 1 1 0 0 1 1 0 0 1 1 0 0
3/25 GEORGIA (L, 7-24 [8]) 1.2 3 1 1 1 3 4/1 at #2 Florida (L, 5-12) 1.0 2 1 1 1 1	B SO HR ERA NP 0 1 0 13.50 18 0 1 0 9.00 6 2 3 0 9.00 27 1 1 0 7.71 10 0 2 0 5.40 15 1 0 0 4.50 18 1 0 0 4.50 40 1 1 0 5.14 26	R BB SO HR 0 0 1 0 1 0 1 1 3 0 2 1 2 2 2 0  R BB SO HR 1 0 1 0 0 0 1 0 1 2 3 0 0 1 1 0 0 0 2 0 0 1 0 0 0 1 0 0 0 1 0 0 0 1 0 0 0 1 0 0 0 1 0 0 0 1 0 0 1 1 0 0 0 1 0 0 1 1 0 0 1 1 0 0 1 1 1 0 0 1 1 1 0 0
3/25 GEORGIA (L, 7-24 [8]) - 1.2 3 1 1 1 3 3 4/1 at #2 Florida (L, 5-12) - 1.1 1 0 0 0 0 0 2	B SO HR ERA NP 0 1 0 13.50 18 0 1 0 9.00 6 2 3 0 9.00 27 1 1 0 7.71 10 0 2 0 5.40 15 1 0 0 4.50 18 1 0 0 4.50 40 1 1 0 5.14 26 0 2 0 4.32 27	R BB SO HR 0 0 1 0 1 0 1 1 3 0 2 1 2 2 2 0  R BB SO HR 1 0 1 0 1 0 1 0 1 2 3 0 0 1 1 0 0 0 2 0 0 1 0 0 0 1 1 1 0 0 0 0 2 0
3/25 GEORGIA (L, 7-24 [8]) - 1.2 3 1 1 1 3 3 4 4/1 at #2 Florida (L, 5-12) - 1.0 2 1 1 1 1 4/4 at UAB (L, 5-6) - 1.1 1 0 0 0 0 2 4/7 TEXAS A6M (W, 10-9) S - 0.2 1 0 0 1 0	B SO HR ERA NP 0 1 0 13.50 18 0 1 0 9.00 6 2 3 0 9.00 27 1 1 0 7.71 10 0 2 0 5.40 15 1 0 0 4.50 18 1 0 0 4.50 40 1 1 0 5.14 26 0 2 0 4.32 27 1 0 0 4.00 17	R BB SO HR 0 0 1 0 1 0 1 1 3 0 2 1 2 2 2 0  R BB SO HR 1 0 1 0 0 1 0 0 1 0 0 1 0 0 1 0 0 1 0 0 0 2 0 0 1 0 0 0 1 0 0 0 1 0 0 1 1 0 0 0 1 0 0 1 1 0 0 0 1 0 0 1 1 1 0 0 0 1 0 0 1 1 1 0 0 0 1 0 0 1 1 1 0 0 0 1 1 0 0 0 1 0 0 1 1 1 0 0
3/25     GEORGIA (L, 7-24 [8])     -     -     1.2     3     1     1     1     3       4/1     at #2 Florida (L, 5-12)     -     -     1.0     2     1 <t< td=""><td>2 2 0 8.59 34  B SO HR ERA NP 0 1 0 13.50 18 2 3 0 9.00 27 1 1 0 7.71 10 0 2 0 5.40 15 1 0 0 4.50 18 1 0 0 4.50 40 1 3 0 4.50 40 1 1 0 5.14 26 0 2 0 4.00 17 2 0 0 3.38 22</td><td>R BB SO HR 0 0 1 0 1 1 1 4 1 3 0 2 1 2 2 2 0  R BB SO HR 1 0 1 0 0 0 1 0 0 0 1 0 0 0 1 0 0 1 0 0 0 1 1 0 0 0 1 1 0 0 0 1 1 0 0 0 1 0 0 0 2 0 0 0 2 0 0 0 2 0</td></t<>	2 2 0 8.59 34  B SO HR ERA NP 0 1 0 13.50 18 2 3 0 9.00 27 1 1 0 7.71 10 0 2 0 5.40 15 1 0 0 4.50 18 1 0 0 4.50 40 1 3 0 4.50 40 1 1 0 5.14 26 0 2 0 4.00 17 2 0 0 3.38 22	R BB SO HR 0 0 1 0 1 1 1 4 1 3 0 2 1 2 2 2 0  R BB SO HR 1 0 1 0 0 0 1 0 0 0 1 0 0 0 1 0 0 1 0 0 0 1 1 0 0 0 1 1 0 0 0 1 1 0 0 0 1 0 0 0 2 0 0 0 2 0 0 0 2 0
3/25     GEORGIA (L, 7-24 [8])     -     -     1.2     3     1     1     1     3       4/1     at #2 Florida (L, 5-12)     -     -     1.0     2     1 <t< td=""><td>B SO HR ERA NP 0 1 0 13.50 18 0 1 0 9.00 6 2 3 0 9.00 27 1 1 0 7.71 10 0 2 0 5.40 15 1 0 0 4.50 18 1 0 0 4.50 40 1 1 0 5.14 26 0 1 1 0 5.14 26 1 0 0 4.00 17 2 0 4.30 27 1 0 0 4.00 17 2 0 0 3.38 22 1 2 0 3.00 24</td><td>R BB SO HR 0 0 1 0 1 0 1 1 3 0 2 1 2 2 2 0  R BB SO HR 1 0 1 0 0 0 1 0 0 0 1 0 0 1 0 0 0 1 0 0 0 1 0 0 0 1 0 0 0 1 0 0 0 1 0 0 1 1 0 0 0 1 0 0 1 1 0 0 0 1 0 0 0 1 0 0 0 1 0 0 0 1 0 0 0 1 0 0 0 1 0 0 0 1 0 0 0 1 0 0 0 1 1 0 0 0 1 1 0 0 0 1 0 0 0 1 1 1 0 0 0 1 0 0 0 1 1 0 0 0 1 1 1 1</td></t<>	B SO HR ERA NP 0 1 0 13.50 18 0 1 0 9.00 6 2 3 0 9.00 27 1 1 0 7.71 10 0 2 0 5.40 15 1 0 0 4.50 18 1 0 0 4.50 40 1 1 0 5.14 26 0 1 1 0 5.14 26 1 0 0 4.00 17 2 0 4.30 27 1 0 0 4.00 17 2 0 0 3.38 22 1 2 0 3.00 24	R BB SO HR 0 0 1 0 1 0 1 1 3 0 2 1 2 2 2 0  R BB SO HR 1 0 1 0 0 0 1 0 0 0 1 0 0 1 0 0 0 1 0 0 0 1 0 0 0 1 0 0 0 1 0 0 0 1 0 0 1 1 0 0 0 1 0 0 1 1 0 0 0 1 0 0 0 1 0 0 0 1 0 0 0 1 0 0 0 1 0 0 0 1 0 0 0 1 0 0 0 1 0 0 0 1 1 0 0 0 1 1 0 0 0 1 0 0 0 1 1 1 0 0 0 1 0 0 0 1 1 0 0 0 1 1 1 1
3/25 GEORGIA (L, 7-24 [8]) 1.2 3 1 1 1 3 3 4 1 1 1 3 4 1 4 1 4 2 Florida (L, 5-12) 1.0 2 1 1 1 1 1 1 4 1 4 1 4 1 4 1 4 1 4 1 4	B SO HR ERA NP 0 1 0 13.50 18 0 1 0 9.00 6 2 3 0 9.00 27 1 1 0 7.71 10 0 2 0 5.40 15 1 0 0 4.50 18 1 0 0 4.50 18 1 0 0 4.50 40 1 1 0 5.14 26 0 2 0 4.32 27 1 0 0 4.00 17 2 0 0 3.38 22 1 2 0 3.00 24 3 3 0 3.52 59	R BB SO HR 0 0 1 0 1 0 1 1 1 1 4 1 3 0 2 1 2 2 2 0  R BB SO HR 1 0 1 0 0 1 0 0 1 0 0 1 0 0 1 0 0 1 0 0 1 0 0 1 1 0 0 1 1 0 0 1 1 0 0 1 1 0 0 1 1 0 0 1 1 0 0 1 1 0 0 1 1 0 0 1 1 0 0 1 1 0 0 1 1 0 0 1 1 0 0 1 1 0 0 1 1 0 0 1 1 0 0 1 1 0 0 1 1 1 0 0 0 1 0 0 1 1 0 0 0 1 0 0 1 1 0 0 0 1 0 0 1 1 0 0 0 1 0 0 1 1 1 0 0 0 0 1 0 0 0 0 0 0 0
3/25 GEORGIA (L, 7-24 [8]) 1.2 3 1 1 1 3 3 4/1 at #2 Florida (L, 5-12) 1.0 2 1 1 1 1 1 4/4 at UAB (L, 5-6) 1.1 1 0 0 0 0 2 4/7 TEXAS A6M (W, 10-9) S - 0.2 1 0 0 0 1 0 4/15 at Alabama (L, 2-4) 1.2 0 0 0 0 2 0 0 0 0 0 0 0 0 0 0 0 0 0 0	B SO HR ERA NP 0 1 0 13.50 18 0 1 0 9.00 6 2 3 0 9.00 27 1 1 0 7.71 10 0 2 0 5.40 15 1 0 0 4.50 18 1 0 0 4.50 18 1 0 0 4.50 40 1 1 0 5.14 26 0 2 0 4.32 27 1 0 0 4.00 17 2 0 0 3.38 22 1 2 0 3.00 24 3 3 0 3.52 59	R BB SO HR 0 0 1 0 1 0 1 1 1 1 4 1 3 0 2 1 2 2 2 0  R BB SO HR 1 0 1 0 0 1 0 0 1 0 0 1 0 0 1 0 0 1 0 0 1 0 0 1 1 0 0 1 1 0 0 1 1 0 0 1 1 0 0 1 1 0 0 1 1 0 0 1 1 0 0 1 1 0 0 1 1 0 0 1 1 0 0 1 1 0 0 1 1 0 0 1 1 0 0 1 1 0 0 1 1 0 0 1 1 0 0 1 1 0 0 1 1 1 0 0 0 1 0 0 1 1 0 0 0 1 0 0 1 1 0 0 0 1 0 0 1 1 1 0 0 0 1 0 0 1 1 1 0 0 0 0 1 0 0 0 0 1 0 0 0 0 1 0 0 0 0 1 0 0 0 0 1 0 0 0 0 1 0 0 0 0 1 0 0 0 0 1 0 0 0 0 1 0 0 0 0 1 0 0 0 0 1 0 0 0 0 1 0 0 0 0 1 0 0 0 0 1 0 0 0 0 1 0 0 0 0 1 0 0 0 0 0 0 0
3/25 GEORGIA (L, 7-24 [8]) 1.2 3 1 1 1 3 3 4/1 at #2 Florida (L, 5-12) 1.0 2 1 1 1 1 1 4/4 at UAB (L, 5-6) 1.1 1 0 0 0 2 4/7 TEXAS A& M (W, 10-9) S - 0.2 1 0 0 1 0 4/15 at Alabama (L, 2-4) - 1.2 0 0 0 2 0 4/18 SAMFORD (W, 13-3 [8]) - 1.1 1 0 0 1 2 4/23 TROY (L, 7-8) L - 3.1 1 2 2 3 3 4/30 at #2 South Carolina (L, 7-8) - 0.2 2 2 2 2 2 1	2 2 0 8.59 34  B SO HR ERA NP 0 1 0 13.50 18 0 1 0 9.00 6 2 3 0 9.00 27 1 1 0 7.71 10 0 2 0 5.40 15 1 0 0 4.50 18 1 1 0 5.14 26 0 2 0 4.32 27 1 0 0 4.00 17 2 0 0 3.38 22 1 2 0 3.00 24 3 3 0 3.52 59 2 1 0 4.50 35	R BB SO HR 0 0 1 0 1 1 1 4 1 3 0 2 1 2 2 2 2 0  R BB SO HR 1 0 1 0 0 0 1 0 0 0 1 0 0 0 1 0 0 0 1 0 0 0 1 0 0 0 1 0 0 0 1 0 0 1 1 0 0 0 1 0 0 0 1 0 0 0 1 0 0 0 1 0 0 0 1 0 0 0 1 0 0 0 1 0 0 0 1 0 0 0 1 0 0 0 1 0 0 0 1 0 0 0 1 0 0 0 1 0 0 0 1 1 0 0 0 1 1 0 0 0 1 1 0 0 0 1 1 0 0 0 1 1 0 0 0 1 1 0 0 0 1 1 0 0 0 1 1 0 0 0 1 1 0 0 0 1 1 0 0 0 1 1 0 0 0 1 1 0 0 0 1 1 0 0 0 1 1 0 0 0 1 1 1 0 0 0 1 1 0 0 0 1 1 0 0 0 1 1 0 0 0 1 1 0 0 0 1 1 0 0 0 1 1 0 0 0 1 1 0 0 0 0 2 0 0 0 1 2 0 0 0 1 2 0 0 0 1 2 0 0 0 1 2 0 0 0 1 2 0 0 0 1 2 0 0 0 1 2 0 0 0 1 2 0 0 0 1 2 0 0 0 1 2 0 0 0 1 2 0 0 0 1 2 0 0 0 1 2 0 0 0 1 2 0 0 0 1 2 0 0 0 1 2 0 0 0 1 2 0 0 0 1 2 0 0 0 1 0 0 0 0 0 1 0 0 0 0 0 0 0
3/25 GEORGIA (L, 7-24 [8]) 1.2 3 1 1 1 3 3 4/1 at #2 Florida (L, 5-12) 1.0 2 1 1 1 1 1 1 4/4 at UAB (L, 5-6) 1.1 1 0 0 0 0 2 4/7 TEXAS A&M (W, 10-9) S - 0.2 1 0 0 1 0 4/15 at Alabama (L, 2-4) - 1.2 0 0 0 0 2 0 4/18 SAMFORD (W, 13-3 [8]) - 1.1 1 0 0 1 2 4/23 TROY (L, 7-8) L - 3.1 1 2 2 3 3 3 4/30 at #2 South Carolina (L, 7-8) - 0.2 2 2 2 2 2 1 1 1 1 1 1 1 1 1 1 1 1 1 1	B SO HR ERA NP 0 1 0 13.50 18 0 1 0 9.00 6 2 3 0 9.00 27 1 1 0 7.71 10 0 2 0 5.40 15 1 0 0 4.50 18 1 0 0 4.50 40 1 1 0 5.14 26 0 1 1 0 5.14 26 0 0 4.32 27 1 0 0 4.00 17 2 0 0 3.38 22 1 0 0 3.52 59 2 1 0 4.50 35	R BB SO HR 0 0 1 0 1 0 1 1 3 0 2 1 2 2 2 2 0  R BB SO HR 1 0 1 0 0 0 1 0 0 0 1 0 0 0 1 0 0 1 0 0 0 2 0 0 1 0 0 0 2 0 0 1 0 0 0 2 0 0 0 1 0 0 0 0 0 0 0
3/25 GEORGIA (L, 7-24 [8]) 1.2 3 1 1 1 3 3 4/1 at #2 Florida (L, 5-12) - 1.0 2 1 1 1 1 1 1 1 1 1 1 1 1 1 1 1 1 1 1	B SO HR ERA NP 0 1 0 13.50 18 0 1 0 9.00 6 2 3 0 9.00 27 1 1 0 7.71 10 0 0 4.50 18 1 0 0 4.50 18 1 0 0 4.50 40 1 1 0 5.14 26 0 2 0 4.32 27 1 1 0 0 4.00 17 2 0 3 .00 24 3 3 0 3.52 59 2 1 0 4.50 35	R BB SO HR 0 0 1 0 1 0 1 1 3 0 2 1 2 2 2 0  R BB SO HR 1 0 1 0 0 0 1 0 0 0 1 0 0 1 0 0 1 2 3 0 0 1 1 0 0 0 2 0 0 1 0 0 1 1 0 0 1 1 0 0 1 1 0 0 1 1 0 0 1 1 0 0 0 1 0 0 1 1 0 0 0 1 0 0 1 1 0 0 0 1 0 0 1 1 0 0 0 1 0 0 1 1 0 0 0 1 0 0 1 1 0 0 0 1 0 0 1 1 0 0 0 1 0 0 0 1 0 0 0 1 0 0 0 2 0 0 0 1 0 0 0 0 1 0 0 0 0 1 0 0 0 0 1 0 0 0 0 1 0 0 0 0 1 0 0 0 0 1 0 0 0
3/25 GEORGIA (L, 7-24 [8]) 1.2 3 1 1 1 3 3 4/1 at #2 Florida (L, 5-12) 1.0 2 1 1 1 1 1 1 1 1 1 1 1 1 1 1 1 1 1 1	B SO HR ERA NP 0 1 0 13.50 18 0 1 0 9.00 6 2 3 0 9.00 27 1 1 0 7.71 10 0 2 0 5.40 15 1 0 0 4.50 18 1 0 0 4.50 40 1 1 0 5.14 26 0 2 0 4.32 27 1 0 0 4.00 17 2 0 0 3.38 22 1 0 0 4.50 35 2 1 0 4.50 35  B SO HR ERA NP 0 0 0 0.00 17 1 1 0 0.00 20	R BB SO HR 0 0 1 0 1 0 1 1 1 1 4 1 3 0 2 1 2 2 2 2 0  R BB SO HR 1 0 1 0 0 1 0 0 1 0 0 1 0 0 1 0 0 1 0 0 1 0 0 1 0 0 1 0 0 1 0 0 1 1 0 0 1 1 0 0 1 1 0 0 0 1 0 0 1 1 0 0 0 1 0 0 1 1 0 0 0 1 0 0 1 1 0 0 0 0 1 0 0 0 0 1 0 0 0 0 1 0 0 0 0 1 0 0 0 0 1 0 0 0 0 1 1 0 0
3/25 GEORGIA (L, 7-24 [8]) 1.2 3 1 1 1 3 3 4/1 at #2 Florida (L, 5-12) 1.0 2 1 1 1 1 1 1 4/4 at UAB (L, 5-6) 1.1 1 0 0 0 0 2 2 4/7 TEXAS A6M (W, 10-9) S - 0.2 1 0 0 1 0 1 0 4/15 at Alabama (L, 2-4) - 1.2 0 0 0 1 2 0 4/18 SAMFORD (W, 13-3 [8]) - 1.1 1 0 0 1 2 2 0 4/18 SAMFORD (W, 13-3 [8]) - 1.1 1 0 0 1 2 2 3 3 4/30 at #2 South Carolina (L, 7-8) - 0.2 2 2 2 2 2 2 1 2 2 2 3 3 3 4/30 at #2 South Carolina (L, 7-8) - 0.2 2 2 2 2 2 2 3 3 3 4 #2 South Carolina (L, 7-8) - 0.2 2 2 2 2 2 1 2 3 3 3 4 3 5 5 5 5 5 5 5 5 5 5 5 5 5 5 5	2 2 0 8.59 34  B SO HR ERA NP 0 1 0 13.50 18 0 1 0 9.00 6 2 3 0 9.00 27 1 1 0 7.71 10 0 2 0 5.40 15 1 0 0 4.50 18 1 1 0 5.14 26 0 2 0 4.32 27 1 0 0 4.00 17 2 0 0 3.38 22 1 0 0 0 3.38 22 1 0 0 4.50 35  B SO HR ERA NP 0 0 0 0.00 20 0 1 0 0.00 17 1 1 0 0.00 22	R BB SO HR 0 0 1 0 1 1 1 4 1 3 0 2 1 2 2 2 2 0  R BB SO HR 1 0 1 0 0 0 1 1 0 0 0 0 0
3/25 GEORGIA (L, 7-24 [8]) 1.2 3 1 1 1 3 3 4/1 at #2 Florida (L, 5-12) 1.0 2 1 1 1 1 1 1 4/4 at UAB (L, 5-6) 1.1 1 0 0 0 0 2 2 4/7 TEXAS A6M (W, 10-9) S - 0.2 1 0 0 0 1 0 4/15 at Alabama (L, 2-4) - 1.2 0 0 0 0 2 0 0 0 0 0 0 0 0 0 0 0 0 0 0	2 2 0 8.59 34  B SO HR ERA NP 0 1 0 13.50 18 0 1 0 9.00 6 2 3 0 9.00 27 1 1 0 7.71 10 0 2 0 5.40 15 1 0 0 4.50 18 1 0 0 4.50 48 1 0 0 4.50 40 1 1 0 5.14 26 0 1 0 4.00 17 2 0 0 3.38 22 1 0 0 4.50 35  B SO HR ERA NP 0 0 0 0 0.00 24 3 3 0 3.52 59 2 1 0 4.50 35  B SO HR ERA NP 0 0 0 0 0.00 17 1 1 0 0.00 20 1 1 0 0.00 22 1 1 0 0.00 22 1 3 0 0.00 42	R BB SO HR 0 0 1 0 1 1 0 1 1 4 1 3 0 2 1 2 2 2 2 0  R BB SO HR 1 0 1 0 0 0 1 0 0 0 1 0 0 0 1 0 0 1 0 0 0 1 1 0 0 0 1 1 0 0 0 1 1 0 0 0 1 1 0 0 0 1 1 0 0 0 1 1 0 0 0 1 1 1 0 0 0 1 1 1 0 0 0 1 1 1 0 0 0 1 1 0 0 0 1 1 1 0 0 0 1 1 1 0 0 0 1 1 1 0 0 0 1 1 1 0 0 0 1 1 1 0 0
3/25 GEORGIA (L, 7-24 [8]) 1.2 3 1 1 1 3 3 4/1 at #2 Florida (L, 5-12) 1.0 2 1 1 1 1 1 1 4/4 at UAB (L, 5-6) 1.1 1 0 0 0 0 2 4/7 TEXAS A6M (W, 10-9) S 0.2 1 0 0 1 0 0 1 0 0 0 1 0 0 0 0 0 0 0 0	2 2 0 8.59 34  B SO HR ERA NP 0 1 0 13.50 18 0 1 0 9.00 6 2 3 0 9.00 27 1 1 0 7.71 10 0 1.50 18 1 0 0 4.50 18 1 0 0 4.50 40 1 1 0 5.14 26 0 1 0 4.00 17 2 0 3.08 22 1 0 3.08 22 1 0 4.50 35  B SO HR ERA NP 0 0 0 0.00 17 1 1 0 0.00 20 1 0 0.00 12 1 1 0 0.00 22 1 1 0 0.00 22 1 3 0 0.00 42 0 4 0 0.00 2	R BB SO HR 0 0 1 0 1 0 1 0 1 0 2 1 2 2 2 0  R BB SO HR 1 0 1 0 0 0 1 0 0 0 1 0 0 0 1 0 0 1 0 0 0 1 1 0 0 0 1 1 0 0 0 1 1 0 0 0 1 1 0 0 0 1 1 0 0 0 1 1 0 0 0 1 1 0 0 0 1 1 0 0 0 1 1 0 0 0 1 1 0 0 0 1 1 0 0 0 1 1 0 0 0 1 1 0 0 0 1 1 0 0 0 1 1 0 0 0 1 1 0 0 0 1 1 0 0 0 1 1 3 0 0 0 1 3 0 0 0 4 0
3/25 GEORGIA (L, 7-24 [8]) 1.2 3 1 1 1 3 3 4/1 at #2 Florida (L, 5-12) 1.0 2 1 1 1 1 1 1 1 1 1 1 1 1 1 1 1 1 1 1	2 2 0 8.59 34  B SO HR ERA NP 0 1 0 13.50 18 0 1 0 9.00 6 2 3 0 9.00 27 1 1 0 7.71 10 0 2 0 5.40 15 1 0 0 4.50 18 1 0 0 4.50 40 1 1 0 5.14 26 0 2 0 4.32 27 1 0 0 4.00 17 2 0 0 3.38 22 1 0 0 3.38 22 1 0 0 3.52 59 2 1 0 4.50 35  B SO HR ERA NP 0 0 0 0 0.00 17 1 1 0 0.00 20 0 1 0 0.00 15 1 1 0 0.00 22 1 3 0 0.00 42 0 4 0 0.00 2	R BB SO HR 0 0 1 0 1 0 1 0 1 0 1 1 2 2 2 2 0  R BB SO HR 1 0 1 0 0 1 0 1 0 1 0 0 1 0 1 0 0 1 0 0 1 0 0 1 1 0 0 0 1 0 0 1 1 0 0 0 1 0 0 1 1 0 0 0 1 1 0 0 0 1 1 0 0 0 1 1 0 0 0 1 1 0 0 0 1 1 0 0 0 1 1 0 0 0 1 1 0 0 0 1 1 0 0 0 1 1 0 0 0 1 1 0 0 0 1 1 0 0 0 1 1 0 0 0 1 1 0 0 0 1 1 0 0 0 1 1 0 0 0 1 1 0 0
3/25 GEORGIA (L, 7-24 [8])	2 2 0 8.59 34  B SO HR ERA NP 0 1 0 13.50 18 0 1 0 9.00 6 2 3 0 9.00 27 1 1 0 7.71 10 0 2 0 5.40 15 1 0 0 4.50 18 1 0 0 4.50 18 1 0 0 4.50 40 1 1 0 5.14 26 0 2 0 4.32 27 1 0 0 4.00 17 2 0 0 3.38 22 1 0 0 4.50 35 2 1 2 0 3.00 24 3 3 0 3.52 59 2 1 0 4.50 35  B SO HR ERA NP 0 0 0 0.00 17 1 1 0 0.00 20 0 1 0 0.00 15 1 1 0 0.00 22 0 1 0 0.00 22 0 1 0 0.00 22 0 1 0 0.00 22 0 1 0 0.00 22 0 0 4 0 0.00 22 0 1 0 0.00 22 0 1 0 0.00 24 1 3 0 0.00 24 1 0 0.99 24 1 0 0.99 24	R BB SO HR 0 0 1 0 1 0 1 1 1 1 4 1 3 0 2 1 2 2 2 2 0  R BB SO HR 1 0 1 0 1 0 1 0 1 0 1 0 1 0 1 0 1 0 0 1 0 1 0 0 1 0 1 1 0 0 0 1 0 0 1 1 0 0 0 1 0 0 1 1 0 0 0 1 0 0 0 1 0 0 0 1 0 0 0 1 0 0 0 1 0 0 0 1 0 0 0 1 0 0 0 1 0 0 0 1 0 0 0 1 0 0 0 1 0 0 0 1 0 0 0 1 0 0 0 0 1 0 0 0 0 1 0 0 0 0 1 0 0 0 0 1 0 0 0 0 1 1 0 0 1 1 1 0 0 0 1 1 0 0 1 1 0 0 0 1 1 1 1
3/25 GEORGIA (L, 7-24 [8]) 1.2 3 1 1 1 3 3 4/1 at #2 Florida (L, 5-12) 1.0 2 1 1 1 1 1 1 4/4 at UAB (L, 5-6) 1.1 1 0 0 0 0 2 2 4/7 TEXAS A6M (W, 10-9) S - 0.2 1 0 0 1 0 4/15 at Alabama (L, 2-4) - 1.2 0 0 0 0 2 0 4/18 SAMFORD (W, 13-3 [8]) 1.1 1 0 0 0 1 2 0 4/18 SAMFORD (W, 13-3 [8]) 1.1 1 0 0 0 1 2 2 0 4/23 TROY (L, 7-8) L - 3.1 1 2 2 3 3 3 4/30 at #2 South Carolina (L, 7-8) - 0.2 2 2 2 2 2 2 1 1 0 0 1 1 2 0 0 0 1 1 2 0 0 0 0	2 2 0 8.59 34  B SO HR ERA NP 0 1 0 13.50 18 0 1 0 9.00 6 2 3 0 9.00 27 1 1 0 0,771 10 0 2 0 5.40 15 1 0 0 4.50 18 1 0 0 4.50 40 1 1 0 5.14 26 0 2 0 4.32 27 1 0 0 4.00 17 2 0 0 3.38 22 1 0 0 0 3.38 22 1 2 0 3.00 24 3 3 0 3.52 59 2 1 0 4.50 35  B SO HR ERA NP 0 0 0 0.00 17 1 1 0 0.00 20 0 1 0 0.00 15 1 1 0 0.00 22 1 3 0 0.00 42 0 1 0 0.00 22 1 3 0 0.00 42 0 4 0 0.00 24 1 2 0 1.50 36 0 0 0 1.46 4	R BB SO HR 0 0 1 0 1 1 1 4 1 3 0 2 1 2 2 2 2 0  R BB SO HR 1 0 1 0 0 0 1 0 0 0 1 0 0 0 1 0 0 0 1 0 0 0 2 0 0 1 0 0 0 1 1 0 0 0 1 1 1 0 0 0 1 1 1 1
3/25 GEORGIA (L, 7-24 [8]) 1.2 3 1 1 1 3 3 4/1 at #2 Florida (L, 5-12) 1.0 2 1 1 1 1 1 1 4/4 at UAB (L, 5-6) 1.1 1 0 0 0 0 2 2 4/7 TEXAS A6M (W, 10-9) S - 0.2 1 0 0 1 0 1 0 4/15 at Alabama (L, 2-4) - 1.1 1 0 0 0 1 2 0 4/18 SAMFORD (W, 13-3 [8]) - 1.1 1 1 0 0 0 1 2 0 4/23 TROY (L, 7-8) L 3.1 1 2 2 3 3 4/30 at #2 South Carolina (L, 7-8) - 0.2 2 2 2 2 2 2 1 1 0 0 1 1 2 0 0 0 0 0 0	B SO HR ERA NP 0 1 0 13.50 18 0 1 0 9.00 6 2 3 0 9.00 27 1 1 0 7.71 10 0 2 0 5.40 15 1 0 0 4.50 18 1 0 0 4.50 40 1 1 0 5.14 26 0 1 0 5.14 26 0 1 0 0 4.00 17 2 0 0 3.38 22 1 0 0 4.50 35  B SO HR ERA NP 0 0 0 3.52 59 2 1 0 4.50 35  B SO HR ERA NP 0 0 0 0.00 17 1 1 0 0.00 20 1 1 0 0.00 20 1 1 0 0.00 22 1 3 0 0.00 42 0 4 0 0.00 2 1 1 0 0.90 24 1 1 0 0.90 24 1 2 0 1.50 36 0 0 0 1.46 4 2 2 0 1.32 24	R BB SO HR 0 0 1 0 1 1 0 1 1 4 1 3 0 2 1 2 2 2 2 0  R BB SO HR 1 0 1 0 0 1 1 0 0 0 1 1 0 0 0 1 1 0 0 0 1 0 0 0 1 0 0 0 0 1 1 0 0 0 0 0 0
3/25 GEORGIA (L, 7-24 [8]) 1.2 3 1 1 1 3 3 4/1 at #2 Florida (L, 5-12) 1.0 2 1 1 1 1 1 1 4/4 at UAB (L, 5-6) 1.1 1 0 0 0 0 2 2 4/7 TEXAS A6M (W, 10-9) S 0.2 1 0 0 1 0 0 1 0 0 0 1 0 0 0 0 0 0 0 0	B SO HR ERA NP 0 1 0 13.50 18 0 1 0 9.00 6 2 3 0 9.00 27 1 1 0 7.71 10 0 2 0 5.40 15 1 0 0 4.50 18 1 0 0 4.50 40 1 1 0 5.14 26 0 1 1 0 5.14 26 0 1 1 0 3.38 22 1 0 4.32 27 1 1 0 0 4.50 35  B SO HR ERA NP 0 0 0 4.50 35  B SO HR ERA NP 0 0 0 0 0.00 17 1 1 0 0.00 20 0 1 0 0.00 17 1 1 0 0.00 22 1 3 0 0.00 42 0 4 0 0.00 2 1 3 0 0.00 42 0 4 0 0.00 2 1 3 0 0.00 42 0 4 0 0.00 2 1 1 0 0.90 24 1 2 0 1.50 36 0 0 0 1.46 4 2 2 0 1.50 36	R BB SO HR 0 0 1 0 1 1 0 1 1 4 1 3 0 2 1 2 2 2 2 0  R BB SO HR 1 0 1 0 0 0 1 0 0 0 1 0 0 0 1 0 0 1 0 0 0 1 1 0 0 0 1 0 0 0 0 1 0 0 0 0 1 0 0 0 0 1 0 0 0 0 1 0 0 0 0 1 0 0 0 0 1 0 0 0 0 1 1 0 0 0 1 0 0 0 0 1 0 0 0 0 0 0 0
3/25 GEORGIA (L, 7-24 [8]) 1.2 3 1 1 1 3 3 4/1 at #2 Florida (L, 5-12) 1.0 2 1 1 1 1 1 1 4/4 at UAB (L, 5-6) 1.1 1 0 0 0 0 2 2 4/7 TEXAS A6M (W, 10-9) S - 0.2 1 0 0 1 0 0 1 0 0 0 0 0 0 0 0 0 0 0 0	2 2 0 8.59 34  B SO HR ERA NP 0 1 0 13.50 18 0 1 0 9.00 6 2 3 0 9.00 27 1 1 0 7.71 10 0 4.50 18 1 0 0 4.51 7 1 3 0 4.50 40 1 1 0 5.14 26 0 2 0 4.32 27 1 1 0 0 4.00 17 2 0 0 3.38 22 1 2 0 3.00 24 3 3 0 3.52 59 2 1 0 4.50 35  B SO HR ERA NP 0 0 0 0 0.00 17 1 1 0 0.00 20 0 1 0 0.00 15 1 1 0 0.00 20 1 1 0 0.00 20 1 1 0 0.00 20 1 1 0 0.00 22 1 3 0 0.00 42 0 4 0 0.00 2 1 3 0 0.00 42 0 4 0 0.00 2 1 3 0 0.00 42 0 4 0 0.00 2 1 3 0 0.00 42 0 4 0 0.00 2 1 3 0 0.00 42 0 1 0 0.00 24 1 2 0 1.50 36 0 0 0 1.46 4 2 2 0 1.32 24 3 0 1 3.77 26 0 0 1 3.77 26	R BB SO HR 0 0 1 0 1 1 0 1 1 4 1 3 0 2 1 2 2 2 2 0  R BB SO HR 1 0 1 0 0 0 1 0 0 0 1 0 0 1 0 0 1 1 0 0 0 1 0 0 1 1 0 0 0 1 0 0 1 1 0 0 0 1 0 0 1 1 0 0 0 1 0 0 1 1 0 0 0 1 1 0 0 0 1 0 0 0 0 1 0 0 0 0
3/25 GEORGIA (L, 7-24 [8]) 1.2 3 1 1 1 3 3 4/1 at #2 Florida (L, 5-12) 1.0 2 1 1 1 1 1 1 4/4 at UAB (L, 5-6) 1.1 1 0 0 0 0 2 2 4/7 TEXAS A6M (W, 10-9) S - 0.2 1 0 0 0 1 0 0 1 0 0 0 1 0 0 0 0 0 0 0	B         SO         HR         ERA         NP           0         1         0         13.50         18           0         1         0         9.00         6           2         3         0         9.00         27           1         1         0         7.71         10           0         2         0         5.40         15           1         0         0         4.50         18           1         0         0         4.51         7           1         3         0         4.50         40           1         1         0         5.14         26           0         2         0         4.32         27           1         0         0         4.00         17           2         0         0         3.38         22           2         0         0         3.38         22           2         0         0         3.52         59           2         1         0         0.00         20           0         1         0         0.00         20           0 <t< td=""><td>R BB SO HR 0 0 1 0 1 1 0 1 1 1 3 0 2 1 2 2 2 2 0  R BB SO HR 1 0 1 0 1 0 1 0 0 0 1 0 1 0 0 1 0 1 2 3 0 0 1 1 0 0 0 1 0 0 1 1 0 0 0 1 0 0 1 1 0 0 0 1 0 0 1 1 0 0 0 1 0 0 0 1 0 0 0 1 0 0 0 1 0 0 0 1 0 0 0 1 0 0 0 1 0 0 0 1 0 0 0 1 0 0 0 1 0 0 0 1 0 0 0 1 0 0 0 1 0 0 0 0 1 0 0 0 0 1 0 0 0 0 1 0 0 0 0 1 1 0 0 0 1 0 0 0 0 1 1 0 0 0 1 0 0 0 0 1 1 0 0 0 1 0 0 0 0 1 0 0 0 0 0 0 0</td></t<>	R BB SO HR 0 0 1 0 1 1 0 1 1 1 3 0 2 1 2 2 2 2 0  R BB SO HR 1 0 1 0 1 0 1 0 0 0 1 0 1 0 0 1 0 1 2 3 0 0 1 1 0 0 0 1 0 0 1 1 0 0 0 1 0 0 1 1 0 0 0 1 0 0 1 1 0 0 0 1 0 0 0 1 0 0 0 1 0 0 0 1 0 0 0 1 0 0 0 1 0 0 0 1 0 0 0 1 0 0 0 1 0 0 0 1 0 0 0 1 0 0 0 1 0 0 0 1 0 0 0 0 1 0 0 0 0 1 0 0 0 0 1 0 0 0 0 1 1 0 0 0 1 0 0 0 0 1 1 0 0 0 1 0 0 0 0 1 1 0 0 0 1 0 0 0 0 1 0 0 0 0 0 0 0

I	KONNER COPELA	ND'S	AUB	URN	AF	PE	AR/	ANCE	S			
2022	- JUNIOR YEAR		7.02				,,,,,					
Date	Opp (Res.)	DEC	QS	ΙP	Н	R	ER	BB	50	HR	ERA	NP
3/1	*ALABAMA STATE (W, 13-7)	-	-	2.1		1	0	2	1	0	0.00	52
4/1 4/15	at #12 LSU (L, 2-9)	-	-	0.1		0	0	0	0 1	0	0.00	1
4/15	at Mississippi State (L, 5-9) *KENNESAW STATE (W, 14-1)	W	-	0.1 4.0		0	0	0 1	8	0	0.00	3 68
4/26	at Jax State (W, 8-4)	W	_	1.1		2	2	1	1	0	2.16	25
4/30	at #1 Tennessee (W, 8-6)	W	-	2.0		1	1	0	2	1	2.61	41
5/6	#3 ARKANSAS (L, 8-11)	-	-	1.1		4	4	2	1	2	5.40	32
5/10	at Troy (W, 11-4)	-	-	0.2		0	0	0	1	0	5.11	12
6/3	SOUTHEASTERN (W, 19-7)	-	-	2.2	4	3	0	2	4	0	4.20	56
2023	- SENIOR YEAR											
<u>Date</u>		DEC					ER		50		ERA	NP
2/21	*vs. North Alabama (W, 13-1)	W	-	3.2		1	1	0	6	0	2.45	66
2/26 3/4	USC (T, 12-12) LIPSCOMB (W, 12-11)	-	-	2.0		0	0 4	0	1 0	0 1	1.59 7.11	39 20
3/8	*at Jacksonville State (W, 6-3)	-	-	5.0		0	0	1	6	0	3.97	65
3/14	GEORGIA TECH (W, 12-11 [12])	-	-	1.1		5	5	1	1	0	7.11	43
3/19	*at #3 Arkansas (L, 0-5)	L	-	2.2	3	3	3	1	2	1	7.63	48
3/25	GEORGIA (L, 7-24 [8])	-	-	1.0		3	3	1	1	0	8.82	24
4/2	at #2 Florida (L, 8-17)	-	-	0.2		2	2	0	1	0	9.53	20
4/4 4/11	*at UAB (L, 5-6)	-	-	0.2 2.0		4	4	3	1	0	11.21 10.53	39 29
4/11	at Georgia Tech (L, 8-12 [10]) MISS STATE (W, 12-11)	W	-	4.1	3	2	0	0	2	0	8.62	56
4/29	at #2 South Carolina (W, 9-5)	W	-	4.0		2	2	0	4	1	8.04	56
5/6	#1 LSU (W, 8-6)	-	-	0.2	3	2	2	1	2	0	8.48	24
5/12	at Ole Miss (W, 16-4 [8])	-	-	2.1		1	1	1	4	0	8.13	45
5/19	*MISSOURI (W, 7-2)	W	-	5.1	3	1	1	1	5	0	7.18	91
5/25	*vs. Alabama (L, 4-7)	L	-	3.1	8	4	4	0	2	1	7.49	65
2024	- REDSHIRT SENIOR YEAR											
Date		DEC	QS					BB			ERA	NP 20
3/10	AUSTIN PEAY (W, 24-5 [7])	-	-	1.0	2	2	2	2	3	0	18.00	29
	ZACH CROTCHFE	LT'S	AUB	URN	ΑP	PE/	ARA	NCE	S			
	- FRESHMAN YEAR	DEC	0.5	ın		_				n	ED 4	NID
<u>Date</u> 2/19	Opp (Res.) INDIANA (L, 2-11)	DEC	- -	3.2		2	2	<u>BB</u>	<u>50</u>	<u>нк</u> 0	ERA 4.91	<u>NP</u> 56
2/13	USC (T, 12-12)	_	_	3.2			4	2	3	0	7.36	62
3/5	*LIPSCOMB (W.4-3)	-	-	4.0		2	2	3	4	1	6.35	76
3/11	*SOUTHEASTERN (L, 3-8)	-	-	5.0	3	0	0	3	5	0	4.41	82
3/18	*at #3 Arkansas (L, 3-9)	L	-	4.0		6	3	1	5	1	4.87	80
3/25	*GEORGIA (L, 7-24 [8])	L	-	2.1		5 4	4	1 2	2	2	5.96	47
4/1 4/6	at #2 Florida (L, 5-12) TEXAS A&M (L, 5-9)	-	-	2.2 1.0		1	1	1	1	0	6.75 6.84	60 15
4/7	TEXAS A&M (L, 6-12)	-	_	2.0		1	0	2	1	0	6.35	34
4/15	at Alabama (L, 2-4)	-	-	3.0		0	0	1	4	0	5.74	34
4/18	*SAMFORD (W, 13-3 [8])	-	-	1.0		0	0	2	3	0	5.57	29
4/23	*MISS STATE (W, 12-11)	-	-	1.2		4	3	4	1	0	6.09	52
5/6	#1 LSU (W, 8-6) at Ole Miss (W,13-5)	-	-	0.1		0	0	0 1	1	0	6.03	5
5/13 5/19	MISSOURI (W, 7-2)	_	-	2.1 2.0		3 n	3	1	1 4	0	6.38 6.05	35 35
5/23	vs. Missouri (W, 10-4)	S	-	2.1			0	0	4	0	5.71	37
	CORUMORE VEAR											
	- <u>SOPHMORE YEAR</u> Opp (Res.)	DEC	ns	ΙP	н	R	FR	ВВ	รก	HR	ERA	NP
2/17	EKU (W, 6-1)	-	-	1.1		0	0	0	2	0	0.0	22
2/24	vs. Wichita State (W, 19-8 [7])	-	-	1.1	3	2	2	2	3	0	6.75	49
3/8	AUSTIN PEAY (W, 7-6)	-	-	0.1		0	0	1	0	0	6.00	14
3/15	at #8 Vanderbilt (L, 1-11)	-	-	0.2		2	1	1	0	0	7.36	16
3/26 4/3	JAX STATE (W, 13-3 [7]) at UAB (W, 10-4)	W	-	1.0 1.2		0	0	2 0	2	0	5.79 4.26	19 20
4/9	ALABAMA STATE (L, 2-3)	L	_	1.0		2	2	0	1	2	6.14	20
	IOSERII SONIZAI					<b>.</b>		NCE	_			
2021 -	<u>JOSEPH GONZAL</u> <u>FRESHMAN YEAR</u>	.EZ'S A	AUB	JRN	AP	PE/	ARA	NCE	<u>5</u>			
Date		DEC	QS	ΙP	Н	R	ER	ВВ	SO	HR	ERA	NP
2/20	PRESBYTERIAN (W, 6-1)	-	-	1.0	2	0	0	0	1	0	0.00	12
2/24	ALABAMA A&M (W, 33-0)	-	-	1.0	0	0	0	0	2	0	0.00	11
2/26	vs. #25 Oklahoma (L, 3-4 [10])	-	-	1.1	4	1	1	0	0	0	2.70	25
3/9 3/14	*at UAB (W, 6-5) LITTLE ROCK (L, 6-12)	-	-	5.0 0.2	1	1	1	0	7 0	0	2.16 3.00	60 12
3/14	at Lipscomb (W, 9-7)	-	-	1.1	1	0	0	0	1	0	2.61	17
3/19	at #4 Ole Miss (L, 0-1)	L	-	1.0	1	1	1	0	0	1	3.18	16
3/27	*KENTUCKY (L, 4-6)	L	-	4.0	8	5	5	2	4	0	5.28	71
4/3	*at #1 Arkansas (L, 5-6 [10])	-	-	5.0	2	2	2	5	1	0	4.87	86
4/11	*#4 MISSISSIPPI STATE (L, 10-	19) L	-	0.2	7	9	9	1	9	0	8.57	44
4/17 4/21	*at Alabama (L, 9-10) JAX STATE (W, 8-7 [10])	-	-	1.1 3.1	4	3	3	0	0	0	9.27 8.06	29 55
4/25	#10 FLORIDA (W, 10-8 [7])	W	_	2.2	3	2	2	1	0	0	7.94	55 43
4/30	at #20 Georgia (W, 10-6 [14])	-	-	1.0	2	0	0	0	0	0	7.67	16
5/1	at #20 Georgia (W, 9-7)	-	-	2.2	3	2	2	0	3	1	7.59	29
5/7	LSU (L, 6-9)	-	_	3.1	3	1	1	0	4	0	7.13	51
5/12	at Samford (L, 1-6)			1.0		0	0	1	1	0	6.94	12





@A	<b>UBU</b>	RNB	ASE	BALL

													@AUBURNBASEBALL	A
5/14	TEXAS A&M (W, 5-4)	-	-	1.0	0	0 0	0	0	0	6.75	9	3/11	SOUTHEASTERN (L, 7-8) 1.0 1 0 0 0 1 0 36.00	8
5/16	TEXAS A&M (W, 8-5)	W	-	3.2	3			3	0	6.37	40	3/25	GEORGIA (L, 7-24 [8]) 0.0 4 7 7 1 0 0 99.00	18
5/22 5/25	at Missouri (L, 6-7) vs. #11 Ole Miss (L, 4-7)	-	-	1.0 0.1	2 0	0 0 0 0		0	0	6.21 6.17	14 3	4/30 5/20		19 13
2022 - Date	SOPHOMORE YEAR Opp (Res.)	DEC	05	i IP	н	R ER	ВВ	SO	HR	ERA	NP	2024 Date	<u>- SOPHMORE YEAR</u> Opp (Res.) DEC QS IP H R ER BB SO HR ERA	NP
2/19	*vs. #12 Texas Tech (W, 2-1)	W	-	5.0	3	0 0	3	5	0	0.00	81	2/27	SAMFORD (W, 12-3) 1.0 0 0 0 0 1 0 0.00	12
2/26 3/5	*YALE (W, 4-3) *RHODE ISLAND-G1 (W, 16-0)	W	- Y	3.0 6.2	7 5				0	3.38 1.84	47 89	3/9 3/16		25 20
3/13	*MIDDLE TENNESSEE-G1 (W, 10-		-	1.0		0 0			0	1.72	12	3/10	1.0 0 0 0 1 0 11.37	20
3/29 4/2	JAX STATE (L, 2-5) *at #12 LSU (W, 6-4)	- W	- V	1.2 6.0	0 9	0 0 3 3		0 1	0	1.56 2.31	13 92	2024	KONNER KEPLINGER'S AUBURN APPEARANCES - FRESHMAN YEAR	
4/2	*#12 VANDERBILT (W, 8-2)	W		9.0		ээ 21		8	0	1.95				NP
4/16	*at Mississippi State (W, 3-2)	W		8.0	7			6	2	2.01	110	- 1	vs. Wichita State (W, 19-8 [7]) 0.2 4 3 3 0 0 0 40.50	19
4/24 5/1	*SOUTH CAROLINA (W, 2-0) *at #1 Tennessee (L, 3-5)	W	Χ -	7.0 7.1	7 7			4 2	0 2	1.71 2.30	89 91	3/9	AUSTIN PEAY (L, 6-15) 0.2 0 3 0 3 0 0 20.25	33
5/7	*#3 ARKANSAS (L, 4-7)	Ĺ	-	2.2		5 5	0	0	1	2.98	53		CONNER McBRIDE'S AUBURN APPEARANCES	
5/21 6/4	*at Kentucky (L, 3-6) *FLORIDA STATE (W, 21-7)	- W	- Y		3 4			3 4	0	2.74 2.90	79 96		- FRESHMAN YEAR Opp (Res.) DEC QS IP H R ER BB SO HR ERA	NP
6/12	*at #3 Oregon State (L, 3-4)	L		5.1				5	2	2.95	77	2/20	*UAB (W, 7-2) - 3.2 2 1 1 2 4 0 2.45	59
6/18	*vs. Ole Miss (L, 1-5)	L	-	5.0	7	4 4	1	7	1	3.22	73	2/27	*SAMFORD (W, 12-3) W - 5.0 2 1 1 0 5 0 2.08	63
2023 -	· IUNIOR YEAR											3/6		70 70
Date	Opp (Res.)			IP.						ERA	NP	3/21	*#1 ARKANSAS (L, 0-1) L - 4.0 4 1 1 2 4 1 2.25	70
2/18	*INDIANA (W, 6-1)	W	-	5.0	2	υ 0	0	1	0	0.00	41	3/28 4/6		70 49
2024 -	- REDSHIRT JUNIOR YEAR											4/12		75
	Opp (Res.) *EKU (W, 6-1)	DEC W	QS	IP	<u>Н</u>				HR 0	0.00	<u>NP</u> 69	4/19	at Mississippi State (L, 1-8) 1.1 1 3 1 4 1 0 5.40	40
2/17 2/24	*vs. Wichita State (W, 19-8 [7])	W	-		2			2	1	3.00	70		HAYDEN MURPHY'S AUBURN APPEARANCES	
3/2	*UCONN (L, 4-8)	L	-		4				1	8.38	30		- FRESHMAN YEAR	
3/17 3/23	*at #8 Vanderbilt (L, 6-9) *#1 ARKANSAS (W, 8-6)	-	-		8 5			0	0 1	2.70 7.56	73 68	<u>Date</u> 2/19	Opp (Res.)         DEC QS IP H R ER BB SO HR ERA           INDIANA (L, 2-11)         0.2 1 0 0 0 0 0 0.00	<u>NP</u> 9
3/30	*at #4 Texas A&M (L, 9-10 [12])	-	-	2.2	5	5 3		1	1	7.91	72	2/26	USC (T, 12-12) 1.1 1 0 0 1 0 0 0.00	21
4/7 4/16	#4 TENNESSEE (L, 5-19 [7]) *GEORGIA TECH (W, 12-8)	-	-		5	5 5 5 5			1 0	9.28 9.72	48 66	3/5 3/11	LIPSCOMB (W.4-3) 1.2 3 1 1 0 0 0 2.45 SOUTHEASTERN (L, 3-8) 0.2 1 0 0 0 0 0 2.08	28 12
4/10	deordia recir (vv, iz-o)			٥.۷	U	ر ر	2	J	U	3.72	00	3/11	vs. South Alabama (W, 6-5) - 2.0 3 2 2 1 0 1 4.26	32
2024	GRIFFIN GRAVI	S' A	UBU	RN A	PPE	ARAN	ICES					4/2		22
Date	- <u>FRESHMAN YEAR</u> Opp (Res.)	DEC	QS	IP.	Н	R ER	ВВ	SO	HR	ERA	NP	4/7 4/16	TEXAS A6M (L, 6-12) 3.0 7 4 4 1 1 0 10.45 at Alabama (L, 1-6) 0.2 1 1 1 1 2 0 10.64	64 18
2/20	UAB (W, 7-2)	W	-	2.0	1	0 0	0	2	0	0.00	26	4/18	SAMFORD (W, 13-3 [8]) W - 3.1 6 3 3 0 2 0 10.05	41
2/27 3/6	SAMFORD (W, 12-3) AIR FORCE (W. 8-4)	-	-		1	2 1 0 0		0 2	0	3.86 3.00	22 22	4/23 5/5	*TROY (L, 7-8) - 2.0 5 5 5 2 2 2 11.57 #1 LSU (L, 0-3) - 1.0 0 0 0 0 2 0 10.90	57 11
4/13	#8 KENTUCKY (L, 8-13)	-	-	1.1	1			3	1	6.23	28	5/13	at Ole Miss (W,13-5) 0.2 1 1 1 0 0 1 11.00	11
4/19	at Mississippi State (L, 1-8)	-	-	0.0	2	3 3	1	0	0	12.46	12	2024	- SOPHOMORE YEAR	
	CHRISTIAN HERBER	HOLZ	Z'S <i>A</i>	AUBU	RN A	PPE	ARAI	ICES				Date	Opp (Res.) DEC QS IP H R ER BB SO HR ERA	NP
	REDSHIRT JUNIOR YEAR Opp (Res.)	DEC	nc	i IP	ш	ם בח	DD	cn	uп	ERA	ND	2/20	UAB (W, 7-2) 0.1 1 0 0 0 1 0 0.00 vs. Wichita State (W, 19-8 [7]) 1.0 1 0 0 1 1 0 0.00	6 17
2/19	INDIANA (L, 2-11)	-	-	1.1		3 3		2		20.25	39	3/2	UCONN (L, 4-8) - 1.0 2 0 0 0 1 0 0.00	18
2/25	*USC (W, 12-6) *LIPSCOMB (W, 12-11)	-	-			3 2			1	8.44	68	3/9	AUSTIN PEAY (L, 6-15) 0.1 0 1 1 2 0 0 3.37	14
3/4 3/8	at Jacksonville State (W, 6-3)	-	-			4 4 1 0			2 0	9.72 9.35	60 13	3/15 4/3	at #8 Vanderbilt (L, 1-11) 1.0 2 2 2 2 1 1 0 7.36 at UAB (W, 10-4) 2.0 0 0 0 0 2 0 4.76	27 18
3/11	*SOUTHEASTERN (L, 7-8)	L	-	3.0	6	3 3	1	3	0	9.26	65	4/9	ALABAMA STATE (L, 2-3) 1.0 1 1 0 1 1 0 4.05	18
3/18 3/23	at #3 Arkansas (L, 3-9) GEORGIA (W, 7-6 [11])	-	-			0 0 1 1		3	0	7.90 7.02	25 25	4/16 4/19	GEORGIA TECH (W, 12-8) W - 1.0 1 1 1 0 2 1 4.70 at Mississippi State (L, 1-8) - 2.0 2 0 0 2 1 0 3.72	14 28
3/25	GEORGIA L, 7-24 [8])	-	-	2.0	2	2 1	1	2	0	6.75	25	., .5		20
4/1 4/4	at #2 Florida (L, 5-12) at UAB (L, 5-6)	-	-			0 0 2 2				6.10 6.26	33 32	2024	CARSON MYERS' AUBURN APPEARANCES - JUNIOR YEAR	
4/4	TEXAS A&M (W, 10-9)	-	-	2.1	2	2 2	3	1	1	6.39	47		Opp (Res.) DEC QS IP H R ER BB SO HR ERA	NP
4/11 4/16	at Georgia Tech (L, 8-12 [10]) *at Alabama (L, 1-6)	-	-			0 0 2 2			0	5.93 5.74	32 55	2/18		75 82
4/16 4/22	*MISS STATE (L, 10-11)	-	-			2		4	0	4.95	78	2/24 3/3	3 1 1 1	82 60
4/29	at #2 South Carolina (W, 9-5)	-	-			1 1			0	4.69	92	3/9		56
5/7 5/13	*#1 LSU (W, 12-2 [8]) *at Ole Miss (W, 13-5)	W	-			2 1 0 0		4 0	1 0	4.37 4.18	90 20	3/16		69 40
												3/30	at #4 Texas A&M (L, 9-10 [12]) 2.1 3 1 1 1 2 0 4.74	49
2024 - Date	- REDSHIRT SENIOR YEAR Opp (Res.)	DEC	ns	i IP	Н	R FP	RR	SΠ	HR	ERA	NP	4/5 4/11		63 72
2/18	EKU (W, 9-1)	-	-			1 1			0	3.00	48	4/21		89
2/25	vs. #10 Virginia (L, 4-6) UCONN (L, 4-8)	-	-			2 2		4 5		5.40	46 59		DDEW NEI CON'S AUDUDN ADDEADANCES	
3/2 3/10	*AUSTIN PEAY (W, 24-5 [7])	-	-			2 2 2 1		2	1 1	5.00 4.63	60	2023	<u>DREW NELSON'S AUBURN APPEARANCES</u> - FRESHMAN YEAR	
3/17	at #8 Vanderbilt (L, 6-9)	-	-			2 2		0	0	5.84	17	Date		NP 22
3/19 3/26	*vs. South Alabama (W, 2-1) *JAX STATE (W, 13-3 [7]	W	-			0 0 3 3		4 7	0 1	4.70 5.12	50 60	2/19 2/26		32 26
4/3	*at UAB (W, 10-4)	-	-	2.2	5	4 4	3	3	0	6.14	74	3/11	SOUTHEASTERN (L, 7-8) 2.2 2 2 1 1 3 0 16.20	43
4/9 4/16	*ALABAMA STATE (L, 2-3) GEORGIA TECH (W, 12-8)	-	-			0 0 2 2			0 1	5.00 5.40	66 30	3/17 3/21		30 65
4/10	at Mississippi State (L, 3-4 [8])	L		0.2					0	5.59	13	3/28	*NORTH ALABAMA (W, 14-1 [7]) W X 7.0 3 1 1 1 7 0 5.09	93
	CAMEDON VECUS	רעיר	۸11	אחוום	ים א ו	DE V D	ANC	=c				4/2		29
<u> 20</u> 23 -	<u>CAMERON KESHO</u> <u>FRESHMAN YEAR</u>	-C.V.2	AUI	אטעו/	API	-EAR	ANL					4/6 4/7	TEXAS A&M (L, 5-9) 0.2 1 0 0 0 1 0 6.05 TEXAS A&M (L, 6-12) 2.1 0 0 0 3 2 0 5.40	9 39
Date	Opp (Res.)	DEC								ERA		4/15	*at Alabama (L, 2-4) L - 1.0 2 3 3 3 1 0 6.35	38
3/1	FLORIDA A&M (W, 18-8)	-	-	0.0	2	4 4	1	0	U	99.00	10	4/18	SAMFORD (W, 13-3 [8]) 1.2 1 0 0 0 1 0 5.92	23
	AuburnBaseball AuburnTigers											13	@AuburnBaseball	

# 2024 AUBURN BASEBALL GAME NOTES

4/22	MISS STATE (L, 10-11)			1.0	1	2	2	2	1	1	6.39	19	
,	* * *	_	-	1.0	- 1	2			- 1		0.55	15	
4/23	TROY (L, 7-8)	-	-	0.2	1	1	1	1	0	0	6.58	14	
4/30	*at #2 South Carolina (L, 7-8)	-	-	0.0	1	1	1	0	0	0	6.92	3	
5/7	#1 LSU (W, 12-2 [8])	S	-	3.0	1	0	0	0	3	0	6.21	40	
5/13	at Ole Miss (W,13-5)	W	-	2.0	2	0	0	0	1	0	5.81	27	
5/20	*MISSOURI (W, 9-7)	-	-	0.2	1	3	3	1	2	1	6.54	27	
5/24	vs. Vanderbilt (L, 4-6)	-	-	1.0	2	0	0	0	1	0	6.34	19	
2024 -	SOPHOMORE YEAR												
Date	Opp (Res.)	DEC	QS	ΙP	Н	R	ER	BB	SO	HR	ERA	NP	
3/10	AUSTIN PEAY (W, 24-5 [7])	-	-	0.2	1	0	0	1	1	0	0.00	22	
4/16	GEORGIA TECH (W, 12-8)	-	-	1.0	1	0	0	0	2	0	0.00	15	

# **ALEX PETROVIC'S AUBURN APPEARANCES**

2024 -	FRESHMAN YEAR											
Date	Opp (Res.)	DEC	QS	ΙP	Н	R	ER	BB	50	HR	ERA	NP
3/9	AUSTIN PEAY (L, 6-15)	-	-	1.0	1	1	0	1	2	0	0.00	26
3/19	vs. South Alabama (W, 2-1)	-	-	3.0	1	1	1	0	4	1	2.25	37
3/26	JAX STATE (W, 13-3 [7]	-	-	1.0	2	0	0	1	3	0	1.80	30
3/29	at #4 Texas A&M (L, 8-12)	-	-	1.1	5	2	2	0	2	2	4.26	46
4/3	at UAB (W, 10-4)	-	-	1.1	0	0	0	0	2	0	3.52	21
4/7	#4 TENNESSEE (L, 5-19 [7])	-	-	1.2	4	3	3	0	2	2	5.79	32
4/13	#8 KENTUCKY (L, 8-13)	-	-	1.2	1	1	1	1	2	0	5.73	30

# **BEN SCHORR'S AUBURN APPEARANCES**

2024	<u>- REDSHIRT JUNIOR YEAR</u>												
Date	Opp (Res.)	DEC	QS	ΙP	Н	R	ER	BB	SO	HR	ERA	NP	
3/10	AUSTIN PEAY (W, 24-5 [7])	-	-	0.1	0	0	0	0	1	0	0.00	3	
3/29	at #4 Texas A&M (L, 8-12)	-	-	0.2	0	0	0	0	0	0	0.00	5	
3/30	at #4 Texas A&M (L, 9-10 [12])	L	-	1.1	2	1	1	0	1	0	3.86	20	
4/6	#4 TENNESSEE (L, 2-12 [7])	-	-	0.1	0	0	0	0	0	0	3.37	5	
4/7	#4 TENNESSEE (L, 5-19 [7])	-	-	0.1	0	0	0	0	0	0	3.00	5	
4/12	#8 KENTUCKY (L, 1-9)	-	-	0.1	1	1	1	0	0	1	5.40	11	
4/13	#8 KENtUCKY (L, 8-13)	-	-	0.1	2	2	2	1	0	1	9.82	19	

# CAM TILLY'S AUBURN APPEARANCES

2024 -	FRESHMAN YEAR											
Date	Opp (Res.)	DEC	QS	ΙP	Н	R	ER	BB	50	HR	ERA	NP
2/16	EKU (W, 17-6 [7])	-	-	1.0	2	1	1	0	0	0	9.00	10
2/20	UAB (W, 7-2)	-	-	1.0	0	0	0	0	1	0	4.50	7
2/23	vs. #18 Iowa (W, 7-5)	W	-	2.0	1	0	0	0	3	0	2.25	29
3/3	UCONN (W, 8-2)	W	-	4.0	3	1	1	1	2	0	2.25	49
3/10	AUSTIN PEAY (W, 24-5 [7])	W	-	2.1	1	1	1	0	1	0	2.61	37
3/16	at #8 Vanderbilt (L, 5-13)	-	-	1.2	6	7	7	3	2	0	7.50	49
3/21	#1 ARKANSAS (I, 0-1)	-	-	2.2	0	0	0	1	2	0	6.14	45
3/29	at #4 Texas A&M (L, 8-12)	-	-	0.1	2	4	3	1	0	1	7.80	21
3/30	at #4 Texas A&M (L, 9-10 [12])	-	-	1.0	0	0	0	2	2	0	7.31	25
4/7	#4 TENNESSEE (L, 5-19 [7])	-	-	1.0	1	0	0	1	2	0	6.88	31
4/13	#8 KENTUCKY (L, 8-13)	-	-	0.2	2	4	4	2	0	0	8.66	26

# <u>DYLAN WATTS' AUBURN APPEARANCES</u> 2024 - SOPHOMORE VFAP

<u> 2024 - </u>	· SOPHOMORE YEAR												
Date	Opp (Res.)	DEC	QS	ΙP	Н	R	ER	BB	50	HR	ERA	NP	
2/20	UAB (W, 7-2)	-	-	1.0	2	1	1	1	0	0	9.00	16	
2/27	SAMFORD (W, 12-3)	-	-	1.2	0	0	0	0	1	0	3.38	19	
3/6	AIR FORCE (W, 8-4)	-	-	1.0	1	1	1	0	2	0	4.91	22	
3/9	AUSTIN PEAY (L, 6-15)	-	-	2.1	6	3	0	0	4	0	3.00	45	
3/16	at #8 Vanderbilt (L, 5-13)	-	-	2.1	4	2	2	0	2	0	4.32	38	
3/19	vs. South Alabama (W, 2-1)	S	-	1.0	1	0	0	0	1	0	3.86	12	
3/26	JAX STATE (W, 13-3 [7]	-	-	1.0	0	0	0	0	2	0	3.48	15	
3/28	at #4 Texas A&M (L, 7-9)	-	-	2.2	1	0	0	0	3	0	2.77	31	
4/5	*#4 TENNESSEE (W, 9-5)	-	-	1.1	6	5	5	0	3	2	5.65	30	
4/11	*#8 KENTUCKY (L, 5-6)	-	-	2.1	5	4	2	1	1	0	5.94	63	
4/19	*at Mississippi State (L, 1-8)	L	-	4.0	5	2	2	1	1	1	5.66	45	





# **SUPERLATIVES AND MISCELLANEOUS NOTES**

STARTS BY POSITION									
STARTING PITCHI	ER								
Chase Allsup	8	4-4							
Joseph Gonzalez	7	4-3							
Conner McBride	7	4-3							
Carson Myers	6	2-4							
Christian Herberho		4-1							
Dylan Watts	3	1-2							
Tanner Bauman	2	0-2							
Will Cannon	1	0-1							
CATCHER									
lke Irish	24	15-9							
Cale Stricklin	9	2-7							
Carter Wright	6	2-4							
carter wright	U	2-4							
FIRST BASE	20	10. 20							
Cooper McMurray	39	19-20							
SECOND BASE									
Javon Hernandez	24	13-11							
Deric Fabian	8	4-4							
Caden Green	6	2-4							
Eric Guevara	1	0-1							
THIRD BASE									
Deric Fabian	20	10-10							
Eric Guevara	8	3-5							
Gavin Miller	7	4-3							
Caden Green	4	2-2							
SHORTSTOP									
Cooper Weiss	38	18-20							
Caden Green	1	1-0							
LEFT FIELD									
Mason Maners	31	17-14							
Cade Belyeu	6	2-4							
Kaleb Freeman	1	0-1							
Bobby Peirce	1	0-1							
CENTER FIELD									
Chris Stanfield	37	18-19							
Cade Belyeu	2	1-1							
RIGHT FIELD									
Bobby Peirce	27	16-11							
lke Irish	7	2-5							
Cade Belyeu	4	0-4							
Cole Edwards	1	1-0							
Cole Edwards	'	1-0							
DESIGNATED HIT		13.0							
Christian Hall	21	12-9							
Gavin Miller	6	2-4							
Ike Irish	4	1-3							
Carter Wright	3	1-2							
Cole Edwards	2	2-0							
Mason Maners	2	1-1							
Kaleb Freeman	1	0-1							

	2024 AUBURN & OPPONENT I	HIGHS
TEAM BATTING	AUBURN	OPPONENT
Runs in a game	24, vs. APSU [7] (3/10)	19, Tennessee (4/7)
Runs in an inning	8, two times	7, Tennessee [2nd] (4/7)
Most Hits in a game	17, at Texas A&M (3/30)	17, Vandy (3/16-17))
Fewest Hits in a game	2, at Miss. State (4/21 - Gm 2)	3, EKU (2/18)
Hits in an inning	7, at UAB [8th] (4/3)	5, WSU [5th] (2/24)
2B in a game	7, vs. APSU (3/10)	6, Tennessee (4/7)
3B in a game	2, two times	1, five times
HR in a game	4, two times	6, three times
SB in a game	6, vs. EKU (2/18)	6, UConn (3/2-Gm 2)
LOB in a game	14, two times	15, two times
K in a game	17, vs. Arkansas (3/21)	14, two times
BB in a game	16, vs. WSU (2/24)	9, two times
TEAM PITCHING	AUBURN	OPPONENT
K in a game	14, two times	17, Arkansas (3/21)
BB in a game	9, three times	16, WSU (2/24)
Pitchers used	8, at Texas A&M (3/30)	9, two times
Total Quality Starts	4	7
TEAM FIELDING	AUBURN	OPPONENT
Errors in a game	7, vs. APSU (3/9)	3, two times
DP turned in a game	3, vs. EKU (2/17)	2, two times
IND. BATTING	AUBURN	OPPONENT
Hits in a game	4, two times	4, four times
Runs in a game	4, three times	4, three times
2B in a game	3, McMurray vs. APSU (3/10)	2, three times
3B in a game	1, eight times	1, five times
HR in a game	2, three times	2, six times
RBI in a game	6, McMurray vs. WSU (2/24)	7, Stark [UT] (4/7)
XBH in a game	4, McMurray vs. APSU (3/10)	3, two times
SB in a game	4, Weiss two times	3, Tammaro [UConn] (3/2-Gm 2)
BB in a game	4, Weiss vs. Samford (2/27)	3, six times
HBP in a game	2, three times	2, three times
K in a game	4, four times	4, Bargo [UT] (4/5)
Hitting Streak	16, Irish (3/9-4/5)	3, 30 times
Consec. G w/HR	4, Irish (3/23-29)	3, three times
IND. PITCHING	AUBURN	
K by a starter	8, Myers vs. EKU (2/18)	12, Smight [ARK] (3/21)
K by a reliever	6, two times	6, two times
BB by a starter	4, Myers vs. UConn (3/3)	5, two times
BB by a reliever	4, McBride at MSU (4/19)	4, Lawson [EKU] (2/16)
IP by a starter	6.0, four times	7.0, five times
IP by a reliever	4.2, McBride vs. UK (4/12)	5.1, Van Emon [Uconn] (3/2-Gm 2)
MISCELLANEOUS	AUBURN	
Biggest comeback win	4, vs. Arkansas (3/23)	
Biggest blown lead loss		
Largest margin of victor	,	
Largest margin of defea		
Longest game, Time	4:46, at Texas A&M (3/30)	
Longest game, Time (9		
Shortest game, Time (9		
Longest game, Innings	12, at Texas A&M (3/30)	
Largest crowd, Home	5,566, vs. Tennessee (4/6)	
Largest crowd, Road	13,357, at Miss. State (4/19)	
Largest crowd, Neutral	6,138, vs. Troy (3/12)	

STARTS BY	ORD	ER
LEADOFF	~-	43.65
Cooper Weiss Mason Maners Javon Hernandez	27 9 3	12-15 4-5 3-0
2ND SPOT Ike Irish Cooper Weiss Mason Maners Deric Fabian Christian Hall Cooper McMurray	22 8 3 2 2 2	10-12 3-5 3-0 2-0 1-1 0-2
aRD SPOT Bobby Peirce Ike Irish Cooper McMurray Deric Fabian Gavin Miller	17 12 8 1	10-7 8-4 1-7 0-1 0-1
CLEANUP Cooper McMurray Gavin Miller Bobby Peirce Cade Belyeu Chris Stanfield Christian Hall Mason Maners	22 5 5 3 2 1	12-10 2-3 4-1 1-2 0-2 0-1 0-1
chris Stanfield Deric Fabian Cooper McMurray Bobby Peirce Mason Maners Cade Belyeu Christian Hall Javon Hernandez Ike Irish Gavin Miller Carter Wright	12 9 7 3 2 1 1 1 1	4-8 6-3 6-1 1-2 0-2 0-1 0-1 0-1 1-0
GTH SPOT Christian Hall Chris Stanfield Mason Maners Carter Wright Cade Belyeu Javon Hernandez Gavin Miller Deric Fabian Eric Guevara Bobby Peirce Cale Stricklin	10 7 6 5 3 2 2 1 1	6-4 5-2 3-3 2-3 0-3 1-1 0-2 0-1 1-0 1-0
TH SPOT Chris Stanfield Deric Fabian Mason Maners Cade Belyeu Christian Hall Cooper Weiss Kaleb Freeman Carter Wright Cole Edwards Eric Guevara Javon Hernandez Gavin Miller Bobby Peirce	11 5 3 3 2 2 1 1 1	7-4 1-4 2-3 1-2 2-1 3-0 0-2 0-2 1-0 0-1 1-0 1-0
Mason Maners Eric Guevara Deric Fabian Christian Hall Chris Stanfield Caden Green Cade Belyeu Cole Edwards Javon Hernandez Gavin Miller Bobby Peirce Cale Stricklin Carter Wright	7 6 4 4 3 2 2 2 1 1	6-1 2-4 1-3 3-1 1-3 0-3 1-1 2-0 1-1 1-1 1-0
aTH SPOT Javon Hernandez Caden Green Cale Stricklin Deric Fabian Eric Guevara Gavin Miller Chris Stanfield	15 8 7 6 1 1	7-8 5-3 1-6 4-2 0-1 1-0







# **PITCHING NOTES**

2024 BULLPEN BY NU	JMBERS
Total App	130
Saves/Opp	5/6
IR/IRS	93/36
BA Against	.279
ERA	5.68
SAV	
John Armstrong Will Cannon	2/2 1/2
Christian Herberholz	1/2
Dylan Watts	1/1
INHERITED RUNNERS/	SCORED
John Armstrong	12/6
Tanner Bauman	15/2
Will Cannon	2/1
Parker Carlson	14/4
Zach Crotchfet	5/3
Griffin Graves	2/2
Christian Herberholz	4/4
Konner Keplinger	2/0
Hayden Murphy	4/2
Carson Myers	4/2
Drew Nelson	1/1
Alex Petrovic	4/3
Ben Schorr	9/2
Cam Tilly	3/1
Dylan Watts	12/3
1ST BATTER FACED/R	RETIRED
Chase Allsup	1/0
John Armstrong	14/9
Tanner Bauman	14/12
Will CannonParker Carlson	11/6 15/13
Konner Copeland	1/1
Zach Crotchfelt	7/2
Joseph Gonzalez	1/0
Griffin Graves	5/2
Christian Herberholz	6/1
Konner Keplinger	2/2
Cameron Keshock	3/3
Conner McBride	2/2
Hayden Murphy	9/6
Carson Myers	4/2
Drew Nelson	2/1
Alex Petrovic	7/4
Ben Schorr	7/5
Cam Tilly	11/8
Dylan Watts	8/6
REL	
Drew Nelson	0.00 2.77
Dylan Watts	2.77
Carson Myers	3.00
Hayden Murphy	3.72
Parker Carlson	4.00
Conner McBride	4.50
Alex Petrovic	5.73
Will Cannon	5.87
Tanner Bauman	6.00
Zach Crotchfelt	6.14
Christian Herberholz	7.71
Chase Allsup	7.71
Cam Tilly	8.66
Ben Schorr	9.82
Cameron Keshock	11.57 12.46
UITTITI UI AVES	IZ 4h

2024 Auburn Baseball Team Game-by-Game for Auburn (as of Apr 21, 2024) Pitching (All games)

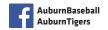
Date	Opponent	ip	h	г	ег	bb	SO	2b	3b	hr	wp	bk	hbp	dp	ibb	score	w-l	SV	era
Feb 16	EKU	7.0	7	6	4	0	6	1	0	2	1	0	0	1	0	17-6	1-0	0	5.14
Feb 17	EKU	9.0	4	1	0	6	9	2	0	0	1	0	2	3	0	6-1	2-0	0	2.25
Feb 18	EKU	9.0	3	1	1	2	14	0	1	0	0	0	0	0	0	9-1	3-0	1	1.80
Feb 20	UAB	9.0	6	2	2	3	11	0	0	0	0	0	1	0	0	7-2	4-0	1	1.85
Feb 23	vs lowa	9.0	9	5	5	3	12	1	1	1	1	0	1	0	0	7-5	5-0	1	2.51
Feb 24	vs Wichita State	7.0	10	8	8	5	6	2	0	1	3	0	5	1	0	19-8	6-0	1	3.60
Feb 25	vs Virginia	9.0	11	6	6	3	8	3	0	0	1	0	2	0	0	4-6	6-1	1	3.97
Feb 27	SAMFORD	9.0	4	3	2	2	7	1	0	0	1	0	0	0	0	12-3	7-1	1	3.71
Mar 02	UCONN	9.0	6	1	1	3	8	2	0	1	1	0	1	2	0	8-1	8-1	2	3.39
Mar 02	UCONN	9.0	12	8	8	3	12	1	0	2	2	0	1	0	0	4-8	8-2	2	3.87
Mar 03	UCONN	9.0	7	2	2	7	3	1	0	1	0	0	0	2	0	8-2	9-2	2	3.69
Mar 06	AIR FORCE	9.0	12	4	4	1	11	3	0	1	0	1	2	0	0	8-4	10-2	2	3.72
Mar 08	AUSTIN PEAY	9.0	9	6	6	3	11	0	0	1	1	0	1	0	0	7-6	11-2	2	3.90
Mar 09	AUSTIN PEAY	9.0	16	15	8	9	10	4	0	2	0	0	3	0	0	6-15	11-3	2	4.20
Mar 10	AUSTIN PEAY	7.0	6	5	4	5	8	1	0	1	3	0	2	0	0	24-5	12-3	2	4.26
Mar 12	vs Troy	9.0	4	2	2	3	9	0	0	2	0	0	1	1	0	8-2	13-3	2	4.11
*Mar 15	at Vanderbilt	7.2	13	11	10	5	8	2	1	1	3	0	0	0	0	1-11	13-4	2	4.51
*Mar 16	at Vanderbilt	8.0	17	13	13	7	8	4	1	1	3	0	3	0	0	5-13	13-5	2	5.04
*Mar 17	at Vanderbilt	8.0	17	9	7	5	5	2	0	0	0	0	2	1	0	6-9	13-6	2	5.18
Mar 19	vs South Alabama	9.0	5	1	1	1	13	2	0	1	0	0	0	0	0	2-1	14-6	3	4.96
*Mar 21	ARKANSAS	9.0	6	1	1	3	8	0	0	1	2	0	2	2	0	0-1	14-7	3	4.76
*Mar 22	ARKANSAS	9.0	8	6	4	2	11	0	0	2	0	0	2	1	0	5-6	14-8	3	4.72
*Mar 23	ARKANSAS	9.0	10	6	6	5	7	2	1	1	0	0	2	0	0	8-6	15-8	4	4.78
Mar 26	JACKSONVILLE ST	7.0	7	3	3	4	14	2	0	1	0	0	0	0	0	13-3	16-8	4	4.75
*Mar 28	at Texas A&M	8.0	10	9	9	5	8	3	0	2	0	0	2	0	0	7-9	16-9	4	4.95
*Mar 29	at Texas A&M	8.0	16	12	.10	3	9	5	0	5	0	0	0	0	0	8-12	16-10	4	5.18
*Mar 30	at Texas A&M	11.1	16	10	8	9	9	3	0	2	0	0	1	2	1	9-10	16-11	4	5.24
Apr 03	at UAB	9.0	6	4	4	5	11	1	0	0	2	0	1	1	0	10-4	17-11	4	5.19
*Apr 05	TENNESSEE	9.0	10	5	5	4	13	2	0	2	1	0	0	1	0	9-5	18-11	5	5.18
*Apr 06	TENNESSEE	7.0	13	12	12	5	6	3	0	6	1	0	0	0	0	2-12	18-12	5	5.46
*Apr 07	TENNESSEE	7.0	16	19	18	7	7	6	0	6	1	0	4	1	0	5-19	18-13	5	5.93
Apr 09	ALABAMA STATE	9.0	8	3	2	2	9	1	0	2	1	0	0	1	0	2-3	18-14	5	5.80
*Apr 11	KENTUCKY	9.0	10	6	4	3	3	3	0	1	0	0	1	0	0	5-6	18-15	5	5.74
*Apr 12	KENTUCKY	9.0	14	9	9	2	9	3	0	6	2	0	2	0	0	1-9	18-16	5	5.85
*Apr 13	KENTUCKY	9.0	13	13	13	9	9	2	0	4	1	0	0	0	0	8-13	18-17	5	6.06
Apr 16	GEORGIA TECH	9.0	10	8	8	3	10	1	0	2	1	0	0	0	0	12-8	19-17	5	6.12
*Apr 19	at Mississippi State	8.0	10	8	6	8	4	4	0	1	1	0	2	2	0	1-8	19-18	5	6.13
*Apr 21	at Mississippi State	6.0	11	3	2	3	5	0	0	0	0	0	0	0	0	1-3	19-19	5	6.07
*Apr 21	at Mississippi State	7.2	9	4	4	2	5	2	0	0	2	0	0	0	1	3-4	19-20	5	6.04
Totals		330.2	381	250	222	160	336	75	5	62	36	1	46	22	2	277-250	19-20	5	6.04

# **AUBURN STARTING PITCHER BREAKDOWN**

Starter	GS	Quality Starts	Run Support	RS/ Start	Auburn Record
Allsup	8	2	26	3.3	4-4
Gonzalez	7		34	4.9	4-3
McBride	7		24	3.4	4-3
Myers	6	2	21	3.5	2-4
Herberholz	5		16	3.2	4-1
Watts	3		6	2.0	1-3
Bauman	2		7	3.5	0-2
Cannon	1		3	3.0	0-1

Auburn Ov	erall Ra	nkings	Auburn SEC-Only Rankings							
Category	Rank	No.	Category	Rank	No.					
ERA	13th	6.04	ERA	14th	8.48					
Орр ВА	14th	.286	Орр ВА	14th	.340					
Hits Allowed	14th	381	Hits Allowed	14th	219					
Walks	9th	160	Walks	11th	87					
Strikeouts	13th	336	Strikeouts	14th	134					

	AUBURN PITCHING BREAKDOWN																				
	W-L	ERA	IP	Н	R	ER	ВВ	K	HR	AVG	I	W-L	ERA	IP	Н	R	ER	ВВ	K	HR	AVG
STARTERS	8-11	6.49	147.0	176	118	106	59	125	32	.296	HOME	14-10	5.55	206.0	217	145	127	93	216	45	.267
RELIEVERS	11-9	5.68	183.2	205	132	116	101	211	30	.279	ROAD	1-9	8.04	81.2	125	83	73	52	72	12	.349
TOTALS	19-20	6.04	330.2	381	250	222	160	336	62	.286	NEUT.	4-1	4.60	43.0	39	22	22	15	48	5	.244



Griffin Graves...... 12.46 Konner Copeland ...... 18.00 





# **HITTING NOTES**

4 1	4UL	JI-	ніт	GAMES
2	3	4	5+	Total
9	3	1	-	13
8	5	-	-	13
7	4	1	-	12
9	1	-	-	10
8	1	-	-	9
5	2	-	-	7
3	2	-	-	5
4	-	-	-	4
2	1	-	-	3
3	-	-	-	3
3	-	-	-	3
1	1	-	-	2
1	-	-	-	1
-	1	-	-	1
	9 8 7 9 8 5 3 4 2 3	2 3 8 5 7 4 9 1 8 1 5 2 4 - 2 1 3 - 3 -	2 3 4 9 3 1 8 5 - 7 4 1 9 1 - 8 1 - 5 2 - 3 2 - 4 2 1 - 3	9 3 1 - 8 5 - 7 4 1 - 9 1 - 5 2 - 3 2 - 4 2 1 - 3 - 3

CAREER AUBUR	N N	1UL	TI-	HIT	GAMES
	2	3	4	5+	Total
lke Irish	25	12	3	-	40
Bobby Peirce	20	10	1	1	32
Chris Stanfield	20	2	-	-	22
Cooper McMurray	14	5	1	-	20
Cooper Weiss	8	5	-	-	13
Mason Maners	8	1	-	-	9
Deric Fabian	5	2	-	-	7
Caden Green	7	-	-	-	7
Christian Hall	4	-	-	-	4
Gavin Miller	4	-	-	-	4
Carter Wright	4	-	-	-	4
Javon Hernandez	2	1	-	-	3
Cale Stricklin	1	1	-	-	2
Cade Belyeu	1	-	-	-	1
Eric Guevara	-	1	-	-	1

202	4 N	4UL	TI-	RBI	GAMES
	2	3	4	5+	Total
Cooper McMurray	6	5	3	1	15
lke Irish	6	3	2	1	12
Cooper Weiss	4	2	2	-	8
Deric Fabian	2	4	1	-	7
Bobby Peirce	1	4	-	-	5
Christian Hall	3	1	-	-	4
Mason Maners	1	2	-	-	3
Cade Belyeu	1	1	-	-	2
Eric Guevara	1	1	-	-	2
Cale Stricklin	2	-	-	-	2
Caden Green	1	-	-	-	1
Javon Hernandez	1	-	-	-	1
Gavin Miller	-	-	-	1	1
Chris Stanfield	-	-	1	-	1
Carter Wright	1	-	-	-	1

CAREER AUBUR	NΝ	1UL	TI-	RBI	<u>GAMES</u>
	2	_3_	4	5+	Total
Cooper McMurray	13	9	4	3	29
lke Irish	15	6	3	2	26
Bobby Peirce	9	8	-	-	17
Cooper Weiss	4	2	2	-	8
Deric Fabian	2	4	1	-	7
Chris Stanfield	6	-	1	-	7
Caden Green	4	1	-	-	5
Christian Hall	3	1	-	-	4
Mason Maners	1	2	-	-	3
Carter Wright	3	-	-	-	3
Cade Belyeu	1	1	-	-	2
Eric Guevara	1	1	-	-	2
Gavin Miller	1	-	-	1	2
Cale Stricklin	2	-	-	-	2
Javon Hernandez	1	-	-	-	1

CAREE	R AUB	URN STARTS
C;	areer	Consec.
Bobby Peirce	113	-
lke Irish	93	3
Cooper McMurray	/ 80	73
Chris Stanfield	77	-
Caden Green	59	-
Cooper Weiss	38	23
Mason Maners	33	-
Deric Fabian	28	-
Javon Hernandez	24	2
Christian Hall	21	1
Gavin Miller	17	-
Carter Wright	16	1
Cade Belyeu	12	5
Eric Guevara	9	1
Cale Stricklin	9	-
Cole Edwards	3	-
Kaleb Freeman	2	2

TEAM NOTES						
	Auburn Ov	erall SEC R Rank	ankings No.	Auburn S Category	EC-Only Ra Rank	nkings No.
	Avg.	10th	.271	Avg.	11th	.247
	Hits	13th	339	Hits	12th	145
	2B	11th	65	2B	27th	27
	HR	7th	62	HR	12th	19
	BB	9th	212	BB	11th	67

		2024 AUBURN HOM	IE DIING			
No.	Player (#)	Opponent (Date)		Outs	Ini	1. Pitcher
1	Chris Stanfield (1)	EKU (2/16)	2	2	1	Milburn (L)
2	lke Irish (1)	EKU (2/16)	0	2	4	Lawson (R)
3	Cooper McMurray (1)	EKU (2/17)	1	2	3	Hall (L)
4	Bobby Peirce (1)	EKU (2/17)	0	1	8	Walton (R)
5	Christian Hall (1)	EKU (2/18)	1	1	2	Yates (R)
6	Ike Irish (2)	UAB (2/20)	0	0	3	Shelton (R)
7	Mason Maners (1)	Iowa (2/23)	0	0	7	Whitlock (R)
8	Bobby Peirce (2)	Iowa (2/23)	1	2	7	Whitlock (R)
9	Christian Hall (2)	lowa (2/23)	0	0	8	Voelker (R)
10	Cooper McMurray (2)		3	0	1	LaPour (R)
11	Bobby Peirce (3)	Wichita State (2/24)	1	1	2	LaPour (R)
12	Deric Fabian (1)	Virginia (2/25)	0	1	8	Tonas (L)
13 14	Cooper McMurray (3)		1 2	1	1 3	Malone (R)
15	Christian Hall (3) Mason Maners (2)	Samford (2/27) Samford (2/27)	0	1	э 7	Flood (R)
16	Cooper Weiss (1)	UConn (3/2 - Gm 1)	0	0	3	Manley (R) Coe (L)
17	Bobby Peirce (4)	UConn (3/2 - Gm 1)	1	1	5	Ellisen (R)
18	lke Irish (3)	UConn (3/2 - Gm 2)	Ö	1	1	Cooke (R)
19	Cooper McMurray (4)		1	1	i	Cooke (R)
20	Deric Fabian (2)	UConn (3/3)	2	2	i	Quigley (R)
21	Ike Irish (4)	UConn (3/3)	1	2	6	Carrea (R)
22	Ike Irish (5)	UConn (3/3)	1	2	8	Sullivan (R)
23	Cooper Weiss (2)	Air Force (3/6)	1	1	2	Davidson (R)
24	Deric Fabian (3)	Air Force (3/6)	1	0	3	Dillinger (L)
25	Deric Fabian (4)	Air Force (3/6)	0	1	6	Hebenstreit (L)
26	Christian Hall (4)	Austin Peay (3/8)	0	2	8	Hampu (R)
27	Mason Maners (3)	Austin Peay (3/8)	0	0	9	Hampu (R)
28	Cooper Weiss (3)	Austin Peay (3/9)	1	0	1	Devine (R)
29	Ike Irish (6)	Austin Peay (3/9)	1	0	8	Merriweather (L)
30	Deric Fabian (5)	Austin Peay (3/10)	1	1	2	Robinson (L)
31	Cooper McMurray (5)		1	2	3	Holt (L)
32	Gavin Miller (1)	Austin Peay (3/10)	3	2	5	Scott (L)
33	Cade Belyeu (1)	Austin Peay (3/10)	1	0	6	Oak (R)
34	Caden Green (1)	Troy (3/12)	0	1	7	Schmidt (R)
35	Cooper McMurray (6)		1	1	8	Piperakis (L)
36	Cooper McMurray (7)		0	0	5	Cunningham (R)
37 38	Cooper McMurray (8) Mason Maners (4)	Arkansas (3/23)	0 0	0	6	Futrell (L) Dossett (R)
39	Cooper McMurray (9)		2	2	6	Fisher (L)
40	lke Irish (7)	Arkansas (3/23)	0	1	8	Fisher (L)
41	Ike Irish (8)	Jax State (3/26)	0	1	1	Morse (R)
42	Chris Stanfield (2)	Jax State (3/26)	0	0	4	Hoppenjans (R)
43	Mason Maners (5)	Jax State (3/26)	2	2	4	Adkinson (L)
44	Cooper McMurray (10)		3	1	5	Derbyshire (R)
45	Mason Maners (6)	Texas A&M (3/28)	2	2	4	Prager (L)
46	Ike Irish (9)	Texas A&M (3/28)	0	2	7	Aschenbeck (L)
47	Cooper McMurray (11)	Texas A&M (3/29)	0	0	2	Jones (R)
48	lke Irish (10)	Texas A&M (3/29)	3	1	9	Smith (R)
49	Caden Green (2)	Texas A&M (3/30)	0	2	5	Rudis (R)
50	Christian Hall (5)	Texas A&M (3/30)	0	0	8	Cortes (R)
51	Gavin Miller (2)	Texas A&M (3/30)	0	0	9	Sdao (L)
52	Christian Hall (6)	UAB (4/3)	0	1	6	Ingram (R)
53	Bobby Peirce (5)	UAB (4/3)	1	0	8	Ballard (R)
54	Ike Irish (11)	Tennessee (4/5)	0	2	1	Causey (R)
55	Cade Belyeu (2)	Tennessee (4/5)	2	2	1	Causey (R)
56	Cooper McMurray (12)		2	0	1	Sechrist (L)
57 E0	Gavin Miller (3)	Tennessee (4/7)	0	0	6 2	Snead (R)
58 59	Cade Belyeu (3) Eric Guevara (1)	Kentucky (4/13) Kentucky (4/13)	0	0	9	Moore (R) Hummel (R)
60	Cooper Weiss (4)	Georgia Tech (4/16)	2	2	1	Kovala (R)
61	Cooper Weiss (4)	Georgia Tech (4/16)	0	0	6	King (R)
62	Kaleb Freeman (1)	Miss. State (4/21)	0	0	5	Cijntje (R)
-		, ,	-	-	-	,,- ()

	ļ	AUBURN (	CAREER	HOME R	UN BREA	KDOWN		
	1R	2R	3R	GS	Career	Home	Road	Last
Belyeu	1	1	1		3	3		4/13/24
Fabian	2	2	1		5	4	1	3/10/24
Freeman	1				1		1	4/21/24
Green	3	1			4	1	3	3/30/24
Guevara	1				1	1		4/13/24
Hall	4	1	1		6	3	3	4/3/24
Irish	11	4	1	1	17	12	5	4/5/24
McMurray	9	9	5	3	26	17	9	4/7/24
Maners	4		2		6	4	2	3/28/24
Miller	2			1	3	2	1	4/7/24
Peirce	12	7	1		20	7	13	4/3/24
Stanfield	2	2	1		5	3	2	3/26/24
Weiss	2	2	1		5	5		4/16/24

AUBUR	N HITT	ING S	TREAKS
Cı	ırrent	'24	Career
Cade Belyeu	-	5	5
Cole Edwards	1	1	1
Deric Fabian	-	5	5
Kaleb Freeman	-	1	1
Caden Green	-	5	5
Eric Guevara	-	2	2
Christian Hall	2	3	3
J. Hernandez	-	3	3
lke Irish	-	16	16
Mason Maners	-	8	8
Ty Mauldin	-	1	1
C. McMurray	-	9	9
Gavin Miller	-	5	5
Bobby Peirce	-	3	11
Chris Stanfield	-	6	8
Cale Stricklin	-	2	2
Cooper Weiss	-	5	5
Carter Wright	-	2	2

AUBURN REAC	HED B	ASE S	TREAKS
Cı	ırrent	'24	Career
Cade Belyeu	11	11	11
Cole Edwards	1	1	1
Deric Fabian	-	8	8
Kaleb Freeman	2	2	2
Caden Green	6	6	11
Eric Guevara	-	5	5
Christian Hall	4	10	10
J. Hernandez	-	6	6
lke Irish	1	17	25
Mason Maners	13	13	13
Ty Mauldin	-	1	1
C. McMurray	7	16	28
Gavin Miller	-	5	5
Bobby Peirce	5	8	20
Sam Robertson	1	1	1
Chris Stanfield	-	10	15
Cale Stricklin	4	4	4
Cooper Weiss	-	10	10
Carter Wright	-	4	4

	<b>BUNT HITS</b>
Plaver	No.
Mason Maners	8
Cooper Weiss	4
Javon Hernandez	
Caden Green	1
Ike Irish	1
Chris Stanfield	
TOTAL	17

	SAC BUNTS
Player	No.
Cooper Weiss	6
Mason Maners	3
Javon Hernandez	2
Deric Fabian	
Caden Green	
Ike irish	1
Chris Stanfield	1
TOTAL	15

	SAC FLIES
Player	No.
Cooper Weiss	5
Chris Stanfield	4
Christian Hall	
Ike irish	3
Cooper McMurray	3
Cade Belyeu	
Deric Fabian	1
Caden Green	1
Kaleb Freeman	
Javon Hernandez	1
Mason Maners	1
TOTAL	24

	OUTFIELD ASSISTS
Plaver	No.
Bobby Peirce	4
Cade Belyeu	1
Chris Stanfield	
TOTAL	6

Plaver	
Cade Belyeu	
Gavin Miller	3
Carter Wright	3
Christian Hall	
Cole Edwards	1
Ty Mauldin	1
TOTAL	14

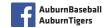






	AUBURN 2023 GAME-BY-GAME STARTING LINEUPS													
DATE	OPP	1	2	3	4	5	6	7	8	9	SP			
2/16	Eastern Kentucky	Hernandez	Maners	Irish	Peirce	McMurray	Stanfield	Weiss	Miller	Fabian	Allsup			
2/17	Eastern Kentucky	Hernandez	Maners	Irish	Peirce	McMurray	Stanfield	Weiss	Hall	Green	Gonzalez			
2/18	Eastern Kentucky	Hernandez	Maners	Irish	Peirce	McMurray	Stanfield	Weiss	Hall	Fabian	Myers			
2/20	UAB	Maners	Weiss	Irish	Peirce	McMurray	Stanfield	Miller	Hernandez	Fabian	McBride			
2/23	vs. Iowa	Weiss	Irish	Peirce	McMurray	Stanfield	Hall	Hernandez	Maners	Green	Allsup			
2/24	vs. Wichita State	Weiss	Irish	Peirce	McMurray	Stanfield	Hernandez	Maners	Stricklin	Fabian	Gonzalez			
2/25	vs. Virginia	Weiss	Irish	Peirce	McMurray	Stanfield	Hall	Fabian	Maners	Green	Myers			
2/27	Samford	Weiss	Irish	Peirce	McMurray	Fabian	Hall	Stanfield	Maners	Hernandez	McBride			
3/2	UConn	Weiss	Irish	Peirce	McMurray	Fabian	Stanfield	Maners	Edwards	Hernandez	Allsup			
3/2	UConn	Weiss	Irish	Peirce	McMurray	Fabian	Hall	Stanfield	Green	Stricklin	Gonzalez			
3/3	UConn	Weiss	Irish	Peirce	McMurray	Fabian	Hall	Stanfield	Maners	Hernandez	Myers			
3/6	Air Force	Weiss	Irish	Peirce	McMurray	Fabian	Hall	Stanfield	Maners	Miller	McBride			
3/8	Austin Peay	Weiss	Irish	Peirce	McMurray	Fabian	Hall	Stanfield	Maners	Hernandez	Allsup			
3/9	Austin Peay	Maners	Weiss	Irish	McMurray	Fabian	Hall	Stanfield	Belyeu	Hernandez	Myers			
3/10	Austin Peay	Weiss	Fabian	Irish	Miller	McMurray	Wright	Edwards	Maners	Stanfield	Herberholz			
3/12	vs. Troy	Maners	Fabian	Irish	Miller	McMurray	Wright	Hall	Stanfield	Green	McBride			
3/15	at Vanderbilt*	Weiss	Irish	Fabian	McMurray	Peirce	Miller	Maners	Stanfield	Green	Allsup			
3/16	at Vanderbilt*	Maners	Weiss	Irish	Peirce	McMurray	Fabian	Hall	Stanfield	Hernandez	Myers			
3/17	at Vanderbilt*	Weiss	Irish	Peirce	McMurray	Fabian	Wright	Maners	Stanfield	Hernandez	Gonzalez			
3/19	vs. South Alabama	Weiss	Irish	Peirce	McMurray	Fabian	Maners	Stanfield	Hall	Hernandez	Herberholz			
3/21	Arkansas*	Weiss	Irish	Peirce	McMurray	Fabian	Maners	Stanfield	Hall	Hernandez	McBride			
3/22	Arkansas*	Weiss	Irish	Peirce	McMurray	Stanfield	Wright	Maners	Miller	Hernandez	Allsup			
3/23	Arkansas*	Weiss	Irish	Peirce	McMurray	Wright	Maners	Stanfield	Fabian	Hernandez	Gonzalez			
3/26	Jacksonville State	Weiss	Irish	Peirce	McMurray	Miller	Maners	Stanfield	Belyeu	Hernandez	Herberholz			
3/28	at Texas A&M*	Weiss	Irish	Peirce	McMurray	Stanfield	Maners	Wright	Green	Hernandez	McBride			
3/29	at Texas A&M*	Maners	Weiss	Irish	McMurray	Stanfield	Hernandez	Belyeu	Peirce	Fabian	Allsup			
3/30	at Texas A&M*	Weiss	Irish	McMurray	Stanfield	Hernandez	Maners	Peirce	Green	Stricklin	Gonzalez			
4/3	at UAB	Maners	Weiss	Irish	McMurray	Stanfield	Peirce	Hall	Guevara	Green	Herberholz			
4/5	Tennessee*	Maners	Weiss	Irish	McMurray	Peirce	Hall	Belyeu	Guevara	Green	Watts			
4/6	Tennessee*	Maners	Weiss	Irish	McMurray	Stanfield	Hall	Belyeu	Hernandez	Fabian	McBride			
4/7	Tennessee*	Weiss	Irish	McMurray	Stanfield	Maners	Miller	Wright	Guevara	Green	Cannon			
4/9	Alabama State	Maners	Weiss	McMurray	Miller	Hall	Belyeu	Stanfield	Wright	Guevara	Herberholz			
4/11	Kentucky*	Weiss	Irish	McMurray	Miller	Maners	Belyeu	Stanfield	Fabian	Stricklin	Watts			
4/12	Kentucky*	Weiss	McMurray	Miller	Maners	Peirce	Stanfield	Fabian	Guevara	Stricklin	Allsup			
4/13	Kentucky*	Weiss	McMurray	Peirce	Hall	Belyeu	Stanfield	Fabian	Guevara	Stricklin	Bauman			
4/16	Georgia Tech	Weiss	Hall	McMurray	Belyeu	Stanfield	Guevara	Fabian	Edwards	Stricklin	Gonzalez			
4/19	at Mississippi State*	Weiss	Irish	McMurray	Miller	Stanfield	Belyeu	Guevara	Fabian	Stricklin	Watts			
4/21	at Mississippi State*	Weiss	Irish	McMurray	Belyeu	Stanfield	Stricklin	Freeman	Fabian	Hernandez	Bauman			
4/21	at Mississippi State*	Weiss	Hall	McMurray	Belyeu	Irish	Wright	Freeman	Guevara	Hernandez	Myers			
4/23	Florida A&M*				-		_				-			
4/26	at I SII*													

<sup>4/26</sup> at LSU\*





<sup>4/27</sup> at LSU\*

<sup>4/28</sup> at LSU\*

<sup>5/3</sup> Ole Miss\* 5/4 Ole Miss\*

<sup>5/5</sup> Ole Miss\*

<sup>5/7</sup> at Georgia Tech

<sup>5/10</sup> at Missouri\*

<sup>5/11</sup> at Missouri\*

<sup>5/12</sup> at Missouri\*

<sup>5/14</sup> vs. Samford

<sup>5/16</sup> Alabama\*

<sup>5/17</sup> Alabama\*

<sup>5/18</sup> Alabama\*

<sup>\* -</sup> SEC Game

<sup># -</sup> SEC Tournament



	AUBURN 2023 GAME-BY-GAME STARTERS													
DATE	OPP	SP	С	1B	2B	зΒ	SS	LF	CF	RF	DH			
2/16	Eastern Kentucky	Allsup	Irish	McMurray	Hernandez	Fabian	Weiss	Maners	Stanfield	Peirce	Miller			
2/17	Eastern Kentucky	Gonzalez	Irish	McMurray	Hernadez	Green	Weiss	Maners	Stanfeld	Peirce	Hall			
2/18	Eastern Kentucky	Myers	Irish	McMurray	Hernadez	Fabian	Weiss	Maners	Stanfield	Peirce	Hall			
2/20	UAB	McBride	Irish	McMurray	Hernadez	Fabian	Weiss	Maners	Stanfield	Perice	Miller			
2/23	vs. Iowa	Allsup	Irish	McMurray	Hernadez	Green	Weiss	Maners	Stanfield	Perice	Hall			
2/24	vs. Wichita State	Gonzalez	Stricklin	McMurray	Hernadez	Fabian	Weiss	Maners	Stanfield	Perice	Irish			
2/25	vs. Virginia	Myers	Irish	McMurray	Green	Fabian	Weiss	Maners	Stanfield	Perice	Hall			
2/27	Samford	McBride	Irish	McMurray	Hernadez	Fabian	Weiss	Maners	Stanfield	Peirce	Hall			
3/2	UConn	Allsup	Irish	McMurray	Hernandez	Fabian	Weiss	Maners	Stanfield	Peirce	Edwards			
3/2	UConn	Gonzalez	Stricklin	McMurray	Green	Fabian	Weiss	Peirce	Stanfield	Irish	Hall			
3/3	UConn	Myers	Irish	McMurray	Hernandez	Fabian	Weiss	Maners	Stanfield	Peirce	Hall			
3/6	Air Force	McBride	Irish	McMurray	Fabian	Miller	Weiss	Maners	Stanfield	Peirce	Hall			
3/8	Austin Peay	Allsup	Irish	McMurray	Hernandez	Fabian	Weiss	Maners	Stanfield	Peirce	Hall			
3/9	Austin Peay	Myers	Irish	McMurray	Hernandez	Fabian	Weiss	Maners	Stanfield	Belyeu	Hall			
3/10	Austin Peay	Herberholz	Wright	McMurray	Fabian	Miller	Weiss	Maners	Stanfield	Irish	Edwards			
3/12	vs. Troy	McBride	Wright	McMurray	Fabian	Miller	Green	Maners	Stanfield	Irish	Hall			
3/15	at Vanderbilt*	Allsup	Irish	McMurray	Green	Fabian	Weiss	Maners	Stanfield	Peirce	Miller			
3/16	at Vanderbilt*	Myers	Irish	McMurray	Hernandez	Fabian	Weiss	Maners	Stanfield	Peirce	Hall			
3/17	at Vanderbilt*	Gonzalez	Wright	McMurray	Hernandez	Fabian	Weiss	Maners	Stanfield	Peirce	Irish			
3/19	vs. South Alabama	Herberholz	Irish	McMurray	Hernandez	Fabian	Weiss	Maners	Stanfield	Peirce	Hall			
3/21	Arkansas*	McBride	Irish	McMurray	Hernandez	Fabian	Weiss	Maners	Stanfield	Perice	Hall			
3/22	Arkansas*	Allsup	Irish	McMurray	Hernandez	Miller	Weiss	Maners	Stanfield	Peirce	Wright			
3/23	Arkansas*	Gonzalez	Irish	McMurray	Hernandez	Fabian	Weiss	Maners	Stanfield	Peirce	Wright			
3/26	Jacksonville State	Herberholz	Irish	McMurray	Hernandez	Miller	Weiss	Belyeu	Stanfield	Peirce	Maners			
3/28	at Texas A&M*	McBride	Irish	McMurray	Hernandez	Green	Weiss	Maners	Stanfield	Peirce	Wright			
3/29	at Texas A&M*	Allsup	Irish	McMurray	Hernandez	Fabian	Weiss	Belyeu	Stanfield	Peirce	Maners			
3/30	at Texas A&M*	Gonzalez	Stricklin	McMurray	Hernandez	Green	Weiss	Maners	Stanfield	Peirce	Irish			
4/3	at UAB	Herberholz	Irish	McMurray	Green	Guevara	Weiss	Maners	Stanfield	Peirce	Hall			
4/5	Tennessee*	Watts	Irish	McMurray	Green	Guevara	Weiss	Maners	Belyeu	Peirce	Hall			
4/6	Tennessee*	McBride	Irish	McMurray	Hernandez	Fabian	Weiss	Maners	Stanfield	Belyeu	Hall			
4/7	Tennessee*	Cannon	Wright	McMurray	Green	Guevara	Weiss	Maners	Stanfield	Irish	Miller			
4/9	Alabama State	Herberholz	Wright	McMurray	Guevara	Miller	Weiss	Maners	Stanfield	Belyeu	Hall			
4/11	Kentucky*	Watts	Stricklin	McMurray	Fabian	Miller	Weiss	Maners	Stanfield	Belyeu	Irish			
4/12	Kentucky*	Allsup	Stricklin	McMurray	Fabian	Guevara	Weiss	Maners	Stanfield	Peirce	Miller			
4/13	Kentucky*	Bauman	Stricklin	McMurray	Fabian	Guevara	Weiss	Belyeu	Stanfield	Peirce	Hall			
4/16	Georgia Tech	Gonzalez	Stricklin	McMurray	Fabian	Guevara	Weiss	Belyeu	Stanfield	Edwards	Hall			
4/19	at Mississippi State*	Watts	Stricklin	McMurray	Fabian	Guevara	Weiss	Belyeu	Stanfield	Irish	Miller			
4/21	at Mississippi State*	Bauman	Stricklin	McMurray	Hernandez	Fabian	Weiss	Belyeu	Stanfield	Irish	Freeman			
4/21	at Mississippi State*	Myers	Wright	McMurray	Hernandez	Guevara	Weiss	Freeman	Belyeu	Irish	Hall			
4/23	Florida A&M*													
4/26	at LSU*													





<sup>4/27</sup> at LSU\*

<sup>4/28</sup> at LSU\*

<sup>5/3</sup> Ole Miss\*

<sup>5/4</sup> Ole Miss\*

<sup>5/5</sup> Ole Miss\* 5/7 at Georgia Tech

<sup>5/10</sup> at Missouri\*

<sup>5/11</sup> at Missouri\*

<sup>5/12</sup> at Missouri\*

<sup>5/14</sup> vs. Samford

<sup>5/16</sup> Alabama\* 5/17 Alabama\*

<sup>5/18</sup> Alabama\*

<sup>\* -</sup> SEC Game

<sup># -</sup> SEC Tournament



# **OVERALL STATS**



# 2024 Auburn Baseball Overall Statistics for Auburn (as of Apr 21, 2024) (All games Sorted by Batting avg)



Record: 19-20 Home: 14-10 Away: 1-9 Neutral: 4-1 SEC: 2-16

Player	avg	gp-gs	ab	r	h	2b	3b	hr	rbi	tb	slg%	bb	hp	so	gdp	ob%	sf	sh	sb-att	ро	а	е	fld%
26 McMurray, Cooper	.341	39-39	135	31	46	11	0	12	48	93	.689	31	6	40	0	.474	3	0	0-0	277	18	4	.987
18 Irish, Ike	.326	37-35	141	38	46	9	1	11	48	90	.638	17	4	24	1	.406	3	1	5-5	233	18	2	.992
21 Maners, Mason	.306	34-33	111	34	34	8	2	6	14	64	.577	19	6	30	2	.431	1	3	5-5	57	0	1	.983
2 Weiss, Cooper	.293	38-38	140	33	41	9	0	5	29	65	.464	29	3	37	1	.412	5	6	25-29	36	75	2	.982
3 Stanfield, Chris	.258	38-37	124	20	32	5	1	2	13	45	.363	18	4	27	2	.360	4	1	6-7	74	1	2	.974
19 Hall, Christian	.239	30-21	71	14	17	2	0	6	16	37	.521	20	1	24	1	.400	3	0	0-0	0	0	0	.000
27 Peirce, Bobby	.224	32-28	107	25	24	2	2	5	20	45	.421	16	5	31	2	.352	0	0	4-5	75	4	1	.988
7 Fabian, Deric	.219	36-28	96	17	21	3	0	5	24	39	.406	18	1	29	2	.345	1	1	4-4	26	60	5	.945
5 Hernandez, Javon	.175	31-24	80	12	14	2	1	0	5	18	.225	10	1	12	4	.272	1	2	7-8	32	60	3	.968
51 Mauldin, Ty	.500	3-0	2	0	1	0	0	0	0	1	.500	0	0	0	0	.500	0	0	0-0	1	0	0	1.000
6 Stricklin, Cale	.381	10-9	21	7	8	1	0	0	5	9	.429	5	3	2	0	.552	0	0	0-0	54	7	1	.984
11 Miller, Gavin	.309	23-13	55	13	17	5	0	3	9	31	.564	7	1	15	1	.397	0	0	0-0	9	9	2	.900
14 Belyeu, Cade	.273	24-12	44	15	12	4	1	3	7	27	.614	7	6	16	0	.431	1	0	1-2	24	1	0	1.000
4 Wright, Carter	.262	17-9	42	5	11	3	0	0	5	14	.333	4	1	5	0	.340	0	0	2-2	57	8	0	1.000
1 Green, Caden	.219	20-11	32	5	7	0	0	2	3	13	.406	1	2	6	0	.278	1	1	0-0	8	19	3	.900
8 Guevara, Eric	.179	11-9	28	3	5	1	0	1	6	9	.321	6	0	8	1	.324	0	0	0-0	8	12	2	.909
16 Edwards, Cole	.167	9-3	12	2	2	0	0	0	0	2	.167	2	0	4	1	.286	0	0	0-0	2	0	1	.667
10 Freeman, Kaleb	.100	8-2	10	1	1	0	0	1	2	4	.400	2	0	4	0	.231	1	0	0-0	0	2	0	1.000
52 Robertson, Sam	.000	6-0	0	2	0	0	0	0	0	0	.000	0	1	0	0	1.000	0	0	3-3	0	0	0	.000
Totals	.271	39	1251	277	339	65	8	62	254	606	.484	212	45	314	18	.389	24	15	62-70	992	332	34	.975
Opponents	.286	39	1330	250	381	75	5	62	236	652	.490	160	46	336	14	.380	10	13	40-55	964	297	37	.971

LOB - Team (307), Opp (317). DPs turned - Team (22), Opp (21). CI - Team (0), Opp (1). IBB - Team (4), McMurray, C. 2, Irish, I. 1, Hall, C. 1, Opp (2). Picked off - Stanfield, C 1.

# (All games Sorted by Earned run avg)

Player	era	w-l	app gs	cg	sho	sv	ip	h	r	er	bb	so	2b	3b	hr l	b/avg	wp	hp	bk s	sfa s	sha
24 Myers, Carson	3.72	2-3	10 6	0	0/0	0	38.2	38	16	16	19	29	4	1	5	.257	1	3	0	1	0
38 McBride, Conner	5.40	3-2	9 7	0	0/0	0	33.1	31	22	20	16	32	6	0	8	.254	3	4	1	2	1
46 Allsup, Chase	7.46	1-3	9 8	0	0/0	0	41.0	55	37	34	12	43	13	1	12	.316	4	2	0	2	1
12 Nelson, Drew	0.00	0-0	2 0	0	0/0	0	1.2	2	0	0	1	3	0	0	0	.286	3	0	0	0	0
41 Armstrong, John	2.77	0-1	14 0	0	0/0	2	26.0	22	9	8	14	32	1	0	4	.227	2	2	0	1	1
22 Murphy, Hayden	3.72	1-0	9 0	0	0/0	0	9.2	10	5	4	7	10	1	0	1	.286	1	1	0	0	1
23 Carlson, Parker	4.00	2-1	15 0	0	0/0	0	18.0	16	9	8	9	16	4	0	2	.232	3	3	0	0	0
25 Bauman, Tanner	4.84	2-2	16 2	0	0/0	0	22.1	22	13	12	10	27	1	0	2	.253	1	5	0	0	2
29 Herberholz, Christia	5.59	1-2	11 5	0	0/0	1	29.0	33	19	18	10	37	9	1	4	.282	6	2	0	0	3
20 Watts, Dylan	5.66	0-1	11 3	0	0/0	1	20.2	31	18	13	3	20	9	0	3	.352	1	4	0	3	1
43 Petrovic, Alex	5.73	0-0	7 0	0	0/0	0	11.0	15	8	7	3	17	5	0	5	.313	0	1	0	0	1
77 Crotchfelt, Zach	6.14	1-1	7 0	0	0/0	0	7.1	10	6	5	6	10	0	1	2	.323	2	2	0	0	1
33 Cannon, Will	8.64	0-1	12 1	0	0/0	1	16.2	21	16	16	9	18	2	0	5	.304	1	3	0	0	0
40 Tilly, Cam	8.66	3-1	11 0	0	0/0	0	17.2	18	18	17	11	15	3	1	1	.254	5	5	0	0	0
45 Gonzalez, Joseph	9.72	2-1	8 7	0	0/0	0	25.0	37	32	27	16	13	8	0	5	.333	0	7	0	0	0
13 Schorr, Ben	9.82	0-1	7 0	0	0/0	0	3.2	5	4	4	1	2	1	0	2	.357	2	0	0	0	1
47 Keshock, Cameron	11.57	0-0	3 0	0	0/0	0	2.1	2	3	3	2	2	2	0	0	.222	0	1	0	0	0
32 Graves, Griffin	12.46	1-0	5 0	0	0/0	0	4.1	7	7	6	6	7	3	0	1	.350	0	0	0	1	0
54 Copeland, Konner	18.00	0-0	1 0	0	0/0	0	1.0	2	2	2	2	3	1	0	0	.400	0	0	0	0	0
53 Keplinger, Konner	20.25	0-0	2 0	0	0/0	0	1.1	4	6	3	3	0	2	0	0	.500	1	1	0	0	0
Totals	6.04	19-20	39 39	0	0/0	5	330.2	381	250	222	160	336	75	5	62	.286	36	46	1	10	13
Opponents	7.03	20-19	39 39	1	1/1	9	321.1	339	277	251	212	314	65	8	62	.271	27	45	10	24	15

PB - Team (4), Irish, I. 3, Wright, C. 1, Opp (4). Pickoffs - Team (1), Wright, C. 1, Opp (1). SBA/ATT - Irish, I. (21-30), Stricklin, C (13-16), Myers, C. (7-10), McBride, C. (5-9), Wright, C. (6-7), Gonzalez, J. (6-6), Allsup, C. (5-6), Herberholz, C (3-5), Cannon, W. (3-4), Carlson, P. (2-4), Watts, D. (2-3), Tilly, C. (2-2), Bauman, T. (1-2), Crotchfelt, Z (2-2), Murphy, H. (2-2).







# **MIDWEEK STATS**



# 2024 Auburn Baseball Overall Statistics for Auburn (as of Apr 22, 2024) ( Sorted by Batting avg)



Record: 8-1 Home: 5-1 Away: 1-0 Neutral: 2-0 SEC: 0-0

Player	avg	gp-gs	ab	r	h	2b	3b	hr	rbi	tb	slg%	bb	hp	so g	gdp	ob%	sf	sh	sb-att	ро	а	e fld%
27 Peirce, Bobby	.381	7-6	21	7	8	0	1	1	4	13	.619	5	2	7	1	.536	0	0	0-1	19	0	0 1.000
26 McMurray, Cooper	.344	9-9	32	9	11	2	0	3	13	22	.688	5	3	4	0	.463	1	0	0-0	63	2	0 1.000
18 Irish, Ike	.333	8-7	27	7	9	4	0	2	11	19	.704	1	2	5	0	.364	3	1	1-1	65	4	0 1.000
11 Miller, Gavin	.333	6-5	15	3	5	2	0	0	1	7	.467	4	1	4	0	.500	0	0	0-0	3	5	0 1.000
2 Weiss, Cooper	.321	8-8	28	11	9	0	0	3	9	18	.643	10	1	6	0	.513	0	1	14-14	4	11	0 1.000
3 Stanfield, Chris	.281	9-9	32	5	9	2	0	1	3	14	.438	4	0	7	1	.351	1	0	3-4	17	0	1 .944
21 Maners, Mason	.276	8-8	29	9	8	2	1	2	4	18	.621	7	1	8	0	.432	0	0	1-1	13	0	0 1.000
19 Hall, Christian	.208	7-7	24	4	5	1	0	2	5	12	.500	5	0	10	0	.333	1	0	0-0	0	0	0 .000
7 Fabian, Deric	.130	9-6	23	5	3	0	0	2	7	9	.391	5	1	8	0	.300	1	0	2-2	4	14	0 1.000
6 Stricklin, Cale	.500	2-1	4	2	2	1	0	0	2	3	.750	0	0	0	0	.500	0	0	0-0	11	1	0 1.000
16 Edwards, Cole	.500	3-1	4	1	2	0	0	0	0	2	.500	1	0	1	0	.600	0	0	0-0	2	0	0 1.000
14 Belyeu, Cade	.364	6-3	11	6	4	2	1	0	0	8	.727	3	2	1	0	.563	0	0	0-0	3	0	0 1.000
4 Wright, Carter	.286	4-2	7	2	2	1	0	0	2	3	.429	3	0	0	0	.500	0	0	0-0	18	2	0 1.000
1 Green, Caden	.250	5-2	8	1	2	0	0	1	2	5	.625	0	0	0	0	.222	1	0	0-0	3	5	0 1.000
5 Hernandez, Javon	.222	5-4	9	1	2	0	0	0	2	2	.222	3	0	3	1	.417	0	2	3-3	5	9	1 .933
8 Guevara, Eric	.200	4-3	10	1	2	0	0	0	3	2	.200	4	0	3	0	.429	0	0	0-0	3	4	2 .778
10 Freeman, Kaleb	.000	2-0	2	0	0	0	0	0	0	0	.000	0	0	1	0	.000	0	0	0-0	0	0	0 .000
52 Robertson, Sam	.000	3-0	0	0	0	0	0	0	0	0	.000	0	0	0	0	.000	0	0	1-1	0	0	0 .000
51 Mauldin, Ty	.000	1-0	0	0	0	0	0	0	0	0	.000	0	0	0	0	.000	0	0	0-0	1	0	0 1.000
Totals	.290	9	286	74	83	17	3	17	68	157	.549	60	13	68	3	.425	8	4	25-27	237	66	5 .984
Opponents	.213	9	291	30	62	11	0	9	28	100	.344	24	5	95	2	.282	3	3	8-10	216	69	12 .960

LOB - Team (81), Opp (59). DPs turned - Team (3), Opp (5). IBB - Team (1), McMurray, C. 1.

# ( Sorted by Earned run avg)

Player	era	w-l	app gs	cg	sho	sv	ip	h	r	er	bb	so	2b	3b	hr l	b/avg	wp	hp	bk s	fa s	sha
38 McBride, Conner	2.41	3-0	4 4	0	0/0	0	18.2	12	5	5	4	15	2	0	2	.185	1	2	1	1	1
29 Herberholz, Christia	5.06	1-0	5 4	0	0/0	0	16.0	16	9	9	6	20	4	0	2	.258	2	0	0	0	0
23 Carlson, Parker	0.00	1-0	5 0	0	0/0	0	6.1	3	0	0	2	7	0	0	0	.143	0	1	0	0	0
25 Bauman, Tanner	0.00	0-0	4 0	0	0/0	0	3.1	3	0	0	1	8	0	0	0	.231	1	0	0	0	0
41 Armstrong, John	0.00	0-0	2 0	0	0/0	0	2.0	0	0	0	1	2	0	0	0	.000	0	0	0	0	1
47 Keshock, Cameron	0.00	0-0	2 0	0	0/0	0	2.0	0	0	0	0	2	0	0	0	.000	0	0	0	0	0
40 Tilly, Cam	0.00	0-0	1 0	0	0/0	0	1.0	0	0	0	0	1	0	0	0	.000	0	0	0	0	0
12 Nelson, Drew	0.00	0-0	1 0	0	0/0	0	1.0	1	0	0	0	2	0	0	0	.250	1	0	0	0	0
43 Petrovic, Alex	1.69	0-0	3 0	0	0/0	0	5.1	4	1	1	1	9	1	0	1	.190	0	0	0	0	0
22 Murphy, Hayden	2.08	1-0	4 0	0	0/0	0	4.1	3	2	1	1	6	0	0	1	.200	0	0	0	0	0
32 Graves, Griffin	3.00	1-0	3 0	0	0/0	0	3.0	4	2	1	3	4	1	0	0	.308	0	0	0	1	0
20 Watts, Dylan	3.18	0-0	5 0	0	0/0	1	5.2	4	2	2	1	6	1	0	0	.200	0	0	0	1	0
77 Crotchfelt, Zach	4.91	1-1	3 0	0	0/0	0	3.2	3	2	2	2	5	0	0	2	.231	0	1	0	0	1
33 Cannon, Will	6.00	0-0	2 0	0	0/0	0	3.0	3	2	2	0	5	1	0	1	.250	0	1	0	0	0
45 Gonzalez, Joseph	12.27	0-0	1 1	0	0/0	0	3.2	6	5	5	2	3	1	0	0	.353	0	0	0	0	0
Totals	3.19	8-1	9 9	0	0/0	1	79.0	62	30	28	24	95	11	0	9	.213	5	5	1	3	3
Opponents	8.38	1-8	9 9	0	0/0	1	72.0	83	74	67	60	68	17	3	17	.290	8	13	1	8	4

PB - Team (0), Opp (2). SBA/ATT - Irish, I. (6-8), Herberholz, C (3-5), McBride, C. (3-3), Stricklin, C (2-2), Cannon, W. (1-1), Gonzalez, J. (1-1).







# **GAME SUMMARY**



# 2024 Auburn Baseball Games Summary for Auburn (as of Apr 21, 2024) (All games)



Score by innings	1	2	3	4	5	6	7	8	9	EX	Total
Auburn	51	31	37	33	25	38	23	29	10	0	277
Opponents	32	35	28	33	28	34	24	21	14	1	250

Record when			
Overall	19-20	After 6 leading	16-3
Conference	2-16	trailing	3-16
Non-Conference	17-4	tied	0-1
Home games	14-10	After 7 leading	13-0
Away games	1-9	trailing	1-14
Neutral site	$\frac{1}{4}$	tied	1-2
Day games	10-10	After 8 leading	14-0
Night games	9-10	trailing	0-14
vs Left starter	6-8	tied	1-1
vs Right starter	13-12		
1-Run games	2-6	Hit 0 home runs	1-9
2-Run games	2-3	1 home run	2-4
5+Run games	12-8	2+ home runs	16-7
Extra innings	0-2	=	
Shutouts	0-1	Opponent 0 home runs	5-4
2	· -	1 home run	10-5
Scoring 0-2 runs	1-7	2+ HRs	4-11
3-5 runs	0-7	=	
6-9 runs	11-6	Made 0 errors	10-6
10+ runs	7-0	1 error	7-10
0		2+ errors	2-4
Opponent 0-2 runs	7-1	2	
3-5 runs	7-3	Opp. made 0 errors	5-7
6-9 runs	5-8	1 error	10-9
10+ runs	0-8	2+ errors	4-4
20			
Scored in 1st inning	13-7	Out-hit opponent	13-2
Opp. scored in 1st	8-7	Out-hit by opponent	4-18
Scores first	9-9	Hits are tied	2-0
Opp. scores first	10-11		
• •			

# **Record when team scores:**

Record				0 _	0.		0 1	5 _		, 0
Runs W-L	-		_		_	-		_	_	-

Runs	0	1	2	3	4	5	6	7	8	9	10+
W-L	0-0	4-1	3-0	2-2	2-1	3-0	3-3	0-0	2-2	0-3	0-8

# Record when leading after:

Inn.	1	2	3	4	5	6	7	8
W-I	9-4	12-3	14-3	15-5	15-4	16-3	13-0	14-0

# Record when trailing after:

Inn.	1	2	3	4	5	6	7	8
	~	2 2 2	2 4 2		4 4 4	246	′	~ 4 4
W-I	.3-/	2-12	.3-1.3	4-14	4-1.3	3-16	1-14	()-14

# Record when tied after:

Inn.	1	2	3	4	5	6	7	8
W-L	7-9	5-5	2-4	0-1	0-3	0-1	1-2	1-1

Current losing streak: 3 Longest winning streak: 6 Longest losing streak: 6

Home attendance : 101278 ( 24 dates avg = 4219 ) Away attendance : 90018 ( 15 dates avg = 6001 ) Total attendance: 191296 ( 39 dates avg = 4905 )







# 2023 vs. FLORIDA A&M



# 2023 Auburn Baseball Florida A&M at #13 Auburn Mar 01, 2023 at Auburn, Ala. (Plainsman Park)



# Florida A&M 8 (3-7)

# Auburn 18 (6-1-1)

Player	ab	r	h	rbi	bb	so	ро	а	lob	Player	ab	r	h	rbi	bb	so	ро	а	lob
Ty Jackson cf	1	0	0	0	1	0	1	0	0	Hall, Josh If	4	2	1	2	2	1	1	0	2
Ben Kim cf	2	1	1	0	0	1	1	0	0	Foster, Cole ss	2	3	1	3	2	0	1	2	0
Joseph Pierini 2b	2	0	0	0	0	1	0	0	2	Green, Caden ph/ss	1	0	0	0	0	0	0	1	3
Adam Haidermota 2b/3b	1	1	1	2	0	0	2	1	0	Kirby, Justin rf	3	1	1	3	1	1	0	0	0
Jared Weber 3b/p	4	1	1	0	0	2	0	1	2	Bello, Mike rf	0	0	0	0	1	0	0	0	0
Ethan Jenkins dh	1	0	0	0	0	1	0	0	0	Irish, Ike dh	4	2	2	0	0	0	0	0	0
Argene Lynn ph/dh	2	1	0	1	1	2	0	0	0	Hill, Cam ph	1	0	0	0	0	0	0	0	0
Janmikell Bastardo rf	2	0	0	0	0	0	1	0	0	Ware, Bryson 3b	2	2	1	1	2	0	0	2	0
Jordan Brown ph/rf	1	1	1	1	1	0	0	0	0	Miller, Gavin 3b	0	0	0	0	0	0	0	1	0
Griffin Long 1b	1	0	0	0	0	1	3	1	0	Dyal, Ryan c	2	2	1	1	2	0	8	1	0
Sebastian Greico ph/1b	3	1	1	1	0	2	4	0	0	Wright, Carter c	1	0	0	0	0	0	4	2	1
Will Brown If/2b	4	2	2	2	0	0	3	1	0	Howell, Kason cf	1	1	1	2	0	0	0	0	0
Jalen Niles ss	0	0	0	0	1	0	1	1	0	Stanfield, Chris ph/cf	1	2	1	0	0	0	0	0	0
JD Tease ph/ss	2	0	0	0	0	2	0	1	0	McMurray, Cooper 1b	3	1	1	3	1	1	5	0	2
Evan Badger c	1	0	0	0	0	1	3	0	0	Wortham, Brody 1b	1	1	1	1	0	0	2	0	0
Tyler Dunbar ph/c	1	0	0	1	1	1	0	0	0	Moss, Brody 2b	2	1	0	1	3	0	0	1	0
Dallas Tease p	0	0	0	0	0	0	0	0	0	Vail, Tommy p	0	0	0	0	0	0	0	0	0
Trenton Langley p	0	0	0	0	0	0	1	0	0	Horne, Trevor p	0	0	0	0	0	0	0	0	0
Raylan Wagner p	0	0	0	0	0	0	0	0	0	Keshock, Cameron p	0	0	0	0	0	0	0	0	0
Xerian Ximines p	0	0	0	0	0	0	0	0	0	Carlson, Parker p	0	0	0	0	0	0	0	0	0
Cameron Kelly p/lf	0	0	0	0	0	0	0	0	0	Olson, Ryan p	0	0	0	0	0	0	0	0	0
Totals	28	8	7	8	5	14	20	6	5	Totals	28	18	11	17	14	3	21	10	8

Score by Innings	1	2	3	4	5	6	7	R	Н	<u>E</u>
Florida A&M	0	0	0	0	1	7	0	8	7	0
Δuhurn	11	Ω	2	Ω	3	Ω	2	18	11	1

Note: 2 outs, 0 runners LOB when the game ended.

E - Miller, G.. DP - FAMU 2. LOB - FAMU 5; Auburn 8. 3B - Stanfield, C. HR - W. Brown; Foster, C.; Kirby, J.; McMurray, C.. HBP - A.Haidermota; Miller, G.; Howell, K.; Stanfield, C. SF - Howell, K.. SB - J. Brown.

Florida A&M	ip	h	r	er	bb	so	ab	bf	np	Auburn	ip	h	r	er	bb	so	ab	bf	np
Dallas Tease	0.0	5	8	8	3	0	5	8	34	Vail, Tommy	4.0	0	0	0	2	6	12	14	58
Trenton Langley	2.1	4	5	5	5	1	10	16	65	Horne, Trevor	1.0	1	1	1	0	3	4	4	14
Raylan Wagner	1.2	0	0	0	0	2	4	5	23	Keshock, Cameron	0.0	2	4	4	1	0	2	4	8
Xerian Ximines	0.2	0	3	3	3	0	2	6	23	Carlson, Parker	1.0	2	3	1	2	3	6	8	29
Cameron Kelly	1.1	2	2	2	3	0	5	9	34	Olson, Ryan	1.0	2	0	0	0	2	4	4	26
Jared Weber	0.2	0	0	0	0	0	2	2	10										

Win - Vail, T. (1-0). Loss - D. Tease (0-1). Save - None.

WP - J. Weber; D. Tease; X. Ximines. HBP - by T. Langley (Howell, K.); by X. Ximines (Stanfield, C); by Keshock, C. (A.Haidermota); by C. Kelly (Miller, G.). Pitches/strikes: D. Tease 34/15; T. Langley 65/31; R. Wagner 23/14; X. Ximines 23/6; C. Kelly 34/15; J. Weber 10/4; Vail, T. 58/36; Horne, T. 14/11; Keshock, C. 8/3; Carlson, P. 29/18; Olson, R. 26/15.

Umpires - HP: Will Posey 1B: Dustin Ragsdale 2B: Dexter Kelley 3B: Kevin Bradley

Start: 6:05 pm Time: 2:55 Attendance: 2852

Weather: 77, clear

D. Tease faced 8 batters in the 1st. Keshock, C. faced 4 batters in the 6th. C. Kelly faced 2 batters in the 7th.







# **TV/RADIO ROSTER**



1 CADEN GREEN



2 COOPER WEISS




3 CHRIS STANFIELD



4 CARTER WRIGHT



5 JAVON HERNANDEZ



6 CALE STRICKLIN



7 DERIC FABIAN



8 ERIC GUEVARA




10 KALEB FREEMAN



11 GAVIN MILLER



12 DREW NELSON



13 BEN SCHORR



14 CADE BELYEU



16 COLE EDWARDS



18 IKE IRISH



19 CHRISTIAN HALL



**20** DYLAN WATTS



21 MASON MANERS



22 HAYDEN MURPHY



23 PARKER CARLSON



24 CARSON MYERS



25 TANNER BAUMAN




26 COOPER MCMURRAY



**27** BOBBY PEIRCE



**29** CHRISTIAN HERBERHOLZ



32 GRIFFIN GRAVES



33 WILL CANNON




**38** CONNER MCBRIDE



**40** CAM TILLY



41 JOHN ARMSTRONG



43 ALEX PETROVIC



45 JOSEPH GONZALEZ



**46** CHASE ALLSUP



47 CAMERON KESHOCK



49 DREW SOFIELD



**51** TY MAULDIN



**52** SAM ROBERTSON



**53** KONNER KEPLINGER



**54** KONNER COPELAND



77 ZACH CROTCHFELT



**30** BUTCH THOMPSON



**36** KARL NONEMAKER



**39** GABE GROSS



17 EVERETT TEAFORD