

#WarEagle | 17 All-Americans • Two SEC Tournament Championships • 2015, 2016 Women's College World Series

Softball Contact | Taylor Shirey • @taylor\_shirey14 • trs0010@auburn.edu • (C) 334-750-0710

Auburn Athletics Communications | 392 South Donahue Drive • Auburn, AL 36830 • AuburnTigers.com • @AuburnSoftball

#### **2024 SCHEDULE/RESULTS**

Date		Opponent Time/Netv	vork/Result
Feb. 9	!	(RV)/#23 VIRGINIA TECH	L, 1-8 (8)
Feb. 9	!	BELMONT	W, 6-1
Feb. 10	!	(RV)/#23 VIRGINIA TECH	T, 5-5 (6)
Feb. 14	\$	vs. (RV) Wichita State	W, 8-6 (8)
Feb. 15	\$	vs. UC Davis	W, 6-3
Feb. 15	\$	vs. #13/16 Utah	W, 1-0
Feb. 23	^	SEMO	W, 8-0 (5)
Feb. 24	^	UNI	L, 2-4
Feb. 24	۸	SEMO	W, 13-5 (5)
Feb. 25	^	UNI	W, 1-0
Feb. 29		GEORGIA STATE	W, 8-0 (6)
March 2	&	(RV)/(RV) NORTHWESTERM	N W, 1-0
March 2	&	USC UPSTATE	W, 10-4
March 3	&	NORTH TEXAS	W, 8-0 (6)
March 3	&	USC UPSTATE	W, 8-4
March 8	*	at #12/12 Missouri	L, 2-5
March 9	*	at #12/12 Missouri	L, 0-5
March 10	*	at #12/12 Missouri	W, 4-0
March 16	*	#20/20 ARKANSAS	L, 1-6
March 16	*	#20/20 ARKANSAS	L, 1-5
March 17	*	#20/20 ARKANSAS	W, 2-1
March 19	*	at Troy	W, 4-3 (10)
March 22	*	at #12/14 Texas A&M	L, 1-5
March 23	*	at #12/14 Texas A&M	L, 2-3
March 24	*	at #12/14 Texas A&M	L, 6-14 (5)
March 29	*	#4/4 TENNESSEE	L, 1-5
March 30	*	#4/4 TENNESSEE	L, 4-8
March 31	*	#4/4 TENNESSEE	W, 4-1
April 3		SAMFORD	W, 8-0 (5)
April 5	%	LOUISIANA TECH	W, 9-1 (5)
April 5	%	GEORGIA TECH	W, 4-3
April 6	%	LOUISIANA TECH	W, 5-0
April 6	%	GEORGIA TECH	L, 9-10
April 9	*	UAB	W, 9-0 (5)
April 12	*	at #6/6 LSU	W, 3-2
April 13	*	at #6/6 LSU	L, 0-2
April 14	*	at #6/6 LSU	W, 3-1
April 20	*	#24/23 KENTUCKY	L, 2-5
April 21	*	#24/23 KENTUCKY	L, 1-2
April 22	*	#24/ 23 KENTUCKY	W, 4-1
April 26	*	at Ole Miss	W, 2-1 (11)
April 27	*	at Ole Miss	L,2-4
April 28	*	at Ole Miss	L, 2-7
May 2	*	#17/16 ALABAMA 7:00	P.M. (ESPN2)
May 3	*	#17/16 ALABAMA 5:00	P.M. (SECN)
May 4	*	#17/16 ALABAMA 11:00	A.M. (SECN)
May 7-11	#	SEC TOURNAMENT	TBA
May 16-19		NCAA REGIONAL	TBA
May 23-26		NCAA SUPER REGIONAL	TBA
May 30-Jun	ne 7	WOMEN'S COLLEGE WORLD	SERIES TBA

BOLD indicates home contest | All times listed in Central and subject to change

\* - Southeastern Conference Game | ! - Tiger Invite (Auburn, Ala.) \$ - Puerto Vallarta College Challenge (Puerto Vallarta, Mexico) ^ - Plainsman Invitational (Auburn, Ala.) | & - Jane B. Moore Memorial (Auburn, Ala.) % - War Eagle Classic (Auburn, Ala.) | # - SEC Tournament (Auburn, Ala)

#### ALABAMA **AUBURN TIGERS** RECORD: 25-17-1 (7-14 SEC) RANKINGS: NR NFCA | RV USA Softball | NR DI Softball | NR Softball America HEAD COACH: Mickey Dean (Elon, 1987) CAREER RECORD: 709-298-1 (18th Season) RECORD AT AUBURN: 231-126-1 (7th Season) **ALABAMA CRIMSON TIDE** RECORD: 32-14 (9-12 SEC) RANKINGS: #17 NFCA | #16 USA Softball | #22 DI Softball | #19 Softball America HEAD COACH: Patrick Murphy (UNI, 1988) CAREER RECORD: 1295-388-4 (27th Season) RECORD AT ALABAMA: 1267-368-4 (26th Season) **FIRST PITCH** TELEVISION: ESPN2 [Thursday] LOCATION: Auburn, Alabama SEC Network [Friday-Saturday] **STADIUM:** Jane B. Moore Field (2,316) TALENT: Roy Philpott & Danielle Lawrie WEATHER FORECAST RADIO: Brit Bowen & Christian Griffin [Thursday] THURSDAY: 87 Degrees - Mostly Sunny (10%) Brit Bowen & Riley Kelton[Sunday] FRIDAY: 84 Degrees - Partly Cloudy (20%) Brit Bowen & Noah Phillips [Saturday] **SUNDAY:** 82 Degrees - Scattered Thunderstorms (50%) WEGL 91.1 FM Auburn Sports Network LEADING OFF Closing out the regular season with the Iron Bowl of Softball, Auburn softball hosts Alabama for a threegame series at Jane B. Moore Field. Auburn trails in the all-time series 24-52 and holds a 10-23 record in games played on The Plains. Auburn is looking to win back-to-back series over the Crimson Tide for the first time since the 2018 and 2017 seasons. Maddie Penta and Shelby Lowe made Auburn history in the series opener at Ole Miss as the duo combined for 20 strikeouts to set an Auburn single-game record. The previous record of 19, also set at Ole Miss, has stood since 2008. Testing the team early through the first three months of the season. Auburn boasts the toughest schedule in the country. Auburn's opponents hold a .650 winning percentage in 2024. The SEC leader in strikeouts, Maddie Penta is over the verge of another Auburn first. Penta needs 39 strikeouts to record her third consecutive season of 250+ strikeouts in a season - a feat that's never been done by a Tiger pitcher. Going the distance to take down No. 6 LSU 3-1 to clinch the series win, Shelby Lowe tossed her first seveninning complete game in SEC play since May 2, 2021 versus Tennessee. Lowe added another top-25, complete game victory on April 22 as she took down No. 24 Kentucky 4-1. Lowe's 120+ pitches in the contest were the most she's thrown in a single game since her freshman campaign. Off the heels of its first SEC series win, Auburn took two games at No. 6 LSU to win its first series in Baton Rouge since 2015. It also marked the first time Auburn has won back-to-back series over LSU since the 2015. and 2016 seasons. Keeping it in the park has been key in Auburn's win this season. The Tigers are 18-1 in games where their opponents do not hit a home run. Now part of two perfect games this season, Maddie Penta is the lone Tiger in program history to have multiple perfect games to her credit. Auburn's 4-1 win over No. 4 Tennessee snapped the Lady Vols' 20-game win streak, which was the longest active win streak in the country at the time. It was Auburn's first win over a top-five opponent since the Tigers took down No. 5 Tennessee 3-0 in Knoxville on April 7, 2019.

For the first time in program history,

Auburn has recorded multiple

perfect games in the same season with two. The Tiger staff combined for a fiveinning perfect game on April 3 versus Samford.

Behind a 2-1 victory over Arkansas. Maddie Penta

became Auburn softball's winningest pitcher with her 68th career wins. She currently has 73 career victories.

**BY THE NUMBERS** 



Eying a historic milestone, Auburn needs just two more wins over the course of the 2024

season to secure the 1.000th win in program history







@AuburnSoftball | @AuburnTigers

/AuburnSoftball /AuburnTigers

TEAM SCHEDULE AND MEDIA AVAILABILITY >> WEEK OF APRIL 29 - MAY 5							
MONDAY April 29TUESDAY April 30WEDNESDAY May 1THURSDAY May 2FRIDAY May 3SATURDAY May 3SUNDAY May 4							
OFF DAY	PRACTICE 3 p.m. to 7 p.m. CT	PRACTICE 3 p.m. to 7 p.m. CT	GAME vs. Alabama 7 p.m.	GAME vs. Alabama 5 p.m.	GAME vs. Alabama 12 p.m.	OFF DAY	
NO INTERVIEWS	INTERVIEWS BY REQUEST	INTERVIEWS BY REQUEST	INTERVIEWS POSTGAME	INTERVIEWS POSTGAME	INTERVIEWS POSTGAME	NO INTERVIEWS	

## AUBURN ATHLETICS COMMUNICATIONS

#### AUBURNTIGERS.COM

For updated game notes, statistics and latest information on Auburn softball and Auburn Athletics, visit AuburnTigers.com.

#### **INTERVIEW POLICY**

Coach Dean, assistant coaches and select studentathletes are available for interviews by contacting Taylor Shirey in the communications office. Média availabilities will be conducted in person at approximately 2:30 p.m. CT prior to Tuesday or Wednesday practices throughout the season unless otherwise specified. Specific interview request should be made at least 24 hours in advance to ensure availability. Additional requests will be granted based on student-athlete availability throughout the week.

All student-athlete interview request must be submitted to Taylor Shirey of the communications office.

Postgame interviews with Coach Dean and requested players will be conducted in-person following a brief cool-down period. Interview will be conduct outside Gregg E. Heim Player Development Center.

#### CREDENTIALS

Media members wishing to cover Auburn softball should contact Taylor Shirey at least 24 hours prior to each home contest. All credentials will be issues on a game-by-game basis. No passes will be issued in advance. Credentials will be available for pick up on game days at Media Will Call located at the main entrance of Jane B. Moore Field. Windows inside the press box will be open at all times, regardless of

weather. Please dress accordingly. Limited field access will be granted for photography and videography.

#### GAME DAY / PRESS SERVICES

Press releases, statistics and game information will be available each week via AuburnTigers.com/Softball. Media members may request to be added to email lists to automatically receive up-to-date information on Auburn softball. Notes and statistics will be available digitally. A limited number of printed copies of game notes, statistics, lineups and final box scores will be available on game days. Wireless internet is available in the press box. Contact Taylor Shirey for password information. Video highlights will also be posted to ImagenCloud.

The pressbox at Jane B. Moore Field will be open to working media for one hour following the conclusion of the dame.

#### VIDEO SERVICES

FTP feeds of select Auburn softball highlights are available for the media. A number of studio and satellite services may be arranged for electronic media by emailing T.J. Johnson at tdj0023@auburn.edu.

#### PHOTOGRAPHY

For photos of Auburn softball or Auburn Athletics, contact Taylor Shirey via email at trs0010@auburn. edu. Credentials to shoot Auburn softball will be issues to only accredited photographers on assignment. Photographers may only shoot in the designated areas.

#### **GAMEDAY EXPERIENCE: JANE B. MOORE FIELD**

» Jane B. Moore Field enters its 26th season hosting the Auburn softball program. On April, 26, 2003, the Auburn Softball Complex was renamed Jane B. Moore Field in honor of Dr. Jane Moore who served more than 20 years as a member of Auburn's Committee on Intercollegiate Athletics. The complex holds dimensions of 201 feet at the corners and 220 feet in straight-away center field.



#### **QUICK FACTS**

#### UNIVERSITY INFORMATION

City	Auburn. Ala.
Founded	1856
Enrollment	33,015
Nickname	Tigers
Colors	Burnt Orange & Navy Blue
Affiliation	NCAA Division I
Conference	Southeastern (SEC)
Stadium (Capacity)	_Jane B. Moore Field (2,316)
President	Dr. Christopher B. Roberts
Athletics Director	John Cohen

#### **TEAM INFORMATION**

Letterwinners Returning/Lost	15/9
Starters Returning/Lost	4/5
Pitchers Returning/Lost	5/0
Newcomers	7
2023 Overall Record	43-19
2023 Conference Record/Finish	15-9/3rd

#### **PROGRAM HISTORY**

First Year of Softball	1997
All-Time Record	998-638-3 (.610)
at Jane B. Moore Field (1998-Pr.) <u></u>	543-211-2 (.719)
at AU City Complex (1997-98)	18-18 (.500)
Total Home Record	561-229-2 (.710)
All-Time SEC Record	341-379 (.474)
SEC Tournament Appearances	22
SEC Tournament Record	22-27 (.449)
NCAA Tournament Appearances	18
NCAA Tournament Record	26-30 (.464)

## **STAFF INFORMATION**

Head Coach	Mickey Dean (Elon, 1987)
Career Softball Record	_709-298-1 (.704) / 18th Season
Record at Auburn	231-126-1 (.647) / 7th Season
Associate Head Coach	Emily Carosone
Assistant Coach	Eugene Lenti
Assistant Coach	Hannah Sparks
Video Analyst	Savanna Parker
Director of Operations	Leisa Lee

#### MEDIA INFORMATION

Sr. Associate AD/Co	mmunications _ Kirk Sampson				
Assistant Director/Softball Contact _ Taylor Shire					
Email	trs0010@auburn.edu				
Phone	334-750-0710				
Mailing Address	Auburn Athletics Complex				
	392 S. Donahue Dr.				
Website	AuburnTigers.com				
Facebook	_Facebook.com/AuburnSoftball				
X/Instagram	@AuburnSoftball				

#### ALABAMA | MAY 2-4

## @AuburnSoftball | #WarEagle

## **2024 AUBURN SOFTBALL**

## **2024 ROSTER**

## NUMERICAL ROSTER

No.	Name	Pos.	Ht.	B/T	Year	Hometown (High School/Previous School)
1	Thalia Martin	UTL	5-6	R/R	Fr.	Lilburn, Ga. (Brookwood)
3	Icess Tresvik	UTL	5-9	R/R	Jr.	Wilmington, N.C. (North Carolina A&T)
4	Emmah Rolfe	RHP	5-10	R/R	So.	Madison, Ala. (Bob Jones)
5	Mariah Penta	UTL	5-9	R/R	Fr.	Chesapeake City, Md. (Bohemia Manor)
9	Maddie Penta	RHP	6-2	R/R	Sr.	Chesapeake City, Md. (Bohemia Manor)
10	Makayla Packer	UTL	5-8	R/R	Sr.	Chattanooga, Tenn. (Baylor School)
11	Aubrie Lisenby	C/INF	5-7	R/R	Jr.	Huntsville, Ala. (Bob Jones)
13	Nelia Peralta	INF	5-6	R/R	Jr.	Wellington, Fla. (Wellington)
15	Skylar Elkins	C/UTL	5-8	R/R	So.	Locust Grove, Ga. (Locust Grove)
16	KK McCrary	OF	5-8	R/R	Sr.	Murfreesboro, Tenn. (Tennessee)
7	Chalea Clemmons	1B/LHP	6-1	L/L	Fr.	Alabaster, Ala. (Thompson)
8	Riley McNemar	INF	5-5	R/R	Jr.	Galena, Kan. (Galena)
20	Abbey Smith	OF	5-8	L/R	Jr.	Austin, Texas (James Bowie)
22	Anna Wohlers	С	5-9	L/R	Jr.	Davenport, Iowa (DePaul)
23	Axe Milanowski	INF	5-6	R/R	So.	Dothan, Ala. (Houston Academy)
4	Malayna Tamborra	RHP	5-9	R/R	Fr.	Marietta, Ga. (Mount Paran Christian School)
81	Millie Roberts	C/INF	5-7	R/R	So.	Owensboro, Ky. (Daviess County)
34	Amelia Lech	C/UTL	5-10	R/R	Jr.	Thousand Oaks, Calif. (Maryland)
36	Kyla Stroud	INF	5-7	R/R	Fr.	Covington, Ga. (Newton)
55	Shelby Lowe	LHP	5-9	R/L	Sr.	Carrollton, Ala. (Pickens Academy)
6	Annabelle Widra	UTL/RHP	5-7	L/R	Jr.	Hoover, Ala. (Michigan)
9	Rose Roach	INF	5-6	L/R	Jr.	Elburn, III. (Kaneland)
				,		

#### **COACHING STAFF**

HEAD COACH | MICKEY DEAN (SEVENTH SEASON) ASSOCIATE HEAD COACH | EMILY CAROSONE (FIRST AS ASSOCIATE HC | SIXTH OVERALL) ASSISTANT COACH | EUGENE LENTI (FIFTH SEASON) ASSISTANT COACH | HANNAH SPARKS (FIRST SEASON) VIDEO ANALYST | SAVANNA PARKER (FIRST SEASON) DIRECTOR OF OPERATIONS | LEISA LEE (FIFTH SEASON) **GRADUATE ASSISTANT | ABBY TAYLOR GRADUATE ASSISTANT | HUNTER SEGARS** 

# SUPPORT STAFF

SPORT ADMINISTRATOR   CASEY PAGE				
ATHLETIC TRAINER   OLIVIA KIM				
STRENGTH & CONDITIONING   BRYAN "PK" KARKOSKA				
EQUIPMENT   BRAD RAPACZ				
COMMUNICATIONS   TAYLOR SHIREY				

#### **ALPHABETICAL** ROSTER Pos. No. Name

110.	Nume	1 05.
17	Chalea Clemmons	1B/LHP
15	Skylar Elkins	C/UTL
34	Amelia Lech	C/UTL
11	Aubrie Lisenby	C/INF
55	Shelby Lowe	LHP
1	Thalia Martin	UTL
16	KK McCrary	INF
18	Riley McNemar	INF
23	Axe Milanowski	INF
10	Makayla Packer	UTL
9	Maddie Penta	RHP
5	Mariah Penta	UTL
13	Nelia Peralta	INF
99	Rose Roach	INF
31	Millie Roberts	C/INF
4	Emmah Rolfe	RHP
20	Abbey Smith	OF
36	Kyla Stroud	INF
24	Malayna Tamborra	RHP
3	Icess Tresvik	UTL
66	Annabelle Widra U	TL/RHP
22	Anna Wohlers	С

#### **FRESHMEN (5)**

Chalea Clemmons, Thalia Martin, Mariah Penta, Kyla Stroud, Malayna Tamborra

**SOPHOMORES (4)** Skylar Elkins, Axe Milanowski, Millie Roberts, Emmah Rolfe

## **BY CLASS**

#### JUNIORS (9)

Amelia Lech, Aubrie Lisenby, Nelia Peralta, Riley McNemar, Rose Roach, Abbey Smith, Icess Tresvik, Annabelle Widra, Anna Wohlers

#### **SENIORS (4)**

Shelby Lowe. KK McCrary, Makayla Packer, Maddie Penta

#### **PRONUNCIATION GUIDE**

Emily CAROSONE	
CHALEA Clemmons	chay-LEE
Amelia LECH	leck
Aubrie LISENBY	liz-IN-bee
THALIA Martin	ta-LEE-uh
KK MCCRARY	muh-CRAIR-ee
Riley MCNEMAR	mick-KNEE-mer
Axe MILANOWSKI	mil-an-OW-skee
NELIA Peralta	NELL-ee-uh
KYLA Stroud	KYE-la
MALAYNA Tamborra	muh-LANE-na
ICESS Tresvik	EYE-sis
Annabelle WIDRA	WEE-dra
Anna WOHLERS	WOOL-ers

## ALABAMA | MAY 2-4

#### **INSIDE THE MATCHUP**

AUBURN	VALUE
Batting Average	.252
Hits	263
Runs per Game	4.2
Extra-Base Hits	76
RBI	164
Slugging Percentage	.404
On-Base Percentage	
Stolen Bases	62-73
ERA	2.56
Shutouts	10
Walks	73
Strikeouts	311
Batting Average Against	.223
Fielding Percentage	
ALABAMA	VALUE
Batting Average	.257

SKYLAR ELKINS, SO., C

AMELIA LECH, JR., C/UTL

Plainsman Invitational All-

Tournament Team
• PV College Challenge All-

Tournament Team

Tournament Team

· Jane B. Moore Memorial All-

• SB America First Base Rankings -March [No. 6]

Tiger Invite All-Tournament Team

MADDIE PENTA, SR., RHP • 2024 AUSPY Awards - Female Athlete of the Year

Foundation Go Teach Dr. Pepper

War Eagle Classic All-Tournament

SHELBY LOWE, SR., LHP

Tuition Giveaway

Tournament Team

Team

College Football Playoff

MAKAYLA PACKER, SR., OF

Jane B. Moore Memorial All-

24-52

Batting Average	.257
Hits	286
Runs per Game	4.3
Extra-Base Hits	87
RBI	188
Slugging Percentage	.410
On-Base Percentage	.362
Stolen Bases	35-43

ERA	2.05
Shutouts	13
Walks	105
Strikeouts	292
Batting Average Against	.213
Fielding Percentage	.964

#### SERIES HISTORY

#### VS. ALABAMA

#### 10-23 H | 10-24 A | 4-5 N

#### LAST 10 MEETINGS

DATE	LOCATION	SCORE	W/L
4/23/23	Tuscaloosa	3-1	W
4/22/23	Tuscaloosa	5-1	W
4/22/23	Tuscaloosa	1-6	L
3/14/21	Auburn	2-4	L
3/13/21	Auburn	1-4	L
3/12/21	Auburn	0-6	L
5/9/18	Columbia, Mo.	4-6	L
3/18/18	Auburn	2-1	W
3/17/18	Auburn	3-1	W
3/16/18	Auburn	0-2	L

	PROBABLE AUBURN STARTERS														
POS.	NO.	NAME	CL.	B/T	AVG.	GP-GS	AB	R	н	2B	3B	HR	RBI	SLG%	OB%
С	22	Anna Wohlers	Jr.	L/R	.301	43-43	113	26	34	8	0	5	17	.504	.401
1B	34	Amelia Lech	Jr.	R/R	.242	43-42	91	14	22	5	0	10	32	.626	.412
2B	99	Rose Roach	Jr.	L/R	.206	28-28	68	4	14	0	0	0	6	.206	.295
3B	66	Annabelle Widra	Jr.	L/R	.239	41-30	67	11	16	1	0	2	9	.343	.292
SS	13	Nelia Peralta	Jr.	R/R	.243	41-41	115	12	28	3	1	2	23	.339	.362
LF	16	KK McCrary	Sr.	R/R	.294	42-42	109	26	32	2	1	8	13	.550	.455
CF	10	Makayla Packer	Sr.	R/R	.275	43-43	102	22	28	3	4	2	15	.441	.427
RF	3	Icess Tresvik	Jr.	R/R	.311	43-43	119	23	37	3	0	4	16	.437	.394
DP	17	Chalea Clemmons	Fr.	L/L	.360	15-6	25	1	9	1	0	0	1	.400	.407
POS.	NO.	NAME	CL.	ERA	W-L	APP-GS	CG-SHC	sv	IP	н	R	EF	е в	s so	AVG.
RHP	9	Maddie Penta	Sr.	1.73	13-9	28-25	13-7	' 1	161.2	105	58	40	) 45	5 211	.180
LHP	55	Shelby Lowe	Sr.	2.82	8-4	21-13	3-C	0	67.0	57	30	27	7 14	4 65	.228
RHP	66	Annabelle Widra	Jr.	3.57	4-3	18-4	0-0	) 1	31.1	36	24	16	5 3	3 28	.271
RHP	24	Malayna Tamborra	Fr.	6.16	0-0	9-0	0-0	0 (	19.1	32	18	17	7 5	5 2	.376
RHP	4	Emmah Rolfe	So.	8.75	0-1	7-1	0-0	0 (	8.0	11	10	10	) (	5 5	.344

#### 2024 AUBURN HONOR ROLL

#### MADDIE PENTA, SR., RHP · SB America Pitcher Rankings -May [No. 18] • 2024 AUSPY Awards - Female Athlete of the Year • War Eagle Classic All-Tournament Team SB America Pitcher Rankings -April [No. 18] Wilson/NFCA National Pitcher of the Week • D1 Softball National Pitcher of the Week • SEC Pitcher of the Week • SB America Pitcher Rankings -March [No. 2] Jane B. Moore Memorial All-Tournament Team Plainsman Invitational All-• PV College Challenge All-Tournament Team • USA Softball Collegiate Player of the Year Watchlist Softball America Preseason First Team All-American • Preseason All-SEC Team D1 Softball D100 Players - No. 9 Softball America Preseason Player Rankings - No. 9

#### NELIA PERALTA, JR., INF · Jane B. Moore Memorial All-Tournament Team

 Plainsman Invitational All-Tournament Team Preseason All-SEC Team

#### ICESS TRESVIK, JR., UTL • War Eagle Classic All-Tournament Team

Tiger Invite All-Tournament Team

ANNABELLE WIDRA, JR., UTL Plainsman Invitational All-Tournament Team

ANNA WOHLERS, JR., UTL • War Eagle Classic All-Tournament Team · Jane B. Moore Memorial All-Tournament Team

#### PLAYER TO WATCH: MADDIE PENTA

» All-American and reigning SEC Pitcher of the Year, Maddie Penta has added another title to her impressive list of accolades - the winningest pitcher in Auburn softball history. Behind her 2-1 win over No. 20 Arkansas on March 17, Penta surpassed Kaylee Carlson for the program record with her 68th career victory. Penta is just 12 strikeouts away from becoming just the second pitcher in school history to reach 900 in a career.

Softball America Preseason Pitcher Rankings - No. 3



#### @AuburnSoftball | #WarEagle

## NOTEBOOK

#### FIRST PITCH

» The regular season comes to a close this weekend as Auburn hosts its in-state rival Alabama for a threegame series at Jane B. Moore Field.

» The series begins Thursday at 7 p.m. CT on ESPN2. Thursday will feature a on-field graduation ceremony for Shelby Lowe, Maddie Penta, Makayla Packer, Riley McNemar, KK McCrary, Abbey Smith and Rose Roach.

» Friday features at 5 p.m. CT start on SEC Network. It's All Auburn, All Orange game as fans are encouraged to deck out Jane B. Moore Field in orange. The Tigers will also honor head coach Mickey Dean in what is his final regular season series as head

coach. » Saturday's series finale is slated for 11 a.m. CT on the SEC Network. Saturday's is Maddie Penta Day on The Plains as Auburn honors its senior ace. Fans will receive a free Maddie Penta shark fin foam finger

while supplies last. »Roy Philpott and Danielle Lawrie will be in the booth for all three games this weekend.

» Brit Bowen will have radio coverage locally on the WEGL 91.1 FM and the Auburn Sports Network. Bowen will be join in the booth by Christian Griffin [Thursday], Riley Kelton [Friday], and Noah Phillips [Saturday].

#### **INSIDE THE SERIES**

» Snapping a five-game losing skid to the Tide to claim the 2023 series in Tuscaloosa, Auburn is searching to win back-to-back series for the first time since 2017 and 2018.

» Auburn trails in the all-time series however 24-52, which includes a 10-23 record in games played on The Plains. Auburn's last home series win over Alabama came in 2018.

#### **PITCH SLAPPED**

» The Tigers have Ole Miss's number when it comes to record setting pitching performances. In the series opener, Maddie Penta and Shelby Lowe combined for 20 strikeouts to set the program's single game record. The previous record of 19 was also set at Ole Miss back in 2008. Auburn's 20 strikeouts are the most by a Division I team in a single game this season.

» Penta set a career high with 18 strikeouts, which tied Anna Thompson for the program's individual single game record. Thompson accomplished her feat at Middle Tennessee in 2009.

» Penta's 18 strikeouts are the mots by an SEC pitcher this season. Adding her 15 strikeout performance versus Louisiana Tech, Penta has two of the top four strikeout performances this season by a SEC pitcher. » Nationally, Penta's 18 strikeouts are tied with Standford's NiJaree Canady for the second most by any Division I pitcher this season. Canady also struck out 18 versus Georgia on March 3. Maryland's Courtney Wyche holds the season high with 19 strikeouts versus Penn State.

» Maddie Penta is the first SEC pitcher with 18 strikeouts in any game since Kentucky's Stephanie Schoonover struck out 18 versus North Texas on Feb. 18, 2003. She is the first SEC pitcher to strike out 18 in a conference game since Alabama's Alexis Osorio recorded 18 versus Auburn on May 5, 2017.

#### WELCOME TO THE PENTA-GON

» Returning for her final season on The Plains after an All-American performance in 2023, Maddie Penta enters her senior campaign with a long list of preseason accolades and poised for a repeat recordsetting performance.

» Over the course of January, Penta was showered with multiple preseason honors that included a spot on the USA Softball Collegiate Player of the Year Watchlist. Penta was also selected to the Preseason All-SEC Team and was named a Preseason All-American by Softball America.

» The final chapter in Penta's historic career has seen records and milestones set. Penta took the next step in that legacy as she joined Anna Thompson, Holly Currie and Kristen Keyes as the only athletes in program history to record 700 career strikeouts with her double-digit effort versus Wichita State on Feb. 14. » The right-hander recorded her fifth no-hitter of her collegiate career on Feb. 25, 2024 versus UNI, holding the Panthers to just two base runners with help of 11 strikeouts. She now holds the second most no-hitters in school history.

» On Feb. 29, Penta accomplished one of the hardest feats for a pitcher, tossing a perfect game. It was just the third in Auburn softball history as Penta joined Kaylee Carlson (2017) and Holly Currie (2005) as the only pitchers to claim perfection.

» For her efforts, Penta won her program-record sixth SEC Pitcher of the Week honor of her career and was also tabbed Wilson/NFCA and D1 Softball National Pitcher of the Week. Softball America ranked Penta the No. 2 pitcher in the country after the first month of the season. Softball America listed her as the No. 18 pitcher in the country for th month of March.

» Her sixth shutout of the season came on the road at No. 12 Missouri and brought her one step closer to cementing her name as an Auburn legend. With 67 wins to her credit, she has tied Kaylee Carlson for the program record.

» The record-breaking performance also came in SEC action as Penta topped No. 20 Arkansas for a 2-1 win in the Sunday finale to record her 68th career victory to become the winningest pitcher to ever wear the Orange and Blue.

» On March 19 at Troy, Penta set another Auburn career record as she surpassed Holly Currie (2004-07) for most career starts as she step into the circle for her 106th collegiate start.

» Behind seven strikeouts at Texas A&M on March 23, Penta became just the second pitcher in Auburn softball history to surpass 800 career strikeouts, joining Anna Thompson. Thompson holds the program record with 1,078.

» Striking out five in three inning, Penta tossed three flawless inning in a start versus Samford on April 3 to combine with Shelby Lowe and Annabelle Widra for the fourth perfect game in program history. Penta is now the only pitcher in program history to participate in multiple perfect games. Penta combined with Lowe for another no-hitter on April 9 versus UAB. » Penta set a career high with 18 strikeouts in the

series opener at Ole Miss on April 26, which tied Anna

Thompson for the program's individual single game record. Thompson accomplished her feat at Middle Tennessee in 2009.

» Penta is just 12 strikeouts shy of joining Thompson as the only two pitchers in program history with 900+ career strikeouts. She needs 39 to become the first pitcher in program history to record three consecutive seasons of 250+ strikeouts.

» Currently ranked in the top 10 in 16 career pitching categories, she's in a league of her own.

#### PENTA IN AUBURN'S CAREER RECORD BOOK

1st	Wins	73
1st	Starts	117
T1st	Combined Shutouts	19
2nd	Opponent Batting Average	.178
2nd	Most Strikeouts/7 Inn.	9.34
2nd	Strikeouts	888
2nd	Innings Pitched	665.1
2nd	Most At Bats Against	2389
3rd	Earned Run Average	1.75
3rd	Shutouts	20
3rd	Strikeouts Looking	161
3rd	Complete Games	51
3rd	Most Batters Faced	2663
T3rd	Appearances	134
5th	Fewest Walks Allowed/7 Inn.	2.07
10th	Fewest Runs Allowed	212

#### NCAA DIVISION I

ACTIVECAR	EERSIRIKEOUIL	EADERS
1. Payton Gottshall	Tennessee	1,054
2. Kamryn Meyer	Omaha	963
3. Tori Kniesche	South Dakota State	889
4. Maddie Penta	Auburn	888
5. Olivia Lackie	South Alabama	860
6. Kelly Maxwell	Oklahoma	852
7. Valerie Cagle	Clemson	814

#### MISSED CALL TO BATON ROUGE

» In a masterful performance from Shelby Lowe, Auburn clinched its first SEC series of the season with a 3-1 win at No. 6 LSU on April 14.

» Dealing with injury since her freshman campaign, it was just Lowe's third seven-inning complete game in three seasons and her first in SEC since May 2, 2021 versus Tennessee.

» It was Auburn's first series win in Baton Rouge since 2015 and marked the first time Auburn has won back-to-back series over LSU since the 2015 and 2016 seasons.

#### DOWN GO THE LADY VOLS

» On Sunday. March 31, Auburn played spoiler as the Tigers took down No. 4 Tennessee and snapped the Lady Vols' 20-game winning streak, which was the nation's longest active win streak in the country at the time

» The win was Auburn's first over Tennessee since defeating the Lady Vols in the 2019 SEC Tournament in College Station, Texas, which allowed Auburn to advance to the semifinals. Tennessee had won eight straight games in the series before Sunday. Auburn is now 3-1 on Sunday in SEC play.

» The win was also Auburn's first over a top-five

### **SCORE BY INNING**

AUBURN OPPONENTS	1st 30 21	2nd 26 20	3rd 28 17	4th 31 30	5th 27 16	6th 24 19	7th 10 9	EXTRAS 5 8	Total 181 140
---------------------	-----------------	-----------------	-----------------	-----------------	-----------------	-----------------	----------------	------------------	---------------------

## ALABAMA | MAY 2-4

# NOTEBOOK

opponent since the Tigers took down No. 5 Tennessee 3-0 in Knoxville on April 7, 2019.

#### **BETTER THE SECOND TIME AROUND**

» Cementing herself as the ace of the staff, Maddie Penta has found herself having to face the same opponent multiple times over a weekend. » A trend that has carried over since her junior campaign, Penta has proven to be more dominate

in her second start versus an opponent and nearly impossible to beat. » Versus opponents that Auburn has faced multiple

times in a weekend this season, Penta is 0-5 in her first start but when facing those same opponents in a second time she boasts an undefeated record at 4-0.

#### PENTA VERSUS SAME OPPONENT IN '24

	First Starts	Second Starts
ERA	3.69	1.39
Record	0-6	4-0
Runs Allowed	26	10
Home Runs Allowed	d 10	1
Opp. Batting Avg.	.225	.175
Walks	10	11
Strikeouts	39	38

#### **MS. STEAL YOUR BASE**

» After four consecutive seasons of double-digit steals, Makayla Packer is chasing down an Auburn record and a fourth season of base-running havoc could seal the deal.

» Despite turning in her lowest stolen bases number of her career with 14 last season, Packer still ranked in the top 15 in steals across the SEC. Packer also joined elite company with the 50th stolen base of her career, a mark only two other Tigers have ever reached. » Packer needs a 20+ stolen base season, a feat she's done once before as a freshman to take down Shannon Anderson's career stolen base mark that has stood since 2004.

» Standing 15-for-17 on the base paths through the first 10 weekends of the season, Packer holds an .882 stolen base percentage this season to rank tied for sixth in Auburn single season history. She also is tied for the highest stolen base percentage in program history and also stands second overall in total stolen bases. Packer needs eight additional steals to become Auburn's all-time leader in stolen bases

#### AUBURN'S CAREER STOLEN BASES

2.	66	Makayla Packer (66-75)	2021
1.	73	Shannon Anderson (73-83)	2002-

#### AUBURN'S CAREER STOLEN BASE PCT. 2021-Pr.

1.	.880	Makayla Packer (66-75)	2
	000	Champen Anderson (72 02)	20

	.880	Shannon Anderson (73-83)	2002-04
3.	.875	Victoria Draper (56-64)	2014-18

#### PORTAL POWER

» Auburn dipped into the transfer portal over the offseason to bulk up its offense with the addition of Amelia Lech (Maryland) and Anna Wohlers (DePaul). » The powerful combo combined for 62 runs, 96 hits, 56 extra-base hits including 28 home runs and 85 RBI during their 2023 campaigns.

» Coming off the best season of her career to date, Lech was honored as a NFCA Midwest All-Region Team member last season. Wohlers as a two-time All-BIG EAST selection in her two seasons at DePaul. » The dynamic duo is currently living up to their hype as they have combined for 40 runs scored, 56 hits, 49 RBI and 28 extra-base hits through the first 43 games. » Earning All-Tournament team honors over three of Auburn's five tournament weekends, Lech leads the team with 32 RBI. Ten of her 22 hits have been home runs. She currently ranks 12th in the SEC in walks per game (0.56), 13th in total home runs (10), 14th in home runs per game (0.23) and 15th in slugging percentage (.626)

» Softball America ranked Lech as the No. 6 first base in the country through the first month of the season. » Wohlers currently sits second in the clubhouse in batting average (.301) and hits (34). She's leads the team in doubles (8) and ranks tied for second in runs scored (26). She currently ranks second on the team in OPS (.905).

#### NEW KIDS ON THE BLOCK

» Touted as a top-25 recruiting class by Extra Inning Softball, a talented group of freshmen look to leave their mark on The Plains. The group features high school All-Americans, three second-generation student-athletes and some of the nation's top ranked position players.

#### CHALEA CLEMMONS

- No. 5 first baseman (Extra Inning SB)
- High school All-American •
- Tied the 6A state record for strikeouts in a season (314)

#### THALIA MARTIN

- No. 15 overall recruit (Extra Inning SB)
- No. 3 third baseman (Extra Inning SB)
- Minority Softball Prospects All-American .

#### MARIAH PENTA

- A top-15 recruit (Extra Inning SB)
- Second-generation D1 softball athlete (Mother, Susan, was a pitcher at Delaware)
- Younger sister to All-American Maddie Penta

#### **KYLA STROUD**

- No. 12 overall recruit (Extra Inning SB)
- No. 3 corner infielder (Extra Inning SB)
- Two-time USA All-American
- Father, Horace, was a member of the Auburn football team in the late '80s

#### MALAYNA TAMBORRA

- No. 10 overall recruit (Extra Inning SB)
- GADC Pitcher of the Year
- Mother, Stacy, begin her softball career at Oklahoma before transferring to Florida State

#### HOME ON THE PLAINS

-04

-Pr.

» The friendly confines of Jane B. Moore Field has been too friendly for opposing teams in recent seasons.

» Since taking over the program in 2018, Mickey Dean has led the Tigers to at least 18 home wins in five of his six seasons. The only exception was the shortened 2020 campaign as the Tigers finished 11-2 at Jane B. Moore Field before the season was suspended. » Dean currently holds the second-highest winning percentage in home games by a head coach and has also recorded the second most overall home wins.

CAREER WINN	ING PERCENT	AGE AT HOME
Clint Myers	.877	(122-17)
Mickey Dean	.787	(153-41-1)

Clint Myers	.0//	(122-17)
Mickey Dean	.787	(153-41-1)
Tina Deese	.643	(259-144)

» Dean isn't the only one that shines when on their home turf. Auburn ace Maddie Penta has lost just six games at Jane B. Moore Field since during the 2023 and 2024 seasons.

» Penta is 24-6 at Jane B. Moore Field with help of an undefeated performance at home last season. In 2023, Penta became the only Tiger in program history to make at least 20 home appearances and not suffer a loss in a season.

» During her 24-6 performance over the last two seasons. Penta has held a 1.07 earned run average behind 10 shutouts and has struck out 278 in her 37 home appearances the last two seasons.

#### THE CAT IN THE HAT: MICKEY DEAN ERA

» Entering his seventh season on the Plains, Mickey Dean is coming off his best season at Auburn and looks to continue to build off the foundation of set during the 2023 campaign.

» On March 26, Dean announced that he will not return to the program for the 2025 season as he is stepping down from his coaching duties to focus on an off-the-field role within the athletics department. » With three 40-win seasons to his credit, including back-to-back seasons of 40+ wins in 2022 and 2023, Dean has brought sustained success while adding to his impressive lists of accomplishments:

#### **MICKEY DEAN AUBURN HIGHLIGHTS**

.

- The 15 straight wins to open the season were the most in SEC history among first-year head coaches
- All five members of the 2019 senior class was drafted in the 2019 National Pro Fastpitch Draft
- First Auburn freshman pitcher in program . history to earn All-SEC honors (Shelby Lowe)
- Auburn's 900th Program Win: Auburn 10, Jacksonville State 0 on Feb 23, 2022
- Maddie Penta earned the program's first NFCA/ Division I National Pitcher of the Week honor on March 9, 2022
- Bri Ellis became the first Auburn Tiger to win SEC Freshman of the Year in 20 years
- Bri Ellis earned the first Louisville Slugger/NFCA Division I National Player of the Week honor on Feb. 28, 2023
- 200th Victory at Auburn: Auburn 10, No. 19 South Carolina, 0 on April 30, 2023.
- Milestone victories in 2023: first series win over LSU since 2017; first series win at Alabama since 2017; first series sweep of Missouri in school history
- Maddie Penta selected 2023 SEC Pitcher of the Year - first Auburn
- Maddie Penta named NFCA First-Team All-. American to become the first pitcher in program history to win first-team accolades
- Maddie Penta tosses just the third perfect game in program history and the first since 2017 with her flawless outing versus Georgia State on Feb. 29,2024
- Maddie Penta set the program record for most SEC Pitcher of the Week selections with six.
- 700th Career Victory: Auburn 4, No. 4
- Tennessee 1 on March 31, 2024.

#### PACK THE PLAINS

» With the addition of a brand new outfield deck behind left field, one of the greatest environments in college softball is getting even better.

» Since Mickey Dean took over the helm in 2018, Auburn is just one of five programs in the country to surpass 300,000+ accumulated attendance, joining Alabama, LSU, Arizona and Arkansas. Auburn ranks fifth among the group with an attendance average mark of 1,601 fans per game.

» With 27 home games under its belt, Auburn ranks eighth in the country in accumulated attendance with 47,493 fans visiting Jane B. Moore Field. It's average attendance mark of 1,759 is also good for 11th in the country.

#### IT JUST MEANS MORE ... WINS

» Since the expansion of the SEC with the additions of Missouri and Texas A&M in 2014, Auburn has cemented itself as one of the winningest programs in the SEC.

» Winning 40 or more games in eight of the last 10 seasons. Auburn ranks sixth in the SEC with 436 wins in the last decade. Florida (528), Alabama (481),

# NOTEBOOK

Tennessee (460), LSU (446) and Georgia (443) wrap up the top five. Auburn is one of six programs in the SEC to surpass 430+ wins since 2014.

#### K-KOUNTER

» One of the top coaches when it comes to developing pitchers, Auburn during the Mickey Dean era has been a strikeout powerhouse.

» Since 2018, Auburn is just one of nine teams in the country to record 2,400 or more strikeouts. Auburn ranks ninth in the nation with 2,400 strikeouts in that span while ranking third in the SEC behind only Alabama and Mississippi State.

#### TOTAL STRIKEOUTS SINCE 2018

2,833
2,806
2,784
2,668
2,651
2,637
2,499
2,437
2,400
2,367
2,351
2,346
2,316
2,307
2,255

» The one common factor in Auburn's recent success in the circle is from an All-American performance by Maddie Penta. Penta has accounted for 37% of Auburn's strikeout totals since 2018.

» With 211 strikeouts to her credit through just 28 appearances, Penta already has more total strikeouts than 171 Division I programs this season, including Power 5 teams like Arizona State (209), Oregon State (209), Kansas (191), Wisconsin (191), Minnesota (182), Arizona (181), Oregon (177), Texas Tech (176), Purdue (167), Nebraska (163), Iowa State (161), Iowa (145) and Houston (119).

#### COMING IN CLUTCH

» When the pressure is on, these Tigers come up clutch at the plate.

» The latest addition to list is junior Annabelle Widra.
She toled her first late-inning heroics of her career as her RBI in the fifth inning put the Tigers in front in their comeback effort over No. 24 Kentucky.
» With her game-tying and game-winning solo home runs in Auburn's marathon win at Ole Miss, Icess Tresvik took over as the team leader with seven career game-tying or game-winning RBI in the fifth inning or later.

#### CAREER GAME-TYING & GAME-WINNING RBI IN 5TH INNING OR LATER

	GAME-TYING RBI	GAME-WINNING RBI	TOT.
Anna Wohlers	3	3	6
Icess Tresvik	5	2	7
Makayla Pack	er 1	3	4
Nelia Peralta	-	3	3
Amelia Lech	1	2	3
Rose Roach	-	2	2
Mariah Penta	1	-	1
Axe Milanows	ki 1	-	1
Annabelle Wi	dra -	1	1

MS. PACK-MAN & THE ANGEL IN THE OUTFIELD » Earning the nicknames of Ms. PACK-Man and the Angel in the Outfield for their home run robs, diving plays and outfield assists throughout their careers, Makayla Packer and Icess Tresvik have earned their spots on the list of Auburn softball's great outfielders,

# **RECORD WATCH**

joining the likes of Tiffany Howard, Alyssa Rivera and Morgan Estell.

» The duo are quickly climbing the ranks in Auburn's record book for most outfield assist in a Tiger career.

	CA	REER OUTFIELD ASSIS	TS
7.	10	Marcella Passarelli	1998-01
8.	9	Taryn Gray	2006-09
	9	Shannon Anderson	2002-04
	9	Sarah Orozco	1999-01
	9	Makayla Packer	2021-Pr.
12.	8	Tyler King	2020-21
13.	7	Jodié Van Ooyen	2000-03
	7	Jennifer Page	1997-98
	7	Icess Tresvik	2023-Pr.

#### **MILESTONE TRACKER**

MILESTONE	PLAYER	HAS	NEEDS
900 Strikeouts	Maddie Penta	888	12
500 Strikeouts	Shelby Lowe	456	44
150 Hits	Makayla Packer	133	17
100 RBI	Nelia Peralta	88	12
100 Runs Score	d Nelia Peralta	75	25
70 Stolen Bases	Makayla Packer	66	4

## SEASON RECORD TRACKER

#### **STOLEN BASE PERCENTAGE (MIN. 15 ATTEMPTS)** 4 905 Shannon Anderson (19-21) 2003

•••			
4.		Shannon Anderson (19-21)	2003
5.	.895	lcess Tresvik (17-19)	2024
6.	.882	Makayla Packer (15-17)	2024
	.882	Ashley Griffin (15-17)	2005
	.882	Chris Steiner (15-17)	1999
8.	.867	Caitlin Stangl (13-15)	2011
	.867	Sara Dean (13-15)	2004
	.867	Emily Carosone (13-15)	2013
TRIPLE			
1.	6	Tiffany Howard	2015
2.	4	Makayla Packer	2024
	4	Kendall Veach	2017
	4	Tiffany Howard	2016
	4	Sara Dean	2005
		N BASES	4000
6.	19	Kim Blair (19-23)	1998
	19	Shannon Anderson (19-21)	2003
8.	18	Alyssa Rivera (18-21)	2019
9.	17	Icess Tresvik (17-19)	2024
	JENT	BATTING AVERAGE (MIN	1 100 IP)
5.	.174	Jenee Loree (131.1 IP)	2012
6.	.180		2024
7.	.181	Maddie Penta (195.0 IP)	2022
7.			LULL
STRIKE	OUTS	/7 INN. (MIN. 100 IP)	
8.	9.14	Hollie Currie (219.0 IP)	2006
9.	9.14	Maddie Penta (161.2 IP)	2024
10.	8.70	Hollie Currie (124.2 IP)	2007
SHUTO	UTS		
4.	8	Maddie Penta	2023
5.	7	Beth DiPietro	2005
6.	7	Maddie Penta	2024
	•		

## @AuburnSoftball | #WarEagle

STRIP	<b>(EOUTS</b>		
8.	250	Holly Currie	2005
9.	236	Anna Thompson	2008
10.	211	Maddie Penta	2024
	211	Kristen Keyes	2002

#### **CAREER RECORD TRACKER**

HIGHE	ST STOLEN B	ASE PCT. (MIN. 30	ATT.)
1.		/la Packer (66-75)	2021-Pr.
2.		n Anderson (73-83)	2002-04
3.		ria Draper (56-64)	2014-18
<b>4</b> .			2014-10 2022-Pr.
		ey Smith (34-39)	
5.	.846 Marcell	a Passarelli (33-39)	1998-01
TRIPLE	s		
1.	11 Ti	ffany Howard	2013-16
2.	10 M	akayla Packer	2021-Pr.
HIT BY	ытсц		
3.		Justus Perry	2017-21
		,	
4.		1organ Estell	2011-15
5.		Ashley Moore	1999-02
	26 M	akayla Packer	2021-Pr.
STOLE	N BASES		
1.	73 Shanno	n Anderson (73-83)	2002-04
2.		/la Packer (66-75)	2021-Pr.
3.		ia Draper (56-64)	2014-18
7.	35 Chris	s Steiner (35-42)	1997-99
8.		en Walton (34-47)	2004-07
		ey Smith (34-39)	2022-Pr.
		cy onnen (04 07)	
EARNE	D RUN AVER	AGE (MIN. 350 IP)	
1.	1.60 Makay	la Martin (485.1 IP)	2016-19
2.		Carlson (520.2 IP)	2016-18
3.		ie Penta (665.1 IP)	2021-Pr.
4.		n Keyes (637.0 IP)	2002-04
	i.// Miste		2002 04
8.	2.24 Angel	Bunner (459.0 IP)	2008-12
9.	2.24 Shelb	y Lowe (402.2 IP)	2021-Pr.
10.		Schmalz (351.1 IP)	2008-12
		IG AVERAGE (MIN	250 ID)
1.		hompson (713.0 IP)	2007-10
2.		ie Penta (665.1 IP)	2007 10 2021-Pr.
3.			
3. 	.181 Kriste	n Keyes (637.0 IP)	2002-04
6.	.215 Kaylee	Carlson (520.2 IP)	2016-18
7.		y Lowe (402.2 IP)	2021-Pr.
8.		la Martin (485.1 IP)	2016-19
		LOWED/7 INN. (M	
1.		y Lowe (402.2 IP)	2021-Pr.
2.		Bunner (459.0 IP)	2008-12
3.		Carlson (520.2 IP)	2016-18
4.		la Martin (485.1 IP)	2016-19
5.	2.07 Maddi	ie Penta (665.1 IP)	2021-Pr.
6.	2.11 Lauren	Schmalz (351.1 IP)	2008-12
1			

# **RECORD WATCH**

STRIK	EOUTS	/7 INN. (MIN. 350 IP)		FEW		ALLOWED (MIN. 350 I	P)
1.		Anna Thompson (713.0 IP)	2007-10	2.	149	Shelby Lowe (402.2 IP)	2021-Pr
2.	9.34	Maddie Penta (665.1 IP)	2021-Pr.	3.	156 K	(aylee Carlson (520.2 IP)	2016-18
3.	8.50	Holly Currie (644.0 IP)	2004-07	4.	158 L	auren Schmalz (351.1 IP).	2008-12
4.	7.99	Kristen Keyes (637.0 IP)	2002-04	5.	164	Beth DiPietro (418.0 IP)	2004-06
5.	7.93	Shelby Lowe (402.2 IP)	2021-Pr.	6.	188 A	Angel Bunner (459.0 IP)	2008-12
6.	6.99	Jenee Loree (480.2 IP)	2009-12	7.	202	Kristen Keyes (637.0 IP)	2002-04
0.	0.77		2007 12	8.	208 J	ennifer Lofton (418.0 IP)	2000-02
WINS	:					enisse Montalvo (412.2 IP)	1997-99
1.	, 73	Maddie Penta (73-35)	2021-Pr.	10.		Maddie Penta (665.1 IP)	2021-Pr
1. 2.	67	Kaylee Carlson (67-14)	2016-18				
۷.	0/		2010 10	FEW	EST EARN	IED RUNS ALLOWED (M	1IN. 350 IP
SAVE	c			4.		Shelby Lowe (402.2 IP)	2021-Pr
2.	J 11	Kristen Keyes	2002-04	5.		Angel Bunner (459.0 IP)	2008-12
۷.	11	Holly Currie	2002-04	6.		ime Rasmussen (371.2 IP)	1999-0
4.	8	Lauren Schmalz	2004-07	7.		ennifer Lofton (418.0 IP)	1999-0
4.	8	Kaylee Carlson					
	о 8	Beth DiPietro	2016-18	FFW	EST WALK	S ALLOWED (MIN. 350	IP)
-			2004-06	1.		Shelby Lowe (402.2 IP)	2021-Pr
7.	7	Mary Petrie	1998-01	2.		Angel Bunner (459.0 IP)	2008-12
	7	Shelby Lowe	2021-Pr.			auren Schmalz (351.1 IP)	
				3.	106 L	auren Schmaiz (SSI.TP)	2008-12
	ARANC			CTDU	KEOUTS		
2.	143	Holly Currie	2004-07			A <b>T</b> I	0007.10
3.	134	Lexi Davis	2013-16	1.	1078	Anna Thompson	2007-10
	134	Maddie Penta	2021-Pr.	2.	888	Maddie Penta	2021-Pr
				3.	782	Holly Currie	2004-07
7.	117	Marcy Harper	2013-16	4.	727	Kristen Keyes	2002-04
	117	Jenee Loree	2009-12	5.	480	Jenee Loree	2009-12
9.	111	Shelby Lowe	2021-Pr.	6.	456	Shelby Lowe	2021-Pr
GAM	ES STAR	TED		STRI	KEOUTS L	.OOKING	
1.	117	Maddie Penta	2021-Pr.	2.	184	Kristen Keyes	2002-04
2.	105	Holly Currie	2004-07	3.	161	Maddie Penta	2021-Pr
				4.	153	Holly Currie	2004-07
9.	80	Makayla Martin	2016-19	5.	131	Denisse Montalvo	1997-99
10.	70	Shelby Lowe	2021-Pr.	6.	110	Jenee Loree	2009-12
				7.	106	Angel Bunner	2008-12
сом	PLETE C	GAMES		8.	98	Marcy Harper	2013-16
1.	64	Kristen Keyes	2002-04	9.	94	Lauren Schmalz	2008-12
2.	54	Anna Thompson	2007-10	10.	93	Shelby Lowe	2021-Pr
2. 3.	51	Maddie Penta	2021-23			•	
э.	51	Madule Pelita	2021-25	MOS	T BATTER	S FACED	
снит				1.	2895	Anna Thompson	2007-10
	OUTS		0004.07	2.	2752	Holly Currie	2004-07
1.	23	Holly Currie	2004-07	3.	2663	Maddie Penta	2004 0/ 2021-Pr
_	23	Kristen Keyes	2002-04	J.	2005	Maudie Fenta	2021-61
3.	20	Maddie Penta	2021-Pr.	MOG	TATDATC	ACAINCT	
						AGAINST	2007 12
		SHUTOUTS		1.	2895	Anna Thompson	2007-10
1.	19	Kaylee Carlson	2016-18	2.	2389	Maddie Penta	2021-Pr
	19	Maddie Penta	2021-Pr.				
3.	17	Makayla Martin	2016-19			DING PCT. (MIN. 400 0	
	17	Ashlee Swindle	2017-20	1.		ubrie Lisenby (527-44-3)	2022-Pr
5.	16	Shelby Lowe	2021-Pr.	2.		zabeth Eisterhold (1414-152-9)	2009-12
	-	•	-	3.	.991 Ja	ade Rhodes (1305-44-12)	2013-16
	NGS PIT	CHED		4.	.990 C	ourtney Shea (510-58-6)	2015-18
1.	713.0		2007-10				
2.	665.1		2021-Pr.				
FFWF	ESTHIT	S ALLOWED (MIN. 350 IP	)				
2.	329	Shelby Lowe (402.2 IP)	/ 2021-Pr.				
2. 3.		Beth DiPietro (418.0 IP)					
	350 275		2004-06				
4.	375	Jenee Loree (480.2 IP)	2009-12				

## @AuburnSoftball | #WarEagle

		A	UBURN IN TI	HE SEC			
AUBURN'S SEC RANKINGS				2024 SEC	STANDIN	IGS	
Batting Average Double Plays per Game	.252 (12) .33 (10)				• • • • • • • • • •		
Double Flays per Game Doubles	.33 (10) 32 (13)	RANK	SCHOOL	SEC RECORD	PCT.	OVERALL RECORD	PCT.
Doubles per Game	0.74 (13)	1.	Tennessee	16-5	.762	37-9	.804
Earned Run Average	2.56 (8)	2.	Texas A&M	15-6	.714	39-9	.809
Fielding Percentage	.976 (4)	3.	Florida	14-7	.667	39-12	.765
Hit Batters	17 (1)						
Home Runs per Game	0.88 (8)	4.	Arkansas	13-8	.619	34-13	.723
On-Base Percentage	.362 (12)	5.	Georgia	11-10	.524	37-13	.740
Scoring Shutouts	4.21 (12) 10 (8)	6.	LSU	12-12	.500	36-13	.735
Slugging Percentage	.404 (12)	7.	Missouri	10-11	.476	37-14	.725
Stolen Bases per Game	1.44 (2)	8.	Mississippi State	10-11	.476	31-16	.660
Strikeout-to-Walk Ratio	4.26 (2)	9.	Alabama	9-12	.429	32-14	.696
Total Stolen Bases	62 (3)						
Triples per Game	0.14 (9)	10.	South Carolina	8-13	.381	32-18	.640
W/L Percentage	.593 (12)	11.	Kentucky	8-13	.381	30-18	.625
Walks	155 (9)	12.	AUBURN	7-14	.333	25-17-1	.593
INDIVIDUAL SEC RANKINGS	5	13.	Ole Miss	5-16	.238	28-23	.549
	•						
AMELIA LECH 12. Walks per Game	0.56				( IN THE SEC.		
I3. Home Runs	10					••	
4. Home Runs per Game	0.23						
<ol><li>Slugging Percentage</li></ol>	0.626	TUESDA	AY, APRIL 30		SUNDAY	MAY 5	
		Arkansas	at Central Arkansas	7 p.m.	Georgia at	Mississippi State	11 a.r
SHELBY LOWE 2. Walks Allowed per Seven Innings	1.46				Ole Miss at	Arkansas	1 p.r
4. Strikeout-to-Walk Ratio	1.40 4.64	WEDNE	SDAY, MAY 1				
16. Strikeouts per Seven Innings	4.04	Florida at	Florida State	6 p.m.			
23. Hits Allowed per Seven Innings	5.96						
1 3		THURSI	DAY, MAY 2				
KK MCCRARY		Kentucky	at Tennessee	6 p.m.			
7. Walks per Game	0.69	ALABAM	A AT AUBURN	7 P.M.			
21. Home Runs	8 5						
30. Hit by Pitch	5	FRIDAY,					
MAKAYLA PACKER			t Mississippi State	4 p.m.			
2. Triples per Game	0.09		at Tennessee	5 p.m.			
6. Stolen Bases per Game	.35		t South Carolina	5 p.m.			
8. Stolen Bases	15		A AT AUBURN	5 P.M.			
<ol><li>B. Hit by Pitch per Game</li></ol>	0.21		1 at Florida	6 p.m.			
10. Hit by Pitch	9		at Arkansas	6 p.m.			
MADDIE PENTA		Liberty at	LSU	6 p.m.			
1. Strikeouts	211	CATUR					
2. Starts	25		DAY, MAY 4				
2. Strikeouts per Seven Innings	9.1		A AT AUBURN	11 A.M.			
2. Innings Pitched	161.2	U U	t Mississippi State	12 p.m.			
3. Shutouts	7		1 at Florida	1 p.m.			
<ol><li>Strikeout-to-Walk Ratio</li></ol>	4.69		at Tennessee	1p.m.			
4. Complete Games	13		at Arkansas	3 p.m.			
6. Earned Run Average	1.73		It South Carolina	5 p.m.			
<ol> <li>Hits Allowed per Seven Innings</li> <li>Victories</li> </ol>	4.55 13	Liberty at	LSU	5 p.m.			
11. Pitching Appearances	28						
ICESS TRESVIK 4. Stolen Bases	17						
5. Stolen Bases per Game	0.40						
ANNA WOHLERS							
14. Sacrifice Flies	3						
18. Hit by Pitch	7						
· · · · · · · · · · · · · · · · · · ·	•						

## ALABAMA | MAY 2-4

	A	UB	URN AC	ROSS TH
		1		CHES POLL
Batting Average Double Plays per Game Doubles Doubles per Game Earned Run Average Fielding Percentage Hit Batters Home Runs per Game On-Base Percentage Scoring	.252 (223) .33 (107) 32 (281) 0.74 (282) 2.56 (35) .976 (17) 17 (49) 0.88 (60) .362 (112) 4.21 (156)	<b>RK.</b> 1. 2. <b>3.</b> 4. 5. 6. 7. <b>8.</b>	TEAM Texas (30) Oklahoma (2) Tennessee Oklahoma Sta Duke Stanford UCLA Texas A&M	37-
Shutouts Slugging Percentage Stolen Bases per Game Strikeout-to-Walk Ratio Total Stolen Bases Triples per Game W/L Percentage Walks	10 (36) .404 (136) 1.44 (51) 4.26 (3) 62 (63) 0.14 (174) .593 (97) 155 (65)	11. 12. <b>13.</b> 14. <b>15.</b> <b>16.</b>	Georgia <b>Arkansas</b>	31-1 36-1 39- 40-1 37- 37- 34-1 38-11 32-1
INDIVIDUAL NCAA RANKIN SHELBY LOWE 30. Strikeout-to-Walk Ratio	NGS 4.64		Arizona California Mississippi Sta	32-15 33-1
KK MCCRARY         41.       Walks per Game	0.69			38- rsity 40- 33- <b>30-</b> 1
<ul> <li>MADDIE PENTA</li> <li>Strikeouts</li> <li>Shutouts</li> <li>Strikeouts per Seven Innings</li> <li>Starts</li> <li>Innings Pitched</li> <li>Strikeout-to-Walk Ratio</li> <li>Hits Allowed per Seven Innings</li> <li>Earned Run Average</li> </ul>	211 7 9.1 25 161.2 4.69 4.55 1.73	Mian	Oregon Northwestern, S ni, Texas State, C nia, Baylor	Grand Canyon,
ACTIVE D1 CAREER LEADE	ERS		RK. T	
<ul> <li>15. Strikeouts per Seven Innings</li> <li>49. Earned Run Average</li> </ul> MAKAYLA PACKER	7.93 2.24		2. C <b>3. T</b> <b>4. T</b>	exas Dklahoma <b>ennessee</b> exas <b>A&amp;M</b>
43. Triples MADDIE PENTA	10		6. D 7. U	Oklahoma State Duke ICLA <b>Urkansas</b>
<ol> <li>Games Started</li> <li>Strikeouts</li> <li>Strikeouts per Seven Innings</li> <li>Wins</li> <li>Shutouts</li> <li>Innings Pitched</li> <li>Earned Run Average</li> <li>Appearances</li> <li>Complete Games</li> </ol>	117 888 9.34 73 20 665.1 1.75 134 51		9. S 10. M 11. F 12. F 13. G 14. V 15. L 16. L 17. T	tanford fissouri lorida State lorida Georgia Vashington ouisiana SU exas State
			<b>19.</b> A <b>20.</b> N 21. N 22. A 23. N	Y <b>irginia Tech</b> Jabama Iorthwestern 1iami Jizona 1ississippi State

JB	URN	ACR	OSS '	THE	COL	JNTRY.	•
	<u> </u>						

DACHES POLL			USA SOFTBAL	D1 SOFT		
	RECORD	RK.	TEAM	RECORD	RK.	TEAM
)	42-6	1.	Texas (25)	42-6	1.	Texas
a (2)	45-4	2.	Oklahoma	45-4	2.	Oklahoma
e	37-9	3.	Tennessee	37-9	3.	Tennessee
a State	42-8	4.	Oklahoma State	42-8	4.	Oklahoma S
	44-6	5.	Duke	44-6	5.	Stanford
	39-11	6.	UCLA	30-10	6.	UCLA
	30-10	7.	Stanford	39-11	7.	Duke
м	39-9	8.	Texas A&M	39-9	8.	Arkansas
on	31-10	9.	Florida	39-12	9.	Washingtor
	36-13	10.	Washington	31-10	10.	Texas A&M
	39-12	11.	Arkansas	34-13	11.	Florida Stat
ate	40-10	12.	Georgia	37-13	12.	Florida
	37-13	13.	LSU	36-12	13.	LSU
	37-13	14.	Florida State	40-10	14.	Georgia
	34-13	15.	Missouri	37-13	15.	Missouri
lech	38-11-1	16.	Alabama	32-14	16.	Arizona
	32-14	17.	Louisiana	38-15	17.	Louisiana
	32-15-1	18.	Virginia Tech	38-11-1	18.	Virginia Te
	33-15	19.	Mississippi State	30-16	19.	Mississippi
oi State	30-16	20.	Arizona	32-15-1	20.	Boston Univ
	38-14	21.	Oregon	27-16	21.	Northwest
niversity	40-4	22.	Clemson	33-16	22.	Alabama
-	33-16	23.	Northwestern	31-9	23.	Oregon
,	30-18	24.	Kentucky	30-18	24.	South Caro
	27-16	25.	Miami-Ohio	40-7	25.	Cal
		1			1	

RV: Boston U, Texas State, California, South Carolina, Baylor, AUBURN,

Eastern Kentucky, Virginia, Michigan

## **FBALL POLL**

RK.	TEAM	RECORD
1.	Texas	42-6
2.	Oklahoma	45-4
3.	Tennessee	37-9
4.	Oklahoma State	42-8
5.	Stanford	39-11
6.	UCLA	30-10
7.	Duke	44-6
8.	Arkansas	34-13
9.	Washington	31-10
10.	Texas A&M	39-9
11.	Florida State	40-10
12.	Florida	39-12
13.	LSU	36-12
14.	Georgia	37-13
15.	Missouri	37-13
16.	Arizona	32-15-1
17.	Louisiana	38-15
18.	Virginia Tech	38-11-1
19.	Mississippi State	30-16
20.	Boston University	45-4-1
21.	Northwestern	31-9
22.	Alabama	32-14
23.	Oregon	27-16
24.	South Carolina	32-18
25.	Cal	33-15

# OFTBALL AMERICA POLL

RK.	TEAM	RECORD
1.	Texas	42-6
2.	Oklahoma	45-4
3.	Tennessee	37-9
4.	Texas A&M	39-9
5.	Oklahoma State	42-8
6.	Duke	44-6
7.	UCLA	30-10
8.	Arkansas	34-13
9.	Stanford	39-11
10.	Missouri	37-13
11.	Florida State	40-10
12.	Florida	39-12
13.	Georgia	37-13
14.	Washington	31-10
15.	Louisiana	38-14
16.	LSU	36-13
17.	Texas State	39-13
18.	Virginia Tech	38-11-1
1 <b>9</b> .	Alabama	32-14
20.	Northwestern	31-9
21.	Miami	40-7
22.	Arizona	32-15-1
23.	Mississippi State	30-16
24.	Boston University	40-4
25.	Michigan	37-14
RV: \	/irginia, Charlotte	

AU IN THE POLLS							
wк	NFCA	USA	D1	SA	RPI		
PRE	19	20	19	20			
WK1	25	24	NR	25			
WK2	RV	24	NR	24			
WK3	RV	25	NR	NR			
WK4	25	25	NR	24	17		
WK5	25	RV	NR	RV	19		
WK6	25	RV	NR	NR	24		
WK7	RV	RV	NR	NR	24		
WK8	RV	RV	NR	NR	21		
WK9	RV	RV	NR	NR	22		
WK10	RV	RV	NR	RV	15		
WK11	RV	RV	NR	NR	19		
WK12	NR	RV	NR	NR	22		
WK12	NR	RV	NR	NR	22		

## @AuburnSoftball | #WarEagle

## UNDER COACH DEAN...

UNDERCO	DACH DEA	N						
	2024	AT AUBURN						
Overall	25-17-1	231-126-1						
Home	17-9-1	153-41-1						
Away	5-8	43-59						
Neutral	3-0	35-26						
vs. SEC	7-14	61-82						
Series Game One Series Game Two	2-5 0-7	20-29 16-31						
Series Game Three	5-2	25-22						
vs. Non-Conference	18-3-1	170-44-1						
Day Games	18-14-1	170-94-1						
Night Games	7-3	61-32						
Extra Innings	3-1	11-14						
vs. Left-Handed Starters	3-3	22-20						
vs. Right-Handed Starter		209-106-1						
Starter receives decision	17-15	178-103						
Reliever receives decision Starter goes 5+ innings	n <u>8-2</u> 17-9	<u>53-23</u> 146-59						
Starter goes less than 5 inn		85-67-1						
Scoring First	20-5-1	178-32-1						
Opponent Scores First	5-12	53-94						
Leading after 5 innings	15-0-1	152-12-1						
Trailing after 5 innings	4-15	14-90						
Tied after 5 innings	1-1	13-17						
Leading after 6 innings	14-0	144-6						
Trailing after 6 innings	0-15	4-95						
Tied after 6 inning	4-1	15-14						
vs. Ranked Opponents vs. Top-10 Opponents	7-12 3-3	43-87 11-35						
Shutouts	10-2	91-31						
One-Run Games	8-3	37-51						
Two-Run Games	2-3	30-15						
Scoring 0-2 Runs	5-14	25-93						
Scoring 3-5 Runs	8-1-1	76-25-1						
Scoring 6-9 Runs	10-2	90-8						
Scoring 10+ Runs	2-0	40-0						
Opponent Scores 0-2 Run		182-27						
Opponent Scores 3-5 Run Opponent Scores 6-9 Run		41-49-1 8-38						
Opponent Scores 10+ Run		0-12						
Out-Hit Opponent	17-4	187-17						
Out-Hit by Opponent	7-12	30-99						
Hits are Tied	1-1-1	14-10-1						
Without Hitting a Homer		70-75						
Hitting a Homer	13-7-1	161-51-1						
Opponent Doesn't Hit a Hom		166-45						
Opponent Hits a Homer	7-16-1	65-81-1						
Errorless	18-6 6-7	131-37						
Committing One Error Committing 2+ errors	1-4-1	65-49 35-40-1						
Opponent is errorless	8-10	63-60						
	JERSEY							
White	4-4	53-29						
Navy	5-6-1	63-39-1						
Orange	10-2	50-22						
Gray	3-3	30-19						
Pinstripe	3-1	32-15						
Pink	0-0	3-0						
Teal	0-1 OF WEEK	0-1						
Monday BY DAY	1-0	5-1						
Tuesday	2-0	5-1						
Wednesday	2-0	24-4						
Thursday	3-0	15-4						
Friday	6-4	66-31						
Saturday	4-10-1	60-57-1						
Sunday	7-3	56-28						
BY MONTH								
February March	8-2-1	92-18-1						
March April	8-9 9-6	77-38-0 48-43						
May	9-0 0-0	46-43 15-27						
June	0-0	0-0						
	- •							

# AUBURN BY THE NUMBERS

7-14

#### VERSUS CONFERENCE SEC

SEC	7-14
Alabama	0-0
Arkansas Kentucky	1-2
LSU	
Missouri	
Ole Miss	1-2
Tennessee	1-2
Texas A&M	
ACC	1-2-1
Georgia Tech	1-1
Virginia Tech	0-1-1
AMERICAN	3-0
North Texas	
Wichita State	1-0
UAB	
BIG SOUTH	2-0
USC Upstate	
BIGTEN	1-0
Northwestern	
BIG WEST	1-0
UC Davis	
CONFERENCE USA	2-0
Louisiana Tech	
MISSOURI VALLEY	2-1
Belmont	1-0
Northern Iowa	1-1
OHIO VALLEY	2-0
Southeast Missouri State	2-0
SOUTHERN	1-0
Samford	1-0
SUN BELT	2-0
Georgia State	1-0
Troy	1-0
PAC 12	1-0
Utah	1-0

#### COME FROM BEHIND WINS [7]

DATE	OPPONENT	DEFICIT(S)	FINAL
March 2	USC Upstate	1-4	W, 10-4
March 3	USC Upstate	2-4	W, 8-4
April 5	Georgia Tech	0-3	W, 4-3
April 12	LSU	1-2	W, 3-2
April 14	LSU	0-1	W, 3-1
April 22	Kentucky	0-1	W, 4-1
April 26	Ole Miss	0-1	W, 2-1

#### WALK-OFF WINS [7]

DATE	OPPONENT	SCORE (I	NN.)	GW PLAY
Feb. 15	Utah	1-0 (7)	Pa	icker BB, RBI
Feb. 23	SEMO	8-0 (5)	V	/idra HR, RBI
Feb. 24	SEMO	13-5 (5)	E7F, T	resvik scored
Feb. 29	Georgia State	8-0 (6)	Clem	mons 1B, RBI
March 3	North Texas	8-0 (6)	Mar. Pe	nta HR, 3 RBI
March 3	USC Upstate	8-4 (7)	Pac	ker HR, 4 RBI
April 5	Louisiana Tech	9-1 (5)	١	Nidra 1B, RBI

#### AUBURN VS. RANKED OPPONENTS

2024 RESULTS				BREAKDOWN			
DATE	OPPONENT	RANKING*	RESULT	YEAR	RECORD	RANKING	RECORD
Feb. 15	Utah	13	W. 1-0	1997	2-6	1	3-17
March 8	Missouri	12	L. 2-5	1998 1999	1-11 0-8-1	2	3-13
March 9		12	L. 0-5	2000	4-14	3	4-21
			, -	2000	2-12	4	11-19
March 10		12	W, 4-0	2002	5-13	5	2-7
March 16	Arkansas	20	L, 1-6	2003	1-15	6	7-26
March 16	Arkansas	20	L, 1-5	2004	11-12	/	6-12
March 17	Arkansas	20	W, 2-1	2005	8-8	8	8-18 3-11
	Texas A&M	12	L, 1-5	2006	5-12 0-12	9 10	3-11 3-19
				2007	0-12 5-14	10	
	Texas A&M	12	L, 2-3	2009	3-15	12	13-17 16-17
March 24	Texas A&M	12	L, 6-14 (5)	2010	2-17	13	13-19
March 29	Tennessee	4	L, 1-5	2011	7-14	14	6-17
March 30	Tennessee	4	L, 4-8	2012	4-14	15	15-15
	Tennessee	4	W, 4-1	2013	2-10	16	12-15
		-	,	2014	10-14 22-9	17	2-5
April 12	LSU	6	W, 3-2	2015	22-9 19-11	18	9-13
April 13	LSU	6	L, 0-2	2017	13-10	19	7-12
April 14	LSU	6	W, 3-1	2018	9-11	20	5-10
April 20	Kentucky	24	L, 2-5	2019	7-17	21	5-13-1
April 21	Kentucky	24	L, 1-2	2020	2-7	22	3-1
•	,			2021	6-16	23	7-3
April 22	Kentucky	24	L, 4-1	2022	5-13 7-10	24	4-10
				2023	7-10	25	2-7
*RANKINGS FROM NFCA COACHES POLL			TOTAL	169-337-1	TOTAL	169-337-1	

## ALABAMA | MAY 2-4

## **AUBURN HITTING BY THE NUMBERS**

#### HITTING

HITTING	
Clemmons Records Hit	5-3-1
Clemmons Records Multi-Hit Game	0-0
Clemmons Hits Home Run	0-0
Elkins Records Hit	7-3
Elkins Records Multi-Hit Game	1-0
Elkins Hits Home Run	2-0
Lech Records Hit	10-7-1
Lech Records Multi-Hit Game	3-1
Lech Hits Home Run	4-3-1
Lisenby Records Hit	2-3
Lisenby Records Multi-Hit Game	0-0
Lisenby Hits Home Run	0-0
Martin Records Hit	1-0
Martin Records Multi-Hit Game	
Martin Hits Home Run	0-0
McCrary Records Hit	17-6-1
McCrary Records Multi-Hit Game	
McCrary Hits Home Run	3-2-1
McNemar Records Hit	0-1
McNemar Records Multi-Hit Game	0-0
McNemar Hits Home Run	0-0
Milanowski Records Hit	3-1
Milanowski Records Multi-Hit Game	0-0
Milanowski Hits Home Run	0-0
Packer Records Hit	
Packer Records Multi-Hit Game	6-1
Packer Records Home Run	2-0
Penta, Mariah Records Hit	
Penta, Mariah Multi-Hit Game	1-0
Penta, Mariah Hits Home Run	2-1
Peralta Records Hit	15-7
Peralta Records Multi-Hit Game	
Peralta Hits Home Run	2-0
Roach Records Hit	4-5-1
Roach Records Multi-Hit Game	1-2
Roach Hits Home Run	0-0
Roberts Records Hit	2-1
Roberts Records Multi-Hit Game	
Roberts Hits Home Run	0-0
Smith Records Hit	3-2
Smith Records Multi-Hit Game	
Smith Hits Home Run	0-0
Stroud Records Hit	0-0
Stroud Records Multi-Hit Game	0-0
Stroud Hits Home Run	0-0
Tresvik Records Hit	16-11
Tresvik Records Multi-Hit Game	
Tresvik Hits Home Run	1-2
Widra Records Hit	6-4
Widra Records Multi-Hit Game	
Widra Hits Home Run	1-0
Wohlers Records Hit	18-8
Wohlers Records Multi-Hit Game	
Wohlers Hits Home Run	3-2

#### LEADING OFF

McCrary	10-7
Packer	0-1
Peralta	3-2-1
Roach	5-2
Wohlers	7-5

SOLO	2R	ЗR	GS	TOTAL
11	8	3	3	26
18	4	3		25
14	8		1	23
13	7		1	21
8	4		2	14
7	2			9
4	2			6
1	2	1		4
	1	1	1	3
1	1			2
	1			1
		1		1
	11 18 14 13 8 7	11     8       18     4       14     8       13     7       8     4       7     2       4     2       1     2	$\begin{array}{cccccccccccccccccccccccccccccccccccc$	$\begin{array}{cccccccccccccccccccccccccccccccccccc$

#### 2024 BREAKDOWN

Total38
At Jane B. Moore Field27
On the Road9
At Neutral Sites2
vs. RHP 37
vs. LHP1
w/0 Outs12
w/1 Out12
w/2 Outs14
Solo21
Two Run11
Three Run2
Grand Slam4
Back-to-Back Jacks1
Pinch-Hit Homer1
Walk-Off2
Opponent Total48
Last HR Given Upat Ole Miss (4/28/24)
Consecutive Games w/o HR (Season Long) 0 (4)

#### **2024 TOUCH'EM ALL TRACKER**

PLAYER DA	ATE	OPPONENT	ON-BASE	OUTS
1. A. Lech Fe	eb. 9	Virginia Tech	0	1
2. K. McCrary Fe	eb. 9	Belmont	0	0
3. K. McCrary Fe	eb. 10	Virginia Tech	0	0
4. A. Lech Fe	eb. 10	Virginia Tech	1	2
5. A. Lech Fe	eb. 15	UCDavis	3	2 2
6. A. Lech Fe	eb. 15	UC Davis	1	1
7. A. Widra Fe	eb. 23	SEMO	0	0
8. A. Widra Fe	eb. 23	SEMO	0	2
9. A. Lech Fe	eb. 24	SEMO	0	0
10. N. Peralta Fe	eb. 24	SEMO	3	1
11. Mar. Penta Fe	eb. 24	SEMO	1	2
12. S. Elkins Ma	arch 2	USC Upstate	1	1 2 2 2 1
13. N. Peralta Ma	arch 2	USC Upstate	1	2
14. K. McCrary Ma	arch 3	North Texas	1	2
15. A. Wohlers Ma	arch 3	North Texas	1	2
16. Mar. Penta Ma	arch 3	North Texas	2	1
17. S. Elkins Ma	arch 3	USC Upstate	0	0
18. M. Packer Ma	arch 3	USC Upstate	3	0
19. A. Lech Ma	arch 10	Missouri	0	0
20. A. Lech Ma	arch 10	Missouri	1	0
21. A. Wohlers Ma	arch 19	Troy	0	1
22. A. Wohlers Ma	arch 23	Texas A&M	0	2
23. A. Lech Ma	arch 23	Texas A&M	0	2 2
24. Mar. Penta Ma	arch 24	Texas A&M	3	1
25. K. McCrary Ma	arch 30	Tennessee	0	1
26. K. McCrary Ma	arch 30	Tennessee	0	2
27. I. Tresvik Ma	arch 30	Tennessee	1	1
28. A. Lech Ap	oril 3	Samford	2	1 2 2
29. K. McCrary Ap	oril 3	Samford	1	
30. A. Wohlers Ap	oril 5	Louisiana Tech	0	1
31. K. McCrary Ap	oril 5	Louisiana Tech	0	1

#### PLAYER DATE OPPONENT ON-BASE OUTS 32. I. Tresvik April 6 Georgia Tech 0 33. A. Wohlers April 6 Georgia Tech 0 0 34. A. Lech April 21 Kentucky 0 0 35. M. Packer April 22 2 Kentucky 0 Ole Miss 2 36. I. Tresvik April 26 0 37. I. Tresvik April 26 Ole Miss 0 0 38. K. McCrary April 28 Ole Miss 0 1 MULTIPLE-HIT GAMES 2 3 4 5+ 2024 CAREER Icess Tresvik 6 7 2 \_ 8 24 Makayla Packer 7 30 Anna Wohlers 5 2 7 38 --Nelia Peralta 32 6 6 KK McCrary 4 2 14 -6 -Annabelle Widra 4 5 14 1 \_ \_ Amelia Lech 4 \_ 4 16 Rose Roach 2 1 3 5 Mariah Penta 1 --1 1 Skylar Elkins 1 1 1 Abbey Smith 2 ---1 1 Aubrie Lisenby 6 41 8 0 0 49 183 TEAM MULTIPLE-RBI GAMES 2 CAREER 3 4 5+ 2024 Amelia Lech 4 3 -1 8 22 23 Nelia Peralta 5 \_ 1 6 23 Icess Tresvik 4 1 -5 -4 KK McCrary 4 \_ -8 \_ Skylar Elkins 4 \_ \_ -4 4 2 Mariah Penta 1 1 \_ Δ 4 Makayla Packer 3 -4 15 1 Anna Wohlers 2 1 \_ \_ 3 22 Annabelle Widra 3 \_ 3 7 Rose Roach \_ 1 --1 5 Aubrie Lisenby \_ 1 \_ \_ 1 8 **Riley McNemar** \_ 2 \_ \_ \_ Axe Milanowski TEAM 29 9 2 2 43 145 HITTING STREAKS CURRENT 2024 CAREER Makayla Packer 6 9 Icess Tresvik 1 6 6 Amelia Lech 2 5 5 Anna Wohlers 5 5 KK McCrary 3 5 5 4 5 Rose Roach Chalea Clemmons 3 3 3 Nelia Peralta 3 11 -------Mariah Penta 3 3 Skylar Elkins ----3 3 Aubrie Lisenby 2 4 ------Annabelle Widra 2 4 2 Abbey Smith 4 ----Axe Milanowski ----2 2 Thalia Martin ---1 1 Millie Roberts ----1 1 Riley McNemar 1 1 1 REACHED BASE CURRENT 2024 CAREER Makavla Packer 15 15 Amelia Lech 6 13 13 29 Nelia Peralta \_\_\_\_ 11 5 KK McCrary 10 10 Anna Wohlers ---8 8 Rose Roach 1 7 10 7 Icess Tresvik 1 7 Chalea Clemmons 3 4 4 Mariah Penta \_\_\_\_ 4 4 Skylar Elkins \_\_\_ 3 3 Axe Milanowski 3 3 1 Aubrie Lisenby 3 8 Annabelle Widra 2 4 ---Abbey Smith \_\_\_ 2 5 Millie Roberts ----2 2 Thalia Martin \_\_\_ 1 1 **Riley McNemar** 1 1 2 Maddie Penta 1 1

# 2024 RESULTS

## OVERALL RECORD: 25-17-1 | SEC: 7-14 | HOME: 17-9-1 | AWAY: 5-8 | NEUTRAL: 3-0

Date		Opponent	W/L	SCORE	INNINGS	OVERALL	SEC	PITCHER OF RECORD	ATTENDANCE	TIME
Feb. 9	!	VIRGINIA TECH	Ĺ	1-8	(8)	0-1-0	0-0-0	M. Penta (L, 0-1)	1,825	2:29
Feb. 9	!	BELMONT	W	6-1	7	1-1-0	0-0-0	A. Widra (W, 1-0)	1,825	2:06
Feb. 10	!	<b>VIRGINIA TECH</b>	Т	5-5	6	1-1-1	0-0-0	NONE	1,790	5:18
Feb. 14	@	vs. Wichita State	W	8-6	(8)	2-1-1	0-0-0	M. Penta (W, 1-1)	564	3:47
Feb. 15	@	vs. UC Davis	W	6-3	7	3-1-1	0-0-0	S. Lowe (W, 1-0)	579	1:55
Feb. 15	@	vs. #13 Utah	W	1-0	7	4-1-1	0-0-0	M. Penta (W, 2-1)	589	2:12
Feb. 23	#	SEMO	W	8-0	5	5-1-1	0-0-0	S. Lowe (W, 2-0)	1,533	1:18
Feb. 24	#	UNI	L	2-4	7	5-2-1	0-0-0	M. Penta (L, 2-2)	1,709	2:07
Feb. 24	#	SEMO	W	13-5	5	6-2-1	0-0-0	A. Widra (W, 2-0)	1,709	2:05
Feb. 25	#	UNI	W	1-0	7	7-2-1	0-0-0	M. Penta (W, 3-2)	1,518	1:35
Feb. 29		GEORGIA STATE	W	8-0	6	8-2-1	0-0-0	M. Penta (W, 4-2)	1,399	1:45
March 2	\$	NORTHWESTERN	W	1-0	7	9-2-1	0-0-0	M. Penta (W, 5-2)	1,814	1:52
March 2	\$	USC UPSTATE	W	10-4	7	10-2-1	0-0-0	A. Widra (W, 3-0)	1,814	1:54
March 3	\$	NORTH TEXAS	W	8-0	6	11-2-1	0-0-0	M. Penta (W, 6-2)	1,637	1:43
March 3	\$	USC UPSTATE	W	8-4	7	12-2-1	0-0-0	S. Lowe (W, 3-0)	1,637	1:54
March 8	*	at #12 Missouri	L	2-5	7	12-3-1	0-1-0	M. Penta (L, 6-3)	1,935	2:10
March 9	*	at #12 Missouri	L	0-5	7	12-4-1	0-2-0	A. Widra (L, 3-1)	2,222	2:00
March 10	*	at #12 Missouri	W	4-0	7	13-4-1	1-2-0	M. Penta (W, 7-3)	2,086	2:20
March 16	*	#20 ARKANSAS-1	L	1-6	7	13-5-1	1-3-0	M. Penta (L, 7-4)	1,845	1:50
March 16	*	#20 ARKANSAS-2	L	1-5	7	13-6-1	1-4-0	S. Lowe (L, 3-1)	1,845	2:22
March 17	*	#20 ARKANSAS	W	2-1	7	14-6-1	2-4-0	M. Penta (W, 8-4)	1,620	1:52
March 19		at Troy	W	4-3	(10)	15-6-1	2-4-0	S. Lowe (W, 4-1)	937	3:20
March 22	*	at #12 Texas A&M	L	1-5	7	15-7-1	2-5-0	S. Lowe (L, 4-2)	1,924	2:00
March 23	*	at #12 Texas A&M	L	2-3	7	15-8-1	2-6-0	M. Penta (L, 8-5)	1,898	1:49
March 24	*	at #12 Texas A&M	L	6-14	5	15-9-1	2-7-0	E. Rolfe (L, 0-1)	1,687	2:01
March 29	*	#4 TENNESSEE	L	1-5	7	15-10-1	2-8-0	M. Penta (L, 8-6)	1,967	2:20
March 30	*	#4 TENNESSEE	L	4-8	7	15-11-1	2-9-0	S. Lowe (L, 4-3)	2,056	2:17
March 31	*	#4 TENNESSEE	W	4-1	7	16-11-1	3-9-0	M. Penta (W, 9-6)	1,775	2:06
April 3		SAMFORD	W	8-0	5	17-11-1	3-9-0	M. Penta (W, 10-6)	1,671	1:34
April 5		LOUISIANA TECH	W	9-1	5	18-11-1	3-9-0	S. Lowe (W, 5-3)	1,820	1:38
April 5		GEORGIA TECH	W	4-3	7	19-11-1	3-9-0	A. Widra (W, 4-1)	1,820	2:14
April 6		LOUISIANA TECH	W	5-0	7	20-11-1	3-9-0	M. Penta (W, 11-6)	1,942	2:05
April 6		GEORGIA TECH	L	9-10	7	20-12-1	3-9-0	A. Widra (L, 4-2)	1,942	2:25
April 9		UAB	W	9-0	5	21-12-1	3-9-0	M. Penta (W, 12-6)	1,508	1:31
April 12	*	at #6 LSU	W	3-2	7	22-12-1	4-9-0	M. Penta (W, 13-6)	2,140	2:09
April 13	*	at #6 LSU	L	0-2	7	22-13-1	4-10-0	M. Penta (L, 13-7)	2,655	1:39
April 14	*	at #6 LSU	W	3-1	7	23-13-1	5-10-0	S. Lowe (W, 6-3)	2,621	2:05
April 20	*	#24 KENTUCKY	L	2-5	7	23-14-1	5-11-0	M. Penta (L, 13-8)	1,913	2:19
April 21	*	#24 KENTUCKY	L	1-2	7	23-15-1	5-12-0	M. Penta (L, 13-9)	1,826	1:57
April 22	*	#24 KENTUCKY	W	4-1	7	24-15-1	6-12-0	S. Lowe (W, 7-3)	1,733	2:08
April 26	*	at Ole Miss	W	2-1	(11)	25-15-1	7-12-0	S. Lowe (W, 8-3)	400	4:00
April 27	*	at Ole Miss	L	2-4	7	25-16-1	7-13-0	A. Widra (L, 4-3)	400	2:26
April 28	*	at Ole Miss	L	2-7	7	25-17-1	7-14-0	S. Lowe (L, 8-4)	400	2:04

# 2024 OVERALL STATISTICS



## 2024 Auburn Softball Overall Statistics for Auburn (as of Apr 28, 2024) (All games Sorted by Batting avg)



Record: 25-17-1 Home: 17-9-1 Away: 5-8 Neutral: 3-0 SEC: 7-14

Player	avg	gp-gs	ab	r	h	2b	3b	hr	rbi	tb	slg%	bb	hp	so (	gdp	ob%	sf	sh	sb-att	ро	а	е	fld%
3 Icess Tresvik	.311	43-43	119	23	37	3	0	4	16	52	.437	17	0	28	2	.394	1	1	17-19	48	5	0	1.000
22 Anna Wohlers	.301	43-43	113	26	34	8	0	5	17	57	.504	14	7	26	1	.401	3	0	6-6	108	54	4	.976
16 KK McCrary	.294	42-42	109	26	32	2	1	8	13	60	.550	29	5	22	0	.455	2	2	6-6	35	0	0	1.000
10 Makayla Packer	.275	43-43	102	22	28	3	4	2	15	45	.441	19	9	25	1	.427	1	6	15-17	66	3	0	1.000
13 Nelia Peralta	.243	41-41	115	12	28	3	1	2	23	39	.339	19	3	15	4	.362	1	1	4-5	63	57	9	.930
34 Amelia Lech	.242	43-42	91	14	22	5	01	.0	32	57	.626	24	3	31	2	.412	1	1	0-0	168	7	2	.989
17 Chalea Clemmons	.360	15-6	25	1	9	1	0	0	1	10	.400	2	0	6	0	.407	0	0	0-1	0	0	0	.000
15 Skylar Elkins	.282	26-12	39	6	11	1	0	2	9	18	.462	2	2	12	0	.349	0	0	2-2	87	4	2	.978
66 Annabelle Widra	.239	33-27	67	11	16	1	0	2	9	23	.343	5	0	16	0	.292	0	2	3-5	17	30	2	.959
5 Mariah Penta	.214	31-23	56	7	12	4	0	3	15	25	.446	3	2	11	1	.274	1	1	1-1	9	4	1	.929
99 Rose Roach	.206	28-28	68	4	14	0	0	0	6	14	.206	9	0	11	0	.295	1	8	1-3	38	44	5	.943
20 Abbey Smith	.194	39-10	31	13	6	0	0	0	1	6	.194	1	0	4	0	.219	0	5	4-4	27	0	0	1.000
23 Axe Milanowski	.190	30-3	21	3	4	0	0	0	1	4	.190	3	1	8	0	.320	0	0	0-0	58	0	0	1.000
31 Millie Roberts	.167	17-3	18	0	3	0	0	0	0	3	.167	2	0	7	0	.250	0	1	0-0	0	1	0	1.000
1 Thalia Martin	.143	27-1	7	6	1	0	0	0	0	1	.143	0	1	2	0	.250	0	0	2-3	0	0	0	.000
11 Aubrie Lisenby	.122	22-18	41	2	5	0	0	0	4	5	.122	5	0	7	0	.208	2	1	0-0	128	12	2	.986
18 Riley McNemar	.077	31-3	13	5	1	1	0	0	2	2	.154	1	0	1	1	.133	1	0	1-1	7	3	0	1.000
36 Kyla Stroud	.000	7-0	7	0	0	0	0	0	0	0	.000	0	0	5	0	.000	0	0	0-0	0	0	0	.000
24 Malayna Tamborra	.000	2-0	1	0	0	0	0	0	0	0	.000	0	0	0	0	.000	0	0	0-0	0	4	0	1.000
Totals	.252	43	1043	181	263	32	6	38	164	421	.404	155	33	237	12	.362	14	29	62-73	862	253	28	.976
Opponents	.223	43	1082	140	241	34	4	48	126	427	.395	73	17	311	9	.281	4	13	22-30	839	332	42	.965

LOB - Team (255), Opp (188). DPs turned - Team (14), Opp (18). IBB - Team (1), K. McCrary 1, Opp (2).

#### (All games Sorted by Earned run avg)

Player	era	w-l	app gs	cg	sho	sv	ip	h	r	er	bb	so	2b	3b	hr	b/avg	wp	hp	bk sf	<u>a s</u>	ha
9 Maddie Penta	1.73	13-9	28 25	13	7/2	1	161.2	105	58	40	45	211	17	3	19	.180	13	10	0	1	5
55 Shelby Lowe	2.82	8-4	21 13	3	0/3	0	67.0	57	30	27	14	65	2	1	12	.228	1	4	0	1	4
66 Annabelle Widra	3.57	4-3	18 4	0	0/2	1	31.1	36	24	16	3	28	7	0	10	.271	2	1	0	1	1
24 Malayna Tamborra	6.16	0-0	90	0	0/0	0	19.1	32	18	17	5	2	7	0	5	.376	0	1	0	1	1
4 Emmah Rolfe	8.75	0-1	7 1	0	0/0	0	8.0	11	10	10	6	5	1	0	2	.344	1	1	0	0	2
Totals	2.56	25-17	43 43	16	10/3	2	287.1	241	140	105	73	311	34	4	48	.223	17	17	0	4	13
Opponents	3.83	17-25	43 43	14	2/0	2	279.2	263	181	153	155	237	32	6	38	.252	23	33	0 1	4	29

PB - Team (8), S. Elkins 4, A. Lisenby 2, A. Wohlers 2, Opp (10). SBA/ATT - M. Penta (12-15), A. Lisenby (9-13), S. Elkins (8-11), A. Wohlers (5-6), A. Widra (4-6), S. Lowe (4-5), E. Rolfe (2-3), M. Tamborra (0-1).

#### @AuburnSoftball | #WarEagle

## **2023 CONFERENCE STATISTICS**



#### 2024 Auburn Softball Conference statistics for Auburn (as of Apr 28, 2024) (SEC games only Sorted by Batting avg)



Record: 7-14 Home: 3-6 Away: 4-8 SEC: 7-14

Player	avg	gp-gs	ab	r	h	2b :	3b	hr	rbi	tb	slg%	bb	hp	so g	jdp	ob%	sf	sh	sb-att	ро	а	е	fld%
16 KK McCrary	.283	20-20	53	10	15	2	1	3	4	28	.528	16	1	14	0	.451	1	1	3-3	15	0	0	1.000
3 Icess Tresvik	.237	21-21	59	5	14	1	0	3	5	24	.407	4	0	18	1	.286	0	1	4-5	24	3	0	1.000
34 Amelia Lech	.196	21-20	46	5	9	2	0	4	8	23	.500	9	1	14	0	.339	0	0	0-0	79	4	1	.988
99 Rose Roach	.196	18-18	46	2	9	0	0	0	2	9	.196	5	0	9	0	.269	1	4	1-1	27	31	5	.921
13 Nelia Peralta	.190	21-21	63	2	12	2	1	0	6	16	.254	6	1	5	2	.271	0	0	3-4	41	34	3	.962
22 Anna Wohlers	.183	21-21	60	4	11	4	0	1	4	18	.300	2	3	21	1	.239	2	0	1-1	70	19	2	.978
10 Makayla Packer	.137	21-21	51	4	7	2	1	1	3	14	.275	8	6	16	0	.323	0	4	7-8	39	2	0	1.000
17 Chalea Clemmons	.429	4-1	7	0	3	0	0	0	0	3	.429	0	0	2	0	.429	0	0	0-0	0	0	0	.000
31 Millie Roberts	.286	8-0	7	0	2	0	0	0	0	2	.286	1	0	2	0	.375	0	0	0-0	0	0	0	.000
15 Skylar Elkins	.214	9-4	14	1	3	0	0	0	0	3	.214	0	0	7	0	.214	0	0	1-1	22	1	1	.958
20 Abbey Smith	.200	19-9	20	4	4	0	0	0	1	4	.200	1	0	2	0	.238	0	2	0-0	22	0	0	1.000
66 Annabelle Widra	.188	17-14	32	4	6	0	0	0	4	6	.188	2	0	6	0	.235	0	1	1-2	11	17	1	.966
23 Axe Milanowski	.182	14-3	11	0	2	0	0	0	1	2	.182	1	1	5	0	.308	0	0	0-0	37	0	0	1.000
11 Aubrie Lisenby	.167	7-5	12	0	2	0	0	0	0	2	.167	2	0	2	0	.286	0	0	0-0	28	3	0	1.000
18 Riley McNemar	.167	13-0	6	2	1	1	0	0	0	2	.333	0	0	0	0	.167	0	0	1-1	2	1	0	1.000
5 Mariah Penta	.148	14-11	27	2	4	0	0	1	4	7	.259	1	2	5	1	.233	0	1	0-0	5	1	1	.857
1 Thalia Martin	.000	13-0	1	2	0	0	0	0	0	0	.000	0	0	1	0	.000	0	0	0-1	0	0	0	.000
36 Kyla Stroud	.000	1-0	1	0	0	0	0	0	0	0	.000	0	0	1	0	.000	0	0	0-0	0	0	0	.000
24 Malayna Tamborra	.000	1-0	0	0	0	0	0	0	0	0	.000	0	0	0	0	.000	0	0	0-0	0	1	0	1.000
Totals	.202	21	516	47	104	14	3	13	42	163	.316	58	15	130	5	.298	4	14	22-27	424	131	14	.975
Opponents	.244	21	544	83	133	16	1 3	33	79	250	.460	46	7	119	6	.311	2	6	13-16	438	169	14	.977

LOB - Team (122), Opp (98). DPs turned - Team (9), Opp (9). IBB - Team (0), Opp (2).

#### (SEC games only Sorted by Earned run avg)

Player	era	w-l	app gs	cq	sho	sv	ip	h	r	er	bb	so	2b	3b	hr	b/avg	wp	hp	bk sf	a sł	ha
9 Maddie Penta	2.96	4-7	14 11	6	1/0	0	75.2	66	39	32	28	79	10	1	14	.231	4	4	0	0	2
55 Shelby Lowe	2.98	3-4	10 8	2	0/0	0	42.1	33	18	18	9	30	1	0	11	.213	0	3	0	0	1
66 Annabelle Widra	2.62	0-2	72	0	0/0	0	10.2	13	12	4	2	5	3	0	4	.271	1	0	0	1	1
24 Malayna Tamborra	6.72	0-0	50	0	0/0	0	8.1	16	9	8	2	2	2	0	3	.410	0	0	0	1	0
4 Emmah Rolfe	8.08	0-1	4 0	0	0/0	0	4.1	5	5	5	5	3	0	0	1	.313	1	0	0	0	2
Totals	3.32	7-14	21 21	8	1/0	0	141.1	133	83	67	46	119	16	1	33	.244	6	7	0	2	6
Opponents	1.92	14-7	21 21	8	2/0	1	146.0	104	47	40	58	130	14	3	13	.202	9	15	0	4	14

PB - Team (4), S. Elkins 2, A. Lisenby 1, A. Wohlers 1, Opp (7). SBA/ATT - M. Penta (9-10), A. Wohlers (5-6), A. Lisenby (4-5), S. Elkins (4-5), S. Lowe (3-3), M. Tamborra (0-1), E. Rolfe (0-1), A. Widra (1-1).

## ALABAMA | MAY 2-4

			202	4 TEAM HITTING LI	EADERS			
	BATTING AVERAGE			SLUGGING PCT.			ON BASE PCT.	
1. 2. 3. 4. 5.	lcess Tresvik Anna Wohlers KK McCrary Makayla Packer Nelia Peralta	.311 .301 .294 .275 .243	1. 2. 3. 4. 5.	Amelia Lech KK McCrary Anna Wohlers Makayla Packer Icess Tresvik	.626 .550 .504 .441 .437	1. 2. 3. 4. 5.	KK McCrary Makayla Packer Amelia Lech Anna Wohlers Icess Tresvik	.455 .427 .412 .401 .394
1. 3. 4. 5.	RUNS SCORED Anna Wohlers KK McCrary Icess Tresvik Makayla Packer Amelia Lech DOUBLES	26 26 23 22 14	1. 2. 3. 4.	HITS Icess Tresvik Anna Wohlers KK McCrary Nelia Peralta Makayla Packer TRIPLES	37 34 32 28 28 28	1. 2. 3. 4. 5.	RUNS BATTED IN Amelia Lech Nelia Peralta Anna Wohlers Icess Tresvik Two tied at HOME RUNS	32 23 17 16 15
1. 2. 3. 4.	Anna Wohlers Amelia Lech Mariah Penta Three tied at TOTAL BASES	8 5 4 3	1. 2.	Makayla Packer KK McCrary Nelia Peralta WALKS	4 1 1	1. 2. 3. 4. 5	Amelia Lech KK McCrary Anna Wohlers Icess Tresvik Mariah Penta HIT BY PITCH	10 8 5 4 3
1. 2. 4. 5.	KK McCrary Anna Wohlers Amelia Lech Icess Tresvik Makayla Packer SAC BUNTS	60 57 57 52 45	1. 2. 3. 5.	KK McCrary Amelia Lech Makayla Packer Nelia Peralta Icess Tresvik SAC FLIES	29 24 19 19 17	1. 2. 3. 4.	Makayla Packer Anna Wohlers KK McCrary Nelia Peralta Amelia Lech	9 7 5 3 3
1. 2. 3. 4.	Rose Roach Makayla Packer Abbey Smith KK McCrary Annabelle Widra	8 6 5 2 2	1. 2. 4.	Anna Wohlers Aubrie Lisenby KK McCrary Seven tied at	3 2 1	1. 2. 3. 5.	STOLEN BASES Icess Tresvik Makayla Packer Anna Wohlers KK McCrary Two tied at	17 15 6 4
			2024	I TEAM PITCHING I		5		
	ERA			OPP. BATTING AVG.			WIN-LOSS PCT.	
1. 2.	Maddie Penta Shelby Lowe	1.73 2.82	1. 2.	Maddie Penta Shelby Lowe	.180 .228	1. 2.	Shelby Lowe Maddie Penta	.667 .591
1. 2. 3.	WINS Maddie Penta Shelby Lowe Annabelle Widra	13 8 4	1.	SAVES Annabelle Widra Maddie Penta SO LOOKING	1	1. 2.	INNINGS PITCHED Maddie Penta Shelby Lowe	161.2 67.0
1. 2. 3. 4. 5.	STRIKEOUTS Maddie Penta Shelby Lowe Annabelle Widra Emmah Rolfe Malayna Tamborra	211 65 28 5 2	1. 2. 3. 4. 5.	Maddie Penta Shelby Lowe Annabelle Widra Emmah Rolfe Malayna Tamborra GAMES FINISHED	36 15 9 2 1	1. 2. 3. 4. 5.	APPEARANCES Maddie Penta Shelby Lowe Annabelle Widra Malayna Tamborra Emmah Rolfe	28 21 18 9 7
1. 2. 3. 4.	GAMES STARTED Maddie Penta Shelby Lowe Annabelle Widra Emmah Rolfe	25 13 4 1	1. 2. 4. 5.	Annabelle Widra Emmah Rolfe Shelby Lowe Malayna Tamborra Maddie Penta	10 5 5 4 3	1. 2. 3. 4. 5.	GAMES IN RELIEF Annabelle Widra Malayna Tamborra Shelby Lowe Emmah Rolfe Maddie Penta	14 9 8 6 3
			202	4 TEAM FIELDING	LEADERS	5		
1.	FIELDING PCT. Makayla Packer Icess Tresvik KK McCrary Axe Milanowski Abbey Smith	1.000 1.000 1.000 1.000 1.000	1. 2. 3. 4. 5.	PUTOUTS Amelia Lech Aubrie Lisenby Anna Wohlers Skylar Elkins Makayla Packer	168 128 108 87 66	1. 2. 3. 4. 5.	ASSISTS Nelia Peralta Anna Wohlers Rose Roach Annabelle Widra Maddie Penta	57 54 44 40 18

### @AuburnSoftball | #WarEagle

				AUBU	RN HITTI	NG BY OF	PONEN	Γ					
OPPONENT	G	W-L-T	AVG.	R	н	2B	3B	HR	BB	so	SB-ATT	SLG	OBP
Virginia Tech	2	0-1-1	.250	6	13	1	0	3	8	15	3-3	.442	.361
Belmont	1	1-0	.292	6	7	3	0	1	5	4	1-1	.542	.491
Wichita State	1	1-0	.192	8	5	0	0	0	11	9	3-4	.192	.475
UC Davis	1	1-0	.348	6	8	1	0	2	5	3	0-2	.652	.464
Utah	1	1-0	.333	1	8	0	0	0	7	8	0-0	.333	.500
UNI	2	1-1	.190	3	8	0	0	0	5	17	5-6	.190	.306
Georgia State	1	1-0	.400	8	8	1	0	0	6	2	4-4	.450	.500
Northwestern	1	1-0	.091	1	2	0	0	0	4	9	0-0	.091	.231
USC Upstate	2	2-0	.333	18	17	1	0	4	7	2	1-1	.588	.417
North Texas	1	1-0	.391	8	9	0	1	3	1	4	1-2	.870	.400
Missouri	3	1-2	.224	6	17	3	1	2	5	24	3-3	.368	.280
Arkansas	3	1-2	.233	4	17	1	0	0	6	18	2-2	.247	.296
Troy	1	1-0	.257	4	9	1	1	1	5	10	1-1	.429	.409
Texas A&M	3	0-3	.235	9	16	1	0	3	7	13	0-1	.382	.333
Tennessee	3	1-2	.184	9	14	3	2	3	5	12	1-2	.395	.271
Samford	1	1-0	.368	8	7	1	1	2	5	4	4-4	.842	.520
Louisiana Tech	2	2-0	.391	14	18	2	0	2	5	5	9-10	.565	.436
Georgia Tech	2	1-1	.309	13	17	5	0	2	8	8	0-0	.509	.397
UAB	1	1-0	.368	9	7	1	0	0	6	0	4-4	.421	.536
LSU	2	2-1	.164	6	12	2	0	0	9	22	8-9	.192	.274
Kentucky	3	2-1	.095	7	6	1	0	2	14	17	5-6	.206	.284
Ole Miss	3	1-2	.253	6	22	3	0	3	12	24	3-4	.391	.343
Alabama													

#### AUBURN HITTING BY MONTH MONTH G 2B HR SO OBP W-L-T AVG. R н 3B BB SB-ATT SLG 11 8-2-1 .284 59 73 7 .423 February 0 11 56 65 20-24 .440 17 8-9 59 5 92 .399 March .238 101 10 16 40 9-12 .322 9-6 April 15 .246 63 89 15 1 11 59 80 33-37 .384 .361 May

June

#### AUBURN HITTING BY SITE SITE W-L-T AVG. н 2B BB SO SB-ATT OBP G R 3B HR SLG Home 27 17-9-1 .263 135 166 21 4 27 94 124 44-49 .437 .368 Away 13 5-8 .224 31 76 10 2 9 38 93 15-18 .345 .321 3 3-0 0 2 23 Neutral .288 15 21 1 20 3-6 .384 .480

## ALABAMA | MAY 2-4

AUBURN PITCHING BY OPPONENT													
OPPONENT	G/CG	W-L-S	ERA	IP	н	R	ER	2B	3B	HR	К	BB	BAA
Virginia Tech	2/0	0-1-0	2.50	14.0	16	13	5	4	0	3	19	4	.276
Belmont	1/0	1-0-0	1.00	7.0	9	1	1	2	0	0	7	0	.300
Wichita State	1/0	1-0-0	4.38	8.0	8	6	5	0	0	2	12	2	.235
UC Davis	1/0	1-0-1	3.00	7.0	9	3	3	2	1	0	9	0	.310
Utah	1/1	1-0-0	0.00	7.0	6	0	0	0	0	0	5	2	.214
SEMO	1/0	2-0-0	3.50	10.0	6	5	5	3	0	0	11	4	.171
UNI	2/2	1-1-0	0.50	14.0	2	4	1	0	0	1	21	2	.043
Georgia State	1/1	1-0-0	0.00	6.0	0	0	0	0	0	0	13	0	.000
Northwestern	1/1	1-0-0	0.00	7.0	4	0	0	1	1	0	10	1	.167
USC Upstate	2/0	2-0-0	2.00	14.0	10	8	4	0	0	3	8	3	.200
North Texas	1/1	1-0-0	0.00	6.0	2	0	0	2	0	0	11	0	.105
Missouri	3/1	1-2-0	1.47	19.0	19	10	4	5	0	3	14	2	.250
Arkansas	3/1	1-2-0	4.00	21.0	21	12	12	1	0	6	13	5	.266
Troy	1/0	1-0-0	1.40	10.0	7	3	2	1	1	1	16	2	.194
Texas A&M	3/1	0-3-0	9.00	16.1	21	22	21	5	0	8	12	7	.309
Tennessee	3/1	1-2-0	4.00	21.0	23	14	12	1	0	7	18	9	.267
Samford	1/0	1-0-0	0.00	5.0	0	0	0	0	0	0	10	0	.000
Louisiana Tech	2/2	2-0-0	0.58	12.0	6	1	1	0	0	0	21	2	.143
Georgia Tech	2/0	1-1-1	5.50	14.0	22	13	11	3	0	5	12	4	.373
UAB	1/0	1-0-0	0.00	5.0	0	0	0	0	0	0	7	1	.000
LSU	3/2	2-1-0	1.75	20.0	15	5	5	3	0	2	11	5	.208
Kentucky	3/2	1-2-0	1.67	21.0	14	8	5	0	0	3	22	8	.184
Ole Miss	3/0	1-2-0	2.43	23.0	20	12	8	1	1	4	29	10	.230
Alabama													

## AUBURN PITCHING BY MONTH

MONTH	G/CG	W-L-S	ERA	IP	Н	R	ER	2B	3B	HR	K	BB	BAA
February	11/4	8-2-1	1.92	73.0	56	32	20	11	1	6	97	14	.201
March	17/6	8-9-0	3.37	114.1	108	69	55	16	2	28	102	29	.247
April	15/6	9-6-1	2.10	100.0	77	39	30	7	1	14	112	30	.210
May													

June

#### AUBURN PITCHING BY SITE SITE IP G/CG W-L-S 2B HR ERA н R ER 3B Κ BB BAA 135 79 57 17 43 .207 Home 27/11 17-9-1 2.25 177.0 1 28 203 5-8-0 52 15 2 82 Away 13/4 3.17 88.1 83 40 18 26 .245 23 3-0-1 2.55 22.0 9 8 2 1 2 26 .253 Neutral 3/1 4

#### @AuburnSoftball | #WarEagle

## THE LAST TIME A TEAM...

BATTING	
Did not strikeout in a game	vs. UAB (4/9/2024)
Hit two grand slams in a game	at Arkansas (4/15/2016)
Hit three home runs in a game	vs. #4 Tennessee (3/30/2024)
Hit four home runs in a game	vs. Ole Miss (3/31/2023)
Hit five home runs in a game	vs. Indiana State (2/28/2016)
All nine starters scored in a game	at Mississippi State (3/24/2019)
Scored 10+ runs	10, vs. USC Upstate (3/2/2024)
Scored 15+ runs	15 vs. Niagara (4/15/2022)
Scored 20+ runs	22 vs. Alabama State (3/21/2018)
Scored 20+ runs in consecutive games	21, 23 at Arkansas (4/16/2016-4/17/2016)
Scored 25+ runs	28 vs. Butler (2/13/2016)
Scored in every inning	vs. UAB (5 inn.) (4/9/2024)
Had 20+ hits	20 at Arkansas (4/16/2016)
Had 25+ hits	26 vs. Butler (2/13/2016)
Drew 10+ walks	11, vs. Wichita State (2/14/2024)
Drew 15+ walks	16 vs. UL-Lafayette (5/22/2015)
Stole 5+ bases	6, vs. Louisiana Tech (April 6, 2024)
Stole 7+ bases	7, vs. North Dakota State (2/25/23)
Scored 8+ runs in an inning	8 in 3rd inn. vs. SEMO (2/24/2024)
Scored 10+ runs in an inning	12 in 6th inn. vs. Texas A&M (3/17/2019)
Scored 15+ runs in an inning	15 in 1st inn. vs. Butler (2/13/2015)

#### PITCHING

Back-to-back shutouts8	3-0 (6 inn.) vs. Georgia State (2/29/2024)
	1-0, vs. Northwestern (3/2/2024)
Three consecutive shutouts	1-0 vs. UNI (2/25/2024)
6	8-0 (6 inn.) vs. Georgia State (2/29/2024
	1-0, vs. Northwestern (3/2/2024
Six consecutive shutouts	4-0 vs. North Dakota State (2/26/2023)
	7-0 vs. Merrimack (2/25/2023)
9-0	vs. North Dakota State (6 inn.) (2/25/2023)
12. O Maurine and /	9-0 vs. Brown (5 inn.) (2/24/2023
	5 inn.) (2/24/2023), 11-0, at Troy (3/1/2023
was shut out	0-2 at #6 LSU (4/13/2024)
was shut out at nome	0-3 vs. #7 Florida (4/3/2022)
Was no-hit	0-2 at #6 LSU (4/13/2024)
	6-0 vs. #1 Washington (2/11/2010) 12 at #13 Tennessee (4/30/2016)
Walked 10+ Datters	12 at #13 lefillessee (4/30/2010)
FIELDING	
Made 5 errors	5 at #8 Kentucky (3/27/2022)
Made 6 criters	
	/ vs. South Carolina (3/19/2022)
Made 6+ errors	/ vs. South Carolina (3/19/2022)
WINS & LOSSES	7 vs. South Carolina (3/19/2022)
WINS & LOSSES Began season with at least 15 straight wi Won at least 10 straight games	ns2018 16 (2/11/2023-3/3/2023)
WINS & LOSSES Began season with at least 15 straight wi Won at least 10 straight games Won at least 15 straight games	ns2018 16 (2/11/2023-3/3/2023) 16 (2/11/2023-3/3/2023)
WINS & LOSSES Began season with at least 15 straight wi Won at least 10 straight games Won at least 15 straight games Road win vs. ranked SEC foe	ns2018 16 (2/11/2023-3/3/2023) 16 (2/11/2023-3/3/2023) 16 (2/11/2023-3/3/2023) 3-1 at #6 LSU (4/14/2024)
WINS & LOSSES Began season with at least 15 straight wi Won at least 10 straight games Won at least 15 straight games Road win vs. ranked SEC foe Win vs. ranked team	ns16 (2/11/2023-3/3/2023) 16 (2/11/2023-3/3/2023) 16 (2/11/2023-3/3/2023) 3-1 at #6 LSU (4/14/2024) 4-1 vs. #24 Kentucky (4/22/2024)
WINS & LOSSES Began season with at least 15 straight wi Won at least 10 straight games Won at least 15 straight games Road win vs. ranked SEC foe Win vs. ranked team Five-game winning streak vs. ranked foe	ns16 (2/11/2023-3/3/2023) 16 (2/11/2023-3/3/2023) 16 (2/11/2023-3/3/2023) 3-1 at #6 LSU (4/14/2024) 4-1 vs. #24 Kentucky (4/22/2024) as(3/17-3/25/2018)
WINS & LOSSES Began season with at least 15 straight wi Won at least 10 straight games Won at least 15 straight games Road win vs. ranked SEC foe Win vs. ranked team Five-game winning streak vs. ranked foe Win vs. No. 1 ranked team	ns16 (2/11/2023-3/3/2023) 16 (2/11/2023-3/3/2023) 16 (2/11/2023-3/3/2023) 3-1 at #6 LSU (4/14/2024) 4-1 vs. #24 Kentucky (4/22/2024) us(3/17-3/25/2018) 3-2 vs. #1 Oklahoma (2/9/2017)
WINS & LOSSES Began season with at least 15 straight wi Won at least 10 straight games Won at least 15 straight games Road win vs. ranked SEC foe Win vs. ranked team Five-game winning streak vs. ranked foe Win vs. No. 1 ranked team Win vs. Top 5 team	ns16 (2/11/2023-3/3/2023) 16 (2/11/2023-3/3/2023) 16 (2/11/2023-3/3/2023) 3-1 at #6 LSU (4/14/2024) 4-1 vs. #24 Kentucky (4/22/2024) es3/17-3/25/2018) 3-2 vs. #1 Oklahoma (2/9/2017) 4-1 vs. #4 Tennessee (3/31/2024)
WINS & LOSSES Began season with at least 15 straight wi Won at least 10 straight games Won at least 15 straight games Road win vs. ranked SEC foe Win vs. ranked team Five-game winning streak vs. ranked foe Win vs. No. 1 ranked team Win vs. Top 5 team Win vs. Top 5 team	ns
WINS & LOSSES Began season with at least 15 straight wi Won at least 10 straight games Won at least 15 straight games Road win vs. ranked SEC foe Win vs. ranked team Five-game winning streak vs. ranked foe Win vs. No. 1 ranked team Win vs. Top 5 team Home series win vs. ranked SEC team	ns
WINS & LOSSES Began season with at least 15 straight wi Won at least 10 straight games Won at least 15 straight games Road win vs. ranked SEC foe Win vs. ranked team Five-game winning streak vs. ranked foe Win vs. No. 1 ranked team Win vs. Top 5 team Home series win vs. ranked SEC team Home series sweep vs. ranked SEC team	ns
WINS & LOSSES Began season with at least 15 straight wi Won at least 10 straight games Won at least 15 straight games Road win vs. ranked SEC foe Win vs. ranked team Five-game winning streak vs. ranked foe Win vs. No. 1 ranked team Win vs. Top 5 team Win vs. Top 10 team Home series win vs. ranked SEC team Home series sweep vs. ranked SEC team	ns
WINS & LOSSES Began season with at least 15 straight wi Won at least 10 straight games Won at least 15 straight games Road win vs. ranked SEC foe Five-game winning streak vs. ranked foe Win vs. No. 1 ranked team Win vs. Top 5 team Win vs. Top 10 team Home series win vs. ranked SEC team Road series sweep vs. ranked SEC teamRoad series sweep vs. ranked SEC team	ns
WINS & LOSSES Began season with at least 15 straight wi Won at least 10 straight games Won at least 15 straight games Road win vs. ranked SEC foe Win vs. ranked team Five-game winning streak vs. ranked foe Win vs. No. 1 ranked team Win vs. Top 5 team Win vs. Top 10 team Home series win vs. ranked SEC team Road series sweep vs. ranked SEC team Road series sweep vs. ranked SEC team Road series sweep vs. ranked SEC team Won in extra innings	ns
WINS & LOSSES Began season with at least 15 straight wi Won at least 10 straight games Won at least 15 straight games Road win vs. ranked SEC foe Win vs. ranked team Five-game winning streak vs. ranked foe Win vs. No. 1 ranked team Win vs. Top 5 team Win vs. Top 10 team Home series win vs. ranked SEC team Road series sweep vs. ranked SEC team Road series sweep vs. ranked SEC team Road series sweep vs. ranked SEC team Won in extra innings	ns
WINS & LOSSES         Began season with at least 15 straight wi         Won at least 10 straight games	ns

## THE LAST TIME AN INDIVIDUAL...

BATTING	
Had 4 hits	4, Aubrie Lisenby & Jessie Blaine vs. Niagara (4/15/2022)
Had 5+ hits	5, Jade Rhodes at Arkansas (4/16/2016)
Had 4 runs	4, Alyssa Rivera vs. UNCW (2/15/2020)
Had 5+ runs	5, Kim Blair vs. Alabama A&M (2/14/1999)
Had 2 doubles	2, Anna Wohlers at #6 LSU (4/12/2024)
Had 3+ doubles	3, Sydney Cox vs. St. John's (2/11/2022)
Had 2 triples	2, Kendall Veach vs. #18 Georgia (4/2/2017)
Had 2 home runs	2, Icess Tresvik at Ole Miss (4/26/2024)
	Justus Perry 3rd inn. vs. Alabama State (3/21/2018)
Had 3+ home runs	3, Jade Rhodes at Ole Miss (3/14/2015)
Had grand slam	Mariah Penta at #12 Texas A&M (3/24/2024)
	Wohlers and K. McCrary vs. Louisiana Tech (April 5, 2024)
Had 5+ RBI	5, Nelia Peralta vs. SEMO (2/24/2024)
Had 6+ RBI	6, Amelia Lech vs. UC Davis (2/15/2024)
Had 8+ RBI	10, Holly Currie vs. Alabama State (2/9/2005)
Hit for the cycle	Holly Currie vs. Arkansas (3/12/2005)
Had 2 stolen bases	
Had 3+ stolen bases	
Had 4 walks	4, Bri Ellis at South Carolina (3/30/2023)
Had walk-off hit	Annabelle Widra vs. Louisiana Tech (4/5/2024)
Had walk-off home run	Makayla Packer vs. USC Upstate (3/3/2024)
Had walk-off grand slam	
Had walk-off sac fly	Tannon Snow vs. Alabama State (2/14/2020)

#### PITCHING

Threw no-hitter	Maddie Penta (6.0) vs. Georgia State (2/29/2024)
Combined no-hitter	M. Penta (4.0) & S. Lowe (1.0) vs. UAB (4/9/2024)
Threw 7-inn. no-hitter	Maddie Penta (7.0) vs. UNI (2/25/2024)
Threw extra-inn. no-hitter	Kristen Keyes vs. Georgia Tech (10.0 IP) (4/23/2003)
Threw perfect game	Maddie Penta (6.0) vs. Georgia State (2/29/2024)
Threw combined perfect game	M. Penta (3.0), S. Lowe (1.0), A. Widra (1.0) vs. Samford (4/3/2024)
Threw one-hitter	Maddie Penta (7.0) vs. Mississippi State (5/7/2023)
Combined one-hitter	M. Penta (4.0) and A. Widra (1.0) at Samford (3/29/2023)
Threw CG shutout	Maddie Penta (7.0) vs. Louisiana Tech (4/6/2024)
Had 10+ K's	18, Maddie Penta at Ole Miss (4/26/2024)
Had 11+ K's	18, Maddie Penta at Ole Miss (4/26/2024)
Had 13+ K's	18, Maddie Penta at Ole Miss (4/26/2024)
Had 15+ K's	18, Maddie Penta at Ole Miss (4/26/2024)
Had 18+ K's	18, Maddie Penta at Ole Miss (4/26/2024)

## ALL-TIME PERFECT GAMES & NO-HITTERS

### PERFECT GAMES

PE	RFECT GAMES	
1.	Holly Currie vs. College of Charleston	2/11/05
2.	Kavlee Carlson vs. Ohio State	3/18/1/
3.		
4.	Maddle Penta Vs. Georgia State Maddle Penta/Shelby Lowe/Annabelle Widra vs. Samford (5 ini	<u>n.)</u> 4/3/24
NC	D-HITTERS	
1.	Brenda Espinoza vs. Jacksonville State	2/26/97
2.	Denisse Montalvo/Mary Petrie vs. AA&M	2/14/99
3.	Kristen Keyes vs. Georgia Tech	4/23/03
4.	Brenda Espinoza vs. Jacksonville State Denisse Montalvo/Mary Petrie vs. AA&M Kristen Keyes vs. Georgia Tech Holly Currie vs. College of Charleston	2/11/05
5.	Holly Currie vs. Mercer	2/18/06
6.	Holly Currie vs. Missouri	3/24/06
7.	Beth DiPietro vs. Florida	3/28/06
8.	Holly Currie vs. Tennessee Tech	4/3/06
9.	Beth DiPietro vs. Florida Holly Currie vs. Tennessee Tech Holly Currie vs. Ole Miss	5/6/06
10.	Holly Currie vs. Marist	5/19/06
11.	Hollý Currie vs. Georgia State	2/14/07
12.	Jenée Loree vs. Texas A&M-CC	
13.	Jenee Loree vs. Austin Peay	2/21/09
14.	Jenee Loree vs. Austin Peay Anna Thompson vs. Louisiana Tech	3/5/10
15.	Jenee Loree vs. IPFW	2/11/12
16.	Jenee Loree vs. IPFW Jenee Loree vs. Presbyterian Marcy Harper vs. Savannah State Marcy Harper vs. Dadfard	3/11/12
17.	Marcy Harper vs. Savannah State	3/14/13
10.	Marcy Harper vs. Radiord	3/14/14
19.	Lexi Ďavis vs. IPFW	3/14/14
20.	Lexi Ďavis vs. IPFW Marcy Harper vs. Savannah State Marcy Harper vs. Appalachian State Rachel Walters vs. Samford	3/15/14
21.	Marcy Harper vs. Appalachian State	2/11/16
22.	Rachél Walters vs. Samford Makayla Martin/Ashlee Swindle vs. Yale Kaylee Carlson vs. Obio State	3/16/16
23.	Makayla Martin/Ashlee Swindle vs. Yale	2/25/17
24.	Kaylee Carlson vs. Ohio State Makayla Martin vs. Maryland Maddie Penta vs. Southeast Missouri State Maddie Deuteus UNU	3/18/17
25.	Makayla Martin vs. Maryland	2/18/18
26.	Maddie Penta vs. Southeast Missouri State	2/13/21
27.	Maddie Penta vs. IUPUI	2/27/21
28.	Shelby Lowe vs. St. John's	2/11/22
29.	Maddie Penta/KK Dismukes vs. North Carolina A&T	3/4/22
30.	Annabelle Widra vs. Brown	2/24/23
31.	Maddie Penta vs. North Dakota State	2/25/23
32.	Maddie Penta at South Carolina	4/30/23
33.	Annabelle Widra vs. Brown Maddie Penta vs. North Dakota State Maddie Penta at South Carolina Shelby Lowe/Annabelle Widra vs. SEMO Maddie Denta vs. UNI	2/23/24
34.	Maddie Penta vs. UNI	2/25/24
35.	Maddie Penta vs. UNI Maddie Penta/Shelby Lowe vs. UAB	'4/9'/24

\_\_\_\_\_

## ALABAMA | MAY 2-4

STARTERS SUMMARY											
PLAYER	GS	Ρ	С	1B	2B	3B	SS	LF	CF	RF	DP
Anna Wohlers	43	-	14	-	-	28	-	-	-	-	1
Icess Tresvik	43	-	-	-	-	-	-	-	-	43	-
Makayla Packer	43	-	-	-	-	-	-	-	43	-	-
Amelia Lech	42	-	-	40	-	-	-	-	-	-	2
KK McCrary	42	-	-	-	-	-	-	33	-	-	9
Nelia Peralta	41	-	-	-	-	-	41	-	-	-	-
Annabelle Widra	30	4	-	-	8	14	1	-	-	-	3
Rose Roach	28	-	-	-	28	-	-	-	-	-	-
Maddie Penta	25	25	-	-	-	-	-	-	-	-	-
Mariah Penta	23	-	-	-	4	-	1	-	-	-	18
Aubrie Lisenby	18	-	17	-	-	-	-	-	-	-	1
Shelby Lowe	13	13	-	-	-	-	-	-	-	-	-
Skylar Elkins	12	-	12	-	-	-	-	-	-	-	-
Abbey Smith	10	-	-	-	-	-	-	10	-	-	-
Chalea Clemmons	6	-	-	-	-	-	-	-	-	-	6
Axe Milanowski	3	-	-	3	-	-	-	-	-	-	-
Millie Roberts	3	-	-	-	-	1	-	-	-	-	2
Riley McNemar	3	-	-	-	3	-	-	-	-	-	-
Emmah Rolfe	1	1	-	-	-	-	-	-	-	-	-
Thalia Martin	1	-	-	-	-	-	-	-	-	-	1

## STARTERS BATTING ORDER

PLAYER	1ST	2ND	3RD	4TH	5TH	6TH	7TH	8TH	9TH
Anna Wohlers	12	1	16	8	4	1	1	-	-
Icess Tresvik	-	6	7	1	10	16	1	2	-
Makayla Packer	1	7	11	2	11	4	5	2	-
Amelia Lech	-	-	-	11	10	10	7	4	-
KK McCrary	17	20	2	2	-	1	-	-	-
Nelia Peralta	6	2	6	16	6	4	1	-	-
Annabelle Widra	-	-	-	-	-	-	-	7	20
Rose Roach	7	5	-	-	-	-	9	-	7
Mariah Penta	-	1	-	-	1	4	12	1	4
Aubrie Lisenby	-	-	-	-	-	1	4	13	-
Skylar Elkins	-	-	-	-	-	-	2	9	1
Abbey Smith	-	1	-	-	-	-	-	1	8
Chalea Clemmons	-	-	-	3	1	-	1	1	-
Axe Milanowski	-	-	-	-	-	-	-	3	-
Millie Roberts	-	-	1	-	-	2	-	-	-
Riley McNemar	-	-	-	-	-	-	-	-	2
Thalia Martin	-	-	-	-	-	-	-	-	1

## @AuburnSoftball | #WarEagle

## **GAME-BY-GAME STARTERS (BATTING ORDER)**

DATE	NO. (#)	RECORD	OPPONENT	1	2	3	4	5	6	7	8	9
Feb. 9	1	0-1	Virginia Tech	Peralta	McCrary	Roberts	Lech	Tresvik	Lisenby	Wohlers	Packer	Widra
Feb. 9	1	1-0	Belmont	McCrary	Penta	Tresvik	Lech	Clemmons	Wohlers	Packer	Lisenby	McNemar
Feb. 10	1	0-0-1	Virginia Tech	Peralta	McCrary	Tresvik	Clemmons	Wohlers	Lech	Lisenby	Packer	Roach
Feb. 14	1	1-0	Wichita State	Peralta	McCrary	Tresvik	Clemmons	Wohlers	Lech	Packer	Elkins	Roach
Feb. 15	1	1-0	UC Davis	Peralta	McCrary	Tresvik	Clemmons	Wohlers	Lech	Packer	Lisenby	Roach
Feb. 15	1	1-0	Utah	Peralta	McCrary	Tresvik	Wohlers	Lech	Roberts	Packer	Elkins	Roach
Feb. 23	1	1-0	SEMO	McCrary	Tresvik	Wohlers	Lech	Packer	Roberts	Lisenby	Widra	McNemar
Feb. 24	1	0-1	UNI	Peralta	McCrary	Tresvik	Wohlers	Lech	Packer	Elkins	Widra	Martin
Feb. 24	1	1-0	SEMO	McCrary	Tresvik	Wohlers	Lech	Packer	Peralta	Lisenby	Widra	Penta
Feb. 25	1	1-0	UNI	McCrary	Tresvik	Wohlers	Lech	Packer	Peralta	Penta	Elkins	Widra
Feb. 29	1	1-0	Georgia State	McCrary	Tresvik	Wohlers	Lech	Peralta	Packer	Roach	Lisenby	Penta
March 2	2	2-0	Northwestern	McCrary	Tresvik	Wohlers	Lech	Peralta	Packer	Roach	Lisenby	Penta
March 2	1	1-0	USC Upstate	McCrary	Tresvik	Wohlers	Lech	Peralta	Packer	Roach	Elkins	Widra
March 3	1	1-0	North Texas	McCrary	Packer	Wohlers	Lech	Peralta	Tresvik	Clemmons	Lisenby	Roach
March 3	1	1-0	USC Upstate	McCrary	Packer	Wohlers	Lech	Peralta	Tresvik	Penta	Elkins	Roach
March 8	2	1-1	Missouri	McCrary	Packer	Wohlers	Lech	Peralta	Tresvik	Penta	Elkins	Roach
March 9	1	0-1	Missouri	McCrary	Packer	Peralta	Wohlers	Lech	Tresvik	Roach	Lisenby	Penta
March 10	1	1-0	Missouri	McCrary	Packer	Peralta	Wohlers	Lech	Tresvik	Roach	Lisenby	Smith
March 16	2	1-1	Arkansas	McCrary	Packer	Peralta	Wohlers	Lech	Tresvik	Roach	Lisenby	Smith
March 16	1	0-1	Arkansas	McCrary	Packer	Peralta	Wohlers	Lech	Tresvik	Roach	Elkins	Smith
March 17	1	1-0	Arkansas	Roach	Smith	Wohlers	McCrary	Packer	Peralta	Tresvik	Lech	Widra
March 19	1	1-0	Troy	Roach	Wohlers	McCrary	Peralta	Packer	Tresvik	Lech	Smith	Widra
March 22	1	0-1	Texas A&M	McCrary	Roach	Wohlers	Tresvik	Packer	Lech	Peralta	Widra	Smith
March 23	1	0-1	Texas A&M	Packer	Roach	Wohlers	Peralta	Tresvik	McCrary	Lech	Widra	Smith
March 24	1	0-1	Texas A&M	Wohlers	Roach	Tresvik	Packer	Lech	Peralta	Elkins	Widra	Smith
March 29	1	0-1	Tennessee	Wohlers	McCrary	Packer	Peralta	Lech	Tresvik	Penta	Lisenby	Smith
March 30	1	0-1	Tennessee	Wohlers	McCrary	Packer	Peralta	Lech	Tresvik	Penta	Widra	Smith
March 31	1	1-0	Tennessee	Wohlers	McCrary	Packer	Peralta	Tresvik	Lech	Lisenby	Penta	Widra
April 3	1	1-0	Samford	Wohlers	McCrary	Packer	Peralta	Lech	Tresvik	Penta	Lisenby	Widra
April 5	1	1-0	Louisiana Tech	Wohlers	McCrary	Packer	Peralta	Tresvik	Lech	Penta	Elkins	Widra
April 5	1	1-0	Georgia Tech	Wohlers	McCrary	Packer	Peralta	Tresvik	Lech	Penta	Lisenby	Widra
April 6	2	2-0	Louisiana Tech	Wohlers	McCrary	Packer	Peralta	Tresvik	Lech	Penta	Lisenby	Widra
April 6	1	1-1	Georgia Tech	Wohlers	McCrary	Packer	Peralta	Tresvik	Lech	Penta	Elkins	Widra
April 9	1	1-0	UAB	Wohlers	McCrary	Packer	Peralta	Tresvik	Penta	Lech	Lisenby	Widra
April 12	1	1-0	LSU	Wohlers	McCrary	Packer	Peralta	Tresvik	Penta	Roach	Lech	Widra
April 13	2	1-1	LSU	Wohlers	McCrary	Packer	Peralta	Tresvik	Penta	Roach	Lech	Widra
April 14	1	1-0	LSU	Roach	McCrary	Wohlers	Peralta	Packer	Tresvik	Penta	Milanowski	Widra
April 20	1	0-1	Kentucky	Roach	McCrary	Wohlers	Peralta	Packer	Tresvik	Lech	Milanowski	Widra
April 21	2	0-2	Kentucky	Roach	McCrary	Wohlers	Peralta	Packer	Tresvik	Lech	Milanowski	Widra
April 22	1	1-0	Kentucky	Roach	Peralta	Wohlers	McCrary	Penta	Lech	Packer	Tresvik	Widra
April 26	1	0-1	Ole Miss	Roach	Peralta	McCrary	Wohlers	Packer	Penta	Lech	Tresvik	Widra
April 27	1	0-1	Ole Miss	McCrary	Roach	Peralta	Wohlers	Packer	Tresvik	Penta	Lech	Elkins
April 28	1	0-1	Ole Miss	McCrary	Roach	Peralta	Packer	Wohlers	Tresvik	Lech	Clemmons	Widra

## ALABAMA | MAY 2-4

## **GAME-BY-GAME STARTERS (POSITION)**

DATE	NO. (#)	RECORD	OPPONENT	С	1B	2B	3B	SS	LF	CF	RF	DP
Feb. 9	1	0-1	Virginia Tech	Wohlers	Lech	Widra	Roberts	Peralta	McCrary	Packer	Tresvik	Lisenby
Feb. 9	1	1-0	Belmont	Lisenby	Lech	McNemar	Wohlers	Penta	McCrary	Packer	Tresvik	Clemmons
Feb. 10	1	0-0-1	Virginia Tech	Lisenby	Lech	Roach	Wohlers	Peralta	McCrary	Packer	Tresvik	Clemmons
Feb. 14	1	1-0	Wichita State	Elkins	Lech	Roach	Wohlers	Peralta	McCrary	Packer	Tresvik	Clemmons
Feb. 15	2	1-0-1	UC Davis	Lisenby	Lech	Roach	Wohlers	Peralta	McCrary	Packer	Tresvik	Clemmons
Feb. 15	1	1-0	Utah	Elkins	Lech	Roach	Wohlers	Peralta	McCrary	Packer	Tresvik	Roberts
Feb. 23	1	1-0	SEMO	Lisenby	Lech	McNemar	Wohlers	Widra	McCrary	Packer	Tresvik	Roberts
Feb. 24	1	0-1	UNI	Elkins	Lech	Widra	Wohlers	Peralta	McCrary	Packer	Tresvik	Martin
Feb. 24	1	1-0	SEMO	Lisenby	Lech	Penta	Wohlers	Peralta	McCrary	Packer	Tresvik	Widra
Feb. 25	1	1-0	UNI	Elkins	Lech	Penta	Wohlers	Peralta	McCrary	Packer	Tresvik	Widra
Feb. 29	1	1-0	Georgia State	Lisenby	Lech	Roach	Wohlers	Peralta	McCrary	Packer	Tresvik	Penta
March 2	2	2-0	Northwestern	Lisenby	Lech	Roach	Wohlers	Peralta	McCrary	Packer	Tresvik	Penta
March 2	1	1-0	USC Upstate	Elkins	Lech	Roach	Wohlers	Peralta	McCrary	Packer	Tresvik	Widra
March 3	3	2-0-1	North Texas	Lisenby	Lech	Roach	Wohlers	Peralta	McCrary	Packer	Tresvik	Clemmons
March 3	1	1-0	USC Upstate	Elkins	Lech	Roach	Wohlers	Peralta	McCrary	Packer	Tresvik	Penta
March 8	2	1-1	Missouri	Elkins	Lech	Roach	Wohlers	Peralta	McCrary	Packer	Tresvik	Penta
March 9	3	2-1	Missouri	Lisenby	Lech	Roach	Wohlers	Peralta	McCrary	Packer	Tresvik	Penta
March 10	1	1-0	Missouri	Lisenby	Lech	Roach	Wohlers	Peralta	Smith	Packer	Tresvik	McCrary
March 16	2	1-1	Arkansas	Lisenby	Lech	Roach	Wohlers	Peralta	Smith	Packer	Tresvik	McCrary
March 16	1	0-1	Arkansas	Elkins	Lech	Roach	Wohlers	Peralta	Smith	Packer	Tresvik	McCrary
March 17	1	1-0	Arkansas	Wohlers	Lech	Roach	Widra	Peralta	Smith	Packer	Tresvik	McCrary
March 19	2	2-0	Troy	Wohlers	Lech	Roach	Widra	Peralta	Smith	Packer	Tresvik	McCrary
March 22	3	2-1	Texas A&M	Wohlers	Lech	Roach	Widra	Peralta	Smith	Packer	Tresvik	McCrary
March 23	4	2-2	Texas A&M	Wohlers	Lech	Roach	Widra	Peralta	Smith	Packer	Tresvik	McCrary
March 24	1	0-1	Texas A&M	Elkins	Lech	Roach	Widra	Peralta	Smith	Packer	Tresvik	Wohlers
March 29	1	0-1	Tennessee	Lisenby	Lech	Penta	Wohlers	Peralta	Smith	Packer	Tresvik	McCrary
March 30	1	0-1	Tennessee	Wohlers	Lech	Penta	Widra	Peralta	Smith	Packer	Tresvik	McCrary
March 31	1	1-0	Tennessee	Lisenby	Lech	Widra	Wohlers	Peralta	McCrary	Packer	Tresvik	Penta
April 3	2	2-0	Samford	Lisenby	Lech	Widra	Wohlers	Peralta	McCrary	Packer	Tresvik	Penta
April 5	1	1-0	Louisiana Tech	Elkins	Lech	Widra	Wohlers	Peralta	McCrary	Packer	Tresvik	Penta
April 5	3	3-0	Georgia Tech	Lisenby	Lech	Widra	Wohlers	Peralta	McCrary	Packer	Tresvik	Penta
April 6	4	4-0	Louisiana Tech	Lisenby	Lech	Widra	Wohlers	Peralta	McCrary	Packer	Tresvik	Penta
April 6	1	0-1	Georgia Tech	Elkins	Lech	McNemar	Wohlers	Peralta	McCrary	Packer	Tresvik	Penta
April 9	5	5-0	UAB	Lisenby	Lech	Widra	Wohlers	Peralta	McCrary	Packer	Tresvik	Penta
April 12	1	1-0	LSU	Wohlers	Lech	Roach	Widra	Peralta	McCrary	Packer	Tresvik	Penta
April 13	2	1-1	LSU	Wohlers	Lech	Roach	Widra	Peralta	McCrary	Packer	Tresvik	Penta
April 14	1	1-0	LSU	Wohlers	Milanowski	Roach	Widra	Peralta	McCrary	Packer	Tresvik	Penta
April 20	1	0-1	Kentucky	Wohlers	Milanowski	Roach	Widra	Peralta	McCrary	Packer	Tresvik	Lech
April 21	2	0-2	Kentucky	Wohlers	Milanowski	Roach	Widra	Peralta	McCrary	Packer	Tresvik	Lech
April 22	3	2-1	Kentucky	Wohlers	Lech	Roach	Widra	Peralta	McCrary	Packer	Tresvik	Penta
April 26	4	3-1	Ole Miss	Wohlers	Lech	Roach	Widra	Peralta	McCrary	Packer	Tresvik	Penta
April 27	3	1-2	Ole Miss	Elkins	Lech	Roach	Wohlers	Peralta	McCrary	Packer	Tresvik	Penta
April 28	1	0-1	Ole Miss	Wohlers	Lech	Roach	Widra	Peralta	McCrary	Packer	Tresvik	Clemmons

## @AuburnSoftball | #WarEagle

202	4 TEAM G	AME HIGHS	
BATTING			B
At-Bats	39	at Ole Miss (April 26, 2024)	A
Runs scored	13	vs. SEMO (Feb. 24, 2024)	R
Hits	10	FOUR TIMES	H
RBI	11	vs. SEMO (Feb. 24, 2024)	R
Doubles	3	vs. Belmont (Feb. 9, 2024)	
	3	vs. Georgia Tech (April 5, 2024)	T
Triples	1	SIX TIMES	+
Home Runs	3	vs. SEMO (Feb. 24, 2024)	T
	3	vs. North Texas (March 3, 2024)	
	3	vs. Tennessee (March 30, 2024)	
Total Bases	20	vs. North Texas (March 3, 2024)	V
Walks	11	vs. Wichita State (Feb. 14, 2024)	
Strikeouts	12	vs. Virginia Tech (Feb. 9, 2024)	S
Sac Hits	3	at LSU (April 12, 2024)	
Sac Flies	2	vs. Georgia State (Feb. 29, 2024)	
	2	vs. Louisiana Tech (April 5, 2024)	S
	2	at Ole Miss (April 27, 2024)	
Stolen Bases	6	vs. Louisiana Tech (April 6, 2024)	S
Hit By Pitch	4	at Troy (March 19, 2024)	S
Caught Stealing	2	vs. UC Davis (Feb. 15, 2024)	F
Runners Left on Base	13	vs. Utah (Feb. 15, 2024)	
	13	at Ole Miss (April 26,2024)	
Hit into DP	2	vs. Utah (Feb. 15, 2024)	F
	2	at Texas A&M (March 22, 2024)	
FIELDING			F
Putouts	33	at Ole Miss (April 26, 2024)	F
Assists	12	vs. USC Upstate (March 3, 2024)	
Errors	3	vs. Virginia Tech (Feb. 10, 2024)	A
	3	vs. UNI (Feb. 24, 2024)	
	3	at Ole Miss (April 27, 2024)	E
Passed Balls	1	EIGHT TIMES	
DPs Turned	3	vs. Arkansas (March 16, 2024)	
			F
PITCHING			<u>F</u>
Innings Pitched	11.0	at Ole Miss (April 26, 2024)	
Runs Allowed	14	at Texas A&M (March 24, 2024)	F
Earned Runs	13	at Texas A&M (March 24, 2024)	E
Walks Allowed	5	at Ole Miss (April 26, 2024)	
Strikeouts	20	at Ole Miss (April 26, 2024)	
Hits Allowed	15	vs. Georgia Tech (April 6, 2024)	
Doubles Allowed	3	FOURTIMES	
Triples Allowed	1	FOURTIMES	
Homers Allowed	4	FOURTIMES	T
Wild Pitches	2	vs. Wichita State (Feb. 14, 2024)	+
	2	vs. Utah (Feb. 15, 2024)	
	2	vs. Tennessee (March 31, 2024)	
Hit Batters	2	vs. USC Upstate (March 3, 2024)	V
	2	at Ole Miss (April 26, 2024)	

# 2024 INDIVIDUAL GAME HIGHS

#### NG

At-Bats	6	R. Roach at Troy (March 19, 2024)
Runs scored	3	SIX TIMES
Hits	3	EIGHTTIMES
RBI	6	A. Lech vs. UC Davis (Feb. 15, 2024)
Doubles	2	A. Wohlers at LSU (April 14, 2024)
Triples	1	SIXTIMES
Home Runs	2	FIVETIMES
Total Bases	9	A. Widra vs. SEMO (Feb. 23, 2023)
	9	K. McCrary vs. Tennessee (March 30, 2024)
	9	I. Tresvik at Ole Miss (April 26, 2024)
Walks	3	A. Lech vs. Kentucky (April 20, 2024)
	3	K. McCrary at Ole Miss (April 27, 2024)
Strikeouts	3	A. Lech vs. Virginia Tech (Feb. 9, 2024)
	3	A. Lech vs. Arkansas (March 16, 2024)
	3	A. Lech vs. Georgia Tech (April 6, 2024)
Sac Hits	2	A. Smith at Troy (March 19, 2024)
500 1113	2	R. Roach at Ole Miss (April 27, 2024)
Sac Flies	2	A. Lisenby vs. Georgia State (Feb. 29, 2024)
Stolen Bases	2	, , ,
	2	I. Tresvik vs. Louisiana Tech (April 6, 2024)
Hit By Pitch		S. Elkins vs. Wichita State (Feb. 14, 2024)
Country Charling	2	A. Wohlers at Troy (March 19, 2024)
Caught Stealing	1	ELEVEN TIMES
Runners Left on Base	5	N. Peralta vs. Utah (Feb.15, 2024)
	5	R. Roach at Texas A&M (March 22, 2024)
FIELDING		
Putouts	15	A. Wohlers at Troy (March 19, 2024)
1 diodis	15	A. Lisenby vs. Louisiana Tech (April 6, 2024)
Assists	5	A. Wohlers vs. SEMO (Feb. 24, 2024)
/ (33/3/3	5	A. Wohlers vs. USC Upstate (March 3, 2024)
Errors	2	N. Peralta vs. Virginia Tech (Feb. 10, 2024)
LITOIS	2	R. Roach at Missouri (March 9, 2024)
	2	
Passed Balls	2	A. Wohlers at Ole Miss (April 27, 2024) EIGHT TIMES
Passeu Dalis	I	LIGHT HML3
PITCHING		
Innings Pitched	9.0	M. Penta at Ole Miss (April 26, 2024)
Runs Allowed	6	M. Penta vs. Arkansas (March 16, 2024)
Earned Runs	6	M. Penta vs. Arkansas (March 16, 2024)
Walks Allowed	5	M. Penta at Ole Miss (April 26, 2024)
Strikeouts	18	M. Penta at Ole Miss (April 26, 2024)
Hits Allowed	9	M. Tamborra vs. Georgia Tech (April 6, 2024)
Doubles Allowed	3	M. Tamborra vs. SEMO (Feb. 24, 2024)
	3	A. Widra at Missouri (March 9, 2024)
Triples Allowed	1	FOURTIMES
Homers Allowed	3	S. Lowe vs. Arkansas (March 16, 2024)
	3	M. Penta vs. Tennessee (March 29, 2024)
	3	S. Lowe vs. Tennessee (March 30, 2024)
Wild Pitches	2	M. Penta vs. Wichita State (Feb. 14, 2024)
	2	M. Penta vs. Utah (Feb. 15, 2024)
	2	M. Penta vs. Tennessee (March 31, 2024)
Hit Batters	1	SEVENTEEN TIMES
Dattoro		

### ALABAMA | MAY 2-4

#### HEAD COACH MICKEY DEAN

Mickey Dean enters his seventh season as the head coach of the Auburn softball program. In 17 years at the collegiate level, Dean has coached 12 NCAA Tournament teams, including one super regional participant, and won nine conference championships. He is one of four active head coaches to led three different programs to the NCAA Tournament.

A native of Elkton, Va., Dean has guided 84 all-conference players, 47 all-region honorees and nine all-Americans, including 2017 National Player of the Year, Megan Good, and 2023 SEC Pitcher of the Year, Maddie Penta. He has also been touted as the conference coach of the year eight times.

During his time on the Plains, Dean has guided the Tigers to a 206-109 overall record behind three 40-win seasons to become the second winningest coach in Auburn softball history. He has guided the Tigers to five NCAA Regional appearances. Dean's resume at Auburn also includes seven NFCA All-Region selections, eight All-SEC selections and one NFCA All-American. During his tenure, Bri Ellis became the program's first undisputed SEC Freshman of the Year while Maddie Penta earned the program's first SEC Pitcher of the Year honor.

On March 26, 2024, Dean announced he would step down as head coach of the Tigers following the conclusion of the 2024 season.

In his latest season on the Plains, Dean led Auburn to its best season during his tenure. Behind a second straight 40-win season, Auburn closed 2023 with a 43-19 record, its most wins in a season under Dean. Auburn finished conference action with a 15-9 record to finish third in SEC play, its first winning record under head and its highest league finish since 2017. The Tigers also earned their first series win over LSU and first series win at Alabama since 2017 and their first sweep of Missouri in school history. Auburn earned its ninth consecutive NCAA Regional appearance and forced the "if necessary" game at No. 10 Clemson.

Dean reached a coaching milestone during his sixth season at the helm of the Tigers, picking up his 200th victory on the Plains in Auburn's 10-0 victory at South Carolina on April 30.

Offensively, Auburn ranked in the top five in the SEC in runs scored (323) and home runs (64). Nelia Peralta was the heart of Auburn's offense during the 2023 as she led the Tigers in hits (54), runs scored (39), walks (43), batting average (.329) and on-base percentage (.479). Peralta was the first Tiger to record 50 or more hits in a season since 2019 and her efforts were rewarded with an AlI-SEC Second Team and NFCA AlI-Southeast Region Third Team honors. Denver Bryant joined Peralta as an AlI-SEC Second Team member after tuning in a .322 batting average in SEC play.

It was in the circle where a star was born as Maddie Penta put on an all-American performance during her breakout junior season. Penta became just the 16th NFCA All-American in school history and was the first Tiger pitcher to ever earn first-team accolades.

The SEC leader in wins with 27 to tie the program's single-season record, Penta was

dominating throughout the season. The first SEC Pitcher of the Year in program history, Penta ranked second nationally with 303 strikeouts to her credit, which shattered Auburn's junior strikeout record. She is just the second pitcher in program history to record 300 strikeouts in a season, joining Kristen Keyes (2004).

She closed her junior season ranked in the top 10 in 11 Auburn single-season pitching categories, which included finishing first or tied for first in wins, games started and combined shutouts in a season. She also sits in the top 10 in 20 Auburn career pitching categories, including wins, strikeouts, earned run average, innings pitched and shutouts.

Dean came to Auburn in 2018 after five seasons as the head coach at James Madison. During his five-year stint at James Madison, Dean complied a record of 237-56 (.809). He amassed five 40-win seasons, including the final two campaigns with 52 and 50 victories, respectively. The Dukes broke 104 program records, including over 40 pitching records while boasting one of the nation's top staffs under Dean's guidance.

Prior to his reign in Harrisonburg, Va., Dean spent six seasons as the head coach at Radford where he took the Highlanders to their first-ever NCAA Tournament appearances in 2009 and 2010. On October 20, 2023, Radford Athletics inducted Dean into its Hall of Fame.

Before taking the position at Radford, Dean served as an assistant coach at Akron (2001-02), Indiana (2002-04) and Longwood (2005-06).

In addition to his collegiate coaching experience, Dean has also worked on the professional and international level.

He was the pitching coach for the Venezuelan National Team (2002-08) and the head coach for the Chicago Bandits (2004-10) that finished as the National Pro Fastpitch regular season champions five times and won the title in 2008.

Dean was named NPF Manager of the Year three times and coached world-renowned pitcher Jennie Finch, who was the NPF's Co-Pitcher of the Year in 2005 and has a gold and silver medal from her two Team USA Olympic appearances.

A 1987 graduate of Elon University, Dean was a pitcher on the baseball team where he was a four-year letterwinner.

Dean and his wife, Liz, and have two adult children: Isaac and Eli.



#### QUICK FACTS

Hometown/Birthplace	Elkton, Va.
College	Elon '87
Family	wife, Liz, children: Isaac, Eli

#### COACHING RECORDS

Head Coaching Career	17th Season
Career Record	709-298-1 (.704)
NCAA Regionals	12
NCAA Super Regionals	1
Conference Championships	9

#### COACHING CAPSULES

2018-Pr.	Auburn - Head Coach	231-126-1
2013-17	James Madison - Head Coach	237-56
2007-12	Radford - Head Coach	241-116

YEAR-BY-YEAR RESULTS
----------------------

2024	Auburn	25-17-1
2023	Auburn	43-19
2022	Auburn	40-17
2021	Auburn	27-22
2020*	Auburn	16-11
2019	Auburn	39-21
2018	Auburn	41-17
2017	James Madison	52-8
2016	James Madison	50-6
2015	James Madison	48-10
2014	James Madison	45-15
2013	James Madison	42-17
2012	Radford	34-21
2011	Radford	38-21
2010	Radford	38-17
2009	Radford	41-15
2008	Radford	46-15
2007	Radford	44-27

#### AUBURN COACHING HIGHLIGHTS

- Five NCAA Regional appearances (2018, 2019, 2021, 2022, 2023)
- Two All-American honoree

.

- Seven National Pro Fastpitch Draft selections
- Two Finalists for Schutt Sports/NFCA Freshman of the Year
- Two Finalists for USA Softball Collegiate Player of the Year
- Seven NFCA All-Region selections
- SEC Pitcher of the Year [Maddie Penta]
- SEC Freshman of the Year [Bri Ellis]
- Eight All-SEC Team selections
- Three SEC All-Defensive Team selections Six SEC All-Freshman/All-Newcomer Team selections
- Four SEC All-Tournament Team selections
- Two National Player/Pitcher of the Week honors
- Twenty-five SEC Weekly honors

#### 

THALIA MARTIN	1
UTILITY Fr.   5-6   R/R	

Lilburn, Georgia | Brookwood

LAY	ER	CA	PS	JL	ES	

SEASON HIGH		CAREER HIGH
1 (7x), last vs. UAB (4/9/24)	AB	1 (7x), last vs. UAB (4/9/24)
1 (6x), last vs. Kentucky (4/22/24) _	R	1 (6x), last vs. Kentucky (4/22/24)
1, vs. Belmont (2/9/24)	Н	1, vs. Belmont (2/9/24)
	28	
	3B	
	HR	
·	RBI	

## **2024 SEASON HIGHLIGHTS**

Primarily has been used off the bench as a pinch hitter and pinch runner ... made her collegiate debut as a pinch hitter versus Virginia Tech (2/9) ... recorded first collegiate hit versus Belmont (2/9) ... earned her first collegiate start as the designated player versus UNI (2/24) ... scored the game-tying run in Auburn's comeback bid in the series opener at No. 6 LSU (4/12)

Date         Opponent         Pos         AB         R         H         RBI         2B         3B         HR         BB         SE         CS         HBP         SAC         SF         GDP         K         PO         A         E         Avg           Feb 09         BELMONT         ph         1         0 <th></th> <th></th> <th></th> <th>(</th> <th>GAM</th> <th>E BY</th> <th>' GAI</th> <th>ME B</th> <th>ATT</th> <th>ING</th> <th></th> <th></th> <th></th> <th></th> <th></th>				(	GAM	E BY	' GAI	ME B	ATT	ING					
	Feb 09VİRGINIA TECHFeb 09BELMONTFeb 14vs Wichita StateFeb 15vs UC DavisFeb 15vs UtahFeb 24UNIFeb 25UNIFeb 29GEORGIA STATEMar 02NORTHWESTERNMar 03USC UPSTATEMar 03USC UPSTATEMar 04MizzouMar 05at MizzouMar 16ARKANSAS-1Mar 16ARKANSAS-2Mar 29TENNESSEEMar 31TENNESSEEMar 31TENNESSEEMar 05GEORGIA TECHApr 06LOUISIANA TECHApr 20KENTUCKYApr 21KENTUCKYApr 22KENTUCKYApr 22KENTUCKYApr 22KENTUCKYApr 22KENTUCKYApr 27at Ole Miss	ph ph pr pr pr pr pr pr pr pr pr pr pr pr pr	AB 1 1 0 0 1 0 0 0 1 0 0 0 0 0 0 0 0 0 0	R00000011000000000110100100		RB000000000000000000000000000000000000	2B 0 0 0 0 0 0 0 0 0 0 0 0 0 0 0 0 0 0 0	3B       0 0 0 0 0 0 0 0 0 0 0 0 0 0 0 0 0	IR 8 000000000000000000000000000000000000	BB       SE         0       0	0 0 0 0 1 0 0 0 0 0 0 0 0 0 0 0				.000 .500 .333 .333 .250 .250 .250 .250 .200 .200 .200 .200

On base pct. .250 • Slugging pct. .143

MAR	'IN'S C	VERALL	CAR	EER	ST/	ATS																	
YEAR	AVG	GP-GS	AB	R	Н	2B	3B	HR	RBI	ΤВ	SLG%	BB	HBP	SO	GDP	OB%	SF	SH	SB-ATT	PO	Α	Ε	FLD%
2024	.143	27-1	7	6	1	0	0	0	0	1	.143	0	1	2	0	.250	0	0	2-3	0	0	0	.000
TOTAL	143	27-1	7	6	1	0	0	0	0	1	.143	0	1	2	0	.250	0	0	2-3	0	0	0	.000

@AuburnSoftball | #WarEagle

## ALABAMA | MAY 2-4



#### **PLAYER CAPSULES**

	SEASON HIGH		CAREER HIGH
S 🗾 💭	4 (7x), last at Ole Miss (4/26/24)	AB	5, vs. Farleigh Dickinson (2/18/22)
	3, vs. Georgia Tech (4/6/24)	R	3 (2x), last vs. Georgia Tech (4/6/24)
	3 (2x), last at Ole Miss (4/26/24)	н	3 (4x), last at Ole Miss (4/26/24)
	1 (3x), last at Ole Miss (4/28/24)	2B	1 (7x), last at Ole Miss (4/28/24)
		3B	
lina   North Carolina A&T	2, at Ole Miss (4/26/24)	HR	2 (2x), last at Ole Miss (4/26/24)

Wilmington, North Carolina | North Carolina A&T 2, at Ole Miss (4/26/2 3, vs UAB (4/9/24)

UTILITY Jr. | 5-9 | R/R

`	,.	``	'	'	'
	5, vs. Chattano	oga	(3/-	4/22	2)

RBI

#### **2024 SEASON HIGHLIGHTS**

Ranks fourth in the SEC in total stolen bases and fifth in stolen bases per game (0.40) ... her .895 stolen base percentage this season ranks fifth in Auburn single-season history while her 17 stolen bases are good for ninth ... Tiger Invite All-Tournament Team ... made a home run robbing grab over the fence to protect Maddie Penta's no-hitter versus UNI (2/25) ... robbed her second home run of the season versus USC Upstate (3/2) ... drove in the game-tying run in Auburn's comeback win over USC Upstate (3/3) ... been dubbed by coach Dean as the "Angel in the Outfield" ... scored the game-winning run by dodging a tag at th plate in Auburn's extra-inning affair at Troy (3/19) ... stole three bases in the first inning versus Louisiana Tech (4/6) ... tied her career high in runs scored (3) and hits (3) versus Georgia Tech (4/6) ... War Eagle Classic All-Tournament Team ... set a season high with three RBI versus UAB (4/9) ... in her first multi-home run game at Auburn, slugged two solo homers to drive in the game-tying and game-winning runs in Auburn's comeback win at Ole Miss (4/26)

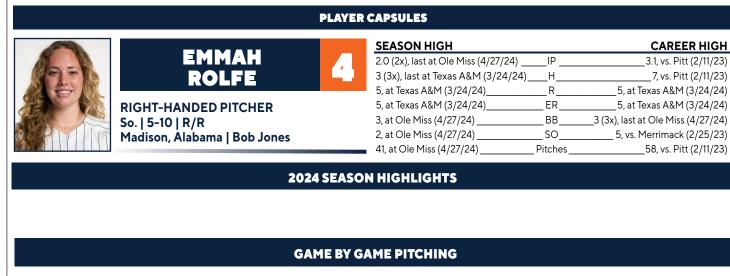
#### GAME BY GAME BATTING

Date	Opponent	Pos	AB	R	Н	RBI	2B	3B	HR	BB	SB		HBP SA			SDP	K	PO	A	E	Avg
Feb 09	VIRGINIA TECH	*of	4	Q	2	0	Q	0	0	0	Ó	0	0	0	0	0	0	1	0	0	.500
Feb 09	BELMONT	*of	4	1	2	0	1	0	0	0	1	0	0	0	0	0	0	1	0	0	.500
Feb 10	VIRGINIA TECH	*of	2	1	0	Q	0	0	0	2	0	0	0	0	0	0	1	1	0	0	.400
Feb 14	vs Wichita State	*of/dh	3	0	0	1	0	0	0	2	0	0	0	0	0	0	2	1	0	0	.308
Feb 15	vs UC Davis	*of	3	0	Q	0	0	0	0	0	0	0	0	0	0	Q	0	1	0	0	.250
Feb 15	vs Utah	*of	4	0	1	0	0	0	0	0	0	0	0	0	0	1	1	0	0	0	.250
Feb 23	SEMO	*of	3	2	2	0	0	0	0	0	1	0	0	0	0	0	0	3	0	0	.304
Feb 24	UNI	*of	3	1	1	1	0	0	0	0	2	0	0	0	0	0	1	2	0	0	.308
Feb 24	SEMO	*of	3	2	1	0	0	0	0	1	0	0	0	0	0	0	1	1	0	0	.310
Feb 25	UNI	*of	3	0	1	0	0	0	0	0	0	1	0	0	0	0	0	1	0	0	.312
Feb 29	GEORGIA STATE	*of	2	1	1	0	0	0	0	1	1	0	0	0	0	0	0	1	1	0	.324
Mar 02	NORTHWESTERN	*of	3	0	0	0	0	0	0	0	0	0	0	0	0	0	2	1	0	0	.297
Mar 02	USC UPSTATE	*of	1	1	0	0	0	0	0	2	0	0	0	0	0	0	0	4	0	0	.289
Mar 03	NORTH TEXAS	*of	3	1	1	0	0	0	0	0	0	0	0	0	0	0	1	0	0	0	.293
Mar 03	USC UPSTATE	*of	3	0	1	1	Ó	Ó	Ó	Ó	Ó	Ó	Ó	Ó	Ó	Ó	0	1	Ó	Ó	.295
Mar 08	at Mizzou	*of	3	Õ	Ó	Ó	Õ	Õ	Õ	Õ	Õ	Õ	Õ	Õ	Õ	Õ	1	1	Õ	Õ	.277
Mar 09	at Mizzou	*of	3	Õ	1	Õ	Õ	Õ	Õ	Õ	Õ	Ō	Õ	Õ	Õ	Õ	1	3	Õ	Õ	.280
Mar 10	at Mizzou	*of	3	Ŏ	1	Ŏ	Ŏ	Ŏ	Ŏ	Ŏ	Ŏ	Ŏ	ŏ	Ŏ	Ŏ	Ŏ	1	ŏ	Ŏ	Ŏ	.283
Mar 16	ARKANSAS-1	*of		Õ	Ó	Õ	Õ	Õ	Ō	Õ	Õ	Ō	Õ	Õ	Õ	1	1	Õ	Õ	Ō	.268
Mar 16	ARKANSAS-2	*of	Ž	Ŏ	Ĭ	Ŏ	ŏ	Ŏ	Ŏ	Ĭ	Ŏ	Ŏ	ŏ	Ŏ	Ŏ	Ó	Ó	Ĭ	Ĭ	Ŏ	.276
Mar 17	ARKANSAS	*of	3	ŏ	Ó	ŏ	ŏ	ŏ	ŏ	Ó	Ĭ	ŏ	ŏ	ŏ	ŏ	ŏ	ŏ	- i	Ó	ŏ	.262
Mar 19	at Trov	*of	4	ĭ	ž	ŏ	ĭ	ŏ	ŏ	ĭ	Ó	ŏ	ŏ	ŏ	ŏ	ŏ	Ĭ	ż	ŏ	ŏ	.277
Mar 22	at Texas A&M	*of	3	ò	1	ŏ	ò	ŏ	ŏ	ò	ŏ	ĭ	ŏ	ŏ	ŏ	ŏ	- i	1	ŏ	ŏ	.279
Mar 23	at Texas A&M	*of	3	ŏ	Ó	ŏ	ŏ	ŏ	ŏ	ŏ	ŏ	Ó	ŏ	ŏ	ŏ	ŏ	Ó	Ó	ŏ	ŏ	.268
Mar 24	at Texas A&M	*of	ă	ŏ	ĭ	ŏ	ŏ	ŏ	ŏ	ŏ	ŏ	ŏ	ŏ	ŏ	ŏ	ŏ	ž	ŏ	ŏ	ŏ	.270
Mar 29	TENNESSEE	*of	3	ŏ	1	ŏ	ŏ	ŏ	ŏ	ŏ	ŏ	ŏ	ŏ	ŏ	ŏ	ŏ	ō	ž	ŏ	ŏ	.273
Mar 30	TENNESSEE	*of	3	1	1	2	ŏ	ŏ	1	ŏ	ŏ	ŏ	ŏ	ŏ	ŏ	ŏ	ŏ	ō	ŏ	ŏ	.275
Mar 31	TENNESSEE	*of	3	Ó	ó	1	ŏ	ŏ	Ó	ŏ	ŏ	ŏ	ŏ	ŏ	ŏ	ŏ	ĭ	ĭ	ĭ	ŏ	.265
Apr 03	SAMFORD	*of	ŏ	ŏ	ŏ	ó	ŏ	ŏ	ŏ	2	1	ŏ	ŏ	ŏ	ŏ	ŏ	ó	ó	Ó	ŏ	.265
Apr 05	LOUISIANA TECH	*of	2	1	1	ŏ	ŏ	ŏ	ŏ	1	2	ŏ	ŏ	ŏ	ŏ	ŏ	ŏ	ŏ	ŏ	ŏ	.271
Apr 05	GEORGIA TECH	*of	2	- 1	1	1	ŏ	ŏ	ŏ	1	ō	ŏ	ŏ	ŏ	ŏ	ŏ	ŏ	ŏ	ŏ	ŏ	.276
Apr 05 Apr 06	LOUISIANA TECH	*of	2	1	2	2	ŏ	ŏ	ŏ	Ó	3	ŏ	ŏ	ŏ	1	ŏ	ŏ	1	ŏ	ŏ	.292
Apr 06	GEORGIA TECH	*of	2	3	3	2	ŏ	ŏ	1	ŏ	Ő	ŏ	ŏ	ŏ	ò	ŏ	ŏ	1	1	ŏ	.312
Apr 00	UAB	*of	2	1	1	3	ŏ	ŏ	Ó	ŏ	2	ŏ	ŏ	ŏ	ŏ	ŏ	ŏ	1	Ó	ŏ	.316
Apr 03 Apr 12	at LSU	*of	2	Ó	1	0	ő	ŏ	0	ŏ	2	Ő	ŏ	ŏ	Ő	Ő	ŏ	-	0	ŏ	.313
Apr 12	at LSU	*of	2	Ő	4	ŏ	ŏ	ŏ	ŏ	ŏ	Ő	Ő	ŏ	ŏ	Ő	Ő		ó	ŏ	Ő	.304
Apr 13 Apr 14	at LSU	*of	3	1	0	ŏ	ŏ	ŏ	ŏ	1	1	ŏ	ŏ	ŏ	ŏ	ŏ	2 0	ŏ	ŏ	ŏ	.304
Apr 14	KENTUCKY	*of	2			ő	ő				0							2		Ő	.308
Apr 20			4	0	0	ŏ	ŏ	0	0		0	0	0	0	0	0	2	23	0		
Apr 21	KENTUCKY	*of *of	1								1	0	0		0	0	1		0	0	.299
Apr 22	KENTUCKY		2	0	0	0	0	0	0	0		0	0	0	0	0	2	3	0	0	
Apr 26	at Ole Miss	*of	4		3		0	0		0		0	0		0	0	0	2	•	0	.310
Apr 27	at Ole Miss	*of	3	0	0	0	0	0	0	0	0	0	0	0	0	0	2	1	0	0	.302
<u>Apr 28</u>	at Ole Miss	*of		1		0	1	0	0	0	0	<u>    0                                </u>	<u>0</u>	0	0	<u>0</u>	1		1	<u>0</u>	.311
Totals		43gs	119	23	37	16	3	0	4	17	17	2	0	1	1	2	28	48	5	0	.311

#### On base pct. .394 • Slugging pct. .437

TRESV	/IK'S C	VERAL	L CAF	REEF	R STA	TS																	
YEAR	AVG	<b>GP-GS</b>	AB	R	Н	2B	3B	HR	RBI	ΤВ	SLG%	BB	HBP	SO	GDP	OB%	SF	SH SE	B-ATT	PO	Α	E	FLD%
2022*	.323	44-44	124	22	40	3	0	10	31	73	.694	7	0	48	0	.351	3	0 8	3-10	68	11	3	.963
2023	.234	60-51	124	24	29	4	0	9	22	60	.484	19	0	29	3	.333	1	0	7-7	76	3	0	1.000
2024	.311	43-43	119	23	37	3	0	4	16	52	.437	17	0	28	2	.394	1	1 1	7-19	48	5	0	1.000
TOTAL	.289	147-138	367	69	106	10	0	23	69	185	.504	43	0	105	5	.359	5	1 3	2-36	192	19	3	.986
YEAR	ERA	W-L	APP	GS	C	G S	SHO	S۷	IP	Η	R	ER E	3B S	02	B 3B	HR	BF	BAVG	WP	HBP	BK	SFA	SHA
<u>YEAR</u> 2022*	<b>ERA</b> 5.10	<b>W-L</b> 3-5	<b>APP</b> 9	<u>GS</u>	<b>C</b> (		<u>sно</u> 0/0	<b>SV</b>	<b>IP</b> 35.2	<u>н</u> 30	<b>R</b> 32		<b>3B S</b> 29 5			<b>HR</b> 8	BF N/A	<b>BAVG</b> .226	<b>3 WP</b> 11	<b>HBP</b> 4	<b>BK</b> 0	<b>SFA</b> 1	<b>SHA</b> 2
YEAR 2022* 2023			<b>APP</b> 9 4		<b>C</b> 3 0			<u> </u>				26 2	29 5		1 0				<b>WP</b> 11 0	<b>HBP</b> 4 0	<b>BK</b> 0 0	<b>SFA</b> 1 1	
2023	5.10	3-5	9		3		0/0	0	35.2	30	32	26 2 8	29 5 0 4	2 4	1 0 2 0		N/A	.226	11	4	0	<b>SFA</b> 1 1 0	2
2023	5.10 12.92	3-5 0-1	9 4	8 1	3 C	)	0/0 0/1	0 0	35.2 4.1	30 10	32 9	26 2 8 0	29 5 0 4 0 (	1 2 4 2	4 0 2 0 0 0	8	N/A 24	.226 .435	11 0	4 0	0	1	2 0

## @AuburnSoftball | #WarEagle



Date Feb 09	Opponent BELMONT	GS *	∣P 2.0	∺ 3	R 1	ER 1	вв <b>0</b>	SO 1	2B 1	3B 0	HR 0	WP 0	BK H 0	HBP 0	IBB <b>0</b>	Score 6-1	W-L 0-0	Sv 0	ERA 3.50	NP 36
Feb 14	vs Wichita State		0.2	3	4	4	0	1	0	0	1	0	0	1	0	8-6	0-0	0	13.12	20
Mar 09	at Mizzou		1.0	1	0	0	0	0	0	0	0	0	0	0	0	0-5	0-0	0	9.55	11
Mar 22	at Texas A&M		0.1	0	0	0	0	0	0	0	0	0	0	0	0	1-5	0-0	0	8.75	4
Mar 24	at Texas A&M		1.0	3	5	5	2	1	0	0	1	0	0	0	0	6-14	0-1	0	14.00	26
Apr 06	GEORGIA TECH		1.0	0	0	0	1	0	0	0	0	0	0	0	0	9-10	0-1	0	11.67	11
Apr 27	at Ole Miss		2.0	1	0	0	3	2	0	0	0	1	0	0	0	2-4	0-1	0	8.75	41
Totals		1	8.0	11	10	10	6	5	1	0	2	1	0	1	0	32-45	0-1	0	8.75	-

ROLF	E'S OV	ERALL	CARE	ER ST	ATS																		
YEAR	ERA	W-L	APP	GS	CG	SHO	S۷	IP	н	R	ER	BB	SO	2B	3B	HR	BF	BAVG	WP	HBP	BK	SFA	SHA
2023	5.62	1-0	11	1	0	0/2	0	18.2	23	17	15	14	13	3	0	2	91	.311	5	0	0	3	0
2024	8.75	0-1	7	1	0	0/0	0	8.0	11	10	10	6	5	1	0	2	41	.344	1	1	0	0	2
TOTAL	6.56	1-1	18	2	0	0/2	0	26.2	34	27	25	20	18	4	0	4	132	.321	6	1	0	3	2

## ALABAMA | MAY 2-4

PLAYER	CAPSULES
MARIAH Penta 5	SEASON H 3 (9x), last at 2, vs. Louisiar 2, vs. Georgia
UTILITY Fr.   5-9  R/R	1 (4x), last vs.
Chesapeake City, Maryland   Bohemia Manor	1 (3x), last at 1 4, at Texas A8

SEASON HIGH		CAREER HIGH
3 (9x), last at Ole Miss (4/26/24)	AB	3 (9x), last at Ole Miss (4/26/24)
2, vs. Louisiana Tech (4/5/24)	R	2, vs. Louisiana Tech (4/5/24)
2, vs. Georgia State (2/29/24)	Н	2, vs. Georgia State (2/29/24)
1 (4x), last vs. UAB (4/9/24)	2B	1 (4x), last vs. UAB (4/9/24)
	3B	
• 1 (3x), last at Texas A&M (3/24/24)	HR	1 (3x), last at Texas A&M (3/24/24)
■ 4, at Texas A&M (3/24/24)	RBI	4, at Texas A&M (3/24/24)

## **2024 SEASON HIGHLIGHTS**

Made her collegiate debut as starting shortstop versus Belmont (2/9) ... first collegiate hit was a two-run homer versus SEMO (2/24) ... added a sacrifice fly to close the game with a career high three RBI ... slugged a pinch-hit, three-run homer vs. North Texas to walk off the game in six innings ... coming off the bench in place of an injured Rose Roach, slugged her first collegiate grand slam and set a career high in RBI (4) at Texas A&M (3/24) ... drove in Auburn's game-winning RBI with a double in the sixth frame in the Tigers' comeback win over Georgia Tech (4/5)

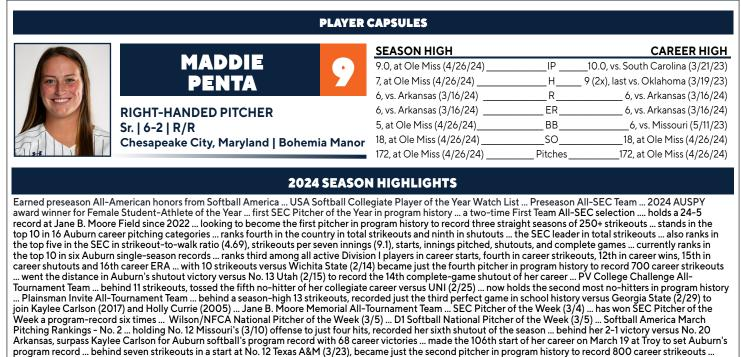
#### GAME BY GAME BATTING

Date Feb 09 Feb 14	Opponent BELMONT vs Wichita State	Pos *ss ph/2b	AB 3 0	R 0 0	⊢ 0 0	RBI 0 0	2B 0 0	3B 0 0	HR 0 0	BB 0 1	SB 0 0	CS I O	HBP SA 0 0	.C 0 0	SF ( 0 0	GDP 0 0	К 1 0	PO 0 1	A 2 0	E 0 0	Avg .000 .000
Feb 15	vs UC Davis	pr	0	0	0	0	0	0	0	0	0	0	0	0	0	0	0	0	0	0	.000
Feb 23	SEMO	SS *OL	0	0	0	0	0	0	0	0	0	0	0	0	0	0	0	0	0	0	.000
Feb 24 Feb 25	SEMO	*2b *2b	1	1	0	3	0	0	1	1	1	0	0	0	0	0	0	3	0	0	.250 .167
Feb 25 Feb 29	UNI GEORGIA STATE	*dh	2	1	2	1	1	Ň	0	0	0	0	0	0	0	0	0	0		0	.333
Mar 02	NORTHWESTERN	*dh	2	0	0	0	0	Ő	Ő	ő	ő	Ő	ő	ŏ	ŏ	Ő	2	Ő	ő	Ő	.273
Mar 03	NORTH TEXAS	ph	1	ĭ	1	3	ŏ	ŏ	1	ŏ	ŏ	ŏ	ŏ	ŏ	ŏ	ŏ	ō	ŏ	ŏ	ŏ	.333
Mar 03	USC UPSTATE	*dh	Ż	Ó	Ò	Ŏ	Ŏ	Ŏ	Ó	Ŏ	Ŏ	Ŏ	ŏ	Ŏ	Ŏ	Ŏ	Ĭ	Ŏ	Ŏ	Ŏ	.286
Mar 08	at Mizzou	*dh	2	Ő	Ŏ	Õ	Ō	Õ	Ŏ	Ō	Ŏ	Ō	Ō	Õ	Ŏ	Ŏ	Ó	Õ	Ō	Õ	.250
Mar 09	at Mizzou	*dh	1	0	0	0	0	0	0	0	0	0	0	0	0	0	1	0	0	0	.235
Mar 19	at Troy	ph	1	Q	Q	Q	0	0	Q	0	0	0	0	0	0	0	1	0	0	0	.222
Mar 24	at Texas A&M	2b	2	1	1	4	0	0	1	0	0	0	0	0	0	0	1	3	0	0	.250
Mar 29	TENNESSEE	*2b	3	0	0	0	0 0	0	0	0	0	0	0	0	0	1	0	1	0	0	.217
Mar 30 Mar 31	TENNESSEE	*2b *dh	2	0	0	0	0	Ŭ	0	Ŭ	Ŭ	0	0	0	0	0	1			0	.208 .185
Apr 03	SAMFORD	*dh	2	0	0	0	0	0	0	0	0	0	0	0	Ő	0		0	0	Ő	.172
Apr 05	LOUISIANA TECH	*dh	2	2	1	Õ	1	ŏ	Ő	ő	ŏ	0	ő	ň	ň	ő	ň	Ő	Ő	ň	.172
Apr 05	GEORGIA TECH	*dh	3	Ō	1	1	1	ŏ	ŏ	ŏ	ŏ	ŏ	ŏ	ŏ	ŏ	ŏ	ŏ	ŏ	ŏ	ŏ	.200
Apr 06	LOUISIANA TECH	*dh	ž	ŏ	Ò	Ò	Ò	ŏ	ŏ	ŏ	ŏ	ŏ	ŏ	ŏ	ŏ	ŏ	ŏ	ŏ	ŏ	ŏ	.189
Apr 06	GEORGIA TECH	*dh	2	Ŏ	1	1	Ŏ	Õ	Ŏ	Ő	Õ	Õ	Ő	Õ	Ő	Õ	Ŏ	Õ	Ő	Õ	.205
Apr 09	UAB	*dh	2	0	1	2	1	0	0	0	0	0	0	0	0	0	0	0	0	0	.220
Apr 12	at LSU	*dh	3	0	1	0	0	0	0	0	0	0	0	0	0	0	1	0	0	0	.227
Apr 13	at LSU	*dh	3	0	0	Q	0	0	0	0	0	0	0	0	0	0	0	0	0	0	.213
Apr 14	at LSU	*dh	1	0	0	0	0	0	0	0	0	0	0	0	0	0	0	0	0	0	.208
Apr 20	KENTUCKY	ph/dh	0	0	0	0	0	0	0	0	0	0	1	0	0	0	0	0	0	0 0	.208 .224
Apr 21 Apr 22	KENTUCKY KENTUCKY	ph *dh	2	0	0	0	0	0	0	0	0	0	1	0	0	0	0	0	0	0	.224
Apr 26	at Ole Miss	*dh	3	Ő	1	Ő	Ő	Ő	Ő	1	ő	0	6	1	Ő	Ő	ň	ő	ő	Ő	.222
Apr 20	at Ole Miss	*dh	2	ĭ	Ö	ŏ	ŏ	ŏ	ŏ	ò	ŏ	ŏ	ŏ	ò	ŏ	ŏ	ĭ	ŏ	ŏ	ŏ	.214
Totals		23gs	56	7	12	15	4	Ő	3	3	1	Ŏ	2	1	1	1	11	9	4	1	.214

On base pct. .274 • Slugging pct. .446

PENT	A'S OV	ERALL C	CARE	ER S	TAT	S																	
YEAR	AVG	GP-GS	AB	R	Н	2B	3B	HR	RBI	ΤВ	SLG%	BB	HBP	SO	GDP	OB%	SF	SH	SB-ATT	PO	Α	Ε	FLD%
2024	.214	31-23	56	7	12	4	0	3	15	25	.446	3	2	11	1	.274	1	1	1-1	9	4	1	.929
TOTAL	.214	31-23	56	7	12	4	0	3	15	25	.446	3	2	11	1	.274	1	1	1-1	9	4	1	.929

#### @AuburnSoftball | #WarEagle



snapped No. 4 Tennessee's 20-game win streak, the longest streak in the country, with a complete game effort versus the Lady Vols (3/31) ... Softball America April Pitching Rankings - No. 18 ... tossed three flawless frames and struck out five versus Samford (4/3) to combined with Shelby Lowe and Annabelle Widra for a perfect game ... the only pitcher in program history to be a part of multiple perfect games ... set season high with 15 strikeouts versus Louisiana Tech (4/6) ... War Eagle Classic All-Tournament Team ... combined with Shelby Lowe to no-hit UAB (4/9) ... tied Auburn's single-game record for an individual with 18 strikeouts at Ole Miss ... Anna Thompson first set the record on Feb. 20, 2009 at Middle Tennessee ... combined with Shelby Lowe for 20 strikeouts in the game to set Auburn's single game record

#### **GAME BY GAME PITCHING**

0         Vi           0         Vi           0         Vision           0         Vision           0         G           0         G           0         G           0         G           0         att           0         att           0         TI           T         S           0         TI           T         S           0         TI           T         S           S         G           0         T           1         T           S         G           0         T           1         T           S         G           0         T           1         T           1         T           1         T           1         T           1         T           1         T           1         T           1         T           1         T           1         T           1         T           1	PPONENT IRGINIA IRGINIA s Wichita s Utah NI EORGIA ORTHVI CORTH TI t Mizzou RKANSA t Texas A ENNESS AMFORI EORGIA CUISIAN AB t LSU ENTUCK t Ole Miss t Ole Miss	State State State STAT ESTEF EXAS AS-1 AS AS-1 AS AS-1 AS AS-1 AS AS-1 AS AS-1 AS AS-1 AS AS-1 AS AS-1 AS AS-1 AS AS-1 AS AS-1 AS AS-1 AS AS-1 AS AS-1 AS AS AS-1 AS AS AS AS AS AS AS AS AS AS AS AS AS	RN H ER ST		7 4 6 7 7 6 7 6 7 7 6 5 7 7 6 7 7 6 6 7 7 6 6 7 7 8 6 6 2 6 7 7 7 7 6 7 7 7 6 7 7 7 6 7 7 7 6 6 7 7 7 7 6 6 7 7 7 6 6 7 7 7 7 6 6 7 7 7 7 7 6 6 7 7 7 7 6 6 7 7 7 7 6 6 7 7 7 7 7 7 6 6 7 7 7 6 6 7 7 7 7 7 7 7 7 7 7 7 6 6 7		$ \begin{array}{c} 6 \\ 3 \\ 6 \\ 2 \\ 0 \\ 0 \\ 4 \\ 2 \\ 6 \\ 4 \\ 6 \\ 6 \\ 5 \\ 4 \\ 6 \\ 5 \\ 2 \\ 0 \\ 1 \\ 6 \\ 4 \\ 2 \\ 7 \\ 4 \\ 105 \\ 5 \\ 105 \\ 5 \\ 105 \\ 5 \\ 105 \\ 5 \\ 105 \\ 5 \\ 105 \\ 5 \\ 105 \\ 5 \\ 105 \\ 5 \\ 105 \\ 5 \\ 105 \\ 5 \\ 105 \\ 5 \\ 105 \\ 5 \\ 105 \\ 5 \\ 105 \\ 105 \\ 5 \\ 10$		$\begin{array}{cccccccccccccccccccccccccccccccccccc$	8 10 50 11 13 10 11 4 7 5 4 12 7 5 9 15 5 4 2 3 9 18 3 211 211	2B 1 2 0 0 0 0 0 0 0 0 1 1 1 1 2 2 1 1 1 1		$\substack{HR\\1010000202011130001000120021}19$	WP 1 0 2 2 2 0 0 0 0 0 0 0 0 0 0 0 0 0 0 0	BK 00 00 00 00 00 00 00 00 00 00 00 00 00	1 0 0 0 1 0 1 1 0 0 0 0 0 0 0 0 0 0 0 0				Sv 000000000000000000000000000000000000	ERA 2.00 1.80 1.56 1.12 1.09 0.90 0.67 0.60 0.89 0.80 1.31 1.28 1.46 1.70 1.87 1.82 1.74 1.64 1.59 1.57 1.60 1.67 1.68 1.63 1.73	NP 105 82 113 108 97 76 112 78 82 101 76 109 136 92 46 119 126 366 111 111 60 366 74 59 102 172 55
ERA	W-L	APP	GS	CG	SHO	SV		H	R	ER	BB	SO	2B	3B	HR	BF	BAVG			BK	SFA	SHA
2.78	9-9	21	20	6	3/1	0	88.0	69	42	35	44	105	5	0	8	384	.211	2	9	0	2	2
1.76	24-10	42	35 27	15 17	2/6	 	195.0	128	62 5 0	49 42	53 55	269	19 12	3	15	785	.181	10	13 15	0	4	8 7
1.33 1.73	27-7 13-9	43 28	37 25	17	8/10 7/2	3	220.2 161.2	124 105	50 58	42 40	55 45	303 211	12 17	5 2	16 19	851 643	.160 .180	8 12	15 10	0	1	'
1.73 1.75	73-35	20 <b>134</b>	25 <b>117</b>	13 <b>51</b>	20/19	5	665.1	<b>426</b>	212	40 166	45 <b>197</b>	211 888	53	3 11	19 58	2663	.180 .178	13 <b>33</b>	47	0 0	8	5 22

## ALABAMA | MAY 2-4



#### PLAYER CAPSULES

	SEASON HIGH	CAREER HIGH
	4 (5x), last at Ole Miss (4/26/24)AB	5, vs. South Carolina (3/19/22)
KER	2 (5x), last vs. Kentucky (4/22/24) R	3 (3x), last vs. Syracuse (2/27/22)
	2 (7x), last vs. Georgia Tech (4/6/24) _ H	3 (4x), last at Georgia (3/11/23)
	1 (3x), last at Ole Miss (4/26/24) 2B	1 (15x), last at Ole Miss (4/26/24)
	1 (4x), last vs. Samford (3/3/24) 3B	1 (10x), last vs. Samford (3/3/24)
nnessee   Baylor Schoo	1 (2x), last vs. Kentucky (4/22/24)HR	1 (14x), last vs. Kentucky (4/22/24)
		_4 (2x), last vs. USC Upstate (3/3/24)

### **2024 SEASON HIGHLIGHTS**

Tied for the highest career stolen base percentage mark in program history at .880 ... ranks second in program history in career stolen bases and career triples and tied for fifth in career hit by pitches ... just the second player in program history to record double-digit triples in a career ... has recorded double-digit stolen bases in every season of her collegiate career ... ranks second in the SEC in triples per game (.09), sixth in stolen bases per game (.35), eighth in stolen bases and hit by pitch per game (.21) and 10th in total hit by pitches ... stands tied for second in Auburn softball single season history with four triples and sixth with a .882 stolen base percentage this season ... drew the walk-off walk in Auburn's win versus No. 13 Utah (2/15) ... walked off Auburn's comeback win over USC Upstate with a grand slam ... was her first home run since April 27, 2022 ... Jane B. Moore Memorial All-Tournament Team ... her diving catch in center field versus No. 20 Arkanass (3/16) was No. 8 on SportsCenter's Top 10 ... scoring a crucial insurance run in the sixth inning to help secure Auburn's 4-1 win over No. 4 Tennessee (3/31), recorded the 100th run of her collegiate career ... War Eagle Classic All-Tournament Team ... recently accepted into the Harrison School of Pharmacy ... slugged the game-tying home run and went on to score the go-ahead run in Auburn's comeback win over Kentucky (4/22)

GAME BY GAME BATTING
----------------------

On base pct. .427 • Slugging pct. .441

PACK	ER'S C	VERALL		REER	R ST/	ATS																	
YEAR	AVG	GP-GS	AB	R	H	2B	3B	HR	RBI	ТВ	SLG%	BB	HBP	SO	GDP	OB%	SF	SH	SB-ATT	PO	Α	Е	FLD%
2021	.303	45-38	99	19	30	3	1	3	15	44	.444	10	3	27	1	.384	0	5	16-16	51	2	1	.981
2022	.324	50-49	136	43	44	6	3	9	20	83	.610	16	13	32	0	.442	0	2	21-25	64	2	2	.971
2023	.307	55-47	101	24	31	3	2	0	7	38	.376	7	1	35	1	.355	1	4	14-17	62	2	1	.985
2024	.275	43-43	102	22	28	3	4	2	15	45	.441	19	9	25	1	.427	1	6	15-17	66	3	0	1.000
TOTAL	.304	193-177	438	108	133	15	10	14	57	210	.479	52	26	119	3	.407	2	17	66-75	243	9	4	.984

024 AUBURN SOF	TBALL		@Au	burnSoftball   #WarEagle
		PLAYER	CAPSULES	
	AUBRIE Lisenby	11	SEASON HIGH           3 (5x), last vs. Georgia Tech (4/5/24) _AB _4           1 (2x), last s, UAB (4/9/24)R           1 (5x), last s, UAB (4/9/24)R	

CATCHER/INFIELD Jr. | 5-7 | R/R Huntsville, Alabama | Bob Jones

20

3 (5x), last vs. Georgia Tech (4/5/24) _	AB_	4 (8x), last at South Carolina (4/30/23)
1 (2x), last s, UAB (4/9/24)	_R	3, vs. Niagara (4/15/22)
1 (5x), last vs. Georgia Tech (4/5/24) _	_H	4, vs. Niagara (4/15/22)
	2B_	2, vs. Seton Hall (2/12/22)
	3B_	
	HR_	1 (4x), last vs. Ole Miss (3/31/23)
3, vs. Georgia State (2/29/24)	RBI_	4, vs. Niagara (4/15/22)

## **2024 SEASON HIGHLIGHTS**

Currently holds the highest career fielding percentage in program history with a .995 mark ... has committed just three errors behind the dish in her collegiate career ... was behind the plate for Auburn's no-hitter versus SEMO (2/23) ... caught Maddie Penta's perfect game vs. Georgia State (2/29) and totaled a season high three RBI ... made a diving tag at the plate in the seventh inning to help preserve Auburn's 1-0 win over Northwestern (3/2) ... started behind the dish in Auburn's combined perfect game versus Samford (4/3) and the no-hitter versus UAB (4/9)

#### GAME BY GAME BATTING

Date Feb 09 Feb 10 Feb 15 Feb 23 Feb 24 Feb 24 Feb 24 Feb 29 Mar 02 Mar 03 Mar 09 Mar 16 Mar 31 Apr 03 Apr 05 Apr 06	Opponent VIRGINIA TECH BELMONT VIRGINIA TECH vs UC Davis SEMO UNI SEMO GEORGIA STATE NORTHWESTERN NORTH TEXAS at Mizzou at Mizzou at Mizzou ARKANSAS-1 TENNESSEE TENNESSEE TENNESSEE TENNESSEE SAMFORD GEORGIA TECH LOUISIANA TECH GEORGIA TECH	Pos *dh *c *c *c *c *c *c *c *c *c *c *c *c *c	AB 30322121322213222232	R 0 0 0 1 0 0 0 0 0 0 0 0 0 0 0 0 0 0 0	$\begin{array}{c} H \\ 1 \\ 0 \\ 0 \\ 0 \\ 0 \\ 0 \\ 0 \\ 0 \\ 0 \\ 0$	RBI 0 0 0 0 0 0 0 0 0 0 0 0 0 0 0 0 0 0 0	2B 0 0 0 0 0 0 0 0 0 0 0 0 0 0 0 0 0 0 0	3B 0 0 0 0 0 0 0 0 0 0 0 0 0 0 0 0 0 0 0		BB 0 1 0 0 0 0 0 0 0 0 0 0 0 0 0 0 0 0 0	SB 000000000000000000000000000000000000		HBP S 0 0 0 0 0 0 0 0 0 0 0 0 0 0 0 0 0 0 0		SF 0 0 0 0 0 0 0 0 0 0 0 0 0 0 0 0 0 0 0	GDP 0 0 0 0 0 0 0 0 0 0 0 0 0 0 0 0 0 0 0	$\[mathcal{K}2\] 0\] 0\] 0\] 0\] 0\] 0\] 0\] 0\] 0\] 0$	$\begin{array}{c} \text{PO} \\ 0 \\ 9 \\ 9 \\ 7 \\ 0 \\ 3 \\ 14 \\ 10 \\ 9 \\ 3 \\ 7 \\ 6 \\ 6 \\ 0 \\ 6 \\ 4 \\ 9 \\ 15 \\ 0 \end{array}$	A 0 0 1 1 0 0 2 2 0 1 0 1 0 1 1 2 0 0		Avg .333 .167 .125 .200 .182 .154 .143 .118 .105 .087 .083 .111 .138 .129 .121 .143 .132 .125
Apr 06	LOUISIANA TECH	*c	3	ŏ	Ó	ŏ	Ŏ	ŏ	Ŏ	Ŏ	Ŏ	ŏ	ŏ	ŏ	ŏ	ŏ	ŏ	15	Ő	ŏ	.132
Apr 06 Apr 09 <u>Apr 12</u> Totals	UAB at LSU	pn/an *c 	2 1 0 41	0 1 0 2	0 0 0 5	0 0 0 4	0	0	0	0 1 0 5	0 0 0	0	0 0 0	0	0 0 2	0	0 0 7	0 5 0 128	0 0 12	0 0 2	.125 .122 .122 .122

On base pct. .208 • Slugging pct. .122

LISEN	BY'S (	OVERAL		REEF	R ST/	ATS																	
YEAR	AVG	GP-GS	AB	R	Н	2B	3B	HR	RBI	ΤВ	SLG%	BB	HBP	SO	GDP	OB%	SF	SH	SB-ATT	PO	Α	Ε	FLD%
2022	.269	50-40	104	14	28	6	0	2	18	40	.385	13	1	13	1	.353	1	1	1-1	212	14	1	.996
2023	.234	48-37	94	8	22	2	0	2	9	30	.319	11	2	18	1	.324	1	3	1-2	187	18	0	1.000
2024	.122	22-18	41	2	5	0	0	0	4	5	.122	5	0	7	0	.208	2	1	0-0	128	12	2	.986
TOTAL	.230	120-95	239	24	55	8	0	4	31	76	.314	29	3	38	2	.316	4	5	2-3	527	44	3	.995

### #WarEagle

## ALABAMA | MAY 2-4

	PLA	YER CAPSULES
		SEASON HIGH CAREER HIGH
	NELIA 🔽	5 (2x), last at Ole Miss (4/26/24)AB5 (5x), last at Ole Miss (4/26/24)
00	PERALTA	2 (2x), last vs. Georgia Tech (4/6/24) R 3, vs. Brown (2/24/23)
A Carl		2 (6x), last vs. Louisiana Tech (4/6/24)H_3 (2x), last at Mississippi State (3/24/22)
	INFIELD	1 (3x), last vs. Samford (4/3/24) 2B_2 (3x), last at Mississippi State (3/24/22)
	Jr.   5-6  R/R	1, vs. Tennessee (3/31/24)3B1(3x), last vs. Indiana (2/11/23)
7	Wellington, Florida   Wellington	1 (2x), last vs. USC Upstate (2/3/24)_HR2 (2x), last at Florida (4/7/23)
		5, vs. SEMO (2/24/24)RBI5, vs. SEMO (2/24/24)

## **2024 SEASON HIGHLIGHTS**

Preseason All-SEC Team ... first hit of the 2024 season was the 100th of her collegiate career ... set a career high with five RBI with help of her first career grand slam versus SEMO (2/24) ... Plainsman Invite All-Tournament Team ... Jane B. Moore Memorial All-Tournament Team ... went 2-for-3 and drove in both runs in Auburn's 2-1 win versus No. 20 Arkansas (3/17) ... her first triple of th season plated a crucial insurance run on Auburn's 4-1 victory over No. 4 Tennessee (3/31)

#### GAME BY GAME BATTING

Date Feb 09 Feb 10 Feb 14 Feb 15 Feb 24 Feb 25 Feb 25 Feb 25 Feb 29 Mar 02 Mar 02 Mar 02 Mar 03 Mar 03 Mar 03 Mar 03 Mar 03 Mar 03 Mar 10 Mar 16 Mar 16 Mar 16 Mar 16 Mar 17 Mar 22 Mar 22 Mar 23 Mar 24 Mar 29 Mar 30 Mar 31 Apr 05 Apr 06 Apr 06 Apr 06	Opponent VIRGINIA TECH VIRGINIA TECH vs Wichita State vs UC Davis vs Utah UNI SEMO UNI GEORGIA STATE NORTHWESTERN USC UPSTATE NORTH TEXAS USC UPSTATE at Mizzou at Mizzou at Mizzou ARKANSAS-1 ARKANSAS-1 ARKANSAS-2 ARKANSAS-3 at Troy at Texas A&M at TENNESSEE TENNESSEE TENNESSEE TENNESSEE TENNESSEE SAMFORD LOUISIANA TECH GEORGIA TECH	Pos *ss *ss *ss *ss *ss *ss *ss *ss *ss *	AB 33543322213223343234323231213332	$\begin{array}{c} \mathbb{R} \\ 0 \\ 0 \\ 0 \\ 1 \\ 0 \\ 0 \\ 0 \\ 0 \\ 0 \\ 0$	$\begin{array}{c} \exists 1 \\ 0 \\ 1 \\ 2 \\ 0 \\ 0 \\ 2 \\ 0 \\ 1 \\ 0 \\ 1 \\ 0 \\ 0 \\ 0 \\ 1 \\ 0 \\ 2 \\ 0 \\ 1 \\ 1 \\ 0 \\ 2 \\ 0 \\ 1 \\ 1 \\ 0 \\ 0$	RBI 0 2 0 0 0 5 1 2 0 0 0 5 1 2 0 0 0 1 0 0 0 0 0 0 1 0 0 0 0 1 2 0 0 0 0	2B 0 0 0 0 0 0 0 0 0 0 0 0 0 0 0 0 0 0 0	3B 000000000000000000000000000000000000	HR0000010000100000000000000000000000000	BB 0100110112001110000000000000000000000	SB 0000010000000000000000000000000000000		HBP S S 1 0 0 0 0 0 0 0 0 0 0 0 0 0 0 0 0 0		SF 0 0 0 0 0 0 0 0 0 0 0 0 0 0 0 0 0 0 0	GDP 1 0 0 0 0 0 0 0 0 0 0 0 0 0 0 0 0 0 0	$\overset{K}{10} 1020020100000100200100000100000100000000$	PO 1 1 1 0 1 1 2 1 0 2 0 0 3 2 0 2 1 5 0 3 2 2 1 2 2 4 0 2 2 0 2	A 0 1 1 2 0 2 0 1 0 1 1 2 2 3 1 1 3 1 2 3 1 1 2 1 3 2 1 0 0 1 4	$\begin{smallmatrix} & & \\ & $	Avg 333 167 182 267 222 190 264 259 250 258 303 286 289 268 244 263 264 264 264 264 264 264 264 264 265 271 267 258 277 269 271 282 288 284 286 300 293
Apr 05	SAMFORD		2	1	1	1	1 0	•		1	•		•		0 1						.284
Apr 05	GEORGIA TECH		3		1	0											1	2	0	1	.286
Apr 06	GEORGIA TECH	*ss	2		Ō		Ó	Õ	Ó		Ó	Ŏ	Ŏ	Ō	Õ	Ó	Ō	2	4	Õ	.293
Apr 09 Apr 12	UAB at LSU	*ss *ss	2 3	0	1	2 1	0 0	0 0	0 0	1	0 2	0 0	0 0	0 0	0 0	0 0	0 0	0 3	1	0 0	.298 .299
Apr 13	at LSU	*ss	3	Ő	0	0	Ó	Ő	Ő	0	0	Ő	Ő	Ó	Ő	Ő	Ó	2	3	Ó	.289
Apr 14 Apr 20	at LSU KENTUCKY	*ss *ss	3 4	0	0	0	0	0	0	0	0	0	0	0	0	0	0	2	0	0 1	.290 .278
Apr 21	KENTUCKY	*ss	3	Ō	Ó	Ó	Ó	Õ	0	Ó	Ó	Õ	Ŏ	Ō	Õ	Ó	Ŏ	1	Ż	Ò	.270
Apr 22 Apr 26	KENTUCKY at Ole Miss	*ss *ss	3 5	0	0	0	0 0	0	0	0	0	0	0	0	0	0	1 0	2	3 0	0	.262 .250
Apr 20 Apr 27	at Ole Miss	\$5 *SS	4	ŏ	1	Ő	Ő	ŏ	Ő	Ó	Ő	Ő	Ő	Ő	Ő	Ő	ŏ	1	Ŏ	1	.250
<u>Apr 28</u>	at Ole Miss	*SS	3	Ó	Ó	Ó	Ó	Õ	Ó	Ó	Ŏ	1	Ó	Ŏ	Ŏ	Ŏ	1	2	3	Ó	.243
Totals		41gs	115	12	28	23	3	1	2	19	4	1	3	1	1	4	15	63	57	9	.243
	pct362 • Slugging pct.																				

FENA					1.21																		
YEAR	AVG	GP-GS	AB	R	Н	2B	3B	HR	RBI	ΤB	SLG%	BB	HBP	SO	GDP	OB%	SF	SH	SB-ATT	PO	Α	Ε	FLD%
2022	.313	53-52	144	24	45	15	1	10	42	92	.639	21	1	22	3	.394	4	1	1-1	49	76	19	.868
2023	.329	62-62	164	39	54	7	2	9	23	92	.561	43	5	21	1	.479	1	0	4-7	71	75	8	.948
2024	.243	41-41	115	12	28	3	1	2	23	39	.339	19	3	15	4	.362	1	1	4-5	63	57	9	.930
TOTAL	.300	156-155	423	75	127	25	4	21	88	223	.527	83	9	58	8	.420	6	2	9-13	183	208	36	.916

#### @AuburnSoftball | #WarEagle

# **PLAYER CAPSULES** SKYLAR ELKINS **CATCHER / UTILITY** So. | 5-8| R/R Locust Grove, Georgia | Locust Grove

SEASO
4, vs. Ge
3, vs. W
2. vs. US

SEASON HIGH		CAREER HIGH
4, vs. Georgia Tech (4/6/24)	_AB	4, vs. Georgia Tech (4/6/24)
3, vs. Wichita State (2/14/24)	R_	3, vs. Wichita State (2/14/24)
2, vs. USC Upstate (3/3/24)	_H_	2, vs. USC Upstate (3/3/24)
1, vs. Belmont (2/9/24)	_2B_	1, vs. Belmont (2/9/24)
	_3B_	
1/2.) Lester LICCLESSEE (2/2/24)		1/2.) Lesture LICO Liestete (2/2/24)

1 (2x), last vs. USC Upstate (3/3/24) \_HR\_1 (2x), last vs. USC Upstate (3/3/24) 2 (4x), last vs. Georgia Tech (4/6/24)\_RBI\_2 (4x), last vs. Georgia Tech (4/6/24)

## **2024 SEASON HIGHLIGHTS**

First collegiate hit was two-run double versus Belmont (2/9) ... earned her first collegiate start behind the dish versus Wichita State (2/14) and scored a career high three runs ... was behind the dish for Auburn's no-hitter versus UNI (2/25) ... hit her first collegiate home run versus USC Upstate (3/2) while also recording her first multi-hit contest of her career ... Jane B. Moore Memorial All-Tournament Team ... stole home to score a crucial insurance run help clinch the series win at No. 6 LSU (4/14)

#### GAME BY GAME BATTING

Date	Opponent	Pos	AB	R	Н	RBI	2B	3B	HR	BB	SB	CS	HBP S	AC	SF (	GDP	К	PO	А	E	Avq
Feb 09	VIRGINIA TECH	pr	0	0	0	0	0	0	0	0	0	0	0	0	0	0	0	0	0	0	.00Ŭ
Feb 09	BELMONT	Ċ	1	0	1	2	1	0	0	0	0	0	0	0	0	0	0	1	0	0	1.000
Feb 10	VIRGINIA TECH	pr	0	0	0	0	0	0	0	0	0	0	0	0	0	0	0	0	0	0	1.000
Feb 14	vs Wichita State	*Ċ	1	3	1	2	0	0	0	0	1	0	2	0	0	0	0	11	0	0	1.000
Feb 15	vs UC Davis	ph/dh	2	0	0	0	0	0	0	0	0	0	0	0	0	0	1	0	0	0	.500
Feb 15	vs Utah	*ċ	1	0	1	0	0	0	0	1	0	0	0	0	0	0	0	6	0	0	.600
Feb 24	UNI	*с	2	0	0	0	0	0	0	0	0	0	0	0	0	0	1	9	1	1	.429
Feb 24	SEMO	ph	1	0	0	0	0	0	0	0	0	0	0	0	0	0	1	0	0	0	.375
Feb 25	UNI	*с	2	0	0	0	0	0	0	0	0	0	0	0	0	0	1	11	0	0	.300
Mar 02	USC UPSTATE	*с	3	1	1	2	0	0	1	0	0	0	0	0	0	0	0	6	0	0	.308
Mar 03	USC UPSTATE	*с	3	1	2	1	0	0	1	0	0	0	0	0	0	0	0	3	2	0	.375
Mar 08	at Mizzou	*с	2	0	0	0	0	0	0	0	0	0	0	0	0	0	1	5	1	0	.333
Mar 16	ARKANSAS-1	ph	1	0	0	0	0	0	0	0	0	0	0	0	0	0	1	0	0	0	.316
Mar 16	ARKANSAS-2	*Ċ	3	0	1	0	0	0	0	0	0	0	0	0	0	0	2	4	0	0	.318
Mar 19	at Troy	ph	1	0	0	0	0	0	0	0	0	0	0	0	0	0	0	0	0	0	.304
Mar 23	at Texas A&M	ph	1	0	0	0	0	0	0	0	0	0	0	0	0	0	0	0	0	0	.292
Mar 24	at Texas A&M	*Ċ	3	0	1	0	0	0	0	0	0	0	0	0	0	0	0	2	0	1	.296
Mar 30	TENNESSEE	С	0	0	0	0	0	0	0	0	0	0	0	0	0	0	0	1	0	0	.296
Apr 03	SAMFORD	C	0	0	0	0	0	0	0	0	0	0	0	0	0	0	0	5	0	0	.296
Apr 05	LOUISIANA TECH	*с	2	0	0	0	0	0	0	1	0	0	0	0	0	0	1	7	0	0	.276
Apr 05	GEORGIA TECH	C	1	0	0	0	0	0	0	0	0	0	0	0	0	0	0	2	0	0	.267
Apr 06	GEORGIA TECH	*с	4	0	1	2	0	0	0	0	0	0	0	0	0	0	0	2	0	0	.265
Apr 09	UAB	ph/c	1	0	1	0	0	0	0	0	0	0	0	0	0	0	0	2	0	0	.286
Apr 14	at LSU	pr	0	1	0	0	0	0	0	0	1	0	0	0	0	0	0	0	0	0	.286
Apr 26	at Ole Miss	ph/c	2	0	1	0	0	0	0	0	0	0	0	0	0	0	1	5	0	0	.297
<u>Apr 27</u>	at Ole Miss	*с	2	0	0	0	0	0	0	0	0	0	0	0	0	0	2	5	0	0	.282
Totals		12gs	39	6	11	9	1	0	2	2	2	0	2	0	0	0	12	87	4	2	.282

On base pct. .349 • Slugging pct. .462

ELKI	NS' OV	ERALL C		ER S	TAT	s																	
YEAF	R AVG	GP-GS	AB	R	Н	2B	3B	HR	RBI	ΤB	SLG%	BB	HBP	SO	GDP	OB%	SF	SH	SB-ATT	PO	Α	Е	FLD%
2023	.000	36-0	4	11	0	0	0	0	0	0	.000	2	0	1	0	.333	0	0	3-3	19	0	0	1.000
2024	.282	26-12	39	6	11	1	0	2	9	18	.462	2	2	12	0	.349	0	0	2-2	87	4	2	.978
ΤΟΤΑ	L .256	62-12	43	17	11	1	0	2	9	18	.419	4	2	13	0	.347	0	0	5-5	106	4	2	.982

## ALABAMA | MAY 2-4

#### **PLAYER CAPSULES SEASON HIGH** CAREER HIGH KK 5, at Ole Miss (4/26/24)5, at Ole Miss (4/26/24) AB MCCRARY 3, vs. Samford (4/3/24)\_ R \_3, vs. Samford (4/3/24) 3 (2x), last at Ole Miss (4/26/24) Н 3 (2x), last at Ole Miss (4/26/24) 1 (2x), last vs. Arkansas (3/17/24) 2B INFIELD 1 (13x), last vs. Arkansas (3/17/24) 1, vs. Tennessee (3/29/24) 3B 1, vs. Tennessee (3/29/24) Sr. | 5-8| R/R 2, vs. Tennessee (3/30/24) HR 2, vs. Tennessee (3/30/24) Murfreesboro, Tennessee | Tennessee 2 (4x), last vs. Samford (4/3/24)\_ \_RBI \_3 (4x), last at South Carolina (4/30/23)

## **2024 SEASON HIGHLIGHTS**

Ranks seventh in the SEC in walks per game (0.69) ... Tiger Invite All-Tournament Team ... in just three games to start the season, doubled her 2023 home run total ... playing her former team, recorded a career high in hits, turning in her first multi-home run game of her career, versus No. 4 Tennessee (3/30) ... also slugged her first collegiate triple in the series versus the Lady Vols (3/29) ... went 2-for-2 with a home run while matching her season high in RBI (2) and setting a career high in runs scored (3) versus Samford (4/3)

					GA	ME E	BY GA	ME B	ATTI	NG								
Date Feb 09	Opponent VIRGINIA TECH	Pos <b>*of</b>	AB <b>4</b>	R 0	H 0	RBI 0	2B 3 0	B HR 0 0	BB 0	SB 0	CS HBP S	AC S	SF GDP		PO 3	A 0	E 0	Avg .000
Feb 09 Feb 09	BELMONT	*of	3	1	1	2		0 0	0	0	0 0	0	1 0		3	0	0	.000
Feb 10	VIRGINIA TECH	*of	2	1	1	1		0 1	2	Ő	0 0	Ő	0 0		1	ŏ	ŏ	.222
Feb 14	vs Wichita State	*of	1	Ó	Ó	Ó		ŏŏ	2	ŏ	0 0	õ	ŏŏ		Ó	ŏ	ŏ	.200
Feb 15	vs UC Davis	*of	3	1	1	ŏ		ŏŏ	ō	ŏ	ŏŏ	ŏ	ŏŏ		ž	ŏ	ŏ	.231
Feb 15	vs Utah	*of/dh	3	1	2	ŏ		ŏŏ	ĭ	ŏ	ŏŏ	ŏ	õ õ		1	ŏ	ŏ	.312
Feb 23	SEMO	*of/dh	ž	1	1	ĭ		ŏŏ	ò	ŏ	ŏŏ	ĭ	ŏŏ		ò	ŏ	ŏ	.333
Feb 24	UNI	*of		Ó	Ż	Ó		ŏŎ	Ĭ	Ĭ	ŎŎ	Ó	Õ Õ	Ŏ	Ŏ	Ŏ	Ŏ	.400
Feb 24	SEMO	*of	2 2	1	Ō	Õ		ÕÕ	2	Ó	ÕÕ	Õ	ÕÕ	Õ	Õ	Õ	Õ	.364
Feb 25	UNI	*of	2	0	Ó	Ó	0	0 0	0	Ó	0 1	Ó	0 0	2	1	Ó	Ó	.333
Feb 29	GEORGIA STATE	*of	1	0	0	0	0	00	1	0	0 0	0	0 0	0	0	0	0	.320
Mar 02	NORTHWESTERN	*of	3	0	0	0		00	0	0	0 0	0	0 0	1	1	0	0	.286
Mar 02	USC UPSTATE	*of	2	0	0	0		00	0	0	0 1	0	0 0		2	0	0	.267
Mar 03	NORTH TEXAS	*of/dh	3	1	1	2		01	0	0	0 0	0	0 0		0	0	0	.273
Mar 03	USC UPSTATE	*of	3	2	1	0		00	1	0	0 0	0	0 0		1	0	0	.278
Mar 08	at Mizzou	*of	2	0	Q	0		00	1	0	0 0	0	0 0		2	0	0	.263
Mar 09	at Mizzou	*of	2	0	1	0		0 0	1	0	0 0	0	0 0		1	0	0	.275
Mar 10	at Mizzou	*dh	3 2	0	1	0		0 0	1	0	0 0	0	0 0		0	0	0	.279
Mar 16	ARKANSAS-1	*dh			0	0		0 0	0	0	0 1	0	0 0		0	0	0	.267
Mar 16	ARKANSAS-2	*dh	3		0	0		0 0	I	0	0 0	0	0 0		0	0	0	.250
Mar 17	ARKANSAS	*dh *dh	3	1	1	0		0 0 0 0	0	0	0 0	0	0 0		0	0	0	.255
Mar 19 Mar 22	at Troy at Texas A&M	*dh	4	0	0	0		0 0	0	0		0	0 0		0	0	0	.255 .237
Mar 22	at Texas A&M	*dh	2	ŏ	Ő	Ő		0 0	Ő	ŏ	0 0	0	0 0		Ő	ŏ	Ő	.237
Mar 29	TENNESSEE	*dh	2	Ő	1	ŏ	ŏ	1 0	1	Ő	0 0	Ő	0 0		Ő	ŏ	ŏ	.230
Mar 30	TENNESSEE	*dh/of	4	2	3			o ž	Ó	ŏ	ŏŏ	ŏ	ŏŏ		ŏ	ŏ	ŏ	.265
Mar 31	TENNESSEE	*of	3	1	1	2 0		ດັ ດັ	ŏ	ŏ	ŏŏ	ŏ	ŏŏ		ŏ	ŏ	ŏ	.268
Apr 03	SAMFORD	*of		3	2	ž	•	ŏ ĭ	1	ĭ	ŏŏ	ŏ	0 0		ĭ	ŏ	ŏ	.288
Apr 05	LOUISIANA TECH	*of	2 3	3 2	2	1		ŏ i	ò	ò	ŏŏ	ŏ	ŏŏ		ż	ŏ	ŏ	.303
Apr 05	GEORGIA TECH	*of	3	ō	ō	Ó		ŏÓ	Ŏ	Ŏ	ŎŎ	Ŏ	ŎŎ	Ĭ	ō	Ŏ	Ŏ	.291
Apr 06	LOUISIANA TECH	*of/dh	Ă	1	1	Ŏ		ÕÕ	Õ	Õ	ÕÕ	Õ	ÕÕ	Ó	Õ	Õ	Ŏ	.289
Apr 06	GEORGIA TECH	*of	3	0	0	Ó		0 0	1	Ó	0 0	Ó	0 0	1	1	Ó	0	.279
Apr 09	UAB	*of/dh	1	1	1	0		00	1	1	0 1	0	0 0		1	0	0	.287
Apr 12	at LSU	*of/dh	3	1	1	0		00	0	0	0 0	1	0 0	1	1	0	0	.289
Apr 13	at LSU	*of	2	0	0	0		00	1	1	0 0	0	0 0		3	0	0	.283
Apr 14	at LSU	*of	2	0	1	Q		00	2	0	0 0	0	0 0		2	0	0	.287
Apr 20	KENTUCKY	*of		0	Q	1		0 0	Q	Q	0 0	0	1 0	_	1	0	Q	.278
Apr 21	KENTUCKY	*of	2	Q	0	0		0 0	1	1	0 0	0	0 0		Q	0	0	.273
Apr 22	KENTUCKY	*of	1	1	0	0		0 0	2	0	0 0	0	0 0		1	0	0	.270
Apr 26	at Ole Miss	*of	5	0	3	0		0 0	1	Î	0 0	0	0 0		2	0	0	.286
Apr 27	at Ole Miss	*of	1	1	1	0	•	0 0	3	0	0 0	0	0 0	, v	2	0	0	.292
<u>Apr 28</u>	at Ole Miss	*of	109	26	32	13	0	<u>01</u> 18	29	0	00	2	0 0	22	<u>0</u> 35	0	0	<u>.294</u> .294
Totals		42gs	109	26	JΖ	13	2	ιö	29	o	0 5	2	2 0	22	30	U	U	.294

On base pct. .455 • Slugging pct. .550

McCR/	ARY'S	OVERA	LL CA	AREE	ER S	TATS	5																
YEAR	AVG	GP-GS	AB	R	Н	2B	3B	HR	RBI	ТВ	SLG%	BB	HBP	SO	GDP	OB%	SF	SH	SB-ATT	PO	Α	Е	FLD%
2020*	.259	17-12	27	2	7	2	0	2	9	15	.556	8	2	10	0	.447	1	1	0-0	0	12	2	.857
2021*	.167	19-13	30	2	5	0	0	0	2	5	.167	10	0	8	0	.375	0	0	0-0	1	3	0	1.000
2023	.260	54-42	123	13	32	9	0	1	19	44	.358	5	1	14	1	.295	0	3	7-7	18	0	1	.947
2024	.294	42-42	109	26	32	2	1	8	13	60	.550	29	5	22	0	.455	2	2	6-6	35	0	0	1.000
TOTAL	.263	132-109	289	43	76	13	1	11	43	124	.429	52	8	53	1	.386	3	6	13-13	54	15	3	.958
											*STATS FRO	OM TEI	NNESSE	E									

### @AuburnSoftball | #WarEagle



## **2024 SEASON HIGHLIGHTS**

First collegiate hit was a pinch-hit single versus Virginia Tech (2/9) ... earned first collegiate start as DP versus Belmont (2/9) ... knocked a pinch-hit single to center to walk-off Auburn's perfect game versus Georgia State (2/29) in six innings

					GAN	1E B'	Y G <i>A</i>	<b>AME</b>	BAT	TIN	G									
Date Feb 09 Feb 09 Feb 10 Feb 14 Feb 15 Feb 23 Feb 29 Mar 02 Mar 02	Opponent VIRGINIA TECH BELMONT VIRGINIA TECH vs Wichita State vs UC Davis SEMO GEORGIA STATE USC UPSTATE NORTH TEXAS	Pos ph *dh *dh *dh ph ph ph	AB 1 3 3 1 1 1 1	R 0 1 0 0 0 0 0 0 0	H 1 1 0 0 1 1	RBI 0 0 0 0 0 0 1 0	2B 0 1 0 0 0 0 0 0	3B 0 0 0 0 0 0 0 0	HR 0 0 0 0 0 0 0 0	BB 0 1 0 1 0 0 0 0	SB 0 0 0 0 0 0 0 0 0	CS 0 0 0 0 0 0 0 0	HBP SA 0 0 0 0 0 0 0 0 0	C 0 0 0 0 0 0 0 0 0 0	SF GDP 0 0 0 0 0 0 0 0 0 0 0 0 0 0 0 0 0 0 0	K 0 1 1 1 0 0 0	PO 0 0 0 0 0 0 0 0			Avg 1.000 .500 .429 .300 .273 .250 .308 .357 .375
Mar 03 Mar 09 Apr 03 Apr 26 Apr 27 Apr 28	USC UPSTATE at Mizzou SAMFORD at Ole Miss at Ole Miss at Ole Miss	ph ph/dh ph ph ph *dh	1 2 1 1 3		0 0 1 1			000000000000000000000000000000000000000	000000000000000000000000000000000000000	000000000000000000000000000000000000000	000000000000000000000000000000000000000	000000000000000000000000000000000000000		000000000000000000000000000000000000000		1 1 0 0 0	000000000000000000000000000000000000000	000000000000000000000000000000000000000	000000000000000000000000000000000000000	.353 .316 .300 .333 .364 .360
Totals		6as	25	1	ġ	1	Ĩ	Ŏ	Ŏ	2	Ŏ	1	Ŏ	Ŏ	<u>0</u> 0	6	Ŏ	Ŏ	Ŏ	.360

On base pct. .407 • Slugging pct. .400

#### **GAME BY GAME PITCHING**

CLEM	MON	S' OVER		۸DE	FD	STA.	тс																
CLLIN					EU.	JIA	13																
YEAR	AVG	<b>GP-GS</b>	AB	R	Н	2B	3B	HR	RBI	ΤВ	SLG%	BB	HBP	SO	GDP	OB%	SF	SH SB-	ATT	PO	Α	Е	FLD%
<b>YEAR</b> 2024	<b>AVG</b> .360	<b>GP-GS</b> 15-6	<b>AB</b> 25	<b>R</b> 1	<b>H</b> 9	<b>2B</b>	<b>3B</b> 0	<b>HR</b> 0	<b>RBI</b> 1	<b>TB</b> 10	<b>SLG%</b> .400	<b>BB</b>	<b>HBP</b> 0	<b>SO</b> 6	<b>GDP</b> 0	<b>OB%</b> .407	<b>SF</b> 0		<b>-ATT</b> )-1	<b>PO</b>	<b>A</b> 0	<b>E</b> 0	FLD% .000
	.360			<b>R</b> 1		2B 1 1	3B 0 0		<b>RBI</b> 1 <b>1</b>					,			-	0 0			<b>A</b> 0 <b>0</b>	-	
2024	.360	15-6 <b>15-6</b>	25 <b>25</b>	1 1	9 <b>9</b>	1 1	0	0 0	RBI           1           1	10 10	.400 . <b>400</b>	2	0	6 <b>6</b>	0	.407 . <b>407</b>	0 0	0 ( 0 (	)-1 )-1	0 0	0 0	0 0	.000 . <b>000</b> .
2024	.360 . <b>360</b>	15-6 <b>15-6</b>	25 <b>25</b>	1 1	9 <b>9</b>	1 1	0	0 0	RBI           1           1           IP	10	.400 . <b>400</b>	2 2	0 0	6 <b>6</b>	0	.407 . <b>407</b>	0 0	0 0	)-1 )-1	0 0	0 0	0 0	.000
2024 TOTAL YEAR	.360 . <b>360</b>	15-6 <b>15-6</b>	25 <b>25</b>	1 1	9 9 0	1 1	0	0 0	1 1	10 10	.400 . <b>400</b>	2 2 ER	0 0 BB S	6 <b>6</b>	0	.407 . <b>407</b>	0 0	0 ( 0 (	)-1 )-1	0 0	0 0	0 0	.000 . <b>000</b> .

2024 AUBURN SOFTB	ALL					ALABAMA   MAY 2-4
			PLAYER CAI	PSULES		
Jr.	RILEY MCNEM IELD 5-5  R/R ena, Kansas   Galena	AR	<b>18</b> 2( 1(!	at Ole Miss (4/28/24)	/31/24)R H	<b>CAREER HIGH</b> 2 (7x), last at Ole Miss (4/28/24) 1 (13x), last vs. Tennessee (3/31/24) 1 (7x), last at Ole Miss (4/28/24) 1 (3x), last at Ole Miss (4/28/24) 1 (3x), last at Arkansas (4/10/22)
			1(2	2x), last vs. UAB (4/9/24)	RBI	2 (2x), last at Arkansas (4/10/22)
Started at second base wher first start since the 2		making her I	return to the			e to a shoulder injury it was
	'	-		E BATTING		
DateOpponentFeb 09VIRGINIA TECFeb 09BELMONTFeb 10VIRGINIA TECFeb 11vs Wichita StaFeb 23SEMOFeb 24UNIFeb 25UNIFeb 29GEORGIA ST.Mar 02USC UPSTATMar 03USC UPSTATMar 03USC UPSTATMar 03USC UPSTATMar 04ATIZZOUMar 10at MizzouMar 10at MizzouMar 17ARKANSAS-1Mar 19at TroyMar 29TENNESSEEMar 30TENNESSEEMar 30GEORGIA TELApr 05GEORGIA TELApr 06GEORGIA TELApr 07GEORGIA TELApr 08AthORDApr 20KENTUCKYApr 20KENTUCKYApr 28at Ole MissApr 28at Ole	CH pr *2b CH pr/dh te pr *2b pr ph Pr ATE ph ERN pr E ph S pr FE pr Pr pr pr pr pr pr pr Pr Pr Pr Pr Pr Pr Pr Pr Pr P	AB       R       H         0       0       0         2       0       0         0       1       0         0       0       0         0       1       0         0       0       0	RBI       2B       3E         0       0       0	HR         BB         SB         CS           0         0         0         0         0           0         0         0         0         0         0           0         0         0         0         0         0         0           0         0         0         0         0         0         0         0           0         0         0         0         0         0         0         0           0         0         0         0         0         0         0         0           0         0         0         0         0         0         0         0           0 <td>HBP       SAC       SF       GI         0       0       0       0         0</td> <td><math display="block">\begin{array}{cccccccccccccccccccccccccccccccccccc</math></td>	HBP       SAC       SF       GI         0       0       0       0         0	$\begin{array}{cccccccccccccccccccccccccccccccccccc$

On base pct. .133 • Slugging pct. .154

Мс		MAR'S	5 OVERA		ARE	ERS	STAT	S																
YE	٩R	AVG	GP-GS	AB	R	Н	2B	3B	HR	RBI	ΤВ	SLG%	BB	HBP	SO	GDP	OB%	SF	SH	SB-ATT	PO	Α	Е	FLD%
202	22	.316	25-2	19	6	6	2	0	1	5	11	.579	1	0	7	1	.350	0	1	0-0	6	3	1	.900
202	23	.000.	6-0	0	2	0	0	0	0	0	0	.000	0	0	0	0	.000	0	0	0-0	0	0	0	.000.
202	24	.077	31-3	13	5	1	1	0	0	2	2	.154	1	0	1	1	.133	1	0	1-1	7	3	0	1.000
TOT	AL	.219	62-5	32	13	7	3	0	1	7	13	.406	2	0	8	2	.257	1	1	1-1	13	6	1	.950

#### @AuburnSoftball | #WarEagle

		PLAYER	CAPSULES		
			SEASON HIGH		CAREER HIGH
	ABBEY	20	3 (3x), last vs. Arkansas (3/17/24)	AB	3 (6x), last vs. Arkansas (3/17/24)
	SMITH		1 (13x), last at LSU (4/14/24)	R	2 (3x), last vs. Pitt (2/11/23)
A A A			2, at Missouri (3/10/24)	н	2 (2x), last at Missouri (3/10/24)
	OUTFIELD		·····	2B	· · · · · ·
Var and	Jr.   5-8   L/R			3B	
	Austin, Texas   James Bowie			HR	
			1, at Texas A&M (3/24/24)	RBI	1, at Texas A&M (3/24/24)

#### **2024 SEASON HIGHLIGHTS**

Holds a career .872 stolen base percentage, the fourth highest mark in program history ... also stands tied for eighth in program history with 34 stolen bases ... made her first start of the season as a left fielder at Missouri (3/10) ... drew a bases-loaded walk at Texas A&M (2/24) to pick up her first collegiate RBI

### GAME BY GAME BATTING

Date Feb 09 Feb 10 Feb 14 Feb 15 Feb 23 Feb 23 Feb 24 Feb 25 Feb 29 Mar 02 Mar 02 Mar 02 Mar 03 Mar 03 Mar 03 Mar 00 Mar 10 Mar 16 Mar 16 Mar 17 Mar 22 Mar 20 Mar 20 Mar 20 Mar 20 Mar 30 Mar 31 Apr 05 Apr 06 Apr 09 Apr 12 Apr 21 Apr 22	Opponent BELMONT VIRGINIA TECH vs Wichita State vs UC Davis vs Utah SEMO UNI GEORGIA STATE NORTHWESTERN USC UPSTATE NORTH TEXAS USC UPSTATE at Mizzou at Mizzou at Mizzou at Mizzou at Mizzou at Mizzou at Mizzou at Texas A&M at	Pos of pr/of pr/of pr/of of of of of of of pr/of pr/of pr/of pr/of *of *of *of *of *of *of *of *of *of of of pr/of pr/of pr/of pr/of pr/of pr/of	AB       R         1       1         2       0         0       1         0       0         1       0         1       0         0       0         1       0         1       1         0       0         1       1         1       1         1       1         0       0         3       0         2       0         3       0         2       0         1       1         0       1         0       1         0       1         0       1         0       1         0       0         1       1         0       0         1       0         0       0	$\begin{array}{c} H \\ 0 \\ 0 \\ 1 \\ 0 \\ 0 \\ 0 \\ 0 \\ 0 \\ 0 \\ 0$	RBI 000000000000000000000000000000000000	2B 0 0 0 0 0 0 0 0 0 0 0 0 0 0 0 0 0 0 0	3B 000000000000000000000000000000000000		BB 0 0 0 0 0 0 0 0 0 0 0 0 0 0 0 0 0 0	SB 0000010000100000000000000000000000000		BP 0 0 0 0 0 0 0 0 0 0 0 0 0 0 0 0 0 0 0	AC 0000000100000000000000000000000000000	SF 0 0 0 0 0 0 0 0 0 0 0 0 0 0 0 0 0 0 0	GDP 0 0 0 0 0 0 0 0 0 0 0 0 0 0 0 0 0 0 0	$\begin{tabular}{lllllllllllllllllllllllllllllllllll$	$\begin{array}{c} PO \\ 0 \\ 0 \\ 1 \\ 0 \\ 0 \\ 0 \\ 0 \\ 1 \\ 0 \\ 0$			Avq .000 .333 .333 .500 .400 .400 .333 .286 .250 .250 .250 .250 .250 .250 .250 .250
Apr 14	at LSU KENTUCKY	pr ph	• •	0 0	0 0	Ŭ 0	Ŏ O	0 0	Ŭ 0	0 0	Õ	Ŏ O	Ó	0 0	Ŭ 0	Ŭ 0	0 0	0 0	Ŭ 0	.207

On base pct. .219 • Slugging pct. .194

SMITH	i's ov	ERALL C	ARE	ER S	TAT	S																	
YEAR	AVG	GP-GS	AB	R	Н	2B	3B	HR	RBI	ΤВ	SLG%	BB	HBP	SO	GDP	OB%	SF	SH	SB-ATT	PO	Α	Ε	FLD%
2022	.313	38-5	16	16	5	0	0	0	0	5	.313	3	0	6	0	.421	0	0	10-13	4	0	0	1.000
2023	.304	59-3	23	29	7	0	0	0	0	7	.304	2	0	3	0	.360	0	1	20-22	20	1	0	1.000
2024	.194	39-10	31	13	6	0	0	0	1	6	.194	1	0	4	0	.219	0	5	4-4	27	0	0	1.000
TOTAL	.257	136-18	70	58	18	0	0	0	1	18	.257	6	0	13	0	.316	0	6	34-39	51	1	0	1.000

## ALABAMA | MAY 2-4

		PLAYER	CAPSULES		
			SEASON HIGH		CAREER HIGH
	ANNA	22	5, at Ole Miss (4/26/24)	_AB_	6, vs. Seton Hall (3/8/22)
63	WOHLERS		3, vs. USC Upstate (3/2/24)	R	3 (2x), vs. USC Upstate (3/2/24)
1 den			3 (2x), last vs. Georgia Tech (4/6/24)_	_н_	3 (9x), last vs. Georgia Tech (4/6/24)
	CATCHER		2, at LSU (4/12/24)	_2B_	2 (3x), last at LSU (4/12/24)
1) All	Jr.   5-9  L/R			3B_	1 (5x), last at Georgetown (5/7/23)
	Davenport, Iowa   DePaul		1 (5x), last vs. Georgia Tech (4/6/24)_	_HR_	_2 (2x), last vs. Portland State (2/19/23)
			3, vs. North Texas (3/3/24)	_RBI	5, vs. Northern Kentucky (2/26/23)

## **2024 SEASON HIGHLIGHTS**

Ranks 14th in the SEC in sacrifice flies and 18th in hit by pitch ... match her career high in runs versus USC Upstate (3/2) ... knocked her first home run in an Auburn uniform versus North Texas (3/3), closing the game with a season high three RBI ... matched her career high in hits versus USC Upstate (3/3) and Georgia Tech (4/6) ... Jane B. Moore Memorial All-Tournament Team ... War Eagle Classic All-Tournament Team ... knocked a pair of doubles and scored the go-ahead run in the seventh in Auburn's comeback win to open the series at No. 6 LSU (4/12)

				GAN	1E B\	Y GAM	E BA	TIN	G							
Date Feb 09 Feb 09	Opponent VIRGINIA TECH BELMONT	Pos *c *3b	AB F 3 ( 2 1		RBI 0 1	2B 3B 0 0 1 0	0	BB 0 0	SB 0 0	CS HBP : 0 0 0 1	SAC 5 0 0	SF GDP 0 0 0 0	K PO 1 10 0 1	A 0 4	E 0 0	Avg .333 .400
Feb 10 Feb 14	VIRGINIA TECH vs Wichita State	*3b *3b	2 (		0	0 0		1	0	0 0	0	0 0 0	1 2	0	0	.286
Feb 15	vs UC Davis vs Utah	*3b *3b	2 2		Ŏ	1 Ö	Õ	2 0	Õ	ÕÕ	Ŏ	0 0	0 1	2 0 3	0 0	.400
Feb 15 Feb 23	SEMO	*3Ď	3	1	ľ	ÕÕ	Õ	Ō	0 1	ÕÕ	Ō	0 0	0 2 0 1	Ó	Ö	.357 .353
Feb 24 Feb 24	UNI SEMO	*3b *3b	3 (	0	0	0 0		0	0	$\begin{array}{cc} 0 & 0 \\ 0 & 0 \end{array}$	0 0	$\begin{array}{cc} 0 & 0 \\ 0 & 0 \end{array}$	1 1	4 5	1	.350 .304
Feb 25	ŬNI	*3b	1 (	•	Ŏ	Õ Õ	Õ	Ž	Ŏ	ÕÕ	Õ	Õ Õ	1 Ŏ	2	Õ	.292
Feb 29 Mar 02	GEORGIA STATE NORTHWESTERN	*3b *3b	3 1 2 0	1	0 0	0 0 0		0 1	0	0 0 0	0 0	0 0 0 0	0 0 0	0	0 0	.296 .310
Mar 02 Mar 03	USC UPSTATE NORTH TEXAS	*3b *3b	1 3	0	1 3	0 0	•	2 0	0	0 0	0 0	0 0 1 0	0 1	1 2	0	.300 .312
Mar 03	USC UPSTATE	*3b	3 1	3	2	0 0	Ó	Ó	0	0 0	Ó	0 0	0 0	5	Ó	.371
Mar 08 Mar 09	at Mizzou at Mizzou	*3b *3b	3 (	0	0	0 0		0	0	$\begin{array}{cc} 0 & 0 \\ 0 & 0 \end{array}$	0 0	0 0 0	2 1 2 0	0 1	0 0	.342 .325
Mar 10 Mar 16	at Mizzou ARKANSAS-1	*3b *3b	3 (	_	0	1 0		0	1	0 1	0	$\begin{array}{cc} 0 & 0 \\ 0 & 0 \end{array}$	0 2	1	0	.349 .348
Mar 16	ARKANŠAŠ-2	*3b	Ž Č	1	1	ŏŏ	Ŏ	Ŏ	Ŏ	ŎŎ	Ŏ	1 Õ	Ŏ İ	Ó	Ŏ	.354
Mar 17 Mar 19	ARKANSAS at Troy	*c *c	3 ( 3 1	2	0 1	0 0 0		0 0	0 1	0 0 0 2	0 0	0 0 0 0	1 4 0 15	1	0 0	.353 .370
Mar 22 Mar 23	at Texas A&M at Texas A&M	*c *c	3 (	0	0	0 0		0	0	0 0	0	0 1 0	1 3 0 7	1	0 0	.351 .350
Mar 24	at Texas A&M	*dh/3b	3 1	ģ	ò	ÕÕ	Ó	Ō	0	0 0	Ó	0 0	1 0	Ó	Ó	.333
Mar 29 Mar 30	TENNESSEE TENNESSEE	*3b *c/3b	4 (	0	0 0	0 0 0		0 0	0 0	0 1 0 0	0 0	0 0 0	1 0 2 4	1	0 0	.333 .314
Mar 31 Apr 03	TENNESSEE SAMFORD	*3b *3b	0 (		0	0 0		0	0	0 1 0 0	0	$\begin{array}{cc} 0 & 0 \\ 0 & 0 \end{array}$	0 0	0	0	.314 .329
Apr 05	LOUISIANA TECH	*3b	3 2	2	Ĭ	1 Ŏ	Ĭ	Ŏ	0	ÕÕ	Ō	Õ Õ	Õ Ö	03	Ő	.342
Apr 05 Apr 06	GEORGIA TECH LOUISIANA TECH	*3b *3b	2 (	Ŏ	0 0	0 0		1	0 0	0 0 0	0 0	0 0 0	0 0 0	0	0 0	.333
Apr 06 Apr 09	GEORGIA TECH UAB	*3b *3b	3 2		2	1 0	•	1 0	0	0 0	0	0 0	0 2	1	0	.349 .353
Apr 12	at LSU	*c/3b	4 1	2	ò	2 Õ	Õ	Ō	Õ	Õ Ö	Ō	ÕÕ	2 4	1	Õ	.360
Apr 13 Apr 14	at LSU at LSU	*c *c	3 (	•	0	0 0		0 0	0 0	$\begin{array}{cc} 0 & 0 \\ 0 & 0 \end{array}$	0 0	0 0 0	2 1 1 5	1	0 0	.348 .333
Apr 20 Apr 21	KENTUCKY KENTUCKY	*c *c	3 (	1	0 0	0 0		1	0 0	0 0 0 0	0 0	0 0 0 0	0 9	0 2	0 0	.333 .324
Apr 22	KENTÜČKY	*c	2 0	1	Ő	1 Ŏ	Ŏ	Ĭ	Ŏ	ŎŎ	Ŏ	ŎŎ	0 4	0	Ŏ	.327
Apr 26 Apr 27	at Ole Miss at Ole Miss	*c/3b *3b	5 0	0	0	0 0		0	0	$\begin{array}{cc} 0 & 0 \\ 0 & 0 \end{array}$	0 0	0 0 1 0	2 13 1 0	2 3	0 2	.312 .309
<u>Apr 28</u> Totals	at Ole Miss	*c 43gs	<u>3</u> 113 26	0 34	0 17	<u>0</u> 0 80	Õ	<u>0</u> 14	<u>0</u> 6	$\frac{\ddot{0}}{0}$ $\frac{\ddot{0}}{7}$	0	$\frac{0}{3}$ $\frac{0}{1}$	<u>2</u> <u>3</u> 26 108	<u>2</u> 54	0	.301
TULAIS		4095	110 20	54	17	0 0	5	14	0	0 /	0	0 1	20 100	54	4	.501

On base pct. .401 • Slugging pct. .504

WOHL	ERS'S	5 OVERA	LL C	ARE	ER S	STAT	S																
YEAR	AVG	GP-GS	AB	R	Н	2B	3B	HR	RBI	ΤВ	SLG%	BB	HBP	SO	GDP	OB%	SF	SH	SB-ATT	PO	Α	Е	FLD%
2022*	.318	52-52	151	30	48	12	3	8	37	90	.596	19	6	38	0	.408	3	0	1-1	103	38	5	.966
2023*	.364	51-51	151	34	55	15	2	12	38	110	.728	15	8	31	0	.446	1	0	0-0	96	58	10	.939
2024	.301	43-43	113	26	34	8	0	5	17	57	.504	14	7	26	1	.401	3	0	6-6	108	54	4	.976
TOTAL	.330	146-146	415	90	137	35	5	25	92	257	.619	48	21	95	1	.420	7	0	7-7	307	150	19	.960

### @AuburnSoftball | #WarEagle

#### **PLAYER CAPSULES** SEASON HIGH CAREER HIGH AXE 2 (3x), vs. Kentucky (4/20/24) AB\_ \_2 (4x), last vs. Kentucky (4/20/24) 74 **MILANOWSKI** 1 (8x), last vs. UAB (4/9/24) 1 (3x), last vs. UAB (4/9/24)\_ \_R\_ 1 (4x), last at LSU (4/14/24)\_ Н \_1 (7x), last at LSU (4/14/24) 2B 1, vs. Tennessee Tech (3/4/23) INFIELD 3B So. | 5-6| R/R HR\_ \_1, at Troy (3/1/23) Dothan, Alabama | Houston Academy 1, at LSU (4/12/24) RBI 3, at Troy (3/1/23)

## **2024 SEASON HIGHLIGHTS**

Primarily been used as a defensive specialist at first base ... drove in the game-tying run on a infield single at No. 6 LSU (4/12) ... earned her first career start in SEC play taking over first base in the series finale in Baton Rouge (4/14)

				G	AME B	Y GA	ME B/	ATTIN	IG								
Date Feb 09 Feb 14 Feb 25 Feb 24 Feb 24 Feb 25 Feb 29 Mar 02 Mar 03 Mar 08 Mar 09 Mar 10 Mar 10 Mar 19 Mar 29 Mar 31	Opponent BELMONT vs Wichita State vs UC Davis SEMO UNI GEORGIA STATE USC UPSTATE NORTH TEXAS at Mizzou at Mizzou at Mizzou at Mizzou at Mizzou at Mizzou at Troy at Texas A&M TENNESSEE TENNESSEE	Pos ph/1b 1b pr/1b 1b ph 1b ph/1b 1b 1b 1b 1b 1b 1b 1b 1b 1b 1b	1 2 0 0 1 0 0 1 1 0 1 1 0 1 1 0 0	R 0 0 0 0 0 0 0 0 0 0 0 0 0 0 0 0 0 0 0	H RBI 0 0 0 0 0 0 0 0 0 0 0 0 0 0 0 0 0 0 0	2B 0 0 0 0 0 0 0 0 0 0 0 0 0 0 0 0 0 0 0	3B HF 0	R         BB           0         1           0         0           0         0           0         0           0         0           0         0           0         0           0         0           0         0           0         0           0         0           0         0           0         0           0         0           0         0           0         0           0         0           0         0	SB 0 0 0 0 0 0 0 0 0 0 0 0 0 0 0 0 0 0 0	CS HE 0 0 0 0 0 0 0 0 0 0 0 0 0 0 0 0 0 0 0	$\begin{array}{cccccccccccccccccccccccccccccccccccc$	SF GI 0 0 0 0 0 0 0 0 0 0 0 0 0 0 0 0 0 0 0		$\begin{array}{c} & PO \\ 2 \\ 1 \\ 3 \\ 0 \\ 0 \\ 0 \\ 0 \\ 0 \\ 0 \\ 0 \\ 0 \\ 0$			Avg .000 .000 .000 .000 .000 .000 .000 .0
Apr 03 Apr 05 Apr 06 Apr 06 Apr 09 Apr 12 Apr 13	SAMFORD GEORGIA TECH LOUISIANA TECH GEORGIA TECH UAB at LSU at LSU	1b 1b 1b 1b 1b 1b	0 1 0 1 1	0 0 0 1 0 0	0 0 0 0 0 0 1 0 1 1 0 0			) 0 ) 0 ) 1 ) 0 ) 0 ) 0	000000000000000000000000000000000000000			0 0 0 0 0		) 1 ) 1 ) 2 ) 2 ) 5 1 2			.182 .167 .167 .231 .286 .267
Apr 14 Apr 20 Apr 21 Apr 22 <u>Apr 28</u> Totals	at LSU KENTUCKY KENTUCKY KENTUCKY at Ole Miss	*1b *1b *1b 1b <u>1b</u> 3gs	2 1 0 1	0 0 0 0 <u>0</u> 3	$\begin{array}{ccc} 0 & 0 \\ 0 & 0 \\ 0 & 0 \\ 0 & 0 \\ 0 & 0 \\ 4 & 1 \end{array}$	0 0 0 0 0		) 0 ) 0 ) 0	0 0 0 0 0	0 0 0 0 0	$ \begin{array}{cccc} 0 & 0 \\ 0 & 0 \\ 0 & 0 \\ 0 & 0 \\ 0 & 0 \\ 1 & 0 \end{array} $	0 0 0 0 0	0 2	2 6 1 2 0 7 0 2 0 2 3 58	0 0 0 0 0	0 0 0 0 0	.235 .211 .200 .200 .190 .190

On base pct. .320 • Slugging pct. .190

MILAN	NOWS	KI'S OVI	ERAL	LCA	RE	ER S	TATS	i															
YEAR	AVG	GP-GS	AB	R	Η	2B	3B	HR	RBI	ΤВ	SLG%	BB	HBP	SO	GDP	OB%	SF	SH	SB-ATT	PO	Α	Е	FLD%
2023	.250	22-1	12	5	3	1	0	1	6	7	.583	4	1	7	0	.471	0	0	2-2	27	3	1	.968
2024	.190	30-3	21	3	4	0	0	0	1	4	.190	3	1	8	0	.320	0	0	0-0	58	0	0	1.000
TOTAL	.212	52-4	33	8	7	1	0	1	7	11	.333	7	2	15	0	.381	0	0	2-2	85	3	1	.989

24 AUBURN SOFTBALL				ALABAMA   MAY 2-4
	PLAYER	CAPSULES		
MALAYNA TAMBORRA           RIGHT-HANDED PITCHER Fr.   5-9   R/R Marietta, Georgia   Mount Parar		9, vs. Georgia Tech (4/6/24 5, vs. Georgia Tech (4/6/24 5, vs. Georgia Tech (4/6/24 1 (5x), last vs. Georgia Tech ( 1 (2x), last vs. Tennessee (3/3	) H ) R ) ER 4/6/24) BB 1 (5x), I 0/24) SO 1 (2>	<b>CAREER HIGI</b> 4.1, vs. Tennessee (3/30/24 _9, vs. Georgia Tech (4/6/24 _5, vs. Georgia Tech (4/6/24 ast vs. Georgia Tech (4/6/24 (), last vs. Tennessee (3/30/24)
de her collegiate debut in a scoreless relief app		I HIGHLIGHTS	EC debut at No. 12	Missouri (3/8) tossed a
ore ner collegiate debut in a scoreless relier app oreless frame of relief and recorded her first col		seimont (2/9) in her S	EC debut at No. 12	Missouri (3/8), tossed a
	GAME BY GA	AME BATTING		
	R         H         RBI         2B           0         0         0         0           0         0         0         0           0         0         0         0           0         0         0         0           0         0         0         0           0         0         0         0           0         0         0         0           0         0         0         0           0         0         0         0	3B     HR     BB     SB     CS     F       0     0     0     0     0       0     0     0     0     0       0     0     0     0     0       0     0     0     0     0       0     0     0     0     0       0     0     0     0     0       0     0     0     0     0       0     0     0     0     0	BP       SAC       SF       GDP         0       0       0       0         0       0       0       0         0       0       0       0         0       0       0       0         0       0       0       0         0       0       0       0         0       0       0       0         0       0       0       0	K         PO         A         E         Avg           0         0         0         0.000           0         0         1         0.000           0         0         0         0.000           0         0         0         0.000           0         0         0         0.000           0         0         1         0.000           0         0         2         0.000           0         0         4         0.000
On base pct000 • Slugging pct000	GAME BY GA	ME PITCHING		
ate         Opponent         GS         IP         H           eb 09         BELMONT         1.0         1           eb 24         SEMO         2.0         3           lar 03         USC UPSTATE         4.0         3           lar 08         at Mizzou         1.0         2           lar 16         ARKANSAS-1         2.0         2           lar 22         at Texas A&M         0.2         2           lar 30         TENNESSEE         4.1         7           pr 06         GEORGIA TECH         4.0         9           otals         0         19.1         32	R       ER       BB       SC         0       0       0       0       0         3       3       1       0       0       1         1       1       1       1       0       0       1         0       0       0       0       1       1       0         2       2       1       0       0       0       0         3       3       0       0       0       0       0         4       3       1       1       1       1       1       1         18       17       5       2       2       1       1       1       1       1       1	$\begin{array}{cccccccccccccccccccccccccccccccccccc$	BK         HBP         IBB         Score           0         0         0         6-1           0         0         0         13-5           0         1         0         8-4           0         0         0         2-5           0         0         0         1-6           0         0         0         1-5           0         0         0         6-14           0         0         0         9-10           0         1         0         50-58	W-L         Sv         ERA         NP           0-0         0         0.00         12           0-0         0         7.00         36           0-0         0         4.00         42           0-0         0         3.50         12           0-0         0         2.80         20           0-0         0         3.94         26           0-0         0         5.73         15           0-0         0         5.48         75           0-0         0         6.16         58           0-0         0         6.16         -
			B% SE SH SB-ATT	
MBORRA'S OVERALL CAREER STATS			EV SE SE SEATT	「 PO A E FLD%
EAR AVG GP-GS AB R H 2B 3B HR F 024 .000 2-0 1 0 0 0 0 0	000. 0 0	0.0000	00 0 0 0-0	
EAR AVG GP-GS AB R H 2B 3B HR F 024 .000 2-0 1 0 0 0 0 0		0.0000		
EAR AVG GP-GS AB R H 2B 3B HR F 024 .000 2-0 1 0 0 0 0 0	0 0 .000 0 0 .000 P H R ER	0 0 0 0 .C 0 0 0 0 .c : BB SO 2B 3B H	00 0 0 0-0 00 0 0 0-0	0 1 0 1.000 P HBP BK SFA SHA

2024 AUBURN SOFTBALL		@AuburnSoftball   #WarEagle
PLAY	'ER CAPSULES	
	1 (3x), last vs. Kentucky (4/22/24)	R       1 (2x), last at Troy (3/1/23)         H       1 (7x), last vs. Kentucky (4/22/24)         2B       1, vs. St. John's (2/10/23)         3B
Made her first collegiate start in Auburn's season opener versu		n used as a pinch nitter this season
Date         Opponent         Pos         AB         R         H         RBI           Feb 09         VIRGINIA TECH         *3b         2         0         0         0           Feb 14         vs Wichita State         ph         0         0         0         Feb 15         vs Utah         *dh         2         0         0         0           Feb 23         SEMO         *dh         2         0         0         0         Feb 24         UNI         ph         1         0         0         0           Feb 24         UNI         ph         1         0         0         0         0           Mar 09         at Mizzou         ph/3b         1         0         0         0           Mar 23         at Texas A&M         ph         1         0         0         0           Mar 29         TENNESSEE         ph         1         0         0         0           Apr 06         LOUISIANA TECH         ph         1         0         0         0           Apr 09         UAB         ph/3b         0         0         0         0         0           Apr 13         at USU <t< th=""><th>Y GAME BATTING           2B         3B         HR         BB         SB         CS         HBP         SAC           0         0         0         1         0         0         0         0           0         0         0         1         0         0         0         0           0         0         0         0         0         0         0         0           0         0         0         0         0         0         0         0         0           0         0         0         0         0         0         0         0         0           0         0         0         0         0         0         0         0         0           0<th><math display="block"> \begin{smallmatrix} 0 &amp; 0 &amp; 2 &amp; 0 &amp; 0 &amp; 0 &amp; .000 \\ 0 &amp; 0 &amp; 0 &amp; 0 &amp; 0 &amp; 0 &amp; .000 \\ 0 &amp; 0 &amp; 1 &amp; 0 &amp; 0 &amp; 0 &amp; .250 \\ 0 &amp; 0 &amp; 0 &amp; 0 &amp; 0 &amp; 0 &amp; .167 \\ 0 &amp; 0 &amp; 1 &amp; 0 &amp; 0 &amp; 0 &amp; .143 \\ 0 &amp; 0 &amp; 1 &amp; 0 &amp; 0 &amp; 0 &amp; .125 \\ 0 &amp; 0 &amp; 1 &amp; 0 &amp; 0 &amp; 0 &amp; .125 \\ 0 &amp; 0 &amp; 0 &amp; 0 &amp; 0 &amp; 0 &amp; .111 \\ 0 &amp; 0 &amp; 0 &amp; 0 &amp; 0 &amp; 0 &amp; .111 \\ 0 &amp; 0 &amp; 0 &amp; 0 &amp; 0 &amp; 0 &amp; .182 \\ 0 &amp; 0 &amp; 0 &amp; 0 &amp; 0 &amp; 0 &amp; .167 \\ 0 &amp; 0 &amp; 0 &amp; 0 &amp; 0 &amp; 0 &amp; .167 \\ 0 &amp; 0 &amp; 0 &amp; 0 &amp; 0 &amp; 0 &amp; .167 \\ 0 &amp; 0 &amp; 0 &amp; 0 &amp; 0 &amp; 0 &amp; .154 \\ 0 &amp; 0 &amp; 0 &amp; 0 &amp; 0 &amp; 0 &amp; .133 \\ 0 &amp; 0 &amp; 0 &amp; 0 &amp; 0 &amp; 0 &amp; .133 \\ 0 &amp; 0 &amp; 0 &amp; 0 &amp; 0 &amp; 0 &amp; .188 \\ 0 &amp; 0 &amp; 1 &amp; 0 &amp; 0 &amp; 0 &amp; .176 \\ \hline </math></th></th></t<>	Y GAME BATTING           2B         3B         HR         BB         SB         CS         HBP         SAC           0         0         0         1         0         0         0         0           0         0         0         1         0         0         0         0           0         0         0         0         0         0         0         0           0         0         0         0         0         0         0         0         0           0         0         0         0         0         0         0         0         0           0         0         0         0         0         0         0         0         0           0 <th><math display="block"> \begin{smallmatrix} 0 &amp; 0 &amp; 2 &amp; 0 &amp; 0 &amp; 0 &amp; .000 \\ 0 &amp; 0 &amp; 0 &amp; 0 &amp; 0 &amp; 0 &amp; .000 \\ 0 &amp; 0 &amp; 1 &amp; 0 &amp; 0 &amp; 0 &amp; .250 \\ 0 &amp; 0 &amp; 0 &amp; 0 &amp; 0 &amp; 0 &amp; .167 \\ 0 &amp; 0 &amp; 1 &amp; 0 &amp; 0 &amp; 0 &amp; .143 \\ 0 &amp; 0 &amp; 1 &amp; 0 &amp; 0 &amp; 0 &amp; .125 \\ 0 &amp; 0 &amp; 1 &amp; 0 &amp; 0 &amp; 0 &amp; .125 \\ 0 &amp; 0 &amp; 0 &amp; 0 &amp; 0 &amp; 0 &amp; .111 \\ 0 &amp; 0 &amp; 0 &amp; 0 &amp; 0 &amp; 0 &amp; .111 \\ 0 &amp; 0 &amp; 0 &amp; 0 &amp; 0 &amp; 0 &amp; .182 \\ 0 &amp; 0 &amp; 0 &amp; 0 &amp; 0 &amp; 0 &amp; .167 \\ 0 &amp; 0 &amp; 0 &amp; 0 &amp; 0 &amp; 0 &amp; .167 \\ 0 &amp; 0 &amp; 0 &amp; 0 &amp; 0 &amp; 0 &amp; .167 \\ 0 &amp; 0 &amp; 0 &amp; 0 &amp; 0 &amp; 0 &amp; .154 \\ 0 &amp; 0 &amp; 0 &amp; 0 &amp; 0 &amp; 0 &amp; .133 \\ 0 &amp; 0 &amp; 0 &amp; 0 &amp; 0 &amp; 0 &amp; .133 \\ 0 &amp; 0 &amp; 0 &amp; 0 &amp; 0 &amp; 0 &amp; .188 \\ 0 &amp; 0 &amp; 1 &amp; 0 &amp; 0 &amp; 0 &amp; .176 \\ \hline </math></th>	$ \begin{smallmatrix} 0 & 0 & 2 & 0 & 0 & 0 & .000 \\ 0 & 0 & 0 & 0 & 0 & 0 & .000 \\ 0 & 0 & 1 & 0 & 0 & 0 & .250 \\ 0 & 0 & 0 & 0 & 0 & 0 & .167 \\ 0 & 0 & 1 & 0 & 0 & 0 & .143 \\ 0 & 0 & 1 & 0 & 0 & 0 & .125 \\ 0 & 0 & 1 & 0 & 0 & 0 & .125 \\ 0 & 0 & 0 & 0 & 0 & 0 & .111 \\ 0 & 0 & 0 & 0 & 0 & 0 & .111 \\ 0 & 0 & 0 & 0 & 0 & 0 & .182 \\ 0 & 0 & 0 & 0 & 0 & 0 & .167 \\ 0 & 0 & 0 & 0 & 0 & 0 & .167 \\ 0 & 0 & 0 & 0 & 0 & 0 & .167 \\ 0 & 0 & 0 & 0 & 0 & 0 & .154 \\ 0 & 0 & 0 & 0 & 0 & 0 & .133 \\ 0 & 0 & 0 & 0 & 0 & 0 & .133 \\ 0 & 0 & 0 & 0 & 0 & 0 & .188 \\ 0 & 0 & 1 & 0 & 0 & 0 & .176 \\ \hline $
ROBERTS' OVERALL CAREER STATS           YEAR         AVG         GP-GS         AB         R         H         2B         3B         HR         RBI         TB         SLG           2023         .235         25-0         17         2         4         1         0         0         4         5         .294           2024         .167         17-3         18         0         3         0         0         0         0         3         .167           TOTAL         .200         42-3         35         2         7         1         0         0         4         8         .229	4 3 0 6 0 .333 1 7 2 0 7 0 .250 0	SH-SB-ATT         PO         A         E         FLD%           0         1-1         1         0         0         1.000           1         0-0         0         1         0         1.000           1         1-1         1         0         1.000           1         1-1         1         0         1.000



# AMELIA LECH



**CATCHER/UTILITY** Jr. | 5-10 | R/R Thousand Oaks, California | Maryland

SEASON HIGH		CAREER HIGH
4, vs. Virginia Tech (2/9/24)	AB_	4 (7x), vs. Virginia Tech (2/9/24)
3, vs. SEMO (2/24/24)	R_	3 (2x), last vs. SEMO (2/24/24)
2 (4x), last at Ole Miss (4/27/24)	Н_	_3 (2x), last vs. North Dakota (3/17/23)
1 (5x), last vs. Georgia Tech (4/5/24)_	28_	2 (3x), last vs. Michigan State (4/2/23)
	3B_	
2 (2x), last at Missouri (3/20/24)	HR_	2 (2x), last at Missouri (3/20/24)
6, vs. UC Davis (2/15/24)	_RBI	6, vs. UC Davis (2/15/24)

## **2024 SEASON HIGHLIGHTS**

**PLAYER CAPSULES** 

Tiger Invite All-Tournament Team ... PV College Challenge All-Tournament Team ... Plainsman Invite All-Tournament Team ... Ten of her 22 hits this season have been home runs ... ranks 12th in the SEC in walks per game (.56), 13th in home runs (10), 14th in home runs per game (.23) and 15th in slugging percentage (.626) ... recorded the first multi-home run game of her career and set a career high with six RBI vs. UC Davis (2/15) ... first Tiger to record 6+ RBI in a game since Alyssa Rivera in 2020 ... Softball America March First Base Rankings - No. 6 ... knocked a pair of home runs and drove in three of Auburn's four runs in its Sunday win at No. 12 Missouri (3/10) ... knocked an RBI double in the sixth inning versus Georgia Tech (4/5) to tie the game in Auburn's comeback win

#### GAME BY GAME BATTING

Feb 09       BELMONT       **b       1       1       0       0       0       1       0	Date Feb 09	Opponent VIRGINIA TECH	Pos *1b	AB 4	R 1	H 1	RBI 1	2B 0	3B 0	HR 1	BB Q	SB Q	0	HBP SAC	0	0	К <b>3</b>	PO 5	A 0	E O	Avg .250
Feb 14       vs Wichita State       *1b       1       0 <td></td> <td></td> <td></td> <td>1</td> <td>1</td> <td>0</td> <td></td> <td></td> <td></td> <td>0</td> <td>1</td> <td></td> <td></td> <td></td> <td></td> <td>0</td> <td>1</td> <td>3</td> <td></td> <td></td> <td></td>				1	1	0				0	1					0	1	3			
Feb 15       vs UC Davis       *1b       3       2       2       6       0				3	1	1			•	1	0	•	•	• •	•	1	0			•	.250
Feb 15vs Utah*1b201000100010001000100				2		2							•				1				.222
Feb 23       SEMO       *1b       3       0       1       2       1       0       1       1       0 <th< td=""><td></td><td></td><td></td><td>2</td><td>6</td><td>1</td><td></td><td></td><td></td><td></td><td>1</td><td></td><td></td><td></td><td></td><td></td><td>1</td><td></td><td>1</td><td></td><td>357</td></th<>				2	6	1					1						1		1		357
Feb 24UN*1b301100		SEMO		3		1		ĭ			ò						ò	2	ò		
Feb 24       SEMO       *1b       1       3       1       2       0       0       0       0       0       0       3       1       0       381         Feb 25       GEORGIA STATE       *1b       2       0			*1b	3	Ó	1	1	Ó	Ō	Õ	Õ	Ő	Õ	Õ Ö	) Õ	Ő	1	7	Õ	Õ	.350
Feb 29       GEORGIA STATE       *16       2       0				1		1			0	1		0	0				0		1	0	.381
Mar 02       NORTHWESTERN       *1b       2       0       0       0       0       1       0				1						•	2						1	4			.364
Mar 02       USC UPSTATE       *1b       3       0       2       3       1       0										•	1						Q				
Mar 03       NORTH TEXAS       *1b       2       0				2				0			1						1	6		0	
Mar 03       USC UPSTATE       *1b       2       0       0       0       0       0       0       1       0       1       0       9       0       0       303         Mar 08       at Mizzou       *1b       2       0								1	•	•	•	•						2	0	1	.345
Mar 08       at Mizzou       *1b       3       0       1       1       1       0				2												1		0	0		.323 303
Mar 09       at Mizzou       *1b       2       0       0       0       0       0       0       0       0       0       0       2       3       0       0       283       0				2		1	1	1	•	•	•	•		•	•	6			1	1	
Mar 10       at Mizzou       *1b       3       2       2       3       0       0       2       0						Ó	Ó	Ó			•	•					2		Ó	Ó	
Mar 16       ARKANSAS-1       *1b       3       0										•	•	•		• •			1				.317
Mar 17       ARKANSAS       *1b       2       0		ARKANSAS-1							Ŏ		Õ	Ŏ	Õ				3	7	1	Õ	.295
Mar 19       at Troy       *1b       2       0										0	0	0					1	2			.277
Mar 23       at Texas A&M       *1b       2       1       1       0       0       1       1       0									•	•	•	•	•				Q	7		•	
Mar 23       at Texas A&M       *1b       2       1       1       0       0       1       1       0		at Troy		2							2						1	3			
Mar 24       at Texas A&M       *1b       2       1       0       0       0       1       0		at Texas A&M			0	0	0		•	0	0		•								
Mar 29       TENNESSEE       *1b       3       0		at Toxas A&M			1		0				1						1				
Mar 30       TENNESSEE       *1b       3       0		TENNESSEE			0		•		•	•	0						1				
Mar 31       TENNESSEE       *1b       3       0       1       1       1       0		TENNESSEE								•	•						Ó	8			230
Apr 03       SAMFORD       *1b       1       1       1       3       0       0       1       1       0		TENNESSEE				Ĭ	Ĭ	Ĭ		•	ŏ										
Apr 05       LOUISIANA TECH       *1b       2       0       0       1       0	Apr 03	SAMFORD		1	1	1	3	Ó		1	1	Ŏ						- 3			.246
Apr 05       GEORGIA TECH       *1b       3       0       1       2       1       0       1       1       0       0       0       1       0       0       0       1       0       0       0       1       0       0       0       1       0       0       0       1       0       0       0       1       0       0       0       1       0	Apr 05	LOUISIANA TECH				0	1	0		0	0	0					2	1			
Apr 06       GEORGIA TECH       *1b       3       0	Apr 05			3	•	1	2	1	•	•	Q	•		• •	•		1			•	
Apr 09       UAB       *1b       0       0       0       0       0       2       0       0       0       0       0       243         Apr 12       at LSU       *1b       2       0	Apr 06			1		1	1			•	1										
Apr 12       at LSU       *1b       2       0       <	Apr 06									•		•									
Apr 13       at LSU       *1b       1       0       <	Apr 09																				.243
Apr 14       at LSU       ph/dh       2       0	Apr 12 Apr 13			1			•							• •			1			•	.237
Apr 20       KENTUCKY       *dh/1b       0	Apr 13			2						•							1				228
Apr 21       KENTUCKY       *dh       3       1       1       0       0       1       0 <th0< th=""> <th0< th="">       0       &lt;</th0<></th0<>	Apr 20			ō			•		•	ě	•	•		• •			Ó	•			
Apr 22         KENTUCKY         *1b         2         0         1         0         0         1         0	Apr 21				Ĭ	Ĭ	ĭ			Ĭ							Ĭ				
Apr 26 at Ole Miss *1b 3 0 0 0 0 0 2 0 0 0 0 0 0 3 0 0 .218 Apr 27 at Ole Miss *1b 2 0 2 0 0 0 0 1 0 0 0 0 0 0 4 1 0 .236	Apr 22	KENTÜČKÝ	*1b	Ž			1	Õ	Ŏ	Ó	1	Ő	Õ	Õ Ö	) Õ	Ō	Ó		Õ	Õ	.226
	Apr 26			3			•		•	•	2	•	•			•			0	•	.218
<u>Apr 28 at Ole Miss *1b 2 0 1 0 0 0 0 0 0 0 0 0 0 0 0 0 242</u> Totals 42gs 91 14 22 32 5 0 10 24 0 0 3 1 1 2 31 168 7 2 242	Apr 27					2				ě	1						0		1		.236
iotais 42qs 91 14 22 32 5 0 10 24 0 0 3 1 1 2 31 168 7 2 242	Apr 28	at Ole Miss			<u> </u>	1				<u> </u>		<u> </u>			0 0		0		0		.242
	Iotais		4∠gs	91	14	22	32	5	0	10	24	0	U	3	1	2	31	100	1	2	.242

On base pct. .412 • Slugging pct. .626

LECH'	S OVE	RALL C	AREE	R ST	ATS																		
YEAR	AVG	GP-GS	AB	R	Η	2B	3B	HR	RBI	ТВ	SLG%	BB	HBP	SO	GDP	OB%	SF	SH	SB-ATT	PO	Α	Е	FLD%
2022*	.103	29-9	39	3	4	2	0	0	4	6	.154	4	0	10	0	.186	0	0	0-0	8	0	1	.889
2023*	.285	57-53	144	28	41	11	0	16	47	100	.694	32	1	48	0	.411	3	0	2-3	81	5	1	.989
2024	.242	43-42	91	14	22	5	0	10	32	57	.626	24	3	31	2	.412	1	1	0-0	168	7	2	.989
TOTAL	.245	129-104	274	47	67	18	0	26	83	163	.595	60	4	89	2	.383	4	1	2-3	257	12	4	.985
											*STATS FR	ОМ МА	RYLAN	D									

## ALABAMA | MAY 2-4

2024 AUBURN S	OFTBALL			@Au	burnSoftball   #WarEagle
		PLAYER	CAPSULES		
			SEASON HIGH		CAREER HIGH
	KYLA	$\mathbf{R}$	1 (7x), last at Ole Miss (4/27/24)	AB	1 (7x), last at Ole Miss (4/27/24)
	STROUD			R	
				H	
	INFIELD			2B	
	Fr.   5-7   R/R			3B	
	Covington, Georgia   Newton			HR	
	3			RBI	

## 2024 SEASON HIGHLIGHTS

Made her collegiate debut as a pinch hitter versus Belmont (2/9)

## GAME BY GAME BATTING

Date Feb 09	Opponent BELMONT	Pos <b>2b</b>	AB 1	R 0	H 0	rbi 0	2B 0	3B 0	HR 0	BB 0	SB 0	CS 0	HBP 0	SAC 0	SF 0	GDP 0	К 1	PO <b>0</b>	A 0	E 0	Avg .000
Feb 23	SEMO	ph	1	Ó	Ó	Ó	Ó	Ó	Ó	Ó	Ó	Ó	Ó	Ó	Ó	Ó	1	Ó	Ó	Ó	.000
Feb 24	SEMO	ph	1	0	0	0	0	0	0	0	0	0	0	0	0	0	1	0	0	0	.000
Feb 29	GEORGIA STATE	ph	1	0	0	0	0	0	0	0	0	0	0	0	0	0	1	0	0	0	.000
Apr 06	LOUISIANA TECH	ph	1	0	0	0	0	0	0	0	0	0	0	0	0	0	0	0	0	0	.000
Apr 09	UAB	ph	1	0	0	0	0	0	0	0	0	0	0	0	0	0	0	0	0	0	.000
<u>Apr 27</u>	at Ole Miss	ph	1	0	0	0	0	0	0	0	0	0	0	0	0	0	1	0	0	0	.000
Totals		0gs	7	0	0	0	0	0	0	0	0	0	0	0	0	0	5	0	0	0	.000

On base pct. .000 • Slugging pct. .000

STROU																							
YEAR	AVG	GP-GS	AB	R	Η	2B	3B	HR	RBI	ΤВ	SLG%	BB	HBP	SO	GDP	OB%	SF	SH	SB-ATT	PO	Α	Ε	FLD%
2024	.000.	7-0	7	0	0	0	0	0	0	0	.000	0	0	5	0	.000	0	0	0-0	0	0	0	.000
TOTAL	.000	7-0	7	0	0	0	0	0	0	0	.000	0	0	5	0	.000	0	0	0-0	0	0	0	.000

TOTAL 2.24 36-24

111

70

23 7/16 7 402.2 329 149

## ALABAMA | MAY 2-4

		PLAYER C	APSULES	
	SHELBY LOWE LEFT-HANDED PITCHER Sr.   5-9  R/L Carrollton, Alabama   Pickens Ac	55 cademy	4 (3x), last vs. Tennessee (3/30/24) R 4 (3x), last vs. Tennessee (3/30/24) ER_ 2 (4x), last vs. Kentucky (4/22/24) BB_ 7, vs. SEMO (2/23/24) SO	CAREER HIGH           7.1, at Ole Miss (4/23/21)           9, vs. Kentucky (4/16/21)           7, at Arkansas (4/8/22)           7, at Arkansas (4/8/22)           4, at Kentucky (3/25/22)           13, vs. ULM (2/25/22)           125, vs. Kentucky (4/16/21)
	2(		I HIGHLIGHTS	
strikeout-to-walk 400th strikeout of Annabelle Widra inning thriller at T Annabelle Widra complete seven-i series win of the s Auburn's 4-1 win	ratio (4.64) and 16th in strikeouts p of her career in a start versus SEMO for the first no-hitter of the 2024 se roy tossed a perfect inning of relie for the fourth perfect game in progr nning SEC game since her freshmar eason and its first series win in Bator versus No. 24 Kentucky (4/22) in	er seven innin (2/23) went ason tossed of, striking out ram history o campaign, ea n Rouge since her last four s	in the SEC in walks allowed per sev igs (6.8) behind season-high seve three hitless innings against the Re two scoreless innings of relief to ea three, versus Samford (4/3) to com combined with Maddie Penta to no arned a 3-1 victory over No. 6 LSU (4 2015 turned in her second comp tarts, has allowed just four runs over liss (4/26) to set the program's singl	n strikeouts, recorded the edhawks to combine with irn the win in Auburn's extra- bine with Maddie Penta and hit UAB (4/9) in her first 4/14) to secure Auburn's first lete-game victory in SEC play in 22.1 innings while striking out
	G	GAME BY GA	ME PITCHING	
Feb 09 BELMO Feb 15 vs UC E Feb 23 SEMO Feb 24 SEMO Mar 02 USC UF Mar 03 USC UF Mar 09 at Mizzo Mar 16 ARKAN Mar 19 at Troy Mar 22 at Texa Mar 30 TENNE Apr 03 SAMFO	IA TECH       1.0       5       4         INT       2.0       2       0         Davis       *       5.0       5       2         *       3.0       0       0       0         *       2.1       3       2       2         PSTATE       1.0       1       3       2         PSTATE       1.1       2       0       2         SAS-2       *       4.0       4       4         SAS-2       *       2.0       2       0         SAS-2       *       4.0       4       4         SSEE       *       2.1       4       4         NRD       1.0       0       0       0         ANA TECH       *       5.0       4       1         *       7.0       3       1       0       0         CKY       *       4.0       3       0       0       0         *       *       7.0       3       1       0       0       0       0       0       0       0       0       0       0       0       0       0       0       0       0       0	$\begin{array}{c} 4 & 0 & 2 \\ 0 & 0 & 0 & 1 \\ 2 & 2 & 0 & 5 \\ 0 & 0 & 1 & 7 \\ 2 & 2 & 1 & 2 \\ 2 & 2 & 1 & 2 \\ 0 & 0 & 0 & 0 & 0 \\ 0 & 0 & 0 & 0 & 0$	$\begin{array}{cccccccccccccccccccccccccccccccccccc$	$\begin{array}{cccccccccccccccccccccccccccccccccccc$
LOWE'S OVERAL           YEAR         ERA         W           2021         1.48         13-1           2022         2.81         9-3           2023         2.70         6-6           2024         2.82         8-4	APP         GS         CG         SHO         SV         IP           1         20         26         15         3/1         1         165.2           3         29         19         4         3/2         5         92.1           5         31         12         1         1/10         1         77.2	<b>H R ER</b> 130 42 35 77 44 37 65 33 30 57 30 27	28 179 24 1 9 650 .21 19 129 10 1 16 383 .21	6     3     7     0     2     10       18     5     6     0     1     3       17     3     4     0     2     3

129 72

456 52

48 1626

4

.218

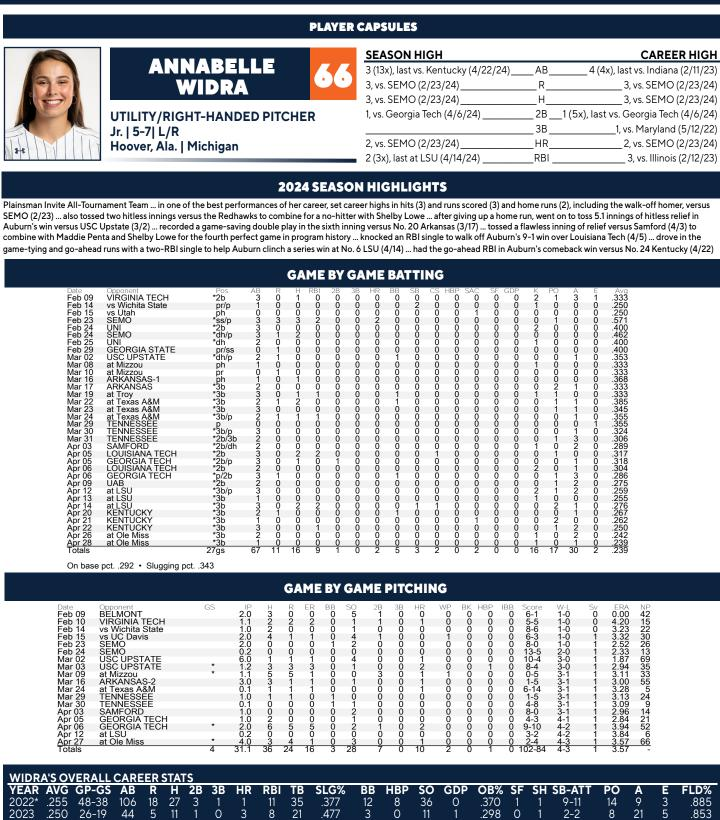
12 21

0

6

20

#### @AuburnSoftball | #WarEagle



2024	.239	33-27	67	11	16 1	0	2	9	23	.343	Ę	5 (	D 1	6	0	.292	0	2 3	-5	17	30	2	.959
TOTAL	.249	107-84	217	34	54 5	1	6	28	79	.364	2	0	86	3	1	.333	1	4 14	-18	39	60	10	.908
YEAR	ERA	W-L	APP	GS	CG	SHO	sv	IP	н	R	ER	BB	so	2B	3B	HR	AB	BAVG	WP	НВР	BK	SFA	SHA
2022*	1.74	2-0	17	1	0	0/2	2	31.1	22	10	8	7	31	2	0	2	116	.190	3	2	0	1	2
2023	2.72	9-5	26	11	3	2/4	2	79.2	78	41	31	17	75	13	1	9	316	.247	3	4	0	0	5
2024	3.57	4-3	18	4	0	0/2	1	31.1	36	24	16	3	28	7	0	10	133	.271	2	1	0	1	1
TOTAL	2.70	15-8	61	16	3	2/8	5	142.1	136	75	55	27	134	22	1	21	565	.241	8	7	0	2	8
										*STATS	FROM	місні	GAN										

## ALABAMA | MAY 2-4

					PLAY	/ER CA	PSULE	S								
(2/15) w	INFIELD Jr.   5-6   L/ Elburn, Illin	iois   Kanel I, including at the plate	and the go- c, settin	-ahea g a ca	d RBI i reer hig	2 6, 1( 3, - - 3, SON H n the ei gh in hit	at Troy ( (4x), last vs. Arka vs. Wich IIGHL ighth ir ts, vers	nsas (3/14 nita State IGHTS nning ir	(2/15/24) (2/15/24)	) rn's e>	 31 H RE	2 2 (: 3 1 (6x), 3 R 31 nning wi	last vs. So 3, vs. V in versu:	6, at . Merrim vs. Arka uth Card /ichita S /ichita S	Troy (3 nack (2 nsas (3 blina (5 itate (2 itate (2	3/16/24) 5/12/23) 2/15/24) tate
injury m	nade her return from in	ijury in the	series o	1		8 LSU B <b>Y GAM</b>	.,,,	TING								
Date Feb 10 Feb 14 Feb 15 Feb 29 Mar 02 Mar 02 Mar 03 Mar 02 Mar 21 Apr 12 Apr 21 Apr 22 Apr 26 Apr 27 <u>Apr 28</u> Totals	Opponent VIRGINIA TECH vs Wichita State vs UC Davis vs Utah GEORGIA STATE NORTHWESTERN USC UPSTATE NORTH TEXAS USC UPSTATE at Mizzou at Mizzou at Mizzou at Mizzou at Mizzou at Mizzou at Mizzou at Mizzou at Texas A&M at Center Conter Conter Conter Conter Conter Conter Conter Conter Vision Conter Conte	Pos *2b *2b *2b *2b *2b *2b *2b *2b *2b *2b	AB 222032122333326330234333402 68		H     RBI       1     3       0     0       0     0       0     0       0     0       1     3       0     0       1     0       0     0       1     0       0     0       1     0       0     0       1     0       0<		B       HR         00       00	$\begin{array}{c} 0 \\ 1 \\ 1 \\ 1 \\ 0 \\ 0 \\ 0 \\ 0 \\ 0 \\ 0 \\$	B       CS         00       1         00       1         00       0         00 <td< th=""><th>HBP 5 0 0 0 0 0 0 0 0 0 0 0 0 0 0 0 0 0 0 0</th><th>GAC 5 1 0 0 0 1 0 0 1 1 0 0 0 0 0 0 0 0 0 0</th><th>GDP         GDP           0         0         0           0         0         0           0         0         0           0         0         0           0         0         0           0         0         0           0         0         0           0         0         0           0         0         0           0         0         0           0         0         0           0         0         0           0         0         0           0         0         0           0         0         0           0         0         0           0         0         0           0         0         0           1         0         0</th><th>K         PC           0         1           0         2           1         0           0         1           0         1           0         1           0         1           0         1           0         1           0         1           0         2           0         2           0         2           0         2           0         2           1         2           1         2           1         3</th><th><math display="block"> \begin{array}{c} 1\\ 1\\ 3\\ 2\\ 0\\ 1\\ 0\\ 2\\ 4\\ 2\\ 2\\ 2\\ 2\\ 2\\ 1\\ 0\\ 4\\ 4\\ 4\\ 0\\ 1\\ 1\\ 0\\ \end{array} </math></th><th>E 0 0 0 0 0 0 0 0 0 0 0 0 0 0 0 0 0 0 0</th><th>Avg .500 .333 .250 .257 .357 .312 .333 .333 .333 .333 .333 .3316 .317 .318 .316 .317 .318 .306 .250 .2212 .226 .2212 .212 .212 .206</th></td<>	HBP 5 0 0 0 0 0 0 0 0 0 0 0 0 0 0 0 0 0 0 0	GAC 5 1 0 0 0 1 0 0 1 1 0 0 0 0 0 0 0 0 0 0	GDP         GDP           0         0         0           0         0         0           0         0         0           0         0         0           0         0         0           0         0         0           0         0         0           0         0         0           0         0         0           0         0         0           0         0         0           0         0         0           0         0         0           0         0         0           0         0         0           0         0         0           0         0         0           0         0         0           1         0         0	K         PC           0         1           0         2           1         0           0         1           0         1           0         1           0         1           0         1           0         1           0         1           0         2           0         2           0         2           0         2           0         2           1         2           1         2           1         3	$ \begin{array}{c} 1\\ 1\\ 3\\ 2\\ 0\\ 1\\ 0\\ 2\\ 4\\ 2\\ 2\\ 2\\ 2\\ 2\\ 1\\ 0\\ 4\\ 4\\ 4\\ 0\\ 1\\ 1\\ 0\\ \end{array} $	E 0 0 0 0 0 0 0 0 0 0 0 0 0 0 0 0 0 0 0	Avg .500 .333 .250 .257 .357 .312 .333 .333 .333 .333 .333 .3316 .317 .318 .316 .317 .318 .306 .250 .2212 .226 .2212 .212 .212 .206

On base pct. .295 • Slugging pct. .206

ROAC	H'S O	VERALL	CAR	EER	STA	TS																	
YEAR	AVG	GP-GS	AB	R	Η	2B	3B	HR	RBI	ΤB	SLG%	BB	HBP	SO	GDP	OB%	SF	SH	SB-ATT	PO	Α	Е	FLD%
2022	.271	35-11	48	12	13	2	0	0	5	15	.313	1	1	5	0	.300	0	0	2-3	17	22	5	.886
2023	.245	47-13	53	14	13	4	0	0	10	17	.321	4	0	9	0	.293	1	2	9-10	29	24	4	.930
2024	.206	28-28	68	4	14	0	0	0	6	14	.206	9	0	11	0	.295	1	8	1-3	38	44	4	.943
TOTAL	.237	110-52	169	30	40	6	0	0	21	46	.272	14	1	25	0	.296	2	10	12-16	84	90	14	.926



Thalia MARTIN UTL | Fr.



lcess TRESVIK UTL | Jr.



Emmah ROLFE RHP | So.



Mariah PENTA UTL | Fr.



Maddie **PENTA** RHP | Sr.



Makayla PACKER UTL | Sr.



Aubrie LISENBY C/INF | Jr.



Nelia PERALTA INF | Jr.



Skylar **ELKINS** C/UTL | So.



KK MCCRARY INF | Sr.



Chalea **CLEMMONS** 1B/LHP | Fr.



Riley MCNEMAR INF | Jr.



Abbey **SMITH** OF | Jr.



Anna WOHLERS C | Jr.



Axe MILANOWSKI INF | So.



Malayna **TAMBORRA** RHP | Fr.



Millie ROBERTS C/INF | So.



Amelia LECH C/UTL | Jr.



Kyla STROUD INF | Fr.



Shelby LOWE LHP | Sr.



Annabelle **WIDRA** UTL/RHP | Jr.



Rose ROACH INF | Jr.





Mickey DEAN Seventh Season



Emily CAROSONE Fourth Season



Eugene LENTI Fifth Season



Hannah **SPARKS** First Season



LEISA LEE Fifth Season