

2024 AUBURN BASEBALI

AUBURN ATHLETICS COMMUNICATIONS: 392 SOUTH DONAHUE DRIVE || AUBURN, AL 36849 || AUBURNTIGERS.COM || @AUBURN_BASEBALL

20	24 SCH	EDULE	
	Date	Opponent	Time/Result
Day FRI	FEB. 16	EASTERN KENTUCKY	W, 17-6 (7)
SAT	FEB. 17	EASTERN KENTUCKY	W, 6-1
SUN	FEB. 18	EASTERN KENTUCKY	W, 9-1
TUE	FEB. 20	UAB	W, 7-2
Fri	Feb 23	vs. #18 Iowa	W, 7-5
Sat	Feb. 24	vs. Wichita State	W, 19-8 (7)
Sun	Feb. 25	vs. #10 Virginia	L, 4-6
TUE	FEB. 27	SAMFORD UCONN	W, 12-3
SAT SAT	MAR. 2 MAR. 2	UCONN	W, 8-1 L, 4-8
SUN	MAR. 3	UCONN	W, 8-2
TUE	MAR. 5	AIR FORCE	CANCELED
WED	MAR. 6	AIR FORCE	W, 8-4
FRI	MAR. 8	AUSTIN PEAY	W, 7-6
SAT	MAR. 9	AUSTIN PEAY	L, 6-15
SUN	MAR. 10	AUSTIN PEAY	W, 24-5 (7)
Tue	Mar. 12	vs. Troy	W, 8-2
Fri	Mar. 15	at #8 Vanderbilt* at #8 Vanderbilt*	L, 1-11 (8)
Sat Sun	Mar. 16 Mar. 17	at #8 Vanderbilt*	L, 5-13 L, 6-9
Tue	Mar. 17	vs. South Alabama	W, 2-1
THU	MAR. 21	#1 ARKANSAS*	L, 0-1
FRI	MAR. 22	#1 ARKANSAS*	L, 5-6
SAT	MAR. 23	#1 ARKANSAS*	W, 8-6
TUE	MAR. 26	JACKSONVILLE STATE	W, 13-3 (7)
Thu	Mar. 28	at #4 Texas A&M*	L, 7-9
Fri	Mar. 29	at #4 Texas A&M*	L, 8-12
Sat	Mar. 30	at #4 Texas A&M*	L, 9-10 (12)
Wed FRI	Apr. 3 APR. 5	at UAB #4 TENNESSEE*	W, 10-4 W, 9-5
SAT	APR. 6	#4 TENNESSEE*	L, 2-12 (7)
SUN	APR. 7	#4 TENNESSEE*	L, 5-19 (7)
TUE	APR. 9	ALABAMA STATE	L, 2-3
THU	APR. 11	#8 KENTUCKY*	L, 5-6
FRI	APR. 12	#8 KENTUCKY*	L, 1-9
SAT	APR. 13	#8 KENTUCKY*	L, 8-13
TUE	APR. 16	GEORGIA TECH	W, 12-8
Fri Sun	Apr. 19	at Mississippi State* at Mississippi State*	L, 1-8 L, 1-3 (7)
Sun	Apr. 21 Apr. 21	at Mississippi State*	L, 1-3 (7) L, 3-4 (8)
TUE	APR. 23	FLORIDA A&M	W, 11-1 (7)
Fri	Apr. 26	at LSU*	L, 0-5
Sat	Apr. 27	at LSU*	L, 2-3
Sun	Apr. 28	at LSU*	W, 7-5
FRI	MAY ₃	OLE MISS*	L, 7-11
SAT	MAY 4	OLE MISS*	L, 4-5
SUN	MAY 5	OLE MISS*	W, 10-9
Tue	May 7	at Georgia Tech	6 p.m.
Fri	May 10	at Missouri*	6 p.m.
Sat	May 11	at Missouri*	3 p.m.
Sun	May 12	at Missouri*	1 p.m.
Tue THU	May 14 MAY 16	vs. Samford ALABAMA*	6 p.m. 6 P.M.
FRI	MAY 16 MAY 17	ALABAMA*	6 P.M.
SAT	MAY 18	ALABAMA*	5 P.M.
SEC T	OURNAME		ТВА
May 2			IDA
	.TOURNAM 1-June 3	NCAA Regionals	TBA
June 7	•	NCAA Regionals NCAA Super Regionals	TBA
June 1		College World Series	TBA
,		ome games in BOLD CAPS	. 271
	п	And Sames in BOLD CAPS	

All home games at Plainsman Park | All times central

* SEC game



GAME 47 ATLANTA, GA. (Russ Chandler Stadium) AUBURN TIGERS (22-24, 4-20 SEC) Head Coach: Butch Thompson (Birmingham-Southern, 1992) Career Record: 317-232-1 (10th season) | Record at Auburn: 278-211-1 (9th season)



GEORGIA TECH YELLOW JACKETS (28-17, 12-12 ACC)

Head Coach: Danny Hall (Miami (Ohio), 1977)

Career Record: 1,406-766-1 (37th season) | Record at GT: 1,198-649 (31st season)

» QUICK HITTERS

- Auburn is 9-1 in midweek games and has outscored the opponent 85-31.
- The Tigers are hitting .301 and have a 3.03 team ERA in midweek contests.
- The team has allowed four or fewer runs in nine of 10 midweek games.
- Auburn's 15 hits in the series finale vs. Ole Miss were the second most in a game this season.
- Ten different players recorded a hit, including five with multiple hits, in the finale.
- The team's 32 hits and .288 average in the series against the Rebels were the second highest totals in a SEC series this season (38 hits and a .309 average at Texas A&M).
- The win in the series finale marked the 100th career SEC win for head coach Butch Thompson.
- It marked Auburn's second walk-off win this season (Mason Maners homer vs. Austin Peay).
- Six of the team's last eight SEC games and 12 conference games in total have been decided by one or two runs.
- The Tigers won a 12-8 game against Georgia Tech on Apr. 16 at Plainsman Park.
- Auburn holds a 124-113-6 advantage in the series against Georgia Tech that dates back to 1896 and is 8-7 against the Yellow Jackets under Thompson.
- However, Georgia Tech holds a 64-56-2 advantage in games played in Atlanta.

PITCHING MATCHUP

AUBURN GEORGIA TECH

TUE | R-JR RHP Joseph Gonzalez

(2-1, 9.72) vs. JR LHP Camron Hill

(3-0, 5.23)

GAME INFO

Date: Tuesday, May 7, 2024 Game Time: 6 p.m. CT

Site: Atlanta, Ga. / Russ Chandler Stadium (3,194) TV: ACC Network

Talent: Wes Durham (pxp), Roddy Jones (analyst) Radio: Wings 94.3 FM | AuburnTigers.com

Talent: Andy Burcham, Brad Law Live Stats: StatBroadcast.com Twitter Updates: @AuburnBaseball Postgame Recap: AuburnTigers.com Series History: Auburn leads, 124-113-6 Auburn: Auburn leads. 67-46-2 Atlanta: Auburn trails, 56-64-2 Neutral: Series tied. 1-1-2

Last Meeting: Auburn 12, Georgia Tech 8 (4/16/24)

Streak: W1

AUBURN 22-24, 4-20 SEC

Team Leaders Batting Average: R-JR IF Cooper McMurray (.316) SO C Ike Irish (40) Runs: 2R: R-JR IF Cooper McMurray (13) HR: Two tied (12) RBI: SO C Ike Irish (50) Stolen Bases: GR IF Cooper Weiss (26-31)

GEORGIA TECH 28-17, 12-12 ACC

Team Leaders

Batting Average: FR OF Drew Burress (.368) FR OF Drew Burress (58) Runs: FR OF Drew Burress (14) 2B: HR: FR OF Drew Burress (20) RBI: FR OF Drew Burress (56) Stolen Bases: SR OF Cam Jones (23-24)

POT	POTENTIAL STARTING LINEUP													
Pos.	#	Player AVG AB R H 2B 3B HR RBI SB-SB				SB-SBA	ВВ							
С	4	Carter Wright	.333	63	12	21	6	0	0	6	2-2	8		
1B	26	Cooper McMurray	.316	155	34	49	13	0	12	49	0-0	38		
2B	1	Caden Green	.283	53	8	15	2	0	2	10	0-0	4		
3B	7	Deric Fabian	.231	108	20	25	4	0	5	24	6-6	18		
SS	2	Cooper Weiss	.274	164	37	45	10	0	6	33	26-31	32		
LF	21	Mason Maners	.289	128	36	37	8	3	6	15	5-5	20		
CF	3	Chris Stanfield	.273	154	23	42	7	1	2	17	7-9	20		
RF	14	Cade Belyeu	.299	67	21	20	5	1	3	12	4-5	12		
DH	18	Ike Irish	.310	155	40	48	9	1	12	50	5-5	19		



AUBURN'S RECORD WHEN...

AUBURN 5 RECORD WHEN		Under
	2024	Thompson
Overall	22-24	278-211-1
SEC	4-20	100-133
Non-Conference	18-4	<u> 156-59-1</u>
Postseason	0-0	22-21
Home	16-12	185-95-1
Away	2-11	62-90
Neutral	4-1	27-23
Current streak	W1	<u>W1</u>
Last 5 games	2-3 3-7	2-3 3-7
Last 10 games	<u> </u>	<u> </u>
Situational: AU scores first	11 11	170 70
Opp. scores first	11-11 11-13	176-73 102-138-1
AU scores 4+ runs	21-14	255-100-1
AU scores 3 runs or less	1-10	23-111
AU leads after 7 innings	20-0	227-18
8 innings	16-0	247-14
AU trails after 7 innings	1-16	22-156
8 innings	0-15	8-164
Game tied after 7 innings	1-5	24-30-1
8 innings	1-3	9-20-1
Extra Innings	0-2	13-22
1-run games	3-8	57-57
2-run games	3-3	8-22
3-run games	0-1	27-27
Games decided by 5+ runs	13-9	127-69
vs. LH Starter	7-10	81-66
vs. RH Starter	15-14	<u> 198-144-1</u>
More hits than opponent	16-2	205-36
Fewer hits than opponent	4-22	46-162
Hits are tied	2-0	24-14-1
AU has 10+ hits	16-5	172-73-1
Opp. has 10+ hits	6-18	68-133-1
Hit a home run	20-11	195-95-1
Opp. hits a home run AU quality start	16-20 2-2	<u>131-144-1</u> 74-24
Opp. quality start	1-8	29-74
AU commits no errors	13-9	133-58
Opp. commits no error	7-8	82-104
By Day:		
Sunday	5-5	43-40-1
Monday	0-0	3-2
Tuesday	8-1	60-22
Wednesday	1-0	21-8
Thursday	0-3	9-21
Friday	4-7	70-49
Saturday	4-8	68-66
Day Games (first pitch before 6 p.m.)	12-10	148-110-1
Night Games (first pitch after 6 p.m.)	10-14	130-101
Doubleheaders	1-3	32-22
By Month:		
February	7-1	57-16-1
March	9-10	96-57
<u>April</u>	5-11	63-71
May	1-2 0-0	44-52 16-12
	0-0	10-12
By Jersey:	1.0	C1 3.4
White Blue	1-1 5-7	61-34
Orange	5-7 5-6	61-47 59-44
Gray	1-4	33-44
Pinstripes	8-1	46-28-1
Cream Throwback	1-5	15-11
	, ,	15 11

UNIVERSITY INFORMATION

Location	Auburn, Ala.
Enrollment	31,526
Founded	October 1, 1856
Nickname	Tigers
Colors	Burnt Orange and Navy Blue
President	Dr. Christopher B. Roberts
Athletics Director	John Cohen
Conference	Southeastern (SEC West)
Stadium / Capacity	Samford Stadium-Hitchcock Field
	at Plainsman Park / 4,403
Ticket Office Phone	855-282-2010

BASEBALL COACHING / SUPPORT STAFF

Head Coach	Butch Thompson (Birmingham-Southern, 1992)					
Record at Auburn /	Seasons	278-211-1 (.568) / 9th				
Career Coaching Rec	ord / Seasons	317-232-1 (.577) / 10th				
Assistant Coach	Karl No	nemaker (Vanderbilt, 2002)				
Assistant Coach		Gabe Gross (Auburn, 2012)				
Pitching Coach	Everett	Teaford (Georgia Southern)				
Dir. of Player Develop	ment Scott Foxhall	(College of Charleston, 1994)				
Director of Operations	Greg	g Drye (Southern Miss, 1998)				
Athletic Trainer	Anthony Sandersen	(South Dakota State, 2004)				
Strength & Conditionia	ng Chris Joyner (Minn	esota State - Mankato, 2001)				

PROGRAM HISTORY

Modern Era Program Record (sin	ce 1949)	2,085-1,444-5 (.591)
College World Series Appearance	es / Last	6 / 2022
College World Series Record		4-12 (.250)
NCAA Regional Appearances/ La	ıst	24 / 2023
NCAA Regional Record		54-47 (.535)
NCAA Super Regional Appearance	ces / Last	4 / 2022
NCAA Super Regional Record		5-6 (.455)
Last Postseason Opponent	Arkansas / 2	022 College World Series
Result		Lost, 11-1

POSTSEASON HISTORY

College World Series Appearances: 6 (1967, 1976, 1994, 1997, 2019, 2022)

Super Regional Appearances: 4 (1999, 2018, 2019, 2022)

NCAA Regional Appearances: 24 (1963, 1967, 1976, 1978, 1987, 1989, 1993-95, 1997-2003, 2005, 2010, 2015, 2017, 2018, 2019, 2022, 2023)

NCAA Regional Titles: 8 (1967, 1976, 1994, 1997, 1999, 2018, 2019, 2022)

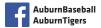
MEDIA RELATIONS

Baseball Contact: George Nunnelley, Asst. Director - Athletics Comm.

Cell: 502-609-9982

Email: gnunnelley@auburn.edu

Twitter: @gnunnelley
Associate AD: Kirk Sampson







	2024 AUBURN BASEBALL ROSTER											
No.	Name	Pos.	CI.	B/T	Ht.	Wt.	Exp.	Hometown (Previous School)				
1	Caden Green	IF	Sr.	R/R	6-0	170		Tulsa, Okla. (Seminole State)				
2	Cooper Weiss	IF	Gr.	R/R	5-11	201	TR	Fort Myers, Fla. (Miami [OH])				
3	Chris Stanfield	OF	So.	R/R	6-2	195	1L	Tallahassee, Fla. (Chiles)				
4	Carter Wright	С	Sr.	R/R	5-10	200	1L	Blairsville, Ga. (Iowa Western)				
5	Javon Hernandez	IF	Sr.	R/R	5-7	171	TR	Danbury, Conn. (Jacksonville State)				
6	Cale Stricklin	С	Fr.	R/R	5-10	197	HS	Watkinsville, Ga. (North Oconee)				
7	Deric Fabian	IF	Jr.	R/R	6-3	190	TR	Ocala, Fla. (Florida)				
8	Eric Guevara	IF	Fr.	R/R	5-11	204	HS	Parque Lefevre, Pan. (Georgia Premier)				
10	Kaleb Freeman	IF/C	Jr.	B/R	6-0	202	JC	Flowery Branch, Ga. (St. John's River State)				
11	Gavin Miller	IF	So.	R/R	5-11	202	1L	Oakdale, Pa. (West Allegheny)				
12	Drew Nelson	LHP/OF	So.	L/L	5-11	206	1L	Troy, Ala. (Pike Liberal Arts)				
13	Ben Schorr	RHP	R-Jr.	R/R	6-1	209	2L	Columbus, Ga. (Columbus)				
14	Cade Belyeu	OF	Fr.	L/R	6-4	209	HS	Auburn, Ala. (Auburn)				
16	Cole Edwards	OF	Fr.	R/R	6-5	213	HS	Hoover, Ala. (Spain Park)				
18	lke Irish	C	So.	L/R	6-2	203	1L	Hudsonville, Mich. (St. Mary's Prep)				
19	Christian Hall	IF	Gr.	L/L	6-2	254	TR	Calera, Ala. (UAB)				
20	Dylan Watts	RHP	So.	R/R	6-2	187	JC	Enumclaw, Wash. (Tacoma CC)				
21	Mason Maners	OF	Sr.	L/R	6-0	191	TR	Vestavia Hills, Ala. (Jacksonville State)				
22	Hayden Murphy	RHP/IF	So.	R/R	6-3	191	1L	Chula, Ga. (Tiftarea Academy)				
23	Parker Carlson	RHP	Jr.	R/R	6-1	188	2L	Mobile, Ala. (Faith Academy)				
24	Carson Myers	LHP	Jr.	L/L	6-2	204	TR	Bowling Green, Ky. (UAB)				
25	Tanner Bauman	LHP	Sr.	L/L	6-4	225	1L	Jacksonville, Fla. (St. John's River State)				
26	Cooper McMurray	IF	R-Jr.	L/L	6-3	261	1L	Tulsa, Okla. (Kansas)				
27	Bobby Peirce	OF	Gr.	R/R	6-0	187	3L	Scottsdale, Ariz. (South Mountain)				
29	Christian Herberholz	RHP	R-Sr.	R/R	5-11	195	1L	Scottsboro, Ala. (Southern Union)				
32	Griffin Graves	LHP	Fr.	L/L	5-10	184	HS	Jackson, Tenn. (Trinity Christian)				
33	Will Cannon	RHP	Jr.	R/R	6-1	201	1L	Phenix City, Ala. (Northwest Florida State)				
38	Conner McBride	RHP	Jr.	R/R	6-1	205	JC	San Diego, Calif. (St. John's River State)				
40	Cam Tilly	RHP	Fr.	R/R	6-1	201	HS	Newburgh, Ind. (Castle)				
41	John Armstrong	RHP	Jr.	R/R	5-11	223	2L	Marietta, Ga. (Harrison)				
43	Alex Petrovic	RHP	Fr.	R/R	6-5	232	HS	Cypress, Texas (Concordia Lutheran)				
45	Joseph Gonzalez	RHP	R-Jr.		6-4	233	2L	Humacao, P.R. (Leadership Christian Academy)				
46	Chase Allsup	RHP	Jr.	R/R	6-2	235	2L	Dothan, Ala. (Dothan)				
47	Cameron Keshock	RHP	So.	R/R	6-5	224	1L	Spanish Fort, Ala. (Spanish Fort)				
49	Drew Sofield	LHP	Fr.	L/L	6-2	206	HS	Young Harris, Ga. (Towns County)				
51	Ty Mauldin	IF		L/R	5-11	187	RS	Trussville, Ala. (Snead State)				
52	Sam Robertson	IF	Fr.	R/R	6-2	176	HS	Oxford, Ala. (Oxford)				
53	Konner Keplinger	LHP	Fr.	R/L	6-0	183	HS	Morris, Ala. (Mortimer Jordan)				
54	Konner Copeland	LHP	5th	L/L	6-2	181	2L	Mobile, Ala. (Pensacola State)				
77	Zach Crotchfelt	LHP	Fr.	L/L	6-2	210	HS	Jackson, N.J. (Jackson Memorial)				

COACHES & STAFF

UALE	IEJ & JIAFF	
30	Butch Thompson	Head Coach
36	Karl Nonemaker	Assistant Coach
39	Gabe Gross	Assistant Coach
17	Everett Teaford	Pitching Coach
	Scott Foxhall	Director of Player Development
	Greg Drye	Director of Operations
	Sara Elizabeth Jackson	Special Assistant to the Head Coach
	Chris Joyner	Strength & Conditioning
	Anthony Sandersen	Athletic Trainer
	Wyn Grantham	Athletic Trainer Intern

PRONUNCIATION GUIDE

Tanner BAUMAN I	BOW-man (of a boat)
Cade BELYEU	Bah-LOO
Eric GUEVARA	Gwe-VAR-ah
JAVON Hernandez	JAY-von
Konner KEPLINGER	Kep-ling-ER
Cameron KESHOCK	KEY-shock
Mason MANERS	MAY-ners
Ben SCHORR	Shore
Cooper WEISS	WHY-ce (like 'ice')





30

BUTCH THOMPSON

HEAD COACH

THE AUBURN SKIPPER

- NIne College World Series appearances / 19 postseason appearances
- 2013 National Runner-up (Mississippi State)
- · 2001 National Champion (Birmingham-Southern)
- 2014 Baseball America/ABCA National Assistant Coach of the Year
- 2006 FCA Coach of the Year
- · Coached 21 pitchers who went on to pitch in the Major Leagues
- Recruited and coached 39 pitchers who were drafted out of college that weren't drafted out of high school

Butch Thompson enters his ninth season at the helm of the program in 2023, posting a record of 256-187-1 in his first eight seasons. He has led the program to the College World Series in two of the last four postseasons.

Butch Thompson was named Auburn's head baseball coach on October 22, 2015 and enters his ninth season with the Tigers in 2024.

Thompson has returned the Tigers to prominence in seven seasons on The Plains as he has guided the team to a 256-187-1 overall record and has advanced to the NCAA Tournament five of the last six postseasons, including three Super Regional appearances in the last five years and two trips to the College World Series in the last four postseasons.

Thompson, who spent three seasons as an assistant coach and recruiting coordinator at Auburn from 2006-08, returned to The Plains after seven seasons at Mississippi State as both associate head coach and pitching coach.

A native of Amory, Miss., Thompson has coached 33 Division I All-Americans and 46 all-conference performers. He has seen 21 of his former pitchers called up to Major League Baseball, including 15 since 2014. Thompson has also turned 39 pitchers who went undrafted out of high school into MLB draft picks.

Along with his pitching pedigree, Thompson is also considered one of the top recruiters in the country. Since 2003, he has secured 16 recruiting classes that were ranked in the top 10 by either Baseball America or Perfect Game, including the program record No. 4 class in 2017 and No. 5 class in 2022. His classes signed from 2006-08 at Auburn each ranked in the top 18 nationally.

In 31 years of coaching at the collegiate level, including 22 in the Southeastern Conference, Thompson has coached nine College World Series participants, including leading the Tigers to the program's first trip to the College World Series in 22 years in 2019 and taking the team back for the second time in three postseasons in 2022. Thompson became one of five active SEC coaches who have taken their program to a pair of College World Series in a three-year span. Thompson has also coached one national champion and a national runner-up, won nine conference championships and made 19 postseason appearances.

Thompson was named the 2006 Fellowship of Christian Athletes SEC Coach of the Year while at Auburn and the 2014 Baseball America and American Baseball Coaches Association (ABCA) National Assistant Coach of the Year while at Mississippi State.

During his tenure with the Tigers, Thompson led the team to three straight NCAA Tournament appearances from 2017-19 for the first time since 2001-03, including back-to-back super regionals in 2018 and 2019 for the first time in program history, and has now hosted back-to-back regionals for the first time in program history.

Auburn's second straight regional host bid in 2023 came thanks to a secondhalf run for the record books, and the Tigers became one of five programs in the country and two in the SEC to host each of the last two seasons.

Auburn posted a league-best 12-3 record in the final five weeks of conference play and finished the SEC season with 17 wins, the most since winning the SEC West in 2010. The Tigers finished top five in the league in back-to-back seasons for the first time since 2002-03. The 12-3 stretch was the program's best since also going 12-3 in the final 15 games of the 2010 season and the nine-game SEC winning streak at the end of the regular season and first game of the SEC Tournament was the team's longest since 1995.

Auburn has finished six of Thompson's eight seasons in the top 25, including three in the top 10. The No. 5 national ranking to finish 2022 was tied for the second highest mark in program history.

In seven seasons at MSU, Thompson made four NCAA regional trips, two Super Regionals, won the SEC Tournament and advanced to the College World Series



finishing as NCAA runner-up in 2013. In three of his last four seasons in Starkville, the Bulldogs' staff ERA finished no higher than 3.06. Thompson's 2013 pitching staff was one of two nationally to finish in the top 15 in ERA, strikeouts per nine innings and hits allowed per nine innings.

In addition to his experience at Auburn and Mississippi State, Thompson also spent four seasons at Georgia from 2002-05, including a trip to the College World Series in 2004. While there, he guided the development of future Major Leaguers Josh Fields, Mitchell Boggs and Brooks Brown.

Thompson launched his coaching career as pitching coach and top assistant at Huntingdon College (Ala.) in 1993, before returning to his alma mater in Birmingham, where he helped lead the Panthers to back-to-back Southern States Conference Championships and in 1995 coached BSC to its first NAIA World Series berth.

Thompson left BSC briefly to serve as head coach at Jefferson State Community College in Birmingham in 1997. While at ISCC, he was honored as the Regional Tournament Coach of the Year, the ABCA Alabama Junior College Coach of the Year and the Southeast Region Coach of the Year after guiding ISCC to a 39-21 mark, the AJCAA Region 22 State Championship and a thirdplace finish in the NJCAA Division II World Series.

He returned to Birmingham-Southern as top assistant the following season, beginning a four-year run during the most successful span in BSC baseball history. The Panthers won 196 games and four TranSouth Conference Championships and made three-consecutive appearances in the NAIA World Series. BSC's 2001 team posted a school-best 55-11 mark and captured the NAIA National Championship.

In 2002, Thompson joined the SEC baseball coaching fraternity as a pitching coach and recruiting coordinator at Georgia and has been a part of the league for the past 22 seasons.

Thompson currently serves as the large-school representative for the Alabama Baseball Coaches Association and is an All-American committee member representing the South region for the American Baseball Coaches Association.

Thompson prepped at Amory (Miss.) High School and later starred as a pitcher at Itawamba (Miss.) Community College from 1989-90. He is a member of both the ICC Athletic Hall of Fame (Class of 2014) and MACCC Hall of Fame (Class of 2021).

Thompson earned a Bachelor's Degree in History at BSC in 1992 and completed a Master's Degree in Sports Administration at UAB in 1996. He is married to the former Robin Ashe of Birmingham, Ala., and they are the parents of three daughters -- Anna, Olivia and Madelyn Gail -- and the grandparents of Mary Gail Moreman.





THE FUTURE OF PLAINMAN PARK

Auburn Athletics finalized plans for the previously approved \$30 million Plainsman Park renovation project last summer.

The renovations are highlighted by the additions of three new premium experiences – the Hall of Fame Club, First Base Club, and Home Plate Club – as well as a unique general admission space atop the War Eagle Wall in left field.



HALL OF FAME CLUB

A tribute to Auburn, Southeastern Conference and Major League Baseball great Frank Thomas, the Hall of Fame Club will add approximately 100 premium seats at field level and is open for the 2024 season. Divided between two tiered rows, these high-end leather seats will offer a dynamic field-level view behind home plate. Club members will have access to a 3,000-square foot climate-controlled club space featuring food, drinks, televisions, restrooms, and indoor seating.



FIRST BASE CLUB

A new three-story structure that will complement Plainsman Park's classic ballpark architecture, the expanded Plainsman Patio and First Base Club will provide a variety of new fan experience offerings, including indoor and outdoor viewing areas, new concession offerings, expanded restrooms, and more. The space will be completed for the 2025 season.


At inner-concourse level, the new covered Plainsman Patio space will provide expanded standing room space, while offering access to an all-new walk-in concession market.

The third level will feature an all-new upscale ballpark experience with the First Base Club. This area is expected to include approximately 200 new seats ranging in type from cushioned chairback seats to outdoor loge seating options, and will offer elevated food and beverage options, a climate-controlled indoor space, as well as private restrooms.



HOME PLATE CLUB

By relocating the existing press box to a new location on the third level of the First Base Club structure, a new high-end club experience will be developed atop the home plate grandstands. With one of the best views in the ballpark, this area is expected to include approximately 50 high-end seats and a climate-controlled environment with access to food, drinks, restrooms, and more premium amenities. This space will be completed prior to the 2025 season.



WAR EAGLE WALL

The experience Auburn fans love within the Tiger Terrace along the third base line will soon be expanded to provide access to a unique experience atop the War Eagle Wall in left field. A general admission space that will be completed for the 2025 season, this project will add a two-tiered terrace atop the wall to provide a one-of-a-kind experience in college baseball.

ENHANCED STUDENT EXPERIENCE

As Auburn University students continue to pack Plainsman Park, the first phase of renovations prior to the 2024 season will provide an enhancement to the current standing room area beyond the right-center field fence. This portion of the project will provide a multi-tiered, elevated platform to bring students closer to the action while providing expanded standing room capacity.

EXPANDED AND RENOVATED TEAM SPACES

The third phase of the project will include upgrades to the student athlete experience through renovated and expanded team spaces. These upgrades include a renovation and expansion of the Tim Hudson Locker Room, a new bullpen and pitching lab, new weight room and nutrition area, new team meeting room, and new coaches' offices. This phase of the project is scheduled to be completed throughout 2025-26.



NATIONAL POLLS

BASEBALL AMERICA

May 6

- 1. Tennessee*
- 2. Texas A&M*
- 3. Arkansas*
- 4. Clemson
- 5. Florida State
- 6. Kentucky*
- 7. East Carolina
- 8. North Carolina
- 9 Duke
- 10. Virginia*
- 11. Oregon State
- 12. Mississippi State*
- 13. N.C. State
- 14. Georgia
- 15. Wake Forest
- 16. South Carolina
- 17. Oklahoma
- 18 LIC Irvine
- 19. UC Santa Barbara
- 20. Oregon
- 21. Oklahoma State
- 22. Troy*
- 23. Arizona
- 24. Indiana State
- 25. Texas

D₁ BASEBALL

- 1. Tennessee*
- 2. Clemson
- 3. Texas A&M*
- 4. Kentucky*
- 5. Arkansas
- 6. East Carolina
- 7. Oregon State
- 8. Florida State
- 9 Duke
- 10. Virginia*
- 11. North Carolina
- 12. Wake Forest
- 13. South Carolina
- 14. Mississippi State*
- 15. Georgia
- 16. UC Irvine
- 17. Arizona 18 Oklahoma
- 19. Oklahoma State
- 20. Indiana State
- 21. Troy* 22. Louisiana
- 23. N.C. State
- 24. Oregon
- 25. UC Santa Barbara

USA TODAY

May 6

- 1. Tennessee*
- 2. Texas A&M³
- 3. Arkansas*
- 4. Clemson
- 5. Kentucky
- 6. East Carolina
- 7. Florida State
- 9. Duke
- 11. North Carolina
- 13. Wake Forest
- 14. South Carolina
- 15. Mississippi State*
- 16. UC Irvine
- 17. Oklahoma
- 18 Indiana State
- 19. Arizona
- 20. Oklahoma State
- 21 N C State
- 22. Trov*
- 23. UC Santa Barbara
- 24. Oregon
- 25. Alabama*

- 8. Oregon State
- 10. Virginia*
- 12. Georgia*

NCBWA

Apr. 29

- 1. Texas A&M³
- 2. Arkansas*
- 3. Tennessee*
- 4. Clemson
- 5. East Carolina
- 6. Florida State
- 7. Oregon State
- 8. Kentucky
- 9. North Carolina
- 10. Virginia* 11 LIC Invine
- 12. Duke
- 13. Vanderbilt*
- 14. South Carolina
- 15. Wake Forest
- 16. Oklahoma State 17. Georgia
- 18. Mississippi State*
- 19. Alabama*
- 20. Indiana State
- 21. Louisiana
- 22. NC State 23. Arizona
- 24. Oklahoma

25. UC Santa Barbara

PERFECT GAME

May 6

- 1. Tennessee*
- 2. Texas A&M*
- 3. Clemson
- 4. Kentucky*
- 5. Arkansas*
- 6. East Carolina
- 7. Florida State
- 8. Oregon State 9. Duke
- 10. Virginia*
- 11. Georgia
- 12. North Carolina
- 13. Wake Forest
- 14. Indiana State 15. UC Santa Barbara
- 16. South Carolina
- 17. UC Irvine
- 18. Texas
- 19. San Diego
- 20. Mississippi State*
- 21. Oklahoma State 22. Alabama*

24. Troy*

25. N.C. State

23. UNC Wilmington

CB FOUNDATION

May 6

- 1. Tenessee*
- 2. Texas A&M*
- 3. Arkansas*
- 4. Oregon State
- 5. Clemson
- 6. Florida State
- 7. Kentucky 8. Virginia*
- 9. East Carolina
- 10. South Carolina
- 11 Wake Forest
- 12. Duke
- 13. Vanderbilt*
- 14. North Carolina
- 15. Dallas Baptist 16. Georgia
- 17. N.C. State
- 18. UC Irvine
- 19. Oklahoma 20. Indiana State
- 21. Mississippi State*
- 22. Oklahoma State
- 23. Alabama* 24. Louisville 25. Louisiana

• Auburn and Ole Miss battled back-and-forth in the series finale at Plainsman Park, with Auburn scoring two runs in the bottom of the ninth inning and winning on a walk-off passed ball.

• Georgia Tech enters the week with a 28-17 overall record

• Since the prior meeting on Apr. 16, the Yellow Jackets

• Offensively, Georgia Tech is hitting .311 as a team and

is led by freshman outfielder Drew Burress with a .368

with 407 strikeouts and 184 walks in 385.1 innings.

• On the mound, the Yellow Jackets have a 5.98 staff ERA

have won a series at No. 10 Virginia, vs. Miami and won a

- Auburn took a 6-5 lead on a RBI double from Cade Belyeu in the seventh inning, but Ole Miss answered with a solo homer in the top of the eighth.
- The Tigers again reclaimed the lead with a pair of solo homers from Cooper Weiss and Ike Irish in the bottom of the eighth, but the Rebels answered with a bases-clearing
- double in the top of the ninth. • With two outs and nobody on, Mason Maners hit a triple down the first base line and scored on a pinch-hit single from Kaleb Freeman. Pinch runner Javon Hernandez then advanced on a wild pitch, stolen base and passed ball in a span of five pitches to win the game.

(15-for-35) in his last 12 games played.

- WRIGHT PLACE, WRIGHT TIME · Carter Wright has caught four straight games and is
- 8-for-17 with six runs during the span. • Wright went a career-best 4-for-5 with three runs in the series opener vs. Ole Miss and is hitting a team-best .429

NEWS & NOTES

SCOUTING THE YELLOW JACKETS

average, 20 home runs and 56 RBI.

and 12-12 mark in ACC play.

game at No. 4 Clemson.

WILD WEEKEND FINALE

- **CLOSE BUT NO CIGAR** • Auburn's run differential in eight SEC games from Mar. 17-
- Apr. 5 was -6, but the Tigers went 2-6 during the span.
- All eight games were decided by four runs or less. • The run differential in the last eight SEC games is -11, but
- the team has managed to win two games. · Nine of the team's 20 SEC losses and three of the four league wins have been one- or two-run contests.

BOMBS & BAGS • With 65 home runs and 71 strolen bases, Auburn enters the week one of 17 teams in the country, including two in the Southeastern Conference, that has homered at least 65

times and stolen at least 70 bases this season.

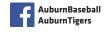
- YOUTH MOVEMENT • Auburn started four true freshmen against Georgia Tech on Apr. 16 - Cade Belyeu (LF), Eric Guevara (3B), Cole Edwards (RF) and Cale Stricklin (C) - and have had at least two true
- freshmen in the starting lineup in 12 of the last 15 games. • The Tigers quartet went a combined 5-for-13 with six runs and five RBI against the Yellow Jackets.
- The four freshmen starting the same game were the most since May 17, 2018 at LSU - Steven Williams (RF), Edouard Julien (DH), Judd Ward (LF) and Tanner Burns (SP).


AUBURN IN THE POLLS BA D1 CB NC PG USA

Pre. 23 NR NR 25 15 NR 2/19 20 NR 24 22 14 2/26 19 23 20 20 14 22 3/4 18 19 19 20 13 20 3/11 17 18 19 20 12 19 3/18 NR 23 23 NR 17 24

3/25 NR NR NR NR 21 NR

4/1 NRNRNRNRNRNR 4/8 NRNRNRNRNRNRNR 4/15 NR NR NR NR NR NR 4/22 NR NR NR NR NR NR 4/29NRNRNRNRNRNRNR 5/6 NRNRNRNRNRNR







THE LAST TIME...

BATTING SUPERLATIVES

5 hits in a game 6 hits in a game

Reached base 6 times Reached base 7 times

4 runs in a game 5 runs in a game 6 runs in a game

10-game hitting streak 15-game hitting streak 20-game hitting streak 25-game hitting streak 30-game hitting streak

3 doubles in a game 4 doubles in a game

2 triples in a game 3 triples in a game

2 home runs in one game 3 home runs in one game

7 RBI in a game 8 RBI in a game 9 RBI in a game 10 RBI in a game

Grand slam home run Inside-the-park home run HR to begin game Two HR in one inning HR in consecutive at-bats HR in three consecutive at-bats HR in consecutive games HR in three consecutive games HR in three consecutive SEC games HR in four consecutive games
HR in four consecutive SEC games HR in five consecutive games Walk-off HR

Pinch-hit HR Pinch-hit grand slam HR in first at-bat of season HR in both games of DH

Hit for the cycle

Hit from both sides of plate in same inning

Stole home Stole two bases in a game Stole three bases in a game

Stole four bases in a game Hit by a pitch 2 times in a game Hit by a pitch 3+ times in a game

Scored 20 or more runs Scored 25 or more runs Scored 30 or more runs

Scored 5 runs in an Inning Scored 6 runs in an Inning Scored 7 runs in an Inning Scored 8 runs in an Inning Scored 9 runs in an Inning Scored 10+ runs in an Inning Recorded 10+ hits in an Inning Scored in every inning

Recorded 15-19 hits Recorded 20 or more hits

Hit 3 or more home runs in an inning Hit 3 or more home runs in a game Hit 5 or more home runs in a game Hit 7 or more home runs in a game Hit back-to-back home runs Hit back-to-back-to-back home runs

Had 5 doubles Had 6 doubles Had 7 doubles Had 8 doubles Had 9+ doubles

Stole 5 bases in a game Stole 6 bases in a game Stole 7 bases in a game Stole 8 bases in a game

Walked 10+ times Did not strike out in a game Bobby Peirce at Georgia Tech [5-for-5] (4/11/23) Tyler Johnstone vs. Elon [6-for-7, 2B, 3B] (2/25/05)

Kason Howell vs. Florida State [4-5, 2 BB] (6/4/22) Brody Moore vs. Florida State [5-5, 2BB] (6/4/22)

Deric Fabian vs. Austin Peay (3/10/24) Sonny DiChiara vs. Florida State (6/4/22) Bryson Ware vs. Alabama A&M (2/24/21)

lke Irish, 16 games (3/9-4/5/24) Ike Irish, 16 games (3/9-4/5/24) A. Grier, 22 games, (5/31/15-3/22/16) Justin Fradejas, 27 games (3/23-5/7/10) Casey Dunn, 31 games (2/22 [G1]-4/15/97)

Cooper McMurray vs. Austin Peav (3/10/24) Ken Dempsey vs. Georgia (1971)

Kason Howell vs. #1 LSU (5/7/23)

Cooper Weiss vs. Georgia Tech (4/16/24) Cole Foster vs. Southeastern (6/3/22)

Justin Kirby vs. USC (2/26/23) Justin Bryant at Georgia (3/19/10) Cole Foster vs. Southeastern (6/3/22) Bob Berry vs. Huntington (4/15/82)

Ike Irish at #4 Texas A&M (3/29/24)

Kason Howell vs. Southeastern (3/11/23)

Ryan Bliss vs. #11 Ole Miss (5/25/21)

Cole Foster vs. Southeastern [1st] (6/3/22)

Ike Irish vs. #1 Arkansas/Jax State (3/23-26/24)

Edouard Julien (2/20-22/19)

Christian Hall at #4 Texas A&M/UAB (3/30-4/3/24)

Ike Irish (3/23-29/24)

Ike Irish (3/23-29/24)

Mike Bianucci (5/2-9/08)

Tim Lemons (4/6-10/85)

Mason Maners vs. Austin Peay (3/8/24)

Christian Hall/Gavin Miller at #4 Texas A&M (3/30/24)

Edouard Julien vs. BYU (61-3/3/18)

Edouard Julien vs. BYU (G1 - 3/3/18) Steven Williams vs. Longwood (2/17/18) Bryson Ware vs. Missouri (5/19/23)

Judd Ward [3B, 1B, HR, 2B] vs. Illinois-Chicago (G1 - 2/15/20)

Cole Foster [1st inn.] vs. Southeastern (6/3/22 Two hits in same inning Cade Belyeu [2B, 2B]/Bobby Peirce (HR, 1B] at UAB [8th] (4/3/24)

> Josh Hall vs. Kansas State (2/20/22 Cooper Weiss vs. Jax State (3/26/24) Cooper Weiss at UAB (4/3/24) Cooper Weiss vs. Samford (2/27/24)

Cade Belyeu vs. #8 Kentucky (4/13/24) Dan Glevenyak at Alabama (4) (4/11/14)

> 24 vs. Austin Peav (3/10/24) 25 vs. Longwood (2/17/18) 33 vs. Alabama A&M (2/24/21)

5, at LSU (1st) (4/28/24) 6, vs. #1 Arkansas (6th) (3/23/24) 7, at UAB (8th) (4/3/24) 8, vs. Florida A&M (3rd) (4/23/24) 9, vs. Rhode Island (1st) (G1 - 3/5/22) 11, vs. Florida A&M (1st) (3/1/23) 11, vs. Furman (5th) (2/12/00 vs. Austin Peay (3/10/24)

15, vs. Ole Miss (5/5/24) 20, at Ole Miss (5/13/23)

3, vs. Florida A&M [1st] (3/1/23) 3, at #4 Texas A&M (3/30/24) 5, at #2 South Carolina (4/30/23) 7, vs. Southeastern (6/3/22 B. Ware & I. Irish vs. Missouri (6th) (5/19/23 Bliss, Miller & Woley vs. Texas A&M (1st) (5/15/21)

> 5, vs.Florida A&M (4/23/24) 6, vs. Troy (3/12/24) 7, vs. Austin Peay (3/10/24) 8, vs. Lipscomb (3/4/23 11, vs. Alabama A&M (2/24/21)

5, vs. #1 Arkansas (3/22/24) **6, vs. Eastern Kentucky (2/18/24)**7, vs. Presbyterian (5/8/12)
8, vs. Alcorn State (2/22/12)

12, vs. Florida A&M (4/23/24) vs. Belmont (3/11/12)

PITCHING SUPERLATIVES

INDIVIDUAL

Casey Mize vs. Northeasterm (3/9/18) (combined) Mike Mueller [2.0], Lee Carter [1.0], Brandon Channell [1.0], Reid Price [1.0], Andrew Skinner [1.0], Arnold Nine-inning no-hitter Nine-inning no-hitter (combined) Hughey [1.0], Ken Clayton [1.0], Cory Dueitt [0.2], Sean Jones [0.1] vs. UAB (3/19/02)

Seven-inning no-hitter Jason Johnson vs. LaGrange College (4/30/91)

Eric Brandon vs. Murray State (3/2/02) Nine-inning perfect game Seven-inning perfect game Jason Johnson vs. LaGrange College (4/30/91)

Nine-inning one-hitter (individual) Keegan Thompson vs. Presbyterian (3/1/14) Tanner Burns [7.0], Cody Greenhill [2.0] vs. Chicago State (3/6/20) Kevin Davis [3.2], Jacob Milliman [1.1], vs. Radford Nine-inning one-hitter (combined) Five-inning one-hitter (2/22/15)

Nine-inning two-hitter Tanner Burns [9.0] vs. Cincinnati (3/1/19)

Complete game Drew Nelson vs. North Alabama [7] (3/28/23) Jack Owen vs. UTSA (3/9/19) K. Thompson vs. Arkansas & LSU (4/4 & 4/11/15) Complete game shutout Consecutive complete games

Struck out 10 batters 10 by Tommy Vail vs. Mississippi State (4/21/23) 11 by Jordan Armstrong vs. Yale (2/25/22) 12 by Casey Mize at Kentucky (3/23/18) Struck out 11 batters Struck out 12 batters Struck out 13 batters 13 by Casey Mize vs. Texas A&M (3/16/18) 15 by Tanner Burns vs. Cincinnati (3/1/19) Struck out 15 batters

TFAM

16, Bright [8], Sheehan [3], Burkhalter [5] vs. Stanford (6/20/22) 20, Fuller [4], Watson [4], Anderson [3], Greenhill [4], Skipper [3], Wade [2] vs. #9 Arkansas (4/5/19) es vs. Ga State, at Missouri (4/5-7/16) Struck out 15+ batters Struck out 20+ batters

Struck out 15 batters consecutive games vs. da State, at Missouri (4/5-7/16) 4-0 vs. Missouri (5/19/23) 16-0 / 12-0 [7] vs. Rhode Island (3/5/22) 2-0 vs. UT Martin / 6-0 vs. UTSA / 5-0 vs. UTSA (3/6-9/19) 4-0 vs. Missouri (5/19/23) ne road 3-0 at Missouri (5/19/23) Shut out an opponent Consecutive shutouts Three straight shutouts

Shut out an SEC opponent
Shut out an SEC opponent on the road
Consecutive SEC shutouts
Consecutive SEC shutouts on the road 5-0 and 4-0 at Miss. State (3/27-28/15) 5-0 and 4-0 at Miss. State (3/27-28/15) Was shut out

o-5 at LSU (4/26/24) vs. #24 Missouri (4/1/18) Was held to one hit vs. #13 Arkansas (5/25/17) Was no hit

FIELDING SUPERLATIVES

Deric Fabian/Cooper McMurray vs. Austin Peay (3/9/24) Luke Jarvis vs. Presbyterian (3/11/17) 2 errors in a game 3 errors in a game 4 errors in a game Brett Burnham at Alabama (4/5/00)

3 double plays turned in a game vs. Eastern Kentucky (2/17/24) 4 double plays turned in a game at #1 Arkansas (4/3/21) 5 double plays turned in a game never

Triple play (Auburn) Triple play (Opponent) vs. Memphis (5/22/78) at Florida [4th] (3/15/08)

Threw a runner out at HP to end game Bryson Ware at Mississippi State (4/17/22)

MISC. SUPERLATIVES

Won 10 or more consecutive games Won 15 or more consecutive games 15 (2/24-3/22/19) 15 (2/24-3/22/19) Won 8 or more consecutive SEC games 9 (5/6-23/23) Lost 5 or more consecutive games 6 (4/6-13/24)

Home winning streak 21 (1964-66) 14 (1967/1995) Road winning streak Season-opening winning streak 17 (2/7-3/5/97)

7-6, vs. Georgia [11 inn] (3/23/23) **3-4, at Mississippi State [8 inn] (4/21/24)** Extra-innings victory Extra-innings loss

vs. Eastern Kentucky (2/16-18/24) Swept a 3-game series at Ole Miss (5/12-13/23) at Ole Miss (5/12-13/23) vs. Missouri (5/19-20/23) Swept a road series Swept a road SEC series Swept a SEC series Swept a 4-game series Rhode Island (3/4-6/22) Swept a doubleheader vs. Missouri (5/19/23)

Allowed 3 runs or fewer in a three-game series 2, vs. Chicago State (3/6-8/20) 3, vs. Rhode Island (3/4-6/22) 3, vs. Miss. State (3/27-29/15) Allowed 3 runs or fewer in a four-game series Allowed 3 runs or fewer in a SEC series Allowed 4 runs or fewer in a series 3, vs. UTSA (3/8-9/19) Allowed 4 runs or fewer in a SEC series Allowed 3 runs or fewer in a road series 4, vs. Georgia (4/23-25/15) 3, vs. Miss. State (3/27-29/15) Allowed 3 runs or fewer in a SEC road series 3, vs. Miss. State (3/27-29/15)

Overcome a deficit of 7+ runs 7 runs, [0-7] vs. Mississippi State (4/23/23)

Won a 1-0 game vs. Mercer (5/30/15) [NCAA Regional] vs. Ohio State (2/15/14) Lost a 1-0 game

Walk-off win vs. Ole Miss [9 inn.] (5/5/24) at LSU [9 inn.] (4/27/24) Walk-off loss







HITTER PROFILES

14 • CADE BELYEU

6-4 • 209 • FR • Auburn, AL • Auburn

- Is 6-for-15 with five runs and five RBI in the last four Has reached in 18 straight going back to Mar. 30 Homered in back-to-back SEC series vs. Tennessee
- (4/5) and Kentucky (4/13) Came off the bench and hit two doubles in the 8th inning of Auburn's comeback win at UAB (4/3)

CARE	R STA	ATISTICS									
YEAR	AVG	GP-GS	AB	R	Н	2B	3B	HR	RBI	SB-A	
2024	.299	31-19	67	21	20	5	1	3	12	4-5	
SEASO	N HIG	HS							C/	AREER HI	GH

5, at Texas A&M (3/29/24) AB: 5. at Texas A&M (3/29) R: 2, four times 2, four times H: 3, at LSU (4/28) 3, at LSU (4/28/24) 2B: 2. at UAB (4/3) 2. at UAB (4/3/24) HR: 1. three times 1, three times RBI: 3, two times 3, two times

16 • COLE EDWARDS

OF

OF

6-5 • 213 • FR • Hoover, AL • Spain Park

• Went 1-for-2 with a BB and R vs. Ga Tech (4/16)

CAREER STATISTICS

YEAR AVG GP-GS AB R H 2B 3B HR RBI 2024 .167 9-3 12 2 2 0 0 Π Π

CAREER HIGHS SEASON HIGHS **AB:** 3, vs. UConn (3/2) 3, vs. UConn (3/2/24) R: 1. two times 1. two times H: 1. two times 1. two times

7 • DERIC FABIAN

ΙF

6-3 • 190 • IR • Ocala, FL • Florida

Went 2-for-4 with 2 R in the finale vs. Ole Miss

AR	EE	R	S.	TΑ	TI	Sī	П	cs

YEAR	AVG	GP-GS	AB	R	н	2B	3B	HR	RBI	SB-A	
2022*	.218	46-43	142	25	31	4	0	4	22	4-4	
2023*	.289	22-10	38	9	11	0	0	2	10	5-5	
2024	.231	40-31	108	20	25	4	0	5	24	6-6	
TOTAL	.229	111-86	293	54	67	8	Ω	11	56	15-15	

SEASON HIGHS

AB: 5. three times R: 4, vs. APSU (3/10) H: 3, two times 2B: 1. four times HR: 2. vs. Air Force (3/6)

RBI: 4, vs. APSU (3/10)

CAREER HIGHS 5. six times 4, vs. APSU (3/10/24)

3, four times 2. vs. Florida A&M (3/2/22) 2. vs. Air Force (3/6/24) 4, two times

10 • KALEB FREEMAN IF/C

6-0 • 202 • JR • Flowery Branch, GA • St. John's River

- Went 3-for-6 with 4 RBI in three games vs. Ole Miss
- Drove in the tying run with a RBI single in the 9th inning of the series finale vs. the Rebels
- Is 5-for-17 with 7 RBI in seven games since first start

CAREER STATISTICS

YEAR AVG GP-GS AB R H 2B 3B HR RBI 2024 .217 13-5 23 4 5 2 0 1 8 0

SEASON HIGHS

CAREER HIGHS AB: 4. at LSU (4/26) 4. at LSU (4/26/24) **R:** 2, vs. Florida A&M (4/23) 2, vs. Florida A&M (4/23/24) 1. five times H: 1. five times 2B: 1. two times 1. two times 1, at Miss. State (4/21/24)

HR: 1, at Miss. State (4/21) RBI: 2. two times

ΙF

2, two times

1 • CADEN GREEN

5-11 • 170 • SR • Tulsa, OK • Seminole State

- · Has multiple hits in three of the last four games
- Is 8-for-21 with 7 RBI in six games since return from injury (shoulder) on Apr. 23

CAREER STATISTICS

YEAR	AVG	GP-GS	AB	R	н	2B	3B	HR	RBI	SB-A
2023	.211	51-48	147	23	31	4	0	2	21	2-3
2024	.283	26-17	53	8	15	2	0	2	10	0-0
TOTAL	.230	77-65	200	31	46	6	0	4	31	2-3

SEASON HIGHS

AB: 5, at UAB (4/3) R: 1, eight times H: 2, three times 2B: 2, at LSU (4/28) HR: 1. two times **RBI:** 3, at LSU (4/28)

CAREER HIGHS

6, vs. Georgia Tech (3/14/23) 2. three times 2, eight times 2, at LSU (4/28/24) 1, four times 3, two times

8 • ERIC GUEVARA

5-11 • 204 • FR • Panama • Georgia Premier

- Drove in the winning run in the 7th vs. Florida A&M
- Collected a season-high three RBI vs. Ga Tech (4/16)
- Went 3-for-5 with a 2B, HR and two RBI in the series finale vs. Kentucky (4/13) his first two career XBH
- Made his first career start at UAB (4/3), less than six months removed from tearing his ACL on Oct. 5
- Got his first at-bat a week prior vs. Jax State (3/26)

CAREER STATISTICS

YEAR AVG GP-GS AB R H 2B 3B HR RBI 2024 .184 16-12 38 3 7 1 8 0

SEASON HIGHS CAREER HIGHS AB: 5, vs. Kentucky (4/13) 5, vs. Kentucky (4/13/24) R: 2, vs. Kentucky (4/13) 2, vs. Kentucky (4/13/24) H: 3, vs. Kentucky (4/13) 3. vs. Kentucky (4/13/24) 2B: 1, vs. Kentucky (4/13) 1, vs. Kentucky (4/13/24) HR: 1, vs. Kentucky (4/13) 1, vs. Kentucky (4/13/24) RBI: 3, vs. Georgia Tech (4/16) 3, vs. Georgia Tech (4/16/24)

19 • CHRISTIAN HALL

6-2 • 254 • SR • Calera, AL • UAB/UT Martin

- Hit his seventh homer of the season vs. Florida A&M (4/23), ranking third on the team in the category
- Hit a game-tying HR in the 8th inning of the walkoff win vs. APSU (3/8)
- Ranks top 10 among SEC players in career hits (206), home runs (37) and games played (204)

CAREER STATISTICS

YEAR	AVG	GP-GS	AB	R	Н	2B	3B	HR	RBI	SB-A
2020*	.368	15-15	57	13	21	2	0	2	9	0-0
2021*	.271	47-47	170	32	46	9	0	9	37	1-1
2022**	.370	53-50	189	38	70	9	2	11	48	0-0
2023**	.258	53-53	194	21	50	10	0	8	34	0-0
2024	.229	36-25	83	17	19	2	0	7	17	0-0
TOTAL	.297	204-190	693	121	206	32	2	37	145	1-1

SEASON HIGHS **CAREER HIGHS** AB: 5, two times 5, 12 times R: 2, vs. EKU (2/18) 5, at Grambling (3/27/21) H: 2. four times 5, at Grambling (3/27/21) 2B: 1, two times 2, two times

2, three times **RRI:** 3 vs. Samford (2/27) 8, at Arkansas State (2/27/21)

5 • JAVON HERNANDEZ ΙF

5-7 • 171 • SR • Danbury, CT • Jax State

- Entered as a pinch runner and scored the walk-off run on a passed ball in the 9th vs. Ole Miss (5/5)
- Advanced from first to home in a span of five pitches on a wild pitch, stolen base and passed ball

CAPEED STATISTICS

YEAR	AVG	GP-GS	AB	R	Н	2B	3B	HR	RBI	SB-A	
2023*	.397	56-56	224	59	89	11	3	7	49	11-12	
2024	.171	35-25	82	13	14	2	1	0	5	8-9	
TOTAL	.337	91-81	306	71	103	13	4	7	54	19-21	

SEASON HIGHS

CAREER HIGHS AB: 6, at Texas A&M (3/30) 6, two times R: 2, vs. EKU (2/16) 4, at Bellarmine (3/25/23) H: 3, at Vandy (3/17) 5, vs. Jacksonville (4/15/23) 2B: 1, two times 2, at Liberty (5/5/23) 1, seven times RBI: 2, vs. UAB (2/20) 4, two times

18 • **IKE IRISH**

- 6-2 203 SO Hudsonville, MI St. Mary's Prep • Started all three games vs. Ole Miss at DH after
- missing four games with an ankle injury
- Hit a solo homer in the 8th vs. Ole Miss, marking his
- 100th career RBI
- Went on a 16-game hitting streak from 3/9-4/5, hitting .422 (27-for-60) with 20 R, 7 2B, 6 HR, 29 RBI
- Became the fourth fastest player in program history to record his 100th career hit (68 games)
- Golden Spikes Award Midseason Watch List
- Rated by D1 Baseball as the No. 10 catcher

CAREER STATISTICS

YEAR	AVG	GP-GS	AB	R	Н	2B	3B	HR	RBI	SB-A
2023	.361	58-58	238	48	88	24	1	6	50	3-3
2024	.310	40-38	155	40	48	9	1	12	50	5-5
TOTAL	.341	98-96	393	88	134	33	2	18	100	8-8

SEASON HIGHS AB: 6. at Texas A&M (3/30)

R: 4, vs. WSU (2/24) H: 4, vs. EKU (2/16) 2B: 2. vs. Trov (3/12) HR: 2. vs. UConn (3/3) **RBI:** 5, at Texas A&M (3/29)

CAREER HIGHS

6. two times 4. vs. WSU (2/24) 4, three times 2. five times 2, vs. UConn (3/3/24) 5, two times

21 • MASON MANERS

6-0 • 191 • SR • Vestavia Hills, AL • Jax State

- · Missed six games with a hand injury from 4/13-23

 - Missed six games with a hand injury from 4/13-23 Hit a two-out 3B to spark the 9th inning vs. Ole Miss Homered in three straight games from 3/23-28 Hit a walkoff HR in the 9th inning vs. APSU (3/8) Hit a game-tying HR in the 7th inning vs. Iowa (2/23)

 - Rated by D1 Baseball as the No. 75 outfielder

CAREER STATISTICS

ΙF

YEAR	AVG	GP-GS	AB	R	Н	2B	3B	HR	RBI	SB-A
2021*	.294	15-9	34	8	10	1	0	0	4	1-1
2022*	.335	49-43	164	37	55	12	2	4	31	5-7
2023*	.346	57-57	217	63	75	12	3	12	45	4-4
2024	.289	39-37	128	36	37	8	3	6	15	5-5
TOTAL	326	160-146	543	144	177	33	8	22	95	15-1

SEASON HIGHS CAREER HIGHS AB: 5, four times 6, two times R: 3, vs. APSU (3/10) 3. four times H: 3. vs. UConn (3/2) 4. at North Alabama (4/28/22) **2B:** 2, vs. Tennessee (4/5) 3, at Bellarmine (5/20/22) HR: 1 six times 2. two times

6, at Eastern Kentucky (5/8/22)

26 • COOPER McMURRAY

6-3 • 261 • R-JR • Tulsa, OK • Kansas

- Scored the go-ahead run after a 2B in the 7th inning of the finale vs. Ole Miss (5/5)
- Has BBI during a nine-game hitting streak from 3/23-4/7 Has 98 RBI in his first 88 games at Auburn First five gms: .118 AVG (2-for-17), 1 HR, 2 RBI

- Last 41 gms: 341 AVG (47-for-138), 13 2B, 11 HR, 47 RBI Rated by D1 Baseball as the No. 7 first baseman

CAREER STATISTICS

RBI: 3, two times

YEAR	AVG	GP-GS	AB	R	Н	2B	3B	HR	RBI	SB-A
2022*	.248	42-33	113	16	28	6	0	9	19	0-0
2023	.272	43-41	136	37	37	6	0	14	49	1-1
2024	.316	45-45	155	34	49	13	0	12	49	0-0
ΤΩΤΔΙ	282	120_119	404	87	114	25	Π	35	117	1_1

SEASON HIGHS CAREER HIGHS AB: 5, three times 6, vs. Oklahoma (4/23/22) R: 3, two times 3, four times 4, vs. APSU (3/10/24) H: 4, vs. APSU (3/10) **2B:** 3, vs. APSU (3/10) 3, vs. APSU (3/10/24) HR: 1. 12 times 2. four times **RBI:** 6, vs. WSU (2/23) 6, vs. WSU (2/23/24)

11 • GAVIN MILLER

5-11 • 202 • SO • Oakdale, PA • West Allegheny

- Is hitting .258 (8-for-31) in 12 league games
- Hit a game-tying, pinch-hit homer in the 9th inning of the series finale at Texas A&M (3/30)
- Hit his first career HR vs. APSU (3/10) a 5th inning grand slam - and drove in a team-high five in the game

CAREER STATISTICS

YEAR	AVG	GP-GS	AB	R	н	2B	3B	HR	RBI	SB-A
2023	.273	14-4	22	3	6	2	0	0	2	0-0
2024	.281	26-15	64	14	18	5	0	3	9	0-0
TOTAL	.279	40-19	86	17	24	7	Ω	3	11	0-0

SEASON HIGHS **CAREER HIGHS** AB: 5, two times 5, three times R: 2, vs. APSU (3/10) 2. two times H: 2, three times 2, four times 2B: 1. five times 1, seven times HR: 1, three times 1, three times RBI: 5, vs. APSU (3/10) 5, vs. APSU (3/10/24)

27 • BOBBY PEIRCE

0F

6-0 • 187 • GR • Scottsdale, AZ • S. Mountain

- Out of starting lineup in 15 of last 16 games (hand)
- Hit a go-ahead, two-run homer in the 8th at UAB
- Matched a career high with three RBI in the game Hit a go-ahead, two-run HR in 7th vs. Iowa (2/23)

CAREER STATISTICS

YEAR	AVG	GP-GS	AB	R	н	2B	3B	HR	RBI	SB-A
2021	.200	8/2	15	3	3	1	0	0	4	0-0
2022	.284	48-38	162	33	46	7	4	10	31	5-6
2023	.343	46-45	181	43	62	10	2	5	26	4-5
2024	.224	34-28	107	25	24	2	2	5	20	4-5
TOTAL	.290	136-113	465	104	135	20	8	20	81	13-16

SEASON HIGHS AB: 5, six times

R: 3. vs. WSU (2/24) H: 3, two times 2B: 1, two times HR: 1. five times RBI: 3, four times

5. 22 times 4. vs. LSU (5/7/23) 5, at Georgia Tech (4/11/23) 1, 20 times 1, 20 times 3, eight times

CAREER HIGHS

@AuburnBaseball



3 • CHRIS STANFIELD

6-2 • 195 • SO • Tallahassee, FL • Chiles

• Went 5-for-15 in three games vs. Ole Miss and is 8-for-20 (.400) in the last four games dating back to his

OF

3-for-5 effort in the finale at LSU Is hitting .301 (25-for-83) in 23 games since Mar. 23 Matched a career high with three hits vs. Troy (3/12)

CAREER STATISTICS										
YEAR	AVG	GP-GS	AB	R	Н	2B	3B	HR	RBI	SB-A
2023	.280	50-40	164	33	46	8	2	3	22	9-11
2024	.273	45-44	154	23	42	7	1	2	17	7-9
TOTAL	.277	95-84	318	56	88	15	3	5	39	16-20

SEASON HIGHS	CAREER HIGHS
AB: 6, at Texas A&M (3/30)	6, three times
R: 3, vs. APSU (3/10)	3, three times
H: 3, two times	3, three times
2B: 1, seven times	1, 14 times
HR: 1, two times	1, five times
RBI: 4, vs. EKU (2/18)	4, vs. EKU (2/18/24)

6 • CALE STRICKLIN

5-10 • 197 • FR • Watkinsville, GA • North Oconee

- Went 3-for-6 in two game at MSU and collected his
- first multi-hit game vs. Ga Tech (4/16) Made his SEC debut in the finale at A&M and went 1-for-2 with a HBP and 2 R in the game
- Is reaching base at a .457 clip in 35 PAs

CAREER	STAT	STICS

YEAR	AVG	GP-GS	AB	R	Н	2B	3B	HR	RBI	SB-A
2024	.296	12-11	27	7	8	1	0	0	5	0-0

SEASON HIGHS	CAREER HIGHS
AB: 4, three times	4, three times
R: 2, three times	2, three times
H: 3, at Miss. State (4/19)	3, at Miss. State (4/19/24)
2B: 1, vs. Georgia Tech (4/16)	1, vs. Georgia Tech (4/16/24)
RBI: 2, two times	2, two times

2 • COOPER WEISS

5-11 • 201 • GR • Fort Myers, FL • Miami [OH]

- Hit a go-ahead HR in the 8th of the finale vs. Ole Miss Turned in his first multi-HR game at Auburn and matched a season high with 4 RBI vs. Ga Tech (4/16)
- Leads the SEC and is 21st in the NCAA in stolen bases His 26 SB are the most by an Auburn player since 2012
- Is second among actice SEC players in stolen bases (51)
- Has set the program record with four stolen bases twice this season vs. EKU (2/18) and vs. Samford (2/27)
- Rated by D1 Baseball as the No. 9 shortstop

CAREE	CAREER STATISTICS												
YEAR	AVG	GP-GS	AB	R	Н	2B	3B	HR	RBI	SB-A			
2020*	.372	15-12	43	13	16	5	0	2	14	5-6			
2021*	.208	44-44	144	27	30	6	4	3	24	1-2			
2022*	.222	32-19	72	15	16	2	1	1	12	2-2			
2023**	.303	53-53	201	48	61	15	1	12	46	17-18			
2024	.274	45-45	164	37	45	10	0	6	33	26-31			
TOTAL	.269	189-173	625	140	168	38	6	24	129	51-59			

SEASON HIGHS	CAREER HIGHS
AB: 7, at Texas A&M (3/30)	7, at Texas A&M (3/30/24)
R: 4, vs. Samford (2/27)	4, two times
H: 3, five times	3, 14 times
2B: 2, vs. APSU (3/10)	2, four times
HR: 2, vs. Georgia Tech (4/16)	2, two times
RBI: 4, two times	6, at Georgia State (5/2/21)

4 • CARTER WRIGHT

5-10 • 200 • SR • Blairsville, GA • Iowa Western

- Turned in a career-best game in the opener vs. Ole Miss, going 4-for-5 with three runs Is 8-for-17 during his four-game hitting streak Is hitting .429 (15-for-35) in 12 games since Apr. 7

- Went 2-for-5 with a pair of pinch hits in the series at MSU Hit a pinch-hit, go-ahead, two-run double in the 4th inning vs. Jax State (3/26)

CAREER STATISTICS

YEAR	AVG	GP-GS	AB	R	Н	2B	3B	HR	RBI	SB-A
2023	.226	20-7	31	3	7	0	0	0	7	0-0
2024	.333	23-14	63	12	21	6	0	0	6	2-2
TOTAL	.298	43-21	94	15	28	6	0	0	13	2-2

101AL .230	75 21	5-7	13	20		U	0	13	2 2	
SEASON HIGH	HS		CAREER HIGHS							
AB: 5, four tir	mes			5, four times						
R: 3, vs. Ole N	Aiss (5/3	3)		3, vs. Ole Miss (5/3/24)						
H: 4, vs. Ole N	Miss (5/3	3)		4, vs. Ole Miss (5/3/24)						
2B: 2, vs. Flor	rida A&N	1 (4/2	2, vs. Florida A&M (4/23/24)							
RBI: 2, vs. Jax	State (3	3/26)						2	, three time	es

PITCHER PROFILES

46 • CHASE ALLSUP

6-2 • 235 • JR • Dothan, AL • Dothan

- Struck out a career high nine in 4.2 IP vs. Ole Miss
- Has a 1.86 ERA with 17 K and 1 BB in his last two apps
- Leads the team with 60 Ks (career high) in 50.2 IP
- Matched a season high with 6.0 IP and turned in his second quality start vs. Arkansas (3/22)
- His 54 appearances are 2nd most among AU pitchers

CAREER STATISTICS YEAR ERA W-L G/S IP H R ER 1-0 23/0 29.1 24 15 11 1-2 20/8 49.1 53 33 30 .226 2022 3.38 17 36 5.47 2023 33 2-3 11/9 50 2 61

2024 0.33	2-3 11/3	30.2 01	22	30	13	00	.232			
TOTAL 5.36	4-5 54/17	129.1 138	87	77	63	145	.271			
SEASON HIGI	HS					CA	REER HI	GHS		
IP: 6.0, two ti	mes		7.0, vs. Missouri (5/19/23)							
H: 9, at Vandy	y (3/15)			9, at Vandy (3/15/24)						
R: 7, at Vandy	/ (3/15)			7, at Vandy (3/15/24)						
ER: 7, at Vano	iy (3/15)			7, at Vandy (3/15/24)						
K: 9, vs. Ole N	1iss (5/5)		9, vs. Ole Miss (5/5/24)							
BB: 3, vs. low	a (2/23)						4, two ti	mes		
PC: 97. vs. AP	SU (3/8)			101	. VS.	Misso	uri (5/19	/23)		

41 • JOHN ARMSTRONG RHP

5-11 • 223 • JR • Marietta, GA • Harrison

- Earned the win in the finale at LSU (4/28)
- Matched a career high with 6 Ks in 3.2 IP vs. Ole Miss
- Turned in a career-high 4.0 IP with 6 Ks and earned his first career SEC save vs. Tennessee (4/5) Ranks 2nd on the team w/ 17 appearances this season
- His 58 career appearances are most among AU pitchers

CAREE	CAREER STATISTICS												
YEAR	ERA	W-L	G/S	ΙP	Н	R	ER	BB	K	BAA			
2022	4.26	1-0	19/0	19.0	20	13	9	11	21	.294			
2023	5.40	6-2	22/1	36.2	38	27	22	20	34	.266			
2024	3.41	1-2	17/0	31.2	28	13	12	17	42	.235			
TOTAL	4.43	8-4	58/1	87.1	86	53	43	48	97	.261			

SEASON HIGHS	CAREER HIGHS
IP: 4.0, vs. Tennessee (4/5)	4.0, vs. Tennessee (4/5/24)
H: 5, at Miss. State (4/21)	7, at Florida (4/1/23)
R: 3, two times	7, at Florida (4/1/23)
ER: 3, two times	4, two times
K: 6, two times	6, two times
BB: 2, five times	4, vs. Vanderbilt (5/24/23)
PC: 56, vs. Ole Miss (5/4)	65, vs. Texas A&M (4/7/23)

25 • TANNER BAUMAN LHP

6-4 • 225 • SR • Jacksonville, FL • St. John's River

- Pitched a career-high 4.2 IP vs. Ole Miss (5/4)
- Has turned in a 3.86 ERA with 14 K and 5 BB in 16.1 IP the last four weeks as a starting pitcher Matched a career high with 5 Ks and 4.1 IP at LSU (4/27)

CAREER STATISTICS YEAR ERA W-L G/S IP H R ER 2023 5.77 4-1 22/3 53.0 53 35 34 28 42 .260 31.1 32 4.88 2-2 18/4 19 13 36 .262 6-3 40/7 84.1 85 54 51

SEASON HIGHS	CAREER HIGHS
IP: 4.2, vs. Ole Miss (5/4)	4.2, vs. Ole Miss (5/4/24)
H: 6, at Miss. State (4/21)	7, vs. Southeastern (3/10/23)
R: 4, vs. Ole Miss (5/4)	6, vs. Texas A&M (4/6/23)
ER: 3, three times	6, vs. Texas A&M (4/6/23)
K: 5, two times	5, three times
BB: 2, two times	3, three times
PC: 87, vs. Ole Miss (5/4)	87, vs. Ole Miss (5/4/24)

33 • WILL CANNON RHP

6-1 • 201 • JR • Phenix City, AL • NW Florida State

- Escaped a two on, nobody out jam in the 6th inning of the finale at LSU (4/28)
- Turned in 2.1 perfect IP in the opener vs. Kentucky NCBWA Preseason Stopper of the Year Watch List

CAREER STATISTICS

	YEAR	EKA	VV-L	u/5	IP	н	ĸ	EK	BB	K	BAA
	2023	4.41	3-2	23/3	49.0	54	27	24	28	44	.289
	2024	8.38	0-1	14/1	19.1	23	18	18	14	23	.295
	TOTAL	5.53	3-3	37/4	68.1	77	45	42	42	67	.291
SEASON HIGHS										ΓΔΙ	DFFD

JEAJUN HIUHJ
IP: 2.1, vs. Kentucky (4/11)
H: 4, two times
R: 6, vs. Tennessee (4/7)
ER: 6, vs. Tennessee (4/7)
K: 4, vs. Ole Miss (5/3)
BB: 3, two times
PC: 58, at Texas A&M (3/30)

CAREER HIGHS 4.2, at Arkansas (3/19/23) 8 vs Miss State (4/23/23) 6, vs. Tennessee (4/7/24) 6, vs. Tennessee (4/7/24) 4 four times 3, five times 77, at Florida (3/31/23)

23 • P. CARLSON

6-1 • 188 • JR • Mobile, Ala. • Faith Academy

- Turned in 3.0 scoreless IP and earned the save in the
- finale at LSU (4/28) Entered the game with the bases loaded and nobody out in the 7th and limited the damage to one run
- Pitched in 7 of the last 11 games, all scoreless outings -
- 7.1 IP, 4 H, 0 R, 3 BB, 6 K, .174 B/AVG Leads the team with 19 appearances, inlcuding 12 appearances in SEC play
- All but four of his appearances have been scoreless

CAREE	CAREER STATISTICS												
YEAR	ERA	W-L	G/S	ΙP	н	R	ER	BB	K	BAA			
2022	8.59	1-1	5/0	7.1	8	7	7	3	10	.267			
2023	4.50	1-1	15/0	16.0	17	10	8	16	20	.266			
2024	3.18	3-1	19/0	22.2	19	9	8	12	21	.226			
TOTAL	4.50	5-3	39/0	46.0	44	26	23	31	51	.247			

SEASON HIGHS	CAREER HIGHS
IP: 3.0, at LSU (4/28)	3.1, vs. Troy (4/25/23)
H: 3, three times	3, six times
R: 5, vs. Tennessee (4/7)	5, vs. Tennessee (4/7/24)
ER: 4, vs. Tennessee (4/7)	4, vs. Tennessee (4/7/24)
K: 4, vs. S. Alabama (3/19)	4, two times
BB: 3, vs. Tennessee (4/7)	3, two times
PC: 43, at LSU (4/28)	59, vs. Troy (4/25/23)

54 • K. COPELAND

LHP

6-2 • 181 • R-SR • Mobile, AL • Pensacola State

- Made his season debut Sunday vs. APSU (3/10)
- Earned a win in decisive games against No. 1LSU and No. 2 South Carolina last season

LAKE	EK DIA	113110								
YEAR	ERA	W-L	G/S	IP	Н	R	ER	BB	K	BAA
2022	4.20	3-0	9/2	15.0	20	11	7	8	19	.328
2023	7.52	4-2	17/6	40.2	60	36	34	12	39	.349
2024	18.00	0-0	1/0	1.0	2	2	2	2	3	.400
TOTA	L 6.83	7-2	27/8	56.2	82	49	43	22	61	.345

SEASON HIGHS	CAREER HIGHS
IP: 1.0, vs. APSU (3/10)	5.1, vs. Missouri (5/19/23
H: 2, vs. APSU (3/10)	8, vs. Alabama (5/25/23
R: 2, vs. APSU (3/10)	5, vs. Georgia Tech (3/14/23
ER: 2, vs. APSU (3/10)	5, vs. Georgia Tech (3/14/23
K: 3, vs. APSU (3/10)	8, vs. Kennesaw State (4/20/22
BB: 2, vs. APSU (3/10)	3, at UAB (4/4/23
PC: 29, vs. APSU (3/10)	91, vs. Missouri (5/19/23

77 • Z. CROTCHFELT

LHP

6-3 • 215 • SO • Jackson, N.J. • Jackson Memorial

- Has appeared just three times since Mar. 15
- Earned his first win of the season in a season-high 1.2 scoreless inning at UAB - retired 5 of 6 batters faced
- Made his first appearance since Mar. 15 vs. Jax State (3/26) and turned in a scoreless 7th with 2 Ks

CAREER STATISTICS											
YEAR	ERA	W-L	G/S	IP	н	R	ER	BB	K	BAA	
2023	5.62	1-2	17/6	41.2	41	32	26	25	45	.253	
2024	6.14	1-1	7/0	7.1	10	6	5	6	10	.323	
TOTAL	5.69	2-3	24/6	49.0	51	38	31	31	55	.264	

SEASON HIGHS	CAREER HIGHS
IP: 1.2, at UAB (4/3)	5.0, vs. Southeastern (3/11/23)
H: 3, two times	6, vs. Georgia (3/25/23)
R: 2, three times	6, at Arkansas (3/18/23)
ER: 2, vs. WSU (2/24)	4, three times
K: 3, vs. WSU (2/24)	5, two times
BB: 2, vs. WSU (2/24)	4, vs. Miss State (4/23/23)
PC: 49 vs WSII (2/24)	82 vs Southeastern (3/11/23)

45 • J. GONZALEZ

RHP

6-4 • 233 • R-IR • Humacao, PR • Leadership Christian

- Started vs. Ga Tech and turned in 3.2 innings (4/16)
- Earned a win in each of his first two starts of the season and in three straight dating back to 2023

CAREE	CAREER STATISTICS													
YEAR	ERA	W-L	G/S	IP	Н	R	ER	BB	K	BAA				
2021	6.17	2-3	21/5	42.1	51	30	29	10	30	.293				
2022	3.22	7-4	15/14	78.1	83	30	28	15	54	.276				
2023	0.00	1-0	1/1	5.0	2	0	0	0	1	.125				
2024	9.72	2-1	8/7	25.0	37	32	27	16	13	.333				
TOTAL	5.02	12-8	45/27	150.2	173	92	84	41	98	.287				

TOTAL 5.02	12-8 45/27	150.2 173	92	84	41	98	.287			
SEASON HIGH	45					CAI	REER H	IGHS		
IP: 5.0, vs. EK	U (2/17)		9.0, vs. Vanderbilt (4/10/22							
H: 8, at Vandy	y (3/17)						9, two t	imes		
R: 6, vs. UCon	ın (3/2)		9, vs. Mississippi State (4/11/2							
ER: 6, vs. UCo	nn (3/2)		9, vs. Mississippi State (4/11/2							
K: 3, two time	25						8, two t	imes		
BB: 3, two tim	nes				5, at	Arkar	ısas (4/	3/21		
PC: 73, at Van	ıdy (3/17)		110, a	t Mis	sissip	pi Sta	te (4/16	5/22		







32 • GRIFFIN GRAVES LHP

5-10 • 184 • FR • Jackson, TN • Trinity Christian

Made his first app since 3/6 in the series finale vs. UK Earned the win and pitched 2.0 scoreless innings in his collegiate debut vs. UAB (2/20)

CAREER STATISTICS

YEAR ERA W-L G/S IP H 2024 6.23 1-0 4/0 4.1 5 BAA **R** 4 ER BB **K** 7 .278 3

SEASON HIGHS CAREER HIGHS IP: 2.0, vs. UAB (2/20) 2.0, vs. UAB (2/20/24) H: 2. two times 2. vs. Air Force (3/6/24) R: 3, at Miss. State (4/19) 3, at Miss. State (4/19/24) ER: 3, at Miss. State (4/19) 3, at Miss. State (4/19/24) K: 3, vs. Kentucky (4/13) 3, vs. Kentucky (4/13/23) BB: 2. two times 2. two times PC: 28, vs. Kentucky (4/13) 28, vs. Kentucky (4/13/24)

RHP 29 • C. HERBERHOLZ

5-11 • 195 • R-SR • Scottsboro, AL • Southern Union

- Is 3rd on the team with 40 Ks in 31.2 IP
- Turned in 5.0 scoreless IP vs. Ala. State (4/9)
- Struck out a career-high 7 in 4.0 IP vs. Jax State (3/26)
- Struck out the final six batters he faced and earned the 3.0-inning save in the series finale opening weekend
- Led Auburn with a 2.30 ERA in 10 appearances and five starts in SEC play last year

CAREER STATISTICS

YEAR ERA	W-L	G/S	IP	Н	R	ER	BB	K	BAA
2020* 10.43	0-4	5/4	14.2	17	19	17	10	13	.288
2021* 13.50	0-0	1/0	0.2	0	1	1	1	1	.000
2023 4.18	1-3	17/8	47.1	51	26	22	22	41	.283
2024 6.25	1-2	13/5	31.2	38	23	22	10	40	.292
TOTAL 5.92	2-9	36/18	94.1	107	69	62	43	95	

CAREER HIGHS **SEASON HIGHS IP:** 5.0, vs. Alabama State (4/9) **H:** 6, vs. UConn (3/2) 5.0, three times 6, three times 6, at N.C. State (2/23/20) R: 4, two times 6, at N.C. State (2/23/20) ER: 4. two times K: 7, vs. Jax State (3/26) 7, vs. Jax State (3/26/24) **BB:** 3, at UAB (4/3) PC: 74, at UAB (4/3) 92, at S. Carolina (4/29/23)

47 • C. KESHOCK RHP

6-5 • 224 • SO • Spanish Fort, Ala. • Spanish Fort

Made his first appearance since Mar. 9 vs. Ga Tech and turned in a clean 8th inning with a strikeout

CAREER STATISTICS

YEAR	ERA	W-L	G/S	IP	н	R	ER	BB	K	BAA
2023	36.00	0-0	5/0	3.0	10	12	12	2	3	.526
2024	11.57	0-0	3/0	2.1	2	3	3	2	2	.222
TOTA	L 25.31	0-0	8/0	5.1	12	15	15	4	5	.429
TOTA	L 25.31	0-0	8/0	5.1	12	15	15	4	5	

SEASON HIGHS **CAREER HIGHS** 1.1, at S. Carolina (4/30/23) IP: 1.0, two times H: 2. vs. APSU (3/9) 4. vs. Georgia (3/25/23) R: 3, vs. APSU (3/9) 7, vs. Georgia (3/25/23) ER: 3, vs. APSU (3/9) 7, vs. Georgia (3/25/23 K: 1. two times 1. five times **BB:** 2, vs. APSU (3/9) 2, vs. APSU (3/9/24) PC: 25, vs. APSU (3/9) 25, vs. APSU (3/9/24)

38 • CONNER McBRIDE

6-1 • 205 • JR • San Diego, CA • St. John's River

- Turned in 4.2 IP with 7 Ks vs. Kentucky (4/12)
- Made four midweek starts with three straight midweek wins - all of 5.0 IP - to start the season
- Earned his first win in an Auburn uniform vs. Samford 5.0 IP, 2 H, 1 R, 0 BB, 5 K (63 pitches/44 strikes)
- Allowed 2 R in 5.0 IP with 0 BB and 4 K vs. Air Force
- Allowed just one hit a solo HR in 5.0 IP vs. Troy

CAREER STATISTICS

IP H R ER YEAR ERA W-L G/S ВВ 18 33 .273 2024 6.11 3-3 11/7 35.1 36 26 24

SEASON HIGHS IP: 5.0, three times

H: 7, vs. Air Forice (3/6) R: 6. at Texas A&M (3/28) ER: 6, at Texas A&M (3/28) K: 7, vs. Kentucky (4/12) **BB:** 4, at Miss. State (4/19) PC: 75, vs. Kentucky (4/12)

CAREER HIGHS 5.0, three times 7, vs. Air Force (3/6/24) 6, at Texas A&M (3/28/24) 6, at Texas A&M (3/28/24) 7, vs. Kentucky (4/12/24) 4. at Miss. State (4/19/24) 75, vs. Kentucky (4/12/24)

RHP

22 • HAYDEN MURPHY

6-3 • 191 • SO • Chula, GA • Tiftarea Academy

- Has allowed two earned runs in his last six apps, 9.0 IP
- Matched a season high with 2.0 IP in the opener vs. OM Earned the win in 1.1 IP vs. Ga Tech, entering in a one-
- run game and turning in a clean 6th inning
- Retired all six batters in 2.0 scoreless innings at UAB (4/3), his first appearance since Mar. 15

CAREER STATISTICS

YEAR ERA W-L G/S IP H R ER 2023 11.00 1-0 12/1 18.0 32 22 22 BAA 8 11 .386 1-0 11/0 12.2 13 6 3.55 .277 TOTAL 7.92 2-0 23/1 30.2 45 28 27 16 22 .346

SEASON HIGHS **CAREER HIGHS** IP: 2.0. three times 3.1. vs. Samford (4/18/23) H: 2, four times 7, vs. Texas A&M (4/7/23) R: 2, at Vandy (3/15) 5, two times 5. two times ER: 2. at Vandy (3/15) 2, seven times 2, three times K: 2, two times BB: 2, two times PC: 28, at Miss. State (4/19) 64, vs. Texas A&M (4/7/23)

24 • CARSON MYERS LHP

6-2 • 204 • JR • Bowling Green, KY • UAB

- Leads the team in ERA (5.19) and is 2nd in IP (43.1) Made his first start since SEC Opening Weekend at MSU and allowed one run a season-high 6.0 IP
- Earned his first SEC win in 3.2 scoreless IP in relief in the opener vs. Tennessee (4/5)
- Named SEC Co-Pitcher of the Week after throwing 6.0 scoreless innings with a career-high eight strikeouts opening weekend vs. EKU

CAPEED STATISTICS

CULL										
YEAR	ERA	W-L	G/S	ΙP	Н	R	ER	BB	К	BAA
2022*	6.99	2-3	25/0	28.1	28	25	22	17	28	.259
2023*	3.52	3-5	14/13	71.2	60	30	28	34	70	.231
2024	5.19	2-3	12/8	43.1	47	25	25	22	30	.275
TOTAL	4.71	7-11	51/21	143.1	135	80	75	73	128	

SEASON HIGHS **CAREER HIGHS** 8.0, at MTSU (5/14/23) IP: 6.0, two times H: 7, vs. APSU (3/9) 10, at FIU (3/26/23) R: 5, vs. Ole Miss (5/5) 7, vs. UTSA (4/30/23) ER: 5, vs. Ole Miss (5/5) 7, vs. UTSA (4/30/23) K: 8. vs. EKU (2/18) 8. vs. EKU (2/18/24) BB: 4, vs. UConn (3/3) 5, at Charlotte (4/23/23) PC: 89, at Miss. State (4/21) 101, at Charlotte (4/23/23)

12 • DREW NELSON

5-11 • 206 • SO • Troy, AL • Pike Liberal Arts

- Made his first appearance since Mar. 10 vs. Georgia Tech (4/16) and turned in a scoreless 7th with two Ks
- 11 of his 18 appearances last year came vs SEC foes

CAREER STATISTICS

YEAR	ERA	W-L	G/S	ΙP	н	R	ER	BB	K	BAA	
2023	6.34	3-3	18/5	32.2	26	24	23	20	32	.220	
2024	0.00	0-0	3/0	2.0	2	0	0	2	4	.250	
TOTAL	5.97	3-3	21/5	34.2	28	24	23	22	36	.222	
	TACON INCIDE										

CAREER HIGHS SEASON HIGHS IP: 1.0, vs. Georgia Tech (4/16) 7.0, vs. North Alabama (3/28/23) 4. vs. USC (2/26/23) H: 1. two times 4, two times FR: --4, two times K: 2. vs. Georgia Tech (4/16) 7. vs. North Alabama (3/28/23) BB: 1, two times 3, four times 93, vs. North Alabama (3/28/23) PC: 22. vs. APSU (3/10)

43 • ALEX PETROVIC

6-5 • 232 • FR • Cypress, TX • Concordia Lutheran

- Made his SEC debut at Texas A&M (3/29)
- Turned in 1.1 scoreless innings with 2 Ks at UAB (4/3) Struck out three batters in a scoreless IP vs. Jax State
- Turned in a season-high 3.0 IP with 4 Ks vs. USA (3/19)
- Allowed a HR to the first batter he faced but responded to retire the next eight batters on 24 pitches (19 strikes)

CAREER STATISTICS

YEAR ERA W-L G/S IP H R 2024 5.73 0-0 7/0 11.0 15 8 R ER ВВ K BAA 3 17 .313

CAREER HIGHS SEASON HIGHS IP: 3.0, vs. S. Alabama (3/19) 3.0, vs. S. Alabama (3/19/24) H: 5. at Texas A&M (3/29) 5. at Texas A&M (3/29/24) R: 3, vs. Tennessee (4/7) 3, vs. Tennessee (4/7/24) ER: 3, vs. Tennessee (4/7) 3, vs. Tennessee (4/7/24)

K: 4. vs. S. Alabama (3/19) 4. vs. S. Alabama (3/19/24) BB: 1, vs. Austin Peay (3/9) 1, vs. Austin Peay (3/9/24) PC: 46, at Texas A&M (3/29) 46, at Texas A&M (3/29/24)

13 • BEN SCHORR

6-1 • 209 • R-IR • Columbus, GA • Columbus Made multiple appearances in three straight series vs.

Texas A&M, Tennessee and Kentucky All seven of his appearances have come since Mar. 10

Made his SEC debut at Texas A&M (3/29) and appeared for the second time in as many days against the Aggies

IP H R ER BB

CAREER STATISTICS YEAR ERA W-L G/S

RHP

2024 9.82 0-1 7/0 3.2 5 4 4 **CAREER HIGHS** SEASON HIGHS IP: 1.1, at Texas A&M (3/30) 1.1, at Texas A&M (3/30/24) H: 2, two times 2, two times R: 2, vs. Kentucky (4/13) 2, vs. Kentucky (4/13/24) ER: 2, vs. Kentucky (4/13) 2, vs. Kentucky (4/13/24)

1, two times 1, vs. Kentucky (4/13/24) K: 1, two times **BB:** 1, vs. Kentucky (4/13) PC: 20, at Texas A&M (3/30) 20, at Texas A&M (3/30/24)

40 · CAM TILLY

RHP

RHP

6-1 • 201 • FR • Newburgh, IN • Castle

- Exited Sunday's game after 1.1 IP with an oblique injury
- Struck out a season high seven in 3.0 scoreless IP at LSU His 7 Ks were the most by an Auburn reliever this year
- Notched 4 Ks in 2.0 perfect innings vs. Florida A&M (4/23)
- Earned a win in three straight outings from 2/23-3/10 Struck out three batters in 2.0 scoreless IP and earned
- his first collegiate win in the comeback vs. lowa (2/23) Won gold with the USA Baseball U18 National Team at
- 2022 WBSC Baseball World Cup

CAREER STATISTICS

YEAR ERA W-L G/S IP H R 2024 6.29 3-1 14/0 24.1 20 18 IP H R ER BB K BAA 27 17 14 217

CAREER HIGHS SEASON HIGHS IP: 4.0, vs. UConn (3/3) 4.0, vs. UConn (3/3/24) H: 6. at Vandy (3/16) 6. at Vandy (3/16/24) R: 7, at Vandy (3/16) 7, at Vandy (3/16/24) ER: 7. at Vandy (3/16) 7, at Vandy (3/16/24) 7, at LSU (4/27/24) **K:** 7, at LSU (4/27) BB: 3, at Vandy (3/16) 3, at Vandy (3/16/24) PC: 5, at LSU (4/27) 57, at LSU (4/27/24)

20 • DYLAN WATTS RHP

6-2 • 187 • SO • Enumclaw, WA • Tacoma

- Has started five straight series openers
- Allowed 2 R on 3 H with a season high 9 Ks at LSU
- His 9 Ks were the most by an Auburn pitcher this year
- Has a 31-4 strikeout-to-walk ratio
- Turned in a scoreless 9th inning and earned his first career save vs. South Alabama (3/19)
 Turned in a 0.23 ERA in 14 app at Tacoma CC in 2023
- Named 2023 NWAC First Team All-Region

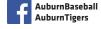
CAREER STATISTICS

PC: 80, at LSU (4/26)

LHP

IP H R ER YEAR ERA W-L G/S BAA 2024 6.14 0-3 13/5 29.1 40 25 20 31 .331 4

SEASON HIGHS CAREER HIGHS IP: 5.2, at LSU (4/26) 5.2, at LSU (4/26/24) H: 6. three times 6. two times R: 5, two times 5, two times ER: 5, two times 5. two times K: 9, at LSU (4/26) 9, at LSU (4/26/24) BB: 1. four times 1. four times 80, at LSU (4/26/24)





PITCHING CAREERS

CHASE ALLSUP'S AUBURN APPEARANCES 2022 - FRESHMAN YEAR Date Opp (Res.) DEC OS IP H R ER BB SO HR ERA - - 1.0 0 0 0 0 3 0 2/20 vs. Kansas State (W, 12-1) 0.00 14 YALE (W, 9-0) - 1.0 0 0 0 2 2 0 0.00 25 3/2 UAB (W, 16-1) - 1.0 0 0 0 0 0.00 20 vs. Tennessee Tech (W, 4-3) - 2.0 2 0 0 3/9 1 3 0.00 39 MIDDLE TENNESSEE-G1 (W, 10-7) -- 1.1 3 1 0 3/13 1 3 0 0.00 35 3/18 #1 OLE MISS (W, 19-5) - 1.1 2 4 2 2.35 49 at Texas A&M (L, 4-5 [11]) - - 0.1 0 0 0 0 0 3/26 2.25 at Texas A&M (W, 13-9) W - 1.0 3/27 0 1 0 19 4/5 at UAB (W, 6-4) S - 2.1 2 1 1 2.38 34 4/12 SAMFORD (W. 4-1) - 2.0 1 0 0 2.03 33 0 ALABAMA STATE (W, 6-5 [10]) - - 0.2 0 0 0 4/19 0 1.93 15 4/22 SOUTH CAROLINA (W, 6-3) - 0.2 0 0 0 0 0 1.84 5 4/26 at Jax State (W, 8-4) - 2.2 2 1 1 0 2.08 31 4/30 at #1 Tennessee (W, 8-6) - 1.1 2 1 1 2.41 41 1 #3 ARKANSAS (L, 8-11) - 1.2 1 0 0 5/6 0 2.21 21 - - 0.2 1 1 1 #3 ARKANSAS (L, 4-7) 0 2.57 5/8 22 S - 2.0 1 0 0 5/14 ALABAMA (W. 6-4) Π 2 Π 2.35 21 5/17 at Samford (W, 8-4) - 1.0 1 0 0 2.25 21 0 5/20 at Kentucky (W, 6-3) - 1.0 1 1 1 2.52 14 5/21 - 2.0 2 1 1 0 2.67 28 at Kentucky (L, 3-6) - - 1.0 0 0 0 2.57 5/25 vs. Kentucky (L, 1-3) 0 3 0 20 at #3 Oregon State (L, 3-4) 6/12 - 0.2 1 1 1 1 0 0 2.83 11 6/21 vs. Arkansas (L, 1-11) - 0.2 2 2 2 1 1 0 3.38 21 2023 - SOPHOMORE YEAR DEC QS IP H R ER BB SO HR ERA NP Date Opp (Res.) *INDIANA (W. 8-4) 2/17 - 2.0 3 2 2 2 4 1 9.00 48 2/24 *USC (W, 5-3) - 3.2 5 1 1 2 2 Π 4.76 72 LIPSCOMB (W, 7-3) - 3.0 1 1 1 3/3 4.15 3/7 UAB (W, 4-1) S 3.1 3.75 46 3/11 SOUTHEASTERN (L, 3-8) - 1.0 4 2 2 4.85 23 - 0.2 4 3 3 GEORGIA TECH (W, 12-11 [12]) 3/14 0 0 0 6.59 20 3/19 at #3 Arkansas (L, 0-5) - 0.1 4 2 2 Π 1 7.71 19 3/24 GEORGIA (W, 6-3) - 2.2 1 1 0 3 6.48 50 at #2 Florida (L, 8-17) - 0.0 4/2 7.02 25 4/4 at UAB (L, 5-6) - 1.0 1 0 13 TEXAS A&M (W, 10-9) 4/7 - 0.1 0 0 0 6.50 0 11 *at Georgia Tech (L, 8-12 [10]) - 3.0 5 6 6 4/11 4 3 8.14 74 4/16 at Alabama (L, 1-6) 0.1 1 0 0 0 8.02 12 4/22 MISS STATE (L, 10-11) - 2.0 3 3 3 8.49 49 4 - 2.2 4/30 at #2 South Carolina (L, 7-8) 1 1 0 7.62 *#1 LSU (L, 0-3) L - 4.0 7.20 72 5/5 3 2 2 1 1 *at Ole Miss (W, 16-4 [8]) 5/12 - 2.1 4 3 2 1 7.24 52 1 0 5/19 *MISSOURI (W. 4-0) W X 7.0 3 0 0 2 7 0 5 95 101 5/24 *vs. Vanderbilt (L, 4-6) L - 5.0 3 3 3 4 2 0 5.89 81 2024 - JUNIOR YEAR DEC QS IP H R ER BB SO HR ERA NP Date Opp (Res.) 2/16 *EKU (W, 17-6 [7]) - 4.2 5 5 3 0 5 2 5.79 81 2/23 *vs. #18 Iowa (W, 7-5) - 3.1 5 3 3 3 5 0 6.75 80 3/2 *UCONN (W, 8-1) W X 6.0 6 1 1 2 6 4.50 85 3/8 *AUSTIN PEAY (W, 7-6) - 4.2 4 4 5.30 97 7.15 3/15 *at #8 Vanderbilt (L, 1-11) - 4.0 9 7 7 90 1 *#1 ARKANSAS (L. 5-6) X 6.0 5 4 3 3/22 1 5 6.59 87 3/29 *at #4 Texas A&M (L. 8-12) L - 4.2 7 5 5 1 5 7.02 76 4/6 #4 TENNESSEE (L, 2-12 [7]) - 4.2 7 4 4 2 4 7.11 80 *#8 KENTUCKY (L, 1-9) - 3.0 7 4 4 0 2 72 4/12 3 7.46 *FLORIDA A&M (W, 11-1 [7]) 4/23 - 5.0 2 1 1 1 8 0 6.85 OLE MISS (W, 10-9) 5/5 - 4.2 4 1 1 0 9 1 6.39 83 **JOHN ARMSTRONG'S AUBURN APPEARANCES** 2022 - FRESHMAN YEAR DEC QS IP H R ER BB SO HR ERA Date Opp (Res.) vs. Oklahoma (L, 0-3) 1.0 0 0 0 0 2/18 0 1 0.00 8 - 0.2 0 0 0 1 0 2/19 vs. #12 Texas Tech (W, 2-1) 0 0.00 13 2/25 YALE (W. 9-0) - 0.2 0 0 0 0 2 0 0.00 9 2/26 YALE-G2 (L, 4-5 [10]) - 0.2 1 0 0 0 0 0.00 12 ALABAMA STATE (W, 13-7) - 0.2 1 0 0 3/1 0 2 0.00 16 3/9 vs. Tennessee Tech (W, 4-3) - 0.1 1 0 0 0 0.00 5 1 - - 0.1 0 3 0 3/11 MIDDLE TENNESSEE (L, 8-10) 0.00 18 - 0.0 2 3 2 3/17 #1 OLE MISS (L. 6-13) 0 4.15 19 3/22 vs. South Alabama (W, 13-12) - 0.1 0 0 0 N Π n 3.86 4 3/29 JAX STATE (L, 2-5) - - 1.1 1 0 0 1 0 26 3.00 #3 ARKANSAS (L, 4-7) - 2.2 0 0 5/8 0 2.08 40 ALABAMA (W, 3-2) W - 2.2 1 0 0 29 5/13 0 3 1.59 5/17 at Samford (W. 8-4) - 2.1 1 0 0 0 3 0 1.32 29 5/20 at Kentucky (L, 1-5) - N.2 1 0 Π Π 2 Π 1.26 10 5/21 at Kentucky (L, 3-6) - 0.0 3 2 2 1 0 Π 2.51 11

- 2.0

3 1 1

- 1.0 0 0 0

0 0 2.76 24

> 2.60 15

1 0

					@ <i>I</i>	١U	BU	RN	BA!	SEB	ALL	
6/12	at #3 Oregon State (L, 3-4)	_	_	0.2	2	0	0	0	0	0	2.50	9
6/21	vs. Arkansas (L, 1-11)	_	-	1.0	4	4	4	1	1	1	4.26	24
2023 -	SOPHOMORE YEAR											
Date	Opp (Res.)	DEC	QS	IP	Н		ER			HR	ERA	NP
2/17	INDIANA (W, 8-4)	-	-	3.1	0	0	0	1	3	0	0.00	48
2/21	vs. North Alabama (W, 13-1)	-	-	1.1	1	0	0	0	2	0	0.00	18
2/24	USC (W, 5-3)	W	-	0.1	0	0	0	0	0	0	0.00	2
2/25	USC (W, 12-6)	W	-	1.2	1	3	3	3	1	0	4.05	34
3/3	LIPSCOMB (W, 7-3)	W	-	2.1	2	1	1	0	4	1	4.00	44
3/5	LIPSCOMB (W.4-3)	W	-	3.0	0	0	0	0	2	0	3.00	43
3/10	SOUTHEASTERN (W, 7-1)	S	-	3.1	0	0	0	1	1	0	2.35	46
3/14	GEORGIA TECH (W, 12-11 [12])	-	-	1.0	3	1	1	0	2	0	2.76	18
3/17	at #3 Arkansas (L, 2-7)	-	-	2.0	5	3	2	1	2	0	3.44	51
3/21	vs. South Alabama (W, 6-5)	-	-	2.0	2	3	3	1	1	2	4.43	33
3/24	GEORGIA (W, 6-3)	W	-	2.2	5	0	0	1	0	0	3.91	39
4/1	*at #2 Florida (L, 5-12)	L	-	2.1	7	7	4	0	1	1	4.97	50
4/4	at UAB (L, 5-6)	-	-	0.0	1	0	0	0	0	0	4.97	2
4/7	TEXAS A&M (W, 10-9)	W	-	2.1	3	2	2	3	5	0	5.20	65
4/11	at Georgia Tech (L, 8-12 [10])	-	-	1.0	1	1	1	1	3	0	5.34	24
4/15	at Alabama (L, 2-4)	-	-	2.0	1	0	0	1	0	0	4.99	40
4/18	SAMFORD (W, 13-3 [8])	S	-	0.2	1	0	0	0	2	0	4.88	11
4/21	MISS STATE (W, 2-1)	-	-	1.2	1	1	1	1	3	0	4.91	26
4/22	MISS STATE (L, 10-11)	L	-	0.1	1	2	2	0	0	1	5.40	7
5/6	#1 LSU (W, 8-6)	-	-	1.0	1	0	0	1	0	0	5.24	29
5/20	MISSOURI (W, 9-7)	-	-	0.1	1	0	0	1	0	0	5.19	10
5/24	vs. Vanderbilt (L, 4-6)	-	-	2.0	1	3	2	4	2	0	5.40	35
2024 -	- JUNIOR YEAR											
<u>Date</u>	Opp (Res.)	DEC		IP			ER			HR	ERA	<u>NP</u>
2/17	EKU (W, 6-1)	-	-	1.2	_	0	0	2	2	0	0.00	28
2/23	vs. Iowa (W, 7-5)	-	-	2.2		0	0	0	2	0	0.00	33
2/25	vs. Virginia (L, 4-6)	-	-	0.2		0	0	0	1	0	0.00	6
3/2	UCONN (W, 8-1)	S	-	3.0		0	0	1	2	0	0.00	37
3/8	AUSTIN PEAY (W, 7-6)	-	-	2.2		2	2	0	3	1	1.69	39
3/12	vs. Troy (W, 8-2)	-	-	1.0		0	0	0	2	0	1.54	15
3/16	at #8 Vanderbilt (L, 5-13)		-	0.2		0	0	2	2	0	1.46	19
3/22	#1 ARKANSAS (L, 5-6)	L	-	2.1	3	2	1	1	4	1	1.84	47
3/29	at #4 Texas A&M (L, 8-12)	-	-	1.0		1	1	1	2	0	2.30	27
3/30	at #4 Texas A&M (L, 9-10 [12])	-	-	1.2	1	0	0	1	2	0	2.08	27
4/5	#4 TENNESSEE (W, 9-5)	S	-	4.0		0	0	1	6	0	1.69	55
4/9	ALABAMA STATE (L, 2-3)	-	-	1.0		0	0	1	0	0	1.61	15
4/13	#8 KENTUCKY (L, 8-13)	-	-	1.0		3	3	2	2	1	2.70	33
4/22	at Mississippi State (L, 1-3 [7])	-	-	2.2		1	1	2	3	0	2.77	53
4/26	at LSU (L, 0-5)	-	-	1.0		3	3	0	2	1	3.67	24
4/28	at LSU (W, 7-5)	W	-	1.0	1	0	0	1	2	0	3.54	27
5/4	OLE MISS (L, 4-5)	L	-	3.2	1	1	1	2	6	0	3.41	56
	TANNER BAUMA	N'S A	UBL	JRN A	API	PE/	ARA	NCE	<u>s</u>			
2023 -	JUNIOR YEAR											
	Opp (Res.)	DEC	QS	ΙP	Н	R	ER	ВВ	50	HR	ERA	NP
					-	_	-	-	_	_		

2023 -	JUNIOR YEAR											
Date	Opp (Res.)	DEC	QS	ΙP	Н	R	ER	BB	SO	HR	ERA	NP
2/17	INDIANA (W, 8-4)	W	-	2.2	1	2	1	1	3	0	3.38	52
2/24	USC (W, 5-3)	-	-	3.2	1	2	2	3	3	0	4.26	52
3/3	*LIPSCOMB (W, 7-3)	-	-	3.2	4	1	1	1	5	1	3.60	73
3/10	*SOUTHEASTERN (W, 7-1)	-	-	4.0	7	1	1	1	3	0	3.21	75
3/14	GEORGIA TECH (W, 12-11 [12])	-	-	2.0	3	0	0	0	2	0	2.81	33
3/18	at #3 Arkansas (L, 3-9)	-	-	2.0	4	3	3	2	1	0	4.00	47
3/24	*GEORGIA (W, 6-3)	-	-	2.2	4	2	2	2	2	1	4.35	56
3/31	at #2 Florida (W, 10-1)	W	-	4.0	1	0	0	2	4	0	3.65	68
4/6	TEXAS A&M (L, 5-9)	L	-	4.1	4	6	6	3	4	2	4.97	82
4/11	at Georgia Tech (L, 8-12 [10])	-	-	0.0	0	0	0	1	0	0	4.97	5
4/14	at Alabama (W, 8-4)	-	-	1.2	2	4	4	3	2	0	5.87	56
4/16	at Alabama (L, 1-6)			1.2	2	2	2	0	1	0	6.12	29
4/21	MISS STATE (W, 2-1)	W	-	1.1	0	0	0	2	1	0	5.88	23
4/22	MISS STATE (L, 10-11)	-	-	0.1	0	2	2	2	0	0	6.35	12
4/28	at #2 South Carolina (W, 8-3)	-	-	3.0	4	1	1	1	2	0	6.08	49
4/30	at #2 South Carolina (L, 7-8)	-	-	0.1	1	1	1	0	0	1	6.27	14
5/5	vs. #1 LSU (L, 0-3)	-	-	2.1	2	1	1	2	1	0	6.13	41
5/12	at Ole Miss (W,16-4 [8])	W	-	3.1	3	0	0	0	2	0	5.65	65
5/19	MISSOURI (W, 4-0)	-	-	2.0	0	0	0	0	0	0	5.40	26
5/20	MISSOURI (W, 9-7)	-	-	3.2	3	2	2	0	3	1	5.36	54
5/25	vs. Alabama (L, 4-7)	-	-	1.2	4	3	3	1	1	0	5.72	33
2024	CENTOD VEVD											

2024 -	- SENIOR YEAR											
Date	Opp (Res.)	DEC	QS	ΙP	Н	R	ER	BB	50	HR	ERA	NP
2/16	EKU (W, 17-6 [7])	W	-	1.1	0	0	0	0	1	0	0.00	18
2/20	UAB (W, 7-2)	-	-	1.0	0	0	0	0	3	0	0.00	14
2/25	vs. #10 Virginia	-	-	2.0	4	2	2	0	1	0	4.15	26
3/2	UCONN (L, 4-8)	-	-	2.1	0	0	0	1	5	0	2.70	44
3/6	AIR FORCE (W, 8-4)	-	-	0.1	0	0	0	0	0	0	2.57	1
3/8	AUSTIN PEAY (W, 7-6)	W	-	1.1	0	0	0	1	1	0	2.16	19
3/12	vs. Troy (W, 8-2)	-	-	1.0	2	0	0	1	2	0	1.93	23
3/17	at #8 Vanderbilt (L, 6-9)	L	-	2.0	3	3	3	2	3	0	3.97	53
3/21	#1 ARKANSAS (L, 0-1)	-	-	1.1	1	0	0	0	1	0	3.55	24
3/22	#1 ARKANSAS (L, 5-6)	-	-	0.2	0	0	0	0	2	0	3.38	20
3/28	at #4 Texas A&M (L, 9-7)	-	-	0.1	0	2	2	2	0	0	4.61	21

FLORIDA STATE (W, 21-7)

at #3 Oregon State (W, 7-5)

6/4

6/11

at #4 Texas A&M (L, 10-9 [12])											
	_	_	0.0	0	0	0	0	0	0	4.61	6
#4 TENNESSEE (L, 2-12 [7])	_	_	0.1	2	3	3	1	0	2	6.43	19
ALABAMA STATE (L, 2-3)			1.0	1	0	0	0	3	0	6.00	23
*#8 KENTUCKY (L, 8-13)	-	-	4.0	3	1	1	1	3	0	5.21	54
*at Mississippi State (L, 1-3[7])	L	-	3.1	6	2	1	1	2	0	4.84	63
*at LSU (L, 2-3)	-	-	4.1	5	2	2	2	5	2	4.72	80
*OLE MISS (L, 4-5)	-	-	4.2	5	4	3	1	4	1	4.88	87
WILL CANNON	'S AU	BUF	N AF	PPE	AR	AN	CES				
SOPHOMORE YEAR											
Opp (Res.)	DEC	QS	ΙP	Н	R	ER	BB	50	HR	ERA	NF
INDIANA (W, 8-4)	-	-	1.0	1	0	0	0	2	0	0.00	23
	S	_	1.1	2	0	0	1	1	0	0.00	26
											24
								-			
											36
•	5	-									45
SOUTHEASTERN (L, 3-8)	-	-	1.0	4	3	1	1	1	1	3.72	30
GEORGIA TECH (W, 12-11 [12])	-	-	2.1	1	0	0	0	3	0	3.00	41
at #3 Arkansas (L. 0-5)	-	-	4.2	2	0	0	2	4	0	2.16	58
	\/\/	_	3 N	1	1	1		3	n		50
											77
					_						72
at Georgia Tech (L, 8-12 [10])	L	-	1.2	2	4	4	3	2	1	3.81	30
at Alabama (W, 8-4)	-	-	0.2	1	0	0	1	1	0	3.72	23
MISS STATE (W, 2-1)	S	-	1.0	0	0	0	1	0	0	3.60	15
, , ,	-	_									68
											29
											67
		-									63
at Ole Miss (W,8-2)	-	-	1.0	2	1	1	0	1	0	4.87	19
MISSOURI (W, 7-2)	-	-	1.0	0	0	0	0	1	0	4.75	14
MISSOURI (W, 9-7)	W	-	1.2	0	0	0	0	1	0	4.57	15
vs. Alabama (L, 4-7)	-	-			0	0	0	0	0	4.27	25
UNIOR YEAR											
Opp (Res.)	DEC	QS	ΙP	Н	R	ER	BB	SO	HR	ERA	NF
EKU (W, 6-1)	-	-	1.0	0	0	0	1	3	0	0.00	28
vs. #18 Iowa (W. 7-5)	-	-	1.0	2	2	2	0	2	1	9.00	21
	_	_			n	n		1	n		29
											21
											32
											42
ARKANSAS (L, 0-1)	-	-	1.0	1	0	0	0	1	0	5.00	16
ARKANSAS (W, 8-6)	S	-	2.0	0	0	0	1	2	0	4.09	26
at #4 Texas A&M (L, 9-10 [12])	_	-	2.0	4	3	3	3	1	1	5.54	58
		_									36
#8 KENTUCKY (L, 5-6)	-	_			0	0	0	0	0	7.56	28
						2				7.56	28
at Mississippi State (L, 3-4 [8])									_	0.64	-
• • • • • • • • • • • • • • • • • • • •	-	-	0.0		2		0	0	0	8.64	11
at LSU (W, 7-5)	-	-	1.0	1	1	1	2	1	0	8.66	29
• • • • • • • • • • • • • • • • • • • •	-										11 29 35
at LSU (W, 7-5) OLE MISS (L, 7-11)	-	-	1.0 1.2	1	1	1	2	1	0	8.66	29
at LSU (W, 7-5)	-	-	1.0 1.2	1	1	1	2	1	0	8.66	29
at LSU (W, 7-5) OLE MISS (L, 7-11) PARKER CARLSC	-	- - NUB	1.0 1.2 URN	1 1 AP I	1 1 PE <i>F</i>	1 1 ARA	2	1 4 <u>5</u>	0	8.66	29
at LSU (W, 7-5) OLE MISS (L, 7-11) PARKER CARLSO RESHMAN YEAR	- -)N'S A	- - NUB	1.0 1.2 URN	1 1 AP I	1 1 PE	1 1 ARA	2 3 NCE !	1 4 <u>5</u>	0	8.66 8.38	29 35
at LSU (W, 7-5) OLE MISS (L, 7-11) PARKER CARLSO RESHMAN YEAR Opp (Res.) TROY (W, 13-1)	- - DEC	- - UB QS	1.0 1.2 URN <u>IP</u> 1.0	1 1 AP H 0	1 1 PEA R 0	1 1 ARA ER 0	2 3 NCE :	1 4 5	0 0 HR	8.66 8.38 ERA 0.00	29 35 NP
at LSU (W, 7-5) OLE MISS (L, 7-11) PARKER CARLSC FRESHMAN YEAR Opp (Res.) TROY (W, 13-1) YALE-G2 (L, 4-5 [10])	- DN'S A DEC -	- \ UB QS - -	1.0 1.2 URN IP 1.0 1.0	1 1 AP H 0 2	1 1 PEA R 0 1	1 1 ARA ER 0 1	2 3 NCE :	1 4 5 5 1 1	0 0 HR 0	8.66 8.38 ERA 0.00 4.50	29 35 NP 8 17
at LSU (W, 7-5) OLE MISS (L, 7-11) PARKER CARLSC FRESHMAN YEAR Opp (Res.) TROY (W, 13-1) YALE-G2 (L, 4-5 [10]) RHODE ISLAND (W, 14-1)	- DN'S A DEC - - W	- \UB QS - - -	1.0 1.2 URN / IP 1.0 1.0 3.0	1 1 AP H 0 2 2	1 1 PEA 0 1	1 1 ARA ER 0 1 1	2 3 NCE : BB 0 0	1 4 5 5 1 1 4	0 0 0 HR 0 1	8.66 8.38 ERA 0.00 4.50 3.60	29 35 NF 8 17 40
at LSU (W, 7-5) OLE MISS (L, 7-11) PARKER CARLSO FRESHMAN YEAR Opp (Res.) TROY (W, 13-1) YALE-G2 (L, 4-5 [10]) RHODE ISLAND (W, 14-1) MIDDLE TENNESSEE-G1 (W, 10-1	- - DN'S A DEC - - W 7) -	- \ UB OS - - -	1.0 1.2 URN IP 1.0 1.0 3.0 0.2	1 1 API 0 2 2 3	1 1 PEA R 0 1 1 3	1 1 ARA ER 0 1 1 3	2 3 NCE : BB 0 0 1	1 4 5 5 1 1 4 2	0 0 0 HR 0 1 1	8.66 8.38 ERA 0.00 4.50 3.60 7.94	29 35 NF 8 17 40 24
at LSU (W, 7-5) OLE MISS (L, 7-11) PARKER CARLSC FRESHMAN YEAR Opp (Res.) TROY (W, 13-1) YALE-G2 (L, 4-5 [10]) RHODE ISLAND (W, 14-1)	- DN'S A DEC - - W	- \UB QS - - -	1.0 1.2 URN / IP 1.0 1.0 3.0	1 1 API 0 2 2 3	1 1 PEA 0 1	1 1 ARA ER 0 1 1	2 3 NCE : BB 0 0	1 4 5 5 1 1 4	0 0 0 HR 0 1	8.66 8.38 ERA 0.00 4.50 3.60	29 35 NF 8 17 40 24
at LSU (W, 7-5) OLE MISS (L, 7-11) PARKER CARLSO FRESHMAN YEAR Opp (Res.) TROY (W, 13-1) YALE-G2 (L, 4-5 [10]) RHODE ISLAND (W, 14-1) MIDDLE TENNESSEE-G1 (W, 10-2) JAX STATE (L, 2-5)	- - DN'S A DEC - - W 7) -	- \ UB OS - - -	1.0 1.2 URN IP 1.0 1.0 3.0 0.2	1 1 API 0 2 2 3	1 1 PEA R 0 1 1 3	1 1 ARA ER 0 1 1 3	2 3 NCE : BB 0 0 1	1 4 5 5 1 1 4 2	0 0 0 HR 0 1 1	8.66 8.38 ERA 0.00 4.50 3.60 7.94	29 35 NF 8 17 40 24
at LSU (W, 7-5) OLE MISS (L, 7-11) PARKER CARLSO FRESHMAN YEAR Opp (Res.) TROY (W, 13-1) YALE-G2 (L, 4-5 [10]) RHODE ISLAND (W, 14-1) MIDDLE TENNESSEE-G1 (W, 10-1	- DN'S A DEC - - W 7) - L	- - NUB OS - - - -	1.0 1.2 URN IP 1.0 1.0 3.0 0.2	1 1 AP 0 2 2 3 1	1 1 PE# R 0 1 1 3 2	1 1 1 1 1 0 1 1 3 2	BB 0 0 1 0 2	50 1 1 1 4 2 2	0 0 0 1 1 1 1	8.66 8.38 ERA 0.00 4.50 3.60 7.94	29 35 NF 8 17 40 24 34
PARKER CARLSC PARKER CARLSC PARSON (W, 7-5) PARKER CARLSC PRESHMAN YEAR Opp (Res.) TROY (W, 13-1) YALE-G2 (L, 4-5 [10]) RHODE ISLAND (W, 14-1) MIDDLE TENNESSEE-G1 (W, 10-1) JAX STATE (L, 2-5) SOPHOMORE YEAR	- DN'S A DEC - - W 7) - L	- - NUB OS - - - -	1.0 1.2 URN IP 1.0 1.0 3.0 0.2 1.2	1 1 AP 0 2 2 3 1	1 1 PE# R 0 1 1 3 2	1 1 1 1 1 0 1 1 3 2	BB 0 0 1 0 2	50 1 1 1 4 2 2	0 0 0 1 1 1 1	8.66 8.38 ERA 0.00 4.50 3.60 7.94 8.59	29 35 NF 8 17 40 24 34
at LSU (W, 7-5) OLE MISS (L, 7-11) PARKER CARLSC FRESHMAN YEAR Opp (Res.) TROY (W, 13-1) YALE-G2 (L, 4-5 [10]) RHODE ISLAND (W, 14-1) MIDDLE TENNESSEE-G1 (W, 10-1) JAX STATE (L, 2-5) SOPHOMORE YEAR Opp (Res.)	- DN'S A DEC - - W 7) - L		1.0 1.2 URN / IP 1.0 1.0 3.0 0.2 1.2	1 1 1 1 0 2 2 3 1 1 H	1 1 PE# R 0 1 1 3 2	1 1 1 1 1 0 1 1 3 2	BB 0 0 1 0 2 BB	50 1 1 1 4 2 2	0 0 0 HR 0 1 1 1 0	8.66 8.38 ERA 0.00 4.50 3.60 7.94 8.59	29 35 NP
PARKER CARLSC PARKER CARLSC PARKER CARLSC PARSHMAN YEAR Opp (Res.) PARKER CARLSC PARSHMAN YEAR Opp (W, 13-1) PALE-G2 (L, 4-5 [10]) PALE-G2 (L, 4-5 [10]) MIDDLE TENNESSEE-G1 (W, 10-1) PARSHMAN YEAR Opp (Res.)	- DN'S A DEC - W 7) - L	0S - - - - - - - -	1.0 1.2 URN 1.0 1.0 3.0 0.2 1.2 IP 0.2 0.1	1 1 1 1 0 2 2 3 1 1 H	1 1 PE# R 0 1 1 3 2 R 1 0	1 1 1 1 1 1 1 3 2 ER 1 0	BB 0 0 1 0 2 BB 0 0 0	50 1 1 4 2 2 50 1	0 0 0 1 1 1 0 HR	8.66 8.38 0.00 4.50 3.60 7.94 8.59 ERA 13.50 9.00	29 35 NF 8 17 40 24 34 NF 18 6
at LSU (W, 7-5) OLE MISS (L, 7-11) PARKER CARLSO FRESHMAN YEAR Opp (Res.) TROY (W, 13-1) YALE-G2 (L, 4-5 [10]) RHODE ISLAND (W, 14-1) MIDDLE TENNESSEE-G1 (W, 10-1) JAX STATE (L, 2-5) SOPHOMORE YEAR Opp (Res.) INDIANA (L, 2-11) USC (T, 12-12) FLORIDA A&M (W, 18-8)	- DN'S A DEC - W 7) - L	OS	1.0 1.2 URN 1.0 1.0 1.0 3.0 0.2 1.2 UP 0.2 0.1 1.0	1 1 1 1 0 2 2 3 1 1 H 3 0 2	1 1 PE# R 0 1 1 3 2 R 1 0 3	1 1 1 1 1 1 3 2 ER 1 0 1	BB 0 0 1 0 2 BB 0 0 0 2 2	50 1 1 4 2 2 50 1 1 1 3	0 0 1 1 1 1 0 0 HR 0	8.66 8.38 ERA 0.00 4.50 3.60 7.94 8.59 ERA 13.50 9.00 9.00	29 35 NF 8 17 40 24 34 NF 18 6 27
at LSU (W, 7-5) OLE MISS (L, 7-11) PARKER CARLSC FRESHMAN YEAR Opp (Res.) TROY (W, 13-1) YALE-G2 (L, 4-5 [10]) RHODE ISLAND (W, 14-1) MIDDLE TENNESSEE-G1 (W, 10-1) JAX STATE (L, 2-5) SOPHOMORE YEAR Opp (Res.) INDIANA (L, 2-11) USC (T, 12-12) FLORIDA A&M (W, 18-8) LIPSCOMB (W.4-3)			1.0 1.2 URN IP 1.0 3.0 0.2 1.2 IP 0.2 0.1 1.0 0.1	1 1 1 0 2 2 3 1 H 3 0 2 0	1 1 1 R 0 1 1 3 2 R 1 0 3 0	1 1 1 ER 0 1 1 3 2 ER 1 0 1	2 3 NCE: BB 0 0 1 0 2 BB 0 0 2 1	50 1 1 4 2 2 50 1 1 1 3 1	0 0 1 1 1 0 0 HR 0 0	8.66 8.38 0.00 4.50 3.60 7.94 8.59 ERA 13.50 9.00 9.00 7.71	29 35 8 17 40 24 34 NF 18 6 27 10
at LSU (W, 7-5) OLE MISS (L, 7-11) PARKER CARLSC RESHMAN YEAR Opp (Res.) TROY (W, 13-1) YALE-G2 (L, 4-5 [10]) RHODE ISLAND (W, 14-1) MIDDLE TENNESSEE-G1 (W, 10-1) JAX STATE (L, 2-5) 50PHOMORE YEAR Opp (Res.) INDIANA (L, 2-11) USC (T, 12-12) FLORIDA AGM (W, 18-8) LIPSCOMB (W, 4-3) SOUTHEASTERN (W, 7-1)	DN'S A DEC		1.0 1.2 IP 1.0 1.0 3.0 0.2 1.2 IP 0.2 0.1 1.0 0.1 1.0	1 1 1 0 2 2 3 1 1 H 3 0 2 0 0	1 1 PE# 0 1 1 3 2 R 1 0 3 0 0	1 1 1 1 1 1 1 1 1 1 1 1 1 1 1 1 1 1 1	2 3 NCE: BB 0 0 1 0 2 8 BB 0 0 2 1 0 2	50 1 1 4 2 2 50 1 1 1 3 1 2	HR 0 1 1 1 0 0 0 0 0 0	8.66 8.38 0.00 4.50 3.60 7.94 8.59 ERA 13.50 9.00 7.71 5.40	29 35 8 17 40 24 34 NF 18 6 6 27 10 15
at LSU (W, 7-5) OLE MISS (L, 7-11) PARKER CARLSC FRESHMAN YEAR Opp (Res.) TROY (W, 13-1) YALE-G2 (L, 4-5 [10]) RHODE ISLAND (W, 14-1) MIDDLE TENNESSEE-G1 (W, 10-1) JAX STATE (L, 2-5) SOPHOMORE YEAR Opp (Res.) INDIANA (L, 2-11) USC (T, 12-12) FLORIDA A&M (W, 18-8) LIPSCOMB (W, 4-3) SOUTHEASTERN (W, 7-1) SOUTHEASTERN (L, 7-8)			1.0 1.2 IP 1.0 1.0 3.0 0.2 1.2 IP 0.2 0.1 1.0 0.1 1.0 0.2	1 1 1 0 2 2 3 1 1 H 3 0 2 0 0	R 0 1 1 3 2 R 1 0 3 0 0 0	1 1 1	BB 0 0 0 2 1 0 0 1	50 1 1 4 2 2 2 50 1 1 1 3 1 2 0	HR 0 1 1 1 0 0 0 0 0 0 0 0	8.66 8.38 0.00 4.50 3.60 7.94 8.59 ERA 13.50 9.00 9.00 7.71 5.40 4.50	29 35 8 17 40 24 34 NF 18 6 27 10 15 18
PARKER CARLSC PARKER CARLSC PARSHMAN YEAR Opp (Res.) TROY (W, 13-1) YALE-G2 (L, 4-5 [10]) RHODE ISLAND (W, 14-1) MIDDLE TENNESSEE-G1 (W, 10-3) JAX STATE (L, 2-5) INDIANA (L, 2-11) USC (T, 12-12) FLORIDA AGM (W, 18-8) LIPSCOMB (W. 4-3) SOUTHEASTERN (W, 7-1) SOUTHEASTERN (W, 7-1) SOUTHEASTERN (L, 7-8) at #3 Arkansas (L, 2-7)	DN'S A DEC		I.0 1.2 IP 1.0 0.2 0.1 1.0 0.2 0.1	1 1 1 0 2 2 3 1 1 H 3 0 2 0 0	R 0 1 1 3 2 R 1 0 3 0 0 0 0	1 1 1 1 1 1 1 1 1 1 1 1 1 1 1 1 1 1 1	2 3 NCE: BB 0 0 1 0 2 8 BB 0 0 2 1 0 2	50 1 1 4 2 2 2 50 1 1 1 3 1 2 0 0	HR 0 1 1 1 0 0 0 0 0 0	8.66 8.38 0.00 4.50 3.60 7.94 8.59 ERA 13.50 9.00 7.71 5.40	25 35 NF 8 17 40 24 34 NF 18 6 27 10 15 18
at LSU (W, 7-5) OLE MISS (L, 7-11) PARKER CARLSC FRESHMAN YEAR Opp (Res.) TROY (W, 13-1) YALE-G2 (L, 4-5 [10]) RHODE ISLAND (W, 14-1) MIDDLE TENNESSEE-G1 (W, 10-1) JAX STATE (L, 2-5) SOPHOMORE YEAR Opp (Res.) INDIANA (L, 2-11) USC (T, 12-12) FLORIDA A&M (W, 18-8) LIPSCOMB (W, 4-3) SOUTHEASTERN (W, 7-1) SOUTHEASTERN (L, 7-8)	DN'S A DEC W 7) - L DEC W W		1.0 1.2 IP 1.0 1.0 3.0 0.2 1.2 IP 0.2 0.1 1.0 0.1 1.0 0.2	1 1 1 0 2 2 3 1 1 H 3 0 2 0 0	R 0 1 1 3 2 R 1 0 3 0 0 0	1 1 1	BB 0 0 0 2 1 0 0 1	50 1 1 4 2 2 2 50 1 1 1 3 1 2 0	HR 0 1 1 1 0 0 0 0 0 0 0 0	8.66 8.38 0.00 4.50 3.60 7.94 8.59 ERA 13.50 9.00 9.00 7.71 5.40 4.50	29 35 8 17 40 24 34 8 6 6 27 10 15 18
PARKER CARLSC PARKER CARLSC PARSHMAN YEAR Opp (Res.) TROY (W, 13-1) YALE-G2 (L, 4-5 [10]) RHODE ISLAND (W, 14-1) MIDDLE TENNESSEE-G1 (W, 10-3) JAX STATE (L, 2-5) INDIANA (L, 2-11) USC (T, 12-12) FLORIDA AGM (W, 18-8) LIPSCOMB (W. 4-3) SOUTHEASTERN (W, 7-1) SOUTHEASTERN (W, 7-1) SOUTHEASTERN (L, 7-8) at #3 Arkansas (L, 2-7)	W DEC W T) - L DEC W W	OS	I.0 1.2 IP 1.0 0.2 0.1 1.0 0.2 0.1	1 1 1 0 2 2 3 1 1 3 0 2 0 0 1 0	R 0 1 1 3 2 R 1 0 3 0 0 0 0	1 1 1 1 1 1 1 1 1 1 1 1 1 1 1 1 1 1 1	BB 0 0 0 2 1 0 0 1 1 1 1	50 1 1 4 2 2 2 50 1 1 1 3 1 2 0 0	HR 0 1 1 1 0 0 0 0 0 0 0 0 0	8.66 8.38 0.00 4.50 3.60 7.94 8.59 ERA 13.50 9.00 9.00 7.71 5.40 4.50 4.15	29 35 NF 8 17 40 24 34 NF 18 6 27 10 15 18 7 40
at LSU (W, 7-5) OLE MISS (L, 7-11) PARKER CARLSC FRESHMAN YEAR Opp (Res.) TROY (W, 13-1) YALE-G2 (L, 4-5 [10]) RHODE ISLAND (W, 14-1) MIDDLE TENNESSEE-G1 (W, 10-2) JAX STATE (L, 2-5) SOPHOMORE YEAR Opp (Res.) INDIANA (L, 2-11) USC (T, 12-12) FLORIDA A&M (W, 18-8) LIPSCOMB (W.4-3) SOUTHEASTERN (W, 7-1) SOUTHEASTERN (L, 7-8) at #3 Arkansas (L, 2-7) GEORGIA (L, 7-24 [8]) at #2 Florida (L, 5-12)	DN'S A DEC W V DEC DEC W V DEC - W W		1.0 1.2 URN 1.0 1.0 3.0 0.2 1.2 IP 0.1 1.0 0.2 0.1 1.0 0.2 1.0	1 1 1 0 2 2 3 1 1 3 0 2 0 0 1 0 3 2	1 1 1 R 0 1 1 3 2 R 1 0 0 0 0 0 0 1 1	1 1 1 1 1 1 3 2 ER 1 0 1 0 0 0 0 1 1 1 1 1 1 0 0 1 1 1 1	BB 0 0 1 1 0 2 2 BB 0 0 1 1 1 1 1 1 1 1 1 1	50 1 1 4 2 2 2 50 1 1 3 1 2 0 0 3 1	HR 0 1 1 1 0 0 0 0 0 0 0 0 0 0 0 0 0 0 0	8.66 8.38 0.00 4.50 3.60 7.94 8.59 ERA 13.50 9.00 9.00 7.71 5.40 4.50 4.15 4.50 5.14	29 35 NF 8 17 40 24 34 NF 18 6 27 10 15 18 7 40 26
at LSU (W, 7-5) OLE MISS (L, 7-11) PARKER CARLSO RESHMAN YEAR Opp (Res.) TROY (W, 13-1) YALE-G2 (L, 4-5 [10]) RHODE ISLAND (W, 14-1) MIDDLE TENNESSEE-G1 (W, 10-1) JAX STATE (L, 2-5) SOPHOMORE YEAR Opp (Res.) INDIANA (L, 2-11) USC (T, 12-12) FLORIDA AGM (W, 18-8) LIPSCOMB (W.4-3) SOUTHEASTERN (L, 7-8) at #3 Arkansas (L, 2-7) GEORGIA (L, 7-24 [8]) at #2 Florida (L, 5-12) at UAB (L, 5-6)	DEC		1.0 1.2 URN. 1P 1.0 1.0 3.0 0.2 1.2 1.0 0.1 1.0 0.2 0.1 1.0 1.0 1.0 1.0 1.0 1.0 1.0 1.0 1.0	1 1 1 0 2 2 3 1 1 3 0 0 1 0 3 2 1	R 0 1 1 3 2 R 1 0 3 0 0 0 1 1 0	1 1 1 1 1 3 2 ER 1 0 1 0 0 0 0 1 1 1 0 0	BB 0 0 2 1 0 1 1 1 1 1 0 0	50 1 1 4 2 2 50 1 1 3 1 2 0 0 3 1 2	HR 0 1 1 1 0 0 0 0 0 0 0 0 0 0 0 0 0 0 0	ERA 0.00 4.50 3.60 7.94 8.59 ERA 13.50 9.00 7.71 5.40 4.50 4.15 4.50 5.14 4.32	29 35 NF 8 17 40 24 34 NF 18 6 27 10 15 18 7 40 26 27
at LSU (W, 7-5) OLE MISS (L, 7-11) PARKER CARLSC RESHMAN YEAR Opp (Res.) TROY (W, 13-1) YALE-G2 (L, 4-5 [10]) RHODE ISLAND (W, 14-1) MIDDLE TENNESSEE-G1 (W, 10-1) JAX STATE (L, 2-5) 50PHOMORE YEAR Opp (Res.) INDIANA (L, 2-11) USC (T, 12-12) FLORIDA AGM (W, 18-8) LIPSCOMB (W.4-3) SOUTHEASTERN (W, 7-1) SOUTHEASTERN (L, 7-8) at #3 Arkansas (L, 2-7) GEORGIA (L, 7-24 [8]) at #2 Florida (L, 5-12) at UAB (L, 5-6) TEXAS AGM (W, 10-9)	W 7) - L	OS	1.0 1.2 IP 1.0 3.0 0.2 1.2 IP 0.2 0.1 1.0 0.1 1.0 0.2 1.1 1.0 0.2 1.1 0.2	1 1 1 0 2 2 3 1 1 3 0 2 0 1 0 3 2 1 1	R 0 1 1 3 2 R 1 0 0 0 0 1 1 0 0	1 1 1 1 1 1 1 1 1 1 1 1 1 1 1 1 1 1 1	BB 0 0 2 1 0 1 1 1 1 1 0 1 1	50 1 1 4 2 2 50 1 1 3 1 2 0 0 3 1 2	HR 0 1 1 1 0 0 0 0 0 0 0 0 0 0 0 0 0 0 0	ERA 0.00 4.50 3.60 7.94 8.59 ERA 13.50 9.00 9.00 7.71 5.40 4.50 4.15 4.50 5.14 4.32 4.00	29 35 8 17 40 24 34 18 6 27 10 15 18 7 40 26 27 17
PARKER CARLSC PARKER CARLSC PARSHMAN YEAR Opp (Res.) TROY (W, 13-1) MIDDLE TENNESSEE-G1 (W, 10-1) MIDDLE TENNESSEE-G1 (W, 10-1	W W S S	OS	1.0 1.2 IP 1.0 3.0 0.2 1.2 IP 0.2 0.1 1.0 0.2 1.1 1.0 0.2 1.1 1.0 1.2 1.2 1.1 1.2 1.2	1 1 1 0 2 2 3 1 1 3 0 2 0 0 1 0 3 2 1 1 0 0 1 0 0 1 0 0 1 0 0 1 0 0 0 0 1 0	R 0 1 1 3 2 R 1 0 3 0 0 0 1 1 0 0 0 0	1 1 1 1 1 1 1 1 1 1 1 1 1 1 1 1 1 1 1	BB 0 0 1 0 2 1 0 1 1 1 1 1 0 1 2	50 1 1 4 2 2 2 50 1 1 3 1 2 0 0 3 1 2 0 0	HR 0 1 1 1 0 0 0 0 0 0 0 0 0 0 0 0 0 0 0	ERA 0.00 4.50 3.60 7.94 8.59 ERA 13.50 9.00 9.00 4.50 4.50 4.15 4.50 5.14 4.32 4.00 3.38	29 35 8 17 40 24 34 18 6 27 10 15 18 7 40 26 27 17 22
PARKER CARLSC PARKER CARLSC PARSHMAN YEAR Opp (Res.) TROY (W, 13-1) MIDDLE TENNESSEE-G1 (W, 10-1) SOPHOMORE YEAR Opp (Res.) INDIANA (L, 2-11) USC (T, 12-12) FLORIDA A&M (W, 18-8) LIPSCOMB (W, 4-3) SOUTHEASTERN (W, 7-1) SOUTHEASTERN (L, 7-8) at #3 Arkansas (L, 2-7) GEORGIA (L, 7-24 [8]) at #2 Florida (L, 5-12) at UAB (L, 5-6) TEXAS A&M (W, 10-9) at Alabama (L, 2-4) SAMFORD (W, 13-3 [8])	DN'S A DEC W 7) - L DEC		1.0 1.2 IP 1.0 3.0 0.2 1.2 IP 0.2 0.1 1.0 0.2 1.0 1.0 1.0 1.0 1.0 1.0 1.2 1.0 1.1 1.0 1.1 1.1 1.1 1.1 1.1 1.1 1.1	1 1 1 0 2 2 3 1 H 3 0 2 0 0 1 0 3 2 1 1 0 1 0 1 0 1	1 1 1 1 1 3 2 R 1 0 3 0 0 0 0 1 1 1 0 0 0 0 0 0 0 0 0 0	1 1 1 1 1 1 1 1 1 1 1 1 1 1 1 1 1 1 1	BB 0 0 1 0 2 1 0 1 1 1 1 1 0 1 2 1	50 1 1 4 2 2 2 50 1 1 3 1 2 0 0 3 1 2 0 0 2	HR 0 1 1 1 0 0 0 0 0 0 0 0 0 0 0 0 0 0 0	ERA 0.00 4.50 3.60 7.94 8.59 ERA 13.50 9.00 7.71 5.40 4.50 4.15 4.50 5.14 4.32 4.00 3.38 3.00	29 35 8 17 40 24 34 18 6 27 10 15 18 7 40 26 27 17 22 24
at LSU (W, 7-5) OLE MISS (L, 7-11) PARKER CARLSO FRESHMAN YEAR Opp (Res.) TROY (W, 13-1) YALE-G2 (L, 4-5 [10]) RHODE ISLAND (W, 14-1) MIDDLE TENNESSEE-G1 (W, 10-2) JAX STATE (L, 2-5) SOPHOMORE YEAR Opp (Res.) INDIANA (L, 2-11) USC (T, 12-12) FLORIDA AGM (W, 18-8) LIPSCOMB (W, 4-3) SOUTHEASTERN (W, 7-1) SOUTHEASTERN (W, 7-1) SOUTHEASTERN (L, 7-8) at #3 Arkansas (L, 2-7) GEORGIA (L, 7-24 [8]) at #2 Florida (L, 5-6) ITEXAS AGM (W, 10-9) at Alabama (L, 2-4) SAMFORD (W, 13-3 [8]) TROY (L, 7-8)	DEC W S L		1.0 1.2 IP 1.0 3.0 0.2 1.2 IP 0.2 0.1 1.0 0.2 1.0 1.0 0.1 1.0 1.1 1.0 1.1 1.1 1.1 1.1	1 1 H 0 2 2 3 1 1 0 1 1 1 1	1 1 1 1 1 1 3 2 R 1 0 3 0 0 0 0 1 1 1 0 0 0 0 0 0 0 0 0 0	1 1 1 1 1 1 1 1 1 1 1 1 1 1 1 1 1 1 1	BB 0 0 2 1 1 0 1 1 1 1 1 0 0 1 2 1 3	50 1 1 4 2 2 2 50 1 1 3 1 2 0 0 3 1 2 0 0 2 3	HR 0 1 1 1 0 0 0 0 0 0 0 0 0 0 0 0 0 0 0	8.66 8.38 0.00 4.50 3.60 7.94 8.59 ERA 13.50 9.00 7.71 5.40 4.50 4.15 4.50 5.14 4.32 4.00 3.38 3.00 3.52	29 35 8 17 40 24 34 18 6 27 10 15 18 7 40 26 27 17 22 24 59
PARKER CARLSC PARKER CARLSC PARSHMAN YEAR Opp (Res.) TROY (W, 13-1) MIDDLE TENNESSEE-G1 (W, 10-1) SOPHOMORE YEAR Opp (Res.) INDIANA (L, 2-11) USC (T, 12-12) FLORIDA A&M (W, 18-8) LIPSCOMB (W, 4-3) SOUTHEASTERN (W, 7-1) SOUTHEASTERN (L, 7-8) at #3 Arkansas (L, 2-7) GEORGIA (L, 7-24 [8]) at #2 Florida (L, 5-12) at UAB (L, 5-6) TEXAS A&M (W, 10-9) at Alabama (L, 2-4) SAMFORD (W, 13-3 [8])	DN'S A DEC W 7) - L DEC		1.0 1.2 IP 1.0 3.0 0.2 1.2 IP 0.2 0.1 1.0 0.2 1.0 1.0 1.0 1.0 1.0 1.0 1.2 1.0 1.1 1.0 1.1 1.1 1.1 1.1 1.1 1.1 1.1	1 1 1 0 2 2 3 1 H 3 0 2 0 0 1 0 3 2 1 1 0 1 0 1 0 1	1 1 1 1 1 3 2 R 1 0 3 0 0 0 0 1 1 1 0 0 0 0 0 0 0 0 0 0	1 1 1 1 1 1 1 1 1 1 1 1 1 1 1 1 1 1 1	BB 0 0 1 0 2 1 0 1 1 1 1 1 0 1 2 1	50 1 1 4 2 2 2 50 1 1 3 1 2 0 0 3 1 2 0 0 2	HR 0 1 1 1 0 0 0 0 0 0 0 0 0 0 0 0 0 0 0	ERA 0.00 4.50 3.60 7.94 8.59 ERA 13.50 9.00 7.71 5.40 4.50 4.15 4.50 5.14 4.32 4.00 3.38 3.00	29 35 8 17 40 24 34 18 6 27 10 15 18 7 40 26 27 17 22 24 59
at LSU (W, 7-5) OLE MISS (L, 7-11) PARKER CARLSO FRESHMAN YEAR Opp (Res.) TROY (W, 13-1) YALE-G2 (L, 4-5 [10]) RHODE ISLAND (W, 14-1) MIDDLE TENNESSEE-G1 (W, 10-1) JAX STATE (L, 2-5) 50PHOMORE YEAR Opp (Res.) INDIANA (L, 2-11) USC (T, 12-12) FLORIDA A&M (W, 18-8) LIPSCOMB (W.4-3) SOUTHEASTERN (W, 7-1) SOUTHEASTERN (L, 7-8) at 43 Arkansas (L, 2-7) GEORGIA (L, 7-24 [8]) at #2 Florida (L, 5-6) TEXAS A&M (W, 10-9) at Alabama (L, 2-4) SAMFORD (W, 13-3 [8]) TROY (L, 7-8) at #2 South Carolina (L, 7-8)	DEC W S L		1.0 1.2 IP 1.0 3.0 0.2 1.2 IP 0.2 0.1 1.0 0.2 1.0 1.0 0.1 1.0 1.1 1.0 1.1 1.1 1.1 1.1	1 1 H 0 2 2 3 1 1 0 1 1 1 1	1 1 1 1 1 1 3 2 R 1 0 3 0 0 0 0 1 1 1 0 0 0 0 0 0 0 0 0 0	1 1 1 1 1 1 1 1 1 1 1 1 1 1 1 1 1 1 1	BB 0 0 2 1 1 0 1 1 1 1 1 0 0 1 2 1 3	50 1 1 4 2 2 2 50 1 1 3 1 2 0 0 3 1 2 0 0 2 3	HR 0 1 1 1 0 0 0 0 0 0 0 0 0 0 0 0 0 0 0	8.66 8.38 0.00 4.50 3.60 7.94 8.59 ERA 13.50 9.00 7.71 5.40 4.50 4.15 4.50 5.14 4.32 4.00 3.38 3.00 3.52	29 35 NF 8 17 40 24 34 NF 18 6 27 10 15 18 7 40 26 27 17 22 24 59
at LSU (W, 7-5) OLE MISS (L, 7-11) PARKER CARLSO FRESHMAN YEAR Opp (Res.) TROY (W, 13-1) YALE-G2 (L, 4-5 [10]) RHODE ISLAND (W, 14-1) MIDDLE TENNESSEE-G1 (W, 10-2) JAX STATE (L, 2-5) SOPHOMORE YEAR Opp (Res.) INDIANA (L, 2-11) USC (T, 12-12) FLORIDA AGM (W, 18-8) LIPSCOMB (W, 4-3) SOUTHEASTERN (W, 7-1) SOUTHEASTERN (W, 7-1) SOUTHEASTERN (L, 7-8) at #3 Arkansas (L, 2-7) GEORGIA (L, 7-24 [8]) at #2 Florida (L, 5-6) ITEXAS AGM (W, 10-9) at Alabama (L, 2-4) SAMFORD (W, 13-3 [8]) TROY (L, 7-8)	W 7) - L	OS	1.0 1.2 IP 1.0 3.0 0.2 1.2 IP 0.2 0.1 1.0 0.2 1.0 1.0 0.1 1.0 1.1 1.0 1.1 1.1 1.1 1.1	1 1 1 1 0 2 2 3 1 1 0 3 2 1 1 1 2 2 1 1 2	1 1 1 1 1 1 1 1 1 1 1 1 1 1 1 1 1 1 1	1 1 1 3 2 ER 1 0 0 0 1 1 1 0 0 0 0 2 2	BB 0 0 1 0 2 1 1 1 1 1 0 1 1 2 1 1 3 2 2	50 1 1 4 2 2 2 50 1 1 3 1 2 0 0 3 1 2 0 0 2 3 1	HR 0 1 1 1 0 0 0 0 0 0 0 0 0 0 0 0 0 0 0	8.66 8.38 0.00 4.50 3.60 7.94 8.59 ERA 13.50 9.00 7.71 5.40 4.50 4.15 4.50 5.14 4.32 4.00 3.38 3.00 3.52	29 35 8 17 40 24 34 18 6 27 10 15 18 7 40 26 27 17 22 24 25 35
PARKER CARLSC PARKER CARLSC PARSHMAN YEAR Opp (Res.) TROY (W, 13-1) YALE-G2 (L, 4-5 [10]) RHODE ISLAND (W, 14-1) MIDDLE TENNESSEE-G1 (W, 10-1) JAX STATE (L, 2-5) SOPHOMORE YEAR Opp (Res.) INDIANA (L, 2-11) USC (T, 12-12) FLORIDA A&M (W, 18-8) LIPSCOMB (W, 4-3) SOUTHEASTERN (W, 7-1) SOUTHEASTERN (L, 7-8) at #3 Arkansas (L, 2-7) GEORGIA (L, 7-24 [8]) at #2 Florida (L, 5-12) at 41 JAB (L, 5-6) TEXAS A&M (W, 10-9) at Alabama (L, 2-4) SAMFORD (W, 13-3 [8]) TROY (L, 7-8) at #2 South Carolina (L, 7-8) UNIOR YEAR Opp (Res.)	DEC		1.0 1.2 IP 1.0 3.0 0.2 1.2 IP 0.2 0.1 1.0 0.1 1.0 0.2 1.2 1.0 1.1 1.0 0.2 1.1 1.0 0.2 1.1 1.0 1.0	1 1 1 1 2 2 3 1 1 0 1 1 2 H	1 1 PE# R 0 1 1 3 2 R 1 0 3 0 0 0 1 1 0 0 0 2 2 R	1 1 1 3 2 ER 1 0 0 0 0 1 1 0 0 0 0 2 2 ER	BB 0 0 1 0 2 1 1 1 1 1 0 1 1 2 2 1 1 3 2 2 BB	50 1 1 4 2 2 2 50 1 1 3 1 2 0 0 3 1 2 0 0 2 3 1 1 50	HR 0 1 1 1 0 0 0 0 0 0 0 0 0 0 0 0 0 0 0	ERA 0.00 4.50 3.60 7.94 8.59 ERA 13.50 9.00 7.71 5.40 4.50 5.14 4.30 4.30 3.38 3.00 3.52 4.50 ERA	29 35 8 17 40 24 34 18 7 40 26 27 17 22 24 59 35
at LSU (W, 7-5) OLE MISS (L, 7-11) PARKER CARLSO FRESHMAN YEAR Opp (Res.) TROY (W, 13-1) YALE-G2 (L, 4-5 [10]) RHODE ISLAND (W, 14-1) MIDDLE TENNESSEE-G1 (W, 10-2) JAX STATE (L, 2-5) SOPHOMORE YEAR Opp (Res.) INDIANA (L, 2-11) USC (T, 12-12) FLORIDA A&M (W, 18-8) LIPSCOMB (W, 4-3) SOUTHEASTERN (W, 7-1) SOUTHEASTERN (W, 7-1) SOUTHEASTERN (L, 7-8) at #3 Arkansas (L, 2-7) GEORGIA (L, 7-24 [8]) at #2 Florida (L, 5-6) TEXAS A&M (W, 10-9) at Alabama (L, 2-4) SAMFORD (W, 13-3 [8]) TROY (L, 7-8) at #2 South Carolina (L, 7-8) UNIOR YEAR Opp (Res.) SAMFORD (W, 12-3)	DEC		I.O 1.2 IP 1.0 0.1 1.0 0.2 1.2 1.0 0.1 1.0 0.2 1.2 1.0 0.1 1.0 0.2 1.0 0.1 1.2 1.0 0.2 1.0 0.1 1.1 0.2 1.1 1.1 0.2 1.1 1.1 0.2 1.1 1.1 0.2 IP 1.0 1.0 1.0 1.0 1.0 1.0 1.0 1.0 1.0 1.0	1 1 1 1 2 1 1 1 1 2 H 1	R 0 1 1 3 2 R 1 0 0 0 0 1 1 0 0 0 2 2 R 0	1 1 1 3 2 ER 1 0 0 0 0 1 1 0 0 0 0 2 2 ER 0	BB 0 0 0 2 1 1 1 1 1 1 1 2 1 1 3 2 2 BB 0 0	50 1 1 1 4 2 2 2 50 1 1 1 2 0 0 3 1 2 0 0 2 3 1 1 2 0 0 0 0 0 0 0 0 0 0 0 0 0 0 0 0 0	HR 0 0 0 0 0 0 0 0 0 0 0 0 0 0 0 0 0 0 0	ERA 0.00 4.50 3.60 7.94 8.59 ERA 13.50 9.00 7.71 5.40 4.50 5.14 4.32 4.00 3.38 3.00 3.52 4.50 ERA 0.00	NF 8 177 400 244 34 NF 186 6 27 10 15 187 26 27 17 22 24 59 35 NF 17
at LSU (W, 7-5) OLE MISS (L, 7-11) PARKER CARLSC FRESHMAN YEAR Opp (Res.) TROY (W, 13-1) YALE-G2 (L, 4-5 [10]) RHODE ISLAND (W, 14-1) MIDDLE TENNESSEE-G1 (W, 10-2) JAX STATE (L, 2-5) SOPHOMORE YEAR Opp (Res.) INDIANA (L, 2-11) USC (T, 12-12) FLORIDA A&M (W, 18-8) LIPSCOMB (W.4-3) SOUTHEASTERN (W, 7-1) SOUTHEASTERN (L, 7-8) at #3 Arkansas (L, 2-7) GEORGIA (L, 7-24 [8]) at #2 Florida (L, 5-6) TEXAS A&M (W, 10-9) at Alabama (L, 2-4) SAMFORD (W, 13-3 [8]) TROY (L, 7-8) utilized (L, 7-8) UNIOR YEAR Opp (Res.) SAMFORD (W, 12-3) UUNIOR YEAR Opp (Res.) SAMFORD (W, 12-3) UCONN (L, 4-8)	DEC		I.O 1.2 IP 1.0 0.1 1.1 0.2 1.2 1.1 3.1 0.2 IP 1.0 1.0 1.0 1.0 1.0 1.0 1.0 1.0 1.0 1.0	1 1 1 1 2 2 3 1 1 0 1 1 2 H 1 0	R 0 1 1 3 2 R 1 0 0 0 0 1 1 0 0 0 2 2 R 0 0	1 1 1 1 2 ER 0 1 1 0 0 0 0 0 1 1 0 0 0 0 2 2 ER 0 0	BB 0 0 0 1 1 0 0 2 2 1 1 1 1 1 1 1 1 2 1 1 3 2 2 BB 0 1 1	50 50 1 1 4 2 2 50 1 1 2 0 0 3 1 2 0 0 2 3 1 1 2 0 0 1 1 1 1 2 0 0 1 1 1 1 1 1 1 1	HR 0 0 0 0 0 0 0 0 0 0 0 0 0 0 0 0 0 0 0	ERA 0.00 4.50 3.60 7.94 8.59 ERA 13.50 9.00 7.71 5.40 4.50 5.14 4.32 4.00 3.38 3.00 3.52 4.50 ERA 0.00 0.00	29 35 8 17 40 24 34 NF 18 7 40 26 27 17 22 24 59 35 NF 17 20
at LSU (W, 7-5) OLE MISS (L, 7-11) PARKER CARLSC FRESHMAN YEAR Opp (Res.) TROY (W, 13-1) YALE-G2 (L, 4-5 [10]) RHODE ISLAND (W, 14-1) MIDDLE TENNESSEE-G1 (W, 10-1) JAX STATE (L, 2-5) SOPHOMORE YEAR Opp (Res.) INDIANA (L, 2-11) USC (T, 12-12) FLORIDA A6M (W, 18-8) LIPSCOMB (W.4-3) SOUTHEASTERN (W, 7-1) SOUTHEASTERN (L, 7-8) at #3 Arkansas (L, 2-7) GEORGIA (L, 7-24 [8]) at #2 Florida (L, 5-6) TEXAS A6M (W, 10-9) at Alabama (L, 2-4) SAMFORD (W, 13-3 [8]) TROY (L, 7-8) at #2 South Carolina (L, 7-8) UNIOR YEAR Opp (Res.) SAMFORD (W, 12-3) UCONN (L, 4-8) AIR FORICE (W, 8-4)	DEC		I.O 1.2 IP 1.0 1.1 1.1 0.2 1.2 1.1 1.1 0.2 1.1 1.1 0.2 1.1 1.1 1.1 0.2 1.1 1.1 1.1 1.1 1.1 1.1 1.1 1.1 1.1 1	1 1 1 1 0 2 2 3 1 1 0 1 1 2 H 1 0 0	1 1 1 R 0 1 1 1 3 2 R 1 0 3 0 0 0 0 1 1 0 0 0 0 2 2 R 0 0 0	1 1 1 1 3 2 ER 1 0 0 0 0 0 2 2 ER 0 0 0	BB 0 0 1 1 0 2 2 1 1 0 1 1 1 1 2 2 1 1 3 2 2 BB 0 0 1 1 0 0 1 1 1 1 1 1 1 1 1 1 1 1	50 50 1 1 4 2 2 2 50 1 1 2 0 0 3 1 2 0 0 2 3 1 1 2 0 0 0 0 0 0 0 0 0 0 0 0 0 0 0 0 0	HR 0 0 0 0 0 0 0 0 0 0 0 0 0 0 0 0 0 0 0	ERA 0.00 4.50 3.60 7.94 8.59 ERA 13.50 9.00 7.71 5.40 4.50 5.14 4.32 4.00 3.38 3.00 3.52 4.50 ERA 0.00 0.00 0.00	29 35 8 17 40 24 34 18 7 40 26 27 17 22 24 59 35 NF 17 20 15
at LSU (W, 7-5) OLE MISS (L, 7-11) PARKER CARLSO FRESHMAN YEAR Opp (Res.) TROY (W, 13-1) YALE-G2 (L, 4-5 [10]) RHODE ISLAND (W, 14-1) MIDDLE TENNESSEE-G1 (W, 10-1) JAX STATE (L, 2-5) 50PHOMORE YEAR Opp (Res.) INDIANA (L, 2-11) USC (T, 12-12) FLORIDA A6M (W, 18-8) LIPSCOMB (W.4-3) SOUTHEASTERN (W, 7-1) SOUTHEASTERN (L, 7-8) at #3 Arkansas (L, 2-7) GEORGIA (L, 7-24 [8]) at #2 Florida (L, 5-6) TEXAS A6M (W, 10-9) at Alabama (L, 2-4) SAMFORD (W, 13-3 [8]) TROY (L, 7-8) at #2 South Carolina (L, 7-8) UNIOR YEAR Opp (Res.) SAMFORD (W, 12-3) UCONN (L, 4-8) AIR FORICE (W, 8-4) AUSTIN PEAY (L, 6-15)	W L L		I.O 1.2 IP 1.0 0.1 1.1 1.0 1.0 1.1 1.0 1.0 1.1 1.0 1.0	1 1 1 0 2 2 3 1 H 3 0 2 0 0 1 1 0 1 1 2 H 1 0 0 0	1 1 1 R 0 1 1 1 3 2 R 1 0 3 0 0 0 0 1 1 1 0 0 0 0 2 2 R 0 0 0 0	1 1 1 3 2 ER 1 0 0 0 0 1 1 0 0 0 0 2 2 ER 0 0 0 0 0 0 0 0 0 0 0 0 0 0 0 0 0 0	BB 0 0 1 1 0 2 2 1 1 1 1 1 2 1 1 3 2 2 BB 0 1 1 0 1 1 2 1 1 3 2 2 1 1 1 1 1 1 1 1 1 1 1 1	50 1 1 4 2 2 2 50 1 1 3 1 2 0 0 0 2 3 1 1 2 0 0 0 1 1 1 1 1 1	HR 0 0 0 0 0 0 0 0 0 0 0 0 0 0 0 0 0 0 0	8.66 8.38 0.00 4.50 3.60 7.94 8.59 ERA 13.50 9.00 7.71 5.40 4.50 4.15 4.50 4.15 4.50 3.38 3.00 3.52 4.50 0.00 0.00 0.00 0.00 0.00	29 35 8 17 40 24 34 18 6 27 10 15 18 26 27 17 22 24 59 35 NF 17 20 21 21 21 21 21 21 21 21 21 21 21 21 21
at LSU (W, 7-5) OLE MISS (L, 7-11) PARKER CARLSC FRESHMAN YEAR Opp (Res.) TROY (W, 13-1) YALE-G2 (L, 4-5 [10]) RHODE ISLAND (W, 14-1) MIDDLE TENNESSEE-G1 (W, 10-1) JAX STATE (L, 2-5) SOPHOMORE YEAR Opp (Res.) INDIANA (L, 2-11) USC (T, 12-12) FLORIDA A6M (W, 18-8) LIPSCOMB (W.4-3) SOUTHEASTERN (W, 7-1) SOUTHEASTERN (L, 7-8) at #3 Arkansas (L, 2-7) GEORGIA (L, 7-24 [8]) at #2 Florida (L, 5-6) TEXAS A6M (W, 10-9) at Alabama (L, 2-4) SAMFORD (W, 13-3 [8]) TROY (L, 7-8) at #2 South Carolina (L, 7-8) UNIOR YEAR Opp (Res.) SAMFORD (W, 12-3) UCONN (L, 4-8) AIR FORICE (W, 8-4)	DEC		I.O 1.2 IP 1.0 1.1 1.1 0.2 1.2 1.1 1.1 0.2 1.1 1.1 0.2 1.1 1.1 1.1 0.2 1.1 1.1 1.1 1.1 1.1 1.1 1.1 1.1 1.1 1	1 1 1 0 2 2 3 1 H 3 0 2 0 0 1 1 0 1 1 2 H 1 0 0 0	1 1 1 R 0 1 1 1 3 2 R 1 0 3 0 0 0 0 1 1 0 0 0 0 2 2 R 0 0 0	1 1 1 1 3 2 ER 1 0 0 0 0 0 2 2 ER 0 0 0	BB 0 0 1 1 0 2 2 1 1 0 1 1 1 1 2 2 1 1 3 2 2 BB 0 0 1 1 0 0 1 1 1 1 1 1 1 1 1 1 1 1	50 50 1 1 4 2 2 2 50 1 1 2 0 0 3 1 2 0 0 2 3 1 1 2 0 0 0 0 0 0 0 0 0 0 0 0 0 0 0 0 0	HR 0 0 0 0 0 0 0 0 0 0 0 0 0 0 0 0 0 0 0	ERA 0.00 4.50 3.60 7.94 8.59 ERA 13.50 9.00 7.71 5.40 4.50 5.14 4.32 4.00 3.38 3.00 3.52 4.50 ERA 0.00 0.00 0.00	29 35 8 17 40 24 34 18 7 40 26 27 17 22 24 59 35 NF 17 20 15
	WILL CANNON GOPHOMORE YEAR Dpp (Res.) NDIANA (W, 8-4) JSC (W, 5-3) JSC (W, 5-3) JSC (W, 12-6) LIPSCOMB (W, 12-11) at Jacksonville State (W, 6-3) SOUTHEASTERN (L, 3-8) JECORGIA TECH (W, 12-11 [12]) at #3 Arkansas (L, 0-5) JECORGIA (W, 7-6 [11]) at #2 Florida (W, 10-1) at #2 Florida (W, 10-1) at #2 Florida (W, 10-1) at #3 Arkansas (L, 0-5) at Georgia Tech (L, 8-12 [10]) at Alabama (W, 8-4) MISS STATE (W, 2-1) MISS STATE (W, 2-1) MISS STATE (W, 12-11) at #2 South Carolina (L, 7-8) at 12 South Carolina (L, 7-8) at 12 South Carolina (L, 7-8) at H2 South Carolina (L, 7-8) at H2 South Carolina (L, 7-8) AT H2 SOURI (W, 9-7) JCONN (W, 8-2) MISSOURI (W, 6-1) JCONN (W, 8-2) AIR FORCE (W, 8-4) JCS. Troy (W, 8-2) ATR FORCE (W, 8-4) JCS. Troy (W, 8-2) ATR FORCE (W, 8-6) ATRIANSAS (L, 0-10 [12]) *#4 TENNESSEE (L, 5-19 [7])	WILL CANNON'S AU WILL CANNON'S AU DEC NDIANA (W, 8-4) JSC (W, 5-3) JSC (W, 12-6) JSC (W, 12-6) JSC (W, 12-6) JSC (W, 12-11) W At Jacksonville State (W, 6-3) SCOUTHEASTERN (L, 3-8) JSCORGIA (W, 12-11 [12]) At #3 Arkansas (L, 0-5) JCEORGIA (W, 7-6 [11]) W Tat #2 Florida (W, 10-1) AT #2 Florida (W, 10-1) AT #2 Florida (W, 10-1) AT #2 SOUTHEASTERN (L, 8-12 [10]) L AT #3 Arkansas (L, 0-5) JCEORGIA (W, 7-6 [11]) W TEXAS AGM (L, 5-9) AT #2 Florida (W, 10-1) AT #2 SOUTH (W, 12-11) AT #2 SOUTH Carolina (W, 8-3) AT #2 SOUTH Carolina (W, 8-3) AT #2 SOUTH Carolina (L, 7-8) AT #3 SOUTH (W, 12-11) AT #4 TENNESSEE (L, 5-19 [7]) L **#4 TENNESSEE (L, 5-19 [7]) L **#4 TENNESSEE (L, 5-19 [7]) L	### TENNESSEE (L, 5-19 [7]) #### DEC OS ###################################	### TENNESSEE (L, 5-19 [7]) WILL CANNON'S AUBURN AF BURN A	WILL CANNON'S AUBURN APPER Dipp (Res.) NDIANA (W, 8-4) JSC (W, 5-3) JSC (W, 12-6) JSC (W, 12-11) JSC (W, 12-6) JSC (W, 12-11) JSC (W, 12-1) JSC (W, 12-11) JSC (W, 12-1) JSC	WILL CANNON'S AUBURN APPEAR Opp (Res.) NDIANA (W, 8-4) JSC (W, 5-3) JSC (W, 12-6) JSC (W, 1	WILL CANNON'S AUBURN APPEARANGE COPHOMORE YEAR COPHOMORE YEA	WILL CANNON'S AUBURN APPEARANCES COPHOMORE YEAR COPHOMORE YEAR COPHOMORE COPHOMO	MILL CANNON'S AUBURN APPEARANCES COPHOMORE YEAR Copp (Res.) DEC QS IP H R ER BB SO NDIANA (W, 8-4) -	### TENNESSEE (M, 8-2) Mill Cannon's Auburn Appearances Mill Cannon's Auburn Appe	WILL CANNON'S AUBURN APPEARANCES DEC

1	3/23	#1 ARKANSAS (W, 8-6)	W	_	1.2	3	1	1	0	1	0	0.90	24	
	3/28	at #4 Texas A&M (L, 7-9)	L	-	2.0	3	1	1	1	2	0	1.50	36	
		at #4 Texas A&M (L, 7-9)	_	-	0.1	1	0	0	0	0	0		36 4	
	3/30											1.46		
	4/3	at UAB (W,10-4)	-	-	1.1	1	0	0	2	2	0	1.32	24	
	4/7	#4 TENNESSEE (L, 5-19 [7])	-	-	0.2	3	5	4	3	0	1	3.77	26	
	4/12	#8 KENTUCKY (L, 1-9)	-	-	1.0	2	2	2	0	0	1	4.70	31	
	4/16	GEORGIA TECH (W, 12-8)	-	-	1.0	1	0	0	0	0	0	4.41	19	
	4/19	at Mississippi State (L, 1-8)	-	-	0.2	0	0	0	0	1	0	4.24	9	
	4/21	at Mississippi State (L, 3-4 [8])	-	-	1.0	0	0	0	0	0	0	4.00	5	
	4/26	at LSU (L, 0-5)	-	-	0.1	1	0	0	1	0	0	3.93	9	
	4/28	at LSU (W, 7-5)	S	-	3.0	1	0	0	2	1	0	3.38	43	
	5/4	OLE MISS (L, 4-5)	-	-	0.2	0	0	0	0	2	0	3.27	23	
	5/5	OLE MISS (W, 10-9)	W	-	0.2	1	0	0	1	2	0	3.18	14	
		KONNER COPELA	ND'S	AUB	URN	ΑF	PE	AR/	NCE	<u>:S</u>				
	<u> 2022 - </u>	JUNIOR YEAR												
	Date	Opp (Res.)	DEC	QS	ΙP	Н	R	ER	BB	50	HR	ERA	NP	
	3/1	*ALABAMA STATE (W, 13-7)	-	-	2.1	5	1	0	2	1	0	0.00	52	
	4/1	at #12 LSU (L, 2-9)	-	-	0.1	0	0	0	0	0	0	0.00	1	
	4/15	at Mississippi State (L, 5-9)	-	-	0.1	0	0	0	0	1	0	0.00	3	
	4/20	*KENNESAW STATE (W, 14-1)	W	-	4.0	2	0	0	1	8	0	0.00	68	
	4/26	at Jax State (W, 8-4)	W	-	1.1	3	2	2	1	1	0	2.16	25	
	4/30	at #1 Tennessee (W, 8-6)	W	-	2.0	3	1	1	0	2	1	2.61	41	
	5/6	#3 ARKANSAS (L, 8-11)	-	-	1.1	2	4	4	2	1	2	5.40	32	
	5/10	at Troy (W, 11-4)	-	-	0.2	1	0	0	0	1	0	5.11	12	
	6/3	SOUTHEASTERN (W, 19-7)	-	-	2.2	4	3	0	2	4	0	4.20	56	
	2023 -	SENIOR YEAR												
	Date	Opp (Res.)	DEC	QS	ΙP	Н	R	ER	ВВ	SO	HR	ERA	NP	
	2/21	*vs. North Alabama (W, 13-1)	W	-	3.2	3	1	1	0	6	0	2.45	66	
	2/26	USC (T, 12-12)	-	-	2.0	3	0	0	0	1	0	1.59	39	
	3/4	LIPSCOMB (W, 12-11)	-	-	0.2	4	4	4	0	0	1	7.11	20	
	3/8	*at Jacksonville State (W, 6-3)	-	-	5.0	2	0	0	1	6	0	3.97	65	
	3/14	GEORGIA TECH (W, 12-11 [12])	-	_	1.1	6	5	5	1	1	0	7.11	43	
	3/19	*at #3 Arkansas (L, 0-5)	L	_	2.2	3	3	3	1	2	1	7.63	48	
	3/25	GEORGIA (L, 7-24 [8])	_	_	1.0	3	3	3	1	1	0	8.82	24	
	4/2	at #2 Florida (L, 8-17)	_	_	0.2		2	2	0	1	0	9.53	20	
	4/4	*at UAB (L, 5-6)	_	_	0.2		4	4	3	1	0	11.21	39	
	4/11	at Georgia Tech (L, 8-12 [10])	_	_	2.0		1	1	2	1	0	10.53	29	
	4/23	MISS STATE (W, 12-11)	W	_	4.1	3	2	0	0	2	0	8.62	56	
	4/29	at #2 South Carolina (W, 9-5)	W	_		1	2	2	0	4	1	8.04	56	
	5/6	#1 LSU (W, 8-6)	-	-	0.2	3	2	2	1	2	0	8.48	24	
	5/12	at Ole Miss (W, 16-4 [8])	- [-	2.1	4	1	1	1	4	0	8.13	45	
	5/12	*MISSOURI (W, 7-2)	w	-	5.1	3	1	1	1	5	0	7.18	91	
J	5/25	*vs. Alabama (L, 4-7)	L	-	3.1	8	4	4	0	2	1	7.18	65	
- 1	2/23	v., , , , abaiiia (L, + //	_		٠.١	U	~	~	J	_		/. T J	00	

5/25	*vs. Alabama (L, 4-7)	L	-	3.1	8	4	4	0	2	1	7.49	65
2024 -	- REDSHIRT SENIOR YEAR											
Date	Opp (Res.)	DEC	QS	ΙP	Н	R	ER	BB	50	HR	ERA	NP
3/10	AUSTIN PEAY (W, 24-5 [7])	-	-	1.0	2	2	2	2	3	0	18.00	29

ZACH CROTCHFELT'S AUBURN APPEARANCES 2023 - FRESHMAN YEAR Date Opp (Res.) DEC OS IP H R BB S OPP

Date	Opp (Res.)	DEC	QS	ΙP	Н	R	ER	BB	SO	HR	ERA	NP
2/19	INDIANA (L, 2-11)	-	-	3.2	3	2	2	1	4	0	4.91	56
2/26	USC (T, 12-12)	-	-	3.2	4	4	4	2	3	0	7.36	62
3/5	*LIPSCOMB (W.4-3)	-	-	4.0	3	2	2	3	4	1	6.35	76
3/11	*SOUTHEASTERN (L, 3-8)	-	-	5.0	3	0	0	3	5	0	4.41	82
3/18	*at #3 Arkansas (L, 3-9)	L	-	4.0	5	6	3	1	5	1	4.87	80
3/25	*GEORGIA (L, 7-24 [8])	L	-	2.1	6	5	4	1	2	2	5.96	47
4/1	at #2 Florida (L, 5-12)	-	-	2.2	5	4	4	2	2	0	6.75	60
4/6	TEXAS A&M (L, 5-9)	-	-	1.0	1	1	1	1	1	1	6.84	15
4/7	TEXAS A&M (L, 6-12)	-	-	2.0	2	1	0	2	1	0	6.35	34
4/15	at Alabama (L, 2-4)	-	-	3.0	2	0	0	1	4	0	5.74	34
4/18	*SAMFORD (W, 13-3 [8])	-	-	1.0	0	0	0	2	3	0	5.57	29
4/23	*MISS STATE (W, 12-11)	-	-	1.2	2	4	3	4	1	0	6.09	52
5/6	#1 LSU (W, 8-6)	-	-	0.1	0	0	0	0	1	0	6.03	5
5/13	at Ole Miss (W,13-5)	-	-	2.1	3	3	3	1	1	0	6.38	35
5/19	MISSOURI (W, 7-2)	-	-	2.0	1	0	0	1	4	0	6.05	35
5/23	vs. Missouri (W, 10-4)	S	-	2.1	1	0	0	0	4	0	5.71	37

2024 -	- SOPHMORE YEAR											
Date	Opp (Res.)	DEC	QS	ΙP	Н	R	ER	BB	50	HR	ERA	NP
2/17	EKU (W, 6-1)	-	-	1.1	2	0	0	0	2	0	0.0	22
2/24	vs. Wichita State (W, 19-8 [7])	-	-	1.1	3	2	2	2	3	0	6.75	49
3/8	AUSTIN PEAY (W, 7-6)	-	-	0.1	1	0	0	1	0	0	6.00	14
3/15	at #8 Vanderbilt (L, 1-11)	-	-	0.2	1	2	1	1	0	0	7.36	16
3/26	JAX STATE (W, 13-3 [7])	-	-	1.0	0	0	0	2	2	0	5.79	19
4/3	at UAB (W, 10-4)	W	-	1.2	0	0	0	0	2	0	4.26	20
4/9	ALABAMA STATE (L, 2-3)	L	-	1.0	3	2	2	0	1	2	6.14	20

JOSEPH GONZALEZ'S AUBURN APPEARANCES

2021 -	FRESHMAN YEAR											
Date	Opp (Res.)	DEC	QS	ΙP	Н	R	ER	BB	SO	HR	ERA	NP
2/20	PRESBYTERIAN (W, 6-1)	-	-	1.0	2	0	0	0	1	0	0.00	12
2/24	ALABAMA A&M (W, 33-0)	-	-	1.0	0	0	0	0	2	0	0.00	11
2/26	vs. #25 Oklahoma (L, 3-4 [10])	-	-	1.1	4	1	1	0	0	0	2.70	25

																(aΔI	IRIII	DNR	ASF	BALL	A
3/9	*at UAB (W, 6-5)	-	-	5.0	1 1	1	0	7	0	2.16	60	3/2	UCONN (L, 4-8)	-	_			2 2				
3/14 3/16	LITTLE ROCK (L, 6-12) at Lipscomb (W, 9-7)	-	-	0.2 1.1	2 1 1 0			0 1	0 0	3.00 2.61	12 17	3/10 3/17	*AUSTIN PEAY (W, 24-5 [7]) at #8 Vanderbilt (L, 6-9)	-	-			2 1	2 0		1 4.63 3 5.84	
3/19 3/27	at #4 Ole Miss (L, 0-1) *KENTUCKY (L, 4-6)	L		1.0 4.0	1 1 8 5		0 2	0	1 0	3.18 5.28	16 71	3/19 3/26	*vs. South Alabama (W, 2-1) *JAX STATE (W, 13-3 [7]	- W	-	3.0	2 (0 0	1 1		0 4.70 1 5.12	
4/3	*at #1 Arkansas (L, 5-6 [10])	-		5.0	2 2	2	5	1	0	4.87	86	4/3	*at UAB (W, 10-4)	-	-	2.2	5 4	1 4	3	3	0 6.14	74
4/11 4/17	*#4 MISSISSIPPI STATE (L, 10-1 *at Alabama (L, 9-10)	19) L -	-		7 9 4 3		1 0	9 0	0 0	8.57 9.27	44 29	4/9 4/16	*ALABAMA STATE (L, 2-3) GEORGIA TECH (W, 12-8)	-	-			0 0	0 1		5.00 1 5.40	
4/21 4/25	JAX STATE (W, 8-7 [10]) #10 FLORIDA (W, 10-8 [7])	- W	-		3 O 3 2		0 1	3 0	0 0	8.06 7.94	55 43	4/21 4/27	at Mississippi State (L, 3-4 [8]) at LSU (L, 2-3)	L		0.2 0.2		1 1	1 0		5.59 5.46	
4/30	at #20 Georgia (W, 10-6 [14])	-	-	1.0	2 0	0	0	0	0	7.67	16	5/3	OLE MISS (L, 7-11)	-				1 4			1 6.25	
5/1 5/7	at #20 Georgia (W, 9-7) LSU (L, 6-9)	-	-		3 2 3 1		0	3 4	1 0	7.59 7.13	29 51		CAMERON KESHO	OCK'S	AUB	URN	APP	EARA	NCE	<u>s</u>		
5/12 5/14	at Samford (L, 1-6) TEXAS A&M (W, 5-4)	-	-		0 0		1 0	1 0	0	6.94 6.75	12 9	2023 - Date	FRESHMAN YEAR Opp (Res.)	DEC	05	ΙP	н Б	RER	BB :	SO HI	R ERA	NP
5/16	TEXAS A&M (W, 8-5) at Missouri (L, 6-7)	W	-	3.2	3 2 2 2	1	0	3	0	6.37 6.21	40 14	3/1	FLORIDA A&M (W, 18-8) SOUTHEASTERN (L, 7-8)	-	-	0.0	2 4	1 4	1	0	99.00 36.00	10
5/22 5/25	vs. #11 Ole Miss (L, 4-7)	-	-		0 0		0		0	6.17	3	3/25	GEORGIA (L, 7-24 [8])	-	-	0.0	4 7	7 7	1	0	99.00	18
2022 -	- SOPHOMORE YEAR											4/30 5/20	at #2 South Carolina (L, 7-8) MISSOURI (W, 9-7)	-	-			0 1 1	0		0 42.43 0 36.00	
<u>Date</u> 2/19	Opp (Res.) *vs. #12 Texas Tech (W, 2-1)	DEC W		IP 5.0				<u>50 F</u>	<u> 1R</u>	ERA 0.00	<u>NP</u> 81	2024	- SOPHMORE YEAR									
2/26	*YALE (W, 4-3)	-	-	3.0	7 3	3	0	2	0	3.38	47	Date	Opp (Res.)	DEC	QS			ER				
3/5 3/13	*RHODE ISLAND-G1 (W, 16-0) *MIDDLE TENNESSEE-G1 (W, 10-	-7) -	X -	6.2 1.0	0 0		1 1		0 0	1.84 1.72	89 12	2/27 3/9	SAMFORD (W, 12-3) AUSTIN PEAY (L, 6-15)	-	-	1.0 0.1		3 3	0 2		0.00 0.20.25	
3/29 4/2	JAX STATE (L, 2-5) *at #12 LSU (W, 6-4)	- W		1.2 6.0			0 2	0 1	0	1.56 2.31	13 92	3/16	GEORGIA TECH (W, 12-8)	-	-	1.0	0 0	0	0	1	11.57	20
4/10	*#12 VANDERBILT (W, 8-2) *at Mississippi State (W, 3-2)	W	Χ	9.0	8 2	1		8	0		104 110	2024	KONNER KEPLING - FRESHMAN YEAR	GER'S	AUE	URN	APP	EAR/	ANCE	<u>s</u>		
4/16 4/24	*SOUTH CAROLINA (W, 2-0)	W	Χ	7.0	7 0	0	0	4	0	1.71	89	Date	Opp (Res.)		QS			R ER				
5/1 5/7	*at #1 Tennessee (L, 3-5) *#3 ARKANSAS (L, 4-7)	L L		7.1 2.2			1 0	2 0	2 1	2.30 2.98	91 53	3/9	vs. Wichita State (W, 19-8 [7]) AUSTIN PEAY (L, 6-15)	-	-		4 3		0 3		0 40.50 0 20.25	
5/21 6/4	*at Kentucky (L, 3-6) *FLORIDA STATE (W, 21-7)	- W		5.0 6.0				3 4	0	2.74 2.90	79 96		CONNER McBRII	DE'S A	UBU	RN A	PPE	ARAN	NCES			
6/12	*at #3 Oregon State (L, 3-4)	L	-	5.1	7 3	2	0	5	2	2.95	77		- FRESHMAN YEAR								. FD.4	ND
6/18	*vs. Ole Miss (L, 1-5)	L	-	5.0	/ 4	4	1	/	1	3.22	73	<u>Date</u> 2/20	Opp (Res.) *UAB (W, 7-2)	-	-	3.2	2 ′	R <u>ER</u> 1 1	2	4	2.45	59
2023 - Date	- <u>JUNIOR YEAR</u> Opp (Res.)	DEC	QS	ΙP	H R	ER	ВВ	SO 1	НR	ERA	NP	2/27 3/6	*SAMFORD (W, 12-3) *AIR FORCE (W, 8-4)	W	-			1 1	0		0 2.08 1 2.63	
2/18	*INDIANA (W, 6-1)	W	-	5.0	2 0	0	0	1	0	0.00	41	3/12 3/21	*vs. Troy (W, 8-2) *#1 ARKANSAS (L, 0-1)	W L	-	5.0 4.0			2		1 2.41 1 2.25	
	- REDSHIRT JUNIOR YEAR	556	0.5		5			.			NB	3/28	*at #4 Texas A&M (L, 7-9)	-	-	3.0	6 6	6	2	3	2 4.21	70
<u>Date</u> 2/17	Opp (Res.) *EKU (W, 6-1)	W	- -	<u>IP</u> 5.0	<u>н к</u> 2 1		3 BB	<u>50 F</u> 2	1 <u>R</u> 0	0.00	<u>NP</u> 69	4/6 4/12	*#4 TENNESSEE (L, 2-12 [7]) #8 KENTUCKY (L, 1-9)	L -	-			5 5 2 2	2 2	2 7	1 5.60 1 5.34	
2/24 3/2	*vs. Wichita State (W, 19-8 [7]) *UCONN (L, 4-8)	W L	-		2 3 4 6		2 1	2	1 1	3.00 8.38	70 30	4/19 4/27	at Mississippi State (L, 1-8) at LSU (L, 2-3)	-	-			3 1 1 1			5.40 5.56	
3/17	*at #8 Vanderbilt (L, 6-9)	-	-	3.1	8 3	1	3	0	0	2.70	73	5/5	OLE MISS (W, 10-9)	-	-				1		0 6.11	
3/23 3/30	*#1 ARKANSAS (W, 8-6) *at #4 Texas A&M (L, 9-10 [12])	-	-	2.2	5 4 5 5	3	2	3 1	1 1	7.56 7.91	68 72		HAYDEN MURPH	HY'S A	UBU	RN A	PPE	ARA	NCES			
4/7 4/16	#4 TENNESSEE (L, 5-19 [7]) *GEORGIA TECH (W, 12-8)	-	-	2.0 3.2					1 0	9.28 9.72	48 66	2023 · Date	FRESHMAN YEAR Opp (Res.)	DEC	QS	ΙP	НБ	R ER	BB :	SO HI	R ERA	NP
	GRIFFIN GRAVI	ES' AL	JBUF	RN AF	PPEA	RAN	CES					2/19 2/26	INDIANA (L, 2-11) USC (T, 12-12)	-	-		1 (0 0	0 1		0.00	
	- FRESHMAN YEAR							כט ו	JD.	ED A	ND	3/5	LIPSCOMB (W.4-3) SOUTHEASTERN (L, 3-8)	-	-	1.2	3 ′	1 1	0	0	2.45	28
<u>Date</u> 2/20	Opp (Res.) UAB (W, 7-2)	W			1 0	0	0	2	0	0.00	<u>NP</u> 26	3/11 3/21	vs. South Alabama (W, 6-5)	-	-	0.2 2.0	3 2	2 2		0	2.08 1 4.26	32
2/27 3/6	SAMFORD (W, 12-3) AIR FORCE (W, 8-4)	-	-		1 2 2		2 1	0 2	0 0	3.86 3.00	22 22	4/2 4/7	at #2 Florida (L, 8-17) TEXAS A&M (L, 6-12)	-	-	1.0 3.0		5 5	2 1		2 9.82 3 10.45	
4/13 4/19	#8 KENTUCKY (L, 8-13) at Mississippi State (L, 1-8)	-		1.1 0.0					1 n	6.23 12.46	28 12	4/16 4/18	at Alabama (L, 1-6) SAMFORD (W, 13-3 [8])	- W	-			1 1	1 0		0 10.64 0 10.05	
7/15									Ü	12.40	12	4/23	*TROY (L, 7-8)	-	-	2.0	5 5	5 5	2	2	2 11.57	57
2023 -	<u>CHRISTIAN HERBER</u> - REDSHIRT JUNIOR YEAR	HULZ	′5 A	OBOF	KN AI	PEA	KAN	LES				5/5 5/13	#1 LSU (L, 0-3) at Ole Miss (W,13-5)	-	-	1.0 0.2		1 1	0 0		0 10.90 1 11.00	
<u>Date</u> 2/19	Opp (Res.) INDIANA (L, 2-11)	DEC -	QS -		H R		<u>BB</u>	<u>50 F</u>		ERA 20.25	<u>NP</u> 39	2024	- SOPHOMORE YEAR									
2/25 3/4	*USC (W, 12-6) *LIPSCOMB (W, 12-11)	-	-		5 3 6 4	2	1 1	4	1 2	8.44 9.72	68 60	<u>Date</u> 2/20	Opp (Res.) UAB (W, 7-2)	DEC -	QS -			<u>ER</u>			R ERA	
3/8	at Jacksonville State (W, 6-3)	-	-	0.1	1 1	0	0	1	0	9.35	13	2/24	vs. Wichita State (W, 19-8 [7])	-	-	1.0	1 (0 0	1	1	0.00	17
3/11 3/18	*SOUTHEASTERN (L, 7-8) at #3 Arkansas (L, 3-9)	L -	-		0 0		1 0	3	0	9.26 7.90	65 25	3/2 3/9	UCONN (L, 4-8) AUSTIN PEAY (L, 6-15)	-	-	0.1	0 ′	0 0	0 2		0.00 0 3.37	14
3/23 3/25	GEORGIA (W, 7-6 [11]) GEORGIA L, 7-24 [8])	-	-		2 1 2 2		0 1	0 2	0 0	7.02 6.75	25 25	3/15 4/3	at #8 Vanderbilt (L, 1-11) at UAB (W, 10-4)	-	-			2 2	1 0		7.36 3 4.76	
4/1 4/4	at #2 Florida (L, 5-12) at UAB (L, 5-6)	- L	-	2.0	5 0	0	1	3 1	0	6.10 6.26	33 32	4/9 4/16	ALABAMA STATE (L, 2-3) GEORGIA TECH (W, 12-8)	- W	-	1.0	1 1	1 0 1 1	1	1	0 4.05 1 4.70	18
4/7	TEXAS A&M (W, 10-9)	-	-	2.1	2 2	2	3	1	1	6.39	47	4/19	at Mississippi State (L, 1-8)	-	-	2.0	2 (0 0	2	1	3.72	28
4/11 4/16	at Georgia Tech (L, 8-12 [10]) *at Alabama (L, 1-6)	L	-		0 0		1 3	1 4	0 0	5.93 5.74	32 55	4/26 5/3	at LSU (L, 0-5) OLE MISS (L, 7-11)	-	-			0 0	1 0		3.37 3.55	
4/22 4/29	*MISS STATE (L, 10-11) at #2 South Carolina (W, 9-5)	-	-		3 0 3 1		1 4		0 0	4.95 4.69	78 92		CARSON MYER	S' AL	BUR	N AF	PEA	RANI	CES			
5/7	*#1 LSU (W, 12-2 [8]) *at Ole Miss (W, 13-5)	W	-	5.0	5 2	1	2	4	1	4.37 4.18	90 20	2024 Date	- JUNIOR YEAR Opp (Res.)					R ER		יו חפ	R ERA	NP
5/13		-	-	2.0	ıU	U	U	U	U	4.10	20	2/18	*EKU (W, 9-1)	W	Χ	6.0	2 (0 0	1	8	0.00	75
2024 - Date	- REDSHIRT SENIOR YEAR Opp (Res.)	DEC	QS	ΙP	H R	ER	ВВ	50 F	НR	ERA	NP	2/24 3/3	*vs. #10 Virginia (L, 4-6) *UCONN (W, 8-2)	L -	-			2 2 1 1	3 4) 1.74 1 1.88	
2/18 2/25	EKU (W, 9-1) vs. #10 Virginia (L, 4-6)	-	-	3.0	1 1 4 2	1	1	6	0	3.00 5.40	48 46	3/9 3/16	*AUSTIN PEAY (L, 6-15) *at #8 Vanderbilt (L, 5-13)	L L				1 4 1 4			2 3.63 1 4.79	
,,	AuburnBaseball			0	. 2	-	J	-	,	2.70	.0	13		_		5.1	7			² Basel		0,5
	AuburnTigers																				-	

2024 AUBURN BASEBALL GAME NOTES

3/23	#1 ARKANSAS (W, 8-6)	-	-	1.2	2	1	1	2	1	0	4.84	40
3/30	at #4 Texas A&M (L, 9-10 [12])	-	-	2.1	3	1	1	1	2	0	4.74	49
4/5	#4 TENNESSEE (W, 9-5)	W	-	3.2	3	0	0	3	4	0	4.13	63
4/11	#8 KENTCUKY (L, 5-6)	L	-	4.1	5	2	2	2	2	1	4.13	72
4/21	*at Mississippi State (L, 3-4 [8])	-	Χ	6.0	4	1	1	1	5	0	3.72	89
4/28	*at LSU (W, 7-5)	-	-	4.0	5	4	4	1	1	1	4.22	72
5/5	*OLE MISS (W, 10-9)	-	-	0.2	4	5	5	2	0	2	5.19	28

3/28	at #4 Texas A&M (L, 7-9)	-	-	2.2	1	0	0	0	3	0	2.77	31
4/5	*#4 TENNESSEE (W, 9-5)	-	-	1.1	6	5	5	0	3	2	5.65	30
4/11	*#8 KENTUCKY (L, 5-6)	-	-	2.1	5	4	2	1	1	0	5.94	63
4/19	*at Mississippi State (L, 1-8)	L	-	4.0	5	2	2	1	1	1	5.66	45
4/26	*at LSU (L, 0-5)	L	-	5.2	3	2	2	0	9	2	5.13	80
5/3	*OLE MISS (L. 7-11)	- 1	_	3 0	6	5	5	1	2	2	6 14	54

DREW NELSON'S AUBURN APPEARANCES

2023 -	FRESHMAN YEAR											
Date	Opp (Res.)	DEC	QS	ΙP	Н	R	ER	BB	50	HR	ERA	NP
2/19	*INDIANA (L, 2-11)	L	-	0.2	2	4	4	3	0	1	54.00	32
2/26	USC (T, 12-12)	-	-	1.2	4	4	4	0	1	0	30.86	26
3/11	SOUTHEASTERN (L, 7-8)	-	-	2.2	2	2	1	1	3	0	16.20	43
3/17	at #3 Arkansas (L, 2-7)	-	-	1.2	0	0	0	1	5	0	12.15	30
3/21	*vs. South Alabama (W, 6-5)	W	-	4.0	1	0	0	1	2	0	7.59	65
3/28	*NORTH ALABAMA (W, 14-1 [7])	W	Χ	7.0	3	1	1	1	7	0	5.09	93
4/2	at #2 Florida (L, 8-17)	L	-	1.0	1	3	3	3	1	0	6.27	29
4/6	TEXAS A&M (L, 5-9)	-	-	0.2	1	0	0	0	1	0	6.05	9
4/7	TEXAS A&M (L, 6-12)	-	-	2.1	0	0	0	3	2	0	5.40	39
4/15	*at Alabama (L, 2-4)	L	-	1.0	2	3	3	3	1	0	6.35	38
4/18	SAMFORD (W, 13-3 [8])	-	-	1.2	1	0	0	0	1	0	5.92	23
4/22	MISS STATE (L, 10-11)	-	-	1.0	1	2	2	2	1	1	6.39	19
4/23	TROY (L, 7-8)	-	-	0.2	1	1	1	1	0	0	6.58	14
4/30	*at #2 South Carolina (L, 7-8)	-	-	0.0	1	1	1	0	0	0	6.92	3
5/7	#1 LSU (W, 12-2 [8])	S	-	3.0	1	0	0	0	3	0	6.21	40
5/13	at Ole Miss (W,13-5)	W	-	2.0	2	0	0	0	1	0	5.81	27
5/20	*MISSOURI (W, 9-7)	-	-	0.2	1	3	3	1	2	1	6.54	27
5/24	vs. Vanderbilt (L, 4-6)	-	-	1.0	2	0	0	0	1	0	6.34	19
2024	CODUOMODE VEAD											
	SOPHOMORE YEAR	DEC	QS	ΙP	Н	п	ER	DD	co	HR	ERA	NP
<u>Date</u> 3/10	Opp (Res.) AUSTIN PEAY (W, 24-5 [7])	יבר	- -	0.2	1	0	0	1	<u>30</u>	0	0.00	22
4/16	GEORGIA TECH (W, 12-8)	-	-	1.0	1	0	0	0	2	0	0.00	15
	OLE MISS (L, 7-11)	-	-	0.1	0	0	0	1	1	0	0.00	9
5/3	ULE MI33 (L, /-II)	-	-	U.I	U	U	U	- 1	- 1	U	0.00	9

ALEX PETROVIC'S AUBURN APPEARANCES

<u> 2024 - </u>	- FRESHMAN YEAR											
Date	Opp (Res.)	DEC	QS	ΙP	Н	R	ER	BB	50	HR	ERA	NP
3/9	AUSTIN PEAY (L, 6-15)	-	-	1.0	1	1	0	1	2	0	0.00	26
3/19	vs. South Alabama (W, 2-1)	-	-	3.0	1	1	1	0	4	1	2.25	37
3/26	JAX STATE (W, 13-3 [7]	-	-	1.0	2	0	0	1	3	0	1.80	30
3/29	at #4 Texas A&M (L, 8-12)	-	-	1.1	5	2	2	0	2	2	4.26	46
4/3	at UAB (W, 10-4)	-	-	1.1	0	0	0	0	2	0	3.52	21
4/7	#4 TENNESSEE (L, 5-19 [7])	-	-	1.2	4	3	3	0	2	2	5.79	32
4/13	#8 KENTUCKY (L, 8-13)	-	-	1.2	1	1	1	1	2	0	5.73	30

BEN SCHORR'S AUBURN APPEARANCES

2024 - REDSHIRT JUNIOR YEAR												
Date	Opp (Res.)	DEC	QS	ΙP	Н	R	ER	BB	SO	HR	ERA	NP
3/10	AUSTIN PEAY (W, 24-5 [7])	-	-	0.1	0	0	0	0	1	0	0.00	3
3/29	at #4 Texas A&M (L, 8-12)	-	-	0.2	0	0	0	0	0	0	0.00	5
3/30	at #4 Texas A&M (L, 9-10 [12])	L	-	1.1	2	1	1	0	1	0	3.86	20
4/6	#4 TENNESSEE (L, 2-12 [7])	-	-	0.1	0	0	0	0	0	0	3.37	5
4/7	#4 TENNESSEE (L, 5-19 [7])	-	-	0.1	0	0	0	0	0	0	3.00	5
4/12	#8 KENTUCKY (L, 1-9)	-	-	0.1	1	1	1	0	0	1	5.40	11
4/13	#8 KENtUCKY (L, 8-13)	-	-	0.1	2	2	2	1	0	1	9.82	19

CAM TILLY'S AUBURN APPEARANCES 2024 - FRESHMAN VFAD

<u> 2024 - </u>	FRESHMAN YEAR												
Date	Opp (Res.)	DEC	QS	ΙP	Н	R	ER	BB	50	HR	ERA	NP	
2/16	EKU (W, 17-6 [7])	-	-	1.0	2	1	1	0	0	0	9.00	10	
2/20	UAB (W, 7-2)	-	-	1.0	0	0	0	0	1	0	4.50	7	
2/23	vs. #18 Iowa (W, 7-5)	W	-	2.0	1	0	0	0	3	0	2.25	29	
3/3	UCONN (W, 8-2)	W	-	4.0	3	1	1	1	2	0	2.25	49	
3/10	AUSTIN PEAY (W, 24-5 [7])	W	-	2.1	1	1	1	0	1	0	2.61	37	
3/16	at #8 Vanderbilt (L, 5-13)	-	-	1.2	6	7	7	3	2	0	7.50	49	
3/21	#1 ARKANSAS (I, 0-1)	-	-	2.2	0	0	0	1	2	0	6.14	45	
3/29	at #4 Texas A&M (L, 8-12)	-	-	0.1	2	4	3	1	0	1	7.80	21	
3/30	at #4 Texas A&M (L, 9-10 [12])	-	-	1.0	0	0	0	2	2	0	7.31	25	
4/7	#4 TENNESSEE (L, 5-19 [7])	-	-	1.0	1	0	0	1	2	0	6.88	31	
4/13	#8 KENTUCKY (L, 8-13)	-	-	0.2	2	4	4	2	0	0	8.66	26	
4/23	FLORIDA A&M (W, 11-1 [7])	-	-	2.0	0	0	0	0	4	0	7.78	23	
4/27	at LSU (L, 2-3)	-	-	3.0	2	0	0	2	7	0	6.75	57	
5/5	OLE MISS (W, 10-9)	-	-	1.2	0	0	0	1	1	0	6.29	21	

DYLAN WATTS' AUBURN APPEARANCES

2024 - SOPHOMORE YEAR											
Opp (Res.)	DEC	QS	ΙP	Н	R	ER	BB	50	HR	ERA	NP
UAB (W, 7-2)	-	-	1.0	2	1	1	1	0	0	9.00	16
SAMFORD (W, 12-3)	-	-	1.2	0	0	0	0	1	0	3.38	19
AIR FORCE (W, 8-4)	-	-	1.0	1	1	1	0	2	0	4.91	22
AUSTIN PEAY (L, 6-15)	-	-	2.1	6	3	0	0	4	0	3.00	45
at #8 Vanderbilt (L, 5-13)	-	-	2.1	4	2	2	0	2	0	4.32	38
vs. South Alabama (W, 2-1)	S	-	1.0	1	0	0	0	1	0	3.86	12
JAX STATE (W, 13-3 [7]	-	-	1.0	0	0	0	0	2	0	3.48	15
	Opp (Res.) UAB (W, 7-2) SAMFORD (W, 12-3)	Opp (Res.) DEC UAB (W, 7-2) - SAMFORD (W, 12-3) - AIR FORCE (W, 8-4) - AUSTIN PEAY (L, 6-15) - at #8 Vanderbilt (L, 5-13) - vs. South Alabama (W, 2-1) S	Opp (Res.) DEC QS UAB (W, 7-2) - - SAMFORD (W, 12-3) - - AIR FORCE (W, 8-4) - - AUSTIN PEAY (L, 6-15) - - at #8 Vanderbilt (L, 5-13) - - vs. South Alabama (W, 2-1) S -	Opp (Res.) DEC OS IP UAB (W, 7-2) - - 1.0 SAMFORD (W, 12-3) - - 1.2 AIR FORCE (W, 8-4) - - 1.0 AUSTIN PEAY (L, 6-15) - - 2.1 at #8 Vanderbilt (L, 5-13) - - 2.1 vs. South Alabama (W, 2-1) S - 1.0	Opp (Res.) DEC QS IP H UAB (W, 7-2) - 1.0 2 5 1.2 0 2 1.2 0 2 1.2 0 AIX FORCE (W, 8-4) - - 1.0 1 4 AUSTIN PEAY (L, 6-15) - 2 1 4	Opp (Res.) DEC QS IP H R UAB (W, 7-2) - - 1.0 2 1 SAMFORD (W, 12-3) - - - 1.2 0 0 AIR FORCE (W, 8-4) - - - 1.0 1 1 AUSTIN PEAY (L, 6-15) - - 2.1 6 3 at #8 Vanderbilt (L, 5-13) - - 2.1 4 0 vs. South Alabama (W, 2-1) S - 1.0 1 0	Opp (Res.) DEC QS IP H R ER UAB (W, 7-2) - - - 1.0 2 1 1 1 1 1 1 1 0	Opp (Res.) DEC QS IP H R ER BB UAB (W, 7-2) - - 1.0 2 1 1 1 1 1 1 1 1 0	Opp (Res.) DEC 05 IP H R ER BB SO UAB (W, 7-2) - - - 1.0 2 1 1 1 0 0 0 0 0 0 0 0 1 1 0 0 0 0 0 0 0 1 1 0 0 0 0 2 2 0 <td< td=""><td>Opp (Res.) DEC VS IP H R ER BB SO HR UAB (W, 7-2) - - - 1.0 2 1 1 1 0 0 0 0 0 1 0 0 A 1 0 0 0 1 1 0 <t< td=""><td>Opp (Res.) DEC QS IP H R BB SO HR ERA UAB (W, 7-2) - - 1.0 2 1 1 1 0 0 9.00 SAMFORD (W, 12-3) - - 1.2 0 0 0 0 1 0 3.38 AIR FORCE (W, 8-4) - - 1.0 1 1 1 0 2 0 4.91 AUSTIN PEAY (L, 6-15) - - 2.1 6 3 0 0 4 0 3.00 at #8 Vanderbilt (L, 5-13) - - 2.1 4 2 2 0 2 0 4.32 vs. South Alabama (W, 2-1) 5 - 1.0 1 0 0 0 1 0 3.86</td></t<></td></td<>	Opp (Res.) DEC VS IP H R ER BB SO HR UAB (W, 7-2) - - - 1.0 2 1 1 1 0 0 0 0 0 1 0 0 A 1 0 0 0 1 1 0 <t< td=""><td>Opp (Res.) DEC QS IP H R BB SO HR ERA UAB (W, 7-2) - - 1.0 2 1 1 1 0 0 9.00 SAMFORD (W, 12-3) - - 1.2 0 0 0 0 1 0 3.38 AIR FORCE (W, 8-4) - - 1.0 1 1 1 0 2 0 4.91 AUSTIN PEAY (L, 6-15) - - 2.1 6 3 0 0 4 0 3.00 at #8 Vanderbilt (L, 5-13) - - 2.1 4 2 2 0 2 0 4.32 vs. South Alabama (W, 2-1) 5 - 1.0 1 0 0 0 1 0 3.86</td></t<>	Opp (Res.) DEC QS IP H R BB SO HR ERA UAB (W, 7-2) - - 1.0 2 1 1 1 0 0 9.00 SAMFORD (W, 12-3) - - 1.2 0 0 0 0 1 0 3.38 AIR FORCE (W, 8-4) - - 1.0 1 1 1 0 2 0 4.91 AUSTIN PEAY (L, 6-15) - - 2.1 6 3 0 0 4 0 3.00 at #8 Vanderbilt (L, 5-13) - - 2.1 4 2 2 0 2 0 4.32 vs. South Alabama (W, 2-1) 5 - 1.0 1 0 0 0 1 0 3.86



SUPERLATIVES AND MISCELLANEOUS NOTES

STARTS BY	POSIT	ION
STARTING PITCH	ER	
Chase Allsup	9	5-4
Carson Myers	8	4-4
Joseph Gonzalez	7	4-3
Conner McBride	7	4-3
Christian Herberh		4-1
Dylan Watts	5	1-4
Tanner Bauman	4	0-4
Will Cannon	1	0-4
	'	0 1
CATCHER		
Ike Irish	24	15-9
Cale Stricklin	11	2-9
Carter Wright	11	5-6
FIRST BASE		
Cooper McMurray	45	22-23
Gavin Miller	1	0-1
SECOND BASE		
Javon Hernandez	25	13-12
Caden Green	12	5-7
Deric Fabian	8	4-4
Eric Guevara	1	0-1
Elic Guevala		0 1
THIRD BASE		
Deric Fabian	23	11-12
Eric Guevara	11	4-7
Gavin Miller	8	5-3
Caden Green	4	2-2
SHORTSTOP		
Cooper Weiss	45	21-24
Caden Green	1	1-0
	·	. 0
LEFT FIELD		
Mason Maners	35	19-16
Cade Belyeu	7	3-4
Kaleb Freeman	3	0-3
Bobby Peirce	1	0-1
CENTER FIELD		
Chris Stanfield	43	20-23
Cade Belyeu	2	1-1
•		
RIGHT FIELD	77	10 11
Bobby Peirce	27	16-11
Cade Belyeu	10	2-8
Ike Irish	7	2-5
Cole Edwards	1	1-0
Kaleb Freeman	1	1-0
DESIGNATED HIT	TER	
Christian Hall	25	14-11
Ike Irish	7	2-5
Gavin Miller	6	2-4
Carter Wright	3	1-2
Cole Edwards	2	2-0
Mason Maners	2	1-1
Kaleb Freeman	1	0-1
		-

	2024 AUBURN & OPPONENT I	HIGHS
TEAM BATTING	AUBURN	OPPONENT
Runs in a game	24, vs. APSU [7] (3/10)	19, Tennessee (4/7)
Runs in an inning	8, three times	7, Tennessee [2nd] (4/7)
Most Hits in a game	17, at Texas A&M (3/30)	17, Vandy (3/16-17))
Fewest Hits in a game	2, two times	2, Florida A&M (4/23)
Hits in an inning	7, at UAB [8th] (4/3)	5, WSU [5th] (2/24)
2B in a game	7, vs. APSU (3/10)	6, Tennessee (4/7)
3B in a game	2, two times	1, five times
HR in a game	4, two times	6, three times
SB in a game	6, vs. EKU (2/18)	6, UConn (3/2-Gm 2)
LOB in a game K in a game	14, three times 17, vs. Arkansas (3/21)	15, two times
BB in a game	16, vs. WSU (2/24)	14, two times 9, two times
	AUDUDN	OPPONENT
TEAM PITCHING	AUBURN 14, two times	OPPONENT 17, Arkansas (3/21)
K in a game BB in a game	9, three times	16, WSU (2/24)
Pitchers used	8, at Texas A&M (3/30)	9, two times
Total Quality Starts	8, at rexas A&M (3/30) 4	9, two times
Total Quality Starts	7	,
TEAM FIELDING	AUBURN	OPPONENT
Errors in a game	7, vs. APSU (3/9)	3, two times
DP turned in a game	3, vs. EKU (2/17)	2, three times
IND. BATTING	AUBURN	OPPONENT
Hits in a game	4, three times	4, four times
Runs in a game	4, three times	4, three times
2B in a game	3, McMurray vs. APSU (3/10)	2, four times
3B in a game	1, nine times	1, five times
HR in a game	2, three times	2, six times
RBI in a game	6, McMurray vs. WSU (2/24)	7, Stark [UT] (4/7)
XBH in a game	4, McMurray vs. APSU (3/10)	3, two times
SB in a game	4, Weiss two times	3, Tammaro [UConn] (3/2-Gm 2)
BB in a game	4, Weiss vs. Samford (2/27)	3, six times
HBP in a game	2, three times	2, three times
K in a game	4, five times	4, Bargo [UT] (4/5)
Hitting Streak	16, Irish (3/9-4/5)	3, 37 times
Consec. G w/HR	4, Irish (3/23-29)	3, four times
IND. PITCHING	AUBURN	
K by a starter	9, Watts at LSU (4/26)	12, Smith [ARK] (3/21)
K by a reliever	9, Allsup vs. Ole Miss (5/5)	6, two times
BB by a starter	4, Myers vs. UConn (3/3)	5, two times
BB by a reliever	4, McBride at MSU (4/19)	4, Lawson [EKU] (2/16) 7.0. five times
IP by a starter IP by a reliever	6.0, four times 4.2, two times	5.1, Van Emon [Uconn] (3/2-Gm 2)
,	,	5.1, va. 2.1.0. [ecc] (5/2 c2)
MISCELLANEOUS	AUBURN	
Biggest comeback win Biggest blown lead loss	5, vs. Ole Miss (5/5)	
Largest margin of victor		
Largest margin of defea		
Longest game, Time	4:46, at Texas A&M (3/30)	
Longest game, Time (9		
Shortest game, Time (9		
Longest game, Innings	12, at Texas A&M (3/30)	
Largest crowd, Home	5,566, vs. Tennessee (4/6)	
Largest crowd, Road	13,357, at Miss. State (4/19)	
Largest crowd, Neutral	6,138, vs. Troy (3/12)	
3	-,,, \-,,	

STARTS BY	ORD!	ER
LEADOFF Cooper Weiss Mason Maners Chris Stanfield Javon Hernandez	29 9 5 3	13-16 4-5 2-3 3-0
Ike Irish Cooper Weiss Mason Maners Christian Hall Deric Fabian Cooper McMurray Kaleb Freeman	25 8 5 3 2 2	11-14 3-5 4-1 2-1 2-0 0-2 0-1
aRD SPOT Bobby Peirce Cooper McMurray Ike Irish Carter Wright Deric Fabian Gavin Miller	17 13 12 2 1	10-7 3-10 8-4 1-1 0-1 0-1
CLEANUP Cooper McMurray Cade Belyeu Gavin Miller Bobby Peirce Christian Hall Chris Stanfield Carter Wright Mason Maners Cale Stricklin	23 5 5 2 2 1 1	13-10 2-3 2-3 4-1 1-1 0-2 1-1 0-1 0-1
chris Stanfield Deric Fabian Cooper McMurray Cade Belyeu Christian Hall Bobby Peirce Mason Maners Gavin Miller Kaleb Freeman Javon Hernandez Ike Irish Cooper Weiss Carter Wright	12 9 7 3 3 2 2 1 1 1	4-8 6-3 6-1 1-2 1-2 1-2 0-2 2-0 0-1 0-1 0-1
GTH SPOT Christian Hall Chris Stanfield Mason Maners Carter Wright Cade Belyeu Cooper Weiss Javon Hernandez Gavin Miller Deric Fabian Kaleb Freeman Caden Green Eric Guevara Bobby Peirce Cale Stricklin	10 86 54 32 22 1 1 1	6-4 5-3 3-3 2-3 0- 1-2 1-1 0-2 1-0 1-0 1-0 0-1
TH SPOT Chris Stanfield Mason Maners Deric Fabian Cade Belyeu Christian Hall Cooper Weiss Carter Wright Kaleb Freeman Caden Green Eric Guevara Cole Edwards Javon Hernandez Gavin Miller Bobby Peirce Cale Stricklin	11 65 43 33 22 22 1 1	7-4 3-3 1-4 2-2 2-1 3-0 1-2 0-2 0-2 1-0 1-0 1-0 0-1
Mason Maners Deric Fabian Eric Guevara Chris Stanfield Caden Green Christian Hall Cade Belyeu Gavin Miller Cole Edwards Javon Hernandez Bobby Peirce Cale Stricklin Carter Wright	8665443322111	6-2 2-4 2-4 2-3 1-3 3-1 1-2 1-2 2-0 1-1 1-0
aTH SPOT Javon Hernandez Caden Green Cale Stricklin Deric Fabian Eric Guevara Gavin Miller Chris Stanfield Cooper Weiss	16 10 7 7 3 1 1	7-9 6-4 1-6 4-3 1-2 1-0 1-0





PITCHING NOTES

2024 BULLPEN BY NU	MBERS
Total App	150
Saves/Opp	6/8
IR/IRS	113/43
BA Against	.275
ERA	5.50
CA\(()	ES/OPP
ohn Armstrong	2/2
Will Cannon	1/2
Parker Carlson	1/2
Christian Herberholz	1/1
Dylan Watts	1/1
,	·
INHERITED RUNNERS/S	
ohn Armstrong	14/6
Tanner Bauman	15/2
Will Cannon	4/1
Parker Carlson	24/10
Zach Crotchfet	5/3
Griffin Graves	2/2
Christian Herberholz	5/4
Konner Keplinger	2/0
Hayden Murphy	4/2
Carson Myers	4/2
Drew Nelson	4/2
Alex Petrovic	4/3
Ben Schorr	9/2
Cam Tilly	4/1
Dylan Watts	12/3
1ST BATTER FACED/R	
Chase Allsup	2/1
ohn Armstrong	17/10
Tanner Bauman	14/12
Will Cannon	13/8
Parker Carlson	19/14
Konner Copeland	1/1
Zach Crotchfelt	7/2
oseph Gonzalez	1/0
Griffin Graves	5/2
Christian Herberholz	8/3
Conner Keplinger	2/2
Cameron Keshock	3/3
Conner McBride	4/3
Hayden Murphy	11/7
Carson Myers	4/2
Drew Nelson	3/1
Alex Petrovic	7/4
Ben Schorr	7/5
Cam Tilly	14/10
Dylan Watts	8/6
REL	
Drew Nelson	0.00
Dylan Watts	2.77
Carson Myers	3.00
Parker Carlson	3.18
ohn Armstrong	3.41
Hayden Murphy	3.55
Chase Allsup	4.82
Alex Petrovic	5.73
Tanner Bauman	6.00
Will Cannon	6.00
Zach Crotchfelt	6.14
Cam Tilly	6.29
Conner McBride	7.88
Christian Herberholz	8.79
Ben Schorr	9.82
Cameron Keshock	11.57
Griffin Graves	12.46
Konner Copeland	18.00
Konner Keplinger	20.25
loseph Gonzalez	22.50

2024 Auburn Baseball
Team Game-by-Game for Auburn (as of May 06, 2024)
Pitching (All games)

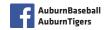
Date	Opponent	ip	h	,	er	bb	SO	2b	3b	hr	wp	bk	hbp	dp	ibb	score	w-l	SV	ега
Feb 16	EKU	7.0	7	6	4	0	6	1	0	2	1	0	0	1	0	17-6	1-0	0	5.14
Feb 17	EKU	9.0	4	1	0	6	9	2	0	0	1	0	2	3	0	6-1	2-0	0	2.25
Feb 18	EKU	9.0	3	1	1	2	14	0	1	0	0	0	0	0	0	9-1	3-0	1	1.80
Feb 20	UAB	9.0	6	2	2	3	11	0	0	0	0	0	1	0	0	7-2	4-0	1	1.85
Feb 23	vs lowa	9.0	9	5	5	3	12	1	1	1	1	0	1	0	0	7-5	5-0	1	2.51
Feb 24	vs Wichita State	7.0	10	8	8	5	6	2	0	1	3	0	5	1	0	19-8	6-0	1	3.60
Feb 25	vs Virginia State	9.0	11	6	6	3	8	3	0	0	1	0	2	0	0	4-6	6-1	1	3.97
Feb 27	SAMFORD	9.0	4	3	2	2	7	1	0	0	1	0	0	0	0	12-3	7-1	1	3.71
Mar 02	UCONN	9.0	6	1	1	3	8	2	0	1	1	0	1	2	0	8-1	8-1	2	3.39
Mar 02	UCONN	9.0	12	8	8	3	12	1	0	2	2	0	1	0	0	4-8	8-2	2	3.87
			7	2	2	7	3	1	0	1	0	0	0	2	0	8-2	9-2	2	3.69
Mar 03 Mar 06	UCONN AIR FORCE	9.0	12	4	4	1	11	3	0		0	1	2	0	0	8-4	10-2	2	3.72
Mar 08	AUSTIN PEAY	9.0	9	6	6	3	11	0	0	1	1	0	1	0	0	7-6	11-2	2	3.72
					8	9		4	0	2	0	0	3	0	0		11-2	2	
Mar 09	AUSTIN PEAY	9.0	16	15			10									6-15			4.20
Mar 10	AUSTIN PEAY	7.0	6	5	4	5	8	1	0	1	3	0	2	0	0	24-5	12-3	2	4.26
Mar 12	vs Troy	9.0	4	2	10	3	9	0	0	2	0	0	1	1	0	8-2	13-3	2	4.11
*Mar 15	at Vanderbilt	7.2	13	11		5	8		1	1	3		-		0	1-11	13-4	2	4.51
*Mar 16	at Vanderbilt	8.0	17	13	13	7	8	4	1	1	3	0	3	0	0	5-13	13-5	2	5.04
*Mar 17	at Vanderbilt	8.0	17	9	7	5	5	2	0	0	0	0	2	1	0	6-9	13-6	2	5.18
Mar 19	vs South Alabama	9.0	5	1	1	1	13	2	0	1	0	0	0	0	0	2-1	14-6	3	4.96
*Mar 21	ARKANSAS	9.0	6	1	1	3	8	0	0	1	2	0	2	2	0	0-1	14-7	3	4.76
*Mar 22	ARKANSAS	9.0	8	6	4	2	11	0	0	2	0	0	2	1	0	5-6	14-8	3	4.72
*Mar 23	ARKANSAS	9.0	10	6	6	5	7	2	1	1	0	0	2	0	0	8-6	15-8	4	4.78
Mar 26	JACKSONVILLE ST	7.0	7	3	3	4	14	2	0	1	0	0	0	0	0	13-3	16-8	4	4.75
*Mar 28	at Texas A&M	8.0	10	9	9	5	8	3	0	2	0	0	2	0	0	7-9	16-9	4	4.95
*Mar 29	at Texas A&M	8.0	16	12	.10	3	9	5	0	5	0	0	0	0	0	8-12	16-10	4	5.18
*Mar 30	at Texas A&M	11.1	16	10	8	9	9	3	0	2	0	0	1	2	1	9-10	16-11	4	5.24
Apr 03	at UAB	9.0	6	4	4	5	11	1	0	0	2	0	1	1	0	10-4	17-11	4	5.19
*Apr 05	TENNESSEE	9.0	10	5	5	4	13	2	0	2	1	0	0	1	0	9-5	18-11	5	5.18
*Apr 06	TENNESSEE	7.0	13	12	12	5	6	3	0	6	1	0	0	0	0	2-12	18-12	5	5.46
*Apr 07	TENNESSEE	7.0	16	19	18	7	7	6	0	6	1	0	4	1	0	5-19	18-13	5	5.93
Apr 09	ALABAMA STATE	9.0	8	3	2	2	9	1	0	2	1	0	0	1	0	2-3	18-14	5	5.80
*Apr 11	KENTUCKY	9.0	10	6	4	3	3	3	0	1	0	0	1	0	0	5-6	18-15	5	5.74
*Apr 12	KENTUCKY	9.0	14	9	9	2	9	3	0	6	2	0	2	0	0	1-9	18-16	5	5.85
*Apr 13	KENTUCKY	9.0	13	13	13	9	9	2	0	4	1	0	0	0	0	8-13	18-17	5	6.06
Apr 16	GEORGIA TECH	9.0	10	8	8	3	10	1	0	2	1	0	0	0	0	12-8	19-17	5	6.12
*Apr 19	at Mississippi State	8.0	10	8	6	8	4	4	0	1	1	0	2	2	0	1-8	19-18	5	6.13
*Apr 21	at Mississippi State	6.0	11	3	2	3	5	0	0	0	0	0	0	0	0	1-3	19-19	5	6.07
*Apr 21	at Mississippi State	7.2	9	4	4	2	5	2	0	0	2	0	0	0	1	3-4	19-20	5	6.04
Apr 23	FLORIDA A&M	7.0	2	1	1	1	12	1	0	0	1	0	0	0	0	11-1	20-20	5	5.94
*Apr 26	at LSU	8.0	9	5	5	1	12	2	0	2	0	0	1	0	0	0-5	20-21	5	5.94
*Apr 27	at LSU	8.2	10	3	3	5	13	2	0	2	0	0	1	0	2	2-3	20-22	5	5.87
*Apr 28	at LSU	9.0	8	5	5	4	6	1	0	1	0	0	0	0	0	7-5	21-22	6	5.85
*May 03	OLE MISS	9.0	14	11	11	5	11	5	0	3	0	0	0	1	0	7-11	21-23	6	5.97
*May 04	OLE MISS	9.0	6	5	4	5	10	1	0	1	0	0	1	0	0	4-5	21-24	6	5.92
*May 05	OLE MISS	9.0	11	9	9	5	12	2	0	3	1	0	0	0	1	10-9	22-24	6	5.99
Totals		390.1	441	289	260	186	412	89	5	74	38	1	49	23	5	318-289	22-24	6	5.99

AUBURN STARTING PITCHER BREAKDOWN

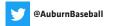
Starter	GS	Quality Starts	Run Support	RS/ Start	Auburn Record
Allsup	9	2	34	3.8	5-4
Myers	8	2	27	3.4	4-4
Gonzalez	7		34	4.9	4-3
McBride	7		24	3.4	4-3
Herberholz	5		16	3.2	4-1
Watts	5		7	1.4	1-4
Bauman	4		13	3.3	0-4
Cannon	1		3	3.0	0-1

Auburn Ove	erall Ra	nkings	Auburn SEC-Only Rankings								
Category	Rank	No.	Category	Rank	No.						
ERA	12th	5.99	ERA	14th	7.92						
Орр ВА	14th	.283	Орр ВА	14th	.326						
Hits Allowed	14th	441	Hits Allowed	14th	277						
Walks	8th	186	Walks	12th	112						
Strikeouts	12th	412	Strikeouts	T-11th	198						

	AUBURN PITCHING BREAKDOWN																				
STARTERS	9-13	6.61	174.1	206	141	128	67	154	42	.293	HOME	16-12	5.70	240.0	250	171	152	109	261	52	.265
RELIEVERS	13-11	5.50	216.0	235	148	132	119	258	32	.275	ROAD	2-11	7.21	107.1	152	96	86	62	103	17	.333
TOTALS	22-24	5.99	390.1	441	289	260	186	412	74	.283	NEUT.	4-1	4.60	43.0	39	22	22	_15	_48_	5	244_



Joseph Gonzalez 22.50





HITTING NOTES

202	4 1	1UL	JI-	ніт	GAMES
	2	3	4	5+	Total
Cooper McMurray	10	3	1	-	14
Cooper Weiss	8	5	-	-	13
lke İrish	8	4	1	-	13
Chris Stanfield	11	2	-	-	13
Mason Maners	8	1	-	-	9
Deric Fabian	6	2	-	-	8
Carter Wright	5	-	1	-	6
Bobby Peirce	3	2	-	-	5
Christian Hall	4	-	-	-	4
Cade Belyeu	2	1	-	-	3
Caden Green	3	-	-	-	3
Javon Hernandez	2	1	-	-	3
Gavin Miller	3	-	-	-	3
Cale Stricklin	1	1	-	-	2
Eric Guevara	-	1	-	-	1

CAREER AUBUR	NΝ	1UL	II-	HIT	GAMES
	2	3	4	5+	Total
lke Irish	26	12	3	-	41
Bobby Peirce	20	10	1	1	32
Chris Stanfield	22	3	-	-	25
Cooper McMurray	15	5	1	-	21
Cooper Weiss	8	5	-	-	13
Caden Green	10	-	-	-	10
Mason Maners	8	1	-	-	9
Deric Fabian	6	2	-	-	8
Carter Wright	6	-	1	-	7
Christian Hall	4	-	-	-	4
Gavin Miller	4	-	-	-	4
Cade Belyeu	2	1	-	-	3
Javon Hernandez	2	1	-	-	3
Cale Stricklin	1	1	-	-	2
Eric Guevara	-	1	-	-	1

202	4 N	4UL	TI-	RBI	GAMES
	2	3	4	5+	Total
Cooper McMurray	6	5	3	1	15
lke Irish	6	3	2	1	12
Cooper Weiss	4	3	2	-	9
Deric Fabian	2	4	1	-	7
Bobby Peirce	1	4	-	-	5
Cade Belyeu	2	2	-	-	4
Christian Hall	3	1	-	-	4
Mason Maners	1	2	-	-	3
Caden Green	2	1	-	-	3
Kaleb Freeman	2	-	-	-	2
Eric Guevara	1	1	-	-	2
Cale Stricklin	2	-	-	-	2
Javon Hernandez	1	-	-	-	1
Gavin Miller	-	-	-	1	1
Chris Stanfield	-	-	1	-	1
Carter Wright	1	-	-	-	1

CAREER AUBUR	N M	IUL	JI-	RBI	GAMES
	2	3	4		Total
Cooper McMurray	13	9	4	3	29
lke Irish	15	6	3	2	26
Bobby Peirce	9	8	-	-	17
Cooper Weiss	4	3	2	-	9
Deric Fabian	2	4	1	-	7
Caden Green	5	2	-	-	7
Chris Stanfield	6	-	1	-	7
Cade Belyeu	2	2	-	-	4
Christian Hall	3	1	-	-	4
Mason Maners	1	2	-	-	3
Carter Wright	3	-	-	-	3
Kaleb Freeman	2	-	-	-	2
Eric Guevara	1	1	-	-	2
Gavin Miller	1	-	-	1	2
Cale Stricklin	2	-	-	-	2
Javon Hernandez	1	-	-	-	1

CARFFE	ΔΙΙΙ	BURN STARTS
	reer	
Bobby Peirce	113	-
lke Irish	96	3
Cooper McMurray	86	1
Chris Stanfield	84	7
Caden Green	65	5
Cooper Weiss	45	30
Mason Maners	37	1
Deric Fabian	31	1
Christian Hall	25	-
Javon Hernandez	25	-
Carter Wright	21	4
Cade Belyeu	19	12
Gavin Miller	19	-
Eric Guevara	12	-
Cale Stricklin	11	-
Kaleb Freeman	4	-
Cole Edwards	3	-

Auburn Ove	erall SEC R Rank	ankings No.		Auburn S Category	EC-Only Ra Rank	nkings No.
Avg.	12th	.269		Avg.	11th	.245
Hits	14th	400		Hits	11th	195
2B	T-9th	79		2B	T-9th	36
HR	10th	65		HR	13th	21
BB	9th	246		BB	11th	89
	Auburn Ove Category Avg. Hits 2B HR	Auburn Overall SEC R Category Rank Avg. 12th Hits 14th 2B T-9th HR 10th	Auburn Overall SEC Rankings Category Rank No. Avg. 12th .269 Hits 14th 400 2B T-9th 79 HR 10th 65	Auburn Overall SEC Rankings Category Rank No. Avg. 12th .269 Hits 14th 400 2B T-9th 79 HR 10th 65	Auburn Overall SEC Rankings Auburn S Category Rank No. Category Avg. 12th .269 Avg. Hits 14th 400 Hits 2B T-9th 79 2B HR 10th 65 HR	Auburn Overall SEC Rankings Auburn SEC-Only Rank Category Rank No. Category Rank Avg. 12th .269 Avg. 11th Hits 14th 400 Hits 11th 2B T-9th 79 2B T-9th HR 10th 65 HR 13th

No.	Plaver (#)	2024 AUBURN HOM Opponent (Date)	<u>IE RUNS</u> On	Outs	Inr	ı. Pitcher
1	Chris Stanfield (1)	EKU (2/16)	2	2	1	Milburn (L)
2	Ike Irish (1)	EKU (2/16)	Ō	2	4	Lawson (R)
3	Cooper McMurray (1)	EKU (2/17)	1	2	3	Hall (L)
4	Bobby Peirce (1)	EKU (2/17)	0	1	8	Walton (R)
5	Christian Hall (1)	EKU (2/18)	1	1	2	Yates (R)
6	Ike Irish (2)	UAB (2/20)	0	0	3	Shelton (R)
7	Mason Maners (1)	lowa (2/23)	0	0	7	Whitlock (R)
8 9	Bobby Peirce (2)	lowa (2/23)	1	2	7 8	Whitlock (R)
10	Christian Hall (2)	Iowa (2/23) Wichita State (2/24)	0 3	0	1	Voelker (R) LaPour (R)
11	Cooper McMurray (2) Bobby Peirce (3)	Wichita State (2/24)	1	1	2	LaPour (R)
12	Deric Fabian (1)	Virginia (2/25)	Ö	i	8	Tonas (L)
13	Cooper McMurray (3)		1	i	1	Malone (R)
14	Christian Hall (3)	Samford (2/27)	2	1	3	Flood (R)
15	Mason Maners (2)	Samford (2/27)	0	1	7	Manley (R)
16	Cooper Weiss (1)	UConn (3/2 - Gm 1)	0	0	3	Coe (L)
17	Bobby Peirce (4)	UConn (3/2 - Gm 1)	1	1	5	Ellisen (R)
18	Ike Irish (3)	UConn (3/2 - Gm 2)	0	1	1	Cooke (R)
19	Cooper McMurray (4)		1	1	1	Cooke (R)
20 21	Deric Fabian (2)	UConn (3/3)	2 1	2	-	Quigley (R)
22	lke Irish (4) Ike Irish (5)	UConn (3/3) UConn (3/3)	1	2	6 8	Carrea (R) Sullivan (R)
23	Cooper Weiss (2)	Air Force (3/6)	1	1	2	Davidson (R)
24	Deric Fabian (3)	Air Force (3/6)	i	Ö	3	Dillinger (L)
25	Deric Fabian (4)	Air Force (3/6)	0	1	6	Hebenstreit (L)
26	Christian Hall (4)	Austin Peay (3/8)	Ō	2	8	Hampu (R)
27	Mason Maners (3)	Austin Peay (3/8)	0	0	9	Hampu (R)
28	Cooper Weiss (3)	Austin Peay (3/9)	1	0	1	Devine (R)
29	Ike Irish (6)	Austin Peay (3/9)	1	0		Merriweather (L)
30	Deric Fabian (5)	Austin Peay (3/10)	1	1	2	Robinson (L)
31 32	Cooper McMurray (5)		1 3	2	3 5	Holt (L)
33	Gavin Miller (1) Cade Belyeu (1)	Austin Peay (3/10) Austin Peay (3/10)	3 1	0	6	Scott (L) Oak (R)
34	Caden Green (1)	Troy (3/12)	Ö	1	7	Schmidt (R)
35	Cooper McMurray (6)	Troy (3/12)	1	i	8	Piperakis (L)
36	Cooper McMurray (7)	Vanderbilt (3/16)	0	0	4	Cunningham (R)
37	Cooper McMurray (8)		0	0	5	Futrell (L)
38	Mason Maners (4)	Arkansas (3/23)	0	0	6	Dossett (R)
39	Cooper McMurray (9)		2	2	6	Fisher (L)
40	Ike Irish (7)	Arkansas (3/23)	0	1	8	Fisher (L)
41 42	lke Irish (8)	Jax State (3/26)	0	1 0	1 4	Morse (R)
43	Chris Stanfield (2) Mason Maners (5)	Jax State (3/26) Jax State (3/26)	2	2	4	Hoppenjans (R) Adkinson (L)
44	Cooper McMurray (10)		3	1	5	Derbyshire (R)
45	Mason Maners (6)	Texas A&M (3/28)	2	2	4	Prager (L)
46	Ike Irish (9)	Texas A&M (3/28)	0	2	7	Aschenbeck (L)
47	Cooper McMurray (11)	Texas A&M (3/29)	0	0	2	Jones (R)
48	lke Irish (10)	Texas A&M (3/29)	3	1	9	Smith (R)
49	Caden Green (2)	Texas A&M (3/30)	0	2	5	Rudis (R)
50	Christian Hall (5)	Texas A&M (3/30)	0	0	8	Cortes (R)
51 52	Gavin Miller (2) Christian Hall (6)	Texas A&M (3/30)	0	0 1	9 6	Sdao (L)
52 53	Bobby Peirce (5)	UAB (4/3) UAB (4/3)	1	0	8	Ingram (R) Ballard (R)
54	lke Irish (11)	Tennessee (4/5)	Ö	2	1	Causey (R)
55	Cade Belyeu (2)	Tennessee (4/5)	2	2	i	Causey (R)
56	Cooper McMurray (12)		2	0	1	Sechrist (L)
57	Gavin Miller (3)	Tennessee (4/7)	0	0	6	Snead (R)
58	Cade Belyeu (3)	Kentucky (4/13)	0	0	2	Moore (R)
59	Eric Guevara (1)	Kentucky (4/13)	0	0	9	Hummel (R)
60	Cooper Weiss (4)	Georgia Tech (4/16)	2	2	1	Kovala (R)
61	Cooper Weiss (5)	Georgia Tech (4/16)	0	0	6	King (R)
62 63	Kaleb Freeman (1) Christian Hall (7)	Miss. State (4/21) Florida A&M (4/23)	0	0	5 7	Cijntje (R) Tease (R)
64	Cooper Weiss (6)	Ole Miss (5/5)	0	0	8	Quinn (R)
65	lke Irish (12)	Ole Miss (5/5)	0	1	8	Quinn (R)
	- ···-·· (·=/		•	•	-	4 (1.4)

AUBURN CAREER HOME RUN BREAKDOWN											
	1R	2R	3R	GS	Career	Home	Road	Last			
Belyeu	1	1	1		3	3		4/13/24			
Fabian	2	2	1		5	4	1	3/10/24			
Freeman	1				1		1	4/21/24			
Green	3	1			4	1	3	3/30/24			
Guevara	1				1	1		4/13/24			
Hall	5	1	1		7	4	3	4/23/24			
Irish	12	4	1	1	18	13	5	5/5/24			
McMurray	9	9	5	3	26	17	9	4/7/24			
Maners	4		2		6	4	2	3/28/24			
Miller	2			1	3	2	1	4/7/24			
Peirce	12	7	1		20	7	13	4/3/24			
Stanfield	2	2	1		5	3	2	3/26/24			
Weiss	3	2	1		6	6		5/5/24			

AUBUR	N HITT	ING S	TREAKS
Cı	ırrent	'24	Career
Cade Belyeu	1	5	5
Cole Edwards	1	1	1
Deric Fabian	1	5	5
Kaleb Freeman	3	3	3
Caden Green	1	5	5
Eric Guevara	-	2	2
Christian Hall	-	3	3
J. Hernandez	-	3	3
lke Irish	1	16	16
Mason Maners	2	8	8
Ty Mauldin	-	1	1
C. McMurray	1	9	9
Gavin Miller	1	5	5
Bobby Peirce	-	3	11
Chris Stanfield	4	6	8
Cale Stricklin	-	2	2
Cooper Weiss	1	5	5
Carter Wright	4	4	4

AUBURN REACHED BASE STREAKS							
Cı	ırrent	'24	Career				
Cade Belyeu	18	18	18				
Cole Edwards	1	1	1				
Deric Fabian	1	8	8				
Kaleb Freeman	3	3	3				
Caden Green	12	12	12				
Eric Guevara	2	5	5				
Christian Hall	-	10	10				
J. Hernandez	-	6	6				
lke Irish	1	17	25				
Mason Maners	2	13	13				
Ty Mauldin	-	1	1				
C. McMurray	1	16	28				
Gavin Miller	1	5	5				
Bobby Peirce	5	8	20				
Sam Robertson	1	1	1				
Chris Stanfield	4	10	15				
Cale Stricklin	-	4	4				
Cooper Weiss	1	10	10				
Carter Wright	4	4	4				

BUNT	HITS
Plaver	No.
Mason Maners	8
Cooper Weiss	5
Javon Hernandez	2
Deric Fabian	1
Caden Green	1
Ike Irish	1
Chris Stanfield	1
TOTAL	19
SAC BU	NITC
SAL DU	11112

JAC D	CIVIO
Player	No.
Cooper Weiss	8
Mason Maners	3
Javon Hernandez	2
Deric Fabian	
Caden Green	
lke irish	1
Chris Stanfield	
TOTAL	17

	SAC FLIES
Plaver	No.
Chris Stanfield	5
Cooper Weiss	5
Christian Hall	3
Ike irish	3
Cooper McMurray	3
Cooper McMurray Cade Belyeu	1
Deric Fabian	1
Caden Green	1
Eric Guevara	1
Kaleb Freeman	1
Javon Hernandez	1
Mason Maners	1
TOTAL	26

OUTFIELD ASSISTS
Player No.
Bobby Peirce 4
Cade Belyeu1
Chris Stanfield1
TOTAL 6

	PINCH HITS
Player	
Cade Belyeu	4
Gavin Miller	3
Carter Wright	3
Christian Hall	2
Cole Edwards	
Kaleb Freeman	
Eric Guevara	1
Ty Mauldin	1
TOTAL	16

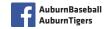






	AUBURN 2023 GAME-BY-GAME STARTING LINEUPS													
DATE	OPP	1	2	3	4	5	6	7	8	9	SP			
2/16	Eastern Kentucky	Hernandez	Maners	Irish	Peirce	McMurray	Stanfield	Weiss	Miller	Fabian	Allsup			
2/17	Eastern Kentucky	Hernandez	Maners	Irish	Peirce	McMurray	Stanfield	Weiss	Hall	Green	Gonzalez			
2/18	Eastern Kentucky	Hernandez	Maners	Irish	Peirce	McMurray	Stanfield	Weiss	Hall	Fabian	Myers			
2/20	UAB	Maners	Weiss	Irish	Peirce	McMurray	Stanfield	Miller	Hernandez	Fabian	McBride			
2/23	vs. lowa	Weiss	Irish	Peirce	McMurray	Stanfield	Hall	Hernandez	Maners	Green	Allsup			
2/24	vs. Wichita State	Weiss	Irish	Peirce	McMurray	Stanfield	Hernandez	Maners	Stricklin	Fabian	Gonzalez			
2/25	vs. Virginia	Weiss	Irish	Peirce	McMurray	Stanfield	Hall	Fabian	Maners	Green	Myers			
2/27	Samford	Weiss	Irish	Peirce	McMurray	Fabian	Hall	Stanfield	Maners	Hernandez	McBride			
3/2	UConn	Weiss	Irish	Peirce	McMurray	Fabian	Stanfield	Maners	Edwards	Hernandez	Allsup			
3/2	UConn	Weiss	Irish	Peirce	McMurray	Fabian	Hall	Stanfield	Green	Stricklin	Gonzalez			
3/3	UConn	Weiss	Irish	Peirce	McMurray	Fabian	Hall	Stanfield	Maners	Hernandez	Myers			
3/6	Air Force	Weiss	Irish	Peirce	McMurray	Fabian	Hall	Stanfield	Maners	Miller	McBride			
3/8	Austin Peay	Weiss	Irish	Peirce	McMurray	Fabian	Hall	Stanfield	Maners	Hernandez	Allsup			
3/9	Austin Peay	Maners	Weiss	Irish	McMurray	Fabian	Hall	Stanfield	Belyeu	Hernandez	Myers			
3/10	Austin Peay	Weiss	Fabian	Irish	Miller	McMurray	Wright	Edwards	Maners	Stanfield	Herberholz			
3/12	vs. Troy	Maners	Fabian	Irish	Miller	McMurray	Wright	Hall	Stanfield	Green	McBride			
3/15	at Vanderbilt*	Weiss	Irish	Fabian	McMurray	Peirce	Miller	Maners	Stanfield	Green	Allsup			
3/16	at Vanderbilt*	Maners	Weiss	Irish	Peirce	McMurray	Fabian	Hall	Stanfield	Hernandez	Myers			
3/17	at Vanderbilt*	Weiss	Irish	Peirce	McMurray	Fabian	Wright	Maners	Stanfield	Hernandez	Gonzalez			
3/19	vs. South Alabama	Weiss	Irish	Peirce	McMurray ,	Fabian	Maners	Stanfield	Hall	Hernandez	Herberholz			
3/21	Arkansas*	Weiss	Irish	Peirce	McMurray	Fabian	Maners	Stanfield	Hall	Hernandez	McBride			
3/22	Arkansas*	Weiss	Irish	Peirce	McMurray	Stanfield	Wright	Maners	Miller	Hernandez	Allsup			
3/23	Arkansas*	Weiss	Irish	Peirce	McMurray	Wright	Maners	Stanfield	Fabian	Hernandez	Gonzalez			
3/26	Jacksonville State	Weiss	Irish	Peirce	McMurray	Miller	Maners	Stanfield	Belyeu	Hernandez	Herberholz			
3/28	at Texas A&M*	Weiss	Irish	Peirce	McMurray	Stanfield	Maners	Wright	Green	Hernandez	McBride			
3/29	at Texas A&M*	Maners	Weiss	Irish	McMurray	Stanfield	Hernandez	Belyeu	Peirce	Fabian	Allsup			
3/30	at Texas A&M*	Weiss	Irish	McMurray	Stanfield	Hernandez	Maners	Peirce	Green	Stricklin	Gonzalez			
4/3	at UAB	Maners	Weiss	Irish	McMurray	Stanfield	Peirce	Hall	Guevara	Green	Herberholz			
4/5	Tennessee*	Maners	Weiss	Irish	McMurray	Peirce	Hall	Belyeu	Guevara	Green	Watts			
4/6	Tennessee*	Maners	Weiss	Irish	McMurray ,	Stanfield	Hall	Belyeu	Hernandez	Fabian	McBride			
4/7	Tennessee*	Weiss	Irish	McMurray	Stanfield	Maners	Miller	Wright	Guevara	Green	Cannon			
4/9	Alabama State	Maners	Weiss	McMurray	Miller	Hall	Belyeu	Stanfield	Wright	Guevara	Herberholz			
4/11	Kentucky*	Weiss	Irish	, McMurray	Miller	Maners	Belyeu	Stanfield	Fabian	Stricklin	Watts			
4/12	Kentucky*	Weiss	McMurray	Miller	Maners	Peirce	Stanfield	Fabian	Guevara	Stricklin	Allsup			
4/13	Kentucky*	Weiss	McMurray	Peirce	Hall	Belyeu	Stanfield	Fabian	Guevara	Stricklin	Bauman			
4/16	Georgia Tech	Weiss	Hall	McMurray	Belyeu	Stanfield	Guevara	Fabian	Edwards	Stricklin	Gonzalez			
4/19	at Mississippi State*	Weiss	Irish	McMurray	Miller	Stanfield	Belyeu	Guevara	Fabian	Stricklin	Watts			
4/21	at Mississippi State*	Weiss	Irish	McMurray	Belyeu	Stanfield	Stricklin	Freeman	Fabian	Hernandez	Bauman			
4/21	at Mississippi State*	Weiss	Hall	McMurray	Belyeu	Irish	Wright	Freeman	Guevara	Hernandez	Myers			
4/23	Florida A&M*	Weiss	Hall	McMurray	Belyeu	Miller	Freeman	Wright	Stanfield	Green	Allsup			
4/26	at LSU*	Weiss	Freeman	McMurray	Stricklin	Hall	Stanfield	Guevara	Belyeu	Hernandez	Watts			
4/27	at LSU*	Stanfield	Maners	McMurray	Hall	Weiss	Belyeu	Stricklin	Fabian	Green	Bauman			
4/28	at LSU*	Stanfield	Maners	McMurray	Wright	Hall	Weiss	Belyeu	Green	Guevara	Myers			
5/3	Ole Miss*	Stanfield	Irish	McMurray	Wright	Belyeu	Weiss	Green	Maners	Fabian	Watts			
5/4	Ole Miss*	Stanfield	Irish	Wright	Belyeu	Freeman	Weiss	Green	Miller	Guevara	Bauman			
5/5	Ole Miss*	Stanfield	Irish	Wright	McMurray	Belveu	Green	Maners	Fabian	Weiss	Myers			
5/7	at Georgia Tech	Stannicia		****5***	ici-iaiiay	Delyeu	Giccii	i-idilci 3	, abian	*******	1-19013			

^{5/7} at Georgia Tech





^{5/10} at Missouri*

^{5/11} at Missouri*

^{5/12} at Missouri*

^{5/14} vs. Samford

^{5/16} Alabama* 5/17 Alabama*

^{5/18} Alabama*

^{* -} SEC Game

^{# -} SEC Tournament



	AUBURN 2023 GAME-BY-GAME STARTERS													
DATE	NPP	SP	С	1B	2B	зΒ	SS	LF	CF	RF	DH			
2/16	Eastern Kentucky	Allsup	Irish	McMurray	Hernandez	Fabian	Weiss	Maners	Stanfield	Peirce	Miller			
2/17	Eastern Kentucky	Gonzalez	Irish	McMurray	Hernadez	Green	Weiss	Maners	Stanfeld	Peirce	Hall			
2/18	Eastern Kentucky	Myers	Irish	McMurray	Hernadez	Fabian	Weiss	Maners	Stanfield	Peirce	Hall			
2/20	UAB	McBride	Irish	McMurray	Hernadez	Fabian	Weiss	Maners	Stanfield	Perice	Miller			
2/23	vs. Iowa	Allsup	Irish	McMurray	Hernadez	Green	Weiss	Maners	Stanfield	Perice	Hall			
2/24	vs. Wichita State	Gonzalez	Stricklin	McMurray	Hernadez	Fabian	Weiss	Maners	Stanfield	Perice	Irish			
2/25	vs. Virginia	Myers	Irish	McMurray	Green	Fabian	Weiss	Maners	Stanfield	Perice	Hall			
2/27	Samford	McBride	Irish	McMurray	Hernadez	Fabian	Weiss	Maners	Stanfield	Peirce	Hall			
3/2	UConn	Allsup	Irish	McMurray	Hernandez	Fabian	Weiss	Maners	Stanfield	Peirce	Edwards			
3/2	UConn	Gonzalez	Stricklin	McMurray	Green	Fabian	Weiss	Peirce	Stanfield	Irish	Hall			
3/3	UConn	Myers	Irish		Hernandez	Fabian	Weiss	Maners	Stanfield	Peirce	Hall			
3/6	Air Force	McBride	Irish	McMurray	Fabian	Miller	Weiss	Maners	Stanfield	Peirce	Hall			
3/8	Austin Peay	Allsup	Irish	,	Hernandez	Fabian	Weiss	Maners	Stanfield	Peirce	Hall			
3/9	Austin Peay	Myers	Irish	McMurray	Hernandez	Fabian	Weiss	Maners	Stanfield	Belyeu	Hall			
3/10	Austin Peay	Herberholz	Wright	McMurray	Fabian	Miller	Weiss	Maners	Stanfield	Irish	Edwards			
3/10	vs. Troy	McBride	Wright	McMurray	Fabian	Miller	Green	Maners	Stanfield	Irish	Hall			
3/12	at Vanderbilt*	Allsup	Irish	McMurray	Green	Fabian	Weiss	Maners	Stanfield	Peirce	Miller			
3/15	at Vanderbilt*	Myers	Irish	McMurray	Hernandez	Fabian	Weiss	Maners	Stanfield	Peirce	Hall			
•	at Vanderbilt*	•		,										
3/17		Gonzalez	Wright	McMurray	Hernandez	Fabian	Weiss	Maners Maners	Stanfield Stanfield	Peirce Peirce	Irish			
3/19	vs. South Alabama	Herberholz	Irish	McMurray	Hernandez	Fabian	Weiss		Stanfield		Hall			
3/21	Arkansas*	McBride	Irish	McMurray	Hernandez	Fabian	Weiss	Maners		Perice	Hall			
3/22	Arkansas*	Allsup	Irish			Miller	Weiss	Maners	Stanfield	Peirce	Wright			
3/23	Arkansas*	Gonzalez	Irish	McMurray	Hernandez	Fabian	Weiss	Maners	Stanfield	Peirce	Wright			
3/26	Jacksonville State	Herberholz	Irish	McMurray	Hernandez	Miller	Weiss	Belyeu	Stanfield	Peirce	Maners			
3/28	at Texas A&M*	McBride	Irish	McMurray	Hernandez	Green	Weiss	Maners	Stanfield	Peirce	Wright			
3/29	at Texas A&M*	Allsup	Irish	McMurray	Hernandez	Fabian	Weiss	Belyeu	Stanfield	Peirce	Maners			
3/30	at Texas A&M*	Gonzalez	Stricklin	McMurray	Hernandez	Green	Weiss	Maners	Stanfield	Peirce	Irish			
4/3	at UAB	Herberholz	Irish	McMurray	Green	Guevara	Weiss	Maners	Stanfield	Peirce	Hall			
4/5	Tennessee*	Watts	Irish	McMurray	Green	Guevara	Weiss	Maners	Belyeu	Peirce	Hall			
4/6	Tennessee*	McBride	Irish	McMurray	Hernandez	Fabian	Weiss	Maners	Stanfield	Belyeu	Hall			
4/7	Tennessee*	Cannon	Wright	McMurray	Green	Guevara	Weiss	Maners	Stanfield	Irish	Miller			
4/9	Alabama State	Herberholz	Wright	McMurray	Guevara	Miller	Weiss	Maners	Stanfield	Belyeu	Hall			
4/11	Kentucky*	Watts	Stricklin	McMurray	Fabian	Miller	Weiss	Maners	Stanfield	Belyeu	Irish			
4/12	Kentucky*	Allsup	Stricklin	McMurray	Fabian	Guevara	Weiss	Maners	Stanfield	Peirce	Miller			
4/13	Kentucky*	Bauman	Stricklin	McMurray	Fabian	Guevara	Weiss	Belyeu	Stanfield	Peirce	Hall			
4/16	Georgia Tech	Gonzalez	Stricklin	McMurray	Fabian	Guevara	Weiss	Belyeu	Stanfield	Edwards	Hall			
4/19	at Mississippi State*	Watts	Stricklin	McMurray	Fabian	Guevara	Weiss	Belyeu	Stanfield	Irish	Miller			
4/21	at Mississippi State*	Bauman	Stricklin	McMurray	Hernandez	Fabian	Weiss	Belyeu	Stanfield	Irish	Freeman			
4/21	at Mississippi State*	Myers	Wright	McMurray	Hernandez	Guevara	Weiss	Freeman	Belyeu	Irish	Hall			
4/23	Florida A&M*	Allsup	Wright	McMurray	Green	Miller	Weiss	Belyeu	Stanfield	Freeman	Hall			
4/26	at LSU*	Watts	Stricklin	McMurray	Hernandez	Guevara	Weiss	Freeman	Stanfield	Belyeu	Hall			
4/27	at LSU*	Bauman	Stricklin	McMurray	Green	Fabian	Weiss	Maners	Stanfield	Belyeu	Hall			
4/28	at LSU*	Myers	Wright	McMurray	Green	Guevara	Weiss	Maners	Stanfield	Belyeu	Hall			
5/3	Ole Miss*	Watts	Wright	McMurray	Green	Fabian	Weiss	Maners	Stanfield	Belyeu	Irish			
5/4	Ole Miss*	Bauman	Wright	Miller	Green	Guevara	Weiss	Freeman	Stanfield	Belyeu	Irish			
5/5	Ole Miss*	Myers	Wright	McMurray	Green	Fabian	Weiss	Maners	Stanfield	Belyeu	Irish			
5/7	at Georgia Tech													
5/10	at Missouri*													
F /11	-+ NA!!*													

^{5/11} at Missouri*





^{5/12} at Missouri*

^{5/14} vs. Samford

^{5/16} Alabama* 5/17 Alabama*

^{5/18} Alabama*

^{* -} SEC Game

^{# -} SEC Tournament



OVERALL STATS



2024 Auburn Baseball Overall Statistics for Auburn (as of May 05, 2024) (All games Sorted by Batting avg)



Record: 22-24 Home: 16-12 Away: 2-11 Neutral: 4-1 SEC: 4-20

Player	avg	gp-gs	ab	r	h	2b	3b	hr	rbi	tb	slg%	bb	hp	so	gdp	ob%	sf	sh	sb-att	ро	а	е	fld%
26 McMurray, Cooper	.316	45-45	155	34	49	13	0	12	49	98	.632	38	6	48	1	.460	3	0	0-0	320	18	4	.988
18 Irish, Ike	.310	40-38	155	40	48	9	1	12	50	95	.613	19	4	26	1	.392	3	1	5-5	233	18	2	.992
21 Maners, Mason	.289	39-37	128	36	37	8	3	6	15	69	.539	20	6	34	3	.406	1	3	5-5	64	0	1	.985
2 Weiss, Cooper	.274	45-45	164	37	45	10	0	6	33	73	.445	32	4	44	1	.395	5	8	26-31	40	88	2	.985
3 Stanfield, Chris	.273	45-44	154	23	42	7	1	2	17	57	.370	20	4	35	2	.361	5	1	7-9	87	1	2	.978
7 Fabian, Deric	.231	40-31	108	20	25	4	0	5	24	44	.407	18	1	30	2	.344	1	1	6-6	26	64	5	.947
19 Hall, Christian	.229	36-25	83	17	19	2	0	7	17	42	.506	26	1	29	1	.407	3	0	0-0	0	0	0	.000
27 Peirce, Bobby	.224	34-28	107	25	24	2	2	5	20	45	.421	16	5	31	2	.352	0	0	4-5	75	4	1	.988
5 Hernandez, Javon	.171	35-25	82	13	14	2	1	0	5	18	.220	10	1	12	4	.266	1	2	8-9	33	62	3	.969
51 Mauldin, Ty	.500	3-0	2	0	1	0	0	0	0	1	.500	0	0	0	0	.500	0	0	0-0	1	0	0	1.000
4 Wright, Carter	.333	23-14	63	12	21	6	0	0	6	27	.429	8	1	9	0	.417	0	0	2-2	106	17	0	1.000
14 Belyeu, Cade	.299	31-19	67	21	20	5	1	3	12	36	.537	12	9	22	0	.461	1	0	4-5	35	1	0	1.000
6 Stricklin, Cale	.296	12-11	27	7	8	1	0	0	5	9	.333	5	3	4	0	.457	0	0	0-0	79	7	1	.989
1 Green, Caden	.283	26-17	53	8	15	2	0	2	10	23	.434	4	3	9	0	.361	1	1	0-0	19	31	3	.943
11 Miller, Gavin	.281	26-15	64	14	18	5	0	3	9	32	.500	7	1	18	2	.361	0	0	0-0	16	9	3	.893
10 Freeman, Kaleb	.217	13-5	23	4	5	2	0	1	8	10	.435	3	1	7	0	.321	1	0	1-1	4	2	0	1.000
8 Guevara, Eric	.184	16-12	38	3	7	1	0	1	8	11	.289	6	1	12	1	.304	1	0	0-0	9	16	2	.926
16 Edwards, Cole	.167	9-3	12	2	2	0	0	0	0	2	.167	2	0	4	1	.286	0	0	0-0	2	0	1	.667
52 Robertson, Sam	.000	6-0	0	2	0	0	0	0	0	0	.000	0	1	0	0	1.000	0	0	3-3	0	0	0	.000
Totals	.269	46	1485	318	400	79	9	65	288	692	.466	246	52	374	21	.386	26	17	71-81	1171	384	35	.978
Opponents	.283	46	1559	289	441	89	5	74	274	762	.489	186	49	412	15	.374	13	16	44-61	1143	354	43	.972

LOB - Team (366), Opp (363). DPs turned - Team (23), Opp (26). CI - Team (0), Opp (1). IBB - Team (5), McMurray, C. 3, Hall, C. 1, Irish, I. 1, Opp (5). Picked off - Stanfield, C 1.

(All games Sorted by Earned run avg)

Player	era	w-l	app gs	cg	sho	sv	ip	h	r	er	bb	so	2b	3b	hr	b/avg	wp	hp	bk s	sfa s	sha
24 Myers, Carson	5.19	2-3	12 8	0	0/0	0	43.1	47	25	25	22	30	4	1	8	.275	1	3	0	1	0
38 McBride, Conner	6.11	3-3	11 7	0	0/0	0	35.1	36	26	24	18	33	6	0	8	.273	3	4	1	2	2
46 Allsup, Chase	6.39	2-3	11 9	0	0/0	0	50.2	61	39	36	13	60	15	1	13	.292	6	2	0	2	1
12 Nelson, Drew	0.00	0-0	3 0	0	0/0	0	2.0	2	0	0	2	4	0	0	0	.250	3	0	0	0	0
23 Carlson, Parker	3.18	3-1	19 0	0	0/0	1	22.2	19	9	8	12	21	6	0	2	.226	3	3	0	2	0
41 Armstrong, John	3.41	1-2	17 0	0	0/0	2	31.2	28	13	12	17	42	2	0	4	.235	2	3	0	1	2
22 Murphy, Hayden	3.55	1-0	11 0	0	0/0	0	12.2	13	6	5	8	11	3	0	1	.277	1	1	0	0	1
25 Bauman, Tanner	4.88	2-2	18 4	0	0/0	0	31.1	32	19	17	13	36	2	0	5	.262	1	7	0	1	3
43 Petrovic, Alex	5.73	0-0	7 0	0	0/0	0	11.0	15	8	7	3	17	5	0	5	.313	0	1	0	0	1
20 Watts, Dylan	6.14	0-3	13 5	0	0/0	1	29.1	40	25	20	4	31	10	0	7	.331	1	4	0	3	1
77 Crotchfelt, Zach	6.14	1-1	7 0	0	0/0	0	7.1	10	6	5	6	10	0	1	2	.323	2	2	0	0	1
29 Herberholz,Christia	6.25	1-2	13 5	0	0/0	1	31.2	38	23	22	10	40	12	1	5	.292	6	2	0	0	3
40 Tilly, Cam	6.29	3-1	14 0	0	0/0	0	24.1	20	18	17	14	27	5	1	1	.217	5	5	0	0	0
33 Cannon, Will	8.38	0-1	14 1	0	0/0	1	19.1	23	18	18	14	23	2	0	5	.295	1	3	0	0	0
45 Gonzalez, Joseph	9.72	2-1	8 7	0	0/0	0	25.0	37	32	27	16	13	8	0	5	.333	0	7	0	0	0
13 Schorr, Ben	9.82	0-1	7 0	0	0/0	0	3.2	5	4	4	1	2	1	0	2	.357	2	0	0	0	1
47 Keshock, Cameron	11.57	0-0	3 0	0	0/0	0	2.1	2	3	3	2	2	2	0	0	.222	0	1	0	0	0
32 Graves, Griffin	12.46	1-0	5 0	0	0/0	0	4.1	7	7	6	6	7	3	0	1	.350	0	0	0	1	0
54 Copeland, Konner	18.00	0-0	1 0	0	0/0	0	1.0	2	2	2	2	3	1	0	0	.400	0	0	0	0	0
53 Keplinger, Konner	20.25	0-0	2 0	0	0/0	0	1.1	4	6	3	3	0	2	0	0	.500	1	1	0	0	0
Totals	5.99	22-24	46 46	0	0/0	6	390.1	441	289	260	186	412	89	5	74	.283	38	49	1	13	16
Opponents	6.71	24-22	46 46	1	2/2	10	381.0	400	318	284	246	374	79	9	65	.269	35	52	11	26	17

PB - Team (5), Irish, I. 3, Wright, C. 2, Opp (5). Pickoffs - Team (2), Wright, C. 2, Opp (1). SBA/ATT - Irish, I. (21-30), Stricklin, C (15-18), Myers, C. (7-10), Wright, C. (8-10), McBride, C. (5-9), Allsup, C. (6-7), Gonzalez, J. (6-6), Herberholz, C (3-5), Cannon, W. (4-5), Bauman, T. (2-4), Carlson, P. (2-4), Watts, D. (2-4), Crotchfelt, Z (2-2), Tilly, C. (2-2), Murphy, H. (2-2), Armstrong, J (1-1).







MIDWEEK STATS



2024 Auburn Baseball Overall Statistics for Auburn (as of May 06, 2024) (Midweek Games Sorted by Batting avg)



Record: 9-1 Home: 6-1 Away: 1-0 Neutral: 2-0 SEC: 0-0

Player	avg	gp-gs	ab	r	h	2b	3b	hr	rbi	tb	slg%	bb	hp	so	gdp	ob%	sf	sh	sb-att	ро	а	e fld%
14 Belyeu, Cade	.385	7-4	13	7	5	2	1	0	0	9	.692	5	3	1	0	.619	0	0	0-0	4	0	0 1.000
26 McMurray, Cooper	.382	10-10	34	11	13	3	0	3	14	25	.735	8	3	4	0	.522	1	0	0-0	72	2	0 1.000
27 Peirce, Bobby	.381	7-6	21	7	8	0	1	1	4	13	.619	5	2	7	1	.536	0	0	0-1	19	0	0 1.000
18 Irish, Ike	.333	8-7	27	7	9	4	0	2	11	19	.704	1	2	5	0	.364	3	1	1-1	65	4	0 1.000
2 Weiss, Cooper	.313	9-9	32	12	10	1	0	3	12	20	.625	11	1	7	0	.500	0	1	15-16	5	16	0 1.000
3 Stanfield, Chris	.294	10-10	34	6	10	2	0	1	4	15	.441	5	0	7	1	.366	2	0	3-4	17	0	1 .944
21 Maners, Mason	.276	8-8	29	9	8	2	1	2	4	18	.621	7	1	8	0	.432	0	0	1-1	13	0	0 1.000
11 Miller, Gavin	.263	7-6	19	4	5	2	0	0	1	7	.368	4	1	4	1	.417	0	0	0-0	3	5	0 1.000
19 Hall, Christian	.231	8-8	26	5	6	1	0	3	6	16	.615	8	0	10	0	.400	1	0	0-0	0	0	0 .000
7 Fabian, Deric	.130	9-6	23	5	3	0	0	2	7	9	.391	5	1	8	0	.300	1	0	2-2	4	14	0 1.000
6 Stricklin, Cale	.500	2-1	4	2	2	1	0	0	2	3	.750	0	0	0	0	.500	0	0	0-0	11	1	0 1.000
16 Edwards, Cole	.500	3-1	4	1	2	0	0	0	0	2	.500	1	0	1	0	.600	0	0	0-0	2	0	0 1.000
4 Wright, Carter	.400	5-3	10	3	4	3	0	0	2	7	.700	4	0	0	0	.571	0	0	0-0	27	5	0 1.000
8 Guevara, Eric	.273	5-3	11	1	3	0	0	0	4	3	.273	4	0	3	0	.467	0	0	0-0	3	4	2 .778
1 Green, Caden	.273	6-3	11	2	3	0	0	1	3	6	.545	0	1	0	0	.308	1	0	0-0	4	5	0 1.000
5 Hernandez, Javon	.222	5-4	9	1	2	0	0	0	2	2	.222	3	0	3	1	.417	0	2	3-3	5	9	1 .933
10 Freeman, Kaleb	.200	3-1	5	2	1	1	0	0	2	2	.400	1	0	1	0	.333	0	0	0-0	0	0	0 .000
52 Robertson, Sam	.000	3-0	0	0	0	0	0	0	0	0	.000	0	0	0	0	.000	0	0	1-1	0	0	0 .000
51 Mauldin, Ty	.000	1-0	0	0	0	0	0	0	0	0	.000	0	0	0	0	.000	0	0	0-0	1	0	0 1.000
Totals	.301	10	312	85	94	22	3	18	78	176	.564	72	15	69	4	.444	9	4	26-29	258	74	5 .985
Opponents	.204	10	314	31	64	12	0	9	29	103	.328	25	5	107	2	.271	3	3	8-10	234	77	12 .963

LOB - Team (93), Opp (61). DPs turned - Team (3), Opp (6). IBB - Team (1), McMurray, C. 1.

(Midweek Games Sorted by Earned run avg)

Player	era	w-I	app g	s c	ı sho	sv	ip	h	r	er	bb	so	2b	3b	hr	b/avg	wp	hp	bk s	sfa s	sha
38 McBride, Conner	2.41	3-0	4 4		0/0	0	18.2	12	5	5	4	15	2	0	2	.185	1	2	1	1	1
29 Herberholz, Christia	5.06	1-0	5 4	ļ (0/0	0	16.0	16	9	9	6	20	4	0	2	.258	2	0	0	0	0
23 Carlson, Parker	0.00	1-0	5 () (0/0	0	6.1	3	0	0	2	7	0	0	0	.143	0	1	0	0	0
25 Bauman, Tanner	0.00	0-0	4 () (0/0	0	3.1	3	0	0	1	8	0	0	0	.231	1	0	0	0	0
40 Tilly, Cam	0.00	0-0	2 () (0/0	0	3.0	0	0	0	0	5	0	0	0	.000	0	0	0	0	0
41 Armstrong, John	0.00	0-0	2 () (0/0	0	2.0	0	0	0	1	2	0	0	0	.000	0	0	0	0	1
47 Keshock, Cameron	0.00	0-0	2 () (0/0	0	2.0	0	0	0	0	2	0	0	0	.000	0	0	0	0	0
12 Nelson, Drew	0.00	0-0	1 () (0/0	0	1.0	1	0	0	0	2	0	0	0	.250	1	0	0	0	0
43 Petrovic, Alex	1.69	0-0	3 () (0/0	0	5.1	4	1	1	1	9	1	0	1	.190	0	0	0	0	0
46 Allsup, Chase	1.80	1-0	1 1	. (0/0	0	5.0	2	1	1	1	8	1	0	0	.118	1	0	0	0	0
22 Murphy, Hayden	2.08	1-0	4 () (0/0	0	4.1	3	2	1	1	6	0	0	1	.200	0	0	0	0	0
32 Graves, Griffin	3.00	1-0	3 () (0/0	0	3.0	4	2	1	3	4	1	0	0	.308	0	0	0	1	0
20 Watts, Dylan	3.18	0-0	5 () (0/0	1	5.2	4	2	2	1	6	1	0	0	.200	0	0	0	1	0
77 Crotchfelt, Zach	4.91	1-1	3 () (0/0	0	3.2	3	2	2	2	5	0	0	2	.231	0	1	0	0	1
33 Cannon, Will	6.00	0-0	2 () (0/0	0	3.0	3	2	2	0	5	1	0	1	.250	0	1	0	0	0
45 Gonzalez, Joseph	12.27	0-0	1 1	_ (0/0	0	3.2	6	5	5	2	3	1	0	0	.353	0	0	0	0	0
Totals	3.03	9-1	10 10)	0/0	1	86.0	64	31	29	25	107	12	0	9	.204	6	5	1	3	3
Opponents	9.00	1-9	10 10)	0/0	1	78.0	94	85	78	72	69	22	3	18	.301	10	15	2	9	4

PB - Team (1), Wright, C. 1, Opp (2). SBA/ATT - Irish, I. (6-8), Herberholz, C (3-5), McBride, C. (3-3), Stricklin, C (2-2), Cannon, W. (1-1), Gonzalez, J. (1-1).







GAME SUMMARY



2024 Auburn Baseball Games Summary for Auburn (as of May 06, 2024) (All games)



Score by innings	1	2	3	4	5	6	7	8	9	EX	Total
Auburn	60	33	48	40	25	40	27	31	14	0	318
Opponents	38	36	36	37	36	34	29	22	20	1	289

Record when			
Overall	22-24	After 6 leading	18-3
Conference	4-20	trailing	3-18
Non-Conference	18-4	tied	1-3
Home games	16-12	After 7 leading	15-0
Away games	2-11	trailing	1-16
Neútral site	4-1	tieď	1-4
Day games	13-10	After 8 leading	16-0
Night games	9-14	trailing	0-16
vs Left starter	7-10	tied	1-3
vs Right starter	15-14		
1-Run games	3-8	Hit 0 home runs	2-13
2-Run games	3-3	1 home run	3-4
5+Run games	13-9	2+ home runs	17-7
Extra innings Shutouts	0-2 0-2	Opponent 0 home runs	6-4
Silutouts	0-2	1 home run	11-6
Scoring 0-2 runs	1-9	2+ HRs	5-14
3-5 runs	0-8	211113	3 1 .
6-9 runs	12-7	Made 0 errors	13-9
10+ runs	9-0	1 error	7-11
		2+ errors	2-4
Opponent 0-2 runs	8-1		
3-5 runs	8-6	Opp. made 0 errors	7-8
6-9 runs	6-8	1 error	11-10
10+ runs	0-9	2+ errors	4-6
Scored in 1st inning	15-8	Out-hit opponent	16-2
Opp. scored in 1st	9-8	Out-hit by opponent	4-22
Scores first	11-11	Hits are tied	2-0
Opp. scores first	11-13		

Record when team scores:

Runs W-L								
Decor	d when	onnoi	ant co	oraci				

Runs	0	1	2	3	4	5	6	7	8	9	10+
W-L	0-0	5-1	3-0	2-3	2-1	4-2	3-3	0-0	2-2	1-3	0-9

Record when leading after:

Inn.	1	2	3	4	5	6	7	8
W-L	10-5	13-4	16-3	17-6	17-4	18-3	15-0	16-0

Record when trailing after:

Inn.	1	2	3	4	5	6	7	8
₩-I	4-8	3-12	4-15	4-16	4-15	3-18	1-16	0-16

Record when tied after:

Inn.	1	2	3	4	5	6	7	8
W-L	8-11	6-8	2-6	1-2	1-5	1-3	1-4	1-3

Current winning streak: 1 Longest winning streak: 6 Longest losing streak: 6

Home attendance : 118139 (28 dates avg = 4219) Away attendance : 123158 (18 dates avg = 6842) Total attendance: 241297 (46 dates avg = 5245)







APR. 16 vs. GEORGIA TECH



2024 Auburn Baseball Georgia Tech at Auburn Apr 16, 2024 at Auburn, Ala. (Plainsman Park)



Georgia Tech 8 (22-13)

Auburn 12 (19-17)

Player	ab	r	h	rbi	bb	so	ро	а	lob
Trey Yunger If	5	1	1	0	0	1	0	0	0
Drew Burress cf	4	3	2	1	1	0	2	1	0
Matthew Ellis c	5	1	2	4	0	2	10	0	0
John Giesler dh	3	2	0	0	2	2	0	0	1
Cam Jones 1b	4	0	3	2	0	0	5	1	0
Payton Green ss	4	0	0	0	0	1	0	2	2
Parker Brosius rf	4	0	0	0	0	1	4	0	0
Carson Kerce 2b	4	0	1	1	0	1	0	2	0
Ryan Jaros 3b	4	1	1	0	0	2	2	0	2
Logan McGuire p	0	0	0	0	0	0	0	0	0
Michal Kovala p	0	0	0	0	0	0	0	0	0
Ben King p	0	0	0	0	0	0	0	0	0
Brett Barfield p	0	0	0	0	0	0	0	0	0
Riley Stanford p	0	0	0	0	0	0	0	0	0
Carson Ballard p	0	0	0	0	0	0	1	0	0
Totals	37	8	10	8	3	10	24	6	5

5 1.									
Player	ab	r		rbi	bb	so	ро	а	lob
Weiss, Cooper ss	4	2	2	4	1	1	0	4	0
Hall, Christian dh	5	1	1	0	0	1	0	0	1
McMurray, Cooper 1b	4	1	3	1	1	1	12	1	0
Belyeu, Cade If	3	2	1	0	1	0	2	0	1
Stanfield, Chris cf	5	1	2	0	0	2	1	0	0
Guevara, Eric 3b	4	1	1	3	1	0	0	1	1
Fabian, Deric 2b	5	1	1	1	0	3	0	2	2
Edwards, Cole rf	2	1	1	0	1	1	2	0	0
Freeman, Kaleb ph	1	0	0	0	0	1	0	0	2
Irish, Ike rf	0	0	0	0	0	0	0	0	0
Peirce, Bobby rf	0	0	0	0	0	0	0	0	0
Stricklin, Cale c	4	2	2	2	0	0	9	1	0
Gonzalez, Joseph p	0	0	0	0	0	0	0	1	0
Herberholz,Christian p	0	0	0	0	0	0	0	0	0
Murphy, Hayden p	0	0	0	0	0	0	1	0	0
Nelson, Drew p	0	0	0	0	0	0	0	0	0
Keshock, Cameron p	0	0	0	0	0	0	0	0	0
Carlson, Parker p	0	0	0	0	0	0	0	0	0
Totals	37	12	14	11	5	10	27	10	7

Score by Innings	1	2	3	4	5	6	7	8	9	R	Н	<u>E</u>
Georgia Tech	0	1	2	4	0	0	1	0	0	8	10	1
Auburn	8	0	0	0	0	3	1	0	Χ	12	14	0

E - Kovala, M(1). DP - GT 1. LOB - GT 5; Auburn 7. 2B - Jones, C(9); McMurray, C.(11); Stricklin, C(1). HR - Burress, D(16); Ellis, M(10); Weiss, C. 2(5). HBP - Belyeu, C.. SB - Yunger, T(9); Burress, D(7); Weiss, C.(25).

Georgia Tech	ip	h	r	er	bb	so	ab	bf	np	Auburn	ip	h	r	er	bb	so	ab	bf	np
Logan McGuire	0.2	5	7	7	2	2	7	9	36	Gonzalez, Joseph	3.2	6	5	5	2	3	17	19	66
Michal Kovala	2.0	3	1	1	2	1	8	10	44	Herberholz,Christian	1.1	1	2	2	1	2	5	6	30
Ben King	2.1	2	1	1	0	2	9	9	24	Murphy, Hayden	1.0	1	1	1	0	2	4	4	14
Brett Barfield	0.1	2	2	1	1	1	3	5	14	Nelson, Drew	1.0	1	0	0	0	2	4	4	15
Riley Stanford	1.2	2	1	1	0	2	7	7	30	Keshock, Cameron	1.0	0	0	0	0	1	3	3	20
Carson Ballard	1.0	0	0	0	0	2	3	3	14	Carlson, Parker	1.0	1	0	0	0	0	4	4	19

Win - Murphy, H. (1-0). Loss - McGuire, L (2-3). Save - None.

WP - Nelson, D.(3). HBP - by Barfield, B (Belyeu, C.). PB - Ellis, M(1). Pitches/strikes: McGuire, L 36/20; Kovala, M 44/24; King, B 24/17; Barfield, B 14/7; Stanford, R 30/19; Ballard, C 14/9; Gonzalez, J. 66/40; Herberholz, C 30/17; Murphy, H. 14/10; Nelson, D. 15/11; Keshock, C. 20/14; Carlson, P. 19/13.

Umpires - HP: Kevin Elzey 1B: Kevin Sweeney 2B: Scott Cline 3B: Brian Hale

Start: 6:02 pm Time: 3:01 Attendance: 4536

Weather: 79, partly cloudy
King, B faced 1 batter in the 6th.
Murphy, H. faced 1 batter in the 7th.







TV/RADIO ROSTER



1 CADEN GREEN



2 COOPER WEISS




3 CHRIS STANFIELD



4 CARTER WRIGHT



5 JAVON HERNANDEZ



6 CALE STRICKLIN



7 DERIC FABIAN




8 ERIC GUEVARA




10 KALEB FREEMAN



11 GAVIN MILLER



12 DREW NELSON



13 BEN SCHORR



14 CADE BELYEU



16 COLE EDWARDS



18 IKE IRISH



19 CHRISTIAN HALL



20 DYLAN WATTS



21 MASON MANERS



22 HAYDEN MURPHY



23 PARKER CARLSON



24 CARSON MYERS



25 TANNER BAUMAN




26 COOPER MCMURRAY



27 BOBBY PEIRCE



29 CHRISTIAN HERBERHOLZ



32 GRIFFIN GRAVES



33 WILL CANNON




38 CONNER MCBRIDE



40 CAM TILLY



41 JOHN ARMSTRONG




43 ALEX PETROVIC



45 JOSEPH GONZALEZ



46 CHASE ALLSUP



47 CAMERON KESHOCK



49 DREW SOFIELD




51 TY MAULDIN



52 SAM ROBERTSON



53 KONNER KEPLINGER



54 KONNER COPELAND



77 ZACH CROTCHFELT



30 BUTCH THOMPSON



36 KARL NONEMAKER



39 GABE GROSS



17 EVERETT TEAFORD