

2024 AUBURN BASEBALL

AUBURN ATHLETICS COMMUNICATIONS: 392 SOUTH DONAHUE DRIVE || AUBURN, AL 36849 || AUBURNTIGERS.COM || @AUBURN_BASEBALL

20	24 SCH	EDULE	
Day	Date	Opponent	Time/Result
FRI	FEB. 16	EASTERN KENTUCKY	W, 17-6 (7)
SAT	FEB. 17	EASTERN KENTUCKY	W, 6-1
SUN	FEB. 18	EASTERN KENTUCKY	W, 9-1
TUE	FEB. 20	UAB	W, 7-2
Fri Sat	Feb 23 Feb. 24	vs. #18 Iowa vs. Wichita State	W, 7-5 W, 19-8 (7)
Sun	Feb. 25	vs. #10 Virginia	L, 4-6
TUE	FEB. 27	SAMFORD	W, 12-3
SAT	MAR. 2	UCONN	W, 8-1
SAT	MAR. 2	UCONN	L, 4-8
SUN	MAR. 3	UCONN	W, 8-2
TUE WED	MAR. 5 MAR. 6	AIR FORCE AIR FORCE	CANCELED W, 8-4
FRI	MAR. 8	AUSTIN PEAY	W, 7-6
SAT	MAR. 9	AUSTIN PEAY	L, 6-15
SUN	MAR. 10	AUSTIN PEAY	W, 24-5 (7)
Tue	Mar. 12	vs. Troy	W, 8-2
Fri	Mar. 15	at #8 Vanderbilt*	L, 1-11 (8)
Sat Sun	Mar. 16 Mar. 17	at #8 Vanderbilt* at #8 Vanderbilt*	L, 5-13 L, 6-9
Tue	Mar. 17	vs. South Alabama	W, 2-1
THU	MAR. 21	#1 ARKANSAS*	L, 0-1
FRI	MAR. 22	#1 ARKANSAS*	L, 5-6
SAT	MAR. 23	#1 ARKANSAS*	W, 8-6
TUE	MAR. 26	JACKSONVILLE STATE	W, 13-3 (7)
Thu Fri	Mar. 28 Mar. 29	at #4 Texas A&M* at #4 Texas A&M*	L, 7-9 L, 8-12
Sat	Mar. 30	at #4 Texas A6M*	L, 9-10 (12)
Wed	Apr. 3	at UAB	W, 10-4
FRI	APR. 5	#4 TENNESSEE*	W, 9-5
SAT	APR. 6	#4 TENNESSEE*	L, 2-12 (7)
SUN TUE	APR. 7 APR. 9	#4 TENNESSEE* ALABAMA STATE	L, 5-19 (7) L, 2-3
THU	APR. 11	#8 KENTUCKY*	L, 2-3 L, 5-6
FRI	APR. 12	#8 KENTUCKY*	L, 1-9
SAT	APR. 13	#8 KENTUCKY*	L, 8-13
TUE	APR. 16	GEORGIA TECH	W, 12-8
Fri Sat	Apr. 19	at Mississippi State* at Mississippi State*	6 p.m.
Sun	Apr. 20 Apr. 21	at Mississippi State*	5 p.m. 1 p.m.
TUE	APR. 23	FLORIDA A&M	3 P.M.
Fri	Apr. 26	at LSU*	6:30 p.m.
Sat	Apr. 27	at LSU*	6 p.m.
Sun	Apr. 28	at LSU*	1 p.m.
FRI	MAY 3	OLE MISS*	6 P.M.
SAT SUN	MAY 4 MAY 5	OLE MISS* OLE MISS*	7 P.M. 3 P.M.
Tue	May 7	at Georgia Tech	5 p.m.
Fri	May 10	at Missouri*	6 p.m.
Sat	May 11	at Missouri*	3 p.m.
Sun	May 12	at Missouri*	1 p.m.
Tue	May 14	vs. Samford	6 p.m.
THU	MAY 16	ALABAMA*	6 P.M.
FRI SAT	MAY 17 MAY 18	ALABAMA* ALABAMA*	6 P.M. 2 P.M.
SEC T May 2	OURNAME 1-26	NT SEC Tournament	TBA
-	TOURNAM	1ENT	
	1-June 3	NCAA Regionals	TBA
June 7	'-10	NCAA Super Regionals	TBA
June 1	4-24	College World Series	TBA
	ш	ome comes in BOLD CARE	

Home games in **BOLD CAPS**

All home games at Plainsman Park | All times central

* SEC game



GAMES 37-39

STARKVILLE, MS. (Dudy Noble Field at Polk-Dement Stadium)



AUBURN TIGERS (19-17, 2-13 SEC)

Head Coach: Butch Thompson (Birmingham-Southern, 1992)

Career Record: 314-225-1 (10th season) | Record at Auburn: 275-204-1 (9th season)



MISSISSIPPI STATE BULLDOGS (23-14, 7-8 SEC)

Head Coach: Chris Lemonis (Citadel, 1992)

Career Record: 331-198-2 (10th season) | Record at Miss St: 190-107 (6th season)

» QUICK HITTERS

- Auburn's first five SEC series came against the top five teams in the league standings, all ranked No. 8 in the country or higher at the time of competition.
- The five opponents are a combined 48-15 (.762) in league play, the best combined SEC record by the opponents by five games (Missouri, 43-20).
- The Tigers started four true freshmen vs. Georgia Tech Tuesday, the most in a game since May 17, 2018 at LSU Steven Williams (RF), Edouard Julien (DH), Judd Ward (LF), Tanner Burns (SP).
- All nine members of the lineup recorded a hit and scored a run for the first time this season.
- The team's 14 hits were the third most in a game this season.
- The Tigers are one of three teams in the country with 60 home runs and 60 stolen bases.
- Auburn is 96-116-1 all-time against Mississippi State, including 36-61 in Starkville.
- The Tigers are looking for their first series win at Dudy Noble Field since 2017.
- In the series finale between the two teams a year ago, Auburn had a 12-11 walk-off win against Mississippi State to spark a league-best 12-3 record in the second half of SEC play.

PITCHING MATCHUP			
AUBURN	MISSISSIPPI STATE		
FRI SO RHP Dylan Watts	(0-0, 5.94) vs. JR RHP Khal Stephen	(5-2, 2.84)	
SAT SR LHP Tanner Bauman	(2-1, 5.21) vs. SO BHP Jurrangelo Cijntje	(5-1, 3.80)	
SIIN IR I HP Carson Myers	(2-3 4 13) vs TBA		

GAME INFO

Date: Friday-Sunday, April 19-21, 2024
Game Times: 6 p.m. | 5 p.m. | 1 p.m. CT
Site: Starkville, Miss. / Dudy Noble Field (15,000)
TV: SEC Network+ (Fri/Sun) / SEC Network (Sat)
Talent (Fri/Sun): Bart Gregory, Charlie Winfield
Talent (Sat): Dave Neal, Grego Olson

Talent: Andy Burcham, Brad Law Live Stats: StatBroadcast.com Twitter Updates: @AuburnBaseball Postgame Recap: AuburnTigers.com Series History: Auburn trails, 96-116-1 Auburn: Auburn leads, 53-44 Starkville: Auburn trails, 36-61

Radio: Wings 94.3 FM | AuburnTigers.com

Neutral: Auburn trails, 7-11-1 **Last Meeting**: Auburn 12, Miss St. 11 (4/23/23)

Streak: W1

AUBURN 19-17, 2-13 SEC

Team Leaders

Batting Average: R-JR IF Cooper McMurray (.362)
Runs: SO C Ike Irish (38)
2B: R-JR IF Cooper McMurray (11)
HR: R-JR IF Cooper McMurray (12)
RBI: R-JR IF Cooper McMurray (48)
Stolen Bases: GR IF Cooper Weiss (25-29)

MISSISSIPPI STATE 23-14, 7-8 SEC

Team Leaders

Batting Average: SO OF Dakota Jordan (.377)
Runs: SO OF Dakota Jordan (39)
2B: Three tied (10)
HR: SO OF Dakota Jordan (15)
RBI: SO OF Dakota Jordan (51)
Stolen Bases: SO IF David Mershon (17-17)

POT	POTENTIAL STARTING LINEUP											
Pos.	#	Player	AVG	AB	R	Н	2B	3B	HR	RBI	SB-SBA	BB
С	6	Cale Stricklin	.333	15	6	5	1	0	0	5	0-0	5
1B	26	Cooper McMurray	.362	127	30	46	11	0	12	48	0-0	28
2B	7	Deric Fabian	.231	91	17	21	3	0	5	24	5-5	19
3B	8	Eric Guevara	.217	23	3	5	1	0	1	5	0-0	5
SS	2	Cooper Weiss	.307	127	33	39	8	0	5	29	25-29	29
LF	14	Cade Belyeu	.286	35	14	10	4	1	3	7	1-2	5
CF	3	Chris Stanfield	.274	117	20	32	5	1	2	13	6-7	18
RF	16	Cole Edwards	.167	12	2	2	0	0	0	0	0-0	2
DH	19	Christian Hall	.224	67	13	15	2	0	6	16	0-0	19



AUBURN'S RECORD WHEN...

AUBURN 5 RECORD WHEN		Under
	2024	Thompson
Overall	19-17	275-204-1
SEC	2-13	98-126
Non-Conference	17-4	<u> 155-59-1</u>
Postseason	0-0	22-21
Home	14-10	183-93-1
Away	1-6	61-85
Neutral	4-1	27-23
Current streak	W1	W1
Last 5 games Last 10 games	1-4 3-7	<u>1-4</u> 3-7
Last 10 gaines	3-7	3-7
Situational:	0.0	47.4.70
AU scores first	9-8	174-70
Opp. scores first	10-9 18-12	101-134-1
AU scores 4+ runs AU scores 3 runs or less	1-5	252- <u>98-1</u> 23-106
AU leads after 7 innings	17-0	23-106
8 innings	14-0	245-14
AU trails after 7 innings	1-12	22-152
8 innings	0-11	8-160
Game tied after 7 innings	1-2	24-27-1
8 innings	1-1	9-18-1
Extra Innings	0-1	13-21
1-run games	2-5	56-54
2-run games	2-2	7-21
3-run games	0-1	27-27
Games decided by 5+ runs	12-7	126-67
vs. LH Starter	6-8	80-64
vs. RH Starter	13-9	<u> 196-139-1</u>
More hits than opponent	13-2	202-36
Fewer hits than opponent	4-15	46-155
Hits are tied	2-0	24-14-1
AU has 10+ hits	13-4	169-72-1
Opp. has 10+ hits	5-14	67-129-1
Hit a home run	18-10 14-15	<u>193-94-1</u> 129-139-1
Opp. hits a home run AU quality start	2-1	74-23
Opp. quality start	1-4	29-70
AU commits no errors	10-5	130-54
Opp. commits no error	5-5	80-101
Pv Dave		
By Day: Sunday	3-3	41-38-1
Monday	0-0	3-2
Tuesday	7-1	59-22
Wednesday	1-0	21-8
Thursday	0-3	9-21
Friday	4-4	70-46
Saturday	4-6	68-64
Day Games (first pitch before 6 p.m.)	9-8	<u> 145-108-1</u>
Night Games (first pitch after 6 p.m.)	10-9	<u> 130-96</u>
Doubleheaders	1-1	32-20
By Month:		
February	7-1	57-16-1
March	9-10	96-57
April	3-6	61-66
May 	0-0 0-0	43-50 16-12
	0-0	10-12
By Jersey:	0.0	60.35
White	0-0	60-33
Blue	5-4	61-44
Orange	4-5 1-2	58-43
Gray Pinstripes	7-1	33-45 45-28-1
Cream Throwback	7-1 1-5	<u>45-28-1</u> 15-11
CICAIII IIIIOWDACK	1-5	13-11

UNIVERSITY INFORMATION

Location	Auburn, Ala.
Enrollment	31,526
Founded	October 1, 1856
Nickname	Tigers
Colors	Burnt Orange and Navy Blue
President	Dr. Christopher B. Roberts
Athletics Director	John Cohen
Conference	Southeastern (SEC West)
Stadium / Capacity	Samford Stadium-Hitchcock Field
	at Plainsman Park / 4,403
Ticket Office Phone	855-282-2010

BASEBALL COACHING / SUPPORT STAFF

Head Coach	Butch Thompson (Bir	mingham-Southern, 1992)
Record at Auburn /	Seasons	275-204-1 (.574) / 9th
Career Coaching Re	cord / Seasons	314-225-1 (.582) / 10th
Assistant Coach	Karl Non	emaker (Vanderbilt, 2002)
Assistant Coach		Gabe Gross (Auburn, 2012)
Pitching Coach	Everett 7	Teaford (Georgia Southern)
Dir. of Player Develop	ment Scott Foxhall (C	ollege of Charleston, 1994)
Director of Operations	s Greg	Drye (Southern Miss, 1998)
Athletic Trainer	Anthony Sandersen (South Dakota State, 2004)
Strength & Condition	ing Chris Joyner (Minne	sota State - Mankato, 2001)

PROGRAM HISTORY

Modern Era Program Record (sin	ce 1949)	2,082-1,437-5 (.591)
College World Series Appearance	es / Last	6 / 2022
College World Series Record		4-12 (.250)
NCAA Regional Appearances/ La	st	24 / 2023
NCAA Regional Record		54-47 (.535)
NCAA Super Regional Appearance	ces / Last	4 / 2022
NCAA Super Regional Record		5-6 (.455)
Last Postseason Opponent	Arkansas / 2	2022 College World Series
Result		Lost, 11-1

POSTSEASON HISTORY

College World Series Appearances: 6 (1967, 1976, 1994, 1997, 2019, 2022)

Super Regional Appearances: 4 (1999, 2018, 2019, 2022)

NCAA Regional Appearances: 24 (1963, 1967, 1976, 1978, 1987, 1989, 1993-95, 1997-2003, 2005, 2010, 2015, 2017, 2018, 2019, 2022, 2023)

NCAA Regional Titles: 8 (1967, 1976, 1994, 1997, 1999, 2018, 2019, 2022)

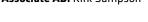
MEDIA RELATIONS

Baseball Contact: George Nunnelley, Asst. Director - Athletics Comm.

Cell: 502-609-9982

Email: gnunnelley@auburn.edu

Twitter: @gnunnelley Associate AD: Kirk Sampson









	2024 AUBURN BASEBALL ROSTER							
No.	Name	Pos.	CI.	B/T	Ht.	Wt.	Exp.	Hometown (Previous School)
1	Caden Green	IF	Sr.	R/R	6-0	170		Tulsa, Okla. (Seminole State)
2	Cooper Weiss	IF	Gr.	R/R	5-11	201	TR	Fort Myers, Fla. (Miami [OH])
3	Chris Stanfield	OF	So.	R/R	6-2	195	1L	Tallahassee, Fla. (Chiles)
4	Carter Wright	С	Sr.	R/R	5-10	200	1L	Blairsville, Ga. (Iowa Western)
5	Javon Hernandez	IF	Sr.	R/R	5-7	171	TR	Danbury, Conn. (Jacksonville State)
6	Cale Stricklin	С	Fr.	R/R	5-10	197	HS	Watkinsville, Ga. (North Oconee)
7	Deric Fabian	IF	Jr.	R/R	6-3	190	TR	Ocala, Fla. (Florida)
8	Eric Guevara	IF	Fr.	R/R	5-11	204	HS	Parque Lefevre, Pan. (Georgia Premier)
10	Kaleb Freeman	IF/C	Jr.	B/R	6-0	202	JC	Flowery Branch, Ga. (St. John's River State)
11	Gavin Miller	IF	So.	R/R	5-11	202	1L	Oakdale, Pa. (West Allegheny)
12	Drew Nelson	LHP/OF	So.	L/L	5-11	206	1L	Troy, Ala. (Pike Liberal Arts)
13	Ben Schorr	RHP	R-Jr.	R/R	6-1	209	2L	Columbus, Ga. (Columbus)
14	Cade Belyeu	OF	Fr.	L/R	6-4	209	HS	Auburn, Ala. (Auburn)
16	Cole Edwards	OF	Fr.	R/R	6-5	213	HS	Hoover, Ala. (Spain Park)
18	lke Irish	C	So.	L/R	6-2	203	1L	Hudsonville, Mich. (St. Mary's Prep)
19	Christian Hall	IF	Gr.	L/L	6-2	254	TR	Calera, Ala. (UAB)
20	Dylan Watts	RHP	So.	R/R	6-2	187	JC	Enumclaw, Wash. (Tacoma CC)
21	Mason Maners	OF	Sr.	L/R	6-0	191	TR	Vestavia Hills, Ala. (Jacksonville State)
22	Hayden Murphy	RHP/IF	So.	R/R	6-3	191	1L	Chula, Ga. (Tiftarea Academy)
23	Parker Carlson	RHP	Jr.	R/R	6-1	188	2L	Mobile, Ala. (Faith Academy)
24	Carson Myers	LHP	Jr.	L/L	6-2	204	TR	Bowling Green, Ky. (UAB)
25	Tanner Bauman	LHP	Sr.	L/L	6-4	225	1L	Jacksonville, Fla. (St. John's River State)
26	Cooper McMurray	IF	R-Jr.	L/L	6-3	261	1L	Tulsa, Okla. (Kansas)
27	Bobby Peirce	OF	Gr.	R/R	6-0	187	3L	Scottsdale, Ariz. (South Mountain)
29	Christian Herberholz	RHP	R-Sr.	R/R	5-11	195	1L	Scottsboro, Ala. (Southern Union)
32	Griffin Graves	LHP	Fr.	L/L	5-10	184	HS	Jackson, Tenn. (Trinity Christian)
33	Will Cannon	RHP	Jr.	R/R	6-1	201	1L	Phenix City, Ala. (Northwest Florida State)
38	Conner McBride	RHP	Jr.	R/R	6-1	205	JC	San Diego, Calif. (St. John's River State)
40	Cam Tilly	RHP	Fr.	R/R	6-1	201	HS	Newburgh, Ind. (Castle)
41	John Armstrong	RHP	Jr.	R/R	5-11	223	2L	Marietta, Ga. (Harrison)
43	Alex Petrovic	RHP	Fr.	R/R	6-5	232	HS	Cypress, Texas (Concordia Lutheran)
45	Joseph Gonzalez	RHP	R-Jr.		6-4	233	2L	Humacao, P.R. (Leadership Christian Academy)
46	Chase Allsup	RHP	Jr.	R/R	6-2	235	2L	Dothan, Ala. (Dothan)
47	Cameron Keshock	RHP	So.	R/R	6-5	224	1L	Spanish Fort, Ala. (Spanish Fort)
49	Drew Sofield	LHP	Fr.	L/L	6-2	206	HS	Young Harris, Ga. (Towns County)
51	Ty Mauldin	IF		L/R	5-11	187	RS	Trussville, Ala. (Snead State)
52	Sam Robertson	IF	Fr.	R/R	6-2	176	HS	Oxford, Ala. (Oxford)
53	Konner Keplinger	LHP	Fr.	R/L	6-0	183	HS	Morris, Ala. (Mortimer Jordan)
54	Konner Copeland	LHP	5th	L/L	6-2	181	2L	Mobile, Ala. (Pensacola State)
77	Zach Crotchfelt	LHP	Fr.	L/L	6-2	210	HS	Jackson, N.J. (Jackson Memorial)

COACHES & STAFF

UALE	1E3 & 3 I ALL	
30	Butch Thompson	Head Coach
36	Karl Nonemaker	Assistant Coach
39	Gabe Gross	Assistant Coach
17	Everett Teaford	Pitching Coach
	Scott Foxhall	Director of Player Development
	Greg Drye	Director of Operations
	Sara Elizabeth Jackson	Special Assistant to the Head Coach
	Chris Joyner	Strength & Conditioning
	Anthony Sandersen	Athletic Trainer
	Wyn Grantham	Athletic Trainer Intern

PRONUNCIATION GUIDE

Tanner BAUMAN I	BOW-man (of a boat)
Cade BELYEU	Bah-LOO
Eric GUEVARA	Gwe-VAR-ah
JAVON Hernandez	JAY-von
Konner KEPLINGER	Kep-ling-ER
Cameron KESHOCK	KEY-shock
Mason MANERS	MAY-ners
Ben SCHORR	Shore
Cooper WEISS	WHY-ce (like 'ice')





30

BUTCH THOMPSON

HEAD COACH

THE AUBURN SKIPPER

- NIne College World Series appearances / 19 postseason appearances
- 2013 National Runner-up (Mississippi State)
- · 2001 National Champion (Birmingham-Southern)
- 2014 Baseball America/ABCA National Assistant Coach of the Year
- 2006 FCA Coach of the Year
- · Coached 21 pitchers who went on to pitch in the Major Leagues
- Recruited and coached 39 pitchers who were drafted out of college that weren't drafted out of high school

Butch Thompson enters his ninth season at the helm of the program in 2023, posting a record of 256-187-1 in his first eight seasons. He has led the program to the College World Series in two of the last four postseasons.

Butch Thompson was named Auburn's head baseball coach on October 22, 2015 and enters his ninth season with the Tigers in 2024.

Thompson has returned the Tigers to prominence in seven seasons on The Plains as he has guided the team to a 256-187-1 overall record and has advanced to the NCAA Tournament five of the last six postseasons, including three Super Regional appearances in the last five years and two trips to the College World Series in the last four postseasons.

Thompson, who spent three seasons as an assistant coach and recruiting coordinator at Auburn from 2006-08, returned to The Plains after seven seasons at Mississippi State as both associate head coach and pitching coach.

A native of Amory, Miss., Thompson has coached 33 Division I All-Americans and 46 all-conference performers. He has seen 21 of his former pitchers called up to Major League Baseball, including 15 since 2014. Thompson has also turned 39 pitchers who went undrafted out of high school into MLB draft picks.

Along with his pitching pedigree, Thompson is also considered one of the top recruiters in the country. Since 2003, he has secured 16 recruiting classes that were ranked in the top 10 by either Baseball America or Perfect Game, including the program record No. 4 class in 2017 and No. 5 class in 2022. His classes signed from 2006-08 at Auburn each ranked in the top 18 nationally.

In 31 years of coaching at the collegiate level, including 22 in the Southeastern Conference, Thompson has coached nine College World Series participants, including leading the Tigers to the program's first trip to the College World Series in 22 years in 2019 and taking the team back for the second time in three postseasons in 2022. Thompson became one of five active SEC coaches who have taken their program to a pair of College World Series in a three-year span. Thompson has also coached one national champion and a national runner-up, won nine conference championships and made 19 postseason appearances.

Thompson was named the 2006 Fellowship of Christian Athletes SEC Coach of the Year while at Auburn and the 2014 Baseball America and American Baseball Coaches Association (ABCA) National Assistant Coach of the Year while at Mississippi State.

During his tenure with the Tigers, Thompson led the team to three straight NCAA Tournament appearances from 2017-19 for the first time since 2001-03, including back-to-back super regionals in 2018 and 2019 for the first time in program history, and has now hosted back-to-back regionals for the first time in program history.

Auburn's second straight regional host bid in 2023 came thanks to a secondhalf run for the record books, and the Tigers became one of five programs in the country and two in the SEC to host each of the last two seasons.

Auburn posted a league-best 12-3 record in the final five weeks of conference play and finished the SEC season with 17 wins, the most since winning the SEC West in 2010. The Tigers finished top five in the league in back-to-back seasons for the first time since 2002-03. The 12-3 stretch was the program's best since also going 12-3 in the final 15 games of the 2010 season and the nine-game SEC winning streak at the end of the regular season and first game of the SEC Tournament was the team's longest since 1995.

Auburn has finished six of Thompson's eight seasons in the top 25, including three in the top 10. The No. 5 national ranking to finish 2022 was tied for the second highest mark in program history.

In seven seasons at MSU, Thompson made four NCAA regional trips, two Super Regionals, won the SEC Tournament and advanced to the College World Series



finishing as NCAA runner-up in 2013. In three of his last four seasons in Starkville, the Bulldogs' staff ERA finished no higher than 3.06. Thompson's 2013 pitching staff was one of two nationally to finish in the top 15 in ERA, strikeouts per nine innings and hits allowed per nine innings.

In addition to his experience at Auburn and Mississippi State, Thompson also spent four seasons at Georgia from 2002-05, including a trip to the College World Series in 2004. While there, he guided the development of future Major Leaguers Josh Fields, Mitchell Boggs and Brooks Brown.

Thompson launched his coaching career as pitching coach and top assistant at Huntingdon College (Ala.) in 1993, before returning to his alma mater in Birmingham, where he helped lead the Panthers to back-to-back Southern States Conference Championships and in 1995 coached BSC to its first NAIA World Series berth.

Thompson left BSC briefly to serve as head coach at Jefferson State Community College in Birmingham in 1997. While at ISCC, he was honored as the Regional Tournament Coach of the Year, the ABCA Alabama Junior College Coach of the Year and the Southeast Region Coach of the Year after guiding ISCC to a 39-21 mark, the AJCAA Region 22 State Championship and a thirdplace finish in the NJCAA Division II World Series.

He returned to Birmingham-Southern as top assistant the following season, beginning a four-year run during the most successful span in BSC baseball history. The Panthers won 196 games and four TranSouth Conference Championships and made three-consecutive appearances in the NAIA World Series. BSC's 2001 team posted a school-best 55-11 mark and captured the NAIA National Championship.

In 2002, Thompson joined the SEC baseball coaching fraternity as a pitching coach and recruiting coordinator at Georgia and has been a part of the league for the past 22 seasons.

Thompson currently serves as the large-school representative for the Alabama Baseball Coaches Association and is an All-American committee member representing the South region for the American Baseball Coaches Association.

Thompson prepped at Amory (Miss.) High School and later starred as a pitcher at Itawamba (Miss.) Community College from 1989-90. He is a member of both the ICC Athletic Hall of Fame (Class of 2014) and MACCC Hall of Fame (Class of 2021).

Thompson earned a Bachelor's Degree in History at BSC in 1992 and completed a Master's Degree in Sports Administration at UAB in 1996. He is married to the former Robin Ashe of Birmingham, Ala., and they are the parents of three daughters -- Anna, Olivia and Madelyn Gail -- and the grandparents of Mary Gail Moreman.





THE FUTURE OF PLAINMAN PARK

Auburn Athletics finalized plans for the previously approved \$30 million Plainsman Park renovation project last summer.

The renovations are highlighted by the additions of three new premium experiences – the Hall of Fame Club, First Base Club, and Home Plate Club – as well as a unique general admission space atop the War Eagle Wall in left field.



HALL OF FAME CLUB

A tribute to Auburn, Southeastern Conference and Major League Baseball great Frank Thomas, the Hall of Fame Club will add approximately 100 premium seats at field level and is open for the 2024 season. Divided between two tiered rows, these high-end leather seats will offer a dynamic field-level view behind home plate. Club members will have access to a 3,000-square foot climate-controlled club space featuring food, drinks, televisions, restrooms, and indoor seating.



FIRST BASE CLUB

A new three-story structure that will complement Plainsman Park's classic ballpark architecture, the expanded Plainsman Patio and First Base Club will provide a variety of new fan experience offerings, including indoor and outdoor viewing areas, new concession offerings, expanded restrooms, and more. The space will be completed for the 2025 season.

At inner-concourse level, the new covered Plainsman Patio space will provide expanded standing room space, while offering access to an all-new walk-in concession market.

The third level will feature an all-new upscale ballpark experience with the First Base Club. This area is expected to include approximately 200 new seats ranging in type from cushioned chairback seats to outdoor loge seating options, and will offer elevated food and beverage options, a climate-controlled indoor space, as well as private restrooms.



HOME PLATE CLUB

By relocating the existing press box to a new location on the third level of the First Base Club structure, a new high-end club experience will be developed atop the home plate grandstands. With one of the best views in the ballpark, this area is expected to include approximately 50 high-end seats and a climate-controlled environment with access to food, drinks, restrooms, and more premium amenities. This space will be completed prior to the 2025 season.



WAR EAGLE WALL

The experience Auburn fans love within the Tiger Terrace along the third base line will soon be expanded to provide access to a unique experience atop the War Eagle Wall in left field. A general admission space that will be completed for the 2025 season, this project will add a two-tiered terrace atop the wall to provide a one-of-a-kind experience in college baseball.

ENHANCED STUDENT EXPERIENCE

As Auburn University students continue to pack Plainsman Park, the first phase of renovations prior to the 2024 season will provide an enhancement to the current standing room area beyond the right-center field fence. This portion of the project will provide a multi-tiered, elevated platform to bring students closer to the action while providing expanded standing room capacity.

EXPANDED AND RENOVATED TEAM SPACES

The third phase of the project will include upgrades to the student athlete experience through renovated and expanded team spaces. These upgrades include a renovation and expansion of the Tim Hudson Locker Room, a new bullpen and pitching lab, new weight room and nutrition area, new team meeting room, and new coaches' offices. This phase of the project is scheduled to be completed throughout 2025-26.



NATIONAL POLLS

BASEBALL AMERICA

- April 15
- 1. Texas A&M*
- 2. Arkansas*
- 3. Tennessee*
- 4. Clemson
- 5. Florida State
- 6. Duke
- 7. Kentucky*
- 8. Oregon State
- 9. Virginia*
- 10. East Carolina
- 11. North Carolina 12. Alabama*
- 13. Vanderbilt*
- 14. Wake Forest
- 15. UC Irvine
- 16. Oregon
- 17. Oklahoma State
- 18. West Virginia
- 19. South Carolina
- 20. Louisiana
- 21. Costal Carolina
- 22. NC State
- 23. Dallas Baptist
- 24. Lamar
- 25. Oklahoma

D₁ BASEBALL

April 15

- 1. Texas A&M*
- 2. Arkansas*
- 3. Kentucky* 4. Tennessee*
- 5. Oregon State
- 6. Clemson
- 7. Duke
- 8. Florida State
- 9. East Carolina
- 10. Virginia*
- 11. North Carolina
- 12. Wake Forest
- 13. Vanderbilt*
- 14. Louisiana
- 15. Oklahoma State
- 16. Oregon
- 17. UC Irvine
- 18. Alabama*
- 19. Costal Carolina
- 20. South Carolina
- 21 Arizona
- 22. West Virginia 23. Virginia Tech
- 24. Georgia
- 25. Dallas Baptist

USA TODAY

April 15

- 1. Texas A&M*
- 2. Arkansas*
- 3. Tennessee*
- 4. Oregon State
- 5. Kentucky* 6. Clemson
- 7. Florida State
- 8. Virginia*
- 9. Duke
- 10. East Carolina
- 11. North Carolina 12 Vanderhilt*
- 13. Wake Forest
- 14. Alabama*
- 15. Louisiana 16. UC Irvine
- 17. Oklahoma State
- 18. Oregon
- 19. Dallas Baptist
- 20. Coastal Carolina
- 21. South Carolina
- 22. Virginia Tech
- 23. Georgia
- 24. West Virginia
- 25. Indiana State

PERFECT GAME

Apr. 15

NCBWA

- 1. Texas A&M*
- 2. Tennessee*
- 3. Arkansas*
- 4. Kentucky*
- 5. Oregon State
- 6. Clemson
- 7. Florida State
- 8. Duke
- 9. East Carolina
- 10. Virginia*
- 11. North Carolina
- 12. Wake Forest
- 13. Vanderbilt*
- 14. Oregon
- 15. Alabama*
- 16. Louisiana
- 17. Oklahoma State 18. UC Irvine
- 19. Coastal Carolina
- 20. South Carolina
- 21. Dallas Baptist 22. Indiana State
- 23. Virginia Tech
- 24. Georgia 25. Arizona

April 15

- 1. Texas A&M*
- 2. Arkansas*
- 3. Tennessee*
- 4. Oregon State 5. Clemson
- 6. Florida State
- 7. Kentucky*
- 8. Duke
- 9. Virginia*
- 10. North Carolina
- 11. East Carolina
- 12. Vanderbilt*
- 13. Wake Forest
- 14. Indiana State 15. Oklahoma State
- 16. Louisiana
- 17. Alabama
- 18. UC Irvine
- 19. Arizona
- 20. Dallas Baptist 21. West Virginia
- 22. Costal Carolina
- 23. Oregon
- 24. Virginia Tech 25. Lamar

CB FOUNDATION Apr. 15

- 1. Texas A&M*
- 2. Arkansas*
- 3. Tennessee*
- 4. Oregon State
- 5. Florida State
- 6. Clemson
- 7. Virginia* 8. Kentucky*
- 9. Vanderbilt*
- 10. North Carolina
- 11 Duke
- 12. Wake Forest
- 13. East Carolina
- 14. Dallas Baptist
- 15. Coastal Carolina 16. South Carolina
- 17. N.C. State
- 18. Alahama³
- 19. UC Irvine
- 20. Georgia
- 21. Creighton
- 22. Oklahoma State

25. Oklahoma

23. Louisiana 24. Lamar

• On the mound, Mississippi State is sixth in the league and 26th in the country with a 4.35 staff ERA. The team ranks fifth in the league with 381 strikeouts in 326.2 innings pitched.

• Mississippi State enters the weekend with a 24-13

overall record, including a 7-8 mark in league play while

• Offensively, the Bulldogs are hitting .282 overall and

nearly every offensive category including runs (39), hits

.261 in league play. Dakota Jordan leads the team in

OPPONENTS COMBINED RECORD IN SEC PLAY

• Auburn: 48-15

NEWS & NOTES

SCOUTING THE BULLDOGS

winning both of their home SEC series.

(52,) home runs (15) and RBI (51).

- Missouri: 43-20
- Ole Miss: 42-21
- Alabama: 41-22
- LSU: 41-22
- Georgia: 32-31
- South Carolina: 30-33
- Florida: 29-34
- Texas A&M: 28-235
- Mississippi State: 27-36
- Vanderbilt: 26-37
- Arkansas: 18-45
- Kentucky: 18-45 • Tennessee: 17-46

GOING THROUGH A GAUNTLET

- · Auburn's first five opponents in SEC play have been ranked in the top 10, marking the first time a SEC team has
- played five straight top-10 opponents since 2016 • The Tigers' first five opponents are the top five teams in
- the league standings and have the five lowest team ERAs. · Mississippi State is the next opponent and has the sixth
- best ERA in the league. • Four of the five are also the best hitting teams in SEC play.

- **CLOSE BUT NO CIGAR** • Auburn's run differential in eight SEC games from Mar. 17-
- Apr. 5 was -6, but the Tigers went 2-6 during the span. · All eight games were decided by four runs or less, including three one-run games and two two-run games.

- **BOMBS & BAGS** · Auburn enters the weeked one of three teams in the country that has homered at least 60 times and stolen at
- least 60 bases this season. - Auburn: 61 HR, 61 SB

- Austin Peay: 91 HR, 60 SB - North Carolina: 66 HR, 60 SB

- **LAST TIME IN THE SERIES** • Cole Foster hit a walk-off double in the bottom of the ninth inning to defeat Mississippi State 12-11 in the series
- finale last April at Plainsman Park. · Auburn secured the series with the win and went on to post a league-best 12-3 record in the second half of SEC play while going 17-13 overall, the most SEC wins in a season since 2010 (20).

AUBURN IN THE POLLS BA D1 CB NC PG USA

Pre. 23 NR NR 25 15 NR 2/19 20 NR 24 22 14 2/26 19 23 20 20 14 22 3/4 18 19 19 20 13 20 3/11 17 18 19 20 12 19 3/18 NR 23 23 NR 17 24

3/25 NR NR NR NR 21 NR

4/1 NRNRNRNRNRNR 4/8 NRNRNRNRNRNRNR 4/15 NR NR NR NR NR NR



6







OFFENSIVE EXPLOSION

- Auburn exploded for eight runs on six hits in the bottom of the first inning vs. Georgia Tech, all coming with two outs.
- The eight runs were tied for the most in an inning this season and Auburn's 14 hits in the game were the third most this year.
- All nine members of the starting lineup recorded a hit ad scored a run for the first time this season.

YOUTH MOVEMENT

- Auburn started four true freshmen against Georgia Tech Tuesday - Cade Belyeu (LF), Eric Guevara (3B), Cole Edwards (RF) and Cale Stricklin (C).
- The quartet went a combined 5-for-13 with six runs and five RBI.
- The four freshmen starting the same game were the most since May 17, 2018 at LSU Steven Williams (RF), Edouard Julien (DH), Judd Ward (LF) and Tanner Burns (SP).

BATMAN & ROBIN

- Ike Irish and Cooper McMurray hit a combined .449 (31-for-69) with 23 runs, five doubles, nine homers and 36 RBI in nine games from Mar. 23-Apr. 7.
- The duo has driven in a combined 95 runs this season and have 194 RBI in 94 games since the beginning of last season.

GOLDEN BOY

- Irish was on of 45 player named to the Golden Spikes Award Midseason Watch List.
- He is Auburn's third straight representative on the midseason list, joining Sonny DiChiara (2022) and Bryson Ware (2023) and is the eighth player under head coach Butch Thompson to make the list.
- Irish is one of five catchers to make the list, including the only catcher from the SEC.

IKE, IKE BABY

- Irish went on a career-best 16-game hitting streak from Mar. 9-Apr. 5 and hit .422 (27-for-64) with 20 runs, seven doubles, six homers and 29 RBI during the streak.
- He has a hit in 27 of 33 games with an at-bat and has driven in at least one run in 25 of 33 contests this season.
- In his first 92 career games, Irish has multiple hits on 40 occasions, including 12 this season.

100-HIT CLUB

- Irish collected his 100th career hit in his 68th career game played on Mar. 2 vs. UConn.
- He became the fourth fastest player in program history to reach the milestone.
 - Scott Pratt (1998): 61 games
 - Todd Faulkner (1998-99): 63 games
 - Tim Hudson (1996-97): 66 games
 - Ike Irish (2023-pres): 68 games
 - Gabe Gross (1999-2000): 70 games
 - Tyler Johnstone (2005-06): 70 games

COOP KEEPS CRUSHING

- In 31 games since hitting a grand slam and driving in a career-high six runs vs. Wichita State on Feb. 24, Cooper McMurray is hitting .400 (44-for-110) with 11 2B, 11 HR and 46 RBI.
- In 79 career games in an Auburn uniform, he has hit 26 homers and has driven in 97 runs.
- McMurray is the first player since Edouard Julien in 2018-19 to hit double digit home runs in back-to-back seasons.
- His 14 homers in 2023 were the third most by an Auburn newcomer in the BBCOR era -DiChiara (22 in 2022), Julien (17 in 2018).
- McMurray's .677 career slugging percentage currently ranks third in program history behind Frank Thomas (.722) and Bo Jackson (.715).

RAPID RECOVERY

- Freshman infielder Eric Guevara underwent ACL surgery on Oct. 11 and returned to the field as a pinch hitter vs. Jax State less than six months later on Mar. 26.
- He collected his first hit vs. Alabama State last week and went 3-for-5 with his first career home run and two RBI in the series finale against Kentucky.
- Guevara is 4-for-9 with three runs and five RBI in the last two games.
- Originally from Panama, Guevara arrived on The Plains last fall from Georgia and was tabbed the No. 259 overall player in the 2023 signing class, according to Perfect Game.

FLARE FOR THE DRAMATIC

- After the come-from-behind win at UAB, Auburn has now won five games this season in which it has trailed entering the sixth inning
 - Feb. 23 vs. Iowa
 - Mar. 8 vs. Austin Peay
 - Mar. 19 vs. South Alabama
 - Mar. 23 vs. Arkansas
 - Apr. 3 at UAB
- The go-ahead runs in four of those five games have come on home runs.
 - Bobby Peirce vs. Iowa (7th)
 - Mason Maners vs. Austin Peav (9th)
 - Cooper McMurray vs. Arkansas (6th)
 - Bobby Peirce at UAB (8th)

RUNNING AT A RECORD-SETTING RATE

- Cooper Weiss leads the SEC and is fourth in the country with 25 stolen bases.
- He is the first Auburn player with 20 or more stolen bases in a season since Jay Gonzalez (30) and Creede Simpson (25) in 2012.
- Weiss has set Auburn's single-game record with four stolen bases twice this season Feb. 18 vs. EKU and Feb. 27 vs. Samford and has stolen multiple bases in eight games.
- Auburn has stolen 61 bases through 36 games, marking the most stolen bases through 36 games since 2012 (69) and surpassing the total from the last three seasons.

PUSHING ALL THE RIGHT BUTTONS

- Since the series finale vs. Arkansas on Mar. 23, Auburn pinch-hitters are 8-for-15 with three doubles, two homers and six RBI.
 - Mar. 23 vs. Arkansas: Belyeu 2B
 - Mar. 26 vs. Jax State: Wright 2B
 - Mar. 29 at Texas A&M: Miller 1B
 - Mar. 30 at Texas A&M: Hall HR
 - Mar. 30 at Texas A&M: Belyeu 1B
 - Mar. 30 at Texas A&M: Miller HR
 - Apr. 3 at UAB: Belyeu 2B
 - Apr. 11 vs. Kentucky: Hall 1B
- Cade Belyeu has a hit, including a homer and two doubles, in his last four pinch-hit opportunities. He is 4-for-5 with a walk and two HBPs as a pinch-hitter this season.

TOP-RANKED TRANSFERS

- Auburn was tabbed by D1Baseball.com to have the No. 14 tranfer class in the country.
- The team's five transfers in the top 130 are tied for the sixth most in the nation.
 - Deric Fabian (Florida): No. 29
 - Mason Maners (Jax State): No. 77
 - Javon Hernandez (Jax State): No. 86
 - Cooper Weiss (Miami [OH]): No. 116
 - Carson Myers (UAB): No. 129
- Fabian, Maners, Hernandez and Weiss have made a combined 116 starts while Myers leads the team with a 4.13 ERA and is second in innings pitched (32.2).

STRENGTH OF SCHEDULE

- According to D1Baseball.com's preseason schedule analysis, Auburn was scheduled to play a league-high 33 quad one games in 2024 - home games vs. RPI 1-25, neutral site games vs. 1-40, road games vs. 1-60.
- The Tigers have the No. 1 strength of schedule in the latest NCAA RPI update.

THOMPSON'S TENURE

- Auburn has hosted back-to-back regionals for the first time in program history and has made a NCAA regional in five of the last six postseasons under Butch Thompson.
- Prior to Thompson's arrival in 2016, Auburn made five tournament appearances in 14 seasons from 2002-15.
- The Tigers have also finished top five in the league in back-to-back years for the first time since 2002-03.
- The team has finished .500 or better in SEC play in four of the last six years under Thompson, and one of the seasons with a sub-.500 SEC record ended in Omaha (2019).
- Prior to Thompson's arrival, the program had turned in just one such season (2010) in 12 years between 2004-15.





SECOND HALF SURGE

- Auburn went a league best 12-3 in the second half of SEC play last year, marking the program's best 15-game stretch in conference play since also going 12-3 in 2010.
- The Tigers won five straight SEC series for the first time since 2010 and were one of two teams (Vanderbilt) to win five straight SEC series at any point during the year.

PACK OUT PLAINSMAN PARK

- Auburn set three attendance records from Mar. 23-Apr. 6 with the recent A-Day crowd of 5,566 now holding the top spot.
- The three-day attendance of 15,158 also marked a single-series record, surpassing the previous mark by approximately 1,500.
- The Opening Day crowd of 4,403 was a program record for Opening Day and the 1,091 students in attendance was an all-time high.
- Auburn has set back-to-back attendance records with attendance totals of 129,948 (2023) and 127,947 (2022) the last two years.
- Prior to the 2022 season, the previous attendance record from 2004 was 111,627.
- The program again sold out of season tickets for the fourth straight season and has sold a record number of season tickets.

.330+ HIT CLUB

• The Tigers' quartet of Irish (.361), Bryson Ware (.350), Peirce (.343) and Cole Foster (.336) became the program's first quartet of qualified hitters to hit .330 or higher in a season since 2010 and the SEC's first quartet to accomplish the feat since Kentucky did so in 2017.

CONGRATS GRADS

 Three Auburn players in Christian Hall, Bobby Peirce and Cooper Weiss have earned their bachelor's degree and will wear the SEC graduate patch throughout the season.

ASSISTANTS OF THE YEAR

- Auburn has three coaches on its current staff who have been named the ABCA National Assistant Coach of the Year in their careers.
 - Butch Thompson (2014)
 - Scott Foxhall (2021)
 - Karl Nonemaker (2022)

MLB EXPERIENCE ON STAFF

- The Tigers coaching staff includes three members with big league experience totaling a combined 19 years of experience.
 - Chris Joyner: 8 years
 - Gabe Gross: 7 years
 - Everett Teaford: 4 years

MLB DRAFT HISTORY

- With Cole Foster and Bryson Ware being drafted in the third and eighth rounds, respectively, of last year's MLB Draft, it marked the fifth straight year Auburn had multiple top-10 round draft picks, the longest streak in program history.
- Foster and Ware became the highest-drafted inflied duo since 1979. Chase Isbell was also selected in the 15th round.
- Foster became the eighth Auburn player in the last eight years drafted in the top three rounds. Prior to Butch Thompson taking over in 2016, Auburn's last top-three-round pick came in 2007.
- It marked the 49th consecutive year the Tigers had at least one player selected, tied for the longest active streak in the SEC.

PATH TO THE PROS

- In eight years under Butch Thompson, Auburn has had 39 draft picks, including 18 in the top 10 rounds and 13 in the top five rounds.
- Both top-10 and top-five rounds totals are good for the most in an eight-year span in program history.

AUBURN IN THE NATIONAL AND SEC RANKINGS

(as of Apr. 17)

Sacrifice flies

IEAM	TOTAL	NCAA	SEC
Sacrifice flies Home runs	24 61	16 24	2 5
18 IKE IRISH RBI/game	TOTAL 1.38	NCAA 24	SEC 3

19







THE LAST TIME...

BATTING SUPERLATIVES

5 hits in a game 6 hits in a game

Reached base 6 times Reached base 7 times

4 runs in a game 5 runs in a game 6 runs in a game

10-game hitting streak 15-game hitting streak 20-game hitting streak 25-game hitting streak 30-game hitting streak

3 doubles in a game 4 doubles in a game

2 triples in a game 3 triples in a game

2 home runs in one game 3 home runs in one game

7 RBI in a game 8 RBI in a game 9 RBI in a game 10 RBI in a game

Grand slam home run Inside-the-park home run HR to begin game Two HR in one inning HR in consecutive at-bats HR in three consecutive at-bats HR in consecutive games HR in three consecutive games HR in three consecutive SEC games HR in four consecutive games
HR in four consecutive SEC games

HR in five consecutive games Walk-off HR Pinch-hit HR Pinch-hit grand slam HR in first at-bat of season HR in both games of DH

Hit for the cycle

in same inning Stole home Stole two bases in a game

Stole three bases in a game Stole four bases in a game

Hit from both sides of plate

Hit by a pitch 2 times in a game Hit by a pitch 3+ times in a game

Scored 20 or more runs Scored 25 or more runs Scored 30 or more runs

Scored 5 runs in an Inning Scored 6 runs in an Inning Scored 7 runs in an Inning Scored 8 runs in an Inning Scored 9 runs in an Inning Scored 10+ runs in an Inning Recorded 10+ hits in an Inning Scored in every inning

Recorded 15-19 hits Recorded 20 or more hits

Hit 3 or more home runs in an inning Hit 3 or more home runs in a game Hit 5 or more home runs in a game Hit 7 or more home runs in a game Hit back-to-back home runs Hit back-to-back-to-back home runs

Had 5 doubles Had 6 doubles Had 7 doubles Had 8 doubles Had 9+ doubles

Stole 5 bases in a game Stole 6 bases in a game Stole 7 bases in a game Stole 8 bases in a game

Walked 10+ times Did not strike out in a game Bobby Peirce at Georgia Tech [5-for-5] (4/11/23) Tyler Johnstone vs. Elon [6-for-7, 2B, 3B] (2/25/05)

Kason Howell vs. Florida State [4-5, 2 BB] (6/4/22) Brody Moore vs. Florida State [5-5, 2BB] (6/4/22)

Deric Fabian vs. Austin Peay (3/10/24) Sonny DiChiara vs. Florida State (6/4/22) Bryson Ware vs. Alabama A&M (2/24/21)

lke Irish, 16 games (3/9-4/5/24) Ike Irish, 16 games (3/9-4/5/24) A. Grier, 22 games, (5/31/15-3/22/16) Justin Fradejas, 27 games (3/23-5/7/10) Casey Dunn, 31 games (2/22 [G1]-4/15/97)

Cooper McMurray vs. Austin Peav (3/10/24) Ken Dempsey vs. Georgia (1971)

Kason Howell vs. #1 LSU (5/7/23)

Cooper Weiss vs. Georgia Tech (4/16/24) Cole Foster vs. Southeastern (6/3/22)

Justin Kirby vs. USC (2/26/23) Justin Bryant at Georgia (3/19/10) Cole Foster vs. Southeastern (6/3/22) Bob Berry vs. Huntington (4/15/82)

Ike Irish at #4 Texas A&M (3/29/24)

Kason Howell vs. Southeastern (3/11/23)

Ryan Bliss vs. #11 Ole Miss (5/25/21)

Cole Foster vs. Southeastern [1st] (6/3/22)

Ike Irish vs. #1 Arkansas/Jax State (3/23-26/24)

Edouard Julien (2/20-22/19)

Christian Hall at #4 Texas A&M/UAB (3/30-4/3/24)

Ike Irish (3/32-29/24)

Ike Irish (3/23-29/24)

Mike Bianucci (5/2-9/08)

Tim Lemons (4/6-10/85)

Mason Maners vs. Austin Peay (3/8/24)

Christian Hall/Gavin Miller at #4 Texas A&M (3/30/24)

Edouard Julien vs. BYU (61-3/3/18)

Edouard Julien vs. BYU (G1 - 3/3/18) Steven Williams vs. Longwood (2/17/18) Bryson Ware vs. Missouri (5/19/23)

Judd Ward [3B, 1B, HR, 2B] vs. Illinois-Chicago (G1 - 2/15/20)

Cole Foster [1st inn.] vs. Southeastern (6/3/22 Two hits in same inning Cade Belyeu [2B, 2B]/Bobby Peirce (HR, 1B] at UAB [8th] (4/3/24)

> Josh Hall vs. Kansas State (2/20/22 Cooper Weiss vs. Jax State (3/26/24) Cooper Weiss at UAB (4/3/24) Cooper Weiss vs. Samford (2/27/24)

Cade Belyeu vs. #8 Kentucky (4/13/24) Dan Glevenyak at Alabama (4) (4/11/14)

> 24 vs. Austin Peav (3/10/24) 25 vs. Longwood (2/17/18) 33 vs. Alabama A&M (2/24/21)

5, vs. #8 Kentucky (3rd) (4/13/24) 6, vs. #1 Arkansas (6th) (3/23/24) 7, at UAB (8th) (4/3/24) 8, vs. Georgia Tech (1st) (4/16/24) 9, vs. Rhode Island (1st) (G1 - 3/5/22) 11, vs. Florida A&M (1st) (3/1/23) 11, vs. Furman (5th) (2/12/00 vs. Austin Peay (3/10/24)

17, at #4 Texas A&M (3/30/24) 20, at Ole Miss (5/13/23)

3, vs. Florida A&M [1st] (3/1/23) 3, at #4 Texas A&M (3/30/24) 5, at #2 South Carolina (4/30/23) 7, vs. Southeastern (6/3/22 B. Ware & I. Irish vs. Missouri (6th) (5/19/23 Bliss, Miller & Woley vs. Texas A&M (1st) (5/15/21)

> 5. vs. Missouri (5/23/23) 6, vs. Missouri (5/20/21 7, vs. Austin Peay (3/10/24 8, vs. Lipscomb (3/4/23 11, vs. Alabama A&M (2/24/21)

5, vs. #1 Arkansas (3/22/24) **6, vs. Eastern Kentucky (2/18/24)**7, vs. Presbyterian (5/8/12)
8, vs. Alcorn State (2/22/12)

16, vs. Wichita State (2/24/24) vs. Belmont (3/11/12)

PITCHING SUPERLATIVES

INDIVIDUAL

Casey Mize vs. Northeasterm (3/9/18) (combined) Mike Mueller [2.0], Lee Carter [1.0], Brandon Channell [1.0], Reid Price [1.0], Andrew Skinner [1.0], Arnold Nine-inning no-hitter Nine-inning no-hitter (combined) Hughey [1.0], Ken Clayton [1.0], Cory Dueitt [0.2], Sean Jones [0.1] vs. UAB (3/19/02)

Seven-inning no-hitter Jason Johnson vs. LaGrange College (4/30/91)

Eric Brandon vs. Murray State (3/2/02) Nine-inning perfect game Seven-inning perfect game Jason Johnson vs. LaGrange College (4/30/91)

Nine-inning one-hitter (individual) Keegan Thompson vs. Presbyterian (3/1/14) Tanner Burns [7.0], Cody Greenhill [2.0] vs. Chicago State (3/6/20) Kevin Davis [3.2], Jacob Milliman [1.1], vs. Radford Nine-inning one-hitter (combined) Five-inning one-hitter (2/22/15)

Nine-inning two-hitter Tanner Burns [9.0] vs. Cincinnati (3/1/19)

Complete game Drew Nelson vs. North Alabama [7] (3/28/23) Jack Owen vs. UTSA (3/9/19) K. Thompson vs. Arkansas & LSU (4/4 & 4/11/15) Complete game shutout Consecutive complete games

Struck out 10 batters 10 by Tommy Vail vs. Mississippi State (4/21/23) 11 by Jordan Armstrong vs. Yale (2/25/22) 12 by Casey Mize at Kentucky (3/23/18) Struck out 11 batters Struck out 12 batters Struck out 13 batters 13 by Casey Mize vs. Texas A&M (3/16/18) 15 by Tanner Burns vs. Cincinnati (3/1/19) Struck out 15 batters

TFAM

Was no hit

16, Bright [8], Sheehan [3], Burkhalter [5] vs. Stanford (6/20/22) 20, Fuller [4], Watson [4], Anderson [3], Greenhill [4], Skipper [3], Wade [2] vs. #9 Arkansas (4/5/19) es vs. Ga State, at Missouri (4/5-7/16) Struck out 15+ batters Struck out 20+ batters

Struck out 15 batters consecutive games vs. da State, at Missouri (4/5-7/16) 4-0 vs. Missouri (5/19/23) 16-0 / 12-0 [7] vs. Rhode Island (3/5/22) 2-0 vs. UT Martin / 6-0 vs. UTSA / 5-0 vs. UTSA (3/6-9/19) 4-0 vs. Missouri (5/19/23) ne road 3-0 at Missouri (5/19/23) Shut out an opponent Consecutive shutouts Three straight shutouts Shut out an SEC opponent
Shut out an SEC opponent on the road
Consecutive SEC shutouts
Consecutive SEC shutouts on the road

5-0 and 4-0 at Miss. State (3/27-28/15) 5-0 and 4-0 at Miss. State (3/27-28/15) **1-0 vs. #1 Arkansas (3/21/24)** vs. #24 Missouri (4/1/18) Was shut out Was held to one hit

FIELDING SUPERLATIVES

Deric Fabian/Cooper McMurray vs. Austin Peay (3/9/24) Luke Jarvis vs. Presbyterian (3/11/17) 2 errors in a game 3 errors in a game 4 errors in a game Brett Burnham at Alabama (4/5/00)

3 double plays turned in a game 4 double plays turned in a game 5 double plays turned in a game

Triple play (Auburn) Triple play (Opponent) vs. Memphis (5/22/78) at Florida [4th] (3/15/08)

Threw a runner out at HP to end game Bryson Ware at Mississippi State (4/17/22)

MISC. SUPERLATIVES

Won 10 or more consecutive games Won 15 or more consecutive games 15 (2/24-3/22/19) 15 (2/24-3/22/19) Won 8 or more consecutive SEC games 9 (5/6-23/23) Lost 5 or more consecutive games 6 (4/6-13/24)

Home winning streak 21 (1964-66) 14 (1967/1995) Road winning streak Season-opening winning streak 17 (2/7-3/5/97)

Extra-innings victory Extra-innings loss

7-6, vs. Georgia [11 inn] (3/23/23) 9-10, at #4 Texas A&M [12 inn] (3/30/24)

vs. #13 Arkansas (5/25/17)

vs. Eastern Kentucky (2/17/24)

at #1 Arkansas (4/3/21)

never

vs. Eastern Kentucky (2/16-18/24) Swept a 3-game series at Ole Miss (5/12-13/23) at Ole Miss (5/12-13/23) vs. Missouri (5/19-20/23) Swept a road series Swept a road SEC series Swept a SEC series Swept a 4-game series Rhode Island (3/4-6/22) Swept a doubleheader vs. Missouri (5/19/23)

Allowed 3 runs or fewer in a three-game series 2, vs. Chicago State (3/6-8/20) 3, vs. Rhode Island (3/4-6/22) 3, vs. Miss. State (3/27-29/15) Allowed 3 runs or fewer in a four-game series Allowed 3 runs or fewer in a SEC series Allowed 4 runs or fewer in a series 3, vs. UTSA (3/8-9/19) Allowed 4 runs or fewer in a SEC series Allowed 3 runs or fewer in a road series 4, vs. Georgia (4/23-25/15) 3, vs. Miss. State (3/27-29/15) Allowed 3 runs or fewer in a SEC road series 3, vs. Miss. State (3/27-29/15)

Overcome a deficit of 7+ runs 7 runs, [0-7] vs. Mississippi State (4/23/23)

Won a 1-0 game vs. Mercer (5/30/15) [NCAA Regional] vs. Ohio State (2/15/14) Lost a 1-0 game

vs. Austin Peay [9 inn.] (3/8/24) at #4 Texas A&M [12 inn.] (3/30/24) Walk-off win Walk-off loss





HITTER PROFILES

14 • CADE BELYEU OF

6-4 • 209 • FR • Auburn, AL • Auburn

- Has an extra-base hit in five of last seven games and eight of his 10 hits this season are XBH
- Hit a solo HR to lead off the 2nd inning of the series finale vs. Kentucky (4/13) Hit a three-run HR in AU's five-run 1st inning in the
- series opener vs. Tennessee (4/5)
- Came off the bench and hit two doubles in the 8th inning of Auburn's comeback win at UAB (4/3)
- Hit his first career HR vs. APSU (3/10) a pinch-hit, tworun shot to right center

CAREER STATISTICS

YEAR	AVG	GP-GS	AB	R	н	2B	3B	HR	RBI	SB-A
2024	.286	21-9	35	14	10	4	1	3	7	1-2

SEASON HIGHS	CAREER HIGHS
AB: 5, at Texas A&M (3/29)	5, at Texas A&M (3/29/24)
R: 2, three times	2, three times
H: 2, at UAB (4/3)	2, at UAB (4/3/24)
2B: 2, at UAB (4/3)	2, at UAB (4/3/24)
HR: 1, three times	1, three times
RBI: 3, vs. Tennessee (4/5)	3, vs. Tennessee (4/5/24)

16 • COLE EDWARDS

6-5 • 213 • FR • Hoover, AL • Spain Park

- Made his first start in RF vs. Ga Tech and went 1-for-2 with a BB and run
- Hit a single 110 mph off the bat in his first career at-bat vs. Samford (2/27)

CAREER STATISTICS

YEAR	AVG	GP-GS	AB	R	н	2B	3B	HR	RBI	SB-A
2024	.167	9-3	12	2	2	0	0	0	0	0-0

SEASON HIGHS	CAREER HIGHS
AB: 3, vs. UConn (3/2)	3, vs. UConn (3/2/24)
R: 1, two times	1, two times
H: 1, two times	1, two times

7 • DERIC FABIAN IF

6-3 • 190 • IR • Ocala, FL • Florida

- Hitting .313 (5-for-16) in the last four games Went 4-for-11 with a 2B and two RBI vs. Kentucky
- Turned in multiple hits in two of three games vs. the Wildcats, his first multi-hit games since Mar. 10 Homered twice vs. Air Force and went 4-for-6 with
- three HR and six RBI in two games vs. UConn/Air Force

CAREER STATISTICS

YEAR	AVG	GP-65	AB	ĸ	н	28	3R	HK	KRI	SB-A
2022*	.218	46-43	142	25	31	4	0	4	22	4-4
2023*	.289	22-10	38	9	11	0	0	2	10	5-5
2024	.231	33-26	91	17	21	3	0	5	24	4-4
TOTAL	.232	101-79	271	51	63	7	0	11	56	13-13

SEASON HIGHS AB: 5, three times

5 six times R: 4, vs. APSU (3/10) 4, vs. APSU (3/10/24) H: 3, two times 3, four times 2R: 1 three times 2 vs Florida A&M (3/2/22) HR: 2, vs. Air Force (3/6) 2, vs. Air Force (3/6/24) RBI: 4, vs. APSU (3/10) 4, two times

1 • CADEN GREEN

5-11 • 170 • SR • Tulsa, OK • Seminole State

- Injured his shoulder in the finale vs. Tennessee and has missed the last five games
- Collected a hit in all three games, including a HR in the finale, and went 3-for-7 in the series at Texas A&M

CAREER STATISTICS

YEAR	AVG	GP-GS	AB	R	Н	2B	3B	HR	RBI	SB-A
2023	.211	51-48	147	23	31	4	0	2	21	2-3
2024	.219	20-11	32	5	7	0	0	2	3	0-0
TOTAL	.212	71-59	179	28	38	4	0	4	24	2-3

SEASON HIGHS

CAREER HIGHS AB: 5. at UAB (4/3) 6, vs. Georgia Tech (3/14/23) R: 1, five times 2, three times H: 1, seven times 2, five times 2B: --1. four times HR: 1, two times 1, four times RBI: 2, vs. Troy (3/12) 3, at Ole Miss (5/12/23)

8 • ERIC GUEVARA

5-11 • 204 • FR • Panama • Georgia Premier

- Drove in a season-high three runs vs. Ga Tech
- Went 3-for-5 with a 2B, HR and two RBI in the series finale vs. Kentucky (4/13) - his first two career XBH
- Collected his first career hit vs. Alabama State (4/9) Made his first career start at UAB (4/3), less than six months removed from tearing his ACL on Oct. 5
- Got his first at-bat a week prior vs. Jax State (3/26)

CAREER STATISTICS

YEAR	AVG	GP-GS	AB	R	Н	2B	3B	HR	RBI	SB-A
2024	.217	8-7	23	3	5	1	0	1	5	0-0

SEASON HIGHS	CAREER HIGHS
AB: 5, vs. Kentucky (4/13)	5, vs. Kentucky (4/13/24)
R: 2, vs. Kentucky (4/13)	2, vs. Kentucky (4/13/24)
H: 3, vs. Kentucky (4/13)	3, vs. Kentucky (4/13/24)
2B: 1, vs. Kentucky (4/13)	1, vs. Kentucky (4/13/24)
HR: 1, vs. Kentucky (4/13)	1, vs. Kentucky (4/13/24)
RBI: 3, vs. Georgia Tech (4/16)	3, vs. Georgia Tech (4/16/24)

19 • CHRISTIAN HALL

6-2 • 254 • SR • Calera, AL • UAB/UT Martin

- Hit a pinch-hit RBI single in the series opener vs. Kentucky and drove in a run in back-to-back games
- Homered in back-to-back games at Texas A&M (pinch-hit HR in 8th) and at UAB (solo HR in 6th)
- Hit a game-tying HR in the 8th inning of the walkoff win vs. APSU (3/8)
- Ranks top 10 among SEC players in career hits (202), home runs (36) and games played (196)

CAREER STATISTICS

OF

YEAR	AVG	GP-GS	AB	R	Н	2B	3B	HR	RBI	SB-A
2020*	.368	15-15	57	13	21	2	0	2	9	0-0
2021*	.271	47-47	170	32	46	9	0	9	37	1-1
2022**	.370	53-50	189	38	70	9	2	11	48	0-0
2023**	.258	53-53	194	21	50	10	0	8	34	0-0
2024	.224	28-20	67	13	15	2	0	6	16	0-0
TOTAL	.298	196-185	677	117	202	32	2	36	144	1-1

SEASON HIGHS CAREER HIGHS AB: 5, two times 5. 12 times R: 2, vs. EKU (2/18) 5, at Grambling (3/27/21) H: 2, three times 5, at Grambling (3/27/21) **2B:** 1 two times

2. two times 2, three times HR: 1, six times RBI: 3, vs. Samford (2/27) 8, at Arkansas State (2/27/21)

5 • JAVON HERNANDEZ ΙF

5-7 • 171 • SR • Danbury, CT • Jax State

Collected his third multi-hit game of the season vs. Jax State (3/26), going 2-for-2 in the game

CAREER STATISTICS

YEAR	AVG	GP-GS	AB	R	н	2B	3B	HR	RBI	SB-A	
2023*	.397	56-56	224	59	89	11	3	7	49	11-12	
2024	.187	29-22	75	12	14	2	1	0	5	7-8	
TOTAL	.344	85-78	299	71	103	13	4	7	54	18-20	
SEASO	и ніс	нс								VDEED H	ICHE

CEACON DICUC

CAREER HIGHS

ΙF

JEAJUN HIUHJ	CAREER HIGHS
AB: 6, at Texas A&M (3/30)	6, two times
R: 2, vs. EKU (2/16)	4, at Bellarmine (3/25/23)
H: 3, at Vandy (3/17)	5, vs. Jacksonville (4/15/23)
2B: 1, two times	2, at Liberty (5/5/23)
HR:	1, seven times
RBI: 2, vs. UAB (2/20)	4, two times

18 • IKE IRISH

6-2 • 203 • SO • Hudsonville, MI • St. Mary's Prep

- Out of the starting lineup the last three games (hand)
- Went on a 16-game hitting streak from 3/9-4/5, hitting .422 (27-for-60) with 20 R, 7 2B, 6 HR, 29 RBI Ranks 3th in SEC, 24th in NCAA in RBI/game (1.38) Has driven in a run in 25 of 33 games w/ an at-bat
- Became the fourth fastest player in program history to record his 100th career hit (68 games)
- Golden Spikes Award Midseason Watch List
- Rated by D1 Baseball as the No. 10 catcher

CAREER STATISTICS

YEAR	AVG	GP-GS	AB	R	Н	2B	3B	HR	RBI	SB-A
2023	.361	58-58	238	48	88	24	1	6	50	3-3
2024	.344	34-32	131	38	45	9	1	11	47	5-5
TOTAL	.355	92-90	369	86	131	33	2	17	97	8-8

SEASON HIGHS AB: 6, at Texas A&M (3/30) R: 4. vs. WSU (2/24) H: 4, vs. EKU (2/16) 2B: 2, vs. Troy (3/12)

HR: 2. vs. UConn (3/3) RBI: 5, at Texas A&M (3/29)

CAREER HIGHS 6. two times 4. vs. WSU (2/24) 4, three times 2, five times 2. vs. UConn (3/3/24) 5, two times

21 • MASON MANERS

6-0 • 191 • SR • Vestavia Hills, AL • Jax State

- - Missed last two games with a hand injury Reached base in four of eight PAs vs. Kentucky
- Homered in three straight games from 3/23-28
- Hit a walkoff HR in the 9th inning vs. APSU (3/8) Hit a game-tying HR in the 7th inning vs. lowa (2/23)
- Rated by D1 Baseball as the No. 75 outfielder

CAREER STATISTICS

ΙF

IF

YEAR	AVG	GP-GS	AB	R	н	2B	3B	HR	RBI	SB-A
2021*	.294	15-9	34	8	10	1	0	0	4	1-1
2022*	.335	49-43	164	37	55	12	2	4	31	5-7
2023*	.346	57-57	217	63	75	12	3	12	45	4-4
2024	.306	34-33	111	34	34	8	2	6	14	5-5
TOTAL	.331	155-142	526	142	174	33	7	22	94	15-17

CAREER HIGHS SEASON HIGHS AB: 5, three times 6, two times R: 3, vs. APSU (3/10) 3 four times H: 3. vs. UConn (3/2) 4. at North Alabama (4/28/22) 2B: 2, vs. Tennessee (4/5) 3, at Bellarmine (5/20/22) HR: 1 six times 2. two times 6, at Eastern Kentucky (5/8/22) RBI: 3, two times

26 • COOPER McMURRAY

6-3 • 261 • R-JR • Tulsa, OK • Kansas

- 18 RBI during a nine-game hitting streak from 3/23-4/7 Hit a 3-run HR in the first inning of the finale vs. Tenn
- Ranks 4th in the league and 27th in NCAA in RBI (48)
- Has 97 RBI in his first 79 games at Auburn First five gms: .118 AVG (2-for-17), 1 HR, 2 RBI
- Last 22 gms: 400 AVG (44-for-110), 11 2B, 11 HR, 46 RBI Rated by D1 Baseball as the No. 7 first baseman

CAREER STATISTICS

YEAR	AVG	GP-GS	AB	R	н	2B	3B	HR	RBI	SB-A
2022*	.248	42-33	113	16	28	6	0	9	19	0-0
2023	.272	43-41	136	37	37	6	0	14	49	1-1
2024	.362	36-36	127	30	46	11	0	12	48	0-0
TOTAL	.295	121-110	376	83	111	23	0	35	116	1-1

CAREER HIGHS SEASON HIGHS AB: 5, three times 6, vs. Oklahoma (4/23/22) R: 3, two times 3, four times H: 4, vs. APSU (3/10) 4, vs. APSU (3/10/24) **2B:** 3, vs. APSU (3/10) 3, vs. APSU (3/10/24) HR: 1, 12 times 2. four times **RBI:** 6, vs. WSU (2/23) 6, vs. WSU (2/23/24)

11 • GAVIN MILLER

5-11 • 202 • SO • Oakdale, PA • West Allegheny

- Went 3-for-9 in a pair of games vs. Kentucky
- Is hitting .286 (6-for-21) in eight league games Hit a game-tying, pinch-hit homer in the 9th inning of the series finale at Texas AGM (3/30)
- Hit his first career HR vs. APSU (3/10) a 5th inning grand slam - and drove in a team-high five in the game

CAREER STATISTICS

YEAR	AVG	GP-GS	AB	R	н	2B	3B	HR	RBI	SB-A
2023	.273	14-4	22	3	6	2	0	0	2	0-0
2024	.320	21-12	50	13	16	5	0	3	9	0-0
TOTAL	.306	35-16	72	16	22	7	0	3	11	0-0
										2024 .320 21-12 50 13 16 5 0 3 9 TOTAL .306 35-16 72 16 22 7 0 3 11

SEASON HIGHS AB: 5. two times R: 2, vs. APSU (3/10) H: 2. three times **2B:** 1, five times

2, two times 2. four times 1, seven times HR: 1, three times 1, three times **RBI:** 5, vs. APSU (3/10) 5. vs. APSU (3/10/24)

27 • BOBBY PEIRCE

OF

CAREER HIGHS

5. three times

6-0 • 187 • GR • Scottsdale, AZ • S. Mountain

- Out of starting lineup in 5 of last 7 games (hand)
- Hit a go-ahead, two-run homer in the 8th at UAB
- Matched a career high with three RBI in the game Hit a go-ahead, two-run HR in 7th vs. Iowa (2/23)

CAREER STATISTICS VEAR AVG GP-GS AR R H 2R 2R HR RRI

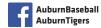
TEAR	AVU	ur-us	AD	ĸ	п	20	30	пк	KDI	30-A
2021	.200	8/2	15	3	3	1	0	0	4	0-0
2022	.284	48-38	162	33	46	7	4	10	31	5-6
2023	.343	46-45	181	43	62	10	2	5	26	4-5
2024	.224	30-28	107	25	24	2	2	5	20	4-5
TOTAL	.290	132-113	465	104	135	20	8	20	81	13-16

SEASON HIGHS AB: 5. six times

R: 3, vs. WSU (2/24) H: 3, two times 2B: 1, two times HR: 1. five times RBI: 3, four times

5. 22 times 4, vs. LSU (5/7/23) 5, at Georgia Tech (4/11/23) 1, 20 times 1. 20 times 3, eight times

CAREER HIGHS



3 • CHRIS STANFIELD

6-2 • 195 • SO • Tallahassee, FL • Chiles

- Has multiple hits six times in his last 13 games since Mar. 23, hitting .326 (15-for-46) during span
- Is third on the team with a .294 average in SEC play Hit his 2nd homer of the season vs. Jax State (3/26)
- Matched a career high with three hits vs. Troy (3/12)

CAREER STATISTICS

YEAR	AVG	GP-GS	AB	R	н	2B	3B	HR	RBI	SB-A
2023	.280	50-40	164	33	46	8	2	3	22	9-11
2024	.274	35-35	117	20	32	5	1	2	13	6-7
TOTAL	.278	85-75	281	53	78	13	3	5	35	15-18

CAREER HIGHS **SEASON HIGHS** AB: 6, at Texas A&M (3/30) 6, three times R: 3, vs. APSU (3/10) 3. three times H: 3. vs. Trov (3/12) 3. two times 2B: 1, five times 1, 13 times HR: 1, two times 1. five times **RBI:** 4, vs. EKU (2/18) 4, vs. EKU (2/18/24)

6 • CALE STRICKLIN

5-10 • 197 • FR • Watkinsville, GA • North Oconee

- Collected his first multi-hit game vs. Ga Tech
- Started the last 4 games at C and is 4-for-12 with 5 RBI Made his SEC debut in the finale at A&M and went 1-for-2 with a HBP and 2 R in the game
- Is reaching base at a .545 clip in 22 PAs

CAREER STATISTICS

YEAR	AVG	GP-GS	AB	R	Н	2B	3B	HR	RBI	SB-A
2024	.333	8-7	15	6	5	1	0	0	5	0-0

SEASON HIGHS	CAREER HIGHS
AB: 4, two times	4, two times
R: 2, three times	2, three times
H: 2, vs. Georgia Tech (4/16)	2, vs. Georgia Tech (4/16/24)
2B: 1, vs. Georgia Tech (4/16)	1, vs. Georgia Tech (4/16/24)
RBI: 2, two times	2, two times

2 • COOPER WEISS

5-11 • 201 • GR • Fort Myers, FL • Miami [OH]

- Turned in his first multi-HR game at Auburn and matched a season high with 4 RBI vs. Ga Tech
- Matched a career high with 3 H in the opener vs. UK
- Leads the SEC and is 4th in the NCAA in stolen bases His 25 SB are the most by an Auburn player since 2012
- Is second among actice SEC players in stolen bases (50)
- Has set the program record with four stolen bases twice this season vs. EKU (2/18) and vs. Samford (2/27)
- Rated by D1 Baseball as the No. 9 shortstop

CAREER STATISTICS

YEAR	AVG	GP-GS	AB	R	Н	2B	3B	HR	RBI	SB-A
2020*	.372	15-12	43	13	16	5	0	2	14	5-6
2021*	.208	44-44	144	27	30	6	4	3	24	1-2
2022*	.222	32-19	72	15	16	2	1	1	12	2-2
2023**	.303	53-53	201	48	61	15	1	12	46	17-18
2024	.307	35-35	127	33	39	8	0	5	29	25-29
TOTAL	.276	179-163	588	136	162	36	6	23	125	50-57

CAREER HIGHS
7, at Texas A&M (3/30/24)
4, two times
3, 14 times
2, four times
2, two times
6, at Georgia State (5/2/21)

4 • CARTER WRIGHT

5-10 • 200 • SR • Blairsville, GA • Iowa Western

- Went 2-for-3 with a 2B and RBI in the finale vs. Tenn Hit a pinch-hit, go-ahead, two-run double in the 4th inning vs. Jax State (3/26)
- Turned in multiple hits in back-to-back SEC games at Vanderbilt (3/17) and vs. Arkasas (3/22)

CAREER STATISTICS

YEAR	AVG	GP-GS	AB	R	Н	2B	3B	HR	RBI	SB-A
2023	.226	20-7	31	3	7	0	0	0	7	0-0
2024	.243	14-8	37	5	9	3	0	0	4	1-1
TOTAL	235	3/1_15	68	Q	16	3	Π	Ω	11	1_1

SE

SEASON HIGHS	CAREER HIGHS
AB: 5, vs. Arkansas (3/22)	5, vs. Arkansas (3/22/24)
R: 2, at Vandy (3/17)	2, at Vandy (3/17/24)
H: 2, three times	2, four times
2B: 1, three times	1, three times
RBI: 2. vs. lax State (3/26)	2. three times

PITCHER PROFILES

46 • CHASE ALLSUP

- 6-2 235 JR Dothan, AL Dothan Has been in the starting rotation eight of nine weeks
- Leads the team with 43 Ks in 41.0 IP Matched a season high with 6.0 IP and turned in his second quality start vs. Arkansas (3/22)
- His 52 appearances are 2nd most among AU pitchers

CAPEED STATISTICS

OF

С

YEAR	ERA	W-L	G/S	ΙP	Н	R	ER	ВВ	K	BAA
2022	3.38	1-0	23/0	29.1	24	15	11	17	36	.226
2023	5.47	1-2	20/8	49.1	53	33	30	33	49	.273
2024	7.46	1-3	9/8	41.0	55	37	34	12	43	.316
TOTAL	5.64	3-5	52/16	119.2	132	85	75	62	128	.278

TUTAL 5.64	3-5 52/16	119.2 132	85	/5	62	128	.2/8		
SEASON HIGH	15					CA	REER HIGHS		
IP: 6.0, two ti	mes			7.0, vs. Missouri (5/19/23					
H: 9, at Vandy	/ (3/15)				9, a	at Van	dy (3/15/24)		
R: 7, at Vandy	/ (3/15)			7, at Vandy (3/15/24					
ER: 7, at Vand					7, a	at Van	dy (3/15/24)		
K: 7, vs. APSL	J (3/8)					7	, three times		
BB: 3, vs. low	a (2/23)						4, two times		
PC: 97, vs. AP	SU (3/8)			101	, vs.	Misso	uri (5/19/23)		

41 • JOHN ARMSTRONG RHP

5-11 • 223 • IR • Marietta, GA • Harrison

- Turned in a career-high 4.0 IP with 6 Ks and earned his first career SEC save vs. Tennessee (4/5)
- Retired 12 of the 14 batter he faced in the outing Ranks 2nd on the team w/ 13 appearances this season
- His 54 career appearances are most among AU pitchers

CAREER STATISTICS

YEAR	ERA	W-L	G/S	ΙP	н	R	ER	BB	K	BAA
2022	4.26	1-0	19/0	19.0	20	13	9	11	21	.294
2023	5.40	6-2	22/1	36.2	38	27	22	20	34	.266
2024	2.70	0-1	13/0	23.1	17	8	7	12	29	.202
TOTAL	4.33	7-3	54/1	79.0	75	48	38	43	84	.254

SEASON HIGHS

SEASON HIGHS	CAREER HIGHS
IP: 4.0, vs. Tennessee (4/5)	4.0, vs. Tennessee (4/5/24)
H: 4, two times	7, at Florida (4/1/23)
R: 3, vs. Kentucky (4/13)	7, at Florida (4/1/23)
ER: 3, vs. Kentucky (4/13)	4, two times
K: 6, vs. Tennessee (4/5)	6, vs. Tennessee (4/5/24)
BB: 2, three times	4, vs. Vanderbilt (5/24/23)
PC: 55, vs. Tennessee (4/5)	65, vs. Texas A&M (4/7/23)

25 • TANNER BAUMAN

6-4 • 225 • SR • Jacksonville, FL • St. John's River

- Made his first start of the season and turned in 4.0 IP with 1 R on 3 H in the finale vs. Kentucky (4/13) Leads the team and is T-8th in the SEC with 15 apps
- Matched a career high with 5 Ks in a season-high 2.1 scoreless IP vs. UConn (3/2)

CAREER STATISTICS

YEAR	ERA	W-L	G/S	IP	н	R	ER	BB	K	BAA	
2023	5.77	4-1	22/3	53.0	53	35	34	28	42	.260	
2024	5.21	2-1	15/1	19.0	16	11	11	9	25	.222	
TOTAL	5.62	6-2	37/4	72.0	69	46	45	37	67	.250	

CEVCUM MICHE

JEAJON IIIUIIJ	CARLLY IIIGIID
IP: 4.0, vs. Kentucky (4/13)	4.1, vs. Texas A&M (4/6/23)
H: 4, vs. Virginia (2/25)	7, vs. Southeastern (3/10/23)
R: 3, two times	6, vs. Texas A&M (4/6/23)
ER: 3, two times	6, vs. Texas A&M (4/6/23)
K: 5, vs. UConn (3/2)	5, two times
BB: 2, at Vandy (3/17)	3, three times
DC. E4 vs. Vontusky (4/12)	92 vs Tovas ACM (4/C/22)

33 • WILL CANNON RHP

6-1 • 201 • JR • Phenix City, AL • NW Florida State

- Turned in 2.1 perfet IP in the opener vs. Kentucky
- Made his first start of the season vs. Tennessee (4/7)
- Turned in 3.0 scoreless IP in two appearances vs. Ark Earned his first save of the season in the series finale

NCBWA Preseason Stopper of the Year Watch List

CAREER STATISTICS

YEAR	ERA	W-L	G/S	IP	н	R	ER	BB	K	BAA
2023	4.41	3-2	23/3	49.0	54	27	24	28	44	.289
2024	7.56	0-1	11/1	16.2	18	14	14	9	18	.273
TOTAL	5.21	3-3	34/4	65.2	72	41	38	37	62	.285

SEASON HIGHS IP: 2.1, vs. Kentucky (4/11) H: 4 two times

R: 6, vs. Tennessee (4/7) ER: 6, vs. Tennessee (4/7)

K: 3 two times BB: 3, at Texas A&M (3/30) PC: 58, at Texas A&M (3/30)

CAREER HIGHS 4.2, at Arkansas (3/19/23) 8. vs. Miss State (4/23/23) 6, vs. Tennessee (4/7/24)

CAREER MICHE

6, vs. Tennessee (4/7/24) 4. three times 3, four times 77, at Florida (3/31/23)

23 • P. CARLSON

6-1 • 188 • JR • Mobile, Ala. • Faith Academy

- Earned a win in back-to-back appearances vs. South Alabama (3/19) and Arkansas (3/23)
- Retired all six batters and matched a career high with 4 Ks vs. South Alabama (3/19)
- T-2nd on the team with 13 appearances, nine of which have come since Mar. 15

CAREER STATISTICS

YEAR	ERA	W-L	G/S	IP	н	R	ER	BB	K	BAA
2022	8.59	1-1	5/0	7.1	8	7	7	3	10	.267
2023	4.50	1-1	15/0	16.0	17	10	8	16	20	.266
2024	4.41	2-1	13/0	16.1	16	9	8	9	15	.246
TOTAL	5.22	4-3	33/0	39.2	41	26	23	28	45	.258

TUTAL 5.22 4-3 33/0 39.2 41	26	23	28	45	.258		
SEASON HIGHS				CA	REER HIGHS		
IP: 2.0, three times		3.1, vs. Troy (4/25/23					
H: 3, three times					3, six times		
R: 5, vs. Tennessee (4/7)		5, vs. Tennessee (4/7/24)					
ER: 4, vs. Tennessee (4/7)		4	vs. Te	ennes	see (4/7/24)		
K: 4, vs. S. Alabama (3/19)		4, two tim					
BB: 3, vs. Tennessee (4/7)					3, two times		
PC: 42. at Vandy (3/15)			59.	vs. Tr	ov (4/25/23)		

54 • K. COPELAND

LHP

3. at UAB (4/4/23)

6-2 • 181 • R-SR • Mobile, AL • Pensacola State

- Made his season debut Sunday vs. APSU (3/10)
- Earned a win in decisive games against No. 1LSU and No. 2 South Carolina last season

CAREER STATISTICS

YEAR	ERA	W-L	G/S	ΙP	н	R	ER	BB	K	BAA
2022	4.20	3-0	9/2	15.0	20	11	7	8	19	.328
2023	7.52	4-2	17/6	40.2	60	36	34	12	39	.349
2024	18.00	0-0	1/0	1.0	2	2	2	2	3	.400
TOTAL	6.83	7-2	27/8	56.2	82	49	43	22	61	.345

SEASON HIGHS CAPEED HIGHS IP: 1.0, vs. APSU (3/10) 5.1, vs. Missouri (5/19/23) H: 2, vs. APSU (3/10) 8, vs. Alabama (5/25/23) R: 2, vs. APSU (3/10) ER: 2, vs. APSU (3/10) 5, vs. Georgia Tech (3/14/23) 5, vs. Georgia Tech (3/14/23) K: 3, vs. APSU (3/10) 8, vs. Kennesaw State (4/20/22)

PC: 29, vs. APSU (3/10) 91, vs. Missouri (5/19/23) 77 • Z. CROTCHFELT LHP

6-3 • 215 • SO • Jackson, N.J. • Jackson Memorial

- Suffered the loss vs. Alabama State (4/9)
- Earned his first win of the season in a season-high 1.2 scoreless inning at UAB - retired 5 of 6 batters faced
- Made his first appearance since Mar. 15 vs. Jax State (3/26) and turned in a scoreless 7th with 2 Ks

CAPEED STATISTICS

BB: 2, vs. APSU (3/10)

YEAR	ERA	W-L	G/S	IP	Н	R	ER	BB	K	BAA
2023	5.62	1-2	17/6	41.2	41	32	26	25	45	.253
2024	6.14	1-1	7/0	7.1	10	6	5	6	10	.323
TOTAL	5.69	2-3	24/6	49.0	51	38	31	31	55	.264
	YEAR 2023 2024	YEAR ERA 2023 5.62 2024 6.14	YEAR ERA W-L 2023 5.62 1-2 2024 6.14 1-1	2023 5.62 1-2 17/6 2024 6.14 1-1 7/0	YEAR ERA W-L G/S IP 2023 5.62 1-2 17/6 41.2 2024 6.14 1-1 7/0 7.1	YEAR ERA W-L G/S IP H 2023 5.62 1-2 17/6 41.2 41 2024 6.14 1-1 7/0 7.1 10	YEAR ERA W-L G/S IP H R 2023 5.62 1-2 17/6 41.2 41 32 2024 6.14 1-1 7/0 7.1 10 6	YEAR ERA W-L G/S IP H R ER 2023 5.62 1-2 17/6 41.2 41 32 26 2024 6.14 1-1 7/0 7.1 10 6 5	YEAR ERA W-L G/S IP H R ER BB 2023 5.62 1-2 17/6 41.2 41 32 26 25 2024 6.14 1-1 7/0 7.1 10 6 5 6	YEAR ERA W-L G/S IP H R ER BB K 2023 5.62 1-2 17/6 41.2 41 32 26 25 45 2024 6.14 1-1 7/0 7.1 10 6 5 6 10 TOTAL 5.69 2-3 24/6 49.0 51 38 31 31 55

SEASON HIGHS CAREER HIGHS IP: 1.2, at UAB (4/3) 5.0, vs. Southeastern (3/11/23)

6, vs. Georgia (3/25/23) H: 3, two times R: 2, three times 6, at Arkansas (3/18/23) ER: 2, vs. WSU (2/24) K: 3, vs. WSU (2/24) 4, three times 5, two times BB: 2, vs. WSU (2/24) 4, vs. Miss State (4/23/23) 82. vs. Southeastern (3/11/23) PC: 49, vs. WSU (2/24)

45 • **J. GONZALEZ**

 RHP

К BΔΔ

6-4 • 233 • R-JR • Humacao, PR • Leadership Christian

- Started vs. Ga Tech and turned in 3.2 innings
- Returned to the rotation the first three weekends of SEC play after missing a start vs. Austin Peay Earned a win in each of his first two starts of the
- season and in three straight dating back to 2023

CAREE	CAREER STATISTICS										
YEAR	ERA	W-L	G/S	ΙP	Н	R	ER				
2021	6.17	2-3	21/5	42.1	51	30	29				
2022	3.22	7-4	15/14	78.1	83	30	28				

SEASON HIGHS CAREER HIGHS											
TOTAL	5.02	12-8	45/27	150.2	173	92	84	41	98	.287	
2024	9.72	2-1	8/7	25.0	37	32	27	16	13	.333	
2023	0.00	1-0	1/1	5.0	2	0	0	0	1	.125	
2022	3.22	7-4	15/14	78.1	83	30	28	15	54	.276	
2021	6.17	2-3	21/5	42.1	51	30	29	10	30	.293	

SEASON HIGHS

IP: 5.0, vs. EKU (2/17)	9.0, vs. Vanderbilt (4/10/22)
H: 8, at Vandy (3/17)	9, two times
R: 6, vs. UConn (3/2)	9, vs. Mississippi State (4/11/21)
ER: 6, vs. UConn (3/2)	9, vs. Mississippi State (4/11/21)
K: 3, two times	8, two times
BB: 3, two times	5, at Arkansas (4/3/21)
PC: 73, at Vandy (3/17)	110, at Mississippi State (4/16/22)





32 • GRIFFIN GRAVES LHP

5-10 • 184 • FR • Jackson, TN • Trinity Christian

- Made his first app since 3/6 in the series finale vs. UK
- Earned the win and pitched 2.0 scoreless innings in his collegiate debut vs. UAB (2/20)

YEAR	ERA	W-L	G/S	IP	Н	R	ER	BB	K	BAA	
2024	6.23	1-0	4/0	4.1	5	4	3	5	7	.278	

CAREER HIGHS
2.0, vs. UAB (2/20/24)
2, vs. Air Force (3/6/24)
2, two times
2, vs. Kentucky (4/13/24)
3, vs. Kentucky (4/13/23)
2, two times
28, vs. Kentucky (4/13/24)

29 • C. HERBERHOLZ RHP

5-11 • 195 • R-SR • Scottsboro, AL • Southern Union

- Is second on the team with 37 Ks in 28.1 IP
- 1.1 IP vs. Ga Tech, his first relief outing since Mar. 17
- Turned in 5.0 scoreless IP vs. Ala. State (4/9) Struck out a career-high 7 in 4.0 IP vs. Jax State (3/26) Struck out the final six batters he faced and earned the
- 3.0-inning save in the series finale opening weekend Led Auburn with a 2.30 ERA in 10 appearances and five starts in SEC play last year

CAREER STATISTICS

YEAR ERA	W-L G/S	IP H	R	ER	BB	K	BAA
2020* 10.43	0-4 5/4	14.2 17	19	17	10	13	.288
2021* 13.50	0-0 1/0	0.2 0	1	1	1	1	.000
2023 4.18	1-3 17/8	47.1 51	26	22	22	41	.283
2024 5.40	1-1 10/5	28.1 31	18	17	9	37	.274
TOTAL 5.64	2-8 33/18	91.0 100	64	57	42	92	

SEASON HIGHS CAPEED HIGHS IP: 5.0, vs. Alabama State (4/9) 5.0, three times H: 6, vs. UConn (3/2) 6, three times R: 4, at UAB (4/3) 6. at N.C. State (2/23/20) 6, at N.C. State (2/23/20) ER: 4, at UAB (4/3) K: 7, vs. Jax State (3/26) 7, vs. Jax State (3/26/24) BB: 3. at UAB (4/3) 4. two times PC: 74, at UAB (4/3) 92, at S. Carolina (4/29/23)

47 • C. KESHOCK RHP

6-5 • 224 • SO • Spanish Fort, Ala. • Spanish Fort

Made his first appearance since Mar. 9 vs. Ga Tech and turned in a clean 8th inning with a strikeout

> R ER ВВ

CAREER STATISTICS YEAR ERA W-L G/S

2023 36.00 2024 11.57 TOTAL 25.31	0-0	3/0	2.1	2	3	3	2	2	.222	
SEASON HIGH IP: 1.0, two tin	IS	0,0	5		.5			CAI	REER HI na (4/30	
U. 2 vc ADCII	(2 (a)						1 vc (-0010	10/25	1221

IP H

4, vs. Georgia (3/25/23) H: 2, vs. APSU (3/9) R: 3, vs. APSU (3/9) 7, vs. Georgia (3/25/23) ER: 3. vs. APSU (3/9) 7, vs. Georgia (3/25/23 K: 1, two times 1, five times BB: 2, vs. APSU (3/9) 2, vs. APSU (3/9/24) PC: 25. vs. APSU (3/9) 25. vs. APSU (3/9/24)

38 • CONNER McBRIDE RHP

6-1 • 205 • JR • San Diego, CA • St. John's River

- Turned in 4.2 IP with 7 Ks vs. Kentucky (4/12)
- Made four midweek starts with three straight midweek wins all of 5.0 IP to start the season
- Earned his first win in an Auburn uniform vs. Samford -
- 5.0 IP, 2 H, 1 R, 0 BB, 5 K (63 pitches/44 strikes) Allowed 2 R in 5.0 IP with 0 BB and 4 K vs. Air Force
- Allowed just one hit a solo HR in 5.0 IP vs. Troy

CAREER STATISTICS

YEAR ERA W-L G/S IP H R ER BB K BAA 2024 5.34 3-2 8/7 32.0 30 19 19 12 31 .254

SEASON HIGHS CAREER HIGHS 5.0, three times IP: 5.0, three times H: 7. vs. Air Forice (3/6) 7. vs. Air Force (3/6/24) 6, at Texas A&M (3/28/24) R: 6, at Texas A&M (3/28) 6, at Texas A&M (3/28/24) ER: 6, at Texas A&M (3/28) 7. vs. Kentucky (4/12/24)

K: 7, vs. Kentucky (4/12) BB: 2, six times 2, six times PC: 75, vs. Kentucky (4/12) 75, vs. Kentucky (4/12/24)

22 • HAYDEN MURPHY

6-3 • 191 • SO • Chula, GA • Tiftarea Academy

- Earned the win in 1.1 IP vs. Ga Tech, entering in a one-
- run game and turning in a clean 6th inning Turned in a scoreless IP vs. Alabama State (4/9)
- Retired all six batters in 2.0 scoreless innings at UAB
- (4/3), his first appearance since Mar. 15 Also finished a pair of games against Wichita State (2/24) and UConn (3/2)

CAREER STATISTICS

YEAR	ERA	W-L	G/S	IΡ	н	R	ER	BB	K	BAA
2023	11.00	1-0	12/1	18.0	32	22	22	8	11	.386
2024	4.70	1-0	8/0	7.2	8	5	4	5	9	.286
TOTAL	9 12	2-N	20/1	25.2	40	27	26	13	20	360

SEASON HIGHS	CAREER HIGHS
IP: 2.0, at UAB (4/3)	3.1, vs. Samford (4/18/23)
H: 2, two times	7, vs. Texas A&M (4/7/23)
R: 2, at Vandy (3/15)	5, two times
ER: 2, at Vandy (3/15)	5, two times
K: 2, two times	2, seven times
BB: 2, vs. APSU (3/9)	2, three times
PC: 27, at Vandy (3/15)	64, vs. Texas A&M (4/7/23)

24 • CARSON MYERS LHP

6-2 • 204 • JR • Bowling Green, KY • UAB

- Leads the team in ERA (4.13) and is 2nd in IP (32.2)
- Part of the starting rotation the first five weekends Earned his first SEC win in 3.2 scoreless IP in relief in the opener vs. Tennessee (4/5)
- Retired the last five batters he faced in the outing
- Named SEC Co-Pitcher of the Week after throwing 6.0 scoreless innings with a career-high eight strikeouts opening weekend vs. EKU

CAREER STATISTICS

YEAR	ERA	W-L G/9	5 IP	н	R	ER	BB	K	BAA
2022*	6.99	2-3 25/0	28.1	28	25	22	17	28	.259
2023*	3.52	3-5 14/1	3 71.2	60	30	28	34	70	.231
2024	4.13	2-3 9/	5 32.2	34	15	15	18	24	.268
TOTAL	4.41	7-11 48/1	8 132.2	122	70	65	69	122	

SEASON HIGHS CAREER HIGHS IP: 6.0, vs. EKU (2/18) **H:** 7, vs. APSU (3/9) 8.0, at MTSU (5/14/23) 10, at FIU (3/26/23) R: 4, two times 7, vs. UTSA (4/30/23) ER: 4, two times 7. vs. UTSA (4/30/23) K: 8, vs. EKU (2/18) 8, vs. EKU (2/18/24) BB: 4, vs. UConn (3/3) 5, at Charlotte (4/23/23)

12 • DREW NELSON LHP

101, at Charlotte (4/23/23)

CAREER HIGHS

5-11 • 206 • SO • Troy, AL • Pike Liberal Arts

- Made his first appearance since Mar. 10 vs. Georgia Tech and turned in a scoreless 7th with two Ks
- 11 of his 18 appearances last year came vs SEC foes

CAREER STATISTICS

PC: 82, vs. Virginia (2/25)

YEAR	ERA	W-L	G/S	ΙP	Н	R	ER	BB	K	BAA
2023	6.34	3-3	18/5	32.2	26	24	23	20	32	.220
2024	0.00	0-0	2/0	1.2	2	0	0	1	3	.286
TOTAL	6.03	3-3	20/5	34.1	28	24	23	21	35	.224

SEASON HIGHS	CAREER HIGHS
IP: 1.0, vs. Georgia Tech (4/16)	7.0, vs. North Alabama (3/28/23)
H: 1, two times	4, vs. USC (2/26/23)
R:	4, two times
ER:	4, two times

K: 2, vs. Georgia Tech (4/16) 7, vs. North Alabama (3/28/23) BB: 1. vs. APSU (3/10) 3. four times PC: 22, vs. APSU (3/10) 93, vs. North Alabama (3/28/23)

43 • ALEX PETROVIC RHP

6-5 • 232 • FR • Cypress, TX • Concordia Lutheran

- Made his SEC debut at Texas A&M (3/29)
- Turned in 1.1 scoreless innings with 2 Ks at UAB (4/3) Struck out three batters in a scoreless IP vs. Jax State
- Turned in a season-high 3.0 IP with 4 Ks vs. USA (3/19) Allowed a HR to the first batter he faced but responded
- to retire the next eight batters on 24 pitches (19 strikes)

CAREER STATISTICS

K:

ВВ

PC

IP H R ER BB YEAR ERA W-L G/S K BAA 5.73 0-0 7/0 11.0 15 8 7 .313 3

SEASON HIGHS	
IP: 3.0, vs. S. Alabama (3/19)	3.0, v
H: 5, at Texas A&M (3/29)	5, a
R: 3, vs. Tennessee (4/7)	3,
ED: 3 vs Tennessee (4/7)	2

: 3.0, vs. S. Alabama (3/19)	3.0, vs. S. Alabama (3/19/24)
: 5, at Texas A&M (3/29)	5, at Texas A&M (3/29/24)
: 3, vs. Tennessee (4/7)	3, vs. Tennessee (4/7/24)
R: 3, vs. Tennessee (4/7)	3, vs. Tennessee (4/7/24)
: 4, vs. S. Alabama (3/19)	4, vs. S. Alabama (3/19/24)
B: 1, vs. Austin Peay (3/9)	1, vs. Austin Peay (3/9/24)
C: 46, at Texas A&M (3/29)	46, at Texas A&M (3/29/24)

13 • BEN SCHORR

RHP

6-1 • 209 • R-IR • Columbus, GA • Columbus

- Has made multiple appearances the last three series
- All seven of his appearances have come since Mar. 10 Made his SEC debut at Texas A&M (3/29) and appeared for the second time in as many days against the Aggies

CAREER STATISTICS

RHP

YEAR ERA W-L G/S IP H R ER BB 2024 9.82 0-1 7/0 3.2 5

SEASON HIGHS	CAREER HIGHS
IP: 1.1, at Texas A&M (3/30)	1.1, at Texas A&M (3/30/24)
H: 2, two times	2, two times
R: 2, vs. Kentucky (4/13)	2, vs. Kentucky (4/13/24)
ER: 2, vs. Kentucky (4/13)	2, vs. Kentucky (4/13/24)
K: 1, two times	1, two times
BB: 1, vs. Kentucky (4/13)	1, vs. Kentucky (4/13/24)
PC: 20, at Texas A&M (3/30)	20, at Texas A&M (3/30/24)

40 · CAM TILLY

RHP

6-1 • 201 • FR • Newburgh, IN • Castle

- Earned a win in three straight outings from 2/23-3/10
- Struck out three batters in 2.0 scoreless IP and earned his first collegiate win in the comeback vs. lowa (2/23)
- Turned in a season-high 4.0 IP in the finale vs. UConn
- Pitched 2.2 scoreless IP in the opener vs. Arkansas (3/21) Won gold with the USA Baseball U18 National Team at 2022 WBSC Baseball World Cup

CAREER STATISTICS

CHILL		113110									
YEAR	ERA	W-L	G/S	IP	н	R	ER	BB	K	BAA	
2024	8.66	3-1	11/0	17.2	18	18	17	11	15	.254	
SEASO	N HIG	HS							CA	REER H	IGHS
IP: 4.0	, vs. U(Conn (3	3/3)					4.0, v	s. UC	onn (3/	3/24)
H: 6, a	t Vand	y (3/16)					6, a	t Van	dy (3/10	5/24)
R: 7, at	t Vand	y (3/16)					7, a	t Van	dy (3/1	6/24)

ER: 7, at Vandy (3/16) 7, at Vandy (3/16/24) K: 3. vs. Iowa (2/23) 3. vs. Iowa (2/23/24) BB: 3, at Vandy (3/16) 3, at Vandy (3/16/24) PC: 49. two times 49, two times

20 • DYLAN WATTS RHP

6-2 • 187 • SO • Enumclaw, WA • Tacoma

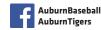
- Has started back-to-back series openers
- Has a 19-2 strikeout-to-walk ratio
- Turned in a season-high 2.2 scoreless IP at Texas A&M
- Turned in a scoreless 9th inning and earned his first career save vs. South Alabama (3/19)
- Turned in a 0.23 ERA in 14 app at Tacoma CC in 2023
- Named 2023 NWAC First Team All-Region

CADEED STATISTICS

CARL	<u>. N J I A</u>	1113116								
YEAR	ERA	W-L	G/S	ΙP	Н	R	ER	BB	K	BAA
2024	5.94	0-0	10/2	16.2	26	16	11	2	19	.351

CAREER HIGHS SEASON HIGHS

IP: 2.2, at Texas A&M (3/28) 2.2, at Texas A&M (3/28/24) H: 6. two times 6, two times R: 5. vs. Tennessee (4/5) 5, vs. Tennessee (4/5/24) ER: 5, vs. Tennessee (4/5) 5, vs. Tennessee (4/5/24) K: 4, vs. APSU (3/9) 4, vs. APSU (3/9/24) BB: 1. two times 1. two times PC: 63, vs. Kentucky (4/11) 63, vs. Kentucky (4/11/24)





PITCHING CAREERS

2/17	3 2 2 3		HR	ERA	
2/20	3 2 2 3				NP
3/2 UAB (W, 16-1)	2 3		0	0.00	14
3/9 vs. Tennessee Tech (W, 4-3) 2.0 2 0 0 0 1 3/13 MIDDLE TENNESSEE-C1 (W, 10-7) 1.1 3 1 0 1 3/13 #10 LE MISS (W, 19-5) 0.1 1 0 0 0 0 3/16 at Texas A6M (L, 4-5 [11]) 0.1 0 0 0 0 0 3/17 at Texas A6M (W, 13-9) W - 1.0 0 0 1 0 0 4/15 at UAB (W, 6-4) S - 2.1 2 1 1 0 4/12 SAMFORD (W, 4-1) - 2.0 1 0 0 0 0 4/13 ALABAMA STATE (W, 6-5 [10]) 0.2 0 0 0 0 4/14 A14B AABAMA STATE (W, 6-5 [10]) 0.2 0 0 0 0 4/15 SAMFORD (W, 4-1) 0.2 0 0 0 0 0 4/16 at Jax State (W, 8-4) 0.2 0 1 0 0 0 4/17 A17 Tennessee (W, 8-6) - 1.1 2 1 1 1 0 5/6 #3 ARKANSAS (L, 8-11) 0.2 0 1 0 0 0 5/6 #3 ARKANSAS (L, 8-11) 0.2 0 1 0 0 0 5/14 ALABAMA (W, 6-4) S - 0.2 0 1 0 0 0 5/17 at Samford (W, 8-4) 1.0 1 0 0 0 1 5/17 at Samford (W, 8-4) 1.0 1 0 0 0 1 5/17 at Samford (W, 8-4) 1.0 1 0 0 0 0 5/17 at Samford (W, 8-4) 1.0 1 0 0 0 0 5/12 at Kentucky (W, 6-3) 0.2 0 1 1 1 0 5/20 at Kentucky (W, 6-3) 0.2 1 1 1 0 6/21 vs. Arkansas (L, 1-11) 0.2 1 1 1 1 0 6/21 vs. Arkansas (L, 1-11) 0.2 2 2 2 1 1 5/27 **INDIANA (W, 8-4) - 0.2 2 1 1 1 1 0 5/28 **USC (W, 5-3) - 0.2 2 2 2 2 2 5/27 **UAB (W, 4-1) - 0.2 4 3 3 0 5/27 UAB (W, 4-1) - 0.2 4 3 3 0 5/27 UAB (W, 4-1) - 0.2 4 3 3 0 5/27 UAB (W, 4-1) - 0.2 4 3 3 0 5/27 UAB (W, 6-3) 0.1 0 0 0 0 5/28 **USC (W, 5-3) 0.1 0 0 0 0 5/29 **USC (W, 5-3) 0.1 0 0 0 0 5/21 **USC (W, 5-3) 0.1 0 0 0 0 5/24 **USC (W, 5-3) 0.1 0 0 0 0 5/24 **USC (W, 5-3) 0.1 0 0 0 0 5/24 **USC (W, 5-3) 0.1 0 0 0 0 5/24 **USC (W, 5-3) 0.1 0 0 0 0 5/25 **IT LSU (L, 0-3) 0.1 0 0 0 0 5/26 **IT LSU (L, 0-3) 0.1 0 0 0 0 5/27 **IT LSU (L, 0-3) 0.1 0 0 0 0 5/28 **IT LSU (L, 0-3) 0.1 0 0 0 0 5/29 **IT LSU (L, 0-3) 0.1 0 0 0 0 5/24 **vs. Vanderbilt (L, 1-11) 0.0 1 1 0 0 0 5/24 **vs. Vanderbilt (L, 4-6) 0.2 0 0 0 0 5/24 **vs. Vanderbilt (L, 1-11) 0.0 0 0 0 5/24 **vs. Vanderbilt (L, 1-11) 0.0 0 0 0 5/24 **USC ONN (W, 8-1) - 0.0 0 0 0 0 5/24 **IT LSU (L, 0-3) - 0.0 0 0 0 0 0 0 0 0 0 0 0 0 0 0 0 0 0	3	2	0	0.00	25
MIDDLE TENNESSEE-G1 (W, 10-7)		2	0	0.00	20
3/18 #1 OLE MISS (W, 19-5)			0	0.00	39
3/26 at Texas A6M (L, 4-5 [11]) 0.1 0 0 0 0 0 0 3/3/27 at Texas A6M (W, 13-9) W - 1.0 0 1 0 1 0 1 4/5 at UAB (W, 6-4) S - 2.1 2 1 1 0 0 0 0 0 0 0 0 0 0 0 0 0 0 0 0		3	0	0.00	35
3/27 at Texas A6M (W, 13-9)	2		1	2.35	49
4/5 at UAB (W, 6-4) 4/12 SAMFORD (W, 4-1) 4/19 ALABAMA STATE (W, 6-5 [10]) 4/26 at Jax State (W, 8-4) 4/30 at #1 Tennessee (W, 8-6) 4/30 at #1 Tennessee (W, 8-6) 5/6 #3 ARKANSAS (L, 8-11) 5/8 #3 ARKANSAS (L, 8-11) 5/8 #3 ARKANSAS (L, 8-12) 5/14 ALABAMA (W, 6-4) 5/71 at Samford (W, 8-4) 6/20 at Kentucky (W, 6-3) 6/21 at Kentucky (W, 6-3) 6/21 at Kentucky (L, 3-6) 6/21 at #3 Oregon State (L, 3-4) 6/21 vs. Arkansas (L, 1-11) 6/21 vs. Arkansas (L, 1-11) 6/21 vs. Arkansas (L, 1-11) 6/22 at #3 Oregon State (L, 3-4) 6/21 at #3 Oregon State (L, 3-4) 6/21 vs. Arkansas (L, 1-11) 6/21 vs. Arkansas (L, 1-11) 6/22 at #3 Oregon State (L, 3-4) 6/21 vs. Arkansas (L, 1-11) 6/21 vs. Arkansas (L, 1-11) 6/22 at #3 Oregon State (L, 3-4) 6/21 vs. Arkansas (L, 1-11) 6/21 vs. Arkansas (L, 1-11) 6/22 at #3 Oregon State (L, 3-4) 6/21 vs. Arkansas (L, 1-11) 6/21 vs. Arkansas (L, 1-11) 6/22 at #3 Oregon State (L, 3-4) 6/21 vs. Arkansas (L, 1-11) 6/21 vs. Arkansas (L, 1-11) 6/22 at #3 Oregon State (L, 3-4) 6/21 vs. Arkansas (L, 1-11) 6/22 at #3 Oregon State (L, 3-4) 6/21 vs. Arkansas (L, 1-11) 6/22 at #3 Oregon State (L, 3-4) 6/21 vs. Arkansas (L, 1-11) 6/22 at #3 Oregon State (L, 3-4) 6/21 vs. Arkansas (L, 1-11) 6/22 at #3 Oregon State (L, 3-4) 6/21 vs. Arkansas (L, 1-11) 6/22 at #3 Oregon State (L, 3-4) 6/21 vs. Arkansas (L, 1-11) 6/22 at #3 Oregon State (L, 3-4) 6/21 vs. Arkansas (L, 1-11) 6/22 at #3 Oregon State (L, 3-4) 6/21 at #3 Oregon State (L, 3-4) 6/22 at #3 Oregon State (L, 3-4) 6/22 at #3 Oregon State (L, 3-4) 6/23 at #3 Oregon State (L, 3-4) 6/24 *USC (W, 5-3) 6/25 at #3 Oregon State (L, 3-4) 6/26 at #3 Oregon State (L, 3-4) 6/27 at #3 Oregon State (L, 3-4) 6/28 at #3 Oregon State (L, 3-4) 6/29 at #3 Oregon State (L, 3-4) 6/20 at #3 Oregon State (L, 3-4) 6/21 at #3 Oregon State (L, 3-4) 6/22 at #3 Oregon State (L, 3-4) 6/22 at #3 Oregon State (L, 3-4) 6/23 at #3 Oregon State (L, 3-4) 6/24 at #3 Oregon State (L, 3-4) 6/25 at #3 Oregon State (L, 3-4) 6/26 at #3 Oregon State (L, 3-4) 6/27 at #3 Oregon State (L, 3-4) 6/28 at #3 Or	0		0	2.25	1 19
4/12 SAMFORD (W, 4-1)	2		1	2.00	34
4/19 ALABAMA STATE (W, 6-5 [10]) 0.2 0 0 0 0 2 4/22 SOUTH CAROLINA (W, 6-3) - 0.2 0 0 0 0 0 0 0 0 0 0 0 0 0 0 0 0 0 0	5		0	2.03	33
4/22 SOUTH CAROLINA (W, 6-3)	0		0	1.93	15
## ## ## ## ## ## ## ## ## ## ## ## ##	0	0	0	1.84	5
5/6 #3 ARKANSAS (L, 8-11)	3	3	1	2.08	31
5/8 #3 ARKANSAS (L, 4-7)	1		0	2.41	41
S	0		0	2.21	21
5/17 at Samford (W, 8-4)	0		0	2.57	22
5/20 at Kentucky (W, 6-3)	2		0	2.35	21
5/21 at Kentucky (L, 3-6)	2		0	2.25	21
5/25 vs. Kentucky (I., 1-3)	1 2		1	2.52	14
6/12 at #3 Oregon State (L, 3-4)	3		0	2.67 2.57	28 20
DEC OS IP H R ER BB	0		0	2.83	11
Date Opp (Res.) DEC QS IP H R ER BB	1		0	3.38	21
2/17 *INDIANA (W, 8-4)					
2/24 *USC (W, 5-3)	50 F	0	HR	ERA	NP
3/3 LIPSCOMB (W, 7-3)	4		1	9.00	48
3/7 UAB (W, 4-1) 3/11 SOUTHEASTERN (L, 3-8) 3/14 GEORGIA TECH (W, 12-11 [12]) 3/19 at #3 Arkansas (L, 0-5) 3/24 GEORGIA (W, 6-3) 3/24 GEORGIA (W, 6-3) 3/24 at #2 Florida (L, 8-17) 4/2 at #2 Florida (L, 8-17) 4/3 at UAB (L, 5-6) 4/7 TEXAS A6M (W, 10-9) 4/11 *at Georgia Tech (L, 8-12 [10]) 4/12 MISS STATE (L, 10-11) 4/30 at #2 South Carolina (L, 7-8) 5/5 *#1 LSU (L, 0-3) 5/12 *at Ole Miss (W, 16-4 [8]) 5/13 *at Union (W, 8-1) 3/14 *VS. Vanderbilt (L, 4-6) DEC QS IP H R ER BB 3/15 *at #8 Vanderbilt (L, 1-11)	2		0	4.76	72
3/11 SOUTHEASTERN (L, 3-8)	5		1	4.15	55
3/14 GEORGIA TECH (W, 12-11 [12]) 0.2 4 3 3 0 3/19 at #3 Arkansas (L, 0-5) - 0.1 4 2 2 0 0 3/24 GEORGIA (W, 6-3) - 2.2 1 1 0 1 4/2 at #2 Florida (L, 8-17) - 0.0 1 1 1 3 4/4 at UAB (L, 5-6) - 0.0 1 0 0 0 0 2 4/11 *at Georgia Tech (L, 8-12 [10]) 3.0 5 6 6 4 4/11 *at Georgia Tech (L, 8-12 [10]) 3.0 5 6 6 4 4/16 at Alabama (L, 1-6) 0.1 1 0 0 1 4/12 MISS STATE (L, 10-11) - 2.0 3 3 3 2 2 4/30 at #2 South Carolina (L, 7-8) - 2.2 1 1 0 0 3 5/55 *#1 LSU (L, 0-3) L - 4.0 3 2 2 2 2 5/512 *at Ole Miss (W, 16-4 [8]) - 2.1 4 3 2 1 5/519 *MISSOURI (W, 4-0) W X 7.0 3 0 0 2 5/24 *vs. Vanderbilt (L, 4-6) L - 5.0 3 3 3 3 4 4 5/519 *Vs. Vanderbilt (L, 4-6) L - 5.0 3 3 3 3 3 3 4 5/510 *Vs. Vanderbilt (L, 4-6) L - 5.0 3 3 3 3 3 3 3 3 4 5/510 *Vs. Vanderbilt (L, 4-6) L - 5.0 5 5 5 3 0 3/512 *Vs. Vanderbilt (L, 4-6) L - 5.0 5 5 5 3 0 3/512 *Vs. #18 lowa (W, 7-5) - 3.1 5 3 3 3 3 3/51 *Vs. #18 lowa (W, 7-6) - 4.2 5 5 5 3 0 3/515 *at #8 Vanderbilt (L, 1-11) L - 4.0 9 7 7 7 2 3/515 *at #8 Vanderbilt (L, 1-11) L - 4.0 9 7 7 7 2 3/512 *Vs. #18 RKANSAS (L, 5-6) - X 6.0 5 4 3 1 3/512 *Vs. #14 Texas A6M (L, 8-12) L - 4.2 7 5 5 5 1 4/6 #4 TENNESSEE (L, 2-12 [7]) - 4.2 7 4 4 2 2 4/6 4/6 #4 TENNESSEE (L, 2-12 [7]) - 4.2 7 4 4 2 2	3 2		0	3.75 4.85	46 23
3/19 at #3 Arkansas (L, 0-5)	0		0	6.59	20
3/24 GEORGIA (W, 6-3)	1		0	7.71	19
A/2 at #2 Florida (L, 8-17) - - 0.0 1 1 1 3 4/4 at UAB (L, 5-6) - - 1.0 1 0 0 0 4/7 TEXAS A6M (W, 10-9) - - 0.1 0 0 0 2 4/11 *at Georgia Tech (L, 8-12 [10]) - - 0.1 1 0 0 0 2 4/16 at Alabama (L, 1-6) - - 0.1 1 0 0 0 1 4/0 0 1 0 0 0 0 1 4/0 0 1 0 0 0 0 1 0	3		0	6.48	50
4/7 TEXAS AGM (W, 10-9) 0.1 0 0 0 2 4/11 *at Georgia Tech (L, 8-12 [10]) 3.0 5 6 6 4 4/16 at Alabama (L, 1-6) - 0.1 1 0 0 1 4/22 MISS STATE (L, 10-11) 2.0 3 3 3 2 4/30 at #2 South Carolina (L, 7-8) - 2.2 1 1 0 3 5/5 *#1 LSU (L, 0-3) L - 4.0 3 2 2 2 5/12 *at Ole Miss (W, 16-4 [8]) - 2.1 4 3 2 1 5/19 *MISSOURI (W, 4-0) W X 7.0 3 0 0 2 5/24 *vs. Vanderbilt (L, 4-6) L - 5.0 3 3 3 4 2024 - JUNIOR YEAR Date Opp (Res.) DEC OS IP H R ER BB 2/16 *EKU (W, 17-6 [7]) - 4.2 5 5 3 0 2/23 *vs. #18 lowa (W, 7-5) - 3.1 5 3 3 3/2 *UCONN (W, 8-1) W X 6.0 6 1 1 2 3/28 *AUSTIN PEAY (W, 7-6) 3/28 *at #8 Vanderbilt (L, 1-11) L - 4.0 9 7 7 2 3/29 *at #4 Texas AGM (L, 8-12) L - 4.2 7 5 5 1 4/6 #4 TENNESSEE (L, 2-12 [7]) - 4.2 7 5 5 1	0	0	0	7.02	25
4/11 *at Georgia Tech (L, 8-12 [10]) - - 3.0 5 6 6 4 4/16 at Alabama (L, 1-6) - - 0.1 1 0 0 1 4/22 MISS STATE (L, 10-11) - - 2.0 3 3 3 2 4/30 at #2 South Carolina (L, 7-8) - - 2.2 1 1 0 3 3 2 5/12 *at Ole Miss (W, 16-4 [8]) - - 2.1 4 3 2	1	1	0	6.62	13
4/16 at Alabama (L, 1-6) 0.1 1 0 0 1 4/22 MISS STATE (L, 10-11) - 2.0 3 3 3 2 4/30 at #2 South Carolina (L, 7-8) - 2.2 1 1 0 3 5/5 *#1 LSU (L, 0-3) L - 4.0 3 2 2 2 5/12 *at Ole Miss (W, 16-4 [8]) - 2.1 4 3 2 1 5/19 *MISSOURI (W, 4-0) W X 7.0 3 0 0 2 5/24 *vs. Vanderbilt (L, 4-6) L - 5.0 3 3 3 4 2024 - JUNIOR YEAR Date Opp (Res.) DEC QS IP H R ER BB 2/16 *EKU (W, 17-6 [7]) - 4.2 5 5 3 0 2/23 *vs. #18 Iowa (W, 7-5) - 3.1 5 3 3 3 3/2 *UCONN (W, 8-1) W X 6.0 6 1 1 2 3/8 *AUSTIN PEAY (W, 7-6) - 4.2 4 4 4 1 3/15 *at #8 Vanderbilt (L, 1-11) L - 4.0 9 7 7 2 3/12 *#1 ARKANSAS (L, 5-6) - X 6.0 5 4 3 1 3/29 *at #4 Texas A6M (L, 8-12) L - 4.2 7 5 5 1 4/6 #4 TENNESSEE (L, 2-12 [7]) - 4.2 7 4 4 2	0	0	0	6.50	11
4/22 MISS STATE (L, 10-11) 2.0 3 3 3 2 2 4/30 at #2 South Carolina (L, 7-8) 2.2 1 1 0 3 5/5/5 *#1 LSU (L, 0-3) L - 4.0 3 2 2 2 2 5/12 *at 0le Miss (W, 16-4 [8]) 2.1 4 3 2 1 5/12 **WISSOURI (W, 4-0) W X 7.0 3 0 0 2 5/24 *vs. Vanderbilt (L, 4-6) L - 5.0 3 3 3 4 4 2 2 2 2 5/12 *vs. Vanderbilt (L, 4-6) DEC 0S IP H R ER BB COPP (Res.) DEC 0S IP H R ER BB COPP (Res.) 3.1 5 3 3 3 3 3 3 4 4 5 2 3 3 3 3 3 4 4 5 3 3 3 3 3 3 4 5 3 3 3 3	3		2	8.14	74
4/30 at #2 South Carolina (L, 7-8) - - 2.2 1 1 0 3 5/5 *#1 LSU (L, 0-3) L - 4.0 3 2 2 2 5/5/2 **at Ole Miss (W, 16-4 [8]) - - 2.1 4 3 2 1 5/5/2 **at Ole Miss (W, 16-4 [8]) - - 2.1 4 3 2 1 2 1 5/5/2 4 3 2 1 2 1 5/5/2 4 3 2 1 2 1 3 0 0 2 2 2 2 5/5 3 3 0 0 2 2 1 3 0 0 2 3 3	0		0	8.02	12
5/5 *#1 LSU (L, 0-3)	4 3		1	8.49	49
5/12 *at Ole Miss (W, 16-4 [8]) 2.1 4 3 2 1 5/19 *MISSOURI (W, 4-0) W X 7.0 3 0 0 2 5/24 *vs. Vanderbilt (L, 4-6) L - 5.0 3 3 3 4 2024 - JUNIOR YEAR Date Opp (Res.) DEC OS IP H R ER BB 2/16 *EKU (W, 17-6 [7]) 4.2 5 5 3 0 2/23 *vs. #18 lowa (W, 7-5) - 3.1 5 3 3 3 3/2 *UCONN (W, 8-1) W X 6.0 6 1 1 2 3/8 *AUSTIN PEAY (W, 7-6) 4.2 4 4 4 1 3/15 *at #8 Vanderbilt (L, 1-11) L - 4.0 9 7 7 2 3/16 *EKU (W, 17-6 [7]) 4.2 7 5 5 1 3/17 *at #4 TEXAS AGM (L, 8-12) L - 4.2 7 5 5 1 3/18 *au #4 TEXNESSEE (L, 2-12 [7]) 4.2 7 5 5 1	3 1		0 1	7.62 7.20	64 72
5/19 *MISSOURI (W, 4-0)	1		0	7.24	52
5/24 *vs. Vanderbilt (L, 4-6) L - 5.0 3 3 3 4 2024 - UNIOR YEAR Date	7		0	5.95	101
Date Opp (Res.) DEC QS IP H R ER BB 2/16 *EKU (W, 17-6 [7]) - - 4.2 5 5 3 0 2/23 *vs. #18 lowa (W, 7-5) - - 3.1 5 3 3 3 3/2 *UCONN (W, 8-1) W X 6.0 6 1 1 2 3/8 *AUSTIN PEAY (W, 7-6) - - 4.2 4 4 4 1 3/15 *at #8 Vanderbilt (L, 1-11) L - 4.0 9 7 7 7 2 3/15 *at #RKANSAS (L, 5-6) - X 6.0 5 4 3 1 3/22 *at #4 Texas A6M (L, 8-12) L - 4.2 7 5 5 1 4/6 #4 TENNESSEE (L, 2-12 [7]) - - 4.2 7 4 4 2	2		0	5.89	81
2/16 *EKU (W, 17-6 [7]) - - 4.2 5 5 3 0 2/23 *vs. #18 lowa (W, 7-5) - - 3.1 5 3 3 3 3/2 *UCONN (W, 8-1) W X 6.0 6 1 1 2 3/8 *AUSTIN PEAY (W, 7-6) - - 4.2 4 4 4 1 3/15 *at #8 Vanderbilt (L, 1-11) L - 4.0 9 7 7 2 3/22 *#1 ARKANSAS (L, 5-6) - X 6.0 5 4 3 1 3/29 *at #4 Texas A6M (L, 8-12) L - 4.2 7 5 5 1 4/6 #4 TENNESSEE (L, 2-12 [7]) - - 4.2 7 4 4 2					
2/23 *vs. #18 lowa (W, 7-5) - - - 3.1 5 3 3 3 3/2 *UCONN (W, 8-1) W X 6.0 6 1 1 2 3/8 *AUSTIN PEAY (W, 7-6) - - - 4.2 4 4 4 1 3/15 *at #8 Vanderbilt (L, 1-11) L - 4.0 9 7 7 2 3/22 *#1 ARKANSAS (L, 5-6) - X 6.0 5 4 3 1 3/29 *at #4 Texnses AGM (L, 8-12) L - 4.2 7 5 5 1 4/6 #4 TENNESSEE (L, 2-12 [7]) - - 4.2 7 4 4 2				ERA	NP
3/2 *UCONN (W, 8-1) W X 6.0 6 1 1 2 3/8 *AUSTIN PEAY (W, 7-6) - 4.2 4 4 4 1 3/15 *at #8 Vanderbilt (L, 1-11) L - 4.0 9 7 7 2 3/22 *#1 ARKANSAS (L, 5-6) - X 6.0 5 4 3 1 1 2 3/29 *at #4 Texas AGM (L, 8-12) L - 4.2 7 5 5 1 4/6 #4 TENNESSEE (L, 2-12 [7]) - 4.2 7 4 4 2	5		2	5.79	81
3/8 *AUSTIN PEAY (W, 7-6) - 4.2 4 4 1 1 3/15 *at #8 Vanderbilt (L, 1-11) L - 4.0 9 7 7 2 3/22 *#1 ARKANSAS (L, 5-6) - X 6.0 5 4 3 1 3/29 *at #4 Texas A6M (L, 8-12) L - 4.2 7 5 5 1 4/6 #4 TENNESSEE (L, 2-12 [7]) - 4.2 7 4 4 2	5		0	6.75	80
3/15 *at #8 Vanderbilt (L, 1-11) L - 4.0 9 7 7 2 3/22 *#1 ARKANSAS (L, 5-6) - X 6.0 5 4 3 1 3/29 *at #4 Texas A6M (L, 8-12) L - 4.2 7 5 5 1 4/6 #4 TENNESSEE (L, 2-12 [7]) - 4.2 7 4 4 2	6		1	4.50	85
3/22 *#1 ARKANSAS (L, 5-6) - X 6.0 5 4 3 1 3/29 *at #4 Texas A&M (L, 8-12) L - 4.2 7 5 5 1 4/6 #4 TENNESSEE (L, 2-12 [7]) - 4.2 7 4 4 2	7 4		0 1	5.30 7.15	97 90
3/29 *at #4 Texas A&M (L, 8-12) L - 4.2 7 5 5 1 4/6 #4 TENNESSEE (L, 2-12 [7]) 4.2 7 4 4 2	5		1	6.59	87
4/6 #4 TENNESSEE (L, 2-12 [7]) 4.2 7 4 4 2	5		2	7.02	76
	4		2	7.11	80
4/12 *#8 KENTUCKY (L, 1-9) L - 3.0 7 4 4 0	2		3	7.46	72
JOHN ARMSTRONG'S AUBURN APPEARANCE	<u>s</u>				
2022 - FRESHMAN YEAR Date Opp (Res.) DEC QS IP H R ER BB	50 F	in.	HP	ERA	NP
2/18 vs. Oklahoma (L, 0-3) 1.0 0 0 0	JU 1		0	0.00	8
2/19 vs. #12 Texas Tech (W, 2-1) 0.2 0 0 0 1	1	0	0	0.00	13
2/25 YALE (W, 9-0) 0.2 0 0 0	1 0		0	0.00	9
2/26 YALE-G2 (L, 4-5 [10]) 0.2 1 0 0 0		2		0.00	12
3/1 ALABAMA STATE (W, 13-7) 0.2 1 0 0 0	0		0	U.UU	

2022 -	FRESHMAN YEAR								_			
Date	Opp (Res.)	DEC	QS	ΙP	Н	R	ER	ВВ	SO	HR	ERA	NP
2/18	vs. Oklahoma (L, 0-3)	-	-	1.0	0	0	0	0	1	0	0.00	8
2/19	vs. #12 Texas Tech (W, 2-1)	-	-	0.2	0	0	0	1	0	0	0.00	13
2/25	YALE (W, 9-0)	-	-	0.2	0	0	0	0	2	0	0.00	9
2/26	YALE-G2 (L, 4-5 [10])	-	-	0.2	1	0	0	0	1	0	0.00	12
3/1	ALABAMA STATE (W, 13-7)	-	-	0.2	1	0	0	0	2	0	0.00	16
3/9	vs. Tennessee Tech (W, 4-3)	-	-	0.1	1	0	0	0	1	0	0.00	5
3/11	MIDDLE TENNESSEE (L, 8-10)	-	-	0.1	0	3	0	2	1	0	0.00	18
3/17	#1 OLE MISS (L, 6-13)	-	-	0.0	2	3	2	2	0	0	4.15	19
3/22	vs. South Alabama (W, 13-12)	-	-	0.1	0	0	0	0	0	0	3.86	4
3/29	JAX STATE (L, 2-5)	-	-	1.1	1	0	0	1	0	0	3.00	26
5/8	#3 ARKANSAS (L, 4-7)	-	-	2.2	0	0	0	1	4	0	2.08	40
5/13	ALABAMA (W, 3-2)	W	-	2.2	1	0	0	0	3	0	1.59	29
5/17	at Samford (W, 8-4)	-	-	2.1	1	0	0	0	3	0	1.32	29
5/20	at Kentucky (L, 1-5)	-	-	0.2	1	0	0	0	2	0	1.26	10
5/21	at Kentucky (L, 3-6)	-	-	0.0	3	2	2	1	0	0	2.51	11
6/4	FLORIDA STATE (W, 21-7)	-	-	2.0	3	1	1	1	0	0	2.76	24
6/11	at #3 Oregon State (W, 7-5)	-	-	1.0	0	0	0	1	0	0	2.60	15
6/12	at #3 Oregon State (L, 3-4)	-	-	0.2	2	0	0	0	0	0	2.50	9
6/21	vs. Arkansas (L, 1-11)	-	-	1.0	4	4	4	1	1	1	4.26	24

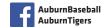
					@ <i>[</i>	٩U	BU	RNI	BAS	SEB	ALL	
<u>2023 -</u> Date	SOPHOMORE YEAR Opp (Res.)	DEC	QS	ΙP	Н	R	ER	ВВ	SO	HR	ERA	NP
2/17	INDIANA (W, 8-4)	-	-	3.1	0	0	0	1	3	0	0.00	48
2/21	vs. North Alabama (W, 13-1)	-	-	1.1	1		0	0	2	0	0.00	18
2/24	USC (W, 5-3)	W	-	0.1	0	0	0	0	0	0	0.00	2
2/25 3/3	USC (W, 12-6) LIPSCOMB (W, 7-3)	W	-	1.2 2.1	1	3	3 1	3	1 4	0 1	4.05 4.00	34 44
3/5	LIPSCOMB (W.4-3)	W	-	3.0	0	0	0	0	2	0	3.00	43
3/10	SOUTHEASTERN (W, 7-1)	S	-	3.1	0	0	0	1	1	0	2.35	46
3/14	GEORGIA TECH (W, 12-11 [12])	-	-	1.0	3	1	1	0	2	0	2.76	18
3/17 3/21	at #3 Arkansas (L, 2-7) vs. South Alabama (W, 6-5)	-	-	2.0	5 2	3	2	1	2 1	0 2	3.44 4.43	51 33
3/24	GEORGIA (W, 6-3)	W	-	2.2	5	0	0	1	0	0	3.91	39
4/1	*at #2 Florida (L, 5-12)	L	-	2.1	7	7	4	0	1	1	4.97	50
4/4	at UAB (L, 5-6)	-	-	0.0	1	0	0	0	0	0	4.97	2
4/7	TEXAS A&M (W, 10-9)	W	-	2.1	3	2	2	3	5	0	5.20	65
4/11 4/15	at Georgia Tech (L, 8-12 [10]) at Alabama (L, 2-4)	-	-	1.0 2.0	1	1	1	1 1	3	0	5.34 4.99	24 40
4/18	SAMFORD (W, 13-3 [8])	S	-	0.2	1	0	0	0	2	0	4.88	11
4/21	MISS STATE (W, 2-1)	-	-	1.2	1	1	1	1	3	0	4.91	26
4/22	MISS STATE (L, 10-11)	L	-	0.1	1	2	2	0	0	1	5.40	7
5/6	#1 LSU (W, 8-6)	-	-	1.0	1	0	0	1	0	0	5.24	29
5/20 5/24	MISSOURI (W, 9-7) vs. Vanderbilt (L, 4-6)	-	-	0.1	1	0	0	1 4	0	0	5.19 5.40	10 35
				2.0		٦	_	7	_	Ü	3.40	33
	JUNIOR YEAR Opp (Res.)	DEC	QS	ΙP	Н	R	ER	ВВ	50	HR	ERA	NP
2/17	EKU (W, 6-1)	-	-	1.2		0	0	2	2	0	0.00	28
2/23	vs. lowa (W, 7-5)	-	-	2.2		0	0	0	2	0	0.00	33
2/25 3/2	vs. Virginia (L, 4-6) UCONN (W, 8-1)	- S	-	0.2 3.0		0	0	0 1	1 2	0	0.00	6 37
3/8	AUSTIN PEAY (W, 7-6)	-	-	2.2		2	2	0	3	1	1.69	39
3/12	vs. Troy (W, 8-2)	-	-	1.0		0	0	0	2	0	1.54	15
3/16	at #8 Vanderbilt (L, 5-13)	-	-	0.2		0	0	2	2	0	1.46	19
3/22	#1 ARKANSAS (L, 5-6)	L	-	2.1		2	1	1	4	1	1.84	47
3/29 3/30	at #4 Texas A&M (L, 8-12) at #4 Texas A&M (L, 9-10 [12])	-	-	1.0 1.2		1	1	1	2	0	2.30 2.08	27 27
4/5	#4 TENNESSEE (W, 9-5)	S	_	4.0		0	0	1	6	0	1.69	55
4/9	ALABAMA STATE (L, 2-3)	-	-	1.0		0	0	1	0	0	1.61	15
4/13	#8 KENTUCKY (L, 8-13)	-	-	1.0	4	3	3	2	2	1	2.70	33
2022	TANNER BAUM	AN'S A	UBL	JRN	AP	PE <i>F</i>	ARA	NCE	<u>5</u>			
-	JUNIOR YEAR Opp (Res.)	DEC	QS	ΙP	Н	R	ER	ВВ	50	HR	ERA	NP
2/17	INDIANA (W, 8-4)	W	-	2.2	1	2	1	1	3	0	3.38	52
2/24	USC (W, 5-3)	-	-	3.2		2	2	3	3	0	4.26	52
3/3 3/10	*LIPSCOMB (W, 7-3) *SOUTHEASTERN (W, 7-1)	-	-	3.2 4.0		1	1	1 1	5 3	1 0	3.60 3.21	73 75
3/14	GEORGIA TECH (W, 12-11 [12])	_	_	2.0		0	0	0	2	0	2.81	33
3/18	at #3 Arkansas (L, 3-9)	-	-	2.0		3	3	2	1	0	4.00	47
3/24	*GEORGIA (W, 6-3)	_	_		1	2	2	2	_	1		
3/31		_	_	2.2		_	_		2	1		56
4/6	at #2 Florida (W, 10-1)	W	-	4.0	1	0	0	2	4	0	4.35 3.65	68
	TEXAS A&M (L, 5-9)	L	-	4.0 4.1	1 4	0 6	0	2 3	4 4	0 2	4.35 3.65 4.97	68 82
4/11 4/14	TEXAS A&M (L, 5-9) at Georgia Tech (L, 8-12 [10])	L -	-	4.0 4.1 0.0	1 4 0	0 6 0	0 6 0	2 3 1	4 4 0	0 2 0	4.35 3.65 4.97 4.97	68 82 5
4/11 4/14 4/16	TEXAS A&M (L, 5-9)	L		4.0 4.1	1 4	0 6	0	2 3	4 4	0 2	4.35 3.65 4.97	68 82
4/14 4/16 4/21	TEXAS A&M (L, 5-9) at Georgia Tech (L, 8-12 [10]) at Alabama (W, 8-4) at Alabama (L, 1-6) MISS STATE (W, 2-1)	L - -		4.0 4.1 0.0 1.2 1.2 1.1	1 4 0 2	0 6 0 4 2	0 6 0 4 2	2 3 1 3 0 2	4 4 0 2 1	0 2 0 0	4.35 3.65 4.97 4.97 5.87 6.12 5.88	68 82 5 56 29 23
4/14 4/16 4/21 4/22	TEXAS A&M (L, 5-9) at Georgia Tech (L, 8-12 [10]) at Alabama (W, 8-4) at Alabama (L, 1-6) MISS STATE (W, 2-1) MISS STATE (L, 10-11)	L - - W -	-	4.0 4.1 0.0 1.2 1.2 1.1 0.1	1 4 0 2 2 0	0 6 0 4 2 0 2	0 6 0 4 2 0 2	2 3 1 3 0 2 2	4 0 2 1 1 0	0 2 0 0 0 0	4.35 3.65 4.97 4.97 5.87 6.12 5.88 6.35	68 82 5 56 29 23 12
4/14 4/16 4/21 4/22 4/28	TEXAS A&M (L, 5-9) at Georgia Tech (L, 8-12 [10]) at Alabama (W, 8-4) at Alabama (L, 1-6) MISS STATE (W, 2-1) MISS STATE (L, 10-11) at #2 South Carolina (W, 8-3)	L - - W - -	-	4.0 4.1 0.0 1.2 1.2 1.1 0.1 3.0	1 4 0 2 2 0 0 4	0 6 0 4 2 0 2	0 6 0 4 2 0 2	2 3 1 3 0 2 2 1	4 0 2 1 1 0 2	0 2 0 0 0 0	4.35 3.65 4.97 4.97 5.87 6.12 5.88 6.35 6.08	68 82 5 56 29 23 12 49
4/14 4/16 4/21 4/22 4/28 4/30	TEXAS A&M (L, 5-9) at Georgia Tech (L, 8-12 [10]) at Alabama (W, 8-4) at Alabama (L, 1-6) MISS STATE (W, 2-1) MISS STATE (L, 10-11) at #2 South Carolina (W, 8-3) at #2 South Carolina (L, 7-8)	L - - W -	-	4.0 4.1 0.0 1.2 1.2 1.1 0.1 3.0 0.1	1 4 0 2 2 0 0 4 1	0 6 0 4 2 0 2 1	0 6 0 4 2 0 2 1	2 3 1 3 0 2 2 1 0	4 0 2 1 1 0 2 0	0 2 0 0 0 0 0	4.35 3.65 4.97 4.97 5.87 6.12 5.88 6.35 6.08 6.27	68 82 5 56 29 23 12 49
4/14 4/16 4/21 4/22 4/28	TEXAS A&M (L, 5-9) at Georgia Tech (L, 8-12 [10]) at Alabama (W, 8-4) at Alabama (L, 1-6) MISS STATE (W, 2-1) MISS STATE (L, 10-11) at #2 South Carolina (W, 8-3)	L - - W - -	-	4.0 4.1 0.0 1.2 1.2 1.1 0.1 3.0	1 4 0 2 2 0 0 4	0 6 0 4 2 0 2	0 6 0 4 2 0 2	2 3 1 3 0 2 2 1	4 0 2 1 1 0 2	0 2 0 0 0 0	4.35 3.65 4.97 4.97 5.87 6.12 5.88 6.35 6.08	68 82 5 56 29 23 12 49
4/14 4/16 4/21 4/22 4/28 4/30 5/5	TEXAS A&M (L, 5-9) at Georgia Tech (L, 8-12 [10]) at Alabama (W, 8-4) at Alabama (L, 1-6) MISS STATE (W, 2-1) MISS STATE (L, 10-11) at #2 South Carolina (W, 8-3) at #2 South Carolina (L, 7-8) vs. #1 LSU (L, 0-3)	L - - W - - -	-	4.0 4.1 0.0 1.2 1.2 1.1 0.1 3.0 0.1 2.1	1 4 0 2 2 0 0 4 1 2	0 6 0 4 2 0 2 1 1	0 6 0 4 2 0 2 1 1	2 3 1 3 0 2 2 1 0 2	4 0 2 1 1 0 2 0	0 2 0 0 0 0 0 0	4.35 3.65 4.97 4.97 5.87 6.12 5.88 6.35 6.08 6.27 6.13	68 82 5 56 29 23 12 49 14
4/14 4/16 4/21 4/22 4/28 4/30 5/5 5/12 5/19 5/20	TEXAS A&M (L, 5-9) at Georgia Tech (L, 8-12 [10]) at Alabama (W, 8-4) at Alabama (L, 1-6) MISS STATE (W, 2-1) MISS STATE (L, 10-11) at #2 South Carolina (W, 8-3) at #2 South Carolina (L, 7-8) vs. #1 LSU (L, 0-3) at 0le Miss (W,16-4 [8]) MISSOURI (W, 4-0) MISSOURI (W, 9-7)	L W W		4.0 4.1 0.0 1.2 1.2 1.1 0.1 3.0 0.1 2.1 3.1 2.0 3.2	1 4 0 2 2 0 0 4 1 2 3 0 3	0 6 0 4 2 0 2 1 1 0 0 2 2	0 6 0 4 2 0 2 1 1 1 0 0 2	2 3 1 3 0 2 2 1 0 2 0 0	4 4 0 2 1 1 0 2 0 1 2 0 3	0 2 0 0 0 0 0 0 0 0	4.35 3.65 4.97 4.97 5.87 6.12 5.88 6.35 6.08 6.27 6.13 5.65 5.40 5.36	68 82 5 56 29 23 12 49 14 41 65 26 54
4/14 4/16 4/21 4/22 4/28 4/30 5/5 5/12 5/19	TEXAS A&M (L, 5-9) at Georgia Tech (L, 8-12 [10]) at Alabama (W, 8-4) at Alabama (L, 1-6) MISS STATE (W, 2-1) MISS STATE (L, 10-11) at #2 South Carolina (W, 8-3) at #2 South Carolina (L, 7-8) vs. #1 LSU (L, 0-3) at 0le Miss (W,16-4 [8]) MISSOURI (W, 4-0)	L W W -		4.0 4.1 0.0 1.2 1.2 1.1 0.1 3.0 0.1 2.1 3.1 2.0	1 4 0 2 2 0 0 4 1 2 3 0	0 6 0 4 2 0 2 1 1 1 0 0	0 6 0 4 2 0 2 1 1 1 0	2 3 1 3 0 2 2 1 0 2 0 0	4 4 0 2 1 1 0 2 0 1 2 0	0 2 0 0 0 0 0 0 0	4.35 3.65 4.97 4.97 5.87 6.12 5.88 6.35 6.08 6.27 6.13 5.65 5.40	68 82 5 56 29 23 12 49 14 41 65 26
4/14 4/16 4/21 4/22 4/28 4/30 5/5 5/12 5/19 5/20 5/25	TEXAS A&M (L, 5-9) at Georgia Tech (L, 8-12 [10]) at Alabama (W, 8-4) at Alabama (L, 1-6) MISS STATE (W, 2-1) MISS STATE (L, 10-11) at #2 South Carolina (W, 8-3) at #2 South Carolina (L, 7-8) vs. #1 LSU (L, 0-3) at Ole Miss (W, 16-4 [8]) MISSOURI (W, 4-0) MISSOURI (W, 9-7) vs. Alabama (L, 4-7)	L W W		4.0 4.1 0.0 1.2 1.2 1.1 0.1 3.0 0.1 2.1 3.1 2.0 3.2 1.2	1 4 0 2 2 0 0 4 1 2 3 0 3 4	0 6 0 4 2 0 2 1 1 0 0 2 3	0 6 0 4 2 0 2 1 1 0 0 2 3	2 3 1 3 0 2 2 1 0 0 0 0	4 4 0 2 1 1 0 2 0 1 2 0 3 1	0 2 0 0 0 0 0 0 0 0 0 0 0 1 0 0	4.35 3.65 4.97 4.97 5.87 6.12 5.88 6.35 6.08 6.27 6.13 5.65 5.40 5.36 5.72	68 82 5 56 29 23 12 49 14 41 65 26 54 33
4/14 4/16 4/21 4/22 4/28 4/30 5/5 5/12 5/19 5/20 5/25	TEXAS A&M (L, 5-9) at Georgia Tech (L, 8-12 [10]) at Alabama (W, 8-4) at Alabama (L, 1-6) MISS STATE (W, 2-1) MISS STATE (L, 10-11) at #2 South Carolina (W, 8-3) at #2 South Carolina (L, 7-8) vs. #1 LSU (L, 0-3) at 10 le Miss (W, 16-4 [8]) MISSOURI (W, 4-0) MISSOURI (W, 9-7) vs. Alabama (L, 4-7) SENIOR YEAR Opp (Res.)	L W W		4.0 4.1 0.0 1.2 1.2 1.1 0.1 3.0 0.1 2.1 3.1 2.0 3.2 1.2	1 4 0 2 2 0 0 4 1 2 3 0 3 4 H	0 6 0 4 2 0 2 1 1 0 0 2 3	0 6 0 4 2 0 2 1 1 1 0 0 2	2 3 1 3 0 2 2 1 0 0 0 0	4 4 0 2 1 1 0 2 0 1 2 0 3 1	0 2 0 0 0 0 0 0 0 0	4.35 3.65 4.97 4.97 5.87 6.12 5.88 6.35 6.08 6.27 6.13 5.65 5.40 5.36	68 82 5 56 29 23 12 49 14 41 65 26 54
4/14 4/16 4/21 4/22 4/28 4/30 5/5 5/12 5/19 5/20 5/25 2024 - Date 2/16 2/20	TEXAS A&M (L, 5-9) at Georgia Tech (L, 8-12 [10]) at Alabama (W, 8-4) at Alabama (L, 1-6) MISS STATE (W, 2-1) MISS STATE (L, 10-11) at #2 South Carolina (W, 8-3) at #2 South Carolina (L, 7-8) vs. #1 LSU (L, 0-3) at Ole Miss (W, 16-4 [8]) MISSOURI (W, 4-0) MISSOURI (W, 9-7) vs. Alabama (L, 4-7) SENIOR YEAR Opp (Res.) EKU (W, 17-6 [7]) UAB (W, 7-2)	L W DEC W -	 	4.0 4.1 0.0 1.2 1.2 1.1 0.1 3.0 0.1 2.1 3.1 2.0 3.2 1.2	1 4 0 2 2 0 0 4 1 2 3 0 3 4 H	0 6 0 4 2 0 2 1 1 1 0 0 2 3 8 R	0 6 0 4 2 0 2 1 1 1 0 2 3	2 3 1 3 0 2 2 2 1 0 0 0 0 1 1 BB	4 0 2 1 1 0 2 0 1 2 0 3 1 1 5 0 1 3 1 1 3 1 1 3 1 1 1 1 1 1 1 1 1 1 1	0 2 0 0 0 0 0 0 1 0 0 0 1 0 0 0 0 0 0 0	4.35 3.65 4.97 4.97 5.87 6.12 5.88 6.35 6.08 6.27 6.13 5.65 5.40 5.36 5.72	68 82 5 56 29 23 12 49 14 41 65 26 54 33 NP 18
4/14 4/16 4/21 4/22 4/28 4/30 5/5 5/12 5/19 5/20 5/25 2024 - Date 2/16 2/20 2/25	TEXAS A&M (L, 5-9) at Georgia Tech (L, 8-12 [10]) at Alabama (W, 8-4) at Alabama (L, 1-6) MISS STATE (W, 2-1) MISS STATE (L, 10-11) at #2 South Carolina (W, 8-3) at #2 South Carolina (L, 7-8) vs. #1 LSU (L, 0-3) at 1 LSU (L, 0-3) at 1 LSU (H, 0-3) at 1 LSU (H, 0-4) MISSOURI (W, 4-0) MISSOURI (W, 4-7) vs. Alabama (L, 4-7) SENIOR YEAR Opp (Res.) EKU (W, 17-6 [7]) UAB (W, 7-2) vs. #10 Virginia	L W DEC W		4.0 4.1 0.0 1.2 1.2 1.1 0.1 3.0 0.1 2.1 3.1 2.0 3.2 1.2	1 4 0 2 2 0 4 1 2 3 0 3 4 H	0 6 0 4 2 0 2 1 1 1 0 0 2 3 R	0 6 0 4 2 0 2 1 1 1 0 0 2 3	2 3 1 3 0 2 2 1 0 0 0 0 1 1 BB 0 0	4 0 2 1 1 0 2 0 1 2 0 3 1 1 50 1 1 3 1 1 1 1 1 1 1 1 1 1 1 1 1 1 1 1	0 2 0 0 0 0 0 0 0 0 0 0 0 0 0 0 0 0 0 0	4.35 3.65 4.97 4.97 5.87 6.12 5.88 6.35 6.08 6.27 6.13 5.65 5.40 5.36 5.72	68 82 5 56 29 23 12 49 14 41 65 26 54 33 NP 18 14 26
4/14 4/16 4/21 4/22 4/28 4/30 5/5 5/12 5/19 5/20 5/25 2024 - Date 2/16 2/20 2/25 3/2	TEXAS A&M (L, 5-9) at Georgia Tech (L, 8-12 [10]) at Alabama (W, 8-4) at Alabama (W, 8-4) at Alabama (L, 1-6) MISS STATE (W, 2-1) MISS STATE (L, 10-11) at #2 South Carolina (W, 8-3) at #2 South Carolina (L, 7-8) vs. #1 LSU (L, 0-3) at Ole Miss (W,16-4 [8]) MISSOURI (W, 4-0) MISSOURI (W, 4-7) vs. Alabama (L, 4-7) SENIOR YEAR Opp (Res.) EKU (W, 17-6 [7]) UAB (W, 7-2) vs. #10 Virginia UCONN (L, 4-8)	L W DEC W	 	4.0 4.1 0.0 1.2 1.2 1.1 0.1 3.0 0.1 2.1 3.1 2.0 3.2 1.2	1 4 0 2 2 0 0 4 1 2 3 0 3 4 H 0 0 0 4 0 0	0 6 0 4 2 0 2 1 1 0 0 2 3 R 0 2 0	0 6 0 4 2 0 2 1 1 1 0 0 2 3	2 3 1 3 0 2 2 1 0 0 0 0 0 1 1 BB 0 0	4 0 2 1 1 0 2 0 3 1 5 5	0 2 0 0 0 0 0 0 0 0 0 0 0 0 0 0 0 0 0 0	4.35 3.65 4.97 4.97 6.12 5.88 6.35 6.08 6.27 6.13 5.65 5.40 5.36 5.72 ERA 0.00 0.00 4.15 2.70	68 82 5 56 29 23 12 49 14 41 65 26 54 33 NP 18 14 26 44
4/14 4/16 4/21 4/22 4/28 4/30 5/5 5/12 5/19 5/20 5/25 2024 - Date 2/20 2/20 2/25 3/2 3/6	TEXAS A&M (L, 5-9) at Georgia Tech (L, 8-12 [10]) at Alabama (W, 8-4) at Alabama (L, 1-6) MISS STATE (W, 2-1) MISS STATE (L, 10-11) at #2 South Carolina (W, 8-3) at #2 South Carolina (L, 7-8) vs. #1 LSU (L, 0-3) at Ole Miss (W, 16-4 [8]) MISSOURI (W, 4-0) MISSOURI (W, 9-7) vs. Alabama (L, 4-7) SENIOR YEAR Opp (Res.) EKU (W, 17-6 [7]) UAB (W, 7-2) vs. #10 Virginia UCONN (L, 4-8) AIR FORCE (W, 8-4)	L W DEC W		4.0 4.1 0.0 1.2 1.2 1.1 0.1 3.0 0.1 2.1 3.1 2.0 3.2 1.2 	1 4 0 2 2 0 0 4 1 2 3 0 3 4 H 0 0 0 0	0 6 0 4 2 0 2 1 1 1 0 0 2 3 R	0 6 0 4 2 0 2 1 1 1 0 0 2 3 8 ER 0 0	2 3 1 3 0 2 2 1 0 0 0 0 1 1 BB 0 0 0	4 4 0 2 1 1 0 2 0 3 1 1 5 0	0 2 0 0 0 0 0 0 0 0 0 0 0 0 0 0 0 0 0 0	4.35 3.65 4.97 4.97 6.12 5.88 6.35 6.08 6.35 5.65 5.40 5.36 5.72 ERA 0.00 0.00 0.00 2.70 2.70 2.57	68 82 5 56 29 23 12 49 14 41 65 26 54 33 NP 18 14 26 44 1
4/14 4/16 4/21 4/22 4/28 4/30 5/5 5/12 5/19 5/20 5/25 2024 - Date 2/16 2/20 2/25 3/2	TEXAS A&M (L, 5-9) at Georgia Tech (L, 8-12 [10]) at Alabama (W, 8-4) at Alabama (W, 8-4) at Alabama (L, 1-6) MISS STATE (W, 2-1) MISS STATE (L, 10-11) at #2 South Carolina (W, 8-3) at #2 South Carolina (L, 7-8) vs. #1 LSU (L, 0-3) at Ole Miss (W,16-4 [8]) MISSOURI (W, 4-0) MISSOURI (W, 4-7) vs. Alabama (L, 4-7) SENIOR YEAR Opp (Res.) EKU (W, 17-6 [7]) UAB (W, 7-2) vs. #10 Virginia UCONN (L, 4-8)	L W W	 	4.0 4.1 0.0 1.2 1.2 1.1 0.1 3.0 0.1 2.1 3.1 2.0 3.2 1.2	1 4 0 2 2 0 0 4 1 2 3 0 3 4 H 0 0 0 4 0 0 0 0 0 0 0	0 6 0 4 2 0 2 1 1 0 0 2 3 R 0 0 0	0 6 0 4 2 0 2 1 1 1 0 0 2 3	2 3 1 3 0 2 2 1 0 0 0 0 0 1 1 BB 0 0	4 0 2 1 1 0 2 0 3 1 5 5	0 2 0 0 0 0 0 1 0 0 1 0 0 0 0 0 0 0 0 0	4.35 3.65 4.97 4.97 6.12 5.88 6.35 6.08 6.27 6.13 5.65 5.40 5.36 5.72 ERA 0.00 0.00 4.15 2.70	68 82 5 56 29 23 12 49 14 41 65 26 54 33 NP 18 14 26 44
4/14 4/16 4/21 4/22 4/28 4/30 5/5 5/19 5/20 5/25 2024 - Date 2/16 2/20 2/25 3/2 3/8 3/12 3/17	TEXAS A&M (L, 5-9) at Georgia Tech (L, 8-12 [10]) at Alabama (W, 8-4) at Alabama (L, 1-6) MISS STATE (W, 2-1) MISS STATE (L, 10-11) at #2 South Carolina (W, 8-3) at #2 South Carolina (L, 7-8) vs. #1 LSU (L, 0-3) at Ole Miss (W, 16-4 [8]) MISSOURI (W, 4-0) MISSOURI (W, 4-7) vs. Alabama (L, 4-7) SENIOR YEAR Opp (Res.) EKU (W, 17-6 [7]) UAB (W, 7-2) vs. #10 Virginia UCONN (L, 4-8) AIR FORCE (W, 8-4) AUSTIN PEAY (W, 7-6) vs. Troy (W, 8-2) at #8 Vanderbilt (L, 6-9)	L W		4.0 4.1 0.0 1.2 1.2 1.1 0.1 3.0 0.1 2.1 3.1 2.0 3.2 1.2 1.2 1.1 1.0 2.0 2.1 1.1 1.0 2.0 2.1 2.0 2.1 2.0 2.0 2.0 2.0 2.0 2.0 2.0 2.0 2.0 2.0	1 4 0 2 2 0 4 1 2 3 0 3 4 H 0 0 4 0 0 0 0 0 0 0 0 0 0 0 0 0 0 0	0 6 0 4 2 0 2 1 1 1 0 0 2 3 8 0 0 2 0 0 0 0 0 0 0 0 0 0 0	0 6 0 4 2 0 2 1 1 1 0 0 2 3 8 8 8 9 0 0 0 0 0 0 0 0 0 0 0 0 0 0 0 0	2 3 1 3 0 2 2 1 0 0 0 0 1 1 BB 0 0 0 1 0 0 1 0 0 1 0 0 1 0 0 0 0	4 4 0 2 1 1 0 2 0 3 1 1 5 0 1 2 3	0 2 0 0 0 0 0 1 0 0 1 0 0 0 0 0 0 0 0 0	4.35 3.65 4.97 4.97 5.87 6.12 5.88 6.35 6.08 6.27 6.13 5.65 5.40 0.00 0.00 4.15 2.70 2.57 2.16 3.97	68 82 5 56 29 23 12 49 14 41 65 26 54 33 NPP 18 14 26 44 1 19 23 53
4/14 4/16 4/21 4/22 4/28 4/30 5/5 5/12 5/12 5/20 5/25 2024 - Date 2/16 2/20 2/25 3/2 3/6 3/8 3/17 3/21	TEXAS A&M (L, 5-9) at Georgia Tech (L, 8-12 [10]) at Alabama (W, 8-4) at Alabama (L, 1-6) MISS STATE (W, 2-1) MISS STATE (L, 10-11) at #2 South Carolina (W, 8-3) at #2 South Carolina (L, 7-8) vs. #1 LSU (L, 0-3) at 0le Miss (W, 16-4 [8]) MISSOURI (W, 4-0) MISSOURI (W, 4-7) vs. Alabama (L, 4-7) SENIOR YEAR Opp (Res.) EKU (W, 17-6 [7]) UAB (W, 7-2) vs. #10 Virginia UCONN (L, 4-8) AIR FORCE (W, 8-4) AUSTIN PEAY (W, 7-6) vs. Troy (W, 8-2) at #8 Vanderbilt (L, 6-9) #1 ARKANSAS (L, 0-1)	L W W W W W W W W W W		4.0 4.1 0.0 1.2 1.2 1.1 0.1 3.0 0.1 2.1 3.1 2.0 3.2 1.2 1.1 1.0 2.0 2.1 1.1 1.0 2.1 1.1 1.0 2.1 1.1 1.0 2.1 1.1	1 4 0 2 2 0 0 4 1 2 3 0 3 4 H 0 0 0 0 0 0 0 0 0 0 0 0 0 0 0 0 0 0	0 6 0 4 2 0 2 1 1 1 0 0 2 3 8 0 0 0 0 0 0 0 0 0 0 0 0 0 0 0 0 0 0	0 6 0 4 2 0 2 1 1 1 0 0 2 3 0 2 0 0 0 0 0 0 0 0 0 0 0 0 0 0	2 3 1 3 0 2 2 1 0 0 0 0 1 1 8 B 0 0 0 1 1 0 0 0 1 1 0 0 0 1 1 0 0 0 1 1 0	4 4 0 2 1 1 0 2 0 3 1 5 0 1 3 1 5 0 1 2 3 1 1 5 0 1 1 1 2 1 1 1 2 1 1 1 2 1 1 1 2 1 1 1 2 1 1 1 2 1 1 1 1 1 2 1 1 1 1 1 1 1 2 1	0 2 0 0 0 0 1 0 0 0 1 0 0 0 0 0 0 0 0 0	4.35 3.65 4.97 4.97 5.87 6.12 5.88 6.35 6.08 5.40 5.36 5.72 ERA 0.00 0.415 2.70 2.57 2.16 1.93 3.97 3.55	68 82 5 56 29 23 12 49 14 41 65 54 33 NPP 18 14 26 44 4 1 19 23 53 24
4/14 4/16 4/21 4/22 4/28 4/30 5/5 5/12 5/19 5/20 5/25 2024 - Date 2/16 2/20 2/25 3/2 3/6 3/8 3/12 3/17 3/21 3/22	TEXAS A&M (L, 5-9) at Georgia Tech (L, 8-12 [10]) at Alabama (W, 8-4) at Alabama (L, 1-6) MISS STATE (W, 2-1) MISS STATE (L, 10-11) at #2 South Carolina (W, 8-3) at #2 South Carolina (L, 7-8) vs. #1 LSU (L, 0-3) at Ole Miss (W, 16-4 [8]) MISSOURI (W, 4-0) MISSOURI (W, 9-7) vs. Alabama (L, 4-7) SENIOR YEAR Opp (Res.) EKU (W, 17-6 [7]) UAB (W, 7-2) vs. #10 Virginia UCONN (L, 4-8) AIR FORCE (W, 8-4) AUSTIN PEAY (W, 7-6) vs. Troy (W, 8-2) at #8 Vanderbilt (L, 6-9) #1 ARKANSAS (L, 5-6)	L W W L L		4.0 4.1 0.0 1.2 1.2 1.1 0.1 3.0 2.1 2.0 3.2 1.2 1.2 1.0 2.0 2.1 1.0 2.1 1.1 0.1 1.0 2.0 2.1 1.0 0.1 1.0 0.1 1.0 1.0 1.0 1.0 1.0 1	1 4 0 2 2 0 0 4 1 2 3 0 3 4 H 0 0 0 2 3 1 0	0 6 0 4 2 0 2 1 1 1 0 0 2 3 R 0 0 2 0 0 0 3 0 0	0 6 0 4 2 0 2 1 1 1 0 0 2 3 3 ER 0 0 0 0 3 0 0	2 3 1 3 0 2 2 1 0 0 0 0 1 1 8 B 0 0 1 1 0 0 0 1 1 0 0 0 0 0 0 1 1 0	4 4 0 2 1 1 0 2 0 1 2 0 3 1 5 0 1 2 3 1 2	0 2 0 0 0 0 0 1 0 0 0 1 0 0 0 0 0 0 0 0	4.35 3.65 4.97 4.97 6.12 5.88 6.35 6.08 6.13 5.65 5.40 0.00 0.00 0.00 2.57 2.16 1.93 3.97 3.93 3.93	68 82 5 56 29 23 12 49 14 41 65 26 54 33 12 26 44 1 19 23 53 24 20
4/14 4/16 4/21 4/28 4/30 5/5 5/12 5/19 5/20 5/25 2024 - Date 2/16 2/20 3/2 3/6 3/8 3/12 3/17 3/21 3/22 3/28	TEXAS A&M (L, 5-9) at Georgia Tech (L, 8-12 [10]) at Alabama (W, 8-4) at Alabama (L, 1-6) MISS STATE (W, 2-1) MISS STATE (L, 10-11) at #2 South Carolina (W, 8-3) at #2 South Carolina (L, 7-8) vs. #1 LSU (L, 0-3) at 10 le Miss (W, 16-4 [8]) MISSOURI (W, 4-0) MISSOURI (W, 9-7) vs. Alabama (L, 4-7) SENIOR YEAR Opp (Res.) EKU (W, 17-6 [7]) UAB (W, 7-2) vs. #10 Virginia UCONN (L, 4-8) AIR FORCE (W, 8-4) AUSTIN PEAY (W, 7-6) vs. Troy (W, 8-2) at #8 Vanderbilt (L, 6-9) #1 ARKANSAS (L, 0-1) #1 ARKANSAS (L, 0-1) #1 ARKANSAS (L, 5-6) at #4 Texas A&M (L, 9-7)	L W W L L		4.0 4.1 0.0 1.2 1.2 1.1 3.0 0.1 2.1 3.1 2.0 3.2 1.2 1.2 1.1 1.0 2.0 2.1 1.1 1.0 2.1 1.1 1.0 0.1 1.1 1.0 1.0 1.0 1.0 1.0 1	1 4 0 2 2 0 0 4 1 2 3 0 3 4 0 0 4 0 0 0 0 0 0 0 0 0 0 0 0 0	0 6 0 4 2 0 2 1 1 1 0 0 2 3 8 0 0 2 0 0 0 0 0 0 0 0 0 0 0 0 0 0 0 0	0 6 0 4 2 0 2 1 1 1 0 0 2 3 ER 0 0 2 0 0 0 3 0 0 2	2 3 1 3 0 2 2 1 0 0 0 1 1 8 B 0 0 1 1 0 0 1 1 1 0 0 1 1 1 1 1 1 1 1	4 4 0 2 1 1 0 2 0 3 1 5 0 1 5 0 1 2 0 1 2 0 1 2 0 1 1 2 0 1 1 2 0 1 1 2 0 0 1 0 1 0 0 0 1 0 0 0 0 0 0 0 0 0 0 0 0 0	0 2 0 0 0 0 0 0 1 0 0 0 0 0 0 0 0 0 0 0	4.35 3.65 4.97 4.97 6.12 5.88 6.35 6.08 6.27 5.40 5.36 5.72 ERA 0.00 0.00 4.15 2.70 2.57 2.16 1.93 3.97 3.97 3.38 4.61	68 82 5 56 29 23 12 49 14 41 65 26 54 33 12 26 44 1 19 23 53 24 20 21
4/14 4/16 4/21 4/22 4/28 4/30 5/5 5/12 5/19 5/20 5/25 2024 - Date 2/16 2/20 2/25 3/2 3/6 3/8 3/12 3/17 3/21 3/22	TEXAS A&M (L, 5-9) at Georgia Tech (L, 8-12 [10]) at Alabama (W, 8-4) at Alabama (L, 1-6) MISS STATE (W, 2-1) MISS STATE (L, 10-11) at #2 South Carolina (W, 8-3) at #2 South Carolina (L, 7-8) vs. #1 LSU (L, 0-3) at Ole Miss (W, 16-4 [8]) MISSOURI (W, 4-0) MISSOURI (W, 9-7) vs. Alabama (L, 4-7) SENIOR YEAR Opp (Res.) EKU (W, 17-6 [7]) UAB (W, 7-2) vs. #10 Virginia UCONN (L, 4-8) AIR FORCE (W, 8-4) AUSTIN PEAY (W, 7-6) vs. Troy (W, 8-2) at #8 Vanderbilt (L, 6-9) #1 ARKANSAS (L, 5-6)	L W W L L		4.0 4.1 0.0 1.2 1.2 1.1 0.1 3.0 2.1 2.0 3.2 1.2 1.2 1.0 2.0 2.1 1.0 2.1 1.1 0.1 1.0 2.0 2.1 1.0 0.1 1.0 0.1 1.0 1.0 1.0 1.0 1.0 1	1 4 0 2 2 0 0 4 1 2 3 0 3 4 0 0 4 0 0 0 0 0 0 0 0 0 0 0 0 0	0 6 0 4 2 0 2 1 1 1 0 0 2 3 8 0 0 2 0 0 0 0 0 0 0 0 0 0 0 0 0 0 0 0	0 6 0 4 2 0 2 1 1 1 0 0 2 3 3 ER 0 0 0 0 3 0 0	2 3 1 3 0 2 2 1 0 0 0 0 1 1 8 B 0 0 1 1 0 0 0 1 1 0 0 0 0 0 0 1 1 0	4 4 0 2 1 1 0 2 0 1 2 0 3 1 5 0 1 2 3 1 2	0 2 0 0 0 0 0 1 0 0 0 1 0 0 0 0 0 0 0 0	4.35 3.65 4.97 4.97 6.12 5.88 6.35 6.08 6.13 5.65 5.40 0.00 0.00 0.00 2.57 2.16 1.93 3.97 3.93 3.93	68 82 5 56 29 23 12 49 14 41 65 26 54 33 12 26 44 1 19 23 53 24 20
4/14 4/16 4/21 4/22 4/28 4/30 5/5 5/19 5/20 5/25 2024 - Date 2/20 2/25 3/2 3/17 3/21 3/17 3/21 3/28 3/30	TEXAS A&M (L, 5-9) at Georgia Tech (L, 8-12 [10]) at Alabama (W, 8-4) at Alabama (L, 1-6) MISS STATE (W, 2-1) MISS STATE (W, 2-1) MISS STATE (L, 10-11) at #2 South Carolina (W, 8-3) at #2 South Carolina (L, 7-8) vs. #1 LSU (L, 0-3) at 10 E MISS (W, 16-4 [8]) MISSOURI (W, 4-0) MISSOURI (W, 9-7) vs. Alabama (L, 4-7) SENIOR YEAR Opp (Res.) EKU (W, 17-6 [7]) UAB (W, 7-2) vs. #10 Virginia UCONN (L, 4-8) AIR FORCE (W, 8-4) AUSTIN PEAY (W, 7-6) vs. Troy (W, 8-2) at #8 Vanderbilt (L, 6-9) #1 ARKANSAS (L, 0-1) #1 ARKANSAS (L, 5-6) at #4 Texas A&M (L, 10-9 [12])	L W W - L		4.0 4.1 0.0 1.2 1.2 1.1 1.1 0.1 3.0 0.1 2.1 3.1 2.0 3.2 1.2 1.2 1.1 1.0 2.0 2.1 1.1 1.0 2.0 2.1 1.0 2.0 2.1 0.1 0.1 0.1 0.1 0.1 0.1 0.1 0.1 0.1 0	1 4 0 2 2 0 0 4 1 2 3 0 3 4 0 0 4 0 0 0 0 0 0 0 0 0 0 0 0 0	0 6 0 4 2 0 2 1 1 1 0 0 2 3 8 0 0 2 0 0 0 0 0 0 0 0 0 0 0 0 0 0 0 0	0 6 0 4 2 0 2 1 1 1 0 0 2 3 ER 0 0 2 0 0 3 0 0 2 0	2 3 1 3 0 2 2 1 0 0 0 0 0 1 1 0 0 0 1 1 0 0 0 0	4 4 0 2 1 1 0 2 0 1 2 0 3 1 5 0 1 2 3 1 2 0 0	0 2 0 0 0 0 0 1 0 0 0 1 0 0 0 0 0 0 0 0	4.35 4.97 4.97 6.12 5.88 6.35 6.08 6.27 5.40 5.36 5.72 ERA 0.00 0.00 4.15 2.70 2.57 2.16 1.93 3.97 3.55 3.97 3.55 4.61	68 82 5 56 29 12 49 14 41 65 54 33 NPP 18 14 26 44 1 19 23 53 24 20 21 6



2024 AUBURN BASEBALL GAME NOTES

	. WILL CANNON	17C A 11	DIID	NI AF	nne	Λ.	A BIG	·EC				
	SOPHOMORE YEAR											
Date	Opp (Res.)	DEC	_					BB			ERA	NF
2/17	INDIANA (W, 8-4)	-	-	1.0	1	0	0	0	2	0	0.00	2:
2/24	USC (W, 5-3)	S	-	1.1	2	0	0	1	1	0	0.00	26
2/25	USC (W, 12-6)	S	-	1.2	_	0	0	1	1	0	0.00	24
3/4	LIPSCOMB (W, 12-11)	W	-	2.0	2	1	1	2	2	0	1.50	36
3/8	at Jacksonville State (W, 6-3)	S	-	2.2	3	2	2	1	4	0	3.12	45
3/11	SOUTHEASTERN (L, 3-8)	-	-	1.0	4	3	1	1	1	1	3.72	30
3/14	GEORGIA TECH (W, 12-11 [12])	-	_	2.1	1	0	0	0	3	0	3.00	4
3/19	at #3 Arkansas (L, 0-5)	_	_	4.2	2	0	0	2	4	0	2.16	58
3/23	GEORGIA (W, 7-6 [11])	W	_	3.0	1	1	1	2	3	0	2.29	50
	*at #2 Florida (W. 10-1)											
3/31		-	-	4.0		1	1	3	2	0	2.28	7
1/6	*TEXAS A&M (L, 5-9)	-	-	3.0		2	2	1	3	0	2.70	72
1/11	at Georgia Tech (L, 8-12 [10])	L	-	1.2	2	4	4	3	2	1	3.81	30
1/14	at Alabama (W, 8-4)	-	-	0.2	1	0	0	1	1	0	3.72	2:
1/21	MISS STATE (W, 2-1)	S	-	1.0	0	0	0	1	0	0	3.60	15
1/23	MISS STATE (W, 12-11)	-	-	3.0	8	5	5	2	2	1	4.64	68
1/28	at #2 South Carolina (W, 8-3)	-	-	1.0	1	0	0	0	0	0	4.50	29
1/30	*at #2 South Carolina (L, 7-8)	-	-	2.2	3	2	2	3	4	0	4.66	67
/6	#1 LSU (W, 8-6)	S	_	3.0		2	2	2	3	1	4.76	63
5/12	at Ole Miss (W,8-2)	-	_	1.0	2	1	1	0	1	0	4.87	19
					_							
/19	MISSOURI (W, 7-2)	-	-	1.0	0	0	0	0	1	0	4.75	14
/20	MISSOURI (W, 9-7)	W	-	1.2	0	0	0	0	1	0	4.57	15
725	vs. Alabama (L, 4-7)	-	-	3.0	2	0	0	0	0	0	4.27	25
:024 -	JUNIOR YEAR											
ate	Opp (Res.)	DEC	QS			R	ER			HR	ERA	NF
1/17	EKU (W, 6-1)	-	-	1.0		0	0	1	3	0	0.00	28
/23	vs. #18 Iowa (W, 7-5)	-	-	1.0	2	2	2	0	2	1	9.00	2
1/3	UCONN (W, 8-2)	-	-	1.0	1	0	0	2	1	0	6.00	29
1/6	AIR FORCE (W, 8-4)	_	_	1.0		1	1	0	2	0	6.75	2
3/12	vs. Troy (W, 8-2)	_	_	2.0		1	1	0	3	1	6.00	3
		_	_	2.0		1	1	0	2	0	5.63	4
1/17	at #8 Vanderbilt (L, 6-9)					-		_		_		
/21	ARKANSAS (L, 0-1)	-	-	1.0	1	0	0	0	1	0	5.00	16
/23	ARKANSAS (W, 8-6)	S	-	2.0	0	0	0	1	2	0	4.09	26
3/30	at #4 Texas A&M (L, 9-10 [12])	-	-	2.0	4	3	3	3	1	1	5.54	58
1/7	*#4 TENNESSEE (L, 5-19 [7])	L	-	1.1	3	6	6	2	1	2	8.79	36
I/11	#8 KENTUCKY (L, 5-6)	-	-	2.1	0	0	0	0	0	0	7.56	28
	PARKER CARLS	חאיכ /	IIRI	IDN	۸Ю	DE/	۱D۸	NICE	c			
2022 -	FRESHMAN YEAR	UN 3 F	(UDI	JKIN	MF	/	ARA	IVCE	3			
Date	Opp (Res.)	DEC	05	ΙP	Н	R	ER	ВВ	SO	HR	ERA	NF
2/23	TROY (W, 13-1)	-	-	1.0	0	0	0	0	1	0	0.00	8
2/26	YALE-G2 (L, 4-5 [10])	_	_	1.0		1	1	0	1	1	4.50	17
3/6	RHODE ISLAND (W, 14-1)	W	_	3.0		1	1	1	4	1	3.60	40
				0.2		3	3		2	1		
3/13	MIDDLE TENNESSEE-G1 (W, 10-		-					0			7.94	24
3/29	JAX STATE (L, 2-5)	L	-	1.2	1	2	2	2	2	0	8.59	34
2023 -	SOPHOMORE YEAR											
Date	Opp (Res.)	DEC	QS	ΙP	Н	R	ER	BB	SO	HR	ERA	NF
2/19	INDIANA (L, 2-11)	-	-	0.2	3	1	1	0	1	0	13.50	18
2/26	USC (T, 12-12)	-	-	0.1	0	0	0	0	1	0		
3/1	FLORIDA A&M (W, 18-8)	-									9.00	t
3/5	LIPSCOMB (W.4-3)										9.00 9.00	
			-	1.0	2	3	1	2	3	0	9.00	2
		-	-	1.0 0.1	2 0	3 0	1 0	2 1	3 1	0	9.00 7.71	2: 10
	SOUTHEASTERN (W, 7-1)	- W	-	1.0 0.1 1.0	2 0 0	3 0 0	1 0 0	2 1 0	3 1 2	0 0 0	9.00 7.71 5.40	2: 10 1!
3/11	SOUTHEASTERN (W, 7-1) SOUTHEASTERN (L, 7-8)	- W -	-	1.0 0.1 1.0 0.2	2 0 0 1	3 0 0 0	1 0 0 0	2 1 0 1	3 1 2 0	0 0 0 0	9.00 7.71 5.40 4.50	2: 10 1! 18
3/11 3/17	SOUTHEASTERN (W, 7-1) SOUTHEASTERN (L, 7-8) at #3 Arkansas (L, 2-7)	- W - -	-	1.0 0.1 1.0 0.2 0.1	2 0 0 1 0	3 0 0 0	1 0 0 0 0	2 1 0 1	3 1 2 0 0	0 0 0 0	9.00 7.71 5.40 4.50 4.15	2: 10 1! 18
3/11 3/17	SOUTHEASTERN (W, 7-1) SOUTHEASTERN (L, 7-8)	- W -	-	1.0 0.1 1.0 0.2	2 0 0 1	3 0 0 0	1 0 0 0	2 1 0 1	3 1 2 0	0 0 0 0	9.00 7.71 5.40 4.50	2: 10 1! 18
3/11 3/17 3/25	SOUTHEASTERN (W, 7-1) SOUTHEASTERN (L, 7-8) at #3 Arkansas (L, 2-7)	- W - -	-	1.0 0.1 1.0 0.2 0.1	2 0 0 1 0	3 0 0 0	1 0 0 0 0	2 1 0 1	3 1 2 0 0	0 0 0 0	9.00 7.71 5.40 4.50 4.15	2: 10 1! 18 2: 40
3/11 3/17 3/25 1/1	SOUTHEASTERN (W, 7-1) SOUTHEASTERN (L, 7-8) at #3 Arkansas (L, 2-7) GEORGIA (L, 7-24 [8]) at #2 Florida (L, 5-12)	- W - -	-	1.0 0.1 1.0 0.2 0.1 1.2 1.0	2 0 1 0 3 2	3 0 0 0 0 1 1	1 0 0 0 0 1 1	2 1 0 1 1 1	3 1 2 0 0 3 1	0 0 0 0 0	9.00 7.71 5.40 4.50 4.15 4.50 5.14	2: 10 1! 18 40 20
3/11 3/17 3/25 1/1 1/4	SOUTHEASTERN (W, 7-1) SOUTHEASTERN (L, 7-8) at #3 Arkansas (L, 2-7) GEORGIA (L, 7-24 [8]) at #2 Florida (L, 5-12) at UAB (L, 5-6)	- W - - - -	-	1.0 0.1 1.0 0.2 0.1 1.2 1.0	2 0 1 0 3 2	3 0 0 0 1 1	1 0 0 0 0 1 1	2 1 0 1 1 1 1 0	3 1 2 0 0 3 1 2	0 0 0 0 0 0	9.00 7.71 5.40 4.50 4.15 4.50 5.14 4.32	21 10 11 18 40 20 21
3/11 3/17 3/25 1/1 1/4 1/7	SOUTHEASTERN (W, 7-1) SOUTHEASTERN (L, 7-8) at #3 Arkansas (L, 2-7) GEORGIA (L, 7-24 [8]) at #2 Florida (L, 5-12) at UAB (L, 5-6) TEXAS AGM (W, 10-9)	- W - - - - - S	-	1.0 0.1 1.0 0.2 0.1 1.2 1.0 1.1	2 0 0 1 0 3 2 1	3 0 0 0 1 1 0 0	1 0 0 0 0 1 1 0	2 1 0 1 1 1 1 0 1	3 1 2 0 0 3 1 2	0 0 0 0 0 0	9.00 7.71 5.40 4.50 4.15 4.50 5.14 4.32 4.00	20 10 15 18 20 20 20
3/11 3/17 3/25 1/1 1/4 1/7	SOUTHEASTERN (W, 7-1) SOUTHEASTERN (L, 7-8) at #3 Arkansas (L, 2-7) GEORGIA (L, 7-24 [8]) at #2 Florida (L, 5-12) at UAB (L, 5-6) TEXAS A6M (W, 10-9) at Alabama (L, 2-4)	- W - - - - - S	-	1.0 0.1 1.0 0.2 0.1 1.2 1.0 1.1 0.2	2 0 1 0 3 2 1 1	3 0 0 0 1 1 0 0	1 0 0 0 1 1 0 0	2 1 0 1 1 1 1 0 1 2	3 1 2 0 0 3 1 2 0		9.00 7.71 5.40 4.50 4.15 4.50 5.14 4.32 4.00 3.38	20 10 15 18 20 20 20 20 20 20
3/11 3/17 3/25 1/1 1/4 1/7 1/15	SOUTHEASTERN (W, 7-1) SOUTHEASTERN (L, 7-8) at #3 Arkansas (L, 2-7) GEORGIA (L, 7-24 [8]) at #2 Florida (L, 5-12) at UAB (L, 5-6) TEXAS AGM (W, 10-9) at Alabama (L, 2-4) SAMFORD (W, 13-3 [8])	- W - - - - - S -	-	1.0 0.1 1.0 0.2 0.1 1.2 1.0 1.1 0.2 1.2	2 0 1 0 3 2 1 1 0 1	3 0 0 0 1 1 0 0 0	1 0 0 0 1 1 0 0	2 1 0 1 1 1 0 1 2	3 1 2 0 0 3 1 2 0 0 2		9.00 7.71 5.40 4.50 4.15 4.50 5.14 4.32 4.00 3.38 3.00	20 10 19 18 40 26 27 17 22 24
3/11 3/17 3/25 4/1 4/4 4/7 4/15 4/18	SOUTHEASTERN (W, 7-1) SOUTHEASTERN (L, 7-8) at #3 Arkansas (L, 2-7) GEORGIA (L, 7-24 [8]) at #2 Florida (L, 5-12) at UAB (L, 5-6) TEXAS AGM (W, 10-9) at Alabama (L, 2-4) SAMFORD (W, 13-3 [8]) TROY (L, 7-8)	- W - - - - - S - - L		1.0 0.1 1.0 0.2 0.1 1.2 1.0 1.1 0.2 1.2 1.1 3.1	2 0 1 0 3 2 1 1 0 1	3 0 0 0 1 1 0 0 0 2	1 0 0 0 1 1 0 0 0 0 2	2 1 0 1 1 1 0 1 2 1 3	3 1 2 0 0 3 1 2 0 0 2 3		9.00 7.71 5.40 4.50 4.15 4.50 5.14 4.32 4.00 3.38 3.00 3.52	21 10 11 18 20 21 22 22 24 55
3/11 3/17 3/25 4/1 4/4 4/7 4/15 4/18	SOUTHEASTERN (W, 7-1) SOUTHEASTERN (L, 7-8) at #3 Arkansas (L, 2-7) GEORGIA (L, 7-24 [8]) at #2 Florida (L, 5-12) at UAB (L, 5-6) TEXAS AGM (W, 10-9) at Alabama (L, 2-4) SAMFORD (W, 13-3 [8])	- W - - - - - S -	-	1.0 0.1 1.0 0.2 0.1 1.2 1.0 1.1 0.2 1.2	2 0 1 0 3 2 1 1 0 1	3 0 0 0 1 1 0 0 0	1 0 0 0 1 1 0 0	2 1 0 1 1 1 0 1 2	3 1 2 0 0 3 1 2 0 0 2		9.00 7.71 5.40 4.50 4.15 4.50 5.14 4.32 4.00 3.38 3.00	21 10 11 18 20 21 22 22 24 55
3/11 3/17 3/25 4/1 4/4 4/7 4/15 4/18 4/23	SOUTHEASTERN (W, 7-1) SOUTHEASTERN (L, 7-8) at #3 Arkansas (L, 2-7) GEORGIA (L, 7-24 [8]) at #2 Florida (L, 5-12) at UAB (L, 5-6) TEXAS AGM (W, 10-9) at Alabama (L, 2-4) SAMFORD (W, 13-3 [8]) TROY (L, 7-8)	- W - - - - - S - - L		1.0 0.1 1.0 0.2 0.1 1.2 1.0 1.1 0.2 1.2 1.1 3.1	2 0 1 0 3 2 1 1 0 1	3 0 0 0 1 1 0 0 0 2	1 0 0 0 1 1 0 0 0 0 2	2 1 0 1 1 1 0 1 2 1 3	3 1 2 0 0 3 1 2 0 0 2 3		9.00 7.71 5.40 4.50 4.15 4.50 5.14 4.32 4.00 3.38 3.00 3.52	21 10 11 18 20 21 22 22 24 55
3/11 3/17 3/17 3/25 1/1 1/4 1/7 1/15 1/18 1/23 1/30	SOUTHEASTERN (W, 7-1) SOUTHEASTERN (L, 7-8) at #3 Arkansas (L, 2-7) GEORGIA (L, 7-24 [8]) at #2 Florida (L, 5-12) at UAB (L, 5-6) TEXAS AGM (W, 10-9) at Alabama (L, 2-4) SAMFORD (W, 13-3 [8]) TROY (L, 7-8) at #2 South Carolina (L, 7-8)	- W - - - - S - - L		1.0 0.1 1.0 0.2 0.1 1.2 1.0 1.1 0.2 1.1 3.1 0.2	2 0 1 0 3 2 1 1 0 1 1 2	3 0 0 0 1 1 0 0 0 2 2	1 0 0 0 1 1 0 0 0 0 2 2	2 1 0 1 1 1 0 1 2 1 3	3 1 2 0 0 3 1 2 0 0 2 3 1		9.00 7.71 5.40 4.50 4.15 4.50 5.14 4.32 4.00 3.38 3.00 3.52	21 10 18 18 40 20 21 11 22 24 55 31
3/11 3/17 3/25 4/1 4/4 4/7 4/15 4/18 4/23 4/30 2024 -	SOUTHEASTERN (W, 7-1) SOUTHEASTERN (L, 7-8) at #3 Arkansas (L, 2-7) GEORGIA (L, 7-24 [8]) at #2 Florida (L, 5-12) at UAB (L, 5-6) TEXAS AGM (W, 10-9) at Alabama (L, 2-4) SAMFORD (W, 13-3 [8]) TROY (L, 7-8) at #2 South Carolina (L, 7-8)	- W - - - - S - - L		1.0 0.1 1.0 0.2 0.1 1.2 1.0 1.1 0.2 1.2 1.1 3.1 0.2	2 0 1 0 3 2 1 1 0 1 1 2	3 0 0 0 1 1 0 0 0 2 2	1 0 0 0 1 1 0 0 0 0 2 2	2 1 0 1 1 1 1 1 2 1 3 2	3 1 2 0 0 3 1 2 0 0 2 3 1		9.00 7.71 5.40 4.50 4.15 4.50 5.14 4.32 4.00 3.38 3.00 3.52 4.50	27 10 19 18 20 20 27 27 22 24 55 39
8/11 8/17 8/25 4/1 4/4 4/7 4/15 4/18 4/23 4/30 2024 - Date	SOUTHEASTERN (W, 7-1) SOUTHEASTERN (L, 7-8) at #3 Arkansas (L, 2-7) GEORGIA (L, 7-24 [8]) at #2 Florida (L, 5-12) at UAB (L, 5-6) TEXAS AGM (W, 10-9) at Alabama (L, 2-4) SAMFORD (W, 13-3 [8]) TROY (L, 7-8) at #2 South Carolina (L, 7-8)	- W - - - - S - - L -	- - - - - - - - - -	1.0 0.1 1.0 0.2 0.1 1.2 1.0 1.1 0.2 1.1 3.1 0.2	2 0 1 0 3 2 1 1 0 1 1 2	3 0 0 0 1 1 0 0 0 2 2	1 0 0 0 1 1 0 0 0 2 2	2 1 0 1 1 1 1 0 1 2 1 3 2	3 1 2 0 0 3 1 2 0 0 2 3 1	0 0 0 0 0 0 0 0 0	9.00 7.71 5.40 4.50 4.15 4.50 5.14 4.32 4.00 3.38 3.00 3.52 4.50	27 10 18 18 40 20 27 17 22 24 55 35 NF
3/11 3/17 3/25 4/1 4/4 4/7 4/15 4/18 4/23 4/30 2024 - Date 2/27 3/2	SOUTHEASTERN (W, 7-1) SOUTHEASTERN (L, 7-8) at #3 Arkansas (L, 2-7) GEORGIA (L, 7-24 [8]) at #2 Florida (L, 5-12) at UAB (L, 5-6) TEXAS AEM (W, 10-9) at Alabama (L, 2-4) SAMFORD (W, 13-3 [8]) TROY (L, 7-8) at #2 South Carolina (L, 7-8) LUNIOR YEAR Opp (Res.) SAMFORD (W, 12-3) UCONN (L, 4-8)	- W S L - DEC -	- - - - - - - - - - - - -	1.0 0.1 1.0 0.2 0.1 1.2 1.0 1.1 0.2 1.1 3.1 0.2 I.D 1.1 1.0	2 0 1 0 3 2 1 1 0 1 1 2 H	3 0 0 0 1 1 0 0 0 2 2 2 R	1 0 0 0 1 1 0 0 0 2 2 2	2 1 0 1 1 1 1 0 1 2 1 3 2	3 1 2 0 0 3 1 2 0 0 2 3 1 1 2 0 0 0 0	0 0 0 0 0 0 0 0 0 0 0 0 0 0 0 0 0 0 0	9.00 7.71 5.40 4.50 4.15 4.50 5.14 4.32 4.00 3.38 3.00 3.52 4.50 ERA 0.00 0.00	22 10 15 18 40 26 27 17 22 24 55 35 NF
Date 2/27 3/2 3/6	SOUTHEASTERN (W, 7-1) SOUTHEASTERN (L, 7-8) at #3 Arkansas (L, 2-7) GEORGIA (L, 7-24 [8]) at #2 Florida (L, 5-12) at UAB (L, 5-6) TEXAS A&M (W, 10-9) at Alabama (L, 2-4) SAMFORD (W, 13-3 [8]) TROY (L, 7-8) at #2 South Carolina (L, 7-8) JUNIOR YEAR Opp (Res.) SAMFORD (W, 12-3) UCONN (L, 4-8) AIR FORICE (W, 8-4)	- W S L DEC	- - - - - - - - - - - - - -	1.0 0.1 1.0 0.2 0.1 1.2 1.0 1.1 0.2 1.1 3.1 0.2 IP 1.0 1.0	2 0 1 0 3 2 1 1 0 1 1 2 H	3 0 0 0 1 1 0 0 0 2 2 2 R	1 0 0 0 1 1 1 0 0 0 2 2 2 ER 0 0	2 1 0 1 1 1 1 0 1 2 1 3 2 8 BB 0 1 0	3 1 2 0 0 3 1 2 0 0 2 3 1 1	0 0 0 0 0 0 0 0 0 0 0 0 0 0	9.00 7.71 5.40 4.50 4.15 4.50 5.14 4.32 4.00 3.38 3.00 3.52 4.50 ERA 0.00 0.00	27 100 19 18 40 20 27 17 22 24 55 35 NR 17 20 19
8/11 8/17 8/25 4/1 4/4 4/7 4/15 4/18 4/23 4/30 8/22 8/6 8/9	SOUTHEASTERN (W, 7-1) SOUTHEASTERN (L, 7-8) at #3 Arkansas (L, 2-7) GEORGIA (L, 7-24 [8]) at #2 Florida (L, 5-12) at UAB (L, 5-6) TEXAS A&M (W, 10-9) at Alabama (L, 2-4) SAMFORD (W, 13-3 [8]) TROY (L, 7-8) at #2 South Carolina (L, 7-8) JUNIOR YEAR Opp (Res.) SAMFORD (W, 12-3) UCONN (L, 4-8) AIR FORICE (W, 8-4) AUSTIN PEAY (L, 6-15)	- W S L DEC	- - - - - - - - - - - - - - - - - - -	1.0 0.1 1.0 0.2 0.1 1.2 1.0 1.1 0.2 1.1 3.1 0.2 1.0 1.0 1.0 1.0 1.0	2 0 1 0 3 2 1 1 0 1 1 2 H	3 0 0 0 1 1 0 0 0 2 2 2 R 0 0	1 0 0 0 1 1 1 0 0 0 2 2 2 ER 0 0	2 1 0 1 1 1 1 0 1 2 1 3 2 8 BB 0 1 0 1	3 1 2 0 0 3 1 2 0 0 2 3 1 1 0 0 1 1 0 0 1 1 1 1 1 1 1 1 1 1 1	0 0 0 0 0 0 0 0 0 0 0 0 0 0 0 0 0 0 0	9.00 7.71 5.40 4.50 4.15 5.14 4.32 4.00 3.38 3.00 3.52 4.50 ERA 0.00 0.00 0.00	2: 10: 18: 18: 40: 20: 22: 24: 55: 39: NII: 20: 21: 21: 22:
3/11 3/17 3/25 4/1 4/4 4/7 4/15 4/18 4/23 4/30 2/27 3/2 3/2 3/9 3/15	SOUTHEASTERN (W, 7-1) SOUTHEASTERN (L, 7-8) at #3 Arkansas (L, 2-7) GEORGIA (L, 7-24 [8]) at #2 Florida (L, 5-12) at UAB (L, 5-6) TEXAS A&M (W, 10-9) at Alabama (L, 2-4) SAMFORD (W, 13-3 [8]) TROY (L, 7-8) at #2 South Carolina (L, 7-8) LJUNIOR YEAR Opp (Res.) SAMFORD (W, 12-3) UCONN (L, 4-8) AUSTIN PEAY (L, 6-15) at #8 Vanderbilt (L, 1-11)	- W S L DEC		1.0 0.1 1.0 0.2 0.1 1.2 1.0 1.1 0.2 1.1 3.1 0.2 1.0 1.0 1.0 1.0 1.0 1.0 1.0	2 0 1 0 3 2 1 1 0 1 1 2 H	3 0 0 0 1 1 0 0 0 2 2 2 R 0 0 0	1 0 0 0 0 1 1 0 0 0 0 2 2 2 ER 0 0 0 0 0 0	2 1 0 1 1 1 1 2 1 3 2 BB 0 1 0 0 1 1 1 1 1 1 1 1 1 1 1 1 1 1	3 1 2 0 0 3 1 2 0 0 2 3 1 1 5 0 0 1 1 1 1 1 1 1 1 1 1 1 1 1 1 1	0 0 0 0 0 0 0 0 0 0 0 0 0 0 0 0 0 0 0	9.00 7.71 5.40 4.50 4.15 5.14 4.32 4.00 3.38 3.00 3.52 4.50 ERA 0.00 0.00 0.00 0.00	2: 10 1! 18 40 20 2: 22 2: 55 3! NI 1: 20 1: 22 4: 4: 4: 4: 4: 4: 5: 5: 5: 4: 4: 4: 4: 4: 4: 4: 4: 4: 4: 4: 4: 4:
3/11 3/17 3/25 4/1 4/4 4/7 4/15 4/18 4/23 4/30 2/27 3/2 3/2 3/2 3/15 3/15	SOUTHEASTERN (W, 7-1) SOUTHEASTERN (L, 7-8) at #3 Arkansas (L, 2-7) GEORGIA (L, 7-24 [8]) at #2 Florida (L, 5-12) at UAB (L, 5-6) TEXAS A&M (W, 10-9) at Alabama (L, 2-4) SAMFORD (W, 13-3 [8]) TROY (L, 7-8) at #2 South Carolina (L, 7-8) LUNIOR YEAR Opp (Res.) SAMFORD (W, 12-3) UCONN (L, 4-8) AIR FORICE (W, 8-4) AUSTIN PEAY (L, 6-15) at #8 Vanderbilt (L, 1-11) vs. South Alabama (W, 2-1)	- W S L W DEC W		1.0 0.1 1.0 0.2 0.1 1.2 1.0 1.1 0.2 1.1 0.2 1.1 1.0 1.0 1.0 1.0 1.0 1.0 1.0	2 0 1 0 3 2 1 1 0 1 1 2 H	3 0 0 0 1 1 0 0 0 2 2 2 R 0 0 0 0	1 0 0 0 0 1 1 1 0 0 0 0 2 2 2 ER 0 0 0 0 0 0	2 1 0 1 1 1 1 2 1 3 2 8 BB 0 1 0 1 1 0 1 1 0 1 0 1 0 0 1 0 0 1 0 0 1 0 0 1 0 0 0 0 1 0	3 1 2 0 0 3 1 2 0 0 2 3 1 1 50 0 1 1 1 1 1 1 1 1 1 1 1 1 1 1 1	0 0 0 0 0 0 0 0 0 0 0 0 0 0 0 0 0 0 0	9.00 7.71 5.40 4.50 5.14 4.32 4.00 3.38 3.00 3.52 4.50 ERA 0.00 0.00 0.00 0.00	21 10 11 18 40 20 21 22 24 55 31 11 20 21 21 22 41 41 41 41 41 41 41 41 41 41 41 41 41
3/11 3/17 3/25 4/1 4/4 4/7 4/15 4/18 4/23 4/30 2/27 3/2 3/2 3/2 3/15 3/15	SOUTHEASTERN (W, 7-1) SOUTHEASTERN (L, 7-8) at #3 Arkansas (L, 2-7) GEORGIA (L, 7-24 [8]) at #2 Florida (L, 5-12) at UAB (L, 5-6) TEXAS A6M (W, 10-9) at Alabama (L, 2-4) SAMFORD (W, 13-3 [8]) TROY (L, 7-8) at #2 South Carolina (L, 7-8) LUNIOR YEAR Opp (Res.) SAMFORD (W, 12-3) UCONN (L, 4-8) AIR FORICE (W, 8-4) AUSTIN PEAY (L, 6-15) at #8 Vanderbilt (L, 1-11) vs. South Alabama (W, 2-1) #1 ARKANSAS (W, 8-6)	- W S L DEC		1.0 0.1 1.0 0.2 0.1 1.2 1.0 1.1 0.2 1.1 3.1 0.2 1.0 1.0 1.0 1.0 1.0 1.0 1.0	2 0 1 0 3 2 1 1 0 1 1 2 H	3 0 0 0 1 1 0 0 0 2 2 2 R 0 0 0	1 0 0 0 0 1 1 0 0 0 0 2 2 2 ER 0 0 0 0 0 0	2 1 0 1 1 1 1 2 1 3 2 BB 0 1 0 0 1 1 1 1 1 1 1 1 1 1 1 1 1 1	3 1 2 0 0 3 1 2 0 0 2 3 1 1 5 0 0 1 1 1 1 1 1 1 1 1 1 1 1 1 1 1	0 0 0 0 0 0 0 0 0 0 0 0 0 0 0 0 0 0 0	9.00 7.71 5.40 4.50 4.15 5.14 4.32 4.00 3.38 3.00 3.52 4.50 ERA 0.00 0.00 0.00 0.00	21 10 11 18 40 20 21 22 24 55 31 11 20 21 21 22 41 41 41 41 41 41 41 41 41 41 41 41 41
3/11 3/17 3/25 4/1 4/7 4/15 4/18 4/23 4/30 6/27 3/2 8/6 8/9 8/15 8/19	SOUTHEASTERN (W, 7-1) SOUTHEASTERN (L, 7-8) at #3 Arkansas (L, 2-7) GEORGIA (L, 7-24 [8]) at #2 Florida (L, 5-12) at UAB (L, 5-6) TEXAS A&M (W, 10-9) at Alabama (L, 2-4) SAMFORD (W, 13-3 [8]) TROY (L, 7-8) at #2 South Carolina (L, 7-8) LUNIOR YEAR Opp (Res.) SAMFORD (W, 12-3) UCONN (L, 4-8) AIR FORICE (W, 8-4) AUSTIN PEAY (L, 6-15) at #8 Vanderbilt (L, 1-11) vs. South Alabama (W, 2-1)	- W S L W DEC W		1.0 0.1 1.0 0.2 0.1 1.2 1.0 1.1 0.2 1.1 0.2 1.1 1.0 1.0 1.0 1.0 1.0 1.0 1.0	2 0 1 0 3 2 1 1 0 1 1 2 H	3 0 0 0 1 1 0 0 0 2 2 2 R 0 0 0 0	1 0 0 0 0 1 1 1 0 0 0 0 2 2 2 ER 0 0 0 0 0 0	2 1 0 1 1 1 1 2 1 3 2 8 BB 0 1 0 1 1 0 1 1 0 1 0 1 0 0 1 0 0 1 0 0 1 0 0 1 0 0 0 0 1 0	3 1 2 0 0 3 1 2 0 0 2 3 1 1 50 0 1 1 1 1 1 1 1 1 1 1 1 1 1 1 1	0 0 0 0 0 0 0 0 0 0 0 0 0 0 0 0 0 0 0	9.00 7.71 5.40 4.50 5.14 4.32 4.00 3.38 3.00 3.52 4.50 ERA 0.00 0.00 0.00 0.00	2: 10 19 18 18 18 19 19 19 19 19 19 19 19 19 19 19 19 19
3/11 3/17 3/25 4/1 4/1 4/7 4/15 4/23 4/30 6/27 3/2 8/6 8/9 8/15 8/19 8/23	SOUTHEASTERN (W, 7-1) SOUTHEASTERN (L, 7-8) at #3 Arkansas (L, 2-7) GEORGIA (L, 7-24 [8]) at #2 Florida (L, 5-12) at UAB (L, 5-6) TEXAS A6M (W, 10-9) at Alabama (L, 2-4) SAMFORD (W, 13-3 [8]) TROY (L, 7-8) at #2 South Carolina (L, 7-8) JUNIOR YEAR Opp (Res.) SAMFORD (W, 12-3) UCONN (L, 4-8) AIR FORICE (W, 8-4) AUSTIN PEAY (L, 6-15) at #8 Vanderbilt (L, 1-11) vs. South Alabama (W, 2-1) #1 ARKANSAS (W, 8-6) at #4 Texas A6M (L, 7-9)	- W S L U W W L		1.0 0.1 1.0 0.2 0.1 1.2 1.0 1.1 0.2 1.1 0.2 1.1 1.0 1.0 1.0 1.0 1.0 1.0 1.0	2 0 1 0 3 2 1 1 0 1 1 2 H 0 0 1 0 0 1 0 0 0 1 0 0 0 1 0 0 0 1 0 0 0 1 0 0 0 0 1 0	3 0 0 0 0 1 1 0 0 0 2 2 2 R 0 0 0 0 0 0 1 1 1 1	1 0 0 0 1 1 0 0 0 2 2 2 ER 0 0 0 0 0 1 1 1 0 0 0 0 1 1 0 0 0 0 0	2 1 0 1 1 1 1 1 2 1 3 2 2 BB 0 1 1 0 0 0 1 1 1 0 0 1 1 1 0 0 0 1 0 0 1 0 0 1 0 0 1 0 0 1 0 0 1 0 0 0 1 0 0 0 1 0 0 0 1 0 0 1 0 0 0 1 0 0 1 0 0 1 0 0 1 0 0 1 1 0 0 1 1 0 0 0 1 1 0 0 1 1 0 0 0 1 1 0 0 0 1 0 0 1 0 0 1 0 0 1 0 0 1 0 0 0 0 1 0 0 0 0 1 0	3 1 2 0 0 3 1 2 0 0 2 3 1 1 1 1 1 1 1 1 1 1 1 1 1 1 1 1 1 1	0 0 0 0 0 0 0 0 0 0 0 0 0 0 0 0 0 0 0	9.00 7.71 5.40 4.50 4.15 4.50 5.14 4.32 4.00 3.38 3.00 3.52 4.50 ERA 0.00 0.00 0.00 0.00 0.00 0.00 0.90 1.50	210 111 188 20 22 24 55 33 NIF 111 20 24 41 22 43 36
3/11 3/17 3/25 4/1 4/4 4/7 4/15 4/18 4/13 0024 0024 0024 0024 0024 0024 0024 002	SOUTHEASTERN (W, 7-1) SOUTHEASTERN (L, 7-8) at #3 Arkansas (L, 2-7) GEORGIA (L, 7-24 [8]) at #2 Florida (L, 5-12) at UAB (L, 5-6) TEXAS A&M (W, 10-9) at Alabama (L, 2-4) SAMFORD (W, 13-3 [8]) TROY (L, 7-8) at #2 South Carolina (L, 7-8) LUNIOR YEAR Opp (Res.) SAMFORD (W, 12-3) UCONN (L, 4-8) AIR FORICE (W, 8-4) AUSTIN PEAY (L, 6-15) at #8 Vanderbilt (L, 1-11) vs. South Alabama (W, 2-1) #1 ARKANSAS (W, 8-6) at #4 Texas A&M (L, 7-9) at #4 Texas A&M (L, 7-9) at #4 Texas A&M (L, 9-10 [12])	- W S L W W L		1.0 0.1 1.0 0.2 0.1 1.2 1.0 1.1 0.2 0.2 0.3 0.3 0.3 0.3 0.3 0.3 0.3 0.3	2 0 1 0 3 2 1 1 0 1 1 2 H 1 0 0 0 1 0 0 1 0 0 1 0 0 1 0 0 1 0 0 1 0 1 0 0 1 0 1 0 1 0 1 0 1 0 1 0 1 0 1 0 1 0 1 0 1 0 1 1 0 1 0 1 0 1 0 1 1 0 1 0 1 1 0 1 0 1	3 0 0 0 1 1 0 0 0 0 2 2 2 R 0 0 0 0 0 1 1 1 0 0 0 0 0 0 0 0 1 1 0	1 0 0 0 0 1 1 0 0 0 0 0 0 0 0 0 1 1 0 0 0 0 0 0 0 1 1 0	2 1 0 1 1 1 1 2 1 3 2 8 BB 0 1 1 0 0 0 1 1 1 0 0 0 0 0 0 0 0 0	3 1 2 0 0 3 1 2 0 0 2 3 1 1 1 1 1 3 4 1 2 0	0 0 0 0 0 0 0 0 0 0 0 0 0 0 0 0 0 0 0	9.00 7.71 5.40 4.50 4.15 5.14 4.32 4.00 3.38 3.00 3.52 4.50 ERA 0.00 0.00 0.00 0.00 0.00 0.90 1.50 1.46	2 10 11 18 18 18 18 18 18 18 18 18 18 18 18
3/11 3/17 3/25 4/1 4/4 4/7 4/15 4/18 4/23 4/23 3/20 3/15 3/19 3/23 3/28 3/30 4/3	SOUTHEASTERN (W, 7-1) SOUTHEASTERN (L, 7-8) at #3 Arkansas (L, 2-7) GEORGIA (L, 7-24 [8]) at #2 Florida (L, 5-12) at UAB (L, 5-6) TEXAS A&M (W, 10-9) at Alabama (L, 2-4) SAMFORD (W, 13-3 [8]) TROY (L, 7-8) at #2 South Carolina (L, 7-8) LUNIOR YEAR Opp (Res.) SAMFORD (W, 12-3) UCONN (L, 4-8) AIR FORICE (W, 8-4) AUSTIN PEAY (L, 6-15) at #8 Vanderbilt (L, 1-11) vs. South Alabama (W, 2-1) #1 ARKANSAS (W, 8-6) at #4 Texas A&M (L, 7-9) at #4 Texas A&M (L, 7-9) at #4 Texas A&M (L, 9-10 [12]) at UAB (W, 10-4)	- W 5 L W W W L		1.0 0.1 1.0 0.2 0.1 1.2 1.0 0.2 1.1 3.1 0.2 1.0 1.0 1.0 1.0 1.0 1.0 1.0 1.1 1.0 1.0	2 0 0 1 0 3 2 1 1 0 1 1 2 H 1 0 0 0 1 0 0 1 0 0 1 0 0 1 0 0 1 0 1	3 0 0 0 0 1 1 0 0 0 0 2 2 2 R 0 0 0 0 0 1 1 1 0 0 0 0 0 0 0 1 1 0 0 0 0 0 0 0 0 0 0	1 0 0 0 0 1 1 0 0 0 0 0 0 0 1 1 0 0 0 0	2 1 0 1 1 1 1 2 1 3 2 2 BB 0 1 1 0 0 1 1 1 0 0 0 1 1 0 0 0 0 0	3 1 2 0 0 3 1 2 0 0 2 3 1 1 1 1 3 4 1 2 0 0 2 2 3 1 1 1 2 1 1 1 1 1 1 1 1 2 1 2 1 2	0 0 0 0 0 0 0 0 0 0 0 0 0 0 0 0 0 0 0	9.00 7.71 5.40 4.50 4.15 4.50 5.14 4.32 4.00 3.38 3.00 3.52 4.50 ERA 0.00 0.00 0.00 0.00 0.00 0.00 1.50 1.46 1.32	27 10 18 40 20 27 24 25 35 35 NF 17 20 42 42 42 42 42 42 42 42 42 42 42 42 42
8/11 8/17 8/25 8/1 4/4 4/7 4/15 4/30 8/23 8/30 8/15 8/19 8/19 8/15 8/19 8/17	SOUTHEASTERN (W, 7-1) SOUTHEASTERN (L, 7-8) at #3 Arkansas (L, 2-7) GEORGIA (L, 7-24 [8]) at #2 Florida (L, 5-12) at UAB (L, 5-6) TEXAS A&M (W, 10-9) at Alabama (L, 2-4) SAMFORD (W, 13-3 [8]) TROY (L, 7-8) at #2 South Carolina (L, 7-8) LJUNIOR YEAR Opp (Res.) SAMFORD (W, 12-3) UCONN (L, 4-8) AUSTIN PEAY (L, 6-15) at #8 Vanderbilt (L, 1-11) vs. South Alabama (W, 2-1) #1 ARKANSAS (W, 8-6) at #4 Texas A&M (L, 7-9) at UAB (W, 10-4) #4 TENNESSEE (L, 5-19 [7])	- W S L W W W L		1.0 0.1 1.0 0.2 0.1 1.2 1.0 0.2 1.1 1.2 1.1 0.2 1.1 1.0 1.0 1.0 1.0 1.1 2.0 2.0 1.1 1.1 1.0 1.0 1.0 1.1 1.0 1.0	2 0 0 1 0 3 2 1 1 0 0 1 1 2 H 1 0 0 0 3 3 1 1 3	3 0 0 0 0 0 1 1 0 0 0 0 0 1 1 0 0 5	1 0 0 0 0 1 1 0 0 0 0 0 0 0 1 1 0 0 0 4	2 1 0 1 1 1 1 2 1 3 2 2 BB 0 1 0 1 1 0 0 1 1 0 0 1 1 0 0 0 0 0	3 1 2 0 0 3 1 2 0 0 2 3 1 1 1 1 1 3 4 1 2 0 0 2 0 0 0 1 1 1 1 1 1 1 1 1 1 1 1	0 0 0 0 0 0 0 0 0 0 0 0 0 0 0 0 0 0 0	9.00 7.71 5.40 4.50 4.15 4.50 5.14 4.32 4.00 3.38 3.00 3.52 4.50 ERA 0.00 0.00 0.00 0.00 0.00 0.00 0.90 1.50 1.46 1.32 3.77	27 10 19 18 40 26 27 17 22 24 55 35 NF 17 20 21 22 42 42 42 42 42 42 42 42 42 42 42 42
6/11 6/17 6/25 6/1 6/4 6/7 6/15 6/23 6/23 6/23 6/15 6/15 6/15 6/15 6/15 6/15 6/15 6/15	SOUTHEASTERN (W, 7-1) SOUTHEASTERN (L, 7-8) at #3 Arkansas (L, 2-7) GEORGIA (L, 7-24 [8]) at #2 Florida (L, 5-12) at UAB (L, 5-6) TEXAS A&M (W, 10-9) at Alabama (L, 2-4) SAMFORD (W, 13-3 [8]) TROY (L, 7-8) at #2 South Carolina (L, 7-8) LUNIOR YEAR Opp (Res.) SAMFORD (W, 12-3) UCONN (L, 4-8) AUSTIN PEAY (L, 6-15) at #8 Vanderbilt (L, 1-11) vs. South Alabama (W, 2-1) #1 ARKANSAS (W, 8-6) at #4 Texas A&M (L, 7-9) at #4 Texas A&M (L, 7-9) at UAB (W, 10-4) #4 TENNESSEE (L, 5-19 [7]) #8 KENTUCKY (L, 1-9)	BEC W W L	- - - - - - - - - - - - - - - - - - -	1.0 0.1 1.0 0.2 0.1 1.2 1.0 1.1 0.2 1.1 3.1 0.2 1.0 1.0 1.0 1.0 1.0 1.0 1.0 1.0 1.0 1.1 2.0 2.0 1.1 1.0 1.1 1.0 1.0 1.0 1.0 1.0 1.0 1	2 0 0 1 0 3 2 1 1 0 0 1 1 2 H 1 0 0 0 1 0 3 3 1 1 3 2	3 0 0 0 0 0 1 1 0 0 0 0 0 1 1 0 0 5 2	1 0 0 0 0 1 1 0 0 0 0 0 0 1 1 0 0 0 0 0	2 1 0 1 1 1 1 2 1 3 2 8 BB 0 1 0 0 1 0 0 1 0 0 1 0 0 0 0 0 0 0	3 1 2 0 0 3 1 2 0 0 2 3 1 1 1 1 3 4 1 2 0 0 0 0 0 0 0 0 0 0 0 0 0 0 0 0 0 0	0 0 0 0 0 0 0 0 0 0 0 0 0 0 0 0 0 0 0	9.00 7.71 5.40 4.50 4.15 4.50 5.14 4.32 4.00 3.38 3.00 3.52 4.50 ERA 0.00 0.00 0.00 0.00 0.00 0.00 1.50 1.46 1.32 3.77 4.70	27 10 19 18 40 20 27 24 55 35 NF 17 20 22 42 42 42 24 24 26 27 24 26 27 26 27 27 27 28 28 28 28 28 28 28 28 28 28 28 28 28
3/11 3/17 3/25 4/1 4/4 4/7 4/15 4/18 4/23 4/30 2024 - Date 2/27 3/2	SOUTHEASTERN (W, 7-1) SOUTHEASTERN (L, 7-8) at #3 Arkansas (L, 2-7) GEORGIA (L, 7-24 [8]) at #2 Florida (L, 5-12) at UAB (L, 5-6) TEXAS A&M (W, 10-9) at Alabama (L, 2-4) SAMFORD (W, 13-3 [8]) TROY (L, 7-8) at #2 South Carolina (L, 7-8) LUNIOR YEAR Opp (Res.) SAMFORD (W, 12-3) UCONN (L, 4-8) AUSTIN PEAY (L, 6-15) at #8 Vanderbilt (L, 1-11) vs. South Alabama (W, 2-1) #1 ARKANSAS (W, 8-6) at #4 Texas A&M (L, 7-9) at UAB (W, 10-4) #4 TENNESSEE (L, 5-19 [7])	- W S L W W W L		1.0 0.1 1.0 0.2 0.1 1.2 1.0 0.2 1.1 1.2 1.1 0.2 1.1 1.0 1.0 1.0 1.0 1.1 2.0 2.0 1.1 1.1 1.0 1.0 1.0 1.1 1.0 1.0	2 0 0 1 0 3 2 1 1 0 0 1 1 2 H 1 0 0 0 3 3 1 1 3	3 0 0 0 0 0 1 1 0 0 0 0 0 1 1 0 0 5 2	1 0 0 0 0 1 1 0 0 0 0 0 0 0 1 1 0 0 0 4	2 1 0 1 1 1 1 2 1 3 2 2 BB 0 1 0 1 1 0 0 1 1 0 0 1 1 0 0 0 0 0	3 1 2 0 0 3 1 2 0 0 2 3 1 1 1 1 1 3 4 1 2 0 0 2 0 0 0 1 1 1 1 1 1 1 1 1 1 1 1	0 0 0 0 0 0 0 0 0 0 0 0 0 0 0 0 0 0 0	9.00 7.71 5.40 4.50 4.15 4.50 5.14 4.32 4.00 3.38 3.00 3.52 4.50 ERA 0.00 0.00 0.00 0.00 0.00 0.00 0.90 1.50 1.46 1.32 3.77	27 10 19 18 40 26 27 17 22 24 55 35 NF 17 20 21 22 42 42 42 42 42 42 42 42 42 42 42 42

	KONNER COPELA	ND'S	AUB	URN	AF	PE	AR/	NCE	ES			
2022 - Date	JUNIOR YEAR Opp (Res.)	DEC	QS	ΙP	Н	R	ER	BB	50	HR	ERA	N
3/1	*ALABAMA STATE (W, 13-7)	-	-	2.1	5	1	0	2	1	0	0.00	5
1/1	at #12 LSU (L, 2-9)	-	-	0.1		0	0	0	0	0	0.00	
1/15	at Mississippi State (L, 5-9)	-	-	0.1		0	0	0	1	0	0.00	_
1/20	*KENNESAW STATE (W, 14-1)	W	-	4.0		0	0	1	8	0	0.00	6
1/26	at Jax State (W, 8-4)	W	-	1.1	3	2	2	1	1	0	2.16	2
1/30 5/6	at #1 Tennessee (W, 8-6) #3 ARKANSAS (L, 8-11)	W	-	2.0 1.1		4	1	0 2	2	1	2.61 5.40	3
5/10	at Troy (W, 11-4)	_	-		1	0	0	0	1	0	5.11	1
5/3	SOUTHEASTERN (W, 19-7)	-	-	2.2		3	0	2	4	0	4.20	5
2023 -	SENIOR YEAR											
Date		DEC	QS		H		ER_		<u>50</u>		ERA	N
2/21 2/26	*vs. North Alabama (W, 13-1) USC (T, 12-12)	W	-	3.2 2.0	3	1	1 0	0	6 1	0	2.45 1.59	6 3
3/4	LIPSCOMB (W, 12-11)	-	-	0.2		4	4	0	0	1	7.11	2
3/8	*at Jacksonville State (W, 6-3)	_	_	5.0		0	0	1	6	0	3.97	6
3/14	GEORGIA TECH (W, 12-11 [12])	_	_	1.1		5	5	1	1	0	7.11	4
3/19	*at #3 Arkansas (L, 0-5)	L	_	2.2		3	3	1	2	1	7.63	4
3/25	GEORGIA (L, 7-24 [8])	-	-	1.0	3	3	3	1	1	0	8.82	2
1/2	at #2 Florida (L, 8-17)	-	-	0.2	4	2	2	0	1	0	9.53	2
1/4	*at UAB (L, 5-6)	-	-	0.2	2	4	4	3	1	0	11.21	3
1/11	at Georgia Tech (L, 8-12 [10])	-	-	2.0	4	1	1	2	1	0	10.53	2
1/23	MISS STATE (W, 12-11)	W	-	4.1	3	2	0	0	2	0	8.62	5
1/29	at #2 South Carolina (W, 9-5)	W	-	4.0	1	2	2	0	4	1	8.04	5
/6	#1 LSU (W, 8-6)	-	-	0.2		2	2	1	2	0	8.48	2
/12	at Ole Miss (W, 16-4 [8])	-	-	2.1	4	1	1	1	4	0	8.13	4
/19	*MISSOURI (W, 7-2)	W	-	5.1	3	1	1	1	5	0	7.18	
/25	*vs. Alabama (L, 4-7)	L	-	3.1	8	4	4	0	2	1	7.49	6
oz4 -	REDSHIRT SENIOR YEAR Opp (Res.)	DEC	QS	ΙP			ER	ВВ	50	HR	ERA	N
/10	AUSTIN PEAY (W, 24-5 [7])	-	-	1.0	2	2	2	2	3	0	18.00	2
- בכחי	ZACH CROTCHFE FRESHMAN YEAR	LT'S	AUB	URN	ΑP	PE/	ARA	NCE	S			
ate	Opp (Res.)	DEC	QS	ΙP	Н	R	ER	ВВ	SO	HR	ERA	N
1/19	INDIANA (L, 2-11)	-	-	3.2		2	2	1	4	0	4.91	5
/26	USC (T, 12-12)	-	-	3.2	4	4	4	2	3	0	7.36	6
1/5	*LIPSCOMB (W.4-3)	-	-	4.0	3	2	2	3	4	1	6.35	7
/11	*SOUTHEASTERN (L, 3-8)	-	-	5.0	3	0	0	3	5	0	4.41	8
/18	*at #3 Arkansas (L, 3-9)	L	-	4.0	5	6	3	1	5	1	4.87	8
/25	*GEORGIA (L, 7-24 [8])	L	-	2.1	6	5	4	1	2	2	5.96	4
l/1	at #2 Florida (L, 5-12)	-	-	2.2		4	4	2	2	0	6.75	6
1/6	TEXAS A&M (L, 5-9)	-	-	1.0		1	1	1	1	1	6.84	1
1/7	TEXAS A&M (L, 6-12)	-	-	2.0		1	0	2	1	0	6.35	3
1/15	at Alabama (L, 2-4)	-	-		2	0	0	1	4	0	5.74	3
1/18	*SAMFORD (W, 13-3 [8])	-	-	1.0		0	0	2	3	0	5.57	2
1/23	*MISS STATE (W, 12-11)	-	-	1.2		•				0	6.09	5
/6	#1 LSU (W, 8-6) at Ole Miss (W,13-5)	-	-	0.1 2.1			0	0 1	1	0	6.03	3
i/13 i/19	MISSOURI (W, 7-2)	-	-	2.1		0	0	1	4	0	6.38 6.05	3
7/13	vs. Missouri (W, 10-4)	5	-	2.1			0	0	4	0	5.71	3
024 -	· SOPHMORE YEAR											
ate		DEC	QS	ΙP	Н	R	ER	ВВ	50	HR	ERA	N
/17	EKU (W, 6-1)	-	-	1.1	2	0	0	0	2	0	0.0	2
/24	vs. Wichita State (W, 19-8 [7])	-	-	1.1		2	2	2	3	0	6.75	4
/8	AUSTIN PEAY (W, 7-6)	-	-	0.1			0	1	0	0	6.00	1
/15	at #8 Vanderbilt (L, 1-11)	-	-	0.2		2	1	1	0	0	7.36	1
/26	JAX STATE (W, 13-3 [7])	-	-	1.0		0	0	2	2	0	5.79	1
/3	at UAB (W, 10-4)	W	-	1.2		0	0	0	2	0	4.26	2
/9	ALABAMA STATE (L, 2-3)	L	-	1.0	3	2	2	0	1	2	6.14	2
021 -	<u>JOSEPH GONZAL</u> FRESHMAN YEAR	EZ'S	AUB	JRN	AP	PE/	ARA	NCE	<u>S</u>			
ate	Opp (Res.)	DEC	QS	ΙP			ER	ВВ		HR	ERA	N
/20		-	-	1.0	2		0	0	1	0	0.00	1
/24		-	-	1.0	0	0	0	0	2	0	0.00	
/26	vs. #25 Oklahoma (L, 3-4 [10])	-	-	1.1	4	1	1	0	0	0	2.70	2
/9	*at UAB (W, 6-5)	-	-	5.0	1	1	1	0	7	0	2.16	6
/14	LITTLE ROCK (L, 6-12)	-	-	0.2	2	1	1	0	0	0	3.00	1
/16	at Lipscomb (W, 9-7)	-	-	1.1	1	0	0	0	1	0	2.61	
/19	at #4 Ole Miss (L, 0-1)	L	-	1.0	1	1	1	0	0	1	3.18	1
/27	*KENTUCKY (L, 4-6)	L	-	4.0	8	5	5	2	4	0	5.28	
/3	*at #1 Arkansas (L, 5-6 [10])	-	-	5.0	2	2	2	5	1	0	4.87	8
1/11	*#4 MISSISSIPPI STATE (L, 10-1	19) L	-	0.2	7	9	9	1	9	0	8.57	4
I/17 I/21	*at Alabama (L, 9-10)	-	-	1.1	4	3	3	0	0	0	9.27 9.0c	2
1/1	JAX STATE (W, 8-7 [10])		-	3.1	3	0	0	0	3 n	0	8.06 7.94	5
	#10 FLORIDA (W, 10-8 [7])	W	-	2.2 1.0	3	2	2	1 0	0	0	7.94 7.67	1
1/25	at #30 Coordia //// 10 C [14]							- 11				1
1/25 1/30	at #20 Georgia (W, 10-6 [14])	-	-									
1/25 1/30 5/1	at #20 Georgia (W, 9-7)	-	-	2.2	3	2	2	0	3	1	7.59	2
1/25 1/30												





	.
17/▲	Αı
	77
	_

	TEXAS A&M (W, 8-5)	W		ר ר	2	2 1	0	3	0	6.37	40	F/20	MISSOURI (W. 9-7)			0.2	1 1	1	0	1 0	36.00	13
5/16	at Missouri (L, 6-7)	VV	-	3.2 1.0				0	0		14	3/20	MI3300KI (W, 3-7)	-	-	0.2		'	U	1 0	36.00	15
5/22		-	-	0.1		0 0			0	6.21 6.17	3	2024	CODUMORE VEAR									
5/25	vs. #11 Ole Miss (L, 4-7)	-	-	U.I	U	U U	U	U	U	6.17	3		SOPHMORE YEAR	DEC	0.5				DD .	CO 11D	ED 4	NID
2022	CODUCTION OF VEAR											Date	Opp (Res.)	DEC	ŲS					<u>50 HR</u>		NP 12
	SOPHOMORE YEAR	DEC	0.5			n -n				ED 4	ND	2/27	SAMFORD (W, 12-3)	-	-		0 0			1 0		12
Date	Opp (Res.)		ŲS							ERA	NP 01	3/9	AUSTIN PEAY (L, 6-15)	-	-		2 3		2		20.25	25
2/19	*vs. #12 Texas Tech (W, 2-1)	W	-	5.0		0 0		5	0	0.00	81	3/16	GEORGIA TECH (W, 12-8)	-	-	1.0	0 0	0	0	1 0	11.57	20
2/26	*YALE (W, 4-3)	-		3.0	7				0	3.38	47									_		
3/5	*RHODE ISLAND-G1 (W, 16-0)	W	Х	6.2					0	1.84	89		KONNER KEPLING	JER'S	AUB	URN	APPE	EAR/	ANCE	5		
3/13	*MIDDLE TENNESSEE-G1 (W, 10-	7) -	-	1.0		0 0			0	1.72	12		FRESHMAN YEAR									
3/29	JAX STATE (L, 2-5)	-				0 0	0		0	1.56	13	Date		DEC	QS					<u> 50 HR</u>	ERA	NP
4/2	*at #12 LSU (W, 6-4)	W		6.0		3 3	2	1	0	2.31	92	2/24	vs. Wichita State (W, 19-8 [7])	-	-	0.2			0		40.50	19
4/10	*#12 VANDERBILT (W, 8-2)	W	Χ	9.0	8	2 1	0	8	0	1.95	104	3/9	AUSTIN PEAY (L, 6-15)	-	-	0.2	0 3	0	3	0 0	20.25	33
4/16	*at Mississippi State (W, 3-2)	W	Χ	8.0	7	2 2	0	6	2	2.01	110											
4/24	*SOUTH CAROLINA (W, 2-0)	W	Χ	7.0	7	0 0	0	4	0	1.71	89		CONNER McBRID	DE'S A	UBU	RN A	PPE/	ARAN	NCES			
5/1	*at #1 Tennessee (L, 3-5)	L	_	7.1	7	5 5	1	2	2	2.30	91	2024 -	FRESHMAN YEAR									
5/7	*#3 ARKANSAS (L, 4-7)	L	-	2.2	9	5 5	0	0	1	2.98	53	Date	Opp (Res.)	DEC	05	IP	H R	ER	BB :	SO HR	ERA	NP
5/21	*at Kentucky (L, 3-6)	_	_		3				0	2.74	79	2/20	*UAB (W, 7-2)	-	-		2 1		2	4 0		59
6/4	*FLORIDA STATE (W, 21-7)	W				3 3			0	2.90	96	2/27	*SAMFORD (W, 12-3)	W	_	5.0				5 0		63
6/12	*at #3 Oregon State (L, 3-4)	L	-	5.1					2	2.95	77	3/6	*AIR FORCE (W, 8-4)	W	_		7 2			4 1		70
6/18	*vs. Ole Miss (L, 1-5)	Ĺ				4 4		7	1		73	3/12	*vs. Troy (W, 8-2)	W	_	5.0						70
0/10	V3. OIE MISS (E, 1-3)	_		5.0	,		'	,	'	3.22	/ 5	3/12	*#1 ARKANSAS (L, 0-1)	L		4.0				4 1		70
วกวว	JUNIOR YEAR											3/21	*at #4 Texas A&M (L, 7-9)	L	-	3.0			2	3 2		70
		DEC	0.0	ın		D ED	nn.	CO	un	ED A	ND			-	-							
Date	Opp (Res.)					R ER				ERA	NP 41	4/6	*#4 TENNESSEE (L, 2-12 [7])	L	-	1.2			2			49
2/18	*INDIANA (W, 6-1)	W	-	5.0	2	0 0	U	1	0	0.00	41	4/12	#8 KENTUCKY (L, 1-9)	-	-	4.2	4 2	2	2	7 1	5.34	75
	REDSHIRT JUNIOR YEAR	556	~-							-D.	N.D.	2022	HAYDEN MURPH	1Y'S A	ORO	RN A	PPE#	ARAF	NCES			
Date	Opp (Res.)		ŲS			R ER				ERA	NP		FRESHMAN YEAR									
2/17	*EKU (W, 6-1)	W	-		2				0	0.00	69	Date	Opp (Res.)	DEC	QS					SO HR		<u>NP</u>
2/24	*vs. Wichita State (W, 19-8 [7])	W	-		2			2	1	3.00	70	2/19	INDIANA (L, 2-11)	-	-		1 0		0	0 0		9
3/2	*UCONN (L, 4-8)	L	-	0.2	4	6 6	1	0	1	8.38	30	2/26	USC (T, 12-12)	-	-		1 0	0	1	0 0	0.00	21
3/17	*at #8 Vanderbilt (L, 6-9)	-	-	3.1	8	3 1	3	0	0	2.70	73	3/5	LIPSCOMB (W.4-3)	-	-	1.2	3 1	1	0	0 0	2.45	28
3/23	*#1 ARKANSAS (W, 8-6)		-	3.2	5	4 4	2	3	1	7.56	68	3/11	SOUTHEASTERN (L, 3-8)	-	-	0.2	1 0	0	0	0 0	2.08	12
3/30	*at #4 Texas A&M (L, 9-10 [12])	-	-	2.2	5	5 3	2	1	1	7.91	72	3/21	vs. South Alabama (W, 6-5)	-	-	2.0	3 2	2	1	0 1	4.26	32
4/7	#4 TENNESSEE (L, 5-19 [7])	-	-	2.0	5	5 5	1	2	1	9.28	48	4/2	at #2 Florida (L, 8-17)	-	-	1.0	3 5	5	2	2 2	9.82	22
4/16	*GEORGIA TECH (W, 12-8)	_	-	3.2	6	5 5	2	3	0	9.72	66	4/7	TEXAS A&M (L, 6-12)	-	_	3.0	7 4	4	1	1 0	10.45	64
.,												4/16	at Alabama (L, 1-6)	_	_		1 1		1			18
	GRIFFIN GRAV	ES' AL	JBU	RN A	PPE	ARAI	NCES					4/18	SAMFORD (W, 13-3 [8])	W	_	3.1			0		10.05	41
2024 -	FRESHMAN YEAR											4/23	*TROY (L, 7-8)	-	_	2.0			2		11.57	57
Date	Opp (Res.)	DEC	ns	ΙP	Н	R FR	BB	SN	HR	ERA	NP	5/5	#1 LSU (L, 0-3)	_	_	1.0			0	2 0		11
2/20	UAB (W, 7-2)	W				0 0				0.00	26	5/13	at Ole Miss (W,13-5)	_	_	0.2					11.00	11
2/20	SAMFORD (W, 12-3)	vv			1				0	3.86	22	3/13	at the Miss (W, 15-5)	_	_	0.2		'	U	0 1	11.00	- 11
3/6	AIR FORCE (W, 8-4)	-	_	0.1				2	0	3.00	22	2024	SOPHOMORE YEAR									
		_				2 2			1	6.23	28		Opp (Res.)	DEC	0.5	ID.	и п	ED	DD (כח עם	EDΛ	ND
4/13	#8 KENTUCKY (L, 8-13)	-	-	1.1	- 1	2 2		5	1	0.23	20	Date		DEC	ŲS					<u>50 HR</u>		<u>NP</u>
	CUDICTIAN UEDDED							ıcec				2/20	UAB (W, 7-2)	-	-		1 0		0	1 0	0.00	6
2022	CHRISTIAN HERBER	HULZ	'S A	ORO	KN /	APPE	AKAI	NLES				2/24	vs. Wichita State (W, 19-8 [7])	-	-	1.0			1	1 0		17
										-D.	N.D.	3/2	UCONN (L, 4-8)	-	-		2 0	0	0	1 0		18
	REDSHIRT JUNIOR YEAR	556	~~			$\nu + \nu$			HK_	ERA	NP	3/9	AUSTIN PEAY (L, 6-15)	-	-	0.1	0 1	1	2	0 0	3.37	14
Date	Opp (Res.)	DEC	QS						_		39							_				
<u>Date</u> 2/19	Opp (Res.) INDIANA (L, 2-11)	DEC -	QS -	1.1	3	3 3	1	2		20.25		3/15	at #8 Vanderbilt (L, 1-11)	-	-	1.0	2 2		1	1 0		27
Date 2/19 2/25	Opp (Res.) INDIANA (L, 2-11) *USC (W, 12-6)	DEC - -	QS - -	1.1 4.0	3 5	3 3 3 2	1	2 4	1	8.44	68	4/3	at UAB (W, 10-4)	-	-	2.0	2 2 0 0	0	1 0	2 0	4.76	18
Date 2/19 2/25 3/4	Opp (Res.) INDIANA (L, 2-11) *USC (W, 12-6) *LIPSCOMB (W, 12-11)	DEC - -	QS - - -	1.1 4.0 3.0	3 5 6	3 3 3 2 4 4	1 1 1	2 4 2	1	8.44 9.72	60	4/3 4/9	at UAB (W, 10-4) ALABAMA STATE (L, 2-3)	-	-	2.0 1.0	2 2 0 0 1 1	0 0	1 0 1	2 0	4.76 4.05	18 18
Date 2/19 2/25	Opp (Res.) INDIANA (L, 2-11) *USC (W, 12-6)	DEC - - - -	QS - - - -	1.1 4.0 3.0 0.1	3 5 6 1	3 3 3 2 4 4 1 0	1 1 1 0	2 4 2 1	1 2 0	8.44 9.72 9.35	60 13	4/3	at UAB (W, 10-4)	- - W	- - -	2.0	2 2 0 0 1 1	0 0	1 0 1	2 0	4.76 4.05	18
Date 2/19 2/25 3/4	Opp (Res.) INDIANA (L, 2-11) *USC (W, 12-6) *LIPSCOMB (W, 12-11) at Jacksonville State (W, 6-3) *SOUTHEASTERN (L, 7-8)	DEC - - - - L	QS - - - -	1.1 4.0 3.0 0.1 3.0	3 5 6 1 6	3 3 3 2 4 4 1 0 3 3	1 1 1 0	2 4 2 1 3	1	8.44 9.72	60	4/3 4/9	at UAB (W, 10-4) ALABAMA STATE (L, 2-3) GEORGIA TECH (W, 12-8)			2.0 1.0 1.0	2 2 0 0 1 1 1 1	0 0 1	1 0 1 0	2 0	4.76 4.05	18 18
Date 2/19 2/25 3/4 3/8	Opp (Res.) INDIANA (L, 2-11) *USC (W, 12-6) *LIPSCOMB (W, 12-11) at Jacksonville State (W, 6-3) *SOUTHEASTERN (L, 7-8) at #3 Arkansas (L, 3-9)		QS - - - - -	1.1 4.0 3.0 0.1 3.0	3 5 6 1 6	3 3 3 2 4 4 1 0	1 1 1 0	2 4 2 1 3	1 2 0	8.44 9.72 9.35	60 13	4/3 4/9	at UAB (W, 10-4) ALABAMA STATE (L, 2-3)			2.0 1.0 1.0	2 2 0 0 1 1 1 1	0 0 1	1 0 1 0	2 0	4.76 4.05	18 18
Date 2/19 2/25 3/4 3/8 3/11	Opp (Res.) INDIANA (L, 2-11) *USC (W, 12-6) *LIPSCOMB (W, 12-11) at Jacksonville State (W, 6-3) *SOUTHEASTERN (L, 7-8)		-	1.1 4.0 3.0 0.1 3.0 2.0	3 5 6 1 6 0	3 3 3 2 4 4 1 0 3 3	1 1 1 0 1	2 4 2 1 3	1 2 0 0	8.44 9.72 9.35 9.26	60 13 65	4/3 4/9 4/16	at UAB (W, 10-4) ALABAMA STATE (L, 2-3) GEORGIA TECH (W, 12-8)			2.0 1.0 1.0	2 2 0 0 1 1 1 1	0 0 1	1 0 1 0	2 0	4.76 4.05	18 18
Date 2/19 2/25 3/4 3/8 3/11 3/18	Opp (Res.) INDIANA (L, 2-11) *USC (W, 12-6) *LIPSCOMB (W, 12-11) at Jacksonville State (W, 6-3) *SOUTHEASTERN (L, 7-8) at #3 Arkansas (L, 3-9)		-	1.1 4.0 3.0 0.1 3.0 2.0 3.0	3 5 6 1 6 0 2	3 3 3 2 4 4 1 0 3 3 0 0	1 1 1 0 1 0	2 4 2 1 3 3	1 2 0 0	8.44 9.72 9.35 9.26 7.90	60 13 65 25	4/3 4/9 4/16	at UAB (W, 10-4) ALABAMA STATE (L, 2-3) GEORGIA TECH (W, 12-8) CARSON MYER	S' AU	BUR	2.0 1.0 1.0 N AP	2 2 0 0 1 1 1 1	0 0 1	1 0 1 0	2 0	4.76 4.05 4.70	18 18
Date 2/19 2/25 3/4 3/8 3/11 3/18 3/23	Opp (Res.) INDIANA (L, 2-11) *USC (W, 12-6) *LIPSCOMB (W, 12-11) at Jacksonville State (W, 6-3) *SOUTHEASTERN (L, 7-8) at #3 Arkansas (L, 3-9) GEORGIA (W, 7-6 [11])		-	1.1 4.0 3.0 0.1 3.0 2.0 3.0 2.0	3 5 6 1 6 0 2	3 3 3 2 4 4 1 0 3 3 0 0	1 1 0 1 0 0	2 4 2 1 3 3 0 2	1 2 0 0 0	8.44 9.72 9.35 9.26 7.90 7.02	60 13 65 25 25	4/3 4/9 4/16	at UAB (W, 10-4) ALABAMA STATE (L, 2-3) GEORGIA TECH (W, 12-8) CARSON MYER JUNIOR YEAR	S' AU	BUR QS	2.0 1.0 1.0 N AP	2 2 0 0 1 1 1 1 PEAF	0 0 1 RAN (1 0 1 0	2 0 1 0 2 1 SO HR	4.76 4.05 4.70 ERA	18 18 14
Date 2/19 2/25 3/4 3/8 3/11 3/18 3/23 3/25	Opp (Res.) INDIANA (L, 2-11) *USC (W, 12-6) *LIPSCOMB (W, 12-11) at Jacksonville State (W, 6-3) *SOUTHEASTERN (L, 7-8) at #3 Arkansas (L, 3-9) GEORGIA (W, 7-6 [11]) GEORGIA L, 7-24 [8])		-	1.1 4.0 3.0 0.1 3.0 2.0 3.0 2.0 2.0	3 5 6 1 6 0 2 2 5	3 3 2 4 4 4 1 0 3 3 0 0 1 1 1 2 1 0 0 0	1 1 0 1 0 0 1 0	2 4 2 1 3 3 0 2 3	1 2 0 0 0 0	8.44 9.72 9.35 9.26 7.90 7.02 6.75	60 13 65 25 25 25	4/3 4/9 4/16 2024 - Date	at UAB (W, 10-4) ALABAMA STATE (L, 2-3) GEORGIA TECH (W, 12-8) CARSON MYER JUNIOR YEAR Opp (Res.)	S' AU	BUR QS	2.0 1.0 1.0 N AP 6.0	2 2 0 0 1 1 1 1 PEAF H R 2 0	0 0 1 RANI ER 0	1 0 1 0 CES BB:	2 0 1 0 2 1 SO HR 8 0	4.76 4.05 4.70 ERA 0.00	18 18 14 NP
Date 2/19 2/25 3/4 3/8 3/11 3/18 3/23 3/25 4/1 4/4	Opp (Res.) INDIANA (L, 2-11) *USC (W, 12-6) *LIPSCOMB (W, 12-11) at Jacksonville State (W, 6-3) *SOUTHEASTERN (L, 7-8) at #3 Arkansas (L, 3-9) GEORGIA (W, 7-6 [11]) GEORGIA L, 7-24 [8]) at #2 Florida (L, 5-12) at UAB (L, 5-6)	- - - L	-	1.1 4.0 3.0 0.1 3.0 2.0 3.0 2.0 2.0 2.1	3 5 6 1 6 0 2 2 5 4	3 3 4 4 4 1 0 3 3 3 0 0 1 1 1 0 0 0 2 2 2	1 1 0 1 0 0 1 1 1 2	2 4 2 1 3 3 0 2 3	1 2 0 0 0 0 0	8.44 9.72 9.35 9.26 7.90 7.02 6.75 6.10 6.26	60 13 65 25 25 25 25 33 32	4/3 4/9 4/16 2024 - Date 2/18 2/24	at UAB (W, 10-4) ALABAMA STATE (L, 2-3) GEORGIA TECH (W, 12-8) CARSON MYER JUNIOR YEAR Opp (Res.) *EKU (W, 9-1) *vs. #10 Virginia (L, 4-6)	DEC W	OS X	2.0 1.0 1.0 N AP IP 6.0 4.1	2 2 0 0 1 1 1 1 PEAF H R 2 0 3 2	0 0 1 RANI ER 0 2	1 0 1 0 CES BB 1 3	2 0 1 0 2 1 SO HR 8 0 2 0	4.76 4.05 4.70 ERA 0.00 1.74	18 18 14 14 NP 75 82
Date 2/19 2/25 3/4 3/8 3/11 3/18 3/23 3/25 4/1	Opp (Res.) INDIANA (L, 2-11) *USC (W, 12-6) *LIPSCOMB (W, 12-11) at Jacksonville State (W, 6-3) *SOUTHEASTERN (L, 7-8) at #3 Arkansas (L, 3-9) GEORGIA (W, 7-6 [11]) GEORGIA L, 7-24 [8]) at #2 Florida (L, 5-12) at UAB (L, 5-6) TEXAS AGM (W, 10-9)	- - - L	-	1.1 4.0 3.0 0.1 3.0 2.0 3.0 2.0 2.0 2.1 2.1	3 5 6 1 6 0 2 2 5 4 2	3 3 2 4 4 4 1 0 3 3 0 0 1 1 1 2 1 0 0 0	1 1 0 1 0 0 1 1 1 2	2 4 2 1 3 0 2 3 1	1 2 0 0 0 0 0	8.44 9.72 9.35 9.26 7.90 7.02 6.75 6.10	60 13 65 25 25 25 25	4/3 4/9 4/16 2024 - Date 2/18 2/24 3/3	at UAB (W, 10-4) ALABAMA STATE (L, 2-3) GEORGIA TECH (W, 12-8) CARSON MYER JUNIOR YEAR Opp (Res.) *EKU (W, 9-1) *vs. #10 Virginia (L, 4-6) *UCONN (W, 8-2)	DEC W L	OS X - -	2.0 1.0 1.0 N AP 6.0	2 2 0 0 1 1 1 1 PEAF H R 2 0 3 2 3 1	0 0 1 RANI ER 0 2	1 0 1 0 CES BB 1 3 4	2 0 1 0 2 1 SO HR 8 0 2 0 0 1	4.76 4.05 4.70 ERA 0.00 1.74 1.88	18 18 14 14 <u>NP</u> 75
Date 2/19 2/25 3/4 3/8 3/11 3/18 3/23 3/25 4/1 4/4	Opp (Res.) INDIANA (L, 2-11) *USC (W, 12-6) *LIPSCOMB (W, 12-11) at Jacksonville State (W, 6-3) *SOUTHEASTERN (L, 7-8) at #3 Arkansas (L, 3-9) GEORGIA (W, 7-6 [11]) GEORGIA L, 7-24 [8]) at #2 Florida (L, 5-12) at UAB (L, 5-6)	- - - L	-	1.1 4.0 3.0 0.1 3.0 2.0 2.0 2.0 2.1 2.1 2.0	3 5 6 1 6 0 2 2 5 4 2	3 3 4 4 4 1 0 0 3 3 0 0 0 1 1 1 0 0 0 2 2 2 2 0 0 0 0	1 1 0 1 0 0 1 1 1 2 3	2 4 2 1 3 0 2 3 1	1 2 0 0 0 0 0 0	8.44 9.72 9.35 9.26 7.90 7.02 6.75 6.10 6.26 6.39	60 13 65 25 25 25 25 33 32 47	4/3 4/9 4/16 2024 - Date 2/18 2/24	at UAB (W, 10-4) ALABAMA STATE (L, 2-3) GEORGIA TECH (W, 12-8) CARSON MYER JUNIOR YEAR Opp (Res.) *EKU (W, 9-1) *vs. #10 Virginia (L, 4-6) *UCONN (W, 8-2) *AUSTIN PEAY (L, 6-15)	DEC W L	QS X - -	2.0 1.0 1.0 N AP IP 6.0 4.1 4.0 3.0	2 2 0 0 1 1 1 1 PEAF H R 2 0 3 2 3 1 7 4	0 0 1 ER 0 2 1 4	1 0 1 0 CES BB : 1 3 4 0	2 0 1 0 2 1 SO HR 8 0 2 0 0 1 3 2	4.76 4.05 4.70 ERA 0.00 1.74 1.88 3.63	18 18 14 NP 75 82 60
Date 2/19 2/25 3/4 3/8 3/11 3/18 3/23 3/25 4/1 4/4 4/7 4/11 4/16	Opp (Res.) INDIANA (L, 2-11) *USC (W, 12-6) *LIPSCOMB (W, 12-11) at Jacksonville State (W, 6-3) *SOUTHEASTERN (L, 7-8) at #3 Arkansas (L, 3-9) GEORGIA (W, 7-6 [11]) GEORGIA L, 7-24 [8]) at #2 Florida (L, 5-12) at UAB (L, 5-6) TEXAS A&M (W, 10-9) at Georgia Tech (L, 8-12 [10]) *at Alabama (L, 1-6)	- - - - - - - - - -		1.1 4.0 3.0 0.1 3.0 2.0 2.0 2.0 2.1 2.1 2.0 4.0	3 5 6 1 6 0 2 2 5 4 2 0 3	3 3 3 4 4 4 1 0 0 3 3 0 0 0 1 1 1 2 1 0 0 0 2 2 2 2 0 0 0 2 2 2 2	1 1 0 1 0 0 1 1 1 2 3	2 4 2 1 3 0 2 3 1 1 1 4	1 2 0 0 0 0 0 0 0 0	8.44 9.72 9.35 9.26 7.90 7.02 6.75 6.10 6.26 6.39 5.93 5.74	60 13 65 25 25 25 33 32 47 32 55	2024 - Date 2/18 2/24 3/3 3/9 3/16	at UAB (W, 10-4) ALABAMA STATE (L, 2-3) GEORGIA TECH (W, 12-8) CARSON MYER JUNIOR YEAR Opp (Res.) *EKU (W, 9-1) *Vs. #10 Virginia (L, 4-6) *UCONN (W, 8-2) *AUSTIN PEAY (L, 6-15) *at #8 Vanderbilt (L, 5-13)	DEC W L - L	05 X - - -	2.0 1.0 1.0 N AP IP 6.0 4.1 4.0 3.0 3.1	2 2 0 0 1 1 1 1 PEAF H R 2 0 3 2 3 1 7 4 6 4	0 0 1 RANI ER 0 2 1 4 4	1 0 1 0 CES BB 3 1 3 4 0 2	2 0 1 0 2 1 SO HR 8 0 2 0 0 1 3 2 2 1	4.76 4.05 4.70 ERA 0.00 1.74 1.88 3.63 4.79	18 18 14 NP 75 82 60 56 69
Date 2/19 2/25 3/4 3/8 3/11 3/18 3/25 4/1 4/4 4/7 4/11 4/16 4/22	Opp (Res.) INDIANA (L, 2-11) *USC (W, 12-6) *LIPSCOMB (W, 12-11) at Jacksonville State (W, 6-3) *SOUTHEASTERN (L, 7-8) at #3 Arkansas (L, 3-9) GEORGIA (W, 7-6 [11]) GEORGIA L, 7-24 [8]) at #2 Florida (L, 5-12) at UAB (L, 5-6) TEXAS AGM (W, 10-9) at Georgia Tech (L, 8-12 [10]) *at Alabama (L, 1-6) *MISS STATE (L, 10-11)	- - - - - - - - - - - - - - -		1.1 4.0 3.0 0.1 3.0 2.0 2.0 2.0 2.1 2.1 2.0 4.0 5.0	3 5 6 1 6 0 2 2 5 4 2 0 3 3	3 3 4 4 1 0 0 0 1 1 1 1 0 0 0 0 0 0 0 0 0 0	1 1 0 1 0 0 1 1 2 3 1 3	2 4 2 1 3 0 2 3 1 1 1 4 4	1 2 0 0 0 0 0 0 0 0	8.44 9.72 9.35 9.26 7.90 7.02 6.75 6.10 6.26 6.39 5.93 5.74 4.95	60 13 65 25 25 25 33 32 47 32 55 78	2024 - Date 2/18 2/24 3/3 3/9 3/16 3/23	at UAB (W, 10-4) ALABAMA STATE (L, 2-3) GEORGIA TECH (W, 12-8) CARSON MYER JUNIOR YEAR Opp (Res.) *EKU (W, 9-1) *vs. #10 Virginia (L, 4-6) *UCONN (W, 8-2) *AUSTIN PEAY (L, 6-15) *at #8 Vanderbilt (L, 5-13) #1 ARKANSAS (W, 8-6)	DEC W L - L L	QS X - - -	2.0 1.0 1.0 N AP 6.0 4.1 4.0 3.0 3.1 1.2	2 2 0 0 1 1 1 1 PEAF H R 2 0 3 2 3 1 7 4 6 4 2 1	0 0 1 ER 0 2 1 4 4 4	1 0 1 0 CES BB: 1 3 4 0 2 2	2 0 1 0 2 1 SO HR 8 0 2 0 0 1 3 2 2 1 1 0	4.76 4.05 4.70 ERA 0.00 1.74 1.88 3.63 4.79 4.84	18 18 14 NP 75 82 60 56 69 40
Date 2/19 2/25 3/4 3/8 3/11 3/18 3/23 3/25 4/1 4/4 4/7 4/11 4/16 4/22 4/29	Opp (Res.) INDIANA (L, 2-11) *USC (W, 12-6) *LIPSCOMB (W, 12-11) at Jacksonville State (W, 6-3) *SOUTHEASTERN (L, 7-8) at #3 Arkansas (L, 3-9) GEORGIA (W, 7-6 [1]) GEORGIA L, 7-24 [8]) at #2 Florida (L, 5-12) at UAB (L, 5-6) TEXAS A&M (W, 10-9) at Georgia Tech (L, 8-12 [10]) *at Alabama (L, 1-6) *MISS STATE (L, 10-11) at #2 South Carolina (W, 9-5)	- - - - - - - - - - - - -		1.1 4.0 3.0 0.1 3.0 2.0 2.0 2.0 2.1 2.1 2.1 2.0 4.0 4.0	3 5 6 1 6 0 2 2 5 4 2 0 3 3 3	3 3 3 2 4 4 1 0 3 3 0 0 1 1 2 1 0 0 2 2 2 2 0 0 1 1 1	1 1 0 1 0 0 1 1 2 3 1 3	2 4 2 1 3 0 2 3 1 1 1 4 4 6	1 2 0 0 0 0 0 0 0 0 0	8.44 9.72 9.35 9.26 7.90 7.02 6.75 6.10 6.26 6.39 5.93 5.74 4.95 4.69	60 13 65 25 25 25 33 32 47 32 55 78 92	2024 - Date 2/18 2/24 3/3 3/9 3/16 3/23 3/30	at UAB (W, 10-4) ALABAMA STATE (L, 2-3) GEORGIA TECH (W, 12-8) CARSON MYER JUNIOR YEAR Opp (Res.) *EKU (W, 9-1) *vs. #10 Virginia (L, 4-6) *UCONN (W, 8-2) *AUSTIN PEAY (L, 6-15) *at #8 Vanderbilt (L, 5-13) #1 ARKANSAS (W, 8-6) at #4 Texas A&M (L, 9-10 [12])	DEC W L - L L	QS X - - - -	2.0 1.0 1.0 N AP IP 6.0 4.1 4.0 3.0 3.1 1.2 2.1	2 2 0 0 1 1 1 1 1 1 1 1 1 1 1 1 1 1 1 1	0 0 1 RANI ER 0 2 1 4 4 4 1	1 0 1 0 CES BB : 1 3 4 0 2 2 1	2 0 1 0 2 1 SO HR 8 0 2 0 0 1 3 2 2 1 1 0 2 0	4.76 4.05 4.70 ERA 0.00 1.74 1.88 3.63 4.79 4.84 4.74	18 18 14 NP 75 82 60 56 69 40 49
Date 2/19 2/25 3/4 3/8 3/11 3/18 3/23 3/25 4/1 4/4 4/7 4/11 4/16 4/22 4/29 5/7	Opp (Res.) INDIANA (L, 2-11) *USC (W, 12-6) *LIPSCOMB (W, 12-11) at Jacksonville State (W, 6-3) *SOUTHEASTERN (L, 7-8) at #3 Arkansas (L, 3-9) GEORGIA (W, 7-6 [11]) GEORGIA L, 7-24 [8]) at #2 Florida (L, 5-12) at UAB (L, 5-6) TEXAS AGM (W, 10-9) at Georgia Tech (L, 8-12 [10]) *at Alabama (L, 1-6) *MISS STATE (L, 10-11) at #2 South Carolina (W, 9-5) *#1 LSU (W, 12-2 [8])	- - - - - - - - - - - - - - -		1.1 4.0 3.0 0.1 3.0 2.0 2.0 2.1 2.1 2.1 2.0 4.0 5.0	3 5 6 1 6 0 2 2 5 4 2 0 3 3 3 5	3 3 3 2 4 4 1 0 3 3 0 0 1 1 2 1 0 0 2 2 2 2 0 0 1 1 1 2 1	1 1 1 0 0 1 1 1 2 3 1 3 1 4 2	2 4 2 1 3 3 0 2 3 1 1 1 4 4 6 4	1 2 0 0 0 0 0 0 0 0 0 0 0 0 0 0 0 0 0 0	8.44 9.72 9.35 9.26 7.90 7.02 6.75 6.10 6.26 6.39 5.93 5.74 4.95 4.69 4.37	60 13 65 25 25 25 25 33 32 47 32 55 78 92	2024 - Date 2/18 2/24 3/3 3/9 3/16 3/23 3/30 4/5	at UAB (W, 10-4) ALABAMA STATE (L, 2-3) GEORGIA TECH (W, 12-8) CARSON MYER JUNIOR YEAR Opp (Res.) *EKU (W, 9-1) *vs. #10 Virginia (L, 4-6) *UCONN (W, 8-2) *AUSTIN PEAY (L, 6-15) *at #8 Vanderbilt (L, 5-13) #1 ARKANSAS (W, 8-6) at #4 TENNESSEE (W, 9-5)	DEC W L - L L - W	OS X - - - -	2.0 1.0 1.0 N AP 6.0 4.1 4.0 3.0 3.1 1.2 2.1 3.2	2 2 0 0 1 1 1 1 1 1 1 1 1 1 1 1 1 1 1 1	0 0 1 ER 0 2 1 4 4 1 1	1 0 1 0 CES BB 1 3 4 0 2 2 1 3 3	2 0 1 0 2 1 SO HR 8 0 2 0 0 1 3 2 2 1 1 0 2 0 4 0	4.76 4.05 4.70 ERA 0.00 1.74 1.88 3.63 4.79 4.84 4.74 4.13	NP 75 82 60 56 69 40 49 63
Date 2/19 2/25 3/4 3/8 3/11 3/18 3/23 3/25 4/1 4/4 4/7 4/11 4/16 4/22 4/29	Opp (Res.) INDIANA (L, 2-11) *USC (W, 12-6) *LIPSCOMB (W, 12-11) at Jacksonville State (W, 6-3) *SOUTHEASTERN (L, 7-8) at #3 Arkansas (L, 3-9) GEORGIA (W, 7-6 [1]) GEORGIA L, 7-24 [8]) at #2 Florida (L, 5-12) at UAB (L, 5-6) TEXAS A&M (W, 10-9) at Georgia Tech (L, 8-12 [10]) *at Alabama (L, 1-6) *MISS STATE (L, 10-11) at #2 South Carolina (W, 9-5)	- - - - - - - - - - - - -		1.1 4.0 3.0 0.1 3.0 2.0 2.0 2.1 2.1 2.1 2.0 4.0 5.0	3 5 6 1 6 0 2 2 5 4 2 0 3 3 3 5	3 3 3 2 4 4 1 0 3 3 0 0 1 1 2 1 0 0 2 2 2 2 0 0 1 1 1	1 1 1 0 0 1 1 1 2 3 1 3 1 4 2	2 4 2 1 3 3 0 2 3 1 1 1 4 4 6 4	1 2 0 0 0 0 0 0 0 0 0	8.44 9.72 9.35 9.26 7.90 7.02 6.75 6.10 6.26 6.39 5.93 5.74 4.95 4.69	60 13 65 25 25 25 33 32 47 32 55 78 92	2024 - Date 2/18 2/24 3/3 3/9 3/16 3/23 3/30	at UAB (W, 10-4) ALABAMA STATE (L, 2-3) GEORGIA TECH (W, 12-8) CARSON MYER JUNIOR YEAR Opp (Res.) *EKU (W, 9-1) *vs. #10 Virginia (L, 4-6) *UCONN (W, 8-2) *AUSTIN PEAY (L, 6-15) *at #8 Vanderbilt (L, 5-13) #1 ARKANSAS (W, 8-6) at #4 Texas A&M (L, 9-10 [12])	DEC W L - L L	OS X - - - -	2.0 1.0 1.0 N AP IP 6.0 4.1 4.0 3.0 3.1 1.2 2.1	2 2 0 0 1 1 1 1 1 1 1 1 1 1 1 1 1 1 1 1	0 0 1 ER 0 2 1 4 4 1 1	1 0 1 0 CES BB 1 3 4 0 2 2 1 3 3	2 0 1 0 2 1 SO HR 8 0 2 0 0 1 3 2 2 1 1 0 2 0 4 0	4.76 4.05 4.70 ERA 0.00 1.74 1.88 3.63 4.79 4.84 4.74 4.13	18 18 14 NP 75 82 60 56 69 40 49
Date 2/19 2/25 3/4 3/8 3/11 3/18 3/23 3/25 4/1 4/4 4/7 4/11 4/16 4/22 4/29 5/7 5/13	Opp (Res.) INDIANA (L, 2-11) *USC (W, 12-6) *LIPSCOMB (W, 12-11) at Jacksonville State (W, 6-3) *SOUTHEASTERN (L, 7-8) at #3 Arkansas (L, 3-9) GEORGIA (W, 7-6 [11]) GEORGIA L, 7-24 [8]) at #2 Florida (L, 5-12) at UAB (L, 5-6) TEXAS A6M (W, 10-9) at Georgia Tech (L, 8-12 [10]) *at Alabama (L, 1-6) *MISS STATE (L, 10-11) at #2 South Carolina (W, 9-5) *#1 LSU (W, 12-2 [8]) *at Ole Miss (W, 13-5)	- - - - - - - - - - - - -		1.1 4.0 3.0 0.1 3.0 2.0 2.0 2.1 2.1 2.1 2.0 4.0 5.0	3 5 6 1 6 0 2 2 5 4 2 0 3 3 3 5	3 3 3 2 4 4 1 0 3 3 0 0 1 1 2 1 0 0 2 2 2 2 0 0 1 1 1 2 1	1 1 1 0 0 1 1 1 2 3 1 3 1 4 2	2 4 2 1 3 3 0 2 3 1 1 1 4 4 6 4	1 2 0 0 0 0 0 0 0 0 0 0 0 0 0 0 0 0 0 0	8.44 9.72 9.35 9.26 7.90 7.02 6.75 6.10 6.26 6.39 5.93 5.74 4.95 4.69 4.37	60 13 65 25 25 25 25 33 32 47 32 55 78 92	2024 - Date 2/18 2/24 3/3 3/9 3/16 3/23 3/30 4/5	at UAB (W, 10-4) ALABAMA STATE (L, 2-3) GEORGIA TECH (W, 12-8) CARSON MYER JUNIOR YEAR Opp (Res.) *EKU (W, 9-1) *vs. #10 Virginia (L, 4-6) *UCONN (W, 8-2) *AUSTIN PEAY (L, 6-15) *at #8 Vanderbilt (L, 5-13) #1 ARKANSAS (W, 8-6) at #4 TEXAS AGM (L, 9-10 [12]) #4 TENNESSEE (W, 9-5) #8 KENTCUKY (L, 5-6)	DEC W L - L L - W L	QS X - - - - -	2.0 1.0 1.0 N AP 6.0 4.1 4.0 3.0 3.1 1.2 2.1 3.2 4.1	2 2 0 0 0 1 1 1 1 1 1 1 1 1 1 1 1 1 1 1	0 0 1 ER 0 2 1 4 4 1 1 0 2	1 0 1 0 CES BB 1 3 4 0 2 2 1 1 3 2 2	2 0 1 0 2 1 SO HR 8 0 2 0 0 1 3 2 2 1 1 0 2 0 4 0	4.76 4.05 4.70 ERA 0.00 1.74 1.88 3.63 4.79 4.84 4.74 4.13	NP 75 82 60 56 69 40 49 63
Date 2/19 2/25 3/4 3/8 3/11 3/18 3/23 3/25 4/1 4/4 4/7 4/11 4/16 4/22 4/29 5/7 5/13	Opp (Res.) INDIANA (L, 2-11) *USC (W, 12-6) *LIPSCOMB (W, 12-11) at Jacksonville State (W, 6-3) *SOUTHEASTERN (L, 7-8) at #3 Arkansas (L, 3-9) GEORGIA (W, 7-6 [11]) GEORGIA L, 7-24 [8]) at #2 Florida (L, 5-12) at UAB (L, 5-6) TEXAS A&M (W, 10-9) at Georgia Tech (L, 8-12 [10]) *at Alabama (L, 1-6) *MISS STATE (L, 10-11) at #2 South Carolina (W, 9-5) *#1 LSU (W, 12-2 [8]) *at Ole Miss (W, 13-5)	- - - - - - - - - - - - - - - - - - -		1.1 4.0 3.0 0.1 3.0 2.0 2.0 2.1 2.1 2.1 2.0 4.0 5.0 2.0	3 5 6 1 6 0 2 2 5 4 2 0 3 3 5 1	3 3 3 2 4 4 4 4 1 0 0 0 0 0 1 1 1 2 1 0 0 0 0 0 1 1 1 2 1 0 0 0 0	1 1 1 0 0 0 1 1 2 3 1 3 1 4 2	2 4 2 1 3 0 2 3 1 1 1 4 4 6 4 0	1 2 0 0 0 0 0 0 0 0 0 0 0 0 0 0 0 0 0 0	8.44 9.72 9.35 9.26 7.90 7.02 6.75 6.10 6.26 6.39 5.93 5.74 4.95 4.69 4.37	60 13 65 25 25 25 33 32 47 32 55 78 92 90 20	4/3 4/9 4/16 2024 - Date 2/18 2/24 3/3 3/9 3/16 3/23 3/30 4/5 4/11	at UAB (W, 10-4) ALABAMA STATE (L, 2-3) GEORGIA TECH (W, 12-8) CARSON MYER JUNIOR YEAR Opp (Res.) *EKU (W, 9-1) *vs. #10 Virginia (L, 4-6) *UCONN (W, 8-2) *AUSTIN PEAY (L, 6-15) *at #8 Vanderbilt (L, 5-13) #1 ARKANSAS (W, 8-6) at #4 TEXAS AGM (L, 9-10 [12]) #4 TENNESSEE (W, 9-5) #8 KENTCUKY (L, 5-6)	DEC W L - L L - W L	QS X - - - - -	2.0 1.0 1.0 N AP 6.0 4.1 4.0 3.0 3.1 1.2 2.1 3.2 4.1	2 2 0 0 0 1 1 1 1 1 1 1 1 1 1 1 1 1 1 1	0 0 1 ER 0 2 1 4 4 1 1 0 2	1 0 1 0 CES BB 1 3 4 0 2 2 1 1 3 2 2	2 0 1 0 2 1 SO HR 8 0 2 0 0 1 3 2 2 1 1 0 2 0 4 0	4.76 4.05 4.70 ERA 0.00 1.74 1.88 3.63 4.79 4.84 4.74 4.13	NP 75 82 60 56 69 40 49 63
Date 2/19 2/25 3/4 3/8 3/11 3/18 3/23 3/25 4/1 4/4 4/7 4/11 4/16 4/22 4/29 5/7 5/13	Opp (Res.) INDIANA (L, 2-11) *USC (W, 12-6) *LIPSCOMB (W, 12-11) at Jacksonville State (W, 6-3) *SOUTHEASTERN (L, 7-8) at #3 Arkansas (L, 3-9) GEORGIA (W, 7-6 [1]) GEORGIA L, 7-24 [8]) at #2 Florida (L, 5-12) at UAB (L, 5-6) TEXAS A&M (W, 10-9) at Georgia Tech (L, 8-12 [10]) *at Alabama (L, 1-6) *MISS STATE (L, 10-11) at #2 South Carolina (W, 9-5) *#1 LSU (W, 12-2 [8]) *at Ole Miss (W, 13-5) REDSHIRT SENIOR YEAR Opp (Res.)	- - - - - - - - - L - - - W		1.1 4.0 3.0 0.1 3.0 2.0 2.0 2.1 2.1 2.0 4.0 5.0 2.0	3 5 6 1 6 0 2 2 5 4 2 0 3 3 5 1 1	3 3 3 2 4 4 4 4 1 0 0 0 0 1 1 1 2 1 0 0 0 0 1 1 1 2 1 0 0 0 0	1 1 1 0 0 1 1 0 0 0 1 1 1 2 3 3 1 1 4 2 0 0 BBB	2 4 2 1 3 3 0 2 3 1 1 1 4 4 6 4 0	1 2 0 0 0 0 0 0 0 0 0 0 0 0 0 0 0 0 0 0	8.44 9.72 9.35 9.26 7.90 7.02 6.75 6.10 6.26 6.39 5.93 4.495 4.69 4.18	60 13 65 25 25 25 33 32 47 32 55 78 92 90 20	2024 - Date 2/18 2/24 3/3 3/16 3/23 3/30 4/5 4/11	at UAB (W, 10-4) ALABAMA STATE (L, 2-3) GEORGIA TECH (W, 12-8) CARSON MYER JUNIOR YEAR Opp (Res.) *EKU (W, 9-1) *vs. #10 Virginia (L, 4-6) *UCONN (W, 8-2) *AUSTIN PEAY (L, 6-15) *at #8 Vanderbilt (L, 5-13) #1 ARKANSAS (W, 8-6) at #4 TEXAS AGM (L, 9-10 [12]) #4 TENNESSEE (W, 9-5) #8 KENTCUKY (L, 5-6) DREW NELSON FRESHMAN YEAR	DEC W L - L - W L	QS X BUR	2.0 1.0 1.0 N AP P 6.0 4.1 4.0 3.0 3.1 1.2 2.1 3.2 4.1	2 2 2 0 0 1 1 1 1 1 1 1 1 1 1 1 1 1 1 1	0 0 1 1 RANI ER 0 2 1 4 4 1 1 0 2 2	1 0 1 0 CES BBB 1 3 4 0 0 2 2 1 3 2 CES	2 0 1 0 2 1 8 0 2 0 0 1 3 2 2 1 1 0 2 0 4 0 2 1	4.76 4.05 4.70 ERA 0.00 1.74 1.88 3.63 4.79 4.84 4.74 4.13	18 18 14 NP 75 82 60 56 69 40 49 63 72
Date 2/19 2/25 3/4 3/8 3/11 3/18 3/23 3/25 4/1 4/4 4/7 4/11 4/16 4/22 4/29 5/7 5/13 2024 - Date 2/18	Opp (Res.) INDIANA (L, 2-11) *USC (W, 12-6) *LIPSCOMB (W, 12-11) at Jacksonville State (W, 6-3) *SOUTHEASTERN (L, 7-8) at #3 Arkansas (L, 3-9) GEORGIA (W, 7-6 [11]) GEORGIA L, 7-24 [8]) at #2 Florida (L, 5-12) at UAB (L, 5-6) TEXAS AGM (W, 10-9) at Georgia Tech (L, 8-12 [10]) *at Alabama (L, 1-6) *MISS STATE (L, 10-11) at #2 South Carolina (W, 9-5) *#1 LSU (W, 12-2 [8]) *at Ole Miss (W, 13-5) REDSHIRT SENIOR YEAR Opp (Res.) EKU (W, 9-1)	- - - - - - - - - - - - - - - - - - -		1.1 4.0 3.0 0.1 3.0 2.0 2.0 2.1 2.1 2.0 4.0 5.0 2.0	3 5 6 1 6 0 2 2 5 4 2 0 3 3 5 1	3 3 3 2 4 4 4 4 1 0 0 3 3 3 0 0 0 1 1 1 2 1 0 0 0 2 2 2 2 2 0 0 0 0	1 1 1 0 0 1 1 1 2 3 3 1 1 4 4 2 0 0 BBB 1	2 4 2 1 3 3 0 2 3 1 1 1 4 4 6 4 0 0	1 2 0 0 0 0 0 0 0 0 0 0 0 0 0 0 0 0 0 0	8.44 9.72 9.35 9.26 7.90 7.02 6.75 6.10 6.26 6.39 5.93 5.74 4.95 4.69 4.37 4.18	60 13 65 25 25 25 33 32 47 32 55 78 92 90 20	2024 - Date 2/18 2/24 3/3 3/9 3/16 3/23 3/30 4/5 4/11	at UAB (W, 10-4) ALABAMA STATE (L, 2-3) GEORGIA TECH (W, 12-8) CARSON MYER JUNIOR YEAR Opp (Res.) *EKU (W, 9-1) *vs. #10 Virginia (L, 4-6) *UCONN (W, 8-2) *AUSTIN PEAY (L, 6-15) *at #8 Vanderbilt (L, 5-13) #1 ARKANSAS (W, 8-6) at #4 TEXAS AGM (L, 9-10 [12]) #4 TENNESSEE (W, 9-5) #8 KENTCUKY (L, 5-6) DREW NELSON FRESHMAN YEAR Opp (Res.)	DEC W L - L L - W L	0S X - - - - - - - -	2.0 1.0 1.0 N AP 6.0 4.1 4.0 3.0 3.1 1.2 2.1 3.2 4.1	2 2 2 0 0 1 1 1 1 1 1 1 1 1 1 1 1 1 1 1	0 0 1 1 RANI ER 0 2 1 4 4 1 1 0 2 2 RANI	1 0 1 0 CES BB 1 3 4 0 2 2 1 1 3 2 CES	2 0 1 0 2 1 8 0 0 1 3 2 2 1 1 0 2 0 4 0 2 1	4.76 4.05 4.70 ERA 0.00 1.74 1.88 3.63 4.79 4.84 4.74 4.13 4.13	NP 75 82 60 56 69 40 49 63 72 NP
Date 2/19 2/25 3/4 3/8 3/11 3/18 3/23 3/25 4/1 4/4 4/7 4/11 4/16 4/22 4/29 5/7 5/13 2024 - Date 2/18 2/25	Opp (Res.) INDIANA (L, 2-11) *USC (W, 12-6) *LIPSCOMB (W, 12-11) at Jacksonville State (W, 6-3) *SOUTHEASTERN (L, 7-8) at #3 Arkansas (L, 3-9) GEORGIA (W, 7-6 [11]) GEORGIA L, 7-24 [8]) at #2 Florida (L, 5-12) at UAB (L, 5-6) TEXAS AGM (W, 10-9) at Georgia Tech (L, 8-12 [10]) *at Alabama (L, 1-6) *MISS STATE (L, 10-11) at #2 South Carolina (W, 9-5) *#1 LSU (W, 12-2 [8]) *at Ole Miss (W, 13-5) REDSHIRT SENIOR YEAR Opp (Res.) EKU (W, 9-1) vs. #10 Virginia (L, 4-6)	- - - - - - - - - L - - - W		1.1 4.0 3.0 0.1 3.0 2.0 2.0 2.1 2.1 2.0 4.0 5.0 2.0 2.0 2.0 2.0 2.0 2.0 2.0 2.0 2.0 2	3 5 6 1 6 0 2 2 5 4 2 0 3 3 5 1 1 H	3 3 3 2 4 4 4 4 1 0 0 0 0 0 0 0 0 0 0 0 0 0 0 0	1 1 1 0 0 1 1 1 2 3 3 1 1 4 4 2 0 0 BBB 1 0	2 4 2 1 3 3 0 2 3 1 1 1 4 4 6 4 0 0	1 2 0 0 0 0 0 0 0 0 0 0 0 0 0 0 0 0 0 0	8.44 9.72 9.35 9.26 7.90 7.02 6.75 6.70 6.26 6.39 5.93 5.74 4.95 4.69 4.37 4.18	60 13 65 25 25 25 33 32 47 32 55 78 92 90 20	2024 - Date 2/18 2/24 3/3 3/9 3/16 3/23 3/30 4/5 4/11	at UAB (W, 10-4) ALABAMA STATE (L, 2-3) GEORGIA TECH (W, 12-8) CARSON MYER JUNIOR YEAR Opp (Res.) *EKU (W, 9-1) *vs. #10 Virginia (L, 4-6) *UCONN (W, 8-2) *AUSTIN PEAY (L, 6-15) *at #8 Vanderbilt (L, 5-13) #1 ARKANSAS (W, 8-6) at #4 TENAS AGM (L, 9-10 [12]) #4 TENNESSEE (W, 9-5) #8 KENTCUKY (L, 5-6) DREW NELSON FRESHMAN YEAR Opp (Res.) *INDIANA (L, 2-11)	DEC W L - L L - W L	0S X - - - - - - - - -	2.0 1.0 1.0 N AP 6.0 4.1 4.0 3.0 3.1 1.2 2.1 3.2 4.1 N AP	2 2 0 0 0 1 1 1 1 1 1 1 1 1 1 1 1 1 1 1	0 0 1 1 ER 0 2 1 4 4 1 1 0 2 2 RANG	1 0 1 0 0 CES BB 1 3 4 0 0 2 2 1 1 3 2 CES BB 1 3	2 0 1 0 2 1 1 0 2 1 1 0 0 1 1 1 0 1 1 1 1	4.76 4.05 4.70 ERA 0.00 1.74 1.88 3.63 4.79 4.84 4.74 4.13 4.13 ERA 54.00	18 18 14 14 NP 75 82 60 56 69 40 49 63 72 NP 32
Date 2/19 2/25 3/4 3/8 3/11 3/18 3/23 3/25 4/1 4/4 4/7 4/11 4/16 4/22 4/29 5/7 5/13 2024 Date 2/18 2/25 3/2	Opp (Res.) INDIANA (L, 2-11) *USC (W, 12-6) *LIPSCOMB (W, 12-11) at Jacksonville State (W, 6-3) *SOUTHEASTERN (L, 7-8) at #3 Arkansas (L, 3-9) GEORGIA (W, 7-6 [11]) GEORGIA L, 7-24 [8]) at #2 Florida (L, 5-12) at UAB (L, 5-6) TEXAS A&M (W, 10-9) at Georgia Tech (L, 8-12 [10]) *at Alabama (L, 1-6) *MISS STATE (L, 10-11) at #2 South Carolina (W, 9-5) *#1 LSU (W, 12-2 [8]) *at Ole Miss (W, 13-5) REDSHIRT SENIOR YEAR Opp (Res.) EKU (W, 9-1) vs. #10 Virginia (L, 4-6) UCONN (L, 4-8)	- - - - - - - - - L - - - W		1.1 4.0 3.0 0.1 3.0 2.0 2.0 2.1 2.1 2.0 4.0 5.0 2.0 2.0 2.0 4.0 4.0 4.0 2.0 4.0 4.0 4.0 4.0 4.0 4.0 4.0 4.0 4.0 4	3 5 6 1 6 0 2 2 5 4 2 0 3 3 5 1 1 H H H H H H H H H H H H H H H H H	3 3 3 2 4 4 4 4 1 0 0 0 0 0 1 1 1 1 2 2 2 2 2 2 2 2 2 2	1 1 1 1 0 0 0 1 1 1 2 2 3 3 1 1 4 2 2 0 0 BBB 1 0 0 0	2 4 2 1 3 3 0 2 3 1 1 1 4 4 6 4 0 0 5 0 0 5 0 0 0 0 0 0 0 0 0 0 0 0 0	1 2 0 0 0 0 0 0 0 0 0 0 0 0 0 0 0 0 0 0	8.44 9.72 9.35 9.26 7.90 6.75 6.10 6.26 6.39 5.73 4.95 4.95 4.95 4.95 4.87 4.18	60 13 65 25 25 25 33 32 47 32 55 78 92 90 20 NP 48 46 59	2024 - Date 2/18 2/24 3/3 3/9 3/16 3/23 3/30 4/5 4/11 2023 - Date 2/19 2/26	at UAB (W, 10-4) ALABAMA STATE (L, 2-3) GEORGIA TECH (W, 12-8) CARSON MYER JUNIOR YEAR Opp (Res.) *EKU (W, 9-1) *vs. #10 Virginia (L, 4-6) *UCONN (W, 8-2) *AUSTIN PEAY (L, 6-15) *at #8 Vanderbilt (L, 5-13) #1 ARKANSAS (W, 8-6) at #4 TEXAS AGM (L, 9-10 [12]) #4 TENNESSEE (W, 9-5) #8 KENTCUKY (L, 5-6) PREW NELSON FRESHMAN YEAR Opp (Res.) *INDIANA (L, 2-11) USC (T, 12-12)	DEC W L - L L - W L	0S X - - - - - - - -	2.0 1.0 1.0 1.0 N AP 6.0 4.1 4.0 3.0 3.1 1.2 2.1 3.2 4.1 N AP	2 2 0 0 0 1 1 1 1 1 1 1 1 1 1 1 1 1 1 1	0 0 1 1 ER 0 2 1 1 4 4 1 1 0 2 ER ANG	1 0 1 0 CES BB 1 3 4 0 0 2 2 1 1 3 2 CES BB 5 0 0	2 0 1 0 2 1 1 0 2 1 1 0 1 1 0 1 1 1 0 1 1 1 0 1 1 1 1	4.76 4.05 4.70 ERA 0.00 1.74 1.88 3.63 4.79 4.84 4.74 4.13 ERA 54.00 30.86	NP 75 82 60 56 69 40 49 63 72 NP 32 26
Date 2/19 2/25 3/4 3/8 3/11 3/18 3/23 3/25 4/1 4/4 4/7 4/11 4/16 4/22 4/29 5/7 5/13 2024 - Date 2/18 2/25 3/2 3/10	Opp (Res.) INDIANA (L, 2-11) *USC (W, 12-6) *LIPSCOMB (W, 12-11) at Jacksonville State (W, 6-3) *SOUTHEASTERN (L, 7-8) at #3 Arkansas (L, 3-9) GEORGIA (W, 7-6 [11]) GEORGIA L, 7-24 [8]) at #2 Florida (L, 5-12) at UAB (L, 5-6) TEXAS A6M (W, 10-9) at Georgia Tech (L, 8-12 [10]) *at Alabama (L, 1-6) *MISS STATE (L, 10-11) at #2 South Carolina (W, 9-5) *#1 LSU (W, 12-2 [8]) *at Ole Miss (W, 13-5) REDSHIRT SENIOR YEAR Opp (Res.) EKU (W, 9-1) vs. #10 Virginia (L, 4-6) UCONN (L, 4-8) *AUSTIN PEAY (W, 24-5 [7])	- - - - - - - - - L - - - W		1.1 4.0 3.0 0.1 3.0 2.0 2.0 2.1 2.1 2.0 4.0 5.0 2.0 2.0 4.0 2.0 4.0 2.0 4.0 4.0 4.0 4.0 4.0 4.0 4.0 4.0 4.0 4	3 5 6 1 6 0 2 2 5 4 2 0 3 3 5 1 1 H 1 H 1 H 1 H 1 H 1 H 1 H 1 H 1 H	3 3 3 2 4 4 4 1 0 0 3 3 3 0 0 0 0 1 1 1 2 1 0 0 0 0 0 0 0 0 0 0 0	1 1 1 0 0 0 1 1 1 2 2 3 3 1 1 4 2 2 0 0 BBB 1 0 0 2 2	2 4 2 1 3 0 2 3 1 1 1 4 4 6 4 0 0 5 0 0 5 0 0 0 0 0 0 0 0 0 0 0 0 0	1 2 0 0 0 0 0 0 0 0 0 0 0 0 0 0 0 0 0 0	8.44 9.72 9.35 9.26 7.90 6.75 6.10 6.26 6.39 5.74 4.95 4.95 4.93 4.18 ERA 5.40 5.40 5.40 4.63	60 13 65 25 25 25 33 32 47 78 92 90 20 NP 48 46 59 60	2024 - Date 2/18 2/24 3/3 3/9 3/16 3/23 3/30 4/5 4/11 2023 - Date 2/19 2/26 3/11	at UAB (W, 10-4) ALABAMA STATE (L, 2-3) GEORGIA TECH (W, 12-8) CARSON MYER JUNIOR YEAR Opp (Res.) *EKU (W, 9-1) *vs. #10 Virginia (L, 4-6) *UCONN (W, 8-2) *AUSTIN PEAY (L, 6-15) *at #8 Vanderbilt (L, 5-13) #1 ARKANSAS (W, 8-6) at #4 TEXAS AGM (L, 9-10 [12]) #4 TENNESSEE (W, 9-5) #8 KENTCUKY (L, 5-6) DREW NELSON FRESHMAN YEAR Opp (Res.) *INDIANA (L, 2-11) USC (T, 12-12) SOUTHEASTERN (L, 7-8)	DEC	QS X	2.0 1.0 1.0 1.0 N AP 6.0 4.1 4.0 3.0 3.1 1.2 2.1 3.2 4.1 N AP	2 2 2 0 0 1 1 1 1 1 1 1 1 1 1 1 1 1 1 1	0 0 1 1	1 0 1 0 CES BB 1 3 4 0 0 2 2 1 1 3 2 2 CES BB 5 7 7 7 7 7 7 7 7 7 7 7 7 7 7 7 7 7 7	2 0 1 0 2 1 1 0 2 1 1 0 1 1 0 1 1 1 1 0 1 1 1 1	4.76 4.05 4.70 ERA 0.00 1.74 1.88 4.79 4.84 4.74 4.13 4.13 ERA 54.00 30.86 16.20	18 18 14 14 NP 75 82 60 69 40 49 63 72 NP 82 26 43
Date 2/19 2/25 3/4 3/8 3/11 3/18 3/23 3/25 4/1 4/4 4/7 4/11 4/16 4/22 4/29 5/7 5/13 2024 Date 2/18 2/25 3/10 3/17	Opp (Res.) INDIANA (L, 2-11) *USC (W, 12-6) *LIPSCOMB (W, 12-11) at Jacksonville State (W, 6-3) *SOUTHEASTERN (L, 7-8) at #3 Arkansas (L, 3-9) GEORGIA (W, 7-6 [1]) GEORGIA L, 7-24 [8]) at #2 Florida (L, 5-12) at UAB (L, 5-6) TEXAS A&M (W, 10-9) at Georgia Tech (L, 8-12 [10]) *at Alabama (L, 1-6) *MISS STATE (L, 10-11) at #2 South Carolina (W, 9-5) *#1 LSU (W, 12-2 [8]) *at Ole Miss (W, 13-5) REDSHIRT SENIOR YEAR Opp (Res.) EKU (W, 9-1) vs. #10 Virginia (L, 4-6) UCONN (L, 4-8) *AUSTIN PEAY (W, 24-5 [7]) at #8 Vanderbilt (L, 6-9)	L W DEC		1.1 4.0 3.0 0.1 3.0 2.0 2.0 2.1 2.1 2.0 4.0 5.0 2.0 2.0 2.0 4.0 2.0 2.0 2.0 4.0 2.0 2.0 4.0 2.0 4.0 2.0 4.0 2.0 4.0 2.0 4.0 4.0 4.0 4.0 4.0 4.0 4.0 4.0 4.0 4	3 5 6 1 6 0 2 2 5 4 2 0 3 3 5 1 1 4 1 1 1 1 1 1 1 1 1 1 1 1 1 1 1 1	3 3 3 2 4 4 4 1 0 0 3 3 3 3 0 0 0 1 1 1 2 1 0 0 0 0 0 0 0 0 0 0 0 0	1 1 1 0 0 0 1 1 1 2 3 3 1 1 4 4 2 0 0 BBB 1 0 0 2 0 0	2 4 2 1 3 3 0 2 3 1 1 1 4 4 6 4 0 0 5 0 5 0 6 6 6 6 7 6 7 6 7 6 7 6 7 6 7 6 7 6 7	1 2 0 0 0 0 0 0 0 0 0 0 0 0 0 0 0 0 0 0	8.44 9.72 9.35 9.26 6.75 6.10 6.26 6.39 5.74 4.95 4.69 4.37 4.18 ERA 3.00 5.40 5.40 5.40 5.40 5.40 5.40 5.40	60 13 65 25 25 25 33 32 47 32 55 78 92 90 20 NP 48 46 60 17	2024 - Date 2/18 2/24 3/3 3/9 3/16 3/23 3/30 4/5 4/11 2023 - Date 2/19 2/26 3/11 3/17	at UAB (W, 10-4) ALABAMA STATE (L, 2-3) GEORGIA TECH (W, 12-8) CARSON MYER JUNIOR YEAR Opp (Res.) *EKU (W, 9-1) *vs. #10 Virginia (L, 4-6) *UCONN (W, 8-2) *AUSTIN PEAY (L, 6-15) *at #8 Vanderbilt (L, 5-13) #1 ARKANSAS (W, 8-6) at #4 TEXAS AGM (L, 9-10 [12]) #4 TENNESSEE (W, 9-5) #8 KENTCUKY (L, 5-6) DREW NELSON FRESHMAN YEAR Opp (Res.) *INDIANA (L, 2-11) USC (T, 12-12) SOUTHEASTERN (L, 7-8) at #3 Arkansas (L, 2-7)	DEC W L - L L - - W L L L -	OS X	2.0 1.0 1.0 N AP 6.0 4.1 4.0 3.1 1.2 2.1 3.2 4.1 N AP 0.2 1.2 2.2 1.2	2 2 2 0 0 1 1 1 1 1 1 1 1 1 1 1 1 1 1 1	0 0 1 1	1 0 1 0 CES BBB 1 1 3 4 0 0 2 2 1 1 3 2 2 CES BBB 1 3 0 1 1 1	2 0 1 0 2 1 1 0 2 1 1 0 1 1 1 1 1 1 1 1	4.76 4.05 4.70 ERA 0.00 1.74 1.88 3.63 4.79 4.84 4.74 4.13 4.13 ERA 54.00 10.86 16.20 12.15	18 18 14 14 NP 75 82 60 69 40 49 63 72 NP 32 26 43 30
Date 2/19 2/25 3/4 3/8 3/11 3/18 3/23 3/25 4/1 4/4 4/7 4/11 4/16 4/22 4/29 5/7 5/13 2024 - Date 2/18 2/25 3/2 3/10 3/17 3/19	Opp (Res.) INDIANA (L, 2-11) *USC (W, 12-6) *LIPSCOMB (W, 12-11) at Jacksonville State (W, 6-3) *SOUTHEASTERN (L, 7-8) at #3 Arkansas (L, 3-9) GEORGIA (W, 7-6 [11]) GEORGIA L, 7-24 [8]) at #2 Florida (L, 5-12) at UAB (L, 5-6) TEXAS AGM (W, 10-9) at Georgia Tech (L, 8-12 [10]) *at Alabama (L, 1-6) *MISS STATE (L, 10-11) at #2 South Carolina (W, 9-5) *#1 LSU (W, 12-2 [8]) *at Ole Miss (W, 13-5) REDSHIRT SENIOR YEAR Opp (Res.) EKU (W, 9-1) vs. #10 Virginia (L, 4-6) UCONN (L, 4-8) *AUSTIN PEAY (W, 24-5 [7]) at #8 Vanderbilt (L, 6-9) *vs. South Alabama (W, 2-1)	L W DEC		1.1 4.00 3.00 2.00 2.00 2.10 2.10 2.00 4.00 5.00 2.00 2.00 2.00 2.00 2.00 2.00 2	3 5 6 1 6 0 2 2 5 4 2 0 3 3 5 1 1 4 6 1 1 1 1 1 1 1 1 1 1 1 1 1 1 1 1	3 3 3 2 4 4 4 4 1 0 0 0 0 0 0 0 0 0 0 0 0 0 0 0	1 1 1 0 0 0 1 1 1 2 3 3 1 1 4 4 2 0 0 BBB 1 0 0 2 2 0 1 1	2 4 2 1 3 3 0 2 3 1 1 1 4 4 6 4 0 5 5 6 4 5 7 6 7 7 8 7 8 7 8 7 8 7 8 7 8 7 8 7 8 7	1 2 0 0 0 0 0 0 0 0 0 1 0 0 0 0 0 0 0 0	8.44 9.72 9.35 9.26 6.75 6.10 6.26 6.39 5.74 4.95 4.69 4.37 4.18 ERA 3.00 5.40 5.00 5.40 5.00 5.84 4.63	60 13 65 25 25 25 33 32 47 32 55 78 92 90 20 NP 48 46 59 60 17 50	2024 - Date 2/18 2/24 3/3 3/9 3/16 3/23 3/30 4/5 4/11 2023 - Date 2/19 2/26 3/11 3/17 3/21	at UAB (W, 10-4) ALABAMA STATE (L, 2-3) GEORGIA TECH (W, 12-8) CARSON MYER JUNIOR YEAR Opp (Res.) *EKU (W, 9-1) *vs. #10 Virginia (L, 4-6) *UCONN (W, 8-2) *AUSTIN PEAY (L, 6-15) *at #8 Vanderbilt (L, 5-13) #1 ARKANSAS (W, 8-6) at #4 TEXAS AGM (L, 9-10 [12]) #4 TENNESSEE (W, 9-5) #8 KENTCUKY (L, 5-6) DREW NELSON FRESHMAN YEAR Opp (Res.) *INDIANA (L, 2-11) USC (T, 12-12) SOUTHEASTERN (L, 7-8) at #3 Arkansas (L, 2-7) *vs. South Alabama (W, 6-5)	S' AU DEC W L L L L V L DEC W L V W L V W W W W W W W W W W W W W W	95 X	2.0 1.0 1.0 N AP 6.0 4.1 4.0 3.1 1.2 2.1 3.2 4.1 N AP 0.2 1.2 2.2 1.2 4.0	2 2 2 0 0 1 1 1 1 1 1 1 1 1 1 1 1 1 1 1	0 0 1 1	1 0 1 0 CES BB 1 1 3 4 0 0 2 2 1 1 3 2 2 CES BB 1 1 1 1 1 1	2 0 1 0 2 1 1 0 2 1 1 0 1 0 1 1 1 0 1 1 1 1	4.76 4.05 4.70 ERA 0.00 1.74 1.88 3.63 4.79 4.84 4.74 4.13 4.13 ERA 54.00 30.86 16.20 12.15 7.59	18 18 14 14 NP 75 82 60 69 40 49 63 72 NP 32 26 43 30 65
Date 2/19 2/25 3/4 3/8 3/11 3/18 3/23 3/25 4/1 4/4 4/7 4/11 4/16 4/22 4/29 5/7 5/13 2024- Date 2/18 2/25 3/2 3/10 3/17 3/19 3/26	Opp (Res.) INDIANA (L, 2-11) *USC (W, 12-6) *LIPSCOMB (W, 12-11) at Jacksonville State (W, 6-3) *SOUTHEASTERN (L, 7-8) at #3 Arkansas (L, 3-9) GEORGIA (W, 7-6 [11]) GEORGIA L, 7-24 [8]) at #2 Florida (L, 5-12) at UAB (L, 5-6) TEXAS A6M (W, 10-9) at Georgia Tech (L, 8-12 [10]) *at Alabama (L, 1-6) *MISS STATE (L, 10-11) at #2 South Carolina (W, 9-5) *#1 LSU (W, 12-2 [8]) *at Ole Miss (W, 13-5) REDSHIRT SENIOR YEAR Opp (Res.) EKU (W, 9-1) vs. #10 Virginia (L, 4-6) UCONN (L, 4-8) *AUSTIN PEAY (W, 24-5 [7]) at #8 Vanderbilt (L, 6-9) *vs. South Alabama (W, 2-1) *JAX STATE (W, 13-3 [7]	L W DEC		1.1 4.00 3.00 2.00 2.00 2.10 2.1 2.1 2.0 4.00 5.00 2.00 2.00 2.00 4.00 2.00 2.00 2.00 2	3 5 6 1 6 0 2 2 5 4 2 0 3 3 3 5 1 1 4 6 6 2 2 2 5 1 1 1 4 6 1 1 4 1 1 4 1 1 1 1 1 1 1 1 1	3 3 3 2 4 4 4 4 1 0 0 0 0 0 0 0 0 0 0 0 0 0 0 0	1 1 1 0 0 0 1 1 1 2 3 3 1 1 4 2 2 0 0 BBB 1 0 0 2 2 0 1 1 1 1 1	2 4 2 1 3 3 0 2 3 1 1 1 4 4 6 4 0 5 0 5 0 6 4 0 0 7 0 0 0 0 0 0 0 0 0 0 0 0 0 0 0 0	1 2 0 0 0 0 0 0 0 0 0 1 0 0 0 0 0 0 0 0	8.44 9.72 9.35 9.26 7.90 6.75 6.10 6.26 6.39 5.93 4.95 4.69 4.37 4.18 ERA 3.00 5.40 5.00 4.63 5.03 4.63 5.03 5.03 4.70 5.03 5.03 5.03 5.03 6.03 6.03 6.03 6.03 6.03 6.03 6.03 6	60 13 65 25 25 25 33 32 47 32 55 55 78 92 90 20 NP 48 46 59 60 17 50 60	2024 - Date 2/18 2/24 3/3 3/9 4/5 4/11 2023 - Date 2/19 2/26 3/11 3/17 3/21 3/28	at UAB (W, 10-4) ALABAMA STATE (L, 2-3) GEORGIA TECH (W, 12-8) CARSON MYER JUNIOR YEAR Opp (Res.) *EKU (W, 9-1) *vs. #10 Virginia (L, 4-6) *UCONN (W, 8-2) *AUSTIN PEAY (L, 6-15) *at #8 Vanderbilt (L, 5-13) #1 ARKANSAS (W, 8-6) at #4 TEXAS AGM (L, 9-10 [12]) #4 TENNESSEE (W, 9-5) #8 KENTCUKY (L, 5-6) DREW NELSON FRESHMAN YEAR Opp (Res.) *INDIANA (L, 2-11) USC (T, 12-12) SOUTHEASTERN (L, 7-8) at #3 Arkansas (L, 2-7) *vs. South Alabama (W, 6-5) *NORTH ALABAMA (W, 14-1 [7])	DEC	95 X X	2.0 1.0 1.0 N AP 6.0 4.1 4.0 3.0 3.1 1.2 2.1 3.2 4.1 N AP 0.2 1.2 2.2 1.2 4.0 7.0	2 2 2 0 0 0 1 1 1 1 1 1 1 1 1 1 1 1 1 1	0 0 1 1 RANG	1 0 1 0 CES BB 1 3 4 0 2 2 1 1 3 2 2 CES BB 3 0 1 1 1 1 1 1	2 0 1 0 2 1 1 0 2 1 1 0 1 1 0 1 1 1 1 0 1 1 1 1	4.76 4.05 4.70 ERA 0.00 1.74 1.88 3.63 4.79 4.84 4.74 4.13 4.13 ERA 54.00 30.86 16.20 12.15 7.59 5.09	18 18 14 14 75 82 60 56 69 40 49 63 72 8 8 8 8 8 9 8 9 8 9 8 9 8 9 8 9 8 9 8
Date 2/19 2/25 3/4 3/8 3/11 3/18 3/23 3/25 4/1 4/4 4/7 4/11 4/16 4/22 4/29 5/7 5/13 2024 - Date 2/18 2/25 3/2 3/10 3/17 3/19	Opp (Res.) INDIANA (L, 2-11) *USC (W, 12-6) *LIPSCOMB (W, 12-11) at Jacksonville State (W, 6-3) *SOUTHEASTERN (L, 7-8) at #3 Arkansas (L, 3-9) GEORGIA (W, 7-6 [11]) GEORGIA L, 7-24 [8]) at #2 Florida (L, 5-12) at UAB (L, 5-6) TEXAS AGM (W, 10-9) at Georgia Tech (L, 8-12 [10]) *at Alabama (L, 1-6) *MISS STATE (L, 10-11) at #2 South Carolina (W, 9-5) *#1 LSU (W, 12-2 [8]) *at Ole Miss (W, 13-5) REDSHIRT SENIOR YEAR Opp (Res.) EKU (W, 9-1) vs. #10 Virginia (L, 4-6) UCONN (L, 4-8) *AUSTIN PEAY (W, 24-5 [7]) at #8 Vanderbilt (L, 6-9) *vs. South Alabama (W, 2-1)	L W DEC		1.1 4.00 3.00 2.00 2.00 2.10 2.1 2.1 2.0 4.00 5.00 2.00 2.00 2.00 4.00 2.00 2.00 2.00 2	3 5 6 1 6 0 2 2 5 4 2 0 3 3 3 5 1 1 4 6 6 2 2 2 5 1 1 1 4 6 1 1 4 1 1 4 1 1 1 1 1 1 1 1 1	3 3 3 2 4 4 4 4 1 0 0 0 0 0 0 0 0 0 0 0 0 0 0 0	1 1 1 0 0 0 1 1 1 2 3 3 1 1 4 2 2 0 0 BBB 1 0 0 2 2 0 1 1 1 1 1	2 4 2 1 3 3 0 2 3 1 1 1 4 4 6 4 0 5 5 6 4 5 7 6 7 7 8 7 8 7 8 7 8 7 8 7 8 7 8 7 8 7	1 2 0 0 0 0 0 0 0 0 0 1 0 0 0 0 0 0 0 0	8.44 9.72 9.35 9.26 6.75 6.10 6.26 6.39 5.74 4.95 4.69 4.37 4.18 ERA 3.00 5.40 5.00 5.40 5.00 5.84 4.63	60 13 65 25 25 25 33 32 47 32 55 78 92 90 20 NP 48 46 59 60 17 50	2024 - Date 2/18 2/24 3/3 3/9 3/16 3/23 3/30 4/5 4/11 2023 - Date 2/19 2/26 3/11 3/17 3/21	at UAB (W, 10-4) ALABAMA STATE (L, 2-3) GEORGIA TECH (W, 12-8) CARSON MYER JUNIOR YEAR Opp (Res.) *EKU (W, 9-1) *vs. #10 Virginia (L, 4-6) *UCONN (W, 8-2) *AUSTIN PEAY (L, 6-15) *at #8 Vanderbilt (L, 5-13) #1 ARKANSAS (W, 8-6) at #4 TEXAS AGM (L, 9-10 [12]) #4 TENNESSEE (W, 9-5) #8 KENTCUKY (L, 5-6) DREW NELSON FRESHMAN YEAR Opp (Res.) *INDIANA (L, 2-11) USC (T, 12-12) SOUTHEASTERN (L, 7-8) at #3 Arkansas (L, 2-7) *vs. South Alabama (W, 6-5)	S' AU DEC W L L L L V L DEC W L V W L V W W W W W W W W W W W W W W	95 X	2.0 1.0 1.0 N AP 6.0 4.1 4.0 3.1 1.2 2.1 3.2 4.1 N AP 0.2 1.2 2.2 1.2 4.0	2 2 2 0 0 0 1 1 1 1 1 1 1 1 1 1 1 1 1 1	0 0 1 1 RANG	1 0 1 0 CES BB 1 1 3 4 0 0 2 2 1 1 3 2 2 CES BB 1 1 1 1 1 1	2 0 1 0 2 1 1 0 2 1 1 0 1 1 0 1 1 1 1 0 1 1 1 1	4.76 4.05 4.70 ERA 0.00 1.74 1.88 3.63 4.79 4.84 4.74 4.13 4.13 ERA 54.00 30.86 16.20 12.15 7.59	18 18 14 14 NP 75 82 60 69 40 49 63 72 NP 32 26 43 30 65
Date 2/19 2/25 3/4 3/8 3/11 3/18 3/23 3/25 4/1 4/4 4/7 4/11 4/16 4/22 4/29 5/7 5/13 2024- Date 2/18 2/25 3/2 3/10 3/17 3/19 3/26	Opp (Res.) INDIANA (L, 2-11) *USC (W, 12-6) *LIPSCOMB (W, 12-11) at Jacksonville State (W, 6-3) *SOUTHEASTERN (L, 7-8) at #3 Arkansas (L, 3-9) GEORGIA (W, 7-6 [11]) GEORGIA L, 7-24 [8]) at #2 Florida (L, 5-12) at UAB (L, 5-6) TEXAS A6M (W, 10-9) at Georgia Tech (L, 8-12 [10]) *at Alabama (L, 1-6) *MISS STATE (L, 10-11) at #2 South Carolina (W, 9-5) *#1 LSU (W, 12-2 [8]) *at Ole Miss (W, 13-5) REDSHIRT SENIOR YEAR Opp (Res.) EKU (W, 9-1) vs. #10 Virginia (L, 4-6) UCONN (L, 4-8) *AUSTIN PEAY (W, 24-5 [7]) at #8 Vanderbilt (L, 6-9) *vs. South Alabama (W, 2-1) *JAX STATE (W, 13-3 [7]	L W DEC		1.1 4.00 0.1 3.00 2.00 2.01 2.1 2.1 2.0 4.00 2.0 2.0 4.00 2.0 2.0 4.00 2.0 4.00 2.0 4.00 2.00 4.00 2.00 4.00 2.00 2	3 5 6 1 6 0 2 2 5 4 2 0 3 3 3 5 1 1 4 6 6 2 2 2 5 5 5 1 1 4 6 6 1 7 1 7 1 7 1 7 1 7 1 7 1 7 1 7 1 7	3 3 3 2 4 4 4 4 1 0 0 0 0 0 0 0 0 0 0 0 0 0 0 0	1 1 1 0 0 1 1 1 2 2 3 3 1 1 4 2 2 0 0 0 2 2 0 1 1 1 3 3	2 4 2 1 3 3 0 2 3 1 1 1 4 4 6 4 0 5 0 5 0 6 4 0 0 7 0 0 0 0 0 0 0 0 0 0 0 0 0 0 0 0	1 2 0 0 0 0 0 0 0 0 0 1 0 0 0 0 0 0 0 0	8.44 9.72 9.35 9.26 7.90 6.75 6.10 6.26 6.39 5.93 4.95 4.69 4.37 4.18 ERA 3.00 5.40 5.00 4.63 5.03 4.63 5.03 5.03 4.70 5.03 5.03 5.03 5.03 6.03 6.03 6.03 6.03 6.03 6.03 6.03 6	60 13 65 25 25 25 33 32 47 32 55 55 78 92 90 20 NP 48 46 59 60 17 50 60	2024 - Date 2/18 2/24 3/3 3/9 4/5 4/11 2023 - Date 2/19 2/26 3/11 3/17 3/21 3/28	at UAB (W, 10-4) ALABAMA STATE (L, 2-3) GEORGIA TECH (W, 12-8) CARSON MYER JUNIOR YEAR Opp (Res.) *EKU (W, 9-1) *vs. #10 Virginia (L, 4-6) *UCONN (W, 8-2) *AUSTIN PEAY (L, 6-15) *at #8 Vanderbilt (L, 5-13) #1 ARKANSAS (W, 8-6) at #4 TEXAS AGM (L, 9-10 [12]) #4 TENNESSEE (W, 9-5) #8 KENTCUKY (L, 5-6) DREW NELSON FRESHMAN YEAR Opp (Res.) *INDIANA (L, 2-11) USC (T, 12-12) SOUTHEASTERN (L, 7-8) at #3 Arkansas (L, 2-7) *vs. South Alabama (W, 6-5) *NORTH ALABAMA (W, 14-1 [7])	DEC	95 X X	2.0 1.0 1.0 N AP 6.0 4.1 4.0 3.0 3.1 1.2 2.1 3.2 4.1 N AP 0.2 1.2 2.2 1.2 4.0 7.0	2 2 2 0 0 1 1 1 1 1 1 1 1 1 1 1 1 1 1 1	0 0 1 1 ER 0 2 1 4 4 1 1 0 2 ER 4 4 1 1 0 0 1 3	1 0 1 0 CES BB 1 3 4 0 2 2 1 1 3 2 2 CES BB 3 0 1 1 1 1 1 3	2 0 1 0 2 1 1 0 2 1 1 0 1 1 0 1 1 1 1 0 1 1 1 1	4.76 4.05 4.70 ERA 0.00 1.74 1.88 4.79 4.84 4.74 4.13 ERA 54.00 30.86 16.20 12.15 7.59 6.27	18 18 14 14 75 82 60 56 69 40 49 63 72 8 8 8 8 8 9 8 9 8 9 8 9 8 9 8 9 8 9 8
Date 2/19 2/25 3/4 3/8 3/11 3/18 3/23 3/25 4/1 4/4 4/7 4/11 4/16 4/22 4/29 5/7 5/13 2024- Date 2/18 2/25 3/2 3/10 3/17 3/19 3/26 4/3	Opp (Res.) INDIANA (L, 2-11) *USC (W, 12-6) *LIPSCOMB (W, 12-11) at Jacksonville State (W, 6-3) *SOUTHEASTERN (L, 7-8) at #3 Arkansas (L, 3-9) GEORGIA (W, 7-6 [11]) GEORGIA L, 7-24 [8]) at #2 Florida (L, 5-12) at UAB (L, 5-6) TEXAS AGM (W, 10-9) at Georgia Tech (L, 8-12 [10]) *at Alabama (L, 1-6) *MISS STATE (L, 10-11) at #2 South Carolina (W, 9-5) *#1 LSU (W, 12-2 [8]) *at Ole Miss (W, 13-5) REDSHIRT SENIOR YEAR Opp (Res.) EKU (W, 9-1) vs. #10 Virginia (L, 4-6) UCONN (L, 4-8) *AUSTIN PEAY (W, 24-5 [7]) at #8 Vanderbilt (L, 6-9) *ys. South Alabama (W, 2-1) *jAX STATE (W, 13-3 [7] *at UAB (W, 10-4)	L W DEC		1.1 4.00 0.1 3.00 2.00 2.00 2.1 2.1 2.00 4.00 5.00 2.0 4.00 2.2 0.2 3.00 2.0 4.00 2.00 2.00 4.00 2.00 4.00 2.00 4.00 2.00 4.00 4	3 5 6 1 6 0 2 2 5 4 2 0 3 3 3 5 1 1 4 6 2 2 2 5 5 3 1 1 1 1 4 6 1 1 1 1 1 1 1 1 1 1 1 1 1 1	3 3 4 4 4 4 4 4 4 4 4 4 4 4 4 4 4 4 4 4	1 1 1 0 0 1 1 1 2 3 3 1 1 4 4 2 0 0 0 2 2 0 0 1 1 1 3 3 0 0	2 4 2 1 3 3 0 2 3 1 1 1 4 4 6 4 0 0 5 0 0 0 0 0 0 0 0 0 0 0 0 0 0 0 0	1 2 0 0 0 0 0 0 0 0 0 0 0 0 0 0 0 0 0 0	8.44 9.72 9.35 9.26 7.90 7.02 6.26 6.39 5.93 5.74 4.95 4.69 4.37 4.18 ERA 5.00 4.63 5.40 5.40 5.50 4.63 5.40 5.40 5.40 5.40 5.40 6.26 6.26 6.26 6.26 6.26 6.26 6.26 6.2	60 13 65 25 25 25 33 32 47 32 55 78 92 90 20 NP 48 46 59 60 74	2024 - Date 2/18 2/24 3/9 3/16 3/23 3/30 4/5 4/11 2023 - Date 2/19 2/26 3/11 3/17 3/21 3/28 4/2	at UAB (W, 10-4) ALABAMA STATE (L, 2-3) GEORGIA TECH (W, 12-8) CARSON MYER JUNIOR YEAR Opp (Res.) *EKU (W, 9-1) *vs. #10 Virginia (L, 4-6) *UCONN (W, 8-2) *AUSTIN PEAY (L, 6-15) *at #8 Vanderbilt (L, 5-13) #1 ARKANSAS (W, 8-6) at #4 TEXAS AGM (L, 9-10 [12]) #4 TENNESSEE (W, 9-5) #8 KENTCUKY (L, 5-6) PREW NELSON FRESHMAN YEAR Opp (Res.) *INDIANA (L, 2-11) USC (T, 12-12) SOUTHEASTERN (L, 7-8) at #3 Arkansas (L, 2-7) *vs. South Alabama (W, 6-5) *NORTH ALABAMA (W, 14-1 [7]) at #2 Florida (L, 8-17)	DEC	QS X X X	2.0 1.0 1.0 N AP 6.0 4.1 4.0 3.0 3.1 1.2 2.1 3.2 4.1 N AP 0.2 1.2 2.2 2.2 1.2 4.0 7.0 1.0	2 2 2 0 0 1 1 1 1 1 1 1 1 1 1 1 1 1 1 1	0 0 1 RANI ER 0 2 1 4 4 1 1 0 2 ER 4 4 1 1 0 2 1 1 0 1 0 1 1 0 0 1 1 0 0 1 1 0 0 1 1 0 0 1 0 0 1 0 1 0 1 0 1 0 1 0 1 0 1 0 1 0 1 0 1 0 1 0 1 0 1 0 1 0 0 1 0 0 0 1 0 0 1 0 1 0 0 0 1 0 0 0 0 1 0	1 0 1 0 CES BB 1 3 4 0 2 2 1 1 3 2 2 CES BB 3 0 1 1 1 1 1 3	2 0 1 0 1 0 1 0 1 0 1 0 1 0 1 0 1 0 1 0	4.76 4.05 4.70 ERA 0.00 1.74 1.88 4.79 4.84 4.74 4.13 ERA 54.00 30.86 16.20 12.15 7.59 6.27	18 18 14 14 NP 75 82 60 56 69 40 49 63 72 NP 32 26 43 30 65 93 29
Date 2/19 2/25 3/4 3/8 3/11 3/18 3/23 3/25 4/1 4/4 4/7 4/11 4/16 4/22 4/29 5/7 5/13 2024 Date 2/18 2/25 3/2 3/10 3/17 3/19 3/26 4/3 4/9	Opp (Res.) INDIANA (L, 2-11) *USC (W, 12-6) *LIPSCOMB (W, 12-11) at Jacksonville State (W, 6-3) *SOUTHEASTERN (L, 7-8) at #3 Arkansas (L, 3-9) GEORGIA (W, 7-6 [11]) GEORGIA L, 7-24 [8]) at #2 Florida (L, 5-12) at UAB (L, 5-6) TEXAS A6M (W, 10-9) at Georgia Tech (L, 8-12 [10]) *at Alabama (L, 1-6) *MISS STATE (L, 10-11) at #2 South Carolina (W, 9-5) *#1 LSU (W, 12-2 [8]) *at Ole Miss (W, 13-5) REDSHIRT SENIOR YEAR Opp (Res.) EKU (W, 9-1) vs. #10 Virginia (L, 4-6) UCONN (L, 4-8) *AUSTIN PEAY (W, 24-5 [7]) at #8 Vanderbilt (L, 6-9) *vs. South Alabama (W, 2-1) *JAX STATE (W, 13-3 [7] *at UAB (W, 10-4) *ALABAMA STATE (L, 2-3)	L L W W W W W		1.1 4.00 0.1 3.00 2.00 2.00 2.1 2.1 2.00 4.00 5.00 2.0 4.00 2.2 0.2 3.00 2.0 4.00 2.00 2.00 4.00 2.00 4.00 2.00 4.00 2.00 4.00 4	3 5 6 1 6 0 2 2 5 4 2 0 3 3 3 5 1 1 4 6 2 2 2 5 5 3 1 1 1 1 4 6 1 1 1 1 1 1 1 1 1 1 1 1 1 1	3 3 4 4 4 0 0 0 3 3 3 3 3 3 3 3 3 3 3 3	1 1 1 0 0 1 1 1 2 3 3 1 1 4 4 2 0 0 0 2 2 0 0 1 1 1 3 3 0 0	2 4 2 1 3 3 0 2 3 1 1 1 4 4 6 4 0 5 0 6 4 5 2 0 0 4 7 0 0 0 0 0 0 0 0 0 0 0 0 0 0 0 0	1 2 0 0 0 0 0 0 0 0 0 0 0 0 0 0 0 0 0 0	8.44 9.72 9.35 9.26 6.75 6.10 6.26 5.93 5.74 4.95 4.69 4.37 4.18 ERA 3.04 5.00 4.63 5.93 5.74 4.55 4.69 4.37 4.18	60 13 65 25 25 25 33 32 47 32 55 78 92 90 20 NP 48 46 59 60 17 50 74 66	2024 - Date 2/18 2/24 3/3 3/9 3/16 3/23 3/30 4/5 4/11 2023 - Date 2/19 2/26 3/11 3/17 3/21 3/28 4/2 4/6	at UAB (W, 10-4) ALABAMA STATE (L, 2-3) GEORGIA TECH (W, 12-8) CARSON MYER JUNIOR YEAR Opp (Res.) *EKU (W, 9-1) *vs. #10 Virginia (L, 4-6) *UCONN (W, 8-2) *AUSTIN PEAY (L, 6-15) *at #8 Vanderbilt (L, 5-13) #1 ARKANSAS (W, 8-6) at #4 TEXAS AGM (L, 9-10 [12]) #4 TENNESSEE (W, 9-5) #8 KENTCUKY (L, 5-6) PREW NELSON FRESHMAN YEAR Opp (Res.) *INDIANA (L, 2-11) USC (T, 12-12) SOUTHEASTERN (L, 7-8) at #3 Arkansas (L, 2-7) *vs. South Alabama (W, 6-5) *NORTH ALABAMA (W, 14-1 [7]) at #2 Florida (L, 8-17) TEXAS AGM (L, 5-9)	DEC	0S X X X	2.0 1.0 1.0 N AP 6.0 4.1 4.0 3.0 3.1 1.2 2.1 3.2 4.1 N AP 0.2 1.2 2.2 4.0 7.0 1.0 0.2	2 2 2 0 0 1 1 1 1 1 1 1 1 1 1 1 1 1 1 1	0 0 1 1 ER 0 2 1 4 4 1 1 0 2 ER 4 4 1 0 0 1 1 3 0 0 0	1 0 1 0 CES BB 1 3 4 0 0 2 2 1 1 3 2 2 CES BB 1 1 3 0 1 1 1 1 1 3 0 0	2 0 1 0 2 1 1 0 2 1 1 0 1 0 1 1 1 0 1 1 0 1 1 1 0 1 1 1 0 1 1 1 0 1 1 1 1 0 1 1 1 1 0 1	ERA 0.00 1.74 1.88 4.79 4.84 4.74 4.13 4.13 ERA 54.00 12.15 7.59 5.09 6.27 6.05 5.40	18 18 14 14 NP 75 82 60 60 63 72 NP 82 26 43 30 65 43 30 65 93 29 9
Date 2/19 2/25 3/4 3/8 3/11 3/18 3/23 3/25 4/1 4/4 4/7 4/11 4/16 4/22 4/29 5/7 5/13 2024 Date 2/18 2/25 3/2 3/10 3/17 3/19 3/26 4/3 4/9	Opp (Res.) INDIANA (L, 2-11) *USC (W, 12-6) *LIPSCOMB (W, 12-11) at Jacksonville State (W, 6-3) *SOUTHEASTERN (L, 7-8) at #3 Arkansas (L, 3-9) GEORGIA (W, 7-6 [11]) GEORGIA L, 7-24 [8]) at #2 Florida (L, 5-12) at UAB (L, 5-6) TEXAS A6M (W, 10-9) at Georgia Tech (L, 8-12 [10]) *at Alabama (L, 1-6) *MISS STATE (L, 10-11) at #2 South Carolina (W, 9-5) *#1 LSU (W, 12-2 [8]) *at Ole Miss (W, 13-5) REDSHIRT SENIOR YEAR Opp (Res.) EKU (W, 9-1) vs. #10 Virginia (L, 4-6) UCONN (L, 4-8) *AUSTIN PEAY (W, 24-5 [7]) at #8 Vanderbilt (L, 6-9) *vs. South Alabama (W, 2-1) *JAX STATE (W, 13-3 [7] *at UAB (W, 10-4) *ALABAMA STATE (L, 2-3)	L W	QS	1.1 4.00 3.00 0.1 3.00 2.00 2.00 2.01 2.11 2.10 5.00 4.00 2.00 4.00 2.00 4.00 2.22 3.00 4.00 2.11 1.1	3 5 6 1 6 0 2 2 5 4 2 0 3 3 3 5 1 H 4 6 2 2 2 5 5 5 3 1 1 H 4 6 1 1 1 H 4 1 1 1 1 1 1 1 1 1 1 1 1 1 1 1	3 3 3 4 4 4 4 4 4 4 4 4 4 4 4 4 4 4 4 4	1 1 1 0 0 0 0 1 1 1 2 2 3 1 1 4 4 2 2 0 0 1 1 1 3 3 0 0 1 1 1 3 3 0 1 1	2 4 2 1 3 3 0 2 3 1 1 1 4 4 6 4 0 5 0 4 7 7 3 4 7 7 8 7 8 7 8 7 8 7 8 7 8 7 8 7 8 7 8	1 2 0 0 0 0 0 0 0 0 0 0 0 0 0 0 0 0 0 0	8.44 9.72 9.35 9.26 6.75 6.10 6.26 5.93 5.74 4.95 4.69 4.37 4.18 ERA 3.04 5.00 4.63 5.93 5.74 4.55 4.69 4.37 4.18	60 13 65 25 25 25 33 32 47 32 55 78 92 90 20 NP 48 46 59 60 17 50 74 66	2024 - Date 2/18 2/24 3/3 3/9 3/16 3/23 3/30 4/5 4/11 2023 - Date 2/19 2/26 3/11 3/17 3/21 3/28 4/2 4/6 4/7	at UAB (W, 10-4) ALABAMA STATE (L, 2-3) GEORGIA TECH (W, 12-8) CARSON MYER JUNIOR YEAR Opp (Res.) *EKU (W, 9-1) *vs. #10 Virginia (L, 4-6) *UCONN (W, 8-2) *AUSTIN PEAY (L, 6-15) *at #8 Vanderbilt (L, 5-13) #1 ARKANSAS (W, 8-6) at #4 TEXAS AGM (L, 9-10 [12]) #4 TENNESSEE (W, 9-5) #8 KENTCUKY (L, 5-6) DREW NELSON FRESHMAN YEAR Opp (Res.) *INDIANA (L, 2-11) USC (T, 12-12) SOUTHEASTERN (L, 7-8) at #3 Arkansas (L, 2-7) *vs. South Alabama (W, 6-5) *NORTH ALABAMA (W, 14-1 [7]) at #2 Florida (L, 8-17) TEXAS AGM (L, 5-9) TEXAS AGM (L, 6-12)	S' AU DEC W L L L L W L V W L V W U L L L L L L L L L L L L L L L L L L	0S X X X	2.0 1.0 1.0 N AP 6.0 4.1 4.0 3.1 1.2 2.1 3.2 4.1 N AP 1P 0.2 1.2 2.2 1.2 4.0 7.0 0.2 2.1	2 2 2 0 0 1 1 1 1 1 1 1 1 1 1 1 1 1 1 1	0 0 1 1 ER 0 2 1 4 4 1 1 0 2 2 RANU ER 4 4 1 0 0 1 1 3 0 0 3	1 0 1 0 CES BB 1 3 4 0 0 2 2 1 3 2 2 EES BB 5 1 1 1 1 1 1 1 1 3 0 0 3	2 0 1 0 2 1 1 0 2 1 1 0 1 0 1 1 1 0 1 1 1 0 1 1 1 1	ERA 0.00 1.74 1.88 3.63 4.79 4.84 4.74 4.13 4.13 ERA 54.00 12.15 7.59 5.09 6.27 6.05 5.40	18 18 14 14 NP 75 82 60 69 40 49 63 72 NP 32 26 43 30 65 93 9
Date 2/19 2/25 3/4 3/8 3/11 3/18 3/23 3/25 4/1 4/4 4/7 4/11 4/16 4/22 4/29 5/7 5/13 2024- 2/18 2/25 3/2 3/10 3/17 3/19 3/26 4/3 4/9 4/16	Opp (Res.) INDIANA (L, 2-11) *USC (W, 12-6) *LIPSCOMB (W, 12-11) at Jacksonville State (W, 6-3) *SOUTHEASTERN (L, 7-8) at #3 Arkansas (L, 3-9) GEORGIA (W, 7-6 [11]) GEORGIA L, 7-24 [8]) at #2 Florida (L, 5-12) at UAB (L, 5-6) TEXAS A6M (W, 10-9) at Georgia Tech (L, 8-12 [10]) *at Alabama (L, 1-6) *MISS STATE (L, 10-11) at #2 South Carolina (W, 9-5) *#1 LSU (W, 12-2 [8]) *at Ole Miss (W, 13-5) REDSHIRT SENIOR YEAR Opp (Res.) EKU (W, 9-1) vs. #10 Virginia (L, 4-6) UCONN (L, 4-8) *AUSTIN PEAY (W, 24-5 [7]) at #8 Vanderbilt (L, 6-9) *vs. South Alabama (W, 2-1) *JAX STATE (W, 13-3 [7] *at UAB (W, 10-4) *ALABAMA STATE (L, 2-3) GEORGIA TECH (W, 12-8)	L W	QS	1.1 4.00 3.00 0.1 3.00 2.00 2.00 2.01 2.11 2.10 5.00 4.00 2.00 4.00 2.00 4.00 2.22 3.00 4.00 2.11 1.1	3 5 6 1 6 0 2 2 5 4 2 0 3 3 3 5 1 H 4 6 2 2 2 5 5 5 3 1 1 H 4 6 1 1 1 H 4 1 1 1 1 1 1 1 1 1 1 1 1 1 1 1	3 3 3 4 4 4 4 4 4 4 4 4 4 4 4 4 4 4 4 4	1 1 1 0 0 0 0 1 1 1 2 2 3 1 1 4 4 2 2 0 0 1 1 1 3 3 0 0 1 1 1 3 3 0 1 1	2 4 2 1 3 3 0 2 3 1 1 1 4 4 6 4 0 5 0 4 7 7 3 4 7 7 8 7 8 7 8 7 8 7 8 7 8 7 8 7 8 7 8	1 2 0 0 0 0 0 0 0 0 0 0 0 0 0 0 0 0 0 0	8.44 9.72 9.35 9.26 6.75 6.10 6.26 5.93 5.74 4.95 4.69 4.37 4.18 ERA 3.04 5.00 4.63 5.93 5.74 4.55 4.69 4.37 4.18	60 13 65 25 25 25 33 32 47 32 55 78 92 90 20 NP 48 46 59 60 17 50 74 66	2024 - Date 2/18 2/24 3/3 3/9 3/16 3/23 3/30 4/5 4/11 2023 - Date 2/19 2/26 3/11 3/28 4/2 4/6 4/7 4/15 4/18	at UAB (W, 10-4) ALABAMA STATE (L, 2-3) GEORGIA TECH (W, 12-8) CARSON MYER JUNIOR YEAR Opp (Res.) *EKU (W, 9-1) *vs. #10 Virginia (L, 4-6) *UCONN (W, 8-2) *AUSTIN PEAY (L, 6-15) *at #8 Vanderbilt (L, 5-13) #1 ARKANSAS (W, 8-6) at #4 TEXAS AGM (L, 9-10 [12]) #4 TENNESSEE (W, 9-5) #8 KENTCUKY (L, 5-6) DREW NELSON FRESHMAN YEAR Opp (Res.) *INDIANA (L, 2-11) USC (T, 12-12) SOUTHEASTERN (L, 7-8) at #3 Arkansas (L, 2-7) *vs. South Alabama (W, 6-5) *NORTH ALABAMA (W, 14-1 [7]) at #2 Florida (L, 8-17) TEXAS AGM (L, 5-9) TEXAS AGM (L, 5-12) *at Alabama (L, 2-4) SAMFORD (W, 13-3 [8])	S' AU DEC W L L L L W L V W L V W U L L L L L L L L L L L L L L L L L L	95 X X	2.0 1.0 1.0 N AP 6.0 4.1 4.0 3.0 3.1 1.2 2.1 3.2 4.1 N AP 1P 0.2 1.2 4.0 7.0 0.2 2.1 1.0 1.2	2 2 2 0 0 1 1 1 1 1 1 1 1 1 1 1 1 1 1 1	0 0 1 1 ER 0 2 1 1 4 4 1 1 0 0 2 ER 4 4 1 1 0 0 1 1 3 0 0 0 3 0 0	1 0 1 0 CES BB 1 3 4 0 2 2 1 3 2 2 1 1 1 1 1 1 3 0 0 3 3 3 0 0	2 0 1 0 2 1 1 0 2 1 1 0 0 1 1	4.76 4.05 4.70 ERA 0.00 1.74 1.88 3.63 4.79 4.84 4.74 4.13 4.13 ERA 54.00 30.86 16.20 12.15 7.59 5.09 6.27 6.05 5.40 6.35 5.92	18 18 14 14 NP 75 82 60 69 40 49 63 72 NP 32 26 43 30 65 93 29 9 39 38
Date 2/19 2/25 3/4 3/8 3/11 3/18 3/23 3/25 4/1 4/4 4/7 4/11 4/16 4/22 4/29 5/7 5/13 2024- Date 2/18 2/25 3/2 3/10 3/17 3/19 3/26 4/3 4/9 4/16	Opp (Res.) INDIANA (L, 2-11) *USC (W, 12-6) *LIPSCOMB (W, 12-11) at Jacksonville State (W, 6-3) *SOUTHEASTERN (L, 7-8) at #3 Arkansas (L, 3-9) GEORGIA (W, 7-6 [11]) GEORGIA L, 7-24 [8]) at #2 Florida (L, 5-12) at UAB (L, 5-6) TEXAS AGM (W, 10-9) at Georgia Tech (L, 8-12 [10]) *at Alabama (L, 1-6) *MISS STATE (L, 10-11) at #2 South Carolina (W, 9-5) *#1 LSU (W, 12-2 [8]) *at Ole Miss (W, 13-5) REDSHIRT SENIOR YEAR Opp (Res.) EKU (W, 9-1) vs. #10 Virginia (L, 4-6) UCONN (L, 4-8) *AUSTIN PEAY (W, 24-5 [7]) at #8 Vanderbilt (L, 6-9) *ys. South Alabama (W, 2-1) *JAX STATE (W, 13-3 [7] *at UAB (W, 10-4) *ALABAMA STATE (L, 2-3) GEORGIA TECH (W, 12-8)		QS	1.1 4.0 3.0 0.1 1.3 0.0 2.0 2.0 2.0 2.1 2.1 2.0 4.0 5.0 2.0 2.0 4.0 2.2 0.2 2.0 1.1 1.1 1.1 1.1 1.1 1.1 1.1 1.1 1.1 1	3 5 6 1 6 0 2 2 5 4 2 0 3 3 3 5 1 1 4 6 2 2 2 5 5 3 1 1 1 1 1 1 1 1 1 1 1 1 1 1 1 1 1	3 3 3 2 4 4 4 4 1 1 0 0 0 0 0 0 0 0 0 0 0 0 0 0	11 1 1 0 0 0 1 1 1 2 3 1 1 3 1 4 2 0 0 0 1 1 1 3 0 0 1 1 1 3 3 0 1 1 1 1 3 3 0 1 1 1 1	2 4 2 1 3 0 2 3 1 1 1 4 4 6 4 0 5 2 0 4 7 3 4 2 0 4 7 1 7 1 7 1 8 1 7 1 7 1 7 1 8 1 7 1 7 1	1 2 0 0 0 0 0 0 0 0 0 0 0 0 0 0 0 0 0 0	8.44 9.72 9.35 9.26 7.90 7.02 6.26 6.39 5.93 5.74 4.95 4.69 4.37 4.18 ERA 4.70 5.40 5.40 5.40 5.12 6.14 5.00 5.40	60 13 65 25 25 25 33 32 47 32 55 78 92 90 20 NP 48 46 59 60 74 66 30	2024 - Date 2/18 2/24 3/3 3/9 3/16 3/23 3/30 4/5 4/11 2023 - Date 2/19 2/26 3/11 3/17 3/21 3/28 4/2 4/6 4/7 4/15 4/18 4/22	at UAB (W, 10-4) ALABAMA STATE (L, 2-3) GEORGIA TECH (W, 12-8) CARSON MYER JUNIOR YEAR Opp (Res.) *EKU (W, 9-1) *vs. #10 Virginia (L, 4-6) *UCONN (W, 8-2) *AUSTIN PEAY (L, 6-15) *at #8 Vanderbilt (L, 5-13) #1 ARKANSAS (W, 8-6) at #4 TEXAS AGM (L, 9-10 [12]) #4 TENNESSEE (W, 9-5) #8 KENTCUKY (L, 5-6) PREW NELSON FRESHMAN YEAR Opp (Res.) *INDIANA (L, 2-11) USC (T, 12-12) SOUTHEASTERN (L, 7-8) at #3 Arkansas (L, 2-7) *vs. South Alabama (W, 6-5) *NORTH ALABAMA (W, 14-1 [7]) at #2 Florida (L, 8-17) TEXAS AGM (L, 5-9) TEXAS AGM (L, 5-9) TEXAS AGM (L, 5-12) *at Alabama (L, 2-4) SAMFORD (W, 13-3 [8]) MISS STATE (L, 10-11)	S' AU DEC W L	95 X X	2.0 1.0 1.0 N AP 6.0 4.1 4.0 3.0 3.1 1.2 2.1 3.2 4.1 N AP 0.2 1.2 2.2 1.2 2.2 1.0 0.2 1.0 0.2 1.0 1.0 1.0	2 2 2 0 0 1 1 1 1 1 1 1 1 1 1 1 1 1 1 1	0 0 1 1	1 0 1 0 CES BB 1 3 4 0 0 2 2 1 1 3 2 2 CES BB 3 0 1 1 1 1 1 3 0 0 3 3 3	2 0 1 0 1 0 1 0 1 1 0 1 1 1 0 1 1 1 1 1	4.76 4.05 4.70 ERA 0.00 1.74 1.88 3.63 4.79 4.84 4.13 54.00 30.86 16.20 12.15 7.59 6.27 6.05 5.40 6.35 5.92 6.39	18 18 14 14 14 18 14 14 16 16 16 16 16 16 16 16 16 16 16 16 16
Date 2/19 2/25 3/4 3/8 3/11 3/18 3/23 3/25 4/1 4/4 4/7 4/11 4/16 4/22 4/29 5/7 5/13 2024 - Date 2/18 2/25 3/2 3/10 3/17 3/19 3/26 4/3 4/9 4/16	Opp (Res.) INDIANA (L, 2-11) *USC (W, 12-6) *LIPSCOMB (W, 12-11) at Jacksonville State (W, 6-3) *SOUTHEASTERN (L, 7-8) at #3 Arkansas (L, 3-9) GEORGIA (W, 7-6 [11]) GEORGIA L, 7-24 [8]) at #2 Florida (L, 5-12) at UAB (L, 5-6) TEXAS A&M (W, 10-9) at Georgia Tech (L, 8-12 [10]) *at Alabama (L, 1-6) *MISS STATE (L, 10-11) at #2 South Carolina (W, 9-5) *#1 LSU (W, 12-2 [8]) *at Ole Miss (W, 13-5) REDSHIRT SENIOR YEAR Opp (Res.) EKU (W, 9-1) vs. #10 Virginia (L, 4-6) UCONN (L, 4-8) *AUSTIN PEAY (W, 24-5 [7]) at #8 Vanderbilt (L, 6-9) *vs. South Alabama (W, 2-1) *JAX STATE (W, 13-3 [7] *at UAB (W, 10-4) *ALABAMA STATE (L, 2-3) GEORGIA TECH (W, 12-8) CAMERON KESHO FRESHMAN YEAR Opp (Res.)		QS	1.1 4.0 3.0 0.1 13.0 0.2 1.0 2.0 2.0 1.1 2.0 2.0 4.0 2.0 2.0 2.0 2.0 2.0 2.0 2.0 2.0 2.0 2	3 5 6 1 6 0 2 2 5 4 2 0 3 3 3 5 1 1 4 6 2 2 2 5 5 3 1 1 1 4 6 1 1 1 1 1 1 1 1 1 1 1 1 1 1 1	3 3 3 2 4 4 4 4 1 1 0 0 0 0 0 0 0 0 0 0 0 0 0 0	11 1 1 0 0 0 1 1 1 2 3 1 1 3 1 4 2 0 0 0 1 1 1 3 0 0 1 1 1 3 0 0 1 1 1 1 3 0 0 1 1 1 1	2 4 2 1 3 0 2 3 1 1 4 4 6 4 0 5 0 4 7 3 4 2 5 5 0 4 7 7 7 8 7 8 7 8 7 8 7 8 7 8 7 8 7 8 7	1 2 0 0 0 0 0 0 0 0 0 0 0 0 0 0 0 0 0 0	8.44 9.72 9.35 9.26 6.75 6.10 6.26 6.39 5.74 4.95 4.63 4.70 5.00 4.63 5.40 4.70 5.00 5.12 6.14 5.00 5.40	60 13 65 25 25 25 33 32 47 32 55 78 92 90 20 NP 48 46 59 60 17 50 74 66 30	2024 - Date 2/18 2/24 3/3 3/9 3/16 3/23 3/30 4/5 4/11 2023 - Date 2/19 2/26 3/11 3/17 3/21 3/28 4/2 4/6 4/7 4/15 4/18 4/22 4/23	at UAB (W, 10-4) ALABAMA STATE (L, 2-3) GEORGIA TECH (W, 12-8) CARSON MYER JUNIOR YEAR Opp (Res.) *EKU (W, 9-1) *vs. #10 Virginia (L, 4-6) *UCONN (W, 8-2) *AUSTIN PEAY (L, 6-15) *at #8 Vanderbilt (L, 5-13) #1 ARKANSAS (W, 8-6) at #4 Texas A6M (L, 9-10 [12]) #4 TENNESSEE (W, 9-5) #8 KENTCUKY (L, 5-6) PREW NELSON FRESHMAN YEAR Opp (Res.) *INDIANA (L, 2-11) USC (T, 12-12) SOUTHEASTERN (L, 7-8) at #3 Arkansas (L, 2-7) *vs. South Alabama (W, 6-5) *NORTH ALABAMA (W, 14-1 [7]) at #2 Florida (L, 8-17) TEXAS A6M (L, 5-9) TEXAS A6M (L, 5-9) TEXAS A6M (L, 6-12) *at Alabama (L, 2-4) SAMFORD (W, 13-3 [8]) MISS STATE (L, 10-11) TROY (L, 7-8)	S' AU DEC W L	95 X X	2.0 1.0 1.0 N AP 6.0 4.1 4.0 3.0 3.1 1.2 2.1 3.2 4.1 N AP 1P 1.0 0.2 2.1 1.0 0.2 2.1 1.0 0.2	2 2 2 0 0 1 1 1 1 1 1 1 1 1 1 1 1 1 1 1	0 0 1 1	1 0 1 0 1 0 0 0 0 0 0 0 0 0 0 0 0 0 0 0	2 0 1 0 1 0 1 0 1 0 1 0 1 1 1 1 0 0 0 0	4.76 4.05 4.70 ERA 0.00 1.74 1.88 3.63 4.79 4.84 4.74 4.13 4.13 ERA 54.00 30.86 16.20 12.15 7.59 5.09 6.27 6.05 5.40 6.35 5.92 6.39 6.58	18 18 14 14 NP 75 82 60 60 65 69 40 49 63 72 26 43 30 65 43 30 65 93 29 93 39 39 39 39 39 39 39 39 30 30 30 30 30 30 30 30 30 30 30 30 30
Date 2/19 2/25 3/4 3/8 3/711 3/18 3/23 3/25 4/1 4/4 4/7 4/11 4/16 4/22 4/29 5/7 5/13 2024 - Date 2/18 2/25 3/2 3/10 3/17 3/19 3/26 4/3 4/9 4/16	Opp (Res.) INDIANA (L, 2-11) *USC (W, 12-6) *LIPSCOMB (W, 12-11) at Jacksonville State (W, 6-3) *SOUTHEASTERN (L, 7-8) at #3 Arkansas (L, 3-9) GEORGIA (W, 7-6 [1]) GEORGIA L, 7-24 [8]) at #2 Florida (L, 5-12) at UAB (L, 5-6) TEXAS A&M (W, 10-9) at Georgia Tech (L, 8-12 [10]) *at Alabama (L, 1-6) *MISS STATE (L, 10-11) at #2 South Carolina (W, 9-5) *#1 LSU (W, 12-2 [8]) *at Ole Miss (W, 13-5) REDSHIRT SENIOR YEAR Opp (Res.) EKU (W, 9-1) vs. #10 Virginia (L, 4-6) UCONN (L, 4-8) *AUSTIN PEAY (W, 24-5 [7]) at #8 Vanderbilt (L, 6-9) *vs. South Alabama (W, 2-1) *JAX STATE (W, 13-3 [7] *at UAB (W, 10-4) *ALABAMA STATE (L, 2-3) GEORGIA TECH (W, 12-8) CAMERON KESHO FRESHMAN YEAR Opp (Res.) FLORIDA A&M (W, 18-8)		QS	1.1 4.0 3.0 0.1 13.0 0.1 13.0 2.0 2.0 2.0 12.1 2.0 2.0 2.0 2.0 2.0 2.0 2.0 2.0 2.0 2.0	3 5 6 1 6 0 2 2 5 4 2 0 3 3 3 5 1 1 4 6 2 2 2 5 5 3 1 1 1 1 1 1 1 1 1 1 1 1 1 1 1 1 1	3 3 3 4 4 4 4 1 0 0 0 0 0 0 0 0 0 0 0 0 0 0 0	1 1 1 0 0 0 1 1 1 2 3 3 1 1 4 2 0 0 0 1 1 1 1 3 0 0 1 1 1 1 3 3 0 1 1 1 1	2 4 2 1 3 0 2 3 1 1 1 4 4 6 4 0 5 0 4 7 7 3 4 2 2 0 4 7 7 7 7 7 8 7 8 7 8 7 8 7 8 7 8 7 8 7	1 2 0 0 0 0 0 0 0 0 0 0 0 0 0 0 0 0 0 0	8.44 9.72 9.35 9.26 6.75 6.10 6.26 6.39 5.74 4.95 4.69 4.37 4.18 ERA 3.00 5.00 4.63 5.84 4.70 5.10 5.20 5.20 5.20 5.20 5.20 6	60 13 65 25 25 25 33 32 47 32 55 78 92 90 20 NP 48 46 59 60 17 50 60 17 50 60 17 47 66 30	2024 - Date 2/18 2/24 3/3 3/9 3/16 3/23 3/30 4/5 4/11 2023 - Date 2/19 2/26 3/11 3/17 3/21 3/28 4/2 4/6 4/7 4/15 4/18 4/22 4/23 4/30	at UAB (W, 10-4) ALABAMA STATE (L, 2-3) GEORGIA TECH (W, 12-8) CARSON MYER JUNIOR YEAR Opp (Res.) *EKU (W, 9-1) *vs. #10 Virginia (L, 4-6) *UCONN (W, 8-2) *AUSTIN PEAY (L, 6-15) *at #8 Vanderbilt (L, 5-13) #1 ARKANSAS (W, 8-6) at #4 TENSESEE (W, 9-5) #8 KENTCUKY (L, 5-6) DREW NELSON FRESHMAN YEAR Opp (Res.) *INDIANA (L, 2-11) USC (T, 12-12) SOUTHEASTERN (L, 7-8) at #3 Arkansas (L, 2-7) *vs. South Alabama (W, 6-5) *NORTH ALABAMA (W, 14-1 [7]) at #2 Florida (L, 8-17) TEXAS A&M (L, 5-9) TEXAS A&M (L, 5-9) TEXAS A&M (L, 2-4) SAMFORD (W, 13-3 [8]) MISS STATE (L, 10-11) TROY (L, 7-8) *at #2 South Carolina (L, 7-8)	S' AU	95 X X	2.0 1.0 1.0 1.0 N AP 6.0 4.1 4.0 3.0 3.1 1.2 2.1 3.2 4.1 N AP 1P 0.2 2.2 1.2 4.0 0.2 2.1 1.0 0.2 2.1 1.0 0.2 0.2 0.2 0.2 0.2 0.2 0.2 0.2 0.2 0	2 2 2 0 0 1 1 1 1 1 1 1 1 1 1 1 1 1 1 1	0 0 1 1 ER 0 2 1 4 4 1 1 0 2 ER 4 4 1 1 3 0 0 3 0 0 3 0 0 2 1 1 1	1 0 1 0 CES BB 1 3 4 0 0 2 2 1 3 2 2 CES BB 3 0 1 1 1 1 3 0 3 3 3 0 0 2 1 0 0	2 0 1 0 2 1 1 0 1 0 1 1 0 1 1 0 0 0 0 0	4.76 4.05 4.70 ERA 0.000 1.74 1.88 3.63 4.79 4.84 4.74 4.13 4.13 ERA 54.00 12.15 7.59 5.09 6.27 6.05 5.40 6.35 5.92 6.39 6.58 6.92	18 18 14 14 14 18 14 14 15 16 16 16 16 16 16 16 16 16 16 16 16 16
Date 2/19 2/25 3/4 3/8 3/11 3/18 3/23 3/25 4/1 4/4 4/7 4/11 4/16 4/22 4/29 5/7 5/13 2024 - Date 2/18 2/25 3/2 3/10 3/17 3/19 3/26 4/3 4/9 4/16	Opp (Res.) INDIANA (L, 2-11) *USC (W, 12-6) *LIPSCOMB (W, 12-11) at Jacksonville State (W, 6-3) *SOUTHEASTERN (L, 7-8) at #3 Arkansas (L, 3-9) GEORGIA (W, 7-6 [11]) GEORGIA L, 7-24 [8]) at #2 Florida (L, 5-12) at UAB (L, 5-6) TEXAS AGM (W, 10-9) at Georgia Tech (L, 8-12 [10]) *at Alabama (L, 1-6) *MISS STATE (L, 10-11) at #2 South Carolina (W, 9-5) *#1 LSU (W, 12-2 [8]) *at Ole Miss (W, 13-5) REDSHIRT SENIOR YEAR Opp (Res.) EKU (W, 9-1) vs. #10 Virginia (L, 4-6) UCONN (L, 4-8) *AUSTIN PEAY (W, 24-5 [7]) at #8 Vanderbilt (L, 6-9) *vs. South Alabama (W, 2-1) *JAX STATE (W, 13-3 [7] *at UAB (W, 10-4) *ALABAMA STATE (L, 2-3) GEORGIA TECH (W, 12-8) CAMERON KESHO FRESHMAN YEAR Opp (Res.) FLORIDA AGM (W, 18-8) SOUTHEASTERN (L, 7-8)		QS	1.1 4.0 3.0 0.1 1.3 0.0 2.0 2.0 2.0 4.0 5.0 2.0 2.0 2.0 2.0 2.0 2.0 2.0 2.0 2.0 2	3 5 6 1 6 0 2 2 5 4 2 0 3 3 3 5 1 1 4 6 6 2 2 2 5 5 3 1 1 1 1 1 1 1 1 1 1 1 1 1 1 1 1 1	3 3 3 4 4 4 4 4 1 0 0 0 0 0 0 0 0 0 0 0 0 0 0	1 1 1 0 0 1 1 1 2 3 3 1 1 4 4 2 2 0 0 1 1 1 3 0 0 1 1 1 3 0 0 1 1 1 3 0 0 1 1 1 1	2 4 2 1 3 3 0 2 3 1 1 1 4 4 6 4 0 5 0 4 7 3 4 2 0 4 7 7 7 8 7 8 7 8 7 8 7 8 7 8 7 8 7 8 7	1 2 0 0 0 0 0 0 0 0 0 0 0 0 0 0 0 0 0 0	8.44 9.72 9.35 9.26 6.75 6.10 6.26 6.39 5.74 4.95 4.69 4.37 4.18 ERA 3.00 5.40 5.40 5.40 5.40 5.12 6.14 6.14 6.14 6.14 6.14 6.14 6.14 6.14 6.14 6.14 6.14 6.14 6.15 6.10 6.10 6.10 6.26 6.39 6.30 6	60 13 65 25 25 25 33 32 47 32 55 78 92 90 20 NP 48 46 60 17 50 60 17 74 66 30	2024 - Date 2/18 2/24 3/3 3/9 3/16 3/23 3/30 4/5 4/11 2023 - Date 2/19 2/26 3/11 3/17 3/21 3/28 4/2 4/6 4/7 4/15 4/18 4/22 4/23 4/30 5/7	at UAB (W, 10-4) ALABAMA STATE (L, 2-3) GEORGIA TECH (W, 12-8) CARSON MYER JUNIOR YEAR Opp (Res.) *EKU (W, 9-1) *vs. #10 Virginia (L, 4-6) *UCONN (W, 8-2) *AUSTIN PEAY (L, 6-15) *at #8 Vanderbilt (L, 5-13) #1 ARKANSAS (W, 8-6) at #4 TEXAS AGM (L, 9-10 [12]) #4 TENNESSEE (W, 9-5) #8 KENTCUKY (L, 5-6) DREW NELSON FRESHMAN YEAR Opp (Res.) *INDIANA (L, 2-11) USC (T, 12-12) SOUTHEASTERN (L, 7-8) at #3 Arkansas (L, 2-7) *vs. South Alabama (W, 6-5) *NORTH ALABAMA (W, 14-1 [7]) at #2 Florida (L, 8-17) TEXAS AGM (L, 5-9) TEXAS AGM (L, 5-9) TEXAS AGM (L, 5-9) TEXAS AGM (L, 10-11) TROY (L, 7-8) *at #2 South Carolina (L, 7-8) #1 LSU (W, 12-2 [8])	S' AU DEC W L	BUR	2.0 1.0 1.0 1.0 N AP 6.0 4.1 4.0 3.0 3.1 1.2 2.1 4.1 N AP 1P 0.2 2.2 4.0 7.0 0.2 2.1 1.0 0.2 2.1 1.0 0.2 0.3 0.3 0.3 0.3 0.3 0.3 0.3 0.3 0.3 0.3	2 2 2 0 0 1 1 1 1 1 1 1 1 1 1 1 1 1 1 1	0 0 1 1	1 0 1 0 CES BB 1 3 4 0 0 2 2 1 1 3 2 2 1 1 1 1 1 1 1 1 1 1 1 3 0 0 3 3 3 0 0 2 1 1 0 0 0 0	2 0 1 0 2 1 1 0 0 2 1 1 0 0 0 0 0 3 0 0 1 1 0 0 2 1 1 0 0 1 1 1 1 0 0 0 0 0	4.76 4.05 4.70 ERA 0.000 1.74 1.88 3.63 4.79 4.84 4.74 4.13 4.13 ERA 54.00 12.15 7.59 5.09 6.27 6.05 5.40 6.35 5.92 6.39 6.592 6.39 6.592 6.21	18 18 14 14 14 14 15 16 16 16 17 17 18 18 19 19 19 19 19 19 19 19 19 19 19 19 19
Date 2/19 2/25 3/4 3/8 3/11 3/18 3/23 3/25 4/1 4/4 4/7 4/11 4/16 4/22 4/29 5/7 5/13 2024 - 2/18 2/25 3/2 3/10 3/17 3/19 3/26 4/3 4/9 4/16 2023 - Date 3/1 3/11 3/25	Opp (Res.) INDIANA (L, 2-11) *USC (W, 12-6) *LIPSCOMB (W, 12-11) at Jacksonville State (W, 6-3) *SOUTHEASTERN (L, 7-8) at #3 Arkansas (L, 3-9) GEORGIA (W, 7-6 [11]) GEORGIA L, 7-24 [8]) at #2 Florida (L, 5-12) at UAB (L, 5-6) TEXAS A6M (W, 10-9) at Georgia Tech (L, 8-12 [10]) *at Alabama (L, 1-6) *MISS STATE (L, 10-11) at #2 South Carolina (W, 9-5) *#1 LSU (W, 12-2 [8]) *at Ole Miss (W, 13-5) REDSHIRT SENIOR YEAR Opp (Res.) EKU (W, 9-1) vs. #10 Virginia (L, 4-6) UCONN (L, 4-8) *AUSTIN PEAY (W, 24-5 [7]) at #8 Vanderbilt (L, 6-9) *vs. South Alabama (W, 2-1) *JAX STATE (W, 13-3 [7] *at UAB (W, 10-4) *ALABAMA STATE (L, 2-3) GEORGIA TECH (W, 12-8) CAMERON KESHO FRESHMAN YEAR Opp (Res.) FLORIDA A6M (W, 18-8) SOUTHEASTERN (L, 7-8) GEORGIA (L, 7-24 [8])		QS	1.1 4.0 3.0 0.1 1.1 2.0 2.0 2.0 2.0 2.0 2.0 2.0 2.0 2.0 2.0	3 5 6 1 6 0 2 2 5 4 2 0 3 3 3 5 1 1 4 6 6 2 2 2 5 5 3 1 1 1 4 6 1 1 1 1 1 1 1 1 1 1 1 1 1 1 1	3 3 3 2 4 4 4 4 1 1 0 0 0 0 0 1 1 1 1 2 1 1 0 0 0 0 0 1 1 1 1	11 1 1 0 0 0 1 1 1 3 3 1 1 4 2 0 0 0 1 1 1 3 3 0 1 1 1 3 3 0 1 1 1 1 3 3 0 1 1 1 1	2 4 2 1 3 0 2 3 1 1 1 4 4 6 4 0 5 2 0 4 7 3 4 2 0 0 1 0 0 0 0 0 0 0 0 0 0 0 0 0 0 0 0	1 2 0 0 0 0 0 0 0 0 0 0 0 0 0 0 0 0 0 0	8.44 9.72 9.35 9.26 6.75 6.10 6.26 6.39 5.74 4.95 4.69 4.37 4.18 ERA 3.00 5.40 5.40 5.40 5.40 5.12 6.14 5.00 5.40 5.40 6.39 6	60 13 65 25 25 25 33 32 47 32 55 78 92 90 20 NP 48 46 59 60 17 50 60 74 66 30 NP 10 88 18	2024 - Date 2/18 2/24 3/3 3/9 3/16 3/23 3/30 4/5 4/11 2023 - Date 2/19 2/26 3/11 3/17 3/21 3/28 4/2 4/6 4/7 4/15 4/18 4/22 4/23 4/30 5/7 5/13	at UAB (W, 10-4) ALABAMA STATE (L, 2-3) GEORGIA TECH (W, 12-8) CARSON MYER JUNIOR YEAR Opp (Res.) *EKU (W, 9-1) *vs. #10 Virginia (L, 4-6) *UCONN (W, 8-2) *AUSTIN PEAY (L, 6-15) *at #8 Vanderbilt (L, 5-13) #1 ARKANSAS (W, 8-6) at #4 TEXAS AGM (L, 9-10 [12]) #4 TENNESSEE (W, 9-5) #8 KENTCUKY (L, 5-6) DREW NELSON FRESHMAN YEAR Opp (Res.) *INDIANA (L, 2-11) USC (T, 12-12) SOUTHEASTERN (L, 7-8) at #3 Arkansas (L, 2-7) *vs. South Alabama (W, 6-5) *NORTH ALABAMA (W, 14-1 [7]) at #2 Florida (L, 8-17) TEXAS AGM (L, 5-9) TEXAS AGM (L, 5-9) TEXAS AGM (L, 5-12) *at Alabama (L, 2-4) SAMFORD (W, 13-3 [8]) MISS STATE (L, 10-11) TROY (L, 7-8) #1 LSU (W, 12-2 [8]) at Ole Miss (W, 13-5)	S' AU DEC W L W L - W L - W L - W L W L W W L W W U W W U W W U W W U W W U W W W U	BUR	2.0 1.0 1.0 1.0 N AP 6.0 4.1 4.0 3.0 3.1 1.2 2.1 3.2 4.1 N AP 1.2 2.2 1.2 4.0 7.0 0.2 2.1 1.0 1.2 1.0 0.2 2.1 0.2 2.1 0.2 0.2 0.2 0.2 0.2 0.2 0.2 0.2 0.2 0.2	2 2 2 0 0 1 1 1 1 1 1 1 1 1 1 1 1 1 1 1	0 0 1 1	BB : 1	2 0 1 0 2 1 1 0 0 1 1 1 0 0 0 0 0 3 0 1 0 0 1 1 0 0 1 1 0 0 1 1 0 0 1 1 0 0 1 0 0 1 1 0 0 1 0 0 1 0 0 1 0 0 1 0 0 1 0 0 1 0 0 1 0 0 0 0 0 0 1 0 0 0 0 0 0 1 0 0 0 0 0 0 0 1 0 0 0 0 0 0 0 1 0	4.76 4.05 4.70 ERA 0.000 1.74 1.88 3.63 4.79 4.84 4.74 4.13 4.13 ERA 54.00 30.86 16.20 12.15 7.59 5.09 6.27 6.05 5.40 6.35 5.92 6.39 6.58 6.92 6.21 5.81	18 18 14 14 NP 75 82 60 69 40 49 63 72 NP 32 26 43 30 65 93 29 9 39 39 39 39 39 40 40 41 41 41 41 41 41 41 41 41 41
Date 2/19 2/25 3/4 3/8 3/11 3/18 3/23 3/25 4/1 4/4 4/7 4/11 4/16 4/22 4/29 5/7 5/13 2024- Date 2/18 2/25 3/2 3/10 3/17 3/19 3/26 4/3 4/9 4/16 2023- Date 3/1 3/11 3/25 4/30	Opp (Res.) INDIANA (L, 2-11) *USC (W, 12-6) *LIPSCOMB (W, 12-11) at Jacksonville State (W, 6-3) *SOUTHEASTERN (L, 7-8) at #3 Arkansas (L, 3-9) GEORGIA (W, 7-6 [11]) GEORGIA L, 7-24 [8]) at #2 Florida (L, 5-12) at UAB (L, 5-6) TEXAS AGM (W, 10-9) at Georgia Tech (L, 8-12 [10]) *at Alabama (L, 1-6) *MISS STATE (L, 10-11) at #2 South Carolina (W, 9-5) *#1 LSU (W, 12-2 [8]) *at Ole Miss (W, 13-5) REDSHIRT SENIOR YEAR Opp (Res.) EKU (W, 9-1) vs. #10 Virginia (L, 4-6) UCONN (L, 4-8) *AUSTIN PEAY (W, 24-5 [7]) at #8 Vanderbilt (L, 6-9) *vs. South Alabama (W, 2-1) *JAX STATE (W, 13-3 [7] *at UAB (W, 10-4) *ALABAMA STATE (L, 2-3) GEORGIA TECH (W, 12-8) CAMERON KESHO FRESHMAN YEAR Opp (Res.) FLORIDA AGM (W, 18-8) SOUTHEASTERN (L, 7-8)		QS	1.1 4.0 3.0 0.1 1.1 2.0 2.0 2.0 2.0 2.0 2.0 2.0 2.0 2.0 2.0	3 5 6 1 6 0 2 2 5 4 2 0 3 3 3 5 1 1 4 6 6 2 2 2 5 5 3 1 1 1 4 6 1 1 1 1 1 1 1 1 1 1 1 1 1 1 1	3 3 3 4 4 4 4 4 1 0 0 0 0 0 0 0 0 0 0 0 0 0 0	11 1 1 0 0 0 1 1 1 3 3 1 1 4 2 0 0 0 1 1 1 3 3 0 1 1 1 3 3 0 1 1 1 1 3 3 0 1 1 1 1	2 4 2 1 3 3 0 2 3 1 1 1 4 4 6 4 0 5 0 4 7 3 4 2 0 4 7 7 7 8 7 8 7 8 7 8 7 8 7 8 7 8 7 8 7	1 2 0 0 0 0 0 0 0 0 0 0 0 0 0 0 0 0 0 0	8.44 9.72 9.35 9.26 6.75 6.10 6.26 6.39 5.74 4.95 4.69 4.37 4.18 ERA 3.00 5.40 5.40 5.40 5.40 5.12 6.14 6.14 6.14 6.14 6.14 6.14 6.14 6.14 6.14 6.14 6.14 6.14 6.15 6.10 6.10 6.10 6.26 6.39 6.30 6	60 13 65 25 25 25 33 32 47 32 55 78 92 90 20 NP 48 46 60 17 50 60 17 74 66 30	2024 - Date 2/18 2/24 3/3 3/9 3/16 3/23 3/30 4/5 4/11 2023 - Date 2/19 2/26 3/11 3/17 3/21 3/28 4/2 4/6 4/7 4/15 4/18 4/22 4/23 4/30 5/7	at UAB (W, 10-4) ALABAMA STATE (L, 2-3) GEORGIA TECH (W, 12-8) CARSON MYER JUNIOR YEAR Opp (Res.) *EKU (W, 9-1) *vs. #10 Virginia (L, 4-6) *UCONN (W, 8-2) *AUSTIN PEAY (L, 6-15) *at #8 Vanderbilt (L, 5-13) #1 ARKANSAS (W, 8-6) at #4 TEXAS AGM (L, 9-10 [12]) #4 TENNESSEE (W, 9-5) #8 KENTCUKY (L, 5-6) DREW NELSON FRESHMAN YEAR Opp (Res.) *INDIANA (L, 2-11) USC (T, 12-12) SOUTHEASTERN (L, 7-8) at #3 Arkansas (L, 2-7) *vs. South Alabama (W, 6-5) *NORTH ALABAMA (W, 14-1 [7]) at #2 Florida (L, 8-17) TEXAS AGM (L, 5-9) TEXAS AGM (L, 5-9) TEXAS AGM (L, 5-9) TEXAS AGM (L, 10-11) TROY (L, 7-8) *at #2 South Carolina (L, 7-8) #1 LSU (W, 12-2 [8])	S' AU DEC W L	BUR	2.0 1.0 1.0 1.0 N AP 6.0 4.1 4.0 3.0 3.1 1.2 2.1 4.1 N AP 1P 0.2 2.2 4.0 7.0 0.2 2.1 1.0 0.2 2.1 1.0 0.2 0.3 0.3 0.3 0.3 0.3 0.3 0.3 0.3 0.3 0.3	2 2 2 0 0 1 1 1 1 1 1 1 1 1 1 1 1 1 1 1	0 0 1 1	BB : 1	2 0 1 0 2 1 1 0 0 1 1 1 0 0 0 0 0 3 0 1 0 0 1 1 0 0 1 1 0 0 1 1 0 0 1 1 0 0 1 0 0 1 1 0 0 1 0 0 1 0 0 1 0 0 1 0 0 1 0 0 1 0 0 1 0 0 0 0 0 0 1 0 0 0 0 0 0 1 0 0 0 0 0 0 0 1 0 0 0 0 0 0 0 1 0	4.76 4.05 4.70 ERA 0.000 1.74 1.88 3.63 4.79 4.84 4.74 4.13 4.13 ERA 54.00 30.86 16.20 12.15 7.59 5.09 6.27 6.05 5.40 6.35 5.92 6.39 6.58 6.92 6.21 5.81	18 18 14 14 NP 75 82 60 69 40 49 63 72 NP 32 26 43 30 65 93 29 9 39 39 39 39 39 40 40 41 41 41 41 41 41 41 41 41 41

2024 AUBURN BASEBALL GAME NOTES

5/24	vs. Vanderbilt (L, 4-6)	-	-	1.0	2	0	0	0	1	0	6.34	19	
2024	- SOPHOMORE YEAR												
Date	Opp (Res.)	DEC	QS	ΙP	Н	R	ER	BB	50	HR	ERA	NP	
3/10	AUSTIN PEAY (W, 24-5 [7])	-	-	0.2	1	0	0	1	1	0	0.00	22	
4/16	GEORGIA TECH (W, 12-8)	-	-	1.0	1	0	0	0	2	0	0.00	15	

ALEX PETROVIC'S AUBURN APPEARANCES

2024 -	FRESHMAN YEAR											
Date	Opp (Res.)	DEC	QS	ΙP	Н	R	ER	BB	SO	HR	ERA	NP
3/9	AUSTIN PEAY (L, 6-15)	-	-	1.0	1	1	0	1	2	0	0.00	26
3/19	vs. South Alabama (W, 2-1)	-	-	3.0	1	1	1	0	4	1	2.25	37
3/26	JAX STATE (W, 13-3 [7]	-	-	1.0	2	0	0	1	3	0	1.80	30
3/29	at #4 Texas A&M (L, 8-12)	-	-	1.1	5	2	2	0	2	2	4.26	46
4/3	at UAB (W, 10-4)	-	-	1.1	0	0	0	0	2	0	3.52	21
4/7	#4 TENNESSEE (L, 5-19 [7])	-	-	1.2	4	3	3	0	2	2	5.79	32
4/13	#8 KENTUCKY (L, 8-13)	-	-	1.2	1	1	1	1	2	0	5.73	30

BEN SCHORR'S AUBURN APPEARANCES

2024 - REDSHIRT JUNIOR YEAR												
Date	Opp (Res.)	DEC	QS	ΙP	Н	R	ER	BB	50	HR	ERA	NP
3/10	AUSTIN PEAY (W, 24-5 [7])	-	-	0.1	0	0	0	0	1	0	0.00	3
3/29	at #4 Texas A&M (L, 8-12)	-	-	0.2	0	0	0	0	0	0	0.00	5
3/30	at #4 Texas A&M (L, 9-10 [12])	L	-	1.1	2	1	1	0	1	0	3.86	20
4/6	#4 TENNESSEE (L, 2-12 [7])	-	-	0.1	0	0	0	0	0	0	3.37	5
4/7	#4 TENNESSEE (L, 5-19 [7])	-	-	0.1	0	0	0	0	0	0	3.00	5
4/12	#8 KENTUCKY (L, 1-9)	-	-	0.1	1	1	1	0	0	1	5.40	11
4/13	#8 KENtUCKY (L, 8-13)	-	-	0.1	2	2	2	1	0	1	9.82	19

CAM TILLY'S AUBURN APPEARANCES

2024 - FRESHMAN YEAR												
Date	Opp (Res.)	DEC	QS	ΙP	Н	R	ER	BB	SO	HR	ERA	NP
2/16	EKU (W, 17-6 [7])	-	-	1.0	2	1	1	0	0	0	9.00	10
2/20	UAB (W, 7-2)	-	-	1.0	0	0	0	0	1	0	4.50	7
2/23	vs. #18 Iowa (W, 7-5)	W	-	2.0	1	0	0	0	3	0	2.25	29
3/3	UCONN (W, 8-2)	W	-	4.0	3	1	1	1	2	0	2.25	49
3/10	AUSTIN PEAY (W, 24-5 [7])	W	-	2.1	1	1	1	0	1	0	2.61	37
3/16	at #8 Vanderbilt (L, 5-13)	-	-	1.2	6	7	7	3	2	0	7.50	49
3/21	#1 ARKANSAS (I, 0-1)	-	-	2.2	0	0	0	1	2	0	6.14	45
3/29	at #4 Texas A&M (L, 8-12)	-	-	0.1	2	4	3	1	0	1	7.80	21
3/30	at #4 Texas A&M (L, 9-10 [12])	-	-	1.0	0	0	0	2	2	0	7.31	25
4/7	#4 TENNESSEE (L, 5-19 [7])	-	-	1.0	1	0	0	1	2	0	6.88	31
4/13	#8 KENTUCKY (L, 8-13)	-	-	0.2	2	4	4	2	0	0	8.66	26

DYLAN WATTS' AUBURN APPEARANCES

<u> 2024 - </u>	- SOPHOMORE YEAR												
Date	Opp (Res.)	DEC	QS	ΙP	Н	R	ER	BB	SO	HR	ERA	NP	
2/20	UAB (W, 7-2)	-	-	1.0	2	1	1	1	0	0	9.00	16	
2/27	SAMFORD (W, 12-3)	-	-	1.2	0	0	0	0	1	0	3.38	19	
3/6	AIR FORCE (W, 8-4)	-	-	1.0	1	1	1	0	2	0	4.91	22	
3/9	AUSTIN PEAY (L, 6-15)	-	-	2.1	6	3	0	0	4	0	3.00	45	
3/16	at #8 Vanderbilt (L, 5-13)	-	-	2.1	4	2	2	0	2	0	4.32	38	
3/19	vs. South Alabama (W, 2-1)	S	-	1.0	1	0	0	0	1	0	3.86	12	
3/26	JAX STATE (W, 13-3 [7]	-	-	1.0	0	0	0	0	2	0	3.48	15	
3/28	at #4 Texas A&M (L, 7-9)	-	-	2.2	1	0	0	0	3	0	2.77	31	
4/5	*#4 TENNESSEE (W, 9-5)	-	-	1.1	6	5	5	0	3	2	5.65	30	
4/11	*#8 KENTUCKY (L, 5-6)	-	-	2.1	5	4	2	1	1	0	5.94	63	





SUPERLATIVES AND MISCELLANEOUS NOTES

STARTS BY POSITION											
STARTING PITCH	ER										
Chase Allsup	8	4-4									
Joseph Gonzalez	7	4-3									
Conner McBride	7	4-3									
Christian Herberh		4-1									
Carson Myers	5	2-3									
Dylan Watts	2	1-1									
Tanner Bauman	1	0-1									
Will Cannon	1	0-1									
CATCHER											
lke Irish	24	15-9									
Cale Stricklin	7	2-5									
Carter Wright	5	2-3									
FIRST BASE											
Cooper McMurray	36	19-17									
SECOND BASE		43.0									
Javon Hernandez	22	13-9									
Deric Fabian	7	4-3									
Caden Green	6	2-4									
Eric Guevara	1	0-1									
THIRD BASE											
Deric Fabian	19	10-9									
Gavin Miller	7	4-3									
Eric Guevara	6	3-3									
Caden Green	4	2-2									
SHORTSTOP											
Cooper Weiss	35	18-17									
Caden Green	1	1-0									
LEFT FIELD											
Mason Maners	31	17-14									
Cade Belyeu	4	2-2									
Bobby Peirce	1	0-1									
CENTER FIELD											
Chris Stanfield	35	18-17									
Cade Belyeu	1	1-0									
caac Beryea	•	. 0									
RIGHT FIELD											
Bobby Peirce	27	16-11									
Cade Belyeu	4	0-4									
lke Irish	4	2-2									
Cole Edwards	1	1-0									
DESIGNATED HIT	TER										
Christian Hall	20	12-8									
Gavin Miller	5	2-3									
Ike Irish	4	1-3									
Carter Wright	3	1-2									
Cole Edwards	2	2-0									
Mason Maners	2	1-1									

2024 AUBURN & OPPONENT HIGHS												
TEAM BATTING	AUBURN	OPPONENT										
Runs in a game	24, vs. APSU [7] (3/10)	19, Tennessee (4/7)										
Runs in an inning	8, two times	7, Tennessee [2nd] (4/7)										
Most Hits in a game	17, at Texas A&M (3/30)	17, Vandy (3/16-17))										
Fewest Hits in a game	3. two times	3, EKU (2/18)										
Hits in an inning	7, at UAB [8th] (4/3)	5, WSU [5th] (2/24)										
2B in a game	7, vs. APSU (3/10)	6, Tennessee (4/7)										
3B in a game	2, two times	1, five times										
HR in a game	4, two times	6, three times										
SB in a game	6, vs. EKU (2/18)	6, UConn (3/2-Gm 2)										
LOB in a game	14, two times	15, two times										
K in a game	17, vs. Arkansas (3/21)	14, two times										
BB in a game	16, vs. WSU (2/24)	9, two times										
TEAM PITCHING	AUBURN	OPPONENT										
K in a game	14, two times	17, Arkansas (3/21)										
BB in a game	9, three times	16, WSU (2/24)										
Pitchers used	8, at Texas A&M (3/30)	9, two times										
Total Quality Starts	3	5										
TEAM FIELDING	AUBURN	OPPONENT										
Errors in a game	7, vs. APSU (3/9)	3, two times										
DP turned in a game	3, vs. EKU (2/17)	2. two times										
DP turrieu iii a garrie	3, VS. EKU (2/1/)	z, two times										
IND. BATTING	AUBURN	OPPONENT										
Hits in a game	4, two times	4, four times										
Runs in a game	4, three times	4, three times										
2B in a game	3, McMurray vs. APSU (3/10)	2, three times										
3B in a game	1, eight times	1, five times										
HR in a game	2, three times	2, six times										
RBI in a game	6, McMurray vs. WSU (2/24)	7, Stark [UT] (4/7)										
XBH in a game	4, McMurray vs. APSU (3/10)	3, two times										
SB in a game	4, Weiss two times	3, Tammaro [UConn] (3/2-Gm 2)										
BB in a game	4, Weiss vs. Samford (2/27)	3, six times										
HBP in a game	2, three times	2, three times										
K in a game	4, four times	4, Bargo [UT] (4/5)										
Hitting Streak	16, Irish (3/9-4/5)	3, 26 times										
Consec. G w/HR	4, Irish (3/23-29)	3, three times										
IND. PITCHING	AUBURN											
K by a starter	8, Myers vs. EKU (2/18)	12, Smight [ARK] (3/21)										
K by a reliever	6, two times	6, two times										
BB by a starter	4, Myers vs. UConn (3/3)	5, two times										
BB by a reliever	3, five times	4, Lawson [EKU] (2/16)										
IP by a starter	6.0, three times	7.0, four times										
IP by a reliever	4.2, McBride vs. UK (4/12)	5.1, Van Emon [Uconn] (3/2-Gm 2)										
MISCELLANEOUS	AUBURN											
Biggest comeback win	4, vs. Arkansas (3/23)											
Biggest blown lead loss	7, vs. Kentucky (4/13)											
Largest margin of victo												
Largest margin of defeat	at 14, vs. Tennessee (4/7)											
Longest game, Time	4:46, at Texas A&M (3/30)											
Longost gamo Timo (Q	inn) 2,26 vs Kontucky (4 /12)											

STARTS BY	ORD	ER
LEADOFF		
Cooper Weiss Mason Maners Javon Hernandez	24 9 3	12-12 4-5 3-0
and spot lke Irish Cooper Weiss Mason Maners Deric Fabian Cooper McMurray Christian Hall	20 8 3 2 2	10-10 3-5 3-0 2-0 0-2 1-0
aRD SPOT Bobby Peirce Ike Irish Cooper McMurray Deric Fabian Gavin Miller	17 12 5 1	10-7 8-4 1-4 0-1 0-1
CLEANUP Cooper McMurray Bobby Peirce Gavin Miller Chris Stanfield Cade Belyeu Christian Hall Mason Maners	22 5 4 2 1 1	12-10 4-1 2-2 0-2 1-0 0-1 0-1
chris Stanfield Deric Fabian Cooper McMurray Bobby Peirce Mason Maners Cade Belyeu Christian Hall Javon Hernandez Gavin Miller Carter Wright	10 9 7 3 2 1 1 1 1	4-6 6-3 6-1 1-2 0-2 0-1 0-1 1-0
Christian Hall Chris Stanfield Mason Maners Carter Wright Cade Belyeu Javon Hernandez Gavin Miller Deric Fabian Eric Guevara Bobby Peirce	10 7 6 4 2 2 2 1 1	6-4 5-2 3-3 2-2 0-2 1-1 0-2 0-1 1-0
Chris Stanfield Deric Fabian Mason Maners Cade Belyeu Christian Hall Cooper Weiss Carter Wright Cole Edwards Javon Hernandez Gavin Miller Bobby Peirce	11 5 3 3 2 1 1 1	7-4 1-4 2-3 1-2 2-1 3-0 0-2 1-0 1-0 1-0
Mason Maners Eric Guevara Christian Hall Chris Stanfield Caden Green Cade Belyeu Cole Edwards Deric Fabian Javon Hernandez Gavin Miller Bobby Peirce Cale Stricklin Carter Wright	7 5 4 4 3 2 2 2 2 2 1 1	6-1 2-3 3-1 1-3 0-3 1-1 2-0 1-1 1-1 1-1 0-1 1-0 0-1
gth Spot Javon Hernandez Caden Green Deric Fabian Cale Stricklin Eric Guevara Gavin Miller Chris Stanfield	13 8 6 6 1 1	7-6 5-3 4-2 1-5 0-1 1-0



12, at Texas A&M (3/30)

6,138, vs. Troy (3/12)

5,566, vs. Tennessee (4/6)

6,664, at Texas A&M (3/29)

Longest game, Time (9 inn) 3:36, vs. Kentucky (4/13) Shortest game, Time (9 inn) 2:11, vs. UConn (3/2 - Gm 1)

Longest game, Innings

Largest crowd, Home

Largest crowd, Road

Largest crowd, Neutral



PITCHING NOTES

2024 BULLPEN BY NU	IMRERS
Total App	122
Saves/Opp	5/5
IR/IRS	86/33
BA Against	.272
ERA	5.54
SAV	FS/NPP
John Armstrong	2/2
Will Cannon	1/1
Christian Herberholz	1/1
Dylan Watts	1/1
INHERITED RUNNERS/	SCORED
John Armstrong	10/5
Tanner Bauman	15/2
Will Cannon	2/1
Parker Carlson	10/3
Zach Crotchfet	5/3
Griffin Graves	2/2
Christian Herberholz	4/4
Konner Keplinger	2/0
Hayden Murphy	3/1
Carson Myers	4/2
Drew Nelson	1/1
Alex Petrovic	4/3
Ben Schorr	9/2
Cam Tilly	3/1
Dylan Watts	12/3
1ST BATTER FACED/R	ETIRED
Chase Allsup	1/0
John Armstrong	13/8
Tanner Bauman	14/12
Will Cannon	10/6
Parker Carlson	13/11
Konner Copeland	1/1
Zach Crotchfelt	7/2
Joseph Gonzalez	1/0
Griffin Graves	4/2
Christian Herberholz	5/1
Konner Keplinger	2/2
Cameron Keshock	3/3
Conner McBride	1/1
Hayden Murphy	8/5
Carson Myers	4/2
Drew Nelson	2/1
Alex Petrovic	7/4
Ben Schorr	7/5
Cam Tilly	11/8
Dylan Watts	8/6
REL	IEF ERA
Drew Nelson	0.00
John Armstrong	2.70
Dylan Watts	2.77
Carson Myers	3.00
Conner McBride	3.86
Parker Carlson	4.41
Will Cannon	4.70
Hayden Murphy	4.70
Alex Petrovic	5.73
Tanner Bauman	6.00
Zach Crotchfelt	6.14
Griffin Graves	6.23
Christian Herberholz	7.36
Chase Allsup	7.71
Cam Tilly	8.66
Ben Schorr	9.82

2024 Auburn Baseball	
Team Game-by-Game for Auburn (as of Apr 17, 2024	1)
Pitching (All games)	

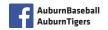
Date	Opponent	ip	h	Г	er	bb	S0	2b	3b	hr	wp	bk	hbp	dp.	ibb	score	w-l	SV	ега
Feb 16	EKU	7.0	7	6	4	0	6	1	0	2	1	0	0	1	0	17-6	1-0	0	5.14
Feb 17	EKU	9.0	4	1	0	6	9	2	0	0	1	0	2	3	0	6-1	2-0	0	2.25
Feb 18	EKU	9.0	3	1	1	2	14	0	1	0	0	0	0	0	0	9-1	3-0	1	1.80
Feb 20	UAB	9.0	6	2	2	3	11	0	0	0	0	0	1	0	0	7-2	4-0	1	1.85
Feb 23	vs lowa	9.0	9	5	5	3	12	1	1	1	1	0	1	0	0	7-5	5-0	1	2.51
Feb 24	vs Wichita State	7.0	10	8	8	5	6	2	0	1	3	0	5	1	0	19-8	6-0	1	3.60
Feb 25	vs Virginia	9.0	11	6	6	3	8	3	0	0	1	0	2	0	0	4-6	6-1	1	3.97
Feb 27	SAMFORD	9.0	4	3	2	2	7	1	0	0	1	0	0	0	0	12-3	7-1	1	3.71
Mar 02	UCONN	9.0	6	1	1	3	8	2	0	1	1	0	1	2	0	8-1	8-1	2	3.39
Mar 02	UCONN	9.0	12	8	8	3	12	1	0	2	2	0	1	0	0	4-8	8-2	2	3.87
Mar 03	UCONN	9.0	7	2	2	7	3	1	0	1	0	0	0	2	0	8-2	9-2	2	3.69
Mar 06	AIR FORCE	9.0	12	4	4	1	11	3	0	1	0	1	2	0	0	8-4	10-2	2	3.72
Mar 08	AUSTIN PEAY	9.0	9	6	6	3	11	0	0	1	1	0	1	0	0	7-6	11-2	2	3.90
Mar 09	AUSTIN PEAY	9.0	16	15	8	9	10	4	0	2	0	0	3	0	0	6-15	11-3	2	4.20
Mar 10	AUSTIN PEAY	7.0	6	5	4	5	8	1	0	1	3	0	2	0	0	24-5	12-3	2	4.26
Mar 12	vs Troy	9.0	4	2	2	3	9	0	0	2	0	0	1	1	0	8-2	13-3	2	4.11
*Mar 15	at Vanderbilt	7.2	13	11	10	5	8	2	1	1	3	0	0	0	0	1-11	13-4	2	4.51
*Mar 16	at Vanderbilt	8.0	17	13	13	7	8	4	1	1	3	0	3	0	0	5-13	13-5	2	5.04
*Mar 17	at Vanderbilt	8.0	17	9	7	5	5	2	0	0	0	0	2	1	0	6-9	13-6	2	5.18
Mar 19	vs South Alabama	9.0	5	1	1	1	13	2	0	1	0	0	0	0	0	2-1	14-6	3	4.96
*Mar 21	ARKANSAS	9.0	6	1	1	3	8	0	0	1	2	0	2	2	0	0-1	14-7	3	4.76
*Mar 22	ARKANSAS	9.0	8	6	4	2	11	0	0	2	0	0	2	1	0	5-6	14-8	3	4.72
*Mar 23	ARKANSAS	9.0	10	6	6	5	7	2	1	1	0	0	2	0	0	8-6	15-8	4	4.78
Mar 26	JACKSONVILLE ST	7.0	7	3	3	4	14	2	0	1	0	0	0	0	0	13-3	16-8	4	4.75
*Mar 28	at Texas A&M	8.0	10	9	9	5	8	3	0	2	0	0	2	0	0	7-9	16-9	4	4.95
*Mar 29	at Texas A&M	8.0	16	12	.10	3	9	5	0	5	0	0	0	0	0	8-12	16-10	4	5.18
*Mar 30	at Texas A&M	11.1	16	10	8	9	9	3	0	2	0	0	1	2	1	9-10	16-11	4	5.24
Apr 03	at UAB	9.0	6	4	4	5	11	1	0	0	2	0	1	1	0	10-4	17-11	4	5.19
*Apr 05	TENNESSEE	9.0	10	5	5	4	13	2	0	2	1	0	0	1	0	9-5	18-11	5	5.18
*Apr 06	TENNESSEE	7.0	13	12	12	5	6	3	0	6	1	0	0	0	0	2-12	18-12	5	5.46
*Apr 07	TENNESSEE	7.0	16	19	18	7	7	6	0	6	1	0	4	1	0	5-19	18-13	5	5.93
Apr 09	ALABAMA STATE	9.0	8	3	2	2	9	1	0	2	1	0	0	1	0	2-3	18-14	5	5.80
*Apr 11	KENTUCKY	9.0	10	6	4	3	3	3	0	1	0	0	1	0	0	5-6	18-15	5	5.74
*Apr 12	KENTUCKY	9.0	14	9	9	2	9	3	0	6	2	0	2	0	0	1-9	18-16	5	5.85
*Apr 13	KENTUCKY	9.0	13	13	13	9	9	2	0	4	1	0	0	0	0	8-13	18-17	5	6.06
Apr 16	GEROGIA TECH	9.0	10	8	8	3	10	1	0	2	1	0	0	0	0	12-8	19-17	5	6.12
Totals	32.1001/112011	309.0			210	_	322	69	5	61	33	1	44	20	_		19-17	5	6.12
101010		300.0	301		- 10		722	00	٠	٠.	00			20			. 0 . 1	•	J.12

AUBURN STARTING PITCHER BREAKDOWN

Starter	GS	Quality Starts	Run Support	RS/ Start	Auburn Record
Allsup	8	2	26	3.3	4-4
Gonzalez	7		34	4.9	4-3
McBride	7		24	3.4	4-3
Herberholz	5		16	3.2	4-1
Myers	5	1	18	3.6	2-3
Watts	2		5	2.5	1-1
Bauman	1		7	7.0	0-1
Cannon	1		3	3.0	0-1

Auburn Ov	erall Rar	kings	Auburn SEC-Only Rankings
Category	Rank	No.	Category Rank No.
ERA	13th	6.12	ERA 14th 9.07
Орр ВА	14th	.282	Opp BA 14th .339
Hits Allowed	14th	351	Hits Allowed 14th 189
Walks	10th	147	Walks 12th 74
Strikeouts	T-12th	322	Strikeouts 14th 120

AUBURN PITCHING BREAKDOWN																						
	W-L	ERA	IP	Н	R	ER	ВВ	K	HR	AVG		W-L	ERA	IP	Н	R	ER	ВВ	K	HR	AVG	
STARTERS	8-9	6.87	133.2	161	113	102	56	117	31	.295	HOME	14-10	5.55	206.0	217	145	127	93	216	45	.267	
RELIEVERS	11-8	5.54	175.1	190	122	108	91	205	30	.272	ROAD	1-6	9.15	60.0	95	68	61	39	58	11	.351	
TOTALS	19-17	6.12	309.0	351	235	210	147	322	61	.282	NEUT.	4-1	4.60	43.0	39	22	22	15	48	5	.244	



Cameron Keshock 11.57 Konner Copeland 18.00





HITTING NOTES

202	4 N	4UL	JI-	ніт	GAMES
	2	3	4	5+	Total
Cooper McMurray	9	3	1	-	13
Cooper Weiss	8	5	-	-	13
lke İrish	7	4	1	-	12
Chris Stanfield	9	1	-	-	10
Mason Maners	8	1	-	-	9
Deric Fabian	5	2	-	-	7
Bobby Peirce	3	2	-	-	5
Javon Hernandez	2	1	-	-	3
Christian Hall	3	-	-	-	3
Gavin Miller	3	-	-	-	3
Carter Wright	3	-	-	-	3
Cade Belyeu	1	-	-	-	1
Eric Guevara	-	1	-	-	1
Cale Stricklin	1	-	-	-	1

CAREER AUBUR	NΝ	1UL	TI-	HIT	GAMES
	2	3	4	5+	Total
lke Irish	25	12	3	-	40
Bobby Peirce	20	10	1	1	32
Chris Stanfield	20	2	-	-	22
Cooper McMurray	14	5	1	-	20
Cooper Weiss	8	5	-	-	13
Mason Maners	8	1	-	-	9
Deric Fabian	5	2	-	-	7
Caden Green	7	-	-	-	7
Gavin Miller	4	-	-	-	4
Carter Wright	4	-	-	-	4
Javon Hernandez	2	1	-	-	3
Christian Hall	3	-	-	-	3
Cade Belyeu	1	-	-	-	1
Eric Guevara	-	1	-	-	1
Cale Stricklin	1	-	-	-	1

202	4 N	4UL	TI-	RBI	GAMES
	2	3	4	5+	Total
Cooper McMurray	6	5	3	1	15
lke Irish	6	3	2	1	12
Cooper Weiss	4	2	2	-	8
Deric Fabian	2	4	1	-	7
Bobby Peirce	1	4	-	-	5
Christian Hall	3	1	-	-	4
Mason Maners	1	2	-	-	3
Cade Belyeu	1	1	-	-	2
Eric Guevara	1	1	-	-	2
Cale Stricklin	2	-	-	-	2
Caden Green	1	-	-	-	1
Javon Hernandez	1	-	-	-	1
Gavin Miller	-	-	-	1	1
Chris Stanfield	-	-	1	-	1
Carter Wright	1	-	-	-	1

CAREER AUBUR	N N	1UL	TI-	RBI	GAMES
	2	3	4	5+	Total
Cooper McMurray	13	9	4	3	29
lke Irish	15	6	3	2	26
Bobby Peirce	9	8	-	-	17
Cooper Weiss	4	2	2	-	8
Deric Fabian	2	4	1	-	7
Chris Stanfield	6	-	1	-	7
Caden Green	4	1	-	-	5
Christian Hall	3	1	-	-	4
Mason Maners	1	2	-	-	3
Carter Wright	3	-	-	-	3
Cade Belyeu	1	1	-	-	2
Eric Guevara	1	1	-	-	2
Gavin Miller	1	-	-	1	2
Cale Stricklin	2	-	-	-	2
Javon Hernandez	1	-	-	-	1

CAREE	RAUB	URN STARTS
Ca	reer	Consec.
Bobby Peirce	113	-
lke Irish	90	-
Cooper McMurray	77	70
Chris Stanfield	75	7
Caden Green	59	-
Cooper Weiss	35	20
Mason Maners	33	-
Deric Fabian	26	4
Javon Hernandez	22	-
Christian Hall	20	2
Gavin Miller	16	-
Carter Wright	15	-
Cade Belyeu	9	2
Eric Guevara	7	3
Cale Stricklin	7	4
Cole Edwards	3	1

TEAM NOTES							
	Auburn Ove	erall SEC R	lankings	Τ	Auburn S	EC-Only Ra	nkings
	Category	Rank	No.		Category	Rank	No.
	Avg.	9th	.279		Avg.	7th	.261
	Hits	11th	325	Т	Hits	T-8th	131
	2B	T-7th	64	Т	2B	T-8th	26
	HR	T-5th	61	Т	HR	T-11th	18
	BB	7th	202	ı	BB	11th	57

		2024 AUBURN HON	AE BIING			
No.	Plaver (#)	Opponent (Date)		Ou	ts Inn.	Pitcher
1	Chris Stanfield (1)	EKU (2/16)	2	2	1	Milburn (L)
2	Ike Irish (1)	EKU (2/16)	0	2	4	Lawson (R)
3	Cooper McMurray (1)	EKU (2/17)	1	2	3	Hall (L)
4	Bobby Peirce (1)	EKU (2/17)	0	1	8	Walton (R)
5	Christian Hall (1)	EKU (2/18)	1	1	2	Yates (R)
6	Ike Irish (2)	UAB (2/20)	0	0	3	Shelton (R)
7	Mason Maners (1)	lowa (2/23)	0	0	7	Whitlock (R)
8 9	Bobby Peirce (2)	lowa (2/23)	1 0	2	7 8	Whitlock (R)
10	Christian Hall (2) Cooper McMurray (2)	lowa (2/23)	3	0	1	Voelker (R) LaPour (R)
11	Bobby Peirce (3)	Wichita State (2/24)	1	1	2	LaPour (R)
12	Deric Fabian (1)	Virginia (2/25)	Ö	i	8	Tonas (L)
13	Cooper McMurray (3)	Samford (2/27)	1	1	1	Malone (R)
14	Christian Hall (3)	Samford (2/27)	2	1	3	Flood (R)
15	Mason Maners (2)	Samford (2/27)	0	1	7	Manley (R)
16	Cooper Weiss (1)	UConn (3/2 - Gm 1)	0	0	3	Coe (L)
17	Bobby Peirce (4)	UConn (3/2 - Gm 1)	1	1	5	Ellisen (R)
18	Ike Irish (3)	UConn (3/2 - Gm 2)	0	1	1	Cooke (R)
19	Cooper McMurray (4)	UConn (3/2 - Gm 2)	1	1	1	Cooke (R)
20	Deric Fabian (2)	UConn (3/3)	2	2	1	Quigley (R)
21	Ike Irish (4)	UConn (3/3)	1	2	6	Carrea (R)
22	Ike Irish (5)	UConn (3/3)	1	2	8	Sullivan (R)
23	Cooper Weiss (2)	Air Force (3/6)	1	1	2	Davidson (R)
24	Deric Fabian (3)	Air Force (3/6)	1	0	3	Dillinger (L)
25	Deric Fabian (4)	Air Force (3/6)	0	1	6	Hebenstreit (L)
26	Christian Hall (4)	Austin Peay (3/8)	0	2	8 9	Hampu (R)
27 28	Mason Maners (3)	Austin Peay (3/8)	0 1	0	1	Hampu (R) Devine (R)
29	Cooper Weiss (3) Ike Irish (6)	Austin Peay (3/9) Austin Peay (3/9)	1	0		Merriweather (L)
30	Deric Fabian (5)	Austin Peay (3/10)	1	1	2	Robinson (L)
31	Cooper McMurray (5)		i	2	3	Holt (L)
32	Gavin Miller (1)	Austin Peay (3/10)	3	2	5	Scott (L)
33	Cade Belyeu (1)	Austin Peay (3/10)	1	0	6	Oak (R)
34	Caden Green (1)	Troy (3/12)	0	1	7	Schmidt (R)
35	Cooper McMurray (6)	Troy (3/12)	1	1	8	Piperakis (L)
36	Cooper McMurray (7)	Vanderbilt (3/16)	0	0		Cunningham (R)
37	Cooper McMurray (8)		0	0	5	Futrell (L)
38	Mason Maners (4)	Arkansas (3/23)	0	0	6	Dossett (R)
39	Cooper McMurray (9)		2	2	6	Fisher (L)
40	Ike Irish (7)	Arkansas (3/23)	0	1	8	Fisher (L)
41	Ike Irish (8)	Jax State (3/26)	0	1	1 4	Morse (R)
42 43	Chris Stanfield (2) Mason Maners (5)	Jax State (3/26) Jax State (3/26)	0 2	0 2	4	Hoppenjans (R) Adkinson (L)
44	Cooper McMurray (10)		3	1	5	Derbyshire (R)
45	Mason Maners (6)	Texas A&M (3/28)	2	2	4	Prager (L)
46	Ike Irish (9)	Texas A&M (3/28)	0	2	7	Aschenbeck (L)
47	Cooper McMurray (11)		Ō	0	2	Jones (R)
48	Ike Irish (10)	Texas A&M (3/29)	3	1	9	Śmith (R)
49	Caden Green (2)	Texas A&M (3/30)	0	2	5	Rudis (R)
50	Christian Hall (5)	Texas A&M (3/30)	0	0	8	Cortes (R)
51	Gavin Miller (2)	Texas A&M (3/30)	0	0	9	Sdao (L)
52	Christian Hall (6)	UAB (4/3)	0	1	6	Ingram (R)
53	Bobby Peirce (5)	UAB (4/3)	1	0	8	Ballard (R)
54	Ike Irish (11)	Tennessee (4/5)	0	2	1	Causey (R)
55	Cade Belyeu (2)	Tennessee (4/5)	2	2	1	Causey (R)
56 57	Cooper McMurray (12)		2	0	1 c	Sechrist (L)
57 58	Gavin Miller (3)	Tennessee (4/7)	0 0	0	6 2	Snead (R) Moore (R)
58 59	Cade Belyeu (3) Eric Guevara (1)	Kentucky (4/13) Kentucky (4/13)	0	0	9	Hummel (R)
60	Cooper Weiss (4)	Georgia Tech (4/16)	2	2	1	Kovala (R)
61	Cooper Weiss (5)	Georgia Tech (4/16)	0	0	6	Ben King (R)

AUBURN CAREER HOME RUN BREAKDOWN								
	1R	2R	3R	GS	Career	Home	Road	Last
Belyeu	1	1	1		3	3		4/13/24
Fabian	2	2	1		5	4	1	3/10/24
Green	3	1			4	1	3	3/30/24
Guevara	1				1	1		4/13/24
Hall	4	1	1		6	3	3	4/3/24
Irish	11	4	1	1	17	12	5	4/5/24
McMurray	9	9	5	3	26	17	9	4/7/24
Maners	4		2		6	4	2	3/28/24
Miller	2			1	3	2	1	4/7/24
Peirce	12	7	1		20	7	13	4/3/24
Stanfield	2	2	1		5	3	2	3/26/24
Weiss	2	2	1		5	5		4/16/24

AUBU	RN HITT	ING S	TREAKS
	Current	'24	Career
Cade Belyeu	2	5	5
Cole Edwards	1	1	1
Deric Fabian	2	5	5
Caden Green	-	5	5
Eric Guevara	2	1	1
Christian Hall	1	3	3
J. Hernandez	-	3	3
Ike Irish	-	16	16
Mason Maners	-	8	8
Ty Mauldin	-	1	1
C. McMurray	4	9	9
Gavin Miller	4	5	5
Bobby Peirce	-	3	11
Chris Stanfield	1 1	6	8
Cale Stricklin	1	2	2
Cooper Weiss	1	5	5
Carter Wright	-	2	2

AUBURN REAC	HED B	ASE S	TREAKS
Cı	ırrent	'24	Career
Cade Belyeu	8	8	8
Cole Edwards	1	1	1
Deric Fabian	1	8	8
Caden Green	6	6	11
Eric Guevara	4	4	4
Christian Hall	2	10	10
J. Hernandez	-	6	6
lke Irish	1	17	25
Mason Maners	13	13	13
Ty Mauldin	-	1	1
C. McMurray	4	16	28
Gavin Miller	4	5	5
Bobby Peirce	5	8	20
Sam Robertson	1	1	1
Chris Stanfield	7	10	15
Cale Stricklin	2	4	4
Cooper Weiss	1	10	10
Carter Wright	-	4	4

BUNT HITS
Plaver No.
Mason Maners8
Cooper Weiss4
avon Hernandez2
Caden Green1
ke Irish1
Chris Stanfield1
TOTAL 17
SAC BUNTS

JAC BOILTS
Player No.
Cooper Weiss6 Mason Maners3
Javon Hernandez2
Deric Fabian1
Caden Green1
lke irish1
Chris Stanfield1
TOTAL15

	SAC FLIES
Plaver	No.
Cooper Weiss	5
Chris Stanfield	4
Christian Hall	3
Ike irish	3
Cooper McMurray	3
Cade Belyeu	1
Deric Fabian	1
Caden Green	
Kaleb Freeman	1
Javon Hernandez	1
Mason Maners	1
TOTAL	24

	OUTFIELD ASSISTS
Plaver	No.
Bobby Peirce	4
Cade Belyeu	1
Chris Stanfield	1
TOTAL	6

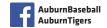
	PINCH HITS
Player	No.
Cade Belyeu	4
Gavin Miller	3
Christian Hall	2
Cole Edwards	
Ty Mauldin	1
Carter Wright	1
TOTAL	12







			AUBUR	N 2023 GA	ME-BY-GA	ME START	ING LINEU	PS			
DATE	OPP	1	2	3	4	5	6	7	8	9	SP
2/16	Eastern Kentucky	Hernandez	Maners	Irish	Peirce	McMurray	Stanfield	Weiss	Miller	Fabian	Allsup
2/17	Eastern Kentucky	Hernandez	Maners	Irish	Peirce	McMurray	Stanfield	Weiss	Hall	Green	Gonzalez
2/18	Eastern Kentucky	Hernandez	Maners	Irish	Peirce	McMurray	Stanfield	Weiss	Hall	Fabian	Myers
2/20	UAB	Maners	Weiss	Irish	Peirce	McMurray	Stanfield	Miller	Hernandez	Fabian	McBride
2/23	vs. Iowa	Weiss	Irish	Peirce	McMurray	Stanfield	Hall	Hernandez	Maners	Green	Allsup
2/24	vs. Wichita State	Weiss	Irish	Peirce	McMurray	Stanfield	Hernandez	Maners	Stricklin	Fabian	Gonzalez
2/25	vs. Virginia	Weiss	Irish	Peirce	McMurray	Stanfield	Hall	Fabian	Maners	Green	Myers
2/27	Samford	Weiss	Irish	Peirce	McMurray	Fabian	Hall	Stanfield	Maners	Hernandez	McBride
3/2	UConn	Weiss	Irish	Peirce	McMurray	Fabian	Stanfield	Maners	Edwards	Hernandez	Allsup
3/2	UConn	Weiss	Irish	Peirce	McMurray	Fabian	Hall	Stanfield	Green	Stricklin	Gonzalez
3/3	UConn	Weiss	Irish	Peirce	McMurray	Fabian	Hall	Stanfield	Maners	Hernandez	Myers
3/6	Air Force	Weiss	Irish	Peirce	McMurray	Fabian	Hall	Stanfield	Maners	Miller	McBride
3/8	Austin Peay	Weiss	Irish	Peirce	McMurray	Fabian	Hall	Stanfield	Maners	Hernandez	Allsup
3/9	Austin Peay	Maners	Weiss	Irish	McMurray	Fabian	Hall	Stanfield	Belyeu	Hernandez	Myers
3/10	Austin Peay	Weiss	Fabian	Irish	Miller	McMurray	Wright	Edwards	Maners	Stanfield	Herberholz
3/12	vs. Troy	Maners	Fabian	Irish	Miller	McMurray	Wright	Hall	Stanfield	Green	McBride
3/15	at Vanderbilt*	Weiss	Irish	Fabian	McMurray	Peirce	Miller	Maners	Stanfield	Green	Allsup
3/16	at Vanderbilt*	Maners	Weiss	Irish	Peirce	McMurray	Fabian	Hall	Stanfield	Hernandez	Myers
3/17	at Vanderbilt*	Weiss	Irish	Peirce	McMurray	Fabian	Wright	Maners	Stanfield	Hernandez	Gonzalez
3/19	vs. South Alabama	Weiss	Irish	Peirce	McMurray	Fabian	Maners	Stanfield	Hall	Hernandez	Herberholz
3/21	Arkansas*	Weiss	Irish	Peirce	McMurray	Fabian	Maners	Stanfield	Hall	Hernandez	McBride
3/22	Arkansas*	Weiss	Irish	Peirce	McMurray	Stanfield	Wright	Maners	Miller	Hernandez	Allsup
3/23	Arkansas*	Weiss	Irish	Peirce	McMurray	Wright	Maners	Stanfield	Fabian	Hernandez	Gonzalez
3/26	Jacksonville State	Weiss	Irish	Peirce	McMurray	Miller	Maners	Stanfield	Belyeu	Hernandez	Herberholz
3/28	at Texas A&M*	Weiss	Irish	Peirce	McMurray	Stanfield	Maners	Wright	Green	Hernandez	McBride
3/29	at Texas A&M*	Maners	Weiss	Irish	McMurray	Stanfield	Hernandez	Belyeu	Peirce	Fabian	Allsup
3/30	at Texas A&M*	Weiss	Irish	McMurray	Stanfield	Hernandez	Maners	Peirce	Green	Stricklin	Gonzalez
4/3	at UAB	Maners	Weiss	Irish	McMurray	Stanfield	Peirce	Hall	Guevara	Green	Herberholz
4/5	Tennessee*	Maners	Weiss	Irish	McMurray	Peirce	Hall	Belyeu	Guevara	Green	Watts
4/6	Tennessee*	Maners	Weiss	Irish	McMurray	Stanfield	Hall	Belyeu	Hernandez	Fabian	McBride
4/7	Tennessee*	Weiss	Irish	McMurray	Stanfield	Maners	Miller	Wright	Guevara	Green	Cannon
4/9	Alabama State	Maners	Weiss	McMurray	Miller	Hall	Belyeu	Stanfield	Wright	Guevara	Herberholz
4/11	Kentucky*	Weiss	Irish	McMurray	Miller	Maners	Belyeu	Stanfield	Fabian	Stricklin	Watts
4/12	Kentucky*	Weiss	McMurray	Miller	Maners	Peirce	Stanfield	Fabian	Guevara	Stricklin	Allsup
4/13	Kentucky*	Weiss	McMurray	Peirce	Hall	Belyeu	Stanfield	Fabian	Guevara	Stricklin	Bauman
4/16	Georgia Tech	Weiss	Hall	McMurray	Belyeu	Stanfield	Guevara	Fabian	Edwards	Stricklin	Gonzalez
4/19	at Mississippi State*										
4/20	at Mississippi State*										
4/21	at Mississippi State*										
4/23	Florida A&M*										





^{4/26} at LSU*

^{4/27} at LSU*

^{4/28} at LSU*

^{5/3} Ole Miss*

^{5/4} Ole Miss*

^{5/5} Ole Miss* 5/7 at Georgia Tech

^{5/10} at Missouri*

^{5/11} at Missouri*

^{5/12} at Missouri*

^{5/14} vs. Samford

^{5/16} Alabama*

^{5/17} Alabama*

^{5/18} Alabama*

^{* -} SEC Game

^{# -} SEC Tournament



			AU	BURN 202	23 GAME-BY	-GAME ST	ARTERS				
DATE	OPP	SP	С	1B	2B	3B	SS	LF	CF	RF	DH
2/16	Eastern Kentucky	Allsup	Irish	McMurray	Hernandez	Fabian	Weiss	Maners	Stanfield	Peirce	Miller
2/17	Eastern Kentucky	Gonzalez	Irish	McMurray	Hernadez	Green	Weiss	Maners	Stanfeld	Peirce	Hall
2/18	Eastern Kentucky	Myers	Irish	McMurray	Hernadez	Fabian	Weiss	Maners	Stanfield	Peirce	Hall
2/20	UAB	McBride	Irish	McMurray	Hernadez	Fabian	Weiss	Maners	Stanfield	Perice	Miller
2/23	vs. Iowa	Allsup	Irish	McMurray	Hernadez	Green	Weiss	Maners	Stanfield	Perice	Hall
2/24	vs. Wichita State	Gonzalez	Stricklin	McMurray	Hernadez	Fabian	Weiss	Maners	Stanfield	Perice	Irish
2/25	vs. Virginia	Myers	Irish	McMurray	Green	Fabian	Weiss	Maners	Stanfield	Perice	Hall
2/27	Samford	McBride	Irish	McMurray	Hernadez	Fabian	Weiss	Maners	Stanfield	Peirce	Hall
3/2	UConn	Allsup	Irish		Hernandez	Fabian	Weiss	Maners	Stanfield	Peirce	Edwards
3/2	UConn	Gonzalez	Stricklin	McMurray	Green	Fabian	Weiss	Peirce	Stanfield	Irish	Hall
3/3	UConn	Myers	Irish	McMurray	Hernandez	Fabian	Weiss	Maners	Stanfield	Peirce	Hall
3/6	Air Force	McBride	Irish	McMurray	Fabian	Miller	Weiss	Maners	Stanfield	Peirce	Hall
3/8	Austin Peay	Allsup	Irish	McMurray	Hernandez	Fabian	Weiss	Maners	Stanfield	Peirce	Hall
3/9	Austin Peay	Myers	Irish	McMurray	Hernandez	Fabian	Weiss	Maners	Stanfield	Belyeu	Hall
3/10	Austin Peay	Herberholz	Wright	McMurray	Fabian	Miller	Weiss	Maners	Stanfield	Irish	Edwards
3/12	vs. Trov	McBride	Wright	McMurray	Fabian	Miller	Green	Maners	Stanfield	Irish	Hall
3/15	at Vanderbilt*	Allsup	Irish	McMurray	Green	Fabian	Weiss	Maners	Stanfield	Peirce	Miller
3/16	at Vanderbilt*	Myers	Irish	McMurray	Hernandez	Fabian	Weiss	Maners	Stanfield	Peirce	Hall
3/17	at Vanderbilt*	Gonzalez	Wright	McMurray	Hernandez	Fabian	Weiss	Maners	Stanfield	Peirce	Irish
3/19	vs. South Alabama	Herberholz	Irish	McMurray	Hernandez	Fabian	Weiss	Maners	Stanfield	Peirce	Hall
3/21	Arkansas*	McBride	Irish		Hernandez	Fabian	Weiss	Maners	Stanfield	Perice	Hall
3/22	Arkansas*	Allsup	Irish		Hernandez	Miller	Weiss	Maners	Stanfield	Peirce	Wright
3/23	Arkansas*	Gonzalez	Irish	,		Fabian	Weiss	Maners	Stanfield	Peirce	Wright
3/26	lacksonville State	Herberholz	Irish	,	Hernandez	Miller	Weiss	Belyeu	Stanfield	Peirce	Maners
3/28	at Texas A&M*	McBride	Irish	,	Hernandez	Green	Weiss	Maners	Stanfield	Peirce	Wright
3/29	at Texas A&M*	Allsup	Irish	McMurray		Fabian	Weiss	Belyeu	Stanfield	Peirce	Maners
3/30	at Texas A&M*	Gonzalez	Stricklin	McMurray	Hernandez	Green	Weiss	Maners	Stanfield	Peirce	Irish
4/3	at UAB	Herberholz	Irish	McMurray	Green	Guevara	Weiss	Maners	Stanfield	Peirce	Hall
4/5	Tennessee*	Watts	Irish	McMurray	Green	Guevara	Weiss	Maners	Belyeu	Peirce	Hall
4/6	Tennessee*	McBride	Irish	McMurray	Hernandez	Fabian	Weiss	Maners	Stanfield	Belyeu	Hall
4/7	Tennessee*	Cannon	Wright	McMurray	Green	Guevara	Weiss	Maners	Stanfield	Irish	Miller
4/9	Alabama State	Herberholz	Wright	McMurray	Guevara	Miller	Weiss	Maners	Stanfield	Belveu	Hall
4/11	Kentucky*	Watts	Stricklin	McMurray	Fabian	Miller	Weiss	Maners	Stanfield	Belyeu	Irish
4/12	Kentucky*	Allsup	Stricklin	McMurray	Fabian	Guevara	Weiss	Maners	Stanfield	Peirce	Miller
4/13	Kentucky*	Bauman	Stricklin	McMurray	Fabian	Guevara	Weiss	Belyeu	Stanfield	Peirce	Hall
4/16	Georgia Tech	Gonzalez	Stricklin	McMurray	Fabian	Guevara	Weiss	Belyeu	Stanfield	Edwards	Hall
4/19	at Mississippi State*							,			******
4/20	at Mississippi State*										
4/21	at Mississippi State*										
4/22	Elorida ACM*										

^{4/23} Florida A&M*





^{4/26} at LSU*

^{4/27} at LSU*

^{4/28} at LSU*

^{5/3} Ole Miss*

^{5/4} Ole Miss*

^{5/5} Ole Miss* 5/7 at Georgia Tech

^{5/10} at Missouri*

^{5/11} at Missouri*

^{5/12} at Missouri*

^{5/14} vs. Samford

^{5/16} Alabama*

^{5/17} Alabama*

^{5/18} Alabama*

^{* -} SEC Game

^{# -} SEC Tournament



OVERALL STATS



2024 Auburn Baseball Overall Statistics for Auburn (as of Apr 16, 2024) (All games Sorted by Batting avg)



Record: 19-17 Home: 14-10 Away: 1-6 Neutral: 4-1 SEC: 2-13

Player	avg	gp-gs	ab	r	h	2b	3b	hr	rbi	tb	slg%	bb	hp	so	gdp	ob%	sf	sh	sb-att	ро	а	е	fld%
26 McMurray, Cooper	.362	36-36	127	30	46	11	0 :	12	48	93	.732	28	6	36	0	.488	3	0	0-0	254	18	4	.986
18 Irish, Ike	.344	34-32	131	38	45	9	1 :	11	47	89	.679	16	4	23	1	.422	3	1	5-5	231	18	2	.992
2 Weiss, Cooper	.307	35-35	127	33	39	8	0	5	29	62	.488	29	3	33	1	.433	5	6	25-29	32	69	1	.990
21 Maners, Mason	.306	34-33	111	34	34	8	2	6	14	64	.577	19	6	30	2	.431	1	3	5-5	57	0	1	.983
3 Stanfield, Chris	.274	35-35	117	20	32	5	1	2	13	45	.385	18	4	24	2	.378	4	1	6-7	71	1	2	.973
7 Fabian, Deric	.231	33-26	91	17	21	3	0	5	24	39	.429	18	1	27	2	.360	1	1	4-4	21	53	5	.937
27 Peirce, Bobby	.224	30-28	107	25	24	2	2	5	20	45	.421	16	5	31	2	.352	0	0	4-5	73	4	1	.987
19 Hall, Christian	.224	28-20	67	13	15	2	0	6	16	35	.522	19	1	23	1	.389	3	0	0-0	0	0	0	.000
5 Hernandez, Javon	.187	29-22	75	12	14	2	1	0	5	18	.240	10	1	11	3	.287	1	2	7-8	29	52	3	.964
51 Mauldin, Ty	.500	3-0	2	0	1	0	0	0	0	1	.500	0	0	0	0	.500	0	0	0-0	1	0	0	1.000
6 Stricklin, Cale	.333	8-7	15	6	5	1	0	0	5	6	.400	5	2	0	0	.545	0	0	0-0	45	6	0	1.000
11 Miller, Gavin	.320	21-12	50	13	16	5	0	3	9	30	.600	7	1	11	1	.414	0	0	0-0	9	9	2	.900
14 Belyeu, Cade	.286	21-9	35	14	10	4	1	3	7	25	.714	5	6	12	0	.447	1	0	1-2	18	1	0	1.000
4 Wright, Carter	.243	14-8	37	5	9	3	0	0	4	12	.324	4	1	5	0	.333	0	0	1-1	52	5	0	1.000
1 Green, Caden	.219	20-11	32	5	7	0	0	2	3	13	.406	1	2	6	0	.278	1	1	0-0	8	19	3	.900
8 Guevara, Eric	.217	8-7	23	3	5	1	0	1	5	9	.391	5	0	6	1	.357	0	0	0-0	5	8	2	.867
16 Edwards, Cole	.167	9-3	12	2	2	0	0	0	0	2	.167	2	0	4	1	.286	0	0	0-0	2	0	1	.667
10 Freeman, Kaleb	.000	6-0	6	0	0	0	0	0	1	0	.000	0	0	3	0	.000	1	0	0-0	0	2	0	1.000
52 Robertson, Sam	.000	6-0	0	2	0	0	0	0	0	0	.000	0	1	0	0	1.000	0	0	3-3	0	0	0	.000
Totals	.279	36	1165	272	325	64	8	61	250	588	.505	202	44	285	17	.398	24	15	61-69	927	300	32	.975
Opponents	.282	36	1243	235	351	69	5	61	224	613	.493	147	44	322	13	.376	9	11	39-52	892	279	36	.970

LOB - Team (287), Opp (292). DPs turned - Team (20), Opp (20). CI - Team (0), Opp (1). IBB - Team (3), Hall, C. 1, Irish, I. 1, McMurray, C. 1, Opp (1). Picked off - Stanfield, C 1.

(All games Sorted by Earned run avg)

Player	era	w-l	app gs	cg	sho	sv	ip	h	r	er	bb	so	2b	3b	hr	b/avg	wp	hp	bk s	fa s	sha
24 Myers, Carson	4.13	2-3	9 5	0	0/0	0	32.2	34	15	15	18	24	4	1	5	.268	0	3	0	1	0
38 McBride, Conner	5.34	3-2	8 7	0	0/0	0	32.0	30	19	19	12	31	6	0	8	.254	2	3	1	2	1
29 Herberholz, Christia	5.40	1-1	10 5	0	0/0	1	28.1	31	18	17	9	37	8	1	4	.274	5	2	0	0	3
46 Allsup, Chase	7.46	1-3	9 8	0	0/0	0	41.0	55	37	34	12	43	13	1	12	.316	4	2	0	2	1
12 Nelson, Drew	0.00	0-0	2 0	0	0/0	0	1.2	2	0	0	1	3	0	0	0	.286	3	0	0	0	0
41 Armstrong, John	2.70	0-1	13 0	0	0/0	2	23.1	17	8	7	12	29	1	0	4	.202	2	2	0	1	1
23 Carlson, Parker	4.41	2-1	13 0	0	0/0	0	16.1	16	9	8	9	15	4	0	2	.246	3	3	0	0	0
22 Murphy, Hayden	4.70	1-0	8 0	0	0/0	0	7.2	8	5	4	5	9	0	0	1	.286	1	1	0	0	1
25 Bauman, Tanner	5.21	2-1	15 1	0	0/0	0	19.0	16	11	11	9	25	1	0	2	.222	1	5	0	0	1
43 Petrovic, Alex	5.73	0-0	7 0	0	0/0	0	11.0	15	8	7	3	17	5	0	5	.313	0	1	0	0	1
20 Watts, Dylan	5.94	0-0	10 2	0	0/0	1	16.2	26	16	11	2	19	8	0	2	.351	1	3	0	2	0
77 Crotchfelt, Zach	6.14	1-1	7 0	0	0/0	0	7.1	10	6	5	6	10	0	1	2	.323	2	2	0	0	1
32 Graves, Griffin	6.23	1-0	4 0	0	0/0	0	4.1	5	4	3	5	7	1	0	1	.278	0	0	0	1	0
33 Cannon, Will	7.56	0-1	11 1	0	0/0	1	16.2	18	14	14	9	18	1	0	5	.273	1	3	0	0	0
40 Tilly, Cam	8.66	3-1	11 0	0	0/0	0	17.2	18	18	17	11	15	3	1	1	.254	5	5	0	0	0
45 Gonzalez, Joseph	9.72	2-1	8 7	0	0/0	0	25.0	37	32	27	16	13	8	0	5	.333	0	7	0	0	0
13 Schorr, Ben	9.82	0-1	7 0	0	0/0	0	3.2	5	4	4	1	2	1	0	2	.357	2	0	0	0	1
47 Keshock, Cameron	11.57	0-0	3 0	0	0/0	0	2.1	2	3	3	2	2	2	0	0	.222	0	1	0	0	0
54 Copeland, Konner	18.00	0-0	1 0	0	0/0	0	1.0	2	2	2	2	3	1	0	0	.400	0	0	0	0	0
53 Keplinger, Konner	20.25	0-0	2 0	0	0/0	0	1.1	4	6	3	3	0	2	0	0	.500	1	1	0	0	0
Totals	6.12	19-17	36 36	0	0/0	5	309.0	351	235	210	147	322	69	5	61	.282	33	44	1	9	11
Opponents	7.48	17-19	36 36	1	1/1	8	297.1	325	272	247	202	285	64	8	61	.279	26	44	10	24	15

PB - Team (4), Irish, I. 3, Wright, C. 1, Opp (2). Pickoffs - Team (0), Opp (1). SBA/ATT - Irish, I. (21-30), Stricklin, C (12-14), Myers, C. (7-9), McBride, C. (4-7), Gonzalez, J. (6-6), Wright, C. (6-6), Allsup, C. (5-6), Herberholz,C (3-5), Carlson, P. (2-4), Cannon, W. (3-4), Watts, D. (2-3), Murphy, H. (2-2), Bauman, T. (1-2), Tilly, C. (2-2), Crotchfelt,Z (2-2).







SFC STATS



2024 Auburn Baseball Conference statistics for Auburn (as of Apr 13, 2024) (SEC games only Sorted by Batting avg)



Record: 2-13 Home: 2-7 Away: 0-6 SEC: 2-13

Player	avg	gp-gs	ab	r	h	2b	3b	hr	rbi	tb	slg%	bb	hp	SO (gdp	ob%	sf	sh	sb-att	ро	а	<u>e</u>	fld%
26 McMurray, Cooper	.364	15-15	55	8	20	5	0	5	17	40	.727	11	2	21	0	.471	2	0	0-0	102	12	1	.991
18 Irish, Ike	.357	14-13	56	14	20	4	0	4	16	36	.643	5	1	11	1	.419	0	0	3-3	82	8	0	1.000
3 Stanfield, Chris	.294	14-14	51	5	15	1	0	0	4	16	.314	4	1	11	1	.351	1	0	1-1	32	0	0	1.000
2 Weiss, Cooper	.263	15-15	57	8	15	3	0	0	5	18	.316	11	0	17	1	.366	3	1	5-8	19	26	0	1.000
21 Maners, Mason	.244	14-14	45	9	11	3	0	2	4	20	.444	5	2	14	1	.346	0	3	0-0	29	0	1	.967
5 Hernandez, Javon	.222	13-9	36	4	8	2	0	0	1	10	.278	1	1	6	2	.263	0	0	2-3	8	27	1	.972
27 Peirce, Bobby	.152	13-12	46	6	7	1	0	0	2	8	.174	7	0	13	0	.264	0	0	3-3	29	1	0	1.000
7 Fabian, Deric	.147	13-10	34	3	5	1	0	0	2	6	.176	3	0	14	0	.216	0	0	0-0	11	18	1	.967
11 Miller, Gavin	.286	8-5	21	4	6	1	0	2	2	13	.619	1	0	6	1	.318	0	0	0-0	2	1	1	.750
1 Green, Caden	.267	8-5	15	2	4	0	0	1	1	7	.467	0	1	3	0	.313	0	1	0-0	2	10	3	.800
14 Belyeu, Cade	.263	7-5	19	6	5	2	0	2	4	13	.684	2	2	9	0	.391	0	0	1-1	10	1	0	1.000
6 Stricklin, Cale	.250	4-4	8	2	2	0	0	0	3	2	.250	1	2	0	0	.455	0	0	0-0	19	4	0	1.000
19 Hall, Christian	.235	11-5	17	4	4	0	0	1	5	7	.412	5	1	9	0	.417	1	0	0-0	0	0	0	.000
4 Wright, Carter	.231	8-5	26	2	6	2	0	0	2	8	.308	0	0	5	0	.231	0	0	0-0	23	2	0	1.000
8 Guevara, Eric	.231	4-4	13	2	3	1	0	1	2	7	.538	1	0	3	1	.286	0	0	0-0	2	4	0	1.000
16 Edwards, Cole	.000	2-0	2	0	0	0	0	0	0	0	.000	0	0	1	1	.000	0	0	0-0	0	0	0	.000
10 Freeman, Kaleb	.000	1-0	1	0	0	0	0	0	0	0	.000	0	0	1	0	.000	0	0	0-0	0	0	0	.000
Totals	.261	15	502	79	131	26	0	18	70	211	.420	57	13	144	9	.347	7	5	15-19	384	126	12	.977
Opponents	.339	15	558	141	189	40	3	40	135	355	.636	74	21	120	4	.432	4	2	13-21	393	128	13	.976

LOB - Team (113), Opp (134). DPs turned - Team (8), Opp (9). CI - Team (0), Opp (1). IBB - Team (1), Irish, I. 1, Opp (1).

(SEC games only Sorted by Earned run avg)

Player	era	w-l	app gs	cg	sho	sv	ip	h	r	er	bb	so	2b	3b	hr l	b/avg	wp	hp	bk s	sfa s	ha
24 Myers, Carson	4.70	1-2	5 1	0	0/0	0	15.1	19	8	8	10	11	3	1	2	.306	0	0	0	0	0
46 Allsup, Chase	9.27	0-3	5 4	0	0/0	o	22.1	35	24	23	6	20	9	0	9	.350	1	0	0	1	0
38 McBride, Conner	9.45	0-2	4 3	0	0/0	0	13.1	18	14	14	8	16	4	0	6	.340	1	1	0	1	0
45 Gonzalez, Joseph	10.03	0-0	4 3	0	0/0	o	11.2	23	17	13	8	6	4	0	3	.397	0	3	0	0	0
41 Armstrong, John	4.22	0-1	6 0	0	0/0	1	10.2	12	6	5	8	17	1	0	3	.279	2	1	0	1	0
33 Cannon, Will	8.44	0-1	6 1	0	0/0	1	10.2	12	10	10	6	7	0	0	3	.286	0	1	0	0	0
20 Watts, Dylan	9.35	0-0	4 2	0	0/0	0	8.2	16	11	9	1	9	6	0	2	.390	1	2	0	1	0
25 Bauman, Tanner	9.35	0-1	7 1	0	0/0	o	8.2	9	9	9	6	9	0	0	2	.257	0	5	0	0	0
23 Carlson, Parker	9.39	1-1	6 0	0	0/0	0	7.2	13	9	8	5	6	4	0	2	.342	3	2	0	0	0
13 Schorr, Ben	10.80	0-1	6 0	0	0/0	o	3.1	5	4	4	1	1	1	0	2	.385	2	0	0	0	1
43 Petrovic, Alex	11.57	0-0	3 0	0	0/0	0	4.2	10	6	6	1	6	3	0	4	.455	0	1	0	0	1
32 Graves, Griffin	13.50	0-0	1 0	0	0/0	o	1.1	1	2	2	2	3	0	0	1	.200	0	0	0	0	0
77 Crotchfelt, Zach	13.50	0-0	1 0	0	0/0	0	0.2	1	2	1	1	0	0	1	0	.333	0	0	0	0	0
40 Tilly, Cam	17.18	0-1	6 0	0	0/0	0	7.1	11	15	14	10	8	3	1	1	.324	3	4	0	0	0
22 Murphy, Hayden	18.00	0-0	1 0	0	0/0	0	1.0	2	2	2	1	1	0	0	0	.400	1	0	0	0	0
29 Herberholz, Christia	27.00	0-0	1 0	0	0/0	0	0.2	2	2	2	0	0	2	0	0	.500	0	1	0	0	0
Totals	9.07	2-13	15 15	0	0/0	2	128.0	189	141	129	74	120	40	3	40	.339	14	21	0	4	2
Opponents	4.67	13-2	15 15	1	1/1	5	131.0	131	79	68	57	144	26	0	18	.261	11	13	1	7	5

PB - Team (2), Wright, C. 1, Irish, I. 1. SBA/ATT - Irish, I. (5-9), Stricklin, C (4-6), McBride, C. (1-4), Wright, C. (4-4), Cannon, W. (2-3), Myers, C. (1-3), Allsup, C. (2-3), Tilly, C. (2-2), Watts, D. (2-2), Gonzalez, J. (1-1), Murphy, H. (1-1), Carlson, P. (1-1), Bauman, T. (0-1).







GAME SUMMARY



2024 Auburn Baseball Games Summary for Auburn (as of Apr 17, 2024) (All games)



Score by innings	1	2	3	4	5	6	7	8	9	EX	Total
Auburn	51	31	36	30	24	38	23	29	10	0	272
Opponents	32	34	27	30	26	32	19	20	14	1	235

Record when Overall 19-17 Conference 2-13 Non-Conference 17-4 Home games 14-10 Away games 1-6 Neutral site 4-1 Day games 10-8 Night games 9-9 vs Left starter 6-8 vs Right starter 13-9 1-Run games 2-5 2-Run games 2-2 5+Run games 12-7 Extra innings 0-1 Shutouts 0-1 Scoring 0-2 runs 1-5 3-5 runs 0-6	After 6 leading trailing tied After 7 leading trailing tied After 8 leading trailing trailing tied Hit 0 home runs 1 home run 2+ home runs 2+ home runs 1 home runs	16-2 3-14 0-1 13-0 1-13 1-2 14-0 0-13 1-1 1-7 2-3 16-7 5-2 10-4 4-11
6-9 runs 11-6 10+ runs 7-0	Made 0 errors 1 error 2+ errors	10-5 7-8 2-4
Opponent 0-2 runs 7-1 3-5 runs 7-1 6-9 runs 5-7 10+ runs 0-8	Opp. made 0 errors 1 error 2+ errors	5-5 10-8 4-4
Cored in 1st inning 13-7 Opp. scored in 1st 8-7 Scores first 9-8 Opp. scores first 10-9	Out-hit opponent Out-hit by opponent Hits are tied	13-2 4-15 2-0

Record when team scores:

Runs W-L						

Record when opponent scores:

Runs	0	Ϊ	2	3	4	5	6	7	8	9	10+
W-L	0-0	4-1	3-0	2-1	2-0	3-0	3-3	0-0	2-1	0-3	8-0

Record when leading after:

Inn.	1	2	3	4	5	6	7	8
W-L	9-4	12-3	14-3	15-4	15-3	16-2	13-0	14-0

Record when trailing after:

Inn.	1	2	3	4	5	6	/	8
W-L	3-7	2-11	3-12	4-12	4-11	3-14	1-13	0-13

Record when tied after:

Inn.	1	2	3	4	5	6	7	8
W-L	7-6	5-3	2-2	0-1	0-3	0-1	1-2	1-1

Current winning streak: 1 Longest winning streak: 6 Longest losing streak: 6

Home attendance : 101278 (24 dates avg = 4219) Away attendance : 50705 (12 dates avg = 4225) Total attendance: 151983 (36 dates avg = 4221)









Individual Career History (conference-only)



								Alls	up,	Cha	ase												
Year	avg	ap-as	ab	r	h	2b	3b	hr	rbi	tb	slq%	bb h	nbp	S0 (dp	ob%	sf s	h sb-a	ıtt	ро	а	е	fld%
2023	.000	0-0	0	0	0	0	0	0	0	0	.000	0	0	0	0	.000		0 0-0		0	0	1	.000
2024	.000	0-0	0	0	0	0	0	0	0	0	.000	0	0	0	0	.000	0	0 0-0)	1	2	1	.750
TOTAL	.000	0-0	0	0	0	0	0	0	0	0	.000	0	0	0	0	.000	0	0 0-0)	1	2	2	.600
Year	era	w-l	арр	gs	cg	sho	SV	ip	h		r er	bb	S0	2b	3b	hr	bf	bavg	wp	hbp	bk	sfa	sha
2022	4.50	1-0	10	0	0	0/0	1	12.0	10	Ç	9 6	7	7	2	0	2	54	.238	2	3	0	2	0
2023	4.15	1-1	10	3	0	0/1	0	21.2	21	13	3 10	17	20	1	1	2	108	.244	3	3	0	1	1
2024	9.27	0-3	5	4	0	0/0	0	22.1		24		6	20	9	0		107	.350	1	0	0	1	
TOTAL	6.27	2-4	25	7	0	0/1	1	56.0	66	46	39	30	47	12	1	13	269	.289	6	6	0	4	1
							F	\rms	tron	g, .	John												
Year	avg	gp-gs	ab	r	h	2b	3b	hr	rbi	tb	slg%	bb h	nbp	SO (gdp	ob%	sf s	h sb-a	tt	ро	а	е	fld%
2022	.000	0-0	0	0	0	0	0	0	0	0	.000	0	0	0	0	.000	0	0 0-0)	0	2	1	.667
2023	.000	0-0	0	0	0	0	0	0	0	0	.000	0	0	0	0	.000	0	0 0-0)	1	0	0 1	1.000
2024	.000	0-0	0	0	0	0	0	0	0	0	.000	0	0	0	0	.000	0	0 0-0)	2	0		1.000
TOTAL	.000	0-0	0	0	0	0	0	0	0	0	.000	0	0	0	0	.000	0	0 0-0)	3	2	1	.833
Year	era	w-l	арр	gs	cg	sho	SV	ip	h		r er	bb	S0	2b	3b	hr	bf	bavg	wp	hbp	bk	sfa	sha
2022	6.00	1-0	5	0	0	0/0	0	6.0	7	Ę	5 4	4	9	1	0	0	27	.318	1	0	0	1	0
2023	6.75	2-2	9	1	0	0/0	0	14.2	25	15	5 11	9	11	3	0	2	81	.385	1	5	2	2	0
2024	4.22	0-1	6	0	0	0/0	1	10.2	12	6	5 5	8	17	1	0	3	53	.279	2	1	0	1	0
TOTAL	5.74	3-3	20	1	0	0/0	1	31.1	44	26	5 20	21	37	5	0	5	161	.338	4	6	2	4	0
								Baum	nan,	Tai	nner												
Year	avq	qp-qs	ab	r	h	2b	3b	hr	rbi	tb	slq%	bb h	gdr	SO (qdp	ob%	sf s	h sb-a	itt	ро	а	е	fld%
2023	.000	0-0	0	0	0	0	0	0	0	0	.000	0	0	0	0	.000		0 0-0		1	3	1	.800
2024	.000	0-0	0	0	0	0	0	0	0		.000	0	0	0	0	.000		0 0-0		1	0	1	.500
TOTAL	.000	0-0	0	0	0	0	0	0	0		.000	0	0	0	0	.000		0 0-0		2	3	2	.714
Year	era	w-l	app	as	cq	sho	SV	ip	h		r er	bb	SO	2b	3b	hr	bf	bavq	q w	hbp	bk	sfa	sha
2023	6.61	3-1	14	1	0	0/1	1	32.2		24		19	23	6	0		152	.242	4	8	1	1	0
2024	9.35	0-1	7	1	0	0/0	0	8.2		- (6	9	0	0		46	.257	0	5	0	0	0
TOTAL	7.19	3-2	21	2	0	0/1	1	41.1		33		25	32	6	0		198	.245	4	13	1	1	0
								Car	nnor	1, W	/ill												
Year	avq	qp-qs	ab	r	h	2b	3b	hr	rbi	tb	slg%	bb h	nbp		adb	ob%	sf s	h sb-a	itt	ро	а	е	fld%
2023	.000	0-0	0	0	0		0	0	0		.000	0	0	0	0	.000		0 0-0		0	7	1	.875
2024	.000	0-0	0	0	0		0	0	0	0	.000	0	0	0	0	.000		0 0-0 0 0-0		2	0		1.000
TOTAL	.000	0-0	0	0	0	0	0	0	0		.000	0	0	0	0	.000		0 0-0		2	7		.900
Year	era	w-l	арр	qs	cq	sho	SV	ip	h		r er	bb	SO	2b	3b	hr	bf	bavg	wp	hbp	bk	sfa	sha
-	4.25	2-0		3	0	0/0	2	29.2		14		17	25	9	0		136	.273	<u>wρ</u>	6	0	2	
2023 2024	8.44	2-0 0-1	13	ა 1	0	0/0	1	10.2		1(6	25 7	0	0		49	.273	0	1	0	0	
TOTAL	5.36	0-1 2-1	6 19	4	0	0/0	3	40.1		24		23	32	9	0		185	.276	4	7	0	2	
IVIAL	5.50	2-1	13	7	U	0/0	J	+0.1	72	2-	T 4	20	02	J	U	J	100	.210	4	,	U		







Individual Career History (conference-only)



								Carl:	son,	Parl	ker													
Year	avq	ap-as	ab	r	h	2b	3b	hr	rbi	tb s	la%	bb h	nbp	S0 (ıdp	ob%	sf	sh	sb-at	t	ро	а	۵	fld%
2024	.000	0-0	0	0	0		0	0	0		000	0	0	0	0	.000	0	0	0-0		0	3		.000
TOTAL	.000	0-0	0	0	0		0	0	0		000	0	0	0	0	.000	0	0	0-0		0	3		.000
Year	era	w-l	арр	gs	cg	sho	SV	ip) h	r	er	bb	S0	2b	3b	hr	b	of b	avg	wp	hbp	bk	sfa	sha
2023	6.00	0-0	6	0	0	0/0	1	6.0		4	4	8	5	0	0	0	3	3 .3	320	0	0	0	0	0
2024	9.39	1-1	6	0	0	0/0	0	7.2		9	8	5	6	4	0		4		342	3	2	0	0	0
TOTAL	7.90	1-1	12	0	0	0/0	1	13.2	21	13	12	13	11	4	0	2	7	8 .3	333	3	2	0	0	0
							C	opel	and,	, Koi	nner	-												
Year	avg	gp-gs	ab	r	h	2b	3b	hr	rbi	tb s	lg%	bb h	nbp	SO (jdp	ob%	sf	sh	sb-at	t	ро	а	е	fld%
Year	era	w-l	арр	gs	cg	sho	SV	ip) h	r	er	bb	S0	2b	3b	hr	b	of b	avg	wp	hbp	bk	sfa	sha
2022	11.25	1-0	4	0	0	0/0	0	4.0) 5	5	5	2	4	0	0	3	1	8 .3	333	0	1	0	0	0
2023	6.00	3-1	8	2	0	0/0	0	21.0		16	14	5	21	6	0		9		286	0	3	0	1	0
TOTAL	6.84	4-1	12	2	0	0/0	0	25.0	29	21	19	7	25	6	0		11	1 .2	293	0	4	0	1	0
								Crot	chfe	lt, Za	ach													
Year	avg	gp-gs	ab	r	h	2b	3b	hr	rbi	tb s	lg%	bb h	nbp	S0 (jdp	ob%	sf	sh	sb-at	t	ро	а	е	fld%
2023	.000	0-0	0	0	0	0	0	0	0	0 .0	000	0	0	0	0	.000	0	0	0-0		0	2	1	.667
TOTAL	.000	0-0	0	0	0	0	0	0	0	0 .0	000	0	0	0	0	.000	0	0	0-0		0	2	1	.667
Year	era	w-l	арр	gs	cg	sho	SV	ip) h	r	er	bb	S0	2b	3b	hr	b	of b	avg	wp	hbp	bk	sfa	sha
2023	7.59	1-2	10	3	0	0/0	0	21.1	27	24	18	14	22	5	1	4	10	5 .3	300	1	1	0	0	0
2024	13.50	0-0	1	0	0	0/0	0	0.2		2	1	1	0	0	1	0			333	0	0	0	0	0
TOTAL	7.77	1-2	11	3	0	0/0	0	22.0	28	26	19	15	22	5	2	4	10	9 .3	301	1	1	0	0	0
							(onz	alez,	Jos	eph													
Year	avg	gp-gs	ab	r	h	2b	3b	hr	rbi	tb s	lg%	bb h	nbp	SO (jdp	ob%	sf	sh	sb-at	t	ро	а	е	fld%
2021	.000	0-0	0	0	0	0	0	0	0	0 .0	000	0	0	0	0	.000	0	0	0-0		0	3	1	.750
2022	.000	0-0	0	0	0	0	0	0	0	0 .0	000	0	0	0	0	.000	0	0	0-0		3	6	0 1	.000
2024	.000	0-0	0	0	0	0	0	0	0	0 .0	000	0	0	0	0	.000	0	0	0-0		4	0	0 1	.000
TOTAL	.000	0-0	0	0	0	0	0	0	0	0 .0	000	0	0	0	0	.000	0	0	0-0		7	9	1	.941
Year	era	w-l	арр	gs	cg	sho	SV	ip	h h	r	er	bb	S0	2b	3b	hr	b	of b	avg	wp	hbp	bk	sfa	sha
2021	8.56	2-3	12	4	0	0/0	0	27.1		27	26	9	15	6	1	2	13		330	5	5	0	1	0
2022	3.20	4-2	7	7	1	0/1	0	45.0		17	16	5	24	8	0		19		275	2	1	1	2	0
2024	10.03	0-0	4	3	0	0/0	0	11.2		17	13	8	6	4	0		6		397	0	3	0	0	0
TOTAL	5.89	6-5	23	14	1	0/1	0	84.0	111	61	55	22	45	18	1	10	38	9 .3	313	7	9	1	3	0







Individual Career History (conference-only)



								Gr	een	, Ca	iden													
Year	avq	qp-qs	ab	r	h	2b	3b	hr	rbi	tb	sla%	hh	hbp	S O	gdp	ob%	sf	sh	sb-att	. po	a		е	fld%
2023	.,	28-28	81	10	17	1	0	2	16	24	.296	11	3	22	2	.320	2	4		48	52			.990
2024	.267	8-5	15	2	4	0	0	1	1	7	.467	0	1	3	0	.313	0	1	0-0	2				.800
TOTAL		36-33	96	12	21	1	0	3	17	31	.323	11	4	25		.319	2	5		50				.966
							Нє	erbe	rhol	z,C	hristi	an												
Year	avg	gp-gs	ab	r	h	2b	3b	hr	rbi	tb	slg%	bb	hbp	S 0	gdp	ob%	sf	sh	sb-att	: po	8	1	е	fld%
2023	.000	0-0	0	0	0	0	0	0	0	0	.000	0	0	0	0	.000	0	0	0-0	0	2		1 .	.667
2024	.000	0-0	0	0	0	0	0	0	0	0	.000	0	0	0	0	.000	0	0	0-0	0	0	, ,	1 .	.000
TOTAL	.000	0-0	0	0	0	0	0	0	0	0	.000	0	0	0	0	.000	0	0	0-0	0	2	! 2	2	.500
Year	era	W - l	арр	gs	cg	sho	SV		ip	h	r er	- bb) SO	21) 3b	hr		bf	bavg	wp hb	p b)k s	sfa	sha
2023	2.30	1-1	10	5	0	0/0	0	31.	.1 2	26	10 8	15	27	7	7 () 2	13		.234	0	2	0	0	2
2024	27.00	0-0	1	0	0	0/0	0	0.		2	2 2	2 0	0	2	2 (0		5	.500		1	0	0	0
TOTAL	2.81	1-1	11	5	0	0/0	0	32.	.0 2	28	12 10) 15	27	. (9 () 2	13	5	.243	0	3	0	0	2
									Irist	۱, Ik	.е													
Year	avg	gp-gs	ab	r	h	2b	3b	hr	rbi	tb	slg%	bb	hbp	S 0	gdp	ob%	sf	sh	sb-att	ро	a	a e	е	fld%
2023	.275	30-30	120	23	33	7	0	5	24	55	.458	12	4	25	3	.353	3	0	1-1	60	1	;	3	.953
2024	.357	14-13	56	14	20	4	0	4	16	36	.643	5	1	11	1	.419	0	0	3-3	82	8	(0 1.	.000
TOTAL	.301	44-43	176	37	53	11	0	9	40	91	.517	17	5	36	4	.373	3	0	4-4	142	9) ;	3	.981
							K	esh	ock	, Ca	ım ero	n												
Year	avg	gp-gs	ab	r	h	2b	3b	hr	rbi	tb	slg%	bb	hbp	S O	gdp	ob%	sf	sh	sb-att	. po	8	ì	е	fld%
Year	era	w-l	app	qs	cq	sho	SV		ip	h	r er	- bb) SO	21	o 3b	hr		bf	bavg	wp hb	p b	ok s	sfa	sha
2023	36.00	0-0	3	0	0	0/0	0	2.	-	7	8 8						1		.538	<u> </u>	2	0	0	0
TOTAL	36.00	0-0	3	0	0	0/0	0	2		7	8 8								.538		2	0	0	0
							V	1сМ і	ırra	у, С	Coope	er .												
Year	avg	qp-qs	ab	r	h	2b	3b	hr	rbi	tb	slq%	bb	hbp	S0	gdp	ob%	sf	sh	sb-att	po	a	i (е	fld%
2023	.310	26-24	84	22	26	4	0	11	35	63	.750	25	2	32	0	.469	2	0	1-1	145	7	· (.000
2024		15-15	55	8	20	5	0	5	17	40	.727	11	2	21	0	.471	2	0		102				.991
TOTAL	.331	41-39	139	30	46	9	0	16	52	103	.741	36	4	53	0	.470	4	0	1-1	247	19	, .	1 .	.996
								Mi	ller	, Ga	avin													
Year	avg	gp-gs	ab	r	h	2b	3b	hr	rbi	tb	slg%	bb	hbp	S 0	gdp	ob%	sf	sh	sb-att	: po	8	1	е	fld%
2023	.111	8-1	9	0	1	1	0	0	0	2	.222	0	2	4	0	.273	0	0	0-0	1	3	(0 1	.000
					_		•	_	_									_						
2024	.286	8-5	21	4	6	1	0	2	2	13	.619	1	0	6	1	.318	0	0	0-0	2	1		1.	.750







Individual Career History (conference-only)



								Mur	phy	, На	ıyden												
<u>Year</u>	avg	gp-gs	ab	r	h	2b	3b	hr	rbi	tb	slg%	bb	hbp	S O	gdp	ob%	sf s	h sb-a	att	ро	а	е	fld%
Year	era	W -	арр	gs	cg	sho	SV		р	h	r ei	- bt) SO	2b	3 b	hr	bf	bavg	wp	hbp	bk	sfa	sha
2023	15.63	0-0	5	0	0	0/0	0	6.		12	11 11	4	. 7	3	0	3	34	.414	2	0	0	1	0
2024	18.00	0-0	1	0	0	0/0	0	1.		2	2 2			0			6		1	0	0	0	0
TOTAL	15.95	0-0	6	0	0	0/0	0	7.	1 1	14	13 13	3 5	8	3	C	3	40	.412	3	0	0	1	0
								Ne	lool	1, D	rew												
Year	avg	gp-gs	ab	r	h	2b	3b	hr	rbi	tb	slg%	bb	hbp	S0	gdp	ob%	sf s	h sb-a	ntt	ро	а	е	fld%
Year	era	w-l	арр	gs	cg	sho	SV		р	h	r ei	- bk) S0	2b	3 b	hr	bf	bavg	wp	hbp	bk	sfa	sha
2023	8.10	1-2	10	2	0	0/0	1	13.	1 1	0	12 12	13	17	4	. 0	2	65	.213	1	3	1	2	0
TOTAL	8.10	1-2	10	2	0	0/0	1	13.	1 1	0	12 12	13	17	4	. 0	2	65	.213	1	3	1	2	0
								Pel	rce	, Во	bby												
Year	avg	gp-gs	ab	r	h	2b	3b	hr	rbi	tb	slg%	bb	hbp	S0	gdp	ob%	sf s	h sb-a	att	ро	а	е	fld%
2021	.333	2-1	3	0	1	0	0	0	1	1	.333	0	0	0	0	.333	0	0 0-0)	0	0		.000
2022		24-21	84	15	25	2	2	6	15	49	.583	5	1	20	3	.344		0 2-2		41	2		.977
2023		27-27	110	27	35	6	1	4	11	55	.500	10	6	27	1	.402		0 3-4		57	4		.968
2024		13-12	46 243	6 48	7 68	1	0	0 10	2	8 113	.174 .465	7 22	0 7	13 60	0 4	.264		0 3-3 0 8-9		29 127	1 7		.000
TOTAL	.200	66-61	243	40	00	9	3	10	29	113	.400	22	1	00	4	.355	1	0 8-9	9	121	1	3	.978
								Sta	nfie	ld, (Chris												
Year	avg	gp-gs	ab	r	h	2b	3b	hr	rbi	tb	slg%	bb	hbp	S O	gdp	ob%	sf s	h sb-a	ntt	ро	а	е	fld%
2023	.248	29-25	101	21	25	4	0	1	9	32	.317	14	1	32	0	.342	1	2 4-6	6	54	3	1	.983
2024		14-14	51	5	15	1	0	0	4	16	.314	4	1	11	1	.351		0 1-		32	0		.000
TOTAL	.263	43-39	152	26	40	5	0	1	13	48	.316	18	2	43	1	.345	2	2 5-7	7	86	3	1	.989
								Wr	ight	., Ca	arter												
Year	avq	gp-gs	ab	r	h	2b	3b	hr	rbi	th	slg%	bb	hbp	S0	adp	ob%	sf s	h sb-a	att	ро	а	е	fld%
2023	.273	7-3	11	1	3	0	0	0	4	3	.273	2	1	0	0	.400		0 0-0		32	6		.000
2024	.231	8-5	26	2	6	2	0	0	2	8	.308	0	0	5	0	.231		0 0-0		23	2		.000
TOTAL	.243	15-8	37	3	9	2	0	0	6	11	.297	2	1	5	0	.293	1	0 0-0)	55	8	0 1	.000





CAREER STATS VS. MISS STATE



Individual Career History vs Mississippi State



								Allsu	р, С	has	е												
Year	avg	ap-as	ab	r	h	2b	3b	hr r	bi th	slo	3%	bb h	gdr	S0 C	ıdp	ob%	sf sh	ı sb-a	tt	ро	а	е	fld%
		31. 31																					
Year	ега	W -	арр	gs	сg	sho	SV	ip	h	r	er	bb	S0	2b	3b	hr	bf	bavg	wp	hbp	bk	sfa	sha
2023	13.50	0-0	1	0	0	0/0	0	2.0	3	3	3	2	4	0	0	1	11	.333	1	0	0	0	0
TOTAL	13.50	0-0	1	0	0	0/0	0	2.0	3	3	3	2	4	0	0	1	11	.333	1	0	0	0	0
							F	4rmst	rong	, Jo	hn												
Year	avg	gp-gs	ab	r	h	2b	3b	hr r	bi tk	slg	g%	bb h	nbp	so g	ıdp	ob%	sf sh	ı sb-a	tt	ро	а	е	fld%
Year	era	W - l	app	gs	cg	sho	SV	ip	h	r	er	bb	S 0	2b	3b	hr	<u>bf</u>	bavg	wp	hbp	bk	sfa	
2023	13.50	0-1	2	0	0	0/0	0	2.0 2.0	2	3	3	1	3	0	0	1 1	10 10	.286 .286	0	1	1 1	1 1	0
TOTAL	13.50	0-1	2	U	U	0/0	U	2.0	2	J	3	1	J	U	U	'	10	.200	U	- 1	ı	'	0
								Baum	an, T	anr	ner												
Year	avg	gp-gs	ab	r	h	2b	3b	hr r	bi tk	sl,	g %	bb h	nbp	so g	ıdp	ob%	sf sh	ı sb-a	tt	ро	а	е	fld%
Year	era	W -	app	qs	cq	sho	SV	ip	h	r	er	bb	S0	2b	3b	hr	bf	bavq	wp	hbp	bk	sfa	sha
2023	10.80	1-0	2	0	0	0/0	0	1.2	0	2	2	4	1	0	0	0	8	.000	1	0	0	0	0
TOTAL	10.80		2	0	0	0/0	0	1.2	0	2	2	4	1	0	0	0	8	.000	1	0	0	0	0
								Con	non	Wi				_									
								Call	non,	VVI													
Year	avg	gp-gs	ab	r	h	2b	3b	hr r	bi th	s I	g %	bb h	nbp	so g	Jdp	ob%	sf sh	sb-a	tt	ро	а	е	fld%
2023	.000	0-0	0	0	0	0	0	0	0 0		00	0	0	0		.000	0 0	0-0		0	2		.000
TOTAL	.000	0-0	0	0	0	0	0	0	0 (0. (00	0	0	0	0	.000	0 (0-0		0	2	0 1	.000
Year	era	W-l	арр	gs	cg	sho	SV	ip	h	r	er	bb	S0	2b	3b	hr	bf	bavg	wp	hbp	bk	sfa	sha
2023	11.25	0-0	2	0	0	0/0	1	4.0	8	5	5	3	2	3	0	1	22	.444	1	0	0	0	1
TOTAL	11.25	0-0	2	0	0	0/0	1	4.0	8	5	5	3	2	3	0	1	22	.444	1	0	0	0	1
							С	opela	nd, l	< o n	ner												
Year	avg	gp-gs	ab	r	h	2b	3b	hr r	bi tk	slo	g %	bb h	nbp	so c	ıdp	ob%	sf sh	ı sb-a	tt	ро	а	е	fld%
Year	ега	W - l	app .	gs	cg	sho	SV	ip	h	r	er	bb	S0	2b	3b	hr		bavg	wp	hbp	bk	sfa	sha
2022	0.00	0-0	1	0	0	0/0	0	0.1	0	0	0	0	1	0	0	0	1	.000	0	0	0	0	0
2023 TOTAL	0.00 0.00	1-0 1-0	1 2	0	0	0/0 0/0	0	4.1 4.2	3 3	2	0	0	2	2 2	0	0	17 18	.176 .167	0	0	0	0	0
IOIAL	0.00	1-0	2	U	U	0/0	U	4.2	J	4	U	U	3	2	U	U	10	.107	U	U	U	U	U





CAREER STATS VS. MISS STATE



Individual Career History vs Mississippi State



								Crot	chf	elt,	Zac	h												
Year	avg	gp-gs	ab	Г	h	2b	3b	hr	rbi	tb	slgs	%	bb h	nbp	S0	gdp	ob%	sf s	h sb-a	att	ро	а	е	fld%
Year	era	w-l	app	gs	cq	sho	SV	i	p	h	Г	er	bb	SO	2b	3 b	hr	bf	bavg	wp	hbp	bk	sfa	sha
2023	16.20	0-0	1	1	0	0/0	0	1.1	2	2	4	3	4	1	0	C	0	11	.286	0	0	0	0	0
TOTAL	16.20	0-0	1	1	0	0/0	0	1	2	2	4	3	4	1	0	C	0	11	.286	0	0	0	0	0
							(onz	ale	z, J	ose	ph												
Year	avg	gp-gs	ab	г	h	2b	3b	hr	rbi	tb	slgs	%	bb h	nbp	S0	gdp	ob%	sf s	h sb-a	att	ро	а	е	fld%
2022 TOTAL	.000	0-0 0-0	0	0	0	0	0	0	0	0	.00		0	0	0	0	.000		0 0-		1 1	0		.000
Year	era	w-l	арр	gs	cg	sho	SV	į		h	Г	ег	bb	S0	2b	3b	hr	bf	bavg	wp	hbp	bk	sfa	sha
2022 TOTAL	2.25 2.25	1-0 1-0	1 1	1 1	0	0/0 0/0	0	8. 8.		7 7	2	2	0	6 6	1	0		31 31	.226 .226	0		0	0	0
								Gre	een	, Ca	iden	1												
Year	avg	gp-gs	ab	г	h	2b	3b	hr	rbi	tb	slg?	%	bb h	nbp	S0	gdp	ob%	sf s	h sb-a	att	ро	а	е	fld%
2023	.000	3-3	7	1	0	0	0	0	0	0	.00	0	2	2	3	0	.364	0	0 0-	0	3	5	0 1	.000
TOTAL	.000	3-3	7	1	0	0	0	0	0	0	.00	0	2	2	3	0	.364	0	0 0-	0	3	5	0 1	.000
							Не	rber	hol	lz,C	hris	tia	n											
Year	avg	gp-gs	ab	г	h	2b	3b	hr	rbi	tb	slg	%	bb h	nbp	S0	gdp	ob%	sf s	h sb-a	att	ро	а	е	fld%
2023	.000	0-0	0	0	0	0	0	0	0	0	.00		0	0	0	0	.000		0 0-		0	0	1	.000
TOTAL	.000	0-0	0	0	0	0	0	0	0	0	.00	0	0	0	0	0	.000	0	0 0-	0	0	0	1	.000
Year	ега	w-l	app	gs	cg	sho	SV	į		h	Г	er	bb	S0	2b	3 b	hr.	bf	bavg	wp	hbp	bk	sfa	sha
2023 TOTAL	0.00	0-0 0-0	1 1	1 1	0	0/0 0/0	0	5.0 5.0		3	0	0	1	4	0			18 18	.188 .188	0		0	0	0
TOTAL	0.00	0-0	'	'		070	U	5.	U	3	U	U		4			0	10	.100	U	'	U	U	U
									rist	n, Ik	.е													
Year	avg	gp-gs	ab	Г	h	2b	3b	hr	rbi	tb	slg	%	bb h	nbp	SO	gdp	ob%	sf s	h sb-a	att	ро	а	е	fld%
2023	.333	3-3	12	4	4	1	0	0	1	5	.41	7	2	0	1	0	.429	0	0 0-	0	0	0	0	.000
TOTAL	.333	3-3	12	4	4	1	0	0	1	5	.41	7	2	0	1	0	.429	0	0 0-	0	0	0	0	.000
							M	lcΜι	ırra	у, С	Coop	oer												
Year	avg	gp-gs	ab	г	h	2b	3b	hr	rbi	tb	slg?	%	bb h	nbp	S0	gdp	ob%	sf s	h sb-a	att	ро	а	е	fld%
2023	.444	3-3	9	5	4	0	0	4	8	16	1.77	8	3	1	3	0	.615	0	0 0-	0	20	2	0 1	.000
TOTAL	.444	3-3	9	5	4	0	0	4	8	16	1.77	8	3	1	3	0	.615	0	0 0-	0	20	2	0 1	.000





CAREER STATS VS. MISS STATE



Individual Career History vs Mississippi State



								Ne	loal	1, D	rew													
Year	avg	gp-gs	ab	r	h	2b	3b	hr	rbi	tb	slg%	bb	hbp	S 0	gdp	ob%	sf	sh	sb-at	t	ро	а	е	fld%
Year	era	w-l	арр	gs	cg	sho	SV		ip	h	r e	r bt) SO	2t	o 3b	hr		bf	bavg	wp	hbp	bk	sfa	sha
2023 TOTAL	18.00 18.00	0-0 0-0	1 1	0	0	0/0 0/0	0	1. 1.		1 1	2 2 2		2 1 2 1		0 0			6 6	.250 .250	0	0	0	0	0
								Pe	irce	, Во	bby													
Year	avg	gp-gs	ab	r	h	2b	3b	hr	rbi	tb	slg%	bb	hbp	S O	gdp	ob%	sf	sh	sb-at	t	ро	а	е	fld%
2022	.250	3-3	12	3	3	1	0	0	0	4	.333	1	0	2	0	.308	0	0	0-0		6	1	0 1	.000
2023	.364	3-3	11	2	4	1	0	0	2	5	.455	2	0	3	0	.429	1	0	0-0		7	0	1	.875
TOTAL	.304	6-6	23	5	7	2	0	0	2	9	.391	3	0	5	0	.370	1	0	0-0		13	1	1	.933
								Sta	nfie	ld, (Chris													
Year	avg	gp-gs	ab	r	h	2b	3b	hr	rbi	tb	slg%	bb	hbp	S.O	gdp	ob%	sf	sh	sb-at	t	ро	а	е	fld%
2023	.286	3-3	14	2	4	0	0	0	0	4	.286	0	0	6	0	.286	0	1	0-0		8	1	1	.900
TOTAL	.286	3-3	14	2	4	0	0	0	0	4	.286	0	0	6	0	.286	0	1	0-0		8	1	1	.900
								Wr	ight	, Ca	arter													
Year	avg	gp-gs	ab	r	h	2b	3b	hr	rbi	tb	slg%	bb	hbp	S0	gdp	ob%	sf	sh	sb-at	t	ро	а	е	fld%
2023	1.000	1-0	1	1	1	0	0	0	0	1	1.000	0	0	0	0	1.000	0	0	0-0		4	0	0 1	.000
TOTAL	1.000	1-0	1	1	1	0	0	0	0	1	1.000	0	0	0	0	1.000	0	0	0-0		4	0	0 1	.000





TV/RADIO ROSTER



1 CADEN GREEN



2 COOPER WEISS




3 CHRIS STANFIELD



4 CARTER WRIGHT



5 JAVON HERNANDEZ



6 CALE STRICKLIN



7 DERIC FABIAN




8 ERIC GUEVARA



10 KALEB FREEMAN



11 GAVIN MILLER



12 DREW NELSON



13 BEN SCHORR



14 CADE BELYEU



16 COLE EDWARDS



18 IKE IRISH



19 CHRISTIAN HALL



20 DYLAN WATTS



21 MASON MANERS



22 HAYDEN MURPHY



23 PARKER CARLSON



24 CARSON MYERS



25 TANNER BAUMAN




26 COOPER MCMURRAY



27 BOBBY PEIRCE



29 CHRISTIAN HERBERHOLZ



32 GRIFFIN GRAVES



33 WILL CANNON



38 CONNER MCBRIDE



40 CAM TILLY



41 JOHN ARMSTRONG



43 ALEX PETROVIC



45 JOSEPH GONZALEZ



46 CHASE ALLSUP



47 CAMERON KESHOCK



49 DREW SOFIELD



51 TY MAULDIN




52 SAM ROBERTSON



53 KONNER KEPLINGER



54 KONNER COPELAND



77 ZACH CROTCHFELT



30 BUTCH THOMPSON



36 KARL NONEMAKER



39 GABE GROSS



17 EVERETT TEAFORD

