

2024 AUBURN BASEBALL

AUBURN ATHLETICS COMMUNICATIONS: 392 SOUTH DONAHUE DRIVE || AUBURN, AL 36849 || AUBURNTIGERS.COM || @AUBURN_BASEBALL

20	24 SCH		
			T' (D
Day		Opponent	Time/Result
FRI	FEB. 16	EASTERN KENTUCKY	W, 17-6 (7)
SAT	FEB. 17 FEB. 18	EASTERN KENTUCKY EASTERN KENTUCKY	W, 6-1
SUN TUE	FEB. 18 FEB. 20	UAB	W, 9-1 W, 7-2
Fri			
Sat	Feb 23	vs. #18 Iowa	W, 7-5
Sat	Feb. 24 Feb. 25	vs. Wichita State	W, 19-8 (7)
TUE	FEB. 25	vs. #10 Virginia SAMFORD	L, 4-6
SAT	MAR. 2	UCONN	W, 12-3 W, 8-1
SAT	MAR. 2 MAR. 2	UCONN	L, 4-8
SUN	MAR. 2 MAR. 3	UCONN	W, 8-2
TUE	MAR. 5	AIR FORCE	CANCELED
WED	MAR. 5	AIR FORCE	W, 8-4
FRI	MAR. 8	AUSTIN PEAY	W, 7-6
SAT	MAR. 9	AUSTIN PEAY	L, 6-15
SUN	MAR. 10	AUSTIN PEAY	W, 24-5 (7)
Tue	Mar. 12	vs. Troy	W, 8-2
Fri	Mar. 12 Mar. 15	at #8 Vanderbilt*	L, 1-11 (8)
Sat	Mar. 16	at #8 Vanderbilt*	L, 5-13
Sun	Mar. 17	at #8 Vanderbilt*	L, 6-9
Tue	Mar. 19	vs. South Alabama	W, 2-1
THU	MAR. 21	#1 ARKANSAS*	L, 0-1
FRI	MAR. 22	#1 ARKANSAS*	L, 5-6
SAT	MAR. 23	#1 ARKANSAS*	W, 8-6
TUE	MAR. 26	JACKSONVILLE STATE	W, 13-3 (7)
Thu	Mar. 28	at #4 Texas A&M*	L, 7-9
Fri	Mar. 29	at #4 Texas A&M*	L, 8-12
Sat	Mar. 30	at #4 Texas A&M*	L, 9-10 (12)
Wed	Apr. 3	at UAB	W, 10-4
FRI	APR. 5	#4 TENNESSEE*	W, 9-5
SAT	APR. 6	#4 TENNESSEE*	L, 2-12 (7)
SUN	APR. 7	#4 TENNESSEE*	L, 5-19 (7)
TUE	APR. 9	ALABAMA STATE	L, 2-3
THU	APR. 11	#8 KENTUCKY*	L, 5-6
FRI	APR. 12	#8 KENTUCKY*	L, 1-9
SAT	APR. 13	#8 KENTUCKY*	L, 8-13
TUE	APR. 16	GEORGIA TECH	W, 12-8
Fri	Apr. 19	at Mississippi State*	L, 1-8
Sun	Apr. 21	at Mississippi State*	L, 1-3 (7)
Sun	Apr. 21	at Mississippi State*	L, 3-4 (8)
TUE	APR. 23	FLORIDA A&M	W, 11-1 (7)
Fri	Apr. 26	at LSU*	L, 0-5
Sat	Apr. 27	at LSU*	L, 2-3
Sun	Apr. 28	at LSU*	W, 7-5
FRI	MAY 3	OLE MISS*	L, 7-11
SAT	MAY 4	OLE MISS*	L, 4-5
SUN	MAY 5	OLE MISS*	W, 10-9
Tue	May 7	at Georgia Tech	W, 7-2
Fri	May 10	at Missouri*	L, 11-12
Sat	May 11	at Missouri*	W, 12-2 (8)
Sun	May 12 May 14	at Missouri*	W, 9-7
Tue THU	May 14	vs. Samford #21 ALABAMA*	Canceled
	MAY 16	#21 ALABAMA* #21 ALABAMA*	6 P.M.
FRI SAT	MAY 17 MAY 18	#21 ALABAMA* #21 ALABAMA*	6 P.M. 5 P.M.
JAI	PIA 1 10	#21 ALADAMA	5 P.M.

Home games in BOLD CAPS

All home games at Plainsman Park | All times central * SEC game 3B

SS

LF

CF

RF

DH

7

2

21

3

14

18

Deric Fabian

Cooper Weiss

Mason Maners

Chris Stanfield

Cade Belyeu

lke Irish



GAM	ES 51	-53 AUBURN	I, ALA. (Sa	mfor	d S	tadiu	m-H	litch	cock	Field	l at Pla	ainsman	Park)
Z		AUBUE Head Coach: I Career Record	Butch Thom	pson (E	Birn	ningha	m-S	outhe	ern, 1	992)	281-212	-1 (9th sea	ason)
A CALL	A A P	#21 ALA Head Coach: Career Record	Rob Vaughr	ı (Kans	as	State,	200	9)					C)
» QUIC	к ніт	TERS											
		won four of its last											
	-	led the league with		runs la	ast	: weel	< wh	ile ty	/ing	for th	ne leag	gue lead	with 3
		ng for second with 4				- 1		I- 1					
		ers homered last we ters the weekend or		-	-								لم 251
		at least 75 home rui								-		Leann nn L	IIE JLC
		who started at leas										gher.	
		g rotation at Missou											ings.
 Nine 	senio	rs will be recognize	ed prior to	Thurs	sda	ay's ga	ame	: Cac	len	Green	i, Carto	er Wright	t, Javo
		Mason Maners, Ta	nner Baur	nan, (Cod	oper I	McM	urray	y, Cl	hristia	an He	rberholz,	Josep
		d Ty Mauldin.							~ ~				
		ils Alabama in the a									Ivanta	ge at hor	ne.
		team has won the s	eries in ead	noit	ne	Iasti	our	rrieei	lings	5.			
PIT	CHIN	G MATCHUP											
		AUBURN	(2.2.4										
· ·		Tanner Bauman			vs. SR LHP Greg Farone (4-2, 4 vs. FR LHP Zane Adams (4-4, 4								
5UN 1		Chase Allsup	(3-3, 5	,		R RHP							-4, 4.75 -4, 6.22
				V	5.j							(4	-4, 0.22
GAN	1E IN	IFO				AU	BUI	RΝ				25-25, 6·	-21 SEC
		/-Saturday, May 16-18,			1	Team I							
		p.m. / 6 p.m. / 5 p.m. 0 Ala. / Plainsman Park (4			Batting Average: SO C/OF Ike Irish						· · · ·		
		rk+ (Thu/Fri) / SEC Net			Runs: SO C Ike Irish 2B: R-JR IF Cooper McMurra						• •		
		Ballard (pxp), Gregg Ol			1 7	HR:				ix jix		C/OF lke lr	
		Neal (pxp), Gregg Olsor			RBI: SO C/OF Ike Irish								
	-	94.3 FM AuburnTigers Burcham, Brad Law	.com		Stolen Bases: GR IF Cooper Weiss (27-33								(27-33)
		tBroadcast.com				AL/						32-19, 12	
		es: @AuburnBaseball							2			32-19, 12	- 15 SEL
-		ap: AuburnTigers.com				Feam I Batting						Gage Mille	er (376)
	-	Auburn trails, 138-168 n leads, 63-56				Runs:	5,000	inge.				F Gage Mil	
		ıburn trails, 51-80			1	2B:						F TJ McCa	
		n trails, 23-29			1	HR: JR IF Gage Miller (18)							
Last Meeting: Auburn 4, Alabama 7 (5/25/23) Streak: L3						RBI: Stolen	Base	5:		c		I wo t I McCants []	ied (49) ; (14-15)
							5050			-		, mecants	(כו די)
		IAL STARTING											
Pos.		Player			AB		Η			HR		SB-SB/	A BB
С	4	Carter Wright			76		25	6	0	0	8	3-3	8
1B	26	Cooper McMurra	ау.З	04 ´	171	38	52	13	0	13	52	0-0	43
2B	1	Caden Green	.3	810	71	13	22	3	0	З	16	1-1	6
	_		_			_	-	_	-	_			

.250 112 22 8

176

84

.285 137

.278

.283

.274

5 0 5

8 3 6

7 1

5

1

41 49 10 0

39 39

25 23

173 30 49

.318 173 44 55 10 2

26

35

15

23

18

58

8

4

6

14

7-7

27-33

7-7

8-10

4-5

5-6

18

34

24

21

12

22



AUBURN'S RECORD WHEN...

		Under
	2024	Thompson
Overall	25-25	281-212-1
SEC	6-21	102-134
Non-Conference	19-4	157-59-1
Postseason	0-0	22-21
Home	16-12	<u> 185-95-1</u>
Away	5-12	65-91
Neutral	4-1	27-23
Current streak	W2	W2
Last 5 games	4-1	4-1
Last 10 games	5-5	5-5
Situational:		
AU scores first	13-11	178-73
Opp. scores first	12-14	103-139-1
AU scores 4+ runs	24-15	258-101-1
AU scores 3 runs or less	1-10	23-111
AU leads after 7 innings	23-1	230-19
8 innings	19-0	250-14
AU trails after 7 innings	1-16	22-156
8 innings	0-16	8-165
Game tied after 7 innings	1-5	24-30-1
8 innings	1-3	9-20-1
Extra Innings	0-2	13-22
1-run games	3-9	57-58
2-run games	4-3	9-22
3-run games	0-1	27-27
Games decided by 5+ runs	15-9	129-69
vs. LH Starter	10-10	84-66
vs. RH Starter	15-15	<u> 198-145-1</u>
More hits than opponent	17-2	206-36
Fewer hits than opponent	6-23	48-163
Hits are tied	2-0	24-14-1
AU has 10+ hits	17-6	173-74-1
Opp. has 10+ hits	7-19	69-134-1
Hit a home run	23-12	<u> 198-96-1</u>
Opp. hits a home run	18-21	133-145-1
AU quality start	2-2	74-24
Opp. quality start	1-8	29-74
AU commits no errors	14-9	134-58
Opp. commits no error	9-8	84-104
By Day:		
Sunday	6-5	44-40-1
Monday	0-0	3-2
Tuesday	9-1	61-22
Wednesday	1-0	21-8
Thursday	0-3	9-21
Friday	4-8	70-50
Saturday	5-8	69-66
Day Games (first pitch before 6 p.m.)	14-10	150-110-1
Night Games (first pitch after 6 p.m.)	11-15	131-102
Doubleheaders	1-3	32-22
By Month:		
February	7-1	57-16-1
March	9-10	96-57
April	5-11	63-71
May	4-3	47-53
June	0-0	16-12
By Jersey:		
White	1-1	61-34
Blue	6-7	62-47
Orange	6-6	60-44
Gray	2-5	34-48
Pinstripes	8-1	46-28-1
Cream Throwback	1-5	15-11

UNIVERSITY INFORMATION

Location	Auburn, Ala.
Enrollment	31,526
Founded	October 1, 1856
Nickname	Tigers
Colors	Burnt Orange and Navy Blue
President	Dr. Christopher B. Roberts
Athletics Director	John Cohen
Conference	Southeastern (SEC West)
Stadium / Capacity	Samford Stadium-Hitchcock Field
	at Plainsman Park / 4,403
Ticket Office Phone	855-282-2010

BASEBALL COACHING / SUPPORT STAFF

Head Coach B	utch Thompson (Bi	rmingham-Southern, 1992)
Record at Auburn / Se	asons	279-211-1 (.569) / 9th
Career Coaching Recor	d / Seasons	318-232-1 (.578) / 10th
Assistant Coach	Karl No	nemaker (Vanderbilt, 2002)
Assistant Coach		Gabe Gross (Auburn, 2012)
Pitching Coach	Everett	Teaford (Georgia Southern)
Dir. of Player Developme	nt Scott Foxhall (0	College of Charleston, 1994)
Director of Operations	Greg	Drye (Southern Miss, 1998)
Athletic Trainer A	nthony Sandersen (South Dakota State, 2004)
Strength & Conditioning	Chris Joyner (Minne	esota State - Mankato, 2001)

PROGRAM HISTORY

Modern Era Program Record (sin	1Ce 1949)	2,088-1,445-5 (.591)
College World Series Appearanc	es / Last	6 / 2022
College World Series Record		4-12 (.250)
NCAA Regional Appearances/ La	ast	24 / 2023
NCAA Regional Record		54-47 (.535)
NCAA Super Regional Appearan	ces / Last	4 / 2022
NCAA Super Regional Record		5-6 (.455)
Last Postseason Opponent	Arkansas	/ 2022 College World Series
Result		Lost, 11-1

POSTSEASON HISTORY

College World Series Appearances: 6 (1967, 1976, 1994, 1997, 2019, 2022)

Super Regional Appearances: 4 (1999, 2018, 2019, 2022)

NCAA Regional Appearances: 24 (1963, 1967, 1976, 1978, 1987, 1989, 1993-95, 1997-2003, 2005, 2010, 2015, 2017, 2018, 2019, 2022, 2023)

NCAA Regional Titles: 8 (1967, 1976, 1994, 1997, 1999, 2018, 2019, 2022)

MEDIA RELATIONS

Baseball Contact: George Nunnelley, Asst. Director - Athletics Comm. Cell: 502-609-9982 Email: gnunnelley@auburn.edu Twitter: @gnunnelley Associate AD: Kirk Sampson





2024 AUBURN BASEBALL ROSTER

No.	Name	Pos.	CI.	B/T	Ht.	Wt.	Exp.	Hometown (Previous School)
1	Caden Green	IF	Sr.	R/R	6-0	170	1L	Tulsa, Okla. (Seminole State)
2	Cooper Weiss	IF	Gr.	R/R	5-11	201	TR	Fort Myers, Fla. (Miami [OH])
3	Chris Stanfield	OF	So.	R/R	6-2	195	1L	Tallahassee, Fla. (Chiles)
4	Carter Wright	С	Sr.	R/R	5-10	200	1L	Blairsville, Ga. (Iowa Western)
5	Javon Hernandez	IF	Sr.	R/R	5-7	171	TR	Danbury, Conn. (Jacksonville State)
6	Cale Stricklin	С	Fr.	R/R	5-10	197	HS	Watkinsville, Ga. (North Oconee)
7	Deric Fabian	IF	Jr.	R/R	6-3	190	TR	Ocala, Fla. (Florida)
8	Eric Guevara	IF	Fr.	R/R	5-11	204	HS	Parque Lefevre, Pan. (Georgia Premier)
10	Kaleb Freeman	IF/C	Jr.	B/R	6-0	202	JC	Flowery Branch, Ga. (St. John's River State)
11	Gavin Miller	IF	So.	R/R	5-11	202	1L	Oakdale, Pa. (West Allegheny)
12	Drew Nelson	LHP/OF	So.	L/L	5-11	206	1L	Troy, Ala. (Pike Liberal Arts)
13	Ben Schorr	RHP	R-Jr.	R/R	6-1	209	2L	Columbus, Ga. (Columbus)
14	Cade Belyeu	OF	Fr.	L/R	6-4	209	HS	Auburn, Ala. (Auburn)
16	Cole Edwards	OF	Fr.	R/R	6-5	213	HS	Hoover, Ala. (Spain Park)
18	lke Irish	С	So.	L/R	6-2	203	1L	Hudsonville, Mich. (St. Mary's Prep)
19	Christian Hall	IF	Gr.	L/L	6-2	254	TR	Calera, Ala. (UAB)
20	Dylan Watts	RHP	So.	R/R	6-2	187	JC	Enumclaw, Wash. (Tacoma CC)
21	Mason Maners	OF	Sr.	L/R	6-0	191	TR	Vestavia Hills, Ala. (Jacksonville State)
22	Hayden Murphy	RHP/IF	So.	R/R	6-3	191	1L	Chula, Ga. (Tiftarea Academy)
23	Parker Carlson	RHP	Jr.	R/R	6-1	188	2L	Mobile, Ala. (Faith Academy)
24	Carson Myers	LHP	Jr.	L/L	6-2	204	TR	Bowling Green, Ky. (UAB)
25	Tanner Bauman	LHP	Sr.	L/L	6-4	225	1L	Jacksonville, Fla. (St. John's River State)
26	Cooper McMurray	IF	R-Jr.	L/L	6-3	261	1L	Tulsa, Okla. (Kansas)
27	Bobby Peirce	OF	Gr.	R/R	6-0	187	3L	Scottsdale, Ariz. (South Mountain)
29	Christian Herberholz	RHP	R-Sr.	R/R	5-11	195	1L	Scottsboro, Ala. (Southern Union)
32	Griffin Graves	LHP	Fr.	L/L	5-10	184	HS	Jackson, Tenn. (Trinity Christian)
33	Will Cannon	RHP	Jr.	R/R	6-1	201	1L	Phenix City, Ala. (Northwest Florida State)
38	Conner McBride	RHP	Jr.	R/R	6-1	205	JC	San Diego, Calif. (St. John's River State)
40	Cam Tilly	RHP	Fr.	R/R	6-1	201	HS	Newburgh, Ind. (Castle)
41	John Armstrong	RHP	Jr.	R/R	5-11	223	2L	Marietta, Ga. (Harrison)
43	Alex Petrovic	RHP	Fr.	R/R	6-5	232	HS	Cypress, Texas (Concordia Lutheran)
45	Joseph Gonzalez	RHP	R-Jr.	R/R	6-4	233	2L	Humacao, P.R. (Leadership Christian Academy)
46	Chase Allsup	RHP	Jr.	R/R	6-2	235	2L	Dothan, Ala. (Dothan)
47	Cameron Keshock	RHP	So.	R/R	6-5	224	1L	Spanish Fort, Ala. (Spanish Fort)
49	Drew Sofield	LHP	Fr.	L/L	6-2	206	HS	Young Harris, Ga. (Towns County)
51	Ty Mauldin	IF	R-Jr.	L/R	5-11	187	RS	Trussville, Ala. (Snead State)
52	Sam Robertson	IF	Fr.	R/R	6-2	176	HS	Oxford, Ala. (Oxford)
53	Konner Keplinger	LHP	Fr.	R/L	6-0	183	HS	Morris, Ala. (Mortimer Jordan)
54	Konner Copeland	LHP	5th	L/L	6-2	181	2L	Mobile, Ala. (Pensacola State)
77	Zach Crotchfelt	LHP	Fr.	L/L	6-2	210	HS	Jackson, N.J. (Jackson Memorial)

COACHES & STAFF

30 36 39 17	Butch Thompson Karl Nonemaker Gabe Gross Everett Teaford Scott Foxhall Greg Drye Sara Elizabeth Jackson Chris Joyner	Head Coach Assistant Coach Assistant Coach Pitching Coach Director of Player Development Director of Operations Special Assistant to the Head Coach Strength & Conditioning
	Sara Elizabeth Jackson	Special Assistant to the Head Coach
	Anthony Sandersen Wyn Grantham	Athletic Trainer Athletic Trainer Intern

PRONUNCIATION GUIDE

Tanner BAUMAN B	OW-man (of a boat)
Cade BELYEU	Bah-LOO
Eric GUEVARA	Gwe-VAR-ah
JAVON Hernandez	JAY-von
Konner KEPLINGER	Kep-ling-ER
Cameron KESHOCK	KEY-shock
Mason MANERS	MAY-ners
Ben SCHORR	Shore
Cooper WEISS	WHY-ce (like 'ice')





2024 AUBURN BASEBALL GAME NOTES

BUTCH THOMPSON 30

HEAD COACH

THE AUBURN SKIPPER

- NIne College World Series appearances / 19 postseason appearances
- 2013 National Runner-up (Mississippi State)
- 2001 National Champion (Birmingham-Southern)
- 2014 Baseball America/ABCA National Assistant Coach of the Year
- 2006 FCA Coach of the Year
- · Coached 21 pitchers who went on to pitch in the Major Leagues

• Recruited and coached 39 pitchers who were drafted out of college that weren't drafted out of high school

Butch Thompson enters his ninth season at the helm of the program in 2023, posting a record of 256-187-1 in his first eight seasons. He has led the program to the College World Series in two of the last four postseasons.

Butch Thompson was named Auburn's head baseball coach on October 22, 2015 and enters his ninth season with the Tigers in 2024.

Thompson has returned the Tigers to prominence in seven seasons on The Plains as he has guided the team to a 256-187-1 overall record and has advanced to the NCAA Tournament five of the last six postseasons, including three Super Regional appearances in the last five years and two trips to the College World Series in the last four postseasons.

Thompson, who spent three seasons as an assistant coach and recruiting coordinator at Auburn from 2006-08, returned to The Plains after seven seasons at Mississippi State as both associate head coach and pitching coach.

A native of Amory, Miss., Thompson has coached 33 Division I All-Americans and 46 all-conference performers. He has seen 21 of his former pitchers called up to Major League Baseball, including 15 since 2014. Thompson has also turned 39 pitchers who went undrafted out of high school into MLB draft picks.

Along with his pitching pedigree, Thompson is also considered one of the top recruiters in the country. Since 2003, he has secured 16 recruiting classes that were ranked in the top 10 by either Baseball America or Perfect Game, including the program record No. 4 class in 2017 and No. 5 class in 2022. His classes signed from 2006-08 at Auburn each ranked in the top 18 nationally.

In 31 years of coaching at the collegiate level, including 22 in the Southeastern Conference, Thompson has coached nine College World Series participants, including leading the Tigers to the program's first trip to the College World Series in 22 years in 2019 and taking the team back for the second time in three postseasons in 2022. Thompson became one of five active SEC coaches who have taken their program to a pair of College World Series in a three-year span. Thompson has also coached one national champion and a national runner-up, won nine conference championships and made 19 postseason appearances.

Thompson was named the 2006 Fellowship of Christian Athletes SEC Coach of the Year while at Auburn and the 2014 Baseball America and American Baseball Coaches Association (ABCA) National Assistant Coach of the Year while at Mississippi State.

During his tenure with the Tigers, Thompson led the team to three straight NCAA Tournament appearances from 2017-19 for the first time since 2001-03, including back-to-back super regionals in 2018 and 2019 for the first time in program history, and has now hosted back-to-back regionals for the first time in program history.

Auburn's second straight regional host bid in 2023 came thanks to a secondhalf run for the record books, and the Tigers became one of five programs in the country and two in the SEC to host each of the last two seasons.

Auburn posted a league-best 12-3 record in the final five weeks of conference play and finished the SEC season with 17 wins, the most since winning the SEC West in 2010. The Tigers finished top five in the league in back-to-back seasons for the first time since 2002-03. The 12-3 stretch was the program's best since also going 12-3 in the final 15 games of the 2010 season and the nine-game SEC winning streak at the end of the regular season and first game of the SEC Tournament was the team's longest since 1995.

Auburn has finished six of Thompson's eight seasons in the top 25, including three in the top 10. The No. 5 national ranking to finish 2022 was tied for the second highest mark in program history.

In seven seasons at MSU, Thompson made four NCAA regional trips, two Super Regionals, won the SEC Tournament and advanced to the College World Series



finishing as NCAA runner-up in 2013. In three of his last four seasons in Starkville, the Bulldogs' staff ERA finished no higher than 3.06. Thompson's 2013 pitching staff was one of two nationally to finish in the top 15 in ERA, strikeouts per nine innings and hits allowed per nine innings.

In addition to his experience at Auburn and Mississippi State, Thompson also spent four seasons at Georgia from 2002-05, including a trip to the College World Series in 2004. While there, he guided the development of future Major Leaguers Josh Fields, Mitchell Boggs and Brooks Brown.

Thompson launched his coaching career as pitching coach and top assistant at Huntingdon College (Ala.) in 1993, before returning to his alma mater in Birmingham, where he helped lead the Panthers to back-to-back Southern States Conference Championships and in 1995 coached BSC to its first NAIA World Series berth.

Thompson left BSC briefly to serve as head coach at Jefferson State Community College in Birmingham in 1997. While at JSCC, he was honored as the Regional Tournament Coach of the Year, the ABCA Alabama Junior College Coach of the Year and the Southeast Region Coach of the Year after guiding JSCC to a 39-21 mark, the AJCAA Region 22 State Championship and a thirdplace finish in the NJCAA Division II World Series.

He returned to Birmingham-Southern as top assistant the following season, beginning a four-year run during the most successful span in BSC baseball history. The Panthers won 196 games and four TranSouth Conference Championships and made three-consecutive appearances in the NAIA World Series. BSC's 2001 team posted a school-best 55-11 mark and captured the NAIA National Championship.

In 2002, Thompson joined the SEC baseball coaching fraternity as a pitching coach and recruiting coordinator at Georgia and has been a part of the league for the past 22 seasons.

Thompson currently serves as the large-school representative for the Alabama Baseball Coaches Association and is an All-American committee member representing the South region for the American Baseball Coaches Association.

Thompson prepped at Amory (Miss.) High School and later starred as a pitcher at Itawamba (Miss.) Community College from 1989-90. He is a member of both the ICC Athletic Hall of Fame (Class of 2014) and MACCC Hall of Fame (Class of 2021).

Thompson earned a Bachelor's Degree in History at BSC in 1992 and completed a Master's Degree in Sports Administration at UAB in 1996. He is married to the former Robin Ashe of Birmingham, Ala., and they are the parents of three daughters -- Anna, Olivia and Madelyn Gail -- and the grandparents of Mary Gail Moreman.



THE FUTURE OF PLAINMAN PARK

Auburn Athletics finalized plans for the previously approved \$30 million Plainsman Park renovation project last summer.

The renovations are highlighted by the additions of three new premium experiences – the Hall of Fame Club, First Base Club, and Home Plate Club – as well as a unique general admission space atop the War Eagle Wall in left field.



HALL OF FAME CLUB

A tribute to Auburn, Southeastern Conference and Major League Baseball great Frank Thomas, the Hall of Fame Club will add approximately 100 premium seats at field level and is open for the 2024 season. Divided between two tiered rows, these high-end leather seats will offer a dynamic field-level view behind home plate. Club members will have access to a 3,000-square foot climate-controlled club space featuring food, drinks, televisions, restrooms, and indoor seating.



FIRST BASE CLUB

A new three-story structure that will complement Plainsman Park's classic ballpark architecture, the expanded Plainsman Patio and First Base Club will provide a variety of new fan experience offerings, including indoor and outdoor viewing areas, new concession offerings, expanded restrooms, and more. The space will be completed for the 2025 season.


At inner-concourse level, the new covered Plainsman Patio space will provide expanded standing room space, while offering access to an all-new walk-in concession market.

The third level will feature an all-new upscale ballpark experience with the First Base Club. This area is expected to include approximately 200 new seats ranging in type from cushioned chairback seats to outdoor loge seating options, and will offer elevated food and beverage options, a climatecontrolled indoor space, as well as private restrooms.



HOME PLATE CLUB

By relocating the existing press box to a new location on the third level of the First Base Club structure, a new high-end club experience will be developed atop the home plate grandstands. With one of the best views in the ballpark, this area is expected to include approximately 50 high-end seats and a climatecontrolled environment with access to food, drinks, restrooms, and more premium amenities. This space will be completed prior to the 2025 season.



WAR EAGLE WALL

The experience Auburn fans love within the Tiger Terrace along the third base line will soon be expanded to provide access to a unique experience atop the War Eagle Wall in left field. A general admission space that will be completed for the 2025 season, this project will add a two-tiered terrace atop the wall to provide a one-of-a-kind experience in college baseball.

ENHANCED STUDENT EXPERIENCE

As Auburn University students continue to pack Plainsman Park, the first phase of renovations prior to the 2024 season will provide an enhancement to the current standing room area beyond the right-center field fence. This portion of the project will provide a multi-tiered, elevated platform to bring students closer to the action while providing expanded standing room capacity.

EXPANDED AND RENOVATED TEAM SPACES

The third phase of the project will include upgrades to the student athlete experience through renovated and expanded team spaces. These upgrades include a renovation and expansion of the Tim Hudson Locker Room, a new bullpen and pitching lab, new weight room and nutrition area, new team meeting room, and new coaches' offices. This phase of the project is scheduled to be completed throughout 2025-26.





NATIONAL POLLS

BASEBALL AMERICA May 13 1. Tennessee* 2. Kentucky* 3. Arkansas* 4. North Carolina 5. Texas A&M* 6. Georgia 7. Wake Forest 8. Oregon State 9. N.C. State 10. Clemson 11. Florida State 12. East Carolina 13. Duke 14. Virginia* 15. Mississippi State* 16. Oklahoma 17. UC Irvine 18. UC Santa Barbara 19. Oklahoma State 20. Oregon 21 Arizona 22. Louisiana 23. Indiana State 24. Texas 25. Southern Miss

NCBWA

May 13

D1 BASEBALL
May 13
1. Tennessee*
2. Kentucky*
3. Arkansas*
4. Clemson
5. Texas A&M*
6. Oregon State
7. North Carolina
8. Wake Forest
9. Georgia
10. Florida State
11. Duke
12. Oklahoma
13. East Carolina
14. Arizona
15. UC Irvine
16. Mississippi State*
17. N.C. State
18. Virginia*
19. Oklahoma State
20. Indiana State
21. Louisiana
22. UC Santa Barbara
23. Oregon
24. South Carolina
25. Texas

PERFECT GAME

May 13

8. Georgia 9. Wake Forest 10. Florida State 11. Duke 12. East Carolina 13. UC Irvine 14. Virginia*

- 15. Oklahoma
- 16. Mississippi State*

USA TODAY

May 13

1. Tennessee*

2. Arkansas*

3. Kentucky* 4. Texas A&M*

7. Clemson

5. North Carolina

6. Oregon State

- 17. Oklahoma State
- 18. N.C. State
- 19. Arizona
- 20. Indiana State 21 LIC Santa Barbara
- 22. Louisiana
- 23. South Carolina
- 24. Oregon

CB FOUNDATION

May 13

25. Alabama*

NEWS & NOTES

SCOUTING THE CRIMSON TIDE

• Alabama enters the weekend with a 32-19 overall record and a 12-15 mark in SEC play. The Crimson Tide are 3-9 away from home in league play.

- Offensively, Alabama ranks fourth in the league with
- a .304 overall average and .287 clip in conference play.
- Junior infielder Gage Miller leads the team in average

(.376), and homers (18) and is tied for the lead in RBI (49). • On the mound, the Crimson Tide have turned in a 5.53 ERA with 440 strikeouts and 197 walks in 438.0 innings.

That ERA number has increased to 6.82 in league play.

LOOKING TO FINISH STRONG

• Auburn has won four of its last five games dating back to the series finale vs. Ole Miss, marking its best stretch in terms of results since Mar. 6-12.

· After winning back-to-back games to clinch the series at Missouri, the Tigers are looking to win three straight games for the fisrt time since Mar. 3-8.

BOMBS AWAY

· Entering the series finale vs. Ole Miss, Auburn had managed two homers in its last nine games.

• In the five games since, the Tigers have totaled 14 homers with multiple homers in all five contests.

• The four home runs in the middle game at Missouri matched a season high and were the most in a SEC game this season.

OFFENSIVE EXPLOSION

· Auburn led the league with 12 homers last week while tying for the league lead with 39 runs and tying for second with 44 hits in four games.

 Seven players homered last week, including four players who hit multiple home runs, and six players who started at least three of the four games hit .300 or higher.

• The team's .339 average, 32 runs and nine homers were the most in a SEC series this season and the 37 hits trailed the total at Texas A&M by just one.

CLOSE BUT NO CIGAR

• Auburn's run differential in eight SEC games from Mar. 17-Apr. 5 was -6, but the Tigers went 2-6 during the span.

• All eight games were decided by four runs or less.

• Five of the team's last seven losses in SEC play have been one- or two-run losses.

• Ten of the team's 21 SEC losses and four of the six league wins have been one- or two-run contests.

• With 77 home runs and 78 strolen bases, Auburn enters the week one of 14 teams in the country, including the only team in the Southeastern Conference, that has homered at least 75 times and stolen at least 75 bases this season.

STARTING STRONG

• Auburn's weekend rotation of Tanner Bauman, Chase Allsup and Christian Herberholz went a combined 2-0 with a 1.93 ERA with 16 strikeouts and three walks in 14.0 innings at Missouri.

• Each starter turned in at least 4.0 innings for just the second time in league play.







BOMBS & BAGS



ALLSUP GOING ALL OUT

 Allsup has matched or turned in a career high in strikeouts in three straight outings.

- vs. FAMU: 5.0 IP, 2 H, 1 R, 1 BB, 8 K
- vs. OM: 4.2 IP, 4 H, 1 R, 0 BB, 9 K
- at UM: 5.0 IP, 4 H, 1 R, 1 BB, 9 K

• He is 2-0 with a 1.84 ERA and 26 strikeouts to only two walks in 14.2 innings pitched during the span.

THE KID CADE CAN PLAY

• Freshman Cade Belyeu homered three times in four games last week, matching his home run total to that point in the season.

• In 22 games played since Mar. 30, Belyeu leads the team in OBP (.433) and runs (20), is tied for the lead in home runs (5), second in RBI (15) and third in average (.296) and hits (21).

CADEN IS COMING ON STRONG

• Senior infielder Caden Green went 7-for-13 (.538) with 5 R, 1 2B, 1 HR and 6 RBI in three games at Missouri last weekend.

• In 10 games since returning from a shoulder injury on Apr. 23, Green is hitting .385 (15-for-39) with a team-best 13 RBI.

He has multiple hits in five of the last eight games, inlcuding a career-best 4-hit, 4-RBI performance in the middle game at Missouri.
He is hitting .452 (14-for-31) with 12 RBI in the last three SEC series.

CARTER'S CATCHING WITH THE BEST

Senior catcher Carter Wright has started at Catcher in seven of the last eight games and is hitting .400 (12-for-30) during the span.
Wright leads the team with a .396 AVG since

Apr. 7 and .351 AVG in 18 league games.

He is hitting .432 (16-for-37) in 12 SEC games since Apr. 7, notably turning in a 4-hit effort

vs. Ole Miss and 3-hit game at Missouri. • He is hitting .462 (12-for-26) in the last three SEC series.

STANFIELD CAN SWING IT

• Sophomore outfielder Chris Stanfield collected multiple hits in all three games at Missouri, going 6-for-15 with 2 HR and 6 RBI in the series.

• Stanfield has turned in multiple hits six times in the last eight games, hitting .385 (15-fror-39) during the span.

• He is hitting .349 (15-for-43) in the last three SEC series.

CELEBRATING OUR SENIORS

Nine Auburn player will be honored as a part of Senior Night Thursday: Caden Green, Carter Wright, Javon Hernandez, Mason Maners, Tanner Bauman, Cooper McMurray, Christian Herberholz, Joseph Gonzalez and Ty Mauldin.
This group has been a part of a College World Series appearance, back-to-back regional host bids and have had a hand in 127 wins.

CONGRATS GRADS

Tanner Bauman, Konner Copeland, Christian Herberholz and Mason Maners earned their bachelor's degrees earlier this month.
Those four along with Caden Green, Javon Hernandez and Ty Mauldin will participate in an on-field graduation recognition Friday.
Christian Hall, Bobby Peirce and Cooper Weiss have also already earned their bachelor's degrees and have worn the SEC graduate patch throughout the season.

100-GAME HEATER

• Ike Irish played in 100th game in an Auburn uniform last Friday at Missouri. His career statistics through 100 games were: .343 AVG, 91 R, 138 H, 34 2B, 19 HR, 104 RBI.

• Earlier this season, Irish became the fourth fastest player in program history to reach the 100-hit milestone.

- Scott Pratt (1998): 61 games

- Todd Faulkner (1998-99): 63 games

- Tim Hudson (1996-97): 66 games
- Ike Irish (2023-pres): 68 games
- Gabe Gross (1999-2000): 70 games

- Tyler Johnstone (2005-06): 70 games • Irish turned in three hits in back-to-back

games to start the series at Missouri last weekend, going 6-for-10 with two homers and seven RBI in the two contests.

• He ranks sixth in the league with a careerbest 58 RBI this season.

MILESTONE MOMENT

• In just his 90th game played, Cooper McMurray drove in his 100th run in an Auburn uniform last Friday at Missouri.

• McMurray is the first player since Edouard Julien in 2018-19 to hit double digit home runs in back-to-back seasons.

• His 14 homers in 2023 were the third most by an Auburn newcomer in the BBCOR era -DiChiara (22 in 2022), Julien (17 in 2018).

• McMurray's .616 career slugging percentage is currently a top-10 mark in program history.

RUNNING AT A RECORD-SETTING RATE

• Cooper Weiss leads the SEC and 23rd in the country with 27 stolen bases.

• He is the first Auburn player with 25 or more stolen bases in a season since Jay Gonzalez (30) and Creede Simpson (25) in 2012.

• Weiss has set Auburn's single-game record with four stolen bases twice this season - Feb. 18 vs. EKU and Feb. 27 vs. Samford - and has stolen multiple bases in eight games.

• Only three players in program history have eclipsed 30 stolen bases.

- Mailon Kent (1999): 40
- Scott Pratt (1998): 33
- Jay Gonzalez (2012): 30

PACK OUT PLAINSMAN PARK

 Auburn will set a single-season attendace record for the third straight season this weekend.
 2022: 127,948

- 2022: 127,948
- 2024: 118,139 and counting

• Prior to the 2022 season, the previous attendance record from 2004 was 111,627.

• Auburn set three attendance records from Mar. 23-Apr. 6 with the A-Day crowd of 5,566 now holding the top spot in program history.

• The three-day attendance of 15,158 vs. Tennessee also marked a single-series record, surpassing the previous mark by approximately 1,500.

• The Opening Day crowd of 4,403 was a program record for Opening Day and the 1,091 students in attendance was an all-time high.

THOMPSON'S TENURE

• Auburn has hosted back-to-back regionals for the first time in program history and has made a NCAA regional in five of the last six postseasons under Butch Thompson.

• Prior to Thompson's arrival in 2016, Auburn made five tournament appearances in 14 seasons from 2002-15.

• The Tigers have also finished top five in the league in back-to-back years for the first time since 2002-03.

• The team has finished .500 or better in SEC play in four of the last six years under Thompson, and one of the seasons with a sub-.500 SEC record ended in Omaha (2019).

• Prior to Thompson's arrival, the program had turned in just one such season (2010) in 12 years between 2004-15.

ASSISTANTS OF THE YEAR

• Auburn has three coaches on its current staff who have been named the ABCA National Assistant Coach of the Year in their careers.

- Butch Thompson (2014)
- Scott Foxhall (2021)
- Karl Nonemaker (2022)

MLB EXPERIENCE ON STAFF

• The Tigers coaching staff includes three members with big league experience totaling a combined 19 years of experience.

- Chris Joyner: 8 years
- Gabe Gross: 7 years
- Everett Teaford: 4 years

PATH TO THE PROS

In eight years under Butch Thompson, Auburn has had 39 draft picks, including 18 in the top 10 rounds and 13 in the top five rounds.
Both top-10 and top-five rounds totals are good for the most in an eight-year span in program history.



THE LAST TIME...

BATTING SUPERLATIVES 5 hits in a game 6 hits in a game

Reached base 6 times Reached base 7 times

4 runs in a game 5 runs in a game 6 runs in a game

10-game hitting streak 15-game hitting streak 20-game hitting streak 25-game hitting streak 30-game hitting streak

3 doubles in a game 4 doubles in a game

2 triples in a game 3 triples in a game

2 home runs in one game 3 home runs in one game

7 RBI in a game 8 RBI in a game 9 RBI in a game 10 RBI in a game

Grand slam home run Inside-the-park home run HR to begin game Two HR in one inning HR in consecutive at-bats HR in three consecutive at-bats HR in consecutive games HR in three consecutive games HR in three consecutive SEC games HR in four consecutive games HR in four consecutive SEC games HR in five consecutive games Walk-off HR Pinch-hit HR Pinch-hit grand slam HR in first at-bat of season HR in both games of DH

Hit for the cycle

Hit from both sides of plate in same inning

Stole home Stole two bases in a game Stole three bases in a game Stole four bases in a game

Hit by a pitch 2 times in a game Hit by a pitch 3+ times in a game

Scored 20 or more runs Scored 25 or more runs Scored 30 or more runs

Scored 5 runs in an Inning Scored 6 runs in an Inning Scored 7 runs in an Inning Scored 8 runs in an Inning Scored 9 runs in an Inning Scored 10+ runs in an Inning Recorded 10+ hits in an Inning Scored in every inning

Recorded 15-19 hits Recorded 20 or more hits

Hit 3 or more home runs in an inning Hit a or more home runs in a game Hit 5 or more home runs in a game Hit 7 or more home runs in a game Hit back-to-back home runs Hit back-to-back-to-back home runs

Had 5 doubles Had 6 doubles Had 7 doubles Had 8 doubles

Had 9+ doubles

Stole 5 bases in a game Stole 6 bases in a game Stole 7 bases in a game Stole 8 bases in a game

Walked 10+ times Did not strike out in a game

> AuburnBaseball AuburnTigers

Kason Howell vs. Florida State [4-5, 2 BB] (6/4/22) Brody Moore vs. Florida State [5-5, 2BB] (6/4/22) Deric Fabian vs. Austin Peay (3/10/24) Sonny DiChiara vs. Florida State (6/4/22) Bryson Ware vs. Alabama A&M (2/24/21) Ike Irish, 16 games (3/9-4/5/24) Ike Irish, 16 games (3/9-4/5/24) A. Grier, 22 games, (5/31/15-3/22/16) Justin Fradejas, 27 games (3/23-5/7/10) Casey Dunn, 31 games (2/22 [G1]-4/15/97) Cooper McMurray vs. Austin Peay (3/10/24) Ken Dempsey vs. Georgia (1971) Kason Howell vs. #1 LSU (5/7/23) never Cooper Weiss vs. Georgia Tech (4/16/24) Cole Foster vs. Southeastern (6/3/22) Justin Kirby vs. USC (2/26/23) Justin Bryant at Georgia (3/19/10) Cole Foster vs. Southeastern (6/3/22) Bob Berry vs. Huntington (4/15/82) Ike Irish at #4 Texas A&M (3/29/24) Kason Howell vs. Southeastern (3/11/23) Kason Howell vs. Southeastern (3/11/23) Ryan Bliss vs. #11 Ole Miss (5/25/21) Cole Foster vs. Southeastern [1st] (6/3/22) Ike Irish vs. #1 Arkansas/Jax State (3/23-26/24) Edouard Julien (2/20-22/19) Cade Belyeu at Missouri (5/11-12/24) Ike Irish (3/26-29/24) Ike Irish (3/23-29/24) Mike Bianucci (5/2-9/08) Tim Lemons (4/6-11/085) Tim Lemons (4/6-10/85) Mason Maners vs. Austin Peay (3/8/24) Christian Hall/Gavin Miller at #4 Texas A&M (3/30/24) Edouard Julien vs. BYU (G1 - 3/3/18) Steven Williams vs. Longwood (2/17/18) Bryson Ware vs. Missouri (5/19/23) Judd Ward [3B, 1B, HR, 2B] vs. Illinois-Chicago (G1 - 2/15/20)

Bobby Peirce at Georgia Tech [5-for-5] (4/11/23) Tyler Johnstone vs. Elon [6-for-7, 2B, 3B] (2/25/05)

Cole Foster [1st inn.] vs. Southeastern (6/3/22 Two hits in same inning Cade Belyeu [2B, 2B]/Bobby Peirce (HR, 1B] at UAB [8th] (4/3/24) Josh Hall vs. Kansas State (2/20/22)

Cooper Weiss vs. Jax State (3/26/24) Cooper Weiss at UAB (4/3/24) Cooper Weiss vs. Samford (2/27/24)

Cade Belveu at Missouri (5/11/24) Dan Glevenyak at Alabama (4) (4/11/14)

> 24 vs. Austin Peay (3/10/24) 25 vs. Longwood (2/17/18) 33 vs. Alabama A&M (2/24/21)

5, at LSU (1st) (4/28/24) 6, at Missouri (7th) (5/10/24) 7, at UAB (8th) (4/3/24) 8, vs. Florida A&M (3rd) (4/23/24) 9, vs. Rhode Island (1st) (G1 - 3/5/22) 11, vs. Florida A&M (1st) (3/1/23) 11, vs. Furman (5th) (2/12/00) vs. Austin Peay (3/10/24)

17, at Missouri (5/11/24) 20, at Ole Miss (5/13/23)

3, at Missouri [4th] (5/0/24) 4, at Missouri (5/11/24) 5, at #2 South Carolina (4/30/23) 7, vs. Southeastern (6/3/22) B. Ware & I. Irish vs. Missouri (6th) (5/19/23) Bliss, Miller & Woley vs. Texas A&M (1st) (5/15/21)

> 5, vs.Florida A&M (4/23/24) 6, vs. Troy (3/12/24) 7, vs. Austin Peay (3/10/24) 8, vs. Lipscomb (3/4/23) 11, vs. Alabama A&M (2/24/21)

5, vs. #1 Arkansas (3/22/24) **6, vs. Eastern Kentucky (2/18/24)** 7, vs. Presbyterian (5/8/12) 8, vs. Alcorn State (2/22/12)

10, at Missouri (5/10/24) vs. Belmont (3/11/12)

	PITCHING SUPERLATIVES	
	INDIVIDUAL Nine-inning no-hitter	Casey Mize vs. Northeasterm (3/9/18)
		Mike Mueller [2.0], Lee Carter [1.0], [1.0], Reid Price [1.0], Andrew Skinner [1.0], Arnold en Clayton [1.0], Cory Dueitt [0.2], Sean Jones [0.1] vs. UAB (3/19/02)
	Seven-inning no-hitter	Jason Johnson vs. LaGrange College (4/30/91)
	Nine-inning perfect game Seven-inning perfect game	Eric Brandon vs. Murray State (3/2/02) Jason Johnson vs. LaGrange College (4/30/91)
	Nine-inning one-hitter (individual) Nine-inning one-hitter (combined)	Keegan Thompson vs. Presbyterian (3/1/14) Tanner Burns [7.0], Cody Greenhill [2.0] vs. Chicago State (3/6/20)
	Five-inning one-hitter	Kevin Davis [3.2], Jacob Milliman [1.1], vs. Radford (2/22/15)
	Nine-inning two-hitter	Tanner Burns [9.0] vs. Cincinnati (3/1/19)
	Complete game	Drew Nelson vs. North Alabama [7] (3/28/23)
	Complete game shutout Consecutive complete games	Jack Owen vs. UTSA (3/9/19) K. Thompson vs. Arkansas & LSU (4/4 & 4/11/15)
	Struck out 10 batters Struck out 11 batters	10 by Tommy Vail vs. Mississippi State (4/21/23) 11 by Jordan Armstrong vs. Yale (2/25/22)
	Struck out 12 batters	12 by Casey Mize at Kentucky (3/23/18)
	Struck out 13 batters Struck out 15 batters	13 by Casey Mize vs. Texas A&M (3/16/18) 15 by Tanner Burns vs. Cincinnati (3/1/19)
	TEAM Struck out 15+ batters	16, Bright [8], Sheehan [3], Burkhalter [5] vs. Stanford (6/20/22)
	Struck out 20+ batters 20), Fuller [4], Watson [4], Anderson [3], Greenhill [4], Skipper [3], Wade [2] vs. #9 Arkansas (4/5/19)
	Struck out 15 batters consecutive games	vs. Ga State, at Missouri (4/5-7/16)
	Shut out an opponent Consecutive shutouts	4-0 vs. Missouri (5/19/23) 16-0 / 12-0 [7] vs. Rhode Island (3/5/22)
	Three straight shutouts 2-0 vs. U	T Martin / 6-0 vs. UTSA / 5-0 vs. UTSA (3/6-9/19)
	Shut out an SEC opponent Shut out an SEC opponent on the road	4-0 vs. Missouri (5/19/23) 3-0 at Missouri (5/21/21)
	Consecutive SEC shutouts	5-0 and 4-0 at Miss. State (3/27-28/15)
	Consecutive SEC shutouts on the road Was shut out	5-0 and 4-0 at Miss. State (3/27-28/15) 0-5 at LSU (4/26/24)
	Was held to one hit	vs. #24 Missouri (4/1/18)
	Was no hit	vs. #13 Arkansas (5/25/17)
	FIELDING SUPERLATIVES	
	2 errors in a game Deric Fa 3 errors in a game	bian/Cooper McMurray vs. Austin Peay (3/9/24) Luke Jarvis vs. Presbyterian (3/11/17)
	4 errors in a game	Brett Burnham at Alabama (4/5/00)
	3 double plays turned in a game 4 double plays turned in a game	at Missouri (5/12/24) at #1 Arkansas (4/3/21)
	5 double plays turned in a game	never
	Triple play (Auburn) Triple play (Opponent)	vs. Memphis (5/22/78) at Florida [4th] (3/15/08)
	Threw a runner out at HP to end game	Bryson Ware at Mississippi State (4/17/22)
	MISC. SUPERLATIVES	,
	Won 10 or more consecutive games	15 (2/24-3/22/19)
	Won 15 or more consecutive games Won 8 or more consecutive SEC games	15 (2/24-3/22/19) 9 (5/6-23/23)
	Lost 5 or more consecutive games	6 (4/6-13/24)
	Home winning streak	21 (1964-66)
	Road winning streak Season-opening winning streak	14 (1967/1995) 17 (2/7-3/5/97)
	Extra-innings victory Extra-innings loss	7-6, vs. Georgia [11 inn] (3/23/23) 3-4, at Mississippi State [8 inn] (4/21/24)
	Swept a 3-game series	vs. Eastern Kentucky (2/16-18/24)
	Swept a road series Swept a road SEC series	at Ole Miss (5/12-13/23) at Ole Miss (5/12-13/23)
	Swept a SEC series	vs. Missouri (5/19-20/23)
	Swept a 4-game series Swept a doubleheader	Rhode Island (3/4-6/22) vs. Missouri (5/19/23)
	Allowed 3 runs or fewer in a three-game s	
	Allowed 3 runs or fewer in a four-game se Allowed 3 runs or fewer in a SEC series	eries 3, vs. Rhode Island (3/4-6/22) 3, vs. Miss. State (3/27-29/15)
	Allowed 4 runs or fewer in a series	3, vs. UTSA (3/8-9/19)
	Allowed 4 runs or fewer in a SEC series	4, vs. Georgia (4/23-25/15)
		3, vs. Miss. State (3/27-29/15)

Overcome a deficit of 7+ runs

Won a 1-0 game Lost a 1-0 game

Walk-off win Walk-off loss 7 runs, [0-7] vs. Mississippi State (4/23/23)

vs. Mercer (5/30/15) [NCAA Regional] vs. Ohio State (2/15/14)

vs. Ole Miss [9 inn.] (5/5/24) at LSU [9 inn.] (4/27/24)





OF

IF

IF

0F

1, 20 times

1. 20 times

3, eight times

HITTER PROFILES

14 · CADE BELYEU

6-4 • 209 • FR • Auburn, AL • Auburn

- Homered three times in four games last week
- Reached in 19 straight going from 3/30-5/7 Hit .328 (19-for-58) with 17 R and 13 RBI while reaching
- at a .467 clip during the span

 Is 2nd on the team in HR (4) and R (15) in SEC play 											
CAREER STATISTICS											
YEAR	AVG	GP-GS	AB	R	н	2B	3B	HR	RBI	SB-A	
2024	.274	35-23	84	25	23	5	1	6	18	4-5	
SEASON HIGHS CAREER HIGHS											
AB: 6,	at Mis	souri (5/	10)				6, at Missouri (5/10/24)				
R: 2, fi	ve tim	es					2, five times				
H: 3, at LSU (4/28)							3, at LSU (4/28/24)				
2B: 2, at UAB (4/3)							2, at UAB (4/3/24)				
HR: 1, six times										1, six t	imes
RBI: 4,	at Ge	orgia Teo	:h (5/	7)		4,	at Ge	orgia	Tech (5/	7/24)	

16 • COLE EDWARDS

	6-5 • 213 • FR • Hoover, AL • Spain Park • Went 1-for-2 with a BB and R vs. Ga Tech (4/16)												
CAREE	R STA	TISTICS											
YEAR	AVG	GP-GS	AB	R	н	2B	зB	HR	RBI	SB-A			
2024	.167	9-3	12	2	2	0	0	0	0	0-0			
SEASON HIGHS CAREER HIGHS AB: 3, vs. UConn (3/2) 3, vs. UConn (3/2/24) R: 1, two times 1, two times H: 1, two times 1, two times											/24) imes		

7 • DERIC FABIAN

6-3 • 190 • JR • Ocala, FL • Florida

Matched a season high w/ 3 hits in the finale at Mizzou
Is 5-for-8 with 4 R, 2 2B, 2 RBI in last two SEC games

CAREE	R STA	TISTICS	;											
YEAR	AVG	GP-GS	AB	R	н	2B	зB	HR	RBI	SB-A				
2022*	.218	46-43	142	25	31	4	0	4	22	4-4				
2023*	.289	22-10	38	9	11	0	0	2	10	5-5				
2024	.250	41-32	112	22	28	5	0	5	26	7-7				
TOTAL	.236	112-87	297	56	70	9	0	11	58	16-16				
SEASON HIGHS CAREER HIGHS														
AB: 5, 1	three 1	times					5, six times							
R: 4, vs	s. APS	U (3/10)					4, vs. APSU (3/10/24							
H: 3, th	three times 3, five time									imes				
2B: 1, five times 2, vs. Florida A&M (3/2/2									2/22)					
HR: 2, vs. Air Force (3/6) 2, vs. Air Force (3/6/24									5/24)					
RBI: 4,	vs. AF	PSU (3/1	0)			4, two times								

10 • KALEB FREEMAN

6-0 • 202 • JR • Flowery Branch, GA • St. John's River · Went 3-for-6 with 4 RBI in three games vs. Ole Miss

CAREE	R STA	TISTICS	i								
YEAR	AVG	GP-GS	AB	R	н	2B	3B	HR	RBI	SB-A	
2024	.200	14-6	25	4	5	2	0	1	8	1-1	
SEASO	N HIG	HS							CA	AREER HIG	SHS
AB: 4,	at LSL	J (4/26)						4	1, at L	SU (4/26)	(24)
R: 2, v	s. Flori	ida A&M	(4/23)			2, vs	. Flor	ida Al	&M (4/23)	(24)
H: 1, fiv	/e tim	es								1, five ti	nes
2B: 1, t	wo tin	nes								1, two tii	mes
HR: 1, 3	at Mis	s. State	(4/21)				1,	at Mi	iss. St	ate (4/21)	(24)
RBI: 2,	two ti	imes								2, two tii	nes

1 • CADEN GREEN

5-11 • 170 • SR • Tulsa, OK • Seminole State

- Went 7-for-13 with 6 RBI in three games at Mizzou Turned in a career-best 4-for-5 day with a HR and 4
- RBI in the middle game at Mizzou (5/11) Has multiple hits in five of the last eight games
- Is hitting .385 with 8 R, 3 2B, HR and a team-best 13 RBI in 10 games since his return from a shoulder injury

CAREER	STAT	STICS

YEAR	AVG	GP-GS	AB	R	н	2B	зB	HR	RBI	SB-A				
2023	.211	51-48	147	23	31	4	0	2	21	2-3				
2024	.310	30-21	71	13	22	З	0	3	16	1-1				
TOTAL	.243	81-69	218	36	53	7	0	5	37	3-4				
SEASO	N HIG	HS							C/	AREER HI	GHS			
AB: 5, 1	four ti	mes				6, vs. Georgia Tech (3/14/23)								
R: 2, tv	vo tim	ies				2, five times								
H: 4, at	t Miss	ouri (5/1	1)				4, at Missouri (5/11/24)							
2B: 2, a	at LSU	(4/28)					2, at LSU (4/28/24)							
HR: 1, 1	three 1	times				1, five times								
RBI: 4,	at Mi	ssouri (5	5/11)			4, at Missouri (5/11/24)								

8 • ERIC GUEVARA

OF

OF

IF

IF/C

IF

H:

2Ē

н

RI

5-11 • 204 • FR • Panama • Georgia Premier

IF

IF

IF

Г

6. two times

4, three times

2, five times

5, two times

2B: 1, two times

HR: 1 five times

RBI: 3. four times

4. vs. WSU (2/24)

2. vs. UConn (3/3/24)

- Went 4-for-13 and reached at a .500 clip last week
- Hit is 2nd HR of the season at GT (5/7)
- Turned in 2nd multi-hit game in the opener at Mizzou Went 3-for-5 with a 2B, HR and two RBI in the series
- finale vs. Kentucky (4/13) his first two career XBH Made his first career start at UAB (4/3), less than six
- months removed from tearing his ACL on Oct. 5

CAREER STATISTICS YEAR AVG GP-GS AB R H 2B 3B HR RBI SB-A 2024 .216 20-15 51 7 11 2 0 11 0-0 2 SEASON HIGHS CAREER HIGHS AB: 5, vs. Kentucky (4/13) 5, vs. Kentucky (4/13/24) R: 2, vs. Kentucky (4/13) 2. vs. Kentucky (4/13/24) H: 3, vs. Kentucky (4/13) 3. vs. Kentucky (4/13/24) 2B: 1, two times 1, two times HR: 1. two times 1 two times RBI: 3, vs. Georgia Tech (4/16) 3. vs. Georgia Tech (4/16/24)

19 • CHRISTIAN HALL

6-2 • 254 • SR • Calera, AL • UAB/UT Martin

- Hit a game-tying HR in the 8th inning of the walkoff
- Ranks top 10 among SEC players in career hits (206) and games played (204)

CAREER STATISTICS YEAR AVG GP-GS AB н 2B 3B HR RBI SB-A R 2020* .368 15-15 57 13 21 0 9 0-0 2 2 47-47 170 q 2021* .271 32 46 9 0 37 1-1 2022** 370 53-50 189 38 70 9 11 48 0-0 2 2023**.258 53-53 194 21 50 0-0 10 0 8 34 2024 .229 36-25 83 17 19 0 17 0-0 TOTAL .297204-190 693 121 206 32 2 37 145 1-1 SEASON HIGHS CAREER HIGHS AB: 5, two times 5, 12 times R: 2, vs. EKU (2/18) 5, at Grambling (3/27/21) H: 2, four times 5, at Grambling (3/27/21) 2B: 1, two times 2, two times HR: 1. seven times 2 three times RBI: 3, vs. Samford (2/27) 8, at Arkansas State (2/27/21)

5 • JAVON HERNANDEZ

5-7 • 171 • SR • Danbury, CT • Jax State

- Entered as a pinch runner and scored the walk-off run on a passed ball in the 9th vs. Ole Miss (5/5)
- Advanced from first to home in a span of five pitches on a wild pitch, stolen base and passed ball

CAREER STATISTICS											
YEAR	AVG	GP-GS	AB	R	н	2B	зB	HR	RBI	SB-A	
2023*	.397	56-56	224	59	89	11	3	7	49	11-12	
2024	.171	35-25	82	13	14	2	1	0	5	8-9	
TOTAL	.337	91-81	306	71	103	13	4	7	54	19-21	
SEASO	N HIG	HS		CAREER H							IIGHS
AB: 6,	at Tex	as A&M	(3/30)						6, two 1	times
R: 2, vs	s. EKU	(2/16)					4,	at B	ellarn	nine (3/2	5/23)

: 3, at Vandy (3/17)	5, vs. Jacksonville (4/15/23)
B: 1, two times	2, at Liberty (5/5/23)
R:	1, seven times
BI: 2, vs. UAB (2/20)	4, two times

18 • IKE IRISH

6-2 • 203 • SO • Hudsonville, MI • St. Mary's Prep

- Went 7-for-18 with 2 HR and 8 RBI last week Ranked top three in teh league in hits (7), HR (2), RBI
- (8) and total bases (16) last week Went 6-for-10 with 2 HR and 7 RBI in the first two
- games at Mizzou (5/10-11) Went on a 16-game hitting streak from 3/9-4/5, hitting .422 (27-for-60) with 20 R, 7 2B, 6 HR, 29 RBI
- Became the fourth fastest player in program history to
- record his 100th career hit (68 games) Golden Spikes Award Midseason Watch List
- Rated by D1 Baseball as the No. 21 catcher

CAREER STATISTICS											
YEAR	AVG	GP-GS	AB	R	н	2B	зB	HR	RBI	SB-A	
2023	.361	58-58	238	48	88	24	1	6	50	3-3	
2024	.318	44-42	173	44	55	10	2	14	58	5-6	
TOTAL	343	102-100	411	92	141	34	3	20	108	8-9	
SEASON HIGHS CAREER HIGH										AREER HIGHS	

SEASON HIGHS

AB: 6, at Texas A&M (3/30) R: 4, vs. WSU (2/24) H: 4, vs. EKU (2/16) 2B: 2, vs. Troy (3/12) HR: 2, vs. UConn (3/3) RBI: 5, at Texas A&M (3/29)

	CAREER STATISTICS	• + • + • +	lit a t Iome lit a v lit a g	wo-out red in th valkoff ame-ty	3B t nree HR ii ring H	o sp strai n the	ark ight 9tl	the 9 gan h inr	Əth iı nes f ning v	, rom vs. A	g vs. 3/23 PSU	pr. 13-23 Ole Miss -28 (3/8) wa (2/23)
YEAR AVG GP-GS AB R H 2B 3B HR RBI SB-A 2021* .294 15-9 34 8 10 1 0 0 4 1-1												

6-0 • 191 • SR • Vestavia Hills, AL • Jax State

21 • MASON MANERS

2022*	.335	49-43	164	37	55	12	2	4	31	5-7			
2023*	.346	57-57	217	63	75	12	З	12	45	4-4			
2024	.285	43-40	137	39	39	8	3	6	15	7-7			
TOTAL	.324	164-149	552	147	179	33	8	22	95	17-19			
SEASO	N HIG	HS				CAREER HIGHS							
AB: 5, 1	four ti	mes				6, two times							
R: 3, vs	. APS	U (3/10)				3, four times							
H: 3, vs	. UCo	nn (3/2)				4, at North Alabama (4/28/22)							
2 B: 2, v	s. Ter	inessee	(4/5)			3, at Bellarmine (5/20/22)							
HR: 1, 9	six tim	ies				2, two times							
RBI: 3,	two t	imes				6, at Eastern Kentucky (5/8/22)							

26 • COOPER McMURRAY 6-3 • 261 • R-JR • Tulsa, OK • Kansas

- Drove in his 100th run in an Auburn uniform with a solo HR in the opener at Mizzou (5/10)
- It marked his first HR since Apr. 7
- Homered seven times in 12 games from Mar. 10-29 Recorded 18 RBI during a nine-game hitting streak
- from Mar. 23-Apr. 7 Poted by D1 Baseball as the No. 26 first baseman

	Rated by DI Basedall as the No.	20 11151 00
CAR	REER STATISTICS	

YEAR	AVG	GP-GS	AB	R	н	2B	зВ	HR	RBI	SB-A			
2022*	.248	42-33	113	16	28	6	0	9	19	0-0			
2023	.272	43-41	136	37	37	6	0	14	49	1-1			
2024	.304	49-49	171	38	52	13	0	13	52	0-0			
TOTAL	.279	134-123	420	91	117	25	0	36	120	1-1			
SEASO	N HIG	HS							C	AREER HI	GHS		
AB: 5, 1	five ti	mes					6, vs. Oklahoma (4/23/22)						
R: 3, tv	vo tim	es						3, four times					
H: 4, vs	s. APS	U (3/10)						4, vs. APSU (3/10/24)					
2B: 3, v	s. AP	SU (3/10))					3, vs. APSU (3/10/24)					
HR: 1, 1	3 tim	es					2, four times						
RBI: 6,	vs. W	SU (2/2	3)					6,	vs. V	VSU (2/23	/24)		

11 • GAVIN MILLER

5-11 • 202 • SO • Oakdale, PA • West Allegheny

- Is hitting .258 (8-for-31) in 12 league games
- Hit a game-tying, pinch-hit homer in the 9th inning of
- the series finale at Texas A&M (3/30) Hit his first career HR vs. APSU (3/10) a 5th inning
- grand slam and drove in a team-high five in the game

CAREE	R STA	TISTICS									
YEAR	AVG	GP-GS	AB	R	н	2B	зB	HR	RBI	SB-A	
2023	.273	14-4	22	3	6	2	0	0	2	0-0	
2024	.281	26-15	64	14	18	5	0	3	9	0-0	
TOTAL	.279	40-19	86	17	24	7	0	3	11	0-0	
SEASO	N HIG	HS							C/	REER H	IGHS
AB: 5, t	AB: 5, two times 5, three times										
R: 2, vs	. APS	U (3/10)								2, two t	imes
H: 2, th	ree tii	mes								2, four t	imes
2B: 1, fi	ve tin	nes							1	, seven t	imes
HR: 1, t	hree t	imes								1, three t	imes
RBI: 5,	vs. AF	PSU (3/1	0)					5,	vs. AF	PSU (3/10)/24)

27 • BOBBY PEIRCE

6-0 • 187 • GR • Scottsdale, AZ • S. Mountain

- Out of starting lineup in 19 of last 20 games (hand) Hit a go-ahead, two-run homer in the 8th at UAB
- Matched a career high with three RBI in the game
- Hit a go-ahead, two-run HR in 7th vs. Iowa (2/23) CAREER STATISTICS YEAR AVG GP-GS AB R H 2B 3B HR RBI SB-A

2021	.200	8/2	15	3	3	1	0	0	4	0-0	
2022	.284	48-38	162	33	46	7	4	10	31	5-6	
2023	.343	46-45	181	43	62	10	2	5	26	4-5	
2024	.224	35-28	107	25	24	2	2	5	20	4-5	
TOTAL	.290	137-113	465	104	135	20	8	20	81	13-16	
SEASO	N HIC	iHS							C/	REER H	IGHS
AB: 5, 1	six tin	nes								5, 22 t	imes
R: 3, vs	s. WSI	J (2/24)							4, vs.	LSU (5/7	7/23)
H: 3, tv	vo tim	ies					5, a	t Geo	rgia 1	ech (4/1	1/23)





win vs. APSU (3/8)

2024 AUBURN BASEBALL GAME NOTES

OF

٢

IF

3 • CHRIS STANFIELD

6-2 • 195 • SO • Tallahassee, FL • Chiles

- Went 6-for-15 w/ multiple hits in all 3 games at Mizzou Hit a HR in the opener and finale w/ 6 RBI in the series
- Robbed a two-run HR and threw a runner out at home plate in the midweek vs. Georgia Tech (5/7)
- Is hitting .385 with 9 R, 2 2B, 2 HR, 8 RBI during career-
- best eight-game hitting streak Is hitting .314 (32-for-102) in 27 games since Mar. 23 CADEED STATISTICS

YEAR AVG GP-GS AB R H 2B 3B HR RBI SB-A	
2023 .280 50-40 164 33 46 8 2 3 22 9-11	
2024 .283 49-48 173 30 49 7 1 4 23 8-10	
TOTAL .282 99-88 337 63 95 15 3 7 45 17-21	
SEASON HIGHS CAREER H	IGHS
AB: 6, two times 6, four t	imes
R: 3, vs. APSU (3/10) 3, three t	imes
H: 3, two times 3, three t	imes
2B: 1, seven times 1, 14 t	imes
HR: 1, four times 1, seven t	imes
RBI: 4, vs. EKU (2/18) 4, vs. EKU (2/18)	3/24)

6 • CALE STRICKLIN

5-10 • 197 • FR • Watkinsville, GA • North Oconee

- Went 3-for-6 in two game at MSU and collected his first multi-hit game vs. Ga Tech (4/16) Made his SEC debut in the finale at A&M and went 1-for-2 with a HBP and 2 R in the game
- Is reaching base at a .450 clip in 40 PAs

CAREER STATISTICS YEAR AVG GP-GS AB R H 2B 3B HR RBI

				~~	20			30 A	
2024 .267 13-12	30	8	8	1	0	0	5	0-0	
SEASON HIGHS							CA	REER HIG	HS
AB: 4, three times							2	l, three tim	ies
R: 2, three times							2	2, three tim	ies
H: 3, at Miss. State (4					З,	at Mis	is. St	ate (4/19/2	24)
2B: 1, vs. Georgia Tec	h (4/16	5)			1, vs	. Geor	gia T	ech (4/16/2	24)
RBI: 2, two times								2, two tim	ies

2 • COOPER WEISS

5-11 • 201 • GR • Fort Myers, FL • Miami [OH]

- Homered three times in four games from 5/5-11 Turned in his first multi-HR game at Auburn and matched a season high with 4 RBI vs. Ga Tech (4/16)
- Leads the SEC and is 23rd in the NCAA in stolen bases
- His 27 SB are the most by an Auburn player since 2012 Is second among actice SEC players in stolen bases (52)
- Has set the program record with four stolen bases twice this season - vs. EKU (2/18) and vs. Samford (2/27) Rated by D1 Baseball as the No. 50 shortstop

CAREER STATISTICS

YEAR AVG	GP-GS	AB	R	н	2B	3B	HR	RBI	SB-A
2020* .372	15-12	43	13	16	5	0	2	14	5-6
2021* .208	44-44	144	27	30	6	4	3	24	1-2
2022* .222	32-19	72	15	16	2	1	1	12	2-2
2023** .303	53-53	201	48	61	15	1	12	46	17-18
2024 .278	49-49	176	41	49	10	0	8	35	27-33
TOTAL .270	193-177	637	144	172	38	6	26	131	52-61
SEASON HIG	HS							C/	AREER HIGHS
AB: 7, at Texa	as A&M	(3/30))			7,	at Te	xas A	&M (3/30/24)
R: 4, vs. Sam	ford (2/	27)							4, two times
H: 3, five tim	es								3, 14 times
2B: 2, vs. APS	5U (3/10)							2, four times
HR: 2, vs. Geo	orgia Te	ch (4,	/16)						2, two times
RBI: 4, two ti	imes					6, a	at Ge	orgia	State (5/2/21)

4 • CARTER WRIGHT

5-10 • 200 • SR • Blairsville, GA • Iowa Western

- Has started at C in seven of the last eight games Leads the team with a .396 AVG since Apr. 7 and .351
- AVG in 18 league games Hitting .432 (16-for-37) in 12 SEC games since Apr. 7
- Turned in a career-best game in the opener vs. Ole Miss (5/3), going 4-for-5 with three runs Went 3-for-5 in the middle game at Mizzou (5/11)
- Went 2-for-5 with a pair of pinch hits in the series at MSU

CAREER STATISTICS

H: 4, v

2B: 2

RBI: 2

YEAR	AVG	GP-GS	AB	R	н	2B	зВ	HR	RBI	SB-A	
2023	.226	20-7	31	3	7	0	0	0	7	0-0	
2024	.329	26-17	76	13	25	6	0	0	8	3-3	
TOTAL	.299	46-24	107	16	32	6	0	0	15	3-3	
SEASO	N HIG	HS							C/	REER HIG	iHS
AB: 5, 9	six tim	ies								5, six tir	nes
R: 3, vs	s. Ole I	Miss (5/	3)					3, vs	. Ole	Miss (5/3/	24)

, six times	5, SIX TIMES
/s. Ole Miss (5/3)	3, vs. Ole Miss (5/3/24)
vs. Ole Miss (5/3)	4, vs. Ole Miss (5/3/24)
vs. Florida A&M (4/23)	2, vs. Florida A&M (4/23/24)
2, vs. Jax State (3/26)	2, three times

PITCHER PROFILES RHP

46 • CHASE ALLSUP

6-2 • 235 • JR • Dothan, AL • Dothan

- Struck out a career high nine batters in back-to-back
- appearances vs. Ole Miss and Missouri Is 2-0 with a 1.84 ERA with 26 K and 2 BB in his last three outings and 14.2 IP
- Leads the team with 69 Ks (career high) in 55.2 IP Matched a season high with 6.0 IP and turned in his second quality start vs. Arkansas (3/22)
- His 55 appearances are 2nd most among AU pitchers
- CAREER STATISTICS

YEAR	FRA	W-L	6/5	IP	н	R	ER	BB	К	BAA	
2022							11		36	.226	
2023	5.47	1-2	20/8	49.1	53	33	30	33	49	.273	
2024	5.98	3-3	12/10	55.2	65	40	37	14	69	.286	
TOTAL	5.23	5-5	55/18	134.1	142	88	78	64	154	.269	
SEASO	N HIG	нs							CA	REER H	IG
IP: 6.0	, two t	imes					7.0), vs.	Misso	uri (5/19	9/2
H: 9, at	t Vand	y (3/1	5)					9, a	at Var	dy (3/1	5/2
R: 7. at	Vand	v (3/15	5)					7. a	at Var	dv (3/1	5/2

10

/0	64	154	.269	
		CAI	REER HIGH	łS
7.0	l, vs.	Misso	uri (5/19/2	:3)
	9, a	at Van	dy (3/15/2	4)
	7, a	at Van	dy (3/15/2	4)
	7, a	at Van	dy (3/15/2	4)
			9, tim	es
			4, two tim	es
101	l, vs.	Misso	uri (5/19/2	3)

RHP

BB:

PC:

41 • JOHN ARMSTRONG

5-11 • 223 • IR • Marietta, GA • Harrison

- Earned the win in the finale at LSU (4/28)
- Matched a career high with 6 Ks in 3.2 IP vs. Ole Miss Turned in a career-high 4.0 IP with 6 Ks and earned his first career SEC save vs. Tennessee (4/5)
- Ranks 3rd on the team w/ 18 appearances this season
- His 59 career appearances are most among AU pitchers

CAREE	CAREER STATISTICS										
YEAR	ERA	W-L	G/S	IP	н	R	ER	BB	К	BAA	
2022	4.26	1-0	19/0	19.0	20	13	9	11	21	.294	
2023	5.40	6-2	22/1	36.2	38	27	22	20	34	.266	
2024	3.74	1-2	18/0	33.2	30	15	14	18	45	.236	
TOTAL	4.53	8-4	59/1	89.1	88	55	45	49	100	.260	
SEASON HIGHS CAREER HIGHS											
IP: 4.0,	vs. Te	nness	ee (4/	5)			4.0,	vs. T	ennes	see (4/!	5/24
H: 5, at	Miss.	State	(4/21)					7,	at Flo	rida (4/	1/23
R: 3, tv	vo tim	es						7,	at Flo	rida (4/	1/23
ER: 3, t	wo tin	ıes								4, two t	imes
K: 6, tv	vo tim	es								6, two t	imes
BB: 2, f	ive tin	1es					4, \	vs. Va	nderb	oilt (5/24	4/23
PC: 56,	PC: 56, vs. Ole Miss (5/4) 65, vs. Texas A&M (4,								&M (4/	7/23	
25											

25 • TANNER BAUMAN LHF

6-4 • 225 • SR • Jacksonville, FL • St. John's River

- Has been a part of the rotation the last five weeks Pitched a career-high 4.2 IP vs. Ole Miss (5/4)
- Has turned in a 3.98 ERA with 17 K and 5 BB in 20.1 IP
- the last five weeks as a starting pitcher

LAREE	RSIA	IISIIU	.5							
YEAR	ERA	W-L	G/S	IP	н	R	ER	BB	К	BAA
2023	5.77	4-1	22/3	53.0	53	35	34	28	42	.260
2024	4.84	2-2	19/5	35.1	36	22	19	13	39	.261
TOTAL	5.40	6-3	41/8	88.1	89	57	53	41	81	.260
SEASO	N HIGI	IS							CA	REER HIGHS
IP: 4.2	, vs. Ol	e Miss	(5/4)				4.	2, vs.	Ole M	1iss (5/4/24)
H: 6, a	t Miss.	State	(4/21)				7, vs.	South	easte	ern (3/10/23)
R: 4, v	s. Ole N	/iss (5	/4)				6,	vs. Te	xas A	&M (4/6/23)
ER: 3, 1	three ti	mes					6,	vs. Te	xas A	&M (4/6/23)

K: 5, two times BB: 2, two times

(24) . (23) /23) /23) 5, three times 3, three times 87 vs Ole Miss (5/4/24)

4.2 at Arkansas (3/19/23)

8, vs. Miss State (4/23/23)

6, vs. Tennessee (4/7/24)

6 vs Tennessee (4/7/24)

77. at Florida (3/31/23)

4, four times

3, five times

RHP

33 • WILL CANNON

- 6-1 201 IR Phenix City, AL NW Florida State
- Escaped a two on, nobody out jam in the 6th inning of the finale at LSU (4/28) NCBWA Preseason Stopper of the Year Watch List

LAREE	RDIA	112110									
YEAR	ERA	W-L	G/S	IP	н	R	ER	BB	К	BAA	
2023	4.41	3-2	23/3	49.0	54	27	24	28	44	.289	
2024	8.24	0-1	15/1	19.2	23	18	18	14	24	.291	
TOTAL	5.50	3-3	38/4	68.2	77	45	42	42	68	.289	
SEASO	N HIG	HS							CA	REER H	GHS

IP: 2.1, vs. Kentucky (4/11) H: 4, two times R: 6, vs. Tennessee (4/7) ER: 6 vs Tennessee (4/7) K: 4, vs. Ole Miss (5/3) BB: 3, two times PC: 58. at Texas A&M (3/30)

23	• P.	CA	RLS	0	1

- 6-1 188 JR Mobile, Ala. Faith Academy
- Turned in 3.0 scoreless IP and earned the save in the finale at LSU (4/28)

RHP

- Entered the game with the bases loaded and nobody out in the 7th and limited the damage to one run
- Pitched in 7 of 11 games from 4/12-5/5, all scoreless outings - 7.1 IP, 4 H, 0 R, 3 BB, 6 K, .174 B/AVG Leads the team with 20 appearances, inlcuding 13
- appearances in SEC play
- All but five of his appearances have been scoreless

CAREE	R STA	TISTIC	s								
YEAR	ERA	W-L	G/S	IP	н	R	ER	BB	К	BAA	
2022	8.59	1-1	5/0	7.1	8	7	7	3	10	.267	
2023	4.50	1-1	15/0	16.0	17	10	8	16	20	.266	
2024	4.56	3-2	20/0	23.2	24	13	12	12	22	.261	
TOTAL	5.17	5-4	40/0	47.0	49	30	27	31	52	.263	
SEASO	N HIG	HS							CAI	REER H	IGHS
IP: 3.0	, at LS	U (4/2	8)					3.1,	vs. Tr	oy (4/2	5/23)
H: 5, at	t Misou	uri (5/	10)					5, at	Miso	uri (5/1)/24)
R: 5, vs	s. Tenn	lessee	(4/7)				5,	vs. Te	ennes	see (4/	7/24)
ER: 4, 1	two tir	nes								4, two i	tmes
K: 4, v	s. S. Al	abama	a (3/19)						4, two 1	imes
BB: 3, 1	vs. Ten	nesse	e (4/7)							3, two 1	imes
PC: 43,	at LSI	J (4/2	8)					59,	vs. Tr	oy (4/2	5/23)

54 • K. COPELAND LHP

6-2 • 181 • R-SR • Mobile, AL • Pensacola State

- Made his season debut Sunday vs. APSU (3/10)
- Earned a win in decisive games against No. 1 LSU and No. 2 South Carolina last season

CARE	ER STA	TISTIC	s								
YEAR	ERA	W-L	G/S	IP	н	R	ER	BB	К	BAA	
2022	4.20	3-0	9/2	15.0	20	11	7	8	19	.328	
2023	7.52	4-2	17/6	40.2	60	36	34	12	39	.349	
2024	18.00	0-0	1/0	1.0	2	2	2	2	З	.400	
TOTAL	6.83	7-2	27/8	56.2	82	49	43	22	61	.345	
SEASO	ON HIGI	HS							CA	REER HI	GH
IP: 1.0	, vs. AP	SU (3)	/10)				5.	1, vs. I	Misso	uri (5/19	/23
H: 2, v	s. APSl	J (3/10))				8	, vs. A	labar	na (5/25	/23
R: 2, v	s. APSl	J (3/10))				5, vs.	Georg	gia Te	ech (3/14	/23
ER: 2,	vs. APS	5U (3/1	0)				5, vs.	Geor	gia Te	ech (3/14	/23
K: 3. v	s. APSl	J (3/10))			8, v	s. Ker	nesa	w Sta	te (4/20	/22

77 • Z. CROTC	IFELT LHP
2, vs. APSU (3/10) 29, vs. APSU (3/10)	3, at UAB (4/4/23) 91, vs. Missouri (5/19/23)
3, vs. APSU (3/10)	8, vs. Kennesaw State (4/20/22)
2, vs. APSU (3/10)	5, vs. Georgia Tech (3/14/23)

6-3 • 215 • SO • Jackson, N.J. • Jackson Memorial

- Earned his first win of the season in a season-high 1.2 scoreless inning at UAB retired 5 of 6 batters faced
- Made his first appearance since Mar. 15 vs. Jax State
- (3/26) and turned in a scoreless 7th with 2 Ks

CAREE	R STA	TISTIC	:s								
YEAR	ERA	W-L	G/S	IP	н	R	ER	BB	К	BAA	
2023	5.62	1-2	17/6	41.2	41	32	26	25	45	.253	
2024	6.14	1-1	7/0	7.1	10	6	5	6	10	.323	
TOTAL	5.69	2-3	24/6	49.0	51	38	31	31	55	.264	
SEASO	N HIG	HS							CAI	REER H	IGHS
IP: 1.2,	at UA	B (4/3)			5.	0, vs.	Sout	heast	ern (3/1	1/23)
H: 3, tv	vo tim	es						6, vs.	Georg	gia (3/2	5/23)
R: 2, th	iree tir	nes					e	i, at A	rkans	as (3/1	B/23)
ER: 2, \	/s. WS	U (2/2	4)						4	, three t	imes
K: 3, vs	. WSU	(2/24	.)							5, two t	imes
BB: 2, vs. WSU (2/24) 4, vs. Miss State (4/23/23)											
PC: 49,	vs. W	SU (2/	24)			8	2, vs.	Sout	heast	ern (3/1	1/23)

RHP 45 • J. GONZALEZ

6-4 • 233 • R-JR • Humacao, PR • Leadership Christian

Started at Georgia Tech (5/7) and allowed a solo HR

and a walk in 2.0 IP, his first appearance since Apr. 16 Earned a win in each of his first two starts of the season and in three straight dating back to 2023

CAREE	ER STA	TISTIC	<u>:s</u>							
YEAR	ERA	W-L	G/S	IP	н	R	ER	BB	К	BAA
2021	6.17	2-3	21/5	42.1	51	30	29	10	30	.293
2022	3.22	7-4	15/14	78.1	83	30	28	15	54	.276
2023	0.00	1-0	1/1	5.0	2	0	0	0	1	.125
2024	9.33	2-1	9/8	27.0	38	33	28	17	13	.322
TOTAL	. 5.01	12-8	46/28	152.2	174	93	85	42	98	.286
SEASO	N HIGI	HS							CA	REER HIGH
IP: 5.0	, vs. Ek	(U (2/1	17)				9.0,	vs. Va	nderb	oilt (4/10/2
H: 8, a	t Vand	y (3/17	7)							9, two tim
R: 6, v	s. UCor	nn (3/2	<u>2)</u>			9, v	s. Mi	ssissi	opi St	ate (4/11/2
ER: 6, 1	vs. UCo	onn (3)	(2)			9, v	s. Mi	ssissi	opi St	ate (4/11/2
K: 3, tv	vo time	es								8, two tim
BB: 3, 1	two tin	nes						5, at	Arkar	1sas (4/3/2
PC: 73,	at Var	1dy (3/	'17)			110, a	it Mis	sissip	pi Sta	ate (4/16/2





PC 87 vs Ole Miss (5/4)



RHP

32 • GRIFFIN GRAVES

5-10 • 184 • FR • Jackson, TN • Trinity Christian

Made his first app since 3/6 in the series finale vs. UK Earned the win and pitched 2.0 scoreless innings in his collegiate debut vs. UAB (2/20)

CAREE	R STA	тізтіс	s							
YEAR	ERA	W-L	G/S	IP	н	R	ER	BB	к	BAA
2024	6.23	1-0	4/0	4.1	5	4	З	5	7	.278
SEASO	N HIG	HS							CA	REER HI
IP: 2.0	, vs. UA	AB (2/2	20)					2.0, \	/s. U/	AB (2/20
H: 2, tv	vo tim	es						2, vs. /	Air Fo	orce (3/6
R: 3, at	t Miss.	State	(4/19)				З, а	at Mis	s. Sta	ate (4/19
ER: 3, a	at Miss	. State	e (4/19)				3, 3	at Mis	s. Sta	ate (4/19
K: 3, vs	s. Kent	ucky (4	4/13)				3	, vs. K	entuo	:ky (4/13
BB: 2, 1	two tin	nes								2, two t
PC: 28	vs. Ke	ntucky	(4/13)				28	, vs. Ki	entuc	ky (4/13

29 • C. HERBERHOLZ

5-11 • 195 • R-SR • Scottsboro, AL • Southern Union

- Matched a career high in IP arned his first SEC win in 5.0 scoreless at Mizzou (5/12)
- Earned his 2nd save in 2.0 scoreless IP at GT (5/7)
- Struck out a career-high 7 in 4.0 IP vs. Jax State (3/26) Struck out the final six batters he faced and earned the 3.0-inning save in the series finale opening weekend
- Led Auburn with a 2.30 ERA in 10 appearances and five starts in SEC play last year

CAREER STATISTICS **YEAR ERA W-L G/S IP H** 2020*10.43 0-4 5/4 14.2 17 ER к BAA R BB 19 17 10 13 .288 0-0 1/0 0.2 0 2021* 13.50 1 .000 4.18 5.12 2023 1-3 17/8 47.1 51 26 22 22 41 .283 2-2 15/6 38.2 43 23 22 13 46 2024 .279 3-9 38/19 101.1 112 69 TOTAL 5.51 62 46 101 SEASON HIGHS CAREER HIGHS 5.0, four times IP: 5.0, two times H: 6, vs. UConn (3/2) 6, three times R: 4, two times 6. at N.C. State (2/23/20) 6, at N.C. State (2/23/20) ER: 4, two times K: 7, vs. Jax State (3/26) 7, vs. Jax State (3/26/24) BB: 3. at UAB (4/3) 4. two times PC: 74, at UAB (4/3) 92, at S. Carolina (4/29/23)

47 • C. KESHOCK

6-5 • 224 • SO • Spanish Fort, Ala. • Spanish Fort

Pitched a career-high 2.0 scoreless innings with a career-best four strikeouts at Georgia Tech (5/7)

CARE	ER STA	TISTIC	S								
YEAR	ERA	W-L	G/S	IP	н	R	ER	BB	к	BAA	
2023	36.00	0-0	5/0	3.0	10	12	12	2	З	.526	
2024	10.12	0-0	5/0	5.1	8	8	6	3	7	.348	
TOTA	L19.44	0-0	10/0	8.1	18	20	18	5	10	.429	
SEAS	ON HIGI	HS							CAI	REER HIGI	HS
IP: 2.0), at Geo	orgia T	ech (5,	/7)			2.0, a	t Geo	rgia T	ech (5/7/2	24)
H: 5, a	it Misou	ıri (5/1	0)					5, at	Miso	uri (5/10/2	24)
R: 5, a	it Misou	ıri (5/1	0)					7, vs.	Georg	gia (3/25/2	23)
ER: 3,	two tin	ıes						7, vs.	Geor	gia (3/25/	23
K: 4, a	it Georg	ia Tec	h (5/7)				4, a	t Geo	rgia T	ech (5/7/2	24)
BB: 2,	vs. APS	SU (3/9	3)					2, ۱	/s. AF	PSU (3/9/2	24)
PC : 39	, at Geo	orgia T	ech (5/	(7)			39, a	t Geo	rgia T	ech (5/7/2	24)

38 • CONNER McBRIDE

6-1 • 205 • JR • San Diego, CA • St. John's River

- Will make his first start since Apr. 6 Tuesday Made four midweek starts with three straight midweek wins - all of 5.0 IP - to start the season
- Earned his first win in an Auburn uniform vs. Samford -5.0 IP, 2 H, 1 R, 0 BB, 5 K (63 pitches/44 strikes)

CAREE	R STA	TISTIC	S								
YEAR	ERA	W-L	G/S	IP	н	R	ER	BB	к	BAA	
2024	6.11	3-3	11/7	35.1	36	26	24	18	33	.273	
SEASO	N HIG	HS							CA	REER H	IIGHS
IP: 5.0	, three	times							5.0	, three	times
H: 7, vs	. Air F	orice (3	3/6)					7, vs.	Air Fo	orce (3/	6/24)
R: 6, at	t Texas	A&M	(3/28)				6, a	it Texa	as A&	M (3/2	8/24)
ER: 6, a	at Texa	as A&M	1 (3/28)			6, a	it Texa	as A&	M (3/2	8/24)
K: 7, vs	. Kent	ucky (4	1/12)				7,	vs. K	entuc	ky (4/1	2/24)
BB: 4, 3	at Miss	s. State	e (4/19)			4, a	at Mis	s. Sta	te (4/1	9/24)
PC: 75,	vs. Ke	ntucky	(4/12)				75,	vs. K	entuc	ky (4/1	2/24)

22 • HAYDEN MURPHY

6-3 • 191 • SO • Chula, GA • Tiftarea Academy

RHP

LHP

- Recorded the finale six outs in the finale at Mizzou
- Matched a season high with 2.0 IP in the opener vs. OM Earned the win in 1.1 IP vs. Ga Tech, entering in a onerun game and turning in a clean 6th inning

LHP

RHP

RHP

RHP

LARE	ER STA	IISIIC	.5							
YEAR	ERA	W-L	G/S	IP	н	R	ER	BB	К	BAA
2023	11.00	1-0	12/1	18.0	32	22	22	8	11	.386
2024	4.02	1-0	13/0	15.2	19	8	7	8	15	.317
TOTAL	7.75	2-0	25/1	33.2	51	30	29	16	26	.357
SEASO	ON HIG	HS							CA	REER HIC
IP: 2.0), four t	imes					3.1	, vs. S	Samfo	ord (4/18/
H: 4, a	t Georg	gia Tec	h (5/7))			7,	vs. Te	xas A	&M (4/7)
R: 2, a	t Vand	y (3/15	5)							5, two tir
ER: 2,	at Van	dy (3/1	5)							5, two tir
K: 2, t	hree tir	nes							2	, eight tir
BB: 2,	two tir	nes							2	, three tir
PC : 28	, at Mis	ss. Sta	te (4/1	9)			64,	vs. Te	xas A	&M (4/7)

24 • CARSON MYERS

6-2 • 204 • JR • Bowling Green, KY • UAB

- Leads the team in ERA (5.05) and is 2nd in IP (46.1)
- Earned his first save in 3.0 IP at Mizzou (5/11)

Made his first start since SEC Opening Weekend at

- MSU and allowed one run a season-high 6.0 IP Named SEC Co-Pitcher of the Week after throwing 6.0
- scoreless innings with a career-high eight strikeouts opening weekend vs. EKU

CADEED STATISTICS

CARLE		113110									
YEAR	ERA	W-L	G/S	IP	н	R	ER	BB	К	BAA	
2022*	6.99	2-3	25/0	28.1	28	25	22	17	28	.259	
2023*	3.52	3-5	14/13	71.2	60	30	28	34	70	.231	
2024	5.05	2-3	13/8	46.1	49	26	26	25	34	.271	
TOTAL	4.67	7-11	52/21	146.1	137	81	76	76	132		
SEASO	N HIG	HS							CA	REER HI	GHS
IP: 6.0	two ti	imes						8.0, a	at MT	SU (5/14	/23)
H: 7, vs	. APSI	J (3/9))					10), at F	IU (3/26	(23)
R: 5, vs	s. Ole N	Aiss (5	5/5)					7, v	s. UTS	5A (4/30	/23)
ER: 5, \	/s. Ole	Miss ((5/5)					7, v	s. UTS	SA (4/30	/23)
K: 8, vs	5. EKU	(2/18)						8,	vs. El	KU (2/18	/24)
BB: 4, v	vs. UCo	onn (3,	/3)				5	i, at C	harlot	te (4/23	/23)
PC : 89,	at Mis	s. Sta	te (4/	21)			101	I, at C	harlot	te (4/23	/23)

12 • DREW NELSON LHP

5-11 • 206 • SO • Troy, AL • Pike Liberal Arts

Made his first appearance since Mar. 10 vs. Georgia Tech (4/16) and turned in a scoreless 7th with two Ks 11 of his 18 annearances last year came vs SEC foes

- 1		5 10 d	hhea	ance	5 Id:	st ye	dild	me v	5 36	L IUES			
CAREE	R STA	TISTIC	s										
YEAR	ERA	W-L	G/S	IP	н	R	ER	BB	К	BAA			
2023	6.34	3-3	18/5	32.2	26	24	23	20	32	.220			
2024	0.00	0-0	3/0	2.0	2	0	0	2	4	.250			
TOTAL	5.97	3-3	21/5	34.2	28	24	23	22	36	.222			
TOTAL 5.97 3-3 21/5 34.2 28 24 23 22 36 .222 SEASON HIGHS CAREER HIGHS													
IP: 1.0, H: 1, tv R:			Fech (4	/16)		7.0,	vs. No		vs. U	na (3/28 SC (2/28 4. two t	5/2		
ER:										4. two t			
K: 2, v		-	ch (4/1	6)		7,	vs. No	orth A		na (3/28			
BB: 1, 1										3, four t			
PC: 22,	vs. AP	SU (3/	/10)			93,	vs. No	orth A	laban	na (3/28	3/2		

43 • ALEX PETROVIC RHP

6-5 • 232 • FR • Cypress, TX • Concordia Lutheran

- Made his SEC debut at Texas A&M (3/29)
- Turned in 1.1 scoreless innings with 2 Ks at UAB (4/3) Turned in a season-high 3.0 IP with 4 Ks vs. USA (3/19)
- Allowed a HR to the first batter he faced but responded to retire the next eight batters on 24 pitches (19 strikes)

CAREER STATISTICS YEAR ERA W-L G/S IP H R ER BB К BAA 2024 5.73 0-0 7/0 11.0 15 8 3 17 .313 CAREER HIGHS SEASON HIGHS IP: 3.0, vs. S. Alabama (3/19) 3.0, vs. S. Alabama (3/19/24) H: 5, at Texas A&M (3/29) 5, at Texas A&M (3/29/24) R: 3. vs. Tennessee (4/7) 3. vs. Tennessee (4/7/24) ER: 3, vs. Tennessee (4/7) 3, vs. Tennessee (4/7/24) K: 4, vs. S. Alabama (3/19) 4, vs. S. Alabama (3/19/24) BB: 1. vs. Austin Peav (3/9) 1. vs. Austin Peav (3/9/24) PC: 46, at Texas A&M (3/29) 46, at Texas A&M (3/29/24)

	 Made his SEC debut at Texas AGM (3/29) and appear for the second time in as many days against the Aggi CAREER STATISTICS 													
	CAREE	R STA	TISTIC	s										
	YEAR	ERA	W-L	G/S	IP	н	R	ER	BB	К	BAA			
	2024	6.75	1-1	9/0	6.2	8	5	5	3	2	.308			
IGHS	SEASO	N HIG	HS							CAI	REER H	IIGHS		
3/23)	IP: 2.0	, at Ge	orgia T	ech (5/	7)			2.0, a	it Geor	gia T	ech (5/	7/24)		
7/23)	H: 2, th	nree tir	nes							2	three	times		
imes	R: 2, v:	s. Kent	ucky (4	1/13)				2	vs. Ke	entuc	ky (4/1	3/24)		
imes	ER: 2, 1	vs. Ken	tucky	(4/13)				2	vs. Ke	entuc	ky (4/1	3/24)		
imes	K: 1, tv	vo time	25								1, two	times		
imes	BB: 2,	at Geoi	rgia Te	ch (5/7)			2, a	it Geoi	gia T	ech (5/	7/24)		
7/23)	PC: 27,	at Geo	orgia Te	ech (5/	7)			27, a	it Geoi	gia T	ech (5/	7/24)		

13 • BEN SCHORR

1, two times at Georgia Tech (5/7/24) 27, at Georgia Tech (5/7/24)

40 · CAM TILLY RHP

6-1 • 209 • R-IR • Columbus, GA • Columbus

Earned his first career win in 2.0 scoreless IP at GT (5/7)

Made multiple appearances in three straight series vs. Texas A&M, Tennessee and Kentucky

All nine of his appearances have come since Mar. 10

6-1 • 201 • FR • Newburgh, IN • Castle

- Exited Sunday vs. OM after 1.1 IP w/ an oblique injury
- Struck out a season high seven in 3.0 scoreless IP at LSU His 7 Ks were the most by an Auburn reliever this year
- Notched 4 Ks in 2.0 perfect innings vs. Florida A&M (4/23) Earned a win in three straight outings from 2/23-3/10
- Struck out three batters in 2.0 scoreless IP and earned
- his first collegiate win in the comeback vs. lowa (2/23)Won gold with the USA Baseball U18 National Team at 2022 WBSC Baseball World Cup

CAREER STATISTICS

YEAR	ERA	W-L	G/S	IP	н	R	ER	BB	К	BAA				
2024	6.29	3-1	14/0	24.1	20	18	17	14	27	.217				
SEASO	N HIG	HS							CA	REER H	IGHS			
IP: 4.0, vs. UConn (3/3) 4.0, vs. UConn (3/3/2														
H: 6, a	t Vand	y (3/16	5)					6, a	t Van	dy (3/1	6/24)			
R: 7, at	t Vand	y (3/16	5)					7, a	t Van	dy (3/1	6/24)			
ER: 7, a	at Vano	dy (3/1	6)					7, a	t Van	dy (3/1	6/24)			
K: 7, at	t LSU (4/27)						7,	at L	5U (4/2	7/24)			
BB: 3,	at Van	dy (3/1	16)					3, a	t Van	dy (3/1	6/24)			
PC: 5, a	at LSU	(4/27)						57	at L	5Ú (4/2	7/24)			

20 • DYLAN WATTS RHP

6-2 • 187 • SO • Enumclaw, WA • Tacoma

- Made his first relief app in six week at Mizzou (5/10)
- Allowed 2 R on 3 H with a season high 9 Ks at LSU
- His 9 Ks were the most by an Auburn pitcher this year Has a 31-4 strikeout-to-walk ratio
- Turned in a scoreless 9th inning and earned his first career save vs. South Alabama (3/19)
- Turned in a 0.23 ERA in 14 app at Tacoma CC in 2023
- Named 2023 NWAC First Team All-Region

CAREER STATISTICS

YEAR	ERA	W-L	G/S	IP	н	R	ER	BB	К	BAA				
2024	6.30	0-3	14/5	30.0	42	28	21	6	32	.333				
SEASON HIGHS CAREER HIGHS														
IP: 5.2, at LSU (4/26) 5.2, at LSU (4/26/24														
H: 6, th	nree tir	nes								6, two time	2S			
R: 5, tv	vo tim	es								5, two time	2S			
ER: 5, 1	wo tin	1es								5, two time	2S			
K: 9, at	: LSU (4/26)						9,	at LS	SU (4/26/24	4)			
BB: 2, a	at Misc	ouri (5,	/10)					2, at	Miso	uri (5/10/24	4)			
PC: 80	at LSI	J (4/2	6)					80,	at LS	SU (4/26/24	4)			

PITCHING CAREERS

CHASE ALLSUP'S AUBURN APPEARANCES

	CHASE ALLSU	P'S AU	IBUF	RN A	PPE	AR	AN	CES				
	FRESHMAN YEAR					_						
Date	Opp (Res.)	DEC	<u>QS</u> -			<u>к</u> 0		BB			ERA	NP
2/20 2/25	vs. Kansas State (W, 12-1) YALE (W, 9-0)	-	-	1.0 1.0	0 0	0	0 0	0 2	3 2	0 0	0.00 0.00	14 25
3/2	UAB (W, 16-1)	-	-	1.0	0	0	0	1	2	0	0.00	20
3/9	vs. Tennessee Tech (W, 4-3)	-	-	2.0	2	0	0	1	3	0	0.00	39
3/13	MIDDLE TENNESSEE-G1 (W, 10-	-7) -	-	1.1	3	1	0	1	3	0	0.00	35
3/18	#1 OLE MISS (W, 19-5)	-	-	1.1	2	4	2	2	2	1	2.35	49
3/26	at Texas A&M (L, 4-5 [11])	-	-	0.1	0	0	0	0	0	0	2.25	1
3/27	at Texas A&M (W, 13-9)	W	-	1.0	0	1	0	1	0	0	2.00	19
4/5	at UAB (W, 6-4)	S	-	2.1	2	1	1	0	2	1	2.38	34
4/12	SAMFORD (W, 4-1)	-	-	2.0	1	0	0	0	5	0	2.03	33
4/19	ALABAMA STATE (W, 6-5 [10])	-	-	0.2	0	0	0	2	0	0	1.93	15
4/22	SOUTH CAROLINA (W, 6-3)	-	-	0.2 2.2	0 2	0 1	0 1	0 0	0	0 1	1.84	5
4/26 4/30	at Jax State (W, 8-4) at #1 Tennessee (W, 8-6)	-	-	2.2 1.1	2	1	1	1	3 1	0	2.08 2.41	31 41
4/30 5/6	#3 ARKANSAS (L, 8-11)	-	-	1.1	2	0	0	1	0	0	2.41	21
5/8	#3 ARKANSAS (L, 4-7)	-	-	0.2	1	1	1	2	0	0	2.57	22
5/14	ALABAMA (W, 6-4)	S	-	2.0	1	0	0	0	2	0	2.35	21
5/17	at Samford (W, 8-4)	-	-	1.0	1	0	0	1	2	0	2.25	21
5/20	at Kentucky (W, 6-3)	-	-	1.0	1	1	1	0	1	1	2.52	14
5/21	at Kentucky (L, 3-6)	-	-	2.0	2	1	1	0	2	0	2.67	28
5/25	vs. Kentucky (L, 1-3)	-	-	1.0	0	0	0	0	3	0	2.57	20
6/12	at #3 Oregon State (L, 3-4)	-	-	0.2	1	1	1	1	0	0	2.83	11
6/21	vs. Arkansas (L, 1-11)	-	-	0.2	2	2	2	1	1	0	3.38	21
2022												
<u>2023 -</u> Date	- <u>SOPHOMORE YEAR</u> Opp (Res.)	DEC	Ŋ٢	IP	н	R	ER	BB	٢N	HR	ERA	NP
2/17	*INDIANA (W, 8-4)	-	-	2.0	3	2	2	2	4	1	9.00	48
2/24	*USC (W, 5-3)	-	-	3.2	5	1	1	2	2	0	4.76	72
3/3	LIPSCOMB (W, 7-3)	S	-	3.0	1	1	1	2	5	1	4.15	55
3/7	UAB (W, 4-1)	S	-	3.1	З	1	1	1	3	0	3.75	46
3/11	SOUTHEASTERN (L, 3-8)	-	-	1.0	4	2	2	0	2	0	4.85	23
3/14	GEORGIA TECH (W, 12-11 [12])	-	-	0.2	4	З	3	0	0	0	6.59	20
3/19	at #3 Arkansas (L, 0-5)	-	-	0.1	4	2	2	0	1	0	7.71	19
3/24	GEORGIA (W, 6-3)	-	-	2.2	1	1	0	1	3	0	6.48	50
4/2	at #2 Florida (L, 8-17)	-	-	0.0	1	1	1	3	0	0	7.02	25
4/4	at UAB (L, 5-6)	-	-	1.0	1	0	0	0	1	0	6.62	13
4/7	TEXAS A&M (W, 10-9)	-	-	0.1	0	0	0	2	0	0	6.50	11
4/11	*at Georgia Tech (L, 8-12 [10])	-	-	3.0	5	6	6	4	3	2	8.14	74
4/16 4/22	at Alabama (L, 1-6) MISS STATE (L, 10-11)			0.1 2.0	1 3	0 3	0 3	1 2	0 4	0 1	8.02 8.49	12 49
4/22	at #2 South Carolina (L, 7-8)	-	2	2.0	1	1	0	2	3	0	7.62	49 64
5/5	*#1LSU (L, 0-3)	L	-	4.0	3	2	2	2	1	1	7.20	72
5/12	*at Ole Miss (W, 16-4 [8])	-	-	2.1	4	3	2	1	1	0	7.24	52
5/19	*MISSOURI (W, 4-0)	W	Х	7.0	3	0	0	2	7	0	5.95	101
5/24	*vs. Vanderbilt (L, 4-6)	L	-	5.0	З	З	3	4	2	0	5.89	81
	- JUNIOR YEAR		~~			_			~~			
Date		DEC	QS	IP 4.2	H		ER			HR	ERA	NP
2/16 2/23	*EKU (W, 17-6 [7]) *vs. #18 lowa (W, 7-5)	-	-	4.2 3.1	5 5	5 3	3 3	0 3	5 5	2 0	5.79 6.75	81 80
	*UCONN (W, 8-1)	w	x	6.0	6	1	1	2	6	1	4.50	85
3/2 3/8	*AUSTIN PEAY (W, 7-6)	-	-	4.2	4	4	4	1	7	0	5.30	97
3/15	*at #8 Vanderbilt (L, 1-11)	L	-	4.0	9	7	7	2	4	1	7.15	90
3/22	*#1 ARKANSAS (L, 5-6)	-		6.0	5	4	3	1	5	1	6.59	87
3/29	*at #4 Texas A&M (L, 8-12)	L	-	4.2	7	5	5	1	5	2	7.02	76
4/6	#4 TENNESSEE (L, 2-12 [7])	-	-	4.2	7	4	4	2	4	2	7.11	80
4/12	*#8 KENTUCKY (L, 1-9)	L	-	3.0	7	4	4	0	2	3	7.46	72
4/23	*FLORIDA A&M (W, 11-1 [7])	W	-	5.0	2	1	1	1	8	0	6.85	80
5/5	OLE MISS (W, 10-9)	-	-	4.2	4	1	1	0	9	1	6.39	83
5/11	*at Missouri (W, 12-2 [8])	W	-	5.0	4	1	1	1	9	0	5.98	94
	JOHN ARMSTRO		110		<u>م م</u>	DE		NCE	c			
2022 -	<u>JUHN ARMSTRU</u> - FRESHMAN YEAR	190.27	40B	UKN	AP	- 5/	чкА	NUE	2			
Date		DEC	05	IP	н	R	ER	BB	รถ	HR	ERA	NP
2/18	vs. Oklahoma (L, 0-3)	-	-	1.0	0	0	0	0	1	0	0.00	8
2/19	vs. #12 Texas Tech (W, 2-1)	-	-	0.2	0	0	0	1	0	0	0.00	13
2/25	YALE (W, 9-0)	-	-	0.2	0	0	0	0	2	0	0.00	9
2/26	YALE-G2 (L, 4-5 [10])	-	-	0.2	1	0	0	0	1	0	0.00	12
3/1	ALABAMA STATE (W, 13-7)	-	-	0.2	1	0	0	0	2	0	0.00	16
3/9	vs. Tennessee Tech (W, 4-3)	-	-	0.1	1	0	0	0	1	0	0.00	5
3/11	MIDDLE TENNESSEE (L, 8-10)	-	-	0.1	0	3	0	2	1	0	0.00	18
3/17	#1 OLE MISS (L, 6-13)	-	-	0.0	2	3	2	2	0	0	4.15	19
3/22	vs. South Alabama (W, 13-12)	-	-	0.1	0	0	0	0	0	0	3.86	4
3/29	JAX STATE (L, 2-5)	-	-	1.1	1	0	0	1	0	0	3.00	26
5/8 E /12	#3 ARKANSAS (L, 4-7)	-	-	2.2	0	0	0	1	4	0	2.08	40
5/13 5/17	ALABAMA (W, 3-2) at Samford (W, 8-4)	W	-	2.2 2.1	1	0 0	0 0	0 0	3 3	0 0	1.59	29 29
5/17 5/20	at Samford (W, 8-4) at Kentucky (L, 1-5)	-	-	2.1 0.2	1 1	U 0	U 0	0	3	0	1.32 1.26	29 10
5/20	at Kentucky (L, 3-6)	-	-	0.2	3	2	2	1	2	0	2.51	11
6/4	FLORIDA STATE (W, 21-7)	_	-	2.0	3	1	1	1	0	0	2.76	24
					2		•	•	-	-		

6/11	at #3 Oregon State (W, 7-5)	-	-	1.0	0	0	0	1	0	0	2.60	15
6/12	at #3 Oregon State (L, 3-4)	-	-	0.2	2	0	0	0	0	0	2.50	9
6/21	vs. Arkansas (L, 1-11)	-	-	1.0	4	4	4	1	1	1	4.26	24
2023 -	SOPHOMORE YEAR											
Date	Opp (Res.)	DEC	QS	IP	Н		ER	BB			ERA	NP
2/17 2/21	INDIANA (W, 8-4) vs. North Alabama (W, 13-1)	-	-	3.1 1.1	0 1	0 0	0 0	1 0	3 2	0 0	0.00 0.00	48 18
2/24	USC (W, 5-3)	W	-	0.1	0	0	0	0	0	0	0.00	2
2/25	USC (W, 12-6)	W	-	1.2	1	З	3	З	1	0	4.05	34
3/3 3/5	LIPSCOMB (W, 7-3) LIPSCOMB (W.4-3)	W	2	2.1 3.0	2 0	1 0	1 0	0 0	4 2	1 0	4.00 3.00	44 43
3/10	SOUTHEASTERN (W, 7-1)	S	-	3.1	0	0	0	1	1	0	2.35	46
3/14	GEORGIA TECH (W, 12-11 [12])	-	-	1.0	З	1	1	0	2	0	2.76	18
3/17	at #3 Arkansas (L, 2-7)	-	-	2.0	5	3	2	1	2	0	3.44	51
3/21 3/24	vs. South Alabama (W, 6-5) GEORGIA (W, 6-3)	w	1	2.0 2.2	2 5	3 0	3 0	1 1	1 0	2 0	4.43 3.91	33 39
4/1	*at #2 Florida (L, 5-12)	L	-	2.1	7	7	4	0	1	1	4.97	50
4/4	at UAB (L, 5-6)	-	-	0.0	1	0	0	0	0	0	4.97	2
4/7 4/11	TEXAS A&M (W, 10-9) at Georgia Tech (L, 8-12 [10])	W	2	2.1 1.0	3 1	2 1	2 1	3 1	5 3	0 0	5.20 5.34	65 24
4/15	at Alabama (L, 2-4)	-	-	2.0	1	0	0	1	0	0	4.99	40
4/18	SAMFORD (W, 13-3 [8])	S	-	0.2	1	0	0	0	2	0	4.88	11
4/21 4/22	MISS STATE (W, 2-1) MISS STATE (L, 10-11)	- L	2	1.2 0.1	1 1	1 2	1	1 0	3 0	0 1	4.91 5.40	26 7
4/22 5/6	#1 LSU (W, 8-6)	-	-	1.0	1	2	0	1	0	0	5.24	29
5/20	MISSOURI (W, 9-7)	-	-	0.1	1	0	0	1	0	0	5.19	10
5/24	vs. Vanderbilt (L, 4-6)	-	-	2.0	1	3	2	4	2	0	5.40	35
2024 -	UNIOR YEAR											
Date	Opp (Res.)	DEC	QS				ER	BB			ERA	NP
2/17	EKU (W, 6-1)	-	-	1.2	0	0	0	2	2	0	0.00	28
2/23 2/25	vs. Iowa (W, 7-5) vs. Virginia (L, 4-6)	-	2	2.2 0.2	1 0	0 0	0 0	0 0	2 1	0 0	0.00 0.00	33 6
3/2	UCONN (W, 8-1)	S	-	3.0		0	0	1	2	0	0.00	37
3/8	AUSTIN PEAY (W, 7-6)	-	-	2.2	4	2	2	0	3	1	1.69	39
3/12	vs. Troy (W, 8-2)	-	-	1.0		0	0	0	2	0	1.54	15
3/16 3/22	at #8 Vanderbilt (L, 5-13) #1 ARKANSAS (L, 5-6)	- L	2	0.2 2.1	1 3	0 2	0 1	2 1	2 4	0 1	1.46 1.84	19 47
3/22	at #4 Texas A&M (L, 8-12)	-	_	1.0	2	1	1	1	2	0	2.30	27
3/30	at #4 Texas A&M (L, 9-10 [12])	-	-	1.2	1	0	0	1	2	0	2.08	27
4/5	#4 TENNESSEE (W, 9-5)	S	-	4.0		0	0	1	6	0	1.69	55
4/9	ALABAMA STATE (L, 2-3)										1.61	15
		-	-	1.0		0	0	1	0	0		
4/13	#8 KENTUCKY (L, 8-13)	-	-	1.0 1.0 2.2	4	3 1	3 1	2	2	1 0	2.70	33
		-	-	1.0	4 5	3	3	2		1		
4/13 4/22 4/26 4/28	#8 KENTUCKY (L, 8-13) at Mississippi State (L, 1-3 [7]) at LSU (L, 0-5) at LSU (W, 7-5)	- - - W		1.0 2.2 1.0 1.0	4 5 4 1	3 1 3 0	3 1 3 0	2 2 0 1	2 3 2 2	1 0 1 0	2.70 2.77 3.67 3.54	33 53 24 27
4/13 4/22 4/26 4/28 5/4	#8 KENTUCKY (L, 8-13) at Mississippi State (L, 1-3 [7]) at LSU (L, 0-5) at LSU (W, 7-5) OLE MISS (L, 4-5)	- - -	-	1.0 2.2 1.0 1.0 3.2	4 5 4 1	3 1 3 0 1	3 1 3 0 1	2 2 0 1 2	2 3 2 2 6	1 0 1 0 0	2.70 2.77 3.67 3.54 3.41	33 53 24 27 56
4/13 4/22 4/26 4/28	#8 KENTUCKY (L, 8-13) at Mississippi State (L, 1-3 [7]) at LSU (L, 0-5) at LSU (W, 7-5)	- - W L		1.0 2.2 1.0 1.0	4 5 4 1	3 1 3 0	3 1 3 0	2 2 0 1	2 3 2 2	1 0 1 0	2.70 2.77 3.67 3.54	33 53 24 27
4/13 4/22 4/26 4/28 5/4 5/10	#8 KENTUCKY (L, 8-13) at Mississippi State (L, 1-3 [7]) at LSU (L, 0-5) at LSU (W, 7-5) OLE MISS (L, 4-5) at Missouri (L, 11-12) TANNER BAUMA	- - W L -	-	1.0 2.2 1.0 1.0 3.2 2.0	4 5 1 1 2	3 1 3 0 1 2	3 1 3 0 1 2	2 2 0 1 2 1	2 3 2 6 3	1 0 1 0 0	2.70 2.77 3.67 3.54 3.41	33 53 24 27 56
4/13 4/22 4/26 4/28 5/4 5/10	#8 KENTUCKY (L, 8-13) at Mississippi State (L, 1-3 [7]) at LSU (L, 0-5) at LSU (W, 7-5) OLE MISS (L, 4-5) at Missouri (L, 11-12) <u>TANNER BAUM/</u> JUNIOR YEAR	- - W L -	- - - - -	1.0 2.2 1.0 1.0 3.2 2.0	4 5 1 1 2	3 1 3 0 1 2 PE	3 1 3 0 1 2 RA	2 2 0 1 2 1	2 3 2 6 3	1 0 0 0	2.70 2.77 3.67 3.54 3.41 3.74	33 53 24 27 56 48
4/13 4/22 4/26 4/28 5/4 5/10	#8 KENTUCKY (L, 8-13) at Mississippi State (L, 1-3 [7]) at LSU (L, 0-5) at LSU (W, 7-5) OLE MISS (L, 4-5) at Missouri (L, 11-12) TANNER BAUMA	- - W L -	- - - - -	1.0 2.2 1.0 1.0 3.2 2.0	4 5 4 1 2 API H	3 1 3 0 1 2 PE	3 1 3 0 1 2 RA	2 2 1 2 1 2 1	2 3 2 6 3	1 0 0 0	2.70 2.77 3.67 3.54 3.41	33 53 24 27 56
4/13 4/22 4/26 4/28 5/4 5/10 <u>2023 -</u> <u>Date</u> 2/17 2/24	#8 KENTUCKY (L, 8-13) at Mississippi State (L, 1-3 [7]) at LSU (L, 0-5) at LSU (W, 7-5) OLE MISS (L, 4-5) at Missouri (L, 11-12) <u>TANNER BAUMA</u> JUNIOR YEAR Opp (Res.) INDIANA (W, 8-4) USC (W, 5-3)	- - - - - - - - - - - - - - - - - - -	- - - - - -	1.0 2.2 1.0 1.0 3.2 2.0 JRN 1 1P 2.2 3.2	4 5 4 1 2 API 1 1	3 1 3 0 1 2 PE 7 2 2	3 1 3 0 1 2 <u>NRA</u> 1 2	2 0 1 2 1 NCES 1 3	2 3 2 6 3 50 3 3 3	1 0 0 0 HR 0	2.70 2.77 3.67 3.54 3.41 3.74 ERA 3.38 4.26	33 53 24 27 56 48 <u>NP</u> 52 52
4/13 4/22 4/26 4/28 5/4 5/10 <u>2023 -</u> <u>Date</u> 2/17 2/24 3/3	#8 KENTUCKY (L, 8-13) at Mississippi State (L, 1-3 [7]) at LSU (L, 0-5) at LSU (W, 7-5) OLE MISS (L, 4-5) at Missouri (L, 11-12) <u>TANNER BAUMA</u> JUNIOR YEAR Opp (Res.) INDIANA (W, 8-4) USC (W, 5-3) *LIPSCOMB (W, 7-3)	- - W L - - AN'S <i>I</i> - - - - -	- - - - - - - - - - - - - - - - -	1.0 2.2 1.0 3.2 2.0 JRN IP 2.2 3.2 3.2	4 5 4 1 2 API 1 1 4	3 1 3 0 1 2 PE 2 2 1	3 1 3 0 1 2 NRA 1 2 1	2 2 1 2 1 NCES 1 3 1	2 3 2 6 3 5 <u>50</u> 3 3 5	1 0 0 0 0 HR 0 1	2.70 2.77 3.67 3.54 3.41 3.74 <u>ERA</u> 3.38 4.26 3.60	33 53 24 27 56 48 <u>NP</u> 52 52 52 73
4/13 4/22 4/26 4/28 5/4 5/10 2023 - Date 2/17 2/24 3/3 3/10	#8 KENTUCKY (L, 8-13) at Mississippi State (L, 1-3 [7]) at LSU (L, 0-5) at LSU (W, 7-5) OLE MISS (L, 4-5) at Missouri (L, 11-12) TANNER BAUM/ JUNIOR YEAR Opp (Res.) INDIANA (W, 8-4) USS (W, 5-3) *LIPSCOMB (W, 7-3)	- - W L - - - <u>DEC</u> W - - -	- - - - - -	1.0 2.2 1.0 3.2 2.0 JRN / 2.2 3.2 3.2 3.2 4.0	4 5 1 2 API 1 1 1 4 7	3 1 3 0 1 2 PE 2 2 1 1	3 1 3 0 1 2 NRA 1 2 1 2 1	2 2 0 1 2 1 NCES 1 3 1 3 1	2 3 2 6 3 5 5 3 3 3 5 3 3	1 0 0 0 0 HR 0 1 0	2.70 2.77 3.67 3.54 3.41 3.74 ERA 3.38 4.26 3.60 3.21	33 53 24 27 56 48 <u>NP</u> 52 52 73 75
4/13 4/22 4/26 4/28 5/4 5/10 <u>2023 -</u> <u>Date</u> 2/17 2/24 3/3	#8 KENTUCKY (L, 8-13) at Mississippi State (L, 1-3 [7]) at LSU (L, 0-5) at LSU (W, 7-5) OLE MISS (L, 4-5) at Missouri (L, 11-12) <u>TANNER BAUMA</u> JUNIOR YEAR Opp (Res.) INDIANA (W, 8-4) USC (W, 5-3) *LIPSCOMB (W, 7-3)	- - W L - - AN'S <i>I</i> - - - - -	- - - - - - - - - - - - - -	1.0 2.2 1.0 3.2 2.0 JRN IP 2.2 3.2 3.2	4 5 4 1 2 API 1 1 4 7 3	3 1 3 0 1 2 PE 2 2 1	3 1 3 0 1 2 NRA 1 2 1	2 2 1 2 1 NCES 1 3 1	2 3 2 6 3 5 <u>50</u> 3 3 5	1 0 0 0 0 HR 0 1	2.70 2.77 3.67 3.54 3.41 3.74 <u>ERA</u> 3.38 4.26 3.60	33 53 24 27 56 48 <u>NP</u> 52 52 52 73
4/13 4/22 4/26 4/28 5/4 5/10 2023 - Date 2/17 2/24 3/3 3/10 3/14 3/18 3/24	#8 KENTUCKY (L, 8-13) at Mississippi State (L, 1-3 [7]) at LSU (L, 0-5) at LSU (W, 7-5) OLE MISS (L, 4-5) at Missouri (L, 11-12) TANNER BAUMA (UNIOR YEAR Opp (Res.) INDIANA (W, 8-4) USC (W, 5-3) *LIPSCOMB (W, 7-3) *SOUTHEASTERN (W, 7-1) GEORGIA TECH (W, 12-11 [12]) at #3 Arkansas (L, 3-9) *GEORGIA (W, 6-3)	- - W L - - - <u>DEC</u> W - - - - - -	- - - - - - - - - - - - - - - - - - -	1.0 2.2 1.0 3.2 2.0 JRN 2.2 3.2 3.2 3.2 3.2 4.0 2.0 2.0 2.2	4 5 4 1 2 API 1 1 4 7 3 4 4	3 1 3 0 1 2 PE 7 2 1 1 0 3 2	3 1 3 0 1 2 ER 1 2 1 1 0 3 2	2 0 1 2 1 NCE! BB 1 3 1 1 0 2 2 2	2 3 2 6 3 3 5 3 3 5 3 2 1 2	1 0 0 0 0 1 0 0 1 0 0 1	2.70 2.77 3.67 3.54 3.41 3.74 ERA 3.38 4.26 3.60 3.21 2.81 4.00 4.35	33 53 24 27 56 48 <u>NP</u> 52 52 73 75 33 47 56
4/13 4/22 4/26 4/28 5/4 5/10 2023 - Date 2/17 2/24 3/3 3/10 3/14 3/18 3/24 3/31	#8 KENTUCKY (L, 8-13) at Mississippi State (L, 1-3 [7]) at LSU (L, 0-5) at LSU (W, 7-5) OLE MISS (L, 4-5) at Missouri (L, 11-12) TANNER BAUMA JUNIOR YEAR Opp (Res.) INDIANA (W, 8-4) USC (W, 5-3) *LIPSCOMB (W, 7-3) *SOUTHEASTERN (W, 7-1) GEORGIA TECH (W, 12-11 [12]) at #3 Arkansas (L, 3-9) *GEORGIA (W, 6-3) at #2 Florida (W, 10-1)	- W L - - - - - - - - - - - - - W	- - - - - - - - - - - - - - - - - - -	1.0 2.2 1.0 3.2 2.0 JRN / 2.2 3.2 3.2 3.2 4.0 2.0 2.0 2.2 4.0	4 5 4 1 2 API 1 4 7 3 4 4 1	3 1 3 0 1 2 PE 7 2 1 1 0 3 2 0	3 1 3 0 1 2 ER 1 2 1 1 0 3 2 0	2 0 1 2 1 NCES BB 1 3 1 1 0 2 2 2 2	2 3 2 6 3 3 5 3 3 5 3 2 1 2 4	1 0 0 0 0 0 1 0 0 1 0 0 1 0 0 1 0	2.70 2.77 3.67 3.54 3.41 3.74 ERA 3.38 4.26 3.60 3.21 2.81 4.00 4.35 3.65	33 53 24 27 56 48 NP 52 52 73 75 33 47 56 68
4/13 4/22 4/26 4/28 5/4 5/10 2023 - Date 2/17 2/24 3/3 3/10 3/14 3/18 3/24 3/31 4/6	#8 KENTUCKY (L, 8-13) at Mississippi State (L, 1-3 [7]) at LSU (L, 0-5) at LSU (W, 7-5) OLE MISS (L, 4-5) at Missouri (L, 11-12) <u>TANNER BAUMA</u> JUNIOR YEAR Opp (Res.) INDIANA (W, 8-4) USC (W, 5-3) *LIPSCOMB (W, 7-3) *SOUTHEASTERN (W, 7-1) GEORGIA TECH (W, 12-11 [12]) at #3 Arkansas (L, 3-9) *GEORGIA (W, 6-3) at #2 Florida (W, 10-1) TEXAS AGM (L, 5-9)	- W L - <u>DEC</u> W - - - - - W L	- - - - - - - - - - - - - - - - - - -	1.0 2.2 1.0 1.0 3.2 2.0 JRN / 2.2 3.2 3.2 3.2 4.0 2.0 2.0 2.2 4.0 4.1	4 5 4 1 2 API 1 4 7 3 4 4 1 4	3 1 3 0 1 2 2 2 1 1 0 3 2 0 6	3 1 3 0 1 2 ER 1 2 1 1 0 3 2 0 6	2 0 1 2 1 NCES 1 3 1 3 1 1 0 2 2 2 3	2 3 2 6 3 3 5 3 3 5 3 2 1 2 4 4	1 0 0 0 0 0 1 0 0 1 0 0 1 0 2	2.70 2.77 3.67 3.54 3.74 3.74 ERA 3.38 4.26 3.60 3.21 2.81 4.00 4.35 3.65 4.97	33 53 24 27 56 48 NP 52 52 73 75 33 47 56 68 82
4/13 4/22 4/26 4/28 5/4 5/10 2023 - Date 2/17 2/24 3/3 3/10 3/14 3/18 3/24 3/31	#8 KENTUCKY (L, 8-13) at Mississippi State (L, 1-3 [7]) at LSU (L, 0-5) at LSU (W, 7-5) OLE MISS (L, 4-5) at Missouri (L, 11-12) TANNER BAUMA JUNIOR YEAR Opp (Res.) INDIANA (W, 8-4) USC (W, 5-3) *LIPSCOMB (W, 7-3) *SOUTHEASTERN (W, 7-1) GEORGIA TECH (W, 12-11 [12]) at #3 Arkansas (L, 3-9) *GEORGIA (W, 6-3) at #2 Florida (W, 10-1)	- W L - - - - - - - - - - - - - W	- - - - - - - - - - - - - - - - - - -	1.0 2.2 1.0 3.2 2.0 JRN / 2.2 3.2 3.2 3.2 4.0 2.0 2.0 2.2 4.0	4 5 4 1 2 API 1 4 7 3 4 4 1	3 1 3 0 1 2 PE 7 2 1 1 0 3 2 0	3 1 3 0 1 2 ER 1 2 1 1 0 3 2 0	2 0 1 2 1 NCES BB 1 3 1 1 0 2 2 2 2	2 3 2 6 3 3 5 3 3 5 3 2 1 2 4	1 0 0 0 0 0 1 0 0 1 0 0 1 0 0 1 0	2.70 2.77 3.67 3.54 3.41 3.74 ERA 3.38 4.26 3.60 3.21 2.81 4.00 4.35 3.65	33 53 24 27 56 48 NP 52 52 73 75 33 47 56 68
4/13 4/22 4/26 4/28 5/4 5/10 2023- Date 2/17 2/24 3/3 3/10 3/14 3/38 3/24 3/31 3/14 4/6 4/11 4/14 4/16	#8 KENTUCKY (L, 8-13) at Mississippi State (L, 1-3 [7]) at LSU (L, 0-5) at LSU (W, 7-5) OLE MISS (L, 4-5) at Missouri (L, 11-12) IUNIOR YEAR Opp (Res.) INDIANA (W, 8-4) USC (W, 5-3) *LIPSCOMB (W, 7-3) *SOUTHEASTERN (W, 7-1) GEORGIA TECH (W, 12-11 [12]) at #3 Arkansas (L, 3-9) *GEORGIA (W, 6-3) at #2 Florida (W, 10-1) TEXAS A&M (L, 5-9) at Georgia Tech (L, 8-12 [10]) at Alabama (W, 8-4) at Alabama (L, 1-6)	- W L - - - - - - - - - - - - - - - - -	- - - - - - - - - - - - - - - - - - -	1.0 2.2 1.0 1.0 3.2 2.0 JRN JRN JRN 2.2 3.2 3.2 4.0 2.0 2.0 2.0 2.0 2.2 4.0 1.2 1.2	4 5 4 1 2 API 1 1 4 7 3 4 4 1 4 0 2 2	3 1 3 0 1 2 PE 7 2 1 1 0 3 2 0 6 0 4 2	3 0 1 2 ER 1 2 1 1 2 1 1 0 3 2 0 6 0 4 2	2 2 0 1 2 1 NCE! BB 1 3 1 1 0 2 2 2 3 1 3 0	2 3 2 6 3 3 5 3 5 3 2 1 2 4 4 0 2 1	1 0 0 0 0 1 0 0 1 0 0 1 0 0 1 0 0 2 0 0 0 0	2.70 2.77 3.67 3.41 3.74 3.74 3.74 3.74 3.38 4.26 3.60 3.21 2.81 4.00 4.35 3.65 4.97 5.87 6.12	33 53 24 27 56 48 8 52 52 73 75 33 47 56 68 82 55 68 29
4/13 4/22 4/26 5/4 5/10 2023- 2/17 2/24 3/10 3/14 3/18 3/24 3/18 3/24 4/11 4/14 4/15 4/21	#8 KENTUCKY (L, 8-13) at Mississippi State (L, 1-3 [7]) at LSU (L, 0-5) at LSU (W, 7-5) OLE MISS (L, 4-5) at Missouri (L, 11-12) <u>TANNER BAUMU</u> <u>JUNIOR YEAR</u> <u>Opp (Res.)</u> INDIANA (W, 8-4) USC (W, 5-3) *LIPSCOMB (W, 7-3) *SOUTHEASTERN (W, 7-1) GEORGIA TECH (W, 12-11 [12]) at #3 Arkansas (L, 3-9) *GEORGIA (W, 6-3) at #2 Florida (W, 10-1) TEXAS A&M (L, 5-9) at Georgia Tech (L, 8-12 [10]) at Alabama (W, 8-4) at Alabama (L, 1-6) MISS STATE (W, 2-1)	- W L - - - - - - - - - - - - - - W	- - - - - - - - - - - - - - - - - - -	1.0 2.2 1.0 1.0 3.2 2.0 JRN / JRN / 3.2 3.2 3.2 4.0 2.0 2.0 2.0 2.0 2.0 2.0 2.0 2.1 1.2 1.2 1.1	4 5 4 1 2 API 1 4 7 3 4 4 1 4 0 2 2 0	3 1 3 0 1 2 PE 7 2 1 1 0 3 2 0 6 0 4 2 0 4 2 0	3 0 1 2 ER 1 2 1 1 2 1 1 0 3 2 0 6 0 4 2 0	2 2 0 1 2 1 3 1 1 3 1 1 0 2 2 2 3 1 3 0 2	2 3 2 6 3 3 5 3 2 1 2 4 4 0 2 1 1	1 0 0 0 0 1 0 0 1 0 0 0 1 0 0 0 0 0 0 0	2.70 2.77 3.54 3.41 3.74 3.74 3.74 3.60 3.21 2.81 4.00 4.35 3.65 4.97 4.97 5.87 5.88	33 53 24 27 56 48 84 52 52 52 73 75 52 73 33 47 56 68 82 55 68 82 29 23
4/13 4/22 4/26 5/4 5/4 5/10 2023 - 2/17 2/24 3/3 3/10 3/14 3/18 3/24 3/31 4/6 4/11 4/14 4/12	#8 KENTUCKY (L, 8-13) at Mississippi State (L, 1-3 [7]) at LSU (L, 0-5) at LSU (W, 7-5) OLE MISS (L, 4-5) at Missouri (L, 11-12) TANNER BAUMA JUNIOR YEAR Opp (Res.) INDIANA (W, 8-4) USC (W, 5-3) *LIPSCOMB (W, 7-3) *SOUTHEASTERN (W, 7-1) GEORGIA TECH (W, 12-11 [12]) at #3 Arkansas (L, 3-9) *GEORGIA (W, 6-3) at #2 Florida (W, 10-1) TEXAS AGM (L, 5-9) at Z Florida (W, 10-1) TEXAS AGM (L, 5-9) at Ceorgia Tech (L, 8-12 [10]) at Alabama (W, 8-4) at Alabama (L, 1-6) MISS STATE (W, 2-1) MISS STATE (L, 10-11)	- W L - - - - - - - - - - - - - - - - -	- - - - - - - - - - - - - - - - - - -	1.0 2.2 1.0 1.0 3.2 2.0 JRN / JRN / 3.2 3.2 3.2 4.0 2.0 2.0 2.0 2.0 2.0 2.0 2.0 2.0 1.2 1.2 1.1 0.1	4 5 4 1 2 API 1 1 4 7 3 4 4 1 4 0 2 2 0 0	3 1 3 0 1 2 2 1 1 0 3 2 0 6 0 4 2 0 2 1 1 0 3 2 0 1 2 1 1 2 1 1 2 2 1 2 2 2 2 2 1 2 2 2 2 2 2 2 2 2 2 2 2 2	3 0 1 2 ER 1 2 1 1 2 1 1 0 3 2 0 6 0 4 2 0 2	2 2 0 1 2 1 1 3 1 3 1 1 0 2 2 2 3 1 3 0 2 2 2 3 1 3 0 2 2 2 2	2 3 2 6 3 3 5 3 3 5 3 2 1 2 4 4 0 2 1 1 0	1 0 0 0 0 1 0 0 1 0 0 0 1 0 0 0 0 0 0 0	2.70 2.77 3.67 3.54 3.41 3.74 3.74 4.26 3.60 3.21 2.81 4.26 3.60 3.21 2.81 4.35 3.65 4.97 4.37 5.87 6.12 5.88 6.35	33 53 24 27 56 48 8 8 52 52 73 75 52 73 75 53 33 75 68 82 55 68 82 55 68 82 29 23 12
4/13 4/22 4/26 5/4 5/10 2023- 2/17 2/24 3/10 3/14 3/18 3/24 3/18 3/24 4/11 4/14 4/15 4/21	#8 KENTUCKY (L, 8-13) at Mississippi State (L, 1-3 [7]) at LSU (L, 0-5) at LSU (W, 7-5) OLE MISS (L, 4-5) at Missouri (L, 11-12) <u>TANNER BAUMU</u> <u>JUNIOR YEAR</u> <u>Opp (Res.)</u> INDIANA (W, 8-4) USC (W, 5-3) *LIPSCOMB (W, 7-3) *SOUTHEASTERN (W, 7-1) GEORGIA TECH (W, 12-11 [12]) at #3 Arkansas (L, 3-9) *GEORGIA (W, 6-3) at #2 Florida (W, 10-1) TEXAS A&M (L, 5-9) at Georgia Tech (L, 8-12 [10]) at Alabama (W, 8-4) at Alabama (L, 1-6) MISS STATE (W, 2-1)	- W L - - - - - - - - - - - - - - W	- - - - - - - - - - - - - - - - - - -	1.0 2.2 1.0 1.0 3.2 2.0 JRN / JRN / 3.2 3.2 3.2 4.0 2.0 2.0 2.0 2.0 2.0 2.0 2.0 2.1 1.2 1.2 1.1	4 5 4 1 2 API 1 4 7 3 4 4 1 4 0 2 2 0	3 1 3 0 1 2 PE 7 2 1 1 0 3 2 0 6 0 4 2 0 4 2 0	3 0 1 2 ER 1 2 1 1 2 1 1 0 3 2 0 6 0 4 2 0	2 2 0 1 2 1 3 1 1 3 1 1 0 2 2 2 3 1 3 0 2	2 3 2 6 3 3 5 3 2 1 2 4 4 0 2 1 1	1 0 0 0 0 1 0 0 1 0 0 0 1 0 0 0 0 0 0 0	2.70 2.77 3.54 3.41 3.74 3.74 3.74 3.60 3.21 2.81 4.00 4.35 3.65 4.97 4.97 5.87 5.88	33 53 24 27 56 48 84 52 52 52 73 75 52 73 33 47 56 68 82 55 68 82 29 23
4/13 4/22 4/26 5/4 5/4 5/10 2/17 2/24 3/10 3/14 3/18 3/14 3/18 3/14 3/18 3/14 4/61 4/11 4/11 4/12 4/22 4/28 4/30 5/5	#8 KENTUCKY (L, 8-13) at Mississippi State (L, 1-3 [7]) at LSU (L, 0-5) at LSU (W, 7-5) OLE MISS (L, 4-5) at Missouri (L, 11-12) TANNER BAUMA JUNIOR YEAR Opp (Res.) INDIANA (W, 8-4) USC (W, 5-3) *LIPSCOMB (W, 7-3) *SOUTHEASTERN (W, 7-1) GEORGIA TECH (W, 12-11 [12]) at #3 Arkansas (L, 3-9) *GEORGIA TECH (W, 12-11 [12]) at #3 Arkansas (L, 3-9) at GEORGIA (W, 6-3) at #2 Florida (W, 10-1) TEXAS A&M (L, 5-9) at Georgia Tech (L, 8-12 [10]) at Alabama (W, 8-4) at Alabama (W, 8-4) at Alabama (W, 2-1) MISS STATE (W, 2-1)	- W L - - - - - - - - - - - - - - - - -	- - - - - - - - - - - - - - - - - - -	1.0 2.2 1.0 3.2 2.0 JRN / JRN / J	4 5 4 1 2 API 1 2 API 1 4 7 3 4 4 1 4 0 2 2 0 4 1 2	3 1 3 0 1 2 PE 7 2 1 1 0 3 2 0 6 0 4 2 0 2 1 1 1 1	3 1 3 0 1 2 RA 1 2 1 2 1 2 1 0 3 2 0 6 0 4 2 0 2 1 1 1 1 1 1 1 2 1 1 1 2 1 1 2 1 1 2 1 1 2 1 1 2 1 1 2 1 1 2 1 1 2 1 1 2 1 1 2 1 1 2 1 1 2 1 1 1 2 1 1 1 1 1 1 1 1 1 1 1 1 1	2 2 0 1 2 1 3 1 1 3 1 1 0 2 2 2 3 1 1 3 0 2 2 2 3 1 3 0 2 2 1 0 2 2 1 0 2 2 2 3 1 2 1 2 2 2 3 1 1 2 1 2 1 2 1 2	2 3 2 6 3 3 5 3 3 5 3 2 1 2 4 4 0 2 1 1 0 2 0 1	1 0 0 0 0 0 1 0 0 0 0 0 0 0 0 0 0 0 0 0	2.70 2.77 3.54 3.54 3.41 3.74 3.74 3.38 4.26 3.60 3.21 4.97 5.87 6.12 5.87 6.12 5.88 6.35 6.03	33 53 24 27 56 48 52 52 52 73 55 52 73 33 47 56 68 82 5 56 68 29 23 12 23 12 9 14 41
4/13 4/22 4/26 5/4 5/4 5/10 2/17 2/24 3/10 3/14 3/18 3/24 3/18 3/24 4/6 4/11 4/14 4/16 4/21 4/22 4/28 5/5 5/5 5/5	#8 KENTUCKY (L, 8-13) at Mississippi State (L, 1-3 [7]) at LSU (L, 0-5) at LSU (W, 7-5) OLE MISS (L, 4-5) at Missouri (L, 11-12) TANNER BAUMA JUNIOR YEAR Opp (Res.) INDIANA (W, 8-4) USC (W, 5-3) *LIPSCOMB (W, 7-3) *SOUTHEASTERN (W, 7-1) GEORGIA TECH (W, 12-11 [12]) at #3 Arkansas (L, 3-9) *GEORGIA (W, 6-3) at #2 Florida (W, 10-1) TEXAS A&M (L, 5-9) at Georgia Tech (L, 8-12 [10]) at Alabama (W, 8-4) at Alabama (W, 8-1) at Georgia Tech (L, 8-12 [10]) at Z South Carolina (W, 8-3) at #2 South Carolina (W, 8-3) at #2 South Carolina (L, 7-8) vs. #11 LSU (L, 0-3) at Ole Miss (W, 16-4 [8])	- W L - - - - - - - - - W L - - - - W W - - - -	- - - - - - - - - - - - - - - - - - -	1.0 2.2 1.0 3.2 2.0 JRN I P 2.2 3.2 3.2 4.0 2.0 2.0 2.0 2.0 2.0 2.0 2.0 2.2 4.0 1.2 1.1 0.1 3.0 0.1 2.1 3.1	4 5 4 1 2 API 1 4 7 3 4 4 1 4 0 2 2 0 4 1 2 3	3 1 3 0 1 2 2 1 1 0 3 2 0 6 0 4 2 0 2 1 1 0 3 2 0 1 1 2 1 1 2 1 1 2 1 1 2 1 1 2 1 1 2 1 1 1 2 1 1 1 2 1 1 1 1 1 1 1 1 1 1 1 1 1	3 1 3 0 1 2 RA ER 1 2 1 2 0 6 0 4 2 0 2 1 1 0 3 2 0 6 0 4 2 1 1 0 1 2 1 1 0 1 2 1 1 2 1 1 2 1 1 2 1 1 2 1 1 2 1 1 1 2 1 1 1 1 1 1 1 1 1 1 1 1 1	2 2 0 1 2 1 1 3 1 1 3 1 1 2 2 2 2 3 1 3 0 2 2 2 3 1 3 0 2 2 2 1 0 2 2 0	2 3 2 2 6 3 3 5 3 2 1 2 4 4 0 2 2 1 1 0 2 0 1 2 2 0 1 2	1 0 0 0 0 1 0 0 1 0 0 0 0 0 0 0 0 0 0 0	2.70 2.77 3.54 3.41 3.74 3.74 3.74 3.38 4.26 3.60 3.21 2.81 4.00 4.35 3.65 4.97 4.97 6.12 5.88 6.35 6.08 6.27 6.13 5.65	33 53 24 27 56 48 82 52 52 73 75 52 52 73 33 47 56 68 82 55 68 82 23 12 49 23 12 49 14 41 65
4/13 4/22 4/26 5/4 5/10 2023 - 2/17 2/24 3/3 3/10 3/14 3/18 3/24 3/31 4/6 4/11 4/14 4/16 4/21 4/22 4/28 4/30 5/5 5/5/2 5/19	#8 KENTUCKY (L, 8-13) at Mississippi State (L, 1-3 [7]) at LSU (L, 0-5) at LSU (W, 7-5) OLE MISS (L, 4-5) at Missouri (L, 11-12) TANNER BAUMA <u>JUNIOR YEAR</u> Opp (Res.) INDIANA (W, 8-4) USC (W, 5-3) *LIPSCOMB (W, 7-3) *SOUTHEASTERN (W, 7-1) GEORGIA TECH (W, 12-11 [12]) at #3 Arkansas (L, 3-9) *GEORGIA (W, 6-3) at #2 Florida (W, 10-1) TEXAS ABM (L, 5-9) at Georgia Tech (L, 8-12 [10]) at Alabama (W, 8-4) USS STATE (W, 2-1) MISS STATE (W, 2-1) MISS STATE (L, 10-11) at #2 South Carolina (W, 8-3) at #2 South Carolina (W, 8-3) at OLE MISS (W, 16-4 [8]) MISSOURI (W, 4-0)	- W L - - - - - - - - - W L - - - W U - - - - W U - - - - W U - - - -	- - - - - - - - - - - - - - - - - - -	1.0 2.2 1.0 3.2 2.0 JRN JRN JRN 2.0 2.0 2.0 2.0 2.0 2.0 2.0 2.0 2.0 2.0	4 5 4 1 2 API 1 4 7 3 4 4 1 4 0 2 2 0 0 4 1 2 3 0	3 1 3 0 1 2 2 1 1 0 3 2 0 6 0 4 2 0 2 1 1 0 3 2 0 6 0 4 2 0 1 0 0 0 1 0 0 0 0 0 0 0 0 0 0 0 0 0	3 1 3 0 1 2 ER 1 2 1 2 1 1 0 3 2 0 6 0 4 2 0 2 1 1 0 0 0 1 2 1 1 0 0 1 2 1 2 1 1 2 1 1 2 1 1 2 1 1 2 1 1 2 1 1 1 2 1 1 1 1 1 1 1 1 1 1 1 1 1	2 2 0 1 2 1 1 3 1 1 3 1 1 0 2 2 2 3 1 1 3 0 2 2 2 3 1 1 3 0 2 2 2 1 0 2 2 0 0 0 0 0 0 0 0 0 0 1 2 1 1 1 1	2 3 2 6 3 3 5 3 2 1 2 4 4 0 2 1 1 0 2 0 1 2 0	1 0 0 0 0 1 0 0 1 0 0 0 0 0 0 0 0 0 0 0	2.70 2.77 3.54 3.41 3.74 3.74 3.74 4.26 3.60 3.21 2.81 4.00 4.35 3.65 4.97 4.97 5.87 6.12 5.88 6.22 5.88 6.25 6.08 6.27 5.40	33 53 24 27 56 48 48 52 52 52 73 75 52 73 75 53 47 56 68 82 55 68 82 23 12 49 14 141 65 26
4/13 4/22 4/26 5/4 5/4 5/10 2/17 2/24 3/10 3/14 3/18 3/24 3/18 3/24 4/6 4/11 4/14 4/16 4/21 4/22 4/28 5/5 5/5 5/5	#8 KENTUCKY (L, 8-13) at Mississippi State (L, 1-3 [7]) at LSU (L, 0-5) at LSU (W, 7-5) OLE MISS (L, 4-5) at Missouri (L, 11-12) TANNER BAUMA JUNIOR YEAR Opp (Res.) INDIANA (W, 8-4) USC (W, 5-3) *LIPSCOMB (W, 7-3) *SOUTHEASTERN (W, 7-1) GEORGIA TECH (W, 12-11 [12]) at #3 Arkansas (L, 3-9) *GEORGIA (W, 6-3) at #2 Florida (W, 10-1) TEXAS A&M (L, 5-9) at Georgia Tech (L, 8-12 [10]) at Alabama (W, 8-4) at Alabama (W, 8-1) at Georgia Tech (L, 8-12 [10]) at Z South Carolina (W, 8-3) at #2 South Carolina (W, 8-3) at #2 South Carolina (L, 7-8) vs. #11 LSU (L, 0-3) at Ole Miss (W, 16-4 [8])	- W L - - - - - - - - - W L - - - - W W - - - -	- - - - - - - - - - - - - - - - - - -	1.0 2.2 1.0 3.2 2.0 JRN I P 2.2 3.2 3.2 4.0 2.0 2.0 2.0 2.0 2.0 2.0 2.0 2.2 4.0 1.2 1.1 0.1 3.0 0.1 2.1 3.1	4 5 4 1 2 API 1 4 7 3 4 4 1 4 0 2 2 0 4 1 2 3	3 1 3 0 1 2 2 1 1 0 3 2 0 6 0 4 2 0 2 1 1 0 3 2 0 1 1 2 1 1 2 1 1 2 1 1 2 1 1 2 1 1 2 1 1 1 2 1 1 1 2 1 1 1 1 1 1 1 1 1 1 1 1 1	3 1 3 0 1 2 RA ER 1 2 1 2 0 6 0 4 2 0 2 1 1 0 3 2 0 6 0 4 2 1 1 0 1 2 1 1 0 1 2 1 1 2 1 1 2 1 1 2 1 1 2 1 1 2 1 1 1 2 1 1 1 1 1 1 1 1 1 1 1 1 1	2 2 0 1 2 1 1 3 1 1 3 1 1 2 2 2 2 3 1 3 0 2 2 2 3 1 3 0 2 2 2 1 0 2 2 0	2 3 2 2 6 3 3 5 3 2 1 2 4 4 0 2 2 1 1 0 2 0 1 2 2 0 1 2	1 0 0 0 0 1 0 0 1 0 0 0 0 0 0 0 0 0 0 0	2.70 2.77 3.54 3.41 3.74 3.74 3.74 3.38 4.26 3.60 3.21 2.81 4.00 4.35 3.65 4.97 4.97 6.12 5.88 6.35 6.08 6.27 6.13 5.65	33 53 24 27 56 48 82 52 52 73 75 52 52 73 33 47 56 68 82 55 68 82 23 12 49 23 12 49 14 41 65
4/13 4/22 4/26 5/4 5/4 5/10 2/17 2/24 3/10 3/14 3/18 3/14 3/18 3/14 3/18 3/14 4/6 4/21 4/11 4/12 4/22 4/28 4/20 5/5 5/12 5/12 5/20 5/25	#8 KENTUCKY (L, 8-13) at Mississippi State (L, 1-3 [7]) at LSU (L, 0-5) at LSU (W, 7-5) OLE MISS (L, 4-5) at Missouri (L, 11-12) TANNER BAUM/ JUNIOR YEAR Opp (Res.) INDIANA (W, 8-4) USC (W, 5-3) *LIPSCOMB (W, 7-3) *SOUTHEASTERN (W, 7-1) GEORGIA TECH (W, 12-11 [12]) at #3 Arkansas (L, 3-9) *GEORGIA TECH (W, 12-11 [12]) at #3 Arkansas (L, 3-9) *GEORGIA (W, 6-3) at #2 Florida (W, 10-1) TEXAS AGM (L, 5-9) at #2 Florida (W, 10-1) at Georgia Tech (L, 8-12 [10]) at Alabama (W, 8-4) at Alabama (W, 8-4) at Alabama (W, 8-4) at Alabama (L, 1-6) MISS STATE (W, 2-1) MISS STATE (W, 2-1) at #2 South Carolina (W, 8-3) at #2 South Carolina (L, 7-8) vs. #1 LSU (L, 0-3) at OLE MISS (W, 4-0) MISSOURI (W, 4-0) MISSOURI (W, 9-7) vs. Alabama (L, 4-7)	- W L - - - - - - - - - W L - - - W U - - - - W U - - - - W U - - - -	- - - - - - - - - - - - - - - - - - -	1.0 2.2 1.0 3.2 2.0 JRN / P 2.2 3.2 3.2 3.2 4.0 2.0 2.0 2.0 2.0 2.0 2.0 2.0 2.0 2.0 1.2 1.1 0.1 3.0 0.1 3.1 2.1 3.1 2.0 3.2	4 5 4 1 1 2 API 1 1 4 7 3 4 4 1 4 0 2 2 0 0 4 1 2 3 0 3	3 1 3 0 1 2 2 1 1 0 3 2 0 6 0 4 2 0 2 1 1 0 3 2 0 2 1 1 0 3 2 0 1 2 1 2 1 1 0 1 2 1 1 0 1 2 1 1 0 1 2 1 1 0 1 2 1 1 0 1 2 1 1 0 1 2 1 1 0 1 2 1 1 0 1 2 1 1 0 1 2 1 1 0 1 2 1 1 0 1 2 1 1 1 1 1 1 1 1 1 1 1 1 1	3 1 3 0 1 2 ER 1 2 1 2 1 2 1 0 3 2 0 6 0 4 2 0 2 1 1 0 3 2 0 1 2 1 1 2 1 1 2 1 2 1 2 1 1 2 1 2 1 2 1 2 1 2 1 2 1 2 1 2 1 1 2 1 2 1 2 1 1 2 2 1 2 1 2 1 2 2 2 1 2 2 1 2 2 2 1 2 2 2 2 1 1 2 2 2 2 2 2 2 2 2 2 2 2 2	2 2 0 1 2 1 3 1 3 1 1 3 1 1 2 2 2 2 3 3 1 3 0 2 2 2 3 1 3 0 2 2 2 1 0 2 0 0 0 0 0 0 0 0 0 0 0 0 0	2 3 2 6 3 3 5 3 2 1 2 4 4 0 2 1 1 0 2 0 1 2 0 3	1 0 0 0 0 1 0 0 1 0 0 0 0 0 0 0 0 0 0 0	2.70 2.77 3.67 3.54 3.74 3.74 3.74 4.26 3.60 3.21 2.81 4.26 3.60 3.21 2.81 4.35 5.88 6.12 5.88 6.12 5.88 6.27 6.13 5.88 6.27 6.13 5.54 5.54 5.54 5.54 5.54 5.54	33 53 24 27 56 48 8 8 27 33 75 52 73 75 33 75 52 73 75 52 73 75 52 73 75 23 75 23 23 12 49 14 14 55 23 23 12 49 12 49 12 56 56 52 56 52 52 53 56 52 52 53 56 52 52 53 56 52 52 53 52 53 52 53 53 54 52 54 52 52 53 52 53 52 53 54 52 55 52 53 55 52 53 55 52 53 55 52 55 52 53 55 52 53 55 52 53 55 52 55 52 53 55 52 55 52 53 55 55 52 55 55 52 55 55 52 55 55 52 55 52 55 55
4/13 4/22 4/26 5/4 5/4 5/10 2/17 2/24 3/10 3/14 3/18 3/24 3/18 3/24 3/31 4/6 4/11 4/11 4/12 4/22 4/28 5/5 5/5 5/5 5/2 5/25 2/224	#8 KENTUCKY (L, 8-13) at Mississippi State (L, 1-3 [7]) at LSU (L, 0-5) at LSU (W, 7-5) OLE MISS (L, 4-5) at Missouri (L, 11-12) TANNER BAUM// JUNIOR YEAR Opp (Res.) INDIANA (W, 8-4) USC (W, 5-3) *LIPSCOMB (W, 7-3) *SOUTHEASTERN (W, 7-1) GEORGIA TECH (W, 12-11 [12]) at #3 Arkansas (L, 3-9) *GEORGIA (W, 6-3) at #2 Florida (W, 10-1) TEXAS A&M (L, 5-9) at Georgia Tech (L, 8-12 [10]) at 4 Alabama (W, 8-4) at Alabama (W, 8-4) at Alabama (W, 8-4) at Alabama (W, 10-1) TEXAS A&M (L, 5-9) at Georgia Tech (L, 8-12 [10]) at 4 Alabama (W, 10-1) MISS STATE (W, 2-1) MISS STATE (W, 2-1) MISS STATE (W, 2-1) MISS STATE (W, 2-1) MISS SURI (W, 4-0) MISSOURI (W, 9-7) vs. Alabama (L, 4-7) - SENIOR YEAR	- W L - - - - - - - - - - - - W L - - - -	- - - - - - - - - - - - - - - - - - -	1.0 2.2 1.0 3.2 2.0 JRN / 2.2 3.2 3.2 3.2 4.0 2.0 2.0 2.0 2.0 2.0 2.0 2.0 2.0 1.2 1.1 0.1 3.1 2.1 3.1 2.1 3.1 2.1 3.1 2.1 3.1	4 5 4 1 1 2 H 1 1 4 7 3 4 4 1 4 0 2 2 0 0 4 1 2 3 0 3 4	3 1 2 1 2 1 2 1 1 0 3 2 0 6 0 4 2 0 2 1 1 0 0 2 3 0 0 0 1 2 0 0 0 1 2 0 0 0 0 0 0 0 0 0 0 0 0 0	3 1 2 I 2 1 1 2 1 2 1 1 2 1 1 2 1 1 2 1 1 1 2 1 1 1 1 2 1 1 1 1 1 1 1 1 1 1 1 1 1	2 2 0 1 2 1 3 1 1 0 2 2 2 3 1 3 0 2 2 2 1 0 2 2 1 0 0 0 0 1	2 3 2 6 3 3 3 5 3 2 1 2 4 4 0 2 1 1 0 2 0 1 2 0 3 1	1 0 0 0 0 1 0 0 0 0 0 0 0 0 0 0 0 0 0 0	2.70 2.77 3.54 3.41 3.74 3.74 3.38 4.26 3.60 3.21 2.81 4.97 4.97 4.97 6.12 5.88 6.03 5.87 6.12 5.87 6.12 5.87 6.12 5.87 6.12 5.87 6.13 5.57 5.40 5.540 5.57	33 53 24 27 56 48 82 52 52 73 75 53 47 56 68 82 55 68 82 55 68 82 23 12 49 14 41 65 26 54 33
4/13 4/22 4/26 5/4 5/4 5/10 2/17 2/24 3/10 3/14 3/18 3/14 3/18 3/14 3/18 3/14 4/6 4/21 4/11 4/12 4/22 4/28 4/20 5/5 5/12 5/12 5/20 5/25	#8 KENTUCKY (L, 8-13) at Mississippi State (L, 1-3 [7]) at LSU (L, 0-5) at LSU (W, 7-5) OLE MISS (L, 4-5) at Missouri (L, 11-12) TANNER BAUM/ JUNIOR YEAR Opp (Res.) INDIANA (W, 8-4) USC (W, 5-3) *LIPSCOMB (W, 7-3) *SOUTHEASTERN (W, 7-1) GEORGIA TECH (W, 12-11 [12]) at #3 Arkansas (L, 3-9) *GEORGIA TECH (W, 12-11 [12]) at #3 Arkansas (L, 3-9) *GEORGIA (W, 6-3) at #2 Florida (W, 10-1) TEXAS AGM (L, 5-9) at #2 Florida (W, 10-1) at Georgia Tech (L, 8-12 [10]) at Alabama (W, 8-4) at Alabama (W, 8-4) at Alabama (W, 8-4) at Alabama (L, 1-6) MISS STATE (W, 2-1) MISS STATE (W, 2-1) at #2 South Carolina (W, 8-3) at #2 South Carolina (L, 7-8) vs. #1 LSU (L, 0-3) at OLE MISS (W, 4-0) MISSOURI (W, 4-0) MISSOURI (W, 9-7) vs. Alabama (L, 4-7)	- W L - - - - - - - - - W L - - - - W U - - - - W U - - - - W U - - - -	- - - - - - - - - - - - - - - - - - -	1.0 2.2 1.0 3.2 2.0 JRN / 2.2 3.2 3.2 3.2 4.0 2.0 2.0 2.0 2.0 2.0 2.0 2.0 2.0 1.2 1.1 0.1 3.1 2.1 3.1 2.1 3.1 2.1 3.1 2.1 3.1	4 5 4 1 1 2 H 1 1 4 7 3 4 4 1 4 0 2 2 0 0 4 1 2 3 0 3 4 H	3 1 2 1 2 1 2 1 1 0 3 2 0 6 0 4 2 0 2 1 1 0 0 2 3 0 0 0 1 2 0 0 0 1 2 0 0 0 0 0 0 0 0 0 0 0 0 0	3 1 2 I 2 1 1 2 1 2 1 1 2 1 1 2 1 1 2 1 1 1 2 1 1 1 1 2 1 1 1 1 1 1 1 1 1 1 1 1 1	2 2 0 1 2 1 3 1 3 1 1 3 1 1 2 2 2 2 3 3 1 3 0 2 2 2 3 1 3 0 2 2 2 1 0 2 0 0 0 0 0 0 0 0 0 0 0 0 0	2 3 2 6 3 3 3 5 3 2 1 2 4 4 0 2 1 1 0 2 0 1 2 0 3 1	1 0 0 0 0 1 0 0 0 0 0 0 0 0 0 0 0 0 0 0	2.70 2.77 3.67 3.54 3.74 3.74 3.74 4.26 3.60 3.21 2.81 4.26 3.60 3.21 2.81 4.35 5.88 6.12 5.88 6.12 5.88 6.27 6.13 5.88 6.27 6.13 5.54 5.54 5.54 5.54 5.54 5.54	33 53 24 27 56 48 8 8 27 33 75 52 73 75 33 75 52 73 75 52 73 75 52 73 75 23 75 23 75 23 75 24 24 47 75 24 27 48 27 48 27 48 27 48 27 52 52 52 73 75 52 52 73 75 52 52 73 75 52 52 75 52 75 52 75 52 75 52 75 75 75 75 75 75 75 75 75 75 75 75 75
4/13 4/22 4/26 5/4 5/10 2023 - 2/17 2/24 3/10 3/14 3/14 3/14 3/18 3/24 3/13 4/16 4/11 4/14 4/16 4/21 4/22 4/28 5/5 5/5 5/2 5/5 5/20 5/25 2024 - 2024 - Date	#8 KENTUCKY (L, 8-13) at Mississippi State (L, 1-3 [7]) at LSU (L, 0-5) at LSU (W, 7-5) OLE MISS (L, 4-5) at Missouri (L, 11-12) TANNER BAUMA <u>JUNIOR YEAR</u> <u>Opp (Res.)</u> INDIANA (W, 8-4) USC (W, 5-3) *LIPSCOMB (W, 7-3) *SOUTHEASTERN (W, 7-1) GEORGIA TECH (W, 12-11 [12]) at #3 Arkansas (L, 3-9) *GEORGIA (W, 6-3) at #2 Florida (W, 10-1) TEXAS A&M (L, 5-9) at Georgia Tech (L, 8-12 [10]) at Alabama (U, 1-6) MISS STATE (W, 2-1) MISS STATE (L, 10-11) at #2 South Carolina (W, 8-3) at #2 South Carolina (W, 8-3) at #2 South Carolina (W, 8-3) at OLE MISS (W, 16-4 [8]) MISSOURI (W, 4-0) MISSOURI (W, 9-7) vs. Alabama (L, 4-7) <u>SENIOR YEAR</u> Opp (Res.)	- - - - - - - - - - - - - - - - - - W L - - - -	- - - - - - - - - - - - - - - - - - -	1.0 2.2 1.0 3.2 2.0 JRN / 2.0 2.0 2.2 4.0 2.0 2.2 4.0 2.2 4.0 2.2 4.0 2.2 4.0 2.2 4.0 2.2 4.0 2.2 1.2 1.2 1.2 1.2 1.2 1.2 1.2 1.2 1.2	4 5 4 1 1 2 H 1 1 4 7 3 4 4 1 4 0 2 2 0 0 4 1 2 3 0 3 4 H 0	3 1 3 0 1 2 PE R 2 2 1 1 0 3 2 0 6 0 4 2 0 2 1 1 1 0 0 2 3 R	3 1 3 0 1 2 ER 1 2 1 1 0 3 2 0 6 0 4 2 0 2 1 1 0 3 2 0 6 0 4 2 0 2 1 1 0 3 2 0 6 0 1 2 1 1 0 3 2 0 6 0 1 2 1 1 0 3 2 0 6 0 6 0 1 1 1 0 3 2 0 6 0 6 0 1 1 1 0 3 2 0 6 0 6 0 1 1 1 0 3 2 0 6 0 2 0 2 0 0 2 0 2 1 1 1 0 0 2 3 3 8 8 8 8 8 8 8 8 8 8 8 8 8	2 2 0 1 2 1 8 8 8 1 3 1 1 0 2 2 2 3 1 3 0 2 2 3 1 3 0 2 2 1 0 2 0 0 0 1 8 8 8 8 8 8 8 8 8 8 8 8 8 8 8 8	2 3 2 2 6 3 3 5 3 2 1 2 4 4 0 2 1 1 0 2 0 1 2 0 3 1 50	1 0 0 0 0 1 0 0 0 0 0 0 0 0 0 0 0 0 0 0	2.70 2.77 3.54 3.41 3.74 3.74 3.74 3.60 3.21 2.81 4.26 3.60 3.21 2.81 4.97 4.97 5.87 5.88 6.02 5.88 6.27 6.12 5.88 6.27 5.40 5.36 5.72 ERA	33 53 24 27 56 48 8 82 52 52 73 75 53 33 75 68 82 23 23 12 49 41 41 65 26 54 33 82 29 23 12 49
4/13 4/22 4/26 5/4 5/4 5/10 2/22 3/10 2/24 3/13 3/14 3/18 3/14 3/18 3/14 3/18 3/14 3/18 3/14 4/6 4/21 4/11 4/11 4/12 4/20 5/5 5/12 5/12 5/12 5/20 5/25 2/22 2/20 2/25	#8 KENTUCKY (L, 8-13) at Mississippi State (L, 1-3 [7]) at LSU (L, 0-5) at LSU (W, 7-5) OLE MISS (L, 4-5) at Missouri (L, 11-12) TANNER BAUM// JUNIOR YEAR Opp (Res.) INDIANA (W, 8-4) USC (W, 5-3) *LIPSCOMB (W, 7-3) *SOUTHEASTERN (W, 7-1) GEORGIA TECH (W, 12-11 [12]) at #3 Arkansas (L, 3-9) *GEORGIA TECH (W, 12-11 [12]) at #3 Arkansas (L, 3-9) *GEORGIA TECH (W, 12-11 [12]) at #3 Arkansas (L, 3-9) *GEORGIA (W, 6-3) at #2 Florida (W, 10-1) TEXAS AGM (L, 5-9) at 4 Alabama (L, 8-12 [10]) at Alabama (W, 8-4) at Alabama (W, 8-4) at Alabama (L, 8-12 [10]) at 4 Alabama (W, 8-4) at Alabama (W, 8-4) at Alabama (W, 8-4) at Alabama (L, 1-6) MISS STATE (W, 2-1) MISS STATE (W, 2-1) MISS STATE (W, 2-1) MISS SURI (W, 9-7) vs. #1 LSU (L, 0-3) at UC MISS (W, 4-0) MISSOURI (W, 9-7) vs. Alabama (L, 4-7) <u>SENIOR YEAR Opp (Res.)</u> EKU (W, 7-2) vs. #10 Virginia	- - - - - - - - - - - - - - - - - - -	- - - - - - - - - - - - - - - - - - -	1.0 2.2 1.0 3.2 2.0 JRN / 2.2 3.2 3.2 4.0 2.0 2.0 2.0 2.0 2.0 2.0 2.0 2.0 2.0 2	4 5 4 1 1 2 H 1 1 4 7 3 4 4 1 4 0 2 2 0 0 4 1 2 3 0 3 4 H 0 0 4	3 1 3 0 1 2 PE R 2 2 1 1 0 3 2 0 6 0 4 2 0 2 1 1 1 0 0 2 3 R 0 0 2	3 1 3 0 1 2 ER 1 2 2 2 1 1 1 0 2 2 2 1 1 1 0 2 2 3 2 2 2 1 1 1 0 2 2 3 2 2 2 1 1 1 0 2 2 3 2 2 2 1 1 1 0 2 2 3 2 2 2 1 1 1 0 2 2 3 2 2 2 1 1 1 0 2 2 3 2 2 2 1 1 1 0 2 2 3 2 2 2 1 1 1 1 0 2 2 3 2 2 2 1 1 1 1 1 2 2 2 3 2 2 2 2 2 2 2 2 2 2 2 2 2	2 2 0 1 2 1 3 1 1 3 1 1 0 2 2 2 2 2 3 1 3 0 2 2 2 2 1 0 0 2 2 1 0 0 0 0 1 1 3 0 2 2 2 0 0 1 1 2 1 1 3 1 1 0 1 2 1 1 2 1 1 3 1 1 1 2 1 2 1 3 1 1 2 1 2	2 3 2 2 6 3 3 5 3 2 1 2 4 4 0 2 1 1 0 2 0 3 1 2 0 3 1 3 1 3 1	1 0 0 0 0 1 0 0 0 0 0 0 0 0 0 0 0 0 0 0	2.70 2.77 3.54 3.54 3.41 3.74 3.38 4.26 3.60 3.21 4.97 5.87 6.12 5.88 6.35 6.08 6.35 6.02 6.35 5.40 5.565 5.40 5.572 ERA 0.000 4.15	33 53 24 27 56 48 52 52 52 73 347 56 68 82 23 33 47 56 68 82 55 68 29 23 12 23 12 9 14 41 65 54 33 47 55 64 82 75 82 73 75 73 75 73 75 75 74 75 75 75 75 75 75 75 75 75 75 75 75 75
4/13 4/22 4/26 5/4 5/4 5/10 2/17 2/24 3/10 3/14 3/18 3/14 3/18 3/18 3/14 3/18 3/14 3/18 3/14 4/16 4/21 4/22 4/28 4/20 5/5 5/12 5/5 5/25 5/25 5/25 5/25 5/25 5	#8 KENTUCKY (L, 8-13) at Mississippi State (L, 1-3 [7]) at LSU (L, 0-5) at LSU (W, 7-5) OLE MISS (L, 4-5) at Missouri (L, 11-12) TANNER BAUM / JUNIOR YEAR Opp (Res.) INDIANA (W, 8-4) USC (W, 5-3) *LIPSCOMB (W, 7-3) *SOUTHEASTERN (W, 7-1) GEORGIA TECH (W, 12-11 [12]) at #3 Arkansas (L, 3-9) *GEORGIA (W, 6-3) at #2 Florida (W, 10-1) TEXAS A&M (L, 5-9) at Georgia Tech (L, 8-12 [10]) at Alabama (W, 8-4) at Alabama (W, 8-4) at Alabama (W, 8-4) at Alabama (W, 8-4) at Alabama (W, 10-1) TEXAS A&M (L, 5-9) at Georgia Tech (L, 8-12 [10]) at 4 Alabama (W, 8-4) at Alabama (W, 8-4) at Alabama (W, 8-4) at Alabama (L, 1-6) MISS STATE (W, 2-1) MISS STATE (W, 2-1) MISS STATE (W, 2-1) MISS SURI (W, 4-0) MISSOURI (W, 4-0) MISSOURI (W, 9-7) vs. Alabama (L, 4-7) <u>SENIOR YEAR Opp (Res.)</u> EKU (W, 17-6 [7]) UAB (W, 7-2) vs. #10 Virginia UCONN (L, 4-8)	- - - - - - - - - - - - - - - - - - -		1.0 2.2 1.0 1.0 3.2 2.0 JRN / JRN / 2.2 3.2 3.2 4.0 2.0 2.0 2.0 2.0 2.0 2.0 2.0 2.0 1.2 1.1 0.1 3.1 2.1 3.1 2.0 3.2 1.2 1.2 1.2 1.2 1.2 1.2 1.2 1.2 1.2 1	4 5 4 1 1 2 H 1 1 4 7 3 4 4 1 4 0 2 2 0 0 4 1 2 3 0 3 4 H 0 0 4 0	3 1 3 0 1 2 PE R 2 2 1 1 0 3 2 0 6 0 4 2 0 2 1 1 1 0 0 2 3 R 0 0 2 0	3 1 3 0 1 2 ER 1 2 1 2 1 2 0 6 0 4 2 0 6 0 4 2 0 2 1 1 0 3 2 0 6 0 4 2 0 6 0 4 2 0 6 0 4 2 0 6 0 1 2 0 6 0 4 2 0 6 0 6 0 4 2 0 6 0 7 1 1 0 0 0 2 0 0 6 0 0 2 0 0 0 2 0 0 0 0 0 0 0 0 0 0 0 0 0	2 2 0 1 2 1 1 3 1 1 3 1 1 2 2 2 2 3 1 3 0 2 2 2 2 3 1 3 0 2 2 2 2 3 1 3 0 2 2 2 0 0 0 1 1 1 1 3 1 1 1 0 2 2 2 2 3 1 3 0 1 2 1 1 2 1 1 2 1 3 1 1 2 1 1 3 1 1 2 1 3 1 1 3 1 1 2 1 2	2 3 2 6 3 3 5 3 5 3 5 3 2 1 2 4 4 0 2 1 1 0 2 0 1 2 0 1 2 0 1 2 0 1 2 0 1 2 0 3 3 5 3 2 1 2 4 4 0 2 0 1 2 0 1 2 0 1 3 1 5 3 1 2 1 2 1 2 1 2 1 2 1 2 1 2 1 2 1 2 1	1 0 1 0 0 0 0 1 0 0 0 1 0 0 0 0 0 0 0 0	2.70 2.77 3.54 3.54 3.41 3.41 3.74 3.38 4.26 3.60 3.21 2.21 2.21 2.21 2.21 2.21 2.21 2.58 6.02 5.87 6.12 5.87 6.12 5.87 6.12 5.87 6.12 5.87 6.12 5.87 6.12 5.87 6.12 5.87 6.12 5.87 6.27 5.87 6.27 5.57 6.27 6.27 5.57 6.27 6.27 5.57 6.27 6.27 6.27 5.57 6.27 6.27 6.27 6.27 5.57 6.27 6.27 6.27 6.27 5.57 6.27 6.27 6.27 6.27 6.27 6.27 6.27 6.2	33 53 24 27 56 48 52 52 73 75 52 73 75 53 47 56 68 82 75 56 68 82 29 23 12 23 12 49 41 41 65 26 43 33 12 49 14 41 52 56 48 77 75 73 75 73 75 73 75 73 75 73 75 75 73 75 75 73 75 75 73 75 75 75 75 75 75 75 75 75 75 75 75 75
4/13 4/22 4/26 5/4 5/4 5/10 2/17 2/24 3/10 3/14 3/18 3/24 3/18 3/24 3/18 3/24 3/18 3/24 4/6 4/11 4/16 4/21 4/22 4/28 4/30 5/5 5/5 5/25 5/25 5/20 5/25 2/24 2/26 2/26 2/25 3/2 3/6	#8 KENTUCKY (L, 8-13) at Mississippi State (L, 1-3 [7]) at LSU (L, 0-5) at LSU (W, 7-5) OLE MISS (L, 4-5) at Missouri (L, 11-12) TANNER BAUMA JUNIOR YEAR Opp (Res.) INDIANA (W, 8-4) USC (W, 5-3) *LIPSCOMB (W, 7-3) *SOUTHEASTERN (W, 7-1) GEORGIA TECH (W, 12-11 [12]) at #3 Arkansas (L, 3-9) *GEORGIA (W, 6-3) at #2 Florida (W, 10-1) TEXAS A&M (L, 5-9) at Georgia Tech (L, 8-12 [10]) at Georgia Tech (L, 8-12 [10]) at Alabama (L, 1-6) MISS STATE (W, 2-1) MISS STATE (W, 2-1) MISS STATE (L, 10-11) at #2 South Carolina (W, 8-3) at #2 South Carolina (W, 8-3) at Ue Miss (W,16-4 [8]) MISSOURI (W, 4-0) MISSOURI (W, 9-7) vs. Alabama (L, 4-7) <u>SENIOR YEAR</u> Opp (Res.) EKU (W, 17-6 [7]) UAB (W, 7-2) vs. #10 Virginia UCONN (L, 4-8) AIR FORCE (W, 8-4)	- - - - - - - - - - - - - - - - - - -	- - - - - - - - - - - - - - - - - - -	1.0 2.2 1.0 1.0 3.2 2.0 JRN / 2.0 2.0 2.2 4.0 2.0 2.2 4.0 2.0 2.2 4.0 2.0 2.2 4.0 2.0 2.2 4.0 2.0 2.2 4.0 2.0 2.2 4.0 2.0 2.2 4.0 2.0 2.2 4.0 2.0 2.0 2.0 2.0 2.0 2.0 2.0 2.0 2.0 2	4 5 4 1 1 2 1 1 2 1 1 2 1 1 2 1 1 2 1 1 2 1 1 2 1 1 2 1 1 2 1 2 1 2 1 2 1 1 2 1 1 2 1 1 2 1 1 2 1 1 2 1	3 1 3 0 1 2 2 2 2 2 1 1 2 0 6 0 4 2 0 0 2 1 1 1 0 0 2 3 3 2 0 0 0 0 0 2 0 0 0 0 0 0 0 0 0	3 1 3 0 1 2 ER 1 2 1 2 1 2 2 0 6 0 4 2 0 6 0 4 2 0 6 0 4 2 0 6 0 4 2 0 6 0 4 2 0 6 0 4 2 0 6 0 0 4 2 0 6 0 0 4 2 0 6 0 0 4 2 0 6 0 0 4 2 0 6 0 0 4 2 0 6 0 0 4 2 0 0 6 0 0 4 2 0 0 6 0 0 4 2 0 0 6 0 0 4 2 0 0 6 0 0 4 2 0 0 6 0 0 4 2 0 0 0 0 0 0 0 0 0 0 0 0 0	2 2 0 1 2 1 1 3 1 1 3 1 1 3 1 2 2 2 2 3 3 1 3 0 2 2 2 2 3 1 3 0 2 2 2 3 1 0 0 2 2 1 0 0 0 1 1 1 1 1 1 1 1 1 1 1	2 3 2 2 6 3 3 3 5 3 2 1 2 4 4 0 2 1 1 0 2 0 3 1 3 1 5 0 1 3 1 5 0	1 0 0 0 0 1 0 0 0 0 0 0 0 0 0 0 0 0 0 0	2.70 2.77 3.54 3.41 3.74 3.74 3.74 3.74 3.60 3.21 2.81 4.26 3.60 3.21 2.81 4.97 4.97 5.87 5.88 6.02 5.88 6.27 6.12 5.88 6.27 6.12 5.88 6.27 5.80 5.40 5.57 2.57 2.57	33 53 24 27 56 48 82 52 52 73 75 53 47 56 68 82 23 12 49 41 41 65 56 29 23 12 49 14 41 65 56 56 29 23 12 49 14 14 14 14 14 14 14 14 14 14 14 14 14
4/13 4/22 4/26 5/4 5/4 5/10 2/17 2/24 3/10 3/14 3/18 3/14 3/18 3/18 3/14 3/18 3/14 3/18 3/14 4/16 4/21 4/22 4/28 4/20 5/5 5/12 5/5 5/25 5/25 5/25 5/25 5/25 5	#8 KENTUCKY (L, 8-13) at Mississippi State (L, 1-3 [7]) at LSU (L, 0-5) at LSU (W, 7-5) OLE MISS (L, 4-5) at Missouri (L, 11-12) TANNER BAUM / JUNIOR YEAR Opp (Res.) INDIANA (W, 8-4) USC (W, 5-3) *LIPSCOMB (W, 7-3) *SOUTHEASTERN (W, 7-1) GEORGIA TECH (W, 12-11 [12]) at #3 Arkansas (L, 3-9) *GEORGIA (W, 6-3) at #2 Florida (W, 10-1) TEXAS A&M (L, 5-9) at Georgia Tech (L, 8-12 [10]) at Alabama (W, 8-4) at Alabama (W, 8-4) at Alabama (W, 8-4) at Alabama (W, 8-4) at Alabama (W, 10-1) TEXAS A&M (L, 5-9) at Georgia Tech (L, 8-12 [10]) at 4 Alabama (W, 8-4) at Alabama (W, 8-4) at Alabama (W, 8-4) at Alabama (L, 1-6) MISS STATE (W, 2-1) MISS STATE (W, 2-1) MISS STATE (W, 2-1) MISS SURI (W, 4-0) MISSOURI (W, 4-0) MISSOURI (W, 9-7) vs. Alabama (L, 4-7) <u>SENIOR YEAR Opp (Res.)</u> EKU (W, 17-6 [7]) UAB (W, 7-2) vs. #10 Virginia UCONN (L, 4-8)	- - - - - - - - - - - - - - - - - - -		1.0 2.2 1.0 1.0 3.2 2.0 JRN / JRN / 2.2 3.2 3.2 4.0 2.0 2.0 2.0 2.0 2.0 2.0 2.0 2.0 1.2 1.1 0.1 3.1 2.1 3.1 2.0 3.2 1.2 1.2 1.2 1.2 1.2 1.2 1.2 1.2 1.2 1	4 5 4 1 1 2 4 4 1 1 2 4 4 1 4 0 2 2 0 0 4 1 2 3 0 0 4 0 0 0 4 0 0 0 0 0 0 0 0 0 0 0 0	3 1 3 0 1 2 PE R 2 2 1 1 0 3 2 0 6 0 4 2 0 2 1 1 1 0 0 2 3 R 0 0 2 0	3 1 3 0 1 2 ER 1 2 1 2 1 2 0 6 0 4 2 0 6 0 4 2 0 2 1 1 0 3 2 0 6 0 4 2 0 6 0 4 2 0 6 0 4 2 0 0 6 0 0 4 2 0 0 6 0 0 4 2 0 0 6 0 0 0 0 0 0 0 0 0 0 0 0 0	2 2 0 1 2 1 1 3 1 1 3 1 1 2 2 2 2 3 1 3 0 2 2 2 2 3 1 3 0 2 2 2 2 3 1 3 0 2 2 2 0 0 0 1 1 1 1 3 1 1 1 0 2 2 2 2 3 1 3 0 1 2 1 1 2 1 1 2 1 3 1 1 2 1 1 3 1 1 2 1 3 1 1 3 1 1 2 1 2	2 3 2 6 3 3 5 3 5 3 5 3 2 1 2 4 4 0 2 1 1 0 2 0 1 2 0 1 2 0 1 2 0 1 2 0 1 2 0 3 3 5 3 2 1 2 4 4 0 2 0 1 2 0 1 2 0 1 3 1 5 3 1 2 1 2 1 2 1 2 1 2 1 2 1 2 1 2 1 2 1	1 0 1 0 0 0 0 1 0 0 0 1 0 0 0 0 0 0 0 0	2.70 2.77 3.54 3.54 3.41 3.41 3.74 3.38 4.26 3.60 3.21 2.21 2.21 2.21 2.21 2.21 2.21 2.58 6.02 5.87 6.12 5.87 6.12 5.87 6.12 5.87 6.12 5.87 6.12 5.87 6.12 5.87 6.12 5.87 6.12 5.87 6.27 5.87 6.27 5.57 6.27 6.27 5.57 6.27 6.27 5.57 6.27 6.27 6.27 5.57 6.27 6.27 6.27 6.27 5.57 6.27 6.27 6.27 6.27 5.57 6.27 6.27 6.27 6.27 6.27 6.27 6.27 6.2	33 53 24 27 56 48 52 52 73 75 52 73 75 53 47 56 68 82 75 56 68 82 29 23 12 49 23 12 49 41 41 65 26 54 43 33 75 44 82 70 75 73 75 73 75 73 75 73 75 73 75 73 75 75 73 75 75 73 75 75 73 75 75 73 75 75 75 75 75 75 75 75 75 75 75 75 75
4/13 4/22 4/26 5/4 5/4 5/10 2/22 3/10 2/24 3/13 3/10 3/14 3/18 3/14 3/18 3/14 3/18 3/14 4/6 4/21 4/11 4/11 4/12 4/20 5/5 5/20 5/25 2/20 5/25 2/20 2/25 3/2 3/6 2/25 3/2 3/6 3/8 3/12 3/17	#8 KENTUCKY (L, 8-13) at Mississippi State (L, 1-3 [7]) at LSU (L, 0-5) at LSU (W, 7-5) OLE MISS (L, 4-5) at Missouri (L, 11-12) TANNER BAUM// JUNIOR YEAR Opp (Res.) INDIANA (W, 8-4) USC (W, 5-3) *LIPSCOMB (W, 7-3) *SOUTHEASTERN (W, 7-1) GEORGIA TECH (W, 12-11 [12]) at #3 Arkansas (L, 3-9) *GEORGIA TECH (W, 12-11 [12]) at #3 Arkansas (L, 3-9) *GEORGIA (W, 6-3) at #2 Florida (W, 10-1) TEXAS AGM (L, 5-9) at Georgia Tech (L, 8-12 [10]) at Alabama (W, 8-4) at H2 South Carolina (W, 8-3) at #2 South Carolina (L, 7-8) vs. #1 LSU (L, 0-3) at UE MISS (W, 16-4 [8]) MISSOURI (W, 4-0) MISSOURI (W, 4-0) MISSOURI (W, 9-7) vs. Alabama (L, 4-7) <u>SENIOR YEAR</u> Opp (Res.) EKU (W, 17-6 [7]) UAB (W, 7-2) vs. #10 Virginia UCONN (L, 4-8) AIR FORCE (W, 8-4) AUSTIN PEAY (W, 7-6) vs. Troy (W, 8-2) at #8 Vanderbilt (L, 6-9)	- - - - - - - - - - - - - - - - - - -		1.0 2.2 1.0 3.2 2.0 IP 2.2 3.2 4.0 2.0 2.0 2.0 2.0 2.0 2.0 2.0 2.0 2.0 2	4 5 4 1 1 2 2 4 A P P H 1 1 1 4 7 3 4 4 1 4 0 2 2 2 0 0 4 4 1 2 3 0 0 4 4 1 2 3 3 4 4 1 4 0 0 0 4 0 0 0 2 2 3 4 4 1 4 0 0 0 0 2 2 3 3 4 4 1 4 0 0 0 0 0 2 2 3 3 4 1 4 0 0 0 0 0 2 2 3 3 4 1 4 0 0 0 0 0 0 2 2 3 3 4 1 4 0 0 0 0 0 0 0 0 0 0 0 0 0 0 0 0 0	3 1 3 0 1 2 2 2 1 1 1 0 3 2 2 2 1 1 1 0 3 2 0 6 0 4 2 0 2 1 1 1 1 0 0 0 2 3 3 R 0 0 0 0 0 0 3 3 R 0 0 0 0 0 0 3 3 R 0 0 0 0	3 1 3 0 1 2 RA E R 1 2 1 1 0 3 2 0 6 0 4 2 0 2 1 1 0 3 2 0 6 0 4 2 0 2 1 1 0 0 2 0 0 4 2 0 0 2 0 0 0 2 0 0 0 0 0 0 0 0 0 0 0 0 0	2 2 0 1 2 1 3 1 1 3 1 1 0 2 2 2 2 2 3 1 3 0 2 2 2 2 3 1 3 0 2 2 2 2 1 0 0 0 0 1 1 3 0 2 2 2 1 3 0 0 2 1 2 1 3 1 0 2 2 2 2 3 1 3 0 0 1 2 1 3 1 1 0 0 0 1 2 1 3 1 1 0 0 0 0 1 1 3 1 0 0 0 0 0 1 1 0 0 0 0	2 3 2 2 6 3 5 0 3 3 5 3 2 1 2 4 4 0 2 1 1 0 2 0 1 2 0 3 1 5 0 1 2 3	1 0 0 0 0 1 0 0 0 0 0 0 0 0 0 0 0 0 0 0	2.70 2.77 3.54 3.54 3.41 3.74 3.38 4.26 3.60 3.21 4.97 5.87 6.12 5.88 6.35 6.02 6.32 6.35 5.40 5.57 2 6.13 5.55 5.40 5.572 6.13 5.772 6.13 5.772 6.13 5.772 6.13 5.772 6.13 7.771 6.13 7.771 6.13 7.771 6.13 7.771 6.13 7.771 6.13 7.771 6.13 7.771 6.13 7.771 6.13 7.771 7.777 7.77177777777	33 53 24 27 56 48 NP 52 73 75 47 56 68 29 23 12 49 14 65 26 43 33 NP 18 14 26 44 1 23 33 33
4/13 4/22 4/26 5/4 5/10 2023 - 2/17 2/24 3/3 3/10 3/14 3/18 3/10 3/14 3/18 3/24 3/31 4/16 4/11 4/14 4/15 4/22 4/28 4/20 5/5 5/22 5/19 5/20 5/25 5/22 5/19 5/20 5/25 5/22 5/19 5/22 5/19 5/22 5/22 5/19 5/22 5/22 5/19 5/22 5/22 5/19 5/22 5/22 5/19 5/22 5/22 5/19 5/22 5/22 5/19 5/22 5/22 5/22 5/22 5/22 5/22 5/22 5/2	#8 KENTUCKY (L, 8-13) at Mississippi State (L, 1-3 [7]) at LSU (L, 0-5) at LSU (W, 7-5) OLE MISS (L, 4-5) at Missouri (L, 11-12) TANNER BAUMA [JUNIOR YEAR Opp (Res.) INDIANA (W, 8-4) USC (W, 5-3) *LIPSCOMB (W, 7-3) *SOUTHEASTERN (W, 7-1) GEORGIA TECH (W, 12-11 [12]) at #3 Arkansas (L, 3-9) *GEORGIA (W, 6-3) at #2 Florida (W, 10-1) TEXAS AGM (L, 5-9) at ECORGIA (W, 6-3) at #2 Florida (W, 10-1) TEXAS AGM (L, 5-9) at Georgia Tech (L, 8-12 [10]) at Alabama (L, 1-6) MISS STATE (W, 2-1) MISS STATE (L, 10-11) at #2 South Carolina (W, 8-3) at UE Miss (W, 16-4 [8]) MISSOURI (W, 9-7) vs. Alabama (L, 4-7) <u>SENIOR YEAR</u> Opp (Res.) EKU (W, 17-6 [7]) UAB (W, 7-2) vs. #10 Virginia UCONN (L, 4-8) AIR FORCE (W, 8-4) AUSTIN PEAY (W, 7-6) vs. Troy (W, 8-2)	- - - - - - - - - - - - - - - - - - -		1.0 2.2 1.0 3.2 2.0 JRN 2.0 2.0 2.0 2.2 4.0 2.0 2.2 4.0 2.0 2.2 4.0 2.0 2.2 4.0 2.0 2.2 4.0 2.0 2.2 4.0 4.1 0.1 2.1 2.1 2.1 2.1 2.1 2.0 2.0 2.0 2.0 2.0 2.0 2.0 2.0 2.0 2.0	4 5 4 1 1 2 2 4 A P P H 1 1 1 4 7 3 4 4 1 4 0 2 2 2 0 0 4 4 1 2 3 0 0 4 4 1 2 3 3 4 4 1 4 0 0 0 4 0 0 0 2 2 3 4 4 1 4 0 0 0 0 2 2 3 3 4 4 1 4 0 0 0 0 0 2 2 3 3 4 1 4 0 0 0 0 0 2 2 3 3 4 1 4 0 0 0 0 0 0 2 2 3 3 4 1 4 0 0 0 0 0 0 0 0 0 0 0 0 0 0 0 0 0	3 1 3 0 1 2 2 1 1 1 1 0 3 2 0 6 0 4 2 1 1 1 1 0 0 2 3 3 R 0 0 0 0 0 0 0 0 0 0 0 0 0 0 0 0 0	3 1 3 0 1 2 1 1 1 0 3 2 0 6 0 4 2 0 2 1 1 1 0 0 2 3 ER 0 0 2 0 0 0 0 0 0 0	2 2 0 1 2 1 1 3 1 1 3 1 2 2 2 3 1 3 0 2 2 2 3 1 3 0 2 2 2 3 1 3 0 2 2 2 1 0 0 0 0 1 1 1 1 1 1 1 1 1 1 1	2 3 2 2 6 3 3 3 5 3 2 1 2 4 4 0 2 1 1 0 2 0 1 2 0 3 1 5 0 1 2 0 1 2 0 3 1 5 0 1 2 0 1 2 0 3 1	1 0 0 0 0 0 1 0 0 0 0 0 0 0 0 0 0 0 0 0	2.70 2.77 3.54 3.41 3.74 3.74 4.26 3.60 3.21 2.81 4.26 3.60 3.21 2.81 4.35 5.88 6.22 5.88 6.35 6.12 5.88 6.27 6.12 5.88 6.27 6.12 5.88 6.27 5.87 6.12 5.88 6.27 5.87 6.12 5.88 6.27 5.87 6.12 5.88 6.27 5.87 6.12 5.88 6.27 6.12 5.88 6.27 6.12 5.88 6.27 6.12 5.88 6.27 6.12 5.88 6.27 6.12 5.88 6.27 6.12 5.88 6.27 6.12 5.88 6.27 6.12 5.88 6.27 6.12 5.88 6.27 6.12 5.88 6.27 6.12 5.88 6.27 6.12 5.88 6.27 6.12 5.88 6.27 6.12 5.88 6.27 6.12 5.88 6.27 6.27 5.87 6.12 5.88 6.27 6.27 5.87 6.12 5.88 6.27 6.12 5.88 6.27 6.12 5.27 5.27 6.12 5.27 6.12 5.27 6.12 5.27 6.12 5.27 6.12 5.27 6.12 5.27 6.12 5.27 5.27 6.12 5.27 6.12 5.27 5.27 6.12 5.27 6.12 5.27 5.27 6.12 5.27 6.12 5.27 5.27 6.12 5.27 6.12 5.27 6.12 5.27 6.12 5.27 7.27 7.27 6.12 5.27 7.27 7.27 7.27 7.27 7.27 7.27 7.2	33 53 24 27 56 48 48 52 52 73 75 33 75 52 73 75 52 73 75 68 82 55 68 82 23 12 49 14 41 65 26 54 33 12 49 14 14 26 44 11 9 12 3

@AuburnBaseball



F

3/22												
	#1 ARKANSAS (L, 5-6)	-	-	0.2		0	0	0	2	0	3.38	20
3/28	at #4 Texas A&M (L, 9-7)	-	-	0.1	0	2	2	2	0	0	4.61	21
3/30	at #4 Texas A&M (L, 10-9 [12])	-	-	0.0	0	0	0	0	0	0	4.61	6
4/6 4/9	#4 TENNESSEE (L, 2-12 [7]) ALABAMA STATE (L, 2-3)	-	-	0.1 1.0	2 1	3 0	3 0	1 0	0 3	2 0	6.43 6.00	19 23
4/3	*#8 KENTUCKY (L, 8-13)	-	_	4.0	3	1	1	1	3	0	5.21	23 54
4/21	*at Mississippi State (L, 1-3[7])	L	-	3.1	6	2	1	1	2	0	4.84	63
4/27	*at LSU (L, 2-3)	-	-	4.1	5	2	2	2	5	2	4.72	80
5/4	*OLE MISS (L, 4-5)	-	-	4.2	5	4	3	1	4	1	4.88	87
5/10	*at Missouri (L, 11-12)	-	-	4.0	4	З	2	0	З	1	4.84	73
2023 -	- SOPHOMORE YEAR	I S AU	DUN	NAF	'PC	AR		.53				
Date	Opp (Res.)	DEC	QS	IP	Н	R	ER	BB	SO	HR	ERA	NP
2/17	INDIANA (W, 8-4)	-	-	1.0	1	0	0	0	2	0	0.00	23
2/24	USC (W, 5-3)	S	-	1.1	2	0	0	1	1	0	0.00	26
2/25	USC (W, 12-6)	S	-	1.2		0	0	1	1	0	0.00	24
3/4	LIPSCOMB (W, 12-11)	W	-	2.0		1	1	2	2	0	1.50	36
3/8 3/11	at Jacksonville State (W, 6-3) SOUTHEASTERN (L, 3-8)	S -	-	2.2 1.0		2 3	2 1	1 1	4	0 1	3.12 3.72	45 30
3/14	GEORGIA TECH (W, 12-11 [12])	2	-	2.1	4	0	0	0	3	0	3.00	41
3/19	at #3 Arkansas (L, 0-5)	-	-	4.2	2	0	0	2	4	0	2.16	58
3/23	GEORGIA (W, 7-6 [11])	W	-	3.0	1	1	1	2	3	0	2.29	50
3/31	*at #2 Florida (W, 10-1)	-	-	4.0	5	1	1	З	2	0	2.28	77
4/6	*TEXAS A&M (L, 5-9)	-	-	3.0		2	2	1	З	0	2.70	72
4/11	at Georgia Tech (L, 8-12 [10])	L	-	1.2		4	4	3	2	1	3.81	30
4/14	at Alabama (W, 8-4) MISS STATE (W, 2-1)	- S	-	0.2 1.0	1	0	0 0	1 1	1 0	0 0	3.72	23
4/21 4/23	MISS STATE (W, 2-1) MISS STATE (W, 12-11)	-	-	1.U 3.0		0 5	U 5	2	2	1	3.60 4.64	15 68
4/23	at #2 South Carolina (W, 8-3)	2	2	1.0	°	0	0	0	0	0	4.64	29
4/30	*at #2 South Carolina (L, 7-8)	-	-	2.2	3	2	2	3	4	0	4.66	67
5/6	#1 LSU (W, 8-6)	S	-	3.0	2	2	2	2	З	1	4.76	63
5/12	at Ole Miss (W,8-2)	-	-	1.0	2	1	1	0	1	0	4.87	19
5/19	MISSOURI (W, 7-2)	-	-	1.0	0	0	0	0	1	0	4.75	14
5/20	MISSOURI (W, 9-7)	W	-	1.2	0	0	0	0	1	0	4.57	15
5/25	vs. Alabama (L, 4-7)	-	-	3.0	2	0	0	0	0	0	4.27	25
2024 -	- JUNIOR YEAR											
Date	Opp (Res.)	DEC	OS	IP	н	R	ER	BB	50	HR	ERA	NP
2/17	EKU (W, 6-1)	-	-	1.0		0	0	1	3	0	0.00	28
2/23	vs. #18 Iowa (W, 7-5)	-	-	1.0	2	2	2	0	2	1	9.00	21
3/3	UCONN (W, 8-2)	-	-	1.0	1	0	0	2	1	0	6.00	29
3/6	AIR FORCE (W, 8-4)	-	-	1.0		1	1	0	2	0	6.75	21
3/12	vs. Troy (W, 8-2)	-	-	2.0		1	1	0	3	1	6.00	32
3/17 3/21	at #8 Vanderbilt (L, 6-9) ARKANSAS (L, 0-1)	-	-	2.0 1.0	4	1 0	1 0	0 0	2 1	0 0	5.63 5.00	42 16
3/23	ARKANSAS (U, 8-6)	S	2	2.0		0	0	1	2	0	4.09	26
3/30	at #4 Texas A&M (L, 9-10 [12])											
		-	-	2.0		3	3	3	1	1		
4/7	*#4 TENNESSEE (L, 5-19 [7])	- L							1 1	1 2	5.54 8.79	58 36
	*#4 TENNESSEE (L, 5-19 [7]) #8 KENTUCKY (L, 5-6)		-	2.0	4 3	З	З	З			5.54	58
4/7 4/11 4/21	*#4 TENNESSEE (L, 5-19 [7]) #8 KENTUCKY (L, 5-6) at Mississippi State (L, 3-4 [8])	L	-	2.0 1.1 2.1 0.0	4 3 0 3	3 6 0 2	3 6 0 2	3 2 0 0	1 0 0	2 0 0	5.54 8.79 7.56 8.64	58 36 28 11
4/7 4/11 4/21 4/28	*#4 TENNESSEE (L, 5-19 [7]) #8 KENTUCKY (L, 5-6) at Mississippi State (L, 3-4 [8]) at LSU (W, 7-5)	L -	- - -	2.0 1.1 2.1 0.0 1.0	4 3 0 3 1	3 6 0 2 1	3 6 0 2 1	3 2 0 0 2	1 0 0 1	2 0 0	5.54 8.79 7.56 8.64 8.66	58 36 28 11 29
4/7 4/11 4/21 4/28 5/3	*#4 TENNESSEE (L, 5-19 [7]) #8 KENTUCKY (L, 5-6) at Mississippi State (L, 3-4 [8]) at LSU (W, 7-5) OLE MISS (L, 7-11)	L - - -		2.0 1.1 2.1 0.0 1.0 1.2	4 3 0 3 1	3 6 0 2 1	3 6 0 2 1	3 2 0 2 2 3	1 0 0 1 4	2 0 0 0 0	5.54 8.79 7.56 8.64 8.66 8.38	58 36 28 11 29 35
4/7 4/11 4/21 4/28	*#4 TENNESSEE (L, 5-19 [7]) #8 KENTUCKY (L, 5-6) at Mississippi State (L, 3-4 [8]) at LSU (W, 7-5)	L -	- - -	2.0 1.1 2.1 0.0 1.0	4 3 0 3 1	3 6 0 2 1	3 6 0 2 1	3 2 0 0 2	1 0 0 1	2 0 0	5.54 8.79 7.56 8.64 8.66	58 36 28 11 29
4/7 4/11 4/21 4/28 5/3	*#4 TENNESSEE (L, 5-19 [7]) #8 KENTUCKY (L, 5-6) at Mississippi State (L, 3-4 [8]) at LSU (W, 7-5) OLE MISS (L, 7-11)	L - - - -		2.0 1.1 2.1 0.0 1.0 1.2 0.1	4 3 3 1 1 0	3 6 0 2 1 1 0	3 6 2 1 1 0	3 2 0 2 3 0	1 0 1 4 1	2 0 0 0 0	5.54 8.79 7.56 8.64 8.66 8.38	58 36 28 11 29 35
4/7 4/11 4/21 4/28 5/3 5/10	*#4 TENNESSEE (L, 5-19 [7]) #8 KENTUCKY (L, 5-6) at Mississippi State (L, 3-4 [8]) at LSU (W, 7-5) OLE MISS (L, 7-11) at Missouri (L, 11-12) PARKER CARLSE FRESHMAN YEAR	L - - - - - DN'S #	- - - - -	2.0 1.1 2.1 0.0 1.0 1.2 0.1	4 0 3 1 0 AP	3 6 0 2 1 1 0 PE/	3 6 2 1 1 0	3 2 0 2 3 0 NCE	1 0 1 4 1	2 0 0 0 0	5.54 8.79 7.56 8.64 8.66 8.38 8.24	58 36 28 11 29 35 4
4/7 4/11 4/21 4/28 5/3 5/10 <u>2022 -</u> <u>Date</u>	*#4 TENNESSEE (L, 5-19 [7]) #8 KENTUCKY (L, 5-6) at Mississippi State (L, 3-4 [8]) at LSU (W, 7-5) OLE MISS (L, 7-11) at Missouri (L, 11-12) PARKER CARLSE FRESHMAN YEAR Opp (Res.)	L - - - - - DN'S /	- - - - - - -	2.0 1.1 2.1 0.0 1.0 1.2 0.1 JRN	4 3 1 1 0 AP	3 6 0 2 1 1 0 PE/	3 6 2 1 1 0 ARA ER	3 2 0 2 3 0 NCE	1 0 1 4 1 5	2 0 0 0 0 0	5.54 8.79 7.56 8.64 8.66 8.38 8.24 ERA	58 36 28 11 29 35 4 NP
4/7 4/11 4/21 4/28 5/3 5/10 <u>2022 -</u> <u>Date</u> 2/23	*#4 TENNESSEE (L, 5-19 [7]) #8 KENTUCKY (L, 5-6) at Mississippi State (L, 3-4 [8]) at LSU (W, 7-5) OLE MISS (L, 7-11) at Missouri (L, 11-12) PARKER CARLSE FRESHMAN YEAR Opp (Res.) TROY (W, 13-1)	L - - - - - - - - - - - - - -	- - - - - - -	2.0 1.1 2.1 0.0 1.0 1.2 0.1 JRN 1 1.0	4 3 1 1 0 AP	3 6 0 2 1 1 0 PE/ 0	3 6 2 1 1 0 ARA 6	3 2 0 2 3 0 NCE	1 0 1 4 1 5 1	2 0 0 0 0 1 0	5.54 8.79 7.56 8.64 8.66 8.38 8.24 ERA 0.00	58 36 28 11 29 35 4 <u>NP</u> 8
4/7 4/11 4/21 4/28 5/3 5/10 <u>2022 -</u> <u>Date</u> 2/23 2/26	*#4 TENNESSEE (L, 5-19 [7]) #8 KENTUCKY (L, 5-6) at Mississippi State (L, 3-4 [8]) at LSU (W, 7-5) OLE MISS (L, 7-11) at Missouri (L, 11-12) PARKER CARLSE FRESHMAN YEAR Opp (Res.) TROY (W, 13-1) YALE-G2 (L, 4-5 [10])	L - - - - - - - - - - - - - - - - - - -	- - - - - - - - - - - - - - - - - - -	2.0 1.1 2.1 0.0 1.0 1.2 0.1 JRN 1.0 1.0	4 3 1 1 0 AP <u>H</u> 2	3 6 0 2 1 1 0 PE/ 0 1	3 6 0 2 1 1 0 ARA 6 E R 0 1	3 2 0 2 3 0 NCE 0 NCE	1 0 1 4 1 5 1 1	2 0 0 0 0 HR 1	5.54 8.79 7.56 8.64 8.66 8.38 8.24 ERA 0.00 4.50	58 36 28 11 29 35 4 <u>NP</u> 8 17
4/7 4/11 4/21 4/28 5/3 5/10 2022 - Date 2/23 2/26 3/6	*#4 TENNESSEE (L, 5-19 [7]) #8 KENTUCKY (L, 5-6) at Mississippi State (L, 3-4 [8]) at LSU (W, 7-5) OLE MISS (L, 7-11) at Missouri (L, 11-12) <u>PARKER CARLSE</u> FRESHMAN YEAR Opp (Res.) TROY (W, 13-1) YALE-62 (L, 4-5 [10]) RHODE ISLAND (W, 14-1)	L - - - - - - - - - - - - - -	- - - - - - -	2.0 1.1 2.1 0.0 1.0 1.2 0.1 JRN J 1.0 1.0 3.0	4 3 1 1 0 AP 4 0 2 2	3 6 0 2 1 1 0 PE/ 0 1 1	3 6 0 2 1 1 0 ARA 6 0 1 1	3 2 0 2 3 0 NCE BB 0 0 1	1 0 1 4 1 50 50 1 1 4	2 0 0 0 0 0 1 1	5.54 8.79 7.56 8.64 8.66 8.38 8.24 ERA 0.00 4.50 3.60	58 36 28 11 29 35 4 NP 8 17 40
4/7 4/11 4/21 4/28 5/3 5/10 <u>2022 -</u> <u>Date</u> 2/23 2/26	*#4 TENNESSEE (L, 5-19 [7]) #8 KENTUCKY (L, 5-6) at Mississippi State (L, 3-4 [8]) at LSU (W, 7-5) OLE MISS (L, 7-11) at Missouri (L, 11-12) PARKER CARLSE FRESHMAN YEAR Opp (Res.) TROY (W, 13-1) YALE-G2 (L, 4-5 [10])	L - - - - - - - - - - - - - -	- - - - - - - - - - - - - - - - -	2.0 1.1 2.1 0.0 1.0 1.2 0.1 JRN 1.0 1.0	4 3 1 1 0 AP 2 2 3	3 6 0 2 1 1 0 PE/ 0 1	3 6 0 2 1 1 0 ARA 6 E R 0 1	3 2 0 2 3 0 NCE 0 NCE	1 0 1 4 1 5 1 1	2 0 0 0 0 HR 1	5.54 8.79 7.56 8.64 8.66 8.38 8.24 ERA 0.00 4.50	58 36 28 11 29 35 4 <u>NP</u> 8 17
4/7 4/11 4/28 5/3 5/10 2022 - Date 2/23 2/26 3/6 3/13 3/29	*#4 TENNESSEE (L, 5-19 [7]) #8 KENTUCKY (L, 5-6) at Mississippi State (L, 3-4 [8]) at LSU (W, 7-5) OLE MISS (L, 7-11) at Missouri (L, 11-12) PARKER CARLSG FRESHMAN YEAR Opp (Res.) TROY (W, 13-1) YALE-G2 (L, 4-5 [10]) RHODE ISLAND (W, 14-1) MIDDLE TENNESSEE-G1 (W, 10- JAX STATE (L, 2-5)	L - - - - - - - - - - - W 7) -	- - - - - - - - - - - - - - - - -	2.0 1.1 2.1 0.0 1.0 1.2 0.1 JRN / 1.0 1.0 3.0 0.2	4 3 1 1 0 AP 2 2 3	3 6 2 1 1 0 PE/ 1 1 1 3	3 6 0 2 1 1 0 ARA 0 1 1 3	3 2 0 2 3 0 NCE BB 0 0 1	1 0 1 4 1 5 1 1 4 2	2 0 0 0 0 0 1 1 1	5.54 8.79 7.56 8.64 8.66 8.38 8.24 ERA 0.00 4.50 3.60 7.94	58 36 28 11 29 35 4 NP 8 17 40 24
4/7 4/11 4/21 4/28 5/3 5/10 2022 - Date 2/23 2/26 3/6 3/13 3/29 2023 -	*#4 TENNESSEE (L, 5-19 [7]) #8 KENTUCKY (L, 5-6) at Mississippi State (L, 3-4 [8]) at LSU (W, 7-5) OLE MISS (L, 7-11) at Missouri (L, 11-12) PARKER CARLSE FRESHMAN YEAR Opp (Res.) TROY (W, 13-1) YALE-G2 (L, 4-5 [10]) RHODE ISLAND (W, 14-1) MIDDLE TENNESSEE-G1 (W, 10- JAX STATE (L, 2-5) SOPHOMORE YEAR	L - - - - - - - - - - - - - - - - - - -	- - - - - - - - - - - - - - -	2.0 1.1 2.1 0.0 1.0 1.2 0.1 JRN / 1.0 1.0 3.0 0.2 1.2	4 3 1 1 0 AP 2 2 3 1	3 6 0 2 1 1 0 PE/ 0 1 1 3 2	3 6 2 1 1 0 XRA 6 0 1 1 3 2	3 2 0 2 3 0 NCE 0 0 1 0 2 2	1 0 1 4 1 5 50 1 1 4 2 2	2 0 0 0 0 0 0 1 1 1 0	5.54 8.79 7.56 8.64 8.66 8.38 8.24 ERA 0.00 4.50 3.60 7.94 8.59	58 36 28 11 29 35 4 NP 8 17 40 24 34
4/7 4/11 4/21 4/28 5/3 5/10 2022 - Date 2/23 2/26 3/6 3/13 3/29 2023 - Date	*#4 TENNESSEE (L, 5-19 [7]) #8 KENTUCKY (L, 5-6) at Mississippi State (L, 3-4 [8]) at LSU (W, 7-5) OLE MISS (L, 7-11) at Missouri (L, 11-12) PARKER CARLSU FRESHMAN YEAR Opp (Res.) TROY (W, 13-1) YALE-G2 (L, 4-5 [10]) RHODE ISLAND (W, 14-1) MIDDLE TENNESSEE-G1 (W, 10- JAX STATE (L, 2-5) SOPHOMORE YEAR Opp (Res.)	L - - - - - - - - - - - - - - - - - - -	- - - - - - - - - - - - - - - - - - -	2.0 1.1 2.1 0.0 1.0 1.2 0.1 1.2 0.1 1.0 1.0 1.0 3.0 0.2 1.2 IP	4 3 1 1 0 AP 4 0 2 2 3 1 H	3 6 0 2 1 1 0 PE/ 7 1 3 2 R	3 6 2 1 1 0 ER 1 3 2 ER	3 2 0 2 3 0 NCE 0 0 1 0 2 8 BB	1 0 1 4 1 5 50 1 1 4 2 2 50	2 0 0 0 0 0 0 1 1 1 1 0 HR	5.54 8.79 7.56 8.64 8.66 8.38 8.24 0.00 4.50 3.60 7.94 8.59 ERA	58 36 28 11 29 35 4 NP 8 17 40 24 34 NP
4/7 4/11 4/21 4/28 5/3 5/10 2022 - Date 2/23 2/26 3/6 3/13 3/29 2023 - Date 2/19	*#4 TENNESSEE (L, 5-19 [7]) #8 KENTUCKY (L, 5-6) at Mississippi State (L, 3-4 [8]) at LSU (W, 7-5) OLE MISS (L, 7-11) at Missouri (L, 11-12) PARKER CARLSU FRESHMAN YEAR Opp (Res.) TROY (W, 13-1) YALE-62 (L, 4-5 [10]) RHODE ISLAND (W, 14-1) MIDDLE TENNESSEE-G1 (W, 10- JAX STATE (L, 2-5) SOPHOMORE YEAR Opp (Res.) INDIANA (L, 2-11)	L - - - - - - - W 7) - L - - - - - - - - - - - - - - - - - -	- - - - - - - - - - - - - - - - - - -	2.0 1.1 2.1 0.0 1.0 1.2 0.1 JRN 1.0 1.0 1.0 1.0 1.0 1.0 1.0 1.2 JRN 1.0 1.0 1.2 JRN 1.0 JRN 1.0 JRN 1.0 JRN 1.0 JRN 1.0 JRN 1.0 JRN 1.0 JRN 1.0 JRN 1.0 JRN 1.0 JRN 1.0 JRN 1.0 JRN 1.0 JRN 1.0 JRN 1.0 JRN 1.0 JRN 1.0 JRN 1.0 JRN 1.0 JRN 1.0 JRN 1.0 JRN 1.0 JRN 1.0 JRN 1.0 JRN 1.0 JRN 1.0 JRN 1.0 JRN 1.0 JRN 1.0 JRN 1.0 JRN 1.0 JRN 1.0 JRN 1.0 JRN 1.0 JRN 1.0 JRN 1.0 JRN 1.0 JRN 1.0 JRN 1.0 JRN 1.0 JRN 1.0 JRN 1.0 JRN 1.0 JRN 1.0 JRN 1.0 JRN 1.0 JRN 1.0 JRN 1.0 JRN JRN JRN JRN JRN JRN JRN JRN JRN JRN JRN JRN JRN JRN JRN JRN JRN JRN JRN JRN JRN JRN JRN JRN JRN JRN JRN JRN JRN JRN JRN JRN JRN JRN JRN JRN JRN JRN JRN JRN JRN JRN JRN JRN JRN JRN JRN JRN JRN JRN JRN JRN JRN JRN JRN JRN JRN JRN JRN JRN JRN JRN JRN JRN JRN JRN JRN JRN JRN JRN JRN JRN JRN JRN JRN JRN JRN JRN JRN JRN JRN JRN JRN JRN JRN JRN JRN JRN JRN JRN JRN JRN JRN JRN JRN JRN JRN JRN JRN JRN JRN JRN JRN JRN JRN JRN JRN JRN JRN JRN JRN JRN JRN JRN JRN JRN JRN JRN JRN JRN JRN JRN JRN JRN JRN JRN JRN JRN JRN JRN JRN JRN JRN JRN JRN JRN JRN JRN JRN JRN JRN JRN JRN JRN JRN JRN JRN JRN JRN JRN JRN JRN JRN JRN JRN JRN JRN JRN JRN JRN JRN JRN JRN JRN JRN JRN JRN JRN JRN JRN JRN JRN JRN JRN JRN JRN JRN JRN JRN JRN JRN JRN JRN JRN JRN JRN JRN JRN JRN JRN JRN JRN JRN JRN JRN 	4 3 1 1 0 AP 4 0 2 3 1 1 4 3	3 6 0 2 1 1 0 PE/ 0 1 1 3 2 R 1 3 2 R	3 6 0 2 1 1 0 ARA 0 1 1 3 2 ER 1 3 2	3 2 0 2 3 0 NCE 0 0 1 0 2 8 BB 0 0 2 8 BB	1 0 1 4 1 5 50 1 4 2 2 50 1	2 0 0 0 0 0 1 1 1 0 1 1 0 1 1 0	5.54 8.79 7.56 8.64 8.68 8.38 8.24 ERA 0.00 4.50 3.60 7.94 8.59 ERA 13.50	58 36 28 11 29 35 4 NP 8 17 40 24 34 34 NP 18
4/7 4/11 4/21 4/28 5/3 5/10 2022 - Date 2/23 2/26 3/6 3/13 3/29 2023 - Date 2/19 2/26	*#4 TENNESSEE (L, 5-19 [7]) #8 KENTUCKY (L, 5-6) at Mississippi State (L, 3-4 [8]) at LSU (W, 7-5) OLE MISS (L, 7-11) at Missouri (L, 11-12) PARKER CARLSE FRESHMAN YEAR Opp (Res.) TROY (W, 13-1) YALE-G2 (L, 4-5 [10]) RHODE ISLAND (W, 14-1) MIDDLE TENNESSEE-G1 (W, 10- JAX STATE (L, 2-5) SOPHOMORE YEAR Opp (Res.) INDIANA (L, 2-11) USC (T, 12-12)	L - - - - - - - W 7) - L - - - - - - - - - - - - - - - - - -	- - - - - - - - - - - - - - - - - - -	2.0 1.1 2.1 0.0 1.0 1.2 0.1 JRN 1.0 1.0 3.0 0.2 1.2 1.2 IP 0.2 0.1	4 3 1 1 0 AP 4 0 2 3 1 1 4 3 0	3 6 0 2 1 1 0 PE/ 1 3 2 R 1 3 2 R 1 0	3 6 0 2 1 1 0 ARA 0 1 1 3 2 ER 1 0	3 2 0 2 3 0 NCE 0 0 1 0 2 8 BB 0 0 0 0	1 0 1 4 1 50 1 1 4 2 2 50 1 1 1	2 0 0 0 0 0 1 1 1 0 1 1 0 0 HR 0 0	5.54 8.79 7.56 8.64 8.68 8.24 ERA 0.00 4.50 3.60 7.94 8.59 ERA 13.50 9.00	58 36 28 11 29 35 4 NP 8 17 40 24 34 34 NP 18 6
4/7 4/11 4/21 4/28 5/3 5/10 2022 - Date 2/23 2/26 3/6 3/13 3/29 2023 - Date 2/19 2/26 3/1	*#4 TENNESSEE (L, 5-19 [7]) #8 KENTUCKY (L, 5-6) at Mississippi State (L, 3-4 [8]) at LSU (W, 7-5) OLE MISS (L, 7-11) at Missouri (L, 11-12) PARKER CARLSE FRESHMAN YEAR Opp (Res.) TROY (W, 13-1) YALE-G2 (L, 4-5 [10]) RHODE ISLAND (W, 14-1) MIDDLE TENNESSEE-G1 (W, 10- JAX STATE (L, 2-5) SOPHOMORE YEAR Opp (Res.) INDIANA (L, 2-11) USC (T, 12-12) FLORIDA AGM (W, 18-8)	L - - - - - - - W 7) - L - - - - - - - - - - - - - - - - - -	- - - - - - - - - - - - - - - - - - -	2.0 1.1 2.1 0.0 1.0 1.2 0.1 JRN 1.0 1.0 3.0 0.2 1.2 1.2 0.2 0.1 1.0	4 3 1 1 0 AP 4 0 2 3 1 H 3 0 2	3 6 0 2 1 1 0 PE/ 7 1 3 2 R 1 3 2 R 1 3 2 3	3 6 0 2 1 1 0 ARA 0 1 1 3 2 ER 1 0 1 1 3 2 1 1 3 2	3 2 0 2 3 0 8 8 8 0 0 1 0 2 8 8 8 8 0 0 2 2	1 0 1 4 1 5 50 1 4 2 2 50 1 1 3	2 0 0 0 0 1 1 1 1 0 0 HR 0 0 0	5.54 8.79 7.56 8.64 8.38 8.24 0.00 4.50 3.60 7.94 8.59 ERA 13.50 9.00 9.00	58 36 28 11 29 35 4
4/7 4/11 4/21 4/28 5/3 5/10 2022 - Date 2/23 2/26 3/6 3/13 3/29 2023 - Date 2/19 2/26	*#4 TENNESSEE (L, 5-19 [7]) #8 KENTUCKY (L, 5-6) at Mississippi State (L, 3-4 [8]) at LSU (W, 7-5) OLE MISS (L, 7-11) at Missouri (L, 11-12) PARKER CARLSE FRESHMAN YEAR Opp (Res.) TROY (W, 13-1) YALE-G2 (L, 4-5 [10]) RHODE ISLAND (W, 14-1) MIDDLE TENNESSEE-G1 (W, 10- JAX STATE (L, 2-5) SOPHOMORE YEAR Opp (Res.) INDIANA (L, 2-11) USC (T, 12-12)	L - - - - - - - W 7) - L - - - - - - - - - - - - - - - - - -	- - - - - - - - - - - - - - - - - - -	2.0 1.1 2.1 0.0 1.0 1.2 0.1 JRN 1.0 1.0 3.0 0.2 1.2 1.2 IP 0.2 0.1	4 3 1 1 0 AP 4 0 2 3 1 1 4 3 0	3 6 0 2 1 1 0 PE/ 1 3 2 R 1 3 2 R 1 0	3 6 0 2 1 1 0 ARA 0 1 1 3 2 ER 1 0	3 2 0 2 3 0 NCE 0 0 1 0 2 8 BB 0 0 0 0	1 0 1 4 1 50 1 1 4 2 2 50 1 1 1	2 0 0 0 0 0 1 1 1 0 1 1 0 0 HR 0 0	5.54 8.79 7.56 8.64 8.68 8.24 ERA 0.00 4.50 3.60 7.94 8.59 ERA 13.50 9.00	58 36 28 11 29 35 4 NP 8 17 40 24 34 34 NP 18 6
4/7 4/11 4/21 5/3 5/10 2022 - Date 2/23 2/26 3/6 3/13 3/29 2023 - Date 2/19 2/26 3/1 3/5	*#4 TENNESSEE (L, 5-19 [7]) #8 KENTUCKY (L, 5-6) at Mississippi State (L, 3-4 [8]) at LSU (W, 7-5) OLE MISS (L, 7-11) at Missouri (L, 11-12) PARKER CARLSI FRESHMAN YEAR Opp (Res.) TROY (W, 13-1) YALE-G2 (L, 4-5 [10]) RHODE ISLAND (W, 14-1) MIDDLE TENNESSEE-G1 (W, 10- JAX STATE (L, 2-5) SOPHOMORE YEAR Opp (Res.) INDIANA (L, 2-11) USC (T, 12-12) FLORIDA AGM (W, 18-8) LIPSCOMB (W.4-3)	L - - - - - - - - - - - - - - - - - - -	- - - - - - - - - - - - - - - - - - -	2.0 1.1 2.1 0.0 1.0 1.2 0.1 JRN / JRN / JRN / 1.0 0.2 0.1 1.0 0.2 0.1 1.0 0.2 0.1 1.0 0.2 0.1	4 3 1 1 0 AP H 0 2 3 1 H 3 0 2 0	3 6 0 2 1 1 0 PE 0 1 1 3 2 R 1 0 3 0 3 0	3 6 0 2 1 1 0 ARA 0 1 3 2 2 ER 1 0 1 1 0 1 0	3 2 0 2 3 0 NCE 0 1 0 2 8 BB 0 0 2 1	1 0 1 4 1 5 50 1 4 2 2 50 1 1 3 1	2 0 0 0 0 1 1 1 1 0 0 HR 0 0 0 0 0	5.54 8.79 7.56 8.64 8.38 8.24 ERA 0.00 4.50 3.60 7.94 8.59 ERA 13.50 9.00 7.71	58 36 28 11 29 35 4 NP 8 17 40 24 34 NP 18 6 27 10
4/7 4/11 4/21 4/28 5/3 5/10 2022 - 2/23 2/26 3/6 3/13 3/29 2023 - Date 2/19 2/26 3/1 3/5 3/10 3/11 3/17	*#4 TENNESSEE (L, 5-19 [7]) #8 KENTUCKY (L, 5-6) at Mississippi State (L, 3-4 [8]) at LSU (W, 7-5) OLE MISS (L, 7-11) at Missouri (L, 11-12) PARKER CARLSU FRESHMAN YEAR Opp (Res.) TROY (W, 13-1) YALE-62 (L, 4-5 [10]) RHODE ISLAND (W, 14-1) MIDDLE TENNESSEE-G1 (W, 10- JAX STATE (L, 2-5) SOPHOMORE YEAR Opp (Res.) INDIANA (L, 2-11) USC (T, 12-12) FLORIDA AGM (W, 18-8) LIPSCOMB (W.4-3) SOUTHEASTERN (W, 7-1) SOUTHEASTERN (L, 7-8) at #3 Arkansas (L, 2-7)	L - - - - - - - - - - - - - - - - - - -	- - - - - - - - - - - - - - - - - - -	2.0 1.1 2.1 0.0 1.0 1.2 0.1 JRN 1.0 1.0 3.0 0.2 1.2 0.1 1.0 0.2 0.1 1.0 0.2 0.1 1.0 0.2 0.1 1.0 0.2 0.1 1.0 0.2 0.1 1.0 0.0 1.0 1.0 1.0 1.0 1.0	4 3 1 1 0 AP H 0 2 2 3 1 H 3 0 2 0 1 0	3 6 0 2 1 1 0 PE <i>I</i> 1 3 2 R 1 0 3 0 0 0 0 0	3 6 0 2 1 1 0 XRA 8 ER 1 3 2 2 1 1 0 1 0 0 0 0 0	3 2 0 2 3 0 8 8 8 0 0 1 0 2 8 8 8 0 0 2 1 0 0 2 1 0 0 1 1	1 0 1 4 1 50 1 4 2 2 50 1 1 3 1 2 0 0	2 0 0 0 0 1 1 1 1 0 0 0 0 0 0 0 0 0 0 0	5.54 8.79 7.56 8.64 8.68 8.38 8.24 ERA 0.00 4.50 3.60 7.94 8.59 ERA 13.50 9.00 9.00 7.71 5.40 4.50 4.15	58 36 28 11 29 35 4 NP 8 17 40 24 34 34 NP 18 6 27 10 15 18 7
4/7 4/11 4/21 4/28 5/3 5/10 2022 - Date 2/23 2/26 3/6 3/13 3/29 2023 - Date 2/19 2/26 3/1 3/5 3/10 3/11 3/17 3/25	*#4 TENNESSEE (L, 5-19 [7]) #8 KENTUCKY (L, 5-6) at Mississippi State (L, 3-4 [8]) at LSU (W, 7-5) OLE MISS (L, 7-11) at Missouri (L, 11-12) PARKER CARLSI FRESHMAN YEAR Opp (Res.) TROY (W, 13-1) YALE-G2 (L, 4-5 [10]) RHODE ISLAND (W, 14-1) MIDDLE TENNESSEE-G1 (W, 10- JAX STATE (L, 2-5) SOPHOMORE YEAR Opp (Res.) INDIANA (L, 2-11) USC (T, 12-12) FLORIDA AGM (W, 18-8) LIPSCOMB (W.4-3) SOUTHEASTERN (L, 7-8) at #3 Arkansas (L, 2-7) GEORGIA (L, 7-24 [8])	L - - - - - - - - - - - - - - - - - - -	- - - - - - - - - - - - - - - - - - -	2.0 1.1 2.1 0.0 1.0 1.2 0.1 JRN 1.0 1.0 3.0 0.2 1.2 0.1 1.0 0.2 0.1 1.0 0.2 0.1 1.0 0.2 0.1 1.2 0.1 1.0 1.0 1.0 1.2 0.1 1.0 1.0 1.0 1.0 1.0 1.0 1.0	4 3 1 1 0 AP H 0 2 2 3 1 H 3 0 2 0 1 0 3	3 6 0 2 1 1 0 2 1 1 0 PE R 0 1 1 3 2 R 1 0 3 0 0 1 1 3 0 0 1 1 3 0 0 0 1	3 6 0 2 1 1 0 XRA ER 1 3 2 1 0 1 0 0 0 1 0 0 0 1	3 2 0 2 3 0 0 NCE BB 0 0 1 0 2 2 1 0 0 2 1 1 0 1 1 1	1 0 1 4 1 5 50 1 4 2 2 50 1 1 3 1 2 0 0 3	2 0 0 0 0 1 1 1 1 0 0 0 0 0 0 0 0 0 0 0	5.54 8.79 7.56 8.64 8.38 8.24 0.00 4.50 3.60 7.94 8.59 ERA 13.50 9.00 9.00 7.71 5.40 4.50 4.15 4.50	58 36 28 11 29 35 4 NP 8 17 40 24 34 NP 18 6 27 10 15 18 7 40
4/7 4/11 4/21 5/3 5/10 2022 - Date 2/23 2/26 3/6 3/13 3/29 2/26 3/6 3/13 3/29 2/26 3/1 3/5 3/10 3/11 3/5 3/10 3/11 3/25 4/1	*#4 TENNESSEE (L, 5-19 [7]) #8 KENTUCKY (L, 5-6) at Mississippi State (L, 3-4 [8]) at LSU (W, 7-5) OLE MISS (L, 7-11) at Missouri (L, 11-12) PARKER CARLSI FRESHMAN YEAR Opp (Res.) TROY (W, 13-1) YALE-G2 (L, 4-5 [10]) RHODE ISLAND (W, 14-1) MIDDLE TENNESSEE-G1 (W, 10- JAX STATE (L, 2-5) SOPHOMORE YEAR Opp (Res.) INDIANA (L, 2-11) USC (T, 12-12) FLORIDA AGM (W, 18-8) LIPSCOMB (W.4-3) SOUTHEASTERN (L, 7-8) at #3 Arkansas (L, 2-7) GEORCIA (L, 7-24 [8]) at #2 Florida (L, 5-12)	L - - - - - - - - - - - - - - - - - - -	- - - - - - - - - - - - - - - - - - -	2.0 1.1 2.1 0.0 1.0 1.2 0.1 JRN J IP 1.0 1.0 3.0 0.2 1.2 0.1 1.0 0.2 0.1 1.0 0.2 0.1 1.0 0.2 0.1 1.0 0.2 0.1 1.0 0.2 0.1 1.0 0.2 0.1 1.0 0.2 0.1 1.0 0.2 0.1 1.0 0.2 0.2 0.1 1.0 0.2 0.1 1.0 1.0 1.0 1.0 1.0 1.0 1.0	4 3 1 1 0 2 2 3 1 H 0 2 2 3 1 H 3 0 2 0 1 0 3 2	3 6 0 2 1 1 0 2 1 1 0 PE R 0 1 1 3 2 R 1 0 3 0 0 0 1 1 1 3 2 0 0 0 1 1	3 6 0 2 1 1 0 ER 1 3 2 ER 1 0 1 0 0 0 1 1 0 0 0 1 1	3 2 0 2 3 0 0 8 BB 0 0 1 0 2 2 1 0 0 2 1 0 1 1 1 1	1 0 1 4 1 5 50 1 4 2 2 50 1 1 3 1 2 0 0 3 1	2 0 0 0 0 1 1 1 1 0 0 0 0 0 0 0 0 0 0 0	5.54 8.79 7.56 8.64 8.38 8.24 0.00 4.50 3.60 7.94 8.59 ERA 13.50 9.00 7.71 5.40 4.50 4.50 4.50 5.14	58 36 28 11 29 35 4 NP 8 17 40 24 34 NP 18 6 27 10 15 18 7 40 25 27 10 15 18 7 40 27 10 29 29 29 29 29 29 29 29 29 29
4/7 4/11 4/21 5/3 5/10 <u>Date</u> 2/23 2/26 3/6 3/13 3/29 2/26 3/6 3/13 3/29 2/26 3/6 3/13 3/29 2/26 3/13 3/29	*#4 TENNESSEE (L, 5-19 [7]) #8 KENTUCKY (L, 5-6) at Mississippi State (L, 3-4 [8]) at LSU (W, 7-5) OLE MISS (L, 7-11) at Missouri (L, 11-12) PARKER CARLSI FRESHMAN YEAR Opp (Res.) TROY (W, 13-1) YALE-G2 (L, 4-5 [10]) RHODE ISLAND (W, 14-1) MIDDLE TENNESSEE-G1 (W, 10- JAX STATE (L, 2-5) SOPHOMORE YEAR Opp (Res.) INDIANA (L, 2-11) USC (T, 12-12) FLORIDA AGM (W, 18-8) LIPSCOMB (W.4-3) SOUTHEASTERN (W, 7-1) SOUTHEASTERN (W, 7-1) SOUTHEASTERN (L, 7-8) at #3 Arkansas (L, 2-7) GEORGIA (L, 7-24 [8]) at #2 Florida (L, 5-12) at UAB (L, 5-6)	L - - - - - - - - - - - - - - - - - - -	- - - - - - - - - - - - - - - - - - -	2.0 1.1 2.1 0.0 1.0 1.2 0.1 JRN J JRN J IP 1.0 1.0 0.2 1.2 0.1 1.0 0.2 0.1 1.0 0.2 0.1 1.0 0.2 0.1 1.0 0.2 0.1 1.0 1.0 1.0 1.0 1.0 1.0 1.0	4 3 1 1 0 2 2 3 1 H 0 2 2 3 1 H 3 0 2 0 1 0 3 2 1	3 6 0 2 1 1 0 2 1 1 0 PE R 0 1 1 3 2 R 1 0 3 0 0 0 1 1 0 0 0 1 1 0	3 6 0 2 1 1 0 ER 0 1 1 3 2 2 ER 1 0 1 0 0 0 0 1 1 0 0 0 0 1 1 0	3 2 0 2 3 0 0 8 BB 0 0 1 0 2 2 8 0 0 2 1 0 0 2 1 1 1 1 1 1 1 0	1 0 0 1 4 1 1 4 2 2 50 1 1 4 2 2 1 1 3 1 2 0 0 3 1 2	2 0 0 0 0 1 1 1 1 0 0 0 0 0 0 0 0 0 0 0	5.54 8.79 7.56 8.64 8.38 8.24 0.00 4.50 3.60 7.94 8.59 ERA 13.50 9.00 7.71 5.40 4.50 4.50 4.50 4.50 4.51 4.50 4.51 4.50	58 36 28 11 29 35 4 NP 8 17 40 24 34 34 NP 18 6 27 10 15 18 7 40 26 27
4/7 4/11 4/28 5/3 5/10 2022 - Date 2/23 2/26 3/6 3/13 3/29 2/26 3/13 3/29 2/26 3/1 3/13 3/29 2/26 3/1 3/13 3/29 2/26 3/1 3/13 3/29 2/26 3/1 3/25 4/1 3/1 3/25 4/1 4/4 4/7	*#4 TENNESSEE (L, 5-19 [7]) #8 KENTUCKY (L, 5-6) at Mississippi State (L, 3-4 [8]) at LSU (W, 7-5) OLE MISS (L, 7-11) at Missouri (L, 11-12) PARKER CARLSI FRESHMAN YEAR Opp (Res.) TROY (W, 13-1) YALE-G2 (L, 4-5 [10]) RHODE ISLAND (W, 14-1) MIDDLE TENNESSEE-G1 (W, 10- JAX STATE (L, 2-5) SOPHOMORE YEAR Opp (Res.) INDIANA (L, 2-11) USC (T, 12-12) FLORIDA A&GM (W, 18-8) LIPSCOMB (W.4-3) SOUTHEASTERN (L, 7-8) at #3 Arkansas (L, 2-7) GEORGIA (L, 7-24 [8]) at #2 Florida (L, 5-6) TEXAS A&GM (W, 10-9)	L - - - - - - - - - - - - - - - - - - -		2.0 1.1 2.1 0.0 1.2 0.1 1.2 1.0 1.0 1.0 0.2 1.2 1.0 0.1 1.0 0.1 1.0 0.1 1.0 0.1 1.0 0.1 1.2 1.2 1.2 1.2 1.2 1.2 1.2 1	4 3 1 1 0 AP H 0 2 2 3 1 H 3 0 2 0 1 0 3 2 1 1 0 AP 1 0 AP 1 0 A 1 0 A 1 0 A 1 0 A 1 0 A 1 0 A 1 0 A A A A A A A A	3 6 0 2 1 1 0 2 1 1 0 1 1 3 2 R 1 0 3 0 0 0 1 1 0 0 1 1 0 0 0 1 1 0 0 0 0	3 6 0 2 1 1 0 ER 0 1 1 3 2 ER 1 0 1 0 0 0 0 1 1 0 0 0 0 0	3 2 0 2 3 0 0 0 1 0 0 1 0 2 1 0 0 2 1 0 0 2 1 1 0 1 1 1 1	1 0 0 1 4 1 1 50 1 1 4 2 2 50 1 1 3 1 2 0 3 1 2 0	2 0 0 0 0 0 1 1 1 1 1 0 0 0 0 0 0 0 0 0	5.54 8.79 7.56 8.64 8.38 8.24 0.00 4.50 3.60 7.94 8.59 8.59 ERA 13.50 9.00 9.00 9.00 9.00 9.00 9.00 9.00 9	58 36 28 11 29 35 4 NP 8 17 40 24 34 NP 18 6 27 10 15 18 7 40 27 17
4/7 4/11 4/21 4/28 5/3 5/10 2022 - Date 2/23 2/26 3/6 3/13 3/29 2023 - Date 2/19 2/26 3/1 3/5 3/10 3/11 3/17 3/25 4/1 4/4 4/7 4/15	*#4 TENNESSEE (L, 5-19 [7]) #8 KENTUCKY (L, 5-6) at Mississippi State (L, 3-4 [8]) at LSU (W, 7-5) OLE MISS (L, 7-11) at Missouri (L, 11-12) PARKER CARLSI FRESHMAN YEAR Opp (Res.) TROY (W, 13-1) YALE-62 (L, 4-5 [10]) RHODE ISLAND (W, 14-1) MIDDLE TENNESSEE-G1 (W, 10- JAX STATE (L, 2-5) SOPHOMORE YEAR Opp (Res.) INDIANA (L, 2-11) USC (T, 12-12) FLORIDA AGM (W, 18-8) LIPSCOMB (W.4-3) SOUTHEASTERN (W, 7-1) SOUTHEASTERN (W, 7-1) SOUTHEASTERN (W, 7-1) SOUTHEASTERN (L, 7-8) at #3 Arkansas (L, 2-7) GEORGIA (L, 7-24 [8]) at #2 Florida (L, 5-6) TEXAS AGM (W, 10-9) at Alabama (L, 2-4)	L - - - - - - - - - - - - - - - - - - -	- - - - - - - - - - - - - - - - - - -	2.0 1.1 2.1 0.0 1.2 0.1 1.2 1.0 1.0 1.0 0.2 0.1 1.0 0.2 0.1 1.0 0.2 0.1 1.0 0.2 1.2 1.0 1.2 1.2 1.2 1.2 1.2 1.2 1.2 1.2	4 3 1 1 0 2 2 3 1 H 0 2 2 3 1 H 3 0 2 0 1 0 3 2 1	3 6 0 2 1 1 0 2 1 1 0 PE R 0 1 1 3 2 R 1 0 3 0 0 0 1 1 0 0 0 1 1 0	3 6 0 2 1 1 0 ER 1 3 2 1 0 1 3 2 1 0 0 1 0 0 0 0 1 1 0 0 0 0 0 0 0	3 2 0 2 3 0 0 8 BB 0 0 1 0 2 2 8 0 0 2 1 0 0 2 1 1 1 1 1 1 1 0	1 0 0 1 4 1 5 5 0 1 1 4 2 2 5 0 1 1 3 1 2 0 0 3 1 2 0 0 0	2 0 0 0 0 0 1 1 1 1 0 0 0 0 0 0 0 0 0 0 0	5.54 8.79 7.56 8.64 8.66 8.38 8.24 ERA 0.00 4.50 3.60 7.94 8.59 ERA 13.50 9.00 9.00 9.00 7.71 5.40 4.50 4.50 4.50 4.50 5.40 4.50 5.40 4.50 5.40 4.50 5.40 4.50 5.41 4.50 5.41 4.50 5.41 4.50 5.41 4.50 5.41 4.50 5.41 4.50 5.41 4.50 5.41 4.50 5.41 4.50 5.41 4.50 5.41 4.50 5.41 4.50 5.41 4.50 5.41 4.50 5.51 4.51 5.51 5.51 5.51 5.51 5.51 5.51	58 36 28 11 29 35 4 NP 8 17 40 24 34 34 NP 18 6 27 10 15 18 7 40 26 27 17 22
4/7 4/11 4/28 5/3 5/10 2022 - Date 2/23 2/26 3/6 3/13 3/29 2/26 3/13 3/29 2/26 3/1 3/13 3/29 2/26 3/1 3/13 3/29 2/26 3/1 3/13 3/29 2/26 3/1 3/25 4/1 3/1 3/25 4/1 4/4 4/7	*#4 TENNESSEE (L, 5-19 [7]) #8 KENTUCKY (L, 5-6) at Mississippi State (L, 3-4 [8]) at LSU (W, 7-5) OLE MISS (L, 7-11) at Missouri (L, 11-12) PARKER CARLSI FRESHMAN YEAR Opp (Res.) TROY (W, 13-1) YALE-G2 (L, 4-5 [10]) RHODE ISLAND (W, 14-1) MIDDLE TENNESSEE-G1 (W, 10- JAX STATE (L, 2-5) SOPHOMORE YEAR Opp (Res.) INDIANA (L, 2-11) USC (T, 12-12) FLORIDA A&GM (W, 18-8) LIPSCOMB (W.4-3) SOUTHEASTERN (W, 7-1) SOUTHEASTERN (W, 7-1) SOUTHEASTERN (L, 7-8) at #3 Arkansas (L, 2-7) GEORGIA (L, 7-24 [8]) at #2 Florida (L, 5-12) at UAB (L, 5-6) TEXAS A&GM (W, 10-9)	L - - - - - - - - - - - - - - - - - - -		2.0 1.1 2.1 0.0 1.2 0.1 1.2 1.0 1.0 1.0 0.2 1.2 1.0 0.1 1.0 0.1 1.0 0.1 1.0 0.1 1.0 0.1 1.2 1.2 1.2 1.2 1.2 1.2 1.2 1	4 3 1 1 0 AP H 0 2 2 3 1 H 0 2 0 1 0 3 2 1 0 1 1 1 1 1 1 1 1 1 1 1 1 1	3 6 0 2 1 1 0 2 1 1 0 1 1 3 2 R 1 0 3 0 0 0 1 1 0 0 0 1 1 0 0 0 0 1 1 0 0 0 0 0 0 1 1 0	3 6 0 2 1 1 0 ER 0 1 1 3 2 ER 1 0 1 0 0 0 0 1 1 0 0 0 0 0	3 2 0 2 3 0 0 2 3 0 0 1 0 0 2 1 0 0 2 1 0 0 2 1 1 0 0 1 1 1 1	1 0 0 1 4 1 1 50 1 1 4 2 2 50 1 1 3 1 2 0 3 1 2 0	2 0 0 0 0 0 1 1 1 1 1 0 0 0 0 0 0 0 0 0	5.54 8.79 7.56 8.64 8.38 8.24 0.00 4.50 3.60 7.94 8.59 8.59 ERA 13.50 9.00 9.00 9.00 9.00 9.00 9.00 9.00 9	58 36 28 11 29 35 4 NP 8 17 40 24 34 NP 18 6 27 10 15 18 7 40 27 17
4/7 4/11 4/21 4/28 5/3 5/10 2022 - 2/23 2/26 3/6 3/13 3/29 2023 - Date 2/19 2/26 3/1 3/5 3/10 3/11 3/17 3/25 4/1 4/4 4/7 4/15 4/18	*#4 TENNESSEE (L, 5-19 [7]) #8 KENTUCKY (L, 5-6) at Mississippi State (L, 3-4 [8]) at LSU (W, 7-5) OLE MISS (L, 7-11) at Missouri (L, 11-12) PARKER CARLSU FRESHMAN YEAR Opp (Res.) TROY (W, 13-1) YALE-62 (L, 4-5 [10]) RHODE ISLAND (W, 14-1) MIDDLE TENNESSEE-G1 (W, 10- JAX STATE (L, 2-5) SOPHOMORE YEAR Opp (Res.) INDIANA (L, 2-11) USC (T, 12-12) FLORIDA AGM (W, 18-8) LIPSCOMB (W.4-3) SOUTHEASTERN (W, 7-1) SOUTHEASTERN (L, 7-8) at #3 Arkansas (L, 2-7) GEORGIA (L, 7-24 [8]) at #2 Florida (L, 5-6) TEXAS AGM (W, 13-3 [8])	L - - - - - - - - - - - - - - - - - - -		2.0 1.1 2.1 0.0 1.0 1.2 0.1 IP 1.0 1.0 3.0 0.2 1.2 0.1 1.0 0.2 0.1 1.0 0.2 0.1 1.0 0.2 0.1 1.2 0.1 1.2 0.1 1.2 1.2 1.2 1.2 1.2 1.2 1.2 1	4 3 0 3 1 1 0 H 0 2 2 3 1 H 3 0 2 0 1 0 3 2 1 1 0 1 0 3 2 1 1 0 1	3 6 0 2 1 1 0 PE R 0 1 1 3 2 R 1 0 3 0 0 0 1 1 0 0 0 0 1 1 0 0 0 0	3 6 0 2 1 1 0 ER 0 1 1 3 2 ER 1 0 1 0 0 0 0 1 1 0 0 0 0 1 1 0 0 0 0	3 2 0 2 3 0 0 8 BB 0 0 1 0 2 2 1 0 0 2 1 1 1 1 1 1 1 1 1 1	1 0 0 1 4 1 5 5 5 0 1 1 4 2 2 5 0 1 1 3 1 2 0 0 3 1 2 0 0 2	2 0 0 0 0 0 0 1 1 1 1 0 0 0 0 0 0 0 0 0	5.54 8.79 7.56 8.64 8.38 8.24 0.00 4.50 3.60 7.94 8.59 ERA 13.50 9.00 9.00 7.71 5.40 4.50 9.00 9.00 7.71 5.40 4.55 9.00 9.00 7.71 5.40 4.50 5.14 4.32 4.50 5.14 4.32 4.38 8.38	58 36 28 11 29 35 4 NP 8 17 40 24 34 NP 18 6 27 10 15 18 7 40 26 27 17 22 24
4/7 4/11 4/21 4/23 5/10 <u>Date</u> 2/23 2/26 3/6 3/13 3/29 2/26 3/1 3/29 2/26 3/1 3/5 3/10 3/11 3/5 3/10 3/11 3/17 3/25 4/1 4/4 4/7 4/15 4/18 4/23	*#4 TENNESSEE (L, 5-19 [7]) #8 KENTUCKY (L, 5-6) at Mississippi State (L, 3-4 [8]) at LSU (W, 7-5) OLE MISS (L, 7-11) at Missouri (L, 11-12) PARKER CARLSI FRESHMAN YEAR Opp (Res.) TROY (W, 13-1) YALE-G2 (L, 4-5 [10]) RHODE ISLAND (W, 14-1) MIDDLE TENNESSEE-G1 (W, 10- JAX STATE (L, 2-5) SOPHOMORE YEAR Opp (Res.) INDIANA (L, 2-11) USC (T, 12-12) FLORIDA AGM (W, 18-8) LIPSCOMB (W.4-3) SOUTHEASTERN (W, 7-1) SOUTHEASTERN (L, 7-8) at #3 Arkansas (L, 2-7) GEORGIA (L, 7-24 [8]) at #2 Florida (L, 5-12) at UAB (L, 5-6) TEXAS AGM (W, 10-9) at Alabama (L, 2-4) SAMFORD (W, 13-3 [8]) TROY (L, 7-8) at #2 South Carolina (L, 7-8)	L - - - - - - - - - - - - - - - - - - -	- - - - - - - - - - - - - - - - - - -	2.0 1.1 2.1 0.0 1.0 1.2 0.1 IP 1.0 1.0 1.0 1.0 0.2 1.2 1.2 IP 0.2 0.1 1.0 0.2 0.1 1.0 0.2 0.1 1.0 1.0 1.0 1.0 1.0 1.0 1.0	4 3 0 3 1 1 0 H 0 2 2 3 1 H 3 0 2 0 0 1 0 3 2 1 1 0 1 1	3 6 0 2 1 1 0 PE R 0 1 1 3 2 R 1 0 3 0 0 0 1 1 0 0 0 2	3 6 0 2 1 1 0 ER 0 1 1 3 2 ER 1 0 1 0 0 0 0 1 1 0 0 0 1 1 0 0 0 2 2 2 2	3 2 0 2 3 0 0 1 0 0 2 2 1 0 0 2 1 1 1 1 1 1 1 1 1	1 0 0 1 4 1 5 0 1 1 4 2 2 2 1 1 4 2 2 0 1 1 3 1 2 0 0 3 1 2 0 0 3 1 2 3	2 0 0 0 0 0 0 1 1 1 1 0 0 0 0 0 0 0 0 0 0	5.54 8.79 7.56 8.64 8.38 8.24 0.00 4.50 3.60 7.94 8.59 ERA 13.50 9.00 7.71 5.40 4.50 9.00 9.00 7.71 5.40 4.50 5.14 4.32 4.50 5.14 4.32 4.32 4.32 4.32	58 36 28 11 29 35 4 NP 8 17 40 27 10 15 18 7 40 26 27 17 22 24 59
4/7 4/11 4/21 4/28 5/3 5/10 2022 - Date 2/23 2/26 3/6 3/13 3/29 2023 - Date 2/19 2/26 3/1 3/10 3/11 3/17 3/25 3/10 3/11 3/17 3/25 4/1 4/4 4/7 4/15 4/18 4/23 4/30 2024 -	*#4 TENNESSEE (L, 5-19 [7]) #8 KENTUCKY (L, 5-6) at Mississippi State (L, 3-4 [8]) at LSU (W, 7-5) OLE MISS (L, 7-11) at Missouri (L, 11-12) PARKER CARLSI FRESHMAN YEAR Opp (Res.) TROY (W, 13-1) YALE-G2 (L, 4-5 [10]) RHODE ISLAND (W, 14-1) MIDDLE TENNESSEE-G1 (W, 10- JAX STATE (L, 2-5) SOPHOMORE YEAR Opp (Res.) INDIANA (L, 2-11) USC (T, 12-12) FLORIDA A6M (W, 18-8) LIPSCOMB (W.4-3) SOUTHEASTERN (W, 7-1) SOUTHEASTERN (W, 7-1) SOUTHEASTERN (W, 7-1) SOUTHEASTERN (W, 7-1) SOUTHEASTERN (W, 7-1) SOUTHEASTERN (W, 7-1) SOUTHEASTERN (L, 7-8) at #3 Arkansas (L, 2-7) GEORGIA (L, 7-24 [8]) at #2 Florida (L, 5-6) TEXAS A6M (W, 10-9) at Alabama (L, 2-4) SAMFORD (W, 13-3 [8]) TROY (L, 7-8) at #2 South Carolina (L, 7-8) - JUNIOR YEAR	L - - - - - - - - - - - - - - - - - - -		2.0 1.1 2.1 0.0 1.0 1.2 0.1 1.0 1.0 1.0 0.2 1.2 1.0 0.1 1.0 0.2 0.1 1.0 0.2 0.1 1.0 0.2 0.1 1.0 0.2 1.2 1.0 0.2 1.2 1.0 0.2 1.2 1.0 0.1 1.2 1.2 1.2 1.2 1.2 1.2 1.2 1	4 3 0 3 1 1 0 AP H 0 2 2 3 1 H 3 0 2 0 0 1 0 3 2 1 1 0 1 1 2	3 6 0 2 1 1 0 PE R 0 1 1 3 2 R 1 0 3 0 0 0 1 1 0 0 0 2 2	3 6 0 2 1 1 0 1 1 3 2 ER 0 1 1 3 2 ER 0 1 1 0 0 0 0 0 0 1 1 0 0 0 0 1 1 0 0 0 0 0 0 0 0 0 0 0 0 0	3 2 0 2 3 0 0 2 3 0 0 1 0 0 2 1 0 0 2 1 1 1 1 1 1 1 2 1 2	1 0 1 4 1 5 50 1 1 4 2 2 50 1 1 3 1 2 0 0 3 1 2 0 0 2 3 1	2 0 0 0 0 1 1 1 1 0 0 0 0 0 0 0 0 0 0 0	5.54 8.79 7.56 8.64 8.38 8.24 0.00 4.50 3.60 7.94 8.59 9.00 9.00 9.00 9.00 9.00 9.00 9.00 9	58 36 28 11 29 35 4 NP 8 17 40 24 34 34 NP 18 6 27 10 15 18 7 40 26 27 17 22 24 59 35
4/7 4/11 4/21 4/28 5/3 5/10 2022 - Date 2/23 2/26 3/6 3/13 3/29 2023 - Date 2/19 2/26 3/1 3/5 3/10 3/11 3/17 3/25 4/1 4/4 4/7 4/15 4/18 4/23 4/30 2024 - Date	*#4 TENNESSEE (L, 5-19 [7]) #8 KENTUCKY (L, 5-6) at Mississippi State (L, 3-4 [8]) at LSU (W, 7-5) OLE MISS (L, 7-11) at Missouri (L, 11-12) PARKER CARLSI FRESHMAN YEAR Opp (Res.) TROY (W, 13-1) YALE-62 (L, 4-5 [10]) RHODE ISLAND (W, 14-1) MIDDLE TENNESSEE-G1 (W, 10- JAX STATE (L, 2-5) SOPHOMORE YEAR Opp (Res.) INDIANA (L, 2-11) USC (T, 12-12) FLORIDA AGM (W, 18-8) LIPSCOMB (W.4-3) SOUTHEASTERN (U, 7-1) SOUTHEASTERN (U, 7-1) SOUTHEASTERN (U, 7-8) at #3 Arkansas (L, 2-7) GEORGIA (L, 7-24 [8]) at #2 Florida (L, 5-12) at UAB (L, 5-6) TEXAS AGM (W, 10-9) at Alabama (L, 2-4) SAMFORD (W, 13-3 [8]) TROY (L, 7-8) at #2 South Carolina (L, 7-8) - JUNIOR YEAR Opp (Res.)	L - - - - - - - - - - - - - - - - - - -		2.0 1.1 2.1 0.0 1.0 1.2 0.1 JRN 1.0 1.0 1.0 0.2 1.2 1.2 1.2 1.2 1.2 1.2 1.2 1	4 3 0 3 1 1 0 AP H 0 2 2 3 1 H 3 0 2 0 0 1 0 3 2 1 1 0 1 1 2 H	3 6 0 2 1 1 1 0 2 1 1 1 0 1 1 1 3 2 2 R R 1 0 0 0 0 1 1 1 3 0 0 0 0 0 1 1 1 0 0 0 0	3 6 0 2 1 1 0 0 ER 0 1 1 3 2 ER 0 1 0 0 0 0 0 1 1 0 0 0 0 0 1 1 0 0 0 0 0 0 0 0 0 0 0 0 0	3 2 0 2 3 0 2 3 0 0 1 0 2 1 0 0 2 1 1 0 1 1 1 1 1 1 1 1	1 0 1 4 1 5 50 1 4 2 2 50 1 4 2 2 50 1 3 1 2 0 0 2 3 1 2 0 0 2 3 1 2 50 50 50 50 50 50 50 50 50 50 50 50 50	2 0 0 0 0 0 0 0 1 1 1 1 0 0 0 0 0 0 0 0	5.54 8.79 7.56 8.64 8.38 8.24 0.00 4.50 3.60 7.94 8.59 ERA 13.50 9.00 7.71 5.40 4.50 9.00 7.71 5.40 4.50 5.14 4.32 4.50 5.14 4.32 4.50 5.14 4.32 4.50 5.14 4.32 4.50 5.14 4.32 4.50 5.14 4.32 4.50 5.14 4.32 4.50 5.14 4.32 4.50 5.14 4.32 4.50 5.14 4.32 4.50 5.14 4.32 4.50 5.14 4.50 5.14 5.14 5.14 5.14 5.14 5.14 5.15 5.14 5.14	58 36 28 11 29 35 4 NP 8 17 40 24 34 NP 18 6 27 10 15 18 7 40 26 27 17 22 24 59 35 NP
4/7 4/11 4/21 4/28 5/3 5/10 2022 - Date 2/23 2/26 3/6 3/13 3/29 2023 - Date 2/19 2/26 3/1 3/10 3/11 3/17 3/25 3/10 3/11 3/17 3/25 4/1 4/4 4/7 4/15 4/18 4/23 4/30 2024 -	*#4 TENNESSEE (L, 5-19 [7]) #8 KENTUCKY (L, 5-6) at Mississippi State (L, 3-4 [8]) at LSU (W, 7-5) OLE MISS (L, 7-11) at Missouri (L, 11-12) PARKER CARLSI FRESHMAN YEAR Opp (Res.) TROY (W, 13-1) YALE-G2 (L, 4-5 [10]) RHODE ISLAND (W, 14-1) MIDDLE TENNESSEE-G1 (W, 10- JAX STATE (L, 2-5) SOPHOMORE YEAR Opp (Res.) INDIANA (L, 2-11) USC (T, 12-12) FLORIDA A6M (W, 18-8) LIPSCOMB (W.4-3) SOUTHEASTERN (W, 7-1) SOUTHEASTERN (W, 7-1) SOUTHEASTERN (W, 7-1) SOUTHEASTERN (W, 7-1) SOUTHEASTERN (W, 7-1) SOUTHEASTERN (W, 7-1) SOUTHEASTERN (L, 7-8) at #3 Arkansas (L, 2-7) GEORGIA (L, 7-24 [8]) at #2 Florida (L, 5-6) TEXAS A6M (W, 10-9) at Alabama (L, 2-4) SAMFORD (W, 13-3 [8]) TROY (L, 7-8) at #2 South Carolina (L, 7-8) - JUNIOR YEAR	L - - - - - - - - - - - - - - - - - - -		2.0 1.1 2.1 0.0 1.0 1.2 0.1 1.0 1.0 1.0 0.2 1.2 1.0 0.1 1.0 0.2 0.1 1.0 0.2 0.1 1.0 0.2 0.1 1.0 0.2 1.2 1.0 0.2 1.2 1.0 0.2 1.2 1.0 0.1 1.2 1.2 1.2 1.2 1.2 1.2 1.2 1	4 3 0 3 1 1 0 AP H 0 2 2 3 1 H 3 0 2 0 0 1 0 3 2 1 1 0 1 1 2 H 1	3 6 0 2 1 1 0 PE R 0 1 1 3 2 R 1 0 3 0 0 0 1 1 0 0 0 2 2	3 6 0 2 1 1 0 1 1 3 2 ER 0 1 1 3 2 ER 0 1 1 0 0 0 0 0 0 1 1 0 0 0 1 1 0 0 0 0 0 0 0 0 0 0 0 0 0	3 2 0 2 3 0 0 2 3 0 0 1 0 0 2 1 0 0 2 1 1 1 1 1 1 1 2 1 2	1 0 1 4 1 5 50 1 1 4 2 2 50 1 1 3 1 2 0 0 3 1 2 0 0 2 3 1	2 0 0 0 0 1 1 1 1 0 0 0 0 0 0 0 0 0 0 0	5.54 8.79 7.56 8.64 8.38 8.24 0.00 4.50 3.60 7.94 8.59 9.00 9.00 9.00 9.00 9.00 9.00 9.00 9	58 36 28 11 29 35 4 NP 8 17 40 24 34 34 NP 18 6 27 10 15 18 7 40 26 27 17 22 24 59 35

AuburnBaseball AuburnTigers

3/6	AIR FORICE (W, 8-4)	-	-	1.0	0	0	0	0	1	0	0.00	15
3/9	AUSTIN PEAY (L, 6-15)	-	-	1.1	0	0	0	1	1	0	0.00	22
3/15	at #8 Vanderbilt (L, 1-11)	-	-	2.0	1	0	0	1	З	0	0.00	42
3/19	vs. South Alabama (W, 2-1)	W	-	2.0	0	0	0	0	4	0	0.00	2
3/23	#1 ARKANSAS (W, 8-6)	W	-	1.2	З	1	1	0	1	0	0.90	24
3/28	at #4 Texas A&M (L, 7-9)	L	-	2.0	З	1	1	1	2	0	1.50	36
3/30	at #4 Texas A&M (L,9-10 [12])	-	-	0.1	1	0	0	0	0	0	1.46	4
4/3	at UAB (W,10-4)	-	-	1.1	1	0	0	2	2	0	1.32	24
4/7	#4 TENNESSEE (L, 5-19 [7])	-	-	0.2	З	5	4	З	0	1	3.77	26
4/12	#8 KENTUCKY (L, 1-9)	-	-	1.0	2	2	2	0	0	1	4.70	31
4/16	GEORGIA TECH (W, 12-8)	-	-	1.0	1	0	0	0	0	0	4.41	19
4/19	at Mississippi State (L, 1-8)	-	-	0.2	0	0	0	0	1	0	4.24	9
4/21	at Mississippi State (L, 3-4 [8])	-	-	1.0	0	0	0	0	0	0	4.00	5
4/26	at LSU (L, 0-5)	-	-	0.1	1	0	0	1	0	0	3.93	9
4/28	at LSU (W, 7-5)	S	-	3.0	1	0	0	2	1	0	3.38	43
5/4	OLE MISS (L, 4-5)	-	-	0.2	0	0	0	0	2	0	3.27	23
5/5	OLE MISS (W, 10-9)	W	-	0.2	1	0	0	1	2	0	3.18	14
5/10	at Missouri (L, 11-12)	L	-	1.0	5	4	4	0	1	0	4.56	29

KONNER COPELAND'S AUBURN APPEARANCES

2022 -	- JUNIOR YEAR											
	Opp (Res.)	DEC	QS	IP	Н	R	ER	BB	SO	HR	ERA	NP
3/1	*ALABAMA STATE (W, 13-7)	-	-	2.1	5	1	0	2	1	0	0.00	52
4/1	at #12 LSU (L, 2-9)	-	-	0.1	0	0	0	0	0	0	0.00	1
4/15	at Mississippi State (L, 5-9)	-	-	0.1		0	0	0	1	0	0.00	З
4/20	*KENNESAW STATE (W, 14-1)	W	-	4.0		0	0	1	8	0	0.00	68
4/26	at Jax State (W, 8-4)	W	-	1.1	3	2	2	1	1	0	2.16	25
4/30	at #1 Tennessee (W, 8-6)	W	-	2.0	3	1	1	0	2	1	2.61	41
5/6	#3 ARKANSAS (L, 8-11)	-	-	1.1		4	4	2	1	2	5.40	32
5/10	at Troy (W, 11-4)	-	-	0.2	1	0	0	0	1	0	5.11	12
6/3	SOUTHEASTERN (W, 19-7)	-	-	2.2	4	3	0	2	4	0	4.20	56
<u> 2023 -</u>	- SENIOR YEAR											
Date	Opp (Res.)	DEC	QS	IP	Н	R	ER	BB	50	HR	ERA	NP
2/21	*vs. North Alabama (W, 13-1)	W	-	3.2	3	1	1	0	6	0	2.45	66
2/26	USC (T, 12-12)	-	-	2.0	З	0	0	0	1	0	1.59	39
3/4	LIPSCOMB (W, 12-11)	-	-	0.2	4	4	4	0	0	1	7.11	20
3/8	*at Jacksonville State (W, 6-3)	-	-	5.0	2	0	0	1	6	0	3.97	65
3/14	GEORGIA TECH (W, 12-11 [12])	-	-	1.1	6	5	5	1	1	0	7.11	43
3/19	*at #3 Arkansas (L, 0-5)	L	-	2.2	3	З	3	1	2	1	7.63	48
3/25	GEORGIA (L, 7-24 [8])	-	-	1.0	3	З	3	1	1	0	8.82	24
4/2	at #2 Florida (L, 8-17)	-	-	0.2	4	2	2	0	1	0	9.53	20
4/4	*at UAB (L, 5-6)	-	-	0.2	2	4	4	3	1	0	11.21	39
4/11	at Georgia Tech (L, 8-12 [10])	-	-	2.0	4	1	1	2	1	0	10.53	29
4/23	MISS STATE (W, 12-11)	W	-	4.1	3	2	0	0	2	0	8.62	56
4/29	at #2 South Carolina (W, 9-5)	W	-	4.0	1	2	2	0	4	1	8.04	56
5/6	#1 LSU (W, 8-6)	-	-	0.2	3	2	2	1	2	0	8.48	24
5/12	at Ole Miss (W, 16-4 [8])	-	-	2.1	4	1	1	1	4	0	8.13	45
5/19	*MISSOURI (W, 7-2)	W	-	5.1	3	1	1	1	5	0	7.18	91
5/25	*vs. Alabama (L, 4-7)	L	-	3.1	8	4	4	0	2	1	7.49	65
	- REDSHIRT SENIOR YEAR					_			~~			
Date		DEC	QS					BB			ERA	NP
3/10	AUSTIN PEAY (W, 24-5 [7])	<u>-</u>	<u>QS</u> -	1.0		2	2 2	<u>88</u> 2	3	<u>нк</u> 0	18.00	29
	AUSTIN PEAY (W, 24-5 [7])	-	-	1.0	2	2	2	2	3			
3/10		-	-	1.0	2	2	2	2	3			
3/10	AUSTIN PEAY (W, 24-5 [7]) ZACH CROTCHFE	-		1.0 JRN	2 AP	2 PE /	2 ARA	2	3 <u>s</u>	0		
3/10 2023 -	AUSTIN PEAY (W, 24-5 [7]) ZACH CROTCHFE FRESHMAN YEAR	- ELT'S /		1.0 JRN	2 AP H	2 PE /	2 ARA	2 NCE	3 <u>s</u>	0	18.00	29
3/10 <u>2023 -</u> Date	AUSTIN PEAY (W, 24-5 [7]) ZACH CROTCHFE FRESHMAN YEAR Opp (Res.)	- ELT'S / DEC	- AUBL QS	1.0 JRN IP	2 <u>AP</u> <u>H</u> 3	2 PE / R	2 ARA ER	2 NCE BB	3 <u>5</u> 50	0 HR	18.00 ERA	29 NP
3/10 <u>2023 -</u> <u>Date</u> 2/19	AUSTIN PEAY (W, 24-5 [7]) ZACH CROTCHFF FRESHMAN YEAR Opp (Res.) INDIANA (L, 2-11)	- ELT'S / DEC -	- AUBI QS -	1.0 JRN IP 3.2	2 <u>AP</u> <u>H</u> 3 4	2 PE / R 2	2 ARA <u>ER</u> 2	2 INCE BB 1	3 <u>5</u> 50 4	0 <u>HR</u> 0	18.00 ERA 4.91	29 NP 56
3/10 <u>2023</u> <u>Date</u> 2/19 2/26	AUSTIN PEAY (W, 24-5 [7]) ZACH CROTCHFF FRESHMAN YEAR Opp (Res.) INDIANA (L, 2-11) USC (T, 12-12)	- ELT'S / DEC - -	- AUBI QS - -	1.0 JRN IP 3.2 3.2	2 <u>AP</u> H 3 4 3	2 PE/ R 2 4	2 ARA ER 2 4	2 NCE BB 1 2	3 <u>5</u> 50 4 3	0 HR 0 0	18.00 ERA 4.91 7.36	29 NP 56 62
3/10 <u>2023 -</u> <u>Date</u> 2/19 2/26 3/5	AUSTIN PEAY (W, 24-5 [7]) <u> <u> <u> </u> <u> <u> </u> </u></u></u>	- ELT'S / DEC - - -	- AUBL QS - -	1.0 JRN IP 3.2 3.2 4.0	2 <u>AP</u> 3 4 3 3	2 PE/ R 2 4 2	2 ARA ER 2 4 2	2 NCE BB 1 2 3	3 <u>50</u> 4 3 4	0 HR 0 1	18.00 ERA 4.91 7.36 6.35	29 NP 56 62 76
3/10 2023 - Date 2/19 2/26 3/5 3/11	AUSTIN PEAY (W, 24-5 [7]) <u> ZACH CROTCHFE</u> <u> FRESHMAN YEAR</u> <u> Opp (Res.)</u> INDIANA (L, 2-11) USC (T, 12-12) *LIPSCOMB (W.4-3) *SOUTHEASTERN (L, 3-8)	- ELT'S / DEC - - - - -	- AUBL QS - - - -	1.0 JRN 3.2 3.2 4.0 5.0	2 AP 3 4 3 5	2 PE / 2 4 2 0	2 ARA 2 4 2 0	2 NCE BB 1 2 3 3 3	3 <u>5</u> 4 3 4 5	0 HR 0 1 0	18.00 ERA 4.91 7.36 6.35 4.41	29 NP 56 62 76 82
3/10 2023 - Date 2/19 2/26 3/5 3/11 3/18	AUSTIN PEAY (W, 24-5 [7]) <u>ZACH CROTCHFE</u> FRESHMAN YEAR Opp (Res.) INDIANA (L, 2-11) USC (T, 12-12) *LIPSCOMB (W.4-3) *SOUTHEASTERN (L, 3-8) *at #3 Arkansas (L, 3-9)	- ELT'S / DEC - - - L	QS - - - - - -	1.0 JRN 3.2 3.2 4.0 5.0 4.0	2 <u>AP</u> 3 4 3 5 6	2 PE/ 2 4 2 0 6	2 ARA ER 2 4 2 0 3	2 BB 1 2 3 3 1	3 <u>50</u> 4 3 4 5 5	0 HR 0 1 0 1	18.00 ERA 4.91 7.36 6.35 4.41 4.87	29 NP 56 62 76 82 80
3/10 2023 - Date 2/19 2/26 3/5 3/11 3/18 3/25	AUSTIN PEAY (W, 24-5 [7]) <u>ZACH CROTCHFF</u> FRESHMAN YEAR Opp (Res.) INDIANA (L, 2-11) USC (T, 12-12) *LIPSCOMB (W.4-3) *SOUTHEASTERN (L, 3-8) *at #3 Arkansas (L, 3-9) *GEORGIA (L, 7-24 [8])	- <u>DEC</u> - - - L L	QS - - - - - - - - -	1.0 JRN 3.2 3.2 4.0 5.0 4.0 2.1 2.2 1.0	2 <u>AP</u> 3 4 3 5 6 5 1	2 PE 2 4 2 0 6 5	2 ARA 2 4 2 0 3 4	2 BB 1 2 3 3 1 1	3 <u>50</u> 4 3 4 5 5 2	0 HR 0 1 0 1 2	18.00 ERA 4.91 7.36 6.35 4.41 4.87 5.96	29 NP 56 62 76 82 80 47
3/10 2023 - Date 2/19 2/26 3/5 3/11 3/18 3/25 4/1	AUSTIN PEAY (W, 24-5 [7]) <u>FRESHMAN YEAR</u> Opp (Res.) INDIANA (L, 2-11) USC (T, 12-12) *LIPSCOMB (W.4-3) *SOUTHEASTERN (L, 3-8) *at #3 Arkansas (L, 3-9) *GEORGIA (L, 7-24 [8]) at #2 Florida (L, 5-12) TEXAS AGM (L, 5-9) TEXAS AGM (L, 6-12)	- <u>DEC</u> - - - L L -	- AUBL - - - - - - - - - - - - -	1.0 JRN 3.2 3.2 4.0 5.0 4.0 2.1 2.2	2 <u>AP</u> 3 4 3 5 6 5 1	2 PE 2 4 2 0 6 5 4	2 <u>ER</u> 2 4 2 0 3 4 4 4	2 NCE 1 2 3 3 1 1 2	3 <u>50</u> 4 3 4 5 5 2 2	0 HR 0 1 0 1 2 0	18.00 ERA 4.91 7.36 6.35 4.41 4.87 5.96 6.75	29 56 62 76 82 80 47 60 15 34
3/10 2023 - Date 2/19 2/26 3/5 3/11 3/18 3/25 4/1 4/6	AUSTIN PEAY (W, 24-5 [7]) <u>FRESHMAN YEAR</u> Opp (Res.) INDIANA (L, 2-11) USC (T, 12-12) *LIPSCOMB (W.4-3) *SOUTHEASTERN (L, 3-8) *at #3 Arkansas (L, 3-9) *GEORGIA (L, 7-24 [8]) at #2 Florida (L, 5-12) TEXAS AGM (L, 5-12) at Alabama (L, 2-4)	- ELT'S - - - L L - - - - - - - - - - - - -	- QS - - - - - - - - - - - - - - - - - -	1.0 JRN 3.2 3.2 4.0 5.0 4.0 2.1 2.2 1.0	2 <u>AP</u> 3 4 3 5 6 5 1	2 PE 2 4 2 4 2 6 5 4 1	2 <u>ER</u> 2 4 2 0 3 4 4 1	2 <u>BB</u> 1 2 3 3 1 1 2 1 2 1	3 <u>50</u> 4 3 4 5 5 2 2 2 1	0 HR 0 1 0 1 2 0 1	18.00 ERA 4.91 7.36 6.35 4.41 4.87 5.96 6.75 6.84	29 NP 56 62 76 82 80 47 60 15
3/10 2023 - Date 2/19 2/26 3/5 3/11 3/18 3/25 4/1 4/6 4/7	AUSTIN PEAY (W, 24-5 [7]) <u>FRESHMAN YEAR</u> Opp (Res.) INDIANA (L, 2-11) USC (T, 12-12) *LIPSCOMB (W.4-3) *SOUTHEASTERN (L, 3-8) *at #3 Arkansas (L, 3-9) *GEORGIA (L, 7-24 [8]) at #2 Florida (L, 5-12) TEXAS AGM (L, 5-9) TEXAS AGM (L, 6-12)	- ELT'S - - - L L - - - - - - - - - - - - -	- AUBL - - - - - - - - - - - - - - - - - - -	1.0 JRN 3.2 3.2 4.0 5.0 4.0 2.1 2.2 1.0 2.0	2 <u>A</u> P 3 4 3 5 6 5 1 2 2	2 PE 2 4 2 4 2 0 6 5 4 1 1	2 <u>ER</u> 2 4 2 0 3 4 4 1 0	2 <u>BB</u> 1 2 3 3 1 1 2 1 2 1 2	3 <u>50</u> 4 3 4 5 5 2 2 1 1	0 HR 0 1 0 1 2 0 1 0 1 0	18.00 ERA 4.91 7.36 6.35 4.41 4.87 5.96 6.75 6.84 6.35	29 56 62 76 82 80 47 60 15 34
3/10 2023 - Date 2/19 2/26 3/5 3/11 3/18 3/25 4/1 4/6 4/7 4/15	AUSTIN PEAY (W, 24-5 [7]) <u>FRESHMAN YEAR</u> Opp (Res.) INDIANA (L, 2-11) USC (T, 12-12) *LIPSCOMB (W.4-3) *SOUTHEASTERN (L, 3-8) *at #3 Arkansas (L, 3-9) *GEORGIA (L, 7-24 [8]) at #2 Florida (L, 5-12) TEXAS AGM (L, 5-12) at Alabama (L, 2-4)	- <u>DEC</u> - - L L - - - - - - - - - - - - -	- QS - - - - - - - - - - - - - - - - - -	1.0 JRN 3.2 3.2 4.0 5.0 4.0 2.1 2.2 1.0 2.0 3.0	2 <u>A</u> P 3 4 3 5 6 5 1 2 2	2 PE 2 4 2 6 5 4 1 1 0	2 ER 2 4 2 0 3 4 4 1 0 0	2 <u>BB</u> 1 2 3 3 1 1 2 1 2 1 2 1	3 <u>50</u> 4 3 4 5 5 2 2 1 1 4	0 HR 0 1 0 1 2 0 1 0 0	18.00 ERA 4.91 7.36 6.35 4.41 4.87 5.96 6.75 6.84 6.35 5.74	29 56 62 76 82 80 47 60 15 34 34
3/10 2023 - Date 2/19 2/26 3/5 3/11 3/18 3/25 4/1 4/6 4/7 4/15 4/18	AUSTIN PEAY (W, 24-5 [7]) CACH CROTCHFE FRESHMAN YEAR Opp (Res.) INDIANA (L, 2-11) USC (T, 12-12) *LIPSCOMB (W.4-3) *SOUTHEASTERN (L, 3-8) *at #3 Arkansas (L, 3-9) *GEORGIA (L, 7-24 [8]) at #2 Florida (L, 5-12) TEXAS A&M (L, 5-9) TEXAS A&M (L, 5-9) TEXAS A&M (L, 5-12) at Alabama (L, 2-4) *SAMFORD (W, 13-3 [8]) *MISS STATE (W, 12-11) #1 LSU (W, 8-6)	- <u>DEC</u> - - L L - - - - - - - - - - - - -	- QS - - - - - - - - - - - - - - - - - -	1.0 JRN 3.2 3.2 4.0 5.0 4.0 2.1 2.2 1.0 2.0 3.0 1.0	2 H 3 4 3 5 5 5 1 2 2 0 2	2 PE 2 4 2 4 2 6 5 4 1 0 0 4 0 4 0 0 4 0 0 0 0 0 0 0 0 0 0 0 0 0	2 ER 2 4 2 0 3 4 4 1 0 0 0 3 0 0 3 0	2 <u>BB</u> 1 2 3 3 1 2 1 2 1 2 1 2 1 2	3 <u>50</u> 4 3 4 5 2 2 1 1 4 3	0 HR 0 1 0 1 2 0 1 0 0 0 0	18.00 ERA 4.91 7.36 6.35 4.41 4.87 5.96 6.75 6.84 6.35 5.74 5.57	29 56 62 76 82 80 47 60 15 34 34 29
3/10 2023 - Date 2/19 2/26 3/5 3/11 3/18 3/25 4/1 4/6 4/7 4/15 4/18 4/23	AUSTIN PEAY (W, 24-5 [7])	- <u>DEC</u> - - L L - - - - - - - - - - - - -	- QS - - - - - - - - - - - - - - - - - -	1.0 JRN 3.2 3.2 4.0 5.0 4.0 2.1 2.2 1.0 2.0 3.0 1.0 1.2 0.1 2.1	2 H 3 4 3 5 6 5 1 2 2 0 2 0 3	2 PE 2 4 2 4 2 6 5 4 1 1 0 4 0 4	2 ER 2 4 2 0 3 4 4 1 0 0 0 3	2 BB 1 2 3 3 1 1 2 1 2 1 2 1 2 4	3 <u>50</u> 4 3 4 5 2 2 1 1 4 3 1 1	0 HR 0 1 0 1 2 0 1 0 0 0 0 0	18.00 ERA 4.91 7.36 6.35 4.41 4.87 5.96 6.75 6.84 6.35 5.74 5.57 6.09	29 56 62 76 82 80 47 60 15 34 34 29 52
3/10 2023 - Date 2/19 2/26 3/5 3/11 3/18 3/25 4/1 4/6 4/7 4/15 4/18 4/23 5/6	AUSTIN PEAY (W, 24-5 [7]) CACH CROTCHFE FRESHMAN YEAR Opp (Res.) INDIANA (L, 2-11) USC (T, 12-12) *LIPSCOMB (W.4-3) *SOUTHEASTERN (L, 3-8) *at #3 Arkansas (L, 3-9) *GEORGIA (L, 7-24 [8]) at #2 Florida (L, 5-12) TEXAS A&M (L, 5-9) TEXAS A&M (L, 5-9) TEXAS A&M (L, 5-12) at Alabama (L, 2-4) *SAMFORD (W, 13-3 [8]) *MISS STATE (W, 12-11) #1 LSU (W, 8-6)	- <u>DEC</u> - - L L - - - - - - - - - - - - -	- QS - - - - - - - - - - - - - - - - - -	1.0 JRN 3.2 3.2 4.0 5.0 4.0 2.1 2.2 1.0 2.0 3.0 1.0 1.2 0.1	2 H 3 4 3 5 6 5 1 2 2 0 2 0 3	2 PE 2 4 2 4 2 6 5 4 1 0 0 4 0 4 0 0 4 0 0 0 0 0 0 0 0 0 0 0 0 0	2 ER 2 4 2 0 3 4 4 1 0 0 0 3 0 0 3 0	2 BB 1 2 3 3 1 1 2 1 2 1 2 4 0	3 50 4 3 4 5 5 2 2 1 1 4 3 1 1 1	0 HR 0 1 1 2 0 1 0 0 0 0 0 0	18.00 ERA 4.91 7.36 6.35 4.41 4.87 5.96 6.75 6.84 6.35 5.74 5.57 6.09 6.03 6.38 6.05	29 56 62 76 82 80 47 60 15 34 34 29 52 5
3/10 2023 - Date 2/19 2/26 3/5 3/11 3/18 3/25 4/1 4/6 4/7 4/15 4/15 4/18 4/23 5/6 5/13	AUSTIN PEAY (W, 24-5 [7])	- DEC - - - L L L - - - - - - - - - - - - -	- QS - - - - - - - - - - - - - - - - - -	1.0 JRN 3.2 3.2 4.0 5.0 4.0 2.1 2.2 1.0 2.0 3.0 1.0 1.2 0.1 2.1	2 H 3 4 3 5 6 5 1 2 2 0 2 0 3 1	2 PE 2 4 2 0 6 5 4 1 0 4 0 3 0	2 ER 2 4 2 0 3 4 4 1 0 0 3 0 3 0 3	2 BB 1 2 3 3 1 1 2 1 2 1 2 4 0 1	3 <u>50</u> 4 3 4 5 2 2 1 1 4 3 1 1 1 1 1	0 HR 0 1 0 1 2 0 1 0 0 0 0 0 0 0	18.00 ERA 4.91 7.36 6.35 4.41 4.87 5.96 6.75 6.84 6.35 5.74 6.09 6.03 6.38	29 56 62 76 82 80 47 60 15 34 34 29 52 5 35
3/10 2023 - Date 2/19 2/26 3/5 3/11 3/18 3/25 4/1 4/6 4/7 4/15 4/7 4/15 4/18 4/23 5/6 5/13 5/19 5/23	AUSTIN PEAY (W, 24-5 [7])	- <u>DEC</u> - - L L - - - - - - - - - - - - -	- QS - - - - - - - - - - - - - - - - - -	1.0 JRN 3.2 3.2 4.0 5.0 4.0 2.1 2.2 1.0 2.0 1.0 1.2 0.1 2.1 2.0	2 H 3 4 3 5 6 5 1 2 2 0 2 0 3 1	2 PE 2 4 2 0 6 5 4 1 0 4 0 3 0	2 ER 2 4 2 0 3 4 4 1 0 0 3 4 0 0 3 0 3 0 3 0	2 NCE BB 1 2 3 3 1 1 2 1 2 1 2 4 0 1 1 1 2 4 0 1 1 1 2 2 2 1 2 2 2 1 2 2 2 2 2 1 2 2 2 2 2 2 2 2 2 2 2 2 2	3 <u>50</u> 4 3 4 5 5 2 2 1 1 4 3 1 1 1 4 3 1 1 4	0 HR 0 1 0 1 2 0 1 0 0 0 0 0 0 0 0 0	18.00 ERA 4.91 7.36 6.35 4.41 4.87 5.96 6.75 6.84 6.35 5.74 5.57 6.09 6.03 6.38 6.05	29 56 62 76 82 80 47 60 15 34 29 52 5 35 35
3/10 2023- 2/19 2/26 3/5 3/11 3/18 3/25 4/1 4/6 4/7 4/15 4/15 4/15 4/18 5/6 5/13 5/19 5/23 2024	AUSTIN PEAY (W, 24-5 [7])	- DEC - - - - L L - - - - - - - - - - - S	- QS - - - - - - - - - - - - - - - - - -	1.0 JRN 3.2 4.0 5.0 4.0 2.1 2.2 1.0 2.0 3.0 1.2 0.1 2.1 2.1 2.1 2.2 0.1 2.1 2.1 2.2 0.1 2.1 2.1 2.1 2.1 2.1 2.1 2.1 2	2 H 3 4 3 5 6 5 1 2 2 0 2 0 3 1 1	2 PE 2 4 2 0 6 5 4 1 0 4 0 3 0 0 0	2 ER 2 4 2 0 3 4 4 1 0 0 3 0 0 3 0 0 0	2 <u>BB</u> 1 2 3 3 1 1 2 1 2 4 0 1 2 4 0 1 0	3 <u>50</u> 4 3 4 5 2 2 1 1 4 3 1 1 4 4 4	0 HR 0 1 1 2 0 1 2 0 1 0 0 0 0 0 0 0 0 0 0 0	ERA 4.91 7.36 6.35 4.41 4.87 5.96 6.75 6.84 6.35 5.77 6.09 6.03 6.38 6.05 5.71	29 56 62 76 82 80 47 60 15 34 47 60 15 34 29 52 5 35 35 35 37
3/10 2023 Date 2/19 2/26 3/5 3/11 3/18 3/25 4/1 4/6 4/7 4/15 5/6 5/13 5/23 2024 Date	AUSTIN PEAY (W, 24-5 [7]) CACH CROTCHFF FRESHMAN YEAR Opp (Res.) INDIANA (L, 2-11) USC (T, 12-12) *LIPSCOMB (W.4-3) *SOUTHEASTERN (L, 3-8) *at #3 Arkansas (L, 3-9) *GEORGIA (L, 7-24 [8]) at #2 Florida (L, 5-12) TEXAS A&M (L, 5-9) TEXAS A&M (L, 5-9) TEXAS A&M (L, 5-9) TEXAS A&M (L, 5-12) at Alabama (L, 2-4) *SAMFORD (W, 13-3 [8]) *MISS STATE (W, 12-11) #1 LSU (W, 8-6) at Ole Miss (W,13-5) MISSOURI (W, 7-2) vs. Missouri (W, 10-4) SOPHMORE YEAR Opp (Res.)	- <u>DEC</u> - - L L - - - - - - - - - - - - -	- AUBE - - - - - - - - - - - - -	1.0 JRN 3.2 3.2 4.0 5.0 4.0 2.1 2.2 1.0 2.0 1.0 1.2 0.1 2.1 2.1 2.1 2.1 1P	2 H 3 4 3 5 6 5 1 2 2 0 2 0 3 1 1 H	2 PE 2 4 2 0 6 5 4 1 0 0 4 0 3 0 R R	2 ER 2 4 2 0 3 4 4 1 0 0 3 0 0 3 0 0 0 8 0 0 0 0 8 0 0 0 0 0	2 BB 1 2 3 3 1 2 1 2 4 0 1 1 2 4 0 1 1 0 BB	3 <u>50</u> 4 3 4 5 2 2 1 1 4 3 1 1 4 4 5 5 2 2 1 1 4 5 5 2 2 1 1 4 5 5 2 2 1 1 5 5 2 2 1 5 5 5 5 5 5 5 5 5 5 5 5 5	0 HR 0 1 0 1 2 0 1 0 0 0 0 0 0 0 0 0 0 0 0 0	ERA 4.91 7.36 6.35 4.41 4.87 5.96 6.75 6.84 6.35 5.74 5.57 6.03 6.03 6.03 6.03 6.05 5.71 ERA	29 56 62 76 82 80 15 34 47 60 15 34 34 29 52 535 35 35 37 NP
3/10 2023- 2/19 2/26 3/5 3/11 3/18 3/25 4/1 4/16 4/7 4/15 4/15 4/15 5/6 5/13 5/19 5/23 2024 Date 2/17	AUSTIN PEAY (W, 24-5 [7])	- <u>DEC</u> - - - L L - - - - - - - - - - - - -	- QS - - - - - - - - - - - - - - - - - -	1.0 IP 3.2 4.0 5.0 4.0 2.1 2.2 1.0 2.0 3.0 1.0 2.1 2.0 3.0 1.2 0.1 2.0 3.0 1.2 0.1 2.1 2.1 2.1 1.2 0.1 2.1 1.0 1.1	2 H 3 4 3 5 6 5 1 2 2 0 2 0 3 1 1 1 2	2 PE 2 4 2 0 6 5 4 1 0 4 0 3 0 0 R 0 0 0	2 ER 2 4 2 0 3 4 4 1 0 0 3 0 0 3 0 0 ER 0 ER 0	2 BB 1 2 3 3 1 1 2 1 2 4 0 1 2 4 0 1 1 0 BB 0 0	3 <u>50</u> 4 3 4 5 5 2 2 1 1 4 3 1 1 1 4 4 5 2 2 2 1 1 4 3 1 1 2 2 2 2 1 1 4 5 5 2 2 2 2 1 1 4 5 5 2 2 2 1 1 4 5 5 2 2 2 1 1 4 5 5 5 2 2 2 1 1 4 5 5 2 2 2 1 1 4 5 5 2 2 2 1 1 4 5 5 2 2 2 1 1 4 5 5 5 2 2 2 1 1 4 5 5 2 2 2 1 1 4 5 5 2 2 2 1 1 4 5 5 2 2 2 1 1 4 5 5 2 2 2 1 1 4 5 5 2 2 2 2 1 1 5 5 2 2 2 2 1 1 4 5 5 2 2 2 2 2 1 1 4 5 5 2 2 2 2 2 2 2 2 2 2 2 2 2	0 HR 0 1 0 1 2 0 1 0 0 0 0 0 0 0 0 0 0 0 0 0	ERA 4.91 7.36 6.35 4.41 4.87 5.96 6.35 5.74 5.57 6.03 6.38 6.05 5.71 ERA 0.0	29 56 62 76 82 80 15 34 34 29 5 5 5 5 5 5 5 35 37 NP 22
3/10 2023: Date 2/19 2/26 3/5 3/11 3/18 3/25 4/1 4/18 4/23 5/6 5/13 5/13 5/13 5/13 5/13 5/13 2/23 2024:	AUSTIN PEAY (W, 24-5 [7])	- DEC - - - - L - - - - - - - - - - - - - -	- AUBE - - - - - - - - - - - - -	1.0 JRN 3.2 3.2 4.0 5.0 4.0 2.1 2.2 1.0 2.1 0.1 2.0 1.0 2.1 0.1 2.0 1.0 2.1 0.1 2.0 1.0 1.2 2.1 2.1 1.2 1.2 1.1 1.1	2 H 3 4 3 5 6 5 1 2 2 0 2 0 3 1 1 H 2 3 3 5 6 5 1 2 2 0 3 1 1 1 1 1 1 1 1 1 1 1 1 1	2 PE 2 4 2 0 6 5 4 1 0 0 4 0 3 0 0 R 0 2 2 4 2 0 6 5 4 1 0 0 4 0 0 0 8 0 0 0 0 0 0 0 0 0 0 0 0 0	2 ER 2 4 2 4 2 0 3 4 4 1 0 0 3 0 0 3 0 0 0 ER 0 2 2 2 2 2 2 2 2 4 2 0 3 4 4 1 0 0 0 0 0 0 0 0 0 0 0 0 0	2 BB 1 2 3 3 1 1 2 1 2 1 2 4 0 1 1 0 BB 0 2	3 <u>50</u> 4 3 4 5 5 2 2 1 1 4 3 1 1 1 4 5 2 2 3 3 3 5 5 2 2 3 3 5 5 2 3 3 4 5 5 2 2 3 3 5 5 5 5 5 5 5 5 5 5 5 5 5	0 HR 0 1 0 1 2 0 1 0 0 0 0 0 0 0 0 0 0 0 0 0	ERA 4.91 7.36 6.35 4.41 4.87 5.96 6.35 5.74 5.57 6.03 6.03 6.03 6.03 6.38 6.05 5.71 ERA 0.0 6.75	29 NP 56 62 76 82 80 47 60 15 34 34 29 52 5 5 35 35 37 NP 22 49
3/10 2023: Date 2/19 2/26 3/15 3/18 3/25 4/1 4/6 4/15 4/15 4/15 4/15 4/15 5/19 5/23 2024 Date 2/14 2/26 2/19 2/26 3/18 2/26 2/19 2/27 2/28 2	AUSTIN PEAY (W, 24-5 [7])	- ELT'S / - - - L L - - - - - - - - - - - - -	- <u>AUBU</u> - - - - - - - - - - - - -	1.0 JRN 3.2 3.2 4.0 5.0 4.0 2.1 2.2 1.0 2.1 2.0 3.0 1.0 2.1 2.0 3.0 1.2 0.1 2.1 IP 1.1 1.1 0.1	2 AP H 3 4 3 5 6 5 1 2 2 0 2 0 3 1 1 H 2 3 1 1 2 1 1 1 1 1 1 1 1 1 1 1 1 1	2 PE 2 4 2 0 6 5 4 1 0 0 4 0 3 0 0 R 0 2 0 0 0 0 0 0 0 0 0 0 0 0 0	2 ER 2 4 2 0 3 4 1 0 0 3 0 0 3 0 0 2 0 2 0 2 0 2 0 2 0 0 0 0 0 0 0 0 0 0 0 0 0	2 BB 1 2 3 3 1 1 2 1 2 1 2 4 0 1 1 0 BB 0 2 1 1 0	3 50 4 3 4 5 2 2 1 1 4 3 1 1 4 4 5 2 2 1 1 4 3 1 1 4 3 1 1 2 2 1 1 4 3 1 1 1 1 1 1 1 1 1 1 1 1 1	0 HR 0 1 0 1 2 0 1 0 0 0 0 0 0 0 0 0 0 0 0 0	18.00 ERA 4.91 7.36 6.35 4.41 4.87 5.96 6.75 6.84 6.35 5.74 5.57 6.09 6.03 6.38 6.05 5.71 ERA 0.0 6.75 6.00	29 56 62 76 82 80 47 60 15 34 29 52 5 35 35 35 37 NP 22 49 14
3/10 2023 Date 2/19 2/26 3/13 3/18 3/25 4/1 4/6 4/7 4/15 4/15 4/15 4/15 4/15 4/15 5/6 5/13 5/23 2024 Date 2/17 2/26 3/15 3/12	AUSTIN PEAY (W, 24-5 [7])	- <u>DEC</u> - - - - - - - - - - - - -	- QS - - - - - - - - - - - - - - - - - -	I.0 JRN 3.2 3.2 4.0 5.0 2.1 2.2 1.0 2.1 2.0 3.0 1.2 0.1 2.1 2.0 3.0 1.2 0.1 2.1 2.1 2.1 2.1 2.1 2.1 1.1 1.1 0.1 0.1 1.1 0.1 0.2	2 AP H 3 4 3 5 6 5 1 2 2 0 2 0 3 1 1 H 2 3 1 1 1 1 1 1 1 1 1 1 1 1 1	2 PE R 2 4 2 0 6 5 4 1 0 0 4 0 3 0 0 R 0 2 0 2 0 2 0 2 0 2 0 0 5 4 1 0 0 0 0 0 0 0 0 0 0 0 0 0	2 ER 2 4 2 0 3 4 4 1 0 0 3 0 0 0 ER 0 2 0 1	2 BB 1 2 3 3 1 2 1 2 1 2 4 0 1 1 0 BB 0 2 1 1 1 0 1 1 1 1 2 1 1 2 1 1 2 1 2 1 1 2 1 2 1 1 2 1 1 2 1 2 1 2 1 1 2 1 2 1 2 1 2 1 1 2 1 2 1 2 1 2 1 1 2 1 2 1 1 2 1 1 2 1 1 1 1 1 0 1 1 1 1 1 1 1 1 1 1 1 1 1	3 <u>50</u> 4 3 4 5 2 2 1 1 4 3 1 1 4 4 5 2 2 1 1 4 3 1 1 4 3 1 1 2 2 1 1 4 3 1 1 1 1 4 5 5 2 2 1 1 1 1 1 1 1 1 1 1 1 1 1	0 HR 0 1 1 0 1 2 0 1 0 0 0 0 0 0 0 0 0 0 0 0	18.00 ERA 4.91 7.36 6.35 4.41 4.87 5.96 6.75 6.84 6.35 5.77 6.09 6.03 6.38 6.05 5.71 ERA 0.00 6.75 6.00 7.36	29 56 62 76 82 80 47 60 15 34 29 52 5 35 35 35 37 7 22 49 14 16
3/10 2023- 2/19 2/26 3/13 3/18 3/25 4/1 4/6 4/17 4/15 4/13 5/6 5/13 5/5 5/13 5/19 5/23 2024- <u>Date</u> 2/17 2/24 3/8 3/15 3/15 3/15 3/15 3/15 3/15 3/15 3/16 3/15 3	AUSTIN PEAY (W, 24-5 [7])	- <u>DEC</u> - - - L L - - - - - S DEC - - - - - - - - - - - - -	- QS - - - - - - - - - - - - -	1.0 JRN 3.2 3.2 4.0 5.0 4.0 2.1 2.2 1.0 2.0 3.0 1.2 0.1 2.1 2.1 2.1 1.1 1.1 0.1 0.1 1.1 1.1 0.1 1.1 0.1 1.1 0.1 1.1 0.1 1.1 0.1 1.1 0.1 1.1 0.1 1.1 0.1 1.1 0.1 1.1 0.1 1.1 0.1 1.1 0.1 1.1 0.1 1.1 0.1 1.1 0.1 1.1 0.1 1.1 0.1 1.1 0.1 1.2 1.0 0.1 1.2 1.0 0.1 1.2 1.0 0.1 1.2 1.0 0.1 1.2 1.0 0.1 1.2 1.0 0.1 1.2 1.0 0.1 1.2 1.0 0.1 1.2 1.0 0.1 1.2 1.0 0.1 1.2 1.0 0.1 1.2 1.0 0.1 1.2 1.0 0.1 1.2 1.0 0.1 1.2 1.0 0.1 1.2 1.0 0.1 1.2 1.0 0.1 1.2 1.0 0.1 1.1 1.1 1.1 0.1 1.1 0.1 1.1 0.1 1.1 0.1 1.2 1.0 1.1 1.1 0.1 1.1 1.1 0.1 0.1	2 AP H 3 4 3 5 6 5 1 2 2 0 2 0 3 1 1 H 2 3 1 1 0 2 0 3 1 1 0 2 0 3 1 1 0 1 1 1 0 1 0 1 1 1 1 1 1 1 1 1 1 1 1 1	2 PE R 2 4 2 0 6 5 4 1 0 0 4 0 3 0 0 2 0 2 0 2 0 2 0 2 0 0 0 0 0 0 0 0 0 0 0 0 0	2 ER 2 4 2 0 3 4 4 1 0 0 3 0 0 0 ER 0 2 0 1 0	2 BB 1 2 3 3 1 1 2 1 2 1 2 4 0 1 1 0 BB 0 2 1 1 0	3 <u>50</u> 4 3 4 5 2 2 2 1 1 4 3 1 1 4 4 5 2 2 2 1 1 4 3 1 1 4 3 1 1 4 5 2 2 2 2 1 1 4 5 5 2 2 2 2 1 1 4 5 5 2 2 2 2 1 1 4 5 5 2 2 2 2 1 1 4 5 5 2 2 2 2 1 1 4 5 5 2 2 2 2 1 1 4 5 5 2 2 2 2 1 1 4 5 5 2 2 2 2 1 1 4 3 1 1 1 4 5 5 2 2 2 2 1 1 4 5 5 2 2 2 2 1 1 4 3 1 1 1 1 4 3 1 1 1 2 2 2 2 2 2 3 1 1 1 4 3 2 2 2 2 2 2 3 0 0 2 2 2 2 2 2 3 0 0 2 2 2 2 2 2 2 2 2 2 2 2 2	0 HR 0 1 1 0 1 2 0 1 0 0 0 0 0 0 0 0 0 0 0 0	ERA 4.91 7.36 6.35 4.41 4.87 5.96 6.75 6.84 6.35 5.76 6.09 6.03 6.38 6.05 5.71 ERA 0.0 6.75 6.00 7.36 5.79	29 56 62 76 82 80 15 34 47 60 15 34 34 29 52 535 37 77 82 49 22 49 14 16 19
3/10 2023 Date 2/19 2/26 3/5 3/11 3/18 3/25 4/1 4/15 4/17 4/15 5/6 5/13 5/23 2024 Date 2/17 2/24 3/15 3/15 3/15 3/19 5/23 2024 Date 4/13 3/18 3/19 5/25 3/2	AUSTIN PEAY (W, 24-5 [7])	- - - - - - - - - - - - - -	- QS - - - - - - - - - - - - - - - - - -	I.0 IP 3.2 3.2 3.2 4.0 2.1 2.2 1.0 2.0 3.0 1.0 2.0 3.0 1.2 0.1 2.1 2.0 3.0 1.2 0.1 2.1 1.2 0.1 2.1 1.1 0.1 0.1 1.1 0.2 1.0 1.2 1.0 1.2 1.0 1.2 1.0 1.2	2 AP H 3 4 3 5 6 5 1 2 2 0 2 0 3 1 1 0 0	2 PE R 2 4 2 0 6 5 4 1 0 0 4 0 3 0 0 R 0 2 0 2 0 0 0 0 0 0 0 0 0 0 0 0 0	2 ER 2 4 2 0 3 4 4 1 0 0 3 0 0 0 ER 0 2 0 1	2 BB 1 2 3 3 1 2 1 2 1 2 1 2 4 0 1 1 2 4 0 1 1 2 2 1 1 2 2 1 2 2 1 2 2 2 1 2 2 2 2 2 2 2 2 2 2 2 2 2	3 <u>50</u> 4 3 4 5 2 2 1 1 4 3 1 1 4 4 5 2 2 1 1 4 3 1 1 4 3 1 1 2 2 1 1 4 3 1 1 1 1 4 5 5 2 2 1 1 1 1 1 1 1 1 1 1 1 1 1	HR 0 1 0 1 0 1 0 0 0 0 0 0 0 0 0 0 0 0 0	ERA 4.91 7.36 6.35 4.41 4.87 5.96 6.35 5.74 5.57 6.84 6.35 5.74 5.57 6.03 6.03 6.03 6.03 6.05 5.71 ERA 0.0 6.75 6.00 7.36 5.79 4.26	NP 56 62 76 82 80 15 34 34 35 35 35 37 NP 22 49 14 19 20
3/10 2023- 2/19 2/26 3/13 3/18 3/25 4/1 4/6 4/17 4/15 4/13 5/6 5/13 5/5 5/13 5/19 5/23 2024- <u>Date</u> 2/17 2/24 3/8 3/15 3/15 3/15 3/15 3/15 3/15 3/15 3/16 3/15 3	AUSTIN PEAY (W, 24-5 [7])	- <u>DEC</u> - - - - - - - - - - - - -	- QS - - - - - - - - - - - - - - - - - -	1.0 JRN 3.2 3.2 4.0 5.0 4.0 2.1 2.2 1.0 2.0 3.0 1.2 0.1 2.1 2.1 2.1 1.1 1.1 0.1 0.1 1.1 1.1 0.1 1.1 0.1 1.1 0.1 1.1 0.1 1.1 0.1 1.1 0.1 1.1 0.1 1.1 0.1 1.1 0.1 1.1 0.1 1.1 0.1 1.1 0.1 1.1 0.1 1.1 0.1 1.1 0.1 1.1 0.1 1.1 0.1 1.1 0.1 1.2 1.0 0.1 1.2 1.0 0.1 1.2 1.0 0.1 1.2 1.0 0.1 1.2 1.0 0.1 1.2 1.0 0.1 1.2 1.0 0.1 1.2 1.0 0.1 1.2 1.0 0.1 1.2 1.0 0.1 1.2 1.0 0.1 1.2 1.0 0.1 1.2 1.0 0.1 1.2 1.0 0.1 1.2 1.0 0.1 1.2 1.0 0.1 1.2 1.0 0.1 1.2 1.0 0.1 1.1 1.1 1.1 0.1 1.1 0.1 1.1 0.1 1.1 0.1 1.2 1.0 1.1 1.1 0.1 1.1 1.1 0.1 0.1	2 AP H 3 4 3 5 6 5 1 2 2 0 2 0 3 1 1 0 0	2 PE R 2 4 2 0 6 5 4 1 0 0 4 0 3 0 0 R 0 2 0 2 0 0 0 0 0 0 0 0 0 0 0 0 0	2 ER 2 4 2 0 3 4 4 1 0 0 3 0 0 0 0 ER 0 2 0 1 0 0 0 0 0 0 0 0 0 0 0 0 0	2 BB 1 2 3 3 1 1 2 1 2 1 2 4 0 1 1 2 4 0 1 1 2 4 0 1 1 2 4 0 1 1 2 4 0 1 1 2 4 0 1 1 2 1 2 4 0 1 1 2 4 0 1 1 2 1 2 4 0 1 1 2 4 0 0 1 1 1 2 1 2 1 2 1 2 4 0 0 1 1 2 1 2 1 2 1 2 4 0 0 1 1 1 2 1 2 4 0 0 1 1 1 2 1 2 4 0 0 1 1 1 2 4 0 0 0 1 1 1 2 4 0 0 0 1 1 1 2 4 0 0 0 1 1 1 1 2 4 0 0 0 1 1 1 0 0 0 0 0 1 1 1 0 0 0 0 0 0 0 0 0 0 0 0 0	3 <u>50</u> 4 3 4 5 2 2 2 1 1 4 3 1 1 4 4 5 2 2 2 2 1 1 4 3 1 1 4 3 1 1 4 5 2 2 2 2 2 2 2 2 2 2 2 2 2	0 HR 0 1 1 0 1 2 0 1 0 0 0 0 0 0 0 0 0 0 0 0	ERA 4.91 7.36 6.35 4.41 4.87 5.96 6.75 6.84 6.35 5.76 6.09 6.03 6.38 6.05 5.71 ERA 0.0 6.75 6.00 7.36 5.79	29 56 62 76 82 80 15 34 47 60 15 34 34 29 52 535 37 77 82 49 22 49 14 16 19





🐴 🛛 2024 AUBURN BASEBALL GAME NOTES

5/7

3/17

3/26

4/3

4/9

4/27

5/7

5/12

*#1 LSU (W, 12-2 [8])

2024 - REDSHIRT SENIOR YEAR

2/25 vs. #10 Virginia (L, 4-6)

3/10 *AUSTIN PEAY (W, 24-5 [7])

3/19 *vs. South Alabama (W, 2-1)

*at UAB (W, 10-4)

4/16 GEORGIA TECH (W, 12-8)

at LSU (L, 2-3)

5/3 OLE MISS (L, 7-11)

at #8 Vanderbilt (L, 6-9)

*JAX STATE (W, 13-3 [7]

*ALABAMA STATE (L, 2-3)

at Georgia Tech (W, 7-2)

*at Missouri (W, 9-7)

5/13 *at Ole Miss (W, 13-5)

Date Opp (Res.)

2/18 EKU (W, 9-1)

3/2 UCONN (L, 4-8)

W - 5.0 5 2 1 2 4 1 4.37 90

- - 2.0 1 0 0 0 0 0 4.18 20

- - 3.0 1 1 1 1 6 0 3.00 48

- 2.0 4 2 2 0 4 0 5.40

0 0 0 5.84 17

0

1 5.12 60

- 4.0 6 2 2 0 5 1

- 2.2 2 2 1 2 2 1

- 0.2 2 2 2

- - 2.2544330

- - 5.0 3 0 0 0 4 0 - - 1.1 1 2 2 1 2 1

- 0.2 0 0 0 0 0 0 - 2.0 5 4 4 0 3 1

5 - 2.0 1 0 0 1 2 0

W - 5.0 4 0 0 2 4 0

ERA NP

5.00 59

4.63

6.14

5.00 66

5.40 30

5.59 13

6.25 39

5.46

5.88 31

5.12 72

4.70 50

46

60

74

8

DEC QS IP H R ER BB SO HR

-

-

-

-

4/21 at Mississippi State (L, 3-4 [8]) L - 0.2 2 1 1 1 0 0

-

2021 -	JOSEPH GONZAL FRESHMAN YEAR	EZ'S /	AUB	URN	AP	PE/	ARA	NCE	S			
Date	Opp (Res.)	DEC	QS	IP	Н	R	ER	BB	<u>S0</u>	HR	ERA	NP
2/20	PRESBYTERIAN (W, 6-1)	-	-	1.0	2	0	0	0	1	0	0.00	12
2/24	ALABAMA A&M (W, 33-0)	-	-	1.0	0	0	0	0	2	0	0.00	11
2/26	vs. #25 Oklahoma (L, 3-4 [10])	-	-	1.1	4	1	1	0	0	0	2.70	25
3/9	*at UAB (W, 6-5)	-	-	5.0	1	1	1	0	7	0	2.16	60
3/14	LITTLE ROCK (L, 6-12)	-	-	0.2	2	1	1	0	0	0	3.00	12
3/16	at Lipscomb (W, 9-7)	-	-	1.1	1	0	0	0	1	0	2.61	17
3/19	at #4 Ole Miss (L, 0-1)	L	-	1.0	1	1	1	0	0	1	3.18	16
3/27	*KENTUCKY (L, 4-6)	L	-	4.0	8	5	5	2	4	0	5.28	71
4/3	*at #1 Arkansas (L, 5-6 [10])	-	-	5.0	2	2	2	5	1	0	4.87	86
4/11	*#4 MISSISSIPPI STATE (L, 10-1	9) L	-	0.2	7	9	9	1	9	0	8.57	44
4/17	*at Alabama (L, 9-10)	-	-	1.1	4	З	З	0	0	0	9.27	29
4/21	JAX STATE (W, 8-7 [10])	-	-	3.1	З	0	0	0	З	0	8.06	55
4/25	#10 FLORIDA (W, 10-8 [7])	W	-	2.2	З	2	2	1	0	0	7.94	43
4/30	at #20 Georgia (W, 10-6 [14])	-	-	1.0	2	0	0	0	0	0	7.67	16
5/1	at #20 Georgia (W, 9-7)	-	-	2.2	З	2	2	0	З	1	7.59	29
5/7	LSU (L, 6-9)	-	-	3.1	З	1	1	0	4	0	7.13	51
5/12	at Samford (L, 1-6)	-	-	1.0	0	0	0	1	1	0	6.94	12
5/14	TEXAS A&M (W, 5-4)	-	-	1.0	0	0	0	0	0	0	6.75	9
5/16	TEXAS A&M (W, 8-5)	W	-	3.2	З	2	1	0	З	0	6.37	40
5/22	at Missouri (L, 6-7)	-	-	1.0	2	0	0	0	0	0	6.21	14
5/25	vs. #11 Ole Miss (L, 4-7)	-	-	0.1	0	0	0	0	0	0	6.17	3
2022 -	SOPHOMORE YEAR											
Date		DEC	OS	IP	н	R	ER	BB	SO	HR	ERA	NP
2/19	*vs. #12 Texas Tech (W, 2-1)	W	-	5.0	3	0	0	3	5	0	0.00	81
2/26	*YALE (W, 4-3)	-	-	3.0	7	3	3	0	2	0	3.38	47
3/5	*RHODE ISLAND-G1 (W, 16-0)	W	Х	6.2	5	0	0	1	8	0	1.84	89
3/13	*MIDDLE TENNESSEE-G1 (W, 10-	-7) -	-	1.0	0	0	0	1	0	0	1.72	12
3/29	JAX STATE (L, 2-5)	´-	-	1.2	0	0	0	0	0	0	1.56	13
4/2	*at #12 LSU (W, 6-4)	W	Х	6.0	9	3	3	2	1	0	2.31	92
, 4/10	*#12 VANDERBILT (W, 8-2)	W	Х	9.0	8	2	1	0	8	0	1.95	104
4/16	*at Mississippi State (W, 3-2)	W	Х	8.0	7	2	2	0	6	2	2.01	110
4/24	*SOUTH CAROLINA (W, 2-0)	W	Х	7.0	7	0	0	0	4	0	1.71	89
5/1	*at #1 Tennessee (L, 3-5)	L	-	7.1	7	5	5	1	2	2	2.30	91
5/7	*#3 ARKANSAS (L, 4-7)	L	-	2.2	9	5	5	0	0	1	2.98	53
5/21	*at Kentucky (L, 3-6)	-	-	5.0	3	0	0	2	3	0	2.74	79
6/4	*FLORIDA STATE (W, 21-7)	W	Х	6.0	4	3	3	3	4	0	2.90	96
6/12	*at #3 Oregon State (L, 3-4)	L	-	5.1	7	3	2	0	5	2	2.95	77
6/18	*vs. Ole Miss (L, 1-5)	L	-	5.0	7	4	4	1	7	1	3.22	73
2022 -	JUNIOR YEAR											
Date		DEC	QS	IP	н	R	ER	RR	SO	HR	ERA	NP
2/18	*INDIANA (W, 6-1)	W	-	5.0	2	0	0	0	1	0	0.00	41
	REDSHIRT JUNIOR YEAR	DEC	00			P					FD 4	
Date		DEC					ER				ERA	NP
2/17	*EKU (W, 6-1)	W	-	5.0		1	0	3	2	0	0.00	69
2/24	*vs. Wichita State (W, 19-8 [7])	w	-	4.0		3	3	2	2	1	3.00	70
3/2	*UCONN (L, 4-8)	L	-	0.2		6	6	1	0	1	8.38	30
3/17	*at #8 Vanderbilt (L, 6-9)	-	-	3.1		3	1	3	0	0	2.70	73
3/23	*#1 ARKANSAS (W, 8-6)		-	3.2				2	3		7.56	68
3/30			-	2.2				2			7.91	72
4/7		-	-	2.0				1			9.28	48
4/16	*GEORGIA TECH (W, 12-8)	-	-	3.2				2			9.72	66
5/7	at Georgia Tech (W, 7-2)	-	-	2.0	1	1	1	1	0	1	9.33	28
	GRIFFIN GRAV	ES' AL	JBUI	RN A	PP	EAI	RAN	CES				
	FRESHMAN YEAR					-			~ ~			
	Opp (Res.)										ERA 0.00	
//20	UAB (W. 7-2)	1/1/	-	2.0	1	- E		- n	7		11 00	26

Date	Opp (Res.)	DEC	ŲS	IP	н	R	ER	BB	50	HR	ERA	INP
2/20	UAB (W, 7-2)	W	-	2.0	1	0	0	0	2	0	0.00	26
2/27	SAMFORD (W, 12-3)	-	-	0.1	1	2	1	2	0	0	3.86	22
3/6	AIR FORCE (W, 8-4)	-	-	0.2	2	0	0	1	2	0	3.00	22
4/13	#8 KENTUCKY (L, 8-13)	-	-	1.1	1	2	2	2	3	1	6.23	28
4/19	at Mississippi State (L, 1-8)	-	-	0.0	2	3	З	1	0	0	12.46	12

CHRISTIAN HERBERHOLZ'S AUBURN APPEARANCES 2023 - REDSHIRT JUNIOR YEAR

2023 -	REDSHIRT JUNIUR YEAR											
Date	Opp (Res.)	DEC	QS	IP	Н	R	ER	BB	S0	HR	ERA	NP
2/19	INDIANA (L, 2-11)	-	-	1.1	З	З	З	1	2	0	20.25	39
2/25	*USC (W, 12-6)	-	-	4.0	5	З	2	1	4	1	8.44	68
3/4	*LIPSCOMB (W, 12-11)	-	-	3.0	6	4	4	1	2	2	9.72	60
3/8	at Jacksonville State (W, 6-3)	-	-	0.1	1	1	0	0	1	0	9.35	13
3/11	*SOUTHEASTERN (L, 7-8)	L	-	3.0	6	З	З	1	3	0	9.26	65
3/18	at #3 Arkansas (L, 3-9)	-	-	2.0	0	0	0	0	3	0	7.90	25
3/23	GEORGIA (W, 7-6 [11])	-	-	3.0	2	1	1	0	0	0	7.02	25
3/25	GEORGIA L, 7-24 [8])	-	-	2.0	2	2	1	1	2	0	6.75	25
4/1	at #2 Florida (L, 5-12)	-	-	2.0	5	0	0	1	3	0	6.10	33
4/4	at UAB (L, 5-6)	L	-	2.1	4	2	2	2	1	0	6.26	32
4/7	TEXAS A&M (W, 10-9)	-	-	2.1	2	2	2	3	1	1	6.39	47
4/11	at Georgia Tech (L, 8-12 [10])	-	-	2.0	0	0	0	1	1	0	5.93	32
4/16	*at Alabama (L, 1-6)	L	-	4.0	3	2	2	3	4	0	5.74	55
4/22	*MISS STATE (L, 10-11)	-	-	5.0	З	0	0	1	4	0	4.95	78
4/29	at #2 South Carolina (W, 9-5)	-	-	4.0	З	1	1	4	6	0	4.69	92
	AuburnBaseball											

AuburnBaseba
AuburnTigers

	- FRESHMAN YEAR Opp (Res.)	DEC	QS	IP	н	R	ER	BB	SO	HR	ERA
3/1	FLORIDA A&M (W, 18-8)	-	-	0.0			4	1			99.00
3/11	SOUTHEASTERN (L, 7-8)	-	-	1.0	1	0	0	0	1	0	36.00
3/25	GEORGIA (L, 7-24 [8])	-	-	0.0	4	7	7	1	0	0	99.00
4/30	at #2 South Carolina (L, 7-8)	-	-	1.1	2	0	0	0	1	0	42.43
5/20	MISSOURI (W, 9-7)	-	-	0.2	1	1	1	0	1	0	36.00
	- SOPHMORE YEAR										
	Opp (Res.)	DEC									ERA
	SAMFORD (W, 12-3)	-	-	1.0			0	0	1		0.00
	AUSTIN PEAY (L, 6-15)	-	-	0.1			3	2			20.25
	GEORGIA TECH (W, 12-8)	-	-	1.0				0		-	11.57
	at Georgia Tech (W, 7-2)	-	-	2.0			0	1			
5/12	at Missouri (W, 9-7)	-	-	1.0	5	5	3	0	1	0	10.12
עכטכ	KONNER KEPLIN - FRESHMAN YEAR	GER'S	AUE	URN	I AI	PPI	AR	ANC	ES		
	Opp (Res.)	DEC	ns	ID	ц	D	FD	BB	s٥	μр	ERA
	vs. Wichita State (W, 19-8 [7])	-	-	0.2				0	0		40.50
3/9	AUSTIN PEAY (L, 6-15)	-	-	0.2			0	3	0		20.25
5,5										0	20.25
2024 -	CONNER McBRI - FRESHMAN YEAR	DE'S A	UBU	IRN /	APF	PE/	RA	NCE:	<u>s</u>		
Date	Opp (Res.)	DEC	QS	IP	Н	R	ER	BB	S0	HR	ERA
2/20	*UAB (W, 7-2)	-	-	3.2	2	1	1	2	4	0	2.45
2/27	*SAMFORD (W, 12-3)	W	-	5.0	2	1	1	0	5	0	2.08
3/6	*AIR FORCE (W, 8-4)	W	-	5.0	7	2	2	0	4	1	2.63
3/12	*vs. Troy (W, 8-2)	W	-	5.0	1	1	1	2	2	1	2.41
3/21	*#1 ARKANSAS (L, 0-1)	L	-	4.0	4	1	1	2	4	1	2.25
3/28	*at #4 Texas A&M (L, 7-9)	-	-	3.0	6	6	6	2	З	2	4.21
4/6	*#4 TENNESSEE (L, 2-12 [7])	L	-	1.2	4	5	5	2	2	1	5.60
4/12	#8 KENTUCKY (L, 1-9)	-	-	4.2	4	2	2	2		1	5.34
4/19	at Mississippi State (L, 1-8)	-	-	1.1				4			5.40
4/27		L	-	0.2			1	1			5.56
5/5	OLE MISS (W, 10-9)	-	-	1.1	2	3	3	1	0	0	6.11
2022		HY'S A	UBU	IRN /	APF	PE/	RA	NCE	<u>5</u>		
	<u>- FRESHMAN YEAR</u> Opp (Res.)	DEC	nc	п	ц	п	ED	DD	c۵	υп	ERA
	INDIANA (L, 2-11)	DEC	-	0.2			0	0	0		0.00
2/26	USC (T, 12-12)	_	_	1.1			0	1			0.00
3/5	LIPSCOMB (W.4-3)	_	_	1.2			1	0	0		2.45
3/11	SOUTHEASTERN (L, 3-8)	-	-				0	0			2.08
	vs. South Alabama (W, 6-5)	-	-	2.0			2	1		1	
4/2	at #2 Florida (L, 8-17)	-	-	1.0			5	2			
4/7	TEXAS A&M (L, 6-12)	-	-	3.0			4	1			10.45
'	at Alabama (L, 1-6)	-	-	0.2			1	1			10.64
4/18	SAMFORD (W, 13-3 [8])	W	-	3.1			3	0			10.05
4/23	*TROY (L, 7-8)	-	-	2.0			5	2			11.57
5/5	#1 LSU (L, 0-3)	-	-	1.0	0	0	0	0	2	0	10.90
5/13	at Ole Miss (W,13-5)	-	-	0.2	1	1	1	0	0	1	11.00
<u> 2024 -</u>	- SOPHOMORE YEAR										
Date	Opp (Res.)	DEC	QS	IP	Н	R	ER	BB	SO	HR	ERA
2/20	UAB (W, 7-2)	-	-	0.1	1	0	0	0	1	0	0.00
	vs. Wichita State (W, 19-8 [7])	-	-	1.0	1	0	0	1	1	0	0.00
2/24	UCONN (L, 4-8)	-	-	1.0		0	0	0	1	0	0.00
3/2	AUSTIN PEAY (L, 6-15)	-	-	0.1		1	1	2	0	0	3.37
3/2 3/9		-	-	1.0		2	2	1	1		7.36
3/2 3/9 3/15	at #8 Vanderbilt (L, 1-11)		-	2.0		0	0	0	2	0	4.76
3/2 3/9 3/15 4/3	at UAB (W, 10-4)	-		10	1	1	0	1	1		4.05
3/2 3/9 3/15 4/3 4/9	at UAB (W, 10-4) ALABAMA STATE (L, 2-3)	-	-			1	1	0			
3/2 3/9 3/15 4/3 4/9 4/16	at UAB (W, 10-4) ALABAMA STATE (L, 2-3) GEORGIA TECH (W, 12-8)	- W	-	1.0					2	1	4.70
3/2 3/9 3/15 4/3	at UAB (W, 10-4) ALABAMA STATE (L, 2-3)						0	2	2	1 0	4.70 3.72

4/26	at LSU (L, 0-5)	-	-	1.0	1	0	0	1	0	0	3.37	16	4/7
5/3	OLE MISS (L, 7-11)	-	-	2.0		1	1	0	1	0	3.55	27	4/13
5/7	at Georgia Tech (W, 7-2)	-	-	1.0		1	1	0	2	0	3.95	25	4/23
5/12	at Missouri (W, 9-7)	-	-	2.0	2	1	1	0	2	1	4.02	23	4/27
	CARSON MYER	ς' Δι		ΝΔΙ	וסס	- 10	ΔΝ	res					5/5
2024 -	JUNIOR YEAR												
Date		DEC	QS	IP	Н	R	ER	BB	SO	HR	ERA	NP	2024 -
2/18	*EKU (W, 9-1)	W	Х	6.0	2	0	0	1	8	0	0.00	75	Date
2/24	*vs. #10 Virginia (L, 4-6)	L	-	4.1	З	2	2	З	2	0	1.74	82	2/20
3/3	*UCONN (W, 8-2)	-	-	4.0	3	1	1	4	0	1	1.88	60	2/27
3/9	*AUSTIN PEAY (L, 6-15)	L	-	3.0		4	4	0	3	2	3.63	56	3/6
3/16	*at #8 Vanderbilt (L, 5-13)	L	-	3.1		4	4	2	2	1	4.79	69	3/9
3/23	#1 ARKANSAS (W, 8-6)	-	-	1.2	2	1	1	2	1	0	4.84	40	3/16
3/30	at #4 Texas A&M (L, 9-10 [12])	-	-	2.1	3	1	1	1	2	0	4.74	49	3/19
4/5	#4 TENNESSEE (W, 9-5)	w	-	3.2		0	0	3	4	0	4.13	63	3/26
4/11	#8 KENTCUKY (L, 5-6)	L -	-	4.1		2	2 1	2 1	2	1	4.13	72	3/28
4/21 4/28	*at Mississippi State (L, 3-4 [8]) *at LSU (W, 7-5)	-		6.0 4.0		1 4	4	1	5 1	0 1	3.72 4.22	89 72	4/5
4/20 5/5	*OLE MISS (W, 10-9)	-	-	4.0 0.2		5	5	2	0	2	5.19	28	4/11
5/11	at Missouri (W, 12-2 [8])	S	-	3.0	2	1	1	3	4	0	5.05	55	4/26
57.11		5		5.0	-			5		Ũ	5.05	55	5/3
	DREW NELSON	'S AL	IBUR	N A	PPE	AR	RAN	CES					5/10
<u> 2023 -</u>	FRESHMAN YEAR												
Date	Opp (Res.)	DEC	QS									NP	
2/19	*INDIANA (L, 2-11)	L	-	0.2		4	4	3	0		54.00	32	
2/26	USC (T, 12-12)	-	-	1.2			4	0	1		30.86	26	
3/11	SOUTHEASTERN (L, 7-8)	-	-	2.2			1	1	3	0	16.20	43	
3/17 3/21	at #3 Arkansas (L, 2-7) *vs. South Alabama (W, 6-5)	w	-	1.2 4.0			0 0	1 1	5 2	0 0	12.15 7.59	30 65	
3/28	*NORTH ALABAMA (W, 14-1 [7])		x	7.0		1	1	1	7	0	5.09	93	
4/2	at #2 Florida (L, 8-17)	L	-	1.0			3	3	1	0	6.27	29	
4/6	TEXAS A&M (L, 5-9)	-	-	0.2			0	0	1	0	6.05	9	
4/7	TEXAS A&M (L, 6-12)	-	-	2.1			0	3	2	0	5.40	39	
4/15	*at Alabama (L, 2-4)	L	-	1.0			3	3	1	0	6.35	38	
4/18	SAMFORD (W, 13-3 [8])	-	-	1.2	1	0	0	0	1	0	5.92	23	
4/22	MISS STATE (L, 10-11)	-	-	1.0	1	2	2	2	1	1	6.39	19	
4/23	TROY (L, 7-8)	-	-	0.2		1	1	1	0	0	6.58	14	
4/30	*at #2 South Carolina (L, 7-8)	-	-	0.0		1	1	0	0	0	6.92	3	
5/7	#1 LSU (W, 12-2 [8])	S	-	3.0			0	0	3	0	6.21	40	
5/13	at Ole Miss (W,13-5)	W		2.0			0	0	1	0	5.81	27	
5/20	*MISSOURI (W, 9-7)	-	-	0.2			3	1	2	1	6.54	27	
5/24	vs. Vanderbilt (L, 4-6)	-	-	1.0	Z	U	0	0	1	0	6.34	19	
2024 -	SOPHOMORE YEAR												
Date	Opp (Res.)	DEC	OS	IP	н	R	ER	BB	SO	HR	ERA	NP	
3/10	AUSTIN PEAY (W, 24-5 [7])	-	-	0.2			0	1	1	0	0.00	22	
4/16	GEORGIA TECH (W, 12-8)	-	-	1.0	1	0	0	0	2	0	0.00	15	
5/3	OLE MISS (L, 7-11)	-	-	0.1	0	0	0	1	1	0	0.00	9	
2024		'S Al	JBU	RN A	PP	EAF	RAN	CES					
	FRESHMAN YEAR Opp (Res.)		ns	ю	н	D	FD	BB	s٥	μр	ERA	NP	
3/9	AUSTIN PEAY (L, 6-15)	-	-	1.0			0	1	2	0	0.00	26	
3/19	vs. South Alabama (W, 2-1)	-	-	3.0		1	1	0	4	1	2.25	37	
3/26	JAX STATE (W, 13-3 [7]	-	-		2		0	1	3	0	1.80	30	
3/29	at #4 Texas A&M (L, 8-12)	-	-	1.1			2	0	2	2	4.26	46	
4/3	at UAB (W, 10-4)	-	-	1.1	0	0	0	0	2	0	3.52	21	
4/7	#4 TENNESSEE (L, 5-19 [7])	-	-	1.2	4	З	3	0	2	2	5.79	32	
4/13	#8 KENTUCKY (L, 8-13)	-	-	1.2	1	1	1	1	2	0	5.73	30	
		c			Dr			EC					
2024 -	BEN SCHORR' REDSHIRT JUNIOR YEAR	J AUI	JUR	N AP	- 5/	AR/	ANU	<u>23</u>					
Date	Opp (Res.)	DEC	05	IP	н	R	ER	BB	so	HR	ERA	NP	
3/10	AUSTIN PEAY (W, 24-5 [7])	-	-	0.1			0	0	1	0	0.00	3	
3/29	at #4 Texas A&M (L, 8-12)	-	-	0.2			0	0	0	0	0.00	5	
3/30	at #4 Texas A&M (L, 9-10 [12])	L	-	1.1			1	0	1	0	3.86	20	
4/6	#4 TENNESSEE (L, 2-12 [7])	-	-	0.1	0	0	0	0	0	0	3.37	5	
4/7	#4 TENNESSEE (L, 5-19 [7])	-	-	0.1			0	0	0	0	3.00	5	
4/12	#8 KENTUCKY (L, 1-9)	-	-	0.1			1	0	0	1	5.40	11	
4/13	#8 KENtUCKY (L, 8-13)	-	-	0.1			2	1	0	1	9.82	19	
5/7	at Georgia Tech (W, 7-2)	W	-	2.0			0	2	0	0	6.35	27	
5/12	at Missouri (W, 9-7)	-	-	1.0	2	1	1	0	0	0	6.75	12	
	CAM TILLY'S	AUB	JRN	APP	EA	RA	NCE	s					
<u> 202</u> 4 -	FRESHMAN YEAR												
Date	Opp (Res.)	DEC	QS	IP	Н	R	ER	BB	SO	HR	ERA	NP	
2/16	EKU (W, 17-6 [7])	-	-	1.0	2	1	1	0	0	0	9.00	10	
2/20	UAB (W, 7-2)	-	-	1.0			0	0	1	0	4.50	7	
2/23	vs. #18 Iowa (W, 7-5)	W	-	2.0			0	0	3	0	2.25	29	
3/3		W	-	4.0		1	1	1	2	0	2.25	49	
3/10	AUSTIN PEAY (W, 24-5 [7])	W	-	2.1		1	1	0	1	0	2.61	37	
3/16	at #8 Vanderbilt (L, 5-13)	-	-	1.2		7	7	3	2	0	7.50	49 45	
3/21 3/29	#1 ARKANSAS (I, 0-1) at #4 Texas A&M (L, 8-12)	-	-	2.2 0.1			0 3	1 1	2 0	0 1	6.14 7.80	45 21	
3/29 3/30	at #4 Texas A&M (L, 8-12) at #4 Texas A&M (L, 9-10 [12])	-	-	0.1 1.0			3	2	2	0	7.80	21	
	AuburnBaseball			1.0	J	0	0	2	2	0	1.1	ر ے	45
	- AUVUIIIDASEUdii												10

1/7	#4 TENNESSEE (L, 5-19 [7])	-	-	1.0 1	0	0	1	2	0	6.88	31	
1/13	#8 KENTUCKY (L, 8-13)	-	-	0.2 2	4	4	2	0	0	8.66	26	
1/23	FLORIDA A&M (W, 11-1 [7])	-	-	2.0 0	0	0	0	4	0	7.78	23	
1/27	at LSU (L, 2-3)	-	-	3.0 2	0	0	2	7	0	6.75	57	
5/5	OLE MISS (W, 10-9)	-	-	1.2 0	0	0	1	1	0	6.29	21	

@AUBURNBASEBALL

DYLAN WATTS' AUBURN APPEARANCES


<u> 2024 -</u>	SOPHOMORE YEAR											
Date	Opp (Res.)	DEC	QS	IP	Н	R	ER	BB	SO	HR	ERA	NP
2/20	UAB (W, 7-2)	-	-	1.0	2	1	1	1	0	0	9.00	16
2/27	SAMFORD (W, 12-3)	-	-	1.2	0	0	0	0	1	0	3.38	19
3/6	AIR FORCE (W, 8-4)	-	-	1.0	1	1	1	0	2	0	4.91	22
3/9	AUSTIN PEAY (L, 6-15)	-	-	2.1	6	3	0	0	4	0	3.00	45
3/16	at #8 Vanderbilt (L, 5-13)	-	-	2.1	4	2	2	0	2	0	4.32	38
3/19	vs. South Alabama (W, 2-1)	S	-	1.0	1	0	0	0	1	0	3.86	12
3/26	JAX STATE (W, 13-3 [7]	-	-	1.0	0	0	0	0	2	0	3.48	15
3/28	at #4 Texas A&M (L, 7-9)	-	-	2.2	1	0	0	0	3	0	2.77	31
4/5	*#4 TENNESSEE (W, 9-5)	-	-	1.1	6	5	5	0	3	2	5.65	30
4/11	*#8 KENTUCKY (L, 5-6)	-	-	2.1	5	4	2	1	1	0	5.94	63
4/19	*at Mississippi State (L, 1-8)	L	-	4.0	5	2	2	1	1	1	5.66	45
4/26	*at LSU (L, 0-5)	L	-	5.2	З	2	2	0	9	2	5.13	80
5/3	*OLE MISS (L, 7-11)	L	-	3.0	6	5	5	1	2	2	6.14	54
5/10	at Missouri (L, 11-12)	-	-	0.2	2	3	1	2	1	0	6.30	40



SUPERLATIVES AND MISCELLANEOUS NOTES

STARTS BY POSITION				2024 AUBURN & OPPONENT I		STARTS BY ORD	ER
				2024 AOBORN & OFFONENT			
STARTING PITCHE			TEAM BATTING	AUBURN	OPPONENT	Cooper Weiss 29	13-16
Chase Allsup	10	6-4	Runs in a game	24, vs. APSU [7] (3/10)	19, Tennessee (4/7)	Mason Maners 9 Chris Stanfield 9	4-5 5-4 3-0
Carson Myers Joseph Gonzalez	8 8	4-4 5-3	Runs in an inning	8, three times	7, Tennessee [2nd] (4/7)	Javon Hernandez 3	3-0
Conner McBride	o 7	5-3 4-3	Most Hits in a game	17, two times	17, Vandy (3/16-17)	2ND SPOT	
Christian Herberho		5-1	Fewest Hits in a game	2, two times	2, Florida A&M (4/23)	Ike Irish 29 Cooper Weiss 8 Mason Maners 5	14-15 3-5
Tanner Bauman	5	0-5	Hits in an inning	7, at UAB [8th] (4/3)	6, Missouri [8th] (5/12)	Mason Maners 5	4-1 2-1 2-0 0-2 0-1
Dylan Watts	5	1-4	2B in a game	7, vs. APSU (3/10)	6, Tennessee (4/7)	Christian Hall 3	2-1
Will Cannon	1	0-1	3B in a game	2, two times	1, five times	Deric Fabian 2 Cooper McMurray 2 Kaleh Freeman 1	0-2
will califion	'	01	HR in a game	4, three times	6, three times	Kaleb Freeman 1	0-1
CATCHER			SB in a game	6, vs. EKU (2/18)	6, UConn (3/2-Gm 2)	3RD SPOT	
lke Irish	24	15-9	LOB in a game	14, three times	15, two times	Bobby Peirce 17	10-7
Carter Wright	14	8-6	K in a game	17, vs. Arkansas (3/21)	14, two times	Cooper McMurray 13	3-10 8-4
Cale Stricklin	12	2-10	BB in a game	16, vs. WSU (2/24)	9, two times	Bobby Peirce 17 Cooper McMurray 13 Ike Irish 12 Carter Wright 4 Cooper Weiss 2	8-4 3-1 1-1
			TEAM DITCUINC		ODDONENT	Deric Fabian 1	0-1
FIRST BASE	49	25-43	TEAM PITCHING	AUBURN 14, two times	OPPONENT 17, Arkansas (3/21)	Gavin Miller 1	0-1
Cooper McMurray Gavin Miller	49 1	25-43 0-1	K in a game	-		CLEANUP Cooper McMurray 27	10 11
Gavin Miller	I	U-1	BB in a game Pitchers used	9, three times	16, WSU (2/24)	Cooper McMurray 27 Cade Belyeu 5 Gavin Miller 5	16-11 2-3
SECOND BASE				8, at Texas A&M (3/30)	9, two times	Gavin Miller 5	2-3 2-3 4-1 1-1
	25	17 17	Total Quality Starts	4	9	Bobby Peirce 5 Christian Hall 2	4-1 1-1
Javon Hernandez Caden Green	25 16	13-12 8-8				Chris Stanfield 2	0-2
Caden Green Deric Fabian	16 8	8-8 4-4	TEAM FIELDING	AUBURN	OPPONENT	Carter Wright 2	1-1 0-1
Eric Guevara	8	4-4 0-1	Errors in a game	7, vs. APSU (3/9)	3, two times	Mason Maners 1 Cale Stricklin 1	0-1
LIIC UUEVAIA	I	0-1	DP turned in a game	3, two times	2, three times	5TH SPOT	
THIRD BASE						Chris Stanfield 12	4-8
Deric Fabian	24	12-12	IND. BATTING	AUBURN	OPPONENT	Chris Stanfield 12 Deric Fabian 9 Cooper McMurray 7	4-8 6-3 6-1
Eric Guevara	14	6-8	Hits in a game	4, four times	4, five times	Cade Belveu 5	2-3
Gavin Miller	8	5-3	Runs in a game	4, three times	4, three times	Christian'Hall 3	2-3 1-2 1-2 0-2 2-0 1-1
Caden Green	4	2-2	2B in a game	3, McMurray vs. APSU (3/10)	2, four times	Bobby Peirce 3 Mason Maners 2	0-2
			3B in a game	1, 10 times	1, five times	Gavin Miller 2	2-0
SHORTSTOP			HR in a game	2, three times	2, six times	Cooper Weiss 2 Carter Wright 2	1-1 2-0
Cooper Weiss	49	24-25	RBI in a game	6, McMurray vs. WSU (2/24)	7, Stark [UT] (4/7)	Kaleb Freeman 1	2-0 0-1
Caden Green	1	1-0	XBH in a game	4, McMurray vs. APSU (3/10)	3, two times	Javon Hernandez 1 Ike Irish 1	0-1 0-1
			SB in a game	4, Weiss two times	3, Tammaro [UConn] (3/2-Gm 2)		0-1
LEFT FIELD			BB in a game	4, Weiss vs. Samford (2/27)	3, seven times	<u>6TH SPOT</u> Christian Hall 10	6-1
Mason Maners	38	21-17	HBP in a game	2, seven times	2, three times	Christian Hall 10 Chris Stanfield 8 Mason Maners 6 Carter Wright 5 Cade Belveu 6	5-3
Cade Belyeu	8	4-4	K in a game	4, five times	4, Bargo [UT] (4/5)	Mason Maners 6	3-3
Kaleb Freeman	З	0-3	Hitting Streak	16, Irish (3/9-4/5)	3, 40 times	Carter Wright 5 Cade Belyeu 6	2-3 2-4
Bobby Peirce	1	0-1	Consec. G w/HR	4, Irish (3/23-29)	3. four times	Caden Green 3	2-1
				, - , ,	-,	Cooper Weiss 3 Javon Hernandez 2	6-4 5-3 2-3 2-4 2-1 1-2 1-1
CENTER FIELD			IND. PITCHING	AUBURN		Gavin Miller 2	0-2
Chris Stanfield	47	23-24	K by a starter	9, two times	12, Smith [ARK] (3/21)	Deric Fabian 1 Kaleb Freeman 1	0-1 1-0
Cade Belyeu	2	1-1	K by a reliever	9, Allsup vs. Ole Miss (5/5)	6, two times	Eric Guevara 1	1-0 1-0
			BB by a starter	4, Myers vs. UConn (3/3)	5, three times	Bobby Peirce 1 Cale Stricklin 1	1-0 0-1
RIGHT FIELD			BB by a reliever	4, McBride at MSU (4/19)	4, Lawson [EKU] (2/16)		0-1
Bobby Peirce	27	16-11	'	6.0, four times	7.0, five times	7TH SPOT	7 /
Cade Belyeu	13	4-9	IP by a starter IP by a reliever		5.1, Van Emon [Uconn] (3/2-Gm 2)	Chris Stanfield 11 Mason Maners 7	7-4 3-4
lke Irish	7	2-5	ie by a reliever	4.2, two times	5.1, Vali Ellion [Uconn] (3/2-GM 2)	Deric Fabian 5	1-4
Kaleb Freeman	2	2-0				Cade Belyeu 4 Caden Green 4	2-2
Cole Edwards	1	1-0	MISCELLANEOUS			Kaleb Freeman 3	1-4 2-2 2-2 1-2 2-1 3-0 1-2 0-2 1-0 1-0 1-0
			Biggest comeback win	5, vs. Ole Miss (5/5)		Christian Hall 3	2-1
DESIGNATED HITT			Biggest blown lead loss	7, vs. Kentucky (4/13)		Carter Wright 3	1-2
Christian Hall	25	14-11	Largest margin of victory			Cooper Weiss 3 Carter Wright 3 Eric Guevara 2 Cole Edwards 1	0-2
lke Irish	11	5-6	Largest margin of defeat			Javon Hernandez 1	1-0 1-0
Gavin Miller	6	2-4	Longest game, Time	4:46, at Texas A&M (3/30)		Javon Hernandez 1 Gavin Miller 1	į-ŏ
Carter Wright	3	1-2	Longest game, Time (9 in			Bobby Peirce 1 Cale Stricklin 1	0-1 0-1
Cole Edwards	2	2-0	Shortest game, Time (9 i	nn) 2:11, vs. UConn (3/2 - Gm 1)			0.1
Mason Maners	2	1-1	Longest game, Innings	12, at Texas A&M (3/30)		8TH SPOT	د ہ
Kaleb Freeman	1	0-1	Largest crowd, Home	5,566, vs. Tennessee (4/6)		Mason Maners 10 Eric Guevara 7 Deric Fabian 6 Chris Stanfield 5 Caden Green 4	8-2 3-4
			Largest crowd, Road	13,357, at Miss. State (4/19)		Deric Fabian 6	2-4
			Largest crowd, Neutral	6,138, vs. Troy (3/12)		Chris Stanfield 5 Caden Green 4	2-3 1-7
				/ / /		Christian Hall 4	3-1
						Cade Belyeu 3 Gavin Miller 3 Cole Edwards 2	2-4 2-3 1-3 3-1 1-2 1-2 2-0
						Cole Edwards 2	2-0
						Javon Hernandez 2 Cale Stricklin 2	1-1 1-1
						Bobby Peirce 1	0-1
						Carter Wright 1	Ŭ-1
						9TH SPOT	
						9TH SPOT Javon Hernandez 16	7-9
						Caden Green 10	6-4
						Deric Fahian	5-3
						Deric Fabian 8 Cale Stricklin 7	5-3 1-6
						Deric Fabian 8 Cale Stricklin 7	5-3 1-6 2-3
						Deric Fabian 8 Cale Stricklin 7 Eric Guevara 5 Cooper Weiss 2 Gavin Miller 1 Chris Stanfield 1	7-9 6-4 5-3 1-6 2-3 2-0 1-0 1-0

AuburnBaseball AuburnTigers



PITCHING NOTES

2024 BULLPEN BY NU	JMBERS
Total App	162
Saves/Opp	8/11
IR/IRS	121/45
BA Against	.281
ERA	5.62
SAV	ES/OPP
John Armstrong	2/2
Will Cannon	1/2
Parker Carlson	1/3
Christian Herberholz	2/2

Carson Myers

1/1

Dylan Watts	1/1
INHERITED RUNNERS/S	CORED
Chase Allsup	1/0
John Armstrong	17/7
Tanner Bauman	15/2
Will Cannon	5/1
Parker Carlson	27/10
Zach Crotchfet	5/3
Griffin Graves	2/2
Christian Herberholz	5/4
Konner Keplinger	2/0
Hayden Murphy	5/3
Carson Myers	4/2
Drew Nelson	4/2
Alex Petrovic	4/3
Ben Schorr	9/2
Cam Tilly	4/1
Dylan Watts	12/3

1ST BATTER FACED/R	ETIRED
Chase Allsup	2/1
John Armstrong	18/11
Tanner Bauman	14/12
Will Cannon	14/9
Parker Carlson	20/15
Konner Copeland	1/1
Zach Crotchfelt	7/2
Joseph Gonzalez	1/0
Griffin Graves	5/2
Christian Herberholz	9/4
Konner Keplinger	2/2
Cameron Keshock	5/4
Conner McBride	4/3
Hayden Murphy	13/7
Carson Myers	5/3
Drew Nelson	3/1
Alex Petrovic	7/4
Ben Schorr	9/5
Cam Tilly	14/10
Dylan Watts	9/6

REL	EF ERA
Drew Nelson	0.00
Carson Myers	3.00
Dylan Watts	3.29
John Armstrong	3.74
Hayden Murphy	4.02
Parker Carlson	4.56
Chase Allsup	4.82
Alex Petrovic	5.73
Will Cannon	5.89
Tanner Bauman	6.00
Zach Crotchfelt	6.14
Cam Tilly	6.29
Ben Schorr	6.75
Christian Herberholz	7.71
Conner McBride	7.88
Cameron Keshock	10.12
Griffin Graves	12.46
Konner Copeland	18.00
Konner Keplinger	20.25
Joseph Gonzalez	22.50

2024 Auburn Baseball Team Game-by-Game for Auburn (as of May 12, 2024) Pitching (All games)

Date	Opponent	ip	h	г	er	bb	SO	2b	3b	hr	wp	bk	hbp	dp	ibb	score	w-l	SV	era
Feb 16	EKU	7.0	7	6	4	0	6	1	0	2	1	0	0	1	0	17-6	1-0	0	5.14
Feb 17	EKU	9.0	4	1	0	6	9	2	0	0	1	0	2	3	0	6-1	2-0	0	2.25
Feb 18	EKU	9.0	3	1	1	2	14	0	1	0	0	0	0	0	0	9-1	3-0	1	1.80
Feb 20	UAB	9.0	6	2	2	3	11	0	0	0	0	0	1	0	0	7-2	4-0	1	1.85
Feb 23	vs lowa	9.0	9	5	5	3	12	1	1	1	1	0	1	0	0	7-5	5-0	1	2.51
Feb 24	vs Wichita State	7.0	10	8	8	5	6	2	0	1	3	0	5	1	0	19-8	6-0	1	3.60
Feb 25	vs Virginia	9.0	11	6	6	3	8	3	0	0	1	0	2	0	0	4-6	6-1	1	3.97
Feb 27	SAMFORD	9.0	4	3	2	2	7	1	0	0	1	0	0	0	0	12-3	7-1	1	3.71
Mar 02	UCONN	9.0	6	1	1	3	8	2	0	1	1	0	1	2	0	8-1	8-1	2	3.39
Mar 02	UCONN	9.0	12	8	8	3	12	1	0	2	2	0	1	0	0	4-8	8-2	2	3.87
Mar 02 Mar 03	UCONN	9.0	7	2	2	7	3	1	0	1	0	0	0	2	0	8-2	9-2	2	3.69
Mar 06	AIR FORCE	9.0	12	4	4	1	11	3	0	1	0	1	2	0	0	8-4	10-2	2	3.72
Mar 08	AUSTIN PEAY	9.0	9	6	4	3	11	0	0	1	1	0	1	0	0	7-6	11-2	2	3.90
Mar 09	AUSTIN PEAY	9.0	16	15	8	9	10	4	0	2	0	0	3	0	0	6-15	11-2	2	4.20
Mar 10	AUSTIN PEAY	7.0	6	5	4	5	8	1	0	1	3	0	2	0	0	24-5	12-3	2	4.26
Mar 12	vs Troy	9.0	4	2	2	3	9	0	0	2	0	0	1	1	0	8-2	13-3	2	4.11
*Mar 15	at Vanderbilt	7.2	13	11	10	5	8	2	1	1	3	0	0	0	0	1-11	13-4	2	4.51
*Mar 16	at Vanderbilt	8.0	17	13	13	7	8	4	1	1	3	0	3	0	0	5-13	13-5	2	5.04
*Mar 17	at Vanderbilt	8.0	17	9	7	5	5	2	0	0	0	0	2	1	0	6-9	13-6	2	5.18
Mar 19	vs South Alabama	9.0	5	1	1	1	13	2	0	1	0	0	0	0	0	2-1	14-6	3	4.96
*Mar 21	ARKANSAS	9.0	6	1	1	3	8	0	0	1	2	0	2	2	0	0-1	14-7	3	4.76
*Mar 22	ARKANSAS	9.0	8	6	4	2	11	0	0	2	0	0	2	1	0	5-6	14-8	3	4.72
*Mar 23	ARKANSAS	9.0	10	6	6	5	7	2	1	1	0	0	2	0	0	8-6	15-8	4	4.78
Mar 26	JACKSONVILLE ST	7.0	7	3	3	4	14	2	0	1	0	0	0	0	0	13-3	16-8	4	4.75
*Mar 28	at Texas A&M	8.0	10	9	9	5	8	3	0	2	0	0	2	0	0	7-9	16-9	4	4.95
*Mar 29	at Texas A&M	8.0	16	12	.10	3	9	5	0	5	0	0	0	0	0	8-12	16-10	4	5.18
*Mar 30	at Texas A&M	11.1	16	10	8	9	9	3	0	2	0	0	1	2	1	9-10	16-11	4	5.24
Apr 03	at UAB	9.0	6	4	4	5	11	1	0	0	2	0	1	1	0	10-4	17-11	4	5.19
*Apr 05	TENNESSEE	9.0	10	5	5	4	13	2	0	2	1	0	0	1	0	9-5	18-11	5	5.18
*Apr 06	TENNESSEE	7.0	13	12	12	5	6	3	0	6	1	0	0	0	0	2-12	18-12	5	5.46
*Apr 07	TENNESSEE	7.0	16	19	18	7	7	6	0	6	1	0	4	1	0	5-19	18-13	5	5.93
Apr 09	ALABAMA STATE	9.0	8	3	2	2	9	1	0	2	1	0	0	1	0	2-3	18-14	5	5.80
*Apr 11	KENTUCKY	9.0	10	6	4	3	3	3	0	1	0	0	1	0	0	5-6	18-15	5	5.74
*Apr 12	KENTUCKY	9.0	14	9	9	2	9	3	0	6	2	0	2	0	0	1-9	18-16	5	5.85
*Apr 13	KENTUCKY	9.0	13	13	13	9	9	2	0	4	1	0	0	0	0	8-13	18-17	5	6.06
Apr 16	GEORGIA TECH	9.0	10	8	8	3	10	1	0	2	1	0	0	0	0	12-8	19-17	5	6.12
*Apr 19	at Mississippi State	8.0	10	8	6	8	4	4	0	1	1	0	2	2	0	1-8	19-18	5	6.13
*Apr 21	at Mississippi State	6.0	11	3	2	3	5	0	0	0	0	0	0	0	0	1-3	19-19	5	6.07
*Apr 21	at Mississippi State	7.2	9	4	4	2	5	2	0	0	2	0	0	0	1	3-4	19-20	5	6.04
Apr 23	FLORIDA A&M	7.0	2	1	1	1	12	1	0	0	1	0	0	0	0	11-1	20-20	5	5.94
*Apr 26	atLSU	8.0	9	5	5	1	12	2	0	2	0	0	1	0	0	0-5	20-21	5	5.94
*Apr 27	atLSU	8.2	10	3	3	5	13	2	0	2	0	0	1	0	2	2-3	20-22	5	5.87
*Apr 28	atLSU	9.0	8	5	5	4	6	1	0	1	0	0	0	0	0	7-5	21-22	6	5.85
*May 03	OLE MISS	9.0	14	11	11	5	11	5	0	3	0	0	0	1	0	7-11	21-23	6	5.97
*May 04	OLE MISS	9.0	6	5	4	5	10	1	0	1	0	0	1	0	0	4-5	21-23	6	5.92
*May 05	OLE MISS	9.0	11	9	9	5	12	2	0	3	1	0	0	0	1	10-9	22-24	6	5.99
May 07	at Georgia Tech	9.0	8	2	2	5	8	2	0	1	4	1	0	1	0	7-2	23-24	7	5.90
*May 10	at Missouri	8.0	13	12	9	3	9	2	0	1	3	0	3	0	0	11-12	23-24	7	5.99
*May 11	at Missouri	8.0	6	2	2	4	13	2	0	0	2	0	2	1	0	12-2	23-25	8	5.99
-		9.0	13	2	5	2	7	3	0	1	2	0	2	3	0	9-7	25-25	0 8	5.92
*May 12 Totals	at Missouri	424.1	481		278	200	449	96	5	77	49	2	<u> </u>	28	-	<u>9-7</u> 357-312		<u> </u>	5.90
101815		424.1	401	512	210	200	449	30	Э	11	49	2	00	∠0	Э	551-512	20-20	0	0.90

AUBURN STARTING PITCHER BREAKDOWN

10 2 8 8 2 7 6 5 5 1	37 34 27 24 20 18 7 3	3.7 4.3 3.4 3.4 3.3 3.6 1.4 3.0	5. 4. 5. 0. 1-	-4 -3 -4 -3 -1 -5 -4	Aubu Catego ERA Opp BA Hits All Walks	13 14 owed 14	ank 3th 4th 4th	No. 5.90 .284 481		Categ ERA Opp B Hits A	ory BA	R a 14 14	nly R a ank 4th 4th 4th	7. .3	gs No. .68 .24
8 2 7 6 5 5	27 24 20 18 7	3.4 3.4 3.3 3.6 1.4	4· 4· 5· 0· 1-	-4 -3 -1 -5	Catego ERA Opp BA Hits All	r y R 13 14 owed 14	ank 3th 4th 4th	No. 5.90 .284 481		Categ ERA Opp B Hits A	ory BA	R a 14 14	ank 4th 4th	7. .3	10. .68 .24
7 6 5 5	24 20 18 7	3.4 3.3 3.6 1.4	4- 5- 0- 1-	-3 -1 -5	ERA Opp BA Hits All	13 14 owed 14	3th 4th 4th	5.90 .284 481		ERA Opp B Hits A	BA .	14 14	4th 4th	7. .3	.68 124
6 5 5	20 18 7	3.3 3.6 1.4	5 [.] 0. 1-	-1 -5	Opp BA Hits All	14 owed 14	4th 4th	.284 481		Opp B Hits A		14	4th	.3	24
5 5	18 7	3.6 1.4	0- 1-	-5	Hits All	owed 14	4th	481		Hits A					
5	7	1.4	1-		11						Allowe	d 14	1th	3	09
1	/			-4	Walks	c									
1	3	2.0	~			c	3th	200		Walks	5	9	lth		121
	J	5.0	0	-1	Strikeo	uts 1	1th	449		Strike	outs	12	2th	2	227
		ļ	AUBUR	RN PIT	CHING E	BREAK	DOW	N							
V-L ERA I	ір н	R ER	BB	к н	R AVG	1	W-L	ERA	IP	Н	R	ER	BB	К	HR
-13 6.24 1	190.1 219	146 132	71	170 4	4 .288	HOME	16-12	5.70	240.0	250	171	152	109	261	52
-12 5.62 2	234.0 262	166 146	129	279 3	3 .281	ROAD	5-12	6.62	141.1	192	119	104	76	140	20
-1 -1	3 6.24 2 5.62	3 6.24 190.1 219 2 5.62 234.0 262	L ERA IP H R ER 3 6.24 190.1 219 146 132 2 5.62 234.0 262 166 146	L ERA IP H R ER BB 3 6.24 190.1 219 146 132 71 2 5.62 234.0 262 166 146 129	L ERA IP H R ER BB K H 3 6.24 190.1 219 146 132 71 170 4 2 5.62 234.0 262 166 146 129 279 3	L ERA IP H R ER BB K HR AVG 3 6.24 190.1 219 145 132 71 170 44 .288 2 5.62 234.0 262 166 146 129 279 33 .281	L ERA IP H R ER BB K HR AVG 3 6.24 190.1 219 146 132 71 170 44 .288 HOME 2 5.62 234.0 262 166 146 129 279 33 .281 ROAD	L ERA IP H R ER BB K HR AVG W-L 3 6.24 190.1 219 146 132 71 170 44 .288 HOME 16-12 2 5.62 234.0 262 166 146 129 279 33 .281 ROAD 5-12	3 6.24 190.1 219 146 132 71 170 44 .288 HOME 16-12 5.70 2 5.62 234.0 262 166 146 129 279 33 .281 ROAD 5-12 6.62	L ERA IP H R ER BB K HR AVG W-L ERA IP 3 6.24 190.1 219 145 132 71 170 44 .288 H0ME 16-12 5.70 240.0 2 5.62 234.0 262 166 146 129 279 33 .281 R0AD 5-12 6.62 141.1	L ERA IP H R ER BB K HR AVG W-L ERA IP H 3 6.24 190.1 219 146 132 71 170 44 .288 HOME 16-12 5.70 240.0 250 2 5.62 234.0 262 166 146 129 279 33 .281 ROAD 5-12 6.62 141.1 192	L ERA IP H R ER BB K HR AVG W-L ERA IP H R 3 6.24 190.1 219 146 132 71 170 44 .288 HOME 16-12 5.70 240.0 250 171 2 5.62 234.0 262 166 146 129 279 33 .281 ROAD 5-12 6.62 141.1 192 119	L ERA IP H R ER BB K HR AVG W-L ERA IP H R ER 3 6.24 190.1 219 146 132 71 170 44 .288 HOME 16-12 5.70 240.0 250 171 152 2 5.62 234.0 262 166 146 129 279 33 .281 ROAD 5-12 6.62 141.1 192 119 104	L ERA IP H R ER BB K HR AVG W-L ERA IP H R ER BB 3 6.24 190.1 219 146 132 71 170 44 .288 HOME 16-12 5.70 240.0 250 171 152 109 2 5.62 234.0 262 166 146 129 279 33 .281 ROAD 5-12 6.62 141.1 192 119 104 76	L ERA IP H R ER BB K HR AVG W-L ERA IP H R ER BB K 3 6.24 190.1 219 146 132 71 170 44 .288 HOME 16-12 5.70 240.0 250 171 152 109 261 2 5.62 234.0 262 166 146 129 279 33 .281 ROAD 5-12 6.62 141.1 192 119 104 76 140







EAM NOTES

HITTING NOTES

Auburn SEC-Only Rankings

Category Avg. Hits

2B

HR

Rank

9th

8th

11th

12th

No.

.256

232

39

30

Auburn Overall SEC Rankings

Rank

11th

12th

11th

8th

No.

.273

444

83

77

Category

Avg.

Hits

2B

HR

2(024	м	UL	.TI	-HIT	GAMES	
	2		3	4	5+	Total	TEA
Chris Stanfield	14		2	-	-	16	
lke Irish	8		6	1	-	15	
Cooper McMurra Cooper Weiss	ay it g		3 5	1	-	14 14	
Deric Fabian	E		3	-	-	9	
Mason Maners	8		1	_	-	9	
Carter Wright	5		1	1	-	7	
Caden Green	4	ł	-	1	-	5	
Bobby Peirce	Э		2	-	-	5	
Christian Hall	4		-	-	-	4	
Cade Belyeu	2		1	-	-	3	
Javon Hernande Gavin Miller	z 2 3		1	-	-	3 3	
Eric Guevara	1		- 1	-	-	2	
Cale Stricklin	1		1	_	_	2	
cule Strickin			÷.			-	
CAREER AUBU	RN	М	UL	.TI	-HIT	GAMES	
	2		3	_4	5+	Total	
lke Irish	2		14	3	-	43	
Bobby Peirce	2		10 ר	1	1	32	
Chris Stanfield Cooper McMurra	2		3 5	1	-	28 21	
Cooper Weiss	ay 1:		5		-	14	
Caden Green	1		-	1	-	12	
Deric Fabian	Ē		3	-	-	9	
Mason Maners	8		1	-	-	9	
Carter Wright	e	5	1	1	-	8	
Christian Hall	4	ł	-	-	-	4	
Gavin Miller	4		-	-	-	4	
Cade Belyeu	2		1	-	-	3	
Javon Hernande			1	-	-	3	
Eric Guevara	1		1 1	-	-	2 2	
Cale Stricklin			1	-	-	Z	
20	024	м	UL	TI.	-RBI	GAMES	
	2		3	4		Total	
Cooper McMurra	ay 7	7	5	3	1	16	
lke Irish	e		4	3	1	14	
Cooper Weiss	4		3	2	-	9	
Deric Fabian	E		4	1	-	8	
Cade Belyeu Caden Green	2		2 1	1	-	5 5	
Bobby Peirce	1		4		-	5	
Christian Hall	Э		1	_	_	4	
Eric Guevara	2		1	_	-	3	
Mason Maners	1		2	-	-	3	
Kaleb Freeman	2		-	-	-	2	
Cale Stricklin	2	2	-	-	-	2	
Javon Hernande	z 1		-	-	-	1	
Gavin Miller	-		-	-	1	1	
Chris Stanfield			-	1	-	1	
Carter Wright	1		-	-	-	1	
CAREER AUBU	DN	м		т	DRI	CAMES	
CARLER ADDO	2		3	4			
Cooper McMurra			9	4	3	30	
lke İrish	´1!	5	7	4	2	28	
Bobby Peirce	9		8	-	-	17	
Cooper Weiss	4		3	2	-	9	
Caden Green	e		2	1	-	9	
Deric Fabian Chris Stanfield	E		4	1	-	8	
	2		- 2	1	-	7 5	
Cade Belyeu Christian Hall	3		2	-	-	4	
Eric Guevara	2		1	_	-	3	
Mason Maners	1		2	-	-	3	l
Carter Wright	Э	3	-	-	-	3	
Kaleb Freeman	2	2	-	-	-	2	
Gavin Miller	1		-	-	1	2	
Cale Stricklin	2		-	-	-	2	
Javon Hernande	z 1		-	-	-	1	
CAP	FFG	<u>م</u>	۱ı	BI	RN	STARTS	l
						Consec.	
Bobby Peirce		11	13			-	
lke Irish		10				7	
Cooper McMur			0			5	Belye
Chris Stanfield	d		8			11	Fabia
Caden Green			59			9	Freem
Cooper Weiss Mason Maners	-		9			34 3	Green
Deric Fabian	2		10 132			3 1	Gueva
Christian Hall			25			-	Hall
Javon Hernand	lez		25			-	Irish
Carter Wright	-		24			2	McMu
Cade Belyeu		2	23			16	Mane
Gavin Miller			19			-	Miller
Eric Guevara			15			-	Peirce
Cale Stricklin	-	1	12			- 1	Stanf
Kaleb Freemai Cole Edwards	1		5 3			-	Weiss
COLC LUWINUS			J			-	

	HR BB	8tł T-81		HF BB		12 [.] 11:		30 105		
				BURN HOM	E RUNS					
<u>No.</u>			<u>Opponent (Da</u> EKU (2/16)	ite)	<u>On</u> 2	Outs 2	Inn. 1		litchei Jrn (L)	
23		rrav (1)	EKU (2/16) EKU (2/17)		0 1	2 2	4 3		on (R) Iall (L)	
4	Bobby Peirce	(1)	EKU (2/17) EKU (2/18)		0 1	1 1	8 2	Walt	on (R) es (R)	
6	lke Irish (2)		UAB (2/20) Iowa (2/23)		0 0	0 0	3		on (R)	
8	Bobby Peirce	(2)	lowa (2/23)		1 0	2 0	, 7 8	Whitlo	ick (R)	
10	Cooper McMu	rray (2)	lowa (2/23) Wichita State		3	0	1	LaPo	(er (R) our (R)	
11 12	Deric Fabian	1)	Wichita State Virginia (2/25)	1 0	1 1	2 8	Tor	our (R) nas (L)	
13 14	Christian Hall	(3)	Samford (2/2 Samford (2/2	7)	1 2	1 1	1 3		ne (R) od (R)	
15 16		rs (2)	Samford (2/2 UConn (3/2 -	7)	0 0	1 0	7 3		ley (R) Coe (L)	
17 18	' Bobby Peirce	(4)	UConn (3/2 - UConn (3/2 -	Gm 1)	1 0	1	5 1	Ellis	en (R) ke (R)	
19	Cooper McMu	rray (4)	UConn (3/2 - UConn (3/3)		1 2	1 2	1 1	Coo	ke (R) ley (R)	
21	lke Irish (4)		UConn (3/3)		1	2	6	Carr	ea (R)	
22 23	Cooper Weiss	(2)	UConn (3/3) Air Force (3/6		1 1	2 1	8 2	Davids		
24 25			Air Force (3/6 Air Force (3/6		1 0	0 1	3 6	Dillin Hebenstr	ger (L) eit (L)	
26 27			Austin Peay (Austin Peay (0 0	2 0	8 9		pu (R) pu (R)	
28 29	Cooper Weiss	(3)	Austin Peay (Austin Peay (3/9)	1	0	1 8		ne (R)	
30	Deric Fabian	5)	Austin Peay (3/10)	1	1	2	Robins	ion (L)	
31 32	Gavin Miller (1)	Austin Peay (Austin Peay (3/10)	1 3	2 2	3 5	Sc	olt (L) ott (L)	
33 34			Austin Peay (Troy (3/12)	3/10)	1 0	0 1	6 7	0 Schmi	ak (R) idt (R)	
35 36		rray (6)	Troy (3/12) Vanderbilt (3/	(16)	1 0	1 0	8 4	Pipera Cunningha	kis (L)	
37	′ Cooper McMu	rray (8)	Vanderbilt (3) Arkansas (3/2	(17)	0	0 0	5 6	Fut	rell (L) ett (R)	
39	Cooper McMu	rray (9)	Arkansas (3/2	23)	2	2	6	Fisl	her (L)	
40 41	lke Irish (8)		Arkansas (3/2 Jax State (3/2	6)	0	1 1	8 1	Moi	her (L) 'se (R)	
42 43	Mason Mane	rs (5)	Jax State (3/2 Jax State (3/2	6)	0 2	0 2	4 4	Hoppenja Adkins	ion (L)	
44			Jax State (3/2 Texas A&M (3		3 2	1 2	5 4	Derbysh Pra	ire (R) ger (L)	
46 47			Texas A&M (3 Texas A&M (3		0 0	2 0	7 2	Aschenbe	eck (L) es (R)	
48	lke İrish (10)		Texas A&M (3 Texas A&M (3	/29)	3 0	1 2	9 5	Śmi	ith (R) dis (R)	
50	Christian Hall	(5)	Texas A&M (3	/30)	Ŭ O	0	8	Cort	es (R)	
52	Christian Hall	(6)	Texas A&M (3 UAB (4/3)	/30)	0	1	6	Ingra	lao (L) am (R)	
53 54	lke Irish (11)		UAB (4/3) Tennessee (4		1 0	0 2	8 1		ard (R) ey (R)	
55 56			Tennessee (4) Tennessee (4)		2 2	2 0	1 1		ey (R) ist (L)	
57 58			Tennessee (4) Kentucky (4/1		0 0	0 0	6 2		ad (R) ore (R)	
59 60	Eric Guevara	1)	Kentucky (4/1 Georgia Tech	3)	0	0 2	9 1	Humm		
61	Cooper Weiss	(5)	Georgia Tech	(4/16)	0	0	6	Ki	ng (R)	
62 63	Christian Hall	(7)	Miss. State (4 Florida A&M (4/23)	0 0	0 0	5 7	Tea	tje (R) Ise (R)	
64 65	lke İrish (12)		Ole Miss (5/5) Ole Miss (5/5)		0 0	0 1	8 8		nn (R) nn (R)	
66 67			Georgia Tech Georgia Tech		0 0	0 0	5 5		Hill (L) Hill (L)	
68 69	Cade Belyeu (4)	Georgia Tech Missouri (5/10	(5/7)	2 0	2 1	9 4		tel (R)	
70	lke Irish (13)		Missouri (5/10 Missouri (5/10)	0	1 2	4 4	Luncefo	ord (R)	
72	Cade Belyeu (5)	Missouri (5/11)	0	0	4 5	Rust	ad (R)	
73	Cooper Weiss	(8)	Missouri (5/11 Missouri (5/11)	0	0	7	Rust	ad (R) ad (R)	
75 76	Cade Belyeu (6)	Missouri (5/11 Missouri (5/12	2)	1 0	0 1	7 2	Mag	ad (R) dic (L)	
77	Chris Stanfiel	d (4)	Missouri (5/12	2)	2	1	7	May	/er (R)	
	A	UBURN	CAREER	HOME R	UN BF	EAK	DOW	/N		
Belveu	1R 3	2R 1	3R 2	GS	Care 6		Hom 3		ad 3	Last 5/12/24
Fabian	2	2	1		5		4		5 1	3/10/24
Freeman	1				1				1	4/21/24
<u>Green</u> Guevara	3	2			5		1		1 1	5/11/24 5/7/24
Hall	5	1	1		7		4		3	4/23/24
Irish	14	4	1	1	20		13		7	5/11/24
McMurray Maners	10 4	9	5	3	27		17 4		0 2	5/10/24 3/28/24
Miller	2			1	3		2		1	4/7/24
Peirce	12	7	1		20		7		3	4/3/24
Stanfield Weiss	3	2	<u> </u>		7		3		1 2	5/12/24 5/11/24
				18						

		TING ST	
Cade Belyeu	urrent 2	<u>'24</u> 5	<u>Career</u> 5
Cole Edwards	1	1	1
Deric Fabian Kaleb Freeman	2	5 3	5 3
Caden Green	3	5	5
Eric Guevara Christian Hall	-	2 3	2 3
J. Hernandez	-	3	3
lke Irish Mason Maners	-	16 8	16 8
Ty Mauldin C. McMurray	- 1	1 9	1 9
Gavin Miller	1	5	5
Bobby Peirce Chris Stanfield	- 8	3 8	11 8
Cale Stricklin	-	2	2
Cooper Weiss Carter Wright	4 2	5 4	5 4
AUBURN READ			REAKS
	urrent 2		Career 19
Cole Edwards	1	1	1
Deric Fabian Kaleb Freeman	2	8 3	8 3
Kaleb Freeman Caden Green	3	12	12
Eric Guevara Christian Hall	6	6 10	6 10
J. Hernandez	-	6	6
lke Irish Mason Maners	5 6	17 13	25 13
Ty Mauldin C. McMurray	-	1	1
C. McMurray Gavin Miller	1 1	16 5	28 5
Bohhy Peirce	5	8	20
Sam Robertson Chris Stanfield	1 8	1 10	1 15
Cale Stricklin	1	4	4
Cooper Weiss Carter Wright	5	10	10 4
	2	4	4
		BUN	
		BUN	
Player Mason Maners Cooper Weiss		BUN	IT HITS No.
Plaver Mason Maners Cooper Weiss Javon Hernandez		BUN	IT HITS No. 8
Player Mason Maners Cooper Weiss Javon Hernandez Deric Fabian Caden Green		BUN	IT HITS No. 8 5 2 1 1
Player Mason Maners Cooper Weiss Javon Hernandez Deric Fabian Caden Green Ike Irish		BUN	IT HITS No. 8 2 1 1
Player Mason Maners Cooper Weiss Javon Hernandez Deric Fabian Caden Green		BUN	IT HITS No. 8 5 2 1 1 1
Player Mason Maners Cooper Weiss Javon Hernandez Deric Fabian Caden Green Ike Irish Chris Stanfield TOTAL		BUN	IT HITS No. 8
Player Mason Maners Cooper Weiss Javon Hernandez Deric Eabian Caden Green Ike Irish Chris Stanfield TOTAL Player Cooper Weiss		BUN	IT HITS No.
Player Mason Maners Cooper Weiss Javon Hernandez Deric Fabian Caden Green Ider Fabian Chris Stanfield TOTAL Player Cooper Weiss Mason Maners		BUN	IT HITS. No. 5 2 1 1 1 1 1 1 1 1 1 1 1 1 1
Player Mason Maners Cooper Weiss Javon Hernandez Caden Green Ke Irish Chris Stanfield TOTAL Player Cooper Weiss Mason Maners Javon Hernandez Deric Fabian		BUN SAC	IT HITS. No. 8 5 7 1 1 1 1 1 1 1 1 1 1 1 1 1
Player Mason Maners Cooper Weiss Javon Hernandez Deric Fabian Caden Green Ke Irish Chris Stanfield TOTAL Player Cooper Weiss Mason Maners Javon Hernandez Deric Fabian Caden Green		BUN SAC	IT HITS. No. 8 1 1 1 1 1 1 1 1 1 1 1 1 1
Player Mason Maners Cooper Weiss Javon Hernandez Deric Eabian Caden Green Ike Irish Chris Stanfield TOTAL Player Cooper Weiss Mason Maners Javon Hernandez Deric Fabian Caden Green Ike irish Chris Stanfield		SAC	IT HITS. No. 3 3 3 4 4 3 4 4 3 4 4 4 1 1 1 1 1 1 1 1 1 1 1 1 1
Player Mason Maners Cooper Weiss Javon Hernandez Deric Fabian Caden Green Ike Irish TOTAL Player Cooper Weiss Mason Maners Javon Hernandez Deric Fabian Caden Green Ike irish		SAC	IT HITS. No. 5 1 1 1 1 1 1 1 1 1 1 1 1 1
Player Mason Maners Cooper Weiss Javon Hernandez Deric Eabian Caden Green Ike Irish Chris Stanfield TOTAL Player Cooper Weiss Mason Maners Javon Hernandez Deric Fabian Caden Green Ike irish Chris Stanfield		SAC	IT HITS. No. 3 3 3 4 4 3 4 4 3 4 4 4 1 1 1 1 1 1 1 1 1 1 1 1 1
Player Mason Maners Cooper Weiss Javon Hernandez Deric Fabian Caden Green Ike Irish TOTAL Player Cooper Weiss Javon Hernandez Deric Fabian Cooper Weiss Mason Maners Javon Hernandez Deric Fabian Caden Green Ike irish Chris Stanfield Player Chris Stanfield		SAC	IT HITS. No. 3 3 3 4 4 4 4 4 4 4 4 4 5 5 5 5 5 6 7 8 8 8 8 8 9 8 8 9 8 8 8 9 8 9 8 9 8 9 8 8 9 8 8 9 8 9 8 8 9 8 9 8 9 8 9 8 9 8 9 8 9 8 9 8 9 8 9 8 9 8 9 8 9 8 9 9 8 9 9 8 9 9 8 9 9 9 8 9 9 9 8 9 9 9 9 9 9 9 8 9 9 9 9 9 9 9 9 9 9 9 9 9
Player Mason Maners Cooper Weiss Javon Hernandez Deric Fabian Caden Green Ike Irish Chris Stanfield TOTAL Player Cooper Weiss Mason Maners Javon Hernandez Deric Fabian Caden Green Ke Irish		BUN SAC	IT HITS. No. 3 5 5 5 5 8 8 1 1 1 1 1 1 1 1 1 1 1 1 1
Player Mason Maners Cooper Weiss Javon Hernandez Deric Fabian Caden Green Ike Irish TOTAL Player Cooper Weiss Javon Hernandez Deric Fabian Caden Green Ike irish Chris Stanfield TOTAL Player Chris Stanfield Cooper Weiss Chris Stanfield Cooper Weiss Chris Stanfield Cooper Weiss Chris Stanfield Cooper Weiss Chris Stanfield		SAC	IT HITS. No. 3 3 3 4 3 4 3 4 4 4 4 5 5 5 5 5 5 3 3 1 1 1 1 1 1 1 1 1 1 1 1 1
Player Mason Maners Cooper Weiss Javon Hernandez Deric Fabian Caden Green Ike Irish Chris Stanfield TOTAL Player Cooper Weiss Mason Maners Javon Hernandez Deric Fabian Caden Green		BUN SAC	IT HITS. No. 3 5 5 5 1 1 1 1 1 1 1 1 1 1 1 1 1
Player Mason Maners Cooper Weiss Javon Hernandez Deric Fabian Caden Green Ike Irish Chris Stanfield TOTAL Player Cooper Weiss Mason Maners Javon Hernandez Deric Fabian Chris Stanfield TOTAL Player Chris Stanfield Cooper Weiss Christian Hall Ike irish Cooper Weiss Christian Hall Ike irish Cooper McMurray Cade Belyeu Deric Fabian		SAC	IT HITS. No.
Player Mason Maners Cooper Weiss Javon Hernandez Deric Fabian Caden Green Ike Irish Cooper Weiss Mason Maners Javon Hernandez Deric Fabian Caden Green Ke Irish		BUN SAC	IT HITS. No. 3 3 3 4 1 1 1 1 1 1 1 1 1 1 1 1 1
Player Mason Maners Cooper Weiss Javon Hernandez Deric Fabian Caden Green Ike Irish TOTAL Player Cooper Weiss Mason Maners Javon Hernandez Deric Fabian Caden Green Ike irish ToTAL TOTAL Ooper Weiss Chris Stanfield TOTAL Ooper Weiss Chris Stanfield TOTAL Ooper Weiss Chris Stanfield Cooper Weiss Chris Stanfield Cooper McMurray Caden Green McMurray Cade Belyeu Deric Fabian Caden Green I Eric Guevara		SAC	IT HITS. No.
Player Mason Maners Cooper Weiss Javon Hernandez Deric Fabian Caden Green Ke Irish Chris Stanfield TOTAL Player Cooper Weiss Mason Maners Javon Hernandez Deric Fabian Cooper Weiss Chris Stanfield TOTAL Player Chris Stanfield Cooper Weiss Christian Hall Cooper Weiss Christian Hall Ke irish Cooper Weiss Cooper Meiss Christian Hall Caden Green Eric Fabian Caden Green Eric Guevara Caden Green Eric Guevara Caden Green Fric Guevara Caden Green Caden Green Fric Guevara Caden Green Caden Green Fric Guevara Caden Green Fric Guevara		BUN SAC	IT HITS. No. 8 5 2 1 1 1 1 1 1 1 1 1 1 1 1 1
Player Mason Maners Cooper Weiss Javon Hernandez Deric Fabian Caden Green Ike Irish Chris Stanfield TOTAL Player Cooper Weiss Mason Maners Javon Hernandez Deric Fabian Caden Green Ike irish Chris Stanfield Cooper Weiss Chris Stanfield Cooper Weiss Chris Stanfield Cooper Weiss Chris Stanfield Cooper Weiss Chris Stanfield Cooper Weiss Chris Tanfield Cooper McMarra Cade Belyeu Deric Fabian Caden Green Fri Guevara Kaleb Freeman Javon Hernandez		SAC	IT HITS. No. 8 5

OUTFIELD ASSISTS

Plaver	No.
Bobby Peirce	4
Chris Stanfield	2
Cade Belyeu	1
TOTAL	

PINCH HITS

Plaver	No.
Cade Belyeu	
Gavin Miĺler	
Carter Wright	3
Christian Hall	
Cole Edwards	1
Kaleb Freeman	1
Eric Guevara	1
Ty Mauldin	1
TOTAL	





@AUBURNBASEBALL

			AUBUR	N 2023 GA	ME-BY-GA	ME START	ING LINEU	PS			
DATE	OPP	1	2	3	4	5	6	7	8	9	SP
2/16	Eastern Kentucky	Hernandez	Maners	Irish	Peirce	McMurray	Stanfield	Weiss	Miller	Fabian	Allsup
2/17	Eastern Kentucky	Hernandez	Maners	Irish	Peirce	McMurray	Stanfield	Weiss	Hall	Green	Gonzalez
2/18	Eastern Kentucky	Hernandez	Maners	Irish	Peirce	McMurray	Stanfield	Weiss	Hall	Fabian	Myers
2/20	UAB	Maners	Weiss	Irish	Peirce	McMurray	Stanfield	Miller	Hernandez	Fabian	McBride
2/23	vs. Iowa	Weiss	Irish	Peirce	McMurray	Stanfield	Hall	Hernandez	Maners	Green	Allsup
2/24	vs. Wichita State	Weiss	Irish	Peirce	McMurray	Stanfield	Hernandez	Maners	Stricklin	Fabian	Gonzalez
2/25	vs. Virginia	Weiss	Irish	Peirce	McMurray	Stanfield	Hall	Fabian	Maners	Green	Myers
2/27	Samford	Weiss	Irish	Peirce	McMurray	Fabian	Hall	Stanfield	Maners	Hernandez	McBride
3/2	UConn	Weiss	Irish	Peirce	McMurray	Fabian	Stanfield	Maners	Edwards	Hernandez	Allsup
3/2	UConn	Weiss	Irish	Peirce	McMurray	Fabian	Hall	Stanfield	Green	Stricklin	Gonzalez
3/3	UConn	Weiss	Irish	Peirce	, McMurray	Fabian	Hall	Stanfield	Maners	Hernandez	Myers
3/6	Air Force	Weiss	Irish	Peirce	, McMurray	Fabian	Hall	Stanfield	Maners	Miller	McBride
3/8	Austin Peay	Weiss	Irish	Peirce	, McMurray	Fabian	Hall	Stanfield	Maners	Hernandez	Allsup
3/9	Austin Peay	Maners	Weiss	Irish	McMurray	Fabian	Hall	Stanfield	Belyeu	Hernandez	Myers
3/10	Austin Peay	Weiss	Fabian	Irish	Miller	McMurray	Wright	Edwards	Maners	Stanfield	Herberholz
3/12	vs. Troy	Maners	Fabian	Irish	Miller	McMurray	Wright	Hall	Stanfield	Green	McBride
3/15	at Vanderbilt*	Weiss	Irish	Fabian	McMurray	Peirce	Miller	Maners	Stanfield	Green	Allsup
3/16	at Vanderbilt*	Maners	Weiss	Irish	Peirce	McMurray	Fabian	Hall	Stanfield	Hernandez	Myers
3/17	at Vanderbilt*	Weiss	Irish	Peirce	McMurray	Fabian	Wright	Maners	Stanfield	Hernandez	Gonzalez
3/19	vs. South Alabama	Weiss	Irish	Peirce	McMurray	Fabian	Maners	Stanfield	Hall	Hernandez	Herberholz
3/21	Arkansas*	Weiss	Irish	Peirce	McMurray	Fabian	Maners	Stanfield	Hall	Hernandez	McBride
3/22	Arkansas*	Weiss	Irish	Peirce	McMurray	Stanfield	Wright	Maners	Miller	Hernandez	Allsup
3/23	Arkansas*	Weiss	Irish	Peirce	McMurray	Wright	Maners	Stanfield	Fabian	Hernandez	Gonzalez
3/25	Jacksonville State	Weiss	Irish	Peirce	McMurray	Miller	Maners	Stanfield	Belveu	Hernandez	Herberholz
3/28	at Texas A&M*	Weiss	Irish	Peirce	McMurray	Stanfield	Maners	Wright	Green	Hernandez	McBride
3/28	at Texas A&M*	Maners	Weiss	Irish	McMurray	Stanfield	Hernandez	Belyeu	Peirce	Fabian	Allsup
3/30	at Texas A&M*	Weiss	Irish	McMurray	Stanfield	Hernandez	Maners	Peirce	Green	Stricklin	Gonzalez
3/30 4/3	at UAB		Weiss	Irish		Stanfield	Peirce	Hall	Guevara		Herberholz
4/5	Tennessee*	Maners Maners	Weiss	Irish	McMurray McMurray	Peirce	Hall	Belyeu	Guevara	Green Green	Watts
					McMurray						
4/6	Tennessee*	Maners	Weiss	Irish	McMurray	Stanfield	Hall	Belyeu	Hernandez	Fabian	McBride
4/7 4/9	Tennessee*	Weiss	Irish	McMurray McMurray	Stanfield Miller	Maners Hall	Miller	Wright	Guevara	Green	Cannon Herberholz
	Alabama State	Maners	Weiss	McMurray			Belyeu	Stanfield	Wright	Guevara	
4/11	Kentucky*	Weiss	Irish	McMurray	Miller	Maners	Belyeu	Stanfield	Fabian	Stricklin	Watts
4/12	Kentucky*	Weiss	McMurray	Miller	Maners	Peirce	Stanfield	Fabian	Guevara	Stricklin	Allsup
4/13	Kentucky*	Weiss	McMurray	Peirce	Hall	Belyeu	Stanfield	Fabian	Guevara	Stricklin	Bauman
4/16	Georgia Tech	Weiss	Hall	McMurray	Belyeu	Stanfield	Guevara	Fabian	Edwards	Stricklin	Gonzalez
4/19	at Mississippi State*	Weiss	Irish	McMurray	Miller	Stanfield	Belyeu	Guevara	Fabian	Stricklin	Watts
4/21	at Mississippi State*	Weiss	Irish	McMurray	Belyeu	Stanfield	Stricklin	Freeman	Fabian	Hernandez	Bauman
4/21	at Mississippi State*	Weiss	Hall	McMurray	Belyeu	Irish	Wright	Freeman	Guevara	Hernandez	Myers
4/23	Florida A&M*	Weiss	Hall	McMurray	Belyeu	Miller	Freeman	Wright	Stanfield	Green	Allsup
4/26	at LSU*	Weiss	Freeman	McMurray	Stricklin	Hall	Stanfield	Guevara	Belyeu	Hernandez	Watts
4/27		Stanfield	Maners	McMurray	Hall	Weiss	Belyeu	Stricklin	Fabian	Green	Bauman
	at LSU*	Stanfield	Maners	McMurray	-	Hall	Weiss	Belyeu	Green	Guevara	Myers
5/3	Ole Miss*	Stanfield	Irish	McMurray	Wright	Belyeu	Weiss	Green	Maners	Fabian	Watts
5/4	Ole Miss*	Stanfield	Irish	Wright	Belyeu	Freeman	Weiss	Green	Miller	Guevara	Bauman
5/5	Ole Miss*	Stanfield	Irish	Wright	McMurray	Belyeu	Green	Maners	Fabian	Weiss	Myers
5/7	at Georgia Tech	Stanfield	Irish	Wright	McMurray	Belyeu	Green	Freeman	Guevara	Weiss	Gonzalez
5/10	at Missouri*	Stanfield	Irish	Weiss	McMurray	Belyeu	Green	Maners	Stricklin	Guevara	Bauman
5/11	at Missouri*	Stanfield	Irish	Wright	McMurray	Weiss	Belyeu	Green	Maners	Guevara	Allsup
5/12	at Missouri*	Stanfiled	Irish	Weiss	McMurray	Wright	Belyeu	Green	Maners	Fabian	Herberholz
5/16	Alabama*										
5/17	Alahama*										

5/17 Alabama*

5/18 Alabama*

* - SEC Game

- SEC Tournament

AuburnBaseball AuburnTigers





2024 AUBURN BASEBALL GAME NOTES

					23 GAME-BY						
DATE		SP	C	1B	2B	3B	SS	LF	CF	RF	DH
/16	Eastern Kentucky	Allsup	Irish	McMurray		Fabian	Weiss	Maners	Stanfield	Peirce	Miller
/17	Eastern Kentucky	Gonzalez	Irish	McMurray	Hernadez	Green	Weiss	Maners	Stanfeld	Peirce	Hall
/18	Eastern Kentucky	Myers	Irish	McMurray	Hernadez	Fabian	Weiss	Maners	Stanfield	Peirce	Hall
/20	UAB	McBride	Irish	McMurray	Hernadez	Fabian	Weiss	Maners	Stanfield	Perice	Miller
/23	vs. Iowa	Allsup	Irish	McMurray	Hernadez	Green	Weiss	Maners	Stanfield	Perice	Hall
/24	vs. Wichita State	Gonzalez	Stricklin	McMurray	Hernadez	Fabian	Weiss	Maners	Stanfield	Perice	Irish
2/25	vs. Virginia	Myers	Irish	McMurray	Green	Fabian	Weiss	Maners	Stanfield	Perice	Hall
/27	Samford	McBride	Irish	McMurray	Hernadez	Fabian	Weiss	Maners	Stanfield	Peirce	Hall
/2	UConn	Allsup	Irish	McMurray	Hernandez	Fabian	Weiss	Maners	Stanfield	Peirce	Edward
/2	UConn	Gonzalez	Stricklin	McMurray	Green	Fabian	Weiss	Peirce	Stanfield	Irish	Hall
/3	UConn	Myers	Irish	McMurray	Hernandez	Fabian	Weiss	Maners	Stanfield	Peirce	Hall
/6	Air Force	McBride	Irish	McMurray	Fabian	Miller	Weiss	Maners	Stanfield	Peirce	Hall
/8	Austin Peay	Allsup	Irish	McMurray	Hernandez	Fabian	Weiss	Maners	Stanfield	Peirce	Hall
/9	Austin Peay	Myers	Irish	McMurray	Hernandez	Fabian	Weiss	Maners	Stanfield	Belyeu	Hall
/10	Austin Peay	Herberholz	Wright	McMurray	Fabian	Miller	Weiss	Maners	Stanfield	Irish	Edward
/12	vs. Troy	McBride	Wright	McMurray	Fabian	Miller	Green	Maners	Stanfield	Irish	Hall
/15	at Vanderbilt*	Allsup	Irish	McMurray	Green	Fabian	Weiss	Maners	Stanfield	Peirce	Miller
/16	at Vanderbilt*	Myers	Irish	McMurray	Hernandez	Fabian	Weiss	Maners	Stanfield	Peirce	Hall
/17	at Vanderbilt*	Gonzalez	Wright	McMurray	Hernandez	Fabian	Weiss	Maners	Stanfield	Peirce	Irish
/19	vs. South Alabama	Herberholz	Irish	McMurray	Hernandez	Fabian	Weiss	Maners	Stanfield	Peirce	Hall
/21	Arkansas*	McBride	Irish	McMurray	Hernandez	Fabian	Weiss	Maners	Stanfield	Perice	Hall
/22	Arkansas*	Allsup	Irish	McMurray	Hernandez	Miller	Weiss	Maners	Stanfield	Peirce	Wrigh
/23	Arkansas*	Gonzalez	Irish	McMurray	Hernandez	Fabian	Weiss	Maners	Stanfield	Peirce	Wrigh
/26	Jacksonville State	Herberholz	Irish	McMurray	Hernandez	Miller	Weiss	Belyeu	Stanfield	Peirce	Maner
/28	at Texas A&M*	McBride	Irish	McMurray	Hernandez	Green	Weiss	Maners	Stanfield	Peirce	Wrigh
/29	at Texas A&M*	Allsup	Irish	McMurray	Hernandez	Fabian	Weiss	Belyeu	Stanfield	Peirce	Maner
/30	at Texas A&M*	Gonzalez	Stricklin	McMurray	Hernandez	Green	Weiss	Maners	Stanfield	Peirce	Irish
/3	at UAB	Herberholz	Irish	, McMurray	Green	Guevara	Weiss	Maners	Stanfield	Peirce	Hall
/5	Tennessee*	Watts	Irish	McMurray	Green	Guevara	Weiss	Maners	Belyeu	Peirce	Hall
/6	Tennessee*	McBride	Irish		Hernandez	Fabian	Weiss	Maners	, Stanfield	Belyeu	Hall
/7	Tennessee*	Cannon	Wright	McMurray	Green	Guevara	Weiss	Maners	Stanfield	Irish	Miller
/9	Alabama State	Herberholz	Wright	McMurray	Guevara	Miller	Weiss	Maners	Stanfield	Belyeu	Hall
/11	Kentucky*	Watts	Stricklin	McMurray	Fabian	Miller	Weiss	Maners	Stanfield	Belyeu	Irish
/12	Kentucky*	Allsup	Stricklin	McMurray	Fabian	Guevara	Weiss	Maners	Stanfield	Peirce	Miller
/13	Kentucky*	Bauman	Stricklin	McMurray	Fabian	Guevara	Weiss	Belyeu	Stanfield	Peirce	Hall
/16	Georgia Tech	Gonzalez	Stricklin	McMurray	Fabian	Guevara	Weiss	Belyeu	Stanfield	Edwards	Hall
/19	at Mississippi State*	Watts	Stricklin	McMurray	Fabian	Guevara	Weiss	Belyeu	Stanfield	Irish	Miller
/21	at Mississippi State*	Bauman	Stricklin	McMurray		Fabian	Weiss	Belyeu	Stanfield	Irish	Freema
/21	at Mississippi State*	Myers	Wright	McMurray		Guevara	Weiss	Freeman	Belyeu	Irish	Hall
/23	Florida A&M*	Allsup	Wright	McMurray	Green	Miller	Weiss	Belyeu	Stanfield	Freeman	Hall
/26	at LSU*	Watts	Stricklin		Hernandez	Guevara	Weiss	Freeman	Stanfield	Belyeu	Hall
	at LSU*	Bauman	Stricklin	McMurray		Fabian	Weiss	Maners	Stanfield	Belyeu	Hall
/28	at LSU*		Wright	McMurray	Green	Guevara	Weiss		Stanfield	Belyeu	Hall
/20 /3	Ole Miss*	Myers Watts	Wright	McMurray	Green	Fabian	Weiss	Maners Maners	Stanfield	Belyeu	Irish
			-							,	
/4 /5	Ole Miss* Ole Miss*	Bauman	Wright	Miller	Green	Guevara	Weiss Weiss	Freeman	Stanfield Stanfield	Belyeu	lrish Irich
/5	Ole Miss*	Myers	Wright	McMurray McMurray	Green	Fabian		Maners	Stanfield Stanfield	Belyeu	lrish Irish
/7	at Georgia Tech	Gonzalez	Wright	McMurray	Green	Guevara	Weiss	Belyeu	Stanfield	Freeman	Irish
/10	at Missouri*	Bauman	Stricklin	McMurray	Green	Guevara	Weiss	Maners	Stanfield	Belyeu	Irish
/11	at Missouri*	Allsup	Wright	McMurray	Green	Guevara	Weiss	Maners	Stanfield	Belyeu	Irish
6/12	at Missouri*	Herberholz	Wright	McMurray	Green	Fabian	Weiss	Maners	Stanfield	Belyeu	Irish
/16	Alabama*										
/17	Alabama*										
/10	Alahama*										

5/18 Alabama*

* - SEC Game

- SEC Tournament

AuburnBaseball AuburnTigers



OVERALL STATS



2024 Auburn Baseball Overall Statistics for Auburn (as of May 12, 2024) (All games Sorted by Batting avg)



Record: 25-25 Home: 16-12 Away: 5-12 Neutral: 4-1 SEC: 6-21

																1							
Player	avg	gp-gs	ab	r	h	2b	<u>3b</u>	hr	rbi	tb	slg%	bb	hp	SO	gdp	ob%	sf	sh	sb-att	ро	а	е	fld%
18 Irish, Ike	.318	44-42	173	44	55	10	2	14	58	111	.642	22	4	28	1	.401	3	1	5-6	233	18	2	.992
26 McMurray, Cooper	.304	49-49	171	38	52	13	0	13	52	104	.608	43	6	51	1	.453	3	0	0-0	350	21	4	.989
21 Maners, Mason	.285	43-40	137	39	39	8	3	6	15	71	.518	24	8	36	3	.418	1	4	7-7	66	0	2	.971
3 Stanfield, Chris	.283	49-48	173	30	49	7	1	4	23	70	.405	21	5	37	3	.368	5	1	8-10	94	2	2	.980
2 Weiss, Cooper	.278	49-49	176	41	49	10	0	8	35	83	.472	34	5	47	1	.400	5	9	27-33	44	96	3	.979
14 Belyeu, Cade	.274	35-23	84	25	23	5	1	6	18	48	.571	12	11	28	0	.422	2	0	4-5	42	1	1	.977
7 Fabian, Deric	.250	41-32	112	22	28	5	0	5	26	48	.429	18	1	30	2	.356	1	1	7-7	26	65	5	.948
19 Hall, Christian	.229	36-25	83	17	19	2	0	7	17	42	.506	26	1	29	1	.407	3	0	0-0	0	0	0	.000
27 Peirce, Bobby	.224	35-28	107	25	24	2	2	5	20	45	.421	16	5	31	2	.352	0	0	4-5	75	4	1	.988
																-							
51 Mauldin, Ty	.500	3-0	2	0	1	0	0	0	0	1	.500	0	0	0	0	.500	0	0	0-0	1	0	0	1.000
4 Wright, Carter	.329	26-17	76	13	25	6	0	0	8	31	.408	8	1	11	0	.395	1	0	3-3	135	19	0	1.000
1 Green, Caden	.310	30-21	71	13	22	3	0	3	16	34	.479	6	3	10	0	.383	1	1	1-1	28	38	4	.943
11 Miller, Gavin	.281	26-15	64	14	18	5	0	3	9	32	.500	7	1	18	2	.361	0	0	0-0	16	9	3	.893
6 Stricklin, Cale	.267	13-12	30	8	8	1	0	0	5	9	.300	7	3	4	0	.450	0	0	0-0	89	7	1	.990
8 Guevara, Eric	.216	20-15	51	7	11	2	0	2	11	19	.373	8	4	16	2	.359	1	0	0-0	11	25	2	.947
10 Freeman, Kaleb	.200	14-6	25	4	5	2	0	1	8	10	.400	3	1	9	0	.300	1	0	1-1	4	2	0	1.000
5 Hernandez, Javon	.171	35-25	82	13	14	2	1	0	5	18	.220	10	1	12	4	.266	1	2	8-9	33	62	3	.969
16 Edwards, Cole	.167	9-3	12	2	2	0	0	0	0	2	.167	2	0	4	1	.286	0	0	0-0	2	0	1	.667
52 Robertson, Sam	.000	6-0	0	2	0	0	0	0	0	0	.000	0	1	0	0	1.000	0	0	3-3	0	0	0	.000
Totals	.273	50	1629	357	444	83	10	77	326	778	.478	267	61	401	23	.389	28	19	78-90	1273	419	39	.977
Opponents	.284	50	1695	312	481	96	5	77	293	818	.483	200	56	449	18	.375	13	16	47-65	1248	397	47	.972

LOB - Team (400), Opp (395). DPs turned - Team (28), Opp (29). CI - Team (0), Opp (1). IBB - Team (7), McMurray, C. 5, Hall, C. 1, Irish, I. 1, Opp (5). Picked off - Stanfield, C 1.

(All games Sorted by Earned run avg)

Player	era	w-l	app gs	cg	sho	sv	ip	h	r	er	bb	so	2b	3b	hr l	b/avg	wp	hp	bk s	fa :	sha
24 Myers, Carson	5.05	2-3	13 8	0	0/0	1	46.1	49	26	26	25	34	4	1	8	.271	2	3	0	1	0
29 Herberholz,Christia	5.12	2-2	15 6	0	0/0	2	38.2	43	23	22	13	46	13	1	5	.279	7	3	1	0	3
46 Allsup, Chase	5.98	3-3	12 10	0	0/0	0	55.2	65	40	37	14	69	15	1	13	.286	7	4	0	2	1
12 Nelson, Drew	0.00	0-0	3 0	0	0/0	0	2.0	2	0	0	2	4	0	0	0	.250	3	0	0	0	0
41 Armstrong, John	3.74	1-2	18 0	0	0/0	2	33.2	30	15	14	18	45	2	0	4	.236	3	5	0	1	2
22 Murphy, Hayden	4.02	1-0	13 0	0	0/0	0	15.2	19	8	7	8	15	3	0	2	.317	3	1	0	0	1
23 Carlson, Parker	4.56	3-2	20 0	0	0/0	1	23.2	24	13	12	12	22	7	0	2	.261	3	3	0	2	0
25 Bauman, Tanner	4.84	2-2	19 5	0	0/0	0	35.1	36	22	19	13	39	3	0	6	.261	1	8	0	1	3
43 Petrovic, Alex	5.73	0-0	70	0	0/0	0	11.0	15	8	7	3	17	5	0	5	.313	0	1	0	0	1
38 McBride, Conner	6.11	3-3	11 7	0	0/0	0	35.1	36	26	24	18	33	6	0	8	.273	3	4	1	2	2
77 Crotchfelt, Zach	6.14	1-1	70	0	0/0	0	7.1	10	6	5	6	10	0	1	2	.323	2	2	0	0	1
40 Tilly, Cam	6.29	3-1	14 0	0	0/0	0	24.1	20	18	17	14	27	5	1	1	.217	5	5	0	0	0
20 Watts, Dylan	6.30	0-3	14 5	0	0/0	1	30.0	42	28	21	6	32	10	0	7	.333	3	4	0	3	1
13 Schorr, Ben	6.75	1-1	90	0	0/0	0	6.2	8	5	5	3	2	4	0	2	.308	2	0	0	0	1
33 Cannon, Will	8.24	0-1	15 1	0	0/0	1	19.2	23	18	18	14	24	2	0	5	.291	1	3	0	0	0
45 Gonzalez, Joseph	9.33	2-1	98	0	0/0	0	27.0	38	33	28	17	13	8	0	6	.322	0	7	0	0	0
47 Keshock, Cameron	10.12	0-0	50	0	0/0	0	5.1	8	8	6	3	7	3	0	0	.348	3	2	0	0	0
32 Graves, Griffin	12.46	1-0	50	0	0/0	0	4.1	7	7	6	6	7	3	0	1	.350	0	0	0	1	0
54 Copeland, Konner	18.00	0-0	1 0	0	0/0	0	1.0	2	2	2	2	3	1	0	0	.400	0	0	0	0	0
53 Keplinger, Konner	20.25	0-0	2 0	0	0/0	0	1.1	4	6	3	3	0	2	0	0	.500	1	1	0	0	0
Totals	5.90	25-25	50 50	0	0/0	8	424.1	481	312	278	200	449	96	5	77	.284	49	56	2	13	16
Opponents	6.90	25-25	50 50	1	2/2	10	416.0	444	357	319	267	401	83	10	77	.273	36	61	11	28	19

PB - Team (5), Irish, I. 3, Wright, C. 2, Opp (5). Pickoffs - Team (2), Wright, C. 2, Opp (1). SBA/ATT - Irish, I. (21-30), Stricklin, C (16-19), Wright, C. (10-13), Myers, C. (7-11), McBride, C. (5-9), Allsup, C. (8-9), Gonzalez, J. (6-6), Carlson, P. (3-5), Cannon, W. (4-5), Herberholz, C (3-5), Bauman, T. (2-4), Watts, D. (2-4), Murphy, H. (2-2), Crotchfelt, Z (2-2), Tilly, C. (2-2), Armstrong, J (1-1).





SEC STATS



2024 Auburn Baseball Conference statistics for Auburn (as of May 12, 2024) (SEC games only Sorted by Batting avg)



Record: 6-21 Home: 3-9 Away: 3-12 SEC: 6-21

Player	avg	gp-gs	ab	r	h	2b	Зb	hr	rbi	tb	slg%	bb	hp	so	gdp	ob%	sf	sh	sb-att	ро	а	е	fld%
4 Wright, Carter	.351	18-12	57	9	20	3	0	0	6	23	.404	3	0	10	0	.377	1	0	2-2	88	13	0	1.000
18 Irish, Ike	.309	23-22	94	19	29	4	1	7	27	56	.596	10	1	15	1	.381	0	0	3-4	84	8	0	1.000
3 Stanfield, Chris	.297	26-25	101	12	30	3	0	2	13	39	.386	6	1	22	2	.339	1	0	3-4	52	0	0	1.000
14 Belyeu, Cade	.258	19-17	62	15	16	3	0	4	11	31	.500	7	6	23	0	.387	0	0	4-4	31	1	1	.970
26 McMurray, Cooper	.242	26-26	95	13	23	6	0	6	20	47	.495	20	2	36	1	.378	2	0	0-0	182	14	1	.995
2 Weiss, Cooper	.235	27-27	98	14	23	4	0	2	7	33	.337	15	2	30	1	.339	3	4	6-10	27	45	2	.973
7 Fabian, Deric	.218	21-16	55	8	12	3	0	0	4	15	.273	3	0	17	0	.259	0	0	3-3	16	30	1	.979
21 Maners, Mason	.217	22-21	69	14	15	3	1	2	5	26	.377	10	4	19	2	.349	0	4	2-2	38	0	2	.950
1 Green, Caden	.391	16-13	46	9	18	3	0	2	13	27	.587	5	1	7	0	.462	0	1	1-1	18	27	3	.938
10 Freeman, Kaleb	.267	7-4	15	2	4	1	0	1	5	8	.533	2	1	5	0	.389	0	0	1-1	4	0	0	1.000
11 Miller, Gavin	.258	12-7	31	4	8	1	0	2	2	15	.484	1	0	13	1	.281	0	0	0-0	9	1	2	.833
19 Hall, Christian	.226	18-9	31	7	7	0	0	1	5	10	.323	9	1	15	0	.405	1	0	0-0	0	0	0	.000
6 Stricklin, Cale	.217	9-9	23	4	5	0	0	0	3	5	.217	3	3	4	0	.379	0	0	0-0	63	5	1	.986
8 Guevara, Eric	.189	14-11	37	5	7	2	0	1	6	12	.324	3	4	11	2	.311	1	0	0-0	8	20	0	1.000
5 Hernandez, Javon	.186	19-12	43	5	8	2	0	0	1	10	.233	1	1	7	3	.222	0	0	3-4	12	37	1	.980
27 Peirce, Bobby	.152	18-12	46	6	7	1	0	0	2	8	.174	7	0	13	0	.264	0	0	3-3	31	1	0	1.000
16 Edwards, Cole	.000	2-0	2	0	0	0	0	0	0	0	.000	0	0	1	1	.000	0	0	0-0	0	0	0	.000
Totals	.256	27	905	146	232	39	2	30	130	365	.403	105	27	248	14	.348	9	9	31-38	682	228	18	.981
Opponents	.324	27	953	215	309	64	3	55	201	544	.571	121	33	227	8	.415	8	7	21-34	704	227	22	.977

LOB - Team (206), Opp (225). DPs turned - Team (15), Opp (17). CI - Team (0), Opp (1). IBB - Team (3), McMurray, C. 2, Irish, I. 1, Opp (5).

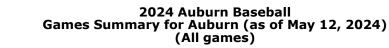
Player	era	w-l	app gs	cg	sho	sv	ip	h	r	er	bb	so	2b	3b	hr l	b/avg	wp	hp	bk s	fas	ha
41 Armstrong, John	5.14	1-2	11 0	0	0/0	1	21.0	25	13	12	14	33	2	0	3	.291	3	4	0	1	1
24 Myers, Carson	5.90	1-2	94	0	0/0	1	29.0	34	19	19	17	21	3	1	5	.293	2	0	0	0	0
25 Bauman, Tanner	6.12	0-2	11 5	0	0/0	0	25.0	29	20	17	10	23	2	0	6	.287	0	8	0	1	2
46 Allsup, Chase	7.03	1-3	75	0	0/0	0	32.0	43	26	25	7	38	10	0	10	.316	3	2	0	1	0
20 Watts, Dylan	7.77	0-3	85	0	0/0	0	22.0	32	23	19	5	22	8	0	7	.344	3	3	0	2	1
12 Nelson, Drew	0.00	0-0	1 0	0	0/0	o	0.1	0	0	0	1	1	0	0	0	.000	0	0	0	0	0
22 Murphy, Hayden	4.50	0-0	50	0	0/0	0	8.0	9	4	4	4	5	3	0	1	.290	1	0	0	0	0
29 Herberholz,Christia	7.00	1-1	51	0	0/0	0	9.0	13	7	7	3	7	7	0	1	.342	2	2	0	0	0
23 Carlson, Parker	7.20	2-2	13 0	0	0/0	1	15.0	21	13	12	8	13	7	0	2	.323	3	2	0	2	0
33 Cannon, Will	9.22	0-1	10 1	0	0/0	1	13.2	17	14	14	11	13	1	0	3	.309	0	1	0	0	0
45 Gonzalez, Joseph	10.03	0-0	43	0	0/0	0	11.2	23	17	13	8	6	4	0	3	.397	0	3	0	0	0
38 McBride, Conner	10.26	0-3	73	0	0/0	0	16.2	24	21	19	14	18	4	0	6	.358	2	2	0	1	1
13 Schorr, Ben	10.38	0-1	70	0	0/0	0	4.1	7	5	5	1	1	3	0	2	.389	2	0	0	0	1
40 Tilly, Cam	10.50	0-1	8 0	0	0/0	0	12.0	13	15	14	13	16	5	1	1	.265	3	4	0	0	0
43 Petrovic, Alex	11.57	0-0	30	0	0/0	0	4.2	10	6	6	1	6	3	0	4	.455	0	1	0	0	1
77 Crotchfelt, Zach	13.50	0-0	1 0	0	0/0	0	0.2	1	2	1	1	0	0	1	0	.333	0	0	0	0	0
47 Keshock, Cameron	27.00	0-0	1 0	0	0/0	0	1.0	5	5	3	0	1	0	0	0	.714	1	1	0	0	0
32 Graves, Griffin	33.75	0-0	2 0	0	0/0	0	1.1	3	5	5	3	3	2	0	1	.429	0	0	0	0	0
Totals	7.68	6-21	27 27	0	0/0	4	227.1	309	215	194	121	227	64	3	55	.324	25	33	0	8	7
Opponents	4.76	21-6	27 27	1	2/2	7	234.2	232	146	124	105	248	39	2	30	.256	18	27	1	9	9

(SEC games only Sorted by Earned run avg)

PB - Team (2), Wright, C. 1, Irish, I. 1, Opp (3). Pickoffs - Team (2), Wright, C. 2. SBA/ATT - Wright, C. (8-11), Stricklin, C (8-11), Irish, I. (5-9), Allsup, C. (5-6), McBride, C. (2-6), Myers, C. (1-5), Cannon, W. (3-4), Bauman, T. (1-3), Watts, D. (2-3), Carlson, P. (2-2), Tilly, C. (2-2), Murphy, H. (1-1), Gonzalez, J. (1-1), Armstrong, J (1-1).



GAME SUMMARY





Score Auburr Oppone		ngs	1 60 39		3 54 37	4 45 38	5 29 40	6 44 35	7 39 32	8 35 31	9 17 21	EX 0 1	3	tal 357 312
	F	Non-Co Hom Awa Ne Da Nigl vs Le	Over onferen	all ce ce es es te es es er				After After	t r 7 t t t	railir tie eadir railir tie	ng ed ng ng ed ng ng	21-3 3-19 1-3 18-1 1-16 1-4 18-0 0-17 1-3		
	e rui ne ru e rui e rui	un ns	2-13 3-4 20-8 7-4											
Scoring 0-2 runs 1-9 1 home run 13- Scoring 0-2 runs 1-9 2+ HRs 5-1 3-5 runs 0-8 14-7 Made 0 errors 14-7 1 error 9-1														
10+ runs 10-1 1 error 9-1 2+ errors 2-														
Recor Runs W-L	d when 0 0-2	team s 1 0-4	2 1-3	3 0-1	4 0-		5 0-4		5 •2	7 5-2		8 -2	9 3-1	10+ 10-1
Record Runs W-L	d when 0 0-0	oppon 1 5-1	ent sc 2 5-0	ores: 3 2-3	4 2-		5 4-2	6 3-	5 -3	7 1-0		8 -2	9 1-3	10+ 0-10
Record Inn. W-L		leadin 2 14-4	3	4	5 20-		6 21-3		, -1	8 18-0				
Record Inn. W-L	d when 1 5-8	trailin 2 4-13	3	4	5 4-1		6 3-19		, 16	8 0-17				
Record Inn. W-L	d when 1 10-12	tied af 2 7-8	f ter: 3 2-7	4 1-2	5 1-		6 1-3		7 ∙4	8 1-3				
Longes	t winnin t winnin t losing	ng strea	k: 6											
Away a	attendar attendan ttendan	ice : 12	9644 (22 da	ates a	ivg :	= 58	392))					



SEC CAREER STATS



Individual Career History (conference-only)



				Allsup, Chase	
Vee		ah a	h 0h 0		61-4107
Year 2023	avg gp-gs .000 0-0	ab r 0 0			fld% .000
2023	.000 0-0	0 0			.000
TOTAL	.000 0-0	0 0			.600
TOTAL	.000 00	0 0	0 0		.000
Year	era w-l	app gs	cg sho s	sv ip h r er bb so 2b 3b hr bf bavg wp hbp bk sfa	sha
2022	4.50 1-0	10 0	0 0/0	1 12.0 10 9 6 7 7 2 0 2 54 .238 2 3 0 2	0
2023	4.15 1-1	10 3	0 0/1	0 21.2 21 13 10 17 20 1 1 2 108 .244 3 3 0 1	1
2024	7.03 1-3	75		0 32.0 43 26 25 7 38 10 0 10 146 .316 3 2 0 1	0
TOTAL	5.62 3-4	27 8	0 0/1	1 65.2 74 48 41 31 65 13 1 14 308 .280 8 8 0 4	1
				Armstrong, John	
Year	avg gp-gs	ab r	h 2b 3	3b hr rbi tb slg% bb hbp so gdp ob% sf sh sb-att po a e	fld%
2022	.000 0-0	0 0	0 0	0 0 0 0.000 0 0 0 0 0.000 0 0 0 0 2 1 .	.667
2023	.000 0-0	0 0	0 0		.000
2024	.000 0-0	0 0	0 0	0 0 0 0.000 0 0 0 0.000 0 0 0 0 3 3 0 1.	.000
TOTAL	.000 0-0	0 0	0 0	0 0 0 0.000 0 0 0 0 0.000 0 0 0 0 4 5 1 .	.900
Year	era w-l	app gs	cg sho s	sv ip h r er bb so 2b 3b hr bf bavg wp hbp bk sfa	sha
2022	6.00 1-0	5 0	0 0/0	0 6.0 7 5 4 4 9 1 0 0 27 .318 1 0 0 1	0
2023	6.75 2-2	91	0 0/0	0 14.2 25 15 11 9 11 3 0 2 81 .385 1 5 2 2	0
2024	5.14 1-2	11 0	0 0/0	1 21.0 25 13 12 14 33 2 0 3 106 .291 3 4 0 1	1
TOTAL	5.83 4-4	25 1	0 0/0	1 41.2 57 33 27 27 53 6 0 5 214 .329 5 9 2 4	1
				Bauman, Tanner	
Year	avq qp-qs	ab r	h 2b 3	3b hr rbi tb slq% bb hbp so qdp ob% sf sh sb-att po a e	fld%
2023	.000 0-0	0 0	0 0		.800
2024	.000 0-0	0 0			.875
TOTAL	.000 0-0	0 0	0 0	0 0 0 0.000 0 0 0 0 0.000 0 0 0 0 0 0 0	.846
Year	era w-l	app gs	cg sho s	sv ip h r er bb so 2b 3b hr bf bavg wp hbp bk sfa	sha
2023	6.61 3-1	14 1	0 0/1	1 32.2 30 24 24 19 23 6 0 5 152 .242 4 8 1 1	0
2024	6.12 0-2	11 5	0 0/0	0 25.0 29 20 17 10 23 2 0 6 122 .287 0 8 0 1	2
TOTAL	6.40 3-3	25 6	0 0/1	1 57.2 59 44 41 29 46 8 0 11 274 .262 4 16 1 2	2
				Cannon, Will	
Year	avg gp-gs	ab r			fld%
2023	.000 0-0	0 0			.875
2024	.000 0-0	0 0			.000
TOTAL	.000 0-0	0 0	0 0	0 0 0 0.000 0 0 0 0.000 0 0.00 2 7 1 .	.900
Year	era w-l	app gs		sv ip h r er bb so 2b 3b hr bf bavg wp hbp bk sfa	sha
2023	4.25 2-0	13 3		2 29.2 30 14 14 17 25 9 0 2 136 .273 4 6 0 2	1
2024	9.22 0-1	10 1		1 13.2 17 14 14 11 13 1 0 3 67 .309 0 1 0 0	0
TOTAL	5.82 2-1	23 4	0 0/0	3 43.1 47 28 28 28 38 10 0 5 203 .285 4 7 0 2	1

@AUBURNBASEBALL

SEC CAREER STATS



Individual Career History (conference-only)

				Carlson,	Parker					
Year	avg gp-	qs ab	r h 2b	3b hr rbi	tb slg% bb hbp	so qd	p ob%	sf sh sb-at	t po a	e fld%
2024	.000 0-			0 0 0	0.000 0 0		0.000	0 0 0-0	0 3	0 1.000
TOTAL	.000 0-	0 0 0	0 0 0	0 0 0	0 .000 0 0	0	0.000	0 0 0-0	0 3	0 1.000
Year	era w-	app gs	cg sho	sv ip h	r er bb so	2b	3b hr	bf bavg	wp hbp b	k sfa sha
2023	6.00 0-0		0 0/0	1 6.0 8	4 4 8 5	0	0 0	33 .320		0 0 0
2024	7.20 2-2		0 0/0	1 15.0 21	13 12 8 13	7	0 2	77 .323		0 2 0
TOTAL	6.86 2-2	2 19 0	0 0/0	2 21.0 29	17 16 16 18	7	0 2	110 .322	3 2	0 2 0
				Gonzalez,	Joseph					
Year	avg gp-	gs ab	r h 2b	3b hr rbi	tb slg% bb hbp	so gd		sf sh sb-at	t po a	e fld%
2021	-0 000.			0 0 0	0 .000 0 0		000.0	0 0 0-0	0 3	1 .750
2022	.000 0-			0 0 0	0 0000 0 000. 0		000.0	0 0 0-0	3 6	0 1.000
2024 TOTAL	-0 000. -0 000.			0 0 0 0 0 0	0 .000 0 0 0 0 0 0 0 0 0 0 0 0 0 0 0 0		000.00	0 0 0-0	4 0 7 9	0 1.000 1 .941
TOTAL	.000 0-	0 0 0	, , ,	0 0 0	0.000 0 0	0	0 .000	0 0 0-0	1 5	1.541
Year	era w-		cg sho	sv ip h	r er bb so	2b	3b hr	bf bavg	wp hbp b	
2021	8.56 2-3		0 0/0	0 27.1 38	27 26 9 15	6	1 2	130 .330		0 1 0
2022	3.20 4-2		1 0/1	0 45.0 50	17 16 5 24 17 13 8 6	8	0 5	190 .275		1 2 0
2024 TOTAL	10.03 0-0 5.89 6-0		0 0/0 1 0/1	0 11.2 23 0 84.0 111	17 13 8 6 61 55 22 45	4 18	0 3 1 10	69 .397 389 .313		000 130
TOTAL	5.05 0-0	25 14	1 0/1	0 04.0 111	01 33 22 43	10	1 10	505 .515	1 5	1 5 0
				Green, C	Caden					
Year	avg gp-	gs ab	r h 2b	3b hr rbi	tb slg% bb hbp	so gd	p ob%	sf sh sb-at	t po a	e fld%
2023	.210 28-	28 81 10) 17 1	0 2 16 2	24 .296 11 3	22	2.320	2 4 1-1	48 52	1 .990
2024	.391 16-				27.587 5 1		0.462	0 1 1-1	18 27	3 .938
TOTAL	.276 44-	41 127 19	35 4	0 4 29 5	51 .402 16 4	29	2.369	2 5 2-2	66 79	4 .973
				Herberholz,	Christian					
Year	avg gp-	gs ab	r h 2b	3b hr rbi	tb slg% bb hbp	so gd	p ob%	sf sh sb-at	t po a	e fld%
2023	.000 0-	0 0 0	0 0	0 0 0	0 .000 0 0	0	0 .000	0 0 0-0	0 2	1 .667
2024	.000 0-			0 0 0	0 .000 0 0		0.000	0 0 0-0	1 2	1 .750
TOTAL	.000 0-	0 0 0	0 0 0	0 0 0	0 0000 0	0	000.00	0 0 0-0	1 4	2.714
Year	era w-	app gs	cg sho	sv ip h	r er bb so	2b	3b hr	bf bavg	wp hbp b	k sfa sha
2023	2.30 1-	10 5	0 0/0	0 31.1 26	10 8 15 27	7	0 2	130 .234		0 0 2
2024	7.00 1-		0 0/0	0 9.0 13	7 7 3 7	7	0 1	43 .342		0 0 0
TOTAL	3.35 2-2	2 15 6	0 0/0	0 40.1 39	17 15 18 34	14	0 3	173 .262	2 4	0 0 2
				lrish,	lke					
Year	avg gp-	gs ab	r h 2b	3b hr rbi	tb slg% bb hbp	so gd	p ob%	sf sh sb-at	t po a	e fld%
2023	.275 30-	30 120 23	33 7	0 5 24 5	55 .458 12 4	25	3.353	3 0 1-1	60 1	3 .953
2024	.309 23-				56 .596 10 1		1.381	0 0 3-4	84 8	0 1.000
TOTAL	.290 53-	52 214 42	2 62 11	1 12 51 11	11 .519 22 5	40	4 .365	3 0 4-5	144 9	3 .981

SEC CAREER STATS

(conference-only)



Individual Career History



							K	esho	ck,	Car	meroi	l											
Year	avg	gp-gs	ab	r	h	2b	3b	hr	rbi	tb	slg%	bb I	hbp	S0 (gdp	ob%	sf s	h sb-a	tt	ро	а	е	fld%
Year	era	w - I	app	gs	сg	sho	SV	ip) h	1	r er	bb	SO	2b	3b	hr	bf	bavg	wp	hbp	bk	sfa	sha
2023	36.00	0-0	3	0	0	0/0	0	2.0) 7	,	8 8	1	2	1	0	0	16	.538	1	2	0	0	0
2024	27.00	0-0	1	0	0	0/0	0	1.0) 5	5	53	0	1	0	0	0	8	.714	1	1	0	0	0
TOTAL	33.00	0-0	4	0	0	0/0	0	3.0	12	2 1	3 11	1	3	1	0	0	24	.600	2	3	0	0	0
							Μ	сMu	rray	, C	oope	ſ											
Year	avg	gp-gs	ab	r	h	2b	3b	hr	rbi	tb	slg%	bb I	hbp	S0 (gdp	ob%	sf s	h sb-a	tt	ро	а	e	fld%
2023	.310	26-24	84	22	26	4	0	11	35	63	.750	25	2	32	0	.469	2	0 1-1		145	7	01	.000
2024		26-26	95	13	23	6	0			47	.495	20	2	36	1	.378		0 0-0		182	14		.995
TOTAL	.274	52-50	179	35	49	10	0	17	55 1	10	.615	45	4	68	1	.422	4	0 1-1		327	21	1	.997
								Mil	ler,	Gav	vin												
Year	avg	gp-gs	ab	ſ	h	2b	3b	hr	rbi	tb	slg%	bb I	nbp	S0 (gdp	ob%	sf s	h sb-a	itt	ро	а	e	fld%
2023	.111	8-1	9	0	1	1	0	0	0	2	.222	0	2	4	0	.273	0	0 0-0)	1	3	01	.000
2024	.258	12-7	31	4	8	1	0	2	2	15	.484	1	0	13	1	.281	0	0 0-0)	9	1	2	.833
TOTAL	.225	20-8	40	4	9	2	0	2	2	17	.425	1	2	17	1	.279	0	0 0-0)	10	4	2	.875
								Murp	hy,	Нау	yden												
Year	avg	gp-gs	ab	٢	h	2b	3b	hr	rbi	tb	slg%	bb ł	nbp	S0 (gdp	ob%	sf s	h sb-a	tt	ро	а	е	fld%
2024	.000	0-0	0	0	0	0	0	0	0	0	.000	0	0	0	0	.000		0 0-0		1	1		.000
TOTAL	.000	0-0	0	0	0	0	0	0	0	0	.000	0	0	0	0	.000	0	0 0-0)	1	1	0 1	.000
Year	era	w -1	app	gs	сg	sho	SV	ip) h	1	r er	bb	SO	2b	3b	hr	bf	bavg	wp	hbp	bk	sfa	sha
2023	15.63	0-0	5	0	0	0/0	0	6.1	12	2 1	1 11	4	7	3	0	3	34	.414	2	0	0	1	0
2024	4.50	0-0	5	0	0	0/0	0	8.0			4 4	4	5	3	0		35		1	0	0	0	
TOTAL	9.42	0-0	10	0	0	0/0	0	14.1	21	1	5 15	8	12	6	0	4	69	.350	3	0	0	1	0
								Nel	son	, Dr	ew												
Year	avg	gp-gs	ab	ſ	h	2b	3b	hr	rbi	tb	slg%	bb ł	nbp	S0 (gdp	ob%	sf s	h sb-a	tt	ро	а	e	fld%
Year	era	w - I	app	gs	сg	sho	SV	ip) h	1	r er	bb	SO	2b	3b	hr	bf	bavg	wp	hbp	bk	sfa	sha
2023	8.10	1-2	10	2	0	0/0	1	13.1	10) 1	2 12	13	17	4	0	2	65	.213	1	3	1	2	0
2024	0.00	0-0	1	0	0	0/0	0	0.1	0)	0 0	1	1	0	0	0	2	.000	0	0	0	0	0
TOTAL	7.90	1-2	11	2	0	0/0	1	13.2	2 10) 1	2 12	14	18	4	0	2	67	.208	1	3	1	2	0
								Peir	ce,	Bol	bby												
Year	avq	qp-qs	ab	r	h	2b	3b	hr	rbi	tb	slg%	bb ł	nbp	S0 (qdp	ob%	sf s	h sb-a	tt	ро	а	е	fld%
2021	.333	2-1	3	0	1	0	0	0	1	1	.333	0	0	0	0	.333		0 0-0		0	0	0	.000
2022		24-21	84	15	25	2	2			49	.583	5	1	20	3	.344		0 2-2		41	2	1	.977
2023	.318	27-27	110	27	35	6	1	4	11	55	.500	10	6	27	1	.402	1	0 3-4	ļ	57	4	2	.968
2024		18-12	46	6	7	1	0	0	2	8	.174	7	0	13	0	.264		0 3-3		31	1		.000
TOTAL	.280	71-61	243	48	68	9	3	10	29 1	13	.465	22	7	60	4	.355	1	0 8-9)	129	7	3	.978



SEC CAREER STATS





Individual Career History (conference-only)

								Sta	nfiel	ld, (Chris											
Year	avq	ap-as	ab	r	h	2b	3b	hr	rbi	tb	slg%	bb	hbp	S0	qdp	ob%	sf	sh	sb-att	po	а	e fld%
2023	.248	29-25	101	21	25	4	0	1	9	32	.317	14	1	32	0	.342	1	2	4-6	54	3	1 .983
2024	.297	26-25	101	12	30	3	0	2	13	39	.386	6	1	22	2		1	0	3-4	52	0	0 1.000
TOTAL	.272	55-50	202	33	55	7	0	3	22	71	.351	20	2	54	2	.341	2	2	7-10	106	3	1 .991
								Wr	ight	, Ca	arter											
Year	avo	ap-as	ab	r	h	2b	3b	hr	rbi	tb	sla%	bb	hbp	SO	adp	ob%	sf	sh	sb-att	DO	а	e fld%
2023	.273	7-3	11	1	3	0	0	0	4	3	.273	2	1	0	0	.400	1	0	0-0	32	6	0 1.000
2024	.351	18-12	57	9	20	3	0	0	6	23	.404	3	0	10	0	.377	1	0	2-2	88	13	0 1.000
TOTAL	.338	25-15	68	10	23	3	0	0	10	26	.382	5	1	10	0	.382	2	0	2-2	120	19	0 1.000



CAREER vs. ALABAMA



Individual Career History vs Alabama



								Allsi	up, C	chas	se												
Year	avg	gp-gs	ab	٢	h	2b	3b	hr r	bi t	b sl	g %	bb h	nbp	S0 (gdp	ob%	sf st	n sb-a	tt	ро	а	е	fld%
Year	era	w-l	app	qs	сq	sho	SV	ip	h	r	er	bb	SO	2b	3b	hr	hf	bavq	wp	hbp	bk	sfa	sha
2022	0.00	0-0	1	0	0	0/0	1	2.0	1	0	0	0	2	0	0		6	.167	0	0	0	0	0
2023	0.00	0-0	1	Õ	Õ	0/0	0	0.1	1	Õ	0	1	0	Õ	1		3	.500	0	Õ	Õ	0	Ő
TOTAL	0.00	0-0	2	0	0	0/0	1	2.1	2	0	0	1	2	0	1		9	.250	0	0	0	0	0
							ŀ	Armst	ronç	g, Jo	bhn												
Year	avg	gp-gs	ab	r	h	2b	3b	hr r	bi t	b sl	g%	bb h	nbp	S0 (gdp	ob%	sf st	n sb-a	tt	ро	а	е	fld%
2022	.000	0-0	0	0	0	0	0	0	0	0.0	000	0	0	0	0	.000	0 0	0-0		0	1	01	000.1
TOTAL	.000	0-0	0	0	0	0	0	0	0	0.0	000	0	0	0	0	.000	0 0	0-0		0	1	01	000.1
Year	era	W -	app	gs	сg	sho	SV	ip	h	r	er	bb	SO	2b	3b	hr	bf	bavg	wp	hbp	bk	sfa	sha
2022	0.00	1-0	1	0	0	0/0	0	2.2	1	0	0	0	3	0	0	-	8	.125	0	0	0	0	0
2023	0.00	0-0	1	0	0	0/0	0	2.0	1	0	0	1	0	0	0		9	.143	0	1	0	0	0
TOTAL	0.00	1-0	2	0	0	0/0	0	4.2	2	0	0	1	3	0	0	0	17	.133	0	1	0	0	0
			Bauman, Tanner																				
Year	avg	gp-gs	ab	r	h	2b	3b	hr r	bi t	b sl	g%	bb h	nbp	S0 (gdp	ob%	sf st	n sb-a	tt	ро	а	e	fld%
2023	.000	0-0	0	0	0	0	0	0	0		000	0	0	0	0	.000	0 0			1	0	01	000.1
TOTAL	.000	0-0	0	0	0	0	0	0	0	0.0	000	0	0	0	0	.000	0 0	0-0		1	0	01	000.1
Year	era	W -	app	gs	сg	sho	SV	ip	h	ſ	er	bb	SO	2b	3b	hr	bf	bavg	wp	hbp	bk	sfa	sha
2023	16.20	0-0	3	0	0	0/0	0	5.0	8	9	9	4	4	1	0		30	.348	0	3	0	0	0
TOTAL	16.20	0-0	3	0	0	0/0	0	5.0	8	9	9	4	4	1	0	0	30	.348	0	3	0	0	0
								Can	non	, Wi													
Year	avg	gp-gs	ab	٢	h	2b	3b	hr r	bi t	b sl	g %	bb h	nbp	S0 (gdp	ob%	sf st	n sb-a	tt	ро	а	е	fld%
Year	era	w-l	app	gs	сg	sho	SV	ip	h	ſ	er	bb	SO	2b	3b	hr	bf	bavg	wp	hbp	bk	sfa	sha
2023	0.00	0-0	2	0	0	0/0	0	3.2	3	0	0	1	1	0	0	0	15	.250	0	1	0	1	0
TOTAL	0.00	0-0	2	0	0	0/0	0	3.2	3	0	0	1	1	0	0	0	15	.250	0	1	0	1	0
								Carls	on, f	Park	ker												
Year	avg	gp-gs	ab	٢	h	2b	3b	hr r	bi t	b sl	g%	bb h	nbp	S0 (gdp	ob%	sf st	ı sb-a	tt	ро	а	е	fld%
Year	era	w -l	app	qs	са	sho	sv	ip	h	ſ	er	bb	SO	2b	3b	hr	bf	bavq	wp	hbp	bk	sfa	sha
2023	0.00	0-0	1	0	0	0/0	0	1.2	0	0	0	2	0	0	0		6	.000	0	0	0	0	0
TOTAL	0.00	0-0	1	0	0	0/0	0	1.2	0	0	0	2	0	0	0	0	6	.000	0	0	0	0	0



@AUBURNBASEBALL

CAREER vs. ALABAMA



Individual Career History vs Alabama



							(Gonz	alez	:, J(osep	h												
Year	avg	gp-gs	ab	r	h	2b	3b	hr	rbi	tb	slg%	bb	hbp	S O	gdp	ob%	sf	sh st	o-att	p	00	а	е	fld%
Year	era	W-l	app	gs	сg	sho	SV	ip)	h	r e	r bł) sc) 2k) 3t) hr	b	f bav	/g	wp h	nbp	bk	sfa	ı sha
2021	20.25	0-0	1	1	0	0/0	0	1.1		4	3 3	3 () () 1	1 () 0	8	3.57		3	1	0	0	0
TOTAL	20.25	0-0	1	1	0	0/0	0	1.1	4	4	3 3	3 (0 0) ^	1 () 0	8	3 .57	'1	3	1	0	0	0
								Gre	en,	Са	den													
Year	avg	gp-gs	ab	r	h	2b	3b	hr	rbi	tb	slg%	bb	hbp	SO	gdp	ob%	sf	sh st	o-att	p	00	а	е	fld%
2023	.300	3-3	10	1	3	0	0	0	2	3	.300	1	0	0	1	.364	0		1-1		5	8		1.000
TOTAL	.300	3-3	10	1	3	0	0	0	2	3	.300	1	0	0	1	.364	0	0 1	1-1		5	8	0 1	1.000
							Нe	erber	holz	z,Cl	nristi	an												
Year	avg	gp-gs	ab	r	h	2b	3b	hr	rbi	tb	slg%	bb	hbp	SO	gdp	ob%	sf	sh st	o-att	p	00	а	e	fld%
2023	.000	0-0	0	0	0	0	0	0	0	0	.000	0	0	0	0	.000	0	0 0)-0		0	1	0 1	1.000
TOTAL	.000	0-0	0	0	0	0	0	0	0	0	.000	0	0	0	0	.000	0	0 (0-0		0	1	0 1	1.000
Year	era	W - I	app	gs	сg	sho	SV	ip		n	r e	r bl) sc) 2k	5 3t) hr	b	f bav	/g	wp h	nbp	bk	sfa	i sha
2023	4.50	0-1	1	1	0	0/0	0	4.0		3	2 2		34				17			0	0	0	0	
TOTAL	4.50	0-1	1	1	0	0/0	0	4.() ;	3	2 2	2 :	3 4	. () () 0	17	.23	31	0	0	0	0	1
									rish	, Ik	е													
Year	avg	gp-gs	ab	r	h	2b	3b	hr	rbi	tb	slg%	bb	hbp	SO	gdp	ob%	sf	sh st	o-att	p	00	а	e	fld%
2023	.250	4-4	16	1	4	1	0	0	0	5	.313	2	0	5	1	.333	0	0 1	1-1		0	0	0	.000
TOTAL	.250	4-4	16	1	4	1	0	0	0	5	.313	2	0	5	1	.333	0	0 1	1-1		0	0	0	.000
							N	1cMu	rray	/, C	oope	er												
Year	avg	gp-gs	ab	r	h	2b	3b	hr	rbi	tb	slg%	bb	hbp	SO	gdp	ob%	sf	sh st	o-att	p	00	а	е	fld%
2023	.083	4-4	12	2	1	0	0	0	1	1	.083	4	0	6	0	.313	0	0 0	0-0	2	25	2	0 1	1.000
TOTAL	.083	4-4	12	2	1	0	0	0	1	1	.083	4	0	6	0	.313	0	0 (0-0	2	25	2	0 1	1.000
								Murp	hy,	На	yden													
Year	avg	gp-gs	ab	r	h	2b	3b	hr	rbi	tb	slg%	bb	hbp	SO	gdp	ob%	sf	sh st	o-att	p	00	а	e	fld%
Year	era	W -	app	gs	сg	sho	SV	ip)	n	r e	r bł) sc) 2k	5 3b) hr	b	f bav	/g	wp h	nbp	bk	sfa	ı sha
2023	13.50	0-0	1	0	0	0/0	0	0.2	2	1	1 1		12	! () () 0	4	4.33		0	0	0	0	
TOTAL	13.50	0-0	1	0	0	0/0	0	0.2	2	1	1 1	1 '	12	2 () () ()	4	4.33	3	0	0	0	0	0





CAREER vs. ALABAMA





Individual Career History vs Alabama

							Ne	lsor	۱, D	rew			l											
Year	avg	gp-gs	ab	r	h	2b	3b	hr	rbi	tb	slg%	bb	hbp	SO	gdp	ob%	sf	sh	sb-att		ро	а	е	fld%
Year	era	W -	app	gs	сg	sho	SV		ip	h	r e	r bł) SO	21	b 3b	hr		bf	bavg	wp	hbp	bk	sfa	sha
2023 TOTAL	27.00 27.00	0-1 0-1	1 1	1 1	-	0/0 0/0	0 0	1. 1.		2 2	3 3 3 3		3 1 3 1		2 0 2 0	-		8 8	.400 .400	0 0	0 0	0 0	0 0	0 0
					Peirce, Bobby																			
Year	avq	ap-as	ab	r	h	2b	3b	hr	rbi	tb	slq%	bb	hbp	so	adp	ob%	sf	sh	sb-att		po	а	e	fld%
2022	.429	2-2	7	3	3	0	0	1	2	6	.857	0	1	1	1	.500	0	0	1-1		3	0		.000
2023	.143	4-4	14	2	2	1	0	1	1	6	.429	1	1	4	0	.250	0	0	1-1		8	0	01	.000
TOTAL	.238	6-6	21	5	5	1	0	2	3	12	.571	1	2	5	1	.333	0	0	2-2		11	0	01	.000
								Stai	nfie	ld, (Chris				l									
Year	avg	gp-gs	ab	r	h	2b	3b	hr	rbi	tb	slg%	bb	hbp	SO	gdp	ob%	sf	sh	sb-att		ро	а	e	fld%
2023	.333	4-3	9	5	3	0	0	1	2	6	.667	4	0	3	0	.538	0	1	4-4		7	0	01	.000
TOTAL	.333	4-3	9	5	3	0	0	1	2	6	.667	4	0	3	0	.538	0	1	4-4		7	0	01	.000
								Wr	ight	, Ca	irter				l									
Year	avg	gp-gs	ab	r	h	2b	3b	hr	rbi	tb	slg%	bb	hbp	S O	gdp	ob%	sf	sh	sb-att		ро	а	е	fld%
2023	.000	1-1	1	0	0	0	0	0	0	0	.000	1	0	1	0	.500	0	0	0-0		2	0	0 1	.000
TOTAL	.000	1-1	1	0	0	0	0	0	0	0	.000	1	0	1	0	.500	0	0	0-0		2	0	01	.000





TV/RADIO ROSTER



1 CADEN GREEN



8 ERIC GUEVARA



18 IKE IRISH



25 TANNER BAUMAN



18

19 CHRISTIAN HALL

2 COOPER WEISS

10 KALEB FREEMAN

11

26 COOPER MCMURRAY

40 CAM TILLY

H

49 DREW SOFIELD



H

41 JOHN ARMSTRONG

30 BUTCH THOMPSON



20 DYLAN WATTS

3 CHRIS STANFIELD

Ħ

11 GAVIN MILLER





29 CHRISTIAN HERBERHOLZ



18

45 JOSEPH GONZALEZ

18









4 CARTER WRIGHT

12 DREW NELSON

21 MASON MANERS



5 JAVON HERNANDEZ



6 CALE STRICKLIN



13 BEN SCHORR















54 KONNER COPELAND



17 EVERETT TEAFORD





16 COLE EDWARDS



24 CARSON MYERS



38 CONNER MCBRIDE

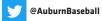


47 CAMERON KESHOCK











52 SAM ROBERTSON



36 KARL NONEMAKER











39 GABE GROSS



22 HAYDEN MURPHY









33 WILL CANNON





77 ZACH CROTCHFELT

