

# **2024 AUBURN BASEBALI**

AUBURN ATHLETICS COMMUNICATIONS: 392 SOUTH DONAHUE DRIVE || AUBURN, AL 36849 || AUBURNTIGERS.COM || @AUBURN\_BASEBALL

20	24 SCH	EDULE	
Day	Date	Opponent	Time/Result
FRI	FEB. 16	<b>EASTERN KENTUCKY</b>	W, 17-6 (7)
SAT	FEB. 17	EASTERN KENTUCKY	W, 6-1
SUN	FEB. 18	EASTERN KENTUCKY	W, 9-1
TUE	FEB. 20	UAB	W, 7-2
Fri	Feb 23	vs. #18 lowa	W, 7-5
Sat Sun	Feb. 24 Feb. 25	vs. Wichita State	W, 19-8 (7)
TUE	FEB. 27	vs. #10 Virginia SAMFORD	L, 4-6 <b>W, 12-3</b>
SAT	MAR. 2	UCONN	W, 8-1
SAT	MAR. 2	UCONN	L, 4-8
SUN	MAR. 3	UCONN	W, 8-2
TUE	MAR. 5	AIR FORCE	CANCELED
WED	MAR. 6	AIR FORCE	W, 8-4
FRI	MAR. 8	AUSTIN PEAY	W, 7-6
SAT	MAR. 9	AUSTIN PEAY	L, 6-15
SUN	MAR. 10	AUSTIN PEAY	W, 24-5 (7)
Tue Fri	Mar. 12 Mar. 15	vs. Troy at #8 Vanderbilt*	W, 8-2 L, 1-11 (8)
Sat	Mar. 16	at #8 Vanderbilt*	L, 1-11 (6) L, 5-13
Sun	Mar. 17	at #8 Vanderbilt*	L, 6-9
Tue	Mar. 19	vs. South Alabama	W, 2-1
THU	MAR. 21	#1 ARKANSAS*	L, 0-1
FRI	MAR. 22	#1 ARKANSAS*	L, 5-6
SAT	MAR. 23	#1 ARKANSAS*	W, 8-6
TUE	MAR. 26	JACKSONVILLE STATE	W, 13-3 (7)
Thu	Mar. 28	at #4 Texas A&M*	L, 7-9
Fri Sat	Mar. 29 Mar. 30	at #4 Texas A&M* at #4 Texas A&M*	L, 8-12 L, 9-10 (12)
Wed	Apr. 3	at UAB	W, 10-4
FRI	APR. 5	#4 TENNESSEE*	W, 10-4
SAT	APR. 6	#4 TENNESSEE*	L, 2-12 (7)
SUN	APR. 7	#4 TENNESSEE*	L, 5-19 (7)
TUE	APR. 9	ALABAMA STATE	L, 2-3
THU	APR. 11	#8 KENTUCKY*	L, 5-6
FRI	APR. 12	#8 KENTUCKY*	L, 1-9
SAT	APR. 13	#8 KENTUCKY*	L, 8-13
<b>TUE</b> Fri	<b>APR. 16</b> Apr. 19	GEORGIA TECH at Mississippi State*	<b>W, 12-8</b> L, 1-8
Sun	Apr. 21	at Mississippi State*	L, 1-8
Sun	Apr. 21	at Mississippi State*	L, 3-4 (8)
TUE	APR. 23	FLORIDA A&M	W, 11-1 (7)
Fri	Apr. 26	at LSU*	L, 0-5
Sat	Apr. 27	at LSU*	L, 2-3
Sun	Apr. 28	at LSU*	W, 7-5
FRI	MAY 3	OLE MISS*	L, 7-11
SAT	MAY 4	OLE MISS*	L, 4-5
SUN	MAY 5	OLE MISS*	W, 10-9
Tue	May 7	at Georgia Tech	W, 7-2
Fri	May 10	at Missouri*	6 p.m.
Sat	May 11	at Missouri*	3 p.m.
Sun	May 12	at Missouri*	1 p.m.
Tue <b>THU</b>	May 14 <b>MAY 16</b>	vs. Samford ALABAMA*	6 p.m. <b>6 P.M.</b>
FRI	MAY 10	ALABAMA*	6 P.M.
SAT	MAY 18	ALABAMA*	5 P.M.
	OURNAME		•
May 2		SEC Tournament	TBA
	TOURNAM 1-June 3	NCAA Regionals	ТВА
June 7	•	NCAA Regionals NCAA Super Regionals	TBA
June 1		College World Series	TBA
,		_	.54
	Ho	ome games in <b>BOLD CAPS</b>	

Home games in BOLD CAPS

All home games at Plainsman Park | All times central

\* SEC game



#### **GAMES 48-50**

#### COLUMBIA, MO. (Taylor Stadium at Simmons Field)



# AUBURN TIGERS (23-24, 4-20 SEC)

Head Coach: Butch Thompson (Birmingham-Southern, 1992) Career Record: 318-232-1 (10th season) | Record at Auburn: 279-211-1 (9th season)



### MISSOURI TIGERS (21-28, 7-17 SEC)

Head Coach: Kerrick Jackson (Nebraska, 1999)

Career Record: 97-123 (5th season) | Record at Mizzou: 21-28 (1st season)

#### » QUICK HITTERS

- Six of Auburn's last eight SEC and 12 games total in conference play have been decided by one or two runs, and the Tigers are 3-9 in such games.
- Freshman Cade Belyeu has reached base in a team-high 19 straight games dating back to Mar. 30.
- He is hitting .328 (19-for-58) with 17 runs and 13 RBI while reaching at a .467 clip during the span.
- Making his fifth straight start and coming off a career-long 4.2 innings vs. Ole Miss, Tanner Bauman has turned in a 3.86 ERA as a starting pitcher this season.
- · Chase Allsup will make his first weekend start since Apr. 12 on Saturday.
- He has notched career highs in strikeouts his last two appearances, turning in a 1.86 ERA with 17 strikeouts and one walk in 9.2 innings against Florida A&M and Ole Miss.
- The pitching staff has turned in a 4.75 ERA in the last two road series at Mississippi State and LSU.
- Auburn trails Missouri 11-13 in the all-time series, including a 4-5 mark at Taylor Stadium.
- The Tigers started 5-12 in the series but have won six of the last seven meetings, including four straight contests at the end of the regular season and SEC Tournament last year.

PITCHING MATCHUP						
AUBURN	MISSOURI					
FRI   SR LHP Tanner Bauman	(2-2, 4.88) vs. SO RHP Logan Lunceford	(1-6, 7.05)				
SAT   JR RHP Chase Allsup	(2-3, 6.39) vs. TBA					
SUN I TRA	vs. TBA					

#### **GAME INFO**

Date: Friday-Sunday, May 10-12, 2024 Game Time: 6 p.m. / 3 p.m. / 1 p.m. CT Site: Columbia, Mo. / Taylor Stadium (3,031) TV: SEC Network+

Talent: Nate Gatter (pxp), Noah Reed (analyst) Radio: Wings 94.3 FM | AuburnTigers.com Talent: Andy Burcham, Brad Law Live Stats: StatBroadcast.com Twitter Updates: @AuburnBaseball Postgame Recap: AuburnTigers.com

Series History: Auburn trails, 11-13 Auburn: Auburn trails, 6-7 Columbia: Auburn trails, 4-5 Neutral: Series tied. 1-1

Last Meeting: Auburn 10, Missouri 4 (5/23/23)

Streak: W4

#### **AUBURN** 23-24, 4-20 SEC

**Team Leaders** Batting Average: R-JR IF Cooper McMurray (.318) Runs: SO C Ike Irish (41) 2R: R-JR IF Cooper McMurray (13) HR: Two tied (12) RBI: SO C Ike Irish (50) Stolen Bases: GR IF Cooper Weiss (26-31)

#### MISSOURI 21-28, 7-17 SEC

**Team Leaders** Batting Average: Runs: 2B:

SO IF Jackson Lovich (.298) SR IF/OF Trevor Austin (43) Two tied (10)

RBI: Stolen Bases:

HR:

SR IF/OF Trevor Austin (10) Two tied (30) SO OF Jeric Curtis (14-17)

PUI	<b>E</b> N	IAL STARTING LIN	EUP									
Pos.	#	Player	AVG	AB	R	Н	2B	3B	HR	RBI	SB-SBA	BB
С	4	Carter Wright	.309	68	12	21	6	0	0	6	2-2	8
1B	26	Cooper McMurray	.318	157	35	50	13	0	12	49	0-0	41
2B	1	Caden Green	.259	58	8	15	2	0	2	10	0-0	4
3B	7	Deric Fabian	.231	108	20	25	4	0	5	24	6-6	18
SS	2	Cooper Weiss	.274	168	38	46	10	0	7	34	26-31	32
LF	21	Mason Maners	.292	130	36	38	8	3	6	15	5-5	20
CF	3	Chris Stanfield	.272	158	25	43	7	1	2	17	7-9	20
RF	14	Cade Belyeu	.296	71	22	21	5	1	4	16	4-5	12
DH	18	Ike Irish	.308	159	41	49	10	1	12	50	5-5	20



# AUBURN'S RECORD WHEN...

AUBURN 5 RECORD WHEN		Under
	2024	Thompson
Overall	23-24	279-211-1
SEC	4-20	100-133
Non-Conference	19-4	<u> 157-59-1</u>
Postseason	0-0	22-21
<u>Home</u>	16-12	185-95-1
Away	3-11	63-90
Neutral	4-1	27-23
Current streak	W2	<u>W2</u>
Last 5 games Last 10 games	3-2 4-6	3-2 4-6
	4-0	4-0
Situational:	44.44	476 72
AU scores first	11-11	176-73
Opp. scores first	12-13	103-138-1
AU scores 4+ runs AU scores 3 runs or less	22-14 1-10	<u>256-100-1</u> 23-111
AU leads after 7 innings	21-0	228-18
8 innings	17-0	248-14
AU trails after 7 innings	1-16	22-156
8 innings	0-15	8-164
Game tied after 7 innings	1-5	24-30-1
8 innings	1-3	9-20-1
Extra Innings	0-2	13-22
1-run games	3-8	57-57
2-run games	3-3	8-22
3-run games	0-1	27-27
Games decided by 5+ runs	14-9	128-69
vs. LH Starter	8-10	82-66
vs. RH Starter	15-14	198-144-1
More hits than opponent	16-2	205-36
Fewer hits than opponent	5-22	47-162
Hits are tied	2-0	24-14-1
AU has 10+ hits	16-5	172-73-1
Opp. has 10+ hits	6-18	68-133-1
Hit a home run	21-11	196-95-1
Opp. hits a home run AU quality start	<u>17-20</u> 2-2	<u>132-144-1</u> 74-24
Opp. quality start	1-8	29-74
AU commits no errors	13-9	133-58
Opp. commits no error	7-8	82-104
By Day: Sunday	5-5	43-40-1
Monday	0-0	3-2
Tuesday	9-1	61-22
Wednesday	1-0	21-8
Thursday	0-3	9-21
Friday	4-7	70-49
Saturday	4-8	68-66
Day Games (first pitch before 6 p.m.)	12-10	148-110-1
Night Games (first pitch after 6 p.m.)	11-14	131-101
Doubleheaders	1-3	32-22
By Month:		
February	7-1	<u>57-16-1</u>
March	9-10	96-57
_April	5-11	63-71
May	2-2	45-52
June	0-0	16-12
By Jersey:		<b>64 5</b> .
White	1-1	61-34
Blue	<u>5-7</u>	61-47
Orange	5-6 2-4	59-44
Gray Pinstripes	<u>2-4</u> 8-1	34-47 46-28-1
Cream Throwback	1-5	<u>46-28-1</u> 15-11
CICAIII IIIIOWDACK	1-5	13-11

# **UNIVERSITY INFORMATION**

Location	Auburn, Ala.
Enrollment	31,526
Founded	October 1, 1856
Nickname	Tigers
Colors	Burnt Orange and Navy Blue
President	Dr. Christopher B. Roberts
Athletics Director	John Cohen
Conference	Southeastern (SEC West)
Stadium / Capacity	Samford Stadium-Hitchcock Field
	at Plainsman Park / 4,403
Ticket Office Phone	855-282-2010

# **BASEBALL COACHING / SUPPORT STAFF**

Head Coach	Butch Thompson (Bir	mingham-Southern, 1992)
Record at Auburn /	Seasons	279-211-1 (.569) / 9th
Career Coaching Re	cord / Seasons	318-232-1 (.578) / 10th
Assistant Coach	Karl None	emaker (Vanderbilt, 2002)
Assistant Coach	1	Gabe Gross (Auburn, 2012)
Pitching Coach	Everett T	eaford (Georgia Southern)
Dir. of Player Develop	oment Scott Foxhall (Co	ollege of Charleston, 1994)
Director of Operation	<b>s</b> Greg D	Orye (Southern Miss, 1998)
Athletic Trainer	Anthony Sandersen (S	South Dakota State, 2004)
Strength & Condition	ing Chris Joyner (Minnes	ota State - Mankato, 2001)

# **PROGRAM HISTORY**

Modern Era Program Record (sir	1ce 1949)	2,086-1,444-5 (.591)
College World Series Appearance	es / Last	6 / 2022
College World Series Record		4-12 (.250)
NCAA Regional Appearances/ La	ast	24 / 2023
NCAA Regional Record		54-47 (.535)
<b>NCAA Super Regional Appearan</b>	ces / Last	4 / 2022
NCAA Super Regional Record		5-6 (.455)
Last Postseason Opponent	Arkansas /	2022 College World Series
Result		Lost, 11-1

# **POSTSEASON HISTORY**

**College World Series Appearances: 6** (1967, 1976, 1994, 1997, 2019, 2022)

Super Regional Appearances: 4 (1999, 2018, 2019, 2022)

**NCAA Regional Appearances: 24** (1963, 1967, 1976, 1978, 1987, 1989, 1993-95, 1997-2003, 2005, 2010, 2015, 2017, 2018, 2019, 2022, 2023)

NCAA Regional Titles: 8 (1967, 1976, 1994, 1997, 1999, 2018, 2019, 2022)

#### **MEDIA RELATIONS**

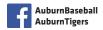
**Baseball Contact:** George Nunnelley, Asst. Director - Athletics Comm.

Cell: 502-609-9982

Email: gnunnelley@auburn.edu

Twitter: @gnunnelley

Associate AD: Kirk Sampson







	2024 AUBURN BASEBALL ROSTER										
No.	Name	Pos.	CI.	B/T	Ht.	Wt.	Exp.	Hometown (Previous School)			
1	Caden Green	IF	Sr.	R/R	6-0	170		Tulsa, Okla. (Seminole State)			
2	Cooper Weiss	IF	Gr.	R/R	5-11	201	TR	Fort Myers, Fla. (Miami [OH])			
3	Chris Stanfield	OF	So.	R/R	6-2	195	1L	Tallahassee, Fla. (Chiles)			
4	Carter Wright	С	Sr.	R/R	5-10	200	1L	Blairsville, Ga. (Iowa Western)			
5	Javon Hernandez	IF	Sr.	R/R	5-7	171	TR	Danbury, Conn. (Jacksonville State)			
6	Cale Stricklin	С	Fr.	R/R	5-10	197	HS	Watkinsville, Ga. (North Oconee)			
7	Deric Fabian	IF	Jr.	R/R	6-3	190	TR	Ocala, Fla. (Florida)			
8	Eric Guevara	IF	Fr.	R/R	5-11	204	HS	Parque Lefevre, Pan. (Georgia Premier)			
10	Kaleb Freeman	IF/C	Jr.	B/R	6-0	202	JC	Flowery Branch, Ga. (St. John's River State)			
11	Gavin Miller	IF	So.	R/R	5-11	202	1L	Oakdale, Pa. (West Allegheny)			
12	Drew Nelson	LHP/OF	So.	L/L	5-11	206	1L	Troy, Ala. (Pike Liberal Arts)			
13	Ben Schorr	RHP	R-Jr.	R/R	6-1	209	2L	Columbus, Ga. (Columbus)			
14	Cade Belyeu	OF	Fr.	L/R	6-4	209	HS	Auburn, Ala. (Auburn)			
16	Cole Edwards	OF	Fr.	R/R	6-5	213	HS	Hoover, Ala. (Spain Park)			
18	lke Irish	C	So.	L/R	6-2	203	1L	Hudsonville, Mich. (St. Mary's Prep)			
19	Christian Hall	IF	Gr.	L/L	6-2	254	TR	Calera, Ala. (UAB)			
20	Dylan Watts	RHP	So.	R/R	6-2	187	JC	Enumclaw, Wash. (Tacoma CC)			
21	Mason Maners	OF	Sr.	L/R	6-0	191	TR	Vestavia Hills, Ala. (Jacksonville State)			
22	Hayden Murphy	RHP/IF	So.	R/R	6-3	191	1L	Chula, Ga. (Tiftarea Academy)			
23	Parker Carlson	RHP	Jr.	R/R	6-1	188	2L	Mobile, Ala. (Faith Academy)			
24	Carson Myers	LHP	Jr.	L/L	6-2	204	TR	Bowling Green, Ky. (UAB)			
25	Tanner Bauman	LHP	Sr.	L/L	6-4	225	1L	Jacksonville, Fla. (St. John's River State)			
26	Cooper McMurray	IF	R-Jr.	L/L	6-3	261	1L	Tulsa, Okla. (Kansas)			
27	Bobby Peirce	OF	Gr.	R/R	6-0	187	3L	Scottsdale, Ariz. (South Mountain)			
29	Christian Herberholz	RHP	R-Sr.	R/R	5-11	195	1L	Scottsboro, Ala. (Southern Union)			
32	Griffin Graves	LHP	Fr.	L/L	5-10	184	HS	Jackson, Tenn. (Trinity Christian)			
33	Will Cannon	RHP	Jr.	R/R	6-1	201	1L	Phenix City, Ala. (Northwest Florida State)			
38	Conner McBride	RHP	Jr.	R/R	6-1	205	JC	San Diego, Calif. (St. John's River State)			
40	Cam Tilly	RHP	Fr.	R/R	6-1	201	HS	Newburgh, Ind. (Castle)			
41	John Armstrong	RHP	Jr.	R/R	5-11	223	2L	Marietta, Ga. (Harrison)			
43	Alex Petrovic	RHP	Fr.	R/R	6-5	232	HS	Cypress, Texas (Concordia Lutheran)			
45	Joseph Gonzalez	RHP	R-Jr.		6-4	233	2L	Humacao, P.R. (Leadership Christian Academy)			
46	Chase Allsup	RHP	Jr.	R/R	6-2	235	2L	Dothan, Ala. (Dothan)			
47	Cameron Keshock	RHP	So.	R/R	6-5	224	1L	Spanish Fort, Ala. (Spanish Fort)			
49	Drew Sofield	LHP	Fr.	L/L	6-2	206	HS	Young Harris, Ga. (Towns County)			
51	Ty Mauldin	IF		L/R	5-11	187	RS	Trussville, Ala. (Snead State)			
52	Sam Robertson	IF	Fr.	R/R	6-2	176	HS	Oxford, Ala. (Oxford)			
53	Konner Keplinger	LHP	Fr.	R/L	6-0	183	HS	Morris, Ala. (Mortimer Jordan)			
54	Konner Copeland	LHP	5th	L/L	6-2	181	2L	Mobile, Ala. (Pensacola State)			
77	Zach Crotchfelt	LHP	Fr.	L/L	6-2	210	HS	Jackson, N.J. (Jackson Memorial)			

# **COACHES & STAFF**

UALE	1E3 & 3 I ALL	
30	Butch Thompson	Head Coach
36	Karl Nonemaker	Assistant Coach
39	Gabe Gross	Assistant Coach
17	Everett Teaford	Pitching Coach
	Scott Foxhall	Director of Player Development
	Greg Drye	Director of Operations
	Sara Elizabeth Jackson	Special Assistant to the Head Coach
	Chris Joyner	Strength & Conditioning
	Anthony Sandersen	Athletic Trainer
	Wyn Grantham	Athletic Trainer Intern

# **PRONUNCIATION GUIDE**

Tanner BAUMAN I	BOW-man (of a boat)
Cade BELYEU	Bah-LOO
Eric GUEVARA	Gwe-VAR-ah
JAVON Hernandez	JAY-von
Konner KEPLINGER	Kep-ling-ER
Cameron KESHOCK	KEY-shock
Mason MANERS	MAY-ners
Ben SCHORR	Shore
Cooper WEISS	WHY-ce (like 'ice')





**30** 

#### **BUTCH THOMPSON**

#### **HEAD COACH**

#### THE AUBURN SKIPPER

- NIne College World Series appearances / 19 postseason appearances
- 2013 National Runner-up (Mississippi State)
- · 2001 National Champion (Birmingham-Southern)
- 2014 Baseball America/ABCA National Assistant Coach of the Year
- 2006 FCA Coach of the Year
- · Coached 21 pitchers who went on to pitch in the Major Leagues
- Recruited and coached 39 pitchers who were drafted out of college that weren't drafted out of high school

Butch Thompson enters his ninth season at the helm of the program in 2023, posting a record of 256-187-1 in his first eight seasons. He has led the program to the College World Series in two of the last four postseasons.

Butch Thompson was named Auburn's head baseball coach on October 22, 2015 and enters his ninth season with the Tigers in 2024.

Thompson has returned the Tigers to prominence in seven seasons on The Plains as he has guided the team to a 256-187-1 overall record and has advanced to the NCAA Tournament five of the last six postseasons, including three Super Regional appearances in the last five years and two trips to the College World Series in the last four postseasons.

Thompson, who spent three seasons as an assistant coach and recruiting coordinator at Auburn from 2006-08, returned to The Plains after seven seasons at Mississippi State as both associate head coach and pitching coach.

A native of Amory, Miss., Thompson has coached 33 Division I All-Americans and 46 all-conference performers. He has seen 21 of his former pitchers called up to Major League Baseball, including 15 since 2014. Thompson has also turned 39 pitchers who went undrafted out of high school into MLB draft picks.

Along with his pitching pedigree, Thompson is also considered one of the top recruiters in the country. Since 2003, he has secured 16 recruiting classes that were ranked in the top 10 by either Baseball America or Perfect Game, including the program record No. 4 class in 2017 and No. 5 class in 2022. His classes signed from 2006-08 at Auburn each ranked in the top 18 nationally.

In 31 years of coaching at the collegiate level, including 22 in the Southeastern Conference, Thompson has coached nine College World Series participants, including leading the Tigers to the program's first trip to the College World Series in 22 years in 2019 and taking the team back for the second time in three postseasons in 2022. Thompson became one of five active SEC coaches who have taken their program to a pair of College World Series in a three-year span. Thompson has also coached one national champion and a national runner-up, won nine conference championships and made 19 postseason appearances.

Thompson was named the 2006 Fellowship of Christian Athletes SEC Coach of the Year while at Auburn and the 2014 Baseball America and American Baseball Coaches Association (ABCA) National Assistant Coach of the Year while at Mississippi State.

During his tenure with the Tigers, Thompson led the team to three straight NCAA Tournament appearances from 2017-19 for the first time since 2001-03, including back-to-back super regionals in 2018 and 2019 for the first time in program history, and has now hosted back-to-back regionals for the first time in program history.

Auburn's second straight regional host bid in 2023 came thanks to a secondhalf run for the record books, and the Tigers became one of five programs in the country and two in the SEC to host each of the last two seasons.

Auburn posted a league-best 12-3 record in the final five weeks of conference play and finished the SEC season with 17 wins, the most since winning the SEC West in 2010. The Tigers finished top five in the league in back-to-back seasons for the first time since 2002-03. The 12-3 stretch was the program's best since also going 12-3 in the final 15 games of the 2010 season and the nine-game SEC winning streak at the end of the regular season and first game of the SEC Tournament was the team's longest since 1995.

Auburn has finished six of Thompson's eight seasons in the top 25, including three in the top 10. The No. 5 national ranking to finish 2022 was tied for the second highest mark in program history.

In seven seasons at MSU, Thompson made four NCAA regional trips, two Super Regionals, won the SEC Tournament and advanced to the College World Series



finishing as NCAA runner-up in 2013. In three of his last four seasons in Starkville, the Bulldogs' staff ERA finished no higher than 3.06. Thompson's 2013 pitching staff was one of two nationally to finish in the top 15 in ERA, strikeouts per nine innings and hits allowed per nine innings.

In addition to his experience at Auburn and Mississippi State, Thompson also spent four seasons at Georgia from 2002-05, including a trip to the College World Series in 2004. While there, he guided the development of future Major Leaguers Josh Fields, Mitchell Boggs and Brooks Brown.

Thompson launched his coaching career as pitching coach and top assistant at Huntingdon College (Ala.) in 1993, before returning to his alma mater in Birmingham, where he helped lead the Panthers to back-to-back Southern States Conference Championships and in 1995 coached BSC to its first NAIA World Series berth.

Thompson left BSC briefly to serve as head coach at Jefferson State Community College in Birmingham in 1997. While at ISCC, he was honored as the Regional Tournament Coach of the Year, the ABCA Alabama Junior College Coach of the Year and the Southeast Region Coach of the Year after guiding ISCC to a 39-21 mark, the AJCAA Region 22 State Championship and a thirdplace finish in the NJCAA Division II World Series.

He returned to Birmingham-Southern as top assistant the following season, beginning a four-year run during the most successful span in BSC baseball history. The Panthers won 196 games and four TranSouth Conference Championships and made three-consecutive appearances in the NAIA World Series. BSC's 2001 team posted a school-best 55-11 mark and captured the NAIA National Championship.

In 2002, Thompson joined the SEC baseball coaching fraternity as a pitching coach and recruiting coordinator at Georgia and has been a part of the league for the past 22 seasons.

Thompson currently serves as the large-school representative for the Alabama Baseball Coaches Association and is an All-American committee member representing the South region for the American Baseball Coaches Association.

Thompson prepped at Amory (Miss.) High School and later starred as a pitcher at Itawamba (Miss.) Community College from 1989-90. He is a member of both the ICC Athletic Hall of Fame (Class of 2014) and MACCC Hall of Fame (Class of 2021).

Thompson earned a Bachelor's Degree in History at BSC in 1992 and completed a Master's Degree in Sports Administration at UAB in 1996. He is married to the former Robin Ashe of Birmingham, Ala., and they are the parents of three daughters -- Anna, Olivia and Madelyn Gail -- and the grandparents of Mary Gail Moreman.





#### THE FUTURE OF PLAINMAN PARK

Auburn Athletics finalized plans for the previously approved \$30 million Plainsman Park renovation project last summer.

The renovations are highlighted by the additions of three new premium experiences – the Hall of Fame Club, First Base Club, and Home Plate Club – as well as a unique general admission space atop the War Eagle Wall in left field.



#### HALL OF FAME CLUB

A tribute to Auburn, Southeastern Conference and Major League Baseball great Frank Thomas, the Hall of Fame Club will add approximately 100 premium seats at field level and is open for the 2024 season. Divided between two tiered rows, these high-end leather seats will offer a dynamic field-level view behind home plate. Club members will have access to a 3,000-square foot climate-controlled club space featuring food, drinks, televisions, restrooms, and indoor seating.



#### **FIRST BASE CLUB**

A new three-story structure that will complement Plainsman Park's classic ballpark architecture, the expanded Plainsman Patio and First Base Club will provide a variety of new fan experience offerings, including indoor and outdoor viewing areas, new concession offerings, expanded restrooms, and more. The space will be completed for the 2025 season.


At inner-concourse level, the new covered Plainsman Patio space will provide expanded standing room space, while offering access to an all-new walk-in concession market.

The third level will feature an all-new upscale ballpark experience with the First Base Club. This area is expected to include approximately 200 new seats ranging in type from cushioned chairback seats to outdoor loge seating options, and will offer elevated food and beverage options, a climate-controlled indoor space, as well as private restrooms.



#### **HOME PLATE CLUB**

By relocating the existing press box to a new location on the third level of the First Base Club structure, a new high-end club experience will be developed atop the home plate grandstands. With one of the best views in the ballpark, this area is expected to include approximately 50 high-end seats and a climate-controlled environment with access to food, drinks, restrooms, and more premium amenities. This space will be completed prior to the 2025 season.



#### **WAR EAGLE WALL**

The experience Auburn fans love within the Tiger Terrace along the third base line will soon be expanded to provide access to a unique experience atop the War Eagle Wall in left field. A general admission space that will be completed for the 2025 season, this project will add a two-tiered terrace atop the wall to provide a one-of-a-kind experience in college baseball.

#### **ENHANCED STUDENT EXPERIENCE**

As Auburn University students continue to pack Plainsman Park, the first phase of renovations prior to the 2024 season will provide an enhancement to the current standing room area beyond the right-center field fence. This portion of the project will provide a multi-tiered, elevated platform to bring students closer to the action while providing expanded standing room capacity.

#### **EXPANDED AND RENOVATED TEAM SPACES**

The third phase of the project will include upgrades to the student athlete experience through renovated and expanded team spaces. These upgrades include a renovation and expansion of the Tim Hudson Locker Room, a new bullpen and pitching lab, new weight room and nutrition area, new team meeting room, and new coaches' offices. This phase of the project is scheduled to be completed throughout 2025-26.



#### **NATIONAL POLLS**

#### **BASEBALL AMERICA**

May 6

- 1. Tennessee\*
- 2. Texas A&M\*
- 3. Arkansas\*
- 4. Clemson
- 5. Florida State
- 6. Kentucky\*
- 7. East Carolina
- 8. North Carolina
- 9 Duke
- 10. Virginia\*
- 11. Oregon State
- 12. Mississippi State\*
- 13. N.C. State
- 14. Georgia
- 15. Wake Forest
- 16. South Carolina
- 17. Oklahoma
- 18 LIC Irvine
- 19. UC Santa Barbara
- 20. Oregon
- 21. Oklahoma State
- 22. Troy\*
- 23. Arizona
- 24. Indiana State
- 25. Texas

#### D<sub>1</sub> BASEBALL

- 1. Tennessee\*
- 2. Clemson
- 3. Texas A&M\*
- 4. Kentucky\*
- 5. Arkansas
- 6. East Carolina
- 7. Oregon State
- 8. Florida State
- 9 Duke 10. Virginia\*
- 11. North Carolina
- 12. Wake Forest
- 13. South Carolina
- 14. Mississippi State\*
- 15. Georgia
- 16. UC Irvine
- 17. Arizona
- 18 Oklahoma
- 19. Oklahoma State
- 20. Indiana State
- 21. Troy\*
- 22. Louisiana
- 23. N.C. State
- 24. Oregon
- 25. UC Santa Barbara

#### **USA TODAY**

May 6

- 1. Tennessee\*
- 2. Texas A&M<sup>3</sup>
- 3. Arkansas\*
- 4. Clemson
- 5. Kentucky
- 6. East Carolina
- 7. Florida State
- 8. Oregon State
- 9. Duke
- 10. Virginia\*
- 11. North Carolina
- 12. Georgia\*
- 13. Wake Forest
- 14. South Carolina
- 15. Mississippi State\*
- 16. UC Irvine
- 17. Oklahoma
- 18 Indiana State
- 19. Arizona
- 20. Oklahoma State
- 21 N C State
- 22. Trov\*
- 23. UC Santa Barbara
- 24. Oregon
- 25. Alabama\*

May 6

**NCBWA** 

- 1. Tennessee\*
- 2. Texas A&M\*
- 3. Clemson
- 4. Arkansas\*
- 5. Kentucky\*
- 6. East Carolina
- 7. Florida State
- 8. Virginia\*
- 9. Oregon State
- 10. North Carolina
- 11 Duke
- 12. Wake Forest
- 13. South Carolina
- 14. Georgia
- 15. Mississippi State\*
- 16. UC Irvine
- 17. Indiana State
- 18. Oklahoma
- 19. Arizona 20. UC Santa Barbara
- 21. Oklahoma State
- 22. N.C. State 23. Oregon
- 24. Trov\*
- 25. Vanderbilt\*

#### **PERFECT GAME**

May 6

- 1. Tennessee\*
- 2. Texas A&M\*
- 3. Clemson
- 4. Kentucky\*
- 5. Arkansas\*
- 6. East Carolina
- 7. Florida State
- 8. Oregon State
- 9. Duke
- 10. Virginia\*
- 11. Georgia
- 12. North Carolina
- 13. Wake Forest
- 14. Indiana State
- 15. UC Santa Barbara 16. South Carolina
- 17. UC Irvine
- 18. Texas
- 19. San Diego
- 20. Mississippi State\* 21. Oklahoma State

25. N.C. State

- 22. Alabama\*
- 23. UNC Wilmington 24. Troy\*

May 6

**CB FOUNDATION** 

- 1. Tenessee\* 2. Texas A&M\*
- 3. Arkansas\*
- 4. Oregon State
- 5. Clemson
- 6. Florida State 7. Kentucky
- 8. Virginia\*
- 9. East Carolina
- 10. South Carolina
- 11 Wake Forest
- 12. Duke
- 13. Vanderbilt\*
- 14. North Carolina
- 15. Dallas Baptist
- 16. Georgia 17. N.C. State
- 18. UC Irvine
- 19. Oklahoma 20. Indiana State
- 21. Mississippi State\*
- 22. Oklahoma State
- 23. Alabama\* 24. Louisville 25. Louisiana

# **NEWS & NOTES**

#### SCOUTING THE TIGERS

- Missouri enters the weekend with a 21-28 overall record and 7-17 mark in SEC play.
- Offensively, Missouri is 14th in the league with a .253 batting average overall and .213 average in SEC play.
- The Tigers are led by the duo of Jackson Lovich and Trevor Austin, who has 15 doubles, 18 homers and 60 RBI between them.
- On the mound, Missouri is 11th in the league with a 5.61 ERA but jump to seventh with a 5.84 ERA in league play. The Tigers have struck out 421 and walked 196 in 425.0 innings.

#### **LOOKING TO FINISH STRONG**

- · Auburn has won back-to-back games for the first time since Apr. 3-5 against UAB and Tennessee.
- The Tigers are looking to win three straight games for the fisrt time since Mar. 3-8.

# **GOING THROUGH A GAUNTLET**

- · Auburn's first five opponents in SEC play were ranked in the top 10, marking the first time a SEC team has played five straight top-10 opponents since 2016,
- The team's first eight SEC opponents have a combined 111 wins in SEC play.
- Five of Auburn's eight league opponents occupy the top five spots in the league standings.

- **CLOSE BUT NO CIGAR** • Auburn's run differential in eight SEC games from Mar. 17-Apr. 5 was -6, but the Tigers went 2-6 during the span.
- All eight games were decided by four runs or less. • The run differential in the last eight SEC games is -11, but
- the team has managed to win two games. · Nine of the team's 20 SEC losses and three of the four league wins have been one- or two-run contests.

**BOMBS & BAGS** • With 68 home runs and 71 strolen bases, Auburn enters the weekend one of 19 teams in the country, including two in the Southeastern Conference, that has homered at least

65 times and stolen at least 70 bases this season.

- THE KID CADE CAN PLAY • Freshman Cade Belyeu has reached base in a team-high
- 19 straight games dating back to Mar. 30. • During the span, Belyeu leads the team in OBP (.467) and runs (17), is tied for the lead in RBI (13), is second in average (.328) and hits (19) and tied for second in home

runs (three).

- **YOUTH MOVEMENT** • Auburn started four true freshmen against Georgia Tech on Apr. 16 - Belyeu (LF), Eric Guevara (3B), Cole Edwards (RF) and Cale Stricklin (C) - and have had at least two true freshmen in
- the starting lineup in 12 of the last 15 games. • The Tigers quartet went a combined 5-for-13 with six runs and five RBI against the Yellow Jackets.
- The four freshmen starting the same game were the most since May 17, 2018 at LSU - Steven Williams (RF), Edouard Julien (DH), Judd Ward (LF) and Tanner Burns (SP).

#### **AUBURN IN THE POLLS** BA D1 CB NC PG USA

Pre. 23 NR NR 25 15 NR 2/19 20 NR 24 22 14 2/26 19 23 20 20 14 22 3/4 18 19 19 20 13 20 3/11 17 18 19 20 12 19 3/18 NR 23 23 NR 17 24

3/25 NR NR NR NR 21 NR

4/1 NRNRNRNRNRNR 4/8 NR NR NR NR NR NR 4/15 NR NR NR NR NR NR 4/22 NR NR NR NR NR 4/29NRNRNRNRNRNRNR 5/6 NRNRNRNRNRNR







#### THE LAST TIME...

#### **BATTING SUPERLATIVES**

5 hits in a game 6 hits in a game

Reached base 6 times Reached base 7 times

4 runs in a game 5 runs in a game 6 runs in a game

10-game hitting streak 15-game hitting streak 20-game hitting streak 25-game hitting streak 30-game hitting streak

3 doubles in a game 4 doubles in a game

2 triples in a game 3 triples in a game

3 home runs in one game

2 home runs in one game

7 RBI in a game 8 RBI in a game 9 RBI in a game 10 RBI in a game

**Grand slam home run** Inside-the-park home run HR to begin game Two HR in one inning HR in consecutive at-bats HR in three consecutive at-bats HR in consecutive games HR in three consecutive games HR in three consecutive SEC games HR in four consecutive games
HR in four consecutive SEC games HR in five consecutive games Walk-off HR

Pinch-hit HR Pinch-hit grand slam HR in first at-bat of season HR in both games of DH

Hit for the cycle

Hit from both sides of plate in same inning

Stole home Stole two bases in a game Stole three bases in a game Stole four bases in a game

Hit by a pitch 2 times in a game Hit by a pitch 3+ times in a game

Scored 20 or more runs Scored 25 or more runs Scored 30 or more runs

Scored 5 runs in an Inning Scored 6 runs in an Inning Scored 7 runs in an Inning Scored 8 runs in an Inning Scored 9 runs in an Inning Scored 10+ runs in an Inning Recorded 10+ hits in an Inning Scored in every inning

Recorded 15-19 hits Recorded 20 or more hits

Hit 3 or more home runs in an inning Hit 3 or more home runs in a game Hit 5 or more home runs in a game Hit 7 or more home runs in a game Hit back-to-back home runs Hit back-to-back-to-back home runs

Had 5 doubles Had 6 doubles Had 7 doubles Had 8 doubles Had 9+ doubles

Stole 5 bases in a game Stole 6 bases in a game Stole 7 bases in a game Stole 8 bases in a game

Walked 10+ times Did not strike out in a game Bobby Peirce at Georgia Tech [5-for-5] (4/11/23) Tyler Johnstone vs. Elon [6-for-7, 2B, 3B] (2/25/05)

Kason Howell vs. Florida State [4-5, 2 BB] (6/4/22) Brody Moore vs. Florida State [5-5, 2BB] (6/4/22)

Deric Fabian vs. Austin Peay (3/10/24) Sonny DiChiara vs. Florida State (6/4/22) Bryson Ware vs. Alabama A&M (2/24/21)

lke Irish, 16 games (3/9-4/5/24) Ike Irish, 16 games (3/9-4/5/24) A. Grier, 22 games, (5/31/15-3/22/16) Justin Fradejas, 27 games (3/23-5/7/10) Casey Dunn, 31 games (2/22 [G1]-4/15/97)

Cooper McMurray vs. Austin Peav (3/10/24) Ken Dempsey vs. Georgia (1971)

Kason Howell vs. #1 LSU (5/7/23)

Cooper Weiss vs. Georgia Tech (4/16/24) Cole Foster vs. Southeastern (6/3/22)

Justin Kirby vs. USC (2/26/23) Justin Bryant at Georgia (3/19/10) Cole Foster vs. Southeastern (6/3/22) Bob Berry vs. Huntington (4/15/82)

Ike Irish at #4 Texas A&M (3/29/24)
Kason Howell vs. Southeastern (3/11/23)
Ryan Bliss vs. #11 Ole Miss (5/25/21)
Cole Foster vs. Southeastern [1st] (6/3/22)
Ike Irish vs. #1 Arkansas/Jax State (3/23-26/24) Edouard Julien (2/20-22/19)
Cooper Weiss vs. Ole Miss/at Gerogia Tech (5/5-7/24)
Ike Irish (3/26-29/24) Ike Irish (3/23-23/24)
Ike Irish (3/23-29/24)
Ike Irish (3/23-29/24)
Mike Bianucci (5/2-9/08)
Tim Lemons (4/6-10/85)

Mason Maners vs. Austin Peay (3/8/24)
Christian Hall/Gavin Miller at #4 Texas A&M (3/30/24)

Edouard Julien vs. BYU (G1 - 3/3/18) Steven Williams vs. Longwood (2/17/18) Bryson Ware vs. Missouri (5/19/23)

Judd Ward [3B, 1B, HR, 2B] vs. Illinois-Chicago (G1 - 2/15/20)

Cole Foster [1st inn.] vs. Southeastern (6/3/22 Two hits in same inning Cade Belyeu [2B, 2B]/Bobby Peirce (HR, 1B] at UAB [8th] (4/3/24)

> Josh Hall vs. Kansas State (2/20/22 Cooper Weiss vs. Jax State (3/26/24) Cooper Weiss at UAB (4/3/24) Cooper Weiss vs. Samford (2/27/24)

Cade Belyeu vs. #8 Kentucky (4/13/24) Dan Glevenyak at Alabama (4) (4/11/14)

> 24 vs. Austin Peav (3/10/24) 25 vs. Longwood (2/17/18) 33 vs. Alabama A&M (2/24/21)

5, at LSU (1st) (4/28/24) 6, vs. #1 Arkansas (6th) (3/23/24) 7, at UAB (8th) (4/3/24) 8, vs. Florida A&M (3rd) (4/23/24) 9, vs. Rhode Island (1st) (G1 - 3/5/22) 11, vs. Florida A&M (1st) (3/1/23) 11, vs. Furman (5th) (2/12/00 vs. Austin Peay (3/10/24)

**15, vs. Ole Miss (5/5/24)** 20, at Ole Miss (5/13/23)

3, vs. Florida A&M [1st] (3/1/23) 3, at Georgia Tech (5/7/24) 5, at #2 South Carolina (4/30/23) 7, vs. Southeastern (6/3/22 B. Ware & I. Irish vs. Missouri (6th) (5/19/23 Bliss, Miller & Woley vs. Texas A&M (1st) (5/15/21)

> 5, vs.Florida A&M (4/23/24) 6, vs. Troy (3/12/24) 7, vs. Austin Peay (3/10/24) 8, vs. Lipscomb (3/4/23 11, vs. Alabama A&M (2/24/21)

5, vs. #1 Arkansas (3/22/24) 6, vs. Eastern Kentucky (2/18/24)
7, vs. Presbyterian (5/8/12)
8, vs. Alcorn State (2/22/12)

**12, vs. Florida A&M (4/23/24)** vs. Belmont (3/11/12)

#### **PITCHING SUPERLATIVES**

#### INDIVIDUAL

Casey Mize vs. Northeasterm (3/9/18) (combined) Mike Mueller [2.0], Lee Carter [1.0], Brandon Channell [1.0], Reid Price [1.0], Andrew Skinner [1.0], Arnold Nine-inning no-hitter Nine-inning no-hitter (combined) Hughey [1.0], Ken Clayton [1.0], Cory Dueitt [0.2], Sean Jones [0.1] vs. UAB (3/19/02)

Seven-inning no-hitter Jason Johnson vs. LaGrange College (4/30/91)

Eric Brandon vs. Murray State (3/2/02) Nine-inning perfect game Seven-inning perfect game Jason Johnson vs. LaGrange College (4/30/91)

Nine-inning one-hitter (individual) Keegan Thompson vs. Presbyterian (3/1/14) Tanner Burns [7.0], Cody Greenhill [2.0] vs. Chicago State (3/6/20) Kevin Davis [3.2], Jacob Milliman [1.1], vs. Radford Nine-inning one-hitter (combined) Five-inning one-hitter (2/22/15)

Nine-inning two-hitter Tanner Burns [9.0] vs. Cincinnati (3/1/19)

Complete game Drew Nelson vs. North Alabama [7] (3/28/23) Jack Owen vs. UTSA (3/9/19) K. Thompson vs. Arkansas & LSU (4/4 & 4/11/15) Complete game shutout Consecutive complete games

Struck out 10 batters 10 by Tommy Vail vs. Mississippi State (4/21/23) 11 by Jordan Armstrong vs. Yale (2/25/22) 12 by Casey Mize at Kentucky (3/23/18) Struck out 11 batters Struck out 12 batters Struck out 13 batters 13 by Casey Mize vs. Texas A&M (3/16/18) 15 by Tanner Burns vs. Cincinnati (3/1/19) Struck out 15 batters

TFAM

16, Bright [8], Sheehan [3], Burkhalter [5] vs. Stanford (6/20/22) 20, Fuller [4], Watson [4], Anderson [3], Greenhill [4], Skipper [3], Wade [2] vs. #9 Arkansas (4/5/19) es vs. Ga State, at Missouri (4/5-7/16) Struck out 15+ batters Struck out 20+ batters

Struck out 15 batters consecutive games vs. da State, at Missouri (4/5-7/16) 4-0 vs. Missouri (5/19/23) 16-0 / 12-0 [7] vs. Rhode Island (3/5/22) 2-0 vs. UT Martin / 6-0 vs. UTSA / 5-0 vs. UTSA (3/6-9/19) 4-0 vs. Missouri (5/19/23) ne road 3-0 at Missouri (5/19/23) Shut out an opponent Consecutive shutouts Three straight shutouts Shut out an SEC opponent
Shut out an SEC opponent on the road
Consecutive SEC shutouts
Consecutive SEC shutouts on the road 5-0 and 4-0 at Miss. State (3/27-28/15) 5-0 and 4-0 at Miss. State (3/27-28/15)

o-5 at LSU (4/26/24) vs. #24 Missouri (4/1/18) Was shut out Was held to one hit vs. #13 Arkansas (5/25/17) Was no hit

FIELDING SUPERLATIVES

Deric Fabian/Cooper McMurray vs. Austin Peay (3/9/24) Luke Jarvis vs. Presbyterian (3/11/17) 2 errors in a game 3 errors in a game 4 errors in a game Brett Burnham at Alabama (4/5/00)

3 double plays turned in a game 4 double plays turned in a game 5 double plays turned in a game

Triple play (Auburn) Triple play (Opponent) vs. Memphis (5/22/78) at Florida [4th] (3/15/08)

vs. Eastern Kentucky (2/17/24)

at #1 Arkansas (4/3/21)

never

Threw a runner out at HP to end game Bryson Ware at Mississippi State (4/17/22)

MISC. SUPERLATIVES

Won 10 or more consecutive games Won 15 or more consecutive games 15 (2/24-3/22/19) 15 (2/24-3/22/19) Won 8 or more consecutive SEC games 9 (5/6-23/23) Lost 5 or more consecutive games 6 (4/6-13/24)

Home winning streak 21 (1964-66) 14 (1967/1995) Road winning streak Season-opening winning streak 17 (2/7-3/5/97)

7-6, vs. Georgia [11 inn] (3/23/23) **3-4, at Mississippi State [8 inn] (4/21/24)** Extra-innings victory Extra-innings loss

vs. Eastern Kentucky (2/16-18/24) Swept a 3-game series at Ole Miss (5/12-13/23) at Ole Miss (5/12-13/23) vs. Missouri (5/19-20/23) Swept a road series Swept a road SEC series Swept a SEC series Swept a 4-game series Rhode Island (3/4-6/22) Swept a doubleheader vs. Missouri (5/19/23)

Allowed 3 runs or fewer in a three-game series 2, vs. Chicago State (3/6-8/20) 3, vs. Rhode Island (3/4-6/22) 3, vs. Miss. State (3/27-29/15) Allowed 3 runs or fewer in a four-game series Allowed 3 runs or fewer in a SEC series Allowed 4 runs or fewer in a series 3, vs. UTSA (3/8-9/19) Allowed 4 runs or fewer in a SEC series Allowed 3 runs or fewer in a road series 4, vs. Georgia (4/23-25/15) 3, vs. Miss. State (3/27-29/15) Allowed 3 runs or fewer in a SEC road series 3, vs. Miss. State (3/27-29/15)

Overcome a deficit of 7+ runs 7 runs, [0-7] vs. Mississippi State (4/23/23)

Won a 1-0 game vs. Mercer (5/30/15) [NCAA Regional] vs. Ohio State (2/15/14) Lost a 1-0 game

Walk-off win vs. Ole Miss [9 inn.] (5/5/24) at LSU [9 inn.] (4/27/24) Walk-off loss





# HITTER PROFILES

# 14 • CADE BELYEU

6-4 • 209 • FR • Auburn, AL • Auburn

- Is 7-for-19 with 6 R, 1 HR and 9 RBI in the last five
- Has reached in 19 straight going back to Mar. 30 is hitting .328 (19-for-58) with 17 R and 13 RBI and
- reaching at a .467 clip during the span Hit his 4th HR of the season a 3-run shot in the 9th and robbed a two-run HR in the 9th at GT (5/7)

CAREER STATISTICS YEAR AVG GP-GS AB R H 2B 3B HR RBI

2024	.296	32-20	71	22	21	5	1	4	16	4-5		
SEASO	N HIG	HS							CA	REER HIG	GHS	
<b>AB:</b> 5,	at Tex	as A&M	(3/29)	)		5, at Texas A&M (3/29/24						
R: 2, fo	our tim	ies					2, four times					
H: 3, at	3, at LSU (4/28)						3, at LSU (4/28/24)					
2B: 2, a	<b>2B:</b> 2, at UAB (4/3)						2, at UAB (4/3/24)					
HR: 1, 1	four ti	mes					1, four times					

#### 16 • COLE EDWARDS

OF

6-5 • 213 • FR • Hoover, AL • Spain Park

Went 1-for-2 with a BB and R vs. Ga Tech (4/16)

CAREER STATISTICS

RBI: 4, at Georgia Tech (5/7)

YEAR	AVG	GP-GS	AB	R	н	2B	3B	HR	RBI	SB-A
2024	.167	9-3	12	2	2	0	0	0	0	0-0

SEASON HIGHS	CAREER HIGHS
AB: 3, vs. UConn (3/2)	3, vs. UConn (3/2/24)
R: 1, two times	1, two times
H: 1, two times	1, two times

#### 7 • DERIC FABIAN

ΙF

**CAREER HIGHS** 

5. six times

ΙF

4, at Georgia Tech (5/7/24)

OF

6-3 • 190 • IR • Ocala, FL • Florida

Went 2-for-4 with 2 R in the finale vs. Ole Miss

٨		CT	- 47	ric:	rics

YEAR	AVG	GP-GS	AB	R	н	2B	3B	HR	RBI	SB-A
2022*	.218	46-43	142	25	31	4	0	4	22	4-4
2023*	.289	22-10	38	9	11	0	0	2	10	5-5
2024	.231	40-31	108	20	25	4	0	5	24	6-6
TOTAL	.229	111-86	293	54	67	8	0	11	56	15-15

#### SEASON HIGHS

AB: 5. three times R: 4, vs. APSU (3/10) H: 3, two times 2B: 1. four times

4, vs. APSU (3/10/24) 3, four times 2. vs. Florida A&M (3/2/22) HR: 2. vs. Air Force (3/6) 2. vs. Air Force (3/6/24) **RBI:** 4, vs. APSU (3/10) 4, two times

#### 10 • KALEB FREEMAN IF/C

6-0 • 202 • JR • Flowery Branch, GA • St. John's River

- Went 3-for-6 with 4 RBI in three games vs. Ole Miss
- Drove in the tying run with a RBI single in the 9th inning of the series finale vs. the Rebels
- Is 5-for-19 with 7 RBI in eight games since first start
- **CAREER STATISTICS**

YEAR	AVG	GP-GS	AB	R	н	2B	3B	HR	RBI	SB-A
2024	.200	14-6	25	4	5	2	0	1	8	1-1

#### SEASON HIGHS CAREER HIGHS AB: 4. at LSU (4/26)

4. at LSU (4/26/24) R: 2, vs. Florida A&M (4/23) 2, vs. Florida A&M (4/23/24) 1. five times H: 1. five times 2B: 1. two times 1. two times 1, at Miss. State (4/21/24) HR: 1, at Miss. State (4/21) RBI: 2. two times 2, two times

# 1 • CADEN GREEN

5-11 • 170 • SR • Tulsa, OK • Seminole State

- Has multiple hits in three of the last five games
- Is 8-for-26 with seven RBI in seven games since return from injury (shoulder) on Apr. 23

#### **CAREER STATISTICS**

YEAR	AVG	GP-GS	AB	R	Н	2B	3B	HR	RBI	SB-A
2023	.211	51-48	147	23	31	4	0	2	21	2-3
2024	.259	27-18	58	8	15	2	0	2	10	0-0
TOTAL	22/	78-66	205	31	16	6	Ω	1	21	2-3

#### SEASON HIGHS

AB: 5, two times R: 1. eight times H: 2, three times 2B: 2, at LSU (4/28) HR: 1, two times **RBI:** 3, at LSU (4/28)

AuburnBaseball

AuburnTigers

## **CAREER HIGHS** 6, vs. Georgia Tech (3/14/23) 2, eight times

#### 2. three times 2, at LSU (4/28/24) 1, four times 3, two times

#### 8 • ERIC GUEVARA

5-11 • 204 • FR • Panama • Georgia Premier

- Hit his 2nd HR of the season at GT (5/7) tying the gam with a solo homer to start the 5th
- Collected a season-high three RBI vs. Ga Tech (4/16) Went 3-for-5 with a 2B, HR and two RBI in the series finale vs. Kentucky (4/13) - his first two career XBH
- Made his first career start at UAB (4/3), less than six months removed from tearing his ACL on Oct. 5

#### CAREER STATISTICS

YEAR	AVG	GP-GS	AB	R	Н	2B	3B	HR	RBI	SB-A
2024	.195	17-13	41	4	8	1	0	2	9	0-0

SEASON HIGHS	CAREER HIGHS
AB: 5, vs. Kentucky (4/13)	5, vs. Kentucky (4/13/24)
R: 2, vs. Kentucky (4/13)	2, vs. Kentucky (4/13/24)
H: 3, vs. Kentucky (4/13)	3, vs. Kentucky (4/13/24)
<b>2B:</b> 1, vs. Kentucky (4/13)	1, vs. Kentucky (4/13/24)
HR: 1, two times	1, two times
RBI: 3, vs. Georgia Tech (4/16)	3, vs. Georgia Tech (4/16/24)

#### 19 • CHRISTIAN HALL

6-2 • 254 • SR • Calera, AL • UAB/UT Martin

- Hit his seventh homer of the season vs. Florida A&M
- (4/23), ranking third on the team in the category Hit a game-tying HR in the 8th inning of the walkoff win vs. APSU (3/8)
- Ranks top 10 among SEC players in career hits (206) and games played (204)

#### CAREER STATISTICS

YEAR	AVG	GP-GS	AB	R	н	2B	3B	HR	RBI	SB-A
2020*	.368	15-15	57	13	21	2	0	2	9	0-0
2021*	.271	47-47	170	32	46	9	0	9	37	1-1
2022**	.370	53-50	189	38	70	9	2	11	48	0-0
2023**	.258	53-53	194	21	50	10	0	8	34	0-0
2024	.229	36-25	83	17	19	2	0	7	17	0-0
TOTAL	.297	204-190	693	121	206	32	2	37	145	1-1

#### SEASON HIGHS **CAREER HIGHS** AB: 5, two times 5, 12 times R: 2, vs. EKU (2/18) 5, at Grambling (3/27/21) H: 2. four times 5, at Grambling (3/27/21) 2, two times 2B: 1, two times 2, three times RBI: 3. vs. Samford (2/27) 8, at Arkansas State (2/27/21)

#### 5 • JAVON HERNANDEZ ΙF

5-7 • 171 • SR • Danbury, CT • Jax State

- Entered as a pinch runner and scored the walk-off run on a passed ball in the 9th vs. Ole Miss (5/5)
- Advanced from first to home in a span of five pitches on a wild pitch, stolen base and passed ball

#### CAREER STATISTICS

YEAR	AVG	GP-GS	AB	R	Н	2B	3B	HR	RBI	SB-A	
2023*	.397	56-56	224	59	89	11	3	7	49	11-12	
2024	.171	35-25	82	13	14	2	1	0	5	8-9	
TOTAL	.337	91-81	306	71	103	13	4	7	54	19-21	

SEASON HIGHS	CAREER HIGHS
AB: 6, at Texas A&M (3/30)	6, two times
R: 2, vs. EKU (2/16)	4, at Bellarmine (3/25/23)
H: 3, at Vandy (3/17)	5, vs. Jacksonville (4/15/23)
2B: 1, two times	2, at Liberty (5/5/23)
HR:	1, seven times
RBI: 2, vs. UAB (2/20)	4, two times

#### 18 • IKE IRISH

6-2 • 203 • SO • Hudsonville, MI • St. Mary's Prep

- · Started the last four games at DH after missing four games with an ankle injury
- Hit a solo homer in the 8th vs. Ole Miss (5/5), marking his 100th career RBI
- Went on a 16-game hitting streak from 3/9-4/5, hitting .422 (27-for-60) with 20 R, 7 2B, 6 HR, 29 RBI
- Became the fourth fastest player in program history to record his 100th career hit (68 games)
- Golden Spikes Award Midseason Watch List
- Rated by D1 Baseball as the No. 10 catcher

#### CAREER STATISTICS

YEAR	AVG	GP-GS	AB	R	Н	2B	3B	HR	RBI	SB-A
2023	.361	58-58	238	48	88	24	1	6	50	3-3
2024	.308	41-39	159	41	49	10	1	12	50	5-5
TOTAL	.340	99-97	397	89	135	34	2	18	100	8-8

#### SEASON HIGHS **AB:** 6, at Texas A&M (3/30)

R: 4, vs. WSU (2/24)
H: 4, vs. EKU (2/16)
2B: 2, vs. Troy (3/12)
HR: 2, vs. UConn (3/3)
DDI. E at Toyas ACM (2/20)

#### CAREER HIGHS 6. two times 4, vs. WSU (2/24) 4, three times

#### 2. five times 2, vs. UConn (3/3/24) 5, two times

#### 21 • MASON MANERS

6-0 • 191 • SR • Vestavia Hills, AL • Jax State

- · Missed six games with a hand injury from 4/13-23

- Missed six games with a hand injury from 4/13-23 Hit a two-out 3B to spark the 9th inning vs. Ole Miss Homered in three straight games from 3/23-28 Hit a walkoff HR in the 9th inning vs. APSU (3/8) Hit a game-tying HR in the 7th inning vs. Iowa (2/23)
- Rated by D1 Baseball as the No. 75 outfielder

#### CAREER STATISTICS

ΙF

YEAR	AVG	GP-GS	AB	R	Н	2B	3B	HR	RBI	SB-A
2021*	.294	15-9	34	8	10	1	0	0	4	1-1
2022*	.335	49-43	164	37	55	12	2	4	31	5-7
2023*	.346	57-57	217	63	75	12	3	12	45	4-4
2024	.292	40-37	130	36	38	8	3	6	15	5-5
TOTAL	227	101 1/10	EAE	1/1/	170	22	0	22	OE	1E 17

CAREER HIGHS SEASON HIGHS AB: 5, four times 6, two times R: 3, vs. APSU (3/10) 3 four times H: 3. vs. UConn (3/2) 4. at North Alabama (4/28/22) **2B:** 2, vs. Tennessee (4/5) 3, at Bellarmine (5/20/22) HR: 1 six times 2. two times

6, at Eastern Kentucky (5/8/22) RBI: 3, two times

## 26 • COOPER McMURRAY

6-3 • 261 • R-JR • Tulsa, OK • Kansas

- Scored the go-ahead run after a 2B in the 7th inning of the finale vs. Ole Miss (5/5)
- Has BRI during a nine-game hitting streak from 3/23-4/7 Has 98 RBI in his first 89 games at Auburn First five gms: .118 AVG (2-for-17), 1 HR, 2 RBI

- Last 41 gms: 343 AVG (48-for-140), 13 2B, 11 HR, 47 RBI Rated by D1 Baseball as the No. 26 first baseman

#### CAREER STATISTICS

YEAR	AVG	GP-GS	AB	R	Н	2B	3B	HR	RBI	SB-A		
2022*	.248	42-33	113	16	28	6	0	9	19	0-0		
2023	.272	43-41	136	37	37	6	0	14	49	1-1		
2024	.318	46-46	157	35	50	13	0	12	49	0-0		
ΤΩΤΔΙ	283	131-170	406	22	115	25	Π	35	117	1_1		

CAREER HIGHS SEASON HIGHS AB: 5, three times 6, vs. Oklahoma (4/23/22) R: 3, two times 3, four times 4, vs. APSU (3/10/24) H: 4, vs. APSU (3/10) **2B:** 3, vs. APSU (3/10) 3, vs. APSU (3/10/24) HR: 1. 12 times 2. four times **RBI:** 6, vs. WSU (2/23) 6, vs. WSU (2/23/24)

#### 11 • GAVIN MILLER

5-11 • 202 • SO • Oakdale, PA • West Allegheny

- Is hitting .258 (8-for-31) in 12 league games
- Hit a game-tying, pinch-hit homer in the 9th inning of the series finale at Texas A&M (3/30)
- Hit his first career HR vs. APSU (3/10) a 5th inning grand slam - and drove in a team-high five in the game

#### **CAREER STATISTICS**

YEAR	AVG	GP-GS	AB	R	Н	2B	3B	HR	RBI	SB-A
2023	.273	14-4	22	3	6	2	0	0	2	0-0
2024	.281	26-15	64	14	18	5	0	3	9	0-0
TOTAL	.279	40-19	86	17	24	7	0	3	11	0-0

**CAREER HIGHS** SEASON HIGHS AB: 5, two times 5, three times R: 2, vs. APSU (3/10) 2. two times H: 2, three times 2, four times 2B: 1. five times 1, seven times HR: 1, three times 1, three times RBI: 5, vs. APSU (3/10) 5, vs. APSU (3/10/24)

#### 27 • BOBBY PEIRCE

0F

6-0 • 187 • GR • Scottsdale, AZ • S. Mountain

- Out of starting lineup in 16 of last 17 games (hand)
- Hit a go-ahead, two-run homer in the 8th at UAB
- Matched a career high with three RBI in the game
- Hit a go-ahead, two-run HR in 7th vs. Iowa (2/23)

#### CAREER STATISTICS

YEAR	AVG	GP-GS	AB	R	Н	2B	3B	HR	RBI	SB-A
2021	.200	8/2	15	3	3	1	0	0	4	0-0
2022	.284	48-38	162	33	46	7	4	10	31	5-6
2023	.343	46-45	181	43	62	10	2	5	26	4-5
2024	.224	34-28	107	25	24	2	2	5	20	4-5
TOTAL	.290	136-113	465	104	135	20	8	20	81	13-16

#### SEASON HIGHS AB: 5, six times R: 3. vs. WSU (2/24)

H: 3, two times 2B: 1, two times HR: 1. five times RBI: 3, four times

#### 5. 22 times 4. vs. LSU (5/7/23) 5, at Georgia Tech (4/11/23) 1, 20 times 1, 20 times 3, eight times

**CAREER HIGHS** 



#### 3 • CHRIS STANFIELD

#### 6-2 • 195 • SO • Tallahassee, FL • Chiles

- Went 5-for-15 in three games vs. Ole Miss and is 9-for-24 (.375) in the last five games dating back to his
- 3-for-5 effort in the finale at LSU Robbed a two-run HR and threw a runner out at home plate in the midweek vs. Georgia Tech (5/7)
- is hitting .299 (26-for-87) in 24 games since Mar. 23

#### **CAREER STATISTICS**

YEAR	AVG	GP-GS	AB	R	н	2B	3B	HR	RBI	SB-A	
2023	.280	50-40	164	33	46	8	2	3	22	9-11	
2024	.272	46-45	158	25	43	7	1	2	17	7-9	
TOTAL	.276	96-85	322	58	89	15	3	5	39	16-20	

SEASON HIGHS	CAREER HIGHS						
AB: 6, at Texas A&M (3/30)	6, three times						
R: 3, vs. APSU (3/10)	3, three times						
H: 3, two times	3, three times						
2B: 1, seven times	1, 14 times						
HR: 1, two times	1, five times						
RBI: 4, vs. EKU (2/18)	4, vs. EKU (2/18/24)						

#### **6 • CALE STRICKLIN**

OF

#### 5-10 • 197 • FR • Watkinsville, GA • North Oconee

- Went 3-for-6 in two game at MSU and collected his first multi-hit game vs. Ga Tech (4/16)
- Made his SEC debut in the finale at A&M and went
- 1-for-2 with a HBP and 2 R in the game Is reaching base at a .457 clip in 35 PAs

#### CAREER STATISTICS

YEAR	AVG	GP-GS	AB	R	н	2B	3B	HR	RBI	SB-A	
2024	.296	12-11	27	7	8	1	0	0	5	0-0	

SEASON HIGHS	CAREER HIGHS
AB: 4, three times	4, three times
R: 2, three times	2, three times
H: 3, at Miss. State (4/19)	3, at Miss. State (4/19/24)
2B: 1, vs. Georgia Tech (4/16)	1, vs. Georgia Tech (4/16/24)
RBI: 2, two times	2, two times

# 2 • COOPER WEISS

ΙF

#### 5-11 • 201 • GR • Fort Myers, FL • Miami [OH]

- · Has homered in back-to-back games vs. Ole Miss, GT
- Turned in his first multi-HR game at Auburn and matched a season high with 4 RBI vs. Ga Tech (4/16) Leads the SEC and is 21st in the NCAA in stolen bases
- His 26 SB are the most by an Auburn player since 2012
- Is second among actice SEC players in stolen bases (51) Has set the program record with four stolen bases twice
- this season vs. EKU (2/18) and vs. Samford (2/27)
- Rated by D1 Baseball as the No. 9 shortstop

#### CAREER STATISTICS

YEAR	AVG	GP-GS	AB	R	Н	2B	3B	HR	RBI	SB-A	
2020*	.372	15-12	43	13	16	5	0	2	14	5-6	
2021*	.208	44-44	144	27	30	6	4	3	24	1-2	
2022*	.222	32-19	72	15	16	2	1	1	12	2-2	
2023**	.303	53-53	201	48	61	15	1	12	46	17-18	
2024	.274	46-46	168	38	46	10	0	7	34	26-31	
TOTAL	.269	190-174	629	141	169	38	6	25	130	51-59	

SEASON HIGHS	CAREER HIGHS
AB: 7, at Texas A&M (3/30)	7, at Texas A&M (3/30/24)
R: 4, vs. Samford (2/27)	4, two times
H: 3, five times	3, 14 times
<b>2B:</b> 2, vs. APSU (3/10)	2, four times
HR: 2, vs. Georgia Tech (4/16)	2, two times
RBI: 4, two times	6, at Georgia State (5/2/21)

#### 4 • CARTER WRIGHT

#### 5-10 • 200 • SR • Blairsville, GA • Iowa Western

- Turned in a career-hest game in the opener vs. Ole Miss (5/3), going 4-for-5 with three runs

- Is 8-for-22 (.364) in the last five games Is hitting .375 (15-for-40) in 13 games since Apr. 7 Went 2-for-5 with a pair of pinch hits in the series at MSU
- Hit a pinch-hit, go-ahead, two-run double in the 4th inning vs. Jax State (3/26)

#### CAREER STATISTICS

YEAR	AVG	GP-GS	AB	R	н	2B	3B	HR	RBI	SB-A
2023	.226	20-7	31	3	7	0	0	0	7	0-0
2024	.309	24-15	68	12	21	6	0	0	6	2-2
TOTAL	283	44-77	99	15	28	6	Π	Π	13	7-7

#### CAREER HIGHS SEASON HIGHS AB: 5, five times 5, five times 3. vs. Ole Miss (5/3/24) H: 4. vs. Ole Miss (5/3) 4. vs. Ole Miss (5/3/24)

#### 2B: 2, vs. Florida A&M (4/23) 2, vs. Florida A&M (4/23/24) RBI: 2, vs. Jax State (3/26) 2, three times

# PITCHER PROFILES

# 46 • CHASE ALLSUP

6-2 • 235 • JR • Dothan, AL • Dothan

- Struck out a career high nine in 4.2 IP vs. Ole Miss
- Has a 1.86 ERA with 17 K and 1 BB in his last two apps Leads the team with 60 Ks (career high) in 50.2 IP Matched a season high with 6.0 IP and turned in his
- second quality start vs. Arkansas (3/22)
- His 54 appearances are 2nd most among AU pitchers

#### **CAREER STATISTICS**

YEAR	ERA	W-L	G/S	IP	н	R	ER	BB	K	BAA	
2022	3.38	1-0	23/0	29.1	24	15	11	17	36	.226	
2023	5.47	1-2	20/8	49.1	53	33	30	33	49	.273	
2024	6.39	2-3	11/9	50.2	61	39	36	13	60	.292	
TOTAL	5.36	4-5	54/17	129.1	138	87	77	63	145	.271	

SEASON HIGHS	CAREER HIGHS
IP: 6.0, two times	7.0, vs. Missouri (5/19/23)
H: 9, at Vandy (3/15)	9, at Vandy (3/15/24)
R: 7, at Vandy (3/15)	7, at Vandy (3/15/24)
ER: 7, at Vandy (3/15)	7, at Vandy (3/15/24)
K: 9, vs. Ole Miss (5/5)	9, vs. Ole Miss (5/5/24)
<b>BB:</b> 3, vs. lowa (2/23)	4, two times
<b>PC</b> : 97, vs. APSU (3/8)	101, vs. Missouri (5/19/23)

#### 41 • JOHN ARMSTRONG RHP

5-11 • 223 • JR • Marietta, GA • Harrison

- Earned the win in the finale at LSU (4/28)
- Matched a career high with 6 Ks in 3.2 IP vs. Ole Miss Turned in a career-high 4.0 IP with 6 Ks and earned his
- first career SEC save vs. Tennessee (4/5) Ranks 2nd on the team w/ 17 appearances this season
- His 58 career appearances are most among AU pitchers

#### CAREER STATISTICS

YEAR	ERA	W-L	G/S	IP	Н	R	ER	BB	K	BAA
2022	4.26	1-0	19/0	19.0	20	13	9	11	21	.294
2023	5.40	6-2	22/1	36.2	38	27	22	20	34	.266
2024	3.41	1-2	17/0	31.2	28	13	12	17	42	.235
TOTAL	4.43	8-4	58/1	87.1	86	53	43	48	97	.261

#### **SEASON HIGHS CAREER HIGHS**

<b>IP:</b> 4.0, vs. Tennessee (4/5)	4.0, vs. Tennessee (4/5/24)
H: 5, at Miss. State (4/21)	7, at Florida (4/1/23)
R: 3, two times	7, at Florida (4/1/23)
ER: 3, two times	4, two times
K: 6, two times	6, two times
BB: 2, five times	4, vs. Vanderbilt (5/24/23)
PC: 56, vs. Ole Miss (5/4)	65, vs. Texas A&M (4/7/23)

#### LHP 25 • TANNER BAUMAN

6-4 • 225 • SR • Jacksonville, FL • St. John's River

- Pitched a career-high 4.2 IP vs. Ole Miss (5/4)
- Has turned in a 3.86 ERA with 14 K and 5 BB in 16.1 IP the last four weeks as a starting pitcher Matched a career high with 5 Ks and 4.1 IP at LSU (4/27)

#### CAREER STATISTICS

YEAR	ERA	W-L	G/S	ΙP	н	R	ER	BB	K	BAA	
2023	5.77	4-1	22/3	53.0	53	35	34	28	42	.260	
2024	4.88	2-2	18/4	31.1	32	19	17	13	36	.262	
TOTAL	5.44	6-3	40/7	84.1	85	54	51	41	78	.261	

# CAREER HIGHS

SEASUN HIURS	CAREER HIGHS
IP: 4.2, vs. Ole Miss (5/4)	4.2, vs. Ole Miss (5/4/24)
H: 6, at Miss. State (4/21)	7, vs. Southeastern (3/10/23)
R: 4, vs. Ole Miss (5/4)	6, vs. Texas A&M (4/6/23)
ER: 3, three times	6, vs. Texas A&M (4/6/23)
K: 5, two times	5, three times
BB: 2, two times	3, three times
PC: 87, vs. Ole Miss (5/4)	87, vs. Ole Miss (5/4/24)

#### 33 • WILL CANNON RHP

6-1 • 201 • JR • Phenix City, AL • NW Florida State

- Escaped a two on, nobody out jam in the 6th inning of the finale at LSU (4/28)
- Turned in 2.1 perfect IP in the opener vs. Kentucky NCBWA Preseason Stopper of the Year Watch List

#### CAREER STATISTICS

YEAR	ERA	W-L	G/S	IΡ	н	R	ER	BB	K	BAA
2023	4.41	3-2	23/3	49.0	54	27	24	28	44	.289
2024	8.38	0-1	14/1	19.1	23	18	18	14	23	.295
TOTAL	5.53	3-3	37/4	68.1	77	45	42	42	67	.291

#### **CAREER HIGHS** IP: 2.1, vs. Kentucky (4/11)

H: 4, two times
R: 6, vs. Tennessee (4/7)
ER: 6, vs. Tennessee (4/7)
K: 4, vs. Ole Miss (5/3)
DD. 2 two times

PC: 58, at Texas A&M (3/30)

4.2, at Arkansas (3/19/23) 8 vs Miss State (4/23/23) 6, vs. Tennessee (4/7/24) 6, vs. Tennessee (4/7/24) 4 four times 3. five times 77, at Florida (3/31/23)

# 23 • P. CARLSON

6-1 • 188 • JR • Mobile, Ala. • Faith Academy

- Turned in 3.0 scoreless IP and earned the save in the finale at LSU (4/28)
- Entered the game with the bases loaded and nobody out in the 7th and limited the damage to one run
- Pitched in 7 of the last 11 games, all scoreless outings -
- 7.1 IP, 4 H, 0 R, 3 BB, 6 K, .174 B/AVG Leads the team with 19 appearances, inlcuding 12 appearances in SEC play
- All but four of his appearances have been scoreless

#### CAREER STATISTICS

YEAR	ERA	W-L	G/S	IP	н	R	ER	BB	K	BAA
2022	8.59	1-1	5/0	7.1	8	7	7	3	10	.267
2023	4.50	1-1	15/0	16.0	17	10	8	16	20	.266
2024	3.18	3-1	19/0	22.2	19	9	8	12	21	.226
ΤΩΤΔΙ	4 50	5-3	39/0	46 N	44	26	23	31	51	247

#### SEASON HIGHS IP: 3.0. at LSU (4/28)

H: 3, three times R: 5, vs. Tennessee (4/7) ER: 4, vs. Tennessee (4/7) K: 4, vs. S. Alabama (3/19) BB: 3, vs. Tennessee (4/7)

PC: 43, at LSU (4/28)

#### 3, six times 5, vs. Tennessee (4/7/24) 4, vs. Tennessee (4/7/24) 4, two times 3, two times 59, vs. Troy (4/25/23)

#### 54 • K. COPELAND

LHP

**CAREER HIGHS** 

3.1. vs. Trov (4/25/23)

6-2 • 181 • R-SR • Mobile, AL • Pensacola State

- Made his season debut Sunday vs. APSU (3/10)
- Earned a win in decisive games against No. 1LSU and No. 2 South Carolina last season

#### CAREER STATISTICS

YEAR ERA	W-L	G/S	IP	н	R	ER	BB	K	BAA
2022 4.20	3-0	9/2	15.0	20	11	7	8	19	.328
2023 7.52	4-2	17/6	40.2	60	36	34	12	39	.349
2024 18.00	0-0	1/0	1.0	2	2	2	2	3	.400
TOTAL 6.83	7-2	27/8	56.2	82	49	43	22	61	.345

#### SEASON HIGHS IP: 1.0, vs. APSU (3/10) 5.1, vs. Missouri (5/19/23) H: 2, vs. APSU (3/10)

8, vs. Alabama (5/25/23) R: 2, vs. APSU (3/10) ER: 2, vs. APSU (3/10) 5, vs. Georgia Tech (3/14/23) 5, vs. Georgia Tech (3/14/23) K: 3, vs. APSU (3/10) 8, vs. Kennesaw State (4/20/22) BB: 2, vs. APSU (3/10) 3. at UAB (4/4/23) PC: 29, vs. APSU (3/10) 91, vs. Missouri (5/19/23)

# 77 • Z. CROTCHFELT

LHP

**CAREER HIGHS** 

6-3 • 215 • SO • Jackson, N.J. • Jackson Memorial

- Earned his first win of the season in a season-high 1.2 scoreless inning at UAB - retired 5 of 6 batters faced
- Made his first appearance since Mar. 15 vs. lax State (3/26) and turned in a scoreless 7th with 2 Ks

#### CAREER STATISTICS

YEAR	ERA	W-L	G/S	ΙP	н	R	ER	BB	K	BAA
2023	5.62	1-2	17/6	41.2	41	32	26	25	45	.253
2024	6.14	1-1	7/0	7.1	10	6	5	6	10	.323
TOTAL	5.69	2-3	24/6	49.0	51	38	31	31	55	.264

#### SEASON HIGHS **CAREER HIGHS** IP: 1.2, at UAB (4/3) 5.0, vs. Southeastern (3/11/23) 6, vs. Georgia (3/25/23) 6, at Arkansas (3/18/23) H: 3, two times R: 2, three times ER: 2, vs. WSU (2/24) 4, three times K: 3. vs. WSU (2/24) 5. two times **BB:** 2, vs. WSU (2/24) 4, vs. Miss State (4/23/23) PC: 49. vs. WSU (2/24) 82. vs. Southeastern (3/11/23)

### 45 • J. GONZALEZ

6-4 • 233 • R-JR • Humacao, PR • Leadership Christian

- Started at Georgia Tech and allowed a solo HR and a walk in 2.0 IP (5/7), his first appearance since Apr. 16
- Earned a win in each of his first two starts of the season and in three straight dating back to 2023

#### CAREER STATISTICS


YEAR	ERA	W-L	G/S	IP	Н	R	ER	BB	K	BAA
2021	6.17	2-3	21/5	42.1	51	30	29	10	30	.293
2022	3.22	7-4	15/14	78.1	83	30	28	15	54	.276
2023	0.00	1-0	1/1	5.0	2	0	0	0	1	.125
2024	9.33	2-1	9/8	27.0	38	33	28	17	13	.322
TOTAL	5.01	12-8	46/28	152.2	174	93	85	42	98	.286

#### SEASON HIGHS **IP:** 5.0, vs. EKU (2/17) **H:** 8, at Vandy (3/17) R: 6, vs. UConn (3/2) ER: 6, vs. UConn (3/2)

K: 3. two times BB: 3, two times PC: 73, at Vandy (3/17)

**CAREER HIGHS** 9.0, vs. Vanderbilt (4/10/22) 9, two times 9, vs. Mississippi State (4/11/21) 9, vs. Mississippi State (4/11/21) 8. two times 5, at Arkansas (4/3/21) 110, at Mississippi State (4/16/22)







#### 32 • GRIFFIN GRAVES LHP

5-10 • 184 • FR • Jackson, TN • Trinity Christian

- Made his first app since 3/6 in the series finale vs. UK
- Earned the win and pitched 2.0 scoreless innings in his collegiate debut vs. UAB (2/20)

#### CAREER STATISTICS

**YEAR ERA W-L G/S IP H** 2024 6.23 1-0 4/0 4.1 5 ВВ BAA **R** 4 ER **K** 7 .278 3

**SEASON HIGHS CAREER HIGHS IP:** 2.0, vs. UAB (2/20) 2.0, vs. UAB (2/20/24) H: 2. two times 2. vs. Air Force (3/6/24) R: 3, at Miss. State (4/19) 3, at Miss. State (4/19/24) ER: 3, at Miss. State (4/19) 3, at Miss. State (4/19/24) K: 3, vs. Kentucky (4/13) 3, vs. Kentucky (4/13/23) BB: 2. two times 2. two times PC: 28, vs. Kentucky (4/13) 28, vs. Kentucky (4/13/24)

#### 29 • C. HERBERHOLZ RHP

5-11 • 195 • R-SR • Scottsboro, AL • Southern Union

- Is T-2nd on the team with 42 Ks in 33.2 IP Earned his 2nd save in 2.0 scoreless IP at GT (5/7)

- Turned in 5.0 scoreless IP vs. Ala. State (4/9)
  Struck out a career-high 7 in 4.0 IP vs. Jax State (3/26)
  Struck out the final six batters he faced and earned the
- 3.0-inning save in the series finale opening weekend Led Auburn with a 2.30 ERA in 10 appearances and five starts in SEC play last year

#### CAREER STATISTICS

YEAR ERA	W-L	G/S	ΙP	Н	R	ER	BB	K	BAA
2020* 10.43	0-4	5/4	14.2	17	19	17	10	13	.288
2021* 13.50	0-0	1/0	0.2	0	1	1	1	1	.000
2023 4.18	1-3	17/8	47.1	51	26	22	22	41	.283
2024 5.88	1-2	14/5	33.2	39	23	22	11	42	.285
TOTAL 5.79	2-9	37/18	96.1	108	69	62	44	97	

SEASON HIGHS CAPEED HIGHS IP: 5.0, vs. Alabama State (4/9) 5.0, three times H: 6, vs. UConn (3/2) 6, three times R: 4, two times 6. at N.C. State (2/23/20) 6, at N.C. State (2/23/20) ER: 4, two times K: 7, vs. Jax State (3/26) 7, vs. Jax State (3/26/24) BB: 3. at UAB (4/3) 4. two times PC: 74, at UAB (4/3) 92, at S. Carolina (4/29/23)

#### 47 • C. KESHOCK RHP

6-5 • 224 • SO • Spanish Fort, Ala. • Spanish Fort

Pitched a career-high 2.0 scoreless innings with a career-best four strikeouts at Georgia Tech (5/7)

IP H

R ER ВВ

#### CAREER STATISTICS YEAR ERA W-L G/S

H. 2 ve ADCII/	2 (0)					1 (		:- /2/25	1221
IP: 2.0, at Georg	gia Tech (5/	7)			2.0, a	t Geor	gia T	ech (5/7	/24)
SEASON HIGHS							CA	REER HI	GHS
TOTAL 18.41	0-0 9/0	7.1	13	15	15	5	9	.371	
2024 6.23 0	0-0 4/0	4.1	3	3	3	3	6	.188	
2023 36.00 0	0-0 5/0	3.0	10	12	12	2	3	.526	

4, vs. Georgia (3/25/23) H: 2, vs. APSU (3/9) R: 3, vs. APSU (3/9) ER: 3, vs. APSU (3/9) 7, vs. Georgia (3/25/23) 7, vs. Georgia (3/25/23 K: 4, at Georgia Tech (5/7) 4, at Georgia Tech (5/7/24) **BB:** 2, vs. APSU (3/9) 2, vs. APSU (3/9/24) **PC**: 39, at Georgia Tech (5/7) 39, at Georgia Tech (5/7/24)

#### 38 • CONNER McBRIDE RHP

6-1 • 205 • JR • San Diego, CA • St. John's River

- Turned in 4.2 IP with 7 Ks vs. Kentucky (4/12)
- Made four midweek starts with three straight midweek wins all of 5.0 IP to start the season
- Earned his first win in an Auburn uniform vs. Samford -
- 5.0 IP, 2 H, 1 R, 0 BB, 5 K (63 pitches/44 strikes) Allowed 2 R in 5.0 IP with 0 BB and 4 K vs. Air Force
- Allowed just one hit a solo HR in 5.0 IP vs. Troy

#### CADEED STATISTICS

YEAR	ERA	W-L	G/S	ΙP	н	R	ER	BB	K	BAA
2024	6.11	3-3	11/7	35.1	36	26	24	18	33	.273

#### SEASON HIGHS CAREER HIGHS IP: 5.0, three times 5.0, three times H: 7. vs. Air Forice (3/6) 7. vs. Air Force (3/6/24) R: 6, at Texas A&M (3/28) 6, at Texas A&M (3/28/24) ER: 6, at Texas A&M (3/28) 6, at Texas A&M (3/28/24)

K: 7. vs. Kentucky (4/12) 7. vs. Kentucky (4/12/24) 4, at Miss. State (4/19/24) BB: 4, at Miss. State (4/19) PC: 75, vs. Kentucky (4/12) 75, vs. Kentucky (4/12/24)

#### 22 • HAYDEN MURPHY

RHP

6-3 • 191 • SO • Chula, GA • Tiftarea Academy

- Has allowed three earned runs in his last 10.0 IP
- Matched a season high with 2.0 IP in the opener vs. OM Earned the win in 1.1 IP vs. Ga Tech, entering in a onerun game and turning in a clean 6th inning
- Retired all six batters in 2.0 scoreless innings at UAB (4/3), his first appearance since Mar. 15

#### CAREER STATISTICS

YEAR	ERA	W-L	G/S	ΙP	н	R	ER	BB	K	BAA
2023	11.00	1-0	12/1	18.0	32	22	22	8	11	.386
2024	3.95	1-0	12/0	13.2	17	7	6	8	13	.321
TOTAL	7.96	2-0	24/1	31.2	49	29	28	16	24	.360

**SEASON HIGHS CAREER HIGHS** IP: 2.0. three times 3.1. vs. Samford (4/18/23) H: 4, at Georgia Tech (5/7) 7, vs. Texas A&M (4/7/23) R: 2, at Vandy (3/15) 5, two times ER: 2. at Vandy (3/15) 2, eight times 2, three times K: 2, three times BB: 2, two times PC: 28, at Miss. State (4/19) 64, vs. Texas A&M (4/7/23)

#### 24 • CARSON MYERS LHP

6-2 • 204 • JR • Bowling Green, KY • UAB

- Leads the team in ERA (5.19) and is 2nd in IP (43.1) Made his first start since SEC Opening Weekend at MSU and allowed one run a season-high 6.0 IP
- Earned his first SEC win in 3.2 scoreless IP in relief in the opener vs. Tennessee (4/5)
- Named SEC Co-Pitcher of the Week after throwing 6.0 scoreless innings with a career-high eight strikeouts opening weekend vs. EKU

#### CAREER STATISTICS

YEAR	ERA	W-L	G/S	IP	н	R	ER	BB	K	BAA
2022*	6.99	2-3	25/0	28.1	28	25	22	17	28	.259
2023*	3.52	3-5	14/13	71.2	60	30	28	34	70	.231
2024	5.19	2-3	12/8	43.1	47	25	25	22	30	.275
TOTAL	4.71	7-11	51/21	143.1	135	80	75	73	128	

SEASON HIGHS **CAREER HIGHS** 8.0, at MTSU (5/14/23) IP: 6.0, two times H: 7, vs. APSU (3/9) 10, at FIU (3/26/23) R: 5, vs. Ole Miss (5/5) 7, vs. UTSA (4/30/23) ER: 5, vs. Ole Miss (5/5) 7, vs. UTSA (4/30/23) K: 8. vs. EKU (2/18) 8. vs. EKU (2/18/24) BB: 4, vs. UConn (3/3) 5, at Charlotte (4/23/23) PC: 89, at Miss. State (4/21) 101, at Charlotte (4/23/23)

#### 12 • DREW NELSON

5-11 • 206 • SO • Troy, AL • Pike Liberal Arts

- Made his first appearance since Mar. 10 vs. Georgia Tech (4/16) and turned in a scoreless 7th with two Ks
- 11 of his 18 appearances last year came vs SEC foes

#### CAREER STATISTICS

PC: 22. vs. APSU (3/10)

YEAR	ERA	W-L	G/S	ΙP	н	R	ER	BB	K	BAA
2023	6.34	3-3	18/5	32.2	26	24	23	20	32	.220
2024	0.00	0-0	3/0	2.0	2	0	0	2	4	.250
TOTAL	5.97	3-3	21/5	34.2	28	24	23	22	36	.222

SEASON HIGHS **CAREER HIGHS** 7.0, vs. North Alabama (3/28/23) 4, vs. USC (2/26/23) IP: 1.0, vs. Georgia Tech (4/16) H: 1. two times 4, two times R: --ER: --4, two times K: 2. vs. Georgia Tech (4/16) 7. vs. North Alabama (3/28/23) BB: 1, two times 3, four times 93, vs. North Alabama (3/28/23)

#### 43 • ALEX PETROVIC

6-5 • 232 • FR • Cypress, TX • Concordia Lutheran

- Made his SEC debut at Texas A&M (3/29)
- Turned in 1.1 scoreless innings with 2 Ks at UAB (4/3) Struck out three batters in a scoreless IP vs. Jax State
- Turned in a season-high 3.0 IP with 4 Ks vs. USA (3/19) Allowed a HR to the first batter he faced but responded to retire the next eight batters on 24 pitches (19 strikes)

#### CAREER STATISTICS

**YEAR ERA W-L G/S IP H R** 2024 5.73 0-0 7/0 11.0 15 8 R ER ВВ K BAA 3 17 .313

CAREER HIGHS SEASON HIGHS IP: 3.0, vs. S. Alabama (3/19) 3.0, vs. S. Alabama (3/19/24)

H: 5. at Texas A&M (3/29) 5. at Texas A&M (3/29/24) R: 3, vs. Tennessee (4/7) 3, vs. Tennessee (4/7/24) ER: 3, vs. Tennessee (4/7) 3, vs. Tennessee (4/7/24) K: 4. vs. S. Alabama (3/19) 4. vs. S. Alabama (3/19/24) BB: 1, vs. Austin Peay (3/9)

1, vs. Austin Peay (3/9/24) PC: 46, at Texas A&M (3/29) 46, at Texas A&M (3/29/24)

#### 13 • BEN SCHORR

RHP

6-1 • 209 • R-IR • Columbus, GA • Columbus

- Earned his first career win in 2.0 scoreless IP at GT (5/7) Made multiple appearances in three straight series vs. Texas A&M, Tennessee and Kentucky
- All eight of his appearances have come since Mar. 10
  - Made his SEC debut at Texas A&M (3/29) and appeared for the second time in as many days against the Aggies

#### CAREER STATISTICS

**YEAR ERA W-L G/S IP H** 2024 6.35 1-1 8/0 5.2 6 K BAA 2 .286 R ER BB 4 4 3

**SEASON HIGHS CAREER HIGHS** IP: 2.0, at Georgia Tech (5/7) 2.0, at Georgia Tech (5/7/24) H: 2, two times 2, two times R: 2. vs. Kentucky (4/13) 2, vs. Kentucky (4/13/24) ER: 2, vs. Kentucky (4/13) 2, vs. Kentucky (4/13/24) K: 1, two times 1, two times BB: 2, at Georgia Tech (5/7) 2, at Georgia Tech (5/7/24)

# 40 · CAM TILLY

PC: 27, at Georgia Tech (5/7)

RHP

27, at Georgia Tech (5/7/24)

6-1 • 201 • FR • Newburgh, IN • Castle

- Exited last Sunday's game after 1.1 IP w/ an oblique injury
  - Struck out a season high seven in 3.0 scoreless IP at LSU His 7 Ks were the most by an Auburn reliever this year
- Notched 4 Ks in 2.0 perfect innings vs. Florida AGM (4/23) Earned a win in three straight outings from 2/23-3/10
- Struck out three batters in 2.0 scoreless IP and earned
- his first collegiate win in the comeback vs. lowa (2/23) Won gold with the USA Baseball U18 National Team at
- 2022 WBSC Baseball World Cup

#### CAREER STATISTICS

YEAR ERA W-L G/S IP H R ER ВВ K BAA 2024 6.29 3-1 14/0 24.1 20 18 14 27

SEASON HIGHS CAPEED HIGHS IP: 4.0. vs. UConn (3/3) 4.0. vs. UConn (3/3/24) H: 6, at Vandy (3/16) 6, at Vandy (3/16/24) R: 7, at Vandy (3/16) ER: 7, at Vandy (3/16) 7, at Vandy (3/16/24) 7, at Vandy (3/16/24) K: 7, at LSU (4/27) 7, at LSU (4/27/24) BB: 3, at Vandy (3/16) 3, at Vandy (3/16/24) **PC**: 5, at LSU (4/27) 57, at LSU (4/27/24)

## 20 • DYLAN WATTS

RHP

6-2 • 187 • SO • Enumclaw, WA • Tacoma

- Has started five straight series openers
- Allowed 2 R on 3 H with a season high 9 Ks at LSU
- His 9 Ks were the most by an Auburn pitcher this year
- Has a 31-4 strikeout-to-walk ratio
- Turned in a scoreless 9th inning and earned his first career save vs. South Alabama (3/19)
- Turned in a 0.23 ERA in 14 app at Tacoma CC in 2023
- Named 2023 NWAC First Team All-Region

#### **CAREER STATISTICS**

LHP

YEAR ERA W-L G/S IP H R ER ВВ K BAA 2024 6.14 0-3 13/5 29.1 40 25 20 4 31

SEASON HIGHS **CAREER HIGHS** IP: 5.2, at LSU (4/26) 5.2. at LSU (4/26/24) H: 6, three times 6, two times R: 5, two times 5, two times ER: 5, two times 5. two times K: 9. at LSU (4/26) 9. at LSU (4/26/24) BB: 1. four times 1. four times PC: 80, at LSU (4/26) 80, at LSU (4/26/24)





## PITCHING CAREERS

#### **CHASE ALLSUP'S AUBURN APPEARANCES** 2022 - FRESHMAN YEAR Date Opp (Res.) DEC OS IP H R ER BB SO HR ERA - - 1.0 0 0 0 0 3 0 2/20 vs. Kansas State (W, 12-1) 0.00 14 YALE (W, 9-0) - 1.0 0 0 0 2 2 0 0.00 25 3/2 UAB (W, 16-1) - 1.0 0 0 0 0 0.00 20 vs. Tennessee Tech (W, 4-3) - 2.0 2 0 0 3/9 1 3 0.00 39 MIDDLE TENNESSEE-G1 (W, 10-7) -- 1.1 3 1 0 3/13 1 3 0 0.00 35 3/18 #1 OLE MISS (W, 19-5) - 1.1 2 4 2 2.35 49 at Texas A&M (L, 4-5 [11]) - - 0.1 0 0 0 0 0 3/26 2.25 at Texas A&M (W, 13-9) W - 1.0 3/27 0 1 0 19 4/5 at UAB (W, 6-4) S - 2.1 2 1 1 2.38 34 4/12 SAMFORD (W. 4-1) - 2.0 1 0 0 2.03 33 0 ALABAMA STATE (W, 6-5 [10]) - - 0.2 0 0 0 4/19 0 1.93 15 4/22 SOUTH CAROLINA (W, 6-3) - 0.2 0 0 0 0 0 1.84 5 4/26 at Jax State (W, 8-4) - 2.2 2 1 1 0 2.08 31 4/30 at #1 Tennessee (W, 8-6) - 1.1 2 1 1 2.41 41 1 #3 ARKANSAS (L, 8-11) - 1.2 1 0 0 5/6 0 2.21 21 - - 0.2 1 1 1 #3 ARKANSAS (L, 4-7) 0 2.57 5/8 22 S - 2.0 1 0 0 5/14 ALABAMA (W. 6-4) Π 2 Π 2.35 21 5/17 at Samford (W, 8-4) - 1.0 1 0 0 2.25 21 0 5/20 at Kentucky (W, 6-3) - 1.0 1 1 1 2.52 14 5/21 - 2.0 2 1 1 0 2.67 28 at Kentucky (L, 3-6) - - 1.0 0 0 0 2.57 5/25 vs. Kentucky (L, 1-3) 0 3 0 20 at #3 Oregon State (L, 3-4) 6/12 - 0.2 1 1 1 1 0 0 2.83 11 6/21 vs. Arkansas (L, 1-11) - 0.2 2 2 2 1 1 0 3.38 21 2023 - SOPHOMORE YEAR DEC QS IP H R ER BB SO HR ERA NP Date Opp (Res.) \*INDIANA (W. 8-4) 2/17 - 2.0 3 2 2 2 4 1 9.00 48 2/24 \*USC (W, 5-3) - 3.2 5 1 1 2 2 Π 4.76 72 LIPSCOMB (W, 7-3) - 3.0 1 1 1 3/3 4.15 3/7 UAB (W, 4-1) S 3.1 3.75 46 3/11 SOUTHEASTERN (L, 3-8) - 1.0 4 2 2 4.85 23 - 0.2 4 3 3 GEORGIA TECH (W, 12-11 [12]) 3/14 0 0 0 6.59 20 3/19 at #3 Arkansas (L, 0-5) - 0.1 4 2 2 Π 1 7.71 19 3/24 GEORGIA (W, 6-3) - 2.2 1 1 0 3 6.48 50 at #2 Florida (L, 8-17) - 0.0 4/2 7.02 25 4/4 at UAB (L, 5-6) - 1.0 1 0 13 TEXAS A&M (W, 10-9) 4/7 - 0.1 0 0 0 6.50 0 11 \*at Georgia Tech (L, 8-12 [10]) - 3.0 5 6 6 4/11 4 3 8.14 74 4/16 at Alabama (L, 1-6) 0.1 1 0 0 0 8.02 12 4/22 MISS STATE (L, 10-11) - 2.0 3 3 3 8.49 49 4 - 2.2 4/30 at #2 South Carolina (L, 7-8) 1 1 0 7.62 \*#1 LSU (L, 0-3) L - 4.0 7.20 72 5/5 3 2 2 1 1 \*at Ole Miss (W, 16-4 [8]) 5/12 - 2.1 4 3 2 1 7.24 52 1 0 5/19 \*MISSOURI (W. 4-0) W X 7.0 3 0 0 2 7 0 5 95 101 5/24 \*vs. Vanderbilt (L, 4-6) L - 5.0 3 3 3 4 2 0 5.89 81 2024 - JUNIOR YEAR DEC QS IP H R ER BB SO HR ERA NP Date Opp (Res.) 2/16 \*EKU (W, 17-6 [7]) - 4.2 5 5 3 0 5 2 5.79 81 2/23 \*vs. #18 Iowa (W, 7-5) - 3.1 5 3 3 3 5 0 6.75 80 3/2 \*UCONN (W, 8-1) W X 6.0 6 1 1 2 6 4.50 85 3/8 \*AUSTIN PEAY (W, 7-6) - 4.2 4 4 5.30 97 7.15 3/15 \*at #8 Vanderbilt (L, 1-11) - 4.0 9 7 7 90 1 \*#1 ARKANSAS (L. 5-6) X 6.0 5 4 3 3/22 1 5 6.59 87 3/29 \*at #4 Texas A&M (L. 8-12) L - 4.2 7 5 5 1 5 7.02 76 4/6 #4 TENNESSEE (L, 2-12 [7]) - 4.2 7 4 4 2 4 7.11 80 \*#8 KENTUCKY (L, 1-9) - 3.0 7 4 4 0 2 72 4/12 3 7.46 \*FLORIDA A&M (W, 11-1 [7]) 4/23 - 5.0 2 1 1 1 8 0 6.85 OLE MISS (W, 10-9) 5/5 - 4.2 4 1 1 0 9 1 6.39 83 **JOHN ARMSTRONG'S AUBURN APPEARANCES** 2022 - FRESHMAN YEAR DEC QS IP H R ER BB SO HR ERA Date Opp (Res.) vs. Oklahoma (L, 0-3) 1.0 0 0 0 0 2/18 0 1 0.00 8 - 0.2 0 0 0 1 0 2/19 vs. #12 Texas Tech (W, 2-1) 0 0.00 13 2/25 YALE (W. 9-0) - 0.2 0 0 0 0 2 0 0.00 9 2/26 YALE-G2 (L, 4-5 [10]) - 0.2 1 0 0 0 0 0.00 12 ALABAMA STATE (W, 13-7) - 0.2 1 0 0 3/1 0 2 0.00 16 3/9 vs. Tennessee Tech (W, 4-3) - 0.1 1 0 0 0 0.00 5 1 - - 0.1 0 3 0 3/11 MIDDLE TENNESSEE (L, 8-10) 0.00 18 - 0.0 2 3 2 3/17 #1 OLE MISS (L. 6-13) 0 4.15 19 3/22 vs. South Alabama (W, 13-12) - 0.1 0 0 0 N Π n 3.86 4 3/29 JAX STATE (L, 2-5) - - 1.1 1 0 0 1 0 26 3.00 #3 ARKANSAS (L, 4-7) - 2.2 0 0 5/8 0 2.08 40 ALABAMA (W, 3-2) W - 2.2 1 0 0 29 5/13 0 3 1.59 5/17 at Samford (W. 8-4) - 2.1 1 0 0 0 3 0 1.32 29 5/20 at Kentucky (L, 1-5) - N.2 1 0 Π Π 2 Π 1.26 10 5/21 at Kentucky (L, 3-6) - 0.0 3 2 2 1 0 Π 2.51 11

- 2.0

3 1 1

- 1.0 0 0 0

0 0 2.76 24

> 2.60 15

1 0

	@AUBURNBASEBALL 🕊												
6/12	at #3 Oregon State (L, 3-4)	_	_	0.2	2	0	0	0	0	0	2.50	9	
6/21	vs. Arkansas (L, 1-11)	_	-	1.0	4	4	4	1	1	1	4.26	24	
2023 -	SOPHOMORE YEAR												
Date	Opp (Res.)	DEC	QS	IP	Н		ER			HR	ERA	<u>NP</u>	
2/17	INDIANA (W, 8-4)	-	-	3.1	0	0	0	1	3	0	0.00	48	
2/21	vs. North Alabama (W, 13-1)	-	-	1.1	1	0	0	0	2	0	0.00	18	
2/24	USC (W, 5-3)	W	-	0.1	0	0	0	0	0	0	0.00	2	
2/25	USC (W, 12-6)	W	-	1.2	1	3	3	3	1	0	4.05	34	
3/3	LIPSCOMB (W, 7-3)	W	-	2.1	2	1	1	0	4	1	4.00	44	
3/5	LIPSCOMB (W.4-3)	W	-	3.0	0	0	0	0	2 1	0	3.00	43	
3/10	SOUTHEASTERN (W, 7-1)	S	-	3.1	0	1	0 1		2	_	2.35 2.76	46 18	
3/14	GEORGIA TECH (W, 12-11 [12])	-	-	1.0 2.0	5	3	2	0 1	2	0	3.44	18 51	
3/17 3/21	at #3 Arkansas (L, 2-7)	-	-	2.0	2	3	3	1	1	2	4.43	33	
3/24	vs. South Alabama (W, 6-5) GEORGIA (W, 6-3)	W	-	2.0	5	0	0	1	0	0	3.91	39	
4/1	*at #2 Florida (L, 5-12)	L	-	2.2	7	7	4	0	1	1	4.97	50	
4/4	at UAB (L, 5-6)	-	_	0.0	1	0	0	0	0	0	4.97	2	
4/7	TEXAS A&M (W, 10-9)	W	_	2.1	3	2	2	3	5	0	5.20	65	
4/11	at Georgia Tech (L, 8-12 [10])	-	_	1.0	1	1	1	1	3	0	5.34	24	
4/15	at Alabama (L, 2-4)	_	_	2.0	1	0	0	1	0	0	4.99	40	
4/18	SAMFORD (W, 13-3 [8])	S	_	0.2	1	0	0	0	2	0	4.88	11	
4/21	MISS STATE (W, 2-1)	-	_	1.2	1	1	1	1	3	0	4.91	26	
4/22	MISS STATE (L, 10-11)	L	_	0.1	1	2	2	0	0	1	5.40	7	
5/6	#1 LSU (W, 8-6)	-	_	1.0	1	0	0	1	0	0	5.24	29	
5/20	MISSOURI (W, 9-7)	_	-	0.1	1	0	0	1	0	0	5.19	10	
5/24	vs. Vanderbilt (L, 4-6)	-	-	2.0	1	3	2	4	2	0	5.40	35	
2024 -	- JUNIOR YEAR												
Date	Opp (Res.)	DEC	QS	ΙP	н	R	ER	RR	sn	HR	ERA	NP	
2/17	EKU (W, 6-1)	-	-	1.2		0	0	2	2	0	0.00	28	
2/23	vs. Iowa (W, 7-5)	_	_	2.2	1	0	0	0	2	0	0.00	33	
2/25	vs. Virginia (L, 4-6)	_	_	0.2	0	0	0	0	1	0	0.00	6	
3/2	UCONN (W, 8-1)	S	-	3.0	0	0	0	1	2	0	0.00	37	
3/8	AUSTIN PEAY (W, 7-6)	-	-	2.2	4	2	2	0	3	1	1.69	39	
3/12	vs. Troy (W, 8-2)	-	-	1.0	0	0	0	0	2	0	1.54	15	
3/16	at #8 Vanderbilt (L, 5-13)	-	-	0.2	1	0	0	2	2	0	1.46	19	
3/22	#1 ARKANSAS (L, 5-6)	L	-	2.1	3	2	1	1	4	1	1.84	47	
3/29	at #4 Texas A&M (L, 8-12)	-	-	1.0	2	1	1	1	2	0	2.30	27	
3/30	at #4 Texas A&M (L, 9-10 [12])	-	-	1.2	1	0	0	1	2	0	2.08	27	
4/5	#4 TENNESSEE (W, 9-5)	S	-	4.0	1	0	0	1	6	0	1.69	55	
4/9	ALABAMA STATE (L, 2-3)	-	-	1.0		0	0	1	0	0	1.61	15	
4/13	#8 KENTUCKY (L, 8-13)	-	-	1.0		3	3	2	2	1	2.70	33	
4/22	at Mississippi State (L, 1-3 [7])	-	-	2.2		1	1	2	3	0	2.77	53	
4/26	at LSU (L, 0-5)	-	-	1.0		3	3	0	2	1	3.67	24	
4/28	at LSU (W, 7-5)	W	-	1.0	1	0	0	1	2	0	3.54	27	
5/4	OLE MISS (L, 4-5)	L	-	3.2	1	1	1	2	6	0	3.41	56	
	TANNER BAUMAN'S AUBURN APPEARANCES												
2023 -	- JUNIOR YEAR												
Date	Opp (Res.)	DEC	QS	ΙP	Н	R	ER	ВВ	SO	HR	ERA	NP	

2023 -	JUNIOR YEAR											
Date	Opp (Res.)	DEC	QS	ΙP	Н	R	ER	ВВ	50	HR	ERA	NP
2/17	INDIANA (W, 8-4)	W	-	2.2	1	2	1	1	3	0	3.38	52
2/24	USC (W, 5-3)	-	-	3.2	1	2	2	3	3	0	4.26	52
3/3	*LIPSCOMB (W, 7-3)	-	-	3.2	4	1	1	1	5	1	3.60	73
3/10	*SOUTHEASTERN (W, 7-1)	-	-	4.0	7	1	1	1	3	0	3.21	75
3/14	GEORGIA TECH (W, 12-11 [12])	-	-	2.0	3	0	0	0	2	0	2.81	33
3/18	at #3 Arkansas (L, 3-9)	-	-	2.0	4	3	3	2	1	0	4.00	47
3/24	*GEORGIA (W, 6-3)	-	-	2.2	4	2	2	2	2	1	4.35	56
3/31	at #2 Florida (W, 10-1)	W	-	4.0	1	0	0	2	4	0	3.65	68
4/6	TEXAS A&M (L, 5-9)	L	-	4.1	4	6	6	3	4	2	4.97	82
4/11	at Georgia Tech (L, 8-12 [10])	-	-	0.0	0	0	0	1	0	0	4.97	5
4/14	at Alabama (W, 8-4)	-	-	1.2	2	4	4	3	2	0	5.87	56
4/16	at Alabama (L, 1-6)			1.2	2	2	2	0	1	0	6.12	29
4/21	MISS STATE (W, 2-1)	W	-	1.1	0	0	0	2	1	0	5.88	23
4/22	MISS STATE (L, 10-11)	-	-	0.1	0	2	2	2	0	0	6.35	12
4/28	at #2 South Carolina (W, 8-3)	-	-	3.0	4	1	1	1	2	0	6.08	49
4/30	at #2 South Carolina (L, 7-8)	-	-	0.1	1	1	1	0	0	1	6.27	14
5/5	vs. #1 LSU (L, 0-3)	-	-	2.1	2	1	1	2	1	0	6.13	41
5/12	at Ole Miss (W,16-4 [8])	W	-	3.1	3	0	0	0	2	0	5.65	65
5/19	MISSOURI (W, 4-0)	-	-	2.0	0	0	0	0	0	0	5.40	26
5/20	MISSOURI (W, 9-7)	-	-	3.2	3	2	2	0	3	1	5.36	54
5/25	vs. Alabama (L, 4-7)	-	-	1.2	4	3	3	1	1	0	5.72	33
2024	CENTOD VEAD											

2024 -	- SENIOR YEAR											
Date	Opp (Res.)	DEC	QS	ΙP	Н	R	ER	BB	50	HR	ERA	NP
2/16	EKU (W, 17-6 [7])	W	-	1.1	0	0	0	0	1	0	0.00	18
2/20	UAB (W, 7-2)	-	-	1.0	0	0	0	0	3	0	0.00	14
2/25	vs. #10 Virginia	-	-	2.0	4	2	2	0	1	0	4.15	26
3/2	UCONN (L, 4-8)	-	-	2.1	0	0	0	1	5	0	2.70	44
3/6	AIR FORCE (W, 8-4)	-	-	0.1	0	0	0	0	0	0	2.57	1
3/8	AUSTIN PEAY (W, 7-6)	W	-	1.1	0	0	0	1	1	0	2.16	19
3/12	vs. Troy (W, 8-2)	-	-	1.0	2	0	0	1	2	0	1.93	23
3/17	at #8 Vanderbilt (L, 6-9)	L	-	2.0	3	3	3	2	3	0	3.97	53
3/21	#1 ARKANSAS (L, 0-1)	-	-	1.1	1	0	0	0	1	0	3.55	24
3/22	#1 ARKANSAS (L, 5-6)	-	-	0.2	0	0	0	0	2	0	3.38	20
3/28	at #4 Texas A&M (L, 9-7)	-	-	0.1	0	2	2	2	0	0	4.61	21

FLORIDA STATE (W, 21-7)

at #3 Oregon State (W, 7-5)

6/4

6/11

at #4 Texas A&M (L, 10-9 [12])											
	_	_	0.0	0	0	0	0	0	0	4.61	6
#4 TENNESSEE (L, 2-12 [7])	_	_	0.1	2	3	3	1	0	2	6.43	19
ALABAMA STATE (L, 2-3)			1.0	1	0	0	0	3	0	6.00	23
*#8 KENTUCKY (L, 8-13)	-	-	4.0	3	1	1	1	3	0	5.21	54
*at Mississippi State (L, 1-3[7])	L	-	3.1	6	2	1	1	2	0	4.84	63
*at LSU (L, 2-3)	-	-	4.1	5	2	2	2	5	2	4.72	80
*OLE MISS (L, 4-5)	-	-	4.2	5	4	3	1	4	1	4.88	87
WILL CANNON	'S AU	BUF	N AF	PPE	AR	AN	CES				
SOPHOMORE YEAR											
Opp (Res.)	DEC	QS	ΙP	Н	R	ER	BB	50	HR	ERA	NF
INDIANA (W, 8-4)	-	-	1.0	1	0	0	0	2	0	0.00	23
	S	_	1.1	2	0	0	1	1	0	0.00	26
											24
								-			
											36
•	5	-									45
SOUTHEASTERN (L, 3-8)	-	-	1.0	4	3	1	1	1	1	3.72	30
GEORGIA TECH (W, 12-11 [12])	-	-	2.1	1	0	0	0	3	0	3.00	41
at #3 Arkansas (L. 0-5)	-	-	4.2	2	0	0	2	4	0	2.16	58
	\/\/	_	3 N	1	1	1		3	n		50
											77
					_						72
at Georgia Tech (L, 8-12 [10])	L	-	1.2	2	4	4	3	2	1	3.81	30
at Alabama (W, 8-4)	-	-	0.2	1	0	0	1	1	0	3.72	23
MISS STATE (W, 2-1)	S	-	1.0	0	0	0	1	0	0	3.60	15
, , ,	-	_									68
											29
											67
		-									63
at Ole Miss (W,8-2)	-	-	1.0	2	1	1	0	1	0	4.87	19
MISSOURI (W, 7-2)	-	-	1.0	0	0	0	0	1	0	4.75	14
MISSOURI (W, 9-7)	W	-	1.2	0	0	0	0	1	0	4.57	15
vs. Alabama (L, 4-7)	-	-			0	0	0	0	0	4.27	25
UNIOR YEAR											
Opp (Res.)	DEC	QS	IP	Н	R	ER	BB	SO	HR	ERA	NF
EKU (W, 6-1)	-	-	1.0	0	0	0	1	3	0	0.00	28
vs. #18 Iowa (W. 7-5)	-	-	1.0	2	2	2	0	2	1	9.00	21
	_	_			n	n		1	n		29
											21
											32
											42
ARKANSAS (L, 0-1)	-	-	1.0	1	0	0	0	1	0	5.00	16
ARKANSAS (W, 8-6)	S	-	2.0	0	0	0	1	2	0	4.09	26
at #4 Texas A&M (L, 9-10 [12])	_	-	2.0	4	3	3	3	1	1	5.54	58
		_									36
#8 KENTUCKY (L, 5-6)	-	_			0	0	0	0	0	7.56	28
						2				7.56	28
at Mississippi State (L, 3-4 [8])									_	0.64	-
• • • • • • • • • • • • • • • • • • • •	-	-	0.0		2		0	0	0	8.64	11
at LSU (W, 7-5)	-	-	1.0	1	1	1	2	1	0	8.66	29
• • • • • • • • • • • • • • • • • • • •	-										11 29 35
at LSU (W, 7-5) OLE MISS (L, 7-11)	-	-	1.0 1.2	1	1	1	2	1	0	8.66	29
at LSU (W, 7-5)	-	-	1.0 1.2	1	1	1	2	1	0	8.66	29
at LSU (W, 7-5) OLE MISS (L, 7-11) PARKER CARLSC	-	- - NUB	1.0 1.2 <b>URN</b>	1 1 <b>AP</b> I	1 1 PE <i>F</i>	1 1 <b>ARA</b>	2	1 4 <u>5</u>	0	8.66	29
at LSU (W, 7-5) OLE MISS (L, 7-11) PARKER CARLSO RESHMAN YEAR	- - )N'S A	- - NUB	1.0 1.2 <b>URN</b>	1 1 <b>AP</b> I	1 1 <b>PE</b>	1 1 <b>ARA</b>	2 3 <b>NCE</b> !	1 4 <u>5</u>	0	8.66 8.38	29 35
at LSU (W, 7-5)  OLE MISS (L, 7-11)  PARKER CARLSO  RESHMAN YEAR  Opp (Res.)  TROY (W, 13-1)	- - <b>DEC</b>	- - <b>UB</b> QS	1.0 1.2 <b>URN</b> <u>IP</u> 1.0	1 1 <b>AP</b> I H 0	1 1 PEA R 0	1 1 <b>ARA</b> ER 0	2 3 <b>NCE</b> :	1 4 <b>5</b>	0 0 HR	8.66 8.38 ERA 0.00	29 35 NP
at LSU (W, 7-5) OLE MISS (L, 7-11)  PARKER CARLSC  FRESHMAN YEAR  Opp (Res.) TROY (W, 13-1) YALE-G2 (L, 4-5 [10])	- DN'S A DEC -	- \ <b>UB</b> QS - -	1.0 1.2 URN IP 1.0 1.0	1 1 <b>AP</b> H 0 2	1 1 PEA R 0 1	1 1 <b>ARA</b> ER 0 1	2 3 <b>NCE</b> :	1 4 5 5 1 1	0 0 HR 0	8.66 8.38 ERA 0.00 4.50	29 35 NP 8 17
at LSU (W, 7-5) OLE MISS (L, 7-11)  PARKER CARLSC FRESHMAN YEAR Opp (Res.) TROY (W, 13-1) YALE-G2 (L, 4-5 [10]) RHODE ISLAND (W, 14-1)	- DN'S A DEC - - W	- \UB QS - - -	1.0 1.2 URN / IP 1.0 1.0 3.0	1 1 <b>AP</b> H 0 2 2	1 1 PEA 0 1	1 1 ARA ER 0 1 1	2 3 <b>NCE</b> : BB 0 0	1 4 5 5 1 1 4	0 0 0 HR 0 1	8.66 8.38 ERA 0.00 4.50 3.60	29 35 NF 8 17 40
at LSU (W, 7-5) OLE MISS (L, 7-11)  PARKER CARLSO FRESHMAN YEAR  Opp (Res.) TROY (W, 13-1) YALE-GZ (L, 4-5 [10]) RHODE ISLAND (W, 14-1) MIDDLE TENNESSEE-G1 (W, 10-1	- - DN'S A DEC - - W 7) -	- \ <b>UB</b> OS - - -	1.0 1.2 URN IP 1.0 1.0 3.0 0.2	1 1 API 0 2 2 3	1 1 PEA R 0 1 1 3	1 1 ARA ER 0 1 1 3	2 3 <b>NCE</b> : BB 0 0 1	1 4 5 5 1 1 4 2	0 0 0 HR 0 1 1	8.66 8.38 ERA 0.00 4.50 3.60 7.94	29 35 NF 8 17 40 24
at LSU (W, 7-5) OLE MISS (L, 7-11)  PARKER CARLSC FRESHMAN YEAR Opp (Res.) TROY (W, 13-1) YALE-G2 (L, 4-5 [10]) RHODE ISLAND (W, 14-1)	- DN'S A DEC - - W	- \UB QS - - -	1.0 1.2 URN / IP 1.0 1.0 3.0	1 1 API 0 2 2 3	1 1 PEA 0 1	1 1 ARA ER 0 1 1	2 3 <b>NCE</b> : BB 0 0	1 4 5 5 1 1 4	0 0 0 HR 0 1	8.66 8.38 ERA 0.00 4.50 3.60	29 35 NF 8 17 40 24
at LSU (W, 7-5) OLE MISS (L, 7-11)  PARKER CARLSO FRESHMAN YEAR Opp (Res.) TROY (W, 13-1) YALE-G2 (L, 4-5 [10]) RHODE ISLAND (W, 14-1) MIDDLE TENNESSEE-G1 (W, 10-2) JAX STATE (L, 2-5)	- - DN'S A DEC - - W 7) -	- \ <b>UB</b> OS - - -	1.0 1.2 URN IP 1.0 1.0 3.0 0.2	1 1 API 0 2 2 3	1 1 PEA R 0 1 1 3	1 1 ARA ER 0 1 1 3	2 3 <b>NCE</b> : BB 0 0 1	1 4 5 5 1 1 4 2	0 0 0 HR 0 1 1	8.66 8.38 ERA 0.00 4.50 3.60 7.94	29 35 NF 8 17 40 24
at LSU (W, 7-5) OLE MISS (L, 7-11)  PARKER CARLSO FRESHMAN YEAR  Opp (Res.) TROY (W, 13-1) YALE-GZ (L, 4-5 [10]) RHODE ISLAND (W, 14-1) MIDDLE TENNESSEE-G1 (W, 10-1	- DN'S A DEC - - W 7) - L	- - <b>NUB</b> OS - - - -	1.0 1.2 URN IP 1.0 1.0 3.0 0.2	1 1 <b>AP</b> 0 2 2 3 1	1 1 PE# R 0 1 1 3 2	1 1 1 1 1 0 1 1 3 2	BB 0 0 1 0 2	50 1 1 1 4 2 2	0 0 0 1 1 1 1	8.66 8.38 ERA 0.00 4.50 3.60 7.94	29 35 NF 8 17 40 24 34
PARKER CARLSC PARKER CARLSC PARSON (W, 7-5)  PARKER CARLSC PRESHMAN YEAR  Opp (Res.)  TROY (W, 13-1)  YALE-G2 (L, 4-5 [10])  RHODE ISLAND (W, 14-1)  MIDDLE TENNESSEE-G1 (W, 10-1)  JAX STATE (L, 2-5)  SOPHOMORE YEAR	- DN'S A DEC - - W 7) - L	- - <b>NUB</b> OS - - - -	1.0 1.2 URN IP 1.0 1.0 3.0 0.2 1.2	1 1 <b>AP</b> 0 2 2 3 1	1 1 PE# R 0 1 1 3 2	1 1 1 1 1 0 1 1 3 2	BB 0 0 1 0 2	50 1 1 1 4 2 2	0 0 0 1 1 1 1	8.66 8.38 ERA 0.00 4.50 3.60 7.94 8.59	29 35 NF 8 17 40 24 34
at LSU (W, 7-5) OLE MISS (L, 7-11)  PARKER CARLSC FRESHMAN YEAR Opp (Res.) TROY (W, 13-1) YALE-G2 (L, 4-5 [10]) RHODE ISLAND (W, 14-1) MIDDLE TENNESSEE-G1 (W, 10-1) JAX STATE (L, 2-5) SOPHOMORE YEAR Opp (Res.)	- DN'S A DEC - - W 7) - L		1.0 1.2 URN / IP 1.0 1.0 3.0 0.2 1.2	1 1 1 1 0 2 2 3 1 1 H	1 1 PE# R 0 1 1 3 2	1 1 1 1 1 0 1 1 3 2	BB 0 0 1 0 2 BB	50 1 1 1 4 2 2	0 0 0 HR 0 1 1 1 0	8.66 8.38 ERA 0.00 4.50 3.60 7.94 8.59	29 35 NP
PARKER CARLSC PARKER CARLSC PARKER CARLSC PARSHMAN YEAR Opp (Res.) PARKER CARLSC PARSHMAN YEAR Opp (W, 13-1) PALE-G2 (L, 4-5 [10]) PALE-G2 (L, 4-5 [10]) MIDDLE TENNESSEE-G1 (W, 10-1) MIDDLE TENNESSEE-G1 (W, 10-1) MISSOPHOMORE YEAR Opp (Res.) INDIANA (L, 2-11) USC (T, 12-12)	- DN'S A DEC - W 7) - L	0S - - - - - - - -	1.0 1.2 URN 1.0 1.0 3.0 0.2 1.2 IP 0.2 0.1	1 1 1 1 0 2 2 3 1 1 H	1 1 PE# R 0 1 1 3 2 R 1 0	1 1 1 1 1 1 1 3 2 ER 1 0	BB 0 0 1 0 2 BB 0 0 0	50 1 1 4 2 2 50 1	0 0 0 1 1 1 0 HR	8.66 8.38 0.00 4.50 3.60 7.94 8.59 ERA 13.50 9.00	29 35 NF 8 17 40 24 34 NF 18 6
at LSU (W, 7-5) OLE MISS (L, 7-11)  PARKER CARLSO FRESHMAN YEAR Opp (Res.) TROY (W, 13-1) YALE-G2 (L, 4-5 [10]) RHODE ISLAND (W, 14-1) MIDDLE TENNESSEE-G1 (W, 10-2) JAX STATE (L, 2-5) SOPHOMORE YEAR Opp (Res.) INDIANA (L, 2-11) USC (T, 12-12) FLORIDA A&M (W, 18-8)	- DN'S A DEC - W 7) - L	OS	1.0 1.2 URN 1P 1.0 1.0 3.0 0.2 1.2 UP 0.2 0.1 1.0	1 1 1 1 0 2 2 3 1 1 H 3 0 2	1 1 PE# R 0 1 1 3 2 R 1 0 3	1 1 1 1 1 1 3 2 ER 1 0 1	BB 0 0 1 0 2 BB 0 0 0 2 2	50 1 1 4 2 2 50 1 1 1 3	0 0 1 1 1 1 0 0 HR 0	8.66 8.38 ERA 0.00 4.50 3.60 7.94 8.59 ERA 13.50 9.00 9.00	29 35 NF 8 17 40 24 34 NF 18 6 27
at LSU (W, 7-5) OLE MISS (L, 7-11)  PARKER CARLSC FRESHMAN YEAR Opp (Res.) TROY (W, 13-1) YALE-G2 (L, 4-5 [10]) RHODE ISLAND (W, 14-1) MIDDLE TENNESSEE-G1 (W, 10-1) JAX STATE (L, 2-5) SOPHOMORE YEAR Opp (Res.) INDIANA (L, 2-11) USC (T, 12-12) FLORIDA A&M (W, 18-8) LIPSCOMB (W.4-3)			1.0 1.2 URN IP 1.0 3.0 0.2 1.2 IP 0.2 0.1 1.0 0.1	1 1 1 0 2 2 3 1 H 3 0 2 2	1 1 1 R 0 1 1 3 2 R 1 0 3 0	1 1 1 ER 0 1 1 3 2 ER 1 0 1	2 3 NCE: BB 0 0 1 0 2 BB 0 0 2 1	50 1 1 4 2 2 50 1 1 1 3 1	0 0 1 1 1 0 0 HR 0 0	8.66 8.38 0.00 4.50 3.60 7.94 8.59 ERA 13.50 9.00 9.00 7.71	29 35 8 17 40 24 34 NF 18 6 27 10
at LSU (W, 7-5) OLE MISS (L, 7-11)  PARKER CARLSC RESHMAN YEAR Opp (Res.) TROY (W, 13-1) YALE-G2 (L, 4-5 [10]) RHODE ISLAND (W, 14-1) MIDDLE TENNESSEE-G1 (W, 10-1) JAX STATE (L, 2-5)  50PHOMORE YEAR Opp (Res.) INDIANA (L, 2-11) USC (T, 12-12) FLORIDA AGM (W, 18-8) LIPSCOMB (W, 4-3) SOUTHEASTERN (W, 7-1)	DN'S A  DEC		1.0 1.2 IP 1.0 1.0 3.0 0.2 1.2 IP 0.2 0.1 1.0 0.1 1.0	1 1 1 0 2 2 3 1 1 H 3 0 2 0 0	1 1 PE# 0 1 1 3 2 R 1 0 3 0 0	1 1 1 1 1 1 1 1 1 1 1 1 1 1 1 1 1 1 1	2 3 NCE: BB 0 0 1 0 2 8 BB 0 0 2 1 0 2	50 1 1 4 2 2 50 1 1 1 3 1 2	HR 0 1 1 1 0 0 0 0 0 0	8.66 8.38 0.00 4.50 3.60 7.94 8.59 ERA 13.50 9.00 7.71 5.40	29 35 8 17 40 24 34 NF 18 6 6 27 10 15
at LSU (W, 7-5) OLE MISS (L, 7-11)  PARKER CARLSC FRESHMAN YEAR Opp (Res.) TROY (W, 13-1) YALE-G2 (L, 4-5 [10]) RHODE ISLAND (W, 14-1) MIDDLE TENNESSEE-G1 (W, 10-1) JAX STATE (L, 2-5) SOPHOMORE YEAR Opp (Res.) INDIANA (L, 2-11) USC (T, 12-12) FLORIDA A&M (W, 18-8) LIPSCOMB (W, 4-3) SOUTHEASTERN (W, 7-1) SOUTHEASTERN (L, 7-8)			1.0 1.2 IP 1.0 3.0 0.2 1.2 IP 0.2 0.1 1.0 0.1 1.0 0.2	1 1 1 0 2 2 3 1 1 H 3 0 2 0 0	R 0 1 1 3 2 R 1 0 3 0 0 0	1 1 1	BB 0 0 0 2 1 0 1 1 0 1 1	50 1 1 4 2 2 2 50 1 1 1 3 1 2 0	HR 0 1 1 1 0 0 0 0 0 0 0 0	8.66 8.38 0.00 4.50 3.60 7.94 8.59 ERA 13.50 9.00 9.00 7.71 5.40 4.50	29 35 8 17 40 24 34 NF 18 6 27 10 15 18
at LSU (W, 7-5) OLE MISS (L, 7-11)  PARKER CARLSC FRESHMAN YEAR Opp (Res.) TROY (W, 13-1) YALE-G2 (L, 4-5 [10]) RHODE ISLAND (W, 14-1) MIDDLE TENNESSEE-G1 (W, 10-3) JAX STATE (L, 2-5) JOPHOMORE YEAR Opp (Res.) INDIANA (L, 2-11) USC (T, 12-12) FLORIDA AGM (W, 18-8) LIPSCOMB (W. 4-3) SOUTHEASTERN (W, 7-1) SOUTHEASTERN (W, 7-1) SOUTHEASTERN (L, 7-8) at #3 Arkansas (L, 2-7)	DN'S A  DEC		I.0 1.2 IP 1.0 0.2 0.1 1.0 0.2 0.1	1 1 1 0 2 2 3 1 1 H 3 0 2 0 0	R 0 1 1 3 2 R 1 0 3 0 0 0 0	1 1 1 1 1 1 1 1 1 1 1 1 1 1 1 1 1 1 1	2 3 NCE: BB 0 0 1 0 2 8 BB 0 0 2 1 0 2	50 1 1 4 2 2 2 50 1 1 1 3 1 2 0 0	HR 0 1 1 1 0 0 0 0 0 0	8.66 8.38 0.00 4.50 3.60 7.94 8.59 ERA 13.50 9.00 7.71 5.40	25 35 NF 8 17 40 24 34 NF 18 6 27 10 15 18
at LSU (W, 7-5) OLE MISS (L, 7-11)  PARKER CARLSC FRESHMAN YEAR Opp (Res.) TROY (W, 13-1) YALE-G2 (L, 4-5 [10]) RHODE ISLAND (W, 14-1) MIDDLE TENNESSEE-G1 (W, 10-1) JAX STATE (L, 2-5) SOPHOMORE YEAR Opp (Res.) INDIANA (L, 2-11) USC (T, 12-12) FLORIDA A&M (W, 18-8) LIPSCOMB (W, 4-3) SOUTHEASTERN (W, 7-1) SOUTHEASTERN (L, 7-8)	DN'S A  DEC W 7) - L  DEC W W		1.0 1.2 IP 1.0 3.0 0.2 1.2 IP 0.2 0.1 1.0 0.1 1.0 0.2	1 1 1 0 2 2 3 1 H 3 0 2 0 0	R 0 1 1 3 2 R 1 0 3 0 0 0	1 1 1	BB 0 0 0 2 1 0 1 1 0 1 1	50 1 1 4 2 2 2 50 1 1 1 3 1 2 0	HR 0 1 1 1 0 0 0 0 0 0 0 0	8.66 8.38 0.00 4.50 3.60 7.94 8.59 ERA 13.50 9.00 9.00 7.71 5.40 4.50	29 35 8 17 40 24 34 8 6 6 27 10 15 18
at LSU (W, 7-5) OLE MISS (L, 7-11)  PARKER CARLSC FRESHMAN YEAR Opp (Res.) TROY (W, 13-1) YALE-G2 (L, 4-5 [10]) RHODE ISLAND (W, 14-1) MIDDLE TENNESSEE-G1 (W, 10-3) JAX STATE (L, 2-5) JOPHOMORE YEAR Opp (Res.) INDIANA (L, 2-11) USC (T, 12-12) FLORIDA AGM (W, 18-8) LIPSCOMB (W. 4-3) SOUTHEASTERN (W, 7-1) SOUTHEASTERN (W, 7-1) SOUTHEASTERN (L, 7-8) at #3 Arkansas (L, 2-7)	W DEC W T) - L  DEC W W	OS	I.0 1.2 IP 1.0 0.2 0.1 1.0 0.2 0.1	1 1 1 0 2 2 3 1 1 3 0 2 0 0 1 0	R 0 1 1 3 2 R 1 0 3 0 0 0 0	1 1 1 1 1 1 1 1 1 1 1 1 1 1 1 1 1 1 1	BB 0 0 0 2 1 0 0 1 1 1 1	50 1 1 4 2 2 2 50 1 1 1 3 1 2 0 0	HR 0 1 1 1 0 0 0 0 0 0 0 0 0	8.66 8.38 0.00 4.50 3.60 7.94 8.59 ERA 13.50 9.00 9.00 7.71 5.40 4.50 4.15	29 35 NF 8 17 40 24 34 NF 18 6 27 10 15 18 7 40
at LSU (W, 7-5) OLE MISS (L, 7-11)  PARKER CARLSC FRESHMAN YEAR Opp (Res.) TROY (W, 13-1) YALE-G2 (L, 4-5 [10]) RHODE ISLAND (W, 14-1) MIDDLE TENNESSEE-G1 (W, 10-2) JAX STATE (L, 2-5) SOPHOMORE YEAR Opp (Res.) INDIANA (L, 2-11) USC (T, 12-12) FLORIDA A&M (W, 18-8) LIPSCOMB (W.4-3) SOUTHEASTERN (W, 7-1) SOUTHEASTERN (L, 7-8) at #3 Arkansas (L, 2-7) GEORGIA (L, 7-24 [8]) at #2 Florida (L, 5-12)	DN'S A  DEC  W  V  DEC  DEC  W  V  DEC  -  W  -  -  -  W  -  -  -  -  -  -  -		1.0 1.2 URN 1.0 1.0 3.0 0.2 1.2 IP 0.1 1.0 0.2 0.1 1.0 0.2 1.0	1 1 1 0 2 2 3 1 1 3 0 2 0 0 1 0 3 2	1 1 1 R 0 1 1 3 2 R 1 0 0 0 0 0 0 1 1	1 1 1 1 1 1 3 2 ER 1 0 1 0 0 0 0 1 1 1 1 1 1 0 0 1 1 1 1	BB 0 0 1 1 0 2 2 BB 0 0 1 1 1 1 1 1 1 1 1 1	50 1 1 4 2 2 2 50 1 1 3 1 2 0 0 3 1	HR 0 1 1 1 0 0 0 0 0 0 0 0 0 0 0 0 0 0 0	8.66 8.38 0.00 4.50 3.60 7.94 8.59 ERA 13.50 9.00 9.00 7.71 5.40 4.50 4.15 4.50 5.14	29 35 NF 8 17 40 24 34 NF 18 6 27 10 15 18 7 40 26
at LSU (W, 7-5) OLE MISS (L, 7-11)  PARKER CARLSO RESHMAN YEAR Opp (Res.) TROY (W, 13-1) YALE-G2 (L, 4-5 [10]) RHODE ISLAND (W, 14-1) MIDDLE TENNESSEE-G1 (W, 10-1) JAX STATE (L, 2-5)  SOPHOMORE YEAR Opp (Res.) INDIANA (L, 2-11) USC (T, 12-12) FLORIDA AGM (W, 18-8) LIPSCOMB (W.4-3) SOUTHEASTERN (L, 7-8) at #3 Arkansas (L, 2-7) GEORGIA (L, 7-24 [8]) at #2 Florida (L, 5-12) at UAB (L, 5-6)			1.0 1.2 URN. 1P 1.0 1.0 3.0 0.2 1.2 1.0 0.1 1.0 0.2 0.1 1.0 1.0 1.0 1.0 1.0 1.0 1.0 1.0 1.0	1 1 1 0 2 2 3 1 1 3 0 0 1 0 3 2 1	R 0 1 1 3 2 R 1 0 3 0 0 0 1 1 0	1 1 1 1 1 3 2 ER 1 0 1 0 0 0 0 1 1 1 0 0 0	BB 0 0 2 1 0 1 1 1 1 1 0 0	50 1 1 4 2 2 50 1 1 3 1 2 0 0 3 1 2	HR 0 1 1 1 0 0 0 0 0 0 0 0 0 0 0 0 0 0 0	ERA 0.00 4.50 3.60 7.94 8.59 ERA 13.50 9.00 7.71 5.40 4.50 4.15 4.50 5.14 4.32	29 35 NF 8 17 40 24 34 NF 18 6 27 10 15 18 7 40 26 27
at LSU (W, 7-5) OLE MISS (L, 7-11)  PARKER CARLSC RESHMAN YEAR Opp (Res.) TROY (W, 13-1) YALE-G2 (L, 4-5 [10]) RHODE ISLAND (W, 14-1) MIDDLE TENNESSEE-G1 (W, 10-1) JAX STATE (L, 2-5)  50PHOMORE YEAR Opp (Res.) INDIANA (L, 2-11) USC (T, 12-12) FLORIDA AGM (W, 18-8) LIPSCOMB (W.4-3) SOUTHEASTERN (W, 7-1) SOUTHEASTERN (L, 7-8) at #3 Arkansas (L, 2-7) GEORGIA (L, 7-24 [8]) at #2 Florida (L, 5-12) at UAB (L, 5-6) TEXAS AGM (W, 10-9)	W W S	OS	1.0 1.2  IP 1.0 3.0 0.2 1.2  IP 0.2 0.1 1.0 0.1 1.0 0.2 1.1 1.0 0.2 1.1 0.2 1.0 0.1 1.0 0.2	1 1 1 0 2 2 3 1 1 3 0 2 0 1 0 3 2 1 1	R 0 1 1 3 2 R 1 0 0 0 0 1 1 0 0	1 1 1 1 1 1 1 1 1 1 1 1 1 1 1 1 1 1 1	BB 0 0 2 1 0 1 1 1 1 1 0 1 1	50 1 1 4 2 2 50 1 1 3 1 2 0 0 3 1 2 0	HR 0 1 1 1 0 0 0 0 0 0 0 0 0 0 0 0 0 0 0	ERA 0.00 4.50 3.60 7.94 8.59 ERA 13.50 9.00 9.00 7.71 5.40 4.50 4.15 4.50 5.14 4.32 4.00	29 35 8 17 40 24 34 18 6 27 10 15 18 7 40 26 27 17
PARKER CARLSC PARKER CARLSC PARSHMAN YEAR Opp (Res.) TROY (W, 13-1) MIDDLE TENNESSEE-G1 (W, 10-1) MIDDLE TENNESSEE-G1 (W, 10-1	W W S S	OS	1.0 1.2  IP 1.0 3.0 0.2 1.2  IP 0.2 0.1 1.0 0.2 1.1 1.0 0.2 1.1 1.0 1.2 1.2 1.1 1.2 1.2	1 1 1 0 2 2 3 1 1 3 0 2 0 0 1 0 3 2 1 1 0 0 1 0 0 1 0 0 1 0 0 1 0 0 0 0 1 0	R 0 1 1 3 2 R 1 0 3 0 0 0 1 1 0 0 0 0	1 1 1 1 1 1 1 1 1 1 1 1 1 1 1 1 1 1 1	BB 0 0 1 0 2 1 0 1 1 1 1 1 0 1 2	50 1 1 4 2 2 2 50 1 1 3 1 2 0 0 3 1 2 0 0	HR 0 1 1 1 0 0 0 0 0 0 0 0 0 0 0 0 0 0 0	ERA 0.00 4.50 3.60 7.94 8.59 ERA 13.50 9.00 9.00 4.50 4.50 4.15 4.50 5.14 4.32 4.00 3.38	29 35 8 17 40 24 34 18 6 27 10 15 18 7 40 26 27 17 22
PARKER CARLSC PARKER CARLSC PARSHMAN YEAR Opp (Res.) TROY (W, 13-1)  MIDDLE TENNESSEE-G1 (W, 10-1)  SOPHOMORE YEAR Opp (Res.)  INDIANA (L, 2-11)  USC (T, 12-12)  FLORIDA A&M (W, 18-8)  LIPSCOMB (W, 4-3)  SOUTHEASTERN (W, 7-1)  SOUTHEASTERN (L, 7-8)  at #3 Arkansas (L, 2-7)  GEORGIA (L, 7-24 [8])  at #2 Florida (L, 5-12)  at UAB (L, 5-6)  TEXAS A&M (W, 10-9)  at Alabama (L, 2-4)  SAMFORD (W, 13-3 [8])	DN'S A  DEC  W 7) - L  DEC		1.0 1.2  IP 1.0 3.0 0.2 1.2  IP 0.2 0.1 1.0 0.2 1.0 1.0 1.0 1.0 1.0 1.0 1.1 1.0 1.1 1.0 1.1 1.1	1 1 1 0 2 2 3 1 H 3 0 2 0 0 1 0 3 2 1 1 0 1 0 1 0 1	1 1 1 1 1 3 2 R 1 0 3 0 0 0 0 1 1 1 0 0 0 0 0 0 0 0 0 0	1 1 1 1 1 1 1 1 1 1 1 1 1 1 1 1 1 1 1	BB 0 0 1 0 2 1 0 1 1 1 1 1 0 1 2 1	50 1 1 4 2 2 2 50 1 1 3 1 2 0 0 3 1 2 0 0 2	HR 0 1 1 1 0 0 0 0 0 0 0 0 0 0 0 0 0 0 0	ERA 0.00 4.50 3.60 7.94 8.59 ERA 13.50 9.00 7.71 5.40 4.50 4.15 4.50 5.14 4.32 4.00 3.38 3.00	NF 8 17 40 24 34 18 6 27 10 15 18 7 40 26 27 17 22 24
at LSU (W, 7-5) OLE MISS (L, 7-11)  PARKER CARLSO FRESHMAN YEAR Opp (Res.) TROY (W, 13-1) YALE-G2 (L, 4-5 [10]) RHODE ISLAND (W, 14-1) MIDDLE TENNESSEE-G1 (W, 10-2) JAX STATE (L, 2-5) SOPHOMORE YEAR Opp (Res.) INDIANA (L, 2-11) USC (T, 12-12) FLORIDA AGM (W, 18-8) LIPSCOMB (W, 4-3) SOUTHEASTERN (W, 7-1) SOUTHEASTERN (W, 7-1) SOUTHEASTERN (L, 7-8) at #3 Arkansas (L, 2-7) GEORGIA (L, 7-24 [8]) at #2 Florida (L, 5-6) ITEXAS AGM (W, 10-9) at Alabama (L, 2-4) SAMFORD (W, 13-3 [8]) TROY (L, 7-8)	DEC W S L		1.0 1.2 IP 1.0 3.0 0.2 1.2 IP 0.2 0.1 1.0 0.2 1.0 1.0 0.1 1.0 1.1 1.0 1.1 1.1 1.1 1.1	1 1 H 0 2 2 3 1 1 0 1 1 1 1	1 1 1 1 1 1 3 2 R 1 0 3 0 0 0 0 1 1 1 0 0 0 0 0 0 0 0 0 0	1 1 1 1 1 1 1 1 1 1 1 1 1 1 1 1 1 1 1	BB 0 0 2 1 1 0 1 1 1 1 1 0 0 1 2 1 3	50 1 1 4 2 2 2 50 1 1 3 1 2 0 0 3 1 2 0 0 2 3	HR 0 1 1 1 0 0 0 0 0 0 0 0 0 0 0 0 0 0 0	8.66 8.38 0.00 4.50 3.60 7.94 8.59 ERA 13.50 9.00 7.71 5.40 4.50 4.15 4.50 5.14 4.32 4.00 3.38 3.00 3.52	29 35 8 17 40 24 34 18 6 27 10 15 18 7 40 26 27 17 22 24 59
PARKER CARLSC PARKER CARLSC PARSHMAN YEAR Opp (Res.) TROY (W, 13-1)  MIDDLE TENNESSEE-G1 (W, 10-1)  SOPHOMORE YEAR Opp (Res.)  INDIANA (L, 2-11)  USC (T, 12-12)  FLORIDA A&M (W, 18-8)  LIPSCOMB (W, 4-3)  SOUTHEASTERN (W, 7-1)  SOUTHEASTERN (L, 7-8)  at #3 Arkansas (L, 2-7)  GEORGIA (L, 7-24 [8])  at #2 Florida (L, 5-12)  at UAB (L, 5-6)  TEXAS A&M (W, 10-9)  at Alabama (L, 2-4)  SAMFORD (W, 13-3 [8])	DN'S A  DEC  W 7) - L  DEC		1.0 1.2  IP 1.0 3.0 0.2 1.2  IP 0.2 0.1 1.0 0.2 1.0 1.0 1.0 1.0 1.0 1.0 1.1 1.0 1.1 1.0 1.1 1.1	1 1 1 0 2 2 3 1 H 3 0 2 0 0 1 0 3 2 1 1 0 1 0 1 0 1	1 1 1 1 1 3 2 R 1 0 3 0 0 0 0 1 1 1 0 0 0 0 0 0 0 0 0 0	1 1 1 1 1 1 1 1 1 1 1 1 1 1 1 1 1 1 1	BB 0 0 1 0 2 1 0 1 1 1 1 1 0 1 2 1	50 1 1 4 2 2 2 50 1 1 3 1 2 0 0 3 1 2 0 0 2	HR 0 1 1 1 0 0 0 0 0 0 0 0 0 0 0 0 0 0 0	ERA 0.00 4.50 3.60 7.94 8.59 ERA 13.50 9.00 7.71 5.40 4.50 4.15 4.50 5.14 4.32 4.00 3.38 3.00	29 35 8 17 40 24 34 18 6 27 10 15 18 7 40 26 27 17 22 24 59
at LSU (W, 7-5) OLE MISS (L, 7-11)  PARKER CARLSO FRESHMAN YEAR Opp (Res.) TROY (W, 13-1) YALE-G2 (L, 4-5 [10]) RHODE ISLAND (W, 14-1) MIDDLE TENNESSEE-G1 (W, 10-1) JAX STATE (L, 2-5)  50PHOMORE YEAR Opp (Res.) INDIANA (L, 2-11) USC (T, 12-12) FLORIDA A&M (W, 18-8) LIPSCOMB (W.4-3) SOUTHEASTERN (W, 7-1) SOUTHEASTERN (L, 7-8) at 43 Arkansas (L, 2-7) GEORGIA (L, 7-24 [8]) at #2 Florida (L, 5-6) TEXAS A&M (W, 10-9) at Alabama (L, 2-4) SAMFORD (W, 13-3 [8]) TROY (L, 7-8) at #2 South Carolina (L, 7-8)	DEC W S L		1.0 1.2 IP 1.0 3.0 0.2 1.2 IP 0.2 0.1 1.0 0.2 1.0 1.0 0.1 1.0 1.1 1.0 1.1 1.1 1.1 1.1	1 1 H 0 2 2 3 1 1 0 1 1 1 1	1 1 1 1 1 1 3 2 R 1 0 3 0 0 0 0 1 1 1 0 0 0 0 0 0 0 0 0 0	1 1 1 1 1 1 1 1 1 1 1 1 1 1 1 1 1 1 1	BB 0 0 2 1 1 0 1 1 1 1 1 0 0 1 2 1 3	50 1 1 4 2 2 2 50 1 1 3 1 2 0 0 3 1 2 0 0 2 3	HR 0 1 1 1 0 0 0 0 0 0 0 0 0 0 0 0 0 0 0	8.66 8.38 0.00 4.50 3.60 7.94 8.59 ERA 13.50 9.00 7.71 5.40 4.50 4.15 4.50 5.14 4.32 4.00 3.38 3.00 3.52	29 35 NF 8 17 40 24 34 NF 18 6 27 10 15 18 7 40 26 27 17 22 24 59
at LSU (W, 7-5) OLE MISS (L, 7-11)  PARKER CARLSO FRESHMAN YEAR Opp (Res.) TROY (W, 13-1) YALE-G2 (L, 4-5 [10]) RHODE ISLAND (W, 14-1) MIDDLE TENNESSEE-G1 (W, 10-2) JAX STATE (L, 2-5) SOPHOMORE YEAR Opp (Res.) INDIANA (L, 2-11) USC (T, 12-12) FLORIDA AGM (W, 18-8) LIPSCOMB (W, 4-3) SOUTHEASTERN (W, 7-1) SOUTHEASTERN (W, 7-1) SOUTHEASTERN (L, 7-8) at #3 Arkansas (L, 2-7) GEORGIA (L, 7-24 [8]) at #2 Florida (L, 5-6) ITEXAS AGM (W, 10-9) at Alabama (L, 2-4) SAMFORD (W, 13-3 [8]) TROY (L, 7-8)	W W L L L L L L	OS	1.0 1.2 IP 1.0 3.0 0.2 1.2 IP 0.2 0.1 1.0 0.2 1.0 1.0 0.1 1.0 1.1 1.0 1.1 1.1 1.1 1.1	1 1 1 1 0 2 2 3 1 1 0 3 2 1 1 1 2 2 1 1 2	1 1 1 1 1 1 1 1 1 1 1 1 1 1 1 1 1 1 1	1 1 1 3 2 ER 1 0 0 0 1 1 1 0 0 0 0 2 2	BB 0 0 1 0 2 1 1 1 1 1 0 1 1 2 1 1 3 2 2	50 1 1 4 2 2 2 50 1 1 3 1 2 0 0 3 1 2 0 0 2 3 1	HR 0 1 1 1 0 0 0 0 0 0 0 0 0 0 0 0 0 0 0	8.66 8.38 0.00 4.50 3.60 7.94 8.59 ERA 13.50 9.00 7.71 5.40 4.50 4.15 4.50 5.14 4.32 4.00 3.38 3.00 3.52	29 35 8 17 40 24 34 18 6 27 10 15 18 7 40 26 27 17 22 24 25 35
PARKER CARLSC PARKER CARLSC PARSHMAN YEAR Opp (Res.) TROY (W, 13-1) YALE-G2 (L, 4-5 [10]) RHODE ISLAND (W, 14-1) MIDDLE TENNESSEE-G1 (W, 10-1) JAX STATE (L, 2-5) SOPHOMORE YEAR Opp (Res.) INDIANA (L, 2-11) USC (T, 12-12) FLORIDA AGM (W, 18-8) LIPSCOMB (W, 4-3) SOUTHEASTERN (W, 7-1) SOUTHEASTERN (L, 7-8) at #3 Arkansas (L, 2-7) GEORGIA (L, 7-24 [8]) at #2 Florida (L, 5-12) at 41 JAB (L, 5-6) TEXAS AGM (W, 10-9) at Alabama (L, 2-4) SAMFORD (W, 13-3 [8]) TROY (L, 7-8) at #2 South Carolina (L, 7-8) UNIOR YEAR Opp (Res.)	DEC		1.0 1.2  IP 1.0 3.0 0.2 1.2  IP 0.2 0.1 1.0 0.2 1.2 1.0 1.1 1.0 1.0	1 1 1 1 2 1 1 1 2 H	1 1 PE# R 0 1 1 3 2 R 1 0 3 0 0 0 1 1 0 0 0 2 2 R	1 1 1 3 2 ER 1 0 0 0 0 1 1 0 0 0 0 2 2 ER	BB 0 0 1 0 2 1 1 1 1 1 0 1 1 2 2 1 1 3 2 2 BB	50 1 1 4 2 2 2 50 1 1 3 1 2 0 0 3 1 2 0 0 2 3 1 1 50	HR 0 1 1 1 0 0 0 0 0 0 0 0 0 0 0 0 0 0 0	ERA 0.00 4.50 3.60 7.94 8.59 ERA 13.50 9.00 7.71 5.40 4.50 5.14 4.30 4.30 3.38 3.00 3.52 4.50 ERA	29 35 8 17 40 24 34 18 7 40 26 27 17 22 24 59 35
at LSU (W, 7-5) OLE MISS (L, 7-11)  PARKER CARLSO FRESHMAN YEAR Opp (Res.) TROY (W, 13-1) YALE-G2 (L, 4-5 [10]) RHODE ISLAND (W, 14-1) MIDDLE TENNESSEE-G1 (W, 10-2) JAX STATE (L, 2-5) SOPHOMORE YEAR Opp (Res.) INDIANA (L, 2-11) USC (T, 12-12) FLORIDA A&M (W, 18-8) LIPSCOMB (W, 4-3) SOUTHEASTERN (W, 7-1) SOUTHEASTERN (W, 7-1) SOUTHEASTERN (L, 7-8) at #3 Arkansas (L, 2-7) GEORGIA (L, 7-24 [8]) at #2 Florida (L, 5-6) TEXAS A&M (W, 10-9) at Alabama (L, 2-4) SAMFORD (W, 13-3 [8]) TROY (L, 7-8) at #2 South Carolina (L, 7-8) UNIOR YEAR Opp (Res.) SAMFORD (W, 12-3)	DEC		I.O 1.2 IP 1.0 0.1 1.0 0.2 1.2 1.0 0.1 1.0 0.2 1.2 1.0 0.1 1.0 0.2 1.0 0.1 1.2 1.0 0.2 1.0 0.1 1.1 0.2 1.1 1.1 0.2 1.1 1.1 0.2 1.1 1.1 0.2 IP 1.0 1.0 1.1 0.2 IP 1.0 1.0 1.0 1.0 1.0 1.0 1.0 1.0 1.0 1.0	1 1 1 1 2 1 1 1 1 2 H 1	R 0 1 1 3 2 R 1 0 0 0 0 1 1 0 0 0 2 2 R 0	1 1 1 3 2 ER 1 0 0 0 0 1 1 0 0 0 0 2 2 ER 0	BB 0 0 0 1 1 0 0 2 1 1 1 1 1 1 1 0 1 1 2 2 1 1 3 2 2 BB 0 0	50 1 1 1 4 2 2 2 50 1 1 1 2 0 0 3 1 2 0 0 2 3 1 1 2 0 0 0 0 0 0 0 0 0 0 0 0 0 0 0 0 0	HR 0 0 0 0 0 0 0 0 0 0 0 0 0 0 0 0 0 0 0	ERA  0.00 4.50 3.60 7.94 8.59  ERA  13.50 9.00 7.71 5.40 4.50 5.14 4.32 4.00 3.38 3.00 3.52 4.50  ERA  0.00	NF 8 177 400 244 34 NF 186 6 27 10 15 187 26 27 17 22 24 59 35 NF 17
at LSU (W, 7-5) OLE MISS (L, 7-11)  PARKER CARLSC FRESHMAN YEAR Opp (Res.) TROY (W, 13-1) YALE-G2 (L, 4-5 [10]) RHODE ISLAND (W, 14-1) MIDDLE TENNESSEE-G1 (W, 10-2) JAX STATE (L, 2-5) SOPHOMORE YEAR Opp (Res.) INDIANA (L, 2-11) USC (T, 12-12) FLORIDA A&M (W, 18-8) LIPSCOMB (W.4-3) SOUTHEASTERN (W, 7-1) SOUTHEASTERN (L, 7-8) at #3 Arkansas (L, 2-7) GEORGIA (L, 7-24 [8]) at #2 Florida (L, 5-62) at UAB (L, 5-6) TEXAS A&M (W, 10-9) at Alabama (L, 2-4) SAMFORD (W, 13-3 [8]) TROY (L, 7-8) at #2 South Carolina (L, 7-8) UNIOR YEAR Opp (Res.) SAMFORD (W, 12-3) UCONN (L, 4-8)	DEC		I.O 1.2 IP 1.0 0.1 1.1 0.2 1.2 1.1 3.1 0.2 IP 1.0 1.0 1.0 1.0 1.0 1.0 1.0 1.0 1.0 1.0	1 1 1 1 2 2 3 1 1 0 1 1 2 H 1 0	R 0 1 1 3 2 R 1 0 0 0 0 1 1 0 0 0 2 2 R 0 0	1 1 1 1 2 ER 0 1 1 0 0 0 0 0 1 1 0 0 0 0 2 2 ER 0 0	BB 0 0 0 1 1 0 0 2 2 1 1 1 1 1 1 1 1 2 1 1 3 2 2 BB 0 1 1	50 50 1 1 4 2 2 50 1 1 2 0 0 3 1 2 0 0 2 3 1 1 2 0 0 1 1 1 1 2 0 0 1 1 1 1 1 1 1 1	HR 0 0 0 0 0 0 0 0 0 0 0 0 0 0 0 0 0 0 0	ERA 0.00 4.50 3.60 7.94 8.59  ERA 13.50 9.00 7.71 5.40 4.50 5.14 4.32 4.00 3.38 3.00 3.52 4.50  ERA  0.00 0.00	29 35 8 17 40 24 34 NF 18 7 40 26 27 17 22 24 59 35 NF 17 20
at LSU (W, 7-5) OLE MISS (L, 7-11)  PARKER CARLSC FRESHMAN YEAR Opp (Res.) TROY (W, 13-1) YALE-G2 (L, 4-5 [10]) RHODE ISLAND (W, 14-1) MIDDLE TENNESSEE-G1 (W, 10-1) JAX STATE (L, 2-5)  SOPHOMORE YEAR Opp (Res.) INDIANA (L, 2-11) USC (T, 12-12) FLORIDA A6M (W, 18-8) LIPSCOMB (W.4-3) SOUTHEASTERN (W, 7-1) SOUTHEASTERN (L, 7-8) at #3 Arkansas (L, 2-7) GEORGIA (L, 7-24 [8]) at #2 Florida (L, 5-6) TEXAS A6M (W, 10-9) at Alabama (L, 2-4) SAMFORD (W, 13-3 [8]) TROY (L, 7-8) at #2 South Carolina (L, 7-8) UNIOR YEAR Opp (Res.) SAMFORD (W, 12-3) UCONN (L, 4-8) AIR FORICE (W, 8-4)	DEC		I.O 1.2 IP 1.0 1.1 1.1 0.2 1.2 1.1 1.1 0.2 1.1 1.1 0.2 1.1 1.1 1.1 0.2 1.1 1.1 1.1 1.1 1.1 1.1 1.1 1.1 1.1 1	1 1 1 1 0 2 2 3 1 1 0 1 1 2 H 1 0 0	1 1 1 R 0 1 1 1 3 2 R 1 0 3 0 0 0 0 1 1 0 0 0 0 2 2 R 0 0 0	1 1 1 1 3 2 ER 1 0 0 0 0 0 2 2 ER 0 0 0 0 0 0 0 0 0 0 0 0 0 0 0 0 0 0	BB 0 0 1 1 0 2 2 1 1 0 1 1 1 1 2 2 1 1 3 2 2 BB 0 0 1 1 0 0 1 1 1 1 1 1 1 1 1 1 1 1	50 50 1 1 4 2 2 2 50 1 1 2 0 0 3 1 2 0 0 2 3 1 1 2 0 0 0 0 0 0 0 0 0 0 0 0 0 0 0 0 0	HR 0 0 0 0 0 0 0 0 0 0 0 0 0 0 0 0 0 0 0	ERA 0.00 4.50 3.60 7.94 8.59  ERA 13.50 9.00 7.71 5.40 4.50 5.14 4.32 4.00 3.38 3.00 3.52 4.50  ERA 0.00 0.00 0.00	29 35 8 17 40 24 34 18 7 40 26 27 17 22 24 59 35 NF 17 20 15
at LSU (W, 7-5) OLE MISS (L, 7-11)  PARKER CARLSO FRESHMAN YEAR Opp (Res.) TROY (W, 13-1) YALE-G2 (L, 4-5 [10]) RHODE ISLAND (W, 14-1) MIDDLE TENNESSEE-G1 (W, 10-1) JAX STATE (L, 2-5)  50PHOMORE YEAR Opp (Res.) INDIANA (L, 2-11) USC (T, 12-12) FLORIDA A6M (W, 18-8) LIPSCOMB (W.4-3) SOUTHEASTERN (W, 7-1) SOUTHEASTERN (L, 7-8) at #3 Arkansas (L, 2-7) GEORGIA (L, 7-24 [8]) at #2 Florida (L, 5-6) TEXAS A6M (W, 10-9) at Alabama (L, 2-4) SAMFORD (W, 13-3 [8]) TROY (L, 7-8) at #2 South Carolina (L, 7-8) UNIOR YEAR Opp (Res.) SAMFORD (W, 12-3) UCONN (L, 4-8) AIR FORICE (W, 8-4) AUSTIN PEAY (L, 6-15)	W L L		I.O 1.2 IP 1.0 0.1 1.1 1.0 1.0 1.1 1.0 1.0 1.1 1.0 1.0	1 1 1 0 2 2 3 1 H 3 0 2 0 0 1 1 0 1 1 2 H 1 0 0 0	1 1 1 R 0 1 1 1 3 2 R 1 0 3 0 0 0 0 1 1 1 0 0 0 0 2 2 R 0 0 0 0	1 1 1 3 2 ER 1 0 0 0 0 1 1 0 0 0 0 2 2 ER 0 0 0 0 0 0 0 0 0 0 0 0 0 0 0 0 0 0	BB 0 0 1 1 0 2 2 1 1 1 1 1 2 1 1 3 2 2 BB 0 1 1 0 1 1 2 1 1 3 2 2 1 1 1 1 1 1 1 1 1 1 1 1	50 1 1 4 2 2 2 50 1 1 3 1 2 0 0 0 2 3 1 1 2 0 0 0 1 1 1 1 1 1	HR 0 0 0 0 0 0 0 0 0 0 0 0 0 0 0 0 0 0 0	8.66 8.38 0.00 4.50 3.60 7.94 8.59 ERA 13.50 9.00 7.71 5.40 4.50 4.15 4.50 4.15 4.50 3.38 3.00 3.52 4.50 0.00 0.00 0.00 0.00 0.00	NF 17 40 24 34 18 6 27 10 15 18 7 40 26 27 17 22 24 59 35
at LSU (W, 7-5) OLE MISS (L, 7-11)  PARKER CARLSC FRESHMAN YEAR Opp (Res.) TROY (W, 13-1) YALE-G2 (L, 4-5 [10]) RHODE ISLAND (W, 14-1) MIDDLE TENNESSEE-G1 (W, 10-1) JAX STATE (L, 2-5)  SOPHOMORE YEAR Opp (Res.) INDIANA (L, 2-11) USC (T, 12-12) FLORIDA A6M (W, 18-8) LIPSCOMB (W.4-3) SOUTHEASTERN (W, 7-1) SOUTHEASTERN (L, 7-8) at #3 Arkansas (L, 2-7) GEORGIA (L, 7-24 [8]) at #2 Florida (L, 5-6) TEXAS A6M (W, 10-9) at Alabama (L, 2-4) SAMFORD (W, 13-3 [8]) TROY (L, 7-8) at #2 South Carolina (L, 7-8) UNIOR YEAR Opp (Res.) SAMFORD (W, 12-3) UCONN (L, 4-8) AIR FORICE (W, 8-4)	DEC		I.O 1.2 IP 1.0 1.1 1.1 0.2 1.2 1.1 1.1 0.2 1.1 1.1 0.2 1.1 1.1 1.1 0.2 1.1 1.1 1.1 1.1 1.1 1.1 1.1 1.1 1.1 1	1 1 1 0 2 2 3 1 H 3 0 2 0 0 1 1 0 1 1 2 H 1 0 0 0	1 1 1 R 0 1 1 1 3 2 R 1 0 3 0 0 0 0 1 1 0 0 0 0 2 2 R 0 0 0	1 1 1 1 3 2 ER 1 0 0 0 0 0 2 2 ER 0 0 0 0 0 0 0 0 0 0 0 0 0 0 0 0 0 0	BB 0 0 1 1 0 2 2 1 1 0 1 1 1 1 2 2 1 1 3 2 2 BB 0 0 1 1 0 0 1 1 1 1 1 1 1 1 1 1 1 1	50 50 1 1 4 2 2 2 50 1 1 2 0 0 3 1 2 0 0 2 3 1 1 2 0 0 0 0 0 0 0 0 0 0 0 0 0 0 0 0 0	HR 0 0 0 0 0 0 0 0 0 0 0 0 0 0 0 0 0 0 0	ERA 0.00 4.50 3.60 7.94 8.59  ERA 13.50 9.00 7.71 5.40 4.50 5.14 4.32 4.00 3.38 3.00 3.52 4.50  ERA 0.00 0.00 0.00	29 35 8 17 40 24 34 18 7 40 26 27 17 22 24 59 35 NF 17 20 15
	WILL CANNON GOPHOMORE YEAR Dpp (Res.) NDIANA (W, 8-4) JSC (W, 5-3) JSC (W, 5-3) JSC (W, 12-6) LIPSCOMB (W, 12-11) at Jacksonville State (W, 6-3) SOUTHEASTERN (L, 3-8) JECORGIA TECH (W, 12-11 [12]) at #3 Arkansas (L, 0-5) JECORGIA (W, 7-6 [11]) at #2 Florida (W, 10-1) at #2 Florida (W, 10-1) at #2 Florida (W, 10-1) at #3 Arkansas (L, 0-5) at Georgia Tech (L, 8-12 [10]) at Alabama (W, 8-4) MISS STATE (W, 2-1) MISS STATE (W, 2-1) MISS STATE (W, 12-11) at #2 South Carolina (L, 7-8) at 12 South Carolina (L, 7-8) at 12 South Carolina (L, 7-8) at H2 South Carolina (L, 7-8) at H2 South Carolina (L, 7-8) AT H2 SOURI (W, 9-7) JCONN (W, 8-2) MISSOURI (W, 6-1) JCONN (W, 8-2) AIR FORCE (W, 8-4) JCS. Troy (W, 8-2) ATR FORCE (W, 8-4) JCS. Troy (W, 8-2) ATR FORCE (W, 8-6) ATRIANSAS (L, 0-10 [12]) *#4 TENNESSEE (L, 5-19 [7])	WILL CANNON'S AU  WILL CANNON'S AU  DEC  NDIANA (W, 8-4)  JSC (W, 5-3)  JSC (W, 12-6)  JSC (W, 12-6)  JSC (W, 12-6)  JSC (W, 12-11)  W  At Jacksonville State (W, 6-3)  SCOUTHEASTERN (L, 3-8)  JSCORGIA (W, 12-11 [12])  At #3 Arkansas (L, 0-5)  JSCORGIA (W, 7-6 [11])  W  TEXAS AGM (L, 5-9)  AT #2 Florida (W, 10-1)  AT #2 Florida (W, 10-1)  AT #2 SOUTHEASTERN (L, 8-12 [10])  L  AT #3 Arkansas (L, 0-5)  JSCORGIA (W, 7-6 [11])  W  TEXAS AGM (L, 5-9)  AT #2 SOUTHEASTERN (W, 2-1)  AT #2 SOUTHEASTERN (W, 2-1)  JSS STATE (W, 2-1)  AT #2 SOUTHEASTERN (W, 2-1)  AT #2 SOUTHEASTERN (W, 8-3)  WHILL CANNON (W, 8-4)  WHILL CANNON (W, 8-4)  WHILL CANNON (W, 8-2)  WHILL CANNO	### TENNESSEE (L, 5-19 [7])  #### DEC OS  ###################################	### TENNESSEE (L, 5-19 [7])  WILL CANNON'S AUBURN AF  BURN A	WILL CANNON'S AUBURN APPER Dipp (Res.)  NDIANA (W, 8-4)  JSC (W, 5-3)  JSC (W, 12-6)  JSC (W, 12-11)  JSC (W, 12-6)  JSC (W, 12-11)  JSC (W, 12-1)  JSC (W, 12-11)  JSC (W, 12-1)  JSC	WILL CANNON'S AUBURN APPEAR  Opp (Res.)  NDIANA (W, 8-4)  JSC (W, 5-3)  JSC (W, 12-6)  JSC (W, 1	WILL CANNON'S AUBURN APPEARANGE  COPHOMORE YEAR  COPHOMORE YEA	WILL CANNON'S AUBURN APPEARANCES   COPHOMORE YEAR   COPHOMORE YEAR   COPHOMORE   COPHOMO	MILL CANNON'S AUBURN APPEARANCES    COPHOMORE YEAR   Copp (Res.)   DEC   QS   IP   H   R   ER   BB   SO     NDIANA (W, 8-4)   -	### TENNESSEE (M, 8-2)    Mill Cannon's Auburn Appearances   Mill Cannon's Auburn Appe	WILL CANNON'S AUBURN APPEARANCES  DEC

1	3/23	#1 ARKANSAS (W, 8-6)	W	_	1.2	3	1	1	0	1	0	0.90	24	
	3/28	at #4 Texas A&M (L, 7-9)	L	-	2.0	3	1	1	1	2	0	1.50	36	
		at #4 Texas A&M (L, 7-9)	_	-	0.1	1	0	0	0	0	0		36 4	
	3/30											1.46		
	4/3	at UAB (W,10-4)	-	-	1.1	1	0	0	2	2	0	1.32	24	
	4/7	#4 TENNESSEE (L, 5-19 [7])	-	-	0.2	3	5	4	3	0	1	3.77	26	
	4/12	#8 KENTUCKY (L, 1-9)	-	-	1.0	2	2	2	0	0	1	4.70	31	
	4/16	GEORGIA TECH (W, 12-8)	-	-	1.0	1	0	0	0	0	0	4.41	19	
	4/19	at Mississippi State (L, 1-8)	-	-	0.2	0	0	0	0	1	0	4.24	9	
	4/21	at Mississippi State (L, 3-4 [8])	-	-	1.0	0	0	0	0	0	0	4.00	5	
	4/26	at LSU (L, 0-5)	-	-	0.1	1	0	0	1	0	0	3.93	9	
	4/28	at LSU (W, 7-5)	S	-	3.0	1	0	0	2	1	0	3.38	43	
	5/4	OLE MISS (L, 4-5)	-	-	0.2	0	0	0	0	2	0	3.27	23	
	5/5	OLE MISS (W, 10-9)	W	-	0.2	1	0	0	1	2	0	3.18	14	
		KONNER COPELA	ND'S	AUB	URN	ΑF	PE	AR/	NCE	<u>:S</u>				
	<u> 2022 - </u>	JUNIOR YEAR												
	Date	Opp (Res.)	DEC	QS	ΙP	Н	R	ER	BB	50	HR	ERA	NP	
	3/1	*ALABAMA STATE (W, 13-7)	-	-	2.1	5	1	0	2	1	0	0.00	52	
	4/1	at #12 LSU (L, 2-9)	-	-	0.1	0	0	0	0	0	0	0.00	1	
	4/15	at Mississippi State (L, 5-9)	-	-	0.1	0	0	0	0	1	0	0.00	3	
	4/20	*KENNESAW STATE (W, 14-1)	W	-	4.0	2	0	0	1	8	0	0.00	68	
	4/26	at Jax State (W, 8-4)	W	-	1.1	3	2	2	1	1	0	2.16	25	
	4/30	at #1 Tennessee (W, 8-6)	W	-	2.0	3	1	1	0	2	1	2.61	41	
	5/6	#3 ARKANSAS (L, 8-11)	-	-	1.1	2	4	4	2	1	2	5.40	32	
	5/10	at Troy (W, 11-4)	-	-	0.2	1	0	0	0	1	0	5.11	12	
	6/3	SOUTHEASTERN (W, 19-7)	-	-	2.2	4	3	0	2	4	0	4.20	56	
	2023 -	SENIOR YEAR												
	Date	Opp (Res.)	DEC	QS	ΙP	Н	R	ER	ВВ	SO	HR	ERA	NP	
	2/21	*vs. North Alabama (W, 13-1)	W	-	3.2	3	1	1	0	6	0	2.45	66	
	2/26	USC (T, 12-12)	-	-	2.0	3	0	0	0	1	0	1.59	39	
	3/4	LIPSCOMB (W, 12-11)	-	-	0.2	4	4	4	0	0	1	7.11	20	
	3/8	*at Jacksonville State (W, 6-3)	-	-	5.0	2	0	0	1	6	0	3.97	65	
	3/14	GEORGIA TECH (W, 12-11 [12])	-	_	1.1	6	5	5	1	1	0	7.11	43	
	3/19	*at #3 Arkansas (L, 0-5)	L	_	2.2	3	3	3	1	2	1	7.63	48	
	3/25	GEORGIA (L, 7-24 [8])	_	_	1.0	3	3	3	1	1	0	8.82	24	
	4/2	at #2 Florida (L, 8-17)	_	_	0.2		2	2	0	1	0	9.53	20	
	4/4	*at UAB (L, 5-6)	_	_	0.2		4	4	3	1	0	11.21	39	
	4/11	at Georgia Tech (L, 8-12 [10])	_	_	2.0		1	1	2	1	0	10.53	29	
	4/23	MISS STATE (W, 12-11)	W	_	4.1	3	2	0	0	2	0	8.62	56	
	4/29	at #2 South Carolina (W, 9-5)	W	_		1	2	2	0	4	1	8.04	56	
	5/6	#1 LSU (W, 8-6)	-	-	0.2	3	2	2	1	2	0	8.48	24	
	5/12	at Ole Miss (W, 16-4 [8])	- [	-	2.1	4	1	1	1	4	0	8.13	45	
	5/12	*MISSOURI (W, 7-2)	w	-	5.1	3	1	1	1	5	0	7.18	91	
J	5/25	*vs. Alabama (L, 4-7)	L	-	3.1	8	4	4	0	2	1	7.18	65	
- 1	2/23	v 3. / 11d Dallia (L, T //	_		٠.١	U	~	~	J	_		,. <del>,</del> ,	0.0	

5/25	*vs. Alabama (L, 4-7)	L	-	3.1	8	4	4	0	2	1	7.49	65
2024 -	- REDSHIRT SENIOR YEAR											
Date	Opp (Res.)	DEC	QS	ΙP	Н	R	ER	BB	50	HR	ERA	NP
3/10	AUSTIN PEAY (W, 24-5 [7])	-	-	1.0	2	2	2	2	3	0	18.00	29

# ZACH CROTCHFELT'S AUBURN APPEARANCES 2023 - FRESHMAN YEAR Date Opp (Res.) DEC OS IP H R BB S OPP

Date	Opp (Res.)	DEC	QS	ΙP	Н	R	ER	BB	SO	HR	ERA	NP
2/19	INDIANA (L, 2-11)	-	-	3.2	3	2	2	1	4	0	4.91	56
2/26	USC (T, 12-12)	-	-	3.2	4	4	4	2	3	0	7.36	62
3/5	*LIPSCOMB (W.4-3)	-	-	4.0	3	2	2	3	4	1	6.35	76
3/11	*SOUTHEASTERN (L, 3-8)	-	-	5.0	3	0	0	3	5	0	4.41	82
3/18	*at #3 Arkansas (L, 3-9)	L	-	4.0	5	6	3	1	5	1	4.87	80
3/25	*GEORGIA (L, 7-24 [8])	L	-	2.1	6	5	4	1	2	2	5.96	47
4/1	at #2 Florida (L, 5-12)	-	-	2.2	5	4	4	2	2	0	6.75	60
4/6	TEXAS A&M (L, 5-9)	-	-	1.0	1	1	1	1	1	1	6.84	15
4/7	TEXAS A&M (L, 6-12)	-	-	2.0	2	1	0	2	1	0	6.35	34
4/15	at Alabama (L, 2-4)	-	-	3.0	2	0	0	1	4	0	5.74	34
4/18	*SAMFORD (W, 13-3 [8])	-	-	1.0	0	0	0	2	3	0	5.57	29
4/23	*MISS STATE (W, 12-11)	-	-	1.2	2	4	3	4	1	0	6.09	52
5/6	#1 LSU (W, 8-6)	-	-	0.1	0	0	0	0	1	0	6.03	5
5/13	at Ole Miss (W,13-5)	-	-	2.1	3	3	3	1	1	0	6.38	35
5/19	MISSOURI (W, 7-2)	-	-	2.0	1	0	0	1	4	0	6.05	35
5/23	vs. Missouri (W, 10-4)	S	-	2.1	1	0	0	0	4	0	5.71	37

2024 -	- SOPHMORE YEAR											
Date	Opp (Res.)	DEC	QS	ΙP	Н	R	ER	BB	SO	HR	ERA	NP
2/17	EKU (W, 6-1)	-	-	1.1	2	0	0	0	2	0	0.0	22
2/24	vs. Wichita State (W, 19-8 [7])	-	-	1.1	3	2	2	2	3	0	6.75	49
3/8	AUSTIN PEAY (W, 7-6)	-	-	0.1	1	0	0	1	0	0	6.00	14
3/15	at #8 Vanderbilt (L, 1-11)	-	-	0.2	1	2	1	1	0	0	7.36	16
3/26	JAX STATE (W, 13-3 [7])	-	-	1.0	0	0	0	2	2	0	5.79	19
4/3	at UAB (W, 10-4)	W	-	1.2	0	0	0	0	2	0	4.26	20
4/9	ALABAMA STATE (L, 2-3)	L	-	1.0	3	2	2	0	1	2	6.14	20

#### JOSEPH GONZALEZ'S AUBURN APPEARANCES

2021 -	FRESHMAN YEAR											
Date	Opp (Res.)	DEC	QS	ΙP	Н	R	ER	BB	SO	HR	ERA	NP
2/20	PRESBYTERIAN (W, 6-1)	-	-	1.0	2	0	0	0	1	0	0.00	12
2/24	ALABAMA A&M (W, 33-0)	-	-	1.0	0	0	0	0	2	0	0.00	11
2/26	vs. #25 Oklahoma (L, 3-4 [10])	-	-	1.1	4	1	1	0	0	0	2.70	25

	@ <i>[</i>	١U	BUF	RNE	BAS	ΕB	ALL	A
)	4	2	2	0	4	0	5.40	46
)	6	2	2	0	5	1	5.00	59

																@	AUB	URN	BAS	EBA	LL	
3/9	*at UAB (W, 6-5)	_	_	5.0	1 1	1	0	7	0	2.16	60	2/25	vs. #10 Virginia (L, 4-6)	_	_	2.0 4	1 2	2 N	4	0	5.40	46
3/14	LITTLE ROCK (L, 6-12)	_			2 1				0	3.00	12	3/2	UCONN (L, 4-8)	_	_	4.0		2 0			5.00	59
3/16	at Lipscomb (W, 9-7)	-	-		1 0		0	1	0	2.61	17	3/10	*AUSTIN PEAY (W, 24-5 [7])	-	_	2.2			2		4.63	60
3/19	at #4 Ole Miss (L, 0-1)	L	-	1.0	1 1	1	0	0	1	3.18	16	3/17	at #8 Vanderbilt (L, 6-9)	-	-		2 2	2 0	0	0	5.84	17
3/27	*KENTUCKY (L, 4-6)	L	-	4.0	8 5	5	2	4	0	5.28	71	3/19	*vs. South Alabama (W, 2-1)	-	-	3.0	2 0	0 1	4	0	4.70	50
4/3	*at #1 Arkansas (L, 5-6 [10])	-			2 2	2	5	1	0	4.87	86	3/26	*JAX STATE (W, 13-3 [7]	W	-	4.0 !	3	3 1	7	1	5.12	60
4/11	*#4 MISSISSIPPI STATE (L, 10-1	19) L	-	0.2		9	1		0	8.57	44	4/3	*at UAB (W, 10-4)	-	-		5 4		3		6.14	74
4/17	*at Alabama (L, 9-10)	-	-		4 3	3	0		0	9.27	29	4/9	*ALABAMA STATE (L, 2-3)	-	-	5.0			4		5.00	66
	JAX STATE (W, 8-7 [10])	-	-		3 0		0			8.06	55	4/16	GEORGIA TECH (W, 12-8)			1.1			2		5.40	30
	#10 FLORIDA (W, 10-8 [7])	W					1		0	7.94	43	4/21	at Mississippi State (L, 3-4 [8])	L		0.2			0		5.59	13
4/30	at #20 Georgia (W, 10-6 [14])	-		1.0	3 2		0		0 1	7.67 7.59	16 29	4/27 5/3	at LSU (L, 2-3) OLE MISS (L, 7-11)	-		0.2 (			0		5.46 6.25	8 39
5/1 5/7	at #20 Georgia (W, 9-7) LSU (L, 6-9)	-	-		3 1				0	7.13	29 51	5/7	at Georgia Tech (W, 7-2)	- S		2.0			2		5.88	35 31
5/12	at Samford (L, 1-6)	_	_	1.0					0	6.94	12	3//	at deorgia reen (vv, 7 2)			2.0	. 0	0 1	2	U	5.00	31
5/14	TEXAS A&M (W, 5-4)	_			0 0		0		0	6.75	9		CAMERON KESH	OCK'S	AUB	URN A	PPEA	RANC	ES			
5/16	TEXAS A&M (W, 8-5)	W					0		0	6.37	40	2023	- FRESHMAN YEAR									
5/22	at Missouri (L, 6-7)	-		1.0			0	0	0	6.21	14	Date	Opp (Res.)	DEC	QS	IP F	I R E	R BB	50	HR	ERA	NP
5/25	vs. #11 Ole Miss (L, 4-7)	-	-	0.1	0 0	0	0	0	0	6.17	3	3/1	FLORIDA A&M (W, 18-8)	-	-	0.0	2 4	4 1	0	0 9	9.00	10
												3/11	SOUTHEASTERN (L, 7-8)	-	-		1 0		1	0 3	6.00	8
•	SOPHOMORE YEAR											3/25	GEORGIA (L, 7-24 [8])	-	-		1 7		0		9.00	18
Date	Opp (Res.)				H R					ERA	NP	4/30	at #2 South Carolina (L, 7-8)	-	-		2 0		1		12.43	19
2/19	*vs. #12 Texas Tech (W, 2-1)	W			3 0		3			0.00	81	5/20	MISSOURI (W, 9-7)	-	-	0.2	1 1	1 0	1	0 3	6.00	13
2/26	*YALE (W, 4-3)	١٨/		3.0			0		0	3.38	47	2024	CODUMODE VEAD									
3/5 3/13	*RHODE ISLAND-G1 (W, 16-0)  *MIDDLE TENNESSEE-G1 (W, 10-	W حر			5 0 0 0		1		0	1.84 1.72	89 12	Date	- <u>SOPHMORE YEAR</u> Opp (Res.)	DEC	nc	IP F		םם ח	cn	uп	ERA	NP
3/29	JAX STATE (L, 2-5)	-			0 0		0		0	1.72	13	2/27	орр (Res.) SAMFORD (W. 12-3)	-	<u>-</u>	1.0 (		0 0			0.00	12
4/2	*at #12 LSU (W, 6-4)	W			9 3				0	2.31	92	3/9	AUSTIN PEAY (L, 6-15)	_	_		2 3		0		20.25	25
4/10	*#12 VANDERBILT (W, 8-2)	W			8 2				0		104	4/16	GEORGIA TECH (W, 12-8)	-	-		0				11.57	20
4/16	*at Mississippi State (W, 3-2)	W			7 2		0		2	2.01	110	5/7	at Georgia Tech (W, 7-2)	-	-	2.0			4		6.23	39
4/24	*SOUTH CAROLINA (W, 2-0)	W	Χ	7.0	7 0	0	0		0	1.71	89											
5/1	*at #1 Tennessee (L, 3-5)	L		7.1			1		2	2.30	91		KONNER KEPLIN	GER'S	AUE	BURN A	PPEA	RANC	ES			
5/7	*#3 ARKANSAS (L, 4-7)	L		2.2				-	1	2.98	53		- FRESHMAN YEAR									
5/21	*at Kentucky (L, 3-6)	-			3 0		2		0	2.74	79		Opp (Res.)	DEC		IP F					ERA	NP
6/4	*FLORIDA STATE (W, 21-7)	W L			4 3				0 2	2.90 2.95	96 77	3/9	vs. Wichita State (W, 19-8 [7]) AUSTIN PEAY (L, 6-15)	-	-		1 3 1 3		0		10.50 20.25	19 33
6/12 6/18	*at #3 Oregon State (L, 3-4) *vs. Ole Miss (L, 1-5)	L			7 3 7 4				1	3.22	73	3/9	AUSTIN PEAT (L, 6-15)	-	-	0.2 (	, 5	U 3	U	U Z	20.25	22
0/10	VS. OIE MISS (L, 1-3)		_	5.0	/ 4	4	'	,	1	3.22	/5		CONNER McBRI	ne's A	IIRI	ΙΡΝ ΔΙ	PFΔR	ANCE	5			
2023 -	JUNIOR YEAR											2024	- FRESHMAN YEAR						_			
Date	Opp (Res.)	DEC	QS	ΙP	H R	ER	BB	SO H	IR	ERA	NP	Date	Opp (Res.)	DEC	QS	IP F			SO	HR	ERA	NP
2/18	*INDIANA (W, 6-1)	W	-	5.0	2 0	0	0	1	0	0.00	41	2/20	*UAB (W, 7-2)	-	-		2 1				2.45	59
												2/27	*SAMFORD (W, 12-3)	W	-	5.0 2		1 0			2.08	63
	- REDSHIRT JUNIOR YEAR	D.E.C	0.5		5					A		3/6	*AIR FORCE (W, 8-4)	W	-		7 2		4		2.63	70
Date	Opp (Res.)				<u>H R</u>						NP 60	3/12	*vs. Troy (W, 8-2)	W	-		1 1		2		2.41	70
2/17 2/24	*EKU (W, 6-1) *vs. Wichita State (W, 19-8 [7])	W	-		2 1 2 3					0.00	69 70	3/21 3/28	*#1 ARKANSAS (L, 0-1) *at #4 Texas A&M (L, 7-9)	L	-	3.0 (	1 1	6 2	4 3		2.25 4.21	70 70
3/2	*UCONN (L, 4-8)	L	-		4 6		1		1	8.38	30	4/6	*#4 TENNESSEE (L, 2-12 [7])	L	-		15		2		5.60	49
3/17	*at #8 Vanderbilt (L, 6-9)	-	_		8 3				0	2.70	73	4/12	#8 KENTUCKY (L, 1-9)	-	_		. 2		7		5.34	75
3/23	*#1 ARKANSAS (W, 8-6)		_		5 4		2		1	7.56	68	4/19	at Mississippi State (L, 1-8)	_	-	1.1		1 4			5.40	40
	*at #4 Texas A&M (L, 9-10 [12])	-	-		5 5			1		7.91	72	4/27	at LSU (L, 2-3)	L	-		3 1				5.56	13
4/7	#4 TENNESSEE (L, 5-19 [7])	-	-	2.0	5 5	5	1	2	1	9.28	48	5/5	OLE MISS (W, 10-9)	-	-	1.1	2 3	3 1	0	0	6.11	28
4/16	*GEORGIA TECH (W, 12-8)	-	-		6 5			3		9.72	66											
5/7	at Georgia Tech (W, 7-2)	-	-	2.0	1 1	1	1	0	1	9.33	28	2022	HAYDEN MURP	HY'S A	UBL	IRN A	PEAR	ANCE	<u>S</u>			
	GRIFFIN GRAV	FS' AI	IRIIC	Ν ΔΕ	DFΛ	ΔΝ	CES					Date	- FRESHMAN YEAR Opp (Res.)	DEC	ns	IP F	I D F	D RR	SN	HD	ERA	NP
2024 -	- FRESHMAN YEAR											2/19	INDIANA (L, 2-11)	-	-	0.2		0 0			0.00	9
	Opp (Res.)	DEC	QS	ΙP	H R	ER	ВВ	SO H	IR	ERA	NP	2/26	USC (T, 12-12)	_	-	1.1		0 1			0.00	21
2/20	UAB (W, 7-2)	W	-	2.0	1 0	0	0	2	0	0.00	26	3/5	LIPSCOMB (W.4-3)	-	-	1.2	3 1	1 0	0	0	2.45	28
2/27	SAMFORD (W, 12-3)	-	-	0.1	1 2	1	2	0	0	3.86	22	3/11	SOUTHEASTERN (L, 3-8)	-	-	0.2	1 0	0 0	0	0	2.08	12
3/6	AIR FORCE (W, 8-4)	-	-		2 0		1		0	3.00	22	3/21	vs. South Alabama (W, 6-5)	-	-		3 2		0	1	4.26	32
4/13	#8 KENTUCKY (L, 8-13)	-	-		1 2		2		1	6.23	28	4/2	at #2 Florida (L, 8-17)	-	-		3 5		2		9.82	22
4/19	at Mississippi State (L, 1-8)	-	-	0.0	2 3	3	1	0	0	12.46	12	4/7	TEXAS A&M (L, 6-12)	-	-		7 4				10.45	64
	CUDICTIAN HERRES	- יטעו	"C A	Herra	NI AP	DEC	D 4 = -	CEC				4/16	at Alabama (L, 1-6)	-	-		1 1				10.64	18 41
ירחי	CHRISTIAN HERBER - REDSHIRT JUNIOR YEAR	INULZ	. 5 A	UBUR	IN AP	PEA	KAN	CES				4/18	SAMFORD (W, 13-3 [8]) *TROY (L, 7-8)	W	-		5 3 5 5		2		10.05 11.57	41 57
2023 - Date	Opp (Res.)	DEC	ດຣ	IP	H R	ER	BB	SO H	IR	ERA	NP	5/5	#1 LSU (L, 0-3)	-	-		) ()				11.57	57 11
2/19	орр (Res.) INDIANA (L, 2-11)	-	-		3 3		1			20.25	39	5/13	at Ole Miss (W,13-5)	_	-		1 1		0		11.00	11
2/15	*USC (W, 12-6)	-	_				1			8.44	68	3, 13					•		5			
3/4	*LIPSCOMB (W, 12-11)	-	-	3.0		4	1		2	9.72	60	2024	- SOPHOMORE YEAR									
3/8	at Jacksonville State (W, 6-3)	-	-		1 1		0		0	9.35	13	Date	Opp (Res.)	DEC	QS	IP F	IRE	R BB	50	HR	ERA	NP
3/11	*SOUTHEASTERN (L, 7-8)	L	-	3.0			1	3	0	9.26	65	2/20	UAB (W, 7-2)	-	-	0.1		0 0			0.00	6
3/18	at #3 Arkansas (L, 3-9)	-	-		0 0		0		0	7.90	25	2/24	vs. Wichita State (W, 19-8 [7])	-	-		1 0				0.00	17
3/23	GEORGIA (W, 7-6 [11])	-	-		2 1				0	7.02	25	3/2	UCONN (L, 4-8)	-	-		2 0				0.00	18
3/25	GEORGIA L, 7-24 [8])	-	-		2 2		1		0	6.75	25	3/9	AUSTIN PEAY (L, 6-15)	-	-		) 1				3.37	14
4/1	at #2 Florida (L, 5-12)	-	-				1		0	6.10	33	3/15	at #8 Vanderbilt (L, 1-11)	-	-		2 2				7.36	27 10
4/4	at UAB (L, 5-6)	L	-		4 2		2		0	6.26	32 47	4/3	at UAB (W, 10-4)	-	-		0				4.76	18 10
4/7 4/11	TEXAS A&M (W, 10-9) at Georgia Tech (L, 8-12 [10])	-	_		2 2 0 0		3 1	1 1	1 0	6.39 5.93	4/ 32	4/9 4/16	ALABAMA STATE (L, 2-3) GEORGIA TECH (W, 12-8)	W	_		1 1 1 1				4.05 4.70	18 14
4/11	*at Alabama (L, 1-6)	ī	_		3 2		3		0	5.74	55	4/16	at Mississippi State (L, 1-8)	v V -	-		2 0				3.72	28
	*MISS STATE (L, 10-11)	-	_		3 0				0	4.95	78	4/26	at LSU (L, 0-5)	_	_		1 0				3.37	16
	at #2 South Carolina (W, 9-5)	-	-		3 1		4		0	4.69	92	5/3	OLE MISS (L, 7-11)	-	-		2 1				3.55	27
5/7	*#1 LSU (W, 12-2 [8])	W	-		5 2		2		1	4.37	90	5/7	at Georgia Tech (W, 7-2)	-	-				2		3.95	25
5/13	*at Ole Miss (W, 13-5)	-	-		1 0		0		0	4.18	20											
													CARSON MYER	S' AL	IBUF	N API	PEARA	NCES				
	- REDSHIRT SENIOR YEAR												- JUNIOR YEAR									NIE
	O (D )	DEC	00	I.D.														7		I I D		
•	Opp (Res.)				H R					ERA		Date	Opp (Res.) *EVI (M. 9.1)					R BB			ERA	NP 7E
2/18	Opp (Res.)  EKU (W, 9-1)  AuburnBaseball	DEC -			H R 1 1			<u>50 H</u> 6		3.00	48	2/18	Орр (Res.) *EKU (W, 9-1)	W		6.0 Z					0.00	75





# 2024 AUBURN BASEBALL GAME NOTES

2/24	*vs. #10 Virginia (L, 4-6)	L	-	4.1	3	2	2	3	2	0	1.74	82
3/3	*UCONN (W, 8-2)	-	-	4.0	3	1	1	4	0	1	1.88	60
3/9	*AUSTIN PEAY (L, 6-15)	L	-	3.0	7	4	4	0	3	2	3.63	56
3/16	*at #8 Vanderbilt (L, 5-13)	L	-	3.1	6	4	4	2	2	1	4.79	69
3/23	#1 ARKANSAS (W, 8-6)	-	-	1.2	2	1	1	2	1	0	4.84	40
3/30	at #4 Texas A&M (L, 9-10 [12])	-	-	2.1	3	1	1	1	2	0	4.74	49
4/5	#4 TENNESSEE (W, 9-5)	W	-	3.2	3	0	0	3	4	0	4.13	63
4/11	#8 KENTCUKY (L, 5-6)	L	-	4.1	5	2	2	2	2	1	4.13	72
4/21	*at Mississippi State (L, 3-4 [8])	-	Χ	6.0	4	1	1	1	5	0	3.72	89
4/28	*at LSU (W, 7-5)	-	-	4.0	5	4	4	1	1	1	4.22	72
5/5	*OLE MISS (W, 10-9)	-	-	0.2	4	5	5	2	0	2	5.19	28

# 3/6 AIR FORCE (W, 8-4) - - 1.0 1 1 1 0 2 0 4.91 22 3/9 AUSTIN PEAY (L, 6-15) - - 2.1 6 3 0 0 4 0 3.00 45 3/16 at #8 Vanderbilt (L, 5-13) - - 2.1 4 2 2 0 2 0 4.92 38 3/19 vs. South Alabama (W, 2-1) S - 1.0 1 0 0 0 1 0 3.86 12 3/26 JAX STATE (W, 13-3 [7] - - 1.0 0 0 0 0 2 0 3.48 15 3/28 at #4 TEXAS AGM (L, 7-9) - - 2.2 1 0 0 0 3 0 2.77 31 4/5 \*#4 TENNESSEE (W, 9-5) - - 1.1 6 5 5 0 3 2 5.65 30 4/11 \*#8 KENTUCKY (L, 5-6) - - 2.1 5 4 2 1 1 0 5.94 63 4/19 \*at Mississippi State (L, 1-8) L - 4.0 5 2 2 1 1 1 5.66 45 4/26 \*at LSU (L, 0-5) L - 5.2 3 2 2 0 9 2 5.13 80 5/3 \*OLE MISS (L, 7-11) L - 3.0 6 5 5 5 1 2 2 6.14 54

#### **DREW NELSON'S AUBURN APPEARANCES**

2023	- FRESHMAN YEAR											
Date	Opp (Res.)	DEC	QS	ΙP	Н	R	ER	BB	50	HR	ERA	NP
2/19	*INDIANA (L, 2-11)	L	-	0.2	2	4	4	3	0	1	54.00	32
2/26	USC (T, 12-12)	-	-	1.2	4	4	4	0	1	0	30.86	26
3/11	SOUTHEASTERN (L, 7-8)	-	-	2.2	2	2	1	1	3	0	16.20	43
3/17	at #3 Arkansas (L, 2-7)	-	-	1.2	0	0	0	1	5	0	12.15	30
3/21	*vs. South Alabama (W, 6-5)	W	-	4.0	1	0	0	1	2	0	7.59	65
3/28	*NORTH ALABAMA (W, 14-1 [7])	W	Χ	7.0	3	1	1	1	7	0	5.09	93
4/2	at #2 Florida (L, 8-17)	L	-	1.0	1	3	3	3	1	0	6.27	29
4/6	TEXAS A&M (L, 5-9)	-	-	0.2	1	0	0	0	1	0	6.05	9
4/7	TEXAS A&M (L, 6-12)	-	-	2.1	0	0	0	3	2	0	5.40	39
4/15	*at Alabama (L, 2-4)	L	-	1.0	2	3	3	3	1	0	6.35	38
4/18	SAMFORD (W, 13-3 [8])	-	-	1.2	1	0	0	0	1	0	5.92	23
4/22	MISS STATE (L, 10-11)	-	-	1.0	1	2	2	2	1	1	6.39	19
4/23	TROY (L, 7-8)	-	-	0.2	1	1	1	1	0	0	6.58	14
4/30	*at #2 South Carolina (L, 7-8)	-	-	0.0	1	1	1	0	0	0	6.92	3
5/7	#1 LSU (W, 12-2 [8])	S	-	3.0	1	0	0	0	3	0	6.21	40
5/13	at Ole Miss (W,13-5)	W	-	2.0	2	0	0	0	1	0	5.81	27
5/20	*MISSOURI (W, 9-7)	-	-	0.2	1	3	3	1	2	1	6.54	27
5/24	vs. Vanderbilt (L, 4-6)	-	-	1.0	2	0	0	0	1	0	6.34	19
2024	- SOPHOMORE YEAR											
<u>Date</u>		DEC	QS	ΙP	Н	R	ER	BB	50	HR	ERA	NP
3/10	AUSTIN PEAY (W, 24-5 [7])	-	-	0.2	1	0	0	1	1	0	0.00	22
4/16	GEORGIA TECH (W, 12-8)	-	-	1.0	1	0	0	0	2	0	0.00	15
5/3	OLE MISS (L, 7-11)	-	-	0.1	0	0	0	1	1	0	0.00	9

#### **ALEX PETROVIC'S AUBURN APPEARANCES**

2024 -	FRESHMAN YEAR											
Date	Opp (Res.)	DEC	QS	ΙP	Н	R	ER	BB	50	HR	ERA	NP
3/9	AUSTIN PEAY (L, 6-15)	-	-	1.0	1	1	0	1	2	0	0.00	26
3/19	vs. South Alabama (W, 2-1)	-	-	3.0	1	1	1	0	4	1	2.25	37
3/26	JAX STATE (W, 13-3 [7]	-	-	1.0	2	0	0	1	3	0	1.80	30
3/29	at #4 Texas A&M (L, 8-12)	-	-	1.1	5	2	2	0	2	2	4.26	46
4/3	at UAB (W, 10-4)	-	-	1.1	0	0	0	0	2	0	3.52	21
4/7	#4 TENNESSEE (L, 5-19 [7])	-	-	1.2	4	3	3	0	2	2	5.79	32
4/13	#8 KENTUCKY (L, 8-13)	-	-	1.2	1	1	1	1	2	0	5.73	30

#### **BEN SCHORR'S AUBURN APPEARANCES**

					<u> </u>							
2024 -	- REDSHIRT JUNIOR YEAR											
Date	Opp (Res.)	DEC	QS	ΙP	Н	R	ER	BB	50	HR	ERA	NP
3/10	AUSTIN PEAY (W, 24-5 [7])	-	-	0.1	0	0	0	0	1	0	0.00	3
3/29	at #4 Texas A&M (L, 8-12)	-	-	0.2	0	0	0	0	0	0	0.00	5
3/30	at #4 Texas A&M (L, 9-10 [12])	L	-	1.1	2	1	1	0	1	0	3.86	20
4/6	#4 TENNESSEE (L, 2-12 [7])	-	-	0.1	0	0	0	0	0	0	3.37	5
4/7	#4 TENNESSEE (L, 5-19 [7])	-	-	0.1	0	0	0	0	0	0	3.00	5
4/12	#8 KENTUCKY (L, 1-9)	-	-	0.1	1	1	1	0	0	1	5.40	11
4/13	#8 KENtUCKY (L, 8-13)	-	-	0.1	2	2	2	1	0	1	9.82	19
5/7	at Georgia Tech (W, 7-2)	W	-	2.0	1	0	0	2	0	0	6.35	27

# CAM TILLY'S AUBURN APPEARANCES 2024 - FRESHMAN VFAD

<u> 2024 - </u>	FRESHMAN YEAR												
Date	Opp (Res.)	DEC	QS	ΙP	Н	R	ER	BB	50	HR	ERA	NP	
2/16	EKU (W, 17-6 [7])	-	-	1.0	2	1	1	0	0	0	9.00	10	
2/20	UAB (W, 7-2)	-	-	1.0	0	0	0	0	1	0	4.50	7	
2/23	vs. #18 Iowa (W, 7-5)	W	-	2.0	1	0	0	0	3	0	2.25	29	
3/3	UCONN (W, 8-2)	W	-	4.0	3	1	1	1	2	0	2.25	49	
3/10	AUSTIN PEAY (W, 24-5 [7])	W	-	2.1	1	1	1	0	1	0	2.61	37	
3/16	at #8 Vanderbilt (L, 5-13)	-	-	1.2	6	7	7	3	2	0	7.50	49	
3/21	#1 ARKANSAS (I, 0-1)	-	-	2.2	0	0	0	1	2	0	6.14	45	
3/29	at #4 Texas A&M (L, 8-12)	-	-	0.1	2	4	3	1	0	1	7.80	21	
3/30	at #4 Texas A&M (L, 9-10 [12])	-	-	1.0	0	0	0	2	2	0	7.31	25	
4/7	#4 TENNESSEE (L, 5-19 [7])	-	-	1.0	1	0	0	1	2	0	6.88	31	
4/13	#8 KENTUCKY (L, 8-13)	-	-	0.2	2	4	4	2	0	0	8.66	26	
4/23	FLORIDA A&M (W, 11-1 [7])	-	-	2.0	0	0	0	0	4	0	7.78	23	
4/27	at LSU (L, 2-3)	-	-	3.0	2	0	0	2	7	0	6.75	57	
5/5	OLE MISS (W, 10-9)	-	-	1.2	0	0	0	1	1	0	6.29	21	

#### **DYLAN WATTS' AUBURN APPEARANCES**

2024	- SOPHOMORE YEAR												
Date	Opp (Res.)	DEC	QS	ΙP	Н	R	ER	BB	50	HR	ERA	NP	
2/20	UAB (W, 7-2)	-	-	1.0	2	1	1	1	0	0	9.00	16	
2/27	SAMFORD (W 12-3)	_	_	17	Π	Π	Π	Λ	1	Π	3 38	19	



# **SUPERLATIVES AND MISCELLANEOUS NOTES**

STARTS BY POSITION								
STARTING PITCH	- P							
Chase Allsup	9	5-4						
Carson Myers	8	4-4						
Joseph Gonzalez	8	5-3						
Conner McBride	7	4-3						
Christian Herberho		4-1						
Dylan Watts	5	1-4						
Tanner Bauman	4	0-4						
Will Cannon	1	0-1						
CATCHER								
Ike Irish	24	15-9						
Carter Wright	12	6-6						
Cale Stricklin	11	2-9						
FIRST BASE								
Cooper McMurray	46	23-23						
Gavin Miller	1	0-1						
SECOND BASE	25	12.12						
Javon Hernandez	25	13-12						
Caden Green	13	6-7						
Deric Fabian	8	4-4						
Eric Guevara	1	0-1						
THIRD BASE								
Deric Fabian	23	11-12						
Eric Guevara	12	5-7						
Gavin Miller	8	5-3						
Caden Green	4	2-2						
SHORTSTOP								
Cooper Weiss	46	22-24						
Caden Green	1	1-0						
LEFT FIELD								
Mason Maners	35	19-16						
Cade Belyeu	8	4-4						
Kaleb Freeman	3	0-3						
Bobby Peirce	1	0-1						
CENTER FIELD								
Chris Stanfield	44	21-23						
Cade Belyeu	2	1-1						
RIGHT FIELD		45.44						
Bobby Peirce	27	16-11						
Cade Belyeu	10	2-8 2-5						
lke Irish	7							
Kaleb Freeman	2 1	2-0						
Cole Edwards	'	1-0						
DESIGNATED HITT		1/1 11						
Christian Hall Ike Irish	25 o	14-11 3-5						
Gavin Miller	8 6	3-5 2-4						
Carter Wright	3	2-4 1-2						
Cole Edwards	2	1-2 2-0						
Mason Maners	2	2-u 1-1						
Kaleb Freeman	1	0-1						
Naico i icciliali	'	U-1						

2024 AUBURN & OPPONENT HIGHS								
TEAM BATTING	AUBURN	OPPONENT						
Runs in a game	24, vs. APSU [7] (3/10)	19, Tennessee (4/7)						
Runs in an inning	8, three times	7, Tennessee [2nd] (4/7)						
Most Hits in a game	17, at Texas A&M (3/30)	17, Vandy (3/16-17))						
Fewest Hits in a game	2, two times	2, Florida A&M (4/23)						
Hits in an inning	7, at UAB [8th] (4/3)	5, WSU [5th] (2/24)						
2B in a game	7, vs. APSU (3/10)	6, Tennessee (4/7)						
3B in a game	2, two times	1, five times						
HR in a game	4, two times	6, three times						
SB in a game	6, vs. EKU (2/18)	6, UConn (3/2-Gm 2)						
LOB in a game	14, three times	15, two times						
K in a game	17, vs. Arkansas (3/21)	14. two times						
BB in a game	16, vs. WSU (2/24)	9. two times						
DD III a gaille	10, V3. VV30 (2/24)	o, two times						
TEAM PITCHING	AUBURN	OPPONENT						
K in a game	14, two times	17, Arkansas (3/21)						
BB in a game	9, three times	16, WSU (2/24)						
Pitchers used	8, at Texas A&M (3/30)	9, two times						
Total Quality Starts	4	9						
TEAM FIELDING	AUBURN	OPPONENT						
Errors in a game	7, vs. APSU (3/9)	3, two times						
DP turned in a game	3, vs. EKU (2/17)	2, three times						
IND. BATTING Hits in a game	4, three times	OPPONENT 4, four times						
Runs in a game	4, three times	4, three times						
-		•						
2B in a game	3, McMurray vs. APSU (3/10)	2, four times						
3B in a game	1, nine times	1, five times						
HR in a game	2, three times	2, six times						
RBI in a game	6, McMurray vs. WSU (2/24)	7, Stark [UT] (4/7)						
XBH in a game	4, McMurray vs. APSU (3/10)	3, two times						
SB in a game	4, Weiss two times	3, Tammaro [UConn] (3/2-Gm 2)						
BB in a game	4, Weiss vs. Samford (2/27)	3, six times						
HBP in a game	2, three times	2, three times						
K in a game	4, five times	4, Bargo [UT] (4/5)						
Hitting Streak	16, Irish (3/9-4/5)	3, 37 times						
Consec. G w/HR	4, Irish (3/23-29)	3, four times						
IND. PITCHING	AUBURN							
K by a starter	9, Watts at LSU (4/26)	12, Smith [ARK] (3/21)						
K by a reliever	9, Allsup vs. Ole Miss (5/5)	6. two times						
BB by a starter	4, Myers vs. UConn (3/3)	5, two times						
BB by a reliever	4, McBride at MSU (4/19)	4, Lawson [EKU] (2/16)						
IP by a starter	6.0, four times	7.0, five times						
IP by a reliever	4.2, two times	5.1, Van Emon [Uconn] (3/2-Gm 2)						
MICCELLANEOUS	AUDUDA							
MISCELLANEOUS Biggest comeback win	AUBURN 5, vs. Ole Miss (5/5)							
Biggest blown lead loss								
Largest margin of victor								
Largest margin of defea								
Longest game, Time	4:46, at Texas A&M (3/30)							
Longest game, Time (9								
Shortest game, Time (9								
Longest game, Innings	12, at Texas A&M (3/30)							
Largest crowd, Home	5,566, vs. Tennessee (4/6)							
Largest crowd, Road	13,357, at Miss. State (4/19)							
Largest crowd, Neutral	6,138, vs. Troy (3/12)							

STARTS BY	ORD	ER
<b>LEADOFF</b> Cooper Weiss Mason Maners Chris Stanfield Javon Hernandez	29 9 6 3	13-16 4-5 3-3 3-0
and spot lke Irish Cooper Weiss Mason Maners Christian Hall Deric Fabian Cooper McMurray Kaleb Freeman	26 8 5 3 2 2	12-14 3-5 4-1 2-1 2-0 0-2 0-1
RD SPOT Bobby Peirce Cooper McMurray lke Irish Carter Wright Deric Fabian Gavin Miller	17 13 12 3 1	10-7 3-10 8-4 2-1 0-1 0-1
CLEANUP Cooper McMurray Cade Belyeu Gavin Miller Bobby Peirce Christian Hall Chris Stanfield Carter Wright Mason Maners Cale Stricklin	24 5 5 2 2 1	14-10 2-3 2-3 4-1 1-1 0-2 1-1 0-1
cth spot Chris Stanfield Deric Fabian Cooper McMurray Cade Belyeu Christian Hall Bobby Peirce Mason Maners Gavin Miller Kaleb Freeman Javon Hernandez Ike Irish Cooper Weiss Carter Wright	12 9 7 4 3 2 2 1 1 1	4-8 6-3 6-1 2-2 1-2 1-2 0-2 2-0 0-1 0-1 0-1 1-0
GTH SPOT Christian Hall Chris Stanfield Mason Maners Carter Wright Cade Belyeu Cooper Weiss Caden Green Javon Hernandez Gavin Miller Deric Fabian Kaleb Freeman Eric Guevara Bobby Peirce Cale Stricklin	10 86 54 32 22 1 1 1	6-4 5-3 3-3 2-3 0- 1-2 2-0 1-1 0-2 0-1 1-0 1-0 0-1
TH SPOT Chris Stanfield Mason Maners Deric Fabian Cade Belyeu Kaleb Freeman Christian Hall Cooper Weiss Carter Wright Caden Green Eric Guevara Cole Edwards Javon Hernandez Gavin Miller Bobby Peirce Cale Stricklin	11 65 4 3 3 3 3 2 2 1 1 1	7-4 3-3 1-4 2-2 1-2 2-1 3-0 1-2 0-2 1-0 1-0 0-1
Mason Maners Eric Guevara Deric Fabian Chris Stanfield Caden Green Christian Hall Cade Belyeu Gavin Miller Cole Edwards Bobby Peirce Cale Stricklin Carter Wright	8765443322111	6-2 3-4 2-4 2-3 1-3 1-2 1-2 1-2 2-0 1-1 0-1
aTH SPOT Javon Hernandez Caden Green Cale Stricklin Deric Fabian Eric Guevara Cooper Weiss Gavin Miller Chris Stanfield	16 10 7 7 3 2 1	7-9 6-4 1-6 4-3 1-2 2-0 1-0







# **PITCHING NOTES**

2024 BULLPEN BY NU	
Total App	154
Saves/Opp	7/9
IR/IRS	113/43
BA Against	.274
ERA	5.37
	ES/OPI
John Armstrong	2/2
Will Cannon	1/2
Parker Carlson	1/2
Christian Herberholz	2/2
Dylan Watts	1/1
INHERITED RUNNERS/	
John Armstrong	14/6
Tanner Bauman	15/2
Will Cannon	4/1
Parker Carlson	24/10
Zach Crotchfet	5/3
Griffin Graves	2/2
Christian Herberholz	5/4
Konner Keplinger	2/0
Hayden Murphy	4/2
Carson Myers	4/2
Drew Nelson	4/2
Alex Petrovic	4/3
Ben Schorr	9/2
Cam Tilly	4/1
Dylan Watts	12/3
1ST BATTER FACED/F	ETIREI
Chase Allsup	2/1
John Armstrong	17/10
Tanner Bauman	14/12
Will Cannon	13/8
Parker Carlson	19/14
Konner Copeland	1/1
Zach Crotchfelt	7/2
Joseph Gonzalez	1/0
Griffin Graves	5/2
Christian Herberholz	9/4
Konner Keplinger	2/2
Cameron Keshock	4/4
Conner McBride	4/3
Hayden Murphy	12/7
Carson Myers	4/2
Drew Nelson	3/1
Alex Petrovic	7/4
Ben Schorr	
	8/5
Cam Tilly Dylan Watts	14/10 8/6
Dylan Wates	0,0
Drew Nelson	0.00
Dylan Watts	2.77
Carson Myers	3.00
Parker Carlson	3.18
John Armstrong	3.41
	3.95
Hayden Murphy	
Chase Allsup	4.82
Alex Petrovic	5.73
Tanner Bauman	6.00
Will Cannon	6.00
Zach Crotchfelt	6.14
Cameron Keshock	6.23
Cam Tilly	6.29
Ben Schorr	6.35
Christian Herberholz	7.71
Conner McBride	7.88
Griffin Graves	12.46
Konner Copeland	18.00
Konner Keplinger	20.25

2024 Auburn Baseball Team Game-by-Game for Auburn (as of May 08, 2024) Pitching (All games)

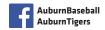
Date	Opponent	ip	h	г	er	bb	50	2b	3b	hr	w p	bk	hbp	dp	ibb	score	w-l	SV	ега
Feb 16	EKU	7.0	7	6	4	0	6	1	0	2	1	0	0	1	0	17-6	1-0	0	5.14
Feb 17	EKU	9.0	4	1	0	6	9	2	0	0	1	0	2	3	0	6-1	2-0	0	2.25
Feb 18	EKU	9.0	3	1	1	2	14	0	1	0	0	0	0	0	0	9-1	3-0	1	1.80
Feb 20	UAB	9.0	6	2	2	3	11	0	0	0	0	0	1	0	0	7-2	4-0	1	1.85
Feb 23	vs lowa	9.0	9	5	5	3	12	1	1	1	1	0	1	0	0	7-5	5-0	1	2.51
Feb 24	vs Wichita State	7.0	10	8	8	5	6	2	0	1	3	0	5	1	0	19-8	6-0	1	3.60
Feb 25	vs Virginia	9.0	11	6	6	3	8	3	0	0	1	0	2	0	0	4-6	6-1	1	3.97
Feb 27	SAMFORD	9.0	4	3	2	2	7	1	0	0	1	0	0	0	0	12-3	7-1	1	3.71
Mar 02	UCONN	9.0	6	1	1	3	8	2	0	1	1	0	1	2	0	8-1	8-1	2	3.39
Mar 02	UCONN	9.0	12	8	8	3	12	1	0	2	2	0	1	0	0	4-8	8-2	2	3.87
Mar 03	UCONN	9.0	7	2	2	7	3	1	0	1	0	0	0	2	0	8-2	9-2	2	3.69
Mar 06	AIR FORCE	9.0	12	4	4	1	11	3	0	1	0	1	2	0	0	8-4	10-2	2	3.72
Mar 08	AUSTIN PEAY	9.0	9	6	6	3	11	0	0	1	1	0	1	0	0	7-6	11-2	2	3.90
Mar 09	AUSTIN PEAY	9.0	16	15	8	9	10	4	0	2	0	0	3	0	0	6-15	11-3	2	4.20
Mar 10	AUSTIN PEAY	7.0	6	5	4	5	8	1	0	1	3	0	2	0	0	24-5	12-3	2	4.26
Mar 12	vs Troy	9.0	4	2	2	3	9	0	0	2	0	0	1	1	0	8-2	13-3	2	4.11
*Mar 15	at Vanderbilt	7.2	13	11	10	5	8	2	1	1	3	0	0	0	0	1-11	13-4	2	4.51
*Mar 16	at Vanderbilt	8.0	17	13	13	7	8	4	1	1	3	0	3	0	0	5-13	13-5	2	5.04
*Mar 17	at Vanderbilt	8.0	17	9	7	5	5	2	0	0	0	0	2	1	0	6-9	13-6	2	5.18
Mar 19	vs South Alabama	9.0	5	1	1	1	13	2	0	1	0	0	0	0	0	2-1	14-6	3	4.96
*Mar 21	ARKANSAS	9.0	6	1	1	3	8	0	0	1	2	0	2	2	0	0-1	14-7	3	4.76
*Mar 22	ARKANSAS	9.0	8	6	4	2	11	0	0	2	0	0	2	1	0	5-6	14-8	3	4.72
*Mar 23	ARKANSAS	9.0	10	6	6	5	7	2	1	1	0	0	2	0	0	8-6	15-8	4	4.78
Mar 26	JACKSONVILLE ST	7.0	7	3	3	4	14	2	0	1	0	0	0	0	0	13-3	16-8	4	4.75
*Mar 28	at Texas A&M	8.0	10	9	9	5	8	3	0	2	0	0	2	0	0	7-9	16-9	4	4.95
*Mar 29	at Texas A&M	8.0	16	12	.10	3	9	5	0	5	0	0	0	0	0	8-12	16-10	4	5.18
*Mar 30	at Texas A&M	11.1	16	10	8	9	9	3	0	2	0	0	1	2	1	9-10	16-11	4	5.24
Apr 03	at UAB	9.0	6	4	4	5	11	1	0	0	2	0	1	1	0	10-4	17-11	4	5.19
*Apr 05	TENNESSEE	9.0	10	5	5	4	13	2	0	2	1	0	0	1	0	9-5	18-11	5	5.18
*Apr 06	TENNESSEE	7.0	13	12	12	5	6	3	0	6	1	0	0	0	0	2-12	18-12	5	5.46
*Apr 07	TENNESSEE	7.0	16	19	18	7	7	6	0	6	1	0	4	1	0	5-19	18-13	5	5.93
Apr 09	ALABAMA STATE	9.0	8	3	2	2	9	1	0	2	1	0	0	1	0	2-3	18-14	5	5.80
*Apr 11	KENTUCKY	9.0	10	6	4	3	3	3	0	1	0	0	1	0	0	5-6	18-15	5	5.74
*Apr 12	KENTUCKY	9.0	14	9	9	2	9	3	0	6	2	0	2	0	0	1-9	18-16	5	5.85
*Apr 13	KENTUCKY	9.0	13	13	13	9	9	2	0	4	1	0	0	0	0	8-13	18-17	5	6.06
Apr 16	GEORGIA TECH	9.0	10	8	8	3	10	1	0	2	1	0	0	0	0	12-8	19-17	5	6.12
*Apr 19	at Mississippi State	8.0	10	8	6	8	4	4	0	1	1	0	2	2	0	1-8	19-18	5	6.13
*Apr 21	at Mississippi State	6.0	11	3	2	3	5	0	0	0	0	0	0	0	0	1-3	19-19	5	6.07
*Apr 21	at Mississippi State	7.2	9	4	4	2	5	2	0	0	2	0	0	0	1	3-4	19-20	5	6.04
Apr 23	FLORIDA A&M	7.0	2	1	1	1	12	1	0	0	1	0	0	0	0	11-1	20-20	5	5.94
*Apr 26	at LSU	8.0	9	5	5	1	12	2	0	2	0	0	1	0	0	0-5	20-21	5	5.94
*Apr 27	at LSU	8.2	10	3	3	5	13	2	0	2	0	0	1	0	2	2-3	20-22	5	5.87
*Apr 28	at LSU	9.0	8	5	5	4	6	1	0	1	0	0	0	0	0	7-5	21-22	6	5.85
*May 03	OLE MISS	9.0	14	11	11	5	11	5	0	3	0	0	0	1	0	7-11	21-23	6	5.97
*May 04	OLE MISS	9.0	6	5	4	5	10	1	0	1	0	0	1	0	0	4-5	21-24	6	5.92
*May 05	OLE MISS	9.0	11	9	9	5	12	2	0	3	1	0	0	0	1	10-9	22-24	6	5.99
May 07	at Georgia Tech	9.0	8	2	2	5	8	2	0	1	4	1	0	1	0	7-2	23-24	7	5.90
Totals		399.1			262	191	420	91	5	75	42	2	49	24	5	325-291		7	
							,	•	-			_			-				,

#### **AUBURN STARTING PITCHER BREAKDOWN**

Starter	GS	Quality Starts	Run Support	RS/ Start	Auburn Record
Allsup	9	2	34	3.8	5-4
Gonzalez	8		34	4.3	5-3
Myers	8	2	27	3.4	4-4
McBride	7		24	3.4	4-3
Herberholz	5		16	3.2	4-1
Watts	5		7	1.4	1-4
Bauman	4		13	3.3	0-4
Cannon	1		3	3.0	0-1

Auburn Ove	erall Ra	nkings	Auburn SEC-Only Rankings						
Category	Rank	No.	Category	Rank	No.				
ERA	12th	5.90	ERA	14th	7.92				
Орр ВА	14th	.282	Орр ВА	14th	.326				
Hits Allowed	14th	449	Hits Allowed	14th	277				
Walks	8th	191	Walks	12th	112				
Strikeouts	12th	420	Strikeouts	T-11th	198				

	AUBURN PITCHING BREAKDOWN																				
STARTERS	9-13	6.58	176.1	207	142	129	68	154	43	.292	HOME	16-12	5.70	240.0	250	171	152	109	261	52	.265
RELIEVERS	14-11	5.37	223.0	242	149	133	123	266	32	.274	ROAD	3-11	6.81	116.1	160	98	88	67	111	18	.326
TOTALS	23-24	5.90	399.1	449	291	262	191	420	75	.282	NEUT.	4-1	4.60	43.0	39	22	22	_15	_48	5	244_



Joseph Gonzalez ...... 22.50





# **HITTING NOTES**

2	024 N	1UL	JI-	ніт	GAMES
	2	3	4	5+	Total
Cooper McMurr	ay 10	3	1	-	14
Cooper Weiss	8	5	-	-	13
lke Írish	8	4	1	-	13
Chris Stanfield	11	2	-	-	13
Mason Maners	8	1	-	-	9
Deric Fabian	6	2	-	-	8
Carter Wright	5	-	1	-	6
Bobby Peirce	3	2	-	-	5
Christian Hall	4	-	-	-	4
Cade Belyeu	2	1	-	-	3
Caden Green	3	-	-	-	3
Javon Hernande	z 2	1	-	-	3
Gavin Miller	3	-	-	-	3
Cale Stricklin	1	1	-	-	2
Eric Guevara	-	1	-	-	1

CAREER AUBUR	N N	1UL	TI-		
	2	3	4	5+	Total
lke Irish	26	12	3	-	41
Bobby Peirce	20	10	1	1	32
Chris Stanfield	22	3	-	-	25
Cooper McMurray	15	5	1	-	21
Cooper Weiss	8	5	-	-	13
Caden Green	10	-	-	-	10
Mason Maners	8	1	-	-	9
Deric Fabian	6	2	-	-	8
Carter Wright	6	-	1	-	7
Christian Hall	4	-	-	-	4
Gavin Miller	4	-	-	-	4
Cade Belyeu	2	1	-	-	3
Javon Hernandez	2	1	-	-	3
Cale Stricklin	1	1	-	-	2
Eric Guevara	-	1	-	-	1

	_				
202	<u>4 N</u>	<u> 1UL</u>	<u> II-</u>	<u>RBI</u>	<u>GAMES</u>
	2	3	4	5+	Total
Cooper McMurray	6	5	3	1	15
lke Irish	6	3	2	1	12
Cooper Weiss	4	3	2	-	9
Deric Fabian	2	4	1	-	7
Cade Belyeu	2	2	1	-	5
Bobby Peirce	1	4	-	-	5
Christian Hall	3	1	-	-	4
Mason Maners	1	2	-	-	3
Caden Green	2	1	-	-	3
Kaleb Freeman	2	-	-	-	2
Eric Guevara	1	1	-	-	2
Cale Stricklin	2	-	-	-	2
Javon Hernandez	1	-	-	-	1
Gavin Miller	-	-	-	1	1
Chris Stanfield	-	-	1	-	1
Carter Wright	1	-	-	-	1

CAREER AUBUR	N M	IUL	JI-	RBI	GAMES
	2	3	4		Total
Cooper McMurray	13	9	4	3	29
lke Irish	15	6	3	2	26
Bobby Peirce	9	8	-	-	17
Cooper Weiss	4	3	2	-	9
Deric Fabian	2	4	1	-	7
Caden Green	5	2	-	-	7
Chris Stanfield	6	-	1	-	7
Cade Belyeu	2	2	1	-	5
Christian Hall	3	1	-	-	4
Mason Maners	1	2	-	-	3
Carter Wright	3	-	-	-	3
Kaleb Freeman	2	-	-	-	2
Eric Guevara	1	1	-	-	2
Gavin Miller	1	-	-	1	2
Cale Stricklin	2	-	-	-	2
Javon Hernandez	1	-	-	-	1

	BURN STARTS
113	-
97	4
87	2
85	8
66	6
46	31
37	-
31	-
25	-
25	-
22	5
20	13
19	-
13	1
11	-
5	1
3	-
	713 97 87 85 66 46 37 31 25 22 20 19 13 11 5

# TEAM NOTES

Auburn Ov	erall SEC R	ankings	Auburn SEC-Only Rankings							
Category	Rank	No.	Category	Rank	No.					
Avg.	12th	.268	Avg.	11th	.245					
Hits	13th	407	Hits	11th	195					
2B	9th	80	2B	T-9th	36					
HR	8th	68	HR	13th	21					
BB	T-8th	251	BB	11th	89					

		2024 AURURN HOL	AE DUNC		
No.	Player (#)	2024 AUBURN HON Opponent (Date)		Outs In	n. Pitcher
1	Chris Stanfield (1)	EKU (2/16)	2	2 1	Milburn (L)
2	Ike Irish (1)	EKU (2/16) EKU (2/17)		2 4	Lawson (R)
3 4	Cooper McMurray (1) Bobby Peirce (1)	EKU (2/17) EKU (2/17)		2 3 1 8	Hall (L) Walton (R)
5	Christian Hall (1)	EKU (2/18)		1 2	Yates (R)
6	Ike Irish (2)	UAB (2/20)		0 3	Shelton (R)
7	Mason Maners (1)	Iowa (2/23)		0 7	Whitlock (R)
8	Bobby Peirce (2)	lowa (2/23)		2 7	Whitlock (R)
9 10	Christian Hall (2) Cooper McMurray (2)	lowa (2/23) Wichita State (2/24)		0 8 0 1	Voelker (R) LaPour (R)
11	Bobby Peirce (3)	Wichita State (2/24)		1 2	LaPour (R)
12	Deric Fabian (1)	Virginia (2/25)		1 8	Tonas (L)
13	Cooper McMurray (3)	Samford (2/27) Samford (2/27)		1 1	Malone (R)
14 15	Christian Hall (3)	Samford (2/27)		1 3 1 7	Flood (R)
16	Mason Maners (2) Cooper Weiss (1)	Samford (2/27) UConn (3/2 - Gm 1)		0 3	Manley (R) Coe (L)
17	Bobby Peirce (4)	UConn (3/2 - Gm 1)		1 5	Ellisen (R)
18	Ike Irish (3)	UConn (3/2 - Gm 2)		1 1	Cooke (R)
19	Cooper McMurray (4)	UConn (3/2 - Gm 2)		1 1	Cooke (R)
20	Deric Fabian (2)	UConn (3/3)		2 1	Quigley (R)
21 22	lke Irish (4) Ike Irish (5)	UConn (3/3) UConn (3/3)		2 6 2 8	Carrea (R) Sullivan (R)
23	Cooper Weiss (2)	Air Force (3/6)		1 2	Davidson (R)
24	Deric Fabian (3)	Air Force (3/6)		0 3	Dillinger (L)
25	Deric Fabian (4)	Air Force (3/6)		1 6	Hebenstreit (L)
26	Christian Hall (4)	Austin Peay (3/8)		2 8	Hampu (R)
27 28	Mason Maners (3)	Austin Peay (3/8)		0 9 0 1	Hampu (R) Devine (R)
29	Cooper Weiss (3) Ike Irish (6)	Austin Peay (3/9) Austin Peay (3/9)		0 8	Merriweather (L)
30	Deric Fabian (5)	Austin Peay (3/10)		1 2	Robinson (L)
31	Cooper McMurray (5)	Austin Peay (3/10)		2 3	Holt (L)
32	Gavin Miller (1)	Austin Peay (3/10)		2 5	Scott (L)
33 34	Cade Belyeu (1) Caden Green (1)	Austin Peay (3/10)		0 6 1 7	Oak (R) Schmidt (R)
35	Cooper McMurray (6)	Troy (3/12) Troy (3/12)		1 8	Piperakis (L)
36	Cooper McMurray (7)	Vanderbilt (3/16)		0 4	Cunningham (R)
37	Cooper McMurray (8)	Vanderbilt (3/17)	-	0 5	Futrell (L)
38	Mason Maners (4)	Arkansas (3/23)		0 6	Dossett (R)
39	Cooper McMurray (9)			2 6	Fisher (L)
40 41	lke Irish (7) Ike Irish (8)	Arkansas (3/23) Jax State (3/26)		1 8 1 1	Fisher (L) Morse (R)
42	Chris Stanfield (2)	Jax State (3/26)		0 4	Hoppenjans (R)
43	Mason Maners (5)	Jax State (3/26)		2 4	Adkinson (L)
44	Cooper McMurray (10)			1 5	Derbyshire (R)
45	Mason Maners (6)	Texas A&M (3/28)		2 4	Prager (L)
46 47	Ike Irish (9) Cooper McMurray (11)	Texas A&M (3/28)		2 7 0 2	Aschenbeck (L) Jones (R)
48	lke Irish (10)	Texas A&M (3/29)		1 9	Smith (R)
49	Caden Green (2)	Texas A&M (3/30)	0	2 5	Rudis (R)
50	Christian Hall (5)	Texas A&M (3/30)		0 8	Cortes (R)
51 52	Gavin Miller (2) Christian Hall (6)	Texas A&M (3/30) UAB (4/3)		0 9 1 6	Sdao (L) Ingram (R)
53	Bobby Peirce (5)	UAB (4/3)		0 8	Ballard (R)
54	lke Irish (11)	Tennessee (4/5)		2 1	Causey (R)
55	Cade Belyeu (2)	Tennessee (4/5)	2	2 1	Causey (R)
56	Cooper McMurray (12)			0 1	Sechrist (L)
57	Gavin Miller (3)	Tennessee (4/7)		0 6	Snead (R)
58 59	Cade Belyeu (3) Eric Guevara (1)	Kentucky (4/13) Kentucky (4/13)		0 2 0 9	Moore (R) Hummel (R)
60	Cooper Weiss (4)	Georgia Tech (4/16)		2 1	Kovala (R)
61	Cooper Weiss (5)	Georgia Tech (4/16)		0 6	King (R)
62	Kaleb Freeman (1)	Miss. State (4/21)		0 5	Cijntje (R)
63	Christian Hall (7)	Florida A&M (4/23)		0 7	Tease (R)
64 65	Cooper Weiss (6)	Ole Miss (5/5) Ole Miss (5/5)		0 8 1 8	Quinn (R)
66	lke Irish (12) Eric Guevara (2)	Georgia Tech (5/7)		0 5	Quinn (R) Hill (L)
67	Cooper Weiss (7)	Georgia Tech (5/7)		0 5	Hill (L)
68	Cade Belyeu (4)	Georgia Tech (5/7)	2	2 9	Patel (R)

	AUBURN CAREER HOME RUN BREAKDOWN													
	1R	2R	3R	GS	Career	Home	Road	Last						
Belyeu	1	1	2		4	3	1	5/7/24						
Fabian	2	2	1		5	4	1	3/10/24						
Freeman	1				1		1	4/21/24						
Green	3	1			4	1	3	3/30/24						
Guevara	2				2	1	1	5/7/24						
Hall	5	1	1		7	4	3	4/23/24						
Irish	12	4	1	1	18	13	5	5/5/24						
McMurray	9	9	5	3	26	17	9	4/7/24						
Maners	4		2		6	4	2	3/28/24						
Miller	2			1	3	2	1	4/7/24						
Peirce	12	7	1		20	7	13	4/3/24						
Stanfield	2	2	1		5	3	2	3/26/24						
Weiss	4	2	1		7	6	1	5/7/24						

AUBUR	N HITT	ING S	TREAKS
	urrent	'24	Career
Cade Belyeu	2	5	5
Cole Edwards	1	1	1
Deric Fabian	1	5	5
Kaleb Freeman	-	3	3
Caden Green	-	5	5
Eric Guevara	1	2	2
Christian Hall	-	3	3
J. Hernandez	-	3	3
lke Irish	2	16	16
Mason Maners	3	8	8
Ty Mauldin	-	1	1
C. McMurray	2	9	9
Gavin Miller	1	5	5
Bobby Peirce	-	3	11
Chris Stanfield	5	6	8
Cale Stricklin	-	2	2
Cooper Weiss	2	5	5
Carter Wright	-	4	4

AUBURN REAC	<u>HED B/</u>	<u>ase s</u>	<u>TREAKS</u>
Cu	ırrent	'24	Career
Cade Belyeu	19	19	19
Cole Edwards	1	1	1
Deric Fabian	1	8	8
Kaleb Freeman	-	3	3
Caden Green	-	12	12
Eric Guevara	3	5	5
Christian Hall	-	10	10
J. Hernandez	-	6	6
lke Irish	2	17	25
Mason Maners	3	13	13
Ty Mauldin	-	1	1
C. McMurray	2	16	28
Gavin Miller	1	5	5
Bobby Peirce	5	8	20
Sam Robertson	1	1	1
Chris Stanfield	5	10	15
Cale Stricklin	-	4	4
Cooper Weiss	2	10	10
Carter Wright	-	4	4

BUNT HITS
Plaver No.
Mason Maners8
Cooper Weiss5
Javon Hernandez2
Deric Fabian1
Caden Green1
lke Irish1
Chris Stanfield1
TOTAL19

	SAL BUNTS
Player	No.
Cooper Weiss	8
Mason Maners	3
Javon Hernandez	2
Deric Fabian	
Caden Green	1
lke irish	1
Chris Stanfield	1
TOTAL	17

	SAC FLIES
Player	No.
Chris Stanfield	5
Cooper Weiss	5
Christian Hall	3
Ike irish	
Cooper McMurray	3
Cooper McMurray Cade Belyeu	2
Deric Fabian	1
Caden Green	1
Eric Guevara	1
Kaleb Freeman	1
Javon Hernandez	1
Mason Maners	1
TOTAL	27

OUTFIELD A	SSISTS
Player	No.
Bobby Peirce	4
Chris Stanfield	2
Cade Belyeu	1
TOTAL	

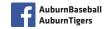
	PINCH HITS
Plaver	
Cade Belyeu	4
Gavin Miller	3
Carter Wright	3
Christian Hall	2
Cole Edwards	1
Kaleb Freeman	1
Eric Guevara	1
Ty Mauldin	1
TOTAL	16





	AUBURN 2023 GAME-BY-GAME STARTING LINEUPS											
DATE	OPP	1	2	3	4	5	6	7	8	9	SP	
2/16	Eastern Kentucky	Hernandez	Maners	Irish	Peirce	McMurray	Stanfield	Weiss	Miller	Fabian	Allsup	
2/17	Eastern Kentucky	Hernandez	Maners	Irish	Peirce	McMurray	Stanfield	Weiss	Hall	Green	Gonzalez	
2/18	Eastern Kentucky	Hernandez	Maners	Irish	Peirce	McMurray	Stanfield	Weiss	Hall	Fabian	Myers	
2/20	UAB	Maners	Weiss	Irish	Peirce	McMurray	Stanfield	Miller	Hernandez	Fabian	McBride	
2/23	vs. Iowa	Weiss	Irish	Peirce	McMurray	Stanfield	Hall	Hernandez	Maners	Green	Allsup	
2/24	vs. Wichita State	Weiss	Irish	Peirce	McMurray	Stanfield	Hernandez	Maners	Stricklin	Fabian	Gonzalez	
2/25	vs. Virginia	Weiss	Irish	Peirce	McMurray	Stanfield	Hall	Fabian	Maners	Green	Myers	
2/27	Samford	Weiss	Irish	Peirce	McMurray	Fabian	Hall	Stanfield	Maners	Hernandez	McBride	
3/2	UConn	Weiss	Irish	Peirce	McMurray	Fabian	Stanfield	Maners	Edwards	Hernandez	Allsup	
3/2	UConn	Weiss	Irish	Peirce	McMurray	Fabian	Hall	Stanfield	Green	Stricklin	Gonzalez	
3/3	UConn	Weiss	Irish	Peirce	McMurray	Fabian	Hall	Stanfield	Maners	Hernandez	Myers	
3/6	Air Force	Weiss	Irish	Peirce	McMurray	Fabian	Hall	Stanfield	Maners	Miller	, McBride	
3/8	Austin Peay	Weiss	Irish	Peirce	McMurray	Fabian	Hall	Stanfield	Maners	Hernandez	Allsup	
3/9	Austin Peay	Maners	Weiss	Irish	McMurray	Fabian	Hall	Stanfield	Belyeu	Hernandez	Myers	
3/10	Austin Peay	Weiss	Fabian	Irish	Miller	McMurray	Wright	Edwards	Maners	Stanfield	Herberholz	
3/12	vs. Troy	Maners	Fabian	Irish	Miller	McMurray	Wright	Hall	Stanfield	Green	McBride	
3/15	at Vanderbilt*	Weiss	Irish	Fabian	McMurray	Peirce	Miller	Maners	Stanfield	Green	Allsup	
3/16	at Vanderbilt*	Maners	Weiss	Irish	Peirce	McMurray	Fabian	Hall	Stanfield	Hernandez	Myers	
3/17	at Vanderbilt*	Weiss	Irish	Peirce	McMurray	Fabian	Wright	Maners	Stanfield	Hernandez	Gonzalez	
3/19	vs. South Alabama	Weiss	Irish	Peirce	McMurray	Fabian	Maners	Stanfield	Hall	Hernandez	Herberholz	
3/21	Arkansas*	Weiss	Irish	Peirce	McMurray	Fabian	Maners	Stanfield	Hall	Hernandez	McBride	
3/22	Arkansas*	Weiss	Irish	Peirce	McMurray	Stanfield	Wright	Maners	Miller	Hernandez	Allsup	
3/23	Arkansas*	Weiss	Irish	Peirce	McMurray	Wright	Maners	Stanfield	Fabian	Hernandez	Gonzalez	
3/26	Jacksonville State	Weiss	Irish	Peirce	McMurray	Miller	Maners	Stanfield	Belyeu	Hernandez	Herberholz	
3/28	at Texas A&M*	Weiss	Irish	Peirce	McMurray	Stanfield	Maners	Wright	Green	Hernandez	McBride	
3/29	at Texas A&M*	Maners	Weiss	Irish	McMurray	Stanfield	Hernandez	Belyeu	Peirce	Fabian	Allsup	
3/30	at Texas A&M*	Weiss	Irish	McMurray	Stanfield	Hernandez	Maners	Peirce	Green	Stricklin	Gonzalez	
4/3	at UAB	Maners	Weiss	Irish	McMurray	Stanfield	Peirce	Hall	Guevara	Green	Herberholz	
4/5	Tennessee*	Maners	Weiss	Irish	McMurray	Peirce	Hall	Belyeu	Guevara	Green	Watts	
4/6	Tennessee*	Maners	Weiss	Irish	McMurray	Stanfield	Hall	Belyeu	Hernandez	Fabian	McBride	
4/7	Tennessee*	Weiss	Irish	McMurray	Stanfield	Maners	Miller	Wright	Guevara	Green	Cannon	
4/9	Alabama State	Maners	Weiss	McMurray	Miller	Hall	Belyeu	Stanfield	Wright	Guevara	Herberholz	
4/11	Kentucky*	Weiss	Irish	McMurray	Miller	Maners	Belyeu	Stanfield	Fabian	Stricklin	Watts	
4/12	Kentucky*	Weiss	McMurray	Miller	Maners	Peirce	Stanfield	Fabian	Guevara	Stricklin	Allsup	
4/13	Kentucky*	Weiss	McMurray	Peirce	Hall	Belyeu	Stanfield	Fabian	Guevara	Stricklin	Bauman	
4/16	Georgia Tech	Weiss	Hall	McMurray	Belyeu	Stanfield	Guevara	Fabian	Edwards	Stricklin	Gonzalez	
4/19	at Mississippi State*	Weiss	Irish	McMurray	Miller	Stanfield	Belyeu	Guevara	Fabian	Stricklin	Watts	
4/21	at Mississippi State*	Weiss	Irish	McMurray	Belyeu	Stanfield	Stricklin	Freeman	Fabian	Hernandez	Bauman	
4/21	at Mississippi State*	Weiss	Hall	McMurray	Belyeu	Irish	Wright	Freeman	Guevara	Hernandez	Myers	
4/23	Florida A&M*	Weiss	Hall	McMurray	Belyeu	Miller	Freeman	Wright	Stanfield	Green	Allsup	
4/26	at LSU*	Weiss	Freeman	McMurray	Stricklin	Hall	Stanfield	Guevara	Belyeu	Hernandez	Watts	
4/27	at LSU*	Stanfield	Maners	McMurray	Hall	Weiss	Belyeu	Stricklin	Fabian	Green	Bauman	
4/28	at LSU*	Stanfield	Maners	McMurray	Wright	Hall	Weiss	Belyeu	Green	Guevara	Myers	
5/3	Ole Miss*	Stanfield	Irish	McMurray	Wright	Belyeu	Weiss	Green	Maners	Fabian	Watts	
5/4	Ole Miss*	Stanfield	Irish	Wright	Belyeu	Freeman	Weiss	Green	Miller	Guevara	Bauman	
5/5	Ole Miss*	Stanfield	Irish	Wright	McMurray .	Belyeu	Green	Maners	Fabian	Weiss	Myers	
5/7	at Georgia Tech	Stanfield	Irish	Wright	McMurray	Belyeu	Green	Freeman	Guevara	Weiss	Gonzalez	
5/10	at Missouri*			-								
F /11	-+ Mi:*											

<sup>5/11</sup> at Missouri\*





<sup>5/12</sup> at Missouri\*

<sup>5/14</sup> vs. Samford

<sup>5/16</sup> Alabama\* 5/17 Alabama\*

<sup>5/18</sup> Alabama\*

<sup>\* -</sup> SEC Game

<sup># -</sup> SEC Tournament



	AUBURN 2023 GAME-BY-GAME STARTERS											
DATE	OPP	SP	С	1B	2B	зΒ	SS	LF	CF	RF	DH	
2/16	Eastern Kentucky	Allsup	Irish	McMurray	Hernandez	Fabian	Weiss	Maners	Stanfield	Peirce	Miller	
2/17	Eastern Kentucky	Gonzalez	Irish	McMurray	Hernadez	Green	Weiss	Maners	Stanfeld	Peirce	Hall	
2/18	Eastern Kentucky	Myers	Irish	McMurray	Hernadez	Fabian	Weiss	Maners	Stanfield	Peirce	Hall	
2/20	UAB	McBride	Irish	McMurray	Hernadez	Fabian	Weiss	Maners	Stanfield	Perice	Miller	
2/23	vs. Iowa	Allsup	Irish	McMurray	Hernadez	Green	Weiss	Maners	Stanfield	Perice	Hall	
2/24	vs. Wichita State	Gonzalez	Stricklin	McMurray	Hernadez	Fabian	Weiss	Maners	Stanfield	Perice	Irish	
2/25	vs. Virginia	Myers	Irish	McMurray	Green	Fabian	Weiss	Maners	Stanfield	Perice	Hall	
2/27	Samford	, McBride	Irish	McMurray	Hernadez	Fabian	Weiss	Maners	Stanfield	Peirce	Hall	
3/2	UConn	Allsup	Irish	McMurray	Hernandez	Fabian	Weiss	Maners	Stanfield	Peirce	Edwards	
3/2	UConn	Gonzalez	Stricklin	McMurray	Green	Fabian	Weiss	Peirce	Stanfield	Irish	Hall	
3/3	UConn	Myers	Irish	McMurray	Hernandez	Fabian	Weiss	Maners	Stanfield	Peirce	Hall	
3/6	Air Force	McBride	Irish	McMurray	Fabian	Miller	Weiss	Maners	Stanfield	Peirce	Hall	
3/8	Austin Peay	Allsup	Irish	McMurray	Hernandez	Fabian	Weiss	Maners	Stanfield	Peirce	Hall	
3/9	Austin Peay	Myers	Irish	McMurray	Hernandez	Fabian	Weiss	Maners	Stanfield	Belyeu	Hall	
3/10	Austin Peay	Herberholz	Wright	McMurray	Fabian	Miller	Weiss	Maners	Stanfield	Irish	Edwards	
3/12	vs. Troy	McBride	Wright	McMurray	Fabian	Miller	Green	Maners	Stanfield	Irish	Hall	
3/15	at Vanderbilt*	Allsup	Irish	McMurray	Green	Fabian	Weiss	Maners	Stanfield	Peirce	Miller	
3/16	at Vanderbilt*	Myers	Irish	McMurray	Hernandez	Fabian	Weiss	Maners	Stanfield	Peirce	Hall	
3/17	at Vanderbilt*	Gonzalez	Wright	McMurray	Hernandez	Fabian	Weiss	Maners	Stanfield	Peirce	Irish	
3/19	vs. South Alabama	Herberholz	Irish	McMurray	Hernandez	Fabian	Weiss	Maners	Stanfield	Peirce	Hall	
3/21	Arkansas*	McBride	Irish	McMurray	Hernandez	Fabian	Weiss	Maners	Stanfield	Perice	Hall	
3/22	Arkansas*	Allsup	Irish	McMurray	Hernandez	Miller	Weiss	Maners	Stanfield	Peirce	Wright	
3/23	Arkansas*	Gonzalez	Irish	McMurray	Hernandez	Fabian	Weiss	Maners	Stanfield	Peirce	Wright	
3/26	Jacksonville State	Herberholz	Irish	McMurray	Hernandez	Miller	Weiss	Belyeu	Stanfield	Peirce	Maners	
3/28	at Texas A&M*	McBride	Irish	McMurray	Hernandez	Green	Weiss	Maners	Stanfield	Peirce	Wright	
3/29	at Texas A&M*	Allsup	Irish	McMurray	Hernandez	Fabian	Weiss	Belyeu	Stanfield	Peirce	Maners	
3/30	at Texas A&M*	Gonzalez	Stricklin	McMurray	Hernandez	Green	Weiss	Maners	Stanfield	Peirce	Irish	
4/3	at UAB	Herberholz	Irish	McMurray	Green	Guevara	Weiss	Maners	Stanfield	Peirce	Hall	
4/5	Tennessee*	Watts	Irish	McMurray	Green	Guevara	Weiss	Maners	Belyeu	Peirce	Hall	
4/6	Tennessee*	McBride	Irish	McMurray	Hernandez	Fabian	Weiss	Maners	Stanfield	Belyeu	Hall	
4/7	Tennessee*	Cannon	Wright	McMurray	Green	Guevara	Weiss	Maners	Stanfield	Irish	Miller	
4/9	Alabama State	Herberholz	Wright	McMurray	Guevara	Miller	Weiss	Maners	Stanfield	Belyeu	Hall	
4/11	Kentucky*	Watts	Stricklin	McMurray	Fabian	Miller	Weiss	Maners	Stanfield	Belyeu	Irish	
4/12	Kentucky*	Allsup	Stricklin	McMurray	Fabian	Guevara	Weiss	Maners	Stanfield	Peirce	Miller	
4/13	Kentucky*	Bauman	Stricklin	McMurray	Fabian	Guevara	Weiss	Belyeu	Stanfield	Peirce	Hall	
4/16	Georgia Tech	Gonzalez	Stricklin	McMurray	Fabian	Guevara	Weiss	Belyeu	Stanfield	Edwards	Hall	
4/19	at Mississippi State*	Watts	Stricklin	McMurray	Fabian	Guevara	Weiss	Belyeu	Stanfield	Irish	Miller	
4/21	at Mississippi State*	Bauman	Stricklin	McMurray	Hernandez	Fabian	Weiss	Belyeu	Stanfield	Irish	Freeman	
4/21	at Mississippi State*	Myers	Wright	McMurray	Hernandez	Guevara	Weiss	Freeman	Belyeu	Irish	Hall	
4/23	Florida A&M*	Allsup	Wright	McMurray	Green	Miller	Weiss	Belyeu	Stanfield	Freeman	Hall	
4/26	at LSU*	Watts	Stricklin	McMurray	Hernandez	Guevara	Weiss	Freeman	Stanfield	Belyeu	Hall	
4/27	at LSU*	Bauman	Stricklin	McMurray	Green	Fabian	Weiss	Maners	Stanfield	Belyeu	Hall	
4/28	at LSU*	Myers	Wright	McMurray	Green	Guevara	Weiss	Maners	Stanfield	Belyeu	Hall	
5/3	Ole Miss*	Watts	Wright	McMurray	Green	Fabian	Weiss	Maners	Stanfield	Belyeu	Irish	
5/4	Ole Miss*	Bauman	Wright	Miller	Green	Guevara	Weiss	Freeman	Stanfield	Belyeu	Irish	
5/5	Ole Miss*	Myers	Wright	McMurray	Green	Fabian	Weiss	Maners	Stanfield	Belyeu	Irish	
5/7	at Georgia Tech	Gonzalez	Wright	McMurray	Green	Guevara	Weiss	Belyeu	Stanfield	Freeman	Irish	
5/10	at Missouri*											
5/11	at Missouri*											

<sup>5/11</sup> at Missouri\*





<sup>5/12</sup> at Missouri\*

<sup>5/14</sup> vs. Samford

<sup>5/16</sup> Alabama\* 5/17 Alabama\*

<sup>5/18</sup> Alabama\*

<sup>\* -</sup> SEC Game

<sup># -</sup> SEC Tournament



# **OVERALL STATS**



#### 2024 Auburn Baseball Overall Statistics for Auburn (as of May 07, 2024) (All games Sorted by Batting avg)



Record: 23-24 Home: 16-12 Away: 3-11 Neutral: 4-1 SEC: 4-20

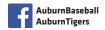
Player	avg	gp-gs	ab	r	h	2b	3b	hr	rbi	tb	slg%	bb	hp	so	gdp	ob%	sf	sh	sb-att	ро	а	е	fld%
26 McMurray, Cooper	.318	46-46	157	35	50	13	0	12	49	99	.631	41	6	48	1	.469	3	0	0-0	327	19	4	.989
18 Irish, Ike	.308	41-39	159	41	49	10	1	12	50	97	.610	20	4	27	1	.392	3	1	5-5	233	18	2	.992
14 Belyeu, Cade	.296	32-20	71	22	21	5	1	4	16	40	.563	12	9	24	0	.447	2	0	4-5	37	1	0	1.000
21 Maners, Mason	.292	40-37	130	36	38	8	3	6	15	70	.538	20	6	35	3	.408	1	3	5-5	64	0	1	.985
2 Weiss, Cooper	.274	46-46	168	38	46	10	0	7	34	77	.458	32	4	44	1	.392	5	8	26-31	43	91	2	.985
3 Stanfield, Chris	.272	46-45	158	25	43	7	1	2	17	58	.367	20	5	37	2	.362	5	1	7-9	90	2	2	.979
7 Fabian, Deric	.231	40-31	108	20	25	4	0	5	24	44	.407	18	1	30	2	.344	1	1	6-6	26	64	5	.947
19 Hall, Christian	.229	36-25	83	17	19	2	0	7	17	42	.506	26	1	29	1	.407	3	0	0-0	0	0	0	.000
27 Peirce, Bobby	.224	34-28	107	25	24	2	2	5	20	45	.421	16	5	31	2	.352	0	0	4-5	75	4	1	.988
5 Hernandez, Javon	.171	35-25	82	13	14	2	1	0	5	18	.220	10	1	12	4	.266	1	2	8-9	33	62	3	.969
			-																				
51 Mauldin, Ty	.500	3-0	2	0	1	0	0	0	0	1	.500	0	0	0	0	.500	0	0	0-0	1	0	0	1.000
4 Wright, Carter	.309	24-15	68	12	21	6	0	0	6	27	.397	8	1	10	0	.390	0	0	2-2	115	17	0	1.000
6 Stricklin, Cale	.296	12-11	27	7	8	1	0	0	5	9	.333	5	3	4	0	.457	0	0	0-0	79	7	1	.989
11 Miller, Gavin	.281	26-15	64	14	18	5	0	3	9	32	.500	7	1	18	2	.361	0	0	0-0	16	9	3	.893
1 Green, Caden	.259	27-18	58	8	15	2	0	2	10	23	.397	4	3	9	0	.333	1	1	0-0	22	33	4	.932
10 Freeman, Kaleb	.200	14-6	25	4	5	2	0	1	8	10	.400	3	1	9	0	.300	1	0	1-1	4	2	0	1.000
8 Guevara, Eric	.195	17-13	41	4	8	1	0	2	9	15	.366	7	1	14	1	.320	1	0	0-0	9	17	2	.929
16 Edwards, Cole	.167	9-3	12	2	2	0	0	0	0	2	.167	2	0	4	1	.286	0	0	0-0	2	0	1	.667
52 Robertson, Sam	.000	6-0	0	2	0	0	0	0	0	0	.000	0	1	0	0	1.000	0	0	3-3	0	0	0	.000
Totals	.268	47	1520	325	407	80	9	68	294	709	.466	251	53	385	21	.384	27	17	71-81	1198	393	36	.978
Opponents	.282	47	1593	291	449	91	5	75	276	775	.487	191	49	420	16	.373	13	16	44-61	1170	365	45	.972

LOB - Team (374), Opp (373). DPs turned - Team (24), Opp (26). CI - Team (0), Opp (1). IBB - Team (7), McMurray, C. 5, Hall, C. 1, Irish, I. 1, Opp (5). Picked off - Stanfield, C 1.

#### (All games Sorted by Earned run avg)

Player	era	w-l	app gs	cg	sho	sv	ip	h	r	er	bb	so	2b	3b	hr	b/avg	wp	hp	bk !	sfa s	sha_
24 Myers, Carson	5.19	2-3	12 8	0	0/0	0	43.1	47	25	25	22	30	4	1	8	.275	1	3	0	1	0
38 McBride, Conner	6.11	3-3	11 7	0	0/0	0	35.1	36	26	24	18	33	6	0	8	.273	3	4	1	2	2
46 Allsup, Chase	6.39	2-3	11 9	0	0/0	0	50.2	61	39	36	13	60	15	1	13	.292	6	2	0	2	1
12 Nelson, Drew	0.00	0-0	3 0	0	0/0	0	2.0	2	0	0	2	4	0	0	0	.250	3	0	0	0	0
23 Carlson, Parker	3.18	3-1	19 0	0	0/0	1	22.2	19	9	8	12	21	6	0	2	.226	3	3	0	2	0
41 Armstrong, John	3.41	1-2	17 0	0	0/0	2	31.2	28	13	12	17	42	2	0	4	.235	2	3	0	1	2
22 Murphy, Hayden	3.95	1-0	12 0	0	0/0	0	13.2	17	7	6	8	13	3	0	1	.321	3	1	0	0	1
25 Bauman, Tanner	4.88	2-2	18 4	0	0/0	0	31.1	32	19	17	13	36	2	0	5	.262	1	7	0	1	3
43 Petrovic, Alex	5.73	0-0	7 0	0	0/0	0	11.0	15	8	7	3	17	5	0	5	.313	0	1	0	0	1
29 Herberholz, Christia	5.88	1-2	14 5	0	0/0	2	33.2	39	23	22	11	42	12	1	5	.285	6	2	1	0	3
20 Watts, Dylan	6.14	0-3	13 5	0	0/0	1	29.1	40	25	20	4	31	10	0	7	.331	1	4	0	3	1
77 Crotchfelt, Zach	6.14	1-1	7 0	0	0/0	0	7.1	10	6	5	6	10	0	1	2	.323	2	2	0	0	1
47 Keshock, Cameron	6.23	0-0	4 0	0	0/0	0	4.1	3	3	3	3	6	3	0	0	.188	2	1	0	0	0
40 Tilly, Cam	6.29	3-1	14 0	0	0/0	0	24.1	20	18	17	14	27	5	1	1	.217	5	5	0	0	0
13 Schorr, Ben	6.35	1-1	8 0	0	0/0	0	5.2	6	4	4	3	2	2	0	2	.286	2	0	0	0	1
33 Cannon, Will	8.38	0-1	14 1	0	0/0	1	19.1	23	18	18	14	23	2	0	5	.295	1	3	0	0	0
45 Gonzalez, Joseph	9.33	2-1	9 8	0	0/0	0	27.0	38	33	28	17	13	8	0	6	.322	0	7	0	0	0
32 Graves, Griffin	12.46	1-0	5 0	0	0/0	0	4.1	7	7	6	6	7	3	0	1	.350	0	0	0	1	0
54 Copeland, Konner	18.00	0-0	1 0	0	0/0	0	1.0	2	2	2	2	3	1	0	0	.400	0	0	0	0	0
53 Keplinger, Konner	20.25	0-0	2 0	0	0/0	0	1.1	4	6	3	3	0	2	0	0	.500	1	1	0	0	0
Totals	5.90	23-24	47 47	0	0/0	7	399.1	449	291	262	191	420	91	5	75	.282	42	49	2	13	16
Opponents	6.67	24-23	47 47	1	2/2	10	390.0	407	325	289	251	385	80	9	68	.268	36	53	11	27	17

PB - Team (5), Irish, I. 3, Wright, C. 2, Opp (5). Pickoffs - Team (2), Wright, C. 2, Opp (1). SBA/ATT - Irish, I. (21-30), Stricklin, C (15-18), Myers, C. (7-10), Wright, C. (8-10), McBride, C. (5-9), Allsup, C. (6-7), Gonzalez, J. (6-6), Herberholz, C (3-5), Cannon, W. (4-5), Bauman, T. (2-4), Carlson, P. (2-4), Watts, D. (2-4), Crotchfelt, Z (2-2), Tilly, C. (2-2), Murphy, H. (2-2), Armstrong, J (1-1).







#### SEC STATS



#### 2024 Auburn Baseball Conference statistics for Auburn (as of May 06, 2024) (SEC games only Sorted by Batting avg)



Record: 4-20 Home: 3-9 Away: 1-11 SEC: 4-20

Player	avg	gp-gs	ab	r	h	2b	3b	hr	rbi	tb	slg%	bb	hp	so	gdp	ob%	sf	sh	sb-att	ро	а	е	fld%
4 Wright, Carter	.327	16-10	49	8	16	3	0	0	4	19	.388	3	0	9	0	.365	0	0	1-1	68	11	0	1.000
18 Irish, Ike	.288	20-19	80	16	23	4	0	5	19	42	.525	8	1	14	1	.360	0	0	3-3	84	8	0	1.000
14 Belyeu, Cade	.286	16-14	49	12	14	3	0	2	9	23	.469	7	4	19	0	.417	0	0	4-4	26	1	0	1.000
3 Stanfield, Chris	.279	23-22	86	7	24	3	0	0	7	27	.314	5	1	22	1	.323	1	0	2-3	48	0	0	1.000
26 McMurray, Cooper	.259	23-23	81	10	21	6	0	5	17	42	.519	18	2	33	1	.398	2	0	0-0	159	12	1	.994
21 Maners, Mason	.226	19-18	62	11	14	3	1	2	5	25	.403	6	2	18	2	.314	0	3	0-0	36	0	1	.973
2 Weiss, Cooper	.222	24-24	90	11	20	4	0	1	6	27	.300	13	1	27	1	.318	3	3	5-8	26	40	1	.985
7 Fabian, Deric	.176	20-15	51	6	9	2	0	0	2	11	.216	3	0	17	0	.222	0	0	2-2	16	29	1	.978
27 Peirce, Bobby	.152	17-12	46	6	7	1	0	0	2	8	.174	7	0	13	0	.264	0	0	3-3	31	1	0	1.000
1 Green, Caden	.333	13-10	33	4	11	2	0	1	7	16	.485	3	1	6	0	.405	0	1	0-0	12	22	3	.919
10 Freeman, Kaleb	.267	7-4	15	2	4	1	0	1	5	8	.533	2	1	5	0	.389	0	0	1-1	4	0	0	1.000
11 Miller, Gavin	.258	12-7	31	4	8	1	0	2	2	15	.484	1	0	13	1	.281	0	0	0-0	9	1	2	.833
6 Stricklin, Cale	.250	8-8	20	3	5	0	0	0	3	5	.250	1	3	4	0	.375	0	0	0-0	53	5	1	.983
19 Hall, Christian	.226	18-9	31	7	7	0	0	1	5	10	.323	9	1	15	0	.405	1	0	0-0	0	0	0	.000
5 Hernandez, Javon	.186	19-12	43	5	8	2	0	0	1	10	.233	1	1	7	3	.222	0	0	3-4	12	37	1	.980
8 Guevara, Eric	.148	11-9	27	2	4	1	0	1	4	8	.296	2	1	9	1	.226	1	0	0-0	6	12	0	1.000
16 Edwards, Cole	.000	2-0	2	0	0	0	0	0	0	0	.000	0	0	1	1	.000	0	0	0-0	0	0	0	.000
Totals	.245	24	796	114	195	36	1	21	98	296	.372	89	19	232	12	.332	8	7	24-29	607	202	15	.982
Opponents	.326	24	851	194	277	59	3	53	184	501	.589	112	26	198	6	.416	8	7	18-30	626	195	20	.976

LOB - Team (180), Opp (203). DPs turned - Team (11), Opp (14). CI - Team (0), Opp (1). IBB - Team (3), McMurray, C. 2, Irish, I. 1, Opp (5).

#### (SEC games only Sorted by Earned run avg)

Player	era	w-l	арр д	js	сg	sho	sv	ip	h	r	er	bb	so	2b	3b	hr	b/avg	wp	hp	bk s	fa s	sha_
41 Armstrong, John	4.74	1-2	10	0	0	0/0	1	19.0	23	11	10	13	30	2	0	3	.295	2	2	0	1	1
24 Myers, Carson	6.23	1-2	8	4	0	0/0	0	26.0	32	18	18	14	17	3	1	5	.302	1	0	0	0	0
25 Bauman, Tanner	6.43	0-2	10	4	0	0/0	0	21.0	25	17	15	10	20	1	0	5	.294	0	7	0	1	2
20 Watts, Dylan	7.59	0-3	7	5	0	0/0	0	21.1	30	20	18	3	21	8	0	7	.341	1	3	0	2	1
46 Allsup, Chase	8.00	0-3	6	4	0	0/0	0	27.0	39	25	24	6	29	10	0	10	.331	2	0	0	1	0
12 Nelson, Drew	0.00	0-0	1	0	0	0/0	o	0.1	0	0	0	1	1	0	0	0	.000	0	0	0	0	0
22 Murphy, Hayden	4.50	0-0	4	0	0	0/0	0	6.0	7	3	3	4	3	3	0	0	.292	1	0	0	0	0
23 Carlson, Parker	5.14	2-1	12	0	0	0/0	1	14.0	16	9	8	8	12	6	0	2	.281	3	2	0	2	0
33 Cannon, Will	9.45	0-1	9	1	0	0/0	1	13.1	17	14	14	11	12	1	0	3	.315	0	1	0	0	0
45 Gonzalez, Joseph	10.03	0-0	4	3	0	0/0	0	11.2	23	17	13	8	6	4	0	3	.397	0	3	0	0	0
38 McBride, Conner	10.26	0-3	7	3	0	0/0	0	16.2	24	21	19	14	18	4	0	6	.358	2	2	0	1	1
40 Tilly, Cam	10.50	0-1	8	0	0	0/0	0	12.0	13	15	14	13	16	5	1	1	.265	3	4	0	0	0
13 Schorr, Ben	10.80	0-1	6	0	0	0/0	0	3.1	5	4	4	1	1	1	0	2	.385	2	0	0	0	1
43 Petrovic, Alex	11.57	0-0	3	0	0	0/0	0	4.2	10	6	6	1	6	3	0	4	.455	0	1	0	0	1
77 Crotchfelt, Zach	13.50	0-0	1	0	0	0/0	0	0.2	1	2	1	1	0	0	1	0	.333	0	0	0	0	0
29 Herberholz, Christia	15.75	0-1	4	0	0	0/0	0	4.0	9	7	7	1	3	6	0	1	.429	1	1	0	0	0
32 Graves, Griffin	33.75	0-0	2	0	0	0/0	0	1.1	3	5	5	3	3	2	0	1	.429	0	0	0	0	0
Totals	7.92	4-20	24 2	24	0	0/0	3	202.1	277	194	178	112	198	59	3	53	.326	18	26	0	8	7
Opponents	4.05	20-4	24 2	24	1	2/2	7	208.2	195	114	94	89	232	36	1	21	.245	18	19	1	8	7

PB - Team (2), Wright, C. 1, Irish, I. 1, Opp (3). Pickoffs - Team (2), Wright, C. 2. SBA/ATT - Stricklin, C (7-10), Irish, I. (5-9), Wright, C. (6-8), McBride, C. (2-6), Cannon, W. (3-4), Myers, C. (1-4), Allsup, C. (3-4), Watts, D. (2-3), Bauman, T. (1-3), Tilly, C. (2-2), Murphy, H. (1-1), Gonzalez, J. (1-1), Carlson, P. (1-1), Armstrong, J (1-1).







# **GAME SUMMARY**



#### 2024 Auburn Baseball Games Summary for Auburn (as of May 08, 2024) (All games)



Score by innings	1	2	3	4	5	6	7	8	9	EX	Total
Auburn	60	33	48	41	28	40	27	31	17	0	325
Opponents	39	36	37	37	36	34	29	22	20	1	291

E leading . trailing tied T leading . trailing tied B leading . trailing	19-3 3-18 1-3 16-0 1-16 1-4 17-0 0-16
ome runs ome runs ome runs ome runs ome runs ome run come run 0 Ome run 0 Ome run	1-3 2-13 3-4 18-7 6-4 12-6 5-14
. 1 error	13-9 8-11 2-4
1 error	7-8 11-10 5-6
pponent	16-2 5-22 2-0
	ome runs ome runs ome runs ome runs ome runs ome runs ome run . 2+ HRs . 0 errors 1 error 2+ errors

#### **Record when team scores:**

Runs W-L	-			_	_	_	_	_	_
Recor	d when	onnoi	nent sc	ores:					

Runs	0	1	2	3	4	5	6	7	8	9	10+
W-L	0-0	5-1	4-0	2-3	2-1	4-2	3-3	0-0	2-2	1-3	0-9

#### Record when leading after:

Inn.	1	2	3	4	5	6	7	8
W-L	10-5	13-4	16-3	17-6	18-4	19-3	16-0	17-0

#### Record when trailing after:

Inn.	1	2	3	4	5	6	7	8
W-I	5-8	4-12	5-15	5-16	4-15	3-18	1-16	0-16

## Record when tied after:

Inn.	1	2	3	4	5	6	7	8
W-L	8-11	6-8	2-6	1-2	1-5	1-3	1-4	1-3

Current winning streak: 2 Longest winning streak: 6 Longest losing streak: 6

Home attendance : 118139 ( 28 dates avg = 4219 ) Away attendance : 125168 ( 19 dates avg = 6587 ) Total attendance: 243307 ( 47 dates avg = 5176 )









# Individual Career History (conference-only)



								Alls	up,	Cha	se												
Year	avg	qp-qs	ab	r	h	2b	3b	hr	rbi	tb s	sla%	bb h	nbp	SO (	qdp	ob%	sf s	h sb-a	ıtt	ро	а	е	fld%
2023	.000	0-0	0	0	0	0	0	0	0		000	0	0	0	0	.000		0 0-0		0	0	1	.000
2024	.000	0-0	0	0	0	0	0	0	0	0 .	000	0	0	0	0	.000	0	0 0-0	)	1	2	1	.750
TOTAL	.000	0-0	0	0	0	0	0	0	0	0 .	000	0	0	0	0	.000	0	0 0-0	)	1	2	2	.600
Year	era	W - l	app	gs	cg	sho	SV	ip	h	r	er	bb	SO	2b	3b	hr	bf	bavg	wp	hbp	bk	sfa	sha
2022	4.50	1-0	10	0	0	0/0	1	12.0	10	9	6	7	7	2	0	2	54	.238	2	3	0	2	0
2023	4.15	1-1	10	3	0	0/1	0	21.2	21	13	10	17	20	1	1	2	108	.244	3	3	0	1	1
2024	8.00	0-3	6	4	0	0/0	0	27.0		25		6	29	10	0	10	125	.331	2	0	0	1	0
TOTAL	5.93	2-4	26	7	0	0/1	1	60.2	70	47	40	30	56	13	1	14	287	.285	7	6	0	4	1
							F	\rms	tron	g, J	ohn												
Year	avg	gp-gs	ab	r	h	2b	3b	hr	rbi	tb s	slg%	bb h	nbp	SO (	gdp	ob%	sf s	h sb-a	ıtt	ро	а	е	fld%
2022	.000	0-0	0	0	0	0	0	0	0	0 .	000	0	0	0	0	.000	0	0 0-0	)	0	2	1	.667
2023	.000	0-0	0	0	0	0	0	0	0	0 .	000	0	0	0	0	.000	0	0 0-0	)	1	0	0 1	.000
2024	.000	0-0	0	0	0	0	0	0	0	0 .	000	0	0	0	0	.000	0	0 0-0	)	3	2		.000
TOTAL	.000	0-0	0	0	0	0	0	0	0	0 .	000	0	0	0	0	.000	0	0 0-0	)	4	4	1	.889
Year	era	w -l	app	gs	cg	sho	SV	ip	h	r	er	bb	S0	2b	3b	hr	bf	bavg	wp	hbp	bk	sfa	sha
2022	6.00	1-0	5	0	0	0/0	0	6.0	7	5	4	4	9	1	0	0	27	.318	1	0	0	1	0
2023	6.75	2-2	9	1	0	0/0	0	14.2	25	15	11	9	11	3	0	2	81	.385	1	5	2	2	0
2024	4.74	1-2	10	0	0	0/0	1	19.0	23	11	10	13	30	2	0	3	95	.295	2	2	0	1	1
TOTAL	5.67	4-4	24	1	0	0/0	1	39.2	55	31	25	26	50	6	0	5	203	.333	4	7	2	4	1
								Baum	nan,	Tar	ner												
Year	avg	gp-gs	ab	r	h	2b	3b	hr	rbi	tb s	slg%	bb h	nbp	SO (	qdp	ob%	sf s	h sb-a	ıtt	ро	а	е	fld%
2023	.000	0-0	0	0	0	0	0	0	0		000	0	0	0	0	.000		0 0-0		1	3	1	.800
2024	.000	0-0	0	0	0	0	0	0	0		000	0	0	0	0	.000		0 0-0		2	3	1	.833
TOTAL	.000	0-0	0	0	0	0	0	0	0		000	0	0	0	0	.000		0 0-0		3	6		.818
Year	era	w-l	app	gs.	cq	sho	SV	ip	h	r	er	bb	S0	2b	3b	hr	bf	bavq	q w	hbp	bk	sfa	sha
2023	6.61	3-1	14	1	0	0/1	1	32.2		24		19	23	6	0	5	152	.242	4	8	1	1	0
2024	6.43	0-2	10	4	0	0/0	0	21.0		17		10	20	1	0	5	105	.294	0	7	0	1	2
TOTAL	6.54	3-3	24	5	0	0/1	1	53.2		41		29	43	7	0	10	257	.263	4	15	1	2	2
								Car	nnor	1, W	ill												
Year	avq	qp-qs	ab	r	h	2b	3b	hr	rbi	tb s	slg%	bb h	nbp	 SO (	qdp	ob%	sf s	h sb-a	itt	ро	а	е	fld%
2023	.000	0-0	0	0	0		0	0	0		000	0	0	0	0	.000		0 0-0		0	7		.875
2023	.000	0-0	0	0	0	0	0	0	0		000	0	0	0	0	.000		0 0-0 0 0-0		2	0		.000
TOTAL	.000	0-0	0	0	0	0	0	0	0		000	0	0	0	0	.000		0 0-0		2	7		.900
Voor	era	w-l	ann	as	0.0	sho	CV	In	h		er	bb	S0	2b	3b	hr	bf	hava	wn	hhn	hl	cfo	cha
Year 2022		2-0	app	gs	с <u>д</u>		SV	1p 29.2		14		17	25	9		2	136		w p	hbp	bk 0	sfa	
2023 2024	4.25	2-0 0-1	13	3 1	0	0/0 0/0	2 1		30 17	14				9	0	3		.273	4	6 1	0	2	1
TOTAL	9.45 5.86	0-1 2-1	9 22	4	0	0/0	3	13.1 43.0		28		11 28	12 37	10	0	3 5	66 202	.315 .287	4	7	0	2	0 1
IOIAL	5.00	4-1	44	4	U	010	J	₩0.0	4/	20	20	20	31	10	U	J	202	.201	4	1	U		1







# **Individual Career History** (conference-only)



							Carlso	n, f	Parker											
Year	avq	qp-qs	ab	r	h 2b	3b	hr rb	i t	b slg%	bb I	nbp	so q	dp	ob%	sf sl	n sb-a	tt po	) ;	a (	e fld%
2024	.000	0-0	0	0	0 0	0			0 .000	0	0	0		.000	0 (					0 1.000
TOTAL	.000	0-0	0	0	0 0	0			0 .000	0	0	0		.000		0-0				0 1.000
Year	era	w-l	арр	gs	cg sho	SV	ip	h	r er	bb	S0	2b	3b	hr	bf	bavg	wp hi	p l	ok s	fa sha
2023	6.00	0-0	6	0	0 0/0	1	6.0	8	4 4	8	5	0	0	0	33	.320	0	0	0	0 0
2024 TOTAL	5.14 5.40		12 18	0 0	0 0/0 0 0/0	1	14.0	16 24	9 8	8 16	12 17	6 6	0	2	69 102	.281 .293	3 3	2	0	2 0 2
TOTAL	5.40	2-1	10	U	0 0/0	2	20.0	24	13 12	10	17		U	2	102	.293	S	2	U	2 0
						(	Sonzal	ez,	Joseph											
Year	avg	gp-gs	ab	r	h 2b	3b	hr rb	i t	b slg%	bb I	nbp	so g	dp	ob%	sf sl	n sb-a	tt po	) (	a (	e fld%
2021	.000	0-0	0	0	0 0	0		-	0 .000	0	0	0	0	.000	0 (					1 .750
2022	.000	0-0	0	0	0 0	0			0 .000	0	0	0		.000	0 (					0 1.000
2024 TOTAL	.000.	0-0 0-0	0	0	0 0	0			0 .000	0	0	0		.000	0 (	0-0 0-0				0 1.000 1 .941
TOTAL	.000	0-0	U	U	0 0	U	0 (	J	0 .000	U	U	U	U	.000	0 (	J 0-0	•	,	,	1 .341
Year	era	W - l	арр	gs	cg sho	SV	ip	h	r er	bb	S0	2b	3b	hr	bf	bavg	wp hi			sfa sha
2021	8.56	2-3	12	4	0 0/0	0	27.1	38	27 26	9	15	6	1	2	130	.330	5	5	0	1 0
2022 2024	3.20 10.03	4-2 0-0	7 4	7 3	1 0/1 0 0/0	0	45.0 11.2	50 23	17 16 17 13	5 8	24 6	8 4	0	5 3	190 69	.275 .397	2	1	1	2 0 0
TOTAL	5.89		23	14	1 0/1	0	84.0		61 55	22	45	18	1	10	389	.313	7	9	1	3 0
	0.00			•									•	. •			·		•	
							Greei	n, C	aden											
Year	avg	gp-gs	ab	r	h 2b	3b	hr rb	i t	b slg%	bb I	nbp	so g	dp	ob%	sf sl	n sb-a	tt po	) (	a (	e fld%
2023		28-28	81	10	17 1	0	2 16			11	3	22	2	.320	2 4		48			1 .990
2024		13-10	33	4	11 2	0		7 1		3	1	6		.405	0					3 .919
TOTAL	.246	41-38	114	14	28 3	0	3 23	3 4	0 .351	14	4	28	2	.343	2	5 1-1	60	) 74	1 4	4 .971
						Не	erberho	) Z,(	Christia	n										
Year	avg	gp-gs	ab	r	h 2b	3b	hr rb	i t	b slg%	bb I	nbp	so g	dp	ob%	sf sl	n sb-a	tt po	) (	a (	e fld%
2023	.000	0-0	0	0	0 0	0	0 (	)	000.	0	0	0	0	.000	0 (	0-0	(	) 2		1 .667
2024	.000	0-0	0	0	0 0	0			0.000	0	0	0		.000		0-0				1 .500
TOTAL	.000	0-0	0	0	0 0	0	0 (	)	0 .000	0	0	0	0	.000	0 (	0-0	(	) (	3 2	2 .600
Year	era	W - l	арр	gs	cg sho	SV	ip	h	r er	bb	SO	2b	3b	hr	bf	bavg	wp hi	p l	ok s	fa sha
2023	2.30	1-1	10	5	0 0/0	0	31.1	26	10 8	15	27	7	0	2	130	.234	0	2	0	0 2
2024	15.75	0-1	4	0	0 0/0	0	4.0	9	7 7	1	3	6	0	1	23	.429	1	1	0	0 0
TOTAL	3.82	1-2	14	5	0 0/0	0	35.1	35	17 15	16	30	13	0	3	153	.265	1	3	0	0 2
							Iris	sh, I	lke											
Year	avg	gp-gs	ab	r	h 2b	3b	hr rb	i t	b slg%	bb I	nbp	so g	dp	ob%	sf sl	n sb-a	tt po	) (	a (	e fld%
2023	.275	30-30	120	23	33 7	0	5 24	4 5	5 .458	12	4	25	3	.353	3 (	1-1	60	) ′	1 ;	3 .953
2024	.288	20-19	80	16	23 4	0	5 19			8	1	14	1	.360	0 (					0 1.000
TOTAL	.280	50-49	200	39	56 11	0	10 43	3 9	7 .485	20	5	39	4	.355	3 (	) 4-4	144		9 (	3 .981







# Individual Career History (conference-only)



					Keshock, Cameron																		
Year	avg	gp-gs	ab	r	h	2b	3b	hr	rbi	tb	sIg%	bb	hbp	S0	gdp	ob%	sf s	h sb-	att	ро	а	е	fld%
Year	era	w-l	арр	gs	cg	sho	SV	i	ip	h	r e	er bt	) SO	2b	3 b	hr	bf	bavg	wp	hbp	bk	sfa	sha
2023	36.00	0-0	3	0	0	0/0	0	2.	0	7	8	8 1	1 2	1	0	0	16	.538	1	2	0	0	0
TOTAL	36.00	0-0	3	0	0	0/0	0	2.	.0	7	8	8 1	1 2	1	0	0	16	.538	1	2	0	0	0
							V	ιсΜι	urra	у, (	Соор	er											
Year	avg	gp-gs	ab	r	h	2b	3b	hr	rbi	tb	sIg%	bb	hbp	SO	gdp	ob%	sf s	h sb-a	att	ро	а	е	fld%
2023	.310	26-24	84	22	26	4	0	11	35	63	.750	25	2	32	0	.469	2	0 1-	1	145	7	0 1	.000
2024	.259	23-23	81	10	21	6	0	5	17	42	.519	18	2	33	1	.398	2	0 0-	0	159	12	1	.994
TOTAL	.285	49-47	165	32	47	10	0	16	52	105	.636	43	4	65	1	.435	4	0 1-	1	304	19	1	.997
								Mi	ller	, Ga	avin												
Year	avq	qp-qs	ab	r	h	2b	3b	hr	rbi	tb	slg%	bb	hbp	S0	gdp	ob%	sf s	h sb-a	att	ро	а	е	fld%
2023	.111	8-1	9	0	1	1	0	0	0	2		0	2	4	0	.273		0 0-		1	3		.000
2024	.258	12-7	31	4	8	1	0	2	2	15		1	0	13	1	.281		0 0-		9	1		.833
TOTAL	.225	20-8	40	4	9	2	0	2	2	17		1	2	17	1	.279		0 0-		10	4		.875
								Mur	n h v	116	aud or												
								Mur	рпу	, Па	ayder	1											
Year	avg	gp-gs	ab	r	h	2b	3b	hr	rbi	tb	sIg%	bb	hbp	SO	gdp	ob%	sf s	h sb-a	att	ро	а	е	fld%
2024	.000	0-0	0	0	0	0	0	0	0	0		0	0	0	0	.000		0 0-		1	1		.000
TOTAL	.000	0-0	0	0	0	0	0	0	0	0	.000	0	0	0	0	.000	0	0 0-	0	1	1	0 1	.000
Year	era	W-l	арр	gs	cg	sho	SV	i	ip	h	r e	er bb	) SO	2b	3 b	hr	bf	bavg	wp	hbp	bk	sfa	sha
2023	15.63	0-0	5	0	0	0/0	0	6.	.1 1	12	11 1	1 4	1 7	3	0	3	34	.414	2	. 0	0	1	0
2024	4.50	0-0	4	0	0	0/0	0	6.	.0	7	3	3 4	1 3	3	0	0	28	.292	1	0	0	0	0
TOTAL	10.22	0-0	9	0	0	0/0	0	12.	.1 1	19	14 1	4 8	3 10	6	0	3	62	.358	3	0	0	1	0
								Ne	lso:	n, D	rew												
Year	avg	gp-gs	ab	r	h	2b	3b	hr	rbi	tb	sIg%	bb	hbp	S0	gdp	ob%	sf s	h sb-a	att	ро	а	е	fld%
Year	era e 10	W -   1 2	app 10	gs	cg	sho	SV 1		ip 1 1	h 10	10 1				3 b		bf 65				<u>bk</u>	sfa 2	
2023 2024	8.10	1-2	10	2	0	0/0	1	13.		10 0	12 1	2 13 0 1			0		65 2		1		1	2	0
TOTAL	0.00 7.90	0-0 1-2	1 11	0 2	0	0/0 0/0	0 1	0. 13.			12 1				0		67		1		0 1	0	0
TOTAL	7.50	1-2	11	2	U	0/0	'					2 14	10	4	U	2	07	.200	'	J	'	2	U
								Pei	irce	, Bc	bby												
Year	avg	gp-gs	ab	r	h	2b	3b	hr	rbi	tb	slg%	bb	hbp	SO	gdp	ob%	sf s	h sb-a	att	ро	а	е	fld%
2021	.333	2-1	3	0	1	0	0	0	1	1	.333	0	0	0	0	.333	0	0 0-	0	0	0	0	.000
2022	.298	24-21	84	15	25	2	2	6	15	49	.583	5	1	20	3	.344	0	0 2-	2	41	2	1	.977
2023	.318	27-27	110	27	35	6	1	4	11	55			6	27	1	.402	1	0 3-	4	57	4	2	.968
2024		17-12	46	6	7	1	0	0	2	8		7	0	13	0	.264		0 3-		31	1		.000
TOTAL	.280	70-61	243	48	68	9	3	10	29	113	.465	22	7	60	4	.355	1	0 8-	9	129	7	3	.978







# Individual Career History (conference-only)



								Sta	nfiel	ld, (	Chris											
<u>Year</u>	avg	gp-gs	ab	r	h	2b	3b	hr	rbi	tb	slg%	bb	hbp	S0	gdp	ob%	sf	sh	sb-att	ро	а	e fld%
2023 2024 TOTAL	.279	29-25 23-22 52-47	101 86 187	21 7 28	25 24 49	4 3 7	0 0 0	1 0 1	9 7 16	32 27 59	.317 .314 .316	14 5 19	1 1 2	32 22 54	0 1 1	.342 .323 .333	1 1 2	2 0 2	4-6 2-3 6-9	54 48 102	3 0 3	1 .983 0 1.000 1 .991
								Wr	ight	, Ca	arter											
Year	avg	gp-gs	ab	r	h	2b	3b	hr	rbi	tb	slg%	bb	hbp	S0	gdp	ob%	sf	sh	sb-att	ро	а	e fld%
2023 2024 TOTAL	.273 .327 .317	7-3 16-10 23-13	11 49 60	1 8 9	3 16 19	0 3 3	0 0 0	0 0 0	4 4 8	3 19 22	.273 .388 .367	2 3 5	1 0 1	0 9 9	0 0 0	.400 .365 .373	1 0 1	0 0 0	0-0 1-1 1-1	32 68 100	6 11 17	0 1.000 0 1.000 0 1.000





# **CAREER STATS vs. MISSOURI**



# Individual Career History vs Missouri



								Alls	up,(	Cha	ase												
Year	avg	gp-gs	ab	r	h	2b	3b	hr	rbi	tb	slg%	bb	hbp	S0	gdp	ob%	sf s	h sb-	att	ро	а	е	fld%
<u>Year</u>	era	w-l	арр	gs	cg	sho	SV	ip	h		r ei	r bb	S0	2b	3b	hr	bf	bavg	wp	hbp	bk	sfa	sha
2023 TOTAL	0.00	1-0 1-0	1	1	0	0/1 0/1	0	7.0 7.0	3		0 0						25 25		0		0	0	0
								Arms			Johr												
								711113	tron	9, -	JUIII	l .											
Year	avg	gp-gs	ab	r	h	2b	3b	hr	rbi	tb	slg%	bb	hbp	S 0	gdp	ob%	sf s	h sb-	att	ро	а	е	fld%
Year	era	w-l	арр	gs	cg	sho	SV	ip	h		r e	r bb	S0	2b	3b	hr	bf	bavg	wp	hbp	bk	sfa	sha
2023	0.00	0-0	1	0	0	0/0	0	0.1	1		0 0		0					1.000	0		0	0	0
TOTAL	0.00	0-0	1	0	0	0/0	0	0.1	1	(	0 0	) 1	0	0	0	0	2	1.000	0	0	0	0	0
							[	Baum	nan,	Та	nner												
Year	avg	gp-gs	ab	r	h	2b	3b	hr	rbi	tb	slg%	bb	hbp	S O	gdp	ob%	sf s	h sb-	att	ро	а	е	fld%
2023	.000	0-0	0	0	0		0	0	0	0	.000	0	0	0	0	.000		0 0-		0	1		.000
TOTAL	.000	0-0	0	0	0	0	0	0	0	0	.000	0	0	0	0	.000	0	0 0-	Ú	0	1	0 1	.000
Year	era	W - l	app	gs	cg	sho	SV	ip	h		r e	r bb	S0	2b	3b	hr	bf	bavg	wp	hbp	bk	sfa	sha
2023	3.18	0-0	2	0	0	0/1	1	5.2			2 2		3				20		0		0	0	
TOTAL	3.18	0-0	2	0	0	0/1	1	5.2	3		2 2	2 0	3	1	0	1	20	.158	0	1	0	0	0
								Car	non	1, W	/ill												
Year	avg	gp-gs	ab	r	h	2b	3b	hr	rbi	tb	slg%	bb	hbp	S O	gdp	ob%	sf s	h sb-	att	ро	а	е	fld%
2023	.000	0-0	0	0	0		0	0	0	0	.000	0	0	0	0	.000		0 0-	0	0	1	0 1	.000
TOTAL	.000	0-0	0	0	0	0	0	0	0	0	.000	0	0	0	0	.000	0	0 0-	0	0	1	0 1	.000
Year	era	w-l	арр	gs	cg	sho	SV	ip	h		r ei	r bb	S0	2b	3b	hr	bf	bavg	wp	hbp	bk	sfa	sha
2023	0.00	1-0	2	0	0	0/0	0	2.2			0 0		2				8		0		0	0	
TOTAL	0.00	1-0	2	0	0	0/0	0	2.2	0	(	0 0	0	2	0	0	0	8	.000	0	1	0	0	0
							Œ	onza	alez,	Jo	sepl	า											
<u>Year</u>	avg	gp-gs	ab	r	h	2b	3b	hr	rbi	tb	slg%	bb	hbp	S0	gdp	ob%	sf s	h sb-	att	ро	а	е	fld%
Vaar	0.50	w. I		~ ~		000	011	l n	h					2 h	26	br	h f	hava		hha	باط	ofo	o b o
Year 2021	0.00	0-0	арр <b>1</b>	gs 0	с <u>д</u>	0/0	5 V 0	ip 1.0			r ei 0 (		so 0				bf		w p	hbp 0	<u>bk</u> 0	sfa 0	<u>sha</u> 0
TOTAL	0.00	0-0	1	0	0	0/0	0	1.0			0 0						5		0		0	0	
								Gre	en,(	Cac	den												
Year	avq	ap-as	ab	r	h	2b	3b	hr	rbi	th	slq%	hh	hbp	S 0	gdp	ob%	cf c	h sb-	att	ро	а	۵	fld%
2023	.083	4-4	12	1	1	0	0	0	2	1	.083	1	0	4	<u>gup</u>	.143		1 0-		6	9		.000
TOTAL	.083	4-4	12	1	1	0	0	0	2	1	.083	1	0	4	0	.143		1 0-		6	9		.000





# **CAREER STATS vs. MISSOURI**



# Individual Career History vs Missouri



					Irish, Ike																			
Year	avq	qp-qs	ab	r	h	2b	3b	hr	rbi	tb	slg%	bb	hbp	SO	adp	ob%	sf	sh	sb-at	t	ро	а	е	fld%
2023	.375	4-4	16	3	6	4	0	1	4	13		1	1	2	0	.444	0	0			0	0	0	.000
TOTAL	.375	4-4	16	3	6	4	0	1	4	13		1	1	2	0	.444	0	0			0	0	0	.000
							V	lcM:	urra	у, С	Coop	er												
Year	avg	gp-gs	ab	r	h	2b	3b	hr	rbi	tb	slg%	bb	hbp	S0	gdp	ob%	sf	sh	sb-at	t	ро	а	е	fld%
2023	.231	4-4	13	3	3	2	0	1	2	8	.615	5	0	4	0	.444	0	0	0-0		26	0	0 .	1.000
TOTAL	.231	4-4	13	3	3	2	0	1	2	8	.615	5	0	4	0	.444	0	0	0-0		26	0	0	1.000
								Ne	ioal	n, D	rew													
<u>Year</u>	avg	gp-gs	ab	r	h	2b	3b	hr	rbi	tb	sIg%	bb	hbp	S0	gdp	ob%	sf	sh	sb-at	t	ро	а	е	fld%
Year	era	w-l	app	qs	cq	sho	SV		ip	h	r e	er bl	D SC	) 2	b 3b	hr		bf	bavq	wp	hbp	bk	sfa	a sha
2023	40.50	0-0	1	1	0	0/0	0	0	.2	1	3	3	1 2	2	0 (	) 1		6	.333	0	2	1	0	) 0
TOTAL	40.50	0-0	1	1	0	0/0	0	0	.2	1		3	1 2		0 0	) 1		6	.333	0	2	1	0	0
								Pe	irce	, Bc	bby													
Year	avg	gp-gs	ab	r	h	2b	3b	hr	rbi	tb	sIg%	bb	hbp	S0	gdp	ob%	sf	sh	sb-at	t	ро	а	е	fld%
2023	.231	4-4	13	2	3	2	0	0	2	5	.385	2	3	4	0	.444	0	0	2-3		10	1	1	.917
TOTAL	.231	4-4	13	2	3	2	0	0	2	5	.385	2	3	4	0	.444	0	0	2-3		10	1	1	.917
								Sta	nfie	ld, (	Chris													
Year	avq	qp-qs	ab	r	h	2b	3b	hr	rbi	tb	slg%	bb	hbp	S0	qdp	ob%	sf	sh	sb-at	t	ро	а	е	fld%
2023	.313	4-4	16	4	5	2	0	0	3	7	.438	2	0	1	0	.368	1	0	1-2		9	0	0	1.000
TOTAL	.313	4-4	16	4	5	2	0	0	3	7	.438	2	0	1	0	.368	1	0	1-2		9	0	0	1.000
								Wr	ight	:, Ca	arter													
Year	avg	gp-gs	ab	r	h	2b	3b	hr	rbi	tb	sIg%	bb	hbp	S0	gdp	ob%	sf	sh	sb-at	t	ро	а	е	fld%
2023	.250	1-1	4	0	1	0	0	0	1	1	.250	0	0	0	0	.250	0	0	0-0		10	1	0	1.000
TOTAL	.250	1-1	4	0	1	0	0	0	1	1	.250	0	0	0	0	.250	0	0	0-0		10	1	0	1.000





# TV/RADIO ROSTER



1 CADEN GREEN



2 COOPER WEISS



3 CHRIS STANFIELD



4 CARTER WRIGHT



5 JAVON HERNANDEZ



6 CALE STRICKLIN



7 DERIC FABIAN



8 ERIC GUEVARA



10 KALEB FREEMAN



11 GAVIN MILLER



12 DREW NELSON



13 BEN SCHORR



14 CADE BELYEU



16 COLE EDWARDS



18 IKE IRISH



19 CHRISTIAN HALL



**20** DYLAN WATTS



21 MASON MANERS



22 HAYDEN MURPHY



23 PARKER CARLSON



24 CARSON MYERS



25 TANNER BAUMAN



26 COOPER MCMURRAY



**27** BOBBY PEIRCE



**29** CHRISTIAN HERBERHOLZ



32 GRIFFIN GRAVES



33 WILL CANNON



**38** CONNER MCBRIDE



40 CAM TILLY



41 JOHN ARMSTRONG



43 ALEX PETROVIC



45 JOSEPH GONZALEZ



**46** CHASE ALLSUP



47 CAMERON KESHOCK



49 DREW SOFIELD



**51** TY MAULDIN



**52** SAM ROBERTSON



**53** KONNER KEPLINGER



**54** KONNER COPELAND



77 ZACH CROTCHFELT



**30** BUTCH THOMPSON





**39** GABE GROSS



17 EVERETT TEAFORD

