2015 AUBURN SOCCER MEDIA SUPPLEMENT



TABLE OF CONTENTS

Media Information	3
2015 Schedule	4
2015 Roster	5-6
2015 Season Preview	7
Auburn Coaching Staff	8-13
2015 Auburn Tigers	15-39
2014 In Review	40-50
Coaching History	52
Yearly Records	53
Individual Records	54
The Last Time	55
Single-Season Records	56
Career Records	57
Team Awards	58
SEC Awards	59
NCAA Awards	60
Letterwinners	61-62
Tigers in NWSL	63

Year-By-Year Results 6) T -U/
SEC Standings History 6	8-69
SEC Tournament Results7	70-72
SEC Tournament Records 7	73
NCAA Tournament Results 7	74-75
NCAA Tournament Records 7	75
All-Time Series Results7	76-78



MEDIA INFORMATION

AUBURN COMMUNICATIONS



John Thomas, Assistant Director of Communications, is the primary media coordinator for the Tiger soccer team.

Phone: 334-750-9245 **Fax:** 334-844-9807

Cell Phone: Same as above phone **E-mail:** john.thomas@auburn.edu

PRESS SERVICES

Members of the media are supplied with weekly release packages, which contain updated statistics, features and information on what is ahead. On game day, the communications staff will distribute immediate results, notes, statistics and other pertinent information.

CREDENTIALS

All Auburn home matches are free to the public and will not require a media credential for entry. However, if you plan on covering any soccer matches at the Auburn Soccer Complex this season, please notify John Thomas at least 24 hours in advance as press box space is very limited.

INTERVIEWS

All interviews for head coach Karen Hoppa, student-athletes and assistant coaches must be coordinated through John Thomas. Requests should be submitted at least 24 hours in advance. Other than post-game interviews, interview days are scheduled prior to practice during the week. Contact John Thomas for updated information. Phone interviews with out-of-town media can be arranged also.

TELEPHONE

Phones are available for working press in the press box. Out-of-town radio wishing to broadcast should contact John Thomas for specifics on phone line usage at least one week prior to the game.

AUBURNTIGERS.COM

Game stories, game notes, news releases, schedules, results, statistics, history and much more can be found on the Auburn University athletics home page at www. AuburnTigers.com.

COMPETITION FACILITY

The Auburn Soccer Complex is located along Samford Ave at the corner of Biggio Drive. The main entrance of the complex is located at the same corner. Fans and media can park anywhere along the entrance including the McWhorter Center parking lot.

PHOTOGRAPHY

Please contact John Thomas or another member of the AU Communications staff for information regarding shooting restrictions upon arrival at the Auburn Soccer Complex

TICKET INFORMATION

Admission to all Tiger regular-season matches are free to the public and media. If the team plays host to post-season action, admission will, however, be charged. Contact the Auburn Ticket Office at 855-282-2010 or 334-844-4040 for more information. Fans can also check online at Auburn Tigers.com for ticket pricing and ticket packages.

COMMUNICATIONS DEPARTMENT

The Communications Office is located on the third floor of the Athletics Complex on South Donahue Drive in Auburn, Ala.

Phone Number: 334-844-9800 **Fax Number:** 334-844-9807

Mailing Address:

Auburn Athletics Complex, 392 South Donahue Drive, Auburn, AL 36849

COMMUNICATIONS STAFF

Associate Athletic Directors

Kirk Sampson (Football) Cassie Arner

Assistant Athletic Director

Shelly Poe (Football, MTN)

Director of Communications

Chuck Gallina (MBB, Football, MGLF)

Associate Director

Daniel Froehlich (Football, Swim/Dive)

Assistant Directors

Taylor Bryan (Football, Baseball)

Wes Todd (WBB, WGLF, VB)
John Thomas (Soccer, Softball)

Communications Intern

Evan Roberts (T&F, XC, Equestrian)

Administrative Assistant

Kathy Harker

Videographer

Karina Anglada

Photographer

Wade Rackley



@AuburnSoccer



Auburn Tigers



@AuburnSoccer



UNDER ARMOUR



2015 SCHEDULE



Date	Opponent	Location	Time
Aug. 13	Kennesaw State (Exh.)	Kennesaw, Ga.	6 p.m.
Aug. 15	MERCER (Exh.)	AUBURN	7 p.m.
Aug. 21	UC Irvine	Irvine, Calif.	2 p.m.
Aug. 23	Long Beach State	Long Beach, Calif.	1 p.m.
Aug. 28	UAB	AUBURN	7 p.m.
Aug. 30	FURMAN	AUBURN	1 p.m.
Sept. 4	SAMFORD	AUBURN	7 p.m.
Sept. 6	OLD DOMINION	AUBURN	2 p.m.
Sept. 11	Missouri*	Columbia, Mo.	6:30 p.m.
Sept. 13	SOUTH ALABAMA	AUBURN	6 p.m.
Sept. 20	Tennessee* (SEC Network)	Knoxville, Tenn.	2 p.m.
Sept. 25	LSU*	AUBURN	7 p.m.
Sept. 27	FLORIDA*	AUBURN	1 p.m.
Oct. 1	Alabama* (SEC Network)	Tuscaloosa, Ala.	6 p.m.
Oct. 8	South Carolina* (SEC Network)	Columbia, S.C.	6 p.m.
Oct. 11	TEXAS A&M*	AUBURN	2 p.m.
Oct. 16	Ole Miss*	Oxford, Miss.	7 p.m.
Oct. 23	KENTUCKY*	AUBURN	7 p.m.
Oct. 25	GEORGIA*	AUBURN	2 p.m.
Oct. 29	Mississippi State*	Starkville, Miss.	7 p.m.
Nov. 2-8	SEC Tournament	Orange Beach, Ala.	TBA

BOLD - denotes home matches (Auburn Soccer Complex)

^{**}All game times are central time***

^{* -} denotes Southeastern Conference match

2015 ROSTER

ALIBLIBNI	LINIVEDCITY	ALPHABETICAL	POSTER
AUBURN	\cup	ALPHABETICAL	RUSIER

No.	Name	Pos.	Ht.	Year	Hometown (Previous School)
7	Hannah Alspach	F	5-3	SO	Denton, Texas (Denton Guyer High)
22	Logan Beal	F	5-3	SR	Plano, Texas (Plano West)
10	Ashton Brock	MF	5-4	FR	Dade City, Fla. (Pasco High)
3	Kiana Clarke	D	5-8	JR	Davie, Fla. (American Heritage)
9	Maddie Coats	F/MF	5-6	RS FR	Orlando, Fla. (Lake Highland Prep)
<u>35</u>	Kristen Dodson	F	5-3	SO	Aurora, III. (Waubonsie Valley High)
28	Kerry Dunn	D	5-3	SO	Owens Cross Roads, Ala. (Huntsville High)
4	Kala Faulkner	D	5-5	SR	Alpharetta, Ga. (Milton High)
33	Haley Gerken	MF/D	5-7	SR	Birmingham, Ala. (Oak Mountain)
20	Karli Gutsche	D	5-9	FR	<u>Lithia, Fla. (Newsome)</u>
<u>15</u>	Angel Krell	F	5-4	FR	Stacy, Minn. (Shattuck-St. Mary's)
14	Sarah Le Beau	GK	5-10	RS FR	Crystal Lake, III. (Prairie Ridge High)
13	Ellie Leek	MF	5-7	SO	Torfaen, Wales (South Gloucester and Stroud)
26	Alex Massey	F	5-4	RS JR	Kearney, Mo. (Kearney High)
5	Abby Meadows	F	5-7	FR	Auburn, Ala. (Auburn High)
<u>19</u>	Sophie Milich	GK	6-0	FR	Katy, Texas (The Village School)
29	Gianna Montini	MF	5-7	FR	San Diego, Calif. (Torrey Pines)
<u>11</u>	Melissa Pagoaga	MF	5-3	FR	Duluth, Ga. (St. Pius X Catholic High)
27	A.J. Peacock	D/MF	5-7	FR	Birmingham, Ala. (Mountain Brook)
23	Brooke Ramsier	MF	5-6	JR	Dallas, Texas (Plano West)
24	Casie Ramsier	F	5-6	JR	<u>Dallas, Texas (Plano West)</u>
8	Courtney Schell	MF/F	5-6	SO	St. Augustine, Fla. (Bartram Trail High)
16	Alyse Scott	GK	5-6	RS JR	Marietta, Ga. (The Walker School)
25	Sophie Simantel	MF/F	5-4	SR	Orange Beach, Ala. (Gulf Shores)
12	Samantha Solaru	F/MF	5-7	JR	Irvine, Calif. (Northwood)
<u>17</u>	Taylor Troutman	F	5-6	FR	Toms River, N.J. (Toms River HS South)
21	Charlotte Van Ishoven	F		FR	Zoersel, Belgium (KA Redingenhof Leuven)

AUBURN UNIVERSITY NUMERICAL ROSTER

No.	Name	Pos.	Ht.	Year	Hometown (Previous School)
3	Kiana Clarke	D	5-8	JR	Davie, Fla. (American Heritage)
4	Kala Faulkner	D	5-5	SR	Alpharetta, Ga. (Milton)
5	Abby Meadows	F	5-7	FR	Auburn, Ala. (Auburn High)
7	Hannah Alspach	F	5-3	SO	Denton, Texas (Denton Guyer)
8	Courtney Schell	MF/F	5-6	SO	St. Augustine, Fla. (Bartram Trail)
9	Maddie Coats	F/MF	5-6	RS FR	Orlando, Fla. (Lake Highland Prep)
10	Ashton Brock	MF	5-4	SO	Dade City, Fla. (Pasco High)
<u>11 </u>	Melissa Pagoaga	MF	5-3	FR	Duluth, Ga. (St. Pius X Catholic)
12	Samantha Solaru	F/MF	5-7	JR	Irvine, Calif. (Northwood)
13	Ellie Leek	MF	5-7	SO	Torfaen, Wales (South Gloucester and Stroud)
14	Sarah Le Beau	GK	5-10	RS FR	Crystal Lake, III. (Prairie Ridge High)
<u>15</u>	Angel Krell	F	5-4	FR	Stacy, Minn. (Shattuck-St. Mary's)
16	Alyse Scott	GK	5-6	RS JR	Marietta, Ga. (The Walker School)
<u>17</u>	Taylor Troutman	F	5-6	FR	Toms River, N.J. (Toms River HS South)
19	Sophie Milich	GK	6-0	FR	Katy, Texas (The Village School)
20	Karli Gutsche	D	5-9	FR	<u>Lithia, Fla. (Newsome)</u>
21	Charlotte Van Ishoven	F		FR	Zoersel, Belgium (KA Redingenhof Leuven)
22	Logan Beal	F	5-3	SR	Plano, Texas (Plano West)
23	Brooke Ramsier	MF	5-6	JR	Dallas, Texas (Plano West)
24	Casie Ramsier	F	5-6	JR	Dallas, Texas (Plano West)
25	Sophie Simantel	MF/F	5-4	SR	Orange Beach, Ala. (Gulf Shores)
26	Alex Massey	F	5-4	RS JR	Kearney, Mo. (Kearney)
27	A.J. Peacock	D/MF	5-7	FR	Birmingham, Ala. (Mountain Brook)
28	Kerry Dunn	D	5-3	FR	Owens Cross Roads, Ala. (Huntsville)
29	Gianna Montini	MF	5-7	FR	San Diego, Calif. (Torrey Pines)
33	Haley Gerken	MF/D	5-7	SR	Birmingham, Ala. (Oak Mountain)
35	Kristen Dodson	F	5-3	SO	Aurora, III. (Waubonsie Valley High)

SHO	ORT ALPHABETICAL	ROSTE
No.	Name	Pos.
7	Hannah Alspach	F
22	Logan Beal	F
10	Ashton Brock	MF_
3	Kiana Clarke	D
9	Maddie Coats	F/MF
35	Kristen Dodson	<u> </u>
28	Kerry Dunn	D
4	Kala Faulkner	D
33	Haley Gerken	MF/D
20	Karli Gutsche	D
15	Angel Krell	<u> </u>
14	Sarah Le Beau	GK
13	Ellie Leek	MF
26	Alex Massey	F
5	Abby Meadows	F
19	Sophie Milich	GK
29	Gianna Montini	MF
11	Melissa Pagoaga	MF
27	A.J. Peacock	D/MF
23	Brooke Ramsier	MF
24	Casie Ramsier	F
8	Courtney Schell	MF/F
16	Alyse Scott	GK
25	Sophie Simantel	MF/F
12	Samantha Solaru	F/MF
17	Taylor Troutman	F
21	Charlotte Van Ishoven	F

SHORT NUMERICAL ROSTER				
No.	Name	Pos.		
3	Kiana Clarke	D		
4	Kala Faulkner	D		
5	Abby Meadows	F		
7	Hannah Alspach	F		
8	Courtney Schell	MF/F		
9	Maddie Coats	F/MF		
10	Ashton Brock	MF		
11	Melissa Pagoaga	MF		
12	Samantha Solaru	F/MF		
13	Ellie Leek	MF		
14	Sarah Le Beau	GK		
<u>15</u>	Angel Krell	<u> </u>		
16	Alyse Scott	GK		
17	Taylor Troutman	F		
19	Sophie Milich	GK		
20	Karlie Gutsche	D		
21	Charlotte Van Ishoven	F		
22	Logan Beal	F		
23	Brooke Ramsier	MF		
24	Casie Ramsier	F		
25	Sophie Simantel	MF/F		
26	Alex Massey	F		
27	A.J. Peacock	D/MF		
28	Kerry Dunn	D		
29	Gianna Montini	MF		
33	Haley Gerken	MF/D		
35	Kristen Dodson	<u> </u>		

ROSTER BREAKDOWN SENIORS (4)

4	Kala Faulkner	D
22	Logan Beal	F
25	Sophie Simantel	MF/F
33	Haley Gerken	MF/D

JUNIORS (6) 3 Kiana Clarke D 12 Samantha Solaru F/ME 16 Alyse Scott GK 23 Brooke Ramsier MF 24 Casie Ramsier F 26 Alex Massey F

SOPHOMORES (5)				
7	Hanna Alspach	F		
8	Courtney Schell	MF/F		
13	Ellie Leek	MF		
35	Kristen Dodson	F		
F===:(12)				

FRESH	MEN (13)	
5	Abby Meadows	F
9	Maddie Coats	F/MF
10	Ashton Brock	MF
11	Melissa Pagoaga	MF
14	Sarah Le Beau	GK
15	Angel Krell	F
17	Taylor Troutman	<u> </u>
19	Sophie Milich	GK
20	Karli Gutsche	D
21	Charlotte Van Ishoven	F
27	A.J. Peacock	D/MF
28	Kerry Dunn	D
29	Gianna Montini	ME

RADIO/TV ROSTER



#3 Kiana Clarke D, 5-8, Jr. Davie, Fla. (American Heritage)



#4 Kala Faulkner D, 5-5, Sr. Alpharetta, Ga. (Milton)



#5 Abby Meadows F, 5-7, Fr. Auburn, Ala. (Auburn)



#7 Hannah Alspach F, 5-3, So. Denton, Texas, Denton Guyer)



#8 Courtney Schell MF/F, 5-6, So. St. Augustine, Fla. (Bartram Trail)



#9 Maddie Coats F/MF, 5-6, R-Fr. Orlando, Fla. (Lake Highland Prep)



#10 Ashton Brock MF, 5-4, Fr. Dade City, Fla. (Pasco High)



#11 Melissa Pagoaga MF, 5-3, Fr. Duluth, Ga. (St. Pius X Catholic)



#12 Samantha Solaru F/MF, 5-7, Jr. Irvine, Calif. (Northwood)



#13 Ellie Leek MF, 5-7, So. Torfaen, Wales (S. Gloucester & Stroud)



#14 Sarah Le Beau GK, 5-10, RS Fr. Crystal Lake, III. (Prairie Ridge)



#15 Angel Krell F, 5-4, Fr. Stacy, Minn. (Shattuck-St. Mary's)



#16 Alyse Scott GK, 5-6, RS Jr. Marietta, Ga. (The Walker School)



#17 Taylor Troutman F, 5-6, Fr. Toms River, N.J. (Toms River South)



#19 Sophie Milich GK, 6-0, Fr. Katy, Texas (The Village School)



#20 Karli Gutsche D, 5-9, Fr. Lithia, Fla. (Newsome)



#21 Charlotte Van Ishoven F, Fr. Zoersel, Belgium (KA Redingenhof Leuven)



#22 Logan Beal F, 5-3, Sr. Plano, Texas (Plano West)



#23 Brooke Ramsier MF, 5-6, Jr. Dallas, Texas (Plano West)



#24 Casie Ramsier F, 5-6, Jr. Dallas, Texas (Plano West)



#25 Sophie Simantel MF/F, 5-4, Sr. Orange Beach, Ala. (Gulf Shores)



#26 Alex Massey F, 5-4, RS Jr. Kearney, Mo. (Kearney)



#27 A.J. Peacock D/MF, 5-7, Fr. Birmingham, Ala. (Mountain Brook)



#28 Kerry Dunn D, 5-3, Fr. Owens Cross Roads, Ala. (Huntsville)



#29 Gianna Montini MF, 5-7, Fr. San Diego, Calif. (Torrey Pines)



#33 Haley Gerken MF/D, 5-7, Sr. Birmingham, Ala. (Oak Mountain)



#35 Kristen Dodson F, 5-3, So. Aurora, III. (Waubonsie Valley)

AUBURN COACHING STAFF



Head Coach Karen Hoppa



Assistant Coach Ben Madsen



Assistant Coach James Armstrong



Director of Operations Gabi Rivera



Volunteer Assistant Coach David Jackson



AUBURN, Ala. - As the 2014 season came to a close for the Auburn women's soccer team, the Tigers saw themselves exiting the NCAA Tournament in the second round, one goal shy of the Texas Tech Red Raiders and one goal shy of possibly advancing to the program's first-ever NCAA Sweet 16. Regardless of the loss, Auburn looked to be the better team on the field in every aspect. The coaches saw it. The players saw it. Everybody knew what was left on that field that November day and the work for 2015 couldn't have started soon enough.

"We were thrilled with how last season ended in terms of our quality of play," Auburn head coach Karen Hoppa said. "I thought we played our best soccer during that last game against Texas Tech. Not winning that game and still playing our best soccer has made our coaches and players hungry for this season. It's given us motivation."

Auburn soccer has been in a "rebuilding" phase over the last two seasons, but looking deeper at the numbers from 2014, it was a solid season for the Tigers. Hoppa believes that the experience gained by her last two freshman classes bodes well for the coming season. When you add in the veteran leadership of the senior class consisting of Kala Faulkner, Haley Gerken, Sophie Simantel and Logan Beal, Auburn seems primed for a good run in not only conference play, but postseason as well.

"We're excited to be able to start working with this group," Hoppa said. "All of the freshmen except for one have been on campus all summer. Anytime we see the players, they're excited about how fitness is going and just can't wait to get started. I think this is an amazing group of girls and it's going to be really fun to coach them this season."

Auburn finished 2014 with 12 wins, its eighth 10-win season in the last nine years and returned to the NCAA Tournament after being left out the year before. Hoppa said she knew her team could play at an elite level and saw it in the players too. That focus carried right over into the spring season where the Tigers got better on both sides of the ball.

"We felt really good about spring," Hoppa said. "Our defense has taken a really good step up. We thought we took a good step forward in the spring with our ability to possess the ball. We had a few games this spring where we knocked the ball around better than we ever have.

Auburn soccer's calling card has always been in defense and Hoppa is the first to tell you that it's something they, as a team, take pride in. Last season, with redshirt sophomore Alyse Scott in goal, Auburn recorded 10 shutouts, tying for second-most ever in a season by an Auburn team. Going into that NCAA second round matchup, four of Auburn's previous five matches including the first round win over Florida Gulf Coast, had ended in the shutout variety. Much of that strong play ran through the now-senior captain Faulkner.

The Alpharetta, Ga.-native has done it all in the Orange and Blue since arriving on The Plains in 2012, playing every minute of every game and holding down the Tigers back line becoming one of the premier defenders in the Southeastern Conference.

2015 SEASON PREVIEW

Last year, Faulkner was named to her third-straight All-SEC team, making the second team, while also being named to the NSCAA All-South Region Second Team, her second such distinction of her career.

"Kala is just an all-around complete defender," Hoppa said. "She is really strong whether we put her at center back or outside back. She's good on 1v1 and defensively, she's good on the ball. She's a competitive leader for us and when we get into games, she's the one you want on your team to fight to the end and do whatever it takes to help us win. That's all she cares about."

The same can be said for Gerken. The senior out of Birmingham, Ala., has become what Hoppa likes to call "the connector." Gerken spends the majority of her time in the midfield, but usually ends up in a holding pattern to give the defense an extra player making them that much harder to score on.

Gerken even got in on the scoring a little last season, finding the net twice in the overtime winner against Arkansas and the lone score in the 1-0 victory over Florida Gulf Coast sending Auburn on through the NCAA Tournament.

"Kala and Haley's leadership will be key this year," Hoppa said. "Those two players stepped up for us all last year and I expect that to continue this year. We anticipate Haley being in the midfield. That's where we want her and that's where she wants to be. If we need her on the back line, we have confidence in her and we know she can do it. When she's in the midfield, our team plays better soccer. She's that connector. She keeps everybody going and connected."

Overall, Auburn should see an uptick in scoring this year as its offensive side of the ball is about as stacked as the back line. Five of the team's top six goal scorers return in 2015 as the 36 goals netted last year was the most since 2011 and nine more than the 2013 team that missed the NCAA Tournament.

Of those returning scorers, four had 10 points or more last year showing that Auburn had one of the more balanced attacks in the SEC. Kristen Dodson ended up being the breakout star as she was responsible for 16 points coming off 10 assists and three goals.

Along with Dodson, Auburn had continuing consistent performances from now-junior Casie Ramsier, who had 13 points with four goals. Joining her in the double-digit point total was her sister Brooke and now-sophomore Courtney Schell, who provided Auburn yet another scoring option as she added in four goals and four assists.

"We like to have variety in our attack, it's one of the things we take pride in at Auburn," Hoppa said. "Having that flexibility with the quality of players we have returning is big for us."

With a very deep team and strength from both sides of the ball Auburn seems more than ready to make that next step. It all starts with two exhibition matches with Kennesaw State and Mercer before opening the year in California against UC Irvine and Long Beach State. Auburn will open its home schedule on Aug. 28 against UAB.





KAREN HOPPA Head Coach

Auburn Record (16 Seasons)	184-127-31 (.538)
Overall Record (22 Seasons)	248-171-40 (.540)
SEC Championships	1
SEC Tournament Championships	1
SEC West Championships	7
NCAA Tournament Appearances	13
• •	

Since becoming Auburn's head coach in 1999, Karen Hoppa has guided the program to seven SEC Western Division Championships and 13 NCAA Tournament berths over the past 16 seasons, including a current string of 14-straight appearances in the SEC Tournament and an NCAA Tournament appearance in eight of the last nine seasons. Her coaching since arriving on The Plains has turned Auburn into a force every season.

A head coach since 1993, she became the 51st women's soccer coach to reach 200 career wins and just the 10th female head coach to reach that milestone when Auburn claimed a 2-1 overtime win over Alabama in the final regular season match of 2010.

As illustrious as her 247 career wins are, one of her biggest coaching achievements came towards the end of the 2011 season when she guided Auburn to the SEC Tournament title and the league's automatic NCAA berth, the first ever won by an SEC Western Division team since the start of the league tournament in 1993.

With a career mark of 247-170-40 (.540) between her coaching stops at Auburn and UCF, Hoppa is the dean of the SEC West and has guided the program to a 184-127-31 (.538) mark since arriving on the Plains, the third-highest win total at a single SEC school by any current coach in the league.

Auburn returned to the NCAA Tournament in 2014, winning 11 games in the regular-season and finishing tied for 5th in the SEC. The Tigers were picked 11th by the SEC coaches in the preseason, but proved the voters wrong, notching its eighth 10-win season in the last nine years.

Reaching the SEC Tournament for a 14th-consecutive year, Hoppa has continued to be one of the conference's best and most consistent coaches. Her string of tournament appearances is the second-longest streak in the SEC.

Auburn capped its 2014 home schedule with its third-straight victory over cross-state rival Alabama, winning the Iron Bowl of Soccer trophy and essentially clinching its 13th NCAA Tournament appearance. The Tigers went on to face Florida Gulf Coast in the first round and advanced to round two with a 1-0 victory. It was the sixth time in its history that Auburn reached the second round of the NCAA Tournament.



The Tigers did not make the NCAA Tournament field in 2013, but Hoppa continued her streak of SEC Tournament appearances, stretching now to 13 years, going back to 2001. With six matches remaining in the regular-season, Auburn found themselves on the outside looking in, needing to record a point in each of the remaining matches to stay mathematically eligible for the postseason. The Tigers rattled off a win or a tie in each of the final six matches, which included three-straight ties, something Auburn had never done. The Orange and Blue made the 2013 SEC Tournament field and recorded a 1-0 win over LSU in overtime after a penalty kick found the back of the net from senior Bianca Sierra.

Hoppa guided the 2012 Tigers to yet another appearance in the NCAA Tournament, as Auburn advanced to the second round for the second consecutive season. Picked to finish third in the division in the preseason, the Tigers posted a 5-2-0 record against SEC West opponents for a second place finish. Hoppa worked her SEC Tournament magic yet again, leading the Tigers to the championship match for the fifth time.

Highlighting the 2012 season was senior goalkeeper Amy Howard. Howard ended the year leading the nation in minutes played (2298:56) and eighth in total saves (130). It marked the first time an Auburn player finished the year as a national leader in any statistical category.

Howard also set the school record for career saves at 387, breaking the mark of 356 set by Allison Whitworth (2005-08). Howard's 387 career saves are the second-most in SEC history.

Since the start of the 2001 season, two years after her arrival at Auburn, she has guided the program to 12 10-win seasons and an astounding 46-15-4 (.738) mark against SEC West teams.

Hoppa's teams are a model of athletic success on the field and academic success off it. A consistent post-season entrant, Auburn has advanced to the SEC Tournament 14 consecutive times, the second-longest active streak in the conference, while maintaining one of the highest team GPAs on the Auburn campus, collecting a NSCAA Team Academic Award for four-straight years as over 65 percent of the 2011 team was on the SEC Academic Honor Roll.

Hoppa has also seen a trio of her players earn CoSIDA Academic All-America recognition in Katy Frierson (2011), Jenn Johnson (2007 & 2008) and Erin Hinson (2003) while Frierson was named the NSCAA Scholar-Athlete of the Year in 2010. In 2014, sophomore Casie Ramsier was honored as a Capital One Academic All-District.

Owning an eye for spotting talent and the ability to coach players to the best of their ability, Hoppa has helped five different players collect a total of 13 All-America honors, has coached 17 All-SEC First Team selections, 15 All-SEC Second Team selections, four SEC Players of the Year (Sarah Steinmann - 2002; Ronda Brooks - 2006; Julie King - 2011; Kala Faulkner - 2012), 11 All-SEC Freshmen and two SEC Freshmen of the Year (Megan Rivera - 2001; Frierson - 2008). There have also been 38 All-Region honors handed out to Auburn players during Hoppa's tenure.

Already one of the most dominant programs in the SEC, Hoppa's program took another step forward in 2011 as it became the first Western Division team to win the league's automatic bid, posting two shutouts in three wins en route to the SEC Tournament championship.

A second round NCAA Tournament appearance followed as the team tied the school record for wins in a season (15) and had the second-highest goal (50) and assist (61) totals in program history. It also capped the illustrious career of star Frierson, who left owning six school records and who also became just the fifth player in league history to be named First Team All-SEC all four years of her career. King also capped her career by being voted a SEC Co-Defensive Player of the Year, Auburn's first since 2006.

			Hoppa vs. Al	l Opponents			
Alabama	13-4-1	Florida Gulf Coast	1-0-0	Middle Tennessee	2-0-0	Stanford	0-1-0
Alabama A&M	1-0-0	Florida International	8-3-3	Milwaukee	1-0-0	Stetson	11-0-0
Arizona State	0-2-0	Florida State	2-8-0	Minnesota	1-0-0	Syracuse	0-1-0
Arkansas	13-3-2	Furman	3-0-0	Mississippi State	12-3-0	Tennessee	6-10-2
Auburn	3-0-0	Georgia	5-9-2	Missouri	1-2-1	Tennessee Tech	1-0-0
Barry	0-1-0	Georgia Southern	1-0-0	New Mexico	2-0-1	Texas	1-1-0
Belmont	1-0-0	Georgia State	1-0-0	Nicholls State	1-0-0	Texas A&M	1-4-0
Butler	0-1-0	George Washington	1-0-0	North Carolina	0-2-1	Texas State	1-0-0
BYU	0-1-0	Grambling State	1-0-0	North Carolina State	1-0-0	Texas Tech	3-1-0
California	0-2-0	Harvard	0-0-1	Northern Illinois	1-1-0	Troy	2-0-0
Cal State-Fullerton	1-1-0	Hawai'i	0-1-0	Oklahoma State	1-0-0	Tulsa	1-0-0
Campbell	6-0-0	High Point	1-0-0	Ole Miss	7-9-2	Utah State	1-0-0
Centenary	2-0-0	Houston	0-1-0	Oregon	0-1-0	Vanderbilt	7-2-4
Central Florida	1-0-1	Illinois	1-1-0	Pepperdine	0-2-0	Virginia	1-0-1
Chattanooga	1-0-0	Indiana	0-1-0	Pittsburgh	1-0-1	Wake Forest	0-1-0
Clemson	2-2-0	Jacksonville	2-0-0	Portland State	2-0-0	Washington	1-1-0
College of Charleston	5-2-0	Jacksonville State	2-1-0	Purdue	1-0-0	West Virginia	1-2-0
Colorado	0-0-1	Kansas	0-2-1	Rice	1-1-0	Western Carolina	1-0-0
Colorado College	0-1-0	Kennesaw State	2-0-0	Rhode Island	1-1-0	William & Mary	2-1-0
Connecticut	0-1-0	Kentucky	7-7-3	Saint Louis	1-0-0	Wisconsin	0-1-0
Cornell	1-0-0	Louisiana-Lafayette	1-0-0	Samford	8-2-1	UAB	5-1-0
Creighton	1-0-0	Long Beach State	0-1-0	San Diego State	0-1-0	UC-Irvine	1-2-0
Dartmouth	2-0-0	LSU	12-6-1	Southeast Missouri State	1-0-0	UNC Charlotte	2-1-0
Davidson	0-1-0	Lynn	0-0-1	South Alabama	4-0-1	UNC Greensboro	1-1-0
Dayton	1-2-1	Marquette	2-1-0	South Carolina	5-8-1	UNLV	2-0-0
Denver	1-0-0	Maryland	0-1-0	South Florida	0-1-0	UTEP	1-1-0
Duke	1-5-0	Massachusetts	1-1-1	Southern Cal	0-1-0	UW-Milwaukee	1-2-0
Evansville	1-0-0	Memphis	2-0-0	Southern Methodist		Wright State	1-0-0
Florida	6-15-0	Mercer	5 -0-1	Southern Mississippi	1-0-0		
Florida Atlantic	9-1-0	Miami	2-1-0	St. Mary's	1-0-0		

The 2010 season saw Auburn win a seventh SEC Western Division Championship, the most by any school in the West as no other school has won more than four.

Finishing the year 11-8-2, 5-4-2 SEC, the club advanced to the NCAA Tournament as an at-large selection for a school-record fifth straight time. Again the accolades poured in at the end of the season as Frierson (eight goals, 12 assists, 28 points) and King (four goals, two assists, 10 points) were each named First Team All-SEC and defensive stalwart Sammy Towne was voted to the second team.

Frierson and King were also on the TopDrawerSoccer.com Team of the Season while Frierson was one of 15 players named to the semifinal list for the prestigious Hermann Trophy, a first for an Auburn student-athlete.

The 2009 season was the fourth straight NCAA Tournament appearance as the team was selected as an at-large team for the dance. Riding the deft scoring touch of First Team All-SEC midfielder Frierson (five goals, 10 assists, 20 points) and Second Team All-SEC forward Rebecca Howell (eight goals, one assist, 17 points), the team racked up 109 points, the second straight season Auburn had tallied at least 100 points offensively.

With a high-octane offense pacing the team, the defense relied on the work of Second Team All-SEC defender Towne and SEC All-Freshman goalkeeper Amy Howard to limit its opponents to just 27 goals in 22 matches for a 1.16 goals against average.

After a run to the semifinals in the SEC Tournament for the first time since the 2005 team appeared in the finals, the team then traveled to Tallahassee, Fla., for the NCAA Tournament before bowing out to California in a 2-1 overtime loss, finishing the season 10-9-3, 6-5-0 SEC.

Hoppa guided Auburn to its sixth SEC West Title in the last eight seasons in 2008, earning the school's third consecutive NCAA Tournament bid, and its second hosting opportunity, going 12-9-2 on the year, which included an incredible 9-3-0 mark at home and a 7-3-1 mark in conference play.

Freshman midfielder Frierson and senior goalkeeper Allison Whitworth both had historic seasons in 2008 as Frierson was named to the All-SEC First Team and the SEC Freshman of the Year while Whitworth was also named to the All-SEC First Team, was the conference's Scholar-Athlete of the Year and was Auburn's first-ever WPS Draft pick.

Frierson led the team in goals (nine) and points (25) while Whitworth established school records for saves in a season (132) and a career (356) before the FC Gold Pride selected her in the eighth round of its draft in St. Louis, Mo.

The 2007 season produced Auburn's sixth NCAA Tournament trip with a 10-8-2 mark and a runnerup finish in the SEC West. Sophomore forward Caitlin King had one of the finest seasons in program history, collecting 13 assists and finishing the year with 23 points.

The 13 assists tied a school record while her 23 points ranked eighth all-time. Whitworth also continued to blossom under the watchful eye of Hoppa, tying the school record for saves (102) for a second consecutive season and finishing with a 1.16 goals against average, seventh-best at Auburn.

			Норр	a Year	-By-Year	
School	Year	W	L	T	Pct.	Notes
Central Florida	1993	8	7	1	.531	
Central Florida	1994	13	5	1	.711	TAAC Champions
Central Florida	1995	10	7	4	.571	TAAC Champions
Central Florida	1996	13	7	1	.643	TAAC Champions
Central Florida	1997	8	10	2	.450	TAAC Runner-up
Central Florida	1998	12	8	0	.600	NCAA Tournament, TAAC Champions
Auburn	1999	6	13	0	.315	
Auburn	2000	13	7	0	.650	
Auburn	2001	11	8	1	.575	NCAA Tournament, SEC West Co-Champs
Auburn	2002	15	5	2	.795	NCAA Second Round, SEC Champions
Auburn	2003	14	4	3	.738	NCAA Second Round, SEC West Champs
Auburn	2004	15	4	2	.762	NCAA Second Round, SEC West Champs
Auburn	2005	8	12	1	.405	SEC Tournament Runner-up
Auburn	2006	11	6	3	.625	NCAA First Round, SEC West Champs
Auburn	2007	10	8	2	.550	NCAA First Round
Auburn	2008	12	9	2	.565	NCAA Second Round, SEC West Champs
Auburn	2009	10	8	3	.548	NCAA Tournament
Auburn	2010	11	8	2	.571	NCAA Tournament, SEC West Champs
Auburn	2011	15	7	2	.667	NCAA Second Round, SEC Tourn. Champs
Auburn	2012	13	11	1	.540	NCAA Second Round, SEC Tourn. Champs
Auburn	2013	8	9	4	.400	
Auburn	2014	12	7	3	.545	NCAA Second Round
Career	22 years	248	171	40	.540	

Hoppa moved into elite company in the sport of women's soccer when she won her 150th career match on September 3, 2006, against William & Mary in a year in which the Tigers reclaimed what had been theirs for four straight seasons but eluded them in 2005 - the SEC Western Division Title and a trip to the NCAA Tournament. Keyed by a defense that allowed just 14 regular-season goals, the Tigers marched onto yet another SEC West title - the fifth under Hoppa.

Leading the backline was SEC Defensive Player of the Year Ronda Brooks (the first from an SEC West school) while Whitworth played the entire season between the pipes, following in the footsteps of Hoppa as a tenacious goalkeeper and leader on the field.

Despite battling injuries to key players throughout the course of the 2005 season, Hoppa guided the Tigers to within one win of their fifth consecutive trip to the NCAA Tournament and Auburn's first SEC Tournament title.

Auburn knocked off third-seeded Florida and seventh-seeded Kentucky in the first two rounds of the conference tournament before losing a heart-breaker to top-seeded Tennessee, 1-0.

At the conclusion of the tournament, Hoppa's players had picked up the Tournament MVP award (Brooks) and three more all-tournament selections (Ashley Eason, Jada Stewart, Kristin Stewart) to go along with the regular-season selections of Brooks to the All-SEC First Team, Eason to the second team and Jenn Johnson to the all-freshman team.

In 2004, Hoppa led the Tigers to its only undefeated season in SEC play with an Auburn-best 9-0-2 record, the team's fourth-consecutive SEC West title and fourth consecutive NCAA Tournament.

The team advanced to the second round of the NCAA Tournament for the third consecutive season, hosting the first and second rounds for the first time in school history at the Auburn Soccer Complex.

At the conclusion of the season, the Tigers found themselves ranked 19th in the NSCAA/adidas National Rankings and 13th in the final Soccer Buzz poll, the highest final ranking in school history.

Finishing out their senior seasons in 2004, Chrissy Culver, Megan Rivera, Sarah Steinmann and Jenn Walters each earned All-SEC honors and Rivera became the Tigers' first four-time All-American, owning every Auburn goalkeeper record and three SEC records at the conclusion of her career.

Hoppa led the Tigers to their first Southeastern Championship title in 2002, three seasons after the team finished at the bottom of the conference standings. For her efforts in leading the team to a school record 15-5-2 mark in 2002, she was named as the SEC Coach of the Year.

Hoppa helped lead her team to the second round of the NCAA Tournament two years in a row, which is also a feat never reached by an Auburn team. Early in the 2002 season, Hoppa achieved the 100th win of her career in a 4-0 win over South Alabama on Sept. 15.

In 2003, Auburn finished 14-4-3 on the year including a second round appearance in the NCAA Tournament and ended the season with a No. 16 ranking. The ranking marked the first time Auburn was ranked at the conclusion of the season.

Hoppa kept busy away from Auburn as well in the summer of 2002. The head coaching veteran was named the United States National Team's Youth Goalkeeper Coordinator where her duties took her around the globe during the summer. Hoppa was a coach for the U19 National team in the inaugural FIFA Women's U19 World Championships helping lead the team, and 2004 Auburn senior Megan Rivera, to the World Championship title over host team Canada.

Hoppa led the Tigers to a 11-8-1 record in 2001, including an appearance in the championship match of the Southeastern Conference Tournament. Among the 11 victories were upsets over No. 6 Virginia, No. 16 Tennessee and No. 19 Georgia. The Tigers also received their first-ever national ranking, reaching No. 19 at one point in the season.

In 2000, her second season at Auburn, Hoppa led the Tigers to a then school record 13-7-0 record with 11 newcomers, a solid group of returners and only two seniors. In 2000 Hoppa became just the 12th person to be inducted into the University of Central Florida Athletic Hall of Fame for her accomplishments as both an All-America goalkeeper and an academic All-American.

Her off-season accomplishments did not end there either. Hoppa was then asked to join the Under 18 United States National Team in Bulgaria for the Albena Cup, a full national team tournament. She accepted the invitation and served as an assistant and goalkeeper coach for the U.S. Team that lost on penalty kicks in the championship game.

Hoppa also added assistant regional coach to her resume in 2000. She led the U16 Regional Team to



an undefeated mark on a tour of Germany, Holland, Belgium and France in April and then traveled to Rhode Island, as an assistant coach for the U16 and U18 National team at the U.S. Soccer Festival. She then served as an assistant coach at the National Camp in California for U17 and U18 teams.

Prior to her coming to Auburn, Hoppa served as UCF's head coach from 1993-1998 and spent 1991 to 1993 as an assistant coach for the Golden Knights. All told, Hoppa spent a total of 12 years at UCF as a student-athlete, assistant coach and head coach.

She led the program to two NCAA tournament appearances as a player, including a trip to the Final Four in 1987, five Trans America Athletic Conference titles and a trip to the 1998 NCAA Tournament as a coach.

Hoppa posted a 64-44-9 record at UCF, winning five TAAC titles including four in a row from 1993-96. In her final season at UCF, Hoppa guided the squad to a 12-8 mark and a perfect 4-0 in the Trans America Athletic Conference en route to the school's first NCAA Tournament berth since 1991. For her efforts, Richter (Hoppa) was named TAAC Coach of the Year.

Hoppa has also been very involved in the Olympic Development Program and various youth soccer programs in the United States. Prior to her appointment as the Region III head coach in February 2009, she spent two years as the assistant coach in the same Region.

In August of 2007, Hoppa took seven Alabama ODP players to Denmark to play in the Dana Cup in Hjorring, Denmark, with the Fortuna Club as she has been coaching the Alabama ODP team for the 1990 birth year for the past two seasons and has had four players selected to the Regional Pool and two to the National Pool.

In addition to her duties during the summer of 2002, she has spent time with the USYSA National teams, including preparing youth goalkeepers for international competition and assisting the team during the Adidas Cup in Orlando, Fla. From 1990 to 2001, Hoppa was also the head goalkeeper coach and regional staff coach for the USYS Region II ODP team.

A holder of a United States Soccer Federation (USSF) "A" coaching license, she served on the coaching staff of the Florida Youth Soccer Association from 1990 to 1999. In 1997 she was the head coach of the Florida Women's State Select team that won the Southern Regional.

Prior to becoming the head coach at Central Florida, Hoppa was an assistant for the Golden Knights for two seasons, 1991-93, and also served as an assistant for the nearby Lake Brantley High School boy's team during that same time.

Hoppa also served as an assistant for the girl's team at Lyman High School in Longwood, Fla., for two years (1989-91). The Lyman team won the state championship in Hoppa's second year.

Hoppa's success at Central Florida wasn't limited to the sidelines, however. She made a name for herself as a one of the greatest goalkeepers in UCF and NCAA history.

A three year starter from 1987-90, Hoppa allowed just 30 goals (0.594) in 48 career games in assisting her squads to a 43-13-7 record during her tenure. During her four years, Central Florida made two NCAA appearances, advancing to the Final Four in 1987 and the quarterfinals in 1988. Her 30 goals allowed, 0.594 goals against average, and 30.5 shutouts are still UCF career records.

As a senior, Hoppa was named the 1990 Adidas/ISAA Goalkeeper of the Year, the NCAA Goalkeeper of the Year and was a finalist for the Hermann Award. She helped UCF to a 9-4-3 record, including a 2-2 tie with national power North Carolina.

As a junior, she was named to the 1989 Soccer America MVP Team after leading Central Florida to a 11-1-2 record. In 14 games, her team posted 11 shutouts and allowed just four goals all season.

An excellent student as well, Hoppa graduated Magna Cum Laude with a degree in psychology, a 3.7 grade point average, and was a finalist as a senior for the prestigious Honda Award. She was also recognized as an Adidas/ISAA Scholar-Athlete during her junior and senior years.

During her collegiate career Hoppa was inducted into several national honor societies including Golden Key, Omicron Delta Kappa, Phi Kappa Phi and Psi Chi. She also served on the 1991 College Student-Athlete Project: Women and Athletics Sub-Committee.

A three-sport standout at Naperville Central High School in Naperville, Ill., Hoppa earned All-America soccer honors and was a member of the National Youth Team in 1986. The Naperville native was also a member of the United States Olympic Festival's North squad in both 1987 and 1990. Along with her soccer success, Hoppa also competed on the softball and basketball squads.

In 1997 Hoppa returned to the field as a player, as a member of the Tampa Bay Extreme, a member of the United Systems of Independent Soccer Leagues (USISL) "W League."

For two seasons, Hoppa was the starting goalkeeper for the Extreme. Hoppa is a member of the National Soccer Coaches Association of America and served as a volunteer club coach with the Seminole Soccer Club for five years (1989-93). She was a member of the NCAA Regional Advisory Committee (1995-97) and also served on the NSCAA Division I Women's Soccer Southeast Ratings Board (1996-98).

Hoppa (formerly Richter) married Scott Hoppa on Dec. 14, 2002. The couple resides in Opelika, Ala., have a daughter, Bailey (4).



2

SEC Championships

248

Wins

13

NCAA Tournament Appearances



BEN MADSEN ASSISTANT COACH

4th Season
Lincoln Memorial University ('03)

Ben Madsen was named assistant coach on Feb. 29, 2012. Madsen joined Auburn from Iowa State where he was an assistant coach for four years and served as the Cyclones' head assistant since 2009.

In 2014, Madsen guided Alyse Scott, who started in the net for all 22 matches of Auburn's season, tallying 76 saves and only allowing 22 goals for a 0.96 goals against average. That GAA was the fourth-best average in the conference. Scott also garnered 10 shutouts in 2014, tying for the most in the SEC last season.

Working with defenders and goalkeepers, Madsen helped the Tigers post the most saves in the Southeastern Conference in 2013 with 135 and register the third-best saves percentage at 82.4.

Madsen was the recruiting coordinator and goalkeepers coach at lowa State and helped bring a recruiting class that increased the program's win total for three straight seasons from 2009-11. In 2011 the ISU club tied the program record for shutouts in a season with nine and he coached goalkeeper Maddie Jobe to two Big XII Player of the Week awards. On the recruiting trail his 2010 freshman class accounted for 92 percent of the team's points and scored every goal in Big XII conference play.

Prior to ISU Madsen was an assistant at the University of South Alabama from 2004-08. During his stay in Mobile the team made four Sunbelt Conference tournament appearances and finished as the conference runner-up in 2005. He also coached the 2004 First Team All-Sunbelt goalkeeper.

Madsen started his coaching career with the Lincoln College men's team from 2002-03 before moving on to Alabama-Huntsville from 2003-04. At Lincoln he trained the 2002 Collegiate Conference of Central Illinois First Team All-Conference goalkeeper while at UAH he recruited the 2004 Gulf South Conference Freshman of the Year.

Madsen has been very active in youth soccer acting as a Region II and Region III goalkeeper coach, a U14 girls head coach and an ODP assistant and co-head coach.

Madsen earned his bachelor's degree in physical education from Lincoln Memorial University in 2003, where he also played from 1998-01. He has a NSCAA Advanced

National Diploma and a NSCAA National Goalkeeper Diploma.

Madsen and his wife, Ann, have a daughter, Margaret Kate (Maggie).





JAMES ARMSTRONG ASSISTANT COACH

3rd Season
University of Edinburg ('00)

James Armstrong joined the Auburn program as an assistant coach on March 13, 2013. Armstrong comes from the Lonestar Soccer Club in Austin, Texas.

Armstrong works primarily with Auburn's midfielders and forwards. Since his arrival, Auburn has seen quite the influx of offensive output. In 2014, the Tigers scored 36 goals from 12 different players. Nine of those players had multi-goal seasons with departing senior Tori Ball leading the way with five goals. The 36 goals was tied for the sixth-best total in the conference.

Combined in 2013 and 2014, Auburn has scored 63 times, joined with 213 points. The 36 goals and 118 points were the most for Auburn since the 2011 season.

He had been at Lonestar SC since its inception in 2004, progressing through the ranks and coaching at all levels of play. At Lonestar SC he was the Girls Junior Academy Director of Coaching for three years, the Girls DI Director of Coaching for three years and most recently the ECNL Head Coach and Premier League Girls Director of Coaching.

In 2012, Armstrong was the assistant coach for Concor-

dia University Texas Tornados. He has also been a ODP Region III coach for girls ages 14-18.

Prior to working with the Lonestar SC and ODP, Armstrong was also a staff member for the United States Women's National Team. He worked with the U-19 U.S. Women's World Cup team that won the championship in 2002, where Hoppa was also an assistant coach, as well as the senior national team which placed third at the 2003 Women's World Cup.

A native of Yorkshire, England, Armstrong earned a bachelor's degree in history and politics from the University of Edinburgh in 2000 and a master's in the same disciplines in 2001. He has a USSF A License and a National Youth License.







DEFENDER

KALA FAULKNER SENIOR ALPHARETTA, GA. MILTON HIGH UFA 94 ELITE

NSCAA Second Team All-South Region (2014)

NSCAA Third Team Scholar All-American (2014)

SEC Defensive Player of the Week Preseason SEC Watch List (2014) All-SEC First Team (2013) All-SEC Second Team (2012, 2014) SEC All-Freshman Team (2012) SEC Fall Academic Honor Roll (2014)

JUNIOR SEASON (2014): Played and started all 22 games for the Tigers as the center back...Played every minute of every match, totaling 2,067 minutes, marking the second tie in her career that she has totaled over 2,000 min-

utes in a season...Now has over 6,000 minutes played in an Auburn uniform, which is now among the top-ten for most minutes played in Auburn history... Finished the year with two assists and five shots, one on goal, but was part of a defense that put up 10 shutouts, which is the second-most in a single season by any Auburn team...Was named to the NSCAA All-South Region Second Team, her second all-region selection of her career...Also named an NSCAA Third Team Scholar All-American, joining four other Tigers (Allison Whitworth, Julie King, Katy Frierson, Amy Howard) to ever earn the distinction in school history...Named All-SEC for the third-straight year, making the conference's second team for the second time in her career...Assists came in 2-2 tie vs. Ole Miss and in 2-1 loss vs. Kentucky (11/5) in quarterfinals of SEC Tournament...Had a season-high two shots in same game vs. Kentucky... Also had one shot on goal vs. Alabama (10/26) in 1-0 overtime victory over the Tide, Auburn's third-straight over its instate rival...Named to SEC Fall Academic Honor Roll.

SOPHOMORE SEASON (2013): Started all 21 games at the defender position... Tallying over 1,900 minutes...Named All-SEC First Teamer...Scored one goal with four assists in the season, good for six points, the fifth-most on the team... Her four assists tied for the second-most on the squad, only two behind teammate Haley Gerken...Nine shots total in the season, four on goal (.444)...Her lone goal of the year came vs. Arkansas (10/25) and was a game-winner in Auburn's 3-1 victory...Helped post eight shutouts in the year, three coming in the final eight games of the year (vs. Georgia, Alabama and LSU) in Auburn's run to the SEC Tournament...Totaled assists vs. College of Charleston (9/13), two vs. Southern Miss (9/22), a season-high, and one vs. Texas A&M (10/4)...Named to SEC Fall Academic Honor Roll.

FRESHMAN SEASON (2012): Started 25 games as an outside back ... 2,251 minutes led the team ... Finished with 12 shots, putting six on frame (.500 SOG%) ... Played every minute of the first 10 games before logging just 52 at No. 7 Texas A&M (9/23) ... Played all but 10 minutes in the final 14 ... Scored the game-winner in the 4-2, comeback win over South Carolina (9/28) and helped post a shutout of Ole Miss (9/30), which came into the match as the top-scoring



team in the league ... Moved from her outside back position to a center-back spot after senior defensive captain Mary Nicholson went down with an injury against Ole Miss ... Made a crucial save with the match scoreless ... Helped Auburn post back-to-back shutouts in its first two SEC Tournament matches.

NATIONAL TEAM: 2013 U.S. Soccer U-20 Training Camp Invitee...2011 U.S. Soccer Training Center Invitee.

ODP: 2011 Region III Team International Event (Barcelona, Spain) ... 2008 and 2010 ODP Region III Pool .. 2007-10 ODP State Pool ... 2010 ODP National Championship qualifier ... 2009 National Development Camp ... 2009 Region III Team International Event (Costa Rica) ... Selected to 2009

Super-Y National Select Camp ... 2008 Region III Team Thanksgiving Event.

CLUB: Played for Iggy Moleka and UFA 94 Elite ... Appeared in the State Cup Finals every year since U12 ... 2012 State Cup Champion ... 2011 Atlanta Cup Champion and 2009 finalist ... 2010 and 2011 USYS National League participant ... 2011 USYS Southern Regional semi-finalist, 2010 finalist and 2009 quarter-finalist ... 2011 Jefferson Cup semi-finalist ... 2009 Disney Showcase Finalist and 2010 semi-finalist ... 2009 and 2011 State Cup Champion, 2010 finalist ... 2009 and 2010 Region 3 Premier League East Champion ... 2009 Las Vegas College Showcase semi-finalist.


HIGH SCHOOL: Played for Philip Broome at Milton High School ... 2012 6A All-Re-

gion team ... 2012 class AAAAA state champions ... 2012 team defensive player of the year ... 2011 Region Champions ... Scored eight goals as a junior and was named team MVP ... 2011 6A All-Region Team ... Advanced to the second round of the 2011 state playoffs ... Advanced to the first round of the 2009 and 2010 state playoffs ... Scored five goals and was the team MVP in 2010.

PERSONAL: Kala Janelle Faulkner ... Daughter of Katrina Faulkner ... Major: Pre-Exercise Science ... Chose Auburn over Florida, South Carolina and Georgia, among others.

KALA	<u>FAU</u>	LKNE	ER (CAI	REE	RN	JMBE	RS			
Season	GP	Min.	G	Α	Pts	Shot	Shot%	SOG	SOG%	GW	PK-Att
2012	25	2251	1	0	2	12	.083	6	.500	1	0-0
2013	21	1932	1	4	6	9	.111	4	.444	1	0-0
2014	22	2067	0	2	2	5	.000	1	.200	0	0-0
TOTAL	68	6250	2	6	10	26	.077	11	.423	2	0-0





22 FORWARD LOGAN BEAL
SENIOR
PLANO, TEXAS
PLANO WEST
DALLAS TEXANS RED 94

JUNIOR SEASON (2014): Played in 21 matches, starting seven...Totaled 897 minutes, a new career-high for minutes in a season...Also set new career-highs in goals (3), points (6) shots (13) and shots on goal (8)...Started season-opener at Clemson (8/22) and scored the first goal of the season on a header from two great passes from Haley Gerken and Kristen Dodson in the 70th minute...Went on to score in the 3-0 win vs. Georgia Southern, helping Auburn claim the Auburn Soccer Classic championship...Scored final goal of season vs. Minnesota (9/7), part of a season-high two shot-on-goal game... Played 96 combined minutes in the NCAA Tournament coming off the bench in both matches at FGCU (11/15) and vs. Texas Tech (11/21).

SOPHOMORE SEASON (2013): Saw field time in 19 matches, all off the bench...

Scored her first collegiate goal in a 6-0 victory over Southern Miss (9/22), her only shot of the season.

FRESHMAN SEASON (2012): Came off the bench in 18 games ... Scored Auburn's final goal in the 4-1 win at Vanderbilt (10/19) off of an Ana Cate cross.

CLUB: Played for Sean Bubb and the Dallas Texans Red 94 ... 2011 and 2010 North Texas State Cup Champions and 2009 finalist ... 2007, 2008, 2009 and 2010 Region III Premier League Champions ... 2010 Region III Tournament semi-finalist ... 2010 Lake Highlands Girls Classic League Grand Champions ... 2009 USYS National Championship finalist ... 2009 USYS Region III Champions ... 2008 Gothia Cup Champions ... 2008 USYS Region III Championship semi-finalist ... 2008 Manchester United Premier Cup


Champions ... 2008 State Cup semifinalist ... 2007 Disney Junior Showcase Champions.

HIGH SCHOOL: Played for Carly Phillips at Plano West Senior High School ... Led team to a state championship in 2012 ... 2011 team captain and leading scorer ... Led team to district championship in 2010 and was First Team All-District ... 2009 Bi District 5A Championship and was named Second Team All-District ... National School of High School Scholars ... Student Congress.

PERSONAL: Daughter of Bert and Sonya Beal ... Major: Undeclared Sciences & Math ... Has a sister, Londyn ... Father played football at Texas A&M-Commerce ... Chose Auburn over Tennessee, Baylor, Southern Methodist and North Carolina-Greensboro.

LOGAI	LOGAN BEAL CAREER NUMBERS														
Season	GP	Min.	G	Α	Pts	Shot	Shot%	SOG	SOG%	GW	PK-Att				
2012	18	179	1	0	2	4	.250	3	.750	0	0-0				
2013	19	331	1	0	2	3	.333	2	.667	0	0-0				
2014	21	897	3	2	8	13	.231	8	.615	0	0-0				
TOTAL	58	1407	5	0	10	20	.250	13	.650	0	0-0				





SEC Fall Academic Honor Roll (2013, 2014)

JUNIOR SEASON (2014): Played 18 games, starting five at either the midfield or the back line...Played in 665 minutes, a new career-high with one goal on five shots, four being on goal (.800)...Goal came in seventh minute vs. Georgia Southern (8/31), part of a 3-0 Auburn victory for the Auburn Soccer Classic championship...Shots on goal also came vs. Milwaukee (9/14), Mississippi State (10/23) and in the NCAA Tournament Second Round vs. Texas Tech (11/21)... Named to SEC Fall Academic Honor Roll.

SOPHOMORE SEASON (2013): Started 10 of 19 matches during her sophomore campaign, totaling over 600 minutes... Logged one goal during the year coming against Mercer (9/6) in a 2-0 victory, her first collegiate goal...Totaled four shots, one vs. Mercer, two vs. College of Charleston (9/13) and one vs. Long Beach State (9/15)...Only one shot on goal, being the lone netter vs. Mercer...Named to SEC Fall Academic Honor Roll.

MIDFIELDER/ FORWARD

SOPHIE SIMANTEL SENIOR ORANGE BEACH, ALA. **GULF SHORES** MOBILE SOCCER CLUB

FRESHMAN SEASON (2012): Starting outside back in 10 matches ... Came off the bench for an injured Mary Nicholson and played 61 minutes in the 1-0 shutout of Ole Miss, the top-scoring team in the SEC.

ODP: 2009 and 2010 Alabama State Team ... 2009 and 2010 Region III Camp.

CLUB: Played for Tom Bierster and Mobile Soccer Club ... Four-time team captain ... Has led the team in scoring in each of the past four seasons ... 2008 and 2011 Atlanta Cup Champions ... 2011 Red Star Challenge Champions ... 2011 Germantown Invitational ... ECNL Winter Showcase ... 2010 Orange Classic Champions ... 2008 and 2009 State Cup finalist and 2010 semi-finalist ... 2009 Orange Classic ... 2007 Governor's Cup Champions ... 2008 Gulf Coast Fall Classic finalists ... 2008 Top Gun Invitational finalists.


Thompson at Gulf Shores High School ... Three-time team captain and has been starting since the seventh grade ... Has led the team in goals scored in each of the last three seasons ... Had 37 goals and 26 assists as a junior, 25 goals and 32 assists as a sophomore and 32 goals and 23 assists as a freshman ... 2009, 2010 and 2011 First Team All-Region and All-County ... 2010 and 2011 GSHS Offensive Player of the Year ... Chosen for the 2009, 2010 and 2011 Battle of the Bay ... 2011 All-Star Game South MVP, scoring the lone goal against the North ... Also played varsity basketball as a freshman ... President's Award for Educational Excellence ... A-Honor Roll ... 2011 Wendy's Heisman Award State Finalist.

PERSONAL: Daughter of Randy and Lisa Simantel ... Major: Elementary Education ... Has two siblings, Ethan Simantel and Afton Watkins ... Chose Auburn over Tennessee, Mississippi State and South Alabama.

HIGH SCHOOL: Played for Jason

SOPHI	SOPHIE SIMANTEL CAREER NUMBERS														
Season	GP	Min.	G	Α	Pts	Shot	Shot%	SOG	SOG%	GW	PK-Att				
2012	16	625	0	0	0	1	.000	0	.000	0	0-0				
2013	19	619	1	0	2	4	.250	1	.250	0	0-0				
2014	18	665	1	0	2	5	.200	4	.800	1	0-0				
TOTAL	53	1909	2	0	4	10	.200	5	.500	1	0-0				





SEC Fall Academic Honor Roll (2013, 2014)

JUNIOR SEASON (2014): Started all 22 games and logged 2,040 minutes on the pitch for the Tigers...Scored two goals with five assists, nine points on 19 shots, nine being on goal...Her two goals set a new career high for goals in a season... First goal came as a game-winner at Arkansas (10/19), a double-overtime volley that got behind the keeper and gave AU the 2-1 win...The goal was her first career game-winner...Followed that up with another big goal in the NCAA Tournament First Round at FGCU (11/15), the only goal in the game that helped Auburn reach the NCAA Tournament Second Round for the sixth time in school history...Opened the season with one assist in each of the first five games at Clemson (8/22), at Furman (8/24), vs. UC Irvine (8/29), vs. Georgia Southern (8/31) and vs. Memphis (9/5)...

33
MIDFIELDER/
DEFENDER

HALEY GERKEN
SENIOR
BIRMINGHAM, ALA.
OAK MOUNTAIN
BUSA 94 ECNL

Tied a season-high two shots on goal at Clemson and vs. Kentucky (11/5) in the SEC Tournament quarterfinals...Named to SEC Fall Academic Honor Roll for second consecutive season.

SOPHOMORE SEASON (2013): Started all 21 games, logging over 1,800 minutes and scored one goal vs. Southern Miss (9/22), her first collegiate goal...Led the team with six assists, good for eight total points...Also had 10 shots on goal, one of five Auburn players to have 10 or more shots on goal during the season...Tied a game-high two assists twice during the season, vs. Troy (9/8) and Vanderbilt (10/27)...Named to SEC Fall Academic Honor Roll.

FRESHMAN SEASON (2012): Came off the bench to play in the midfield in 14 matches ... Finished with an assist and six shots ... Had the first assist on Mary Coffed's game-winner against Georgia State (8/17).

NATIONAL TEAM: Invited to National Team Training Sessions (Atlanta, Ga.).

ODP: 2009 State Team ... 2009 Region III Camp ... 2009 Region III Pool Games.

CLUB: Played for Jason Lockhart and Monica Brown at BUSA 94 ECNL ...
Team captain ... Four-time Alabama State Champions ... Scored five goals in 2011 as a center-back ... 2008 Memphis Invitational Champions ... 2007 Disney Soccer Showcase semi-finalist ... 2007 Emerald Coast Cup Champions ... 2006 and 2007 Crossroads of Mississippi Champions ... 2007 Lightning Challenge Champions ... 2004-07 Liberty Cup Champions ... 2007 TNFC May Madness Champions ... 2006 CESA Invitational Finalist ... 2005 Silverback



Classic Champions ... 2005 Brentwood Invitational Finalist.

HIGH SCHOOL: Played for Johnny Markey and Pete Dakis at Oak Mountain High School ... Scored 25 goals and 26 assists as a senior ... Shelby and Jefferson County Player of the Year ... All-state and all-metro selection ... Helped guide Oak Mountain to its first state title in 2012 ... Two-time team captain ... Scored 11 goals and had eight assists as a junior ... 2011 North-South All-Star Game (MVP) ... Lakeshore Shootout finalist and All-Tournament Team selection ... 2011 Birmingham All-Metro honorable mention ... 2011 State Quarter-finalist ... 2008-12 A Honor Roll ... 2012 Wendy's High School Heisman winner ... 200912 National Honor Society Member ... 2010-12 Spanish Honor Society ... 2009 Good Citizenship Award ... Also played JV Basketball and was named to the 2009 All-Metro Team.

PERSONAL: Daughter of Mark and Kat Gerken ... Major: Exercise Science ... Has a sister, Shelbie ... Chose Auburn over Clemson, Missouri and UAB, among others.

•															
HALEY	HALEY GERKEN CAREER NUMBERS														
Season	GP	Min.	G	Α	Pts	Shot	Shot%	SOG	SOG%	GW	PK-Att				
2012	14	184	0	1	1	6	.000	5	.833	0	0-0				
2013	21	1866	1	6	8	29	.034	10	.345	0	0-0				
2014	22	2040	2	5	9	19	.105	9	.474	2	0-1				
TOTAL	57	4090	3	12	18	54	.056	24	.444	2	<u>0-1</u>				





SEC Academic Honor Roll (2014) SEC First Year Honor Roll (2013)

sophomore season (2014): Played in 21 matches and started 12, totaling over 1,300 minutes on the field...

Managed three assists for her first collegiate points of her Auburn career...

Also notched one shot on goal, coming against Missouri (10/10) in a 3-2 victory...

Her first career assist came in the third game of the year vs. Georgia Southern (8/31)...Also had assists vs. Missouri (10/10) and at Arkansas (10/19), both in victories for Auburn...Named to SEC Academic Honor Roll.

FRESHMAN SEASON (2013):

Started all 21 matches on the defensive live...Totaled 1,738 minutes on the field, playing a full 90 minutes or more 14 times..

3
DEFENDER

KIANA CLARKE JUNIOR DAVIE, FLA. AMERICAN HERITAGE WEST PINK STRIKERS

Had one shot on the year, coming at Samford (8/30)...Part of a defense that totaled eight shutouts during the season.

ODP: Region III ODP in 2010 and 2011 ... 2010 and 2011 Thanksgiving Interregional Event ... Florida ODP in 2009 ... 2009 Super Y ODP Select Team.


CLUB: Played for Rohan Shakes and the West Pine Strikers ... Team captain ... 2013 Disney Showcase Semi-finalist ... 2012 Disney Showcase Champions ... 2011 Atlanta Final Four Showcase Champions ... 2010 Orange Classic Finalist.

HIGH SCHOOL: Played for Cindy Marcial at American Heritage School Plantation ... Team MVP in 2011 and 2012 ... Two-time team captain ... Led the team to the finals in 2012 and won the state championship in 2010 ... First Team All-County as a sophomore and junior ... All-County honorable mention as a freshman ... 2010 Top Newcomer Award ... Spanish Honor Society.

PERSONAL: Daughter of Maurice and Diane Clarke ... Has two brothers, Christopher (22) and Jamal (14) ... Father played soccer at SUNY - Farmingdale.... Majoring in Pre-Business.

	KIANA	CL	ARKE	[C	ARE	EER	NUN	IBERS	3			
	Season	GP	Min.	G	Α	Pts	Shot	Shot%	SOG	SOG%	GW	PK-Att
	2013	21	1738	0	0	0	1	.000	0	.000	0	0-0
•••	2014	21	1307	0	3	3	1	.000	1	1.000	0	0-0
	TOTAL	42	3045	0	3	3	2	.000	1	.500	0	0-0





SEC Fall Academic Honor Roll (2014) SEC First-Year Academic Honor Roll (2013)

SOPHOMORE SEASON (2014): Started 17 of 18 games, totaling 1,381 minutes... Tallied one assist on the year, her third of her career... Assist came in 2-1 loss vs. Samford (9/12)...Finished year with five shots, one each at Furman (8/24), at Vanderbilt (9/26), vs. Tennessee (10/5) at LSU (10/30) and in the NCAA Tournament Second Round vs. Texas Tech (11/21)...Three of her five shots came on goal for a .600 shot on goal percentage, third-highest on the team with five shots or more...Took 15 corners throughout the season, fourth-most on the Auburn squad...Logged a full 90 minutes in each of Auburn's three postseason matches...Named to SEC Fall Academic Honor Roll.

FRESHMAN SEASON (2013): Started all 21 games at the midfield-forward

12
FORWARD/
MIDFIELDER

SAMANTHA SOLARU

JUNIOR

IRVINE, CALIF.

NORTHWOOD

SLAMMERS FC

position, logging over 1,600 minutes of play...Had no goals, but tallied two assists for two points...First collegiate assist came vs. No. 22 South Carolina (9/27), leading to a Casie Ramsier goal... Second assist came in a 3-1 victory over Arkansas (10/25), which led to a header by Kala Faulkner...Logged 22 total shots, eight coming on goal (.364)...Played in both Auburn's matches in the SEC Tournament, notching one shot vs. Texas A&M (11/6)...Named to SEC First-Year Academic Honor Roll.

Topdrawersoccer ranked in the 2013 National Top 100 and No. 15 in the region

CLUB: Plays for Walid Khoury and Slammers FC ... 2012 ECNL National Champions ... 2011 state and regional champions ... 2011 National Finalists ... 2011 ECNL semi-finalist ... 2010 Coast Soccer League Champions.

HIGH SCHOOL: Plays for Chris Woolley at Northwood High School ... Has scored 32 goals to go along with 22 assists through three-plus seasons ... Has started every game of her high school career ... Currently has nine goals and nine assists on the season ... Team captain ... 2011 and 2012 Offensive Player of the Year ... 2012 First Team All-League and MVP (Pacific Coast League) ... Scored 15 goals and had eight assists as a junior ... 2011 Second Team All-League(Pacific Coast League) ... Scored six goals and had four assists as a sophomore ... Scored two goals and had one assist as a freshman ... 2010 Rookie of the Year ... 2012 Charter Oak Award recipient ... Three-time Principal's Honor Roll ... Also ran track ... School record holder in the 400m.

PERSONAL: Daughter of Ade and Kelly Solaru ... Has a sister, Danielle...Majors in Molecular Biology, Pre-Med.

SAMA	<u>NTH</u>	A SO	LA	RU	CAF	REEF	R NUM	IBEF	<u>RS</u>		
Season	GP	Min.	G	Α	Pts	Shot	Shot%	SOG	SOG%	GW	PK-Att
2013	21	1653	0	2	2	22	.000	8	.364	0	0-0
2014	18	1381	0	1	1	5	.000	3	.600	0	0-0
TOTAL	39	3034	0	3	3	27	.000	11	.407	0	0-0





ALYSE SCOTT RS-JUNIOR MARIETTA, GA. GOALKEEPER THE WALKER SCHOOL NASA G 12 ELITE II

SEC Fall Academic Honor Roll (2013, 2014) SEC Co-Defensive Player of the Week (Nov. 3, 2014)

SOPHOMORE SEASON (2014): Started and played every minute of every game in 2014, 22 games with 2,067 minutes played in goal, second-highest in the SEC...Only allowed 22 goals with 76 saves, good for a .776 save percentage...22 goals was good for a 0.96 goals against average, fourth-lowest in the conference...Her 12 wins was the fifth-most by an Auburn goalkeeper in one season and gives her 15 for her career...Her 15 wins puts her fourth alltime on Auburn's career wins list...10 of her 12 wins were of the shutout variety, second on the Auburn single-season chart, just off the record set by Megan Rivera in 2003 and tied for the most in the SEC in 2014...Her 76 saves was the eighth-highest total by an Auburn player in a single-season and leaves her with

97 career saves, needing just three more to be fifth Auburn goalkeeper ever with 100 saves or more in a career...Against Vanderbilt (9/26), Scott helped Auburn to its first conference point of 2014, battling to a 0-0 tie and putting up 10 saves, the second-most in a single-game by an SEC goalkeeper in 2014...Named SEC Co-Defensive Player of the Week after the 2-0 win at LSU (10/30) to close out the regular-season on a four-match win streak...During that four-match win streak, Scott only allowed one goal at Arkansas (10/19), before posting shutouts vs. Mississippi State (10/23), Alabama (10/26) and at LSU...The win over Alabama helped Auburn to its third-straight over the Tide and secondstraight shutout over its rival...Named to SEC Fall Academic Honor Roll.

REDSHIRT FRESHMAN SEASON


(2013): Started eight of her 10 games played, logging 692 minutes...Allowed

only nine goals for a 1.17 goal against average, lowest on the team...Saved 21 shots (.700) and compiled a 3-5-1 record with three shutouts...Shutouts came vs. Mercer (9/6), Troy (9/8) and College of Charleston (9/13)...First collegiate complete game came in a 2-0 victory over Mercer...In that game, she notched two saves in the full 90 minutes of play... Tallied a season-high seven saves vs. Kentucky (9/20) in the 1-0 loss of the SEC opener...Named to SEC Fall Academic Honor Roll.

FRESHMAN SEASON (2012): Redshirted for her first year on campus with the Tigers.

NATIONAL TEAM: Invited to National Team Training Sessions (Atlanta, Ga.).

ODP: Georgia State Team 2008-10 ... 2008-11 Region III Team ... 2011 Region III Team trip to San Jose and Costa Rica





... 2010 Region III Champions ... 2010 Region III Team that went to Portugal ... 2010 Inter-Regional Thanksgiving Event ... 2009 Inter-Regional Camp (Pomona, Calif.).

CLUB: Played for Dave Smith and NASA G12 Elite II ... 2012 State Cup finalists ... 2012 Regionals semi-finalist ... 2011 Golden Gloved Award at Regionals ... Best Player Award in Germany ... 2011 Region 3 Premier League Champions, 2008 finalist and 2010 semi-finalist ... 2011 National Championship semi-finalist ... 2010 Disney College Showcase

Champions ... 2010 National League Champions ... 2010 Georgia State Cup finalist ... 2010 Regional Champions.

HIGH SCHOOL: Played for Brad Brown at The Walker School ... 2012 state sweet sixteen ... 2012 Second Team All-County ... Two-time captain of the varsity ... Posted six shutouts as a junior ... Allowed seven goals all season ... Team MVP ... 2009, 2010 and 2011 All-County Second Team ... 2011 Elite Eight in the state tournament ... Posted 14 shutouts as a sophomore, allowing three goals all season as team went 20-4 and won the

state championship ... Posted 13 shutouts as a freshman, allowing just five goals as team went 18-3 and won the state championship ... Wendy's High School Heisman winner ... Silver medal in Honors German VI ... Headmasters List.

PERSONAL: Daughter of Candice and Dana Scott...Has two siblings, Lindsey (27) and Stuart (22) ... Chose Auburn over Florida State, Florida, South Carolina and Georgia...Majoring in Global Studies.

ALYSI	E SC	COTT CA	REE	R NUM	BERS		
Season	GP	Min.	GA	GAAvg	Saves	Save%	W L T Sho
2012			REDS	SHIRT SEA	SON		
2013	10	692:48	9	1.17	21	.700	3 5 1 3.1
2014	22	2067:50	22	0.96	76	.776	12 7 3 10
TOTAL	32	2760:38	31	1.01	97	.758	15 12 4 13.1





23
MIDFIELDER

BROOKE RAMSIER

JUNIOR

DALLAS, TEXAS

PLANO WEST

SOLAR CHELSEA '95

SEC Fall Academic Honor Roll (2014)

SOPHOMORE SEASON (2014): Started 22 matches and logged 1,965 minutes at either the midfield or forward position... Finished the year with four goals and two assists for 10 points, one of five Auburn players with 10 or more points... All offensive numbers were higher than freshman year...Goals came against Minnesota (9/7), South Carolina (9/21), Missouri (10/10) and at Texas A&M (10/17)...The three goals vs. SEC teams tied for the team lead in 2014...Her goal against South Carolina came in the 89th minute to tie the match at one and send it to overtime...Finished with a new career-high four points vs. Minnesota, along with the goal had two assists in the 3-1 victory over the Gophers...Her 10 shots on goal on 26 shots good for a .385 shot on goal percentage...Named to SEC Fall Academic Honor Roll.

FRESHMAN SEASON (2013): Played in all 22 matches during her freshman

season, starting 11 and logging over 1,200 minutes...Scored one goal vs. the College of Charleston (9/13)...Also tallied one assist vs. Southern Miss (9/22) for three points in her freshman campaign... Finished the year with 22 shots, 10 of which were on goal (.455).

NATIONAL TEAM: 2012 U18 Women's National Team Training Camp.

ODP: 2007-2012 ... North Texas `94 State Team ... Region III `94 Pool ... 2007-10 Region III Camp.

CLUB: Played for Chris Gangi and Solar Chelsea `95 ... Team captain 2006-13 ... 2012 ECNL All-Event Team (San Antonio) ... 2012 iD2 Portland ECNL The Chance ... 2011 ECNL Division B Champions ... 2010 Disney Showcase Champions (Predator Division).

HIGH SCHOOL: Played for Carley Phillips at Plano West Senior High School ... 2012-13 team captain ... 2012 and 2013

Texas 5A State Champions ... 2012 and 2013 Texas 5A State Championship MVP ... 2012 Texas 5A District Utility Player of the Year ... 2010 and 2012 First Team All-District ... 2012 First Team 5A Region 1 ... 2011 Second Team 5A All-State ... Won the Team 100 Percent Award as a sophomore and junior ... 2012 State Champions ... 2010 Region finalist ... 2008-12 National Honor Society ... 2012 AP Scholar Award ... National Junior Honor Society Vice President ... 2010 Freshman Academic Achievement ... Also ran cross country ... 2010 and 2011 cross country district champions.

PERSONAL: Daughter of Patrick and Joy Ramsier ... Has three sisters: Alexa, Jordan and Casie ... Casie is also a sophomore on the Auburn soccer team ... Sister, Alexa, was on the cross country/track team at the Air Force Academy ... Sister, Jordan, played soccer at Nevada... Majoring in Integrative Biology, Pre-PA.

BROO	KE F	RAMS	IEF	R CA	ARE	ER N	<u>IUMB</u>	ERS			
Season	GP	Min.	G	Α	Pts	Shot	Shot%	SOG	SOG%	GW	PK-Att
2013	21	1223	1	1	3	22	.045	10	.455	0	0-0
2014	22	1965	4	2	10	26	.154	10	.385	2	1-1
TOTAL	43	3188	5	3	13	48	.104	20	.417	2	1-1





All-SEC Second Team (2014) Capital One Academic All-District (2014) Preseason SEC Watch List (2014) All-SEC Freshman Team (2013)

SOPHOMORE SEASON (2014):

Followed up her stellar freshman campaign with an equally strong sophomore season, starting all 22 matches with 2,042 minutes...Scored four goals, tied for the second-highest total on the team...Also had five assists to total 13 points, both numbers were the second-highest on the Tiger team... Named to All-SEC for second-straight year, reaching the second team... Goals came against UC Irvine (8/29), Samford (9/12), at Kentucky (9/28) and vs. Mississippi State (10/23)...Opened the season with an assist in three of the first five matches at Furman (8/24), vs. Georgia Southern (8/31) and vs. Memphis (9/5)...Led the team with 55 shots, 26 on goal (.473), both numbers led the team...Named to Preseason SEC Watch List...Also named to Capital One Academic All-District Team, the first Auburn player since 2012...Named to SEC Fall Academic Honor Roll.

FRESHMAN SEASON (2013): Started all twenty-two matches during the season...Led the team with nine goals and 22 points, scoring goals against Troy (first career), College of Charleston, Long Beach State, Southern Miss, South Carolina, Tennessee, Missouri, Arkansas, Vanderbilt...Her nine goals were the most scored by an Auburn freshman since Katy Frierson in 2008...Also tied the school-record for scoring a goal in fourconsecutive matches, the most by an AU freshman...Second on the team with four assists...Also led the squad with 55 shots and a .164 shot-percentage... Finished 2014 with 19 shots on goal

24 FORWARD

CASIE RAMSIER JUNIOR DALLAS, TEXAS PLANO WEST SOLAR CHELSEA '95

(.345), good for second on the team... Named SEC Freshman of the Week for two consecutive weeks in October. Also named to the All-SEC Freshman Team.

ODP: 2007-2012 ... North Texas `94 State Team ... Region III `94 Pool ... 2007-10 Region III Camp.

CLUB: Played for Chris Gangi and Solar Chelsea `95 ... Team captain 2005, 2008-12 ... 2012 ECNL All-Event Team (San Antonio) ... 2011 iD2 Camp ... 2011 ECNL Division B Champions ... 2010 Disney Showcase Champions (Predator Division).

HIGH SCHOOL: Played for Carley Phillips at Plano West Senior High School ...2013 NSCAA High School All-American...2013 Dallas Morning News Player of the Year ... 2012-13 team captain ... 2012 and 2013 Texas 5A State Champions ... 2010

and 2012 First Team All-District ... 2012 First Team 5A Region 1 ... 2011 Second Team 5A All-State ... Won the 2010, 2011 and 2012 Team Offensive MVP Award ... 2012 State Champions ... 2010 Region finalist ... 2008-12 National Honor Society ... 2012 AP Scholar Award ... 2012 Davey O'Brien Scholarship nominee ... National Junior Honor Society President ... 2010 Freshman Academic Achievement ... Also ran cross country ... 2010 and 2011 cross country district champions.

PERSONAL: Daughter of Patrick and Joy Ramsier ... Has three sisters: Alexa, Jordan and Brooke ... Brooke is also a sophomore on the Auburn soccer team ... Sister, Alexa, was on the cross country/track team at the Air Force Academy ... Sister, Jordan, played soccer at Nevada... Majoring in Accounting and Finance as a double-major.



CASIE	RAI	MSIE	R C	AR	EEF	NUI	MBER	<u>S</u>			
Season	GP	Min.	G	Α	Pts	Shot	Shot%	SOG	SOG%	GW	PK-Att
2013	21	1931	9	4	22	55	.164	19	.345	1	0-0
2014	22	2042	4	5	13	55	.073	26	.473	1	0-0
TOTAL	43	3973	13	9	35	110	.118	45	.409	2	0-0







REDSHIRT SOPHOMORE SEASON

(2014): Played in 22 games, all off the bench in her first healthy season as an Auburn Tiger...Logged 623 minutes and totaled one goal on 18 shots, nine (.500) being on goal...Her first Auburn goal coming at Arkansas (10/19) in the 64th minute to equalize the match at one; Auburn later won in double-overtime... Tied a season-high two shots on goal at Arkansas and at LSU (10/30)...Her 18 shots equaled her number during her freshman season at Nebraska...Saw action in all three postseason matches, including the 1-0 victory over FGCU (11/15), logging 14 minutes...Named to SEC Fall Academic Honor Roll.

SOPHOMORE SEASON (2013): Did not play all season due to an injury.

26
FORWARD

ALEX MASSEY RS-JUNIOR KEARNEY, MO. KEARNEY HS TORO SOCCER CLUB

FRESHMAN SEASON AT NEBRASKA (2012): Appeared in 16 matches with four starts ... Totaled 18 shots for the season, scoring one goal ... Only goal came in 2-1 win over Cincinnati on Sept. 2 ... Four starts came against Oklahoma, Cincinnati, Minnesota and Ohio State.


HIGH SCHOOL: One of the top scorers in the state of Missouri during her career at Kearney High School under Coach Jackie Haller ... Scored 168 goals for the Bulldogs and set a state record for goals scored by a freshman in a season with 59 in 2009 ... For her efforts in 2009, Massey earned all-metro honorable-mention accolades from the Kansas City Star ... Scored six goals, all in the first half, in a single game against Ruskin as a freshman ... Earned first-team all-conference and all-district honors as a sophomore after scoring 39 goals ... Scored 23 goals, while adding 23 assists as a junior ... In 2012, led

Kearney to a 24-2 record and a Class 3 state tournament appearance ... Scored 47 goals and added 27 assists in 2012 ... Received first-team all-conference and first-team all-district honors ... Also earned four letters in tennis and was one of 16 singles players to qualify for the 2011 state tournament ... Named a Top 100 Scholar Athlete by the Kansas City Star and received the U.S. Army Reserve's National Scholar-Athlete Award.

CLUB: Played club soccer in Nebraska for the Toro Soccer Club under Coach Marcus Kelcher ... Was part of the 2012 State Cup championship team and the squad that took first in the Red Division of the National League, as she scored three goals in the title game.

PERSONAL: Daughter of Dana and DeAnna Massey...Majoring in exercise science.

ALEX	ALEX MASSEY CAREER NUMBERS														
Season	GP	Min.	G	Α	Pts	Shot	Shot%	SOG	SOG%	GW	PK-Att				
2012	16	N/A	1	0	2	18	.056	N/A	N/A	0	0-0				
2013				REI	DSHIF	RT SEA	SON								
2014	22	623	1	0	2	18	.056	9	.500	0	0-0				
TOTAL	38	N/A	2	0	4	36	.056	N/A	N/A	0	0-0				





DEFENDER/ FORWARD

HANNAH ALSPACH SOPHOMORE DENTON, TEXAS DENTON GUYER HS D'FEETERS

FRESHMAN SEASON (2014): Started 20 of Auburn's 22 matches in 2014, majority on the back line...Totaled 1,712 minutes, tallying five assists, tying for the secondhighest total on the team...Saw her first collegiate action as a substitute in the season-opener at Clemson (8/22), playing 34 minutes...Notched her first point as a college player by providing the assist for the game-winner at Furman (8/24), Alspach laid in the perfect cross just outside the 12-yard box where it was finished with the header by Ashley Kotero...After subbing in the first two matches, she started the remaining 20 matches, including each SEC match...Had her first point in conference play against No. 25 Missouri (10/10), then followed it up two maches

later with her third assist of the season at Arkansas (10/19)...Tallied a seasonhigh two assists as well has one shot on goal in the 2-0 win vs. Mississippi State (10/23)...Finished out the season with five total shots, three on goal, one each at Vanderbilt (9/26), at Arkansas (10/19) and vs. Missisippi State (10/23)...Started both games of the NCAA Tournament, playing a full 90 minutes in the 1-0 win over FGCU (11/15) and 84 minutes vs. Texas Tech (11/21) in the second round... Named to SEC First-Year Academic Honor Roll.

CLUB: Played for Hugh Bradford and D'feeters...2011 Regionals Finalist...2010 LHGCL Grand Champions...2010-11 Premiere League Champions...2009 PLW

Second (tied) State Cup semifinalist

HIGH SCHOOL: Two-year team captain... State Championship Game MVP...2013 11-4A District MVP...2013 TASCO All-State 1st Team...2012-13 DSD Varsity Scholar Athlete Award...GHS Student of the Month January 2013

PERSONAL: Daughter of Steve and Susan Alspach...Has three brothers: Sam (24), Max (22) and Zach (17)...Majoring in Pre-Exercise Science.

COACH HOPPA SAYS: "Hannah is a goal-scoring forward who never stops working. Her tenacity in and around the goal as well as her creative runs make her a great addition to our front line."

HANNAH ALSPACH CAREER NUMBERS											
Season	GP	Min.	G	Α	Pts	Shot	Shot%	SOG	SOG%	GW	PK-Att
2014	22	1712	0	5	5	5	.000	3	.600	0	0-0
TOTAL	22	1712	0	5	5	5	.000	3	.600	0	0-0





MIDFIELDER/ **FORWARD**

HANNAH ALSPACH SOPHOMORE ST. AUGUSTINE, FLA. BARTRAM TRAIL HS CREEKS KRUSH

SEC Freshman of the Week (Sept. 8, 2014)

FRESHMAN SEASON (2014): Burst onto the college soccer scene, playing in all 22 games, starting 14 at the midfield position...Logged 1,345 minutes, scoring four goals and tallying four assists for 12 points...The 12 points were third-best total on the team and led her to one SEC Freshman of the Week honor during the season...The award came after her two goal and one assist weekend that led Auburn to the Rebel Classic championship, garnering wins over Memphis (9/5) and Minnesota (9/7)...Three of her four assists came over a three-straight game span vs. UC Irvine (8/29) and

to another tournament victory, the Auburn Soccer Classic...One goal during conference play vs. Ole Miss (10/3) and one during

postseason vs. Kentucky (11/5) in the SEC Tournament quarterfinals...Named to SEC First-Year Academic Honor Roll.

ODP: Florida ODP 2009-11...2012 Regional Pool ODP


CLUB: Played for Dave Silverburg and Creeks Krush...2012 Disney Labor Day Sem-Finalist...2013 Disney Showcase Semi-Finalist...2013 Semi-Finalist Florida State Cup...2013 Southern Regionals Quarter-Finalist...2013 Disney Qualifier Champion...Team Captain


HIGH SCHOOL: Played for Jennifer West and Bartram Trail High School...Four year Varsity starter...Florida All-State...Leading Scorer Junior year

PERSONAL: Daughter of Leslie and Mick Schell...One sister (Cassidy, 15) and one brother (Brett, 13)...Her mom played volleyball at the University of Cincinnati...Her father played football at the University of Cincinnati...Majoring in Pre-Business.

COACH HOPPA SAYS: "Courtney is an excellent attacking mid who will bring creativity and possession to our midfield. She plays a great final ball and can score goals as well."

Georgia Southern (8/31), leading COURTNEY SCHELL CAREER NUMBERS **GP** Pts Shot Shot% SOG SOG% GW **PK-Att** Season Min. 2014 22 34 .118 10 1345 12 .294 0-0 12 34 TOTAL 22 1345 .118 10 .294 0-0





FORWARD/ MIDFIELDER

MADDIE COATS RS-FRESHMAN ORLANDO, FLA. LAKE HIGHLAND PREP FLORIDA KRAZE KRUSH 95/96

FRESHMAN YEAR (2014): Did not see action in any games during the 2014 season.

ODP: 2009 Florida '95 State Team...2010, 2011 Florida 1996 State Team

CLUB: Played for Hue Menzie, Andy Varns and Joe Avallone and Florida Kraze Krush 95/96...2011 Disney Showcase Champions...2011 State Cup Semi-Finalist...2012 State Cup Runners Up...2012-13 ECNL...2013 Disney Qualifier Champion...2013 Adidas Columbus Day Classic Champions HIGH SCHOOL: Played for Angie Gayo and Ashley Stamper and Lake Highland Preparatory School...2011 Offensive MVP...2011 Julie Weber Tournament MVP...2011 District Player of the Year...2011 All-State First Team...2012 Offensive MVP...2012 All-Central Florida First Team...2012 All-State First Team...2012 NSCAA All-Region Team

PERSONAL: Daughter of Russell and Cari Coats...Has a twin sister Kate

COACH HOPPA SAYS: "Maddie is a

wide player who can run all day. She is exceptional at getting to the endline and getting quality service into the box, which fits perfectly into our attack."

Note: Her high school coach is Auburn Soccer Alum Ashley (Eason) Stamper, who was a 4-year starter, freshman All-American and All-SEC.

MADDIE COATS CAREER NUMBERS											
Season	GP	Min.	G	Α	Pts	Shot	Shot%	SOG	SOG%	GW	PK-Att
2014	0	0	0	0	0	0	.000	0	.000	0	0-0
TOTAL	0	0	0	0	0	0	.000	0	.000	0	0-0





13 MIDFIELDER

ELLIE LEEK SOPHOMORE TORFAEN, WALES SOUTH GLOUCESTER AND STROUD BRISTOL ACADEY WFC

FRESHMAN SEASON (2014): Made one of the bigger freshman contributions in her first year, starting 13 matches and playing in 20 total with 993 minutes logged...Scored three goals with two assists for eight total points...The point total was the third-highest among Auburn freshmen...Finished year with 21 shots, 12 on goal (.571), the third-highest average on the team with 10 shots or more...First collegiate goal came vs. UC Irvine (8/29), part of her season-high three point game, which included an assist in the 3-0 victory... Followed with goals vs. Memphis (9/5)

and Milwaukee (9/14), both shutout victories...Had one more assist coming vs. Missouri (10/10), the first goal for the Tigers in a 3-2 victory over the 25th-ranked Tigers...Named to SEC First-Year Academic Honor Roll.

NATIONAL TEAM: UEFA Qualification Campaign with Under 17 & Under 19s... Under 16 (2 caps)...Under 17 (9 caps)... Under 19 (8 caps)

CLUB TEAM: Plays for David Edmondson and Bristol Academy WFC... F.A. Premier league Reserve Cup Champions...Two-

time Gloucester F.A. Champions... F.A. Reserve cup semi final

PERSONAL: Daughter of Glyndwr Leek and Sharon Clancy...She has one sister: Harriet and three brothers: Lloyd, Connor and Dan....Majoring in Pre-Psychology.

ELLIE LEEK CAREER NUMBERS											
Season	GP	Min.	G	Α	Pts	Shot	Shot%	SOG	SOG%	GW	PK-Att
2014	20	993	3	2	8	21	.143	12	.571	0	0-0
TOTAL	20	993	3	2	8	21	.143	12	.571	0	0-0





FORWARD

KRISTEN DODSON SOPHOMORE AURORA, ILL. WAUBONSIE VALLEY SOCKERS FC CHICAGO

All-SEC Freshman (2014) SEC First Year Academic Honor Roll (2014) College Soccer 360 Primetime Performer (2014)

SEC Freshman of the Week (2014)

FRESHMAN YEAR (2014): Started 21 of 22 games on the attacking line... Played 1,458 minutes as a freshman leading the team in points (16), assists (10), joined with three goals...One of nine Auburn players with multi-goal season...Named to the SEC All-Freshman Team as the third-highest point scorer in the SEC, most among all freshmen... Her 10 assists tied for seventh highest total in a season by an Auburn player all-time and second-most in a season by an Auburn freshman, trailing only Kellie Evans, who had 13 in 2000...Tallied her first collegiate point at Clemson (8/22)... Followed it up in the next game with her first collegiate goal in a 2-1 win over Furman (8/24); The goal was the equalizer in the 28th minute, scoring off the header after a great cross from Hannah Alspach...Tallied a season-high three points vs. Missouri (10/10) with one goal and one assist...Had at least one point in 12 of the 22 matches during the season, including a streak

of five-straight matches with at least one point vs. Memphis (9/5), Minnesota (9/7), Samford (9/12), Milwaukee (9/14) and South Carolina (9/21)...Had one game-winner, scoring the first of a 3-0 victory over Memphis, en route to leading Auburn to the Rebel Classic championship...Named to SEC First Year Academic Honor Roll.

NATIONAL TEAM: 2011, 2012 U.S. Soccer Regional Training Center ODP: 2011 Illinois State and Regional (Region 2 Team)...Feb. 2012 USYS National Development Camp (Region 2 Team)... Nov. 2011 USYS Thanksgiving Inter-Regional Event (Region 2 Team)

CLUB: Played for David Richardson and Sockers FC Chicago...Achieved a No. 33 national ranking and was ranked No. 6 at her position by TopDrawerSoccer. com...2013-14 ECNL Midwest Conference...2012-13 ECNL Midwest Conference...2011-12 ECNL Midwest Conference...2011 Illinois State Cup Champions; USYS Region 2 Semifinalist

HIGH SCHOOL: Played for Julie Bergstrom and Waubonsie Valley High School...2014 NSCAA High

School All-American...2014 All-Midwest-NSCAA...2014 All-State -Illinois High School Soccer Coaches Association (IHSSCA)...2014 IHSSCA All-Sectional...2014 Upstate Eight All-Conference...2014 IHSSCA Player of the Year...2014 Chicago Sun Times Player of the Year...2014 Aurora Beach News Player of the Year...2014 Daily Herald All-Area Team Captai of DuPage County...2014 Chicago Sun Times, Naperville Sun Times, Aurora Beacon News and Daily Herald All-Area First Team...2013 All Sectional...2012 All Sectional H.M....2012, 2013 All Conference...2013 Chicago Sun Times All-Area 3rd Team...2013 Beacon News, Daily Herald All-Area Team...2012 Beacon New, Daily Herald All-Area Team

PERSONAL: Daughter of Byron and Tina Dodson...Has two brothers: Ryan (21) and Derek (15)...Ryan played soccer at Denver University and the University of North Carolina...Her cousins Chelsea and Brittany Potts played soccer at LSU

COACH HOPPA SAYS: "Kristen is a dynamic forward who is dangerous every time she touches the ball. She can play anywhere in the front line and is explosive as well as a great goal-scorer."

KRISTEN DODSON CAREER NUMBERS Shot Shot% SOG Season GP Min.

PK-Att SOG% GW 2014 22 1458 10 16 40 .075 12 .300 0-0 TOTAL 22 1458 3 10 16 40 .075 12 .300 0-0





FORWARD

ABBY MEADOWS
FRESHMAN
AUBURN, ALA.
AUBURN HS
GSA ECNL 97

CLUB: Currently plays for GSA ECNL 97 out of Atlanta, Ga... Played for the Auburn Thunder 97, which was the Division I State Champion in 2012...Moved to Bay United 97 out of Panama City, Fla., in 2014 and was part of Disney College Showcase Qualifying Tournament winning team.

HIGH SCHOOL: Scored 50 goals and 30 assists by end of junior season for Auburn High School...Was named the offensive MVP in 2014 and was the Alabama High School All-Star Game MVP in the same year.

PERSONAL: Daughter of William and Laura Meadows...Has one sister, Lily and one brother, Billy...Father, William, played football and baseball for Sewanee, University of the South...

Uncle, Murray, played football and baseball at Millsaps College... Grandfather, William Sr., played football at Florida State...Abby is currently a member of the National Honor Society, the French Honor Society and the Math Honor Society.

COACH HOPPA SAYS: "We couldn't be more excited to add this Auburn girl to our team. Abby is a tremendous athlete who can play multiple positions. She has a great work ethic and athleticism."



MIDFIELDER

ASHTON BROCK
FRESHMAN
DADE CITY, FLA.
PASCO HS
TAMPA BAY UNITED

ODP: Member of '97 Florida team, the '97 Region III Team, '97 International Pool Team and '97/'98 Region Team.


CLUB: Has played for Tampa Bay United under Jim Cote and Eddie Rodriguez...Was part of the WAGS Championship team during her senior season...Won the Florida State Cup and was a Southern Regional Semi-Finalist in 2013...A Southern Regional Finalist in 2012...Capped her freshman season as a WAGS Champion and Disney Champion for Tampa Bay United 95.

HIGH SCHOOL: Varsity captain for four years under Dan Herndon at Pasco High School...In 2012, was named to the Best of Florida soccer team...Scored 30 goals and notched 13 assists over her sophomore and junior seasons...Nearly quadrupled her season-high during her senior season with 41 goals and 12 assists to boot.

2015 MEDIA SUPPLEMENT

PERSONAL: Daughter of Hutch and Natalie Brock...Has three brothers, Coleman, Carson and Connor...Her dad, Hutch, played football and baseball at UPenn...Was part of the National Honor Society and Straight A Honor Roll in high school...Also a SAC All-Academic Athlete and graduated Summa Cum Laude, while being a Rotary Outstanding Citizen.

COACH HOPPA SAYS: "Ashton is an extremely competitive center-mid. She can play attacking or holding and is a tremendous ball winner in the air and on the ground. She is also technical and can score goals."



MELISSA PAGOAGA FRESHMAN DULUTH, GA. MIDFIELDER ST. PIUS X CATHOLIC GSA '97 ECNL

ODP: Georgia ODP from 2009 through 2013...Part of 2013 team that qualified for national championship.

CLUB: Played for GSA Phoenix '97 Red under head coach Campbell Chapman...Won four-straight ECNL South East Championships, qualifying for nationals each season.

HIGH SCHOOL: Played under Sara Geiger at St. Pius X Catholic High School...Won 2013 and 2014 state championships and a regional championship in 2012.

PERSONAL: Daughter of Jose and Karen Pagoaga...Has two brothers, Devon and Michael.

successful club team, and she is a tremendous possession oriented center mid who will fit in perfectly with our style. She is composed and can play anywhere in the midfield."

COACH HOPPA SAYS: "Melissa comes from an extremely



GOALKEEPER

SARAH LE BEAU RS-FRESHMAN CRYSTAL LAKE, ILL. PRAIRIE RIDGE HS ECLIPSE SELECT

FRESHMAN SEASON (2014): Le Beau redshirted during her freshman season at Auburn.

ODP: 2008 Illinois ODP State and Region II Pool...2010 Illinois ODP State and Region II Pool...2013, 2014 ECNL PDP Camp Invitee

CLUB: Played for Rory Dames and Trae Manny ...Freshman year was a finalist for the Illinois State Cup, Region Il Champion, U15 ECNL Nationals 6th Place...Sophomore year, U16 ECNL Nationals 5th Place...Junior year, U17 ECNL Team, 13 shutouts in 21 games, Played on the U23 ECNL National Champion Team... Senior year, U18 2013/14 Disney Showcase Champion, Top Drawer 2014 Top 150 (Ranked 103), National Positional Rank (13), Midwest Region Rank (6)

PERSONAL: Daughter of Steve and Joanne Le Beau...Has one

brother: Matt (19)

COACH HOPPA SAYS: "Sarah is a talented and athletic goalkeeper with unlimited potential. She is a super shot-stopper with quick hands and fearless aggression who is the perfect addition to continue our storied tradition of great goalkeepers."

35



CLUB/HIGH SCHOOL: Played under Joe DeMay at Shattuck-St. Mary's...Led the team in scoring all four years and helped her team win the Las Vegas Mayor's Cup in 2014.

PERSONAL: Daughter of James and Jan Krell...Has three sisters, Jessica, Sequoia and Laramie...Her cousin, Joseph LaBate played ice hockey at Wisconsin from 2011-2015.



U.S. NATIONAL TEAM: Part of U17 national player pool.

ODP: Part of state team from age 12 through 16...Region I team, ages 12 and 15...Played in interregional tournament in Boca Raton, Fla., at age 15...US ODP State Team Nationals tournament at age 15 and 16.


CLUB: Played for Craig Dorman and Dan Mannella on CRUSA FC Bucks Fury...2014 ECNL North American League national champions...Went undefeated in 2013 in NEWSS and WAGS... Won Jefferson Cup, PA State Cup and Region I during freshman year...Scored 10 goals through first three seasons at club level during high school...Selected to ECNL ID2 PDP Camp for Northeast Division in 2013 and 2014.

HIGH SCHOOL: Scored at least 20 goals or more from sophomore through senior seasons at Toms River High School South...Her 29 goals during junior year are a single-season career-high...Notched 22 assists in same season, also a career-high...Set new school record for goals in a career (88) and assists in a career (44)...Was team captain during senior year and was awarded the Senior Academci Excellence Award from The Shore Soccer Officials Association...Made First-Team All-State Group

III in 2013, along with First-Team All-Shore and First-Team All-County...Named Ocean County Player of the Year in 2013 and was South Jersey Group III champions...Team MVP in 2013 and set single-season school record for assists (22)...Named First-Team All-County in 2011 and 2012 and First-Team All-Shore in 2013.

PERSONAL: Daughter of Mark and Donna Troutman...Father, Mark, was a wrestler at Wilkes University (PA)...Mother, Donna, played field hockey at Bloomsburg University (PA)...Sister, Paige, played soccer at LaSalle...Cousin Lindsey Wiest, played soccer at Tennessee...Taylor is a member of the National Honor Society.

COACH HOPPA SAYS: "Taylor is a tough, aggressive goal-scoring forward. She is that player that you love to have on your team and that you hate to play against. She is a winner, and we are thrilled to add her to our front line."



GOALKEEPER

SOPHIE MILICH
FRESHMAN
KATY, TEXAS
THE VILLAGE SCHOOL
AHFC 97 ECNL

CLUB: Reached the 2014 ECNL National Playoffs with the Albion Hurricanes, while playing under Dylan Glad...Played in the 2013 ECNL National Finals...2012 Disney Showcase finalists and 2012 USYSNC Southern Regional Finals.

HIGH SCHOOL: Team captain for The Village School varsity team from sophomore through senior seasons...Played under head coach Doug Brotherton.

PERSONAL: Daughter of Michael and Keri Milich...Father, Michael played football at Tulane, while mom, Keri, played basketball at Tulane as well...Sophie Milich was a National Merit Scholar in high school and was named to the honor roll each semester...Was also a Hugh O'Brien Leadership Delegate...Made Second-Team All-District and Academic All-State for senior baseketball season.

COACH HOPPA SAYS: "Sophie will bring much needed depth to our goalkeeping group. She has great size and is an excellent shot-stopper. She is strong in the air and will have a great presence when she arrives on campus."



20
DEFENDER

KARLI GUTSCHE
FRESHMAN
LITHIA, FLA.
NEWSOME HS
ECNL WEST FLORIDA
FLAMES

U.S. NATIONAL TEAM: Repeated invitations to U.S. Soccer National Training Centers from 2011 through 2013.

ODP: Member of ODP Inter-Regional camp in 2014...2013 Region III camp for Germany...2012 Region III team camp for Costa Rica...2012 Florida ODP state team captain.

CLUB: Played for ECNL West Florida Flames under head coach Jorge Zavala...Part of Florida State Cup runner-up team and Disney Showcase champion teams in 2011 and 2012...Became a Florida State Cup champion in 2013, while also qualifying for the ECNL National Championship in Richmond, Va...An ECNL playoff contender in 2014...Was team captain for 2013-14.

HIGH SCHOOL: Played for Newsome High School under head coach Kelly Townsend...Currently still in high school playoffs, reaching regional championships for senior season...Has scored 14 goals and nine assists so far this year...2014 Tampa Tribune Hillsborough County Player of the Year...2014 Tampa Bay Times First-Team All-Star......Scored team-leading 21 goals and

notched 10 assists during the 2013 season, new career-highs that led the team to the regional semi-finals...2013 Hillsborough County First-Team All-Star...Positioned as a sweeper during freshman and sophomore seasons, finding the back of the net a combined 25 times with 13 assists, 15 coming in 2012...Reached the regional quarterfinals in 2011 and 2012...2012 Hillsborough County First-Team All-Star.

PERSONAL: Daughter ofPeter and Dawn Gutsche...Has one sister, Karina, and one brother, Josef...Her father, Peter, played professional soccer in Mexico and the United States...Her mother, Dawn, played soccer at the University of Tampa...Sister, Karina, played soccer at the University of Florida.

COACH HOPPA SAYS: "Karli brings a wealth of experience to Auburn. She is a true center back who is great in the air, good with the ball, and hard in the tackle. She is a leader and will be an invaluable addition to our already strong back line."

37



BELGIAN NATIONAL TEAM: Currently a member of the U-19 Belgian Women's National Team and reached the final round of the European Championship in 2013, earning fourth place with the U-17 team.

CLUB: Belgian champion and a winner of the Belgian Cup in 2014 with Standard, as well as winning the Belgian Cup with Lierse SK's U-16 team in 2012 and 2013...Last season with Standard, she was the club's top scorer.



CLUB: Has been the starting outside defender/forward for BUSA 97'ECNL since 2013 under coaches Andrew Brower and Joel Person...Played the 2013 club season for the Murfreesboro Strikers Club out of Murfreesboro, Tenn.

HIGH SCHOOL: Has played on the varsity team for Mountain Brook under coach Scott Flowers since freshman year...Part of the Alabama State 6A championship winning tream...Was state runner-up in 2014.

PERSONAL: Daughter of David and Jill Peacock...Has one sibling, Bailey...Her dad, David, ran track and cross country for Auburn...Two cousins, Sarah and Megan Strand, played soccer at VMI...A.J. is currently a member of the National Honor Society and also was on the track team in high school.

COACH HOPPA SAYS: "AJ comes from an Auburn family as her dad ran track here. She brings athleticism, work rate and versatility to the plains. She is a team first player who will be a great addition on and off the field."




23 Defender KERRY DUNN
FRESHMAN
OWENS CROSS ROADS, ALA.
HUNTSVILLE HS
CONCORDE FIRE

CLUB: Played for James Harris of the Concorde Fire.

HIGH SCHOOL: Played under Chris Crump at Huntsville High School...Scored the most goals in North Alabama during her freshman season, en route to being named best newcomer... Was named All-State during her freshman and sophomore seasons and All-City during first three high school seasons... Named most valuable offensive player in 2012 and 2013 seasons, while leading the team in goals.

PERSONAL: Daughter of Laurie Patrick.

COACH HOPPA SAYS: "Kerry is a left back who can also play several other positions. She is great going forward and can strike a quality ball. She will bring depth to our wide positions along with a superb mentality."



29
MIDFIELDER

GIANNA MONTINI
FRESHMAN
SAN DIEGO, CALIF.
TORREY PINES
DEL MAR CARMEL VALLEY
SHARKS

CLUB: Played for Felicia Kappes of Del Mar Carmel Valley Sharks...Has been a team captain since U9's...Has been National League Champions for two-straight years and currently going for a three-peat.

HIGH SCHOOL: Has scored 23 goals in her high school career for Torrey Pines, with four coming already this season...Notched a career-high 17 assists during her junior season (2013-14) and has had 10 or more assists each year...Named to U-T San Diego All-Academic Team (2011-2015)...2014 First-Team All-CIF...2014 Falcon Award winner...2014 Avocado League Player of the Year.

PERSONAL: Daughter of Sam and Wendy Montini...Has one sister, Mia.

COACH HOPPA SAYS: "Gianna is a strong holding center mid who will do whatever the team needs to be successful. She is great in possession and is a beast in the air. She fits our style perfectly both defensively and offensively."



2014 AUBURN SOCCER

Season In Review
12-7-3 • 5-3-3 SEC
T-5th in SEC
SEC Tournament Quarterfinalist
NCAA Tournament 2nd Round

HONORS BY INDIVIDUAL

Kala Faulkner – NSCAA Second Team All-South Region, All-SEC Second Team, Top Drawer Soccer Team of the Week, College Soccer 360 Primetime Performer, SEC Defensive Player of the Week, Preseason SEC Watch List

Casie Ramsier – All-SEC Second Team, Capital One Academic All-District Team, Preseason SEC Watch List

Kristen Dodson - All-SEC Freshman Team, College Soccer 360 Primetime Performer, SEC Freshman of the Week

Tori Ball – SEC Offensive Player of the Week, SEC Community Service Team, Preseason SEC Watch List

Courtney Schell – SEC Freshman of the Week

Samantha Solaru – Preseason SEC Watch List

ADDITIONAL NOTES

- -Auburn played in its 12th NCAA Tournament all-time this year. All 12 have come under current head coach Karen Hoppa, who completed her 16th campaign this year.
- -With its 1-0 win over Florida Gulf Coast, Auburn advanced to the NCAA Tournament Second Round for the sixth time in its history and first since 2012.
- -After defeating Alabama on Senior Day, the Tigers hit the 10-win plateau for the 16th time in program history and eighth time in the last nine years.
- -Auburn advanced to the SEC Tournament for the 14-consecutive time this year, the second-longest active streak in the conference.
- -Auburn only had seven losses during the year which ties for the least in the last eight years.
- -The team's 36 goals this year is the most in the last three seasons.
- -The 46 assists tallied by the team is the most since 2000 (68).
- -Auburn's defense racked up 10 shutouts this season, tied for second-most in a single season in Auburn's history.
- -Redshirt sophomore Alyse Scott was in the net for all 10 of those shutouts this year, second-most in a season by an Auburn goalkeeper.
- -Scott played 2,067 minutes throughout the year, the second-highest in the SEC.
- -Her goals against average (.958) was also third in the conference and is the fourth-best total in one season in program history.
- -Junior Kala Faulkner raked in the awards this year, being named Second Team NSCAA All-South Region and Second Team All-SEC. Her All-Region selection was the second of her career.
- -Freshman Kristen Dodson tallied at least one point in all but nine matches this year. Her three points vs. Missouri set a new seasonhigh for the Illinois-native.
- -Dodson's 10 assists this year were the second-most in a season by an Auburn freshman, behind only Kellie Evans, who had 13 in 2000.
- -Her assist total was good for third in the conference and 31st in the nation. It also tied for seventh in the Auburn single-season record book.
- -Departing redshirt senior Tori Ball finished the year as the team's top goal scorer (5), which put her seventh all-time on the career goals scored list (21), ahead of AU greats Mary Coffed (17) (2009-11) and Kristen Schier (16) (1994-97).
- -Auburn had nine multi-goal scorers this year ties for the most in the last four seasons.
- -With its 1-0 overtime victory over Alabama this year, the Tigers have won the last three meetings against its cross-state rival.
- -The team was awarded the NSCAA Team Academic Award for its combined GPA during the 2013-14 school year. It was the fourth-straight year the program was given the award.
- -Auburn notched its first win over a top-25 opponent since 2012 when it defeated No. 25 Missouri, 3-2, back in early October. The Tigers last win over a ranked opponent came when they defeated No. 12 Texas A&M (2-0) in the 2012 SEC Tournament
- -After opening the year with a 5-1 record, the Tigers found themselves ranked No. 18 in the NSCAA/Continental Tire National Poll, its first national ranking since 2012.

2014 SCHEDULE

(12-7-3, 5-3-3 S	EC)	
at Georgia#	L	3-0
at Clemson	L	2-1
at Furman	W	2-1
UC IRVINE	W	3-0
GA. SOUTHERN	W	3-0
Memphis+	W	3-0
Minnesota+	W	3-1
SAMFORD	L	2-1
MILWAUKEE	W	2-0
#14 S. CAROLINA*	L	2-1 (OT)
at Vanderbilt	Τ	0-0 (2OT)
at Kentucky*	L	2-1
OLE MISS*	Τ	2-2 (2OT)
TENNESSEE*	Τ	0-0 (2OT)
#25 MISSOURI*	W	3-2
at #8 Texas A&M*	L	3-1
at Arkansas*	W	2-1 (2OT)
MISS. STATE*	W	2-0
ALABAMA*	W	1-0 (OT)
LSU*	W	2-0
#20 Kentucky^	L	2-1
FGCU@	W	1-0
#16 Texas Tech@	L	2-1
	at Georgia# at Clemson at Furman UC IRVINE GA. SOUTHERN Memphis+ Minnesota+ SAMFORD MILWAUKEE #14 S. CAROLINA* at Vanderbilt at Kentucky* OLE MISS* TENNESSEE* #25 MISSOURI* at #8 Texas A&M* at Arkansas* MISS. STATE* ALABAMA* LSU* #20 Kentucky^ FGCU@	at Clemson L at Furman W UC IRVINE W GA. SOUTHERN W Memphis+ W Minnesota+ W SAMFORD L MILWAUKEE W #14 S. CAROLINA* L at Vanderbilt T at Kentucky* L OLE MISS* T TENNESSEE* T #25 MISSOURI* W at #8 Texas A&M* L at Arkansas* W MISS. STATE* W ALABAMA* W LSU* W #20 Kentucky^ L FGCU@ W

- # Exhibition
- + Rebel Soccer Classic (Oxford, Miss.)
- * Conference game
- ^ SEC Tournament (Orange Beach, AL)
- @ NCAA Tournament First Round (Ft. Myers, Fla.)
- ! NCAA Second Round (Gainesville, Fla.)

2014 Final SEC Standings

	SE	C	Overall			
Team	SEC	Pts	Overall	Pct		
Texas A&M^*	9-1-1	28	22-2-2	.885		
Florida	9-2-0	27	17-4-2	.783		
Kentucky	8-3-0	24	16-7-1	.688		
Missouri	6-4-1	19	12-7-4	.614		
S. Carolina	5-3-3	18	14-6-5	.660		
Auburn	5-3-3	18	12-7-3	.614		
Alabama	5-4-2	17	10-7-3	.575		
Georgia	5-5-1	16	10-8-2	.550		
Arkansas	4-4-3	15	9-7-6	.545		
Tennessee	4-6-1	13	10-10-2	.500		
Ole Miss	3-4-4	13	8-6-5	.553		
Vanderbilt	2-7-2	8	7-10-2	.421		
LSU	1-9-1	4	5-13-2	.300		
Miss. State	0-11-0	0	3-15-0	.167		

- ^ SEC Co-Champions
- % SEC Tournament Champion

AUBURN STATS LEADERS

Points Kristen Dodson 16	5
Goals Tori Ball	5
Assists Kristen Dodson 10)
Shots Casie Ramsier 55	5
SOG Casie Ramsier 26	5
GWG Chelsea Gandy-Cromer3	3
GAA0.96	5
Saves Alyse Scott76	5
Saves % Alyse Scott 0.776	5
Shutouts Alyse Scott 10)



2014 TEAM STATS

Overall: 12-7-3 Conf: 5-3-3 Home: 6-2-2 Away: 4-3-1 Neut: 2-2-0

TEAM STATISTICS	AU	OPP
SHOT STATISTICS		
Goals-Shot attempts	36-298	22-224
Goals scored per game	1.64	1.00
Shot pct.	.121	.098
Shots on goal-Attempts	139-298	99-224
SOG pct.	.466	.442
Shots/Game	13.5	10.2
Assists	46	15
CORNER KICKS	113	79
Goals off corners	1	0
PENALTY KICKS	1-2	2-2
OFFSIDES	47	28
PENALTIES		
Fouls	238	184
Yellow cards	11	8
Red cards	0	0
ATTENDANCE		
Total	5462	10696
Dates/Avg Per Date	10/546	8/1337
Neutral Site #/Avg	4/58	

Goals by Period	1st	2nd	ОТ	ОТ2	Tota
Auburn	14	20	1	1	36
Opponents	12	9	1	0	22
Shots by Period	1st	2nd	ОТ	OT2	Tota
Auburn	131	153	6	8	298
Opponents	94	114	10	6	224
Saves by Period	1st	2nd	от	ОТ2	Tota
Auburn	31	39	5	2	77
Opponents	47	52	2	2	103

Corners by Period	1st	2nd	ОТ	OT2	Total
Auburn	52	58	2	1	113
Opponents	34	36	5	4	79
Fouls by Period	1st	2nd	от	ОТ2	Total
Auburn	105	121	8	4	238
Opponents	89	89	3	3	184
Offsides by Period	1st	2nd	от	ОТ2	Total
Auburn	20	26	0	1	47
Opponents	14	14	0	0	28





2014 COMBINED STATS

RECORD:	OVERALL	HOME	AWAY	NEUTRAL
ALL GAMES	12-7-3	6-2-2	4-3-1	2-2
CONFERENCE	5-3-3	3-1-2	2-2-1	0-0
NON-CONFERENCE	7-4	3-1	2-1	2-2

Goalie

	Score	Att.
L	1-2	1768
W	2-1	389
W	3-0	1078
THERN w	3-0	375
W	3-0	0
W	3-1	0
L	1-2	461
W	2-0	211
AROLINA Lot	1-2	340
To2	0-0	876
L	1-2	1091
To2	2-2	724
To2	0-0	548
.I w	3-2	420
&M L	1-3	3021
Wo2	2-1	1207
ST. w	2-0	454
Wot	1-0	851
W	2-0	330
Xy L	1-2	0
W	1-0	2014
L	1-2	231
	W W W W W W W W W W W W W W W W W W W	L 1-2 W 2-1 W 3-0 W 3-0 W 3-0 W 3-1 L 1-2 W 2-0 AROLINA Lot 1-2 To2 0-0 L 1-2 To2 2-2 To2 0-0 RI W 3-2 &M L 1-3 W02 2-1 ST. W 2-0 Wot 1-0 W 2-0 CY L 1-2 W 1-0

TEAM STATISTICS	AU	<u>OPP</u>
SHOT STATISTICS		
Goals-Shot attempts	36-298	22-224
Goals scored per game	1.64	1.00
Shot pct.	.121	.098
Shots on goal-Attempts	139-298	99-224
SOG pct.	.466	.442
Shots/Game	13.5	10.2
CORNER KICKS	113	79
Goals off corners	1	0
PENALTY KICKS	1-2	2-2
OFFSIDES	47	28
PENALTIES		
Fouls	238	184
Yellow cards	11	8
Red cards	0	0
ATTENDANCE		
Total	5462	10696
Dates/Avg Per Date	10/546	8/1337
Neutral Site #/Avg	4/58	

##	Player	gp	g	а	pts	sh	sh%		sog%	.,	pk-att
35	Kristen Dodson	22	3	10	16	40	.07	12	.30	1	0-0
20	Tori Ball	20	5	3	13	21	.23	15	.71	0	0-0
24	Casie Ramsier	22	4	5	13	55	.07	26	.47	1	0-0
8	Courtney Schell	22	4	4	12	34	.11	10	.29	0	0-0
23	Brooke Ramsier	22	4	2	10	26	.15	10	.38	2	1-1
33	Haley Gerken	22	2	5	9	19	.10	9	.47	2	0-1
17	Chelsea Gandy-Cro	18	3	2	8	26	.11	12	.46	3	0-0
13	Ellie Leek	20	3	2	8	21	.14	12	.57	0	0-0
22	Logan Beal	21	3	0	6	13	.23	8	.61	0	0-0
7	Hannah Alspach	22	0	5	5	5	.00	3	.60	0	0-0
3	Kiana Clarke	21	0	3	3	1	.00	1	1.00	0	0-0
26	Alex Massey	22	1	0	2	18	.05	9	.50	0	0-0
25	Sophie Simantel	18	1	0	2	5	.20	4	.80	1	0-0
10	Ashley Kotero	13	1	0	2	2	.50	2	1.00	1	0-0
4	Kala Faulkner	22	0	2	2	5	.00	1	.20	0	0-0
12	Samantha Solaru	18	0	1	1	5	.00	3	.60	0	0-0
6	Nicole Niro	4	0	1	1	1	.00	0	.00	0	0-0
16	Alyse Scott	22	0	1	1	0	.00	0	.00	0	0-0
2	Katie Grunder	2	0	0	0	1	.00	0	.00	0	0-0
15	Taylor Wagnon	2	0	0	0	0	.00	0	.00	0	0-0
11	Sydney Lurie	9	0	0	0	0	.00	0	.00	0	0-0
	Total	22	36	46	118	298	.12	139	.46	12	1-2
	Opponents	22	22	15	59	224	.09	99	.44	7	2-2

GP Min. GA GAAvg Save Pct W-L-T Sho

79

## Gualle	ОГ		IVIIII.	GA	GAA	vy savi	T FUL	V V - L - I	3110
16 Alyse Scott	22	206	37:50	22	0.	96 70	3 .776	12-7-3	10/0
Total	22	206	37:50	22	0.	96 7	7 .778	12-7-3	10
Opponents	22	206	67:50	36	1.	57 103	3 .741	7-12-3	2
Goals by Period	1:	st	2nd	ОТ	ОТ2	Total			
Auburn	1	4	20	1	1	36			
Opponents	1	2	9	1	0	22			
Shots by Period	1:	st	2nd	ОТ	ОТ2	Total			
Auburn	13	1 1	153	6	8	298			
Opponents	9	4 ′	114	10	6	224			
Saves by Period	1:	st	2nd	ОТ	ОТ2	Total			
Auburn	3	1	39	5	2	77			
Opponents	4	7	52	2	2	103			
Corners by Period	1:	st	2nd	ОТ	OT2	Total			
Auburn	5	2	58	2	1	113			

34 36 5 4

Opponents

2014 CONFERENCE STATS

RECORD:	OVERALL	HOME	AWAY	NEUTRAL
ALL GAMES	5-3-3	3-1-2	2-2-1	0-0
CONFERENCE	5-3-3	3-1-2	2-2-1	0-0
NON-CONFERENCE	0-0	0-0	0-0	0-0

Date	Opponent		Score	Att.
* Sep 21	#14 SOUTH CAROLINA	Lot	1-2	340
* Sep 26	at Vanderbilt	To2	0-0	876
* Sep 28	at Kentucky	L	1-2	1091
* Oct 03	OLE MISS	To2	2-2	724
* Oct 05	TENNESSEE	To2	0-0	548
* Oct 10	#25 MISSOURI	W	3-2	420
* Oct 17	at #8 Texas A&M	L	1-3	3021
* Oct 19	at Arkansas	Wo2	2-1	1207
* Oct 23	MISSISSIPPI ST.	W	2-0	454
* Oct 26	ALABAMA	Wot	1-0	851
* Oct 30	at LSU	W	2-0	330
TEAM ST	ATISTICS	Αl	J	OPP
SHOT STA	ATISTICS			

TEAM STATISTICS	AU	OPP
SHOT STATISTICS		
Goals-Shot attempts	15-164	12-146
Goals scored per game	1.36	1.09
Shot pct.	.091	.082
Shots on goal-Attempts	70-164	61-146
SOG pct.	.427	.418
Shots/Game	14.9	13.3
CORNER KICKS	58	50
Goals off corners	0	0
PENALTY KICKS	1-1	1-1
OFFSIDES	23	16
PENALTIES		
Fouls	121	91
Yellow cards	6	6
Red cards	0	0
ATTENDANCE		
Total	3337	6525
Dates/Avg Per Date	6/556	5/1305
Neutral Site #/Avg	0/0	

##	Player	gp	g	а	pts	sh	sh%	sog:	sog%	gw	pk-att
20	Tori Ball	11	3	2	8	13	.23	9	.69	0	0-0
35	Kristen Dodson	11	1	5	7	21	.04	4	.19	0	0-0
23	Brooke Ramsier	11	3	0	6	16	.18	7	.43	1	1-1
24	Casie Ramsier	11	2	2	6	29	.06	16	.55	1	0-0
17	Chelsea Gandy-Cro	9	2	0	4	13	.15	5	.38	2	0-0
7	Hannah Alspach	11	0	4	4	5	.00	3	.60	0	0-0
8	Courtney Schell	11	1	1	3	19	.05	3	.15	0	0-0
26	Alex Massey	11	1	0	2	11	.09	7	.63	0	0-0
33	Haley Gerken	11	1	0	2	9	.11	2	.22	1	0-0
3	Kiana Clarke	11	0	2	2	1	.00	1	1.00	0	0-0
13	Ellie Leek	9	0	1	1	10	.00	4	.40	0	0-0
4	Kala Faulkner	11	0	1	1	3	.00	1	.33	0	0-0
6	Nicole Niro	1	0	1	1	1	.00	0	.00	0	0-0
22	Logan Beal	11	0	0	0	8	.00	4	.50	0	0-0
12	Samantha Solaru	10	0	0	0	3	.00	2	.66	0	0-0
25	Sophie Simantel	8	0	0	0	2	.00	1	.50	0	0-0
16	Alyse Scott	11	0	0	0	0	.00	0	.00	0	0-0
11	Sydney Lurie	3	0	0	0	0	.00	0	.00	0	0-0
10	Ashley Kotero	7	0	0	0	0	.00	0	.00	0	0-0
2	Katie Grunder	1	0	0	0	0	.00	0	.00	0	0-0
	Total	11	15	19	49	164	.09	70	.42	5	1-1
	Opponents	11	12	8	32	146	.08	61	.41	3	1-1

##	Goalie	GΡ		Min.	GΑ	GAAvg	Save	Pct	W-L-T	Sho
16	Alyse Scott	11	10	77:50	12	1.00	49	.803	5-3-3	5/0
	Total	11	10	77:50	12	1.00	49	.803	5-3-3	5
	Opponents	11	10	77:50	15	1.25	55	.786	3-5-3	2
G	als by Period	1	st	2nd	ОТ	от2 Т	otal			
Āυ	burn		5	8	1	1	15			
0 p	ponents		5	6	1	0	12			

Opponents	5	6	1	0	12
Shots by Period	1st	2nd	ОТ	OT2	Total
Auburn	69	81	6	8	164
Opponents	58	72	10	6	146
Saves by Period	1st	2nd	ОТ	ОТ2	Total
Auburn	18	24	5	2	49
Opponents	24	27	2	2	55
Corners by Period	1st	2nd	ОТ	OT2	Total
Auburn	27	28	2	1	58
Opponents	18	23	5	4	50
Fouls by Period	1st	2nd	ОТ	OT2	Total
Auburn	52	57	8	4	121
Opponents	40	45	3	3	91

2014 Individual Stats

Overall: 12-7-3 Conf: 5-3-3 Home: 6-2-2 Away: 4-3-1 Neut: 2-2-0

##	Player	gp-gs	min	g	а	pts	sh	sh%	sog	sog%	ус	rc	gwg	pk-att	foul	cnr
35	Kristen Dodson	22-21	1458	3	10	16	40	.075	12	.300	2	0	1	0-0	1	0
20	Tori Ball	20-8	708	5	3	13	21	.238	15	.714	1	0	0	0-0	0	0
24	Casie Ramsier	22-22	2042	4	5	13	55	.073	26	.473	1	0	1	0-0	0	0
8	Courtney Schell	22-14	1345	4	4	12	34	.118	10	.294	0	0	0	0-0	0	0
23	Brooke Ramsier	22-22	1965	4	2	10	26	.154	10	.385	1	0	2	1-1	4	46
33	Haley Gerken	22-22	2040	2	5	9	19	.105	9	.474	1	0	2	0-1	1	18
17	Chelsea Gandy-Cromer	18-15	1091	3	2	8	26	.115	12	.462	1	0	3	0-0	0	0
13	Ellie Leek	20-13	993	3	2	8	21	.143	12	.571	1	0	0	0-0	0	34
22	Logan Beal	21-7	897	3	0	6	13	.231	8	.615	0	0	0	0-0	1	0
7	Hannah Alspach	22-20	1712	0	5	5	5	.000	3	.600	1	0	0	0-0	1	0
3	Kiana Clarke	21-12	1307	0	3	3	1	.000	1	1.000	0	0	0	0-0	0	0
26	Alex Massey	22-0	623	1	0	2	18	.056	9	.500	0	0	0	0-0	0	0
25	Sophie Simantel	18-5	665	1	0	2	5	.200	4	.800	0	0	1	0-0	0	0
10	Ashley Kotero	13-0	168	1	0	2	2	.500	2	1.000	0	0	1	0-0	0	0
4	Kala Faulkner	22-22	2067	0	2	2	5	.000	1	.200	0	0	0	0-0	2	0
12	Samantha Solaru	18-17	1381	0	1	1	5	.000	3	.600	1	0	0	0-0	2	15
6	Nicole Niro	4-0	56	0	1	1	1	.000	0	.000	0	0	0	0-0	0	0
16	Alyse Scott	22-1	2067	0	1	1	0	.000	0	.000	1	0	0	0-0	0	0
2	Katie Grunder	2-0	18	0	0	0	1	.000	0	.000	0	0	0	0-0	0	0
15	Taylor Wagnon	2-0	7	0	0	0	0	.000	0	.000	0	0	0	0-0	0	0
11	Sydney Lurie	9-0	101	0	0	0	0	.000	0	.000	0	0	0	0-0	0	0
	Total	22	-	36	46	118	298	.121	139	.466	11	0	12	1-2	238	-
	Opponents	22	-	22	15	59	224	.098	99	.442	8	0	7	2-2	184	-

		Goal Average		Saves		Record				
# Goalie	gp-gs	min	ga	gaavg	saves	pct	w	I	ts	sho/cbo
16 Alyse Scott	22-22	2067:50	22	0.96	76	.776	12	7	3	10/0
тм ТЕАМ	-	0:00	0	0.00	1	1.000	0	0	0	0/0
Total	22	2067:50	22	0.96	77	.778	12	7	3	10
Opponents	22	2067:50	36	1.57	103	.741	7	12	3	2

Team saves: 1

Goals by Period	1st	2nd	OT (T2	<u>Total</u>
Auburn	14	20	1	1	36
Opponents	12	9	1	0	22

Shots by Period	1st 2nd	от с	DT2	Total
Auburn	131 153	6	8	298
Opponents	94 114	10	6	224

Saves by Period	1st	2nd	OT (DT2	Total
Auburn	31	39	5	2	77
Opponents	47	52	2	2	103

Corners by Period	1st	2nd	от с	DT2	Total
Auburn	52	58	2	1	113
Opponents	34	36	5	4	79

Fouls by Period	1st 2nd	от с	DT2	Total
Auburn	105 121	8	4	238
Opponents	89 89	3	3	184

Attendance Summary	AU	Opponent
Total	5462	10696
Dates/Avg Per Date	10/546	8/1337
Neutral Site #/Avg	4/58	

2014 GAME-BY-GAME REVIEW



GAME 1 Aug. 22, 2014





F

2

1

GAME 3



Historic Riggs Field • Clemson, S.C.

	1	2	F
Auburn (0-1-0)	0	1	1
Clemson (1-0-0)	1	1	2

Scoring: CU: Tori Andreski (Katelyn Reeve, Gabby Byorth) 18:24; CU: Salma Anastasio (Allie Kington) 63:02; AU: Logan Beal (Haley Gerken, Kristen Dodson) 69:34

Goalkeepers: CU: Kailen Sheridan - 3 SV, 1 GA, 90:00, W

AU: Alyse Scott - 3 SV, 2 GA, 90:00, L

	AU	CU
Shots	5	10
Corners	6	2
Saves	3	3
Fouls	9	11
Offsides	6	1



44:54

Shots

Saves

Fouls

Corners

Offsides

90:00, W

Auburn (1-1-0)

Furman (1-1-0)

GAME 2 Aug. 24, 2014 Stone Soccer Stadium • Greenville, S.C.

2

Scoring: FU: Hannah Stanifer (Carlie Couch)

5:10; AU: Kristen Dodson (Hannah Alspach, Casie

Ramsier) 27:25; AU: Ashley Kotero (Haley Gerken)

Goalkeepers: AU: Alyse Scott - 3 SV, 1 GA,

ΑU

13

5

3

15

FU: Rose Hull - 7 SV, 2 GA, 90:00, L

2

0

0

FU

8

1

7

11

2

0

2



Aug. 29, 2014

	1	2	F
UC Irvine (0-3-0)	0	0	0
Auburn (2-1-0)	0	3	3

Auburn Soccer Complex • Auburn, Ala.

Scoring: AU: Chelsea Gandy-Cromer (Ellie Leek, Courtney Schell) 52:03; AU: Ellie Leek (Kristen Dodson) 61:31; AU: Casie Ramsier (Haley Gerken) 79:05 Goalkeepers: AU: Alyse Scott - 0 SV, 0 GA,

90:00, W

UCI: Jenn Randazzo - 7 SV, 3 GA, 90:00, L

	ΑU	UCI
Shots	17	1
Corners	11	1
Saves	0	7
Fouls	8	7
Offsides	0	2



GAME 4

Aug. 31, 2014

1	
15	EURGIA WIHERN
67/	WIRERIN
rn	ΛIn

Memphis (1-2-1)

Auburn (4-1-0)

GAME 5 Sept. 5, 2014

1



F

0

3

Sept. 7, 2014



Auburn Soccer Complex • Auburn, Ala.

	1	2	F
Ga. Southern (3-1-0)	0	0	0
Auburn (3-1-0)	2	1	3

Ch Gerken, Courtney Schell) 29:06; AU: Logan Beal (Kiana Clarke) 75:03

Goalkeepers: AU: Alyse Scott - 0 SV, 0 GA, 90:00. W

GSU: Katie Merson - 6 SV, 3 GA, 90:00, L

ΑU

22

4

0

9

4

GSU

3

1

6

10

1

Scoring: AU: Sophie Simantel (Casie Ramsier,
nelsea Gandy-Cromer) 6:01; AU: Tori Ball (Haley
orlean Courtmon Cahall\ 20.06. Allal agan Daal

Scoring: AU: Kristen Dodson (Haley Gerken, Courtney Schell) 16:03; AU: Ellie Leek (Unassisted) 52:53; AU: Courtney Schell (Alyse Scott, Casie Ramsier) 55:24

Goalkeepers: AU: Alyse Scott - 3 SV, 0 GA,

UM: Maryse Bard-Martel - 3 SV, 3 GA, 90:00, L

	AU	UM
Shots	11	8
Corners	3	2
Saves	3	3
Fouls	10	7
Offsides	2	1



GAME 6

Ole Miss Soccer Stadium • Oxford, Miss.

	1	2	F
Minnesota (3-3-0)	1	0	1
Auburn (5-1-0)	1	2	3

Scoring: AU: Courtney Schell (Brooke Ramsier) 17:53; MINN: Rachel McCloskey (Becca Roberts) 33:37; AU: Brooke Ramsier (Unassisted) 78:37; AU: Logan Beal (Brooke Ramsier, Kristen Dodson) 82:31

Goalkeepers: AU: Alyse Scott - 2 SV, 1 GA,

MINN: Mara Dougherty - 4 SV, 3 GA, 90:00, L

	AU	MINN
Shots	16	8
Corners	4	2
Saves	2	4
Fouls	10	10
Offsides	3	1



Shots

Saves

Fouls

Corners

Offsides

GAME 7 Sept. 12, 2014







Auburn Soccer Complex • Auburn, Ala. Auburn Soccer Complex • Auburn, Ala

	1	2	F
Samford (4-3-0)	1	1	2
#18 Auburn (5-2-0)	1	0	1

Scoring: SAM: Malcanisha Kelley (Abriella Argueta) 18:01; AU: Casie Ramsier (Kristen Dodson, AU: Ellie Leek (Kristen Dodson) 87:22 Samantha Solaru) 21:52; SAM: Taylor Borman (PK)

Goalkeepers: AU: Alyse Scott - 2 SV, 2 GA, 90:00, L

SAM: Anna Maddox - 4 SV, 1 GA, 90:00, W

	AU	SAM
Shots	15	6
Corners	4	3
Saves	2	4
Fouls	14	8
Offsides	2	0



GAME 8 Sept. 14, 2014

tubuiii 50ccci	Complex	- Aubum, Alu.
	1	2

	1	2	F
Milwaukee (2-6-0)	0	0	0
#18 Auburn (6-2-0)	0	2	2

Scoring: AU: OWN GOAL (Unassisted) 46:42;

Goalkeepers: AU: Alyse Scott - 3 SV, 0 GA,

UWM: Paige Lincicum - 4 SV, 2 GA, 90:00, L

	AU	UWM
Shots	13	8
Corners	5	1
Saves	3	4
Fouls	11	5
Offsides	5	1



GAME 9 Sept. 21, 2014

Auburn Soccer Complex • Auburn, Ala.

	1	2	ОТ	F
#14 S. Carolina (8-1-0)	0	1	1	2
Auburn (6-3-0)	0	1	0	1

Scoring: USC: Sophie Groff (PK) 85:30; AU: Brooke Ramsier (Kristen Dodson) 88:48; USC: Stevi Parker (Unassisted) 99:20

Goalkeepers: AU: Alyse Scott - 2 SV, 2 GA,

USC: Sabrina D'Angelo - 3 SV, 1 GA, 99:20, W

	AU	USC
Shots	11	13
Corners	8	9
Saves	2	3
Fouls	6	8
Offsides	0	5

2014 GAME-BY-GAME REVIEW



GAME 10 Sept. 26, 2014



GAME 11 Sept. 28, 2014 Bell Soccer Complex • Lexington, Ky.



GAME 12



VU Soccer Complex • Nashville, Tenn.

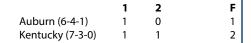
	1	2	ОТ	OT2	F
Auburn (6-3-1)	0	0	0	0	0
Vanderbilt (5-4-1)	0	0	0	0	0

Scoring: None

Goalkeepers: AU: Alyse Scott - 10 SV, 0 GA, 110:00

VU: Christina Ogunsami - 9 SV, 0 GA, 110:00

	AU	VU
Shots	21	15
Corners	3	3
Saves	10	9
Fouls	10	8
Offsides	1	1



Scoring: UK: Jade Klump (Arin Gilliland) 27:14; AU: Casie Ramsier (Kristen Dodson) 29:50; UK: Zoe Swift (Alex Carter, Cara Ledman) 66:14

Goalkeepers: AU: Alyse Scott - 6 SV, 2 GA, 90:00, L

UK: Ayanna Parker - 2 SV, 1 GA, 90:00, W

	AU	UK	
Shots	7	16	
Corners	3	8	
Saves	6	2	
Fouls	10	6	
Offsides	1	3	



Oct. 3, 2014

2 OT OT2 Ole Miss (6-3-4) 0 2 0 0 2 2 Auburn (6-4-2) 1 1 n

Scoring: AU: OWN GOAL (Unassisted) 25:30; OM: Gretchen Harknett (Addie Forbus) 65:08: AU: Courtney Schell (Kala Faulkner) 80:58; OM: Addie Forbus (Unassisted) 86:06

Goalkeepers: AU: Alyse Scott - 3 SV, 2 GA, 110:00

OM: Kelly McCormick - 4 SV, 2 GA, 110:00

	AU	OM
Shots	13	12
Corners	7	7
Saves	3	4
Fouls	17	14
Offsides	5	0



GAME 13 Oct. 5, 2014

uburn Soccer Complex • Auburn, Ala.

	1	2	OT	OT2	F
Tennessee (6-6-1)	0	0	0	0	0
Auburn (6-4-3)	0	0	0	0	0

Scoring: None

Goalkeepers: AU: Alyse Scott - 2 SV, 0 GA, 110:00

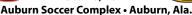
UT: Jamie Simmons - 6 SV, 0 GA, 110:00

	AU	UT
Shots	18	14
Corners	7	0
Saves	2	6
Fouls	15	10
Offsides	2	0



GAME 14

Oct. 10, 2014



	1	2	F
#25 Missouri (9-3-2)	0	2	2
Auburn (7-4-3)	0	3	3

Scoring: AU: Kristen Dodson (Ellie Leek, Hannah Alspach) 51:13; AU: Tori Ball (Kiana Clarke, Kristen Dodson) 62:57; MU: Reagan Russell (Unassisted) 63:07; AU: Brooke Ramsier (Tori Ball) 64:31; MU: Savannah Trujillo (Reagan Russell) 66:17

Goalkeepers: AU: Alyse Scott - 4 SV, 2 GA, 90:00, W

MU: McKenzie Sauerwein - 4 SV, 3 GA, 90:00, L

	AU	ΜU
Shots	14	12
Corners	3	4
Saves	4	4
Fouls	13	8
Offsides	9	2



GAME 15 Oct. 17, 2014



Ellis Field • College Station, Texas

	1	2	F
Auburn (7-5-3)	1	0	1
#8 Texas A&M (12-2-1)	3	0	3

Scoring: TAMU: Annie Kunz (Karlie Mueller) 17:30; TAMU: Bianca Brinson (Unassisted) 26:20; **TAMU:** Janae Cousineau (Stephanie Malherbe) 34:30; AU: Brooke Ramsier (PK) 40:37

Goalkeepers: AU: Alyse Scott - 7 SV, 3 GA,

TAMU: Renee McDermot - 1 SV, 1 GA, 45:00, W; Jordan Day - 0 SV, 0 GA, 45:00

	AU	TAMU
Shots	9	20
Corners	4	5
Saves	7	1
Fouls	13	6
Offsides	1	0



GAME 16 Oct. 19, 2014



Razorback Field • Fayetteville, Ark.

	1	2	ОТ	OT2	F
Auburn (8-5-3)	0	1	0	1	2
Arkansas (7-4-5)	1	0	0	0	1

Scoring: ARK: Tyler Allen (Ashleigh Ellenwood) 1:25; AU: Alex Massey (Hannah Alspach, Kristen Dodson) 63:44; AU: Haley Gerken (Nicole Niro, Kiana Clarke) 107:27

Goalkeepers: AU: Alyse Scott - 8 SV, 1 GA, 107:27, W

ARK: Cameron Carter - 4 SV, 2 GA, 107:27, L

	AU	ARK
Shots	17	17
Corners	4	7
Saves	8	4
Fouls	8	6
Offsides	1	2



GAME 17 Oct. 23, 2014



Auburn Soccer Complex • Auburn, Ala.

	1	2	F
Miss. State (3-13-0)	0	0	0
Auburn (9-5-3)	1	1	2

Scoring: AU: Casie Ramsier (Hannah Alspach, Courtney Schell) 16:43; AU: Tori Ball (Hannah Alspach, Casie Ramsier) 48:25

Goalkeepers: AU: Alyse Scott - 4 SV, 0 GA,

MSU: Rhylee DeCrane - 10 SV, 2 GA, 90:00, L; Team - 1 SV, 0 GA

AU	MSU
25	8
10	1
4	11
10	13
2	1
	25 10 4 10



GAME 18 Oct. 26, 2014



Auburn Soccer Complex • Auburn, Ala.

	1	2	ОТ	F
Alabama (10-5-3)	0	0	0	0
Auburn (10-5-3)	0	0	1	1

Scoring: AU: Chelsea Gandy-Cromer (Casie Ramsier) 91:03

Goalkeepers: AU: Alyse Scott - 1 SV, 0 GA, 91:03, W

UA: Emily Rusk - 5 SV, 1 GA, 91:03, L

	AU	UA
Shots	13	13
Corners	4	2
Saves	1	5
Fouls	10	7
Offsides	0	1
Fouls		7 1



GAME 19 Oct. 30, 2014



GAME 20 Nov. 5, 2014



GAME 21
Nov. 15, 2014
FGCU Soccer Complex • Fort Myers, Fla.

NCAA Tournament First Round



LSU Soccer Stadium • Baton Rouge, La.

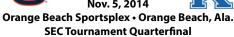
	1	2	F
Auburn (11-5-3)	1	1	2
LSU (5-13-2)	0	0	0

Scoring: AU: Chelsea Gandy-Cromer (Tori Ball, Kristen Dodson) 0:36; AU: Tori Ball (Unassisted) 45:12

Goalkeepers: AU: Alyse Scott - 2 SV, 0 GA, 90:00, W

LSU: Catalina Rubiano - 6 SV, 2 GA, L

	AU	LSU
Shots	16	6
Corners	5	4
Saves	2	6
Fouls	9	5
Offsides	1	1




	1	2	F
Auburn (11-6-3)	0	1	1
Kentucky (14-5-0)	2	0	2

Scoring: UK: Own Goal (Unassisted) 8:43; UK: Kelli Hubly (Courtney Raetzman) 12:22; AU: Courtney Schell (Kala Faulkner) 64:10

Goalkeepers: AU: Alyse Scott - 5 SV, 2 GA, 90:00, L

UK: Taylor Braun - 3 SV, 1 GA, 90:00, W

	AU	UK	
Shots	9	12	
Corners	6	7	
Saves	5	3	
Fouls	10	8	
Offsides	0	1	



Scoring: AU: Haley Gerken (Tori Ball, Chelsea Gandy-Cromer) 10:11

Goalkeepers: AU: Alyse Scott - 2 SV, 0 GA, 90:00, W

FGCU: Brittany Brown - 2 SV, 1 GA, 90:00, L

AU	FGCU
6	6
0	5
2	2
9	10
0	1
	6 0 2 9



GAME 22

Nov. 21, 2014

ville, Fla.

Donald R. Dizney Stadium • Gainesville, Fla.

NCAA Tournament Second Round

	1	2	F
Auburn (12-7-3)	1	0	1
#16 Texas Tech (16-3-2)	1	1	2

Scoring: AU: Tori Ball (Unassisted) 5:10; **TTU:** Paige Strahan (Unassisted) 30:37; **TTU:** Alli Murphy (Unassisted) 86:12

Goalkeepers: AU: Alyse Scott - 4 SV, 2 GA, 90:00, L.; TEAM - 1 SV, 0 GA

TTU: Lauren Watson - 5 SV, 1 GA, 90:00, W

AU '	TTU
7	8
7 .	4
5	5
12	6
)	2
	7 7 5

SOUTHEASTERN



CONFERENCE

2014 SOCCER

SEC COMMUNICATIONS

Craig Pinkerton (Soccer Contact) @SEC Craig cpinkerton@sec.org www.secsports.com

Phone: (205) 458-3000

THIS WEEK IN THE SEC

All Times Eastern

SEC Tournament Orange Beach, Ala.

First Round (Monday, November 3)

[10] Tennessee 3, [7] Alabama 2 [8] Georgia 1, [9] Arkansas 1 (3OT, UG advances on PKs 4-3)

Quarterfinals (Wednesday, November 5) [10] Tennessee 1, [2] Florida 1 (3OT, UT advances on PKs 5-4)

[3] Kentucky 2, [6] Auburn 1

[1] Texas A&M 3, [8] Georgia 0

[5] South Carolina 2, [4] Missouri 1

Semifinals (Friday, November 7)
[1] Texas A&M 1, [5] South Carolina 0

[3] Kentucky 3, [10] Tennessee 2

Championship (Sunday, November 9)

[1] Texas A&M 1, [3] Kentucky 0

NCAA Tournament

First Round (Friday, November 14) at South Carolina O, Clemson O (3OT, SC advances on PKs 4-3) at Texas A&M 5, Houston Baptist 0 Arkansas 3, at Oklahoma 2 (OT)

First Round (Saturday, November 15)

Auburn 1, at Florida Gulf Coast 0

at UCF 2, Georgia 1

at Kentucky 0, SĬUE 0 (3OT, UK advances on PKs 4-2)

First Round (Sunday, November 16)

at Florida 3, Mercer 0 Missouri 3, at Kansas 1

Second Round (Friday, November 21)

Texas Tech 2, Auburn 1

Kentucky 3, Arizona State 1

South Carolina O, Seattle O (3OT, SC advances on PKs 2-1)

at Florida 3, California 1

Washington 1, Missouri 0 (OT)

at Texas A&M 7, Arizona 2

at Stanford 1, Arkansas 0

Third Round (Sunday, November 23)

South Carolina 1, at North Carolina 0

at Florida 3, Texas Tech 2

at Texas A&M 2, Notre Dame 1

at Virginia 7, Kentucky 0

Quarterfinals (Friday, November 28)

at Florida State 5, South Carolina 0

Florida 2, at Stanford 2 (3OT, SU advances on PKs 4-3)

Quarterfinals (Saturday, November 29)

at Texas A&M 2, Penn State 1

Semifinals (Friday, December 6 in Boca Raton, Fla.)

Texas A&M vs. Virginia

ma 00:5 **ESPNU**

2015 MEDIA SUPPLEMENT

	Confer	rence			Overal	II				
	W-L-T	Pts	Home	Away	W-L-T	Pct.	Home	Away	Neutral	Str
Texas A&M^*	9-1-1	28	4-1-1	5-0-0	22-2-2	.885	14-1-1	5-1-0	3-0-1	W8
Florida	9-2-0	27	5-0-0	4-2-0	17-4-2	.783	10-0-0	7-4-1	0-0-1	T1
Kentucky	8-3-0	24	6-0-0	2-3-0	16-7-1	.688	9-1-1	4-5-0	3-1-0	L1
Missouri	6-4-1	19	4-1-0	2-3-1	12-7-3	.614	7-1-1	5-3-1	0-3-1	L1
South Carolina	5-3-3	18	4-2-0	1-1-3	14-6-5	.660	8-3-1	4-2-3	2-1-1	L1
Auburn	5-3-3	18	3-1-2	2-2-1	12-7-3	.614	6-2-2	4-3-1	2-2-0	L1
Alabama	5-4-2	17	1-2-2	4-2-0	10-7-3	.575	5-4-2	5-2-1	0-1-0	L3
Georgia	5-5-1	16	3-2-0	2-3-1	10-8-2	.550	6-2-0	4-5-1	0-1-1	L2
Arkansas	4-4-3	15	2-3-0	2-1-3	9-7-6	.545	5-3-1	3-3-4	1-1-1	L1
Tennessee	4-6-1	13	3-3-0	1-3-1	10-10-2	.500	4-4-0	3-5-1	3-1-1	L1
Ole Miss	3-4-4	13	0-2-3	3-2-1	8-6-5	.553	4-2-4	4-4-1	0-0-0	L1
Vanderbilt	2-7-2	8	0-3-2	2-4-0	7-10-2	.421	4-3-2	3-7-0	0-0-0	L2
LSU	1-9-1	4	0-5-1	1-4-0	5-13-2	.300	3-6-2	2-7-0	0-0-0	L7
Mississippi State	0-11-0	0	0-6-0	0-5-0	3-15-0	.167	2-9-0	1-6-0	0-0-0	L11

^ - SEC Champion; * - SEC Tournament Champion

- Texas A&M has set a school record with 22 wins this season and is making its first appearance in the College Cup.
- Texas A&M's Shea Groom and Florida's Savannah Jordan have been named semifinalists for the 2014 MAC Hermann Trophy.
- The SEC led all conferences with three teams in the NCAA Quarterfinals. The ACC and Pac-12 each have two and the Big Ten has one team.
- Florida and Texas A&M each made their fifth appearance in the NCAA Quarterfinals while South Carolina made its first.
- A record-tying eight Southeastern Conference soccer teams are among the 64 competing for the NCAA Division I Women's Soccer Championship. It ties the league record set in 2011 and marks the sixth time in the last seven seasons that at least six SEC teams have received postseason bids.
- Four of the SEC's teams are national seeds with Texas A&M earning a No. 1 seed, Florida a No. 2 seed and Kentucky and South Carolina earning No. 3 seeds. Joining them in the field are Arkansas, Auburn, Georgia and Missouri.
- · After making the program's first NCAA Tournament appearance in 2013, Arkansas returned to the tournament.
- · Auburn made its 12th NCAA Tournament appearance, incl
- · uding its eighth in the last nine years. Each of its tournament appearances have been under the direction of head coach Karen Hoppa.
- A No. 2 national seed, Florida is making its 18th NCAA Championships' appearance and the team's 12th consecutive. Becky Burleigh has been the head coach for each of the program's 20 seasons and is one of two women to lead her team to the NCAA title.
- Georgia made its ninth appearance in the NCAA Tournament. The Bulldogs own a 6-9-1 record in the

tournament and advanced to the Sweet 16 in 1998.

- Kentucky earned its first national seed this season with a No. 3 seeding. This is the third consecutive season that the Wildcats have advanced to the second round of the tournament and the first time to the Sweet 16.
- Missouri earned its sixth NCAA Tournament berth and second in a row. This was the fourth consecutive year the Tigers have advanced to the second round of the tournament.
- Third-seeded South Carolina earned its seventh trip to the NCAA Tournament in the last eight years. It is the third time the Gamecocks have received a national seed.
- Texas A&M earned its first-ever No. 1 seed and is appearing in the NCAA Tournament for the 20th consecutive year. The Aggies, who received the SEC's automatic bid, are one of five teams to make it to every NCAA Tournament since 1995.
- Texas A&M won its second consecutive SEC Tournament championship with a 1-0 win over Kentucky. The Aggies became the first team to win back-to-back SEC Tournament titles since Tennessee in 2002 and 2003.
- Texas A&M's 9-1-1 league record earned the Aggies the 2014 SEC Championship. This is the second straight regular season title for Texas A&M, who shared the 2013 crown with Florida.
- SEC teams have posted a 70-30-8 (.685) record in non-conference action. They have out scored their non-conference opponents 231-106.
- South Carolina goalkeeper Sabrina D'Angelo is one of 10 finalists for the 2014 Senior CLASS Award.
- Twelve SEC soccer players earned Capital One Academic All-District honors this season.
- 12 SEC teams received the NSCAA Women's Team Academic Award.

2014 Women's Soccer • 2014 Women's Soccer • 2014 Women's Soccer • 2014 Women's Socce

SEC SOCCER MEDIA SERVICES

Preseason Poll

Florida narrowly edged Texas A&M as the favorite to claim the 2014 Southeastern Conference women's soccer title in voting by the league's 14 head coaches. This marks the 16th time that Florida has been tabbed by the coaches to win the title.

The Gators received 164 points that included eight first-place votes, topping the Aggies' 162 points (six first-place votes). Florida and Texas A&M shared the 2013 SEC title by posting identical 9-2-0 league records.

Florida returns 11 starters from last season, including MAC Hermann Award candidates Savannah Jordan, Havana Solaun and Christen Westphal. Texas A&M returns 10 starters from 2013, of which five were All-SEC selections, including first-teamers Shea Groom and Meghan Streight and second-teamers Jordan Day, Leigh Edwards and Kelley Monogue.

Points were compiled on a 13-12-11-10-9-8-7-6-5-4-3-2-1 basis, though each coach was not allowed to vote for their own team.

Preseason Coaches' Poll (First-Place Votes in Parentheses)

Team	Points
Florida (8)	164
Texas A&M (6)	162
South Carolina	136
Kentucky	129
Tennessee	125
LSU	99
Georgia	84
Arkansas	77
Ole Miss	71
Missouri	71
Auburn	66
Alabama	51
Vanderbilt	25
Mississippi State	14

Preseason SEC Watch List

Alabama

Pia Rijsdijk - Forward Merel Van Dongen - Midfielder Theresa Diederich – Midfielder Auburn Mercer - Defender

Arkansas

Ashleigh Ellenwood – Forward Jeriann Okoro - Forward Tyler Allen – Midfielder

Auburn

Casie Ramsier – Forward Tori Ball - Midfielder Samantha Solaru - Midfielder/Defender Kala Faulkner - Defender

Florida

Savannah Jordan - Forward Havana Solaun – Midfielder Christen Westphal - Defender/Midfielder

Georgia

Gabby Seiler – Midfielder Marion Crowder - Forward Laura Eddy - Midfielder Becca Rasmussen – Midfielder

Kentucky

Arin Gilliland – Forward Stuart Pope - Midfielder Courtney Raetzman - Midfielder

Summer Clarke - Forward Emma Fletcher - Midfielder Natalia Gomez-Junco - Midfielder Megan Lee – Defender

Ole Miss

Kelly McCormick - Goalkeeper Olivia Harrison – Forward Maddie Friedmann – Defender

Mississippi State

Shannen Jainudeen – Forward Shelby Jordan - Defender

Missouri

Kaysie Clark - Midfielder Melanie Donaldson - Midfielder Candace Johnson - Defender

South Carolina

Sabrina D'Angelo – Goalkeeper Taylor Leach - Defender Chelsea Drennan – Midfielder Savannah McCaskill - Midfielder

Tennessee

Hannah Wilkinson - Forward Allie Sirna – Defender Cheyenne Spade – Midfielder/Forward

Texas A&M

Jordan Day – Goalkeeper Leigh Edwards - Defender Shea Groom - Forward Annie Kunz – Forward Kelley Monogue - Midfielder Meghan Streight - Defender

Vanderbilt

Simone Charley – Forward Sasha Gray – Forward/Midfield Lydia Simmons - Midfielder

2014 SEC Women's Soccer Awards

Texas A&M head coach G Guerrieri, Alabama forward Laura Lee Smith, Texas A&M midfielder Shea Groom, Kentucky defender Arin Gilliland and South Carolina forward Savannah McCaskill headline the 2014 Southeastern Conference Women's Soccer Awards announced Sunday.

Guerrieri was named SEC Coach of the Year while Smith earned SEC Scholar-Athlete of the Year honors. Groom was named SEC Offensive Player of the Year. Gilliland was tabbed SEC Defensive Player of the Year. McCaskill garnered SEC Freshman of the Year while earning second team All-SEC honors.

It is the second consecutive SEC Coach of the Year honor for Guerrieri. Texas A&M finished the season on top of the league standings with a 9-1-1 record. It is the second straight SEC championship for the Aggies, who shared the title with Florida in 2013.

Smith, who owns a 3.95 grade point average in English was tabbed SEC Soccer Scholar-Athlete of the Year. The Jackson, Miss., native led the Crimson Tide with 19 points on seven goals and five assists this season.

Groom becomes the first Texas A&M player to earn SEC Offensive Player of the Year honors. The Liberty, Mo., native led the Aggies with 13 goals on the season, including eight in league play.

Gilliland earned SEC Defensive Player of the Year honors after leading a Kentucky defense that allowed just one goal in its last five matches. The Wildcats surrendered an SEC-low eight goals in league play.

McCaskill joins teammate Sabrina D'Angelo as the only Gamecocks to earn SEC Freshman of the Year honors after leading USC with 15 points on the sea-

2014 SEC Women's Soccer Awards

First Team All-SEC

F: Bianca Brinson, Texas A&M F: Simone Charley, Vanderbilt

F: Savannah Jordan, Florida

F: Annie Kunz, Texas A&M M: Kaysie Clark, Missouri

M: Shea Groom, Texas A&M

M: Gabby Seiler, Georgia

M: Havana Solaun, Florida

D: Tessa Andujar, Florida

D: Arin Gilliland, Kentucky

D: Taylor Leach, South Carolina D: Meghan Streight, Texas A&M

D: Christen Westphal, Florida

GK: Sabrina D'Angelo, South Carolina

Second Team All-SEC

F: Marion Crowder, Georgia

F: Jade Klump, Kentucky

F: Savannah McCaskill, South Carolina

F: Laura Lee Smith, Alabama

M: Kelley Monogue, Texas A&M

M: Courtney Raetzman, Kentucky

M: Casie Ramsier, Auburn

M: Reagan Russell, Missouri

M: Merel van Dongen, Alabama

D: Janae Cousineau, Texas A&M D: Claire Falknor, Florida

D: Kala Faulkner, Auburn

D: Candace Johnson, Missouri

GK: Emily Rusk, Alabama

All-Freshman Team

Carlyn Baldwin, Tennessee Jorian Baucom, LSU Taylor Braun, Kentucky Kaitlyn Clark, Missouri Kristen Dodson, Auburn

Mallory Eubanks, Mississippi State

Kelsey Killean, Georgia

Savannah McCaskill, South Carolina McKayla Paulson, Texas A&M

Lydia Simmons, Vanderbilt

Alexis Urch, LSU

Coach of the Year

G Guerrieri, Texas A&M

Offensive Player of the Year

Shea Groom, Texas A&M

Defensive Player of the Year

Arin Gilliland, Kentucky

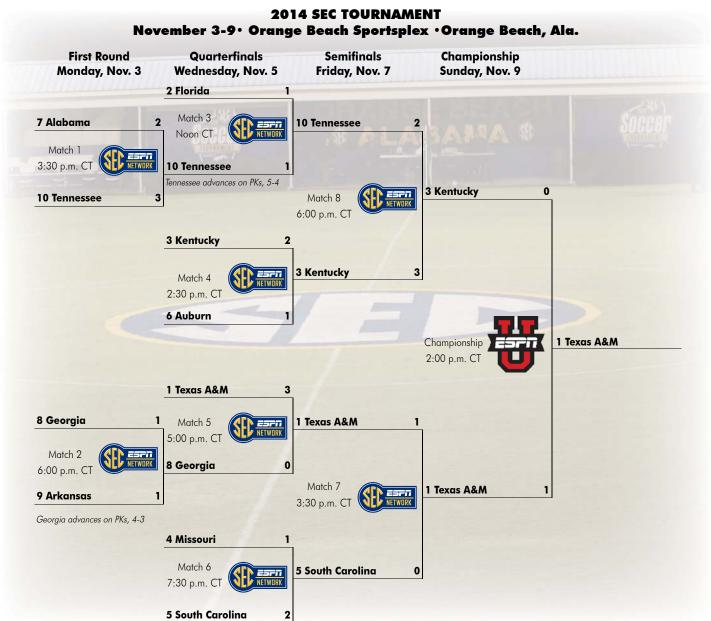
Freshman of the Year

Savannah McCaskill, South Carolina

Scholar-Athlete of the Year

Laura Lee Smith, Alabama

2014 Women's Soccer • 2014 Women's Soccer •



All-Tournament Team

Chelsea Drennan, South Carolina Stevi Parker, South Carolina Allie Sirna, Tennessee Hannah Wilkinson, Tennessee Alex Carter, Kentucky Arin Gilliland, Kentucky Stuart Pope, Kentucky Jordan Day, Texas A&M Bianca Brinson, Texas A&M Shea Groom, Texas A&M Meghan Streight, Texas A&M

Tournament MVP

Bianca Brinson, Texas A&M

AUBURN SOCCER HISTORY & RECORDS

YEAR-BY-YEAR RESULTS

<u>Year</u>	Coach	Overall	SEC	SEC Finish	NCAA	Goals	Assists	Pts	Shots	GAA	Saves Sh	utouts
1993	Steve Holeman	7-6-3 (.531)	0-2-0 (.000)	4th		42	17	101	258	1.81	108	5
1994	Bill Wilkins	11-6-3 (.625)	1-1-2 (.375)	3rd		42	36	120	299	1.84	110	5
1995	Bill Wilkins	11-7-2 (.605)	5-3-0 (.625)	T2nd, West		43	37	123	307	1.09	100	5
1996	Bill Wilkins	8-10-3 (.390)	3-3-2 (500)	2nd, West		29	33	111	261	1.89	133	3
1997	Bill Wilkins	11-9-1 (.548)	4-4-0 (.400)	T2nd, West		48	36	132	332	1.67	102	4
1998	Bill Wilkins	5-12-0 (.294)	2-6-0 (.250)	T4th, West		24	22	70	191	2.87	104	3
1999	Karen Hoppa	6-13-0 (.315)	1-8-0 (.111)	T5th, West		28	34	90	189	2.46	106	3
2000	Karen Hoppa	13-7-0 (.650)	3-6-0 (.333)	5th, West		56	68	180	346	1.51	97	8
2001	Karen Hoppa	11-8-1 (.575)	5-4-0 (.556)	1st, West	1st Rd	31	36	98	300	1.00	108	6
2002	Karen Hoppa	15-5-2 (.727)	6-1-2 (.778)	1st Overall	2nd Rd	46	52	144	305	0.79	81	9
2003	Karen Hoppa	14-4-3 (.738)	6-1-2 (.778)	1st, West	2nd Rd	32	45	109	247	0.68	92	12
2004	Karen Hoppa	15-4-2 (.762)	9-0-2 (.909)	1st, West	2nd Rd	35	29	99	281	0.73	73	8
2005	Karen Hoppa	8-12-1 (.405)	5-6-0 (.455)	2nd, West		27	29	83	248	1.24	127	6
2006	Karen Hoppa	11-6-3 (.625)	5-3-3 (.591)	1st, West	1st Rd	37	30	104	275	1.04	110	8
2007	Karen Hoppa	10-8-2 (.550)	6-5-0 (.545)	2nd, West	1st Rd	29	41	99	259	1.16	105	8
2008	Karen Hoppa	12-9-2 (.565)	7-3-1 (.681)	T1st, West	2nd Rd	41	53	135	333	0.97	143	10
2009	Karen Hoppa	10-9-3 (.523)	6-5-0 (.545)	3rd, West	1st Rd	35	39	109	355	1.16	126	6
2010	Karen Hoppa	11-8-2 (.571)	5-4-2 (.545)	1st, West	1st Rd	34	41	109	345	1.23	72	5
2011	Karen Hoppa	15-7-2 (.667)	5-5-1 (.500)	2nd, West	2nd Rd	50	61	161	378	1.26	95	8
2012	Karen Hoppa	13-11-1 (.540)	7-6-1 (.538)	2nd, West	2nd Rd	35	35	105	369	1.11	135	7
2013	Karen Hoppa	8-9-4 (5.40)	3-5-3 (.409)	5th, West		27	31	85	258	1.27	86	8
2014	Karen Hoppa	12-7-3 (.545)	5-3-3 (.455)	T-5th	2nd Rd	36	46	118	298	0.96	77	10
Totals		227-177-43	99-85-20	7 SEC West	12 NCAA	807	851	2,485	6,434	1.35	2,290	147
		(.508)	(.485)	Championship	s App.							

AUBURN HEAD COACHES



Steve Holem



Bill Wilkins



Karen Hoppa 1999-Pres.

Auburn Coaching Records

Coach	Seasons	Years	Record	Pct.
Steve Holeman	1	1993	7-6-3	.531
Bill Wilkins	5	1994-98	46-44-9	.465
Karen Hoppa	16	1999-Pres.	184-127-31	.538
AU Totals	22	1993-Pres.	237-177-43	.519



YEARLY RECORDS

Goals	
1993	Tiffany Smith12
1994	Maggie Cauley8
1995	Jill Palmer10
1996	Jill Palmer11
1997	Jill Palmer
1998	Jill Palmer9
1999	Tammy Waine8
2000 2001	Tammy Waine 16 Sarah Steinmann/Tammy Waine5
2001	Chrissy Culver9
2002	Sarah Steinmann
2003	Chrissy Culver8
2005	Ronda Brooks/Kristin Stewart5
2006	Caitlin King/Kristin Stewart5
2007	Rebecca Howell6
2008	Katy Frierson9
2009	Rebecca Howell8
2010	Katy Frierson8
2011	Ana Cate/Katy Frierson9
2012	Tatiana Coleman9
2013	Casie Ramsier9
2014	Tori Ball5
Assist	-
1993	Courtney Durham5
1994	Maggie Cauley11
1995	Maggie Cauley7
1996	Maggie Cauley6
1997	Maggie Cauley 10
1998	Jill Palmer/Sarah Stoud4
1999	Tammy Waine7
2000	Kellie Evans13
2001	Kellie Evans7
2002	Sarah Steinmann10
2003	Chrissy Culver/Jac Schwarz8
2004	Sarah Steinmann6
2005	Courtney Crandell5
2006 2007	Jenny Zarzour6 Caitlin King
2007	Rebecca Howell
2008	Katy Frierson10
2010	Katy Frierson12
2011	Katy Frierson13
2012	Tatiana Coleman9
2013	Haley Gerken6
2014	Kristen Dodson10
Points	
1993 1994	Tiffany Smith
1995	Jill Palmer
1996	Jill Palmer
1997	Jill Palmer25
1998	Jill Palmer22
1999	Tammy Waine23
2000	Tammy Waine35
2001	Sarah Steinmann13
2002	Sarah Steinmann/Chrissy Culver22
2003	Sarah Steinmann31
2004	Chrissy Culver
2005	Kristin Stewart/Cournty Crandell 13
2006	Caitlin King
2007 2008	Katy Frierson
2008	Katy Frierson
2009	Katy Frierson
2010	Katy Frierson31
2012	Tatiana Coleman
2013	Casie Ramsier 22
2014	Kristen Dodson16
Shots	Tiffany Smith 79
1993	many 3mm - 79

1994	Kristen Schier 53
1995	Jill Palmer
1996	Jill Palmer40
1997	Jill Palmer 65
1998	Jill Palmer44
1999	Tammy Waine40
2000	Ginger Sellick99
2001	Ginger Sellick68
2002	Sarah Steinmann83
2003	Sarah Steinmann77
2004	Sarah Steinmann58
2005	Courtney Crandell
2006	Jenny Zarzour
	Catalia Kina
2007	Caitlin King52
2008	Rebecca Howell58
2009	Caitlin King82
2010	Katy Frierson65
2011	Katy Frierson72
2012	Tatiana Coleman
2013	Casie Ramsier55
	Casia Danasian
2014	Casie Ramsier 55
	Against Average (min. 10 games)
1993	Stacey Kramer1.89
1994	Karina Micomonaco1.83
1995	Karina Micomonaco1.08
1996	Karina Micomonaco1.82
1997	Meredith McPherson1.70
1998	Mandi Risden3.08
1999	Theresa Campioli2.47
2000	Joell Giger1.41
2001	Megan Rivera1.02
2002	Megan Rivera0.79
2003	Megan Rivera0.68
	Magan Divora
2004	Megan Rivera
2005	Anna Fiser1.18
2006	Allison Whitworth1.09
2007	Allison Whitworth1.16
2008	Allison Whitworth1.02
2009	Amy Howard1.19
2010	Amy Howard1.23
2010	Amy Howard1.33
2012	Amy Howard1.14
2013	Alyse Scott1.17
2014	Alyse Scott
Saves	
1993	Stacey Kramer 97
1994	Meredith McPherson
	Karina Micomonaco 58
1995	
1996	Meredith McPherson89
1997	Meredith McPherson85
1998	Mandi Risden91
1999	Theresa Campioli101
2000	Joell Giger82
2001	Megan Rivera102
2002	Megan Rivera
2003	Megan Rivera
2004	Megan Rivera
2005	Anna Fiser100
2006	Allison Whitworth102
2007	Allison Whitworth102
2008	Allison Whitworth132
2009	Amy Howard121
2010	Amy Howard
2011	Amy Howard
2012	Amy Howard130
2013	Alicen Wright64
2014	Alyse Scott76
Shutou	ite
1993	Stacey Kramer
1994	Meredith McPherson

1996	M. McPherson/K. Micomonaco	1.5
1997	Meredith McPherson	3
1998	Mandi Risden	2
1999	Theresa Campioli	3
2000	Joell Giger	7
2001	Megan Rivera	
2002	Megan Rivera	
2003	Megan Rivera	12
2004	Megan Rivera	7
2005	Anna Fiser	5
2006	Allison Whitworth	6
2007	Allison Whitworth	8
2008	Allison Whitworth	8
2009	Amy Howard	5
2010	Amy Howard	
2011	Amy Howard	
2012	Amy Howard	
2013	Alicen Wright	
2014	Alyse Scott	



INDIVIDUAL RECORDS

Goals

Game:

4 Tiffany Smith vs. LaGrange (1993)

<u>Half:</u>

3

Tammy Waine vs. Alabama A&M (2000) Erika Schansberg vs. Mississippi St. (1998) Kristen Lampe vs. LaGrange (1993) Tiffany Smith vs. LaGrange (1993)

<u>Season:</u>

16 Tammy Waine (2000)

Career

40 Jill Palmer (1995-1998)

<u>Team/Game</u>

11 Alabama A&M (2000)

Team/Season

56 in 2000

Most Allowed/Game

10 Clemson (1998)

Most Allowed/Season

51 in 1998

Shots Attempted

Game:

13 Ginger Sellick vs. Mercer (2000)

Season:

99 Ginger Sellick (2000)

Team/Game:

51 vs. Grambling State (2008)



Points

Game:

8 Tiffany Smith vs. LaGrange (1993)

Season:

35 Tammy Waine (2000)

Career:

104 Katy Frierson (2008-2011)

Team/Game:

36 vs. Alabama A&M (2000)

Team/Season:

180 in 2000

Assists

Game:

4 Tammy Waine vs. S. Alabama (1999)

Half:

3 Kristen Dodson vs. Missouri (2014) Tori Ball vs. Missouri (2014) Brooke Ramsier vs. Minnesota (2014) Ellie Leek vs. UC Irvine (2014)

Ellie Leek vs. UC Irvine (2014) Kellie Evans vs. Alabama A&M (2000) Sarah Stroud vs. Miss. State (1998) Courtney Durham vs. Piedmont

(1993)

Season:

13 Katy Frierson (2011) Caitlin King (2007) Kellie Evans (2000)

Career:

42 Katy Frierson (2008-2011)

Team/Game:

14 vs. Alabama A&M (2000)

Team/Season:

68 in 2000

Games Played

<u>Season:</u>

Mary Coffed (2012)
Tori Ball (2012)
Maddie Barnes (2012)
Alexa Allen (2012)
Natalie Donaldson (2012)
Kala Faulkner (2012)
Kim Spence (2012)
Amy Howard (2012)

Career:

92 Mary Coffed (2009-2012) 89 Katy Frierson (2008-2011)

Consecutive Matches Started:

85 Katy Frierson (2008-2011) 85 Ashley Eason (2002-2005)


Hat Tricks

Season:

2 Tammy Waine (2000) 1 Tatiana Coleman (2011) Kara Kasten (2008) Ginger Sellick (2000) Erika Schansberg (1999)

Career:

2 Tammy Waine



Goalkeeper Records Games Played

Career:

84 Amy Howard (2009-2012)

Saves

Game:

15 Meredith McPherson vs. Arkansas (1994)

Season:

132 Allison Whitworth (2008)

Career:

387 Amy Howard (2009-2012)

Team/Game:

15 vs. Arkansas (1994)

Team/Season:

143 in 2008

Shutouts

Season:

12 Megan Rivera (2003)

Career:

33 Megan Rivera (2001-2004)

Consecutive:

6 Megan Rivera vs. UNLV, Harvard, Dartmouth, Samford, Rice, South Carolina (2003)

Largest Home Crowds

2,523 - vs. #1 North Carolina (Sept. 28, 2001)

2,259 - vs. #15 Texas (Aug. 25, 2006)

2,117 - vs. #8 Tennessee (Oct. 22, 2004)

1,896 - vs. #5 Duke (Sept. 2, 2011)

1,882 - vs. Alabama (Oct. 25, 2012)

1,811 - vs. #18 Wake Forest (Aug. 19, 2011)

1,747 - vs. Missouri (Sept. 11, 2009)

1,671 - vs. #20 Georgia (Oct. 25, 2007)

1,523 - vs. Georgia (Oct. 7, 2001)

1,472 - vs. Clemson (Nov. 12, 2004)



THE LAST TIME A TIGER INDIVIDUAL...

Scored three goals in a half

Tammy Waine vs. Alabama A&M (08/25/00)

Scored three goals in a match

Tatiana Coleman vs. Kennesaw State (08/28/11)

Scored four goals in a match

Tiffany Smith vs. LaGrange (09/25/93)

Had three assists in a match

Ana Cate vs. Arkansas (10/16/11)

Had four assists in a match

Tammy Waine vs. South Alabama (09/15/99)

Took 10 shots in a match

Caitlin King vs. Kennesaw State (09/04/09)

Had 10 saves in a match

Alyse Scott (10) at Vanderbilt (09/26/14)

Had 15 saves in a match

Meredith McPherson vs. Arkansas (09/24/94)

Recorded a shutout

Alyse Scott at Florida Gulf Coast (11/15/14)

Had back-to-back shutouts

Alvse Scott (3)

vs. Mississippi St., vs. Alabama, at LSU (10/23, 26, 30/14)

Recorded six consecutive shutouts

Megan Rivera

vs. UNLV, Harvard, Dartmouth, Samford, Rice, South Carolina (09/14-10/03/03)

Longest streak not allowing a goal

Megan Rivera (687 minutes) (09/12-10/05/03)

Saved a penalty kick

Chandler Hillen at Denver (09/18/08)

GK scored a goal

Karina Micomonaco, at W. Florida (10/23/93)

GK had an assist

Alyse Scott vs. Memphis (09/05/14)

THE LAST TIME A TIGER TEAM...

Scored 10 goals in a match

11 vs. Alabama A&M (08/25/00)

Scored five goals in a half

5 vs. Mississippi State (10/05/08)

Longest home winning streak

8, Middle Tennessee, Kennesaw State, Duke, Wright State, Kentucky, Vanderbilt, LSU, Arkansas (08/26-10/16/11)

Won three straight road matches

3, Georgia, Arkansas, LSU (10/06-20/02)

Won three straight neutral site matches

3, LSU, Tennessee, Florida (11/02-04/11)

Longest winning streak

6 x3 (10/03/04 - 10/22/04) (08/30/02 - 09/15/02) (09/08/00 - 09/26/00)

Had 30 shots in a match

34, vs. High Point (08/19/12)

Played to a scoreless tie

vs. Tennessee (10/05/14)

Defeated a ranked opponent

vs. #25 Missouri (3-2) (10/10/14)

Defeated a Top 10 opponent


vs. #5 Duke (1-0) (09/02/11)

Posted Consecutive Shutouts

vs. Alabama (1-0, OT) (10/26/14); at LSU (2-0) (10/30/14)

Was Shutout


vs. Tennessee (10/05/14)



SINGLE-SEASON RECORDS

	NGLESEASON	ME CURUS
Points		
1.	Tammy Waine	. 2000
2.	Ginger Sellick	
3.	Katy Frierson	
٦.	Sarah Steinmann	
5.	Katy Frierson	
5. 6.	Tatiana Coleman	
0.		
	Jill Palmer	
•	Maggie Cauley	
9.	Tiffany Smith	
10.	Katy Frierson	
	Jill Palmer	. 1997 25
Goals		
1.	Tammy Waine	
2.	Sarah Steinmann	
	Ginger Sellick	
	Tiffany Smith	
5.	Jill Palmer	
6.	Jill Palmer	
	Jill Palmer	.199510
8.	Tatiana Coleman	.20129
	Casie Ramsier	2013 9
	Ana Cate	. 20119
	Katy Frierson	
	Katy Frierson	. 20089
	Chrissy Culver	
	Jill Palmer	
	Kristen Schier	
Assists		
1.	Katy Frierson	.201113
••	Caitlin King	
	Kellie Evans	
4.	Katy Frierson	
٠.	Rebecca Howell	
6.	Maggie Cauley	
7.	Kristen Dodson	
,.	Katy Frierson	
	Sarah Steinmann	
	Kristen Lindsay	
	Maggie Cauley	
	Kristen Schier	
	Misteri Scriet	. 1 /) / 1 10
Shots		
1.	Ginger Sellick	2000 99
2.	Sarah Steinmann	
3.	Caitlin King	
4.	Tiffany Smith	
т. 5.	Sarah Steinmann	
5. 6.	Katy Frierson	
7.	Tatiana Coleman	
7.	Ginger Sellick	
0		
9.	Katy Frierson	
	Jill Palmer	. 199/ 65
G	Ninning Goals	
	Vinning Goals Sarah Steinmann	2002
1.		
2.	Jill Palmer	
,	Maggie Cauley	
4.	Tatiana Coleman	
	Tori Ball	
	Tatiana Coleman	
	Katy Frierson	
	Rebecca Howell	
	Katy Frierson	
	Chrissy Culver	
	Sara Power	
	Tammy Waine	
		2000
	Ginger Sellick	
	Tiffany Smith	
	Tiffany Smith	
Consec	Tiffany Smith	.19944
Consec	Tiffany Smith cutive Matches Scored (Goals) Casie Ramsier	.19944
	Tiffany Smith cutive Matches Scored (Goals) Casie Ramsier Ana Cate	.1994
	Tiffany Smith	.1994
	Tiffany Smith cutive Matches Scored (Goals) Casie Ramsier Ana Cate	.1994
	Tiffany Smith	.1994
	Tiffany Smith	.1994
	Tiffany Smith	.1994

		4
8.		
		3
		3
		3
		3
		3
		3
		3
	Jili Palmer	3
6		
Saves	A II : > A / - : + + -	2000 122
1.		2008
2.		2012
3.		2009121
4.		2007
		2006
-		2001
7.		1999
8.		2005
9.	,	
10.	Mandi Risden	91
C II-		
	eeper Minutes Played	2012 2200 56
1.	Amy Howard	2298:56
2.		2009
3.		20142067:50
4.		2008
5.	3	2003
6.	,	2010
7.		
8.		
9.		
10.	Megan Rivera	20021814:09
Caala	A A	
	Against Average	
1. 2.		
2. 3.		2004
3. 4.		2002
5 .		2014
Э.		20081.02
7.	- 3	1.02
7. 8.		2006
8. 9.		20121.14
9. 10.		2012
10.	Allison Willtworth	
Shuto	ute	
1.		
1. 2.	Alvee Scott	2003
2. 3.		20149
3. 4.		2002 9
٦.		20078
6.		2007
0.		
		2004
9.	Allison Whitworth	2006
10.		5
10.		
		2009 5



....2009...

....2005..

Amy Howard

Anna Fiser

CAREER RECORDS

2009-12.....387

Saves1. Amy Howard

Ma	tches Played			Jill Palmer
1.	Mary Coffed	2009-1292		
2.	Tori Ball	2010-14 89	Poi	ints
	Katy Frierson	2008-1189	1.	
4.	Maddie Barnes	2009-1388	2.	Jill Palmer
٦.	Julie King	2008-1188	3.	Maggie Cauley
6	J .		٥.	Carab Ctainmann
6.	Mary Nicholson	2008-1286	_	Sarah Steinmann
_	Heather Havron	2008-1186	5.	Tammy Waine
8.	Bianca Sierra	2010-1385	6.	Kellie Évans
	Ashley Eason	2002-05 85	7.	Rebecca Howell
10.	Amy Howard	2009-1284		Kristen Schier
	Sammy Towne	2007-10 84	9.	
	Jenn Johnson	2005-08 84	10.	Mary Coffed
	Jac Schwarz	2002-06 84		
	Jenny Zarzour	2002-05 84	Sho	ots
	Sarań Power	2001-05 84	1.	Sarah Steinmann
	Jenn Walters	2001-0484	2.	Katy Frierson
	Jeini Waiters	2001 0 1	3.	Jill Palmer
Ma	tches Started		4.	Caitiln King
1.		2008-1187	5.	
	Julie King			Mary Coffed
2.	Katy Frierson	2008-1186	6.	Rebecca Howell
3.	Ashley Eason	2002-0585	7.	Ginger Sellick
4.	Jenn Johnson	2005-0884	8.	Kristen Schier
	Jenny Zarzour	2002-0584	9.	Tammy Waine
	Jenn Walters	2001-04 84	10.	Maggie Cauley
7.	Amy Howard	2009-12 83		
	Ronda Brooks	2003-06 83	Ga	me Winning Goals
	Erin Hinson	2000-04 83	1.	
10.	Megan Rivera	2001-04 82		Sarah Steinmann
	3		3.	Maggie Cauley
Go	als			Jill Palmer
1.	Jill Palmer	1995-98 40	5.	Tori Ball
2.	Tammy Waine	1998-0133	٥.	Tatiana Coleman
3.	Katy Frierson	2008-1131		Chrissy Culver
3. 4.	Sarah Steinmann		7	
		2001-0429	7.	Tammy Waine
5.	Maggie Cauley	1994-9725	8.	Chelsea Gandy-Cron
6.	Rebecca Howell	2006-0922		Gabi Rivera
	Tiffany Smith	1993-9622		Caitlin King
	Chrissy Culver	2001-04 22		Sara Power
9.	Tori Ball	2010-14 21		Tiffany Smith
10.	Mary Coffed	2009-1117		Ginger Sellick
As	sists		Go	als Against Average
1.		2008-11 42	1.	
2.	Maggie Cauley	1994-9734	2.	
3.	Kellie Evans	2000-0330	3.	Allison Whitworth
3. 4.	Caitlin King	2006-0925	٦.	Anna Fiser
4. 5	Vricton Schior	1004.07	_	Anni Howard

5.

7.

8.

Kristen Schier

Rebecca Howell

Sarah Steinmann

Tatiana Coleman

Mary Coffed

Jac Schwarz

	Jill Palmer	1995-98	17
Da:	-4-		
Poi :		2000 11	104
	Katy Frierson	2008-11	. 104
2. 3.	Jill Palmer	1995-98 1994-97	
5.	Maggie Cauley	2001-04	
5.	Sarah Steinmann		
-	Tammy Waine Kellie Evans	1998-01 2000-04	/ 0
6. 7.	Rebecca Howell	2006-08	
7.	Kristen Schier	1994-97	
9.			
9. 10.	Chrissy Culver Mary Coffed	2001-04	59
10.	Mary Corred	2009-11	50
Sho	itc		
1.	Sarah Steinmann	2001-04	247
2.		2008-11	
3.	Jill Palmer	1995-98	195
4.	Caitiln King	2006-09	
5.	Mary Coffed	2009-12	
6.	Rebecca Howell	2006-08	
7.	Ginger Sellick	2000-01	
8.	Kristen Schier	1994-97	
9.	Tammy Waine	1998-01	
10.	Maggie Cauley	1994-97	.151
Gar	ne Winning Goals		
1.	Katy Frierson	2008-10	
	Sarah Steinmann	2001-04	
3.	Maggie Cauley	1994-97	
	Jill Palmer	1995-98	
5.	Tori Ball	2010-13	8
	Tatiana Coleman	2011-12	
_	Chrissy Culver	2001-04	
7.	Tammy Waine	1998-01	7
8.	Chelsea Gandy-Cromer		
	Gabi Rivera	2006-10	
	Caitlin King	2006-07	
	Sara Power	2001-05	
	Tiffany Smith	1993-96	
	Ginger Sellick	2000-01	6
٠.	. - 0 !+ 0		
G 02	als Against Average	2001.04	Λ 0 1

Amy Howard

Alicen Wright

Joell Giger

10. Stacey Kramer

7.

8.

Karina Micomonaco

Meredith McPherson 1994-97......1.65

2001-04......0.81

2005-08.....1.13

2004-05......1.17

2009-12.....1.21

1993-96.....1.23 2011-14......1.33 2000-01.....1.41

1993.....1.89

2012-Pres. 1.01

2. 3. 4. 5. 6. 7. 8. 9.	Allison Whitworth Megan Rivera Meredith McPhersor Karina Micomonaco Mandi Risden Anna Fiser Theresa Campioli Stacey Kramer Alyse Scott Joell Giger	2005-08 2001-04	32815810810310197
Shi	ıtouts		
1.	Megan Rivera	2001-04	22
2.	Amy Howard	2009-12	
۷.	Allison Whitworth	2005-08	
4.		2012-Pres	
5.	Meredith McPherson		
6.	Joell Giger	2000-01	
7.	Karina Micomonaco	1993-96	
8.	Anna Fiser	2004-06	5
9.	Alicen Wright	2011-14	4.1
	Stacey Kramer	1993	
11.	Theresa Campioli	1999-2002	3.5
Cor	nsecutive Matches S	tarted	
1.	Katy Frierson	2008-11	85
	Ashley Eason	2002-05	85
3.	Jenn Johnson	2005-08	84
	Jenn Walters	2001-04	84
5.	Ronda Brooks	2003-06	83
	Erin Hinson	2000-03	
7.	Megan Rivera	2001-04	82
8.	Mary Coffed	2009-12	79
9.	Noel Hydrick	1993-96	
10.	Gretchen Winter	1998-02	70



1994-97.....23

2009-11.....22

2006-09......21

2001-04......20

2011-12..... 17

2002-06......17



Team Awards

Most Valuable Player

1999 Bridget D'Arata

2000 Ginger Sellick/Tammy Waine

Megan Rivera

Most Valuable Offensive Player

2002 Sarah Steinmann

2003 Sarah Steinmann 2004

Chrissy Culver 2005 Kristin Stewart

2006 Kristin Stewart

Rebecca Howell

2008 Katy Frierson

2009 **Katy Frierson**

2010

Katy Frierson Katy Frierson 2011

2012 Mary Coffed

2013 Casie Ramsier

2014 Casie Ramsier

Most Valuable Defensive Player

2002 Sandy Carnes

Sandy Carnes/Erin Hinson

2004 Megan Rivera

2005 Ronda Brooks

2006 Ronda Brooks

2007 Jenn Johnson

2008 Allison Whitworth

2009 Sammy Towne

2010 Sammy Towne

2011 Julie King

2012 **Amy Howard**

Kala Faulkner 2013

Kala Faulkner

Most Improved Player

1999 Adrienne Prosch

2000 Lindsey Wadkins

2001 Megan Stam

2002 Chrissy Culver

2003 Lindsey Wadkins

2004 **Ashley Willis**

2005 Lauren Stewart

Molly Turner 2006

2007 Stephanie Fransoso

2008 Lydia Townsend

2009 Heather Havron

2010 Jessica Rightmer

Kim Spence 2011

2012 Tori Ball

2013 Haley Gerken 2014 Brooke Ramsier

Rookie of the Year

1999 Niki Schier

2000 Erin Hinson

2001 Megan Rivera

Ashley Eason 2002

Ronda Brooks 2003

Courtney Crandell 2004

2005 Jenn Johnson

2006 Caitlin King

2007 Sammy Towne/Jaime Wheeler

2008 **Katy Frierson**

2009 **Amy Howard**

Maddie Barnes 2010

2011 Tatiana Coleman 2012 Kala Faulkner

2013 Casie Ramsier

Kristen Dodson/Hannah Alspach 2014

Coaches' Award

1999 Emily Seebert

2000 Sandra Golden

2001 Sara Power

Erin Hinson 2002

2003 **Carly Thomas**

2004 Anna Fiser

2005

Summer Ragsdale 2006 Jenni Prescott

2007 Summer Ragsdale

2008 Kara Kasten

2009 Heather Havron 2010 Ana Cate

2011 Heather Havron/Amy Howard

2012 Sophie Simantel

2013 Sophie Simantel

2014 Sophie Simantel

Captain Award

2000 Ginger Sellick,

Adrienne Prosch

2001 Gretchen Winter, Erin Hinson

2002 Sandy Carnes, Erin Hinson,

Niki Schier

2003 Sandy Carnes, Erin Hinson,

Jenn Walters

Sarah Steinmann, Jenn Walters 2004

Ronda Brooks, Ashley Eason,

Jac Schwarz, Kristin Stewart

2006 Ronda Brooks, Jac Schwarz

2007 Kara Kasten, Lauren Stewart

2008 Kara Kasten, Jenn Johnson

2010 Katy Frierson, Sammy Towne

2011 Katy Frierson, Julie King

2012 Mary Nicholson, Ana Cate, Jessica Rightmer

Bianca Sierra, Maddie Barnes, Tori Ball 2013

Tori Ball, Kala Faulkner, Haley Gerken 2014

Academic Captain

2000 Erika Schansberg

2001 Theresa Campioli

2002 **Carly Thomas**

2003 Jada Stewart

2004 Jada Stewart

2005 Jada Stewart

2006 Summer Ragsdale

Summer Ragsdale 2007

2008 Carolyn Cohen

2010 Heather Havron

2011 Maddie Barnes

2012 Maddie Barnes

2013 Haley Gerken

2014 Haley Gerken

Barbara Camp Award

1999 Carol Mont

2000 Gretchen Winter 2001 Sandy Carnes/Erin Hinson

2002 Jenn Walters

2003 Kellie Evans 2004 Ashley Eason

2005 Ashley Eason

2006 Jenny Zarzour

2007 Jenni Prescott

2008 Sammy Towne 2009 Chelsea Yauch

2010 Julie King

2011 Jessica Rightmer 2012 Mary Nicholson

2013 **Maddie Barnes**

2014 Haley Gerken

Tiger Trail

2013 Megan Rivera



2015 MEDIA SUPPLEMENT



	C First Team	Defenden	2011	Tatiana ColemanForwa		
1993 1994	Noel Hydrick Maggie Cauley		2012 2013	Kala Faulkner Defend Casie Ramsier Forwa		2007, 2008, 2009, 2010
1994	Kristen Schier		2013			2003, 2004, 2005
1995	Maggie Cauley		2014	Kristeri Dousori Forwa		2003, 2004, 2003
1993			SEC A	II-Tournament Team	•	
1006	Kristen Schier		1993			2011, 2012, 2013, 2014
1996	Noel Hydrick		1993	Noel Hydrick		2010, 2011, 2012
1997	Kristen Schier			Maggie Cauley Midfield		1993
2000	Ginger Sellick		1994	Kristen SchierMidfield		1999
2001	Megan Rivera		1995	Noel Hydrick Defend		1997, 1998
2002	Sarah Steinmann		1995	Kristen SchierMidfield		2005
2003	Sarah Steinmann		1996	Noel HydrickDefend		2005
	Sandy Carnes		2001	Megan RiveraGoalkeep	·	2000, 2001, 2002
2004	Ronda Brooks		2001	Kellie Evans Midfield		2010, 2011, 2012
	Chrissy Culver		2001	Sandy CarnesDefend		1995
	Megan Rivera		2005	Ronda Brooks (MVP) Defend		2013, 2014
2005	Ronda Brooks		2005	Ashley EasonDefend		2014
2006	Ronda Brooks		2005	Jada Stewart Midfield	•	2010, 2011, 2012
2008	Katy Frierson		2005	Kristin StewartForwa		2007, 2008, 2009
	Allison Whitworth		2009	Katy Frierson Midfield		2005
2009	Katy Frierson		2009	Sammy Towne Defend		2004
2010	Katy Frierson		2011	Ana Cate Midfield		1995, 1996
	Julie King	Defender	2011	Katy Frierson (MVP) Midfield	r Kristen Dodson	2014
2011	Katy Frierson	Midfielder	2011	Amy HowardGoalkeep	r Meghan Dougherty	1997, 1998
	Julie King	Defender	2011	Julie KingDefend	r Dawn Dunbar	1995, 1996, 1997
2012	Tatiana Coleman	Forward	2012	Tatiana ColemanForwa	d Patricia Eckert	1993
2013	Kala Faulkner		2012	Mary NicholsonDefend	r Kimberly Eisemann	1999
				•		1993
AII-SE	C Second Team		SEC P	layer of the Week	Kellie Evans	2002, 2003
1995	Jill Palmer	Forward	1995	Jill Palmer (Oct. 3)Forwa	d Kala Faulkner	2013, 2014
	Jill Palmer		1997	Jill Palmer (Oct. 10) Forwa		2004, 2005, 2006
	Kristen Schier		2000	Tammy Waine (Sept. 11)Forwa		2007, 2008, 2009
1997	Meredith McPherson		2002	Laura Snell (Sept. 2)Goalkeep		2009, 2010, 2011
	Jill Palmer		2002	Sara Power (Oct. 14)Midfield	-	2013, 2014
1002	Jill Palmer		2003	Sarah Steinmann (Sept. 7)Forwa		2014
	Megan Rivera		2003	Megan Rivera (Sept. 21)Goalkeep		2012
2002	Sandy Carnes			Sarah Steinmann (Oct. 19)Forwa	•	1999, 2000
วกกว	Megan Rivera			Erin Hinson (Nov. 12)		2011
		•	2004			
2004			2004	Chrissy Culver (Aug. 29)Forwa	*	2004
2005	Jenn Walters			Jenn Walters (Sept. 5)		2014
	Ashley Eason			Megan Rivera (Sept. 26)	r Mary Louise Hall	2000
2006	Kristin Stewart		2005	Sara Power (Oct. 31)Midfield		2008, 2009, 2010, 2011
2007	Jenny Zarzour		2005	Ronda Brooks (Oct. 17)		
2007	Caitlin King		2006	Allison Whitworth (Aug. 28)Goalkeep	r Carrie Hinds	1994, 1995, 1996
	Allison Whitworth	•	2007	Jenn Johnson (Sept. 23) Defend		2002, 2003
2009	Rebecaa Howell			Allison Whitworth (Oct. 14)Goalkeep		
	Sammy Towne		2008	Rebecca Howell (Sept. 27)Forwa		
2010	Sammy Towne			Allison Whitworth (Aug. 25, Oct. 27, Nov.	•	2010, 2011, 2012
2014				Goalkeep		2007, 2008, 2009, 2010
	Kala Faulkner	Defender	2009	Rebecca Howell (Oct. 26) Forwa	•	1994, 1995, 1996
			2010	Katy Frierson (Sept. 6, Nov. 1) Midfield	r Jenn Johnson	2006, 2007, 2008, 2009
SEC H	onorable Mention		2011	Ana Cate (Oct. 17) Midfield	r Nicole Jordan	1995, 1998
2002	Sara Power	Midfielder		Tatiana Coleman (Aug. 29) Forwa	d Kara Kasten	2006, 2007, 2008, 2009
				Heather Havron (Sept. 26) Defend	9	2010
SEC C	oach of the Year		2012	Tori Ball (Aug. 20)Defend		2010, 2011
2002		Karen Hoppa		Amy Howard (Sept. 10)Goalkeep	r Ashley Kotero	2014
				Tatiana Coleman (Oct. 1) Forwa		1993
SEC P	layer of the Year		2014	Tori Ball (Oct. 13) Offen	e Sarah Le Beau	2014
2002	Sarah Steinmann	Forward		Kala Faulkner (Oct. 27)Defen		2014
2006	Ronda Brooks	Defender		Alyse Scott (Nov. 3)Co-Defend	r Taryn Liss	1995, 1996
				•		2014
	Julie Kina		CEC E	reshman of the Week		2014
	Julie King		2FC F			
2011	-				6 Meredith McPherson	1997
2011 SEC F	reshman of the Year		2006	Caitlin KingOct. 2, Oct.		
2011 SEC F 2001	reshman of the Year Megan Rivera	Goalkeeper		Caitlin KingOct. 2, Oct. Ashley MarksSept	9 Karina Micomonaco	1995, 1996
2011 SEC F 2001	reshman of the Year	Goalkeeper	2006 2007 2008	Caitlin King Oct. 2, Oct. 2 Ashley Marks Sept Katy Frierson Oct. 20, Oct. 2	9 Karina Micomonaco 7 Jordan Miller	1995, 1996 2012
2011 SEC F 2001 2008	reshman of the Year Megan Rivera Katy Frierson	Goalkeeper	2006 2007 2008 2009	Caitlin King Oct. 2, Oct. Ashley Marks Sept Katy Frierson Oct. 20, Oct. Amy Howard Sept. 21, Oct.	9 Karina Micomonaco 7 Jordan Miller 6 Carol Mont	1995, 1996 2012 1999, 2000
2011 SEC F 2001 2008 SEC A	reshman of the Year Megan Rivera Katy Frierson II-Freshman Team	Goalkeeper Midfielder	2006 2007 2008 2009 2011	Caitlin King Oct. 2, Oct. Ashley Marks Sept Katy Frierson Oct. 20, Oct. Amy Howard Sept. 21, Oct. Chandler Hillen Sept	9 Karina Micomonaco 7 Jordan Miller 6 Carol Mont 5 Mary Nicholson	
2011 SEC F 2001 2008 SEC A 2003	reshman of the Year Megan Rivera Katy Frierson II-Freshman Team Ronda Brooks	Goalkeeper Midfielder Midfielder	2006 2007 2008 2009 2011 2013	Caitlin King Oct. 2, Oct. Ashley Marks Sept Katy Frierson Oct. 20, Oct. Amy Howard Sept. 21, Oct. Chandler Hillen Sept Casie Ramsier Oct. 21, Oct.	9 Karina Micomonaco 7 Jordan Miller 6 Carol Mont 5 Mary Nicholson 8 Nicole Niro	1995, 1996
2011 SEC F 2001 2008 SEC A 2003 2004	reshman of the Year Megan Rivera Katy Frierson II-Freshman Team Ronda Brooks Lauren Stewart	GoalkeeperMidfielderMidfielderDefender	2006 2007 2008 2009 2011 2013	Caitlin King	9 Karina Micomonaco 7 Jordan Miller 6 Carol Mont	
2011 SEC F 2001 2008 SEC A 2003 2004 2005	reshman of the Year Megan Rivera Katy Frierson II-Freshman Team Ronda Brooks Lauren Stewart Jenn Johnson	GoalkeeperMidfielderMidfielderDefenderDefender	2006 2007 2008 2009 2011 2013	Caitlin King Oct. 2, Oct. Ashley Marks Sept Katy Frierson Oct. 20, Oct. Amy Howard Sept. 21, Oct. Chandler Hillen Sept Casie Ramsier Oct. 21, Oct.	 Karina Micomonaco Jordan Miller Carol Mont Mary Nicholson Nicole Niro Jill Palmer Whitney Printz 	
2011 SEC F 2001 2008 SEC A 2003 2004 2005 2006	reshman of the Year Megan Rivera Katy Frierson II-Freshman Team Ronda Brooks Lauren Stewart Jenn Johnson Gabi Rivera	GoalkeeperMidfielderMidfielderDefenderDefenderDefender	2006 2007 2008 2009 2011 2013 2014	Caitlin King	9 Karina Micomonaco 7 Jordan Miller	
2011 SEC F 2001 2008 SEC A 2003 2004 2005	reshman of the Year Megan Rivera Katy Frierson II-Freshman Team Ronda Brooks Lauren Stewart Jenn Johnson	GoalkeeperMidfielderMidfielderDefenderDefenderDefenderMidfielder	2006 2007 2008 2009 2011 2013 2014	Caitlin King	9 Karina Micomonaco 7 Jordan Miller	

SEC/NCAA AWARDS

Erika Schansberg			
Courtney Schell	 		.2014
Jac Schwarz	 2004,	2005,	2006
Kristen Schier	 1995,	1996,	1997
Niki Schier	 	2000,	2001
Alyse Scott	 	2013,	2014
Emily Seebert			
Ginger Sellick	 	2001,	2002
Sophie Simantel	 	2013,	2014
Tiffany Smith			
Samantha Solaru	 	2013,	2014
Kim Spence	 	2011,	2012
Jada Stewart	 2003,	2004,	2005
Kristin Stewart	 		.2005
Jill Stockamore	 1994,	1995,	1996
Sarah Stroud	 1999,	2000,	2001
Cathleen Sybert	 2000,	2001,	2002
Carly Thomas	 	2002,	2003
Caitlin Torie	 2010,	2011,	2012
Sammy Towne	 		.2010
Lydia Townsend			
Lindsay Wadkins	 		2002
Tara Wadsworth	 	1994,	1996
Tammy Waine	 1999,	2000,	2002
Jenn Walters	 	2003,	2004
Kasey Warren	 	2008,	2009
Stacy Weiss	 		2000
Allison Whitworth	 2005,	2006,	2007
Ashley Willis	 		.2005
Gretchen Winter	 		2002
Jessica Wolfe			
Alicen Wright	 		2014
Jenny Zarzour			
•	,	,	

Hermann Trophy Watch List

2010 Katy Frierson2011 Katy Frierson

Hermann Trophy Semifinalist

2010 Katy Frierson

CollegeSoccer360.com Primetime Performer

2009 Amy Howard (Sept. 22, GK)
2009 Rebecca Howell (Oct. 26, F)
2010 Katy Frierson (Sept. 6, MF; Nov. 1, MF)
2010 Jordan Miller (Oct. 10, D)
2011 Katy Frierson (Nov. 9, MF)

2012 Tatiana Coleman (Oct. 2, F) 2014 Kristen Dodson (F)

Kala Faulkner (D)

NSCAA National Player of the Week

2010 Katy Frierson (Sept. 8, MF)2011 Katy Frierson (Nov. 9, MF)

NSCAA All-America

2002 Megan Rivera (3rd team, GK)
2004 Ronda Brooks (3rd team, D)
2010 Katy Frierson (2nd team, MF)
2011 Katy Frierson (3rd team, MF)

NSCAA Scholar All-America

2010 Katy Frierson (1st team)
2010 Julie King (1st team)
2011 Katy Frierson (1st team)
2011 Julie King (2nd team)
2014 Kala Faulkner (3rd Team)

.....

NSCAA Scholar-Athlete of the Year 2010 Katy Frierson

NSCAA All-Region

1995 Noel Hydrick (1st team, D) 1995 Kristen Schier (1st team, MF) 1997 Kristen Schier (3rd team, MF) 2000 Ginger Sellick (2nd team, F) 2001 Megan Rivera (2nd team, GK) Megan Rivera (1st team, GK) 2002 Sarah Steinmann (1st team, F) Sandy Carnes (3rd team, D) 2002 2003 Sandy Carnes (1st team, D) 2003 Megan Rivera (2nd team, GK) Sarah Steinmann (2nd team, F) 2003 2004 Ronda Brooks (1st team, D) Megan Rivera (1st team, GK) 2004 2004 Chrissy Culver (2nd team, F) 2004 Sarah Steinmann (2nd team, F) Ronda Brooks (1st team, D) 2005 Katy Frierson (1st team, MF) 2010 Katy Frierson (1st team, MF) 2010 Julie King (2nd team, D) Sammy Towne (3rd team, D) 2010 2011 Katy Frierson (1st team, MF) Julie King (1st team, D) 2011 2012 Amy Howard (2nd team, GK) Kala Faulkner (3rd team, D) 2012 2014 Kala Faulkner (2nd team, D)

Soccer Buzz All-America

2001 Megan Rivera (3rd team, GK)
2002 Megan Rivera (2nd team, GK)
2002 Sarah Steinmann (HM, F)
2003 Sandy Carnes (HM, D)
2003 Megan Rivera (3rd team, GK)
2004 Ronda Brooks (2nd team, D)
2004 Megan Rivera (3rd team, GK)

Soccer Buzz Freshman All-America

2001 Megan Rivera (GK)2002 Ashley Eason (3rd team, D)

Soccer Buzz All-Freshman

2000 Kellie Evans (Central, MF) 2001 Megan Rivera (Central, GK) 2002 Ashley Eason (Southeast, D) 2003 Ronda Brooks (Southeast, MF) 2006 Caitlin King (F)

2000 Tammy Waine (3rd team, F)

Soccer Buzz All-Region

2001 Kellie Evans (3rd team, MF) 2001 Megan Rivera (1st team, GK) 2002 Sarah Steinmann (1st team, F) 2002 Megan Rivera (1st team, GK) 2002 Sandy Carnes (3rd team, D) 2003 Sandy Carnes (2nd team, D) 2003 Megan Rivera (1st team, G) Sarah Steinmann (2nd team, F) 2003 Ronda Brooks (1st team, D) 2004 2004 Megan Rivera (1st team, GK) 2004 Sarah Steinmann (2nd team, F) 2004 Chrissy Culver (3rd team, F) 2004 Jenn Walters (3rd team, D) 2005 Ronda Brooks (1st team, D)

Soccer Buzz Elite Team of the Week

Ronda Brooks (1st team, D)

2006

2001 Gretchen Winter (Sept. 10, MF)2001 Sandy Carnes (Nov. 12, D)2002 Laura Snell (Sept. 2, GK)

2002 Sara Power (Oct. 14, MF)
 2004 Jenn Walters (Week 2, D)
 2004 Jenn Walters (Week 5, D)
 2005 Ronda Brooks (Nov. 10, D)
 2006 Allison Whitworth (Aug. 29

 & Oct. 4, GK)

 2007 Rebecca Howell (Oct. 15, F)
 2008 Katy Frierson (Oct. 27, MF)
 2008 Allison Whitworth (Oct. 27, GK)

Soccer America Preseason All-Ameirca

2010 Katy Frierson (MF) 2011 Katy Frierson (MF)

Soccer America All-Freshman

2001 Megan Rivera, GK

Soccer America Team of the Week

2001 Gretchen Winter (Sept. 10, MF)
2002 Laura Snell (Sept. 2, GK)
2003 Sara Power (Oct. 14, MF)
2004 Jenn Walters (Week 2, D)
2004 Megan Rivera (Week 5, GK)
2006 Allison Whitworth (Aug. 31, GK)
2007 Stephanie Fransoso (Oct. 15, F)
2008 Katy Frierson (Oct. 27, MF)
2009 Amy Howard (Sept. 22, GK)
2011 Bianca Sierra (Sept. 8, D)
2011 Ana Cate (Oct. 19, MF)

Soccer America Player of the Week

2009 Amy Howard, (Sept. 22)

Top Drawer Soccer Team of the Season

2010 Katy Frierson (1st team, MF) 2010 Julie King (2nd team, D)

Top Drawer Soccer All-Rookie Team

2008 Katy Frierson (2nd team, MF)

Top Drawer Soccer Team of the the Week

2008 Katy Frierson (Oct. 27, MF)
 2009 Amy Howard (Sept. 22, GK)
 2009 Rebecca Howell (Oct. 26, F)
 2010 Julie King (Sept. 13, D)
 2011 Katy Frierson (Sept. 26, Nov. 7, MF)
 2011 Julie King (Sept. 12, D)

CoSIDA Academic All-American

1997 Dawn Dunbar (2nd team, D) 2003 Erin Hinson (2nd team, D) 2007 Jenn Johnson (2nd team, D) 2008 Jenn Johnson (2nd team, D) 2010 Katy Frierson (1st team, MF) 2011 Katy Frierson (1st team)

CoSIDA Academic All-District

2014 Casie Ramsier

ISAA All-America Scholar Athlete

1995 Kristen Schier (MF)1997 Kristen Schier (MF)

AFLAC National Assistant Coach of the Year

2002 Matthew Mott

				Letterwii	UNFES
	- A -		Hall Mary	Birmingham, Ala	
Afanador, Monica	Roswell, Ga	2007-10		Snellville, Ga	
				Winter Park, Fla	
Allen, Alexa	Buford, Ga	2012	Hawkins, Lindsey	Clearwater, Fla	2000-01
Alspach, Hannah	Denton, Texas	2014		Oceanside, Calif	
	_			Tucson, Ariz	
	-B-			Birmingham, Ala	
	Mobile, Ala			Wellington, Fla	
	Pensacola, Fla			Redmond, Wash Mandeville, La	
	Perisacoia, ria Plano, Texas			Satellite Beach, Fla	
	Janesville, Wis		•	Marietta, Ga	
	Arlington, Texas		Trydrick, Noct	Warietta, Ga	
	Fayetteville, Ga			- J -	
	Wentworth Falls, Australia		James, Trudi	Margate, Fla	1994-97
Boak, Loren	Hinsdale, III	1995-98	Johnson, Jenn	Loganville, Ga	2005-08
	Columbus, Ga			Peachtree City, Ga	
	Longwood, Fla				
	Alpharetta, Ga			- K -	
	Marietta, Ga			Marietta, Ga	
Busta, Sarah	Tampa, Fla	1994-95	, ,	Kingwood, Texas	
				St. Louis, Mo	
Carala Carada a	-C-	1000.01		St. Louis, Mo	
	Marietta, Ga Falls Church, Va			Hoover, Ala Coro DeCaza, Calif	
	Spring, Texas				
	Lithia, Fla		Kraffier, Stacey	birriingnam, Ala	1993
	Littleton, Colo			-L-	
	St. Louis, Mo		Lamne Kristen	Middleton, Wis	1993
	Davie, Fla		Lee, Jen	St. Charles, Ill	2003-04
	Atlanta, Ga			Torfaen, Wales	
	Houston, Texas			Spring, Texas	
	Boca Raton, Fla			Palm Beach Gardens, Fla	
Crandell, Courtney	Des Moines, Iowa	2004-05	Lurie, Sydney	Johns Creek, Ga	2014
Culver, Chrissy	Marietta, Ga	2001-04			
				- M -	
8/4 . 8.1	-D-			Atlanta, Ga	
	Naperville, III			Kearney, Mo	
Delanoussaye, Nicole	Longwood, Fla	1994-96		Springfield, Va	
	Plantation, Fla Aurora, III			Englewood, Colo Sault Ste. Marie, Ontario, Canada	
•	Aurora, III Westminster, Calif			Fenton, Mo	
	Falls Church, Va			Snellville, Ga	
	Slidell, La			Seminole, Fla	
•	Hoover, Ala.			Rio Piedras, Puerto Rico	
, , , ,			,	,	
	-E-			- N -	
	Memphis, Tenn		Nicholson, Mary	Birmingham, Ala	2008, 2010-12
	Marietta, Ga		Niro, Nicole	Barrington, III	2014
	Wauwatosa, Wis				
•	Corona, Calif			- P -	
	St. Charles, III			Austin, Texas	
Evans, Kellie	Valrico, Fla	2000-03		Walden, N.Y	
	-F-			Boca Raton, Fla Annandale, Va	
Fallic Jonnifor	- Enterprise, Ala	1003		Flourtown, Pa	
	Alpharetta, Ga			Wellington, Fla	
	Marietta, Ga			Hudson, Ohio	
	Jackson, Miss			Birmingham, Ala	
	Evans, Ga			g, ,	
•	Birmingham, Ala			- R -	
•	-		Ragsdale, Addie	Birmingham, Ala	2007-10
	- G -		Ragsdale, Summer	Birmingham, Ala	2005-07
	Norcross, Ga		Ramsier, Brooke	Dallas, Texas	2013-14
	Roswell, Ga			Dallas, Texas	
	Birmingham, Ala			Austin, Texas	
	Naples, Fla			Vincentown, N.J	
3	Buckley, Wash			Lithia, Fla	
	Birmingham, Ala			Miami, Fla	
3 ,	East Northport, N.Y Indianapolis, Ind			Burke, Va	
	Bellbrook, Ohio			Fayetteville, Ga Germantown, Tenn	
Grunuer, Naue	belibrook, Offic	2014	nusii, Lacey	Germantown, Tenn	2004
	- H -			- S -	
Haessig, Dawn	St. Louis, Mo	1995-96	Sale, Jill	Dallas, Texas	1996, 98-99

LETTERWINNERS

Schansberg, Erika	Janesville, Wis.	1998-01
Schell, Courtney	St. Augustine, Fla.	2014
Schier, Kristen	Bradenton, Fla.	1994-97
Schier, Niki	Bradenton, Fla.	1999-02
Schoeplein, Leslie	Marietta, Ga.	2000
Schwarz, Jac	Muskogee, Okla.	2002-04, 06
Schweer, Christine	Birmingham, Ala.	2009-10
Scott, Alyse	Marietta, Ga.	2013-14
Seebert, Emily	Prospect, Ky.	1995, 97-99
Sellick, Ginger	Longwood, Fla.	2000-01
Sierra, Bianca	Livermore, Calif.	2010-13
Simantel, Sophie	Orange Beach, Ala.	2012-14
Smith, Somer	Marietta, Ga.	1993-94
Smith, Tiffany	Norcross, Ga.	1993-96
Snell, Laura	Columbia, S.C.	2002
Solaru, Samantha	Irvine, Calif.	2013-14
Spence, Kim	Lilburn, Ga.	2010-13
Spina, Jennifer	Brentwood, Tenn.	1999
Spink, Meredith	Birmingham, Ala.	2003
Stam, Megan	Scottsdale, Ariz.	1998-01
Steinmann, Sarah	Lilburn, Ga.	2001-04
Stewart, Jada	Lilburn, Ga.	2003-05
Stewart, Kristin	Lilburn, Ga.	2002, 04-06
Stewart, Lauren		
Stockamore, Jill	Boca Raton, Fla.	1993-96
Stroud, Sara	Knoxville, Tenn.	1998-00
Sybert, Cathleen	Baltimore, Md.	1999, 01
	-T-	

	_	
-	T	٠


Thomas, Carly	Decatur, Ala	2000-03
Torie, Caitlin	Atlanta, Ga	2009-10
Towne, Sammy	Royal Palm Beach, Fla	2007-10
Townsend, Lydia	Enterprise, Ala	2008-11
Turner, Molly	Brentwood, Tenn	2006

- W -

Wadsworth, Tara1993-94,	9	6
-------------------------	---	---

Wadkins, Lindsey	Mantua, N.J	2000-03
Wagnon, Taylor	Atlanta, Ga	2013-14
Waine, Tammy		
Walters, Jenn	Clearwater, Fla	2001-04
Warren, Kasey		
Waters, Ashley	Marietta, Ga	1993
Weiss, Stacy	Roswell, Ga	1997-98
Wheeler, Jaime	Austin, Texas	2007
Whitworth, Allison		
Wilkerson, Kelley	Dispuntanta, Va	1993
Willis, Ashley	Winter Haven, Fla	2002-05
Wilson, Denise		
Winter, Gretchen		
Wolfe, Jessica	Hazel Green, Ala	2010-12
Wright, Alicen		
_		
	- Y -	
Yauch, Chelsea	Cincinnati, Ohio	2006-09
	- Z -	
Zarzour, Jenny	Huntsville, Ala	2002, 04-06
· · · · · · · · · · · · · · · · · · ·		





TIGERS IN THE NWSL



YEAR-BY-YEAR RESULTS



7-6-3 (0-2 SEC) Coach: Steve Holeman

Date	Opponent	Result		
Sept. 11	SPRING HILL	W, 4-0		
Sept. 14	at Mobile College	T, 2-2 OT		
Sept. 18	⁶ Kentucky ¹	L, 0-2		
Sept. 19	tat Vanderbilt	L, 1-4		
Sept. 25	LAGRANGE COLLEGE	W, 6-0		
Sept. 29	at Huntingdon	T, 0-0 OT		
Oct. 1	at Florida Atlantic	L, 0-5		
Oct. 3	WEST FLORIDA	W, 5-0		
Oct. 7	at Georgia Southern	L, 1-2		
Oct. 13	at LaGrange College	W, 6-0		
Oct. 17	at Piedmont College	W, 6-1		
Oct. 23	at West Florida	T, 2-2 OT		
Oct. 24	at Spring Hill	W, 2-0		
Oct. 27	HUNTINGDON	L, 0-1		
Oct. 30	at Brewton Parker	W, 9-1		
Nov. 6	Arkansas ²	L, 0-8		
1 - Nashville, Tenn.				
2 - SEC Tournament [Nashville, Tenn.]				



1994 11-6-3 (1-1-2 SEC) Coach: Bill Wilkins SEC Tournament Runner-up

D-4-	_		D l4	
<u>Date</u>		Opponent	Result	
Sept. 3		MOBILE	W, 2-1	
Sept. 4	*	VANDERBILT	L, 0-5	
Sept. 9	*	KENTUCKY	W, 1-0	
Sept. 11		at Wake Forest	W, 3-1	
Sept. 13		at Clemson	L, 0-3	
Sept. 17		South Alabama ¹	W, 4-2 OT	
Sept. 18		Stetson ¹	W, 5-1	
Sept. 23		Oral Roberts ²	W, 2-0	
Sept. 24	*	at Arkansas	T, 2-2 OT	
Sept. 27		GEORGIA SOUTHERN	W, 5-1	
Oct. 1		FURMAN	W, 4-0	
Oct. 7		TEXAS	T, 2-2 OT	
Oct. 12	*	at Alabama	T, 0-0 OT	
Oct. 15		at Georgia State³	W, 5-1	
Oct. 16		Central Florida ³	L, 0-2	
Oct. 19		at South Alabama	L, 0-1	
Oct. 28		at Berry	L, 2-3	
Oct. 29		Old Dominion ⁴	W, 3-0	
Nov. 6		Alabama⁵	W, 2-1 OT	
Nov. 7		Vanderbilt⁵	L, 0-4	
1 -Emerald Coast Champ. [Panama City, Fla.]				
2 - Favetteville, Ark.				

3 - Comfort Inn/Georgia State Classic [Atlanta]

5 - SEC Tournament [Fayetteville, Ark.]

4 - Mt. Berry, Ga.



1995 11-7-2 (5-3 SEC) Coach: Bill Wilkins

SEC Tournament Semifinalist			
Date		Opponent	Result
Sept. 2		SOUTH ALABAMA	W, 3-0
Sept. 3		#14 CLEMSON	L, 1-2 OT
Sept. 10	*	GEORGIA	L, 0-1
Sept. 15		at Texas	W, 2-1
Sept. 17		TCU ¹	W, 4-0
Sept. 22	*	MISSISSIPPI	W, 3-1
Sept. 24	*	MISSISSIPPI STATE	W, 4-0
Sept. 28		LYNN UNIV.	L, 0-2
Sept. 30		JACKSONVILLE STATE	W, 5-1
Oct. 1		WOFFORD	W, 5-0
Oct. 9		BERRY	T, 1-1 OT
Oct. 12	*	at LSU	L, 1-2
Oct. 15	*	Arkansas	W, 4-1
Oct. 20	*	at Georgia	L, 1-2
Oct. 22	*	at South Carolina	W, 2-1
Oct. 25	*	ALABAMA	W, 5-2
Oct. 27		#8 N.C. State ²	L, 0-3
Oct. 29		Florida State ²	W, 1-0
Nov. 2		FLORIDA (5-4 PKs) ³	T, 1-1
Nov. 3		ALABAMA ³	L, 0-1

1 - Austin, Texas 2 - Athens, Ga.

3 - SEC Tournament [Auburn, Ala.]



1996 8-10-3 (3-3-2 SEC) Coach: Bill Wilkins SEC Tournament Semifinalist

	٥.	e rournament seminanst		
Date		Opponent	Result	
Aug. 30		at Clemson	L, 1-3	
Sept. 4		GEORGIA STATE	W, 4-0	
Sept. 6		New Mexico ¹	L, 2-3	
Sept. 7		Minnesota ¹	L, 0-2	
Sept. 13	*	MISSISSIPPI	W, 5-0	
Sept. 15	*	MISSISSIPPI STATE	T, 1-1 OT	
Sept. 20		TEXAS	T, 3-3 OT	
Sept. 22		SMU	L,1-2	
Sept. 27	*	at Vanderbilt	W, 2-1	
Sept. 29	*	at Kentucky	L, 0-5	
Oct. 7		MERCER	W, 1-0	
Oct. 10		at UAB	L, 2-3 OT	
Oct. 15		at Jacksonville State	W, 5-1	
Oct. 18	*	LSU	W, 5-2	
Oct. 20	*	at Arkansas	L,1-4	
Oct. 25	*	at Alabama	L,1-2	
Oct. 27	*	SOUTH CAROLINA	T, 1-1 OT	
Nov. 1		CENTRAL FLORIDA	L, 0-1	
Nov. 3		at South Alabama	W, 2-0	
Nov. 8		Kentucky ²	W, 2-1	
Nov. 9		Florida ²	L, 1-6	
1 - Minneapolis, Minn.				



1997 11-9-1 (4-4 SEC) Coach: Bill Wilkins SEC Tournament Quarterfinalists

SEC Iournament Quartermansts			
Date		Opponent	Result
Aug. 29		Cal St. Sacramento ¹	W, 3-2
Aug. 31		St. Mary's ¹	W, 3-2
Sept. 1		at Hawaii	T, 2-2
Sept. 7		WYOMING	W, 7-0
Sept. 9		at Mercer	W, 3-1
Sept. 12	*	TENNESSEE	L, 3-2
Sept. 14	*	GEORGIA	W, 1-0
Sept. 23		at Troy State	W, 5-1
Sept. 26	*	at Mississippi	W, 1-0
Sept. 28	*	at Mississippi State	L, 0-1
Oct. 3		#16 WAKE FOREST	L, 0-2
Oct. 5		#25 TEXAS	L, 0-4
Oct. 9		SOUTH ALABAMA	W, 4-0
Oct. 17	*	Arkansas	W, 2-1
Oct. 19	*	LSU	W, 7-1
Oct. 24		UAB	L, 1-2
Oct. 26	*	at Alabama	L, 2-3
Oct. 28		JACKSONVILLE STATE	W, 3-2
Oct. 31	*	at Florida	L, 0-4
Nov. 2		at Central Florida	L, 2-3
Nov. 6		Kentucky ²	L, 0-2
1 - Honolu	ulu,	Hawaii	

2 - SEC Tournament [Gainesville, Fla.]



1998 5-12-0 (2-6 SEC) Coach: Bill Wilkins

Date		Opponent	Result	
Sept. 1		#16 CLEMSON	L, 0-10	
Sept. 5		Arizona ¹	L, 1-2	
Sept. 6		at Wyoming	W, 2-0	
Sept. 11	*	at #21 Vanderbilt	L, 0-6	
Sept. 13	*	at Kentucky	L, 0-3	
Sept. 18		at Georgia	L, 1-4	
Sept. 20	*	SOUTH CAROLINA	L, 1-5	
Sept. 25	*	MISSISSIPPI STATE	W, 5-0	
Sept. 27	*	MISSISSIPPI	W, 2-1 OT	
Oct. 1		at Jacksonville State	L, 1-2	
Oct. 4		MERCER	W, 3-2	
Oct. 8		at UAB	L, 0-2	
Oct. 16	*	at Arkansas	L, 1-3	
Oct. 18	*	at LSU	L, 0-2	
Oct. 21		SOUTH ALABAMA	W, 4-0	
Oct. 25	*	ALABAMA	L, 2-3	
Nov. 1		FLORIDA STATE	L, 1-6	
1 - Laramie, Wy.				

2 - SEC Tournament [Lexington, Ky.]





1999 6-13-0 (1-8 SEC) Coach: Karen Richter (Hoppa)

Date		Opponent	Result
Sept. 3		at Southwest Texas State	W, 4-0
Sept. 5		at Houston	L, 1-5
Sept. 10	*	at Tennessee	L, 1-5
Sept. 12	*	at Georgia	L, 0-4
Sept. 15		at South Alabama	W, 7-2
Sept. 17		GEORGE WASHINGTON	W, 2-1
Sept. 21		JACKSONVILLE STATE	L, 0-1
Sept. 24	*	at Mississippi	L, 1-6
Sept. 26	*	at Mississippi State	L, 0-1
Oct. 1		at Oregon	L, 0-4
Oct. 3		at Portland State	W, 3-2 OT
Oct. 7	*	at Alabama	L, 1-3
Oct. 11		at Mercer	W, 5-0
Oct. 15	*	ARKANSAS	L, 0-3
Oct. 17	*	LSU	W, 3-0
Oct. 20	*	SOUTH CAROLINA	L, 0-1
Oct. 22	*	FLORIDA	L, 0-2
Oct. 28		FLORIDA STATE	L, 0-4
Oct. 31		UAB	L, 0-3



2000 13-7 (3-6 SEC) Coach: Karen Richter (Hoppa)

Date		Opponent	Result	
Aug. 25		ALABAMA A&M	W, 11-0	
Aug. 27		NICHOLLS STATE	W, 8-0	
Sept. 1		UNC Charlotte ¹	W, 3-2 OT	
Sept. 3		Dayton ¹	L, 1-3	
Sept. 8		UTEP ²	W, 4-2	
Sept. 10		#23 Marquette ²	W, 3-1	
Sept. 15		at Jacksonville State	W, 3-1	
Sept. 17		COL. OF CHARLESTON	W, 2-0	
Sept. 22		at UAB	W, 2-0	
Sept. 26		MERCER	W, 4-0	
Sept. 29	*	VANDERBILT	L, 2-3 OT	
Oct. 1	*	#12 KENTUCKY	L, 1-3	
Oct. 6	*	MISSISSIPPI STATE	W, 3-0	
Oct. 8	*	MISSISSIPPI	L, 0-4	
Oct. 13	*	at Arkansas	L, 2-3	
Oct. 15	*	at LSU	L, 0-1	
Oct. 20	*	at South Carolina	W, 3-2 OT	
Oct. 22	*	at #20 Florida	L, 0-6	
Oct. 27		SOUTH ALABAMA	W, 1-0	
Oct. 29	*	ALABAMA	W, 3-0	
1 - Clemson/Nike Classic[Clemson, S.C.]				

2 - UAB/Nike Classic [Birmingham, Ala.]



2001 11-8-1 (5-4 SEC) Coach: Karen Richter (Hoppa) SEC Western Division Champions SEC Tournament Runner-up NCAA Tournament

		ite/or rournament		
Date		Opponent	Result	
Aug. 31		GEORGIA STATE	W, 3-0	
Sept. 2		UT-CHATTANOOGA	W, 6-0	
Sept. 7		vs. St. Louis ¹	W, 2-1	
Sept. 9		at #6 Virginia ¹	W, 1-0	
Sept. 21		at #24 West Virginia	L, 1-2 2ot	
Sept. 23		at Pittsburgh	T, 0-0 2ot	
Sept. 28		#1 NORTH CAROLINA	L, 0-2	
Oct. 5	*	#16 TENNESSEE	W, 2-1	
Oct. 7	*	GEORGIA	L, 0-1	
Oct. 12	*	at Mississippi State	L, 1-2 2ot	
Oct. 14	*	at Mississippi	L, 0-1	
Oct. 19	*	ARKANSAS	W, 2-0	
Oct. 21	*	LSU	W, 2-0	
Oct. 26	*	at Vanderbilt	W, 2-1	
Oct. 28	*	at Kentucky	L, 1-3	
Nov. 2	*	at Alabama	W, 2-1 ot	
Nov. 8		vs. #19 Georgia ²	W, 3-2	
Nov. 9		vs. Mississippi ²	W, 2-1	
Nov. 11		vs. #10 Florida ²	L, 1-2	
Nov. 16		vs. #19 Florida State ³	L, 0-1	
1 - Univ. of Virginia Tournament (Charlottesville, Va.)				
2 - SEC Tournament (Baton Rouge, La.)				



2002 15-5-2 (6-1-2 SEC) Coach: Karen Richter (Hoppa) SEC Champions SEC Western Division Champions NCAA Tournament Second Round

Date		Opponent	Result
Aug. 30		#17 WEST VIRGINIA	W, 2-0
Sept. 1		EVANSVILLE	W, 3-1
Sept. 5		at Furman	W, 2-0
Sept. 8		UAB	W, 3-0
Sept. 13		MIDDLE TENNESSEE	W, 5-0
Sept. 15		SOUTH ALABAMA	W, 4-0
Sept. 20		vs. Rhode Island ¹	L, 1-2
Sept. 22		at Massachusetts ¹	W, 6-2
Sept. 27		NEW MEXICO	W, 2-0
Sept. 29		vs. Arizona State ²	L, 0-1
Oct. 4	*	at Tennessee	L, 2-4
Oct. 6	*	at Georgia	W, 1-0
Oct. 11	*	MISSISSIPPI STATE	W, 2-0
Oct. 13	*	MISSISSIPPI	W, 3-1
Oct. 18	*	at Arkansas	W, 2-1 2ot
Oct. 20	*	at LSU	W, 3-2
Oct. 25	*	SOUTH CAROLINA	T, 1-1 2ot
Oct. 27	*	FLORIDA	W, 1-0



1 - UMass Tournament (Amherst, Mass.)

2 - Athens, Ga.

3 - SEC Tournament (Oxford, Miss.)

4 - NCAA Tournament (Tallahassee, Fla.)



2003 14-4-3 (6-1-2 SEC) Coach: Karen Hoppa SEC Western Division Champions NCAA Tournament Second Round

Date		Opponent	Result
Aug. 29		at UAB	W, 3-0
Sept. 5		SEMO	W, 2-0
Sept. 7		ILLINOIS	W, 2-1 ot
Sept. 12		vs. #9 Pepperdine ¹	L, 0-4
Sept. 14		UNLV ¹	W, 4-0
Sept. 19		vs. Harvard ²	T, 0-0 2ot
Sept. 21		at Dartmouth ²	W, 2-0
Sept. 26		SAMFORD	W, 1-0
Sept. 28		RICE	W, 2-0
Oct. 3	*	at South Carolina	T, 0-0 2ot
Oct. 5	*	at #8 Florida	L, 0-1 ot
Oct. 10	*	VANDERBILT	W, 3-2
Oct. 12	*	KENTUCKY	T, 1-1 2ot
Oct. 17	*	at Mississippi State	W, 1-0
Oct. 19	*	at #22 Mississippi	W, 2-1
Oct. 24	*	ARKANSAS	W, 2-0
Oct. 26	*	LSU	W, 2-0
Oct. 31	*	at Alabama	W, 2-1
Nov. 6		vs. Georgia ³	L, 1-2 2ot
Nov. 14		vs. Oklahoma State ⁴	W, 1-0
Nov. 16		at #6 Florida State ⁴	L, 1-2 2ot
1 111111/7			

1 - UNLV Tournament (Las Vegas, Nev.)

2 - Dartmouth Tournament (Hanover, N.H.)

3 - SEC Tournament (Orange Beach, Ala.)

4 - NCAA Tournament (Tallahassee, Fla.)



2004 15-4-2 (9-0-2 SEC) Coach: Karen Hoppa SEC Western Division Champions NCAA Tournament Second Round

MCAA Tournament Second Round			
Date		Opponent	Result
Aug. 27		FURMAN	W, 3-0
Aug. 29		UAB	W, 3-1
Sept. 2		at Samford	W, 3-0
Sept. 5		at William & Mary	W, 2-1
Sept. 10		at Miami (Fla.)1	W, 2-1
Sept. 11		vs. Indiana ¹	L, 0-1
Sept. 19		#6 KANSAS	L, 0-1 2ot
Sept. 24	*	SOUTH CAROLINA	W, 1-0
Sept. 26	*	#4 FLORIDA	W, 1-0
Oct. 1	*	at Vanderbilt	T, 1-1 ot
Oct. 3	*	at Kentucky	W, 3-0

YEAR-BY-YEAR RESULTS

Oct. 8	*	MISSISSIPPI STATE	W, 3-0
Oct. 10	*	MISSISSIPPI	W, 2-1 ot
Oct. 15	*	at Arkansas	W, 1-0
Oct. 17	*	at LSU	W, 2-1
Oct. 22	*	#8 TENNESSEE	W, 2-1
Oct. 24	*	at Georgia	T, 1-1 2ot
Oct. 29	*	ALABAMA	W, 3-1
Nov. 4		vs. MISSISSIPPI ²	L, 0-3
Nov. 12		vs. CLEMSON ³	W, 2-0
Nov. 14		vs. #14 WASHINGTON ³	L, 0-1
1 - Univ	of Mi	iami Tournament (Miami, F	la)

- 2 SEC Tournament (Auburn, Ala.)
- 3 NCAA Tourn. 1st and 2nd Rounds (Auburn, Ala.)



2005 8-12-1 (5-6-0 SEC) Coach: Karen Hoppa **SEC Tournament Runner-Up**

Date		Opponent	Result	
Aug. 26		at Rice	L, 1-2	
Aug. 28		at #16 Texas	L, 0-2	
Sept. 2		CAL STATE FULLERTON ¹	L, 1-2 2ot	
Sept. 4		RHODE ISLAND ¹	W, 3-0	
Sept. 9		at New Mexico ²	T, 0-0 2ot	
Sept. 11		vs. Arizona State ²	L, 1-4	
Sept. 16		MIAMi	L, 1-2	
Sept. 23	*	at South Carolina	W, 1-0	
Sept. 25	*	at #10 Florida	L, 1-2	
Sept. 30	*	#19 VANDERBILT	L, 0-1	
Oct. 2	*	KENTUCKY	W, 2-1	
Oct. 7	*	at Mississippi State	W, 5-0	
Oct. 9	*	at Mississippi	L, 0-1 2ot	
Oct. 14	*	ARKANSAS	W, 2-1 2ot	
Oct. 16	*	LSU	W, 2-0	
Oct. 21	*	at #17 Tennessee	L, 0-1	
Oct. 23	*	GEORGIA	L, 0-1	
Oct. 28	*	at Alabama	L, 3-6	
Nov. 3		vs. #17 Florida³	W, 2-1	
Nov. 4		vs. Kentucky³	W, 2-0	
Nov. 6		vs. #13 Tennessee ³	L, 0-1	
1 - Auburn/Reebok Classic				

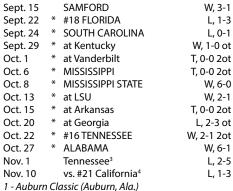
- 2 UNM Classic (Albuquerque, N.M.)
- 3 SEC Tournament (Orange Beach, Ala.)



11-6-3 (5-3-3 SEC) Coach: Karen Hoppa **SEC Western Division Champions NCAA Tournament**

2006

Date	Opponent	Result
Aug. 25	#15 TEXAS	W, 1-0
Aug. 27	JACKSONVILLE STATE	W, 4-0
Sept. 1	#22 DARTMOUTH ¹	W, 1-0 ot
Sept. 3	WILLIAM & MARY ¹	W, 2-1 2ot
Sept. 8	vs. Portland State ²	W, 3-1
Sept. 10	at Illinois ²	L, 0-1



- 2 Univ. of Illinois Tournament (Champaign, Ill.)
- 3 SEC Tournament (Orange Beach, Ala.)
- 4 NCAA Tournament (Tallahassee, Fla.)



2007 10-8-2 (6-5-0 SEC) Coach: Karen Hoppa **NCAA Tournament**

Date		Opponent	Result
Sept. 1		#26 Kansas ¹	T, 1-1 2ot
Sept. 3		at Hawai'i¹	L, 1-2 ot
Sept. 7		TROY	W, 1-0
Sept. 9		PITTSBURGH	W, 3-0
Sept. 15		at #11 Florida State	L, 0-3
Sept. 21		at Samford	W, 3-0
Sept. 23		LALAFAYETTE	W, 2-0
Sept. 28	*	KENTUCKY	W, 4-1
Sept. 30	*	VANDERBILT	W, 2-1
Oct. 5	*	at Mississippi	L, 1-2 2ot
Oct. 7	*	at Mississippi State	W, 1-0
Oct. 12	*	#19 LSU	W, 2-0
Oct. 14	*	ARKANSAS	W, 2-0
Oct. 19	*	at Florida	L, 0-2
Oct. 21	*	at South Carolina	L, 0-1
Oct. 25	*	#20 GEORGIA	L, 2-3
Oct. 28	*	at #12 Tennessee	L, 0-3
Nov. 2	*	at Alabama	W, 1-0
Nov. 7		#25 LSU ²	T, 2-2 2ot
		LSU adva	nces 4-2 on PKs

Nov. 16 Central Florida³ L, 1-3 1 - OHANA No Ka Oi Soccer Tournament (Honalulu, Hawai'i)

- 2 SEC Tournament (Orange Beach, Ala.)
- 3 NCAA Tournament (Gainesville, Fla.)



2008 12-9-2 (7-3-1 SEC) Coach: Karen Hoppa **SEC Western Division Co-Champions NCAA Tournament**

Date	Opponent	Result
Aug. 22	GRAMBLING STATE	W, 9-0
Aug. 24	UAB	W, 1-0

Aug. 29		at Missouri	L, 0-1
Aug. 31		at #25 Kansas	L, 1-2
Sept. 5		vs. #6 Stanford ¹	L, 0-3
Sept. 7		vs. #5 Virginia ¹	T, 1-1
Sept. 12		#4 FLORIDA STATE ²	L, 0-3
Sept. 14		MARQUETTE ²	W, 1-0
Sept. 19		SAMFORD	W, 3-0
Sept. 26	*	at Kentucky	T, 0-0
Sept. 28	*	at Vanderbilt	W, 3-2
Oct. 3	*	MISSISSIPPI	L, 1-3
Oct. 5	*	MISSISSIPPI STATE	W, 6-0
Oct. 10	*	at #19 LSU	L, 1-2 OT
Oct. 12	*	at Arkansas	W, 2-1
Oct. 17	*	#8 FLORIDA	L, 0-1
Oct. 19	*	SOUTH CAROLINA	W, 2-0
Oct. 23	*	at Georgia	W, 1-0
Oct. 26	*	TENNESSEE	W, 2-1 2OT
Oct. 31	*	ALABAMA	W, 4-0
Nov. 5		vs. Tennessee ³	L, 1-2
Nov. 14		BELMONT⁴	W, 2-0
Nov. 16		#6 FLORIDA STATE⁴	L, 0-1
1 - Nike Ge	org	gia Invitational (Athens, Ga.)	

- 2 Auburn Classic (Auburn, Ala.)
- 3 SEC Tournament (Orange Beach, Ala.)
- 4 NCAA Tournament (Auburn, Ala.)



2009 10-9-3 (6-5-0 SEC) Coach: Karen Hoppa **SEC Tournament Semifinals** NCAA Tournament First Round

		AA IOUIIIUIIIEIICI IISCIIOUI	ıu
Date		Opponent	Result
Aug. 23		at Samford	T, 0-0 2OT
Aug. 28		DAYTON	T, 1-1 2OT
Aug. 30		SOUTH ALABAMA	W, 3-0
Sept. 4		KENNESAW STATE	W, 3-1
Sept. 11		MISSOURI	L, 1-2
Sept. 13		TEXAS TECH	W, 3-2
Sept. 18		at Duke	L, 1-2 2OT
Sept. 20		vs. #1 North Carolina	T, 0-0 2OT
Sept. 25	*	at Mississippi State	W, 5-1
Sept. 27	*	at Mississippi	L, 2-3 2OT
Oct. 2	*	ARKANSAS	W, 2-1
Oct. 4	*	LSU	L, 0-2
Oct. 9	*	at #7 South Carolina	L, 0-1 OT
Oct. 11	*	at #14 Florida	L, 0-4
Oct. 16	*	VANDERBILT	W, 3-0
Oct. 18	*	KENTUCKY	L, 1-2
Oct. 22	*	at Tennessee	W, 3-1
Oct. 25	*	#19 GEORGIA	W, 2-0
Oct. 30	*	at Alabama	W, 2-0
Nov. 4		vs. #21 Mississippi ¹	W, 2-1
Nov. 6		vs. #12 LSU ¹	L, 0-1
Nov. 13		vs. California ²	L, 1-2 OT
4 CECT		. (0 0 1 41)	

1 - SEC Tournament (Orange Beach, Ala.)

2 - NCAA Tournament (Tallahassee, Fla.)



2010 11-8-2 (5-4-2 SEC) Coach: Karen Hoppa NCAA Tournament First Round

Date		Opponent	Result
Aug. 20		TENNESSEE TECH	W, 4-0
Aug. 27		at Marquette ¹	L, 0-3
Aug. 29		vs. Milwaukee ¹	W, 2-1
Sept. 3		#5 FLORIDA STATE	W, 3-2 2OT
Sept. 5		WESTERN CAROLINA	W, 3-0
Sept. 10		at USC ²	L, 0-1 OT
Sept. 12		vs. Cal State Fullerton ²	W, 2-0
Sept. 17		SAMFORD	W, 2-0
Sept. 24	*	MISSISSIPPI STATE	W, 3-1
Sept. 26	*	MISSISSIPPI	L, 1-2
Oct. 1	*	at Arkansas	W, 3-2
Oct. 3	*	at LSU	L, 1-2
Oct. 8	*	#14 SOUTH CAROLINA	L, 1-3
Oct. 10	*	#6 FLORIDA	W, 1-0
Oct. 15	*	at Vanderbilt	T, 1-1
Oct. 17	*	at Kentucky	T, 1-1
Oct. 21	*	TENNESSEE	L, 0-1 OT
Oct. 24	*	at #20 Georgia	W, 2-1
Oct. 29	*	ALABAMA	W, 2-1 OT
Nov. 4		vs. Georgia³	L, 1-2 2OT
Nov. 12		vs. #25 South Florida⁴	L, 1-3
1 - MKE Cı	up (Milwaukee, Wis.)	
2 - Trojan	Inv	itational (Los Angeles, Calif.)	
3 - SEC To	urn	ament (Orange Beach, Ala.)	



4 - NCAA Tournament (Tallahassee, Fla.)

2011 15-7-2 (5-5-1 SEC) Coach: Karen Hoppa SEC Tournament Champions NCAA Tournament Second Round

Date		Opponent	Result
Aug. 19		#18 WAKE FOREST	L, 1-4
Aug. 26		MIDDLE TENN. ST.	W, 4-1
Aug. 28		KENNESAW STATE	W, 4-0
Sept. 2		#5 DUKE	W, 1-0
Sept. 4		WRIGHT STATE	W, 1-0
Sept. 9		at Samford	W, 4-2
Sept. 16		vs. Colorado	T, 2-2 2OT
Sept. 18		at Denver	W, 2-1
Sept. 23	*	KENTUCKY	W, 4-1
Sept. 25	*	VANDERBILT	W, 3-0
Sept. 30	*	at Ole Miss	W, 3-2
Oct. 2	*	at Mississippi State	L, 0-2
Oct. 7	*	at #11 Florida	L, 2-3 OT
Oct. 9	*	at South Carolina	L, 1-3
Oct. 14	*	#18 LSU	W, 3-1
Oct. 16	*	ARKANSAS	W, 3-0
Oct. 20	*	GEORGIA	T, 0-0 2OT
Oct. 23	*	at #24 Tennessee	L, 0-2
Oct. 28	*	at Alabama	L, 2-3

Nov. 2 vs. LSU¹ W, 3-0 Sept. 27 at South Carolina* L, 2-1 Nov. 4 vs. Tennessee¹ W, 2-0 Sept. 29 at Ole Miss* L, 7-0 Nov. 6 vs. #23 Florida¹ W, 3-2 Oct. 4 TEXAS A&M* L, 1-3 Nov. 12 UTAH STATE² W, 2-1 Oct. 6 at Florida* L, 0-3

Nov. 18 vs. #18 Maryland³ 1 - SEC Tournament (Orange Beach, Ala.)

2 - NCAA Tournament First Round (Auburn, Ala.)

3 - NCAA Tournament Second Round (Stillwater, Okla.)



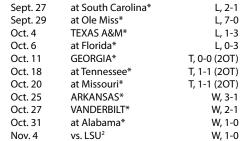
2012 13-11-1 (7-6-0 SEC) Coach: Karen Hoppa NCAA Tournament Second Round

Date	Opponent	Result
Aug. 17	Georgia State	W, 1-0
Aug. 19	High Point	W, 4-1
Aug. 24	at #8 Pepperdine	L, 1-2
Aug. 26	at UC Irvine	L, 0-1
Aug. 31	Samford	W, 2-0
Sept. 2	William & Mary	L, 0-2
Sept. 8	Texas Tech	W, 2-1
Sept. 14	*#13 Missouri	L, 0-2
Sept. 16	*#13 Florida	L, 1-2 OT
Sept. 21	*at LSU	W, 3-1
Sept. 23	*at #7 Texas A&M	L, 0-2
Sept. 28	*South Carolina	W, 4-2
Sept. 30	*Ole Miss	W, 1-0
Oct. 5	*Miss. State	W, 2-0
Oct. 7	*#25 Tennessee	L, 0-1
Oct. 12	*at Georgia	W, 1-0
Oct. 14	*at Arkansas	L, 0-1
Oct. 19	*at Vanderbilt	W, 4-1
Oct. 21	*at Kentucky	L, 1-2
Oct. 25	*Alabama	W, 4-3 2OT
Oct. 31	#19 Tennessee ¹	T, 0-0
Nov. 2	#12 Texas A&M ¹	W, 2-0
Nov. 4	#10 Florida ¹	L, 0-3
Nov. 9	at Washington ²	W, 2-1
Nov. 15	at #2 BYU ³	L, 0-1
1 - SEC To	urnament (Orange Beach, AL)	
2 - NCAA T	Tournament (Seattle, Wash.)	



2013 8-9-4 (3-5-3 SEC) Coach: Karen Hoppa

Date	Opponent	Result
Aug. 18	MEMPHIS ¹	W, 4-1
Aug. 23	CLEMSON	T, 0-0 (2OT)
Aug. 25	at #3 Florida State	L, 1-4
Aug. 30	at Samford	L, 0-1
Sept. 6	MERCER	W, 2-0
Sept. 8	TROY	W, 3-0
Sept. 13	COLLEGE OF CHARLESTON	l W, 3-0
Sept. 15	LONG BEACH STATE	W, 3-0
Sept. 20	KENTUCKY*	L, 0-1
Sept. 22	SOUTHERN MISS	W, 6-0



L, 0-1

vs. Texas A&M²

1 - Exhibition

Nov. 6

L, 0-1

- 2 SEC Tournament
- * Conference Game



2014 12-7-3 (5-3-3 SEC) Coach: Karen Hoppa NCAA Tournament Second Round

	, ,, , , o a , , , a , , , , , , , , , ,	ouu
Date	Opponent	Result
Aug. 16	at Georgia ¹	L, 3-0
Aug. 22	at Clemson	L, 2-1
Aug. 24	at Furman	W, 2-1
Aug. 29	UC IRVINE ²	W, 3-0
Aug. 31	GEORGIA SOUTHERN ²	W, 3-0
Sept. 5	vs. Memphis³	W, 3-0
Sept. 7	vs. Minnesota ³	W, 3-1
Sept. 12	SAMFORD	L, 2-1
Sept. 14	MILWAUKEE	W, 2-0
Sept. 21	#14 SOUTH CAROLINA*	L, 2-1 (OT)
Sept. 26	at Vanderbilt*	T, 0-0 (2OT)
Sept. 28	at Kentucky*	L, 2-1
Oct. 3	OLE MISS*	T, 2-2 (2OT)
Oct. 5	TENNESSEE*	T, 0-0 (2OT)
Oct. 10	#25 MISSOURI*	W, 3-2
Oct. 17	at #8 Texas A&M*	L, 3-1
Oct. 19	at Arkansas*	W, 2-1 (2OT)
Oct. 23	MISSISSIPPI STATE*	W, 2-0
Oct. 26	ALABAMA*	W, 1-0 (OT)
Oct. 30	at LSU*	W, 2-0
Nov. 5	vs. #20 Kentucky⁴	L, 2-1
Nov. 15	at Florida Gulf Coast⁵	W, 1-0
NOV. 21	VS. #16 Texas Tech ⁶	L, 2-1

- 1 Exhibition
- 2 Auburn Soccer Classic (Auburn, Ala.)
- 3 Rebel Soccer Classic (Oxford, Miss.)
- 4 SEC Tournament (Orange Beach, Ala.)
- 5 NCAA Tournament First Round (Ft. Myers, Fla.)
- 6 NCAA Tournament Second Round (Gainesville, Fla.)

SEC REGULAR SEASON STANDINGS

1993	SEC			OVE	RAL	<u>L</u>
	W	L	T	W	L	T
Vanderbilt	2	0	0	11	8	0
Kentucky	1	1	0	13	7	0
Auburn	0	2	0	7	6	3
Arkansas	0	0	0	10	10	0

Tournament Champion: Vanderbilt Regular Season Champion: Vanderbilt

1994	SEC			OVE	RAL	<u>.L</u>
	W	L	T	W	L	Т
Vanderbilt	4	0	0	17	4	0
Alabama	2	1	1	13	5	1
Auburn	1	1	2	11	6	3
Kentucky	1	3	0	10	9	0
Arkansas	0	3	1	7	11	2

Tournament Champion: Vanderbilt Regular Season Champion: Vanderbilt

1995	SEC			OVERALL
EAST	W	L	Т	WLT
Vanderbilt	7	1	0	14 7 0
Florida	6	1	1	14 5 1
Kentucky	6	2	0	17 7 0
Georgia	3	3	2	10 5 3
South Carolina	0	7	1	8 10 2
WEST				
Alabama	6	2	0	11 9 0
LSU	5	3	0	11 8 1
Auburn	5	3	0	12 7 1
Arkansas	3	5	0	5 13 1
Mississippi St.	1	7	0	7 10 0
Ole Miss	0	8	0	6 12 0

Tournament Champion: Kentucky Regular Season Champion: Kentucky

1996	S	EC		OVERALL
EAST	W	L	Т	WLT
Florida	8	0	0	22 3 0
Georgia	6	2	0	14 7 0
Kentucky	6	2	0	13 6 2
Vanderbilt	5	3	0	12 9 1
Tennessee	3	5	0	6 13 1
South Carolina	2	5	1	10 7 2
WEST				
Arkansas	4	3	1	11 7 3
Auburn	3	3	2	8 10 3
Alabama	3	4	1	9 8 2
Mississippi St.	2	6	0	11 8 0
LSU	2	6	0	11 8 0
Ole Miss	1	7	0	9 9 1

Tournament Champion: Florida Regular Season Champion: Florida

<u>1997</u>	<u>S</u>	<u>EC</u>		OVE	RAL	<u>.L</u>	
EAST	W	L	Т	W	L	T	
Vanderbilt	7	1	0	14	8	0	
Florida	7	1	0	20	3	1	
Kentucky	6	2	0	9	12	1	
Georgia	5	3	0	15	6	1	
Tennessee	2	6	0	11	8	0	
South Carolina	2	6	0	8	11	0	
WEST							
Alabama	7	1	0	14	6	0	
Auburn	4	4	0	11	9	1	
Ole Miss	4	4	0	11	9	0	
Mississippi St.	2	6	0	11	8	1	

Arkansas	2	6	0	6	12	1
LSU	0	8	0	0	18	0

Tournament Champion: Florida Regular Season Champion: Florida

1998	S	EC		OVERALL
EAST	W	L	T	WLT
Florida	8	0	0	26 1 0
Vanderbilt	6	2	0	17 6 0
Kentucky	5	3	0	9 9 3
Tennessee	5	3	0	12 8 0
Georgia	4	4	0	14 6 1
South Carolina	4	4	0	11 7 1
WEST				
Alabama	6	2	0	13 7 1
Ole Miss	3	5	0	9 7 2
LSU	3	5	0	8 11 2
Arkansas	2	6	0	6 11 0
Auburn	2	6	0	5 12 0
Mississippi St.	0	8	0	3 14 1

Tournament Champion: Florida Regular Season Champion: Florida

1999	S	EC		OVERALL
EAST	W	L	T	WLT
Florida	9	0	0	21 2 0
Kentucky	8	1	0	16 3 2
South Carolina	6	3	0	14 5 0
Vanderbilt	6	3	0	9 10 1
Georgia	5	4	0	13 6 2
Tennessee	5	4	0	8 11 1
WEST				
Ole Miss	4	5	0	14 9 0
Arkansas	4	5	0	7 12 0
Alabama	3	6	0	6 14 0
LSU	2	7	0	4 15 1
Mississippi St.	1	8	0	4 16 0
Auburn	1	8	0	6 13 0

Tournament Champion: Florida Regular Season Champion: Florida

2000	SEC			OVERALL
EAST	W	L	Т	WLT
Florida	9	0	0	16 8 0
Tennessee	7	2	0	12 8 0
Kentucky	6	3	0	15 6 0
Vanderbilt	5	4	0	12 9 0
Georgia	4	4	1	11 9 2
South Carolina	1	8	0	4 16 0
WEST				
Ole Miss	5	3	1	13 6 1
LSU	5	4	0	15 6 0
Arkansas	3	5	1	7 11 3
Mississippi St.	3	5	1	8 11 1
Auburn	3	6	0	13 7 0
Alabama	1	8	0	6 14 0

Tournament Champion: Florida Regular Season Champion: Florida

2001	SEC			OVE	RAL	<u>.L</u>
EAST	W	L	T	W	L	Т
Florida	8	1	0	21	4	1
Georgia	7	2	0	13	6	1
Tennessee	7	2	0	11	6	1
Kentucky	5	4	0	12	8	1
Vanderbilt	4	5	0	7	10	0
South Carolina	2	6	1	8	7	3

WEST						
Mississippi St.	5	4	0	13	8	0
Auburn	5	4	0	11	8	1
Ole Miss	4	5	0	10	10	1
Alabama	2	6	1	10	7	1
Arkansas	2	7	0	6	14	0
LSU	1	6	2	7	8	3

Tournament Champion: Florida Regular Season Champion: Florida

2002	S	EC		0	VE	RAL	<u>L</u>
EAST	W	L	Т	,	W	L	T
Tennessee	6	2	1		18	5	1
Florida	5	3	1		10	10	2
South Carolina	4	3	2		13	6	2
Kentucky	4	4	0		11	9	0
Georgia	4	5	0		8	11	1
Vanderbilt	2	5	2		5	9	2
WEST							
Auburn	6	1	2		15	6	2
Ole Miss	5	3	1		13	5	2
LSU	2	3	3		12	5	3
Arkansas	3	5	1		7	12	1
Alabama	2	5	2		12	6	2
Mississippi St.	2	6	1		6	13	1

Tournament Champion: Tennessee Regular Season Champion: Auburn

2003	S	EC		0	VE	RAL	<u>L</u>
EAST	W	L	Т		W	L	T
Tennessee	7	1	1		17	5	2
Florida	6	2	1		19	4	2
Kentucky	4	3	2		6	9	4
Georgia	4	5	0		13	10	0
South Carolina	3	4	2		10	8	3
Vanderbilt	3	4	2		8	7	3
WEST							
Auburn	6	1	2		14	4	3
Ole Miss	4	3	2		15	6	2
Alabama	2	5	2		9	8	2
Arkansas	3	6	0		7	10	2
Mississippi St.	2	5	2		9	8	3
LSU	2	7	0		10	9	1

Tournament Champion: Tennessee Regular Season Champion: Tennessee

2004	S	EC		(OVE	RAL	<u>L</u>
EAST	W	L	Т		W	L	T
Tennessee	10	1	0		17	5	2
Florida	7	2	2		16	4	3
Vanderbilt	5	2	4		7	7	5
Kentucky	3	7	1		6	12	1
Georgia	2	6	3		4	9	5
South Carolina	2	7	2		8	10	2
WEST							
Auburn	9	0	2		15	4	2
Mississippi St.	5	5	1		9	9	3
Alabama	5	6	0		10	11	0
Ole Miss	4	5	2		9	10	2
Arkansas	2	7	2		6	11	2
LSU	2	8	1		8	11	1

Tournament Champion: Florida Regular Season Champion: Tennessee

SEC REGULAR SEASON STANDINGS

2005	S	EC		OVERALL
EAST	W	L	T	WLT
Tennessee	10	1	0	15 6 2
Florida	8	2	1	13 6 1
Vanderbilt	8	2	1	16 3 3
Georgia	6	4	1	12 6 2
Kentucky	3	5	3	8 6 7
South Carolina	2	9	0	6 12 0
WEST				
Ole Miss	8	1	2	14 5 2
Auburn	5	6	0	8 12 1
LSU	3	7	1	8 10 2
Arkansas	3	8	0	6 12 0
Alabama	2	7	2	8 8 2
Mississippi St.	2	8	1	4 11 4

Tournament Champion: Tennessee Regular Season Champion: Tennessee

2006	S	EC		OVERALL
EAST	W	L	Т	WLT
Florida	7	1	3	14 6 5
Kentucky	6	3	2	14 7 3
Tennessee	6	3	2	12 7 4
Vanderbilt	6	3	2	10 4 7
South Carolina	5	2	4	11 6 5
Georgia	5	6	0	10 9 0
WEST				
Auburn	5	3	3	11 6 3
Ole Miss	4	2	5	8 7 5
LSU	4	4	3	9 8 3
Arkansas	3	6	2	10 7 2
Alabama	1	10	0	5 14 0
Mississippi St.	1	10	0	2 16 0

Tournament Champion: Kentucky Regular Season Champion: Florida

2007	S	EC		OVERALL
EAST	W	L	Т	WLT
Florida	9	2	0	17 5 3
Georgia	8	1	2	18 4 2
Tennessee	8	2	1	15 5 2
South Carolina	5	4	2	14 6 3
Kentucky	4	6	1	10 7 3
Vanderbilt	3	6	2	6 10 3
WEST				
LSU	5	2	4	12 5 7
Auburn	6	5	0	10 8 2
Ole Miss	4	4	3	7 8 5
Mississippi St.	2	8	1	6 12 1
Alabama	2	8	1	9 10 1
Arkansas	1	9	1	8 11 1

Tournament Champion: Florida Regular Season Champion: Florida

2008	SEC			OVERALL
EAST	W	L	T	WLT
Florida	11	0	0	19 4 1
Georgia	7	3	1	11 11 1
South Carolina	5	4	2	11 7 4
Tennessee	5	5	1	10 11 2
Vanderbilt	3	7	1	9 8 2
Kentucky	3	7	1	5 12 2
WEST				
LSU	7	3	1	14 4 2
Auburn	7	3	1	12 9 2
Ole Miss	5	5	1	7 10 3
Alabama	4	6	1	9 9 2

Arkansas	4	7 0	11	8	0
Mississippi St.	0	11 0	5	15	0

Tournament Champion: Tennessee Regular Season Champion: Florida

2009	S	EC		OVERALL
EAST	W	L	Т	WLT
Florida	8	1	2	16 6 2
South Carolina	7	3	1	19 3 2
Georgia	7	4	0	15 6 1
Vanderbilt	5	6	0	11 8 1
Tennessee	4	5	2	8 9 3
Kentucky	2	8	1	5 10 4
WEST				
LSU	8	2	1	15 4 5
Ole Miss	7	2	2	13 6 2
Auburn	6	5	0	10 9 3
Arkansas	2	7	2	8 7 4
Alabama	2	8	1	6 11 1
Mississippi St.	1	8	2	9 8 2

Tournament Champion: South Carolina Regular Season Champion: Florida

2010	S	EC		OVERALL
EAST	W	L	T	WLT
Florida	9	1	1	19 2 3
South Carolina	8	2	1	15 6 4
Tennessee	7	3	1	10 9 1
Georgia	5	3	3	11 6 4
Kentucky	4	5	2	10 7 3
Vanderbilt	4	5	2	8 10 2
WEST Auburn LSU	5 4	4	2	11 8 2 8 8 5
Ole Miss	3	-	3	7 9 4
Alabama Arkansas	3	6	2	8 8 2 5 11 3
Mississippi St.	1	10	0	8 12 0

Tournament Champion: Florida Regular Season Champion: Florida

2011	SEC			OVERALL
EAST	W	L	T	WLT
South Carolina	9	2	0	16 7 0
Tennessee	7	4	0	15 7 0
Florida	7	4	0	17 8 0
Georgia	6	3	2	13 7 2
Kentucky	6	5	0	13 7 1
Vanderbilt	2	9	0	8 11 0
WEST				
LSU	8	3	0	13 8 1
Auburn	5	5	1	15 7 2
Alabama	4	5	2	10 9 3
Ole Miss	4	7	0	8 10 1
Mississippi St.	3	7	1	6 10 3
Arkansas	2	9	0	4 14 0

Tournament Champion: Auburn Regular Season Champion: South Carolina

2012	SEC			OVE	RAL	L
EAST	W	L	T	W	L	Т
Florida	11	2	0	19	5	1
Tennessee	9	3	1	14	5	3
Kentucky	8	4	1	14	7	1
Missouri	8	5	0	14	7	1
South Carolina	3	7	3	7	10	4
Georgia	3	8	2	7	11	2

Vanderbilt	2	7	4	5	10	5
WEST						
Texas A&M	10	2	1	19	5	1
Auburn	7	6	0	13	11	1
Arkansas	6	6	1	9	10	1
LSU	5	6	2	9	8	4
Ole Miss	5	8	0	13	9	0
Alabama	3	8	2	8	9	2
Mississippi St.	2	10	1	9	10	1

Tournament Champion: Florida Regular Season Champion: Florida

2013	SEC			OVERALL
	W	L	Т	WLT
Florida	9	2	0	18 4 1
Texas A&M	9	2	0	18 4 1
South Carolina	8	2	1	19 3 2
Ole Miss	7	3	1	16 5 2
Kentucky	7	4	0	14 6 1
Georgia	5	5	1	12 7 1
LSU	5	5	1	9 9 2
Arkansas	5	6	0	14 8 0
Missouri	4	4	3	8 9 3
Auburn	3	5	3	8 9 4
Alabama	4	7	0	6 12 0
Tennessee	3	5	3	8 7 4
Vanderbilt	1	9	1	4 12 3
Mississippi St.	0	11	0	3 15 0

Tournament Champion: Texas A&M Regular Season Champions: Florida and Texas A&M

2014	SEC			OVERALL
	W	L	T	WLT
Texas A&M	9	1	1	22 2 2
Florida	9	2	0	17 4 2
Kentucky	8	3	0	16 7 1
Missouri	6	4	1	12 7 3
South Carolina	5	3	3	14 6 5
Auburn	5	3	3	12 7 3
Alabama	5	4	2	10 7 3
Georgia	5	5	1	10 8 2
Arkansas	4	4	3	9 7 6
Tennessee	4	6	1	10 10 2
Ole Miss	3	4	4	8 6 5
Vanderbilt	2	7	2	7 10 2
LSU	1	9	1	5 13 2
Mississippi St.	0	11	0	3 15 0

Tournament Champion: Texas A&M Regular Season Champion: Texas A&M

SEC TOURNAMENT RESULTS



1993 Nov. 6, 1993 Nashville, Tenn.

#4 Seed



Nov. 6, 1997 Gainesville, Fla.



F

0

Nov. 6, 2003 Orange Beach, Ala. #2 Seed



Auburn Arkansas F 0

Auburn Kentucky

ОТ OT2 F 2 Georgia 2 Auburn

Scoring: AU: Chrissy Culver (Sarah Steinmann)

58:39; UGA: Ashley King (Unassisted) 63:59; UGA:

Kelly Whitaker (Jessica Winton) 104:34



1994 Nov. 6, 1994 Fayetteville, Ark.

#3 Seed



2001 Nov. 8, 2001 Baton Rouge, La. #6 Seed

#4 Seed



Auburn

Florida

Auburn

2004 Nov. 4, 2004 Auburn, Ala.

#2 Seed

Scoring: UM: Lindley Beckman (Karen Hall)

0:17; UM: Kelly Renie (Kristal Menard) 63:45; UM:

2005

Nov. 3, 2005 Orange Beach, Ala.

#6 Seed

0



2


1

2

Auburn Alabama F(OT)



2 Auburn 2 Georgia





Nov, 7, 1994 Fayetteville, Ark.



F

0

F

Scoring: AU: Chrissy Culver (Erin Hinson, Sara Power) 3:23; UGA: Amy Berbary (Nicole Greathead, Shannon Murray) 8:07; UGA: Ashley King (Andrea Velasco, Charisse Co) 48:20; AU: Sandy Carnes (Sara Power) 58:11; AU: Kellie Evans (Gretchen Winter) 70:43



Nov. 9, 2001 Baton Rouge, La. #6 Seed



Auburn

Florida

Auburn

Vanderbilt

Nov, 2, 1995 Auburn, Ala. #4 Seed



2 Ole Miss 0 Auburn

Scoring: UM: Anna Sanders (Tiffany Weiss) 10:04: AU: Erin Hinson (Kellie Evans) 16:48: AU: Michelle Mione (Ginger Sellick) 46:54



Nov. 11, 2001 Baton Rouge, La. #6 Seed





AU: Kristen Stewart (Jenny Zarzour, Jenn Johnson) 29:56; AU: Ronda Brooks (Courtney Crandell) Nov. 4, 2005

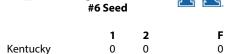


Nov, 3, 1995 Auburn, Ala.



AU advanced on PKs, 5-4

Auburn 0 Florida



1

Scoring: AU: Ronda Brooks (Courtney Cran-

Nov. 6, 2005

#6 Seed

1

Orange Beach, Ala.

Scoring: UF: KeLeigh Hudson (Rie Sawai) 5:48;

Auburn Alabama

> 1996 Nov. 8, 1996



F

F

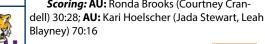
2

1

F

1

Scoring: UF: Andi Sellers (Unassisted) 34:02; UF: TEAM (Unassisted) 47:22; AU: Sandy Carnes (PK) 77:06



Nov. 7, 2002 Oxford, Miss. #1 Seed



Auburn Kentucky


Lexington, Ky. #4 Seed



2015 MEDIA SUPPLEMENT

2 0





LSU 1 Auburn



Auburn Florida

Scoring: LSU: Mandy Heintz (Danielle Keath) 85:22

Scoring: UT: Emilly Redberg (Unassisted) 79:34

SEC TOURNAMENT RESULTS



2006 Nov. 1, 2006 Orange Beach, Ala. #6 Seed



	1	2	F
Auburn	1	1	2
Tennessee	2	3	5

Scoring: UT: Mick Imgram (Unassisted) 26:10; UT: Kristen Doukakis (Mick Imgram) 35:17; AU: Jenni Prescott (Caitlin King, Jenn Johnson) 37:05; UT: Kylee Rossi (Kristen Doukakis, Mick Imgram) 64:29; UT: Kylee Rossi (Emily Redberg) 71:39; AU: Kara Kasten (Unassisted) 81:00; UT: Kristen Doukakis (Unassisted) 89:46



2007 Nov. 7, 2007 Orange Beach, Ala.

#5 Seed



	1	2	ОТ	OT2	F
Auburn	0	2	0	0	2
LSU	0	2	0	0	2

LSU advanced on PKs, 4-2

Scoring: AU: Kara Kasten (Caitlin King) 57:03; **LSU:** Michell Makasini (Carolina Vanderpool) 60:03; AU: Kara Kasten (Caitlin King) 66:38; **LSU:** Rachel Yepez (Amanda Carreno) 78:40



2008 Nov. 5, 2008 Orange Beach, Ala. #3 Seed



E

			Г
Tennessee	1	1	2
Auburn	0	1	1

Scoring: UT: Tanya Emerson (Devon Swaim) 2:04; UT: Mick Imgram (Unassisted) 56:17; AU: Jenn Johnson (PK) 61:35



2009 Nov. 4, 2009 Orange Beach, Ala. #6 Seed



	1	2	F
Auburn	1	1	2
Ole Miss	0	1	1

Scoring: AU: Mary Coffed (Katy Frierson) 2:38; **AU:** Julie King (Katy Frierson) 56:06; **UM:** Dylan Jordan (Hannah Weatherly) 61:02



Nov. 6, 2009 Orange Beach, Ala. #6 Seed



	1	2	F
Auburn	0	0	0
LSU	0	1	1

Scoring: LSU: Malorie Rutledge (Unassisted) 67:34



2010 Nov. 4, 2010 Orange Beach, Ala. #5 Seed



	1	2	ОТ	OT2	F
Auburn	1	0	0	0	1
Georgia	0	1	0	1	2

Scoring: AU: Katy Frierson (Heather Havron) 14:46; UGA: Traci Dreesen (Kelli Corless) 66:15; UGA: Bailey Powell (Alexa Newfiled) 105:46



2011 Nov. 2, 2011



Orange Beach, Ala. #7 Seed

	1	2	F
Auburn	1	2	3
LSU	0	0	0

Scoring: AU: Tatiana Coleman (Heather Havron) 30:05; AU: OWN GOAL 61:08; AU: Maddie Barnes (Ana Cate, Kim Spence) 87:38



Nov. 4, 2011 Orange Beach, Ala. #7 Seed




	1	2	F
Auburn	1	1	2
Tennessee	0	0	0

Scoring: AU: Tori Ball (Julie King) 32:07; AU: Julie King (Tori Ball, Ana Cate) 85:16



Nov. 6, 2011 Orange Beach, Ala. #7 Seed SEC CHAMPIONSHIP



Scoring: AU: Katy Frierson (Heather Havron) 11:09; AU: Katy Frierson (Tatiana Coleman) 29:41; UF: Holly King (Jo Dragotta) 42:02; UF: Jilliam Graff (Annie Speese) 53:15; AU: Ana Cate (Julie King, Katy Frierson) 63:21



2012 Oct. 31, 2012 Orange Beach, Ala. #6 Seed



	1	2	OT	OT2	F
Auburn	0	0	0	0	0
Tennessee	0	0	0	0	0

Auburn advanced on PKs, 5-3



Nov. 2, 2012 Orange Beach, Ala. #6 Seed



	1	2	F
Auburn	0	2	2
Texas A&M	0	0	0

Scoring: AU: Maddie Barnes (Tatiana Coleman, Tori Ball) 49:29; AU: Tatiana Coleman (Tori Ball, Alexa Allen) 63:14



Nov. 4, 2012 Orange Beach, Ala. #6 Seed SEC CHAMPIONSHIP



	1	2	F
Auburn	0	0	0
Florida	2	1	3

Scoring: UF: Adriana Leon (Havana Solaun, Erika Tymrak) 26:26; **UF:** Erika Tymrak (Havana Solaun, Holly King) 30:45; **UF:** Havana Solaun (Erika Tymrak) 69:44



2013 Nov. 4, 2012 Orange Beach, Ala.

#10 Seed



	1	2	OT	F
Auburn	0	0	1	1
LSU	0	0	0	0

Scoring: AU: Bianca Sierra (Penalty Kick) 96:21



Nov. 6, 2012 Orange Beach, Ala. #10 Seed



1	2	F
0	0	0
1	0	1
	1 0 1	1 2 0 0 1 0

Scoring: TAMU: Allie Bailey (Shea Groom)

16:11

SEC TOURNAMENT RESULTS



2014 Nov. 5, 2014 Orange Beach, Ala. #6 Seed



 1
 2
 F

 Auburn
 0
 1
 1

 Kentucky
 2
 0
 2

Scoring: UK: OWN GOAL (Unassisted) 8:43; UK: Kelli Hubly (Courtney Raetzman) 12:22; AU: Courtney Schell (Kala Faulkner) 64:10



SEC TOURNAMENT RECORDS

MOST GOALS SCORED: 3 (3 times) vs. Georgia (2001), vs. LSU (2011), vs. Florida (2011)

MOST GOALS ALLOWED: 8 vs. Arkansas (1993)

LEAST GOALS SCORED: 0 (10 times) vs. Arkansas (1993), vs. Vanderbilt (1994), vs. Alabama (1995), vs. Kentucky (1997), vs. LSU (2002), vs. Ole Miss (2004), vs. Tennessee (2005), vs. LSU (2009), vs. Tennessee (2012), vs. Florida (2012)

LEAST GOALS ALLOWED: 0 (5 times) vs. Kentucky (2005), vs. LSU (2011), vs. Tennessee (2011), vs. Tennessee (2012), vs. Texas A&M (2012)

MOST TOTAL GOALS IN 1ST HALF: 3 vs. Tennessee (2006)

MOST GOALS SCORED IN 1ST HALF: 2 (2 times) at Washington (2012), vs. Central Florida (2002)

MOST GOALS ALLOWED IN 1ST HALF: 2 (2 times) vs. Florida (2011), vs. Kentucky (2014)

LEAST GOALS SCORED IN 1ST HALF: 0 (14 times) last vs. Kentucky (2014)

LEAST GOALS ALLOWED IN 1ST HALF: 0 (13 times) last vs. LSU (2013)

MOST TOTAL GOALS IN 2ND HALF: 4 (2 times) vs. LSU Tennessee (2006), vs. LSU (2007)

MOST GOALS SCORED IN 2ND HALF: 2 (4 times) vs. Georgia (2001), vs. LSU (2007), vs. LSU (2011), vs. Texas A&M (2012)

MOST GOALS ALLOWED IN 2ND HALF: 3 vs. Tennessee (2006)

LEAST GOALS SCORED IN 2ND HALF: 0 (10 times) last vs. Texas A&M (2013)

LEAST GOALS ALLOWED IN 2ND HALF: 0 (10 times) vs. Ole Miss (2001), vs. Florida (2005), vs. Kentukcy (2005), vs. LSU (2011), vs. Tennessee (2011), vs. Texas A&M (2012), vs. LSU (2013), vs. Texas A&M (2013), vs. Kentucky (2014)

MOST GOALS SCORED, DEFEAT: 2 (2 times) vs. Tennessee (2006), vs. LSU (2007)

MOST GOALS ALLOWED, VICTORY: 2 vs. Florida (2011)

LARGEST MARGIN OF VICTORY: 3 (vs. LSU (2011)

LARGEST MARGIN OF DEFEAT: 3 (2 times) vs. Tennessee (2006), vs. Florida (2012)

QUICKEST GOAL 1ST HALF: 2:38 vs. Ole Miss (2009 - Mary Coffed)

QUICKEST GOAL ALLOWED 1ST HALF: 0:17 vs. Ole Miss (2004 - Lindley Beckman)

QUICKEST GOAL 2ND HALF: 46:54 vs. Ole Miss (2001 - Michelle Mione)

QUICKEST GOAL ALLOWED 2ND HALF: 47:22 by Florida (2001)

SEC TOURNAMENT BESTS (Under Head Coach Karen Hoppa)

<u>Individua</u>	al Single To	ournament
Points:	5	Katy Frierson (2011)
Goals:	2	Sandy Carnes (2001) Ronda Brooks (2005) Kara Kasten (2007) Katy Frierson (2011)
Assists:	2	Sara Power (2001) Courtney Crandell (2005) Caitlin King (2007) Katy Frierson (2009) Heather Havron (2011) Ana Cate (2011) Julie King (2011) Tori Ball (2012)
Saves:	21	Anna Fiser (2005)
Individu	al Game	
Points:	5	Katy Frierson - 2g, 1a vs. Florida (2011)
Goals:	2	Kara Kasten vs. LSU (2007)
		Katy Frierson vs. Florida (2011)
Assists:	2	Sara Power vs. Georgia (2001)
		Caitlin King vs. LSU (2007)
		Katy Frierson vs. Ole Miss (2009)
		Tori Ball vs. Texas A&M (2012)
Saves:	12	Megan Rivera vs. Georgia (2003)

NCAA Tournament Results



2001 Nov. 16, 2001 Clemson, S.C.



Nov. 12, 2004 Auburn, Ala.



Nov. 16, 2008 Auburn, Ala.

0

2

0

0



0

1

	1	2	F		1	2	F	Auburn
Auburn	0	0	0	Clemson	0	0	0	#6 Florida State
#19 Florida State	0	1	1	Auburn	0	2	0	

Scoring: FSU: Jessica Price (Amanda Dacosta) Scoring: AU: Courtney Crandell (Ashley Eason) 38:46

sen, Jez Ratliff) 58:01

Scoring: FSU: Carnie Bybee (Maren Vik Edvard-



F 0 2

Nov. 15, 2002 Tallahassee, Fla.

	1	2
UCF	0	0
Auburn	2	0

Scoring: AU: Sara Power (Jessie Allan) 33:59; AU: Sandy Carnes (PK) 37.19







	1	2	F
Auburn	0	1	1
Florida State	1	1	2

Scoring: FSU: Carnie Bybee (Cindy Schoefield) 18:14; AU: Chrissy Culver (Sarah Steinmann) 63:34; FSU: Cindy Schofield (Jenny Garcia, Leah Gallegos) 86:19



Nov. 14, 2003 Tallahassee, Fla.



2 F Auburn 0 1 Oklahoma State 0 0 0

Scoring: AU: Jac Schwarz (Sarah Steinmann, Chrissy Culver) 2:58



Nov. 16, 2003 Tallahassee, Fla.



OT OT2 Auburn 0 0 0 #6 Florida State 0

Scoring: AU: Sarah Steinmann (Kellie Evans, Lindsay Giblin) 29:08; FSU: Amber Tollefson (India Trotter) 45:34; FSU: Leah Gallegos (Amber Tollefson) 101:04



Nov. 14, 2004 Auburn, Ala.

67:50; AU: Chrissy Culver (Jac Schwarz) 80:22

	1	2	F
#14 Washington	1	0	1
Auburn	0	0	0

Scoring: UW: Kelley Schweighart (Tina Frimpong) 7:04



Nov. 10, 2006





Scoring: CAL: Julie Schnugg (Nadia Al-Lami) 3:47; CAL: Julia Schnugg (Courtney Hooker, Stephanie Wieger) 37:28; CAL: Caitlin Hannegan (Julia Schnugg, Lisa Kevorkian) 45:39; AU: Jenny Zarzour (Amanda Garcia) 80:18



Nov. 16, 2007 Gainesville, Fla.

	1	2	F
UCF	2	1	3
Auburn	0	1	1

UCF: Amanda Martorana (Danielle Dos) 42:14; UCF: Becca Thomas (Brianna Schooley) 48:28; AU: Caitlin King (Rebecca Howell) 87:44



2008 Nov. 14, 2008 Auburn, Ala.



Scoring: AU: Kara Kasten (Rebecca Howell, Gabi Rivera) 22:05; AU: Jenni Prescott (Kara Kasten, Stephanie Fransoso) 69:18



Nov. 13, 2009 Tallahassee, Fla.

	1	2	ОТ	F
Auburn	0	1	0	1
California	1	0	1	2

Scoring: CAL: Alex Morgan (Unassisted) 32:33; AU: Heather Havron (Unassisted) 58:30; CAL: Lisa Kevorkian (Alex Morgan) 97:03



Utah State

Auburn

Nov. 12, 2010 Tallahassee, Fla.



	1	2	F
Auburn	0	1	1
#25 USF	1	2	3

Scoring: USF: Taylor Patterson (Chelsea Klotz) 24:51; AU: Ana Cate (Unassisted) 51:41; USF: Taylor Patterson (Brittany Pilon) 61:34; USF: Sharla Passariello (Venicia Reid) 78:25

2011

Nov. 12, 2011

Auburn, Ala.

0

Scoring: AU: Katy Frierson (Mary Coffed, Jessi-

ca Wolfe) 16:42; AU: Tori Ball (Kim Spence) 57:04;

USU: Kendra Pemberton (Unassisted) 63:06

2

1





	1	2	F
F	2	1	3
burn	0	1	1

Scoring: UCF: Becca Thomas (Unassisted) 9:06;



Nov. 18, 2011 Stillwater, Okla.



F

1

	1	2	F
Maryland	0	1	1
Auburn	0	0	0

Scoring: MD: Becky Kaplan (Ashley Grove, Sade Ayinde) 69:38



2012 Nov. 9, 2012



MOST GOALS SCORED: 2 (4 times) at Washington (2012), vs. Belmont (2008), Clemson (2004), Central Florida (2002)

MOST GOALS ALLOWED: 3 (3 times) vs. USF (2010), Central Florida (2007), California (2006)

LEAST GOALS SCORED: 0 (5 times) at BYU (2012), vs. Maryland (2011), Florida State (2008), Washington (2004), Clemson (2001)

NCAA TOURNAMENT RECORDS

LEAST GOALS ALLOWED: 0 (5 times) vs. Belmont (2008), Clemson (2004), vs. Oklahoma State (2004), vs. Central Florida (2002), at FGCU (2014)

MOST SHOTS TAKEN: 19 vs. Central Florida (2007) MOST SHOTS ALLOWED: 26 by Florida State (2008) **LEAST SHOTS TAKEN:** 3 vs. Florida State (2002) LEAST SHOTS ALLOWED: 2 by Utah State (2011)

MOST CORNER KICKS ALLOWED: 13 by Oklahoma State (2003)

LEAST CORNER KICKS: 0 vs. FGCU (2014)

LEAST CORNER KICKS ALLOWED: 0 by USF (2010)

MOST CORNER KICKS: 12 vs. Utah State (2011)

MOST SAVES: 12 vs. Florida State (2008)

LEAST SAVES: 1 (2 times) vs. Utah State (2011), Belmont (2008)

MOST SAVES BY AN OPPONENT: 10 by California (2006) **LEAST SAVES BY AN OPPONENT:** 1 by Florida State (2002) MOST FOULS COMMITTED: 18 vs. Florida State (2002)

MOST FOULS COMMITTED AGAINST: 19 by Clemson (2004) LEAST FOULS COMMITTED: 4 vs. Central Florida (2002) **LEAST FOULS COMMITTED AGAINST:** 5 by Florida State (2008)

CONSECUTIVE MINS WITHOUT ALLOWING A GOAL: 139:15 (Florida State 2002-Florida State 2003)

MOST SHOTS IN 1ST HALF: 9 vs. Central Florida (2007) LEAST SHOTS IN 1ST HALF: 1 vs. Clemson (2004)

MOST SHOTS ALLOWED IN 1ST HALF: 9 (2 times) vs. California (2009), vs. Florida State (2008)

LEAST SHOTS ALLOWED IN 1ST HALF: 0 by Utah State (2011) MOST SHOTS IN 2ND HALF: 12 vs. Florida State (2008)

LEAST SHOTS IN 2ND HALF: 1 vs. Florida State (2002)

MOST SHOTS ALLOWED IN 2ND HALF: 17 by Florida State (2008)

LEAST SHOTS ALLOWED IN 2ND HALF: 2 (2 times) by Utah State (2011), Belmont (2008)

MOST TOTAL GOALS IN 1ST HALF: 3 at Washington (2012)

MOST GOALS SCORED IN 1ST HALF: 2 (2 times) at Washington (2012), vs. Central Florida (2002)

MOST GOALS ALLOWED IN 1ST HALF: 2 (2 times) vs. Central Florida (2007), vs. California (2006)

LEAST GOALS SCORED IN 1ST HALF: 0 (11 times), last at BYU (2012)

LEAST GOALS ALLOWED IN 1ST HALF: 0 (10 times) at FGCU (2014), at BYU (2012), vs. Maryland (2011), Utah State (2011), Belmont (2008), Clemson (2004), vs. Florida State (2003), vs. Oklahoma State (2003), vs. Central Florida (2002), vs. Florida State (2001)

MOST TOTAL GOALS IN 2ND HALF: 3 vs. USF (2010)

MOST GOALS SCORED IN 2ND HALF: 2 vs. Clemson (2004)

MOST GOALS ALLOWED IN 2ND HALF: 2 vs. USF (2010)

LEAST GOALS SCORED IN 2ND HALF: 0 (11 times) at FGCU (2014), vs. Texas Tech (2014) at BYU (2012), at Washington (2012), vs. Maryland (2011), Florida State (2008), Washington (2004), vs. Florida State (2003), vs. Oklahoma State (2003), vs. Central Florida (2002), vs. Florida State (2001)

LEAST GOALS ALLOWED IN 2ND HALF: 0 (9 times) at FGCU (2014) at Washington (2012), vs. California (2009), vs. Florida State (2008), Belmont (2008), Washington (2004), vs. Clemson (2004), vs. Oklahoma State (2003), vs. Central Florida (2002)

SHUTOUTS: (5 times) at FGCU (2014), vs. Belmont (2008), Clemson (2004), vs. Oklahoma State (2003), vs. Central Florida (2002)

MOST GOALS SCORED, DEFEAT: 1 (7 times) at FGCU (2014), vs. USF (2010), vs. California (2009), vs. Central Florida (2007), vs. California (2006), vs. Florida State (2003), vs. Florida State (2002)

MOST GOALS ALLOWED, VICTORY: 1 (2 times) at Washington (2012), vs. Utah State (2011)

LARGEST MARGIN OF VICTORY: 2 (3 times) vs. Belmont (2008), Clemson (2004), vs. Central Florida (2002) LARGEST MARGIN OF DEFEAT: 2 (3 times) vs. USF (2010), vs. Central Florida (2007), vs. California (2006)

QUICKEST GOAL 1ST HALF: 2:12 at Washington (2012 - Tori Ball) QUICKEST GOAL ALLOWED 1ST HALF: 3:47 vs. California (2006) QUICKEST GOAL 2ND HALF: 51:41 vs. USF (2010 - Ana Cate)

QUICKEST GOAL ALLOWED 2ND HALF: 45:34 by Florida State (2003)

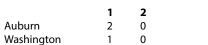
QUICKEST TIME ANSWERING OPPONENT'S GOAL: 26:07 vs. California (2009) SHORTEST TIME BETWEEN AUBURN GOALS: 3:20 vs. Central Florida (2002) SHORTEST TIME BETWEEN OPPONENT GOALS: 6:14 by Central Florida (2007)

RECORD ATTENDANCE AT AUBURN: 1,472 vs. Clemson (2004)

75

RECORD ATTENDANCE AT ANY VENUE FOR AN AUBURN GAME: 2,317 at BYU (2012)

Seattle, Wash.



Scoring: AU: Tori Ball (Unassisted) 2:12; AU: Mary Nicholson (Tori Ball) 14:13; UW: Lindsay Elston (Unassisted) 37:47







1 2 0 0 Auburn 0 #2 BYU 1

Scoring: BYU: Carlee P. Holmoe (PK) 89:16



2014 Nov. 15, 2014 Fort Myers, Fla.



1 2 Auburn 1 0 **FGCU** 0 0

Scoring: AU: Haley Gerken (Tori Ball, Chelsea Gandy-Cromer) 10:11







1

1 2 Auburn 0 1 #16 Texas Tech

Scoring: AU: Tori Ball (Unassisted) 5:10; TTU: Paige Strahan (Unassisted) 30:37; TTU: Alli Murphy (Unassisted) 86:12

ALL-TIME SERIES RESULTS

Alabama (14.7.2)			FI : I C: (2.0.0)	
Alabama (14-7-2) Oct. 12, 1994 T 0-0 OT	Tussaloosa Ala	Cal St. Eullartan (1.1.0)	Florida State (2-9-0) Oct. 29, 1995 W 1-0	Athone Co
Oct. 12, 1994 T 0-0 OT Nov. 6, 1994 W 2-1 OT	Tuscaloosa, Ala. Fayetteville, Ark.	Cal St. Fullerton (1-1-0) Sept. 2, 2005 L 1-2 2 OT Au		Athens, Ga. Auburn
Oct. 25, 1995 W 5-2	Auburn	Sept. 12, 2010 W 2-0 Los Angeles,		Auburn
Nov. 3, 1995 L 0-1	Auburn	Sept. 12, 2010 W 2-0 Los Afigeles,	'	Clemson, S.C.*
Oct. 25, 1996 L 1-2	Tuscaloosa, Ala.	Cal St. Sacramento (1-0-0)	Nov. 16, 2001 L 0-1 Nov. 17, 2002 L 1-2	Tallahassee, Fla.*
Oct. 26, 1997 L 2-3	Tuscaloosa, Ala.	Aug. 29, 1997 W 3-2 Honolulu, H		Tallahassee, Fla.*
Oct. 25, 1998 L 2-3	Auburn	Aug. 29, 1997 W 3-2 Holloldid, 11	Sept. 15, 2007 L 0-3	Tallahassee, Fla.
Oct. 7, 1999 L 1-3	Tuscaloosa, Ala.	Central Florida (1-4-0)	Sept. 12, 2008 L 0-3	Auburn
Oct. 29, 2000 W 3-0	Auburn	Oct. 16, 1994 L 0-2 Atlant	• •	Auburn*
Nov. 2, 2001 W 2-1 OT	Tuscaloosa, Ala.		uburn Sept. 3, 2010 W 3-2 20T	Auburn
Nov. 1, 2002 T 0-0 2OT	Auburn	Nov. 2, 1997 L 2-3 Orlando	• '	Tallahassee, Fla.
Oct. 31, 2003 W 2-1	Tuscaloosa, Ala.	Nov. 15, 2002 W 2-0 Tallahassee	, 3 ,	rananassee, riai
Oct. 29, 2004 W 3-1	Auburn	Nov. 16, 2007 L 1-3 Gainesville		
Oct. 28, 2005 L 3-6	Tuscaloosa, Ala.	Trott 10, 2007 E To Guinestine	Oct. 1, 1994 W 4-0	Auburn
Oct. 27, 2006 W 6-1	Auburn	Clemson (1-5-1)	Sept. 5, 2002 W 2-0	Greenville, S.C.
Oct. 28, 2007 W 1-0	Tuscaloosa, Ala.	Sept. 13, 1994 L 0-3 Clemsor	• •	Auburn
Oct. 31, 2008 W 4-0	Auburn	•	uburn Aug. 24, 2014 W 2-1	Greenville, S.C.
Oct. 30, 2009 W 2-0	Tuscaloosa, Ala.	Aug. 30, 1996 L 1-3 Clemsor	3 ,	,
Oct. 29, 2010 W 2-1 OT	Auburn	3	uburn George Washington (1-0-0)	
Oct. 18, 2011 L 2-3	Tuscaloosa, Ala.	•	burn* Sept. 17, 1999 W 2-1	Auburn
Oct. 25, 2012 W 4-3 2OT	Auburn		uburn	
Oct. 31, 2013 W 1-0	Tuscaloosa, Ala.	Aug. 22, 2014 L 2-1 Clemsor	n, S.C. Georgia (7-10-3)	
Oct. 26, 2014 W 1-0 (OT)	Auburn		Sept. 10, 1995 L 0-1	Auburn
		College of Charleston (2-0-0)	Oct. 20, 1995 L 1-2	Athens, Ga.
Alabama A&M (1-0-0)		Sept. 17, 2000 W 2-0 Au	uburn Sept. 14, 1997 W 1-0	Auburn
Aug. 25, 2000 W 11-0	Auburn	·	uburn Sept. 18, 1998 L 1-4	Athens, Ga.
		•	Sept. 12, 1999 L 0-4	Athens, Ga.
Arizona (0-1-0)		Colorado (0-0-1)	Oct. 7, 2001 L 0-1	Auburn
Sept. 5, 1998 L 1-2	Laramie, Wy.	Sept. 16, 2011 T 2-2 20T Denver,		Baton Rouge, La.
•	•	•	Oct. 6, 2002 W 1-0	Athens, Ga.
Arizona State (0-2-0)		Dartmouth (2-0-0)	Nov. 6, 2003 L 1-2 2OT	Orange Beach, Ala.^
Sept. 29, 2002 L 0-1	Athens, Ga.	Sept. 21, 2003 W 2-0 Hanover	r, N.H. Oct. 24, 2004 T 1-1 2OT	Athens, Ga.
Sept. 11, 2005 L 1-4	Albuquerque, N.M.	Sept. 1, 2006 W 1-0 OT Au	uburn Oct. 23, 2005 L 0-1	Auburn
			Oct. 20, 2006 L 2-3 OT	Athens, Ga.
Arkansas (14-6-2)		Dayton (0-1-1)	Oct. 25, 2007 L 2-3	Auburn
Nov. 6, 1993 L 0-8	Nashville, Tenn.	Sept. 3, 2000 L 1-3 Clemsor	n, S.C. Oct. 23, 2008 W 1-0	Athens, Ga.
Sept. 24, 1994 T 2-2 OT	Fayetteville, Ark.	Aug. 28, 2009 T 1-1 Au	uburn Oct. 25, 2009 W 2-0	Auburn
Oct. 15, 1995 W 4-1	Auburn		Oct. 24, 2010 W 2-1	Athens, Ga.
Oct. 20, 1996 L 1-4	Fayetteville, Ark.	Denver (1-0-0)	Nov. 4, 2010 L 1-2 2OT	Orange Beach, Ala.^
Oct. 17, 1997 W 2-1	Auburn	Sept. 18, 2011 W 2-1 Denver,	Colo. Oct. 20, 2011 T 0-0 2OT	Auburn
Oct. 16, 1998 L 1-3	Fayetteville, Ark.		Oct. 12, 2012 W 1-0	Athens, Ga.
Oct. 15, 1999 L 0-3	Auburn	Duke (1-1-0)	Oct. 11, 2013 T0-0 (2OT)	Auburn, Ala.
Oct. 13, 2000 L 2-3	Fayetteville, Ark.	Sept. 18, 2009 L 1-2 2OT Durham		
Oct. 19, 2001 W 2-0	Auburn	Sept. 2, 2011 W 1-0 Au	uburn Georgia Southern (2-1-0)	
Oct. 18, 2002 W 2-1 2OT	Fayetteville, Ark.		Oct. 7, 1993 L 1-2	Statesboro, Ga.
Oct. 24, 2003 W 2-0	Auburn	Evansville (1-0-0)	Sept. 27, 1994 W 5-1	Auburn
Oct. 15, 2004 W 1-0	Fayetteville, Ark.	Sept. 1, 2002 W 3-1 Au	uburn Aug. 31, 2014 W 3-0	Auburn
Oct. 14, 2005 W 2-1 2OT	Auburn			
Oct. 15, 2006 T 0-0 2OT	Fayetteville, Ark.	Florida (5-15-1)	Georgia State (4-0-0)	
Oct. 14, 2007 W 2-0	Auburn	Nov. 2, 1995 T1-1 (5-4 PKs) Au	uburn Oct. 15, 1994 W 5-1	Atlanta, Ga.
Oct. 12, 2008 W 2-1	Fayetteville, Ark.	Nov. 9, 1996 L 1-6 Lexingto	on, Ky. Sept. 4, 1996 W 4-0	Auburn
Oct. 2, 2009 W 2-1	Auburn	Oct. 31, 1997 L 0-4 Gainesville	e, Fla. Aug. 31, 2001 W 3-0	Auburn
Oct. 1, 2010 W 3-2	Fayetteville, Ark.	Oct. 22, 1999 L 0-2 Au	uburn Aug. 17, 2012 W 1-0	Auburn
Oct. 16, 2011 W 3-0	Auburn	Oct. 22, 2000 L 0-6 Gainesville	e, Fla.	
Oct. 14, 2012 L 0-1	Fayetteville, Ark.	Nov. 11, 2001 L 1-2 Baton Roug	ge, La. Grambling State (1-0-0)	
Oct. 25, 2013 W 3-1	Auburn	Oct. 27, 2002 W 1-0 Au	uburn Aug. 22, 2008 W 9-0	Auburn
Oct. 19, 2014 W 2-1 (2OT)	Fayetteville, Ark.	Oct. 5, 2003 L 0-1 OT Gainesville	e, Fla.	
		Sept. 26, 2004 W 1-0 Au	uburn Harvard (0-0-1)	
Belmont (1-0-0)		Sept. 10, 2005 L 1-2 Gainesville	e, Fla. Sept. 19, 2003 T 0-0 2OT	Hanover, N.H.
Nov. 14, 2008 W 2-0	Auburn*	Nov. 3, 2005 W 2-1 Orange Beach,	Ala.^	
		Sept. 22, 2006 L 1-3 Au	uburn Hawaii (0-1-1)	
Berry (0-1-1)		Oct. 19, 2007 L 0-2 Gainesville	e, Fla. Sept. 1, 1997 T 2-2	Honolulu, Hawaii
Oct. 28, 1994 L 2-3	Mount Berry, Ga.	Oct. 17, 2008 L 0-1 Au	uburn Sept. 3, 2007 L 1-2 OT	Honolulu, Hawaii
Oct. 9, 1995 T 1-1 OT	Auburn	Oct. 11, 2009 L 0-4 Gainesville	e, Fla.	
BYU (0-1-0)		Oct. 10, 2010 W 1-0 Au	uburn High Point (1-0-0)	
Nov. 15, 2012 L 0-1	Provo, Utah*	Oct. 7, 2011 L 2-3 OT Gainesville	e, Fla. Aug. 19, 2012 W 4-1	Auburn
		Nov. 6, 2011 W 3-2 Orange Beach,	Ala.^	
Brewton Parker (1-0-0)			uburn Houston (0-1-0)	
Oct. 30, 1993 W 9-1	Mt. Vernon, Ga.	Nov. 4, 2012 L 0-3 Orange Beach,	Ala.^ Sept. 5, 1999 L 1-5	Houston, Texas
		Oct. 6, 2013 L 0-3 Gainesville		•
California (0-2-0)			Huntingdon (0-1-1)	
Nov. 10, 2006 L 1-3	Tallahassee, Fla.*	Florida Atlantic (0-1-0)	Sept. 29, 1993 T 0-0 OT	Montgomery, Ala.
Nov. 13, 2009 L 1-2 OT	Tallahassee, Fla.*	Oct. 1, 1993 L 0-5 Boca Rator		Auburn
Cal-Irvine (1-1-0)		Florida Gulf Coast (1-0-0)		
Aug. 26, 2012 L 0-1	Irvine, Calif.	Nov. 15, 2014 W 1-0 Fort Myers	s, Fla.*	
Aug. 29, 2014 W 3-0	Auburn			

			ATT. Below		
				ie Series Ri	TENT 12
Illinois (1-1-0)		Oct. 14, 2011 W 3-1	Auburn	Oct. 6, 2000 W 3-0	Auburn
Sept. 7, 2003 W 2-1 OT	Auburn	Nov. 2, 2011 W 3-0	Orange Beach, Ala.^	Oct. 12, 2001 L 1-2 2OT	Starkville, Miss.
Sept. 10, 2006 L 0-1	Champaign, III.	Sept. 21, 2012 W 3-1	Baton Rouge, La.	Oct. 11, 2002 W 2-0	Auburn
Indiana (0-1-0)	A4:: FI-	Nov. 4, 2013 W 1-0 (OT)	Orange Beach, Ala.^	Oct. 17, 2003 W 1-0	Starkville, Miss.
Sept. 11, 2004 L 0-1	Miami, Fla.	Oct. 30, 2014 W 2-0	Baton Rouge, La.	Oct. 8, 2004 W 3-0 Oct. 7, 2005 W 5-0	Auburn Starkville, Miss.
Jacksonville State (5-2-0)		Lynn University (0-1-0)		Oct. 8, 2006 W 6-0	Auburn
Sept. 30, 1995 W 5-1	Auburn	Sept. 28, 1995 L 0-2	Auburn	Oct. 7, 2007 W 1-0	Starkville, Miss.
Oct. 15, 1996 W 5-1	Jacksonville, Ala.			Oct. 5, 2008 W 6-0	Auburn
Oct. 28, 1997 W 3-2	Auburn	Massachusetts (1-0-0)		Sept. 25, 2009 W 5-1	Starkville, Miss.
Oct. 1, 1998 L 1-2	Jacksonville, Ala.	Sept. 22, 2002 W 6-2	Amherst, Mass.	Sept. 24, 2010 W 3-1	Auburn
Sept. 21, 1999 L 0-1	Auburn			Oct. 2, 2011 L 0-2	Starkville, Miss.
Sept. 15, 2000 W 3-1	Jacksonville, Ala.	Marquette (2-1-0)		Oct. 5, 2012 W 2-0	Auburn
Aug. 27, 2006 W 4-0	Auburn	Sept. 10, 2000 W 3-1	Birmingham, Ala.	Oct. 23, 2014 W 2-0	Auburn
Vancas (0.2.1)		Sept. 14, 2008 W 1-0 Aug. 27, 2010 L 0-3	Auburn Milwaukoo Wis	Missauri (1 2 1)	
Kansas (0-2-1) Sept. 19, 2004 L 0-1 20T	Auburn	Aug. 27, 2010 L 0-3	Milwaukee, Wis.	Missouri (1-3-1) Aug. 29, 2008 L 0-1	Columbia, Mo.
Sept. 1, 2007 T 1-1 20T	Honolulu, Hawaii	Maryland (0-1-0)		Sept. 11, 2009 L 1-2	Auburn
Aug. 31, 2008 L 1-2	Lawrence, Kan.	Nov. 18, 2011 L 0-1	Stillwater, Okla.*	Sept. 14, 2012 L 0-2	Auburn
				Oct. 20, 2013 T1-1 (20T)	Columbia, Mo.
Kennesaw State (2-0-0)		Memphis (1-0-0)		Oct. 10, 2014 W 3-2	Auburn
Sept. 4, 2009 W 3-1	Auburn	Sept. 5, 2014 W 3-0	Oxford, Miss.		
Aug. 28, 2011 W 4-0	Auburn			Mobile (1-0-1)	
		Mercer (6-0-0)		Sept. 14, 1993 T 2-2 OT	Mobile, Ala.
Kentucky (8-11-3)	AL 1 111 -	Oct. 7, 1996 W 1-0	Auburn	Sept. 3, 1994 W 2-1	Auburn
Sept. 18, 1993 L 0-2	Nashville, Tenn.	Sept. 9, 1997 W 3-1	Macon, Ga.	N N : (4.4.4)	
Sept. 9, 1994 W 1-0 Sept. 29, 1996 L 0-5	Auburn Lexington, Ky.	Oct. 4, 1998 W 3-2	Auburn	New Mexico (1-1-1)	Minneapolis, Minn.
Nov. 8, 1996 W 2-1	Lexington, Ky.	Oct. 11, 1999 W 5-0 Sept. 26, 2000 W 4-0	Macon, Ga. Auburn	Sept. 6, 1996 L 2-3 Sept. 27, 2002 W 2-0	Auburn
Nov. 6, 1997 L 0-2	Gainesville, Fla.	Sept. 6, 2013 W 3-0	Auburn	Sept. 9, 2005 T 0-0 2OT	Albuquerque, N.M.
Sept. 13, 1998 L 0-3	Lexington, Ky.	3cpt. 0, 2013 11 3 0	Addam	3cpt. 3, 2003	/ libuquerque, rt.ivi.
Oct. 1, 2000 L 1-3	Auburn	Miami (1-1-0)		Nicholls State (1-0-0)	
Oct. 28, 2001 L 1-3	Lexington, Ky.	Sept. 10, 2004 W 2-1	Miami, Fla.	Aug. 27, 2000 W 8-0	Auburn
Oct. 12, 2003 T 1-1 20T	Auburn	Sept. 16, 2005 L 1-2	Auburn		
Oct. 3, 2004 W 3-0	Lexington, Ky.			North Carolina (0-1-1)	
Oct. 2, 2005 W 2-1	Auburn	Middle Tennessee (2-0-0)		Sept. 28, 2001 L 0-2	Auburn
Nov. 4, 2005 W 2-0	Orange Beach, Ala.^	Sept. 13, 2002 W 5-0	Auburn	Sept. 20, 2009 T 0-0 2OT	Durham, N.C.
Sept. 29, 2006 W 1-0 OT Sept. 28, 2007 W 4-1	Lexington, Ky.	Aug. 26, 2011 W 4-1	Auburn	North Carolina State (0.1.0)	
Sept. 28, 2007 W 4-1 Sept. 26, 2008 T 0-0 20T	Auburn Lexington, Ky.	Milwaukee (2-0-0)		North Carolina State (0-1-0) Oct. 27, 1995 L 0-3	Athens, Ga.
Oct. 18, 2009 L 1-2	Auburn	Aug. 29, 2010 W 2-1	Milwaukee, Wis.	Oct. 27, 1993 L 0-3	Athens, Ga.
Oct. 17, 2010 T 1-1 20T	Lexington, Ky.	Sept. 14, 2014 W 2-0	Auburn	Oklahoma State (1-0-0)	
Sept. 23, 2011 W 4-1	Auburn			Nov. 14, 2003 W 1-0	Tallahassee, Fla.*
Oct. 21, 2012 L 1-2	Lexington, Ky.	Minnesota (1-1-0)		,	,
Sept. 20, 2013 L 0-1	Auburn, Ala.	Sept. 7, 1996 L 0-2	Minneapolis, Minn.	Old Dominion (1-0-0)	
Sept. 28, 2014 L 2-1	Lexington, Ky.	Sept. 7, 2014 W 3-1	Oxford, Miss.	Oct. 29, 1994 W 3-0	
Nov. 5, 2014 L 2-1		5cpti.//2011 11 5 1	,	Oct. 25, 1554 W 5 0	Mt. Berry, Ga.
	Orange Beach, Ala.^	•	,		Mt. Berry, Ga.
L-C	Orange Beach, Ala.^	Mississippi (11-10-2)		Oral Roberts (1-0-0)	
LaGrange College (2-0-0)	-	Mississippi (11-10-2) Sept. 22, 1995 W 3-1	Auburn		Mt. Berry, Ga. Fayetteville, Ark.
Sept. 25, 1993 W 6-0	Auburn	Mississippi (11-10-2) Sept. 22, 1995 W 3-1 Sept. 13, 1996 W 5-0	Auburn Auburn	Oral Roberts (1-0-0) Sept. 23, 1994 W 2-0	
	-	Mississippi (11-10-2) Sept. 22, 1995 W 3-1 Sept. 13, 1996 W 5-0 Sept. 26, 1997 W 1-0	Auburn Auburn Oxford, Miss.	Oral Roberts (1-0-0) Sept. 23, 1994 W 2-0 Oregon (0-1-0)	Fayetteville, Ark.
Sept. 25, 1993 W 6-0	Auburn	Mississippi (11-10-2) Sept. 22, 1995 W 3-1 Sept. 13, 1996 W 5-0	Auburn Auburn	Oral Roberts (1-0-0) Sept. 23, 1994 W 2-0	
Sept. 25, 1993 W 6-0 Oct. 13, 1993 W 6-0	Auburn	Mississippi (11-10-2) Sept. 22, 1995 W 3-1 Sept. 13, 1996 W 5-0 Sept. 26, 1997 W 1-0 Sept. 27, 1998 W 2-1 OT	Auburn Auburn Oxford, Miss. Auburn	Oral Roberts (1-0-0) Sept. 23, 1994 W 2-0 Oregon (0-1-0)	Fayetteville, Ark.
Sept. 25, 1993 W 6-0 Oct. 13, 1993 W 6-0 Louisiana-Lafayette (1-0-0) Sept. 23, 2007 W 2-0	Auburn LaGrange, Ga.	Mississippi (11-10-2) Sept. 22, 1995 W 3-1 Sept. 13, 1996 W 5-0 Sept. 26, 1997 W 1-0 Sept. 27, 1998 W 2-1 OT Sept. 24, 1999 L 1-6 Oct. 8, 2000 L 0-4 Oct. 14, 2001 L 0-1	Auburn Auburn Oxford, Miss. Auburn Oxford, Miss.	Oral Roberts (1-0-0) Sept. 23, 1994 W 2-0 Oregon (0-1-0) Oct. 1, 1999 L 0-4 Pepperdine (0-2-0) Sept. 12, 2003 L 0-4	Fayetteville, Ark. Eugene, Ore. Las Vegas, Nevada
Sept. 25, 1993 W 6-0 Oct. 13, 1993 W 6-0 Louisiana-Lafayette (1-0-0) Sept. 23, 2007 W 2-0 Long Beach State (0-1-0)	Auburn LaGrange, Ga. Auburn	Mississippi (11-10-2) Sept. 22, 1995 W 3-1 Sept. 13, 1996 W 5-0 Sept. 26, 1997 W 1-0 Sept. 27, 1998 W 2-1 OT Sept. 24, 1999 L 1-6 Oct. 8, 2000 L 0-4 Oct. 14, 2001 L 0-1 Nov. 9, 2001 W 2-1	Auburn Auburn Oxford, Miss. Auburn Oxford, Miss. Auburn Oxford, Miss. Baton Rouge, La.	Oral Roberts (1-0-0) Sept. 23, 1994 W 2-0 Oregon (0-1-0) Oct. 1, 1999 L 0-4 Pepperdine (0-2-0)	Fayetteville, Ark. Eugene, Ore.
Sept. 25, 1993 W 6-0 Oct. 13, 1993 W 6-0 Louisiana-Lafayette (1-0-0) Sept. 23, 2007 W 2-0	Auburn LaGrange, Ga.	Mississippi (11-10-2) Sept. 22, 1995 W 3-1 Sept. 13, 1996 W 5-0 Sept. 26, 1997 W 1-0 Sept. 27, 1998 W 2-1 OT Sept. 24, 1999 L 1-6 Oct. 8, 2000 L 0-4 Oct. 14, 2001 L 0-1 Nov. 9, 2001 W 2-1 Oct. 13, 2002 W 3-1	Auburn Auburn Oxford, Miss. Auburn Oxford, Miss. Auburn Oxford, Miss. Baton Rouge, La. Auburn	Oral Roberts (1-0-0) Sept. 23, 1994 W 2-0 Oregon (0-1-0) Oct. 1, 1999 L 0-4 Pepperdine (0-2-0) Sept. 12, 2003 L 0-4 Sept. 24, 2012 L 1-2	Fayetteville, Ark. Eugene, Ore. Las Vegas, Nevada
Sept. 25, 1993 W 6-0 Oct. 13, 1993 W 6-0 Louisiana-Lafayette (1-0-0) Sept. 23, 2007 W 2-0 Long Beach State (0-1-0) Sept. 15, 2013 L 1-2 (OT)	Auburn LaGrange, Ga. Auburn	Mississippi (11-10-2) Sept. 22, 1995 W 3-1 Sept. 13, 1996 W 5-0 Sept. 26, 1997 W 1-0 Sept. 27, 1998 W 2-1 OT Sept. 24, 1999 L 1-6 Oct. 8, 2000 L 0-4 Oct. 14, 2001 L 0-1 Nov. 9, 2001 W 2-1 Oct. 13, 2002 W 3-1 Oct. 19, 2003 W 2-1	Auburn Auburn Oxford, Miss. Auburn Oxford, Miss. Auburn Oxford, Miss. Baton Rouge, La. Auburn Oxford, Miss.	Oral Roberts (1-0-0) Sept. 23, 1994 W 2-0 Oregon (0-1-0) Oct. 1, 1999 L 0-4 Pepperdine (0-2-0) Sept. 12, 2003 L 0-4 Sept. 24, 2012 L 1-2 Piedmont College (1-0-0)	Fayetteville, Ark. Eugene, Ore. Las Vegas, Nevada Malibu, Calif.
Sept. 25, 1993 W 6-0 Oct. 13, 1993 W 6-0 Louisiana-Lafayette (1-0-0) Sept. 23, 2007 W 2-0 Long Beach State (0-1-0) Sept. 15, 2013 L 1-2 (OT) LSU (15-8-1)	Auburn LaGrange, Ga. Auburn Auburn	Mississippi (11-10-2) Sept. 22, 1995 W 3-1 Sept. 13, 1996 W 5-0 Sept. 26, 1997 W 1-0 Sept. 27, 1998 W 2-1 OT Sept. 24, 1999 L 1-6 Oct. 8, 2000 L 0-4 Oct. 14, 2001 L 0-1 Nov. 9, 2001 W 2-1 Oct. 13, 2002 W 3-1 Oct. 19, 2003 W 2-1 Oct. 10, 2004 W 2-1 OT	Auburn Auburn Oxford, Miss. Auburn Oxford, Miss. Auburn Oxford, Miss. Baton Rouge, La. Auburn Oxford, Miss. Auburn	Oral Roberts (1-0-0) Sept. 23, 1994 W 2-0 Oregon (0-1-0) Oct. 1, 1999 L 0-4 Pepperdine (0-2-0) Sept. 12, 2003 L 0-4 Sept. 24, 2012 L 1-2	Fayetteville, Ark. Eugene, Ore. Las Vegas, Nevada
Sept. 25, 1993 W 6-0 Oct. 13, 1993 W 6-0 Louisiana-Lafayette (1-0-0) Sept. 23, 2007 W 2-0 Long Beach State (0-1-0) Sept. 15, 2013 L 1-2 (OT) LSU (15-8-1) Oct. 12, 1995 L 1-2	Auburn LaGrange, Ga. Auburn Auburn Baton Rouge, La.	Mississippi (11-10-2) Sept. 22, 1995 W 3-1 Sept. 13, 1996 W 5-0 Sept. 26, 1997 W 1-0 Sept. 27, 1998 W 2-1 OT Sept. 24, 1999 L 1-6 Oct. 8, 2000 L 0-4 Oct. 14, 2001 L 0-1 Nov. 9, 2001 W 2-1 Oct. 13, 2002 W 3-1 Oct. 19, 2003 W 2-1 Oct. 10, 2004 W 2-1 OT Nov. 4, 2004 L 0-3	Auburn Auburn Oxford, Miss. Auburn Oxford, Miss. Auburn Oxford, Miss. Baton Rouge, La. Auburn Oxford, Miss. Auburn Auburn	Oral Roberts (1-0-0) Sept. 23, 1994 W 2-0 Oregon (0-1-0) Oct. 1, 1999 L 0-4 Pepperdine (0-2-0) Sept. 12, 2003 L 0-4 Sept. 24, 2012 L 1-2 Piedmont College (1-0-0) Oct. 17, 1993 W 6-1	Fayetteville, Ark. Eugene, Ore. Las Vegas, Nevada Malibu, Calif.
Sept. 25, 1993 W 6-0 Oct. 13, 1993 W 6-0 Louisiana-Lafayette (1-0-0) Sept. 23, 2007 W 2-0 Long Beach State (0-1-0) Sept. 15, 2013 L 1-2 (OT) LSU (15-8-1) Oct. 12, 1995 L 1-2 Oct. 18, 1996 W 5-2	Auburn LaGrange, Ga. Auburn Auburn Baton Rouge, La. Auburn	Mississippi (11-10-2) Sept. 22, 1995 W 3-1 Sept. 13, 1996 W 5-0 Sept. 26, 1997 W 1-0 Sept. 27, 1998 W 2-1 OT Sept. 24, 1999 L 1-6 Oct. 8, 2000 L 0-4 Oct. 14, 2001 L 0-1 Nov. 9, 2001 W 2-1 Oct. 13, 2002 W 3-1 Oct. 19, 2003 W 2-1 Oct. 10, 2004 W 2-1 OT Nov. 4, 2004 L 0-3 Oct. 9, 2005 L 0-1 20T	Auburn Auburn Oxford, Miss. Auburn Oxford, Miss. Auburn Oxford, Miss. Baton Rouge, La. Auburn Oxford, Miss. Auburn Oxford, Miss. Auburn	Oral Roberts (1-0-0) Sept. 23, 1994 W 2-0 Oregon (0-1-0) Oct. 1, 1999 L 0-4 Pepperdine (0-2-0) Sept. 12, 2003 L 0-4 Sept. 24, 2012 L 1-2 Piedmont College (1-0-0) Oct. 17, 1993 W 6-1 Pittsburgh (1-0-1)	Fayetteville, Ark. Eugene, Ore. Las Vegas, Nevada Malibu, Calif. Demorest, Ga.
Sept. 25, 1993 W 6-0 Oct. 13, 1993 W 6-0 Louisiana-Lafayette (1-0-0) Sept. 23, 2007 W 2-0 Long Beach State (0-1-0) Sept. 15, 2013 L 1-2 (OT) LSU (15-8-1) Oct. 12, 1995 L 1-2 Oct. 18, 1996 W 5-2 Oct. 19, 1997 W 7-1	Auburn LaGrange, Ga. Auburn Auburn Baton Rouge, La. Auburn Auburn	Mississippi (11-10-2) Sept. 22, 1995 W 3-1 Sept. 13, 1996 W 5-0 Sept. 26, 1997 W 1-0 Sept. 27, 1998 W 2-1 OT Sept. 24, 1999 L 0-4 Oct. 14, 2001 L 0-4 Nov. 9, 2001 W 2-1 Oct. 13, 2002 W 3-1 Oct. 19, 2003 W 2-1 Oct. 10, 2004 W 2-1 OT Nov. 4, 2004 L 0-3 Oct. 9, 2005 L 0-1 20T Oct. 6, 2006 T 0-0 20T	Auburn Auburn Oxford, Miss. Auburn Oxford, Miss. Auburn Oxford, Miss. Baton Rouge, La. Auburn Oxford, Miss. Auburn Oxford, Miss. Auburn Auburn Auburn Auburn Auburn Auburn Auburn	Oral Roberts (1-0-0) Sept. 23, 1994 W 2-0 Oregon (0-1-0) Oct. 1, 1999 L 0-4 Pepperdine (0-2-0) Sept. 12, 2003 L 0-4 Sept. 24, 2012 L 1-2 Piedmont College (1-0-0) Oct. 17, 1993 W 6-1 Pittsburgh (1-0-1) Sept. 23, 2001 T 0-0 20T	Fayetteville, Ark. Eugene, Ore. Las Vegas, Nevada Malibu, Calif. Demorest, Ga. Pittsburgh, Pa.
Sept. 25, 1993 W 6-0 Oct. 13, 1993 W 6-0 Louisiana-Lafayette (1-0-0) Sept. 23, 2007 W 2-0 Long Beach State (0-1-0) Sept. 15, 2013 L 1-2 (OT) LSU (15-8-1) Oct. 12, 1995 L 1-2 Oct. 18, 1996 W 5-2 Oct. 19, 1997 W 7-1	Auburn LaGrange, Ga. Auburn Auburn Baton Rouge, La. Auburn	Mississippi (11-10-2) Sept. 22, 1995 W 3-1 Sept. 13, 1996 W 5-0 Sept. 26, 1997 W 1-0 Sept. 27, 1998 W 2-1 OT Sept. 24, 1999 L 1-6 Oct. 8, 2000 L 0-4 Oct. 14, 2001 L 0-1 Nov. 9, 2001 W 2-1 Oct. 13, 2002 W 3-1 Oct. 19, 2003 W 2-1 Oct. 10, 2004 W 2-1 OT Nov. 4, 2004 L 0-3 Oct. 9, 2005 L 0-1 2OT Oct. 6, 2006 T 0-0 2OT	Auburn Auburn Oxford, Miss. Auburn Oxford, Miss. Auburn Oxford, Miss. Baton Rouge, La. Auburn Oxford, Miss. Auburn Oxford, Miss. Auburn	Oral Roberts (1-0-0) Sept. 23, 1994 W 2-0 Oregon (0-1-0) Oct. 1, 1999 L 0-4 Pepperdine (0-2-0) Sept. 12, 2003 L 0-4 Sept. 24, 2012 L 1-2 Piedmont College (1-0-0) Oct. 17, 1993 W 6-1 Pittsburgh (1-0-1)	Fayetteville, Ark. Eugene, Ore. Las Vegas, Nevada Malibu, Calif. Demorest, Ga.
Sept. 25, 1993 W 6-0 Oct. 13, 1993 W 6-0 Louisiana-Lafayette (1-0-0) Sept. 23, 2007 W 2-0 Long Beach State (0-1-0) Sept. 15, 2013 L 1-2 (OT) LSU (15-8-1) Oct. 12, 1995 L 1-2 Oct. 18, 1996 W 5-2 Oct. 19, 1997 W 7-1 Oct. 18, 1998 L 0-2	Auburn LaGrange, Ga. Auburn Auburn Baton Rouge, La. Auburn Auburn Baton Rouge, La.	Mississippi (11-10-2) Sept. 22, 1995 W 3-1 Sept. 13, 1996 W 5-0 Sept. 26, 1997 W 1-0 Sept. 27, 1998 W 2-1 OT Sept. 24, 1999 L 0-4 Oct. 14, 2001 L 0-4 Nov. 9, 2001 W 2-1 Oct. 13, 2002 W 3-1 Oct. 19, 2003 W 2-1 Oct. 10, 2004 W 2-1 OT Nov. 4, 2004 L 0-3 Oct. 9, 2005 L 0-1 20T Oct. 6, 2006 T 0-0 20T Oct. 5, 2007 L 1-2 20T	Auburn Auburn Oxford, Miss. Auburn Oxford, Miss. Auburn Oxford, Miss. Baton Rouge, La. Auburn Oxford, Miss. Auburn Oxford, Miss. Auburn Auburn^ Oxford, Miss. Auburn Oxford, Miss. Auburn	Oral Roberts (1-0-0) Sept. 23, 1994 W 2-0 Oregon (0-1-0) Oct. 1, 1999 L 0-4 Pepperdine (0-2-0) Sept. 12, 2003 L 0-4 Sept. 24, 2012 L 1-2 Piedmont College (1-0-0) Oct. 17, 1993 W 6-1 Pittsburgh (1-0-1) Sept. 23, 2001 T 0-0 20T	Fayetteville, Ark. Eugene, Ore. Las Vegas, Nevada Malibu, Calif. Demorest, Ga. Pittsburgh, Pa.
Sept. 25, 1993 W 6-0 Oct. 13, 1993 W 6-0 Louisiana-Lafayette (1-0-0) Sept. 23, 2007 W 2-0 Long Beach State (0-1-0) Sept. 15, 2013 L 1-2 (OT) LSU (15-8-1) Oct. 12, 1995 L 1-2 Oct. 18, 1996 W 5-2 Oct. 19, 1997 W 7-1 Oct. 18, 1998 L 0-2 Oct. 17, 1999 W 3-0 Oct. 15, 2000 L 0-1 Oct. 21, 2001 W 2-0	Auburn LaGrange, Ga. Auburn Auburn Baton Rouge, La. Auburn Baton Rouge, La. Auburn Baton Rouge, La. Auburn Baton Rouge, La. Auburn	Mississippi (11-10-2) Sept. 22, 1995 W 3-1 Sept. 13, 1996 W 5-0 Sept. 26, 1997 W 1-0 Sept. 27, 1998 W 2-1 OT Sept. 24, 1999 L 1-6 Oct. 8, 2000 L 0-4 Oct. 14, 2001 L 0-1 Nov. 9, 2001 W 2-1 Oct. 13, 2002 W 3-1 Oct. 19, 2003 W 2-1 Oct. 10, 2004 W 2-1 OT Nov. 4, 2004 L 0-3 Oct. 9, 2005 L 0-1 2OT Oct. 6, 2006 T 0-0 2OT Oct. 5, 2007 L 1-2 2OT Oct. 3, 2008 L 1-3 Sept. 27, 2009 W 2-1	Auburn Auburn Oxford, Miss. Auburn Oxford, Miss. Auburn Oxford, Miss. Baton Rouge, La. Auburn Oxford, Miss. Auburn Oxford, Miss. Auburn Auburn^ Oxford, Miss. Auburn Oxford, Miss. Auburn Oxford, Miss. Auburn Oxford, Miss.	Oral Roberts (1-0-0) Sept. 23, 1994 W 2-0 Oregon (0-1-0) Oct. 1, 1999 L 0-4 Pepperdine (0-2-0) Sept. 12, 2003 L 0-4 Sept. 24, 2012 L 1-2 Piedmont College (1-0-0) Oct. 17, 1993 W 6-1 Pittsburgh (1-0-1) Sept. 23, 2001 T 0-0 2OT Sept. 9, 2007 W 3-0 Portland State (2-0-0) Oct. 3, 1999 W 3-2 OT	Fayetteville, Ark. Eugene, Ore. Las Vegas, Nevada Malibu, Calif. Demorest, Ga. Pittsburgh, Pa. Auburn Portland, Ore.
Sept. 25, 1993 W 6-0 Oct. 13, 1993 W 6-0 Louisiana-Lafayette (1-0-0) Sept. 23, 2007 W 2-0 Long Beach State (0-1-0) Sept. 15, 2013 L 1-2 (OT) LSU (15-8-1) Oct. 12, 1995 L 1-2 Oct. 18, 1996 W 5-2 Oct. 19, 1997 W 7-1 Oct. 18, 1998 L 0-2 Oct. 17, 1999 W 3-0 Oct. 15, 2000 L 0-1 Oct. 21, 2001 W 2-0 Oct. 20, 2002 W 3-2	Auburn LaGrange, Ga. Auburn Auburn Baton Rouge, La. Auburn Auburn Baton Rouge, La. Auburn Baton Rouge, La. Auburn Baton Rouge, La. Auburn Baton Rouge, La.	Mississippi (11-10-2) Sept. 22, 1995 W 3-1 Sept. 13, 1996 W 5-0 Sept. 26, 1997 W 1-0 Sept. 27, 1998 W 2-1 OT Sept. 24, 1999 L 0-4 Oct. 8, 2000 L 0-4 Oct. 14, 2001 L 0-1 Nov. 9, 2001 W 2-1 Oct. 13, 2002 W 3-1 Oct. 19, 2003 W 2-1 Oct. 10, 2004 W 2-1 OT Nov. 4, 2004 L 0-3 Oct. 9, 2005 L 0-1 20T Oct. 6, 2006 T 0-0 20T Oct. 5, 2007 L 1-2 20T Oct. 3, 2008 L 1-3 Sept. 27, 2009 W 2-1 Sept. 26, 2010 L 1-2	Auburn Auburn Oxford, Miss. Auburn Oxford, Miss. Auburn Oxford, Miss. Baton Rouge, La. Auburn Oxford, Miss. Auburn Oxford, Miss. Auburn Auburn^ Oxford, Miss. Auburn	Oral Roberts (1-0-0) Sept. 23, 1994 W 2-0 Oregon (0-1-0) Oct. 1, 1999 L 0-4 Pepperdine (0-2-0) Sept. 12, 2003 L 0-4 Sept. 24, 2012 L 1-2 Piedmont College (1-0-0) Oct. 17, 1993 W 6-1 Pittsburgh (1-0-1) Sept. 23, 2001 T 0-0 2OT Sept. 9, 2007 W 3-0 Portland State (2-0-0)	Fayetteville, Ark. Eugene, Ore. Las Vegas, Nevada Malibu, Calif. Demorest, Ga. Pittsburgh, Pa. Auburn
Sept. 25, 1993 W 6-0 Oct. 13, 1993 W 6-0 Louisiana-Lafayette (1-0-0) Sept. 23, 2007 W 2-0 Long Beach State (0-1-0) Sept. 15, 2013 L 1-2 (OT) LSU (15-8-1) Oct. 12, 1995 L 1-2 Oct. 18, 1996 W 5-2 Oct. 19, 1997 W 7-1 Oct. 18, 1998 L 0-2 Oct. 17, 1999 W 3-0 Oct. 15, 2000 L 0-1 Oct. 21, 2001 W 2-0 Oct. 20, 2002 W 3-2 Nov. 7, 2002 L 0-1	Auburn LaGrange, Ga. Auburn Auburn Baton Rouge, La. Auburn Auburn Baton Rouge, La. Auburn Baton Rouge, La. Auburn Baton Rouge, La. Auburn Baton Rouge, La. Auburn	Mississippi (11-10-2) Sept. 22, 1995 W 3-1 Sept. 13, 1996 W 5-0 Sept. 26, 1997 W 1-0 Sept. 27, 1998 W 2-1 OT Sept. 24, 1999 L 0-6 Oct. 8, 2000 L 0-4 Oct. 14, 2001 L 0-1 Nov. 9, 2001 W 2-1 Oct. 13, 2002 W 3-1 Oct. 19, 2003 W 2-1 Oct. 10, 2004 W 2-1 OT Nov. 4, 2004 L 0-3 Oct. 9, 2005 L 0-1 2OT Oct. 6, 2006 T 0-0 2OT Oct. 5, 2007 L 1-2 2OT Oct. 3, 2008 L 1-3 Sept. 27, 2009 W 2-1 Sept. 26, 2010 L 1-2 Sept. 26, 2010 L 1-2 Sept. 30, 2011 W 3-1	Auburn Auburn Oxford, Miss. Auburn Oxford, Miss. Auburn Oxford, Miss. Baton Rouge, La. Auburn Oxford, Miss. Auburn Oxford, Miss. Auburn Auburn^ Oxford, Miss. Auburn Oxford, Miss.	Oral Roberts (1-0-0) Sept. 23, 1994 W 2-0 Oregon (0-1-0) Oct. 1, 1999 L 0-4 Pepperdine (0-2-0) Sept. 12, 2003 L 0-4 Sept. 24, 2012 L 1-2 Piedmont College (1-0-0) Oct. 17, 1993 W 6-1 Pittsburgh (1-0-1) Sept. 23, 2001 T 0-0 2OT Sept. 9, 2007 W 3-0 Portland State (2-0-0) Oct. 3, 1999 W 3-2 OT Sept. 8, 2006 W 3-1	Fayetteville, Ark. Eugene, Ore. Las Vegas, Nevada Malibu, Calif. Demorest, Ga. Pittsburgh, Pa. Auburn Portland, Ore.
Sept. 25, 1993 W 6-0 Oct. 13, 1993 W 6-0 Louisiana-Lafayette (1-0-0) Sept. 23, 2007 W 2-0 Long Beach State (0-1-0) Sept. 15, 2013 L 1-2 (OT) LSU (15-8-1) Oct. 12, 1995 L 1-2 Oct. 18, 1996 W 5-2 Oct. 19, 1997 W 7-1 Oct. 18, 1998 L 0-2 Oct. 17, 1999 W 3-0 Oct. 15, 2000 L 0-1 Oct. 21, 2001 W 2-0 Oct. 20, 2002 W 3-2 Nov. 7, 2002 L 0-1 Oct. 26, 2003 W 2-0	Auburn LaGrange, Ga. Auburn Baton Rouge, La. Auburn Auburn Baton Rouge, La. Oxford, Miss. Auburn	Mississippi (11-10-2) Sept. 22, 1995 W 3-1 Sept. 13, 1996 W 5-0 Sept. 26, 1997 W 1-0 Sept. 27, 1998 W 2-1 OT Sept. 24, 1999 L 1-6 Oct. 8, 2000 L 0-4 Nov. 9, 2001 W 2-1 Oct. 13, 2002 W 3-1 Oct. 19, 2003 W 2-1 Oct. 10, 2004 W 2-1 OT Nov. 4, 2004 L 0-3 Oct. 9, 2005 L 0-1 2OT Oct. 6, 2006 T 0-0 2OT Oct. 5, 2007 L 1-2 2OT Oct. 3, 2008 L 1-3 Sept. 27, 2009 W 2-1 Sept. 26, 2010 L 1-2 Sept. 30, 2011 W 3-2 Sept. 30, 2011 W 3-1	Auburn Auburn Oxford, Miss. Auburn Oxford, Miss. Auburn Oxford, Miss. Baton Rouge, La. Auburn Oxford, Miss. Auburn Oxford, Miss. Auburn Auburn^ Oxford, Miss. Auburn	Oral Roberts (1-0-0) Sept. 23, 1994 W 2-0 Oregon (0-1-0) Oct. 1, 1999 L 0-4 Pepperdine (0-2-0) Sept. 12, 2003 L 0-4 Sept. 24, 2012 L 1-2 Piedmont College (1-0-0) Oct. 17, 1993 W 6-1 Pittsburgh (1-0-1) Sept. 23, 2001 T 0-0 2OT Sept. 9, 2007 W 3-0 Portland State (2-0-0) Oct. 3, 1999 W 3-2 OT Sept. 8, 2006 W 3-1 Rhode Island (1-1-0)	Fayetteville, Ark. Eugene, Ore. Las Vegas, Nevada Malibu, Calif. Demorest, Ga. Pittsburgh, Pa. Auburn Portland, Ore. Champaign, Ill.
Sept. 25, 1993 W 6-0 Oct. 13, 1993 W 6-0 Louisiana-Lafayette (1-0-0) Sept. 23, 2007 W 2-0 Long Beach State (0-1-0) Sept. 15, 2013 L 1-2 (OT) LSU (15-8-1) Oct. 12, 1995 L 1-2 Oct. 18, 1996 W 5-2 Oct. 19, 1997 W 7-1 Oct. 18, 1998 L 0-2 Oct. 17, 1999 W 3-0 Oct. 17, 2000 L 0-1 Oct. 21, 2001 W 2-0 Oct. 20, 2002 W 3-2 Nov. 7, 2002 L 0-1 Oct. 26, 2003 W 2-0 Oct. 17, 2004 W 2-1	Auburn LaGrange, Ga. Auburn Auburn Baton Rouge, La. Auburn Baton Rouge, La. Auburn Baton Rouge, La. Auburn Baton Rouge, La. Auburn Baton Rouge, La. Oxford, Miss. Auburn Baton Rouge, La.	Mississippi (11-10-2) Sept. 22, 1995 W 3-1 Sept. 13, 1996 W 5-0 Sept. 26, 1997 W 1-0 Sept. 27, 1998 W 2-1 OT Sept. 24, 1999 L 0-4 Oct. 14, 2001 L 0-4 Oct. 14, 2001 W 2-1 Oct. 13, 2002 W 3-1 Oct. 19, 2003 W 2-1 Oct. 10, 2004 W 2-1 OT Nov. 4, 2004 L 0-3 Oct. 9, 2005 L 0-1 2OT Oct. 6, 2006 T 0-0 2OT Oct. 5, 2007 L 1-2 2OT Oct. 3, 2008 L 1-3 Sept. 27, 2009 W 2-1 Sept. 26, 2010 L 1-2 Sept. 30, 2011 W 3-2 Sept. 30, 2011 W 3-2 Sept. 30, 2012 W 1-0 Sept. 29, 2013 L 0-7	Auburn Auburn Oxford, Miss. Auburn Oxford, Miss. Auburn Oxford, Miss. Baton Rouge, La. Auburn Oxford, Miss. Auburn Oxford, Miss. Auburn Auburn Oxford, Miss. Auburn	Oral Roberts (1-0-0) Sept. 23, 1994 W 2-0 Oregon (0-1-0) Oct. 1, 1999 L 0-4 Pepperdine (0-2-0) Sept. 12, 2003 L 0-4 Sept. 24, 2012 L 1-2 Piedmont College (1-0-0) Oct. 17, 1993 W 6-1 Pittsburgh (1-0-1) Sept. 23, 2001 T 0-0 2OT Sept. 9, 2007 W 3-0 Portland State (2-0-0) Oct. 3, 1999 W 3-2 OT Sept. 8, 2006 W 3-1 Rhode Island (1-1-0) Sept. 20, 2002 L 1-2	Fayetteville, Ark. Eugene, Ore. Las Vegas, Nevada Malibu, Calif. Demorest, Ga. Pittsburgh, Pa. Auburn Portland, Ore. Champaign, Ill. Amherst, Mass.
Sept. 25, 1993 W 6-0 Oct. 13, 1993 W 6-0 Louisiana-Lafayette (1-0-0) Sept. 23, 2007 W 2-0 Long Beach State (0-1-0) Sept. 15, 2013 L 1-2 (OT) LSU (15-8-1) Oct. 12, 1995 L 1-2 Oct. 18, 1996 W 5-2 Oct. 19, 1997 W 7-1 Oct. 18, 1998 L 0-2 Oct. 17, 1999 W 3-0 Oct. 17, 1999 W 3-0 Oct. 21, 2001 W 2-0 Oct. 20, 2002 W 3-2 Nov. 7, 2002 L 0-1 Oct. 26, 2003 W 2-0 Oct. 17, 2004 W 2-1 Oct. 16, 2005 W 2-0	Auburn LaGrange, Ga. Auburn Auburn Baton Rouge, La. Auburn Auburn Baton Rouge, La. Auburn	Mississippi (11-10-2) Sept. 22, 1995 W 3-1 Sept. 13, 1996 W 5-0 Sept. 26, 1997 W 1-0 Sept. 27, 1998 W 2-1 OT Sept. 24, 1999 L 1-6 Oct. 8, 2000 L 0-4 Nov. 9, 2001 W 2-1 Oct. 13, 2002 W 3-1 Oct. 19, 2003 W 2-1 Oct. 10, 2004 W 2-1 OT Nov. 4, 2004 L 0-3 Oct. 9, 2005 L 0-1 2OT Oct. 6, 2006 T 0-0 2OT Oct. 5, 2007 L 1-2 2OT Oct. 3, 2008 L 1-3 Sept. 27, 2009 W 2-1 Sept. 26, 2010 L 1-2 Sept. 30, 2011 W 3-2 Sept. 30, 2011 W 3-1	Auburn Auburn Oxford, Miss. Auburn Oxford, Miss. Auburn Oxford, Miss. Baton Rouge, La. Auburn Oxford, Miss. Auburn Oxford, Miss. Auburn Auburn^ Oxford, Miss. Auburn	Oral Roberts (1-0-0) Sept. 23, 1994 W 2-0 Oregon (0-1-0) Oct. 1, 1999 L 0-4 Pepperdine (0-2-0) Sept. 12, 2003 L 0-4 Sept. 24, 2012 L 1-2 Piedmont College (1-0-0) Oct. 17, 1993 W 6-1 Pittsburgh (1-0-1) Sept. 23, 2001 T 0-0 2OT Sept. 9, 2007 W 3-0 Portland State (2-0-0) Oct. 3, 1999 W 3-2 OT Sept. 8, 2006 W 3-1 Rhode Island (1-1-0)	Fayetteville, Ark. Eugene, Ore. Las Vegas, Nevada Malibu, Calif. Demorest, Ga. Pittsburgh, Pa. Auburn Portland, Ore. Champaign, Ill.
Sept. 25, 1993 W 6-0 Oct. 13, 1993 W 6-0 Louisiana-Lafayette (1-0-0) Sept. 23, 2007 W 2-0 Long Beach State (0-1-0) Sept. 15, 2013 L 1-2 (OT) LSU (15-8-1) Oct. 12, 1995 L 1-2 Oct. 18, 1996 W 5-2 Oct. 19, 1997 W 7-1 Oct. 18, 1998 L 0-2 Oct. 17, 1999 W 3-0 Oct. 17, 2000 L 0-1 Oct. 21, 2001 W 2-0 Oct. 20, 2002 W 3-2 Nov. 7, 2002 L 0-1 Oct. 26, 2003 W 2-0 Oct. 17, 2004 W 2-1	Auburn LaGrange, Ga. Auburn Auburn Baton Rouge, La. Auburn Baton Rouge, La. Auburn Baton Rouge, La. Auburn Baton Rouge, La. Auburn Baton Rouge, La. Oxford, Miss. Auburn Baton Rouge, La.	Mississippi (11-10-2) Sept. 22, 1995 W 3-1 Sept. 13, 1996 W 5-0 Sept. 26, 1997 W 1-0 Sept. 27, 1998 W 2-1 OT Sept. 24, 1999 L 1-6 Oct. 8, 2000 L 0-4 Oct. 14, 2001 L 0-1 Nov. 9, 2001 W 2-1 Oct. 13, 2002 W 3-1 Oct. 19, 2003 W 2-1 Oct. 10, 2004 W 2-1 OT Nov. 4, 2004 L 0-3 Oct. 9, 2005 L 0-1 2OT Oct. 6, 2006 T 0-0 2OT Oct. 5, 2007 L 1-2 2OT Oct. 3, 2008 L 1-3 Sept. 27, 2009 W 2-1 Sept. 26, 2010 L 1-2 Sept. 30, 2011 W 3-2 Sept. 30, 2012 W 1-0 Sept. 29, 2013 L 0-7 Oct. 3, 2014 T2-2 (2OT)	Auburn Auburn Oxford, Miss. Auburn Oxford, Miss. Auburn Oxford, Miss. Baton Rouge, La. Auburn Oxford, Miss. Auburn Oxford, Miss. Auburn Auburn Oxford, Miss. Auburn	Oral Roberts (1-0-0) Sept. 23, 1994 W 2-0 Oregon (0-1-0) Oct. 1, 1999 L 0-4 Pepperdine (0-2-0) Sept. 12, 2003 L 0-4 Sept. 24, 2012 L 1-2 Piedmont College (1-0-0) Oct. 17, 1993 W 6-1 Pittsburgh (1-0-1) Sept. 23, 2001 T 0-0 2OT Sept. 9, 2007 W 3-0 Portland State (2-0-0) Oct. 3, 1999 W 3-2 OT Sept. 8, 2006 W 3-1 Rhode Island (1-1-0) Sept. 20, 2002 L 1-2 Sept. 4, 2005 W 3-0	Fayetteville, Ark. Eugene, Ore. Las Vegas, Nevada Malibu, Calif. Demorest, Ga. Pittsburgh, Pa. Auburn Portland, Ore. Champaign, Ill. Amherst, Mass.
Sept. 25, 1993 W 6-0 Oct. 13, 1993 W 6-0 Louisiana-Lafayette (1-0-0) Sept. 23, 2007 W 2-0 Long Beach State (0-1-0) Sept. 15, 2013 L 1-2 (OT) LSU (15-8-1) Oct. 12, 1995 L 1-2 Oct. 18, 1996 W 5-2 Oct. 19, 1997 W 7-1 Oct. 18, 1998 L 0-2 Oct. 17, 1999 W 3-0 Oct. 17, 2000 L 0-1 Oct. 21, 2001 W 2-0 Oct. 20, 2002 W 3-2 Nov. 7, 2002 L 0-1 Oct. 26, 2003 W 2-0 Oct. 17, 2004 W 2-1 Oct. 16, 2005 W 2-0 Oct. 13, 2006 W 2-1	Auburn LaGrange, Ga. Auburn Auburn Baton Rouge, La. Auburn Baton Rouge, La. Auburn Baton Rouge, La. Auburn Baton Rouge, La. Auburn Baton Rouge, La. Auburn Baton Rouge, La. Auburn Baton Rouge, La. Auburn Baton Rouge, La.	Mississippi (11-10-2) Sept. 22, 1995 W 3-1 Sept. 13, 1996 W 5-0 Sept. 26, 1997 W 1-0 Sept. 27, 1998 W 2-1 OT Sept. 24, 1999 L 0-4 Oct. 14, 2001 L 0-4 Oct. 14, 2001 W 2-1 Oct. 13, 2002 W 3-1 Oct. 19, 2003 W 2-1 Oct. 10, 2004 W 2-1 OT Nov. 4, 2004 L 0-3 Oct. 9, 2005 L 0-1 2OT Oct. 6, 2006 T 0-0 2OT Oct. 5, 2007 L 1-2 2OT Oct. 3, 2008 L 1-3 Sept. 27, 2009 W 2-1 Sept. 26, 2010 L 1-2 Sept. 30, 2011 W 3-2 Sept. 30, 2011 W 3-2 Sept. 30, 2012 W 1-0 Sept. 29, 2013 L 0-7	Auburn Auburn Oxford, Miss. Auburn Oxford, Miss. Auburn Oxford, Miss. Baton Rouge, La. Auburn Oxford, Miss. Auburn Oxford, Miss. Auburn Auburn Oxford, Miss. Auburn	Oral Roberts (1-0-0) Sept. 23, 1994 W 2-0 Oregon (0-1-0) Oct. 1, 1999 L 0-4 Pepperdine (0-2-0) Sept. 12, 2003 L 0-4 Sept. 24, 2012 L 1-2 Piedmont College (1-0-0) Oct. 17, 1993 W 6-1 Pittsburgh (1-0-1) Sept. 23, 2001 T 0-0 2OT Sept. 9, 2007 W 3-0 Portland State (2-0-0) Oct. 3, 1999 W 3-2 OT Sept. 8, 2006 W 3-1 Rhode Island (1-1-0) Sept. 20, 2002 L 1-2	Fayetteville, Ark. Eugene, Ore. Las Vegas, Nevada Malibu, Calif. Demorest, Ga. Pittsburgh, Pa. Auburn Portland, Ore. Champaign, Ill. Amherst, Mass.
Sept. 25, 1993 W 6-0 Oct. 13, 1993 W 6-0 Louisiana-Lafayette (1-0-0) Sept. 23, 2007 W 2-0 Long Beach State (0-1-0) Sept. 15, 2013 L 1-2 (OT) LSU (15-8-1) Oct. 12, 1995 L 1-2 Oct. 18, 1996 W 5-2 Oct. 19, 1997 W 7-1 Oct. 18, 1998 L 0-2 Oct. 17, 1999 W 3-0 Oct. 15, 2000 L 0-1 Oct. 21, 2001 W 2-0 Oct. 20, 2002 W 3-2 Nov. 7, 2002 L 0-1 Oct. 26, 2003 W 2-0 Oct. 17, 2004 W 2-1 Oct. 18, 2006 W 2-1 Oct. 12, 2007 W 2-0 Oct. 13, 2006 W 2-1 Oct. 12, 2007 W 2-0 Nov. 7, 2007 T 2-2 Oct. 10, 2008 L 1-2 OT	Auburn LaGrange, Ga. Auburn Auburn Baton Rouge, La. Auburn Baton Rouge, La. Auburn Baton Rouge, La. Auburn Baton Rouge, La. Auburn Baton Rouge, La. Oxford, Miss. Auburn Baton Rouge, La.	Mississippi (11-10-2) Sept. 22, 1995 W 3-1 Sept. 13, 1996 W 5-0 Sept. 26, 1997 W 1-0 Sept. 27, 1998 W 2-1 OT Sept. 24, 1999 L 1-6 Oct. 8, 2000 L 0-4 Oct. 14, 2001 L 0-1 Nov. 9, 2001 W 2-1 Oct. 13, 2002 W 3-1 Oct. 19, 2003 W 2-1 Oct. 10, 2004 W 2-1 OT Nov. 4, 2004 L 0-3 Oct. 9, 2005 L 0-1 20T Oct. 6, 2006 T 0-0 20T Oct. 6, 2006 T 0-0 20T Oct. 5, 2007 L 1-2 20T Oct. 3, 2008 L 1-3 Sept. 27, 2009 W 2-1 Sept. 26, 2010 L 1-2 Sept. 30, 2011 W 3-2 Sept. 30, 2011 W 3-2 Sept. 30, 2011 W 3-2 Sept. 30, 2011 W 1-0 Sept. 29, 2013 L 0-7 Oct. 3, 2014 T2-2 (20T)	Auburn Auburn Oxford, Miss. Auburn Oxford, Miss. Auburn Oxford, Miss. Baton Rouge, La. Auburn Oxford, Miss. Auburn	Oral Roberts (1-0-0) Sept. 23, 1994 W 2-0 Oregon (0-1-0) Oct. 1, 1999 L 0-4 Pepperdine (0-2-0) Sept. 12, 2003 L 0-4 Sept. 24, 2012 L 1-2 Piedmont College (1-0-0) Oct. 17, 1993 W 6-1 Pittsburgh (1-0-1) Sept. 23, 2001 T 0-0 2OT Sept. 9, 2007 W 3-0 Portland State (2-0-0) Oct. 3, 1999 W 3-2 OT Sept. 8, 2006 W 3-1 Rhode Island (1-1-0) Sept. 20, 2002 L 1-2 Sept. 4, 2005 W 3-0	Fayetteville, Ark. Eugene, Ore. Las Vegas, Nevada Malibu, Calif. Demorest, Ga. Pittsburgh, Pa. Auburn Portland, Ore. Champaign, Ill. Amherst, Mass. Auburn
Sept. 25, 1993 W 6-0 Oct. 13, 1993 W 6-0 Louisiana-Lafayette (1-0-0) Sept. 23, 2007 W 2-0 Long Beach State (0-1-0) Sept. 15, 2013 L 1-2 (OT) LSU (15-8-1) Oct. 12, 1995 L 1-2 Oct. 18, 1996 W 5-2 Oct. 19, 1997 W 7-1 Oct. 18, 1998 L 0-2 Oct. 17, 1999 W 3-0 Oct. 15, 2000 L 0-1 Oct. 21, 2001 W 2-0 Oct. 20, 2002 W 3-2 Nov. 7, 2002 L 0-1 Oct. 26, 2003 W 2-0 Oct. 17, 2004 W 2-1 Oct. 16, 2005 W 2-0 Oct. 13, 2006 W 2-1 Oct. 12, 2007 W 2-0 Nov. 7, 2007 T 2-2 Oct. 10, 2008 L 1-2 OT Oct. 4, 2009 L 0-2	Auburn LaGrange, Ga. Auburn Auburn Baton Rouge, La. Auburn Baton Rouge, La. Auburn Baton Rouge, La. Auburn Baton Rouge, La. Auburn Baton Rouge, La. Auburn Baton Rouge, La. Auburn Grange Beach, Ala.^ Baton Rouge, La. Auburn	Mississippi (11-10-2) Sept. 22, 1995 W 3-1 Sept. 13, 1996 W 5-0 Sept. 26, 1997 W 1-0 Sept. 27, 1998 W 2-1 OT Sept. 24, 1999 L 0-4 Oct. 14, 2001 L 0-1 Nov. 9, 2001 W 2-1 Oct. 13, 2002 W 3-1 Oct. 19, 2003 W 2-1 Oct. 10, 2004 W 2-1 OT Nov. 4, 2004 L 0-3 Oct. 9, 2005 L 0-1 20T Oct. 6, 2006 T 0-0 20T Oct. 5, 2007 L 1-2 20T Oct. 5, 2007 L 1-2 20T Oct. 3, 2008 L 1-3 Sept. 27, 2009 W 2-1 Sept. 26, 2010 L 1-2 Sept. 30, 2011 W 3-2 Sept. 30, 2011 W 3-2 Sept. 30, 2011 W 3-2 Sept. 30, 2011 W 1-0 Sept. 29, 2013 L 0-7 Oct. 3, 2014 T2-2 (20T) Mississippi State (14-4-1) Sept. 24, 1995 W 4-0 Sept. 15, 1996 T 1-1 OT Sept. 28, 1997 L	Auburn Auburn Oxford, Miss. Auburn Oxford, Miss. Auburn Oxford, Miss. Baton Rouge, La. Auburn Oxford, Miss. Auburn Auburn^ Oxford, Miss. Auburn	Oral Roberts (1-0-0) Sept. 23, 1994 W 2-0 Oregon (0-1-0) Oct. 1, 1999 L 0-4 Pepperdine (0-2-0) Sept. 12, 2003 L 0-4 Sept. 24, 2012 L 1-2 Piedmont College (1-0-0) Oct. 17, 1993 W 6-1 Pittsburgh (1-0-1) Sept. 23, 2001 T 0-0 2OT Sept. 9, 2007 W 3-0 Portland State (2-0-0) Oct. 3, 1999 W 3-2 OT Sept. 8, 2006 W 3-1 Rhode Island (1-1-0) Sept. 20, 2002 L 1-2 Sept. 4, 2005 W 3-0 Rice (1-1-0) Sept. 28, 2003 W 2-0 Aug. 26, 2005 L 1-2	Fayetteville, Ark. Eugene, Ore. Las Vegas, Nevada Malibu, Calif. Demorest, Ga. Pittsburgh, Pa. Auburn Portland, Ore. Champaign, Ill. Amherst, Mass. Auburn
Sept. 25, 1993 W 6-0 Oct. 13, 1993 W 6-0 Louisiana-Lafayette (1-0-0) Sept. 23, 2007 W 2-0 Long Beach State (0-1-0) Sept. 15, 2013 L 1-2 (OT) LSU (15-8-1) Oct. 12, 1995 L 1-2 Oct. 18, 1996 W 5-2 Oct. 19, 1997 W 7-1 Oct. 18, 1998 L 0-2 Oct. 17, 1999 W 3-0 Oct. 15, 2000 L 0-1 Oct. 21, 2001 W 2-0 Oct. 20, 2002 W 3-2 Nov. 7, 2002 L 0-1 Oct. 26, 2003 W 2-0 Oct. 17, 2004 W 2-1 Oct. 13, 2006 W 2-1 Oct. 13, 2006 W 2-1 Oct. 12, 2007 W 2-0 Nov. 7, 2007 T 2-2 Oct. 10, 2008 L 1-2 OT	Auburn LaGrange, Ga. Auburn Auburn Baton Rouge, La. Auburn Baton Rouge, La. Auburn Baton Rouge, La. Auburn Baton Rouge, La. Auburn Baton Rouge, La. Oxford, Miss. Auburn Baton Rouge, La.	Mississippi (11-10-2) Sept. 22, 1995 W 3-1 Sept. 13, 1996 W 5-0 Sept. 26, 1997 W 1-0 Sept. 27, 1998 W 2-1 OT Sept. 24, 1999 L 1-6 Oct. 8, 2000 L 0-4 Oct. 14, 2001 L 0-1 Nov. 9, 2001 W 2-1 Oct. 13, 2002 W 3-1 Oct. 19, 2003 W 2-1 Oct. 10, 2004 W 2-1 OT Nov. 4, 2004 L 0-3 Oct. 9, 2005 L 0-1 2OT Oct. 6, 2006 T 0-0 2OT Oct. 6, 2006 T 0-0 2OT Oct. 5, 2007 L 1-2 2OT Oct. 3, 2008 L 1-3 Sept. 27, 2009 W 2-1 Sept. 26, 2010 L 1-2 Sept. 30, 2011 W 3-2 Sept. 30, 2012 W 1-0 Sept. 29, 2013 L 0-7 Oct. 3, 2014 T2-2 (2OT) Mississippi State (14-4-1) Sept. 24, 1995 W 4-0 Sept. 15, 1996 T 1-1 OT	Auburn Auburn Oxford, Miss. Auburn Oxford, Miss. Auburn Oxford, Miss. Baton Rouge, La. Auburn Oxford, Miss. Auburn Auburn^ Oxford, Miss. Auburn	Oral Roberts (1-0-0) Sept. 23, 1994 W 2-0 Oregon (0-1-0) Oct. 1, 1999 L 0-4 Pepperdine (0-2-0) Sept. 12, 2003 L 0-4 Sept. 24, 2012 L 1-2 Piedmont College (1-0-0) Oct. 17, 1993 W 6-1 Pittsburgh (1-0-1) Sept. 23, 2001 T 0-0 2OT Sept. 9, 2007 W 3-0 Portland State (2-0-0) Oct. 3, 1999 W 3-2 OT Sept. 8, 2006 W 3-1 Rhode Island (1-1-0) Sept. 20, 2002 L 1-2 Sept. 4, 2005 W 3-0 Rice (1-1-0) Sept. 28, 2003 W 2-0	Fayetteville, Ark. Eugene, Ore. Las Vegas, Nevada Malibu, Calif. Demorest, Ga. Pittsburgh, Pa. Auburn Portland, Ore. Champaign, Ill. Amherst, Mass. Auburn

ALLTIME SERIES RESULTS Sent 12,1997 L

		Sept. 12, 1997 L 3-2	Auburn	Vanderbilt (9-6-4)	
St. Mary's (1-0-0)		Sept. 10, 1999 L 1-5	Knoxville, Tenn.	Sept. 18, 1993 L 1-4	Nashville, Tenn.
Aug. 31, 1997 W 3-2	Honolulu, Hawaii	Oct. 5, 2001 W 2-	Auburn	Sept. 4, 1994 L 0-5	Auburn
		Oct. 4, 2002 L 2-4	Knoxville, Tenn.	Nov. 7, 1994 L 0-4	Fayetteville, Ark.
Samford (8-2-1)		Oct. 22, 2004 W 2-	Auburn	Sept. 27, 1996 W 2-1	Nashville, Tenn.
Sept. 26, 2003 W 1-0	Auburn	Oct. 21, 2005 L 0-	Knoxville, Tenn.	Sept. 11, 1998 L 0-6	Nashville, Tenn.
Sept. 2, 2004 W 3-0	Birmingham, Ala.	Nov. 6, 2005 L 0-	Orange Beach, Ala.^	Sept. 29, 2000 L 2-3 OT	Auburn
Sept. 15, 2006 W 3-1	Auburn	Oct. 22, 2006 W 2-1 20	Auburn	Oct. 26, 2001 W 2-1	Nashville, Tenn.
Sept. 21, 2007 W 3-0	Birmingham, Ala.	Nov. 1, 2006 L 2-5	Orange Beach, Ala.^	Oct. 10, 2003 W 3-2	Auburn
Sept. 19, 2008 W 3-0	Auburn	Oct. 28, 2007 L 0-3	Knoxville, Tenn.	Oct. 1, 2004 T 1-1 2OT	Nashville, Tenn.
Aug. 23, 2009 T 0-0 2OT	Birmingham, Ala.	Oct. 26, 2008 W 2-1 20	Auburn	Sept. 30, 2005 L 0-1	Auburn
Sept. 17, 2010 W 2-0	Auburn	Nov. 5, 2008 L 1-2	Orange Beach, Ala.^	Oct. 1, 2006 T 0-0 2OT	Nashville, Tenn.
Sept. 9, 2011 W 4-2	Birmingham, Ala.	Oct. 22, 2009 W 3-1	•	Sept. 30, 2007 W 2-1	Auburn
Aug. 31, 2012 W 2-0	Auburn	Oct. 21, 2010 L 0-1		Sept. 28, 2008 W 3-2	Nashville, Tenn.
Aug. 30, 2013 L 0-1	Birmingham, Ala.	Oct. 23, 2011 L 0-2		Oct. 16, 2009 W 3-0	Auburn
Sept. 12, 2014 L 2-1	Auburn	Nov. 4, 2011 W 2-0		Oct. 15, 2010 T 1-1 20T	Nashville, Tenn.
3cpt. 12, 2014 L 21	Aubum	Oct. 7, 2012 L 0-7	,	Sept. 25, 2011 W 3-0	Auburn
South Alabama (9-1-0)		Oct. 31, 2012 T 0-0		Oct. 19, 2012 W 4-1	Nashville, Tenn.
Sept. 17, 1994 W 4-2 OT	Panama City, Fla.	Oct. 18, 2013 T1-1 (20T	,		Auburn
·				•	
,	Mobile, Ala.	Oct. 5, 2014 T0-0 (2OT	Auburn	Sept. 26, 2014 T0-0 (2OT)	Nashville, Tenn.
Sept. 2, 1995 W 3-0	Auburn	T 1/100		V (4.0.4)	
Nov. 3, 1996 W 2-0	Mobile, Ala.	Tennessee Tech (1-0-0		Virginia (1-0-1)	Cl 1 11 11 11
Oct. 9, 1997 W 4-0	Auburn	Aug. 20, 2010 W 4-0	Auburn	Sept. 9, 2001 W 1-0	Charlottesville, Va.
Oct. 21, 1998 W 4-0	Auburn			Sept. 7, 2008 T 1-1 2OT	Athens, Ga.
Sept. 15, 1999 W 7-2	Mobile, Ala.	Texas (2-2-2)			
Oct. 27, 2000 W 1-0	Auburn	Oct. 7, 1994 T 2-2 O		Wake Forest (1-2-0)	
Sept. 15, 2002 W 4-0	Auburn	Sept. 15, 1995 W 2-1		Sept. 11, 1994 W 3-1	Winston-Salem, N.C.
Aug. 30, 2009 W 3-0	Auburn	Sept. 20, 1996 T 3-3 O	Auburn	Oct. 3, 1997 L 0-2	Auburn
		Oct. 5, 1997 L 0-4	Auburn	Aug. 19, 2011 L 1-4	Auburn
South Carolina (6-9-3)		Aug. 28, 2005 L 0-2	Austin, Texas		
Oct. 22, 1995 W 2-1	Columbia, S.C.	Aug. 25, 2006 W 1-0	Auburn	Washington (1-1-0)	
Oct. 27, 1996 T 1-1 OT	Auburn			Nov. 14, 2004 L 0-1	Auburn*
Sept. 20, 1998 L 1-5	Auburn	Texas A&M (1-4-0)		Nov. 9, 2012 W 2-1	Seattle, Wash.*
Oct. 20, 1999 L 0-1	Auburn	Sept. 23, 2012 L 0-2	College Station, Texas	,	•
Oct. 20, 2000 W 3-2 OT	Columbia, S.C.	Nov. 2, 2012 W 2-0	_	West Florida (1-0-1)	
Oct. 25, 2002 T 1-1 2OT	Auburn	Oct. 4, 2013 L 1-3	•	Oct. 3, 1993 W 5-0	Auburn
Oct. 3, 2003 T 0-0 2OT	Columbia, S.C.	Nov. 6, 2013 L 0-1		Oct. 23, 1993 T 2-2 OT	Pensacola, Fla.
Sept. 24, 2004 W 1-0	Auburn	Oct. 17, 2014 L 3-	,	000.25, 1555	r crisacola, r la.
Sept. 23, 2005 W 1-0	Columbia, S.C.	Oct. 17, 2014 L 3	conege station, rexas	West Virginia (1-1-0)	
	Columbia, J.C.			west viigiilia (1-1-0)	
• •	Auburn	Toyas Christian (1-0-0)		Sont 21 2001 1-2 OT	Morgantown WW
Sept. 24, 2006 L 0-1	Auburn	Texas Christian (1-0-0)	Austin Toyas	Sept. 21, 2001 L 1-2 OT	Morgantown, W.V.
Sept. 24, 2006 L 0-1 Oct. 25, 2007 L 0-1	Columbia, S.C.	Texas Christian (1-0-0) Sept. 17, 1995 W 4-0	Austin, Texas	Sept. 21, 2001 L 1-2 OT Aug. 30, 2002 W 2-0	Morgantown, W.V. Auburn
Sept. 24, 2006 L 0-1 Oct. 25, 2007 L 0-1 Oct. 19, 2008 W 2-0	Columbia, S.C. Auburn	Sept. 17, 1995 W 4-0	Austin, Texas	Aug. 30, 2002 W 2-0	•
Sept. 24, 2006 L 0-1 Oct. 25, 2007 L 0-1 Oct. 19, 2008 W 2-0 Oct. 9, 2009 L 0-1 OT	Columbia, S.C. Auburn Columbia, S.C.	Sept. 17, 1995 W 4-0 Texas-El Paso (1-0-0)	,	Aug. 30, 2002 W 2-0 Western Carolina (1-0-0)	Auburn
Sept. 24, 2006 L 0-1 Oct. 25, 2007 L 0-1 Oct. 19, 2008 W 2-0 Oct. 9, 2009 L 0-1 OT Oct. 8, 2010 L 1-3	Columbia, S.C. Auburn Columbia, S.C. Auburn	Sept. 17, 1995 W 4-0	,	Aug. 30, 2002 W 2-0	•
Sept. 24, 2006 L 0-1 Oct. 25, 2007 L 0-1 Oct. 19, 2008 W 2-0 Oct. 9, 2009 L 0-1 OT Oct. 8, 2010 L 1-3 Oct. 9, 2011 L 1-3	Columbia, S.C. Auburn Columbia, S.C. Auburn Columbia, S.C.	Sept. 17, 1995 W 4-0 Texas-El Paso (1-0-0) Sept. 8, 2000 W 4-2	,	Aug. 30, 2002 W 2-0 Western Carolina (1-0-0) Sept. 5, 2010 W 3-0	Auburn
Sept. 24, 2006 L 0-1 Oct. 25, 2007 L 0-1 Oct. 19, 2008 W 2-0 Oct. 9, 2009 L 0-1 OT Oct. 8, 2010 L 1-3 Oct. 9, 2011 L 1-3 Sept. 28, 2012 W 4-2	Columbia, S.C. Auburn Columbia, S.C. Auburn Columbia, S.C. Auburn	Sept. 17, 1995 W 4-0 Texas-El Paso (1-0-0) Sept. 8, 2000 W 4-2 Texas Tech (2-1-0)	Birmingham, Ala.	Aug. 30, 2002 W 2-0 Western Carolina (1-0-0) Sept. 5, 2010 W 3-0 William & Mary (2-1-0)	Auburn Auburn
Sept. 24, 2006 L 0-1 Oct. 25, 2007 L 0-1 Oct. 19, 2008 W 2-0 Oct. 9, 2009 L 0-1 OT Oct. 8, 2010 L 1-3 Oct. 9, 2011 L 1-3 Sept. 28, 2012 W 4-2 Sept. 27, 2013 L 1-2	Columbia, S.C. Auburn Columbia, S.C. Auburn Columbia, S.C. Auburn Columbia, S.C.	Sept. 17, 1995 W 4-0 Texas-El Paso (1-0-0) Sept. 8, 2000 W 4-2 Texas Tech (2-1-0) Sept. 13, 2009 W 3-2	Birmingham, Ala. Auburn	Aug. 30, 2002 W 2-0 Western Carolina (1-0-0) Sept. 5, 2010 W 3-0 William & Mary (2-1-0) Sept. 5, 2004 W 2-1	Auburn Auburn Williamsburg, Va.
Sept. 24, 2006 L 0-1 Oct. 25, 2007 L 0-1 Oct. 19, 2008 W 2-0 Oct. 9, 2009 L 0-1 OT Oct. 8, 2010 L 1-3 Oct. 9, 2011 L 1-3 Sept. 28, 2012 W 4-2	Columbia, S.C. Auburn Columbia, S.C. Auburn Columbia, S.C. Auburn	Texas-El Paso (1-0-0) Sept. 8, 2000 W 4-2 Texas Tech (2-1-0) Sept. 13, 2009 W 3-2 Sept. 8, 2012 W 2-3	Birmingham, Ala. Auburn Auburn	Aug. 30, 2002 W 2-0 Western Carolina (1-0-0) Sept. 5, 2010 W 3-0 William & Mary (2-1-0) Sept. 5, 2004 W 2-1 Sept. 3, 2006 W 2-1 2OT	Auburn Auburn Williamsburg, Va. Auburn
Sept. 24, 2006 L 0-1 Oct. 25, 2007 L 0-1 Oct. 19, 2008 W 2-0 Oct. 9, 2009 L 0-1 OT Oct. 8, 2010 L 1-3 Oct. 9, 2011 L 1-3 Sept. 28, 2012 W 4-2 Sept. 27, 2013 L 1-2 Sept. 21, 2014 L 2-1 (OT)	Columbia, S.C. Auburn Columbia, S.C. Auburn Columbia, S.C. Auburn Columbia, S.C.	Sept. 17, 1995 W 4-0 Texas-El Paso (1-0-0) Sept. 8, 2000 W 4-2 Texas Tech (2-1-0) Sept. 13, 2009 W 3-2	Birmingham, Ala. Auburn Auburn	Aug. 30, 2002 W 2-0 Western Carolina (1-0-0) Sept. 5, 2010 W 3-0 William & Mary (2-1-0) Sept. 5, 2004 W 2-1	Auburn Auburn Williamsburg, Va.
Sept. 24, 2006 L 0-1 Oct. 25, 2007 L 0-1 Oct. 19, 2008 W 2-0 Oct. 9, 2009 L 0-1 OT Oct. 8, 2010 L 1-3 Oct. 9, 2011 L 1-3 Sept. 28, 2012 W 4-2 Sept. 27, 2013 L 1-2 Sept. 21, 2014 L 2-1 (OT) South Florida (0-1-0)	Columbia, S.C. Auburn Columbia, S.C. Auburn Columbia, S.C. Auburn Columbia, S.C. Auburn	Texas-El Paso (1-0-0) Sept. 8, 2000 W 4-2 Texas Tech (2-1-0) Sept. 13, 2009 W 3-2 Sept. 8, 2012 W 2-3	Birmingham, Ala. Auburn Auburn	Aug. 30, 2002 W 2-0 Western Carolina (1-0-0) Sept. 5, 2010 W 3-0 William & Mary (2-1-0) Sept. 5, 2004 W 2-1 Sept. 3, 2006 W 2-1 2OT	Auburn Auburn Williamsburg, Va. Auburn
Sept. 24, 2006 L 0-1 Oct. 25, 2007 L 0-1 Oct. 19, 2008 W 2-0 Oct. 9, 2009 L 0-1 OT Oct. 8, 2010 L 1-3 Oct. 9, 2011 L 1-3 Sept. 28, 2012 W 4-2 Sept. 27, 2013 L 1-2 Sept. 21, 2014 L 2-1 (OT)	Columbia, S.C. Auburn Columbia, S.C. Auburn Columbia, S.C. Auburn Columbia, S.C.	Texas-El Paso (1-0-0) Sept. 8, 2000 W 4-2 Texas Tech (2-1-0) Sept. 13, 2009 W 3-2 Sept. 8, 2012 W 2-3	Birmingham, Ala. Auburn Auburn	Aug. 30, 2002 W 2-0 Western Carolina (1-0-0) Sept. 5, 2010 W 3-0 William & Mary (2-1-0) Sept. 5, 2004 W 2-1 Sept. 3, 2006 W 2-1 2OT	Auburn Auburn Williamsburg, Va. Auburn
Sept. 24, 2006 L 0-1 Oct. 25, 2007 L 0-1 Oct. 19, 2008 W 2-0 Oct. 9, 2009 L 0-1 OT Oct. 8, 2010 L 1-3 Oct. 9, 2011 L 1-3 Sept. 28, 2012 W 4-2 Sept. 27, 2013 L 1-2 Sept. 21, 2014 L 2-1 (OT) South Florida (0-1-0)	Columbia, S.C. Auburn Columbia, S.C. Auburn Columbia, S.C. Auburn Columbia, S.C. Auburn	Sept. 17, 1995 W 4-0 Texas-El Paso (1-0-0) Sept. 8, 2000 W 4-2 Texas Tech (2-1-0) Sept. 13, 2009 W 3-2 Sept. 8, 2012 W 2-1 Nov. 21, 2014 L 2-1	Birmingham, Ala. Auburn Auburn Gainesville, Fla.*	Aug. 30, 2002 W 2-0 Western Carolina (1-0-0) Sept. 5, 2010 W 3-0 William & Mary (2-1-0) Sept. 5, 2004 W 2-1 Sept. 3, 2006 W 2-1 2OT Sept. 2, 2012 L 0-2	Auburn Auburn Williamsburg, Va. Auburn
Sept. 24, 2006 L 0-1 Oct. 25, 2007 L 0-1 Oct. 19, 2008 W 2-0 Oct. 9, 2009 L 0-1 OT Oct. 8, 2010 L 1-3 Oct. 9, 2011 L 1-3 Sept. 28, 2012 W 4-2 Sept. 27, 2013 L 1-2 Sept. 21, 2014 L 2-1 (OT) South Florida (0-1-0)	Columbia, S.C. Auburn Columbia, S.C. Auburn Columbia, S.C. Auburn Columbia, S.C. Auburn	Texas-El Paso (1-0-0) Sept. 8, 2000 W 4-2 Texas Tech (2-1-0) Sept. 13, 2009 W 3-2 Sept. 8, 2012 W 2-1 Nov. 21, 2014 L 2-1 Troy (3-0-0)	Birmingham, Ala. Auburn Auburn Gainesville, Fla.* Troy, Ala.	Aug. 30, 2002 W 2-0 Western Carolina (1-0-0) Sept. 5, 2010 W 3-0 William & Mary (2-1-0) Sept. 5, 2004 W 2-1 Sept. 3, 2006 W 2-1 2OT Sept. 2, 2012 L 0-2 Wright State (1-0-0)	Auburn Auburn Williamsburg, Va. Auburn Auburn
Sept. 24, 2006 L 0-1 Oct. 25, 2007 L 0-1 Oct. 19, 2008 W 2-0 Oct. 9, 2009 L 0-1 OT Oct. 8, 2010 L 1-3 Oct. 9, 2011 L 1-3 Sept. 28, 2012 W 4-2 Sept. 27, 2013 L 1-2 Sept. 21, 2014 L 2-1 (OT) South Florida (0-1-0) Nov. 12, 2010 L 1-3	Columbia, S.C. Auburn Columbia, S.C. Auburn Columbia, S.C. Auburn Columbia, S.C. Auburn	Texas-El Paso (1-0-0) Sept. 8, 2000 W 4-2 Texas Tech (2-1-0) Sept. 13, 2009 W 3-2 Sept. 8, 2012 W 2-7 Nov. 21, 2014 L 2-7 Troy (3-0-0) Sept. 23, 1997 W 5-7	Birmingham, Ala. Auburn Auburn Gainesville, Fla.* Troy, Ala. Auburn	Aug. 30, 2002 W 2-0 Western Carolina (1-0-0) Sept. 5, 2010 W 3-0 William & Mary (2-1-0) Sept. 5, 2004 W 2-1 Sept. 3, 2006 W 2-1 2OT Sept. 2, 2012 L 0-2 Wright State (1-0-0)	Auburn Auburn Williamsburg, Va. Auburn Auburn
Sept. 24, 2006 L 0-1 Oct. 25, 2007 L 0-1 Oct. 19, 2008 W 2-0 Oct. 9, 2009 L 0-1 OT Oct. 8, 2010 L 1-3 Oct. 9, 2011 L 1-3 Sept. 28, 2012 W 4-2 Sept. 27, 2013 L 1-2 Sept. 21, 2014 L 2-1 (OT) South Florida (0-1-0) Nov. 12, 2010 L 1-3 SMU (0-1-0)	Columbia, S.C. Auburn Columbia, S.C. Auburn Columbia, S.C. Auburn Columbia, S.C. Auburn	Texas-El Paso (1-0-0) Sept. 8, 2000 W 4-2 Texas Tech (2-1-0) Sept. 13, 2009 W 3-2 Sept. 8, 2012 W 2-7 Nov. 21, 2014 L 2-7 Troy (3-0-0) Sept. 23, 1997 W 5-7 Sept. 7, 2007 W 1-0	Birmingham, Ala. Auburn Auburn Gainesville, Fla.* Troy, Ala. Auburn	Aug. 30, 2002 W 2-0 Western Carolina (1-0-0) Sept. 5, 2010 W 3-0 William & Mary (2-1-0) Sept. 5, 2004 W 2-1 Sept. 3, 2006 W 2-1 2OT Sept. 2, 2012 L 0-2 Wright State (1-0-0) Sept. 4, 2011 W 1-0	Auburn Auburn Williamsburg, Va. Auburn Auburn
Sept. 24, 2006 L 0-1 Oct. 25, 2007 L 0-1 Oct. 19, 2008 W 2-0 Oct. 9, 2009 L 0-1 OT Oct. 8, 2010 L 1-3 Oct. 9, 2011 L 1-3 Sept. 28, 2012 W 4-2 Sept. 27, 2013 L 1-2 Sept. 21, 2014 L 2-1 (OT) South Florida (0-1-0) Nov. 12, 2010 L 1-3 SMU (0-1-0)	Columbia, S.C. Auburn Columbia, S.C. Auburn Columbia, S.C. Auburn Columbia, S.C. Auburn	Texas-El Paso (1-0-0) Sept. 8, 2000 W 4-2 Texas Tech (2-1-0) Sept. 13, 2009 W 3-2 Sept. 8, 2012 W 2-7 Nov. 21, 2014 L 2-7 Troy (3-0-0) Sept. 23, 1997 W 5-7 Sept. 7, 2007 W 1-0	Birmingham, Ala. Auburn Auburn Gainesville, Fla.* Troy, Ala. Auburn	Aug. 30, 2002 W 2-0 Western Carolina (1-0-0) Sept. 5, 2010 W 3-0 William & Mary (2-1-0) Sept. 5, 2004 W 2-1 Sept. 3, 2006 W 2-1 2OT Sept. 2, 2012 L 0-2 Wright State (1-0-0) Sept. 4, 2011 W 1-0 Wofford (1-0-0)	Auburn Auburn Williamsburg, Va. Auburn Auburn Auburn
Sept. 24, 2006 L 0-1 Oct. 25, 2007 L 0-1 Oct. 19, 2008 W 2-0 Oct. 9, 2009 L 0-1 OT Oct. 8, 2010 L 1-3 Oct. 9, 2011 L 1-3 Sept. 28, 2012 W 4-2 Sept. 27, 2013 L 1-2 Sept. 21, 2014 L 2-1 (OT) South Florida (0-1-0) Nov. 12, 2010 L 1-3 SMU (0-1-0) Sept. 22, 1996 L 1-2	Columbia, S.C. Auburn Columbia, S.C. Auburn Columbia, S.C. Auburn Columbia, S.C. Auburn	Texas-El Paso (1-0-0) Sept. 8, 2000 W 4-2 Texas Tech (2-1-0) Sept. 13, 2009 W 3-2 Sept. 8, 2012 W 2-1 Nov. 21, 2014 L 2-1 Troy (3-0-0) Sept. 23, 1997 W 5-2 Sept. 7, 2007 W 1-6 Sept. 8, 2013 W 3-6	Birmingham, Ala. Auburn Auburn Gainesville, Fla.* Troy, Ala. Auburn Auburn	Aug. 30, 2002 W 2-0 Western Carolina (1-0-0) Sept. 5, 2010 W 3-0 William & Mary (2-1-0) Sept. 5, 2004 W 2-1 Sept. 3, 2006 W 2-1 2OT Sept. 2, 2012 L 0-2 Wright State (1-0-0) Sept. 4, 2011 W 1-0 Wofford (1-0-0)	Auburn Auburn Williamsburg, Va. Auburn Auburn Auburn
Sept. 24, 2006 L 0-1 Oct. 25, 2007 L 0-1 Oct. 19, 2008 W 2-0 Oct. 9, 2009 L 0-1 OT Oct. 8, 2010 L 1-3 Oct. 9, 2011 L 1-3 Sept. 28, 2012 W 4-2 Sept. 27, 2013 L 1-2 Sept. 21, 2014 L 2-1 (OT) South Florida (0-1-0) Nov. 12, 2010 L 1-3 SMU (0-1-0) Sept. 22, 1996 L 1-2 Southeast Mo. State (1-0-0)	Columbia, S.C. Auburn Columbia, S.C. Auburn Columbia, S.C. Auburn Columbia, S.C. Auburn	Texas-El Paso (1-0-0) Sept. 8, 2000 W 4-2 Texas Tech (2-1-0) Sept. 13, 2009 W 3-2 Sept. 8, 2012 W 2-1 Nov. 21, 2014 L 2-2 Troy (3-0-0) Sept. 23, 1997 W 5-2 Sept. 7, 2007 W 1-6 Sept. 8, 2013 W 3-6 UAB (5-4-0)	Birmingham, Ala. Auburn Auburn Gainesville, Fla.* Troy, Ala. Auburn Auburn Birmingham, Ala.	Aug. 30, 2002 W 2-0 Western Carolina (1-0-0) Sept. 5, 2010 W 3-0 William & Mary (2-1-0) Sept. 5, 2004 W 2-1 Sept. 3, 2006 W 2-1 2OT Sept. 2, 2012 L 0-2 Wright State (1-0-0) Sept. 4, 2011 W 1-0 Wofford (1-0-0) Oct. 1, 1995 W 5-0 Wyoming (2-0-0)	Auburn Auburn Williamsburg, Va. Auburn Auburn Auburn
Sept. 24, 2006 L 0-1 Oct. 25, 2007 L 0-1 Oct. 19, 2008 W 2-0 Oct. 9, 2009 L 0-1 OT Oct. 8, 2010 L 1-3 Oct. 9, 2011 L 1-3 Sept. 28, 2012 W 4-2 Sept. 27, 2013 L 1-2 Sept. 21, 2014 L 2-1 (OT) South Florida (0-1-0) Nov. 12, 2010 L 1-3 SMU (0-1-0) Sept. 22, 1996 L 1-2 Southeast Mo. State (1-0-0)	Columbia, S.C. Auburn Columbia, S.C. Auburn Columbia, S.C. Auburn Columbia, S.C. Auburn	Texas-El Paso (1-0-0) Sept. 8, 2000 W 4-2 Texas Tech (2-1-0) Sept. 13, 2009 W 3-3 Sept. 8, 2012 W 2-1 Nov. 21, 2014 L 2-1 Troy (3-0-0) Sept. 23, 1997 W 5-3 Sept. 7, 2007 W 1-4 Sept. 8, 2013 W 3-6 UAB (5-4-0) Oct. 10, 1996 L 2-3 O' Oct. 24, 1997 L 1-2	Birmingham, Ala. Auburn Auburn Gainesville, Fla.* Troy, Ala. Auburn Auburn Birmingham, Ala. Auburn	Aug. 30, 2002 W 2-0 Western Carolina (1-0-0) Sept. 5, 2010 W 3-0 William & Mary (2-1-0) Sept. 5, 2004 W 2-1 Sept. 3, 2006 W 2-1 2OT Sept. 2, 2012 L 0-2 Wright State (1-0-0) Sept. 4, 2011 W 1-0 Wofford (1-0-0) Oct. 1, 1995 W 5-0 Wyoming (2-0-0) Sept. 7, 1997 W 7-0	Auburn Auburn Williamsburg, Va. Auburn Auburn Auburn Auburn
Sept. 24, 2006 L 0-1 Oct. 25, 2007 L 0-1 Oct. 19, 2008 W 2-0 Oct. 9, 2009 L 0-1 OT Oct. 8, 2010 L 1-3 Oct. 9, 2011 L 1-3 Sept. 28, 2012 W 4-2 Sept. 27, 2013 L 1-2 Sept. 21, 2014 L 2-1 (OT) South Florida (0-1-0) Nov. 12, 2010 L 1-3 SMU (0-1-0) Sept. 22, 1996 L 1-2 Southeast Mo. State (1-0-0) Sept. 5, 2003 W 2-0 Southwest Texas (1-0-0)	Columbia, S.C. Auburn Columbia, S.C. Auburn Columbia, S.C. Auburn Columbia, S.C. Auburn Tallahassee, Fla.* Auburn Auburn	Texas-El Paso (1-0-0) Sept. 8, 2000 W 4-2 Texas Tech (2-1-0) Sept. 13, 2009 W 3-3 Sept. 8, 2012 W 2-3 Nov. 21, 2014 L 2-3 Troy (3-0-0) Sept. 23, 1997 W 5-3 Sept. 7, 2007 W 1-4 Sept. 8, 2013 W 3-6 UAB (5-4-0) Oct. 10, 1996 L 2-3 Of Oct. 24, 1997 L 1-2 Oct. 8, 1998 L 0-2	Auburn Auburn Gainesville, Fla.* Troy, Ala. Auburn Auburn Birmingham, Ala. Auburn Birmingham, Ala.	Aug. 30, 2002 W 2-0 Western Carolina (1-0-0) Sept. 5, 2010 W 3-0 William & Mary (2-1-0) Sept. 5, 2004 W 2-1 Sept. 3, 2006 W 2-1 2OT Sept. 2, 2012 L 0-2 Wright State (1-0-0) Sept. 4, 2011 W 1-0 Wofford (1-0-0) Oct. 1, 1995 W 5-0 Wyoming (2-0-0)	Auburn Auburn Williamsburg, Va. Auburn Auburn Auburn
Sept. 24, 2006 L 0-1 Oct. 25, 2007 L 0-1 Oct. 19, 2008 W 2-0 Oct. 9, 2009 L 0-1 OT Oct. 8, 2010 L 1-3 Oct. 9, 2011 L 1-3 Sept. 28, 2012 W 4-2 Sept. 27, 2013 L 1-2 Sept. 21, 2014 L 2-1 (OT) South Florida (0-1-0) Nov. 12, 2010 L 1-3 SMU (0-1-0) Sept. 22, 1996 L 1-2 Southeast Mo. State (1-0-0) Sept. 5, 2003 W 2-0	Columbia, S.C. Auburn Columbia, S.C. Auburn Columbia, S.C. Auburn Columbia, S.C. Auburn	Sept. 17, 1995 W 4-0 Texas-El Paso (1-0-0) Sept. 8, 2000 W 4-2 Texas Tech (2-1-0) Sept. 13, 2009 W 3-2 Sept. 8, 2012 W 2-3 Nov. 21, 2014 L 2-3 Troy (3-0-0) Sept. 23, 1997 W 5-3 Sept. 7, 2007 W 1-4 Sept. 8, 2013 W 3-6 UAB (5-4-0) Oct. 10, 1996 L 2-3 O' Oct. 10, 1996 L 2-3 O' Oct. 24, 1997 L 1-2 Oct. 31, 1999 L 0-5	Auburn Auburn Gainesville, Fla.* Troy, Ala. Auburn Auburn Birmingham, Ala. Auburn Birmingham, Ala. Auburn Auburn	Aug. 30, 2002 W 2-0 Western Carolina (1-0-0) Sept. 5, 2010 W 3-0 William & Mary (2-1-0) Sept. 5, 2004 W 2-1 Sept. 3, 2006 W 2-1 2OT Sept. 2, 2012 L 0-2 Wright State (1-0-0) Sept. 4, 2011 W 1-0 Wofford (1-0-0) Oct. 1, 1995 W 5-0 Wyoming (2-0-0) Sept. 7, 1997 W 7-0 Sept. 6, 1998 W 2-0	Auburn Auburn Williamsburg, Va. Auburn Auburn Auburn Auburn
Sept. 24, 2006 L 0-1 Oct. 25, 2007 L 0-1 Oct. 19, 2008 W 2-0 Oct. 9, 2009 L 0-1 OT Oct. 8, 2010 L 1-3 Oct. 9, 2011 L 1-3 Sept. 28, 2012 W 4-2 Sept. 27, 2013 L 1-2 Sept. 21, 2014 L 2-1 (OT) South Florida (0-1-0) Nov. 12, 2010 L 1-3 SMU (0-1-0) Sept. 22, 1996 L 1-2 Southeast Mo. State (1-0-0) Sept. 5, 2003 W 2-0 Southwest Texas (1-0-0) Sept. 3, 1999 W 4-0	Columbia, S.C. Auburn Columbia, S.C. Auburn Columbia, S.C. Auburn Columbia, S.C. Auburn Tallahassee, Fla.* Auburn Auburn	Texas-El Paso (1-0-0) Sept. 8, 2000 W 4-2 Texas Tech (2-1-0) Sept. 13, 2009 W 3-2 Sept. 8, 2012 W 2-1 Nov. 21, 2014 L 2-1 Troy (3-0-0) Sept. 23, 1997 W 5-2 Sept. 7, 2007 W 1-0 Sept. 8, 2013 W 3-0 UAB (5-4-0) Oct. 10, 1996 L 2-3 Of Oct. 24, 1997 L 1-2 Oct. 8, 1998 L 0-2 Sept. 21, 1999 L 0-3 Sept. 22, 2000 W 2-0	Auburn Auburn Gainesville, Fla.* Troy, Ala. Auburn Auburn Birmingham, Ala. Auburn Birmingham, Ala. Auburn Birmingham, Ala. Auburn Birmingham, Ala.	Aug. 30, 2002 W 2-0 Western Carolina (1-0-0) Sept. 5, 2010 W 3-0 William & Mary (2-1-0) Sept. 5, 2004 W 2-1 Sept. 3, 2006 W 2-1 2OT Sept. 2, 2012 L 0-2 Wright State (1-0-0) Sept. 4, 2011 W 1-0 Wofford (1-0-0) Oct. 1, 1995 W 5-0 Wyoming (2-0-0) Sept. 7, 1997 W 7-0 Sept. 6, 1998 W 2-0	Auburn Auburn Williamsburg, Va. Auburn Auburn Auburn Auburn
Sept. 24, 2006 L 0-1 Oct. 25, 2007 L 0-1 Oct. 19, 2008 W 2-0 Oct. 9, 2009 L 0-1 OT Oct. 8, 2010 L 1-3 Oct. 9, 2011 L 1-3 Sept. 28, 2012 W 4-2 Sept. 27, 2013 L 1-2 Sept. 21, 2014 L 2-1 (OT) South Florida (0-1-0) Nov. 12, 2010 L 1-3 SMU (0-1-0) Sept. 22, 1996 L 1-2 Southeast Mo. State (1-0-0) Sept. 5, 2003 W 2-0 Southwest Texas (1-0-0) Sept. 3, 1999 W 4-0 Southern Miss (1-0-0)	Columbia, S.C. Auburn Columbia, S.C. Auburn Columbia, S.C. Auburn Columbia, S.C. Auburn Tallahassee, Fla.* Auburn Auburn San Marcos, Texas	Sept. 17, 1995 W 4-0 Texas-El Paso (1-0-0) Sept. 8, 2000 W 4-2 Texas Tech (2-1-0) Sept. 13, 2009 W 3-2 Sept. 8, 2012 W 2-2 Troy (3-0-0) Sept. 23, 1997 W 5-5 Sept. 7, 2007 W 1-0 Sept. 8, 2013 W 3-0 UAB (5-4-0) Oct. 10, 1996 L 2-3 0 Oct. 24, 1997 L 1-2 Oct. 31, 1999 L 0-2 Sept. 22, 2000 W 2-0 Sept. 22, 2000 W 2-0 Sept. 8, 2002 W 3-0	Auburn Auburn Gainesville, Fla.* Troy, Ala. Auburn Auburn Birmingham, Ala. Auburn	Aug. 30, 2002 W 2-0 Western Carolina (1-0-0) Sept. 5, 2010 W 3-0 William & Mary (2-1-0) Sept. 5, 2004 W 2-1 Sept. 3, 2006 W 2-1 2OT Sept. 2, 2012 L 0-2 Wright State (1-0-0) Sept. 4, 2011 W 1-0 Wofford (1-0-0) Oct. 1, 1995 W 5-0 Wyoming (2-0-0) Sept. 7, 1997 W 7-0 Sept. 6, 1998 W 2-0	Auburn Auburn Williamsburg, Va. Auburn Auburn Auburn Auburn
Sept. 24, 2006 L 0-1 Oct. 25, 2007 L 0-1 Oct. 19, 2008 W 2-0 Oct. 9, 2009 L 0-1 OT Oct. 8, 2010 L 1-3 Oct. 9, 2011 L 1-3 Sept. 28, 2012 W 4-2 Sept. 27, 2013 L 1-2 Sept. 21, 2014 L 2-1 (OT) South Florida (0-1-0) Nov. 12, 2010 L 1-3 SMU (0-1-0) Sept. 22, 1996 L 1-2 Southeast Mo. State (1-0-0) Sept. 5, 2003 W 2-0 Southwest Texas (1-0-0) Sept. 3, 1999 W 4-0	Columbia, S.C. Auburn Columbia, S.C. Auburn Columbia, S.C. Auburn Columbia, S.C. Auburn Tallahassee, Fla.* Auburn Auburn	Sept. 17, 1995 W 4-0 Texas-El Paso (1-0-0) Sept. 8, 2000 W 4-2 Texas Tech (2-1-0) Sept. 13, 2009 W 3-2 Sept. 8, 2012 W 2-2 Nov. 21, 2014 L 2-3 Troy (3-0-0) Sept. 23, 1997 W 5-5-5 Sept. 7, 2007 W 1-6 Oct. 31, 1996 L 2-3 O' Oct. 31, 1997 L 1-7 Oct. 31, 1999 L 0-2 Sept. 22, 2000 W 2-6 Sept. 22, 2000 W 3-6 Aug. 29, 2003 W 3-6	Auburn Auburn Gainesville, Fla.* Troy, Ala. Auburn Auburn Birmingham, Ala.	Aug. 30, 2002 W 2-0 Western Carolina (1-0-0) Sept. 5, 2010 W 3-0 William & Mary (2-1-0) Sept. 5, 2004 W 2-1 Sept. 3, 2006 W 2-1 2OT Sept. 2, 2012 L 0-2 Wright State (1-0-0) Sept. 4, 2011 W 1-0 Wofford (1-0-0) Oct. 1, 1995 W 5-0 Wyoming (2-0-0) Sept. 7, 1997 W 7-0 Sept. 6, 1998 W 2-0	Auburn Auburn Williamsburg, Va. Auburn Auburn Auburn Auburn
Sept. 24, 2006 L 0-1 Oct. 25, 2007 L 0-1 Oct. 19, 2008 W 2-0 Oct. 9, 2009 L 0-1 OT Oct. 8, 2010 L 1-3 Oct. 9, 2011 L 1-3 Sept. 28, 2012 W 4-2 Sept. 27, 2013 L 1-2 Sept. 21, 2014 L 2-1 (OT) South Florida (0-1-0) Nov. 12, 2010 L 1-3 SMU (0-1-0) Sept. 22, 1996 L 1-2 Southeast Mo. State (1-0-0) Sept. 5, 2003 W 2-0 Southwest Texas (1-0-0) Sept. 3, 1999 W 4-0 Southern Miss (1-0-0) Sept. 22, 2013 W 6-0	Columbia, S.C. Auburn Columbia, S.C. Auburn Columbia, S.C. Auburn Columbia, S.C. Auburn Tallahassee, Fla.* Auburn Auburn San Marcos, Texas	Texas-El Paso (1-0-0) Sept. 8, 2000 W 4-7 Texas Tech (2-1-0) Sept. 13, 2009 W 3-7 Sept. 8, 2012 W 2-7 Nov. 21, 2014 L 2-7 Troy (3-0-0) Sept. 23, 1997 W 5-7 Sept. 7, 2007 W 1-0 Sept. 8, 2013 W 3-0 UAB (5-4-0) Oct. 10, 1996 L 2-3 O' Oct. 24, 1997 L 1-7 Oct. 8, 1998 L 0-7 Oct. 8, 1998 L 0-7 Sept. 22, 2000 W 2-7 Sept. 22, 2000 W 3-7 Aug. 29, 2003 W 3-7 Aug. 29, 2004 W 3-7	Auburn Auburn Gainesville, Fla.* Troy, Ala. Auburn Auburn Birmingham, Ala. Auburn	Aug. 30, 2002 W 2-0 Western Carolina (1-0-0) Sept. 5, 2010 W 3-0 William & Mary (2-1-0) Sept. 5, 2004 W 2-1 Sept. 3, 2006 W 2-1 2OT Sept. 2, 2012 L 0-2 Wright State (1-0-0) Sept. 4, 2011 W 1-0 Wofford (1-0-0) Oct. 1, 1995 W 5-0 Wyoming (2-0-0) Sept. 7, 1997 W 7-0 Sept. 6, 1998 W 2-0	Auburn Auburn Williamsburg, Va. Auburn Auburn Auburn Auburn
Sept. 24, 2006 L 0-1 Oct. 25, 2007 L 0-1 Oct. 19, 2008 W 2-0 Oct. 9, 2009 L 0-1 OT Oct. 8, 2010 L 1-3 Oct. 9, 2011 L 1-3 Sept. 28, 2012 W 4-2 Sept. 27, 2013 L 1-2 Sept. 21, 2014 L 2-1 (OT) South Florida (0-1-0) Nov. 12, 2010 L 1-3 SMU (0-1-0) Sept. 22, 1996 L 1-2 Southeast Mo. State (1-0-0) Sept. 5, 2003 W 2-0 Southwest Texas (1-0-0) Sept. 3, 1999 W 4-0 Southern Miss (1-0-0) Sept. 22, 2013 W 6-0 Southern Cal (0-1-0)	Columbia, S.C. Auburn Columbia, S.C. Auburn Columbia, S.C. Auburn Columbia, S.C. Auburn Tallahassee, Fla.* Auburn San Marcos, Texas Auburn	Sept. 17, 1995 W 4-0 Texas-El Paso (1-0-0) Sept. 8, 2000 W 4-2 Texas Tech (2-1-0) Sept. 13, 2009 W 3-2 Sept. 8, 2012 W 2-2 Nov. 21, 2014 L 2-3 Troy (3-0-0) Sept. 23, 1997 W 5-5-5 Sept. 7, 2007 W 1-6 Oct. 31, 1996 L 2-3 O' Oct. 31, 1997 L 1-7 Oct. 31, 1999 L 0-2 Sept. 22, 2000 W 2-6 Sept. 22, 2000 W 3-6 Aug. 29, 2003 W 3-6	Auburn Auburn Gainesville, Fla.* Troy, Ala. Auburn Auburn Birmingham, Ala. Auburn	Aug. 30, 2002 W 2-0 Western Carolina (1-0-0) Sept. 5, 2010 W 3-0 William & Mary (2-1-0) Sept. 5, 2004 W 2-1 Sept. 3, 2006 W 2-1 2OT Sept. 2, 2012 L 0-2 Wright State (1-0-0) Sept. 4, 2011 W 1-0 Wofford (1-0-0) Oct. 1, 1995 W 5-0 Wyoming (2-0-0) Sept. 7, 1997 W 7-0 Sept. 6, 1998 W 2-0	Auburn Auburn Williamsburg, Va. Auburn Auburn Auburn Auburn
Sept. 24, 2006 L 0-1 Oct. 25, 2007 L 0-1 Oct. 19, 2008 W 2-0 Oct. 9, 2009 L 0-1 OT Oct. 8, 2010 L 1-3 Oct. 9, 2011 L 1-3 Sept. 28, 2012 W 4-2 Sept. 27, 2013 L 1-2 Sept. 21, 2014 L 2-1 (OT) South Florida (0-1-0) Nov. 12, 2010 L 1-3 SMU (0-1-0) Sept. 22, 1996 L 1-2 Southeast Mo. State (1-0-0) Sept. 5, 2003 W 2-0 Southwest Texas (1-0-0) Sept. 3, 1999 W 4-0 Southern Miss (1-0-0) Sept. 22, 2013 W 6-0	Columbia, S.C. Auburn Columbia, S.C. Auburn Columbia, S.C. Auburn Columbia, S.C. Auburn Tallahassee, Fla.* Auburn Auburn San Marcos, Texas	Texas-El Paso (1-0-0) Sept. 8, 2000 W 4-2 Texas Tech (2-1-0) Sept. 13, 2009 W 3-2 Sept. 8, 2012 W 2-1 Nov. 21, 2014 L 2-2 Troy (3-0-0) Sept. 23, 1997 W 5-2 Sept. 7, 2007 W 1-6 Sept. 8, 2013 W 3-6 UAB (5-4-0) Oct. 10, 1996 L 2-3 O' Oct. 24, 1997 L 1-2 Oct. 8, 1998 L 0-2 Oct. 31, 1999 L 0-3 Sept. 22, 2000 W 2-6 Sept. 8, 2002 W 3-6 Aug. 29, 2004 W 3-1 Aug. 29, 2004 W 3-1 Aug. 24, 2008 W 1-6	Auburn Auburn Gainesville, Fla.* Troy, Ala. Auburn Auburn Birmingham, Ala. Auburn	Aug. 30, 2002 W 2-0 Western Carolina (1-0-0) Sept. 5, 2010 W 3-0 William & Mary (2-1-0) Sept. 5, 2004 W 2-1 Sept. 3, 2006 W 2-1 2OT Sept. 2, 2012 L 0-2 Wright State (1-0-0) Sept. 4, 2011 W 1-0 Wofford (1-0-0) Oct. 1, 1995 W 5-0 Wyoming (2-0-0) Sept. 7, 1997 W 7-0 Sept. 6, 1998 W 2-0	Auburn Auburn Williamsburg, Va. Auburn Auburn Auburn Auburn
Sept. 24, 2006 L 0-1 Oct. 25, 2007 L 0-1 Oct. 19, 2008 W 2-0 Oct. 9, 2009 L 0-1 OT Oct. 8, 2010 L 1-3 Oct. 9, 2011 L 1-3 Sept. 28, 2012 W 4-2 Sept. 27, 2013 L 1-2 Sept. 21, 2014 L 2-1 (OT) South Florida (0-1-0) Nov. 12, 2010 L 1-3 SMU (0-1-0) Sept. 22, 1996 L 1-2 Southeast Mo. State (1-0-0) Sept. 5, 2003 W 2-0 Southwest Texas (1-0-0) Sept. 3, 1999 W 4-0 Southern Miss (1-0-0) Sept. 22, 2013 W 6-0 Southern Cal (0-1-0) Sept. 10, 2010 L 0-1 OT	Columbia, S.C. Auburn Columbia, S.C. Auburn Columbia, S.C. Auburn Columbia, S.C. Auburn Tallahassee, Fla.* Auburn San Marcos, Texas Auburn	Texas-El Paso (1-0-0) Sept. 8, 2000 W 4-2 Texas Tech (2-1-0) Sept. 13, 2009 W 3-3 Sept. 8, 2012 W 2-1 Nov. 21, 2014 L 2-1 Troy (3-0-0) Sept. 23, 1997 W 5-3 Sept. 7, 2007 W 1-4 Sept. 8, 2013 W 3-6 UAB (5-4-0) Oct. 10, 1996 L 2-3 O' Oct. 24, 1997 L 1-2 Oct. 8, 1998 L 0-3 Oct. 31, 1999 L 0-3 Sept. 22, 2000 W 2-6 Sept. 8, 2002 W 3-6 Aug. 29, 2004 W 3-7 Aug. 29, 2008 W 1-6 UNC Charlotte (1-0-0)	Birmingham, Ala. Auburn Auburn Gainesville, Fla.* Troy, Ala. Auburn Auburn Birmingham, Ala. Auburn Birmingham, Ala. Auburn Birmingham, Ala. Auburn Birmingham, Ala. Auburn Auburn Birmingham, Ala. Auburn Auburn Auburn Auburn Auburn	Aug. 30, 2002 W 2-0 Western Carolina (1-0-0) Sept. 5, 2010 W 3-0 William & Mary (2-1-0) Sept. 5, 2004 W 2-1 Sept. 3, 2006 W 2-1 2OT Sept. 2, 2012 L 0-2 Wright State (1-0-0) Sept. 4, 2011 W 1-0 Wofford (1-0-0) Oct. 1, 1995 W 5-0 Wyoming (2-0-0) Sept. 7, 1997 W 7-0 Sept. 6, 1998 W 2-0	Auburn Auburn Williamsburg, Va. Auburn Auburn Auburn Auburn
Sept. 24, 2006 L 0-1 Oct. 25, 2007 L 0-1 Oct. 19, 2008 W 2-0 Oct. 9, 2009 L 0-1 OT Oct. 8, 2010 L 1-3 Oct. 9, 2011 L 1-3 Sept. 28, 2012 W 4-2 Sept. 27, 2013 L 1-2 Sept. 21, 2014 L 2-1 (OT) South Florida (0-1-0) Nov. 12, 2010 L 1-3 SMU (0-1-0) Sept. 22, 1996 L 1-2 Southeast Mo. State (1-0-0) Sept. 5, 2003 W 2-0 Southwest Texas (1-0-0) Sept. 3, 1999 W 4-0 Southern Miss (1-0-0) Sept. 22, 2013 W 6-0 Southern Cal (0-1-0) Sept. 10, 2010 L 0-1 OT Spring Hill (2-0-0)	Columbia, S.C. Auburn Columbia, S.C. Auburn Columbia, S.C. Auburn Columbia, S.C. Auburn Tallahassee, Fla.* Auburn Auburn San Marcos, Texas Auburn Los Angeles, Calif.	Texas-El Paso (1-0-0) Sept. 8, 2000 W 4-2 Texas Tech (2-1-0) Sept. 13, 2009 W 3-2 Sept. 8, 2012 W 2-1 Nov. 21, 2014 L 2-2 Troy (3-0-0) Sept. 23, 1997 W 5-2 Sept. 7, 2007 W 1-6 Sept. 8, 2013 W 3-6 UAB (5-4-0) Oct. 10, 1996 L 2-3 O' Oct. 24, 1997 L 1-2 Oct. 8, 1998 L 0-2 Oct. 31, 1999 L 0-3 Sept. 22, 2000 W 2-6 Sept. 8, 2002 W 3-6 Aug. 29, 2004 W 3-1 Aug. 29, 2004 W 3-1 Aug. 24, 2008 W 1-6	Birmingham, Ala. Auburn Auburn Gainesville, Fla.* Troy, Ala. Auburn Auburn Birmingham, Ala. Auburn Birmingham, Ala. Auburn Birmingham, Ala. Auburn Birmingham, Ala. Auburn Auburn Auburn Auburn Auburn Auburn Auburn Auburn	Aug. 30, 2002 W 2-0 Western Carolina (1-0-0) Sept. 5, 2010 W 3-0 William & Mary (2-1-0) Sept. 5, 2004 W 2-1 Sept. 3, 2006 W 2-1 2OT Sept. 2, 2012 L 0-2 Wright State (1-0-0) Sept. 4, 2011 W 1-0 Wofford (1-0-0) Oct. 1, 1995 W 5-0 Wyoming (2-0-0) Sept. 7, 1997 W 7-0 Sept. 6, 1998 W 2-0	Auburn Auburn Williamsburg, Va. Auburn Auburn Auburn Auburn
Sept. 24, 2006 L 0-1 Oct. 25, 2007 L 0-1 Oct. 19, 2008 W 2-0 Oct. 9, 2009 L 0-1 OT Oct. 8, 2010 L 1-3 Oct. 9, 2011 L 1-3 Sept. 28, 2012 W 4-2 Sept. 27, 2013 L 1-2 Sept. 21, 2014 L 2-1 (OT) South Florida (0-1-0) Nov. 12, 2010 L 1-3 SMU (0-1-0) Sept. 22, 1996 L 1-2 Southeast Mo. State (1-0-0) Sept. 5, 2003 W 2-0 Southwest Texas (1-0-0) Sept. 3, 1999 W 4-0 Southern Miss (1-0-0) Sept. 22, 2013 W 6-0 Southern Cal (0-1-0) Sept. 10, 2010 L 0-1 OT Spring Hill (2-0-0) Sept. 11, 1993 W 4-0	Columbia, S.C. Auburn Columbia, S.C. Auburn Columbia, S.C. Auburn Columbia, S.C. Auburn Tallahassee, Fla.* Auburn San Marcos, Texas Auburn Los Angeles, Calif. Auburn	Texas-El Paso (1-0-0) Sept. 8, 2000 W 4-2 Texas Tech (2-1-0) Sept. 13, 2009 W 3-2 Sept. 8, 2012 W 2-3 Nov. 21, 2014 L 2-3 Troy (3-0-0) Sept. 23, 1997 W 5-3 Sept. 7, 2007 W 1-6 Sept. 8, 2013 W 3-6 UAB (5-4-0) Oct. 10, 1996 L 2-3 O' Oct. 24, 1997 L 1-2 Oct. 8, 1998 L 0-2 Oct. 31, 1999 L 0-3 Sept. 22, 2000 W 2-6 Sept. 22, 2000 W 3-6 Aug. 29, 2004 W 3-7 Aug. 29, 2004 W 3-7 Aug. 24, 2008 W 1-6 UNC Charlotte (1-0-0) Sept. 1, 2000 W 3-2 O'	Auburn Auburn Gainesville, Fla.* Troy, Ala. Auburn Auburn Birmingham, Ala. Auburn Auburn Auburn Auburn Auburn Auburn Auburn	Aug. 30, 2002 W 2-0 Western Carolina (1-0-0) Sept. 5, 2010 W 3-0 William & Mary (2-1-0) Sept. 5, 2004 W 2-1 Sept. 3, 2006 W 2-1 2OT Sept. 2, 2012 L 0-2 Wright State (1-0-0) Sept. 4, 2011 W 1-0 Wofford (1-0-0) Oct. 1, 1995 W 5-0 Wyoming (2-0-0) Sept. 7, 1997 W 7-0 Sept. 6, 1998 W 2-0	Auburn Auburn Williamsburg, Va. Auburn Auburn Auburn Auburn
Sept. 24, 2006 L 0-1 Oct. 25, 2007 L 0-1 Oct. 19, 2008 W 2-0 Oct. 9, 2009 L 0-1 OT Oct. 8, 2010 L 1-3 Oct. 9, 2011 L 1-3 Sept. 28, 2012 W 4-2 Sept. 27, 2013 L 1-2 Sept. 21, 2014 L 2-1 (OT) South Florida (0-1-0) Nov. 12, 2010 L 1-3 SMU (0-1-0) Sept. 22, 1996 L 1-2 Southeast Mo. State (1-0-0) Sept. 5, 2003 W 2-0 Southwest Texas (1-0-0) Sept. 3, 1999 W 4-0 Southern Miss (1-0-0) Sept. 22, 2013 W 6-0 Southern Cal (0-1-0) Sept. 10, 2010 L 0-1 OT Spring Hill (2-0-0)	Columbia, S.C. Auburn Columbia, S.C. Auburn Columbia, S.C. Auburn Columbia, S.C. Auburn Tallahassee, Fla.* Auburn Auburn San Marcos, Texas Auburn Los Angeles, Calif.	Texas-El Paso (1-0-0) Sept. 8, 2000 W 4-2 Texas Tech (2-1-0) Sept. 13, 2009 W 3-2 Sept. 8, 2012 W 2-3 Nov. 21, 2014 L 2-3 Troy (3-0-0) Sept. 23, 1997 W 5-3 Sept. 7, 2007 W 1-6 Sept. 8, 2013 W 3-6 UAB (5-4-0) Oct. 10, 1996 L 2-3 Of Oct. 24, 1997 L 1-2 Oct. 8, 1998 L 0-3 Sept. 22, 2000 W 2-6 Sept. 22, 2000 W 3-6 Aug. 29, 2004 W 3-7 Aug. 29, 2004 W 3-7 Aug. 24, 2008 W 1-6 UNC Charlotte (1-0-0) Sept. 1, 2000 W 3-2 Of UNLV (1-0-0)	Auburn Auburn Gainesville, Fla.* Troy, Ala. Auburn Auburn Birmingham, Ala. Auburn Birmingham, Ala. Auburn Birmingham, Ala. Auburn Clemson, S.C.	Aug. 30, 2002 W 2-0 Western Carolina (1-0-0) Sept. 5, 2010 W 3-0 William & Mary (2-1-0) Sept. 5, 2004 W 2-1 Sept. 3, 2006 W 2-1 2OT Sept. 2, 2012 L 0-2 Wright State (1-0-0) Sept. 4, 2011 W 1-0 Wofford (1-0-0) Oct. 1, 1995 W 5-0 Wyoming (2-0-0) Sept. 7, 1997 W 7-0 Sept. 6, 1998 W 2-0	Auburn Auburn Williamsburg, Va. Auburn Auburn Auburn Auburn
Sept. 24, 2006 L 0-1 Oct. 25, 2007 L 0-1 Oct. 19, 2008 W 2-0 Oct. 9, 2009 L 0-1 OT Oct. 8, 2010 L 1-3 Oct. 9, 2011 L 1-3 Sept. 28, 2012 W 4-2 Sept. 27, 2013 L 1-2 Sept. 21, 2014 L 2-1 (OT) South Florida (0-1-0) Nov. 12, 2010 L 1-3 SMU (0-1-0) Sept. 22, 1996 L 1-2 Southeast Mo. State (1-0-0) Sept. 5, 2003 W 2-0 Southwest Texas (1-0-0) Sept. 3, 1999 W 4-0 Southern Miss (1-0-0) Sept. 22, 2013 W 6-0 Southern Cal (0-1-0) Sept. 10, 2010 L 0-1 OT Spring Hill (2-0-0) Sept. 11, 1993 W 4-0 Oct. 24, 1993 W 2-0	Columbia, S.C. Auburn Columbia, S.C. Auburn Columbia, S.C. Auburn Columbia, S.C. Auburn Tallahassee, Fla.* Auburn San Marcos, Texas Auburn Los Angeles, Calif. Auburn	Texas-El Paso (1-0-0) Sept. 8, 2000 W 4-2 Texas Tech (2-1-0) Sept. 13, 2009 W 3-2 Sept. 8, 2012 W 2-3 Nov. 21, 2014 L 2-3 Troy (3-0-0) Sept. 23, 1997 W 5-3 Sept. 7, 2007 W 1-6 Sept. 8, 2013 W 3-6 UAB (5-4-0) Oct. 10, 1996 L 2-3 O' Oct. 24, 1997 L 1-2 Oct. 8, 1998 L 0-2 Oct. 31, 1999 L 0-3 Sept. 22, 2000 W 2-6 Sept. 22, 2000 W 3-6 Aug. 29, 2004 W 3-7 Aug. 29, 2004 W 3-7 Aug. 24, 2008 W 1-6 UNC Charlotte (1-0-0) Sept. 1, 2000 W 3-2 O'	Auburn Auburn Gainesville, Fla.* Troy, Ala. Auburn Auburn Birmingham, Ala. Auburn Birmingham, Ala. Auburn Birmingham, Ala. Auburn Clemson, S.C.	Aug. 30, 2002 W 2-0 Western Carolina (1-0-0) Sept. 5, 2010 W 3-0 William & Mary (2-1-0) Sept. 5, 2004 W 2-1 Sept. 3, 2006 W 2-1 2OT Sept. 2, 2012 L 0-2 Wright State (1-0-0) Sept. 4, 2011 W 1-0 Wofford (1-0-0) Oct. 1, 1995 W 5-0 Wyoming (2-0-0) Sept. 7, 1997 W 7-0 Sept. 6, 1998 W 2-0	Auburn Auburn Williamsburg, Va. Auburn Auburn Auburn Auburn
Sept. 24, 2006 L 0-1 Oct. 25, 2007 L 0-1 Oct. 19, 2008 W 2-0 Oct. 9, 2009 L 0-1 OT Oct. 8, 2010 L 1-3 Oct. 9, 2011 L 1-3 Sept. 28, 2012 W 4-2 Sept. 27, 2013 L 1-2 Sept. 21, 2014 L 2-1 (OT) South Florida (0-1-0) Nov. 12, 2010 L 1-3 SMU (0-1-0) Sept. 22, 1996 L 1-2 Southeast Mo. State (1-0-0) Sept. 5, 2003 W 2-0 Southwest Texas (1-0-0) Sept. 3, 1999 W 4-0 Southern Miss (1-0-0) Sept. 22, 2013 W 6-0 Southern Cal (0-1-0) Sept. 10, 2010 L 0-1 OT Spring Hill (2-0-0) Sept. 11, 1993 W 4-0 Oct. 24, 1993 W 2-0 Stanford (0-1-0)	Columbia, S.C. Auburn Columbia, S.C. Auburn Columbia, S.C. Auburn Columbia, S.C. Auburn Tallahassee, Fla.* Auburn San Marcos, Texas Auburn Los Angeles, Calif. Auburn Mobile, Ala.	Texas-El Paso (1-0-0) Sept. 8, 2000 W 4-7 Texas Tech (2-1-0) Sept. 13, 2009 W 3-7 Sept. 8, 2012 W 2-7 Nov. 21, 2014 L 2-7 Troy (3-0-0) Sept. 23, 1997 W 5-7 Sept. 7, 2007 W 1-0 Sept. 8, 2013 W 3-0 UAB (5-4-0) Oct. 10, 1996 L 2-3 O' Oct. 24, 1997 L 1-7 Oct. 8, 1998 L 0-7 Oct. 24, 1997 L 1-7 Oct. 8, 1998 L 0-7 Sept. 22, 2000 W 2-0 Sept. 22, 2000 W 3-0 Aug. 29, 2003 W 3-0 Aug. 29, 2004 W 3-7 Aug. 24, 2008 W 1-0 UNC Charlotte (1-0-0) Sept. 1, 2000 W 3-2 O' UNLV (1-0-0) Sept. 14, 2003 W 4-0	Auburn Auburn Gainesville, Fla.* Troy, Ala. Auburn Auburn Birmingham, Ala. Auburn Birmingham, Ala. Auburn Birmingham, Ala. Auburn Clemson, S.C.	Aug. 30, 2002 W 2-0 Western Carolina (1-0-0) Sept. 5, 2010 W 3-0 William & Mary (2-1-0) Sept. 5, 2004 W 2-1 Sept. 3, 2006 W 2-1 2OT Sept. 2, 2012 L 0-2 Wright State (1-0-0) Sept. 4, 2011 W 1-0 Wofford (1-0-0) Oct. 1, 1995 W 5-0 Wyoming (2-0-0) Sept. 7, 1997 W 7-0 Sept. 6, 1998 W 2-0	Auburn Auburn Williamsburg, Va. Auburn Auburn Auburn Auburn
Sept. 24, 2006 L 0-1 Oct. 25, 2007 L 0-1 Oct. 19, 2008 W 2-0 Oct. 9, 2009 L 0-1 OT Oct. 8, 2010 L 1-3 Oct. 9, 2011 L 1-3 Sept. 28, 2012 W 4-2 Sept. 27, 2013 L 1-2 Sept. 21, 2014 L 2-1 (OT) South Florida (0-1-0) Nov. 12, 2010 L 1-3 SMU (0-1-0) Sept. 22, 1996 L 1-2 Southeast Mo. State (1-0-0) Sept. 5, 2003 W 2-0 Southwest Texas (1-0-0) Sept. 3, 1999 W 4-0 Southern Miss (1-0-0) Sept. 22, 2013 W 6-0 Southern Cal (0-1-0) Sept. 10, 2010 L 0-1 OT Spring Hill (2-0-0) Sept. 11, 1993 W 4-0 Oct. 24, 1993 W 2-0	Columbia, S.C. Auburn Columbia, S.C. Auburn Columbia, S.C. Auburn Columbia, S.C. Auburn Tallahassee, Fla.* Auburn San Marcos, Texas Auburn Los Angeles, Calif. Auburn	Texas-El Paso (1-0-0) Sept. 8, 2000 W 4-7 Texas Tech (2-1-0) Sept. 13, 2009 W 3-7 Sept. 8, 2012 W 2-7 Nov. 21, 2014 L 2-7 Troy (3-0-0) Sept. 23, 1997 W 5-7 Sept. 7, 2007 W 1-0 Sept. 8, 2013 W 3-0 UAB (5-4-0) Oct. 10, 1996 L 2-3 O' Oct. 24, 1997 L 1-7 Oct. 8, 1998 L 0-7 Oct. 24, 1997 L 1-7 Oct. 8, 1998 L 0-7 Sept. 22, 2000 W 2-7 Sept. 22, 2000 W 3-7 Aug. 29, 2003 W 3-7 Aug. 29, 2004 W 3-7 Aug. 29, 2004 W 3-7 Aug. 24, 2008 W 1-0 UNC Charlotte (1-0-0) Sept. 1, 2000 W 3-2 O' UNLV (1-0-0) Sept. 14, 2003 W 4-0 UT-Chattanooga (1-0-0)	Auburn Auburn Gainesville, Fla.* Troy, Ala. Auburn Auburn Birmingham, Ala. Auburn Birmingham, Ala. Auburn Birmingham, Ala. Auburn Clemson, S.C. Las Vegas, Nev.	Aug. 30, 2002 W 2-0 Western Carolina (1-0-0) Sept. 5, 2010 W 3-0 William & Mary (2-1-0) Sept. 5, 2004 W 2-1 Sept. 3, 2006 W 2-1 2OT Sept. 2, 2012 L 0-2 Wright State (1-0-0) Sept. 4, 2011 W 1-0 Wofford (1-0-0) Oct. 1, 1995 W 5-0 Wyoming (2-0-0) Sept. 7, 1997 W 7-0 Sept. 6, 1998 W 2-0	Auburn Auburn Williamsburg, Va. Auburn Auburn Auburn Auburn
Sept. 24, 2006 L 0-1 Oct. 25, 2007 L 0-1 Oct. 19, 2008 W 2-0 Oct. 9, 2009 L 0-1 OT Oct. 8, 2010 L 1-3 Oct. 9, 2011 L 1-3 Sept. 28, 2012 W 4-2 Sept. 27, 2013 L 1-2 Sept. 21, 2014 L 2-1 (OT) South Florida (0-1-0) Nov. 12, 2010 L 1-3 SMU (0-1-0) Sept. 22, 1996 L 1-2 Southeast Mo. State (1-0-0) Sept. 5, 2003 W 2-0 Southwest Texas (1-0-0) Sept. 3, 1999 W 4-0 Southern Miss (1-0-0) Sept. 10, 2010 L 0-1 OT Spring Hill (2-0-0) Sept. 11, 1993 W 4-0 Oct. 24, 1993 W 2-0 Stanford (0-1-0) Sept. 5, 2008 L 0-3	Columbia, S.C. Auburn Columbia, S.C. Auburn Columbia, S.C. Auburn Columbia, S.C. Auburn Tallahassee, Fla.* Auburn San Marcos, Texas Auburn Los Angeles, Calif. Auburn Mobile, Ala.	Texas-El Paso (1-0-0) Sept. 8, 2000 W 4-7 Texas Tech (2-1-0) Sept. 13, 2009 W 3-7 Sept. 8, 2012 W 2-7 Nov. 21, 2014 L 2-7 Troy (3-0-0) Sept. 23, 1997 W 5-7 Sept. 7, 2007 W 1-0 Sept. 8, 2013 W 3-0 UAB (5-4-0) Oct. 10, 1996 L 2-3 O' Oct. 24, 1997 L 1-7 Oct. 8, 1998 L 0-7 Oct. 24, 1997 L 1-7 Oct. 8, 1998 L 0-7 Sept. 22, 2000 W 2-0 Sept. 22, 2000 W 3-0 Aug. 29, 2003 W 3-0 Aug. 29, 2004 W 3-7 Aug. 24, 2008 W 1-0 UNC Charlotte (1-0-0) Sept. 1, 2000 W 3-2 O' UNLV (1-0-0) Sept. 14, 2003 W 4-0	Auburn Auburn Gainesville, Fla.* Troy, Ala. Auburn Auburn Birmingham, Ala. Auburn Birmingham, Ala. Auburn Birmingham, Ala. Auburn Clemson, S.C. Las Vegas, Nev.	Aug. 30, 2002 W 2-0 Western Carolina (1-0-0) Sept. 5, 2010 W 3-0 William & Mary (2-1-0) Sept. 5, 2004 W 2-1 Sept. 3, 2006 W 2-1 2OT Sept. 2, 2012 L 0-2 Wright State (1-0-0) Sept. 4, 2011 W 1-0 Wofford (1-0-0) Oct. 1, 1995 W 5-0 Wyoming (2-0-0) Sept. 7, 1997 W 7-0 Sept. 6, 1998 W 2-0	Auburn Auburn Williamsburg, Va. Auburn Auburn Auburn Auburn
Sept. 24, 2006 L 0-1 Oct. 25, 2007 L 0-1 Oct. 19, 2008 W 2-0 Oct. 9, 2009 L 0-1 OT Oct. 8, 2010 L 1-3 Oct. 9, 2011 L 1-3 Sept. 28, 2012 W 4-2 Sept. 27, 2013 L 1-2 Sept. 21, 2014 L 2-1 (OT) South Florida (0-1-0) Nov. 12, 2010 L 1-3 SMU (0-1-0) Sept. 22, 1996 L 1-2 Southeast Mo. State (1-0-0) Sept. 5, 2003 W 2-0 Southwest Texas (1-0-0) Sept. 3, 1999 W 4-0 Southern Miss (1-0-0) Sept. 22, 2013 W 6-0 Southern Cal (0-1-0) Sept. 10, 2010 L 0-1 OT Spring Hill (2-0-0) Sept. 11, 1993 W 4-0 Oct. 24, 1993 W 2-0 Stanford (0-1-0) Sept. 5, 2008 L 0-3 Stetson (1-0-0)	Columbia, S.C. Auburn Columbia, S.C. Auburn Columbia, S.C. Auburn Columbia, S.C. Auburn Tallahassee, Fla.* Auburn Auburn San Marcos, Texas Auburn Los Angeles, Calif. Auburn Mobile, Ala. Athens, Ga.	Texas-El Paso (1-0-0) Sept. 8, 2000 W 4-2 Texas Tech (2-1-0) Sept. 13, 2009 W 3-3 Sept. 8, 2012 W 2-1 Nov. 21, 2014 L 2-7 Troy (3-0-0) Sept. 23, 1997 W 5-3 Sept. 7, 2007 W 1-4 Sept. 8, 2013 W 3-6 UAB (5-4-0) Oct. 10, 1996 L 2-3 O' Oct. 24, 1997 L 1-2 Oct. 8, 1998 L 0-3 Oct. 31, 1999 L 0-3 Sept. 22, 2000 W 2-6 Sept. 22, 2000 W 3-6 Aug. 29, 2004 W 3-7 Sept. 1, 2000 W 3-2 O' UNLV (1-0-0) Sept. 14, 2003 W 4-6 UT-Chattanooga (1-0-0) Sept. 2, 2001 W 6-6	Auburn Auburn Gainesville, Fla.* Troy, Ala. Auburn Auburn Birmingham, Ala. Auburn Birmingham, Ala. Auburn Birmingham, Ala. Auburn Clemson, S.C. Las Vegas, Nev.	Aug. 30, 2002 W 2-0 Western Carolina (1-0-0) Sept. 5, 2010 W 3-0 William & Mary (2-1-0) Sept. 5, 2004 W 2-1 Sept. 3, 2006 W 2-1 2OT Sept. 2, 2012 L 0-2 Wright State (1-0-0) Sept. 4, 2011 W 1-0 Wofford (1-0-0) Oct. 1, 1995 W 5-0 Wyoming (2-0-0) Sept. 7, 1997 W 7-0 Sept. 6, 1998 W 2-0	Auburn Auburn Williamsburg, Va. Auburn Auburn Auburn Auburn
Sept. 24, 2006 L 0-1 Oct. 25, 2007 L 0-1 Oct. 19, 2008 W 2-0 Oct. 9, 2009 L 0-1 OT Oct. 8, 2010 L 1-3 Oct. 9, 2011 L 1-3 Sept. 28, 2012 W 4-2 Sept. 27, 2013 L 1-2 Sept. 21, 2014 L 2-1 (OT) South Florida (0-1-0) Nov. 12, 2010 L 1-3 SMU (0-1-0) Sept. 22, 1996 L 1-2 Southeast Mo. State (1-0-0) Sept. 5, 2003 W 2-0 Southwest Texas (1-0-0) Sept. 3, 1999 W 4-0 Southern Miss (1-0-0) Sept. 10, 2010 L 0-1 OT Spring Hill (2-0-0) Sept. 11, 1993 W 4-0 Oct. 24, 1993 W 2-0 Stanford (0-1-0) Sept. 5, 2008 L 0-3	Columbia, S.C. Auburn Columbia, S.C. Auburn Columbia, S.C. Auburn Columbia, S.C. Auburn Tallahassee, Fla.* Auburn San Marcos, Texas Auburn Los Angeles, Calif. Auburn Mobile, Ala.	Texas-El Paso (1-0-0) Sept. 8, 2000 W 4-2 Texas Tech (2-1-0) Sept. 13, 2009 W 3-2 Sept. 8, 2012 W 2-1 Nov. 21, 2014 L 2-1 Troy (3-0-0) Sept. 23, 1997 W 5-2 Sept. 7, 2007 W 1-0 Sept. 8, 2013 W 3-0 UAB (5-4-0) Oct. 10, 1996 L 2-3 O'0 Oct. 24, 1997 L 1-2 Oct. 8, 1998 L 0-2 Oct. 31, 1999 L 0-3 Sept. 22, 2000 W 2-0 Sept. 22, 2000 W 3-0 Aug. 29, 2003 W 3-0 Aug. 29, 2004 W 3-1 UNC Charlotte (1-0-0) Sept. 1, 2000 W 3-2 O'0 UNLV (1-0-0) Sept. 14, 2003 W 4-0 UT-Chattanooga (1-0-0) Sept. 2, 2001 W 6-0 UT-Chattanooga (1-0-0) Sept. 2, 2001 W 6-0	Birmingham, Ala. Auburn Auburn Gainesville, Fla.* Troy, Ala. Auburn Auburn Birmingham, Ala. Auburn Birmingham, Ala. Auburn Birmingham, Ala. Auburn Clemson, S.C. Las Vegas, Nev.	Aug. 30, 2002 W 2-0 Western Carolina (1-0-0) Sept. 5, 2010 W 3-0 William & Mary (2-1-0) Sept. 5, 2004 W 2-1 Sept. 3, 2006 W 2-1 2OT Sept. 2, 2012 L 0-2 Wright State (1-0-0) Sept. 4, 2011 W 1-0 Wofford (1-0-0) Oct. 1, 1995 W 5-0 Wyoming (2-0-0) Sept. 7, 1997 W 7-0 Sept. 6, 1998 W 2-0	Auburn Auburn Williamsburg, Va. Auburn Auburn Auburn Auburn
Sept. 24, 2006 L 0-1 Oct. 25, 2007 L 0-1 Oct. 19, 2008 W 2-0 Oct. 9, 2009 L 0-1 OT Oct. 8, 2010 L 1-3 Oct. 9, 2011 L 1-3 Sept. 28, 2012 W 4-2 Sept. 27, 2013 L 1-2 Sept. 21, 2014 L 2-1 (OT) South Florida (0-1-0) Nov. 12, 2010 L 1-3 SMU (0-1-0) Sept. 22, 1996 L 1-2 Southeast Mo. State (1-0-0) Sept. 5, 2003 W 2-0 Southwest Texas (1-0-0) Sept. 3, 1999 W 4-0 Southern Miss (1-0-0) Sept. 22, 2013 W 6-0 Southern Cal (0-1-0) Sept. 10, 2010 L 0-1 OT Spring Hill (2-0-0) Sept. 11, 1993 W 4-0 Oct. 24, 1993 W 2-0 Stanford (0-1-0) Sept. 5, 2008 L 0-3 Stetson (1-0-0)	Columbia, S.C. Auburn Columbia, S.C. Auburn Columbia, S.C. Auburn Columbia, S.C. Auburn Tallahassee, Fla.* Auburn Auburn San Marcos, Texas Auburn Los Angeles, Calif. Auburn Mobile, Ala. Athens, Ga.	Texas-El Paso (1-0-0) Sept. 8, 2000 W 4-2 Texas Tech (2-1-0) Sept. 13, 2009 W 3-3 Sept. 8, 2012 W 2-1 Nov. 21, 2014 L 2-7 Troy (3-0-0) Sept. 23, 1997 W 5-3 Sept. 7, 2007 W 1-4 Sept. 8, 2013 W 3-6 UAB (5-4-0) Oct. 10, 1996 L 2-3 O' Oct. 24, 1997 L 1-2 Oct. 8, 1998 L 0-3 Oct. 31, 1999 L 0-3 Sept. 22, 2000 W 2-6 Sept. 22, 2000 W 3-6 Aug. 29, 2004 W 3-7 Sept. 1, 2000 W 3-2 O' UNLV (1-0-0) Sept. 14, 2003 W 4-6 UT-Chattanooga (1-0-0) Sept. 2, 2001 W 6-6	Birmingham, Ala. Auburn Auburn Gainesville, Fla.* Troy, Ala. Auburn Auburn Birmingham, Ala. Auburn Birmingham, Ala. Auburn Birmingham, Ala. Auburn Clemson, S.C. Las Vegas, Nev.	Aug. 30, 2002 W 2-0 Western Carolina (1-0-0) Sept. 5, 2010 W 3-0 William & Mary (2-1-0) Sept. 5, 2004 W 2-1 Sept. 3, 2006 W 2-1 2OT Sept. 2, 2012 L 0-2 Wright State (1-0-0) Sept. 4, 2011 W 1-0 Wofford (1-0-0) Oct. 1, 1995 W 5-0 Wyoming (2-0-0) Sept. 7, 1997 W 7-0 Sept. 6, 1998 W 2-0	Auburn Auburn Williamsburg, Va. Auburn Auburn Auburn Auburn