SOCCER AUBURN 






# THE AUBURN EXPERIENCE





# FIRST-CLASS FACILITIES











# HOME-FIELD ADVANTAGE





#### AUBURN UNIVERSITY Department of Intercollegiate Athletics

www.AuburnTigers.com Facebook: AuburnSoccer Twitter: @AuburnSoccer Instagram: @AuburnSoccer Snapchat: AuburnSoccer

#### **ADDRESS**

Auburn Athletics Complex 392 South Donahue Drive Auburn, AL 36849

#### NUMBERS

Phone: 334-844-9800 Fax: 334-844-9807

> **EDITOR** Cody Voga

EDITORIAL ASSISTANCE Kendra Willard

> **COVER DESIGN** Morgan Smith

**PHOTOGRAPHY** Wade Rackley, Dakota Sumpter



## TABLE OF CONTENTS

Schedule and Quick Facts	6
Meet the Team	7-39
2017 Roster	8
Seniors	9-14
Juniors	15-18
Sophomores	19-25
Freshmen	26-31
Coaching Staff	32-38
Support Staff	
Coaching History	
<b>-</b>	
2016 in Review	42-43
2016 in Review Record Book	
	44-51
Record Book	<b> 44-51</b> 45
Record Book Team Records	<b> 44-51</b> 45 46-47
Record Book Team Records Individual Records - Season	<b> 44-51</b> 45 46-47 48-49
Record Book Team Records Individual Records - Season Individual Records - Career	44-51 45 46-47 48-49 50-51
Record Book Team Records Individual Records - Season Individual Records - Career Yearly Leaders	44-51 45 46-47 48-49 50-51 52-56
Record Book Team Records Individual Records - Season Individual Records - Career Yearly Leaders Honors and Awards	44-51 45 46-47 50-51 52-56 53-54



## **MEDIA INFORMATION**

Soccer Contact Cody Voga Cell Phone: 334-750-9023 Email: voga@auburn.edu

#### Interviews

All interviews for head coach Karen Hoppa, assistant coaches and student-athletes must be coordinated through the communications office. Requests should be submitted at least 24 hours in advance.

#### **Credentials**

If a media member plans to cover a home match at the Auburn Soccer Complex, please notify the communications office as soon as possible due to limited press box space.

All-Time Results by Year	. 61-68
1993-1996	62
1997-2001	63
2002-2004	64
2005-2007	65
2008-2010	66
2011-2014	67
2015-2016	68
All-Time Results by Opponent	. 69-76
vs. A-C	69
vs. C-G	70
vs. G-K	71
vs. L-M	72
vs. M-P	73
vs. P-S	74
vs. S-U	75
vs. U-Z	76
All-Time Results by Conference	. 77-79
SEC History	
Postseason History	. 85-90
SEC Tournament Results	86-88
NCAA Tournament Results	89-90
Radio/TV Spot Chart	. 91-92

### **COMMUNICATIONS STAFF**

Associate Athletic Director Kirk Sampson

Assistant Athletic Director Shelly Poe

**Director of Communications** Chuck Gallina

Associate Director of Communications Dan Froehlich

Assistant Directors of Communications Wes Todd Cody Voga Kendra Willard

Communications Assistant Matt Penland

2017 AUBURN	SOCCER	<b>SCHEDULE</b>

 $7 \Delta T$ 

<b>10</b> AUG <b>GEORGIA (EX.)</b> ATHENS, GA.	12     SAMFORD (EX.)       AUBURN SOCCER COMPLEX	<b>18</b> AUG SOUTH ALABAMA AUBURN SOCCER COMPLEX
<b>20</b> AUG	25 AUG CLEMSON, S.C.	<b>27</b> AUG NORTH DAKOTA AUBURN SOCCER COMPLEX
SEP NORTH CAROLINA DURHAM, N.C.	3 SEP DUKE DURHAM, N.C.	8 SEP HIGH POINT AUBURN SOCCER COMPLEX
15 SEP TEXAS A&M * AUBURN SOCCER COMPLEX	17 SEP ALABAMA STATE AUBURN SOCCER COMPLEX	21 SEP TENNESSEE * KNOXVILLE, TENN.
24 SEP KENTUCKY * . AUBURN SOCCER COMPLEX	29 SEP MISSISSIPPI STATE * STARKVILLE, MISS.	Soct ARKANSAS * AUBURN SOCCER COMPLEX
8 OCT ALABAMA * TUSCALOOSA, ALA.	13 OCT FLORIDA * AUBURN SOCCER COMPLEX	19 OCT OLE MISS * OXFORD, MISS.
22 oct LSU * AUBURN SOCCER COMPLEX	26 oct VANDERBILT * NASHVILLE, TENN.	<b>30</b> oct <b>SEC TOURNAMENT</b> ORANGE BEACH, ALA.

\* = SEC MATCH // ALL HOME MATCHES AVAILABLE ON SEC NETWORK+

## **QUICK FACTS**

#### **University Information**

City / Zip	Auburn, Ala. / 36831
Founded	Oct. 1, 1856
Enrollment	
Nickname	Tigers
Colors	Navy Blue and Burnt Orange
Affiliation	NCAA Division I
Conference	Southeastern Conference
Stadium (Capacity)	Auburn Soccer Complex (1,500)
President	Dr. Steven Leath (Penn State, 1979)
Athletic Director	Jay Jacobs (Auburn, 1985)
SWA	Meredith Jenkins (Florida State, 1992)

#### **Team Information**

Letterwinners Returning/Lost		Director
Starters Returning/Lost		
2016 Overall Record		
2016 Conference Record / Finish	9-2-0 / 2nd	
6 2017 SOCCER MEDIA GUIDE —		

#### **Auburn Program History**

All-Time Record	
All-Time SEC Record	115-90-23 (.555)
NCAA Tournament Appearances	14
NCAA Tournament Record	12-14 (.462)
SEC Tournament Appearances	
SEC Tournament Record	17-19 (.472)

\_\_\_\_\_

#### **Staff Information**

Head Coach	Karen Hoppa (UCF, 1990)
Career Record	
Record at Auburn	
Associate Head Coach	James Armstrong (Edinburgh, 2001)
Assistant Coach	Ben Madsen (Lincoln Memorial, 2003)
Director of Operations	Sammy Towne (Auburn, 2010)





# MEET THE 2017 TEAM

# 2017 AUBURN SOCCER ROSTER

	By Number							
No.	Name	Pos.	Ht.	Year	Hometown (High School/Last School)	No.	Name	Pos.
2	Dani Solaru	F/MF	5-6	So.	Irvine, Calif. (Northwood)	7	Hannah Alspach	D
3	Alyssa Malonson	F/MF	5-3	Fr.	Houston, Texas (Klein)	33	Caroline Bado	D
4	Bri Folds	F/MF	5-2	So.	Lakeland, Fla. (Lakeland Christian)	30	Avery Batson	D/MF
5	Abby Meadows	F	5-7	R-So.	Auburn, Ala. (Auburn)	10	Ashton Brock	MF
6	Katie Hickman	F/MF	5-5	R-Fr.	Lilburn, Ga. (Parkview)	35	Kristen Dodson	F
7	Hannah Alspach	D	5-3	Sr.	Denton, Texas (Denton Guyer)	4	Bri Folds	F/MF
8	Courtney Schell	MF	5-6	Sr.	St. Augustine, Fla. (Bartram Trail)	26	Anna Frierson	MF
9	Jessie Gerow	F/MF	5-5	So.	Houston, Texas (Cypress Ranch)	48	Jaelyn Gadson	F
10	Ashton Brock	MF	5-4	Jr.	Dade City, Fla. (Pasco)	9	Jessie Gerow	F/MF
12	Sarah Houchin	D	5-8	Fr.	Dallas, Texas (Coppell)	18	Katie Grunder	F
13	Ellie Leek	MF/F	5-7	Sr.	Torfaen, Wales (South Gloucester and Stroud)	20	Karli Gutsche	D
14	Sarah Le Beau	GK	5-10	R-Jr.	Crystal Lake, III. (Prairie Ridge)	6	Katie Hickman	F/MF
15	Silvana Poulter	F	5-4	Fr.	Cedar Knolls, N.J. (Whippany Park)	12	Sarah Houchin	D
16	Rocio Sanders	MF	5-4	Fr.	Orlando, Fla. (Cocoa Beach)	14	Sarah Le Beau	GK
17	Taylor Troutman	D/F	5-6	Jr.	Toms River, N.J. (Toms River South)	21	Kori Locksley	F
18	Katie Grunder	F	5-7	Sr.	Dayton, Ohio (Archbishop Alter/College of Charleston)	13	Ellie Leek	MF/F
19	Sophie Milich	GK	6-0	R-So.	Katy, Texas (The Village School)	3	Alyssa Malonson	F
20	Karli Gutsche	D	5-9	R-So.	Lithia, Fla. (Newsome)	5	Abby Meadows	F
21	Kori Locksley	F	5-7	Fr.	Silver Spring, Md. (McDonogh)	19	Sophie Milich	GK
24	Emily Wise	D	5-6	Fr.	Charlotte, N.C. (Charlotte Latin School)	29	Gianna Montini	MF
25	Sophie Taylor	D	5-6	R-Fr.	Cedar Park, Texas (Vista Ridge)	15	Silvana Poulter	F
26	Anna Frierson	MF	5-5	R-Fr.	Homewood, Ala. (Homewood)	34	Morgan Ramby	GK
27	Cami Rogers	F	5-4	Fr.	Prattville, Ala. (Prattville)	27	Cami Rogers	F
29	Gianna Montini	MF	5-7	Jr.	San Diego, Calif. (Torrey Pines)	16	Rocio Sanders	MF
30	Avery Batson	D/MF	5-4	So.	Madison, Ala. (Bob Jones)	8	Courtney Schell	MF
33	Caroline Bado	D	5-6	R-Sr.	Tampa, Fla. (Plant/UCF)	2	Dani Solaru	F/MF
34	Morgan Ramby	GK	6-0	Fr.	Springboro, Ohio (Springboro)	25	Sophie Taylor	D
35	Kristen Dodson	F	5-3	Sr.	Aurora, III. (Waubonsie Valley)	17	Taylor Troutman	D/F
48	Jaelyn Gadson	F	5-4	Fr.	Hilton Head, S.C. (Bluffton)	24	Emily Wise	D

#### **By Class**

#### Freshmen (12)

Anna Frierson, Jaelyn Gadson, Katie Hickman, Sarah Houchin, Kori Locksley, Alyssa Malonson, Silvana Poulter, Morgan Ramby, Cami Rogers, Rocio Sanders, Sophie Taylor, **Emily Wise** 

#### Sophomores (7)

Avery Batson, Bri Folds, Jessie Gerow, Karli Gutsche, Abby Meadows, Sophie Milich, Dani Solaru

#### Juniors (4)

Ashton Brock, Sarah Le Beau, Gianna Montini, Taylor Troutman

#### Seniors (6)

Hannah Alspach, Caroline Bado, Kristen Dodson, Katie Grunder, Ellie Leek, Courtney Schell

### **By Position**

#### Forwards (12)

Kristen Dodson, Bri Folds, Jaelyn Gadson, Jessie Gerow, Katie Grunder, Katie Hickman, Kori Locksley, Alyssa Malonson, Abby Meadows, Silvana Poulter, Cami Rogers, Dani Solaru

#### Midfielders (6)

Ashton Brock, Anna Frierson, Ellie Leek, Gianna Montini, Rocio Sanders, **Courtney Schell** 

### **Defenders (8)**

Hannah Alspach, Caroline Bado, Avery Batson, Karli Gutsche, Sarah Hickman, Sophie Taylor, Taylor Troutman, Emily Wise

#### **Goalkeepers (3)**

Sarah Le Beau, Sophie Milich, Morgan Ramby







#### **HONORS AND AWARDS**

• SEC First-Year Academic Honor Roll (2014)

#### **JUNIOR SEASON (2016)**

- Played in 15 matches on the season
- Saw action in 173 minutes on the field
- Was key in five of team's shutouts along the back line
- Racked up a pair of shots on the season in matches against Clemson (8/19) and Mississippi State (10/9)
- $\bullet\,$  Played a season-high 52 minutes in a 4-0 victory over South Alabama (11/22) in the NCAA Tournament First Round

#### **SOPHOMORE SEASON (2015)**

- Competed and started in all 23 matches
- Saw action in 1,830 minutes on the pitch
- Contributed 10 points with two goals and six assists
- Secured 15 shots on goal, with one going in as a game-winner
- Involved in both goals with scoring game-winner and assisting on the other in a
- 2-0 win at home against Furman (8/30)
- Secured an assist to key overtime victory versus LSU (9/25)
- Chimed in two assists in 2-0 win against Texas A&M (10/11)
- Scored team's second goal in a duel with Texas Tech (11/20)

#### **FRESHMAN SEASON (2014)**

- Started 20 of Auburn's 22 matches in 2014, majority on the back line
- Totaled 1,712 minutes, tallying five assists
- Saw her first collegiate action in the season-opener at Clemson (8/22)
- Notched first point with an assist for the game-winner at Furman (8/24)
- Started the final 20 matches, including each SEC match
- First point in conference play against No. 25 Missouri (10/10)
- Third assist of the season at Arkansas (10/19)
- Tallied a season-high two assists in the win vs. Mississippi State (10/23)
- Finished out the season with five total shots, three on goal
- Started both games of the NCAA Tournament

#### | CLUB

- Played for Hugh Bradford and D'feeters
- 2011 Regionals Finalist
- 2010 LHGCL Grand Champions
- 2010-11 Premiere League Champions
- 2009 PLW Second (tied) State Cup semifinalist

#### **HIGH SCHOOL**

- Two-year team captain
- State Championship Game MVP
- 2013 11-4A District MVP
- 2013 TASCO All-State 1st Team
- 2012-13 DSD Varsity Scholar Athlete Award
- GHS Student of the Month January 2013

- Daughter of Steve and Susan Alspach
- Has three brothers, Sam, Max and Zach
- Enrolled in the College of Education



<u>Season</u>	GP-GS	Min.	G	A	Pts	Shot	Shot%	SOG	SOG%	GW	PK-ATT
2014	22-20	1712	0	5	5	5	.000	3	.600	0	0-0
2015	23-23	1830	2	6	10	19	.105	8	.421	1	0-0
<u>2016</u>	15-0	173	0	0	0	2	.000	0	.000	0	0-0
Totals	60-43	3542	2	11	15	24	.083	11	.458	1	0-0





Height: 5-6 Position: Defender Class: Redshirt Senior High School: Plant Hometown: Tampa, Fla.

Caroline **BADO** 

#### **HONORS AND AWARDS**

• American Athletic Conference All-Academic Team (2014, 2015, 2016)

#### **JUNIOR SEASON AT UCF (2016)**

- Appeared in 13 matches including 11 starts
- Logged 1,030 minutes after missing the first six matches due to rehab
- Held a .750 shot-on-goal percentage
- Saw first action of the season in 5-0 shutout of FIU (9/8)
- Made first start of campaign at Florida (9/18)
- Started all nine conference games and went the distance in five of them

#### 2015 SEASON AT UCF

• Started in first two matches of the year before suffering a season-ending injury

#### **SOPHOMORE SEASON AT UCF (2014)**

- Made 23 appearances with 14 starts, including every match of the Sweet 16 postseason run
- Saw 1,572 minutes of action
- Paced team to 13 shutouts, good for eight-highest in the country
- Took 13 shots on the season
- Earned first cap and ripped a shot against Miami (Fla.) (8/24)
- Started the final four matches to close out the conference slate

#### FRESHMAN SEASON AT UCF (2013)

- Starter along the back line in 22 matches
- Logged 1,828 minutes on the pitch
- Guided team to 12 shutouts, ranking in the top 20 nationally and most in the American
- Racked up four points by way of one goal and two assists
- Made first career appearance in season opener against Washington (8/23)
- Tallied first career assist on UCF's last goal of the team's 5-0 win against UNF (9/6)

- Notched an assist in a win over Memphis (10/20) to help the Knights break a 26-year-old school record for an unbeaten streak (13)
- Scored first career goal in 3-0 win over SMU (11/3) in the American Athletic Conference Championship quarterfinals off a free kick
- Finished the year ranked among TopDrawerSoccer.com's top 75 freshmen nationally

#### **HIGH SCHOOL**

- 2012 U 18 Florida State Cup Champions, 2012 Disney Showcase Runner Up
- 2011 Disney Qualifier Champions, 2011 ODP 94 Region III Florida Team, 2011 Final 4-State Cup
- 2010 Labor Day Disney Qualifier-Final Four, 2010 US Club National Cup Finals
- 2005 Presidents Cup State Title
- Tampa Tribune Sports Writers All-County all four years
- Bright House Sports Network 2011 All-Bay Area Soccer Team
- Plant Soccer District Champs

- Daughter of Jan and Rick Bado
- Has one sister, Elizabeth
- Pursuing masters degree in the College of Education



<u>Season</u>	GP-GS	Min.	G	A	Pts	Shot	Shot%	SOG	SOG%	GW	PK-ATT
2013	22-22	1828	1	2	4	18	.056	6	.333	0	0-0
2014	23-14	1572	0	0	0	13	.000	3	.231	0	0-0
2015	2-2	106	0	0	0	2	.000	0	.000	0	0-0
<u>2016</u>	13-11	1030	0	1	1	4	.000	3	.750	0	0-0
Totals	60-49	4536	1	3	5	37	.027	12	.324	0	0-0





#### **HONORS AND AWARDS**

- All-SEC First Team (2016)
- National Player of the Week (Sept. 27, 2017)
- NSCAA All-South Region (2016)
- SEC Player of the Week (Sept. 26, 2016)
- SEC Preseason Watch List (2016)
- Top Drawer National Team of the Week (Sept. 27, 2016, Nov. 23, 2016)

#### **JUNIOR SEASON (2016)**

- Competed and started all 24 matches as a striker
- Broke the Auburn single-season record with 38 points, topping Tammy Waine's mark of 35 in 2000
- Touted 13 goals, good for second in the single-season program record books
- Tied for the team lead with 12 assists, which ranked in the top five nationally
- Netted five game-winning goals, good for third-highest total in Auburn history
- Rattled off nine goals in SEC play, including four match-winners
- Scored first goal in five-point performance in 4-3 win at Samford (8/28)
- Secured the match-winner in the SEC opener versus Vanderbilt (9/9)
- Named National and SEC Player of the Week after totaling 10 points in wins at Florida (9/22) and Georgia (9/25)
- Became first player since Katy Frierson in 2008 to score twice and have two assists in come-from-behind win at Georgia (9/25)
- Found the back of the net in consecutive matches versus Kentucky (10/6), Mississippi State (10/9) and Arkansas (10/14)
- Scorched the net once and had two assists in NCAA Tournament win over UConn (11/18)

#### **SOPHOMORE SEASON (2015)**

- Played in 20 matches, earning 15 starts up top
- Logged 1,371 minutes of game action
- Found the back of the net five times and twice for the game-winner
- Assisted on three goals and totaled 13 points
- Scored the game-winner in the first half versus Samford (9/4)
- Put the match out of reach with goal in 3-1 win at Tennessee (9/20)
- Secured team's second goal on counter-attack in win versus Florida (9/27)
- Scored game-winner in NCAA Tournament against SE Louisiana (11/14)

#### **FRESHMAN SEASON (2014)**

- Started 21 of 22 games on the attacking line, playing 1,458 minutes
- Led the team in points (16), assists (10), joined with three goals



- Named to the SEC All-Freshman Team as the third-highest point scorer in the SEC, most among all freshmen
- Her 10 assists tied for seventh-highest total in a season all-time and second-most in a season by an Auburn freshman
- Tallied her first collegiate point at Clemson (8/22)
- First collegiate goal came in a 2-1 win over Furman (8/24)
- Racked up a season-high three points vs. Missouri (10/10)
- Had at least one point in 12 of 22 matches during the season
- Had a streak of five-straight matches with at least one point vs. Memphis (9/5), Minnesota
- (9/7), Samford (9/12), Milwaukee (9/14) and South Carolina (9/21)

#### NATIONAL TEAM

• 2011, 2012 U.S. Soccer Regional Training Center

#### ODP

- 2011 Illinois State and Regional (Region 2 Team)
- Feb. 2012 USYS National Development Camp (Region 2 Team)
- Nov. 2011 USYS Thanksgiving Inter-Regional Event (Region 2 Team)

#### CLUB

- Played for David Richardson and Sockers FC Chicago
- Achieved a national rank of No. 33 as a team
- Was the No. 6 forward by TopDrawerSoccer.com
- 2011 Illinois State Cup Champions; USYS Region 2 Semifinalist

#### **HIGH SCHOOL**

- 2014 NSCAA High School All-American
- 2014 All-Midwest-NSCAA
- 2014 All-State Illinois High School Soccer Coaches Association (IHSSCA)
- 2014 IHSSCA All-Sectional
- 2014 IHSSCA Player of the Year

- Daughter of Byron and Tina Dodson
- Has two brothers, Ryan and Derek
- Brother, Derek, is a forward/midfielder at Georgetown
- Ryan played soccer at Denver University and the University of North Carolina
- Cousins Chelsea and Brittany Potts played soccer at LSU
- Enrolled in the College of Education

<u>Season</u>	GP-GS	Min.	G	Α	Pts	Shot	Shot%	SOG	SOG%	GW	PK-ATT
2014	22-21	1458	3	10	16	40	.075	12	.300	1	0-0
2015	20-15	1371	5	3	13	26	.192	10	.385	2	0-0
<u>2016</u>	24-24	1828	13	12	38	60	.217	30	.500	5	0-0
Totals	66-60	4657	21	24	66	126	.167	52	.413	8	0-0







#### **JUNIOR SEASON AT AUBURN (2016)**

- Made one appearance on the season for the Tigers
- Registered six minutes of play on the pitch

• Appeared as a midfielder in a 4-0 NCAA Tournament win over South Alabama (11/12)

#### SOPHOMORE SEASON AT COLLEGE OF CHARLESTON (2015)

- Played in all 18 games and started one while logging 433 minutes
- Scored one goal and registered nine shots with four on goal
- Finished eighth on the team in points
- Made career debut and played 21 minutes against Clemson (8/23)
- Played 30-plus minutes in matches vs. Radford (8/30), Kennesaw State (9/4), Fordham (9/6) and Stetson (9/11)
- Made first career start and had two shots vs. South Carolina State (9/15)
- Notched two shots on goal against The Citadel (9/20)
- Netted first goal at collegiate level at Hofstra (10/4)
- Appeared and played 42 minutes at UNC Wilmington (10/25)

#### **FRESHMAN SEASON AT AUBURN (2014)**

- Totaled 18 minutes played in two matches of action
- Netted one shot on goal

#### CLUB


- Played for Tiffany Roberts at Kings Hammer Academy Red
- 2013, 2014 State Champions
- 2013, 2014 Region II Competitors in the National League

#### **HIGH SCHOOL**

- Played for three coaches at Archbishop Alter High School
- 2014 Team Captain
- 2013, 2014 First Team All-Conference
- 2013, 2014 First Team All-District
- 2011, 2013 State Semi-Finalist
- 2013 OSSCA Academic Excellence Award

#### | PERSONAL

- Daughter of Marty and Lisa Grunder
- Has two sisters, Emily and Lily, and one brother, Grant
- Enrolled in the Harbert College of Business



<u>Season</u>	GP-GS	Min.	G	Α	Pts	Shot	Shot%	SOG	SOG%	GW	PK-ATT
2014	2-0	18	0	0	0	1	.000	0	.000	0	0-0
2015	18-1	433	1	0	2	9	.111	4	.444	0	0-0
<u>2016</u>	1-0	6	0	0	0	0	.000	0	.000	0	0-0
Totals	21-1	457	1	0	2	10	.100	4	.400	0	0-0







Height: 5-7 Position: Midfielder/Forward **Class:** Senior High School: South Gloucester and Stroud Hometown: Torfaen, Wales

Ellie **LEEK** 

#### **JUNIOR SEASON (2016)**

- Saw action in 18 matches, including seven starts as a forward
- Secured four points on the season by way of two goals
- Amassed 749 minutes on the pitch for the Tigers
- Took 13 shots with six on frame (.462)
- Made first start of the season in the season opener against Clemson (8/19)
- Scored first goal of the year in a 4-3 win at Samford (8/28)
- Secured the match-winner in the SEC victory over Mississippi State (10/9)

#### **SOPHOMORE SEASON (2015)**

- Played in all 23 matches and started 22 with 1,483 minutes logged
- Scored once and assisted on five others for a total of seven points
- Took 33 shots with 17 on goal (.515)
- Touted three shots on goal in season opener at UC Irvine (8/21)
- Notched an assist in 2-0 win versus Samford (9/4)
- Converted final penalty to send Auburn to victory against South Carolina (11/4) and advance the Tigers in the SEC Tournament

#### **FRESHMAN SEASON (2014)**

- Started 13 matches and played in 20 total with 993 minutes logged
- Scored three goals with two assists for eight total points
- The point total was the third-highest among Auburn freshmen
- Finished year with 21 shots, 12 on goal (.571)
- First collegiate goal came vs. UC Irvine (8/29), part of her season-high three-point
- game, which included an assist in the 3-0 victory
- Netted goals vs. Memphis (9/5) and Milwaukee (9/14)
- Had an assist coming vs. Missouri (10/10)
- Named to SEC First-Year Academic Honor Roll

#### **NATIONAL TEAM**

- UEFA Qualification Campaign with Under 17 & Under 19s
- Under 16 (2 caps)
- Under 17 (9 caps)
- Under 19 (8 caps)



#### **CLUB TEAM**

- Played for David Edmondson and Bristol Academy WFC
- F.A. Premier League Reserve Cup Champions
- Two-time Gloucester F.A. Champions
- Reached F.A. Reserve Cup semi-final

- Daughter of Glyndwr Leek and Sharon Clancy
- Has one sister, Harriet, and three brothers, Lloyd, Connor and Dan
- Enrolled in the Harbert College of Business

<u>Season</u>	GP-GS	Min.	G	Α	Pts	Shot	Shot%	SOG	SOG%	GW	PK-ATT
2014	20-13	993	3	2	8	21	.143	12	.571	0	0-0
2015	23-22	1483	]	5	7	33	.030	17	.515	0	0-0
<u>2016</u>	18-7	749	2	0	4	13	.154	6	.462	]	0-0
Totals	61-42	3,225	6	7	19	67	.090	35	.522	1	0-0





### Height: 5-6 **Position:** Midfielder **Class:** Senior High School: Bartram Trail

#### JUNIOR SEASON (2016)

- Started all 24 matches in the midfield for Auburn
- Amassed 1,958 minutes on the pitch
- Racked up 10 points by way of three goals and four assists
- Totaled 29 shots, the fifth-highest for the Tigers
- Went the full 90 minutes in 12 matches thorughout the season, including six in SEC play
- · Scored the match-winner in overtime to earn Auburn's first win of the season at South Alabama (8/21)
- Tallied a goal and an assist in a three-point performance versus Cal State Fullerton (8/26)
- Followed up with an assist in a 4-3 win at Samford (8/28)
- Scored on a header to guide Tigers to win versus Florida (9/22), the first win in Gainesville, Fla. in program history
- Set career-high with two assists in a shutout victory against Mississippi State (10/9)

#### SOPHOMORE SEASON (2015)

- Participated and started in all 23 matches
- Was on the pitch for a total of 2,030, one of six to eclipse 2,000 mark
- Contributed six points two goals and two assists
- Rattled off 12 shots on goal
- Picked up an assist in 4-0 against UAB (8/28)
- Netted the match's only goal on a header versus Old Dominion (9/6)
- Scored match-winner in 2-1 win against Kentucky (10/23)

#### FRESHMAN SEASON (2014):

- Played in all 22 games, starting 14 in the midfield position
- Logged 1,345 minutes, scoring four goals and tallying four assists
- The 12 points were third-best total on the team
- SEC Freshman of the Week after two goals and one assist in wins over Memphis (9/5) and Minnesota (9/7)
- Netted one goal during conference play vs. Ole Miss (10/3) and one during postseason vs. Kentucky (11/5) in the SEC Tournament quarterfinals
- Named to SEC First-Year Academic Honor Roll

- **ODP**
- Florida ODP 2009-11
- 2012 Regional Pool ODP

#### **CLUB**

- Played for Dave Silverburg and Creeks Krush
- 2012 Disney Labor Day Sem-Finalist
- 2013 Disney Showcase Semi-Finalist
- 2013 Semi-Finalist Florida State Cup
- 2013 Southern Regionals Quarter-Finalist
- 2013 Disney Qualifier Champion
- Team Captain

#### **HIGH SCHOOL**

- Played for Jennifer West and Bartram Trail High School
- Four-year varsity starter
- Florida All-State

- Daughter of Leslie and Mick Schell
- Has one sister, Cassidy, and one brother, Brett
- Mother, Leslie, played volleyball at the University of Cincinnati
- Father, Mick, played football at the University of Cincinnati
- Enrolled in the Harbert College of Business



<u>Season</u>	GP-GS	Min.	G	Α	Pts	Shot	Shot%	SOG	SOG%	GW	PK-ATT
2014	22-14	1345	4	4	12	34	.118	10	.294	0	0-0
2015	23-23	2030	2	2	6	47	.030	17	.515	2	0-0
<u>2016</u>	24-24	1958	3	4	10	29	.103	10	.103		0-0
Totals	69-61	5333	9	11	29	110	.082	37	.336	3	0-0





Height: 5-4 Position: Midfielder Class: Junior High School: Pasco Hometown: Dade City, Fla. Ashton BROCK

#### SOPHOMORE SEASON (2016)

- Made 13 appearances in the field as a midfielder and a forward
- Saw 180 minutes of action on the field
- Notched a point and took two shots on the season
- Made first appearance of the season in overtime victory at South Alabama (8/21)
- Registered an assist in a 3-1 win against Tennessee in the SEC Tournament (11/2)
- Laced shots in NCAA Tournament matches versus South Alabama (11/12) and Florida (11/20)

#### **FRESHMAN SEASON (2015)**

- Came off the bench and played 524 minutes across 21 matches
- Chimed in with an assist to add a point for the Tigers
- Took three shots with one coming on target (.333)
- Made career debut in season opener at UC Irvine (8/21)
- Earned first SEC cap at Missouri (9/11)
- Appeared in NCAA Tournament matches against SE Louisiana (11/14) and at Florida State (11/22)

#### ODP

• Member of '97 Florida team, the '97 Region III Team, '97 International Pool Team and '97/'98 Region Team

#### CLUB

- Has played for Tampa Bay United under Jim Cote and Eddie Rodriguez
- Was part of the WAGS Championship team during her senior season
- Won the Florida State Cup and was a Southern Regional Semi-Finalist
- Southern Regional Finalist in 2012
- Capped her freshman season as a WAGS Champion and Disney Champion for Tampa Bay United 95

#### **HIGH SCHOOL**

- Varsity captain for four years under Dan Herndon at Pasco High School
- In 2012, was named to the Best of Florida soccer team
- Scored 30 goals and notched 13 assists over sophomore and junior seasons
- Nearly quadrupled her season-high during her senior season with 41 goals and 12



#### assists

- Was part of the National Honor Society and Straight A Honor Roll
- Also a SAC All-Academic Athlete and graduated Summa Cum Laude
- Rotary Outstanding Citizen

- Daughter of Hutch and Natalie Brock
- Has three brothers, Coleman, Carson and Connor
- Father, Hutch, played football and baseball at UPenn
- Enrolled in the College of Liberal Arts

<u>Season</u>	GP-GS	Min.	G	A	Pts	Shot	Shot%	SOG	SOG%	GW	PK-ATT
2015	21-0	524	0	1	1	3	.000	1	.333	0	0-0
<u>2016</u>	13-0	180	0	]		2	.000	0	.000	0	0-0
Totals	34-0	704	0	2	2	5	.000	1	.200	0	0-0





Height: 5-10 Position: Goalkeeper Class: Redshirt Junior High School: Prairie Ridge Hometown: Crystal Lake, III.

Sarah **LE BEAU** 

#### **HONORS AND AWARDS**

- All-SEC Second Team (2015, 2016)
- SEC All-Freshman Team (2015)
- SEC Preseason Watch List (2016)

#### **SOPHOMORE SEASON (2016)**

- Was the primary kepper and started all 24 matches in net
- Totaled 2,153 minutes between the posts, ranking seventh in the nation
- Secured six shutouts the 10th-most in single-season program history and amassed 67 saves
- Three shutouts came in SEC play and one occured in the NCAA Tournament
- Allowed just six goals during team's seven-game SEC winning streak (9/22-10/20), the highest in program history
- Maintained a 1.09 goals against average, ranking ninth in Auburn history
- Posted a season-high seven saves in matches against Baylor (9/11) and Arkansas (11/4)
- Selected as the SEC Defensive Player of the Week after preserving a 1-0 shutout to go along with four saves, including one at point-blank range, versus Missouri (10/3)

• Allowed one or fewer goals in all four of the team's NCAA Tournament matches en route

#### **FRESHMAN SEASON (2015)**

- Served as team's primary protector between the posts with 23 starts
- Recorded seven shutouts, the sixth-most in single-season program history
- With a little over 2,098 minutes in the net, she ranked ninth nationally
- Made 81 saves and maintained a 0.99 goals against average, the fifth-best mark in single-season program history
- Opened season with six-straight shutouts en route to program's best start
- Combined for nine saves at UC Irvine (8/21) and Long Beach State (8/23)
- Named SEC Defensive Player of the Week (8/24)
- Tabbed as SEC Freshman of the Week (9/28) after securing consecutive wins against LSU (9/25) and Florida (9/27)

#### 2014

• Redshirted during her freshman season



#### ODP

- 2013, 2014 ECNL PDP Camp Invitee
- 2010 Illinois ODP State and Region II Pool
- 2008 Illinois ODP State and Region II Pool

#### CLUB

- Played for Rory Dames and Trae Manny
- Finalist for the Illinois State Cup, Region II Champion, U15 ECNL Nationals
- U16 ECNL Nationals 5th Place
- U17 ECNL Team, 13 shutouts in 21 games
- Played on the U23 ECNL National Champion Team
- U18 2013/14 Disney Showcase Champion
- Top Drawer 2014 Top 150 (Ranked 103)
- National Positional Rank (13)
- Midwest Region Rank (6)

- Daughter of Steve and Joanne Le Beau
- Has one brother, Matt
- Enrolled in the Ginn College of Engineering

Season	GP-GS	Min.	GA	GA Avg.	Saves	Save Pct.	W	L	Т	<u>Shutouts</u>
2015	23-23	2098:06	23	0.99	81	.779	16	6	1	7/2
<u>2016</u>	24-24	2153:08	26	1.09	73	.737	17	7	0	6/1
Totals	47-47	4251:14	49	1.04	154	.759	33	13	1	13/3





#### **SOPHOMORE SEASON (2016)**

- Competed in 19 matches, including four starts, for the Tigers
- Logged 558 minutes on the pitch as a midfielder
- Tallied three points through a goal and two assists
- Took nine shots on the season with three on target (.333)
- Made season debut at South Alabama (8/21)
- Earned first career start and notched first career point by way of an assist against Arkansas (10/14)
- Notched the game-winning goal in the NCAA Second round victory over UConn
- (11/18) on a header from a set piece to send the Tigers to the NCAA Sweet 16
- Started the NCAA Sweet 16 and NCAA Quarterfinal matches versus Florida (11/20) and USC (11/25), respectively

#### **FRESHMAN SEASON (2015)**

- Saw action in 15 matches off the bench
- Played the entirety of 208 minutes
- Took two shots with one on target (.500)

#### **CLUB**

- Played for Felicia Kappes of Del Mar Carmel Valley Sharks
- Was a team captain since U9's
- Won National Championship two-straight years

#### **HIGH SCHOOL**

- Scored 23 goals in her high school career for Torrey Pines
- Notched a career-high 17 assists during her junior season (2013-14)
- Had 10 or more assists each year
- Named to U-T San Diego All-Academic Team (2011-2015)
- 2014 First-Team All-CIF
- 2014 Falcon Award winner
- 2014 Avocado League Player of the Year

- Daughter of Sam and Wendy Montini
- Has one sister, Mia
- Enrolled in the Harbert College of Business



<u>Season</u>	GP-GS	Min.	G	A	Pts	Shot	Shot%	SOG	SOG%	GW	PK-ATT
2015	15-0	208	0	0	0	2	.000	1	.500	0	0-0
<u>2016</u>	19-4	558	]	]	3	9	.111	3	.333	]	0-0
Totals	34-4	766	1	1	3	11	.111	4	.364	1	0-0







#### **HONORS AND AWARDS**

- SEC All-Freshman Team (2015)
- SEC Freshman of the Week (Oct. 5, 2015)

#### **SOPHOMORE SEASON (2016)**

- Played in all 24 matches and earned 18 starts as a forward and a defender
- Logged 1,492 minutes of game action for the Tigers
- Recorded six points through a goal and four assists
- Fired 16 shots, including six on target (.375)
- Keyed team's seven shutouts along the back line
- Earned first start of the season in season opener against Clemson (8/19)
- Tallied the match-winner in a 1-0 victory versus Baylor (9/11)
- Had back-to-back matches with an assist against Mississippi State (10/9) and Arkansas (10/14)
- Matched career-high with two assists in season finale versus Tennessee (10/27)

#### **FRESHMAN SEASON (2015)**

- Saw action in all 23 matches, starting 20 of them
- Secured 1,345 minutes of play
- Netted 11 points by way of four goals and three assists
- Took 52 corners and contributed 15 shots on goal
- Blasted home match-winner in converted cross at Alabama (10/1)

#### **U.S. NATIONAL TEAM**

• Part of U17 national player pool

#### ODP

- Part of state team from age 12 through 16
- Region I team, ages 12 and 15
- Played in inter-regional tournament in Boca Raton, Fla., at age 15
- US ODP State Team Nationals tournament at age 15 and 16.

#### CLUB

- Played for Craig Dorman and Dan Mannella on CRUSA FC Bucks Fury
- 2014 ECNL North American League National Champions

- Went undefeated in 2013 in NEWSS and WAGS
- Won Jefferson Cup, PA State Cup and Region I during freshman year
- Scored 10 goals through first three seasons at club level
- Selected to ECNL ID2 PDP Camp for Northeast Division in 2013 and 2014

#### **HIGH SCHOOL**

- Scored at least 20 goals or more from sophomore through senior seasons
- Her 29 goals during junior year are a single-season career-high
- Notched 22 assists in same season, also a career-high
- Set new school record for goals in a career (88) and assists in a career (44)
- Senior Academic Excellence Award from Shore Soccer Officials Association
- Made First-Team All-State Group III
- First-Team All-Shore and First-Team All-County
- Ocean County Player of the Year and was South Jersey Group III champion
- Team MVP in 2013 and set single-season school record for assists (22)
- First-Team All-County in 2011 and 2012 and First-Team All-Shore in 2013
- Member of National Honor Society

- Daughter of Mark and Donna Troutman
- Has a sister, Paige
- Father, Mark, was a wrestler at Wilkes University (PA)
- Mother, Donna, played field hockey at Bloomsburg University (PA)
- Sister, Paige, played soccer at LaSalle
- Cousin, Lindsey Wiest, played soccer at Tennessee
- Enrolled in the Ginn College of Engineering



Season	GP-GS	Min.	G	A	Pts	Shot	Shot%	SOG	SOG%	GW	PK-ATT
2015	23-20	1345	4	3	11	41	.098	15	.366	1	0-0
<u>2016</u>	24-18	1492		4	6	16	.062	6	.375		0-0
Totals	47-38	2837	5	7	17	57	.088	21	.368	2	0-0





Height: 5-4 Position: Defender/Midfielder Class: Sophomore High School: Bob Jones Hometown: Madison, Ala.

Avery **BATSON** 

#### HONORS AND AWARDS

Academic All-SEC (2016)

#### **FRESHMAN SEASON (2016)**

- Played in 23 matches and started 12 along the back line
- Was key member of a defense that touted seven shutouts on the year
- Notched one point on an assist
- Started opening 11 contests of 2016 and went the distance in four matches, including one in overtime
- Earned first collegiate start in season opener versus Clemson (8/19)
- Tallied first career point on an assist at Georgia (9/25)
- Made four consecutive starts to open up SEC play against Vanderbilt (9/9), South Carolina (9/18), Florida (9/22) and Georgia (9/25)

#### NATIONAL TEAM

- Was a member of the U15 Girls U.S. National Team in 2013
- Participated on the U14 Girls U.S. National Team in 2012

#### ODP

- Was a team captain in 2013 and 2014
- Was on travel teams in Italy (2015) and England (2014)

#### CLUB

- Reached the ECNL U18 Finals in 2015
- Participated in the ECNL Champions League in 2013 and 2014
- Won the ODP Region III Costa Rican International Tournament in 2013
- Competed at 2015 US Youth Soccer National Championships
- Served as team captain for leadership on and off the field

#### **HIGH SCHOOL**

- Played at Bob Jones High School
- Tabbed as an all-state selection during junior and freshman campaigns
- Was named the team MVP

Received recognition on the National Honor Society and Spanish National Honor Society

• Also ran track and broke the 4x400 school record

<u>Season</u>	GP-GS	Min.	G	A	Pts	Shot	Shot%	SOG	SOG%	GW	PK-ATT
<u>2016</u>	23-12	1324	0	1	]	0	.000	0	.000	0	0-0
Totals	23-12	1324	0	1	1	0	.000	0	.000	0	0-0



#### PERSONAL

- Daughter of Paul and Joung Batson
- Has a sister, Sydney, and a brother, Zach
- Has nine relatives who attended Auburn
- Enrolled in the College of Education



Height: 5-2 Position: Forward/Midfielder Class: Sophomore High School: Lakeland Christian Hometown: Lakeland, Fla.

# Bri **FOLDS**

#### **HONORS AND AWARDS**

- All-SEC Freshman Team (2016)
- SEC Freshman of the Week (Oct. 10, 2016)

#### **FRESHMAN SEASON (2016)**

- Appeared in all 24 games, starting 22 of them
- Amassed 1,715 minutes of game action
- Totaled 19 points, good for fourth on the team and second in the SEC among first-year players
- Netted five goals and had the third-highest assist total on the team with nine
- Made Auburn debut against Clemson (8/19)
- Earned first start of career at South Alabama (8/21)
- Tallied first point versus Cal State Fullerton (8/26)
- Scored first career goal and had four points at Georgia (9/25)
- Earned SEC Freshman of the Week honors after scoring a goal at Kentucky (10/6) and registering an assist versus Mississippi State (10/9)

#### CLUB


- Won the Club National Championship
- Was a key component to the Florida State Champions
- Took top honors in the southeast region

#### **HIGH SCHOOL**

- Played at Lakeland Christian High School
- Collected 174 goals and 155 assists in her career
- Named the Gatorade Player of the Year for the 2013-14 athletic season
- Was a finalist for the Gatorade Player of the Year in 2015-16
- Selected as the Polk County Player of the Year in 2014 and 2015
- Received honors as top player in the conference three times (2013, 2014, 2016)

#### PERSONAL

- Daughter of William and Tracy Folds
- Has a brother, Brandon
- Enrolled in the College of Education



<u>Season</u>	GP-GS	Min.	G	A	Pts	Shot	Shot%	SOG	SOG%	GW	PK-ATT
2016	24-22	1715	5	9	19	60	.083	23	.383	1	1-1
Totals	24-22	1715	5	9	19	60	.083	23	.383	1	1-1



Height: 5-5 Position: Forward/Midfielder Class: Sophomore High School: Cypress Ranch Hometown: Houston, Texas

Jessie **GEROW** 

#### HONORS AND AWARDS

• Academic All-SEC (2016)

#### **FRESHMAN SEASON (2016)**

- Appeared in seven games on the season
- Saw 46 minutes of play on the pitch
- Made career debut at South Alabama (8/21)
- Earned first minutes in SEC competition versus Vanderbilt (9/9)
- Played in first career NCAA Tournament match against South Alabama (11/12)

#### CLUB


- Played for Challenge Soccer
- Served as team captain
- Led the team in scoring in 2012, 2013, 2014 and 2016
- Invited to attend the ID2 camp
- Received USSF Training Invite in 2011 and 2012
- Invited to PDP in 2012, 2013 and 2015
- Named to All-Event Team at the ECNL Frisco Event in 2012

#### **HIGH SCHOOL**

- Played at Cypress High School
- Was a four-year team captain
- Holds school records for career scoring (59) and assists, along with single-season record of 29 goals
- Voted First Team All-District in 2014, 2015 and 2016
- Received Second Team All-Greater Houston recognition in 2016
- Named Offensive Player of the Year for Cy-Fair ISD in 2016
- Graduated Magna Cum Laude and was in the top five percent of the class

#### PERSONAL

- Daughter of David and Judy Gerow
- Has two siblings, Jaime and Jacob
- Enrolled in the College of Science and Mathematics



<u>Season</u>	GP-GS	Min.	G	A	Pts	Shot	Shot%	SOG	SOG%	GW	PK-ATT
<u>2016</u>	7-0	46	0	0	0	0	.000	0	.000	0	0-0
Totals	7-0	46	0	0	0	0	.000	0	.000	0	0-0





Height: 5-9 Position: Defender Class: Redshirt Sophomore High School: Newsome Hometown: Lithia, Fla. Karli GUTSCHE

#### **HONORS AND AWARDS**

• All-SEC Freshman Team (2016)

#### **FRESHMAN SEASON (2016)**

- Made 22 appearances and started 19 at the heart of the defense
- Logged 1,751 minutes of play on the year
- Went the distance in 17 of the final 19 matches of the season
- Keyed seven shutouts on the season as a centerback
- Amassed three points by way of a goal and an assist
- Took six shots with two on target (.333)
- Made career debut at South Alabama (8/)
- Earned first career start versus USC (9/4)
- Tabbed Top Drawer Soccer Team of the Week after netting first career goal in 1-0 shutout win against Missouri (9/30)
- Earned first career assist in 4-1 win versus UConn in the NCAA Tournament (11/18)

#### 2015

• Redshirted for her first year on campus with the Tigers

#### **U.S. NATIONAL TEAM**

• Invited to U.S. Soccer National Training Centers from 2011 through 2013

#### ODP

- Member of ODP Inter-Regional camp in 2014
- 2013 Region III camp for Germany
- 2012 Region III team camp for Costa Rica
- 2012 Florida ODP state team captain

#### **CLUB**

- Played for ECNL West Florida Flames under head coach Jorge Zavala
- Part of Florida State Cup runner-up team and Disney Showcase champion teams in 2011 and 2012
- Became a Florida State Cup champion in 2013, while also qualifying for the ECNL National Championship in Richmond, Va.
- Was team captain for 2013-14



#### **HIGH SCHOOL**

- Played for Newsome High School under head coach Kelly Townsend
- Scored 14 goals and nine assists during senior year
- 2014 Tampa Tribune Hillsborough County Player of the Year
- 2014 Tampa Bay Times First-Team All-Star
- Scored team-leading 21 goals and notched 10 assists during 2013 season
- 2013 Hillsborough County First-Team All-Star
- Positioned as a sweeper during freshman and sophomore seasons, finding the back of the net a combined 25 times with 13 assists, 15 coming in 2012
- Reached the regional quarterfinals in 2011 and 2012
- 2012 Hillsborough County First-Team All-Star

- Daughter of Peter and Dawn Gutsche
- Has one sister, Karina, and one brother, Josef
- Father, Peter, played professional soccer in Mexico and the United States
- Mother, Dawn, played soccer at the University of Tampa
- Sister, Karina, played soccer at the University of Florida
- Enrolled in the College of Education

	upiuni ioi zoi j	-14									
<u>Season</u>	GP-GS	Min.	G	A	Pts	Shot	Shot%	SOG	SOG%	GW	PK-ATT
2016	22-19	1751		1	3	6	.167	2	.333	]	0-0
Totals	22-19	1751	1	1	3	6	.167	2	.333	1	0-0





Height: 5-7 Position: Forward Class: Redshirt Sophomore High School: Auburn Hometown: Auburn, Ala. Abby MEADOWS

#### **FRESHMAN SEASON (2016)**

5

• Did not log any game action for the Tigers

#### 2015

• Redshirted for her first year on campus with the Tigers

#### **CLUB**

- Played for GSA ECNL 97 out of Atlanta, Ga.
- Played for the Auburn Thunder 97, which was the Division I State Champion in 2012
- Moved to Bay United 97 out of Panama City, Fla., in 2014 and was part of Disney College Showcase Qualifying Tournament winning team

#### **HIGH SCHOOL**

- Scored 50 goals and 30 assists by end of junior season for Auburn High
- Was named the MVP in 2014 and 2015
- Tabbed the Alabama High School All-Star Game MVP
- Member of the National Honor Society, the French Honor Society and the Math Honor Society

#### PERSONAL

- Daughter of William and Laura Meadows
- Has one sister, Lila and one brother, Billy
- Father, William, played football and baseball for Sewanee, University of the South
- Uncle, Murray, played football and baseball at Millsaps College
- Grandfather, William Sr., played football at Florida State
- Enrolled in the Ginn College of Engineering

<u>Season</u>	GP-GS	Min.	G	A	Pts	Shot	Shot%	SOG	SOG%	GW	PK-ATT
<u>2015</u>	4-0	87	0	0	0	]	.000	0	.000	0	0-0
Totals	4-0	87	0	0	0	1	.000	0	.000	0	0-0





Height: 6-0 Position: Goalkeeper Class: Redshirt Sophomore High School: The Village School Hometown: Katy, Texas

Sophie **MILICH** 

#### **FRESHMAN SEASON (2016)**

9

• Did not log any game action for the Tigers

#### 2015

• Redshirted for her first year on campus with the Tigers

#### CLUB

- Played for Dylan Glad and the Albion Hurricanes
- Reached the 2014 ECNL National Playoffs
- Played in the 2013 ECNL National Finals
- 2012 Disney Showcase finalists
- 2012 USYSNC Southern Regional Finals

#### **HIGH SCHOOL**

- Three-year team captain for The Village School varsity team
- Played under head coach Doug Brotherton
- National Merit Scholar and was named to the honor roll each semester
- Was also a Hugh O'Brien Leadership Delegate
- Made Second-Team All-District and Academic All-State for basketball

#### PERSONAL

- Daughter of Michael and Keri Milich
- Father, Michael played football at Tulane
- Mother, Keri, played basketball at Tulane
- Enrolled in the College of Science and Mathematics

<u>Season</u>	GP-GS	Min.	GA	GA Avg.	Saves	Save Pct.	W	L	T	<u>Shutouts</u>
<u>2016</u>	0-0	0	0	0.00	0	.000	0	0	0	0/0
Totals	0-0	0	0	0.00	0	.000	0	0	0	0/0







Height: 5-6 Position: Forward/Midfielder Class: Sophomore High School: Northwood Hometown: Irvine, Calif.

Dani **SOLARU** 

#### HONORS AND AWARDS

• Academic All-SEC (2016)

#### **FRESHMAN SEASON (2016)**

- Made 24 appearances off the bench for the Tigers
- Logged 422 minutes up top for Auburn
- Notched one point on the season by way of an assist
- Took eight shots with five coming on frame (.625)
- Made career debut and played 33 minutes against Clemson (8/19)
- Earned first SEC appearance and tallied a shot versus Vanderbilt (9/9)
- Recorded a season-high 39 minutes in a tilt with Baylor (9/11)
- Tallied first career point with an assist in the season finale against Tennessee (10/27)

#### **CLUB**

- Played on So Cal Blues in 2016
- Also starred for So Cal FC during 2015 and 2016 campaigns

#### **HIGH SCHOOL**

- Played at Northwood High School
- Scored 78 career goals and totaled 42 assists
- Senior season capped with 31 goals and 11 assists
- Was a two-year captain during junior and season seasons
- OC Register Player of the Year in 2016
- Finalist in 2016 CIF Southern Section Regionals
- Mike Dunn Athlete of the Year Award
- 2016 Girls' Athletics Commissioner for Associated Student Body
- 2016 Irvine World News Scholar-Athlete of the Year
- Three-time Pacific Coast League MVP
- Named First Team All-Pacific Coast League all four years
- OC Register First Team All-Orange County in 2015 and 2016
- Three Distinguished Timberwolf awards for Associate Student Body
- Four-year Principal's Honor Roll honoree
- 2013 Charter Oak Award nominee
- Also ran track and was Most Valuable Sprinter in 2014

<u>Season</u>	GP-GS	Min.	G	A	Pts	Shot	Shot%	SOG	SOG%	GW	PK-ATT
2016	24-0	422	0	1	1	8	.000	5	.625	0	0-0
Totals	24-0	422	0	1	1	8	.000	5	.625	0	0-0



#### PERSONAL

- Daughter of Kelly and Ade Solaru
- Has one sister, Samantha, who is played soccer at Auburn from 2013-2016
- Enrolled in the College of Liberal Arts



Height: 5-5 **Position:** Midfielder **Class:** Redshirt Freshman High School: Homewood Hometown: Homewood, Ala.

Height: 5-4 **Position:** Forward **Class:** Freshman High School: Bluffton Hometown: Hilton Head, S.C.

Jaelyn **GADSON** 

#### HONORS AND AWARDS

Academic All-SEC (2016)

#### 2016

• Redshirted the season for the Tigers

#### **CLUB**

- Played on Birmingham United ECNL team
- Served as a starter and scored twice with three assists in final season
- Won State Championship and was a two-time division winner

#### **HIGH SCHOOL**

- Played at Homewood High School
- Was a four-year starter and a two-time captain
- Claimed MVP honors all four years
- Netted seven goals and had 10 assists as a senior
- Selected First Team All-State in 2015 and 2016
- Tabbed First Team All-Metro during junior and senior campaigns
- Scored 15 times and added 12 assists as a junior
- Participated in 2015 North-South All-Star Game
- Also played basketball and was a two-year regional champion

#### PERSONAL

- Daughter of Herb Frierson and Chamele Hardy
- Has one sister, Katy Frierson Freels
- Sister, Katy, played soccer at Auburn from 2008-12 and is program's all-time career leader in points (104), assists (42) and game-winning goals (11)
- Enrolled in the Harbert College of Business

#### **CLUB**

• Played for Club GSA

#### **HIGH SCHOOL**

- Four-year letterwinner at Bluffton High School
- Netted 62 career goals, including 25 during sophomore campaign
- Amassed 27 assists during prep career
- Named Team MVP and was voted the best offensive player on the team three times
- National Honor Society member

#### PERSONAL

- Daughter of Robert and Jennifer Gadson
- Has two siblings, Kativa and Tae'Von
- Enrolled in the College of Science and Mathematics

2017 SOCCER MEDIA GUIDE





Height: 5-5 Position: Forward/Midfielder Class: Redshirt Freshman High School: Parkview Hometown: Lilburn, Ga.

Katie **HICKMAN** 



Height: 5-8 Position: Defender Class: Freshman High School: Coppell Hometown: Dallas, Texas

# Sarah **HOUCHIN**

#### CLUB

• Played for Dallas Texans club

#### **HIGH SCHOOL**

- Played for Coppell High School
- Netted 48 points by way of 32 goals and 16 assists during prep career
- Was a perfect 11-for-11 from the penalty spot
- Named a three-time All-American and All-State performer
- Also named the team defensive MVP during three seasons

#### PERSONAL

- Daughter of Melanie and Kerry Houchin
- Has one brother, Chad
- Enrolled in the College of Liberal Arts

#### **HONORS AND AWARDS**

• Academic All-SEC (2016)

#### 2016

• Redshirted the season for the Tigers

#### CLUB

- Played on the GSA ECNA team
- Scored three goals and had eight assists as a senior
- Had seven shots hit the back of the net and assisted on 11 others

#### **HIGH SCHOOL**

- Played at Parkview High School
- Scored eight goals and touted 10 assists as a senior
- Received the Panther Award and was an all-region and all-county selection
- Participated in the 2016 North Atlanta Senior Classic All-Star Game
- Listed on the 2015 and 2016 Gwinnett Super Six
- Netted 16 goals and had eight assists as a junior
- Tabbed to the 2015 All-Region and All-County squads
- Scored 13 times with 15 assists as a sophomore
- Selected all-region and all-county in 2014
- Picked as a 2014 NSCAA All-Atlantic Region honoree
- As a freshman, scored 13 goals and had eight assists
- Won 2013 State Championship and was named all-county

- Daughter of Glen and Leigh Hickman
- Has one sister, Molly, and one brother, Kurt
- Cousin, Andrea Cline, attended Auburn University
- Enrolled in the College of Science and Mathematics





Height: 5-7 **Position:** Forward **Class:** Freshman High School: McDonogh Hometown: Silver Spring, Md.

## **Position:** Forward/Midfielder **Class:** Freshman High School: Klein Hometown: Houston, Texas 3 Alyssa MALONSON

Height: 5-3

#### **CLUB**

• Played for Club Bethesda SC

#### **HIGH SCHOOL**

- Played for Our Lady of Good Counsel and McDonogh High Schools
- Totaled 39 goals during three-year run as a prep
- Tallied 44 assists to go along with goal total

#### PERSONAL

- Daughter of Kia and Michael Locksley
- Father, Michael, is the co-offensive coordinator for the Alabama football team
- Has three siblings, Kai, Meiko and Michael Jr.
- All three brothers played Division I football (Kai/Texas, Meiko/New Mexico and Michael Jr./Illinois)
- Enrolled in the College of Agriculture

#### **CLUB**

• Played for Challenge Soccer Club

#### **HIGH SCHOOL**

- Played for Klein High School
- Racked up 42 goals in 63 games played during prep career
- Totaled 20 assists as a forward and midfielder
- Tabbed an All-American and district MVP
- Honored as a three-time First Team All-District selection
- National Honor Society member

- Daughter of Jennifer and Michael Malonson
- Has two siblings, Maya and Jada
- Enrolled in the Ginn College of Engineering





Height: 5-4 Position: Forward Class: Freshman High School: Whippany Park Hometown: Cedar Knolls, N.J.

Silvana **POULTER** 



Height: 6-0 Position: Goalkeeper Class: Freshman High School: Springboro Hometown: Springboro, Ohio

Morgan **RAMBY** 

CLUB

- Played for the Cincinnati United Premier club
- Named to ODP state and regional team for three seasons
- Named to ODP national pool in 2015 and 2016
- State Cup Champion in 2013 and 2014

#### **HIGH SCHOOL**

- Played for Springboro High School
- Allowed only 17 goals in 35 appearances between the posts
- Secured a team-best 151 saves in prep career
- Amassed 15.5 shutouts en route to being named an all-district performer
- Selected to the all-star team

#### PERSONAL

- Daughter of John and Missy Ramby
- Has three siblings, Alexis, Addison and Makenzie
- Enrolled in the College of Architecture, Design and Construction

#### CLUB

• Played for the PDA club team

#### **HIGH SCHOOL**

- Played for Whippany Park High School
- Broke the school's all-time record for goals with 76 and tied assist record with 39
- $\bullet\,$  Named the Morris County Player of the Year and was the team captain
- Honored as a four-time First Team All-Conference representative
- Tabbed Top 20 North II Region
- Selected as the NSCAA Freshman of the Year

- Daughter of Margie and Dan Poulter
- Has three brothers, Joseph, Michael and Daniel
- Brother, Mike, played football at East Stroudsberg University
- Enrolled in the College of Liberal Arts





Height: 5-4 Position: Forward Class: Freshman High School: Prattville Hometown: Prattville, Ala.

# Cami **ROGERS**

#### **CLUB**

- Played for Birmingham United
- Logged action for the Alabama ODP state team that traveled to Argentina

#### **HIGH SCHOOL**

- Totaled 86 goals as a forward for Prattville High School
- Paced team with 68 career assists
- Tabbed the offensive MVP three times during prep career
- Broke school record with 32 goals in 14 games during one season
- Tabbed All-Metro for three seasons

#### PERSONAL

- Daughter of Joe and Cheri Rogers
- Has five siblings, Brittany, Joey, Jordan, Mary and Halle
- Enrolled in the Harbert College of Business



#### Height: 5-4 Position: Midfielder Class: Freshman High School: Cocoa Beach Hometown: Orlando, Fla.

# Rocio **SANDERS**

#### CLUB

- Played for both Space Coast United and Orlando City clubs
- Reached the ECNL finals in Richmond in 2015
- Won the ECNL Southeastern Conference Championship in 2015

#### **HIGH SCHOOL**

- Played for two seasons at Cocoa Beach High School
- Secured 22 points by way of eight goals and six assists in 13 matches played

- Daughter of Diego Sanders and Ana De La Parra
- Has two siblings, Diego and Catalina
- Enrolled in the College of Education







Height: 5-6 Position: Defender Class: Redshirt Freshman High School: Vista Ridge Hometown: Cedar Park, Texas

# Hometown: Cedar Park, Texas Sophie TAYLOR



Height: 5-6 Position: Defender Class: Freshman High School: Charlotte Latin Hometown: Charlotte, N.C.

Emily **WISE** 

#### HONORS AND AWARDS

• Academic All-SEC (2016)

#### 2016

• Redshirted the season for the Tigers

#### CLUB

- Played on the Lonestar 98 ECNL squad
- Team captain
- Three-time USSF Training Center attendee
- Rostered and played with Lonestar 97 ECNL team
- Two-year play-up Lonestar Soccer Club captain
- TopDrawerSoccer.com Top 150 in 2015
- TopDrawerSoccer.com No. 14 regional ranking
- Scored four goals and totaled three assists

#### **HIGH SCHOOL**

- Played at Vista Ridge High School and was a four-year starter
- Named All-District as a defender all four years
- Collected first team honors on all-district squad final three years
- Team Defensive MVP as junior and senior
- Tabbed TeamSnap All-State, All-Region and Great Eighty-Eight as senior
- Austin American Statesman Finalist
- Centex Defensive MVP
- Four-year Academic All-District honoree with two years on All-State squad
- Scored 11 career goals and added eight assists

#### PERSONAL

- Daughter of Tim and Suzanne Taylor
- Has one sister, Hannah, and one brother, Will
- Enrolled in the College of Education

#### CLUB

• Played for the Charlotte Soccer Academy

#### **HIGH SCHOOL**

- Won consecutive state championships while playing at Charlotte Latin School
- Served as a captain on the defense, seeing time as a central defender and as a holding midfielder
- Netted 29 goals and 11 assists during prep career
- Honored as a three-time all-conference and all-region selection

- Daughter of Tammy and Alan Wise
- Has three siblings, Tyler, Ashton and Wesley
- Enrolled in the College of Sciences and Mathematics



# **COACHING STAFF**





# KAREN HOPPA HEAD COACH 19TH SEASON AT AUBURN 25TH SEASON OVERALL ALMA MATER: UCF, 1990

Since being named as the leader of the program in 1999, head coach Karen Hoppa has made her name synonymous with Auburn soccer.

Hoppa holds an overall record of 281-184-41 (.596) and is one of only 10 female women's soccer head coaches all-time to eclipse the 200-win total. Her 281 wins rank in the top-35 among active head coaches in the NCAA and she holds the 12th-highest win total among coaches who have patrolled the coaches box under 25 years.

In 18 seasons on The Plains, Hoppa has compiled a 217-140-32 (.599) record and has turned the Tigers into a perennial SEC power. The 217 wins over the past 18 years ranks as the third-highest clip in the SEC since 1999. She has accumulated seven SEC Western Division Championships, one regular season title and one conference tournament crown.

Hoppa has coached 58 All-SEC selections, including three SEC Player of the Year choices and two SEC Scholar-Athlete of the Year choices. Her tutelage and recruitment of top players have also led to national recognition. Hoppa has coached 12 All-Americans and 44 All-Region honorees in her tenure.

Hoppa's teams are a model of athletic success on the field and academic success off it. A consistent post-season entrant, Auburn has advanced to the SEC Tournament 15 consecutive times, the second-longest active streak in the conference, while maintaining one of the highest team GPAs on the Auburn campus, collecting a NSCAA Team Academic Award for 12 consecutive campaigns.

Hoppa has also seen a quartet of her players earn CoSIDA Academic All-America recognition in Katy Frierson (2010 & 2011), Jenn Johnson (2007 & 2008), Erin Hinson (2003) and Casie Ramsier (2015 & 2016), while Frierson was named the NSCAA Scholar-Athlete of the Year in 2010.

Since the start of the 2001 season, two years after her arrival at Auburn, she has guided the program to 14 10-win seasons and an astounding 61-25-5 (.698) mark against SEC West teams.

#### **Coach Hoppa Capsule**

- » SEC Titles 1
- » SEC West Titles 7
- » SEC Tournament Titles 1
- » NCAA Appearances 15
- » NCAA Tournament Wins 12
- » 2002 SEC Coach of the Year
- » 1998 TAAC Coach of the Year
- » Olympic Development Program

Hoppa has guided the Tigers to 14 NCAA Tournament appearances, highlighted by the program's first NCAA Quarterfinal appearance in 2016. Auburn defeated the likes of South Alabama, UConn and Florida to advance in the tournament.

Auburn smashed program records for wins and postseason success in consecutive years. In 2016, Auburn tallied 17 victories and reached the Elite Eight behind a program-high seven All-SEC honorees including first-team selections Kiana Clarke, Kristen Dodson and Casie Ramsier, second-team choices Sarah Le Beau and Brooke Ramsier, and all-freshman honorees Bri Folds and Karli Gutsche.

In 2015, the Tigers amassed 16 wins and reached the Sweet 16 for the first time in program history behind the standout play of All-SEC honorees Kala Faulkner and Casie Ramsier. Faulkner, who ended her career with 91 games played which was one off the school-best mark, paced a defense that posted nine shutouts on the year. Ramsier tied for the second-highest total of 12 goals in 2015. Freshman goalkeeper Sarah Le Beau made 81 saves en route to being the top first-year goalie in the conference.

Auburn reached the NCAA Tournament in 2014, winning 11 games in the regular-season and finishing tied for 5th in the SEC. The Tigers were picked 11th by the SEC coaches in the preseason, but proved the voters wrong, notching their eighth 10-win season in the previous nine years.

Auburn capped its 2014 home schedule with its thirdstraight victory over cross-state rival Alabama, winning the Iron Bowl of Soccer trophy and essentially clinching its 13th NCAA Tournament appearance. The Tigers went on to face Florida Gulf Coast in the first round and advanced to round two with a 1-0 victory. It was the sixth time in its history that Auburn reached the second round of the NCAA Tournament.

The Tigers did not make the NCAA Tournament field in 2013, but Hoppa continued her streak of SEC Tournament appearances, stretching now to 13 years, going back to 2001. With six matches remaining in the regular-season, Auburn found themselves on the outside looking in, needing to record a point in each of the remaining matches to stay mathematically eligible for the postseason. The Tigers rattled off a win or a tie in each of the final six matches, which included three-straight ties, something Auburn had never done. The Orange and Blue made the 2013 SEC Tournament field and recorded a 1-0 win over LSU in overtime after a penalty kick found the back of the net from senior Bianca Sierra.

Hoppa guided the 2012 Tigers to yet another appearance in the NCAA Tournament, as Auburn advanced to the second round for the second consecutive season. Picked to finish third in the division in the preseason, the Tigers posted a 5-2-0 record against SEC West opponents for a second place finish. Hoppa worked her SEC Tournament magic yet again,

#### **Coaching Record Year-by-Year**

Voar	School	Decord
<u>Year</u> 1993	UCF	<u>Record</u> 8-7-1
1775	UCF	13-5-1
1995	UCF	10-7-4
1996	UCF	13-7-1
1997	UCF	8-10-2
1998	UCF	12-8
1999	Auburn	6-13
2000	Auburn	13-7
2001	Auburn	11-8-1
2002	Auburn	15-5-2
2003	Auburn	14-4-3
2004	Auburn	15-4-2
2005	Auburn	8-12-1
2006	Auburn	11-6-3
2007	Auburn	10-8-2
2008	Auburn	12-9-2
2009	Auburn	10-9-3
2010	Auburn	11-8-2
2011	Auburn	15-7-2
2012	Auburn	13-11-1
2013	Auburn	8-9-4
2014	Auburn	12-7-3
2015	Auburn	16-6-1
2016	Auburn	17-7-0
	Overall	281-184-41
	at Auburn	217-140-32
	at UCF	64-44-9

leading the Tigers to the championship match for the fifth time.

Highlighting the 2012 season was senior goalkeeper Amy Howard. Howard ended the year leading the nation in minutes played (2298:56) and eighth in total saves (130). It marked the first time an Auburn player finished the year as a national leader in any statistical category.

Howard also set the school record for career saves at 387, breaking the mark of 356 set by Allison Whitworth (2005-08). Howard's 387 career saves are the second-most in SEC history.

Already one of the most dominant programs in the SEC, Hoppa's program took another step forward in 2011 as it became the first Western Division team to win the league's automatic bid, posting two shutouts in three wins en route to the SEC Tournament championship.

A second round NCAA Tournament appearance followed as the team tied the school record for wins in a season (15) and had the second-highest goal (50) and assist (61) totals in program history. It also capped the illustrious career of star Frierson, who left owning six school records and who also became just the fifth player in league history to be named First Team AlI-SEC all four years of her career. King also capped her career by being voted a SEC Co-Defensive Player of the Year, Auburn's first since 2006.

The 2010 season saw Auburn win a seventh SEC Western Division Championship, the most by any school in the West as no other school has won more than four.



## HOPPA VS. ALL OPPONENTS

Alabama	14-4-1	Dayton	1-2-1	Kennesaw State	2-0-0	Oregon	0-1-0	Texas State	1-0-0
Alabama A&M	1-0-0	Denver	1-0-0	Kentucky	9-7-3	Pepperdine	0-2-0	Texas Tech	4-1-0
Arizona State	0-2-0	Duke	1-5-0	Louisiana-Lafayette	1-0-0	Pittsburgh	1-0-1	Troy	2-0-0
Arkansas	14-4-2	Evansville	1-0-0	Long Beach State	1-1-0	Portland State	2-0-0	Tulsa	1-0-0
Auburn	3-0-0	Florida	9-16-0	LSU	14-6-1	Purdue	1-0-0	Utah State	1-0-0
Barry	0-1-0	Florida Atlantic	9-1-0	Lynn	0-0-1	Rice		Vanderbilt	8-2-4
Baylor	1-0-0	Florida Gulf Coast	1-0-0	Marquette	2-1-0	Rhode Island	1-1-0	Virginia	1-0-1
Belmont	1-0-0	Florida International	8-3-3	Maryland	0-1-0	Saint Louis	1-0-0	Wake Forest	0-1-0
Butler	0-1-0	Florida State	2-9-0	Massachusetts	1-1-1	Samford	10-2-1	Washington	1-1-0
BYU	0-1-0	Furman	4-0-0	Memphis	2-0-0	San Diego State	0-1-0	West Virginia	1-2-0
California	0-2-0	Georgia	6-10-2	Mercer	5 -0-1	Southeast Missouri State	1-0-0	Western Carolina	1-0-0
Cal State-Fullerton	2-1-0	Georgia Southern	1-0-0	Miami	2-1-0	Southeastern Louisiana	1-0-0	William & Mary	2-1-0
Campbell	6-0-0	Georgia State	1-0-0	Middle Tennessee	2-0-0	South Alabama	7-0-1	Wisconsin	0-1-0
Centenary	2-0-0	George Washington	1-0-0	Milwaukee	1-0-0	South Carolina	6-10-1	UAB	6-1-0
Central Florida	1-0-1	Grambling State	1-0-0	Minnesota	1-0-0	South Florida	0-1-0	UC-Irvine	2-2-0
Chattanooga	1-0-0	Harvard	0-0-1	Mississippi State	14-3-0	Southern Methodist	0-2-0	UConn	1-0-0
Clemson	2-3-0	Hawai'i	0-1-0	Missouri	2-3-1	Southern Mississippi	1-0-0	UNC Charlotte	2-1-0
College of Charleston	5-2-0	High Point	1-0-0	New Mexico	2-0-1	St. Mary's	1-0-0	UNC Greensboro	1-1-0
Colorado	0-0-1	Houston	0-1-0	Nicholls State	1-0-0	Stanford	0-1-0	UNLV	2-0-0
Colorado College	0-1-0	Illinois		North Carolina	0-2-1	Stetson	11-0-0	USC	0-3-0
Connecticut	0-1-0	Indiana	0-1-0	North Carolina State	1-0-0	Syracuse	0-1-0	UTEP	1-1-0
Cornell	1-0-0	Iowa State	0-1-0	Northern Illinois	1-1-0	Tennessee		UW-Milwaukee	1-2-0
Creighton	1-0-0	Jacksonville	2-0-0	Oklahoma State		Tennessee Tech	1-0-0	Wright State	1-0-0
Dartmouth	2-0-0	Jacksonville State	2-1-0	Old Dominion	1-0-0	Texas			
Davidson	0-1-0	Kansas	0-2-1	Ole Miss	7-10-2	Texas A&M	2-5-0		

Finishing the year 11-8-2, 5-4-2 SEC, the club advanced to the NCAA Tournament as an at-large selection for a school-record fifth straight time. Again the accolades poured in at the end of the season as Frierson (eight goals, 12 assists, 28 points) and King (four goals, two assists, 10 points) were each named First Team All-SEC and defensive stalwart Sammy Towne was voted to the second team.

Frierson and King were also on the TopDrawerSoccer.com Team of the Season while Frierson was one of 15 players named to the semifinal list for the prestigious Hermann Trophy, a first for an Auburn student-athlete.

The 2009 season was the fourth straight NCAA Tournament appearance as the team was selected as an at-large team for the dance. Riding the deft scoring touch of First Team All-SEC midfielder Frierson (five goals, 10 assists, 20 points) and Second Team All-SEC forward Rebecca Howell (eight goals, one assist, 17 points), the team racked up 109 points, the second straight season Auburn had tallied at least 100 points offensively.

With a high-octane offense pacing the team, the defense relied on the work of Second Team All-SEC defender Towne and SEC All-Freshman goalkeeper Amy Howard to limit its opponents to just 27 goals in 22 matches for a 1.16 goals against average.

After a run to the semifinals in the SEC Tournament for the first time since the 2005 team appeared in the finals, the team then traveled to Tallahassee, Fla., for the NCAA Tournament before bowing out to California in a 2-1 overtime loss, finishing the season 10-9-3, 6-5-0 SEC.

Hoppa guided Auburn to its sixth SEC West Title in the last eight seasons in 2008, earning the school's third consecutive NCAA Tournament bid, and its second hosting opportunity, going 12-9-2 on the year, which included an incredible 9-3-0 mark at home and a 7-3-1 mark in conference play.

Freshman midfielder Frierson and senior goalkeeper Allison Whitworth both had historic seasons in 2008 as Frierson was nam<u>ed to the</u> All-SEC First Team and the SEC Freshman of the Year while Whitworth was also named to the All-SEC First Team, was the conference's Scholar-Athlete of the Year and was Auburn's first-ever WPS Draft pick.

Frierson led the team in goals (nine) and points (25) while Whitworth established school records for saves in a season (132) and a career (356) before the FC Gold Pride selected her in the eighth round of its draft in St. Louis, Mo.

The 2007 season produced Auburn's sixth NCAA Tournament trip with a 10-8-2 mark and a runner-up finish in the SEC West. Sophomore forward Caitlin King had one of the finest seasons in program history, collecting 13 assists and finishing the year with 23 points.

The 13 assists tied a school record while her 23 points ranked eighth all-time. Whitworth also continued to blossom under the watchful eye of Hoppa, tying the school record for saves (102) for a second consecutive season and finishing with a 1.16 goals against average, seventh-best at Auburn.

Hoppa moved into elite company in the sport of women's soccer when she won her 150th career match on September 3, 2006, against William & Mary in a year in which the Tigers reclaimed what had been theirs for four straight seasons but eluded them in 2005 - the SEC Western Division Title and a trip to the NCAA Tournament. Keyed by a defense that allowed just 14 regular-season goals, the Tigers marched onto yet another SEC West title - the fifth under Hoppa.

Leading the backline was SEC Defensive Player of the Year Ronda Brooks (the first from an SEC West school) while Whitworth played the entire season between the pipes, following in the footsteps of Hoppa as a tenacious goalkeeper and leader on the field.

Despite battling injuries to key players throughout the course of the 2005 season, Hoppa guided the Tigers to within one win of their fifth consecutive trip to the NCAA Tournament and Auburn's first SEC Tournament title.

Auburn knocked off third-seeded Florida and seventh-seeded Kentucky in the first two rounds of the conference tournament before losing a heart-breaker to top-seeded Tennessee, 1-0.

At the conclusion of the tournament, Hoppa's players had picked up the Tournament MVP award (Brooks) and three more all-tournament selections (Ashley Eason, Jada Stewart, Kristin Stewart) to go along with the regular-season selections of Brooks to the All-SEC First Team, Eason to the second team and Jenn Johnson to the all-freshman team.

In 2004, Hoppa led the Tigers to its only undefeated season in SEC play with an Auburn-best 9-0-2 record, the team's fourth-consecutive SEC West title and fourth consecutive NCAA Tournament.

The team advanced to the second round of the NCAA Tournament for the third consecutive season, hosting the first and second rounds for the first time in school history at the Auburn Soccer Complex.

At the conclusion of the season, the Tigers found themselves ranked





19th in the NSCAA/adidas National Rankings and 13th in the final Soccer Buzz poll, the highest final ranking in school history.

Finishing out their senior seasons in 2004, Chrissy Culver, Megan Rivera, Sarah Steinmann and Jenn Walters each earned All-SEC honors and Rivera became the Tigers' first four-time All-American, owning every Auburn goalkeeper record and three SEC records at the conclusion of her career.

Hoppa led the Tigers to their first Southeastern Championship title in 2002, three seasons after the team finished at the bottom of the conference standings. For her efforts in leading the team to a school record 15-5-2 mark in 2002, she was named as the SEC Coach of the Year.

Hoppa helped lead her team to the second round of the NCAA Tournament two years in a row, which is also a feat never reached by an Auburn team. Early in the 2002 season, Hoppa achieved the 100th win of her career in a 4-0 win over South Alabama on Sept. 15. In 2003, Auburn finished 14-4-3 on the year including a second round appearance in the NCAA Tournament and ended the season with a No. 16 ranking. The ranking marked the first time Auburn was ranked at the conclusion of the season.

Hoppa kept busy away from Auburn as well in the summer of 2002. The head coaching veteran was named the United States National Team's Youth Goalkeeper Coordinator where her duties took her around the globe during the summer. Hoppa was a coach for the U19 National team in the inaugural FIFA Women's U19 World Championships helping lead the team, and 2004 Auburn senior Megan Rivera, to the World Championship title over host team Canada.

Hoppa led the Tigers to a 11-8-1 record in 2001, including an appearance in the championship match of the Southeastern Conference Tournament. Among the 11 victories were upsets over No. 6 Virginia, No. 16 Tennessee and No. 19 Georgia. The Tigers also received their first-ever national ranking, reaching No. 19 at one point in the season.

In 2000, her second season at Auburn, Hoppa led the Tigers to a then school record 13-7-0 record with 11 newcomers, a solid group of returners and only two seniors. In 2000 Hoppa became just the 12th person to be inducted into the University of Central Florida Athletic Hall of Fame for her accomplishments as both an All-America goalkeeper and an academic All-American.

Her offseason accomplishments did not end there either. Hoppa was then asked to join the Under-18 United States National Team in Bulgaria for the Albena Cup, a full national team tournament. She accepted the invitation and served as an assistant and goalkeeper coach for the U.S. Team that lost on penalty kicks in the championship game.

Hoppa also added assistant regional coach to her resume in 2000. She led the U16 Regional Team to an undefeated mark on a tour of Germany, Holland, Belgium and France in April and then traveled to Rhode Island, as an assistant coach for the U16 and U18 National team at the U.S. Soccer Festival. She then served as an assistant coach at the National Camp in California for U17 and U18 teams.

Prior to her coming to Auburn, Hoppa served as UCF's head coach from 1993-1998 and spent 1991 to 1993 as an assistant coach for the Golden Knights. All told, Hoppa spent a total of 12 years at UCF as a student-athlete, assistant coach and head coach.

She led the program to two NCAA tournament appearances as a player, including a trip to the Final Four in 1987, five Trans America Athletic Conference titles and a trip to the 1998 NCAA Tournament as a coach.



Hoppa posted a 64-44-9 record at UCF, winning five TAAC titles including four in a row from 1993-96. In her final season at UCF, Hoppa guided the squad to a 12-8 mark and a perfect 4-0 in the Trans America Athletic Conference en route to the school's first NCAA Tournament berth since 1991. For her efforts, Hoppa was named TAAC Coach of the Year.

Hoppa has also been very involved in the Olympic Development Program and various youth soccer programs in the United States. Prior to her appointment as the Region III head coach in February 2009, she spent two years as the assistant coach in the same Region.

In August of 2007, Hoppa took seven Alabama ODP players to Denmark to play in the Dana Cup in Hjorring, Denmark, with the Fortuna Club as she has been coaching the Alabama ODP team for the 1990 birth year for the past two seasons and has had four players selected to the Regional Pool and two to the National Pool.

In addition to her duties during the summer of 2002, she has spent time with the USYSA National teams, including preparing youth goalkeepers for international competition and assisting the team during the Adidas Cup in Orlando, Fla. From 1990 to 2001, Hoppa was also the head goalkeeper coach and regional staff coach for the USYS Region II ODP team.

A holder of a United States Soccer Federation (USSF) "A" coaching license, she served on the coaching staff of the Florida Youth Soccer Association from 1990 to 1999. In 1997 she was the head coach of the Florida Women's State Select team that won the Southern Regional.

Prior to becoming the head coach at Central Florida, Hoppa was an assistant for the Golden Knights for two seasons, 1991-93, and also served as an assistant for the nearby Lake Brantley High School boys' team during that same time.

Hoppa also served as an assistant for the girl's team at Lyman High School in Longwood, Fla., for two years (1989-91). The Lyman team won the state championship in Hoppa's second year.

Hoppa's success at Central Florida wasn't limited to the sidelines, however. She made a name for herself as a one of the greatest goalkeepers in UCF and NCAA history.

A three-year starter from 1987-90, Hoppa allowed just 30 goals (0.594) in 48 career games in assisting her squads to a 43-13-7 record during her tenure. During her four years, Central Florida made two NCAA appearances, advancing to the Final Four in 1987 and the quarterfinals in 1988. Her 30 goals allowed, 0.594 goals against average, and 30.5 shutouts are still UCF career records.

As a senior, Hoppa was named the 1990 Adidas/ISAA Goalkeeper of the Year, the NCAA Goalkeeper of the Year and was a finalist for the Hermann Award. She helped UCF to a 9-4-3 record, including a 2-2 tie with national power North Carolina.

As a junior, she was named to the 1989 Soccer America MVP Team after leading Central Florida to a 11-1-2 record. In 14 games, her team posted 11 shutouts and allowed just four goals all season.

An excellent student as well, Hoppa graduated Magna Cum Laude with a degree in psychology, a 3.7 grade point average, and was a finalist as a senior for the prestigious Honda Award. She was also recognized as an Adidas/ISAA Scholar-Athlete during her junior and senior years.

During her collegiate career Hoppa was inducted into several national honor societies including Golden Key, Omicron Delta Kappa, Phi Kappa Phi and Psi Chi. She also served on the 1991 College Student-Athlete Project: Women and Athletics Sub-Committee.

A three-sport standout at Naperville Central High School in Naperville, III., Hoppa earned All-America soccer honors and was a member of the National Youth Team in 1986. The Naperville native was also a member of the United States Olympic Festival's North squad in both 1987 and 1990. Along with her soccer success, Hoppa also competed on the softball and basketball squads.

In 1997, Hoppa returned to the field as a player, as a member of the Tampa Bay Extreme, a member of the United Systems of Independent Soccer Leagues (USISL) "W League."

For two seasons, Hoppa was the starting goalkeeper for the Extreme. Hoppa is a member of the National Soccer Coaches Association of America and served as a volunteer club coach with the Seminole Soccer Club for five years (1989-93). She was a member of the NCAA Regional Advisory Committee (1995-97) and also served on the NSCAA Division I Women's Soccer Southeast Ratings Board (1996-98).

Hoppa (formerly Richter) married Scott Hoppa on Dec. 14, 2002. The couple resides in Opelika, Ala., have a daughter, Bailey.





# JAMES ARMSTRONG ASSOCIATE HEAD COACH

4TH SEASON AT AUBURN 4TH SEASON OVERALL ALMA MATER: EDINBURGH, 2001

James Armstrong joined the Auburn program as an assistant coach on March 13, 2013. Armstrong comes from the Lonestar Soccer Club in Austin, Texas.

Armstrong works primarily with Auburn's midfielders and forwards. Since his arrival, Auburn has seen quite the influx of offensive output.

In Armstrong's three seasons, the Tigers have scored 121 goals, which stands as the most in any three-year stretch in program history since 2000-02.

With consistent improvement each season for goals scored, Auburn has climbed its way from 181st in the country in scoring before Armstrong's arrival to 20th in 2016.

In just the past two seasons, the Tigers amassed 85 goals, which tied for the program mark for the most ever in a twoyear span with the 1994-95 squads.

Last season, Armstrong was instrumental in the toutelage of All-SEC performer Kristen Dodson as she broke the program's single-season point record of 38. The previous record of 35 had stood for over 15 years.

Armstrong also coached the nation's highest-scoring sister combination in All-SEC standouts Brooke and Casie Ramsier.

Collectively, the Ramsier's tallied 152 points in their fouryear careers.

In 2016, the Tigers rattled home 47 goals, the fourth-best for a season in Auburn history. Armstrong was key in the development of four All-SEC attacking threats in Kristen Dodson, Bri Folds, Brooke Ramsier and Casie Ramsier.

Dodson and Casie Ramsier went on to score 13 and 12 goals, respectively, marking the first time a duo has secured 10-plus goals in a season since 2000.

In 2015, he coached All-SEC selection Casie Ramsier who netted 12 goals - the most by any single player since 2003 and tied for the second-highest total in single-season program history.

In 2014, the Tigers scored 36 goals from 12 different players. Nine of those players had multi-goal seasons with departing senior Tori Ball leading the way with five goals. The 36 goals was tied for the sixth-best total in the conference.

Combined in 2013 and 2014, Auburn has scored 63 times, joined with 213 points. The 36 goals and 118 points were the most for Auburn since the 2011 season.





He had been at Lonestar SC since its inception in 2004, progressing through the ranks and coaching at all levels of play. At Lonestar SC he was the Girls Junior Academy Director of Coaching for three years, the Girls DI Director of Coaching for three years and most recently the ECNL Head Coach and Premier League Girls Director of Coaching.

In 2012, Armstrong was the assistant coach for Concordia University Texas Tornados. He has also been a ODP Region III coach for girls ages 14-18.

Prior to working with the Lonestar SC and ODP, Armstrong was also a staff member for the United States Women's National Team. He worked with the U-19 U.S. Women's World Cup team that won the championship in 2002, where Hoppa was also an assistant coach, as well as the senior national team which placed third at the 2003 Women's World Cup.

A native of Yorkshire, England, Armstrong earned a bachelor's degree in history and politics from the University of Edinburgh in 2000 and a master's in the same disciplines in 2001. He has a USSF A License and a National Youth License. James and his wife Casey live in Auburn and have been married for the last two years. The couple have a daughter, Olivia.

2017 SOCCER MEDIA GUIDE

36 .





### **BEN MADSEN ASSISTANT COACH** 6TH SEASON AT AUBURN 15TH SEASON OVERALL ALMA MATER: LINCOLN MEMORIAL, 2003

Ben Madsen was named assistant coach on Feb. 29, 2012. Madsen joined Auburn from Iowa State where he was an assistant coach for four years and served as the Cyclones' head assistant since 2009.

Since Madsen's arrival on The Plains, the Tigers have made consistent improvements along the defensive front and have had eight all-conference selections and an All-America performer in Kala Faulkner.

Auburn's ranked in the top half of the SEC in both goals against average and shutout percentage every year since 2013. Before Madsen arrived, the Tigers were eighth in defense in 2012.

Last season, Madsen guided a trio of All-SEC performers in Kiana Clarke, Karli Gutsche and Sarah Le Beau. In total, Auburn amassed seven shutouts, including four in SEC play and the NCAA Tournament.

Despite being focused on keeping opponents off the board, players who saw time along the back line combined for 14 points, including two game-winning goals, in 2016.


The Tigers set a program record with 17 wins a season ago, and much of that could be credited to keeping high-powered offenses off the board. In total, Auburn held the opposition to one goal or fewer in 17 matches.

In 2015, Madsen was instrumental in the development of All-SEC choice Sarah Le Beau. In 23 matches between the sticks, Le Beau ranked third in the SEC with a 0.987 goals against average, pacing the freshman to multiple accolades by the league. Madsen's tutelage of Le Beau paced the first-year keeper to post seven shutouts, ranking second among league foes.

In 2014, Madsen guided Alyse Scott, who started in the net for all 22 matches of Auburn's season, tallying 76 saves and only allowing 22 goals for a 0.96 goals against average. That GAA was the fourth-best average in the conference. Scott also garnered 10 shutouts in 2014, tying for the most in the SEC last season.

Working with defenders and goalkeepers, Madsen helped the Tigers post the most saves in the Southeastern Conference in 2013 with 135 and register the third-best saves percentage at 82.4.

Madsen was the recruiting coordinator and goalkeepers coach at Iowa State and helped bring a recruiting class that increased the program's win total for three straight seasons



from 2009-11. In 2011 the ISU club tied the program record for shutouts in a season with nine and he coached goalkeeper Maddie Jobe to two Big XII Player of the Week awards. On the recruiting trail his 2010 freshman class accounted for 92 percent of the team's points and scored every goal in Big XII conference play.

Prior to ISU Madsen was an assistant at the University of South Alabama from 2004-08. During his stay in Mobile the team made four Sun Belt Conference tournament appearances and finished as the conference runner-up in 2005. He also coached the 2004 First Team All-Sunbelt goalkeeper.

Madsen started his coaching career with the Lincoln College men's team from 2002-03 before moving on to Alabama-Huntsville from 2003-04. At Lincoln he trained the 2002 Collegiate Conference of Central Illinois First Team All-Conference goalkeeper while at UAH he recruited the 2004 Gulf South Conference Freshman of the Year.

Madsen has been very active in youth soccer acting as a Region II and Region III goalkeeper coach, a U14 girls head coach and an ODP assistant and co-head coach.

Madsen earned his bachelor's degree in physical education from Lincoln Memorial University in 2003, where he also played from 1998-01. He has a NSCAA Advanced National Diploma and a NSCAA National Goalkeeper Diploma.

Madsen and his wife, Ann, have a daughter, Margaret Kate (Maggie).





### SAMMY TOWNE DIRECTOR OF OPS 2ND SEASON AT AUBURN 6TH SEASON OVERALL ALMA MATER: AUBURN, 2012

Sammy Towne, who was a standout defensive player for Karen Hoppa's Auburn soccer teams from 2007-10, has returned to the program as the Director of Soccer Operations.

Towne, from Royal Palm Beach, Fla., spent the last four seasons as an assistant coach at UNC Greensboro, where she worked primarily with the defenders and helped coordinate recruiting, travel and the budget.

During Towne's time at Greensboro she helped Georgia Brown earn all-conference honors three consecutive years, including a First Team selection in 2015.

Under Towne's guidance, UNCG had three all-conference selections in 2015. Ashley Eddleman and Regan Lehman joined Brown in earning all-conference selection for a team that went 9-9-3.

During the 2014 season, Towne was instrumental in helping Brown earn second team all-conference honors while Rebecca Burrows was a second team all-conference selection as the team went 9-8-3. In Towne's second season at UNCG, she coached a defense that produced 10 shutouts as the team went 10-6-4 and earned the No. 3 seed in the conference tournament. She coached a pair of all-conference selections in Brown (all-freshman) and Burrows (second team and all-freshman) as the team allowed just 16 goals in 20 games, including three over the final seven.

In her first season as an assistant, Towne helped UNCG earn their ninth SoCon regular season championship, finishing the campaign with a 12-7-1 overall record and a 9-1-1 SoCon mark. She helped produce two all-conference defenders in seniors Cat Barnekow (first team) and Stephanie Partenheimer (second team).

Towne spent 2011 as a defensive assistant student-coach at Auburn, helping Hoppa's team win its first-ever SEC Tournament championship and a second round appearance in the NCAA Tournament. Under her assistantance, Auburn posted a 15-7-2 overall record, posing eight shutouts.



Towne was a four-year varsity letterwinner for Auburn and a two-time team captain. She led Auburn to four straight NCAA Tournament appearances, totaling 43 wins and 26 shutouts, anchoring Auburn's defense.

Towne was named Second Team All-SEC as a junior and senior and earned All-SEC Tournament accolades as a junior as Auburn reached the tournament semifinals.

Towne earned her bachelor's degree from Auburn in 2012 in human development and family studies.







Jay Jacobs Director of Athletics



**Meredith Jenkins** Executive Associate AD / SVVA



Andrew Aaron Assistant Director of Video Services



Allison Batts Academic Counselor



**Emily Edkin** Marketing Graduate Assistant



Kevin Fuhrer Assistant Equipment Manager



**Bob Grant** Athletics Events Coordinator



Stephanie Kolloff-O'Neill Sports Dietitian



**Steve Lautz** Associate AD for Compliance



Melanie Lynn Athletic Trainer



Morgan Smith Graphic Designer



Wade Rackley Photographer



**Josie Rix** Volunteer Assistant Coach



**Cody Voga** Assistant Director of Communications





Megan Young Assistant Strength and Conditioning Coach



# COACHING HISTORY









Karen Hoppa 1999-Present

### Auburn Coaching Records

<u>Coach</u>	Seasons	Years	Record	Pct.
Steve Holeman	1	1993	7-6-3	.531
Bill Wilkins	5	1994-98	46-44-9	.465
<u>Karen Hoppa</u>	18	1999-Present	217-140-32	.599
AU Totals	24	1993-Present	270-190-44	.579

#### **YEAR-BY-YEAR RESULTS**

Year	Coach	Overall	SEC	SEC Finish	NCAA	Goals	Assists	Pts	Shots	GAA	Saves	<b>Shutouts</b>
1993	Steve Holema	n 7-6-3 (.531)	0-2-0 (.000)	4th		42	17	101	258	1.81	108	5
1994	Bill Wilkins	11-6-3 (.625)	1-1-2 (.375)	3rd		42	36	120	299	1.84	110	5
1995	Bill Wilkins	11-7-2 (.605)	5-3-0 (.625)	T2nd, West		43	37	123	307	1.09	100	5
1996	Bill Wilkins	8-10-3 (.390)	3-3-2 (500)	2nd, West		29	33	111	261	1.89	133	3
1997	Bill Wilkins	11-9-1 (.548)	4-4-0 (.400)	T2nd, West		48	36	132	332	1.67	102	4
1998	Bill Wilkins	5-12-0 (.294)	2-6-0 (.250)	T4th, West		24	22	70	191	2.87	104	3
1999	Karen Hoppa	6-13-0 (.315)	1-8-0 (.111)	T5th, West		28	34	90	189	2.46	106	3
2000	Karen Hoppa	13-7-0 (.650)	3-6-0 (.333)	5th, West		56	68	180	346	1.51	97	8
2001	Karen Hoppa	11-8-1 (.575)	5-4-0 (.556)	1st, West	1st Rd	31	36	98	300	1.00	108	6
2002	Karen Hoppa	15-5-2 (.727)	6-1-2 (.778)	1st Overall	2nd Rd	46	52	144	305	0.79	81	9
2003	Karen Hoppa	14-4-3 (.738)	6-1-2 (.778)	1st, West	2nd Rd	32	45	109	247	0.68	92	12
2004	Karen Hoppa	15-4-2 (.762)	9-0-2 (.909)	1st, West	2nd Rd	35	29	99	281	0.73	73	8
2005	Karen Hoppa	8-12-1 (.405)	5-6-0 (.455)	2nd, West		27	29	83	248	1.24	127	6
2006	Karen Hoppa	11-6-3 (.625)	5-3-3 (.591)	1st, West	1st Rd	37	30	104	275	1.04	110	8
2007	Karen Hoppa	10-8-2 (.550)	6-5-0 (.545)	2nd, West	1st Rd	29	41	99	259	1.16	105	8
2008	Karen Hoppa	12-9-2 (.565)	7-3-1 (.681)	T1st, West	2nd Rd	41	53	135	333	0.97	143	10
2009	Karen Hoppa	10-9-3 (.523)	6-5-0 (.545)	3rd, West	1st Rd	35	39	109	355	1.16	126	6
2010	Karen Hoppa	11-8-2 (.571)	5-4-2 (.545)	1st, West	1st Rd	34	41	109	345	1.23	72	5
2011	Karen Hoppa	15-7-2 (.667)	5-5-1 (.500)	2nd, West	2nd Rd	50	61	161	378	1.26	95	8
2012	Karen Hoppa	13-11-1 (.540)	7-6-1 (.538)	2nd, West	2nd Rd	35	35	105	369	1.11	135	7
2013	Karen Hoppa	8-9-4 (.540)	3-5-3 (.409)	5th, West		27	31	85	258	1.27	86	8
2014	Karen Hoppa	12-7-3 (.545)	5-3-3 (.455)	T-5th	2nd Rd	36	46	118	298	0.96	77	10
2015	Karen Hoppa	16-6-1 (.717)	7-4-0 (.636)	4th	Sweet 16	38	46	122	374	1.00	88	9
<u>2016</u>	Karen Hoppa	17-7-0 (.708)	9-2-0 (.818)	2nd	Elite Eight	47	55	149	357	1.08	78	7
Totals		270-190-44 (.579)	115-91-20 (.558)	7 SEC West Titles	14 Apps.	892	<b>95</b> 2	2,756	7,165	1.31	2,456	163



# 2016 IN REVIEW

### A

#### 2016 IN REVIEW - STATS, SCHEDULE & AWARDS

			<b>—</b> \		, ,,,				<b>0</b> , <b>0 (</b>					
Player		GP	G	Α	Pts	SH	SH%	SOG	SOG%	GW	PK-ATT	<u>Date</u>	Opponent	<u>Result</u>
Kristen Dodson		24	13	12	38	60	.217	30	.500	5	0-0	8/19	No. 14 Clemson	L, 0-2
Casie Ramsier		24	12	7	31	94	.128	48	.511	6	0-0	8/21	at South Alabama	W, 1-0 (20T)
Brooke Ramsier		24	8	12	28	43	.186	21	.488	0	1-2	8/26	Cal State Fullerton	W, 2-0
Bri Folds		24	5	9	19	60	.083	23	.383	1	]-]	8/28	at Samford	W, 4-3
Courtney Schell		24	3	4	10	29	.103	10	.345	1	0-0	9/2	Iowa State	L, 0-1
Taylor Troutman		24	1	4	6	16	.062	6	.375	1	0-0	9/4	USC	L, 0-2
Ellie Leek		18	2	0	4	13	.154	6	.462	1	0-0	9/9	Vanderbilt *	W, 2-1
Haley Gerken		23	1	2	4	10	.100	5	.500	0	0-0	9/11	Baylor	W, 1-0
Gianna Montini		19	1	1	3	9	.111	3	.333	1	0-0	9/18	No. 14 South Carolina *	L, 0-1
Karli Gutsche		22	1	1	3	6	.167	2	.333	1	0-0	9/22	at No. 12 Florida *	W, 3-0
Dani Solaru		24	0	1	1	8	.000	5	.625	0	0-0	9/25	at Georgia *	W, 4-2
Ashton Brock		13	0	1	1	2	.000	0	.000	0	0-0	9/30	Missouri *	W, 1-0
Avery Batson		23	0	1	1	0	.000	0	.000	0	0-0	10/6	at Kentucky *	W, 2-1
Samantha Solaru		24	0	0	0	3	.000	2	.667	0	0-0	10/9	Mississippi State *	W, 3-0
Hannah Alspach		15	0	0	0	2	.000	0	.000	0	0-0	10/14	No. 12 Arkansas *	W, 3-2
Britne Holderby		8	0	0	0	1	.000	0	.000	0	0-0	10/20	at LSU *	W, 2-1
Kiana Clarke		24	0	0	0	1	.000	1	1.000	0	0-0	10/23	at Texas A&M *	L, 1-2
Kerry Dunn		3	0	0	0	0	.000	0	.000	0	0-0	10/27	Tennessee *	W, 3-1
Katie Grunder		1	0	0	0	0	.000	0	.000	0	0-0	11/2	vs. Tennessee !	W, 3-1
Alyse Scott		2	0	0	0	0	.000	0	.000	0	0-0	11/4	vs. No. 19 Arkansas !	L, 1-3
Sarah Le Beau		24	0	0	0	0	.000	0	.000	0	0-0	11/12	South Alabama 🔿	W, 4-0
Devyn Brough		11	0	0	0	0	.000	0	.000	0	0-0	11/18	vs. No. 13 UConn &	W, 4-1
Jessie Gerow		7	0	0	0	0	.000	0	.000	0	0-0	11/20	at No. 9 Florida &	W, 3-1
Total		24	47	55	149	357	.132	162	.454	17	2-3	<u>11/25</u>	at No. 3 USC #	<u> </u>
Opponents		24	26	31	83	249	.104	104	.418	7	2-2			
													* - SEC Match	
<u>Player</u>		GP	Minu	tes	GA	GA Avg	. Saves	Save P	oct. W	LT	<u>Shutouts</u>	ļ	- SEC Tournament (Orange Beau	
Alyse Scott		2	23:1	8	0	0.00	1	1.0	00 00	0 0	0/1	0.1	^ - NCAA 1st Round (Auburn, A	
<u>Sarah Le Beau</u>		24	2153		26	1.09	73	.7	37 17	7 0	6/1		CAA 2nd and 3rd Rounds (Gaine - NCAA Quarterfinal (Los Angele:	· · · ·
Total		24	2176		26	1.08	78	.7	50 17	70	7	#	- INCAA QUAITEITIITAI (LOS AITYETE:	s, calli. <i>)</i>
Opponents		24	2176	5:26	47	1.94	115	.7	10 7	17 0	5			
Goals by Period	1st	2nc	i n	)T	Total									
Auburn	17	29	1 1		47	Tea	<b>m</b> - NSCAA	Team A	cademic A	ward				
Opponents	12	14	0		26	Kia	na Clarke	<b>ə</b> — All-S	EC First Te	am, SEC A	II-Tournam	ent Team, S	EC Preseason Watch List, NSC	AA Scholar
Opponents	12	17	0	,	20	All-A	America, NS	CAA Sch	olar All-So	uth Regio	n, NSCAA Al	I-South Reg	jion	
Shots by Period	1st	2nc	l C	)T	Total	Kris	ten Dods	ion — Al	I-SEC First	<sup>-</sup> Team, SE	C Player of	the Week (	Sept. 26), SEC Preseason Wate	ch List, ESPN
Auburn	178	173			357	Nati	onal Player	of the W	leek (Sept	. 27), NSC	AA All-Sout	h Region, T	op Drawer Soccer Team of the	Week (Sept.
Opponents	112	132			249	27,	Nov. 23)							
oppononio	112	102			217	Bri	Bri Folds – SEC All-Freshman Team, SEC Freshman of the Week (Oct. 10)							
Saves by Period	1st	2nc	ł C	)T	Total	Kar	li Gutsch	<b>e</b> – SEC	All-Freshn	nan Team,	Top Drawe	r Soccer Tea	m of the Week (Oct. 4)	
Auburn	39	39	. 0		78								(Oct. 3), SEC Preseason Watc	
Opponents	59	52	4		115	Bro	oke Ram	sier — A	III-SEC Sec	ond Team	, SEC Prese	ason Watch	List, NSCAA Scholar All-South	Region,
- ppononio	57	52	'			NSC	AA All-Sout	h Region	Ton Drav	er Soccer	Team of the	Week (Oct	11 Nov 16 Nov 23)	

Alyse Scott – SEC Community Service Team

NSCAA All-South Region, Top Drawer Soccer Team of the Week (Oct. 11, Nov. 16, Nov. 23)

Casie Ramsier – All-SEC First Team, SEC All-Tournament Team, SEC Player of the Week (Oct. 17), SEC

Scholar-Athlete of the Year, SEC Preseason Watch List, MAC Hermann Trophy Watch List, NSCAA All-America

Soccer Team of the Season, Top Drawer Soccer Team of the Week (Oct. 18), CoSIDA Academic All-American, CoSIDA Academic All-District, Senior CLASS Award Finalist, Senior CLASS Award First Team All-American

Third Team, NSCAA Scholar All-America, NSCAA Scholar All-South Region, NSCAA All-South Region, Top Drawer

Samantha Solaru — CoSIDA Academic All-District



# RECORD BOOK



2.

3. 4. 5. 6. 7. 8. 9. 10.

1.

2.

4.

6.

#### **Goals in a Season**

1.	56	
	50	
3.	48	
4.	47	
5.	46	
6.	43	
7.	42	
	42	
9.	41	
10.	38	

#### Assists in a Season

1.	68	
2.	61	
	55	
4.	53	
5.	52	
6.	46	
	46	
8.	45	
9.	41	
	41	

#### Points in a Season

1.	180	
	161	
	149	
	144	
5.	135	2008
6.	132	1997
7.	123	1995
8.	122	2015
9.	120	1994
	118	

#### Shots in a Season

1.	378	2011
2.	374	2015
3.	369	
4.	357	
5.	355	
6.	346	
7.	345	
8.	333	
9.	332	
10.	307	1995



#### **Goals Against Average in a Season** 1.

0.68	
0.79	
0.96	
0.97	
1.00	
1.04	
1.08	
1.09	
1.11	
1.16	
1.16	

#### Saves in a Season 1.

1.	143	
2.	135	
3.	133	
4.	127	
5.	126	
6.	110	
	110	
8.	108	
	108	
10.	106	1999

#### Shutouts in a Season

12	
10	
10	
9	
8	
8	
8	
8	
8	
8	

## **INDIVIDUAL SEASON RECORDS**

3.

7.

#### **Goals in a Season**

1.	16	Tammy Waine	
2.	13	Kristen Dodson	2016
3.	12	Casie Ramsier	
	12	Casie Ramsier	
	12	Sarah Steinmann	
	12	Ginger Sellick	
	12	Tiffany Smith	
8.		Jill Palmer	
9.	10	Jill Palmer	
	10	Jill Palmer	1995

#### Assists in a Season

1.	13	Katy Frierson	
	13	Caitlin King	
	13	Kellie Evans	
4.	12	Kristen Dodson	2016
	12	Brooke Ramsier	
	12	Katy Frierson	
		Rebecca Howell	
8.	11	Brooke Ramsier	
		Maggie Cauley	
10.		Kristen Dodson	
		Katy Frierson	
		Sarah Steinmann	
		Kristen Lindsay	
		Kristen Schier	

#### Points in a Season

1.	38	Kristen Dodson	2016
2.	35	Tammy Waine	
3.	32	Ginger Sellick	
4.	31	Casie Ramsier	
	31	Katy Frierson	
	31	Sarah Steinmann	
7.	28	Brooke Ramsier	
	28	Casie Ramsier	2015
	28	Katy Frierson	
10.	27	Tatiana Coleman	
	27	Jill Palmer	1996
	27	Maggie Cauley	1994

#### Shots in a Season

1.	99	Ginger Sellick	
2.	91	Casie Ramsier	
3.	90	Casie Ramsier	
4.	83	Sarah Steinmann	
5.	82	Caitlin King	
6.	79	Tiffany Smith	
7.	77	Sarah Steinmann	
8.	72	Katy Frierson	
9.	71	Tatiana Coleman	
10.	68	Ginger Sellick	

#### Game-Winning Goals in a Season 1.

6	Casie Ramsier	
6	Sarah Steinmann	
5	Kristen Dodson	2016
5	Casie Ramsier	
5	Jill Palmer	
5	Maggie Cauley	
4	Tatiana Coleman	
4	Tori Ball	2011
4	Tatiana Coleman	2011
4	Katy Frierson	
4	Rebecca Howell	
4	Katy Frierson	
4	Chrissy Culver	
4	Sara Power	
4	Tammy Waine	
4	Ginger Sellick	
4	Tiffany Smith	1994



Tammy Waine

## INDIVIDUAL SEASON RECORDS

1.
 2.
 3.
 4.
 **5.** 6.

8. **9.** 

#### **Consecutive Matches Scored in a Season**

1.	4Casie Ramsier	2016
	4Casie Ramsier	
	4Ana Cate	2011
	4	
	4Ginger Sellick	
	4Jill Palmer	
	4	
	4Sally Phipps	
	4Tiffany Smith	
10.	3Kristen Dodson	
	3Brooke Ramsier	
	3Katy Frierson	
	3Rebecca Howell	
	3Katy Frierson	
	3Rebecca Howell	
	3Rebecca Howell 3	
	3Sarah Steinmann	2007 2003
	3Sarah Steinmann 3Jill Palmer	2007 2003 1998
	3Sarah Steinmann	2007 2003 1998 1997

#### Saves in a Season

1.	132	Allison Whitworth	
2.	130	Amy Howard	2012
3.	121	Amy Howard	
4.	102	Allison Whitworth	
	102	Allison Whitworth	
	102	Megan Rivera	
7.	101	Theresa Campioli	1999
8.	100	Anna Fiser	
9.	97	Stacey Kramer	1993
10.	91	Mandi Risden	1998

#### Goalkeeper Minutes Played in a Season

1.	2298:56	Amy Howard	
2	2153:08	Sarah Le Beau	2016
3.	2098:06	Sarah Le Beau	2015
4.	2036:50	Amy Howard	
5.	2067:50	Alyse Scott	2014
6.	2026:21	Allison Whitworth	
7.	1983:56	Megan Rivera	
8.	1974:04	Amy Howard	2010
9.	1858:02	Allison Whitworth	
10.	1844:30	Megan Rivera	

#### Goals Against Average in a Season

0.68	Megan Rivera	
0.74	Megan Rivera	
0.79	Megan Rivera	
0.96	Alyse Scott	2014
0.99	Sarah Le Beau	2015
1.02	Allison Whitworth	
1.02	Megan Rivera	
1.08	Karina Micomonaco	
1.09	Sarah Le Beau	2016
1.09	Allison Whitworth	

#### Shutouts in a Season

1.	12	Megan Rivera	
2.	10	Alyse Scott	2014
3.	9	Megan Rivera	
4.	8	Allison Whitworth	
	8	Allison Whitworth	
6.	7	Sarah Le Beau	
	/		
•••		Amy Howard	
•••	7		2012
	7 7	Amy Howard	2012 2004
10.	7 7 7	Amy Howard Megan Rivera	2012 2004 2000
	7 7 7 <b>6</b>	Amy Howard Megan Rivera Joell Giger	



Amy Howard

## **INDIVIDUAL CAREER RECORDS**

#### **Matches Played in a Career**

1.	92	Mary Coffed	2009-12
2.	91	Kala Faulkner	2012-15
3.	90	Brooke Ramsier	2013-16
	90	Casie Ramsier	2013-16
5.	89	Kiana Clarke	2013-16
	89	Tori Ball	2010-14
	89	Katy Frierson	2008-11
8.	88	Maddie Barnes	2009-13
	88	Julie King	2008-11
10.	86	Mary Nicholson	2008-12
	86	Heather Havron	2008-11

#### Matches Started in a Career

1.	91	Kala Faulkner	2012-15
2.	90	Casie Ramsier	2013-16
3.	87	Julie King	2008-11
4.	86	Katy Frierson	2008-11
5.	85	Ashley Eason	2002-05
6.	84	Jenn Johnson	2005-08
	84	Jenny Zarzour	2002-05
	84	Jenn Walters	2001-04
9.	83	Amy Howard	2009-12
	83	Ronda Brooks	2003-06
	83	Erin Hinson	2000-04

#### **Goals in a Career**

1.	40	Jill Palmer	1995-98
2.	37	Casie Ramsier	2013-16
2.	33	Tammy Waine	1998-01
3.	31	Katy Frierson	2008-11
4.	29	Sarah Steinmann	2001-04
5.	25	Maggie Cauley	
7.	22	Rebecca Howell	2006-09
	22	Chrissy Culver	2001-04
	22	Tiffany Smith	
10.	21	Kristen Dodson	2014-Present
	21	Tori Ball	2010-14

#### Assists in a Career

1.	42	Katy Frierson	
2.	34	Maggie Cauley	1994-97
3.	30	Kellie Evans	2000-03
4.	26	Brooke Ramsier	2013-16
5.	25	Caitlin King	2006-09
	••		
6.	24	Kristen Dodson	2014-Present
<b>6.</b> 7.		Kristen Dodson	
7.	23		1994-97
7. 8.	23 22	Kristen Schier	1994-97 2009-11
7. 8.	23 22 21	Kristen Schier Mary Coffed	1994-97 2009-11 2006-09

#### **Points in a Career**

1.	104	Katy Frierson	2008-11
2.	97	Jill Palmer	1995-98
3.	94	Casie Ramsier	2013-16
4.	84	Maggie Cauley	1994-97
	84	Sarah Steinmann	2001-04
6.	78	Tammy Waine	1998-01
7.	66	Kristen Dodson	2014-Present
	11	Kellie Evans	2000 04
	00		
9.		Rebecca Howell	
9.	65		

#### Shots in a Career

1.	295	Casie Ramsier	2013-16
2.	247	Sarah Steinmann	2001-04
3.	228	Katy Frierson	2008-11
4.	195	Jill Palmer	1995-98
5.	187	Caitlin King	2006-09
6.	181	Mary Coffed	2009-12
7.	176	Rebecca Howell	2006-09
8.	167	Ginger Sellick	2000-01
9.	162	Kristen Schier	1994-97
10.	154	Tammy Waine	1998-01



Mary Coffed

## INDIVIDUAL CAREER RECORDS

#### **Game-Winning Goals in a Career**

1.	13	Casie Ramsier	2013-16
2.	11	Katy Frierson	2008-11
	11	Sarah Steinmann	2001-04
4.	9	Jill Palmer	1995-98
	9	Maggie Cauley	
6.	8	Kristen Dodson	2014-Present
6.		Kristen Dodson Tori Ball	
6.	8		2010-13
6.	8 8	Tori Ball	2010-13 2011-12

#### Goals Against Average in a Career

1.	0.81	Megan Rivera	2001-04
2.	0.99	Alyse Scott	2012-16
3.	1.04	Sarah Le Beau	2014-Present
4.	1.13	Allison Whitworth	
5.	1.17	Anna Fiser	2004-05
6.	1.21	Amy Howard	2009-12
7.	1.23	Karina Minomonaco	1993-96
8.	1.33	Alicen Wright	2011-14
9.	1.41	Joell Giger	2000-01
10.	1.65	Meredith McPherson	1994-97

#### Saves in a Career

1.	387	Amy Howard	2009-12
2.	356	Allison Whitworth	2005-08
3.	328	Megan Rivera	2001-04
4.	293	Meredith McPherson	
5.	158	Karina Micomonaco	
6.	154	Sarah Le Beau	2014-Present
<b>6.</b> 7.		Sarah Le Beau Mandi Risden	
	108		1997-98
7.	108 104	Mandi Risden	1997-98 2012-16



Katy Frierson

#### Shutouts in a Career

1.	33	Megan Rivera	2001-04
2.		Amy Howard	
	22	Allison Whitworth	2005-08
4.	13	Sarah Le Beau	2014-Present
	13	Alyse Scott	2012-16
5.	11	Meredith McPherson	
	7	Joell Giger	2000-01
8.	5.5	Karina Micomonaco	
	5	Anna Fiser	2004-06
10.	4.1	Alicen Wright	2011-14
	4	Stacey Kramer	1993

#### **Consecutive Matches Started in a Career**

1.	91	Kala Faulkner	2012-15
2.	90	Casie Ramsier	2013-16
3.	85	Katy Frierson	2008-11
	85	Ashley Eason	2002-05
5.	84	Jenn Johnson	2005-08
	84	Jenn Walters	2001-04
7.	83	Rhonda Brooks	
	83	Erin Hinson	
9.	82	Megan Rivera	2001-04
10.		Mary Coffed	



#### Goals

1993	Tiffany Smith	12
	1	
1994	Maggie Cauley	
1995	Jill Palmer	10
1996	Jill Palmer	11
1997	Jill Palmer	10
1998	Jill Palmer	9
1999	Tammy Waine	8
2000	Tammy Waine	16
2001	Sarah Steinmann/Tammy Waine.	5
2002	Chrissy Culver	9
2003	Sarah Steinmann	12
2004	Chrissy Culver	8
2005	Ronda Brooks/Kristin Stewart	5
2006	Caitlin King/Kristin Stewart	5
2007	Rebecca Howell	6
2008	Katy Frierson	9
2009	Rebecca Howell	8
2010	Katy Frierson	8
2011	Ana Cate/Katy Frierson	9
2012	Tatiana Coleman	
2013	Casie Ramsier	9
2014	Tori Ball	5
2015	Casie Ramsier	12
2016	Kristen Dodson	13

#### Assists

1993	Courtney Durham	5	1995
1994	, Maggie Cauley 1		1996
1995	Maggie Cauley		1997
1996	Maggie Cauley		1998
1997	Maggie Cauley 1		1999
1998	Jill Palmer/Sarah Stoud		2000
1999	Tammy Waine	7	2001
2000	Kellie Évans 1		2002
2001	Kellie Evans	7	2003
2002	Sarah Steinmann 1	0	2004
2003	Chrissy Culver/Jac Schwarz	8	2005
2004	Sarah Steinmann	6	2006
2005	Courtney Crandell	5	2007
2006	Jenny Zarzour		2008
2007	Caitlin King 1		2009
2008	Rebecca Howell1		2010
2009	Katy Frierson 1	0	2011
2010	Katy Frierson 1	2	2012
2011	Katy Frierson 1	3	2013
			2014



Brooke and Casie Ramsier

2012	Tatiana Coleman 9
2013	Haley Gerken 6
2014	Kristen Dodson10
2015	Brooke Ramsier 11
2016	Kristen Dodson/Brooke Ramsier 12

#### **Points**

2015	Casie Ramsier	28
2016	Kristen Dodson	38

#### **Shots**

1993	Tiffany Smith7	9
1994	Kristen Schier 5	3
1995	Jill Palmer 4	6
1996	Jill Palmer 4	0
1997	Jill Palmer 6	5
1998	Jill Palmer 44	4
1999	Tammy Waine 4	0
2000	Ginger Sellick94	9
2001	Ginger Sellick 6	8
2002	Sarah Steinmann 83	3
2003	Sarah Steinmann7	7
2004	Sarah Steinmann 5	8
2005	Courtney Crandell 4	9
2006	Jenny Zarzour	9
2007	Caitlin King 5:	2
2008	Rebecca Howell	8
2009	Caitlin King82	2
2010	Katy Frierson 6	5
2011	Katy Frierson72	2
2012	Tatiana Coleman7	1
2013	Casie Ramsier 5:	5
2014	Casie Ramsier 5:	5
2015	Casie Ramsier 9	1
2016	Casie Ramsier94	4



Goals	Against Average (min. 10 GP)	Save
1993	Stacey Kramer 1.89	1993
1994	Karina Micomonaco 1.83	1994
1995	Karina Micomonaco 1.08	1995
1996	Karina Micomonaco 1.82	1996
1997	Meredith McPherson 1.70	1997
1998	Mandi Risden 3.08	1998
1999	Theresa Campioli 2.47	1999
2000	Joell Giger 1.41	2000
2001	Megan Rivera 1.02	2001
2002	Megan Rivera 0.79	2002
2003	Megan Rivera 0.68	2003
2004	Megan Rivera 0.74	2004
2005	Anna Fiser 1.18	2005
2006	Allison Whitworth1.09	2006
2007	Allison Whitworth1.16	2007
2008	Allison Whitworth1.02	2008
2009	Amy Howard1.19	2009
2010	Amy Howard1.23	2010
2011	Amy Howard1.33	2011
2012	Amy Howard1.14	2012
2013	Alyse Scott1.17	2013
2014	Alyse Scott0.96	2014
2015	Sarah Le Beau 0.99	2015
2016	Sarah Le Beau 1.09	2016

#### aves

5	
	Stacey Kramer
	Meredith McPherson
	Karina Micomonaco 58
	Meredith McPherson
	Meredith McPherson
	Mandi Risden 91
	Theresa Campioli101
	Joell Giger 82
	Megan Rivera 102
	Megan Rivera 63
	Megan Rivera 90
	Megan Rivera 73
	Anna Fiser 100
	Allison Whitworth102
	Allison Whitworth102
	Allison Whitworth132
	Amy Howard121
	Amy Howard72
	Amy Howard64
	Amy Howard130
	Alicen Wright 64
	Alyse Scott76
	Sarah Le Beau 81
	Sarah Le Beau

#### Shutouts

200100	IS
1993	Stacey Kramer 4
1994	Meredith McPherson 4.5
1995	M. McPherson/K. Micomonaco 2.5
1996	M. McPherson/K. Micomonaco 1.5
1997	Meredith McPherson 3
1998	Mandi Risden 2
1999	Theresa Campioli 3
2000	Joell Giger 7
2001	Megan Rivera 5
2002	Megan Rivera 9
2003	Megan Rivera 12
2004	Megan Rivera 7
2005	Anna Fiser 5
2006	Allison Whitworth 6
2007	Allison Whitworth8
2008	Allison Whitworth8
2009	Amy Howard 5
2010	Amy Howard 5
2011	Amy Howard 5
2012	Amy Howard7
2013	Alicen Wright 4
2014	Alyse Scott10
2015	Sarah Le Beau 7
2016	Sarah Le Beau 6



Allison Whitworth



# HONORS & AWARDS



#### All-SEC First Team

All-S	EC First Team	20
1993	Noel HydrickDefender	20
1994	Maggie Cauley Midfielder	
	Kristen SchierMidfielder	
1995	Maggie Cauley Midfielder	SE
	Kristen SchierMidfielder	20
1996	Noel HydrickDefender	
1997	Kristen Schier Midfielder	SE
2000	Ginger SellickForward	20
2001	Megan RiveraGoalkeeper	
2002	Sarah SteinmannForward	SE
2003	Sarah SteinmannForward	20
	Sandy CarnesDefender	20
2004	Ronda BrooksDefender	20
	Chrissy Culver Forward	
	Megan RiveraGoalkeeper	SE
2005	Ronda BrooksDefender	20
2006	Ronda BrooksDefender	20
2008	Katy FriersonMidfielder	
	Allison WhitworthGoalkeeper	SE
2009	Katy FriersonMidfielder	20
2010	Katy Frierson Midfielder	20
	Julie KingDefender	20
2011	Katy FriersonMidfielder	20
	Julie KingDefender	20
2012	Tatiana ColemanForward	
2013	Kala FaulknerDefender	20
2015	Kala FaulknerDefender	20
	Casie RamsierMidfielder	20
2016	Kiana ClarkeDefender	20
	Kristen DodsonForward	20
	Casie RamsierMidfielder	20

#### **All-SEC Second Team**

1995	Jill Palmer	Forward
1996	Jill Palmer	Forward
	Kristen Schier	Midfielder
1997	Meredith McPherson	Goalkeeper
	Jill Palmer	
1998	Jill Palmer	
2002	Megan Rivera	
	Sandy Carnes	Defender
2003	Megan Rivera	
2004	Sarah Steinmann	
	Jenn Walters	Defender
2005	Ashley Eason	
2006	Kristin Stewart	Forward
	Jenny Zarzour	Midfielder
2007	Caitlin King	Forward
	Allison Whitworth	Goalkeeper
2009	Rebecaa Howell	
	Sammy Towne	Defender
2010	Sammy Towne	
2014	Casie Ŕamsier	Midfielder
	Kala Faulkner	

	Sarah Le Beau	Goalkeeper Goalkeeper Midfielder

#### **SEC Honorable Mention**

2002 Sara Power......Midfielder

#### SEC Coach of the Year

2002 Karen Hoppa ..... Head Coach

#### **SEC Player of the Year**

2002	Sarah Steinmann	Forward
2006	Ronda Brooks	Defender
2011	Julie King	Defender

#### **SEC Freshman of the Year**

2001	Megan Rivera	Goalkeeper
2008	Katy Frierson	Midfielder

#### **SEC All-Freshman Team**

2003	Ronda Brooks	Midfielder
2004	Lauren Stewart	Defender
2005	Jenn Johnson	Defender
2006	Gabi Rivera	Midfielder
2008	Katy Frierson	
	Julie King	Defender
2009	Amy Howard	Goalkeeper
2011	Tatiana Coleman	Forward
2012	Kala Faulkner	Defender
2013	Casie Ramsier	Forward
2014	Kristen Dodson	Forward
2015	Sarah Le Beau	Goalkeeper
	Taylor Troutman	Forward
2016	Bri Folds	Forward
	Karli Gutsche	Defender

#### **SEC All-Tournament Team**

1993	Noel Hydrick	Defender
1994	Maggie Cauley	
1994	Kristen Schier	
1995	Noel Hydrick	Defender
1995	Kristen Schier	Midfielder
1996	Noel Hydrick	Defender
2001	Megan Rivera	Goalkeeper
2001	Kellie Evans	Midfielder
2001	Sandy Carnes	Defender
2005	Ronda Brooks (MVP)	Defender
2005	Ashley Eason	Defender
2005	Jada Stewart	Midfielder
2005	Kristin Stewart	
2009	Katy Frierson	Midfielder
2009	Sammy Towne	
2011	Ana Cate	Midfielder
2011	Katy Frierson (MVP)	Midfielder
2011	Amy Howard	Goalkeeper

2011	Julie King	Defender
2012	Tatiana Čoleman	Forward
2012	Mary Nicholson	Defender
2015	Kala Faulkner	Defender
	Brooke Ramsier	Midfielder
2016	Kiana Clarke	Defender
	Casie Ramsier	Midfielder

#### **SEC Player of the Week**

JECI	iuyei ol ille week
1995	Jill Palmer (Oct. 3)Forward
1997	Jill Palmer (Oct. 10)Forward
2000	Tammy Waine (Sept. 11)Forward
2002	Laura Snell (Sept. 2)Goalkeeper
	Laura Snell (Sept. 2)Goalkeeper Sara Power (Oct. 14)Midfielder
2003	Sarah Steinmann (Sept. 7)
	Megan Rivera (Sept. 21)Goalkeeper
	Sarah Steinmann (Oct. 19)
	Frin Hinson (Nov. 12) Defender
2004	Chrissy Culver (Aug. 29) Forward
2004	Erin Hinson (Nov. 12) Defender Chrissy Culver (Aug. 29) Forward Jenn Walters (Sept. 5) Defender
	Megan Rivera (Sept. 26)Goalkeeper
	Sara Power (Oct 21) Midfielder
2005	Sara Power (Oct. 31)
	Allian Whiteworth (Aug. 20) Confluence
2006	Allison while work (Aug. 20)
2007	Jenn Johnson (Sept. 23)Defender
0000	Allison Whitworth (Oct. 14)Goalkeeper
2008	Rebecca Howell (Sept. 27)Forward Allison Whitworth (Aug. 25, Oct. 27, Nov. 3)
	Allison Whitworth (Aug. 25, Oct. 27, Nov. 3)
	Goalkeeper Rebecca Howell (Oct. 26)Forward
2009	Rebecca Howell (Oct. 26) Forward
2010	Katy Frierson (Sept. 6, Nov. 1) Midtielder
2011	Ana Cate (Oct. 17)Midfielder
	Tatiana Coleman (Aug. 29) Forward
	Heather Havron (Sept. 26)Defender
2012	Tori Ball (Aug. 20)Defender
	Tori Ball (Aug. 20)Defender Amy Howard (Sept. 10)Goalkeeper
	latiana Coleman (Oct. 1)Forward
2014	Tori Ball (Oct. 13)Offense
	Tori Ball (Oct. 13)Offense Kala Faulkner (Oct. 27)Defense
	Alvse Scott (Nov. 3) Co-Detender
2015	Kala Faulkner (Sept. 8) Defense Sarah Le Beau (Aug. 24) Defense
	Sarah Le Beau (Aug. 24) Defense
	Casie Ramsier (Sept. 28)Offense
2016	Kristen Dodson (Sept. 26)Offense
2010	
	Sarah Le Beau (Oct. 3) Defense Casie Ramsier (Oct. 17) Offense
	reshman of the Week
2006	Caitlin King Oct. 2, Oct. 16
2008	Ashley Marks Sept. 9
	Astriev Mulks

Ashley Marks	
	Oct. 20, Oct. 27
	Sept. 21, Oct. 26
Chandler Hillen	Sept. 5
Casie Ramsier	Oct. 21, Oct. 28
Courtney Schell	Sept. 7
	Katy Érierson Amy Howard Chandler Hillen Casie Ramsier



	Kristen Dodson	0ct. 13
2015	Taylor Troutman	0ct. 5
2016	Brí Folds	0ct. 10

#### SEC Scholar-Athlete of the Year

2008	Allison Whitworth	Goalkeeper
2011	Katy Frierson	Midfielder
	Casie Ramsier	
2016	Casie Ramsier	Midfielder

#### SEC Postgraduate Scholarship

1997	Dawn Dunbar	Defender
------	-------------	----------

#### **SEC Academic Honor Roll**

Manica Afanadar	
Monica Alanaani	2007, 2008, 2009, 2010
	2011, 2012, 2013, 2014 2011, 2012, 2013, 2014
IOII DUII	2011, 2012, 2013, 2014
Muuule Dullies	
NISIII Deuls	
Jennier Black	
Lauren Bradson	
ASINTON BROCK	
Theresa Campioli	
Ana Cate	
Maggie Cauley	
Kiana Clarke	
Maddie Coates	
Mary Cotted	
Carolyn Cohen	
(ourtney (randell	2005
Chrissy Culver	
Nicole Delhoussaye	2004 1995, 1996 2014, 2015 1997, 1998 1995, 1996, 1997
Kristen Dodson	
Meghan Dougherty	
Dawn Dunbar	1995, 1996, 1997
Kerry Dunn	
Patricia Eckert	
Kimberly Eisemann	
Carlin Engelbach	
Kellie Evans	
Kala Faulkner	
Anna Fiser	
Stephanie Fransoso .	
Katy Frierson	
Halev Gerken	
Kellsie Gleason	
Brvana Gold	
Sandra Golden	
Aimee Goliahtly	
Kelsev Grossman	
Katie Grunder	

Mary Louise Hall	
Heather Havron 2008	2009 2010 2011
Chandlor Hillon	2007, 2010, 2011
Carrie Hinde	100/ 1005 1002
	. 1774, 1775, 1770
Erin Hinson	
Stacey Hopkins	
Amy Howard	. 2010, 2011, 2012
Rebecca Howell 2007,	2008, 2009, 2010
Noel Hydrick	. 1994, 1995, 1996
Jenn Johnson 2006,	2007, 2008, 2009
Nicole Jordan	
Stacey Hopkins. Amy Howard Rebecca Howell	2007 2008 2009
Caitlin King	2010
Julie King	2010 2011
Ashley Kotero	2010, 2011
Kriston Lampo	
Kristen Lampe	
Sarah Le Beau Ellie Leek	
Taryn Liss	
Sydney Lurie	
Alex Massey	
Abby Meadows	2015
Meredith McPherson	
Karina Micomonaco Sophie Milich	
Sophie Milich	
Jordan Miller	
Carol Mont	1999 2000
Gianna Montini	2015
Mary Nicholson	2010 2011 2012
Mary Nicholson Nicole Niro	2010, 2011, 2012
Jill Palmer	1000
Ansley Peacock	
Whitney Drintz	
Whitney Printz	. 1990, 1999, 2000
Sara Power	
Jenni Prescott	. 2007, 2008, 2009
Adrienne Prosch	. 1998, 1999, 2000
Addie Kagsdale	. 2008, 2009, 2010
Summer Ragsdale	. 2005, 2006, 2007
Brooke Ramsier	
Casie Ramsier	
Jessica Rightmer	. 2010, 2011, 2012
Manda Risden	
Gabi Rivera	2008.2009.2010
lill Sale	1999 2000
Frika Schanshera 1999	2000 2001 2002
Courtney Schell	
lac Schwarz	2014, 2013
Jut Juliwulz	1005 1007 1007
NISIEII SUIIEI	1770, 1770, 1777 2000 2001
AIVSE SCOTT	. 2013, 2014, 2015
Emily Seebert 1997,	1998, 1999, 2000
Ginger Sellick	
Sophie Simantel	. 2013, 2014, 2015
Jenni Prescott Adrienne Prosch Addie Ragsdale Summer Ragsdale Brooke Ramsier Casie Ramsier Jessica Rightmer Manda Risden Gabi Rivera Jill Sale Erika Schansberg Lill Sale Erika Schansberg Schwarz Kristen Schier Niki Schier Alyse Scott Emily Seebert Sophie Simantel Tiffany Smith Samantha Solaru	
Samantha Solaru	. 2013, 2014, 2015
	-

Kim Spence Jada Stewart Kristin Stewart Jill Stockamore Sarah Stroud Cathleen Sybert Carly Thomas Caitlin Torie Sammy Towne Lydia Townsend Taylor Troutman Lindsay Wadkins	2003, 1994, 1999, 2000, 2010,	2004, 1995, 2000, 2001, 2002, 2011, 2010,	2005 2005 1996 2001 2002 2003 2012 2010 2011 2015
Tara Wadsworth Tammy Waine Jenn Walters	1999,	1994, 2000, 2003,	1996 2002 2004
Kasey Warren Stacy Weiss Allison Whitworth Ashley Willis	2005,	2006,	2000 2007 2005
Gretchen Winter Jessica Wolfe Alicen Wright Jenny Zarzour	2010,	2011,	2002 2012 2014





#### **CollegeSoccer360** Primetime Performer

- 2009 Amy Howard (Sept. 22, GK) Rebecca Howell (Oct. 26, F)
- 2010 Katy Frierson (Sept. 6, MF; Nov. 1, MF) Jordan Miller (Oct. 10, D)
- 2011 Katy Frierson (Nov. 9, MF)
- 2012 Tatiana Coleman (Oct. 2, F)
- 2014 Kristen Dodson (Oct. 14, F)
- Kala Faulkner (Oct. 28, D) 2015 Brooke Ramsier (Sept. 23, MF) Casie Ramsier (Sept. 29, MF)

#### **ESPN National Player of the Week**

- 2015 Casie Ramsier (Sept. 29, MF)
- 2016 Kristen Dodson (Sept. 27, F)

#### **Hermann Trophy Watch List**

- 2010 Katy Frierson
- 2011 Katy Frierson
- 2016 Casie Ramsier

#### **Hermann Trophy Semifinalist**

2010 Katy Frierson

#### NSCAA National Player of the Week

- 2010 Katy Frierson (Sept. 8, MF)
- 2011 Katy Frierson (Nov. 9, MF)
- 2015 Casie Ramsier (Sept. 29, MF)

#### **NSCAA All-America**

- 2002 Megan Rivera (3rd team, GK)
- 2004 Ronda Brooks (3rd team, D)
- 2010 Katy Frierson (2nd team, MF)
- 2011 Katy Frierson (3rd team, MF)
- 2015 Casie Ramsier (2nd team, MF) Kala Faulkner (3rd team, D)
- 2016 Casie Ramsier (3rd team, MF)

#### **NSCAA Scholar All-America**

- 2010 Katy Frierson (1st team) Julie King (1st team)
- 2011 Katy Frierson (1st team) Julie King (2nd team)
- 2014 Kala Faulkner (3rd team)
- 2015 Kala Faulkner (2nd team)
- Casie Ramsier (2nd team)
- 2016 Casie Ramsier (1st team) Kiana Clarke (3rd team)

#### NSCAA Scholar-Athlete of the Year

2010 Katy Frierson

#### **NSCAA All-Region**

- 1995 Noel Hydrick (1st team, D) Kristen Schier (1st team, MF)
- 1997 Kristen Schier (3rd team, MF)
- 2000 Ginger Sellick (2nd team, F)
- 2001 Megan Rivera (2nd team, GK)
- 2002 Megan Rivera (1st team, GK) Sarah Steinmann (1st team, F) Sandy Carnes (3rd team, D)
- 2003 Sandy Carnes (1st team, D) Megan Rivera (2nd team, GK) Sarah Steinmann (2nd team, F)
- 2004 Ronda Brooks (1st team, D) Megan Rivera (1st team, GK) Chrissy Culver (2nd team, F) Sarah Steinmann (2nd team, F)
- 2005 Ronda Brooks (1st team, D)
- 2009 Katy Frierson (1st team, MF)
- 2010 Katy Frierson (1st team, MF) Julie King (2nd team, D) Sammy Towne (3rd team, D)
- 2011 Katy Frierson (1st team, MF) Julie King (1st team, D)
- 2012 Amy Howard (2nd team, GK) Kala Faulkner (3rd team, D)
- 2014 Kala Faulkner (2nd team, D)
- 2015 Kala Faulkner (1st team, D) Casie Ramsier (1st team, MF) Sarah Le Beau (2nd team, GK)
- 2016 Casie Ramsier (1st team, MF) Kiana Clarke (2nd team, D) Kristen Dodson (2nd team, F) Brooke Ramsier (3rd team, MF)

#### Soccer Buzz All-America

- 2001 Megan Rivera (3rd team, GK)
- 2002 Megan Rivera (2nd team, GK) Sarah Steinmann (HM, F)

- 2003 Sandy Carnes (HM, D)
- Megan Rivera (3rd team, GK)
- 2004 Ronda Brooks (2nd team, D) Megan Rivera (3rd team, GK)

#### Soccer Buzz Freshman All-America

2001 Megan Rivera (GK)

2002 Ashley Eason (3rd team, D)

#### Soccer Buzz All-Freshman

- 2000 Kellie Evans (Central, MF)
- 2001 Megan Rivera (Central, GK)
- 2002 Ashley Eason (Southeast, D)
- 2003 Ronda Brooks (Southeast, MF)
- 2006 Caitlin King (F)

#### Soccer Buzz All-Region

- 2000 Tammy Waine (3rd team, F)
- 2001 Kellie Evans (3rd team, MF) Megan Rivera (1st team, GK)
- 2002 Sarah Steinmann (1st team, F) Megan Rivera (1st team, GK) Sandy Carnes (3rd team, D)
- 2003 Sandy Carnes (2nd team, D) Megan Rivera (1st team, G) Sarah Steinmann (2nd team, F)
- 2004 Ronda Brooks (1st team, D) Megan Rivera (1st team, GK) Sarah Steinmann (2nd team, F) Chrissy Culver (3rd team, F) Jenn Walters (3rd team, D)
- 2005 Ronda Brooks (1st team, D)
- 2006 Ronda Brooks (1st team, D)

#### Soccer Buzz Elite Team of the Week

2001 Gretchen Winter (Sept. 10, MF) Sandy Carnes (Nov. 12, D) 2002 Laura Snell (Sept. 2, GK)



Kala Faulkner



Sara Power (Oct. 14, MF)

- 2004 Jenn Walters (Week 2, D)
- Jenn Walters (Week 5, D)
- 2005 Ronda Brooks (Nov. 10, D)
- 2006 Allison Whitworth (Aug. 29 & Oct. 4, GK)
- 2007 Rebecca Howell (Oct. 15, F)
- 2008 Katy Frierson (Oct. 27, MF)
- Allison Whitworth (Oct. 27, GK)

#### Soccer America Preseason All-Ameirca

- 2010 Katy Frierson (MF)
- 2011 Katy Frierson (MF)

#### Soccer America All-Freshman

2001 Megan Rivera, GK

#### Soccer America Team of the Week

- 2001 Gretchen Winter (Sept. 10, MF)
- 2002 Laura Snell (Sept. 2, GK)
- Sara Power (Oct. 14, MF)
- 2004 Jenn Walters (Week 2, D)
- Megan Rivera (Week 5, GK)
- 2006 Allison Whitworth (Aug. 31, GK)
- 2007 Stephanie Fransoso (Oct. 15, F) 2008 Katy Frierson (Oct. 27, MF)
- 2009 Amy Howard (Sept. 22, GK)
- 2011 Bianca Sierra (Sept. 8, D)
- Ana Cate (Oct. 19, MF)

#### Soccer America Player of the Week

2009 Amy Howard, (Sept. 22)

#### Top Drawer Soccer Team of the Season

2010 Katy Frierson (1st team, MF) Julie King (2nd team, D) 2016 Casie Ramsier (2nd team, MF)

#### **Top Drawer Soccer All-Rookie Team**

2008 Katy Frierson (2nd team, MF)

#### Top Drawer Soccer Team of the the Week

- 2008 Katy Frierson (Oct. 27, MF) 2009 Amy Howard (Sept. 22, GK)
- Rebecca Howell (Oct. 26, F)
- 2010 Julie King (Sept. 13, D)
- 2011 Katy Frierson (Sept. 26, Nov. 7, MF) Julie King (Sept. 12, D)
- 2015 Kala Faulkner (Sept. 9, D) Brooke Ramsier (Sept. 22, MF) Casie Ramsier (Sept. 29, MF)
- 2016 Kristen Dodson (Sept. 27, Nov. 23, F) Karli Gutsche (Oct. 4, D) Brooke Ramsier (Oct. 11, Nov. 16, Nov. 23, MF)



Megan Rivera

#### CoSIDA Academic All-American

- 1997 Dawn Dunbar (2nd team, D)
- 2003 Erin Hinson (2nd team, D)
- 2007 Jenn Johnson (2nd team, D)
- 2008 Jenn Johnson (2nd team, D)
- 2010 Katy Frierson (1st team, MF)
- 2011 Katy Frierson (1st team, MF)
- 2015 Casie Ramsier (1st team, MF)
- 2016 Casie Ramsier (2nd team, MF)

#### CoSIDA Academic All-District

- 2014 Casie Ramsier
- 2015 Casie Ramsier
- 2016 Casie Ramsier Samantha Solaru

#### ISAA All-America Scholar Athlete

- 1995 Kristen Schier (MF)
- 1997 Kristen Schier (MF)

#### AFLAC National Assistant Coach of the Year

2002 Matthew Mott







# ALL-TIME LETTERWINNERS

## ALL-TIME LETTERWINNERS

	- A -	
Afanador, Monica	Roswell, Ga	2007-10
Allan, Jessie	Crystal Lake, III	2002-05
Allen, Alexa	Buford, Ga	2012
Alspach, Hannah	Denton, Texas	

#### - B -

Ball, Tori	Mobile, Ala	
Barnes, Maddie	McDonough, Ga	
Bast, Ashley	Pensacola, Fla	2000
	Madison, Ala	
	Plano, Texas	
	Janesville, Wis	
	Arlington, Texas	
Black, Jennifer	Fayetteville, Ga	
Blayney, Leah	Wentworth Falls, Australia	2005
	Hinsdale, III	
	Columbus, Ga	
	Longwood, Fla	
Brinegar, Skylar	Alpharetta, Ga	2008
Brock, Ashton	Dade City, Fla	2016
	Marietta, Ga	
	Commerce Township, Mich	
Busta, Sarah	Tampa, Fla	1994-95

-	C -	
Cagle, Candace	Marietta, Ga	1999-01
Campioli, Theresa	Falls Church, Va	1999-02



Tori Ball

Carnes, Sandy	Spring, Texas	
Cate, Ana	Lithia, Fla	
Cauley, Maggie	Littleton, Colo	1994-97
Cigno, Christie	St. Louis, Mo	2004
Clarke, Kiana	Davie, Fla	
Coates, Maddie	Orlando, Fla	2015
Coffed, Mary	Atlanta, Ga	
Cohen, Carolyn	Houston, Texas	
Coleman, Tatiana	Boca Raton, Fla	
Crandell, Courtney	Des Moines, Iowa	
Culver, Chrissy	Marietta, Ga	

#### - D -

D'Arata, Bridget	Naperville, III.	
Delahoussaye, Nicole	Longwood, Fla.	
Delaney, Christy	Plantation, Fla.	1994
Dodson, Kristen	Aurora, III.	
Donaldson, Natalie	Westminster, Calif.	2012
Dougherty, Meghan	Falls Church, Va.	
Dunbar, Dawn	Slidell, La.	
Dunn, Kerry	.Owens Cross Roads, Ala.	2016
Durham, Courtney	Hoover, Ala.	1993

#### - E -

Eason, Ashley	Memphis, Tenn	2002-05
Eckert, Tricia		1993
Eisemann, Kym		1996-98
Elliott, Ali	Corona, Calif	2011
Engelbach, Carlin	St. Charles, III	1993
Evans, Kellie	Valrico, Fla	2000-03

#### - F -

Fallis, Jennifer	Enterprise, Ala	1993
Faulkner, Kala	Alpharetta, Ga	
Fey, Kathy		
Fiser, Anna	Jackson, Miss	
Folds, Bri	Lakeland, Fla	2016
Fransoso, Stephanie	Evans, Ga	
Frierson, Katy	Birmingham, Ala	

#### - G -

Gandy-Cromer, Chelsea	Norcross, Ga	
Garcia, Amanda	Roswell, Ga	2005
Gerken, Haley	Birmingham, Ala	2012-14, 16
Gerow, Jessie	Houston, Texas	2016
Giblin, Lindsay	Naples, Fla	2003





#### Julie King

Giger, Joell	Buckley, Wash	
Golden, Sandra	Birmingham, Ala	1997, 99-00
Golightly, Aimee	East Northport, N.Y	
0 //	Indianapolis, Ind	
Grunder, Katie	Bellbrook, Ohio	
	Lithia, Fla	

#### - H -

Haessig, Dawn	St. Louis, Mo	
Hall, Mary	Birmingham, Ala	1999
Hamersly, Lizzie	Snellville, Ga	
Havron, Heather		
Hawkins, Lindsey	Clearwater, Fla	
Hillen, Chandler	Oceanside, Calif	2011
Hinds, Carrie		
Hinson, Erin		
Hoelscher, Kori	Wellington, Fla	
Holderby, Britne		
Hopkins, Stacey	Redmond, Wash	1998
Howard, Amy		
Howell, Rebecca		
Hydrick, Noel	Marietta, Ga.	

#### - J -

James, Trudi	Margate, Fla	1994-97
Johnson, Jenn	Loganville, Ga	2005-08
Jordan, Nicole	0 ,	

#### - K -

Kasten, Kara	Marietta, Ga	2005-08
Kershaw, Meghan	Kingwood, Texas	1993
King, Caitlin	St. Louis, Mo	
King, Julie	St. Louis, Mo	
Knuston, Lisa	Hoover, Ala	
Kotero, Ashley	Coro DeCaza, Calif	2010-12, 2014
Kramer, Stacey		

#### - L -

Lampe, Kristen	Middleton, Wis	1993
Le Beau, Sarah	Crystal Lake, III	
Lee, Jen	St. Charles, III	2003-04
Leek, Ellie	Torfaen, Wales	
Lindsay, Kristen	Spring, Texas	2000
Liss, Taryn	Palm Beach Gardens, Fla	1994-96
Lurie, Sydney	Johns Creek, Ga	2014

#### - M -

Marks, Ashley	Atlanta, Ga	
Massey, Alex	Kearney, Mo	
McDonnell, Bridget	Springfield, Va	
McPherson, Meredith	Englewood, Colo	
Meadows, Abby	Auburn, Ala	2016
Merritt, Kelli	Fenton, Mo	
Micomonaco, Karina Sault Ste	e. Marie, Ontario, Canada	
Milich, Sophie	Katy, Texas	
Miller, Jordan	Snellville, Ga	
Mione, Michelle	Seminole, Fla	
Mont, Carol	Rio Piedras, Puerto Rico	
Montini, Gianna	San Diego, Calif	

#### - N -

Nicholson, Mary	Birmingham, Ala	2008, 2010-12
Niro, Nicole	Barrington, III	2014

#### - P -

Patton, Tess	Austin, Texas	2011
Palmer, Jill	Walden, N.Y	1995-98
Phipps, Sally	Boca Raton, Fla	1994
Power, Sara	Annandale, Va	2001-02, 04-05
Prentice, Tasha	Flourtown, Pa	2010
Prescott, Jenni	Wellington, Fla	
Printz, Whitney	Hudson, Ohio	1997-98
Prosch, Adrienne	Birmingham, Ala	



#### - R -

Birmingham, Ala	
Birmingham, Ala	2005-07
Dallas, Texas	
Dallas, Texas	
Austin, Texas	
Vincentown, N.J	
Lithia, Fla	2006-08, 10
Miami, Fla	
Burke, Va	2013
Fayetteville, Ga	1995-97
Germantown, Tenn	2004
	Birmingham, Ala Dallas, Texas Dallas, Texas Austin, Texas Vincentown, N.J. Lithia, Fla. Miami, Fla. Burke, Va. Fayetteville, Ga.

#### - S -

Sale, Jill	Dallas Texas	1996 98-99
Schansberg, Erika		
Schell, Courtney		
Schier, Kristen	•	
Schier, Niki	,	
Schoeplein, Leslie	'	
Schwarz, Jac		
Schweer, Christine		
Scott, Alyse	•	
Seebert, Emily		
Sellick, Ginger	• • •	
Sierra, Bianca		
Simantel, Sophie	,	
Smith, Somer	•	
Smith, Tiffany		
Snell, Laura		
Solaru, Dani		
Solaru, Samantha	'	
Spence, Kim		
Spina, Jennifer		
Spink, Meredith		
Stam, Megan	•	
Steinmann, Sarah	·	
Stewart, Jada		
Stewart, Kristin	'	
Stewart, Lauren		
Stockamore, Jill		
Stroud, Sara	,	
Sybert, Cathleen	,	
	2	

Thomas, Carly	Decatur, Ala	2000-03
Torie, Caitlin	Atlanta, Ga	2009-10
Towne, Sammy	Royal Palm Beach, Fla	2007-10
Townsend, Lydia	Enterprise, Ala	2008-11
Troutman, Taylor	Toms River, N.J	2015-16
Turner, Molly	Brentwood, Tenn	2006

- T -

#### - V -

Van Ishoven,	Charlotte	Zoersel, Belgium	2015
--------------	-----------	------------------	------

#### - W -

Wadsworth, Tara	Roswell, Ga	1993-94, 96
Wadkins, Lindsey	Mantua, N.J	
Wagnon, Taylor	Atlanta, Ga	
Waine, Tammy		
Walters, Jenn	Clearwater, Fla	
Warren, Kasey		
Waters, Ashley		
Weiss, Stacy		
Wheeler, Jaime		
Whitworth, Allison		
Wilkerson, Kelley	•	
Willis, Ashley	•	
Wilson, Denise		
Winter, Gretchen		
Wolfe, Jessica	-	
Wright, Alicen		
5 /	,	

#### - Y -

Yauch, Chelsea	. Cincinnati, Ohio	
----------------	--------------------	--

- Z -

Zarzour, Jenny Huntsville, Ala	2002,	04-06
--------------------------------	-------	-------



# ALL-TIME RESULTS





#### 1993 7-6-3 (0-2 SEC) **Coach: Steve Holeman**

Date	Opponent	Result
Sept. 11	SPRING HILL	W, 4-0
Sept. 14	at Mobile College	T, 2-2 (OT)
Sept. 18 *	<sup>6</sup> Kentucky <sup>1</sup>	L, 0-2
Sept. 19 *	at Vanderbilt	L, 1-4
Sept. 25	LAGRANGE COLLEGE	W, 6-0
Sept. 29	at Huntingdon	T, 0-0 (OT)
0ct. 1	at Florida Atlantic	L, 0-5
Oct. 3	WEST FLORIDA	W, 5-0
0ct. 7	at Georgia Southern	L, 1-2
0ct. 13	at LaGrange College	W, 6-0
0ct. 17	at Piedmont College	W, 6-1
Oct. 23	at West Florida	T, 2-2 (OT)
Oct. 24	at Spring Hill	W, 2-0
Oct. 27	HUNTINGDON	L, 0-1
Oct. 30	at Brewton-Parker	W, 9-1
Nov. 6	Arkansas <sup>2</sup>	L, 0-8
1 - Nashville,	Tenn.	

2 - SEC Tournament [Nashville, Tenn.]



1994 11-6-3 (1-1-2 SEC) **Coach: Bill Wilkins** SEC Tournament Runner-up

Date		Opponent	Result
Sept. 3		MOBILE	W, 2-1
Sept. 4	*	VANDERBILT	L, 0-5
Sept. 9	*	KENTUCKY	W, 1-0
Sept. 11		at Wake Forest	W, 3-1
Sept. 13		at Clemson	L, 0-3
Sept. 17		South Alabama <sup>1</sup>	W, 4-2 (OT)
Sept. 18		Stetson <sup>1</sup>	W, 5-1

Sept. 23	Oral Roberts <sup>2</sup>	W, 2-0	
Sept. 24	* at Arkansas	T, 2-2 (OT)	
Sept. 27	GEORGIA SOUTHERN	W, 5-1	
0ct. 1	FURMAN	W, 4-0	
0ct. 7	TEXAS	T, 2-2 (OT)	
Oct. 12	* at Alabama	T, 0-0 (OT)	
0ct. 15	at Georgia State <sup>3</sup>	W, 5-1	
Oct. 16	Central Florida <sup>3</sup>	L, 0-2	
Oct. 19	at South Alabama	L, 0-1	
Oct. 28	at Berry	L, 2-3	
Oct. 29	Old Dominion <sup>4</sup>	W, 3-0	
Nov. 6	Alabama⁵	W, 2-1 (OT)	
Nov. 7	Vanderbilt⁵	L, 0-4	
1 -Emerald Coast Champ. [Panama City, Fla.]			
2 - Fayettevil			
3 - Comfort Inn/Georgia State Classic [Atlanta]			
4 - Mt. Berry, Ga.			
5 - SEC Tourr	nament [Fayetteville, Ark.]		
	Carlos Carlos and and		



#### 1995 11-7-2 (5-3 SEC) **Coach: Bill Wilkins SEC Tournament Semifinalist**

Date		Opponent	Result
Sept. 2		SOUTH ALABAMA	W, 3-0
Sept. 3		#14 CLEMSON	L, 1-2 (OT)
Sept. 10	*	GEORGIA	L, 0-1
Sept. 15		at Texas	W, 2-1
Sept. 17		TCU <sup>1</sup>	W, 4-0
Sept. 22	*	MISSISSIPPI	W, 3-1
Sept. 24	*	MISSISSIPPI STATE	W, 4-0
Sept. 28		LYNN UNIV.	L, 0-2
Sept. 30		JACKSONVILLE STATE	W, 5-1
0ct. 1		WOFFORD	W, 5-0
0ct. 9		BERRY	T, 1-1 (OT)
0ct. 12	*	at LSU	L, 1-2
0ct. 15	*	Arkansas	W, 4-1
0ct. 20	*	at Georgia	L, 1-2
0ct. 22	*	at South Carolina	W, 2-1
0ct. 25	*	ALABAMA	W, 5-2
0ct. 27		#8 N.C. State <sup>2</sup>	L, 0-3
Oct. 29		Florida State <sup>2</sup>	W, 1-0

Nov. 2	FLORIDA (5-4 PKs) <sup>3</sup>	T, 1-1
Nov. 3	ALABAMA <sup>3</sup>	L, 0-1
1 - Austin,		
2 - Athens,		
3 - SEC Tou	rnament [Auburn, Ala.]	
	12 7 2 9 2 12 7 2 9 2 10 7 1 1 1 1 1 1 1 1 1 1 1 1 1 1 1 1 1 1	
	8-10-3 (3-3-2 SE	<b>C</b> )
	Coach: Bill Wilki	ns
SEC	Tournament Semi	finalist
<u>Date</u>	Opponent	Result
Aug. 30	at Clemson	L, 1-3
Sept. 4	GEORGIA STATE	W, 4-0
Sept. 6	New Mexico <sup>1</sup>	L, 2-3
Sept. 7	Minnesota <sup>1</sup>	L, 0-2
•	* MISSISSIPPI	Ŵ, 5-0
Sont 15	* MICCICCIPPI CTATE	T 1 1 (OT)

Sept. /		Minnesota	L, U-Z	
Sept. 13	*	MISSISSIPPI	W, 5-0	
Sept. 15	*	MISSISSIPPI STATE	T, 1-1 (OT)	
Sept. 20		TEXAS	T, 3-3 (OT)	
Sept. 22		SMU	L,1-2	
Sept. 27	*	at Vanderbilt	W, 2-1	
Sept. 29	*	at Kentucky	L, 0-5	
0ct. 7		MERCER	W, 1-0	
0ct. 10		at UAB	L, 2-3 (OT)	
0ct. 15		at Jacksonville State	W, 5-1	
0ct. 18	*	LSU	W, 5-2	
0ct. 20	*	at Arkansas	L,1-4	
Oct. 25	*	at Alabama	L,1-2	
Oct. 27	*	SOUTH CAROLINA	T, 1-1 (OT)	
Nov. 1		CENTRAL FLORIDA	L, 0-1	
Nov. 3		at South Alabama	W, 2-0	
Nov. 8		Kentucky <sup>2</sup>	W, 2-1	
Nov. 9		Florida <sup>2</sup>	L, 1-6	
1 - Minneapolis, Minn.				

2 - SEC Tournament [Lexington, Ky.]







1997 11-9-1 (4-4 SEC) Coach: Bill Wilkins SEC Tournament Quarterfinalists

Date		Opponent	Result
Aug. 29		Cal St. Sacramento <sup>1</sup>	W, 3-2
Aug. 31		St. Mary's <sup>1</sup>	W, 3-2
Sept. 1		at Hawaii	T, 2-2
Sept. 7		WYOMING	W, 7-0
Sept. 9		at Mercer	W, 3-1
Sept. 12	*	TENNESSEE	L, 3-2
Sept. 14	*	GEORGIA	W, 1-0
Sept. 23		at Troy State	W, 5-1
Sept. 26	*	at Mississippi	W, 1-0
Sept. 28	*	at Mississippi State	L, 0-1
0ct. 3		#16 WAKE FOREST	L, 0-2
0ct. 5		#25 TEXAS	L, 0-4
0ct. 9		SOUTH ALABAMA	W, 4-0
0ct. 17	*	Arkansas	W, 2-1
Oct. 19	*	LSU	W, 7-1
0ct. 24		UAB	L, 1-2
Oct. 26	*	at Alabama	L, 2-3
Oct. 28		JACKSONVILLE STATE	W, 3-2
0ct. 31	*	at Florida	L, 0-4
Nov. 2		at Central Florida	L, 2-3
Nov. 6		Kentucky <sup>2</sup>	L, 0-2
1 - Honoluli	u, F	lawaii	
2 - SEC Tou	rna	ment [Gainesville, Fla.]	



#### 5-12-0 (2-6 SEC) Coach: Bill Wilkins

Date	Opponent	Result
Sept. 1	#16 CLEMSON	L, 0-10
Sept. 5	Arizona <sup>1</sup>	L, 1-2

Sept. 6		at Wyoming	W, 2-0
Sept. 11	*	at #21 Vanderbilt	L, 0-6
Sept. 13	*	at Kentucky	L, 0-3
Sept. 18		at Georgia	L, 1-4
Sept. 20	*	SOUTH CAROLINA	L, 1-5
Sept. 25	*	MISSISSIPPI STATE	W, 5-0
Sept. 27	*	MISSISSIPPI	W, 2-1 (OT)
0ct. 1		at Jacksonville State	L, 1-2
0ct. 4		MERCER	W, 3-2
Oct. 8		at UAB	L, 0-2
0ct. 16	*	at Arkansas	L, 1-3
0ct. 18	*	at LSU	L, 0-2
Oct. 21		SOUTH ALABAMA	W, 4-0
0ct. 25	*	ALABAMA	L, 2-3
Nov. 1		FLORIDA STATE	L, 1-6
1 - Laramie	, W	у.	
			the second s



1999 6-13-0 (1-8 SEC) Cogch: Kgren Richter (Hoppg)

444	••••		iobba/
Date		Opponent	Result
Sept. 3		at Texas State	W, 4-0
Sept. 5		at Houston	L, 1-5
Sept. 10	*	at Tennessee	L, 1-5
Sept. 12	*	at Georgia	L, 0-4
Sept. 15		at South Alabama	W, 7-2
Sept. 17		GEORGE WASHINGTON	W, 2-1
Sept. 21		JACKSONVILLE STATE	L, 0-1
Sept. 24	*	at Mississippi	L, 1-6
Sept. 26	*	at Mississippi State	L, 0-1
0ct. 1		at Oregon	L, 0-4
0ct. 3		at Portland State	W, 3-2 (OT)
0ct. 7	*	at Alabama	L, 1-3
0ct. 11		at Mercer	W, 5-0
0ct. 15	*	ARKANSAS	L, 0-3
0ct. 17	*	LSU	W, 3-0
0ct. 20	*	SOUTH CAROLINA	L, 0-1
0ct. 22	*	FLORIDA	L, 0-2
Oct. 28		FLORIDA STATE	L, 0-4
Oct. 31		UAB	L, 0-3



2000 13-7 (3-6 SEC) Coach: Karen Richter (Hoppa)

Cou	CII		(noppa)
Date		Opponent	Result
Aug. 25		ALABAMA A&M	W, 11-0
Aug. 27		NICHOLLS STATE	W, 8-0
Sept. 1		UNC Charlotte <sup>1</sup>	W, 3-2 (OT)
Sept. 3		Dayton <sup>1</sup>	L, 1-3
Sept. 8		UTEP <sup>2</sup>	W, 4-2
Sept. 10		#23 Marquette <sup>2</sup>	W, 3-1
Sept. 15		at Jacksonville State	W, 3-1
Sept. 17		COL. OF CHARLESTON	W, 2-0
Sept. 22		at UAB	W, 2-0
Sept. 26		MERCER	W, 4-0
Sept. 29	*	VANDERBILT	L, 2-3 (OT)
0ct. 1	*	#12 KENTUCKY	L, 1-3
0ct. 6	*	MISSISSIPPI STATE	W, 3-0
0ct. 8	*	MISSISSIPPI	L, 0-4
0ct. 13	*	at Arkansas	L, 2-3
0ct. 15	*	at LSU	L, 0-1
0ct. 20	*	at South Carolina	W, 3-2 (OT)
Oct. 22	*	at #20 Florida	L, 0-6
0ct. 27		SOUTH ALABAMA	W, 1-0
Oct. 29	*	ALABAMA	W, 3-0
		like Classic[Clemson, S.C.]	
2 - UAB/Ni	ke	Classic [Birmingham, Ala.]	
		2001	

2001 11-8-1 (5-4 SEC) Coach: Karen Richter (Hoppa) SEC Western Division Champions SEC Tournament Runner-up NCAA Tournament Date Opponent Result Aug. 31 GEORGIA STATE W, 3-0



Sept. 2 Sept. 7 Sept. 9 Sept. 21 Sept. 23 Sept. 28 Oct. 5 Oct. 7 Oct. 12	* * *	UT-CHATTANOOGA vs. St. Louis <sup>1</sup> at #6 Virginia <sup>1</sup> at #24 West Virginia at Pittsburgh #1 NORTH CAROLINA #16 TENNESSEE GEORGIA at Mississippi State	W, 6-0 W, 2-1 W, 1-0 L, 1-2 (20T) T, 0-0 (20T) L, 0-2 W, 2-1 L, 0-1 L, 1-2 (20T)	
Oct. 14	*	at Mississippi	L, 0-1	
Oct. 19	*	ARKANSAS	W, 2-0	
0ct. 21	*	LSU	W, 2-0	
Oct. 26	*	at Vanderbilt	W, 2-1	
Oct. 28	*	at Kentucky	L, 1-3	
Nov. 2	*	at Alabama	W, 2-1 (OT)	
Nov. 8		vs. #19 Georgia²	W, 3-2	
Nov. 9		vs. Mississippi²	W, 2-1	
Nov. 11		vs. #10 Florida²	L, 1-2	
Nov. 16		vs. #19 Florida State <sup>3</sup>	'	
1 - Univ. of Virginia Tournament (Charlottesville, Va.)				
		ment (Baton Rouge, La.)		
3 - NCAA To	ourn	ament (Clemson, S.C.)		



#### 2002 15-5-2 (6-1-2 SEC) **Coach: Karen Richter (Hoppa) SEC Champions SEC Western Division Champions NCAA Tournament Second Round**

Date	Opponent	Result
Aug. 30	#17 WEST VIRGINIA	W, 2-0
Sept. 1	EVANSVILLE	W, 3-1
Sept. 5	at Furman	W, 2-0
Sept. 8	UAB	W, 3-0
Sept. 13	MIDDLE TENNESSEE	W, 5-0
Sept. 15	SOUTH ALABAMA	W, 4-0
Sept. 20	vs. Rhode Island <sup>1</sup>	L, 1-2
Sept. 22	at Massachusetts <sup>1</sup>	W, 6-2
Sept. 27	NEW MEXICO	W, 2-0
Sept. 29	vs. Arizona State <sup>2</sup>	L, 0-1
0ct. 4	* at Tennessee	L, 2-4

Oct. 6	*	at Georgia	W, 1-0	
0ct. 11	*	MISSISSIPPI STATE	W, 2-0	
0ct. 13	*	MISSISSIPPI	W, 3-1	
0ct. 18	*	at Arkansas	W, 2-1 (20T)	
0ct. 20	*	at LSU	W, 3-2	
Oct. 25	*	SOUTH CAROLINA	T, 1-1 (20T)	
0ct. 27	*	FLORIDA	W, 1-0	
Nov. 1	*	ALABAMA	T, 0-0 (20T)	
Nov. 7		vs. LSU <sup>3</sup>	L, 0-1	
Nov. 15		vs. UCF <sup>4</sup>	W, 2-0	
Nov. 17		at Florida State <sup>4</sup>	L, 1-2	
1 - UMass Tournament (Amherst, Mass.)				
2 - Athens, Ga.				
3 - SEC Tou	rna	ment (Oxford, Miss.)		
A NICAA Terrenerate (Tellebossee Ele)				

4 - NCAA Tournament (Tallahassee, Fla.)



#### 2003 14-4-3 (6-1-2 SEC) **Coach: Karen Hoppa SEC Western Division Champions NCAA Tournament Second Round**

Date		Opponent	Result
Aug. 29		at UAB	W, 3-0
Sept. 5		SEMO	W, 2-0
Sept. 7		ILLINOIS	W, 2-1 (OT)
Sept. 12		vs. #9 Pepperdine <sup>1</sup>	L, 0-4
Sept. 14		UNLV <sup>1</sup>	W, 4-0
Sept. 19		vs. Harvard <sup>2</sup>	T, 0-0 (20T)
Sept. 21		at Dartmouth <sup>2</sup>	W, 2-0
Sept. 26		SAMFORD	W, 1-0
Sept. 28		RICE	W, 2-0
0ct. 3	*	at South Carolina	T, 0-0 (20T)
0ct. 5	*	at #8 Florida	L, 0-1 (OT)
0ct. 10	*	VANDERBILT	W, 3-2
0ct. 12	*	KENTUCKY	T, 1-1 (20T)
0ct. 17	*	at Mississippi State	W, 1-0
Oct. 19	*	at #22 Mississippi	W, 2-1
Oct. 24	*	ARKANSAS	W, 2-0
Oct. 26	*	LSU	W, 2-0
Oct. 31	*	at Alabama	W, 2-1
Nov. 6		vs. Georgia <sup>3</sup>	L, 1-2 (20T)
Nov. 14		vs. Oklahoma State <sup>4</sup>	W, 1-0

L, 1-2 (20T) Nov. 16 at #6 Florida State<sup>4</sup> 1 - UNLV Tournament (Las Vegas, Nev.) 2 - Dartmouth Tournament (Hanover, N.H.) 3 - SEC Tournament (Orange Beach, Ala.) 4 - NCAA Tournament (Tallahassee, Fla.)



#### 2004 15-4-2 (9-0-2 SEC) **Coach: Karen Hoppa SEC Western Division Champions** NCAA Tournament Second Round

Date	Opponent	Result
Aug. 27	FURMAN	W, 3-0
Aug. 29	UAB	W, 3-1
Sept. 2	at Samford	W, 3-0
Sept. 5	at William & Mary	W, 2-1
Sept. 10	at Miami (Fla.)1	W, 2-1
Sept. 11	vs. Indiana <sup>1</sup>	L, 0-1
Sept. 19	#6 KANSAS	L, 0-1 (20T)
Sept. 24 *	SOUTH CAROLINA	W, 1-0
Sept. 26 *	#4 FLORIDA	W, 1-0
Oct. 1 *	at Vanderbilt	T, 1-1 (OT)
Oct. 3 *	at Kentucky	W, 3-0
Oct. 8 *	MISSISSIPPI STATE	W, 3-0
Oct. 10 *	MISSISSIPPI	W, 2-1 (OT)
Oct. 15 *	at Arkansas	W, 1-0
Oct. 17 *	at LSU	W, 2-1
Oct. 22 *	#8 TENNESSEE	W, 2-1
Oct. 24 *	at Georgia	T, 1-1 (20T)
Oct. 29 *	ALABAMA	W, 3-1
Nov. 4	vs. MISSISSIPPI <sup>2</sup>	L, 0-3
Nov. 12	vs. CLEMSON <sup>3</sup>	W, 2-0
Nov. 14	vs. #14 WASHINGTON <sup>3</sup>	L, 0-1
	ami Tournament (Miami, Fla.)	
	ment (Auburn, Ala.)	
3 - NCAA Tourr	n. 1st and 2nd Rounds (Auburn	n, Ala.)

## **ALL-TIME RESULTS BY YEAR**





Date		Opponent	Result
Aug. 26		at Rice	L, 1-2
Aug. 28		at #16 Texas	L, 0-2
Sept. 2		CAL STATE FULLERTON <sup>1</sup>	L, 1-2 (20T)
Sept. 4		RHODE ISLAND <sup>1</sup>	W, 3-0
Sept. 9		at New Mexico <sup>2</sup>	T, 0-0 (20T)
Sept. 11		vs. Arizona State <sup>2</sup>	L, 1-4
Sept. 16		MIAMI	L, 1-2
Sept. 23	*	at South Carolina	W, 1-0
Sept. 25	*	at #10 Florida	L, 1-2
Sept. 30	*	#19 VANDERBILT	L, 0-1
0ct. 2	*	KENTUCKY	W, 2-1
0ct. 7	*	at Mississippi State	W, 5-0
0ct. 9	*	at Mississippi	L, 0-1 (20T)
0ct. 14	*	ARKANSAS	W, 2-1 (20T)
Oct. 16	*	LSU	W, 2-0
0ct. 21	*	at #17 Tennessee	L, 0-1
Oct. 23	*	GEORGIA	L, 0-1
Oct. 28	*	at Alabama	L, 3-6
Nov. 3		vs. #17 Florida³	W, 2-1
Nov. 4		vs. Kentucky <sup>3</sup>	W, 2-0
Nov. 6		vs. #13 Tennessee <sup>3</sup>	L, 0-1
		ebok Classic	
		c (Albuquerque, N.M.)	
3 - SEC Tou	rna	ment (Orange Beach, Ala.)	



#### 2006 11-6-3 (5-3-3 SEC) **Coach: Karen Hoppa SEC Western Division Champions NCAA Tournament** Date Opponent Result #15 TEXAS W, 1-0 Aug. 25 Aug. 27 W, 4-0 JACKSONVILLE STATE Sept. 1 W, 1-0 (OT) #22 DARTMOUTH<sup>1</sup> Sept. 3 WILLIAM & MARY<sup>1</sup> W, 2-1 (20T) Sept. 8 vs. Portland State<sup>2</sup> W, 3-1 Sept. 10 at Illinois<sup>2</sup> L, 0-1 Sept. 15 SAMFORD W, 3-1 Sept. 22 \* #18 FLORIDA L, 1-3 L, 0-1 Sept. 24 \* SOUTH CAROLINA Sept. 29 \* at Kentucky W, 1-0 (OT) 0ct. 1 at Vanderbilt T, 0-0 (20T) \* Oct. 6 \* MISSISSIPPI T, 0-0 (20T) 0ct. 8 \* MISSISSIPPI STATE W, 6-0 0ct. 13 \* at LSU W, 2-1 0ct. 15 \* at Arkansas T, 0-0 (20T) 0ct. 20 \* at Georgia L, 2-3 (OT) Oct. 22 \* #16 TENNESSEE W, 2-1 (20T) Oct. 27 \* ALABAMA W, 6-1

Nov. 1 Tennessee<sup>3</sup> L, 2-5 Nov. 10 vs. #21 California<sup>4</sup> L, 1-3 1 - Auburn Classic (Auburn, Ala.) 2 - Univ. of Illinois Tournament (Champaign, Ill.)

3 - SEC Tournament (Orange Beach, Ala.)

4 - NCAA Tournament (Tallahassee, Fla.)



#### 2007 10-8-2 (6-5-0 SEC) **Coach: Karen Hoppa** NCAA Tournament

Date		Opponent	Result
Sept. 1		#26 Kansas <sup>1</sup>	T, 1-1 (20T)
Sept. 3		at Hawai'i¹	L, 1-2 (OT)
Sept. 7		TROY	W, 1-0
Sept. 9		PITTSBURGH	W, 3-0
Sept. 15		at #11 Florida State	L, 0-3
Sept. 21		at Samford	W, 3-0
Sept. 23		LALAFAYETTE	W, 2-0
Sept. 28	*	KENTUCKY	W, 4-1
Sept. 30	*	VANDERBILT	W, 2-1
0ct. 5	*	at Mississippi	L, 1-2 (20T)
0ct. 7	*	at Mississippi State	W, 1-0
0ct. 12	*	#19 LSU	W, 2-0
0ct. 14	*	ARKANSAS	W, 2-0
Oct. 19	*	at Florida	L, 0-2
Oct. 21	*	at South Carolina	L, 0-1
Oct. 25	*	#20 GEORGIA	L, 2-3
Oct. 28	*	at #12 Tennessee	L, 0-3
Nov. 2	*	at Alabama	W, 1-0
Nov. 7		#25 LSU <sup>2</sup>	T, 2-2 (20T)
		LSU advanc	es 4-2 on PKs
Nov. 16		Central Florida <sup>3</sup>	L, 1-3
		Ka Oi Soccer Tournament (He	onalulu, Hawai'i)

2 - SEC Tournament (Orange Beach, Ala.)

3 - NCAA Tournament (Gainesville, Fla.)

## ALL-TIME RESULTS BY YEAR



2008 12-9-2 (7-3-1 SEC) Coach: Karen Hoppa SEC Western Division Co-Champions NCAA Tournament

Date		Opponent	Result
Aug. 22		GRAMBLING STATE	W, 9-0
Aug. 24		UAB	W, 1-0
Aug. 29		at Missouri	L, 0-1
Aug. 31		at #25 Kansas	L, 1-2
Sept. 5		vs. #6 Stanford <sup>1</sup>	L, 0-3
Sept. 7		vs. #5 Virginia¹	T, 1-1
Sept. 12		#4 FLORIDA STATE <sup>2</sup>	L, 0-3
Sept. 14		MARQUETTE <sup>2</sup>	W, 1-0
Sept. 19		SAMFORD	W, 3-0
Sept. 26	*	at Kentucky	T, 0-0
Sept. 28	*	at Vanderbilt	W, 3-2
0ct. 3	*	MISSISSIPPI	L, 1-3
0ct. 5	*	MISSISSIPPI STATE	W, 6-0
0ct. 10	*	at #19 LSU	L, 1-2 (OT)
0ct. 12	*	at Arkansas	W, 2-1
0ct. 17	*	#8 FLORIDA	L, 0-1
Oct. 19	*	SOUTH CAROLINA	W, 2-0
Oct. 23	*	at Georgia	W, 1-0
Oct. 26	*	TENNESSEE	W, 2-1 (20T)
0ct. 31	*	ALABAMA	W, 4-0
Nov. 5		vs. Tennessee <sup>3</sup>	L, 1-2
Nov. 14		BELMONT <sup>4</sup>	W, 2-0
Nov. 16		#6 FLORIDA STATE <sup>4</sup>	L, 0-1
1 - Nike Ge			
2 - Auburn			
		ment (Orange Beach, Ala.)	

4 - NCAA Tournament (Auburn, Ala.)

66 4



#### 2009 10-9-3 (6-5-0 SEC) Coach: Karen Hoppa SEC Tournament Semifinals NCAA Tournament First Round

Date		Opponent	Result
Aug. 23		at Samford	T, 0-0 (20T)
Aug. 28		DAYTON	T, 1-1 (20T)
Aug. 30		SOUTH ALABAMA	W, 3-0
Sept. 4		KENNESAW STATE	W, 3-1
Sept. 11		MISSOURI	L, 1-2
Sept. 13		TEXAS TECH	W, 3-2
Sept. 18		at Duke	L, 1-2 (20T)
Sept. 20		vs. #1 North Carolina	T, 0-0 (20T)
Sept. 25	*	at Mississippi State	W, 5-1
Sept. 27	*	at Mississippi	L, 2-3 (20T)
0ct. 2	*	ARKANSAS	W, 2-1
0ct. 4	*	LSU	L, 0-2
0ct. 9	*	at #7 South Carolina	L, 0-1 (OT)
0ct. 11	*	at #14 Florida	L, 0-4
0ct. 16	*	VANDERBILT	W, 3-0
0ct. 18	*	KENTUCKY	L, 1-2
Oct. 22	*	at Tennessee	W, 3-1
Oct. 25	*	#19 GEORGIA	W, 2-0
Oct. 30	*	at Alabama	W, 2-0
Nov. 4		vs. #21 Mississippi <sup>1</sup>	W, 2-1
Nov. 6		vs. #12 LSU1	L, 0-1
Nov. 13		vs. California <sup>2</sup>	L, 1-2 (OT)
1 - SEC Tou	rna	ment (Orange Beach, Ala.)	
2 - NCAA To	ourn	ament (Tallahassee, Fla.)	



#### 2010 11-8-2 (5-4-2 SEC) Coach: Karen Hoppa NCAA Tournament First Round

			Noona
Date		Opponent	Result
Aug. 20		TENNESSEE TECH	W, 4-0
Aug. 27		at Marquette <sup>1</sup>	L, 0-3
Aug. 29		vs. Milwaukee <sup>1</sup>	W, 2-1
Sept. 3		#5 FLORIDA STATE	W, 3-2 (20T)
Sept. 5		WESTERN CAROLINA	W, 3-0
Sept. 10		at USC <sup>2</sup>	l, 0-1 (OT)
Sept. 12		vs. Cal State Fullerton <sup>2</sup>	W, 2-0
Sept. 17		SAMFORD	W, 2-0
Sept. 24	*	MISSISSIPPI STATE	W, 3-1
Sept. 26	*	MISSISSIPPI	L, 1-2
0ct. 1	*	at Arkansas	W, 3-2
Oct. 3	*	at LSU	L, 1-2
0ct. 8	*	#14 SOUTH CAROLINA	L, 1-3
0ct. 10	*	#6 FLORIDA	W, 1-0
Oct. 15	*	at Vanderbilt	T, 1-1
0ct. 17	*	at Kentucky	T, 1-1
Oct. 21	*	TENNESSEE	l, 0-1 (OT)
0ct. 24	*	at #20 Georgia	W, 2-1
Oct. 29	*	ALABAMA	W, 2-1 (OT)
Nov. 4		vs. Georgia <sup>3</sup>	l, 1-2 (20T)
Nov. 12		vs. #25 South Florida	<sup>4</sup> L, 1-3
1 - MKE Cu	p (I	Vilwaukee, Wis.)	
2 - Trojan Ir	nvita	ational (Los Angeles, Calif.)	
3 - SEC Tou	rna	ment (Orange Beach, Ala.)	

4 - NCAA Tournament (Tallahassee, Fla.)

### ALL-TIME RESULTS BY YEAR



2011 15-7-2 (5-5-1 SEC) **Coach: Karen Hoppa SEC Tournament Champions** NCAA Tournament Second Round Date Opponent Result #18 WAKE FOREST L, 1-4 Aug. 19 W. 4-1 Aug. 26 MIDDLE TENN. ST. **KENNESAW STATE** Aug. 28 W, 4-0 Sept. 2 #5 DUKE W, 1-0 W, 1-0 Sept. 4 WRIGHT STATE W, 4-2 Sept. 9 at Samford Sept. 16 vs. Colorado T, 2-2 (20T) Sept. 18 at Denver W, 2-1 Sept. 23 \* KENTUCKY W. 4-1 W, 3-0 Sept. 25 \* VANDERBILT 20 1 01 11 W. 3-2 0-2 0T) -3 3-1 3-0 (T0 0-2 2-3 3-0 2-0 3-2 2-1 0-1



2012 13-11-1 (7-6-0 SEC) **Coach: Karen Hoppa** NCAA Tournament Second Round Date Opponent Result Aug. 17 W, 1-0 GEORGIA STATE W, 4-1 Aug. 19 HIGH POINT Aug. 24 at #8 Pepperdine L, 1-2 Aug. 26 at UC Irvine L, 0-1 Aug. 31 SAMFORD W, 2-0 Sept. 2 WILLIAM & MARY L, 0-2 W, 2-1 Sept. 8 TEXAS TECH Sept. 14 \* #13 MISSOURI L, 0-2 \* #13 FLORIDA L, 1-2 (OT) Sept. 16 Sept. 21 \* at LSU W, 3-1 Sept. 23 \* at #7 Texas A&M L, 0-2 W, 4-2 Sept. 28 \* SOUTH CAROLINA W, 1-0 Sept. 30 \* OLE MISS W, 2-0 0ct. 5 \* MISSISSIPPI STATE

\* #25 TENNESSEE

at Georgia

\* at Arkansas

\* at Kentucky

\* ALABAMA

at Vanderbilt

#19 Tennessee<sup>1</sup>

#12 Texas A&M<sup>1</sup>

#10 Florida<sup>1</sup>

at Washington<sup>2</sup>

at #2 BYU<sup>3</sup>

1 - SEC Tournament (Orange Beach, AL) 2 - NCAA Tournament (Seattle, Wash.)

3 - NCAA Tournament (Provo, Utah)

L, 0-1

W, 1-0

L, 0-1

W, 4-1

L, 1-2

T, 0-0

W, 2-0

L, 0-3

W, 2-1

L, 0-1

W, 4-3 (20T)

0ct. 7

0ct. 12

0ct. 14

Oct. 19

0ct. 21

Oct. 25

0ct. 31

Nov. 2

Nov. 4

Nov. 9 Nov. 15 \*



2013 8-9-4 (3-5-3 SEC) **Coach: Karen Hoppa** 

Date		Opponent	Result
Aug. 23		CLEMSON	T, 0-0 (20T)
Aug. 25		at #3 Florida State	L, 1-4
Aug. 30		at Samford	L, 0-1
Sept. 6		MERCER	W, 2-0
Sept. 8		TROY	W, 3-0
Sept. 13		COLLEGE OF CHARLEST	ON W, 3-0
Sept. 15		LONG BEACH STATE	W, 3-0
Sept. 20	*	KENTUCKY	L, 0-1
Sept. 22		SOUTHERN MISS	W, 6-0
Sept. 27	*	at South Carolina	L, 1-2
Sept. 29	*	at Ole Miss	L, 0-7
Oct. 4	*	TEXAS A&M	L, 1-3
0ct. 6	*	at Florida	L, 0-3
Oct. 11	*	GEORGIA	T, 0-0 (20T)
Oct. 18	*	at Tennessee	T, 1-1 (20T)
Oct. 20	*	at Missouri	T, 1-1 (20T)
Oct. 25	*	ARKANSAS	W, 3-1
Oct. 27	*	VANDERBILT	W, 2-1
Oct. 31	*	at Alabama	W, 1-0
Nov. 4		vs. LSU <sup>1</sup>	W, 1-0
Nov. 6		vs. Texas A&M1	L, 0-1
1 - SEC Tournament			
an a	7A 11		



2014 12-7-3 (5-3-3 SEC) **Coach: Karen Hoppa** NCAA Tournament Second Round

Date	Opponent	Result
Aug. 22	at Clemson	L, 1-2
Aug. 24	at Furman	W, 2-1
Aug. 29	UC IRVINE <sup>1</sup>	W, 3-0

Sept. 30	*	at Ole Miss	W, 3
0ct. 2	*	at Mississippi State	L, 0
0ct. 7	*	at #11 Florida	L, 2-3 (C
0ct. 9	*	at South Carolina	L, 1
0ct. 14	*	#18 LSU	W, 3
0ct. 16	*	ARKANSAS	W, 3
0ct. 20	*	GEORGIA	T, 0-0 (20
Oct. 23	*	at #24 Tennessee	L, 0
Oct. 28	*	at Alabama	L, 2
Nov. 2		vs. LSU <sup>1</sup>	W, 3
Nov. 4		vs. Tennessee <sup>1</sup>	W, 2
Nov. 6		vs. #23 Florida¹	W, 3
Nov. 12		UTAH STATE <sup>2</sup>	W, 2
Nov. 18		vs. #18 Maryland³	L, 0
		ment (Orange Beach, Ala.)	
		ament First Round (Auburn	
3 - NCAA To	urn	ament Second Round (Still	water, Okla.)



Aug. 31		GEORGIA SOUTHERN <sup>1</sup>	W, 3-0	0
Sept. 5		vs. Memphis <sup>2</sup>	W, 3-0	0
Sept. 7		vs. Minnesota²	W, 3-1	(
Sept. 12		SAMFORD	L, 1-2	(
Sept. 14		MILWAUKEE	Ŵ, 2-0	(
Sept. 21	*	#14 SOUTH CAROLIN		0
Sept. 26	*	at Vanderbilt	T, 0-0 (20T)	(
Sept. 28	*	at Kentucky	L, 1-2	N
Oct. 3	*	OLE MISS	T, 2-2 (20T)	ľ
0ct. 5	*	TENNESSEE	T, 0-0 (20T)	Ν
0ct. 10		#25 MISSOURI	W, 3-2	N
0ct. 17	*	at #8 Texas A&M	W, 3-2 L, 1-3	N
	*			
Oct. 19		at Arkansas	W, 2-1 (20T)	N 1
Oct. 23	*	MISSISSITTISTAL	W, 2-0	
Oct. 26	*	ALABAMA	W, 1-0 (OT)	2
0ct. 30	*	at LSU	W, 2-0	4
Nov. 5		vs. #20 Kentucky³	L, 1-2	5
Nov. 15		at Florida Gulf Coast <sup>4</sup>	W, 1-0	
Nov. 21		vs. #16 Texas Tech⁵	L, 1-2	
1 - Auburn	Soc	cer Classic (Auburn, Ala.)		
2 - Rebel S	000	er Classic (Oxford, Miss.)		
		ment (Orange Beach, Ala.)		
4 - NCAA To	ourr	ament First Round (Ft. Mye	ers, Fla.)	

5 - NCAA Tournament Second Round (Gainesville, Fla.)



#### 2015 16-6-1 (7-4-0 SEC) Coach: Karen Hoppa NCAA Tournament Sweet 16

	Opponent	Result
	at UC Irvine	W, 1-0
	at Long Beach State	W, 1-0 (20T)
	UAB	W, 4-0
	FURMAN	W, 2-0
	SAMFORD <sup>1</sup>	W, 2-0
	OLD DOMINION <sup>1</sup>	W, 1-0
*	at Missouri	L, 1-2
	SOUTH ALABAMA	W, 2-1
*	at Tennessee	W, 3-1
*	#24 LSU	W, 3-2 (20T)
*	#9 FLORIDA	W, 3-2
	*	at UC Irvine at Long Beach State UAB FURMAN SAMFORD <sup>1</sup> OLD DOMINION <sup>1</sup> * at Missouri SOUTH ALABAMA * at Tennessee * #24 LSU

0ct. 1	*	at Alabama	W, 2-1 (OT)
0ct. 8	*	at #10 South Carolina	L, 0-2
0ct. 11	*	#17 TEXAS A&M	W, 2-0
0ct. 16	*	at #21 Ole Miss	L, 0-2
Oct. 23	*	KENTUCKY	W, 2-1
Oct. 25	*	GEORGIA	L, 0-1
Oct. 29	*	at Mississippi State	W, 3-0
Nov. 4		vs. #16 South Carolina	<sup>2</sup> T, 2-2
		Auburn advance	s 5-3 on PKs
Nov. 6		vs. #6 Florida²	L, 0-2
Nov. 14		SOUTHEASTERN LOUISIA	ANA <sup>3</sup> W, 1-0
Nov. 20		vs. #15 Texas Tech <sup>4</sup>	W, 3-2 (OT)
Nov. 22		at #1 Florida State⁵	L, 0-2
1 - Auburn S	Soc	cer Classic (Auburn, Ala.)	
2 - SEC Tour	rna	ment (Orange Beach, Ala.)	
3 - NCAA To	urn	ament First Round (Auburn, A	la.)
4 - NCAA Tournament Second Round (Talahassee, Fla.)			
		ament Sweet 16 (Talahassee	· ·



#### 2016 17-7-0 (9-2-0 SEC) Coach: Karen Hoppa NCAA Tournament Elite 8

Date	Opponent	Result
Aug. 19	#14 CLEMSON	L, 0-2
Aug. 21	at South Alabama 🛛 🛛	V, 1-0 (20T)
Aug. 26	CAL STATE FULLERTON	W, 2-0
Aug. 28	at Samford	W, 4-3
Sept. 2	IOWA STATE <sup>1</sup>	L, 0-1
Sept. 4	USC <sup>1</sup>	L, 0-2
Sept. 9	* VANDERBILT	W, 2-1
Sept. 11	BAYLOR	W, 1-0
Sept. 18	* #14 SOUTH CAROLINA	L, 0-1
Sept. 22	* at #12 Florida	W, 3-0
Sept. 25	* at Georgia	W, 4-2
Sept. 30	* MISSOURI	W, 1-0
Oct. 6	* at Kentucky	W, 2-1
Oct. 9	* MISSISSIPPI STATE	W, 3-0
Oct. 14	* #12 ARKANSAS	W, 3-2
Oct. 20	* at LSU	W, 2-1
Oct. 23	* at Texas A&M	L, 1-2
Oct. 27	* TENNESSEE	W, 3-1

Nov. 2	vs. Tennessee <sup>2</sup>	W, 3-1
Nov. 4	vs. #19 Arkansas²	L, 1-3
Nov. 12	SOUTH ALABAMA <sup>3</sup>	W, 4-0
Nov. 18	vs. #13 UConn⁴	W, 4-1
Nov. 20	at <b>#9</b> Florida⁴	W, 3-1
Nov. 25	at #7 USC⁵	L, 0-1
1 - Auburn So		

- 2 SEC Tournament (Orange Beach, Ala.)
- 3 NCAA Tournament First Round (Auburn, Ala.)
- 4 NCAA Tournament Second and Third Rounds (Gainesville, Fla.)
- 5 NCAA Tournament Quarterfinals (Los Angeles, Calif.)



Alabama (15-	7_2\					Oct. 1 <i>5,</i> 2004	W		1-0	Fayetteville, Ark.
Oct. 12, 1994	/-/)		т	0-0 (OT)	Tuscaloosa, Ala.	Oct. 14, 2005	W		2-1 (20T)	Auburn
	M		I			Oct. 15, 2005	vv	T	0-0 (20T)	Fayetteville, Ark.
Nov. 6, 1994	W			2-1 (OT)	Fayetteville, Ark.		W	I	2-0	Auburn
Oct. 25, 1995	W			5-2	Auburn	Oct. 14, 2007				
Nov. 3, 1995		L		0-1	Auburn	Oct. 12, 2008	W		2-1	Fayetteville, Ark.
Oct. 25, 1996		L		1-2	Tuscaloosa, Ala.	Oct. 2, 2009	W		2-1	Auburn
Oct. 26, 1997		L		2-3	Tuscaloosa, Ala.	Oct. 1, 2010	W		3-2	Fayetteville, Ark.
Oct. 25, 1998		L		2-3	Auburn	Oct. 1 <i>6,</i> 2011	W		3-0	Auburn
Oct. 7, 1999		L		1-3	Tuscaloosa, Ala.	Oct. 14, 2012		L	0-1	Fayetteville, Ark.
Oct. 29, 2000	W			3-0	Auburn	Oct. 25, 2013	W		3-1	Auburn
Nov. 2, 2001	W			2-1 (OT)	Tuscaloosa, Ala.	Oct. 19, 2014	W		2-1 (20T)	Fayetteville, Ark.
Nov. 1, 2002	••		T	0-0 (20T)	Auburn	Oct. 14, 2016	W		3-2	Auburn
Oct. 31, 2003	W		1	2-1	Tuscaloosa, Ala.	Nov. 4, 2016		L		Orange Beach, Ala. ^
	W			3-1	Auburn	100. 1, 2010		-	10	orango boach, na.
Oct. 29, 2004	VV					Baylor (1-0-0)	1			
Oct. 28, 2005		L		3-6	Tuscaloosa, Ala.				1-0	Auburn
Oct. 27, 2006	W			6-1	Auburn	Sept. 11, 2016	W		1-0	Auburn
Oct. 28, 2007	W			1-0	Tuscaloosa, Ala.	D	۵۱			
Oct. 31, 2008	W			4-0	Auburn	Belmont (1-0-	-			
Oct. 30, 2009	W			2-0	Tuscaloosa, Ala.	Nov. 14, 2008	W		2-0	Auburn *
Oct. 29, 2010	W			2-1 (OT)	Auburn					
Oct. 18, 2011		L		2-3	Tuscaloosa, Ala.	Berry (0-1-1)				
Oct. 25, 2012	W			4-3 (20T)	Auburn	Oct. 28, 1994		L	2-3	Mount Berry, Ga.
Oct. 31, 2013	W			1-0	Tuscaloosa, Ala.	Oct. 9, 1995		T	1-1 (OT)	Auburn
Oct. 26, 2014	W			1-0 (OT)	Auburn					
Oct. 1, 2015	W			2-1 (20T)	Tuscaloosa, Ala.	BYU (0-1-0)				
001.1,2015	**			2 1 (201)	105010050, Alu.	Nov. 15, 2012		L	0-1	Provo, Utah *
Alabama A&N	Alabama A&M (1-0-0)							_	0 1	
Aug. 25, 2000	` W	1		11-0	Auburn	<b>Brewton-Park</b>	er (1-	0-0)		
5 /						Oct. 30, 1993	Ŵ	•	9-1	Mt. Vernon, Ga.
Arizona (0-1-0	0)					,				,
Sept. 5, 1998	-)	Т		1-2	Laramie, Wy.	California (0-2	2-0)			
Jehr. 2, 1770		L		1-2	Luiuinio, wy.	Nov. 10, 2006	/	I	1-3	Tallahassee, Fla. *
Avirona Stato	10 2 1	٥١				Nov. 13, 2009		L	1-2 (OT)	Tallahassee, Fla. *
Arizona State	(0-2-0	יי		0.1		1101. 13, 2007		L	1-2 (01)	
Sept. 29, 2002		L		0-1	Athens, Ga.	Cal State Fulle	rton	2 1 0		
Sept. 11, 2005		L		1-4	Albuquerque, N.M.			( <b>Z</b> -1-0)	1 0 /00T\	A
/	= 0)					Sept. 2, 2005		L	1-2 (20T)	Auburn
Arkansas (15-	-7-2)					Sept. 12, 2010	W		2-0	Los Angeles, Calif.
Nov. 6, 1993		L		0-8	Nashville, Tenn.	Aug. 26, 2016	W		2-0	Auburn
Sept. 24, 1994			T	2-2 (OT)	Fayetteville, Ark.					
Oct. 15, 1995	W			4-1	Auburn	Cal State Sacr	amen	to (1-0-(	))	
Oct. 20, 1996		L		1-4	Fayetteville, Ark.	Aug. 29, 1997	W		3-2	Honolulu, Hawaii
, Oct. 17, 1997	W			2-1	, , Auburn					
Oct. 16, 1998		I		1-3	Fayetteville, Ark.	<b>Central Florid</b>	a (1-4	-0)		
Oct. 15, 1999		I		0-3	Auburn	Oct. 16, 1994			0-2	Atlanta, Ga.
Oct. 13, 2000		L		2-3	Fayetteville, Ark.	Nov. 1, 1996		1	0-1	Auburn
	14/	L			, ,	Nov. 2, 1997		-	2-3	Orlando, Fla.
Oct. 19, 2001	W			2-0 2 1 (20T)	Auburn		W	L	2-3	
Oct. 18, 2002	W			2-1 (20T)	Fayetteville, Ark.	Nov. 15, 2002	VV	I		Tallahassee, Fla. *
Oct. 24, 2003	W			2-0	Auburn	Nov. 16, 2007		L	1-3	Gainesville, Fla. *

### 7AI **ALL-TIME SERIES RESULTS BY OPPONENT**

	<b>a</b> )							1.0	с. · ·II гі
Charlotte (1-0	· · · · ·		0.0.(0T)		Sept. 10, 2005 Nov. 3, 2005	W	L	1-2	Gainesville, Fla.
Sept. 1, 2000	W		3-2 (OT)	Clemson, S.C.	· ·	VV	I	2-1 1-3	Orange Beach, Ala. ^
<b>(</b> ]	1\				Sept. 22, 2006 Oct. 19, 2007		L	0-2	Auburn Gainesville, Fla.
<b>Clemson (1-6-</b>	1)		0.0				L	0-2	•
Sept. 13, 1994		L	0-3	Clemson, S.C.	Oct. 17, 2008		L	0-1 0-4	Auburn Caineauille, Fla
Sept. 3, 1995		L	1-2 (OT)	Auburn	Oct. 11, 2009	14/	L	0-4 1-0	Gainesville, Fla. Auburn
Aug. 30, 1996		L	1-3	Clemson, S.C.	Oct. 10, 2010	W	I		
Sept. 1, 1998	147	L	0-10	Auburn	Oct. 7, 2011	W	L	2-3 (OT)	Gainesville, Fla.
Nov. 12, 2004	W		2-0	Auburn *	Nov. 6, 2011	VV	I	3-2	Orange Beach, Ala. ^ Auburn
Aug. 8, 2013			T 0-0 (20T)	Auburn	Sept. 16, 2012		L	1-2 (OT)	
Aug. 22, 2014		L	1-2	Clemson, S.C.	Nov. 4, 2012		L	0-3	0 /
Aug. 19, 2016		L	0-2	Auburn	Oct. 6, 2013	14/	L	0-3	Gainesville, Fla.
					Sept. 27, 2015	W	I	3-2	Auburn
College of Cho		on (2	•		Nov. 6, 2015	147	L		Orange Beach, Ala. ^
Sept. 17, 2000	W		2-0	Auburn	Sept. 22, 2016	W		3-0	Gainesville, Fla.
Sept. 13, 2013	W		3-0	Auburn	Nov. 20, 2016	W		3-1	Gainesville, Fla. *
Colorado (0.0	1)				Florida Atlan	ntic (0_1	-0)		
<b>Colorado (0-0</b>	-1)		T 2-2 (20T)	Denver, Colo.	Oct. 1, 1993	iiic (0-		0-5	Boca Raton, Fla.
Sept. 16, 2011			1 2-2 (201)	Deliver, Colo.	00.1,1770		L	0.5	bocu kuloli, Hu.
Dartmouth (2-	0_0)				Florida Gulf	Coast (	1-0-0)		
Sept. 21, 2003	W		2-0	Hanover, N.H.	Nov. 15, 2014	w <b>`</b>	'	1-0	Fort Myers, Fla. *
Sept. 1, 2006	Ŵ		1-0 (OT)	Auburn	,				
50pi. 1, 2000			1 0 (01)	Auguin	Florida State	(2-10-	0)		
Dayton (0-1-1	١				Oct. 29, 1995	W	-1	1-0	Athens, Ga.
Sept. 3, 2000	/	I.	1-3	Clemson, S.C.	Nov. 1, 1998		1	1-6	Auburn
Aug. 28, 2009		L	T 1-1	Auburn	Oct. 28, 1999		-	0-4	Auburn
Aug. 20, 2007			1 1-1	AUDUIII	Nov. 16, 2001		-	0-1	Clemson, S.C. *
Denver (1-0-0	۱				Nov. 17, 2002		1	1-2	Tallahassee, Fla. *
Sept. 18, 2011	<b>y</b> W		2-1	Denver, Colo.	Nov. 16, 2003		1	1-2 (20T)	Tallahassee, Fla. *
Jepi. 10, 2011	vv		Z-1		Sept. 15, 2007		1	0-3	Tallahassee, Fla.
Duke (1-1-0)					Sept. 12, 2008		1	0-3	Auburn
Sept. 18, 2009		I.	1-2 (20T)	Durham, N.C.	Nov. 16, 2008		-	0-1	Auburn *
Sept. 2, 2011	W	L	1-2 (201)	Auburn	Sept. 3, 2010	W	L	3-2 (20T)	Auburn
Jehr. 7, 2011	VV		1-0	AUDUIII	Aug. 25, 2013		1	1-4	Tallahassee, Fla.
Evansville (1-0	י ח				Nov. 22, 2015		L	0-2	Tallahassee, Fla. *
Sept. 1, 2002	<b>y-0</b> j W		3-1	Auburn	1100. 22, 2015		L	02	
Jepi. 1, 2002	vv		5-1	AUDUIII	Furman (5-0-	-0)			
Florida (8-16-	1)				Oct. 1, 1994	W		4-0	Auburn
Nov. 2, 1995	•/		T 1-1 (5-4 PKs)	Auburn	Sept. 5, 2002	W		2-0	Greenville, S.C.
Nov. 9, 1996		L	1-6	Lexington, Ky.	Aug. 27, 2004	W		3-0	Auburn
Oct. 31, 1997		L 	0-4	Gainesville, Fla.	Aug. 24, 2014	W		2-1	Greenville, S.C.
		L	0-4	Auburn	Aug. 30, 2015	W		2-0	Auburn
Oct. 22, 1999 Oct. 22, 2000		L	0-2 0-6	Gainesville, Fla.	nog. 00, 2013	¥ V		20	AUDUIII
		L			George Was	hinator	(1_0_0)		
Nov. 11, 2001	14/	L	1-2	Baton Rouge, La.	Sept. 17, 1999	W	. ( )	2-1	Auburn
Oct. 27, 2002	W	ı	1-0 0-1 (0T)	Auburn Caineauille, Ela	John 17, 1777	VV		Z-1	AUDUIII
Oct. 5, 2003	14/	L	0-1 (OT)	Gainesville, Fla.					
Sept. 26, 2004	W		1-0	Auburn					
<b>70</b> 2017 SOC	CER ME	DIA GL	JIDE				ωaiir	URNSOCCER	/ AUBURNTIGERS.COM



## ALL-TIME SERIES RESULTS BY OPPONENT

						• •				
Georgia (8-11-3)					Houston (0-1-0	J)				
Sept. 10, 1995	L	-	0-1	Auburn	Sept. 5, 1999		L		1-5	Houston, Texas
Oct. 20, 1995	l		1-2	Athens, Ga.		\				
Sept. 14, 1997 V	V		1-0	Auburn	Huntingdon (0	-1-1)				
Sept. 18, 1998	l	•	1-4	Athens, Ga.	Sept. 29, 1993			T	0-0 (OT)	Montgomery, Ala.
Sept. 12, 1999	l		0-4	Athens, Ga.	Oct. 27, 1993		L		0-1	Auburn
Oct. 7, 2001	l		0-1	Auburn						
Nov. 8, 2001 V	V		3-2	Baton Rouge, La.	Illinois (1-1-0)					
Oct. 6, 2002 V	V		1-0	Athens, Ga.	Sept. 7 <i>,</i> 2003	W			2-1 (OT)	Auburn
Nov. 6, 2003	l	-	1-2 (20T)	Orange Beach, Ala. ^	Sept. 10 <i>,</i> 2006		L		0-1	Champaign, III.
Oct. 24, 2004		T	1-1 (20T)	Athens, Ga.						
Oct. 23, 2005	L		0-1	Auburn	Indiana (0-1-0	)				
Oct. 20, 2006	L		2-3 (OT)	Athens, Ga.	Sept. 11, 2004		L		0-1	Miami, Fla.
Oct. 25, 2007	l		2-3	Auburn						
Oct. 23, 2008 V	V		1-0	Athens, Ga.	Iowa State (0-	1-0)				
Oct. 25, 2009 V	V		2-0	Auburn	Sept. 2, 2016	•	L		0-1	Auburn
Oct. 24, 2010 V	V		2-1	Athens, Ga.	•					
Nov. 4, 2010	l	-	1-2 (20T)	Orange Beach, Ala. ^	Jacksonville St	ate (5	5-2-	0)		
Oct. 20, 2011		T	0-0 (20T)	Auburn	Sept. 30, 1995	W			5-1	Auburn
Oct. 12, 2012 V	V		1-0	Athens, Ga.	Oct. 15, 1996	W			5-1	Jacksonville, Ala.
Oct. 11, 2013		T	0-0 (20T)	Auburn	Oct. 28, 1997	W			3-2	Auburn
Oct. 25, 2015			0-1	Auburn	Oct. 1, 1998		L		1-2	Jacksonville, Ala.
Sept. 25, 2016 V	V		4-2	Athens, Ga.	Sept. 21, 1999		-		0-1	Auburn
	•				Sept. 15, 2000	W	-		3-1	Jacksonville, Ala.
Georgia Southern (2-1-0)				Aug. 27, 2006	W			4-0	Auburn	
Oct. 7, 1993	<b>\-</b>	. •/	1-2	Statesboro, Ga.	109.27,2000				10	hoborn
Sept. 27, 1994 V	V	•	5-1	Auburn	Kansas (0-2-1)					
Aug. 31, 2014 V			3-0	Auburn	Sept. 19, 2004		Ι		0-1 (20T)	Auburn
Aug. 01, 2011 1	•		00	Aubum	Sept. 1, 2007		-	т	1-1 (20T)	Honolulu, Hawaii
Georgia State (4-(	0-0)				Aug. 31, 2008		I	'	1-2	Lawrence, Kan.
Oct. 15, 1994 V	-		5-1	Atlanta, Ga.	Aug. 01, 2000		-		12	Lawronco, Ran.
Sept. 4, 1996 V			4-0	Auburn	Kennesaw Stat	e (2.	0_01			
Aug. 31, 2001 V			3-0	Auburn	Sept. 4, 2009	W	-01		3-1	Auburn
Aug. 17, 2012 V			1-0	Auburn	Aug. 28, 2011	Ŵ			4-0	Auburn
Aug. 17, 2012 V	v		10	Aubuin	Aug. 20, 2011				10	Auboni
Grambling State (	1_0.	.0)			Kentucky (10-1	1-3)				
Aug. 22, 2008		vj	9-0	Auburn	Sept. 18, 1993		I		0-2	Nashville, Tenn.
Aug. 22, 2000	v		7-0	AUDUIII	Sept. 9, 1994	W	L		1-0	Auburn
Harvard (0-0-1)					Sept. 29, 1996	vv	I		0-5	Lexington, Ky.
Sept. 19, 2003		T	0-0 (20T)	Hanover, N.H.	Nov. 8, 1996	W	L		2-1	Lexington, Ky.
Sept. 17, 2005		I	0-0 (201)	nunover, N.n.	Nov. 6, 1997	vv	I		0-2	Gainesville, Fla.
Hawaii (0-1-1)					Sept. 13, 1998		L		0-2	Lexington, Ky.
		т	2-2	Hanalulu Hawaii			L		1-3	• • •
Sept. 1, 1997	I	I		Honolulu, Hawaii Honolulu, Hawaii	Oct. 1, 2000		L		1-3	Auburn
Sept. 3, 2007	L		1-2 (OT)	Honolulu, Hawaii	Oct. 28, 2001		L	т		Lexington, Ky.
Linh Doint /1 0 0	۱				Oct. 12, 2003	\\/		I	1-1 (20T)	Auburn
High Point (1-0-0)	-		1	۸L	Oct. 3, 2004	W			3-0	Lexington, Ky.
Aug. 19, 2012 V	V		4-1	Auburn	Oct. 2, 2005	W			2-1	Auburn

### -A

**ALL-TIME SERIES RESULTS BY OPPONENT** 

Nov. 4, 2005 Sept. 29, 2006 Sept. 28, 2007 Sept. 26, 2008	W W W	T	2-0 1-0 (OT) 4-1 0-0 (20T)	Orange Beach, Ala. ^ Lexington, Ky. Auburn Lexington, Ky.	Nov. 4, 2013 Oct. 30, 2014 Sept. 25, 2015 Oct. 20, 2016	W W W W		1-0 (OT) 2-0 3-2 (2OT) 2-1	Orange Beach, Ala. ^ Baton Rouge, La. Auburn Baton Rouge, La.
Oct. 18, 2009 Oct. 17, 2010 Sept. 23, 2011 Oct. 21, 2012	W	L T L	1-2 1-1 (20T) 4-1 1-2	Auburn Lexington, Ky. Auburn Lexington, Ky.	Lynn Universi Sept. 28, 1995		L	0-2	Auburn
Sept. 20, 2013 Sept. 28, 2014 Nov. 5, 2014 Oct. 23, 2015	W	L L L	0-1 1-2 1-2 2-1	Auburn Lexington, Ky. Orange Beach, Ala. ^ Auburn	Massachusett Sept. 22, 2002 Marquette (2	W	))	6-2	Amherst, Mass.
Oct. 6, 2016	W		2-1	Lexington, Ky.	Sept. 10, 2000 Sept. 14, 2008	-1-0) W W		3-1 1-0	Birmingham, Ala. Auburn
LaGrange Col	lege (	2-0-0)			Aug. 27, 2010		L	0-3	Milwaukee, Wis.
Sept. 25, 1993	W		6-0	Auburn					
Oct. 13, 1993	W		6-0	LaGrange, Ga.	Maryland (0-	1-0)			
1		(1 0 0	<b>۱</b>		Nov. 18, 2011		L	0-1	Stillwater, Okla. *
Louisiana-Laf		e (I-U-U		A., b.,	Momphie /1 (	0 0)			
Sept. 23, 2007	W		2-0	Auburn	Memphis (1-(	•		3-0	Oxford, Miss.
Long Beach St	nto (1	_1_0)			Sept. 5, 2014	W		5-0	UXIUIU, MISS.
Sept. 15, 2013	uie (i	-1-0)	1-2 (OT)	Auburn	Mercer (6-0-0	))			
Aug. 23, 2015	W	L	1-0 (20T)	Long Beach, Calif.	Oct. 7, 1996	W		1-0	Auburn
Aug. 20, 2015	vv		10(201)	Long Douch, cum.	Sept. 9, 1997	W		3-1	Macon, Ga.
LSU (17-8-1)					Oct. 4, 1998	W		3-2	Auburn
Oct. 12, 1995		L	1-2	Baton Rouge, La.	Oct. 11, 1999	W		5-0	Macon, Ga.
Oct. 18, 1996	W	L	5-2	Auburn	Sept. 26, 2000	W		4-0	Auburn
Oct. 19, 1997	Ŵ		7-1	Auburn	Sept. 6, 2013	W		3-0	Auburn
Oct. 18, 1998		L	0-2	Baton Rouge, La.					
Oct. 17, 1999	W	-	3-0	Auburn	Miami (1-1-0	)			
Oct. 15, 2000		L	0-1	Baton Rouge, La.	Sept. 10, 2004	Ŵ		2-1	Miami, Fla.
Oct. 21, 2001	W		2-0	Auburn	Sept. 16, 2005		L	1-2	Auburn
Oct. 20, 2002	W		3-2	Baton Rouge, La.					
Nov. 7, 2002		L	0-1	Oxford, Miss.	Middle Tenne	essee (2	-0-0)		
Oct. 26, 2003	W		2-0	Auburn	Sept. 13, 2002	W		5-0	Auburn
Oct. 17, 2004	W		2-1	Baton Rouge, La.	Aug. 26, 2011	W		4-1	Auburn
Oct. 1 <i>6,</i> 2005	W		2-0	Auburn					
Oct. 1 <i>3,</i> 2006	W		2-1	Baton Rouge, La.	Milwaukee (2	2-0-0)			
Oct. 12, 2007	W		2-0	Auburn	Aug. 29, 2010	W		2-1	Milwaukee, Wis.
Nov. 7, 2007		T	2-2	Orange Beach, Ala. ^	Sept. 14, 2014	W		2-0	Auburn
Oct. 10, 2008		L	1-2 (OT)	Baton Rouge, La.					
Oct. 4, 2009		L	0-2	Auburn	Minnesota (1	-1-0)			
Nov. 6, 2009		L	0-1	Orange Beach, Ala. ^	Sept. 7, 1996		L	0-2	Minneapolis, Minn.
Oct. 3, 2010		L	1-2	Baton Rouge, La.	Sept. 7, 2014	W		3-1	Oxford, Miss.
Oct. 14, 2011	W		3-1	Auburn					
Nov. 2, 2011	W		3-0	Orange Beach, Ala. ^					
Sept. 21, 2012	W		3-1	Baton Rouge, La.					
					1				

2017 SOCCER MEDIA GUIDE

### ALL-TIME SERIES RESULTS BY OPPONENT

Mississippi Sto	ıte (16	-4-1	)			North Carolin	a State	e (0.	.1-0)		
Sept. 24, 1995	Ŵ		/	4-0	Auburn	Oct. 27, 1995			/	0-3	Athens, Ga.
Sept. 15, 1996			Т	1-1 (OT)	Auburn	och 27, 1770		-			Annons, eu
Sept. 28, 1997		L	•	0-1	Starkville, Miss.	Oklahoma Sta	ute (1-	0-0)			
Sept. 25, 1998	W	-		2-1 (OT)	Auburn	Nov. 14, 2003	W	1		1-0	Tallahassee, Fla.*
Sept. 26, 1999		L		0-1	Starkville, Miss.	100.11,2000				10	Tununussoo, Thu.
Oct. 6, 2000	W	L		3-0	Auburn	<b>Old Dominior</b>	1 (2_0_	0)			
Oct. 12, 2001	vv	I.		1-2 (20T)	Starkville, Miss.	Oct. 29, 1994	W	•)		3-0	Mt. Berry, Ga.
	W	L		2-0	Auburn	Sept. 6, 2015	W			1-0	Auburn
Oct. 11, 2002				2-0 1-0		Sehi. 0, 2013	vv			1-0	AUDUIII
Oct. 17, 2003	W			1-0 3-0	Starkville, Miss.	Olo Micc (11	11 2\				
Oct. 8, 2004	W				Auburn Charleville Miss	Ole Miss (11-	-			0.1	٨
Oct. 7, 2005	W			5-0	Starkville, Miss.	Sept. 22, 1995	W			3-1	Auburn
Oct. 8, 2006	W			6-0	Auburn	Sept. 13, 1996	W			5-0	Auburn
Oct. 7, 2007	W			1-0	Starkville, Miss.	Sept. 26, 1997	W			1-0	Oxford, Miss.
Oct. 5, 2008	W			6-0	Auburn	Sept. 27, 1998	W			2-1 (OT)	Auburn
Sept. 25, 2009	W			5-1	Starkville, Miss.	Sept. 24, 1999		L		1-6	Oxford, Miss.
Sept. 24, 2010	W			3-1	Auburn	Oct. 8, 2000		L		0-4	Auburn
Oct. 2, 2011		L		0-2	Starkville, Miss.	Oct. 14, 2001		L		0-1	Oxford, Miss.
Oct. 5, 2012	W			2-0	Auburn	Nov. 9, 2001	W			2-1	Baton Rouge, La.
Oct. 23, 2014	W			2-0	Auburn	0ct. 1 <i>3,</i> 2002	W			3-1	Auburn
Oct. 29, 2015	W			3-0	Starkville, Miss.	Oct. 19, 2003	W			2-1	Oxford, Miss.
Oct. 9, 2016	W			3-0	Auburn	Oct. 10, 2004	W			2-1 (OT)	Auburn
						Nov. 4, 2004		L		0-3	Auburn 🔿
Missouri (2-4-	1)					Oct. 9, 2005		L		0-1 (20T)	Oxford, Miss.
Aug. 29, 2008	•	L		0-1	Columbia, Mo.	Oct. 6, 2006			T	0-0 (20T)	Auburn
Sept. 11, 2009		L		1-2	Auburn	Oct. 5, 2007		L		1-2 (20T)	Oxford, Miss.
Sept. 14, 2012		L		0-2	Auburn	Oct. 3, 2008		L		1-3	Auburn
Oct. 20, 2013			T	1-1 (20T)	Columbia, Mo.	, Sept. 27, 2009		L		2-3 (20T)	Oxford, Miss.
Oct. 10, 2014	W		-	3-2	Auburn	Nov. 4, 2009	W			2-1	Orange Beach, Ála. ^
Sept. 11, 2015		I		1-2	Columbia, Mo.	Sept. 26, 2010		I		1-2	Auburn
Sept. 30, 2016	W	-		1-0	Auburn	Sept. 30, 2011	W	-		3-2	Oxford, Miss.
30pi. 00, 2010				10	Aubonn	Sept. 30, 2012	W			1-0	Auburn
Mobile (1-0-1)	١					Sept. 29, 2013	**	I		0-7	Oxford, Miss.
Sept. 14, 1993	/		т	2-2 (OT)	Mobile, Ala.	Oct. 3, 2014		L	т	2-2 (20T)	Auburn
Sept. 3, 1994	W		I	2-2 (01) 2-1	Auburn	Oct. 16, 2015		I.	I	0-2	Oxford, Miss.
Sepi. 3, 1774	VV			Z-1	AUDUIII	0(1. 10, 2015		L		0-2	UXIUIU, MISS.
New Mexico (1	-1-1					Oral Roberts	(1_0_0)	١			
Sept. 6, 1996	)	ı.		2-3	Minneapolis, Minn.	Sept. 23, 1994	W	/		2-0	Fayetteville, Ark.
•	W	L			1 1	Sept. 23, 1774	vv			Z-0	Tuyenevine, AIK.
Sept. 27, 2002	W		т	2-0 0 0 (20T)	Auburn	Oregon (0.1	0)				
Sept. 9, 2005			I	0-0 (20T)	Albuquerque, N.M.	Oregon (0-1-	•)			0.4	<b>F</b>
Nishalla Chuta	/1 0 0	•				Oct. 1, 1999		L		0-4	Eugene, Ore.
Nicholls State	•	"		0.0	A 1	Downording /(	0 2 01				
Aug. 27, 2000	W			8-0	Auburn	Pepperdine ((	U-2-U)			0.4	
	(0.1	• \				Sept. 12, 2003		L		0-4	Las Vegas, Nevada
North Carolina	1 (0-1-	·!)				Sept. 24, 2012		L		1-2	Malibu, Calif.
Sept. 28, 2001		L	-	0-2	Auburn				<b>^</b>		
Sept. 20, 2009				0-0 (20T)	Durham, N.C.	Piedmont Col	· · · · · ·	1-0-	U)		-
						Oct. 17, 1993	W			6-1	Demorest, Ga.

## ALL-TIME SERIES RESULTS BY OPPONENT

Pittsburgh (1-	0-1)				Sept. 13, 2015	W	2-1	Auburn
Sept. 23, 2001		T	0-0 (20T)	Pittsburgh, Pa.	Aug. 21, 2016	W	1-0 (20T)	
Sept. 9, 2007	W		3-0	Auburn	Nov. 12, 2016	W	4-0	Auburn *
Portland State	(2.0.	.0)			South Carolin	a (6-11-4	l)	
Oct. 3, 1999	W	•/	3-2 (OT)	Portland, Ore.	Oct. 22, 1995	W	2-1	Columbia, S.C.
Sept. 8, 2006	Ŵ		3-1	Champaign, III.	, Oct. 27, 1996		T 1-1 (OT)	
50pi. 0, 2000			0 1	champuigh, m.	Sept. 20, 1998	L	1-5	
Rhode Island	(1-1-(	))			Oct. 20, 1999	L	0-1	Auburn
Sept. 20, 2002			1-2	Amherst, Mass.	Oct. 20, 2000	W	3-2 (OT)	
Sept. 4, 2005	W	-	3-0	Auburn	Oct. 25, 2002		T 1-1 (20T)	
50pi. 1, 2005			0.0	hoboli	Oct. 3, 2003		T 0-0 (20T)	
Rice (1-1-0)					, Sept. 24, 2004	W	1-0	
Sept. 28, 2003	W		2-0	Auburn	Sept. 23, 2005	W	1-0	
Aug. 26, 2005		I	1-2	Houston, Texas	Sept. 24, 2006	L	0-1	Auburn
nog. 20, 2000		-	12		Oct. 25, 2007	L	0-1	Columbia, S.C.
St. Louis (1-0-	0)				Oct. 19, 2008	W	2-0	
Sept. 7, 2001	<b>w</b>		2-1	Charlottesville, Va.	Oct. 9, 2009	L	0-1 (OT)	
30pi. 7, 2001			21	chanonosvino, va.	Oct. 8, 2010	L	1-3	'
St. Mary's (1-0	)-0)				Oct. 9, 2011	L	1-3	
Aug. 31, 1997	W		3-2	Honolulu, Hawaii	, Sept. 28, 2012	W	4-2	,
Aug. 01, 1777			0 2	nonororo, nawan	Sept. 27, 2013	L	1-2	
Samford (10-2	-1)				Sept. 21, 2014	L	2-1 (OT)	
Sept. 26, 2003	W		1-0	Auburn	Oct. 8, 2015	L	0-2	
Sept. 2, 2004	Ŵ		3-0	Birmingham, Ala.	Nov. 4, 2015		T 2-2 (5-3 PKs)	Orange Beach, Ala. 🔿
Sept. 15, 2006	W		3-1	Auburn	Sept. 18, 2016	L	0-1	Auburn
Sept. 21, 2007	W		3-0	Birmingham, Ala.	. ,			
Sept. 19, 2008	W		3-0	Auburn	South Florida	(0-1-0)		
Aug. 23, 2009		T	0-0 (20T)	Birmingham, Ala.	Nov. 12, 2010	Ĺ	1-3	Tallahassee, Fla. *
Sept. 17, 2010	W		2-0	Auburn	,			,
Sept. 9, 2011	W		4-2	Birmingham, Ala.	SMU (0-1-0)			
Aug. 31, 2012	W		2-0	Auburn	Sept. 22, 1996	L	1-2	Auburn
Aug. 30, 2013		1	0-1	Birmingham, Ala.				
Sept. 12, 2014		L	1-2	Auburn	Southeastern	Louisian	a (1-0-0)	
Sept. 4, 2015	W		2-0	Auburn	Nov. 14, 2015	W	1-0	Auburn *
Aug. 28, 2016	W		4-3	Birmingham, Ala.				
<b>3</b> ,				5,	Southeast Mo	. State (1	-0-0)	
South Alabam	a (12-	-1-0)			Sept. 5 <i>,</i> 2003	W	2-0	Auburn
Sept. 17, 1994	W	-	4-2 (OT)	Panama City, Fla.				
Oct. 19, 1994		L	0-1	Mobile, Ala.	Southern Miss	5 (1-0-0)		
Sept. 2, 1995	W		3-0	Auburn	Sept. 22, 2013	W	6-0	Auburn
Nov. 3, 1996	W		2-0	Mobile, Ala.				
Oct. 9, 1997	W		4-0	Auburn	Southern Cal	(0-3-0)		
Oct. 21, 1998	W		4-0	Auburn	Sept. 10, 2010	L	0-1 (OT)	
Sept. 15, 1999	W		7-2	Mobile, Ala.	Sept. 4, 2016	L	0-2	
Oct. 27, 2000	W		1-0	Auburn	Nov. 25, 2016	L	0-1	Los Angeles, Calif. *
Sept. 15, 2002	W		4-0	Auburn				
Aug. 30, 2009	W		3-0	Auburn				
					I			



#### **ALL-TIME SERIES RESULTS BY OPPONENT**

Spring Hill (2-0-	-0)					Texas A&M (2-	5-0)			
Sept. 11, 1993	Ŵ			4-0	Auburn	Sept. 23, 2012	'	L	0-2	College Station, Texas
Oct. 24, 1993	W			2-0	Mobile, Ala.	Nov. 2, 2012	W		2-0	Orange Beach, Ála. ^
,					,	Oct. 4, 2013		L	1-3	Auburn
Stanford (0-1-0)						Nov. 6, 2013		L	0-1	Orange Beach, Ala. ^
Sept. 5, 2008		L		0-3	Athens, Ga.	Oct. 17, 2014		L	1-3	College Station, Texas
, ,					,	Oct. 11, 2015	W		2-0	Auburn
<b>Stetson (1-0-0)</b>						Oct. 23, 2016		L	1-2	College Station, Texas
Sept. 18, 1994	W			5-1	Panama City, Fla.	,				0 ,
					,,	Texas Christia	n (1-0	-0)		
Tennessee (9-11	-3)					Sept. 17, 1995	W		4-0	Austin, Texas
Sept. 12, 1997	•	L		2-3	Auburn	•				
Sept. 10, 1999		L		1-5	Knoxville, Tenn.	Texas State (1.	-0-0)			
Oct. 5, 2001	W			2-1	Auburn	Sept. 3, 1999	Ŵ		4-0	San Marcos, Texas
Oct. 4, 2002		L		2-4	Knoxville, Tenn.	•				
Oct. 22, 2004	W			2-1	Áuburn	Texas Tech (3-	1-0)			
Oct. 21, 2005		L		0-1	Knoxville, Tenn.	Sept. 13, 2009	Ŵ		3-2	Auburn
Nov. 6, 2005		L		0-1	Orange Beach, Ala. ^	Sept. 8, 2012	W		2-1	Auburn
Oct. 22, 2006	W			2-1 (20T)	Auburn	Nov. 21, 2014		L	1-2	Gainesville, Fla. *
Nov. 1, 2006		L		2-5	Orange Beach, Ala. ^	Nov. 20, 2015	W		3-2 (OT)	Tallahassee, Fla. *
Oct. 28, 2007		L		0-3	Knoxville, Tenn.					
Oct. 26, 2008	W			2-1 (20T)	Auburn	Troy (3-0-0)				
Nov. 5, 2008		L		1-2	Orange Beach, Ala. ^	Sept. 23, 1997	W		5-1	Troy, Ala.
Oct. 22, 2009	W			3-1	Knoxville, Tenn.	Sept. 7, 2007	W		1-0	Auburn
Oct. 21, 2010		L		0-1	Auburn	Sept. 8, 2013	W		3-0	Auburn
Oct. 23, 2011		L		0-2	Knoxville, Tenn.	•				
Nov. 4, 2011	W			2-0	Orange Beach, Ala. ^	UAB (6-4-0)				
Oct. 7, 2012		L		0-1	Auburn	Oct. 10, 1996		L	2-3 (OT)	Birmingham, Ala.
Oct. 31, 2012			T	0-0	Orange Beach, Ala. ^	Oct. 24, 1997		L	1-2	Auburn
Oct. 18, 2013			T	1-1 (20T)	Knoxville, Tenn.	Oct. 8, 1998		L	0-2	Birmingham, Ala.
Oct. 5, 2014			T	0-0 (20T)	Auburn	Oct. 31, 1999		L	0-3	Auburn
Sept. 20, 2015	W			3-1	Knoxville, Tenn.	Sept. 22, 2000	W		2-0	Birmingham, Ala.
Oct. 27, 2016	W			3-1	Auburn	Sept. 8, 2002	W		3-0	Auburn
Nov. 2, 2016	W			3-1	Orange Beach, Ala. 🔿	Aug. 29 <i>,</i> 2003	W		3-0	Birmingham, Ala.
						Aug. 29 <i>,</i> 2004	W		3-1	Auburn
Tennessee Tech	(1-0	-0)				Aug. 24 <i>,</i> 2008	W		1-0	Auburn
Aug. 20, 2010	W	•		4-0	Auburn	Aug. 28, 2015	W		4-0	Auburn
Texas (2-2-2)						UC Irvine (2-1	-0)			
Oct. 7, 1994			T	2-2 (OT)	Auburn	Aug. 26, 2012	•1	I.	0-1	Irvine, Calif.
Sept. 15, 1995	W			2-1	Austin, Texas	Aug. 29, 2012 Aug. 29, 2014	W	-	3-0	Auburn
Sept. 20, 1996			T	3-3 (OT)	Auburn	Aug. 23, 2015	W		1-0	Irvine, Calif.
Oct. 5, 1997		I	1	0-4	Auburn	10g. 20, 2015	**		10	nvino, cum.
Aug. 28, 2005		l		0-4	Austin, Texas	UConn (1-0-0)				
Aug. 25, 2005	W	-		1-0	Auburn	Nov. 18, 2016	W		4-1	Gainesville, Fla. *
nug. 20, 2000	V V			1-0	AUDUIII	1101. 10, 2010	**		ΤI	ouniosvino, riu.



UNLV (1-0-0)				4.0		West Florida (		)	5.0	
Sept. 14, 2003	W			4-0	Las Vegas, Nev.	Oct. 3, 1993 Oct. 23, 1993	W	Ţ	5-0 2-2 OT	Auburn Pensacola, Fla.
UT-Chattanoo	ga (1.	-0-0)				001.20,1770			2 2 01	
Sept. 2, 2001	Ŵ			6-0	Auburn	West Virginia	(1-1-(	0)	()	
Illenh Crate /1	0 0)					Sept. 21, 2001	14/	L	1-2 (OT) 2-0	Morgantown, W.V.
Utah State (1- Nov. 12, 2011	<b>U-U</b> ) W			2-1	Auburn*	Aug. 30, 2002	W		Z-0	Auburn
100.12,2011				21	Auboni	Western Carol	lina (1	-0-0)		
UTEP (1-0-0)						Sept. 5, 2010	Ŵ		3-0	Auburn
Sept. 8, 2000	W			4-2	Birmingham, Ala.		10			
Vandarkit (10						William & Ma		1-0)	0.1	William burn Ma
Vanderbilt (10	<b>J-0-</b> 4)			1 /	Nachville, Tenn	Sept. 5, 2004	W		2-1 2-1 (20T)	Williamsburg, Va.
Sept. 18, 1993		L		1-4 0-5	Nashville, Tenn. Auburn	Sept. 3, 2006 Sept. 2, 2012	W	I.	2-1 (20T) 0-2	Auburn Auburn
Sept. 4, 1994 Nov. 7, 1994		L		0-3 0-4	Fayetteville, Ark.	Sepi. 2, 2012		L	0-2	HUDUH
Sept. 27, 1996	W	L		2-1	Nashville, Tenn.	Wright State (	1-0-0	)		
Sept. 11, 1998		L		0-6	Nashville, Tenn.	Sept. 4, 2011	W	,	1-0	Auburn
Sept. 29, 2000		Ī		2-3 (OT)	Auburn	50pm 1, 2011				nosoni
Oct. 26, 2001	W	_		2-1	Nashville, Tenn.	Wofford (1-0-	0)			
Oct. 10, 2003	W			3-2	Auburn	Oct. 1, 1995	Ŵ		5-0	Auburn
Oct. 1, 2004			T	1-1 (20T)	Nashville, Tenn.					
Sept. 30, 2005		L		0-1	Auburn	Wyoming (2-0	)-0)			
Oct. 1, 2006			Т	0-0 (20T)	Nashville, Tenn.	Sept. 7, 1997	W		7-0	Auburn
Sept. 30, 2007	W			2-1	Auburn	Sept. 6, 1998	W		2-0	Laramie, Wy.
Sept. 28, 2008	W			3-2	Nashville, Tenn.	A 050 T				
Oct. 16, 2009	W		-	3-0	Auburn	^ - SEC Tournament				
Oct. 15, 2010	14/		T	1-1 (20T)	Nashville, Tenn.	* - NCAA Tournamer	I			
Sept. 25, 2011	W			3-0	Auburn Nachvilla, Tann					
Oct. 19, 2012 Oct. 27, 2013	W W			4-1 2-1	Nashville, Tenn. Auburn					
Sept. 26, 2013	vv		т	0-0 (20T)	Nashville, Tenn.					
Sept. 9, 2016	W		'	2-1	Auburn					
50ph // 2010					nosoni					
Virginia (1-0-	1)									
Sept. 9, 2001	W			1-0	Charlottesville, Va.					
Sept. 7, 2008			T	1-1 (20T)	Athens, Ga.					
Wake Forest (	1-2-0	١								
Sept. 11, 1994	W	/		3-1	Winston-Salem, N.C.					
Oct. 3, 1997		L		0-2	Auburn					
Aug. 19, 2011		L		1-4	Auburn					
Washington (1										
Washington (1 Nov. 14, 2004	i-i-v)	1		0-1	Auburn *					
Nov. 14, 2004 Nov. 9, 2012	W	L		2-1	Seattle, Wash. *					
1101. 7, 2012	vv			<i>L</i> 1	Soumo, Wush.					

2017 SOCCER MEDIA GUIDE -

### -8

#### **ALL-TIME SERIES RESULTS BY CONFERENCE**

#### SEC (129-112-27)

Home: 72-35-11 // Away: 45-59-13 // Neutral: 12-18-3

10110.72.00117	7 Milliug. 40.07	1077 Nouliui.	12 10 5	
<u>Opponent</u>	Overall	Home	Away	Neutral
Alabama	15-7-2	8-2-1	6-5-1	1-0-0
Arkansas	15-7-2	10-1-0	5-4-2	0-2-0
Florida	8-16-1	4-4-1	2-8-0	2-4-0
Georgia	8-11-3	2-5-2	5-4-1	1-2-0
Kentucky	10-11-3	5-3-1	4-5-2	1-3-0
LSU	17-8-1	9-1-0	6-5-0	2-2-1
Mississippi State	16-4-1	11-0-1	5-4-0	0-0-0
Missouri	2-4-1	2-2-0	0-2-1	0-0-0
Ole Miss	11-11-2	6-4-2	3-7-0	2-0-0
South Carolina	6-11-4	3-6-2	3-5-1	0-0-1
Tennessee	9-11-3	5-3-1	2-5-1	2-3-1
Texas A&M	2-5-0	1-1-0	0-3-0	1-1-0
Vanderbilt	10-6-4	6-3-0	4-2-4	0-1-0

#### American (3-7-0)

Home: 0-2-0 // Away: 0-2-0 // Neutral: 3-3-0

<u>Opponent</u>	Overall	Home	Away	Neutral
Central Florida	1-4-0	0-1-0	0-1-0	1-2-0
UConn	1-0-0	0-0-0	0-0-0	1-0-0
Houston	0-1-0	0-0-0	0-1-0	0-0-0
Memphis	1-0-0	0-0-0	0-0-0	1-0-0
South Florida	0-1-0	0-0-0	0-0-0	0-1-0
SMU	0-1-0	0-1-0	0-0-0	0-0-0

#### Atlantic 10 (3-2-1)

Home: 1-0-1 // Away: 1-0-0 // Neutral: 1-2-0

<u>Opponent</u>	Overall	Home	Away	Neutral
Dayton	0-1-1	0-0-1	0-0-0	0-1-0
George Washinton	1-0-0	1-0-0	0-0-0	0-0-0
Massachusetts	1-0-0	0-0-0	1-0-0	0-0-0
Rhode Island	1-1-0	1-0-0	0-0-0	0-1-0
St. Louis	1-0-0	0-0-0	0-0-0	1-0-0

#### ACC (8-22-4)

Home: 4-11-1 // Away: 3-9-1 // Neutral: 1-2-2

<u>Opponent</u>	Overall	Home	Away	Neutral
Clemson	1-6-1	1-3-1	0-3-0	0-0-0
Duke	1-1-0	1-0-0	0-1-0	0-0-0
Florida State	2-10-0	1-4-0	0-5-0	1-1-0
Miami	1-1-0	0-1-0	1-0-0	0-0-0
North Carolina	0-1-1	0-1-0	0-0-0	0-0-1
North Carolina State	0-1-0	0-0-0	0-0-0	0-1-0
Pittsburgh	1-0-1	1-0-0	0-0-1	0-0-0
Virginia	1-0-1	0-0-0	1-0-0	0-0-1
Wake Forest	1-2-0	0-2-0	1-0-0	0-0-0

#### Atlantic Sun (2-0-0)

Home: 0-0-0 // /	Away: 1-0-0 // Ne	eutral: 1-0-0		
Opponent	Overall	Home	Away	Neutral
FGCU	1-0-0	0-0-0	1-0-0	0-0-0

	-0
Stetson 1-0-0 0-0-0 0-0-0 1-0-	-0

#### Big 10 (2-4-0)

Home: 1-0-0 //	Away: 0-2-0 // No	eutral: 1-2-0		
<u>Opponent</u>	Overall	Home	Away	Neutral
Illinois	1-1-0	1-0-0	0-1-0	0-0-0
Indiana	0-1-0	0-0-0	0-0-0	0-1-0
Maryland	0-1-0	0-0-0	0-0-0	0-1-0
Minnesota	1-1-0	0-0-0	0-1-0	1-0-0

#### Big 12 (9-7-3)

Home: 5-3-2 // Away: 1-3-0 // Neutral: 3-1-1

<u>Opponent</u>	Overall	Home	Away	Neutral
Baylor	1-0-0	1-0-0	0-0-0	0-0-0
Iowa State	0-1-0	0-1-0	0-0-0	0-0-0
Kansas	0-2-1	0-1-0	0-1-0	0-0-1
Oklahoma State	1-0-0	0-0-0	0-0-0	1-0-0
Texas	2-2-2	1-1-2	1-1-0	0-0-0
TCU	1-0-0	0-0-0	0-0-0	1-0-0
Texas Tech	3-1-0	2-0-0	0-0-0	1-1-0
West Virginia	1-1-0	1-0-0	0-1-0	0-0-0

#### Big East (3-1-0)

Home: 1-0-0 // Away: 1-1-0 // Neutral: 1-0-0

<u>Opponent</u>	Overall	Home	Away	Neutral
Denver	1-0-0	0-0-0	1-0-0	0-0-0
Marquette	2-1-0	1-0-0	0-1-0	1-0-0

#### Big Sky (3-0-0)

Home: 0-0-0 // Away: 1-0-0 // Neutral: 2-0-0

Overall	Home	Away	Neutral		
1-0-0	0-0-0	0-0-0	1-0-0		
2-0-0	0-0-0	1-0-0	1-0-0		
	Overall 1-0-0	Overall         Home           1-0-0         0-0-0	Overall         Home         Away           1-0-0         0-0-0         0-0-0		

#### Big South (3-0-0)

Home: 3-0-0 // Away: 0-0-0 // Neutral: 0-0-0

<u>Opponent</u>	Overall	Home	Away	Neutral
High Point	1-0-0	1-0-0	0-0-0	0-0-0
Kennesaw St.	2-0-0	2-0-0	0-0-0	0-0-0

### **ALL-TIME SERIES RESULTS BY CONFERENCE**

#### **Big West (5-3-0)**

Home: 2-2-0 // Away: 2-1-0 // Neutral: 1-0-0					
<u>Opponent</u>	Overall	Home	Away	Neutral	
Cal State Fullerton	2-1-0	1-1-0	0-0-0	1-0-0	
Long Beach St.	1-1-0	0-1-0	1-0-0	0-0-0	
UC Irvine	2-1-0	1-0-0	1-1-0	0-0-0	

#### CAA (4-1-0)

Home: 3-1-0 //	Away: 1-0-0 //	Neutral: 0-0-0	
<u>Opponent</u>	Overall	Home	Away

<u>Opponent</u>	Overall	Home	Away	Neutral
Coll. of Charleston	2-0-0	2-0-0	0-0-0	0-0-0
William & Mary	2-1-0	1-1-0	1-0-0	0-0-0

#### C-USA (15-7-1)

Home: 10-2-0 // Away: 2-4-1 // Neutral: 3-1-0

<u>Opponent</u>	Overall	Home	Away	Neutral
Charlotte	1-0-0	0-0-0	0-0-0	1-0-0
Florida Atlantic	0-1-0	0-0-0	0-1-0	0-0-0
MTSU	2-0-0	2-0-0	0-0-0	0-0-0
New Mexico	1-1-1	1-0-0	0-0-1	0-1-0
Old Dominion	2-0-0	1-0-0	0-0-0	1-0-0
Rice	1-1-0	1-0-0	0-1-0	0-0-0
Southern Miss	1-0-0	1-0-0	0-0-0	0-0-0
UAB	6-4-0	4-2-0	2-2-0	0-0-0
UTEP	1-0-0	0-0-0	0-0-0	1-0-0

#### **Horizon (4-0-0)**

Home: 3-0-0 // Away: 1-0-0 // Neutral: 0-0-0				
<u>Opponent</u>	Overall	Home	Away	Neutral
Belmont	1-0-0	1-0-0	0-0-0	0-0-0
Milwaukee	2-0-0	1-0-0	1-0-0	0-0-0
Wright State	1-0-0	1-0-0	0-0-0	0-0-0

#### Ivy League (2-0-1)

Home: 1-0-0 // A	way: 1-0-0 // N	eutral: 0-0-1		
<u>Opponent</u>	Overall	Home	Away	Neutral
Dartmouth	2-0-0	1-0-0	1-0-0	0-0-0
Harvard	0-0-1	0-0-0	0-0-0	0-0-1

#### Missouri Valley (1-0-0)

Home: 1-0-0 //	Away: 0-0-0 // Ne	eutral: 0-0-0		
<u>Opponent</u>	Overall	Home	Away	Neutral
Evansville	1-0-0	1-0-0	0-0-0	0-0-0

#### Mountain West (4-1-1)

Home: 2-0-0 // Away: 2-1-1 // Neutral: 0-0-0					
<u>Opponent</u>	Overall	Home	Away	Neutral	
Hawaii	0-1-1	0-0-0	0-1-1	0-0-0	
UNLV	1-0-0	0-0-0	1-0-0	0-0-0	
Utah State	1-0-0	1-0-0	0-0-0	0-0-0	
Wyoming	2-0-0	1-0-0	1-0-0	0-0-0	

#### Ohio Valley (7-2-0)

Home: 5-1-0 // Away: 2-1-0 // Neutral: 0-0-0

<u>Opponent</u>	Overall	Home	Away	Neutral
Jacksonville St.	5-2-0	3-1-0	2-1-0	0-0-0
SEMO	1-0-0	1-0-0	0-0-0	0-0-0
Tennesse Tech	1-0-0	1-0-0	0-0-0	0-0-0

#### Pac-12 (1-11-0)

Home: 0-2-0 // Away: 1-3-0 // Neutral: 0-6-0										
<u>Opponent</u>	Overall	Home	Away	Neutral						
Arizona	0-1-0	0-0-0	0-0-0	0-1-0						
Arizona State	0-2-0	0-0-0	0-0-0	0-2-0						
California	0-2-0	0-0-0	0-0-0	0-2-0						
Colorado	0-0-1	0-0-0	0-0-0	0-0-1						
Oregon	0-1-0	0-0-0	0-1-0	0-0-0						
Southern Cal	0-3-0	0-1-0	0-2-0	0-0-0						
Stanford	0-1-0	0-0-0	0-0-0	0-1-0						
Washington	1-1-0	0-1-0	1-0-0	0-0-0						

#### **Southern (24-2-1)**

Home: 16-1-0 // Away: 8-1-1 // Neutral: 0-0-0

<u>Opponent</u>	Overall	Home	Away	Neutral				
Furman	5-0-0	3-0-0	2-0-0	0-0-0				
Mercer	6-0-0	4-0-0	2-0-0	0-0-0				
Samford	10-2-1	6-1-0	4-1-1	0-0-0				
UT Chattanooga	1-0-0	1-0-0	0-0-0	0-0-0				
Western Carolina	1-0-0	1-0-0	0-0-0	0-0-0				
Wofford	1-0-0	1-0-0	0-0-0	0-0-0				

#### Southland (2-0-0)

Home: 1-0-0 // Away: 0-0-0 // Neutral: 0-0-0

<u>Opponent</u>	Overall	Home	Away	Neutral
Nicholls State	1-0-0	1-0-0	0-0-0	0-0-0
SLU	1-0-0	1-0-0	0-0-0	0-0-0

#### Summit League (1-0-0)

Home: 0-0-0 //	Away: 0-0-0 // Ne	eutral: 1-0-0		
<u>Opponent</u>	Overall	Home	Away	Neutral
Oral Roberts	1-0-0	0-0-0	0-0-0	1-0-0



### ALL-TIME SERIES RESULTS BY CONFERENCE

#### Sun Belt (23-2-0)

Home: 16-0-0 // Away: 6-2-0 // Neutral: 1-0-0									
<u>Opponent</u>	Overall	Home	Away	Neutral					
Ga. Southern	2-1-0	2-0-0	0-1-0	0-0-0					
Georgia State	4-0-0	3-0-0	1-0-0	0-0-0					
LaLafayette	1-0-0	1-0-0	0-0-0	0-0-0					
South Alabama	12-1-0	8-0-0	3-1-0	1-0-0					
Texas State	1-0-0	0-0-0	1-0-0	0-0-0					
Troy	3-0-0	2-0-0	1-0-0	0-0-0					

#### SWAC (2-0-0)

Home: 2-0-0 // Away: 0-0-0 // Neutral: 0-0-0

<u>Opponent</u>	Overall	Home	Away	Neutral
Alabama A&M	1-0-0	1-0-0	0-0-0	0-0-0
Grambling State	1-0-0	1-0-0	0-0-0	0-0-0

#### West Coast (1-3-0)

Home: 0-0-0 // Away: 0-2-0 // Neutral: 1-1-0									
<u>Opponent</u>	Overall	Home	Away	Neutral					
BYU	0-1-0	0-0-0	0-1-0	0-0-0					
Pepperdine	0-2-0	0-0-0	0-1-0	0-1-0					
St. Mary's	1-0-0	0-0-0	0-0-0	1-0-0					

#### Other (8-3-4)

Home: 4-2-1 // Away: 4-1-2 // Neutral: 0-0-1

	$a_j \cdots = j + j + i = j + j + j + i = j + j + j + i = j + j + j + i = j + j + j + i = j + j + j + i = j + j + j + j + j + i = j + j + j + j + j + j + j + j + j + j$			
<u>Opponent</u>	Overall	Home	Away	Neutral
Berry College	0-1-1	0-0-1	0-1-0	0-0-0
Brewton-Parker	1-0-0	0-0-0	1-0-0	0-0-0
Huntingdon	0-1-1	0-1-0	0-0-1	0-0-0
LaGrange	2-0-0	1-0-0	1-0-0	0-0-0
Lynn	0-1-0	0-1-0	0-0-0	0-0-0
U of Mobile	1-0-1	1-0-0	0-0-0	0-0-1
Piedmont	1-0-0	0-0-0	1-0-0	0-0-0
Spring Hill	2-0-0	1-0-0	1-0-0	0-0-0
West Florida	1-0-1	1-0-0	0-0-1	0-0-0



# SEC HISTORY

1993	SEC			<b>0</b> V	ERA	LL
	W	L	T	W	L	T
Vanderbilt	2	0	0	11	8	0
Kentucky	1	1	0	13	7	0
Auburn	0	2	0	7	6	3
Arkansas	0	0	0	10	10	0

Tournament Champion: Vanderbilt Regular Season Champion: Vanderbilt

<u>1994</u>	SEC			OVERALL			
	W	L	T	W	L	T	
Vanderbilt	4	0	0	17	4	0	
Alabama	2	1	1	13	5	1	
Auburn	1	1	2	11	6	3	
Kentucky	1	3	0	10	9	0	
Arkansas	0	3	1	7	11	2	

Tournament Champion: Vanderbilt Regular Season Champion: Vanderbilt

<u>1995</u>	SEC			<b>0</b> V	ERA	LL
EAST	W	L	T	W	L	T
Vanderbilt	7	1	0	14	7	0
Florida	6	1	1	14	5	1
Kentucky	6	2	0	17	7	0
Georgia	3	3	2	10	5	3
South Carolina	0	7	1	8	10	2
WEST						
Alabama	6	2	0	11	9	0
LSU	5	3	0	11	8	1
Auburn	5	3	0	12	7	1
Arkansas	3	5	0	5	13	1
Mississippi St.	1	7	0	7	10	0
Ole Miss	0	8	0	6	12	0

Tournament Champion: Kentucky Regular Season Champion: Kentucky

<u>1996</u>	SEC			<u>0</u> V	<b>ERA</b>	LL
EAST	W	L	Т	W	L	T
Florida	8	0	0	22	3	0
Georgia	6	2	0	14	7	0
Kentucky	6	2	0	13	6	2
Vanderbilt	5	3	0	12	9	1
Tennessee	3	5	0	6	13	1
South Carolina	2	5	1	10	7	2
WEST						
Arkansas	4	3	1	11	7	3
Auburn	3	3	2	8	10	3
Alabama	3	4	1	9	8	2
Mississippi St.	2	6	0	11	8	0
LSU	2	6	0	11	8	0
Ole Miss	1	7	0	9	9	1

Tournament Champion: Florida Regular Season Champion: Florida

<u>1997</u>	SE	<u>C</u>		<b>0</b> V	ERA	LL
EAST	W	L	T	W	L	T
Vanderbilt	7	1	0	14	8	0
Florida	7	1	0	20	3	1
Kentucky	6	2	0	9	12	1
Georgia	5	3	0	15	6	1
Tennessee	2	6	0	11	8	0
South Carolina	2	6	0	8	11	0
WEST						
Alabama	7	1	0	14	6	0
Auburn	4	4	0	11	9	1
Ole Miss	4	4	0	11	9	0
Mississippi St.	2	6	0	11	8	1
Arkansas	2	6	0	6	12	1
LSU	0	8	0	0	18	0

Tournament Champion: Florida Regular Season Champion: Florida

<u>1998</u>	SE	<u>C</u>		OVERALL
EAST	W	L	T	WLT
Florida	8	0	0	26 1 0
Vanderbilt	6	2	0	17 6 0
Kentucky	5	3	0	993
Tennessee	5	3	0	12 8 0
Georgia	4	4	0	14 6 1
South Carolina	4	4	0	11 7 1
WEST				
Alabama	6	2	0	13 7 1
Ole Miss	3	5	0	972
LSU	3	5	0	8 11 2
Arkansas	2	6	0	6 11 0
Auburn	2	6	0	5 12 0
Mississippi St.	0	8	0	3 14 1

#### Tournament Champion: Florida Regular Season Champion: Florida

1999	SE	C		<b>0</b> V	<b>ERA</b>	LL
EAST	W	L	T	W	L	T
Florida	9	0	0	21	2	0
Kentucky	8	1	0	16	3	2
South Carolina	6	3	0	14	5	0
Vanderbilt	6	3	0	9	10	1
Georgia	5	4	0	13	6	2
Tennessee	5	4	0	8	11	1
WEST						
Ole Miss	4	5	0	14	9	0
Arkansas	4	5	0	7	12	0
Alabama	3	6	0	6	14	0
LSU	2	7	0	4	15	1
Mississippi St.	1	8	0	4	16	0
Auburn	1	8	0	6	13	0

Tournament Champion: Florida Regular Season Champion: Florida

2000	SEC	OVERALL	<u>2002</u>	SEC	OVERALL	<u>2004</u>	SEC	OVERALL
EAST	WLT	WLT	EAST	WLT	WLT	EAST	WLT	WLT
Florida	900	16 8 0	Tennessee	621	18 5 1	Tennessee	10 1 0	17 5 2
Tennessee	720	12 8 0	Florida	531	10 10 2	Florida	722	16 4 3
Kentucky	630	15 6 0	South Carolina	4 3 2	13 6 2	Vanderbilt	524	775
Vanderbilt	540	12 9 0	Kentucky	4 4 0	11 9 0	Kentucky	371	6 12 1
Georgia	4 4 1	11 9 2	Georgia	4 5 0	8 11 1	Georgia	263	4 9 5
South Carolina	180	4 16 0	Vanderbilt	2 5 2	592	South Carolina	272	8 10 2
WEST			WEST			WEST		
Ole Miss	531	13 6 1	Auburn	6 1 2	15 6 2	Auburn	902	15 4 2
LSU	540	15 6 0	Ole Miss	531	13 5 2	Mississippi St.	551	993
Arkansas	351	7 11 3	LSU	2 3 3	12 5 3	Alabama	560	10 11 0
Mississippi St.	351	8 11 1	Arkansas	351	7 12 1	Ole Miss	4 5 2	9 10 2
Auburn	360	13 7 0	Alabama	252	12 6 2	Arkansas	272	6 11 2
Alabama	1 8 0	6 14 0	Mississippi St.	2 6 1	6 13 1	lsu	2 8 1	8 11 1
Tournament Cha	impion: Florida		Tournament Cha	mpion: Tenness	ee	Tournament Cha	mpion: Florida	
Tournament Cha Regular Season		da	Tournament Cha Regular Season			Tournament Cha Regular Season		essee
		da OVERALL						essee <b>OVERALL</b>
Regular Season <b>2001</b>	Champion: Flori		Regular Season	Champion: Aub	Jrn	Regular Season	Champion: Tenn	
Regular Season <b>2001</b> EAST	Champion: Flori SEC W L T 8 1 0	OVERALL	Regular Season 2003	Champion: Aub	urn OVERALL	Regular Season 2005	Champion: Tenn SEC W L T 10 1 0	OVERALL
Regular Season <b>2001</b> EAST Florida	SEC W L T 8 1 0 7 2 0	<b>overall</b> W L T	Regular Season 2003 EAST	Champion: Aub	urn OVERALL WLT	Regular Season 2005 EAST	Champion: Tenn SEC W L T 10 1 0 8 2 1	<b>overall</b> W L T
Regular Season <b>2001</b> EAST Florida Georgia Tennessee	SEC           W         L         T           8         1         0           7         2         0           7         2         0	<b>OVERALL</b> W L T 21 4 1 13 6 1 11 6 1	Regular Season <b>2003</b> EAST Tennessee Florida Kentucky	<b>SEC</b> W L T 7 1 1 6 2 1 4 3 2	W L T 17 5 2 19 4 2 6 9 4	Regular Season 2005 EAST Tennessee Florida Vanderbilt	Champion: Tenn SEC W L T 10 1 0 8 2 1 8 2 1	<b>OVERALL</b> W L T 15 6 2 13 6 1 16 3 3
Regular Season <b>2001</b> EAST Florida Georgia Tennessee Kentucky	SEC W L T 8 1 0 7 2 0	OVERALL           W         L         T           21         4         1           13         6         1           11         6         1           12         8         1	Regular Season 2003 EAST Tennessee Florida Kentucky Georgia	SEC           W         L         T           7         1         1           6         2         1           4         3         2           4         5         0	Urn OVERALL W L T 17 5 2 19 4 2 6 9 4 13 10 0	Regular Season 2005 EAST Tennessee Florida	Champion: Tenn <b>SEC</b> W L T 10 1 0 8 2 1 8 2 1 6 4 1	<b>OVERALL</b> W L T 15 6 2 13 6 1
Regular Season	SEC           W         L         T           8         1         0           7         2         0           7         2         0           7         2         0           7         2         0           7         2         0           4         5         0	OVERALL           W         L         T           21         4         1           13         6         1           11         6         1           12         8         1           7         10         0	Regular Season <b>2003</b> EAST Tennessee Florida Kentucky	<b>SEC</b> W L T 7 1 1 6 2 1 4 3 2	UTT W L T 17 5 2 19 4 2 6 9 4 13 10 0 10 8 3	Regular Season 2005 EAST Tennessee Florida Vanderbilt	Champion: Tenn SEC W L T 10 1 0 8 2 1 8 2 1	OVERALL           W         L         T           15         6         2           13         6         1           16         3         3           12         6         2           8         6         7
Regular Season <b>2001</b> EAST Florida Georgia Tennessee Kentucky	SEC           W         L         T           8         1         0           7         2         0           7         2         0           7         2         0           5         4         0	OVERALL           W         L         T           21         4         1           13         6         1           11         6         1           12         8         1	Regular Season 2003 EAST Tennessee Florida Kentucky Georgia	SEC           W         L         T           7         1         1           6         2         1           4         3         2           4         5         0	Urn OVERALL W L T 17 5 2 19 4 2 6 9 4 13 10 0	Regular Season 2005 EAST Tennessee Florida Vanderbilt Georgia	Champion: Tenn SEC W L T 10 1 0 8 2 1 8 2 1 6 4 1	OVERALL           W         L         T           15         6         2           13         6         1           16         3         3           12         6         2
Regular Season <b>2001</b> EAST Florida Georgia Tennessee Kentucky Vanderbilt	SEC           W         L         T           8         1         0           7         2         0           7         2         0           5         4         0           4         5         0	OVERALL           W         L         T           21         4         1           13         6         1           11         6         1           12         8         1           7         10         0	Regular Season 2003 EAST Tennessee Florida Kentucky Georgia South Carolina	SEC           W         L         T           7         1         1           6         2         1           4         3         2           4         5         0           3         4         2	UTT W L T 17 5 2 19 4 2 6 9 4 13 10 0 10 8 3	Regular Season <b>2005</b> EAST Tennessee Florida Vanderbilt Georgia Kentucky	SEC           W         L         T           10         1         0           8         2         1           8         2         1           6         4         1           3         5         3	OVERALL           W         L         T           15         6         2           13         6         1           16         3         3           12         6         2           8         6         7
Regular Season <b>2001</b> EAST Florida Georgia Tennessee Kentucky Vanderbilt South Carolina WEST	SEC           W         L         T           8         1         0           7         2         0           7         2         0           5         4         0           4         5         0	OVERALL           W         L         T           21         4         1           13         6         1           11         6         1           12         8         1           7         10         0	Regular Season <b>2003</b> EAST Tennessee Florida Kentucky Georgia South Carolina Vanderbilt	SEC           W         L         T           7         1         1           6         2         1           4         3         2           4         5         0           3         4         2	UTT W L T 17 5 2 19 4 2 6 9 4 13 10 0 10 8 3	Regular Season <b>2005</b> EAST Tennessee Florida Vanderbilt Georgia Kentucky South Carolina	SEC           W         L         T           10         1         0           8         2         1           8         2         1           6         4         1           3         5         3	OVERALL           W         L         T           15         6         2           13         6         1           16         3         3           12         6         2           8         6         7
Regular Season <b>2001</b> EAST Florida Georgia Tennessee Kentucky Vanderbilt South Carolina WEST Mississippi St.	SEC           W         L         T           8         1         0           7         2         0           7         2         0           5         4         0           4         5         0           2         6         1	OVERALLWLT21411361116112817100873	Regular Season 2003 EAST Tennessee Florida Kentucky Georgia South Carolina Vanderbilt WEST	SEC           W         L         T           7         1         1           6         2         1           4         3         2           4         5         0           3         4         2           3         4         2           3         4         2	UTM W L T 17 5 2 19 4 2 6 9 4 13 10 0 10 8 3 8 7 3	Regular Season 2005 EAST Tennessee Florida Vanderbilt Georgia Kentucky South Carolina WEST	SEC           W         L         T           10         1         0           8         2         1           8         2         1           6         4         1           3         5         3           2         9         0	OVERALLWLT15621361163312628676120
Regular Season 2001 EAST Florida Georgia Tennessee Kentucky Vanderbilt South Carolina WEST Mississippi St. Auburn	SEC         W       L       T         8       1       0         7       2       0         7       2       0         5       4       0         2       6       1	OVERALL         W       L       T         21       4       1         13       6       1         11       6       1         12       8       1         7       10       0         8       7       3         13       8       0	Regular Season 2003 EAST Tennessee Florida Kentucky Georgia South Carolina Vanderbilt WEST Auburn	SEC W L T 7 1 1 6 2 1 4 3 2 4 5 0 3 4 2 3 4 2 3 4 2	UTT OVERALL W L T 17 5 2 19 4 2 6 9 4 13 10 0 10 8 3 8 7 3 14 4 3	Regular Season 2005 EAST Tennessee Florida Vanderbilt Georgia Kentucky South Carolina WEST Ole Miss	Champion: Tenn SEC W L T 10 1 0 8 2 1 8 2 1 6 4 1 3 5 3 2 9 0 8 1 2	OVERALL         W       L       T         15       6       2         13       6       1         16       3       3         12       6       2         8       6       7         6       12       0         14       5       2
Regular Season <b>2001</b> EAST Florida Georgia Tennessee Kentucky Vanderbilt South Carolina	SEC         W       L       T         8       1       0         7       2       0         7       2       0         5       4       0         2       6       1         5       4       0         5       4       0         5       4       0         5       4       0	OVERALL         W       L       T         21       4       1         13       6       1         11       6       1         12       8       1         7       10       0         8       7       3         13       8       0         11       8       1	Regular Season <b>2003</b> EASTTennesseeFloridaKentuckyGeorgiaSouth CarolinaVanderbiltWESTAuburnOle Miss	SEC         W       L       T         7       1       1         6       2       1         4       3       2         4       5       0         3       4       2         3       4       2         6       1       2         4       3       2	UTM W L T 17 5 2 19 4 2 6 9 4 13 10 0 10 8 3 8 7 3 14 4 3 15 6 2	Regular Season 2005 EAST Tennessee Florida Vanderbilt Georgia Kentucky South Carolina WEST Ole Miss Auburn	SEC         W       L       T         10       1       0         8       2       1         6       4       1         3       5       3         2       9       0         8       1       2         5       6       0	OVERALL         W       L       T         15       6       2         13       6       1         16       3       3         12       6       2         8       6       7         6       12       0         14       5       2         8       12       1
Regular Season <b>2001</b> EAST Florida Georgia Tennessee Kentucky Vanderbilt South Carolina WEST Mississippi St. Auburn Ole Miss	SEC         W       L       T         8       1       0         7       2       0         7       2       0         5       4       0         2       6       1         5       4       0         5       4       0         5       4       0         4       5       0         2       6       1	OVERALL         W       L       T         21       4       1         13       6       1         11       6       1         12       8       1         7       10       0         8       7       3         13       8       0         11       8       1         12       10       1	Regular Season2003EASTTennesseeFloridaKentuckyGeorgiaSouth CarolinaVanderbiltWESTAuburnOle MissAlabama	SEC         W       L       T         7       1       1         6       2       1         4       3       2         4       5       0         3       4       2         3       4       2         6       1       2         4       3       2         2       3       4         2       5       2	UTT W L T 17 5 2 19 4 2 6 9 4 13 10 0 10 8 3 8 7 3 14 4 3 15 6 2 9 8 2	Regular Season 2005 EAST Tennessee Florida Vanderbilt Georgia Kentucky South Carolina WEST Ole Miss Auburn LSU	SEC         W       L       T         10       1       0         8       2       1         6       4       1         3       5       3         2       9       0         8       1       2         5       6       0         3       7       1	OVERALL         W       L       T         15       6       2         13       6       1         16       3       3         12       6       2         8       6       7         6       12       0         14       5       2         8       12       1         8       12       1         8       10       2

Tournament Champion: Florida Regular Season Champion: Florida

82

Tournament Champion: Tennessee Regular Season Champion: Tennessee

Tournament Champion: Tennessee Regular Season Champion: Tennessee

SEC	OVERALL	2008	SEC	OVERALL	2010	SEC	OVERALL
WLT	WLT	EAST	WLT	WLT	EAST	WLT	WLT
7 1 3	14 6 5	Florida	11 0 0	1941	Florida	911	1923
632	14 7 3	Georgia	731	11 11 1	South Carolina	8 2 1	15 6 4
632	12 7 4	South Carolina	542	11 7 4	Tennessee	731	10 9 1
632	10 4 7	Tennessee	551	10 11 2	Georgia	533	11 6 4
524	11 6 5	Vanderbilt	371	982	Kentucky	4 5 2	10 7 3
560	10 9 0	Kentucky	371	5 12 2	Vanderbilt	4 5 2	8 10 2
		WEST			WEST		
533	11 6 3	LSU	731	14 4 2	Auburn	542	11 8 2
4 2 5	875	Auburn	731	12 9 2	LSU	4 4 3	8 8 5
4 4 3	983	Ole Miss	551	7 10 3	Ole Miss	3 5 3	794
362	10 7 2	Alabama	4 6 1	992	Alabama	362	8 8 2
1 100	5 14 0	Arkansas	470	11 8 0	Arkansas	272	5 11 3
1 100	2 16 0	Mississippi St.	0 110	5 15 0	Mississippi St.	1 100	8 12 0
•	,		•				da
	W L T 7 1 3 6 3 2 6 3 2 6 3 2 5 2 4 5 6 0 5 3 3 4 2 5 4 4 3 3 6 2 1 10 0 1 10 0 1 10 0	W       L       T       W       L       T         7       1       3       14       6       5         6       3       2       14       7       3         6       3       2       12       7       4         6       3       2       10       4       7         5       2       4       11       6       5         5       6       0       10       9       0         5         5       3       3       11       6       3         4       2       5       8       7       5         4       4       3       9       8       3         3       6       2       10       7       2         1       100       5       14       0	W       L       T       W       L       T       EAST         7       1       3       14       6       5       Florida         6       3       2       14       7       3       Georgia         6       3       2       12       7       4       South Carolina         6       3       2       10       4       7       Tennessee         5       2       4       11       6       5       Vanderbilt         5       6       0       10       9       WEST       LSU         5       3       3       11       6       3       Auburn         4       2       5       8       7       5       Auburn         1       100       5       14       0       Arkansas         1       100       2       16       Mississippi St.	W       L       T       W       L       T       Florida       11       0       0         6       3       2       14       7       3       6       6       11       0       0         6       3       2       14       7       3       6       6       11       0       0         6       3       2       12       7       4       South Carolina       5       4       2         6       3       2       10       4       7       Tennessee       5       5       1         5       2       4       11       6       5       Vanderbilt       3       7       1         5       6       0       10       9       0       WEST       USU       7       3       1         4       2       5       8       7       5       1       Auburn       7       3       1         4       4       3       9       8       3       0       1       0       1       0       1       0       1       0       1       0       1       0       1       0       1       0	W       L       T       W       L       T       Florida       11       0       0       19       4       1         7       1       3       14       6       5       Florida       11       0       0       19       4       1         6       3       2       14       7       3       Georgia       7       3       1       11       11       1       1         6       3       2       12       7       4       Georgia       7       3       1       11       11       1       1         6       3       2       10       4       7       Tennessee       5       5       1       10       11       2         5       2       4       11       6       5       Vanderbilt       3       7       1       5       12       2         5       6       0       10       9       0       Kentucky       3       7       1       5       12       2         4       2       5       8       7       5       12       2       Auburn       7       3       1       12       9	W       L       T       W       L       T       FAST       W       L       T       W       L       T       FAST       FAST	W       L       T       W       L       T       EAST       W       L       T       W       L       T         7       1       3       14       6       5       6       11       0       0       19       4       1       Florida       9       1       1       South Carolina       8       2       1       Florida       9       1       1       South Carolina       8       2       1       Florida       9       1       1       South Carolina       8       2       1       Florida       9       1       1       South Carolina       8       2       1       Florida       9       1       1       South Carolina       8       2       1       Florida       9       1       1       South Carolina       8       2       1       Florida       9       1       1       South Carolina       8       2       1       Florida       9       1       1       South Carolina       8       2       1       Florida       9       1       Florida       South Carolina       8       2       1       Florida       9       1       Florida       South Carolina       8       1       Flo

<u>2011</u>	SE	C		<b>0</b> V	ERA	LL	
EAST	W	L	T	W	L	T	
South Carolina	9	2	0	16	7	0	
Tennessee	7	4	0	15	7	0	
Florida	7	4	0	17	8	0	
Georgia	6	3	2	13	7	2	
Kentucky	6	5	0	13	7	1	
Vanderbilt	2	9	0	8	11	0	
WEST							
LSU	8	3	0	13	8	1	
Auburn	5	5	1	15	7	2	
Alabama	4	5	2	10	9	3	
Ole Miss	4	7	0	8	10	1	
Mississippi St.	3	7	1	6	10	3	
Arkansas	2	9	0	4	14	0	

Tournament Champion: Auburn Regular Season Champion: South Carolina

<u>2009</u>	SE	C		<u>0</u> V	<u>'ERA</u>	LL
EAST	W	L	T	W	L	T
Florida	8	1	2	16	6	2
South Carolina	7	3	1	19	3	2
Georgia	7	4	0	15	6	1
Vanderbilt	5	6	0	11	8	1
Tennessee	4	5	2	8	9	3
Kentucky	2	8	1	5	10	4
WEST LSU	8	2	1	15	4	5
Ole Miss	7	2	2	13	6	2
Auburn	6	5	0	10	9	3
Arkansas	2	7	2	8	7	4
Alabama	2	8	1	6	11	1
Mississippi St.	1	8	2	9	8	2

Tournament Champion: South Carolina Regular Season Champion: Florida

#### SEC **OVERALL** WLT W 17 5 9 2 0

L Τ

<u>2007</u>

EAST

Florida	9	2	0	17	5	3
Georgia	8	1	2	18	4	2
Tennessee	8	2	1	15	5	2
South Carolina	5	4	2	14	6	3
Kentucky	4	6	1	10	7	3
Vanderbilt	3	6	2	6	10	3
WEST						
LSU	5	2	4	12	5	7
Auburn	6	5	0	10	8	2
Ole Miss	4	4	3	7	8	5
Mississippi St.	2	8	1	6	12	1
Alabama	2	8	1	9	10	1
Arkansas	1	9	1	8	11	1

Tournament Champion: Florida Regular Season Champion: Florida

2012	SEC	OVERALL	2014	SEC	OVERALL	2016	SEC	OVERALL
EAST	WLT	WLT		WLT	WLT		WLT	WLT
Florida	11 2 0	1951	Texas A&M	911	22 2 2	South Carolina	11 0 0	21 1 1
Tennessee	931	14 5 3	Florida	920	17 4 2	Auburn	920	1770
Kentucky	8 4 1	14 7 1	Kentucky	8 3 0	16 7 1	Arkansas	8 3 0	18 5 1
Missouri	850	14 7 1	Missouri	6 4 1	12 7 3	Florida	8 3 0	1741
South Carolina	373	7 10 4	South Carolina	5 3 3	14 6 5	Missouri	6 4 1	11 7 2
Georgia	382	7 11 2	Auburn	5 3 3	12 7 3	Tennessee	551	11 9 1
Vanderbilt	274	5 10 5	Alabama	542	10 7 3	Texas A&M	551	12 8 2
			Georgia	551	10 8 2	Vanderbilt	551	991
WEST			Arkansas	4 4 3	976	Alabama	4 5 2	982
Texas A&M	10 2 1	1951	Tennessee	4 6 1	10 10 2	Ole Miss	470	9 11 0
Auburn	760	13 11 1	Ole Miss	3 4 4	8 6 5	Georgia	3 8 0	6 11 1
Arkansas	661	9 10 1	Vanderbilt	272	7 10 2	LSU	281	7 11 1
LSU	562	984	LSU	191	5 13 2	Kentucky	173	594
Ole Miss	580	13 9 0	Mississippi St.	0 110	3 15 0	, Mississippi State	1 100	6 12 0
Alabama	382	892						
Mississippi St.	2 101	9 10 1	Tournament Cha	ampion: Texas A	&M	Tournament Cha	mpion: Florida	
			Regular Season			Regular Season		ıth Carolina
Tournament Cha	mpion <sup>,</sup> Florida		inguna coucon	enampieni ien			- F	
Regular Season		ida	2015	SEC	OVERALL			
				WLT	W L T	AUBURN	ALL-TIME F	INISHES IN
2013	SEC	OVERALL	Florida	921	19 4 1	SEC F	<b>REGULAR S</b>	EASON

SE	<u>C</u>			<u>0V</u>	ERA	LL	
W	L	T		W	L	T	
9	2	0		18	4	1	
9	2	0		18	4	1	
8	2	1		19	3	2	
7	3	1		16	5	2	
7	4	0		14	6	1	
5	5	1		12	7	1	
5	5	1		9	9	2	
5	6	0		14	8	0	
4	4	3		8	9	3	
3	5	3		8	9	4	
4	7	0		6	12	0	
3	5	3		8	7	4	
1	9	1		4	12	3	
0	11	0		3	15	0	
	W 9 9 7 5 5 5 4 3 4 3 1	9 2 9 2 8 2 7 3 7 4 5 5 5 5 5 5 5 6 4 4 3 5 4 7 3 5 1 9	W       L       T         9       2       0         9       2       0         8       2       1         7       3       1         7       4       0         5       5       1         5       6       0         4       4       3         3       5       3         4       7       0         3       5       3         1       9       1	W L T 9 2 0 9 2 0 8 2 1 7 3 1 7 4 0 5 5 1 5 5 1 5 5 1 5 6 0 4 4 3 3 5 3 4 7 0 3 5 3 1 9 1	W       L       T       W         9       2       0       18         9       2       0       18         9       2       0       18         8       2       1       19         7       3       1       16         7       4       0       14         5       5       1       12         5       5       1       9         5       6       0       14         4       4       3       8         3       5       3       8         4       7       0       6         3       5       3       8         1       9       1       4	W       L       T       W       L         9       2       0       18       4         9       2       0       18       4         9       2       0       18       4         8       2       1       19       3         7       3       1       16       5         7       4       0       14       6         5       5       1       12       7         5       5       1       9       9         5       6       0       14       8         4       4       3       8       9         3       5       3       8       9         3       5       3       8       7         1       9       1       4       12	W       L       T       W       L       T         9       2       0       18       4       1         9       2       0       18       4       1         9       2       0       18       4       1         9       2       0       18       4       1         8       2       1       19       3       2         7       3       1       16       5       2         7       4       0       14       6       1         5       5       1       12       7       1         5       5       1       9       9       2         5       6       0       14       8       0         4       4       3       8       9       3         3       5       3       8       9       4         4       7       0       6       12       0         3       5       3       8       7       4         1       9       1       4       12       3

Tournament Champion: Texas A&M Regular Season Champions: Florida and Texas A&M

Tournament Champion: Florida Regular Season Champion: Florida 1st (1 time) 2002

<u>2nd (4 times)</u> 2003, 2004, 2008, 2016

3rd (2 times) 1993, 1994

4th (2 times) 2001, 2015

5th (3 times) 1995, 2007, 2010

<u>6th (7 times)</u> 1996, 1997, 2005, 2006, 2009, 2012, 2014

<u>7th (1 time)</u> 2011

10th (3 times) 1998, 2000, 2013

<u>12th (1 time)</u> 1999

84

@AUBURNSOCCER / AUBURNTIGERS.COM



# POSTSEASON HISTORY



	19 Nov. 6 Nashvill		1.			Nov. 9, Lexingt	on, Ky.	•	_		20 Nov. 6 Orange B			
Auburn	#4 S 1		0	<b>F</b> 0	Auburn Florida	1 19	2 97	0 - -	<b>F</b> 1 6	Auburn	<b>1</b> 0	<b>Seed</b> 2	<b>0</b> 1	<b>F/20T</b> 2
Arkansas	<b>19</b> Nov. 6 Fayettev		- k.	8		Nov. 6, Gainesvi #4 S	, 1997 ille, Flo Seed	a.	_	Georgia	0 20 Nov. 4 Orange B	0 <u>4</u> , 2004 each, A	0 <b>1/a.</b>	1
	#3 9				Auburn	1	2	0	<b>F</b> 0		#2	Seed		
Auburn Alabama	1	2	<b>0</b> 1 0	<b>F</b> 2 1	Kentucky	20 Nov. 8,	<u>01</u>	-	2	Auburn Ole Miss	<b>1</b> 0 1	<b>2</b> 0 2	<b>0</b> - -	<b>F</b> 0 3
	Nov. 7 Fayettev		k.			Baton Ro #6 S	ouge, L	а.			20 Nov. 3 Orange B			
Auburn Vanderbilt	1	2	0	<b>F</b> 0 4	Auburn Georgia	<b>1</b> ] ]	<b>2</b> 2 1	0 - -	<b>F</b> 3 2		0701198 B #63		. <i></i> 0	F
	Nov. 2					Nov. 9, Baton Ro		a.		Auburn Florida	1	1 0	-	2 1
	Auburi #4 S		0	F	Auburn Ole Miss	<b>1</b> 1 1	<b>2</b> 1 0	<b>0</b> - -	<b>F</b> 2 1		Nov. 4 Orange B #6 :	each, A	lla.	
Auburn Florida		∠ rn advanc	0 0	<b>F</b> 1 1 , 5-4		Nov. 11 Baton Ro				Auburn Kentucky	<b>1</b> 1 0	<b>2</b> 1 0	<b>0</b> - -	<b>F</b> 2 0
	Nov. 3 Auburi				Auburn Florida	<b>1</b> 0 1	<b>2</b> 1 1	0 - -	<b>F</b> 1 2		Nov. 6 Orange B #6 (	_	-	
Auburn Alabama	1	2	0	<b>F</b> 0 1		20 Nov. 7, Oxford	, 2002 , Miss.			Auburn Tennessee	<b>1</b> 0 0	<b>2</b> 0 1	<b>0</b> - -	<b>F</b> 0 1
	<b>19</b> Nov. 8 Lexingt #4 S	on, Ky.			Auburn LSU	#1 S 1 0 0	<b>2</b> 0 1	<b>0</b> - -	<b>F</b> 0 1		Nov. 1 Orange B			
Auburn Kentucky	1	2	0 - -	<b>F</b> 2 1						Auburn Tennessee	<b>1</b> 1 2	<b>2</b> 1 3	<b>0</b> - -	<b>F</b> 2 5

2017 SOCCER MEDIA GUIDE



	2007 Nov. 7, 2007 Orange Beach, Ala.		Nov. 4, 2011 Orange Beach, Ala. #7 Seed	Nov. 6, 2013 Orange Beach, Ala. #10 Seed
Auburn	<b>#5 Seed</b> <b>1 2 0</b> 0 2 0	F Auburn 2 Tennessee	<b>1 2 0 F</b> 1 1 - 2 0 0 - 0	1         2         O         F           Auburn         0         0         -         0           Texas A&M         1         0         -         1
LSU	0 2 0 LSU advances on PKs, 4 2008	2 4-2	Nov. 6, 2011 Orange Beach, Ala. #7 Seed	<b>2014</b> Nov. 5, 2014 Orange Beach, Ala. #6 Seed
	Nov. 5, 2008 Orange Beach, Ala. #3 Seed 1 2 O	Auburn Florida	<b>1 2 0 F</b> 2 1 - 3 1 1 - 2	<b>1 2 0 F</b> Auburn 0 1 - 1 Kentucky 2 0 - 2
Auburn Tennessee	1 2 0 0 1 - 1 1 - 2009	1 2	2012 Oct. 31, 2012 Orange Beach, Ala. #6 Seed	<b>2015</b> Nov. 4, 2015 Orange Beach, Ala.
	Nov. 4, 2009 Orange Beach, Ala. #6 Seed 1 2 O	Auburn Tennessee <b>F</b>	<b>1 2 O F</b> 0 0 0 0 0 0 0 0 Audurn advances on PKs, 5-3	#4 Seed           1         2         O         F           Auburn         0         2         0         2           South Carolina         1         1         0         2
Auburn Ole Miss	1 1 - 0 1 -	2 1	Nov. 2, 2012 Orange Beach, Ala. #6 Seed	Auburn advances on PKs, 5-3 Nov. 6, 2015 Orange Beach, Ala.
	Nov. 6, 2009 Orange Beach, Ala. #6 Seed	Auburn re Texas A&M	<b>1 2 0 F</b> 0 2 - 2	#4 Seed 1 2 0 F
Auburn LSU	<b>1 2 0</b> 0 0 - 0 1 -	F lexus Acm 0 1	Nov. 4, 2012 Orange Beach, Ala. #6 Seed	Auburn 0 0 - 0 Florida 2 0 - 2 <u>2016</u> <i>Nov. 2, 2016</i>
	<b>2010</b> Nov. 4, 2010 Orange Beach, Ala. #5 Seed	Auburn Florida	<b>1 2 O F</b> 0 0 - 0 2 1 - 3	Orange Beach, Ala. #2 Seed
Auburn Georgia	<b>1 2 0</b> 1 0 0 0 1 1	<b>F/20T</b> 1 2	2013 Nov. 4, 2013	Auburn 0 3 - 3 Tennessee 0 1 - 1
·	2011 Nov. 2, 2011 Orange Beach, Ala.		Orange Beach, Ala. #10 Seed 1 2 O F	Nov. 4, 2016 Orange Beach, Ala. #2 Seed
Auburn LSU	<b>1 2 0</b> 1 2 - 0 0 -	Auburn LSU <b>F</b> 3 0	0 0 1 1 0 0 - 0	<b>1 2 0 F</b> Auburn 0 1 - 1 Arkansas 1 2 - 3



AUBURN AT THE SEC TOURNAMENT

#### Auburn Records at the SEC Tournament

	vs. Florida (2011), vs. Tennessee (2016)
Most Goals Allowed	
	Kentucky (2005), vs. LSU (2011), vs. Tennessee (2011),
	vs. Tennessee (2012), vs. Texas A&M (2012)
Most Goals Scored in 1st Half	2, vs. Florida (2011)
	vs. Kentucky (2014), vs. Florida (2015)
Most Goals Scored in 2nd Half	
Most Goals Scored in a Defeat	
Most Goals Allowed in a Victory	2 (3x), vs. Georgia (2001),
	vs. Florida (2011), vs. South Carolina (2015)
Largest Margin of Victory	
Largest Margin of Defeat	8, vs. Arkansas (1993)
Quickest Goal Scored in 1st Half	
Quickest Goal Allowed in 1st Half	0:17, vs. Ole Miss (2004)
Quickest Goal Scored in 2nd Half	
	8, Casie Ramsier (2016)
Most Goals in a Tournament	4, Casie Ramsier (2016)
Most Assists in a Tournament	
Most Saves in a Tournament	
Most Assists in a Game	a Power vs. Georgia (2001), Caitlin King vs. LSU (2007),
	exas A&M (2012), Brooke Ramsier vs. South Carolina (2015)
Most Saves in a Game	





<b>2001</b>	Nov. 14, 2004	<u>2010</u>
Nov. 16, 2001	Auburn, Ala.	Nov. 12, 2010
Clemson, S.C.	NCAA Second Round	Tallahassee, Fla.
NCAA First Round	1 2 O F	NCAA First Round
1         2         O         F           Auburn         0         0         -         0           #19 Florida State         0         0         -         1	Auburn 0 0 - 0 #14 Washington 1 0 - 1 <b>2006</b>	1         2         O         F           Auburn         0         1         -         1           #25 USF         1         2         -         3
<b>2002</b>	Nov. 10, 2006	<b>2011</b>
Nov. 15, 2002	Tallahassee, Fla.	Nov. 12, 2011
Tallahassee, Fla.	NCAA First Round	Auburn, Ala.
NCAA First Round	1 2 O F	NCAA First Round
120FAuburn20-2UCF00-0	Auburn 0 1 - 1 #21 California 2 1 - 3 <b>2007</b>	12OFAuburn11-2Utah State01-1
Nov. 17, 2002	Nov. 16, 2007	Nov. 18, 2011
Tallahassee, Fla.	Gainesville, Fla.	Stillwater, Okla.
NCAA Second Round	NCAA First Round	NCAA Second Round
120FAuburn01-1Florida State11-2	1         2         O         F           Auburn         0         1         -         1           UCF         2         1         -         3	12OFAuburn00-0Maryland01-1
<b>2003</b>	2008	<u>2012</u>
Nov. 14, 2003	Nov. 14, 2008	Nov. 9, 2012
Tallahassee, Fla.	Auburn, Ala.	Seattle, Wash.
NCAA First Round	NCAA First Round	NCAA First Round
12OFAuburn10-1Oklahoma State00-0	12OFAuburn11-2Belmont00-0	12OFAuburn20-2Belmont10-1
Nov. 16, 2003	Nov. 16, 2008	Nov. 15, 2012
Tallahassee, Fla.	Auburn, Ala.	Provo, Utah
NCAA Second Round	NCAA Second Round	NCAA Second Round
120F/20TAuburn100#6 Florida State0112	1         2         O         F           Auburn         0         0         -         0           # 6 Florida State         1         0         -         1	1         2         O         F           Auburn         0         0         -         0           #2 BYU         0         1         -         1
2004	2009	<u>2014</u>
Nov. 12, 2004	Nov. 13, 2009	Nov. 15, 2014
Auburn, Ala.	Tallahassee, Fla.	Fort Myers, Fla.
NCAA First Round	NCAA First Round	NCAA First Round
<b>1 2 0 F</b> Auburn 0 2 - 2 Clemson 0 0 - 0	1         2         O         F           Auburn         0         1         0         1           California         1         0         1         2	1         2         O         F           Auburn         1         0         -         1           Florida Gulf Coast         0         0         -         0



Ga	inesv	5, 2014 ille, Fla ond Rou			
Auburn #16 Texas Tech	<b>1</b> ] ]	<b>2</b> 0 1	0	<b>F</b> 0 2	
N A	20 ov. 14 luburi			L	
Auburn SE Louisiana	1 1 0	<b>2</b> 0 0	<b>0</b> - -	<b>F</b> 1 0	
Tal	Nov. 20, 2015 Tallahassee, Fla. NCAA Second Round				
Auburn #15 Texas Tech	<b>1</b> 2 1	<b>2</b> 0 1	<b>0</b> 1 0	<b>F</b> 3 2	
Tal	lahas	2, 2015 see, Fla weet 1	1.		
Auburn #2 Florida State	<b>1</b> 0 2	<b>2</b> 0 0	<b>0</b> - -	<b>F</b> 0 2	
<b>2016</b> Nov. 12, 2016 Auburn, Ala. NCAA First Round					
Auburn South Alabama	<b>1</b> 1 0	<b>2</b> 3 0	<b>0</b> - -	<b>F</b> 4 0	
Nov. 18, 2016 Gainesville, Fla. NCAA Second Round					
Auburn #13 UConn	<b>1</b> 3 1	<b>2</b> 1 0	<b>0</b> - -	<b>F</b> 4 1	
Nov. 20, 2016 Auburn, Ala. NCAA Sweet 16					
Auburn #051ida	<b>1</b> 1 0	<b>2</b> 2 1	<b>0</b> - -	<b>F</b> 3 1	

90 2017 SOCCER MEDIA GUIDE -

Nov. 25, 2016	
Los Angeles, Calif.	
NCAA Elite Eight	

	1	2	0	F
Auburn	0	0	-	0
#3 USC	1	0	-	1

#### Auburn Records at the NCAA Tournament

Most Goals Scored	4 (2x), vs. South Alabama (2016), vs. UConn 🗉	(2016)
Most Goals Allowed	3 (3x), vs. USF (2010), vs. UCF (2007), vs. California -	(2006)
Fewest Goals Allowed0 (7x), vs.	UCF (2002), vs. Oklahoma State (2004), vs. Clemson (	2004).
vs Belmont (2008) vs FGC	II (2014) vs. SF Louisiana (2015) vs. South Alabama	(2016)
Most Goals Scored in 1st Half		2016
Most Goals Allowed in 1st Half 2 (3v)		(2010)
Most Goals Scored in 2nd Half		(2013)
Most Goals Allowed in 2nd Half	ייייג, איז	(2010) (2010)
Most Coals Scored in a Defeat		(2010) (2012)
Most Gouls Scoleu III a Deleal		(ZUIZ) /0017\
	2, vs. Texas Tech 4, vs. South Alabama	
Largest Margin of Victory		
Largest Margin of Deteat	2 (6x), Íast vs. Florida State 2:12, Tori Ball vs. Washington	(2015)
Quickest Goal Scored in 1st Halt	2:12, Iori Ball vs. Washington	(2012)
Quickest Goal Allowed in 1st Halt	0:55, vs. UConn (	(2016)
Quickest Goal Scored in 2nd Half		(2010)
Quickest Goal Allowed in 2nd Half	45:34, vs. Florida State	(2003)
Most Shots Taken		(2015)
Most Shots Allowed		(2008)
	3́, vs. Florida State	
Fewest Shots Allowed	1, vs. South Alabama	(2016)
Most Corners Taken		(2015)
Most Corners Allowed	13 vs. Oklahoma State	(2003)
Fewest Corners Taken	n vs. FG(11)	(2014)
Fowest Corners Allowed		(2014)
Most Savos		(2010)
Most Saves (Appapant)		(2000) (2015)
Fowest Saves (Opponenn)	1 / /w) vc Polmont (2008) vc Iltab Stato (	(2013) 2011\
		2011), /୨୦۱7
[	vs. SE Louisiana (2015), vs. South Alabama 1 (4x), vs. Florida State (2002), vs. Florida State vs. South Alabama (2016), vs. Florida	(ZUIO) /0015\
rewest Saves (Opponent)	I (4x), vs. Florida State (2002), vs. Florida State	
	vs. South Alabama (2016), vs. Florida	(2016)
Most Fouls Committed	18, vs. Élorida State	(2002)
Most Fouls Committed (Opponent)		(2004)
Fewest Fouls Committed		(2015)
Fewest Fouls Committed (Opponent)		(2015)
Most Shots in 1st Halt	18, vs. SE Louisiana I	(2015)
Fewest Shots in 1st Half	1, vs. Clemson	(2004)
Most Shots Allowed in 1st Half		(2015)
Fewest Shots Allowed in 1st Half	0 (2x), vs. Utah State (2011), vs. South Alabama	(2016)
Most Shots in 2nd Half		(2008)
Fewest Shots in 2nd Half	1, vs. Florida State	(2002)
Most Shots Allowed in 2nd Half		2008
Fewest Shots Allowed in 2nd Half	1, vs. South Alabama	2016)
Consecutive Minutes Without Allowing a	Goal 150:31, vs. UConn (2016), vs. Florida	(2016)
Record Attendance at Auburn		(2015)
Record Attendance at Other Venue		(2012)
	······································	

@AUBURNSOCCER / AUBURNTIGERS.COM



# SPOT CHART

## TV/RADIO SPOT CHART



Dani **SOLARU** F/MF » So.



Alyssa **MALONSON** F/MF » Fr.



Bri FOLDS F/MF » So.



Abby **MEADOWS** F » R-So.



Katie **HICKMAN** F/MF » R-Fr.



**ALSPACH** 

D » Sr.



Courtney **SCHELL** MF » Sr.



Jessie **GEROW** F/MF » So.



Ashton BROCK MF » Jr.



Sarah HOUCHIN D » Fr.



Ellie LEEK MF/F » Sr.



Sarah **LE BEAU** GK » R-Jr.



POULTER

F » Fr.



Rocio **SANDERS** MF » Fr.



Taylor **TROUTMAN** D/F » Jr.



Katie GRUNDER F » Sr.



Sophie MILICH GK » R-So.



Karli **GUTSCHE** D » R-So.



Kori LOCKSLEY F » Fr.



WISE

D » Fr.



**TAYLOR** D » R-Fr.



Anna **FRIERSON** MF » R-Fr.



Cami ROGERS F » Fr.



Gianna MONTINI MF » Jr.



Avery BATSON D/MF » So.



Caroline **BADO** D » R-Sr.



35



DODSON F » Sr.



Jaelyn GADSON F » Fr.



Karen **HOPPA** 19th season



James **ARMSTRONG** 4th season



Ben **MADSEN** 6th season





RAMBY

GK » Fr.

Sammy TOWNE



2nd season



2017 SOCCER MEDIA GUIDE

