

## 2010 BCS CHAMPIONS



201 CHAMPIONS



201 SEC CHAMPIONS


## SCHEDULE

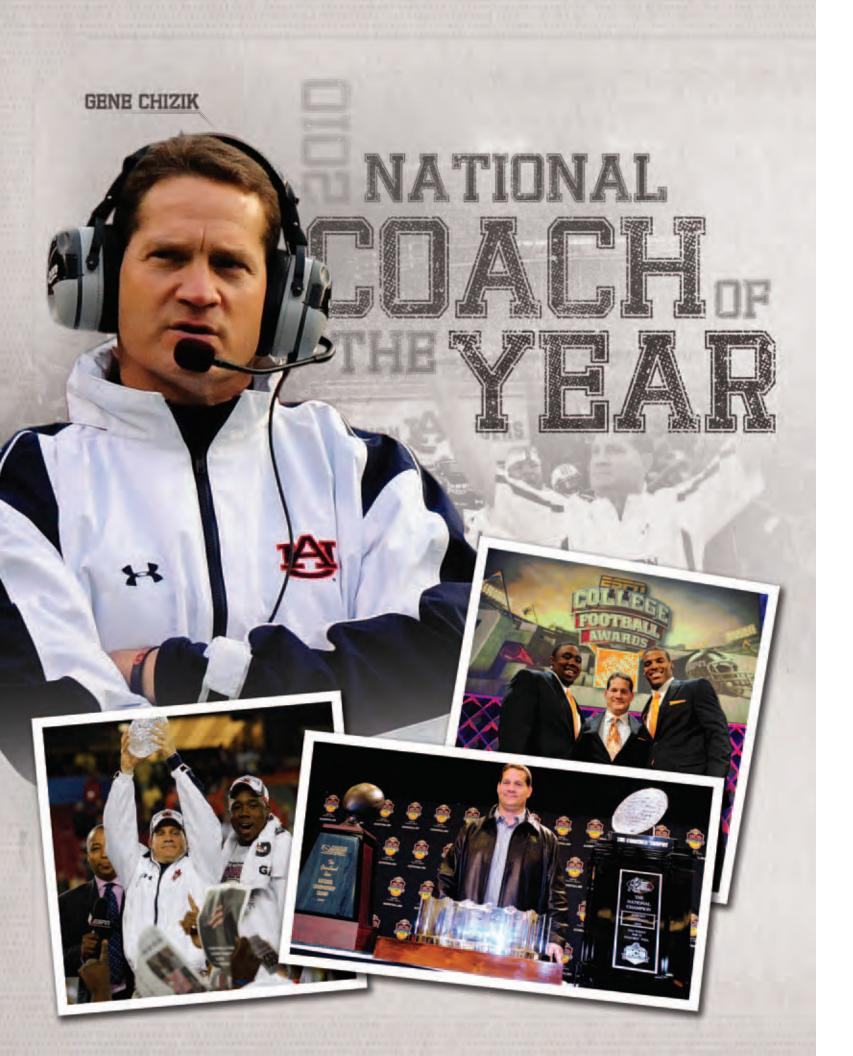
SEPT. 3	<b>UTAH STATE</b>	OCT. 15	<b>FLORIDA</b>
SEPT. 10	MISSISSIPPI STATE	OCT. 22	LSU
SEPT. 17	CLEMSON	OCT. 29	<b>OLE MISS</b>
SEPT. 24	FLORIDA ATLANTIC	NOV. 12	<b>GEORGIA</b>
OCT. 1	<b>SOUTH CAROLINA</b>	NOV. 19	<b>SAMFORD</b>
OCT. 8	ARKANSAS	NOV. 26	<b>ALABAMA</b>


ALL HOME GAMES ARE IN BLUE.



AUBURN FOOTBALL MEDIA GUIDE







### BCS NATIONAL CHAMPIONS



# AUBURN FOOTBALL EIOME OF TEE

EDIO BCS
NATIONAL
CHAMPIONS
CHAMPIONS







### enin'n'a frinklati'ella meinne

### BCS NATIONAL CHAMPIONS








CHAMPIONS

Auburn fans dominated the crowd at University of Phoenix Stadium to witness Auburn's first National Championship in 53 years.

"We said that we wanted to go from good to great. And I can sit here tonight and I can tell you that Auburn -- the Auburn Tigers are the best football team in the United States tonight."

- Head Coach Gene Chizik



With two seconds left on the clock, senior kicker Wes Byrum lined up this field goal to give Auburn the 22-19 win at the BCS National Championship.

### BCS NATIONAL CHAMPIONS




Freshman running back Michael Dyer rushed for a game-high 143 yards to earn Offensive MVP honors.



Quarterback Cam
Newton passed for
265 yards and two
touchdowns while also
rushing for 64 yards in
the win.



Senior Kodi Burns put the Tigers on the board first, scoring on a 35-yard pass from Newton.






### POID NETTONE LE CLEENING

### SEC CHAMPIONS

## 



Head Coach Gene Chizik guided Auburn to its seventh SEC Championship.




Quarterback Cam Newton was named MVP of the SEC Championship game after guiding Auburn to the 56-17 win over South Carolina. Newton passed for 335 yards and 4 TDs while rushing for another 73 yards and 2 TDs.

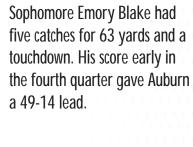


Junior receiver Darvin Adams hauled in seven catches for 217 yards, scoring two touchdowns in the SEC Championship.





**Antoine Carter** 






## ECS CHAMPIONSHIP




## BCS CHAMPIONSHIP






## NATIONAL HONORS



## NATIONAL HONORS





### POIGNATIONAL CHAMPIONS

### TABLE OF CONTENTS

CHAMPIONSHIP SEASON	
National Champions	1-3
SEC Champions	4-5
BCS Champions	6-7
BCS ChampionsNational Honors	8-9
2011 TIGERS	12-57
2011 Roster	
Veterans	
Newcomers	
COACHES	CO. 70
Gene Chizik	
Jay Boulware	
Jeff Grimes	
Phillip Lolley	64
Curtis Luper	65
Gus Malzahn	
Mike Pelton	
Ted Roof	
Trooper Taylor	69
Tommy Thigpen	70
Support Staff	
Administration	79
at a command country and the foundation at the first	mm amm
AUBURN FOOTBALL	8U-139
Game Day Atmosphere	80-81
Game Day Atmosphere	80-81 82
Game Day Atmosphere	80-81 82 83
Game Day Atmosphere War Eagle Creed & Alma Mater Aubie	80-81 82 83
Game Day Atmosphere	80-81 82 83
Game Day Atmosphere War Eagle Creed & Alma Mater Aubie Tiger Walk Toomer's Corner	80-81 82 83 84 85
Game Day Atmosphere War Eagle Creed & Alma Mater Aubie Tiger Walk	80-81 82 83 84 85
Game Day Atmosphere War Eagle Creed & Alma Mater Aubie Tiger Walk Toomer's Corner Jordan-Hare Stadium Football Facilities	80-81 82 83 84 85 86-87 88-91 92-93
Game Day Atmosphere War Eagle Creed & Alma Mater Aubie Tiger Walk Toomer's Corner Jordan-Hare Stadium Football Facilities Championship Celebration	80-81 83 84 85 86-87 86-91 92-93
Game Day Atmosphere War Eagle Creed & Alma Mater Aubie Tiger Walk Toomer's Corner Jordan-Hare Stadium Football Facilities Championship Celebration Iron Bowl	80-81 82 84 85 86-87 86-91 92-93 94-95
Game Day Atmosphere War Eagle Creed & Alma Mater Aubie Tiger Walk Toomer's Corner Jordan-Hare Stadium Football Facilities Championship Celebration	80-81 82 84 85 86-87 86-91 92-93 94-95
Game Day Atmosphere War Eagle Creed & Alma Mater Aubie Tiger Walk Toomer's Corner Jordan-Hare Stadium Football Facilities Championship Celebration Iron Bowl Deep South's Oldest Rivalry SEC Champions	80-8182848586-8789-9392-9394-9596-97
Game Day Atmosphere War Eagle Creed & Alma Mater Aubie Tiger Walk Toomer's Corner Jordan-Hare Stadium Football Facilities Championship Celebration Iron Bowl Deep South's Oldest Rivalry	80-8182848586-8789-9392-9394-9596-97
Game Day Atmosphere War Eagle Creed & Alma Mater Aubie Tiger Walk Toomer's Corner Jordan-Hare Stadium Football Facilities Championship Celebration Iron Bowl Deep South's Oldest Rivalry SEC Champions Undefeated Seasons National Award Winners	80-81 82 84 85 86-87 92-93 94-95 96-97 98-99 . 100-102 . 103-106
Game Day Atmosphere War Eagle Creed & Alma Mater Aubie Tiger Walk Toomer's Corner Jordan-Hare Stadium Football Facilities Championship Celebration Iron Bowl Deep South's Oldest Rivalry SEC Champions Undefeated Seasons National Award Winners	80-81 82 84 85 86-87 92-93 94-95 96-97 98-99 . 100-102 . 103-106
Game Day Atmosphere War Eagle Creed & Alma Mater Aubie Tiger Walk Toomer's Corner Jordan-Hare Stadium Football Facilities Championship Celebration Iron Bowl Deep South's Oldest Rivalry SEC Champions Undefeated Seasons National Award Winners	80-81 82 84 85 86-87 92-93 94-95 96-97 98-99 . 100-102 . 103-106
Game Day Atmosphere War Eagle Creed & Alma Mater Aubie Tiger Walk Toomer's Corner Jordan-Hare Stadium Football Facilities Championship Celebration Iron Bowl Deep South's Oldest Rivalry SEC Champions Undefeated Seasons National Award Winners Heisman Trophy Winners NFL Pro Day	80-81 82 84 85 86-87 92-93 94-95 96-97 98-99 .100-102 .103-106 .107-110 .111-113
Game Day Atmosphere War Eagle Creed & Alma Mater Aubie Tiger Walk Toomer's Corner Jordan-Hare Stadium Football Facilities Championship Celebration Iron Bowl Deep South's Oldest Rivalry. SEC Champions. Undefeated Seasons National Award Winners Heisman Trophy Winners NFL Pro Day Academic Success	80-81 82 84 85 86-87 92-93 94-95 96-97 98-99 .100-102 .103-106 .107-110 .111-113 .114-115
Game Day Atmosphere War Eagle Creed & Alma Mater Aubie Tiger Walk Toomer's Corner Jordan-Hare Stadium Football Facilities Championship Celebration Iron Bowl Deep South's Oldest Rivalry. SEC Champions. Undefeated Seasons National Award Winners Heisman Trophy Winners NFL Pro Day Academic Success. Community Service	80-81 82 84 85 86-87 92-93 94-95 96-97 98-99 .100-102 .103-106 .107-110 .111-113 .114-115 116
Game Day Atmosphere War Eagle Creed & Alma Mater Aubie Tiger Walk Toomer's Corner Jordan-Hare Stadium Football Facilities Championship Celebration Iron Bowl Deep South's Oldest Rivalry SEC Champions. Undefeated Seasons National Award Winners Heisman Trophy Winners NFL Pro Day Academic Success Community Service Auburn University.	80-81 82 84 85 86-87 92-93 94-95 96-97 98-99 .100-102 .103-106 .107-110 .111-113 .114-115 116
Game Day Atmosphere War Eagle Creed & Alma Mater Aubie Tiger Walk Toomer's Corner Jordan-Hare Stadium Football Facilities Championship Celebration Iron Bowl Deep South's Oldest Rivalry. SEC Champions. Undefeated Seasons National Award Winners Heisman Trophy Winners NFL Pro Day Academic Success. Community Service	80-81 82 84 85 86-87 92-93 94-95 96-97 .100-102 .103-106 .107-110 .111-113 .114-115 116 117 .118-119
Game Day Atmosphere War Eagle Creed & Alma Mater Aubie Tiger Walk Toomer's Corner Jordan-Hare Stadium Football Facilities Championship Celebration Iron Bowl Deep South's Oldest Rivalry SEC Champions. Undefeated Seasons. National Award Winners Heisman Trophy Winners NFL Pro Day Academic Success. Community Service Auburn University. Strength & Conditioning.	80-81 82 84 85 86-87 94-95 96-97 96-97 .100-102 .103-106 .107-110 .111-113 .114-115 116 117 .118-119 .120-121
Game Day Atmosphere War Eagle Creed & Alma Mater Aubie Tiger Walk Toomer's Corner Jordan-Hare Stadium Football Facilities Championship Celebration Iron Bowl Deep South's Oldest Rivalry SEC Champions. Undefeated Seasons National Award Winners Heisman Trophy Winners NFL Pro Day Academic Success Community Service Auburn University Strength & Conditioning. Auburn in the NFL	80-81 82 84 85 86-87 94-95 96-97 96-97 . 100-102 . 103-106 . 107-110 . 111-113 . 114-115 116 117 . 118-119 . 120-121 . 122-131
Game Day Atmosphere War Eagle Creed & Alma Mater Aubie Tiger Walk Toomer's Corner Jordan-Hare Stadium Football Facilities Championship Celebration Iron Bowl Deep South's Oldest Rivalry SEC Champions. Undefeated Seasons. National Award Winners Heisman Trophy Winners NFL Pro Day Academic Success. Community Service Auburn University. Strength & Conditioning. Auburn in the NFL Bowl Games	80-81 82 84 85 86-87 92-93 94-95 96-97 .100-102 .103-106 .107-110 .111-113 .114-115 116 117 .118-119 .120-121 .122-131
Game Day Atmosphere War Eagle Creed & Alma Mater Aubie Tiger Walk Toomer's Corner Jordan-Hare Stadium Football Facilities Championship Celebration Iron Bowl Deep South's Oldest Rivalry SEC Champions. Undefeated Seasons National Award Winners Heisman Trophy Winners NFL Pro Day Academic Success Community Service Auburn University Strength & Conditioning. Auburn in the NFL Bowl Games	80-81 82 84 85 86-87 92-93 94-95 96-97 .100-102 .103-106 .107-110 .111-113 .114-115 116 117 .118-119 .120-121 .122-131 .132-139

RECORDS	151-168
Coaching Records	151
Rushing Records	
Passing Records	154-155
Receiving Records	
Defensive Records	158-159
Kicking/Punting Records	160-161
Kick Return Records	162-163
Offensive/Scoring Records	164-165
Single-Game Records	166-168
HISTORY	169-191
Year-By-Year Leaders	
All-Time Results	
Yearly Records	
Records vs. All Opponents	191
2010 REVIEW	192-199
2010 Final Stats	
2010 Scoring Drives/Miscellaneous Stats	195
2010 Game-By-Game/Starting Lineups	
2010 Individual Game-By-Game	
2010 Superlatives	
The state of the s	
MISCELLANEOUS	200-208
Media Exposure	200-204
Auburn IMG Sports Network	
Auburn Athletics	
Under Armour	

Auburn University is an equal opportunity educational institution/employer.

### 2011 SCHEDULE

Sept. 3 Sept. 10	UTAH STATE MISSISSIPPI STATE	AUBURN AUBURN
Sept. 17	at Clemson	Clemson, S.C.
Sept. 24	FLORIDA ATLANTIC	AUBURN
Oct. 1	at South Carolina	Columbia, S.C.
Oct. 8	at Arkansas	Fayetteville, Ark.
Oct. 15	FLORIDA	AÚBURN
Oct. 22	at LSU	Baton Rouge, La.
Oct. 29	OLE MISS	AUBURN
Nov. 12	at Georgia	Athens, Ga.
Nov. 19	SAMFORD (HC)	AUBURN
Nov. 26	ALABAMA	<b>AUBURN</b>





The 2011 Auburn Football Media Guide is published by the Auburn Media Relations Office, a division of the Auburn Athletics Department. The guide was edited by Matt Crouch, Bob Grant and Kirk Sampson, with editorial assistance from Kathy Harker, Morgan Powell and Mae Davis. Cover artwork by Tyler Trout. Photography provided by Todd Van Emst, Leffie Dailey, John Reed, Ed Jones, Sam Oliver, Mike Cortez, AU Photo Services, The Heisman Trophy Trust and NFL Photography. The guide was printed by Craftmaster Printers, Auburn.

To contact the Auburn Media Relations office, call 334-844-9800.



### POID NETTONE LE CLEAMBIONS

### NUMERICAL POSTER

	NUMERICAL ROSTER
1	Trovon Reed, WR
3	DeAngelo Benton, WR
5	Michael Dyer, RB
5	Jake Holland, LB
6	Jonathon Mincy, DB
8	Anthony Morgan, RB
9	Quindarius Carr, WR
10	LaDarius Owens, LB
11	Chris Davis, CB
12	Demetruce McNeal, DB
13	Craig Sanders, DE
14	Barrett Trotter, QB
15	Clint Moseley, QB
15	Neiko Thorpe, DB
16	Ikeem Means, DB
18	Logan Paul, QB
19	Ryan White, DB
20	Drew Cole, DB
21	Eltoro Freeman, LB
22	T'Sharvan Bell, DB
23	Onterio McCalebb, RB
24	Ryan Smith, DB
25	Daren Bates, LB
28	Jonathan Rose, DB
29	Chris Brooks, K
30	Steven Clark, P
31	Trent Fisher, DB
35	Jonathan Evans, LB
36	Cody Parkey, K
37	Ladarious Phillips, RB
38	Jawara White, LB
39	Dimitri Reese, WR
40	Chris Humphries, RB
40	Jordan Spriggs, DB
41	Anderson Mack, WR
42	Chandler Shakespeare, RB
43	Philip Lutzenkirchen, TE

Davis Hooper, RB
Jake Drum, WR
Nathan Taylor, WR
Reese Dismukes, C
Justin Delaine, DE

### **ALPHABETICAL ROSTER**

No.	Name	Pos.	Ht.	Wt.	Yr.	Hometown
25	Daren Bates	LB	5-11	207	Jr.	Memphis, Tenn.
22	T'Sharvan Bell	DB	6-0	180	Jr.	Kissimmee, Fla.
3	DeAngelo Benton	WR	6-2	203	Jr.	Bastrop, La.
80	Emory Blake	WR	6-1	197	Jr.	Austin, Texas
91	Joel Bonomolo	DE	6-3	240	Jr.	Metairie, La.
29	Chris Brooks	K	6-0	180	Sr.	Huntsville, Ala.
87	Sam Brown	DB	6-1	221	Sr.	Birmingham, Ala.
82	Xavier Brown	WR	6-2	213	So.	Lawrenceville, Ga.
63	Blake Burgess	OL	6-2	281	So.	Vestavia Hills, Ala.
	Wirth Campbell	QB	6-4	195	Fr.	Nashville, Tenn.
9	Quindarius Carr	WR	6-1	184	Sr.	Huntsville, Ala.
92	Kenneth Carter	DT	6-5	287	So.	Greenville, Ala.
68	Ed Christian	OL	6-4	323	RFr.	Valdosta, Ga.
30	Steven Clark	Р	6-5	231	So.	Kansas City, Mo.
20	Drew Cole	DB	5-11	190	Sr.	Picayune, Miss.
70	Shon Coleman	OL	6-6	275	Fr.	Olive Branch, Miss.
79	Jared Cooper	OL	6-4	300	Sr.	Brewton, Ala.
11.	Chris Davis	CB	5-10	183	So.	Birmingham, Ala
52	Justin Delaine	DE	6-5	237	RFr.	Linden, Ala.
50	Reese Dismukes	С	6-3	300	Fr.	Spanish Fort, Ala.
48	Jake Drum	WR	6-5	253	Jr.	Hoover, Ala.
5	Michael Dyer	RB	5-9	207	So.	Little Rock, Ark.
94	Nosa Eguae	DE	6-2	261	So.	Mansfield, Texas
35	Jonathan Evans	LB	5-11	232	Jr.	Prichard, Ala.
65	Tunde Fariyike	OL	6-2	307	RFr.	Thomaston, Ga.
31	Trent Fisher	DB	6-0	189	RFr.	Nashville, Tenn.
95	Dee Ford	DE	6-4	229	Jr.	Odenville, Ala.
84	Codey Frederick	WR	6-4	199	RFr.	Hamilton, Ala.
21	Eltoro Freeman	LB	5-11	226	Sr.	Alexander City, Ala.
58	Harris Gaston	LB	6-1	241	So.	Birmingham, Ala.
83	Cameron Groce	TE	6-3	225	RFr.	Gardendale, Ala.
77	A.J. Greene	OL	6-5	309	Sr.	Madison, Tenn.
	Garrett Harper	WR	5-11	188	Fr.	Springdale, Ark.
61	Josh Harris	DS	6-1	227	Sr.	Carrollton, Ga.
64	Forrest Hill	DS	6-1	232	RFr.	Morrow, Ga.
5	Jake Holland	LB	6-0	234	So.	Pelham, Ala.
45	Davis Hooper	RB	6-0	212	Sr.	Montgomery, Ala.
40	Chris Humphries	FB	6-2	225	Sr.	Somerville, Ala.
67	Bobby Ingalls	OL	6-7	340	Sr.	Gardendale, Ala.
65	Jake Lembke	DS	6-0	239	So.	New Lenox, Ill.
55	Corey Lemonier	DE	6-4	234	So.	Hialeah, Fla.
43	Philip Lutzenkirchen	TE	6-4	264	Jr.	Marietta, Ga.
97	Derrick Lykes	DL	6-2	286	Jr.	Clanton, Ala.
41	Anderson Mack	WR	5-11	189	RFr.	Atlanta, Ga.
60	Eric Mack	OL	6-3	332	RFr.	St. Matthews, S.C.






V	Y
NAT	ONAL
GHAM	ONAL PIONS
7	107

No.	Name	Pos.	Ht.	Wt.	Yr.	Hometown		•
23 (	Onterio McCalebb	RB	5-10	170	Jr.	Fort Meade, Fla.		
12 I	Demetruce McNeal	DB	6-1	187	So.	College Park, Ga.		NUMERICAL ROSTER
16 I	Ikeem Means	DB	6-0	209	Jr.	Wetumpka, Ala.		
6.	Jonathon Mincy	DB	5-10	187	RFr.	Decatur, Ga.	54	Jeffrey Whitaker, DT
	Anthony Morgan	RB	5-9	194	Jr.	Brantley, Ala.	55	Corey Lemonier, DE
	Clint Moseley	QB	6-3	224	So.	Leroy, Ala.	56	Ashton Richardson, LB
	Brandon Mosley	OL	6-6	303	Sr.	Jefferson, Ga.	58	Harris Gaston, LB
	Thomas O'Reilly	OL	6-3	323	Fr.	Marietta, Ga.	59	Jacob Westrich, LB
	Chris Otersen	TE	6-3	198	Sr.	Springfield, Va.	60 61	Eric Mack, OL Josh Harris, DS
	LaDarius Owens	LB	6-2	247	RFr.	Bessemer, Ala.	61	Donnie Riggins, OL
	Cody Parkey	K	6-0	193	So.	Jupiter, Fla.	62	Chad Slade, OL
	Logan Paul	QB	6-0	184	RFr.	Gulf Shores, Ala.	63	Blake Burgess, OL
	Aubrey Phillips	OL	6-5	338	RFr.	Olive Branch, Miss.	64	Forrest Hill, DS
	Ladarious Phillips	RB	6-0	293	RFr.	Roanoke, Ala.	64	Chase Seals, OL
	Ryan Preston	OL	6-1	280	RFr.	Oxford, Ala.	65	Tunde Fariyike, OL
	Trovon Reed	WR	6-0	185	RFr.	Thibodaux, La.	65	Jake Lembke, DS
	Dimitri Reese	WR	5-10	170	RFr.		66	Thomas O'Reilly, OL
						Birmingham, Ala.	67	Bobby Ingalls, OL
	Ashton Richardson	LB	6-0	212	Sr.	New Orleans, La.	68	Ed Christian, OL
	Donnie Riggins	OL	6-8	307	Jr.	Wetumpka, Ala.	69	Ryan Preston, OL
	Jonathan Rose	DB	6-2	185	Fr.	Leeds, Ala.	70	Shon Coleman, OL
	Craig Sanders	DE	6-4	257	So.	Clio, Ala.	71 74	John Sullen, OL
	Chase Seals	OL	6-7	282	RFr.	Auburn, Ala.	74 75	Jamar Travis, DL Brandon Mosley, OL
	Chandler Shakespeare		5-10	197	So.	Oxford, Ala.	77	A.J. Greene, OL
	Chad Slade	OL	6-5	329	RFr.	Moody, Ala.	78	Aubrey Phillips, OL
	Ellis Smith	Р	5-1	201	Fr.	LaGrange, Ga.	79	Jared Cooper, OL
24 I	Ryan Smith	DB	6-1	200	So.	Cordova, Ala.	80	Emory Blake, WR
40 .	Jordan Spriggs	DB	5-9	182	RFr.	Mobile, Ala.	82	Xavier Brown, WR
85	Travante Stallworth	WR	5-9	187	Jr.	Leesville, La.	83	Cameron Groce, TE
<i>7</i> 1 .	John Sullen	OL	6-6	336	Jr.	Auburn, Ala.	84	Codey Frederick, WR
49 I	Nathan Taylor	WR	5-10	181	Sr.	Fredericksburg, Va.	85	Travante Stallworth, WR
15 I	Neiko Thorpe	DB	6-2	185	Sr.	Tucker, Ga.	86	Chris Otersen, TE
74 .	Jamar Travis	DL	6-0	295	Jr.	Brewton, Ala.	87	Sam Brown, DB
14 I	Barrett Trotter	QB	6-2	206	Jr.	Birmingham, Ala.	91	Joel Bonomolo, DE
99 I	Brian Walsh	DL	6-3	307	Fr.	Winter Springs, Fla.	92	Kenneth Carter, DT
	Jacob Westrich	LB	6-1	219	RFr.	Huntsville, Ala.	94	Nosa Eguae, DE
	Jeffrey Whitaker	DT	6-3	310	So.	Warner Robins, Ga.	95 97	Dee Ford, DE Derrick Lykes, DL
	Jawara White	LB	6-1	244	RFr.	Troy, Ala.	99	Brian Walsh, DL
	Jawara vynite	LD	0-1		IXI I			





## BATES

5-11 • 207 • JR-2L MEMPHIS, TENN. (OLIVE BRANCH) PSYCHOLOGY



 ${f CAREER}-{f Moved}$  to linebacker as a sophomore after playing safety as a freshman in 2009

**2010** — Appeared in 12 games with nine starts ... 8th on team with 48 tackles ... Made first collegiate start at linebacker in season opener vs. Arkansas State and led Tigers in tackles with a career-best of 10 ... Seven of the 10 tackles were solo ... Against South Carolina, forced first career fumble, which led to AU go-ahead TD in 4th Qtr., had a QB hurry, one TFL (minus 1 yard) and five total tackles ... Against Kentucky, finished second on team with eight tackles, including six solo stops ... Also forced a fumble in second quarter that led to AU field goal ... In SEC Championship Game vs. South Carolina, finished with third-most tackles with six and had an interception which halted a Gamecocks' scoring threat at the AU 24-yard line.

**2009** — SEC Coaches' All-Freshman Team ... College Football News Freshman All-American Third Team ... Ranked T-39th in SEC in tackles per game, 5.4 tpg ... Started all 13 games ... Totaled 70 tackles with 2.5 TFLs and one fumble recovery ... Started at safety in season opener vs. Louisiana Tech ... Recorded AU's only interception of the game, making a leaping grab at the AU 2-yard line to halt a Tech scoring threat ... Tied career high with seven tackles against Tennessee ... Six of his seven stops vs. the Vols were solo ... Against Kentucky, Set season-high with eight tackles with six solo stops ... Finished with seven tackles, five solo, including a TFL (minus 5 yards) vs. Alabama ... In Outback Bowl vs. Northwestern, recorded seven tackles, including six solo stops, with one pass break-up.

**HIGH SCHOOL** — High School Coach: Scott Samsel ... Collected 90 tackles and four interceptions and had nearly 900 yards of total offense as a senior ... Named to the MHSAA All-Region 1 Class 5A team ... Selected for the Commercial Appeal Shelby Metro All-Suburban team.

**PERSONAL** — Born Nov. 27, 1990 ... Son of Michael and Weslynn Bates ... Major: Psychology.




## 

CAREER GAME HIGH STATS

	110.	OI I OITLITI	PAIL
Tackles	10	Arkansas State	9/4/10
Tackles for Loss	1.5	Ball State	9/26/09
Sacks	0.5	Ball State	9/26/09
INT's	1	2x last vs. South Carolina	9/5/09





6-0 ◆ 180 ◆ JR-2L KISSIMMEE, FLA.. (OSCEOLA) MANAGEMENT





**2010** — Appeared in 11 games with three starts and totaled 38 tackles with 3.5 TFL's and one INT ... T-3rd on team in PBU's (4) ... Against South Carolina, had first career fumble recovery to with two tackles ... Fumble recovery led to go-ahead TD in 4th quarter ... Against ULM, made first career start and posted five tackles ... Also had PBU vs. ULM ... Against Kentucky, recorded six tackles, all solo stops ... Against Alabama posted three tackles, one sack and two TFL's ... First career solo sack came late in fourth quarter on third down with Alabama at the AU 36-yard line to take Tide out of field goal range ... Also had a pair of PBU's with last coming on Crimson Tide's final drive of game ... In SEC Championship Game vs. South Carolina, set career high and led team with nine tackles including six solo stops ... Also picked off a pass and returned it 10 yards for AU touchdown ... Was first INT return for score of career ... Against Oregon in BCS National Championship Game, started and totaled five tackles, all solo, with 1.0 TFL for minus 1 yard.


**2009** — Appeared in 13 games ... Recorded first career INT vs. Mississippi State ... Notched first TFL (0.5) vs. Arkansas for minus 2 yards ... Also had season best two tackles vs. Razorbacks ... Matched season best with two tackles vs. Georgia ... In Outback Bowl vs. Northwestern, registered seasonhigh with a pair of interceptions including one pass picked off in the end zone ... Did not have a tackle vs. Northwestern.


**2008** — Redshirted.

**HIGH SCHOOL** — High School Coach: Jeff Rolson ... Passed for 930 yards and 10 touchdowns as a senior ... Carried 47 times for 606 yards (12.9 average) and seven touchdowns ... Recorded 17 total touchdowns along with seven interceptions defensively, including two for touchdowns ... Ranked No. 26 nationally among safeties by Scout.com.

**PERSONAL** — Born Sept. 22, 1989 ... Son of Bertia Williams and Earl Bell ... Major: Management.

			D	ЕП	-	DEED			
			В		L CAF	KEEK			
CAREER DEFENSIVE STATS									
YEAR	G/GS	TT	UT	AT	TFL-YDS	QBS-YDS	FF/FR	PD	I/YDS
2009	13/0	9	7	2	0.5-2	0.0-0	0/0	3	3-3
2010	11/3	38	29	9	3.5-7	1.0-4	0/1	4	1-10
Totals	24/3	47	36	11	4.0-9	1.0-4	0/1	7	4-13
CAREER	R GAME I	нівн	STATS	;					
	N	<b>o</b> .	OPPC	NEN	T	DATE			
Tackles	9		South	Carol	ina	12/4/10			
INT's	2		North	Northwestern		1/1/10			





## 

6-2 • 203 • JR-2L BASTROP, LA. (BASTROP) PUBLIC ADMINISTRATION



**2010 —** Appeared in nine games, primarily on special teams ... Saw playing time in season opener vs. Arkansas State, but did not record a catch ... Did not play in SEC opener at Mississippi State ... Played but did not have a reception vs. Clemson ... Saw limited snaps vs. South Carolina ... Against ULM, caught first pass of season with a 15-yard grab ... Against UK, saw playing time but left game due to injury ... Missed four games due to injury ... Returned from injury vs. Georgia and saw limited snaps ... Played vs. Alabama primarily on special teams ... Saw playing time vs. South Carolina in SEC Championship game on special teams ... Played on special teams vs. Oregon in BCS National Championship Game.

2009 – Appeared in 12 games ... Caught six passes for 88 yards with a long catch of 26 yards ... Saw playing time, but did not record a catch in season opener vs. Louisiana Tech and SEC opener vs. Mississippi State ... Recorded first catch vs. Furman ... Totaled six grabs for 88 yards with a long catch of 26 yards vs. Furman ... Played, but did not have a catch vs. Alabama or Northwestern in Outback Bowl.

HIGH SCHOOL - High School Coach: Brad Bradshaw ... Honored as the 2006 Class 4A MVP after hauling in 40 catches for 947 yards and 15 touchdowns in leading Bastrop to its second straight state title ... Averaged 23.6 yards per catch his senior season ... Named a high school All-American by Parade Magazine and SuperPrep in 2006 ... Caught 41 passes for 869 yards and 11 touchdowns as a junior in 2005 ... Earned 4A all-state honors as a junior ... Named to the Rivals.com Rivals100, Scout.com Hot 100 and ESPN.com 150 ... Ranked as the nation's seventh-best wide receiver by Rivals.com and Scout.com, and the third-best prospect from Louisiana by Rivals.com ... Member of the Baton Rouge Advocate Super Dozen, New Orleans Times Picayune's Blue-Chip List and Atlanta Journal-Constitution Super Southern 100 following senior season.

PERSONAL - Born Nov. 17, 1987 ... Major: Public Administration.



103

9/0 **21/0** 

CAREER GAME HIGH STATS **OPPONENT** NO. Receptions Rec. Yards Rec. TDs Furman 88

26/Furman

26/Furman

5/ULM





### EMPY BLAKE

6-1 • 197 • JR-2L AUSTIN, TEXAS (STEPHEN F. AUSTIN) LIBERAL ARTS



**CAREER** — Set AU record for longest play from scrimmage along with QB Cam Newton on a 94-yard catch and run for a TD vs. ULM (10/2/10).


**2010** — Played in 14 games with six starts ... Led team in TD receptions (8) ... Shared longest pass play in SEC with QB Cam Newton (94 yds vs. ULM) ... Third on team in receptions (33) and yards (554) ... In SEC opener vs. Mississippi State, took pass from Newton 39-yards for first-career TD which gave AU a 7-0 first-quarter lead ... Against ULM, started and posted career-high 101 yards receiving on two catches including an AU record 94-yard TD catch and run ... Against Ole Miss, set career high with six catches ... Against Alabama, had team-high three catches totaling 39 yards with 105-yard TD grab ... In SEC Championship Game vs. South Carolina, caught five passes for 63 yards with one touchdown ... Against Oregon in BCS National Championship Game, tied for team high with 54 receiving yards on four catches including a 30-yard TD catch that gave AU 16-11 lead in second quarter.

**2009** — Appeared in 11 games with one start ... Had a catch in four consecutive games to end the season ... Saw playing time, but did not have a reception in season opener vs. Louisiana Tech ... Notched first career reception vs. LSU, a 16-yard grab ... Hauled in five passes for 32 yards vs. Furman ... Had one reception for 8 yards vs. Georgia ... Grabbed one pass for 7 yards vs. Alabama ... Had a 3-yard catch vs. Northwestern in Outback Bowl.


**HIGH SCHOOL** — High School Coach: Rodney Vincent ... As a senior, caught 64 passes for 936 yards and nine touchdowns, while rushing for 643 yards and four scores on 74 carries ... Named the 2008 District 25-5A Offensive MVP.

**PERSONAL** — Born July 18, 1991 ... Son of Jeff and Lewanna Blake ... Father was an NFL quarterback for 14 years ... Major: Liberal Arts.

			<b>BLAK</b>	E CA	<b>ARE</b>	ER
CAREER	RECEIVIN	IG STA	TS			
YEAR	G/GS	NO	YDS	AVG	TD	LP/OPP
2009	11/1	9	33	7.3	0	16/LSU
2010	14/6	33	554	16.8	8	94/ULM
Totals	25/7	42	620	14.8	8	94/ULM
CAREER	GAME H	IGH ST				
	-	10.	OPPONE	NT		DATE
Reception		, ,	Ole Miss			10/30/10
	le 1	01	ULM			10/2/10
Rec. Yard	13 1					



### enin kizitokizi eliz meinkie



6-1 • 184 • SR-3L HUNTSVILLE, ALA. (HUNTSVILLE) GRADUATE



 ${f CAREER}$  – Averaging 36.7 yards per TD reception, with 46, 48 and 16-yard scoring catches.

**2010**– Appeared in 14 games with one start and three catches for 103 yards and two TD's ... 9th in SEC in punt return average (5.7) ... Led all receivers with a career-best 87 yards in season opener vs. Arkansas State ... Hauled in two catches vs. ASU including a 48-yard TD grab ... The 48-yard catch was longest of career ... Also totaled 47 yards on five punt returns with a long of 18 yards ... Against ULM, had one catch for a 16-yard TD grab in second quarter ... Played vs. South Carolina in SEC Championship Game but did not return a punt or have a reception ... Played vs. Oregon in BCS National Championship Game but did not have catch or punt return.

**2009** – Appeared in 13 games with two starts, catching two passes for 78 yards ... Saw playing time but did not record a catch vs. Louisiana Tech and Mississippi State ... Recorded one 32-yard reception vs. Arkansas ... Made first career start vs. Alabama ... Against Northwestern in Outback Bowl, hauled in career-long pass of 46 yards for a score to give Tigers 21-7 lead in second quarter ... TD grab was first of career.

**2008** – Played in every game, catching six passes for 63 yards with a long of 28 yards ... Hauled in first career reception, for 6 yards, in season opener vs. Louisiana-Monroe ... Had one catch for 28 yards vs. Mississippi State ... Caught one pass for seven yards vs. West Virginia.

2007 - Redshirted.

**HIGH SCHOOL** – High School Coach: Kevin Wieseman ... Named first-team Huntsville All-City and named Offensive Player of the Year for the city of Huntsville in 2006.

**PERSONAL** – Born May 1, 1989 ... Son of Jovita and Kelvin Carr ... Earned undergraduate degree in criminology ... Currently enrolled in graduate school pursuing Master of Public Administration.

					d	É		ğ	À			
				ĥ	Š	ŝ		è	Ŋ			
				E	CONTRACT.	8		F				
		h	ė	÷	ä	ě	F	÷	7	Ĺ		
d	1		ď	i	ï	ē					b	
1				ž	_	Ė	2	ä			P	
١				Г	B	à	b	1			7	
١			н	L	I	Ē	S	ı			l	
١				ŀ	01		른	ı			l	
ı				ľ	2	Ξ	-	4			ı	
١				И	3	Š	ė	1			ŀ	
ı				h	á	g	Ŀ	1			Г	Ī
Л		ä		L		×		J			L	

			CAR	R CA	<b>RE</b>	ER
CAREER F	RECEIVIN	IG STA	ATS.			
YEAR	G/GS	NO	YDS	AVG	TD	LP/OPP
2008	12/0	6	63	10.5	0	28/Mississippi St.
2009	13/2	2	78	39.0	1	46/Northwestern
2010	14/1	3	103	34.3	2	48/Arkansas State
Totals	39/3	11	244	22.2	3	48/Arkansas State
CAREER F		TURN	STATS			
YEAR	G/GS	NO	YDS	AVG	TD	LP/OPP
2010	14/1	19	108	5.7	0	18/Arkansas State
CAREER C	SAME HI	GH S1				
	N	10.	OPPONE	NT		DATE
Receptions	. 1		8x (last vs		estern)	1/1/10
Rec. Yards	4	6	Northwest	tern		1/1/10
Rec. TDs	1		Northwest	tern		1/1/10





## 

6-5 • 287 • SO-IL GREENVILLE, ALA. (OLIVE BRANCH) UNDECIDED



**2010** — Appeared in eight games and totaled six tackles with six tackles ... Saw limited snaps in season opener vs. Arkansas State and totaled three tackles with a QB hurry ... Played in SEC opener at Mississippi State but did not record a tackle ... Saw extended playing time vs. ULM, totaling two tackles with career-first TFL (1.0 for minus 5 yards) and fumble recovery ... Also had two QB hurries and totaled two solo tackles ... Saw playing time vs. Ole Miss but did not have a tackle ... Against UTC, registered one solo tackle ... Played vs. Alabama but did not have a tackle ... Saw playing time vs. South Carolina in SEC Championship Game and vs. Oregon in BCS National Championship Game but did not have a tackle.

**HIGH SCHOOL** — High School Coach: Ben Blackmon ... Recorded 76 tackles (45 solo), 16 tackles for loss, two sacks, 21 QB pressures, five forced fumbles, one field goal blocked and an interception returned for a touchdown as a senior ... No. 23-rated defensive tackle and the No. 8 player in Alabama by Rivals.com ... No. 17-rated defensive tackle by Scout.com ... Ranked 35th among defensive tackles by ESPN.com/Scouts Inc. ... No. 5 on the Birmingham News' list of the Alabama Super Seniors ... Ranked as the No. 22 player in Alabama by SuperPrep ... Named to the All-Southeast Region team by PrepStar ... Was a 2009 Alabama-Mississippi All-Star game participant ... Was voted to the 2009 5A All-State team by the Alabama Sports Writers Association ... Voted the 2009 5A Lineman of the Year by the Alabama Sports Writers Association ... Was a member of the "Best of the Rest" on the Mobile Press Register's Elite 18.

**PERSONAL** — Born Feb. 13, 1991 ... Son of Cynthia Carter ... Major: Undecided.



### CARTER CAREER

CAREER DEFENSIVE STATS

YEAR G/GS TT UT AT TFL-YDS QBS-YDS FF/FR PD I/YDS 2010 8/0 6 5 1 1.0-5 0.0-0 0/1 0 0/0


CAREER GAME HIGH STATS

 NO.
 OPPONENT
 DATE

 Tackles
 3
 Arkansas State
 9/4/10

 Tackles for Loss
 1.0
 ULM
 10/2/1

 Sacks
 NA
 NA
 10/2/1



## 

5-11 • 190 • SR-3L PICAYUNE, MISS. (PICAYUNE) FINANCE



**2010** — Appeared in 10 games and totaled six tackles ... Saw playing time but did not record a tackle in season opener vs. Arkansas State ... Played in SEC opener at Mississippi State and totaled one solo tackle ... Had one tackle vs. Clemson ... Did not play vs. South Carolina ... Against ULM, logged snaps and totaled one solo tackle ... Saw playing time vs. Kentucky ... Played vs. Arkansas but did not have a tackle ... Played but did not record a tackle vs. LSU ... Saw playing time but did not have a tackle vs. Ole Miss ... Against UTC, recorded a career-best three tackles, all solo stops.

**2009** — Appeared in four games, missing nine games to injury ... Recorded two tackles in season opener vs. Louisiana Tech ... Also saw playing time vs. Mississippi State and Alabama ... Had one solo tackle vs. Northwestern in Outback Bowl.

**2008** — Played in 11 games on special teams with three total tackles ... Totaled two assisted tackles in season opener vs. Louisiana-Monroe ... One solo stop vs. Southern Miss.


**HIGH SCHOOL** — Had 60 tackles, 16 pass break-ups and five interceptions as a senior, while also rushing for 821 yards and 10 touchdowns ... Named to the Class 4A All-State First Team ... Named to the All-State second team by the Clarion-Ledger ... Earned Class 4A First Team All-State honors as a junior after collecting 59 tackles, 16 pass breakups and one interception ... The No. 25-ranked prospect from Mississippi by SuperPrep ... Named to PrepStar's All-Southeast Region team .

**PERSONAL** — Born Feb. 28, 1989 ... Son of Milton Cole and Amanda Walker ... Brother, Milt, was a senior tight end for LSU in 2007. Major: Finance.

							į	d	ś	É		ĝ			À					I
					1	Á	ŝ	ğ	STOREGIST STOREGIST	ĕ	Š	ě		ij	ÿ					
					0	P	9	ij				P	S	7						
	١	ı	j	Ġ		5		×	i	į	Ī	Ċ	4	3	Ċ	ı				
	٩		۰						ĕ	=	Ē	Ē						þ		
	1				i								i					ľ		
	ı				ı	ı		ŝ	ğ	į	Ļ		1					ľ		
	I				۱	H	į	ų	ä	Ė	Ė		ı					ŀ		
	ı				١	1	ĺ	ē		į	ā		ı					ľ		
	ı				ı	ľ		3	E	Ĕ	Ξ	,	1					L		į
	ı				ı		i	í	é	ģ	ė		۱					ŀ	Ī	
J					Į			Š		į	i							L		

### COLE CAREER CAREER DEFENSIVE STATS **TFL-YDS** QBS-YDS FF/FR PD I/YDS YEAR G/GS 0.0-0 0.0-0 0/0 0/0 0.0-0 0/0 2008 11/0 0/0 0/0 **0/0** 10/0 **25/0** 2010 0.0-0 Totals CAREER GAME HIGH STATS NO. OPPONENT **DATE** 9/5/09 Tackles Louisiana Tech

20





6-4 • 300 • SR-2L BREWTON, ALA. (W.S. NEAL) HISTORY IN EDUCATION







 $\bf 2009-SEC$  Academic Honor Roll ... Saw playing time in every game on special teams ... Had four knockdown blocks in extended playing time vs. Furman.

**HIGH SCHOOL** — High School Coach: Scott Samsel ... Collected 90 tackles and four interceptions and had nearly 900 yards of total offense as a senior ... Named to the MHSAA All-Region 1 Class 5A team ... Selected for the Commercial Appeal Shelby Metro All-Suburban team ... Named the BankPlus Player of the Week by the DeSoto Times following a 49-22 victory over Horn Lake in which he had 107 total yards and three touchdowns, 10 tackles and an interception.

PERSONAL- Born Nov. 27, 1990 ... Son of Michael and Weslynn Bates ... Major: Undecided.





## WIS

5-10 • 183 • SO-IL BIRMINGHAM, ALA, (WOODLAWN) PRE-BUSINESS



2010 — Played in all 14 games and totaled 19 tackle with three PBU's ... Saw playing time in season opener vs. Arkansas State, registering two solo tackles ... Totaled one solo tackle in SEC opener at Mississippi State ... Registered one solo tackle vs. Clemson ... Played but did not have a tackle vs. South Carolina Against ULM, recorded career-best three tackles with a pair of solo stops ... Against Kentucky, matched season high with three tackles, all assisted ... Saw playing time vs. Arkansas but did not have a tackle ... Against LSU, matched season high with three tackles, all solo stops, and had one PBU ... Had a pair of solo tackles vs. Ole Miss ... Against UTC, totaled three tackles, two solo, with a pair of PBU's ... Played vs. Georgia but did not have a tackle ... Saw playing time vs. Alabama but did not have a tackle ... Had one solo tackle in SEC Championship Game vs. South Carolina ... Injured on opening kickoff of BCS National Championship Game vs. Oregon and did not return.

**HIGH SCHOOL** — High School Coach: Bruce Breland ... No. 31-rated cornerback by Scout.com ... Ranked as the nation's No. 97 athlete by ESPN.com/ Scouts Inc. ... Named to the 2009 5A All-State Football Team by the Alabama Sports Writers Association ... Selected as the North and East Area Player of the Year and an All-Metro Team selection by the Birmingham News ... No. 6 on the Birmingham News' list of the Alabama Super Seniors ... As a senior, had 1,621 all-purpose yards, including 134 carries for 877 yards (6.5 ypc), eight catches for 185 yards, 472 kickoff return yards and 48 punt return yards ... Defensively, had 23 tackles (19 solo) and three pass break-ups while playing part time ... Scored 60 of his team's 109 points in 2009 ... Also excelled in basketball.

PERSONAL — Born Nov. 4, 1990 ... Son of Janice Brown ... Major: Pre-






0.0-0

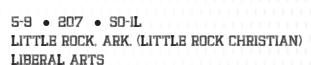
CAREER GAME HIGH STATS NO.

OPPONENT Tackles 4x (last vs. Chattanooga) NA NA NA Tackles for Loss Sacks INT's











**CAREER** — Has four 100-yard rushing performances ... Named Offensive MVP of BCS National Championship Game after rushing for 143 yards, which is 10th-highest rushing total by a freshman in AU history ... Holds the AU freshman rushing record with 1,093 yards, eclipsing mark of 829 yards by Bo Jackson in 1982 ... Along with QB Cam Newton, became the second duo in AU history to each record 1,000-yard rushing performances in a single season (2010).


**2010** — SEC Coaches' All-Freshman Team ... Collegefootballnews.com Second-Team Freshman All-America ... Appeared in 14 games with eight starts ... Had only six carries (minus 13 yards) for negative yardage in 182 rushing attempts ... 9th in SEC/55th in NCAA in rushing (78.1) ... 2nd in SEC/5th in NCAA in rushing yards for a freshman ... 2nd on team in rushing yards (1,093) and rushing attempts (182) ... Carried the ball 14 times for 95 yards, to lead all running backs, with a touchdown in season opener vs. Arkansas State ... Earned first career start vs. Clemson ... Rushed 16 times for 69 yards with a long run of 23 vs. Clemson ... Against South Carolina, recorded first career start and first career 100-yard rushing game with 100 yards on 23 carries ... Against LSU, led all running backs with 100 yards on 15 carries ... Against Ole Miss, led all rushers with a season-high 180 yards on 21 carries to lead AU running backs ... Against Oregon in BCS National Championship Game, earned Offensive MVP honors after rushing for game high 143 yards on 22 carries including a 37-yard run and a 16-yard run on AU's final game-winning drive.

**HIGH SCHOOL** — High School Coach: Justin Kramer ... Nation's toprated running back by ESPN.com/Scouts, Inc. ... No. 5-ranked player in the ESPNU 150 ... No. 2-rated running back by Rivals.com and Scout.com ... Named to the 2010 *Parade* All-American Football Team.

PERSONAL- Born Oct. 13, 1990 ... Son of Andre Dyer ... Major: Liberal Arts.

### DYFR CARFFR CAREER RUSHING STATS YEAR G/GS NO LP/OPP 2010 182 1093 38/Kentucky 6.0 **CAREER GAME HIGH STATS** OPPONENT DATE NO. 9/25/10 South Carolina Rush Yards Rush TDs 180 Ole Miss 10/30/10 5x (last vs. Chattanooga) 11/6/10





## 

6-2 • 261 • SO-IL MANSFIELD, TEXAS (SUMMIT) LIBERAL ARTS




2010 — Appeared in 14 games with 11 starts ... Totaled 22 tackles with 7.5 TFL's and 3.5 sacks ... In season opener vs. Arkansas State, totaled two tackles with half a TFL ... Played in SEC opener at Mississippi State but did not register a tackle ... Had one solo tackle and one QB hurry vs. Clemson ... Against South Carolina, earned first career start and registered five tackles, three solo, with 1.5 TFL's (minus 4 yards) and first career sack (half) for minus 2 yards ... Against ULM, started and totaled one assisted tackle in limited snaps ... Started and recorded one assisted tackle vs. Kentucky ... Against Arkansas, started and totaled one solo tackle ... Had one tackle and a QB hurry vs. LSU ... Started vs. Ole Miss but did not have a tackle ... Started vs. UTC but did not record a tackle in limited snaps ... Against Georgia, set career best with 2.0 sacks, and TFL's, for minus 14 yards ... Started vs. Alabama and had a pair of QB hurries ... Part of AU defense that held Alabama to 67 yards total offense in the second half ... In SEC Championship Game vs. South Carolina, set career best with 2.5 TFL's (minus 8 yards) to go with four total tackles, a sack for minus 6 yards and one QB hurry ... Against Oregon in BCS National Championship Game, registered four tackles, all solo, with one TFL for minus 2 yards.

2009 - Redshirted.

**HIGH SCHOOL** — High School Coach: Kyle Geller ... As a senior, had 67 tackles, including 14.5 for loss and six sacks, recovered three fumbles and forced two fumbles ... As a junior, collected 76 tackles, including 18 tackles for loss and seven sacks, and intercepted a pass.

PERSONAL — Born Aug. 15, 1991 ... Son of Sam Eguae ... Major: Liberal Arts





### EGUAE CAREER

AREER DEFENSIVE STATS

 YEAR
 G/GS
 TT
 UT
 AT
 TFL-YDS
 QBS-YDS
 FF/FR
 PD
 I/YDS

 2010
 14/11
 22
 14
 8
 7.5-28
 3.5-22
 0/0
 0
 0/0

CAREER GAME HIGH STATS NO. OPPONENT


 NO.
 OPPONENT
 DATE

 Tackles
 5
 South Carolina
 9/25/10

 TFL's
 2.5
 South Carolina (SECCG)
 12/4/10

 Sacks
 2.0
 Georgia
 11/13/10

24



Oregon in BCS National Championship Game.

### INATUM EVANS

5-11 • 232 • JR-2L PRICHARD, ALA. (MATTIE T. BLOUNT) PHILOSOPHY



**2010** — Appeared in 13 games with one start and totaled 27 tackles with 1.0 TFL ... 2nd on team with 11 special teams tackles ... In season opener vs. Arkansas State, totaled four tackles with a pair of solo stops ... Registered four tackles with three solo stops vs. Arkansas ... Against LSU, had half a TFL for minus 1 yard to go with three tackles ... Against Ole Miss, started first game of season and totaled season high of five tackles, three solo, with half a TFL ... Against Georgia, totaled a pair of solo tackles ... Played vs. Alabama but did not have a tackle ... Part of AU defense that held Alabama


to 67 yards total offense in second half ... Had one tackle in win over South Carolina in SEC Championship Game ... Played but did not have a tackle vs.


**2009** — Appeared in 13 games with one start ... Totaled 28 tackles with 21 solo ... Had at least one tackle in 11 of 13 games ... Recorded one assisted tackle in first collegiate action vs. Louisiana Tech ... Also had one tackle in SEC opener vs. Mississippi State ... Against Ball State, totaled two solo tackles ... Had a pair of solo stops in win over Tennessee ... Totaled two tackles, both solo, against Arkansas ... Had one tackle vs. Kentucky and against LSU ... Recorded one solo tackle vs. Ole Miss ... Against Furman, finished with season-high five tackles, all solo ... Against Georgia, had half a TFL (first of career) to go with four total tackles ... TFL was for minus 1 yard ... Earned first career start vs. Alabama and posted a career-best eight tackles, all solo stops ... Played but did not register a tackle vs. Northwestern in Outback Bowl.

**HIGH SCHOOL** — High School Coach: Kelvin Sigler ... Had 93 total tackles (50 solos and 43 assists), two sacks, 12 tackles for a loss, three forced fumbles and one pass breakup as a senior.

**PERSONAL** — Born Nov. 29, 1989 ... Son of Mary Evans ... Brother of former Tiger linebacker Chris Evans (2005-08) ... Major: Philosophy.

			ΕV	ΆΝ	IS CA	AREER								
CAREE	CAREER DEFENSIVE STATS													
YEAR	G/GS	TT	UT	AT	TFL-YDS	QBS-YDS	FF/FR	PD	I/YDS					
2009	13/1	28	21	7	0.5-1	0.0-0	0/0	0	0/0					
2010	13/1	27	16	11	1.0-1	0.0-0	0/0	0	0/0					
Totals	25/2	55	37	18	1.5-2	0.0-0	0/0	0	0/0					
CAREE	R GAME	нісн	STATS	,										
	NO.		PONE			DATE								
Tackles	8	Ala	bama			11/27/09								
TFLs	0.5		orgia			11/14/09								
Sacks	NA	000	oi gi a			11/14/07								
Jucks	INA													





6-4 • 229 • JR-2L ODENVILLE, ALA. (ST. CLAIR COUNTY) LIBERAL ARTS



**2010** — Appeared in 13 games with one start and totaled 11 tackles with 2.0 TFL's, both sacks ... Saw playing time in season opener vs. Arkansas State but did not record a tackle ... Played in SEC opener at Mississippi State but did not register a tackle ... Against ULM, earned first career start and equaled career-high with four tackles, three solo ... Also had two QB hurries ... Recorded one assisted tackle vs. Kentucky ... Had one tackle vs. Ole Miss ... Against UTC, totaled three tackles, all solo, with one sack for minus 5 yards and a pair of QB hurries ... Against Georgia, only tackle of game was a solo sack for minus 11 yards ... Saw playing time vs. Alabama but did not have tackle ... Had one tackle in the win over South Carolina in SEC Championship Game ... Played but did not have a tackle vs. Oregon in the BCS National Championship Game.

**2009** — Appeared in 13 games ... Totaled 12 tackles ... In first collegiate game, recorded one tackle with two QBH ... Had one tackle, solo, and one QB hurry in limited snaps vs. Mississippi State ... Had one QB hurry vs. West Virginia ... Against Ball State, had season highs with four tackles with one sack (minus 10 yards) and half a TFL (minus 1 yard) with one QB hurry ... Registered two tackles against Arkansas ... Matched season-high with four tackles vs. Furman and added 1.0 TFL for minus 6 yards and a pair of QB hurries ... Also recorded first-career INT, picking off a deflected pass vs. Paladin ... Played but did not register a tackle vs. Northwestern in Outback Bowl.

**HIGH SCHOOL** — High School Coach: Charlie Boren ... As a senior, had 90 tackles (40 solo, 50 assists), including 38 tackles for loss and 18 sacks, intercepted a pass and broke up three ... Selected 2008 Star of Alabama for his game against Hokes Bluff with 12 tackles including five sacks for a loss of 40 yards, and an interception.

**PERSONAL** — Born March 19, 1991 ... Son of James and Debbie Ford ... Major: Liberal Arts.

	I + I + I
	9
	7.1.1.1
1 1 1 1 1 1 1 1 1 1 1 1	1.1.1.1
The state of the s	
-	
格面	
4	
	W

## CAREER DEFENSIVE STATS YEAR G/GS TT UT AT TFL-YDS QBS-YDS FF/FR PD I/YDS 2009 13/0 12 5 7 2.5-17 1.0-10 0/0 1 1/3 2010 13/1 10 7 3 2.0-16 2.0-16 0/0 0 0/0 Totals 26/1 22 12 10 4.5-33 3.0-26 0/0 1 1/3 CAREER GAME HIGH STATS


 NO.
 OPPONENT
 DATE


 Tackles 4
 2x (last vs. Furman)
 11/7/09

 TFLs 1.5
 Ball State
 9/26/09

 Sacks 1.0
 Ball State
 9/26/09

Ball State





## FITORO BELLA N





5-11 • 226 • SR-2L ALEXANDER CITY, ALA. (ALEXANDER CITY/MISS. GULF COAST CC) EXERCISE SCIENCE

**2010** — Appeared in 12 games with five starts ... Totaled 37 tackles with 4.0 TFL's and 1.0 sack ... Started season opener vs. Arkansas State and registered six tackles with a TFL (minus 4 yards) and one QB hurry ... In SEC opener at Mississippi State, led AU in tackles with nine stops, including six solo tackles ... Also had one 1.0 TFL for minus 1 yard vs. MSU ... Against ULM, totaled three tackles, all solo stops, in limited snaps ... Against UTC, started and led all tacklers with eight stops ... Started vs. Alabama and tied season high with nine tackles ... Started and had one tackle in win over South Carolina in SEC Championship Game ... Registered one solo tackle vs. Oregon in BCS National Championship Game.


**2009** — Appeared in 10 games with seven starts ... Totaled 31 tackles ... Did not play in season opener vs. Louisiana Tech ... In first collegiate action, recorded six tackles vs. Mississippi State ... Earned first career start vs. West Virginia and had one solo tackle ... Started vs. LSU and recorded season-high 12 tackles with a sack (minus 10 yards) and 2.0 TFL's (minus 12 yards), both first of AU career ... Tied for team high with nine tackles vs. Ole Miss ... Six of nine tackles vs. Rebels were solo ... Totaled a pair of tackles vs. Georgia before leaving in first half with injury ... Had one solo tackle vs. Northwestern in Outback Bowl.

**JUNIOR COLLEGE** – Junior College Coach: Steve Campbell ... Played at Mississippi Gulf Coast CC in Perkinston, Miss. .... As a freshman in 2007, helped Mississippi Gulf Coast to National Championship .... Redshirted in 2008

**HIGH SCHOOL** – High School Coach: Carl Martin ... Recorded 140 tackles and 10 sacks at linebacker his senior year, while taking 15 carries for 223 yards and three scores at running back.

**PERSONAL** – Born May 7, 1989 ... Son of Greta and Rome Freeman ... Major: Philosophy.

		F	REI	M	AN C	CAREE	R		
CAREER	DEFENS	SIVE S	TATS						
YEAR	G/GS	TT	UT	AT	TFL-YDS	QBS-YDS	FF/FR	PD	I/YDS
2009	10/7	31	15	16	2.0-12	1.0-10	0/0	0	0/0
2010	12/5	37	22	1.5	4.0-10	1.0-3	0/0	0	0/0
Totals	22/12	68	37	31	6.0-22	2.0-13	0/0	0	0/0
CAREER	GAME	HIGH	STATS	;					
	NO.	OP	PONE	NT		DATE			
Tackles	12	LSU				10/24/09			
TFLs	2.0	2x	(last v	s. Alal	oama)	11/26/10			
Sacks	1.0	2x	(last v:	s. Alal	oama)	11/26/10			





## GREENE

6-5 • 309 • SR-IL MADISON, TENN. (BRENTWOOD ACADEMY) ANTHROPOLOGY

**2010** — Started first three games of season before sustaining season-ending injury vs. Clemson ... Made first career start in season opener vs. Arkansas State ... Was part of o-line that totaled 608 yards of total offense vs. ASU ... In SEC opener at Mississippi State, part of o-line that helped Tigers rush for 190 yards and average 5.2 yards per play ... Started vs. Clemson and was part of o-line that helped Tigers amass 424 yards total offense including 221 rushing yards ... Left game in second half vs. Clemson due to injury.

 ${f 2009}$  — Appeared in two games, seeing time against Mississippi State and Furman.

**2008** — Did not play.

**2007** — Redshirted.

**HIGH SCHOOL** — High School Coach: Carlton Flatt ... Recorded 46 tackles and six sacks while helping Brentwood Academy to the Div. II Class 3A State Championship his senior year ... Named a finalist for Div. II, Class 3A Lineman of the Year in 2006 ... Attended the same high school as former Tigers Mike Berry and King Dunlap.

**PERSONAL** — Born Sept. 25, 1989 ... Son of Sonya Farley-Greene and Aubrey Greene Sr. ... Major: Anthropology.



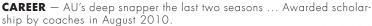




## 

6-1 ◆ 227 ◆ SR-2L CARROLLTON, GA.. (CARROLLTON) PUBLIC ADMINISTRATION





 $\bf 2010-SEC$  Academic Honor Roll ... Deep snapper on all field goal, PAT's and punts ... Part of speical teams unit that helped kicker Wes Byrum set school single-season record for points (123) for a second consecutive season ... Helped Tigers convert 72-of-73 PAT's, a school record for attempts and conversions, and 12-of-17 on field goals.


**2009** — SEC Academic Honor Roll ... Walk-on who enjoyed success on special teams ... Starting deep snapper in all 13 games and totaled four tackles ... Three of four tackles were solo, and all came on punt coverage ... Had two tackles vs. Ole Miss, and one each against Tennessee and Kentucky ... Deep snapper on field goal attempts, PAT and punts.

2008 - SEC Academic Honor Roll ... Did not play.

**HIGH SCHOOL** – High School Coach: Rayvan Teague.

**PERSONAL** – Born April 27, 1989 ... Son of Lori and John Harris ... Major: Public Administration.





### iare HOLLAND


6-0 • 234 • SO-IL PELHAM, ALA. (PELHAM) PRE-BUILDING SCIENCE



**2010** — Played in nine games and totaled 12 tackles with 2.0 TFL's and 1.0 sack ... Saw first action of the season vs. ULM ... Totaled three tackles, all solo, with a sack (minus 3 yards) and a fumble recovery ... Saw limited snaps vs. Kentucky ... Had one PBU in limited action vs. Arkansas ... Registered one tackle vs. LSU in limited snaps ... Had one tackle in limited snaps vs. Ole Miss ... Against UTC, matched season total entering game with five tackles, with three coming on solo stops ... Played vs. Georgia but did not have a tackle ... In SEC Championship Game vs. South Carolina, totaled two tackles with a TFL for minus 1 yard and a QB hurry ... Had limited snaps vs. Oregon in BCS National Championship Game.

**HIGH SCHOOL** — High School Coach: Brett Burnett ... No. 8-rated inside linebacker and the No. 10 player in Alabama by Rivals.com ... No. 8-rated middle linebacker by ESPN.com/Scouts Inc. ... No. 12-rated middle linebacker by Scout.com ... Ranked as the No. 12 player in Alabama by SuperPrep.

**PERSONAL** — Born Sept. 9, 1991 ... Son of Jeff and Terri Holland and Reid and Kimberly Hopkins ... Major: Pre-Building Science.





### HOLLAND CAREER

 CAREER DEFENSIVE STATS

 YEAR
 G/GS
 TT
 UT
 AT
 TFL-YDS
 QBS-YDS
 FF/FR
 PD
 I/YDS

 2010
 9/0
 12
 7
 5
 2.0-3
 1.0-2
 0/1
 1
 0/0

CAREER GAME HIGH STATS

 NO.
 OPPONENT
 DATE

 Tackles
 5
 Chattanooga
 11/6/10

 Tackles for Loss
 1.0
 2x (last vs. South Carolina [SECCG])
 12/4/10

 Sacks
 1.0
 Louisiana-Monroe
 10/2/10



### CHRIS HUMPHRIES

6-2 • 225 • SR-2L SOMERVILLE, ALA. (BREWER) AGRICULTURAL ECONOMICS



**2010** — Appeared in nine games, primarily on special teams ... Totaled four tackles ... Saw limited playing time in season opener vs. Arkansas State but did not record a tackle ... Played in SEC opener at Mississippi State, seeing snaps on special teams but did not record a tackle ... Did not play vs. Clemson ... Saw time on special teams vs. South Carolina ... Against ULM, saw extended snaps and totaled career-best three tackles and first career fumble recovery ... Saw time on special teams vs. Arkansas ... Played vs. LSU but did not have a tackle ... Saw playing time vs. Ole Miss ... Had one solo tackle vs. UTC ... Saw time vs. South Carolina in SEC Championship Game.


**2009** — Saw action in 11 games, primarily on special teams ... Had eight tackles, including one tackle for loss and one forced fumble ... Third on team with six special teams tackles ... Career-high three tackles, all on special teams, in Outback Bowl victory over Northwestern ... Had two stops against Mississippi State and one each versus Louisiana Tech, Arkansas and Ole Miss ... Tackle versus Louisiana Tech was a tackle for loss (-1 yard) ... Forced a fumble on a vicious hit on the opening kickoff against Ole Miss that set the tone for the game for Tigers.

**HIGH SCHOOL** — High School Coach: Billey Coleman ... Four year All-Area ... Wendy's High School Heisman Nominee ... Defensive Player of the Year Hartselle Region as a junior ... Defensive Player of the Year Runner-up Hartselle Region as a senior.

**PERSONAL** — Born Nov. 1, 1988 ... Son of Randy and Kim Humphries ... Major: Agricultural Economics ... Minor: Political Science.

		Ηl	JM	NPH	IRIES	CARE	ER				
CAREER	DEFENS	SIVE S	TATS								
YEAR	G/GS	TT	UT	AT	TFL-YDS	QBS-YDS	FF/FR	PD	I/YDS		
2009	11/0	8	6	2	1.0-1	0.0-0	1/0	0	0/0		
2010	9/0	4	2	2	0.0-0	0.0-0	0/1	0	0/0		
Totals	20/0	12	8	4	1.0-1	0.0-0	1/1	0	0/0		
CAREER	GAME	HIGH	STATS	5							
	NO.	OP	PONE	NT		DATE					
Tackles	2	Mis	sissip	oi Stat	е	9/12/09					
TFLs	1.0		isiana			9/5/09					
Sacks	NA										





## LEMONIER

6-4 • 234 • SO-IL HIALEAH, FLA, (HIALEAH) PRE-BUSINESS



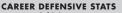
2010 - SEC Coaches' All-Freshman Team ... Appeared in 14 games with one start and totaled 17 tackles with 5.0 TFL's and 2.0 sacks ... In season opener vs. Arkansas State, recored a pair of QB hurries and one tackle in limited action ... In SEC opener at Mississippi State, recorded first career forced fumble which led to AU field goal and a 17-7 lead ... Also totaled one tackle vs. MSU ... Recorded one assisted tackle vs. Clemson ... Against South Carolina, recorded two tackles with first career sack (minus 8 yards) ... Against ULM, recorded career best three tackles and 2.0 TFL's (minus 8 yards) with a sack (minus 5 yards) ... Also had two QB hurries ... Saw playing time but did not have a tackle vs. Kentucky ... Played but did not record a tackle vs. Arkansas ... Saw snaps on defense vs. LSU but did not have a tackle ... Against Ole Miss, registered a TFL for minus 4 yards to go with a pair of solo tackles ... Earned first start of career vs. UTC, had one QB hurry ... Against Georgia, had one tackle and one QB hurry ... Had one tackle vs. Alabama and helped hold Tide to 67 yards total offense in second half ... In SEC Championship Game vs. South Carolina, had a pair of tackles, both solo stops ... Against Oregon in BCS National Championship Game, totaled three tackles, tying season high, and one TFL for minus 3 yards.

**HIGH SCHOOL** — High School Coach: Marc Berman ... No. 35-ranked player in the nation, No. 3 weakside defensive end and No. 4 player in Florida by Rivals.com ... Ranked 46th overall, No. 7 defensive end and No. 6 player in Florida by Scout.com ... Ranked No. 94 on the ESPNU 150 ... Ranked as the No. 9 defensive end in the nation by ESPN.com/Scouts, Inc. ... Ranked No. 44 on the SuperPrep Elite 50 and the No. 11 defensive lineman and No. 4 player in Florida ... Named to the PrepStar Dream Team as the No. 108-ranked player in the nation.

PERSONAL — Born Nov. 19, 1991 ... Son of Henry and Francoise Lemonier Major: Pre-Business.







CAREER GAME HIGH STATS
NO. OPPONENT 2x (last vs. Oregon [BCSNCG]) Louisiana-Monroe 2x (last vs. Louisiana-Monroe)





## PUTTENKIRCHEN

6-4 • 264 • JR-2L MARIETTA, GA. (LASSITER) COMMUNICATIONS



**CAREER** — T-2nd in touchdowns by a TE in Auburn history with seven ... Holds AU single-season record for touchdown's by a TE with five (2010) ... T-8th in AU history in TD catches for a freshman with two.


**2010** — Appeared in 13 games with five starts and totaled 15 receptions for 185 yards and five TDs ... Third on team in TD receptions and fourth in receiving yards ... Earned first start, caught first pass and first TD catch of season vs. South Carolina ... Against ULM, set career high with four catches and 41 yards with a career-long 26-yard grab ... Also had a 5-yard TD catch in second quarter ... Started vs. LSU and hauled in one pass, a one-hand behind-the-back grab, for 6 yards ... Against Georgia, had two catches, both for TD's for first career multi-score game, totaling 31 yards ... Against Alabama, only reception was 7-yard TD catch that gave AU a 28-27 lead with 11:55 left in game ... Against Oregon in BCS National Championship Game, started and caught two passes for 48 yards with a career-long catch of 39 yards.

**2009** — Appeared in 13 games with one start ... Totaled five catches for 22 yards and two TDs ... Saw playing time but did not record a catch in season opener vs. Louisiana Tech ... Recorded first career catch, a 13-yard TD reception from Kodi Burns, vs. Mississippi State ... Played, but did not record a catch vs. West Virginia ... Caught 14-yard pass vs. Ball State ... Against LSU, caught two passes with one for season-long 17 yards and another for 1-yard TD ... Earned first career start and had one catch for season-long of 21 yards vs. Furman ... Played, but did not have a catch in last three games of the season.

**HIGH SCHOOL** — High School Coach: Chip Lindsey ... As a senior, caught 72 passes for 1,000 yards and seven touchdowns.

**PERSONAL** — Born June 1, 1991 ... Son of Mike and Mary Lutzenkirchen ... Major: Communications.

	LU	ΙZΕ	NKIR	CHE	N	CAREER
CAREER R	ECEIVIN	IG STA	TS			
YEAR	G/GS	NO	YDS	AVG	TD	LP/OPP
2009	13/1	5	66	13.2	2	21/Furman
2010	13/5	1.5	185	12.3	5	39/Oregon (BCSNCG)
Totals	26/6	20	251	12.6	7	39/Oregon (BCSNCG)
CAREER G	AME HI	GH ST	ATS			
	N	10.	OPPONE	NT		DATE
Receptions	4		ULM			10/2/10
Rec. Yards	4	8	Oregon (B	(CSNCG)		1/10/11
Rec. TDs	2		Georgia			11/13/10



### enin kizirinkizi eliz meinkie



## ONTERIO MUCEALEBB

5-10 • 170 • JR-2L

FORT MEADE, FLA. (FORT MEADE/HARGRAVE
MILITARY ACADEMY)

ANTHROPOLOGY



**CAREER** — 27th in career rushing at AU with 1,375 yards ... Holds AU single-season record for yards per carry (min. 75 attempts) with 8.5 yard average ... T-10th in rushing yardage (565) for a freshman in AU history ... Has five TD runs of 48 yards or longer.

**2010** — Appeared in 14 games with four starts ... Set AU record for yards per carry (min. 75 attempts) with 8.5 yard average ... Third on team in rushing yards (810) and second in rushing TD's (9) ... Second on team with 1,123 all-purpose yards and third in total offense with 810 yards ... Also had seven catches for 86 yards with one TD ... Against Clemson, ran for 81 yards on 10 carries including a 12-yard TD run ... Against Arkansas, set a career best with a 99-yard kickoff return ... Against LSU, had game-winning 70-yard TD run with 5:05 left in game ... The 70-yard score was career long run ... Had 134 all-purpose yards with 84 rushing yards on four carries, one reception for 17 yards and one KO return for 33 yards ... Against Georgia, scored career-best three TD's and rushed for 71 yards on 12 carries ... TD's came on runs of 4, 2 and 4 yards and marked fifth consecutive game with a TD ... In SEC Championship Game vs. South Carolina, totaled 61 all-purpose yards with one touchdown ... Against Oregon in BCS National Championship Game, rushed six times for 47 yards and caught two passes for 10 yards.

**2009** — Named SEC Freshman of the Week (9/7) ... Appeared in 11 games with two starts ... Totaled 565 yards rushing with four TDs ... Became first freshman RB since Bo Jackson (1982) to rush for 100 yards in a season opener with 148 yards vs. Louisiana Tech ... Also had one TD vs. Tech, scoring on a 3-yard run ... Started at TB vs. Mississippi State and recorded second consecutive 100-yard rushing effort, going for 114 yards on 16 carries ... Had season-long run of 62 yards to set up TD run ... Started vs. Georgia, rushing 11 times for 60 yards with a long run of 20 yards.

**HIGH SCHOOL** — High School Coach: Mike Hayde  $\dots$  As a senior, recorded 1,995 yards rushing and 27 touchdowns.

PERSONAL- Born Aug. 10, 1989 ... Son of Derrick Baker and Staphisa McMillian ... Major: Anthropology.



### MCCALEBB CAREER

 CAREER RUSHING STATS

 YEAR
 G/GS
 NO
 YDS
 AVG
 TD
 LP/OPP

 2009
 11/2
 105
 565
 5.4
 4
 62/Ball State

 2010
 14/4
 95
 810
 8.5
 9
 70/LSU

 Totals
 25/6
 200
 1375
 6.9
 13
 70/LSU

CAREER GAME HIGH STATS


 NO.
 OPPONENT
 DATE

 Rush Att.
 22
 Louisiana Tech
 9/5/09

 Rush Yards
 148
 Louisiana Tech
 9/5/09

 Rush TDs
 3
 Georgia
 11/13/10





6-1 • 187 • SO-IL COLLEGE PARK, GA. (BANNEKER) LIBERAL ARTS



2010 — Appeared in 13 games and totaled 24 tackles ... Led team with 15 special teams tackles ... Saw playing time in season opener vs. Arkansas State but did not record a tackle ... In SEC opener at Mississippi State, recorded one solo tackle ... Played primarily on special teams vs. Clemson and did not have a tackle ... Totaled a season-best four tackles, all solo, vs. South Carolina ... Did not play vs. ULM ... Against Kentucky, recorded three tackles with a pair of assisted stops ... Had a pair of tackles vs. Arkansas ... Had one solo tackle vs. LSU ... Recorded first career forced fumble vs. Ole Miss but did not have a tackle  $\dots$  Against UTC, recorded season-high five tackles with three solo stops  $\dots$  Had one PBU vs. Georgia but did not have a tackle ... Totaled one solo tackle vs. Alabama ... Registered two tackles on special teams in win over South Carolina in SEC Championship Game ... Had one solo tackle vs. Oregon in BCS National Championship Game.

**HIGH SCHOOL** — High School Coach: Ed Gosa ... Averaged nine tackles per game as a senior, had four forced fumbles and returned a fumble for a TD ... On offense, scored four touchdowns as a senior.

PERSONAL — Born July 22, 1992 ... Son of Shundon Glass ... Major: Liberal Arts.

### MCNEAL CAREER

CAREER GAME HIGH STATS

NO. **OPPONENT** DATE Tackles NA NA

TFLs Sacks INT's





# PPANION MOSLEY

6-6 • 303 • SR-IL JEFFERSON, GA. (JEFFERSON/COFFEYVILLE JC) PUBLIC ADMINISTRATION 75

**CAREER** — Started 11 straight games and appeared in 14 ... Part of offense that became the first AU team to ever rush for 300 yards or more in six straight SEC games during 2010 season.

**2010** — Appeared in 14 games, staring the last 11 consecutive ... Part of o-line that allowed 23 sacks in 296 pass attempts ... Filled in for injured A.J. Greene and earned first career start vs. South Carolina and was part of o-line that helped Tigers roll up 334 rushing yards and 492 total yards ... Against Arkansas, helped Tigers set all-time high points (65) vs. an SEC team ... Part of o-line that paved way for 330 yards rushing vs. Razorbacks ... Against LSU, part of o-line that rolled up 440 yards rushing, the most ever against an LSU defense and the fifth-most by an AU team ... Against Georgia, helped Tigers total 463 yards of offense with 315 rushing ... Against Alabama, helped AU offense overcome slow start and total 332 yards of offense and score 28 points over the final three quarters ... In SEC Championship Game vs. South Carolina, helped Auburn rack up 589 yards total offense with 238 yards rushing and 351 passing ... Tigers averaged 8.3 yards per play and set SEC Championship Game record with 21 points in a quarter (first) ... Auburn also set SEC Championship Game record with 56 total points and the 39-point margin of victory ... Against Oregon in BCS National Championship Game, helped Tigers rush for 254 yards and amass 519 yards total offense.

**JUNIOR COLLEGE** — Junior College Coach: Darian Dulin ... In 2009 played mostly defensive end during the first half of the season and tight end the second half

**HIGH SCHOOL** — High School Coach: Bill Navas ... Named to the Class A All-State First Team as a tight end as a senior ... As a senior was also an all-region linebacker and punter, while earning all-region honors as a basketball player ... Was an all-region tight end during sophomore campaign.

**PERSONAL** — Born Dec. 21, 1988 ... Son of Tracy and Nancy Beckett ... Major: Public Administration.







### CRAIG SANDERS

6-4 • 257 • SO-IL CLIO, ALA. (ARITON) LIBERAL ARTS



2010 — Appeared in 13 games and totaled eight tackles, primarily on special teams ... Fifth on team with seven special teams tackles ... Saw limited snaps in season opener vs. Arkansas State, totaling three solo tackles ... All three tackles came on special teams ... Recorded one solo tackle in SEC opener at Mississippi State ... Played, but did not have a tackle vs. Clemson ... Totaled one solo tackles on special teams vs. South Carolina ... Saw limited snaps on special teams vs. ULM and did not record a tackle ... Recorded one tackle vs. Arkansas ... Saw snaps on special teams and defense vs. LSU ... Played but did not have a tackle vs. Ole Miss ... Against UTC, saw snaps on defense but did not have a tackle ... Returned two kickoffs (first of career) for 32 yards with a long return of 17 yards ... Had one solo tackle vs. Georgia ... Played primarily on special teams vs. Alabama and did not have a tackle ... In SEC Championship Game vs. South Carolina, only tackle of game was first career sack going for minus 6 yards ... Played but did not have a tackle in BCS National Championship Game.

**HIGH SCHOOL** — High School Coach: David Collins ... Four star prospect according to Scout.com ... Played in the Alabama-Mississippi All-Star Classic after his senior season ... Named by Rivals.com to the Rivals250 and the nation's No. 12 weakside defensive end ... Listed as the nation's No. 25 defensive end by Scout.com ... Rated the nation's No. 40 defensive end by ESPN/Scouts Inc. ... In 11 games as a junior, had 71 tackles, including 32 for loss and 12 quarterback sacks ... Rushed for 1,057 yards with 16 touchdowns while catching 13 passes ... As a sophomore had 79 stops including 19 sacks in 12 games ... Rushed for 422 yards and two TDs on 49 attempts as a sophomore, while catching nine balls for 200 yards and five scores ... Also played baseball and was member of power lifting team that won Class 1A State Championship in 2009 ... Won 2009 state power lifting title at 205-232 pound class with a 405-pound squat, 325-pound bench press and 300-pound power clean.

**PERSONAL** — Son of David and Dianne Grice ... Major: Liberal Arts.

SANDERS CAREER									
CAREER DEFENSIVE STATS           YEAR         G/GS         TT         UT         AT         TFL-YDS         QBS-YDS         FF/FR         PD         I/YDS           2010         13/0         8         7         1         1.0-6         1.0-6         0/0         0         0/0									
Tackles TFLs Sacks	R GAME I	3 1.0	).	OPP Arkar South	ONENT nsas State n Carolina (S			9/	ATE 4/10 /4/10 /4/10



### enin kizirinkizi eliz meinkie



## 

6-6 • 336 • JR-2L AUBURN, ALA. (AUBURN) HISTORY

**2010** — Appeared in 13 games ... Part of o-line that has allowed 23 sacks in 296 pass attempts ... Replaced starter A.J. Greene (injured) at RT in second half vs. Clemson .. Saw limited snaps vs. ULM and helped Tigers rush for 233 yards ... Saw snaps vs. Kentucky and part of o-line that did not allow a sack in 21 pass attempts ... Played vs. Arkansas and helped Tigers put most points ever vs. an SEC team with 65 ... Helped AU rush for 440 yards vs. LSU, the most ever against an LSU defense ... Part of o-line that totaled 572 yards total offense vs. Ole Miss ... Against UTC, helped AU offense average 11.6 yards per play and total 628 yards offense ... Against Georgia, part of offense that totaled 463 yards including 315 yards rushing ... Against Alabama, helped Tigers total 332 yards of offense and score 28 points over the final three quarters ... In SEC Championship Game vs. South Carolina, helped Auburn rack up 589 yards total offense with 238 yards rushing and 351 passing ... Against Oregon in BCS National Championship Game, helped Tigers rush for 254 yards and amass 519 yards total offense.


**2009** — Appeared in 13 games with one start ... Saw game action in season opener vs. Louisiana Tech ... Did not give up a sack in limited action vs. Mississippi State ... Made first career start against Ball State ... Saw extensive playing time vs. Furman, picking up two knockdown blocks ... Totaled 4.5 knockdown blocks against Ball State.

**HIGH SCHOOL** — High School Coach: Tim Carter ... Named to the Class 6A All-State team by the Alabama Sports Writers Association as a senior ... Graded out at 86 percent with 55 pancake blocks.

PERSONAL — Born Dec. 31, 1990 ... Son of John and Brelinda Sullen ... Major: History.







6-2 • 185 • SR-3L TUCKER, GA. (TUCKER) PHILOSOPHY



**CAREER** — Has one return for touchdown, a 69-yard blocked FG vs. Kentucky (10/17/09).

**2010** — Appeared in 14 games with 13 starts ... Third on team with 64 tackles with a team-best nine PBU's ... Against Clemson, totaled five tackles with four solo stops ... Against Arkansas, recorded 10 tackles, all solo stops, and had one PBU ... Against Alabama, led all tacklers with a season-high 12 stops ... In SEC Championship Game vs. South Carolina, had four tackles, with three solo stops, and one PBU ... Against Oregon in BCS National Championship Game, had a pair of tackles, one solo.


**2009** — T-20th in SEC in tackles per game, 6.5 tpg ... T-12th SEC in passes defended per game, 0.75 ... Phil Steele's Third-Team Midseason All-SEC ... Started all 13 games ... Finished with third-most tackles on team with 84 ... Intercepted a pass, broke-up two passes and had seven tackles vs. West Virginia ... Recovered blocked field goal attempt and returned it 69 yards for TD against Kentucky ... Posted a career, team season and game high with 14 tackles vs. Northwestern in Outback Bowl ... Totaled 13 solo tackles ... Last tackle came on last play of game that prevented game-winning TD on fake field goal in overtime, with tackle coming just short of goal line

**2008** — Coaches' All-SEC Freshman Team ... Played in 11 games with one start ... Finished tied for ninth-most tackles on team with 29, with 20 solo stops ... Tied for second-most interceptions on team with two and most return interception yardage with 101 yards.

**HIGH SCHOOL** — Had 64 tackles including six tackles for loss, 11 pass breakups, three interceptions and forced a fumble as a senior ... Named an Under Armour All-America as a senior.

**PERSONAL** — Born Feb. 11, 1990 ... Son of Glenn Thorpe and Nickie Lipscomb. ... Major: Philosophy.

THORPE CAREER									
CAREER DEFENSIVE STATS									
YEAR	G/GS	TT	UT	AT	TFL-YDS	QBS-YDS	FF/FR	PD	I/YDS
2008	11/1	29	20	9	0.0-0	0.0-0	1/0	6	2/101
2009	13/13	84	56	28	0.5-1	0.0-0	1/0	10	2/22
2010	14/13	64	45	19	0.5-1	0.0-0	0/0	9	0-0
Totals	38/27	177	121	56	1.0-2	0.0-0	2/0	26	4-123
CAREER GAME HIGH STATS									
	NO. OPPONENT DATE								
Tackles 14 Northwestern 1/1/10									
INT's 1 4x (last vs. Northwestern) 1/1/10									





6-2 • 206 • JR-IL BIRMINGHAM, ALA. (BRIARWOOD CHRISTIAN) COMMUNICATIONS

2010 — SEC Aacdemic Honor Roll .. Appeared in six games and totaled 64 yards on 6-of-9 passing ... Also rushed for 68 yards and one TD on five attempts ... In season opener vs. Arkansas State, completed only pass attempt for 13 yards to Derek Winter ... Saw extended snaps vs. ULM, rushing for 29 yards on two carries including first career TD (rushing or passing) ... TD run came from 18 yards out ... Also hit 3-of-5 passes for 27 yards with a long throw of 15 yards ... In limited snaps vs. Ole Miss, rushed one time for 2 yards and did not have a pass attempt ... Hit 1-of-2 pass attempts for 8 yards vs. UTC ... In SEC Championship Game vs. South Carolina, rushed twice for 37 yards and hit 1-of-1 pass attempts for 16 yards in limited duty.

**2009** — SEC Academic Honor Roll ... Did not play due to injury.

2008 - Redshirted.

**HIGH SCHOOL** — High School Coach: Fred Yancey ... Threw for 7,968 passing yards, 88 touchdowns and 23 interceptions during career ... Both marks are school records and his 88 touchdown passes are third all-time in Alabama State High School history.

PERSONAL — Born Feb. 10, 1989 ... Son of Rick and Lynn Trotter ... Major:






YEAR

**G/GS** 5/0 LP/OPP 16/South Carolina

CAREER GAME HIGH STATS

**OPPONENT** NO. Completions Louisiana-Monroe Pass Yards 27 Louisiana-Monroe Pass TDs NA

**DATE** 10/2/10 10/2/10



6-3 • 310 • SO-1L WARNER ROBINS, GA. (WARNER ROBINS) LIBERAL ARTS



**2010** — Appeared in 14 games and totaled seven tackles ... Saw limited action in season opener vs. Arkansas State, totaling one tackle ... Played in SEC opener at Mississippi State but did not have a tackle ... Totaled one solo tackle in limited snaps vs. Clemson ... Had a QB hurry in limited snaps vs. South Carolina ... Had one solo tackle and one QB hurry vs. ULM ... Played but did not have a tackle vs. Kentucky ... Saw playing time but did not have a tackle vs. Arkansas ... Played but did not have a tackle vs. LSU ... Saw playing time vs. Ole Miss but did not register a tackle ... Against UTC, totaled three tackles with one solo ... Played vs. Georgia but did not have a tackle ... Saw limited snaps vs. Alabama and did not have a tackle ... Had one solo tackle in win over South Carolina in SEC Championship Game ... Played but did not have a tackle vs. Oregon in BCS National Championship Game

**HIGH SCHOOL** — High School Coach: Bryan Way ... No. 54-ranked player in the nation, No. 5-ranked defensive tackle and No. 5 player in Georgia by Rivals.com ... Rated as the No. 106 player in the nation, No. 11 among defensive tackles and No. 7 in Georgia by Scout.com ... Ranked as the nation's No. 17 defensive tackle by ESPN.com/Scouts, Inc. ... Ranked No. 27 among defensive linemen and the No. 9 player in Georgia by SuperPrep ... Named to the PrepStar All-American team ... No. 4 on the Atlanta Journal Constitution's Top 50 ... No. 31 on the Mobile Press Register's Super Southeast 120 ... 2010 U.S. Army All-American Bowl participant ... Selected to play in the Georgia North-South All-Star game ... As a senior, had 38 tackles including 11 tackles for loss and two sacks ... Registered 40 tackles and 15 tackles for loss as a junior ... In his sophomore season, totaled 50 tackles and one sack.

**PERSONAL** — Born March 20, 1992 ... Raised by his aunt Cynthia Joseph ... Major: Liberal Arts.

# CAREER DEFENSIVE STATS YEAR G/GS TT UT AT TFL-YDS QBS-YDS PF/FR PD I/YDS 2010 14/0 7 4 3 0.0-0 0.0-0 0/0 0 0/0 CAREER GAME HIGH STATS NO. OPPONENT DATE Tackles 3 Chattanooga 11/6/10 TEI's NA Sacks NA





BURGESS

OL 6-2 281 SO-IL VESTAVIA, ALA. (VESTAVIA) THEATRE



**2010** — Played in every game, primarily on special teams.

2009 - Redshirted.

**HIGH SCHOOL** — High School Coach: Buddy Anderson ... Was an All-State center as a senior in 2008 ... Received the "I Like to Practice Award".

**PERSONAL** — Born March 8, 1991 ... Son of Sheila Snoddy and Rick Burgess ... Father, Rick, is co-host of syndicated radio show Rick & Bubba ... Grandfather, Bill Burgess, played at Auburn, lettering at fullback in 1962, and later was the head coach for 12 seasons at Jacksonville State ... Major: Theatre.



### STEVEN CLARK

P · 6-5 · 23I · SO-IL KANSAS CITY, MO. (PARK HILL) HEALTH PROMOTION



**2010** — SEC Freshman Academic Honor Roll ... Appeared in five games and averaged 34.9 yards on nine punts ... Saw first action of the season vs. Kentucky, punting twice for a 34.0 average ... Punted twice vs. Arkansas for a 39.5 yard average ... Against LSU, punted three times for a 37.3 yard average with one pinned inside the 20 yard line ... Also had a season-long punt of 42 yards ... Against Ole Miss, punted one time for 36 yards, pinning Rebels inside 20-yard line ... Punted one time vs. UTC for 19 yards.

**HIGH SCHOOL** — High School Coach: Greg Reynolds ... No. 20-ranked placekicker by Rivals.com ... No. 4-rated kicker by ESPN. com/Scouts Inc. ... Was a 2009 Class 5 First Team All-State selection at punter by the Missouri Football Coaches Association ... Also, played tight end and defensive end in high school...Averaged nearly 40 yards per punt as a junior.

**PERSONAL** — Born July 20, 1991 ... Son of Diana Perry and Tom Clark ... Major: Health Promotion.





TUNDE FARIYIKE

OL · 6-2 · 307 · FR-RS THOMASTON, GA. (UPSON-LEE) SCIENCE & MATH



**2010** — SEC Freshman Academic Honor Roll ... Redshirted.

**HIGH SCHOOL** — High School Coach: Tommy Watson ... Named to the 2009 Region 1-AAAA Coaches' All-Region First Team, after earning second-team honors as a junior ... Named to the 2009 All-Middle Georgia Third Team at offensive line ... Two-year starter on the offensive line ... Received award for best grade-point average on football team all three years that he played football ... Planning on a pre-med major and wants to become a doctor.

**PERSONAL** — Born Oct. 3, 1991 ... Son of Dr. Barbatunde and Fola Fariyike ... Major: Science & Math.



GASTON

LB · 6-1 · 241 · SO-IL BIRMINGHAM, ALA. (BESSEMER ACADEMY LIBERAL ARTS



**2010** — Played nine games and totaled three tackles ... Saw playing but did not record a tackle in season opener vs. Arkansas State ... Did not play at Mississippi State ... Did not play vs. Clemson ... Saw limited snaps vs. South Carolina ... Saw extended playing time vs. ULM and notched one solo tackle ... Did not play vs. Kentucky ... Did not play vs. Arkansas ... Saw snaps vs. LSU but did not have a tackle ... Resisted one solo tackle vs. Ole Miss ... Played vs. UTC but left in first half with injury ... Played vs. Alabama but did not have a tackle ... Had one solo tackle and a QB hurry in win over South Carolina in SEC Championship Game.

**2009** — Redshirted ... Appeared in four games ... Totaled nine tackles ... In first collegiate game, had one solo tackle in season opener vs. Louisiana Tech ... Also had one solo stop vs. Mississippi State ... Had one assisted tackle vs. West Virginia ... Against Ball State, set season high with six tackles, one solo ... Did not play last eight games due to injury.

**HIGH SCHOOL** — High School Coach: Josh Wright ... Had 114 tackles as a senior and returned two fumbles for touchdowns ... On offense during his senior season, caught 43 passes for 860 yards and 17 touchdowns ... As a junior, made 112 tackles, including 11 sacks, and had five interceptions and a defensive touchdown ... Named the AISA Back of the Year and to the All-State team by the Alabama Sports Writers Association as a senior ... Ranked as the nation's No. 31 middle linebacker by Scout.com ... Ranked 23rd among outside linebackers and 16th on the Alabama Postseason Top 40 by Rivals. com ... Listed as the nation's No. 42 outside linebacker by ESPN. com/Scouts, Inc. ... Ranked No. 10 on the Birmingham News' Super Seniors list ... Listed as the No. 13 player from Alabama by SuperPrep ... Named to PrepStar's All-Southeast Region team.

**PERSONAL** — Born Feb. 24, 1991 ... Son of Terrence and Elonda Gaston ... Major: Liberal Arts.





### DAVIS HOOPER

RB · 6-0 · 212 · SR-IL MONTGOMERY, ALA. (TRINITY PRESBYTERIAN) BUSINESS ADMINISTRATION

45

**2010** — Appeared in four games and totaled 37 yards on 12 carries ... Carried five times for 15 yards in season opener vs. Arkansas State ... Against UTC, had two carries for 2 yards.

**2009** — Appeared in three games, Ball State, Tennessee and Furman.

**HIGH SCHOOL** — High School Coach: Randy Ragsdale . . . All-State . . . . All-Metro . . . All-Capital City Conference . . . Perseverance Award from Quarterback Club . . . Helped lead team to a state championship . . . All-State and All-Metro in Baseball.

**PERSONAL** — Born March 16, 1988 . . . Son of Thomas and Perry Hooper . . . Major: Business Administration.



### DERRICK LYKES

DL · 6-2 · 286 · JR-2L CLANTON, ALA. (CHILTON COUNTY) PUBLIC ADMINISTRATION

37

**2010** — Appeared in three games and totaled three tackles ... Saw first action of the season against Kentucky and tallied two tackles ... Also saw snaps vs. Chattanooga and logged one tackle ... Saw snaps vs. South Carolina in SEC Championship Game.

**2009** — Appeared in 13 games ... Finished season with nine tackles, three solo and six assisted, and half a TFL ... Totaled four tackles, two solo, with first career TFL vs. Ball State ... Notched two tackles vs. Arkansas ... Had one solo tackle vs. Furman ... Logged a pair of tackles vs. Northwestern in Outback Bowl.

2008 - Redshirted.

**HIGH SCHOOL** — High School Coach: Steve McCord ... Was able to play in just two games as a senior due to an ankle injury ... As a junior, totaled 75 tackles including eight sacks, forced three fumbles and returned two for touchdowns ... Also caught two touchdown passes as a tight end during his junior season ... Rated 100th defensive end in the nation by Scout.com.

**PERSONAL** — Born June 4, 1989 ... Son of May Lykes and Lloyd Goodwin ... Major: Public Administration.





MACK

OL - 6-3 - 332 - FR-RS ST. MATTHEWS, S.C. (CALHOUN COUNTY) LIBERAL ARTS



2010 - Redshirted.

**HIGH SCHOOL** — High School Coach: James Stokes ... Ranked No. 78 in the ESPNU 150 ... No. 2-rated offensive guard by ESPN. com/Scouts Inc. ... Rated the No. 6 offensive guard and the No. 10 prospect in South Carolina by Rivals.com ... No. 10-ranked offensive guard by Scout.com ... No. 7-ranked offensive guard/center by Tom Lemming on Maxpreps.com ... Named an All-American, the No. 4 offensive lineman and the No. 2 player in South Carolina by SuperPrep ... Named to the PrepStar All-American team ... Member of the 2009 Associated Press All-State Team ... Was a participant in the 2010 Under Armour All-American game ... Selected to play in South Carolina's North-South All-Star game ... No. 50 on the Mobile Press Register's Super Southeast 120.

PERSONAL — Born Aug. 9, 1991 ... Son of Wynette Sellers ... Major: Undecided.



MEANS

DB - 6-0 - 209 - JR-2L WETUMPKA, ALA. (BREWER) MANAGEMENT

**2010** — Appeared in 14 games primarily on special teams and totaled 10 tackles, including six on special teams ... Saw playing time but did not record a tackle in season opener vs. Arkansas State ... Registered a pair of solo tackles in SEC opener at Mississippi State ... Played vs. Clemson but did not have a tackle ... Saw playing time vs. South Carolina ... Logged extended snaps vs. ULM but did not record a tackle ... Had one assisted tackle vs. Kentucky ... Played and tallied one tackle vs. Arkansas ... Saw playing time but did not have a tackle vs. LSU ... Totaled a pair of tackles against Ole Miss ... Had one solo tackle vs. UTC ... Saw playing time vs. UGA but did not have a tackle ... Played primarily on special teams vs. Alabama ... Totaled two solo tackles in win over South Carolina in SEC Championship Game ... Had one assisted tackle in BCS National Championship Game.

**2009** — Played in 12 games, primarily on special teams ... Had 10 tackles on the season, four of which came on special teams ... Tied for sixth on team in special teams tackles ... Had career-best six tackles, including four solo while seeing action in the secondary against Furman ... Six tackles verus Furman led team ... Had two stops versus Ball State and one each at Tennessee and at Georgia.

**HIGH SCHOOL** — High School Coach: Chad Anderson . . . Player of Year for Elmore County . . . Joe Sewell Award . . . All-County . . . All-Metro . . . All-metro basketball, all-county basketball.

**PERSONAL** — Born on Sept. 20, 1990 . . . Son of Patricia Means . . . Major: Management.





### MORGAN

RB S-9 194 JR-2L BRANTLEY, ALA. (BRANTLEY) LIBERAL ARTS



**2010** — Appeared in nine games and totaled eight tackles ... Saw limited snaps at defensive back in season opener vs. Arkansas State ... Played in SEC opener at Mississippi State but did not register a tackle ... Played, but did not have a tackle vs. Clemson ... Did not play vs. South Carolina ... Against ULM, saw extended playing time and recorded career-high with six tackles, with five solo stops, and first career forced fumble ... Also played WR vs. ULM but did not have a catch ... Did not play vs. Kentucky ... Played but did not have a tackle vs. Arkansas ... Did not play vs. LSU ... Did not play vs. Ole Miss ... Had a pair of tackles vs. UTC and returned one kickoff 52 yards ... Also rushed twice for 7 yards ... Saw snaps vs. South Carolina in SEC Championship Game.

**2009** — Appeared in 11 games ... Saw game time, returning one punt, in season opener vs. Louisiana Tech ... Returned two punts for 24 yards with a long of 17 yards vs. West Virginia ... Fielded a pair of punts and returned one kickoff for 24 yards vs. Ball State ... Saw time vs. LSU ... Against Furman, led all rushers with 77 yards on five carries and scored a pair of TD's, the first from 13 yards out and the second from 50 yards out ... Saw playing time vs. Georgia but did not have a reception ... Saw limited time vs. Alabama and against Northwestern in Outback Bowl.

**HIGH SCHOOL** — High School Coach: David Lowery ... As a senior, had 58 rushes for 1,162 yards and 18 touchdowns and caught 17 passes for 543 yards and nine scores ... Also returned six kickoffs for 244 yards and two scores and returned five punts for 203 yards and two touchdowns ... Defensively as a senior, had 48 solo tackles, nine sacks, two interceptions and a fumble recovery ... As a junior, rushed for 1,604 yards on 167 carries with 18 touchdowns, and had 11 catches for 173 yards and four scores ... Completed 8-of-12 passing for 127 yards with four touchdowns during junior season ... Also returned five kickoffs for 158 yards and a touchdown and 11 punts for 432 yards and three scores as a junior.

PERSONAL — Born Sept. 8, 1990 ... Major: Liberal Arts.



### CLINT MOSELEY

QB · 6-3 · 224 · SO-IL LEROY, ALA. (LEROY) SOCIOLOGY

**2010** — Appeared in one game but did not attempt a pass ... In first collegiate game, saw limited snaps vs. ULM without a pass attempt ... Rushed two times for 8 yards with a long run of 5 yards vs. ULM.

2009 - Redshirted.

HIGH SCHOOL - High School Coach: Danny Powell ... Named Alabama's Mr. Football as a senior by the Alabama Sports Writers Association, as well as to the Class 2A All-State team and the Class 2A Back of the Year ... Led Leroy to a 15-0 record and its third straight state championship, earning MVP honors in the title game ... Completed 209-of-313 passes for 3,758 yards and 35 touchdowns, and rushed for 670 yards and 15 scores on 119 carries ... Also served as the team's kicker, making 23-of-29 extra points and a field goal on his only attempt, while punting 18 times for 610 yards (33.9 average) and a long of 54 ... During his sophomore season, completed 100-of-168 passes for 1,531 yards and 20 touchdowns and rushed for 512 yards and 10 scores on 62 carries while taking team to its first state title ... Named to the Orlando Sentinel's 2008 All-Southern football team ... Ranked 19th nationally among dual-threat quarterbacks and 31st on the Alabama Postseason Top 40 by Rivals.com ... Ranked as the nation's No. 79 quarterback by Scout.com ... Listed as the nation's No. 108 quarterback by ESPN.com/Scouts, Inc. ... Ranked No. 23 on the Birmingham News' Super Seniors list ... Listed as the No. 28 player from Alabama by SuperPrep.

**PERSONAL** — Born Dec. 26, 1990 ... Son of Dean and Sharon Moseley ... Major: Sociology.





### DWENS

LB - 6-2 - 247 - FR-RS BESSEMER, ALA. (JESS LANIER) LIBERAL ARTS

**2010** — SEC Freshman Academic Honor Roll ... Redshirted.

**HIGH SCHOOL** — High School Coach: Billy Woodham ... Ranked 128th on the Rivals.com Rivals250 ... No. 8-ranked outside linebacker and No. 4 player in Alabama by Rivals.com ... Ranked No. 138 in the ESPNU 150 ... No. 14-rated defensive end by ESPN.com/Scouts Inc. ... No. 17-rated outside linebacker by Scout.com ... Named an All-American, the No. 7 linebacker and the No. 4 player in Alabama by SuperPrep ... Named to the PrepStar All-American team ... 2009 EÁ SPORTS Third-Team All-American ... Was a participant in the 2010 Under Armour All-American game ... Was a 2009 Alabama-Mississippi All-Star game participant and had two sacks in the game ... Was an honorable mention selection to the Class 6A All-State Team by the Alabama Sports Writers Association as a senior and junior ... Ranked No. 4 on the Mobile Press Register's 2009 Elite 18 ... No. 13 on the Birmingham News' list of the Alabama Super Seniors ... No. 46 on the Mobile Press Register's Super Southeast 120 ... Honorable mention member of the Orlando Sentinel's 2009 All-Southern football team ... Finished senior season with 80 tackles, 20.5 sacks and two forced fumbles ... Recorded 92 tackles and 18 sacks as a junior.

**PERSONAL** — Born Sept. 18, 1991 ... Son of Ora Owens ... Uncle James Owens was the first black scholarship football player at Auburn ... Major: Liberal Arts.



PARKEY

K · 6-0 · 193 · SO-IL JUPITER, FLA. (JUPITER) MARKETING

**2010** — Appeared in seven games and averaged 63.2 yards on 35 kickoffs ... Kicked off seven times for 424 yards, averaging 60.6 yards per kick in season opener vs. Arkansas State ... Did not play in SEC opener at Mississippi State ... Kicked off one time for 50 yards vs. Clemson ... Against ULM, kicked off five times, averaging 64.8 yards per kick ... Against Kentucky, kicked off six times for 63.0 ypk average ... Did not play vs. Arkansas ... Did not play vs. LSU ... Against Ole Miss, kicked off five times for a 68.2 ypk average ... Against UTC, averaged 62.9 yards on 10 kickoffs with a pair of touchbacks ... Did not play vs. Georgia and Alabama ... Kicked off once for 65 yards vs. South Carolina in SEC Championship Game.

**HIGH SCHOOL** — High School Coach: Charlie Persson ... No. 1-ranked kicker by ESPN.com/Scouts Inc. ... No. 2-ranked place-kicker by Scout.com ... Ranked by Rivals.com as the No. 1 most accurate kicker and the No. 6 kicker overall ... Was a participant in the 2010 Under Armour All-American game ... Named to the *PrepStar* All-American team ... 2009 EA SPORTS Third-Team All-American ... Was 8-of-9 on PATs and 9-of-12 on FG attempts in his senior season including a long of 42 yards ... All of his missed field goal attempts came from at least 49 yards ... Kicked field goals of 51 and 43 yards during the Outback All-Star game in Palm Beach, Fla.

PERSONAL — Born Feb. 19, 1992 ... Son of Doug Sr. and Kelly Parkey ... Major: Marketing.



### PRINTER A MOINS



TROVON

WR 6-0 185 FR-RS THIBODAUX, LA. (THIBODAUX) LIBERAL ARTS

Sales Sa

 ${f 2010}$  — Redshirted ... Appeared in one game, rushing twice for 8 yards against Clemson.

**HIGH SCHOOL** — High School Coach: Dennis Lorio ... Ranked No. 39 on the ESPNU 150 ... No. 6 athlete by ESPN.com/Scouts Inc. ... Ranked 46th on the Rivals.com Rivals100 ... No. 4-rated athlete and the top prospect in Louisiana by Rivals.com ... No. 7-ranked wide receiver by Scout.com ... Named to the PrepStar Dream Team as the No. 26-ranked player in the nation ... Ranked No. 41 overall and the No. 5 wide receiver in the SuperPrep Elite 50 ... Also named an All-American and the top player in Louisiana by SuperPrep ... No. 2-rated defensive back and No. 80-ranked player by Tom Lemming on Maxpreps.com ... Was a participant in the 2010 Army All-American Bowl ... Played in the 2009 Hawaii/Polynesia-Mainland Bowl ... No. 9 on the Mobile Press Register's Super Southeast 120... Member of the Orlando Sentinel's 2009 All-Southern football team ... As a senior, rushed for 703 yards and nine touchdowns and passed for 826 yards and six scores despite missing five games due to injury ... As a junior, rushed for 746 yards and 10 touchdowns on 91 attempts, completed 28-of-52 passes for 10 TDs and caught 19 passes for 344 yards and a touchdown.

**PERSONAL** — Born Dec. 30, 1990 ... Major: Liberal Arts.



### ASHTON RICHARDSON

LB · 6-0 · 212 · SR-2L NEW ORLEANS, LA. (ST. MICHAEL) ANIMAL SCIENCE

56

**2010** — Appeared in four games before suffering season-ending injury ... Saw snaps on special teams vs. Kentucky ... Played vs. Arkansas but did not register a tackle ... Did not play vs. LSU ... Saw time vs. Ole Miss on special teams ... Played vs. UTC but left game in first half with injury.

**2009** — SEC Academic Honor Roll ... Played in 13 games, tallying nine stops, including three tackles for loss (-14 yards), and one quarterback sack (-7 yards) ... Three of nine tackles came on special teams ... Had career-high four tackles against Furman, including 2.5 tackles for loss (-13 yards) and one sack ... Had three tackles against Ball State and two at Arkansas, including a half TFL.

**2008** — Did not play.

**HIGH SCHOOL** — High School Coach: Tut Mushemeche ... First team all-district ... Played in Redstick Bowl All-Star Game.

**PERSONAL** — Born Dec. 19, 1989 . . . Son of Al and Trina Richardson ... Father, Al, played linebacker at LSU (1979-82), earning All-American and All-SEC honors as a senior, and is the school's record holder for tackles in a game (21) and a career (452) ... Major: Animal Science.





### RYAN SMITH

DB · 6-1 · 200 · SO-IL CORDOVA, ALA. (CORDOVA) LIBERAL ARTS

24

**2010** — Appeared in 14 games and totaled three tackles all on special teams ... Saw limited snaps in season opener vs. Arkansas State but did not register a tackle ... Played in SEC opener at Mississippi State but did not record a tackle ... Saw snaps vs. Clemson but did not have a tackle ... Had limited snaps vs. South Carolina ... Saw playing time vs. ULM but did not have a tackle ... Saw playing time but did not have a tackle vs. Kentucky ... Had one solo tackle vs. Arkansas ... Played but did not have a tackle vs. LSU ... Saw playing time vs. Ole Miss ... Played but did not have a tackle vs. UTC ... Totaled one solo tackle vs. Georgia ... Played vs. Alabama but did not have a tackle ... Had one solo tackle in win over South Carolina in SEC Championship Game ... Played but did not have a tackle vs. Oregon in BCS National Championship Game.

**HIGH SCHOOL** — High School Coach: Scott Basden ... Ranked as the nation's No. 93 safety by Scout.com ... Ranked No. 170 nationally as an athlete by ESPN.com/Scouts, Inc. ... Ranked as the No. 27 player in Alabama by SuperPrep ... Named to the Class 3A All-State First Team as a senior and junior by the Alabama Sports Writers Association, and earned 3A Back of the Year honors as a senior ... Finished fourth in the Alabama Mr. Football voting as a senior ... Led Cordova to three straight appearances in state title game ... Rushed for 1,856 yards and 26 touchdowns as a senior ... As a junior, rushed for 1,376 yards and 19 touchdowns on just 175 attempts (7.9 ypc) while throwing for 1,274 yards and 20 scores ... Also had 70 tackles and six interceptions during junior season.

**PERSONAL** — Born May 12, 1991 ... Son of Chris Smith and Diann Simon ... Major: Liberal Arts.



TRAVANTE STALLWORTH

WR · S-9 · 187 · JR-2L LEESVILLE, ALA. (LEESVILLE) PUBLIC ADMINISTRATION



**2010** — Appeared in three games ... Saw limited snaps vs. Arkansas State but did not have a catch ... Also saw playing time vs. Louisiana-Monroe and Chattanooga.

**2009** — Appeared in 10 games before season ending injury vs. Furman ... Saw playing time vs. Louisiana Tech in season opener but did not have a catch ... Had 21 receiving yards on two catches vs. Ball State ... Rushed one time for 10 yards vs. Tennessee ... Against Ole Miss, rushed two times for 22 yards with a long of 14 yards ... Had one 16-yard run vs. Furman.

**HIGH SCHOOL** — High School Coach: Terence Williams ... During his senior season, completed 92-of-150 passes for 1,339 yards and 14 touchdowns, while also rushing for 546 yards and 15 scores on 130 carries ... As a junior, competed 113 of 200 passes for 1,340 yards and 10 touchdowns, while also rushing for 940 yards on 165 carries with 17 touchdowns.

**PERSONAL** — Born March 5, 1991 ... Son of James and Jalaine Stallworth ... Major: Public Administration.





### WHITE


DB · S-10 · 195 · SO-IL TALLAHASSEE, FLA. (LINCOLN) PRE-BUSINESS

**2010** — Appeared in six games and totaled six tackles ... Made first collegiate appearance on the road vs. Ole Miss but did not have a tackle ... Saw extended snaps vs. Chattanooga and registered five tackles with four solo stops ... Had one solo tackle vs. Oregon in the BCS National Championship Game.

**HIGH SCHOOL** — High School Coach: Yusuf Shakir ... No. 60-ranked athlete by ESPN.com/Scouts Inc. ... Ranked No. 62 among cornerbacks by Scout.com ... Named to the All-Southeast Region team by PrepStar ... Played quarterback at Lincoln ... Led Lincoln to a 9-4 season and 11th consecutive district championship in 2009 before falling in the playoffs 45-31 to top-ranked Niceville ... As a junior, had 640 rushing yards on 115 attempts including six touchdowns, and completed 76-of-161 passes for 1,063 yards while throwing 14 TDs ... Also excels on the track and field team.

**PERSONAL** — Born Jan. 22, 1992 ... Son of Will White and Tina Taylor ... Major: Pre-Business.





JOEL BONOMOLO

DE · 6-3 · 240 · JR METAIRIE, LA. (ARCHBISHOP RUMMEL) PHILOSOPHY




CHRIS BROOKS

K · 6-0 · 180 · SR HUNTSVILLE, ALA. (GRISSOM) WILDLIFE




BROWN

DB · 6-1 · 221 · SR BIRMINGHAM, ALA. (HEWITT-TRUSSVILLE) CIVIL ENGINEERING




BROWN

WR · 6-2 · 213 · SO LAWRENCEVILLE GA. (BOOKER T. WASHINGTON) PRE-BUSINESS



ED CHRISTIAN

OL 6-4 323 RFR VALDOSTA, GA. (LOWNDES) JOURNALISM



SHON COLEMON

OL · 6-6 · 275 · FR OLIVE BRANCH, MISS. (OLIVE BRANCH) UNDECLARED



DELAINE

DE · 6-5 · 237 · RFR LINDEN, ALA. (LINDEN) LIBERAL ARTS



REESE DISMUKES


C · 6-3 · 300 · FR SPANISH FORT, ALA (SPANISH FORT) PRE-BUSINESS



JAKE DRUM

WR · 6-5 · 253 · JR HOOVER, ALA. (SPAIN PARK) BUSINESS ADMINISTRATION





TRENT FISHER

DB · 6-0 · 189 · RFR NASHVILLE TENN (CHRST PRESEYTERIAN ACADEMY) POLITICAL SCIENCE



CAMEBON GROCE

TE · 6-3 · 225 · RFR GARDENDALE, ALA. (GARDENDALE) PRE-EXERCISE SCIENCE



FORREST HIILL

DS · 6-1 · 232 · RFR MORROW, GA. (MORROW) PRE=AGRICULTURE



BOBBY INGALLS

OL · 6-7 · 340 · SR GARDENDALE, ALA. (GARDENDALE) PHILOSOPHY



LEMBKE

DS · 6-0 · 239 · SO
NEW LENOX, ILL (PROVIDENCE CATHOLIC)
WILDLIFE



JONATHON MINCY

DB · S-IO · IO7 · RFR DECATUR, GA. (SOUTHWEST DEKLAB) PRE-EXERCISE SCIENCE



THOMAS O'REILY

OL · 6-3 · 323 · FR MARIETTA, GA. (POPE) PRE-INDUSTRIAL DESIGN



CHRIS OTERSEN

TE: 6-3 · 198 · SR SPRINGFIELD, VA. (ROBERT E. LEE) BUSINESS ADMINISTRATION



PHILLIPS

OL · 6-5 · 344 · RFR OLIVE BRANCH, MISS. (OLIVE BRANCH) LIBERAL ARTS






REESE

WR · S-IO · 17O · RFR BIRMINGHAM, ALA. (CLAY-CHALKVILLE) PRE-NURSING




RIGGINS

OL · 6-8 · 304 · JR WETUMPKA, ALA. (HOLTVILLE) SOCIOLOGY



ROSE

DB · 6-2 · 185 · FR LEEDS, ALA. (LEEDS) UNDECIDED



CHANDLER SHAKESPEARE

RB · S-10 · 197 · SO OXFORD, ALA. (OXFORD) ACCOUNTING




CHAD SLADE

OL · 6-5 · 329 · RFR MOODY, ALA. (MOODY) LIBERAL ARTS



JORDAN SPRIGGS

DB · 5-9 · 182 · RFR MOBILE, ALA. (MURPHY) LIBERAL ARTS




TAYLOR

WR · 5-10 ·181 · SR FREDERICKSBURG, VA. (MASSAPONAX) UNDECIDED



TRAVIS

DL · 6-0 · 295 · JR BREWTON, ALA. (W.S. NEAL) PUBLIC ADMINISTRATION



WHITE

LB · 6-1 · 244 · RFR TROY, ALA. (CHARLES HENDERSON) PRE-BUSINESS



### POTONATE CHAMDIONS

### BLACKSON

DL · 6-5 · 295 · FR-HS BEAR, DEL. (RED LION CHRISTIAN ACADEMY) HIGH SCHOOL COACH: ERIC DAY

**HIGH SCHOOL** — Listed as the nation's No. 14 defensive tackle by ESPN. com/Scouts Inc. ... Rated as the No. 24 defensive tackle in the nation, the No. 2 recruit in Delaware and the No. 239 player overall nationally by 247 Sports ... Ranked No. 29 nationally among defensive tackles by Scout. com ... Selected to play in the National Underclassmen Combine All-World Gridiron Classic following his senior season.

**PERSONAL** — Born Nov. 14, 1992 ... Sister Dalila Newman is guardian.

MILLE

### BLAKELY

RB 5-9 205 FR-HS BRADENTON, FLA. (MANATEE) HIGH SCHOOL COACH: JOE KINNAN

**HIGH SCHOOL** — A four-star prospect rated the No. 6 running back in the nation and the No. 10 overall prospect in the state of Florida according to Rivals. com... Finished his junior season with 1,400 yards rushing and 227 yards on kick and punt returns with a total of 23 touchdowns... Added another 1,000-yard season as a senior, with 19 touchdowns on the ground... Participated in the U.S. Army All-American Bowl in 2011.

**PERSONAL** — Born Feb. 28, 1992 ... Parents are Karen and Tom Peacock.

**DILAN** 

### BRAY

ATH - 5-10 - 170 - FR-HS LAGRANGE, GA. (TROUP COUNTY) HIGH SCHOOL COACH: CHARLES FLOWERS

**HIGH SCHOOL** — Listed as the nation's No. 5 athlete by ESPN.com/Scouts Inc. and the No. 40 player overall on the ESPNU 150 ... Named the nation's No. 5 all-purpose back, the No. 8 player from the state of Georgia and the No. 109 player nationally by Rivals.com ... Rated as the No. 6 athlete in the nation, the No. 8 recruit in Georgia and the No. 76 player overall nationally by 247Sports ... Selected to play in the 2011 Under Armour All-America game.

**PERSONAL** — Born April 28, 1993 ... Son of the late Tonya Bray ... Cousin of former Auburn defensive back Jason Bray (1995-98).

SAMMIE

### COATES

WR · 6-3 · 180 · FR-HS LEROY, ALA. (LEROY) HIGH SCHOOL COACH: DANNY POWELL

**HIGH SCHOOL** — Rated as the No. 24 wide receiver in the nation, the No. 6 recruit in Alabama ... Ranked No. 57 nationally among wide receivers and the No. 10 player in the state of Alabama by Scout. com ... No. 7 on the *Birmingham News'* list of the Alabama Super Seniors ... Was voted to the Super 12 team and the 2010 Class 2A Back of the Year by the Alabama Sports Writers Association.

**PERSONAL** — Born March 31, 1993 ... Son of Sharon Coates.

## DENSON

WR 6-3 190 FR-HS HOOVER, ALA. (HOOVER)

HIGH SCHOOL COACH: JOSH NIBBLET

**HIGH SCHOOL** — Named the nation's No. 24 wide receiver, the No. 5 player from the state of Alabama and the No. 205 player nationally by Rivals.com ... Ranked No. 63 nationally among wide receivers and the No. 13 player in the state of Alabama by Scout.com ... Listed as the nation's No. 85 wide receiver by ESPN.com/Scouts Inc. ... Named a *PrepStar* All-American ... Listed as the No. 13 recruit from Alabama by *SuperPrep* ... Ranked 10th on the *Mobile Press-Register's* Elite 18 and No. 116 in the *Mobile Press-Register's* Super Southeast 120.

**PERSONAL** — Born Aug. 30, 1993 ... Son of Tarell and Ronnie Denson.

DEECE

### DISMUKES

OL 6-3 290 FR-HS SPANISH FORT, ALA. (SPANISH FORT) HIGH SCHOOL COACH: BRYANT VINCENT

**2011** — Joined team for 2011 spring practice.

**HIGH SCHOOL** — Listed as the nation's top center by ESPN.com/Scouts Inc. and the No. 54 player overall on the ESPNU 150 ... Rated as the No. 1 center in the nation, the No. 1 recruit from Alabama and the No. 53 player overall nationally by 247Sports ... Ranked No. 3 nationally among centers by Scout.com ... Named the nation's No. 4 center by Rivals.com ... Played in the 2011 Under Armour All-America game ... Named to the *Parade* All-America team ... Named the *Mobile Press-Register's* Class 4A-6A Offensive Player of the Year ... Ranked second on the *Mobile Press-Register's* Elite 18 and No. 28 in the *Mobile Press-Register's* Super Southeast 120 ...

**PERSONAL** — Born Oct. 20, 1992 ... Son of Kim and Ed Dismukes.

EBIUILE

### FLORENCE

S - 6-2 - 190 - FR-HS VALLEY, ALA. (VALLEY)

HIGH SCHOOL COACH: MIKE McCOMBS

**HIGH SCHOOL** — Listed as the nation's No. 4 safety by ESPN.com/Scouts Inc. and the No. 52 player overall on the ESPNU 150 ... Named the nation's No. 3 safety, the No. 3 player from the state of Alabama and the No. 69 player nationally by Rivals.com ... Ranked No. 5 nationally among safeties and the No. 2 player in the state of Alabama by Scout. com ... Rated as the No. 9 safety in the nation by 247Sports ... Named to the *PrepStar* Dream Team as the No. 57-ranked player in the nation ... Played in the 2011 Under Armour All-America game, intercepting a pass ... No. 3 on the Birmingham News' list of the Alabama Super Seniors ... Ranked fifth on the *Mobile Press-Register*'s Elite 18.

PERSONAL — Born Dec. 14, 1992 ... Son of Chryistal Florence.

## FRAZIER

QB · 6-3 · 210 · FR-HS SPRINGDALE, ARK. (SHILOH CHRISTIAN) HIGH SCHOOL COACH: JOSH FLOYD

**HIGH SCHOOL** — Named *USA Today's* National Offensive Player of the Year ... Listed as the nation's No. 2 quarterback by ESPN.com/Scouts Inc. and the No. 47 player overall on the ESPNU 150 ... Ranked No. 4 nationally among quarterbacks by Scout.com ... Named the nation's No. 5 quarterback, the No. 2 player from the state of Arkansas and the No. 89 player nationally by Rivals.com ... Rated as the No. 4 dual threat quarterback in the nation by 247Sports ... Ranked as the No. 2 combo passer and the No. 11 overall prospect in the MaxPreps Top 100 ... Played in the Under Armour All-American game ... Led his team to Class 4A state championship each of the last three seasons, earning MVP honors all three years ... During senior season, passed for 2,975 yards and 42 touchdowns and rushed for 1,164 yards and 22 TDs ... As a junior, threw for 3,817 yards with 48 touchdowns and rushed for 764 yards and 14 scores ... Passed for 1,437 yards and 17 touchdowns as a sophomore with 990 yards yards and 15 TDs.

**PERSONAL** — Born Oct. 2, 1992 ... Son of Robin and Layron Beach.

### FROST

ATH 6-2 215 FR-HS MATTHEWS, N.C. (BUTLER) HIGH SCHOOL COACH: MIKE NEWSOME

HIGH SCHOOL — Named the nation's No. 2 outside linebacker, the No. 3 player from the state of North Carolina and the No. 20 player nationally by Rivals.com ... Rated as the No. 7 outside linebacker in the nation, the No. 2 recruit from North Carolina and the No. 84 player overall nationally by 247Sports ... Ranked No. 17 nationally among outside linebackers by Scout.com ... Listed as the nation's No. 28 athlete by ESPN.com/Scouts Inc. ... Named to the *PrepStar Dream* Team as the No. 27-ranked player in the nation ... Named a SuperPrep All-American, and the nation's No. 4 athlete by SuperPrep ... Named to the Orlando Sentinel's All-Southern Team as a first-team selection from North Carolina.

 $\textbf{PERSONAL}-Born\ Oct.\ 19,\ 1992\ ...\ Son\ of\ William\ and\ Miriam\ Frost.$ 

### RRANDON FULSE

TE - 6-5 - 252 - FR-HS FORT MEADE, FLA. (FORT MEADE) HIGH SCHOOL COACH: JAMELLE CORNELIUS

**HIGH SCHOOL** — Listed as the nation's No. 5 tight end by ESPN. com/Scouts Inc. and the No. 94 player overall on the ESPNU 150 ... Rated as the No. 8 tight end in the nation, the No. 28 recruit from Florida and the No. 150 player overall nationally by 247Sports ... Rated seventh nationally among tight ends by MaxPreps ... Ranked No. 13 nationally among tight ends by Scout.com ... Named a PrepStar All-American ... Rated as the No. 63 recruit from Florida by SuperPrep ... Selected to play in the 2011 Under Armour All-America game ... Ranked No. 65 in the Mobile Press-Register's Super Southeast 120.

**PERSONAL** — Born Aug. 5, 1992 ... Son of Chad Fulse and Dye Anna Clark

### GARRETT

NATIONAL CHAMPIONS

LB · 6-2 · 200 · FR-HS TUCKER, GA. (TUCKER) HIGH SCHOOL COACH: FRANKLIN STEPHENS

**HIGH SCHOOL** — Ranked No. 12 nationally among outside line-backers by Scout.com ... Listed as the nation's No. 84 outside line-backer by ESPN.com/Scouts Inc. ... Named the nation's No. 65 player from the state of Georgia by Rivals.com ... Rated as the No. 56 recruit from Georgia by SuperPrep ... Named to the All-Southeast Region team by PrepStar ... Ranked No. 46 on the Atlanta Journal Constitution's Fab 50 ... Selected to play in the Offense-Defense Bowl in Myrtle Beach, S.C., following his senior season ... Named to the All-DeKalb County team as a senior after collecting 70 tackles including four sacks and forcing two fumbles.

**PERSONAL** — Born July 19, 1993 ... Son of Carl and Debbie Garrett.

## HARRELL

DE 6-5 235 FR-HS PLANTERSVILLE, ALA. (DALLAS COUNTY) HIGH SCHOOL COACH: DARRYL BURNS

**HIGH SCHOOL** — Rated the No. 27 weakside defensive end in the nation and the No. 14 overall prospect in Alabama by Rivals.com ... Ranked No. 39 defensive end in the nation by ESPN.com/Scouts, Inc. ... Ranked No. 62 nationally among defensive ends and the No. 26 player in the state of Alabama by Scout.com ... Listed as the No. 18 recruit from Alabama by SuperPrep ... Named to the All-Southeast Region team by PrepStar ... Ranked No. 14 on the Mobile Press-Register's Elite 18 ... Ranked No. 22 on the Birmingham News' list of the Alabama Super Seniors ... Led team in tackles in 2010 with 57 ... Also had four sacks for minus 28 yards in 2010 with one blocked punt and two fumble recoveries.

PERSONAL — Born Feb. 25, 1992 ... Son of Chris Harrell.

### CHRIS LANDRUM

LB - 6-3 - 235 - FR-HS SWEET WATER, ALA. (SWEET WATER) HIGH SCHOOL COACH: STACY LUKER

**HIGH SCHOOL** — Listed as the No. 48 player at OLB nationally and No. 19 player in Alabama by Rivals.com ... Rated the No. 22 prospect at outside linebacker nationally and the No. 11 player in the state of Alabama by Scout.com ... Listed as the No. 10 recruit from Alabama by SuperPrep ... Ranked No. 13 on the Birmingham News' list of the Alabama Super Seniors ... Helped lead Sweet Water to 2010 state title and earned MVP honors of state title game.

**PERSONAL** — Born Sep. 14, 1992 ... Son of Roosevelt Landrum Jr. and Jackie Landrum.



### enin'n'a minnatiel a meinne

MDE

### MASON

RB : 5-10 · 190 · FR-HS LAKE WORTH, FLA. (PARK VISTA) HIGH SCHOOL COACH: BRIAN DODDSY

**HIGH SCHOOL** — Named the nation's No. 14 running back, the No. 34 player from the state of Florida and the No. 199 player in the nation overall by Rivals.com ... Listed as the nation's No. 21 running back by ESPN.com/Scouts Inc. ... Ranked No. 29 nationally among running backs by Scout.com ... Named a *PrepStar* All-American ... Rated as the No. 75 recruit from Florida by *SuperPrep* ... Selected to play in Florida's North-South All-Star game following his senior season.

**PERSONAL** — Born Aug. 6, 1993 ... Son of Vincent and Tina Mason

## NILES

DL · 6-3 · 260 · FR-HS MOBILE, ALA. (DAVIDSON) HIGH SCHOOL COACH: FRED RILEY

**HIGH SCHOOL** — Ranked as the No. 19 defensive end in the nation by ESPN/Scouts.com ... Rated the No. 31 strongside defensive end in the nation by Rivals.com and the No. 12 overall player in Alabama ... Ranked as the No. 27 defensive end in the nation and the No. 7 player in the state of Alabama by Scout.com ... Named a SuperPrep All-American ... Rated No. 9 on the Mobile Press-Register's Elite 18.

 $\textbf{PERSONAL} - Born \ \text{Oct.} \ 6, \ 1992 \ \dots \ \text{Son of Kennard Simon and Telva Niles}.$ 

## O'REILLY

OL . 6-3 . 313 . FR-HS MARIETTA, GA. (POPE) HIGH SCHOOL COACH: MATT KEMPER

**2011** — Joined team for spring practice.

**HIGH SCHOOL** — Rated as the No. 7 offensive guard in the nation, the No. 14 recruit from Georgia and the No. 169 player overall nationally by 247Sports ... Listed as the nation's No. 8 offensive guard by ESPN.com/Scouts Inc. and the No. 145 player overall on the ESPNU 150 ... Rated 12th nationally among offensive guards and centers by *MaxPreps* ... Named the nation's No. 19 offensive guard and the No. 35 player from the state of Georgia by Rivals.com ... Named to the All-Southeast Region team by *PrepStar* ... Selected to play in the 2011 Under Armour All-America game following his senior season .

 $\textbf{PERSONAL} - \text{Born May 21, 1993} \dots \text{Son of Shaun and Nancy O'Reilly.}$ 



OL · 6-5 · 305 · FR-HS THIBODAUX, LA. (THIBODAUX) HIGH SCHOOL COACH: DENNIS LORIO

**HIGH SCHOOL** — Ranked the No. 2 offensive guard in the nation, the No. 4 recruit from Louisiana and the No. 90 overall prospect in the nation by Rivals.com ... Rated as No. 7 offensive guard in the nation by Scout.com ... Ranked as the No. 9 offensive tackle in the nation, the No. 7 recruit from Louisiana and the No. 109 player overall nationally by 247Sports ... Named a SuperPrep All-American and the nation's No. 20 offensive lineman by SuperPrep ... Ranked No. 17 in the Mobile Press-Register's Super Southeast 120 ... Did not play on the offensive line until junior year of high school after playing defensive line as a freshman ... Selected to U.S. Army All-American Bowl.

**PERSONAL** — Born Oct. 21, 1992 ... Son of Greg Blackledge and Rhonda Robinson. High School teammate of current Tiger Trovon Reed.

## ROSE

CB - 6-1 - 175 - FR-HS LEEDS, ALA. (LEEDS)

HIGH SCHOOL COACH: KEITH ETHERIDGE

**2011** — Joined team for 2011 spring practice.

**HIGH SCHOOL** — Named the nation's No. 3 cornerback and the No. 2 player from the state of Alabama by Rivals.com ... Rated as the No. 8 cornerback in the nation and the No. 3 recruit from Alabama by 247Sports ... Listed as the No. 11 cornerback nationally by ESPN. com/Scouts Inc. ... Ranked as the nation's No. 19 cornerback and the No. 6 player in the state of Alabama by Scout.com ... Played on the East squad at the U.S. Army All-American Bowl following senior season ... Was voted to the Super 12 team and the 2010 3A Back of the Year by the Alabama Sports Writers Association.

 $\textbf{PERSONAL} - \text{Born July } 19, \ 1993 \dots \text{Son of Charles and Felicia}$  Rose

SIGLER

DL 6-4 255 FR-HS MOBILE, ALA. (B.C. RAIN) HIGH SCHOOL COACH: ERIC SCOTT

**HIGH SCHOOL** — Listed as the nation's No. 44 defensive end and the No. 18 player in the state of Alabama by Scout.com ... Named the nation's No. 46 defensive end by ESPN.com/Scouts, Inc. ... Listed as the No. 22 player from the state of Alabama and the No. 64 OLB in the nation by Rivals.com ... Ranked as the No. 16 recruit from Alabama by SuperPrep ... Named to the All-Southeast Region team by PrepStar ... Ranked No. 16 on the Mobile Press-Register's Elite 18 ... Ranked No. 24 on the Birmingham News' list of the Alabama Super Seniors ... As a senior, totaled 80 tackles with five tackles for loss and one interception returned for a touchdown while earning Class 4A honorable mention all-state honors ... Racked up 80 tackles during junior season with seven sacks.

PERSONAL — Born May 2, 1992 . . . Son of Rhonda Sigler.

## SWAIN

S - 6-2 - 205 - FR-HS GADSDEN, ALA. (GADSDEN CITY) HIGH SCHOOL COACH: JOE BILLINGSLEY

**HIGH SCHOOL** — Named the nation's No. 25 safety by ESPN. com/Scouts, Inc. ... Listed as the No. 11 player in the state of Alabama and the No. 24 defensive back in the country by Rivals.com ... Ranked as the nation's No. 14 safety by *MaxPreps* ... Ranked as the nation's No. 35 safety and the No. 17 player in the state of Alabama by Scout.com ... Listed as the No. 14 recruit from Alabama by *SuperPrep* ... Named to the All-Southeast Region team by *PrepStar* ... Ranked No. 13 on the *Mobile Press-Register's* Elite 18 ... Ranked No. 14 on the *Birmingham News'* list of the Alabama Super Seniors ... Played in the Alabama-Mississippi All-Star game.

**PERSONAL** — Born Oct. 24, 1992 . . . Son of Anthony Swain Sr. and Johnelle Swain.

## THEREZIE

CB 5-10 195 FR-HS MIAMI, FLA. (MIAMI JACKSON) HIGH SCHOOL COACH: NIGEL DUNN

**HIGH SCHOOL** — Rated as the No. 5 safety in the nation, the No. 22 recruit from Florida and the No. 110 player overall nationally by 247Sports ... Listed as the nation's No. 11 safety by ESPN. com/Scouts, Inc. ... Named the nation's No. 17 safety and the No. 43 player from the state of Florida by Rivals.com ... Ranked as the nation's No. 13 safety by *MaxPreps* ... Listed as the No. 27 corner back by Scout.com ... Named a *SuperPrep* All-American, and the nation's No. 19 defensive back and the No. 21 recruit from Florida by *SuperPrep* ... Named a *PrepStar* All-American ... Earned Under Armour All-America honors as a senior.

**PERSONAL** — Born on Aug. 8, 1991 . . . Son of Monique Therezie ... Has brothers Franco, France, Ricardo, Jean, Marvin, Stanley and Poppy and sister Ludine.

### UZOMAH

ATH - 6-5 - 235 - FR-HS SUWANEE, GA. (NORTH GWINNETT) HIGH SCHOOL COACH: BOB SPHIRE

**HIGH SCHOOL** — Listed as the nation's No. 8 tight end by Scout. com ... Rated as the No. 11 athlete in the nation, the No. 15 recruit from Georgia and the No. 181 player overall nationally by 247Sports ... Ranked as the nation's No. 20 tight end and the No. 23 player in the state of Georgia by Rivals.com ... Listed as the No. 36 athlete by ESPN.com/Scouts, Inc. ... Named the No. 6 overall player from the state of Georgia by CBSsports.com ... Rated as the No. 5 athlete in the nation by MaxPreps ... Named a SuperPrep All-American, and the nation's No. 16 tight end and the No. 15 recruit from Georgia by SuperPrep ... Named to the All-Southeast Region team by PrepStar ... Ranked No. 15 on the Atlanta Journal Constitution's Fab 50 ... Ranked No. 119 in the Mobile Press-Register's Super Southeast 120.

**PERSONAL** — Born Jan. 14, 1993 ... Son of Xavier and Stephanie Uzomah

## WESTERMAN

NATIONAL CHAMPIONS

OL 6-5 285 FR-HS CHANDLER, ARIZ. (HAMILTON) HIGH SCHOOL COACH: STEVE BELLES

**HIGH SCHOOL** — Named the nation's No. 2 offensive tackle and the No. 6 player nationally by ESPN.com/Scouts, Inc. ... Ranked as the nation's No. 1 offensive guard and the No. 17 player in the nation by Scout.com ... Listed as the nation's No. 3 offensive tackle, the No. 1 player in the state of Arizona and the No. 27 player in the nation overall by Rivals.com ... Named the No. 21 overall player nationally in the *SuperPrep* Elite 50 ... Selected to play in the 2011 Under Armour All-American game ... Also was a part of three state championships ... Listed on The Associated Press' Top 25 best players in the West.

**PERSONAL** — Born Feb. 23, 1993 . . . Son of Christian Westerman Sr. and lodie Westerman.

## WHITEHEAD

CB - 6-0 - 187 - FR-HS GREENWOOD, MISS. (AMANDA ELZY) HIGH SCHOOL COACH: ERIC HOUSE

**HIGH SCHOOL** — Named the nation's No. 24 cornerback and the No. 5 player from the state of Mississippi by Rivals.com ... Ranked No. 24 nationally among cornerbacks by Scout.com ... Listed as the nation's No. 27 athlete by ESPN.com/Scouts Inc. ... Named a Super-Prep All-American, and the nation's No. 24 defensive back and the No. 4 recruit from Mississippi by SuperPrep ... Ranked as the nation's No. 7 cornerback by MaxPreps ... Ranked No. 86 in the Mobile Press-Register's Super Southeast 120 ... Named to the Clarion Ledger's Dandy Dozen Ranked No. 86 in the Mobile Press-Register's Super Southeast 120 .... Selected to play in the Alabama-Mississippi All-Star Game.

**PERSONAL** — Born March 12, 1993 ... Son of Teveeta Whitehead and Willie Archer.

### WRIGHT

DL 6-4 310 FR-HS COLUMBUS, GA. (CARVER) HIGH SCHOOL COACH: DELL M°GEE

**HIGH SCHOOL** — Listed as the No. 3 defensive tackle and the No. 26 player overall by ESPN.com/Scouts Inc. ... Ranked as the No. 7 player in the state of Georgia by Rivals.com ... Named the No. 13 defensive tackle in the nation by Rivals.com ... Listed as the nation's No. 11 defensive tackle by Scout.com ... Listed as the No. 110 player in the nation by Scout.com ... Named to the *Parade* All-America team ... Named the nation's No. 25 defensive lineman by *SuperPrep*.

PERSONAL — Born Apr. 3, 1992 ... Son of Viola Wright

### PRINTER A MOINS



# 

### **HEAD COACH**

In just two seasons at Auburn, head coach Gene Chizik has won a BCS National Championship, an SEC Championship, earned Home Depot and Liberty Mutual National Coach of the Year honors and AP SEC Coach of the Year accolades. Chizik guided Auburn to a 14-0 record, the BCS National Championship, the program's first title since 1957, and an SEC title during the 2010 season. He owns the second-best mark after 27 games coached in Auburn history with his 22-5 start, and currently owns a 15-game winning streak.

Auburn achieved success in 2010 despite a rugged schedule that included 10 games against bowleligible teams. In fact, Auburn was the only team in the country that won seven games against teams ranked in the final Associated Press Top 25 poll.

Chizik has placed his stamp firmly on the Auburn program, including a "never say quit" attitude that saw Auburn rally from four double-digit deficits to win in 2010, including the largest comeback in school history when the Tigers turned a 24-0 deficit at Alabama into a 28-27 victory. Auburn is 5-2 after trailing by double digits in Chizik's first two seasons, after going 4-44 over the 14 seasons prior to his arrival in such games.

Chizik has also excelled in close games, as the Tigers won seven games in 2010 by single digits, including five games that were decided by just three points or less, which is the most in one season in school history. Auburn has won nine games in his two seasons in which the Tigers trailed or were tied in the fourth quarter.

Auburn players have achieved national awards under his guidance, as Cam Newton won the Heisman Trophy, Maxwell Award, Walter Camp Player of the Year Award and the Davey O'Brien Award in 2010, while Nick Fairley won the Lombardi Award. Chizik also hired offensive coordinator Gus Malzahn, who won the Broyles Award as the nation's top assistant coach in 2010.

LAuburn's success in 2010 started a year earlier, after Chizik inherited a team that had finished 5-7 in 2008 and quickly began rebuilding the program. During his first season as Auburn's head coach, Chizik led the Tigers to an 8-5 record and a victory over Northwestern in the 2010 Outback Bowl on New Year's Day. He became the first head coach in school history to lead his team to a bowl game in his first season, just the third coach in Auburn history to win his first five games as head coach and only the third SEC coach since the conference expanded in 1992 to win his first five games.

Chizik's first Auburn squad set numerous team and individual records, including team records for most points and total yards in a season - records that Auburn broke again in 2010. The Tigers had a knack for playing well in big games, winning four games against teams that played in bowl games during the 2009 season.

Auburn has not only enjoyed success on the field under Chizik's tenure, but they have excelled in building for the future as the Tigers had the No. 1 nationally

ranked recruiting class in 2011 according to Scout.com and the No. 4 ranked class in 2010 both Rivals.com and ESPN/Scouts Inc.

In July 2011, Chizik released his first book, "All In:What It Takes to Be the Best", which chronicles his coaching career, the pivotal role his faith has played in his life and career, and his secrets to success, both on and off the field. Published by Tyndale House Publishers, David Thomas, a senior writer and columnist for the Fort Worth Star-Telegram, collaborated on the book with Chizik. All of Chizik's proceeds from the book have gone to The Chizik Family You Turn Foundation, Inc., which assists children and youth in the Auburn community.

The program's defensive coordinator from 2002-04, Chizik was named Auburn's 26th head coach on December 13, 2008, after serving the two previous seasons as head coach at lowa State. A 23-year coaching veteran, Chizik helped Auburn and Texas to consecutive undefeated seasons in 2004 and 2005. His three-year stint as Auburn's defensive coordinator culminated in 2004, when he helped guide the Tigers to a 13-0 season while earning the Frank Broyles Award as the nation's top assistant coach.

Chizik also served as the assistant head coach and co-defensive coordinator at Texas from 2005-06 where he helped the Longhorns to a perfect season and national championship in 2005.

During his tenure at Auburn, Chizik's 2004 defense led the nation in scoring defense (11.3 ppg) and was fifth nationally in total defense, allowing just 277.6 yards per contest. In three years at Auburn, Chizik helped the Tigers to a 30-9 mark including an 18-6 Southeastern Conference record. In 2003, Auburn's defense was fifth nationally in total defense.

In his two seasons in Austin, the Longhorns were 22-3. At one point, he was a part of 29 consecutive victories, which began in 2003 at Auburn and ended in 2006 at Texas.

Chizik's reputation as an outstanding teacher is evident by the fact that he tutored a remarkable three consecutive Thorpe Award winners, starting with Auburn's Carlos Rogers in 2004, followed by Texas' Michael Huff and Aaron Ross in 2005 and 2006, respectively.



### Chizik At A Glance

Born Dec. 28, 1961 Hometown Clearwater, Fla.

Wife Jonna

College

Children daughters: Landry Grace and

Kennedy Danielle; son: Cally University of Florida (B.A, 1985)

Clemson University (M.A., 1991)

Playing Experience Florida, 1981

During his two seasons at lowa State, the 46-year old Chizik was in the midst of a rebuilding process, directing the Cyclones to a 5-19 mark. The lowa State administration rewarded Chizik's leadership and vision for the program by offering him a two-year contract extension following the 2008 season.

Chizik's first win came against intrastate rival lowa in 2007, making him the first Cyclone coach since 1907 to beat the Hawkeyes in his inaugural season. The 2007 season also included conference wins over Kansas State and bowlbound Colorado.

Auburn's undefeated season of 2004 saw one of the best defensive teams ever to wear a Tigers uniform. Not only did they lead the nation in scoring defense, but they surrendered just four rushing touchdowns all season, including allowing none over the first eight games of the season. That vaunted 2004 defense featured eight of 11 starters that went on to play in the NFL, including 2005 first-round draft pick cornerback Carlos Rogers and defensive lineman Jay Ratliff, who earned All-Pro honors with the Dallas Cowboys in 2008.

The 2003 AU defense under Chizik was just as talent laden as the undefeated squad, as eight of 11 starters went on to play in the NFL as well. Led by first-team All-SEC picks Karlos Dansby, DeMarco McNeil and Dontarious Thomas, Auburn was fifth nationally in total defense, seventh in rushing defense and ninth in the country in scoring defense.

By allowing less than 300 yards of total offense in consecutive seasons in 2003 (281.6 ypg) and 2004 (277.6 ypg), it marked the first time at Auburn since a six-year run from 1985-90, that an Auburn defense had accomplished the feat in back-to-back campaigns.

In his first season at Auburn, Chizik took a club that was 39th nationally in total defense the season before he arrived and improved it to 26th in the country while holding three Top 10 teams - LSU, Alabama and Penn State - to less than 10 points each en route to victory.

During his 39 games at Auburn as defensive coordinator, the Tigers were able to defeat nine Top 10 programs, win three bowl games, and hold 24 of 39 opponents to two touchdowns or less, including 14 that managed single digits against his aggressive, physical defenses.

He also tutored three All-Americans in Dansby, Rogers and Junior Rosegreen and had nine players earn 10 first-team All-SEC honors. Chizik had 10 players over three seasons that went on to be NFL draft picks. Chizik's defense played an integral part in Texas' 2005 national championship season as the Longhorns ranked eighth nationally in scoring defense, 10th in total defense and fourth in pass efficiency defense. UT allowed opponents to reach 300 yards of total offense only five times in 2005 and held the remaining eight opponents to less than 267 yards. Ten UT defenders were all-Big 12 Conference selections, including four who made the first team.

In 2006, Chizik's Longhorn defenders were second nationally against the rush (58.8 ypg.) after 12 games, including limiting No. 1 Ohio State to just 79 yards on the ground. His aggressive schemes resulted in 100 tackles for loss, 96 quarterback hurries and 30 takeaways during the 2006 regular season.

Chizik coached six Longhorns to All-American honors in his two seasons, including Aaron Harris, Michael Huff and Rod Wright in 2005, and Tim Crowder, Michael Griffin and Aaron Ross in 2006. His defensive players earned 18 All-Big 12 awards during his tenure.

Prior to his arrival at Auburn, Chizik was the defensive coordinator for four seasons (1998-01) at Central Florida, where he improved a unit that was 81st nationally in total defense before his arrival to one that was 16th in the country in 2001.

Chizik spent six seasons at Stephen F. Austin from 1992-97, overseeing the linebackers (1992-94) and secondary (1995-97). While at Stephen F. Austin, Chizik helped the Lumberjacks to back-to-back NCAA Division I-AA playoffs, including a national semifinal appearance in 1995.

He began his coaching career as defensive coordinator (1986-88) at Seminole High School in St. Petersburg, Fla., before becoming a graduate assistant at Clemson for a pair of 10-win teams in 1988-89. Chizik's first full-time college coaching position came at Middle Tennessee State, where he helped lead the Blue Raiders to NCAA Division I-AA playoffs in both of his seasons (1990-91) and to a conference championship in 1990.

Chizik earned his B.A. degree in education from Florida in 1985 and his M.A. in guidance and counseling from Clemson in 1991.

A Clearwater, Fla., native, Chizik and his wife, Jonna, have identical twin daughters, Landry Grace and Kennedy Danielle, and a son, Cally.





### POIGNATIONAI CHAMDIONS

### **CHIZIK YEAR-BY-YEAR**

HEAD COACH			
Year School	Record	Conf.	Notes
2007 Iowa State	3-9	2-6	
2008 Iowa State	2-10	0-8	
Iowa State Totals	5-19	2-14	
2009 Auburn	8-5	3-5	Outback Bowl
2010 Auburn	14-0	8-0	BCS National Champions/SEC Champions
Auburn Totals	22-5	11-5	

### HEAD COACH TOTALS 27-24 13-19

COLLEGIATE ASSISTANT/O	GA	Record	Conf.
1988 Clemson	Grad Asst./Linebackers	10-2	6-1
1989 Clemson	Grad. Asst./Linebackers	10-2	5-2
Clemson Totals		20-4	11-3
1990 Middle Tennessee S	St. Defensive Ends Coach	11-2	5-1
1991 Middle Tennessee S	St. Defensive Ends Coach	9-4	6-1
Middle Tennessee State Tot	als	20-6	11-2
1992 Stephen F. Austin	Linebackers Coach	3-8	1-6
1993 Stephen F. Austin	Linebackers Coach	8-4	5-2
1994 Stephen F. Austin	Linebackers Coach	6-3-2	4-1-1
1995 Stephen F. Austin	Secondary Coach	11-2	4-1
1996 Stephen F. Austin	Defensive Coordinator/Secondary	7-4	3-3
1997 Stephen F. Austin	Defensive Coordinator/Secondary	8-3	5-2
Stephen F. Austin Totals		43-24-2	22-15-2
1998 Central Florida	Defensive Coordinator/Secondary	9-2	_
1999 Central Florida	Defensive Coordinator/Secondary	4-7	_
2000 Central Florida	Defensive Coordinator/Secondary	7-4	_
2001 Central Florida	Defensive Coordinator/Secondary	6-5	_
Central Florida Totals		26-18	_
2002 Auburn	Defensive Coordinator/DB	9-4	5-3
2003 Auburn	Defensive Coordinator/DB	8-5	5-3
2004 Auburn	Defensive Coordinator/DB	13-0	8-0
Auburn Totals		30-9	18-6
2005 Texas	Asst. Head Coach/Def. Coord./LB	13-0	8-0
2006 Texas	Asst. Head Coach/Def. Coord./LB	9-3	6-2
Texas Totals		22-3	14-2
ASSISTANT COACH TOTAL	LS .	161-62-2	76-28-2

### HIGH SCHOOL COACH


1986 | Seminole (Fla.) H.S. Defensive Coordinator/Linebackers 1987 | Seminole (Fla.)H.S. | Defensive Coordinator/Linebackers

### **BOWL GAMES**

DOVIE OAMES	
1981 Peach Bowl	(Florida lost to West Virginia, 6-26) [player]
1988 Citrus Bowl	(Clemson defeated Oklahoma, 13-6)
1989 Gator Bowl	(Clemson defeated West Virginia, 27-7)
2003 Capital One Bowl	(Auburn defeated Penn State, 13-9)
2003 Music City Bowl	(Auburn defeated Wisconsin, 28-14)
2005 Sugar Bowl	(Auburn defeated Virginia Tech, 16-13)
2006 Rose Bowl	(Texas defeated USC, 41-38)
2010 Outback Bowl	(Auburn defeated Northwestern, 38-35 [OT])
2011 BCS National Championship	(Auburn defeated Oregon, 22-19)



	CHIZIK GAME-BY-GA	ME	
2007 - (3 8/30 9/8 9/15 9/22 9/29 10/6 10/13 10/20 10/27 11/3 11/10 11/17	I-9, 2-6 Big 12) KENT STATE NORTHERN IOWA IOWA at Toledo at Nebraska at Texas Tech TEXAS OKLAHOMA at Missouri KANSAS STATE COLORADO at Kansas	14-23 13-24 15-13 35-36 17-35 17-42 3-56 7-17 28-42 31-20 31-28 7-45	L W L L L L W W
2008 - (2 8/28 9/6 9/13 9/20 10/4 10/11 10/18 10/25 11/1 11/8 11/15	S-12, 0-8 Big 12) SOUTH DAKOTA ST. KENT STATE at lowa at UNIV (OT) KANSAS at Baylor NEBRASKA TEXAS A&M at Oklahoma State at Colorado MISSOURI at Kansas State	44-17 48-28 5-17 31-34 33-35 10-38 7-35 35-49 17-59 24-28 20-52 30-38	W W L L L L L L L L L L L L L L L L L L
2009 - (8 9/5 9/12 9/19 9/26 10/3 10/10 10/17 10/24 10/31 11/7 11/14 11/27 1/1	I-5, 3-5 SEC) LOUISIANA TECH MISSISSIPPI STATE WEST VIRGINIA BALL STATE at Tennessee at Arkansas KENTUCKY at LSU OLE MISS FURMAN at Georgia ALABAMA Northwestern (Outback)	37-13 49-24 41-30 54-30 26-22 23-44 14-21 10-31 33-20 63-31 24-31 21-26 38-35 [OT]	W W W W L L W W W
2010 - (1 9/4 9/9 9/18 9/25 10/2 10/9 10/16 10/23 10/30 11/6 11/13 11/26 12/4 1/10/11	4-0, 8-0 SEC)  ARKANSAS STATE at Mississippi State CLEMSON SOUTH CAROLINA ULM at Kentucky ARKANSAS LSU at Ole Miss CHATTANOOGA GEORGIA at Alabama South Carolina (SECCG) Oregon (BCSCG)	52-26 17-14 27-24 [OT] 35-27 52-3 37-34 65-43 24-17 51-31 62-24 49-31 28-27 56-17 22-19	>> >> >> >> >> >> >> >> >> >> >> >> >>



### POID NETTONE LE CLEENING



# 

### TIGHT ENDS/SPECIAL TEAMS COORDINATOR

Jay Boulware is in his third season as special teams coordinator and tight ends coach at Auburn. As special teams coordinator, Boulware coached Tigers' kicker Wes Byrum to consecutive record-breaking seasons which culminated with a 19-yard field goal as time expired to give Auburn a 22-19 victory over Oregon in the 2011 BCS National Championship Game.

Under Boulware's tutelage, Byrum set an Auburn single-season record for points by a kicker (99) in 2009 and followed that by breaking that record in 2010 with 123 points.

Additionally, Byrum set a single-season Auburn record for field goal percentage (93.8), connecting on 15-of-16 field goals, and set a school record for conversions and attempts, going 54-of-54 on PAT's in his first season under Boulware.

Auburn's kickoff return defense was the third-best and 16th nationally, allowing just 19.7 yards per return in 2010. The Tigers' punt return defense led the SEC and was ninth in the nation last season, allowing just 4.6 yards per return.

The Tigers kickoff return unit was fourth in the SEC and 25th nationally with a 23.5 yard per return average and led the SEC with 1482 return yards.

Boulware also guided Demond Washington to an Auburn single-season record for kickoff return average, as Washington's average of 31.1 yards per return led the SEC and ranked sixth nationally. Washington also set an Auburn single-game record with 202 kickoff return yards on five returns vs. Georgia.

As tight ends coach, Boulware guided Philip Lutzenkirchen to five touchdown receptions, third-most on the team, and a 12.3 yards per catch average in 2010.

Prior to coming to Auburn, Boulware served as running backs coach and special teams coordinator at Iowa State for two seasons from 2007-08. He has also coached at Texas, Northern Illinois, Arizona, Stanford and Utah, and has coached all-conference players at three different positions in three different conferences.

In 2008 under Boulware, Iowa State ranked 12th nationally in kickoff returns, behind Rivals.com second-team freshman All-American kick returner Leonard Johnson. Johnson set an NCAA FBS record with 319 kickoff return yards against Oklahoma State.

A native of Irving, Texas, Boulware was a two-year letterman at offensive line while playing for the University of Texas. He began his coaching career at Texas, first as a student coach (1994-95) and then as a graduate assistant (1996), where he helped the Longhorns to bowl games all three seasons.

Under his direction, several Boulware-coached players have earned national honors and played in the National Football League. At Northern Illinois, he recruited future All-American and current Atlanta running back Michael Turner.

During Boulware's tenure at NIU, the Huskie offense ranked 12th nationally in rushing as two-time All-MAC offensive lineman Ryan Diem moved on to the NFL, where he plays for the Indianapolis Colts. While at Arizona, Boulware coached All-Pac 10 tailback Mike Bell, who now plays for the New Orleans



Graduate Assistant/Tight Ends (1996) 1997-2000 Northern Illinois

Tight Ends (1997)

Co-Offensive Line (1998-2000)
2001-03 Arizona

Tight Ends (2001) Running Backs (2002)

Running Backs/Special Teams Coordinator (2003)

2004 Stanford Running Backs 2005-06 Utah

Tight Ends/Co-Special Teams Coordinator

Student Assistant (1994-95)

2007-08 Iowa State

Running Backs/Special Teams Coordinator

2009- Auburn Tight Ends/Special Teams Coordinator

### **BOWL EXPERIENCE**

Coach – 1994 Sun, 1995 Sugar, 1997 Fiesta, 2005 Emerald, 2006 Armed Forces, 2010 Outback, 2011 BCS National Championship Game

Hometown Irving, Texas
Children daughter: Jordin, 4
College University of Texas (B.A, 1996)
Playing Experience Texas (offensive line), 1991-93







### **OFFENSIVE LINE**

Jeff Grimes is in his third year as offensive line coach for the Tigers and has instructed a unit that paved the way for two of the most explosive offenses in the nation the past two seasons.

During Auburn's 2010 national championship season, Grimes' coached an offensive line that set school records for total yards of offense (6,989) and points (577) for a second consecutive season. The Tigers led the Southeastern Conference and were fifth nationally in rushing yards per game (284.8) and led the SEC in scoring (41.2 ppg).

The 2010 Tigers set school records for rushing touchdowns (41), passing touchdowns (31), rushing yardage (3,987) and had three offensive lineman earn individual honors. Tackle Lee Ziemba was a consensus All-America selection and earned the Jacobs Trophy as the SEC's best blocker and was taken by the Carolina Panthers in the NFL Draft. Guard Byron Isom was named second team All-SEC and center Ryan Pugh earned third team All-America honors.

In his first season with the Tigers, Grimes helped establish a unit that set numerous school records, including points in a season (433), most total yards of offense in a season (5,613) and most plays in a season (914).

Auburn's 266 first downs in 2009 was the second-best total in school history, and its average of 431.8 yards per game ranked fourth. The Tigers also had the seventh-most rushing yards (2,756) in a single season in Auburn history.

In addition, Grimes coached both Ryan Pugh and Lee Ziemba to second-team All-SEC honors during the 2009 season

Prior to coming to Auburn, Grimes served as the assistant head coach, running game coordinator and offensive line coach at Colorado for two seasons from 2007-08. Two of his CU lineman from his first season, Tyler Polumbus and Edwin Harrison, were on NFL rosters in 2008.

An 18-year coaching veteran, Grimes went to Colorado from Brigham Young, where he coached the offensive line for three seasons from 2004-06. His 2006 BYU linemen were a large part of the

Cougars' Mountain West Conference championship team, which finished

Grimes's success continued at Arizona State as four of his 2001 seniors drafted into the NFL, it marked just the second time that had been done at any school since the NFL adopted the seven-round draft format in 1002

In one season at Boise State in 2000, Grimes' offensive line helped the Broncos lead the nation in scoring offense and accumulate 175 rushing yards per game.

Grimes began his coaching career in 1993 as a high school coach at Riverside High School in El Paso. After two years there, he moved on to the college ranks, first working as a graduate assistant at Rice (1995) and then at Texas A&M (1996-97).

Grimes earned four letters as an offensive tackle for UTEP between 1987 and 1990, including three years under former BSU and ASU head coach Dirk Koetter when he was UTEP's offensive coordinator and two years under current Philadelphia Eagles' head coach Andy Reid.

He was in training camp with both the Los Angeles Raiders of the NFL and the San Antonio Riders of the World Football League before entering coaching.

### GRIMES CAREER

1993-94	Riverside High School (Texas)
	Offensive Coordinator/Offensive Line
1995	Rice
	Offensive and Defensive Graduate Assistant
1996-97	Texas A&M
	Offensive Graduate Assistant
1998-99	Hardin-Simmons
	Offensive Line
0000	n 1 6

2000 Boise State
Offensive Line
2001-03 Arizona State

Offensive Line/Running Game Coordinator

2004-06 Brigham Young Offensive Line 2007-08 Colorado

Asst. Head Coach/Running Game Coordinator/

Off. Line
Auburn
Offensive Line

BOWL EXPERIENCE

2009-

Player - 1988 Independence

Coach – 1998 Cotton, 2000 Humanitarian, 2002 Holiday, 2005 Las Vegas, 2007 Independence, 2010 Outback, 2011 BCS National Championship Game

Hometown Garland, Texas
Wife former Sheri Hermesmeyer
Children daughters: Bailey, 11, and Jada, 2
sons: Garrison, 9, and Greydon, 6
College University of Texas-El Paso (B.S., 1991)
Texas A&M (M.S., 1997)

Playing Experience Texas-El Paso (offensive tackle), 1987-90



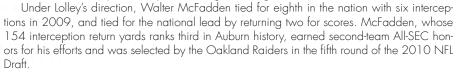


### CORNERBACKS

Phillip Lolley is in his 13th year at Auburn and his third season as cornerbacks coach under head coach Gene Chizik. Lolley joined the Tigers in 1999 as a strength and conditioning coach and then became the secondary coach from 2000-03, and was the Tigers' Director of NFL Relations for five seasons

In 2010 Lolley coached a unit that featured just two upperclassmen, but continually showed progress and helped the Tigers force a combined four interceptions in the SEC Championship Game and BCS National Championship Game. Lolley's top three cornerbacks each ranked in the top nine tacklers on the team and combined for 157 tackles with 10.5 tackles for loss.

In the BCS National Championship Game, Lolley's cornerbacks helped hold the high-powered Oregon offense to just 19 points, 28 points below their per game average, and force two interceptions. The Ducks had thrown just seven picks coming into the game.



The Tigers also ranked 17th nationally in opponent third-down conversion percentage (32.8) and 31st in pass defense efficiency during the 2009 season.

During Lolley's first tenure coaching Auburn's secondary, he helped the Tigers finish 13th in nation in scoring defense in 2002 and ninth in 2003. Lolley coached Thorpe Award winner Carlos Rogers and Junior Rosegreen, who both went on to earn All-America honors in 2004. During those two years, he coached numerous future NFL players including Rogers, Rosegreen, Will Herring, Kevin Hobbs, Roderick Hood, Travaris Robinson and Horace Willis. He was then also instrumental in the recruitment and development of future NFL defensive backs David Irons, Patrick Lee, Jerraud Powers and Jonathan Wilhite.

A 22-year high school coach standout in the state of Alabama, Lolley served as head coach at three schools, including North Jackson High School, where he led the program

1978-82

1982-84

1984-87

1988-98

1999-

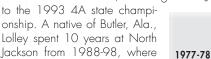
College

onship. A native of Butler, Ala., Lolley spent 10 years at North lackson from 1988-98, where his teams advanced to the state playoffs each season.

Lolley began his coaching

Prior to his coaching stint at Auburn, Lolley was a strength and conditioning coach on the Plains from 1999-00.

Lolley, 57, received a bachelor's degree from Livingston in 1977 and a master's degree in 1981. He has a son, Brad, and daughter, Brittany.



career at South Choctaw Academy in 1977 before becoming the head coach at Warrior Academy in Eutaw, from 1978-82. He also served as defensive coordinator at Demopolis High School (1982-84) and head coach at Stevenson High School (1984-87).

### **BOWL EXPERIENCE**

Coach - 2001 Citrus, 2001 Peach, 2003 Capital One, 2003 Music City, 2010 Outback, 2011 BCS National Championship Game Staff - 2005 Sugar, 2006 Capital One, 2007 Cotton, 2007 Chick-fil-A

Conditioning Coach (1999-2000)

Director of NFL Relations (2004-08)

LOLLEY CAREER

Warrior Academy (Eutaw, Ala.)

Assistant Coach

Defensive Coordinator

Secondary (2000-03)

Cornerbacks (2009-)

Head Coach

Head Coach

Head Coach

Auburn

South Choctaw Academy (Toxey, Ala.)

Demopolis High School (Demopolis, Ala.)

Stevenson High School (Stevenson, Ala.)

North Jackson High School (Stevenson, Ala.)

Hometown Butler, Ala. Children son: Brad, 36; daughter, Brittany, 24

Livingston (B.S., 1977) Livingston (M.A, 1981)







### RUNNING BACKS/RECRUITING COORDINATOR

Curtis Luper is in his third season as running backs coach and recruiting coordinator at Auburn. In two seasons with the Tigers, Luper has helped bring in two of the mostly highly regarded recruiting classes in the nation, register back-to-back seasons of record-breaking offensive production and coached a pair of ,000-yard rushers.

Auburn's rushing attack led the Southeastern Conference and ranked fifth in the nation averaging 284.8 yards per game in 2010. The Tigers set a school record with 3,987 rushing yards last season. The 2010 Tigers

set team records for most points (577) and most yards total offense (6,989) for the second consecutive season.

Last season, Luper tutored running back Michael Dyer as he rushed for an Auburn freshman record 1,093 yards and earned second team Freshman All-America and Freshman All-SEC honors. Dyer also earned offensive MVP honors of the BCS National Championship Game.

Luper also guided sophomore running back Onterio McCalebb as he rushed for 810 yards and finished second on the team with nine rushing touch-

In recruiting, Luper helped bring in a class ranked in the top 10 nationally by ESPN (4th),

Rivals.com (7th) and Scout.com (1st). In 2009, the Auburn offense set numerous single-season school records, including points and most yards of offense in a season (5,613).

Luper coached running back Ben Tate, who rushed for 1,362 yards and was a semifinalist for the Doak Walker Award.

Additionally, Luper was instrumental in Auburn signing a consensus top-five recruiting class in 2010. For his efforts, he was named by Rivals.com to its list of the top 25 recruiters in the nation

and one of the top 10 recruiters in the SEC for the signing class of 2010.

Prior to coming to Auburn, Luper served as Oklahoma State's running backs coach from 2005-08, and as the assistant head coach for player development during his last two seasons with the

Under Luper, the OSU running attack led the Big 12 Conference in rushing during his last three

### **IUPFR CARFFR**

1995-97 Stephen F. Austin

Graduate Assistant (1995-96) Running Backs (1997) McKinney High School (Texas)

1998 Running Backs

1999-2001 Texas A&M-Commerce

Asst. Head Coach/Secondary/Special Teams Cord.

2002-04 **New Mexico** 

Running Backs/Special Teams Coordinator

2005-08 Oklahoma State

Running Backs (2005-08)

Asst. Head Coach/Player Development (2007-08)

2009-Auburn

Running Backs/Recruiting Coordinator

### **BOWL EXPERIENCE**

Player - 1984 Gator, 1985 Gator, 1987 Sun

Coach – 2002 Las Vegas, 2003 Las Vegas, 2004 Emerald, 2006 Independence, 2007 Insight, 2008 Holiday, 2010 Outback, 2011 BCS National Championship Game

Hometown Sherman, Texas former Nikki Echols Wife Children

daughters: A'rielle, 24, Charitie, 8, Cheyenne, 5; sons: Cameron, 16, Chancellor,

College

Playing Experience

Stephen F. Austin Univ. (B.A., 1996) Stephen F. Austin Univ. (M.S., 1998) Oklahoma State (running back), 1984-87 Stephen F. Austin (running back), 1993 Houston Oilers (running back), 1994

seasons. In three years as an assistant coach at New Mexico, Luper coached the MWC career rushing leader in DonTrell Moore.

A native of Sherman, Texas, Luper began his coaching career at Stephen F. Austin (1995-961.

Luper began his playing career at Oklahoma State, where he played from 1984-87, but his stay was interrupted from 1988 to 1992 when he served as an air traffic controller for the United States Army.

During his tenure in the Army, Luper spent eight months combined at Fort McClellan in Anniston, Ala. and Fort Rucker near Enterprise, Ala.

He completed his eligibility at Stephen F. Austin as an All-Southland Conference running back in 1993 with a team high 1,054 rushing yards and nine touchdowns. Luper signed with the Houston Oilers following his senior season.

Luper earned his bachelor's degree in communications from Stephen F. Austin in 1996 and master's degree in communications from SFA in 1998. He is working on a doctoral degree in secondary and higher education from Texas A&M-Commerce.





# MALZAHN

### OFFENSIVE COORDINATOR/OUARTERBACKS

Gus Malzahn is in his third season as offensive coordinator and quarterbacks coach at Auburn. His innovative offense has made an immediate and profound impact during his tenure, highlighted by a record-setting offense in 2010 that included Heisman Trophy winner Cam Newton and the school's first national championship since 1957. For his efforts, Malzahn was named the 2010 Frank Broyles Award winner, which is presented annually to the nation's top assistant coach at the collegiate level.

In 2010, the Auburn offense set nine school records, including points in a season (577), points per game (41.2), total yards (6,989), total offense (499.2), rushing yards (3,987), rushing touchdowns (41) and passing touchdowns (31).

Malzahn's record-setting offense in 2010 led the Southeastern Conference in six statistical categories and finished in the top 10 nationally in six categories. Under Malzahn's guidance, quarterback Cam Newton had perhaps one of the best single-season performances at the position in college football history during 2010. Newton threw for 2,908 yards and 30 touchdowns, while rushing for 1,586 yards and 20 TDs on the ground, en route to becoming the third Heisman winner in school history.

66

Newton, who was the No. 1 overall draft pick in the 2011 NFL Draft, also won the school's first-ever Davey O'Brien Award and Manning Award, given to the nation's top quarterback. He also claimed the Maxwell Award presented annually to college football's top player, while also earning Associated Press National Player of the Year and SEC Offensive Player of the Year awards.

Newton became just the third player in FBS history to record 20 rushing and passing touchdowns in a single season and the first player in SEC history to throw for 2,000 yards and rush for 1,000 yards

Malzahn's arrival in 2009 and style of offense marked a drastic turnaround from the 2008 season when Auburn struggled offensively. In a two-year period, the Tigers improved from a tie for 110th to 7th in the nation in scoring offense (from 17.3 to 41.2), from 104th to 7th in total offense. It also took Auburn just six games in 2009 to score more points than it did in all 12 games in 2008.

The striking numbers shouldn't have come as a surprise, as during Malzahn's two seasons at Tulsa, his offenses there were also among the nation's finest, ranking first nationally in total offense in 2007

The 2008 Tulsa offense averaged 569.9 yards per game and was second nationally averaging 47.2 points per games. Tulsa's offense in 2007 established nine team school records and 12 individual records. The Hurricane also set nine Conference USA team records, while Tulsa quarterback Paul Smith broke an NCAA record by throwing for at least 300 yards in 14 consecutive games.

During Malzahn's one season at Arkansas in 2006, the Razorbacks finished with a 10-4 record and were SEC West Division Champions.

Two of Malzahn's first three collegiate offenses ranked in the top 10 nationally in rushing, including the 2008 Tulsa team that was fifth averaging 268.0 yards per game, and his 2006 Arkansas offense that was fourth nationally (228.5 ypg) behind Heisman Trophy runner-up Darren McFadden and fellow All-American Felix Jones.

In 14 seasons as a high school head coach, Malzahn led seven teams to the state championship game and won three titles. Malzahn coached two quarterbacks, Josh Floyd and Rhett Lashlee, who set national passing records. Malzahn also tutored 2005 Gatorade, Parade Magazine and Rivals. com National Player of the Year Mitch Mustain at Springdale High School.

### MALZAHN CAREER

1991-95

Hughes High School (Ark.) Defensive Coordinator (1991) Head Coach (1992-95)

1996-2000 Shiloh High School (Ark.)

Head Coach

Springdale High School (Ark.) 2001-05

Head Coach Arkansas 2006

Offensive Coordinator/Wide Receivers

2007-08 Tulsa

Assistant Head Coach

Co-Offensive Coordinator/Quarterbacks

2009-Auburn

Offensive Coordinator/Quarterbacks

### **BOWL EXPERIENCE**

Player – 1984 Liberty, 1985 Holiday Coach – 2007 Capital One, 2008 GMAC, 2009 GMAC, 2010 Outback, 2011 BCS National Championship Game

Ft. Smith, Ark. Hometown Wife former Kristi Otwell

Children daughters: Kylie, 22, and Kenzie, 18 College Henderson State (B.A., 1990) Arkansas (wide receiver), 1984-85 Playing Experience

Henderson St. (receiver, punter), 1988-89





### **DEFENSIVE LINE**

Former Auburn All-SEC player Mike Pelton is in his first season as the Tigers' defensive line coach and his third season with head coach Gene Chizik.

Pelton, 39, comes to Auburn after spending the 2010 season as the defensive ends coach at Vanderbilt. In January of 2011, Pelton was named defensive line coach at Louisiana-Lafayette but accepted an offer to return to his alma mater on March 2.

A native of Goshen, Ga., Pelton spent the 2008 and 2009 seasons at lowa State working under Chizik. Pelton's defensive lines were an area of strong improvement in his two seasons with the Cyclones. Pelton mentored a pair of second-team All-Big 12 selections at lowa State in nose guard Ahtyba Rubin and defensive end Kurtis Taylor. Rubin just finished his second year as a starter for the Cleveland Browns after being selected in the sixth round of the 2008 NFL draft.

Prior to working under Chizik at Iowa State, Pelton spent six years under Larry Blakeney on the staff at Troy, including the final two years at co-defensive coordinator.

The Troy defense was consistently among the nation's leaders in several categories. In 2002, the Trojans ranked fourth nationally, allowing just 277 total yards per game. In 2004, the Trojans ranked 16th in total defense.

Pelton worked with two of the most prolific defensive linemen in Troy history, in Demarcus Ware and Osi Umenyiora. A six-year veteran, Ware is a five-time Pro Bowler and three-time All-Pro linebacker with Dallas. Umenyiora is a two-time Pro Bowl defensive end for the New York Giants.

Prior to going to Troy, Pelton coached the defensive line at Valdosta State (Ga.) University in 2000. The Blazers posted a 10-2 record and made the NCAA Division II playoffs.

As a player at Auburn, Pelton was a standout defensive tackle, earning first team All-SEC recognition in 1994. A four-year letterman from 1991-94, Pelton was a co-captain as a senior and helped the Tigers win a school-record 20 consecutive games from 1993-94. Auburn posted an 11-0 record in 1993, finishing fourth in the Associated Press poll. The Tigers went 9-1-1 the following season in 1994, finishing ninth in the AP top 25.

As a senior in 1994, Pelton recorded 10.0 sacks which tied for fourth-most in a single-season in Auburn history. Pelton finished his career with 294 tackles, 18 tackles for loss and 15 sacks.

Pelton was a fifth-round pick of the Kansas City Chiefs in the 1995 NFL Draft He graduated from Auburn in 1995 with a degree in Health & Sports Science.

Pelton and his wife, Staci, are the parents of three daughters: Myesa, 14; Tyra, 11; and Peyton, 1.

### PFITON CARFFR

2000 Valdosta State

Defensive Line

2001-06 Troy

Defensive Line
2007-08 lowa Sate

2007-08 lowa Sate
Defensive Line

Vanderbilt

Defensive Line

2011 Louisiana-Lafayette

Defensive Line
2011- Auburn

Defensive Line

### **BOWL EXPERIENCE**

Coach - 2004 Silicon Valley Classic, 2006 New Orleans

Hometown Goshen, Ga.
Wife former Staci Brown

Children daughters: Myesha (14), Tyra (11) & Peyton

(1)

2010

College Auburn University (B.S., 1995)
Playing Experience Auburn (defensive lineman), 1991-94

Indianapolis Colts (defensive lineman), 1995





### DEFENSIVE COORDINATOR/LINEBACKERS

Ted Roof is in his third as defensive coordinator and linebackers coach at Auburn.

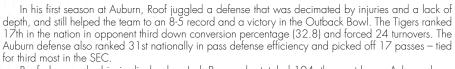
Under Roof's guidance in 2010, the Tigers led the Southeastern Conference and ranked ninth nationally in rushing defense, allowing 109.1 yards per game. The Tigers' defense also recorded the third-most tackles-for-loss and fifthmost sacks in the SEC last season.

In the BCS National Championship Game, Roof orchestrated a defensive attack that held the Oregon offense 28 points below its season average, scoring just 19 points. The Auburn defense also intercepted two Öregon passes,

after the Ducks had thrown just seven picks all season.

Under Roof, junior defensive tackle Nick Fairley earned the Lombardi Award as the nation's best lineman. Fairley set an Auburn single-season record with 24.0 TFL's and 11.5 sacks in 2010 as he was a unanimous All-America selection and the defensive MVP of the BCS National Championship Game.

Roof coached a total of five players to postseason honors in 2010, including linebacker Josh Bynes who was named Second Team All-SEC after posting a team-high 73 tackles.



Roof also coached junior linebackers Josh Bynes who totaled 104, the most by an Auburn player since the 2001 season.

Roof came to Auburn after serving as the defensive coordinator at Minnesota in 2008. Under Roof's leadership, the Minnesota defense allowed 135 fewer yards per game and 12 fewer points per game than in 2007, while improving from 1-11 to 7-6 and a bowl appearance.

Likewise his first year at Duke in 2002, Roof directed the Blue Devil defense to marked improve-

ments, as Duke moved from 113th

Alabama Graduate Assistant

West Georgia

Massachusetts

Outside Linebackers

Western Carolina

Linebackers (1998)

Georgia Tech

Minnesota

**Defensive Coordinator** 

**Defensive Coordinator** 

Linebackers

Duke

to 58th nationally in total defense. Roof coached at Duke for six seasons, including four as the head coach and two as the defensive co-

ordinator. 1998-2001, From coached at his alma mater, Georgia Tech, where he was nominated in 2000 for the Broyles Award. At Georgia Tech, the Yellow Jackets posted a four-year record of 35-14, tied for the 1998 ACC Championship and played in four bowl

In 2000, the Yellow Jacket defense ranked 12th in the nation in rushing defense and 20th in scor-

ing defense, allowing just 19.0 points per game.

A native of Lawrenceville, Ga., Roof lettered from 1982-85 at Tech. He was a leader of the Rambling Wreck's famed "Black Watch" defense as a senior, when he served as team captain while Georgia Tech went 9-2-1.

A first team All-ACC selection in 1985, Roof ranks seventh on the lackets' all-time tackling list with 417. Named the Defensive Back of the Year in 1985 by the Atlanta Touchdown Club, Roof was enshrined into the Georgia Tech Athletics Hall of Fame in 1998.



1987-88 1989 Roof 1990-93 1994-96 1997 1998-2001

2009-Auburn Defensive Coordinator

2002-07

2008

**BOWL EXPERIENCE** 

Player - 1985 All-American Coach - 1988 Hall of Fame, 1988 Sun, 1999 Gator, 2000 Gator, 2000 Peach, 2001 Seattle, 2008 Insight, 2010 Outback, 2011

ROOF CAREER

Defensive Line/Recruiting Coordinator (1994)

Defensive Coordinator (1999-2001)

Defensive Coordinator (2002-03) Head Coach (Interim 2003; 2004-07)

Defensive Coordinator/Defensive Line (1995-96)

BCS National Championship Game

Hometown Lawrenceville, Ga. Wife former Pam Ash

Children twin sons: Terrence and Michael, 12 College Georgia Tech (B.S., 1987) Georgia Tech (linebacker), 1982-85 Playing Experience







## renner Taylor

### ASSISTANT HEAD COACH/WIDE RECEIVERS

Trooper Taylor is in his third season as assistant head coach and wide receivers coach at Auburn. In 2010, Taylor's receiver corps produced in all phases, making impact catches and providing hard-nosed blocking for the Tigers' conference-best rushing attack. Taylor was also instrumental in helping Auburn bring in one of the most highly regarded recruiting classes in the nation for 2011. The Tigers recruiting class was ranked fourth-best nationally by ESPN.com.

Auburn receivers connected on 45 plays of 20 yards or more, including five plays of 60 yards or more, as the Tigers set a school record for points (577) and led the Southeastern Conference averaging 41.2 points per game.

The Tigers had three receivers total 500 yards or more last season and as a unit averaged 16.9 yards per catch, hauling in 2,461 of Auburn's total 3,002 total passing yards. Sophomore receiver Emory Blake and QB Cam Newton combined to register the longest pass play in Auburn history, a 94-yard scoring strike against ULM.

During his first season, he helped the Auburn offense emerge as one of the nation's finest, while also solidifying his reputation as a top-notch recruiter.

The Auburn offense set numerous school records during his first season, including points in a season (433), most total yards of offense in a season (5,613) and most plays in a season (914).

Taylor coached Darvin Adams, who broke the Auburn single-season record for receptions with 60 for 997 yards and ranked second in the SEC with 10 touchdown catches. Adams, who entered the season with just three career catches for 18 yards, was named the MVP of the Outback Bowl after hauling in career highs of 12 receptions for 142 yards.

In addition to his coaching duties on the field, Taylor was instrumental in Auburn signing a consensus top-five recruiting class in 2010. For his efforts, he was named by Rivals.com to its list of the top 25 recruiters in the nation and one of the top 10 recruiters in the SEC for the signing class of 2010. It marked the third time he has been named to the top 25 list by Rivals.com, having previously earned the recognition in 2005 and 2007.

In 2008 in his only season at Oklahoma State, Taylor helped the OSU offense produce two first-team All-Americans in wide receiver Dez Bryant and running back Kendall Hunter. A Biletnikoff Award finalist

TAYLOR CARFFR

1992-97 Baylor

Graduate Assistant (1992-93) Wide Receivers (1994, 1997)

Secondary (1995-96)
New Mexico

1998 New Mexico

Running Backs 1999-2003 Tulane

Wide Receivers

2004-07 Tennessee

Running Backs (2004-05)

Asst. Head Coach/Player Development/WRs (2005-

07)

2008 Oklahoma State

Co-Offensive Coordinator/Wide Receivers

2009- Auburn

Assistant Head Coach/Wide Receivers

### **BOWL EXPERIENCE**

Player - 1991 Copper

Coach – 1994 Alamo, 2002 Hawaii, 2005 Cotton, 2007 Outback, 2008 Outback, 2008 Holiday, 2010 Outback, 2011 BCS National Championship Game

Hometown Cuero, Texas
Wife former Evi Crosby

Children daughter: Starr, 12; son: Blaise, 14
College Baylor University (B.S., 1992)
Playing Experience Baylor (defensive back), 1988-91

and a first-team All-Big 12 selection and academic all-conference member, Bryant led the Big 12 in receiving and was third nationally.

In 2006 at Tennessee, Taylor coached Robert Meachem, a first-round NFL draft pick, to All-America honors.

He also directed the Vols running backs from 2004-05, coaching Cedric Houston and Gerald Riggs Jr., who became UT's first pair of 1,000-yard rushers in the same season, in 2004.

Taylor played defensive back at Baylor from 1988-91 and finished his playing career as the school's leader in kickoff returns (53) and return yardage (1,063).

Taylor came to Knoxville after coaching receivers at Tulane from 1999-2003. He coached four wideouts into the NFL during his tenure in New Orleans, in Adrian Burnette, Kerwin Cook and Terrell Harris. The fourth future NFL player under his tutelage at Tulane was Roydell Williams, who went on to set school and Conference USA career record for touchdown catches with 35.





## TAWW TELGPEN

### SAFETIES

Tommy Thigpen is in his third season as the safeties coach at Auburn.

Despite losing a senior starter (Aairon Savage) midway through the 2010 season, Thigpen developed a unit that was instrumental in Auburn posting the Southeastern Conference's best, and ninth-best nationally, rushing defense. The Tigers allowed just 109.1 yards rushing per game last season, with safety Zac Etheridge registering 69 tackles, second-most on the team. Etheridge earned All-SEC honorable mention honors. As a group, Thigpen's safeties

combined for 186 tackles, 2.5 tackles-for-loss and three interceptions.

In Auburn's two biggest games of the year, Thigpen directed a unit that helped hold South Carolina to just 17 points in the SEC Championship Game and Oregon to 19 points in the BCS National Championship Game. The Tigers defense held the high-powered Ducks 28 points under their season average and produced a pair of interceptions.

During his first season at Auburn, the Tigers ranked 17th in the nation in opponent third down conversion percentage (32.8) and forced 24 turnovers. His safeties helped the Auburn defense rank 31st nationally in pass defense efficiency and pick off 17 passes – tied

for third most in the SEC.

Thigpen instructed Daren Bates in 2009, who was named to the SEC All-Freshman team after starting all 13 games and ranking fourth on the team with 70 tackles as a true freshman.

Thigpen has also earned a reputation as an exceptional recruiter, and was named one of the nation's top 25 recruiters in 2007 by Rivals.com.

Prior to coming to Auburn, Thigpen coached the linebackers at North Carolina for four seasons from 2005-08. A former All-ACC linebacker at North Carolina himself, Thigpen tutored UNC's leading tacklers in each of his four seasons at Chapel Hill.

Thigpen coached for two years at Illinois, serving as the cornerbacks coach in 2003 and the line-backers coach in 2004.

He began his coaching career as a UNC graduate assistant in 1998-99. He then coached line-backers at Tennessee State in 2000. In 2001-02, he coached cornerbacks and was the special team's coordinator at Bowling Green State.

At Bowling Green State, Thigpen helped coach one of the Mid-American Conference's top defenses, leading the MAC in turnover margin in 2002. BGSU also finished second in the MAC in pass efficiency defense, while Thigpen's special teams also were impressive, blocking seven punts and one field goal.

A four-year letterwinner at North Carolina from 1989-92, Thigpen was a three-time All-Atlantic Coast Conference linebacker, earning first-team honors in 1991. He was co-captain of the 1992 team that went 9-3 were Peach Bowl champions. He holds a bachelor's degree in political science from Carolina.

Thigpen played professionally for the New York Giants in 1993-94 and the Barcelona Dragons in 1995-96.

Thigpen is married to the former Jacinda Webb and the couple have two daughters, Asia (5) and Naja (1). In May 2008, Thigpen was selected by the Atlantic Coast Conference to attend the Minority Coaches Forum in Phoenix.



1998-99	North Carolina Graduate Assistant
2000	Tennessee State
2001-02	Linebackers Bowling Green

2001-02 Bowling Green
Cornerbacks/Special Teams Coordinator

2003-04 Illinois Cornerbacks (2003) Linebackers (2004)

2005-08 North Carolina Linebackers 2009- Auburn

Safeties

### **BOWL EXPERIENCE**

Player - 1992 Peach

Coach – 1998 Las Vegas, 2008 Meineke Car Care, 2010 Outback, 2011 BCS National Championship Game

Hometown El Dorado, Ark.
Wife former Jacinda Webb
Children daughters: Asia, 5; Naja, 1
College North Carolina (B.S., 1993)
Playing Experience North Carolina (linebacker),

North Carolina (linebacker), 1989-92 New York Giants (linebacker), 1993-94 Barcelona Dragons (linebacker), 1995-96







### SCATT FOUNTAIN

#### DIRECTOR OF PLAYER PERSONNEL

Joined AU Staff: Feb. 16, 2009

**Responsibility:** Responsible for all aspects of recruiting and assists with day-to-day football operations, with emphasis on administrative assistance to Head Coach Gene Chizik.

**Experience:** Helped Auburn sign No. 1 recruiting class in the nation in 2011 according to Scout.com. Served as tight ends coach and recruiting coordinator for Gene Chizik at Iowa State from 2007-08. Was retained by Paul

Rhoads at lowa State for two months to coach tight ends/offensive tackles prior to joining Auburn staff. Served as the offensive line/assistant head coach at Georgia Southern (2006) and offensive line coach at Middle Tennessee State (2004-05). Coached for seven seasons at Central Florida, starting as the offensive guards and centers coach and co-recruiting coordinator in 1997, before taking over as the offensive tackles/tight ends coach and recruiting coordinator from 1998-2003. Started his college coaching career as an offensive graduate assistant at Florida State from 1994-96. Served as an assistant coach at Flomaton High School in 1988 and at his high school alma mater, W.S. Neal, in 1989 before being named head coach at Frisco City High School in 1990. After a three-year stint at Frisco City, he was head coach at Monroe County for a year.

**Personal Information:** Born Feb. 28, 1966. A native of East Brewton, AL. Married to the former Rosie Hidalgo. Has four sons: Brookes, 18, Hunter, 10, Tanner, 8, and Skyler, 4 months. Earned his bachelor's degree in physical education (K-12) from Samford University in 1988. Received his master's degree in educational leadership from Florida State in 1998.



### DIRECTOR OF FOOTBALL RELATIONS

Joined AU Staff: March 24, 2009

**Responsibility:** Assists with day-to-day football operations, with emphasis on camps, clinics, team travel, and NFL relations.

**Experience:** Served as defensive coordinator and linebackers coach at lowa State from 2007-08. Was the defensive coordinator and inside linebackers coach at UAB from 2003-05. Coached at Troy from 1991-2002, first as offensive line coach, before taking over as defensive coordinator and linebackers coach while serving as assistant

head coach beginning in 1997. Tight ends and special teams coach at Clemson from 1986-89. Had two stints at Auburn, coaching tight ends from 1981-85 and serving as an offensive assistant in 1990. Assisted with coaching the offensive line for Pat Dye at Wyoming in 1980, before coming with Dye to Auburn in 1981. Started collegiate coaching career as an offensive graduate assistant at East Carolina in 1978-79. Was a four-year starter for Dye at East Carolina from 1974-77, earning All-American honors as an offensive lineman in 1977.

**Personal Information:** Born Feb. 18, 1956. A native of Augusta, GA. Married to the former Linda Howard. Earned a bachelor's of science degree in health and physical education from East Carolina in 1980.





# rhomas

#### DIRECTOR, PLAYER DEVELOPMENT

Joined AU Staff: April 1, 1997

Responsibility: Assists with day-to-day operations of football program with emphasis on player rela-

tions and player development.

Experience: Joined the football staff under head coach Gene Chizik after previously serving as Direc-

tor of Athletic Events from 2005-08. Was Auburn's Resident Manager of Sewell Hall from 1997-2005. Served as the defensive line coach at Tuskegee University from 1995-96. Was defensive line coach at Auburn High School from 1992-95. Played defensive tackle for seven seasons in the NFL for the New England Patriots (1985), Green Bay Packers (1986-88), Pittsburgh Steelers (1988-89), Atlanta Falcons (1989) and Los Angeles Rams (1991).

**Personal Information:** Born July 2, 1961 in Ashburn, Ga. Has two sons: Benjamin III, 21, and Milton, 18. Earned his bachelor's degree in education from Auburn in 1995. Lettered for Auburn from 1981-84. Finished his college career with 290 tackles and 10 sacks. An All-SEC selection in 1984 after registering 141 total tackles.



# 

#### FOOTBALL OPERATIONS DIRECTOR OF SCOUTING

Joined AU Staff: May 14, 2009

Responsibility: Assists with day-to-day football operations, with emphasis on prospect videos.

**Experience:** Served as special teams coordinator and linebackers coach at Georgia Military College for two years beginning in 2007. Was the outside linebackers coach and a special education teacher at Griffin (Ga.) High . School during the 2006-07 school year. Worked as the running backs and slot back coach at Georgia Southern

University for the 2003-05 seasons. Was tight ends coach at Appalachian State University for two seasons starting in 2001. Started his coaching career with a five-year stint at Georgia Military College from 1996-2001, starting as a student assistant coach for tight ends, before becoming running backs coach in 1997 and linebackers coach in 2000.

Personal Information: Born Feb. 24, 1977. A native of Elberton, Ga. He and his wife, Tippy Hyde Lunsford, have a daughter: Sophie (born Feb. 12, 2007) and a son: Rhett (born June 24, 2008). Earned his bachelor's degree in biology with a minor in mathematics from Georgia College & State University in 2000. Received his master's degree in sports science from the United States Sports Academy in 2002.





# BRENT THOMAS


#### FOOTBALL VIDEO COORDINATOR

Joined AU Staff: March 2007 Responsibility: Responsible for scouting and breakdown of opponent's game film, as well as filming of daily practices and games.

**Experience:** Served as the assistant

video coordinator for the Tennessee Titans of the NFL from 2003-07. Prior to working with the Titans, worked as a video graduate assistant with the University of Tennessee football team from 2002-03.

**Personal Information:** Born Sept. 13, 1977 in Louisville, Ky. Earned his bachelor's degree in sports management with a minor in business from the University of Tennessee in 2001. Walked on to the Tennessee football team as a long-snapper from 1996-2000.



### AI POGUE

#### OFFENSIVE QUALITY CONTROL.

**Joined AU Staff:** June 2010 **Responsibility:** Assists with all aspects of the offense.

**Experience:** Coached during the 2006-09 seasons at Springdale (Ark.) High School, first as an offensive line

coach/running game coordinator in 2006 before spending the next three years as the offensive coordinator. Also served as an assistant coach at Springdale in 2004 under Gus Malzahn. Was an assistant coach at Alma (Ark.) High School in 2005. Started his coaching career as a volunteer assistant at Alma from 2001-03 while still in college.

**Personal Information:** Born April 12, 1983 in Norman, Okla. Married to the former Linsey Sivils, and has a daughter, Addison, born March 19, 2010. Earned a bachelor's degree in education from Arkansas Tech in 2004.



### ELIAH DRINKWITZ

OFFENSIVE GRADUATE ASSISTANT

Joined AU Staff: June 2010 Responsibility: Assists with all aspects of the offense.

**Experience:** Coached during the 2006-09 seasons at Springdale (Ark.)

High School, first as an offensive line coach/running game coordinator in 2006 before spending the next three years as the offensive coordinator. Also served as an assistant coach at Springdale in 2004 under Gus Malzahn. Was an assistant coach at Alma (Ark.) High School in 2005. Started his coaching career as a volunteer assistant at Alma from 2001-03 while still in college.

**Personal Information:** Born April 12, 1983 in Norman, Okla. Married to the former Linsey Sivils, and has a daughter, Addison, born March 19, 2010. Earned a bachelor's degree in education from Arkansas Tech in 2004.



### CASEY WOODS

#### OFFENSIVE QUALITY CONTROL

Joined AU Staff: February 2009 Responsibility: Assists with all aspects of the offense.

**Experience:** Served as an offensive graduate assistant at Tennessee in

2008, working with wide receivers/offensive line and also holding responsibilities with special teams.

**Personal Information:** Born May 15, 1983. Native of Starkville, Miss. Earned bachelor's degrees in both psychology and political science from Tennessee in 2006. Received his master's degree in sport psychology from Tennessee in 2007. Currently pursuing further graduate work in sport psychology. Was a three-year letterman at wide receiver for Tennessee and part of three SEC East Division titles. Named a team captain as a senior in 2007 when team went on to win the SEC East and the Outback Bowl.



### POID NATIONAL CHAMDIONS

### FOOTBALL SUPPORT STAFF



### DUSTIN LANDRY

DEFENSIVE GRADUATE ASSISTANT

Joined AU Staff: January 2009 Responsibility: Assists with all aspects of the defense.

**Experience:** Served as a defensive graduate assistant at lowa State under

Gene Chizik in 2008. Was a student assistant on the Auburn coaching staff from 2007-08.

**Personal Information:** Born May 18, 1982. Native of Gulf Shores, Ala. Earned a bachelor's degree in criminology from Auburn in 2006. Received his master's degree in adult education and sports management from Auburn in 2009.



### AAIRON SAVAGE

SPECIAL TEAMS QUALITY CONTROL

Joined AU Staff: June 2011

**Responsibility:** Assists with all aspects of special teams.

**Experience:** Was a Freshman All-SEC defensive back at Auburn in 2006 and a

pre-season All-SEC pick in 2007 and 2008. Missed part of 2007 season and all of 2008 and 2009 seasons due to injuries. Started the first seven games of the 2010 season before suffering season-ending injury against Arkansas.

**Personal Information:** Born Dec. 29, 1986. Son of Alphonse and Adrienne Savage. Played defensive back for Auburn from 2005-2010 after receiving medical redshirt and a sixth year of eligibility by NCAA. Earned degree in Exercise Science in 2008 and Master's Degree in 2010



### KARIBI DEDE

DEFENSIVE QUALITY CONTROL

Joined AU Staff: June 2011
Responsibility: Assists with all aspects of the defense.

**Experience:** Played linebacker at Au-

burn from 2002-2006 and was a member of the 2004 undefeated, SEC Championship team that went 13-0. Served as running back coach for Berkmar High School in Atlanta, Ga., in 2007. Worked at Auburn High School as a running back coach in 2009 and as a linebacker coach in 2010.

**Personal Information:** Born May 8, 1983. Native of Woodbridge, Va. Earned a Master's in Sepcial Education from Auburn, and is currently working on a PhD in Higher Education.



### CHETTE WILLIAMS

TEAM CHAPLAIN

Joined AU Staff: Fall 1999 Responsibility: Serves as the Auburn team chaplain. Also is the Auburn campus director for Fellowship of Christian Athletes and the State Director for Urban

Ministries for FCA.

**Experience:** Former President of IMPACT Ministries, Spartanburg, S.C. (1995-99). Served as Pastor of New Covenant Baptist Church in New Orleans, La. (1993-95). Co-Pastor of New Song Baptist Church in Mobile, Ala. from 1991-93. Licensed (1987) and Ordained Minister (1988).

**Personal Information:** Born Sept. 3, 1963. Married to the former Lakeba Hibbler. Two daughters, Lauren Denise, 14, Caitlyn Mae, 12, and one son, Chette LaRue, Jr., 10. Received Bachelor of Science from Auburn in Adult Education in 1985. Received Master of Divinity from New Orleans Baptist Theological Seminary in 1993. Three-year letterman on Auburn football team from 1982-84. During playing career, Auburn won the Sugar Bowl, the Citrus Bowl and the Liberty Bowl.





# KEVIN YOXALL

HEAD STRENGTH & CONDITIONING COACH

Joined AU Staff: January 1999 Responsibility: Supervises all strength and conditioning programs for men's and women's athletics.

**Experience:** Came to Auburn from UCLA where he was head strength and conditioning coach from 1995-98. Was head strength and conditioning coach for football at the University of Minnesota from 1992-95. Began his coaching career at Texas Christian University (1987-92). Served as a graduate assistant strength and conditioning coach from 1987-89, and was promoted to head strength and conditioning coach in 1989. Was a collegiate regional record-holder for power lifting in 1982, and was named a Collegiate All-American power lifter in 1983. Was named Collegiate Strength and Conditioning Coach of the Year by the Professional Football Strength and Conditioning Coaches Society in 2005, and the Pac-10 Strength and Conditioning Coach of the Year in 1998. Named "Master Strength and Conditioning Coach" by the Collegiate Strength and Conditioning Coaches Association in 2002, which

is the highest honor that can be achieved as a strength coach. **Personal Information:** Born Aug. 3, 1959. He and his wife Nancy have two children, Collin, 19, and Marlee, 15. Earned his bachelor of science degree in special education from East Texas State University in 1983 and his master of science in physical education from Texas Christian University in 1989. Certified strength and conditioning specialist by the National Strength and Conditioning Coaches Association. Strength and conditioning coach certified by the Collegiate Strength and Conditioning Coaches as a conditioning coaches are conditioned by the Collegiate Strength and Conditioning Coaches are conditioned by the Collegiate Strength and Conditioning Coaches are conditioned by the Collegiate Strength and Conditioning Coaches are conditioning Coaches as a conditioning Coaches are conditioned by the Collegiate Strength and Conditioning Coaches are conditioned by the Collegiate Strength and Conditioning Coaches are conditioned by the Collegiate Strength and Conditioning Coaches are conditioned by the Collegiate Strength and Conditioning Coaches are conditioned by the Collegiate Strength and Conditioning Coaches are conditioned by the Collegiate Strength and Conditioning Coaches are conditioned by the Collegiate Strength and Conditioning Coaches are conditioned by the Collegiate Strength and Conditioning Coaches are conditioned by the Collegiate Strength and Condit tioning Coaches Association.



# RUSSELL


ASSISTANT STRENGTH & DONDITIONING COACH

Joined Auburn Staff: January 2010 Responsibility: Assistant Strength and Conditioning Coach for football. Director of Sports Nutrition for football.

Professional Experience: Served

as Associate Strength and Conditioning Coach for the Boise State football team from 2007-2009. Was a graduate assistant coach on Auburn's strength and conditioning staff from 2005-06. Served as an Intern Strength and Conditioning coach at the University of Pittsburgh from May-June 2005. Served as an Intern Strength & Conditioning coach at the University of Louisville from Febuary 2004-April 2005.

**Personal Information:** Born Nov. 2, 1980 in Palm Springs, Calif. Married to the former Sarah Porter. Earned a Master's in Adult Education from Auburn in December 2006. Received BA with an emphasis in Exercise Science from West Liberty State in 2003. Played wide receiver for West Liberty State from 2000-2002, receiving all-conference honors all three years. Played Arena Football for the Las Vegas Gladiators and the Louisville Fire in 2003. Certifications: CSCS,SCCC,SNC, USAW Level 1.




# 

G.A. STRENGTH & CONDITIONING COACH

Joined AU Staff: January 1999 Responsibility: Assist head strength coach with strength and conditioning program.

**Experience:** Strength and Conditioning Intern at UCLA May-December 2010, worked primarily with football and also assisted with women's soccer, volleyball and gymnastics. Strength and Conditioning Intern at Augustana College in Sioux Falls, SD May-August 2009, worked with football.

Personal Information: Born December 2, 1986 in Pocatello, ID. Earned a Bachelor's degree in Exercise Science/Fitness Management from Augustana College in 2009. Played quarterback for Augustana College from 2008-2009 after transferring from Idaho State University. Earned all-conference honors for the 2009 season as a senior captain. Currently holds single season record for passing touchdowns at Augustana College. Certifications: NSCA CSCS, ACSM HFS



G.A. STRENGTH & CONDITIONING COACH

Joined AU Staff: July 2011 Responsibility: Assist the Head Strength Coach with the implementation of Football Strength and Conditioning programs.

**Experience:** Came to Auburn from Baylor University where he served as a Volunteer Assistant Coach under Kaz Kazati from May - July 2011. Served as a Student Assistant Coach at James Madison University under Greg Werner from 2009-2011. Served as a Sergeant in the United States Marine Corps on active duty before college, remains in the United States Marine Reserves today. Personal Information: Born Oct. 25, 1984 in Richmond, VA. Received a B.S. in Kinesiology with a concentration in Exercise Science from James Madison University.



### enin National Clarent

### MEDICAL STAFF



# DR JAMES ANDREWS

ORTHOPAEDIC SURGEON

**Responsibility:** Serves as orthopaedic surgeon and Medical Director for Auburn student-athletes.

**Experience:** A member of the Andrews Sports Medicine and Orthopaedic Center, Chairman of the Board of the Ameri-

can Sports Medicine Institute (ASMI) in Birmingham, Ala. and Medical Director of the Andrews Institute in Gulf Breeze, Fla. Has been mentor for more than 250 orthopaedic/sports medicine fellows who have trained with him through the American Sports Medicine Institute. A member of the American Board of Orthopedic Surgery and the American Academy of Orthopedic Surgeons. Has been awarded a Doctor of Laws Degree from Livingston University, Doctor of Science Degree from Troy State and a Doctor of Science Degree from Louisiana State University. Currently serves as Senior Orthopaedic Consultant for the Washington Redskins, Medical Director for the Tampa Bay Devil Rays, and is Co-Medical Director for the Ladies Professional Golf Association.

**Personal Information:** Graduated from Louisiana State University in 1963 where he was Southeastern Conference indoor and outdoor pole vault champion. Completed medical school in 1967 and completed his orthopaedic residency at Tulane Medical School in 1972. Elected to the Alabama Sports Hall of Fame in 1992.



# DR. MICHAEL GOODLETT

TEAM PHYSICIAN

**Responsibility:** Serves as Auburn University Sports Medicine team physician, overseeing all aspects of the daily sports medicine/primary care needs of all Auburn student-athletes. Coordinates care with the athletic training staff, local medical community, and Dr. James Andrews.

**Experience:** A charter member of the American Medical Society for Sports Medicine. Also a member of the American Sports Medicine Fellowship Society, American Medical Society, Medical Association of the State of Alabama, Lee County Medical Society, American Academy of Family Physicians and Alabama Academy of Family Physicians. An affiliate professor in Kinesiology at Auburn University. A member of Auburn's Institutional Review Board for the Use of Human Subects in Research. Previously served as Medical Director of Auburn's Drake Student Health Center. Formerly Team Physician at Jacksonville State University. Named 2008 SEC Team Physician of the Year.

Personal Information: Married to the former Donna Webster of Tanner, Ala., and has two children, Haley and Hunter. Graduated summa cum laude from the University of North Alabama in Florence, Ala., with a bachelor of science in Chemistry. Graduated from the University of South Alabama College of Medicine in Mobile, Ala. with a Doctor of Medicine. Family practice residency at UAB/Baptist Memorial Hospital. Fellow, American Board of Family Practice. Certified Team Physician-American College of Sports Medicine.



### DAVID WALSH

MANAGER OF PLAINSMAN PARK PHYSICAL THERAPY

Joined AU Staff: September 2005 Responsibility: Oversees rehabilitation at Plainsman Park Physical Therapy.

**Experience:** Director of the Health-South Physical Therapy Clinic at Auburn from 1998 until accepting current position. Served on the medical staff (track and field) for the 1996 Atlanta Olympic Games. Director and Chief Physical Therapist at Northside Hospital in Johnson City, Tenn. An assistant athletic trainer for football, basketball and baseball at The Citadel (Charleston, S.C.). Was a graduate assistant athletic trainer for football and track at Auburn.

**Personal Information:** Born July 10, 1962, in Bluff City, Tenn. Married to the former Kelly Ladye of Columbus, Ga. Has one daughter, Emily Michelle. Earned B.S. in physical education/sports medicine from East Tennessee State in 1984. Earned Masters in Education from Auburn in 1985. B.S. in physical therapy from Medical University (Charleston, S.C.) in 1988. Is a certified member of the National Athletic Trainers Association. Current member of the American Physical Therapy Association and Alabama Athletic Trainers Association. Founding member of Mountain Empire Sports Medicine Society. Board appointed committee member to advocate working relationships between physical therapists and athletic trainers in 1992 in Nashville, Tenn.



### JOE-JOE PETRONE

DIRECTOR OF SPORTS MEDICINE

Joined AU Staff: August 25, 2008 Responsibility: Oversees Auburn's department of 12 certified full-time staff and 11 certified graduate assistants.

**Experience:** Spent six and a half years as the Head Athletic Trainer at Middle Tennessee State University, overseeing medical care given to the athletes of 18 different varsity sports. Prior to MTSU, spent six years as the athletic trainer and therapist at The Healthsouth Sports Medicine Center in Tampa, Florida. Was the assistant athletic trainer for the Tampa Bay Buccaneers from 1987 to 1996. From 1981 to 1987, was the assistant athletic trainer at Ole Miss. For five years, worked as an athletic trainer for the New York Yankees Fantasy Camp and also was a volunteer athletic trainer for Florida College and Hillsborough High School football. Summer assistant athletic trainer for the New York Jets in Hempstead, New York, in 1979 and 1980.

**Personal Information:** Earned his bachelor's degree from Vanderbilt University in 1980 and a Master's of Science from the University of South Florida in 1994. He and his wife, Allyson, have twin sons, Chas and Michael. He is a certified member of the National Athletic Trainers Association, Petrone is also a member of the Southeastern Athletic Trainers' Association, and the Alabama Athletic Trainers' Association.

### MEDICAL STAFF



### CLARK PEARSON

#### HEAD FOOTBALL ATHLETIC TRAINER

Joined AU Staff: June 2009 Responsibility: Head athletic trainer for football. Oversees care, prevention and rehabilitation of injuries for football

**Experience:** Served as the head football athletic trainer at the University of Wisconsin for four years beginning in 2005. Prior to that, was Assistant Athletic Trainer at the University of Oklahoma from 1997-2005. Conducted a two-year research study while at Oklahoma in conjunction with the Gatorade Sports Science Institute – "Salt Depletion and Cramping in Collegiate Football Players". Served on the 2001 Big 12 Athletic Training Staff of the Year. At Wisconsin, completed a Post-Surgical Hamstring Protocol Case Report and conducted the Collegiate Lineman Type II Diabetes Study. Participant in the Big Ten/NFL Shoe and Surface Study.

**Personal Information:** A native of Franklin, Ky. He and his wife, Nancy, have a son, Bradley, and a daughter, Katherine. Earned a bachelor's degree in sports management from the University of Kentucky in 1995, and a master's degree in human relations from Oklahoma in 1997. Is a member of the National Athletic Trainer's Association, the Southeastern Athletic Trainers' Association and the Alabama Athletic Trainers' Association. He is a First Aid/CPR/AED Instructor with American Red Cross.



### KIRK NIELSON

#### ASSISTANT ATHLETIC TRAINER

**Joined AU Staff:** July 2008 **Responsibility:** Assists head athletic trainer with care, prevention and rehabilitation of injuries for the Auburn football team.

**Experience:** Served as a seasonal intern with the Atlanta Falcons during the

2007-08 NFL season along with the 2008 Georgia Force of the Arena Football League. First came to Auburn as an intern in the fall of 2004 with the football team. In the spring of 2005 worked as a Graduate Assistant with the Auburn softball team before returning to football in the fall of 2005 to serve as a Graduate Assistant.

**Personal Information:** Born in Lansing, Mich., and grew up in Dansville, Mich. Earned a Bachelor of Science degree in sports medicine from Central Michigan University in 2004 and a M.Ed. in Higher Administration Education from Auburn in 2007. Certified member of the National Athletic Trainers' Association, the Southeastern Athletic Trainers' Association and the Alabama Athletic Trainers' Association.



DREW HAMBLIN

ASSISTANT ATHLETIC TRAINER

Joined AU Staff: May 2011 Responsibility: Primary responsibility will be to assist in the care for the Tigers football program.

**Experience:** Prior to Auburn, served as the Director of Sports Medicine and Head Athletic Trainer at Newberry College in Newberry, SC. Prior to Newberry College, spent a year as a seasonal intern athletic trainer with the Buffalo Bills for the 2009-10 season. Also spent two years as a Graduate Assistant Athletic Trainer for the University of Arkansas Football program.

**Personal Information:** Born 3-6-84. Native of Madison, Wisc. Married to the former Heather Frasier from Sharon Springs, Kan. Received B.S. in kinesiology-athletic training from the University of Wisconsin in 2007. Earned master's in sports management from the University of Arkansas in 2009. Member of of the National Athletic Trainers' Association, the Southeastern Athletic Trainers' Association and the Alabama Athletic Trainers' Association.



### PATA TONIAT PERMINAS

### FOOTBALL SUPPORT STAFF



DANA MARQUEZ

EQUIPMENT MANAGER

Joined AU Staff: March 2006 Responsibility: Oversees all aspects of the equipment and apparel for all of

Auburn's 21 varsity teams.

Experience: Came to Auburn after serving as the Western Regional Promotion Manager for Schutt Sports Group from 2005-06. Served as Director of Equipment Operations at the University of California from 2002-05. Was Football Equipment Manager at Oregon State from 2001-02. Was a Marketing Consultant for the Portland Winterhawks of the WHL from 1997-98 and for the Denver Grizzlies of the IHL from 1993-94. Director of Marketing for the Colorado Foxes from 1994-95.

Personal Information: A native of Littleton, Colo. Married to the for-

**Personal Information:** A native of Littleton, Colo. Married to the former Liz Asher. The couple has a daughter, Jordan, 13. Attended Colorado State, studying sports sciences and management.



### BRAD RAPACZ

ASSISTANT EQUIPMENT MANAGER

**Joined AU Staff:** May 2009 **Responsibility:** Assists in running the day-to-day operation of the football equip-

ment room

**Experience:** Served as an intern for the football team with the Auburn equipment staff during the 2009 season. Worked with the football team at the University of Minnesota for four seasons from 2005-09.

**Personal Information:** A native of St. Paul, Minn. Graduated from the University of Minnesota with a bachelor's degree in sports management in 2002. Certified by the Athletic Equipment Manager's Association (AEMA) in June, 2009.





RYAN LATUSO

ASSISTANT EQUIPMENT MANAGER

Joined AU Staff: June 2011 Responsibility: Assists in running the day-to-day operation of the football equip-

ment room.

**Experience:** Served as a student manager with the LSU football team for three seasons from 2006-2009. Also worked as a LSU baseball manager from 2007-2009. Joined the Auburn staff in 2010 as a football equipment intern.

**Personal Information:** A native of Baton Rouge, La. Graduated from LSU with a bachelor's degree in Kinesiology in 2009.



Joyce Boles Executive Secretary, Football



Sue Locklar
On-Campus Recruiting
Coordinator



Jeremy Roberts Director, Athletic Operational Support Services



Matt Crouch
Associate Media Relations
Director



Claudia Gleaton Recruiting Secretary



Laura Meadors
Executive Assistant to the
Head Football Coach



Kirk Sampson Assistant A.D. for Media Relations



Bob Grant
Assistant Media Relations
Director

### ADMINISTRATION



# **GNGTE**

PRESIDENT

Jay Gogue began his tenure as Auburn University's 18th president on July 16,

2007

The Waycross, Ga., native is a two-time Auburn graduate in horticulture, receiving a bachelor's degree in 1969 and a master's in 1971. In 1973, he earned a doctorate in horticulture from Michigan State University.

Shortly after returning to his alma mater, Gogue engaged the talent and insight of the Auburn family toward development of a dynamic and forward-looking strategic plan to guide the University for the future. Students, alums, employees, business leaders and other stakeholders contributed to a roadmap that will strengthen Auburn's academic, research and outreach mission, improve operational efficiency and develop human capital

Gogue arrived at Auburn with ample experience in the top ranks of academia. He was selected president of New Mexico State University in 2000 and, in 2003, named president of the University of Houston and chancellor of the University of Houston System.

Gogue worked for the National Park Service from 1973 to 1986, rising to the position of chief administrative scientist for several regions of the U.S. Park system. He began his distinguished career in higher education administration in 1986 as associate director of the Office of University Research at Clemson University, where he also served as vice president for research and vice president/vice provost for agriculture and natural resources. Utah State University selected Gogue as provost in 1995.

Gogue met his wife, Susie, in the 8th grade, and they married during their undergraduate years at Auburn. Susie also earned two Auburn degrees. They are the proud parents of three children and have two grand-

He is a member of Phi Kappa Phi and Golden Key honor societies, Sigma Chi Fraternity, Sigma Xi scientific research society and the National Society of Scabbard and Blade, the honorary military society for all branches of service. Gogue previously served as an accreditation reviewer for the Pacific Northwest Association of Schools and Colleges.



# JACOB

#### ATHLETICS DIRECTOR

Auburn Director of Athletics Jay Jacobs has a vision of leading Auburn Athletics to becoming the nation's preeminent Athletics Department. In his tenure at the helm of the Tigers' program, the department has prospered athletically, academically and financially. Under Jacobs' leadership, Auburn Athletics has made major strides benefiting Auburn student-athletes, coaches and fans. The department has focused on five strategic goals under his leadership: Winning, graduating studentathletes, managing the department's fiscal affairs, complying with SEC and NCAA rules and providing a positive game day experience.

The Auburn Athletics Department has consistently ranked in the top 10 percent of the NACDA Directors Cup and has claimed 10 national championships under Jacobs, including a school-record four titles in 2005-06. The Auburn men's athletics program finished third nationally in the inaugural Capital One Cup for 2010-2011. In 2010, the football program claimed the BCS National Championship, its first national title since 1957. The Auburn equestrian team also won its second national title in 2011. Under Jacobs' watch, Auburn's

also won its second national title in 2011. Under Jacobs' watch, Auburn's athletics programs have captured 19 Southeastern Conference titles.

Academically, Auburn has earned seven public recognitions by the NCAA for scoring in the 90th-100th percentile nationally in the Academic Progress

Jacobs served as the Senior Associate Athletics Director for Tigers Unlimited prior to his appointment as Director of Athletics and has initiated several suc-

prior to his appointment as Director of Athletics and has initiated several successful business ventures for the Athletics Department, including a lucrative contract with Under Armour Performance Apparel, which was extended in 2009, and a nine-year extension with multimedia rights holder ISP Sports. During Jacobs' tenure, Auburn has also moved forward with numerous facility projects designed to benefit Tiger athletics programs and their fans, most notably, the construction of the state-of-the-art Auburn Arena and basketball practice facility that opened for the 2010-11 season. The most recent facilities upgrade was a \$16 million multipurpose 100-yard indoor practice facility. Completed in August 2011, the facility allows Auburn teams to practice indoors during inclement weather.

Jacobs was named Auburn's 14th Director of Athletics on Dec. 22, 2004, after working in almost every area of the Auburn Athletics Department for the previous 20 years. Jacobs earned his undergraduate and master's degrees in business administration from Auburn in 1985 and 1988, respectively, and was a member of the Auburn football team, earning two letters as an offensive

was a member of the Auburn football team, earning two letters as an offensive tackle in 1982 and 1983.

He is married to the former Angie Sapp of Dublin, Ga. The couple has three daughters, Haley, Meagan and Jayne. They are also foster parents.



Scott Carr Senior Executive A.D. for **External Affairs** 



Meredith Jenkins Senior Associate A.D./ Senior Women's Admin.



**Kay Hargrave** or Associate A.D. for Development



Rich McGlynn Senior Associate A.D.



**Bernard Hill** Senior Associate A.D.



**David Mines** Associate A.D. for Internal Operations



Tim Jackson **Executive Associate** Athletics Director




Terry Windle Senior Associate A.D. and CFL





### enin'i Africai all'elambicaie

## GAME DAY ATMOSPHERE





### enin'n'a frintati cha meinte

# WAR EAGLE



### **Auburn's Eagles**

For over 100 years, eagles have been associated with Auburn University's football program. From a static presence on the sidelines to rousing flights over the field, WAR EAGLE has become an Auburn icon.

The role of Auburn University's eagles is to promote wildlife conservation as a part of the education initiatives of the U.S. Fish & Wildlife Service and the College of Veterinary Medicine's Southeastern Raptor Center. The USF&WS permits the Raptor Center to house eagles and use them on hundreds of educational presentations each year — including Auburn's home football games. Currently, three flighted eagles and numerous other non-releasable raptors are used for these educational programs. Eagles stir emotions in many people as they have come to symbolize strength, power and courage as well as other important values such as freedom, American heritage and the preservation of our environment. Golden Eagles Tiger (War Eagle VI), Nova (War Eagle VII) and Spirit (a Bald Eagle) are the eagles who have inspired football fans with their graceful flights over Jordan-Hare Stadium.

### **Auburn Fight Song**

War...Eagle, fly down the field, Ever to conquer, never to yield.
War...Eagle fearless and true. Fight on, you orange and blue.
Go! Go! Go!
On to vic'try, strike up the band,
Give 'em hell, give 'em hell.
Stand up and yell, Hey! War...Eagle, win for Auburn,
Power of Dixie Land!



### CREED & ALMA MATER





### **Auburn Creed**

I believe that this is a practical world and that I can count only on what I earn. Therefore, I believe in work, hard work.

I believe in education, which gives me the knowledge to work wisely and trains my mind and my hands to work skillfully.

I believe in honesty and truthfulness, without which I cannot win the respect and confidence of my fellow men.

I believe in a sound mind, in a sound body and a spirit that is not afraid, and in clean sports to develop these qualities.

I believe in obedience to law because it protects the rights of all.

I believe in the human touch, which cultivates sympathy with my fellow men and mutual helpfulness and brings happiness for all.

I believe in my Country, because it is a land of freedom and because it is my own home, and that I can best serve that country by "doing justly, loving mercy, and walking humbly with my God."

And because Auburn men and women believe in these things, I believe in Auburn and love it.

- George Petrie (1945)

### Auburn Alma Mater

On the rolling plains of Dixie 'Neath its sun-kissed sky, Proudly stands, our Alma Mater Banners high.

To thy name we'll sing thy praise, From hearts that love so true, And pledge to thee our Loyalty the ages through.

We hail thee, Auburn, and we vow To work for thy just fame, And hold in memory as we do now Thy cherished name.


Hear thy student voices swelling, Echoes strong and clear, Adding laurels to thy fame Enshrined so dear.


From thy hallowed halls we'll part, And bid thee sad adieu; Thy sacred trust we'll bear with us The ages through.

We hail thee, Auburn, and we vow To work for thy just fame, And hold in memory as we do now Thy cherished name.

Composed by Bill Wood '42 Word revision 1960








### POTONATE SEAMBIONS

# TOOMER'S CORNER



The center of town where the Auburn University campus meets the City of Auburn. Toomer's Corner, where College Street intersects Magnolia Avenue, has long been the gathering place for Auburn athletic celebrations. After any football win, and significant victories in other sports, Auburn students and citizens alike join forces to "roll" the trees (and anything else that doesn't move) at Toomer's Corner with toilet tissue. Celebrations after significant football victories can go on for hours and leave the heart of town looking like a blizzard passed through.







On game days, Auburn's Pat Dye Field at Jordan-Hare Stadium becomes the sixth-largest city in the state of Alabama

### Jordan-Hare Stadium Compared to Alabama Cities

1. Birmingham	230,130
2. Montgomery	
3. Mobile	193,171
4. Huntsville	179,653
5. Tuscaloosa	93,215
6. JORDAN-HARE STADIUM	87,451
7. Hoover	72,988
8. Dothan	67,560
9. Auburn	57,833
10. Decatur	56,459

<sup>\* -</sup> According to 2009 population estimates. Courtesy: www.census.gov.

Auburn packs Jordan-Hare Stadium with 87,451 of the loudest, most passionate fans in the country

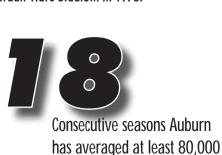


More than 75,000 season tickets have been sold to Auburn home games in each of the last 18 seasons


# NATIONAL CHAMPIONS

#### Jordan-Hare Stadium

Auburn's showcase football stadium which seats 87,451 with 70 luxury suites located between the lower level and upper deck on the East side of the stadium. The stadium was dedicated Nov. 30, 1939, with 7,500 seats that are now incorporated into the West stands. Ten years later 14,000 more seats were added and the stadium was named Cliff Hare Stadium, although only 12 home games were played there over that 10-year span. Additional seats were added in 1955, 1960 and 1970. The West upper deck was completed in 1980 and the East upper deck and suites were finished for the 1987 season. The facility was renamed Jordan-Hare Stadium in 1973.



fans at its home games



### Pat Dye Field

The turf at Jordan-Hare Stadium was officially named after Pat Dye, Auburn's Hall of Fame coach and athletics director, prior to the 2005 Iron Bowl. The Tigers posted a 99-39-4 record in 12 seasons under Dye from 1981-92, and won four SEC championships. Auburn's home games are now played at Pat Dye Field at Jordan-Hare Stadium.



Auburn has won nearly 80 percent of its games in Jordan-Hare Stadium since its inception in 1939 (279-69-7, .796)








Pat Dye Field at Jordan-Hare Stadium is the nation's 10th-largest on-campus stadium with a capacity of 87,451

#### **Largest On-Campus Stadiums**

1. Michigan Stadium (Michigan)109,901
2. Beaver Stadium (Penn State)
3. Neyland Stadium (Tennessee)
4. Ohio Stadium (Ohio State)
5. Bryant-Denny Stadium (Alabama)101,821
6. Darrell K. Royal-Texas Memorial Stadium (Texas)100,119
7. Sanford Stadium (Georgia)92,746
8. Tiger Stadium (LSU)92,400
9. Ben Hill Griffin Stadium (Florida)88,548
10. Jordan-Hare Stadium (Auburn)87,451
11. Kyle Field (Texas A&M)82,600
12. Bobby Bowden Field at Doak Campbell Stadium (Florida State) 82,300
13. Gaylord Family Oklahoma Memorial Stadium (Oklahoma)82,112
14. Memorial Stadium (Nebraska)81,067
15. Notre Dame Stadium (Notre Dame)80,795






Auburn was the first school in the SEC to install a high-definition video display board. Installed prior to the 2007 season, the 30-foot by 74-foot Daktronics LED board cost \$2.9 million





Since Jordan-Hare Stadium expanded to its current capacity prior to the 2004 season, the Tigers have tallied 25 sellout games



# FOOTBALL FACILITES







Auburn's new hydro-therapy area, an aquatic therapy system for rehabilitating and training of injuries, was improved to include a HydroWorx 600 series therapy pool, a PolarPlunge pool and two ThermalPlunge pools

Adjacent to the Athletic Complex, looking out upon the practice fields, is the James T. Tatum, Jr. Strength and Conditioning Center



### CHAMPIONSHIP CELEBRATION



to celebrate the Tigers' National Championship. The hour-long celebration included remarks from

head coach Gene Chizik, athletic director Jay Jacobs, Auburn University President Dr. Jay Gogue, Alabama Governor Dr. Robert Bentley, former Auburn quarterback Lloyd Nix, BCS Executive Director Bill Hancock, former Auburn athletic director David Housel and

The team was presented with its SEC Championship Trophy and its four national championship trophies: AFCA National Championship Trophy (AFCA/BCS), Associated Press National Championship Trophy, Grantland Rice Trophy (FWAA) and the MacArthur Trophy (NFF).

Individually, quarterback Cam Newton was presented with his Heisman Trophy while defensive lineman Nick Fairley was given his Lombardi Trophy.

# CHAMPIONSHIP CELEBRATION

















### IRON BOWL





The first Iron Bowl was played on Feb. 22, 1893 in Birmingham with Auburn taking the 32-22 win. The Tigers won the first two meetings and six of the first seven.

Auburn won six Iron Bowls in a row from 2002-07, its longest winning streak ever in the series



Dec. 2, 1972: Trailing 16-3 with six minutes left, underdog Auburn blocked two Alabama punts - returning both for touchdowns - to win the game 17-16, handing Alabama its first loss of the season and ending its national title hopes.

### IRON BOWL

Bo Over the Top

# NATIONAL CHAMPIONS

# What's in a name?

Of the first 53 meetings between Auburn and Alabama, 48 took place in Birmingham. The name "Iron Bowl" comes from Birmingham's historic role in the country's iron industry. The climax to a 23-22
Auburn victory over
Alabama in 1982 was Bo
Jackson's 1-yard leap over
the Alabama goal line, which
capped a 66-yard drive
and set the stage for what
Auburn people consider the
Tigers' "coming out" party in
the 1980s.



Down 24-0 in the second quarter, the Auburn defense inspired a school-record comeback for a 28-27 win in Tuscaloosa in 2010.



The first time Auburn and Alabama met in Auburn was in 1989, and the No. 11 Tigers beat the No. 2 Crimson Tide, 30-20, on Dec. 2, 1989.

### DEEP SOUTH'S OLDEST RIVALRY

**Nation's Most-Played Rivalries** 



Rank	No.	Opponents	Series
1.	120	Minnesota-Wisconsin	UM, 59-53-8
2.	119	Missouri-Kansas	MU, 56-54-9
T3.	117	Nebraska-Kansas	NU, 91-23-3
T3.	117	Texas-Texas A&M	UT, 75-37-5
T5.	115	Miami (OH)-Cincinnati	
T5.	115	North Carolina-Virginia	· ·
T7.	114	Auburn-Georgia	AU, 54-52-8
T7.	114	Oregon-Oregon State	
T9.	113	Purdue-Indiana	· ·
T9.	113	Stanford-California	SU, 56-46-11

James Brooks takes a piece of the hedges after rushing for 200 yards against Georgia in a 33-13 Auburn win on Nov. 17, 1979

Auburn and Georgia have canvassed the states in their meetings, playing each other in seven different cities: Atlanta, Ga.; Macon, Ga.; Montgomery, Ala.; Savannah, Ga.; Athens, Ga.; Columbus, Ga.; and Auburn, Ala.



Auburn has defeated Georgia in 54 of the 114 meetings in the series, holding a 54-52-8 series advantage



### AUBURN VS. GEORGIA




Auburn and Georgia first met in 1892 with the Tigers taking a 10-0 win; the game, played on Feb. 20 in Piedmont Park in Atlanta, is the first recorded Auburn football game John Vaughn hit a 20-yard field goal with six seconds remaining to give Auburn a 31-30 win on Nov. 12, 2005 in Athens, Ga.



Since 1892, Auburn and Georgia have met every year except three - 1917, 1918 and 1943

The teams did not play in 1917-18 because of World War I and 1943 because of World War II





Carnell Williams set an Auburn record with 41 rush attempts in the Tigers' 24-17 win at Georgia on Nov. 10, 2001



### SEC CHAMPIONS








### SEC CHAMPIONS














### POID NATIONAL CHAMPIONS

### SEC CHAMPIONS



2010

# SEC West Titles

1997 2000 2001 2002



2004 2005 2010






Head Coach Ralph "Shug" Jordan

Auburn rushes the field following its seasonopening win over at Tennessee

Auburn 7

Head Coach Shug Jordan with Red Phillips, Tommy Lorino and Bobby Hoppe






1957 NATIONAL FOOTBALL CHAMPIONS

Head Coach Terry Bowden

Quarterback Stan White



Quarterback Pat Nix vs. Alabama






Running Back


James Bostic







Head Coach Tommy Tuberville








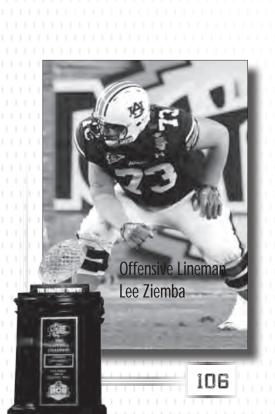



2010


Head Coach Gene Chizik












# NATIONAL AWARDS



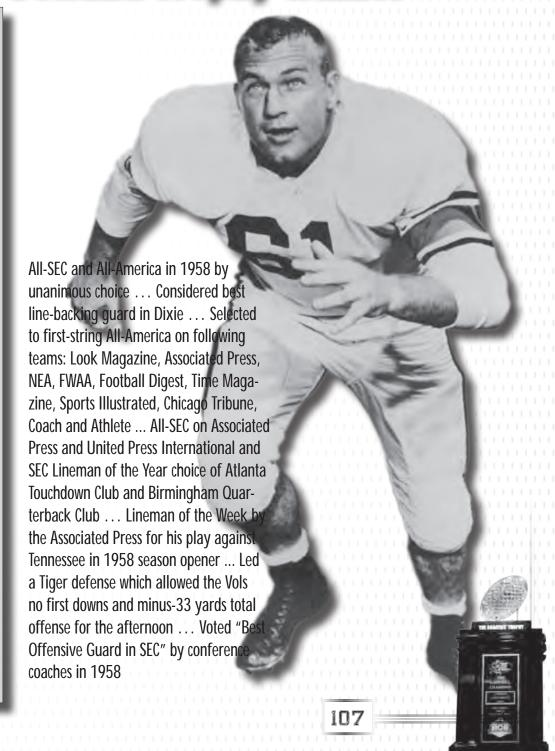
# 

# 1958 Outland Trophy Winner










onin'n'a finalati cua moinne


NATIONAL AWARDS

# 


# 

1988 Outland & Lombardi Trophy Winner









# NATIONAL AWARDS




# 

2010 Lombardi Trophy Winner










109

NATIONAL AWARDS

# 50105

# Rocos


2004 Jim Thorpe Award Winner



110







# 

# NATIONAL AWARDS



# 

1971 Heisman Trophy Winner







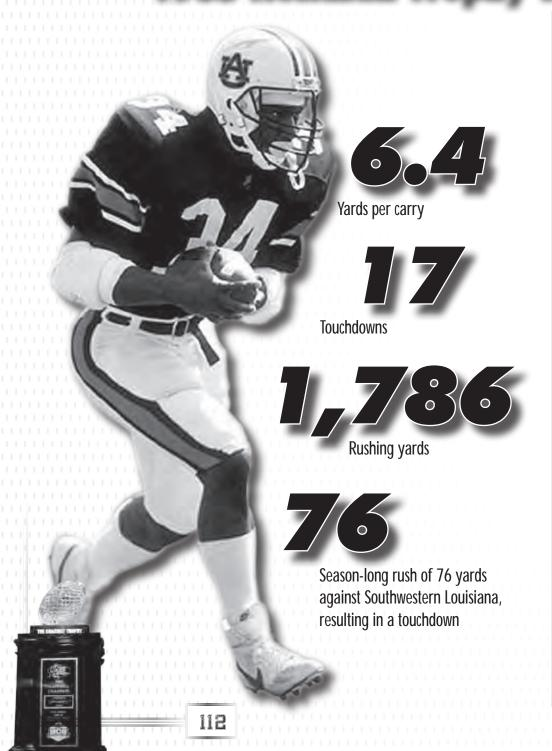


# NATIONAL AWARDS





# 

1985 Heisman Trophy Winner









# NATIONAL AWARDS





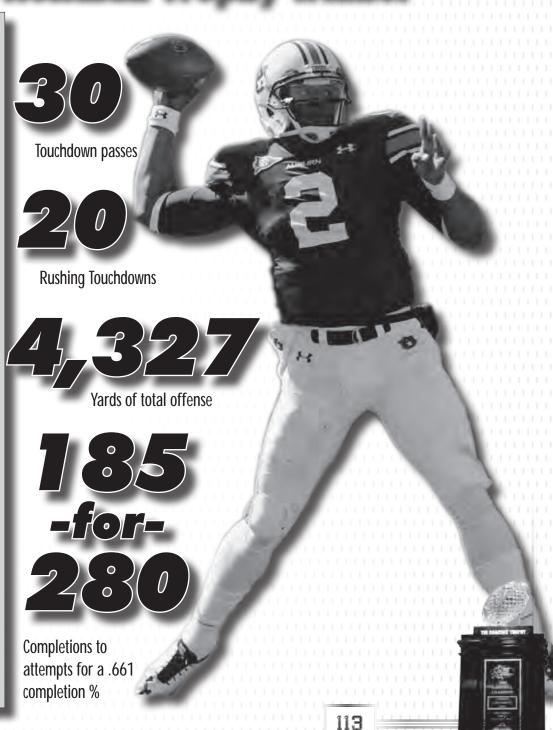
# 

2010 Heisman Trophy Winner










## PARAMETAL


PRO DAY



PRO DAY



Representatives from all 32 NFL teams were



# **ACADEMICS**

Auburn University is committed to maintaining the highest standard of academic excellence. Auburn's academic curriculum is recognized nationally and internationally by leading education publications for its services in preparing students for challenges of the future.

Auburn student-athletes excel because of one of the top student support service programs in the country. The program includes a staff of seven full-time Academic Counselors, two Learning Specialists and two Eligibility Specialists.


#### Charlotte G. Lowder **Student Athlete Development Center**

The Charlotte G. Lowder Student Athlete Development Center, with 33,000 square feet of dedicated space to students and learning, gives Auburn University the physical infrastructure that allows the ability to implement and expand the array of programs designed to enhance the academic performance of Auburn student-athletes. Located adjacent to the Auburn Athletic Complex, the facility is centrally located for easy access for all Tiger athletic teams.

The construction of the Student Athlete Development Center was made possible by the generosity of Robert and Charlotte Lowder and from the Lowder Family Foundation. Student-Athlete Support Services

Thirteen Tigers were named to the SEC Academic Honor Roll in 2010

Twenty-one football student-athletes were honored at the Tiger Torch Banquet for posting a GPA of 3.0 or higher





Seventeen current and former football student-athletes graduated in either the summer or fall of 2010 and the spring of 2011. They are: Mike Blanc, Kodi Burns, Josh Bynes, Quindarius Carr, Neil Caudle, Wade Christopher, Clinton Durst, Mario Fannin, Blake Field, Adam Herring, Byron Isom, Robert Johnson, Andrew McCain, Ryan Shoemaker, Travis Williams, Derek Winter and Terrell Zachery

# COMMUNITY SERVICE





The Tigers are active in the Auburn community, volunteering their time to work with special needs children at Storybook Farms, reading at local elementary schools, mentoring programs and numerous other service-based projects throughout the year.

Auburn players and coaches also reached out to their neighbors around the state following the April 27, 2011 tornados.





## AUBURN UNIVERSITY

Auburn's beautiful main campus--graced by greenery and open spaces and highlighted by historic Samford Park--is made up of 375 buildings spread across 1,875 acres. Buildings in the main campus area are within walking distance of each other. Residence halls are only a short walk from classrooms, dining and athletic facilities. Auburn is located in the southeastern United States in east-central Alabama about 30 miles from the Georgia border.

U.S. News & World Report has ranked Auburn among the top 50 public universities nationwide for 18 consecutive years. Auburn is ranked a "Best Value" by the Princeton Review.

AU invests in extensive national assessments to obtain quality, data-driven information for measuring and continually improving instruction and student preparation.

More than 92 percent of our students and more than 95 percent of our alumni say that if they could start college over again, they would choose Auburn.

A 2005 Harvard survey ranked AU as one of the top six colleges and universities in the country as a place for young faculty to work, which has a lot to do with actively engaging students.

AU is the only university in the country to offer an undergraduate degree in wireless engineering, and the first in the Southeast to offer degrees in software engineering.

AU Libraries maintains the largest library in the state, with more than 3.2 million volumes in its collection. It subscribes to more than 9,000 journals and 250 electronic databases; provides library instruction and tours to students, prospective students and parents; and serves as an instructional resource for faculty.





## AUBURN UNIVERSITY









#### **Auburn People**

Auburn faculty and alumni are world-class achievers in practically every arena. Here are just a few examples:

AU has graduated more than 232,658 students since it began in 1856. Currently, we have 210,472 living alumni around the world.

There are 98 Auburn clubs around the country whose primary goal is to raise scholarships for incoming freshmen. The Auburn Alumni Association and Auburn Club Program awarded a total of 188 scholarships for the 2011 - 2012 school year. Two clubs have endowments of more than \$100,000 and the Alumni Association Endowment stands at more than \$2.7 million.

The Student Alumni Association, with membership of over 3,400 students, offers three student scholarships for its rising senior members.

The Auburn Alumni Association has more than 46,000 members and contributes more than \$95,000 each year toward professorships and other faculty awards.

More than 12,000 people a year visit the Alumni hospitality tent before home football games.

# Did You Know?

Auburn was named one of the top 10 places to live in the country by U.S. News and World Report in its 2009 rankings

One of the state's fastest growing cities, Auburn has a population of about 57,000. An adjacent twin-city, Opelika, has a population of about 30,000. Atlanta, Ga., is only 100 miles to the northeast via Interstate 85; Birmingham is 100 miles to the north via U.S. 280 or 1-85/65; Montgomery is 50 miles to the west via 1-85; and the Gulf beaches are about 200 miles away. The university enjoys the advantages of security, seclusion and clean air and water. Auburn is a clean city with a mild climate that offers many cultural opportunities.



### enia niz tinniz il cliz meinnic


# STRENGTH & CONDITIONING



The James T. Tatum Strength and Conditioning Center features more than 14,000 square feet of space.

The \$2.7 million facility features 24 power stations, multiple upper and lower body selectorized machines, aerobic equipment and an open exercise area for student-athletes.






# STRENGTH & CONDITIONING

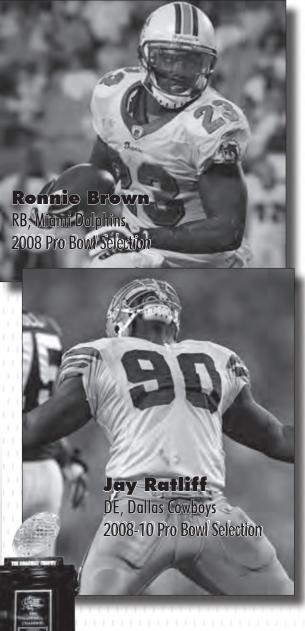
NATIONAL CHAMPIONS

Head Strength and Conditioning Coach Kevin Yoxall was named "Master Conditioning Coach" in 2002 and has more than 20 years experience training student-athletes






# Auburn in the Pro Bowl



122



Marcus McNeill became the second lineman in NFL history to make the Pro Bowl in each of his first two seasons in the league

O1.30.2011

Jim Sivell, Brooklyn Dodgers, G

# **Year-by-Year Honorees**

17111	siii siron, brookiji bougois, o
1942:	Rufus Deal, Washington Redskins, FB
1955:	Frank Gatski, Cleveland Browns, C
1960:	Jim Phillips, Los Angeles Rams, E
1961:	Bill Atkins, Buffalo Bills, DB
	Jim Phillips, Los Angeles Rams, E
	Ken Rice, Buffalo Bills, TE
1962:	Jim Phillips, Los Angeles Rams, E
1964:	Bobby Hunt, Kansas City Chiefs, DB
1965:	Tucker Frederickson, New York Giants, FB
1971:	Forrest Blue, San Francisco 49ers, C
1972:	Forrest Blue, San Francisco 49ers, C
1973:	Forrest Blue, San Francisco 49ers, C
1974:	Forrest Blue, San Francisco 49ers, C
1975:	Tom Banks, St. Louis Cardinals, C
1976:	Tom Banks, St. Louis Cardinals, C
1977:	Tom Banks, St. Louis Cardinals, C
1978:	Tom Banks, St. Louis Cardinals, C
1980:	William Andrews, Atlanta Falcons, RB
	Joe Cribbs, Buffalo Bills, RB
1981:	William Andrews, Atlanta Falcons, RB
	Joe Cribbs, Buffalo Bills, RB*
1982:	William Andrews, Atlanta Falcons, RB
1983:	William Andrews, Atlanta Falcons, RB
	Joe Cribbs, Buffalo Bills, RB
1986:	James Brooks, Cincinnati Bengals, RB
1988:	James Brooks, Cincinnati Bengals, RB
1989:	James Brooks, Cincinnati Bengals, RB
	Kevin Greene, Los Angeles Rams, LB
	Brent Fullwood, Green Bay Packers, RB
1990:	James Brooks, Cincinnati Bengals, RB
	Bo Jackson, Los Angeles Rams, RB*
1992:	Steve Wallace, San Francisco 49ers, OT

-	_	
	1994:	Kevin Greene, Pittsburgh Steelers, LB
	1995:	Kevin Greene, Pittsburgh Steelers, LB
	1996:	Kevin Greene, Carolina Panthers, LB
	1998:	Kevin Greene, Carolina Panthers, LB
	1999:	Stephen Davis, Washington Redskins, RB
	2000:	Stephen Davis, Washington Redskins, RB
	2001:	Gary Walker, Jacksonville Jaguars, DT
	2002:	Gary Walker, Houston Texans, DT
	2003:	Willie Anderson, Cincinnati Bengals, OT
		Fred Beasley, San Francisco 49ers, FB
		Stephen Davis, Carolina Panthers, RB
		Tony Richardson, Kansas City Chiefs, FB
		Takeo Spikes, Buffalo Bills, LB
	2004:	Willie Anderson, Cincinnati Bengals, OT*
		Rudi Johnson, Cincinnati Bengals, RB
		Tony Richardson, Kansas City Chiefs, FB
		Takeo Spikes, Buffalo Bills, LB
		Marcus Washington, Washington Redskins, LB
	2005:	Willie Anderson, Cincinnati Bengals, OT
	2006:	Willie Anderson, Cincinnati Bengals, OT*
		Marcus McNeill, San Diego Chargers, OT
	2007:	Rob Bironas, Tennessee Titans, K
		Marcus McNeill, San Diego Chargers, OT
		Tony Richardson, Minnesota Vikings, FB
	2008:	Ronnie Brown, Miami Dolphins, RB
		Jay Ratliff, Dallas Cowboys, DT
	2009:	Jay Ratliff, Dallas Cowboys, DT
	2010:	Jay Ratliff, Dallas Cowboys, DT
		11 1.1 1 1

\* - Selected but did not play due to injury.

Note: Year refers to the season the Pro Bowl followed, not the year the game was played.

# Auburn in the Super Bowl

Year-by-Year Participants

I: Dave Hill, OT (Kansas City Chiefs)
Bobby Hunt, DB (Kansas City Chiefs)
Chuck Hurston, DE (Kansas City Chiefs)
Wayne Frazier, C (Kansas City Chiefs)

IV: Dave Hill, OT, Chuck Hurston, DE (Kansas City Chiefs)

V: Dave Edwards, LB (Dallas Cowboys)
VI: Dave Edwards, LB (Dallas Cowboys)
Mike Kolen, LB (Miami Dolphins)
VII: Mike Kolen, LB (Miami Dolphins)
VIII: Mike Kolen, LB (Miami Dolphins)
X: Dave Edwards, LB (Dallas Cowboys)
XVI: Mike Fuller, S (Cincinnati Bengals)
XVIII: Chester Willis, RB (Los Angeles Raiders)

XXII: Classer Willis, RD (Los Angeles Raters)
XXII: Ben Thomas, DE (New England Patriots)
XXIII: Tim Jessie, RB (Washington Redskins)
XXIII: James Brooks, RB (Cincinnati Bengals)
Steve Wallace, OT (San Francisco 49ers)

XXIV: Steve Wallace, OT (San Francisco 49ers) Chris Woods, WR (Denver Broncos)

XXVI: Ron Middleton, TE (Washington Redskins)
XXVII: Tommie Agee, FB (Dallas Cowboys)

Alexander Wright, WR (Dallas Cowboys)

XXVIII: Tommie Agee, FB (Dallas Cowboys)
XXIX: Steve Wallace, OT (San Francisco 49ers)

XXIX: Steve Wallace, UT (San Francisco 49ers XXX: Kevin Greene, LB (Pittsburgh Steelers)

XXXIV: Al Del Greco, PK (Tennessee Titans)
XXXV: John Hudson, OL (Baltimore Ravens)
Jaret Holmes, K (New York Giants)

XXXIII: Stephen Davis, RB (Carolina Panthers)

Jeno James, OG (Carolina Panthers)
XXXIX: Roderick Hood, DB (Philadelphia Eagles)

XL: Chris Gray, OL (Seattle Seahawks)

Kendall Simmons, OL (Pittsburgh Steelers)

XLII: Heath Evans, FB (New England Patriots)
Brandon Jacobs, FB (New York Giants)


Reggie Torbor, LB (New York Giants)
Karlos Dansby, LB (Arizona Cardinals)

Roderick Hood, DB (Arizona Cardinals)
Kendall Simmons, OG (Pittsburgh Steelers)

XLIV: Heath Evans, FB (New Orleans Saints)
Jerraud Powers, CB (Indianapolis Colts)


XLV: Pat Lee, DB (Green Bay Packers)

XLIII:



### onin'n'a filonia i jelia mbionie


# AUBURN IN THE NFL



Auburn quarterback Cam
Newton was selected with the
No. 1 overall pick in the 2011
NFL Draft. He is Auburn's fourth
No. 1 draft selection, joining
Tucker Frederickson (1965), Bo
Jackson (1986) and Aundray
Bruce (1988).



Four former Tigers were taken in the 2011 NFL Draft: Zach Clayton (Tennessee), Nick Fairley (Detroit), Cam Newton (Carolina) and Lee Ziemba (Carolina).



Auburn
in the
Draft

The backfield trio of QB Jason Campbell, RB Ronnie Brown and RB Carnell Williams is the first-ever college backfield to be drafted in the first round of the same season



17/

Auburn has had 17 players drafted in the first two rounds of the NFL draft in the last nine years, including two of the top of the top 15 picks in 2011.





## **All-Time Roster**

AGEE, Tommie, FB - Seattle Seahawks (1988), Kansas City Chiefs (1989), Dallas Cowboys (1990-94)

ALFORD, Mike, C - St. Louis Cardinals (1965), Detroit Lions (1966) ANDERSON, Willie, T - Cincinnati Bengals (1996-08), Baltimore Ravens

ANDREWS, William, RB - Atlanta Falcons (1979-83, 1986) ARIAIL, David 'Gump,' E - Brooklyn Dodgers (1934), Cincinnati Reds

(1934)

#### AROMASHODU, Devin, WR - Indianapolis Colts (2006-08), Chicago Bears (2008-11)

ATKINS, Billy, DB - San Francisco 49ers (1958-59), Buffalo Bills (1960-61, 63), New York Titans/Jets (1962-63), Denver Broncos (1964) ATKINS, George, G - Detroit Lions (1955)

AUGHTMAN, Dowe, DT - Dallas Cowboys (1984)

BAILEY, Karsten, WR - Seattle Seahawks (1999-01), Green Bay Packers (2002-03)

BAILEY, Thomas, WR - Cincinnati Bengals (1995)

BAKER, Robert, WR - Migmi Dolphins (1999-03)

BANKS, Tom, C - St. Louis Cardinals (1971-80)

BARLOW, Corey, CB - Philadelphia Eagles (1993)

BAXTER, Fred, TE - New York Jets (1993-00), Chicago Bears (2001-02), New England Patriots (2002-03), Washington Redskins (2004)

BEASLEY, Fred, RB - San Francisco 49ers (1998-05),

BEASLEY, Terry, WR - San Francisco 49ers (1972, 74-75)

BEAUFORD, Clayton, WR - Cleveland Browns (1987)

BENNETT, Cole, TE - Houston Texans (2008)

BERNICH, Ken, LB - New York Jets (1975)

BEVERLY, David, P - Houston Oilers (1974-75), Green Bay Packers

#### **BILLINGS, Montez, WR - New Orleans Saints (2010-11)** BIRONAS, Rob, K - Tennessee Titans (2005-11)

BLUE, Forrest, C - San Francisco 49ers (1968-74), Baltimore Colts

BOLTON, Scott, WR - Green Bay Packers (1988)

BOOKER, Dante, DT - Indianapolis Colts (2003)

BOSTIC, James, RB - Philadelphia Eagles (1998-99)

BRACKETT, M.L., G - Chicago Bears (1956-57), New York Giants (1958)

BROCK, Eric, S - Atlanta Falcons (2008-09)

BROOKS, James, RB - San Diego Chargers (1981-83), Cincinnati Bengals (1984-91), Cleveland Browns (1992), Tampa Bay Buccaneers (1992) BROWN, Mark, LB - New York Jets (2003-05)


#### BROWN, Ronnie, RB - Miami Dolphins (2005-11)

BRUCE, Aundray, LB - Atlanta Falcons (1988-91), LA/Oakland Raiders (1992-98)


BULGER, Chester, T - Chicago Cardinals (1942-43, 45-49), Pittsburgh Steelers (1944), Detroit Lions (1950)

BURKETT, Jackie, LB - Baltimore Colts (1961-66), New Orleans Saints (1967, 70), Dallas Cowboys (1968-69)

BURSON, Jimmy, DB - St. Louis Cardinals (1963-67), Atlanta Falcons (1968)



Willie Anderson and Rob Bironas were both All-Pro selections. At right is a full listing of Auburn's All-Pro honorees.



#### All-Pro

1942: Chester Bulger, Chicago Cardinals, T - UP (2) 1945: Chester Bulger, Chicago Cardinals, T - PF (2)

1951: Frank Gatski, Cleveland Browns, C - UP (1), NY (1)

1952: Frank Gatski, Cleveland Browns, C - AP (1), UP (2), NY (1)

1953: Frank Gatski, Cleveland Browns, C - AP (1), UP (1), NY (1)

1954: Frank Gatski, Cleveland Browns, C - AP (2), UP (2), SN (2)

1955: Frank Gatski, Cleveland Browns, C - AP (1), UP (1), NE (1), SN (1), NY (1)

1960: Jim Phillips, Los Angeles Rams, E - AP (2), UP (2), SN (1)

1961: Jim Phillips, Los Angeles Rams, E - AP (1), UP (1), NY (1), NE (2); Billy Arkins, Buffalo Bills, S - All-AFL - UP (1), SN (1), NY (1), OL (2)

1964: Bobby Hunt, Kansas City Chiefs, S - All-AFL - AP (2), NY (2) 1966: Bobby Hunt, Kansas City Chiefs, S - All-AFL - AP (2), OL (2),

1971: Forest Blue, San Francisco 49ers, C - AP (1), FW (1), PW (1) 1972: Forest Blue, San Francisco 49ers, C - AP (2), FW (1), PW (1), NE (2)

1973: Forest Blue, San Francisco 49ers, C - AP (1), FW (1), PW (1)

1976: Tom Banks, Saint Louis Cardinals, C - AP (1), FW (1), NE (2) 1977: Tom Banks, Saint Louis Cardinals, C - AP (2), NE (2)

1981: William Andrews, Atlanta Falcons, RB - AP (2)

1981: Joe Cribbs, Buffalo Bills, RB - NE (2)

1982: William Andrews, Atlanta Falcons, RB - AP (2), NE (2)

1983: William Andrews, Atlanta Falcons, RB - NE (1), SN (1)

1989: Kevin Greene, Los Angeles Rams, LB - AP (2), NE (1), SN

(1)
1992: Steve Wallace, San Francisco 49ers, T - AP (2), FW (1)

1994: Kevin Greene, Pittsburgh Steelers, LB - AP (1), FW (1)

1996: Kevin Greene, Carolina Panthers, LB - AP (1), FW (1)

1999: Stephen Davis, Washington Redskins, RB - AP (2); Tony Richardson, FB - SI

2000: Tony Richardson, FB - SI

2001: Gary Walker, Jacksonville Jaguars, DT - SI (2), FD

2002: Fred Beasley, San Francisco 49ers, FB

2004: Willie Anderson, Cincinnati Bengals, OT - AP (1), PW (1); Takeo Spikes, Buffalo Bills, LB - AP (1); Tony Richardson, Kansas City Chiefs, FB - AP (2), FD (1), PW (1)

2005: Willie Anderson, Cincinnati Bengals, OT - AP (1), PW (1)

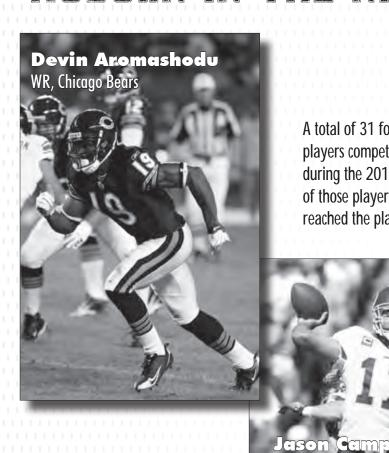
2006: Willie Anderson, Cincinnati Bengals, OT - AP (1), SW; Marcus McNeill, San Diego Chargers, OT - SW

2007: Rob Bironas, Tennessee Titans, K - AP (1); Tony Richardson, Minnesota Vikings, FB - AP(2)

2009: Jay Ratliff, Dallas Cowboys, DT - AP(1)

Key: AP - Associated Press, UP - United Press International, PF - Pro Football Illustrated, NY - New York Daily News, SN -The Sporting News, NE - Newspaper Enterprise Association, OL - Official AFL Team, FW - Pro Football Writers of America, PW - Pro Football Weekly, SI - Sports Illustrated, FD - Football Digest, SW - USA Today Sports Weekly. (1) indicates first team, (2) indicates second team.





A total of 31 former Auburn players competed in the NFL during the 2010 season, with 10 of those players on teams that reached the playoffs

QB, Oakland Raiders



#### ---C---

#### CAMPBELL, Jason, QB - Washington Redskins (2005-09), Oakland Raiders (2010-11)

CARR, Gregg, LB - Pittsburgh Steelers (1985-88)

CARSON, Leonardo, DT - San Diego Chargers (2000-03), Dallas Cowboys (2004-05)

CARTER, Tim, WR - New York Giants (2002-06), Cleveland Browns (2007), Houston Texans (2008), St. Louis Rams (2009)

CHEATHAM, Lloyd, QB - Chicago Cardinals (1942)

CHEEK, Richard, G - Buffalo Bills (1970)

CHILDRESS, Joe, RB - Chicago/St. Louis Cardinals (1956-60, 62-65)

CLANTON, Chuck, DB - Green Bay Packers (1985)

#### CLAYTON, Zach, DT - Tennessee Titans (2011)

COCHRAN, Tom 'Bull,' B - Washington Redskins (1949)

CODY, Bill, LB - Detroit Lions (1966), New Orleans Saints (1967-70), Philadelphia Eagles (1972)

COLBERT, Lewis, P - Kansas City Chiefs (1986-87), San Diego Chargers (1989)

#### COLEMAN, Antonio, LB - Buffalo Bills (2010-11)

CRAIG, Dameyune, QB - Carolina Panthers (1998-01)

CRIBBS, Joe, RB - Buffalo Bills (1980-83, 85), San Francisco 49ers

(1986-87), Indianapolis Colts (1988), Miami Dolphins (1988) CRITTENDEN, Monreko, T - Baltimore Ravens (2004)

CURRY, DeMarcus, T - Tampa Bay Buccaneers (2000-01)

#### ---D---

D'AGOSTINO, Frank, G - Philadelphia Eagles (1956), New York Jets (1960)

DANJEAN, Ernie, LB - Green Bay Packers (1957)

#### DANSBY, Karlos, LB - Arizona Cardinals (2004-09), Miami Dolphins (2010-11)

DAVIS, Stephen, RB - Washington Redskins (1996-02), Carolina Panthers (2003-05), St. Louis Rams (2006-07)

DAVIS, Tristan, RB - Miami Dolphins (2010)

DEAL, Rufus, B - Washington Redskins (1942)

DEL GRECO, AI, K - Green Bay Packers (1984-87), St. Louis/Phoenix Cardinals (1987-90), Houston/Tennessee Oilers/Titans (1991-00)

DIAMOND, Lorenzo, TE - Arizona Cardinals (2003-04)

DUCKWORTH, TIM, G - New Orleans Saints (2007, 2009-10)

DUCOTE, R.J., RB - Cleveland Tigers (1920)

DUNLAP, King, OT - Philadelphia Eagles (2008-11)

#### ---E---

EDWARDS, Dave, LB - Dallas Cowboys (1963-75)

EVANS, Heath, FB - Seattle Seahawks (2001-04), Miami Dolphins (2005), New England Patriots (2006-08), New Orleans Saints (2009-11)

#### ---F---

#### FAIRLEY, Nick, DT - Detroit Lions (2011)

FLOYD, Eric, OL - San Diego Chargers (1990-91), Philadelphia Eagles (1992-93), Arizona Cardinals (1995)

FRANKLIN, Byron, WR - Buffalo Bills (1981, 83-84), Seattle Seahawks (1985-87)

FRAZIER, Wayne, C - San Diego Chargers (1962), Houston Oilers (1965), Kansas City (1966-67), Buffalo Bills (1967) FREDERICKSON, Tucker, FB - New York Giants (1965, '67-71)



**Karlos Dansby** 

LB, Miami Dolphins







FREEMAN, Bobby, B - Cleveland Browns (1957-58), Green Bay Packers (1959), Philadelphia Eagles (1960-61), Washington Redskins (1962) FULLER, Mike, S - San Diego Chargers (1975-80), Cincinnati Bengals (1981-82)

FULLWOOD, Brent, RB - Green Bay Packers (1987-90), Cleveland Browns (1990)

#### ---G---

GANDY, Wayne, OT - Los Angeles/St. Louis Rams (1994-98), Pittsburgh Steelers (1999-02), New Orleans Saints (2003-05), Atlanta Falcons (2006-08)

GATSKI, Frank, C - Cleveland Browns (1946-56), Detroit Lions (1957) GHERSANICH, Vernon, G - Chicago Cardinals (1943)

GOFF, Robert, DT - Tampa Bay Buccaneers (1988-89), New Orleans Saints (1990-95), Minnesota Vikings (1996)

GRAY, Chris, G - Miami Dolphins (1993-96), Chicago Bears (1997), Seattle Seahawks (1998-08)

#### GREEN, Tyronne, G - San Diego Chargers (2009-11)

GREENE, Kevin, LB - Los Angeles Rams (1985-92), Pittsburgh Steelers (1993-95), Carolina Panthers (1996, 1998-99), San Francisco 49ers (1997)

GROSS, Andy, G - New York Giants (1967-68)

GROSS, George, DT - San Diego Chargers (1963-67)

GROSS, Lee, C - New Orleans Saints (1975-77), Baltimore Colts (1979)

GROVES, Quentin, DE - Jacksonville Jaguars (2008-09), Oakland Raiders (2010-11)

#### GRUBBS, Ben, G - Baltimore Ravens (2007-11)

GUNN, Marquies, DE - New York Giants (2007), Tampa Bay Buccaneers (2008)

#### ---Н---

HARRIS, Anthony, LB - Miami Dolphins (1996-99)

HARRIS, Bob, LB - St. Louis Cardinals (1983-85), Kansas City Chiefs (1987)

HARRISON, Max, E - New York Giants (1940)

HERRING, Hal, LB - Cleveland Browns (1950-52)

#### HERRING, Will, LB - Seattle Seahawks (2007-11)

HILL, Dave, OT - Kansas City Chiefs (1963-74)

HILL, Nate, DE - Green Bay Packers (1988), Miami Dolphins (1988) HOBBS, Kevin, DB - Atlanta Falcons (2006), Seattle Seahawks (2007-09)

HOLMES, Jaret, PK - Chicago Bears (1999), New York Giants (2000), Jacksonville Jaguars (2001)


#### HOOD, Roderick, DB - Philadelphia Eagles (2003-06), Arizona Cardinals (2007-08), Cleveland Browns (2009), Tennessee Titans (2010-11)

HUDSON, John, G - Philadelphia Eagles (1991-95), New York Jets (1996-99), Baltimore Ravens (2000)

HUMPHREY, Donnie, DE - Green Bay Packers (1984-86)


HUNT, Bobby, DB - Kansas City Chiefs (1963-67), Cincinnati Bengals (1968-69)

HURSTON, Chuck, DE - Kansas City Chiefs (1965-70), Buffalo Bills (1971) HYATT, Fred, WR - St Louis Cardinals (1968-72), New Orleans Saints (1973), Washington Redskins (1973)





Former Auburn center and linebacker Frank Gatski was voted into the Pro Football Hall of Fame in 1985. He played in the NFL for 12 seasons with Cleveland and Detroit, playing for the league title 11 times.



# Brandon Jacobs RB, New York Giants

# NFL Defensive Player of the Year

In 1996, former Auburn linebacker Kevin Greene tallied 37 tackles, 14.5 sacks and a fumble return for a touchdown en route to earning NFL Defensive Player of the Year honors from the league and UPI press service.



#### ---|---

IRONS, David, CB - Atlanta Falcons (2007-09)
IRONS, Kenny, RB - Cincinnati Bengals (2007-08)

#### ...J---

JACKSON, Bo, RB -Los Angeles Raiders (1987-90) JACKSON, Calvin, DB - Miami Dolphins (1994-99)

JACKSON, Jeff, LB - Atlanta Falcons (1984-85), San Diego Chargers (1987-88)

JACKSON, T.J., DT - Atlanta Falcons (2006-07), Kansas City Chiefs (2008-09)

#### JACOBS, Brandon, RB - New York Giants (2005-11)

JAMES, Jeno, G - Carolina Panthers (2000-03), Miami Dolphins (2005-06)

JAMES, Lionel, RB - San Diego Chargers (1984-88)

JESSIE, Tim, RB - Washington Redskins (1987)

JOHNSON, Chuckie, DT - Phoenix Cardinals (1993)

JOHNSON, Robert, TE - Chicago Bears (2003-04), Tampa Bay Buccaneers (2005), Washington Redskins (2006)

JOHNSON, Rudi, RB - Cincinnati Bengals (2001-08), Detroit Lions (2008-09)

#### JOHNSON, Spencer, DT - Minnesota Vikings (2005-07), Buffalo Bills (2008-11)

JORDAN, David, G - New York Giants (1984-85), Tampa Bay Buccaneers (1987)

JOSEPH, James, RB - Philadelphia Eagles (1991-94), Cincinnati Bengals (1995)

#### ---К---

KILGORE, Jon, P - Los Angeles Rams (1965-67), Chicago Bears (1968), San Francisco 49ers (1969)

KING, David, DB - San Diego Chargers (1985), Green Bay Packers (1987)

KING, Ed, G - Cleveland Browns (1991-93), New Orleans Saints (1995-97)

KOLEN, Mike, LB - Miami Dolphins (1970-77)

#### ---L---

LINCOLN, Alex, LB - San Francisco 49ers (2001-02)

LEE, Patrick, CB - Green Bay Packers (2008-11)

#### ---M---

#### MARKS, Sen'Derrick, DT - Tennessee Titans (2009-11)

MARTIN, Chris, LB - New Orleans Saints (1983), Minnesota Viking (1984-88), Kansas City Chiefs (1988-92), Los Angeles Rams (1993-94)

McCALL, Reese, TE - Baltimore Colts (1978-82), Detroit Lions (1983-85)
McCLOVER, Stanley, DE - Carolina Panthers (2006-08), Houston Texans
(2008-09)

#### McFADDEN, Walter, DB - Oakland Raiders (2010-11)

McGEE, Dell, DB - Arizona Cardinals (1998)

McGEEVER, John, DB - Denver Broncos (1962-65), Miami Dolphins

McINTYRE, Jeris, WR - Kansas City Chiefs (2004-05)

McINTYRE, Secdrick, RB - Atlanta Falcons (1977)

McLEOD, Kevin, RB - Tampa Bay Buccaneers (1999), Green Bay Packers (2002), Cleveland Browns (2002)

McNEILL, Marcus, OT - San Diego Chargers (2006-11)



128





MEEKS, Bob, C - Denver Broncos (1993)

MIDDLETON, Dave, E - Detroit Lions (1955-60), Minnesota Vikings (1961)

MIDDLETON, Ron, TE - Atlanta Falcons (1986-87), Washington Redskins (1988, 90-93), Cleveland Browns (1989), Los Angeles Rams (1994), San Diego Chargers (1995)

MILLS, Javor, DE - Jacksonville Jaguars (2002-03), Indianapolis Colts (2005)

MITCHELL, Alvin, FB - Tampa Bay Buccaneers (1989)

MIX, Anthony, WR - New York Giants (2006-07), Washington Redskins (2008), Tampa Bay Buccaneers (2009)

MOORE, Alton, DE - Arizona Cardinals (2002-03)

MORROW, Harold, RB - Minnesota Vikings (1996-02), Baltimore Ravens (2003-04), Arizona Cardinals (2005)

#### ---N---

NELSON, Edmund, DE - Pittsburgh Steelers (1982-87), New England (1988)

#### NEWTON, Cam, WB - Carolina Panthers (2011)

NOWLAND, Ben, C - Washington Redskins (2004-05) NUGENT, Dan, G - Washington Redskins (1976-78, 80)

#### ---0---

#### OBOMANU, Ben, WR - Seattle Seahawks (2006-11)

O'DONOGHUE, Neil, K - Buffalo Bills (1977), Tampa Bay Buccaneers (1978-79), St. Louis Cardinals (1980-85)

OGLETREE, Craig, LB - Cincinnati Bengals (1990)

#### ---P---

PALMER, Jonathan, G - Philadelphia Eagles (2007), Oakland Raiders (2008), Carolina Panthers (2009), Arizona Cardinals (2010)

PARKS, Jeff, TE - Houston Oilers (1986-87), Tampa Bay Buccaneers (1988)

PEOPLES, George, RB - Dallas Cowboys (1982), New England Patriots (1983), Tampa Bay Buccaneers (1984-85)

PHILLIPS, Jim, E - Los Angeles Rams (1958-64), Minnesota Vikings (1965-67)

PORTER, Kevin, S - Kansas City Chiefs (1988-1992), New York Jets (1992)

POUNDS, Tavarreus, LB - Carolina Panthers (2002)

#### POWERS, Jerraud, CB - Indianapolis Colts (2009-11)

PRICE, Jim, LB - New York Jets (1963), Denver Broncos (1964)
PUCILLO, Mike, G - Buffalo Bills (2002-04), Cleveland Browns (2005),
Washington Redskins (2006-07)

#### ---R---

#### RATLIFF, Jay - Dallas Cowboys (2005-11)

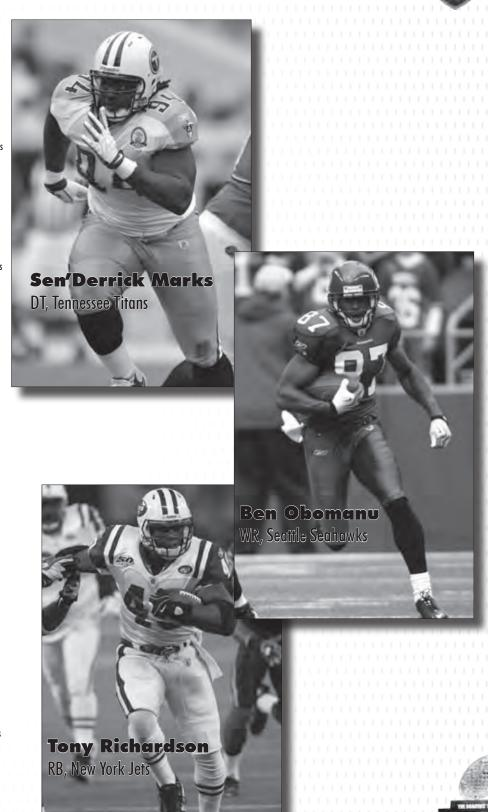
REDMON, Anthony, G - Arizona Cardinals (1994-97), Carolina Panthers (1998-99), Atlanta Falcons (2000)

REESE, Quinton, DE - San Diego Chargers (2000)

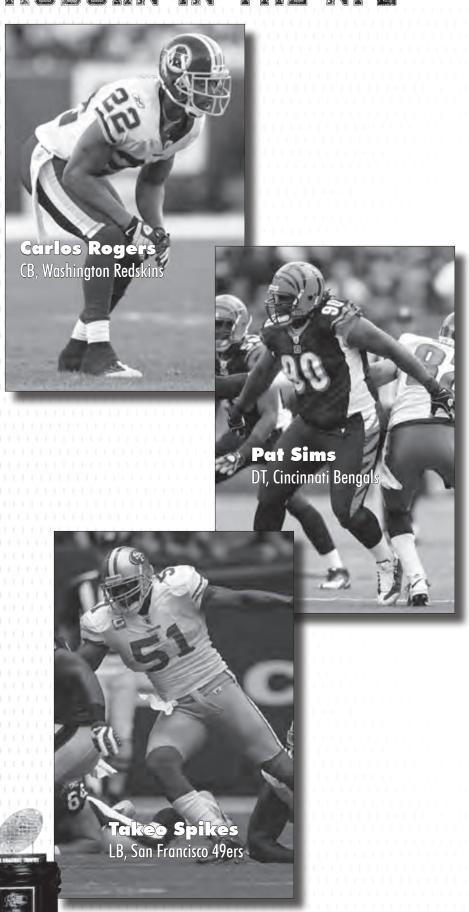
REEVES, Walter, TE - Phoenix Cardinals (1989-93), Cleveland Browns (1994-95) San Diego Chargers (1996)

RICE, Ken, G - Buffalo Bills (1961, 63), Oakland Raiders (1964-65), Miami Dolphins (1966-67)

RICHARDSON, Tony, RB - Kansas City Chiefs (1995-05), Minnesota Vikings (2006-07), New York Jets (2008-11)



129



130



RILEY, Victor, OT - Kansas City Chiefs (1998-01), New Orleans Saints (2002-04), Houston Texans (2005)

ROBINSON, Gerald, DE - Minnesota Vikings (1986-87), San Diego Chargers (1989-90), Los Angeles Rams (1991-94)

ROBINSON, Travaris, DB - Atlanta Falcons (2003), Tampa Bay Buccaneers (2004)

ROCKER, David, DT - Los Angeles Rams (1991-94)

ROCKER, Tracy, DT - Washington Redskins (1989-90)

#### ROGERS, Carlos, DB - Washington Redskins (2005-11)

ROGERS, Lamar, DE - Cincinnati Bengals (1991-92)

ROLAND, Benji, DE - Tampa Bay Buccaneers (1990)

ROSE, George, DB - Minnesota Vikings (1964-66), New Orleans Saints (1967)

ROSEGREEN, Junior, DB - Seattle Seahawks (2005), Arizona Cardinals (2005)

ROTON, Herbert, E - Philadelphia Eagles (1937)

RUSSELL, Bo, T - Washington Redskins (1939-40)

#### ---S---

SANDERS, Frank, WR - Arizona Cardinals (1995-02), Baltimore Ravens (2003)

SEARS, Colin, OT - Dallas Cowboys (2001)

SELBY, Rob, OL - Philadelphia Eagles (1991-94), Arizona Cardinals (1995-97)

SHELLING, Chris, DB - Cincinnati Bengals (1995-96), Atlanta Falcons (1997)

SIDLE, Jimmy, TE/RB - Atlanta Falcons (1966)

SIMMONS, Kendall, G - Pittsburgh Steelers (2002-09)

SIMPSON, Howard, OT - Minnesota Vikings (1964)

#### SIMS, Pat, DT - Cincinnati Bengals (2008-11)

SIVELL, Jim, G - Brooklyn Dodgers (1938-44), New York Giants (1944-45)

SMITH, Brian, LB - Los Angeles Rams (1989-90)

SMITH, Doug, DT - Houston Oilers (1985-92)

SMITH, Mark, DL - Arizona Cardinals (1997-00), Cleveland Browns (2001-02)

SMITH, Zeke, LB/G - Baltimore Colts (1960), New York Giants (1961)

# SPIKES, Takeo, LB - Cincinnati Bengals (1998-02), Buffalo Bills (2003-06), Philadelphia Eagles (2007-08), San Francisco 49ers (2008-10)

STALLWORTH, Ron, DE - New York Jets (1989-90)

STEWART, Curtis, RB - Dallas Cowboys (1989)

SULLIVAN, Pat, QB - Atlanta Falcons (1972-75)

SUTTON, Mickey, S - Houston Oilers (1966)

SUTTON, Ricky, DL - Pittsburgh Steelers (1993)

#### ---T---

TAMBURELLO, Ben, C/G - Philadelphia Eagles (1987-90)

#### TATE, Ben, RB - Houston Texans (2010)

TAYLOR, Courtney, WR - Seattle Seahawks (2007-09)

TAYLOR, Erquiet, G - Staten Island Stapletons (1931)

TAYLOR, Ryan, LB - Cleveland Browns (2000)

THOMAS, Ben, DE - New England Patriots (1985-86), Green Bay Packers (1986), Pittsburgh Steelers (1988), Atlanta Falcons (1989), Los Angeles Rams (1991)

THOMAS, Dontarrious, LB - Minnesota Vikings (2004-07, 2009), San Francisco 49ers (2008)

THORNTON, Jack, LB - Miami Dolphins (1966)





TIDWELL, Travis, QB - New York Giants (1950-51)

TILLMAN, Lawyer, WR/TE - Cleveland Browns (1989, 92-93), Carolina Panthers (1995)

TORBOR, Reggie, DE - New York Giants (2004-07), Miami Dolphins (2008-09), Buffalo Bills (2010-11)

#### ---U---

UECKER, Keith, OT - Denver Broncos (1982-83), Green Bay Packers (1984-85, 87-88, 90-91)

#### ---W---

WALKER, Gary, DE - Houston/Tenn. Oilers/Titans (1995-98), Jacksonville Jaguars (1999-01), Houston Texans (2002-05)

WALLACE, Cooper, TE - Tennessee Titans (2006-07), Cincinnati Bengals (2007), San Francisco 49ers (2008)

WALLACE, Steve, OT - San Francisco 49ers (1986-96), Kansas City Chiefs (1997)

WARREN, Frank, NT - New Orleans Saints (1981-89, '91-94)

WASHINGTON, Marcus, LB - Indianapolis Colts (2000-03), Washington Redskins (2004-09)

WEST, Ed, TE - Green Bay Packers (1984-94), Philadelphia Eagles (1995-96), Atlanta Falcons (1997)

WHITE, Stan, QB - New York Giants (1994-97)

WHITEHEAD, Willie, DE - New Orleans Saints (1999-07)

# WILHITE, Jonathan, CB - New England Patriots (2008-11) WILLIAMS, Carnell, RB - Tampa Bay Buccaneers (200511)

WILLIAMS, Gerald, DE - Pittsburgh Steelers (1986-94), Carolina Panthers (1995-97), Green Bay Packers (1997)

WILLIAMS, Travis, LB - Atlanta Falcons (2006-08)

WILLIAMS, Tex, G - Philadelphia Eagles (1942)

WILLINGHAM, Larry, DB - St. Louis Cardinals (1971-72)

WILLIS, Chester, RB - Oakland/Los Angeles Raiders (1981-84)

WILLIS, Horace, DB - Minnesota Vikings (2003-04)

WILLIS, James, LB - Green Bay Packers (1993-94), Philadelphia Eagles (1995-98)

WILSON, Jerry, E - Philadelphia Eagles (1959-60), San Francisco 49ers (1960)

WOOD, Dick, QB - San Diego Chargers (1962), Denver Broncos (1962), New York Jets (1963-64), Oakland Raiders (1965), Miami Dolphins (1966)


WOODS, Chris, WR - Los Angeles Raiders (1987-88), Denver Broncos (1989)


WRIGHT, Alexander, WR - Dallas Cowboys (1990-92), Los Angeles Raiders (1992-94), St. Louis Rams (1995-96)


#### ---**Z**---


#### ZIEMBA, Lee, OL - Carolina Panthers (2011)

ZOFKO, Mickey, RB - Detroit Lions (1971-74), New York Giants (1974) **Bold - On roster as of May 23, 2011** 









131

## DOID NATIONAL CLAMDIONS

# **BOWL GAMES**

Auburn has appeared in 36 bowl games, which is 16th-most in Football Bowl Subdivision history Since 1982, Auburn has been to 13 traditional New Year's bowl games



# Bagardi Bowl

Jan. 1, 1937 Cuban National Sports Festival / Havana, Cuba **Auburn - 7 Villanova - 7** 

# Orange Bowl

Jan. 1, 1938 Orange Bowl / Miami, Fla.

Auburn - 6

Michigan State - 0



# Cator Bowl

Dec. 31, 1954 Gator Bowl / Jacksonville, Fla.

Auburn - 33

Baylor - 13





Auburn has been to a bowl game in 10 of the last 11 years and 13 of the last 16 seasons

2]

Auburn's 21 bowl victories ranks in a tie for 12th all-time in FBS history



# Sun Bowl

Dec. 28, 1968 Sun Bowl Stadium / El Paso, Texas Auburn - 34 Arizona - 10



# Gator Bowl

Jan. 2, 1971 Gator Bowl / Jacksonville, Fla. Ole Miss - 28 Auburn - 35

# Gator Bowl

Dec. 30, 1972 Gator Bowl / Jacksonville, Fla.

Auburn - 24

Colorado - 3



133

# Cator Bowl

Dec. 30, 1974 Gator Bowl / Jacksonville, Fla.

Texas - 3

Auburn - 27





Dec. 18, 1982
Tangerine Bowl / Orlando, Fla.
Boston College - 26
Auburn - 33



Michigan - 7

Auburn - 9

Sugar Bowl



# Liberty Bowl

Dec. 27, 1984

Liberty Bowl Memorial Stadium / Memphis, Tenn.

Auburn - 21

Arkansas - 15









# Gitrus Bowl

Jan. 1, 1987
Florida Citrus Bowl / Orlando, Fla.
Auburn - 16
Southern California - 7

# Sugar Bowl

Jan. 1, 1988 Louisiana Superdome / New Orleans, La.

Syracuse - 16

Auburn - 16





# Hall of Fame Bowl

Jan. 1, 1990 Tampa Stadium / Tampa, Fla. **Ohio State - 14 Auburn - 31** 

# Peach Bowl

Dec. 29, 1990

Atlanta-Fulton County Stadium / Atlanta, Ga.

Indiana - 23

Auburn - 27







Dec. 31, 1996 Independence Stadium / Shreveport, La. **Army - 29** Auburn - 32

Independence Bowl



Clemson - 17 Auburn - 21

> Dec. 31, 2003 The Coliseum / Nashville, Tenn. Auburn - 28

Wisconsin - 14

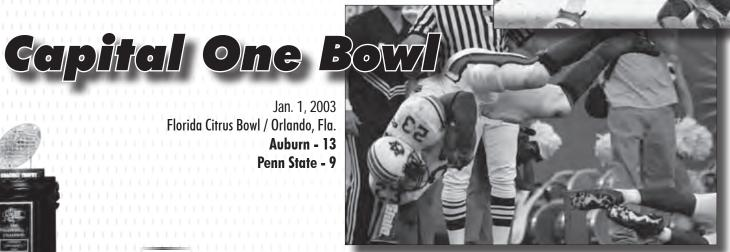
Music City Bowl



Jan. 1, 2003 Florida Citrus Bowl / Orlando, Fla.

Auburn - 13

Penn State - 9





# NATIONAL CHAMPIONS

# AT&T Cotton Bowl



Jan. 1, 2007 Cotton Bowl / Dallas, Texas Auburn - 17 Nebraska - 14

Jan. 3, 2005

Louisiana Superdome / New Orleans, La.

Auburn - 16

Virginia Tech - 13

Nokia Sugar Bowl

Dec. 31, 2007

Georgia Dome / Atlanta, Ga.

Auburn - 23

Clemson - 20

Ghick-fil-A Bowl

# Outback Bowl

Jan. 1, 2010 Raymond James Stadium / Tampa, Fla. Auburn - 38 Northwestern - 35 (OT)





# **SEC Bowl Alliances**



**BCS Championship** 



**Allstate Sugar Bowl** 



**Capital One Bowl** 



**AT&T Cotton Bowl** 



**Outback Bowl** 





Konica Minolta Gator Bowl



**AutoZone Liberty Bowl** 




**Gaylord Hotels Music City Bowl** 



**BBVA Compass Bowl** 





#### enin'n'a mina i'' elia mbinne


# HALL OF FAME



Coach Mike Donahue 1904-06; 1908-22 Inducted 1951



Coach John W. Heisman 1895-1899 Inducted 1954



Jimmy Hitchcock 1930-32 • Halfback Inducted 1954



Walter Gilbert 1934-36 • Center Inducted 1956



Coach Ralph "Shug" Jordan 1951-75 Inducted 1982



Pat Sullivan 1969-71 • Quarterback Inducted 1991




Auburn has 12 players and coaches that have been inducted into the College Football Hall of Fame by the National Football Foundation.

# HALL OF FAME




Tucker Frederickson 1962-64 • Fullback Inducted 1994



Bo Jackson 1982-85 • Running Back Inducted 1998



Terry Beasley
1969-71 • Wide Receiver
Inducted 2002



Tracy Rocker
1985-88 • Defensive Tackle
Inducted 2004



Coach Pat Dye 1981-92 Inducted 2005



Ed Dyas 1958-60 • Fullback/Kicker Inducted 2009

Auburn's 12 inductees into the Hall include four coaches, four running backs, one center, one wide receiver, one quarterback and one defensive tackle.

#### onio nizitonizi clizmbione

# **ALL-AMERICANS**



Jimmy Hitchcock 1932



Walter Gilbert 1937



Monk Gafford 1942



Tex Warrington 1944




Travis Tidwell



Jim Pyburn 1954



Joe Childress 1955



Frank D'Agostino 1955



Fob James 1955



Jimmy Phillips 1957



Zeke Smith 1958, 1959



Jackie Burkett 1958



Ken Rice 1959, 1960



Ed Dyas 1960



Jimmy Sidle 1963



Tucker Frederickson
1964



Jack Thornton 1965



Bill Cody 1965



Freddie Hyatt 1967



David Campbell 1968




Buddy McClinton



Larry Willingham 1970



Pat Sullivan 1970, 1971



Terry Beasley 1970, 1971



Mike Fuller 1974



Ken Bernich 1974



Neil O'Donoghue 1976



Keith Uecker 1981



Bob Harris
1982



Donnie Humphrey 1983



Gregg Carr 1984



Bo Jackson 1985

# onin'n'a frinkia i "clia mbinnic



Lewis Colbert 1985



Ben Tamburello 1985, 1986



Brent Fullwood 1986



Aundray Bruce 1987



Kurt Crain



Stacy Searels
1987



Tracy Rocker 1987, 1988



Walter Reeves 1988



Benji Roland 1988



Ed King 1989, 1990



Craig Ogletree 1989



David Rocker 1990



Wayne Gandy 1993



Terry Daniel 1993



Brian Robinson 1994



Frank Sanders



Chris Shelling 1994



Victor Riley 1997



Takeo Spikes 1997



Damon Duval 2001



Karlos Dansby



Carlos Rogers 2004



Junior Rosegreen 2004



Carnell Williams 2004



Marcus McNeill *2004, 2005* 



Ben Grubbs 2006



Nick Fairley 2010



Cam Newton 2010



Lee Ziemba 2010




Cam Newton and Lee Ziemba at the 2010 Walter Camp All-America Team Award Banquet at Yale University in New Haven, Conn.

# HONORS

# **All-Time All-SEC Performers**

(AP, UPI and Coaches Polls) (First-Team Only)



1933: Ripper Williams, QB, Gump Ariail, E 1934: Bennie Fenton, E 1935: Haygood Paterson, T, Walter Gilbert, C 1936: Walter Gilbert, C, Joel Eaves, E Ralph Sivell, G 1937: 1938: Torrance Russell, T 1940: Dick McGowen, LH Monk Gafford, LH 1942: 1944: Tex Warrington, C 1949: Travis Tidwell, QB 1953: Frank D'Agostino, T, Jim Pyburn, E 1954: Jim Pyburn, E, Joe Childress, FB 1955: Joe Childress, FB, Frank D'Agostino, T, Fob James, LH, Jimmy Phillips, E Jimmy Phillips, E, Jerry Wilson, E 1957: Jerry Wilson, E, Zeke Smith, G, Jackie Burkett, C, Cleve Wester, T

1958: 1959: Zeke Smith, G, Jackie Burkett, C, Ken Rice, T

1960: Ken Rice, T, Ed Dyas, FB 1961: Dave Edwards, E

1963: Jimmy Sidle, QB

1964: Tucker Frederickson, FB, Bill Cody, LB, Jack Thornton, T

1965: Bill Cody, LB, Jack Thornton, T 1966: Gusty Yearout, G, Tommy Lunceford, S

1967: Gusty Yearout, LB

1968: Tim Christian, SE, Mike Kolen, LB, Buddy McClinton, S, David Campbell, DT, John Riley, PK, Loran Carter, QB,

Tom Banks, C

Tom Banks, C, Mike Kolen, LB, Buddy McClinton, S,

John Riley, PK

Pat Sullivan, QB, Terry Beasley, SE, Gardner Jett, SP, Larry Willingham, DB, Bobby Strickland, LB Dick Schmalz, WB, Tommy Yearout, DT, Bob Brown, DE, David Beverly, P, Terry Beasley, SE, Pat Sullivan, QB

1972: Dave Beck, DB, Terry Henley, TB, Mac Lorendo, OT, Danny Sanspree, DE, Benny Sivley, DT

1973: Benny Sivley, DT, Steve Taylor, C, Mike Fuller, DB, David Langner, DB

1974: Rusty Deen, DE, Ken Bernich, LB, Mike Fuller, S, Lee Gross, C Chuck Fletcher, OT, Rick Telhiard, DT, Clyde Baumgartner, SP 1975: 1977: Lynn Johnson, OG, James McKinney, DB, Jorge Portela, SP,

Freddie Smith, LB

1978: James McKinney, DB, Joe Cribbs, RB, Mike Burrow, OT, Frank Warren, DT

1979: James Brooks RB, Joe Cribbs, RB, Freddie Smith, LB, George Stephenson, OT, Frank Warren, DT

1980: James Brooks, RB, Frank Warren, DT,

George Stephenson, OT

1981: Danny Skutack, LB, Keith Uecker, OT

1982: Dowe Aughtman, NG, Bob Harris, SS, Bo Jackson, HB,

David Jordan, OB, Doug Smith, DT

1983: Dowe Aughtman, NG, Pat Arrington, OT, Gregg Carr, LB, Donnie Humphrey, DT, David King, CB, Bo Jackson, HB,

David Jordan, OG, Doua Smith, DT

1984: Gregg Carr, LB, David King, CB, Jeff Lott, OG,

Gerald Robinson, DE, Ben Thomas, DT

1985: Lewis Colbert, P, Harold Hallman, NG, Bo Jackson, TB, Tom Powell, FS, Ben Tamburello, C, Steve Wallace, OT,

Gerald Williams, DT

1986: Aundray Bruce, OLB, Kurt Crain, ILB, Brent Fullwood, TB, Tracy Rocker, DT, Stacy Searels, OT, Ben Tamburello, C

1987: Aundray Bruce, OLB, Jeff Burger, QB, Kurt Crain, ILB, Win Lyle, PK, Kevin Porter, CB, Walter Reeves, TE, Tracy Rocker, DT, Stacy Searels, OT, Brian Shulman, P, Lawyer Tillman, WR

1988: Carlo Cheattom, CB, Stacy Danley, TB, Rodney Garner, OG, Walter Reeves, TE, Quentin Riggins, LB, Tracy Rocker, DT, Benji Roland, NG, Brian Shulman, P, Reggie Slack, QB, Greg Staples, S; Ron Stallworth, DT, Jim Thompson, OT

1989: Ed King, OG, John Hudson, C, Craig Ogletree, OLB, Quentin Riggins, ILB, David Rocker, DT, John Wiley, DB

1990: Corey Barlow, DB, Ed King, OG, David Rocker, DT, Rob Selby, OT, John Wiley, DB

Corey Barlow, DB, Eddie Blake, OG, Darrel Crawford, LB, 1991: Victor Hall, TE, Bob Meeks, C

James Bostic, TB, Scott Etheridge, K, James Willis, LB 1992: 1993: James Bostic, TB, Terry Daniel, P, Wayne Gandy, OT, Calvin Jackson, CB, Chris Shelling, CB, Anthony Redmon, OT,

Shannon Roubique, C 1994: Willie Anderson, OT, Terry Daniel, P, Stephen Davis, RB, Mike Pelton, DT, Brian Robinson, DB, Shannon Roubique, C,

1995: Willie Anderson, OT, Stephen Davis, RB, Andy Fuller, TE, Shannon Roubique, C, Matt Hawkins, PK,

Frank Sanders, WR

Marcellus Mostella, OLB

1996: Jaret Holmes, PK, Victor Riley, OT, Takeo Spikes, LB 1997: Jimmy Brumbaugh, DE, Jaret Holmes, PK, Victor Riley, OT, Takeo Spikes, LB

1998: Leonardo Carson, DE

1999: Larry Casher, CB

2000: Rodney Crayton, CB, Damon Duval, P, Rudi Johnson, TB, Ben Leard, QB, Kendall Simmons, OT

2001: Kendall Simmons, OT, Damon Duval, PK/P

2002: Ben Nowland, C, Karlos Dansby, LB, Travaris Robinson, S

Monreko Crittenden, OG, Karlos Dansby, LB, 2003: DeMarco McNeil, NG, Dontarrious Thomas, LB, Carnell Williams, RB

2004: Ronnie Brown, RB, Jason Campbell, QB, T.J. Jackson, NG, Stanley McClover, DE, Marcus McNeill, OT, Carlos Rogers, CB, Junior Rosegreen, S. Carnell Williams, RB. Travis Williams, LB


2005: Kody Bliss, P, Kenny Irons, RB, Marcus McNeill, OT 2006: Tim Duckworth, OG, Kenny Irons, RB, Quentin Groves, DE, John Vaughn PK

2007: Quentin Groves, DE, Pat Sims, DT

2008: Antonio Coleman, DE 2009: Antonio Coleman, DE

Nick Fairley, DL, Cam Newton, QB, Ryan Pugh, C, 2010:

Lee Ziemba, OL



# COACHING RECORDS

**Auburn All-Time Coaches' Records** 

	AOBOIII AII		Coucilos	MULUIUS	
Coach	Years	Tenure		Record	Pct.
Dr. George Petrie	1 1 1 1 1 1 1 1 1 1	1892		2-2	.500
G.H. Harvey	1	1893		2-0-2	.750
D.M. Balliet	1	1893		1-0	1.000
F.M. Hall	1	1894		1-3	.250
John Heisman	5	1895-99		12-4-2	.722
Billy Watkins	2	1900-01		6-3-1	.650
R.S. Kent	1	1902		2-2-1	.500
Mike Harvey	1	1902		0-2	.000
Billy Bates	1	1903		4-3	.571
Mike Donahue	18	1904-06	· <b>'08-22</b>	99-35-5	.730
W.S. Kienholz	1	1907		6-2-1	.722
Boozer Pitts	3	1923-24	. '27	7-10-4	.429
Dave Morey	3	1925-27		10-10-1	.500
George Bohler	2	1928-29		3-11	.214
John Floyd	1	1929		0-4	.000
Chet Wynne	4	1930-33		22-15-2	.591
Jack Meagher	9	1934-42		48-37-10	.558
Carl Voyles	4	1944-47		15-22	.405
Earl Brown	3	1948-50		3-22-4	.172
Ralph Jordan	25	1951-75		176-83-6	.675
Doug Barfield	5	1976-80		29-25-1	.536
Pat Dye	12	1981-92		99-39-4	.711
Terry Bowden	6	1993-98		47-17-1	.731
Bill Oliver	*1	1998		2-3	.400
Tommy Tuberville	10	1999-08		85-40	.680
Gene Chizik	1	2009-pre	esent	22-5	.815





JORDAN

DONAHUE

\*Bill Oliver coached the final five games of 1998 season after Terry Bowden resigned.

# All-Time Top 10 Coaching Leaders (by Victories)

	Coach	Years	Tenure	Record	Pct.
1.	Ralph Jordan	25	1951-75	176-83-6	.675
2.	Mike Donahue	18	1904-06, '08-22	99-35-5	.730
	Pat Dye	12	1981-92	99-39-4	.711
4.	Tommy Tuberville	10	1999-08	85-40	.680
5.	Jack Meagher	9	1934-42	48-37-10	.558
6.	Terry Bowden	6	1993-98	47-17-1	.731
7.	Doug Barfield	5	1976-80	29-25-1	.536
8.	Gene Chizik	2	2009-present	22-5	.815
	Chet Wynne	4	1930-33	22-15-2	.591
10.	Carl Voyles	4	1944-47	15-22	.405

		(by \	Ninning Percentage	<u>.)</u>	
	Coach	Years	Tenure	Record	Pct.
1.	D.M. Balliet	1	1893	1-0	1.000
2.	Gene Chizik	2	2009-present	22-5	.815
3.	G.H. Harvey	1	1893	2-0-2	.750
4.	Terry Bowden	6	1993-98	47-17-1	.731
5.	Mike Donahue	18	1904-06, '08-22	99-35-5	.730
6.	John Heisman	5	1895-99	12-4-2	.722
	W.S. Kienholz	1	1907	6-2-1	.722
8.	Pat Dye	12	1981-92	99-39-4	.711
9.	Tommy Tuberville	10	1999-08	85-40	.680
10.	Ralph Jordan	25	1951-75	176-83-6	.675









CHIZIK



# CAREER RUSHING RECORDS





Yardage

	Dlawor	Seasons	Att	A	Vande
				Avg	Yards
1.	Bo Jackson		650	6.62	4303
2.	Carnell Williams		741	5.17	3831
3.	James Brooks		621	5.67	3523
4.	Joe Cribbs		657	5.13	3368
5.	Ben Tate		678	4.90	3321
6.	Stephen Davis	. 1993-95	488	5.76	2811
7.	Brent Fullwood		390	7.15	2789
8.	Ronnie Brown		513	5.28	2707
9.	Stacy Danley	. 198 <i>7-</i> 90	526	4.61	2427
10.	James Joseph	. 1986-90	452	5.1 <i>7</i>	2264
11.	Kenny Irons	. 2005-06	454	4.81	2186
12.	James Bostic		396	5.26	2084
13.	Lionel James		348	6.14	2068
14.	Secdrick McIntyre		462	4.31	1992
15.	Fob James		317	6.03	1913
16.	Phil Gargis	. 1973-76	456	4.13	1884
17.	Tommie Ägee		356	4.87	1735
18.	Jimmy Sidle	. 1962-64	326	5.22	1703
19.	Brad Lester		371	4.55	1689
20.	Joe Childress		321	5.19	1667
21.	Curtis Kuykendall	. 1944-45	217	7.46	1619
22.	Rudi Johnson		324	4.84	1567
23.	Terry Henley		343	4.47	1534
24.	Tommy Lorino	. 1956-58	227	6.55	1486
25.	Cam Newton		264	5.58	1473
26.	Monk Gafford		221	6.40	1414
27.	Onterio McCalebb.	2009-present	200	6.88	1375
28.	Mitzi Jackson	1973-75	243	5.65	1373
29.	Mario Fannin		233	5.86	1366
30.	William Andrews		267	5.04	1347
31.	Ed Dyas		261	4.97	1298
32.	Fred Beasley	1994-97	282	4.40	1241
33.	Tom Bryan	1964-66	265	4.32	1144
34.	Michael Dyer	2010 present	182	6.01	1093
35.			239	4.54	1093
JJ.	George Peoples	. 17/0-01	237	4.54	1003

**Touchdowns** 

	Player	Seasons	Att	Yards	Avg	TD
1.	Carnell Williams	. 2001-04	741	3831	5.17	45
2.	Bo Jackson	. 1982-85	650	4303	6.62	43
3.	Joe Cribbs	. 1976-79	657	3368	5.13	34
4.	Stephen Davis	. 1993-95	488	2811	5.76	30
5.	Ronnie Brown	. 2000-04	513	2707	5.28	29
6.	Ben Tate	. 2006-09	678	3321	4.90	24
	Brent Fullwood	. 1983-86	390	2789	7.15	24
	James Brooks	. 1977-80	621	3523	5.67	24
9.	Reggie Ware	. 1984-87	231	768	3.32	23
10.	Cam Newton	. 2010	264	1473	5.58	20

Yards Per Game (Min. 18 games)

	Player	Seasons	Yards	Games	Yds/Gm
1.	Bo Jackson		4303	38	
2.	Kenny Irons	2005-06	2186	23	95.0
3.	James Brooks	. 1977-80	3523	38	92.7
4.	Carnell Williams	2001-04	3831	42	91.2
5.	Stephen Davis	. 1993-95	2811	31	90.7
6.	Joe Cribbs	. 1976-79	3368	38	88.6
7.	Curtis Kuykendall	. 1944-45	1619	18	89.9
8.	Brent Fullwood	. 1983-86	2789	39	71.5
9.	Ben Tate	2006-09	3321	47	70.7
10.	Secdrick McIntyre	. 1973-76	1992	29	68.7

# SINGLE SEASON RUSHING RECORDS

raraaae
---------

	Player Year	Att	Avg	Yards
1.	Bo Jackson 1985	278	6.42	1786
2.	Rudi Johnson 2000	324	4.84	1567
3.	Cam Newton2010	264	5.58	1473
4.	Brent Fullwood 1986	167	8.33	1391
5.	Ben Tate2009	263	5.18	1362
6.	James Brooks 1980	261	5.03	1314
7.	Carnell Williams 2003	241	5.42	1307
8.	Kenny Irons 2005	256	5.05	1293
9.	Stephen Davis 1994	221	5.71	1263
10.	Bo Jackson 1983	158	7.68	1213
11.	James Brooks 1979	163	7.41	1208
12.	James Bostic 1993	199	6.06	1205
	Joe Cribbs 1978	253	4.76	1205
14.	Carnell Williams 2004	239	4.87	1165
15.	Joe Cribbs 1979	200	5.60	1120
16.	Michael Dyer 2010	182	6.01	1093
1 <i>7</i> .	Stephen Davis 1995	180	5.93	1068
18.	Ronnie Brown 2002	1 <i>75</i>	5.76	1008
19.	Jimmy Sidle 1963	185	5.44	1006
20.	Monk Gafford 1942	132	7.61	1004

#### **Yards Per Game**


	Player	Year	GP	YardsY	<u>ds/Game</u>	è
1.	Bo Jackson	1985	11	1786	162.4	
2.	Rudi Johnson	2000	12	1567	130.6	
3.	Brent Fullwood	1986	11	1391	126.5	
4.	Joe Cribbs	1978	10	1205	120.5	
5.	James Brooks	1980	11	1314	119.5	
6.	Stephen Davis	1994	11	1263	114.8	
7.	Bo Jackson	1983	11	1213	110.3	
8.	James Brooks	1979	11	1208	109.8	
9.	James Bostic	1993	11	1203	109.6	
10.	Kenny Irons	2005	12	1293	107.8	


#### Touchdowns

	ociiao wiis					
	Player	Year	Att	Yards	Avg	TD
1.	Cam Newton	2010	264	1473	5.58	20
2.	Bo Jackson 1	1985	278	1786	6.42	17
	Carnell Williams 2	2003	241	1307	5.42	17
4.	Joe Cribbs1	1978	253	1205	4.76	16
5.	Stephen Davis 1	1995	180	1068	5.93	14
	Joe Cribbs1	1979	200	1120	5.60	14
7.	Kenny Irons	2005	256	1293	5.05	13
	Ronnie Brown	2002	1 <i>7</i> 5	1008	5.76	13
	Rudi Johnson 2	2000	324	1567	4.84	13
	Stephen Davis 1	1994	221	1263	5.71	13
11.	Carnell Williams 2	2004	239	1165	4.87	12
	James Bostic	1993	199	1205	6.06	12
	Bo Jackson 1	1983	158	1213	7.68	12
14.	Reggie Ware1	1986	54	192	3.56	11
	Billy Atkins 1	1957	90	359	3.99	11

#### Yards Per Carry (Min. 80 attempts)

	Player	Year	Yards	Att	Avg
1.	Onterio McCalebb		810	95	8.53
2.	Tommy Lorino	. 1956	692	82	8.44
3.	Brent Fullwood	. 1986	1391	167	8.33
4.	Bo Jackson	. 1983	1213	158	7.68
5.	Monk Gafford	. 1942	1004	132	7.61
6.	Brent Fullwood	. 1985	684	92	7.43
7.	James Brooks	. 1979	1208	163	7.41
8.	Fob James	. 1955	879	123	7.15
9.	Lionel James	. 1982	779	113	6.89
10.	Bobby Hoppe	. 1956	542	83	6.530







# ONIN'A TINNA IL CLIAMDINIS

# RECORDS

# CAREER PASSING RECORDS





Yardage

Player	Seasons	Att	Comp	Pct	<u>Yards</u>
			65 <del>9</del>	.535	8016
Jason Campbell	. 2001-04	854	552	.646	7299
Brandon Cox	. 2004-07	927	550	.593	6959
Pat Sullivan	. 1969-71	819	452	.552	6284
Dameyune Craig	. 1994-97	782	427	.546	6026
Patrick Nix	. 1992-95	656	386	.588	4957
Reggie Slack	. 1986-89	585	346	.591	4697
Ben Leard	. 1997-00	592	359	.606	4289
Jeff Burger	. 1984-87	538	331	.615	4082
Chris Todd	. 2008-09	484	284	.587	3515
	Stan White	Stan White       1990-93         Jason Campbell       2001-04         Brandon Cox       2004-07         Pat Sullivan       1969-71         Dameyune Craig       1994-97         Patrick Nix       1992-95         Reggie Slack       1986-89         Ben Leard       1997-00         Jeff Burger       1984-87	Player         Seasons         Att           Stan White         1990-93 1231           Jason Campbell         2001-04         854           Brandon Cox         2004-07         927           Pat Sullivan         1969-71         819           Dameyune Craig         1994-97         782           Patrick Nix         1992-95         656           Reggie Slack         1986-89         585           Ben Leard         1997-00         592           Jeff Burger         1984-87         538           Chris Todd         2008-09         484	Stan White       1990-93 1231       659         Jason Campbell       2001-04       854       552         Brandon Cox       2004-07       927       550         Pat Sullivan       1969-71       819       452         Dameyune Craig       1994-97       782       427         Patrick Nix       1992-95       656       386         Reggie Slack       1986-89       585       346         Ben Leard       1997-00       592       359         Jeff Burger       1984-87       538       331	Jason Campbell       2001-04       854       552       .646         Brandon Cox       2004-07       927       550       .593         Pat Sullivan       1969-71       819       452       .552         Dameyune Craig       1994-97       782       427       .546         Patrick Nix       1992-95       656       386       .588         Reggie Slack       1986-89       585       346       .591         Ben Leard       1997-00       592       359       .606         Jeff Burger       1984-87       538       331       .615

**Completions** 

1 1 1	Player	Seasons	Att	<u>Yards</u>	Comp
1.	Stan White	. 1990-93	1231	8016	659
2.	Jason Campbell	. 2001-04	854	7299	552
3.	Brandon Cox	. 2004-07	927	6959	550
4.	Pat Sullivan	. 1969-71	819	6284	452
5.	Dameyune Craig	. 1994-97	782	6026	427
6.	Patrick Nix	. 1992-95	656	4957	386
7.	Ben Leard	. 1997-00	592	4289	359
8.	Reggie Slack	. 1986-89	585	4697	346
9.	Jeff Burger	. 1984-87	538	4082	331
10.	Chris Todd	. 2008-09	484	3515	284

Completion Percentage (Min. 150 Attempts)
Player Seasons Att Comp

		•			•
<u>Play</u>	/er	Seasons	Att	Comp	Pct
	Cam Newton		280		.661
2.	Jason Campbell	2001-04	854	552	.646
3.	Jeff Burger	1984-87	538	331	.615
4.	Ben Leard	1997-00	592	359	.606
5.	Brandon Cox	2004-07	927	550	.593
6.	Reggie Slack	1986-89	585	346	.591
7.	Patrick Nix	1992-95	656	386	.588
8.	Chris Todd	2008-09	484	284	.587
9.	Pat Sullivan	1969-71	819	452	.552
10.	Damevune Craia	1994-97	782	427	.546

### Touchdowns

t TD
9 53
4 45
2 42
2 40
4 39
31
7 30
3 28
2 27
7 25

# SINGLE SEASON PASSING RECORDS

Yardage

	Player	Year	Att	Comp	Pct	<b>Yards</b>
1.			403	216	.536	3277
2.	Cam Newton	. 2010	280	185	.661	2854
3.	Jason Campbell	. 2004	270	188	.696	2700
4.	Chris Todd	. 2009	328	198	.604	2612
5.	Pat Sullivan	. 1970	281	167	.594	2586
6.	Patrick Nix	. 1995	331	201	.607	2574
7.	Brandon Cox	. 2005	306	1 <i>77</i>	.578	2324
8.	Dameyune Craig	. 1996	310	169	.545	2296
9.	Stan White	. 1990	338	180	.533	2242
10.	Reggie Slack	. 1988	279	168	.602	2230

**Completions** 


	Player	Year	Att	Yards	Comp
1.	Dameyune Craig	. 1997	403	3277	216
2.	Patrick Nix	. 1995	331	2574	201
3.	Chris Todd	. 2009	328	2612	198
4.	Ben Leard	. 2000	319	2158	193
5.	Brandon Cox	. 2007	316	2080	188
	Jason Campbell	. 2004	270	2700	188
7.	Cam Newton	. 2010	280	2854	185
8.	Jason Campbell	. 2003	293	2267	181
9.	Stan White	. 1990	338	2242	180
10.	Jeff Burger	. 1987	267	2066	1 <i>7</i> 8


Completion Percentage (Min. 100 Attempts)

	Player	Year	Att	Comp	Pct
1.	Ben Leard		157	111	.707
2.	Jason Campbell 2	2004	270	188	.696
3.	Jeff Burger1	1987	267	1 <i>7</i> 8	.667
4.	Cam Newton	2010	280	185	.661
5.	Jason Campbell 2	2002	149	94	.631
6.	Jason Campbell 2		142	89	.627
7.	Jason Campbell 2	2003	293	181	.618
8.	Patrick Nix	1995	331	201	.607
9.	Stan White	1993	271	164	.605
10.	Ben Leard	2000	319	193	.605


#### **Touchdowns**


	Player	Year	Att	Comp	Yards	TD
1.	Cam Newton		280	18 <b>5</b>	2854	30
2.	Chris Todd	. 2009	328	198	2612	22
3.	Jason Campbell	. 2004	270	188	2700	20
	Pat Sullivan	. 1971	281	162	2012	20
5.	Dameyune Craig	. 1997	403	216	3277	18
6.	Pat Sullivan	. 1970	281	167	2586	17
7.	Dameyune Craig	. 1996	310	169	2296	16
	Pat Sullivan	. 1969	257	123	1686	16
9.	Brandon Cox	. 2005	306	1 <i>77</i>	2324	15
	Patrick Nix	. 1995	331	201	2574	15





# CAREER RECEIVING RECORDS





Receptions

	Player	Seasons	Yards	Avg	Rec
1.	Courtney Taylor		2098	13.71	153
2.	Karsten Bailey		2174	14.49	150
3.	Terry Beasley		2507	17.78	141
4.	Tyrone Goodson		2283	16.79	136
5.	Frank Sanders	1991-94	1998	16.51	121
6.	Darvin Adams	2008-10	1978	17.20	115
7.	Rodgeriqus Smith	2004-08	1598	14.02	114
8.	Greg Taylor		121 <i>7</i>	11.93	102
9.	Freddy Weygand		1946	19.66	99
10.	Ben Obomanu	2002-05	1313	13.54	97
11.	Thomas Bailey	. 1991-94	1243	13.37	93
	Lawyer Tillman	1985-88	1808	19.44	93
13.	Clifton Robinson	. 1997-00	1167	12.82	91
14.	Ronney Daniels	1999-00	1446	16.07	90
15.	Freddie Hyatt	1965-67	1396	15.86	88

**Yardage** 

Ta	raage			
		Seasons	Rec	Yards
1.	Terry Beasley	. 1969-71	141	2507
2.	Tyrone Goodson		136	2283
3.	Karsten Bailey		150	2174
4.	Courtney Taylor		153	2098
5.	Frank Sanders	. 1991-94	121	1998
6.	Darvin Adams	. 2008-10	115	1978
7.	Freddy Weygand	. 1984-88	99	1946
8.	Lawyer Tillman	. 1985-88	93	1808
9.	Rodgeriqus Smith	. 2004-08	114	1598
10.	Byron Franklin	. 1 <i>977-</i> 80	74	1573
11.	Ronney Daniels	. 1999-00	90	1446
12.	Freddie Hyatt	. 1965-67	88	1396
13.	Devin Aromashodu	. 2002-05	71	1333
14.	Alexander Wright	. 1986-89	56	1320
15.	Ben Obomanu	. 2002-05	97	1313
16.	Thomas Bailey	. 1991-94	93	1243
17.	Greg Taylor	. 1987-90	102	121 <i>7</i>
18.	Clifton Robinson	. 1997-00	91	1167
19.	Tim Christian	. 1966-68	78	1126
20.	Terrell Zachery	. 2007-10	71	1106
21.	Willie Gosha	. 1993-96	85	1048
22.	Marcel Willis	. 1999-02	81	1022
23.	Jimmy Phillips	. 1955-57	52	1012

#### **Touchdowns**

	Player S	easons	Rec	TD
1.	Terry Beasley1		141	29
2.	Ben Obomanu2	2002-05	97	18
3.	Darvin Adams 2	2008-10	115	1 <i>7</i>
	Karsten Bailey 1	995-98	150	1 <i>7</i>
5.	Frank Sanders 1	991-94	121	15
	Byron Franklin 1	977-80	74	15
7.	Lawyer Tillman 1	985-88	93	14
8.	Ronney Daniels 1	999-00	90	12
	Tyrone Goodson 1	993-97	136	12
	Freddie Hyatt 1	965-67	88	12

# SINGLE SEASON RECEIVING RECORDS

**Receptions** 

	Player Year	· Yards	Avg	Rec
1.	Darvin Adams 2009	997	16.62	60
2.	Willie Gosha 1995	811	13.98	58
	Frank Sanders 1994	910	15.69	58
4.	Ronney Daniels 1999	1068	19.07	56
5.	Terry Beasley 1971	846	15.38	55
6.	Courtney Taylor 2006	704	13.04	54
7.	Karsten Bailey 1997	840	15.85	53
8.	Darvin Adams 2010	963	18.52	52
	Rodgeriqus Smith 2007	705	13.56	52
	Terry Beasley 1970	1051	20.21	52

Yardage


	Player Y	ear	Rec	<b>Yards</b>
1.	Ronney Daniels1	999	56	1068
2.	Terry Beasley1	970	52	1051
3.	Darvin Adams 2		60	997
4.	Darvin Adams 2	010	52	963
5.	Frank Sanders 1	994	58	910
6.	Tyrone Goodson 1	997	48	906
7.	Terry Beasley1	971	55	846
8.	Frank Sanders 1	993	48	842
9.	Karsten Bailey 1	997	53	840
10.	Freddy Weygand 1	984	32	796


#### **Touchdowns**

	Player	Year	Rec	TD
1.	Terry Beasley	1971	55	12
2.	Terry Beasley	1970	52	11
3.	Darvin Adams	2009	60	10
4.	Byron Franklin	1980	32	9
	Ronney Daniels	1999	56	9
6.	Emory Blake	2010	33	8
7.	Darvin Adams		52	7
	Ben Obomanu	2004	25	7
	Karsten Bailey	1998	43	7
	Karsten Bailey	1997	53	7
	Frank Sanders	1994	58	7
	Greg Taylor	1990	46	7
	Dick Schmalz	1971	44	7
	Tim Christian	1968	47	7

Yards Per Reception (min. 20 Receptions)

	Player	<u>Year</u>	Rec	Yards	Yds/Rec
1.	Freddy Weygand		32	796	24.88
2.	Alexander Wright	1989	30	714	23.80
3.	Alvin Bresler	1970	23	530	23.04
4.	Devin Aromashodu?	2004	24	513	21.38
5.	Lawyer Tillman	1986	35	730	20.86
6.	Terry Beasley	1970	52	1051	20.21
7.	Chris Woods	1982	21	406	19.33
8.	Ronney Daniels	1999	56	1068	19.07
9.	Devin Aromashodu?	2005	26	494	19.00
10.	Tyrone Goodson	1997	48	906	18.88







# POTO NETONET CLEENING

# RECORDS

# CAREER DEFENSIVE RECORDS





# Total Tackles

	Player	<u>Seasons</u>	Solo	Asst	<u>TT</u>
1.	Freddie Smith	. 1976-79	323	205	528
2.	Gregg Carr	. 1981-84	289	164	453
3.	Darrel Crawford	. 1988-91	198	226	424
4.	Anthony Harris	. 1992-95	200	200	400
5.	Quentin Riggins	. 1986-89	200	198	398
6.	Chris Martin	. 1979-82	223	151	374
7.	Tracy Rocker	. 1985-88	199	155	354
8.	Dontarrious Thomas	. 2000-03	163	188	351
9.	Marcellus Mostella	. 1993-96	153	183	336
10.	Takeo Spikes	. 1995-97	212	119	331

**Pass Interceptions** 

-	22 111101 COP111	7115			
	Player	Seasons'	<b>Yards</b>	Avg	Int
1.	Buddy McClinton		208	11.6	18
2.	Dave Beck	1970-72	142	10.1	14
3.	Brian Robinson	1992-94	271	20.8	13
	Don Webb	1967-69	142	10.9	13
5.	David King	1981-84	145	12.1	12
	David Langner	1971-73	287	23.9	12
7.	Larry Casher	1997-00	149	13.5	11
	Chris Shelling	1991-94	234	21.3	11
	Clifford Toney	1978-80	69	6.3	11
	Jim McKinney	1972-74	114	10.4	11
	Larry Willingham	1968-70	166	15.1	11
	Bobby Freeman	1951-54	207	18.8	11

#### Quarterback Sacks (from 1981)

40	difficate 5	acks (i	10111 1	701)
	Player	Seasons	Yds.	Sacks
1.	Quentin Groves		169	26.0
	Gerald Robinson	. 1982-85	150	26.0
3.	Antonio Coleman	. 2006-09	147	24.5
4.	Tracy Rocker	. 1985-88	146	21.0
	Craig Olgetree		117	21.0
6.	Reggie Torbor	. 2000-03	128	18.5
7.	Leonardo Carson	. 1996-99	123	17.0
	Willie Whitehead	. 1991-94	108	17.0
9.	Marcus Washington	. 1994-96	108	16.0
	Gary Walker	. 1993-94	95	16.0

# SINGLE SEASON DEFENSIVE RECORDS

#### **Total Tackles**

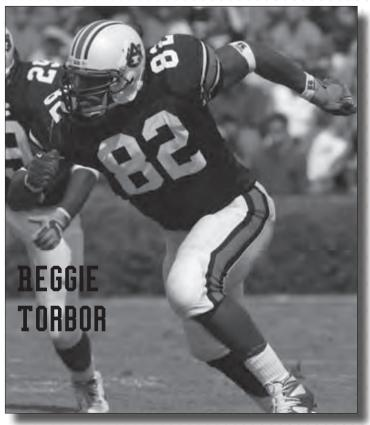
Player	<u>Year</u>	Solo	Asst	TT
Freddie Smith	1977	114	79	193
Kurt Crain	1987	87	81	168
Quentin Riggins	1989	78	87	165
Freddie Smith	1979	105	57	162
Kurt Crain	1986	85	71	156
Darrel Crawford	1991	76	77	153
Ben Thomas	1984	66	75	141
Gregg Carr	1984	100	39	139
Takeo Spikes	1997	93	43	136
Gregg Carr	1983	91	45	136
	Freddie Smith	Player         Year           Freddie Smith         1977           Kurt Crain         1987           Quentin Riggins         1989           Freddie Smith         1979           Kurt Crain         1986           Darrel Crawford         1991           Ben Thomas         1984           Gregg Carr         1984           Takeo Spikes         1997           Gregg Carr         1983	Kurt Crain       1987       87         Quentin Riggins       1989       78         Freddie Smith       1979       105         Kurt Crain       1986       85         Darrel Crawford       1991       76         Ben Thomas       1984       66         Gregg Carr       1984       100         Takeo Spikes       1997       93	Freddie Smith     1977     114     79       Kurt Crain     1987     87     81       Quentin Riggins     1989     78     87       Freddie Smith     1979     105     57       Kurt Crain     1986     85     71       Darrel Crawford     1991     76     77       Ben Thomas     1984     66     75       Gregg Carr     1984     100     39       Takeo Spikes     1997     93     43


#### **Pass Interceptions**

	Player Year	Yards	Avg	Int
1.	Buddy McClinton 1969		10.2	9
2.	Brian Robinson 1994	140	17.5	8
	David Langner 1972	156	19.5	8
4.	Larry Willingham 1969	85	12.1	7
5.	Walter McFadden 2009	154	25.7	6
	Junior Rosegreen 2004	48	8.0	6
	Tom Powell 1985	114	19.0	6
	David King 1982	63	10.5	6
	Jim McKinney 1973	48	8.0	6
	Roger Mitchell 1973	83	13.8	6
	Dave Beck 1972	61	10.2	6
	Dave Beck 1970	57	9.5	6
	Don Webb 1968	45	7.5	6
	Bryant Harvard 1960	113	18.8	6
	Bobby Jordan 1952	42	7.0	6
	Vince Dooley 1951	79	13.2	6
	Dickie Flourney 1949	59	9.8	6


# Quarterback Sacks (from 1981)


	Player	Year	Ýds.	Sacks
1.	Nick Fairley	2010	74	11.5
2.	Gary Walker	1994	69	11.0
	Kevin Greene	1984	64	11.0
	Craig Olgetree	1989	62	11.0
5.	Gerald Robinson	1985	71	10.0
	Mike Pelton	1994	61	10.0
7.	Quentin Groves	2006	62	9.5
	Reggie Torbor	2003	64	9.5
9.	Antonio Coleman	2009	53	9.0
	Donnie Humphrey	1981	60	9.0





# CAREER KICKING/PUNTING RECORDS





**Most Points Kicking** 

	Player	Seasons	FG	PAT	Pts
1.	Wes Byrum		60	183	363
2.	John Vaughn		50	162	312
3.	Damon Duval	1999-02	45	125	260
4.	Al Del Greco	1980-83	42	110	236
5.	Win Lyle	1987-89	45	95	230
6.	Jorge Portela	1977-79	38	74	188
7.	John Riley	1967-69	31	80	1 <i>7</i> 3
8.	Scott Etheridge	1992-93	34	65	167
	Gardner Jett	1970-72	23	98	167
10.	Jaret Holmes	1996-97	27	79	160
	Matt Hawkins	1994-95	26	82	160

**Most Field Goals Made** 

	Player	Seasons	Pct	<b>FGA</b>	<b>FGM</b>
1.	Wes Byrum		.750	80	60
2.	John Vaughn	. 2003-06	.725	69	50
3.	Damon Duval	. 1999-02	.608	74	45
	Win Lyle	. 1987-89	.763	59	45
5.	Al Del Greco	. 1980-83	.609	69	42
	Jorge Portela	. 1977-79	.613	62	38
7.	Scott Etheridge	. 1992-93	.791	43	34
8.	Jim Von Wyl	. 1990-91	.667	48	32
9.	John Riley	. 1967-69	.492	63	31
10.	Jaret Holmes	. 1996-97	.730	37	27

Field Goal Percentage (Min. 10 made)

	Player	Seasons	FGM	FGA	Pct
1.	Scott Etheridge		34	43	.791
2.	Matt Hawkins	1994-95	26	33	.788
3.	Win Lyle	1987-89	45	59	.763
4.	Wes Byrum	2007-10	60	80	.750
5.	Jaret Holmes	1996-97	27	37	.730
6.	John Vaughn	2003-06	50	69	.725
7.	Ed Dyas	1958-60	17	24	.708
8.	Gardner Jett	1970-72	23	34	.676
	Jim Von Wyl	1990-91	32	48	.667
	Robert McGinty.	1984	12	18	.667

#### **Punts**

	Player	Seasons	Yards	Avg	No
1.	Lewis Colbert		10179	41.7	244
2.	Damon Duval	. 1999-02	9842	43.4	227
3.	Kody Bliss	. 2003-06	8861	43.9	202
	Skip Johnston	. 1977-79	7220	42.0	172
5.	Tommy Lunceford	. 1965-67	7017	41.0	171
6.	Terry Daniel	. 1992-94	7522	44.5	169
7.	Jon Kilgore		6631	40.1	163
8.	David Beverly	. 1970-72	6290	39.8	158
9.	Brian Shulman	. 1986-88	6580	41.9	157
10.	Clyde Baumaartner.	. 1974-76	6086	39.8	153

Punting Average (min. 35 punts)

	illing Atcia	<b>9</b> C (	33 Pu	11113)	
	Player	Seasons	No	Yards	Avg
1.	Terry Daniel			7522	
2.	Kody Bliss	. 2003-06	202	8861	43.87
3.	Damon Duval	. 1999-02	227	9842	43.36
4.	Jaret Holmes	. 1996-97	110	4676	42.51
5.	Skip Johnston	. 1977-79	172	7220	41.98
6.	Brian Shulman	. 1986-88	1 <i>57</i>	6580	41.91
7.	Lewis Colbert	. 1982-85	244	10179	41.72
8.	Clinton Durst	. 2008-10	134	5559	41.49
9.	Tommy Lunceford	. 1965-67	171	7017	41.04
10.	Alan Bollinger	. 1980-81	121	4937	40.80

# SINGLE SEASON KICKING/PUNTING RECORDS

**Most Points Kicking** 

	Player	Year	FG	PAT	Pts
1.	Wes Byrum		1 <i>7</i>	72	123
2.	Wes Byrum	2009	15	54	99
3.	John Vaughn		20	34	94
4.	John Vaughn	2004	12	51	87
5.	Wes Byrum	2007	1 <i>7</i>	35	86
	John Vaughn	2005	12	50	86
	Scott Etheridge	1992	22	20	86
8.	Jaret Holmes	1996	13	43	82
	Matt Hawkins	1995	13	42	81
	Scott Etheridge	1993	12	45	81

#### **Most Field Goals Made**

	Player	Year	Pct	FGA	<b>FGM</b>
1.	Scott Etheridge	1992	.786	28	22
2.	John Vaughn	2006	.833	24	20
3.	Wes Byrum	2010	.773	22	1 <i>7</i>
	Wes Byrum	2007	.739	23	1 <i>7</i>
	Jim Von Wyl	1990	.773	22	1 <i>7</i>
6.	Damon Duval	2001	.615	26	16
	Win Lyle	1989	.842	19	16
8.	Wes Byrum	2009	.938	16	15
	Jim Von Wyl	1991	.577	26	15
	Win Lyle	1987	.789	19	15
	Jorge Portela	1977	.682	22	15

#### Field Goal Percentage (Min. 10 made)


	Player Y	ear	FGM	FGA	Pct
1.	Wes Byrum2	009	15	16	.938
2.	Matt Hawkins 1	995	13	15	.867
3.	Win Lyle 1	989	16	19	.842
4.	John Vaughn2	006	20	24	.833
	Gardner Jett 1	970	10	12	.833
6.	Jaret Holmes1	997	14	1 <i>7</i>	.824
7.	John Vaughn2	004	12	15	.800
	Scott Etheridge 1	993	12	15	.800
9.	Win Lyle 1	987	15	19	.789
10.	Scott Étheridge 1	992	22	28	.786

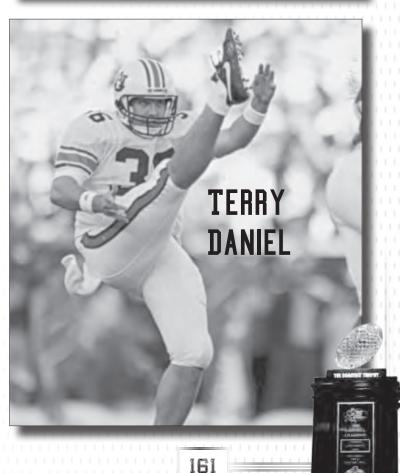
#### **Punts**

	Player	Year	<u>Yards</u>	Avg	<u>No</u>
1.			3086	39.0	79
2.	Connie Frederick	1968	2933	37.6	78
3.	David Beverly	1972	2878	40.0	72
4.	Jeremy Zills		2846	40.1	<i>7</i> 1
5.	Clinton Durst	2008	2947	42.1	70
	Lewis Colbert	1982	2841	40.6	70
7.	Skip Johnston	1978	2857	42.6	67
8.	Terry Daniel	1992	2771	42.6	65
	Alan Bollinger		2752	42.3	65
	Damon Duval	2000	2811	43.2	65

#### Punting Average (min. 35 punts)

Player Yed	ar No	Yards	Avg
Terry Daniel199	93 51	2393	46.92
Lewis Colbert 198	35 57	2610	45.79
Kody Bliss 200	06 47	2149	45.72
Kody Bliss 200	)5 44	1975	44.89
Terry Daniel199	94 53	2358	44.49
Brian Shulman 198	36 49	2161	44.10
Damon Duval 200	)1 51	2244	44.00
Damon Duval 200	)2 54	2344	43.41
Damon Duval 200	00 65	2811	43.25
Kody Bliss 200	03 64	2748	42.94
	Terry Daniel       198         Lewis Colbert       198         Kody Bliss       200         Kody Bliss       200         Terry Daniel       198         Brian Shulman       198         Damon Duval       200         Damon Duval       200         Damon Duval       200         Damon Duval       200         Damon Duval       200	Terry Daniel     1993     51       Lewis Colbert     1985     57       Kody Bliss     2006     47       Kody Bliss     2005     44       Terry Daniel     1994     53       Brian Shulman     1986     49       Damon Duval     2001     51       Damon Duval     2002     54       Damon Duval     2000     65	Terry Daniel       1993       51       2393         Lewis Colbert       1985       57       2610         Kody Bliss       2006       47       2149         Kody Bliss       2005       44       1975         Terry Daniel       1994       53       2358         Brian Shulman       1986       49       2161         Damon Duval       2001       51       2244         Damon Duval       2002       54       2344         Damon Duval       2000       65       2811







# ONIN'A TINNA IL CLIAMDINIS

# RECURUS

# CAREER KICK RETURN RECORDS





**Punt Return Yardage** 

	Player	Seasons	Ret	Avg	<u>Yards</u>
1.	Thomas Bailey			9.4	1170
2.	Trey Gainous	1983-86	105	9.1	951
3.	Mike Fuller	1973-74	50	1 <i>7.7</i>	883
4.	Shane Wasden	1988-90	82	8.7	<i>717</i>
5.	Robert Dunn	2005-08	74	9.4	697
6.	Tre Smith	2002-06	77	8.4	644
7.	Roderick Hood	2000-02	51	11.2	571
8.	Jimmy Carter	1965-67	38	12.4	473
9.	Robert Baker	1995-96	48	9.7	463
10.	Lionel James	1981-83	25	15.8	394

Punt Return Average (Min. 25 returns)

	Player	Seasons	Ret	Yards	Avg
1.	Mike Fuller		50	883	17.66
2.	Lionel James	. 1981-83	25	394	15.76
3.	Jimmy Carter	. 1965-67	38	473	12.45
4.	Larry Willingham	. 1968-70	30	372	12.40
5.	Roderick Hood	. 2000-02	51	<i>57</i> 1	11.20
6.	Carnell Williams	. 2001-04	28	302	10.79
7.	Robert Baker	. 1995-96	48	463	9.65
8.	Buddy McClinton	. 1967-69	30	285	9.50
9.	Robert Dunn		74	697	9.42
10.	Thomas Bailey	. 1991-94	125	1170	9.36

**Kickoff Return Yardage** 

			_		
	Player	Seasons `	Ret	Avg	<b>Yards</b>
1.	James Brooks		68	25.4	1726
2.	Demond Washington	2009-10	62	26.0	1614
3.	Thomas Bailey	1991-94	74	20.5	1520
4.	Tristan Davis	2005-08	55	26.5	1455
5.	Markeith Cooper	1996-99	45	23.9	1077
6.	Robert Baker	1995-96	46	21.3	979
7.	Tim Carter	1998-01	40	23.9	956
8.	Mario Fannin	2006-10	44	21.5	944
9.	Roderick Hood	2000-02	44	19.9	874
10.	Devin Aromashodu	2002-05	38	22.6	860

#### Kickoff Return Average (Min. 20 returns)

	Player	Seasons	Ret	Yards	Avg
1.	Tristan Davis				26.45
2.	Demond Washington	2009-10	62	1614	26.03
3.	Rick Neel	1973-75	26	673	25.88
4.	James Brooks	1977-80	68	1726	25.38
5.	Markeith Cooper	1996-99	45	1077	23.93
6.	Tim Carter	1998-01	40	956	23.90
7.	Joe Cribbs	1976-79	22	507	23.05
8.	Devin Aromashodu	2002-05	38	860	22.63
9.	Herbert Casey	1989-91	21	473	22.52
10.	Mike Fuller	1973-74	21	472	22.48

# SINGLE SEASON KICK RETURN RECORDS

**Punt Return Yardage** 

	Player	Year	Ret	Avg	Yards
1.	Thomas Bailey		42	12.6	528
2.	Mike Fuller	1974	30	16.7	502
3.	Jimmy Carter	1967	38	12.4	473
4.	Roderick Hood	2002	36	11.6	417
5.	Lionel James	1982	25	15. <i>7</i>	394
6.	Mike Fuller	1973	20	19.1	381
7.	Tre Smith	2003	36	9.1	327
8.	Shayne Wasden	1990	29	10.4	302
9.	Robert Dunn	2007	32	9.4	301
10.	Trey Gainous	1984	32	8.7	277
	Larry Willingham	1970	22	12.6	277

Punt Return Average (Min. 10 Returns)


	Player Y	ear	Ret	<u>Yards</u>	Avg
1.	Mike Fuller 1	973	20	381	19.05
2.	Mike Fuller 1	974	30	502	16.73
3.	Robert Dunn 2	800	15	240	16.00
4.	Lionel James 1	982	25	394	15.76
5.	Freddy Weygand 1	987	13	180	13.85
6.	David Langner 1	972	12	165	13. <i>75</i>
7.	Thomas Bailey 1	991	42	528	12.57
8.	Larry Willingham 1	970	22	277	12.59
9.	Jimmy Carter 1	967	38	473	12.45
10.	Roderick Hood 2	002	36	417	11.58


**Kickoff Return Yardage** 

	Player	Year	Ret	Avg	<u>Yards</u>
1.	Demond Washington	2010	46	24.3	111 <i>7</i>
2.	Tristan Davis	2006	28	27.0	756
3.	Tristan Davis	2008	24	27.4	657
4.	James Brooks	1977	27	24.2	654
5.	Thomas Bailey	1991	24	24.6	591
6.	James Brooks	1979	21	27.5	577
7.	Robert Baker	1995	25	21.0	525
8.	Brent Fullwood	1984	22	23.1	509
9.	Thomas Bailey	1993	26	19.4	504
10.	Demond Washington	2009	16	31.1	497


Kickoff Return Average (Min. 10 Returns)

	Player	Year	Ret	Yards	Avg
1.	Demond Washington	2009	16	497	31.06
2.	David Langner	1972	13	369	28.28
3.	Rick Neel	1975	1 <i>7</i>	478	28.12
4.	James Brooks	1979	21	577	27.48
5.	Tristan Davis	2008	24	657	27.38
6.	Tristan Davis	2006	28	756	27.00
7.	Mike Fuller	1973	16	420	26.25
8.	Markeith Cooper	1998	18	447	24.83
9.	Onterio McCalebb	2009	11	272	24.73
10.	Thomas Bailey	1991	24	591	24.63





# CAREER OFFENSIVE/SCORING RECORDS





**All-Purpose Yards** 

	Player	Seasons	Rush	Rec	KR	PR	<u>Yards</u>
1.	James Brooks	1977-80	3523	219	1726	128	5596
2.	Carnell Williams	2001-04	3831	342	609	302	5084
3.	Bo Jackson	1982-85	4303	272	317	0	4892
4.	Joe Cribbs	1976-79	3368	268	597	328	4561
5.	Thomas Bailey	1991-94	-5	1243	1520	1170	3928
6.	Ben Tate	2006-09	3321	336	186	0	3843
7.	Brent Fullwood	1983-86	2789	77	892	0	3758
8.	Ronnie Brown	2000-04	2707	688	15	0	3390
9.	Mario Fannin	2006-10	1366	985	944	0	3295
10.	Stephen Davis	1993-95	2811	342	25	0	3178

**Total Offense** 

	Player	Seasons	Plays	Rush	Pass	Total
1.	Stan White		1481	-96	8016	7920
2.	Jason Campbell	. 2001-04	1103	307	7299	7606
3.	Pat Sullivan	. 1969-71	974	569	6284	6843
4.	Brandon Cox	. 2004-07	1036	-416	6959	6543
5.	Dameyune Craig	. 1994-97	1052	435	6026	6461
6.	Patrick Nix	. 1992-95	<i>7</i> 52	124	4957	5081
7.	Reggie Slack	. 1986-89	692	-45	4697	4652
8.	Cam Newton	. 2010	544	1473	2854	4327
9.	Bo Jackson	. 1982-85	651	4303	0	4303
10.	Ben Leard	. 1997-00	670	-200	4289	4089

**Scoring** 

	Player	Seasons	TD	FG	PAT	Pts Pts		
1.	Wes Byrum	2007-10	0	60	183	363		
2.	John Vaughn		0	50	162	312		
3.	Carnell Williams	2001-04	46	0	0	276		
4.	Bo Jackson	1982-85	45	0	*2	274		
5.	Damon Duval	1999-02	1	45	125	266		
6.	Al Del Greco	1980-83	0	42	110	236		
7.	Win Lyle	1987-89	0	45	95	230		
8.	Joe Cribbs	1976-79	35	0	*3	216		
9.	Stephen Davis	1993-95	34	0	0	204		
10.	Jorge Portela	1977-79	0	38	74	188		
* - tv	* - two-point conversions							

Touchdowns Responsible For (Rush & Pass)

	,			1170211	•	•
	Player	Seasons	Rush	Pass	TD	
1.	Pat Šullivan	1969-71	18	53	71	
2.	Dameyune Craig	1994-97	19	39	58	
3.	Jason Campbell	2001-04	9	45	54	
4.	Stan White	1990-93	11	40	51	
5.	Cam Newton	2010	20	30	50	
6.	Brandon Cox	2004-07	4	42	46	
	Carnell Williams	2001-04	45	1	46	
8.	Bo Jackson	1982-85	43	0	43	
9.	Patrick Nix	1992-95	9	31	40	
10.	Joe Cribbs	1976-79	34	0	34	

# SINGLE SEASON OFFENSIVE/SCORING RECORDS

**All-Purpose Yards** 

	Player	Seasor	n Rush	Rec	KR	PR	<u>Yards</u>
1.	Bo Jackson	1985	1786	73	0	0	1859
2.	James Brooks	1979	1208	15	577	0	1800
3.	Carnell Williams	2004	1165	152	150	251	1718
4.	James Brooks	1980	1314	63	226	56	1659
5.	Carnell Williams	2003	1307	20	269	51	1647
6.	Rudi Johnson	2000	1567	70	0	0	1637
7.	Ben Tate	2009	1362	105	139	0	1606
8.	Cam Newton	2010	1473	42	0	0	1515
9.	Brent Fullwood	1986	1391	46	<i>7</i> 5	0	1512
10.	Kenny Irons	2005	1293	164	0	2	1459

**Total Offense** 


	Player	Season	Plays	Rush	Pass	Total
1.	Cam Newton		544	1473	2854	4327
2.	Dameyune Craig	. 1997	499	0	3277	3277
3.	Pat Sullivan	. 1970	333	270	2586	2856
4.	Jason Campbell	2004	328	30	2700	2730
5.	Patrick Nix	. 1995	3 <i>7</i> 9	64	2574	2638
6.	Dameyune Craig	. 1996	433	207	2296	2503
7.	Chris Todd	2009	372	-116	2612	2496
8.	Jason Campbell	2003	366	-1	2267	2266
9.	Patrick Nix	. 1994	340	59	2206	2265
10.	Reggie Slack	. 1988	318	-1 <i>7</i>	2230	2213


Scoring

	3					
	Player	Year	TD	FG	PAT	Pts Pts
1.	Cam Newton	2010	21	0	0	126
2.	Wes Byrum	2010	0	1 <i>7</i>	72	123
3.	Carnell Williams	2003	1 <i>7</i>	0	0	102
	Stephen Davis	1995	17	0	0	102
	Bo Jackson	1985	1 <i>7</i>	0	0	102
6.	Wes Byrum	2009	0	15	54	99
7.	Joe Cribbs	1978	16	0	*1	98
8.	John Vaughn	2006	0	20	34	94
	Joe Cribbs	1979	15	0	*2	94
10.	John Vaughn	2004	0	12	51	87
* - h	vo-point conversions					

Touchdowns Responsible For (Rush & Pass)

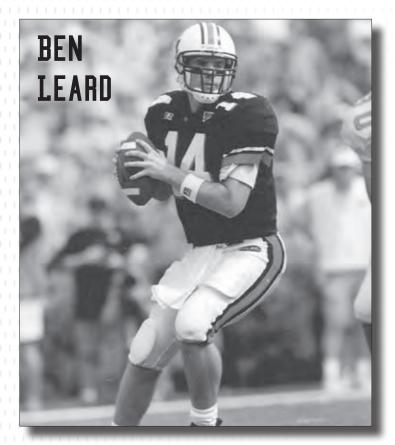
	Player	Season	Rush	Pass	TD
1.	Cam Newton	2010	20	30	50
2.	Pat Sullivan	1970	9	17	26
3.	Dameyune Craig	1996	8	16	24
4.	Jason Campbell	2004	3	20	23
	Pat Sullivan	1969	7	16	23
6.	Chris Todd	2009	0	22	22
	Dameyune Craig	1997	4	18	22
	Pat Sullivan	1971	2	20	22
9.	Patrick Nix	1994	6	13	19
10.	Patrick Nix	1995	3	15	18






# RECORUS

# SINGLE-GAME RECORDS





#### **Most Net Yards Gained**

Game — 445, Dameyune Craig vs. Army (12/31/1996) [75 rush/370 pass]

**Rushing Attempts**41, Carnell Williams vs. Georgia (11/10/2001)

# **Net Rushing Yards Gained** 307, Curtis Kuykendall vs. Miami (11/24/1944)

**Highest Yards Per Rush Average** (Min. 5 att.) — 20.7, Brent Fullwood vs. Vanderbilt (10/11/1986) [7 for 145 yds] 20.7, Dave Middleton vs. UT- Chattanooga (9/25/1954) [7 for 145 yards]

(Min. 10 att.) — 15.7, Brent Fullwood vs. Southwestern Louisiana (9/7/1985) [11 for 173 yards]

(Min. 15 att.) — 13.4, Bobby Hunt vs. Mississippi State (11/7/1959)

[16 for 214 yards] (Min. 25 att.) — 9.3, Curtis Kuykendall vs.Miami (11/24/1944) [33 for 307 yards]

# **Most Rushing Touchdowns** 6, Carnell Williams vs. Mississippi State (10/18/2003)

# **Most Passing Attempts** 58, Stan White vs. Tennessee (9/29/1990)

#### **Most Pass Completions**

34, Patrick Nix vs. Arkansas (10/28/1995) [52 att.]

# **Most Consecutive Pass Completions** 16, Stan White vs. New Mexico St. (1993)

**Highest Completion Percentage** (Min. 15 att.) — 94.4, Chris Todd vs. Furman (11/7/2009) [17-of-18] (Min. 20 att.) — 81.8, Jason Campbell vs. Georgia (11/13/2004) [18-of-22]

# Most Passing Yards Gained 416, Ben Leard vs. Georgia (11/13/1999)

# Most Passing Touchdowns Thrown 5, Chris Todd vs. Ball State [9/26/2009]

5, Daniel Cobb vs. Louisiana Tech (10/20/2001)

#### **Longest Pass Completion**

94, Cam Newton to Emory Blake vs. Louisiana-Monroe (10/2/2010)

#### **Most Receptions**

17, Willie Gosha vs. Arkansas (10/28/1995)

# Most Receiving Yards Gained 263, Alexander Wright vs. Pacific (9/9/1989)

#### **Highest Yards-Per-Catch Average**

(Min. 5 rec.) - 52.6, Alexander Wright vs. Pacific (9/9/1989) [5 for 263] (Min. 10 rec.) — 14.3, Ronney Daniels vs. C. Florida (11/6/1999) [10-143]

#### Most Touchdown Receptions

4, Alexander Wright vs. Pacific (9/9/1989)

# SINGLE-GAME RECORDS



#### **Most Points Scored**

36, Carnell Williams vs. Mississippi State (6 TD) [10/18/2003]

# Most Points Scored by a Kicker 18, Al Del Greco vs. Kentucky (10/9/1982) [6 FG]

#### **Most Field Goals Made**

6, Al Del Greco vs. Kentucky (10/9/1982)

#### **Longest Field Goal Made**

57, Philip Yost vs. Western Kentucky (9/27/2003) 57, Neil O'Donoghue vs. Tennessee (9/25/1976)

#### **Most PAT Kicks Made**

- 9, Gardner Jett vs. Florida (10/31/1970);
- 9, Philip Yost vs. UL-Monroe (11/1/2003); 9, John Vaughn vs. Ball State (9/17/2005)

#### **Most Kickoff Returns**

- 6, Robert Beaird vs. Alabama (11/27/1965) [155 yards]
- 6, Carnell Williams vs. Louisiana Tech (10/20/2001) [150 yards] 6, Demond Washington vs. Georgia (11/13/2010) [112 yards]

#### **Most Kickoff Return Yards Gained**

202, Demond Washington vs. Georgia (11/14/2009) [5 returns]

# **Highest Yards-Per-Kickoff Return Average** (Min. 3 ret.) — 46.3, Tim Carter vs. LSU (9./16/2000) [3 for 139 yards]

#### **Most Kickoff Return Touchdowns**

1, 13 times [Last: Demond Washington vs. Ole Miss (10/30/2010)]

#### **Longest Kickoff Return**

110, Lewis Hardage vs. Georgia Tech (11/7/1908) Modern Era — 100, Tim Carter vs. LSU (9/16/2000)

- 100, Sam Dejarnette vs. Mississippi State (10/25/1980)
- 100, Jimmy Burson vs. UT-Chattanooga (10/8/1960)
- 100, Bobby Duke vs. Mississippi State (10/10/1953

#### **Most Punt Returns**

9, Bobby Jordan vs. Clemson (11/22/1952) [52 yards]

#### **Most Punt Return Yards Gained**

173, Mike Fuller vs. UT-Chattanooga (9/21/1974) [3 returns]


**Highest Yards-Per-Punt Return Average** (Min. 3 ret) — 57.7, Mike Fuller vs. UT-Chattanooga (9/21/1974) [3 for 173 yds]


#### **Most Punt Return Touchdowns**

- 2, Mike Fuller vs. UT-Chattanooga (9/21/1974);
- 2, David Langner vs. Alabama (12/2/1972)

#### **Longest Punt Return**

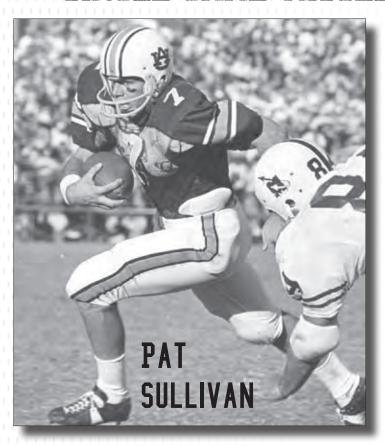
95, Bobby Freeman vs. Georgia (11/14/1953)





167

# SINGLE-GAME/MISCELLANEOUS RECORDS





#### **Most Punts**

15, Connie Frederick vs. Clemson (10/12/1968) [486 yards]

Most Punting Yards 508, Jon Kilgore vs. Tennessee (9/26/1964) [11 punts]

#### **Highest Yards-Per-Punt Average**

(Min. 5 punts) — 53.3, Skip Johnston vs. Florida (11/4/1978) [5 for 266 yards] (Min. 10 punts) — 46.2, Jon Kilgore vs. Tennessee (9/26/1964) [11 for 508 yds]

#### **Longest Punt**

87, Rufus Deal vs. Georgia Tech (10/28/1939) [In the air]

#### **Total Tackles**

26, Kurt Crain vs. Georgia (11/15/1986)

#### **Solo Tackles**

19, Kurt Crain vs. Georgia (11/15/1986)

#### **Assisted Tackles**

15, Freddie Smith vs. Tennessee (9/25/1976)

4.0, Quentin Groves vs. Kentucky (10/23/2004) 4.0, Tim Cromartie vs. Ole Miss (9/5/1992)

4.0, Ron Stallworth vs. Alabama (11/25/1988)

#### Interceptions

4, Junior Rosegreen vs. Tennessee (10/2/2004) [0 yards]

Interception Return Yards
108, David Langner vs. UT-Chattanooga (9/18/1971) [2 int, 1 TD]

**Longest Interception Return** 100, Walter McFadden vs. Northwestern (1/1/2010)

#### **Most 300-Yard Passing Games**

Season — 5, Pat Sullivan (1970) Career — 6, Dameyune Craig (1994-97)

# Most 100-yard Rushing Games Season — 10, Rudi Johnson (2000) Career — 21, Bo Jackson (1982-85)

# **Most Consecutive 100-yard Rushing Games** Season – 7, Joe Cribbs (1978) [Final 7 games of 1978]

#### Most Consecutive Games With A TD Reception

Season — 8, Terry Beasley (1971)

#### **Most Consecutive PATs made**

One Season — 54, Wes Byrum (2009) Two Seasons — 102, Wes Byrum (2009-10) Three Seasons — 114, Wes Byrum (2008-10)


# HISTORY

# YEAR-BY-YEAR LEADERS


# RUSHING


Year	Player	Att	Yards	Avg	TD
1947	Billy Ball	44	157	3.6	
1948 1949	Russell Inman Charlie Langner	97 111	227 405	2.0 3.6	
1950	Jim McGowen	57	225	3.9	
1951 1952	Homer Williams Charles Hataway	148 114	721 433	4.9 3.8	
1953	Fob James	73	482	6.6	
1954	Joe Childress	148	*836	5.6	
1955 1956	Fob James Tommy Lorino	123 *82	*879 *692	7.1 8.4	
1957	Tommy Lorino	78	443	5.7	1
1958 1959	Tommy Lorino Bobby Hunt	67 98	349 552	5.2 5.6	3
1960	Ed Dyas	89	451	5.1	2
1961	Larry Rawson	121	448	3.7	3
1962 1963	Jimmy Sidle Jimmy Sidle	61 185	398 *1006	6.5 5.4	4 10
1964	Tucker Frederickson	129	571	4.4	5
1965 1966	Tom Bryan Richard Plagge	133 110	561 420	4.2 3.8	5 0
1967	Al Giffen	121	392	3.2	5
1968	Dwight Hurston	110	349	3.1	2
1969 1970	Mickey Zofko Wallace Clark	119 86	565 422	4.7 4.9	5 5
1971	Tommy Lowry	87	499	5.7	6
1972 1973	Terry Henley Secdrick McIntyre	87 64	*499 315	5.7 4.9	10 4
1974	Secdrick McIntyre	170	839	4.9	6
1975	Phil Gargis	162	658	4.1	2 9
1976 1977	Phil Gargis Joe Cribbs	142 161	534 872	3. <i>7</i> 5.4	4
1978	Joe Cribbs	253	*1205	4.8	16
1979 1980	James Brooks James Brooks	163 261	*1208 1314	7.4 5.0	10 9
1981	Lionel James	111	561	5.1	1
1982 1983	Bo Jackson Bo Jackson	1 <i>27</i> 158	829 1213	6.5 7.7	9 12
1984	Brent Fullwood	117	628	5.4	7
1985	Bo Jackson	278	*1786 *1391	6.4	1 <i>7</i> 10
1986 1987	Brent Fullwood Stacy Danley	167 94	468	8.3 5.0	10
1988	Stacy Danley	179	877	4.9	7
1989 1990	James Joseph Stacy Danley	1 <i>7</i> 2 103	81 <i>7</i> 430	4.8 4.2	4
1991	Joe Frazier	140	651	4.7	4
1992 1993	James Bostic James Bostic	186 199	819 *1205	4.4 6.1	5 12
1994	Stephen Davis	221	*1263	5.7	13
1995	Stephen Davis	180	1068	5.9	14
1996 1997	Rusty Williams Rusty Williams	80 <i>77</i>	439 277	5.5 3.6	4 4
1998	Michael Burks	152	483	3.2	0
1999 2000	Heath Evans Rudi Johnson	93 324	3 <i>57</i> *1567	3.5 4.8	2 13
2001	Carnell Williams	120	614	5.1	6
2002	Ronnie Brown	175	1008	5.8	13
2003 2004	Carnell Williams Carnell Williams	241 239	1307 1165	5.4 4.9	1 <i>7</i> 12
2005	Kenny Irons	256	*1293	5.1	13
2006 2007	Kenny Irons Ben Tate	198 202	893 903	4.5 4.5	4 8
2008	Ben Tate	159	664	4.2	3
2009	Ben Tate	263	1362	5.2	10
2010 * - SEC	Cam Newton leader	264	*1473	5.6	20





# HISTORY







# PASSING YARDS

Year	Player	Att	Comp	Pct	Int	TD	Yards
1947	Travis Tidwell	94	43	.457	9	3	571
1948	Travis Tidwell	56	25	.446	8	1	476
1949	Travis Tidwell	105	49	.467	5	4	811
1950	William Tucker	92	41	.446	8	0	414
1951	Allan Parks	149	67	.450	12	4	839
1952	<b>Dudley Spence</b>	135	68	.504	16	8	833
1953	Bobby Freeman	85	42	.494	6	4	603
1954	Bobby Freeman	96	54	.563	10	6	865
1955	Howell Tubbs	49	28	.571	3	5	471
1956	Howell Tubbs	61	34	.557	2	5	514
1957	Lloyd Nix	60	33	.550	7	4	542
1958	Lloyd Nix	98	49	.500	7	4	682
1959 1960	Bobby Hunt	36 59	15 36	.41 <i>7</i> .610	3	1 1	234 493
1961	Bryant Harvard Bobby Hunt	119	55	.462	ა 8	5	737
1962	Mailon Kent	121	59	.488	6	2	748
1963	Jimmy Sidle	136	53	.390	10	5	706
1964	Joseph Campbell	53	30	.566	4	ĩ	422
1965	Alex Bowden	127	59	.465	15	9	941
1966	Larry Blakeney	95	45	.474	5	3	491
1967	Loran Carter	178	86	.478	1 <i>7</i>	9	1307
1968	Loran Carter	248	112	.451	21	14	1487
1969	Pat Sullivan	257	123	.479	16	16	1686
1970	Pat Sullivan	*281	167	.594	12	17	2586
1971	Pat Sullivan	281	162	.577	11	20	2012
1972	Randy Walls	97	46	.474	7	5	736
1973	Wade Whatley	53	29	.558	4	1	340
1974 1975	Phil Gargis	81 94	35 37	.432 .394	7 9	5 2	518 400
1975	Phil Gargis Phil Gargis	166	37 80	.394	13	7	1118
1977	John Crane	108	43	.398	10	4	679
1978	Charlie Trotman	111	53	.477	9	3	760
1979	Charlie Trotman	131	58	.443	6	8	875
1980	Joe Sullivan	118	64	.542	8	6	772
1981	Joe Sullivan	65	28	.431	4	3	370
1982	Randy Campbell	158	81	.513	2	7	1061
1983	Randy Campbell	142	78	.549	3	5	873
1984	Pat Washington	171	77	.450	9	4	1202
1985	Pat Washington	142	78	.549	3	5	873
1986	Jeff Burger	222	126	.568	11	9	1671
1987 1988	Jeff Burger	267 *279	1 <i>7</i> 8 168	.667	9 11	13 9	2066 2230
1989	Reggie Slack Reggie Slack	252	148	.602 .587	10	11	1996
1990	Stan White	338	180	.533	14	14	2242
1991	Stan White	317	158	.498	14	8	1927
1992	Stan White	305	157	.515	16	5	1790
1993	Stan White	271	164	.605	8	13	2057
1994	Patrick Nix	299	169	.565	7	13	2206
1995	Patrick Nix	331	201	.607	9	15	2574
1996	Dameyune Craig	310	169	.545	10	16	2296
1997	Dameyune Craig	403	216	.536	13	18	3277
1998	Gabe Gross	197	88	.447	12	7	1222
1999	Ben Leard	157	111	.707	10	12	1423
2000	Ben Leard	319	193	.605	10	12	2158
2001	Daniel Cobb Jason Campbell	158 149	89 94	.563 .631	<i>7</i> 5	<i>7</i> 11	1165 1215
2002	Jason Campbell	293	181	.618	8	10	2267
2003	Jason Campbell	270	188	.696	7	20	2700
2005	Brandon Cox	306	177	.578	8	15	2324
2006	Brandon Cox	271	163	.601	9	14	2198
2007	Brandon Cox	188	316	.595	13	9	2080
2008	Kodi Burns	179	94	.525	7	2	1050
2009	Chris Todd	328	198	.604	6	22	2612
2010	Cam Newton	280	185	.661	7	30	2854
* - SEC	Leader						


# RECEPTIONS

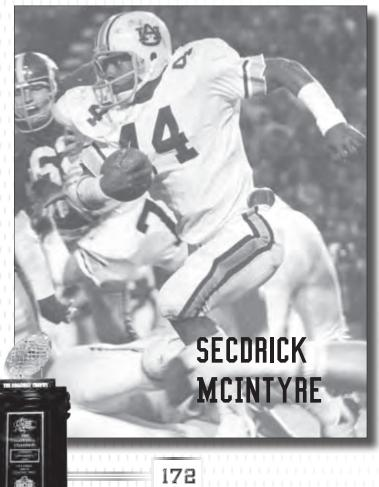
Year	Player	Rec	Yards	Avg	TD
1947	John Liptak	12	126	10.5	0
1948	Erk Russell	10	198	19.8	1
1949	Erk Russell	25	454	18.2	2
1950	Fred Duart Lee Hayley	20 20	250 187	12.5 9.4	0
1951	Lee Hayley	33	306	9.3	2
1952	Lee Hayley	24	395	16.5	6
1953	Jim Pyburn	25	379	15.2	3
1954 1955	Jim Pyburn Jimmy Phillips	*28 14	460 272	16.4 19.4	4 1
1956	Jimmy Phillips	23	383	16.7	4
1957	Jimmy Phillips	15	357	23.8	4
1958	Jerry Wilson	16	207	12.9	0
1959 1960	Leo Sexton Joe Leichtnam	8 10	<i>75</i> 131	9.4 13.1	0
1961	Dave Edwards	25	372	14.9	3
1962	Howard Simpson	24	301	12.5	2
1963	George Rose	15	202	13.5	4
1964	Tucker Frederickson	14 21	101	7.2	0
1965 1966	Freddie Hyatt Freddie Hyatt	33	368 475	17.5 14.4	4
1967	Freddie Hyatt	34	553	16.3	6
1968	Tim Christian	47	623	13.3	7
1969	Terry Beasley	34 52	610	17.94	6
1970 1971	Terry Beasley Terry Beasley	52 *55	1051 846	20.2 15.4	11 12
1972	Sandy Cannon	11	191	17.4	0
1973	Rett Davis	12	112	9.3	0
1974	Thomas Gossom	20	294	14.7	3
1975 1976	Jeff Gilligan Chris Vacarella	23 15	421 353	18.3 23.5	3 2
1977	Byron Franklin	13	389	30.0	3
1978	Rusty Byrd	14	220	15.7	1
1979	Byron Franklin	19	373	19.6	3
1980 1981	Byron Franklin Chris Woods	32 13	598 213	18. <i>7</i> 16.4	9 1
1982	Chris Woods	21	406	19.3	2
1983	Ed West	16	189	11.8	0
1984	Freddy Weygand	32	796	24.9	3
1985 1986	Freddy Weygand Lawyer Tillman	19 35	367 730	19.3 20.9	1 6
1987	Duke Donaldson	43	398	9.3	1
1988	Freddy Wegand	38	577	15.2	3
1989	Alexander Wright	30	714	23.8	6
1990 1991	Greg Taylor Fred Baxter	46 28	650 391	14.1 14.0	7 2
1992	Orlando Parker	31	438	14.1	3
1993	Frank Sanders	48	842	17.5	6
1994	Frank Sanders	58	910	15.7	7
1995 1996	Willie Gosha Karsten Bailey	58 45	668 592	11.5 13.2	0
1997	Karsten Bailey	53	840	15.8	7
1998	Karsten Bailey	43	651	15.1	7
1999	Ronney Daniels	56	1068	19.1	9
2000 2001	Ronney Daniels Tim Carter	34 35	378 570	11.1 16.3	3
2001	Marcel Willis	31	417	13.5	1
2003	Jeris McIntyre	41	621	15.1	3
2004	Courtney Taylor	43	737	17.1	6
2005 2006	Ben Obomanu	33 54	357 704	10.8 13.0	5
2006	Courtney Taylor Rodgeriqus Smith	54 52	704 705	13.6	5
2008	Rodgeriqus Smith	30	332	11.1	1
2009	Darvin Adams	60	997	16.6	10
2010 * SEC	Darvin Adams	52	963	18.5	7
* - SEC	leudel				





# HISTORY





# TOTAL OFFENSE

Year	Player	Rush	Pass	Plays	Yards	TD
1960	Bryant Harvard	226	494	128	720	3
1961	Bobby Hunt	347	703	219	1050	8
1962	Jimmý Sidle	394	746	197	1140	8
1963	Jimmy Sidle*	1006	706	321	1712	15
1964	Tucker Frederickson	576	0	129	576	5
1965	Alex Bowden	120	941	191	1061	9
1966	Larry Blakeney	111	491	173	602	5
1967	Loran Carter*	66	1307	249	1373	13
1968	Loran Carter	-47	1487	296	1440	15
1969	Pat Sullivan	205	1686	313	1891	23
1970	Pat Sullivan*	270	2586	333	2856	26
1971	Pat Sullivan*	84	2012	328	2096	22
1972	Randy Walls	189	736	220	925	9
1973	Wade Whatley	32	340	106	372	3
1974	Phil Gargis	687	518	232	1205	11
1975	Phil Gargis	658	400 1118	256 308	1058	4
1976 1977	Phil Gargis Joe Cribbs	534 872	0	161	1652 872	16 4
1977	Joe Cribbs Joe Cribbs	1205	74	257	1279	16
1976	James Brooks	1203	0	163	12/9	10
1980	James Brooks	1314	0	262	1314	9
1981	Lionel James	561	0	112	561	1
1982	Randy Campbell	284	1061	275	1345	10
1983	Bo Jackson	1213	0	158	1213	12
1984	Pat Washington	186	1202	252	1388	6
1985	Bo Jackson	1786	0	279	1786	17
1986	Jeff Burger	-98	1671	248	1573	10
1987	Jeff Burger	-180	2066	305	1886	13
1988	Reggie Slack	-1 <i>7</i>	2230	318	2213	11
1989	Reggie Slack	3	1996	307	1999	13
1990	Stan White	-109	2242	376	2133	14
1991	Stan White	-3	1927	374	1924	12
1992	Stan White	-1 <i>7</i>	1790	381	1 <i>77</i> 3	8
1993	Stan White	33	2057	350	2090	17
1994	Patrick Nix	59	2206	340	2265	19
1995	Patrick Nix	64	2574	379	2638	18
1996	Dameyune Craig	207	2296	433	2503	24
1997	Dameyune Craig	0	3277	499	3277	22
1998	Gabe Gross	97	1222	267	1319	9
1999	Ben Leard	-75	1186	134	1111	13
2000	Ben Leard	-87	2158 111 <i>7</i>	352	2071	15
2001	Jason Campbell	72 204	1215	188	1189	6 14
2002	Jason Campbell	206 -1	2267	221 366	1421 2266	14
2003 2004	Jason Campbell	30	2700	328	2730	23
2004	Jason Campbell Brandon Cox	-125	2324	350	2199	15
2003	Brandon Cox	-123 -177	2198	322	2021	15
2007	Brandon Cox	-96	2080	363	1984	11
2007	Kodi Burns	411	1050	277	1461	7
2009	Chris Todd	-116	2612	372	2496	22
2010	Cam Newton*	1473	2854	544	4327	50
	leader	, 5		· · ·		

# **ALL-PURPOSE YARDS**


Year	Player	Rush	Rec	KOR	PR	Yards
1966	Freddie Hyatt	19	475	245	0	739
1967	Freddie Hyatt	15	553	381	0	949
1968	Mike Currier	211	137	374	0	722
1969	Mickey Zofko	565	143	194	0	902
1970	Terry Beasley	95	1051	0	0	1146
1971	Terry Beasley	13	846	0	0	859
1972	Terry Henley	843	33	58	0	934
1973	Mike Fuller	0	0	420	381	*827
1974	Secdrick McIntyre	839	0	0	0	839
1975	Rick Neel	4	0	489	129	622
1976	Joe Cribbs	171	59	490	80	800
1977	James Brooks	467	121	654	72	1314
1978	Joe Cribbs	1205	30	17	84	1336

1979 1980 1981 1982 1983 1984 1985 1986 1987 1988 1989 1990 1991 1992 1993 1994 1995 1997 1998 1999 2000 2001 2002 2003 2004 2005 2006 2007 2008	James Brooks James Brooks Lionel James Lionel James Bo Jackson Brent Fullwood Bo Jackson Brent Fullwood Lawyer Tillman Stacy Danley James Joseph Herbert Casey Thomas Bailey James Bostic James Bostic Stephen Davis Stephen Davis Robert Baker Tyrone Goodson Clifton Robinson Ronney Daniels Rudi Johnson Carnell Williams Ronnie Brown Carnell Williams Carnell Williams Kenny Irons Kenny Irons Kenny Irons Ben Tate Ben Tate	1208 1314 561 779 1213 628 1786 1391 -1 877 817 -8 -6 819 1205 1263 1068 4 0 -14 0 1567 614 1008 1307 1165 1293 893 903 664	15 63 39 56 73 30 73 46 600 128 227 439 76 130 40 92 128 526 906 672 1068 70 140 166 20 152 164 78 144 90	577 226 0 73 163 509 0 75 0 0 59 348 591 0 0 0 454 0 198 0 0 190 0 51 150 0	0 56 0 394 0 0 0 0 0 0 0 0 0 0 0 0 0 0 0 0 0 0 0	1800 1659 600 1302 1449 1167 1859 1005 1103 790 1187 949 1245 1355 1196 1214 906 943 1068 1637 944 1189 1647 1718 1459 971 1083 765	
2007	,	903	144	36	0	1083	
2009	Ben Tate	1362	105	139	Ö	1606	
2010	Cam Newton	1473	42	0	0	1515	
				U	U	1515	
* - includes 26 yards in interception returns							

# JAMES BOSTIC

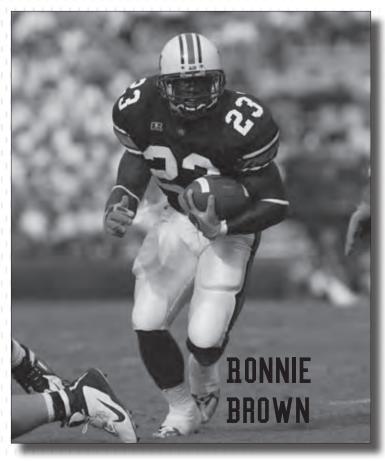
# SCORING

Year	Player	TD	PAT	2PAT	FG	Pts
1960	Ed Dyas	2	12	0	13	63
1961	Bobby Hunt	6	0	0	0	36
	Woody Woodall	0	19	1	5	36
1962	Woody Woodall	0	17	0	8	41
1963	Jimmy Sidle	10	0	0	0	60
1964	Tucker Frederickson	5	0	0	0	30
1965	Tom Bryan	5	0	1	0	32
1966	Jimmy Jones	0	11	0	7	32
1967	John Riley	0	16	0	9	43
1968	John Riley	0	25	0	12	61
1969	John Riley	0	39	0	10	69
1970	Terry Beasley	12	0	0	0	*72
1971	Terry Beasley	12	0	0	0	72
1972	Terry Henley	11	0	0	0	66
1973	Roger Pruett	0	17	0	4	29
1974	Phil Gargis	6	0	0	0	36
	Secdrick McIntyre	6	0	0	0	36
1975	Neil O'Donoghue	0	13	0	12	49
1976	Phil Gargis	9	0	1	0	56
1977	Jorge Portela	0	19	0	15	64
1978	Joe Cribbs	16	0	1	0	*98
1979	Joe Cribbs	15	0	2	0	*94
1980	James Brooks	11	0	0	0	66
1981	Al Del Greco	0	21	0	9	48
1982	Al Del Greco	0	26	0	13	65
1983	Bo Jackson	14	0	0	0	84
1984	Robert McGinty	0	31	0	12	67
1985	Bo Jackson	17	0	0	0	*102
1986	Chris Knapp	0	49	0	10	79
1987	Win Lyle	0	32	0	15	77
1988	Win Lyle	0	36	0	14	78
1989	Win Lyle	0	27	0	16	75
1990	Jim Von Wyl	0	27	0	17	78
1991	Jim Von Wyl	0	18	0	15	63
1992	Scott Etheridge	0	20	0	22	86
1993	Scott Etheridge	0	45	0	12	81



173

# HISTORY



1	TY BINS	
7 -	41 3	
	OUENTIN RIGGINS	
<b>A</b>	RIGGINS	
	174	

1994	Matt Hawkins	U	40	U	13	/9
1995	Stephen Davis	1 <i>7</i>	0	0	0	*102
1996	Jaret Holmes	0	43	0	13	82
1997	Jaret Holmes	0	36	0	14	78
1998	Rob Bironas	0	18	0	12	54
1999	Damon Duval	1	23	0	9	56
2000	Rudi Johnson	13	0	0	0	78
2001	Damon Duval	0	28	0	16	76
2002	Ronnie Brown	14	0	0	0	84
2003	Carnell Williams	17	0	0	0	102
2004	John Vaughn	0	51	0	12	87
2005	John Vaughn	0	50	0	12	86
2006	John Vaughn	0	34	0	20	94
2007	Wes Byrum	0	35	0	17	86
2008	Wes Byrum	0	22	0	11	55
2009	Wes Byrum	0	54	0	15	99
2010	Cam Newton	21	0	0	0	126
* - SEC	C leader					

# TACKLES

Year	Player	Solo	Asst	Total
1976	Freddie Smith	76	49	125
1977	Freddie Smith	114	79	193
1978	Harris Rabren	63	47	110
1979	Freddie Smith	105	57	162
1980	Chris Martin	82	42	124
1981	Danny Skutack	77	48	125
1982	Gregg Carr	73	52	125
1983	Gregg Carr	91	45	136
1984	Ben Thomas	66	75	141
1985	Tracy Rocker	52	41	93
1986	Kurt Crain	85	71	156
1987	Kurt Crain	87	81	168
1988	Quentin Riggins	61	59	120
1989	Quentin Riggins	78	87	165
1990	James Willis	67	56	123
1991	Darrel Crawford	76	77	153
1992	James Willis	73	53	126
1993	Jason Miska	68	57	125
1994	Anthony Harris	63	53	116
1995	Marcellus Mostella	62	66	128
1996	Takeo Spikes	75	44	119
1997	Takeo Spikes	93	43	136
1998	Leonardo Carson	50	40	90
1999	Alex Lincoln	45	47	92
2000	Alex Lincoln	50	27	77
2001	Dontarrious Thomas	60	62	122
2002	Mark Brown	31	66	97
2003	Karlos Dansby	50	34	84
2004	Travis Williams	58	22	80
2005	Will Herring	34	35	69
2006	Will Herring	45	27	72
2007	Josh Thompson	32	35	67
2008	Zac Etheridge	38	37	75
2009	Josh Bynes	61	43	104
2010	Josh Bynes	36	37	73

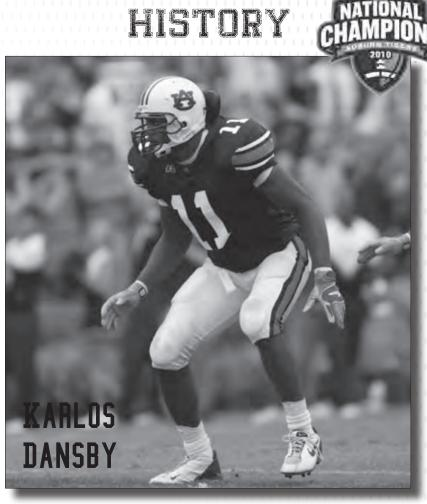
# INTERCEPTIONS


Player	Int	Yards	Avg
Bryant Harvard	6	113	18.8
Jimmy Burson	4	74	18.5
Billy Édge	2	63	31.5
George Rose	2	27	13.5
David Rawson	2	5	2.5
Tucker Frederickson	4	31	7.9
N/A			
Bill Cody	2	51	25.5
Jack Thornton	2	4	2.0
four with	2		
Buddy McClinton	4	39	9.7
	Bryant Harvard Jimmy Burson Billy Edge George Rose David Rawson Tucker Frederickson N/A Bill Cody Jack Thornton four with	Bryant Harvard 6 Jimmy Burson 4 Billy Edge 2 George Rose 2 David Rawson 2 Tucker Frederickson 4 N/A Bill Cody 2 Jack Thornton 2 four with 2	Bryant Harvard 6 113 Jimmy Burson 4 74 Billy Edge 2 63 George Rose 2 27 David Rawson 2 5 Tucker Frederickson 4 31 N/A Bill Cody 2 51 Jack Thornton 2 4 four with 2

1968	Donald Webb	6	45	7.5
1969	Buddy McClinton	6	92	10.2
1970	Dave Beck	6	57	9.5
1971		4	30	7.5
1971	Johnny Simmons	8	156	19.5
1972	David Langner	6	83	14.0
19/3	Roger Mitchell			
1074	Jim McKinney	6 5	48	8.0 13.2
1974	Jim McKinney		66	
1975	Kim Sellers	2	38	19.0
1976	Danny Arnold	2 2 5	1 49	0.5 9.8
1 <i>977</i> 1978	James McKinney	5	36	7.0 7.2
1976	Clifford Toney	4	50 67	16.8
1979	James McKinney	4 5	23	
1981	Clifford Toney	5 3	44	4.6 14.6
	David King		63	
1982 1983	David King	0	40	10.5 20.0
1703	David King	2	28	14.0
	Jimmie Warren	2	11	5.5
1984	Victor Beasley John Dailey	6 2 2 2 2 2	13	6.5
1704	Jonathan Robinson	2	13	0.5
1985	Tommie Powell	4	114	19.0
1986	Chip Powell	6 5	94	18.8
1700	Alvin Briggs	5	7	1.4
1987	Kurt Crain	5 5 5 3	38	7.6
1988	Greg Staples	5	16	3.2
1989	John Wiley	3	0	0.0
1990	Dennis Wallace	4	39	9.8
1991	Corey Barlow	4	32	8.0
1771	Fred Smith	4	32	8.0
1992	Chris Shelling	4	0	0.0
1993	Brian Robinson	5	131	26.2
1994	Brian Robinson	8	140	17.5
1995	7 tied with	1	140	17.5
1996	Brad Ware	4	83	20.8
1770	Jayson Bray	4	41	10.3
1997	Brad Ware	4	74	18.5
1998	Brad Ware	3	0	0.0
1770	Jayson Bray	3	11	3.7
	Larry Casher	3	32	10.7
1999	Larry Casher	3 3 5	117	23.4
2000	Rodney Crayton	5	15	3.0
2001	Karlos Dansby	5	41	8.2
2002	Carlos Rogers	5 5 4	48	12.0
	Travaris Robinson	4	64	16.0
2003	Kevin Hobbs	4 3 3	33	11.0
	Will Herring	3	0	0.0
2004	Junior Rosegreen	6	48	8.0
2005	8 tied with	1		
2006	Eric Brock	2	26	13.0
	Will Herring	2	16	8.0
	David Irons	2	0	0.0
2007	Jerraud Powers	4	35	8.8
	Patrick Lee		34	8.5
2008	Josh Bynes	4	33	11.0
2009	Walter McFadden	6	154	25.7
2010	Josh Bynes	3	33	11.0
	Zac Etheridge	6 3 3 3	52	17.3
	Demond Washington	3	1	0.3
	-			


# PUNT RETURN YARDAGE

Year	Player	No	Yards	Avg
1966	Bobby Beaird	29	266	9.3
1967	Jimmy Carter	38	473	12.4
1968	Donáld Webb	26	178	6.8
1969	<b>Buddy McClinton</b>	19	204	10.7
1970	Larry Willingham	22	277	12.6
1971	James Owens	3	185	61.7
1972	David Langner	12	165	13.8
1973	Mike Fuller	20	381	19.1
1974	Mike Fuller	30	502	16.7
1975	Rick Neel	20	129	6.5





# HISTORY



1976	Joe Cribbs	10	80	8.0
1977	James Brooks	10	72	7.2
1978	Joe Cribbs	11	84	7.6
1979	Joe Cribbs	20	145	7.3
1980	Darryl Wilks	9	77	8.6
1981	Chuck Clanton	9	90	10.0
1982	Lionel James	25	394	15.7
1983	Trey Gainous	15	170	11.3
1984	Trey Gainous	32	277	8.7
1985	Trey Gainous	31	267	8.6
1986	Trey Gainous	27	237	8.9
1987	Freddy Weygand	13	180	13.8
1988	Shayne Wasden	27	199	7.4
1989	Shayne Wasden	26	216	8.3
1990	Shayne Wasden	29	302	10.4
1991	Thomas Bailey	42	528	12.6
1992	Thomas Bailey	28	274	9.8
1993	Thomas Bailey	27	210	7.8
1994	Thomas Bailey	28	158	5.6
1995	Robert Baker	25	233	9.3
1996	Robert Baker	23	230	10.0
1997	Markeith Cooper	14	142	10.1
1998	Clifton Robinson	13	87	6.7
1999	Markeith Cooper	17	1 <i>7</i> 1	10.1
2000	Clifton Robinson	24	169	7.0
2001	Joe Walkins	15	167	11.1
2002	Roderick Hood	36	417	11.6
2003	Tre Smith	36	327	9.1
2004	Carnell Williams	22	251	11.4
2005	Tre Smith	26	203	7.8
2006	Robert Dunn	22	120	5.5
2007	Robert Dunn	32	301	9.4
2008	Robert Dunn	15	240	*16.0
2009	Philip Pierre-Louis	11	49	4.5
2010	Quindarius Carr	19	108	5.7
* - SEC	Leader			

# RODERICK HOOD


# KICKOFF RETURN YARDAGE


	-1		37 I	
Year	Player	<b>No</b>	Yards 246	<b>Avg</b> 22.4
1966 1967	Larry Ellis Freddie Hyatt	17	381	22.4
1968	Mark Currier	16	374	23.3
1969	Mickey Zofko	8	194	24.2
1970	Wallace Clark	6	185	30.8
1971	James Owens	9	254	28.2
1972	David Langner	13	369	28.4
1973	Mike Fuller	16	420	26.3
1974	Rick Neel	9	195	21.7
1975	Rick Neel	1 <i>7</i>	478	28.1
1976	loe Cribbs	21	490	23.3
1977	lames Brooks	27	654	24.2
1978	James Brooks	12	269	22.4
1979	James Brooks	21	577	27.5
1980	James Brooks	8	226	28.3
1981	Clayton Beauford	18	389	21.6
1982	Bo Jackson	7	154	21.3
1983	Bo Jackson	7	163	23.3
1984	Brent Fullwood	22	509	23.1
1985	Brent Fullwood	10	197	19.7
1986	Tommy Agee	10	215	21.5
1987	Freddy Weygand	9	194	21.6
1988	Alexander Wright	10	226	22.6
1989	Alexander Wright	5	180	36.0
1990	Herbert Casey	15	348	23.2
1991	Thomas Bailey	24	591	24.6
1992	Thomas Bailey	11	209	19.0
1993	Thomas Bailey	26	504	19.4
1994	Thomas Bailey	13	217	16.7
1995	Robert Baker	25	525	21.0
1996	Robert Baker	21	454	21.6
1997	Markeith Cooper	20	477	23.9


1998	Markeith Cooper	18	447	24.8
1999	Travaris Robinson	14	316	22.6
2000	Tim Carter	19	461	24.3
2001	Roderick Hood	18	323	17.9
2002	Roderick Hood	21	416	19.8
2003	Devin Aromashodu	15	290	19.3
2004	Carnell Williams	8	150	18.8
2005	Devin Aromashodu	20	485	24.2
2006	Tristan Davis	28	756	*27.0
2007	Mario Fannin	19	399	21.0
2008	Tristan Davis	24	657	*27.4
2009	Demond Washington	16	497	*31.1
2010	Demond Washington	46	111 <i>7</i>	24.3
* - SEC	Leader			

# PUNTING

Year         Player         No         Yards         Avg           1960         Joe Dolan         55         2021         36.7           1961         Robert Davis         55         2034         36.9           1962         Jon Kilgore         56         2257         40.3           1963         Jon Kilgore         56         2268         40.5           1965         Tommy Lunceford         52         2108         40.5           1966         Tommy Lunceford         60         2471         41.2           1967         Tommy Lunceford         59         2438         41.3           1968         Connie Frederick         78         2933         37.6           1970         David Beverly         38         1486         39.1           1970         David Beverly         48         1926         40.1           1972         David Beverly         72         2878         40.0           1973         Roger Pruett         79         3086         39.0           1974         Clyde Baumgartner         49         2004         *40.9           1975         Clyde Baumgartner         49         2004         *40.9		_			
1961         Robert Davis         55         2034         36.9           1962         Jon Kilgore         56         2257         40.3           1963         Jon Kilgore         56         2268         40.5           1965         Tommy Lunceford         52         2108         40.5           1966         Tommy Lunceford         59         2438         41.3           1967         Tommy Lunceford         59         2438         41.3           1968         Connie Frederick         78         2933         37.6           1970         David Beverly         38         1486         39.1           1971         David Beverly         48         1926         40.1           1972         David Beverly         48         1926         40.1           1971         David Beverly         72         2878         40.0           1971         David Beverly         72         2878         40.0           1972         David Beverly         72         2878         40.0           1973         Roger Pruett         79         3086         39.0           1974         Clyde Baumgartner         49         2004         *40.9 </td <td></td> <td></td> <td></td> <td></td> <td></td>					
1962         Jon Kilgore         56         2257         40.3           1963         Jon Kilgore         51         2106         *41.3           1964         Jon Kilgore         56         2268         40.5           1965         Tommy Lunceford         50         2471         41.2           1966         Tommy Lunceford         60         2471         41.2           1967         Tommy Lunceford         59         2438         41.3           1968         Connie Frederick         78         2933         37.6           1969         Connie Frederick         55         2086         37.9           1970         David Beverly         38         1486         39.1           1971         David Beverly         48         1926         40.1           1972         David Beverly         72         2878         40.0           1973         Roger Pruett         79         3086         39.0           1974         Clyde Baumgartner         49         2004         *40.9           1975         Clyde Baumgartner         49         2004         *40.9           1977         Skip Johnston         55         2243         40.8 <td></td> <td></td> <td></td> <td></td> <td></td>					
1963         Jon Kilgore         51         2106         *41.3           1964         Jon Kilgore         56         2268         40.5           1965         Tommy Lunceford         52         2108         40.5           1966         Tommy Lunceford         60         2471         41.2           1967         Tommy Lunceford         59         2438         41.3           1968         Connie Frederick         78         2933         37.6           1969         Connie Frederick         55         2086         37.9           1970         David Beverly         38         1486         39.1           1971         David Beverly         48         1926         40.1           1972         David Beverly         72         2878         40.0           1973         Roger Pruett         79         3086         39.0           1974         Clyde Baumgartner         48         1794         37.5           1975         Clyde Baumgartner         49         2004         *40.9           1977         Skip Johnston         55         2288         40.9           1977         Skip Johnston         67         2857         42.6 <td></td> <td></td> <td></td> <td></td> <td></td>					
1964         Jon Kilgore         56         2268         40.5           1965         Tommy Lunceford         52         2108         40.5           1966         Tommy Lunceford         60         2471         41.2           1967         Tommy Lunceford         59         2438         41.3           1968         Connie Frederick         78         2933         37.6           1969         Connie Frederick         55         2086         37.9           1970         David Beverly         38         1486         39.1           1971         David Beverly         48         1926         40.1           1972         David Beverly         72         2878         40.0           1973         Roger Pruett         79         3086         39.0           1974         Clyde Baumgartner         48         1794         37.5           1975         Clyde Baumgartner         49         2004         *40.9           1976         Clyde Baumgartner         56         2288         40.9           1977         Skip Johnston         50         2120         42.4           1977         Skip Johnston         50         2120         42					
1965         Tommy Lunceford         52         2108         40.5           1966         Tommy Lunceford         60         2471         41.2           1967         Tommy Lunceford         59         2438         41.3           1968         Connie Frederick         78         2933         37.6           1969         Connie Frederick         55         2086         37.9           1970         David Beverly         38         1486         39.1           1971         David Beverly         48         1926         40.1           1972         David Beverly         72         2878         40.0           1973         Roger Pruett         79         3086         39.0           1974         Clyde Baumgartner         49         2004         *40.9           1975         Clyde Baumgartner         49         2004         *40.9           1976         Clyde Baumgartner         49         2004         *40.9           1977         Skip Johnston         55         2243         40.8           1977         Skip Johnston         50         2120         42.4           1978         Brip Johnston         50         2120 <t< td=""><td></td><td></td><td></td><td></td><td></td></t<>					
1966         Tommy Lunceford         60         2471         41.2           1967         Tommy Lunceford         59         2438         41.3           1968         Connie Frederick         59         2438         41.3           1968         Connie Frederick         55         2086         37.9           1970         David Beverly         38         1486         39.1           1970         David Beverly         48         1926         40.1           1971         David Beverly         72         2878         40.0           1973         Roger Pruett         79         3086         39.0           1974         Clyde Baumgartner         49         2004         *40.9           1975         Clyde Baumgartner         49         2004         *40.9           1975         Skip Johnston         55         2288         40.9           1977         Skip Johnston         55         2243         40.8           1977         Skip Johnston         50         2120         42.4           1978         Jakip Johnston         50         2120         42.4           1978         Jakip Johnston         50         2120         42.					
1967         Tommy Lunceford         59         2438         41.3           1968         Connie Frederick         78         2933         37.6           1969         Connie Frederick         55         2086         37.9           1970         David Beverly         38         1486         39.1           1971         David Beverly         72         2878         40.0           1972         David Beverly         72         2878         40.0           1973         Roger Pruett         79         3086         39.0           1974         Clyde Baumgartner         48         1794         37.5           1975         Clyde Baumgartner         49         2004         *40.9           1976         Clyde Baumgartner         56         2288         40.9           1977         Skip Johnston         55         2243         40.8           1978         Skip Johnston         50         2120         42.4           1979         Skip Johnston         50         2120         42.6           1979         Skip Johnston         50         2120         42.6           1979         Skip Johnston         50         2120         42.6					
1968         Connie Frederick         78         2933         37.6           1969         Connie Frederick         55         2086         37.9           1970         David Beverly         38         1486         39.1           1971         David Beverly         48         1926         40.1           1972         David Beverly         72         2878         40.0           1972         David Beverly         72         2878         40.0           1973         Roger Pruett         79         3086         39.0           1974         Clyde Baumgartner         48         1794         37.5           1975         Clyde Baumgartner         49         2004         *40.9           1976         Clyde Baumgartner         56         2288         40.9           1977         Skip Johnston         55         2243         40.8           1977         Skip Johnston         50         2120         42.4           1980         Alan Bollinger         56         2185         39.0           1978         Skip Johnston         50         2120         42.4           1980         Alan Bollinger         65         2752         42.3					
1969         Connie Frederick         55         2086         37.9           1970         David Beverly         38         1486         39.1           1971         David Beverly         48         1926         40.1           1972         David Beverly         72         2878         40.0           1973         Roger Pruett         79         3086         39.0           1974         Clyde Baumgartner         48         1794         37.5           1975         Clyde Baumgartner         49         2004         *40.9           1976         Clyde Baumgartner         56         2288         40.9           1977         Skip Johnston         55         2243         40.8           1978         Skip Johnston         50         2120         42.4           1979         Skip Johnston         50         2120         42.4           1980         Alan Bollinger         56         2185         39.0           1979         Skip Johnston         50         2120         42.4           1980         Lewis Colbert         70         2841         40.6           1979         Skip Johnston         50         2120         42.4 <td></td> <td></td> <td></td> <td></td> <td></td>					
1970         David Beverly         48         1926         40.1           1971         David Beverly         72         2878         40.0           1973         Roger Pruett         79         3086         39.0           1974         Clyde Baumgartner         48         1794         37.5           1975         Clyde Baumgartner         49         2004         *40.9           1975         Clyde Baumgartner         56         2288         40.9           1975         Clyde Baumgartner         56         2288         40.9           1976         Clyde Baumgartner         56         2288         40.9           1977         Skip Johnston         55         2243         40.8           1978         Skip Johnston         50         2120         42.4           1980         Alan Bollinger         56         2185         39.0           1981         Alan Bollinger         65         2752         42.3           1982         Lewis Colbert         70         2841         40.6           1983         Lewis Colbert         57         2610         *45.8           1984         Lewis Colbert         57         2610         *					
1971         David Beverly         48         1926         40.1           1972         David Beverly         72         2878         40.0           1973         Roger Pruett         79         3086         39.0           1974         Clyde Baumgartner         48         1794         37.5           1975         Clyde Baumgartner         49         2004         *40.9           1976         Clyde Baumgartner         56         2288         40.9           1977         Skip Johnston         55         2243         40.8           1978         Skip Johnston         50         2120         42.4           1980         Alan Bollinger         56         2185         39.0           1981         Alan Bollinger         55         2243         40.8           1982         Lewis Colbert         70         2841         40.6           1983         Lewis Colbert         55         2251         40.9           1984         Lewis Colbert         57         2610         *45.8           1985         Lewis Colbert         57         2610         *45.8           1986         Brian Shulman         58         2358         40.7 <td></td> <td></td> <td></td> <td></td> <td></td>					
1972         David Beverly         72         2878         40.0           1973         Roger Pruett         79         3086         39.0           1974         Clyde Baumgartner         48         1794         37.5           1975         Clyde Baumgartner         49         2004         *40.9           1976         Clyde Baumgartner         56         2288         40.9           1977         Skip Johnston         55         2243         40.8           1978         Skip Johnston         50         2120         42.4           1980         Alan Bollinger         56         2185         39.0           1981         Alan Bollinger         55         2251         42.4           1980         Alan Bollinger         65         2752         42.3           1981         Lewis Colbert         70         2841         40.6           1983         Lewis Colbert         55         2251         40.9           1984         Lewis Colbert         57         2610         *45.8           1985         Lewis Colbert         57         2610         *45.8           1986         Brian Shulman         58         2358         40.7 <td></td> <td>/</td> <td></td> <td></td> <td></td>		/			
1973         Roger Pruett         79         3086         39.0           1974         Clyde Baumgartner         48         1794         37.5           1975         Clyde Baumgartner         49         2004         *40.9           1976         Clyde Baumgartner         56         2288         40.9           1977         Skip Johnston         55         2243         40.8           1978         Skip Johnston         50         2185         39.0           1980         Alan Bollinger         56         2185         39.0           1981         Alan Bollinger         55         2185         39.0           1981         Alan Bollinger         65         2752         42.3           1982         Lewis Colbert         70         2841         40.6           1983         Lewis Colbert         55         2251         40.9           1984         Lewis Colbert         57         2610         *45.8           1985         Lewis Colbert         57         2610         *45.8           1986         Brian Shulman         49         2161         44.1           1987         Brian Shulman         58         2358         40.7 <td></td> <td></td> <td></td> <td></td> <td></td>					
1974         Clyde Baumgartner         48         1794         37.5           1975         Clyde Baumgartner         49         2004         *40.9           1976         Clyde Baumgartner         56         2288         40.9           1977         Skip Johnston         55         2243         40.8           1978         Skip Johnston         50         2120         42.4           1980         Alan Bollinger         56         2185         39.0           1981         Alan Bollinger         55         2252         42.3           1981         Alan Bollinger         65         2752         42.3           1981         Alan Bollinger         65         2752         42.3           1981         Lewis Colbert         70         2841         40.6           1983         Lewis Colbert         55         2251         40.9           1984         Lewis Colbert         57         2610         *45.8           1985         Lewis Colbert         57         2610         *45.8           1986         Brian Shulman         49         2161         44.1           1987         Brian Shulman         58         2358         40.7<		,			
1975         Clyde Baumgartner         49         2004         *40.9           1976         Clyde Baumgartner         56         2288         40.9           1977         Skip Johnston         55         2243         40.8           1978         Skip Johnston         50         2120         42.4           1979         Skip Johnston         50         2120         42.4           1980         Alan Bollinger         56         2185         39.0           1981         Alan Bollinger         55         2251         40.6           1981         Alan Bollinger         65         2752         42.3           1982         Lewis Colbert         70         2841         40.6           1983         Lewis Colbert         55         2251         40.9           1984         Lewis Colbert         57         2610         *45.8           1985         Lewis Colbert         57         2610         *45.8           1986         Brian Shulman         49         2161         44.1           1987         Brian Shulman         58         2358         40.7           1988         Brian Shulman         58         2101         36.2			48		
1976         Clyde Baumgartner         56         2288         40.9           1977         Skip Johnston         55         2243         40.8           1978         Skip Johnston         67         2857         42.6           1979         Skip Johnston         50         2120         42.4           1980         Alan Bollinger         56         2185         39.0           1981         Alan Bollinger         55         2252         42.3           1981         Lewis Colbert         70         2841         40.6           1983         Lewis Colbert         55         2251         40.9           1984         Lewis Colbert         57         2610         *45.8           1985         Lewis Colbert         57         2610         *45.8           1986         Brian Shulman         49         2161         44.1           1987         Brian Shulman         58         2358         40.7           1988         Brian Shulman         58         2358         40.7           1989         Richie Nell         34         1268         37.3           1990         Richie Nell         58         2101         36.2	1975		49	2004	
1977         Skip Johnston         55         2243         40.8           1978         Skip Johnston         67         2857         42.6           1979         Skip Johnston         50         2120         42.4           1980         Alan Bollinger         56         2185         39.0           1981         Alan Bollinger         65         2752         42.3           1982         Lewis Colbert         70         2841         40.6           1983         Lewis Colbert         55         2251         40.9           1984         Lewis Colbert         57         2610         *45.8           1985         Lewis Colbert         57         2610         *45.8           1986         Brian Shulman         49         2161         44.1           1987         Brian Shulman         58         2358         40.7           1988         Brian Shulman         50         2061         41.2           1989         Richie Nell         34         1268         37.3           1989         Richie Nell         58         2101         36.2           1991         Thery George         60         2207         36.8      <	1976	Clyde Baumgartner	56	2288	40.9
1979         Skip Johnston         50         2120         42.4           1980         Alan Bollinger         56         2185         39.0           1981         Alan Bollinger         65         2752         42.3           1982         Lewis Colbert         70         2841         40.6           1983         Lewis Colbert         55         2251         40.9           1984         Lewis Colbert         62         2477         40.0           1985         Lewis Colbert         57         2610         *45.8           1986         Brian Shulman         49         2161         44.1           1987         Brian Shulman         58         2358         40.7           1988         Brian Shulman         50         2061         41.2           1989         Richie Nell         34         1268         37.3           1990         Richie Nell         58         2101         36.2           1991         Thery George         60         2207         36.8           1992         Terry Daniel         51         2393         *46.9           1993         Terry Daniel         51         2393         *46.9 <t< td=""><td>1977</td><td></td><td>55</td><td>2243</td><td>40.8</td></t<>	1977		55	2243	40.8
1980         Alan Bollinger         56         2185         39.0           1981         Alan Bollinger         65         2752         42.3           1982         Lewis Colbert         70         2841         40.6           1983         Lewis Colbert         55         2251         40.9           1984         Lewis Colbert         62         2477         40.0           1985         Lewis Colbert         57         2610         *45.8           1986         Brian Shulman         49         2161         44.1           1987         Brian Shulman         58         2358         40.7           1988         Brian Shulman         50         2061         41.2           1989         Richie Nell         34         1268         37.3           1990         Richie Nell         58         2101         36.2           1991         Thery George         60         2207         36.8           1992         Terry Daniel         51         2393         *46.9           1994         Terry Daniel         51         2393         *44.5           1995         Matt Hawkins         40         1604         40.1 <tr< td=""><td>1978</td><td>Skip Johnston</td><td>67</td><td>2857</td><td></td></tr<>	1978	Skip Johnston	67	2857	
1981         Alan Bollinger         65         2752         42.3           1982         Lewis Colbert         70         2841         40.6           1983         Lewis Colbert         55         2251         40.9           1984         Lewis Colbert         57         2610         *45.8           1985         Lewis Colbert         57         2610         *45.8           1986         Brian Shulman         49         2161         44.1           1987         Brian Shulman         50         2061         44.1           1988         Brian Shulman         50         2061         41.2           1989         Richie Nell         34         1268         37.3           1990         Richie Nell         58         2101         36.2           1991         Thery George         60         2207         36.8           1992         Terry Daniel         51         2393         *46.9           1993         Terry Daniel         51         2393         *46.9           1994         Terry Daniel         53         2358         *44.5           1995         Matt Hawkins         40         1604         40.1 <tr< td=""><td>1979</td><td>Skip Johnston</td><td></td><td>2120</td><td>42.4</td></tr<>	1979	Skip Johnston		2120	42.4
1982         Lewis Colbert         70         2841         40.6           1983         Lewis Colbert         55         2251         40.9           1984         Lewis Colbert         55         2251         40.9           1985         Lewis Colbert         57         2610         *45.8           1986         Brian Shulman         49         2161         44.1           1987         Brian Shulman         58         2358         40.7           1988         Brian Shulman         50         2061         41.2           1989         Richie Nell         34         1268         37.3           1990         Richie Nell         58         2101         36.2           1991         Thery George         60         2207         36.8           1992         Terry Daniel         51         2393         *46.9           1994         Terry Daniel         53         2358         *44.5           1995         Matt Hawkins         40         1604         40.1           1995         Jaret Holmes         48         2017         42.0           1998         Jeremy Zills         71         2846         40.1					
1983         Lewis Colbert         55         2251         40.9           1984         Lewis Colbert         62         2477         40.0           1985         Lewis Colbert         57         2610         *45.8           1986         Brian Shulman         49         2161         44.1           1987         Brian Shulman         58         2358         40.7           1988         Brian Shulman         50         2061         41.2           1989         Richie Nell         34         1268         37.3           1990         Richie Nell         58         2101         36.2           1991         Thery George         60         2207         36.8           1992         Terry Daniel         55         2771         42.6           1993         Terry Daniel         51         2393         *46.9           1994         Terry Daniel         53         2358         *44.5           1995         Matt Hawkins         40         1604         40.1           1995         Matt Hawkins         40         1604         40.1           1997         Jaret Holmes         48         2017         42.0		•			
1984         Lewis Colbert         62         2477         40.0           1985         Lewis Colbert         57         2610         *45.8           1986         Brian Shulman         49         2161         44.1           1987         Brian Shulman         58         2358         40.7           1988         Brian Shulman         50         2061         41.2           1989         Richie Nell         34         1268         37.3           1990         Richie Nell         58         2101         36.2           1991         Thery George         60         2207         36.8           1992         Terry Daniel         51         2393         *46.9           1994         Terry Daniel         53         2358         *44.5           1995         Matt Hawkins         40         1604         40.1           1996         Jaret Holmes         48         2017         42.0					
1985         Lewis Colbert         57         2610         *45.8           1986         Brian Shulman         49         2161         44.1           1987         Brian Shulman         58         2358         40.7           1988         Brian Shulman         50         2061         41.2           1989         Richie Nell         34         1268         37.3           1990         Richie Nell         58         2101         36.2           1991         Thery George         60         2207         36.8           1992         Terry Daniel         51         2393         *46.9           1994         Terry Daniel         53         2358         *44.5           1995         Matt Hawkins         40         1604         40.1           1996         Jaret Holmes         48         2017         42.0           1997         Jaret Holmes         62         2659         42.9           1998         Jeremy Zills         71         2846         40.1           1999         Damon Duval         57         2443         42.9           2000         Damon Duval         51         2244         44.0					
1986         Brian Shulman         49         2161         44.1           1987         Brian Shulman         58         2358         40.7           1988         Brian Shulman         50         2061         41.2           1989         Richie Nell         34         1268         37.3           1990         Richie Nell         58         2101         36.2           1991         Thery George         60         2207         36.8           1992         Terry Daniel         51         2393         *46.9           1993         Terry Daniel         53         2358         *44.5           1994         Terry Daniel         53         2358         *44.5           1995         Matt Hawkins         40         1604         40.1           1996         Jaret Holmes         48         2017         42.0           1997         Jaret Holmes         62         2659         42.9           1998         Jeremy Zills         71         2846         40.1           1999         Damon Duval         57         2443         42.9           2000         Damon Duval         51         2244         44.0					
1987         Brian Shulman         58         2358         40.7           1988         Brian Shulman         50         2061         41.2           1989         Richie Nell         34         1268         37.3           1990         Richie Nell         58         2101         36.2           1991         Thery George         60         2207         36.8           1992         Terry Daniel         65         2771         42.6           1993         Terry Daniel         51         2393         *46.9           1994         Terry Daniel         53         2358         *44.5           1995         Matt Hawkins         40         1604         40.1           1996         Jaret Holmes         48         2017         42.0           1997         Jaret Holmes         62         2659         42.9           1998         Jeremy Zills         71         2846         40.1           1999         Damon Duval         57         2443         42.9           2000         Damon Duval         51         2244         44.0           2001         Damon Duval         51         2244         43.4 <td< td=""><td></td><td></td><td></td><td></td><td></td></td<>					
1988         Brian Shulman         50         2061         41.2           1989         Richie Nell         34         1268         37.3           1990         Richie Nell         58         2101         36.2           1991         Thery George         60         2207         36.8           1992         Terry Daniel         65         2771         42.6           1993         Terry Daniel         51         2393         *46.9           1994         Terry Daniel         53         2358         *44.5           1995         Matt Hawkins         40         1604         40.1           1996         Jaret Holmes         48         2017         42.0           1997         Jaret Holmes         62         2659         42.9           1998         Jeremy Zills         71         2846         40.1           1999         Damon Duval         57         2443         42.9           2000         Damon Duval         51         2244         44.0           2001         Damon Duval         51         2244         43.4           2002         Damon Duval         54         2344         43.4           2					
1989         Richie Nell         34         1268         37.3           1990         Richie Nell         58         2101         36.2           1991         Thery George         60         2207         36.8           1992         Terry Daniel         65         2771         42.6           1993         Terry Daniel         51         2393         *46.9           1994         Terry Daniel         53         2358         *44.5           1995         Matt Hawkins         40         1604         40.1           1996         Jaret Holmes         48         2017         42.0           1997         Jaret Holmes         62         2659         42.9           1998         Jeremy Zills         71         2846         40.1           1999         Damon Duval         57         2443         42.9           2000         Damon Duval         51         2244         44.0           2001         Damon Duval         51         2244         44.0           2002         Damon Duval         54         2344         43.4           2003         Kody Bliss         64         2748         42.9           2004					
1990         Richie Nell         58         2101         36.2           1991         Thery George         60         2207         36.8           1992         Terry Daniel         65         2771         42.6           1993         Terry Daniel         51         2393         *46.9           1994         Terry Daniel         53         2358         *44.5           1995         Matt Hawkins         40         1604         40.1           1996         Jaret Holmes         48         2017         42.0           1997         Jaret Holmes         62         2659         42.9           1998         Jeremy Zills         71         2846         40.1           1999         Damon Duval         57         2443         42.9           2000         Damon Duval         51         2244         44.0           2001         Damon Duval         51         2244         43.4           2002         Damon Duval         54         2344         43.4           2003         Kody Bliss         64         2748         42.9           2004         Kody Bliss         47         1989         42.3           2005<		and the same of th			
1991         Thery George         60         2207         36.8           1992         Terry Daniel         65         2771         42.6           1993         Terry Daniel         51         2393         *46.9           1994         Terry Daniel         53         2358         *44.5           1995         Matt Hawkins         40         1604         40.1           1996         Jaret Holmes         48         2017         42.0           1997         Jaret Holmes         62         2659         42.9           1998         Jeremy Zills         71         2846         40.1           1999         Damon Duval         57         2443         42.9           2000         Damon Duval         65         2811         43.2           2001         Damon Duval         51         2244         44.0           2002         Damon Duval         54         2344         43.4           2003         Kody Bliss         64         2748         42.9           2004         Kody Bliss         47         1989         42.3           2005         Kody Bliss         47         2149         *45.7           2007<					
1992         Terry Daniel         65         2771         42.6           1993         Terry Daniel         51         2393         *46.9           1994         Terry Daniel         53         2358         *44.5           1995         Matt Hawkins         40         1604         40.1           1996         Jaret Holmes         48         2017         42.0           1997         Jaret Holmes         62         2659         42.9           1998         Jeremy Zills         71         2846         40.1           1999         Damon Duval         57         2443         42.9           2000         Damon Duval         65         2811         43.2           2001         Damon Duval         51         2244         44.0           2002         Damon Duval         54         2344         43.4           2003         Kody Bliss         64         2748         42.9           2004         Kody Bliss         47         1989         42.3           2005         Kody Bliss         47         2149         *45.7           2007         Ryan Shoemaker         49         2080         42.4           200					
1993         Terry Daniel         51         2393         *46.9           1994         Terry Daniel         53         2358         *44.5           1995         Matt Hawkins         40         1604         40.1           1996         Jaret Holmes         48         2017         42.0           1997         Jaret Holmes         62         2659         42.9           1998         Jeremy Zills         71         2846         40.1           1999         Damon Duval         57         2443         42.9           2000         Damon Duval         65         2811         43.2           2001         Damon Duval         51         2244         44.0           2002         Damon Duval         54         2344         43.4           2003         Kody Bliss         64         2748         42.9           2004         Kody Bliss         47         1989         42.3           2005         Kody Bliss         47         1989         42.3           2006         Kody Bliss         47         2149         *45.7           2007         Ryan Shoemaker         49         2080         42.4           2008<					
1994         Terry Daniel         53         2358         *44.5           1995         Matt Hawkins         40         1604         40.1           1996         Jaret Holmes         48         2017         42.0           1997         Jaret Holmes         62         2659         42.9           1998         Jeremy Zills         71         2846         40.1           1999         Damon Duval         57         2443         42.9           2000         Damon Duval         65         2811         43.2           2001         Damon Duval         54         2344         44.0           2002         Damon Duval         54         2344         43.4           2003         Kody Bliss         64         2748         42.9           2004         Kody Bliss         47         1989         42.3           2005         Kody Bliss         47         1989         42.3           2006         Kody Bliss         47         2149         *45.7           2007         Ryan Shoemaker         49         2080         42.4           2008         Clinton Durst         70         2947         42.1           2009<		Terry Daniel			
1995         Maft Hawkins         40         1604         40.1           1996         Jaret Holmes         48         2017         42.0           1997         Jaret Holmes         62         2659         42.9           1998         Jeremy Zills         71         2846         40.1           1999         Damon Duval         57         2443         42.9           2000         Damon Duval         65         2811         43.2           2001         Damon Duval         51         2244         44.0           2002         Damon Duval         54         2344         43.4           2003         Kody Bliss         64         2748         42.9           2004         Kody Bliss         47         1989         42.3           2005         Kody Bliss         47         1989         42.3           2006         Kody Bliss         47         2149         *45.7           2007         Ryan Shoemaker         49         2080         42.4           2008         Clinton Durst         70         2947         42.1           2009         Clinton Durst         64         2612         40.8           2010<					
1996         Jaret Holmes         48         2017         42.0           1997         Jaret Holmes         62         2659         42.9           1998         Jeremy Zills         71         2846         40.1           1999         Damon Duval         57         2443         42.9           2000         Damon Duval         65         2811         43.2           2001         Damon Duval         51         2244         44.0           2002         Damon Duval         54         2344         43.4           2003         Kody Bliss         64         2748         42.9           2004         Kody Bliss         47         1989         42.3           2005         Kody Bliss         44         1975         *44.9           2006         Kody Bliss         47         2149         *45.7           2007         Ryan Shoemaker         49         2080         42.4           2008         Clinton Durst         70         2947         42.1           2009         Clinton Durst         64         2612         40.8           2010         Ryan Shoemaker         32         1254         39.2	1995		40		40.1
1998         Jeremy Zills         71         2846         40.1           1999         Damon Duval         57         2443         42.9           2000         Damon Duval         65         2811         43.2           2001         Damon Duval         51         2244         44.0           2002         Damon Duval         54         2344         43.4           2003         Kody Bliss         64         2748         42.9           2004         Kody Bliss         47         1989         42.3           2005         Kody Bliss         44         1975         *44.9           2006         Kody Bliss         47         2149         *45.7           2007         Ryan Shoemaker         49         2080         42.4           2008         Clinton Durst         70         2947         42.1           2009         Clinton Durst         64         2612         40.8           2010         Ryan Shoemaker         32         1254         39.2	1996	Jaret Holmes	48	2017	42.0
1999         Damon Duval         57         2443         42.9           2000         Damon Duval         65         2811         43.2           2001         Damon Duval         51         2244         44.0           2002         Damon Duval         54         2344         43.4           2003         Kody Bliss         64         2748         42.9           2004         Kody Bliss         47         1989         42.3           2005         Kody Bliss         44         1975         *44.9           2006         Kody Bliss         47         2149         *45.7           2007         Ryan Shoemaker         49         2080         42.4           2008         Clinton Durst         70         2947         42.1           2009         Clinton Durst         64         2612         40.8           2010         Ryan Shoemaker         32         1254         39.2	1997		62	2659	42.9
2000         Damon Duval         65         2811         43.2           2001         Damon Duval         51         2244         44.0           2002         Damon Duval         54         2344         43.4           2003         Kody Bliss         64         2748         42.9           2004         Kody Bliss         47         1989         42.3           2005         Kody Bliss         44         1975         *44.9           2006         Kody Bliss         47         2149         *45.7           2007         Ryan Shoemaker         49         2080         42.4           2008         Clinton Durst         70         2947         42.1           2009         Clinton Durst         64         2612         40.8           2010         Ryan Shoemaker         32         1254         39.2	1998	Jeremy Zills		2846	40.1
2001       Damon Duval       51       2244       44.0         2002       Damon Duval       54       2344       43.4         2003       Kody Bliss       64       2748       42.9         2004       Kody Bliss       47       1989       42.3         2005       Kody Bliss       44       1975       *44.9         2006       Kody Bliss       47       2149       *45.7         2007       Ryan Shoemaker       49       2080       42.4         2008       Clinton Durst       70       2947       42.1         2009       Clinton Durst       64       2612       40.8         2010       Ryan Shoemaker       32       1254       39.2	1999	Damon Duval	57	2443	42.9
2002       Damon Duval       54       2344       43.4         2003       Kody Bliss       64       2748       42.9         2004       Kody Bliss       47       1989       42.3         2005       Kody Bliss       44       1975       *44.9         2006       Kody Bliss       47       2149       *45.7         2007       Ryan Shoemaker       49       2080       42.4         2008       Clinton Durst       70       2947       42.1         2009       Clinton Durst       64       2612       40.8         2010       Ryan Shoemaker       32       1254       39.2					
2003       Kody Bliss       64       2748       42.9         2004       Kody Bliss       47       1989       42.3         2005       Kody Bliss       44       1975       *44.9         2006       Kody Bliss       47       2149       *45.7         2007       Ryan Shoemaker       49       2080       42.4         2008       Clinton Durst       70       2947       42.1         2009       Clinton Durst       64       2612       40.8         2010       Ryan Shoemaker       32       1254       39.2					
2004       Kody Bliss       47       1989       42.3         2005       Kody Bliss       44       1975       *44.9         2006       Kody Bliss       47       2149       *45.7         2007       Ryan Shoemaker       49       2080       42.4         2008       Clinton Durst       70       2947       42.1         2009       Clinton Durst       64       2612       40.8         2010       Ryan Shoemaker       32       1254       39.2					
2005       Kody Bliss       44       1975       *44.9         2006       Kody Bliss       47       2149       *45.7         2007       Ryan Shoemaker       49       2080       42.4         2008       Clinton Durst       70       2947       42.1         2009       Clinton Durst       64       2612       40.8         2010       Ryan Shoemaker       32       1254       39.2		.' .			
2006       Kody Bliss       47       2149       *45.7         2007       Ryan Shoemaker       49       2080       42.4         2008       Clinton Durst       70       2947       42.1         2009       Clinton Durst       64       2612       40.8         2010       Ryan Shoemaker       32       1254       39.2					
2007       Ryan Shoemaker       49       2080       42.4         2008       Clinton Durst       70       2947       42.1         2009       Clinton Durst       64       2612       40.8         2010       Ryan Shoemaker       32       1254       39.2		Kody Bliss			
2008       Ćlinton Durst       70       2947       42.1         2009       Clinton Durst       64       2612       40.8         2010       Ryan Shoemaker       32       1254       39.2					
2009         Clinton Durst         64         2612         40.8           2010         Ryan Shoemaker         32         1254         39.2		<i>'</i> .			
2010 Ryan Shoemaker 32 1254 39.2					
. / .					
		. / .	02	120-4	1 1 1 1 1







#### **Head Coach: George Petrie** Record: 2-2

2/20	Georgia	Atlanta, Ga.	10-0	W
11/22	Duke	Atlanta, Ga.	6-34	L
11/23	North Carolina	Atlanta, Ga.	0-64	L
11/25	at Georgia Tech	Atlanta, Ga.	26-0	W

# Head Coach: G.M. Harvey and D.M. Balliet Record: 3-0-2

2/22	Alabama	Birmingham	32-22	W
11/6	Vanderbilt	Montgomery	30-10	W
11/18	Sewanee	Atlanta, Ga.	14-14	Τ
11/30	Alabama	Montgomery	40-16	W
12/7	at Georgia Tech	Atlanta, Ga.	0-0	T

#### Head Coach: F.M. Hall

		MCCOIG: I O		
11/4	Vanderbilt	Montgomery	4-20	L
11/17	at Georgia Tech	Atlanta, Ga.	94-0	W
11/24	Georgia	Atlanta, Ga.	8-10	L
11/29	Alabama	Montgomery	0-18	L

#### Head Coach: John Heisman Record: 2-1

11/9	at Vanderbilt	Nashville, Tenn.	6-9	L
11/23	at Alabama	Tuscaloosa	48-0	W
11/28	Georgia	Atlanta, Ga.	16-6	W

#### Head Coach: John Heisman

	Recolu. O I						
10/6	at Mercer	Macon, Ga.	46-0	W			
11/7	GEORGIA TECH	AUBURN	45-0	W			
11/16	Sewanee	Montgomery	38-6	W			
11/26	Georgia	Atlanta, Ga.	6-12	L			

#### 1897

#### Head Coach: John Heisman Record: 2-0-1

		RECOID A Z-O-I		
10/23	at Mercer	Macon, Ga.	26-0	W
10/29	at Nashville	Nashville, Tenn.	14-4	W
10/30	at Sewanee	Sewanee, Tenn.	0-0	T

#### 1898

#### **Head Coach: John Heisman** Record: 2-1

11/5	GEORGIA TECH	AUBURN	29-6	W
11/14	NORTH CAROLINA	AUBURN	0-24	L
11/24	Georgia	Atlanta, Ga.	18-17	W

#### 1899

#### **Head Coach: John Heisman** Record: 3-1-1

10/14	GEORGIA TECH	AUBURN	63-0	W
10/21	MONTGOMERY	AUBURN	41-0	W
10/28	CLEMSON	AUBURN	34-0	W
11/18	Georgia	Atlanta, Ga.	0-0	Τ
11/30	Sewanee	Montgomery	10-11	L

#### 1900

# Head Coach: Billy Watkins Record: 4-0

10/22	NASHVILLE	AUBURN	28-0	W
11/10	Tennessee	Birmingham	23-0	W
11/17	Alabama	Montgomery	53-5	W
11/30	Georgia	Atlanta, Ga.	44-0	W

#### 1901

# **Head Coach: Billy Watkins**

	VCC	.01 u. Z-J-1		
10/19	Nashville	Birmingham	5-2	3 L
10/26	Vanderbilt	Montgomery	0-4	1 L
11/4	NORTH CAROLINA	AUBURN	0-1	0 L
11/15	at Alabama	Tuscaloosa	17-	0 W
11/20	at LSU	Baton Rouge, La.	28-	0 W
11/27	Georgia	Atlanta, Ga.	0-0	T

#### 1902

# Head Coach: Robert Kent and Mike Harvey Record: 2-4-1

0/11	at Georgia Tech	Atlanta, Ga.	18-6	W
0/18	Alabama	Birmingham	23-0	W
0/25	at Tulane	New Orleans, La.	0-0	T
0/27	at LSU	Baton Rouge, La.	0-5	L
1/6	Sewanee	Birmingham	0-6	L
1/15	CLEMSON	AUBURN	0-16	L
1/27	Georgia	Atlanta, Ga.	5-12	L

#### 1903

# Head Coach: Billy Bates Record: 4-3

0 /0	LIONIT A C	ALIDLIDAL	0/0	147
10/3	MONT. A.C.	AUBURN	26-0	W
10/17	SAMFORD	AUBURN	58-0	W
10/23	Alabama	Montgomery	6-18	L
10/31	Sewanee	Montgomery	0-47	L
11/11	LSU	AUBURN	12-0	W
11/14	at Georgia Tech	Atlanta, Ga.	10-5	W
11/26	Georgia	Atlanta Ga	13-22	1

#### 1904

#### Head Coach: Mike Donahue

kecora: 5-U					
	10/15	at Clemson	Clemson, S.C.	5-0	W
	10/22	Nashville	Birmingham	10-0	W
	10/29	GEORGIA TECH	AUBURN	12-0	W
	11/12	Alahama	Birmingham	20.5	۱۸/

17-6

#### 1905

Macon, Ga.

11/12 Alabama 11/24 Georgia

# Head Coach: Mike Donahue Record: 2-4

kecord: 2-4					
10/20	Davidson	Birmingham	0-6	L	
10/27	Miss. State	Columbus, Miss.	18-0	W	
11/4	at Vanderbilt	Nashville, Tenn.	0-54	L	
11/11	CLEMSON	AUBURN	0-6	L	
11/18	Alabama	Birmingham	0-30	L	
11/30	Georgia	Macon, Ga.	20-0	W	

#### 1906

#### Head Coach: Mike Donahue Record: 1-5-1

10/8	MARYVILLE	AUBURN	0-0	Τ
10/13	GORDON	AUBURN	15-0	W
10/26	Sewanee	Birmingham	5-10	L
11/3	at Georgia Tech	Atlanta, Ga.	0-11	L
11/10	at Clemson	Clemson, S.C.	4-6	L
11/17	Alabama	Birmingham	0-10	L
11/29	Georgia	Macon, Ga.	0-4	L

#### 1907

#### Head Coach: W.S. Kienholz Record: 6-2-1

	- 11	CCOI GI O Z I		
10/5	SAMFORD	AUBURN	23-0	W
10/7	MARYVILLE	AUBURN	29-0	W
10/12	GORDON	AUBURN	34-0	W
10/19	Sewanee	Birmingham	6-12	L
10/26	at Georgia Tech	Atlanta, Ga.	12-6	W
11/2	CLEMSON	AUBURN	12-0	W
11/9	MERCER	AUBURN	63-0	W
11/16	Alabama	Birmingham	6-6	T
11/28	Georgia	Macon, Ga.	0-6	L



Head Coach: Mike Donahue Record: 6-1   10/3   at Samford   Birmingham   18-0   W   SIAA Champions,   10/10   GORDON   AUBURN   42-0   W   10/17   at Mercer   Macon, Ga.   23-0   W   10/24   Sewanee   Birmingham   6-0   W   10/18   FLORIDA   AUBURN   55-0   W   11/7   at Georgia Tech   Atlanta, Ga.   44-0   W   11/27   Georgia   Montgomery   23-0   W   11/18   at Georgia Tech   Atlanta, Ga.   23-0   W   11/15   Vanderbilt   Birmingham   13-6   W   Head Coach: Mike Donahue Record: 8-0   W   11/10   Davidson   11/11   To Davidson   11/11   To Davidson   11/12   At Georgia   Tech   Atlanta, Ga.   44-0   W   10/25   at Clemson   S.C.   20-0   W   To Clemson   Clemson, S.C.   20-0   W   To Clemson   Clemson, S.C.   20-0   W   To Clemson   C	Atlanta, Ga. 7-21 Nashville, Tenn. 31-7 Montgomery 0-0
10/3   at Samford   Sirmingham   18-0   W   SIAA Champions,   10/10   GORDON   AUBURN   42-0   W   10/17   at Mercer   Macon, Ga.   23-0   W   10/24   Sewanee   Birmingham   6-0   W   10/11   FLORIDA   AUBURN   55-0   W   10/31   LSU   AUBURN   2-10   L   10/18   Mississippi State   Birmingham   34-0   W   11/7   at Georgia Tech   Atlanta, Ga.   44-0   W   10/25   at Clemson   Clemson, S.C.   20-0   W   11/18   Mobile   7-0   W   11/8   at Georgia Tech   Atlanta, Ga.   20-0   W   Head	Nashville, Tenn. 31-7 Montgomery 0-0
10/10   GORDON   AUBURN   42-0   W   10/17   at Mercer   Macon, Ga.   23-0   W   10/24   Sewanee   Birmingham   6-0   W   10/18   FLORIDA   AUBURN   55-0   W   11/7   at Georgia Tech   Atlanta, Ga.   44-0   W   10/25   Georgia Tech   Montgomery   23-0   W   11/8   at Georgia Tech   Atlanta, Ga.   20-0   W   11/8   at Georgia Tech   Atlanta, Ga.   20-0   W   Head	Nashville, Tenn. 31-7 Montgomery 0-0
10/17 at Mercer       Macon, Ga.       23-0 W       10/4 MERCER       AUBURN       53-0 W       11/24 Ohio State         10/24 Sewanee       Birmingham       6-0 W       10/11 FLORIDA       AUBURN       55-0 W       11/29 at Georgia Te         10/31 LSU       AUBURN       2-10 L       10/18 Mississippi State       Birmingham       34-0 W         11/7 at Georgia Tech       Atlanta, Ga.       44-0 W       10/25 at Clemson       Clemson, S.C.       20-0 W         11/27 Georgia       Montgomery       23-0 W       11/1 LSU       Mobile       7-0 W         11/8 at Georgia Tech       Atlanta, Ga.       20-0 W       Heac	Montgomery 0-0
10/24         Sewanee         Birmingham         6-0         W         10/11         FLORIDA         AUBURN         55-0         W         11/29         at Georgia Te           10/31         LSU         AUBURN         2-10         L         10/18         Mississippi State         Birmingham         34-0         W           11/7         at Georgia Tech         Atlanta, Ga.         44-0         W         10/25         at Clemson         Clemson, S.C.         20-0         W           11/27         Georgia         Montgomery         23-0         W         11/1         LSU         Mobile         7-0         W           11/8         at Georgia Tech         Atlanta, Ga.         20-0         W         Heac	
10/31 LSU       AUBUŘN       2-10 L       10/18 Mississippi State       Birmingham       34-0 W         11/7 at Georgia Tech       Atlanta, Ga.       44-0 W       10/25 dt Clemson       Clemson, S.C.       20-0 W         11/27 Georgia       Montgomery       23-0 W       11/1 LSU       Mobile       7-0 W         11/8 at Georgia Tech       Atlanta, Ga.       20-0 W       Heac	
11/7 at Georgia Tech       Atlanta, Ga.       44.0 W       10/25 at Clemson       Clemson, S.C.       20.0 W         11/27 Georgia       Montgomery       23.0 W       11/1 LSU       Mobile       7.0 W         11/8 at Georgia Tech       Atlanta, Ga.       20.0 W       Heac	ch Atlanta, Ga. 7-68
11/27 Georgia Montgomery 23-0 W 11/1 ISU Mobile 7-0 W 11/8 at Georgia Tech Atlanta, Ga. 20-0 W <b>Hea</b> c	
11/8 at Georgia Tech Atlanta, Ga. 20-0 W	1918
11/0 di 000/gla 1001 / illatina/ 041 200 11	Coach: Mike Donahue
11/13 Validerbili birilingilali 10-0 11	Record: 2-5
11/22 Georgia Atlanta, Ga. 21-7 W 10/19 OGLETHORP	
10/26 CAMP GRIFF	
1914 11/3 AT MARION	MARION 20-7
11/9 Camp Gordo	n Columbus, Ga. 6-14
Head Coach: Mike Donahue Head Coach: Mike Donahue 11/16 Vanderbilt	Birmingham 0-21
Record: 5-2 Record: 8-0-1 11/28 at Georgia Te	
10/2 Samford Montgomery 11-0 W SIAA Champions 12/7 Camp Sherid	an Montgomery 0-7
10/14 - 1 Marris Car 23.5 M/ 9/20 MARION AUBURN 39-0 W	
10/32 at Vendarbit Neghville Tapa 0.17   10/3 Florida Jacksonville, Fla. 20-0 VV	1919
11/4 of Constitution Tark Administration 17.5 M/ 10/10 CLEMSON AUBURN 28-0 W	Coach: Mike Donahue
11/13 Sewanee Birmingham 11.12   10/17 HORITINE T. A.C. ADDRIT	Record: 8-1
11/25 Georgia Montgomery 9-0 W 11/7 at Georgia Tech Atlanta 14-0 W	SIAA Champions
11/14 Vanderbilt Birmingham 6-0 W 9/27 MARION	AUBURN 37-0
11/21 Georgia Atlanta, Ga. 0-0 T 10/4 at Samford	Birmingham 19-6
11/25 Cadise Indians Atlanta Co. 7.0 W 10/12 CAMP COPE	
Head Coach: Mike Donahue 10/17 CIEMSON	AUBURN 7-0
Record: 6-1         10/25 at Vanderbilt           10/8 MISS. STATE         AUBURN         6-0 W           1915         11/1 Georgia	Nashville, Tenn. 6-7
11/1 Occigia	Columbus, Ga. 7-0
10/14 at Samford Birmingham 78-0 W Head Coach: Mike Donahue 11/8 Spring Hill 10/22 CLEMSON AUBURN 17-0 W Records 6.2 11/15 Mississippi St	Mobile 10-0
10/20 et Torge Austin Torge 0.0 I	
11/5 of Coordin Tech Adapte Co 16.0 W 10/1 Marion Seima 78-0 W 11/27 di Società la	cii Alidilia, Ga. 14-7
11/12 Tulono Gulfrort Mice 33.0 W TO/9 FLORIDA AUBURN 7-0 W	
11/12 Georgia Savannah, Ga. 26-0 W 10/16 Clemson Anderson, S.C. 14-0 W 10/23 Mississippi State Birmingham 26-0 W	1920
10/30 at Georgia Athens, Ga. 12-0 W	Coach: Mike Donahue
1911 11/6 MERCER AUBURN 45-0 W	Record: 7-2
11/13 Vanderhilt Birmingham 0.17 I 9/23 MAPIONI	AUBURN 27-0
Head Coach: Mike Donahue 11/25 at Georgia Tech Atlanta, Ga. 0.7 L 10/2 SAMFORD	AUBURN 88-0
Record: 4-2-1	
10/7 MERCER         AUBURN         29-0 W         10/15 at Clemson         10/15 at Clemson         10/23 Vanderbilt           10/14 at Clemson         Clemson, S.C.         29-0 W         19/23 Vanderbilt         10/23 Vanderbilt	Clemson, S.C. 21-0
10/20 Tallacibili	Birmingham 56-6 Columbus, Ga. 0-7
10/00 Mr. · · · · · · · · · · · · · · · · · · ·	
11/4 of Georgia Tech Atlanta Go 11.6 W	
11/17 et Teyes Austin Teyes 5.18   10// dr Samford Birmingnam 33-0 VV   11/05   Co. T.	
11/29 Georgia Savannah, Ga. 0-0 T 10/20 CLEMSON AUBURN 92-0 W 11/25 of Georgia R	
10/28 Mississippi State Birmingham 7-3 W	1001
11/4 Georgia Columbus, Ga. 3-0 W	1921
I II/II FIORIDO INCKSONVIIIE FID (U-1) VV I IIGU	l Coach: Mike Donahue
Head Coach: Mike Donahue 11/18 Vanderbilt Birmingham 9:20 L	Record: 5-3
Record: 6-1-1 11/30 at Georgia Tech Atlanta, Ga. 7-33 L 10/1 at Samford	Birmingham 35-3
10/5       Mercer       Columbus, Ga.       56-0       W       10/12       TEORIDA       AUBURN       27-13       W       10/14       CIFMSON	Montgomery 44-0
10/14 CLEMOON	AUBURN 56-0
10/19 CLEMSON AUBURN 27-6 W 10/22 FORT BENNI 10/26 Mississippi State Birmingham 7-0 W Head Coach: Mike Donahue 10/29 Georgia	NG AUBURN 14-7 Columbus, Ga. 0-7
11/2 at Coordin Took Atlanta Co 277 W	New Orleans, La. 14-0
11/2 di Georgia lechi Alidnia, Gd. 27-9 W Record: 6-2-1 11/5 at Iulane 11/9 LSU Mobile 7-0 W 10/6 SAMFORD AUBURN 53-0 W 11/12 Centre	Birmingham 0-21
11/23 Vanderbilt Birmingham 7-7 T 10/13 Craps Sharidan Montromery 13.0 W 11/24 at Georgia Te	
11/28 at Georgia Athens, Ga. 6-12 L 10/19 at Clemson Clemson, S.C. 7-0 W	
10/27 Mississippi State Birmingham 13-6 W	
11/3 FLORIDA AUBURN 68-0 W	



	12		
lead	Coach:	Mike	Donahu

9/23	MARION	AUBURN	61-0	W
9/30	at Samford	Birmingham	72-0	W
10/7	Spring Hill	Montgomery	19-6	W
10/14	at Army	West Point, N.Y.	6-19	L
10/21	MERCÉR	AUBURN	50-6	W
10/28	FORT BENNING	AUBURN	30-0	W
11/4	Georgia	Columbus, Ga.	7-3	W
11/11	Tulane	Montgomery	19-0	W
11/18	Centre	Birmingham	6-0	W
11/30	at Georgia Tech	Atlanta, Ga.	6-14	L

#### **Head Coach: Boozer Pitts** Record: 3-3-3


9/29	at Clemson	Clemson, S.C.	0-0	T
10/6	B'ham-Southern	Montgomery	20-0	W
10/13	SAMFORD	AUBURN	30-0	W
10/20	at Army	West Point, N.Y.	6-28	L
10/27	FORT BENNING	AUBURN	34-0	W
11/3	Georgia	Columbus, Ga.	0-7	L
11/10	Tulane	Montgomery	6-6	Τ
11/17	Centre	Birmingham	0-17	L
11/29	at Georgia Tech	Atlanta, Ga.	0-0	Τ

#### **Head Coach: Boozer Pitts** Record: 4-4-1

W
Y Y
Γ
W
W
L
L
L
L

#### **Head Coach: Dave Morey** Record: 5-3-1

	Record: 5 0 1			
9/26	at B'ham-Southern	Birmingham	25-6	W
10/3	at Clemson	Clemson, S.C.	13-6	W
10/10	VIRGINIA TECH	AUBURN	19-0	W
10/17	Texas	Dallas, Texas	0-33	L
10/24	SAMFORD	AUBURN	7-6	W
10/31	Tulane	Montgomery	0-13	L
11/7	Georgia	Columbus, Ga.	0-34	L
11/14	Vanderbilt	Birmingham	10-9	W
11/26	at Georgia Tech	Atlanta, Ga.	7-7	T



#### 1927

#### **Head Coach: Dave Morey** Record: 0-7-2

	1100	01410/2		
9/24	STETSON	AUBURN	0-6	L
10/1	at Clemson	Clemson, S.C.	0-3	L
10/8	FLORIDA	AUBURN	6-33	L
10/15	LSU	Montgomery	0-9	L
10/22	Georgia	Columbus, Ga.	3-33	L
10/29	at Samford	Birmingham	9-9	Τ
11/5	at Tulane	New Orleans, La.	6-6	Τ
11/12	Mississippi State	Birmingham	6-7	L
11/24	at Georgia Tech	Atlanta, Ga.	0-18	L

#### 1928

#### **Head Coach: George Bohler** Record: 1-8

9/28	Birmingham-Southern	Montgomery	0-6	L
10/6	CLEMSON	AUBURN	0-6	L
10/13	at Florida	Gainesville	0-27	L
10/20	Ole Miss	Birmingham	0-19	L
10/27	SAMFORD	AUBURN	25-6	W
11/3	Georgia	Columbus, Ga.	0-13	L
11/10	at Tulane	New Orleans, La.	12-13	L
11/17	Mississippi State	Birmingham	0-13	L
11/29	at Georgia Tech	Atlanta, Ga.	0-51	L

#### 1929

## Head Coach: George Bohler, John Floyd Record: 2-7

9/27	Birmingham-Southern	Montgomery	7-0	W
10/5	at Clemson	Clemson, S.C.	7-20	L
10/11	Florida	Montgomery	0-19	L
10/19	Vanderbilt	Birmingham	2-41	L
10/26	SAMFORD	AUBUŘN	6-0	W
11/2	at Tennessee	Knoxville, Tenn.	0-27	L
11/9	at Tulane	New Orleans, La.	0-52	L
11/15	at Georgia	Athens, Ga.	0-24	L
11/28	at Georgia Tech	Atlanta, Ga.	6-19	L
	•			

### 1930

## Head Coach: Chet Wynne Record: 3-7

- /	4		Montgomery AUBURN Jacksonville, Fla.	0-7 13-0 0-7	L W L
10/	11	riorida	Jacksonville, Fla.	0-/	L

10/18	at Georgia Tech	Atlanta, Ga.	12-14	1
	Georgia	Columbus, Ga.	7-39	Ĺ
	WOFFORD	AUBURN	38-6	W
11/8	at Tulane	New Orleans, La.	0-21	L
11/15	Mississippi State	Birmingham	6-7	L
11/22	at Vanderbilt	Nashville, Tenn.	0-27	L
11/27	at South Carolina	Columbus, Ga.	25-7	W

#### 1931

## Head Coach: Chet Wynne Record: 5-3-1

Notol al D O I				
9/25	Birmingham-Southern	Montgomery	24-6	W
10/10	at Wisconsin	Madison, Wisc.	7-7	T
10/17	at Georgia Tech	Atlanta, Ga.	13-0	W
10/24	Florida	Jacksonville, Fla.	12-13	L
10/31	SPRING HILL	AUBURN	27-7	W
11/7	Tulane	Montgomery	0-27	L
11/14	Sewanee	Birmingham	12-0	W
11/21	Georgia	Columbus, Ga.	6-12	L
11/26	South Carolina	Montgomery	13-6	W

#### 1932

#### **Head Coach: Chet Wynne** Record: 9-0-1

	300illetti Col	nerence champions	,	
9/23	Birmingham-Southern	Montgomery	61-0	W
10/1	ERSKINE	AUBURN	77-0	W
10/8	Duke	Birmingham	18-7	W
10/15	at Georgia Tech	Atlanta, Ga.	6-0	W
10/22	at Tulane	New Orleans, La.	19-7	W
10/29	Ole Miss	Montgomery	14-7	W
11/5	Samford	Montgomery	25-0	W
11/12	Florida	Montgomery	21-6	W
11/19	Georgia	Columbus, Ga.	14-7	W
12/3	South Carolina	Birmingham	20-20	T

#### 1933

### **Head Coach: Chet Wynne**

Record: 3-7, 2-2 SEC					
9/22	Birmingham-Southern	Montgomery	20-7	W	
9/29	at Samford	Birmingham	19-0	W	
10/14	' at Georgia Tech	Atlanta, Ga.	6-16	L	
10/21	at George Washington	Washington, D.C.	6-19	L	
10/28 3	at Tulane	New Orleans, La.	13-7	W	
11/4	at Duke	Durham, N.C.	<i>7</i> -13	L	
11/11	OGLETHORPE	AUBURN	27-6	W	
11/18	Georgia G	Columbus, Ga.	14-6	W	
11/25 3	at Florida	Gainesville, Fla.	7-14	L	
12/2	South Carolina	Birmingham	14-16	L	

1937 Bacardi Bowl - Auburn vs. Villanova



#### 1934

#### Head Coach: Jack Meagher Record: 2-8, 1-6 SEC

9/21	Birmingham-Southern	Montgomery	0-7	L
9/29	OGLETHORPE	AUBURN	15-0	W
10/6	* at Tulane	New Orleans, La.	0-13	L
10/13	* at LSU	Baton Rouge, La.	6-20	L
10/20	* at Vanderbilt	Nashville, Tenn.	6-7	Ĺ
10/27	* at Kentucky	Lexington, Ky.	0-9	L
11/3	Duke	Birmingham	6-13	L
11/10	* at Georgia Tech	Atlanta, Ga.	18-6	W
11/17	* Florida	Montgomery	7-14	L
11/24	* Georgia	Columbus, Ga.	0-18	L

#### 1935

#### Head Coach: Jack Meagher Record: 8-2, 5-2 SEC

9/27 B'ham-Southern	Montgomery	25-7	W
10/5 * at Tulane	New Orleans, La.	10-0	W
10/12 * Tennessee	Birmingham	6-13	L
10/19 * Kentucky	Montgomery	23-0	W
10/25 at Duke	Durham, N.C.	7-0	W
11/2 * at LSU	Baton Rouge, La.	0-6	L
11/9 * at Georgia Tech	Atlanta, Ga.	33-7	W
11/16 OGLETHORPE	AUBURN	51-0	W
11/23 * Georgia	Columbus, Ga.	19-7	W
11/30 * Florida	Miami, Fla.	27-6	W

#### 1936

#### Head Coach: Jack Meagher Record: 7-2-2, 4-1-1 SEC

9/2	5 B'ham-Southern	Montgomery		45-0	W		
10/	'3 * at Tulane	New Orleans, L	a.	0-0	Τ		
10/	10 * at Tennessee	Knoxville, Tenn.		6-0	W		
10/	17 at Detroit	Detroit, Mich.		6-0	W		
10/	'24 * Georgia	Columbus, Ga.	NR/NR	20-13	W		
10/	30 Santa Clara	San Francisco	16/19	0-12	L		
11/	7 * at Georgia Tech	Atlanta, Ga.	20/NR	13-12	W		
11/	14 * LSU	Birmingham	NR/7	6-19	L		
11/	21 LOYOLA	AUBURN	NR/NR	44-0	W		
11/	'28 * Florida	Montgomery	NR/NR	13-0	W		
	BACARDI BOWL						
1/1	Villanova	Havana, Cuba	NR/NR	7-7	Τ		

#### 1937


#### Head Coach: Jack Meagher Record: 6-2-3, 4-1-2 SEC

9/24	Birmingham-Southern	Montgomery		19-0	W
10/4	* at Tulane	New Orleans, Lo	a.	0-0	Τ
10/9	at Villanova	Philadelphia, Pa		0-0	T
10/16	* Mississippi State	Birmingham		33-7	W
10/23	* at Georgia Tech	Atlanta, Ga.	20/NR	21-0	W
10/30	at Rice	Houston, Texas	12/NR	7-13	L
11/6	* Tennessee	Birmingham	NR/15	20-7	W
11/13	* at LSU	Baton Rouge, La	.14/12	7-9	L
11/20	*Georgia	Columbus, Ga.	NR/NR	0-0	T
11/27	' * Florida	Jacksonville, Fla.	NR/NR	14-0	W
	ORA	NGE BOWL			
1/1	Michigan State	Miami, Fla.	NR/NR	6-0	W

### 1938

#### Head Coach: Jack Meagher Record: 4-5-1, 3-3-1 SEC

Record: 4-3-1, 3-3-1 SEC						
9/23	Birmingham-Southern	Montgomery		14-0	W	
10/1	* at Tulane	New Orleans, La	1.	0-0	T	
10/8	* at Tennessee	Knoxville, Tenn.		0-7	L	
10/14	* Mississippi State	Montgomery		20-6	W	
10/22	* at Georgia Tech	Atlanta, Ga.	NR/NR	6-7	L	
10/29	at Rice	Houston, Texas	NR/NR	0-14	L	
11/5	at Villanova	Philadelphia, Pa.	NR/NR	12-25	L	
11/12	*LSU	Birmingham	NR/NR	28-6	W	
11/19	* Georgia	Columbus, Ga.	NR/NR	23-14	W	
11/26	* Florida	Jacksonville, Fla.	NR/NR	7-9	L	



### 1939

#### Head Coach: Jack Meagher Record: 5-5-1, 3-3-1 SEC

Motor dr. 5 5 1/ 5 5 1 514							
9/29 Bi	rmingham-Southern	Montgomery		6-0	W		
10/7 * at	Tulane	New Orleans, La	1.	0-12	L		
10/14 * M	ississippi State	Birmingham		7-0	W		
10/21 at	Manhattan	New York, N.Y.	NR/NR	0-7	L		
10/28 * at	Georgia Tech	Atlanta, Ga.	NR/NR	6-7	L		
11/4 at	Boston College	Boston, Mass.	NR/NR	7-13	L		
11/11 Vi	llanova	Birmingham	NR/NR	10-9	W		
11/18 * at	LSU	Baton Rouge, La.	.NR/NR	21-7	W		
11/25 * G	eorgia	Columbus, Ga.	NR/NR	7-0	W		
11/30 * FL	ORĪDA	AUBURN	NR/NR	7-7	T		
12/9 * at	Tennessee	Knoxville, Tenn.	NR/2	0-7	L		

#### 1940

#### Head Coach: Jack Meagher Record: 6-4-1, 3-2-1 SEC

9/27 Samford	Montgomery		27-13	W	
10/5 * at Tulane	New Orleans, L	a.	20-14	W	
10/12 * Mississippi State	Birmingham		7-7	T	
10/19 at SMU	Dallas, Texas	NR/NR	13-20	L	
10/26 * at Georgia Tech	Atlanta, Ga.	NR/NR	16-7	W	
11/2 *Georgia	Columbus, Ga.	NR/NR	13-14	L	
11/9 CLEMSON	AUBURN	NR/NR	21-7	W	
11/16 * LSU	Birmingham	NR/NR	13-21	L	
11/23 at Boston College	Boston, Mass.	NR/4	7-33	L	
11/30 * Florida	Columbus, Ga.	NR/NR	20-7	W	
12/7 Villanova	Montgomery	NR/NR	13-10	W	

#### 194

#### Head Coach: Jack Meagher Record: 4-5-1, 0-4-1 SEC

Record: 4-3-1, 0-4-1 SEC								
9/26 Samford	Montgomery		13-0	W				
10/4 * at Tulane	New Orleans, La.		0-32	L				
10/11 LOUISIANA TECH	AUBURN		34-0	W				
10/18 SMU	Birmingham N	NR/NR	7-20	L				
10/25 * at Georgia Tech	Atlanta, Ga. N	NR/NR	14-28	L				
11/1 *Georgia	Columbus, Ga. N	NR/NR	0-7	L				
11/8 * Mississippi State	Birmingham N	NR/15	7-14	L				
11/15 * at LSU	Baton Rouge, La. N	NR/NR	7-7	Τ				
11/22 at Villanova	Philadelphia, Pa. N	NR/NR	13-0	W				
11/29 CLEMSON	AUBURN N	NR/16	28-7	W				

#### 1942

#### Head Coach: Jack Meagher Record: 6-4-1, 3-3 SEC Final Ranking: 16th AP

9/18	UT-Chattanooga	Montgomery	20-7	W		
9/26	* at Georgia Tech	Atlanta, Ga.	0-15	ı Lı		

				_
10/3 * at Tulane	New Orleans, Lo	1.	27-13	W
10/10 * at Florida	Gainesville, Fla.		0-6	L
10/17 at Georgetown	Washington, D.C	NR/NR	6-6	T
10/23 Villanova	Montgomery	NR/NR	14-6	W
10/31 * Mississippi State	Birmingham	NR/NR	0-6	L
11/7 Georgia Navy P-F	Columbus, Ga.	NR/NR	14-41	L
11/14*LSU	Birmingham	NR/NR	25-7	W
11/21 * Georgia	Columbus, Ga.	NR/1	27-13	W
11/28 CLEMSON	AUBURN	16/NR	41-13	W

### 1943

#### No team due to WWII

#### 1944

#### Head Coach: Carl Voyles Record: 4-4, 0-4 SEC

9/29	Samford	Montgomery		32-0	W
10/7	FORT BENNING	AUBURN		7-0	W
10/14	* at Georgia Tech	Atlanta, Ga.	NR/10	0-27	L
10/21	* at Tulane	New Orleans, La.	NR/NR	13-16	L
11/4	PRESBYTERIAN	AUBURN	NR/NR		W
11/11	* Mississippi State	Birmingham	NR/19	21-26	L
11/18	* Georgia	Columbus, Ga.	NR/NR	13-49	L
11/24	at Miami (Fla.)	Miami, Fla.	NR/NR	38-19	W

#### 1945

#### Head Coach: Carl Voyles Record: 5-5, 2-3 SEC

Ketoi	u. J-J, Z-J JLC		
9/21 Samford	Montgomery	38-0	W
9/28 Maxwell Field	Montgomery	0-7	L
10/6 * Mississippi State	Birmingham	0-20	L
10/20 * at Tulane	New Orleans, La. NR/NR	20-14	W
10/27 * at Georgia Tech	Atlanta, Ga. NR/NR	7-20	L
11/3 *FLORIDA	AUBURN NR/NR	19-0	W
11/10 SW LOUISIANA	AUBURN NR/NR	52-0	W
11/17 * Georgia	Columbus, Ga. NR/NR	0-35	L
11/24 LOUIŠIANA TECH	AUBURN NR/NR	29-0	W
11/30 at Miami (Fla.)	Miami, Fla. NR/NR	7-33	L





#### 1946 **Head Coach: Carl Voyles** Record: 4-6, 1-5 SEC

9/27 Southern Miss	Montgomery		13-12	W
10/5 FURMAN	AUBURN		26-6	W
10/12 Saint Louis	Birmingham	NR/NR	27-7	W
10/19 * at Tulane	New Orleans, La.	NR/NR	0-32	L
10/26 * at Georgia Tech	Atlanta, Ga.	NR/15	6-27	L
11/2 * Vanderbilt	Montgomery	NR/NR	0-19	L
11/9 *Mississippi State	Birmingham	NR/NR	0-33	L
11/16 * Georgia	Columbus, Ga.	NR/3	0-41	L
11/23 Clemson	Montgomery	NR/NR	13-21	L
11/30 * at Florida	Gainesville, Fla.	NR/NR	47-12	W

#### **Head Coach: Carl Voyles** Record: 2-7, 1-5 SÉC

9/27 Southern Miss 10/4 LA. TECH	Montgomery AUBURN		13-19 14-0	L W	
10/11 * Florida	Montgomery	NR/NR	20-14	W	
10/18 * at Georgia Tech	Atlanta, Ga.	NR/5	7-27	L	
10/25 * at Tulane	New Orleans, La.	NR/NR	0-40	L	
11/1 * at Vanderbilt	Nashville, Tenn.	NR/NR	0-28	L	
11/8 * Mississippi State	Birmingham	NR/NR	0-14	L	
11/15 * Georgia	Columbus, Ga.	NR/NR	6-28	L	
11/22 at Clemson	Clemson, S.C.	NR/NR	18-34	L	

#### Head Coach: Earl Brown Record: 1-8-1, 0-7 SEC

9/24 Southern Miss	Montgomery		20-14	W	
10/2 LA. TECH	AUBURN		13-13	Т	
10/9 * Florida	Tampa, Fla.	NR/NR	9-16	Ĺ	
10/16 * at Georgia Tech	Atlanta, Ga.	NR/7	0-27	L	
10/23 * at Tulane	New Orleans, La.	NR/17	6-21	L	
10/29 * Vanderbilt	Montgomery	NR/NR	0-47	Ĺ	
11/6 * Mississippi State	Birmingham	NR/NR	0-20	L	
11/13 * Georgia	Columbus, Ga.	NR/13	14-42	L	
11/27 Clemson	Mobile	NR/9	6-7	L	
12/4 * Alabama	Birmingham	NR/NR	0-55	L	



### 1949

#### Head Coach: Earl Brown Record: 2-4-3, 2-4-2 SEC

9/23	* Ole Miss	Montgomery		7-40	L
10/8	* Florida	Mobile		14-14	T
10/15	* at Georgia Tech	Atlanta, Ga.		21-35	L
10/22	* at Tulane	New Orleans, La.	NR/20	6-14	L
10/29	* at Vanderbilt	Nashville, Tenn.	NR/NR	7-26	L
11/5	* MISSISSIPPI STATE	AUBURN	NR/NR	25-6	W
11/12	* Georgia	Columbus, Ga.	NR/NR	20-20	T
11/26	Clemson	Mobile	NR/NR	20-20	T
12/3	* Alabama	Birmingham	NR/NR	14-13	W

#### Head Coach: Earl Brown Record: 0-10, 0-7 SEC

Montgomery	NR/NR	14-19	L
Nashville, Tenn.	NR/NR	0-41	L
AUBURN	NR/NR	0-6	L
Gainesville, Fla.	NR/NR	7-27	L
Atlanta, Ga.	NR/NR	0-20	L
AUBURN	NR/NR	0-28	L
Starkville, Miss.	NR/NR	0-27	L
Columbus, Ga.	NR/NR	10-12	L
AUBURN	NR/11	0-41	L
Birmingham	NR/16	0-34	L
	Nashville, Tenn. AUBURN Gainesville, Fla. Atlanta, Ga. AUBURN Starkville, Miss. Columbus, Ga.	Nashville, Tenn. NR/NR AUBURN NR/NR Gainesville, Fla. NR/NR Atlanta, Ga. NR/NR AUBURN NR/NR Columbus, Ga. NR/NR AUBURN NR/11	Nashville, Tenn. NR/NR 0-41 AUBURN NR/NR 0-6 Gainesville, Fla. NR/NR 7-27 Atlanta, Ga. NR/NR 0-20 AUBURN NR/NR 0-28 Starkville, Miss. NR/NR 0-27 Columbus, Ga. NR/NR 10-12 AUBURN NR/11 0-41

## Head Coach: Ralph "Shug" Jordan Record: 5-5, 3-4 SEC

1/00014				
9/29 * VANDERBILT	AUBURN	NR/NR	24-14	W
10/5 Wofford	Montgomery	NR/NR	30-14	W
10/13 * FLORIDA	AUBURN	NR/NR	14-13	W
10/20 * at Georgia Tech	Atlanta, Ga.	NR/5	7-27	L
10/27 * at Tulane	New Orleans, La	. NR/NR	21-0	W
11/3 LA. COLLEGE	AUBURN	NR/NR	49-0	W
11/10 * Ole Miss	Mobile	NR/NR	14-39	L
11/17 * Georgia	Columbus, Ga.	NR/NR	14-46	L
11/24 at Clemson	Clemson, S.C.	NR/NR	0-34	L
12/1 * Alabama	Birmingham	NR/NR	7-25	L

## Head Coach: Ralph "Shug" Jordan Record: 2-8, 0-7 SEC

9/27 M	aryland	Birmingham	NR/2	7-13	L
10/4 * 0	le Miss	Memphis, Tenn.	NR/18	7-20	L
10/11 W	OFFORD	AUBÜRN	NR/NR	54-7	W
10/18 * at	Georgia Tech	Atlanta, Ga.	NR/4	0-33	L
10/25 * Tu	lane	Mobile	NR/NR	6-21	L
11/1 * at	Florida	Gainesville, Fla.	NR/20	21-31	L

11/8 * MISS. STATE	AUBURN	NR/NR	34-49	L
11/15 * Georgia	Columbus, Ga.	NR/NR	7-13	L
11/22 CLEMSON	AUBURN	NR/NR	3-0	W
11/29 * Alabama	Birmingham	NR/8	0-21	L

#### 1953

### Head Coach: Ralph "Shug" Jordan Record: 7-3-1, 4-2-1 SEC Final Ranking: 17th AP

9/25 Stetson	Montgomery	NR/NR	47-0	W		
10/3 *OLE MISS	AUBURN	NR/15	13-0	W		
10/10 * at Mississippi State	Starkville, Miss.	NR/13	21-21	Τ		
10/17 * at Georgia Tech	Atlanta, Ga.	19/6	6-36	L		
10/24 * Tulane	Mobile	NR/NR	34-7	W		
10/31 * FLORIDA	AUBURN	NR/NR	16-7	W		
11/6 at Miami	Miami, Fla.	15/NR	29-20	W		
11/14 * Georgia	Columbus, Ga.	20/NR	39-18	W		
11/21 at Clemson	Clemson, S.C.	14/NR	45-19	W		
11/28 * Alabama	Birmingham	16/NR	7-10	L		
GATOR BOWL						
1/1 Texas Tech	Jacksonville, Fla.	. 17/NR	13-35	L		

# Head Coach: Ralph "Shug" Jordan Record: 8-3, 3-3 SEC Final Ranking: 13th AP

	1 111411 1741		••		
	9/25 UT-CHATTANOOGA	AUBURN	NR/NR	45-0	W
	10/2 * at Florida	Gainesville, Fla.	NR/20	13-19	L
	10/9 * at Kentucky	Lexington, Ky.	NR/NR	14-21	L
	10/16 * at Georgia Tech	Atlanta, Ga.	NR/19	7-14	L
	10/23 FLORIDA STATE	AUBURN	NR/NR	33-0	W
	10/30 * Tulane	Mobile	NR/NR	27-0	W
	11/6 Miami (Fla.)	Birmingham	NR/6	14-13	W
	11/13 * Georgia	Columbus, Ga.	NR/20	35-0	W
	11/20 CLEMSON	AUBURN	18/NR	27-6	W
	11/27 * Alabama	Birmingham	15/NR	28-0	W
GATOR BOWL					
	12/21 Baylor	lacksonville Fla	13/18	33-13	\٨/

# Head Coach: Ralph "Shug" Jordan Record: 8-2-1, 5-1-1 SEC Final Ranking: 8th AP, 8th UPI

9/24 UT-CHATTANOOGA	AUBURN	NR/NR	156	W
10/1 *FLORIDA	AUBURN	NR/NR	13-0	W
10/8 * Kentucky	Birmingham	14/19	14-14	T
10/15 * at Georgia Tech	Atlanta, Ga.	17/5	14-12	W
10/22 FURMAN	AUBURN		52-0	W
10/29 * at Tulane	New Orleans, La	. 8/NR	13-27	L
11/5 * MISSISSIPPI STATE	AUBURN	14/20		W
11/12 * Georgia	Columbus, Ga.	12/NR	16-13	W
11/19 Clemson	Mobile	12/NR	21-0	W
11/26 * Alabama	Birmingham	10/NR	26-0	W
G/	ATOR BOWL			

12/31 Vanderbilt Jacksonville, Fla. 8/NR 13-25 L

#### 1956

### Head Coach: Ralph "Shug" Jordan Record: 7-3, 4-3 SEC

NCCOI G	, , , , , , , , , , , ,	•		
9/29 * Tennessee	Birmingham	NR/NR	7-35	L
10/6 FURMAN	AUBURN	NR/NR	41-0	W
10/13 * at Kentucky	Lexington, Ky.	NR/NR	13-0	W
10/20 * at Georgia Tech	Atlanta, Ga.	NR/3	7-28	L
10/27 HOUSTON	AUBURN	NR/NR	12-0	W
11/3 * at Florida	Gainesville, Fla.	NR/NR	0-20	L
11/10 * MISSISSIPPI STATE	AUBURN	NR/NR	27-20	W
11/17 * Georgia	Columbus, Ga.	NR/NR	20-0	W
11/24 FLORIDA STATE	AUBURN	NR/NR	13-7	W
12/1 * Alabama	Birminaham	NR/NR	34-7	W

# CHAMPIC 2010

### NATIONAL CHAMPIONS

#### 1957

#### Head Coach: Ralph "Shug" Jordan Record: 10-0, 7-0 SEC Final Ranking: 1st AP, 2nd UPI SEC Champions

9/28 * at Tennessee	Knoxville, Tenn.	NR/8	7-0	W
10/5 UT-CHATTANOOGA	AUBURN	7/NR	40-7	W
10/12 * KENTUCKY	AUBURN	9/NR	6-0	W
10/19 * at Georgia Tech	Atlanta, Ga.	9/NR	3-0	W
10/26 at Houston	Houston, Texas	5/NR	48-7	W
11/2 *FLORIDA	AUBURN	4/19	13-0	W
11/9 * Mississippi State	Birmingham	3/17	15-7	W
11/16 * Georgia	Columbus, Ga.	3/NR	6-0	W
11/23 at Florida State	Tallahassee, Fla.	2/NR	29-7	W
11/30 * Alabama	Birmingham	1/NR	40-0	W

#### 1958

#### Head Coach: Ralph "Shug" Jordan Record: 9-0-1, 6-0-1 SEC Final Rankina: 4th AP. 4th UPI

9/27 * Tennessee	е	Birmingham	3/NR	13-0	W
10/4 UT-CHATTA	ANOOGA	AUBURN	2/NR	30-8	W
10/11 * at Kentuc	:ky	Lexington, Ky.	1/NR	8-0	W
10/18 * at Georg	ia Tech	Atlanta, Ga.	2/NR	7-7	Τ
10/25 MARYLAI	ND	AUBURN	5/NR	20-7	W
11/1 * at Florida	1	Gainesville, Fla.	4/NR	6-5	W
11/8 * MISSISSIF	PPI STATE	AUBURN	5/NR	33-14	W
11/15 * Georgia		Columbus, Ga.	4/NR	21-6	W
11/22 WAKE FO	OREST	AUBURN	2/NR	21-7	W
11/29 * Alabama	ı	Birmingham	2/NR	14-8	W

#### 1959

#### Head Coach: Ralph "Shug" Jordan Record: 7-3, 4-3 SEC Final Ranking: T19th UPI

9/26	* at Tennessee	Knoxville, Tenn.	3/NR	0-3	L
10/3	HARDIN-SIMMONS	AUBURN	17/NR	35-12	W
10/10	* KENTUCKY	AUBURN	14/NR	33-0	W
10/17	* at Georgia Tech	Atlanta, Ga.	11/4	7-6	W
10/23	at Miami	Miami, Fla.	7/NR	21-6	W
10/31	* FLORIDA	AUBURN	8/NR	6-0	W
11/7	* Mississippi State	Birmingham	8/NR	31-0	W
11/14	* at Georgia	Athens, Ga.	8/12	13-14	L
11/21	SOUTHERN MISS	AUBURN	12/NR	28-7	W
11/28	* Alabama	Birmingham	11/19	0-10	L

#### 1960

#### Head Coach: Ralph "Shug" Jordan Record: 8-2, 5-2 SEC

Final	Ranking: 13th Al	P, 14th UPI
nessee	Birminghan	n NR/NR 3

9/24	* Tennessee	Birmingham	NR/NR	3-10	L
10/1	* at Kentucky	Lexington, Ky.	NR/NR	10-7	W
10/8	UT-CHATTÁNOOGA	AUBURN '	NR/NR	10-0	W
10/15	* Georgia Tech	Birmingham	NR/19	9-7	W
10/22	MIAMI (FLA.)	AUBURN	17/NR	20-7	W
10/29	* at Florida	Gainesville, Fla.	14/NR	10-7	W
11/5	* MISSISSIPPI STATE	AUBURN	12/NR	27-12	W
11/12	* GEORGIA	AUBURN	10/NR	9-6	W
11/19	FLORIDA STATE	AUBURN	9/NR	57-21	W
11/26	* Alabama	Birmingham	8/17	0-3	L

#### 1961

### Head Coach: Ralph "Shug" Jordan Record: 6-4, 3-4 SEC

Record: 0-4, 3-4 SEC						
9/30 * at Tennessee	Knoxville, TN	NR/NR	24-21	W		
10/7 *KENTUCKY	AUBURN	NR/NR	12-14	L		
10/14 UT-CHATANOOGA.	AUBURN	NR/NR	35-7	W		
10/21 * at Georgia Tech	Atlanta, Ga.	NR/8	6-7	L		
10/28 CLEMSON	AUBURN	NR/NR	24-14	W		
11/4 WAKE FOREST	AUBURN	NR/NR	21-7	W		
11/11 * Mississippi State	Birmingham	NR/NR	10-11	L		
11/18 * at Georgia	Athens, Ga.	NR/NR	10-7	W		
11/25 * FLORIDĂ	AUBURN	NR/NR	32-15	W		
12/2 * Alabama	Birmingham	NR/1	0-34	L		

#### 1962

#### Head Coach: Ralph "Shug" Jordan Record: 6-3-1, 4-3 SEC

10/20 * Georgia Tech       Birmingham       NR/NR       17-14       W         10/27 at Clemson       Clemson, S.C.       NR/NR       17-14       W         11/3 * at Florida       Gainesville, Fla.       10/NR       3-22       L         11/10 * MISS. STATE       AUBURN       NR/NR       9-3       W         11/17 * GEORGIA       AUBURN       NR/NR       21-30       L         11/24 FLORIDA STATE       AUBURN       NR/NR       14-14       T	9/29 * Tennessee 10/7 * at Kentucky 10/13 UT-CHATTANOOGA	Birmingham Lexington, Ky. AUBURN	NR/NR NR/NR NR/NR	16-6	W W W
11/10 * MISS. STATE       AUBURN       NR/NR       9.3       W         11/17 * GEORGIA       AUBURN       NR/NR       21.30       L         11/24 FLORIDA STATE       AUBURN       NR/NR       14.14       T	10/20 * Georgia Tech	Birmingham	NR/NR	17-14	W
11/24 FLORIDA STATE AUBURN NR/NR 14-14 T	11/10 * MISS. STATE	AUBURN	NR/NR	9-3	W
12/1 Alabana birininghan 19k/5 0-50 L			NR/NR	14-14	

#### 1963

#### Head Coach: Ralph "Shug" Jordan Record: 9-2, 6-1 SEC

Final Ranking: 5th AP, 6th UPI

	rinar kanking. Sin Ar, Oili Orr							
(	9/21 at Houston	Houston, Texas	NR/NR	21-14	W			
(	9/28 * at Tennessee	Knoxville, Tenn.	NR/NR	23-19	W			
	10/5 *KENTUCKY	AUBURN	NR/NR	14-13	W			
	10/12 UT-CHATTANOOGA	AUBURN	NR/NR	28-0	W			
	10/19 * at Georgia Tech	Atlanta, Ga.	NR/8	29-21	W			
	11/2 *FLORIDĂ	AUBURN	5/NR	19-0	W			
	11/9 * Mississippi State	Jackson, Miss.	5/NR	10-13	L			
	11/16 * at Georgia	Athens, Ga.	9/NR	14-0	W			
	11/23 FLORIDĂ STATE	AUBURN	9/NR	21-15	W			
	1 1/30 * Alabama	Birmingham	9/6	10-8	W			
ORANGE BOWL								
	1/1 Nebraska	Miami, Fla.	5/6	7-13	L			

#### 1964

#### Head Coach: Ralph "Shug" Jordan Record: 6-4, 3-3 SEC

Record. 0-4, 5-5 JEC								
9/19	HOUSTON	AUBURN	8/NR	30-0	W			
9/26	* Tennessee	Birmingham	8/NR	3-0	W			
10/3	* at Kentucky	Lexington, Ky.	7/NR	0-20	L			
10/10	) UT-CHATTÁNOOGA	AUBURN	NR/NR	33-12	W			
10/17	' Georgia Tech	Birmingham	NR/NR	3-7	L			
10/24	SOUTHERN MISS	AUBURN	NR/NR	14-7	W			
10/31	* at Florida	Gainesville, Fla.	NR/10	0-14	L			
11/7	* MISSISSIPPI STATE	AUBURN	NR/NR	12-3	W			
11/14	L*GEORGIA	AUBURN	NR/NR	14-7	W			
11/26	* Alabama	Birmingham	NR/2	14-21	L			

#### 1965

#### Head Coach: Ralph "Shug" Jordan Record: 5-5-1, 4-1-1 SEC

9/18 BAYLOR	AUBURN	NR/NR	8-14	L
9/25 * at Tennessee	Knoxville, Tenn.	NR/NR	13-13	T
10/2 *KENTUCKY	AUBURN	NR/6	23-18	W
10/9 UT-CHATTANOOGA	AUBURN	NR/NR	30-7	W
10/16 at Georgia Tech	Atlanta, Ga.	NR/NR	14-23	L
10/23 SOUTHERN MISS	AUBURN	NR/NR	0-3	L
10/30 * FLORIDA	AUBURN	NR/7	28-17	W
11/6 * Mississippi State	Birmingham	NR/NR	25-18	W
11/13 * at Georgia	Athens, Ga.	NR/NR	21-19	W
11/27 * Alabama	Birmingham	NR/5	3-30	L
LIBE	RTY BOWL			

12/18 Ole Miss Memphis, Tenn. NR/NR 7-13

#### 196F


#### Head Coach: Ralph "Shug" Jordan Record: 4-6, 1-5 SEC

9/17 UT-CHATTANOOGA	AUBURN	NR/NR	20-6	W
9/24 * Tennessee	Birmingham	NR/NR	0-28	L
10/1 * at Kentucky	Lexington, Ky.	NR/NR	7-17	L
10/8 WAKE FOREST	AUBURN	NR/NR	14-6	W
10/15 Georgia Tech	Birmingham	NR/7	3-17	L
10/22 TCU	AUBURN	NR/NR	7-6	W
10/29 * at Florida	Gainesville, Fla.	NR/7	27-30	L
11/5 * Mississippi State	Jackson, Miss.	NR/NR	13-0	W
11/12 * GEORGIA	AUBURN	NR/9	13-21	L
12/3 * Alabama	Birmingham	NR/3	0-31	Ĺ,

#### 1967

#### Head Coach: Ralph "Shug" Jordan Record: 6-4, 3-3 SEC

9/23 UT-CHATTANOOGA	AUBURN	NR/NR	40-6	W
9/30 * at Tennessee	Knoxville, Tenn.	NR/NR	13-27	L
10/7 *KENTUCKY	AUBURN	NR/NR	48-7	W
10/14 CLEMSON	AUBURN	NR/NR	43-21	W
10/21 at Georgia Tech	Atlanta, Ga.	NR/NR	28-10	W
10/27 at Miami	Miami, Fla.	NR/NR	0-7	L
11/4 *FLORIDA	AUBURN	NR/NR	26-21	W
11/11 * MISSISSIPPI STATE	AUBURN	NR/NR	36-0	W
11/18 * at Georgia	Athens, Ga.	NR/NR	0-17	L
12/2 * Alabama	Birmingham	NR/8	3-7	L



#### 1966

#### Head Coach: Ralph "Shug" Jordan Record: 7-4, 4-2 SEC

9/21 SMU	AUBURN	NR/NR	28-37	L
9/28 * Mississippi State	Jackson, Miss.	NR/NR	26-0	W
10/5 * at Kentucky	Lexington, Ky.	NR/NR	26-7	W
10/12 at Clemson	Clemson, S.C.	NR/NR	21-10	W
10/19 Georgia Tech	Birmingham	NR/NR	20-21	L
10/26 MIAMI (FLA.)	AUBURN	NR/9	31-6	W
11/2 * at Florida	Gainesville, Fla.	NR/20	24-13	W
11/9 * Tennessee	Birmingham	18/5	28-14	W
11/16 * GEORGIA	AUBURN	12/5	3-17	L
11/30 * Alabama	Birmingham	18/15	16-24	L
	SUN BOWL			
10/00 4 1	FID T	1 ID / 1D	0 4 10	141

#### 1000

#### Head Coach: Ralph "Shug" Jordan Record: 8-3, 5-2 SEC Final Ranking: 20th AP, 15th UPI

9/20 WAKE FOREST	AUBURN	20/NR	57-0	W	
9/27 * at Tennessee	Knoxville, Tenn.	17/19	19-45	L	
10/4 *KENTUCKY	AUBURN	NR/NR	44-3	W	
10/11 CLEMSON	AUBURN	20/NR	51-0	W	
10/18 at Georgia Tech	Atlanta, Ga.	15/NR	17-14	W	
10/25 * at LSU	Baton Rouge, La	.14/9	20-21	L	
11/1 *FLORIDA	AUBURN	17/7	38-12	W	
11/8 * MISSISSIPPI STATE	AUBURN	11/NR	52-13	W	
11/15 * at Georgia	Athens, Ga.	11/16	16-3	W	
11/29 * Alabama	Birmingham	12/NR	49-26	W	

ASTRO-BLUEBONNET BOWL

2/31 at Houston Houston, Texas 12/17 7-36 L

### 1970

#### Head Coach: Ralph "Shug" Jordan Record: 9-2, 5-2 SEC Final Ranking: 10th AP, 9th UPI

9/19 SOUTHERN MISS	AUBURN	NR/NR	33-14	W
9/26 * Tennessee	Birmingham	NR/17	36-23	W
10/3 * at Kentucky	Lexington, Ky.	12/NR	33-15	W
10/10 at Clemson	Clemson, S.C.	9/NR	44-0	W
10/17 GEORGIA TECH	AUBURN	8/16	31-7	W
10/24 * LSU	AUBURN	6/14	9-17	L
10/31 * at Florida	Gainesville, Fla.	12/NR	63-14	W
11/7 * Mississippi State	Birmingham	10/NR	56-0	W
11/14 * GEORGIA	AUBURN	8/NR	17-31	L
11/28 * Alabama	Birmingham	11/NR	33-28	W
G	ATOR BOWL			
1/1 Ole Miss	lacksonville. Fla.	10/NR	35-28	W

#### 1971

#### Head Coach: Ralph "Shug" Jordan Record: 9-2, 5-1 SEC Final Ranking: 12th AP, 5th UPI

9/18 UT-CHATTANOOGA	AUBURN	7/NR	60-7	W
9/25 * at Tennessee	Knoxville, Tenn.	5/9	10-9	W
10/2 *KENTUCKY	AUBURN	5/NR	38-6	W
10/9 SOUTHERN MISS	AUBURN	4/NR	27-14	W
10/16 at Georgia Tech	Atlanta, Ga.	5/NR	31-14	W
10/23 CLEMSON	AUBURN	5/NR	35-13	W
10/30 * FLORIDA	AUBURN	5/NR	40-7	W
11/6 * MISSISSIPPI STATE	AUBURN	5/NR	30-21	W
11/13 * at Georgia	Athens, Ga.	6/7	35-20	W
11/27 * Alabama	Birmingham	5/3	7-31	L
SUC	GAR BOWL			





### 1972

#### Head Coach: Ralph "Shug" Jordan Record: 10-1, 6-1 SEC Final Ranking: 5th AP, 7th UPI

9/9	* Mississippi State	Jackson, Miss.	NR/NR	14-3	W
9/23	UT-CHATTANOOGA	AUBURN	NR/NR	14-7	W
9/30	* Tennessee	Birmingham	NR/4	10-6	W
10/7	* Ole Miss	Jackson, Miss.	17/18	19-13	W
10/14	* at LSU	Baton Rouge, La.	.9/8	7-35	L
10/21	GEORGIA TECH	AUBURN	14/NR	24-14	W
10/28	FLORIDA STATE	AUBURN	12/17	27-14	W
11/4	* at Florida	Gainesville, Fla.	11/NR	26-20	W
11/18	* GEORGIA	AUBURN	11/NR	27-10	W
12/2	* Alabama	Birmingham	9/2	17-16	W
	GA'	TOR BÖWL			
12/30	Colorado	Jacksonville, Fla.	6/13	24-3	W

#### 1973

#### Head Coach: Ralph "Shug" Jordan Record: 6-6, 2-5 SEC

9/15 Oregon State	Birmingham	12/NR	18-9	W
9/22 UT-CHATTANOOGA	AUBUŘN	12/NR	31-0	W
9/29 * at Tennessee	Knoxville, Tenn.	11/9	0-21	
10/6 *OLE MISS	AUBURN	NR/NR	14-7	W
10/13 * LSU	AUBURN		6-20	-
10/20 at Georgia Tech	Atlanta, Ga.	NR/NR	24-10	W
10/27 HOUSTON	AUBURN	NR/12	7-0	W
11/3 *FLORIDA	AUBURN	19/NR	8-12	l
11/10 * MISSISSIPPI STATE	AUBURN	NR/NR	31-17	W
11/17 * at Georgia	Athens, Ga.	NR/NR	14-28	-
12/1 * Alabama	Birmingham	NR/1	0-35	-
SU SU	JN BOWL			
12/19 Missouri	El Paso, Texas	NR/NR	17-34	L

#### 1974

### Head Coach: Ralph "Shug" Jordan Record: 10-2, 4-2 SEC

Final Ranking: 8th AP, 6th UPI								
9/14 Louisville	Birmingham	NR/NR	16-3	W				
9/21 UT-CHATTANOOGA	AUBUŘN	NR/NR	52-7	W				
9/28 *TENNESSEE	AUBURN	NR/14	21-0	W				
10/4 at Miami (Fla.)	Miami, FL	11/16	3-0	W				
10/12 * KENTUCKY	AUBURN	10/NR	31-13	W				
10/19 GEORGIA TECH	AUBURN	5/NR	31-22	W				
10/26 FLORIDA STATE	AUBURN	5/NR	38-6	W				
11/2 * at Florida	Gainesville, Fla.	5/11	14-25	L				
11/9 * Mississippi State	Jackson, Miss.	10/NR	24-20	W				
11/16 * GEORGIA	AUBURN	7/NR	17-13	W				
11/29 * Alabama	Birmingham	7/2	13-17	L				
G	ATOR BOWL							
12/30 Tayer	lacksonville Fla	6/11	27.3	۱۸/				

#### 1975

#### Head Coach: Ralph "Shug" Jordan Record: 4-6-1, 2-4 SEC

9/13	MEMPHIS	AUBURN	7/NR	20-31	L
9/20	at Baylor	Waco, Texas	NR/NR	10-10	T
9/27	* at Tennessee	Knoxville, Tenn.	NR/16	17-21	L
10/4	VIRGINIA TECH	AUBURN	NR/NR	16-23	L
10/11	* at Kentucky	Lexington, Ky.	NR/NR	15-9	W
10/18	at Georgia Tech	Atlanta, Ga.	NR/NR	31-27	W
10/25	at Florida State	Tallahassee, Fla.	NR/NR	17-14	W
11/1	* FLORIDA	AUBURN	NR/11	14-31	L
11/8	* MISSISSIPPI STATE	AUBURN	NR/NR	21-21	T#
11/15	* at Georgia	Athens, Ga.	NR/20	13-28	L
11/29	* Alabama	Birmingham	NR/4	0-28	L

### 1976

#### Head Coach: Doug Barfield Record: 4-7, 3-3 SEC

	IXCCOI G	7/,000	•		
9/11 at Ariz	ona	Tucson, Ariz.	NR/NR	19-31	L
9/18 BAYLO	R	AUBURN	NR/NR	14-15	L
9/25 * Tennes	see	Birmingham	NR/NR	38-28	W
10/2 * Ole M	iss	Jackson, Miss.	NR/16	10-0	W
10/9 at Men	nphis	Memphis, Tenn.	NR/NR	27-28	L
10/16 GEOR	GIA TECH	AUBÜRN	NR/NR	10-28	L
10/23 FLORID	) A STATE	AUBURN	NR/NR	31-19	W
10/30 * at Flori	ida	Gainesville, Fla.	NR/12	19-24	L
11/6 * Mississ	ippi State	Jackson, MS	NR/NR	19-28	L#
11/13 * GEOR	ĠĺÁ	AUBURN	NR/7	0-28	L
11/27 * Alabar	ma	Birmingham	NR/18	7-38	L

#### 197

#### Head Coach: Doug Barfield Record: 6-5, 5-1 SEC

Kecora	: 0-3, 3-1 3E	•				
9/10 ARIZONA	AUBURN	NR/NR	21-10	W		
9/17 SOUTHERN MISS	AUBURN	NR/NR	13-24	L		
9/24 * at Tennessee	Knoxville, Tenn.	NR/NR	14-12	W		
10/1 * OLE MISS	AUBURN	NR/NR	21-15	W		
10/8 N.C. STATE	AUBURN	NR/NR	1 <i>5</i> -1 <i>7</i>	L		
10/15 at Georgia Tech	Atlanta, Ga.	NR/NR	21-38	L		
10/22 at Florida State	Tallahassee, Fla.	NR/NR	3-24	L		
10/29 * FLORIDA	AUBURN	NR/18	29-14	W		
11/5 * MISSISSIPPI STATE	AUBURN	NR/NR	13-27	L#		
11/12 * at Georgia	Athens, Ga.	NR/NR	33-14	W		
11/26 * Alabama	Birmingham	NR/2	21-48	L		
#-MSU forfeited games from 1975-77.						

184

#### 1978

## Head Coach: Doug Barfield Record: 6-4-1, 3-2-1 SEC

9/16 at Kansas State	Manhattan, Kan	. NR/NR	45-32	W
9/23 at Virginia Tech	Blacksburg, Va.	NR/NR	18-7	W
9/30 * Tennessee	Birmingham	NR/NR	29-10	W
10/7 MIAMI (FLA.)	AUBURN	NR/NR	15-17	L
10/14 * at Vanderbilt	Nashville, Tenn.	NR/NR	49-7	W
10/21 GEORGIA TECH	AUBURN	NR/NR	10-24	L
10/28 WAKE FOREST	AUBURN	NR/NR	21-7	W
11/4 * at Florida	Gainesville, Fla.	NR/NR	7-31	L
11/11 * at Mississippi State	Starkville, Miss.	NR/NR	6-0	W
11/18 * GEORGIA	AUBURN	NR/8	22-22	T
12/2 * Alabama	Birmingham	NR/2	16-34	L

#### 1979

#### **Head Coach: Doug Barfield** Record: 8-3, 4-2 SEC Final Ranking: 16th UPI

9/15	KANSAS SIAIE	AUBURN	NK/NK	26-18	W
9/22	SOUTHERN MISS	AUBURN	NR/NR	31-9	W
9/29	* at Tennessee	Knoxville, Tenn.	NR/NR	1 <i>7</i> -35	L
10/6	N.C. STATE	AUBURN	NR/14	44-31	W
10/13	* VANDERBILT	AUBURN	18/NR	52-35	W
10/20	at Georgia Tech	Atlanta, Ga.	14/NR	38-14	W
10/27	at Wake Forest	Winston-Salem, N.C	.13/18	38-42	L
11/3	* FLORIDA	AUBURN	20/NR	19-13	W
11/10	* MISSISSIPPI STATE	AUBURN	16/NR	14-3	W
11/17	' * at Georgia	Athens, Ga.	15/NR	33-13	W
12/1	* Alabama	Birmingham	14/1	18-25	L

#### 1980

#### **Head Coach: Doug Barfield** Record: 5-6, 0-6 SEC

9/13 at TCU	Fort Worth, Texa	s18/NR	10-7	W
9/20 DUKE	AUBURN	19/NR	35-28	W
9/27 *TENNESSEE	AUBURN	18/NR	0-42	L
10/4 RICHMOND	AUBURN	NR/NR		W
10/11 * at LSU	Baton Rouge, La			
10/18 GEORGIA TECH	AUBURN	NR/NR	17-14	W
10/25 * Mississippi State	Jackson, Miss.	NR/NR	21-24	L
11/1 * at Florida	Gainesville, Fla.	NR/NR	10-21	L
11/8 SOUTHERN MISS	AUBURN	NR/NR	31-0	W
11/15 * GEORGIA	AUBURN	NR/1	21-31	L
11/29 * Alabama	Birmingham	NR/9	18-34	L

#### 1981

#### Head Coach: Pat Dye Record: 5-6, 2-4 SEC

	12040141	,	•		
9/5	TCU	AUBURN	NR/NR	24-16	W
9/19	WAKE FOREST	AUBURN	NR/NR	21-24	L
9/26 3	at Tennessee	Knoxville, Tenn.	NR/NR	7-10	L
10/3	at Nebraska	Lincoln, Neb.	NR/NR	3-17	Ĺ
10/103	LSU	AUBURN	NR/NR	19-7	W
10/17	at Georgia Tech	Atlanta, Ga.	NR/NR	31-7	W
10/24	MISSISSIPPI STATE	AUBURN	NR/9	17-21	L
10/313	* FLORIDA	AUBURN	NR/NR	14-12	W
11/7	NORTH TEXAS	AUBURN	NR/NR	20-0	W
11/14	at Georgia	Athens, Ga.	NR/4	13-24	L
11/28	<sup>*</sup> Alabama	Birmingham	NR/4	17-28	L

#### 1982

#### Head Coach: Pat Dye Record: 9-3, 4-2 SÉC

Final	Rankina:	14th AP.	14th UPI

9/11	WAKE FOREST	AUBURN	NR/NR	28-10	W
9/18	SOUTHERN MISS	AUBURN	NR/NR	21-19	W
9/25	* TENNESSEE	AUBURN	NR/NR	24-14	W
10/2	NEBRASKA	AUBURN	20/8	7-41	L
10/9	* KENTUCKY	AUBURN	NR/NR	18-3	W
10/16	GEORGIA TECH	AUBURN	NR/NR	24-0	W

11/13 * GEORGIA		AUBURN	NR/1		
11/6 RUTGERS					W
10/30 * at Florida		Gainesville, Fla.	19/NR	17-19	- 1
10/23 * at Mississippi	State	Starkville, Miss.	NR/NR	35-17	W

12/18 Boston College Orlando, Fla. 18/NR 33-26 W

#### 1983

### Head Coach: Pat Dye Record: 11-1, 6-0 SEC Final Ranking: 3rd AP, 3rd UPI **SEC Champions**

### National Champions (NY Times, Rothman, College

Football Res	earchers Asso	ciation	)	
9/10 SOUTHERN MISS	AUBURN	4/NR	24-3	W
9/17 TEXAS	AUBURN	5/3	7-20	L
9/24 * at Tennessee	Knoxville, Tenn.	11/NR	37-14	W
10/1 FLORIDA STATE	AUBURN	10/NR	27-24	W
10/8 * at Kentucky	Lexington, Ky.	7/NR	49-21	W
10/15 at Georgia Tech	Atlanta, Ga.	5/NR	31-13	W
10/22 * MISSISSIPPI STATE	AUBURN	5/NR	28-13	W
10/29 * FLORIDA	AUBURN	4/5	28-21	W
11/5 MARYLAND	AUBURN	3/7	35-23	W
11/12 * at Georgia	Athens, Ga.	3/4	13-7	W
12/3 * Alabama	Birmingham	3/19	23-20	W
SU	JGAR BÖWL			
1/2 Michigan	New Orleans, LA	3/8	9-7	W

#### 1984

## Head Coach: Pat Dye Record: 9-4, 4-2 SEC

#### Final Ranking: 14th AP, 14th UPI

8/28	Miami (Fla.)	East Rutherford, N.	J.1/10	18-20	L
9/15	at Texas	Austin, TX	11/4	27-35	L
9/22	SOUTHERN MISS	AUBURN	19/NR	35-12	W
9/29	* TENNESSEE	AUBURN	20/NR	29-10	W
10/6	* at Ole Miss	Oxford, Miss.	18/NR	17-13	W
10/13	at Florida State	Tallahassee, Fla.	16/9	42-41	W
10/20	GEORGIA TECH	AUBURN	13/NR	48-34	W
10/27	* at Mississippi State	Starkville, Miss.	12/NR	24-21	W
11/3	* at Florida	Gainesville, Fla.	11/13	3-24	L
11/10	CINCINNATI	AUBURN	20/NR	60-0	W
11/17	* GEORGIA	AUBURN	18/15	21-12	W
12/1	* Alabama	Birmingham	11/NR	15-17	L
	LIBE	RTY BOWL			
12/27	Arkansas	Memphis, Tenn.	16/NR	21-15	W

## Head Coach: Pat Dye Record: 8-4, 3-3 SEC

1104014				
9/7 SW LOUISIANA	AUBURN	2/NR	49-7	W
9/14 SOUTHERN MISS	AUBURN	1/NR	29-18	W
9/28 * at Tennessee	Knoxville, Tenn.	1/NR	20-38	L.
10/5 * OLE MISS	AUBURN	14/NR	41-0	W
10/12 FLORIDA STATE	AUBURN	12/4	59-27	W
10/19 at Georgia Tech	Atlanta, Ga.	8/NR	17-14	W
10/26 * MISS. STATE	AUBURN	6/NR	21-9	W
11/2 *FLORIDA	AUBURN	6/2	10-14	Lι
11/9 EAST CAROLINA	AUBURN	13/NR	35-10	W
11/16 * at Georgia	Athens, Ga.	14/12	24-10	W
11/30 * Alabama	Birmingham	7/NR	23-25	L
CO	TTON BOWL			
1 /1 T 4 0 4 4	D II T	1 / /11	1/0/	7 1

Texas A&M Dallas, Texas

#### 1986

### Head Coach: Pat Dye Record: 10-2, 4-2 SEC Final Ranking: 6th AP. 8th UPI


FIIIQI KUIIKII	ig. Oili Ar, Oi	II OF			
9/6 UT-CHATTANOOGA	AUBURN	14/NR	42-14	W	
9/20 EAST CAROLINA	AUBURN	10/NR	45-0	W	
9/27 *TENNESSEE	AUBURN	8/NR	34-8	W	
10/4 W. CAROLINA	AUBURN	7/NR	55-6	W	
10/11 * at Vanderbilt	Nashville, Tenn.	7/NR	31-9	W	
10/18 GEORGIA TECH	AUBURN	7/NR	31-10	W	
10/25 * at Mississippi State	Starkville, Miss.	7/13	35-6	W	
11/1 * at Florida	Gainesville, Fla.	5/20	17-18	L	
11/8 CINCINNATI	AUBURN	9/NR	52-7	W	
11/15 * GEORGIA	AUBURN	8/NR	16-20	L	
11/29 * Alabama	Birmingham	14/7	21-17	W	
CIT	RUS BÖWL				
1/1 Southern Cal	Orlando, Fla.	10/NR	16-7	W	

1987

### Head Coach: Pat Dye Record: 9-1-2, 5-0-1 SEC Final Ranking: 7th AP, 7th UPI

SEC	Champions			
9/5 TEXAS	AUBURN	5/NR	31-3	W
9/12 KANSAS	AUBURN	4/NR	49-0	W
9/26 * at Tennessee	Knoxville, Tenn.	3/14	20-20	T
10/3 at North Carolina	Chapel Hill, N.O	C.6/NR	20-10	W
10/10 * VANDERBILT	AUBURN	5/NR	48-15	W
10/17 at Georgia Tech	Atlanta, Ga.	5/NR	20-10	W
10/24 * MISSISSIPPI STATE	AUBURN	6/NR	38-7	W
10/31 * FLORIDA	AUBURN	6/10	29-6	W
11/7 FLORIDA STATE	AUBURN	6/4	6-34	Į
11/14 * at Georgia	Athens, Ga.	12/8	27-11	W
11/27 * Alabama	Birmingham	7/18	10-0	W
SU	GAR BOWL			

Syracuse New Orleans, La. 6/4 16-16 T



## PATA ATTONIAT PEZMINIS

### HISTORY



### 1988

#### Head Coach: Pat Dye Record: 10-2, 6-1 SEC Final Ranking: 8th AP, 7th UPI SEC Champions

9/10 *KENTUCKY	AUBURN	7/NR	20-10	W				
9/17 KANSAS	AUBURN	6/NR	56-7	W				
9/24 * TENNESSEE	AUBURN	4/NR	38-6	W				
10/1 NORTH CAROLINA	AUBURN	4/NR	47-21	W				
10/8 * at LSU	Baton Rouge, La	. 4/NR	6-7	L				
10/15 AKRON	AUBURN	12/NR	42-0	W				
10/22 * MISSISSIPPI STATE	AUBURN	10/NR	33-0	W				
10/29 * at Florida	Gainesville, Fla.	9/NR	16-0	W				
11/5 SOUTHERN MISS	AUBURN	9/NR	38-8	W				
11/12 * GEORGIA	AUBURN	9/17	20-10	W				
11/25 * Alabama	Birmingham	7/17	15-10	W				
SUGAR BÖWL								
1/2 Florida State	New Orleans, La.	7/4	7-13	L				

#### 1000

#### Head Coach: Pat Dye Record: 10-2, 6-1 SEC Final Ranking: 6th AP, 6th UPI SEC Champions

9/9 PACIFIC	AUBURN	8/NR	55-0	W
9/16 SOUTHERN MISS	AUBURN	5/NR	24-3	W
9/30 * at Tennessee	Knoxville, Tenn.	4/12	14-21	L
10/7 * at Kentucky	Lexington, Ky.	11/NR	24-12	W
10/14 * LSU	AUBURN	12/NR	10-6	W
10/21 at Florida State	Tallahassee, Fla.	11/14	14-22	L
10/28 * MISSISSIPPI STATE	AUBURN	16/NR	14-0	W
11/4 *FLORIDA	AUBURN	12/19	10-7	W
11/11 LOUISIANA TECH	AUBURN	12/NR	38-23	W
11/18 * at Georgia	Athens, Ga.	11/NR	20-3	W
12/2 * ALABAMA	AUBURN	11/2	30-20	W
	F FAME BOWL			
1/1 Ohio Charles	Tampa Fla	0/21	2111	14/



### 1990

#### Head Coach: Pat Dye Record: 8-3-1, 4-2-1 SEC Final Ranking: 19th AP, 19th UPI

9/8	CAL ST. FULLERTON	AUBURN	3/NR	38-17	W
9/15	* Ole Miss	Jackson, Miss.	2/NR	24-10	W
9/29	* TENNESSEE	AUBURN	3/5	26-26	T
10/6	LOUISIANA TECH	AUBURN	5/NR	16-14	W
10/13	* VANDERBILT	AUBURN	6/NR	56-6	W
10/20	FLORIDA STATE	AUBURN	5/7	20-17	W
10/27	* at Mississippi State	Starkville, Miss.	2/NR	17-16	W
11/3	* at Florida	Gainesville, Fla.	4/15	7-48	L
11/10	SOUTHERN MISS	AUBURN	15/NR	12-13	L
11/17	* GEORGIA	AUBURN	24/NR	33-10	W
12/1	* Alabama	Birmingham	20/NR	7-16	L
	PEA	CH BOWL			
12/29	Indiana	Atlanta, Ga.	NR/NR	27-23	W

### 1991

#### Head Coach: Pat Dye Record: 5-6, 2-5 SEC

8/31 GEORGIA SO.	AUBÜRN	18/NR	32-17	W
9/14 * OLE MISS	AUBURN	15/NR	23-13	W
9/21 at Texas	Austin, Texas	13/NR	14-10	W
9/28 * at Tennessee	Knoxville, Tenn.	13/5	21-30	L
10/5 SOUTHERN MISS	AUBURN	16/NR	9-10	L
10/12 * at Vanderbilt	Nashville, Tenn.	24/NR	24-22	W
10/26 * MISS. STATE (HC)	AUBURN	NR/NR	17-24	L
11/2 *FLORIDA	AUBURN	NR/6	10-31	L
11/9 SW LOUISIANA	AUBURN	NR/NR	50-7	W
11/16 * at Georgia	Athens, Ga.	NR/NR	27-37	L
11/30 * Alabama	Birmingham	NR/8	6-13	L

#### 1992

#### Head Coach: Pat Dye Record: 5-5-1, 2-5-1 SEC

Records 5 5 1/ 2 5 1 5E4								
	9/5 * at Ole Miss	Oxford, Miss.	NR/NR	21-45	L			
	9/12 SAMFORD	AUBURN	NR/NR	55-0	W			
	9/19 *LSU	AUBURN	NR/NR	30-28	W			
	9/26 SOUTHERN MISS	AUBURN	NR/NR	16-8	W			
	10/3 * VANDERBILT	AUBURN	NR/NR	31-7	W			
	10/10 * at Mississippi State	Starkville, Miss.	NR/18	7-14	L			
	10/17 * at Florida	Gainesville, Fla.	NR/23	9-24	L			
	10/24 SW LA. (HC)	AUBURN	NR/NR	25-24	W			
	10/31 * ARKANSAS	AUBURN	NR/NR	24-24	T			
	11/14 * GEORGIA	AUBURN	NR/12	10-14	L			
	11/26 * Alabama	Birmingham	NR/2	0-17	L			
		-						

#### 1993

#### Head Coach: Terry Bowden Record: 11-0, 8-0 SEC Final Ranking: 4th AP Impions (National Championship Foundation)

Natio	nai Cnampions (Nat	ionai Cnampio	nsnip i	rounaat	Ion
9/2	* OLE MISS	AUBURN	NR/NF	R 16-12	W
9/11	SAMFORD	AUBURN	NR/NF	35-7	W
9/18	* at LSU	Baton Rouge, La.	NR/NF	34-10	W
9/25	SOUTHERN MISS	AUBURN	25/NR	35-24	W
10/2	* at Vanderbilt	Nashville, Tenn.	23/NR	14-10	W
10/9	* MISSISSIPPI STATE	AUBURN	22/NR	31-17	W
10/16	* FLORIDA	AUBURN	19/4	38-35	W
10/30	* at Arkansas	Fayetteville, Ark.	9/NR	31-21	W
11/6	N. MEXICO ST. (HC)	AÚBURN	8/NR	55-14	W
11/13	* at Georgia	Athens, Ga.	7/NR	42-28	W
11/20	* ALABAMA	AUBURN	6/11	22-14	W

#### 1994

#### Head Coach: Terry Bowden Record: 9-1-1, 6-1-1 SEC Final Ranking: 9th AP

9/3	* at Ole Miss	Oxford, Miss.	11/NR	22-17	W
9/10	NORTHEAST LA.	AUBURN	12/NR	44-12	W
9/17	* LSU	AUBURN	11/NR	30-26	W
9/24	EAST TENN. STATE	AUBURN	10/NR	38-0	W
9/29	* KENTUCKY	AUBURN	9/NR	41-14	W
10/8	* at Mississippi State	Starkville, Miss.	9/NR	42-18	W
10/15	* at Florida	Gainesville, Fla.	6/1	36-33	W
10/29	* ARKANSAS	AUBURN	4/NR	31-14	W
11/5	E. CAROLINA (HC)	AUBURN	3/NR	38-21	W
11/12	* GEORGIA	AUBURN	3/NR	23-23	Τ
11/19	* Alabama	Birminaham	6/4	14-21	L

#### 1995

### Head Coach: Terry Bowden Record: 8-4, 5-3 SEC


rinai kanking: 22na AP, 21st USA loady								
9/2	* OLE MISS	AUBURN	6/NR	46-13	W			
9/9	UT-CHATTANOOGA	AUBURN	6/NR	76-10	W			
9/16	* at LSU	Baton Rouge, La	.5/NR	6-12	L			
9/30	* at Kentucky	Lexington, Ky.	13/NR	42-21	W			
10/7	* MISS. STATE	AUBURN	11/NR	48-20	W			
10/14	* FLORIDA	AUBURN	7/3	38-49	L			
10/21	W. MICHIGAN	AUBURN	13/NR	34-13	W			
10/28	* Arkansas	Little Rock, Ark.	11/NR	28-30	L			
11/4	NORTHEAST LA. (HC)	AUBURN	21/NR	38-14	W			
11/11	* at Georgia	Athens, Ga.	20/NR	37-31	W			
11/18	* ALABAMA	AUBURN	21/17	31-27	W			
	OUTE	BACK BOWL						
1/1	Penn State	Tampa Fla	16/15	11.13	1			

#### 1996

### Head Coach: Terry Bowden Record: 8-4, 4-4 SEC

	Final Ranking: 22	2nd AP, 21st	USA To	day	
8/31	UAB	AUBURN	16/NR	29-0	W
9/7	FRESNO STATE	AUBURN	18/NR	62-0	W
9/14	* at Ole Miss	Oxford, Miss.	15/NR	45-28	W
9/21	*LSU	AUBURN	13/21	15-19	L
10/5	* SOUTH CAROLINA	AUBURN	20/NR	28-24	W
10/12	t * at Mississippi State	Starkville, Miss.	18/NR	49-15	W
10/19	* at Florida	Gainesville, Fla.	16/1	10-51	L
11/2	* ARKANSAS	AUBURN	24/NR	28-7	W
11/9	NE LOUISIANA (HC)	AUBURN	22/NR	28-24	W
11/16	*GEORGIA [4 OT]	AUBURN	20/NR	49-56	L
11/23	* at Alahama	Rirmingham	NIP / 15	22-21	- 1

| INDEPENDENCE BOWL | 12/31 Army | Shreveport, La. NR/24 32-29 W



#### 1997

#### Head Coach: Terry Bowden Record: 10-3, 6-2 SEC Final Ranking: 11th AP, 11th UPI **SEC Western Division Champions**

9/4 at Virginia	Charlottesville, Va.16/NR	28-17	W			
9/13 * OLE MISS	AUBURN 16/NR	19-9	W			
9/20 * at LSU	Baton Rouge, La. 12/10	31-28	W			
9/27 CENTRAL FLORIDA	AUBURN 8/NR	41-14	W			
10/4 * at South Carolina	Columbia, S.C. 8/NR	23-6	W			
10/11 LA. TECH (HC)	AUBURN 8/NR	49-13	W			
10/18 * FLORIDA	AUBURN 6/7	10-24	L			
10/25 * at Arkansas	Fayetteville, Ark. 11/NR	26-21	W			
11/1 * MISSISSIPPI STATE	AÚBURN 11/NR	0-20	L			
11/15 * at Georgia	Athens, Ga. 16/7	45-34	W			
11/22 * ALABAMA	AUBURN 13/NR	18-17	W			
SEC CHAMPIONSHIP GAME						
12/6 Tennessee	Atlanta, Ga. 11/3	29-30	L			
PE/	ACH BOWL					

1/2

Clemson

### 1998

Atlanta, Ga.

13/NR 21-17 W

#### Head Coach: Terry Bowden and Bill Oliver Record: 3-8, 1-7 SEC

9/3	VIRGINIA	AUBURN	25/NR	0-19	L
9/12	* at Ole Miss	Oxford, Miss.	NR/NR	17-0	W
9/19	* LSU	AUBURN	NR/7	19-31	L
10/3	* TENNESSEE	AUBURN	NR/3	9-17	L
10/10	* at Mississippi State	Starkville, Miss.	NR/NR	21-38	L
10/17	* at Florida	Gainesville, Fla.	NR/5	3-24	L
10/24	LOUISIANA TECH	AUBURN	NR/NR	32-17	W
10/31	* ARKANSAS	AUBURN	NR/14	21-24	L
11/7	CENTRAL FLA (HC)	AUBURN	NR/NR	10-6	W
11/14	* GEORGIA	AUBURN	NR/14	17-28	L
11/21	* at Alabama	Birmingham	NR/NR	17-31	L
		-			

#### 1999

#### **Head Coach: Tommy Tuberville** Record: 5-6, 2-6 SEC

	1,000141	3 0/ 2 0 511	•		
9/4	APPALACHIAN ST.	AUBURN	NR/NR	22-15	W
9/11	IDAHO	AUBURN	NR/NR	30-23	W
9/18 *	at LSU	Baton Rouge, La.	NR/NR	41-7	W
9/25 *	OLE MISS [OT]	AUBURN	NR/NR	17-24	L
10/2 *	at Tennessee	Knoxville, Tenn.	NR/7	0-24	L
10/9 *	Mississippi St.	AUBURN	NR/14	16-18	L
10/16*	FLORIDA	AUBURN	NR/7	14-32	L
10/30 *	at Arkansas	Fayetteville, Ark.	NR/NR	10-34	L
11/6	CENTRAL FLA (HC)	AUBURN	NR/NR	28-10	W
11/13 *	at Georgia	Athens, Ga.	NR/14	38-21	W
11/20 *	ALABAMA	AUBURN	NR/8	17-28	L

#### 2000

### **Head Coach: Tommy Tuberville** Record: 9-4, 6-2 SEC Final Ranking: 18th AP, 20th USA Today **SEC Western Division Champions**

8/31	WYOMING	AUBURN	NR/NR	35-21	W
9/9	* at Ole Miss	Oxford, Miss.	NR/19	35-27	W
9/16	*LSU	AUBURN	24/NR	34-17	W
9/23	N. ILLINOIS	AUBURN	20/NR	31-14	W
9/30	* VANDERBILT	AUBURN	19/NR	33-0	W
10/7	* at Mississippi State	Starkville, Miss.	15/20	10-17	L
10/14	l * at Florida	Gainesville, Fla.	19/10	7-38	L
10/21	LA TECH (HC)	AUBURN	NR/NR	38-28	W
10/28	* ARKANSAS	AUBURN	25/NR	21-19	W
11/11	* GEORGIA [OT]	AUBURN	22/14	29-26	W
11/18	3 * at Alabama	Tuscaloosa	18/NR	9-0	W
	SEC CHAM	IPIONSHIP GAI	ME		
12/2	Florida	Atlanta, GA	17/7	6-28	L

#### Atlanta, GA

FLORIDA CITRUS BOWL

Michigan Orlando, FL 1/1 20/17 28-31 L

### 2001

#### **Head Coach: Tommy Tuberville** Record: 7-5, 5-3 SEC **SEC Western Division Co-Champions**

Ball State	AUBURN	NR/NR	30-0	W
* OLE MISS	AUBURN	NR/NR	27-21	W
at Syracuse	Syracuse, N.Y.	NR/NR	14-31	L
* at Vanderbilt	Nashville, Tenn.	NR/NR	24-21	W
	* OLE MISS at Syracuse	*OLE MISS AUBURN at Syracuse Syracuse, N.Y.	*OLE MISS AUBURN NR/NR at Syracuse Syracuse, N.Y. NR/NR	*OLE MISS AUBURN NR/NR 27-21 at Syracuse Syracuse, N.Y. NR/NR 14-31

10/6 * MISSISSIPPI STATE	AUBURN	NR/NR	16-14	W				
10/13 * FLORIDA	AUBURN	NR/1	23-20	W				
10/20 LA TECH (HC) [OT]	AUBURN	20/NR	48-41	W				
10/27 * at Arkansas	Fayetteville, Ark.	17/NR	17-42	L				
11/10 * at Georgia	Athens, Ga.	24/19	24-17	W				
11/17 * ALABAMA	AUBURN	17/NR	7-31	L				
12/1 * at LSU	Baton Rouge, La	.22/25	14-27	L				
CHICK-FIL-A PEACH BOWL								

12/31 North Carolina NR/NR 10-16 Atlanta, Ga.

#### 2002

#### **Head Coach: Tommy Tuberville** Record: 9-4, 5-3 SEC Final Ranking: 14th AP, 16th USA Today SEC Western Division Co-Champions


JEC MESICIII DI	AISION CO-CIN	uiiipioi	13	
9/2 at Southern California	Los Angeles	NR/18	17-24	L
9/7 W. CAROLINA	AUBURN	NR/NR	56-0	W
9/14 * VANDERBILT	AUBURN	NR/NR	31-6	W
9/19 * at Mississippi State	Starkville, Miss.	NR/NR	42-14	W
9/28 SYRACUSE [3 OT]	AUBURN	NR/NR	37-34	W
10/12 * ARKANSAS	AUBURN	24/NR	17-38	L
10/19 * at Florida [OT]	Gainesville, Fla.	NR/NR	23-30	L
10/26 * LSU	AUBURN	NR/10	31-7	W
11/2 * at Ole Miss	Oxford, Miss.	NR/NR	31-24	W
11/9 LA-MONROE (HC)	AUBURN	NR/NR	52-14	W
11/16 * GEORGIA	AUBURN	24/7	21-24	L
11/23 * at Alabama	Tuscaloosa	NR/9	17-7	W
CAPITA	L ONE BOWL	1 1		
1/1 Penn State	Orlando, Fla.	19/10	13-9	W

#### 2003

#### **Head Coach: Tommy Tuberville** Record: 8-5, 5-3 SEC

8/30 SOUTHERN CA	AL AUBÜRN	6/8	0-23	L
9/6 at Georgia Tea	h Atlanta, Ga.	17/NR	3-17	L
9/13 * at Vanderbilt	Nashville, Ten	n. NR/NR	45-7	W
9/27 W. KENTUCKY	/ AUBURN	NR/NR	48-3	W
10/4 *TENNESSEE	AUBURN	NR/7	28-21	W
10/11 * at Arkansas	Fayetteville, A	rk. NR/7	10-3	W
10/18 * MISSISSIPPI ST	ATE AÚBURN	19/NR	45-13	W
10/25 * at LSU	Baton Rouge,	La. 17/9	7-31	L
11/1 LA-MONROE (	HC) AUBURN	NR/NR	73-7	W
11/8 *OLE MISS	AUBURN	NR/20	20-24	L
11/15 * at Georgia	Athens, Ga.	NR/7	7-26	L
11/22 * ALABAMA	AUBURN	NR/NR	28-23	W
GAYLOR	D HOTELS MUSIC CI	TY BOWL		
10/01 \\/:	and the North Albertain	- NID/NID	2014	14/

12/31 Wisconsin Nashville, Tenn. NR/NR 28-14





m	THE	7 4
gua	1 85	144

#### **Head Coach: Tommy Tuberville** Record: 13-0, 8-0 SEC Final Ranking: 2nd AP, 2nd ESPN/USA Today **SEC Champions**

National Champions (People's Choice)

9/4 L	A-MONROE .	AUBURN	17/NR	31-0	W					
9/11 *a	t Mississippi State	Starkville, Miss.	19/NR	43-14	W					
9/18 *L	SU	AUBURN	14/5	10-9	W					
9/25 T	HE CITADEL	AUBURN	9/NR	33-3	W					
10/2 *a	t Tennessee	Knoxville, Tenn.	8/10	34-10	W					
10/9 L	A TECH (HC)	AUBURN	6/NR	52-7	W					
10/16 * A	RKANSAS	AUBURN	4/NR	38-20	W					
10/23 * K	ENTUCKY	AUBURN	3/NR	42-10	W					
10/30 * a	t Ole Miss	Oxford, Miss.	3/NR	35-14	W					
11/13 * 0		AUBURN	3/8	24-6	W					
11/20 * a	it Alabama	Tuscaloosa	t2/NR	21-13	W					
	SEC CHAMPIONSHIP GAME									

3/15 38-28 W **NOKIA SUGAR BOWL** 

New Orleans, LA 3/9 16-13 W Virginia Tech

#### 2005

#### **Head Coach: Tommy Tuberville** Record: 9-3, 7-1 SEC Final Ranking: 14th AP, 14th ESPN/USA Today

**SEC Western Division Co-Champions** 

16/NR 14-23 L NR/NR 28-0 W GEORGIA TECH **AUBURN** 9/10 \* MISSISSIPPI STATE AUBURN NR/NR 63-3 W BALL STATE **AUBURN** W. KENTUCKY (HC) **AUBURN** NR/NR 37-14 W 10/1 \*SOUTH CAROLINA **AUBURN** NR/NR 48-7 10/15 \* at Arkansas Fayetteville, AR 21/NR 34-17 W 10/22 \* at LSU [OT] Baton Rouge, LA 16/7 17-20 L 10/29 \* OLE MISS AUBURN 19/NR 27-3 W 11/5 \* at Kentucky Lexington, KY 17/NR 49-27 W 11/12 \* at Georgia Athens, GA 15/9 31-30 W

11/19 \* ALABAMA AUBURN 11/8 28-18 W **CAPITAL ONE BOWL** 

10-24 L



#### **Head Coach: Tommy Tuberville** Record: 11-2, 6-2 SEC

Final Ranking: 9th AP, 8th ESPN/USA Today

9/2	Washington State	EAUBURN	4/NR	40-14	W
9/9	* at Mississippi State	Starkville, Miss.	4/NR	34-0	W
9/16	*LSU	AUBURN	3/6	7-3	W
9/23	BUFFALO	AUBURN	2/NR	38-7	W
9/28	* at South Carolina	Columbia, S.C.	2/NR	24-17	W
10/7	* ARKANSAS	AUBURN	2/NR	10-27	L
10/14	* FLORIDA	AUBURN	11/2	27-17	W
10/21	TULANE (HC)	AUBURN	8/NR	38-13	W
10/28	* at Ole Miss	Oxford, Miss.	7/NR	23-17	W
11/4	ARKANSAS STATE	AUBURN	6/NR	27-0	W
11/11	* GEORGIA	AUBURN	5/NR	15-37	L
11/18	* at Alabama	Tuscaloosa, Ala.	15/NR	22-15	W
	4000000				

AT&T COTTON BOWL CLASSIC

1/1 Nebraska Dallas, Texas 10/22 17-14 W

#### 2007

#### **Head Coach: Tommy Tuberville** Record: 9-4, 5-3 SEC

Final Ranking: 15th AP, T14th ESPN/USA Today

9/1	KANSAS STATE	AUBURN	18/NR	23-13	W
9/8	SOUTH FLORIDA [OT]	AUBURN	17/NR	23-26	L
9/15	* MISSISSIPPI STATE	AUBURN	NR/NR	14-19	L
9/22	NEW MEXICO STATE	AUBURN	NR/NR	55-20	W
9/29	* at Florida	Gainesville, Fla.	NR/4	20-17	W
10/6	* VANDERBILT	AUBURN	NR/NR	35-7	W
10/13	* at Arkansas	Fayetteville, Ark.	22/NR	9-7	W
10/20	* at LSU	Baton Rouge, La.	18/5	24-30	L



#### 2008

#### **Head Coach: Tommy Tuberville** Record: 5-7, 2-6 SEC

8/30	ULM	AUBURN	10/NR	34-0	W
9/6	SOUTHERN MISS	AUBURN	9/NR	27-13	W
9/13	* at Mississippi State	Starkville, Miss.	9/NR	3-2	W
9/20	*LSU	AUBURN	10/6	16-21	L
9/27	* TENNESSEE	AUBURN	15/NR	14-12	W
10/4	* at Vanderbilt	Nashville, Tenn.	13/19	13-14	L
10/11	* ARKANSAS	AUBURN	20/NR	22-25	L
10/23	at West Virginia	Morgantown, W\	/NR/NR	17-34	L
11/1	* at Ole Miss	Oxford, Miss.	NR/NR	7-17	L
11/8	UT MARTIN (HC)	AUBURN	NR/NR	37-20	W
11/15	* GEORGIA	AUBURN	NR/13	13-17	L
11/29	* at Alabama	Tuscaloosa	NR/1	0-36	L

#### 2009

#### **Head Coach: Gene Chizik** Record: 8-5, 3-5 SEC

9/5	LOUISIANA TECH	AUBURN	NR/NR	37-13	W
9/12	* MISSISSIPPI STATE	AUBURN	NR/NR	49-24	W
9/19	WEST VIRGINIA	AUBURN	NR/NR	41-30	W
9/26	BALL STATE	AUBURN	NR/NR	54-30	W
10/3	* at Tennessee	Knoxville, Tenn.	NR/NR	26-22	W
10/10	* at Arkansas	Fayetteville, Ark.	17/NR	23-44	L
10/17	* KENTUCKY	AUBURN	NR/NR	14-21	L
10/24	* at LSU	Baton Rouge, La.	NR/9	10-31	L
10/31	* OLE MISS	AUBURN	NR/24	33-20	W
11/7	furman (HC)	AUBURN	NR/NR	63-31	W
11/14	* at Georgia	Athens, Ga.	NR/NR	24-31	L
11/27	* ALABAMA	AUBURN	NR/2	21-26	L
	OUTE	BACK BOWL			
1/1	vs. Northwestern [OT]	Tampa, Fla.	NR/NR	38-35	W

2007 Chick-fil-A Bowl - Auburn vs. Clemson



# NATIONAL CHAMPIONS

### NATIONAL CHAMPIONS

### 2010

Head Coach: Gene Chizik Record: 14-0, 8-0 SEC Final Ranking: 1st AP, 1st ESPN/USA Today SEC Champions

National Ch		:	a /I	270	AD	EIA/A A	NIEE\
National Ch	annp	IOI	1) 61	vo,	Ar,	FVVAA,	INFF)

i talional analipio	113 (D49/ MI/		/	
9/4 ARKANSAS STATĒ	AUBURN	22/NR	52-26	W
9/9 * at Mississippi State	Starkville, Miss.	21/NR	17-14	W
9/18 CLEMSON [OT]	AUBURN	16/NR	27-24	W
9/25 *SOUTH CAROLINA	AUBURN	17/12	35-27	W
10/2 LOUISIANA-MONRO	EAUBURN	10/NR	52-3	W
10/9 * at Kentucky	Lexington, Ky.	8/NR	37-34	W
10/16 * ARKANSAS	AUBURN	7/12	65-43	W
10/23 * LSU	AUBURN	5/6	24-17	W
10/30 * at Ole Miss	Oxford, Miss.	3/NR	51-31	W
11/6 UT-CHATTANOOGA	AUBURN	3/NR	62-24	W
11/13 * GEORGIA	AUBURN	2/NR	49-31	W
11/26 * at Alabama	Tuscaloosa	2/9	28-27	W
CEC CITAL	ADJANICI IID AA			

SEC CHAMPIONSHIP GAME


 2/4
 \*South Carolina
 Atlanta, Ga.
 2/18
 56-17
 W

 BCS NATIONAL CHAMPIONSHIP GAME

 /10
 Oregon
 Glendale, Ariz.
 1/2
 22-19
 W

Middle column denotes Auburn/Opponent AP ranking at time of game.





Coach Chizik with three of the four national championship trophies. From left are the Grantland Rice Trophy (FWAA), the MacArthur Trophy (NFF) and the BCS National Championship Trophy (AFCA). Not pictured is the AP National Championship Trophy.



## YEARLY RECORDS

	PRE-S	SEC YEARS	6 (1892-32)	1941 1942	4-5-1 6-4-1	0-4-1 3-3	11th 7th
		0 (		1943			AM – WORLI
Year	Overall	Conference	Head Coach	1944	4-4	0-4	t-1 Oth
1892	2-2		Dr. G. Petrie	1945	5-5	2-3	t-7th
1893	3-0-2	0144	G.H. Harvey, D.M. Balliet	1946	4-6	1-5	10th
1894	1-3	SIAA	F.M. Hall	1947	2-7	1-5	11th
1895	2-1	SIAA	John Heisman	1948	1-8-1	0-7	12th
1896	3-1	SIAA	John Heisman	1949	2-4-3	2-4-2	8th
1897	2-0-1	SIAA	John Heisman	1950	0-10	0-7	12th
1898	2-1	SIAA	John Heisman	1951	5-5	3-4	6th
1899	3-1-1	SIAA	John Heisman	1952	2-8	0-7	12th
1900	4-0	SIAA	Billy Watkins	1953	<i>7</i> -3-1	4-2-1	t-5th
1901	2-2-1	SIAA	Billy Watkins	1954	8-3	3-3	t-6th
1902	2-4-1	SIAA	R.S. Kent, Mike Harvey	1955	8-2-1	5-1-1	2nd
1903	4-3	SIAA	Billy Bates	1956	<i>7</i> -3	4-3	5th
1904	5-0	SIAA	Mike Donahue	1957	10-0	<i>7</i> -0	1 st
1905	2-4	SIAA	Mike Donahue	1958	9-0-1	6-0-1	2nd
1906	1-5-1	SIAA	Mike Donahue	1959	<i>7</i> -3	4-3	t-5th
1907	6-2-1	SIAA	W.S. Keinholz	1960	8-2	5-2	4th
1908	6-1	SIAA	Mike Donahue	1961	6-4	3-4	7th
1909	5-2	SIAA	Mike Donahue	1962	6-3-1	4-3	6th
1910	6-1	SIAA	Mike Donahue	1963	9-2	6-1	2nd
1911	4-2-1	SIAA	Mike Donahue	1964	6-4	3-3	6th
1912	6-1-1	SIAA	Mike Donahue	1965	5-5-1	4-1-1	2nd
1913	8-0	SIAA	Mike Donahue	1966	4-6	1-5	8th
1914	8-0-1	SIAA	Mike Donahue	1967	6-4	3-3	7th
1915	6-2	SIAA	Mike Donahue	1968	7-4	4-2	t-3rd
1916	6-2	SIAA	Mike Donahue	1969	8-3	5-2	3rd
1917	6-2-1	SIAA	Mike Donahue	1970	9-2	5-2	t-2nd
1918	2-5	SIAA	Mike Donahue	1971	9-2	5-1	t-2nd
1919	8-1	SIAA	Mike Donahue	1972	10-1	6-1	2nd
1920	7-2	SIAA	Mike Donahue	1973	6-6	2-5	t-8th
1921	5-3	SC	Mike Donahue	1974	10-2	4-2	t-2nd
1922	8-2	SC	Mike Donahue	1975	4-6-1	2-4	t-6th
1923	3-3-3	SC	Boozer Pitts	1976	4-7	3-3	t-6th
1924	4-4-1	SC	Boozer Pitts	1977	6-5	5-1	3rd
1925	5-3-1	SC	Dave Morey	1978	6-4-1	3-2-1	3rd
1926	5-4	SC	Dave Morey	1979	8-3	4-2	t-3rd
1927	0-3	SC	Dave Morey	1980	5-6	0-6	t-9th
1927	0-4-2	SC	Boozer Pitts	1981	5-6	2-4	t-6th
1928	1-8	SC	George Bohler	1982	9-3	4-2	t-3rd
1929	2-7	SC	George Bohler, John	1983	11-1	6-0	1 st
Floyd			1 1 1 1 1 1 1 1 1 1 1 1 1 1 1 1 1 1 1 1	1984	9-4	4-2	t-3rd
1930	3-7	SC	Chet Wynne	1985	8-4	3-3	5th
1931	5-3-1	SC	Chet Wynne	1986	10-2	4-2	t-2nd
1932	9-0-1	SC	Chet Wynne	1987	9-1-2	5-0-1	1-211a 1 st
			on SC - Southern Conference	1988	10-2	6-1	1 S1 t- 1 st
J		-g. 2.0 /e/ie / 100001011	The second control of	1989	10-2	6-1	1-1 S1 t-1 St
				1990	8-3-1	4-2-1	4th
				1770	0-0-1	4-7-1	4111

### SEC YEARS (1933-09)

Ye	ear	Overall	SEC	Finish	Head Coach
11	933	5-5	2-2	t-6th	Chet Wynne
. 1	934	2-8	1-6	10th	Jack Meagher
. 11	935	8-2	5-2	4th	Jack Meagher
11	936	7-2-2	4-1-1	3rd	Jack Meagher
11	937	6-2-3	4-1-2	3rd	Jack Meagher
11	938	4-5-1	3-3-1	t-7th	Jack Meagher
119	939	5-5-1	3-3-1	t-5th	Jack Meagher
11	940	6-4-1	3-2-1	5th	Jack Meagher



1941 1942	4-5-1 6-4-1	0-4-1 3-3	11th 7th	Jack Meagher Jack Meagher
1943	0-4-1		M – WORLD W	
1944	4-4	0-4	t-10th	Carl Voyles
1945 1946	5-5 4-6	2-3 1-5	t-7th 10th	Carl Voyles Carl Voyles
1947	2-7	1-5	1 1 th	Carl Voyles
1948	1-8-1	0-7	12th	Earl Brown
1949 1950	2-4-3 0-10	2-4-2 0-7	8th 12th	Earl Brown Earl Brown
1951	5-5	3-4	6th	Ralph Jordan
1952	2-8	0-7	12th	Ralph Jordan
1953 1954	7-3-1 8-3	4-2-1 3-3	t-5th t-6th	Ralph Jordan Ralph Jordan
1955	8-2-1	5-1-1	2nd	Ralph Jordan
1956	7-3	4-3	5th	Ralph Jordan
1957 1958	10-0 9-0-1	<i>7-</i> 0 6-0-1	1 st 2 n d	Ralph Jordan Ralph Jordan
1959	7-3	4-3	t-5th	Ralph Jordan
1960 1961	8-2 6-4	5-2 3-4	4th 7th	Ralph Jordan
1962	6-3-1	4-3	6th	Ralph Jordan Ralph Jordan
1963	9-2	6-1	2nd	Ralph Jordan
1964 1965	6-4 5-5-1	3-3 4-1-1	6th 2nd	Ralph Jordan
1966	4-6	1-5	8th	Ralph Jordan Ralph Jordan
1967	6-4	3-3	7th	Ralph Jordan
1968 1969	<i>7-</i> 4 8-3	4-2 5-2	t-3rd 3rd	Ralph Jordan Ralph Jordan
1970	9-2	5-2	t-2nd	Ralph Jordan
1971	9-2	5-1	t-2nd	Ralph Jordan
1972 1973	10-1 6-6	6-1 2-5	2nd t-8th	Ralph Jordan Ralph Jordan
1974	10-2	4-2	t-2nd	Ralph Jordan
1975	4-6-1 4-7	2-4 3-3	t-6th t-6th	Ralph Jordan
1976 1977	4- <i>7</i> 6-5	5-3 5-1	3rd	Doug Bartield Doug Barfield
1978	6-4-1	3-2-1	3rd	Doug Barfield
1979 1980	8-3 5-6	4-2 0-6	t-3rd t-9th	Doug Bartield
1981	5-6	2-4	t-6th	Doug Bartield Pat Dye
1982	9-3	4-2	t-3rd	Pat Dye
1983 1984	11-1 9-4	6-0 4-2	1st t-3rd	Pat Dye Pat Dye
1985	8-4	3-3	5th	Pat Dye
1986 1987	10-2	4-2	t-2nd	Pat Dye
1988	9-1-2 10-2	5-0-1 6-1	1 st t-1 st	Pat Dye Pat Dye
1989	10-2	6-1	t-1 st	Pat Dye
1990 1991	8-3-1 5-6	4-2-1 2-5	4th 8th	Pat Dye Pat Dye
1992	5-5-1	2-5-1	5th West	Pat Dye
1993	11-0	8-0	NA	Terry Bowden
1994 1995	9-1-1 8-4	6-1-1 5-3	NA 2nd West	Terry Bowden Terry Bowden
1996	8-4	4-4	3rd West	Terry Bowden
1997	10-3	6-2	t-1 st West	Terry Bowden
1998 1999	3-8 5-6	1 <i>-7</i> 2-6	6th West 5th West	Bowden/Bill Oliver Tommy Tuberville
2000	9-4	6-2	1st West	Tommy Tuberville
2001	7-5 0 1	5-3 5-3	t-1st West	Tommy Tuberville
2002 2003	9-4 8-5	5-3 5-3	t-1st West 3rd West	Tommy Tuberville Tommy Tuberville
2004	13-0	8-0	1st/1st W	Tommy Tuberville
2005 2006	9-3 11-2	7-1 6-2	t-1 st/West t-2nd/West	Tommy Tuberville
2007	9-4	5-3	2nd/West	Tommy Tuberville Tommy Tuberville
2008	5-7	2-6	T4th/West	Tommy Tuberville
2009 2010	8-5 14-0	3-5 8-0	T4th/West 1st/West	Gene Chizik Gene Chizik
117 Years	703-400-47	291-208		26 Coaches

# NATIONAL CHAMPIONS

# RECORDS VS. ALL OPPONENTS

<u>Opponent</u>	Won	Lost	Tied	First Game		Last Game
Akron Alabama UAB Arizona Arkansas Arkansas State Appalachian State Army	1 34 1 2 11 2 1	0 40 0 1 8 0 0 2	0 1 0 0 1 0 0	1893 1968 1984 2006 1922	1988 1996 1999	2010 1977 2010 2010 1996
Ball State Baylor Birmingham-Southern Boston College Buffalo	3 1 13 1	0 2 3 2 0	0 1 0 0 0	2001 1954 1920 1939	2006	2009 1976 1939 1982
Cal State-Fullerton Camp Gordon Camp Greenleaf Camp Sheridan Carlisle Indians Central Florida Centre Citadel Clemson Cincinnati Colorado	1 0 1 1 3 1 1 3 4 2	0 1 1 1 0 0 0 2 0 11	0 0 0 0 0 0 0 0 0	1918 1917 1997 1921 <b>1899</b> 1984	1990 1918 1914 2004 1972	1919 1918 1999 1923 <b>2010</b> 1986
Davidson Detroit Duke	0 1 3	2 0 3	0 0 0	1905 1892	1936	191 <i>7</i> 1980
East Carolina East Tennessee State Erskine	3 1 1	0 0 0	0 0 0	1985	1994 1932	1994
Florida Florida State Fort Benning Fresno State Furman	<b>42</b> 13 5 1 4	<b>38</b> 4 0 0 0	2 1 0 0 0	1912 1954 1921 1946	1996	<b>2007</b> 1990 1944 2009
Georgetown Georgia Georgia Navy P-F Georgia Southern Georgia Tech Gordon	0 0 <b>54</b> 0 1 47 4	0 1 <b>52</b> 1 0 41	1 0 <b>8</b> 0 0 4 0	1 <b>892</b> 1892 1906	1942 1933 1942 1991	<b>2010</b> 2004 1909
Hardin-Simmons Houston	1 5	0	0	1956	1959	1973
Idaho Indiana	1 1	0	0		1999 1990	
Kansas Kansas State Kentucky	2 3 25	0 0 6	0 0 1	1987 1978 1934		1988 2007 2010
Louisiana College Louisiana-Lafayette Louisiana-Monroe <b>LSU</b> Louisiana Tech Louisville Loyola	1 4 8 <b>20</b> 11 1	0 0 0 <b>24</b> 0 0	0 0 0 1 1 0 0	1945 1994 <b>1901</b> 1941	1951 1974 1936	1992 2010 <b>2010</b> 2009
Manhattan Marion Maryland Maryville Marquette Maxwell Field Memphis Mercer Miami (Fla.) Michigan	0 6 2 1 0 0 0 11 7	1 0 1 0 1 1 2 0 4	0 0 0 1 0 0 0	1914 1952 1906 1975 1896 1944 1984	1939 1926 1945	1922 1983 1907 1976 1922 1984 2001

LL UFFU!	N L	T A T			1111	V
Opponent Nichigan State Mississippi Mississippi State Missouri Montgomery	Non 1 26 59 0 2	0 9 23	7ied 0 0 2 0	First Game 1928 1905	1938 1973	2010 2010 1903
Nashville Nebraska New Mexico State North Alabama A.C. North Carolina North Carolina State North Texas Northern Illinois Northwestern	3 1 2 1 2 1 1 1	1 3 0 0 4 1 0 0	0 0 0 0 0 0	1897 1964 1993 1892 1977	1914 1981 2000 2009	1901 2007 2007 2001 1979
Oglethorpe Ohio State Oklahoma Oregon Oregon State	4 1 0 1	0 0 1 0 0	0 1 0 0 0	1918 191 <i>7</i>	1972 2010 1973	1935 1990
Pacific Penn State Presbyterian	1 1 1	0 1 0	0 0 0	1996	1989 1944	2003
Rice Richmond Rutgers	0 1 1	2 0 0	0 0 0	1937	1980 1982	1938
Saint Louis Samford (Howard) Santa Clara Sewanee South Carolina South Florida Southeastern Louisiana Southern California SMU Southern Mississippi Spring Hill Stetson Syracuse	1 25 0 4 8 0 0 1 0 17 5 1	0 0 1 6 1 1 1 2 3 5 0	0 1 0 2 1 0 0 0 0 0 0	1903 1893 1930 1987 1940 1946 1919 1927 1988	1946 1936 2007 1950	1993 1931 2010 2003 1968 2008 1931 1953 2002
Tennessee Tennessee-Chattanooga Tennessee Tech Tennessee-Martin Texas Texas A&M TCU Texas Tech Tulane	1 1 3 0 3 0 14	21 0 0 0 5 2 0 1	3 0 0 0 0 0 0	1900 1926 1910 1911 1966 1902	2007 2008	2009 2010 1991 1986 1981 2006
Vanderbilt Villanova Virginia Virginia Tech	20 4 1 3	20 1 1 1	1 2 0 1	1893 1936 1997 1924		2008 1942 1998 2005
Wake Forest Washington State Washington & Lee West Virginia Western Carolina Western Kentucky Western Michigan Wisconsin Wofford Wyoming	6 1 1 2 2 1 1 3	2 0 0 1 0 0 0 1 1	0 0 0 0 0 0 0	1958 2008 1986 2003 1931 1930	2006 1920 1995 2000	2009 2002 2005 2006 1952

bold indicates a 2011 opponent

RECORD	8-0 4-0 4-0	4-0 4-0 0-0	2-0 0-0 2-0	
DATE	.ARKANSAS STATE .at Mississippi State .CLEMSON .#12 SOUTH CARC .ULM .at Kentucky* .#12 ARKANSAS* .#6 LSU* .at Ole Miss* .CHATTANOOGA .GEORGIA* .at #9 Alabama* .vs. #18 South Carc	W (CDLINA*W W W W W W W W W W W W W W W W W W W	5CORE 52-25 17-14 DT) 27-24 35-27 52-3 37-34 65-43 24-17 51-31 62-24 49-31 28-27 56-17 22-19	83,441 54,806 87,451 87,237 80,759 70,776 87,451 61,474 87,451 87,451 101,821 75,802 78,603
RUSHING	14     264     1662       14     182     1106       14     95     850       13     61     413       14     11     89       .5     5     68       .4     12     39       14     2     35       14     6     12       .1     2     8       .9     2     7       14     1     0       .7     7     0       14     652     4297	Loss         Net           189         1473           13         1093           40         810           18         395           18         71           0         68           2         37           13         22           2         10           0         8           0         7           0         0           15         -15           310         3987           361         1527	Avg TD 5.6 20 6.0 5 8.5 9 6.5 5 6.5 0 13.6 1 11.0 0 1.7 1 4.0 0 4.0 0 3.5 0 0.0 0 -2.1 0 6.1 41 3.4 16	71 105.2 38 78.1 70 57.9 42 30.4 31 5.1 34 13.6 6 9.2 35 1.6 4 0.7 0 5 8.0 0 6 8.0 0 0.0 0 -2.1 71 284.8
PASSING G Cam Newton 14 Barrett Trotter 5 Kodi Burns 14 Neil Caudle 14 TEAM 7 Total 14 Opponents 14	176.56 452.80 0.00 <b>180.56 194-29</b>	880-7 66.1 6-9-0 66.7 2-5-0 40.0 1-1-0 100.0 0-1-0 0.0 <b>96-7 65.5</b>	Yds TE 2854 30 64 64 42 142 0 0 3002 31 3630 25	94 203.9 16 12.8 1 22 3.0 0 42 3.0 0 0.0 1 94 214.4
RECEIVING	14 52 9614 43 6614 33 5513 17 1713 15 1814 11 1714 514 3 1014 3 1014 1 214 114 214 114 1		4 8 2 5 1 1 0 2 0 1 0 0 0 0 0 0 0 0 0 0 0 0 0 0	Avg/G 62 68.8 80 43.2 94 39.6 38 13.3 39 14.2 35 12.6 23 6.1 14 3.5 48 7.4 16 3.1 22 3.0 15 1.7 9 0.6 0 -0.3 94 214.4 81 259.3

TEAM STATISTICS		
SCORING Points Per Game		
FIRST DOWNS		
Rushing		
Rusning	202	104
Passing	120	10/
PenaltyRUSHING YARDAGE	10	28
Yards gained rushing	4297	1888
Yards lost rushing	310	
Rushing Attempts	032	448
Average Per Rush	0.1	
Average Per Game		109.1
TDs RushingPASSING YARDAGE	2002	10
PASSING YARDAGE	1040047	
Comp-Att-Int	194-290-/	323-313-12
Average Per Pass	10.1	
Average Per Catch		11.2
Average Per Game	Z14.4	239.3
TDs Passing	۲۰۵۰	25
TOTAL OFFENSE		
Total Plays		
Average Per Play	/.4	5.4
Average Per Game		
KICK RETURNS: #-Yards		
PUNT RETURNS: #-Yards		
INT RETURNS: #-Yards		
KICK RETURN AVERAGE		
PUNT RETURN AVERAGE		
INT RETURN AVERAGE		
FUMBLES-LOST		
PENALTIES-Yards		
Average Per Game	53.2	40.4
PUNTS-Yards	42-1590	66-2665
Average Per Punt	37.9	40.4
Net punt average	35.2	36.8
TIME OF POSSESSION/Game	29:18	30:42
3RD-DOWN Conversions		
3rd-Down Pct		
4TH-DOWN Conversions		
4th-Down Pct		
SACKS BY-Yards		
MISC YARDS		
TOUCHDOWNS SCORED		
FIELD GOALS-ATTEMPTS		
ON-SIDE KICKS		
RED-ZONE SCORES	(57-66) 86%	(38-45) 84%
RED-ZONE TOUCHDOWNS	(44-66) 67%	(27-45) 60%
PAT-ATTEMPTS	(74-75) 99%	(37-39) 95%
ATTENDANCE	688692	288877
Games/Avg Per Game		
Neutral Site Games		2/77202
Neutral Site Games		1/49383
SCORE BY QUARTERS 1st	2nd 3rd	4th OT Total
Auburn142		128 3 577
Opponents		56 0 337
11/11/11/11/11/11	/3 0/	50 0 557
PUNT RETURNS No. Yds	Avg TD Long	<del>-</del>
Quindarius Carr 19 108	5.7 0 1	
Darvin Adams	10.5 0 1	
Antonio Goodwin 1 7	7.0 0	0
Total22 136	6.2 0 18	8

Antonio Goodwin ....... 1 Total ......22

Opponents..... 11 INTERCEPTIONS... No.

Zac Etheridge.....3 Josh Bynes ......3

Demond Washington .... 3

T'Sharvan Bell .....1

Nick Fairley .....1

Daren Bates .....1

Total .....12 Opponents......7

50

Yds

52

33

1

10

-1

0

95

4.5

**Avg** 17.3 11.0

0.3

10.0

-1.0

0.0

7.9

0

**TD** 

0

0

1

0

0

1

19

33

33

1

10

0

0

33 25

Long



KICK RETURNS No.	Yds	Avg	TD	Long
Demond Washington 46	1117	24.3	1	95
Onterio McCalebb8	227	28.4	0	99
Eric Smith3	20	6.7	0	11
Philip Lutzenkirchen2	14	7.0	0	8
Craig Sanders2	32	16.0	0	17
Ralph Spry1	20	20.0	0	20
Anthony Morgan 1	52	52.0	0	52
Total63	1482	23.5	1	99
Opponents90	1772	19.7	1	98
FUMBLE RETURNS No.	Yds	Avg	TD	Long
Zac Etheridge1	47	47.0	1	47
Total1	47	47.0	1	47
	_			_

**Opponents.....1** 

	PATs							
SCORING TD	FGs	Kick	Rush	Rcv	Pass	DXP	Saf	<b>Points</b>
Cam Newton21	0-0	0-0	0-0	0	0-0	0	0	126
Wes Byrum0	17-22	72-73	0-0	0	0-0	0	0	123
Onterio McCalebb 10	0-0	0-0	0-0	0	0-0	0	0	60
Emory Blake8	0-0	0-0	0-0	0	0-0	0	0	48
Darvin Adams7	0-0	0-0	0-0	0	0-0	0	0	42
Mario Fannin7	0-0	0-0	0-0	0	0-0	0	0	42
Philip Lutzenkirchen5	0-0	0-0	0-0	0	0-0	0	0	30
Michael Dyer5	0-0	0-0	0-0	0	0-0	0	0	30
Terrell Zachery4	0-0	0-0	0-0	0	0-0	0	0	24
Kodi Burns2	0-0	0-0	0-0	0	0-0	0	0	12
Quindarius Carr2	0-0	0-0	0-0	0	0-0	0	0	12
Demond Washington 1	0-0	0-0	0-0	0	0-0	0	0	6
Barrett Trotter1	0-0	0-0	0-0	0	0-0	0	0	6
T'Sharvan Bell1	0-0	0-0	0-0	0	0-0	0	0	6
Zac Etheridge1	0-0	0-0	0-0	0	0-0	0	0	6
Cody Parkey0	0-0	2-2	0-0	0	0-0	0	0	2
Mike Blanc0	0-0	0-0	0-0	0	0-0	0	1	2
Total75	17-22	74-75	0-0	0	0-0	0	1	577
Opponents 42	14-18	37-39	1-1	2	2-2	0	0	337

TOTAL OFFENSE G	Plays	Rush	Pass	Total	Avg/G	
Cam Newton14	544	1473	2854	4327	309.1	
Michael Dyer14	182	1093	0	1093	78.1	
Onterio McCalebb14	95	810	0	810	57.9	
Mario Fannin13	61	395	0	395	30.4	
Barrett Trotter5	14	68	64	132	26.4	
Terrell Zachery14	11	71	0	71	5.1	
Neil Caudle14	3	22	42	64	4.6	
Kodi Burns14	11	10	42	52	3.7	
Davis Hooper4	12	37	0	37	9.2	
Trovon Reed1	2	8	0	8	8.0	
Clint Moseley 1	2	8	0	8	8.0	
Anthony Morgan9	2	7	0	7	0.8	
TEAM7	8	-15	0	-15	-2.1	
Total14	948	3987	3002	6989	499.2	
Opponents 14	963	1527	3630	515 <i>7</i>	368.4	

FIELD GOALS	FGM-FGA	Pct	01-19	20-29	30-39	40-49	50-99	Lg	Blk
Wes Byrum	17-22	77.3	3-3	6-7	5-8	3-3	0-1	48	1

FG SEQUENCE Arkansas St.	Auburn (24)	<b>OPPONENTS</b> (26),(41)
Mississippi State Clemson	(34),37 (35),(39)	(42),32
South Carolina ULM	52,23 (19)	(35)
Kentucky	(38),(19),(24)	(29),(35)
Arkansas LSU	(43),(26),(28) (42),39	(48)
Ole Miss Chattanooga	(25),(35),(48)	(32) 42,(37)
Georgia	<u>.</u>	(28)
Alabama South Carolina	36	(20),(32) 51,42,(33)
Oregon	(28),(19)	(26)

Numbers in (parentheses) indicate field goal was made.

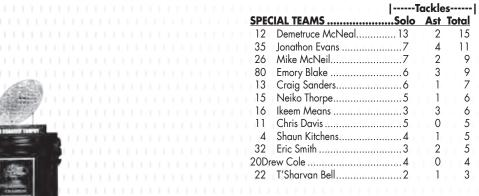


PUNTING         No.           Ryan Shoemaker         32           Steven Clark         9           Cam Newton         1           Total         42           Opponents         66	Yds 1254 314 22 1590 2665	Avg 39.2 34.9 22.0 37.9 40.4	51 42 22 <b>51</b> 56	<b>TB</b> 3 0 0 3 5	FC 12 5 0 17 17	120 10 2 0 12 20	Blkd 0 0 0 0 0
KICKOFFS	Yds 4230 2211 6441 4272	Avg 66.1 63.2 65.1 62.8	<b>TB</b> 5 2 <b>7 5</b>	OB 1 0 1 0	Retn 1772 1482	Net 45.7 39.6	YdLn 24 30
ALL PURPOSE G Cam Newton 14 Onterio McCalebb 14 Demond Washington 14 Michael Dyer 14 Darvin Adams 14 Terrell Zachery 14 Mario Fannin 13 Emory Blake 14 Quindarius Carr 14 Philip Lutzenkirchen 13 Kodi Burns 14 Eric Smith 14 Eric Smith 14 Barrett Trotter 5 Anthony Morgan 9 Zac Etheridge 14 Derek Winter 14 Davis Hooper 4 Josh Bynes 14 Craig Sanders 13 Neil Caudle 14 Ralph Spry 1 DeAngelo Benton 9 T'Sharvan Bell 11 Trovon Reed 1 Clint Moseley 1 Antonio Goodwin 14 Shaun Kitchens 9 TEAM 7 Total 14 Opponents 14	Rush 1473 810 0 1093 0 71 395 0 0 0 10 0 68 7 0 0 22 0 0 0 8 8 8 0 0 15 3987 1527	Rec 42 86 0 9 963 605 173 554 103 185 177 49 0 0 0 0 44 0 0 0 0 0 0 0 0 0 0 0 0 0	PR 0 0 0 0 0 0 0 0 0 0 0 0 0 0 0 0 0 0 0	KOR 0 227 1117 0 0 0 0 0 14 0 0 0 52 0 0 0 0 0 0 0 14 0 0 0 0 14 0 0 0 0 14 0 0 0 0	1R 0 0 0 1 0 0 0 0 0 0 0 0 0 0 0 0 0 0 0	1515 1123 1118 1102 984 676 568 554 211 199 187 69 68 59 52 44 37 33 32 22 20 15 10 8 8 7 -1 -3 -15 8702 7024	Avg/G 108.2 80.2 79.9 78.7 70.3 48.3 43.7 39.6 15.1 15.3 13.4 4.9 13.6 6.6 3.7 3.1 9.2 2.4 2.5 1.6 20.0 1.7 0.9 8.0 8.0 0.5 0.1 0.5 0.5 0.5 1.6 1.7 1.7 1.9 1.9 1.9 1.9 1.9 1.9 1.9 1.9



		1	Ta	ckles		-Sacks-	1	Pass Def		Fumb	les	Blkd	
DEFEN	NSIVE LEADERSGP	Solo	Ast	Total	TFL/Yds	No-Yards	Int-Yds	BrUp	QBH		FF	Kick	Saf
17	Josh Bynes	36	37	73	5.5-16	1.0-7	3-33	5	8		1		
1 1 4	Zac Etheridge14	41	28	69	1.5-3		3-52	4		1-4 <i>7</i>	11111		
15	Neiko Thorpe14	45	19	64	0.5-1			9				·	•
46	Craig Stevens12	30	32	62	3.5-8	0.5-1		í	3	1-0	i		
90	Nick Fairley14	36	24	60	24.0-106	11.5-74	1-1		21	2-0	2	•	•
26	Mike McNeil14	39	17	56	24.0-100	11.5-7 4	1-1	2	2	2-0	2	•	•
14	Demond Washington 14	47	8	55	6.5-18	1.0-10	3-1	3	1	1-0	•		
25	Daren Bates	31	17	48	1.0-1	1.0-10	1-0	3	7	1-0	2	•	
22	T'Sharvan Bell11	29	9	38	3.5-7	1.0-4	1-10	4	/	1-0	Z	•	•
		29			4.0-10	1.0-4	1-10	4		1-0	•	•	
21	Eltoro Freeman		15	37 37		1.0-3	11111	i	1	•	•	•	
	Aairon Savage7	27	10		1.0-1	4.5.05	1 1 1 1 1 1	1	17	•			
45	Antoine Carter	19	14	33	11.0-54	4.5-35		2	17	•	2	•	
98	Zach Clayton	18	10	28	8.0-25	1.0-2		1	8	•	•	•	
35	Jonathan Evans	16	11	27	1.0-1	0.51		;	<u>:</u>			;	÷
93	Mike Blanc 14	14	12	26	4.5-15	2.5-14		ļ	5	1-0	;	ı	I
12	Demetruce McNeal13	17	7	24				1	<u>:</u>		l		
94	Nosa Eguae14	14	8	22	7.5-28	3.5-22			5				
49	Michael Goggans14	9	13	22	5.0-9	1.5-1	1 1 1 .		2	•	1		
111	Chris Davis 14	14	5	19			1 1 1 1 .	3		•			
55	Corey Lemonier 14	11	6	17	5.0-23	2.0-13			6		1		
5	Jake Holland9	7	5	12	2.0-4	1.0-3		1	1	1-0			
95	Dee Ford 13	7	4	11	2.0-16	2.0-16	•		4				
80	Emory Blake14	8	3	11	111111								
16	Ikeem Means14	6	4	10									
33	Jessel Curry6	3	6	9					2				
13	Craig Sanders13	7	1	8	1.0-6	1.0-6							
8	Anthony Morgan9	6	2	8							1		
54	Jeffrey Whitaker 14	4	3	7					2				
51	Watson Downs2	5	l l l	6									
92	Kenneth Carter8	5	+++1+	6	1.0-5	11111			3	1-0			
20	Drew Cole 11	6		6									
19	Ryan White7	5	+++1+	6				1					
4	Shaun Kitchens9	4		5									
32	Eric Smith 14	3	2	5									
40	Chris Humphries9	2	2	4						1-0			
58	Harris Gaston9	3		3					1				
74	Jamar Travis14	3		3									
24	Ryan Smith14	3		3									
97	Derrick Lykes	2	1 1	3									
89	Darvin Adams14	2		2			•	•					
18	Wes Byrum14	1171	TITI I	111111				·	•		•	•	
48	Woody Parramore 2	111111		i i i i i i			•	•	•	•	•	•	•
36	Cody Parkey7	$\pm \pm i \pm$	11111	i			•	•	•	•	•	•	•
81	Terrell Zachery14	1 1		1			•	•	•		•	•	•
18	Kodi Burns14	1		1			•	•		•	•	•	•
2	Cam Newton 14	1		1			•	•		•	•	•	•
75	Brandon Mosley 14	1 1		1			•			•			•
28	Wade Christopher 6	1 1 1		1	1111111	11111.	•	•	•		•	•	•
6	Antonio Goodwin14	1 1 1 1	111111	111111	11111	1 1 1 1 1 1 • 1	•	•	•		•	1	•
		412	240	052	00.257	25 211	12.05	20		10.47	10	1	
Total	14	613	340	953	99-357	35-211	12-95 7-45	39 28	99 50	10-47 10-7	12 13	2	1
Oppo	nents 14	627	314	941	74.0-290	23-152	/-45	28	30	10-7	13	1	•

### SPECIAL TEAMS TACKLES



		T	ackle	s
<b>SPEC</b>	IAL TEAMS	Solo	Ast	Total
24	Ryan Smith		0	3
14	Demond Washington	2	0	2
58	Harris Gaston	2	0	2
89	Darvin Adams	2	0	2
40	Chris Humphries	1	1	2
46	Craig Stevens	1	1	2
33	Jessel Curry	1	0	1
36	Cody Parkey	1	0	1
51	Watson Downs	1	0	1
74	Jamar Travis	1	0	1
8	Anthony Morgan	0	1	1
18	Wes Byrum		1	1



Plays Y ARKANSA	ards	TOP	Qtr	Scoring Play
6 1 4 3 2 4 8 9	58 36 65 65 69 69 55 71	1:51 0:06 1:26 0:47 0:45 1:01 2:45 4:07	1 1 2 2 2 2 3 3 4	K. Burns 3-yard run M. Fannin 36-yard pass from C. Newton C. Newton 2-yard run Q. Carr 48-yard pass from C. Newton C. Newton 71-yard run M. Fannin 38-yard pass from C. Newton W. Byrum 24-yard field goal M. Dyer 2-yard run
MISSISSIP	PI <b>STA</b> 1	3:38 3:44	1	
8 8 7	68 50 28	3:44 2:56	1 2 2	E. Blake 39-yard pass from C. Newton D. Adams 12-yard pass from C. Newton W. Byrum 34-yard field goal
<b>CLEMSON</b> 6 8 2 4	53 61 72 83 4	1:14 2:45 2:44 0:38	2 3 3 OT	W. Byrum 34-yard field goal O. McCalebb 12-yard run D. Adams 8-yard pass from C. Newton T. Zachery 78-yard pass from C. Newton W. Byrum 39-yard field goal
SOUTH CA	ROLIN	1 <b>A</b> 2:08	1	C Newton 54-vard run
5 12 11 4 9	26 53	1:10 3:53	1 2 3 4 4	C. Newton 54-yard run C. Newton 3-yard run C. Newton 4-yard run P. Lutzenkirchen 7-yard pass from C. Newton E. Blake 12-yard pass from C. Newton
LOUISIAN	A-MOI	NROE	1	O McCalebb 50 yard run
LOUISIAN. 2 2 8 9 4 6 9 5	97 48 66 49 21 56 41	0:32 0:42 2:22 3:19 1:41 2:22 4:40 2:18	1 1 2 2 3 4 4	O. McCalebb 50-yard run E. Blake 94-yard pass from C. Newton W. Byrum 19-yard field goal M. Dyer 3-yard run Q. Carr 16-yard pass from C. Newton P. Lutzenkirchen 5-yard pass from C. Newton M. Fannin 2-yard run B. Trotter 18-yard run
KENTUCKY	<b>Y</b> 78		1	C. Newton 16-vard run
<b>KENTUCK</b> 9 8 6 6 6 9 10 19	78 80 80 31 80 73 86	4:58 3:17 2:40 1:22 3:46 4:39 7:22	1 1 2 2 2 2 4 4	C. Newton 16-yard run C. Newton 8-yard run C. Newton 5-yard run W. Byrum 38-yard field goal C. Newton 3-yard run W. Byrum 19-yard field goal W. Byrum 19-yard field goal
ARKANSA	S			
6 97 3 6 12 37 - 22	53 66 71 25 71 69 1 68 7	2:24 3:32 3:15 0:32 1:06 4:16 1:30 2:25 0:53 0:54	1 2 2 2 3 3 4 4 4 4	C. Newton 5-yard run W. Byrum 43-yard field goal M. Fannin 4-yard run O. McCalebo 13-yard run W. Byrum 26-yard field goal W. Byrum 28-yard field goal C. Newton 1-yard run E. Blake 15-yard pass from C. Newton Z. Etheridge 47-yard fumble return C. Newton 3-yard run M. Dyer 38-yard run

Plays LSU 10 3 3 3 OLE MIS	54 42 91 90	2:01 4:17	1111	C Nowton Lyard run
		1:38 1:05	2 3 4	C. Newton 1-yard run W. Byrum 42-yard field goal C. Newton 49-yard run O. McCalebb 70-yard run
6 3 15 12 7 7 4 10	71 77 80 98 23 41 67 81	2:22 0:55 6:07 4:37 1:11 3:20 2:02 6:18	1 1 2 2 2 2 2 3 3	C. Newton 20-yard pass from K. Burns O. McCalebb 68-yard run W. Byrum 25-yard field goal D. Adams 24-yard pass from C. Newton D. Washington 95-yard kickoff return W. Byrum 35-yard field goal W. Byrum 48-yard field goal M. Dyer 30-yard run T. Zachery 10-yard pass from C. Newton
2 6 11 3 2 1 5 4	62 74 63 50 83 49 68 50 42	0:30 1:38 3:34 0:35 0:46 0:17 1:11 1:40 0:29	1 1 1 2 2 2 2 3 4	D. Adams 30-yard pass from C. Newton E. Blake 20-yard pass from C. Newton C. Newton I-yard run D. Adams 39-yard pass from C. Newton T. Zachery 80-yard pass from C. Newton O. McCalebb 49-yard run M. Dyer 37-yard run M. Fannin 13-yard run M. Fannin 42-yard run M. Fannin 42-yard run
5 8 9 7 13 7		2:24 3:34 3:00 4:12 2:50 6:55 2:57	1 2 2 3 3 4 4	C. Newton 31-yard run O. McCalebb 4-yard run P. Lutzenkirchen 18-yard pass from C. Newto O. McCalebb 2-yard run O. McCalebb 4-yard run P. Lutzenkirchen 13-yard pass from C. Newto C. Newton 1-yard run
8 2 8 11	80 69 75 67	2:53 0:56 3:14 4:10	2 3 3 4	E. Blake 36-yard pass from C. Newton T. Zachery 70-yard pass from C. Newton C. Newton 1-yard run P. Lutzenkirchen 7-yard pass from C. Newton
12 4 12 4 2 7 7	77 74 76 59 75 - 91 81	1:40 4:22 0:51 0:16 2:09 7:11 5:26	HAMPION 1 1 1 2 3 3 4 4	ISHIP GAME)  O. McCalebb 12-yard pass from C. Newton C. Newton 5- yard run D. Adams 54-yard pass from C. Newton D. Adams 51-yard pass from C. Newton C. Newton 1-yard run T. Bell 10-yard interception return E. Blake 7-yard pass from C. Newton M. Fannin 6-yard run
OREGON 8 - 6 9 7	66 60 73	1:34 3:24 2:27	NSHIP GA	ME) K. Burns 35-yard pass from C. Newton M. Blanc safety E. Blake 30-yard pass from C. Newton W. Byrum 28-yard field goal W. Byrum 19-yard field goal

### MISCELLANEOUS STATS

Average Time of Possession (by Quarter)

 		()	,		
•	1	2	Š	4	Total
AUBURN	6:09	7:35	<i>7</i> :30	8:02	29:17
Opponent	8:50	7:24	7:29	6:57	30:42

**Third Down Conversions (by Quarter)** 

1	2	3	4/OT	Total
AUBURN18 of 33	25 of 48	18 of 38	25 of 43	86 of 162
Pct54.5	52.1	47.4	58.1	53.1
Opponents20 of 43	26 of 53	10 of 43	12 of 44	68 of 183
Pct46.5	49.1	23.3	27.3	37.2

Third Down Conversions (by Yardage)

Yards to go	1-3	4-6	7-10	11+	Total
AUBURN	39 of 56	24 of 36	16 of 37	7 of 33	86 of 162
Pct.	69.6	66.7	43.2	21.2	53.1
Opponents	28 of 40	18 of 49	16 of 63	6 of 31	68 of 183
Pct.	70.0	36.7	25.4	19.4	37.2

#### **Red Zone**

AU Scores/Times in Red Zone: 57/66 (.864) AU TDs/Times in Red Zone: 44/66 (.667)
Scores (57): 44 TD, 13 FG
Non-Scores (9): 4 Half, 3 FGA, INT, Downs
Opp. Scores/Times in Red Zone: 34/45 (.844) Opp. TDs/Times in Red Zone: 27/45 (.600) Scores (38): 27 TD, 11 FG Non-Scores (7): 3 INT, 2 FGA, 1 Fumble, 1 Downs

#### **Turnovers**

Takeaways — 22, Giveaways — 17 Difference — +5 Points Off TOs — AU 97, Opp. 52 Points Off TOs/Game — AU 6.9, Opp. 3.7

#### **Kickoffs**

Kickoffs - 99

Byrum - 64 KO, 5 TB, 1 OB Parkey — 35 KO, 2 TB, 0 OB Touchbacks — 7 Out of Bounds — 1

Opp. Returns — 90 for 1772 yards (19.7) On-side kicks — 1-for-1

195



### PLIXMDIANE

# 2010 STATISTICS

### **GAME-BY-GAME TEAM STATS**

Game	Score	First Tot	Downs Ru-Pa-Pe	Rushing No-Yds-TD	C-A-I	ssing Yds	TD	Total Off. Pl-Yds	Punts No-Avg	Fum. F/L	Penalties No-Yds	3rd Dns	Time of Poss
Arkansas State at Auburn	26 52	22 23	4-17-1 16-7-0	35-43-2 49-367-4	33-49-0 11-16-0	323 241	1 3	84-366 65-608	8-38.6 4-39.2	1/0 2/2	5-28 7-60	5-18 5-10	34:23 25:37
at Mississippi State	14	16	7-8-1	33-117-2	16-35-1	129	0 2	68-246	7-41.6	2/1	2-25	5-15	28:12
Auburn	17	21	14-7-0	46-190-0	12-21-1	158		67-348	4-39.2	2/1	4-35	6-14	31:48
Clemson at Auburn	24 27	27 17	11-13-3 9-7-1	47-187-1 47-221-1	20-34-0 7-14-2	220 203	2 2	81-407 61-424	7-41.3 6-40.2	1/0	5-50 10-97	5-15 5-13	34:20 25:40
South Carolina	27	20	5-14-1	28-79-1	19-29-2	305	3 2	57-384	3-48.0	2/2	5-37	4-8	28:52
at Auburn	35	29	20-8-1	57-334-3	16-21-0	158		78-492	2-34.0	3/2	6-41	7-12	31:08
Louisiana-Monroe	3	20	5-14-1	33-38-0	29-41-1	232	0	74-270	4-38.0	4/3	7-55	6-15	36:52
at Auburn	52	22	11-11-0	33-233-4	17-24-1	272		57-505	1-22.0	0/0	2-15	4-8	23:08
at Kentucky	34	24	8-12-4	30-110-2	24-29-0	226	2 0	59-336	3-44.3	2/1	2-20	3-8	28:14
Auburn	37	27	16-9-2	52-311-4	13-21-1	210		73-521	2-34.0	4/0	8-87	5-9	31:46
Arkansas	43	30	9-19-2	28-138-1	35-49-2	428	5	77-566	3-31.0	1/1 0/0	6-70	4-11	32:33
at Auburn	65	25	15-7-3	49-330-6	10-15-0	140	1	64-470	2-39.5		8-68	2-7	27:27
LSU	17	18	13-3-2	37-115-1	16-30-1	128	1 0	67-243	6-50.3	2/0	4-24	6-15	27:47
at Auburn	24	25	18-6-1	52-440-3	10-16-0	86		68-526	3-37.3	1/1	7-45	6-12	32:13
at Ole Miss	31	17	7-8-2	31-218-3	20-33-1	189	1	64-407	5-40.2	1/0	1-5	6-14	26:46
Auburn	51	28	17-11-0	46-343-2	19-25-0	229	3	71-572	1-36.0		4-36	9-13	33:14
Chattanooga	24	22	8-11-3	30-101-1	23-43-0	233	1 4	73-334	6-34.0	1/0	5-54	7-16	37:02
at Auburn	62	26	14-11-1	31-303-5	16-23-0	325		54-628	2-28.0	2/0	6-67	5-8	22:58
Georgia at Auburn	31 49	17 28	5-10-2 17-7-4	24-81-1 57-315-5	15-28-0 12-16-1	273 148	3 2	52-354 73-463	2-39.0 2-42.5	1/0	10-89 6-73	4-9 10-14	25:45 34:15
at Alabama	27	23	8-14-1	30-69-1	27-41-0	377	2 3	71-446	4-33.8	2/2	7-40	3-12	33:01
Auburn	28	17	7-10-0	41-108-1	13-20-0	216		61-324	7-38.7	2/1	2-30	4-13	26:59
vs. South Carolina	17	20	9-9-2	30-156-0	20-33-2	193	2 4	63-349	3-50.0	0/0	4-31	5-12	28:59
Auburn	56	28	14-12-2	42-238-3	18-29-0	351		71-589	1-36.0	1/1	4-44	9-12	31:01
vs. Oregon	19	23	5-16-2	32-75-0	28-41-2	374	2 2	73-449	5-36.8	1/0	6-37	5-15	27:03
Auburn	22	28	14-13-1	50-254-0	20-35-1	265		85-519	5-40.4	2/1	5-47	9-17	32:57

## STARTING LINEUPS

OFFENSE	WR	TE	LT	LG	C	RG	RT	WR	НВ	QB	RB
ARKANSAS STATE	Zachery	Burns	Ziemba	Berry	Pugh	Isom	Greene	Adams	Smith	Newton	McCalebb
at Mississippi State	Zachery	Burns	Ziemba	Berry	Pugh	Isom	Greene	Adams	Blake (WR)	Newton	<u>Fannin</u>
<u>CLEMSON</u>	Zachery	Burns	Ziemba	Berry	Pugh	Isom	Greene	Adams	Blake (WR)	Newton	Dyer
SOUTH CAROLINA	Zachery	Burns	Ziemba	Berry	Pugh	Isom	Mosley	Adams	Lutzenkirchen	Newton	Dyer
LOUISIANA-MONROE	Zachery	Burns	Ziemba	Berry	Pugh	Isom	Mosley	Adams	Blake (WR)	Newton	Dyer
at Kentucky	Fannin (RB)	Burns	Ziemba	Berry	Pugh	Isom	Mosley	Adams	Lutzenkirchen	Newton	<u>McCalebb</u>
<u>ARKANSÁS</u>	Zachery	Burns	Ziemba	Berry	Pugh	Isom	Mosley	Adams	Blake (WR)	Newton	<u>Fannin</u>
LSU	Fannin (RB)	Burns	Ziemba	Berry	Pugh	Isom	Mosley	Adams	Lutzenkirchen	Newton	Dyer
at Ole Miss	Zachery	Burns	Ziemba	Berry	Pugh	Isom	Mosley	Adams	Blake (WR)	Newton	<u>McCalebb</u>
CHATTANOOGA	Zachery	Burns	Ziemba	Berry	Pugh	Isom	Mosley	Adams	Blake (WR)	Newton	Dyer
GEORGIA	Zachery	Burns	Ziemba	Berry	Pugh	Isom	Mosley	Adams	Smith	Newton	Dyer
at Alabama	Carr	Burns	Ziemba	Berry	Pugh	Isom	Mosley	Smith (RB)	Lutzenkirchen	Newton	Dyer
vs. South Carolina	Zachery	Burns	Ziemba	Berry	Pugh	Isom	Mosley	Adams	Smith	Newton	Dyer
vs. Oregon	Zachery	Burns	Ziemba	Berry	Pugh	Isom	Mosley	Smith (RB)	Lutzenkirchen	Newton	<u>McCalebb</u>

DEFENSE	LE	DT	NG	RE	LB	LB	LB	СВ	SS	FS	СВ
LOUISIANA TECH	Carter	Fairley	Clayton	Goggans	Freeman	Bynes	Bates	Washington	Etheridge	Savage	Thorpe
at Mississippi State	Carter	Fairley	Clayton	Goggans	Freeman	Bynes	Bates	Washington	Etheridge	Savage	Thorpe
CLEMSON'	Carter	Fairley	Clayton	Goggans	Stevens	Bynes	Bates	Washington	Etheridge	Savage	Thorpe
SOUTH CAROLINA	Carter	Fairley	Clayton	Eguae	Stevens	Bynes	Bates	Washington	Etheridge	Savage	Thorpe
LOUISIANA-MONROE	Eguae	Fairley	Clayton	Ford	Stevens	Bynes	Bates	Washington	Etheridge	Savage	<u>Bell</u>
at Kentucky	Carter	Fairley	Clayton	Eguae	Stevens	Bynes	Bates	Washington	Etheridge	Savage	Thorpe
ARKANSÁS	Carter	Fairley	Clayton	Eguae	Stevens	Bynes	Bates	Washington	Etheridge	Savage	Thorpe
LSU	Carter	Fairley	Clayton	Eguae	Stevens	Bynes	Bates	Washington	Etheridge	McNeil	Thorpe
at Ole Miss	Carter	Fairley	Clayton	Eguae	Stevens	Bynes	Evans	Washington	Etheridge	McNeil	Thorpe
CHATTANOOGA	Lemonier	Fairley	Clayton	Eguae	Stevens	Bynes	Freeman	Washington	Etheridge	McNeil	Thorpe
GEORGIA	Carter	Fairley	Clayton	Eguae	Stevens	Bynes	Bates	Washington	Etheridge	McNeil	Thorpe
at Alabama	Carter	Fairley	Clayton	Eguae	Stevens	Bynes	Freeman	Washington	Etheridge	McNeil	Thorpe
vs. South Carolina	Carter	Fairley	Clayton	Eguae	Stevens	Bynes	Freeman	Bell	Etheridge	McNeil	<u>Thorpe</u>
vs. Oregon	Carter	Fairley	Clayton	Equae	Stevens	Bynes	Bell (DB)	Washington	Etheridge	McNeil	Thorpe



# GAME-BY GAME STATS

Passing			Field (	Punting			
C-A-Yds-Int, TD	#2 Newton	#14 Trotter	Made, (Missed)	#18 Byrum	NoAvg., In 20#17	Shoemaker	#30 Clark
ARKANSAS STATE	9-14-186-0, 3	1-1-13-0, 0	ARKANSAS STATE	24	LOUISIANA TECH	4-39.2, 1	DNP
at Mississippi State	11-19-136-1, 2	DNP	at Mississippi State	34, (37)	at Mississippi State	4-39.2, 2	DNP
CLEMSON	7-14-203-2, 2	DNP	CLEMSON	35, 39	CLEMSON	6-40.2, 1	DNP
SOUTH CAROLINA	16-21-158-0, 2	DNP	SOUTH CAROLINA	(52), (23)	SOUTH CAROLINA	2-34.0, 1	DNP
LOUISIANA-MONRO	DE 14-19-245-1, 3	3-5-27-0, 0	LOUISIANA-MONROE	19	LOUISIANA-MONROE	DNP	DNP
at Kentucky	13-21-210-1, 0	DNP	at Kentucky	38, 19, 24	at Kentucky	DNP	2-34.0, 0
ARKANSÁS	10-14-140-0, 1	DNP	ARKANSÁS	43, 26, 28	ARKANSAS	DNP	2-39.5, 0
LSU	10-16-86-0, 0	DNP	LSU	42, (39)	LSU	DNP	3-37.3, 1
at Ole Miss	18-24-209-0, 2	0-0-0-0, 0	at Ole Miss	25, 35, 48	at Ole Miss	DNP	1-36.0, 1
CHATTANOOGA	15-21-317-0, 4	1-2-8-0, 0	CHATTANOOGA	<del>.</del>	CHATTANOOGA	1-37.0, 0	1-19.0, 0
GEORGIA	12-15-148-1, 2	DNP	GEORGIA		GEORGIA	2-42.5, 0	DNP
at Alabama	13-20-216-0, 3	DNP	at Alabama	<del>.</del>	at Alabama	7-38.7, 2	DNP
vs. South Carolina	17-28-335-0, 4	1-1-16-0, 0	vs. South Carolina	(36)	vs. South Carolina	1-36.0, 0	DNP
vs. Oregon	20-34-265-1, 2	DNP	vs. Oregon	28, 19	vs. Oregon	5-40.4, 3	DNP

Rushing					
NoYds, TD	#5 Dyer	#27 Fannin	#23 McCalebb	#2 Newton	#81 Zachery
ARKANSAS STATE	14-95, 1	3-14, 0	9-76, 0	15-171, 2	1-(-6), 0
at Mississippi State	9-48, 0	5-6, 0	12-68, 0	18-70, 0	0-0, 0
CLEMSON	16-69, 0	DNP	10-81, 1	17-68, 0	2-(-5), 0
SOUTH CAROLINA	23-100, 0	1-5, 0	7-55, 0	25-176, 3	0-0, 0
LOUISIANA-MONROE	7-22, 1	10-89, 1	4-56, 1	1-(-11), 0	1-17, 0
at Kentucky	9-56, 0	8-50, 0	5-9, 0	28-198, 4	1-0, 0
ARKANSÁS	6-53, 1	14-60, 1	4-29, 1	25-188, 3	0-0, 0
LSU	15-100, 0	3-29, 0	4-84, 1	28-217, 2	1-12, 0
at Ole Miss	21-180, 1	2-16, 0	9-99, 1	11-45, 0	1-14, 0
CHATTANOOGA	4-76, 1	8-96, 2	2-55, 1	8-24, 1	1-10, 0
GEORGIA	13-60, 0	1-2, 0	12-71, 3	30-151, 2	1-31, 0
at Alabama	9-27, 0	0-0, 0	8-50, 0	22-39, 1	1-(-5), 0
vs. South Carolina	14-64, 0	6-28, 1	3-30, 0	14-73, 2	1-3, 0
vs. Oregon	22-143, 0	0-0, 0	6-47, 0	22-64, 0	0-0, 0

Receiving

Motorving					
NoYds, TD	#89 Adams	#80 Blake	#18 Burns	#27 Fannin	#81 Zachery
ARKANSAS STATE	2-58, 0	0-0, 0	0-0, 0	4-65, 2	1-9, 0
at Mississippi State	3-38, 1	2-39, 1	0-0, 0	1-14, 0	4-32, 0
CLEMSON	5-118, 1	0-0, 0	0-0, 0	DNP	1-78, 1
SOUTH CAROLINA	4-45, 0	3-33, 1	0-0, 0	1-3, 0	4-49, 0
LOUISIANA-MONROE	2-25, 0	2-101, 1	0-0, 0	1-12, 0	4-50, 0
at Kentucky	5-101, 0	0-0, 0	1-33, 0	2-7, 0	3-34, 0
arkansás	2-34, 0	2-28, 1	2-33, 0	3-36, 0	1-9, 0
LSU	3-33, 0	0-0, 0	1-(-2), 0	1-5, 0	3-27, 0
at Ole Miss	6-75, 1	6-88, 0	2-20, 0	0-0, 0	4-26, 1
CHATTANOOGA	4-106, 2	3-45, 1	2-26, 0	0-0, 0	7-148, 1
GEORGIA	3-30, 0	3-64, 0	0-0, 0	2-9, 0	2-14, 0
at Alabama	2-29, 0	3-39, 1	2-32, 0	1-6, 0	2-79, 1
vs. South Carolina	<i>7</i> -21 <i>7</i> , 2	5-63, 1	0-0, 0	0-0, 0	1-2, 0
vs. Oregon	4-54, 0	4-54, 1	1-35, 1	1-16, 0	6-48, 0

NoYds, TD	#9 Carr	#43 Lutzenkirchen	#32 Smith
ARKANSAS STATE	2-87, 1	0-0, 0	0-0, 0
at Mississippi State	0-0, 0	0-0, 0	1-13, 0
CLEMSON	0-0, 0	0-0, 0	1-7, 0
SOUTH CAROLINA	0-0, 0	3-22, 1	1-6, 0
LOUISIANA-MONROE	1-16, 1	4-41, 1	0-0, 0
at Kentucky	0-0, 0	1-12, 0	0-0, 0
ARKANSÁS	0-0, 0	0-0, 0	0-0, 0
LSU	0-0, 0	1-6, 0	0-0, 0
at Ole Miss	0-0, 0	0-0, 0	0-0, 0
CHATTANOOGA	0-0, 0	DNP	0-0, 0
GEORGIA	0-0, 0	2-31, 2	0-0, 0
at Alabama	0-0, 0	1-7, 1	0-0, 0
vs. South Carolina	0-0, 0	1-18, 0	2-23, 0
vs. Oregon	0-0, 0	2-48, 0	0-0, 0



### HELY MOTONE

# 2010 STATISTICS

Defensive Linemen Solo+Ast=Total	#93 Blanc	#45 Carter	#98 Clayton		#49 Goggans		
ARKANSAS STATE	1+2=3	3+1=4	0+1=1	1+3=4	0+1=1	1+1=2	
at Mississippi State	0+1=1	0+5=5	1+0=1	3+2=5	0+5=5	0+0=0	
CLEMSON	4+0=4	3+2=5	2+2=4	4+3=7	2+2=4	1+0=1	
SOUTH CAROLINA	3+4=7	0+0=0	2+0=2	1+1=2	0+1=1	3+2=5	
OUISIANA-MONROE	0+0=0	0+0=0	1+0=1	3+1=4	1+0=0	0+1=1	
at Kentucky	1+1=2	1+3=4	2+1=3	3+0=3	0+1=1	0+1=1	
ARKANSAS	2+1=3 1+1=2	0+0=0	1+1=2	5+3=8	0+0=0	1+0=1	
.SU at Ole Miss	0+0=0	1+1=2 2+0=2	1+1=2 2+1=3	4+2=6 1+3=4	0+0=0 2+1=3	0+1=1 0+0=0	
CHATTANOOGA	0+0=0	0+0=0	2+1=3 1+0=1	0+0=0	2+1=3 2+0=2	0+0=0 0+0=0	
GEORGIA	0+0=0	4+0=4	1+1=2	2+2=4	0+1=1	2+0=2	
at Alabama	0+0=0	3+1=4	0+2=2	3+1=4	1+0=1	0+0=0	
rs. South Carolina	0+1=1	0+1=1	1+0=1	1+3=4	0+0=0	2+2=4	
rs. Oregon	2+1=3	2+0=2	3+0=3	5+0=5	1+1=2	4+0=4	
Linebackers							
Solo+Ast=Total	#25 Bates	#17 Bynes	#35 Evans	#21 Freeman	#5 Holland	#46 Stevens	
ARKANSAS STATE	7+3=10	3+3=6	2+2=4	3+3=6	DNP	DNP	
nt Mississippi State	3+0=3	3+3=6	0+1=1	6+3=9	DNP	DNP	
CLEMSON	3+2=5	7+4=11	0+0=0	00+0=0	DNP	1+1=2	
OUTH CAROLINA OUISIANA-MONROE	3+2=5 0+1=1	0+6=6 1+1=2	DNP 2+2=4	0+0=0 3+0=3	DNP 3+0=3	1+4=5 1+2=3	
t Kentucky	6+2=8	1+1=2	2+2=4 2+1=3	DNP	0+0=0	0+4=4	
ARKANSAS	2+1=3	3+5=8	3+1=4	DNP	0+0=0	4+8=12	
SU	2+3=5	8+3=11	2+1=3	0+0=0	0+0=0	3+4=7	
nt Ole Miss	DNP	2+0=2	3+2=5	0+0=0	0+1=1	1+3=4	
CHATTANOOGA	DNP	0+0=0	0+0=0	3+5=8	3+2=5	1+1=2	
GEORGIA	1+0=1	1+2=3	2+0=2	0+0=0	0+0=0	6+3=9	
t Alabama	0+0=0	3+7=10	0+0=0	6+3=9	DNP	4+2=6	
rs. South Carolina	3+3=6	2+1=3	0+1=1	0+1=1	1+1=2	3+0=3	
s. Oregon	1+0=1	2+0=2	0+0=0	1+0=1	0+0=0	5+0=5	
Defensive Backs							
Solo+Ast=Total	#22 Bell	#4 Etheridge	#26 McNeil	#2 Savage		14 Washington	
ARKANSAS STATE	0+2=2 0+0=0	3+1=4	2+0=2	6+1=7	3+1=4 2+1=3	5+1=6 3+1=4	
at Mississippi State CLEMSON	0+0=0 2+1=3	5+1=6 4+3=7	0+2=2 1+2=3	5+1=6 4+2=6	2+1=3 4+2=6	5+1=4 5+1=6	
SOUTH CAROLINA	0+2=2	3+4=7	0+1=1	2+3=5	2+1=3	1+2=3	
OUISIANA-MONROE	4+1=5	3+0=3	3+0=3	5+0=5	2+0=2	2+0=2	
at Kentucky	6+0=6	8+3=11	2+1=3	3+1=4	1+3=4	1+1=2	
ARKANSAS	0+0=0	1+2=3	5+0=5	2+2=4	10+0=10	4+2=6	
SU	DNP	2+2=4	3+2=5	DNP	4+2=6	4+0=4	
at Ole Miss	DNP	1+1=2	3+3=6	DNP	5+2=7	6+0=6	
CHATTANOOGA	DNP	1+2=3	0+0=0	DNP	2+0=2	1+0=1	
GEORGIA	3+0=3	2+1=3	2+1=3	DNP	0+0=0	2+0=2	
at Alabama	3+0=3	3+3=6	4+1=5	DNP	6+6=12	5+0=5	
vs. South Carolina	6+3=9	3+4=7	2+3=5	DNP	3+1=4	1+0=1	
vs. Oregon	5+0=5	2+1=3	12+2=14	DNP	1+1=2	7+0=7	
Others				1111			
Solo+Ast=Total	#11 Davis	#95 Ford	#55 Lemonier		#16 Means	#13 Sanders #	
ARKANSAS STATE	2+0=2	0+0=0	0+1=1	0+0=0	0+0=0	3+0=3	0+1=1
at Mississippi State	1+0=1	0+0=0	1+0=1	1+0=1	2+0=2	1+0=1	0+0=0
CLEMSON COUTH CAROUNIA	1+0=1	DNP	0+1=1	0+0=0	0+0=0	0+0=0	1+0=1
SOUTH CAROLINA	0+0=0	0+0=0	1+1=2 3+0=3	4+0=4	0+0=0	1+0=1	0+0=0
OUISIANA-MONROE	2+1=3	3+1=4 0+1=1	3+0=3 0+0=0	DNP 1+2=3	0+0=0	0+0=0	1+0=1
at Kentucky ARKANSAS	0+3=3 0+0=0	0+1=1 0+0=0	0+0=0	1+2=3 1+1=2	0+1=1 0+1=1	DNP 0+1=1	0+0=0 0+0=0
SU	0+0=0 3+0=3	0+0=0 0+0=0	0+0=0	1+1=2	0+1=1 0+0=0	0+0=0	0+0=0
at Ole Miss	2+0=2	0+0=0 0+1=1	2+0=2	3+1=4	1+1=2	0+0=0 0+0=0	0+0=0
CHATTANOOGA	2+1=3	3+0=3	0+0=0	3+2=5	1+0=1	0+0=0	1+2=3
LHAHANOOGA							

1+0=1 1+1=2 1+0=1

0+0=0

0+1=1

0+0=0

1+0=1

0+1=1

2+0=2 2+1=3 0+0=0 1+0=1 0+0=0

0+0=0 2+0=2 0+0=0 0+0=0 1+0=1 0+0=0



at Alabama

vs. South Carolina

Ah	a Tourn Cumpulativos
Points Scored	n Team Superlatives vs. Arkansas (10/16)
Low 17	at Mississippi State (9/9)
First Downs	vs. South Carolina (9/25) vs. Clemson (9/18)
	at Alabama (11/26)
Rushing Plays 57	vs. South Carolina (9/25) vs. Georgia (11/13)
Low 31	vs. Chattanooga (11/6)
Net Rushing Yards 440 Low 108	vs. LSU (10/23) at Alabama (11/26)
Passes Attempted	vs. Oregon (1/10)
Low 14 Passes Completed 20	vs. Clemson (9/18) vs. Oregon (1/10)
Low 7	vs. Clemson (9/18)
Had Intercepted	vs. Clemson (9/18) eight times
	last vs. South Carolina (12/4)
Net Passing Yards 351 Low	vs. South Carolina (12/4) vs. LSU (10/23)
Total Offensive Plays 85	vs. Oregon (1/10)
Low54 Total Net Offense628	vs. Chattanooga (11/6)
Low 324	vs. Chattanooga (11/6) at Alabama (11/26)
Fumbles 4	at Kentucky (10/9)
Low 0	tour times last vs. Georgia (11/13)
Fumbles Lost2	vs. Arkansas State (9/4)
Low 0	vs. South Carolina (9/25) six times
D lt'	last vs. Georgia (11/13)
Penalties 10 Low 2	vs. Clemson (9/18) vs. ULM (10/2)
	at Alabama (11/26)
Penalty Yards	vs. Clemson (9/18) vs. ULM (10/2)
Δuhurn I	ndividual Superlatives
Rushing Attempts 30	by Cam Newton vs. Georgia (11/13)
Net Rushing Yards 217	by Cam Newton vs. LSU (10/23)
	by Cam Newton vs. LSU (10/23) by Cam Newton at Kentucky (10/9) by Cam Newton vs. Oregon (1/10)
Net Rushing Yards         217           Rushing TDs         4           Pass Attempts         34           Pass Completions         20	by Cam Newton vs. LSU (10/23) by Cam Newton at Kentucky (10/9) by Cam Newton vs. Oregon (1/10) by Cam Newton vs. Oregon (1/10)
Net Rushing Yards 217 Rushing TDs 4 Pass Attempts 34	by Cam Newton vs. LSU (10/23) by Cam Newton at Kentucky (10/9) by Cam Newton vs. Oregon (1/10) by Cam Newton vs. Oregon (1/10) by Cam Newton vs. Clemson (9/18) by Cam Newton vs. South Carolina (12/4)
Net Rushing Yards       217         Rushing TDs       4         Pass Attempts       34         Pass Completions       20         Had Intercepted       2         Net Passing Yards       335         Passing TDs       4	by Cam Newton vs. LSU (10/23) by Cam Newton at Kentucky (10/9) by Cam Newton vs. Oregon (1/10) by Cam Newton vs. Oregon (1/10) by Cam Newton vs. Clemson (9/18) by Cam Newton vs. South Carolina (12/4) by Cam Newton vs. Chattanooga (11/6)
Net Rushing Yards       217         Rushing TDs       4         Pass Attempts       34         Pass Completions       20         Had Intercepted       2         Net Passing Yards       335         Passing TDs       4	by Cam Newton vs. LSU (10/23) by Cam Newton at Kentucky (10/9) by Cam Newton vs. Oregon (1/10) by Cam Newton vs. Oregon (1/10) by Cam Newton vs. Clemson (9/18) by Cam Newton vs. South Carolina (12/4)
Net Rushing Yards         217           Rushing TDs         4           Pass Attempts         34           Pass Completions         20           Had Intercepted         2           Net Passing Yards         335           Passing TDs         4           Receptions         7	by Cam Newton vs. LSU (10/23) by Cam Newton at Kentucky (10/9) by Cam Newton vs. Oregon (1/10) by Cam Newton vs. Oregon (1/10) by Cam Newton vs. Clemson (9/18) by Cam Newton vs. South Carolina (12/4) by Cam Newton vs. Chattanooga (11/6) by Cam Newton vs. South Carolina (12/4) by Terrell Zachery vs. Chattanooga (11/6) by Darvin Adams vs. South Carolina (12/4)
Net Rushing Yards         217           Rushing TDs         4           Pass Attempts         34           Pass Completions         20           Had Intercepted         2           Net Passing Yards         335           Passing TDs         4           Receptions         7	by Cam Newton vs. LSU (10/23) by Cam Newton at Kentucky (10/9) by Cam Newton vs. Oregon (1/10) by Cam Newton vs. Oregon (1/10) by Cam Newton vs. Clemson (9/18) by Cam Newton vs. South Carolina (12/4) by Cam Newton vs. Chattanooga (11/6) by Cam Newton vs. South Carolina (12/4) by Terrell Zachery vs. Chattanooga (11/6) by Darvin Adams vs. South Carolina (12/4) by Darvin Adams vs. South Carolina (12/4) four times
Net Rushing Yards         217           Rushing TDs         4           Pass Attempts         34           Pass Completions         20           Had Intercepted         2           Net Passing Yards         335           Passing TDs         4           Receptions         7           Receiving Yards         217           TD Receptions         2	by Cam Newton vs. LSU (10/23) by Cam Newton at Kentucky (10/9) by Cam Newton vs. Oregon (1/10) by Cam Newton vs. Oregon (1/10) by Cam Newton vs. Clemson (9/18) by Cam Newton vs. South Carolina (12/4) by Cam Newton vs. Chattanooga (11/6) by Cam Newton vs. South Carolina (12/4) by Terrell Zachery vs. Chattanooga (11/6) by Darvin Adams vs. South Carolina (12/4) four times last by D. Adams vs. South Carolina (12/4)
Net Rushing Yards       217         Rushing TDs       4         Pass Attempts       34         Pass Completions       20         Had Intercepted       2         Net Passing Yards       335         Passing TDs       4         Receptions       7         Receiving Yards       217         TD Receptions       2         Punts       7         Punt Average       42.5	by Cam Newton vs. LSU (10/23) by Cam Newton at Kentucky (10/9) by Cam Newton vs. Oregon (1/10) by Cam Newton vs. Oregon (1/10) by Cam Newton vs. Clemson (9/18) by Cam Newton vs. South Carolina (12/4) by Cam Newton vs. Chattanooga (11/6) by Cam Newton vs. South Carolina (12/4) by Terrell Zachery vs. Chattanooga (11/6) by Darvin Adams vs. South Carolina (12/4) by Darvin Adams vs. South Carolina (12/4) by Darvin Adams vs. South Carolina (12/4) by Ryan Shoemaker at Alabama (11/26) by Ryan Shoemaker vs. Georgia (11/13)
Net Rushing Yards       217         Rushing TDs       4         Pass Attempts       34         Pass Completions       20         Had Intercepted       2         Net Passing Yards       335         Passing TDs       4         Receptions       7         Receiving Yards       217         TD Receptions       2         Punts       7         Punts       7         Punt Average       42.5         Punts Inside 20       3	by Cam Newton vs. LSU (10/23) by Cam Newton at Kentucky (10/9) by Cam Newton vs. Oregon (1/10) by Cam Newton vs. Oregon (1/10) by Cam Newton vs. Clemson (9/18) by Cam Newton vs. Clemson (9/18) by Cam Newton vs. South Carolina (12/4) by Cam Newton vs. Chattanooga (11/6) by Cam Newton vs. South Carolina (12/4) by Terrell Zachery vs. Chattanooga (11/6) by Darvin Adams vs. South Carolina (12/4) by Darvin Adams vs. South Carolina (12/4) four times last by D. Adams vs. South Carolina (12/4) by Ryan Shoemaker at Alabama (11/26) by Ryan Shoemaker vs. Georgia (11/13) by Ryan Shoemaker vs. Oregon (1/10)
Net Rushing Yards       217         Rushing TDs       4         Pass Attempts       34         Pass Completions       20         Had Intercepted       2         Net Passing Yards       335         Passing TDs       4         Receptions       7         Receiving Yards       217         TD Receptions       2         Punts       7         Punt Average       42.5	by Cam Newton vs. LSU (10/23) by Cam Newton at Kentucky (10/9) by Cam Newton vs. Oregon (1/10) by Cam Newton vs. Oregon (1/10) by Cam Newton vs. Clemson (9/18) by Cam Newton vs. South Carolina (12/4) by Cam Newton vs. Chattanooga (11/6) by Cam Newton vs. South Carolina (12/4) by Terrell Zachery vs. Chattanooga (11/6) by Darvin Adams vs. South Carolina (12/4) by Darvin Adams vs. South Carolina (12/4) by Darvin Adams vs. South Carolina (12/4) by Ryan Shoemaker at Alabama (11/26) by Ryan Shoemaker vs. Georgia (11/13)
Net Rushing Yards         217           Rushing TDs         4           Pass Attempts         34           Pass Completions         20           Had Intercepted         2           Net Passing Yards         335           Passing TDs         4           Receptions         7           Receiving Yards         217           TD Receptions         2           Punts         7           Punt Average         42.5           Punts Inside 20         3           Punt Returns         5           Punt Returns         5           Punt Return Yards         47           Kickoff Returns         6	by Cam Newton vs. LSU (10/23) by Cam Newton at Kentucky (10/9) by Cam Newton vs. Oregon (1/10) by Cam Newton vs. Oregon (1/10) by Cam Newton vs. Clemson (9/18) by Cam Newton vs. Clemson (9/18) by Cam Newton vs. South Carolina (12/4) by Cam Newton vs. South Carolina (12/4) by Cam Newton vs. South Carolina (12/4) by Darvin Adams vs. South Carolina (12/4) by Darvin Adams vs. South Carolina (12/4) four times last by D. Adams vs. South Carolina (12/4) by Ryan Shoemaker at Alabama (11/26) by Ryan Shoemaker vs. Georgia (11/13) by Ryan Shoemaker vs. Oregon (1/10) by Quindarius Carr vs. Arkansas St. (9/4) by Quindarius Carr vs. Georgia (11/13)
Net Rushing Yards         217           Rushing TDs         4           Pass Attempts         34           Pass Completions         20           Had Intercepted         2           Net Passing Yards         335           Passing TDs         4           Receptions         7           Receiving Yards         217           TD Receptions         2           Punts         7           Punt Average         42.5           Punts Inside 20         3           Punt Returns         5           Punt Return Yards         47	by Cam Newton vs. LSU (10/23) by Cam Newton at Kentucky (10/9) by Cam Newton vs. Oregon (1/10) by Cam Newton vs. Oregon (1/10) by Cam Newton vs. Clemson (9/18) by Cam Newton vs. Clemson (9/18) by Cam Newton vs. South Carolina (12/4) by Cam Newton vs. South Carolina (12/4) by Terrell Zachery vs. Chattanooga (11/6) by Darvin Adams vs. South Carolina (12/4) by Darvin Adams vs. South Carolina (12/4) four times last by D. Adams vs. South Carolina (12/4) by Ryan Shoemaker at Alabama (11/26) by Ryan Shoemaker vs. Georgia (11/13) by Ryan Shoemaker vs. Oregon (1/10) by Quindarius Carr vs. Arkansas St. (9/4) by Quindarius Carr vs. Arkansas St. (9/4)
Net Rushing Yards         217           Rushing TDs         4           Pass Attempts         34           Pass Completions         20           Had Intercepted         2           Net Passing Yards         335           Passing TDs         4           Receptions         7           Receiving Yards         217           TD Receptions         2           Punts         7           Punt Average         42.5           Punt Inside 20         3           Punt Returns         5           Punt Return Yards         47           Kickoff Returns         6           Kickoff Return Yards         176           FG Attempts         3	by Cam Newton vs. LSU (10/23) by Cam Newton at Kentucky (10/9) by Cam Newton vs. Oregon (1/10) by Cam Newton vs. Oregon (1/10) by Cam Newton vs. Clemson (9/18) by Cam Newton vs. Clemson (9/18) by Cam Newton vs. South Carolina (12/4) by Cam Newton vs. Chattanooga (11/6) by Cam Newton vs. South Carolina (12/4) by Terrell Zachery vs. Chattanooga (11/6) by Darvin Adams vs. South Carolina (12/4) by Darvin Adams vs. South Carolina (12/4) four times last by D. Adams vs. South Carolina (12/4) by Ryan Shoemaker at Alabama (11/26) by Ryan Shoemaker vs. Georgia (11/13) by Ryan Shoemaker vs. Oregon (1/10) by Quindarius Carr vs. Arkansas St. (9/4) by Demond Washington vs. Georgia (11/13) by Demond Washington at Ole Miss (10/30) three times last by Wes Byrum at Ole Miss (10/30)
Net Rushing Yards         217           Rushing TDs         4           Pass Attempts         34           Pass Completions         20           Had Intercepted         2           Net Passing Yards         335           Passing TDs         4           Receptions         7           Receiving Yards         217           TD Receptions         2           Punts         7           Punt Average         42.5           Punts Inside 20         3           Punt Returns         5           Punt Return Yards         47           Kickoff Return         6           Kickoff Return Yards         176           FG Attempts         3	by Cam Newton vs. LSU (10/23) by Cam Newton at Kentucky (10/9) by Cam Newton vs. Oregon (1/10) by Cam Newton vs. Oregon (1/10) by Cam Newton vs. Clemson (9/18) by Cam Newton vs. Clemson (9/18) by Cam Newton vs. South Carolina (12/4) by Cam Newton vs. South Carolina (12/4) by Cam Newton vs. South Carolina (12/4) by Terrell Zachery vs. Chattanooga (11/6) by Darvin Adams vs. South Carolina (12/4) by Darvin Adams vs. South Carolina (12/4) by Darvin Adams vs. South Carolina (12/4) by Ryan Shoemaker at Alabama (11/26) by Ryan Shoemaker vs. Georgia (11/13) by Ryan Shoemaker vs. Oregon (1/10) by Quindarius Carr vs. Arkansas St. (9/4) by Quindarius Carr vs. Arkansas St. (9/4) by Demond Washington vs. Georgia (11/13) by Demond Washington at Ole Miss (10/30) three times
Net Rushing Yards         217           Rushing TDs         4           Pass Attempts         34           Pass Completions         20           Had Intercepted         2           Net Passing Yards         335           Passing TDs         4           Receptions         2           Receiving Yards         217           TD Receptions         2           Punts         7           Punt Average         42.5           Punts Inside 20         3           Punt Returns         5           Punt Returns         5           Punt Return Yards         47           Kickoff Return         6           Kickoff Return Yards         176           FG Attempts         3           Interceptions         2	by Cam Newton vs. LSU (10/23) by Cam Newton at Kentucky (10/9) by Cam Newton vs. Oregon (1/10) by Cam Newton vs. Oregon (1/10) by Cam Newton vs. Clemson (9/18) by Cam Newton vs. Clemson (9/18) by Cam Newton vs. South Carolina (12/4) by Cam Newton vs. South Carolina (12/4) by Darvin Adams vs. South Carolina (12/4) by Darvin Adams vs. South Carolina (12/4) by Darvin Adams vs. South Carolina (12/4) by Ryan Shoemaker at Alabama (11/26) by Ryan Shoemaker vs. Georgia (11/13) by Ryan Shoemaker vs. Oregon (1/10) by Quindarius Carr vs. Arkansas St. (9/4) by Quindarius Carr vs. Arkansas St. (9/4) by Demond Washington vs. Georgia (11/13) by Demond Washington at Ole Miss (10/30) three times last by Wes Byrum at Ole Miss (10/30) three times last by Wes Byrum at Ole Miss by Josh Bynes vs. Arkansas (10/16)
Net Rushing Yards         217           Rushing TDs         4           Pass Attempts         34           Pass Completions         20           Had Intercepted         2           Net Passing Yards         335           Passing TDs         4           Receptions         7           Receiving Yards         217           TD Receptions         2           Punts         7           Punt Average         42.5           Punts Inside 20         3           Punt Returns         5           Punt Return Yards         47           Kickoff Returns         6           Kickoff Return Yards         176           FG Attempts         3           FG Made         3	by Cam Newton vs. LSU (10/23) by Cam Newton at Kentucky (10/9) by Cam Newton vs. Oregon (1/10) by Cam Newton vs. Oregon (1/10) by Cam Newton vs. Clemson (9/18) by Cam Newton vs. Clemson (9/18) by Cam Newton vs. South Carolina (12/4) by Cam Newton vs. South Carolina (12/4) by Cam Newton vs. South Carolina (12/4) by Darvin Adams vs. South Carolina (12/4) by Darvin Adams vs. South Carolina (12/4) by Darvin Adams vs. South Carolina (12/4) by Ryan Shoemaker vs. Georgia (11/13) by Ryan Shoemaker vs. Georgia (11/13) by Ryan Shoemaker vs. Oregon (1/10) by Quindarius Carr vs. Arkansas St. (9/4) by Demond Washington vs. Georgia (11/13) by Demond Washington at Ole Miss (10/30) three times last by Wes Byrum at Ole Miss (10/30) three times last by Wes Byrum at Ole Miss
Net Rushing Yards         217           Rushing TDs         4           Pass Attempts         34           Pass Completions         20           Had Intercepted         2           Net Passing Yards         335           Passing TDs         4           Receptions         2           Receiving Yards         217           TD Receptions         2           Punts         7           Punt Average         42.5           Punts Inside 20         3           Punt Returns         5           Punt Return Yards         47           Kickoff Return         6           Kickoff Return Yards         176           FG Attempts         3           Interceptions         2           Interception Yards         33           Interception Yards         33	by Cam Newton vs. LSU (10/23) by Cam Newton at Kentucky (10/9) by Cam Newton vs. Oregon (1/10) by Cam Newton vs. Oregon (1/10) by Cam Newton vs. Clemson (9/18) by Cam Newton vs. Clemson (9/18) by Cam Newton vs. South Carolina (12/4) by Cam Newton vs. South Carolina (12/4) by Terrell Zachery vs. Chattanooga (11/6) by Darvin Adams vs. South Carolina (12/4) by Darvin Adams vs. South Carolina (12/4) by Darvin Adams vs. South Carolina (12/4) by Ryan Shoemaker at Alabama (11/26) by Ryan Shoemaker vs. Georgia (11/13) by Ryan Shoemaker vs. Oregon (1/10) by Quindarius Carr vs. Arkansas St. (9/4) by Demond Washington vs. Georgia (11/13) by Demond Washington at Ole Miss (10/30) three times last by Wes Byrum at Ole Miss (10/30) three times last by Wes Byrum at Ole Miss by Josh Bynes vs. Arkansas (10/16) by Josh Bynes vs. Arkansas (10/16) by Josh Bynes vs. Arkansas (10/16) by Josh Bynes vs. LSU (10/23)
Net Rushing Yards         217           Rushing TDs         4           Pass Attempts         34           Pass Completions         20           Had Intercepted         2           Net Passing Yards         335           Passing TDs         4           Receptions         7           Receiving Yards         217           TD Receptions         2           Punts         7           Punts Average         42.5           Punts Inside 20         3           Punt Returns         5           Punt Return Yards         47           Kickoff Return Yards         176           FG Attempts         3           Interceptions         2           Interception Yards         33           Auburn         Rushing           71	by Cam Newton vs. LSU (10/23) by Cam Newton at Kentucky (10/9) by Cam Newton vs. Oregon (1/10) by Cam Newton vs. Oregon (1/10) by Cam Newton vs. Clemson (9/18) by Cam Newton vs. Clemson (9/18) by Cam Newton vs. South Carolina (12/4) by Cam Newton vs. South Carolina (12/4) by Terrell Zachery vs. Chattanooga (11/6) by Darvin Adams vs. South Carolina (12/4) by Darvin Adams vs. South Carolina (12/4) by Darvin Adams vs. South Carolina (12/4) by Ryan Shoemaker vs. Georgia (11/13) by Ryan Shoemaker vs. Georgia (11/13) by Ryan Shoemaker vs. Oregon (1/10) by Quindarius Carr vs. Arkansas St. (9/4) by Demond Washington vs. Georgia (11/13) by Demond Washington at Ole Miss (10/30) three times last by Wes Byrum at Ole Miss (10/30) three times last by Wes Byrum at Ole Miss by Josh Bynes vs. Arkansas (10/16) by Josh Bynes vs. Arkansas (10/16) by Jac Etheridge vs. LSU (10/23)  Individual Long Plays by Cam Newton vs. Arkansas St. (9/4)
Net Rushing Yards         217           Rushing TDs         4           Pass Attempts         34           Pass Completions         20           Had Intercepted         2           Net Passing Yards         335           Passing TDs         4           Receptions         2           Receiving Yards         217           TD Receptions         2           Punts         7           Punt Average         42.5           Punts Inside 20         3           Punt Returns         5           Punt Return Yards         47           Kickoff Return Yards         176           FG Attempts         3           Interceptions         2           Interception Yards         33           Auburn         Rushing         71           Passing         94	by Cam Newton vs. LSU (10/23) by Cam Newton at Kentucky (10/9) by Cam Newton vs. Oregon (1/10) by Cam Newton vs. Oregon (1/10) by Cam Newton vs. Clemson (9/18) by Cam Newton vs. Clemson (9/18) by Cam Newton vs. South Carolina (12/4) by Cam Newton vs. South Carolina (12/4) by Cam Newton vs. South Carolina (12/4) by Darvin Adams vs. South Carolina (12/4) by Darvin Adams vs. South Carolina (12/4) by Darvin Adams vs. South Carolina (12/4) by Ryan Shoemaker at Alabama (11/26) by Ryan Shoemaker vs. Georgia (11/13) by Ryan Shoemaker vs. Oregon (1/10) by Quindarius Carr vs. Arkansas St. (9/4) by Demond Washington vs. Georgia (11/13) by Demond Washington at Ole Miss (10/30) three times last by Wes Byrum at Ole Miss (10/30) three times last by Wes Byrum at Ole Miss by Josh Bynes vs. Arkansas (10/16) by Josh Bynes vs. Arkansas (10/16) by Jac Etheridge vs. LSU (10/23)  Individual Long Plays by Cam Newton vs. Arkansas St. (9/4) by Cam Newton vs. Arkansas St. (9/4)
Net Rushing Yards         217           Rushing TDs         4           Pass Attempts         34           Pass Completions         20           Had Intercepted         2           Net Passing Yards         335           Passing TDs         4           Receptions         2           Receiving Yards         217           TD Receptions         2           Punts         7           Punt Average         42.5           Punt Inside 20         3           Punt Returns         5           Punt Returns         6           Kickoff Returns         6           Kickoff Return Yards         176           FG Attempts         3           Interceptions         2           Interception Yards         33           Auburn         Rushing         71           Passing         94           Receiving         94           Field Goal         48	by Cam Newton vs. LSU (10/23) by Cam Newton at Kentucky (10/9) by Cam Newton vs. Oregon (1/10) by Cam Newton vs. Oregon (1/10) by Cam Newton vs. Clemson (9/18) by Cam Newton vs. Clemson (9/18) by Cam Newton vs. South Carolina (12/4) by Cam Newton vs. South Carolina (12/4) by Terrell Zachery vs. Chattanooga (11/6) by Darvin Adams vs. South Carolina (12/4) by Darvin Adams vs. South Carolina (12/4) by Darvin Adams vs. South Carolina (12/4) by Ryan Shoemaker vs. Georgia (11/13) by Ryan Shoemaker vs. Georgia (11/13) by Ryan Shoemaker vs. Oregon (1/10) by Quindarius Carr vs. Arkansas St. (9/4) by Demond Washington vs. Georgia (11/13) by Demond Washington at Ole Miss (10/30) three times last by Wes Byrum at Ole Miss (10/30) three times last by Wes Byrum at Ole Miss by Josh Bynes vs. Arkansas (10/16) by Josh Bynes vs. Arkansas (10/16) by Jac Etheridge vs. LSU (10/23)  Individual Long Plays by Cam Newton vs. Arkansas St. (9/4)
Net Rushing Yards         217           Rushing TDs         4           Pass Attempts         34           Pass Completions         20           Had Intercepted         2           Net Passing Yards         335           Passing TDs         4           Receptions         2           Receiving Yards         217           TD Receptions         2           Punts         7           Punt Average         42.5           Punt Inside 20         3           Punt Returns         5           Punt Returns         6           Kickoff Return Yards         176           FG Attempts         3           Interceptions         2           Interception Yards         33           Auburn         71           Passing         94           Receiving         94           Field Goal         48           Punt         51	by Cam Newton vs. LSU (10/23) by Cam Newton at Kentucky (10/9) by Cam Newton vs. Oregon (1/10) by Cam Newton vs. Oregon (1/10) by Cam Newton vs. Clemson (9/18) by Cam Newton vs. Clemson (9/18) by Cam Newton vs. South Carolina (12/4) by Cam Newton vs. South Carolina (12/4) by Cam Newton vs. Chattanooga (11/6) by Darvin Adams vs. South Carolina (12/4) by Darvin Adams vs. South Carolina (12/4) by Darvin Adams vs. South Carolina (12/4) by Ryan Shoemaker at Alabama (11/26) by Ryan Shoemaker vs. Georgia (11/13) by Ryan Shoemaker vs. Oregon (1/10) by Quindarius Carr vs. Arkansas St. (9/4) by Quindarius Carr vs. Arkansas St. (9/4) by Demond Washington vs. Georgia (11/13) by Demond Washington at Ole Miss (10/30) three times last by Wes Byrum at Ole Miss (10/30) three times last by Wes Byrum at Ole Miss by Josh Bynes vs. Arkansas (10/16) by Josh Bynes vs. Arkansas (10/16) by Josh Bynes vs. LSU (10/23)  Individual Long Plays by Cam Newton vs. ULM (10/2) by Emory Blake vs. ULM (10/2) by Bynen Shoemaker vs. Clemson (9/18)
Net Rushing Yards         217           Rushing TDs         4           Pass Attempts         34           Pass Completions         20           Had Intercepted         2           Net Passing Yards         335           Passing TDs         4           Receptions         2           Receiving Yards         217           TD Receptions         2           Punts         7           Punt Average         42.5           Punt Inside 20         3           Punt Returns         5           Punt Returns         6           Kickoff Returns         6           Kickoff Return Yards         176           FG Attempts         3           Interceptions         2           Interception Yards         33           Auburn         Rushing         71           Passing         94           Receiving         94           Field Goal         48	by Cam Newton vs. LSU (10/23) by Cam Newton at Kentucky (10/9) by Cam Newton vs. Oregon (1/10) by Cam Newton vs. Oregon (1/10) by Cam Newton vs. Clemson (9/18) by Cam Newton vs. Clemson (9/18) by Cam Newton vs. South Carolina (12/4) by Cam Newton vs. South Carolina (12/4) by Terrell Zachery vs. Chattanooga (11/6) by Darvin Adams vs. South Carolina (12/4) by Darvin Adams vs. South Carolina (12/4) by Darvin Adams vs. South Carolina (12/4) by Ryan Shoemaker at Alabama (11/26) by Ryan Shoemaker vs. Georgia (11/13) by Ryan Shoemaker vs. Oregon (1/10) by Quindarius Carr vs. Arkansas St. (9/4) by Demond Washington vs. Georgia (11/13) by Demond Washington at Ole Miss (10/30) three times last by Wes Byrum at Ole Miss (10/30) three times last by Wes Byrum at Ole Miss by Josh Bynes vs. Arkansas (10/16) by Josh Bynes vs. Arkansas (10/16) by Jac Etheridge vs. LSU (10/23)  Individual Long Plays by Cam Newton vs. Arkansas St. (9/4) by Cam Newton vs. Arkansas St. (9/4) by Cam Newton vs. ULM (10/2) by Mes Byrum at Ole Miss (10/30)
Net Rushing Yards         217           Rushing TDs         4           Pass Attempts         34           Pass Completions         20           Had Intercepted         2           Net Passing Yards         335           Passing TDs         4           Receptions         2           Receiving Yards         217           TD Receptions         2           Punts         7           Punt Average         42.5           Punt Inside 20         3           Punt Returns         5           Punt Return Yards         47           Kickoff Return Yards         176           FG Attempts         3           Interceptions         2           Interception Yards         33           Auburn         71           Passing         94           Receiving         94           Field Goal         48           Punt         51           Punt Return         18	by Cam Newton vs. LSU (10/23) by Cam Newton at Kentucky (10/9) by Cam Newton vs. Oregon (1/10) by Cam Newton vs. Oregon (1/10) by Cam Newton vs. Clemson (9/18) by Cam Newton vs. Clemson (9/18) by Cam Newton vs. South Carolina (12/4) by Cam Newton vs. South Carolina (12/4) by Cam Newton vs. Chattanooga (11/6) by Darvin Adams vs. South Carolina (12/4) by Darvin Adams vs. South Carolina (12/4) by Darvin Adams vs. South Carolina (12/4) by Ryan Shoemaker at Alabama (11/26) by Ryan Shoemaker vs. Georgia (11/13) by Ryan Shoemaker vs. Oregon (1/10) by Quindarius Carr vs. Arkansas St. (9/4) by Quindarius Carr vs. Arkansas St. (9/4) by Demond Washington vs. Georgia (11/13) by Demond Washington at Ole Miss (10/30) three times last by Wes Byrum at Ole Miss (10/30) three times last by Wes Byrum at Ole Miss by Josh Bynes vs. Arkansas (10/16) by Josh Bynes vs. Arkansas (10/16) by Jac Etheridge vs. LSU (10/23)  Individual Long Plays by Cam Newton vs. ULM (10/2) by Emory Blake vs. ULM (10/2) by Wes Byrum at Ole Miss (10/30) by Ryan Shoemaker vs. Clemson (9/18) by Quindarius Carr vs. Arkansas St. (9/4)

Oppone	ent Team Superlatives
Points Scored43	by Arkansas (10/16)
Low 3 First Downs 30	by ULM (10/2) by Arkansas (10/16)
Low 16	by Mississippi State (9/9)
Rushing Plays 47	by Clemson (9/18)
Low	by Georgia (11/13) by Ole Miss (10/30)
Low 38	by ULM (10/2)
Passes Attempted 49	by Arkansas State (9/4)
Low	by Arkansas (10/16) by Georgia (11/13)
Passes Completed 35	by Arkansas (10/16)
Low 15	by Georgia (11/13)
Had Intercepted2	tour times
Low 0	last by Oregon (1/10) six times
	last by Alabama (11/26)
Net Passing Yards 428	by Arkansas (10/16)
Low 128 Total Offensive Plays 84	by LSU (10/23) by Arkansas State (9/4)
Low 52	by Georgia (11/13)
Total Net Offense 566 Low 243	by Arkansas (10/16) by LSU (10/23)
Fumbles 4	by ULM (10/2)
Low 0	by South Carolina (12/4)
Fumbles Lost 3	by ULM (10/2)
Low 0	eight times last by Oregon (1/10)
Penalties 10	by Georgia (11/13)
Low 1	by Ole Miss (10/30)
Penalty Yards	by Georgia (11/13) by Ole Miss (10/30)
Opponent Opponent	Individual Superlatives
Rushing Attempts 22 Net Rushing Yards 140	by Andre Ellington of Clemson (9/18) by Andre Ellington of Clemson (9/18)
Rushing TDs2	by Randall Cobb of Kentucky (10/9)
D Au 1 40	by Brandon Bolden of Ole Miss (10/30)
Pass Attempts	by Ryan Alpin of Arkansas State (9/4) by Ryan Alpin of Arkansas State (9/4)
Had Intercepted2	four times
	last by Darron Thomas of Oregon (1/10)
Net Passing Yards 377 Passing TDs 4	by Greg McElroy of Alabama (11/26) by Tyler Wilson of Arkansas (10/16)
Receptions10	by Brian Sutherland of Chattanooga (11/6)
D	by Julio Jones of Alabama (11/26)
Receiving Yards	by Julio Jones of Alabama (11/26) five times
15 Recopilotion	last by LaMichael James of Oregon (1/10)
Punts 7	by Heath Hutchins of Mississippi State (9/9)
Punt Average53.2	by Dawson Zimmerman of Clemson (9/18) by Derek Helton of LSU (10/23)
Punts Inside 20 4	by Derek Helton of LSU (10/23)
Punt Returns2	four times
Punt Return Yards 18	last by Kenjon Barner of Oregon (1/10) by Patrick Peterson of LSU (10/23)
Kickoff Returns 8	by Cobi Hamilton of Arkansas (10/16)
Kickoff Return Yards 159	by Brian Sutherland of Chattanooga (11/6) by Brian Sutherland of Chattanooga (11/6)
FG Attempts 3	Spencer Lanning of South Carolina (12/4)
FG Made 2	three times
Interceptions1	last by Jeremy Shelley of Alabama (11/26) seven times
Interception Yards 25	by Bacarri Rambo of Georgia (11/13)
Rushing83	t Individual Long Plays by Jeff Scott of Ole Miss (10/30)
Passing	by Darron Thomas of Oregon (1/10)
Receiving81	by Jeff Maehl of Oregon (1/10)
Field Goal	by Josh Jasper of LSU (10/23) by Derek Helton of LSU (10/23)
Punt Return 19	by Patrick Peterson of LSU (10/23)
Kickoff Return 98	by Brian Sutherland of Chattanooga (11/6)
Interception Return 25	by Bacarri Rambo of Georgia (11/13)



### onia il all'all'ambiane

# **EXPOSURE**



Beginning in 2009, ESPN and the Southeastern Conference entered a 15-year relationship that made the SEC the most widely televised conference in the nation.


- This season, at least 11 of Auburn's 12 games will be televised
- CBS will televise the SEC Championship Game
- · CBS will also continue to air an SEC Game of the Week
- Games aired on the ESPN family of networks will air on either ESPN, ESPN2 or ESPNU with simulcasts also offered online via ESPN3.com





# **EXPOSURE**







Auburn has appeared on ESPN 88 times - the most in the SEC

The Tigers have appeared on television at least eight times in each of the last 15 seasons


Auburn has had 93 games on television in the last eight seasons





### onia niz mianiz i jeliz mbiane

# EXPOSURE



# EXPOSURE













Along with national media coverage, the Auburn football team is followed on a daily basis by media outlets in markets such as Atlanta, Birmingham, Columbus, Ga., Huntsville, Mobile and Montgomery

203

### enin national clambinate

# **EXPOSURE**



Auburn appeared twice on ESPN 3D (vs. Clemson and vs. South Carolina) during the 2011 season. The game vs. Clemson was just the third college football game for ESPN 3D to broadcast.



Auburn played in four of the top 13 highestrated college football games during the 2010 season. The 15.3 rating in the BCS National Championship game was the fourth-highest rated event ever televised on ESPN.

### **2010 College Football TV Ratings**

Game	Rating
1. Auburn vs. Oregon (BCS Championship)	15.3
2. Wisconsin vs. TCU (Rose Bowl)	11.3
3. Ohio State vs. Arkansas (Sugar Bowl)	8.2
4. Auburn vs. Alabama	7.3
5. Florida vs. Penn State (Outback Bowl)	7.1
6. Virginia Tech vs. Stanford (Orange Bowl)	6.8
7. Boise State vs. Virginia Tech	6.3
8. Oklahoma vs. Connecticut (Fiesta Bowl)	6.2
9. Auburn vs. South Carolina (SEC Championship)	6.0
10. LSU vs. Texas A&M (Cotton Bowl)	5.8
11. Nebraska vs. Oklahoma (Big 12 Championship)	5.3
T12. Auburn vs. Georgia	5.0
T12. Florida vs. Alabama	5.0







# AUBURN NETWORK







#### AUBURN IMG SPORTS NETWORK

The Auburn IMG Sports Network is the exclusive producer and marketer of Auburn sports programming and offers radio and television broadcasts, gameday publications, and Internet services to Auburn fans worldwide.

The network is responsible for all marketing and advertising opportunities associated with Auburn athletics. Such projects include radio and television broadcasts, coaches' televisions shows and pay-per view and cable telecasts for various sports. Additionally, the network is responsible for a myriad of signage, event marketing and promotional opportunities.

Auburn's award-winning gameday programs are published by the network, in concert with the Athletics Department. The official web site for Auburn sports, www.auburntigers.com, is coordinated by the Network in conjunction with CBS College Sports.

For more information on the multimedia rights held by Auburn Network or for advertising opportunities.

portunities, call (334) 826-2929, or visit them on the web at www.auburntigers.com.



**Rod Bramblett** 



Stan White



**Quentin Riggins** 



**Paul Ellen** 



**Andy Burcham** 



Mike Hubbard



Jon Cole

### **Football Radio Affiliates**

ı	1 <u>-</u>	• (())	
ı	Town	Affiliate	Frequency
ı	Abbeville	WESZ-FM	98.7
ı	Albany, Ga.	WGEX-FM	97.3
ı	Alexander City	WKGA-FM	97.5
ı	Andalusia	WAAO-FM	103.7
ı	Anniston / Gadsden	WCKA-AM	810
ı		WCKA-FM	94.3
ı	Auburn/Opelika	WKKR-FM	97.7
ı	Birmingham	WAPI-FM	100.5
ı	Biriningilani	WAPI-AM	1070
ı	Blackshear, Ga.	WFNS-AM	1350
ı			
ı	Brunswick, Ga.	WSFN-AM	790
ı	Centre	WEIS-AM	990
		WEIS-FM	100.1
	Colquitt, Ga.	WCOQ-FM	90.5
	Columbus, Ga.	WVRK-FM	102.9
	Cullman	WKUL-FM	92.1
	Decatur	WHOS-AM	800
	Demopolis	WZNJ-FM	106.5
	Dothan	WJRL-FM	103.9
	Eufaula	WRVX-FM	97.9
	Evergreen	WPPG-FM	101.1
	Foley	WHEP-AM	1310
	Toley	WHEP-FM	92.5
	Γ	WZOB-AM	1250
	Fort Payne		
	Greenville	WQZX-FM	94.3
	Guntersville	WTWX-FM	95.9
	Hackleburg	WFMH-FM	95.5
	Haleyville	WJBB-FM	92.7
	Hattiesburg, Miss.	WBKH-AM	950
	Huntsville	WTAK-FM	106.1
		WBHP-AM	1230
	Jasper	WIXI-AM	1360
	McComb, Miss.	WHNY-AM	1250
	Mobile	WAVH-FM	106.5
	Montgomery	WMSP-AM	740
	,	WLWI-FM	92.3
	Moulton	WALW-FM	98.3
	Oneonta	WCRL-AM	1570
	Panama City, Fla.	WLTG-AM	1430
	ranama Cily, Fla.		
	Pensacola/Flomaton	WPFL-FM	105.1
	Roanoke/Lagrange, Ga.	WELR-FM	102.3
	Rome, Ga.	WLAQ-AM	1410
	Scottsboro	WZCT-AM	1330
	Selma	WHBB-AM	1490
		WDXX-FM	100.1
	Sheffield	WBTG-FM	106.3
	Spartanburg, S.C.	WASC-AM	1530
	Sylacauga	WYEA-AM	1290
	Thomasville	WJDB-FM	95.5
		WJDB-AM	630
	Troy	WTBF-AM	970
	Tuscaloosa	WDGM-FM	99.1
	Vernon	WVSA-AM	1380
	1011011	WJEC-FM	106.5
	Marnor Pobine Ca	WRWR-AM	
	Warner Robins, Ga.	1V/A-7444	1350
	XM Satellite Radio		
П			






### POID X TINK A LEEL A MOINNE

# AUBURN ATHLETICS





206

Since the 2004-05 academic year, Auburn has won 12 national championships (Men's Swimming & Diving [5], Women's Swimming & Diving [3], Equestrian[2], Football, and Women's Outdoor Track and Field) and 17 SEC Championships (Football [2], Women's Basketball, Women's Golf [4], Men's Swimming & Diving [7], Women's Swimming & Diving [3]) and six divisional titles (Baseball, Football [3] and Soccer [2]).

# AUBURN ATHLETICS



Auburn had 37 athletes combine to earn a total of 59 All-America honors during the 2010-11 season



A total of 56 Tigers were named to All-Southeastern Conference teams last season



Auburn swimmers & divers and track & field athletes won 19 individual or relay SEC titles



Eleven Tigers were named to the CoSIDA/ESPN Tha Magazine Academic All-District IV Teams with three going on to earn Academic All-America honors



Five Tigers were named the SEC Athlete of the Year in the respective sports: Cam Newton (football, offensive), Nick Fairley (football, defensive), Dan Mazzaferro (diving), Arianna Vanderpool-Wallace (swimming) and Stephen Saenz (outdoor track & field).



The Auburn football team won the BCS National Championship.



women finished second





Diver Dan Mazzaferro and swimmer Erica Meissner were named the SEC McWhorter Scholar-Athletes of the Year.

AUBURN EGJESTRIAN



# UNDER ARMOUR

In December 2005, Auburn signed a five-year contract with Under Armour Performance Apparel to be the official outfitter of the university's athletic teams. The five-year contract is worth more than \$10.6 ,million in sponsorship, product and additional benefits. Since the 2006-07 season, Auburn's athletes have exclusively worn Under Armour uniforms, cleats, apparel and accessories.



