















2015 SENIOR CLASS





















2015 SENIOR CLASS




















Table of Contents

AUBURN BIRMINGHAM BOWL MEDIA GUIDE

Table of Contents, Quick Facts	1
Noting the Tigers	
Noting the Tigers	
Auburn-Memphis Series History	10
Career and Single-Season Record Updates	11-14
2015 Tigers	15-64
Numerical/Alphabetical Roster	
Depth Chart	
Pronunciation Guide	
Bios	18-64
Coaching Staff	65-69
Gus Malzahn	
Football Staff	67
Support Staff	68
Administration	69
2015 Season in Review	70-88
2015 Game Reviews	70-75
2015 Final Statistics	76-78
2015 Scoring Summaries	79
Miscellaneous Statistics	79
2015 Team Game-By-Game Statistics/Starting Lineups	80
2015 Individual Game-By-Game Statistics	81-82
2015 Superlatives	83
2015 Plays of 20+ Yards	
Last Time	85-88
Auburn Bowl History	89-112
Auburn Bowl History	
Auburn Bowl Records	
Auburn Bowl Recaps	93-112



2015 QUICK FACTS

General Information	
Location	Auburn, Ala.
Founded	1856
Enrollment	25,469
President	Dr. Jay Gogue
Athletic Director	
Faculty Representative	Dr. Mary Boudreaux
Nickname	
ColorsBurnt Orange a	
Stadium	Jordan-Hare Stadium (87,451)
Playing Surface	
Conference	Southeastern (Western Division)
First Year of Football	1892
All-Time Record	740-427-47 (123rd)
Football Staff	
Head Coach	Gus Malzahn
Assoc. Head Coach/Defensive Line	
Offensive Coordinator/QBs	Rhett Lashlee
Co-Offensive Coordinator/WRs	Dameyune Craig
Running Backs	
Tight Ends/Special Teams	Scott Fountain
Offensive Line	J.B. Grimes
Linebackers	Lance Thompson

2015 RESULTS

6-6 Overall • 3-4 Home • 2-2 Away • 1-0 Neutral • 2-6 SEC

Sept. 5	vs. Louisville [Atlanta] (CBS)	W, 31-24
Sept. 12	JACKSONVILLE STATE (SECN)	W, 27-20 (OT)
Sept. 19	at LSU* (CBS)	L, 45-21
Sept. 26	MISSISSIPPI STATE* (ESPN2)	L, 17-9
Oct. 3	SAN JOSE STATE (SECN)	W, 35-21
Oct. 15	at Kentucky* (ESPN)	W, 30-27
Oct. 24	at Arkansas*	
Oct. 31	OLE MISS* (ESPN)	L, 27-19
Nov. 7	at Texas A&M* (SECN)	W, 26-10
Nov. 14	GEORGIA* (CBS)	L, 20-13
Nov. 21	IDAHO (SECN)	
Nov. 28	ALABAMA* (CBS)	L, 29-13
Dec. 30	vs. Memphis [Birmingham] (ESPN)	11 a.m. CT

AUBURN 2015 BIRMINGHAM BOWL MEDIA GUIDE

Credits

The Auburn 2015 Birmingham Bowl media guide is published by the Auburn Athletic Communications Office, a division of the Auburn Athletic Department.

The guide was edited and produced by Kirk Sampson, Shelly Poe, Taylor Bryan and Dan Froehlich with assistance from Scott Scroggins. Photography was provided by Wade Rackley and Zach Bland.

Cover artwork was provided by Tyler Trout.

The guide was printed by Craftmaster Printers, Auburn, Ala.

Auburn University is an equal opportunity educational institution/employer.

BIRMINGHAM BOWL

Auburn (6-6, 2-6 SEC) VS. Memphis (9-3, 5-2 AAC)

Wed., Dec. 30, 2015 • 11 a.m. CT Legion Field (71,594) Birmingham, Ala.

Quick Facts

COACHES

Gus Malzahn (Henderson State, 1990)

Auburn Record	26-13 (3rd year)
vs. Memphis	first meeting
Overall Record	
vs. Memphis	1-0
Ť.	
Darrell Dickey (Kansas St	ate, 1983)
Darrell Dickey (Kansas St Memphis Record	
	None (Interim HC) Never met

SERIES HISTORY

vs. Auburn Never met

OLIG	LO IIIO I OILI
Memphis leads 2-0	
at Memphis	Memphis leads 1-0
at Auburn	Memphis leads 1-0
Last Meeting	Memphis 28, Auburn 27
	. Mempĥis, Tenn. (10/9/76)
	Memphis, W2
First meeting	1975 (Memphis 31-20)
Most AU points	27 (in 1976)
Most UM points	31 (in 1975)
•	

RANKINGS

Auburn	None
Memphis	.RV AP/RV coaches
•	
TV: ESPN	
Play-by-Play	Beth Mowins
Analyst	Anthony Becht
Sideline Reporter	Paul Carcaterra
Online: WatchESPN.com	

RADIO: AUBURN IMG SP	ORTS NETWORK
Play by Play	Rod Bramblett
Analyst	
Sideline	Quentin Riggins
Locker Room	
Studio Host	
Local	94.3 WGGZ FM
Online: AuburnTigers.com	Tunein.com

ESPN Radio

2

Play by Play	Allen Bestwick
Analyst	
Sideline	Tiffany Greene
Satellite	

SOCIAL: #WAREAGLE | #FASTPHYSICAL Official Twitter......@FootballAU

FOOTBALL PREPARES FOR BIRMINGHAM BOWL

- » Auburn faces the Memphis Tigers in the 10th annual Birmingham Bowl at Legion Field in Birmingham, Ala., on Wednesday, December 30. ESPN will televise the 11 a.m. CT contest. Auburn's all-time record at Legion Field is 42-57-3.
- >> This will be the final game at Auburn for 17 seniors: Blake Countess, Xavier Dampeer, Devonte Danzey, Kenny Flowers, Kris Frost, Justin Garrett, Keymiya Harrell, Jonathan Jones, DaVonte Lambert, Ricardo Louis, Duncan McKinney, Cassanova McKinzy, Daniel Pond, Melvin Ray, Lawyer Tillman, Tucker Tuberville, and Jonathan Wallace.

SERIES HISTORY

>> Memphis holds a 2-0 lead in the all-time series, winning 31-20 in Auburn in 1975 and posting a 28-27 victory in Memphis in 1976.

Auburn is 27-24-6 all-time against teams now in the American Athletic Conference, with games against UCF, Cincinnati, East Carolina, Houston, Memphis, USF, SMU and Tulane.

IN BOWL GAMES

>> This is Auburn's 40th all-time bowl appearance and the 14th in the last 16 seasons. Auburn has a 22-15-2 record in bowl games. The Tigers' first bowl game was a 7-7 tie with Villanova in the Bacardi Bowl in Havana, Cuba, following the 1936 season.

Alabama is the eighth different state in which Auburn has played a bowl game, along with Florida, Tennessee, Texas, Louisiana, Georgia, Arizona and California, plus a bowl game in Cuba.

KICK OFF COVERAGE

- » Daniel Carlson is one of two kickers nationally with four 51+-yard field goals in college football this season. His 56-yard field goal vs. Louisville is the fifth-longest in college football in 2015
- A Lou Groza Award finalist and Walter Camp second-team All-American, Carlson has five 50+-yard field goals in his last 12 games, beating the total of 50-yd FG by all Auburn kickers in the previous 150 games combined, back to 2003
- Senior captain Jonathan Wallace is one of 11 FBS student-athletes named to the 2015 Allstate AFCA Good Works Team for his commitment to community service
- » Johnathan Ford ranks second in the SEC with 113 total tackles. That's the most by an Auburn player in a season since Dontarrious Thomas (121 tackles) in 2001
- The Tigers are fourth nationally in kickoff returns, averaging 27.97 yards per runback
- >> 19 Auburn players will play in the Birmingham Bowl with a bachelor's degree, four with master's degrees
- » Auburn is fourth in the nation with only 17 kickoff returns allowed and tied for fourth with only seven punts returned. The Tigers' total 24 combined returns allowed leads all FBS teams and their 445 combined return yards allowed (kickoffs and punts) rank fourth nationally
- $\,\,^{>\!\!>}\,\,$ Kicker Daniel Carlson (first team) and offensive tackle Shon Coleman (second team) earned all-SEC recognition for 2015
- » This is the 10th time in program history Auburn will play in two bowl games in the same calendar year

AGAINST RANKED OPPONENTS

» Auburn is 103-149-6 all-time facing ranked opponents. Auburn is 45-38-2 at home against ranked teams, 27-64-2 on the road and 31-47-2 against ranked teams on a neutral field.

IN DECEMBER

>> Auburn is 20-23-2 (.467) all-time in December games, all but one of those played away from Auburn. The Tigers have a 2-0 record in games played on December 30.

ON THE RUN

- Auburn has produced a 100-yard rusher in 28 of 39 games under head coach Gus Malzahn. Seven different Tigers have rushed for 100 yards in a game under Malzahn (35 100-yard rushing performances). Auburn's record with a 100-yard rusher during the Malzahn era is 21-7.
- Auburn is among five schools with at least one 1,000-yard rusher per season from 2009-14, along with Wisconsin (10), Oregon (8), Auburn (8), Boise State (6), and Nebraska (6).

The Tigers' 1,000-yard rushers during that string: Ben Tate (2009), Cam Newton (2010), Michael Dyer (2010 and 2011), Tre Mason (2012 and 2013), Nick Marshall (2013) and Cameron Artis-Payne (2014).

ALL-SEC

» Daniel Carlson's first team all-SEC selection marked the third straight year Auburn has had at least one first team selection (2013: Tre Mason, RB; Dee Ford, DE; Reese Dismukes, C; Greg Robinson, OT. 2014: Reese Dismukes, C; Cameron Artis-Payne, RB).

In Gus Malzahn's six seasons at Auburn as both an assistant and head coach, Auburn has had at least one all-SEC first team selection every season.

- » Carlson is Auburn's first all-SEC place kicker since Kody Bliss in 2006 (second team) and the first first team selection since Bliss in '05.
- » Shon Coleman's selection to the all-SEC second team marks the sixth season (in six years) that Gus Malzahn has had an offensive lineman receive all-SEC recognition at Auburn: 2009 Lee Ziemba (second team); 2010 Ziemba (first team), Ryan Pugh (first team); 2011 Brandon Mosley (second team); 2013 Reese Dismukes (first team); 2014 Reese Dismukes (first team).
- » Carlton Davis' SEC all-freshman selection is Auburn's first by a defensive back since Daren Bates in 2009. From 2006-09, Auburn had at least one SEC all-freshman selection at defensive back: 2006 Jerraud Powers, Aairon Savage; 2007 Zac Etheridge; 2008 Neiko Thorpe; 2009 Daren Bates.

PEYTON BARBER

- >> With 976 yards rushing on 226 carries with 13 scores and five 100-yard games for the season, sophomore Peyton Barber is ninth among SEC rushers with 81.3 yards/gm. He's one of only three FBS player to rush for at least four TDs in a game twice this season.
- >> He rushed for 120 yards and four TD at Arkansas, with three TD scored in OT. He is 20th among all FBS players with 13 rushing touchdowns this season, a mark that is tied for eighth all-time in a season in Auburn history.

Barber has scored all four of Auburn's touchdowns in overtime this season.

- » Barber's 11 rushing TDs vs. San José State, Kentucky and Arkansas ties Kenneth Dixon of Louisiana Tech for the most by any FBS player this season over a three-game stretch.
- » Barber's five touchdown runs (three in the first half) vs. San José State were his first multiple TD game, and the most by an Auburn player in a game since Carnell Williams scored six times in a 45-13 win over Mississippi State in 2003.

The last Auburn player to rush for four or more scores in a game was Tre Mason vs. Missouri in the 2013 SEC championship game. The last AU player with three rushing touchdowns in the first half was Cameron Artis-Payne vs. San José State last season.

- » According to CFBStats. com, Barber is 15th among all FBS players with 62 rushes resulting in a first down this season. Barber is second in the FBS with 42 such gains during the second half/OT.
- player in Auburn history (records back to 1965) to score four+ rushing TD in a single game and the fifth since 2000 (Rudi Johnson-2000; Carnell Williams-2003; Cam Newton-2010; Tre Mason-2x in 2013).
- "" Barber's five rushing TD vs. San José
 State are the second-most by an FBS player
 this season, tied with Keenan Reynolds of
 Navy (vs. East Carolina), Louisiana-Lafayette's
 Elijah McGuire (vs. Northwestern State), and
 Arkansas' Alex Collins (vs. UT Martin); and
 just behind Louisiana Tech's Kenneth Dixon (6
 vs. North Texas).
- » With his 115-yard rushing performance against Louisville, Barber became the 62nd player in Auburn history to rush for 100 yards in a game. Barber carried the ball 24 times versus Louisville; previously, he showed 10 carries for 54 yards in six games.
- » Barber followed that up with 125 yards rushing vs. Jacksonville State, including the game-winning 4-yard TD run in overtime, making him the 22nd Auburn player who has rushed for 100 yards in at least two straight games. An Auburn player has posted consecutive 100-yard games 45 times in the program's history.
- » Barber rushed for a then-career-best 137 yards on 27 carries against Mississippi State, and topped that with 147 yards on 28 carries with five TD the next week vs. San José State. He had 92 yards and two scores at Kentucky.

BARBER BY THE HALF

	Att	Yds	Avg	TD
1st	99	378	3.81	6
2nd/OT	127	598	4.71	7

AUBURN			
TEAM STATISTICS	AU	OPP	
Points/Game	27.2	27.3	
First Downs	234	282	
Rushing/Game	191.8	189.7	
Passing/Game	175.5	232.2	
Total Offense/Game	367.2	421.8	
Time of Possession	27:52	32:08	
INDIVIDUAL LEADERS			

INDIVIDUALLEADERS				
RUSHING	Att	Net	Avg.	TD
Barber		976	_	13
Robinson	90	513	5.7	2

PASSING	C-A-I	Pct.	LG	TD
White	75-130-2	57.7	47	1
Johnson	94-156-7	60.3	77	9
DECERT	TO D	371		TTD

Louis	45	699	15.5	3
Davis	28	174	6.2	1

DEFENS	E U-A-TT	TFL	INT	PBU
Ford	66-47-113	3.0	2	2
Frost	32-58-90	2.0	2	2
McKinz	v 37-37-74	10.0	0	1

MEMPHIS		
TEAM STATISTICS	SUM	OPP
Points/Game	42.7	27.0
First Downs	309	261
Rushing/Game	186.2	137.8
Passing/Game	324.3	269.3
Total Offense/Game	510.4	407.1
Time of Possession	30:44	29:16

INDIVIDUAL LEADERS						
RUSHING	Att	Net	Avg.	TD		
Dorceus	144	613	4.3	8		
Cooper	07	262	12			

PASSIN	G	C-A-I	Pct.	LG	TD
Lynch	28	0-406-3	69.0	82	28

RECEIVING	Rec.	Yds.	Avg.	TD
Frazier	66	750	11.4	4
Miller	44	684	15.6	5

DEFENSE	U-A-TT	TFL	INT	PBU
Pegues	44-21-65	7.0	1	0
<u>McManis</u>	48-8-56	4.5	0	0
Avery	42-11-53	6.5	0	0
Ball	41-11-52	2.0	3	5

>> Barber has 28 carries on third down and six or fewer yards to go, and has gotten a first down on 21 of those carries.

JOVON ROBINSON

- >> With 159 yards rushing on 27 carries at Texas A&M, junior Jovon Robinson became the 63rd player in Auburn history to rush for 100 yards in a game, and the seventh Auburn player of the Malzahn era. That's the best performance by an Auburn rusher this season.
- » His 107 yards in the first half at Texas A&M were the most in a first half since Tre Mason had 195 vs. Missouri in the 2010 SEC championship game.
- » Robinson's 1-yard TD run against the Aggies was the first of his career, the sixth Auburn player to rush for a TD this season.
- Robinson rushed for a team-best 93 yards on 12 carries against Georgia and a team-high 99 yards with a 13-yard TD in the first half against Idaho.

For the season, Robinson has gained 513 yards on 90 carries in seven games, an average of 5.7 yards per carry and 73.3 yards per game.

JEREMY JOHNSON

» Junior QB Jeremy Johnson, the first Auburn QB to start back-to-back season openers since Chris Todd (2008-09), has thrown at least one TD pass in eight of his nine career starts. He is 6-3 as a starter.

Category 2015 Malzahn Record 6-6 26-13 SEC 2-6 13-11 West 1-5 9-9 East 1-1 4-2 Non-Conf 4-0 12-2 Home 3-4 17-5 Away 2-2 7-6 Neutral 1-0 2-2 Day 4-5 12-8 Night 2-1 14-5 TV Games 6-6 6-6 25-13 ABC 0-0 0-0 0-0 CBS 1-3 5-5 ESPN 1-1 5-5 ESPN 1-1 5-5 ESPNU 0-0 3-0 FSN 0-0 2-0 2-0 2-0 SEC Network 4-1 7-1 2-1 Scoring first 5-2 19-3 0pp scoring first 1-4 7-10 Leading at half 1-4 7-10 1-1 1-1 1-2 1-1			Under
Record 6-6 26-13 SEC 2-6 13-11 West 1-5 9-9 East 1-1 4-2 Non-Conf 4-0 12-2 Home 3-4 17-5 Away 2-2 7-6 Neutral 1-0 2-2 Day 4-5 12-8 Night 2-1 14-5 TV Games 6-6 25-13 ABC 0-0 0-0 CBS 1-3 5-5 ESPN 1-1 5-5 ESPNU 0-0 3-0 FSN 0-0 2-0 SEC Network 4-1 7-1 Scoring first 5-2 19-3 Opp scoring first 1-4 7-10 Leading at half 5-1 20-4 Trailing at half 1-4 4-8 Tried at half 0-1 2-1 Leading after 3Q 0-5 2-10 Tied after 3Q <th>Category</th> <th>2015</th> <th></th>	Category	2015	
SEC 2-6 13-11 West 1-5 9-9 East 1-1 4-2 Non-Conf 4-0 12-2 Home 3-4 17-5 Away 2-2 7-6 Neutral 1-0 2-2 Day 4-5 12-8 Night 2-1 14-5 TV Games 6-6 25-13 ABC 0-0 0-0 CBS 1-3 5-5 ESPN 1-1 5-5 ESPNU 0-0 3-0 ESPNU 0-0 3-0 SEC Network 4-1 7-1 Scoring first 5-2 19-3 Opp scoring first 1-4 7-10 Leading at half 1-4 4-8 Tied at half 1-4 4-8 Tied at half 1-4 4-8 Tied at half 1-1 2-1 Vering after 3Q 0-5 2-10 Tied after 3Q <td></td> <td></td> <td></td>			
West East 1-5 9-9 East 1-1 4-2 Non-Conf 4-0 12-2 Home 3-4 17-5 Away 2-2 7-6 Neutral 1-0 2-2 Day 4-5 12-8 Night 2-1 14-5 TV Games 6-6 25-13 ABC 0-0 0-0 CBS 1-3 5-5 ESPN 1-1 5-5 ESPN1 0-1 3-2 ESPN2 0-1 3-2 ESPNU 0-0 3-0 FSN 0-0 2-0 SEC Network 4-1 7-1 Scoring first 1-4 7-10 Leading at half 1-4 7-10 Leading at half 1-4 4-1 Trailing at half 1-4 4-8 Tied at half 0-1 2-1 Leading after 3Q 0-5 2-10 Totaling 4-00 pts<			
East 1-1 4-2 Non-Conf 4-0 12-2 Home 3-4 17-5 Away 2-2 7-6 Neutral 1-0 2-2 Day 4-5 12-8 Night 2-1 14-5 TV Games 6-6 25-13 ABC 0-0 0-0 CBS 1-3 5-5 ESPN 1-1 5-5 ESPN2 0-1 3-0 FSN 0-0 2-0 SEC Network 4-1 7-1 Scoring first 5-2 19-3 Opp scoring first 1-4 7-10 Leading at half 5-1 20-4 Trailing at half 1-4 4-8 Tied at half 0-1 2-1 Leading after 3Q 0-5 2-10 Tied after 3Q 0-5 2-10 Tied after 3Q 0-1 2-1 Coring <20 pts			
Non-Conf 4-0 12-2 Home 3-4 17-5 Away 2-2 7-6 Neutral 1-0 2-2 Day 4-5 12-8 Night 2-1 14-5 TV Games 6-6 25-13 ABC 0-0 0-0 CBS 1-3 5-5 ESPN 0-1 3-2 ESPNU 0-0 3-0 FSN 0-0 2-0 SEC Network 4-1 7-1 Scoring first 1-4 7-1 Scoring first 1-4 7-1 Scoring first 1-4 7-1 Scoring first 1-4 7-1 Leading at half 1-4 4-8 Trailing at half 1-4 4-8 Tied at half 0-1 2-1 Leading after 3Q 0-5 2-10 Tied at half 0-1 2-1 Leading after 3Q 0-5 2-10			
Home 3-4 17-5 Away 2-2 7-6 Neutral 1-0 2-2 Day 4-5 12-8 Night 2-1 14-5 TV Games 6-6 25-13 ABC 0-0 0-0 CBS 1-3 5-5 ESPN 1-1 5-5 ESPN 1-1 5-5 ESPN2 0-1 3-2 ESPNU 0-0 3-0 FSN 0-0 2-0 SEC Network 4-1 7-1 Scoring first 5-2 19-3 Opp scoring first 1-4 7-10 Leading at half 5-1 20-4 Trailing at half 1-4 4-8 Tried at half 0-1 2-1 Leading after 3Q 6-0 22-2 Trailing after 3Q 0-5 2-10 Tied after 3Q 0-1 2-1 Overtime Games 1-1 1-2-1 Overtime Games 1-1 1-2-1 Allowing <20 pts 6-2 26-8 Scoring 30+ pts 5-5 16-12 Allowing <20 pts 1-1 10-1 Allowing 20 pts 1-1 10-1 Allowing 30+ pts 1-2 6-9 Rushing for <100 yds 0-1 0-1 Rushing for 300+yds 1-0 Rushing for 300+yds 1-0 Rushing for 200+yds 3-2 21-7 Rushing for 300+yds 1-0 Rushing for 300+yds 1-0 Totaling <300 yds 0-3 0-4 Totaling 300+yds 1-0 Totaling <300 yds 0-1 0-1 Rushing for 300+yds 1-0 Rushing for 300+yds 1-0 Totaling <300 yds 0-1 0-1 Rushing for 300+yds 1-0 Rushing for 300+yds 1-0 Totaling <300 yds 0-3 0-4 Totaling <300 yds 0-3 0-4 Totaling 300+yds 1-0 Totaling <300 yds 0-1 0-1 Rushing for 300+yds 1-0 Rushing for 300+yds 1-0 Totaling <300 yds 0-3 0-4 Totaling 300+yds 0-0 0-0 Allowing <300 yds 0-1 5-1 Allowing <300 yds 0-3 0-4 Totaling 300+yds 0-0 0-0 Allowing <300 yds 0-1 5-1 Allowing 300+yds 0-0 0-0 Allowing <300 yds 0-1 5-1 Allowing 300+yds 0-0 0-0 Rushing for 200+yds 0-0 0-0 Allowing <300 yds 0-1 5-1 Allowing 300+yds 0-0 0-0 Rushing for 200+yds 0-0 0-0 Rushing for 200+yds 0-0 0-0 Rushing for 300+yds 0-1 0-1			
Away 2-2 7-6 Neutral 1-0 2-2 Day 4-5 12-8 Night 2-1 14-5 TV Games 6-6 25-13 ABC 0-0 0-0 CBS 1-3 5-5 ESPN 1-1 5-5 ESPNU 0-0 3-0 FSN 0-0 2-0 SEC Network 4-1 7-1 Scoring first 5-2 19-3 Opp scoring first 1-4 7-10 Leading at half 5-1 20-4 Trailing at half 1-4 4-8 Tried at half 0-1 2-1 Leading after 3Q 6-0 22-2 Trailing after 3Q 0-5 2-10 Tied after 3Q 0-1 2-1 Overtime Games 1-1 1-2 Scoring 20 pts 0-4 0-5 Scoring 30+ pts 3-1 21-5 Scoring 40+ pts 1-2 1			
Neutral 1-0 2-2 Day 4-5 12-8 Night 2-1 14-5 TV Games 6-6 25-13 ABC 0-0 0-0 CBS 1-3 5-5 ESPN 1-1 5-5 ESPN2 0-1 3-2 ESPNU 0-0 2-0 SEC Network 4-1 7-1 Scoring first 5-2 19-3 Opp scoring first 1-4 7-1 Scoring first 1-4 7-1 Leading at half 1-4 7-1 Leading at half 1-4 4-8 Tied at half 0-1 2-1 Leading after 3Q 0-5 2-10 Trailing after 3Q 0-5 2-10 Tried at half 1-4 4-8 Tied at half 0-1 2-1 Leading after 3Q 0-5 2-10 Overtime Games 1-1 1-2 Scoring 20 pts 0-4	Away	2-2	
Night 2-1 14-5 TV Games 6-6 25-13 ABC 0-0 0-0 CBS 1-3 5-5 ESPN 1-1 5-5 ESPN2 0-1 3-2 ESPNU 0-0 3-0 FSN 0-0 2-0 SEC Network 4-1 7-1 Scoring first 5-2 19-3 Opp scoring first 1-4 7-10 Leading at half 5-1 20-4 Trailing at half 1-4 4-8 Tried at half 0-1 2-1 Leading after 3Q 6-0 22-2 Trailing after 3Q 0-5 2-10 Tied after 3Q 0-1 2-1 Overtime Games 1-1 1-2 Scoring 20 pts 0-4 0-5 Scoring 40+ pts 3-1 21-5 Scoring 40+ pts 3-1 21-5 Scoring 40+ pts 1-1 10-2 Allowing 30+ pts <td< td=""><td>•</td><td>1-0</td><td>2-2</td></td<>	•	1-0	2-2
TV Games 6-6 25-13 ABC 0-0 0-0 CBS 1-3 5-5 ESPN 1-1 5-5 ESPN2 0-1 3-2 ESPNU 0-0 3-0 FSN 0-0 2-0 SEC Network 4-1 7-1 Scoring first 5-2 19-3 Opp scoring first 1-4 7-10 Leading at half 5-1 20-4 Trailing at half 1-4 4-8 Tied at half 0-1 2-1 Leading after 3Q 6-0 22-2 Trailing after 3Q 0-5 2-10 Tied after 3Q 0-1 2-1 Overtime Games 1-1 1-2 Scoring <20 pts	Day	4-5	12-8
ABC 0-0 0-0 CBS 1-3 5-5 ESPN 1-1 5-5 ESPNU 0-1 3-2 ESPNU 0-0 2-0 SEC Network 4-1 7-1 Scoring first 5-2 19-3 Opp scoring first 1-4 7-10 Leading at half 5-1 20-4 Trailing at half 1-4 4-8 Tied at half 0-1 2-1 Leading after 3Q 6-0 22-2 Trailing after 3Q 0-5 2-10 Overtime Games 1-1 1-2 Scoring 20 pts 0-4 0-5 Scoring 20+ pts 6-2 26-8 Scoring 30+ pts 3-1 21-5 Scoring 40+ pts 1-1 12-2 Allowing <20 pts	Night	2-1	14-5
CBS 1-3 5-5 ESPN 1-1 5-5 ESPNU 0-0 3-2 ESPNU 0-0 3-0 FSN 0-0 2-0 SEC Network 4-1 7-1 Scoring first 5-2 19-3 Opp scoring first 1-4 7-10 Leading at half 5-1 20-4 Trailing at half 1-4 4-8 Tied at half 0-1 2-1 Leading after 3Q 6-0 22-2 Trailing after 3Q 0-5 2-10 Tied after 3Q 0-1 2-1 Overtime Games 1-1 1-2 Scoring <20 pts	TV Games	6-6	25-13
ESPN 1-1 5-5 ESPNU 0-1 3-2 ESPNU 0-0 3-0 FSN 0-0 2-0 SEC Network 4-1 7-1 Scoring first 5-2 19-3 Opp scoring first 1-4 7-10 Leading at half 5-1 20-4 Trailing at half 1-4 4-8 Tied at half 0-1 2-1 Leading after 3Q 6-0 22-2 Trailing after 3Q 0-5 2-10 Tied after 3Q 0-5 2-10 Overtime Games 1-1 1-2 Scoring <20 pts 0-4 0-5 Scoring 20+ pts 6-2 26-8 Scoring 30+ pts 3-1 21-5 Scoring 40+ pts 1-1 12-2 Allowing <20 pts 1-1 10-1 Allowing 20+ pts 5-5 16-12 Allowing 30+ pts 1-2 6-9 Rushing for 100+ yds 6-5 26-12 Rushing for 300+ yds 1-0 11-1 Passing for 200+ yds 2-2 12-8 Passing for 200+ yds 1-0 Totaling <300 yds 0-3 0-4 Totaling <300 yds 0-3 0-4 Totaling <300 yds 0-0 0-0 Allowing <300 yds 0-0 0-0 Allowing <300+ yds 0-1 0-1 Totaling <300 yds 0-3 0-4 Totaling 300+ yds 0-0 0-0 Allowing <300+ yds 0-1 0-1 No turnovers 4-1 7-2 <3 turnovers 4-5 23-8 3+ turnovers 2-1 3-5 No turnovers 3-1 10-5	ABC	0-0	0-0
ESPNU 0-1 3-2 ESPNU 0-0 3-0 FSN 0-0 2-0 SEC Network 4-1 7-1 Scoring first 5-2 19-3 Opp scoring first 1-4 7-10 Leading at half 5-1 20-4 Trailing at half 1-4 4-8 Tied at half 0-1 2-1 Leading after 3Q 6-0 22-2 Trailing after 3Q 0-5 2-10 Tied after 3Q 0-1 2-1 Overtime Games 1-1 1-2 Scoring 20+ pts 6-2 26-8 Scoring 30+ pts 3-1 21-5 Scoring 30+ pts 3-1 21-5 Scoring 40+ pts 1-1 12-2 Allowing 20 pts 1-1 10-1 Allowing 30+ pts 1-2 6-9 Rushing for 100 yds 0-1 0-1 Rushing for 200+ yds 3-2 21-7 Rushing for 300+ yds 1-0 11-1 <td>CBS</td> <td>1-3</td> <td><u>5-5</u></td>	CBS	1-3	<u>5-5</u>
ESPNU 0-0 3-0 FSN 0-0 2-0 SEC Network 4-1 7-1 Scoring first 1-4 7-10 Leading at half 5-1 20-4 Trailing at half 1-4 4-8 Tied at half 0-1 2-1 Leading after 3Q 6-0 22-2 Trailing after 3Q 0-5 2-10 Tied after 3Q 0-1 2-1 Overtime Games 1-1 1-2 Scoring <20 pts	ESPN	1-1	<u>5-5</u>
FSN 0-0 2-0 SEC Network 4-1 7-1 Scoring first 5-2 19-3 Opp scoring first 1-4 7-10 Leading at half 5-1 20-4 Trailing at half 1-4 4-8 Tied at half 0-1 2-1 Leading after 3Q 6-0 22-2 Trailing after 3Q 0-5 2-10 Tied after 3Q 0-1 2-1 Overtime Games 1-1 1-2 Scoring <20 pts	ESPN2	0-1	3-2
SEC Network 4-1 7-1 Scoring first 5-2 19-3 Opp scoring first 1-4 7-10 Leading at half 5-1 20-4 Trailing at half 1-4 4-8 Tied at half 0-1 2-1 Leading after 3Q 6-0 22-2 Trailing after 3Q 0-5 2-10 Tied after 3Q 0-1 2-1 Overtime Games 1-1 1-2 Scoring <20 pts	ESPNU	0-0	3-0
Scoring first 5-2 19-3 Opp scoring first 1-4 7-10 Leading at half 5-1 20-4 Trailing at half 1-4 4-8 Tied at half 0-1 2-1 Leading after 3Q 6-0 22-2 Trailing after 3Q 0-5 2-10 Tied after 3Q 0-1 2-1 Overtime Games 1-1 1-2 Scoring <20 pts	FSN	0-0	2-0
Opp scoring first 1-4 7-10 Leading at half 5-1 20-4 Trailing at half 1-4 4-8 Tied at half 0-1 2-1 Leading after 3Q 6-0 22-2 Trailing after 3Q 0-5 2-10 Tied after 3Q 0-1 2-1 Overtime Games 1-1 1-2 Scoring <20 pts	SEC Network	4-1	7-1
Opp scoring first 1-4 7-10 Leading at half 5-1 20-4 Trailing at half 1-4 4-8 Tied at half 0-1 2-1 Leading after 3Q 6-0 22-2 Trailing after 3Q 0-5 2-10 Tied after 3Q 0-1 2-1 Overtime Games 1-1 1-2 Scoring <20 pts	6 . 6 .	5 2	10.2
Leading at half 5-1 20-4 Trailing at half 1-4 4-8 Tied at half 0-1 2-1 Leading after 3Q 6-0 22-2 Trailing after 3Q 0-5 2-10 Tied after 3Q 0-1 2-1 Overtime Games 1-1 1-2 Scoring <20 pts 0-4 0-5 Scoring 20+ pts 6-2 26-8 Scoring 30+ pts 3-1 21-5 Scoring 40+ pts 1-1 12-2 Allowing <20 pts 1-1 10-1 Allowing 30+ pts 1-2 6-9 Rushing for <100 yds 0-1 0-1 Rushing for 100+ yds 6-5 26-12 Rushing for 100+ yds 6-5 26-12 Rushing for 300+ yds 1-0 11-1 Passing for 200+ yds 2-2 12-8 Passing for 300+ yds 1-0 11-1 Passing for 300+ yds 0-3 0-4 Totaling <300 yds 0-3 0-4 Totaling <300 yds 0-3 2-4 Totaling 500+ yds	Opp scoring fact		
Trailing at half 1-4 4-8 Tied at half 0-1 2-1 Leading after 3Q 6-0 22-2 Trailing after 3Q 0-5 2-10 Tied after 3Q 0-1 2-1 Overtime Games 1-1 1-2 Scoring <20 pts	Loading at half		
Tied at half 0-1 2-1 Leading after 3Q 6-0 22-2 Trailing after 3Q 0-5 2-10 Tied after 3Q 0-1 2-1 Overtime Games 1-1 1-2 Scoring <20 pts			
Leading after 3Q 6-0 22-2 Trailing after 3Q 0-5 2-10 Tied after 3Q 0-1 2-1 Overtime Games 1-1 1-2 Scoring <20 pts			
Trailing after 3Q 0-5 2-10 Tied after 3Q 0-1 2-1 Overtime Games 1-1 1-2 Scoring < 20 pts			
Tied after 3Q 0-1 2-1 Overtime Games 1-1 1-2 Scoring < 20 pts			
Overtime Games 1-1 1-2 Scoring <20 pts			
Scoring <20 pts 0-4 0-5 Scoring 20+ pts 6-2 26-8 Scoring 30+ pts 3-1 21-5 Scoring 40+ pts 1-1 12-2 Allowing <20 pts			
Scoring 20+ pts 6-2 26-8 Scoring 30+ pts 3-1 21-5 Scoring 40+ pts 1-1 12-2 Allowing <20 pts	Overtime Games	1-1	1-2
Scoring 20+ pts 6-2 26-8 Scoring 30+ pts 3-1 21-5 Scoring 40+ pts 1-1 12-2 Allowing <20 pts	Scoring < 20 pts	0-4	0-5
Scoring 30+ pts 3-1 21-5 Scoring 40+ pts 1-1 12-2 Allowing < 20 pts	Scoring 20+ pts		
Scoring 40+ pts 1-1 12-2 Allowing < 20 pts	Scoring 30+ pts		
Allowing <20 pts 1-1 10-1 Allowing 20+ pts 5-5 16-12 Allowing 30+ pts 1-2 6-9 Rushing for <100 yds			
Allowing 20+ pts 5-5 16-12 Allowing 30+ pts 1-2 6-9 Rushing for <100 yds		1-1	
Allowing 30+ pts 1-2 6-9 Rushing for <100 yds			
Rushing for 100+ yds 6-5 26-12 Rushing for 200+ yds 3-2 21-7 Rushing for 300+ yds 1-0 11-1 Passing for 200+ yds 2-2 12-8 Passing for 300+ yds 0-0 1-1 Totaling <300 yds		1-2	6-9
Rushing for 100+ yds 6-5 26-12 Rushing for 200+ yds 3-2 21-7 Rushing for 300+ yds 1-0 11-1 Passing for 200+ yds 2-2 12-8 Passing for 300+ yds 0-0 1-1 Totaling <300 yds			
Rushing for 200+ yds 3-2 21-7 Rushing for 300+ yds 1-0 11-1 Passing for 200+ yds 2-2 12-8 Passing for 300+ yds 0-0 1-1 Totaling <300 yds			
Rushing for 300+ yds 1-0 11-1 Passing for 200+ yds 2-2 12-8 Passing for 300+ yds 0-0 1-1 Totaling <300 yds	Rushing for 100+ yds		
Passing for 200+ yds 2-2 12-8 Passing for 300+ yds 0-0 1-1 Totaling <300 yds			
Passing for 300+ yds 0-0 1-1 Totaling <300 yds			
Totaling <300 yds 0-3 0-4 Totaling 300+ yds 6-3 26-9 Totaling 400+ yds 4-2 18-8 Totaling 500+ yds 0-0 9-2 Allowing <100 yds	Passing for 200+ yds		
Totaling 300+ yds 6-3 26-9 Totaling 400+ yds 4-2 18-8 Totaling 500+ yds 0-0 9-2 Allowing <100 yds	Passing for 300+ yds	0-0	1-1
Totaling 300+ yds 6-3 26-9 Totaling 400+ yds 4-2 18-8 Totaling 500+ yds 0-0 9-2 Allowing <100 yds	Totaling < 300 vds	0-3	0-4
Totaling 400+ yds 4-2 18-8 Totaling 500+ yds 0-0 9-2 Allowing <100 yds	Totaling 300+ vds	6-3	
Totaling 500+ yds 0-0 9-2 Allowing <100 yds	Totaling 400+ vds	4-2	
Allowing 300+ yds 6-5 21-12 Having 100-yd rusher 4-2 21-7 Having 2 100-yd rushers 0-0 8-0 Having 100-yd receiver 1-0 9-3 Opp 100-yd rusher 4-3 9-8 Opp 100-yd receiver 3-1 10-5 No turnovers 4-1 7-2 <3 turnovers	Totaling 500+ vds	0-0	
Allowing 300+ yds 6-5 21-12 Having 100-yd rusher 4-2 21-7 Having 2 100-yd rushers 0-0 8-0 Having 100-yd receiver 1-0 9-3 Opp 100-yd rusher 4-3 9-8 Opp 100-yd receiver 3-1 10-5 No turnovers 4-1 7-2 <3 turnovers	Allowing < 100 vds	0-0	
Allowing 300+ yds 6-5 21-12 Having 100-yd rusher 4-2 21-7 Having 2 100-yd rushers 0-0 8-0 Having 100-yd receiver 1-0 9-3 Opp 100-yd rusher 4-3 9-8 Opp 100-yd receiver 3-1 10-5 No turnovers 4-1 7-2 <3 turnovers	Allowing < 300 vds	0-1	
Having 100-yd rusher 4-2 21-7 Having 2 100-yd rushers 0-0 8-0 Having 100-yd receiver 1-0 9-3 Opp 100-yd rusher 4-3 9-8 Opp 100-yd receiver 3-1 10-5 No turnovers 4-1 7-2 <3 turnovers	Allowing 300+ yds	6-5	
Having 2 100-yd rushers 0-0 8-0 Having 100-yd receiver 1-0 9-3 Opp 100-yd rusher 4-3 9-8 Opp 100-yd receiver 3-1 10-5 No turnovers 4-1 7-2 <3 turnovers			
Having 100-yd receiver 1-0 9-3 Opp 100-yd rusher 4-3 9-8 Opp 100-yd receiver 3-1 10-5 No turnovers 4-1 7-2 <3 turnovers	Having 100-yd rusher	4-2	21-7
Opp 100-yd rusher 4-3 9-8 Opp 100-yd receiver 3-1 10-5 No turnovers 4-1 7-2 <3 turnovers	Having 2 100-yd rushers	0-0	8-0
No turnovers 4-1 7-2 <3 turnovers	Having 100-yd receiver	1-0	9-3
No turnovers 4-1 7-2 <3 turnovers	Opp 100-yd rusher	4-3	
<3 turnovers	Opp 100-yd receiver	3-1	10-5
<3 turnovers	No turnovers	4-1	7-2
3+ turnovers 2-1 3-5 No takeaways 0-3 3-4 ≤3 takeaways 3-6 18-10 3+ takeaways 3-0 8-3 30:00+ possession 1-1 10-5	<3 turnovers	4-5	
No takeaways 0-3 3-4 <3 takeaways	3+ turnovers		
<3 takeaways	No takeaways	0-3	
3+ takeaways 3-0 8-3 30:00+ possession 1-1 10-5	<3 takeaways	3-6	
30:00+ possession 1-1 10-5 <30:00 possession 5-5 16-8	3+ takeaways	3-0	8-3
<30:00 possession 5-5 16-8	30:00+ possession	1-1	10-5
	<30:00 possession	5-5	16-8
			20.0

- His 18 career TD passes have been to 11 different receivers: Melvin Ray (3), Ricardo Louis (3), D'haquille Williams (2), Sammie Coates (2), Tony Stevens (2), Jason Smith, Quan Bray, Marcus Davis, Jay Prosch, Roc Thomas and C.J. Uzomah.
- » Johnson topped the 1,000-yard career passing mark vs. Jacksonville State. For his career, Johnson has completed 143-234 passes for 1,900 yards with 18 TDs and 9 INTs.

SEAN WHITE

- >> Sean White was the first Auburn freshman QB to make his first start in an SEC game since Jeff Klein at Tennessee in 1999. Auburn has had six freshman QB starters since 2000.
- >> In his debut against Mississippi State, White was 20-28 passing for 188 yards with one interception. For the season, he is 75-130 (57.7) in completion percentage.
- White is the first Auburn quarterback to throw for 250 or more yards in three consecutive games since Dameyune Craig in 1997. He's the first AU freshman to ever accomplish the feat. Auburn freshmen had thrown for at least 250 yards in a game a total of five times in Auburn history prior to this season.
- >> White is the second freshman signal caller to throw for at least 250 yards in multiple games in Auburn history, joining Stan White, who topped the mark four times in 1990.
- » With the win at Kentucky, White was the first Auburn freshman quarterback to win an SEC road game since Jason Campbell at Vanderbilt in 2001.

White's 255 passing yards at Kentucky (17-27) were the second-most by an AU freshman in an SEC game; Stan White threw for 338 yards against Tennessee in 1990. Those 255 passing yards were sixth-most by an AU freshman QB and most since Jeff Klein (270 vs. UCF) in 1999.

White topped all those marks with 258 yards passing (12-28, 1 TD, 1 INT) vs. Ole Miss.

RICARDO LOUIS

- » Senior Ricardo Louis has 97 career catches for 1,321 yards and eight TD catches, along with 535 rushing yards and two rushing TD. He is 11th among Auburn career leaders in receptions (97) and 16th in receiving yardage (1,321).
- » Louis had 114 yards receiving in the first quarter at Kentucky, the most receiving yards in a quarter by an Auburn player since Sammie Coates had 142 yards receiving in the second

quarter of the 2014 Iron Bowl. Louis finished with a career-high 154 yards receiving, topping his previous high of 131 vs. Georgia (2013).

Most Yards Receiving/Quarter since 2000

- 142 Sammie Coates (Alabama, '14, 2nd)
- 140 Darvin Adams (South Carolina, '10, 1st)
- 124 Devin Aromashodu (Georgia, '05, 4th)
- 114 Ricardo Louis (Kentucky, '15, 1st)
- >> He totalled 137 yards against Ole Miss on four receptions, with a 47-yard TD catch, his third career 100-yard receiving game.
- ›› Louis had a 24-game reception streak (the longest at Auburn since Rod Smith went 25 consecutive games with a catch in 2007-08) broken at Texas A&M.
- » Against Louisville, Louis scored on a 33-yard pass from Jeremy Johnson and also scored on an 8-yard run -- the first Auburn player to score a receiving and a rushing TD in the same game since Tre Mason against Florida State in the BCS Championship game in 2013, and the first Auburn receiver to do so since Ben Obomanu vs. Alabama in 2005.

It was Louis' first career game scoring multiple touchdowns, and the second time he caught a TD pass in consecutive games.

- » Louis' career-best 10 receptions vs. Jacksonville State were the most by an AU player since Emory Blake (10) vs. Arkansas in 2012. Louis tied for the fourth-best single game in AU history, and only the eighth player at Auburn with 10 or more receptions in a game.
- He was the first Auburn receiver in program history to rush for more than 100 yards with a 102-yard effort against South Carolina in 2014.
- >> Louis' most famous score is the 2013 "Prayer In Jordan-Hare," where he caught a tipped pass from Nick Marshall on 4th-and-18 for a 73-yard touchdown that won the Georgia game with 0:25 remaining in the contest.

MELVIN RAY

- » Senior Melvin Ray has caught 31 career passes for 518 yards and four touchdowns. In his career, 25 of his 31 catches have gone for either a first down or a touchdown.
- >> His 10-yard TD reception from Jeremy Johnson vs. Jacksonville State tied that game with just 1:22 remaining in regulation. He had a nine-yard TD catch from Johnson at LSU.

The other two career scores were a 50-yarder from Nick Marshall in the BCS Championship in 2013 and a 49-yard strike from Johnson in the 2014 season opener

against Arkansas.

FIRST DOWNS

Auburn has had 20 or more first downs in 27 of its last 34 games. In 39 games under Gus Malzahn as head coach, Auburn has gained 20 or more first downs in a game 30 times.

In 16 of its last 34 games, Auburn has gained at least 25 first downs. In 2015, the Tigers are averaging 19.5 first downs per game; under Gus Malzahn as head coach, Auburn has averaged 22.6 first downs.

AVERAGE PER DOWN

>> Here's a breakdown of Auburn's offensive production on first, second, third and fourth down, in terms of the plays run, yards gained and average gain:

 1st:
 328 att, 1,945 yds, 5.9 avg

 2nd:
 283 att, 1,571 yds, 5.6 avg

 3rd:
 164 att, 848 yds, 5.2 avg

 4th:
 12 att, 63 yds, 5.3 avg

» Auburn's offensive TDs have come eight times on first down (4 rush, 4 pass); nine times on second down (7 rush, 2 pass); and seven times on third down (5 rush, 2 pass).

WHEN SCORING 20+ AND 30+

» Since 2001, Auburn is 114-21 (.849) when scoring 20 or more points in a game. Dating back to 1993, Auburn is 170-29-1 (.857) when scoring 20 or more points. All-time, Auburn is now 316-9 (.976) when scoring 30 points.

ON DEFENSE

- Auburn held Georgia to 243 yards, the fewest yards for an Auburn opponent since the Tigers held Samford to 238 yards last season, and the fewest allowed by Auburn in an SEC game since the Tigers held Florida to 194 yards in 2011.
- >> The 10 points allowed by the Auburn defense vs. Texas A&M are the fewest against a ranked SEC opponent on the road since 2004 at No. 10 Tennessee (10 points), and the fewest in a SEC road game by the Tigers since allowing just two points at Mississippi State in 2008.
- >> The Auburn defense gets better on third downs the deeper it gets into the game. The Tiger defense improves throughout the game when it has a chance to get off the field. Opponent 3rd-dwn conversion % by half:

1H 2H/OT 51.1 39.3

TOP TACKLERS

- Five current players have more than 100 career tackles at Auburn: Cassanova McKinzy (263), Kris Frost (241), Johnathan Ford (211), Jonathan Jones (127) and Montravius Adams (105).
- » Ford has seven double-digit tackle games this season and ranks second in the SEC with 113 total tackles. That's the most for a season since Dontarrious Thomas (122) in 2001.

Since 2001, only three other Auburn defenders have recorded more than 100 tackles in a season: Daren Bates (104 in 2011), Josh Bynes (104 in 2009) and Neiko Thorpe (102 in 2011).

» Ford's 14 tackles vs. San José State, Kentucky and Ole Miss were a career high, the most by an Auburn player since Kris Frost tallied 14 tackles vs. South Carolina last season.

Ford led Auburn with 12 tackles in the win over Louisville and added 12 more stops against Jacksonville State and 10 at LSU.

The last Auburn player with 10+ tackles in three straight games was Demetruce McNeal in 2012 at Vanderbilt (12), vs. Texas A&M (10) and vs. New Mexico State (10).

- Frost had his third double digit-tackle game of the season (sixth career) at Kentucky with 11 stops.
- >> Three Auburn players recorded 10 tackles each in the LSU game: Frost, Ford and Tré Williams (career high). The last time three Auburn defenders had 10+ tackles in a game was against ULM in 2012: Daren Bates (14), Demetruce McNeal (11), Jake Holland (10).
- » Linebacker Cassanova McKinzy led Auburn with 13 tackles against Jacksonville State, his sixth career double-figure game, and sacked JSU's QB Eli Jenkins for a 16-yard loss on 3rd-and-goal in overtime.

McKinzy has a team-high 5.0 sacks (-45 yards) for Auburn this season. Montravius Adams has 2.0 sacks (-18 yards) for the season.

INTERCEPTORS

- >> Johnathan Ford's 48-yard interception return for a touchdown against Idaho was his second interception of the season and fifth pick of his career. It was his first interception score and second career score at Auburn. The Tigers' last interception return for a touchdown was Jermaine Whitehead vs. Arkansas in the 2014 season opener.
- >> Jonathan Jones' 29-yard interception against Idaho was his first of the season and the seventh of his career; he had six during his junior season.

AUBURN'S BOWL MVPS

BCS National Championship Game

2010 Michael Dyer (offense) Nick Fairley (defense)

Citrus Bowl/Capital One Bowl MVP

1982 Randy Campbell (Tangerine Bowl)

1987 Aundray Bruce

2001 Ben Leard (offense) Javor Mills (defense)

2003 Ronnie Brown (MVP)

Dontarrious Thomas (defense)

Cotton Bowl MVP

1986 Bo Jackson

2007 Courtney Taylor (offense) Will Herring (defense)

Gator Bowl MVP

1954 Vince Dooley

1954 Joe Childress

1955 Joe Childress

1971 Pat Sullivan

1972 Wade Whatley

1974 Phil Gargis

Independence Bowl MVP

1996 Dameyune Craig (offense) Ricky Neal (co-defense) Takeo Spikes (co-defense)

Liberty Bowl MVP

1965 Tom Bryan

1984 Bo Jackson

Music City Bowl MVP

2003 Jason Campbell

Outback Bowl MVP

1990 Reggie Slack

2010 Darvin Adams

Peach Bowl/Chick-fil-A MVP

1990 Stan White (offense)

Darrel Crawford (defense) 1998 Dameyune Craig (offense) Takeo Spikes (defense)

2007 Pat Sims

2011 Onterio McCalebb (offense) Chris Davis (defense)

Sugar Bowl MVP

1984 Bo Jackson 2005 Jason Campbell

Sun Bowl MVP

1968 Buddy McClinton (defense) David Campbell (offense)

CAREER STATS IN BOWL GAMES

DA		
	SSI	

Player	Comp-Att-Int	TD	Yds
None			

RUSHING

Player	No	Yds .	Avg./C	TD
Ricardo Louis	4	35	8.8	0

RECEIVING

Player	No	Yds	Avg./C	TD
Ricardo Louis	3	94	31.3	1
Melvin Ray	2	55	27.5	1
Marcus Davis	3	47	15.7	0

DEFENSIVE

Player	UA+A	To	ot	Misc.
Cassanova McKinz	y 11	7	18	1.0 TFL
Kris Frost	14	5	19	1.0 Sack,
Ricardo Louis	1	0	1	
Johnathan Ford	5	4	9	1.0 TFL
Montravius Adams	3	1	4	
Tre' Williams	2	1	3	
Gimel President	2	0	2	1.0 TFL
Justin Garrett	1	1	2	
Jonathan Jones	1	1	2	1 PBU
Kenny Flowers	1	0	1	

PUNT RETURNS

Player	No.	Yds.	Avg.	TD
None				

KICK RETURNS

Player	No.	Yds.	Avg.	TD
None				

PUNTING

Player	No.	Yds.	Avg/Punt	Long
Daniel Carlson	4	183	45.8	55

KICKING

Player	PAT	FGA-M	Long	<u>Pts</u>
Daniel Carlson	4-4	1-3	51	7

- >> The Tigers have intercepted at least one pass in eight of 12 games. Auburn intercepted a pass in five consecutive games prior to the Georgia contest.
- » Seven different Auburn players have at least one interception this season.
- » Auburn recorded multiple interceptions in four games this season: San José State, Ole Miss, Texas A&M, Idaho.
- » Pickoffs by Blake Countess, Justin Garrett and Carlton Davis at Texas A&M marked Auburn's most interceptions in a game since last year's Outback Bowl vs. Wisconsin (3).
- Tray Matthews opened the Louisville game with a 35-yard interception return on the first play from scrimmage. It was the first INT on an opening drive by Auburn since the 2013 Arkansas game.
- » Ford recorded an interception in the Jacksonville State game, the fourth pick of his career. Kris Frost recorded his second career interception at Arkansas.
- » Justin Garrett and Carlton Davis both recorded their first career interceptions against San José State. Blake Countess and Kris Frost had picks against Ole Miss.
- » True freshman Carlton Davis recorded the second interception of his career when he picked off Kentucky quarterback Patrick Towles in the end zone in Auburn's 30-27 win in Lexington.

Davis is the first Auburn freshman to record multiple interceptions since T'Sharvan Bell had three picks as a redshirt frosh in 2009, and the first freshman to record an INT in consecutive games since Will Herring in 2003.

Davis is one of just 12 freshmen nationally to record three or more interceptions this season, and the only SEC freshman to do so.

>> The Auburn defense has 48 interceptions in 39 games (1.23/gm) since the beginning of the 2013 season. Prior to that, the Tigers had 34 interceptions in 49 games dating back to the final 10 games of 2009.

CAREER INT ON CURRENT SQUAD:

- 8: Blake Countess**
- 7: Ionathan Iones
- 5: Johnathan Ford
- 3: Kris Frost, Carlton Davis
- 2: Cassanova McKinzy, Justin Garrett, Tray Matthews#
- 1: Joshua Holsey, Montravius Adams
 **six at Michigan #one at Georgia

LOU GROZA FINALIST DANIEL CARLSON

» Sophomore Daniel Carlson's 56-yard field goal vs. Louisville, a Chick-fil-A Kickoff Game record, is the fifth-longest kick in college football this season. It was a career long; his previous was 51 yards vs. Wisconsin last year.

The 56-yarder was the longest by an Auburn kicker since 2003 (57 yds, Philip Yost vs. Western Kentucky) and ties John Riley (at Tennessee, 1969) for the third-longest FG in Auburn history.

- "Legatron" is one of only two kickers nationally this season to make four field goals of 51+ yards. Carlson's four 50+ yard FG in a season break the AU single season record of three set by John Riley in 1969. He has tied the Auburn career record for 50+ yard FG with five, shared with Neil O'Donoghue (1975-76).
- >> The Lou Groza Award finalist has made 22 field goals this season, tying the Auburn single-season record:
 - 22 Scott Etheridge (1992)
 - 22 Daniel Carlson (2015)
 - 20 **John Vaughn** (2006)
 - 18 **Daniel Carlson** (2014)
- » Against Texas A&M, Carlson was 4-4 on FG, the sixth time in his career he has made at least three field goals in a game. He was 2-2 against Georgia. In his last six games, Carlson is 16-of-17 on FG attempts with two 52-yard field goals.
- >> Carlson made 16 consecutive field goals, an Auburn record, breaking the mark set in 1997:
 - 16 Daniel Carlson (2015)
 - 12 **Jaret Holmes** (1997)
 - 11 **Damon Duval** (2000)
 - 10 Gardner Jett (1970-71)
- >> Carlson has scored 213 points (40-50 FG, 93-93 PAT) during his two-year career, seventh all-time among Auburn kickers. He's just the ninth Auburn player ever to score more than 100 points in a season.
- » Carlson ranks sixth in Auburn career field goals made (40), and is just one of four Auburn kickers all-time who have made 15+ field goals in multiple seasons:

Wes Byrum (2007, 2009, 2010) Daniel Carlson (2014, 2015) Jim Von Wyl (1990, 1991) Win Lyle (1987, 1989)

» Carlson is 5-6 on career FG of at least 50 yards, making a 51-yarder in the Outback Bowl, a 56-yarder (one yard short of the Auburn record) in the opener vs. Louisville, a 51-yarder vs. Mississippi State and a 52-yarder

at Kentucky and against Ole Miss.

He is the just the third AU kicker with 50+-yd FGs in back-to-back games, along with John Riley (1969; Tennessee/56, Kentucky/54) and John Vaughn (Washington State/52, Miss State/55). In 1987, Win Lyle had FGs of 55 and 52 yards in a game vs. Tennessee.

Carlson has made 93 consecutive PAT kicks, the fourth longest such string in Auburn history. He is now eighth in career PAT made at Auburn.

Auburn's All-Time Consecutive PAT Streaks

1.	Damon Duval (1999-2002)	125
2.	Wes Byrum (2008-10)	111
3.	John Vaughn (2004-06)	110
4.	Daniel Carlson (2014-present)	93
5.	Cody Parkey (2011-13)	89
	Scott Etheridge (1992-93)	65
7.	Chris Knapp (1985-86)	59
8.	Al Del Greco (1980-82)	55
	Al Del Greco (1982-83)	55
10.	John Vaughn (2003-04)	52

Last season, Carlson was 57-57 on PAT attempts -- third among Auburn single-season leaders for FG made and the best 100% season in AU history. Carlson was second in Auburn single-season kick scoring with 111 points, tied with Cody Parkey (2013) and his 18 made field goals were third best in a season at Auburn.

>> This season, 45 of Carlson's 63 kickoffs have gone for touchbacks, the fourth best percentage (71.43%) nationally. For his career, 95 of 144 kickoffs (65.9%) have been touchbacks.

PUNTER KEVIN PHILLIPS

- >> Junior college transfer Kevin Phillips had a solid start as Auburn's punter. Averaging 41.1 yards per kick, 16 of Phillips' 52 punts landed inside the 20 and nine were longer than 50 yards. He had only seven punts returned this season.
- » Phillips' 50.0 yd/punt average at LSU (6/300) was the best for an Auburn punter since Daniel Carlson averaged 53.3 yds/punt (3/160) against Arkansas in the 2014 season opener.
- >> Phillips' 56-yard punt at LSU was a career long, and the longest Auburn punt since the 2014 season opener vs. Arkansas, when Daniel Carlson had a 62-yarder.
- >> With four 50+ yard punts at LSU, Phillips had the most 50-yd punts in a game for Auburn since a school record five 50+ yard punts by Skip Johnston vs. Florida (53.2 avg) in 1978.

NCAA RANKINGS

>> Team rankings:

Kick Returns: 4th (27.97) Red Zone Offense: 23rd (.891) Interceptions: 37th (13) Red Zone Defense: 40th (.800) TO Margin: 40th (+0.33) Rush Offense: 42nd (191.8) Pass Eff Defense: 47th (121.83) Punt Returns: 53rd (9.44) Net Punting: 58th (37.46) Scoring Defense: 69th (27.3) Pass Defense: 75th (232.2) Scoring Offense: 78th (27.2) Pass Eff Offense: 80th (124.45) Total Defense: 90th (421.8) Rush Defense: 91st (189.7) Total Offense: 96th (367.3) Pass Offense: 108th (175.5)

>> Individual rankings:

6th: Daniel Carlson FG/Gm (1.83) 19th: Daniel Carlson FG% (.846) 22nd: Johnathan Ford Total Tackles (9.4) 24th: Jonathan Jones Fumble Recovered (2) 24th: Peyton Barber Rush TD (13)

ON SPECIAL TEAMS

>> The Tigers are fourth in the nation in kickoff returns, averaging 27.97 yards per runback. Auburn's long return of the season was 61 yards by Blake Countess vs. San José State.

Auburn is tied for fourth nationally with 12 kickoff returns of at least 30 yards this season, tied for fourth with five 40+yard kickoff returns and tied for 16th with two 50+-yard returns this season.

- >> Auburn's 297 kickoff returns yards (142 vs. San Jose State and 155 at Kentucky) were the most kickoff return yards for the Tigers in a two-game span since 436 return yards in the first two games of 2011 (257 vs. Utah State; 179 vs. Mississippi State).
- >> Auburn has returned three punts for a touchdown in its last 30 games. Prior to that, the Tigers had returned three punts for scores in 277 games dating back to 1991.
- >> Auburn is second nationally for the longest string of games without having a punt blocked. The Tigers' last blocked punt attempt was vs. Mississippi State in 2009, a string of 89 games.

Current streak/games without a blocked punt:

School	Year Since	Games
Hawai'I	2008	90
Auburn	2009	89

AUBURN IN OVERTIME

Auburn OT Record: 8-6

Home: 6-3 Road: 0-3 Neutral: 2-0 SEC: 1-5

Non-Conference: 7-1

Date	Opponent	Result
11/16/96	GEORGIA(4OT)	L, 56-49
9/25/99	OLE MISS	L, 24-27
11/11/00	GEORGIA	W, 29-26
10/20/01	LOUISIANA TECH	W, 48-41
9/28/02	SYRACUSE (3OT)	W, 37-34
10/19/02	at Florida	L, 30-23
10/22/05	at LSU	L, 20-17
9/8/07	SOUTH FLORIDA	L, 26-23
12/31/07	vs. Clemson*	W, 23-20
1/1/10	vs. Northwestern^	W, 38-35
9/18/10	CLEMSON	W, 27-24
9/15/12	ULM	W, 31-28
9/12/15	JACKSONVILLE ST.	W, 27-20
10/24/15	at Arkansas (4OT)	L, 54-46

All games 1 OT unless noted Home Games All Caps * Chick-fil-A Bowl

^ Outback Bowl

Auburn OT Records: First OT Game in SEC History:

Auburn vs. Georgia, 1996

Most OT Periods: 4, vs. Georgia, 1996

4, at Arkansas, 2015

Most OT Points Scored: 22 at Arkansas, 2015 **Most Rushing Yards:**

52, Peyton Barber at Arkansas, 2015 Most Passing Yards:

45, Dameyune Craig vs. Georgia, 1996 **Most Receiving Yards:**

23, Karsten Bailey vs. Georgia, 1996

AUBURN IN THE NFL

Name	Pos.	Team
Cameron Artis-Payne	RB	Carolina Panthers
Daren Bates	LB	St. Louis Rams
Angelo Blackson	DL	Tennessee Titans
Quan Bray	WR	Indianapolis Colts
Josh Bynes	LB	Detroit Lions
Sammie Coates	WR	Pittsburgh Steelers
Karlos Dansby	LB	Cleveland Browns
Chris Davis	DB	San Francisco 49ers
King Dunlap	OL	San Diego Chargers
Nick Fairley	DT	St. Louis Rams
Dee Ford	DE	Kansas City Chiefs
Corey Grant (IR)	RB	Jacksonville Jaguars
Tyronne Green (IR)	OL	Carolina Panthers
Ben Grubbs	OL	Kansas City Chiefs
Josh Harris	LS	Atlanta Falcons
Brandon King	DB	New England Patriots
Corey Lemonier	LB	San Francisco 49ers
Sen'Derrick Marks (IR)	DT	Jacksonville Jaguars
Nick Marshall	DB	Jacksonville Jaguars
Tre Mason	RB	St. Louis Rams
Cam Newton	QB	Carolina Panthers
Cody Parkey (IR)	K	Philadelphia Eagles
Jerraud Powers	DB	Arizona Cardinals
Jay Prosch	FB	Houston Texans
Greg Robinson	OL	St. Louis Rams
Pat Sims	DT	Cincinnati Bengals
Chad Slade (IR)	OL	Houston Texans
Robenson Therezie	DB	Atlanta Falcons
Neiko Thorpe	DB	Oakland Raiders
C.J. Uzomah	TE	Cincinnati Bengals
Gabe Wright	DL	Detroit Lions

- >> Auburn has 14 rookies on NFL active and practice rosters, the most of any FBS team
- » Auburn has 30 players currently on NFL active rosters and injured reserve, representing 18 different NFL teams
- » Three more former Tigers are on NFL practice squads: Reese Dismukes (Carolina), Trovon Reed (Seattle) and Jermaine Whitehead (San Francisco)
- » Auburn had 43 players in NFL preseason camps in 2015, representing 22 different NFL teams
- » Auburn has had 29 players taken in the first round and four No. 1 overall draft picks: Cam Newton (Carolina, '11), Aundray Bruce (Atlanta, '88), Bo Jackson (Tampa, '86) & Tucker Frederickson (NY Giants, '65)
- » At least one former Tiger has been selected to 16 of the last 17 Pro Bowls. Auburn has had at least one former player in eight of the last 11 Super Bowls

- » Auburn kickers have converted 120 consecutive PAT attempts back to the 2013 Tennessee game. Daniel Carlson has 93 consecutive made PAT in his career.
- » Auburn is fourth in the nation with only 17 kickoff returns allowed and is tied for fourth nationally with only seven punts returned. The Tigers are fourth for the fewest kickoff return yards allowed (358).

The Tigers' total of 24 combined returns allowed leads all FBS teams and their 445 combined return yards allowed (kickoffs and punts) is fourth nationally.

FIRST-TIME TIGERS

» There have been 13 first-time starters on defense and 24 first-time starters overall for Auburn this season.

>> First-time starters vs. Louisville: Blake

- Countess, Chandler Cox, Austin Golson, Tim Irvin, Carl Lawson, Tray Matthews, Dontavius Russell; vs. Jacksonville State: Peyton Barber, Nick Ruffin, Raashed Kennion at LSU: Maurice Swain, Cameron Toney; vs. Mississippi State: Carlton Davis, Jeremiah Dinson, Kamryn Pettway, Stanton Truitt, Sean White;
 - vs. San José State: Kerryon Johnson, JaViere Mitchell;
 - vs. Ole Miss: Robert Leff, Jovon Robinson; at Texas A&M: Tony Stevens;
 - vs. Georgia: Stephen Roberts;
 - vs. Alabama: Jason Smith
- >> Twelve true freshmen have made their Auburn debut, nine in the Louisville game: Montavious Atkinson, Byron Cowart, Chandler Cox, Carlton Davis, Jeremiah Dinson, Jeff Holland, Tim Irvin, Kerryon Johnson and Darrell Williams. Cox and Irvin were the first AU true freshmen to start a season opener since Reese Dismukes in 2011; the last Auburn true frosh to start on defense was Daren Bates in 2009.

Jalen Harris saw his first action vs. Jacksonville State and Will Hastings made his college debut at LSU. Ryan Davis saw his first action at Kentucky.

» Redshirt freshmen seeing their first action this season include Deshaun Davis, Kamryn Pettway, Dontavius Russell, Josh Shockley, Sean White, Andrew Williams and Chris Laye.

Twelve other players have appeared in the Orange and Blue for the first time: Tucker Brown, Blake Countess, Austin Golson, Tray Matthews, Kevin Phillips, Daniel Pond, Logan Rice, Jovon Robinson, Jason Smith, Maurice Swain, Lawyer Tillman and Tucker Tuberville.

MORE TIGER STRIPES...

- >> Auburn is +9 in turnovers (14/5) in its last eight games after posting a -5 turnover margin (9/4) in its first four games. Auburn has scored 75 points off turnovers this season.
- » The Tigers are one of seven teams with at least 20 different starters this season on both sides of the ball, along with Colorado, Nebraska, Ole Miss, Oregon State, Rice and UCF. Auburn has had 22 different starters on offense and 22 on defense.
- » The Tigers have a 29-game home non-conference winning streak. Auburn's last home non-conference loss was a 26-23 OT defeat to South Florida in 2007.

Auburn has won 14 consecutive regular season games against non-conference competition since a 26-19 loss to No. 14 Clemson in the 2012 season opener. Auburn's all-time regular season record in non-conference play since SEC action began in 1933 is 241-67-6.

Auburn finished 4-0 in its regular season non-conference schedule, the 28th time since joining the SEC in 1933 the Tigers did not lose a game in non-conference regular season action.

- » The Tigers have 740 total victories, 13th among the all-time winningest FBS football programs. The 23 FBS teams with 700+ all-time wins: Michigan, Texas, Nebraska, Notre Dame, Penn State, Ohio State, Oklahoma, Alabama, Tennessee, Southern Cal, Georgia, LSU, Auburn, West Virginia, Syracuse, Virginia Tech, Texas A&M, Georgia Tech, Pitt, Washington, Florida, Arkansas and Clemson.
- » Auburn's 56 points scored vs. Idaho were the most by the Tigers since the San José State win in 2014 (59). It was the fifth time during the Malzahn era that Auburn scored 50+points.
- » Auburn has played in front of 26 consecutive regular-season sellout crowds at home and away, including 16 consecutive sell-outs at Jordan-Hare Stadium; the last regular season non-sellout was in 2013 at Tennessee.

ONE-SCORE GAMES

» Coach Gus Malzahn is 15-7 in one-score games as a college head coach (12-7 at Auburn).

3-4 in 2015: W, 31-25 vs. Louisville; W, 27-20 (OT) vs. Jacksonville State; L, 17-9 vs. Mississippi State; W, 30-27 at Kentucky; L, 54-46 (4OT) at Arkansas; L 27-19 vs. Ole Miss; L 20-13 vs. Georgia

3-2 in 2014: W, 20-14 at No. 20 Kansas State; W, 42-35 vs. South Carolina; W, 35-31 at No. 7 Ole Miss; L, 38-41 vs. Texas A&M; L, 31-34 (OT) vs. Wisconsin

6-1 in 2013: W, 31-24 vs. Washington State; W, 24-20 vs. Mississippi State; W, 30-22 vs. No. 24 Ole Miss; W, 45-41 at No. 7 Texas A&M; W, 43-38 vs. No. 25 Georgia; W, 34-28 vs. No. 1 Alabama; L, 31-34 vs. No. 1 Florida State

3-0 at Arkansas State (2012): W, 33-28 vs. Memphis; W, 36-29 vs. South Alabama; W, 41-34 at Troy

DECEMBER GRADUATES

- » At winter commencement December 12, 11 members of the current Auburn team received bachelor's degrees: Will Adams (public administration), Xavier Dampeer (public administration), T.J. Davis (public administration), Kenny Flowers (interdisciplinary studies), Kris Frost (aviation management), Jonathan Jones (business administration), Duncan McKinney (entrepreneurship and family business), Cassanova McKinzy (public administration), JaViere Mitchell (fitness, conditioning and performance), Daniel Pond (interdisciplinary studies), and Jonathan Wallace (physical education).
- Four members of the current squad received master's degrees in December: Shon Coleman, Devonte Danzey, Justin Garrett and Keymiya Harrell.
- Additionally, Blake Countess and Alex Kozan previously earned bachelor's degrees.

ACADEMIC ALL-DISTRICT

>> Alex Kozan and Ike Powell earned CoSIDA academic all-district honors, the first step toward receiving Academic All-America recognition.

Kozan, a junior offensive guard from Castle Rock, Colo., graduated in May with a 3.34 grade-point average in finance and is currently working toward an MBA. Powell, a sophomore long snapper from Tifton, Ga., holds a 3.57 GPA in pre-nursing.

District 4 honorees were selected from all Division I players at colleges in Alabama, Georgia, South Carolina and Florida. Nominees must carry at least a 3.30 overall GPA and be in their second year at their academic institution.

J.B. GRIMES COURAGE AWARD WINNER

>> Auburn offensive line coach J.B. Grimes is the Oct. 21 nominee for the 2015 Orange Bowl-FWAA Courage Award. Grimes underwent surgery to remove a cancerous spot on his tongue and removal of his lymph nodes less than a week before fall camp, but did not miss any practice time.

CAREER PARTICIPATION

1	Montravius Adams, DL38/22
74	Will Adams, OL
48	Montavious Atkinson, DB10/0
25	Peyton Barber, RB
93	Alec Brown, DL
65	Tucker Brown, OL
	Deniel Control V
38	Daniel Carlson, K25/-
72	Shon Coleman, OL31/24
24	Blake Countess, DB 50/42* (12/12)
9	Byron Cowart, DL12/0
27	Chandler Cox, FB
52	Xavier Dampeer, OL
53	Devonte Danzey, OL28/10
18	Carlton Davis, DB
57	Deshaun Davis, LB11/0
80	Marcus Davis, WR39/10
83	Ryan Davis, WR7/0
28	T.J. Davis, DB
76	Jordan Diamond, OL7/0
20	Jeremiah Dinson, DB
33	Kenny Flowers, LB
23	Johnathan Ford, DB
17	Kris Frost, LB
26	Justin Garrett, LB
	A annu Carriera DI
96	Aaron Garrison, DL
73	Austin Golson, OL
45	Kemiya Harrell, DL
85	Jalen Harris, TE
33	Will Hastings, K2/-
4	Jeff Holland, LB
15	Joshua Holsey, DB32/20
22	Tim Irvin, DB
6	Jeremy Johnson, QB24/9
21	Kerryon Johnson, RB
3	Jonathan Jones, DB45/28
59	Raashed Kennion, DL
87	Gray King, WR
63	Alex Kozan, OL
6	DaVonte Lambert, DL22/19
94	Devaroe Lawrence, DL16/0
55	Carl Lawson, DL20/6
46	Chris Laye, TE
70	Robert Leff, OL
5	Ricardo Louis, WR49/20
28	Tray Matthews, DB17/13* (9/7)
8	Cassanova McKinzy, LB46/37
16	JaViere Mitchell, LB
75	Deon Mix, OL
36	Kamryn Pettway, FB
91	Varin Dhilling D
40	Kevin Phillips, P
69	Ike Powell, LS
42	Gimel President, DE
82	Malyin Day M/D 47/10
37	Melvin Ray, WR
	Stephen Roberts, DB
14 29	Jovon Robinson, RB
19	Nick Ruffin, DB
	Dontavius Russell, DL
95	
36	Michael Sherwood, DB
58	Josh Shockley, LB
71	Braden Smith, OL25/13
4	Jason Smith, WR
8	Tony Stevens, WR
29	Tyler Stovall, H25/-
90	Maurice Swain, DL
9	Roc Thomas, RB
92	Justin Thomas-Thornton, DL
48	Lawyer Tillman, RB
47	Cameron Toney, LB
10	Stanton Truitt, WR
16	Tucker Tuberville, QB
12	Jonathan Wallace, WR
13	Sean White, QB
79	Andrew Williams, DL
49	Darrell Williams, LB
30	Tre' Williams, LB
56	Avery Young, OL36/35
	v. 1 1
	*includes previous school

Auburn-Memphis Series History

Oct. 9, 1976 • Liberty Bowl Memorial Stadium (48,561) • Memphis, Tenn.						
Same	AUBURN	27				
M.	MEMPHIS	28				

LAST MEETING WITH MEMPHIS

Part of the blame for Auburn's defeat at the hands of the Memphis State Tigers lies in the passing trio of quarterback Lloyd Patterson and speedy receivers Ricky Rivas and Keith Wright. But Auburn defensive secondary coach Buddy Nix said he thought a lack of confidence, coupled with some early-season injuries on the part of his Tigers played a great part in the loss.

"We're not blessed with great speed back there, but we've got the needed skill. What we need now is some confidence in our boys," he said. "I don't know if you get it with a win, but I know we must get it."

The two starting defensive backs, Lance Hill and Jeff Gray, have had surgery on tendons in their hands within the past five weeks and have not played at 100 percent yet. However, Nix was forced to start Hill at quick cornerback against Memphis State since his listed starter, sophomore Alan Hardin, had a 102 degree temperature most of last week.

"We thought Hardin might have pneumonia, and he hadn't practiced all week, so we started Lance even though he has his right hand clubbed (in bandages)," he added. "We've played everybody we have except a couple of freshmen at some time or another."

His starting backfield for the first half of the season has included Hill, Gray, Gray's replacement at free safety Danny Arnold, Rick Freeman, Mike McCloud and Hardin. According to Nix, the four whom have the best week of practice will start against Georgia Tech Saturday.

The problem with having both good running backs and a good pair of receivers is you can't overload your pass defense to stop the run, or your pass defense will slip, and you can't overload to stop the pass or your rushing defense will fall," Nix said.

The War Eagle pass defenses did fall Saturday night and three long receptions by Rivas and Wright proved it. Each had a catch in excess of 35-yards for a touchdown and Rivas caught a pass on 3rd and 24 late in the game to set up the final Memphis State touchdown. The final Rivas pass was caught between two Auburn defenders and Nix said "we played it poorly."

According to Nix, the big turning points of the game could have been the roughing the kicker penalty late in the second quarter on the Auburn 47 and the pass interference call against Hill with less than a minute left in the first half.

"The two fumbles we lost kept us from winning but didn't lose it for us," Nix said. "We didn't play very well defensively, yet we still had many op-

"Memphis State was a very balanced team and Georgia Tech is not as balanced. But no matter what a team has done in the past, you can always look forward to seeing a test of your weaknesses the next week," Nix said, referring to the poor pass defense showing exhibited last week in Memphis.

	ırn phis		10 14	14 0	0 7	_	27 28		
1st	5:01	UM		Wright 3		ass			
	2:00	AU	Oʻl	Donaghi Days, 36	ie 47 y	d field g	joal		
2nd	11:29	AU	Mc	Intyre 5 plays, 80	yd run				
	9:30	UM	Pa	tterson 8	3 yd rur	า			
	3:47	AU	Oʻl	olays, 62 Donaghu olays, 67	ie 27 y	d field g	joal		
	2:00	UM	Pa	tterson 4	l yd rur	ı			
3rd	10:40	AU	Mc	olays, 80 cintyre 1	yd run				
	7:50	AU	An	olays, 80 drews 2	yd run				
4th	13:00	UM	Riv	olays, 20 vas 30 y plays, 5	d pass	3			
First Rush Pass Pass Total Interd Punts Fumb	Downs nes-Yds ing Yds es Com Offense	(Net) -Att-Int Plays-Yo Return-Yo Avg) st	ds	49-261 44 3-9-1 58-305 0-0 4-39.8 7-2 4-69	i	21 51-205 187 10-18- 69-392 0-0 4-33.8 3-1 9-60	.0		
R	USHIN	AL STA	Andre	ews 20-1	143 (TE	D), Gorç	gis (10-	-62), M	lcln-

SCORING SUMMARY

tyre 17-54 (2 TD), Sistrunk 1-2. (UM)- Middleton 19-137, Gibson 10-52, Patterson 14-17 (2 TD), Butler 4-8, King 3-8. PASSING: (AU)- Gargis 3-9-1-44. (UM) - Patterson 10-18-0-187

RECEIVING: (AU)- Andrews 2-24, McCall 1-20. (UM)- Rivas 3-79 (TD), K. Wright 3-55 (TD), Gray 2-32, Austin 1-16, Middleton 1-5.

"Pass defense is a team effort. If one segment breaks down, the whole defense does," Nix added in closing.

GAME-BY-GAME STATISTICS

						Rank	AU	F	Rushing	P	assing	Т	ot Off	WIS	F	Rushing	P	assing	T	otOff
Date	Site		Result	Attend	AU	WIS	FD	No	YdsTD	C- A- I	YdsTD	No	Yds	FD	No	YdsTD	C- A- I	YdsTD	No	Yds
9-13-75	Auburn	L	20-31	55,000			12	51	290 2	5-19-3	24 0	70	314	12	57	151 1	8-12-0	136 3	69	287
10-9-76	Memphis	I.	27-28	48.561			12	49	261 3	3-9-1	44 0	58	305	2.1	51	205 2	10-18-0	187 2	69	392

AUBURN - MEMPHIS SERIES RESULTS (UM leads 2-0) **SCORE** DATE UM, 31-20 at Auburn Sept. 13 1976: UM, 28-27 at Memphis at Auburn: UM leads, 1-0 at Memphis: UM leads, 1-0

Career Records Update

Nost Points Kicking Player Se	easons I	FG PAT	Pts	PATs Attempted Player Seasons	Made	Det	
1. Wes Byrum		60 183		1. Wes Byrum	183	.984	—
2. John Vaughn		50 162		2. John Vaughn	162	.994	
3. Damon Duval		45 125		3. Cody Parkey	136	.986	
4. Cody Parkey		39 136		4. Damon Duval	125	1.000	
5. Al Del Greco		42 110		5. Al Del Greco	110	.991	
6. Win Lyle		45 95		6. Gardner Jett	98	.942	
7. Daniel Carlson	114-15	40 93	3 213	7. Win Lyle	95	.990	
				8. John Riley	80	.860	
ield Goals Made				Daniel Carlson	93	1.000	
	easons P	et ECA	ECM	PAT Percentage (Min. 30 made)			
Player Set 1. Wes Byrum 20		Pct FGA 50 80		Player Seasons	Made	Att	
•		25 69		1. Damon Duval	125	125	_
2. John Vaughn				Daniel Carlson	93	93	
3. Damon Duval		08 74					
Win Lyle		63 59		Scott Etheridge	65	65	
5. Al Del Greco		09 69		4. John Vaughn	162	163	
6. Daniel Carlson	114-15 .8	00 50) 40	5. Al Del Greco	110	111	
iold Coals Attompted				6. Win Lyle	95	96	
eld Goals Attempted		2016	70.	7. Cody Parkey	136	138	
	easons	FGM	FGA	8. Wes Byrum	183	186	
1. Wes Byrum		60	80	Chris Knapp	62	63	
2. Damon Duval		45	74	10. Neil O'Donoghue	32	33	
3. John Vaughn		50	69	11. Robert McGinty 1984	31	32	
Al Del Greco		42	69	D			
5. John Riley		31	63	Receptions			
6. Jorge Portela		38	62	Player Seasons	Yards	Avg	
7. Win Lyle	187-89	45	59	1. Courtney Taylor	2098	13.71	
8. Cody Parkey		39	53	2. Karsten Bailey1995-98	2174	14.49	
9. Daniel Carlson)14-15	40	50	3. Terry Beasley	2507	17.78	
				4. Tyrone Goodson 1993-97	2283	16.79	
ield Goal Percentage (Min. 10 Mac	le)			5. Emory Blake 2009-12	2022	15.80	
Player Se	easons FG	M FGA	<u>Pct</u>	6. Frank Sanders	1998	16.51	
1. Daniel Carlson)14-15	40 50	.800	7. Darvin Adams	1978	17.20	
2. Scott Etheridge	192-93	34 43	.791	8. Rodgeriqus Smith	1598	14.02	
3. Matt Hawkins	94-95	26 33	.788	9. Greg Taylor1987-90	1217	11.93	
4. Win Lyle	87-89	45 59	.763	10. Freddy Weygand 1984-88	1946	19.66	
5. Wes Byrum	07-10	60 80	.750	11. Ben Obomanu	1313	13.54	
6. Cody Parkey	110-13	39 53	.736	Ricardo Louis	1321	13.62	
7. Jaret Holmes		27 37	7 .730	- · · · · · · · ·			
8. John Vaughn	03-06	50 69	.725	Receiving Yardage			
9. Ed Dyas	58-60	17 24	.708	Player Seasons	Rec	Yard	ds
10. Gardner Jett19		23 34	.676	1. Terry Beasley	141	250	07
1. Jim Von Wyl		32 48	.667	2. Tyrone Goodson 1993-97	136	228	83
Robert McGinty19		12 18		3. Karsten Bailey	150	217	
•				4. Courtney Taylor	153	209	
ATs Made				5. Emory Blake	128	202	
	easons P	et Att	t Made	6. Frank Sanders	121	199	
1. Wes Byrum		84 186		7. Darvin Adams 2008-10	115	197	
2. John Vaughn		94 163		8. Freddy Weygand	99	194	
3. Cody Parkey		86 138		9. Lawyer Tillman	93	180	
4. Damon Duval				10. Sammie Coates	828	175	
5. Al Del Greco				11. Rodgeriqus Smith			
					114	159	
6. Gardner Jett		42 104		12. Byron Franklin	74	157	
7. Win Lyle		90 96		13. Ronney Daniels	90	144	
)14-15 1.0	00 93	93	14. Freddie Hyatt	88	139	
8. Daniel Carlson							
8. Daniel Carison20				15. Devin Aromashodu	71 97	133 132	

Season Records Update

Most Points Kicking	EC		A TT	D.	Rushing Attempts	*7	₹7	. 1 .
Player Year	FG	P	AT	Pts	Player	Year	Yaı	
1. Wes Byrum	17		72	123	1. Rudi Johnson			567
2. Daniel Carlson	18		57	111	2. Tre Mason			316
Cody Parkey	15		66	111	3. Cameron Artis-Payne			508
4. Daniel Carlson	22		36	102	4. Bo Jackson	1985	17	786
					5. Cam Newton	2010	14	173
ield Goals Made					6. Ben Tate	2009	13	362
Player Year	Pct	E	GA	FGM	7. James Brooks	1980	13	314
1. Daniel Carlson		11	26		8. Kenny Irons	2005	12	293
	.846			22	9. Joe Cribbs	1978	12	205
Scott Etheridge	.786		28	22	10. Michael Dyer	2011	12	242
3. John Vaughn	.833		24	20	Peyton Barber		9	76
4. Daniel Carlson	.750		24	18	,			
ield Goals Attempted					Rushing Yardage			
Player Year	FGM	1	Pct	FGA	Player	Year	1	Att
1. Scott Etheridge	22		786	28	1. Tre Mason			317
2. Jim Von Wyl	15		577	26	2. Bo Jackson		2	278
Damon Duval	16		515	26	3. Cameron Artis-Payne	2014	3	303
4. John Riley	12		180	25	4. Rudi Johnson		3	324
5. Daniel Carlson	18		750	24	5. Cam Newton	2010	2	264
John Vaughn	20		333	24	6. Brent Fullwood	1986	1	67
7. Wes Byrum	17		739	23	7. Ben Tate	2009	2	263
Neil O'Donoghue	12		522	23	8. James Brooks	1980	2	261
Daniel Carlson	22		346	26	9. Carnell Williams	2003	2	241
Duiller Gurison			,10	20	10. Kenny Irons	2005	2	256
					11. Stephen Davis	1994	2	221
ield Goal Percentage (Min. 10 made)					12. Michael Dyer	2011	2	242
Player Year	FGM	FC	GA	Pct	13. Bo Jackson		1	58
1. Wes Byrum	15		16	.938	14. James Brooks	1979	1	63
2. Matt Hawkins1995	13		15	.867	15. James Bostic	1993]	99
3. Daniel Carlson	22		26	.846	Joe Cribbs	1978	2	253
4. Win Lyle1989	16		19	.842	17. Carnell Williams	2004	2	239
5. John Vaughn2006	20		24	.833	18. Joe Cribbs	1979	2	200
Gardner Jett	10		12	.833	19. Michael Dyer		1	82
7. Jaret Holmes1997	14		17	.824	20. Nick Marshall		1	72
8. John Vaughn2004	12		15	.800	Stephen Davis		1	80
Scott Etheridge	12		15	.800	22. Ronnie Brown			75
10. Win Lyle	15		19	.789	23. Jimmy Sidle	1963		85
11. Cody Parkey	11		14	.786	24. Monk Gafford			32
Scott Etheridge	22		28	.786	25. Tre Mason			71
Ç					Peyton Barber			226
coring	m-2-			-				
Player Year	TD	FG	PAT	Pts	Rushing Touchdowns			
1. Tre Mason	25	0	0	150	Player	Year	Att	Yard
2. Cam Newton	21	0	0	126	1. Tre Mason		172	106
3. Wes Byrum	0	17	72	123	2. Cam Newton.		264	147
4. Daniel Carlson	0	18	57	111	3. Bo Jackson.		278	178
Cody Parkey	0	15	66	111	Carnell Williams		241	130
6. Daniel Carlson	0	22	36	102	5. Joe Cribbs		253	120
Carnell Williams2003	17	0	0	102	6. Stephen Davis		180	106
Stephen Davis1995	17	0	0	102	Joe Cribbs		200	112
Bo Jackson	17	0	0	102	8. Peyton Barber		226	97
10. Wes Byrum	0	15	54	99	Cameron Artis-Payne		303	160
11. Joe Cribbs	16	0	*1	98	Kenny Irons		256	129
					Ronnie Brown		175	100
12. John Vaughn	0	20	34	94	Rudi Johnson		324	156
Joe Cribbs	15	0	*2	94	Stephen Davis		221	126
Peyton Barber 2015	13	0	0	78	14. Nick Marshall		172	106
- two-point conversions					Carnell Williams		239	116
					James Bostic		199	120
					Bo Jackson.		158	121
					18. Nick Marshall		153	79
					TO. TYICK TYIGISHAH		100	/:

Avg

4.84

5.73

5.31

6.42

5.62

5.18

5.03 5.05

4.76

5.13

4.32

Avg 5.73

6.42

5.31

4.84

5.62

8.33

5.18

5.03

5.42

5.05

5.71

5.13 7.68

7.41

6.06

4.76

4.87

5.60

6.01

6.21

5.93

5.76

5.44

7.61

5.86

4.32

Avg

6.21

5.62

6.42

5.42

4.76

5.93

5.60

4.32

5.31

5.05

5.76

4.84

5.71

6.2 4.87

6.06

7.68

5.22

3.56

3.99

192

359

Att

324

317

303

278

264

263

256

253

242

226

Yards 1816

1786

1608

1567

1473

1391

1362

1314

1307

1293

1263

1213

1208

1205

1205

1165

1120

1093

1068

1068

1008

1006

1004

1002

976

TD

23

20

17

17

16

14

14

13

13

13

13

13

13 12

12

12

12

11

11

11

ords Update

		Sec	nozr	Rec
Pass Receptions				
-	Year	Yards	Avg	Rec
1. Darvin Adams		997	16.62	60
2. Willie Gosha		811	13.98	58
Frank Sanders.		910	15.69	58
4. Ronney Daniels		1068	19.07	56
5. Terry Beasley		846	15.38	55
6. Courtney Taylor		704	13.04	54
7. Karsten Bailey		840	15.85	53
8. Darvin Adams		963	18.52	52
Rodgeriqus Smith	2007	705	13.56	52
Terry Beasley		1051	20.21	52
Ricardo Louis		699	15.53	45
	Year	Rec	Yards	
1. Ronney Daniels		56	1068	
2. Terry Beasley		52	1051	
3. Darvin Adams		60	997	
4. Darvin Adams	2010	52	963	
5. Frank Sanders	1994	58	910	
6. Tyrone Goodson	1997	48	906	
7. Sammie Coates	2013	42	902	
8. Terry Beasley	1971	55	846	
9. Frank Sanders	1993	48	842	
10. Karsten Bailey	1997	53	840	
11. Freddy Weygand	1984	32	796	
Ricardo Louis	2015	45	699	
Kickoff Return Average (Min. 10 Retu	rns)			
Player	Year	Ret	Yards	Avg
1 D 1147 1 1	2000	1.0	407	21.06

	Player	Year	Ret	Yards	Avg
1.	Demond Washington	2009	16	497	31.06
2.	Onterio McCalebb	2011	11	388	30.73
3.	Johnathan Ford	2015	14	402	28.71
4.	David Langner	1972	13	369	28.28
5.	Rick Neel	1975	17	478	28.12
6.	Kerryon Johnson	2015	14	386	27.57
7.	James Brooks	1979	21	577	27.48
8.	Tristan Davis	2008	24	657	27.38
9.	Tristan Davis	2006	28	756	27.00
10.	Tre Mason	2011	24	633	26.38
11.	Tre Mason	2013	15	395	26.33
12.	Mike Fuller	1973	16	420	26.25
13.	Markeith Cooper	1998	18	447	24.83

Total Tackles

Player	Year	Solo	Asst	TT
1. Freddie Smith	1977	114	79	193
2. Kurt Crain	1987	87	81	168
3. Quentin Riggins	1989	78	87	165
4. Freddie Smith	1979	105	57	162
5. Kurt Crain	1986	85	71	156
6. Darrel Crawford	1991	76	77	153
7. Ben Thomas	1984	66	75	141
8. Gregg Carr	1984	100	39	139
9. Takeo Spikes	1997	93	43	136
Gregg Carr	1983	91	45	136
Johnathan Ford		66	47	113

Freshman Quarterback Records Update

Pas	sing	Yards				Passing Yardage					
	Yds	Player		Opponent	Date	Player	Year	Att	Comp	Pct	Yards
	351	Stan White	31-48	Indiana [Peach Bowl]	12/29/1990	1. Stan White		338	180	.533	2242
	338	Stan White	30-58	Tennessee	9/29/1990	2. Gabe Gross	1998	197	88	.447	1222
	324	Stan White	21-35	Cal. St. Fullerton	9/8/1990	3. Jason Campbell	2001	142	89	.627	1117
	272	Stan White	24-37	Louisiana Tech	10/6/1990	4. Jeff Klein	1999	169	85	.503	1038
	270	Jeff Klein	19-31	Central Florida	11/6/1999	5. Sean White	2015	130	75	.577	1064
	258	Sean White	12-28	Ole Miss	10/31/2015						
	255	Sean White	17-27	at Kentucky	10/15/2015	Dage Attenuete					
	254	Sean White	19-32	at Arkansas	10/24/2015	Pass Attempts					
	247	Jason Campbell	17-24	at Vanderbilt	9/29/2001	Player	Year	Yards		Comp	
10.	245	Jeff Klein	19-39	Florida	10/16/1999	1. Stan White		2242		180	
	245	Gabe Gross	20-45	Georgia	11/14/1998	2. Gabe Gross		1222	.447	88	3 197
	225	Gabe Gross	13-20	Arkansas	10/31/1998	3. Jeff Klein		1038	.503	8.5	5 169
	224	Stan White	16-27	at Mississippi State	10/27/1990	4. Jason Campbell	2001	1117	.627	89	9 142
14.	215	Stan White	15-30	Georgia	11/17/1990	5. Sean White	2015	1064	.577	75	5 130
	214	Jason Campbell	16-28	Ball State	9/1/2001						
16.	208	Gabe Gross	14-34	vs. Alabama [B-Ham]	11/21/1998	Pass Completions					
	208	Stan White	16-31	vs. Ole Miss [Jackson, MS]	9/15/1990	•	37		., ,	ı, 1	
	201	Jeremy Johnson	17-21	vs. Western Carolina	10/12/2013	Player	Year			Yards	Comp
19.	200	Blake Field	13-22	Western Kentucky	9/24/2005	1. Stan White			38	2242	180
						2. Jason Campbell			42	1117	89
Das	c Att	empts				3. Gabe Gross	1998	19	97	1222	88
ı us		•	0 771		ъ.	4. Jeff Klein	1999	16	59	1038	85
	Att	Player		Opponent	Date	5. Sean White	2015	13	30	1064	75
1.	58	Stan White	30-338	Tennessee	9/29/1990						
2.	48	Stan White	31-351	Indiana [Peach Bowl]	12/29/1990	Completion Percentage	. (3.5)				
3.	45	Gabe Gross	20-245	Georgia	11/14/1998	Completion Percentage				-	
4.	39	Jeff Klein	19-245	Florida	10/16/1999	Player	Year			Comp	Pct
5.	37	Stan White	24-272	Louisiana Tech	10/6/1990	1. Jason Campbell		14		89	.627
6.	35	Stan White	21-324	Cal. St. Fullerton	9/8/1990	2. Sean White		13	30	75	.577
7.	34	Gabe Gross	14-208	vs. Alabama	11/21/1998	3. Jonathan Wallace	2012	8	30	46	.575
8.	32	Sean White	19-254	at Arkansas	10/24/2015	4. Stan White	1990	33	38	180	.533
9.	31	Jeff Klein	19-270	Central Florida	11/6/1999	5. Jeff Klein	1999	16	59	85	.503
	31	Stan White	17-185	vs. Alabama [B-Ham]	12/1/1990	6. Gabe Gross	1998	19	97	88	.447
	31	Stan White	16-208	Ole Miss [Jackson, MS]	9/15/1990						
12.	30	Stan White	15-215	Georgia	11/17/1990	Tauchdown Duccos					
						Touchdown Passes			_		
Pas	s Coi	mpletions				Player	Year	Att	Comp	Yards	
. 43	No	Player	Att-Yds	Opponent	Date	1. Stan White		338	180	2242	14
1.	31	Stan White	48-351	Indiana [Peach Bowl]	12/29/1990	2. Gabe Gross	1998	197	88	1222	7
2.	30	Stan White	58-338	Tennessee	9/29/1990	3. Jeff Klein	1999	169	85	1038	6
3.	24	Stan White	37-272	Louisiana Tech	10/6/1990	Jeremy Johnson	2013	39	27	393	6
4.	21	Stan White	35-324	Cal. St. Fullerton	9/8/1990	5. Jonathan Wallace	2012	80	46	720	4
5.	20	Sean White	28-188		9/26/2015	Brandon Cox	2004	34	22	257	4
3.	20	Gabe Gross	45-245	Mississippi State	11/14/1998	Jason Campbell		142	89	1117	4
7	19	Sean White	32-254	Georgia at Arkansas	10/24/2015	8. Blake Field		31	21	237	3
/.	19	Jeff Klein	31-270	Central Florida	11/6/1999	7. Kodi Burns		26	10	145	2
	19	Jeff Klein	39-245	Florida							
10			27-255		10/16/1999	10. Dameyune Craig		29	14		1
10.	17	Sean White		at Kentucky	10/15/2015	Patrick Nix		11	6	46	1
	17	Jason Campbell	24-247	at Vanderbilt	9/29/2001	Jeff Burger		13	8	95	1
1.2	17	Jeremy Johnson	21-201	vs. Western Carolina	10/12/2013	Sean White	2015	125	74	1063	1
13.	16	Jason Campbell	28-214	Ball State	9/1/2001						
14.		Jonathan Wallace	22-181	Georgia	11/10/2012	Passing Efficiency (Mi	n. 50 Attempts)				
	15	Jason Campbell	19-142	Ole Miss	9/8/2001			Pct	Yards	TD Int	Rating
	15	Jeff Klein	29-147	at Tennessee	10/2/1999	1. Jonathan Wallace2012	46 80	.575	720	4 4	139.60
						2. Jason Campbell2001	89 142	.627	1117	4 4	132.41
						3. Sean White2015	74 125	.592	1063	1 2	125.90
						4. Stan White1990	180 338	.533	2242	14 14	114.36
						5. Jeff Klein	85 169	.503	1038	6 9	102.95
						6. Gabe Gross 1998	88 197	.447	1222	7 12	49.42
						U. Gauc G1088 1770		. 11/	1444	/ 12	T2.T4

6. Gabe Gross 1998

Alphabetical Roster

No.	Name	Pos.	Ht.	Wt.	Yr.	Hometown	No.	Name	Pos.	Ht.	Wt.	Yr.	Hometown
1	Montravius Adams	DL	6-4	296	Jr.	Vienna, GA	94	Devaroe Lawrence	DL	6-2	281	Jr.	Greenville, SC
74	Will Adams	OL	6-7	303	Jr.	Tyrone, GA	55	Carl Lawson	DL	6-2	257	So.	Alpharetta, GA
48	Montavious Atkinson	DB	6-1	183	Fr.	Fairburn, GA	46	Chris Laye	TE	6-4	250	RFr.	Cumming, GA
25	Peyton Barber	RB	5-11	225	So.	Alpharetta, GA	70	Robert Leff	OL	6-6	288	Jr.	Fairhope, AL
49	Jack Bjork	P	6-1	200	So.	Dallas, TX	44	Raymond Lester	DB	5-11	156	Fr.	Marietta, GA
11	Markell Boston	DB	6-0	200	RFr.	Newnan, GA	30	Damian Lewis	RB	5-9	208	Jr.	Wetumpka, AL
65	Tucker Brown	OL	6-3	265	RFr.	Trussville, AL	5	Ricardo Louis	WR	6-2	215	Sr.	Miami, FL
38	Daniel Carlson	K	6-4	213	So.	Colorado Springs, CO	28	Tray Matthews	DB	6-1	213	So.	Newnan, GA
67	Tyler Carr	OL	6-5	313	Fr.	Southside, AL	51	Richard McBryde	LB	6-1	227	Fr.	Troy, AL
93	Tyler Carter	DL	6-1	243	RFr.	Decatur, AL	31	Duncan McKinney	K	5-11	180	Sr.	Florence, AL
43	Cedric Chambers	RB	5-7	190	RFr.	Valley, AL	8	Cassanova McKinzy	LB	6-3	253	Sr.	Birmingham, AL
32	Clay Coburn	WR	6-1	209	So.	Auburn, AL	61	Ryan Meneely	OL	6-1	310	Fr.	McDonough, GA
72	Shon Coleman	OL	6-6	313	Jr.	Memphis, TN	16	JaViere Mitchell	OLB	6-2	215	Jr.	Leeds, AL
24	Blake Countess	DB	5-10	185	Sr.	Owings Mills, MD	75	Deon Mix	OL	6-4	301	So.	Batesville, MS
9	Byron Cowart	DE	6-3	277	Fr.	Seffner, FL	39	Robert Muschamp	FB	6-1	236	Fr.	Rome, GA
27	Chandler Cox	FB	6-1	232	Fr.	Apopka, FL	51	Jonathan Parslow	LS	6-1	204	So.	Daphne, AL
38	Tyler Crumpton	WR	6-2	171	Fr.	Bear Creek, AL	36	Kamryn Pettway	FB	6-0	242	RFr.	Montgomery, AL
52	Xavier Dampeer	OL	6-2	305	Sr.	Mendenhall, MS	91	Kevin Phillips	P	6-0	185	Jr.	Greenwood, MS
53	Devonte Danzey	OL	6-2	305	Sr.	Tampa, FL	40	Daniel Pond	LB	6-1	202	Sr.	Spanish Fort, AL
18	Carlton Davis	DB	6-1	190	Fr.	Miami, FL	69	Ike Powell	LS	6-3	244	So.	Tifton, GA
57	Deshaun Davis	LB	5-11	236	RFr.	Prichard, AL	42	Gimel President	DL	6-4	263	Jr.	Mt. Pleasant, SC
31	Javaris Davis	DB	5-10	180	Fr.	Jacksonville, FL	15	Tyler Queen	QB	6-1	241	Fr.	Kennesaw, GA
80	Marcus Davis	WR	5-9	180	Jr.	Boynton Beach, FL	82	Melvin Ray	WR	6-3	215	Sr.	Tallahassee, FL
83	Ryan Davis	WR	5-9	164	Fr.	St. Petersburg, FL	37	Logan Rice	WR	6-0	208	RFr.	Rome, GA
13	T.J. Davis	DB	6-0	200	Jr.	Tallahassee, FL	50	Chase Ritter	LB	5-10	189	So.	Wetumpka, AL
12	Jamel Dean	DB	6-2	205	Fr.	Cocoa, FL	14	Stephen Roberts	DB	5-11	187	So.	Opelika, AL
76	Jordan Diamond	OL	6-4	304	Jr.	Chicago, IL	29	Jovon Robinson	RB	6-0	230	Jr.	Memphis, TN
20	Jeremiah Dinson	DB	5-11	172	Fr.	Miami, FL	19	Nick Ruffin	DB	6-0	191	So.	Duluth, GA
25	Austin Dupper	DB	5-9	179	Jr.	Decatur, AL	95	Dontavius Russell	DL	6-3	295	RFr.	Carrollton, GA
33	Kenny Flowers	LB	6-1	234	Sr.	Lilburn, GA	47	Chase Schaum	WR	5-10	187	RFr.	Tallahassee, FL
23	Johnathan Ford	DB	6-0	203	Jr.	Big Cove, AL	43	Ian Shannon	K/P	6-3	209	Fr.	Marietta, GA
17	Kris Frost	LB	6-2	240	Sr.	Matthews, NC	66	Bailey Sharp	OL	6-5	293	Fr.	Marietta, GA
26	Justin Garrett	LB	6-1	228	Sr.	Stone Mountain, GA	36	Michael Sherwood	DB	5-9	168	So.	Riverdale, GA
96	Aaron Garrison	DL	6-2	278	So.	Ozark, AL	58	Josh Shockley	LB	5-10	215	RFr.	McDonough, GA
73	Austin Golson	OL	6-5	304	So.	Prattville, AL	81	Darius Slayton	WR	6-2	182	Fr.	Norcross, GA
40	Eugene Govan	RB	5-7	185	Fr.	Grovetown, GA	71	Braden Smith	OL	6-6	286	So.	Olathe, KS
41	Greg Hall	TE	6-3	248	Jr.	Athens, GA	4	Jason Smith	WR	6-1	180	So.	Mobile, AL
45	Keymiya Harrell	DL	6-4	270	Sr.	Selma, AL	60	Blake Snow	OL	6-5	275	Fr.	Birmingham, AL
77	Marquel Harrell	OL	6-3	325	Fr.	Fairburn, GA	8	Tony Stevens	WR	6-4	205	Jr.	Orlando, FL
85	Jalen Harris	TE	6-4	250	Fr.	Montgomery, AL	29	Tyler Stovall	Н	6-1	207	So.	Hokes Bluff, AL
33	Will Hastings	K	5-10	165	Fr.	Little Rock, AR	90	Maurice Swain	DL	6-5	295	Jr.	LaGrange, GA
4	Jeff Holland	OLB	6-2	240	Fr.	Jacksonville, FL	42	Keenan Sweeney	FB	6-0	238	RFr.	Snellville, GA
15	Joshua Holsey	DB	5-11	198	Sr.	Fairburn, GA	44	Thomas Taylor	K/P	6-0	180	RFr.	Spain Park, AL
46	Ben Hood	DB	5-8	174	Fr.	Atlanta, GA	9	Roc Thomas	RB	5-10	203	So.	Oxford, AL
64	Mike Horton	OL	6-4	312	Fr.	Atlanta, GA	92	Justin Thomas-Thornton	DL	6-5	228	RFr.	Prichard, AL
22	Tim Irvin	DB	5-9	194	Fr.	Miami, FL	48	Lawyer Tillman	RB	6-0	195	Sr.	Lacey, WA
78	Darius James	OL	6-4	332	So.	Killeen, TX	47	Cameron Toney	OLB	6-1	243	So.	Huntsville, AL
62	Jaunta'vius Johnson	DL	6-2	322	Fr.	Lincoln, AL	10	Stanton Truitt	WR	5-9	184	RFr.	Atlanta, GA
6	Jeremy Johnson	QB	6-5	240	Jr.	Montgomery, AL	16	Tucker Tuberville	QB	6-0	192	Sr.	Auburn, AL
21	Kerryon Johnson	RB	6-0	195	Fr.	Madison, AL	68	Zach Wade	LS	5-10	205	RFr.	Bremen, GA
3	Jonathan Jones	DB	5-10	181	Sr.	Carrollton, GA	97	Gary Walker	DL	5-11	247	Fr.	Toccoa, GA
59	Raashed Kennion	DL	6-6	235	So.	Jacksonville, FL	12	Jonathan Wallace	WR	6-2	214	Sr.	Phenix City, AL
54	Kaleb Kim	OL	6-4	284	Fr.	Buford, GA	98	Prince Tega Wanogho	DE	6-8	250	Fr.	Elmore, AL
87	Gray King	WR	5-10	170	So.	Atlanta, GA	13	Sean White	QB	6-0	200	RFr.	Boca Raton, FL
89	Griffin King	WR	5-10	173	Fr.	Atlanta, GA	79	Andrew Williams	DL	6-4	270	RFr.	McDonough, GA
63	Alex Kozan	OL	6-4	300	Jr.	Castle Rock, CO	49	Darrell Williams	LB	6-2	234	Fr.	Hoover, AL
35	Tyler LaFlamme	RB	5-9	196	Fr.	Cumming, GA	30	Tre' Williams	LB	6-2	238	So.	Mobile, AL
6	DaVonte Lambert	DL	6-2	282	Sr.	Keysville, GA	56	Avery Young	OL	6-6	305	Jr.	Palm Beach Gardens, FL

15

Numerical Roster

No.	Name	Pos.	Ht.	Wt.	Yr.	Hometown	No.		Pos.	Ht.	Wt.	Yr.	Hometown
1	Montravius Adams	DL	6-4	296	Jr.	Vienna, GA	44	Raymond Lester	DB	5-11	156	Fr.	Marietta, GA
3	Jonathan Jones	DB	5-10	181	Sr.	Carrollton, GA	44	Thomas Taylor	K/P	6-0	180	RFr.	Spain Park, AL
4	Jason Smith	WR	6-1	180	So.	Mobile, AL	45	Keymiya Harrell	DL	6-4	270	Sr.	Selma, AL
4	Jeff Holland	OLB	6-2	240	Fr.	Jacksonville, FL	46	Chris Laye	TE	6-4	250	RFr.	Cumming, GA
5	Ricardo Louis	WR	6-2	215	Sr.	Miami, FL	46	Ben Hood	DB	5-8	174	Fr.	Atlanta, GA
6	Jeremy Johnson	QB	6-5	240	Jr.	Montgomery, AL	47	Cameron Toney	OLB	6-1	243	So.	Huntsville, AL
6	DaVonte Lambert	DL	6-2	282	Sr.	Keysville, GA	47	Chase Schaum	WR	5-10	187	RFr.	Tallahassee, FL
8	Cassanova McKinzy	LB	6-3	253	Sr.	Birmingham, AL	48	Montavious Atkinson		6-1	183	Fr.	Fairburn, GA
8	Tony Stevens	WR	6-4	205	Jr.	Orlando, FL	48	Lawyer Tillman	RB	6-0	195	Sr.	Lacey, WA
9	Roc Thomas	RB	5-10	203	So.	Oxford, AL	49	Darrell Williams	LB	6-2	234	Fr.	Hoover, AL Dallas, TX
9	Byron Cowart Stanton Truitt	DE WR	6-3 5-9	277 184	Fr. RFr.	Seffner, FL Atlanta, GA	49 50	Jack Bjork Chase Ritter	P	6-1 5-10	200 189	So. So.	,
10 11	Markell Boston	DB	6-0	200	RFr.	Newnan, GA	51	Richard McBryde	LB LB	6-1	227	Fr.	Wetumpka, AL Troy, AL
12	Jonathan Wallace	WR	6-2	214	Sr.	Phenix City, AL	51	Jonathan Parslow	LS	6-1	204	So.	Daphne, AL
12	Jamel Dean	DB	6-2	205	Fr.	Cocoa, FL	52	Xavier Dampeer	OL	6-2	305	Sr.	Mendenhall, MS
13	Sean White	QB	6-0	200	RFr.	Boca Raton, FL	53	Devonte Danzey	OL	6-2	305	Sr.	Tampa, FL
13	T.J. Davis	DB	6-0	200	Jr.	Tallahassee, FL	54	Kaleb Kim	OL	6-4	284	Fr.	Buford, GA
14	Stephen Roberts	DB	5-11	187	So.	Opelika, AL	55	Carl Lawson	DL	6-2	257	So.	Alpharetta, GA
15	Joshua Holsey	DB	5-11	198	Sr.	Fairburn, GA	56	Avery Young	OL	6-6	305		Palm Beach Gardens, FL
15	Tyler Queen	QB	6-1	241	Fr.	Kennesaw, GA	57	Deshaun Davis	LB	5-11	236	RFr.	Prichard, AL
16	JaViere Mitchell	OLB	6-2	215	Jr.	Leeds, AL	58	Josh Shockley	LB	5-10	215	RFr.	McDonough, GA
16	Tucker Tuberville	QB	6-0	192	Sr.	Auburn, AL	59	Raashed Kennion	DL	6-6	235	So.	Jacksonville, FL
17	Kris Frost	LB	6-2	240	Sr.	Matthews, NC	60	Blake Snow	OL	6-5	275	Fr.	Birmingham, AL
18	Carlton Davis	DB	6-1	190	Fr.	Miami, FL	61	Ryan Meneely	OL	6-1	310	Fr.	McDonough, GA
19	Nick Ruffin	DB	6-0	191	So.	Duluth, GA	62	Jaunta'vius Johnson	DL	6-2	322	Fr.	Lincoln, AL
20	Ieremiah Dinson	DB	5-11	172	Fr.	Miami, FL	63	Alex Kozan	OL	6-4	300	Jr.	Castle Rock, CO
21	Kerryon Johnson	RB	6-0	195	Fr.	Madison, AL	64	Mike Horton	OG	6-4	312	Fr.	Atlanta, GA
22	Tim Irvin	DB	5-9	194	Fr.	Miami, FL	65	Tucker Brown	OL	6-3	265	RFr.	Trussville, AL
23	Johnathan Ford	DB	6-0	203	Jr.	Big Cove, AL	66	Bailey Sharp	OL	6-5	293	Fr.	Marietta, GA
24	Blake Countess	DB	5-10	185	Sr.	Owings Mills, MD	67	Tyler Carr	OL	6-5	313	Fr.	Southside, AL
25	Peyton Barber	RB	5-11	225	So.	Alpharetta, GA	68	Zach Wade	LS	5-10	205	RFr.	Bremen, GA
25	Austin Dupper	DB	5-9	179	Jr.	Decatur, AL	69	Ike Powell	LS	6-3	244	So.	Tifton, GA
26	Justin Garrett	LB	6-1	228	Sr.	Stone Mountain, GA	70	Robert Leff	OL	6-6	288	Jr.	Fairhope, AL
27	Chandler Cox	FB	6-1	232	Fr.	Apopka, FL	71	Braden Smith	OL	6-6	286	So.	Olathe, KS
28	Tray Matthews	DB	6-1	213	So.	Newnan, GA	72	Shon Coleman	OL	6-6	313	Jr.	Memphis, TN
29	Jovon Robinson	RB	6-0	230	Jr.	Memphis, TN	73	Austin Golson	OL	6-5	304	So.	Prattville, AL
29	Tyler Stovall	Н	6-1	207	So.	Hokes Bluff, AL	74	Will Adams	OL	6-7	303	Jr.	Tyrone, GA
30	Tre' Williams	LB	6-2	238	So.	Mobile, AL	75	Deon Mix	OL	6-4	301	So.	Batesville, MS
30	Damian Lewis	RB	5-9	208	Jr.	Wetumpka, AL	76	Jordan Diamond	OL	6-4	304	Jr.	Chicago, IL
31	Javaris Davis	DB	5-10	180	Fr.	Jacksonville, FL	77	Marquel Harrell	OG	6-3	325	Fr.	Fairburn, GA
31	,	K	5-11	180	Sr.	Florence, AL	78	Darius James	OL	6-4	332	So.	Killeen, TX
32	Clay Coburn	WR	6-1	209	So.	Auburn, AL	79	Andrew Williams	DL	6-4	270	RFr.	McDonough, GA
33	Kenny Flowers	LB	6-1	234	Sr.	Lilburn, GA	80	Marcus Davis	WR	5-9	180	Jr.	Boynton Beach, FL
33	Will Hastings	K	5-10	165	Fr.	Little Rock, AR	81	Darius Slayton	WR	6-2	182	Fr.	Norcross, GA
35	Tyler LaFlamme	RB	5-9	196	Fr.	Cumming, GA	82	Melvin Ray	WR	6-3	215	Sr.	Tallahassee, FL
36	Kamryn Pettway Michael Sherwood	FB	6-0	242	RFr. So.	Montgomery, AL Riverdale, GA	83	Ryan Davis	WR	5-9	164	Fr. Fr.	St. Petersburg, FL
36	Logan Rice	DB WR	5-9 6 0	168	So. RFr.	Riverdale, GA Rome, GA	85	Jalen Harris	TE	6-4	250	So.	Montgomery, AL Atlanta, GA
37 38	Daniel Carlson	K	6-0 6-4	208 213	So.	Colorado Springs, CO	87 89	Gray King Griffin King	WR WR	5-10 5-10	170 173	So. Fr.	Atlanta, GA Atlanta, GA
38	Tyler Crumpton	WR	6-2	171	Fr.	Bear Creek, AL	90	Maurice Swain	DL	6-5	295	Jr.	LaGrange, GA
39	Robert Muschamp	FB	6-1	236	Fr.	Rome, GA	91	Kevin Phillips	P	6-0	185	Jr. Jr.	Greenwood, MS
40	Daniel Pond	LB	6-1	202	Sr.	Spanish Fort, AL	92	Justin Thomas-Thornton		6-5	228	л. RFr.	Prichard, AL
40	Eugene Govan	RB	5-7	185	Fr.	Grovetown, GA	93	Tyler Carter	DL	6-1	243	RFr.	Decatur, AL
41	Greg Hall	TE	6-3	248	Jr.	Athens, GA	94	Devaroe Lawrence	DL	6-2	281	Jr.	Greenville, SC
42	Gimel President	DL	6-4	263	Jr.	Mt. Pleasant, SC	95	Dontavius Russell	DL	6-3	295	RFr.	Carrollton, GA
42	Keenan Sweeney	FB	6-0	238	RFr.	Snellville, GA	96	Aaron Garrison	DL	6-2	278	So.	Ozark, AL
43	Ian Shannon	K/P	6-3	209	Fr.	Marietta, GA	97	Gary Walker	DL	5-11	247	Fr.	Toccoa, GA
43	Cedric Chambers	RB	5-7	190	RFr.	Valley, AL	98	Prince Tega Wanogho		6-8	250	Fr.	Elmore, AL
								3 8					,

Depth Chart

		OFFENSE
QB	13	SEAN WHITE (6-0, 200, RFr.)
	6	Jeremy Johnson (6-5, 240, Jr.)
RB	25	PEYTON BARBER (5-11, 225, So.)
	29	Jovon Robinson (6-0, 230, Jr.) OR
	21	Kerryon Johnson (6-0, 195, Fr.) OR
	9	Roc Thomas (5-10, 203, So.)
HB	36	KAMRYN PETTWAY (6-0, 242, RFr.)OR
	27	CHANDLER COX (6-1, 232, Fr.)
TE	85	JALEN HARRIS (6-4, 250, Fr.)
	46	Chris Laye (6-4, 250, RFr.)
WR	5	RICARDO LOUIS (6-2, 215, Sr.)
	83	Ryan Davis (5-9, 164, Fr.)
WR	82	MELVIN RAY (6-3, 215, Sr.)
	12	Jonathan Wallace (6-2, 214, Sr.)
WR	4	JASON SMITH (6-1, 180, So.)
	8	Tony Stevens (6-4, 205, Jr.)
WR	80	MARCUS DAVIS (5-9, 180, Jr.)
	83	Ryan Davis (5-9, 164, Fr.)
LT	72	SHON COLEMAN (6-6, 313, Jr.)
	70	Robert Leff (6-6, 288, Jr.)
LG	63	ALEX KOZAN (6-4, 300, Jr.)
	53	Devonte Danzey (6-2, 305, Sr.)
C	73	AUSTIN GOLSON (6-5, 304, So.)
	53	Devonte Danzey (6-2, 305, Sr.)
RG	71	BRADEN SMITH (6-6, 286, So.)
	74	Will Adams (6-7, 303, Jr.)
RT	56	AVERY YOUNG (6-6, 305, Jr.)
	64	Mike Horton (6-4, 312, Fr.)

		DEFENSE
DE	55	CARL LAWSON (6-2, 257, So.) OR
	6	DaVONTE LAMBERT (6-2, 282, Sr.)
	9	Byron Cowart (6-3, 277, Fr.)
DT	95	DONTAVIUS RUSSELL (6-3, 295, RFr.) OR
	6	DaVONTE LAMBERT (6-2, 282, Sr.)
	94	Devaroe Lawrence (6-2, 281, Jr.)
DT	1	MONTRAVIUS ADAMS (6-4, 296, Jr.)
	90	Maurice Swain (6-5, 295, Jr.)
DE	8	CASSANOVA MCKINZY (6-3, 253, Sr.)
	59	Raashed Kennion (6-6, 235, So.)
LB	17	KRIS FROST (6-2, 240, Sr.)
	30	Tre' Williams (6-2, 238, So.)
LB	26	JUSTIN GARRETT (6-1, 228, Sr.)
	30	Tre' Williams (6-2, 238, So.)
CB	3	JONATHAN JONES (5-10, 181, Sr.)
	24	Blake Countess (5-10, 185, Sr.)
S	24	BLAKE COUNTESS (5-10, 185, Sr.)
	23	Johnathan Ford (6-0, 203, Jr.)
S	28	TRAY MATTHEWS (6-1, 213, So.)
	14	Stephen Roberts (5-11, 187, So.)
	19	Nick Ruffin (6-0, 191, So.)
CB	18	CARLTON DAVIS (6-1, 190, Fr.)
	24	Blake Countess (5-10, 185, Sr.)
NICKEL	23	JOHNATHAN FORD (6-0, 203, Jr.)
	22	Tim Irvin (5-9, 194, Fr.)

PRONUNCIATION GUIDE

		SPECIAL TEAMS
PK	38	DANIEL CARLSON (6-4, 213, So.)
	43	Ian Shannon (6-3, 209, Fr.)
P	91	KEVIN PHILLIPS (6-0, 185, Jr.)
	43	Ian Shannon (6-3, 209, Fr.)
H	29	TYLER STOVALL (6-1, 207, So.)
	91	Kevin Phillips (6-0, 185, Jr.)
LS	69	IKE POWELL (6-3, 244, So.)
	68	Zach Wade (5-10, 205, RFr.)
PR	80	MARCUS DAVIS (5-9, 180, Jr.) OR
	4	JASON SMITH (6-1, 180, So.)OR
	87	GRAY KING (5-10, 170, So.)
KR	23	JOHNATHAN FORD (6-0, 203, Jr.)OR
	5	RICARDO LOUIS (6-2, 215, Sr.)
	24	BLAKE COUNTESS (5-10, 185, Sr.) OR
	9	ROC THOMAS (5-10, 203, So.)

No.	Name	Pronunciation
1	MONTRAVIUS Adams	mon-TRAY-vee-us
48	MONTAVIOUS Atkinson	mon-TAY-vee-us
64	Jack BJORK	BE-YORK
52	XAVIER DAMPEER	Zavier DAM-peer
38	Austin DUPPER	rhymes with "supper"
45	KEYMIYA HARRELL	Ka-my-ah HAIR-rell
77	Marquel HARRELL	hah-RELL
62	JAUNTA'VIUS Johnson	jon-TAY-vee-us
21	KERRYON Johnson	carry-on
59	RAASHED Kennion	Rah-sheed
63	Alex KOZAN	KOH-zan
94	DEVAROE Lawrence	DEV-ah-row
47	Chris LAYE	lay
18	JAVIERE Mitchell	Jahv-vee-air
42	GIMEL President	Jih-mell
29	JOVON Robinson	Jah-von
19	Nick RUFFIN	ROUGH-fin
95	DONTAVIUS Russell	don-TAY-vee-us
43	IAN Shannon	EE-un
71	BRADEN Smith	BRAY-den
16	Tucker TUBERVILLE	TUBB-ur-vil
98	Prince TEGA WANOGHO	TAY-ga wah-NO-go

DL



MONTRAVIUS

ADAMS 6-4 • 296 • Jr. • 2L

Vienna, Ga. (Dooly County)
Pre-Communications

2015: Second-year starter at nose tackle ... 22 career starts ... 105 career tackles ... forced a Louisville fumble along with a sack and seven tackles ... six tackles vs. Jacksonville State ... two tackles at LSU ... forced a San José State fumble and four tackles ... pair of tackles at Kentucky ... six tackles at Arkansas ... five stops vs. Ole Miss ... sack at Texas A&M ... three tackles vs. Georgia ... three tackles against Alabama ... game captain: Georgia ... 2nd team preseason all-SEC (SEC coaches, Phil Steele, Lindy's) ... 3rd team all-SEC (SEC media, Athlon, CFB Matrix)

2014: Played in 13 games with 10 starts ... started season opener vs. Arkansas at left defensive end ... three TFL against San José State, along with a 9-yard sack, six tackles and a QB hurry ... three solo tackles at Kansas State ... 36-yard interception vs. Louisiana Tech and a fumble recovery, the first Auburn D-lineman with an interception and the first Auburn player with an interception and a fumble recovery in a game since Nick Fairley vs. Mississippi State in 2010 ... four tackles vs. LSU ... five tackles at Mississippi State ... three tackles vs. South Carolina ... sack, four tackles at Ole Miss ... four tackles at Georgia ... two TFL, sack, four tackles, three QB hurries vs. Samford ... solo tackle at Alabama ... honorable mention Sophomore All-America (College Football News) ... third team preseason All-America (Sporting News) ... first team preseason All-SEC (Sporting News); third team (SEC Media)

2013: True freshman who excelled at defensive tackle, earning his first varsity letter ... 24/7 Sports Freshman All-American ... 20 tackles for season ... recorded first sack against Washington State ... TFL against Arkansas State ... TFL vs. Ole Miss ... four tackles at Texas A&M ... two tackles vs. Florida Atlantic ... pair of tackles in Georgia win ... two tackles in SEC championship game... Lindy's all-newcomer team

HIGH SCHOOL: Strong, agile defensive lineman at Dooly County ... Under Armour All-America Game ... 247Sports All-America ... No. 2 defensive lineman, No. 14 overall by PrepStar ... ranked as No. 25 overall, No. 3 DL by Rivals ... No. 3 DT by Scout ... No. 10 overall, No. 2 DT, No. 2 in Georgia by 247Sports ... five-time player of the game his senior season for Coach Jimmy Hughes ... recorded 127 tackles, 34 TFL, 7.5 sacks leading Dooly County to the Class A state title game ... ESPN 150

PERSONAL: Birthday is July 24 ... Major at Auburn: Pre-Communications with a minor in design ... son of Debbie Young

ADAMS' CAREER DEFENSIVE STATS

YEAR	G/GS	TT	UT	ΑT	TFL-YDS	QBS-YDS	FF/FR	PD	QBH	INT
2013	13/0	20	10	10	1.5-3	1.0-2	0/0	0	7	0/0
2014	13/10	43	27	16	8.0-37	3.0-25	0/1	1	17	1/36
2015	12/12	42	16	26	2.5-19	2.0-18	2/0	1	6	0/0
Total	38/22	105	53	52	12.0-59	6.0-45	2/1	2	30	1/36

ADAMS' CAREER GAME HIGH STATS

Tackles7	Louisville	9/5/15
TFL3.0	San José St.	9/6/14
Sacks1.0	6x (last at Texas A&M)	11/7/15
PBU1	2x (last vs. Mississippi St.)	9/26/15
FF1	2x (last vs. San Jose' St.)	10/3/15
FR1	LA Tech	9/27/14
INT1	LA Tech	9/27/14
INT Yards36	LA Tech	9/27/14

ADAMS' GAME-BY-GAME DEFENSIVE STATS

DATE	OPPONENT	TT	UT	AT	TFL-YDS	QBS-YDS
8/31/13	WASHINGTON STATE	2	2	0	1.0-2	1.0-2
9/7/13	ARKANSAS STATE	0	0	0	0.0-0	0.0-0
9/14/13	MISSISSIPPI STATE	3	1	2	0.0-0	0.0-0
9/21/13	at LSU	3	1	2	0.0-0	0.0-0
10/5/13	OLE MISS	1	0	1	0.5-1	0.0-0
10/12/13	WESTERN CAROLINA		DIE	NOT P	LAY	
10/19/13	at Texas A&M	4	2	2	0.0-0	0.0-0
10/26/13	FLORIDA ATLANTIC	2	1	1	0.0-0	0.0-0

11/2/13 11/9/13 11/16/13 11/30/13 12/7/13 1/6/14	at Arkansas at Tennessee GEORGIA ALABAMA vs. Missouri (SEC) vs. Florida State (BCS)		0 1 2 0 2 0	0 1 1 0 1	0 0 1 0 1	0.0-0 0.0-0 0.0-0 0.0-0 0.0-0 0.0-0	0.0-0 0.0-0 0.0-0 0.0-0 0.0-0 0.0-0
DATE	OPPONENT	TT	UT	AT		TFL-YDS	QBS-YDS
8/30/14 9/6/14	* ARKANSAS * SAN JOSÉ STATE * at Kanaga State	2 6	2 5	0		1.0-1 3.0-12	0.0-0 1.0-9
9/18/14 9/27/14	* LOUISIANA TECH	3	3	0		0.0-0 1.0-7	0.0-0 0.0-0
10/4/14 10/11/14 10/25/14	LSU at Mississippi State SOUTH CAROLINA	4 5 3	2 2 1	2 3 2		0.0-0 0.0-0 0.0-0	0.0-0 0.0-0 0.0-0
11/1/14 11/8/14	* at Ole Miss * TEXAS A&M	4	2	2		1.0-4 0.0-0	1.0-4 0.0-0
11/15/14	* at Georgia	4	1	3		0.0-0	0.0-0
11/22/14 11/29/14	SAMFORD at Alabama	4 1	4 1	0		2.0-13 0.0-0	1.0-12 0.0-0
1/1/2015	Wisconsin (Outback)	4	3	1		0.0-0	0.0-0
DATE	OPPONENT	TT	UT	AT		TFL-YDS	QBS-YDS
9/5/15 9/15/15	vs. Louisville JACKSONVILLE STATE	7 6	3	4		1.5-6 0.0-0	1.0-5 0.0-0
9/19/15	* at LSU	2	1	1		0.0-0	0.0-0
9/26/15	* MISSISSIPPI STATE	1	0	1		0.00	0.0-0
10/3/15	* SAN JOSE STATE * et Kentusky	4	2	2		0.0-0	0.0-0
10/15/15 10/24/15	* at Kentucky * at Arkansas	2 6	1 2	1 4		0.0-0 0.0-0	0.0-0 0.0-0
10/24/15	* OLE MISS	5	2	3		0.0-0	0.0-0
11/7/15	* at Texas A&M	1	1	0		1.0-13	1.0-13
11/14/15	* GEORGIA	3	1	2		0.0-0	0.0-0
11/21/15	* IDAHO	2	0	2		0.0-0	0.0-0
11/28/15	* ALABAMA	3	1	2		0.0-0	0.0-0



WILL ADAMS

6-7 • 303 • Jr. • 2L

Tyrone, Ga. (Sandy Creek) Graduate

CAREER: Has appeared in 38 games

2015: May also wear jersey #99 ... has played in every game ... backup at guard and tackle ... scheduled to receive his bachelor's degree at December commencement

2014: Played in all 13 games, primarily on special teams

 ${\bf 2013} :$ Saw action in 13 of 14 games for the SEC Champions ... earned his first varsity letter ... SEC Academic Honor Roll

2012: Did not see varsity action while redshirting ... SEC First-Year Academic Honor Roll

HIGH SCHOOL: Offensive line standout from Sandy Creek High ... High School Coach: Chip Walker ... ranked 55th overall in the state of Georgia by Rivals.com ... rated 88th at offensive tackle nationally and 30th overall from the state of Georgia on Scout.com ... 72nd-rated offensive tackle nationally and 58th-rated player overall from the state of Georgia according to 247Sports.com ... 174th ranked offensive tackle and 156th-ranked prospect from the state of Georgia according to ESPN.com ... two-time All-State selection by Georgia Sports Writers Association in 2010 as a junior and in 2011 as a senior ... three-star prospect by Rivals, Scout and 247Sports.com

 ${\bf PERSONAL}:$ Birthday is December 9 ... son of Bill and Vicki Adams ... Major at Auburn: Public Administration



MONTAVIOUS #48 ATKINSON DB

6-1 • 183 • Fr. • HS Fairburn, Ga. (Langston Hughes) Zoology/Wildlife Science

2015: True freshman contributing at free safety \dots appeared in 10 games \dots saw first action vs. Louisville \dots one tackle vs. San Jose' State

HIGH SCHOOL: Dominant physical prep defender who is a safety prospect for the Tigers ... had 137 tackles each season as a junior and senior; four-year starter totaled 531 career stops, 7 interceptions ... first team all-region as a junior and senior for Coach Willie Cannon ... GSWA all-state, AJC all-area ... ranked among the top 60 prospects in Georgia by ESPN, 247 Sports and Rivals ... Scout rates him the best safety prospect in Georgia ... PrepStar all-South ... also a basketball and track letterman ... AB Honor Roll

PERSONAL: Birthday is August 29 ... son of Cassandra Atkinson and Kerry Britt ... Major at Auburn: Zoology/Wildlife Science

ATKINSON'S CAREER DEFENSIVE STATS

YEAR	G/GS	TT	UT	AT	TFL-YDS	QBS-YDS	FF/FR	PD	QBH	INT
2015	10/0	1	1	0	0.0-0	0.0-0	0/0	0	0	0

ATKINSON'S CAREER GAME HIGH STATS

Tackles......1 San Jose' St.

10/3/15

ATKINSON'S GAME-BY-GAME DEFENSIVE STATS

DATE	OPPONENT	TT	UT	AT	TFL-YDS	QBS-YDS
9/5/15	vs. Louisville	0	0	0	0.0-0	0.0-0
9/12/15	JACKSONVILLE STATE	0	0	0	0.0-0	0.0-0
9/19/15	at LSU	0	0	0	0.0-0	0.0-0
9/26/15	MISSISSIPPI STATE	0	0	0	0.0-0	0.0-0
10/3/15	SAN JOSE' STATE	1	1	0	0.0-0	0.0-0
10/15/15	at Kentucky	0	0	0	0.0-0	0.0-0
10/24/15	at Arkansas	0	0	0	0.0-0	0.0-0
10/31/15	OLE MISS	0	0	0	0.0-0	0.0-0
11/7/15	at Texas A&M	0	0	0	0.0-0	0.0-0
11/14/15	GEORGIA		DIE	NOT PL	.AY	
11/21/15	IDAHO	0	0	0	0.0-0	0.0-0
11/28/15	ALABAMA		DIE	NOT PL	.AY	



PEYTON #25 BARBER RB 5-11 • 225 • So. • 1L Alpharetta, Ga. (Milton) Interdisciplinary Studies

2015: Starting tailback averaging 81.3 rushing yards/game with 13 TD ... 976 yards for season ... scored 11 TD in three-game span (San José State, Kentucky, Arkansas) ... 115 yards on 24 carries vs. Louisville ... made first career start vs. Jacksonville State, rushing for 125 yards on 23 carries, including a 9-yard third-down reception and a 4-yard TD run in overtime ... 22nd player in AU history with back to back 100-yd rushing games ... 34 yards on just seven carries at LSU ... 137 yards on 27 carries vs. Mississippi State, both career bests ... scored five TD, gained 147 yards rushing vs. San José State (most scores by an AU player in a game since 2003) ... 92 yards rushing, 2 TD at Kentucky ... 120 yards, 4 TD (3 in OT) at Arkansas ... 17 yards rushing vs. Ole Miss limited by injury ... 41 yards in limited action at Texas A&M ... 72 yards vs. Georgia ... 47 yards, TD vs. Idaho ... 29 yards rushing, 31 yards receiving vs. Alabama ...

2014: Saw action in six games ... carried three times for 19 yards in opener with Arkansas ... Season high 24 yards against Louisiana Tech ... also had carries in wins over San Jose State, LSU and Samford ... SEC Academic Honor Roll and Academic Top Tiger

 ${\bf 2013} \colon {\rm Did}$ not see action while redshirting for the SEC Champions ... SEC First-Year Academic Honor Roll

HIGH SCHOOL: Running back prospect with strong upside ... rushed for more than 1,700 yards, 22 touchdowns as a senior playing for Coach Howie DeCristofaro at Milton High ... No. 32 RB, No. 48 prospect in Georgia by 247Sports ... PrepStar all-Southeast ... ranked No. 52 by Scout

PERSONAL: Birthday is June 27 ... Major at Auburn: Interdisciplinary Studies ... son of Lori Barber and Ken Barber ... former NFL players Marion and Dominique Barber are his second cousins

BARBER'S CAREER RUSHING STATS

YEAR	G/GS	NO	YDS	AVG	TD	LP/OPPONENT
2014	6/0	10	54	5.4	0	14/Arkansas
2015	12/8	226	976	4.3	13	36/San Jose' State
Total	18/8	236	1030	4.4	13	36/San Jose' State

BARBER'S CAREER GAME HIGH STATS

Rush Attempts 37 Rush Yards 147 Rush Long 36 Rush TD 5 Receptions 2 Receiving Yds 31 Rec Long 28	San Jose' State San Jose' State San Jose' State 3x (last Alabama) Alabama	10/24/15 10/3/15 10/3/15 10/3/15 11/28/15 11/28/15
Rec. Long 28 AP Yards 156	Alabama	11/28/15 11/28/15 9/26/15

BARBER'S GAME-BY-GAME RUSHING STATS

DATE	OPPONENT	ATT	YDS	AVG	TD	TD Yds
8/30/14	ARKANSAS	3	19	6.3	0	
9/6/14	SAN JOSÉ STATE	2	2	1.0	0	
9/18/14	at Kansas State		DI	D NOT PLAY		
9/27/14	LOUISIANA TECH	3	24	8.0	0	
10/4/14	LSU	1	5	5.0	0	
10/11/14	at Mississippi State	0	0	0.0	0	
10/25/14	SOUTH CAROLINA		DI	D NOT PLAY		
11/1/14	at Ole Miss		DI	D NOT PLAY		
11/8/14	TEXAS A&M		DI	D NOT PLAY		
11/15/14	at Georgia		DI	D NOT PLAY		
11/22/14	SAMFORD	1	4	4.0	0	
11/29/14	at Alabama			D NOT PLAY		
1/1/15	Wisconsin (Outback)		DI	D NOT PLAY		
DATE	OPPONENT	ATT	YDS	AVG	TD	TD Yds
9/25/15	vs. Louisville	24	115	4.8	0	
9/25/15 9/12/15	vs. Louisville * JACKSONVILLE STATE	24 23	115 125	4.8 5.4	0	TD Yds 4
9/25/15 9/12/15 9/19/15	vs. Louisville * JACKSONVILLE STATE * at LSU	24 23 7	115 125 34	4.8 5.4 4.9	0 1 0	
9/25/15 9/12/15 9/19/15 9/26/15	vs. Louisville * JACKSONVILLE STATE * at LSU * MISSISSIPPI STATE	24 23 7 27	115 125 34 137	4.8 5.4 4.9 5.1	0 1 0 0	4
9/25/15 9/12/15 9/19/15 9/26/15 10/3/15	vs. Louisville * JACKSONVILLE STATE * at LSU * MISSISSIPPI STATE * SAN JOSE' STATE	24 23 7 27 28	115 125 34 137 147	4.8 5.4 4.9 5.1 5.3	0 1 0 0 5	 4 2,2,5,1,36
9/25/15 9/12/15 9/19/15 9/26/15 10/3/15 10/15/15	vs. Louisville * JACKSONVILLE STATE * at LSU * MISSISSIPPI STATE * SAN JOSE' STATE at Kentucky	24 23 7 27 28 26	115 125 34 137 147 92	4.8 5.4 4.9 5.1 5.3 3.5	0 1 0 0 5 2	2,2,5,1,36 1,3
9/25/15 9/12/15 9/19/15 9/26/15 10/3/15 10/15/15 10/24/15	vs. Louisville * JACKSONVILLE STATE * at LSU * MISSISSIPPI STATE * SAN JOSE' STATE at Kentucky * at Arkansas	24 23 7 27 28 26 37	115 125 34 137 147 92 120	4.8 5.4 4.9 5.1 5.3 3.5 3.2	0 1 0 0 5 2 4	 4 2,2,5,1,36
9/25/15 9/12/15 9/19/15 9/26/15 10/3/15 10/15/15 10/24/15 10/31/15	vs. Louisville * JACKSONVILLE STATE * at LSU * MISSISSIPPI STATE * SAN JOSE' STATE at Kentucky	24 23 7 27 28 26 37 8	115 125 34 137 147 92 120 17	4.8 5.4 4.9 5.1 5.3 3.5 3.2 2.1	0 1 0 0 5 2 4	2,2,5,1,36 1,3
9/25/15 9/12/15 9/19/15 9/19/15 9/26/15 10/3/15 10/15/15 10/24/15 10/31/15 11/7/15	vs. Louisville * JACKSONVILLE STATE * at LSU * MISSISSIPPI STATE * SAN JOSE' STATE at Kentucky * at Arkansas OLE MISS at Texas A&M	24 23 7 27 28 26 37 8 13	115 125 34 137 147 92 120 17 41	4.8 5.4 4.9 5.1 5.3 3.5 3.2 2.1 3.2	0 1 0 0 5 2 4	2,2,5,1,36 1,3
9/25/15 9/12/15 9/19/15 9/19/15 9/26/15 10/3/15 10/15/15 10/24/15 10/31/15 11/7/15 11/14/15	vs. Louisville * JACKSONVILLE STATE * at LSU * MISSISSIPPI STATE * SAN JOSE' STATE at Kentucky * at Arkansas OLE MISS at Texas A&M * GEORGIA	24 23 7 27 28 26 37 8 13	115 125 34 137 147 92 120 17 41 72	4.8 5.4 4.9 5.1 5.3 3.5 3.2 2.1 3.2 5.5	0 1 0 0 5 2 4 0 0	2,2,5,1,36 1,3 1,2,2,1
9/25/15 9/12/15 9/19/15 9/19/15 9/19/15 10/3/15 10/15/15 10/24/15 10/3/15 11/7/15 11/7/15 11/4/15	vs. Louisville * JACKSONVILLE STATE * at LSU * MISSISSIPPI STATE * SAN JOSE' STATE at Kentucky * at Arkansas OLE MISS at Texas A&M * GEORGIA * IDAHO	24 23 7 27 28 26 37 8 13 13	115 125 34 137 147 92 120 17 41 72 47	4.8 5.4 4.9 5.1 5.3 3.5 3.2 2.1 3.2 5.5 3.9	0 1 0 0 5 2 4 0 0 0	2,2,5,1,36 1,3
9/25/15 9/12/15 9/19/15 9/19/15 9/26/15 10/3/15 10/15/15 10/24/15 10/31/15 11/7/15 11/14/15	vs. Louisville * JACKSONVILLE STATE * at LSU * MISSISSIPPI STATE * SAN JOSE' STATE at Kentucky * at Arkansas OLE MISS at Texas A&M * GEORGIA	24 23 7 27 28 26 37 8 13	115 125 34 137 147 92 120 17 41 72	4.8 5.4 4.9 5.1 5.3 3.5 3.2 2.1 3.2 5.5	0 1 0 0 5 2 4 0 0	2,2,5,1,36 1,3 1,2,2,1



JACK #49
BJORK P
6-1 • 200 • So. • SQ
Dallas, Texas (Highland Park)
Building Science

AT AUBURN: Has not seen varsity action since joining the program as a walk-on ... Academic Top Tiger

HIGH SCHOOL: Averaged 40.3 yards punting for Highland Park High ... High School Coach: Randy Allen ... also played rugby and lacrosse ... National Honor Society member, Fellowship of Christian Athletes, Rugby Club president, Eagle Scout PERSONAL: Birthday is October 24 ... son of Jon and Cha-Cha Bjork ... has one

sibling, Chandler ... Major at Auburn: Building Science ... member of Phi Sigma Kappa fraternity ... Fellowship of Christian Athletes ... Alpha Lambda Delta



MARKELL #11
BOSTON DB
6-0 • 200 • RFr. • RS
Newnan, Ga. (East Coweta)
Pre-Exercise Science

2015: Backup safety ... has not yet seen action this season 2014: Redshirted for the Tigers

HIGH SCHOOL: A dual athlete who played receiver his first three years before also playing safety as a senior ... tremendous tackler who covers a lot of ground ... Georgia Class Region 6-AAAAAA Defensive Player of the Year as a senior with 105 tackles, four interceptions, including two returned for touchdowns ... had five pass breakups and two forced fumbles ... caught two touchdown passes and returned an interception for a touchdown vs. Lovejoy ... forced a fumble late in the win vs. Newnan that helped his team clinch a first round home playoff game ... caught 32 passes and a touchdown as a junior ... caught 22 passes as a sophomore, including a 40-yard touchdown reception in a come-from-behind 28-25 victory over Newnan to end an eight-game losing streak to its rival ... attended the same high school as Karsten Bailey, a wide receiver at Auburn from 1995-98 before playing for the Seattle Seahawks and Green Bay Packers ... high school coach was Clint Wade ... also lettered in baseball, track and basketball ... Scout Top 175 ... PrepStar all-Southeast

PERSONAL: Son of Tonya Dragg and Dexter Boston ... two siblings, Jaxson Dragg and Kamari Boston ... birthday is November 7 ... Major: Pre-Exercise science



TUCKER #65
BROWN OL
6-3 • 265 • RFr. • RS
Trussville, Ala. (Hewitt-Trussville)
Civil Engineering

2015: Saw his first snaps of the season against Idaho

AT AUBURN: Joined the football program as a walk-on in spring, 2015

HIGH SCHOOL: Offensive team captain for Coach Hal Riddle at Hewitt-Trussville High ... won Pat Patrick Award for outstanding lineman play in central Alabama ... also lettered in basketball and tennis ... member of National Honor Society, Beta Club, Thespians and SGA

PERSONAL: Birthday is January 8 ... son of Keith and Kathy Brown ... has four siblings: Jake, Haley, Sam and Joe David ... brother Sam was a member of Auburn's 2010 national championship team ... Major at Auburn: Civil Engineering ... member of Phi Gamma Delta fraternity



DANIEL #38 **CARLSON**

6-4 • 213 • So. • 1L Colorado Springs, Colo. (Classical Academy) Marketing

2015: Lou Groza Award finalist (one of three) ... Walter Camp second team All-American ... unanimous first team All-SEC selection (coaches and AP) ... one of two kickers in FBS this season with four FG of 51+ yards ... his string of 16 consecutive FG made set an Auburn record ... Auburn record with four 50+ FG made in a season ... 93 consecutive PAT made is fourth longest string in AU history ... ranks fourth nationally in touchback percentage (72.8) ... career long 56-yard FG vs. Louisville second-longest kick in FBS this season and set a Chick-fil-A Kickoff Game record ... FG of 27 and 49 yards vs. Jacksonville State ... 3-4 on field goals vs. Mississippi State, with a long of 51 ... missed two FG vs. San José State ... 3-3 FG at Kentucky with a long of 51 ... 41-yard FG at Arkansas ... 4-4 FG vs. Ole Miss, with long of 52 ... 4-4 FG at Texas A&M ... 2-2 FG vs. Georgia ... 2-3 FG vs. Alabama ... SEC special teams player of week (Louisville) ... game captain: Ole Miss ... Lou Groza Star (Kentucky, Texas A&M) ... 4th team preseason all-SEC (Athlon) ... nominated for CoSIDA Academic All-America

2014: Kicked in all 13 games; punted in 12 games ... second team freshman All-America (Scout) ... honorable mention all-SEC ... tied Auburn kick scoring record with 18 points at Alabama ... Carlson was 5-for-5 on field goals and kicked three extra points ... record had been set by Al Del Greco in 1983 ... converted field goals of 46 yards against both Georgia and LSU ... first Tiger specialist to do P, PK, KO since Damon Duval (1999-2002) ... 42.0 punting average for season ... 57-57 on PAT, the most made PAT in a season without a miss by an Auburn kicker ever ... 50-81 kickoffs were touchbacks ... against Arkansas, Carlson averaged 53.3 yards on three punts, downing two inside the 20, and had seven touchbacks on kickoffs ... 53.3 yds-per-punt average was the best for an Auburn punter (min. 3 punts) since Kody Bliss averaged 54.7 yards on three punts against ULM in 2003; 62-yard punt in the second quarter longest by an Auburn punter since Ryan Shoemaker had a 64-yard punt vs. Tennessee Tech in 2007 ... 27-yard field goal vs. San José State was his first collegiate FG ... FGs of 34 and 25 yards at Kansas State ... 25-yd FG vs. Louisiana Tech ... field goals of 46, 42 yds vs. LSU ... 3-4 field goals at Mississippi State ... 5-5 field goals at Alabama, the most by an AU kicker since Jaret Holmes vs. UAB in 1996 ... season-long 51-yard field goal in the Outback Bowl ... SEC Special Team player of week (LSU) ... SEC Freshman of the Week (Arkansas) ... CFPA specialist of week (Alabama) ... A-Day spring game defensive MVP ... SEC Academic Honor Roll and Academic Top Tiger

2013: Did not see action while redshirting for the SEC Champions ... SEC First-Year Academic Honor Roll

HIGH SCHOOL: Versatile kicking specialist with tremendous leg strength ... 10 field goals and 54 kickoffs for touchbacks as a senior for Coach David Bervig at The Classical Academy ... top-ranked kicker nationally at Kohl's Kicking Academy Underclassmen Challenge ... ranked No. 4 nationally among kickers by Scout and Rivals ... MaxPreps small school All-America ... No. 8 ranking from 247Sports ... U.S. Army All-American Bowl ... ESPN's top rated high school kicker ... Denver Post No. 6 in-state prospect and all-state Class 3A as a junior and senior ... as a soccer player, helped TCA advance to state finals as a sophomore and junior

PERSONAL: Birthday is January 23 ... Major at Auburn: Marketing ... son of Jodie Carlson and Hans Carlson

YEAR	FG-A	Pct.	0-19	20-29	30-39	40-49	50+	PAT	PTS
2014	18-24	.750	0-0	10-11	3-3	4-9	1-1	57-57	111*
2015	22-26	.846	0-0	7-9	7-7	4-5	4-5	36-36	102
Total	40-50	.800	0-0	17-20	10-10	8-14	5-6	93-93	213

CARLSON'S CAREER PUNTING STATS

YEAR	G	NO	YDS	AVG	TB	FC	120	50+	LP/OPPONENT
2014	13	41	1724	42.0	1	9	13	4	62/Arkansas

CARLSON'S CAREER GAME HIGH STATS

	No.	Opponent
FG Attempts	5	Alabama (2014)
FGs Made	5	Alabama (2014)
Career Long	56	Louisville (2015)
Consecutive FG	16	Kentucky through Alabama (2015)
Most PAT	8	2x (last Idaho) (2015)
Consecutive PAT	93	Arkansas 2014 through current

2014 Field Goal Sequent ARKANSAS SAN JOSE' STATE at Kansas State LOUISIANA TECH LSU at Mississippi State SOUTH CAROLINA at Ole Miss TEXAS ARM	(42), 45 27 34,25 (41), 25 46, 42 (28), 21, 22, 42
	30 , (41)
at Georgia SAMFORD at Alabama vs. Wisconsin	29 20, 24, 24, 20, 33 51, (44), (45)

2015 Field Goal Sequence	
vs. Louisville	56
JACKSONVILLE STATE	27, 49
at LSU	
MISSISSIPPI STATE	(26), 30, 25, 51
SAN JOSE' STATE	(55), (25)
at Kentucky	34, 29, 52
at Arkansas	41
OLE MISS	52, 23, 33, 26
at Texas A&M	35, 30, 21, 31
GEORGIA	42, 38
IDAHO	
ALABAMA	24 , 44 , (48)

CARLSON'S GAME-BY-GAME PUNTING STATS

	0110 011111	~				
DATE	OPPONENT	NO	YDS	AVG	IN20	Long
8/30/14	ARKANSAS	3	160	53.3	2	62
9/6/14	SAN JOSÉ STATE	2	80	40.0	0	41
9/18/14	at Kansas State	4	157	39.2	0	49
9/27/14	LOUISIANA TECH	4	154	38.5	0	49
10/4/14	LSU	3	122	40.7	1	45
10/11/14	at Mississippi State	6	257	42.8	2	49
10/25/14	SOUTH CAROLINA	2	70	35.0	1	42
11/1/14	at Ole Miss	3	107	35.7	1	47
11/8/14	TEXAS A&M	0	0	0.0	0	
11/15/14	at Georgia	3	128	42.7	2	46
11/22/14	SAMFORD	5	224	44.8	2	50
11/29/14	at Alabama	2	82	41.0	0	44
1/1/15	Wisconsin (Outback)	4	183	45.8	2	55



TYLER

CARR
6-5 • 313 • Fr. • HS
Southside, Ala. (Southside)
Pre-Building Science

2015: Backup guard ... redshirted; did not see action this season

HIGH SCHOOL: Outstanding offensive lineman for Coach Ron Daugherty at Southside High ... enrolled at Auburn in January ... ASWA Alabama Class 6A Lineman of the Year ... helped the Panthers advance to the second round of the Class 6A playoffs his senior season ... Alabama-Mississippi All-Star Game ... Rivals lists him as No. 4 in-state player ... 247 Sports ranks him as a top 25 offensive guard and top 16 player in Alabama ... ESPN ranks him No. 11 in Alabama and among the top 30 offensive linemen ... Scout lists him as the No. 2 line prospect in Alabama ... AL.com A-List No. 5 ... Rivals 250 Underclassman Challenge ... PrepStar top 100 ... also played basketball ... member of National Honor Society, Beta Club

PERSONAL: Son of Rhonda and Dr. Phillip Carr (an Auburn graduate) ... has a brother, Taylor ... birthday is July 7 ... Major at Auburn: Pre-Building Science



TYLER #93
CARTER DL
6-1 • 243 • RFr. • RS
Decatur, Ala. (Decatur)
Medical Laboratory Science

2015: Did not see any game action

AT AUBURN: Joined the football program as a walk-on in spring, 2015 HIGH SCHOOL: Played defensive line for the Decatur Red Raiders and Coach Jere Adcock

PERSONAL: Birthday is March 22 ... son of Jovita Carter ... Major at Auburn: Medical Laboratory Science



SHON #72
COLEMAN OL
6-6 • 313 • Jr. • 2L
Memphis, Tenn. (Olive Branch)
Master's Degree

CAREER: Has played in 31 games with 24 starts

2015: Second-year starter at left tackle ... second team All-SEC selection ... game captain: Texas A&M ... 3rd team preseason all-SEC (CFB Matrix) ... received his bachelor's degree in May, 2014 ... scheduled to receive his master's degree at December commencement

2014: Started all 13 games at left tackle ... SEC Academic Honor Roll

2013: Backup at left offensive tackle to Greg Robinson ... saw first college action against Arkansas State after three years away from the sport battling leukemia ... also played against Western Carolina, FAU, Arkansas, Tennessee, Missouri and Florida State for the SEC Champions, earning his first varsity letter

2012: Was cleared by doctors for limited practice at the end of spring drills ... did not see varsity action at left tackle while redshirting ... received an extra year of eligibility from the NCAA following the season, leaving him four years to play

2011: Was diagnosed with leukemia in spring, 2010, and underwent treatment at St. Jude's Children's Research Hospital

HIGH SCHOOL: High School Coach: Scott Samsel ... ranked 22nd on the Rivals. com100 ... third-rated offensive tackle and top-ranked player in Mississippi by Rivals.com ... No. 7-rated offensive tackle by Scout.com ... ranked 31st among offensive tackles by ESPN.com/Scouts Inc. ... ranked as the No. 11 player in Mississippi by SuperPrep ... No. 25-rated offensive guard/center by Tom Lemming on Maxpreps.com ... named to the PrepStar Dream Team as the No. 116-ranked player in the nation ... first Team All-State according to the Mississippi Association of Coaches ... participant in the 2010 Army All-American Bowl and the 2009 Alabama-Mississippi All-Star game ... No. 26 on the Mobile Press Register's Super Southeast 120 ... No. 1 on the 2010 Mississippi Press Fantastic 15

PERSONAL: Birthday is November 25 ... son of Dekeisha and Travis Tunstall ... received his bachelor's degree in May, 2014, in public administration ... working toward a master's degree in adult education



BLAKE #24 COUNTESS DB

5-10 • 185 • Sr. • TR Owings Mills, Md. (Our Lady of Good Counsel) Graduate

2015: Starter at boundary corner first three games; started at safety since Mississippi State ... graduate transfer from Michigan ... career-best 65 tackles in 2015 ... made first Auburn start vs. Louisville, recording two tackles ... four tackles, PBU at LSU ... team-best nine tackles, 2 PBU, 1 TFL vs. Mississippi State ... TFL, five tackles vs. San José State ... six tackles at Kentucky ... five tackles, PBU at Arkansas ... interception, five tackles vs. Ole Miss ... interception, five tackles at Texas A&M ... seven tackles vs. Georgia ... team-best eight tackles, 2 PBU vs. Idaho ... six tackles, PBU vs. Alabama ... game captain: Alabama ... Senior Bowl watch list ... received a bachelor's degree from Michigan in May, 2015

BEFORE AUBURN (at Michigan): started 30 games as a three-year letterman for the Wolverines ... named to Jim Thorpe, Bronko Nagurski watch lists ... all-Big Ten as a sophomore and junior ... recorded six interceptions as a sophomore, two vs. Notre Dame ... freshman all-Big Ten

HIGH SCHOOL: played DB, WR and KR for Coach Bob Milloy at Our Lady of Good Counsel High in Blatimore ... 44 career PBU ... U.S. Army All-American Game ... first team all-state ... team won back-to-back Washington Catholic Athletic Conference titles ... Rivals second team All-America

PERSONAL: Birthday is August 8 ... son of Wendell and Melody Countess ... has a brother, Drew, and a sister, Marquise ... earned a bachelor's degree from Michigan in sport management ... working toward a master's in adult education at Auburn

COUNTESS' CAREER DEFENSIVE STATS

YEAR	G/GS	TT	UT	AT	TFL-YDS	QBS-YDS	FF/FR	PD	I/YDS	
2011*	12/6	44	30	14	1.5-3	0.0-0	1/0	6	0/0	
2012*	1/1	0	0	0	0.0-0	0.0-0	0/0	0	0/0	
2013*	13/13	46	26	20	2.0-4	0.0-0	0/0	4	6/169	
2014*	12/10	24	16	8	3.5-7	0.0-0	1/0	13	0/0	
2015	12/12	65	42	23	2.0-5	0.0-0	0/0	10	2/5	
Total	50/42	179	114	65	9.0-19	0.0-0	2/0	33	8/174	

COUNTESS' CAREER GAME HIGH STATS

Tackles9	Mississippi St.	9/26/15
TFL2.0	Connecticut	9/21/13
Interceptions2	Notre Dame	9/7/13
PBU2	3x (last vs. Idaho)	11/21/15
Kick Returns1	3x (last at Arkansas)	10/24/15
KR Yards61	San Jose' St.	10/3/15
KR Long61	San Jose' St.	10/3/15

COUNTESS' GAME-BY-GAME DEFENSIVE STATS

OPPONENT	TT	UT	AT	PD	INT-YDS
WESTERN MICHIGAN		DID	NOT PLAY		
NOTRE DAME	0	0	0	0	0-0
EASTERN MICHIGAN	1	1	0	0	0-0
SAN DIEGO STATE	7	5	2	1	0-0
MINNESOTA	5	4	1	2	0-0
at Northwestern	5	4	1	1	0-0
at Michigan State	6	3	3	0	0-0
PURDUE	3	2	1	0	0-0
at Iowa	6	4	2	1	0-0
at Illinois	1	0	1	1	0-0
NEBRASKA	2	1	1	0	0-0
OHIO STATE	0	0	0	0	0-0
vs. Virginia Tech	8	6	2	0	0.0
	WESTERN MICHIGAN NOTRE DAME EASTERN MICHIGAN SAN DIEGO STATE MINNESOTA at Northwestern at Michigan State PURDUE at Iowa at Illinois NEBRASKA OHIO STATE	WESTERN MICHIGAN NOTRE DAME 0	WESTERN MICHIGAN	WESTERN MICHIGAN DID NOT PLAY	WESTERN MICHIGAN DID NOT PLAY

DATE 9/1/12	OPPONENT * vs. Alabama	TT 0	UT 0	AT 0	<u>PD</u>	INT-YDS 0-0
9/8/12	AIR FORCE		DIE	NOT PLAY		
9/15/12	MASSACHUSETTS			NOT PLAY		
9/22/12	at Notre Dame			NOT PLAY		
10/6/12	at Purdue			NOT PLAY		
10/13/12	ILLINOIS			NOT PLAY		
10/20/12	MICHIGAN STATE			NOT PLAY		
10/27/12	at Nebraska			NOT PLAY		
11/3/12	at Minnesota			NOT PLAY		
11/10/12 11/17/12	NORTHWESTERN IOWA			NOT PLAY NOT PLAY		
11/24/12	at Ohio State			NOT PLAT		
1/1/13	vs. South Carolina			NOT PLAY		
1/1/13	vs. ooutii oaloiiila		DIL	TNOTTEAL		
DATE	OPPONENT * OFNITRAL MIGHICAN	TŢ	UT	AT	PD_	INT-YDS
8/31/13	* CENTRAL MICHIGAN	4	1	3	0	0-0
9/7/13	* NOTRE DAME	6	3	3	0	2-30
9/14/13	* AKRON	6 4	3	3	0	1-47
9/21/13 10/5/13	* at Connecticut * MINNESOTA	3	3	1 0	1	0-0 1-72
10/12/13	* at Penn State	1	1	0	1	0-0
10/12/13	* INDIANA	3	2	1	1	0-0
11/2/13	* at Michigan State	4	1	3	0	0-0
11/9/13	* NEBRASKA	2	2	0	0	0-0
11/16/13	* at Northwestern	5	3	2	0	0-0
11/23/13	* at lowa	4	2	2	Ö	1-13
11/30/13	* OHIO STATE	0	0	0	1	1-7
12/28/13	* vs. Kansas State	4	2	2	0	0-0
D.175	OBBONENT					11.17.1/00
DATE	* APPALACUIAN CTATE		UT	AT	PD	INT-YDS
8/30/14 9/6/14	* APPALACHIAN STATE * at Notre Dame	2 4	2	0 2	0	0-0 0-0
9/13/14	* MIAMI (OHIO)	0	0	0	1	0-0
9/20/14	* UTAH	4	3	1	0	0-0
9/27/14	* MINNESOTA	3	3	Ó	1	0-0
10/4/14	* at Rutgers	0	0	0	0	0-0
10/11/14	* PENN STATE	1	0	1	0	0-0
10/25/14	at Michigan State	1	Ö	1	0	0-0
11/1/14	INDIANA	0	0	0	0	0-0
11/8/14	* at Northwestern	4	3	1	0	0-0
11/22/14	* MARYLAND	1	1	0	0	0-0
11/29/14	* at Ohio State	4	2	2	1	0-0
DATE	OPPONENT	TT	UT	AT	PD	INT-YDS
9/5/15	* vs. Louisville	2	1	1	0	0-0
9/12/15	* JACKSONVILLE STATE	3	2	1	0	0-0
9/19/15	* at LSU	4	2	2	1	0-0
9/26/15	* MISSISSIPPI STATE	9	7	2	2	0-0
10/3/15	* SAN JOSE' STATE	5	4	1	0	0-0
10/15/15	* at Kentucky	6	2	4	1	0-0
10/24/15	* at Arkansas	5	3	2	1	0-0
10/31/15	* OLE MISS	5	4	1	1	1-0
11/7/05	* at Texas A&M	5	3	2	1	1-5
11/14/15	* GEORGIA	7	4	3	0	0-0
11/01/15	* IDAHO	8	6 4	2	2	0-0
11/28/15	* ALABAMA	6	4	2	1	0-0



BYRON #9 COWART 6-3 • 277 • Fr. • HS Seffner, Fla. (Armwood) Pre-Journalism

2015: True freshman who is in the rotation at defensive end \dots has played in every game \dots saw first action against Louisville, assisting on two tackles \dots tackle, two QB hurries vs. Idaho

HIGH SCHOOL: Nation's top defensive prospect ... led the Armwood Hawks to the state championship game as a junior and senior ... 185 career tackles, 29 sacks ... Under Armour All-America Game ... nation's top-ranked recruit by ESPN and Rivals ... Scout and 247 Sports rank him first among recruits at his position nationally ... USA Today All-USA ... Florida Class 6A player of the year ... Tampa Bay Times Blue Chipper of the Year ... PrepStar top 10 ... also a basketball and track letterman

 ${\bf PERSONAL}$: Son of Lacoria Wilson ... birthday is May 20 ... Major at Auburn: Pre-Journalism and Communication

COWART'S CAREER DEFENSIVE STATS

YEAR	G/GS	TT	UT	AT	TFL-YDS	QBS-YDS	FF/FR	PD	I/YDS
2015	12/0	6	1	5	0.0	0.0	0/0	0	0/0

COWART'S CAREER GAME HIGH STATS

Tackles......2 vs. Louisville

9/5/15

COWART'S GAME-BY-GAME DEFENSIVE STATS

DATE	OPPONENT		UI	Al	PD	INT-YDS
9/5/15	vs. Louisville	2	0	2	0	0-0
9/12/15	JACKSONVILLE STATE	0	0	0	0	0-0
9/19/15	at LSU	1	0	1	0	0-0
9/26/15	MISSISSIPPI STATE	1	0	1	0	0-0
10/3/15	SAN JOSE' STATE	0	0	0	0	0-0
10/15/15	at Kentucky	0	0	0	0	0-0
10/24/15	at Arkansas	0	0	0	0	0-0
10/31/15	OLE MISS	0	0	0	0	0-0
11/7/15	at Texas A&M	1	0	1	0	0-0
11/14/15	GEORGIA	0	0	0	0	0-0
11/21/15	IDAHO	1	1	0	0	0-0
11/28/15	ALABAMA	0	0	0	0	0-0



CHANDLER #27 COX FB 6-1 • 232 • Fr. • HS Apopka, Fla. (Apopka) Business

2015: True freshman who has earned nine starts at fullback ... first career reception was a 6-yarder from Jeremy Johnson vs. Jacksonville State

HIGH SCHOOL: Versatile offensive weapon for Coach Rick Darlington at Apopka High ... nearly 3,000 total offense yards during his career, with 21 rushing and 15 passing touchdowns the past two seasons ... U.S. Army All-American Bowl invitee ... helped the Blue Darters to the Florida Class 8A state championship as a senior and sophomore and state runner-up spot as a junior ... Orlando Sentinel Central Florida Super 60 ... 247 Sports No. 2 fullback and Florida top 55 players ... Scout top-ranked fullback prospect ... ESPN No. 10 TE/H-back ... Rivals top 50 Florida players

PERSONAL: Son of Sherri and Darin Anderson and Tom and Gretchen Cox; Tom played football at Southern California ... brother Dakota plays football at New

Mexico and brother Jordan played baseball at Cal Lutheran ... also has a brother Asher and a sister Halle ... birthday is July 29 ... enrolled at Auburn in January ... Major at Auburn: Business

COX'S CAREER RECEIVING STATS

YEAR	G/GS	NO	YDS	AVG	TD	LP/OPPONENT
2015	12/9	3	25	8.3	0	10/Mississippi State

COX'S CAREER GAME HIGH STATS

Receptions1	3x (last vs. Ole Miss)	10/31/15
Receiving Yds 10	Mississippi State	9/26/15
Rec. Long 10	Mississippi State	9/26/15

COX'S GAME-BY-GAME RECEIVING STATS

DATE	OPPONENT	ATT	YDS	AVG	TD	TD Yds
9/5/15	* vs. Louisville	0	0	0.0	0	
9/12/15	* JACKSONVILLE STATE	1	6	6.0	0	
9/19/15	* at LSU	0	0	0.0	0	
9/26/15	MISSISSIPPI STATE	1	10	10.0	0	
10/3/15	SAN JOSE STATE	0	0	0.0	0	
10/15/15	 * at Kentucky 	0	0	0.0	0	
10/24/15	* at Arkansas	0	0	0.0	0	
10/31/15	* OLE MISS	1	9	9.0	0	
11/7/15	* at Texas A&M	0	0	0.0	0	
11/14/15	* GEORGIA	0	0	0.0	0	
11/21/15	IDAHO	0	0	0.0	0	
11/28/15	* ALABAMA	0	0	0.0	0	



XAVIER #52 DAMPEER 6-2 • 305 • Sr. • 1L Mendenhall, Miss. (Copiah-Lincoln CC) Graduate

CAREER: Has played in six games at Auburn

2015: Backup center ... injured before Kentucky game and missed the remainder of the regular season ... scheduled to receive his bachelor's degree at December commencement

 ${\bf 2014:}$ Saw action in five games at center on the offensive line

JUNIOR COLLEGE/HIGH SCHOOL: Offensive lineman with quick, strong hands and excellent feet ... enrolled at Auburn in January ... earned NJCAA all-region and all-state honors in 2013 at Copiah-Lincoln for coach Glenn Davis and offensive line coach Robert McFarland ... played defensive tackle as a freshman and center as a sophomore ... MACJC most valuable offensive lineman ... selected for MACJC all-star game ... 84 tackles, 9 TFL for Coach Danny Peterson at Mendenhall High ... placed sixth in shot put at state championship meet ... also a competitive powerlifter and a soccer letterman ... 247sports No. 1 JUCO center, Top 175 overall ... Rivals Top 100 JUCO ... PrepStar JUCO All-America ... Mississippi Scholar, honors graduate

PERSONAL: Birthday is May 29 ... son of Shirley Dampeer and the late Anthony Dampeer ... has four siblings: Shiree, Keenya, Anthony (played at Co-Lin CC) and Cristal ... Major at Auburn: Public Administration

24 Birmingham Bowl Auburn vs. Memphis Dec. 30, 2015



DEVONTE #53 DANZEY OL 6-2 • 305 • Sr. • 2L Tampa, Fla. (Hutchinson CC)

CAREER: Has played in 28 games with 10 career starts

Master's Degree

2015: Veteran offensive guard rotating with Alex Kozan at left guard ... starter at right guard vs. Jacksonville State ... also serves as the backup center after the injury to Xavier Dampeer ... starting center vs. Idaho and Alabama ... 3rd team preseason all-SEC (SEC coaches) ... game captain: Idaho ... received his bachelor's degree in December, 2014 ... scheduled to receive his master's degree at December commencement

2014: Played in 13 games and made seven starts on the offensive line ... also a punt protector ... made first career start at left guard against LSU ... started next six games at left guard ... December, 2014, graduate

2013: Enrolled at Auburn in January ... backup at left offensive guard behind Alex Kozan ... junior college transfer ... saw first action against Western Carolina ... played in three games

JUNIOR COLLEGE: Ranked as the nation's top junior college prospect at offensive guard ... first-team All-Jayhawk Conference for Coach Rion Rhoades as a redshirt freshman in 2012 after helping Hutchinson to a 9-3 record and a No. 12 national ranking ... first team All-America ... starting offensive tackle for a Hutchinson offense that scored the second-most points in team history and three times broke the 700-yard mark for total offense ... ranked among Top 85 JUCO players by 247Sports

HIGH SCHOOL: Played high school football at Tampa Bay (Fla.) Tech for Coach Jayson Roberts, where he was team MVP and Tampa Tribune all-Hillsborough County

PERSONAL: Birthday is September 3 ... earned his bachelor's degree in public administration in December, 2014 ... now enrolled in graduate studies in adult education ... guardian is Patsy Ross



CARLTON #18 DAVIS 6-1 • 190 • Fr. • HS Miami, Fla. (Miami Norland) Exploratory

2015: True freshman starter at cornerback ... 24/7 Sports Freshman All-American ... SEC All-Freshman team honoree ... first All-Freshman SEC defensive back for Auburn since Daren Bates in 2009 ... his three interceptions are the most of any SEC freshman ... saw first action against Louisville, recording one tackle ... pair of stops against Jacksonville State ... first start came against Mississippi State, forcing a fumble and recording six tackles ... first career interception vs. San José State ... interception at two tackles at Kentucky ... eight tackles, three PBU at Arkansas ... career best nine tackles, TFL vs. Ole Miss ... interception, two tackles at Texas A&M ... five tackles vs. Georgia ... two tackles, two PBU vs. Idaho ... seven tackles, two PBU vs. Alabama

HIGH SCHOOL: Outstanding cornerback prospect from South Florida ... 50 tackles and six interceptions as a senior for Coach Daryle Heidelburg ... Semper Fidelis All-American Bowl ... Class 6A all-state and first team all-Dade ... MVP of the Chick-fil-A Battle of the Borders ... Rivals and 247 Sports rank him among the top 25 prospects in Florida ... PrepStar all-South ... district 100m/200m dash finalist ... member of the gifted student program

PERSONAL: Son of Sonia Mannings and Carlton Davis II ... birthday is December 31 ... Major at Auburn: Exploratory studies in Pre-Business

DAVIS' CAREER DEFENSIVE STATS

YEAR	G/GS	TT	UT	ΑT	TFL-YDS	QBS-YDS	FF/FR	PD	I/YDS	
2015	12/8	45	32	13	1.0-2	0.0-0	1/0	11	3/0	

DAVIS' CAREER GAME HIGH STATS

Ole Miss	10/31/15
Ole Miss	10/31/15
3x (last at Texas A&M)	11/7/15
at Arkansas	10/24/15
Mississippi State	9/26/15
	Ole Miss Ole Miss 3x (last at Texas A&M) at Arkansas Mississippi State

DAVIS' GAME-BY-GAME DEFENSIVE STATS

DATE	OPPONENT	TT	UT	AT	PD	INT-YDS
9/5/15	vs. Louisville	1	1	0	0	0-0
9/12/15	JACKSONVILLE STATE	2	2	0	1	0-0
9/19/15	at LSU	0	0	0	0	0-0
9/26/15	* MISSISSIPPI STATE	6	5	1	0	0-0
10/3/15	SAN JOSE' STATE	1	0	1	0	1-0
10/15/15	 * at Kentucky 	2	2	0	0	1-0
10/24/15	* at Arkansas	8	5	3	3	0-0
10/31/15	* OLE MISS	9	7	2	0	0-0
11/7/15	 * at Texas A&M 	2	1	1	0	1-0
11/14/15	* GEORGIA	5	3	2	0	0-0
11/21/15	* IDAHO	2	1	1	2	0-0
11/28/15	* ALABAMA	7	5	2	2	0-0



DESHAUN

"5/

DAVIS

LB

5-11 • 236 • RFr. • RS Prichard, Ala. (Vigor) Media Studies

2015: Redshirt freshman providing depth at linebacker and seeing action on special teams \dots two tackles, TFL at LSU \dots two stops at Texas A&M

2014: Redshirted for the Tigers ... Academic Top Tiger

HIGH SCHOOL: Defender with great fundamentals and instincts for the ball ... missed his senior season with a knee injury ... 138 tackles, 15 TFL, 6 forced fumbles as a junior ... high school coach was Ashley Johnson ... AL.com A-List ... all-state and all-region as a sophomore and junior ... 2012 regional linebacker of the year ... O-D All-American Bowl; invited to 2014 U-19 International Bowl ... also a basketball and baseball letterman ... ESPN No. 14 linebacker ... 247sports No. 21 LB ... Scout No. 43 LB ... PrepStar all-Southeast

PERSONAL: Son of Constance Davis Jefferson and Delmico Williams ... has three siblings: Ray, Darrell and Miracle ... birthday is December 31 ... Major at Auburn: Media Studies focused on broadcast journalism

DAVIS' CAREER DEFENSIVE STATS

YEAR	G/GS	TT	UT	AT	TFL-YDS	QBS-YDS	FF/FR	PD	I/YDS	
2015	11/0	5	1	4	0.5-0	0.0-0	0/0	0	0/0	

DAVIS' CAREER GAME HIGH STATS

Tackles2	2x (last at Texas A&M)	11/7/15
TFL0.5	at LSU	9/19/15

DAVIS' GAME-BY-GAME DEFENSIVE STATS

DATE	OPPONENT	TT	UT	AT	PD	INT-YDS
9/5/15	vs. Louisville	0	0	0	0	0-0
9/12/15	JACKSONVILLE STATE	0	0	0	0	0-0
9/19/15	at LSU	2	0	2	0	0-0
9/26/15	MISSISSIPPI STATE	0	0	0	0	0-0
10/3/15	SAN JOSE' STATE	0	0	0	0	0-0
10/15/15	at Kentucky	0	0	0	0	0-0
10/24/15	at Arkansas	0	0	0	0	0-0
10/31/15	OLE MISS	0	0	0	0	0-0
11/7/15	at Texas A&M	2	0	2	0	0-0
11/14/15	GEORGIA	0	0	0	0	0-0
11/21/15	IDAHO	1	1	0	0	0-0
11/28/15	ALABAMA		DII	NOT PL	ΑY	



JAVARIS #31 DAVIS 5-10 • 180 • Fr. • HS Jacksonville, Fla. (Ed White)

2015: Backup cornerback ... redshirted; did not see action this season

Pre-Physical Therapy

HIGH SCHOOL: Swift, physical defender who can make an impact at corner ... first team Class 6A all-state for Coach Paul Pierson ... also played running back and receiver for the Commanders ... Times-Union Top 25 ... all-Gateway and Jacksonville player of the year ... Rivals and 247 Sports have him among top 50 Florida prospects ... top 10 CB in South according to Scout ... PrepStar all-South ... state runner-up at 100 meters and 4x100 relay

PERSONAL: Birthday is December 26 ... son of Francaesca Davis ... has three siblings: Javon, India and William ... cousins Vontae Davis and Vernon Davis and uncle Keith Frazier all played in NFL ... Major at Auburn: Pre-Physical Therapy



MARCUS	#80
DAVIS	WR
5-9 • 180 • Jr. • 2L	
Boynton Beach,Fla. (American Heritage Bo	ca-Delray)
Communication	

2015: Veteran receiver ... 28 receptions for season with 174 yards ... 22-yard catch from Sean White vs. Mississippi State ... five catches for career-high 49 yards at Kentucky ... game captain at Arkansas ... two catches gained 20 yards vs. Ole Miss ... 9-yard TD catch from Jeremy Johnson at Texas A&M ... career-best eight receptions vs. Georgia gained 31 yards ... three catches against Idaho for 22 yards

2014: Played in 13 games with three starts ... 13 receptions for 92 yards ... caught a 17-yard touchdown at Ole Miss ... season high four receptions for 21 yards at Alabama ... returned two punts for 31 yards against Louisiana Tech ... two catches vs. Wisconsin in the Outback Bowl gained 21 yards

2013: True freshman who increased his role in the passing game ... 23 receptions, 1 TD for season ... 18-yard TD reception from Nick Marshall vs. Arkansas State came on his first collegiate catch ... four receptions for 38 yards on game-winning drive vs. Mississippi State; six total catches vs. the Bulldogs ... two catches for 21 yards at LSU ... three catches against Ole Miss ... key 27-yard catch on game-winning drive at Texas A&M ... team-best four catches vs. Florida Atlantic gained 30 yards; also returned two punts ... three catches against Georgia .. 26-yard reception in BCS title game vs. Florida State ... SEC First-Year Academic Honor Roll

HIGH SCHOOL: Graduate of American Heritage Boca-Delray High ... team had 12-1 record his junior year and advanced to state semifinals with an 11-1 mark as a senior ... threw for 1,019 yards, 15 touchdowns and two interceptions in 2012 for Coach Stacy Sizemore; he also ran for 846 yards and eight touchdowns ... Florida Class 3A all-state ... Rivals.com ranks him No. 41 nationally ... No. 95 by Scout ... No. 90 DB by 247Sports ... Prep and Sports Florida-Georgia all-star game

PERSONAL: Birthday is May 12 ... Major at Auburn: Communication ... son of Craig Davis and grandson of Kat Paterick

M. DAVIS' CAREER RECEIVING STATS

YEAR	G/GS	NO	YDS	AVG	TD	LP/OPPONENT	
2013	14/1	23	217	9.4	1	27/Texas A&M	
2014	13/3	13	92	7.1	1	17/Ole Miss	
2015	12/6	28	174	6.2	1	22/Mississippi State	
Total	39/10	64	483	7.5	2	27/Texas A&M	

M. DAVIS' CAREER PUNT RETURN STATS

YEAR	G/GS	NO	YDS	AVG	TD	LP/OPPONENT
2013	14/1	2	2	1.0	0	7/Fla Atlantic
2014	13/3	2	31	15.5	0	19/LA Tech
2015	12/6	9	85	9.4	0	27at LSU
Total	39/10	13	118	9.1	0	27/at LSU

M. DAVIS' CAREER GAME HIGH STATS

Receptions 8	Georgia	11/14/15
Rec. Yards 49	Kentucky	10/15/15
Rec. Long 27	at Texas A&M	10/19/13
Rec. TDs1	3x (last at Texas A&M)	11/7/15
Rush Attempts 1	2x (last vs. Mississippi	St.) 9/26/15
Rush Yards2	at Alabama	11/29/14
Rush Long2	at Alabama	11/29/14
Punt Ret2	4x (last vs. Georgia)	11/14/15
Punt Ret Yds 31	LA Tech	9/27/14
Punt Ret Long 27	at LSU	9/19/15
AP Yards 51	Georgia	11/14/15
Career TDs 3	· ·	

DATE	. DAVIS' GAME-B'			YDS	AVG	TD	TD RE
8/31/13	WASHINGTON STATE		0	0	0.00	0	
9/7/13	ARKANSAS STATE		2	23	11.50	1	1
9/14/13	MISSISSIPPI STATE		6	43	7.17	0	
9/21/13	at LSU		2	21	10.50	0	
10/5/13	* OLE MISS		3	11	3.67	0	
10/12/13	WESTERN CAROLINA		1	7	7.00	0	
10/19/13	at Texas A&M		1	27	27.00	0	
10/26/13	FLORIDA ATLANTIC		4	30	7.50	0	
11/2/13	at Arkansas		0	0	0.00	0	
11/9/13	at Tennessee		0	0	0.00	0	
11/16/13	GEORGIA		3	29	9.33	0	
11/30/13	ALABAMA		0	0	0.00	0	
12/7/13	vs. Missouri (SEC)		0	0	0.00	0	
/6/14	vs. Florida State (BCS)		1	26	26.0	0	
DATE	OPPONENT	REC	YDS	AV	G	TD	TD Yds
3/30/14	ARKANSAS	0	0	-	.0	0	
9/6/14	SAN JOSÉ STATE	1	7		.0	0	
9/18/14	 * at Kansas State 	1	7		.0	0	
9/27/14	LOUISIANA TECH	0	0	-	.0	0	
10/4/14	LSU	1	2	_	.0	0	
10/11/14	at Mississippi State	1	9	-	.0	0	
10/25/14	SOUTH CAROLINA	0	0	-	.0	0	
11/1/14	at Ole Miss	1	17	17		1	17
11/8/14	TEXAS A&M	0	0	-	.0	0	
11/15/14	at Georgia	1	4		.0	0	
11/22/14	* SAMFORD	1	4		.0	0	
11/29/14	at Alabama	4	21	-	.3	0	
1/1/15	Wisconsin (Outback)	2	21	10	.5	0	
DATE	OPPONENT	REC	YDS	AV	'G	TD	TD Yds
0,							
9/5/15 9/12/15	vs. Louisville JACKSONVILLE STATE	1	2 11	2 11	.0	0	

l	11/29/14		at Alabama	4	21	5.3	0	
l	1/1/15		Wisconsin (Outback)	2	21	10.5	0	
l								
l	DATE		OPPONENT	REC	YDS	AVG	TD	TD Yds
l	9/5/15		vs. Louisville	1	2	2.0	0	
l	9/12/15		JACKSONVILLE STATE	1	11	11.0	0	
l	9/19/15		at LSU	0	0	0.0	0	
l	9/26/15		MISSISSIPPI STATE	1	22	22.0	0	
l	10/3/15	*	SAM JOSE' STATE	1	2	2.0	0	
l	10/15/15	*	at Kentucky	5	49	9.8	0	
l	10/24/15	*	at Arkansas	1	1	1.0	0	
l	10/31/15		OLE MISS	2	20	10.0	0	
l	11/7/15	*	at Texas A&M	4	10	2.5	1	9
l	11/14/15	*	GEORGIA	8	31	3.9	0	
l	11/21/15	*	IDAHO	3	22	7.3	0	
l	11/28/15		ALABAMA	1	4	4.0	0	
ı								

	M. DAVIS' GAME-BY-	GAME R	ETU	RN STAT	S
DATE	OPPONENT	PR/YDS	TD	KR/YDS	TD
8/30/14	ARKANSAS	0/0	0	0/0	0
9/6/14	SAN JOSÉ STATE	0/0	0	0/0	0
9/18/14	 * at Kansas State 	0/0	0	0/0	0
9/27/14	LOUISIANA TECH	2/31	0	0/0	0
10/4/14	LSU	0/0	0	0/0	0
10/11/14	at Mississippi State	0/0	0	0/0	0
10/25/14	SOUTH CAROLINA	0/0	0	0/0	0
11/1/14	at Ole Miss	0/0	0	0/0	0
11/8/14	TEXAS A&M	0/0	0	0/0	0
11/15/14	at Georgia	0/0	0	0/0	0
11/22/14	* SAMFORD	0/0	0	0/0	0
DATE	OPPONENT	PR/YDS	TD	KR/YDS	TD
9/5/15	vs. Louisville	1/-2	0	0/0	0
9/12/15	JACKSONVILLE STATE	0/0	0	0/0	0
9/19/15	at LSU	1/27	0	0/0	0
9/26/15	MISSISSIPPI STATE	1/4	0	0/0	0
10/3/15	* SAN JOSE' STATE	0/0	0	0/0	0
10/15/15	* at Kentucky	1/1	0	0/0	0
10/24/15	* at Arkansas	0/0	0	0/0	0
10/31/15	OLE MISS	2/14	0	0/0	0
11/7/15	* at Texas A&M	0/0	0	0/0	0
11/14/15	* GEORGIA	2/20	0	0/0	0
11/21/15	* IDAHO	0/0	0	0/0	0
11/28/15	ALABAMA	1/21	0	0/0	0



RYAN #83 DAVIS 5 9 0 164 0 Fr 0 HS

5-9 • 164 • Fr. • HS St. Petersburg, Fla. (Lakewood) Pre-Business

2015: True freshman in the mix at wide receiver ... saw his first college action at Kentucky ... 28-yard rushing gain at Texas A&M was his first touch of the football

HIGH SCHOOL: Gifted offensive playmaker who led Lakewood to back-to-back 10-win seasons for Coach Cory Moore ... passed for 2,140 yards (18 TD) and rushed for 1,233 yards (17 TD) as a senior ... Pinellas County career passing record (6,760 yards) ... four-year starter who won BCP player of the year honors ... first team Class 5A all-state ... top 40 receiver prospect by 247 Sports and Rivals ... ESPN 300 ... PrepStar all-South ... also a standout in basketball

PERSONAL: Birthday is April 12 ... son of Willie Davis and Peggy Davis ... has two brothers, Chris and Dorian ... grandson of Emma and Willie Davis Sr. ... Major at Auburn: Pre-Business

DAVIS' CAREER RUSHING STATS

YEAR	G/GS	NO	YDS	AVG	TD	LP/OPPONENT
2015	7/0	2	20	10.0	0	28/at Texas A&M

DAVIS' CAREER GAME HIGH STATS

Rush Attempts 1	2x (last vs. Idaho)	11/21/15
Rush Yards 28	at Texas A&M	11/7/15
Rush Long 28	at Texas A&M	11/7/15

DAVIS' GAME-BY-GAME RUSHING STATS

DATE	OPPONENT	ATT	YDS	AVG	TD	TD Yds
9/25/15	vs. Louisville		DI	D NOT PLAY		
9/12/15	JACKSONVILLE STATE		DI	D NOT PLAY		
9/19/15	at LSU		DI	D NOT PLAY		
9/26/15	MISSISSIPPI STATE		DI	D NOT PLAY		
10/3/15	SAN JOSE' STATE		DI	D NOT PLAY		
10/15/15	at Kentucky	0	0	0.0	0	
10/24/15	at Arkansas	0	0	0.0	0	
10/31/15	OLE MISS	0	0	0.0	0	
11/7/15	at Texas A&M	1	28	28.0	0	
11/14/15	GEORGIA	0	0	0.0	0	
11/21/15	IDAHO	1	-8	-8.0	0	
11/28/15	ALABAMA	0	0	0.0	0	



T.J. #13

DAVIS
6-0 • 200 • Jr. • 2L
Tallahassee, Fla. (Godby)
Graduate

2015: Reserve cornerback ... returned to practice before Mississippi State from spring knee surgery ... scheduled to receive his bachelor's degree at December commencement

2014: Played in all 13 games ... six tackles on the season ... first career TFL against Texas A&M ... also had a pass breakup against the Aggies

2013: Redshirt freshman reserve at cornerback ... played in 12 games for the SEC Champions ... solo tackle against Western Carolina

2012: Did not see varsity action while redshirting ... SEC First-Year Academic Honor Roll

HIGH SCHOOL: Outstanding secondary prospect from Godby High in Tallahassee ... High School Coach: Ronnie Cottrell ... rated the 29th best corner in the country and the 49th-ranked player from the state of Florida by Rivals.com ... ranked 43rd at the cornerback position and 67th in the state of Florida by 247Sports.com ... ranked 14th among corners and 36th from the state of Florida according to ESPN. com ... sixth-ranked cornerback and 78th-ranked overall prospect in the country according to Maxpreps ... 52nd-ranked prospect from the state of Florida according to SuperPrep ... No. 80 on the Orlando Sentinel's Florida Top 100 ... first-team Orlando Sentinel All-Florida as a senior ... four-star prospect according to ESPN ... registered 40 tackles (25 solo), intercepted three passes, returning one for a score, and blocked two punts while also recording two rush attempts for 26 yards and catching one pass for an additional 13 yards as a senior ... intercepted two passes as a junior

 ${\bf PERSONAL}:$ Birthday is September 24 ... son of Thurston Davis, Sr. ... Major: Public Administration

T.J. DAVIS' CAREER DEFENSIVE STATS

YEAR	G/GS	TT	UT	AT	TFL-YDS	QBS-YDS	FF/FR	PD	I/YDS	
2013	12/0	4	3	1	0.0-0	0.0-0	0/0	0	0/0	
2014	13/0	6	4	2	0.5-2	0.0-0	0/0	1	0/0	
2015	0/0	0	0	0	0.0	0.0	0/0	0	0/0	
Total	25/0	8	5	3	0.5-2	0.0-0	0/0	0	0/0	

T.J. DAVIS' CAREER GAME HIGH STATS

lackles2	3x (last vs. Samford)	11/22/14
TFL0.5	Texas A&M	11/8/14
PBU1	Texas A&M	11/8/14

T.I. DAVIS' GAME-BY-GAME DEFENSIVE STATS

DATE	OPPONENT	TT	UT	AT	PD	INT-YDS
8/31/13	WASHINGTON STATE		DID	NOT PLA	Υ	
9/7/13	ARKANSAS STATE	2	1	1	0.0-0	0.0-0
9/14/13	MISSISSIPPI STATE		DID	NOT PLA	Υ	
9/21/13	at LSU	1	1	0	0.0-0	0.0-0
10/5/13	OLE MISS	0	0	0	0.0-0	0.0-0
10/12/13	WESTERN CAROLINA	1	1	0	0.0-0	0.0-0
10/19/13	at Texas A&M	0	0	0	0.0-0	0.0-0
10/26/13	FLORIDA ATLANTIC	0	0	0	0.0-0	0.0-0
11/2/13	at Arkansas	0	0	0	0.0-0	0.0-0
11/9/13	at Tennessee	0	0	0	0.0-0	0.0-0
11/16/13	GEORGIA	0	0	0	0.0-0	0.0-0
11/30/13	ALABAMA	0	0	0	0.0-0	0.0-0
12/7/13	vs. Missouri (SEC)	0	0	0	0.0-0	0.0-0
1/6/14	vs. Florida State (BCS)	0	0	0	0.0-0	0.0-0

DATE	OPPONENT	TT	UT	AT	PD	INT-YDS
8/30/14	ARKANSAS	0	0	0	0	0-0
9/6/14	SAN JOSÉ STATE	0	0	0	0	0-0
9/18/14	at Kansas State	0	0	0	0	0-0
9/27/14	LOUISIANA TECH	1	1	0	0	0-0
10/4/14	LSU	1	0	1	0	0-0
10/11/14	at Mississippi State	0	0	0	0	0-0
10/25/14	SOUTH CAROLINA	0	0	0	0	0-0
11/1/14	at Ole Miss	0	0	0	0	0-0
11/8/14	TEXAS A&M	2	1	1	1	0-0
11/15/14	at Georgia	0	0	0	0	0-0
11/22/14	SAMFORD	2	2	0	0	0-0
11/29/14	at Alabama	0	0	0	0	0-0
1/1/15	Wisconsin (Outback)	0	0	0	0	0-0



JORDAN #76
DIAMOND OL
6-4 • 304 • Jr. • 1L
Chicago, Ill. (Simeon)
Sociology

CAREER: Has played in seven games

2015: Backup offensive guard ... saw first action of season vs. Idaho

2014: Saw snaps against both Arkansas and Louisiana Tech before season-ending surgery

2013: Backup at right offensive guard behind Chad Slade ... saw action in four games, earning his first varsity letter

2012: Did not see varsity action while redshirting

HIGH SCHOOL: Talented offensive lineman from Chicago's Simeon Academy ... High School Coach: Dante Culbreath ... rated the 28th-best offensive tackle nationally and ranked seventh overall from the state of Illinois by Rivals.com ... ranked eighth at the offensive tackle position nationally, 47th overall nationally and top-ranked player from the state of Illinois on Scout.com ... fifth-ranked offensive tackle, second-ranked player from the state of Illinois and 71st-ranked player nationally according to 247Sports.com ... No. 10 offensive tackle, top-ranked player from the state of Illinois and 94th-ranked player nationally according to ESPN.com ... ranked 68th overall nationally and ninth nationally among offensive tackles by MaxPreps.com ... Sports Illustrated honorable mention All-America ... five-star prospect according to Scout and a four-star player according to ESPN, Rivals and 247Sports.com ... 2012 Parade All-America team selection ... played in the Semper Fidelis All-American Bowl in Phoenix

PERSONAL: Birthday is July 15 ... son of Angela Diamond and Derrick Diamond ... Major at Auburn: Sociology



JEREMIAH #20 DINSON 5-11 • 172 • Fr. • HS Miami, Fla. (American) Pre-Business

2015: True freshman corner seeing substantial action \dots first snaps came against Louisville, where he recorded four tackles \dots three tackles at LSU \dots first start came at nickel vs. Mississippi State, recording three tackles \dots three solo tackles at Texas A&M before suffering knee injury that required season-ending surgery

HIGH SCHOOL: Standout defender for Coach Anthony White at Miami's American High ... Miami-Dade North-South All-Star Game ... part of a state championship team at Miami Norland as a freshman ... ranked among top 100 cornerback prospects for 247 Sports and ESPN ... PrepStar all-South ... graduated in

top 20% of his class

PERSONAL: Birthday is February 26 ... son of Cinethia Lee and Theodore Dinson ... has a sister, Jasmine, and a brother, Joshua ... cousin Randell Johnson plays for the Buffalo Bills ... Major at Auburn: Pre-Business focusing on sports management

DINSON'S CAREER DEFENSIVE STATS

YEAR	G/GS	TT	UT	AT	TFL-YDS	QBS-YDS	FF/FR	PD	I/YDS	
2015	9/1	15	9	6	0.0-0	0.0-0	0/0	0	0/0	

DINSON'S CAREER GAME HIGH STATS

Tackles.....4 vs. Louisville

DINSON'S GAME-BY-GAME DEFENSIVE STATS

DATE	OPPONENT	TT	UT	AT	PD	INT-YDS	
9/5/15	vs. Louisville	4	3	1	0	0-0	
9/12/15	JACKSONVILLE STATE	1	1	0	0	0-0	
9/19/15	at LSU	3	0	3	0	0-0	
9/26/15	* MISSISSIPPI STATE	3	2	1	0	0-0	
10/3/15	SAN JOSE' STATE	0	0	0	0	0-0	
10/15/15	at Kentucky	0	0	0	0	0-0	
10/24/15	at Arkansas	0	0	0	0	0-0	
10/31/15	OLE MISS	1	0	1	0	0-0	
11/7/15	at Texas A&M	3	3	0	0	0-0	
11/14/15	GEORGIA	DID NOT PLAY					
11/21/15	IDAHO	DID NOT PLAY					
11/28/15	ALABAMA		DII	NOT PLA	Y		



AUSTIN #25 DUPPER DB 5-9 • 179 • Jr. • HS Decatur, Ala. (Decatur) Industrial & Systems Engineering

AT AUBURN: Joined the football program as a walk-on in spring, 2015 HIGH SCHOOL: Defensive back at Decatur High for Coach Jere Adcock ... also a basketball letterman

PERSONAL: Birthday is October 3 ... son of Joe and Kathy Dupper ... has five siblings: Torin, Quintin, Trentin, Paxtin and Bradin ... mom played basketball at University of Chicago and dad played baseball there ... brother Torin played football at Northwestern ... Major at Auburn: Industrial and Systems Engineering ... involved with FBO college ministry and Farmhouse fraternity

Birmingham Bowl Auburn vs. Memphis Dec. 30, 2015



KENNY *33 FLOWERS 6-1 • 234 • Sr. • 2L Lilburn, Ga. (Hutchinson CC) Graduate

2015: Veteran linebacker who contributes on a number of special teams units ... scheduled to receive his bachelor's degree at December commencement

2014: Saw action in all 13 games, primarily on special teams ... totaled three tackles in San Jose' State win ... also added his first career TFL ... A-Day spring game defensive MVP

 ${\bf 2013} :$ Saw action in 13 games for the SEC Champions ... recorded four tackles on the season

JUNIOR COLLEGE/HIGH SCHOOL: Highly sought linebacker from the junior college ranks ... contributed 95 tackles, 6.5 TFL, 4 PBU for Coach Rion Rhoades as a redshirt freshman in 2012 after helping Hutchinson to a 9-3 record and a No. 12 national ranking ... rated No. 2 junior college ILB by 247Sports ... Georgia all-state at Parkview High for Coach Cecil Flowe

PERSONAL: Birthday is October 10 ... Major at Auburn: Interdisciplinary Studies ... son of Onethia Flowers and Kenny Flowers Sr. ... father played at Clemson and in the NFL with the Atlanta Falcons

FLOWERS' CAREER DEFENSIVE STATS

YEAR	G/GS	TT	UT	ΑT	TFL-YDS	QBS-YDS	FF/FR	PD	I/YDS
2013	13/0	4	1	3	0.0-0	0.0-0	0/0	0	0/0
2014	13/0	4	3	1	1.0-17	0.0-0	1/0	0	0/0
2015	10/0	0	0	0	0.0-0	0.0-0	0/0	0	0/0
Total	36/0	8	4	4	1.0-17	0.0-0	1/0	0	0/0

FLOWERS' CAREER GAME HIGH STATS

Tackles3	San José St.	9/6/14
TFL1.0	San José St.	9/6/14
FF1	San José St.	9/6/14

FLOWERS' GAME-BY-GAME DEFENSIVE STATS

DATE	OPPONENT		Т	UT	AT	TFL-YDS	QBS-YDS
8/31/13	WASHINGTON STATE	DID NOT PLAY					
9/7/13	ARKANSAS STATE		0	0	0	0.0-0	0.0-0
9/14/13	MISSISSIPPI STATE*		0	0	0	0.0-0	0.0-0
9/21/13	at LSU*		0	0	0	0.0-0	0.0-0
10/5/13	OLE MISS*		0	0	0	0.0-0	0.0-0
10/12/13	WESTERN CAROLINA		0	0	0	0.0-0	0.0-0
10/19/13	at Texas A&M*		0	0	0	0.0-0	0.0-0
10/26/13	FLORIDA ATLANTIC		1	0	1	0.0-0	0.0-0
11/2/13	at Arkansas*		0	0	0	0.0-0	0.0-0
11/9/13	at Tennessee*		1	1	0	0.0-0	0.0-0
11/16/13	GEORGIA		0	0	0	0.0-0	0.0-0
11/30/13	ALABAMA*		2	2	0	0.0-0	0.0-0
12/7/13	vs. Missouri (SEC)		0	0	0	0.0-0	0.0-0
1/6/14	vs. Florida State (BCS)		0	0	0	0.0-0	0.0-0
DATE	OPPONENT	TT	UT	AT	Ţ	FL-YDS	QBS-YDS
DATE 8/30/14	OPPONENT ARKANSAS	TT 0	UT 0	AT 0		FL-YDS 0.0-0	QBS-YDS 0.0-0
					T		
8/30/14	ARKANSAS	0	0	0	T	0.0-0	0.0-0
8/30/14 9/6/14	ARKANSAS SAN JOSÉ STATE	0	0	0		0.0-0 1.0-17 0.0-0 0.0-0	0.0-0 0.0-0 0.0-0 0.0-0
8/30/14 9/6/14 9/18/14	ARKANSAS SAN JOSÉ STATE at Kansas State	0 3 0	0 3 0	0 0 0		0.0-0 1.0-17 0.0-0	0.0-0 0.0-0 0.0-0
8/30/14 9/6/14 9/18/14 9/27/14	ARKANSAS SAN JOSÉ STATE at Kansas State LOUISIANA TECH	0 3 0 0	0 3 0 0	0 0 0		0.0-0 1.0-17 0.0-0 0.0-0	0.0-0 0.0-0 0.0-0 0.0-0
8/30/14 9/6/14 9/18/14 9/27/14 10/4/14	ARKANSAS SAN JOSÉ STATE at Kansas State LOUISIANA TECH LSU	0 3 0 0	0 3 0 0	0 0 0 0		0.0-0 1.0-17 0.0-0 0.0-0 0.0-0	0.0-0 0.0-0 0.0-0 0.0-0 0.0-0
8/30/14 9/6/14 9/18/14 9/27/14 10/4/14 10/11/14	ARKANSAS SAN JOSÉ STATE at Kansas State LOUISIANA TECH LSU at Mississippi State	0 3 0 0 0	0 3 0 0 0	0 0 0 0 0	Ţ	0.0-0 1.0-17 0.0-0 0.0-0 0.0-0 0.0-0	0.0-0 0.0-0 0.0-0 0.0-0 0.0-0 0.0-0
8/30/14 9/6/14 9/18/14 9/27/14 10/4/14 10/11/14 10/25/14	ARKANSAS SAN JOSÉ STATE at Kansas State LOUISIANA TECH LSU at Mississippi State SOUTH CAROLINA	0 3 0 0 0 0	0 3 0 0 0 0	0 0 0 0 0	Ţ	0.0-0 1.0-17 0.0-0 0.0-0 0.0-0 0.0-0 0.0-0	0.0-0 0.0-0 0.0-0 0.0-0 0.0-0 0.0-0 0.0-0
8/30/14 9/6/14 9/18/14 9/27/14 10/4/14 10/11/14 10/25/14 11/1/14	ARKANSAS SAN JOSÉ STATE at Kansas State LOUISIANA TECH LSU at Mississippi State SOUTH CAROLINA at Ole Miss	0 3 0 0 0 0	0 3 0 0 0 0 0	0 0 0 0 0 0		0.0-0 1.0-17 0.0-0 0.0-0 0.0-0 0.0-0 0.0-0 0.0-0	0.0-0 0.0-0 0.0-0 0.0-0 0.0-0 0.0-0 0.0-0
8/30/14 9/6/14 9/18/14 9/27/14 10/4/14 10/11/14 11/1/14 11/1/14	ARKANSAS SAN JOSÉ STATE at Kansas State LOUISIANA TECH LSU at Mississippi State SOUTH CAROLINA at Ole Miss TEXAS A&M	0 3 0 0 0 0 0	0 3 0 0 0 0 0	0 0 0 0 0 0		0.0-0 1.0-17 0.0-0 0.0-0 0.0-0 0.0-0 0.0-0 0.0-0 0.0-0	0.0-0 0.0-0 0.0-0 0.0-0 0.0-0 0.0-0 0.0-0 0.0-0
8/30/14 9/6/14 9/18/14 9/27/14 10/4/14 10/11/14 10/25/14 11/1/14 11/8/14	ARKANSAS SAN JOSÉ STATE at Kansas State LOUISIANA TECH LSU at Mississippi State SOUTH CAROLINA at Ole Miss TEXAS A&M at Georgia	0 3 0 0 0 0 0	0 3 0 0 0 0 0 0	0 0 0 0 0 0 0 0		0.0-0 1.0-17 0.0-0 0.0-0 0.0-0 0.0-0 0.0-0 0.0-0 0.0-0 0.0-0	0.0-0 0.0-0 0.0-0 0.0-0 0.0-0 0.0-0 0.0-0 0.0-0 0.0-0
8/30/14 9/6/14 9/18/14 9/27/14 10/4/14 10/11/14 10/25/14 11/15/14 11/15/14 11/22/14	ARKANSAS SAN JOSÉ STATE at Kansas State LOUISIANA TECH LSU at Mississippi State SOUTH CAROLINA at Ole Miss TEXAS A&M at Georgia SAMFORD	0 3 0 0 0 0 0 0	0 3 0 0 0 0 0 0	0 0 0 0 0 0 0 0 0		0.0-0 1.0-17 0.0-0 0.0-0 0.0-0 0.0-0 0.0-0 0.0-0 0.0-0 0.0-0	0.0-0 0.0-0 0.0-0 0.0-0 0.0-0 0.0-0 0.0-0 0.0-0 0.0-0 0.0-0

DATE	OPPONENT	TT	UT	AT	PD	INT-YDS
9/5/15	vs. Louisville	0	0	0	0	0-0
9/12/15	JACKSONVILLE STATE		DIE	NOT PLAY		
9/19/15	at LSU	0	0	0	0	0-0
9/26/15	MISSISSIPPI STATE	0	0	0	0	0-0
10/3/15	SAN JOSE' STATE	DID NOT PLAY				
10/15/15	at Kentucky	0	0	0	0	0-0
10/24/15	at Arkansas	0	0	0	0	0-0
10/31/15	OLE MISS	0	0	0	0	0-0
11/7/15	at Texas A&M	0	0	0	0	0-0
11/14/15	GEORGIA	0	0	0	0	0-0
11/21/15	IDAHO	0	0	0	0	0-0
11/28/15	ALABAMA	0	0	0	0	0-0



JOHNATHAN #23 FORD DB 6-0 • 203 • Jr. • 2L Big Cove, Ala. (New Hope) Interdisciplinary Studies

2015: Starter at nickel, has also seen time at safety ... seven career double-figure tackle games (six this season) ... 211 career tackles ... 113 tackles are the most since 2001 for an Auburn player ... forced a Louisville fumble along with team-best 12 tackles ... interception and 12 tackles vs. Jacksonville State ... 10 tackles at LSU ... career best 14 tackles and forced a fumble vs. San José State ... also had kick returns of 58 and 23 yards vs. the Spartans that set up scores ... 14 tackles, sack, and kick returns of 24 and 20 yards at Kentucky ... team-best nine tackles at Arkansas ... 14 tackles vs. Ole Miss ... 10 tackles at Texas A&M ... 48-yard interception return for a touchdown vs. Idaho, along with seven tackles and a TFL ... nine tackles, TFL vs. Alabama ... SEC special teams player of week (San José State) ... 2nd team preseason all-SEC (Phil Steele) ... 3rd team all-SEC (SEC coaches, SEC media, Athlon)

2014: Started all 13 games at safety ... team-best 93 tackles ... third on team with three interceptions ... also had 1.5 TFL ... career-high 11 tackles at Ole Miss ... nine tackles against Mississippi State ... nine solo stops in Iron Bowl at Alabama ... had eight tackles at Kansas State ... seven tackles in win over South Carolina ... nine tackles vs. Wisconsin in Outback Bowl ... honorable mention Sophomore All-America (College Football News) ... Mike Kolen Award as Auburn's leading tackler

2013: Played in all 14 games, earning his first varsity letter ... moved from running back to cornerback during fall camp ... five tackles on the season ... registered a PBU against Florida Atlantic ... also saw action at running back in two games ... rushed two times for 45 yards, including a 38-yard touchdown, against Western Carolina ... also carried four times for 28 yards in win over Florida Atlantic ... SEC First-Year Academic Honor Roll

HIGH SCHOOL: Capable in-state contributor at running back from New Hope High ... gained 1,669 yards, 27 touchdowns as a senior for Coach Randall Taylor ... Alabama-Mississippi All-Star Game ... Class 3A first team all-state ... ranked No. 35 by Scout ... Rivals ranks him top running back prospect in Alabama ... PrepStar all-Southeast

PERSONAL: Nickname is Rudy ... birthday is November 1 ... Major at Auburn: Interdisciplinary Studies ... son of Hernandez and Terrie Ford

FORD'S CAREER DEFENSIVE STATS

YEAR	G/GS	TT	UT	AT	TFL-YDS	QBS-YDS	FF/FR	PD	I/YDS
2013	14/0	5	2	3	0.0-0	0.0-0	0/0	1	0/0
2014	13/13	93	62	31	2.5-10	0.5-3	1/0	4	3/18
2015	12/10	113	66	47	3.0-9	1.0-7	2/0	4	2/48
Total	39/23	211	130	81	5.5-19	1.5-10	3/0	9	5/66

FORD'S CAREER RUSHING STATS

YEAR	G/GS	NO	YDS	AVG	TD	LP/OPPONENT
2013	14/0	6	78	12.2	1	38/Western Carolina

FORD'S CAREER GAME HIGH STATS

Tackles14	3x (last at Ole Miss)	10/31/15
Interceptions1	5x (last vs. Idaho)	11/21/15
Sacks1.0	2x (last at Kentucky)	10/15/15
TFL1.0	7x (last vs. Alabama)	11/28/15
PBU1	4x (last vs. Ole Miss)	10/31/15
FF1	3x (last vs. San Jose' St.)	10/3/15
Rush Attempts 4	Florida Atlantic	10/26/13
Rush Yards 45	Western Carolina	10/12/13
Rush Long 38	Western Carolina	10/12/13
Rush TDs 1	Western Carolina	10/12/13
Kick Returns 2	5x (last vs. Idaho)	11/21/15
KR Yards 81	San Jose' State	10/3/15
KR Long 58	San Jose' State	10/3/15
AP Yards114	Idaho	11/21/15

FORD'S GAME-BY-GAME DEFENSIVE STATS

	I OND 5 GIMIL DI	OILIVII	J DL	LLIT	1 1 5 11	110
DATE	OPPONENT	TT	UT	AT	PD	INT-YDS
8/30/14	* ARKANSAS	5	2	3	0	0-0
9/6/14	* SAN JOSÉ STATE	8	6	2	0	1-3
9/18/14	* at Kansas State	8	7	1	1	0-0
9/27/14	* LOUISIANA TECH	5	4	1	0	0-0
10/4/14	* LSU	6	4	2	0	0-0
10/11/14	 * at Mississippi State 	9	6	3	0	1-1
10/25/14	* SOUTH CAROLINA	7	6	1	0	0-0
11/1/14	* at Ole Miss	11	3	8	0	0-0
11/8/14	* TEXAS A&M	6	4	2	0	0-0
11/15/14	* at Georgia	6	3	3	0	0-0
11/22/14	* SAMFORD	4	3	1	0	0-0
11/29/14	* at Alabama	9	9	0	0	1-14
1/1/15	 Wisconsin (Outback) 	9	5	4	0	0-0
	, ,					
DATE	OPPONENT	TT	UT	AT	PD	INT-YDS
9/5/15	* vs. Louisville	12	8	4	0	0-0
9/12/15	* JACKSONVILLE STATE	12	9	3	1	1-0
9/19/15	* at LSU	10	2	8	0	0-0
9/26/15	MISSISSIPPI STATE	1	1	0	0	0-0
10/3/15	* SAN JOSE' STATE	14	11	3	0	0-0
10/15/15	* at Kentucky	14	9	5	0	0-0
10/24/15	* at Arkansas	9	4	5	0	0-0
10/31/15	* OLE MISS	14	8	6	1	0-0
11/7/15	* at Texas A&M	10	3	7	0	0-0
11/14/15	* GEORGIA	1	0	1	0	0-0
11/21/15	IDAHO	7	4	3	0	1-48
11/28/15	* ALABAMA	9	7	2	0	0-0

FORD'S GAME-BY-GAME RUSHING STATS

DATE	OPPONENT	ATT	YDS	Avg.	TD	TD Runs
8/31/13	WASHINGTON STATE	0	0	0.00	0	
9/7/13	ARKANSAS STATE	0	0	0.00	0	
9/14/13	MISSISSIPPI STATE	0	0	0.00	0	
9/21/13	at LSU	0	0	0.00	0	
10/5/13	OLE MISS	0	0	0.00	0	
10/12/13	WESTERN CAROLINA	2	45	22.5	1	38
10/19/13	at Texas A&M	0	0	0.00	0	
10/26/13	FLORIDA ATLANTIC	4	28	7.00	0	
11/2/13	at Arkansas	0	0	0.00	0	
11/9/13	at Tennessee	0	0	0.00	0	
11/16/13	GEORGIA	0	0	0.00	0	
11/30/13	ALABAMA	0	0	0.00	0	
12/7/13	vs. Missouri (SEC)	0	0	0.00	0	
1/6/14	vs. Florida State (BCS)	0	0	0.00	0	

FORD'S GAME-BY-GAME RETURN STATS

DATE	OPPONENT	PR/YDS	TD	KR/YDS	<u>TD</u>
9/5/15	vs. Louisville	0/0	0	1/28	0
9/12/15	JACKSONVILLE STATE	0/0	0	1/46	0
9/19/15	at LSU	0/0	0	0/0	0
9/26/15	MISSISSIPPI STATE	0/0	0	2/46	0
10/3/15	SAN JOSE' STATE	0/0	0	2/81	0
10/15/15	at Kentucky	0/0	0	2/44	0
10/24/15	at Arkansas	0/0	0	2/51	0
10/31/15	OLE MISS	0/0	0	0/0	0
11/7/15	at Texas A&M	0/0	0	0/0	0
11/14/15	GEORGIA	0/0	0	2/40	0
11/21/15	IDAHO	0/0	0	2/66	0
11/28/15	ALABAMA	0/0	0	0/0	0



KRIS #17 FROST LB 6-2 • 240 • Sr. • 3L Matthews, N.C. (Butler) Graduate

2015: Veteran starter at linebacker ... 241 career tackles ... eight tackles, TFL vs. Louisville ... eight tackles against Jacksonville State ... 10 tackles at LSU ... five tackles, PBU vs. Mississippi State ... 12 tackles vs. San José State ... 11 tackles at Kentucky ... interception, forced fumble, five tackles at Arkansas ... interception, six tackles vs. Ole Miss ... nine tackles at Texas A&M ... team-best nine tackles vs. Georgia ... five tackles vs. Alabama ... Butkus Award watch list ... Senior Bowl watch list ... 2nd team preseason all-SEC (Phil Steele) ... 3rd team all-SEC (SEC media, CFB Matrix) ... 4th team all-SEC (Athlon) ... scheduled to receive his bachelor's degree at December commencement

2014: Third on the team with 87 tackles ... includes 59 solo stops ... second on the team with 10.0 tackles for loss ... career-high 14 tackles in win over South Carolina ... 13 tackles against Samford ... first career two sack game at Kansas State, also forced a fumble ... four tackles and two TFLs in win over LSU ... seven tackles (six solo) at Mississippi State ... nine tackles and half a sack at Ole Miss with another forced fumble and a fumble recovery ... six tackles against Georgia ... five stops against Alabama ... team-best 12 tackles in Outback Bowl vs. Wisconsin, with a 13-yard sack ... 151 career tackles ... Preseason Butkus Award watch list ... Named SEC Player of the Week after Ole Miss win

2013: Rotated with Jake Holland at middle linebacker ... 59 tackles for the season ... four tackles against Washington State ... five tackles and a TFL against Arkansas State ... three tackles, TFL against Western Carolina ... starter at Texas A&M, recording six tackles and a TFL ... two tackles, forced fumble, TFL against Florida Atlantic ... three tackles and recovered an Arkansas fumble ... three tackles in Tennessee win ... five tackles against Georgia ... six tackles and forced a Missouri fumble in SEC Championship Game ... seven tackles in the BCS title game vs. Florida State

2012: Backup to Daren Bates at will linebacker ... saw first collegiate action vs. Clemson ... forced an Alabama fumble and had 3 tackles vs. UA

2011: Did not play while redshirting for the Chick-fil-A Bowl champions

HIGH SCHOOL: High School Coach: Mike Newsome ... named the nation's No. 2 outside linebacker, the No. 3 player from the state of North Carolina and the No. 20 player nationally by Rivals.com ... rated as the No. 7 outside linebacker in the nation, the No. 2 recruit from North Carolina and the No. 84 player overall nationally by 247Sports ... ranked No. 17 nationally among outside linebackers by Scout. com ... Listed as the nation's No. 28 athlete by ESPN.com/Scouts Inc ... PrepStar Dream Team as the No. 27-ranked player in the nation ... ranked as the No. 6 athlete and the No. 93 overall prospect in the MaxPreps Top 100 ... named a SuperPrep All-American, and the nation's No. 4 athlete and the No. 2 recruit from North Carolina by SuperPrep ... Orlando Sentinel All-Southern Team as a first-team selection from North Carolina ... recorded 178 tackles and 22 tackles for loss in two seasons at linebacker ... forced three fumbles, recovered two and picked off two passes as a senior while leading his team to a 16-0 record ... finished junior season with five interceptions, four fumbles recovered and three fumbles caused

PERSONAL: Birthday is October 19 ... son of William and Miriam Frost ... Major: Aviation Management

FROST'S CAREER DEFENSIVE STATS

Dec. 30, 2015

YEAR	G/GS	TT	UT	AT	TFL-YDS	QBS-YDS	FF/FR	PD	I/YDS	
2012	10/0	5	3	2	0.0-0	0.0-0	1/0	0	0/0	
2013	14/1	59	33	26	6.0-10	0.0-0	2/1	1	0/0	
2014	13/12	87	59	28	10.0-42	3.5-29	3/1	4	1/6	
2015	12/9	90	32	58	2.0-3	0.0-0	1/0	4	2/0	
Totals	49/22	241	127	114	18 0-55	3 5-29	7/2	9	3/6	

FROST'S CAREER GAME HIGH STATS

lackles14	South Carolina	10/25/14
Sacks2.0	at Kansas State	9/18/14
TFL2.0	2x (last vs. LSU)	10/4/14
Interceptions1	3x (last vs. Ole Miss)	10/31/15
FF1	5x (last at Arkansas)	10/24/15
FR1	2x (last at Ole Miss)	11/1/14
PBU1	5x (last vs. Ole Miss)	10/31/15

	FROST'S GAME-BY-	GA	ME	DEF	ENS	SIVE ST	ATS
DATE	OPPONENT		П	UT	AT	PD	INT-YDS
9/1/12	Clemson		0	0	0	0	0-0
9/8/12	at Mississippi State		0	0	0	0	0-0
9/15/12	ULM		0	0	0	0	0-0
9/22/12	LSU		0	0	0	0	0-0
10/6/12	ARKANSAS		0	0	0	0	0-0
10/13/12	at Ole Miss			DID	NOT F	PLAY	
10/20/12	at Vanderbilt		0	0	0	0	0-0
10/27/12	TEXAS A&M		0	0	0	0	0-0
11/3/12	NEW MEXICO STATE		1	1	0	0	0-0
11/10/12	GEORGIA			DID	NOT F	PLAY	
11/17/12	ALABAMA A&M		1	1	0	0	0-0
11/24/12	at Alabama		3	1	2	0	0-0
DATE	OPPONENT	1	ГΤ	UT	ΑT	PD	QBS-YDS
8/31/13	WASHINGTON STATE		4	3	1	0	0-0
9/7/13	ARKANSAS STATE		5	4	1	0	0-0
9/14/13	MISSISSIPPI STATE*		1	1	0	0	0-0
9/21/13	at LSU*		6	1	5	0	0-0
10/5/13	OLE MISS*		1	0	1	1	0-0
10/12/13	WESTERN CAROLINA		3	2	1	0	0-0
10/19/13	* at Texas A&M*		6	4	2	0	0-0
10/26/13	FLORIDA ATLANTIC		3	3	0	0	0-0
11/2/13	at Arkansas*		3	0	3	0	0-0
11/9/13	at Tennessee*		3	2	1	0	0-0
11/16/13	GEORGIA*		5	3	2	0	0-0
11/30/13	ALABAMA*		6	2	4	0	0-0
12/7/13	vs. Missouri (SEC)		6	3	3	0	0-0
1/6/14	vs. Florida State (BCS)		7	5	2	0	0-0
1/0/11	vo. i iorida Otato (DOO)		•	•	_	•	0 0
DATE	OPPONENT	TT	UT	AT		TFL-YDS (QBS-YDS
DATE 8/30/14	* ARKANSAS	TT 0	0	<u>AT</u>		TFL-YDS (QBS-YDS 0.0-0
	* ARKANSAS * SAN JOSÉ STATE		0 5				
8/30/14	* ARKANSAS * SAN JOSÉ STATE * at Kansas State	0 6 6	0 5 5	0		0.0-0	0.0-0
8/30/14 9/6/14	* ARKANSAS * SAN JOSÉ STATE	0 6	0 5 5 0	0 1 1 0		0.0-0 0.0-0	0.0-0 0.0-0
8/30/14 9/6/14 9/18/14	* ARKANSAS * SAN JOSÉ STATE * at Kansas State	0 6 6 0 4	0 5 5	0 1 1 0 2		0.0-0 0.0-0 2.0-12	0.0-0 0.0-0 2.0-12
8/30/14 9/6/14 9/18/14 9/27/14	* ARKANSAS * SAN JOSÉ STATE * at Kansas State * LOUISIANA TECH LSU * at Mississippi State	0 6 6 0 4 7	0 5 5 0 2 6	0 1 1 0 2 1		0.0-0 0.0-0 2.0-12 0.0-0 2.0-3 0.0-0	0.0-0 0.0-0 2.0-12 0.0-0
8/30/14 9/6/14 9/6/14 9/18/14 9/27/14 10/4/14 10/11/14 10/25/14	* ARKANSAS * SAN JOSÉ STATE * at Kansas State * LOUISIANA TECH LSU * at Mississippi State * SOUTH CAROLINA	0 6 6 0 4 7 14	0 5 5 0 2 6 11	0 1 1 0 2 1 3		0.0-0 0.0-0 2.0-12 0.0-0 2.0-3 0.0-0 1.5-2	0.0-0 0.0-0 2.0-12 0.0-0 0.0-0 0.0-0
8/30/14 9/6/14 9/18/14 9/27/14 10/4/14 10/11/14 10/25/14 11/1/14	* ARKANSAS * SAN JOSÉ STATE * at Kansas State * LOUISIANA TECH LSU * at Mississippi State * SOUTH CAROLINA * at Ole Miss	0 6 6 0 4 7 14 9	0 5 5 0 2 6 11 7	0 1 1 0 2 1 3 2		0.0-0 0.0-0 2.0-12 0.0-0 2.0-3 0.0-0	0.0-0 0.0-0 2.0-12 0.0-0 0.0-0 0.0-0
8/30/14 9/6/14 9/6/14 9/18/14 9/27/14 10/4/14 10/11/14 10/25/14	* ARKANSAS * SAN JOSÉ STATE * at Kansas State * LOUISIANA TECH LSU * at Mississippi State * SOUTH CAROLINA	0 6 6 0 4 7 14 9 5	0 5 5 0 2 6 11 7	0 1 1 0 2 1 3 2 4		0.0-0 0.0-0 2.0-12 0.0-0 2.0-3 0.0-0 1.5-2	0.0-0 0.0-0 2.0-12 0.0-0 0.0-0 0.0-0
8/30/14 9/6/14 9/18/14 9/27/14 10/4/14 10/11/14 10/25/14 11/1/14	* ARKANSAS * SAN JOSÉ STATE * at Kansas State * LOUISIANA TECH LSU * at Mississippi State * SOUTH CAROLINA * at Ole Miss * TEXAS A&M * at Georgia	0 6 6 0 4 7 14 9 5 6	0 5 5 0 2 6 11 7 1	0 1 1 0 2 1 3 2 4 5		0.0-0 0.0-0 2.0-12 0.0-0 2.0-3 0.0-0 1.5-2 0.5-4	0.0-0 0.0-0 2.0-12 0.0-0 0.0-0 0.0-0 0.0-0 0.5-4
8/30/14 9/6/14 9/18/14 9/27/14 10/4/14 10/11/14 10/25/14 11/1/14 11/8/14	* ARKANSAS * SAN JOSÉ STATE * at Kansas State * LOUISIANA TECH LSU * at Mississippi State * SOUTH CAROLINA * at Ole Miss * TEXAS A&M * at Georgia * SAMFORD	0 6 6 0 4 7 14 9 5	0 5 5 0 2 6 11 7	0 1 1 0 2 1 3 2 4		0.0-0 0.0-0 2.0-12 0.0-0 2.0-3 0.0-0 1.5-2 0.5-4	0.0-0 0.0-0 2.0-12 0.0-0 0.0-0 0.0-0 0.0-0 0.5-4 0.0-0
8/30/14 9/6/14 9/18/14 9/27/14 10/4/14 10/11/14 10/25/14 11/1/14 11/8/14 11/15/14	* ARKANSAS * SAN JOSÉ STATE * at Kansas State * LOUISIANA TECH LSU * at Mississippi State * SOUTH CAROLINA * at Ole Miss * TEXAS A&M * at Georgia	0 6 6 0 4 7 14 9 5 6	0 5 5 0 2 6 11 7 1	0 1 1 0 2 1 3 2 4 5		0.0-0 0.0-0 2.0-12 0.0-0 2.0-3 0.0-0 1.5-2 0.5-4 0.5-2 0.0-0	0.0-0 0.0-0 2.0-12 0.0-0 0.0-0 0.0-0 0.0-0 0.5-4 0.0-0 0.0-0
8/30/14 9/6/14 9/6/14 9/18/14 9/27/14 10/4/14 10/11/14 10/25/14 11/1/14 11/8/14 11/15/14 11/22/14	* ARKANSAS * SAN JOSÉ STATE * at Kansas State * LOUISIANA TECH LSU * at Mississippi State * SOUTH CAROLINA * at Ole Miss * TEXAS A&M * at Georgia * SAMFORD	0 6 6 0 4 7 14 9 5 6	0 5 5 0 2 6 11 7 1 1 8	0 1 1 0 2 1 3 2 4 5 5		0.0-0 0.0-0 2.0-12 0.0-0 2.0-3 0.0-0 1.5-2 0.5-4 0.5-2 0.0-0 1.5-3	0.0-0 0.0-0 2.0-12 0.0-0 0.0-0 0.0-0 0.0-0 0.5-4 0.0-0 0.0-0
8/30/14 9/6/14 9/6/14 9/18/14 9/27/14 10/4/14 10/11/14 10/25/14 11/1/14 11/8/14 11/15/14 11/22/14 11/29/14	* ARKANSAS * SAN JOSÉ STATE * at Kansas State * LOUISIANA TECH LSU * at Mississippi State * SOUTH CAROLINA * at Ole Miss * TEXAS A&M * at Georgia * SAMFORD * at Alabama	0 6 6 0 4 7 14 9 5 6 13 5	0 5 5 0 2 6 11 7 1 1 8 4	0 1 1 0 2 1 3 2 4 5 5		0.0-0 0.0-0 2.0-12 0.0-0 2.0-3 0.0-0 1.5-2 0.5-4 0.5-2 0.0-0 1.5-3 1.0-3	0.0-0 0.0-0 2.0-12 0.0-0 0.0-0 0.0-0 0.0-0 0.5-4 0.0-0 0.0-0 0.0-0
8/30/14 9/6/14 9/18/14 9/27/14 10/4/14 10/4/14 10/25/14 11/1/14 11/8/14 11/15/14 11/29/14 11/15	* ARKANSAS * SAN JOSÉ STATE * at Kansas State * LOUISIANA TECH LSU * at Mississippi State * SOUTH CAROLINA * at Ole Miss * TEXAS A&M * at Georgia * SAMFORD * at Alabama * Wisconsin (Outback)	0 6 6 0 4 7 14 9 5 6 13 5	0 5 5 0 2 6 11 7 1 1 8 4 9	0 1 1 0 2 1 3 2 4 5 5 1 3		0.0-0 0.0-0 2.0-12 0.0-0 2.0-3 0.0-0 1.5-2 0.5-4 0.5-2 0.0-0 1.5-3 1.0-3	0.0-0 0.0-0 2.0-12 0.0-0 0.0-0 0.0-0 0.0-0 0.5-4 0.0-0 0.0-0 0.0-0 0.0-0 0.0-0
8/30/14 9/6/14 9/18/14 9/18/14 10/4/14 10/11/14 11/1/14 11/15/14 11/29/14 11/15 DATE	* ARKANSAS * SAN JOSÉ STATE * at Kansas State * LOUISIANA TECH LSU * at Mississippi State * SOUTH CAROLINA * at Ole Miss * TEXAS A&M * at Georgia * SAMFORD * at Alabama * Wisconsin (Outback)	0 6 6 0 4 7 14 9 5 6 13 5	0 5 5 0 2 6 11 7 1 1 8 4 9	0 1 1 0 2 1 3 2 4 5 5 1 3	AT	0.0-0 0.0-0 2.0-12 0.0-0 2.0-3 0.0-0 1.5-2 0.5-4 0.5-2 0.0-0 1.5-3 1.0-3	0.0-0 0.0-0 2.0-12 0.0-0 0.0-0 0.0-0 0.0-0 0.5-4 0.0-0 0.0-0 0.0-0 0.0-0 1.0-13
8/30/14 9/6/14 9/18/14 9/18/14 9/27/14 10/4/14 10/11/14 11/7/14 11/8/14 11/29/14 11/15 DATE 9/5/15	* ARKANSAS * SAN JOSÉ STATE * at Kansas State * LOUISIANA TECH LSU * at Mississippi State * SOUTH CAROLINA * at Ole Miss * TEXAS A&M * at Georgia * SAMFORD * at Alabama * Wisconsin (Outback) OPPONENT * vs. Louisville	0 6 6 0 4 7 14 9 5 6 13 5	0 5 5 0 2 6 11 7 1 1 8 4 9	0 1 1 0 2 1 3 2 4 5 5 1 3 3	<u>AT</u> 8	0.0-0 0.0-0 2.0-12 0.0-0 2.0-3 0.0-0 1.5-2 0.5-4 0.5-2 0.0-0 1.5-3 1.0-3 1.0-13	0.0-0 0.0-0 2.0-12 0.0-0 0.0-0 0.0-0 0.0-0 0.5-4 0.0-0 0.0-0 0.0-0 1.0-13
8/30/14 9/6/14 9/18/14 9/18/14 10/4/14 10/11/14 11/1/14 11/15/14 11/29/14 11/15 DATE	* ARKANSAS * SAN JOSÉ STATE * at Kansas State * LOUISIANA TECH LSU * at Mississippi State * SOUTH CAROLINA * at Ole Miss * TEXAS A&M * at Georgia * SAMFORD * at Alabama * Wisconsin (Outback)	0 6 6 0 4 7 14 9 5 6 6 13 5	0 5 5 5 0 0 2 2 6 6 11 1 7 7 1 1 8 8 4 9 9 FIT 8 8 8	0 1 1 0 2 1 3 2 4 5 5 1 3 3 UUT	AT 8 6	0.0-0 0.0-0 2.0-12 0.0-0 2.0-3 0.0-0 1.5-2 0.5-4 0.5-2 0.0-0 1.5-3 1.0-3	0.0-0 0.0-0 2.0-12 0.0-0 0.0-0 0.0-0 0.0-0 0.5-4 0.0-0 0.0-0 0.0-0 0.0-0 1.0-13
8/30/14 9/6/14 9/18/14 9/18/14 9/27/14 10/4/14 10/11/14 11/7/14 11/8/14 11/29/14 11/15 DATE 9/5/15	* ARKANSAS * SAN JOSÉ STATE * at Kansas State * LOUISIANA TECH LSU * at Mississippi State * SOUTH CAROLINA * at Ole Miss * TEXAS A&M * at Georgia * SAMFORD * at Alabama * Wisconsin (Outback) OPPONENT * vs. Louisville * JACKSONVILLE STATE * at LSU	0 6 6 0 4 7 14 9 5 6 6 13 5	0 5 5 0 2 6 6 11 7 7 1 1 8 4 9 9 TTT 8 8 8 8 110	0 1 1 0 2 1 3 3 2 4 5 5 1 3 3 UUT 0 2	AT 8 6 10	0.0-0 0.0-0 2.0-12 0.0-0 2.0-3 0.0-0 1.5-2 0.5-4 0.5-2 0.0-0 1.5-3 1.0-3 1.0-13	0.0-0 0.0-0 2.0-12 0.0-0 0.0-0 0.0-0 0.0-0 0.5-4 0.0-0 0.0-0 0.0-0 1.0-13
8/30/14 9/6/14 9/18/14 9/18/14 10/11/14 10/11/14 10/11/14 11/15/14 11/15/14 11/15/14 11/15/14 11/15/15 9/12/15 9/12/15 9/12/15 9/12/15	* ARKANSAS * SAN JOSÉ STATE * at Kansas State * LOUISIANA TECH LSU * at Mississippi State * SOUTH CAROLINA * at Ole Miss * TEXAS A&M * at Georgia * SAMFORD * at Alabama * Wisconsin (Outback) OPPONENT * vs. Louisville * JACKSONVILLE STATE * at LSU MISSISSIPPI STATE	0 6 6 0 4 7 14 9 5 6 13 5 12	0 5 5 5 0 2 6 6 111 7 7 1 1 8 4 4 9 9 TT 8 8 8 8 110 5 5	0 1 1 0 2 1 3 3 2 4 5 5 1 3 3 UUT 0 0 4	AT 8 6 10 1	0.0-0 0.0-0 2.0-12 0.0-0 2.0-3 0.0-0 1.5-2 0.5-4 0.5-2 0.0-0 1.5-3 1.0-3 1.0-13 TFL-YDS 1.0-0 0.0-0	0.0-0 0.0-0 2.0-12 0.0-0 0.0-0 0.0-0 0.0-0 0.0-0 0.0-0 0.0-0 0.0-0 1.0-13
8/30/14 9/6/14 9/18/14 9/18/14 10/4/14 10/11/14 11/14 11/15/14 11/22/14 11/29/14 11/15 DATE 9/5/15 9/12/15 9/12/15 10/3/15	* ARKANSAS * SAN JOSÉ STATE * at Kansas State * LOUISIANA TECH LSU * at Mississippi State * SOUTH CAROLINA * at Ole Miss * TEXAS A&M * at Georgia * SAMFORD * at Alabama * Wisconsin (Outback) OPPONENT * vs. Louisville * JACKSONVILLE STATE * at LSU	0 6 6 0 4 7 14 9 5 6 6 13 5 12	0 5 5 0 2 6 6 111 7 1 1 8 8 4 9 9 FTT 8 8 8 8 110 5 5 112	0 1 1 0 2 2 4 5 5 5 1 3 3 2 4 5 5 5 5 1 2 2 4 5 5 5 6 7 7 8 7 8 7 8 7 8 7 8 7 8 7 8 7 8 7 8	AT 8 6 10 1 7	0.0-0 0.0-0 2.0-12 0.0-0 2.0-3 0.0-0 1.5-2 0.5-4 0.5-2 0.0-0 1.5-3 1.0-13 TFL-YDS 1.0-0 0.0-0 0.0-0	0.0-0 0.0-0 2.0-12 0.0-0 0.0-0 0.0-0 0.0-0 0.0-0 0.0-0 0.0-0 1.0-13
8/30/14 9/6/14 9/18/14 9/18/14 10/11/14 10/11/14 10/11/14 11/15/14 11/15/14 11/15/14 11/15/14 11/15/15 9/12/15 9/12/15 9/12/15 9/12/15	* ARKANSAS * SAN JOSÉ STATE * at Kansas State * LOUISIANA TECH LSU * at Mississippi State * SOUTH CAROLINA * at Ole Miss * TEXAS A&M * at Georgia * SAMFORD * at Alabama * Wisconsin (Outback) OPPONENT * vs. Louisville * JACKSONVILLE STATE * at LSU MISSISSIPPI STATE	0 6 6 0 4 7 14 9 5 6 6 13 5 12	0 5 5 0 2 6 6 111 7 7 1 1 8 8 4 9 9 FFT 8 8 8 110 5 5 112 111	0 1 1 0 2 2 1 3 3 2 4 4 5 5 1 1 3 3 2 4 4 5 5 7 7	AT 8 6 10 1 7 4	0.0-0 0.0-0 2.0-12 0.0-0 2.0-3 0.0-0 1.5-2 0.5-4 0.5-2 0.0-0 1.5-3 1.0-3 1.0-13 TFL-YDS 1.0-0 0.0-0	0.0-0 0.0-0 2.0-12 0.0-0 0.0-0 0.0-0 0.0-0 0.0-0 0.0-0 0.0-0 0.0-0 1.0-13
8/30/14 9/6/14 9/18/14 9/18/14 10/4/14 10/11/14 11/14 11/15/14 11/22/14 11/29/14 11/15 DATE 9/5/15 9/12/15 9/12/15 10/3/15	* ARKANSAS * SAN JOSÉ STATE * at Kansas State * LOUISIANA TECH LSU * at Mississippi State * SOUTH CAROLINA * at Ole Miss * TEXAS A&M * at Georgia * SAMFORD * at Alabama * Wisconsin (Outback) OPPONENT * vs. Louisville * JACKSONVILLE STATE * at LSU MISSISSIPPI STATE * SAN JOSE' STATE	0 6 6 0 4 7 14 9 5 6 6 13 5 12	0 5 5 0 2 2 6 6 11 7 1 1 8 4 9 9 FTT 8 8 8 10 5 5 11 11 5 5	0 1 1 1 0 0 2 2 1 3 3 2 4 4 5 5 5 1 3 3 UTT 0 0 2 2 0 0 4 5 5 7 7 2 2	AT 8 6 10 1 7	0.0-0 0.0-0 2.0-12 0.0-0 2.0-3 0.0-0 1.5-2 0.5-4 0.5-2 0.0-0 1.5-3 1.0-13 TFL-YDS 1.0-0 0.0-0 0.0-0	0.0-0 0.0-0 2.0-12 0.0-0 0.0-0 0.0-0 0.0-0 0.0-0 0.0-0 0.0-0 1.0-13
8/30/14 9/6/14 9/18/14 9/18/14 9/27/14 10/41/14 10/41/14 11/7/14 11/8/14 11/22/14 11/29/14 11/15 9/5/15 9/19/15 9/19/15 10/3/15 10/15/15	* ARKANSAS * SAN JOSÉ STATE * at Kansas State * LOUISIANA TECH LSU * at Mississippi State * SOUTH CAROLINA * at Ole Miss * TEXAS A&M * at Georgia * SAMFORD * at Alabama * Wisconsin (Outback) OPPONENT * vs. Louisville * JACKSONVILLE STATE * at LSU MISSISSIPPI STATE * SAN JOSE STATE * at Kentucky	0 6 6 0 4 7 14 9 5 6 6 13 5 12	0 5 5 5 0 2 2 6 6 111 7 1 8 8 4 9 9 FT 8 8 8 10 5 5 12 111 5 5 6	0 1 1 1 1 0 0 2 2 1 1 3 3 2 2 4 4 5 5 5 1 3 3 UTT 0 2 2 0 0 4 4 5 7 7 2 2 2 2	AT 8 6 10 1 7 4	0.0-0 0.0-0 2.0-12 0.0-0 2.0-3 0.0-0 1.5-2 0.5-4 0.5-2 0.0-0 1.5-3 1.0-3 1.0-13 TFL-YDS 0.0-0 0.0-0 0.0-0	0.0-0 0.0-0 2.0-12 0.0-0 0.0-0 0.0-0 0.0-0 0.5-4 0.0-0 0.0-0 0.0-0 1.0-13
8/30/14 9/6/14 9/18/14 9/18/14 10/4/14 10/11/14 10/25/14 11/1/14 11/15/14 11/22/14 11/29/14 11/29/14 11/15 9/19/15 9/12/15 9/19/15 9/12/15 10/3/15 10/15/15 10/15/15	* ARKANSAS * SAN JOSÉ STATE * at Kansas State * LOUISIANA TECH LSU * at Mississippi State * SOUTH CAROLINA * at Ole Miss * TEXAS A&M * at Georgia * SAMFORD * at Alabama * Wisconsin (Outback) OPPONENT * vs. Louisville * JACKSONVILLE STATE * at LSU MISSISSIPPI STATE * at Kentucky at Arkansas	0 6 6 0 4 7 14 9 5 6 6 13 5 12	0 5 5 0 2 2 6 11 7 7 1 1 8 4 4 9 9 FTT 8 8 8 10 5 5 12 11 1 5 5 6 6 9	0 1 1 1 0 0 2 2 1 3 3 2 4 4 5 5 5 1 3 3 UTT 0 0 2 2 0 0 4 5 5 7 7 2 2	AT 8 6 10 1 7 4 3	0.0-0 0.0-0 2.0-12 0.0-0 2.0-3 0.0-0 1.5-2 0.5-4 0.5-2 0.0-0 1.5-3 1.0-13 TFL-YDS 1.0-0 0.0-0 0.0-0 0.0-0	0.0-0 0.0-0 2.0-12 0.0-0 0.0-0 0.0-0 0.0-0 0.5-4 0.0-0 0.0-0 1.0-13
8/30/14 9/6/14 9/18/14 9/18/14 10/4/14 10/4/14 10/11/14 11/15/14 11/15/14 11/29/14 11/29/14 11/15/15 9/12/15 9/12/15 9/12/15 9/12/15 10/3/15 10/24/15 10/3/1/15	* ARKANSAS * SAN JOSÉ STATE * at Kansas State * LOUISIANA TECH LSU * at Mississippi State * SOUTH CAROLINA * at Ole Miss * TEXAS A&M * at Georgia * SAMFORD * at Alabama * Wisconsin (Outback) OPPONENT * vs. Louisville * JACKSONVILLE STATE * at LSU MISSISSIPPI STATE * at LSU MISSISSIPPI STATE * at Kentucky at Arkansas OLE MISS * at Texas A&M * GEORGIA	0 6 6 0 4 7 14 9 5 6 6 13 5 12	0 5 5 5 0 2 2 6 11 7 1 1 8 4 4 9 9 1TT 8 8 8 10 0 5 12 11 1 5 5 6 6 9 9 9 9	0 1 1 1 0 2 1 1 3 2 2 4 4 5 5 5 1 3 3 4 4 5 5 7 7 2 2 2 2 3 5 5	8 6 10 1 7 4 3 3 4 6 6 4	0.0-0 0.0-0 2.0-12 0.0-0 2.0-3 0.0-0 1.5-2 0.5-4 0.5-2 0.0-0 1.5-3 1.0-3 1.0-13 TFL-YDS 0.0-0 0.0-0 0.0-0 0.0-0 0.0-0 1.0-3 0.0-0	0.0-0 0.0-0 2.0-12 0.0-0 0.0-0 0.0-0 0.0-0 0.0-0 0.0-0 0.0-0 1.0-13 OBS-YDS 0.0-0 0.0-0 0.0-0 0.0-0 0.0-0 0.0-0 0.0-0 0.0-0 0.0-0 0.0-0 0.0-0 0.0-0 0.0-0
8/30/14 9/6/14 9/18/14 9/18/14 9/18/14 10/4/14 10/11/14 10/11/14 11/15/14 11/15/14 11/15/14 11/15/15 9/12/15 9/12/15 9/12/15 9/12/15 10/15/15 10/15/15 10/15/15 10/15/15 10/15/15 10/15/15 10/15/15 10/15/15 10/15/15 10/15/15 10/15/15 10/15/15 10/15/15 10/15/15 10/15/15 10/15/15 10/15/15	* ARKANSAS * SAN JOSÉ STATE * at Kansas State * LOUISIANA TECH LSU * at Mississippi State * SOUTH CAROLINA * at Ole Miss * TEXAS A&M * at Georgia * SAMFORD * at Alabama * Wisconsin (Outback) OPPONENT * vs. Louisville * JACKSONVILLE STATE * at LSU MISSISSIPPI STATE * SAN JOSE' STATE * at Kentucky at Arkansas OLE MISS * at Texas A&M	0 6 6 0 4 7 14 9 5 6 6 13 5 12	0 5 5 0 2 2 6 11 7 7 1 1 8 4 4 9 9 FTT 8 8 8 10 5 5 12 11 1 5 5 6 6 9	0 1 1 1 0 0 2 1 1 3 3 2 2 4 4 5 5 5 1 3 3 3 UTT 0 0 2 0 0 4 4 5 5 7 7 2 2 2 3 3	AT 8 6 10 1 7 4 3 3 4 6	0.0-0 0.0-0 2.0-12 0.0-0 2.0-3 0.0-0 1.5-2 0.5-4 0.5-2 0.0-0 1.5-3 1.0-3 1.0-13 TFL-YDS 1.0-0 0.0-0 0.0-0 0.0-0 1.0-3 0.0-0 0.0-0 0.0-0	0.0-0 0.0-0 2.0-12 0.0-0 0.0-0 0.0-0 0.0-0 0.0-0 0.0-0 0.0-0 1.0-13
8/30/14 9/6/14 9/18/14 9/18/14 10/4/14 10/11/14 11/11/4 11/15/14 11/22/14 11/29/14 11/15 DATE 9/5/15 9/12/15 9/12/15 10/3/15 10/3/15 10/3/15 11/7/15 11/7/15	* ARKANSAS * SAN JOSÉ STATE * at Kansas State * LOUISIANA TECH LSU * at Mississippi State * SOUTH CAROLINA * at Ole Miss * TEXAS A&M * at Georgia * SAMFORD * at Alabama * Wisconsin (Outback) OPPONENT * vs. Louisville * JACKSONVILLE STATE * at LSU MISSISSIPPI STATE * at Kentucky at Arkansas OLE MISS * at Texas A&M * GEORGIA	0 6 6 0 4 7 14 9 5 6 6 13 5 12	0 5 5 5 0 2 2 6 11 7 1 1 8 4 4 9 9 1TT 8 8 8 10 0 5 12 11 1 5 5 6 6 9 9 9 9	0 1 1 1 0 2 1 1 3 2 2 4 4 5 5 5 1 3 3 4 4 5 5 7 7 2 2 2 2 3 5 5	8 6 10 1 7 4 3 3 4 6 6 4	0.0-0 0.0-0 2.0-12 0.0-0 2.0-3 0.0-0 1.5-2 0.5-4 0.5-2 0.0-0 1.5-3 1.0-13 TFL-YDS 1.0-0 0.0-0 0.0-0 0.0-0 1.0-3 0.0-0 0.0-0 0.0-0 0.0-0 0.0-0 0.0-0 0.0-0 0.0-0 0.0-0 0.0-0	0.0-0 0.0-0 2.0-12 0.0-0 0.0-0 0.0-0 0.0-0 0.0-0 0.0-0 0.0-0 1.0-13 OBS-YDS 0.0-0



JU G/ 6-1

JUSTIN GARRETT

#26

I F

6-1 • 228 • Sr. • 3L Stone Mountain, Ga. (Tucker) Master's Degree

2015: Earned starting nod at middle linebacker ... 88 career tackles, including career-high 46 in 2015 ... 82-yard fumble return for a touchdown in Louisville win ... missed the LSU game with a quad pull ... first career interception (11 yards) came vs. San José State, along with three tackles and a TFL ... sack, seven tackles at Kentucky ... six tackles vs. Ole Miss ... three stops at Texas A&M ... four tackles and forced a Georgia fumble ... seven tackles vs. Alabama ... game captain: Idaho ... received his bachelor's degree in December, 2014 ... scheduled to receive his master's degree at December commencement

2014: Played in 13 games ... made first start since 2011 in opener vs. Arkansas ... totaled 15 tackles for the season ... season-high four tackles against the Razorbacks ... TFL against Louisiana Tech ... four tackles at Mississippi State ... solo tackle vs. South Carolina ... two tackles vs. Texas A&M ... solo tackle vs. Samford ... two tackles in Outback Bowl vs. Wisconsin ... December 2014 graduate

2013: Missed much of the season due to injury ... returned to linebacker after playing star safety during the spring and preseason ... missed the first two games with a left foot sprain suffered during preseason camp ... two tackles, TFL vs. Mississippi State ... suffered a broken foot prior to Ole Miss game ... Defensive MVP of A-Day, where he returned a fumble for a touchdown on the first series of play

2012: Linebacker who was a reserve at sam ... one career start ... pair of tackles vs. Clemson ... recorded two stops vs. LSU ... forced an Arkansas fumble ... also had four tackles and a TFL against the Hogs ... two solo stops against Alabama A&M

2011: Saw action in eight games with one start ... nine tackles on season, with one TFL (-1) ... had one tackle in the opener with Utah State ... saw playing time against Mississippi State ... recorded one tackle at Clemson ... missed five games due to injury ... returned to action against Ole Miss ... had one tackle against the Rebels ... made first career start against Samford, finishing with five tackles, one TFL (-1)

HIGH SCHOOL: Ranked No. 12 nationally among outside linebackers by Scout. com ... listed as the nation's No. 84 outside linebacker by ESPN.com/Scouts Inc. ... named the nation's No. 65 player from the state of Georgia by Rivals.com ... rated as the No. 56 recruit from Georgia by SuperPrep ... named to the All-Southeast Region team by PrepStar ... ranked No. 46 on the Atlanta Journal Constitution's Fab 50 ... selected to play in the Offense-Defense Bowl in Myrtle Beach, S.C., following his senior season ... named to the all-DeKalb County team as a senior after collecting 70 tackles including four sacks and forcing two fumbles

PERSONAL: Birthday is July 19 ... son of Carl and Debbie Garrett ... December, 2014, graduate in interdisciplinary studies ... working toward a master's in adult education

GARRETT'S CAREER DEFENSIVE STATS

YEAR	G/GS	TT	UT	ΑT	TFL-YDS	QBS-YDS	FF/FR	PD	I/YDS	
2011	8/1	9	6	3	1.0-1	0.0-0	0/0	0	0/0	
2012	6/0	12	6	6	0.5-0	0.0-0	1/0	0	0/0	
2013	2/0	4	2	2	1.0-2	0.0-0	0/0	0	0/0	
2014	13/2	17	13	4	0.5-1	0.0-0	0/0	2	0/0	
2015	11/11	46	23	23	2.5-4	1.0-2	1/1	2	2/21	
Totals	41/14	88	50	38	5.5-8	1.0-2	2/1	4	2/21	

GARRETT'S CAREER GAME HIGH STATS

Tackles8	at Arkansas	10/24/15
TFL1.0	4x (last at Kentucky)	10/15/15
FF1	2x (last vs. Georgia)	11/14/15
FR1	vs. Louisville	9/5/15
INT1	2x (last at Texas A&M)	11/7/15
PBU1	4x (last vs. Wisconsin)	1/1/15

	RETT'S GAME-BY					
DATE	<u>OPPONENT</u>	<u>TT</u>				QBS-YDS
9/3/11	UTAH STATE	1	1	0	0.0-0	0.0-0
9/10/11	MISSISSIPPI STATE	0	0	0	0.0-0	0.0-0
9/17/11	at Clemson	1	1	0	0.0-0	0.0-0
9/24/11	FLORIDA ATLANTIC			T PLAY		
10/1/11	at South Carolina			T PLAY		
10/8/11	at Arkansas			T PLAY		
10/15/11	FLORIDA			T PLAY		
10/22/11	at LSU			T PLAY		
10/29/11	OLE MISS	1	1	0	0.0-0	0.0-0
11/12/11	at Georgia	1	0	1	0.0-0	0.0-0
11/19/11	* SAMFORD	5	3	2	1.0-1	0.0-0
11/26/11	ALABAMA	0	0	0	0.0-0	0.0-0
12/31/11	Virginia (Chick-fil-A)	0	0	0	0.0-0	0.0-0
<u>DATE</u> 9/1/12	OPPONENT Clemson	TT2	UT <i>A</i>	AT TF	L-YDS 0.0-0	QBS-YDS 0.0-0
		1	0	1		
9/8/12 9/15/12	at Mississippi State ULM	1	0	1	0.0-0	0.0-0 0.0-0
9/22/12	LSU	2	1	1	0.0-0	0.0-0
		4	3			
10/6/12 10/13/12	ARKANSAS	4	-	1	0.5-0	0.0-0
	at Ole Miss			OT PLAY		
10/20/12	at Vanderbilt TEXAS A&M			T PLAY		
10/27/12				T PLAY	4 14 0 14 0	
11/3/12	NEW MEXICO STATE		או טוט אכ	T PLAY	11/10/12	
GEORGIA	DID NOT PLAY	•	•	^	000	000
11/17/12 11/24/12	ALABAMA A&M at Alabama	2	2 DID NO	0 OT PLAY	0.0-0	0.0-0
DATE	OPPONENT	TT			L-YDS	QBS-YDS
8/31/13	WASHINGTON STATE			T PLAY		
9/7/13	ARKANSAS STATE			T PLAY		
9/14/13	MISSISSIPPI STATE*	2	2	0	1.0-2	0.0-0
9/21/13	at LSU*	2	0	2	0.0-0	0.0-0
10/5/13	OLE MISS*			T PLAY		
10/12/13	WESTERN CAROLINA		DID NO	T PLAY		
10/19/13	at Texas A&M*		DID NO	T PLAY		
10/26/13	FLORIDA ATLANTIC		DID NO	T PLAY		
11/2/13	at Arkansas*		DID NO	T PLAY		
11/9/13	at Tennessee*		DID NO	T PLAY		
11/16/13	GEORGIA*		DID NO	T PLAY		
11/30/13	ALABAMA*		DID NO	T PLAY		
12/7/13	vs. Missouri (SEC)		DID NO	T PLAY		
1/6/14	vs. Florida State (BCS)		DID NO	T PLAY		
DATE	OPPONENT * ABI(ANDAD	TT		AT	PD	INT-YDS
8/30/14	* ARKANSAS	4	4	0	1	0-0
9/6/14	SAN JOSÉ STATE	0	0	0	0	0-0
9/18/14	at Kansas State	1	1	0	0	0-0
9/27/14	LOUISIANA TECH	2	1	1	0	0-0
10/4/14	LSU	0	0	0	0	0-0
10/11/14	at Mississippi State	4	2	2	0	0-0
10/25/14	SOUTH CAROLINA	1	1	0	0	0-0
11/1/14	at Ole Miss	0	0	0	0	0-0
11/8/14	TEXAS A&M	2	2	0	0	0-0
11/15/14	at Georgia	0	0	0	0	0-0
11/22/14	SAMFORD	1	1	0	0	0-0
11/29/14	at Alabama	0	0	0	0	0-0
1/1/15	* Wisconsin (Outback)	2	1	1	1	0-0
<u>DATE</u> 9/5/15	OPPONENT * vs. Louisville	TT4	UT /	AT TF	L-YDS 0.5-1	QBS-YDS 0.0-0
9/12/15	* JACKSONVILLE STATE	0	0	0	0.0-0	0.0-0
9/19/15	at LSU	3		T PLAY	0.00	0.0 0
9/26/15	* MISSISSIPPI STATE	1	0	1	0.0-0	0.0-0
10/3/15	* SAN JOSE' STATE	3	1	2	1.0-1	0.0-0
10/15/15	* at Kentucky	7	4	3	1.0-2	1.0-2
10/24/15	* at Arkansas	8	6	2	0.0-0	0.0-0
10/31/15	* OLE MISS	6	1	5	0.0-0	0.0-0
11/7/15	* at Texas A&M	3	1	2	0.0-0	0.0-0
11/14/15	* GEORGIA	4	2	2	0.0-0	0.0-0
11/21/15	* IDAHO	3	1	2	0.0-0	0.0-0
11/28/15	* ALABAMA	7	5	2	0.0-0	0.0-0



AARON #96 GARRISON DL 6-2 • 278 • So. • 1L Ozark, Ala. (Carroll) Mechanical Engineering

CAREER: Has played in eight games

2015: Reserve defensive tackle ... former walk-on awarded a scholarship during preseason camp ... first action of the season came vs. Idaho

2014: Played in six games ... saw first action of his career against San Jose State ... SEC Academic Honor Roll and Academic Top Tiger

 ${\bf 2013} : {\bf Did}$ not see varsity action while redshirting for the SEC Champions ... SEC First-Year Academic Honor Roll

HIGH SCHOOL: Lineman who played for Coach Ken Valrie at Carroll High ... also lettered in basketball and track and field ... Leadership Award ... member of National Honor Society and math honorary

PERSONAL: Major at Auburn: Mechanical Engineering ... birthday is January 10 ... son of Doug and Cindy Garrison



AUSTIN #73 GOLSON 6-5 • 304 • So. • TR Prattville, Ala. (Ole Miss) Public Administration

CAREER: Has played in 22 career games - 10 at Auburn, 12 at Ole Miss

2015: Starting center ... transfer from Ole Miss ... left Georgia game with injury ... did not play vs. Idaho or Alabama

 ${\bf 2014} {:}\ {\sf Redshirted}\ {\sf due}\ {\sf to}\ {\sf NCAA}\ {\sf transfer}\ {\sf rules}\ \dots\ {\sf Academic}\ {\sf Top}\ {\sf Tiger}\ \dots\ {\sf SEC}\ {\sf first-year}\ {\sf honor}\ {\sf roll}$

2013 (**Ole Miss**): Played in 12 games as a true freshman on the offensive line, mostly at guard ... offense produced the most total yards in school history (6,153) ... helped four different players post 100-yard rushing performances ... earned first letter ... made his Rebel debut at Vanderbilt playing extensively at right guard ... SEC all-academic

HIGH SCHOOL: U.S. Army and SuperPrep All-America selection ... rated the 52nd-best prospect in the nation and No. 3 offensive tackle by ESPN.com ... ranked No. 118 overall and the eighth-best OT by Rivals.com ... ranked the No. 4 recruit in Alabama by ESPN.com and No. 8 by Rivals.com and 247Sports.com ... rated No. 10 on AL.com's A-List of top senior football players in Alabama ... Alabama-Mississippi All-Star Game ... twice nominated for AHSAA Class 6A Lineman of the Year award ... three-time Class 6A All-State first teamer by the Alabama Sports Writers Association ... helped Prattville claim the Class 6A state title his junior season, paving the way for an offense that racked up 3,458 rushing yards and 50 touchdowns ... High School Coaches: Chad Anderson and Jamey Dubose

 $\mbox{\bf PERSONAL}$ Major at Auburn: Public Administration ... son of Pat and Deborah Trotter ... birthday is July 9



GREG #41 HALL 6-3 • 248 • Jr. • TR Athens, Ga. (Appalachian State) Public Administration

2015: Did not see any game action

 ${\bf 2014} : {\bf Did}$ not see action due to NCAA transfer rules after playing at Appalachian State

HIGH SCHOOL: Two-time first-team all-state honoree at North Oconee ... led one of Georgia's top defenses in 2011 with a school-record 18 sacks ... finished with 63 total tackles and four pass break-ups as a senior, gaining all-area and all-region recognition ... twice first team all-state ... main cog in a defense that surrendered just 8.5 points per game and posted five shutouts in 2011 ... led the Titans to an undefeated regular season and 11-1 final record as a senior ... High School Coach: Terry Tuley ... also lettered in basketball and track ... ESP volunteer

PERSONAL: Birthday is June 22 ... son of Kir Enoch and Gregory Hall Sr. ... has three siblings: Asim-Malik, Priscilla and Carrie ... his uncle William Witherspoon played at Georgia and 12 seasons in the NFL ... Major: Public Administration



KEYMIYA #45 HARRELL6-4 • 270 • Sr. • 1L Selma, Ala. (Dallas County) Master's Degree

2015: Reserve defensive lineman \dots first action of the season vs. Idaho \dots received his bachelor's degree in December, 2014 \dots scheduled to receive his master's degree at December commencement

2014: Missed season due to injury ... December, 2014, graduate

2013: Saw snaps at defensive end against Florida Atlantic for the SEC Champions

2012: Saw limited action for the Tigers

2011: Did not play while redshirting for the Chick-fil-A Bowl champions

HIGH SCHOOL: Rated the No. 27 weakside defensive end in the nation and the No. 14 overall prospect in Alabama by Rivals.com ... ranked No. 39 defensive end in the nation by ESPN.com/Scouts, Inc. ... ranked No. 62 nationally among defensive ends and the No. 26 player in the state of Alabama by Scout.com ... listed as the No. 18 recruit from Alabama by SuperPrep ... named to the All-Southeast Region team by PrepStar ... ranked No. 14 on the Mobile Press-Register's Elite 18 ... ranked No. 22 on the Birmingham News' list of the Alabama Super Seniors ... led team in tackles in 2010 with 57 ... also had four sacks for -28 yards in 2010 with one blocked punt and two fumble recoveries ... recorded 75 tackles, nine sacks and five blocked punts in 2009 ... also a punter and played tight end as freshman ... also played center on Dallas County basketball team ranked No. 4 in the state

PERSONAL: Birthday is February 25 ... son of Chris Harrell and Lorene Harrell ... has seven siblings, four brothers and three sisters ... received his bachelor's degree in public administration in December, 2014 ... now working toward a master's in adult education

HARRELL'S CAREER DEFENSIVE STATS

YEAR	G/GS	TT	UT	AT	TFL-YDS	QBS-YDS	FF/FR	PD	I/YDS	
2012	4/0	2	2	0	1.0-7	1.0-7	0/0	0	0/0	
2013	1/0	0	0	0	0.0-0	0.0-0	0/0	0	0/0	
2014	0/0	0	0	0	0.0-0	0.0-0	0/0	0	0/0	
2015	1/0	0	0	0	0.0-0	0.0-0	0/0	0	0/0	
Totals	6/0	2	2	0	1.0-7	1 0-7	0/0	0	0/0	

HARRELL'S CAREER GAME HIGH STATS

Tackles2	New Mexico St.	11/3/12
TFL1.0	New Mexico St.	11/3/12
Sacks1.0	New Mexico St.	11/3/12



MARQUEL #77 HARRELL OL 6-3 • 325 • Fr. • HS Fairburn, Ga. (Creekside) Science and Math

2015: Backup offensive guard ... redshirted; did not see action this season HIGH SCHOOL: Accomplished offensive line prospect with multiple skills ... first team Class 5A Region 6-B honoree for Coach Olten Downs ... Semper Fi All-American Bowl ... 2013 state champions ... Class 5A alll-state ... Scout ranks him the No. 1 OG prospect in Georgia ... ESPN 300 ... among the top 35 players in Georgia by 247 Sports, ESPN, Rivals and Scout ... PrepStar all-South ... also threw the shot put and was a basketball letterman ... vice-president of National Honor Society; FCCLA, French Club

PERSONAL: Birthday is July 18 ... son of Nayesha and Melvin Harrell ... has five siblings: Moyana, Aerielle, Makayla, Marcus and Mondarius ... fluent in French ... Major at Auburn: Science and Math, with an interest in kinesiology



HARRIS 6-4 • 250 • Fr. • HS Montgomery, Ala. (St. James) Pre-Economics

2015: Saw action in 11 games, mostly on special teams ... Rotates with Chris Laye at tight end ... saw first action against Jacksonville State

HIGH SCHOOL: Talented tight end prospect who led the St. James Trojans to a 2014 regional title for Coach Jimmy Perry ... averaged 16.9 yards per catch for his career ... Alabama-Mississippi All-Star Game ... ASWA honorable mention all-state ... top 20 TE prospect by Scout, Rivals and ESPN ... rated among the top 30 players in Alabama by 247 Sports, Rivals and ESPN ... PrepStar all-South ... all-metro in basketball member of French club, Student Y and Interact clubs

PERSONAL: Birthday is September 3 ... son of Lillie Harris and Terrence Harris ... has an older brother, Marcus, who played football at Savannah State ... Major at Auburn: Pre-Economics with a focus on marketing ... plays the piano and trombone



WILL #33
HASTINGS
5-10 • 165 • Fr. • HS
Little Rock, Ark. (Pulaski Academy)
Pre-Business

2015: Appeared in two games ... Had one kickoff at LSU.

HIGH SCHOOL: Tallied 2,040 receiving yards as a senior for Coach Kevin Kelley ... just the second receiver in state history to gain 2,000 yards in a season ... Bruins won the state title in 2011 and 2014 ... MaxPreps All-American ... AHSCA all-star game ... also played soccer ... honors graduate ... member of FCA and Green Club

PERSONAL: Birthday is July 30 ... son of Kim and Scott Hastings ... has one sibling, Lindsey ... grandfather played running back at Arkansas State ... Major at Auburn: Pre-Business



JEFF #4 HOLLAND OLB 6-2 • 240 • Fr. • HS Jacksonville, Fla. (Trinity Christian) Pre-Communication

2015: True freshman in the mix at SLB ... first tackle came against Louisville ... TFL, two tackles vs. Jacksonville State ... pair of tackles at LSU ... forced fumble, three tackles at Arkansas ... TFL against Idaho

HIGH SCHOOL: Talented pass rusher with plenty of tools ... led Coach Verlon Dorminey's Conquerors to a second straight Class 3A state title as a senior ... Under Armour All-America Game ... Florida Times-Union Super 11 ... Class 3A first team all-state ... all-First Coast as a junior and senior ... Scout rated him No. 1 among Florida players ... 247 Sports and ESPN rank him top 10 at his position ... PrepStar top 175 ... also a basketball starter

 $\label{eq:personal:$

HOLLAND'S CAREER DEFENSIVE STATS

YEAR	G/GS	TT	UT	AT	TFL-YDS	QBS-YDS	FF/FR	PD	I/YDS	
2015	12/0	12	6	6	1.5-4	0.0-0	1/0	0	0/0	

HOLLAND'S CAREER GAME HIGH STATS

Tackles3	at Arkansas	10/24/15
TFL1.0	Jacksonville State	9/12/15
FF1	at Arkansas	10/24/15

HOLLAND'S GAME-BY-GAME DEFENSIVE STATS

DATE	OPPONENT	TT	UT	AT	TFL-YDS	QBS-YDS
9/5/15	vs. Louisville	1	1	0	0.0-0	0.0-0
9/12/15	JACKSONVILLE STATE	2	1	1	1.0-1	0.0-0
9/19/15	at LSU	2	1	1	0.0-0	0.0-0
9/26/15	MISSISSIPPI STATE	1	1	0	0.0-0	0.0-0
10/3/15	SAN JOSE' STATE	0	0	0	0.0-0	0.0-0
10/15/15	at Kentucky	1	0	1	0.0-0	0.0-0
10/24/15	at Arkansas	3	2	1	0.0-0	0.0-0
10/31/15	OLE MISS	0	0	0	0.0-0	0.0-0
11/7/15	at Texas A&M	0	0	0	0.0-0	0.0-0
11/14/15	GEORGIA	1	0	1	0.0-0	0.0-0
11/21/15	IDAHO	1	0	1	0.5-3	0.0-0
11/28/15	ALABAMA	0	0	0	0.0-0	0.0-0



JOSHUA #15
HOLSEY DB
5-11 • 198 • Sr. • 3L
Fairburn, Ga. (Creekside)
Public Administration

2015: Versatile veteran who can play corner or safety ... 20 career starts ... 88 career tackles ... torn ACL against Jacksonville State required season-ending surgery ... Senior Bowl watch list

2014: Played in 12 games with seven starts ... started opening game at boundary corner ... three solo stops against San José State ... starter at free safety at Kansas State, recording career-best 11 tackles ... four solo tackles, PBU vs. Louisiana Tech ... three tackles, PBU vs. LSU ... five solo tackles at Mississippi State ... five tackles vs. South Carolina ... two solo tackles vs. Texas A&M ... pair of solo stops at Georgia ... four tackles vs. Samford ... SEC defensive player of week (Kansas State)

2013: Starter at boundary safety for first six games ... played corner in 2012 ... registered his first career interception against Washington State along with five tackles ... four tackles and a TFL vs. Arkansas State ... four tackles vs. Mississippi State ... pair of tackles vs. Ole Miss ... suffered torn ACL week of Texas A&M and was out for the remainder of the season

2012: True freshman who earned a starting position at corner ... played in every game, making six starts ... three tackles against Arkansas ... made first career start at Ole Miss, recording five tackles and a TFL ... four tackles and a PBU at Vanderbilt ... two tackles vs. Texas A&M ... four solo stops against New Mexico State ... three solo tackles against Georgia ... five tackles against Alabama A&M ... TFL vs. Alabama ... SEC First-Year Academic Honor Roll

HIGH SCHOOL: Outstanding cornerback from Creekside High in metro Atlanta ... High School Coach: Johnny White ... rated the nation's 15th-best cornerback, the 13th-ranked prospect from the state of Georgia and the 180th-ranked player in the country according to Rivals.com ... ranked 12th-best cornerback in the country, ranked 7th from the state of Georgia and ranked 151st overall in the country on Scout.com ... 16th-rated cornerback, No. 20-rated player from the state of Georgia and 242nd-ranked player overall nationally by 247Sports.com ... ranked eighth at the cornerback position, 10th from the state of Georgia and 86th nationally by ESPN.com ... No. 66-ranked prospect from the state of Georgia by SuperPrep ... No. 68 on the Mobile Press-Register's Super Southeast 120 ... named to the Class 4A First-Team All-State as a senior by the Georgia Sports Writers Association ... fourstar prospect according to ESPN, Scout, Rivals and 247Sports.com ... 2012 Under Armour All-American Game participant ... named to ESPN's All-Georgia Football Team prior to his senior season ... in senior season, recorded 73 tackles, intercepted five passes returning two for touchdowns and forced two fumbles on defense while rushing for 265 yards and three touchdowns on 15 carries and catching 32 passes for 656 yards and seven touchdowns on offense ... also a weapon on special teams, returning a kickoff 95 yards for a score

PERSONAL: Birthday is June 25 ... son of Johnathon Holsey and Marilyn Davis ... Major: Public Administration

HOLSEY'S CAREER DEFENSIVE STATS

YEAR	G/GS	TT	UT	AT	TFL-YDS	QBS-YDS	FF/FR	PD	I/YDS
2012	12/6	30	22	8	2.0-3	0.0-0	0/0	6	0/0
2013	6/6	17	11	6	0.5-2	0.0-0	0/0	1	1/-2
2014	12/7	41	36	5	0.0-0	0.0-0	0/0	2	0/0
2015	2/1	0	0	0	0.0-0	0.0-0	0/0	0	0/0
Totals	32/20	88	69	19	2.5-5	0.0-0	0/0	10	1/-2

HOLSEY'S CAREER GAME HIGH STATS

Tackles11	at Kansas State	9/18/14
Interceptions1	vs. Washington St.	8/31/13
TFL1.0	2x (last at Alabama)	11/24/12
PBU1	7x (last vs. LSU)	10/4/14

	HOLSEY'S GAME-BY-	GAM	E DE	FENSIV	E S	TATS
DATE	OPPONENT	TT	UT	AT	PD	INT-YDS
9/1/12	Clemson	0	0	0	0	0-0
9/8/12	at Mississippi State	0	0	0	0	0-0
9/15/12	ULM	1	1	0	0	0-0
9/22/12	LSU	2	1	1	1	0-0
10/6/12	ARKANSAS	3	2	1	1	0-0
10/13/12	* at Ole Miss	5	3	2	0	0-0
10/20/12	* at Vanderbilt	4	3	1	1	0-0
10/27/12	* TEXAS A&M * NEW MEYICO STATE	2	1	1	0	0-0
11/3/12	NEW WEXICO STATE	4	4	0	0	0-0
11/10/12	* GEORGIA	3	3	0	1	0-0
11/17/12	* ALABAMA A&M	5 1	3 1	2	1	0-0
11/24/12	at Alabama	1	1	U	1	0-0
DATE	OPPONENT	TT	UT	AT	PD	INT-YDS
8/31/13	* WASHINGTON STATE	5	4	1	1	1-2
9/7/13	* ARKANSAS STATE	4	2	2	0	0-0
9/14/13	* MISSISSIPPI STATE*	4	3	1	0	0-0
9/21/13	* at LSU*	1	0	1	0	0-0
10/5/13	* OLE MISS* * WESTERN CAROLINA	2	1	1	0	0-0
10/12/13	WESTERN CAROLINA	1	1	0	0	0-0
10/19/13	at Texas A&M*			NOT PLAY		
10/26/13	FLORIDA ATLANTIC			NOT PLAY		
11/2/13 11/9/13	at Arkansas* at Tennessee*			NOT PLAY NOT PLAY		
11/16/13	GEORGIA*			NOT PLAY		
11/30/13	ALABAMA*			NOT PLAT		
12/7/13	vs. Missouri (SECCG)			NOT PLAY		
1/6/14	vs. Florida State (BCS)			NOT PLAY		
., ., .	10.110.110.000 (200)		5.5			
DATE	OPPONENT	TŢ	UT	AT	PD_	INT-YDS
8/30/14	* ARKANSAS	0	0	0	0	0-0
9/6/14	SAN JOSÉ STATE	3	3	0	0	0-0
9/18/14	* at Kansas State	11	10	1	0	0-0
9/27/14	* LOUISIANA TECH * LSU	4	4	0 1		0-0 0-0
10/4/14 10/11/14	* at Mississippi State	ა 5	2 5	0	1	0-0
10/11/14	* SOUTH CAROLINA	5	4	1	0	0-0
11/1/14	at Ole Miss	1	1	0	0	0-0
11/8/14	* TEXAS A&M	2	2	0	0	0-0
11/15/14	at Georgia	2	2	0	0	0-0
11/22/14	SAMFORD	4	2	2	0	0-0
11/29/14	at Alabama	1	1	0	0	0-0
DATE	OPPONENT	TT	UT	AT	PD	INT-YDS
9/5/15	vs. Louisville	0	0	0	<u>PD</u>	0-0
9/12/15	* JACKSONVILLE STATE	0	0	0	0	0-0
9/19/15	at LSU	U	-	NOT PLAY	U	0-0
9/26/15	MISSISSIPPI STATE			NOT PLAY		
10/3/15	SAN JOSE' STATE			NOT PLAY		
10/15/15	at Kentucky			NOT PLAY		
10/24/15	at Arkansas		DIE	NOT PLAY		
10/31/15	OLE MISS			NOT PLAY		
11/7/15	at Texas A&M			NOT PLAY		
11/14/15	GEORGIA			NOT PLAY		
11/21/15	IDAHO ALABAMA			NOT PLAY		
11/28/15	ALABAMA		IJΙL	NOT PLAY		



BEN	#46
HOOD	DB
5-8 • 174 • Fr. • HS Atlanta, Ga. (Eagle's Landing Christian)	
Nutrition	

2015: Did not see any game action

HIGH SCHOOL: Three-sport athlete at Eagle's Landing Christian Academy for Coach Jonathan Gess ... high school teammate of Auburn players Andrew Williams, Josh Shockley and Ryan Meneely ... also on the Chargers' track and

PERSONAL: Birthday is February 8 ... son of Bengie Hood and Keya Barron \dots has six siblings: Khaleb, Jacob, Colton, Brandon, Sky and Jaxon \dots uncle Roderick Hood and cousin D'Antoine Hood played at Auburn ... Major at Auburn:



MIKE #64 HORTON 6-4 • 312 • Fr. • HS Atlanta, Ga. (Lakeside) Pre-Mechanical Engineering

2015: True freshman reserve offensive tackle ... redshirted; did not see action this season

HIGH SCHOOL: Imposing offensive lineman for Coach Heath Hinton ... first team Class 6A all-region 2 ... Semper Fi All-American Bowl ... 247 Sports ranks him among 60 top prospects in Georgia ... No. 23 overall OG by ESPN ... No. 6 OG prospect in Georgia by Scout ... PrepStar all-South ... also a basketball and track and field letterman

PERSONAL: Birthday is October 7 ... son of Catherine Horton ... Major at Auburn: Pre-Mechanical Engineering



TIM #22
IRVIN DB
5-9 • 194 • Fr. • HS
Miami, Fla. (Westminster Christian)

2015: True freshman who has been a starter in the nickel package ... four tackles in first action vs. Louisville ... PBU, four tackles vs. Jacksonville State ... pair of stops at LSU ... two solo stops vs. Mississippi State ... four tackles vs. Idaho

Pre-Business

HIGH SCHOOL: Talented athlete who is a top-ranked safety prospect ... enrolled at Auburn in January ... played running back, receiver and safety for Coach Sedrick Irvin (his uncle) at Westminster Christian ... 2,100 career rushing yards, 1,145 receiving yards, 231 tackles, 43 TD scored ... Class 3A all-state, U.S. Army All-American Game ... Miami-Dade North-South Game ... a top 50 player from the state of Florida by Scout and Rivals ... PrepStar top 150 ... also a basketball letterman and a state finalist in track

PERSONAL: Son of Timothy Irvin Sr. and Sheimeka Irvin ... has two siblings, Shemar and Timeka ... uncle Michael is an NFL Hall of Famer ... birthday is December 27 ... Major at Auburn: Pre-Business and Entrepreneurship

IRVIN'S CAREER DEFENSIVE STATS

YEAR	G/GS	TT	UT	ΑT	TFL-YDS	QBS-YDS	FF/FR	PD	I/YDS
2015	10/1	18	8	10	0.0-0	0.0-0	0/0	2	0/0

IRVIN'S CAREER GAME HIGH STATS

IRVIN'S GAME-BY-GAME DEFENSIVE STATS

DATE		OPPONENT	- 11	UI	Al	עץ	IN I-YUS
9/5/15	*	vs. Louisville	4	0	4	0.0-0	0-0.0
9/12/15		JACKSONVILLE STATE	4	1	3	0.0-0	0-0.0
9/19/15		at LSU	2	1	1	0.0-0	0-0.0
9/26/15		MISSISSIPPI STATE	2	2	0	0.0-0	0-0.0
10/3/15		SAN JOSE' STATE		DID	NOT PLAY	1	
10/15/15		at Kentucky	0	0	0	0.0-0	0-0.0
10/24/15		at Arkansas	1	1	0	0.0-0	0-0.0
10/31/15		OLE MISS	0	0	0	0.0-0	0-0.0
11/7/15		at Texas A&M	1	0	1	0.0-0	0-0.0
11/14/15		GEORGIA		DID	NOT PLAY	1	
11/21/15		IDAHO	4	3	1	0.0-0	0.0-0
11/28/15		ALABAMA	0	0	0	0.0-0	0.0-0



DARIUS #78

JAMES OL

6-4 • 332 • So. • TR

Killeen, Texas (Harker Heights)

Exploratory

2015: Redshirted after transferring from Texas

BEFORE AUBURN (Texas): Played in six games, starting two at right tackle, in 2014 ... appeared as a reserve against North Texas, UCLA, Kansas and Kansas State ... earned his first career start against Baylor and helped the offense rush for 190 yards ... also started vs. Oklahoma ... missed the West Virginia game due to a knee injury and was ruled out for the remainder of the season November 17

HIGH SCHOOL: Coached by Michael Jinks at Harker Heights ... 2013 Under Armour All-America Game ... played in only two games as a senior due to injury, however played five positions, including center, offensive tackle, offensive guard, defensive tackle and defensive end ... rated No. 1 center in the nation by ESPN, MaxPreps and Rivals ... rated as top offensive guard in the nation by 247Sports ... No. 77 on PrepStar Magazine's Dream Team ... No. 10 OL by Dave Campbell's Texas Football ... Austin American-Statesman Fab 55 ... first-team 5A all-state as a junior ... 2011 U.S. Air Force Junior All-America team ... named all-district on both offense and defense ... recorded 70 pancakes and 67 knockdowns ... also played basketball and participated in track and field

PERSONAL: Birthday is November 30 ... has three siblings: Davante, Tamia and Tanise ... began playing football at age 14 ... active in community service ... Major at Auburn: Exploratory Studies



JAUNTA'VIUS JOHNSON 6-2 • 322 • Fr. • HS Lincoln, Ala. (Lincoln) Art

2015: True freshman who adds depth at defensive tackle \dots redshirted; did not see action this season

HIGH SCHOOL: Imposing defensive line prospect ... led Coach Brad Wallace's Golden Bears to the region championship ... Class 4A ASWA honorable mention all-state ... ranked among the top 35 at his position by Rivals and Scout ... PrepStar all-South

PERSONAL: Birthday is October 23 ... son of Miesha Johnson and Johnny Carmichael ... has a sister, Makayla Johnson, and a brother, Kenneth Smith ... Major at Auburn: Art

Birmingham Bowl Auburn vs. Memphis Dec. 30, 2015



#6 **JEREMY JOHNSON** QB 6-5 • 240 • Jr. • 2L Montgomery, Ala. (Carver) Liberal Arts

CAREER: Played in 24 career games ... Holds a 6-3 mark as starting quarterback ... Has 18 touchdown passes in his three-year career ... Has also scored six touchdowns on the ground ... Has 1,901 passing yards in his three seasons at Auburn ... Thrown at least one touchdown pass in eight of nine career starts ... His 18 career TD passes have been to 10 different receivers: Melvin Ray (3), Ricardo Louis (3), D'haquille Williams (2), Sammie Coates (2), Tony Stevens (2), Jason Smith, Quan Bray, Marcus Davis, Jay Prosch, Roc Thomas and C.J. Uzomah ... Johnson topped the 1,000-yard career passing mark vs. Jacksonville State

2015: Played in 11 games with nine starts ... Passed for 1,043 yards and nine touchdowns as a junior ... Also rushed for five touchdowns ... Completed 60.3 percent of his passes ... first Auburn QB to start consecutive openers since 2009 ... 4-2 as the starting QB in 2015 ... had a 1-yard TD run and 33-yd TD pass to Ricardo Louis against Louisville ... TD tosses to Roc Thomas (51) and Melvin Ray (10 in OT) vs. Jacksonville State ... 65-yard TD run and TD passes to Ray (9) and D'haquille Williams (10) at LSU ... 44-yard pass to Tony Stevens vs. Ole Miss ... starter at Texas A&M, passing for 132 yards (13-17) with a TD ... connected on his first nine passes vs. the Aggies ... starter vs. Georgia, 14-22 passing with an interception and 31 yards rushing ... 13-19, 163 yards, two TD passing and two rushing TD as the starter vs. Idaho ... 10-23, 169 yards passing vs. Alabama with 77-yard TD to Jason Smith ... Maxwell Award watch list ... Davey O'Brien Award watch list ... 2nd team preseason all-SEC (SEC media, Athlon, Phil Steele) ... 3rd team all-SEC (SEC coaches, Lindy's)

2014: Played in seven games ... started season opener vs. Arkansas, completing his first eight passes, and finishing 12-16 for 243 yards in first half, with touchdown passes to D'haquille Williams (18 yards) and Melvin Ray (49 yards) ... first Auburn quarterback to throw for more than 200 yards in a half since Cam Newton in 2010 vs. South Carolina ... 3-4 passing for 34 yards in late action against San José State and scored his first career rushing TD ... 15-yard TD pass to C.J. Uzomah vs. Louisiana Tech ... 3-3 passing for 61 yards vs. LSU ... against Georgia, he was 4-5 for 30 yards on a late drive ... 2-4 in late action vs. Samford ... 828 career passing yards ... has thrown nine career touchdowns through first two collegiate seasons

2013: True freshman who saw his first action as the starter against Western Carolina ... played in six games ... 17-of-21 passing against WCU for 201 yards and four TDs; also rushed for 26 yards ... 10-16 for 192 yards passing vs. Florida Atlantic, with TDs to Sammie Coates of 67 and 36 yards; also rushed for 21 yards vs. FAU ... SEC freshman of the week (Western Carolina, Florida Atlantic) ... 14-yard completion to Melvin Ray in win over Georgia

HIGH SCHOOL: Talented hard-working signal-caller who was named Alabama Mr. Football for 2012 ... 3,193 yards, 31 TD passing as a senior and also rushed for 705 yards, 7 scores for Coach Billy Gresham at Carver High ... more than 8,200 career passing yards ... U.S. Army All-American Bowl ... Alabama-Mississippi All-Star Classic ... ranked No. 12 in Alabama, No. 14 QB by 247Sports ... Rivals No. 5 QB, No. 93 overall prospect ... Scout No. 24 ... PrepStar No. 90 overall, No. 7-ranked quarterback ... Montgomery Advertiser all-metro player of the year ... key part of Carver's 2012 state championship basketball team earning first team all-state honors

PERSONAL: Birthday is September 23 ... Major at Auburn: Liberal Arts ... son of LaTasha Johnson and Ojedita Johnson

JOHNSON'S CAREER PASSING STATS

YEAR	G/GS	CMP	ATT	PCT	YDS	INT	TD	LP/OPPONENT
2013	6/1	29	41	70.7	422	2	6	67/Fla Atlantic
2014	7/1	28	37	75.7	436	0	3	62/Arkansas
2015	11/7	94	156	60.3	1043	7	9	77/Alabama
Total	24/9	151	234	64.5	1901	9	18	77/Alabama

JOHNSON'S CAREER RUSHING STATS

YEAR	G/GS	NO	YDS	AVG	TD	LP/OPPONENT	
2013	6/1	7	48	6.7	0	16/Western Carolina	
2014	7/1	4	-7	-1.8	1	1/San Jose State	
2015	11/7	44	111	10.1	5	65/LSU	
Total	24/9	55	151	6.3	6	65/LSU	

JOHNSON'S CAREER GAME HIGH STATS

Completions 21	Jacksonville State	9/12/15
Pass Attempts 32	Jacksonville State	9/12/15
Pass Yards 243	Arkansas	8/30/14
Pass Yards (quarter)		
186	Arkansas (1st quarter)	8/30/14
Pass TDs 4	Western Carolina	10/12/13
Interceptions3	vs. Louisville	9/5/15
Pass Long 77	Alabama	11/28/15
Rush Attempts 12	at LSU	9/19/15
Rush Yards 41	at LSU	9/19/15
Rush TDs 2	Idaho	11/21/15
Rush Long 65	at LSU	9/19/15
150-Yd Pass 6	last: Alabama	11/28/15

DATE	JOHNSON'S GAME-F	Y-GA		PASSI YDS		TA7	ΓS
8/31/13 9/7/13 9/14/13	WASHINGTON STATE ARKANSAS STATE MISSISSIPPI STATE*	CIVIF	DI DI	D NOT PL D NOT PL D NOT PL	AY AY	10	
9/21/13 10/5/13	at LSU* OLE MISS*		DI	D NOT PL D NOT PL	AY		
10/12/13	* WESTERN CAROLINA	17	21	201	1	4	
10/19/13	at Texas A&M* FLORIDA ATLANTIC	0 10	2 16	0 192	0 1	0	
11/2/13	at Arkansas*	10	10	152	0	0	
11/9/13	at Tennessee*	0	0	0	0	0	
11/16/13	GEORGIA*	1	1	14	0	0	
11/30/13	ALABAMA*	•	DI	D NOT PL	AY .		
12/7/13	vs. Missouri (SEC)		DI	D NOT PL	.AY		
1/6/14	vs. Florida State (BCS)		DI	D NOT PL	.AY		
DATE	OPPONENT	CMP	ATT	YDS	INT	TD	TD Passes
8/30/14	* ARKANSAS	12	16	243	0	2	49,18
9/6/14 9/18/14	SAN JOSÉ STATE at Kansas State	3	4 0	34 0	0	0	
9/10/14	LOUISIANA TECH	4	5	53	0	1	 15
10/4/14	LSU	3	3	61	0	0	
10/11/14	at Mississippi State	0	•	D NOT PL	•	U	
10/25/14	SOUTH CAROLINA			D NOT PL			
11/1/14	at Ole Miss		DI	D NOT PL	.AY		
11/8/14	TEXAS A&M			D NOT PL			
11/15/14	at Georgia	4	5	30	0	0	
11/22/14	SAMFORD	2	4	15	0	0	
11/29/14	at Alabama			D NOT PL			
1/1/15	Wisconsin (Outback)		DI	D NOT PL	ΑY		
DATE	OPPONENT	CMP	ATT	YDS	INT	TD	TD Passes
9/5/15	* vs. Louisville * IACKSONVILLE STATE	11	21	137	3	1	33
9/12/15	JACKSONVILLE STATE	21 11	32	236	2	2	51,10
9/19/15 9/26/15	* at LSU MISSISSIPPI STATE	11	19	100 D NOT PL		2	9,10
10/3/15	SAN JOSE STATE	0	0	0 1001 FL	0	0	
10/3/13	at Kentucky	0	0	0	0	0	
10/13/15	at Arkansas	0	0	0	0	0	
10/31/15	OLE MISS	1	3	44	0	0	
11/7/15	* at Texas A&M	13	17	132	0	1	9
11/14/15	* GEORGIA	14	22	61	1	0	
11/21/15	* IDAHO	13	19	163	0	2	15,5
11/28/15	* ALABAMA	10	23	170	0	1	77

JOHNSON'S GAME-BY	-GA	ME	RUSHI	NG S	ΓATS
OPPONENT	ATT	YDS	Avg.	TD	TD Run

DATE	OPPONENT	ATT	YDS	Avg.	TD	TD Runs
8/31/13	WASHINGTON STATE		DI	D NOT PLAY		
9/7/13	ARKANSAS STATE			D NOT PLAY		
9/14/13	MISSISSIPPI STATE		DI	D NOT PLAY		
9/21/13	at LSU			D NOT PLAY		
10/5/13	OLE MISS		DI	D NOT PLAY		
10/12/13	* WESTERN CAROLINA	3	26	8.67	0	
10/19/13	at Texas A&M	0	0	0.00	0	
10/26/13	FLORIDA ATLANTIC	4	21	5.25	0	
11/2/13	at Arkansas	0	0	0.00	0	
11/9/13	at Tennessee	0	0	0.00	0	
11/16/13	GEORGIA	0	0	0.00	0	
11/30/13	ALABAMA		DI	D NOT PLAY		
12/7/13	vs. Missouri (SEC)		DI	D NOT PLAY		
1/6/14	vs. Florida State (BCS)		DI	D NOT PLAY		
	, ,					
DATE	OPPONENT	ATT	YDS	AVG	TD	TD Yds
8/30/14	ARKANSAS	0	0	0.0	0	
9/6/14	SAN JOSÉ STATE	2	1	0.5	1	1
9/18/14	at Kansas State	0	0	0.0	0	
9/27/14	LOUISIANA TECH	1	-3	-3.0	0	
10/4/14	LSU	0	0	0.0	0	
10/11/14	at Mississippi State		DI	D NOT PLAY		
10/25/14	SOUTH CAROLINA		DI	D NOT PLAY		
11/1/14	at Ole Miss		DI	D NOT PLAY		
11/8/14	TEXAS A&M		DI	D NOT PLAY		
11/15/14	* at Georgia	1	-5	-5.0	0	
11/22/14	SAMFORD	0	0	0.0	0	
11/29/14	* at Alabama		DI	D NOT PLAY		
1/1/15	Wisconsin (Outback)		DI	D NOT PLAY		
	, ,					
DATE	OPPONENT	ATT	YDS	AVG	TD	TD Yds
9/5/15	* vs. Louisville	5	11	2.2	1	1
9/12/15	* JACKSONVILLE STATE	4	7	1.8	0	
9/19/15	* at LSU	12	41	3.4	1	65
9/26/15	MISSISSIPPI STATE			D NOT PLAY		
10/3/15	SAN JOSE STATE	0	0	0	0	
10/15/15	at Kentucky	0	0	0	0	
10/24/15	at Arkansas	1	1	1.0	1	1
10/31/15	OLE MISS	4	15	3.8	0	
11/7/15	* at Texas A&M	0	0	0	0	
11/14/15	* GEORGIA	7	31	4.4	0	
11/21/15	* IDAHO	5	23	4.6	2	1,2
11/28/15	* ALABAMA	6	-18	-3.0	0	



38

KERRYON #21 JOHNSON RB 6-0 • 195 • Fr. • HS

2015: True freshman tailback ... saw first action vs. Louisville ... 9-yard gain was the first play of overtime vs. Jacksonville State ... first career catch was 7 yards vs. JSU ... 129 all-purpose yards at LSU included KO returns of 40, 30 and 28 yards ... 28 yards rushing, 32 yards receiving vs. Mississippi State ... first start came against San José State, gaining 21 yards rushing in wildcat package ... 161 all-purpose yards at Kentucky included 36 rushing, 14 receiving and 111 on four KO returns ... 31 yards rushing, 11 yards receiving at Arkansas ... three catches gained 43 yards at Texas A&M, along with 19 yards rushing and a 21-yard kick return ... 7-yard TD run vs. Georgia ... pair of kick returns gained 65 yards vs. Idaho ... 26-yard kick return vs. Alabama

Madison, Ala. (Madison Academy)

Science and Math

HIGH SCHOOL: Accomplished running back who is the 2015 Alabama Mr. Football ... 1,659 yards, 25 TD as a senior ... Class 3A Super 7 MVP, and set a championship game record scoring six TD ... 5,274 career yards rushing and 109 total TD scored (rush, rec., INT, KR) ... led Coach Eric Cohu's Mustangs to three straight state titles ... MVP of Alabama-Mississippi All-Star Game ... Under Armour All-America Game ... three times ASWA first team all-state ... AL.com A-List ... Gatorade state player of the year ... ranked the No. 1 prospect in Alabama

by 247 Sports, Scout and ESPN \dots top five RB by ESPN, Rivals, Scout \dots Max Preps small school All-America \dots PrepStar top 40 \dots John Stallworth athlete of the year award \dots also all-state in basketball

PERSONAL: Birthday is June 30 ... son of Natalie Johnson and Kerry Johnson ... has a brother, Kerron, and two sisters, Nyla and Kalonda ... brother plays professional basketball in Europe ... Major at Auburn: Science and Math working toward physical therapy

JOHNSON'S CAREER RUSHING STATS

YEAR	G/GS	NO	YDS	AVG	TD	LP/OPPONENT	
2013	12/1	46	184	4.0	2	19/Arkansas	

JOHNSON'S CAREER GAME HIGH STATS

Rush Attempts 9	at Kentucky	10/15/15
Rush Yards 36	at Kentucky	10/15/15
Rush Long 19	at Arkansas	10/24/15
Rush TDs1	2x (last vs. Georgia)	11/14/15
Receptions 3	3x (last at Texas A&M)	11/7/15
Receiving Yds 43	at Texas A&M	11/7/15
Rec. Long 34	at Texas A&M	11/7/15
Kick Ret 4	at Kentucky	10/15/15
Kick Ret Yds111	at Kentucky	10/15/15
Kick Ret Lg 40	at LSU	9/19/15
AP Yards 161	at Kentucky	10/15/15

JOHNSON'S GAME-BY-GAME RUSHING STATS

DATE	OPPONENT	ATT	YDS	AVG	TD	TD Yds
9/5/15	vs. Louisville	0	0	0.0	0	
9/12/15	JACKSONVILLE STATE	2	8	4.0	0	
9/19/15	at LSU	4	14	3.5	0	
9/26/15	MISSISSIPPI STATE	5	28	5.6	0	
10/3/15	* SAN JOSE STATE	5	21	4.2	0	
10/15/15	at Kentucky	9	36	4.0	0	6
10/24/15	at Arkansas	7	31	4.4	0	
10/31/15	OLE MISS	5	7	1.4	0	
11/7/15	at Texas A&M	3	19	6.3	0	
11/14/15	GEORGIA	2	10	5.0	1	7
11/21/15	IDAHO	1	3	3.0	0	
11/28/15	ALABAMA	3	7	2.3	0	

JOHNSON'S GAME-BY-GAME RECEIVING STATS

DATE	OPPONENT	REC	YDS	AVG	TD	TD Yds
9/5/15	vs. Louisville	0	0	0.0	0	
9/12/15	JACKSONVILLE STATE	1	7	7.0	0	
9/19/15	at LSU	3	17	5.7	0	
9/26/15	MISSISSIPPI STATE	3	32	10.7	0	
10/3/15	SAM JOSE' STATE	0	0	0.0	0	
10/15/15	at Kentucky	1	14	14.0	0	
10/24/15	at Arkansas	1	11	11.0	0	
10/31/15	OLE MISS	0	0	0.0	0	
11/7/15	at Texas A&M	3	43	14.3	0	
11/14/15	GEORGIA	0	0	0.0	0	
11/21/15	IDAHO	1	-2	-2.0	0	-
11/28/15	ALABAMA	0	0	0.0	0	



JONATHAN #3 JONES DB

5-10 • 181 • Sr. • 3L

Carrollton, Ga. (Carrollton)
Graduate

2015: Fourth-year starter at cornerback ... 127 career tackles, seven career interceptions ... four tackles vs. Louisville ... forced a Jacksonville State fumble, along with seven tackles ... five tackles at LSU ... recovered a Mississippi State fumble, and added six tackles, two PBU ... recovered a San José State fumble and had four tackles ... nine tackles, PBU, TFL at Kentucky ... five tackles, 2 PBU at Arkansas ... career best nine tackles vs. Ole Miss ... four tackles at Texas A&M ... 29-yard interception vs. Idaho ... game captain: Kentucky ... Jim Thorpe Award watch list ... Lott IMPACT Trophy watch list ... Bronko Nagurski Trophy watch list ... Senior Bowl watch list ... Senior CLASS Award nominee ... 2nd team preseason All-America (CFB Matrix) ... 1st team all-SEC (SEC coaches, SEC media, Athlon, Birmingham News, CFB Matrix) ... 2nd team all-SEC (Phil Steele, Lindy's) ... scheduled to receive bachelor's degree at December commencement

2014: Starting cornerback ... ranked ninth nationally with six interceptions, fifthmost in a season at Auburn ... second team all-SEC ... team-best 11 PBU ... tackle, PBU vs. Arkansas ... solo stop against San José State ... interception and three tackles in win at Kansas State ... forced a Louisiana Tech fumble along with five tackles ... solo stop vs. LSU ... pair of interceptions at Mississippi State, along with five tackles, two PBU ... two interceptions in the endzone vs. South Carolina, one on the last play of the game, along with two tackles, two PBU vs. the Gamecocks ... five tackles at Ole Miss ... four solo tackles vs. Texas A&M ... 2 PBU, one tackle at Georgia ... interception, TFL, five tackles at Alabama ... two tackles vs. Wisconsin in Outback Bowl ... Zeke Smith Award as defensive player of the year

2013: Cornerback who suffered a broken ankle at the end of preseason camp \dots did not see game action until Ole Miss \dots limited snaps at Texas A&M \dots two tackles, TFL, PBU against Florida Atlantic \dots pair of tackles at Arkansas \dots three solo tackles at Tennessee \dots three tackles in the win over Georgia

2012: True freshman who made his first start at corner at Ole Miss in the nickel package ... recorded seven tackles versus the Rebels ... two tackles vs. Texas A&M

HIGH SCHOOL: Outstanding cornerback from Carrollton High ... High School Coach: Rayvan Teague ... No. 40-rated cornerback nationally and 40th-rated player from the state of Georgia according to Rivals.com ... ranked 37th in the state of Georgia by Scout.com ... ranked 39th among cornerbacks nationally and ranked 35th overall in the state of Georgia according to 247Sports.com ... ranked 23rd at corner nationally and 41st from the state of Georgia on ESPN.com ... 67th-ranked prospect from the state of Georgia according to SuperPrep ... three-star prospect according to Scout, ESPN, Rivals and 247Sports.com ... Atlanta Journal Constitution Super 11 ... rushed for 209 yards and a touchdown on 20 carries on offense while collecting 32 tackles, 3 INTs (returned one for a TD) and one forced fumble on defense ... also returned 5 kickoffs for 105 yards ... returned opening kickoff 99 yards for a touchdown in the Georgia All-Star game .. 110-meter high hurdles national champion, clocking a time of 13.72 ... posted a 10.6 100 meters ... as a junior, won state outdoor 110-meter (14.02) and 300-meter (37.39) hurdle events and won the Class AAA all-points trophy while leading Carrollton to state track title

PERSONAL: Birthday is September 20 ... son of Stacey and Sharon Jones ... Major: Business Administration

JONES' CAREER DEFENSIVE STATS

G/GS	TT	UT	ΑT	TFL-YDS	QBS-YDS	FF/FR	PD	I/YDS	
11/3	13	8	5	0.0-0	0.0-0	0/0	1	0/0	
9/0	11	11	0	1.0-1	0.0-0	0/0	1	0/0	
13/13	36	23	13	1.0-4	0.0-0	1/0	17	6/6	
12/12	67	44	23	1.5-6	0.0-0	1/2	12	1/29	
45/28	127	86	41	3.5-11	0.0-0	2/2	31	7/35	
	11/3 9/0 13/13 12/12	11/3 13 9/0 11 13/13 36 12/12 67	11/3 13 8 9/0 11 11 13/13 36 23 12/12 67 44	11/3 13 8 5 9/0 11 11 0 13/13 36 23 13 12/12 67 44 23	11/3 13 8 5 0.0-0 9/0 11 11 0 1.0-1 13/13 36 23 13 1.0-4 12/12 67 44 23 1.5-6	11/3 13 8 5 0.0-0 0.0-0 9/0 11 11 0 1.0-1 0.0-0 13/13 36 23 13 1.0-4 0.0-0 12/12 67 44 23 1.5-6 0.0-0	11/3 13 8 5 0.0-0 0.0-0 0/0 9/0 11 11 0 1.0-1 0.0-0 0/0 13/13 36 23 13 1.0-4 0.0-0 1/0 12/12 67 44 23 1.5-6 0.0-0 1/2	11/3 13 8 5 0.0-0 0.0-0 0/0 1 9/0 11 11 0 1.0-1 0.0-0 0/0 1 13/13 36 23 13 1.0-4 0.0-0 1/0 17 12/12 67 44 23 1.5-6 0.0-0 1/2 12	11/3 13 8 5 0.0-0 0.0-0 0/0 1 0/0 9/0 11 11 0 1.0-1 0.0-0 0/0 1 0/0 13/13 36 23 13 1.0-4 0.0-0 1/0 17 6/6 12/12 67 44 23 1.5-6 0.0-0 1/2 12 1/29

JONES' CAREER GAME HIGH STATS

Tackles11	Alabama	11/28/15
Interceptions2	2x (last vs. S. Carolina)	10/25/14
TFL1.0	3x (last at Kentucky)	10/15/15
PBU2	6x (last at Arkansas)	10/24/15
FF1	2x (last vs. Jacksonville St.)	9/12/15
FR1	2x(last vs. San Jose' St.)	10/3/15

IONES' GAME-BY-GAME DEFENSIVE STATS

	JONES' GAME-BY-0	GAN	AE D	EFENSI	IVE SI	AIS
DATE	OPPONENT	TT	UT	AT	PD	INT-YDS
9/1/12	Clemson	0	0	0	0	0-0
9/8/12	at Mississippi State	0	0	0	0	0-0
9/15/12	ULM	1	1	0	0	0-0
9/22/12	LSU	0	0	0	0	0-0
10/6/12	ARKANSAS	0	0	0	0	0-0
10/13/12	* at Ole Miss	7	3	4	0	0-0
10/20/12	* at Vanderbilt	1	0	1	0	0-0
10/27/12	* TEXAS A&M	2	2	0	1	0-0
11/3/12	NEW MEXICO STATE	0	0	0	0	0-0
			0	-		
11/10/12	GEORGIA	0	•	0	0	0-0
11/17/12	ALABAMA A&M	1	1	0	0	0-0
11/24/12	at Alabama		DIL	NOT PLAY		
DATE	OPPONENT	TT	UT	AT	PD	INT-YDS
8/31/13	WASHINGTON STATE			NOT PLAY	10	1111 1110
9/7/13	ARKANSAS STATE			NOT PLAY		
9/14/13	MISSISSIPPI STATE*			NOT PLAT		
9/21/13	at LSU*	^		NOT PLAY	•	0.0
10/5/13	OLE MISS*	0	0	0	0	0-0
10/12/13	WESTERN CAROLINA			NOT PLAY		
10/19/13	at Texas A&M*	0	0	0	0	0-0
10/26/13	FLORIDA ATLANTIC	2	2	0	1	0-0
11/2/13	at Arkansas*	2	2	0	0	0-0
11/9/13	at Tennessee*	3	3	0	0	0-0
11/16/13	GEORGIA*	3	3	0	0	0-0
11/30/13	ALABAMA*	1	1	0	0	0-0
12/7/13	vs. Missouri (SEC)	0	0	0	0	0-0
1/6/14	vs. Florida State (BCS)	0	0	0	0	0-0
D. 4.T.E.	ODDONENT				20	INT. (D.O.
DATE	* APKANSAS		UT	AT	PD	INT-YDS
8/30/14	AININA	1	0	1	1	0-0
9/6/14	* SAN JOSÉ STATE * at Kanaga State	1	1	0	0	0-0
9/18/14	al Nations State	3	3	0	0	1-0
9/27/14	LOUISIANA TECH	5	3	2	1	0-0
10/4/14	* LSU	1	0	1	0	0-0
10/11/14	 * at Mississippi State 	5	3	2	2	2-2
10/25/14	* SOUTH CAROLINA	2	2	0	2	2-0
11/1/14	* at Ole Miss	5	1	4	0	0-0
11/8/14	* TEXAS A&M	4	4	0	1	0-0
11/15/14	* at Georgia	1	0	1	3	0-0
11/22/14	* SAMFORD	1	0	1	0	0-0
11/29/14	* at Alabama	5	5	0	0	1-4
1/1/15	* Wisconsin (Outback)	2	1	1	1	0-0
DATE	OPPONENT * va l'aviavilla	TŢ	UT	AT	PD	INT-YDS
9/5/15	vs. Louisville	4	1	3	0	0-0
9/12/15	JACKSONVILLE STATE	7	6	1	2	0-0
9/19/15	al Lou	5	2	3	0	0-0
9/26/15	WIGGIGGIFFIGIAL	6	2	4	2	0-0
10/3/15	* SAN JOSE' STATE	4		0	0	0-0
10/15/15	* at Kentucky	9	6	3	1	0-0
10/24/15	* at Arkansas	5	4	1	2	0-0
10/31/15	OLL IVIIOO	9	6	3	1	0-0
11/7/15	at 16xas Activi	4	3	1	1	0-0
11/14/15	GEORGIA	2	1	1	0	0-0
11/21/15	IDANO	1	1		1	1-29
11/28/15	* ALABAMA	11	8	3	1	0-0



RAASHED #59

KENNION
6-6 • 235 • So. • 1L

Jacksonville, Fla. (First Coast)

Political Science

2015: Backup to Carl Lawson at buck \dots three QB hurries vs. Louisville \dots starter vs. Jacksonville State, recording a pair of tackles and a TFL \dots starter vs. Mississippi State, recording three tackles

2014: Played in four games ... saw first career action against San Jose State ... also saw snaps against LA Tech, Georgia and Samford ... recorded first tackle vs. LA Tech ... Academic Top Tiger

HIGH SCHOOL: Pass rushing prospect with all the tools ... 55 tackles, 6 sacks as a junior ... high school coach was Marty Lee ... Florida Times-Union all-First Coast honorable mention, Miami Herald all-region ... also a basketball letterman ... 247sports No. 54 DE ... Scout Top 60 DE ... PrepStar all-Southeast ... member of Kappa League

PERSONAL: Son of Kaisha Johnson and Arvin Johnson ... mom, dad, grandparents, aunts and uncles all were college athletes ... has two siblings, Kaila and Alexander ... birthday is June 21 ... Major at Auburn: Political Science

KENNION'S CAREER DEFENSIVE STATS

YEAR	G/GS	TT	UT	ΑT	TFL-YDS	QBS-YDS	FF/FR	PD	QBH	INT
2014	5/0	1	0	1	0-0	0.0-0	0/0	0	1	0
2015	8/2	8	2	6	1.0-2	0.0-0	0/0	0	3	0
Total	13/2	9	2	7	1.0-2	0.0-0	0/0	0	4	0

KENNION'S CAREER GAME HIGH STATS

Tackles............3 Mississippi State 9/26/15 TFL...............1.0 Jacksonville State 9/12/15

KENNION'S GAME-BY-GAME DEFENSIVE STATS

DATE	OPPONENT	TT	UT	AT	TFL-YDS	QBS-YDS		
8/30/14	ARKANSAS		DID	NOT PLA	Υ			
9/6/14	SAN JOSÉ STATE	0	0	0	0.0-0	0.0-0		
9/18/14	at Kansas State	0	0	0	0.0-0	0.0-0		
9/27/14	LOUISIANA TECH	1	0	1	0.0-0	0.0-0		
10/4/14	LSU		DID	NOT PLA	Υ			
10/11/14	at Mississippi State		DID	NOT PLA	Y			
10/25/14	SOUTH CAROLINA		DID	NOT PLA	Υ			
11/1/14	at Ole Miss		DID	NOT PLA	Υ			
11/8/14	TEXAS A&M		DID	NOT PLA	Y			
11/15/14	at Georgia	0	0	0	0.0-0	0.0-0		
11/22/14	SAMFORD	0	0	0	0.0-0	0.0-0		
11/29/14	at Alabama	DID NOT PLAY						
1/1/15	Wisconsin (Outback)	DID NOT PLAY						
DATE	OPPONENT	T						
9/5/15	vs. Louisville	1		0 1	0.0-0	0.0-0		
9/12/15 *	JACKSONVILLE STATE	2		2 0	1.0-2	0.0-0		
9/19/15	at LSU	1		0 1	0.0-0	0.0-0		
9/26/15 *	MISSISSIPPI STATE	3		0 3	0.0-0	0.0-0		
10/3/15	SAN JOSE' STATE	()	0 0	0.0-0	0.0-0		
10/15/15	at Kentucky			DID NOT		0.00		
10/24/15	at Arkansas	1		0 1	0.0-0	0.0-0		
10/31/15 11/7/15	OLE MISS at Texas A&M	·)	0 0 DID NOT	0.0-0	0.0-0		
11/14/15	GEORGIA			DID NOT				
11/21/15	IDAHO	(1	וטאו טוט	0.0-0	0.0-0		
11/28/15	ALABAMA		,	DID NOT		0.0-0		
11/20/10	I ILI IDAIVIA			ו טוע טוע	LLAI			



KALEB #54
KIM OL
6-4 • 284 • Fr. • HS
Buford, Ga. (Mill Creek)
Exploratory

2015: Did not see any game action

HIGH SCHOOL: Four-year starter on the offensive line for Coach Shannon Jarvis at Mill Creek High ... team captain who recorded more than 120 pancake blocks with an average grade of 89% ... Class 6A all-state as a junior and senior ... 2014 county lineman of the year ... all-county as a sophomore, junior and senior ... U.S. Army All-American Game ... Atlanta Journal-Constitution Super 11 ... Gwinnett Daily Post Super Six ... ranked No. 5 OL prospect by 247 Sports and Scout ... Georgia top 30 prospects by ESPN, Rivals, 247 Sports ... PrepStar top 200 ... also throws the shot put and discus ... honor student and active in FCA

PERSONAL: Son of John and Cindy Kim ... father played football at Gardner-Webb ... has one sister, Hanna ... birthday is July 31 ... Major at Auburn: Exploratory Studies



GRAY #87
KING WR
5-10 • 170 • So. • 1L
Atlanta, Ga. (Marist School)
Business Administration

2015: Reserve wide receiver who also contributes on several special teams units ... two receptions for 13 yards at Arkansas

2014: Played in all 13 games, primarily on special teams ... SEC Academic Honor Roll and Academic Top Tiger

2013: Redshirted for the SEC Champions ... offensive scout team player of the year HIGH SCHOOL: Played halfback and defensive back for Coach Alan Chadwick at the Marist School ... the War Eagles went 12-2 his senior season, the 100th year of football at Marist

PERSONAL: Major at Auburn: Business Administration ... birthday is October 26 ... son of Dan and Debra King ... has two siblings, Griffin and Savannah

KING'S CAREER RECEIVING STATS

ı	YEAR	G/GS	NO	YDS	AVG	עו	LP/OPPONEN I
	2014	6/0	0	0	0.0	0	-
	2015	12/0	2	13	6.5	0	9/Arkansas
	Total	18/0	2	13	6.5	0	9/Arkansas

KING'S CAREER GAME HIGH STATS

al Alkalisas	10/24/13
at Arkansas	10/24/15
at Arkansas	10/24/15
	at Arkansas

KING'S GAME-BY-GAME RECEIVING STATS

DATE	OPPONENT	REC	YDS	AVG	TD	TD Yds
9/5/15	vs. Louisville	0	0	0.0	0	
9/12/15	JACKSONVILLE STATE	0	0	0.0	0	
9/19/15	at LSU	0	0	0.0	0	
9/26/15	MISSISSIPPI STATE	0	0	0.0	0	
10/3/15	SAM JOSE' STATE	0	0	0.0	0	
10/15/15	at Kentucky	0	0	0.0	0	
10/24/15	at Arkansas	2	13	6.5	0	
10/31/15	OLE MISS	0	0	0.0	0	
11/7/15	at Texas A&M	0	0	0.0	0	
11/14/15	GEORGIA	0	0	0.0	0	
11/21/15	IDAHO	0	0	0.0	0	
11/28/15	ALABAMA	0	0	0.0	0	

<u> Player Bios</u>



#89 **GRIFFIN** WR KING 5-10 • 173 • Fr. • HS Atlanta, Ga. (Marist School)

2015: Did not see any game action

HIGH SCHOOL: Named most valuable back as a senior for Coach Alan Chadwick at the Marist School ... Rising Seniors All-Star Game ... DeKalb Super Seven ... FSI camp MVP ... also a baseball and track letterman

Pre-Business

PERSONAL: Birthday is February 15 ... son of Dan and Debra King ... has two siblings, Gray and Savannah ... brother Gray is a sophomore receiver for Auburn ... small group leader at church ... Major at Auburn: Pre-Business



#63 ALEX KOZAN OL 6-4 • 300 • Jr. • 1L Castle Rock, Colo. (Valor Christian) Business Administration/Graduate

CAREER: Has played and started 26 games

2015: Returning starter at left guard ... game captain: Mississippi State ... Outland Trophy watch list ... 2nd team preseason all-SEC (Athlon, Phil Steele) ... 3rd team all-SEC (SEC coaches, SEC media) ... received his bachelor's degree in May, 2015 ... first team CoSIDA academic all-district and on the ballot for Academic All-America

2014: Missed season due to back injury ... Third-team preseason All-America (Athlon); preseason all-SEC first team (Athlon); second team (SEC media, Phil Steele, Birmingham News); third team (Lindy's, CFB Matrix) ... Outland Trophy watch list ... SEC Academic Honor Roll and Academic Top Tiger

2013: Redshirt freshman who is the starter at left offensive guard ... FWAA, Sporting News Freshman All-American ... Freshman All-SEC ... first college start came vs. Washington State ... started every game ... Lindy's all-newcomer team ... SEC Academic Honor Roll

2012: Did not see varsity action while redshirting ... SEC Honor Roll for academics HIGH SCHOOL: Offensive lineman from Colorado's Valor Christian High ... High School Coach: Brent Vieselmeyer ... all-conference, all-Colorado as a senior leading Valor to a state title ... four-star prospect according to ESPN.com and Rivals. com ... fifth-ranked player from the state of Colorado according to Rivals.com ... No. 16-ranked offensive tackle nationally and sixth-ranked player overall from the state of Colorado by Scout.com ... ranked 23rd at the offensive guard position and sixth overall from the state of Colorado according to ESPN.com ... 47th-rated offensive tackle nationally and sixth-rated player from the state of Colorado according to 247Sports.com ... participated in the 2012 Semper Fidelis Bowl following his senior season ... named All-Conference as a sophomore and All-Conference and All-State as a junior while helping lead Valor to the state championship both years

PERSONAL: Birthday is November 17 ... son of Teresa and Jon Kozan ... earned his bachelor's degree in finance in May, 2015 ... working toward a master's in business administration



TYLER LAFLAMME 5-9 • 196 • Fr. • HS Cumming, Ga. (South Forsyth) **Pre-Business**

2015: Did not see any game action

HIGH SCHOOL: Region 6-AAAAAA offensive player of the year for Coach Jeff Arnette at South Forsyth ... his 435-yard rushing performance vs. Chattahoochee was the fifth-best rushing game in Georgia high school history ... 1,763 yards, 20 touchdowns as a senior ... honorable mention all-state ... also a track letterman

PERSONAL: Birthday is April 6 ... son of Karen LaFlamme and Patrick La-Flamme ... has two brothers, Zach and Ryan ... Major at Auburn: Pre-Business



DAVONTE LAMBERT DL 6-2 • 280 • Sr. • 1L Keysville, Ga. (Georgia Military College) Interdisciplinary Studies

2015: Returning starter at defensive end ... 17 career starts ... 48 career tackles ... two QB hurries vs. Louisville ... four tackles, PBU, TFL against Jacksonville State ... four tackles vs. San José State ... 8-yard sack, three tackles at Kentucky ... three stops vs. Texas A&M ... game captain: Mississippi State ... three tackles, TFL vs. Georgia ... three tackles vs. Alabama ... Senior Bowl watch list

2014: Played in 11 games with nine starts ... led team with 3.5 sacks ... solo tackle against Arkansas ... forced a San José State fumble and recorded a 7-yard sack against the Spartans ... first start came at Kansas State, where he recorded a sack, 1.5 TFL, two tackles ... sack and PBU in his start vs. Louisiana Tech ... two tackles, two QB hurries vs. LSU ... seven tackles, two TFL and a PBU at Mississippi State ... TFL, two tackles vs. South Carolina ... four tackles, TFL at Georgia ... suffered a knee injury in the Samford game that required surgery

JUNIOR COLLEGE/HIGH SCHOOL: Rated as the No. 1 defensive line prospect in the junior college ranks ... recorded 36 tackles, eight sacks and four fumble recoveries in leading Georgia Military to the 2012 NJCAA national championship game ... tallied 27 tackles, two sacks and seven TFL as a freshman playing for Coach Bert Williams ... attended Burke County (Ga.) High School, where he played for Coach Eric Parker, earning area defensive player of the year honors while leading the Bears to the 2011 Class AAA state championship ... shot put state champion and discus runner-up ... Augusta Chronicle boys' track and field athlete of the year ... 247 sports No. 1 JUCO strong side defensive end, No. 6 overall ... Rivals No. 9 JUCO prospect ... PrepStar JUCO All-America

PERSONAL: Son of Tammy Lambert and grandson of Margie Grant ... birthday is June 23 ... has two brothers, Carlos Lambert and Benjamin Smith ... Major at Auburn: Interdisciplinary Studies ... nickname is PeeWee

LAMBERT'S CAREER DEFENSIVE STATS

YEAR	G/GS	TT	UT	AT	TFL-YDS	QBS-YDS	FF/FR	PD	QBH	<u>INT</u>
2014	11/9	24	12	12	7.0-22	3.5-13	1/0	2	10	0
2015	11/10	24	8	16	2.5-10	1.0-8	1/0	1	3	0
Total	22/19	48	20	28	9.5-32	4.5-21	3/1	3	13	0

LAMBERT'S CAREER GAME HIGH STATS

Tackles7	at Miss. State	10/11/14
Sacks1.0	4x (last at Kentucky)	10/15/15
TFL2.0	at Miss. State	10/11/14
PBU1	3x (last vs. Jacksonville St.)	9/12/15

	LAMBERT'S GAME-B	Y-G	AME	DEF	ENSIVE	STATS
DATE	OPPONENT	TT	UT	AT	TFL-YDS	QBS-YDS
8/30/14	ARKANSAS	1	0	1	0.0-0	0.0-0
9/6/14	SAN JOSÉ STATE	2	1	1	1.0-7	1.0-7
9/18/14	 * at Kansas State 	2	1	1	1.5-2	1.0-2
9/27/14	* LOUISIANA TECH	1	0	1	0.5-3	0.5-3
10/4/14	* LSU	2	1	1	0.0-0	0.0-0
10/11/14	 * at Mississippi State 	7	4	3	2.0-2	1.0-1
10/25/14	* SOUTH CAROLINA	2	2	0	1.0-4	0.0-0
11/1/14	* at Ole Miss	1	0	1	0.0-0	0.0-0
11/8/14	* TEXAS A&M	1	1	0	0.0-0	0.0-0
11/15/14	* at Georgia	4	1	3	1.0-4	0.0-0
11/22/14	* SAMFORD	1	1	0	0.0-0	0.0-0
11/29/14	at Alabama			NOT PI		
1/1/15	Wisconsin (Outback)		DIE	NOT PI	LAY	
DATE	OPPONENT	Т	ΤL	IT ,	AT TFL-YDS	S QBS-YDS
9/5/15	* vs. Louisville		1	0	1 0.0-0	0.0-0
9/12/15	* JACKSONVILLE STATE		4	0	4 0.5-1	0.0-0
9/19/15	* at LSU		0	0	0.0-0	
9/26/15	* MISSISSIPPI STATE		1	1	0.0-0	
10/3/15	* SAN JOSE' STATE		4	1	3 0.0-0	
10/15/15	* at Kentucky		3	2	1 1.0-8	
10/24/15	* at Arkansas		2	0	2 0.0-0	
10/31/15	* OLE MISS		0	0	0.0-0	
11/7/15	* at Texas A&M		3	0	3 0.0-0	
11/14/15	GEORGIA IDAHO		3	2	1 1.0-1 OT PLAY	0.0-0
11/21/15			2			000
11/28/15	* ALABAMA		3	2	1 0.0-0	0.0-0

	RENCE'S GAME-E					
DATE	OPPONENT	TT			FL-YDS	QBS-YDS
8/30/14	ARKANSĄS			T PLAY		
9/6/14	SAN JOSÉ STATE	0	0	0	0.0-0	0.0-0
9/18/14	at Kansas State		DID NO	T PLAY		
9/27/14	LOUISIANA TECH	0	0	0	0.0-0	0.0-0
10/4/14	LSU		DID NO	T PLAY		
10/11/14	at Mississippi State		DID NO	T PLAY		
10/25/14	SOUTH CAROLINA		DID NO	T PLAY		
11/1/14	at Ole Miss		DID NO	T PLAY		
11/8/14	TEXAS A&M		DID NO	T PLAY		
11/15/14	at Georgia	0	0	0	0.0-0	0.0-0
11/22/14	SAMFORD	1	1	0	1.0-2	0.0-0
11/29/14	at Alabama		DID NO	T PLAY		
1/1/15	Wisconsin (Outback)		DID NO	T PLAY		
DATE	OPPONENT	TT	UT	AT	TFL-YDS	QBS-YDS
9/5/15	vs. Louisville	2	1	1	0.5-3	0.5-3
9/12/15	JACKSONVILLE STATE	0	0	0	0.0-0	0.0-0
9/19/15	at LSU	6	5	1	0.5-1	0.0-0
9/26/15	MISSISSIPPI STATE	1	0	1	0.0-0	0.0-0
10/3/15	SAN JOSE' STATE	0	0	0	0.0-0	0.0-0
10/15/15	at Kentucky	0	0	0	0.0-0	0.0-0
10/24/15	at Arkansas	5	2	3	0.0-0	0.0-0
10/31/15	OLE MISS	5	1	4	0.0-0	0.0-0
11/7/15	at Texas A&M	3	2	1	0.0-0	0.0-0
11/14/15	GEORGIA	5	3	2	1.0-3	0.0-0
11/21/15	IDAHO	1	0	1	0.0-0	0.0-0
11/28/15	ALABAMA	1	1	0	0.0-0	0.0-0



DEVAROE #94 LAWRENCE DL 6-2 • 281 • Jr. • JC Greenville, S.C. (Georgia Military College) Public Administration

2015: Provides depth at defensive tackle \dots sack, two tackles vs. Louisville \dots six tackles, TFL at LSU \dots five tackles at Arkansas \dots five tackles vs. Ole Miss \dots three stops vs. Texas A&M \dots five tackles, TFL vs. Georgia \dots solo stop, QB hurry vs. Alabama

2014: Saw action in four games ... recorded first career tackle against Samford JUNIOR COLLEGE/HIGH SCHOOL: Junior college transfer with three years of eligibility remaining ... 20 tackles, 4.5 sacks for Coach Bert Williams helping Georgia Military to the 2012 NJCAA national championship game ... played prep football at Carolina High in Greenville, S.C. ... high school coach was Mark Hodge ... 247sports No. 11 DT, Top 40 JUCO overall ... PrepStar JUCO All-America

PERSONAL: Son of Sam and Angie Kelly ... birthday is October 13 ... has six siblings: Tim, Tanyetta, Trey, Erin, Maria and Shametra ... Major at Auburn: Public Administration

LAWRENCE'S CAREER DEFENSIVE STATS

<u>YEAR</u>	G/GS	TT	UT	AT	TFL-YDS	QBS-YDS	FF/FR	PD	QBH	<u>INT</u>
2014	4/0	1	1	0	1.0-2	0-0	0/0	0	0	0
2015	12/0	29	11	18	2.0-7	0.5-3	0/0	0	5	0
Total	16/0	30	12	18	3.0-9	0.5-3	0/0	0	5	0

LAWRENCE'S CAREER GAME HIGH STATS



CARL #55 LAWSON 6-2 • 257 • So. • 1L Alpharetta, Ga. (Milton) Communication

2015: Starter at buck ... named team captain ... a sack, 2 TFL, 3 QB hurries and four tackles in Louisville win ... missed Jacksonville State, LSU, Mississippi State, San José State, Kentucky, Arkansas games with hip injury ... returned to action vs. Ole Miss ... five tackles at Texas A&M ... TFL vs. Idaho ... two tackles, two QB hurries vs. Alabama ... Bronko Nagurski Trophy watch list ... Butkus Award watch list ... Rotary Lombardi Award watch list ... 1st team preseason all-SEC (SEC media, Lindy's) ... 2nd team all-SEC (Birmingham News, CFB Matrix) ... 3rd team all-SEC (SEC coaches, Athlon, Phil Steele)

2014: Missed season due to injury ... preseason all-SEC second team (Birmingham News, Phil Steele, Lindy's); third team (SEC media, Athlon) ... Ted Hendricks Award watch list

2013: True freshman who earned increased time at defensive end ... Sporting News Freshman All-American ... 24/7 Sports Freshman All-American ... 20 tackles, 7.5 TFL for season ... forced an Arkansas State fumble ... recorded six tackles, two sacks (-7), 3.5 TFL against Ole Miss ... two QB hurries vs. Western Carolina ... two tackles, 1.5 TFL at Texas A&M ... pair of tackles at Arkansas ... 7-yard sack and forced a Tennessee fumble ... 4-yard sack in SEC Championship Game vs. Missouri ... SEC Freshman of Week, Athlon, CFPA, 24/7 defensive lineman of week (Ole Miss) ... Lindy's all-newcomer team ... SEC First-Year Academic Honor Roll

HIGH SCHOOL: Top-ranked defensive end with exceptional pass rush ability ... 78 tackles, 44 TFL, 27 sacks as a senior for Coach Howie DeCristofaro at Milton High ... 87 tackles, 31 TFL, 15 sacks as a junior ... 247Sports, Under Armour All-America first team ... ranked No. 1 DE, No. 24 overall by 247Sports ... top ranked DE, No. 4 player overall by Rivals ... Under Armour All-America Game ... PrepStar No. 6 player nationally, No. 2 defensive end ... Scout ranks him No. 7

PERSONAL: Major at Auburn: Communication ... birthday is June 29 ... son of Carl Lawson and Mignon Gregory ... father played fullback for Georgia Tech

LAWSON'S CAREER DEFENSIVE STATS

YEAR	G/GS	TT	UT	AT	TFL-YDS	QBS-YDS	FF/FR	PD	QBH	
2013	14/0	20	14	6	7.5-24	4.0-18	2/0	0	7	
2015	6/6	14	4	10	2.5-12	1.0-7	0/0	0	10	
TOTALS	20/6	34	18	16	10.0-36	5.0-25	2/0	0	17	

LAWSON'S CAREER GAME HIGH STATS

Tackles6	Ole Miss	10/5/13
Sacks2.0	Ole Miss	10/5/13
TFL3.5	Ole Miss	10/5/13
FF1	Arkansas State	9/7/13

LAWSON'S GAME-BY-GAME DEFENSIVE STATS

DATE	OPPONENT	TT	UT	AT	TFL-YDS	QBS-YDS
8/31/13	WASHINGTON STATE	0	0	0	0.0-0	0.0-0
9/7/13	ARKANSAS STATE	2	2	0	0.0-0	0.0-0
9/14/13	MISSISSIPPI STATE	0	0	0	0.0-0	0.0-0
9/21/13	at LSU	2	0	2	0.5-0	0.0-0
10/5/13	OLE MISS	6	5	1	3.5-10	2.0-7
10/12/13	WESTERN CAROLINA	1	0	1	0.0-0	0.0-0
10/19/13	at Texas A&M	2	1	1	1.5-3	0.0-0
10/26/13	FLORIDA ATLANTIC	1	1	0	0.0-0	0.0-0
11/2/13	at Arkansas	2	1	1	0.0-0	0.0-0
11/9/13	at Tennessee	2	2	0	1.0-7	1.0-7
11/16/13	GEORGIA	0	0	0	0.0-0	0.0-0
11/30/13	ALABAMA	1	1	0	0.0-0	0.0-0
12/7/13	vs. Missouri (SEC)	1	0	1	1.0-4	1.0-4
1/6/14	vs. Florida State (BCS)	0	0	0	0.0-0	0.0-0

DATE	OPPONENT	TT	UT	AT	TFL-YDS	QBS-YDS
9/5/15	* vs. Louisville	4	0	4	2.0-9	1.0-7
9/12/15	JACKSONVILLE STATE		DID	NOT P	LAY	
9/19/15	at LSU		DID	NOT P	LAY	
9/26/15	MISSISSIPPI STATE		DID	NOT P	LAY	
10/3/15	SAN JOSE' STATE		DID	NOT P	LAY	
10/15/15	at Kentucky		DID	NOT P	LAY	
10/24/15	at Arkansas		DID	NOT P	LAY	
10/31/15	* OLE MISS	1	0	1	0.0-0	0.0-0
11/7/15	* at Texas A&M	5	3	2	0.0-0	0.0-0
11/14/15	* GEORGIA	1	0	1	0.0-0	0.0-0
11/21/15	* IDAHO	1	0	1	0.5-3	0.0-0
11/28/15	* ALABAMA	2	1	1	0.0-0	0.0-0



CHRIS	#46
LAYE	TE
6-4 • 250 • RFr. • RS	
Cumming, Ga. (Lambert)	
Pre-Business	

 ${\bf 2015:}$ Rotates with Jalen Harris at tight end \dots played in three games \dots saw first action vs. Georgia

2014: Redshirted ... SEC Academic Honor Roll and Academic Top Tiger

HIGH SCHOOL: Four-year varsity starter at tight end ... graduated early and enrolled at Auburn in January ... seven receptions for 107 yards, 2 TD as a senior at Lambert High ... first player in Lambert history to sign with an SEC program ... 2012 Georgia Junior Bowl ... first team all-region, honorable mention all-state ... twice member of state champion lacrosse teams ... 247sports Top 50 TE ... Scout Top 50 TE ... PrepStar all-Southeast

PERSONAL: Birthday is January 24 ... son of Brenda Laye ... has one sister, Natalie ... Major at Auburn: Pre-Business working toward supply chain management



ROBERT #70 LEFF OL 6-6 • 288 • Jr. • 2L Fairhope, Ala. (Fairhope) Mechanical Engineering

CAREER: Has played in 39 games with two starts

2015: May also wear jersey #98 ... veteran offensive tackle ... has played in every game this season ... starter at tight end vs. Ole Miss ... starter at left tackle vs. Idaho **2014:** Played in 13 games, primarily on special teams

2013: Played in all 14 games, primarily on the punt protection unit

 ${\bf 2012}\!:\!$ Did not see varsity action for the Tigers while redshirting ... SEC Honor Roll for academics

HIGH SCHOOL: Gifted offensive lineman from Fairhope High ... High School Coach: David Faulkner ... 70th-ranked offensive tackle nationally and 26th-ranked player from the state of Alabama according to Rivals.com ... ranked 107th at the offensive tackle position nationally and 36th-ranked player from the state of Alabama according to 247Sports.com ... ranked 132nd at the offensive tackle position nationally and 51st-ranked player in the state of Alabama according to ESPN.com ... Ranked 35th overall from the state of Alabama according to SuperPrep ... ESPN, Rivals, Scout and 247Sports.com three-star prospect ... led his team to a 10-3 record and the Class 6A quarterfinals of the Alabama state playoffs as a senior

PERSONAL: Birthday is July 11 ... son of Lori Guy and stepfather Hank Guy ... Major: Mechanical Engineering



RAYMOND #44

LESTER DB

5-11 • 156 • Fr. • HS

Marietta, Ga. (Marietta)

2015: Did not see any game action

HIGH SCHOOL: Cornerback for Coach Scott Burton at Marietta ... Senior Bowl participant ... Cobb player of the week for a 65-yard interception return ... also a track and tennis letterman ... member of the academic honor roll, receiving an international baccalaureate and advanced placement credits

Architecture

PERSONAL: Birthday is August 27 ... son of Cathy Lester and Raymond Lester Sr. ... has one sister, Caitlyn ... Major at Auburn: Architecture



DAMIAN #30 LEWIS RB 5-9 • 208 • Jr. • SQ Wetumpka, Ala. (Wetumpka) Physical Activity & Health

2015: Did not see any game action

2014: SEC Academic Honor Roll and Academic Top Tiger

HIGH SCHOOL: Key contributor to the Indian squad that advanced to the 6A state semifinals in 2010 ... 2011 Wetumpka Iron Indian award for strength and courage ... NUC Elite selection ... also a sprint letterman in track and field ... Top 20 academically in his class and Adolf Owenberg and Ankit Kumar academic scholarships recipient ... Key Club, Beta Club, Junior Civitan member

PERSONAL: Birthday is September 19 ... son of Billy Sr. and Dorothy Lewis ... has five siblings: Sheila, Bill (played football at University of the South), Stephanie, Desirae and Latasha ... Major at Auburn: Physical Activity and Health



RICARDO #5 LOUIS WR 6-2 • 215 • Sr. • 3L Miami, Fla. (Miami Beach Senior) Communication

2015: Most experienced of Auburn's wide receiver corps ... 11th in Auburn career receptions (97) and 16th in career receiving yardage (1,321) ... had a 25-game reception streak (longest at AU since 2007-08 Rod Smith) broken at Texas A&M ... scored a rushing (8 yds) and receiving (33 yds) TD against Louisville, the first Auburn WR to do so since 2005 ... career best 10 catches for 76 yards vs. Jacksonville State, the most receptions by an AU receiver since 2012 ... three catches gained 47 yards vs. San José State ... career-best 154 yards receiving on seven catches at Kentucky (114 yards in the first quarter) ... six catches gained 79 yards at Arkansas ... 137 yards on four catches vs. Ole Miss, with a 47-yard TD from Sean White ... gained 43 rushing yards on six carries at Texas A&M ... four catches against Georgia ... four catches for 90 yards vs. Idaho, with a 15-yard TD ... 24-yard reception vs. Alabama ... Senior Bowl watch list

2014: Saw action in 12 games ... made starts at wide receiver against Arkansas, Louisiana Tech, South Carolina, Ole Miss and Wisconsin ... first Auburn wide re-

ceiver in program history to rush for 100 or more yards with 102 yards against South Carolina ... 3-yard catch vs. Arkansas ... two catches vs. San José State, including a 6-yard TD reception ... 40-yard TD catch from Marshall at Kansas State was one of three receptions for 55 yards vs. the Wildcats ... three catches gained 26 yards vs. Louisiana Tech ... 4-yard reception vs. LSU ... two catches for 23 yards at Mississippi State ... 102 yards rushing with a 75-yard TD run vs. South Carolina, the longest run ever by an Auburn receiver ... gained 50 yards on two catches vs. Texas A&M ... 4-yard reception at Georgia ... did not dress for Samford because of injury ... two receptions at Alabama ... 66-yard TD catch vs. Wisconsin in Outback Bowl

2013: Another important part of the Tigers' receiving corps ... started seven games ... 28 receptions, 2 TD for season ... reception of a tipped pass on 4th-and-18 was the 73-yard TD reception that won the Georgia game with 0:25 remaining ... three catches for 34 yards vs. Mississippi State ... five catches at LSU ... three catches for 53 yards vs. Western Carolina, including a 46-yard TD reception from Jeremy Johnson ... 21-yard reception and 30 yards rushing at Texas A&M ... three catches at Arkansas ... finished the Georgia game with 131 yards receiving on four catches and 66 yards rushing on five carries ... 7-yard reception and 43 yards rushing in SEC championship game vs. Missouri ... two receptions in BCS title game vs. Florida State ... Paul Hornung Award honor roll (Georgia) ... Touchdown reception in 2013 Georgia game received a 2014 ESPY nomination for Best Play

2012: True freshman wide receiver ... saw first collegiate action at Mississippi State ... made a pair of special teams tackles vs. ULM ... first career catch was a four-yard reception vs. Arkansas ... 11-yard reception from Wallace at Vanderbilt ... 21-yard reception vs. New Mexico State

HIGH SCHOOL: Versatile wide receiver from Miami Beach Senior High. High School Coach: Ralph Jimenez ... 27th-ranked wide receiver in the nation, 30thranked player from the state of Florida and the 183rd-ranked player in the nation according to Rivals.com ... ranked 29th at the wide receiver position nationally, 30th overall from the state of Florida and 180th nationally according to Scout.com ... No. 29 wide receiver nationally, No. 228 player overall nationally and No. 32 prospect from the state of Florida according to 247Sports.com ... 5th-ranked athlete nationally, 4th-ranked player from the state of Florida and 21st-ranked player nationally according to ESPN.com ... ranked 16th among athletes nationally on Maxpreps ... named an All-American, ranking 28th at the wide receiver position nationally and 23rd overall in the state of Florida by SuperPrep ... 66th on the Mobile Press-Register's Super Southeast 120 ... 31st on the Orlando Sentinel's Florida Top 100 ... fourstar prospect according to Rivals, Scout, ESPN and 247Sports.com ... participated in 2012 Under Armour All-American Game ... had 23 receptions for 412 yards and four touchdowns, and rushed 66 times for 765 yards and 13 TDs ... also returned two punts and a kickoff for touchdowns.

 ${\bf PERSONAL}:$ Birthday is March 23 ... son of Roland and Beatrice Louis ... Major: Communication

LOUIS' CAREER RECEIVING STATS

YEAR	G/GS	NO	YDS	AVG	TD	LP/OPPONENT	
2012	11/0	3	36	12.0	0	21/New Mexico St	
2013	14/7	28	325	11.6	2	73/Georgia	
2014	12/5	21	261	12.4	3	66/Wisconsin	
2015	12/8	45	699	15.5	3	56/ldaho	
Totals	49/20	97	1321	13.6	8	73/Georgia	

LOUIS' CAREER RUSHING STATS

YEAR	G/GS	NO	YDS	AVG	TD	LP/OPPONENT	
2012	11/0	2	2	1.0	0	2/Texas A&M	
2013	14/7	19	198	10.4	0	32/Georgia	
2014	12/5	18	220	12.2	1	75/South Carolina	
2015	12/8	28	158	5.6	1	18/Texas A&M	
Totals	49/20	67	578	8.6	2	75/South Carolina	

LOUIS' CAREER GAME HIGH STATS

Receptions 10	Jacksonville State	9/12/15
Rec. Yards 151	at Kentucky	10/15/15
Rec. Long 73	Georgia	11/16/13
Rec. TDs 1	8x (last vs. Idaho)	11/21/15
Rush Attempts 6	at Texas A&M	11/7/15
Rush Yards 102	South Carolina	10/25/14
Rush Long 75	South Carolina	10/25/14
Rush TD 1	2x (last vs. Louisville)	9/5/15
Kick Ret 2	3x (last at Miss. State)	10/11/14
Kick Ret Yds 50	at Miss. State	10/11/14
Kick Ret Lg 40	San José St.	9/6/14
AP Yards 197	Georgia	11/16/13
100-Yd REc3	last: vs. Ole Miss	10/31/15
100-Yd Rush1	last: South Carolina	10/25/14
Career TDs 10		

	LOUIS' GAME-BY-G	AME	REC	EIVI	NG ST	ATS
DATE	OPPONENT	REC	YDS	AVG	TD	TD REC
9/1/12	Clemson		D	ID NOT PI	_AY	
9/8/12	at Mississippi State	0	0	0.0	0	
9/15/12	ULM	0	0	0.0	0	
9/22/12	LSU	0	0	0.0	0	
10/6/12	ARKANSAS	1	4	4.0	0	
10/13/12	at Ole Miss	0	0	0.0	0	
10/20/12	at Vanderbilt	1	11	11.0	0	
10/27/12	TEXAS A&M	0	0	0.0	0	-
11/3/12	NEW MEXICO STATE	1	21	21.0	0	
11/10/12	GEORGIA	0	0	0.0	0	-
11/17/12	ALABAMA A&M	0	0	0.0	0	-
11/24/12	at Alabama	0	0	0.0	0	
DATE	OPPONENT	REC	YDS	AVG	TD	TD REC
8/31/13	WASHINGTON STATE	2	10	5.00	0	
9/7/13	ARKANSAS STATE	1	-2	-2.00	0	
9/14/13	MISSISSIPPI STATE	3	34	11.33	0	
9/21/13	at LSU	5	24	4.80	0	
10/5/13	OLE MISS	1	-2	-2.00	0	
10/12/13	* WESTERN CAROLINA	3	53	17.67	1	46
10/19/13	at Texas A&M	1	21	21.00	0	
10/26/13	* FLORIDA ATLANTIC	0	0	0.00	0	
11/2/13	* at Arkansas	3	22	7.33	0	
11/9/13	* at Tennessee	0	0	0.00	0	
11/16/13	GEORGIA	4	131	32.75	1	73
11/30/13	* ALABAMA	2	-1	-0.50	0	
12/7/13	* vs. Missouri (SEC)	1	7	7.00	0	
1/6/14	* vs. Florida State (BCS)	2	28	14.00	0	
DATE	OPPONENT	REC	YDS	AVG	TD	TD Yds
8/30/14	* ARKANSAS	1	3	3.0	0	-
9/6/14	SAN JOSÉ STATE	2	10	5.0	1	4
9/18/14	at Kansas State	3	55	18.3	1	40
9/27/14	* LOUISIANA TECH	3	26	8.7	0	-
10/4/14	LSU	1	4	4.0	0	
10/11/14	at Mississippi State	2	23	11.5	0	
10/25/14	* SOUTH CAROLINA	1	7	7.0	0	
11/1/14	* at Ole Miss	2	7	3.5	0	
11/8/14	TEXAS A&M	2	50	25.0	0	
11/15/14	at Georgia	1	4_	4.0	0	-
11/22/14	SAMFORD	_	_	ID NOT PI		
11/29/14	at Alabama	2	6	3.0	0	
1/1/15	* Wisconsin (Outback)	1	66	66.0	1	66
DATE	OPPONENT	REC	YDS	AVG	TD	TD Yds
9/5/15	* vs. Louisville	3	54	18.0	1	33
9/12/15	JACKSONVILLE STATE	10	76	7.6	0	
9/19/15	al LOU	1	2	2.0	0	
9/26/15	MISSISSIPPI STATE	2	14	7.0	0	
10/3/15	SAM JOSE' STATE	3	47	15.7	0	
10/15/15	* at Kentucky	7	154	22.0	0	-
10/24/15	at Arkansas	6	79	13.2	0	
10/31/15	* OLE MISS * at Toyas A&M	4	137	34.3	1	47
11/7/15	at iexas Activi	0	0	0.0	0	-
11/14/15 11/21/15	GEORGIA * IDAHO	4	22 90	5.5 22.5	0 1	 15
11/21/15	* ALABAMA	1	90 24	24.0	0	10
11/20/10	ALADAIVIA	1	24	24.0	U	

LOUIS' G	GAME-BY-GAME	RUSHING STATS
----------	--------------	----------------------

DATE		OPPONENT	ATT	YDS	Avg.	TD	TD Runs
8/31/13		WASHINGTON STATE	1	-5	-5.00	0	
9/7/13		ARKANSAS STATE	0	0	0.00	0	
9/14/13		MISSISSIPPI STATE	1	4	4.00	0	
9/21/13		at LSU	1	2	2.00	0	
10/5/13		OLE MISS	1	14	14.00	0	
10/12/13	*	WESTERN CAROLINA	2	41	20.50	0	
10/19/13		at Texas A&M	2	30	15.00	0	
10/26/13	*	FLORIDA ATLANTIC	1	2	2.00	0	-
11/2/13	*	at Arkansas	0	0	0.00	0	
11/9/13	*	at Tennessee	1	7	7.00	0	
11/16/13		GEORGIA	5	66	13.20	0	
11/30/13	*	ALABAMA	0	0	0.00	0	
12/7/13	*	vs. Missouri (SEC)	0	0	0.00	0	
1/6/14	*	vs. Florida State (BCS)	1	-6	-6.00	0	
1/0/11		vo. r londa otato (Boo)		•	0.00	v	
DATE		OPPONENT	ATT	YDS	AVG	TD	TD Runs
8/30/14	*	ARKANSAS	1	0	0.0	0	
9/6/14		SAN JOSÉ STATE	0	0	0.0	0	
9/18/14		at Kansas State	3	-3	-1.0	0	
9/27/14	*	LOUISIANA TECH	0	0	0.0	0	
10/4/14		LSU	0	0	0.0	0	
10/11/14		at Mississippi State	1	10	10.0	0	
10/25/14	*	SOUTH CAROLINA	3	102	34.0	1	75
11/1/14	*	at Ole Miss	2	16	8.0	0	
11/8/14		TEXAS A&M	4	50	12.5	0	
11/15/14		at Georgia	1	4	4.0	0	
11/22/14		SAMFORD			ID NOT F	-	
11/29/14		at Alabama	0	0	0.0	0	_
1/1/15	*	Wisconsin (Outback)	3	41	13.7	0	
1/1/13		Wisconsiii (Outback)	0	71	10.7	U	
DATE		OPPONENT	ATT	YDS	AVG	TD	TD Yds
9/25/15	*	vs. Louisville	4	21	5.3	1	8
9/12/15	*	JACKSONVILLE STATE	1	3	3.0	0	
9/19/15	*	at LSU	2	6	3.0	0	
9/26/15		MISSISSIPPI STATE	0	0	0.0	0	
10/3/15		SAN JOSE' STATE	4	17	4.3	0	
10/15/15	*	at Kentucky	1	9	9.0	0	_
10/24/15		at Arkansas	1	8	8.0	0	_
10/31/15	*	OLE MISS	0	0	0.0	0	
11/7/15	*	at Texas A&M	6	43	7.2	0	
11/14/15		GEORGIA	2	14	7.0	0	_
11/21/15	*	IDAHO	3	18	6.0	0	_
11/21/15	*	ALABAMA	4	19	4.8	0	-
11/20/13		VEUDVINIV	4	13	4.0	U	

LOUIS' GAME-BY-GAME RETURN STATS

	LOUIS GAME-DI-G	AMERE	IUK	NOIAIO	
DATE	OPPONENT	PR/YDS	TD	KR/YDS	TD
8/30/14	* ARKANSAS	0/0	0	1/19	0
9/6/14	SAN JOSÉ STATE	0/0	0	2/45	0
9/18/14	at Kansas State	0/0	0	0/0	0
9/27/14	* LOUISIANA TECH	0/0	0	0/0	0
10/4/14	LSU	0/0	0	0/0	0
10/11/14	at Mississippi State	0/0	0	2/50	0
10/25/14	* SOUTH CAROLINA	0/0	0	0/0	0
11/1/14	* at Ole Miss	0/0	0	0/0	0
11/8/14	TEXAS A&M	0/0	0	1/15	0
11/15/14	at Georgia	0/0	0	2/42	0
11/22/14	SAMFORD	DIC	NOT PI	_AY	
11/29/14	at Alabama	0/0	0	0/0	0
DATE	OPPONENT	PR/YDS	TD	KR/YDS	TD
9/5/15	* vs. Louisville	1/22	0	0/0	0
9/12/15	* JACKSONVILLE STATE	0/0	0	0/0	0
9/19/15	* at LSU	0/0	0	0/0	0
9/26/15	MISSISSIPPI STATE	0/0	0	0/0	0
10/3/15	SAN JOSE' STATE	0/0	0	0/0	0
10/15/15	* at Kentucky	0/0	0	0/0	0
10/24/15	at Arkansas	0/0	0	0/0	0
10/31/15	* OLE MISS	0/0	0	0/0	0
11/7/15	* at Texas A&M	0/0	0	0/0	0
11/14/15	GEORGIA	0/0	0	0/0	0
11/21/15	* IDAHO	0/0	0	0/0	0
11/28/15	* ALABAMA	0/0	0	0/0	0



TRAY	#28
MATTHEWS 6-1 • 213 • So. • TR Newnan, Ga. (Georgia) Public Administration	DB

2015: Earned starting nod at strong safety ... transfer from Georgia ... intercepted Louisville's first play from scrimmage, returning it 35 yards ... also had eight tackles vs. the Cardinals ... missed Jacksonville State game with shoulder injury ... five tackles at LSU ... six tackles, TFL vs. Mississippi State ... eight tackles, PBU vs. San José State ... five tackles at Arkansas ... four tackles vs. Ole Miss ... missed Texas A&M, Georgia games with injury ... seven tackles vs. Idaho

2014: Redshirted due to NCAA transfer regulations ... Academic Top Tiger

2013 (at Georgia): Appeared in eight games, making six starts ... tallied 36 tackles, one interception and one forced fumble in his freshman season ... 12 tackles (10 solo) at No. 7 Auburn ... tallied six tackles, including four solo, vs. No. 6 LSU ... two tackles and an interception vs. North Texas ... then-career-high eight tackles at No. 8 Clemson

HIGH SCHOOL: High school coach: Mike McDonald ... PrepStar Dream Team 150 ... Rivals, Scout.com, 247 Sports and ESPN four-star prospect ... 2012 Georgia Sports Writers Association All-State Class 6A first-team defense ... 2012 Atlanta Journal-Constitution All-State Class 6A defense ... 6th-ranked prospect in Georgia, No. 7 safety in the nation by Rivals.com ... No. 10 safety in the nation in ESPN's Top 150 ... 247Sports.com No.13 safety in the country, No. 9 player in Georgia ... Fox Sports NEXT No. 9 safety ... recorded 51 tackles including 2.0 tackles for loss, 528 yards receiving and 42 yards rushing in his senior season at Newnan ... 2013 Army All-American Bowl and Junior Bowl participant ... also a basketball letterman

PERSONAL: Birthday is October 18 ... son of Carlos and Sonya Matthews ... has two siblings, Thaddeus and Ayana ... Major at Auburn: Public Administration

MATTHEWS' CAREER DEFENSIVE STATS

YEAR	G/GS		UI	ΑI	TFL-YDS	QBS-YDS	FF/FR	עץ	1/YDS	
2013	8/6	36	23	13	1.5-6	0.0-0	1/0	5	1/0	
2015	9/7	43	24	19	1.5-3	0.0-0	1/0	2	1/35	
Totals	17/13	79	47	32	3.0-9	0.0/0	2/0	7	2/35	

MATTHEWS' CAREER GAME HIGH STATS

Tackles12	at Auburn	11/16/13
TFL1.0	2x (last vs. Idaho)	11/21/15
PBU2	North Texas	9/21/13
Interceptions1	2x (last vs. Louisville)	9/5/15
FF1	2x (last vs. Idaho)	11/21/15

MATTHEWS' GAME-BY-GAME DEFENSIVE STATS

DATE	OPPONENT	TT	UT	AT	PD	INT-YDS
8/31/13	* Clemson	8	4	4	0	0-0
9/7/13	* SOUTH CAROLINA	4	0	4	0	0-0
9/21/13	* NORTH TEXAS	2	1	1	2	1-0
9/28/13	* LSU	6	4	2	1	0-0
10/5/13	at Tennessee		DID	NOT PLAY		
10/12/13	MISSOURI		DID	NOT PLAY		
10/19/13	at Vanderbilt		DID	NOT PLAY		
11/2/13	vs. Florida		DID	NOT PLAY		
11/9/13	APPALACHIAN STATE	4	4	0	1	0-0
11/16/13	* at Auburn	12	10	2	0	0-0
11/23/13	* KENTUCKY	0	0	0	0	0-0
11/30/13	at Georgia Tech		DID	NOT PLAY		
1/1/14	vs. Nebraska	0	0	0	0	0-0

DATE	OPPONENT	TT	UT	AT	PD	INT-YDS
9/5/15	* vs. Louisville	8	4	4	0	1-35
9/12/15	JACKSONVILLE STATE		DIE	NOT PLAY		
9/19/15	* at LSU	5	1	4	0	0-0
9/26/15	* MISSISSIPPI STATE	6	4	2	0	0-0
10/3/15	* SAN JOSE' STATE	8	3	5	1	0-0
10/15/15	* at Kentucky	0	0	0	0	0-0
10/24/15	* at Arkansas	5	3	2	0	0-0
10/31/15	* OLE MISS	4	3	1	0	0-0
11/7/15	at Texas A&M		DID	NOT PLAY		
11/14/15	GEORGIA		DIE	NOT PLAY		
11/21/15	IDAHO	7	6	1	0	0-0
11/28/15	ALABAMA	0	0	0	0	0-0



RICHARD #51 McBRYDE LB 6-1 • 227 • Fr. • HS Troy, Ala. (Charles Henderson) Pre-Communication

2015: Did not see any game action

HIGH SCHOOL: Competitive defensive force for Coach Brad McCoy at Charles Henderson High ... recorded 147 tackles (74 solo, 18 TFL), seven sacks, two PBU, a FG block and a fumble recovery ... Under Armour All-America Game ... Alabama-Mississippi All-Star Game ... USA Today Alabama defensive player of the year ... 2013 ASWA Lineman of the Year and 2014 finalist ... AL.com A-List ... ESPN, 247 Sports and Scout list him among top five prospects in Alabama ... top 20 among OLB by Rivals, ESPN, 247 Sports and Scout ... PrepStar top 100 ... also played basketball, baseball and track ... National Physical Fitness Award

PERSONAL: Son of Brenessa Banks and stepfather Wayne Rodgers ... has two brothers, Nicholas and Meldrick, and three sisters, Albrenica, Courtney and Ashley ... birthday is September 4 ... Major at Auburn: Pre-Communication with an interest in sports management



DUNCAN McKINNEY 5-11 • 180 • Sr. • SQ Florence, Ala. (Florence) Graduate

2015: Reserve placekicker ... five years in the program as a walk-on ... has not seen varsity action ... scheduled to receive his bachelor's degree at December commencement

 ${\bf 2014} \colon {\rm Did}$ not see action for the Tigers ... SEC Academic Honor Roll and Academic Top Tiger

 ${\bf 2013} \colon {\rm Did}$ not see playing time for the SEC Champions ... SEC Academic Honor Roll

2012: Did not see varsity action for Auburn ... SEC Academic Honor Roll

HIGH SCHOOL: Coach: Alvin Briggs ... holds Florence High kicking records for points in a game, season and career ... ASWA special teams player of week ... Florence Times Daily player of week ... team top scholar and special teams MVP ... team captain in soccer and defensive MVP ... Eagle Scout, Student Council, Fellowship of Christian Athletes, Spanish National Honor Society, Alabama Boys' State delegate, Skills USA, chorus and show choir

PERSONAL: Birthday is September 3 ... son of Chester Jr. and Jenny McKinney ... dad was a football walk-on at Auburn ... has one older brother, Chet ... has been active in campus student government ... member of Lambda Chi Alpha fraternity ... Double major at Auburn: Entrepreneurship/Family Business and Finance



CASSANOVA #8 McKINZY LB 6-3 • 253 • Sr. • 3L

Birmingham, Ala. (Woodlawn) Graduate

2015: Third-year starter who is now playing buck LB ... 263 career tackles ... TFL, six tackles vs. Louisville ... career best 13 stops, 3.0 TFL, 2.0 sacks and a forced fumble in the Jacksonville State game ... nine tackles at LSU ... first game at buck was San José State, recording four tackles, a sack and three QB hurries ... six tackles at Arkansas ... nine tackles, 2.0 TFL, sack, five QB hurries vs. Ole Miss ... six tackles, TFL at Texas A&M ... seven tackles, sack, three QB hurries vs. Georgia ... eight tackles three QB hurries vs. Alabama ... Bednarik Award watch list ... Bronko Nagurski Trophy watch list ... Rotary Lombardi Award watch list ... Butkus Award watch list ... Senior Bowl watch list ... 1st team preseason all-SEC (Phil Steele) ... 2nd team all-SEC (SEC media) ... 3rd team all-SEC (SEC coaches, Athlon, CFB Matrix) ... scheduled to receive his bachelor's degree at December commencement

2014: Saw action in all 13 games with 12 starts ... second on the squad with 91 tackles for the season ... 189 career tackles ... six tackles, sack, two TFL and forced an Arkansas fumble ... team-best 10 tackles vs. San José State ... four tackles at Kansas State ... team-best nine tackles, TFL vs. Louisiana Tech; left that game with a possible concussion ... team-best six tackles vs. LSU ... five tackles and a TFL at Mississippi State ... interception, six tackles, 2.5 TFL against South Carolina ... fumble recovery in the endzone in the last minute of the game, six tackles, 1.5 TFL at Ole Miss ... team-best 12 tackles vs. Texas A&M, with a TFL and two QB hurries ... team-best nine tackles, one TFL at Georgia ... seven tackles vs. Samford ... two solo stops at Alabama ... nine tackles vs. Wisconsin in Outback Bowl ... preseason all-SEC third team (SEC media, Athlon); fourth team (Phil Steele)

2013: Starter at will linebacker ... led the team in tackles (75), the first under-classman to do so since 2008 ... 8.0 TFL, 2.0 sacks for season ... eight tackles against Arkansas State ... team-best eight tackles, 1.5 sacks (-5), 2.5 TFL at LSU ... two tackles, TFL, QB hurry before a neck stinger forced him out of the Ole Miss game ... solo tackle against Western Carolina ... four tackles at Texas A&M ... four tackles and a TFL against Florida Atlantic ... first career interception and seven tackles at Arkansas ... led team with 10 tackles in Tennessee win ... four tackles, TFL against Georgia ... three tackles, TFL in win over Alabama ... team-high 10 tackles in SEC Championship Game vs. No. 5 Missouri ... led Auburn with nine tackles in BCS title game ... SEC Academic Honor Roll ... Mike Kolen Award as Auburn's leading tackler

2012: True freshman who became a contributor at middle linebacker ... saw first action vs. ULM ... made first career start at Vanderbilt, recording 12 tackles, second-best for an AU player in his first start since 2004 ... also forced and recovered a Commodore fumble ... pair of tackles vs. Texas A&M ... team-high seven tackles as a starter against Georgia

HIGH SCHOOL: Linebacker from Woodlawn High in Birmingham ... High School Coach: Bruce Breland ... 19th-ranked outside linebacker nationally, ninthranked player from the state of Alabama and 245th-ranked player in the country according to Rivals.com ... ranked 10th at the middle linebacker position nationally, 11th overall in the state of Alabama and 260th nationally according to Scout.com ... No. 22-ranked outside linebacker nationally, 10th-ranked player from the state of Alabama and 205th-ranked player in the country by 247Sports.com ... ranked 31st at outside linebacker nationally and 15th-ranked player from the state of Alabama according to ESPN.com ... named an All-American as No. 5-ranked prospect from Alabama and No. 15 nationally among linebackers according to SuperPrep ... ranked 10th on the Birmingham News' list of 2012 Super Seniors ... ranked 89th on the Mobile Press-Register's Super Southeast 120 ... selected to the ESPN All-Alabama Football Team prior to his senior season ... honorable mention 5A Alabama Sports Writers Association All-State team ... four-star prospect according to Rivals, Scout, ESPN and 247Sports.com ... participated in the 2012 Offense-Defense All-American Game ... recorded 113 tackles (with 21 TFL) plus one sack, one forced fumble and one INT (returned for a TD) in his senior season

PERSONAL: Birthday is November 17 ... son of Joann Brown and Charles Drake ... Major: Public Administration

MCKINZY'S CAREER DEFENSIVE STATS

YEAR	G/GS	TT	UT	AT	TFL-YDS	QBS-YDS	FF/FR	PD	I/YDS	
2012	7/2	23	13	10	0.5-1	0.0-0	1/1	0	0/0	
2013	14/14	75	43	32	8.0-21	2.0-8	0/0	1	1/0	
2014	13/12	91	60	31	11.0-28	1.5-11	1/1	1	1/1	
2015	12/9	74	37	37	10.0-58	5.0-45	1/0	1	0/0	
Totals	46/37	263	153	110	29 5-108	8 5-64	3/2	4	2/1	

MCKINZY'S CAREER GAME HIGH STATS

Tackles13	Jacksonville State	9/12/15
Sacks2.0	Jacksonville State	9/12/15
TFL3.0	Jacksonville State	9/12/15
FF1	2x (last vs. Jacksonville St.) 9/12/15
FR1	2x (last at Ole Miss)	11/1/14
INT1	2x (last vs. S. Carolina)	10/25/14

MCKINZY'S GAME-BY-GAME DEFENSIVE STATS

DATE		OPPONENT	TT	UT	AT	FF/FR	INT-YDS
9/1/12		Clemson		DIE	NOT PL	AY	
9/8/12		at Mississippi State		DIE	NOT PL	AY	
9/15/12		ULM	0	0	0	0/0	0-0
9/22/12		LSU	0	0	0	0/0	0-0
10/6/12		ARKANSAS	1	0	1	0/0	0-0
10/13/12		at Ole Miss		DIE	NOT PL	AY	
10/20/12	*	at Vanderbilt	12	7	5	1/1	0-0
10/27/12		TEXAS A&M	2	1	1	0/0	0-0
11/3/12		NEW MEXICO STATE	1	1	0	0/0	0-0
11/10/12	*	GEORGIA	7	4	3	0/0	0-0
11/17/12		ALABAMA A&M			NOT PL		
11/24/12		at Alabama		DIE	NOT PL	AY	
DATE	*	OPPONENT		UT	AT	FF/FR	INT-YDS
8/31/13	*	WASHINGTON STATE	2	2	0	0/0	0-0
9/7/13	*	ARKANSAS STATE	8	5	3	0/0	0-0
9/14/13	*	MISSISSIPPI STATE*	3	0 4	3	0/0	0-0
9/21/13	*	at LSU*	8	4 1	4 1	0/0	0-0
10/5/13	*	OLE MISS*	1	1	0	0/0	0-0
10/12/13	*	WESTERN CAROLINA	4	3	1	0/0	0-0
10/19/13 10/26/13	*	at Texas A&M* FLORIDA ATLANTIC	4	2	2	0/0 0/0	0-0 0-0
11/2/13	*	at Arkansas*	7	4	3	0/0	1-0
11/9/13	*	at Tennessee*	10	6	3 4	0/0	0-0
11/16/13	*	GEORGIA*	4	3	1	0/0	0-0
11/30/13	*	ALABAMA*	3	1	2	0/0	0-0
12/7/13	*	vs. Missouri (SEC)	10	6	4	0/0	0-0
1/6/14	*	vs. Florida State (BCS)	9	5	4	0/0	0-0
1/0/14		vs. I lollud oldle (DOO)	3	J	7	0/0	0-0
DATE		OPPONENT	TT	UT	AT	TFL-YDS	QBS-YDS
8/30/14	*	ARKANSAS	6	4	2	2.0-13	1.0-7
9/6/14	*	SAN JOSÉ STATE	10	6	4	0.0-0	0.0-0
9/18/14	*	at Kansas State	4	4	0	0.0-0	0.0-0
9/27/14	*	LOUISIANA TECH	9	5	4	1.0-1	0.0-0
10/4/14		LSU	6	4	2	0.0-0	0.0-0
10/11/14	*	at Mississippi State	5	3	2	1.0-1	0.0-0
10/25/14	*	SOUTH CAROLINA	6	4	2	2.5-3	0.0-0
11/1/14	*	at Ole Miss	6	3	3	1.5-6	0.5-4
11/8/14	*	TEXAS A&M	12	7	5	0.5-2	0.0-0
11/15/14	*	at Georgia	9	8	1	1.0-1	0.0-0
11/22/14	*	SAMFORD	7	4	3	0.5-1	0.0-0
11/29/14	*	at Alabama	2	2	0	0.0-0	0.0-0
1/1/15	*	Wisconsin (Outback)	9	6	3	1.0-1	0.0-0
D.175		ODDONENT				TEL \/D0	0001/00
DATE		OPPONENT	TT	UT	AT	TFL-YDS	QBS-YDS
9/5/15 9/12/15		vs. Louisville JACKSONVILLE STATE	6 13	4 8	2 5	1.0-4 3.0-24	0.0-0 2.0-22
9/12/15	*	at LSU	9	o 1	5 8	0.0-24	0.0-0
9/26/15		MISSISSIPPI STATE	4	2	2	0.0-0	0.0-0
10/3/15	*	SAN JOSE' STATE	4	2	2	1.0-3	1.0-3
10/15/15	*	at Kentucky	2	1	1	1.0-3	0.0-0
10/24/15	*	at Arkansas	6	2	4	0.0-0	0.0-0
10/31/15	*	OLE MISS	9	6	3	2.0-10	1.0-9
11/7/15	*	at Texas A&M	6	4	2	1.0-4	0.0-0
11/14/15	*	GEORGIA	7	3	4	1.0-11	1.0-11
11/21/15	*	IDAHO	0	0	0	0.0-0	0.0-0
11/28/15	*	ALABAMA	8	4	4	0.0-0	0.0-0



RYAN #61 MENEELY OL

6-1 • 310 • Fr. • HS

McDonough, Ga. (Eagle's Landing Christian)
Pre-Business

2015: Did not see any game action

HIGH SCHOOL: All-state and all-region lineman at Eagle's Landing Christian Academy ... three-year starter for Coach Jonathan Gess ... Chargers were 2012 state champions ... high school teammate of Auburn players Andrew Williams, Josh Shockley and Ben Hood ... also threw the shot put ... honors English

PERSONAL: Birthday is November 26 \dots son of Mary and Rob Meneely \dots has one brother, Michael \dots active in FCA \dots Major at Auburn: Pre-Business



JAVIERE #16 MITCHELL 6-2 • 215 • Jr. • 2L Leeds, Ala. (Leeds)

2015: Veteran reserve at linebacker who also plays on several special teams units ... 39 career tackles ... three tackles at LSU ... first career start came vs. San José State, recording four tackles ... sack vs. Idaho ... scheduled to receive his bachelor's degree at December commencement

2014: Played in all 13 games, primarily on special teams

Graduate

2013: Reserve linebacker who contributed on every special teams unit ... pair of tackles against Arkansas State ... five tackles against Florida Atlantic ... recovered an onside kick and had two goal-line tackles at Arkansas ... stops came on third and fourth down to force the Razorbacks into a turnover on downs ... missed BCS title game with injury

2012: Did not see varsity action for the Tigers while redshirting ... enrolled at Auburn in January but could not fully participate in spring drills recovering from injury

HIGH SCHOOL: High School Coach: Keith Etheredge ... Rivals 25th-ranked OLB nationally and 12th-ranked player from Alabama ... ranked 17th in Alabama by Scout ... ranked 48th OLB nationally and 16th overall in Alabama by 247Sports.com ... ranked 82nd nationally at OLB by ESPN.com ... 17th-ranked player from the state of Alabama according to Super-Prep ... member of the ESPN All-Alabama Football Team prior to his senior season ... selected to the 3A Alabama Sports Writers Association All-State team as a junior and a senior ... No. 4 on the Birmingham News' list of Alabama's 2012 Super Seniors

PERSONAL: Birthday is December 22 ... grandparents are Ernest and Mary Mitchell ... Major: Fitness, Conditioning and Performance

MITCHELL'S CAREER DEFENSIVE STATS

YEAR	G/GS	TT	UT	AT	TFL-YDS	QBS-YDS	FF/FR	PD	I/YDS
2013	13/0	13	8	5	1.0-1	0.0-0	0/0	0	0/0
2014	13/0	13	6	7	0.0-0	0.0-0	0/0	0	0/0
2015	12/1	13	5	8	1.0-4	1.0-4	0/0	0	0/0
Totals	38/1	39	19	20	2.0-5	1.0-4	0/0	0	0/0

MITCHELL'S CAREER GAME HIGH STATS

Tackles5	Florida Atlantic	10/26/13
Sacks1.0	Idaho	11/21/15
TFL1.0	2x (last vs. Idaho)	11/21/15

MITC	CHELL'S GAME-BY	(-GAN	AE D	EFEI	NSIVE	STATS
DATE	OPPONENT	TT	UT	AT	TFL-YDS	INT-YDS
8/31/13	WASHINGTON STATE	0	0	0	0.0-0	0.0-0
9/7/13	ARKANSAS STATE	2	0	2	0.0-0	0.0-0
9/14/13	MISSISSIPPI STATE*	0	0	0	0.0-0	0.0-0
9/21/13	at LSU*	0	0	0	0.0-0	0.0-0
10/5/13	OLE MISS*	0	0	0	0.0-0	0.0-0
10/12/13	WESTERN CAROLINA	1	1	0	0.0-0	0.0-0
10/19/13	at Texas A&M*	1	1	0	0.0-0	0.0-0
10/26/13	FLORIDA ATLANTIC	5	3	2	0.0-0	0.0-0
11/2/13	at Arkansas*	2	2	0	1.0-1	0.0-0
11/9/13	at Tennessee*	0	0	0	0.0-0	0.0-0
11/16/13	GEORGIA*	0	0	0	0.0-0	0.0-0
11/30/13	ALABAMA*	1	0	1	0.0-0	0.0-0
12/7/13	vs. Missouri (SEC)	1	1	0	0.0-0	0.0-0
1/6/14	vs. Florida State (BCS)		DIE	NOT P	LAY	
DATE	OPPONENT	TT	UT	AT	PD	INT-YDS
8/30/14	ARKANSAS	1	1	0	0	0-0
9/6/14	SAN JOSÉ STATE	0	0	0	0	0-0
9/18/14	at Kansas State	0	0	0	0	0-0
9/27/14	LOUISIANA TECH	2	0	2	0	0-0
10/4/14	LSU	2	1	1	0	0-0
10/4/14	at Mississippi State	1	0	1	0	0-0
10/25/14	SOUTH CAROLINA	0	0	0	0	0-0
11/1/14	at Ole Miss	2	1	1	0	0-0
11/8/14	TEXAS A&M	1	0	1	0	0-0
11/15/14	at Georgia	1	1	0	0	0-0
11/22/14	SAMFORD	1	1	0	0	0-0
11/29/14	at Alabama	2	1	1	0	0-0
1/1/15	Wisconsin (Outback)	0	0	0	0	0-0
1/1/10	Wisconsiii (Odiback)	U	U	U	U	0-0
DATE	OPPONENT	TT	UT	AT	TFL-YDS	QBS-YDS
9/5/15	vs. Louisville	0	0	0	0.0-0	0.0-0
9/12/15	JACKSONVILLE STATE	1	1	0	0.0-0	0.0-0
9/19/15	at LSU	3	2	1	0.0-0	0.0-0
9/26/15	MISSISSIPPI STATE	0	0	0	0.0-0	0.0-0
10/3/15	* SAN JOSE' STATE	4 0	1 0	3	0.0-0	0.0-0
10/15/15	at Kentucky				0.0-0	0.0-0
10/24/15	at Arkansas OLE MISS	1 0	0	1 0	0.0-0	0.0-0 0.0-0
10/31/15 11/7/15	at Texas A&M	2	0	2	0.0-0 0.0-0	0.0-0
11/14/15	GEORGIA	1	0	1	0.0-0	0.0-0
11/14/15	IDAHO	1	1	0	1.0-4	1.0-4
11/28/15	ALABAMA	0	0	0	0.0-0	0.0-0
11/20/10	ALADAIVIA	U	U	U	0.0-0	0.0-0

MITCHELL'S CAME-RY-CAME DEFENSIVE STATS



DEON #75
MIX OL
6-4 • 301 • So. • SQ
Batesville, Miss. (South Panola)
Interdisciplinary Studies

CAREER: Has played in three games

2015: Backup at offensive guard and center ... saw first action of season vs. Idaho

2014: Played in two games on the offensive line ... saw first snaps of career against San Jose State ... also played against Louisiana Tech

2013: Did not see varsity action while redshirting for the SEC Champions

HIGH SCHOOL: Versatile, physical offensive guard prospect ... first team all-state for Coach Lance Pogue ... U.S. Army All-American Bowl ... PrepStar All-America ... ranked No. 39 by Scout ... No. 5 player in Mississippi, No. 15 OL by Rivals ... No. 10 in Mississippi, No. 35 OG by 247Sports ... Clarion-Ledger Dandy Dozen ... MaxPreps Mississippi Fab Five

PERSONAL: Birthday is December 29 ... Major at Auburn: Interdisciplinary Studies ... son of Shonda Hervey

48 Birmingham Bowl Auburn vs. Memphis Dec. 30, 2015



#39 **ROBERT MUSCHAMP** FB

6-1 • 236 • Fr. • HS Rome, Ga. (Darlington) Pre-Physical Education

2015: Did not see any game action

HIGH SCHOOL: H-back prospect who played linebacker and tight end for Coach Tommy Atha at the Darlington School ... earned Class AA all-state and first team all-area honors for the Tigers

PERSONAL: Birthday is August 4 ... son of Pat and Sally Muschamp ... has one sibling, Jordan ... uncle is South Carolina head coach Will Muschamp ... Major at Auburn: Physical Education



JONATHAN PARSLOW 6-1 • 204 • So. • HS Daphne, Ala. (Daphne) Finance

2015: Did not see any game action

AT AUBURN: Joined the football program as a walk-on during fall, 2014 ...

HIGH SCHOOL: Earned all-county honors as a senior for Coach Glenn Vickery at Daphne High ... member of the 2010 state championship team ... National Merit Scholar semifinalist

PERSONAL: Birthday is April 20 ... son of Richard and Donna Parslow ... has one sister, Katherine ... Major at Auburn: Finance



KAMRYN #36 **PETTWAY** FB 6-0 • 242 • RFr. • SQ Montgomery, Ala. (Prattville) Pre-Physical Education

2015: Rotates at fullback with Chandler Cox ... did not have a carry on the season ... 8-yard KO return at LSU ... starter vs. Mississippi State, Idaho

2014: Redshirted for the Tigers ... Academic Top Tiger ... SEC first-year academic

HIGH SCHOOL: Strong, physical runner who excels in the weight room ... rushed for 1,402 yards, 17 TD as a senior ... high school coach was Chad Anderson ... Blue-Grey All-American Bowl, Alabama-Mississippi All-Star Game; invited to 2014 U-19 International Bowl ... all-state honorable mention ... also a basketball letterman and track standout ... Rivals top-ranked fullback, Alabama Top 10 ... 247sports No. 27 RB ... Scout Top 70 RB ... ESPN No. 20 RB ... PrepStar Top 20 RB

PERSONAL: Son of Salina Washington and Orlando Pettway ... has five siblings: Kylar, Amore, Kylan, Ella and Dante ... birthday is December 20 ... Major at Auburn: Pre-Physical Education ... Nickname is "Bubba"

PETTWAY'S CAREER RECEIVING STATS

YEAR	G/GS	NO	YDS	AVG	TD	LP/OPPONENT	
2015	11/2	1	12	12.0	0		

PETTWAY'S CAREER GAME HIGH STATS

at Arkansas	10/24/15
at Arkanas	10/24/15
at Arkansas	10/24/15
at LSU	9/19/15
at LSU	9/19/15
at LSU	9/19/15
	at Arkanas at Arkansas at LSU at LSU

PETTWAY'S GAME-BY-GAME RECEIVING STATS

DATE	0	PPONENT	REC	YDS	AVG	TD	TD Yds
9/5/15	VS	s. Louisville	0	0	0.0	0	
9/12/15	J/	ACKSONVILLE STATE	0	0	0.0	0	
9/19/15	at	LSU	0	0	0.0	0	
9/26/15	* M	ISSISSIPPI STATE	0	0	0.0	0	
10/3/15	S	AM JOSE' STATE	0	0	0.0	0	
10/15/15	at	Kentucky	0	0	0.0	0	
10/24/15	at	Arkansas	1	12	12.0	0	
10/31/15	0	LE MISS	0	0	0.0	0	-
11/7/15	at	Texas A&M	0	0	0.0	0	-
11/14/15	G	EORGIA	0	0	0.0	0	-
11/21/15	* ID)AHO	0	0	0.0	0	-
11/28/15	Al	LABAMA	0	0	0.0	0	-



KEVIN PHILLIPS

6-0 • 185 • Jr. • JC

Greenwood, Miss. (Mississippi Gulf Coast CC) **Public Relations**

2015: Starting punter ... junior college transfer ... 41.1 average ... 16 inside the 20 ... 9 punts of 50+ yards ... long punt was 56 yards at LSU ... only three punts have been returned ... four punts of 50+ yards at LSU were the most 50-yard punts in a game for Auburn since the school record of five 50+ yard punts by Skip Johnston vs. Florida (53.2 avg) in 1978 ... Burlsworth Trophy nominee ... nominated for CoSIDA Academic All-America

JUNIOR COLLEGE/HIGH SCHOOL: JUCO punter who joined the Auburn program in January ... first team all-MACJC punter for Coach Chad Huff ... NJ-CAA All-Academic ... set school records for punting at Pillow Academy for Coach Michael Fair ... Mustangs won the 2010 state title ... first team all-state in football and soccer ... Mississippi soccer all-star game ... also played baseball ... active in Fellowship of Christian Athletes

PERSONAL: Son of Jim and Cynthia Phillips ... has two brothers, Jonathan and Stephen ... birthday is August 12 ... earned an associate's degree in arts and sciences ... Major at Auburn: Public Relations

PHILLIPS' CAREER PUNTING STATS

YEAR	G	NO	YDS	AVG	IB	FC	120	50+	LP/OPPONEN	L
2014	12	52	2135	41.1	5	23	16	9	56/LSU	

PHILLIP'S CAREER GAME HIGH STATS

Punts 6	2x (last at Arkansas)	10/24/15
Punt Avg 50.0	at LSU	9/19/15
Long Punt 56	at LSU	9/19/15
Inside 20 3	2x (last vs. Alabama)	11/28/15

PHILLIP'S GAME-BY-GAME PUNTING STATS

	II O GIIIIII DI	0111				110
DATE	OPPONENT	NO	YDS	AVG	IN20	Long
9/5/15	vs. Louisville	2	94	47.0	1	55
9/12/15	JACKSONVILLE STATE	3	115	38.3	3	52
9/19/15	at LSU	6	300	50.0	2	56
9/26/15	MISSISSIPPI STATE	5	207	41.4	1	49
10/3/15	SAN JOSE STATE	2	81	40.5	2	48
10/15/15	at Kentucky	5	204	40.8	2	53
10/24/15	at Arkansas	6	217	36.2	1	44
10/31/15	OLE MISS	5	228	45.6	1	53
11/7/15	at Texas A&M	3	104	34.7	0	40
11/14/15	GEORGIA	5	198	39.6	0	48
11/21/15	IDAHO	5	185	37.0	0	49
11/28/15	ALABAMA	5	202	40.4	3	46



DANIEL #40 POND LB 6-1 • 202 • Sr. • SQ

Spanish Fort, Ala. (Spanish Fort) Graduate

2015: Reserve linebacker ... five years in the program as a walk-on ... saw first action vs. Idaho ... scheduled to receive his bachelor's degree at December commencement

2014: Missed season due to injury

2013: Did not see varsity action for the SEC Champions

HIGH SCHOOL: High School Coach: Bryant Vincent ... earned All-County honors as a senior ... helped the Toros win the state title ... also played rugby ... Senior class vice-president, National Honor Society, Autism awareness club officer

PERSONAL: Birthday is February 25 ... son of Ashton Pond and Linda Pond ... has two siblings, Ashton Jr. and Caroline ... grandfather played football at Army ... Major at Auburn: Interdisciplinary Studies



POWELL 6-3 • 244 • So. • 1L Tifton, Ga. (Tift County) Pre-Nursing

CAREER: Has appeared in 16 career games

 ${\bf 2015:}$ Starting long snapper ... first team CoSIDA academic all-district and on the ballot for Academic All-America

2014: Appeared in four games as a deep snapper ... saw first career action against Ole Miss ... also snapped against Texas A&M, Georgia and Samford ... Academic Top Tiger ... SEC first-year academic honor roll

HIGH SCHOOL: Experienced long snapper who will join the program as a walk-on ... has been snapping since the seventh grade ... earned first team all-region honors as an offensive lineman ... high school coach was John Reid ... Semper Fidelis All-American Bowl ... top ranked snapper at Kohl's Kicking Camp ... first team Prokicker All-American as a junior and senior ... also a track and field letterman in the shot put and discus ... 247sports No. 6 long snapper ... had the highest GPA on the football squad all four years ... graduated with superior honors

PERSONAL: Son of Nancy Powell and Dave Powell ... has two siblings, Charley and Jocie ... grandfather was a major league baseball pitcher ... birthday is February 6 ... Major at Auburn: Pre-Nursing



Fitness, Conditioning & Performance

2015: Reserve who provides depth at defensive end \dots 47 career tackles \dots QB hurry vs. Louisville \dots four tackles at LSU \dots sack, four tackles at Arkansas \dots sack, three tackles as a starter vs. Idaho

2014: Played in 12 games with nine starts ... season high five tackles in win over San Jose' State ... first career sack at Ole Miss ... had four tackles and 1.5 tackles for loss in win over Louisiana Tech ... four tackles against both Texas A&M and Georgia ... added tackles for loss against Ole Miss and Georgia ... three tackles against Alabama ... pair of solo stops vs. Wisconsin in Outback Bowl

2013: Played in three games for the SEC Champions ... totaled three tackles

2012: Did not see varsity action for the Tigers while redshirting

HIGH SCHOOL: Impressive defensive end from Wando High in South Carolina ... High School Coach: Jim Noonan ... 14th-ranked prospect from the state of South Carolina according to Rivals.com ... ranked ninth in the state of South Carolina by Scout.com ... 42nd-ranked strong side defensive end and 15th-ranked player from the state of South Carolina on 247Sports.com ... 41st-ranked defensive end nationally and 10th-ranked player from the state of South Carolina according to ESPN.com ... ranked 14th on the SuperPrep South Carolina 35 ... selected to ESPN All-South Carolina Team prior to senior season ... 2012 Parade All-America team ... participated in the 2011 Shrine Bowl of the Carolinas following his senior season ... three-star prospect according to Rivals, Scout, ESPN and 247Sports.com ... recorded 77 tackles, including 24 tackles for loss, five sacks, three forced fumbles, three fumble recoveries and 11 pass breakups as a senior ... as a junior, recorded 83 tackles (37 solo), three TFL

 $\bf Personal:$ Birthday is June 24 ... son of Zola and Delores Simmons ... Major: Fitness, Conditioning and Performance

PRESIDENT'S CAREER DEFENSIVE STATS

TEAR	6/63		UI	ΑI	ILT-ID9	QB3-1D3	FF/FR	עץ	QBП	
2013	3/0	3	3	0	0.0-0	0.0-0	0/0	0	0	
2014	12/9	30	18	12	5.0-18	1.0-9	0/0	1	6	
2015	9/1	11	7	4	2.0-16	2.0-16	0/0	0	1	
Totals	24/10	44	28	16	7.0-34	3.0-25	0/0	1	7	

PRESIDENT'S CAREER DEFENSIVE STATS

Tackles5	San José St.	9/6/14
TFL1.5	LA Tech	9/27/14
Sack1.0	3X (last vs. Idaho)	11/21/15

PRESIDENT'S GAME-BY-GAME DEFENSIVE STATS

		~				0
DATE	OPPONENT	TT	UT	AT	TFL-YDS	QBS-YDS
8/31/13	WASHINGTON STATE		DID	NOT PL	_AY	
9/7/13	ARKANSAS STATE	1	1	0	0.0-0	0.0-0
9/14/13	MISSISSIPPI STATE		DID	NOT PL	_AY	
9/21/13	at LSU		DID	NOT PL	_AY	
10/5/13	OLE MISS		DID	NOT PL	_AY	
10/12/13	WESTERN CAROLINA	2	2	0	0.0-0	0.0-0
10/19/13	at Texas A&M		DID	NOT PL	_AY	
10/26/13	FLORIDA ATLANTIC	0	0	0	0.0-0	0.0-0
11/2/13	at Arkansas		DID	NOT PL	_AY	
11/9/13	at Tennessee		DID	NOT PL	_AY	
11/16/13	GEORGIA		DID	NOT PL	_AY	
11/30/13	ALABAMA		DID	NOT PL	_AY	
12/7/13	vs. Missouri (SEC)		DID	NOT PL	_AY	
1/6/14	vs. Florida State (BCS)		DID	NOT PL	_AY	

DATE		OPPONENT	TT	UT	AT	TFL-YDS	QBS-YDS
8/30/14		ARKANSAS		[I TON DIC	PLAY	
9/6/14		SAN JOSÉ STATE	5	3	2	0.0-0	0.0-0
9/18/14		at Kansas State	1	1	0	0.0-0	0.0-0
9/27/14		LOUISIANA TECH	4	2	2	1.5-5	0.0-0
10/4/14	*	LSU	1	0	1	0.0-0	0.0-0
10/11/14	*	at Mississippi State	1	1	0	0.0-0	0.0-0
10/25/14	*	SOUTH CAROLINA	2	1	1	0.0-0	0.0-0
11/1/14	*	at Ole Miss	2	2	0	1.0-9	1.0-9
11/8/14	*	TEXAS A&M	4	1	3	0.5-2	0.0-0
11/15/14	*	at Georgia	4	3	1	1.0-1	0.0-0
11/22/14	*	SAMFORD	1	1	0	0.0-0	0.0-0
11/29/14	*	at Alabama	3	1	2	0.0-0	0.0-0
1/1/15	*	Wisconsin (Outback)	2	2	0	1.0-1	0.0-0
DATE		OPPONENT	TT	UT	AT	TFL-YDS	QBS-YDS
9/5/15		vs. Louisville	0	0	0	0.0-0	0.0-0
9/12/15		JACKSONVILLE STATE	0	0	0	0.0-0	0.0-0
9/19/15		at LSU	4	2	2	0.0-0	0.0-0
9/26/15		MISSISSIPPI STATE	0	0	0	0.0-0	0.0-0
10/3/15		SAN JOSE' STATE			DID NOT		
10/15/15		at Kentucky	0	0	0	0.0-0	0.0-0
10/24/15		at Arkansas	4	2	2	1.0-9	1.0-9
10/31/15		OLE MISS	0	0	0	0.0-0	0.0-0
11/7/15		at Texas A&M		_	DID NOT		
11/14/15	*	GEORGIA	•		DID NOT I		407
11/21/15	*	IDAHO	3	3	0	1.0-7	1.0-7
11/28/15		ALABAMA	0	0	0	0.0-0	0.0-0



TYLER #15 QUEEN QB 6-1 • 241 • Fr. • HS Kennesaw, Ga. (North Cobb) Pre-Physical Education

2015: Started the season as the No. 3 quarterback ... had elbow surgery following the Louisville game

HIGH SCHOOL: Talented dual-threat signalcaller from Georgia's North Cobb High ... enrolled at Auburn in January ... 2,342 passing yards, 27 TD as a senior ... also rushed for 10 TD as North Cobb advanced to Class 6A playoffs ... threw for Cobb County-record 89 TD and more than 8,500 yards in high school career, both marks in the Georgia state top 10, and rushed for 43 career TD ... coached by his father Shane Queen ... Marietta Daily Journal Dynamite Dozen ... AJC Super 75 ... Macon Telegraph Top 50 ... also played baseball at North Cobb ... 247 Sports top 12 QB and Georgia top 45 ... Scout top-ranked Georgia QB ... ESPN top 40 in Georgia and top 20 quarterback ... Rivals Georgia top 65 ... PrepStar all-South

PERSONAL: Birthday is July 15 ... father Shane Queen played at Tennessee Tech ... mother is Tracy Queen ... Major at Auburn: Pre-Physical Education



MELVIN #82 RAY WR 6-3 • 215 • Sr. • 3L Tallahassee, Fla. (North Florida Christian) Public Administration

2015: Veteran receiver ... 25 of 31 career catches have gone for TD or first down ... two catches vs. Louisville ... 10-yard third-down TD grab from Johnson with 39 seconds remaining vs. Jacksonville State sent that game into overtime ... 9-yard TD catch at LSU ... three receptions from Sean White vs. Mississippi State ... three catches gained 55 yards at Arkansas ... two catches gained 30 yards at Texas A&M ... Senior Bowl watch list ... scheduled to receive his bachelor's degree at December commencement

2014: Played in 13 games with seven starts ... two catches gained 77 yards against Arkansas, including a 49-yard TD catch from Jeremy Johnson ... 30 yards on two receptions vs. San José State ... 18-yard reception vs. Texas A&M ... 25-yard catch from Johnson at Georgia, Auburn's longest reception of the game ... 27-yard reception vs. Samford

2013: Receiver who played minor league baseball before coming to Auburn ... also valuable on special teams ... three catches for 44 yards in win over Western Carolina ... 14-yard reception in Georgia win ... 50-yard touchdown reception from Nick Marshall in BCS title game vs. Florida State

2012: Played in 11 games for Auburn, contributing mainly on special teams

HIGH SCHOOL: Coach: Casey Weldon ... No. 18 wide receiver prospect in the nation and the No. 18 overall player in Florida according to Rivals.com ... ranked No. 23 among wide receivers nationally by ESPN.com ... Mobile Press-Register Super Southeast 120 ... Atlanta Journal-Constitution Super South 100 ... No. 39 wide receiver in the nation and the No. 24 prospect in Florida according to SuperPrep ... Class 1A First Team All-State ... Scout.com Southeast 150 ... played for Chiles High School before transferring to North Florida Christian before his senior season ... made 53 catches for 1,058 yards and 16 touchdowns as a senior while leading team to a 12-2 record and Florida Class 1A state runner-up honors ... earned First Team All-Big Bend honors as a senior ... caught 36 passes for 518 yards and five touchdowns while returning a kickoff and two punts for touchdowns on special teams as a junior ... selected by the Los Angeles Dodgers out of North Florida Christian (Tallahassee, Fla.) in the 33rd round (997th overall) of the June 2008 MLB First-Year Player Draft ... hit .184 with two home runs and 14 RBIs during his three-year stint in the minors ... also stole nine bases

PERSONAL: Birthday is April 23 ... son of Bobbie Ray and Melvin Ray Sr. ... has six siblings: Travis, Jino, Brandy, Bridgette, Frizel and Briel ... Major: Public Administration

RAY'S CAREER RECEIVING STATS

YEAR	G/GS	NO	YDS	AVG	TD	LP/OPPONENT
2012	11/0	0	0	0.0	0	
2013	11/1	5	108	21.6	1	50/Florida State
2014	13/7	8	182	22.8	1	49/Arkansas
2015	12/11	18	229	12.7	2	44/Ole Miss
Totals	47/19	31	519	16.7	4	50/Florida State

RAY'S CAREER GAME HIGH STATS

Receptions3	4x (last at Arkansas)	10/24/15
Rec. Yards 77	Arkansas	8/30/14
Rec. TDs 1	4x (last at LSU)	9/19/15
Rec. Long 50	vs. FSU/BCS	1/6/14
Career TDs 4		

	RAY'S GAME-BY-	GAN	IE R	RECE	IVI	NG	STA	TS
DATE	OPPONENT	RI	EC	YDS	AVG		TD	TD REC
8/31/13	WASHINGTON STATE			DID	NOT	PLAY		
9/7/13	ARKANSAS STATE			DID	NOT	PLAY		
9/14/13	MISSISSIPPI STATE			DID	NOT	PLAY		
9/21/13	at LSU		0	0	0.00		0	
10/5/13	OLE MISS		0	0	0.00		0	
10/12/13	WESTERN CAROLINA		3	44	14.7		0	
10/19/13	* at Texas A&M		0	0	0.00		0	
10/26/13	FLORIDA ATLANTIC		0	0	0.00		0	
11/2/13	at Arkansas		0	0	0.00		0	
11/9/13	at Tennessee		0	0	0.00		0	
11/16/13	GEORGIA		1	14	14.00		0	
11/30/13	ALABAMA		0	0	0.00		0	
12/7/13	vs. Missouri (SEC)		0	0	0.00		0	
1/6/14	vs. Florida State (BCS)		1	50	50.00		1	50
	, ,							
DATE	OPPONENT	REC	YDS				TD	TD Yds
8/30/14	ARKANSAS	2	77				1	49
9/6/14	* SAN JOSÉ STATE	2	30				0	
9/18/14	 * at Kansas State 	0	0	-			0	
9/27/14	LOUISIANA TECH	0	0				0	
10/4/14	* LSU	0	0				0	
10/11/14	 * at Mississippi State 	0	0				0	
10/25/14	SOUTH CAROLINA	0	0				0	
11/1/14	* at Ole Miss	0	0				0	
11/8/14	TEXAS A&M	1	18				0	
11/15/14	at Georgia	1	25				0	
11/22/14	SAMFORD	1	27				0	-
11/29/14	* at Alabama	0	0				0	
1/1/15	 * Wisconsin (Outback) 	1	5	5.	0		0	
DATE	OPPONENT	REC	YDS	aV(3		TD	TD Yds
9/5/15	 vs. Louisville 	2	19	9.	5		0	
9/12/15	* JACKSONVILLE STATE	3	32	10.	7		1	10
9/19/15	* at LSU	1	9	9.	0		1	9
9/26/15	* MISSISSIPPI STATE	3	24	8.	0		0	
10/3/15	* SAM JOSE' STATE	0	0	0.	0		0	
10/15/15	* at Kentucky	0	0	0.	0		0	
10/24/15	 * at Arkansas 	3	55	18.	3		0	
10/31/15	* OLE MISS	1	44				0	
11/7/15	 at Texas A&M 	2	30				0	
11/14/15	GEORGIA	0	0				0	
11/21/15	* IDAHO	1	10				0	
11/28/15	* ALABAMA	2	6	3.	0		0	



52

RICE WR 6-0 • 208 • RFr. • RS Rome, Ga. (Darlington School) Science and Math

2015: Appeared in the Idaho game **2014:** Redshirted for the Tigers

 $\bf HIGH\ SCHOOL:\ Team\ MVP\ at\ Darlington\ School\ ...\ an\ all-area\ and\ all-region\ selection\ ...\ High\ School\ Coach:\ Tommy\ Atha\ ...\ also\ earned\ all-area\ and\ all-region\ honors\ in\ baseball$

PERSONAL: Birthday is October 25 ... son of Joey and Kelly Rice ... dad played at Jacksonville State ... has one sibling, Landon ... Major at Auburn: Science and Math working toward physical therapy



STEPHEN #14 ROBERTS DB 5-11 • 187 • So. • 1L Opelika, Ala. (Opelika) Pre-Interior Design

2015: Late-season starter at safety ... has played in every game this season ... three tackles, PBU at Texas A&M ... first start came against Georgia, recording seven tackles ... six tackles, PBU vs. Idaho ... six tackles vs. Alabama

 $\bf 2014$: Saw action in 12 games ... first career appearance against San Jose' State ... recorded tackles against the Spartans, Louisiana Tech and Mississippi State ... forced a fumble against Louisiana Tech

HIGH SCHOOL: Prospect with all the tools ... 26 tackles, 14 PBU as a senior; 64 tackles, 11 PBU, 4 interceptions as a junior ... helped the Bulldogs to the 2012 state title game ... high school coach was Brian Blackmon ... Under Armour All-American Game, Alabama-Mississippi All-Star Game ... all-state as a junior and senior, AL.com A-List, O-A News Super 8 ... also a track and baseball letterman ... state long jump champion ... 247sports No. 10 FS, Top 120 overall ... Rivals No. 13 DB, Top 175 nationally ... Scout No. 27 DB ... ESPN No. 8 DB, Top 70 overall ... PrepStar No. 22 DB

PERSONAL: Son of Phyllis Bryant and Samuel Bryant ... has two siblings, Tarisha and Jared ... his uncle Mike was an Auburn running back ... birthday is January 21 ... Major at Auburn: Pre-Interior Design

ROBERTS' CAREER DEFENSIVE STATS

YEAR	G/GS	TT	UT	AT	TFL-YDS	QBS-YDS	FF/FR	PD	I/YDS	
2014	12/0	3	2	1	0.0-0	0.0-0	1/0	0	0/0	
2015	12/3	24	15	9	0.0-0	0.0-0	0/0	3	0/0	
Total	24/3	27	17	10	0.0-0	0.0-0	1/0	3	0/0	

ROBERTS' CAREER GAME HIGH STATS

ROBERTS' GAME-BY-GAME DEFENSIVE STATS

DATE	OPPONENT	H	UT	Al	PD	INT-YDS
8/30/14	ARKANSAS		DII	NOT PLAY		
9/6/14	SAN JOSÉ STATE	1	1	0	0	0-0
9/18/14	at Kansas State	0	0	0	0	0-0
9/27/14	LOUISIANA TECH	1	1	0	0	0-0
10/4/14	LSU	0	0	0	0	0-0
10/11/14	at Mississippi State	1	0	1	0	0-0
10/25/14	SOUTH CAROLINA	0	0	0	0	0-0
11/1/14	at Ole Miss	0	0	0	0	0-0
11/8/14	TEXAS A&M	0	0	0	0	0-0
11/15/14	at Georgia	0	0	0	0	0-0
11/22/14	SAMFORD	0	0	0	0	0-0
11/29/14	at Alabama	0	0	0	0	0-0
1/1/15	Wisconsin (Outback)	0	0	0	0	0-0
DATE	OPPONENT	TT	UT	AT	PD	INT-YDS
9/5/15	vs. Louisville	0	0	0	0	0-0
9/12/15	JACKSONVILLE STATE	0	0	0	0	0-0
9/19/15	-11011					0.0
	at LSU	0	0	0	0	0-0
9/26/15	at LSU MISSISSIPPI STATE	0	0	0 0	0	0-0
9/26/15 10/3/15		•	•	•	0 0 0	
	MISSISSIPPI STATE	•	•	0	0	0-0
10/3/15	MISSISSIPPI STATE SAN JOSE' STATE	0	0	0	0	0-0 0-0
10/3/15 10/15/15	MISSISSIPPI STATE SAN JOSE' STATE at Kentucky	0	0 1 0	0	0 0	0-0 0-0 0-0
10/3/15 10/15/15 10/24/15	MISSISSIPPI STATE SAN JOSE' STATE at Kentucky at Arkansas	0 1 0 1	0 1 0 0	0 0 0 1 0 2	0 0 0 0	0-0 0-0 0-0 0-0
10/3/15 10/15/15 10/24/15 10/31/15	MISSISSIPPI STATE SAN JOSE' STATE at Kentucky at Arkansas OLE MISS	0 1 0 1 0	0 1 0 0 0	0 0 0 1	0 0 0 0	0-0 0-0 0-0 0-0 0-0
10/3/15 10/15/15 10/24/15 10/31/15 11/7/15	MISSISSIPPI STATE SAN JOSE' STATE at Kentucky at Arkansas OLE MISS at Texas A&M	0 1 0 1 0 3	0 1 0 0 0 1 5 5	0 0 0 1 0 2 2	0 0 0 0	0-0 0-0 0-0 0-0 0-0 0-0
10/3/15 10/15/15 10/24/15 10/31/15 11/7/15 11/14/15	MISSISSIPPI STATE SAN JOSE' STATE at Kentucky at Arkansas OLE MISS at Texas A&M * GEORGIA	0 1 0 1 0 3 7	0 1 0 0 0 0 1 5	0 0 0 1 0 2	0 0 0 0	0-0 0-0 0-0 0-0 0-0 0-0 0-0



JOVON #29 ROBINSON RB

6-0 • 230 • Jr. • JC

Memphis, Tenn. (Georgia Military College)
Public Administration

2015: One of several ball carriers splitting time in the Auburn backfield ... 513 yards rushing, 2 TD for season ... gained 16 yards vs. Louisville ... 91 yards rushing on 18 carries vs. Ole Miss, getting his first career start ... 159 yards rushing on 27 carries at Texas A&M, with a 1-yard TD ... 93 yards rushing vs. Georgia ... gained 99 yards in first half vs. Idaho, with a 13-yard TD run ... 51 yards rushing vs. Alabama ... 4th team preseason all-SEC (Athlon, Phil Steele)

JUNIOR COLLEGE/HIGH SCHOOL: Nation's top-ranked JUCO running back ... enrolled at Auburn in January ... 2013 NJCAA national player of the year, setting JUCO records for season rushing (2,387), TD (34) and points scored (204) ... rushed for 3,198 yards, 43 TD in two seasons for the Bulldogs ... led Coach Bert Williams' GMC squad to the NJCAA title game ... played for Coach Keith Spann at Memphis' Wooddale High ... as a senior, rushed for 1,069 yards and 13 TDs; also returned a kickoff for a TD ... 2012 U.S. Army All-American Bowl and 2012 Offense-Defense All-American Game ... Top 10 running back by Rivals ... top-ranked prospect from Tennessee according to Scout ... 247 Sports Top 5 players in Tennessee ... MaxPreps No. 8 "big back" ... SuperPrep All-America ... Mobile Press-Register's Super Southeast 120 ... ESPN All-Tennessee

PERSONAL: Son of Tina Tabor ... has three siblings: Kiva, Jibril and Jarvis ... birthday is January $4 \dots$ Major at Auburn: Public Administration

ROBINSON CAREER RUSHING STATS

YEAR	G/GS	NO	YDS	AVG	TD	LP/OPPONENT
2015	7/1	90	513	5.7	2	45/Texas A&M

ROBINSON'S CAREER GAME HIGH STATS

Rush Attempts 27	at Texas A&M	11/7/15
Rush Yards 159	at Texas A&M	11/7/15
Rush Long 45	at Texas A&M	11/7/15
Rush TD 1	2x (last vs. Idaho)	11/21/15
Receptions1	Alabama	11/28/15
Rec. Yards 20	Alabama	11/28/15
Rec. Long 20	Alabama	11/28/15
Career TDs 2		

ROBINSON'S GAME-BY-GAME RUSHING STATS

DATE	OPPONENT	ATT	YDS	AVG	TD	TD Yds
9/25/15	vs. Louisville	2	16	8.0	0	
9/12/15	JACKSONVILLE STATE		DI	D NOT PLAY		
9/19/15	at LSU	2	4	2.0	0	
9/26/15	MISSISSIPPI STATE		DI	D NOT PLAY		
10/3/15	SAN JOSE' STATE		DI	D NOT PLAY		
10/15/15	at Kentucky		DI	D NOT PLAY		
10/24/15	at Arkansas		DI	D NOT PLAY		
10/31/15	* OLE MISS	18	91	5.1	0	
11/7/15	at Texas A&M	27	159	5.9	1	1
11/14/15	GEORGIA	12	93	7.8	0	
11/21/15	IDAHO	15	99	6.6	1	13
11/28/15	ALABAMA	14	51	3.6	0	



NICK #19 RUFFIN DB 6-0 • 191 • So. • 1L Duluth, Ga. (St. Pius X) Pre-Wireless Engineering

2015: Backup to Tray Matthews at strong safety ... two tackles vs. Louisville ... started the Jacksonville State game, recording seven tackles, a PBU and TFL ... three tackles at LSU ... six tackles, two PBU as a starter at Texas A&M ... five tackles vs. Georgia ... three tackles vs. Idaho

2014: Appeared in 12 games as a freshman ... made two tackles at Kansas State ... had two more tackles in win over Louisiana Tech ... had first career pass breakup against LSU ... single stops against South Carolina and Texas A&M ... two tackles against Samford ... Academic Top Tiger

HIGH SCHOOL: Defender with numerous skills and leadership capabilities ... totaled 78 tackles, 3 interceptions, 2 forced fumbles for the Golden Lions his senior season earning first team all-state accolades ... 67 tackles, 3 interceptions, 4 forced fumbles as a junior ... high school coach was Paul Standard ... U.S. Army All-American Bowl; invited to 2014 U-19 International Bowl ... also a track letterman ... 247sports No. 8 CB, Top 75 overall ... Rivals No. 11 CB, Top 170 nationally ... Scout No. 18 DB, Top 200 nationally ... ESPN No. 21 DB, Top 150 overall ... PrepStar Top 15 athlete

PERSONAL: Son of Renee Ruffin and Demetrius Ruffin ... his brother Aaron graduated from Brown and attends Wake Forest law school ... birthday is April 17 ... Major at Auburn: Pre-Wireless Engineering

RUFFIN'S CAREER DEFENSIVE STATS

YEAR	G/GS	TT	UT	AT	TFL-YDS	QBS-YDS	FF/FR	PD	I/YDS	
2014	12/0	9	5	4	0.0-0	0.0-0	0/0	2	0/0	
2015	9/2	26	14	12	0.5-0	0.0-0	0/0	3	0/0	
Total	21/2	35	19	16	0.5-0	0.0-0	0/0	5	0/0	

RUFFIN'S CAREER GAME HIGH STATS

lackles/	Jacksonville State	9/12/15
TFL0.5	Jacksonville State	9/12/15
PBU2	at Texas A&M	11/7/15

RUFFIN'S GAME-BY-GAME DEFENSIVE STATS

TT UT AT

8/30/14	ARKANSAS	0	0	0	0	0-0
9/6/14	SAN JOSÉ STATE	0	0	0	0	0-0
9/18/14	at Kansas State	2	1	1	0	0-0
9/27/14	LOUISIANA TECH	2	0	2	0	0-0
10/4/14	LSU	0	0	0	1	0-0
10/11/14	at Mississippi State	0	0	0	0	0-0
10/25/14	SOUTH CAROLINA	1	1	0	0	0-0
11/1/14	at Ole Miss	0	0	0	0	0-0
11/8/14	TEXAS A&M	1	1	0	0	0-0
11/15/14	at Georgia	0	0	0	0	0-0
11/22/14	SAMFORD	2	0	2	0	0-0
11/29/14	at Alabama		DID	NOT PLAY		
1/1/15	Wisconsin (Outback)	0	0	0	0	0-0
DATE	OPPONENT	TT	UT	AT	PD	INT-YDS
DATE 9/5/15	vs. Louisville	2	UT 1	AT 1	PD 0	INT-YDS 0-0
			UT 1 2	AT 1 5		
9/5/15	vs. Louisville	2	1	1		0-0
9/5/15 9/12/15	vs. Louisville * JACKSONVILLE STATE	2 7	1 2 2	1	0 1	0-0 0-0
9/5/15 9/12/15 9/19/15	vs. Louisville * JACKSONVILLE STATE at LSU	2 7	1 2 2 DID	1 5 1	0 1	0-0 0-0
9/5/15 9/12/15 9/19/15 9/26/15	vs. Louisville * JACKSONVILLE STATE at LSU MISSISSIPPI STATE	2 7	1 2 2 DID DID	1 5 1) NOT PLAY	0 1	0-0 0-0
9/5/15 9/12/15 9/19/15 9/26/15 10/3/15	vs. Louisville * JACKSONVILLE STATE at LSU MISSISSIPPI STATE SAN JOSE' STATE	2 7	1 2 2 DID DID	1 5 1 NOT PLAY NOT PLAY	0 1	0-0 0-0
9/5/15 9/12/15 9/19/15 9/26/15 10/3/15 10/15/15	vs. Louisville * JACKSONVILLE STATE at LSU MISSISSIPPI STATE SAN JOSE STATE at Kentucky	2 7 3	1 2 2 DIC DIC	1 5 1) NOT PLAY) NOT PLAY) NOT PLAY	0 1 0	0-0 0-0 0-0
9/5/15 9/12/15 9/19/15 9/26/15 10/3/15 10/15/15 10/24/15	vs. Louisville * JACKSONVILLE STATE at LSU MISSISSIPPI STATE SAN JOSE' STATE at Kentucky at Arkansas	2 7 3	1 2 2 DIC DIC DIC	1 5 1 NOT PLAY NOT PLAY 0 NOT PLAY 0	0 1 0	0-0 0-0 0-0
9/5/15 9/12/15 9/19/15 9/26/15 10/3/15 10/15/15 10/24/15 10/31/15	vs. Louisville * JACKSONVILLE STATE at LSU MISSISSIPPI STATE SAN JOSE' STATE at Kentucky at Arkansas OLE MISS	2 7 3 0 0 6 5	1 2 2 DIE DIE 0 0	1 5 1 NOT PLAY NOT PLAY NOT PLAY 0 0	0 1 0	0-0 0-0 0-0 0-0
9/5/15 9/12/15 9/19/15 9/26/15 10/3/15 10/15/15 10/24/15 10/31/15 11/7/15	vs. Louisville * JACKSONVILLE STATE at LSU MISSISSIPPI STATE SAN JOSE' STATE at Kentucky at Arkansas OLE MISS * at Texas A&M	2 7 3 0 0 6	1 2 2 DIE DIE 0 0 0	1 5 1 NOT PLAY NOT PLAY NOT PLAY 0 0	0 1 0 0 0 0 2	0-0 0-0 0-0 0-0 0-0 0-0
9/5/15 9/12/15 9/19/15 9/26/15 10/3/15 10/15/15 10/24/15 10/31/15 11/7/15	vs. Louisville * JACKSONVILLE STATE at LSU MISSISSIPPI STATE SAN JOSE' STATE at Kentucky at Arkansas OLE MISS * at Texas A&M GEORGIA	2 7 3 0 0 6 5	1 2 2 DIE DIE 0 0 0 3 4	1 5 1 NOT PLAY NOT PLAY NOT PLAY 0 0	0 1 0 0 0 0 2 0	0-0 0-0 0-0 0-0 0-0 0-0 0-0

DATE



DONTAVIUS #95
RUSSELL
6-3 • 295 • RFr. • RS

Carrollton, Ga. (Carrollton)

Nutrition and Dietetics

2015: Redshirt freshman who is the starter at defensive tackle ... in first career action, recorded six tackles, 4 QB hurries, 1.5 sack, 2.5 TFL vs. Louisville ... five tackles vs. Jacksonville State ... two stops vs. Mississippi State ... fumble recovery, TFL and five tackles vs. San José State ... two tackles at Kentucky ... seven tackles, TFL at Arkansas ... two tackles at Texas A&M ... three tackles vs. Georgia ... two tackle assists vs. Alabama ... nominated for CoSIDA Academic All-America

 ${\bf 2014} {:}\ Redshirted$ for the Tigers ... Academic Top Tiger ... SEC first-year academic honor roll

HIGH SCHOOL: Physical defender who will clog up the middle ... 62 tackles, 7.5 TFL, 3 sacks as a senior earning first team all-state honors ... helped the Trojans to the 2013 Class 4A state championship game ... high school coach was Rayvan Teague ... Under Armour All-America Game ... also a track and field letterman ... honors graduate ... Scout No. 12 DT, Top 150 nationally ... 247sports No. 12 DT, Top 150 overall ... Rivals No. 13 DT, Top 200 nationally ... ESPN No. 14 DT, Top 200 overall ... PrepStar Top 20 DT

PERSONAL: Son of Latrice Russell and Donald Russell ... has two brothers, Donovan and Donald Jr. ... uncle Dennis Wallace played at Auburn ... birthday is September 18 ... Major at Auburn: Nutrition and Dietetics

RUSSELL'S CAREER DEFENSIVE STATS

YEAR	G/GS	TT	UT	AT	TFL-YDS	QBS-YDS	FF/FR	PD	QBH	
2015	12/9	39	11	28	4.5-11	1.5-5	0/1	1	8	

RUSSELL'S CAREER GAME HIGH STATS

Tackles7	at Arkansas	10/24/15
Sacks1.5	vs. Louisville	9/5/15
TFL2.5	vs. Louisville	9/5/15
FR1	San Jose' State	10/3/15
PBU1	Ole Moss	10/31/15

RUSSELL'S GAME-BY-GAME DEFENSIVE STATS

DATE	OPPONENT	TT	UT	AT	TFL-YDS	QBS-YDS
9/5/15	 vs. Louisville 	6	1	5	2.5-8	1.5-5
9/12/15	* JACKSONVILLE STATE	5	3	2	0.0-0	0.0-0
9/19/15	* at LSU	0	0	0	0.0-0	0.0-0
9/26/15	* MISSISSIPPI STATE	2	0	2	0.0-0	0.0-0
10/3/15	* SAN JOSE' STATE	5	2	3	1.0-2	0.0-0
10/15/15	* at Kentucky	2	0	2	0.0-0	0.0-0
10/24/15	* at Arkansas	7	1	6	1.0-1	0.0-0
10/31/15	OLE MISS	4	3	1	0.0-0	0.0-0
11/7/15	at Texas A&M	2	0	2	0.0-0	0.0-0
11/14/15	* GEORGIA	3	1	2	0.0-0	0.0-0
11/21/15	* IDAHO	1	0	1	0.0-0	0.0-0
11/28/15	ALABAMA	2	0	2	0.0-0	0.0-0



IAN #43
SHANNON K/P
6-3 • 209 • Fr. • HS
Marietta, Ga. (Marietta)
Pre-Business

#66

0L

2015: Backup punter and kicker ... redshirted; did not see action this season HIGH SCHOOL: Top-rated kicking specialist for Coach Scott Burton at Marietta High, helping the Blue Devils to the Class 6A playoffs ... punting average of 40.7 yards with only 22 total return yards allowed ... also holds Marietta High records for longest field goal (51 yards), most FG in season (16), consecutive FG (12) and touchbacks ... kicking coach was Tom Guckian ... Prokicker.com All-America ... all-state, all-region, all-county as junior and senior ... TD Club of Atlanta metro all-stars ... Marietta Daily Journal Dynamite Dozen ... 247 Sports and ESPN list him among their top five kicking prospects ... PrepStar all-South ... also played soccer

PERSONAL: Son of Michael and Celesta Shannon ... brother Innis, sister Ivy and he are triplets ... birthday is February 4 ... Major at Auburn: Pre-Business



SHARP
6-5 • 293 • Fr. • HS
Marietta, Ga. (Sprayberry)
Pre-Exercise Science

2015: Reserve offensive tackle ... redshirted; did not see action this season HIGH SCHOOL: Offensive tackle who was team captain for Coach Billy Shackelford at Sprayberry High ... enrolled at Auburn in January ... Under Armour All-America Game ... first team Class 5A all-state ... Marietta Daily Journal Dynamite Dozen ... Atlanta Journal-Constitution Super 75 ... Macon Telegraph Top 50 ... also a varsity wrestler for the Yellowjackets ... 247 Sports top 45 players in Georgia and top 45 offensive tackle prospects ... Scout lists him as a top 45 line prospect ... Rivals top 65 players in Georgia ... ESPN top 25 Georgia players ... PrepStar top 250

PERSONAL: Son of Joe and Stacey Sharp ... dad played football at Southern Miss ... has a brother, Logan ... birthday is August 13 ... Major at Auburn: Pre-Exercise Science working toward physical therapy



 MICHAEL
 #36

 SHERWOOD
 DB

 5-9 • 168 • So. • SQ

Riverdale, Ga. (Creekside)
Fitness, Conditioning & Performance

2015: Reserve cornerback ... saw first action of season vs. Idaho, recording two tackles ... former walk-on awarded a scholarship during preseason camp

2014: Saw only action of season against Samford

HIGH SCHOOL: Leading tackler among the defensive backs at Creekside High ... High School Coach: Johnny T. White ... posted a pair of interceptions ... earned all-region honors in baseball ... also a track letterwinner ... member of the Honor Roll

PERSONAL: Birthday is February 3 ... son of Katrina and Michael Sherwood ... has two siblings, Jesse (plays baseball at Claflin University) and Theodore (played football at Morehouse and Alabama A&M) ... Major at Auburn: Fitness, Conditioning and Performance

SHERWOOD'S CAREER DEFENSIVE STATS

YEAR	G/GS	TT	UT	ΑT	TFL-YDS	QBS-YDS	FF/FR	PD	I/YDS
2015	2/0	2	2	0	0.0-0	0.0-0	0/0	1	0/0

SHERWOOD'S CAREER GAME HIGH STATS



JOSH #58 SHOCKLEY LB

5-10 • 215 • RFr. • RS McDonough, Ga. (Eagle's Landing Christian) Pre-Business

2015: Saw action in three games, all on special teams

2014: Redshirted for the Tigers ... Academic Top Tiger ... SEC first-year academic honor roll

HIGH SCHOOL: The Region 5A co-defensive player of the year at Eagle's Landing Christian Academy, the 2012 stats champions and four-time regional champions ... three times earned all-state recognition ... High School Coach: Jonathan Gess ... high school teammate of Auburn defensive lineman Andrew Williams ... honor student

PERSONAL: Birthday is November 17 ... son of Bryan and Amy Shockley ... has five siblings: Gus, Sam, George, Grace and Ava ... Major at Auburn: Pre-Business



DARIUS #81
SLAYTON WR

6-2 • 182 • Fr. • HS

Norcross, Ga. (Greater Atlanta Christian) Pre-Business

2015: Redshirted

HIGH SCHOOL: Athletic receiving prospect with great ability ... first team Class 2A all-state for Coach Tim Hardy ... all-region at wide receiver and defensive back ... U.S. Army All-American Bowl ... ranked by 247 Sports, ESPN and Scout among the top 15 at his position ... Rivals Georgia top 30 players ... PrepStar top 200 ... state sprint champion at 110m and 200m

PERSONAL: Son of Pamela Slayton and Eddie Slayton ... has a sister, Maileka ... cousin Darrell Crawford played linebacker at Auburn ... birthday is January 12 ... Major at Auburn: Pre-Business



BRADEN

SMITH

6-6 • 286 • So. • 1L

Olathe, Kan. (Olathe South)

CAREER: Has appeared in 25 games with 13 starts

2015: Starting offensive lineman, primarily at right guard \dots AP Second Team All-SEC \dots starter at right tackle vs. Jacksonville State

Pre-Exercise Science

2014: Appeared in all 13 games ... all-SEC freshman team ... saw action on both the offensive line and as a tight end in jumbo sets ... first start came in the Outback Bowl vs. Wisconsin ... Academic Top Tiger ... SEC first-year academic honor roll

HIGH SCHOOL: Physically impressive lineman who excels in the weight room and at the line of scrimmage ... 82 pancake blocks on offense, 59 tackles on defense as a two-way starter his senior season ... two-year Buck Buchanan Award finalist (Kansas City metro outstanding lineman) ... high school coach was Jeff Gourley ... KFBCA Top 11, all-state, all-Midlands, three years all-Sunflower League on both sides of the football ... Kansas state shot put and discus champion ... Scout No. 1 OG ... Rivals No. 3 OL, Top 50 nationally ... 247sports No. 7 OG, Top 125 nationally ... ESPN No. 9 OL, Top 130 overall ... MaxPreps All-America

PERSONAL: Son of Jane Smith and David Smith ... father played football and ran track at Kansas ... sister Megan is a thrower at TCU ... birthday is March 25 ... Major at Auburn: Pre-Exercise Science working toward physical therapy



JASON #4 SMITH WR

6-1 • 180 • So. • JC Mobile, Ala. (Mississippi Gulf Coast CC) Public Administration

2015: Converted quarterback now at wide receiver ... first catch came in the Louisville win ... two catches gained 54 yards at Arkansas, long of 46 ... attempted first pass vs. Ole Miss ... two catches and a 24-yard rushing gain at Texas A&M ... 15-yard reception vs. Idaho ... 77-yard touchdown catch from Jeremy Johnson vs. Alabama was Auburn's longest offensive play of season

JUNIOR COLLEGE/HIGH SCHOOL: Quarterback who led Coach Chad Huff's MGCCC Bulldogs to an 8-2 record and No. 7 national ranking ... threw for 1,566 yards, 18 TD during 2014 season ... also rushed for 10 TD ... 110-169 passing for 1,566 yards, 19 touchdowns as a senior at McGill-Toolen High for Coach Bart Sessions ... also rushed for 849 yards, 16 TD helping McGill Toolen to an 11-1 record ... MVP of the Alabama-Mississippi All-Star Game playing receiver, with six catches for 134 yards ... Mobile Press-Register Offensive Player of the Year ... ranked No. 15 by Rivals ... No. 32 by Scout ... No. 6 in Alabama, No. 10 WR by 247 Sports ... PrepStar all-Southeast ... all-state in basketball and ran track

PERSONAL: Son of Yolanda Smith and Jason Smith ... enrolled at Auburn in January ... birthday is March 29 ... Major at Auburn: Public Administration

SMITH'S CAREER RECEIVING STATS

YEAR	G/GS	NO	YDS	AVG	TD	LP/OPPONENT	
2015	12/1	12	192	16.0	1	77/Alabama	

SMITH'S CAREER GAME HIGH STATS

Receptions 2	4x (last Alabama)	11/28/15
Rec. Yards 82	Alabama	11/28/15
Rec. Long 77	Alabama	11/28/15
Rec. TDs 1	Alabama	11/28/15
Rush Attempts 2	Alabama	11/28/15
Rush Yards24	at Texas A&M	11/7/15
Rush Long 24	at Texas A&M	11/7/15
Rush TD 1	at Arkansas	10/24/15
AP Yards 85	Alabama	11/28/15
Career TDs2		

SMITH'S GAME-BY-GAME RECEIVING STATS

DATE		OPPONENT	REC	YDS	AVG	TD	TD Yds
9/5/15		vs. Louisville	1	7	7.0	0	
9/12/15		JACKSONVILLE STATE	0	0	0.0	0	
9/19/15		at LSU	1	4	4.0	0	
9/26/15		MISSISSIPPI STATE	1	6	6.0	0	
10/3/15		SAM JOSE' STATE	0	0	0.0	0	
10/15/15		at Kentucky	2	13	6.5	0	
10/24/15		at Arkansas	2	54	27.0	0	
10/31/15		OLE MISS	0	0	0.0	0	
11/7/15		at Texas A&M	2	11	5.5	0	
11/14/15		GEORGIA	0	0	0.0	0	
11/21/15		IDAHO	1	15	15.0	0	
11/28/15	*	ALABAMA	2	82	41.0	1	77



BLAKE SNOW6-5 • 275 • Fr. • HS

#60

Birmingham, Ala. (Oak Mountain)
Pre-Mechanical Engineering

2015: Did not see any game action

HIGH SCHOOL: Offensive lineman who had a strong senior season for Coach Cris Bell at Oak Mountain ... all-Over The Mountain team ... honorable mention class 7A all-state

PERSONAL: Birthday is February 21 ... son of Traci and Darryl Snow ... lifelong Auburn fan ... Major at Auburn: Pre-Mechanical Engineering



TONY

STEVENS

6-4 • 205 • Jr. • 2L

Orlando, Fla. (Evans)
Interdisciplinary Studies

2015: One of several in receiver rotation ... 12 receptions for season two catches for 18 yards at Arkansas ... career long 44-yard reception from Jeremy Johnson vs. Ole Miss ... 32-yard catch from Jeremy Johnson at Texas A&M ... 5-yard TD catch vs. Idaho was one of three receptions

2014: Appeared in seven games ... had one reception for 22 yards against LSU

2013: Young wide receiver who made an increased contribution . . . two catches for 21 yards at LSU . . . three catches for 47 yards against Western Carolina, including a 22-yard touchdown catch from Jeremy Johnson

HIGH SCHOOL: Speedy wideout who excels at the deep ball ... 29 receptions, 516 yards, seven touchdowns as a senior for Coach Chip Gierke at Evans High in Orlando ... U.S. Army All-American Bowl ... No. 5 in Orlando Sentinel Central Florida Super60 ... PrepStar All-America ... ranked No. 95 overall, No. 11 receiver by Rivals ... No. 21 by Scout ... No. 23 in Florida, No. 24 WR by 247Sports ... ESPN 300 ... high school teammate of current Auburn receiver Dominic Walker

PERSONAL: Birthday is March 14 ... Major at Auburn: Interdisciplinary Studies ... son of Kayone Martin

STEVENS' CAREER RECEIVING STATS

YEAR	G/GS	NO	YDS	AVG	TD	LP/OPPONENT
2013	10/0	5	68	13.6	1	22/Western Carolina
2014	7/0	1	22	22.0	0	22/LSU
2015	10/2	12	152	12.7	1	44/Ole Miss
Totals	27/2	18	242	13.4	2	44/Ole Miss

STEVENS' CAREER GAME HIGH STATS

Receptions 3	2x (last vs. Idaho)	11/21/15
Rec. Yards 55	Ole Miss	10/31/15
Rec. Long 44	Ole Miss	10/31/15
Rec. TDs 1	2x (last vs. Idaho)	11/21/15

	STEVENS' GAME-BY-	GAM	E RE	CEIVIN	G ST	ATS
DATE	OPPONENT	REC	YDS	AVG	TD	TD REC
8/31/13	WASHINGTON STATE		DI	D NOT PLAY		
9/7/13	ARKANSAS STATE	0	0	0.00	0	
9/14/13	MISSISSIPPI STATE	0	0	0.00	0	
9/21/13	at LSU	2	21	10.50	0	
10/5/13	OLE MISS	0	0	0.00	0	
10/12/13	WESTERN CAROLINA	3	47	15.67	0	
10/19/13	at Texas A&M	0	0	0.00	0	
10/26/13	FLORIDA ATLANTIC	0	0	0.00	0	
11/2/13	at Arkansas	0	0	0.00	0	
11/9/13	at Tennessee	0	0	0.00	0	
11/16/13	GEORGIA	0	0	0.00	0	
11/30/13	ALABAMA		DI	D NOT PLAY		
12/7/13	vs. Missouri (SEC)		DI	D NOT PLAY		
1/6/14	vs. Florida State (BCS)		DI	D NOT PLAY		
DATE	OPPONENT	REC	YDS	AVG	TD	TD Yds
DATE 8/30/14	ARKANSAS	0	0	0.0	<u>TD</u> 0	TD fus
9/6/14	SAN JOSÉ STATE	0	0	0.0	0	-
9/18/14	at Kansas State	U	•	D NOT PLAY	U	
9/27/14	LOUISIANA TECH	0	0	0.0	0	
10/4/14	LSU	1	22	22.0	0	-
10/4/14	at Mississippi State	'		D NOT PLAY	U	-
10/11/14	SOUTH CAROLINA			D NOT PLAY		
11/1/14	at Ole Miss			D NOT PLAY		
11/8/14	TEXAS A&M			D NOT PLAY		
11/0/14	at Georgia			D NOT PLAY		
11/13/14	SAMFORD	0	0	0.0	0	
11/29/14	at Alabama	0	0	0.0	0	
1/1/15	Wisconsin (Outback)	0	0	0.0	0	
1/1/13	Wisconsiii (Outback)	U	U	0.0	U	
DATE	OPPONENT	REC	YDS	AVG	TD	TD Yds
9/5/15	vs. Louisville	0	0	0.0	0	
9/12/15	JACKSONVILLE STATE			D NOT PLAY		
9/19/15	at LSU	0	0	0.0	0	
9/26/15	MISSISSIPPI STATE	0	0	0.0	0	
10/3/15	SAM JOSE' STATE			D NOT PLAY		
10/15/15	at Kentucky	1	9	9.0	0	
10/24/15	at Arkansas	2	18	9.0	0	-
10/31/15	OLE MISS * at Toyas A&M	2	55	27.5	0	-
11/7/15	at Texas Adivi	2	38	19.0	0	
11/14/15	* GEORGIA	1	1	1.0	0	
11/21/15	IDAHO	3	28	9.3	1	5



11/28/15

TYLER #29 STOVALL WR/H 6-1 • 207 • So. • 1L Hokes Bluff, Ala. (Hokes Bluff) Business Management

CAREER: Has appeared in 25 games

ALABAMA

 ${\bf 2015} :$ Second year as starting holder ... Academic All-America nominee

 ${\bf 2014} :$ Appeared in all 13 games as a holder ... SEC Academic Honor Roll and Academic Top Tiger

 ${\bf 2013} : {\bf Did}$ not see varsity action while redshirting for the SEC Champions ... SEC First-Year Academic Honor Roll

BASEBALL: Second round selection of the Atlanta Braves in the 2008 major league draft ... left-handed pitcher in the Braves' organization from 2008-11 ... moved to Kansas City Royals' organization in 2011

HIGH SCHOOL Alabama Sports Writers Association Class 3A all-state punter for Coach Mike Robertson at Hokes Bluff ... also played quarterback ... Alabama Mr. Baseball for 2008 ... set state records for career wins (54) and strikeouts (673) ... class valedictorian

PERSONAL: Birthday is December 27 ... wife's name is Kristi ... son of Brian and Holly Stovall ... has one brother Brian and one sister Katie ... Major at Auburn: Business Management



MAURICE #90 SWAIN 6-5 • 295 • Jr. • JC LaGrange, Ga. (Troup County) Interdisciplinary Studies

2015: Backup nose tackle ... eight tackles for the season ... saw his first action for Auburn vs. Louisville, recording a QB hurry ... one tackle vs. Jacksonville State ... starter at LSU, recording three tackles ... pair of stops vs. Ole Miss

JUNIOR COLLEGE/HİGH SCHOOL: Powerful defensive lineman who ranked among the Top 40 JUCO prospects nationally ... enrolled at Auburn in January ... helped Coach Chad Huff's Bulldogs to an 8-2 record and No. 7 national ranking ... NJCAA Region XXIII All-Region ... MACJC All-State First Team and conference MVP with 32 tackles, 6.5 TFL ... two time all-state and three-year captain at Troup County High for Coach Lynn Kendall ... 65 tackles, 15 TFL, 7 sacks as a senior ... Georgia vs. Florida Bowl

PERSONAL: Son of Shani Garrett and Maurice Swain ... has a brother, Markeece, and a sister, Maurissa ... birthday is July 25 ... Major at Auburn: Interdisciplinary Studies

SWAIN'S CAREER DEFENSIVE STATS

YEAR	G/GS	TT	UT	AT	TFL-YDS	QBS-YDS	FF/FR	PD	QBH	
2015	12/1	8	3	5	0.0-0	0.0-0	0/0	1	3	

SWAIN'S CAREER GAME HIGH STATS

SWAIN'S GAME-BY-GAME DEFENSIVE STATS

DATE	OPPONENT	TT	UT	AT	TFL-YDS	QBS-YDS
9/5/15	vs. Louisville	0	0	0	0.0-0	0.0-0
9/12/15	JACKSONVILLE STATE	1	0	1	0.0-0	0.0-0
9/19/15 *	at LSU	3	0	3	0.0-0	0.0-0
9/26/15	MISSISSIPPI STATE	0	0	0	0.0-0	0.0-0
10/3/15	SAN JOSE' STATE	0	0	0	0.0-0	0.0-0
10/15/15	at Kentucky	1	1	0	0.0-0	0.0-0
10/24/15	at Arkansas	0	0	0	0.0-0	0.0-0
10/31/15	OLE MISS	2	2	0	0.0-0	0.0-0
11/7/15	at Texas A&M	1	0	1	0.0-0	0.0-0
11/14/15	GEORGIA	0	0	0	0.0-0	0.0-0
11/21/15	IDAHO	0	0	0	0.0-0	0.0-0
11/28/15	ALABAMA	0	0	0	0.0-0	0.0-0



KEENAN SWEENEY6-0 • 238 • RFr. • RS Snellville, Ga. (Brookwood) Pre-Business

FB

2015: Did not see any game action

 ${\bf 2014}\!:\! {\sf Redshirted}$ for the Tigers ... Academic Top Tiger ... SEC first-year academic honor roll

HIGH SCHOOL: High School Coach: Mark Crews ... two-year starter for the Broncos ... Gwinnett County player of the week ... Gwinnett County all-star game participant ... also a state finalist in swimming ... honors graduate

PERSONAL: Birthday is December 29 ... son of John and Patricia Sweeney ... dad was a fullback at Notre Dame ... has six siblings: Allyson, Conor, Aidan, Devan, Tegan and Reagan ... Allyson swam for Texas A&M, while Conor and Aidan both swim at Georgia ... Major: Pre-Business



#44 **THOMAS TAYLOR** K/P

6-0 • 180 • RFr. • HS Spain Park, Ala. (Spain Park) **Biomedical Sciences**

2015: Did not see any game action

AT AUBURN: Joined the team as a walk-on in spring, 2015

HIGH SCHOOL: Kicker and punter for Coach Shawn Raney at Spain Park High ... member of the 2013 and 2014 region championship squad ... also played lacrosse PERSONAL: Birthday is December 10 ... son of Tommy Taylor and Jo-Ann Taylor ... Major at Auburn: Biomedical Sciences



58

#9 ROC **THOMAS** RB 5-10 • 203 • So. • 1L Oxford, Ala. (Oxford) Interdisciplinary Studies

2015: Versatile tailback ... 232 yards rushing, 200 yards receiving for season with two scores ... starter vs. Louisville, gaining 27 yards rushing before leaving with an injury ... 51-yard TD reception from Johnson in the win over Jacksonville State ... 37 yards rushing, 36 receiving at LSU ... 18 yards rushing, 12 yards receiving vs. Mississippi State ... 42-yard reception and 39 yards rushing (long gain 22) vs. San José State \ldots injury kept him out of Arkansas game \ldots three catches gained 37 yards vs. Ole Miss ... 56-yard TD run vs. Idaho

2014: Played in 12 games with two starts ... started against Georgia and Alabama ... scored a touchdown on first career carry against San Jose' State ... finished with 51 rushing yards against SJSU ... rushed for 42 yards on six carries at Mississippi State ... carried eight times for 35 yards in win over South Carolina ... scored second career touchdown against Samford ... returned kicks against MSU, South Carolina and Ole Miss ... three catches for 14 yards at Georgia ... gained 24 yards vs. Texas A&M

HIGH SCHOOL: Nation's most dynamic prep runner ... can beat defenders with quickness and power ... ASWA Mr. Football and Gatorade Alabama player of the year, rushing for 2,211 yards, 32 TD and averaging 9.8 yards per carry as a senior ... high school coaches: Ryan Herring and Michael Darden ... Under Armour All-America Game, Alabama-Mississippi All-Star Game ... twice first team all-state, AL.com A-List ... also a track and basketball letterman ... Career Tech member ... Parade All-America honorable mention selection ... Rivals No. 2 RB, Top 12 nationally ... Scout No. 3 RB, No. 14 overall ... 247sports No. 4 RB, No. 23 overall ... ESPN No. 5 RB, Top 30 overall ... PrepStar Top 10 RB, Top 60 nationally ... MaxPreps All-America

PERSONAL: Son of Iona Turner and Frank Thomas ... has two brothers, Quenton and Michael, and a sister, Franquesnia ... birthday is September 2 ... Major at Auburn: Interdisciplinary Studies

THOMAS' CAREER RUSHING STATS

YEAR	G/GS	NO	YDS	AVG	TD	LP/OPPONENT
2014	12/2	43	214	5.0	2	18/Mississippi State
2015	11/2	38	232	6.1	1	56/Idaho
Total	23/4	81	446	5.5	3	56/Idaho

THOMAS' CAREER RECEIVING STATS

YEAR	G/GS	NO	YDS	AVG	TD	LP/OPPONENT
2014	12/2	6	27	4.5	0	11/Louisiana Tech
2015	11/	11	200	18.2	1	51/Jacksonville State
Total	23	17	227	13.4	1	51/Jacksonville State

THOMAS' CAREER GAME HIGH STATS

Rush Attempts	9 San Jose St.	9/6/14
Rush Yards 7	8 Idaho	11/21/15
Rush TDs	1 3x (last vs. Idaho)	11/21/15
Rush Long 5	6 Idaho	11/21/15
Receptions	3 3x (last vs. Ole Miss)	10/31/15
Receiving Yds7	3 Jacksonville State	9/12/15
Rec TDs	 Jacksonville State 	9/12/15
Rec Long 5	 Jacksonville State 	9/12/15
Kick Returns	1 South Carolina	10/25/14
KR Yards 1	4 South Carolina	10/25/14
KR Long 1	4 South Carolina	10/25/14
AP Yards 8	1 San Jose St.	10/3/15
Career TDs	4	

THOMAS' GAME-BY-GAME RUSHING STATS

	THOMAS GAME DI	GILL	IL I	COIII	110 011	110
DATE	OPPONENT	ATT	YDS	AVG	TD	TD Yds
8/30/14	ARKANSAS		DI	D NOT PL	_AY	
9/6/14	SAN JOSÉ STATE	9	51	5.7	1	3
9/18/14	at Kansas State	0	0	0.0	0	
9/27/14	LOUISIANA TECH	1	-1	-1.0	0	
10/4/14	LSU	3	16	5.3	0	
10/11/14	at Mississippi State	6	42	7.0	0	
10/25/14	SOUTH CAROLINA	8	35	4.2	0	
11/1/14	at Ole Miss	3	18	6.0	0	
11/8/14	TEXAS A&M	5	24	4.8	0	
11/15/14	* at Georgia	2	13	6.5	0	
11/22/14	SAMFORD	5	26	5.2	1	1
11/29/14	* at Alabama	1	-9	-9.0	0	
1/1/15	Wisconsin (Outback)	0	0	0.0	0	
DATE	OPPONENT	ATT	YDS	AVG	TD	TD Yds
9/25/15	 vs. Louisville 	6	27	4.5	0	
9/12/15	JACKSONVILLE STATE	8	22	2.8	0	
9/19/15	at LSU	8	37	4.6	0	
9/26/15	MISSISSIPPI STATE	3	18	6.0	0	
10/3/15	SAN JOSE' STATE	4	39	9.8	0	
10/15/15	 * at Kentucky 	4	8	2.0	0	
10/24/15	at Arkansas		DI	D NOT PL	_AY	
10/31/15	OLE MISS	1	3	3.0	0	
11/7/15	at Texas A&M	0	0	0.0	0	
11/14/15	GEORGIA	0	0	0.0	0	
11/21/15	IDAHO	4	78	19.5	1	56
11/28/15	ALABAMA	0	0	0.0	0	

THOMAS' GAME-BY-GAME RECEIVING STATS

	11101	mio Gimile D	011		TU OL	11100	11110
DATE		OPPONENT	REC	YDS	AVG	TD	TD Yds
8/30/14		ARKANSAS		D	ID NOT PL	AY	
9/6/14		SAN JOSÉ STATE	0	0	0.0	0	
9/18/14		at Kansas State	0	0	0.0	0	
9/27/14		LOUISIANA TECH	1	11	11.0	0	
10/4/14		LSU	0	0	0.0	0	
10/11/14		at Mississippi State	0	0	0.0	0	
10/25/14		SOUTH CAROLINA	0	0	0.0	0	
11/1/14		at Ole Miss	0	0	0.0	0	
11/8/14		TEXAS A&M	0	0	0.0	0	
11/15/14	*	at Georgia	3	14	4.7	0	
11/22/14		SAMFORD	2	2	1.0	0	
11/29/14	*	at Alabama	0	0	0.0	0	
1/1/15		Wisconsin (Outback)	0	0	0.0	0	
DATE		OPPONENT	REC	YDS	AVG	TD	TD Yds
9/5/15	*	vs. Louisville	0	0	0.0	0	
9/12/15		JACKSONVILLE STATE	2	73	36.5	1	51
9/19/15		at LSU	2	36	18.0	0	
9/26/15		MISSISSIPPI STATE	3	12	4.0	0	
10/3/15		SAM JOSE' STATE	1	42	42.0	0	
10/15/15	*	at Kentucky	0	0	0.0	0	
10/24/15		at Arkansas		D	ID NOT PL	AY	
10/31/15		OLE MISS	3	37	12.3	0	
11/7/15		at Texas A&M	0	0	0.0	0	
11/14/15		GEORGIA	0	0	0.0	0	
11/14/15 11/21/15 11/28/15		IDAHO ALABAMA	0	0	0.0	0	

THOMAS' GAME-BY-GAME RETURN STATS

DATE	OPPONENT	PR/YDS	TD	KR/YDS	TD
8/30/14	ARKANSAS	DID	NOT PL	_AY	
9/6/14	SAN JOSÉ STATE	0/0	0	0/0	0
9/18/14	at Kansas State	0/0	0	0/0	0
9/27/14	LOUISIANA TECH	0/0	0	0/0	0
10/4/14	LSU	0/0	0	0/0	0
10/11/14	at Mississippi State	0/0	0	1/8	0
10/25/14	SOUTH CAROLINA	0/0	0	1/14	0
11/1/14	at Ole Miss	0/0	0	1/21	0
11/8/14	TEXAS A&M	0/0	0	0/0	0
11/15/14	* at Georgia	0/0	0	0/0	0
11/22/14	SAMFORD	0/0	0	0/0	0
11/29/14	* at Alabama	0/0	0	0/0	0
1/1/15	Wisconsin (Outback)	0/0	0	0/0	0



JUSTIN #92 THOMAS-THORNTON DL

6-5 • 228 • RFr. • RS Prichard, Ala. (Vigor) Rehabilitation & Disability Studies

2015: Saw action against Louisville

2014: Redshirted for the Tigers

HIGH SCHOOL: Long and lean rush end with active hands ... recorded 56 tackles, 17 TFL, 8 sacks as a senior at Vigor High ... high school coach was Ashley Johnson ... O-D All-American Bowl, Alabama-Mississippi All-Star Game ... AL.com A-List, Coastal Alabama all-region ... also played soccer and ran track ... 247sports No. 5 DE, Top 120 overall ... Rivals No. 9 DE, Top 130 nationally ... Scout No. 17 DE, Top 150 nationally ... ESPN No. 15 DE, Top 160 overall ... PrepStar Top 15 DE

PERSONAL: Son of Zandra Thornton ... has two brothers, William and D.C., and a sister, Regan ... birthday is May 24 ... Major at Auburn: Rehabilitation and Disability Studies



LAWYER #48 TILLMAN RB 6-0 • 195 • Sr. • SQ Lacey, Wash. (Southern Oregon)

2015: Reserve tailback \dots three years in the program as a walk-on \dots saw first action against Idaho, gaining 24 yards rushing on five carries

2014: Saw first career snaps against Samford

Psychology

COLLEGE/HIGH SCHOOL: Spent one season at Southern Oregon University ... conference offensive MVP as a senior at North Thurston High ... High School Coach: Rocky Patchin ... 2,775 yards rushing, 43 rushing TD ... 527 receiving yards, 7 receiving TD ... first team all-state, all-area and all-conference ... team captain for the Rams ... Earl Bardin East-West All-Star Classic ... also wrestled and ran track

PERSONAL: Birthday is October 13 ... son of Rachel and Dion Garnett and Lawyer Tillman, an all-SEC receiver at Auburn (1985-86-87-88) and in the NFL for the Cleveland Browns and Carolina Panthers ... has two sisters, Patrice and Bethany ... Major at Auburn: Psychology ... member of Fellowship of Christian Athletes

TILLMAN'S CAREER RUSHING STATS

YEAR	G/GS	NO	YDS	AVG	TD	LP/OPPONENT
2015	1/0	5	24	4.8	0	8/Idaho



CAMERON #47 TONEY LB 6-1 • 243 • So. • RS Huntsville, Ala. (Huntsville) Physical Activity & Health

2015: Reserve linebacker ... starter at LSU, recording three tackles in his first action of the season

 ${\bf 2014}\!:\!$ Saw first career snaps against San Jose' State ... also saw game action against Samford

2013: Did not see varsity action while redshirting for the SEC Champions

HIGH SCHOOL: Athletic linebacker with plenty of skills ... recorded 107 tackles as a senior for Coach Scott Sharp at Huntsville High ... tallied 122 tackles as a junior ... AL.com Top 15 A-List ... ranked No. 23 by Scout ... No. 14 in Alabama, No. 21 LB by 247Sports ... Huntsville Times Elite Team ... Class 6A Alabama honorable mention all-state ... PrepStar all-Southeast

PERSONAL: Birthday is November 13 ... Major at Auburn: Physical Activity and Health ... son of Taryn Toney

TONEY'S CAREER DEFENSIVE STATS

YEAR	G/GS	TT	UT	AT	TFL-YDS	QBS-YDS	FF/FR	PD	I/YDS	
2014	2/0	2	0	2	0.0-0	0.0-0	0/0	0	0/0	
2015	1/1	3	0	3	0.0-0	0.0-0	0/0	0	0/0	
Total	3/1	5	0	5	0.0-0	0.0-0	0/0	0	0/0	

TONEY'S CAREER GAME HIGH STATS

Tackles...... 3 at LSU 9/19/15

TONEY'S GAME-BY-GAME DEFENSIVE STATS

	TONEY 5 GAME-BY-G	AML	DEF	EN3	IV.	E 91	AIS
DATE	OPPONENT	TT	UT	ΑT		PD	INT-YDS
8/30/14	ARKANSAS		DID	NOT PL	.AY		
9/6/14	SAN JOSÉ STATE	2	0	2		0	0-0
9/18/14	at Kansas State		DID	NOT PI	.AY		
9/27/14	LOUISIANA TECH		DID	NOT PL	.AY		
10/4/14	LSU		DID	NOT PI	.AY		
10/11/14	at Mississippi State		DID	NOT PL	.AY		
10/25/14	SOUTH CAROLINA		DID	NOT PL	.AY		
11/1/14	at Ole Miss		DID	NOT PI	.AY		
11/8/14	TEXAS A&M		DID	NOT PL	.AY		
11/15/14	at Georgia		DID	NOT PL	.AY		
11/22/14	SAMFORD		DID	NOT PL	.AY		
11/29/14	at Alabama		DID	NOT PL	.AY		
1/1/15	Wisconsin (Outback)		DID	NOT PI	.AY		
DATE	OPPONENT	TT	UT	AT		-YDS	QBS-YDS
9/5/15	vs. Louisville			NOT PL			
9/12/15	JACKSONVILLE STATE			NOT PI	.AY		
9/19/15	* at LSU	3	0	3		0.0-0	0.0-0
9/26/15	MISSISSIPPI STATE			NOT PL			
10/3/15	SAN JOSE' STATE			NOT PL			
10/15/15	at Kentucky			NOT PL			
10/24/15	at Arkansas			NOT PL			
10/31/15 11/7/15	OLE MISS at Texas A&M			NOT PL			
11/1/15	GEORGIA			NOT PL			
11/14/15	IDAHO			NOT PL			
11/21/15	ALABAMA			NOT PL			
11/20/13	ALADAMA		טוט	INO I FL	-A1		



STANTON #10 TRUITT WR

5-9 • 184 • RFr. • RS

Atlanta, Ga. (Monroe Area)
Fitness, Conditioning and Performance

2015: Reserve wide receiver ... 13-yard reception from Jeremy Johnson at LSU ... missed Ole Miss game with shoulder injury, requiring surgery

2014: Saw action against Louisiana Tech and LSU ... had one catch for 12 yards against LA Tech ... had one reception against LSU ... missed rest of season due to injury

HIGH SCHOOL: Versatile offensive prospect with a number of skills ... graduated early and enrolled at Auburn in January ... rushed for 1,551 yards, 24 TD at QB for the 11-1 Purple Hurricanes ... high school coach was Matt Fligg ... Region 8 and Monroe Area athlete of the year, all-state honorable mention ... member of state champion 4x100 relay team ... Rivals No. 16 WR ... 247sports No. 17 WR ... Scout Top 70 WR ... ESPN No. 24 WR, Top 200 overall ... PrepStar Top 20 athlete

PERSONAL: Birthday is October 29 ... son of Stan Truitt ... father played football at Arkansas and uncle Mike Truitt played at Florida State ... has two siblings, Daivon Deans (a student at MIT) and Myles Jack (a student-athlete at UCLA) ... Major at Auburn: Fitness, Conditioning and Performance

TRUITT'S CAREER RECEIVING STATS

YEAR	G/GS	NO	YDS	AVG	TD	LP/OPPONENT	
2014	2/0	2	13	6.5	0	12/LSU	
2015	6/2	1	13	13.0	0	13/LSU	
Total	8/2	3	26	8.7	0	13/LSU	

TRUITT'S CAREER RUSHING STATS

YEAR	G/GS	NO	YDS	AVG	TD	LP/OPPONENT
2015	6/	6	28	4.7	0	19/LSU

TRUITT'S CAREER GAME HIGH STATS

Receptions1	3x (last at LSU)	9/19/15
Receiving Yds 13	at LSU	9/19/15
Rec. Long 13	at LSU	9/19/15
Rush Attempts 2	3x (last at Arkansas)	10/24/15
Rush Yards24	at LSU	9/19/15
Rush Long 19	at LSU	9/19/15

TRUITT'S GAME-BY-GAME RECEIVING STATS

DATE	OPPONENT	REC	YDS	AVG	TD	TD Yds
8/30/14	ARKANSAS		DI	D NOT PLAY		
9/6/14	SAN JOSÉ STATE		DI	D NOT PLAY		
9/18/14	at Kansas State		DI	D NOT PLAY		
9/27/14	LOUISIANA TECH	1	12	12.0	0	
10/4/14	LSU	1	1	1.0	0	
10/11/14	at Mississippi State		DI	D NOT PLAY		
10/25/14	SOUTH CAROLINA		DI	D NOT PLAY		
11/1/14	at Ole Miss		DI	D NOT PLAY		
11/8/14	TEXAS A&M		DI	D NOT PLAY		
11/15/14	at Georgia		DI	D NOT PLAY		
11/22/14	SAMFORD		DI	D NOT PLAY		
11/29/14	at Alabama		DI	D NOT PLAY		
, = 0,	at/ liaballia		Di	DINOTILIN		
	atriabania		Di	DINOTTEN		
DATE	OPPONENT	REC	YDS	AVG	TD	TD Yds
DATE 9/5/15	OPPONENT vs. Louisville	REC 0			TD 0	TD Yds
DATE	OPPONENT		YDS	AVG		TD Yds
DATE 9/5/15	OPPONENT vs. Louisville JACKSONVILLE STATE at LSU	0	YDS 0	AVG 0.0 0.0 13.0	0	TD Yds
<u>DATE</u> 9/5/15 9/12/15	OPPONENT vs. Louisville JACKSONVILLE STATE at LSU * MISSISSIPPI STATE	0	YDS 0 0 13 0	AVG 0.0 0.0 13.0 0.0	0	TD Yds
DATE 9/5/15 9/12/15 9/19/15 9/26/15 10/3/15	OPPONENT vs. Louisville JACKSONVILLE STATE at LSU MISSISSIPPI STATE SAM JOSE' STATE	0 0 1 0	YDS 0 0 13 0	AVG 0.0 0.0 13.0 0.0 D NOT PLAY	0 0 0	TD Yds
DATE 9/5/15 9/12/15 9/19/15 9/26/15 10/3/15 10/15/15	OPPONENT vs. Louisville JACKSONVILLE STATE at LSU * MISSISSIPPI STATE SAM JOSE' STATE at Kentucky	0 0 1 0	YDS 0 0 13 0 DI 0	AVG 0.0 0.0 13.0 0.0 D NOT PLAY 0.0	0 0 0 0	TD Yds
DATE 9/5/15 9/12/15 9/12/15 9/19/15 10/3/15 10/15/15 10/24/15	OPPONENT vs. Louisville JACKSONVILLE STATE at LSU * MISSISSIPPI STATE SAM JOSE' STATE at Kentucky * at Arkansas	0 0 1 0	YDS 0 0 13 0 DI 0	AVG 0.0 0.0 13.0 0.0 D NOT PLAY 0.0 0.0	0 0 0	TD Yds
DATE 9/5/15 9/12/15 9/12/15 9/26/15 10/3/15 10/15/15 10/24/15 10/24/15 10/31/15	OPPONENT vs. Louisville JACKSONVILLE STATE at LSU * MISSISSIPPI STATE SAM JOSE' STATE at Kentucky at Arkansas OLE MISS	0 0 1 0	YDS 0 0 13 0 DI 0 0 DI DI	AVG 0.0 0.0 13.0 0.0 D NOT PLAY 0.0 0.0 D NOT PLAY	0 0 0 0	TD Yds
DATE 9/5/15 9/12/15 9/12/15 9/26/15 10/3/15 10/15/15 10/24/15 10/3/1/15	OPPONENT vs. Louisville JACKSONVILLE STATE at LSU * MISSISSIPPI STATE SAM JOSE' STATE at Kentucky * at Arkansas OLE MISS at Texas A&M	0 0 1 0	YDS 0 0 13 0 DI 0 0 DI DI DI DI	AVG 0.0 0.0 13.0 0.0 D NOT PLAY 0.0 0.0 D NOT PLAY D NOT PLAY	0 0 0 0	TD Yds
DATE 9/5/15 9/12/15 9/12/15 9/26/15 10/3/15 10/15/15 10/24/15 10/24/15 10/31/15	OPPONENT vs. Louisville JACKSONVILLE STATE at LSU * MISSISSIPPI STATE SAM JOSE' STATE at Kentucky at Arkansas OLE MISS	0 0 1 0	YDS 0 0 13 0 DI 0 0 DI DI DI DI	AVG 0.0 0.0 13.0 0.0 D NOT PLAY 0.0 0.0 D NOT PLAY	0 0 0 0	TD Yds

11/21/15	IDAHO	DID NOT PLAY
11/28/15	ALABAMA	DID NOT PLAY

TRUITT'S GAME-BY-GAME RUSHING STATS

DATE	OPPONENT	ATT	YDS	AVG	TD	TD Yds
9/25/15	vs. Louisville	0	0	0.0	0	
9/12/15	JACKSONVILLE STATE	0	0	0.0	0	
9/19/15	at LSU	2	24	12.0	0	
9/26/15	* MISSISSIPPI STATE	2	5	2.5	0	
10/3/15	SAN JOSE' STATE		DI	D NOT PL	AY	
10/15/15	at Kentucky	0	0	0.0	0	
10/24/15	* at Arkansas	2	-1	-1.0	0	
10/31/15	OLE MISS		DI	D NOT PL	AY	
11/7/15	at Texas A&M		DI	D NOT PL	AY	
11/14/15	GEORGIA		DI	D NOT PL	AY	
11/21/15	IDAHO		DI	D NOT PL	AY	
11/28/15	ALABAMA		DI	D NOT PL	AY	



TUCKER TUBERVILLE 6-0 • 192 • Sr. • SQ Auburn Ala (Tours Tesh)

Auburn, Ala. (Texas Tech)

Finance

2015: On the travel squad as the emergency quarterback ... saw first action of career vs. Idaho

 $\mathbf{2014}$: Did not see action for the Tigers ... SEC Academic Honor Roll and Academic Top Tiger

 ${\bf 2013} \colon {\rm Did}$ not play for the SEC Champions while sitting out as a transfer ... SEC First-Year Academic Honor Roll

2012: Redshirted at Texas Tech, where his father was head football coach

HIGH SCHOOL: Ranked No. 126 by MaxPreps among Texas High School preps... helped lead Frenship High School to a 10-1 overall record in 2011 with a perfect 7-0 record in league play... named the Lubbock Avalanche-Journal City Player of the Week (10/25/11) completing 11-of-16 passes for 210 yards with a touchdown while adding three rushing touchdowns... played in the 2012 ASCO West Texas Football Classic... connected on one touchdown pass in the ASCO Classic with 4-of-8 completions... also competed in basketball ... High School Coach: Brad Davis ... played at Lee-Scott Academy when his father was head coach at Auburn

PERSONAL: Birthday is May 26 ... son of Tommy and Suzanne Tuberville ... has one brother, Troy ... father is currently head football coach at Cincinnati; was Auburn's head coach from 1999-2008 ... Major at Auburn: Finance



ZACH #68 WADE 5-10 • 205 • RFr. • RS Bremen, Ga. (Bremen) Building Science

2015: Backup at long snapper ... has not seen action this season

2014: Did not see action for the Tigers

HIGH SCHOOL: Long snapper with good footwork and balance who played at Bremen High ... High School Coach: Scott Hodges ... finalist for Georgia snapper of the year ... standout at a number of specialist camps

PERSONAL: Birthday is February 25 ... son of Lauria Arnett and Michael Wade ... father attended Auburn and brother Jay pitched for the Auburn baseball team (2011-14) ... Major at Auburn: Building Science



GARY #97 WALKER DL 5-11 • 247 • Fr. • HS Toccoa, Ga. (Stephens County) Animal Sciences, Pre-Veterinary

2015: Did not see any game action

HIGH SCHOOL: Selected as MVP on defense for Coach Frank Barden at Stephens County High ... state runner-up in wrestling ... four-year track letterman ... golden mastery cords for all As his senior year

PERSONAL: Birthday is September 7 ... son of Sabrina and Gary Walker ... father played at Auburn and 11 years in the NFL ... has three siblings: Gavin, Garrison and Samara ... Major at Auburn: Animal Sciences on a pre-veterinary track



JONATHAN #12 WALLACE WR 6-2 • 214 • Sr. • 3L Phenix City, Ala. (Central) Graduate

2015: Converted QB turned receiver ... serving as the No. 3 quarterback in case of emergency ... named team captain ... one of 11 FBS players named to Allstate AFCA Good Works Team ... Wuerffel Trophy watch list ... National Football Foundation postgraduate scholarship/Campbell Trophy semifinalist doing his student teaching this fall ... SEC community service team ... scheduled to receive his bachelor's degree at December commencement

2014: Played in seven games ... quarterback who also had a role as a holder and on special teams ... late action at quarterback vs. San José State ... 17-yard completion to Nick Marshall in the South Carolina win ... 18-yard reception from Jeremy Johnson in the Samford game, his first career catch ... SEC Academic Honor Roll and Academic Top Tiger

2013: Backup quarterback ... saw action in five games during the SEC Championship season ... 36 yards rushing and one completed pass against Florida Atlantic **2012**: True freshman quarterback who started the final four games ... set AU freshman record for QB efficiency at 139.60 ... saw first college action vs. LSU, with three carries for 15 yards ... two carries gained 11 yards vs. Arkansas ... 14 yards rushing at Ole Miss ... first career completion went 11 yards to Ricardo Louis at Vanderbilt ... 6-9 passing for 122 yards and two TD vs. Texas A&M, gaining 71 yards rushing ... first start came against New Mexico State, where he was 9-16 passing for 164 yards and a 40-yard TD pass to Reed in that win ... first SEC start came against Georgia, where he passed for 181 yards (15-22) ... 10-of-18 for 171 yards passing against Alabama A&M, and added 22 on ground

HIGH SCHOOL: Attended Central High in Phenix City ... High School Coach: Woodrow Lowe ... ranked 25th among dual-threat quarterbacks nationally and 28th overall from the state of Alabama according to Rivals.com ... rated the 69th-best quarterback in the country and 29th-best prospect from the state of Alabama by Scout.com ... rated 16th at the dual-threat quarterback position and 24th overall from the state of Alabama by 247Sports.com ... ranked 63rd-best quarterback nationally and 35th overall from the state of Alabama by ESPN.com ... No. 20 on the Birmingham News' 2012 Super Seniors Best of the Rest ... passed for 1,761 yards and 12 TDs and ran for 891 yards and 28 TDs as a senior, leading Central to a 12-2 season and the semifinals of the 6A AHSAA playoffs ... Ledger-Enquirer All-Bi-City Co-Offensive Player of the Year as a senior ... played in the 2011 Alabama-Mississippi All-Star Football Game following his senior season

PERSONAL: Birthday is April 1 ... son of Anthony and Michelle Wallace ... Major: Physical Education

M	VALLA	CE'S	CAR	EER I	PASS	IN(G STATS	
G/GS	CMP	ATT	PCT	YDS	INT	TD	LP/OPPONENT	

YEAR	G/GS	CMP	AII	PCT	YDS	INI	ID	LP/OPPONENT
2012	9/4	46	80	57.5	720	4	4	51/Alabama A&M
2013	5/0	2	4	50.0	24	0	0	20/Ark St
2014	7/0	1	1	100.0	17	0	0	17/South Carolina
2015	12/1	0	0	0.0	0	0	0	
Totals	33/5	49	84	57.6	744	4	4	51/Alabama A&M

WALLACE'S CAREER RUSHING STATS

YEAR	G/GS	NO	YDS	AVG	TD	LP/OPPONENT	
2012	9/4	51	152	3.0	0	17/Alabama A&M	
2013	5/0	9	49	5.4	0	20/Fla Atlantic	
2014	7/0	0	0	0	0		
2015	12/1	0	0	0	0		
Totals	33/5	60	201	2.7	0	20/Fla Atlantic	

WALLACE'S CAREER GAME HIGH STATS

Completions 15	Georgia	11/10/12
Pass Attempts 22	Georgia	11/10/12
Pass Yards 181	Georgia	11/10/12
Pass TDs2	Texas A&M	10/27/12
Pass Long 51	Alabama A&M	11/17/12
Rush Attempts 13	Texas A&M	10/27/12
Rush Yards71	Texas A&M	10/27/12
Rush Long 20	Florida Atlantic	10/26/13
Receptions1	Samford	11/22/14
Rec. Yards 18	Samford	11/22/14
Career TDs4	4 pass	

WALLACE'S GAME-BY-GAME PASSING STATS

DATE	OPPONENT	CMP	ATT	YDS	INT		TD
9/1/12	Clemson		DI	D NOT PLAY			
9/8/12	at Mississippi State		DI	D NOT PLAY			
9/15/12	ULM		DI	D NOT PLAY			
9/22/12	LSU	0	0	0	0		0
10/6/12	ARKANSAS	0	0	0	0		0
10/13/12	at Ole Miss	0	0	0	0		0
10/20/12	at Vanderbilt	1	1	11	0		0
10/27/12	TEXAS A&M	6	9	122	0		2
11/3/12	* NEW MEXICO STATE	9	16	164	1		1
11/10/12	* GEORGIA	15	22	181	1		0
11/17/12	* ALABAMA A&M	10	18	171	0		1
11/24/12	* at Alabama	5	14	71	2		0
DATE	OPPONENT	CMP	ATT	YDS	INT		TD
8/31/13	WASHINGTON STATE	0	1	0	0		0
9/7/13	ARKANSAS STATE	1	1	20	0		0
9/14/13	MISSISSIPPI STATE		DI	D NOT PLAY			
9/21/13	at LSU			D NOT PLAY			
10/5/13	OLE MISS			D NOT PLAY			
10/12/13	WESTERN CAROLINA	0	1	0	0		0
10/19/13	at Texas A&M	•		D NOT PLAY	•		ŭ
10/26/13	FLORIDA ATLANTIC	1	1	4	0		0
11/2/13	at Arkansas		DI	D NOT PLAY			
11/9/13	at Tennessee			D NOT PLAY			
11/16/13	GEORGIA	0	0	0	0		0
11/30/13	ALABAMA		DI	D NOT PLAY			
12/7/13	vs. Missouri (SEC)			D NOT PLAY			
1/6/14	vs. Florida State (BCS)			D NOT PLAY			
DATE	OPPONENT	CMP	ATT	YDS	INT	TD	TD Passes
8/30/14	ARKANSAS	0	0	0	0	0	
9/6/14	SAN JOSÉ STATE	Ö	0	0	0	0	
9/18/14	at Kansas State	Ő	Ö	0	0	0	
9/27/14	LOUISIANA TECH	Ö	0	Ö	0	Ö	
10/4/14	LSU	0	0	0	0	0	
10/11/14	at Mississippi State	v	•	D NOT PLAY	•	•	
10/25/14	SOUTH CAROLINA	1	1	17	0	0	
11/1/14	at Ole Miss			D NOT PLAY	•	•	
11/8/14	TEXAS A&M			D NOT PLAY			
11/15/14	at Georgia			D NOT PLAY			
11/22/14	SAMFORD	0	0	0	0	0	
11/29/14	at Alabama	3		D NOT PLAY	•	v	
1/1/15	Wisconsin (Outback)			D NOT PLAY			
., .,							

WALLACE'S GAME-BY-GAME RUSHING STATS

DATE		OPPONENT	ATT	YDS	Avg.	TD	TD Runs
9/1/12		Clemson		DIE	NOT PLAY		
9/8/12		at Mississippi State		DIE	NOT PLAY		
9/15/12		ULM		DIE	NOT PLAY		
9/22/12		LSU	3	15	5.0	0	
10/6/12		ARKANSAS	2	11	5.5	0	
10/13/12		at Ole Miss	6	14	2.3	0	
10/20/12		at Vanderbilt	3	-5	-1.6	0	
10/27/12		TEXAS A&M	13	71	5.5	0	
11/3/12	*	NEW MEXICO STATE	3	9	3.3	0	
11/10/12	*	GEORGIA	11	9	8.0	0	
11/17/12	*	ALABAMA A&M	5	22	4.4	0	
11/24/12	*	at Alabama	5	6	1.2	0	
D.175		ODDONENT		\/D0			TD D
DATE		OPPONENT	ATT	YDS	Avg.	<u>TD</u>	TD Runs
8/31/13		WASHINGTON STATE	0	0	0.00	0	
9/7/13		ARKANSAS STATE	2	7	3.50	0	
9/14/13		MISSISSIPPI STATE			NOT PLAY		
9/21/13		at LSU			NOT PLAY		
10/5/13		OLE MISS			NOT PLAY		
10/12/13		WESTERN CAROLINA	1	6	6.00	0	-
10/19/13		at Texas A&M			NOT PLAY		
10/26/13		FLORIDA ATLANTIC	6	36	6.00	0	-
11/2/13		at Arkansas			NOT PLAY		
11/9/13		at Tennessee			NOT PLAY		
11/16/13		GEORGIA	0	0	0.00	0	
11/30/13		ALABAMA			NOT PLAY		
12/7/13		vs. Missouri (SEC)			NOT PLAY		
1/6/14		vs. Florida State (BCS)		DIE	O NOT PLAY		



PRINCE TEGA #98 WANOGHO DE

6-8 • 250 • Fr. • HS Elmore, Ala. (Edgewood Academy)

2015: Redshirted while recovering from injury

Pre-Business

HIGH SCHOOL: Outstanding defensive prospect with unlimited potential ... played his senior season for Coach Bobby Carr at Edgewood Academy ... AL.com A-List ... Rivals, Scout, 247 Sports and ESPN rank him among the top 10 prospects in Alabama ... listed in 247 Sports and Rivals top 10 strong-side defensive ends ... also played basketball ... an accomplished swimmer

PERSONAL: Son of Prince Philip U.D. and Princess Onome Wanogho ... siblings: Kelvin, Tina, Princess, Dolly, Joy, Mimi, Gloria and Victoria ... birthday is November 22 ... Major at Auburn: Pre-Business



62

SEAN #13 **WHITE QB** 6-0 • 200 • RFr. • RS

Boca Raton, Fla. (University Nova South)
Pre-Business

2015: Started five games in middle of season before suffering injury against Arkansas ... first Auburn freshman QB to make his first start in an SEC game since Jeff Klein at Tennessee in 1999 ... first Auburn quarterback to throw for 250 or more yards in three consecutive games since Dameyune Craig in 1997 and the first AU freshman to ever accomplish the feat ... Auburn freshmen had thrown for at least 250 yards in a game only five times in Auburn history prior to 2015 ... Only the second freshman QB to throw for at least 250 yards in multiple games in Auburn history, joining Stan White, who topped the mark four times in 1990 ... With the win at Kentucky, White was the first Auburn freshman quarterback to win an SEC road

game since Jason Campbell at Vanderbilt in 2001 ... Owns the second-best passing performance by a freshman QB at Auburn with 258 yards passing (12-28, 1 TD, 1 INT) vs. Ole Miss ... first college action came in his first start vs. Mississippi State ... 20-28 passing for 188 yards with one INT vs. the Bulldogs, along with 29 yards rushing ... 6-10 for 108 yards passing vs. San José State, and added 18 yards rushing ... 19-32 for 254 yards at Arkansas ... 12-28 for 258 yards with one INT vs. Ole Miss; threw first TD pass, 47 yards to Ricardo Louis ... had 94 consecutive pass attempts w/o interception ... did not see action at Texas A&M due to injury ... limited action vs. Georgia, with 1-5 passing ... did not play vs. Idaho or Alabama

2014: Redshirted but served as third quarterback ... Academic Top Tiger

HIGH SCHOOL: Talented signalcaller with a strong arm and great accuracy in the passing game ... passed for 2,679 yards, 30 TD his senior year for the 10-3 University School at Nova South ... high school coach was Roger Harriott ... Under Armour All-American Game MVP... Elite 11 camp MVP, first team all-Broward, Orlando Sentinel Florida Top 100 ... ranks second all-time among Broward County passers ... Rivals No. 4 QB, Top 115 nationally ... 247sports No. 6 QB, Top 100 overall ... Scout Top 25 QB ... ESPN No. 2 QB, Top 50 overall ... PrepStar all-Southeast

PERSONAL: Son of Leah White and Don White ... has a brother Drew and a sister Kelly ... birthday is November 10 ... Major at Auburn: Pre-Business

WHITE'S CAREER PASSING STATS

YEAR	G/GS	CMP	ATT	PCT	YDS	INT	TD	LP/OPPONENT
2015	6/5	75	130	57.7	1064	2	1	47/Ole Miss

WHITE'S CAREER RUSHING STATS

YEAR	G/GS	NO	YDS	AVG	TD	LP/OPPONENT
2015	6/5	29	35	1.2	0	31/Mississippi State

WHITE'S CAREER GAME HIGH STATS

l	Completions 20	Mississippi State	9/26/15
l	Pass Attempts 32	at Arkansas	10/24/15
l	Pass Yards 258	Ole Miss	10/31/15
l	Pass Yards (quarter)		
l	145	at Arkansas (4th Q.)	10/24/15
l	Pass TDs1	Ole Miss	10/31/15
l	Interceptions1	2x (last vs. Ole Miss)	10/31/15
l	Pass Long 47	Ole Miss	10/31/15
l	Rush Attempts 11	Mississippi State	9/26/15
l	Rush Yards 29	Mississippi State	9/26/15
l	Rush Long 31	Mississippi State	9/26/15
l	150-Yd Pass 4	last: Ole Miss	10/31/15

WHITE'S GAME-BY-GAME PASSING STATS

OPPONENT	CMP	ATT	YDS	INT	TD	TD Passes
vs. Louisville		DII	D NOT PLAY			
JACKSONVILLE STATE		DII	D NOT PLAY			
at LSU		DII	D NOT PLAY			
MISSISSIPPI STATE	20	28	188	1	0	
SAN JOSE STATE	6	10	108	0	0	
at Kentucky	17	27	255	0	0	
at Arkansas	19	32	254	0	0	
OLE MISS	12	28	258	1	1	47
at Texas A&M		DII	D NOT PLAY			
GEORGIA	1	5	1	0	0	
IDAHO		DII	D NOT PLAY			
ALABAMA		DII	D NOT PLAY			
	vs. Louisville JACKSONVILLE STATE at LSU MISSISSIPPI STATE SAN JOSE STATE at Kentucky at Arkansas OLE MISS at Texas A&M GEORGIA IDAHO	vs. Louisville JACKSONVILLE STATE at LSU MISSISSIPPI STATE SAN JOSE STATE 6 at Kentucky 17 at Arkansas 19 OLE MISS 12 at Texas A&M GEORGIA 1 IDAHO	vs. Louisville DII JACKSONVILLE STATE at LSU DII MISSISSIPPI STATE 20 SAN JOSE STATE 6 10 at Kentucky 17 27 at Arkansas 19 32 OLE MISS 12 28 at Texas A&M DII 5 GEORGIA 1 5 IDAHO DII DII	vs. Louisville DID NOT PLAY JACKSONVILLE STATE DID NOT PLAY at LSU DID NOT PLAY MISSISSIPPI STATE 20 28 188 SAN JOSE STATE 6 10 108 at Kentucky 17 27 255 at Arkansas 19 32 254 OLE MISS 12 28 258 at Texas A&M DID NOT PLAY GEORGIA 1 5 1 IDAHO DID NOT PLAY DID NOT PLAY	vs. Louisville DID NOT PLAY JACKSONVILLE STATE at LSU DID NOT PLAY MISSISSIPPI STATE 20 28 188 1 SAN JOSE STATE 6 10 108 0 at Kentucky 17 27 255 0 at Arkansas 19 32 254 0 OLE MISS 12 28 258 1 at Texas A&M DID NOT PLAY GEORGIA 1 5 1 0 IDAHO DID NOT PLAY 0	vs. Louisville DID NOT PLAY JACKSONVILLE STATE at LSU DID NOT PLAY MISSISSIPPI STATE 20 28 188 1 0 SAN JOSE STATE 6 10 108 0 0 at Kentucky 17 27 255 0 0 at Arkansas 19 32 254 0 0 OLE MISS 12 28 258 1 1 at Texas A&M DID NOT PLAY GEORGIA 1 5 1 0 0 IDAHO DID NOT PLAY V V IDATE V IDATE IDATE

WHITE'S GAME-BY-GAME RUSHING STATS

DATE	OPPONENT	ATT	YDS	AVG	TD	TD Yds
9/5/15	vs. Louisville		DIE	NOT PLAY		
9/12/15	JACKSONVILLE STATE		DIE	NOT PLAY		
9/19/15	at LSU		DIE	NOT PLAY		
9/26/15	MISSISSIPPI STATE	11	29	2.6	0	
10/3/15	SAN JOSE STATE	4	18	4.5	0	
10/15/15	at Kentucky	6	7	1.2	0	
10/24/15	at Arkansas	3	-6	-2.0	0	
10/31/15	OLE MISS	4	-6	-1.5	0	
11/7/15	at Texas A&M		DIE	NOT PLAY		
11/14/15	GEORGIA	1	-7	-7.0	0	
11/21/15	IDAHO		DIE	NOT PLAY		
11/28/15	ALABAMA		DIE	NOT PLAY		

<u> Player Bios</u>



ANDREW #79
WILLIAMS DL

6-4 • 270 • RFr. • RS McDonough, Ga. (Eagle's Landing Christian) Pre-Business

2015: Redshirt freshman at defensive tackle ... saw his first action against Louisville ... first career tackle recorded at Kentucky ... sack, two tackles vs. Idaho 2014: Redshirted for the Tigers ... Academic Top Tiger

HIGH SCHOOL: Big-bodied pass rusher with strong work ethic ... 66 tackles, 36 TFL, 10 sacks as a senior ... 1A defensive player of the year ... helped ELCA to the 2012 state title and a state semifinal berth in 2013 ... high school coach was Jonathan Gess ... O-D All-American Bowl ... Class 1A state discus champion and shot put runner-up ... county athlete of the year ... Rivals No. 12 DE ... 247sports No. 12 DE

PERSONAL: Son of Kelly Williams and Tyrone Williams ... older brother Anthony played at Georgia Tech and Troy ... birthday is December 13 ... Major at Auburn: Pre-Business

WILLIAMS' CAREER DEFENSIVE STATS

YEAR	G/GS	TT	UT	ΑT	TFL-YDS	QBS-YDS	FF/FR	PD	I/YDS	
2015	12/0	4	1	3	1.0-7	1.0-7	0/0	0	0/0	

WILLIAMS' CAREER GAME HIGH STATS

Tackles2	Idaho	11/21/15
Sacks1.0	Idaho	11/21/15
TFL1.0	Idaho	11/21/12

WILLIAMS' GAME-BY-GAME DEFENSIVE STATS

DATE	OPPONENT	11	UT	ΑI	TFL-YDS	QBS-YDS
9/5/15	vs. Louisville	0	0	0	0.0-0	0.0-0
9/12/15	JACKSONVILLE STATE	0	0	0	0.0-0	0.0-0
9/19/15	at LSU	0	0	0	0.0-0	0.0-0
9/26/15	MISSISSIPPI STATE	0	0	0	0.0-0	0.0-0
10/3/15	SAN JOSE' STATE	0	0	0	0.0-0	0.0-0
10/15/15	at Kentucky	1	0	1	0.0-0	0.0-0
10/24/15	at Arkansas	0	0	0	0.0-0	0.0-0
10/31/15	OLE MISS	0	0	0	0.0-0	0.0-0
11/7/15	at Texas A&M	0	0	0	0.0-0	0.0-0
11/14/15	GEORGIA	0	0	0	0.0-0	0.0-0
11/21/15	IDAHO	2	1	1	1.0-7	1.0-7
11/28/15	ALABAMA	0	0	0	0.0-0	0.0-0



DARRELL #49
WILLIAMS LB

6-2 • 234 • Fr. • HS Hoover, Ala. (Hoover) Exploratory

2015: True freshman mike linebacker ... saw his first action against Louisville HIGH SCHOOL: Three-year starter who led Coach Josh Niblett's Bucs to their third straight state title ... two interceptions and a fumble recovery in the Under Armour All-America Game ... Alabama-Mississippi All-Star Game ... finalist for Class 7A lineman of the year ... all-state as a sophomore, junior and senior ... AL.com A-List ... Rivals ranks him the No. 5 prospect in Alabama ... top 10 OLB by Scout and Rivals ... PrepStar all-South ... also a basketball and track letterman ... received student of the month and exemplary conduct recognition

PERSONAL: Son of Sherry Wells and Darrell Williams Sr. ... has two sisters, Avis and Destiny ... birthday is June 17 ... Major at Auburn: Exploratory Studies with a focus on business

WILLIAMS' GAME-BY-GAME DEFENSIVE STATS

DATE	OPPONENT	TT	UT	AT	TFL-YDS	QBS-YDS
9/5/15	vs. Louisville	0	0	0	0.0-0	0.0-0
9/12/15	JACKSONVILLE STATE		DIE	NOT P	LAY	
9/19/15	at LSU	0	0	0	0.0-0	0.0-0
9/26/15	MISSISSIPPI STATE	0	0	0	0.0-0	0.0-0
10/3/15	SAN JOSE' STATE	0	0	0	0.0-0	0.0-0
10/15/15	at Kentucky	0	0	0	0.0-0	0.0-0
10/24/15	at Arkansas	0	0	0	0.0-0	0.0-0
10/31/15	OLE MISS	0	0	0	0.0-0	0.0-0
11/7/15	at Texas A&M		DIE	NOT P	LAY	
11/14/15	GEORGIA		DIE	NOT P	LAY	
11/21/15	IDAHO	0	0	0	0.0-0	0.0-0
11/28/15	ALABAMA		DIE	NOT P	LAY	

Dec. 30, 2015



TRE' #30
WILLIAMS
6-2 • 238 • So. • 1L
Mobile, Ala. (St. Paul's Episcopal)

2015: Rotates with Kris Frost at WLB ... 51 tackles for season ... five tackles vs. Louisville ... career-best 10 tackles at LSU ... starter vs. Mississippi State, recording three tackles and a TFL before leaving with a knee injury ... did not play against San José State ... TFL, four tackles at Kentucky ... four tackles, TFL vs. Ole Miss ... four tackles at Texas A&M ... four tackles, TFL vs. Georgia ... fumble recovery, seven solo tackles vs. Idaho ... eight tackles vs. Alabama

Communication

2014: Played in 13 games with one start ... made first career start against LSU ... totaled seven tackles against Louisiana Tech ... had two tackles against San Jose State ... added two tackles in Samford win ... one stop against both LSU and Mississippi State ... three tackles vs. Wisconsin in Outback Bowl ... SEC first-year academic honor roll

HIGH SCHOOL: Instinctive athlete who can play sideline to sideline ... St. Paul's career tackle leader; 119 tackles as a senior ... all-state, all-region as a junior and senior ... high school coach was Steve Mask ... Under Armour All-American Game, Alabama-Mississippi All-Star Game ... Mobile Press-Register Male Athlete of the Year, Coastal Alabama defensive player of the year, AL.com A-List ... shot put state champion as a junior and 2014 state 5A player of the year in basketball ... Parade All-America honorable mention ... 247sports No. 1 LB, No. 22 overall ... Rivals No. 2 LB, Top 25 nationally ... Scout No. 2 LB, No. 33 overall ... ESPN No. 4 LB, Top 70 overall ... MaxPreps All-America

PERSONAL: Son of Charleste Vaughn McMillian ... birthday is March 3 ... Major at Auburn: Communication

WILLIAMS' CAREER DEFENSIVE STATS

YEAR	G/GS	TT	UT	ΑT	TFL-YDS	QBS-YDS	FF/FR	PD	QBH	
2014	13/1	16	8	8	0.0-0	0.0-0	0/0	0	1	
2015	11/3	51	26	25	4.0-4	0.0-0	0/1	0	2	
Total	24/4	67	35	32	4.0-4	0.0-0	0/1	0	3	

WILLIAMS' CAREER GAME HIGH STATS

Tackles10	at LSU	9/19/15
TFL1.0	4x (last vs. Georgia)	11/14/15
FR1	Idaho	11/21/15

WILLIAMS' GAME-BY-GAME DEFENSIVE STATS

DATE	OPPONENT	TT	UT	AT	PD	INT-YDS
8/30/14	ARKANSAS	0	0	0	0	0-0
9/6/14	SAN JOSÉ STATE	2	1	1	0	0-0
9/18/14	at Kansas State	0	0	0	0	0-0
9/27/14	LOUISIANA TECH	7	4	3	0	0-0
10/4/14	* LSU	1	0	1	0	0-0
10/11/14	at Mississippi State	1	0	1	0	0-0
10/25/14	SOUTH CAROLINA	0	0	0	0	0-0
11/1/14	at Ole Miss	0	0	0	0	0-0
11/8/14	TEXAS A&M	0	0	0	0	0-0
11/15/14	at Georgia	0	0	0	0	0-0
11/22/14	SAMFORD	2	2	0	0	0-0
11/29/14	at Alabama	0	0	0	0	0-0
1/1/15	Wisconsin (Outback)	3	2	1	0	0-0
DATE	OPPONENT	TT	UT	AT	TFL-YDS	QBS-YDS
9/5/15	vs. Louisville	5	1	4	0.0-0	0.0-0
9/12/15	JACKSONVILLE STATE	1	1	0	0.0-0	0.0-0
9/19/15	at LSU	10	2	8	0.0-0	0.0-0
9/26/15	* MISSISSIPPI STATE	3	1	2	1.0-1	0.0-0
10/3/15	SAN JOSE' STATE			NOT P		0.00
10/15/15	at Kentucky	4	2	2	1.0-1	0.0-0
10/24/15	* at Arkansas	1	1	0	0.0-0	0.0-0
10/31/15 11/7/15	* OLE MISS at Texas A&M	4	1	3	1.0-1 0.0-0	0.0-0 0.0-0
11/1/15	GEORGIA	4	2	2	1.0-1	0.0-0
11/14/15	IDAHO	7	7	0	0.0-0	0.0-0
11/28/15	ALABAMA	8	7	1	0.0-0	0.0-0
11/20/13	ALADAINA	0	,	- 1	0.0-0	0.0-0



AVERY #56
YOUNG OL

6-6 • 305 • Jr. • 2L

Palm Beach Gardens, Fla. (Palm Beach Gardens) Fitness, Conditioning & Performance

CAREER: Has played in 36 career games with 35 starts

2015: Starting right tackle ... missed the Jacksonville State game with an ankle issue ... Outland Trophy watch list ... Rotary Lombardi Award watch list ... 1st team preseason all-SEC (Phil Steele) ... 3rd team all-SEC (SEC media, Athlon)

2014: Started all 13 games on the offensive line ... started the season playing right guard ... started at left guard for the Louisiana Tech game ... started vs. LSU at right tackle and stayed there the next six games ... starter at left guard at Alabama and vs. Wisconsin in the Outback Bowl

2013: Started nine games played for the SEC Champions ... early-season backup to Patrick Miller at right offensive tackle after taking a medical redshirt last season ... starter against Western Carolina

2012: True freshman who earned the early-season starting nod at right offensive tackle, making three starts while fighting through injury ... saw first collegiate action vs. Clemson ... did not play against LSU or afterward ... SEC Honor Roll

HIGH SCHOOL: Offensive lineman from Palm Beach Gardens High in south Florida ... High School Coach: Chris Davis ... eighth-ranked offensive tackle nationally, 14th-ranked player from the state of Florida and 74th-ranked player nationally on Rivals.com ... fifth-ranked offensive tackle nationally, fourth-rated prospect from the state of Florida and 27th nationally overall according to Scout.com ... 29th-rated offensive tackle nationally and 35th-rated prospect from the state of Florida according to 247Sports.com ... ranked eighth at the offensive tackle position nationally, 14th overall from the state of Florida and 61st overall nationally by ESPN.com ... five-star prospect according to Scout ... four-star prospect according to Rivals, ESPN and 247Sports.com ... 2012 Under Armour All-American Game

PERSONAL: Birthday is November 12 ... son of Willie and Toni Young ... older brother Willie Jr. is an NFL defensive end with the Chicago Bears ... cousin Thomas Davis is a linebacker for the Carolina Panthers ... Major: Fitness, Conditioning and Performance

64 Birmingham Bowl Auburn vs. Memphis Dec. 30, 2015

Head Coach Gus Malzahn



In three years as head coach at Auburn, Gus Malzahn has led the Tigers to a 26-12 record and three bowl games, including two January bowl games, and a Southeastern Conference Championship and an appearance in the BCS National Championship Game in 2013.

Named the 2013 National Coach of the Year after leading the Tigers to a 12-2 record and one of the most memorable seasons in school history, Malzahn's second squad finished 8-5 record after

navigating the nation's most difficult schedule. In 2014, Auburn faced 11 teams that were bowl eligible, with five road games against ranked opponents. This year, Malzahn's youthful Tigers, which lost 14 players to the NFL from the previous season, faced navigated a schedule included 10 teams that advanced to postseason play. One of the most innovative offensive minds in football, Malzahn's high-powered offense has accounted for an average of 453.6 yards total offense and 34.3 points per game over two seasons.

Malzahn, 35-15 in four seasons as a head coach, has won or played for a conference title in six of his 10 seasons as a college coach, including winning a conference crown in three of the last six seasons with Auburn in 2010 and 2013 and Arkansas State in 2012. He became just the third coach in SEC history to win an SEC title in his first year at a school, joining LSU's Bernie Moore in 1935 and Ole Miss' John Vaught in 1947.

The 2013 Bear Bryant, Bobby Bowden, Eddie Robinson, Home Depot, Sporting News, SB Nation, Liberty Mutual and Associated Press National Coach of the Year, Malzahn earned SEC Coach of the Year honors after guiding Auburn to the biggest turnaround in SEC history.

He has produced 12 1,000-yard rushers in nine seasons as a college head coach/coordinator, at least one in each season, including Heisman Trophy finalist Tre Mason (1,816) and Nick Marshall (1,068) in 2013 and Cameron-Artis Payne (1,608) in 2014. Malzahn has also had five 1,000-yard receivers and three 3,000-yard passers. He has had two 1,000-yard rushers in the same season three times: 2013 (Auburn), 2010 (Auburn) and 2006 (Arkansas). His 2007 Tulsa team had three 1,000-yard receivers.

In 2013, Auburn led the nation in rushing at 328.3 yards per game (the first SEC team ever to do so), and the have been the SEC's top rushing team over the last two years, averaging 293.2 yards a contest.

Auburn was just the second team in SEC history to gain more than 7,000 yards total offense in a season in 2013, finishing the year with 7,018 yards; the other was Texas A&M in 2012.

The Tigers set a school record with 48 rushing touchdowns in 2013 and set a school record against SEC opponents with 677 yards of total offense vs. No. 5 Missouri in the SEC Championship Game. The Tigers set SEC Championship Game team records for rushing 26 first downs, 74 rushing attempts, 545 rushing yards and seven rushing touchdowns.

	RS		

Hometown Fort Smith, Arkansas

Wife Kristi

Children daughters: Kylie and Kenzie

EDUCATION

College Henderson State University (1990)

PLAYING EXPERIENCE

1984-85 Arkansas (wide receiver) 1988-89 Henderson State (receiver, punter)

COACHING EXPERIENCE

1991-95 Hughes High School (Ark.)

Defensive Coordinator (1991) Head Coach (1992-95)

1996-2000 Shiloh High School (Ark.)

Head Coach

2001-05 Springdale High School (Ark.)

Head Coach Arkansas

Offensive Coordinator/Wide Receivers

2007-08 Tulsa

2006

Assistant Head Coach

Co-Offensive Coordinator/Quarterbacks

2009-11 Auburn

Offensive Coordinator/Quarterbacks

2012 Arkansas State
Head Coach
2013- Auburn
Head Coach

BOWL EXPERIENCE

Player - 1984 Liberty, 1985 Holiday

Coach – 2007 Capital One, 2008 GMAC, 2009 GMAC, 2010 Outback, 2011 BCS National Championship Game, 2012 Chick-fil-A Bowl, 2014 BCS National Championship Game, 2015 Outback,

2015 Birmingham

Tre Mason, a Heisman Trophy finalist and SEC Player of the Year in 2013, ranked third in the nation with 23 touchdowns, was fifth nationally with 1,816 yards rushing, sixth with 10.7 points per game, sixth with 169.57 all-purpose yards per game and eighth with 129.7 rushing yards per game. Mason set the Auburn single-season record with 1,816 rushing yards and 2,374 all-purpose yards, is second with 317 rushing attempts. His 46 rushing attempts and 304 rushing yards vs. No. 5 Missouri set SEC Championship Game records and fell three yards shy of the Auburn record.

Four Auburn players were taken in the 2014 NFL Draft, including two first round picks; offensive tackle Greg Robinson No. 2 overall to the St. Louis Rams and defensive end Dee Ford No. 23 to the Kansas City Chiefs. Mason was a third round selection by the Rams while fullback Jay Prosch was a sixth round pick by the Houston Texans.

In his two seasons at Auburn, Malzahn has coached four All-Americans: running back Tre Mason and return specialist Chris Davis in 2013, center Reese Dismukes in 2014, and place kicker Daniel Carlson in 2015. Dismukes was also named the Rimington Award winner as the nation's top center in 2014 and Carlson was a Lou Groza Award finalists this season.

Head Coach Gus Malzahn

Malzahn, who won the Broyles Award as the nation's top assistant coach in 2010 while helping the Tigers to the national title, returned to Auburn after serving as the head coach at Arkansas State in 2012, where he led the program to the Sun Belt Conference title.

As offensive coordinator, Malzahn made an immediate impact during his tenure at Auburn, highlighted by a record-setting offense in 2010 when the Tigers finished 14-0 and claimed the school's first national title since 1957.

Malzahn's arrival in 2009 and style of offense marked a drastic turnaround from the 2008 season when Auburn struggled offensively. In a two-year period, the Tigers improved from a tie for 110th to seventh in the nation in scoring offense (from 17.3 to 41.2) and from 104th to seventh in total offense.

The 2010 Auburn offense set nine school records, while leading the SEC and finished in the top 10 nationally in six statistical categories. He coached Heisman Trophy winner Cam Newton, who had one of the best single-season performances at the position in college football history. Newton threw for 2,908 yards and 30 touchdowns, while rushing for 1,586 yards and 20 TDs. Newton, the No. 1 overall draft pick in the 2011 NFL Draft, also won the Davey O'Brien, Manning and Maxwell Awards.

During two seasons (2007-08) at Tulsa, Malzahn's offenses were among the nation's finest, ranking first nationally in total offense. Tulsa's offense in 2007 established nine team and 12 individual school records; the 2008 Tulsa offense averaged 569.9 yards per game and was second nationally averaging 47.2 points per games.

Malzahn spent one season at Arkansas as offensive coordinator, coaching Heisman Trophy runner-up Darren McFadden and helping the SEC West champion Razorbacks finish fourth nationally in rushing offense.

Malzahn's coaching career began in his home state of Arkansas at the high school level. In 14 seasons as a high school head coach, Malzahn led seven teams to the state championship game and won three titles. In July 2013, he was inducted into the Arkansas High School Sports Hall of Fame.

Malzahn is married to the former Kristi Otwell and they are the parents of two daughters, Kylie and Kenzie

		Malzahn Ye	ar-B)	/-1ear	
HEAD C	OACH				
Year	School	Record	Conf.	Notes	
2012	Arkansas State	9-3	7-1	Sun Belt Champions	
2013	Auburn	12-2	7-1	SEC Champions	BCS National Championship Game
2014	Auburn	8-5	4-4	Outback Bowl	
2015	Auburn	6-6	2-6	Birmingham Bowl	
	as State Totals	9-3	7-1		
	n Totals	26-13	13-11		
HEAD	COACH TOTALS	35-16	20-12		
COLLEG	IATE ASSISTANT				
2006	Arkansas	Offensive Coordinator	10-4	7-1	
Arkans	as Totals		10-4	7-1	
2007	Tulsa	Asst. Head Coach/Co-Offensive Coord.	10-4	6-3	
2008	Tulsa	Asst. Head Coach/Co-Offensive Coord.	11-3	7-2	
Tulsa T	Totals		21-7	13-5	
2009	Auburn	Offensive Coord./QB Coach	8-5	3-5	
2010	Auburn	Offensive Coord./QB Coach	14-0	8-0	
2011	Auburn	Offensive Coord./QB Coach	8-5	4-4	
	n Totals		30-10		
ASSISTA	NT COACH TOTALS		61-21	35-15	
		BOWL	GAMES		
1984 Li	berty Bowl	Arkansas lost to Auburn, 21-	15 [player]		
		Arkansas defeated Arizona St		[player]	
		Arkansas lost to Wisconsin, 1			
		Tulsa defeated Bowling Green			
		Tulsa defeated Ball State, 45-			
		Auburn defeated Northweste		OT]	
		nshipAuburn defeated Oregon, 22-			
		Auburn defeated Virginia, 43			
		nshipAuburn lost to Florida State,			
7015()	utback Bowl	Auburn lost to Wisconsin, 34	-31 OT		

Football Staff



Rodney Garner Associate Head Coach/ Defensive Line



Rhett Lashlee Offensive Coordinator/ Quarterbacks



Dameyune Craig Co-Offensive Coordintor/ Wide Receivers



Scott Fountain
Special Teams/Tight Ends



JB Grimes
Offensive Line



Tim Horton
Running Backs



Lance Thompson *Linebackers*

Graduate Assistants



Ryan AplinOffensive Graduate Assistant



Jonny Brewer
Offensive Graduate Assistant



Blake Gideon
Defensive Graduate Assistant



Brandon WheelingDefensive Graduate Assistant

Analysts and Quality Control



Kyle Krantz *Analyst*



Erik Link

Analyst



Eric Munoz

Analyst



Jeff Norrid



Travis Williams

Analyst

Support Staff

Support Staff



Jorrell Bostrom
Player
Development



Ken Carter Player Development



Jamie Croley Director of Football Operations



Will Flowers
Director
of Football
Branding



David Gunn Assistant AD for Football



Doug Goodwin
Director of
High School
Relations



Jeremy Roberts Associate AD/ Operations



Emily Ann Tatum Assistant to the Head Football Coach



Brent Thomas Football Video Coordinator



Brett Whiteside
Director of
Recruiting
Operations



Rev. Chette Williams Team Chaplain

Strength and Conditioning



Ryan Russell Head Strength & Conditioning Coach



Jeff Jones Asst. Strength & Conditioning Coach



Bryan Tatum Asst. Strength & Conditioning Coach



Anthony Kincy Asst. Strength & Conditioning Coach



Connor Mielke Strength & Conditioning GA

Athletic Training Staff



Joe-Joe Petrone Director of Sports Medicine



Robbie Stewart Head Football Athletic Trainer



Kirk Nielson Senior Athletic Trainer for Football



Heath Forge Assistant Athletic Trainer

Medical Staff



Dr. Siraj AbdullahDoctor of Osteopathic Medicine



Dr. James AndrewsOrthopaedic
Surgeon



Dr. Michael Goodlett Team Physician



Dr. Tye Harrison

Doctor of

Osteopathic

Medicine



Dr. Jesse Pace Doctor of Osteopathic Medicine



David Walsh Manager of Physical Therapy

Administration



Jay Gogue
Auburn University President

Jay Gogue's Auburn career started long before he was selected as the university's 18th president. The Waycross, Georgia, native earned Auburn bachelor's and master's degrees in horticulture before earning a doctorate in that field from Michigan State University.

Since returning as president in July 2007, Dr. Gogue has worked to improve the academic strength of Auburn's student body and encouraged research and outreach.

Under his leadership, Auburn is implementing a strategic plan focused on enhancing student success, supporting faculty excellence, strengthening public engagement, and promoting research, scholarship and creative work.

In addition to fulfilling duties as Auburn's president, Dr. Gogue enjoys maintaining a connection with students in the classroom. He teaches a graduate course in higher education administration where students learn university governance, leadership, budgeting and more.

Dr. Gogue was selected in 2013 for the Michigan State University Distinguished Alumni Award. In 2012, he was inducted into the Alabama Academy of Honor, a group of 100 Alabamians "chosen for accomplishment or service greatly benefiting or reflecting great credit on the State." He held a 2012 appointment to the U.S. Department of Homeland Security's academic advisory council. Other memberships include Phi Kappa Phi and Golden Key honor societies, Sigma Xi scientific research society, and the National Society of Scabbard and Blade, the honorary military society for all branches of service.

He began his career at the U.S. Department of the Interior, where he worked for 12 years. Prior to returning to Auburn, he held a number of academic and administrative positions, starting at Texas A&M University as an assistant professor teaching and conducting research in plant science. Dr. Gogue later served as vice president for research and vice president/vice provost for agriculture and natural resources at Clemson University and as provost at Utah State University. He was selected as president of New Mexico State University in 2000. In 2003, he was named president of the University of Houston and chancellor of the University of Houston System.

Dr. and Mrs. Susie Gogue first met in the 8th grade. They married while both were Auburn undergraduates. They have three children, one grandchild and two dogs.



Jay Jacobs Athletics Director

As the steward of an elite athletics program, Jay Jacobs is acutely focused on serving the needs of Auburn's student-athletes and fans while enhancing and promoting the Auburn Athletics brand. Jay's steadfast commitment to the Auburn Family centers on academic excellence, athletic success, institutional compliance and control, the

game day experience, facility upgrades, and donor support.

Under Jay Jacobs' leadership, Auburn University has consistently ranked in the top 10 percent of the NACDA Directors Cup and has claimed 11 national championships, including a school-record four titles in 2005-06. In 2010, the football program claimed the BCS National Championship while the 2013 football team won its third SEC championship in the past decade and advanced to the BCS National Championship Game for the second time in four years. Under Jacobs' watch, Auburn's athletics programs have captured 24 Conference titles.

Growing revenue from \$46 million to over \$120 million during Jacobs' tenure as AD has allowed for investment in numerous facility projects designed to benefit Auburn's student-athletes and their fans including the construction of the state-of-the-art Auburn Arena and basketball practice facility, a \$16 million multipurpose 100-yard indoor practice facility, and a new \$6 million Wellness Kitchen giving Auburn one of the finest dining facilities in the country.

Jacobs assumed the position of Auburn's 14th Director of Athletics in January 2005 after working in almost every area of the Auburn Athletics Department for the previous 20 years. Jacobs earned his undergraduate and master's degrees in business administration from Auburn in 1985 and 1988 respectively and is a graduate of the Harvard Business School Leadership Best Practices program. He was a member of the Auburn football team, earning two letters as an offensive tackle in 1982 and 1983. He is a member of the Auburn chapter of Phi Kappa Phi honorary. He currently serves as the Chair of the Southeastern Conference Athletics Directors and is a member of the NCAA Division I Strategic Vision and Planning Committee.

Jacobs is married to the former Angie Sapp of Dublin, Ga. The couple has three daughters, Haley, Meagan and Jayne. They are also foster parents.

	Sept. 5, 2015 • CBS • Georgia Dome (73,927) • Atlanta, Ga.	
	LOUISVILLE	24
#6	AUBURN	31

GAME 1

Auburn's defense set the tone, scored some points and helped the Tigers to a cushy lead through the first half and beyond in the season-opener.

Good thing the defense played well early and Peyton Barber rushed for 115 yards, because the combo helped the Tigers to a 31-24 win Saturday in the Georgia Dome.

Auburn led 24-0 in the third quarter before Louisville made it interesting, cutting its deficit to seven with 2:18 to play. The Tigers played keep-away from there.

The Tigers happily showed off their new defense early, setting up an early touchdown following an interception, scoring again on an 82-yard fumble return by Justin Garrett and generally frustrating offensive-minded Louisville until the second half.

Will Muschamp, the former Auburn defensive coordinator who returned to his former job last December, was a complement to Gus Malzahn's offense, Barber, quarterback Jeremy Johnson and receiver Ricardo Louis' offensive exploits.

Johnson threw for a touchdown and ran for another, Louis caught a touchdown pass and ran for another and Barber came off the bench, replacing the injured Roc Thomas, to break through the 100-yard barrier, gaining 95 of those in the second half when Auburn needed him most.

Auburn led 24-0 midway through the third quarter and everything seemed to be in fine shape.

The latter half of the game was more of a challenge, and losing defensive end Carl Lawson to an injury didn't help.

Lawson wasn't the only one who missed time after being hurt.

Auburn played on.

The rebuild offensive line helped Auburn to 190 rushing yards.

Johnson hit 11-of-21 passes for 137 yards and a touchdown and three interceptions.

Auburn's defense showed the way this time in the first half, setting up a Johnson 1-yard touchdown run following a Tray Matthews interception on Louisville's first play; and Garrett's 82-yard fumble return to give the Tigers a 14-0 lead with 6:54 left in the second quarter.

That was the longest fumble return since at least 1969 when Auburn began recording that stat.

Daniel Carlson then hit a career-best 56-yard field goal to make 17-0 with 34 sec-

SCORING SUMMA Louisville 0 Auburn 7	0 10	10 7	14 7	=	24 31
AU - Johnson 2 yd ru AU - Garrett 82 yd fu AU - Carlson 56 yarc AU - Louis 33 yd pas UL - Wallace 43 yd fi UL - Jackson 10 yd r AU - Louis 8 yd run (UL - Raddiff 2 yd run UL - Raddiff 2 yd run	mble re I field g s from eld goa un (Wa Carlsor (Walla	ecovery oal, 2nd Johnso Il, 3rd, 7 Ilace kid n kick), 4 ce kick)	(Carlso I, 00:34 n (Carlso Ck), 3rd 4th, 10: I, 4th, 6	on kick), son kick , 1:21 04 ::21	,

TEAM STATISTICS First Downs Rushes-Yards Passing Yards Comp-Att-Int Total Plays-Yards Punts-Avg. Fumbles/Lost Penalties-Yards 2rd Down Conv.	UL 27 48-238 167 17-33-1 81-405 3-39.3 3/1 5-35	AU 21 41-190 137 11-21-3 62-327 2-47.0 0/0 8-80
Penalties-Yards 3rd Down Conv. Time of Possession	5-35 8-of-16 30:50	8-80 4-of-10 29:10

INDIVIDUAL STATISTICS

RUSHING: (UL) - Jackson 6-106 (TD), Radcliff 17-76 (2 TD) Samuel 1-21. (AU) - Barber 24-115, Thomas 6-27, Louis 4-21 (TD), Robinson 2-16, Johnson 5-11 (TD).

PASSING: (UL) - Jackson 9-20-1-100. (AU) - Johnson

11-21-3-137 (TD). RECEIVING: (UL) - Quick 4-28, Peete 3-60, Smith 3-34, Samuel 2-22, Crum 2-19, Standberry 1-6, Savage 1-2, Radcliff 1-(-4). (AU) - Louis 3-54 (TD), Williams 3-40, Ray 2-19, Barber 1-15, Smith 1-7, Davis 1-2. onds left in the half. That was the longest Auburn field goal since 2003 when Philip Yost hit a 57-yarder and the third longest in school history.

A 33-yard Johnson-to-Ricardo Louis touchdown pass made it 24-0 with 11:21 in the third quarter. Louisville finally scored on a 33-yard John Wallace field goal with 7:07 left in the third, then made it 24-10 on a 10-yard run by Lamar Jackson.

Louis' 8-yard touchdown on an end around gave Auburn a 31-10 lead with 10:04 remaining in the game. The Cardinals scored to make it 31-17 with 6:21 remaining. Louisville cut it to 31-24, but didn't get the ball back.

Auburn went young early, starting true freshmen Chandler Cox and Tim Irvin. They were the first true freshmen to start on opening day since Reese Dismukes in 2011.

Sept. 12, 2015 • SECN • Jordan-Hare Stadium (87,451) • Auburn, Ala.		
	JACKSONVILLE STATE	20
#6	AUBURN	27

GAME 2

Auburn turned on college football's largest video board Saturday and showed a thriller.

Jeremy Johnson threw a 10-yard touchdown pass to Melvin Ray with 39 seconds left, and Peyton Barber scored on a 4-yard run in overtime as Auburn beat Jacksonville State 27-20 on a surprising Saturday in Jordan-Hare Stadium.

Auburn scored first in overtime and then turned away the Gamecocks. It was more than a lot of Auburn fans expected, especially when Jacksonville State's Troymaine scored on a 5-yard touchdown run with 5:38 left to give the Gamecocks a 20-13 lead.

Johnson also threw a 51-yard touchdown pass to running back Roc Thomas for a 13-10 lead in the give-and-take game.

Auburn figures to get a tougher test, still, in next Saturday's game at LSU in its SEC opener.

The Tigers improved to 2-0. Jacksonville State fell to 1-1.

Barber came through at the end. He caught a 9-yard pass from Johnson in overtime, and then scored the game-winner on the next play.

Barber followed up his 115-yard rushing game in the opener with 125 more yards against Jacksonville State.

Johnson hit 21-of-32 passes for 236 yards and two touchdowns and two interceptions.

It was a tough start. Auburn didn't score a touchdown in the first half, and, indeed, trailed 10-6 at halftime.

Auburn's first-half scoring was limited to a pair of Daniel Carlson field goals, a 27-yarder and a 49-yarder. Jacksonville State got a 32-yard field goal from Connor Rouleau, and took the lead on an 11-yard touchdown pass from Eli Jenkins to Josh Barge with 5:31 left in the first half.

It was an uneven performance for Auburn. Johnson hit 11-of-18 pass-

SCORING SUMMARY0 Auburn. AU - Carlson 27 yd field goal, 1st, 3:06 JSU - Rouleau 32 yd field goal, 2nd, 13:29 AU - Carlson 49 yd field goal, 2nd, 9:55 JSU - Jenkins 11 yd pass to Barge (Rouleau kick), 2nd, 5:31 AU - Johnson 51 yd pass to Thomas (Carlson kick), 3rd, 8:27 JSU - Rouleau 26 yd field goal, 10:43, 4th JSU - Pope 5 yd run, 5:38, 4th AU - Johnson 10 yd pass to Ray, 00:39, 4th AU - Barber 4 yd run, OT

TEAM STATISTICS	JSU	AU
First Downs	28	23
Rushes-Yards	46-161	38-164
Passing Yards	277	236
Comp-Ătt-Int	26-43-1	21-32-2
Total Plays-Yards	89-438	70-401
Punts-Avg.	2-29.5	3-38.3
Fumbles/Lost	4/0	2/1
Penalties-Yards	5-36	3-40
3rd Down Conv.	8-of-17	7-of-12
Time of Possession	35:25	24:35

INDIVIDUAL STATISTICS RUSHING: (JSU) - Pope 21-85 (TD), Jenkins 18-37, Clemons 4-36, M. Jones 2-7. (AU) - Barber 23-125 (TD), Thomas 8-22, K. Johnson 2-8, J. Johnson 4-7, Louis 1-3. PASSING: (JSU) - Jenkins 26-43-1-277 (TD). (AU) - J. Johnson 21-32-2-236 (2 TD).

RECEIVING: (JSU) - Barge 14-132 (TD), Gonzalez 8-101, Goffigan 2-25, Screws 2-19. (AU) - Louis 10-76, Ray 3-32 (TD), Thomas 2-73 (TD), D. Williams 2-22, Davis 1-11, Barber 1-9, K. Johnson 1-7, Cox 1-6.

es for 100 yards. Peyton Barber rushed 13 times for 44 yards.

Jacksonville State gave up the lead early in the third quarter, but the Gamecocks kept coming. Rudy Ford had to turn away one Jax State drive with an interception in the end zone when Auburn led 13-10.

Birmingham Bowl

Sept. 19, 2015 • CBS • Tiger Stadium (102,321) • Baton Rouge, La.				
#18	AUBURN	21		
#13	LSU	45		

Auburn didn't have an answer for LSU running back Leonard Fournette, who trumped a comeback bid that started from way back Saturday in Tiger Stadium.

The big running back rushed for 228 yards and three touchdowns, and was the engine that carried LSU over Auburn 45-21.

Auburn quarterback Jeremy Johnson ran for a touchdown and threw for two more, but it wasn't enough to overcome LSU's 24-0 halftime advantage.

Auburn came out with some life to start the second half. Johnson raced 65 yards straight up the middle for a touchdown early in the third quarter. It was the longest TD run by an Auburn quarterback since Cam Newton scored on a 71-yard run in 2010.

But Fournette was strong early, going 29 yards for a touchdown to go over 200 yards on the day for a 31-7 lead with 10:56 left in the third quarter. Later, Johnson threw a 9-yard TD pass to Melvin Ray to cut it to 38-14 and then a 10-yard touchdown pass to Duke Williams.

Auburn fell to 2-1 overall and 0-1 in the SEC heading into next Saturday's home game against Mississippi State. LSU improved to 2-0 overall and 2-0 in the league.

Fournette didn't waste time letting his intentions known. He raced 71 yards on the first offensive play of the game and had 169 rushing yards by halftime. LSU led 24-0 by then behind Fournette and quarterback Brandon Harris, who had 63 rushing yards in the first half.

SCORING SUMMAR Auburn 0 LSU14	0 10	14 14	7 7	=	21 45	
LS - Harris 2 yd run (Domingue kick), 1st, 13:19 LS - Jeter 1 yd pass from Harris (Domingue kick), 1st, 1:39 LS - Domingue 32 yd field goal, 2nd, 6:54 LS - Fournette 40 yd run (Domingue kick), 2nd, 2:10 AU - Johnson 65 yd run (Carlson kick), 3rd, 13:19 LS - Fournette 29 yd run (Domingue kick), 3rd, 10:56 LS - Fournette 29 yd run (Domingue kick), 3rd, 4:14 AU - Ray 9 yd pass from Johnson (Carlson kick), 3rd, 1:03 LS - Harris 1 yd run (Domingue kick), 4th, 11:23 AU - D. Williams 10 yd pass from Johnson (Carlson kick, 4th, 5:4						
TEAM STATISTICS First Downs		AU 16		LSU 20	4	
Rushes-Yards Passing Yards		37-160 100		48-41 ⁻	I	
Comp-Att-Int		100 11-19-1	1	12-17-	-0	
Total Plays-Yards		56-260		65-48		
Punts-Avg.		6-50		3-40.3	}	
Fumbles/Lost		2/1		0/0		
Penalties-Yards 3rd Down Conv.		4-26 3-of-10		5-43 6-of-1	1	
Time of Possession		26·23		33:37	1	

INDIVIDUAL STATISTICS

LSU had the ball 81/2 more minutes in the first half.

Punter Kevin Phillips had fo yards. defend ble-fig first ti Frost, Johnathan Ford and Tré Williams.

Sept. 26, 2015 • ESPN2 • Jordan-Hare Stadium (87,451) • Auburn, Ala.				
	MISSISSIPPI STATE	17		
#25	AUBURN	9		

GAME 4

Quarterback Sean White was steady in his first college game and the defense showed some moxie, but neither was enough to stop Mississippi State from beating Auburn 17-9 Saturday night in Jordan-Hare Stadium.

White, a redshirt freshman, was 20-of-28 for 188 yards passing and showed a willingness to run after being named Auburn's starting quarterback earlier in the week. The Tigers' defense kept Auburn close enough.

Auburn finished with more yards and first downs than State.

Peyton Barber had more than 100 yards rushing before the third quarter was done and finished with 137, his third 100-plus rushing game this season. Auburn wasn't afraid to mix in Roc Thomas and Kerryon Johnson,

The Tigers fell to 2-2. State improved to 3-1. Auburn will try to rebound next Saturday's homecoming game against San Jose State in a 3 p.m. game in Jordan-Hare Stadium.

Carlson's 30-yard field goal cut State's lead to 14-3 with 9:41 left in the third quarter, and his 30-yarder made it 14-6 with 3:06 left in the quarter. Auburn was close to doing more. The Tigers had been inside the State 10 four times by then, but had only two field goals to show for it.

State's Westin Graves' 45-yard field goal made 17-6 with 1:11 left in the third quarter. Carlson's 51-yarder made it 17-9 with 1:07 left in the game.

Auburn's defense kept the game close in the first half in a bounce-back performance from the previous game at LSU, though State led 14-0 at the break. The Bulldogs rode the arm of Prescott to do it. He hit 16-of-20 passes for 180 yards and two touchdowns in the first half.

But White was steady in his own right in the first half, completing 9 of 10 passes for 92 yards.

The first half stats were close enough, with State holding a 200-180 edge in total yards. But Auburn was turned away early when White was inter-

cepted near the end zone, and then the Tigers missed a short field goal in the final minute of the first half.

Defensive coordinator Will Muschamp called for a change of attitude, and drilled the point home with a different starting lineup, one that included two true freshmen starting in the secondary and different starting linebackers from the previous week.

State scored its first-half touchdowns on a 32-yard pass from Prescott to Gabe Myles and a 17-yard pass from Prescott to De'Runnya Wilson.

nter Kevin Phillips our kicks of 50+				
. Auburn had three ders with dou-	AU - Carlson 25 yd field goal, 3rd, 3:06 MS - Graves 44 yd field goal, 3rd, 1:11 AU - Carlson 51 yd field goal, 4th, 1:07			
gure tackles for the ime since 2012: Kris	TEAM STATISTICS First Downs Purchas Varies	MS 18	AU 25 50 201	

SCORING SUMMARY

TEAM STATISTICS	MIS	AU
First Downs	18	25
Rushes-Yards	21-56	50-201
Passing Yards	270	188
Comp-Att-Int	29-41-0	20-28-1
Total Plays-Yards	62-326	78-389
Punts-Avg.	5-41.8	5-41.4
Fumbles/Lost	1/1	3/0
Penalties-Yards	4-30	6-40
3rd Down Conv.	4-of-12	4-of-14
Time of Possession	23:50	36:10

INDIVIDUAL STATISTICS

RUSHING: (AU) - Barber 27-137, White 11-29, K. Johnson 5-28, Thomas 3-18, Truitt 2-5, Davis 1--8; (MSU)-Holloway 5-42, Prescott 6-14, Shumpert 5-5, Myles 2-1 PASSING: (AU) - White 20-28-1-188. (MSU) - Prescott 29-41-0-270 (2 TD)

RECEIVING: (AU) - D. Williams 4-49, K. Johnson 3-32, Ray 3-24, Thomas 3-12, Barber 2-19, Louis 2-14, Davis 1-22, Cox 1-10, Smith 1-6. (MSU)- Ross 7-66, Wilson 5-43 (1 TD), Walley 5-22, Brown 4-58, Dear 3-21, Myles 2-37 (1 TD), Shumpert 2-23, Holloway 1-0

SAN JOSE' STATE	21
ALIRIUM	35

Peyton Barber ran through and, when necessary, over San Jose State with a five-touchdown performance that included a throwback Bo Over the Top score and a 35-21 Auburn victory on a homecoming Saturday.

Barber scored on runs of 2, 2, 5, 1 and, just to finish it off, 36 yards on a blue-collar overcast day in Jordan-Hare Stadium. Barber was happy enough to play that brand of tough-minded football.

It was Barber's first multi-touchdown day, and he made sure he got it with two touchdown runs in the first quarter, another in the second and a 1-yard up-and-over-the-top, a la Bo Jackson, in the third quarter.

San Jose State's Tyler Ervin, who rushed for 300 yards the previous week, gained more than 160 yards Saturday. His 2-yard TD run with 5:38 remaining kept the game close at 28-21 with 5:38 remaining, but Barber had one more touchdown left in him.

It was a running-kind-of-day. Auburn quarterback Sean White threw two passes in the second half.

Auburn improved to 3-2 and has won an off week before traveling to Kentucky for a Thursday night game on Oct. 15. San Jose State fell to 2-3.

Barber had rushed for more than 100 yards in three of Auburn's first four games. Make it four out of five.

It was Peyton Over the Top for Barber's fourth touchdown, a 1-yard leap that gave Auburn a little breathing room, and a 28-14 lead with 4:37 left in the third quarter.

Auburn gave San Jose State's defense something new to think about in the first half when running back Kerryon Johnson took three direct snaps from center, gaining 14 yards in the process. San Jose State showed it would take risks, going for it on fourth down three times in the first half.

The chess game played out, but it was the running of Barber and his three first-half touchdowns that had Auburn on the go in the first half. White's

SCORING SUMMAI San Jose' St7 Auburn14		7 7	7 7	=	21 35
AU- Barber 2yd run (C SJ- Winston 18 yd pa AU- Barber 2 yd run (AU- Barber 5yd run (C SJ- Gray 1 yd run (Cr AU- Barber 1 yd run (SJ- Ervin 2 yd run (Cr AU- Barber 36 yd run	ss fron Carlso Carlsor awford Carlso awford	n Gray (n kick), n kick), kick), kick), l kick),	Crawfo 1st, 2:3 2nd, 0:3 3rd, 8:0 3rd, 4:3 1th, 5:3	ord kick 32 38 11 37), 1st, 4:55
TEAM STATISTICS		ST		ATT	

TEAM STATISTICS	3)	AU
First Downs	22	15
Rushes-Yards	38-182	48-234
Passing Yards	224	108
Comp-Att-Int	21-33-2	6-10-0
Total Plays-Yards	71-406	58-342
Punts-Avg.	1-42.0	2-40.5
Fumbles/Lost	3/2	4/0
Penalties-Yards	2-15	1-15
3rd Down Conv.	6-of-12	6-of-11
Time of Possession	33:57	26:03

INDIVIDUAL STATISTICS

RUSHING: (AU) - Barber 28-147 (5 TD), Thomas 4-39, K. Johnson 5-21, White 4-18, Louis 4-17, Team 3--8. (SJSU) - Ervin 27-160 (1 TD), Lawson 3-14, Roberson 2-7, Gray 4-2 (1

TD), Wilson 1-1, Crawley 1- -2.

PASSING: (AU) - White 6-10-0-108. (SJSU) - Gray 21-33-

RECEIVING: (AU) - Louis 3-47, Thomas 1-42, D. Williams 1-17, Davis 1-2. (SJSU) - Freeman 6-59, Wilson 6-40, Winston 4-62 (1 TD), Crawley 2-26, Roberson 1-17, Ervin 1-11, Smith 1-9

steady 5-of-8 passing for 103 first-half yards helped the cause as well, but this day belonged to the running game.

Barber scored in the first half on runs of 2, 2 and 5 yards, the last giving Auburn a 21-7 lead with 38 seconds left in the first half.

Barber also scored the first touchdown of the game. San Jose State answered with an 18-yard touchdown pass from Joe Gray to Tyler Winston. But Barber made it 14-7 Auburn with 2:32 left in the first quarter.

Oct. 15, 2015 • ESPN • Commonwealth Stadium (63,407) • Lexington, Ky.			
AUBURN	30		
KENTUCKY	27		

GAME 6

Sean White teamed up with Ricardo Louis for big plays, and Auburn rode a fast start and a good finish to beat Kentucky 30-27 Thursday night in Commonwealth Stadium.

White, confirmed as the starting quarterback only an hour before kickoff, hooked up with Louis early to help Auburn to a 23-10 halftime lead.

Louis had five catches for 114 yards in the first quarter, and seven in the game, and Daniel Carlson hit three field goals in the first half. Peyton Barber scored on two touchdown runs, including a big one on a 3-yard run with 7:56 remaining.

Auburn held Kentucky on fourth down with 25 seconds remaining. Auburn improved to 4-2 overall and 1-2 in the Southeastern Conference. Kentucky fell to 4-2 overall and 2-2 in the league.

White completed 17 of 27 passes for a career-best 255 yards in his third college game.

"We had some explosive plays, really for the first time all year. We actually got into a rhythm," said coach Gus Malzahn. "We were very good on third downs in the first half."

Auburn converted eight of 11 third-down conversions in the first half, and finished making 11 of 18.

That fast start may have been the difference. White promptly led Auburn to two quick touchdowns. Peyton Barber scored first, on a 1-yard run; and then Kerryon Johnson came in to take a direct snap, sprinted right and scored on a 6-yard run for a 30-20 lead. Kentucky cut it to three with just over four minutes remaining.

Kentucky running back Boom Williams ran for 60 yards on one play, then scored on a 1-yard run and scored again later.

Carlton Davis' interception in the end zone — his second INT in the last two games — turned away Kentucky early in the second quarter, and the Tigers' offense took it down field setting up a Carlson 34-yard field goal for

a 17-7 lead with 8:59 left in

Austin MacGinnis kicked a 28-yard field goal for Kentucky to make it 17-10, but Carlson hit a 29-yard field goal to give Auburn a 20-10 lead with 1:43 left in the first quarter. Carlson hit a 52-yard field goal on the last play of the half.

His three 50-plus-yard field goals this year ties Auburn's single season record for field goals of 50 or more yards.

Auburn led 23-20 at the half, but Williams' 6-yard touchdown run cut Auburn's lead to 23-17 with 11:49 left in the third quar-

McGinnis wasn't finished, either. He kicked a 31-yard field goal with 1:03 left in the third quarter to cut the Auburn lead to 23-

Auburn14 Kentucky7	9	0 10	7 7	_	30 27
AU- Barber 1 yd run (UK- Williams 1 yd run AU- K Johnson 6 yd	(Mac	Ginnis k	ick), 1s	t, 8:46	

AU- K. Johnson 6 yd run (Carlson kick), 1st, 6:10
AU- Carlson 34 yd field goal, 2nd, 8:59
UK- MacFinnis 28 yd field goal, 2nd, 4:55
AU- Carlson 29 yd field goal, 2nd, 1:43
AU- Carlson 52 yd field goal, 2nd, 0:00
UK- Williams 6 yd run (MacGinnis kick), 3rd, 11:49
UK- MacFinnis 31 yd field goal, 3rd, 1:03 AU- Barber 3 yd run (Carlson kick), 4th, 7:56 UK- Horton 1yd run (MacGinnis kick), 4th, 4:06

SCORING SUMMARY

TEAM STATISTICS	AU	UK
First Downs	21	25
Rushes-Yards	47-152	33-138
Passing Yards	255	359
Comp-Ătt-Int	17-28-0	27-44-1
Total Plays-Yards	75-407	77-497
Punts-Avg.	5-40.8	4-35.8
Fumbles/Lost	0/0	0/0
Penalties-Yards	5-49	5-37
3rd Down Conv.	11-of-18	5-of-13
Time of Possession	29.27	30:33

INDIVIDUAL STATISTICS

RUSHING: (AU) - Barber 26-92 (2 TD), K. Johnson 9-36 (TD), Louis 1-9, Thomas 4-8, White 6-7; (UK) - S. Williams 16-113 (2 TD), Towles 7-12, Horton 5-10 (TD), Kemp 5-3. PASSING: (AU) - White 17-27-0-255. (UK) - Towles 27-

RECEIVING: (AU) - Louis 7-154, Davis 5-49, Smith 2-13, Barber 1-16, K. Johnson 1-14, Stevens 1-9. (UK) - Johnson 9-160, Baker 6-66, Badet 5-67, Conrad 3-22, Bone 2-17, Walker 1-20, S. Williams 1-7.

Comeback Auburn came back in the closing seconds to tie things up, but it was Arkansas that scored last to beat the Tigers 54-46 in a four-overtime thriller in Razorback Stadium on Saturday.

The Tigers, down by 14 points early and trailing by a touchdown going into the fourth quarter, tied the game with four seconds left in regulation on a Daniel Carlson's 41-yard field goal. Auburn took its first lead of the game in the first overtime. The teams traded touchdowns, and in some cases, 2-point conversions from there, before Auburn's last-ditch throw to the end zone fell incomplete.

"Our kids fought, and I think everybody saw that," said coach Gus Malzahn.

Malzahn left the game saying Auburn showed plenty of resolve, that the Tigers are better than when they started, and they'd practice hard to get ready for next week's home game against Ole Miss.

Quarterback Sean White was steady, completing 19 of 32 passes for 254 yards. Peyton Barber had four rushing touchdowns.

Auburn took a 46-38 lead in the third overtime when Barber scored his fourth touchdown, and White completed a 2-point conversion pass to Melvin Ray. Arkansas answered, scoring on a fourth-and-2 play and converting on a 2-point conversion pass.

Barber rushed for 120 yards to go along with his four touchdowns. Auburn had a 96-yard drive, its longest of the season.

Jeremy Johnson, the former starter, came in to quarterback Auburn for one play, and scored on a 1-yard run to tie Arkansas in the fourth quarter. The Hogs went up by 3, then it was game on for everybody.

Jason Smith scored on a 9-yard run on his first-ever Auburn carry. Auburn finished the first half and started the second half in strong fashion after a sleepy start for the 11 a.m. game. Both teams piled on the points

in overtime.

SCORING SUMMARY Auburn.....0 3 AR- Reed 11 yd run (Hedlund kick), 1st, 11:33 AR- Sprinkle 23 yd pass (Hedlund kick), 2nd, 14:22 AU- Barber 1yd run (Carlson kick), 2nd, 0:30 AU- Smith 9 yd run (Carlson kick), 3rd, 9:09 AR-Collins 7 yd run (Hedlund kick), 3rd, 2:14 AU- J. Johnson 1 yd run (Carlson kick), 4th, 6:54 AR- Hedlund 25 yd field goal, 4th, 1:07 AU- Carlson 41 yd field goal, 4th, 0:04 AU- Barber 2 yd run (Carlson kick), OT AR- Morgan 6 yd pass (Hedlund kick), OT AR- Walker 3 yd run (Hedlund kick), 2OT AU- Barber 2 yd run (Carlson kick), 20T AU- Barber 1 yd run (Ray pass), 30T AR- Walker 4 yd run (Sprinkle pass), 30T AR- Morgan 25 yd pass (Walker pass), 40T

TEAM STATISTICS	AU	AR
First Downs	22	29
Rushes-Yards	52-162	49-213
Passing Yards	254	244
Comp-Att-Int	16-34-0	20-32-1
Total Plays-Yards	86-416	81-457
Punts-Avg.	6-36.2	4-42.5
Fumbles/Lost	1/0	2/0
Penalties-Yards	2-25	3-25
3rd Down Conv.	8-of-17	9-of-16
Time of Possession	27:09	32:51

INDIVIDUAL STATISTICS

RUSHING: (AU) - Barber 37-120 (4 TD), K. Johnson 7-31, Smith 1-9 (TD), Louis 1-8, J. Johnson 1-1 (TD), Truitt 2--1, White 3--6. (AR) - Collins 25-105 (TD), Walker 8-32 (2 TD), Reed 3-25 (TD), Mitchell 2-19, Williams 4-18, Allen 6-11,

Morgan 1-3.

PASSING: (AU) - White 19-32-0-254. (AR) - Allen 19-31-

PASSING, (AU) - Willier 19-32-0-294; (AR) - Allert 19-31-1-233 (3 TD), Mitchell 1-1-0-11.

RECEIVING: (AU) - Louis 6-79, Ray 3-55, Smith 2-54, Stevens 2-18, King 2-13, Pettway 1-12, K. Johnson 1-11, Barber 1-11, Davis 1-1. (AR) - Morgan 6-56 (2 TD), Henry 5-68, Reed 4-47, Collins 3-39, Sprinkle 1-23 (TD), Allen 1-11.

"I'm proud of our guys," Malzahn said. "They showed a lot of heart and a lot of character, especially to get us to overtime. They fought hard and did some good things."

Linebacker Kris Frost, who had an interception that would send Auburn on its way to its first touchdown, said Auburn will play

"We've never stopped fighting. We've never quit. We're never going to do that," Frost said.

Auburn started slowly. Arkansas had the ball for 11:27 of the first quarter, leaving Auburn with just 3:33 to play with. The Razorbacks finished the quarter with a 146-15 advantage in total yards. But Auburn began closing the gap as the second quarter wound down. Arkansas finished with 457 yards. Auburn had 416.

Oct. 31, 2015 • ESPN •	Jordan-Hare Stadium	(87,451) • Auburn, Ala.
------------------------	---------------------	-------------------------

#19	OLE MISS	27
	AUBURN	19

GAME 8

Sean White's sore knee limited him in practice, but it didn't stop him from keeping Auburn in contention on game day before losing to Ole Miss 27-19 Saturday in Jordan-Hare Stadium.

White, who showed he was ready in pregame warmups, and threw his first college touchdown pass, a 47-yarder to Ricardo Louis, in short order. Daniel Carlson kicked four field goals for Auburn.

Auburn used a revolving door at quarterback to start the game, with White, Jeremy Johnson and Kerryon Johnson taking snaps. But it was White who had the big play to Louis for a 10-3 lead.

White played most of the way at quarterback, though Johnson had a long pass completion after lining up at receiver.

Auburn's defense showed some toughness, stopping Ole Miss on a fourth-and-1 at the 5 in the middle of the third quarter. Later, a Kris Frost interception set up an Auburn field goal. But the Rebels still came up with big offensive plays.

Ole Miss scored first in the second half on a Gary Wunderlich's 37-yard field goal for a 13-10 lead. Carlson hit a 23-yard field goal to make it 13-13, but the Rebels took a 20-13 lead when Chad Kelly threw a 45-yard touchdown pass to Derrick Jones.

White helped Auburn back, thanks to a 46-yard pass to Louis that would help set up a 33-yard field by Carlson with 14:34 left in the fourth quarter.

Frost's interception set up another Carlson field goal, but not before a little razzle dazzle. Johnson took a flip, and threw a long pass to Tony Stevens to the Ole Miss 3. The Tigers got no farther, so Carlson's fourth field goal of the game -- a 26-yarder -- made it Ole Miss 20-19 with 12 minutes left in the fourth quarter.

A Chad Kelly to Laquon Treadwell TD pass, plus an extra point, made it Ole Miss 27, Auburn 19 with 10:13 left in the fourth quarter.

> Carlson kicked a 52-yard field goal for Auburn's first points. It was his fourth field goal of the season of more than 50 yards, setting the school's single-season record for big kicks. Gus Malzahn took a

chance midway through the second quarter, going for it on fourth-and-1 at his own 49. The Tigers didn't make it. Ole Miss soon faced a fourth down as well, went for it, and made it, setting up a 25-yard touchdown run by Akeem Judd to tie the game at 10-10.

SCORING SUMMA	RY			
Ole Miss 3	7	10	7	27
Auburn3	7	3	6	19
OM- Wunderlich 27 y AU- Carlson 52 yd fie AU- Louis 47 yd pass OM- Judd 25 yd run y OM- Wunderlich 37 y AU- Carlson 23 yd fie OM- Jones 45 yd pas AU- Carlson 36 yd fie AU- Carlson 26 yd fie OM- Treadwell 21 yd	eld goal s (Carls (Wunder d field eld goal eld goal eld goal	I, 1st, 3: son kick) erlich kic goal, 3r I, 3rd, 3: nderlich I, 4th, 14 I, 12th,	52), 2nd, 14 ck), 2nd, 3 d, 12:20 46 kick), 3rd 1:34 12:00	3:59 I, 1:54

TEAM STATISTICS First Downs Rushes-Yards Passing Yards Comp-Att-Int Total Plays-Yards Punts-Avg. Fumbles/Lost Penallies-Yards	OM 27 39-156 402 34-52-2 91-558 5-40.4 2/0 7-40	AU 18 41-125 302 13-32-1 73-427 5-45.6 0/0 3-20
Penalties-Yards 3rd Down Conv.	7-40 7-of-18	3-20 2-of-15
Time of Possession	33:30	26:30

INDIVIDUAL STATISTICS

RUSHING: (AU) - Robinson 18-91, Barber 8-17, J. Johnson 4-15, K. Johnson 5-7, Thomas 1-3, White 4--6. (OM) - Walton 20-78, Judd 8-54 (TD), Kelly 8-21, Wilkins 2-4, Pack 1--1.

PASSING: (AU) - White 12-28-1-258 (TD), J. Johnson 1-3-0-44, Smith 0-1-0-0. (OM) - Kelly 33-51-2-381 (2 TD), Treadwell 1-1-0-21

RECEIVING: (AU) - Louis 4-137 (TD), Thomas 3-37, Stevens 2-55, Davis 2-20, Ray 1-44, Cox 1-9. (OM) Stringfellow 8-71, Treadwell 7-114 (TD), Engram 4-36, Walton 3-47, Pack 3-38, Judd 3-17, Adeboyeho 3-8, Core 2-26, Jones 1-45 (TD).

Welcome back Jeremy Johnson.

The Auburn quarterback stepped in for injured Sean White in a big way, hitting his first nine passes, getting a nice assist from the Tigers' defense throughout and together they combined to beat Texas A&M 26-10 Saturday night in Kyle Field.

It was Auburn's most complete game of the season.

Johnson, who started the first three games before being replaced by White, threw a touchdown pass to give Auburn a 7-3 lead, then watched Jovon Robinson score from the 1 for a 14-3 advantage with 13:40 left in the second quarter. Texas A&M would cut it to 20-10 late in the third quarter, but that was in the midst of a Daniel Carlson field goal parade. His third, early in the fourth quarter, put Auburn on top 23-10. Another one made it 26-10 midway through the fourth.

Auburn's defense turned away two A&M scoring threats with interceptions near the goal line in the tone-setting first half. The Tigers also stopped the Aggies on a fourth-and-1 at the Auburn 23. The Aggies scored their first touchdown with 2:23 left in the third quarter. Auburn's defense turned away the Aggies again late in the game.

But Auburn was up 20-3 before then, thanks to Johnson's passing and Robinson's running in the first half, and field goals of 35 and 30 yards from Daniel Carlson in the third quarter. A&M scored on a 2-yard TD pass from Jake Hubenak to Speedy Noil late in the quarter to cut it to 20-10, but Carlson hit a 21-yard field early in the fourth to stretch the lead to 23-10.

White had started the previous five games, but the knee injury that threatened to sideline him last week against Ole Miss finally got him before the A&M game. White didn't practice the week leading up the game because of his injury.

Johnson was 9-of-9 passing for 57 yards and a touchdown early on. Rob-

Texas A&M3	0	7	0	-	10
TAMU- Bertolet 50 yo AU- Davis 9 yd pass				12	
AU- Robinson 1 yd ru					
AU- Carlson 35 yd fie	eld goal	, 3rd, 12	2:29		
AU- Carlson 30 yd fie	eld goal	, 3rd, 7:	56		
TAMU- Noil 2 yd pass	s (Berto	let kick), 3rd, 2	2:23	
AU- Carlson 21 yd fie	eld goal	, 4th, 13	3:39		

AU- Carlson 31 yd field goal, 4th, 6:33

SCORING SUMMARY

TEAM STATISTICS	AU	TAMU
First Downs	20	21
Rushes-Yards	52-311	38-166
Passing Yards	132	137
Comp-Att-Int	13-17-0	18-35-3
Total Plays-Yards	69-443	73-303
Punts-Avg.	3-34.7	2-41.5
Fumbles/Lost	1/0	0/0
Penalties-Yards	6-78	3-20
3rd Down Conv.	9-of-17	10-of-16
Time of Possession	33:57	26:03

INDIVIDUAL STATISTICS

RUSHING: (AU) - Robinson 27-159 (TD), Louis 6-43, Barber 13-41, R. Davis 1-28, Smith 1-24, K. Johnson 3-19. (TAMU) - Carson 21-109, Murray 8-37, White 5-11, Hubenak 2-5, Kirk 2-4.

PASSING: (AU) - J. Johnson 13-17-0-132 (TD). (TAMU) - Murray 13-23-3-105, Hubenak 5-12-0-32 (TD)

RECEIVING: (AU) - M. Davis 4-10 (TD), K. Johnson 3-43, Stevns, 2-38, Ray 2-30, Smith 2-11. (TAMU) Kirk 7-44, Seals-Jones 4-41, Noil 4-30 (TD), Reynolds 3-22.

inson had seven carries for 77 yards and a touchdown during that same span. Robinson broke the 100-yard barrier with six minutes left in the second quarter.

Taylor Bertolet put A&M up early with a 50-yard field goal with 11:25 left in first quarter. But that was before Johnson got going.

Nov. 14, 2015 • CBS • Jordan-Hare Stadium (87,451) • Auburn, Ala.		
GEORGIA	20	
AUBURN	13	

GAME 10

Auburn started fast, but Georgia figured out the Tigers in the second half on the way to a 20-13 victory Saturday in Jordan-Hare Stadium.

Auburn led 10-3 at the half, but couldn't find an answer down the stretch in the Deep South's Oldest Rivalry.

Isaiah McKenzie's 4-yard touchdown run tied Auburn with 1:20 left in third quarter, and he returned a punt 53 yards in the fourth quarter to give the Bulldogs the lead. A Morgan Marshall field goal gave the Bulldogs a 10-point lead. Daniel Carlson's 38-yard field goal -- his 14th straight -- cut Georgia's lead to seven with 1:14 left.

Georgia recovered Auburn's onside kick attempt and then ran out the clock.

It was a defensive day. Georgia had only 243 yards. Auburn had 275. Auburn fell to 5-5 overall and 2-5 in the Southeastern Conference. Georgia improved to 7-3 overall and 5-3 in the league.

Jeremy Johnson quarterback Auburn in the first half. He split time with Sean White in the second half.

Auburn led Georgia 7-3 at halftime in Jordan-Hare Stadium.

Auburn scored on its opening drive when Kerryon Johnson took a direct snap and scored on a 7-yard run 4½ minutes into the game. The Tigers' offense didn't score the rest of the first half, turning over some of the big plays to Auburn's defense, which turned away one scoring chance when Georgia failed to convert on a fourth-and-1 play at the Tigers' 2.

Morgan's 40-yard field goal finally cut Auburn's lead to 7-3 with four minutes left in the second quarter.

Johnson was 4-for-4 passing on the first drive. Jovon Robinson rushed for 28 yards. Johnson 7-yard TD run finished off the drive.

SCORING SUMMARY Georgia0 3 Auburn7 3	7 0	10	=	20 13	
AU- K. Johnson 7 yd run (Carlson kick), 1st, 10:24 UG- Morgan 40 yd field goal, 2nd, 4:00 AU- Carlson 42 yd field goal, 2nd, 0:34 UG- McKenzie 4 yd run (Morgan kick), 3rd, 1:20 UG- McKenzie 53 yd punt return (Morgan kick), 4th, 9:28 UG- Morgan 38 yd field goal, 4th, 6:39 AU- Carlson 38 yd field goal, 4th, 1:14					
TEAM STATISTICS First Downs Rushes-Yards Passing Yards Comp-Att-Int Total Plays-Yards Punts-Avg. Fumbles/Lost Penalties-Yards 3rd Down Conv.	UG 15 45-146 97 12-17- 62-243 5-40.6 2/0 5-48 5-of-14	0	AU 16 37-213 62 15-27- 64-275 5-39.6 2/2 2-16 4-of-14	5	
Time of Possession 35:49 24:11 INDIVIDUAL STATISTICS RUSHING: (UG) - Michel 26-77, McKenzie 4-26 (TD),					
RUSHING: (UG) - Michel 2b-77, McKenzie 4-2c (1D), Douglas 4-25, Godwin 2-14, Hicks 2-5, Lambert 4-2, Team 33. (AU)- Robinson 12-93, Barber 13-72, J. Johnson 7-31, Louis 2-14, K. Johnson 2-10 (TD), White 17. PASSING: (UG) - Lambert 12-17-0-97. (AU) - J. Johnson 14-22-1-61, White 1-5-0-1 RECEIVING: (UG)- Blazevich 3-19, Mitchell 2-20,					

McKenzie 2-15, Michel 2-13, Payne 1-20, Rome 1-7, Douglas

1-3. (AU)- Davis 8-31, Louis 4-22, Barber 2-8, Stevens 1-1

IDAHO	34
AUBURN	56

Auburn scored all sorts of ways, successfully executed a fake punt and generally had a good time beating Idaho 56-34 Saturday in Jordan-Hare Stadium in a proper tune-up for next week's Iron Bowl.

The game likely as a confidence booster for quarterback Jeremy Johnson, who threw for two touchdowns and ran for two more in a solid perfor-

It was the most points Auburn has scored this season. Another good moment: Walk-on quarterback Tucker Tuberville played in his first game as his dad, former Auburn coach Tommy Tuberville, watched from the stands.

Auburn faked a punt to set up a touchdown and scored on an interception, a pass and a run. And that was just in the first half. Auburn scored two touchdowns in quick order in the second half for a 49-17 lead. Idaho made up ground late against backups. The next time Auburn plays here will be against Alabama at 2:30 p.m. next Saturday.

Auburn improved to 6-5 while becoming bowl eligible. Idaho fell to 3-8. Johnson scored on runs of 1 and 2 yards, and threw a 15-yard touchdown pass to Ricardo Louis and a 5-yard TD pass to Tony Stevens.

He finished hitting 13-of-19 passes for 163 yards and ran for 23 more before departing with a big lead early in the fourth quarter.

Johnson's 5-yard touchdown pass to Stevens put Auburn up 42-17 with 12:02 left in third quarter. Johnson's 2-yard TD run pushed it to 49-17 six minutes later.

Roc Thomas' 56-yard touchdown run made it 56-20 with 12:46 left in the

Kevin Phillips' 24-yard gain on a fake punt, along with sporty running by Jovon Robinson, help set up a 1-yard touchdown run by Johnson for Auburn's third touchdown. Rudy Ford returned an interception 48 fancy yards for the Tigers' fifth touchdown.

There were plenty of regular touchdowns, too.

Peyton Barber scored on a 2-yard run 2½ minutes into the game.

SCORING SUMMA	ARY				
Idaho7	10	3	14	_	34
Auburn14	21	14	7	_	56
AU- Barber 2 yd run UI- Penny 4 yd run AU- Robinson 13 yd UI- Rehkow 25 yd fie AU- J. Johnson 1 yd AU- Louis 15 yd pas AU- Ford 48 yd inter UI- Linehan 1 yd run AU- Stevens 5 yd pa AU- J. Johnson 2 yd UI- Rehkow 45 yd fie AU- Thomas 56 yd r UI- Hightower 9 yd p UI- Luton 1 yd run (f	(Rehkov run (Ca eld goal, run (Ca s (Carls ception (Rehko ass (Car run (Ca eld goal, un (Car pass (Re	w kick), arlson k , 2nd, 1 arlson k con kick return (ow kick) rlson kic arlson k , 3rd, 2: lson kic ehkow k	1st, 11: ick), 1s: 4:56 ick), 2nd,), 2nd, Carlsoi , 2nd, 2 k), 3rd, ick), 3rd, ick), 4th, ick), 4th,	:38 t, 4:49 d, 9:44 7:58 n kick), 2:25 12:02 d, 6:30 12:46 h, 10:19	·

TEAM STATISTICS	UI	AU
First Downs	26	25
Rushes-Yards	37-123	51-297
Passing Yards	356	163
Comp-Ătt-Int	29-48-2	13-19-0
Total Plays-Yards	85-479	70-460
Punts-Avg.	3-38.7	5-37.0
Fumbles/Lost	2/1	2/0
Penalties-Yards	4-38	11-107
3rd Down Conv.	8-of-18	7-of-13
Time of Possession	32.48	27.12

INDIVIDUAL STATISTICS

1-10, K. Johnson 1-

Robinson scored next on a 13-yard run. Idaho hung around early. Scoring on its second offensive snap on an Elijhaa Penny 4-yard run and an Austin Rehkow kicks a 25-yard field goal.

That field goal cut Auburn's lead to 14-10. But Auburn scored on the fake-punt drive and then, following an Idaho fumble, scored when Johnson threw an easy-as-you-please 15-yard touchdown pass to Ricardo Louis for a 28-10 lead with 7:58 left in the second quarter.

Ford then scored on his 48-yard interception return. Matt Linehan's 1-yard touchdown run with 2:25 left in the second quarter cut Auburn's lead to 35-17.

Iohnson set the tone in the first half hitting 9-of-12 passes for 89 yards and a touchdown. Robinson had 15 carries for 99 yards and a touchdown.

Nov. 28, 2015 • CBS •	Jordan-Hare Stadium	(87,451) • Auburn, Ala.

#2	ALABAMA	29
	AUBURN	13

Jeremy Johnson threw a highlight reel touchdown pass to Jason Smith, but in a game of field goals, it wasn't enough to carry the day for Auburn at the Iron Bowl.

Alabama's Adam Griffith kicked five field goals and the Tide threw a touchdown pass of its own in the third quarter and added a touchdown late to beat Auburn 29-13 Saturday in the 80th renew of the rivalry.

The Johnson-to-Smith 77-yard touchdown pass was the stuff of the Prayer in Jordan-Hare win over Georgia, and Auburn's Kick Six win over Alabama in 2013. But while Smith made a great catch by tipping the ball to himself while running full speed, it didn't result in a win.

Auburn ended the regular season with a 6-6 record. Four of the losses were one-possession games, losing by eight or fewer points. The loss to Alabama was by double digits, thanks to a Tide touchdown with 26 seconds

It was a rebound for Griffith at Jordan-Hare Stadium. He missed a long field goal try on the last play of the 2013 Iron Bowl, the miss that Chris Davis turned into the Kick Six 109-yard return that beat Alabama on the final

This time, Griffith kicked four field goal in the first half for a 12-6 Alabama lead. He outdueled Auburn's Daniel Carlson, who hit two of his three

Griffith hit field goals of 27, 40, 26 and 50 yards in the first half. Carlson ran his streak to 16 consecutive field goals when he hit field goals of 24 and 48 yards. He missed one after that.

Auburn fans cheered before the game upon seeing the return of Cam Newton, one of the stars of Auburn's 2010 Iron Bowl win. The fans cheered again when the big video board showed Davis' Kick Six return.

Neither offense did much around the end zone in the first half. Auburn finished with 146 yards with Jovon Robinson's 53 rushing yards leading the way. Johnson hit 3-of-7 passes for 56 yards in the first half and finished

hitting 10-of-23 passes for

169 yards.

Alabama finished with 465 yards, 271 of those came via Derrick Henry runs. Auburn finished with 260 vards.

Both quarterbacks did better in the third quarter than the first half. Alabama's Jake Coker stepped away from trouble twice on one drive, and the second dramatic getaway resulted in a 34-yard touchdown pass to ArDarius Stewart.

Alabama then benefitted from two personal foul penalties on Auburn on one play, gaining those 30 yards without trying, setting up Griffith's final field goal, a 46-yarder. Alabama's final touchdown came on a Henry 25-yard run with 26 seconds left.

SCORING	SUMMA	.RY
Alabama	3	9

Alabama3	9	- /	10	_	29
Auburn6	0	7	0	-	13

UA- Griffith 26 yd field goal, 1st, 11:28 AU- Carlson 24 yd field goal, 1st, 7:35 AU- Carlson 44 yd field goal, 1st, 1:49

UA- Griffith 40 yd field goal, 2nd, 11:47 UA- Griffith 26 yd field goal, 2nd, 6:58

UA- Griffith 50 yd field goal, 2nd, 0:24 UA- Stewart 34 yd pass (Griffith kick), 3rd, 5:14 AU- Smith 77 yd pass (Carlson kick), 3rd, 4:27

UA- Griffith 47 yd field goal, 4th, 10:04 UA- Henry 25 yd run (Griffith kick), 4th, 0:26

TEAM STATISTICS	UA	AU
First Downs	24	12
Rushes-Yards	50-286	37-91
Passing Yards	179	170
Comp-Att-Int	17-26-0	10-23-0
Total Plays-Yards	76-465	60-261
Punts-Avg.	3-48.3	5-40.4
Fumbles/Lost	0/0	2/1
Penalties-Yards	7-65	8-62
3rd Down Conv.	5-of-16	3-of-15
Time of Possession	35:23	24:37

INDIVIDUAL STATISTICS

RUSHING: (UA) - Henry 46-271 (TD), Coker 3-13, Harris 1-2. (AU) - Robinson 14-51, Barber 8-29, Louis 4-19, K. Johnson 3-7, Smith 2-3, J. Johnson 6- -18.

PASSING: (UA) - Coker 17-26-0-179 (TD). (AU) - J. Johnson 10-23-0-170 (TD)

RECEIVING: (UA) -Stewart 8-81 (TD), Ridley 6-90. Mullaney 2-4, Harris 1-4. (AU) - Smith 2-82 (TD), Barber 2-31, Ray 2-6, Louis 1-24, Robinson 1-20, Davis 1-4. Stevens 1-3.

2015 Statistics

			***								_	0.00	_
RECORD			HO.	МЕ 4-0	AWAY 2-2-0	Ni	EUTRAL 1-0-0		SCORING				
CONFERENCE				4-0 4-0	2-2-0		0-0-0		Points Per Game				
NON-CONFERENCE				0-0	0-0-0		1-0-0		Points Off Turnovers				
TYOTY GOTYLERGENOE				0 0	0 0 0		100		FIRST DOWNS				
DATE OPPO	NENT			W/L	SCOR	E	ATTE	ND	Rushing				
9/5/2015vs. Lou				W	31-2	24	73,927	(c)	Passing	9	0	130	6
9/12/2015 Jackso		ite		W 2	7-20 (O	Γ)	87,451	(c)	Penalty	10	0	20	0
9/19/2015 at No.	13 LSU*			L	45-2	21	102,321	(c)	RUSHING YARDAGE				
9/26/2015 Missis	sippi Stat	:e*		L	17-	.9	87,451	` /	Yards gained rushing				
10/3/2015 San Jo				W	35-2		87,451		Yards lost rushing				
10/15/2015 at Ken				W	30-2		63,407	` ′	Rushing Attempts				
10/24/2015 at Ark					I-45(4O)	,	72,008		Average Per Rush				
10/31/2015 Ole M 11/7/2015 at Texa				L W	27-1 26-1		87,451 104,625		Average Per Game TDs Rushing				
11/14/2015 Georg				L	20-1		87,451		PASSING YARDAGE				
11/21/2015 Idaho	ıa			W	56-3		87,451		Comp-Att-Int				
11/28/2015 Alabar	ma*			L	29-1		87,451		Average Per Pass				
,,				_			~,,	(-)	Average Per Catch				
*SEC game									Average Per Game				
(1) Chick-fil-A Kickoff G	ame [Atl	anta, Ga.]							TDs Passing				
									TOTAL OFFENSE	440	8	5062	2
RUSHINGGP	P Att	Gain	Loss	Net	Avg	TD	Long	Avg/G	Total Plays				
Peyton Barber12		998	22	976	4.3	13	36	81.3	Average Per Play				
Jovon Robinson		519	6	513	5.7	2	45	73.3	Average Per Game				
Roc Thomas11		243	11	232	6.1	1	56	21.1	KICK RETURNS: #-Yards				
Kerryon Johnson 12		197	13	184	4.0	2	19	15.3	PUNT RETURNS: #-Yards				
Ricardo Louis		167	9	158	5.6	1	18	13.2	INT RETURNS: #-Yards				
Jeremy Johnson 11		212	101 81	111	2.5	5 0	65 31	10.1 5.8	KICK RETURN AVERAGE				
Sean White		116 36	5	35 31	1.2 6.2	1	24	2.6	INT RETURN AVERAGE				
Stanton Truitt6		39	11	28	4.7	0	19	4.7	FUMBLES-LOST				
Lawyer Tillman 1		24	0	24	4.8	0	8	24.0	PENALTIES-Yards				
Kevin Phillips12		24	0	24	24.0	0	24	2.0	Average Per Game				
Ryan Davis 7		28	8	20	10.0	0	28	2.9	PUNTS-Yards				
Tucker Tuberville 1		14	0	14	7.0	0	9	14.0	Average Per Punt	41.	1	40	3
Marcus Davis12	2 1	0	8	-8	-8.0	0	0	-0.7	Net punt average	37.	5	35.	7
TEAM10	8	0	41	-41	-5.1	0	0	-4.1	KICKOFFS-Yards				
Total12		2617	316	2301	4.3	25	65	191.8	Average Per Kick				
Opponents12	2 492	2497	221	2276	4.6	24	71	189.7	Net kick average				
DI CODIC	n.cc			ъ.	77.1	mo			TIME OF POSSESSION/Game				
PASSINGG	Effic	•	Att-Int	Pct	Yds	TD	Lng	Avg/G	3RD-DOWN Conversions				
Jeremy Johnson 11 Sean White 6	126.48 125.90		-156-7 -130-2	60.3 57.7	1043 1064	9	77 47	94.8 177.3	3rd-Down Pct4TH-DOWN Conversions				
TEAM10	0.00	75	0-3-0	0.0	0	0	0	0.0	4th-Down Pct				
Jason Smith 12	0.00		0-1-0	0.0	0	0	0	0.0	SACKS BY-Yards				
Total 12	124.48	169	-290-9	58.3	2107	10	77	175.6	MISC YARDS				
Opponents 12	121.83		421-13	62.2	2786	13	71	232.2	TOUCHDOWNS SCORED				
••									FIELD GOALS-ATTEMPTS				
RECEIVING	G	No.	Yds	Avg	TD	Long	g A	vg/G	ON-SIDE KICKS	0-2	2	0-2	2
Ricardo Louis	.12	45	699	15.5	3	56	5	58.2	RED-ZONE SCORES				
Marcus Davis			174	6.2	1	22		14.5	RED-ZONE TOUCHDOWNS				
Melvin Ray			229	12.7	2	44		19.1	PAT-ATTEMPTS				
Kerryon Johnson			122	9.4	0	34		10.2	ATTENDANCE				
Jason Smith			192	16.0	1	77		16.0	Games/Avg Per Game				
Tony Stevens D'haquille Williams			152	12.7	1	44 19		15.2 29.4	Neutral Site Games			1//392	/
Roc Thomas			147 200	12.2 18.2	1 1	51		18.2	SCORE BY QUARTERS1st	2nd 3r	d 4	th OT	Total
Peyton Barber			200 109	10.9	0	28		9.1	Auburn			70 29	326
Chandler Cox		3	25	8.3	0	10		2.1	Opponents	66 8		89 30	328
Gray King		2	13	6.5	0	9		1.1	11	55 0		50	220
Jovon Robinson		1	20	20.0	0	20		2.9	PUNT RETURNSNo. Yds	Avg TD	Long		
Stanton Truitt		1	13	13.0	0	13		2.2	Marcus Davis9 85	9.4 0	27		
Kamryn Pettway		1	12	12.0	0	12	2	1.1	Total 9 85	9.4 0	27		
Total	. 12	169 2	107	12.5	10	77		75.6	Opponents 6 87	14.5	53		
Opponents	. 12	262 2	786	10.6	13	71	. 2	32.2					

2015 Statistics

				_											_	
INTERCEPTIONSNo.	Yds	Avg	TD	Long				FIELD GOALS FGM-FG.		01-19	20-29	30-39	40-49	50-99		Blk
Carlton Davis3	0	0.0	0	0				Daniel Carlson22-2	6 84.6	0-0	7-9	7-7	4-5	4-5	56	0
Johnathan Ford2	48	24.0	1	48				EO OFOLIENOE		. 1			ODDON	TNTC		
Kris Frost2	0	0.0 2.5	0	0				FG SEQUENCE		Auburn			OPPON			
Blake Countess	5 21	10.5	0	5 11				Louisville Jacksonville State		(56) (27),(49)		2		1,(43)		
Justin Garrett2		29.0	0	29				LSU		(27),(49)		3	9,(32),5			
Jonathan Jones 1 Tray Matthews 1	29 35	35.0	0	35				Mississippi State	26 (30)	(25),(51)				(32) (44)		
Total 13	138	10.6	1	48				San Jose State	20,(30),	55,25				(44)		
Opponents 9	66	7.3	0	26				· .	(24)				(20	(21)		
Opponents 9	00	7.3	U	20				Kentucky Arkansas	(34),	(29),(52) (41)			(20	(25) (25)		
KICK RETURNSNo.	Vde	Axro	TD	Long					(52),(23),				(27			
	Yds 402	Avg	TD	Long				I .					(2/	(50)		
Johnathan Ford14 Kerryon Johnson14	386	28.7 27.6	0	58 45					(35),(30),				(40	(50)),(38)		
Blake Countess	105	35.0	0	61				Georgia Idaho		(42),(38)						
		22.0	0	22				Alabama	(24) (44) 49		(26) (40)		(45) (47)		
Ricardo Louis1	22 8	8.0	0	8				Alabama	(24	,(44),48	,	(26),(40)	,(20),(30),(4/)		
Kamryn Pettway1	923	28.0	0	61				Numbers in (perentheses) ind	icata fiold	anal rivas	mada					
Total 33				39				Numbers in (parentheses) ind	icate neid	goai was	made.					
Opponents 17	358	21.1	0	39				PUNTINGNo	Vdo	Avec	Long	тр	EC	I20 5	0+ E	Blkd
ELIMBLE DETLIBATE No.	V.I.	Arro	TD	Lama						Avg	Long	TB	FC		0+ r 9	
FUMBLE RETURNSNo.	Yds	Avg	TD	Long				Kevin Phillips52		41.1	56	5	23	16		0 0
Justin Garrett 1 Total 1	82 82	82.0 82.0	1 1	82 82				Total 52		41.1	56	5 5	23 15	16 18	9 4	0
	0	0.0	0	0				Opponents 40	1011	40.3	54	3	15	10	4	U
Opponents 0	U	0.0	U	U				VICTORES No.	V.I.	A	TD	OP	Dota	Mat	V.	JT
FIELD GOAL RETURNS	No	V.I.	A	TD	T			KICKOFFSNo.	Yds	Avg	TB	OB	Retn	Net	10	dLn
	No. 0	Yds	Avg	TD	Long			Daniel Carlson	4018	63.8	45	2				
Total		0	0.0	0 1				Will Hastings1	29 4047	29.0	0		250	40.1		24
Opponents	0	U	0.0	1	0			Total 64	4047 3926	63.2 61.3	45 27	2 2	358 923	40.1 36.4		24 28
		DATe						Opponents 64	3920	01.5	2/	2	723	30.4		20
SCORINGTD FG	'		Rcv	Pass	DXP	Saf	Points	ALL PURPOSEG	Rush	Rec	PR	KOR	IR	Tot	Ave	αlC
Daniel Carlson 0 22-26		0-0	0	0-0	0	0	102	Peyton Barber12	976	109	0	0	0	1085		g/ G 90.4
Peyton Barber		0-0	0	0-0	0	0	78	Ricardo Louis	158	699	0	22	0	879		73.2
*		0-0	0	0-0	0	0	30	Kerryon Johnson12		122	0		0	692		57.7
Jeremy Johnson 5 0-0 Ricardo Louis 4 0-0		0-0	0	0-0	0	0	30 24	Jovon Robinson7	184 513	20	0	386 0	0	533		76.1
Melvin Ray		0-0	1	0-0	0	0	14	Johnathan Ford12	0	0	0	402	48	450		37.5
Roc Thomas		0-0	0	0-0	0	0	12	Roc Thomas11	232	200	0	0	0	432		39.3
Jason Smith		0-0	0	0-0	0	0	12	Marcus Davis12	-8	174	85	0	0	251		20.9
Kerryon Johnson2 0-0		0-0	0	0-0	0	0	12	Melvin Ray12	0	229	0	0	0	229		19.1
Jovon Robinson		0-0	0	0-0	0	0	12	Jason Smith	31	192	0	0	0	223		18.6
Johnathan Ford 1 0-0		0-0	0	0-0	0	0	6	Tony Stevens 10	0	152	0	0	0	152		15.2
		0-0	0	0-0	0	0	6	D'haquille Williams5	0	147	0	0	0	147		29.4
1		0-0	0	0-0	0	0	6		111	0	0	0	0	111		10.1
Tony Stevens 1 0-0 Marcus Davis 1 0-0		0-0	0	0-0	0	0	6	Jeremy Johnson 11 Blake Countess 12	0	0	0	105	5	111		9.2
		0-0	0	0-0	0	0	6	Stanton Truitt		13	0	0	0	41		
Justin Garrett 1 0-0 Sean White 0 0-0				1-1	0	0	0		28 0	0	0	0		35		6.8 3.9
		0-0 0-0	0 1	1-1	0	0	326	Tray Matthews	35	0	0	0	35 0	35		5.8
Total		0-0	2	2-2	0	0	328	Jonathan Jones12	0	0	0	0	29	29		2.4
Opponents38 20-24	36-36	0-0	2	2-2	U	U	320	1 '								
TOTAL OFFENSE	C	Dlave	Rush	Pass		Total	Avg/G	Chandler Cox 12 Lawyer Tillman 1	0 24	25 0	0	0	0	25 24		2.1 24.0
		Plays	111	1043		10tai 1154	104.9		24	0	0	0	0	24		2.0
Jeremy Johnson Sean White		200 159	35	1043		1099	183.2	Kevin Phillips 12 Justin Garrett 11	0	0	0	0	21	24		1.9
			976	1064		976		Ryan Davis7	20	0	0	0	0	20		2.9
Peyton Barber		226		0			81.3	'	0	12	0	8	0	20		
Jovon Robinson		90	513			513	73.3	Kamryn Pettway11			0		0			1.8
Roc Thomas		38	232	0		232	21.1	Tucker Tuberville	14	0 13	0	0	0	14 13		14.0
Kerryon Johnson		46	184	0		184	15.3	Gray King12	0							1.1
Ricardo Louis		28	158 31	0		158 31	13.2	TEAM 10 Total 12	-41	2107	0	0	120	-41 5554		-4.1 5 2.8
Jason Smith		6					2.6		2301	2107	85	923	138			
Stanton Truitt		6 5	28	0		28	4.7	Opponents 12	2276	2786	87	358	66	5573	40	54.4
Lawyer Tillman		5	24	0		24	24.0									
Kevin Phillips		1	24	0		24	2.0									
Ryan Davis		2	20	0		20	2.9									
Tucker Tuberville		2	14	0		14	14.0									
Marcus Davis		1	-8 41	0		-8 41	-0.7									
TEAM		11 821	-41 2301	0 2107		-41 4408	-4.1 367.3									
Total			2301	2107		4408										
Opponents	12	913	2276	2786		5062	421.8	I								

2015 Statistics

	I_		Tackles			-Sacks-	Pa	ss Def		Fumbles	Blkd		
DEFEN	NSIVE LEADERS GP	Solo	Ast	Total	TFL/Yds	No-Yards	Int-Yds	BrUp	OBH	Rcv-Yds	FF	Kick	Saf
23	Johnathan Ford12-10	66	47	113	3.0-9	1.0-7	2-48	2	, QD11		2		
17	Kris Frost12-9	32	58	90	2.0-3		2-0	2	2		1		
8	Cassanova McKinzy12-9	37	37	74	10.0-58	5.0-45		1	20		1		
3	Jonathan Jones12-12	44	23	67	1.5-6		1-29	11		2-0	1		
24	Blake Countess12-12	42	23	65	2.0-5		2-5	10					
30	Tre' Williams11-3	26	25	51	4.0-4				2	1-0			
26	Justin Garrett11-11	23	23	46	2.5-4	1.0-2	2-21		4	1-82	1		
18	Carlton Davis12-8	32	13	45	1.0-2		3-0	8			1		
28	Tray Matthews9-7	24	19	43	1.5-3		1-35	1			1		
1	Montravius Adams12-12	16	26	42	2.5-19	2.0-18		1	6		2		
95	Dontavius Russell12-9	11	28	39	4.5-11	1.5-5		1	8	1-0			
94	Devaroe Lawrence12-0	11	18	29	2.0-7	0.5-3			5				
19	Nick Ruffin9-2	14	12	26	0.5-0			3					
6	DaVonte Lambert11-10	8	16	24	2.5-10	1.0-8		1	3				
14	Stephen Roberts12-3	15	9	24				3					
22	Tim Irvin10-1	8	10	18				2	2				
20	Jeremiah Dinson9-1	9	6	15									
55	Carl Lawson6-6	4	10	14	2.5-12	1.0-7			10				
16	JaViere Mitchell12-1	5	8	13	1.0-4	1.0-4							
4	Jeff Holland12-0	6	6	12	1.5-4				2		1		
42	Gimel President9-1	7	4	11	2.0-16	2.0-16			1				
90	Maurice Swain12-1	3	5	8				1	3				
59	Raashed Kennion8-2	2	6	8	1.0-2				3				
9	Byron Cowart12-0	1	5	6					5				
57	Deshaun Davis11-0	1	4	5	0.5-0								
79	Andrew Williams12-0	1	3	4	1.0-7	1.0-7							
47	Cameron Toney1-1		3	3									
3S	Michael Sherwood2-0	2		2				1					
36	Kamryn Pettway11-2		1	1									
48	Montavious Atkinson 10-0	1		1									
6	Jeremy Johnson11-7	1		1									
88	Tony Stevens10-2	1		1									
4	Jason Smith12-1	1		1									
80	Marcus Davis12-6	1		1									
25	Peyton Barber12-8	1		1									
	Total12-0	456	448	904	49-186	17-122	13-138	48	76	5-82	11		
	Opponents12-0	468	428	896	61.0-249	19-141	9-66	37	44	5-0	12		

SPECIAL TEAMS TACKLES

Tack	es	Tackles				
SPECIAL TEAMSTotal	КО	Punt	SPECIAL TEAMSTotal	КО	Punt	
Tre' Williams4	2	2	Kris Frost1	0	1	
Johnathan Ford4	2	2	Jason Smith 1	1	0	
JaViere Mitchell2	2	0	Montavious Atkinson1	1	0	
Nick Ruffin 2	2	0	Tim Irvin1	1	0	
Deshaun Davis2	2	0	Cassanova McKinzy1	1	0	
Blake Countess	2	0	Kamryn Pettway1	1	0	
Stephen Roberts2	1	1	TOTALS24	18	6	
TOTALS24	18	6				

2015 Scoring Drives

LOUI	Plays	Yards	TOP	Qtr	Scoring Play
Total Avg.	5	26 49 75 72 222	1:52 4:08 3:39 6:12 15:51 3:49	1 2 2 3 4	Jeremy Johnson 1 yd run Justin Garrett 82 yd fumble recovery Daniel Carlson 56 yd field goal Ricardo Louis 33 yd pass from Jeremy Johnson Ricardo Louis 8 yd run (4 scoring drives) (Season: 4 scoring drives, 36 plays, 473 yds)
IACE [Plays	Yards	TOP	Qtr	Scoring Play
Total Avg.	15 10 7 5 6 43	68 43 80 31 25 24 7	4:34 3:34 3:09 1:22 12:39 3:16	1 2 3 4 OT	Daniel Carlson 27 vd field goal Daniel Carlson 49 vd field goal Roc Thomas 51 vd pass from Jeremy Johnson Melvin Ray 10 vd pass from Jeremy Johnson Peyton Barber 4 vd run (4 scoring drives) (Season: 8 scoring drives, 79 plays, 720 yds)
]	Plays	Yards	TOP	Qtr	Scoring Play
Total Avg.	15 4 6 10 35 8.75	68 75 59 70 272 68.0	4:34 1:41 3:01 5:28 14:44 3:41	1 3 3 4	Daniel Carlson 27 yd field goal Jeremy Johnson 65 yd run Melvin Ray 9 yd pass from Jeremy Johnson Duke Williams 10 yd pass from Jeremy Johnson (4 scoring drives) (Season: 12 scoring drives, 114 plays, 992 yds)
]	Plays	Yards	TOP	Qtr	Scoring Play
Total Avg.	12 11 29	43 54 56 153 51.0	2:59 5:11 2:17 10:27 3:48	3 3 4	Daniel Carlson 30 yd field goal Daniel Carlson 25 yd field goal Daniel Carlson 51 yd field goal (3 scoring drives) (Season: 15 scoring drives, 143 plays, 1145 yds)
]	Plays	Yards	TOP	Qtr	Scoring Play
Total Avg.	7 9 8 2 31 6.2	23 60 74 24 45 226 45.2	1:32 2:18 3:20 3:14 0:53 11:17 2:15	1 1 2 3 4	Peyton Barber 2 yd run Peyton Barber 2 yd run Peyton Barber 5 yd run Peyton Barber 1 yd run Peyton Barber 36 yd run (5 scoring drives) (Season: 20 scoring drives, 174 plays, 1371 yds)
KENT	Plays	Yards			Scoring Play
Total Avg.	12 7 13 9 6 11 58 9.6	59 63 56 24 67 349	3:53 2:29 4:57 3:06 0:47 5:30 20:42 3:27	1 1 2 2 2 2 4	Peyton Barber 1 yd run Kerryon Johnson 6 yd run Daniel Carlson 34 yd field goal Daniel Carlson 29 yd field goal Daniel Carlson 52 yd field goal Peyton Barber 3 yd run (6 scoring drives) (Season: 26 scoring drives, 232 plays, 1720 yds)

	_		-		
ADV	Plays	Yards	TOP	Qtr	Scoring Play
Total Avg.	16 13 12 8 3 6 5 49 12.3	96 75 93 50 25 25 25 314 78.5	6:03 5:51 5:07 1:03 0:000 0:000 0:000 18:04 4:31	2 3 4 4 OT1 OT2 OT3	Peyton Barber 1 yd run Jason Smith 9 yd run Jeremy Johnson 1 yd run Daniel Carlson 41 yd field goal Barber 2 yd run Barber 1 yd run (4 scoring drives) (Season: 30 scoring drives, 281 plays, 2034 yds)
OLT 1	Plays	Yards	TOP	Qtr	Scoring Play
Total Avg.	4 5 9 10 5 33 6.6	4 74 89 59 38 264 52.8	1:03 1:39 4:00 2:20 1:37 10:39 2:07	1 2 3 4 4	Daniel Carlson 52 yd field goal Ricardo Louis 47 yd pass from Sean White Daniel Carlson 23 yd field goal Daniel Carlson 33 yd field goal Daniel Carlson 26 yd field goal Oscoring drives) (Season: 35 scoring drives, 314 plays, 2298 yds)
	Plays	Yards	TOP	Qtr	Scoring Play
Total Avg.	11 9 7 9 10 10 56 9.3	75 80 57 26 72 60 370 61.7	4:43 4:18 2:31 3:49 3:44 5:58 25:03 4:11	1 2 3 3 4 4	Marcus Davis 9 yd pass from Jeremy Johnson Jovon Robinson 1 yd run Daniel Carlson 35 yd field goal Daniel Carlson 30 yd field goal Daniel Carlson 21 yd field goal Daniel Carlson 31 yd field goal (6 scoring drives) (Season: 41 scoring drives, 370 plays, 2668 yds) 8366 min.
GEOF	Plays	Yards	TOP	Qtr	Scoring Play
Total Avg.	11 12 7 30 10.0	75 53 16 144 48.0	4:36 3:19 1:42 9:37 3:12	1 2 4	Kerryon Johnson 7 yd run Daniel Carlson 42 yd field goal Daniel Carlson 38 yd field goal (3 scoring drives) (Season: 44 scoring drives, 400 plays, 2812 yds)
IDAH	Plays	Yards	TOP	Qtr	Scoring Play
Total Avg.	8 7 14 4 5 5	66 65 75 23 31 81 77 418 59.7	2:29 2:17 5:12 1:40 1:42 1:10 0:45 15:15 2:11	1 1 2 2 2 3 3 4	Peyton Barber 2 yd run Jovon Robinson 13 yd run Jeremy Johnson 1 yd run Ricardo Louis 15 yd pass from Jeremy Johnson Johnshan Ford 48 yd interception return Tony Stevens 5 yd pass from Jeremy Johnson Jeremy Johnson 2 yd run Roc Thomas 56 yd run (7 scoring drives) (Season: 51 scoring drives, 445 plays, 3230 yds) 9858 min.
ALAE	Plays	Yards	TOP	Qtr	Scoring Play
Total Avg.	3 19 6.3	68 22 75 165 55.0	3:53 3:23 0:47 8:03 2:41	1 1 3	Daniel Carlson 24 yd field goal Daniel Carlson 44 yd field goal Jason Smith 77 yd pass from Jeremy Johnson (3 scoring drives) (Season: 34 scoring drives, 464 plays, 3395 yds) 10341 min.
		A	verage S	coring	10341 min. y Drive: Plays: 8.6 • Yards: 62.9 • Time: 3:11

MISCELLANEOUS STATISTICS

Average Tin	ne of Po	ssessio	n (by (Quarter)	
	1		2	3	4	Total
AUBURN	6:42	7:22	2	6:33	7:14	27:52
Opponents	8:18	7:37	7	8:26	7:45	32:07
Third Down	Conve	rsions (by Qu	arter)		
	1	2	3	<u> 4</u>	OT	Total
AUBURN	24-43	15-45	12-32	14-42	3-4	68-166
Pct.	55.8%	33.3%	37.5%	33.3%	75.0%	41.0%
Opponents	19-37	27-53	20-43	14-42	1-4	81-179
Pct.	51.4%	50.9%	46.5%	33.3%	25.0%	45.3%
Third Down	Conve	rsions (by Yar	dage)		
Yards to go	1-3	4-0	. •	7-9 <i>′</i>	10+	Total
AUBURN	40-58	13-34	1	11-39	4-36	68-166
Pct	68.9%	38.2%	ó	28.2%	11.1%	41.0%
Opponents	39-62	17-37	7	10-31	11-35	81-179
Pct	62.9%	45.9%	ó	32.2%	31.4%	45.3%

Red Zone AU Scores/Times in Red Zone: 41/46 (89.1) AU TDs/Times in Red Zone: 28/46 (60.9) Scores (41): 28 TD, 13 FG Non-Scores (5): 2 FGA, 2 Fumbles, 1 INT, 0 Downs, 0 Half Opp. Scores/Times in Red Zone: 40/50 (80.0) Opp. TDs/Times in Red Zone: 27/50 (54.0) Scores (40): 27 TD, 13 FG Non-Scores (10): 4 Downs, 2 FGA, 3 INT, 1 Fumble, 0 Half
Turnovers Takeaways — 18, Giveaways — 14 Difference — (+4) Points Off TOs — AU 75, Opp. 34 Points Off TOs/Game — AU 6.25, Opp. 2.8
Kickoffs Kickoffs — 64 for 4047 yards (63.2 avg.) Carlson — 63 KO, 45 TB, 2 OB, 17 returns Touchbacks — 45 Out of Bounds — 2 On-side kicks — 0-for-2 Opp. Returns — 17 for 358 yards (21.1 avg.)

Game-By-Game Stats

		First	Downs	Rushing	Passin	g		Total Off.	Punts	Fum.	Penalties	3rd	Time of
Game	Score	Tot	Ru-Pa-Pe	No-Yds-TD	C-A-I	Yds	TD	Pl-Yds	No-Avg	F-L	No-Yds	Downs	Poss
Louisville	24	27	17-9-1	48-238-3	17-33-1	167	0	81-405	3-39.3	3-1	5-35	8-16	30:50
vs. Auburn (#6)	31	21	11-8-2	41-190-2	11-21-3	137	1	62-327	2-47.0	0-0	8-80	4-10	29:10
Jacksonville State	20	28	12-14-2	46-161-1	26-43-1	277	1	89-438	2-29.5	4-0	5-36	8-17	35:25
at Auburn (#6)	27	23	10-13-0	38-165-1	21-32-2	236	2	70-401	3-38.3	2-1	3-40	7-12	24:35
Auburn (#18)	21	16	10-5-1	37-160-1	11-19-1	100	2	56-260	6-50.0	2-1	4-26	3-10	26:23
at LSU (#13)	45	20	14-5-1	48-411-5	12-17-0	74	1	65-485	3-40.3	0-0	5-43	6-11	33:37
Mississippi State	17	18	4-14-0	21-56-0	29-41-0	270	2	62-326	5-41.8	1-1	4-30	4-12	23:50
vs. Auburn (#25)	9	25	16-9-0	50-201-0	20-28-1	188	0	78-389	5-41.4	3-0	6-40	4-14	36:10
San José State	21	22	9-12-1	38-182-2	21-33-2	224	1	71-406	1-42.0	3-2	2-15	6-12	33:57
at Auburn	35	15	12-3-0	48-234-5	6-10-0	108	0	58-342	2-40.5	4-0	1-15	6-11	26:03
Auburn	30	21	9-11-1	47-152-3	17-28-0	255	0	75-407	5-40.8	0-0	5-49	11-18	29:27
at Kentucky	27	25	6-17-2	33-138-3	27-44-1	359	0	77-497	4-35.8	0-0	5-37	5-13	30:33
Auburn	46	22	8-13-1	51-162-6	19-34-0	254	0	86-416	6-36.2	1-0	2-25	8-17	27:09
at Arkansas	54	29	14-14-1	49-213-4	20-32-1	244	3	81-457	4-42.5	2-0	3-25	9-16	32:51
Ole Miss	27	27	9-18-0	39-156-1	34-52-2	402	2	91-558	5-40.4	2-0	7-40	7-18	33:30
at Auburn	19	18	8-10-0	41-125-0	13-32-1	302	1	73-427	5-45.6	0-0	3-20	2-15	26:30
Auburn	26	20	16-4-0	52-311-1	13-17-0	132	1	69-443	3-34.7	1-0	6-78	9-17	33:57
at Texas A&M (#25)	10	21	10-8-3	38-166-0	18-35-3	137	1	73-303	2-41.5	0-0	3-20	10-16	26:03
Georgia	20	15	8-6-1	45-146-1	12-17-0	97	0	62-243	5-40.6	2-0	5-48	5-14	35:49
at Auburn	13	16	14-1-1	37-237-1	15-27-1	62	0	64-275	5-39.6	2-2	2-16	4-14	24:11
Idaho	34	26	10-11-5	37-123-3	29-48-2	356	1	85-479	3-38.7	2-1	4-38	8-18	32:48
at Auburn	56	25	14-9-2	51-297-5	13-19-0	163	2	70-460	5-37.0	2-0	11-107	7-13	27:12
Alabama (#2)	29	24	13-8-3	50-286-1	17-26-0	179	1	76-465	3-48.3	0-0	7-65	5-16	35:23
at Auburn	13	12	6-4-2	37-91-0	10-23-0	169	1	60-260	5-40.4	2-1	8-62	3-15	24:37

STARTING LINEUPS

OFFENSE	OB	RB/HB	HB/RB/WR/TE	WR	WR	WR/RB/TE	LT	LG	С	RG	RT
vs. Louisville	I. Iohnson	R. Thomas	C. Cox (HB)	D. Williams	R. Louis	M. Ray (WR)	S. Coleman	A. Kozan	A. Golson	B. Smith	A. Young
Jacksonville State	J. Johnson	P. Barber	C. Cox (HB)	D. Williams	R. Louis	M. Ray (WR)	S. Coleman	A. Kozan	A. Golson	D. Danzey	B. Smith
at LSU	J. Johnson	P. Barber	C. Cox (HB)	D. Williams	R. Louis	M. Ray (WR)	S. Coleman	A. Kozan	A. Golson	B. Smith	A. Young
Mississippi State	S. White	P. Barber	K. Pettway (HB)	D. Williams	S. Truitt	M. Ray (WR)	S. Coleman	A. Kozan	A. Golson	B. Smith	A. Young
San Jose' State	S. White	P. Barber	K. Johnson (RB)	D. Williams	M. Davis	M. Ray (WR)	S. Coleman	A. Kozan	A. Golson	B. Smith	A. Young
at Kentucky	S. White	R. Thomas	C. Cox (HB)	M. Davis	R. Louis	M. Ray (WR)	S. Coleman	A. Kozan	A. Golson	B. Smith	A. Young
at Arkansas	S. White	P. Barber	C. Cox (HB)	M. Davis	S. Truitt	M. Ray (WR)	S. Coleman	A. Kozan	A. Golson	B. Smith	A. Young
Ole Miss	S. White	J. Robinson	C. Cox (HB)	R. Louis	M. Ray	R. Leff (TE)	S. Coleman	A. Kozan	A. Golson	B. Smith	A. Young
at Texas A&M	J. Johnson	C. Cox (HB)	T. Stevens (WR)	R. Louis	M. Davis	M. Ray (WR)	S. Coleman	A. Kozan	A. Golson	B. Smith	A. Young
Georgia	J. Johnson	P. Barber	C. Cox (HB)	J. Wallace	M. Davis	T. Stevens (WR)	S. Coleman	A. Kozan	A. Golson	B. Smith	A. Young
Idaho	J. Johnson	P. Barber	K. Pettway (HB)	R. Louis	M. Davis	M. Ray (WR)	R. Leff	A. Kozan	A. Golson	B. Smith	A. Young
Alabama	J. Johnson	P. Barber	C. Cox (HB)	R. Louis	M. Ray	J. Smith (WR)	S. Coleman	A. Kozan	D. Danzey	B. Smith	A. Young
DEFENSE	DE/BUCK	DT	DT/DE	DE	LB	LB	LB/Nickel/BUCK	CB	СВ	SAF	SAF
vs. Louisville	C. Lawson	M. Adams	D. Russell	D. Lambert	K. Frost	J. Garrett	T. Irvin (NK)	B. Countess	J. Jones	T. Matthews	J. Ford
Jacksonville State											
Jackson vine State	R. Kennion	M. Adams	D. Russell	D. Lambert	K. Frost	J. Garrett	J. Holsey (NK)	B. Countess	J. Jones	N. Ruffin	J. Ford
LSU	R. Kennion M Swain	M. Adams M. Adams	D. Russell D. Lambert	D. Lambert D. Russell	K. Frost K. Frost	,	J. Holsey (NK) C. Toney (BUCK)	B. Countess B. Countess	J. Jones J. Jones	N. Ruffin T. Matthews	J. Ford J. Ford
•						,	, , , ,				J. Ford
LSU	M Swain	M. Adams	D. Lambert	D. Russell	K. Frost	C. McKinzy	C. Toney (BUCK)	B. Countess	J. Jones	T. Matthews	J. Ford
LSU Mississippi State	M Swain R. Kennion	M. Adams M. Adams	D. Lambert D. Lambert	D. Russell D. Russell	K. Frost T. Williams	C. McKinzy J. Garrett J. Garrett	C. Toney (BUCK) J. Dinson (NK)	B. Countess C. Davis	J. Jones J. Jones	T. Matthews T. Matthews	J. Ford B. Countess
LSU Mississippi State San José State	M Swain R. Kennion C. McKinzy (BK)	M. Adams M. Adams M. Adams	D. Lambert D. Lambert D. Russell	D. Russell D. Russell D. Lambert	K. Frost T. Williams K. Frost	C. McKinzy J. Garrett J. Garrett J. Garrett	C. Toney (BUCK) J. Dinson (NK) J. Mitchell (LB)	B. Countess C. Davis B. Countess	J. Jones J. Jones J. Jones	T. Matthews T. Matthews T. Matthews	J. Ford B. Countess J. Ford
LSU Mississippi State San José State at Kentucky	M Swain R. Kennion C. McKinzy (BK) C. McKinzy (BK)	M. Adams M. Adams M. Adams M. Adams	D. Lambert D. Lambert D. Russell D. Russell	D. Russell D. Lambert D. Lambert	K. Frost T. Williams K. Frost K. Frost	C. McKinzy J. Garrett J. Garrett J. Garrett	C. Toney (BUCK) J. Dinson (NK) J. Mitchell (LB) B. Countess (NK)	B. Countess C. Davis B. Countess C. Davis	J. Jones J. Jones J. Jones J. Jones	T. Matthews T. Matthews T. Matthews T. Matthews	J. Ford B. Countess J. Ford J. Ford J. Ford
LSU Mississippi State San José State at Kentucky at Arkansas	M Swain R. Kennion C. McKinzy (BK) C. McKinzy (BK) C. McKinzy (BK)	M. Adams M. Adams M. Adams M. Adams M. Adams	D. Lambert D. Lambert D. Russell D. Russell D. Russell	D. Russell D. Lambert D. Lambert D. Lambert	K. Frost T. Williams K. Frost K. Frost T. Williams	C. McKinzy J. Garrett J. Garrett J. Garrett J. Garrett	C. Toney (BUCK) J. Dinson (NK) J. Mitchell (LB) B. Countess (NK) B. Countess (NK)	B. Countess C. Davis B. Countess C. Davis C. Davis	J. Jones J. Jones J. Jones J. Jones J. Jones J. Jones	T. Matthews	J. Ford B. Countess J. Ford J. Ford J. Ford
LSU Mississippi State San José State at Kentucky at Arkansas Ole Miss	M Swain R. Kennion C. McKinzy (BK) C. McKinzy (BK) C. McKinzy (BK) C. McKinzy (BK)	M. Adams	D. Lambert D. Lambert D. Russell D. Russell D. Russell C. Lawson (DE)	D. Russell D. Russell D. Lambert D. Lambert D. Lambert D. Lambert	K. Frost T. Williams K. Frost K. Frost T. Williams T. Williams	C. McKinzy J. Garrett J. Garrett J. Garrett J. Garrett J. Garrett	C. Toney (BUCK) J. Dinson (NK) J. Mitchell (LB) B. Countess (NK) B. Countess (NK) J. Ford (NK)	B. Countess C. Davis B. Countess C. Davis C. Davis C. Davis	J. Jones	T. Matthews	J. Ford B. Countess J. Ford J. Ford J. Ford B. Countess B. Countess
LSU Mississippi State San José State at Kentucky at Arkansas Ole Miss at Texas A&M	M Swain R. Kennion C. McKinzy (BK)	M. Adams	D. Lambert D. Lambert D. Russell D. Russell D. Russell C. Lawson (DE) C. Lawson (DE)	D. Russell D. Russell D. Lambert D. Lambert D. Lambert D. Lambert D. Lambert	K. Frost T. Williams K. Frost K. Frost T. Williams T. Williams K. Frost	C. McKinzy J. Garrett	C. Toney (BUCK) J. Dinson (NK) J. Mitchell (LB) B. Countess (NK) B. Countess (NK) J. Ford (NK) J. Ford (NK)	B. Countess C. Davis B. Countess C. Davis C. Davis C. Davis C. Davis C. Davis	J. Jones	T. Matthews T. Matthews T. Matthews T. Matthews T. Matthews T. Matthews N. Ruffin	J. Ford B. Countess J. Ford J. Ford J. Ford B. Countess B. Countess B. Countess

Game-By-Game Stats

					dillo	<u> </u>	MIIIC	Jidis				
	Pas	sing				Field G	Goals			Pun	ting	
C-A-Yds-Int, T			#13 W	hite N	Iade, (Missed			#38 Carlson	NoAvg, In 20		0	#91 Phillips
Louisville	11-21-137-				ouisville	-,		56	Louisville			2-47.0, 1
ISU	21-32-236-				SU			27, 49	JSU			3-38.3, 3
at LSU (#6)	11-19-100-				t LSU (#6)				at LSU (#6)			6-50.0, 2
Mississippi St.		NP	20-28-188		lississippi St.		3(0, 25, 51 (26)	Mississippi St.			5-41.4, 1
	L						30		* *			
San José St.			6-10-108		an José St.			(55), (25)	San José St.			2-40.5, 2
at Kentucky			17-27-255		t Kentucky			34, 29, 52	at Kentucky			5-40.8, 2
at Arkansas			19-32-254	· ·	t Arkansas			41	at Arkansas			6-36.2
Ole Miss	1-3-4		12-28-258		le Miss			52, 23, 33, 26	Ole Miss			5-45.6, 1
at Texas A&M	13-17-132-	0, 1			t Texas A&M		3	35, 30, 21, 31	at Texas A&M			3-34.7, 0
Georgia	14-22-6	51-1			eorgia			42, 38	Georgia			5-39.6
Idaho	13-19-163-	0, 2	I	DNP Id	daho				Idaho			5-37.0
Alabama	10-23-169-	0, 1	I	DNP A	labama			24, 44, (48)	Alabama			5-40.4
Rushing												
NoYds, TD		#6 J. Johns		homas #21 l	K. Johnson		#29 Robinson	#10 Truitt	#13 White	#80 Davis	#4 J. Smith	#83 R. Davis
Louisville	4-21, 1	5-16, 1		-27		24-115	2-16		DNP			DNP
JSU	1-3	4-7		-22	2-8	23-125, 1	DNP		DNP			DNP
at LSU (#6)	2-6	12-41, 1	. 8-	-37	4-14	7-34	2-4	2-24	DNP			DNP
Mississippi St.		DNP	3-	-18	5-28	27-137	DNP	2-5	11-29	1-(-8)		DNP
San José St.	4-17		4	-39	5-21	28-147, 5	DNP	DNP	4-18			DNP
at Kentucky	1-9		4	I-8	9-36, 1	26-92, 2	DNP		6-7			
at Arkansas	1-8	1-1, 1		NP	7-36	37-120, 4	DNP	2-(-1)	3-(-6)		1-9, 1	
Ole Miss		4-15		-3	5-7	8-17	18-91	DNP	4-(-6)			
at Texas A&M	6-43				3-19	13-41	27-159, 1	DNP	DNP		1-24	1-28
Georgia	2-14	7-31			2-10	13-72	12-93	DNP	1-(-7)			
Idaho	3-18	5-23, 2		78, 1	1-3	12-47, 1	15-99, 1	DNP	DNP		1-(-5)	
Alabama	4-25	6-(-18)			3-7	8-29	14-51	DNP	DNP		2-3	
		0-(-10)			3-7	0-27	14-31	DIVI	DNI		2-3	
Receivin												
NoYds, TD		.Williams	#4 Smith	#5 Louis	#8 Stevens	#9 Thomas	#10 Truitt	#12 Wallace	#29 Robinson			#82 Ray
Louisville		3-40	1-7	3-54, 1						1-2	DNP	2-19
JSU		2-22		10-76		2-73, 1			DNP	1-11	DNP	3-32, 1
at LSU (#6)	2	-19, 1	1-4	1-2		2-36	1-13				DNP	1-9, 1
Mississippi St.		4-49	1-6	2-14		3-12			DNP	1-22	DNP	3-24
San José St.		1-17		3-47	DNP	1-42	DNP		DNP	1-2	DNP	
at Kentucky		DNP	2-13	7-154	1-9				DNP	5-49		
at Arkansas		DNP	2-54	6-79	2-18	DNP			DNP	1-1		3-55
Ole Miss		DNP		4-137, 1	2-55	3-37	DNP			2-20		1-44
at Texas A&M		DNP	2-11		2-38		DNP			4-10, 1		2-30
Georgia		DNP	2-11	4-22	1-1		DNP			8-31		2-30
Idaho		DNP	1-15	4-90, 1	3-28, 1		DNP			3-22		1-10
Alabama		DNP	2-82, 1	1-24	1-3		DNP		1-20	1-4		2-5
NoYds, TD	#25	Barber	#27 Cov	#21 Johnson	n #87 King	#36 Pettwa	N/					
Louisville		1-15				#30 Pellwa	7					
JSU		1-15	1-6	 1-7								
at LSU (#6)				3-17								
Mississippi St.		2-19	1-10	3-32								
San José St.												
at Kentucky		1-16		1-14								
at Arkansas		1-11		1-11	2-13	1-12						
Ole Miss			1-9									
at Texas A&M												
Georgia												
Idaho				1-(-2)								
Alabama		2-31										

Game-By-Game Stats

Defensive Linemer	1		•					
Solo+Ast=Total	#1 Adams	#6 Lambert	#9 Cowart	#42 President	#55 Lawson	#59 Kennion	#94 Lawrence	#95 Russell
Louisville	3+4=7	0+1=1	0+2=2		0+4=4	0+1=1	1+1=2	1+5=6
JSU	2+4=6	0+4=4	0 1 1	2 - 2 - 4	DNP	2+0=2	1.5.6	3+2=5
at LSU (#6) Mississippi St.	1+1=2 0+1=1	1+0=1	0+1=1 0+1=1	2+2=4	DNP DNP	0+1=1 0+3=3	1+5=6 0+1=1	0+2=2
San José St.	2+2=4	1+3=4		DNP	DNP			2+3=5
at Kentucky	1+1=2	2+1=3			DNP	DNP		0+2=2
at Arkansas	2+4=6	0+2=2		2+2=4	DNP	0+1=1	2+3=5	1+6=7
Ole Miss at Texas A&M	2+3=5 1+0=1	0+3=3	0+1=1	DNP	0+1=1 3+2=5		1+4=5 2+1=3	3+1=4 0+2=2
Georgia	1+2=3	2+1=3			0+1=1	DNP	3+2=5	1+2=3
Idaho	0+2=2		1+0=1	3+0=3	0+1=1		0+1=1	0+1=1
Alabama	1+2=3	2+1=3			1+1=2	DNP	1+0=1	0+2=2
Solo+Ast=Total	#90 Swain	#47 Toney	#74 A. Williams					
Louisville		DNP						
JSU at LSU (#6)	0+1=1 0+3=3	DNP 0+3=3						
Mississippi St.	0+3=3 0+1=1	DNP						
San José St.		DNP						
at Kentucky	1+0=1	DNP	0+1=1					
at Arkansas		DNP						
Ole Miss	2+0=2	DNP						
at Texas A&M	0+1=1	DNP DNP						
Georgia Idaho		DNP	1+1=2					
Alabama		DNP	0+1=1					
Linebackers								
Solo+Ast=Total	#4 Holland	#8 McKinzy	#16 Mitchell	#17 Frost	#26 Garrett	#30 T. Williams	#33 Flowers	#57 Davis
Louisville	1+0=1	4+2=6		0+8=8	2+2=4	1+4=5		
JSU	1+1=2	8+5=13	1+0=1	2+6=8		1+0=1		
at LSU (#6)	1+1=2	1=8=9	2+1=3	0+10=10	DNP	2+8=10		0+2=2
Mississippi St. San José St.	1+0=1	2+2=4 2+2=4	1+3=4	4+1=5 5+7=12	0+1=1 1+2=3	1+2=3 DNP		
at Kentucky	0+1=1	1+1=2		7+4=11	4+3=7	2+2=4		
at Arkansas	2+1=3	2+4=6	0+1=1	2+3=5	6+2=8	1+0=1		
Ole Miss		6+3=9		2+4=6	1+5=6	1+3=4		
at Texas A&M	0+1=1	4+2=6	0+2=2 0+1=1	3+6=9 5+4=9	1+2=3 2+2=4	1+3=4 2+2=4		0+2=2
Georgia Idaho	0+1=1 0+1=1	3+4=7	1+0=1	1+1=2	2+2=4 1+2=3	2+2=4 7+0=7		1+0=1
Alabama		4+4=8		1+4=5	5+2=7	7+1=8		DNP
Defensive Backs								
Solo+Ast=Total	#3 J. Jones	#18 Davis	#19 Ruffin	#20 Dinson	#22 Irvin	#23 Ford	#24 Countess	#28 Matthews
Louisville	1+3=4	1+0=1	1+1=2	3+1=4	0+4=4	8+4=12	1+1=2	4+4=8
JSU	6+1=7	2+0=2	2+5=7	1+0=1	1+3=4	9+3=12	2+1=3	
at LSU (#6)	2+3=5	 5 : 1 · 6	2+1=3	0+3=3	1+1=2	2+8=10	2+2=4	1+4=5
Mississippi St. San José St.	2+4=6 4+0=4	5+1=6 0+1=1	DNP DNP	2+1=3	2+0=2 DNP	1+0=1 11+3=14	7+2=9 4+1=5	4+2=6 3+5=8
at Kentucky	6+3=9	2+0=2	DNP			9+5=14	2+4=6	3+3=0
at Arkansas	4+1=5	5+3=8	DNP		1+0=1	4+5=9	3+2=5	3+2=5
Ole Miss	6+3=9	7+2=9		0+1=1		8+6=14	4+1=5	3+1=4
at Texas A&M	3+1=4	1+1=2	3+3=6	3+0=3	0+1=1	3+7=10	3+2=5	DNP
Georgia Idaho	1+1=2	3+2=5	4+1=5	DNP	 2 . 1 . 4	0+1=1	4+3=7	DNP
Alabama	1+0=1 8+3=11	1+1=2 5+2=7	2+1=3	DNP DNP	3+1=4	4+3=7 7+2=9	6+2=8 4+2=6	6+1=7
				2111		, ,	1.2 0	
Solo+Ast=Total Louisville	#14 S. Roberts	#41 M. Atkinson	<u>!</u>					
JSU								
at LSU (#6)								
Mississippi St.								
San José Ŝt.	1+0=1	1+0=1						
at Kentucky	0+1=1							
at Arkansas Ole Miss								
at Texas A&M	1+2=3							
Georgia	5+2=7	DNP						
Idaho	5+1=6							
Alabama	3+3=6	DNP						

2015 Superlatives

	Auburn Team Superlatives
Rushes52	at Arkansas (Oct 24, 2015)
	at Texas A&M (Nov 07, 2015)
Yards Rushing311	at Texas A&M (Nov 07, 2015)
Yards Per Rush6.0	at Texas A&M (Nov 07, 2015)
TD Rushes6	at Arkansas (Oct 24, 2015)
Pass attempts34	at Arkansas (Oct 24, 2015)
Pass completions21	vs Jacksonville State (Sep 12, 2015)
Yards Passing302 Yards Per Pass10.8	vs Ole Miss (Oct 31, 2015) vs San Jose State (Oct 03, 2015)
TD Passes2	vs Jacksonville State (Sep 12, 2015)
12 1 40000	at LSU (Sep 19, 2015)
	vs Idaho (Nov 21, 2015)
Total Plays86	at Arkansas (Oct 24, 2015)
Total Offense460	vs Idaho (Nov 21, 2015)
Yards Per Play6.6	vs Idaho (Nov 21, 2015)
Points56	vs Idaho (Nov 21, 2015)
Sacks By4	vs Louisville (Sep 05, 2015)
First Downs25	vs Mississippi State (Sep 26, 2015)
Penalties11	vs Idaho (Nov 21, 2015) vs Idaho (Nov 21, 2015)
Penalty Yards107	vs Idaho (Nov 21, 2015)
Turnovers3	vs Louisville (Sep 05, 2015)
	vs Jacksonville State (Sep 12, 2015)
	vs Georgia (Nov 14, 2015)
Interceptions By3	at Texas A&M (Nov 07, 2015)
Punts6	at LSU (Sep 19, 2015)
	at Arkansas (Oct 24, 2015)
Punting Avg50.0	at LSU (Sep 19, 2015)
Long Punt56 Punts inside 203	at LSU (Sep 19, 2015)
r unts hiside 20	vs Jacksonville State (Sep 12, 2015) vs Alabama (Nov 28, 2015)
Long Punt Return27	at LSU (Sep 19, 2015)
8	
	Auburn Individual Superlatives
Rushes	Peyton Barber at Arkansas (Oct 24, 2015)
Yards Rushing159	Peyton Barber at Arkansas (Oct 24, 2015) Jovon Robinson at Texas A&M (Nov 07, 2015)
Yards Rushing159 TD Rushes5	Peyton Barber at Arkansas (Oct 24, 2015) Jovon Robinson at Texas A&M (Nov 07, 2015) Peyton Barber vs San Jose State (Oct 03, 2015)
Yards Rushing	Peyton Barber at Arkansas (Oct 24, 2015) Jovon Robinson at Texas A&M (Nov 07, 2015) Peyton Barber vs San Jose State (Oct 03, 2015) Jeremy Johnson at LSU (Sep 19, 2015)
Yards Rushing	Peyton Barber at Arkansas (Oct 24, 2015) Jovon Robinson at Texas A&M (Nov 07, 2015) Peyton Barber vs San Jose State (Oct 03, 2015) Jeremy Johnson at LSU (Sep 19, 2015) Jeremy Johnson vs Jacksonville State (Sep 12, 2015)
Yards Rushing 159 TD Rushes 5 Long Rush 65 Pass attempts 32	Peyton Barber at Arkansas (Oct 24, 2015) Jovon Robinson at Texas A&M (Nov 07, 2015) Peyton Barber vs San Jose State (Oct 03, 2015) Jeremy Johnson at LSU (Sep 19, 2015) Jeremy Johnson vs Jacksonville State (Sep 12, 2015) Sean White at Arkansas (Oct 24, 2015)
Yards Rushing	Peyton Barber at Arkansas (Oct 24, 2015) Jovon Robinson at Texas A&M (Nov 07, 2015) Peyton Barber vs San Jose State (Oct 03, 2015) Jeremy Johnson at LSU (Sep 19, 2015) Jeremy Johnson vs Jacksonville State (Sep 12, 2015)
Yards Rushing 159 TD Rushes 5 Long Rush 65 Pass attempts 32 Pass completions 21	Peyton Barber at Arkansas (Oct 24, 2015) Jovon Robinson at Texas A&M (Nov 07, 2015) Peyton Barber vs San Jose State (Oct 03, 2015) Jeremy Johnson at LSU (Sep 19, 2015) Jeremy Johnson vs Jacksonville State (Sep 12, 2015) Sean White at Arkansas (Oct 24, 2015) Jeremy Johnson vs Jacksonville State (Sep 12, 2015)
Yards Rushing .159 TD Rushes .5 Long Rush .65 Pass attempts .32 Pass completions .21 Yards Passing .258 TD Passes .2	Peyton Barber at Arkansas (Oct 24, 2015) Jovon Robinson at Texas A&M (Nov 07, 2015) Peyton Barber vs San Jose State (Oct 03, 2015) Jeremy Johnson at LSU (Sep 19, 2015) Jeremy Johnson vs Jacksonville State (Sep 12, 2015) Sean White at Arkansas (Oct 24, 2015) Jeremy Johnson vs Jacksonville State (Sep 12, 2015) Sean White vs Ole Miss (Oct 31, 2015) Jeremy Johnson vs Jacksonville State (Sep 12, 2015) Jeremy Johnson vs Jacksonville State (Sep 12, 2015) Jeremy Johnson at LSU (Sep 19, 2015)
Yards Rushing 159 TD Rushes 5 Long Rush 65 Pass attempts 32 Pass completions 21 Yards Passing 258 TD Passes 2	Peyton Barber at Arkansas (Oct 24, 2015) Jovon Robinson at Texas A&M (Nov 07, 2015) Peyton Barber vs San Jose State (Oct 03, 2015) Jeremy Johnson at LSU (Sep 19, 2015) Jeremy Johnson vs Jacksonville State (Sep 12, 2015) Sean White at Arkansas (Oct 24, 2015) Jeremy Johnson vs Jacksonville State (Sep 12, 2015) Sean White vs Ole Miss (Oct 31, 2015) Jeremy Johnson vs Jacksonville State (Sep 12, 2015) Jeremy Johnson vs Jacksonville State (Sep 12, 2015) Jeremy Johnson at LSU (Sep 19, 2015) Jeremy Johnson vs Idaho (Nov 21, 2015)
Yards Rushing 159 TD Rushes 5 Long Rush 65 Pass attempts 32 Pass completions 21 Yards Passing 258 TD Passes 2 Long Pass 77	Peyton Barber at Arkansas (Oct 24, 2015) Jovon Robinson at Texas A&M (Nov 07, 2015) Peyton Barber vs San Jose State (Oct 03, 2015) Jeremy Johnson at LSU (Sep 19, 2015) Jeremy Johnson vs Jacksonville State (Sep 12, 2015) Sean White at Arkansas (Oct 24, 2015) Jeremy Johnson vs Jacksonville State (Sep 12, 2015) Sean White vs Ole Miss (Oct 31, 2015) Jeremy Johnson vs Jacksonville State (Sep 12, 2015) Jeremy Johnson vs Jacksonville State (Sep 12, 2015) Jeremy Johnson vs Idaho (Nov 21, 2015) Jeremy Johnson vs Idaho (Nov 21, 2015) Jeremy Johnson vs Alabama (Nov 28, 2015)
Yards Rushing 159 TD Rushes 5 Long Rush 65 Pass attempts 32 Pass completions 21 Yards Passing 258 TD Passes 2 Long Pass 77 Receptions 10	Peyton Barber at Arkansas (Oct 24, 2015) Jovon Robinson at Texas A&M (Nov 07, 2015) Peyton Barber vs San Jose State (Oct 03, 2015) Jeremy Johnson at LSU (Sep 19, 2015) Jeremy Johnson vs Jacksonville State (Sep 12, 2015) Sean White at Arkansas (Oct 24, 2015) Jeremy Johnson vs Jacksonville State (Sep 12, 2015) Sean White vs Ole Miss (Oct 31, 2015) Jeremy Johnson vs Jacksonville State (Sep 12, 2015) Jeremy Johnson vs Jacksonville State (Sep 12, 2015) Jeremy Johnson vs Idaho (Nov 21, 2015) Jeremy Johnson vs Alabama (Nov 28, 2015) Ricardo Louis vs Jacksonville State (Sep 12, 2015)
Yards Rushing 159 TD Rushes 5 Long Rush 65 Pass attempts 32 Pass completions 21 Yards Passing 258 TD Passes 2 Long Pass 77 Receptions 10 Yards Receiving 154	Peyton Barber at Arkansas (Oct 24, 2015) Jovon Robinson at Texas A&M (Nov 07, 2015) Peyton Barber vs San Jose State (Oct 03, 2015) Jeremy Johnson at LSU (Sep 19, 2015) Jeremy Johnson vs Jacksonville State (Sep 12, 2015) Sean White at Arkansas (Oct 24, 2015) Jeremy Johnson vs Jacksonville State (Sep 12, 2015) Sean White vs Ole Miss (Oct 31, 2015) Jeremy Johnson vs Jacksonville State (Sep 12, 2015) Jeremy Johnson vs Jacksonville State (Sep 12, 2015) Jeremy Johnson vs Idaho (Nov 21, 2015) Jeremy Johnson vs Idaho (Nov 21, 2015) Jeremy Johnson vs Alabama (Nov 28, 2015) Ricardo Louis vs Jacksonville State (Sep 12, 2015) Ricardo Louis at Kentucky (Oct 15, 2015)
Yards Rushing 159 TD Rushes 5 Long Rush 65 Pass attempts 32 Pass completions 21 Yards Passing 258 TD Passes 2 Long Pass 77 Receptions 10 Yards Receiving 154 TD Receptions 1	Peyton Barber at Arkansas (Oct 24, 2015) Jovon Robinson at Texas A&M (Nov 07, 2015) Peyton Barber vs San Jose State (Oct 03, 2015) Jeremy Johnson at LSU (Sep 19, 2015) Jeremy Johnson vs Jacksonville State (Sep 12, 2015) Sean White at Arkansas (Oct 24, 2015) Jeremy Johnson vs Jacksonville State (Sep 12, 2015) Sean White vs Ole Miss (Oct 31, 2015) Jeremy Johnson vs Jacksonville State (Sep 12, 2015) Jeremy Johnson vs Jacksonville State (Sep 12, 2015) Jeremy Johnson vs Idaho (Nov 21, 2015) Jeremy Johnson vs Alabama (Nov 28, 2015) Ricardo Louis vs Jacksonville State (Sep 12, 2015) Ricardo Louis at Kentucky (Oct 15, 2015) 10 times
Yards Rushing 159 TD Rushes 5 Long Rush 65 Pass attempts 32 Pass completions 21 Yards Passing 258 TD Passes 2 Long Pass 77 Receptions 10 Yards Receiving 154	Peyton Barber at Arkansas (Oct 24, 2015) Jovon Robinson at Texas A&M (Nov 07, 2015) Peyton Barber vs San Jose State (Oct 03, 2015) Jeremy Johnson at LSU (Sep 19, 2015) Jeremy Johnson vs Jacksonville State (Sep 12, 2015) Sean White at Arkansas (Oct 24, 2015) Jeremy Johnson vs Jacksonville State (Sep 12, 2015) Sean White vs Ole Miss (Oct 31, 2015) Jeremy Johnson vs Jacksonville State (Sep 12, 2015) Jeremy Johnson vs Jacksonville State (Sep 12, 2015) Jeremy Johnson vs Idaho (Nov 21, 2015) Jeremy Johnson vs Idaho (Nov 21, 2015) Jeremy Johnson vs Alabama (Nov 28, 2015) Ricardo Louis vs Jacksonville State (Sep 12, 2015) Ricardo Louis at Kentucky (Oct 15, 2015)
Yards Rushing 159 TD Rushes 5 Long Rush 65 Pass attempts 32 Pass completions 21 Yards Passing 258 TD Passes 2 Long Pass 77 Receptions 10 Yards Receiving 154 TD Receptions 1 Long Receptions 77	Peyton Barber at Arkansas (Oct 24, 2015) Jovon Robinson at Texas A&M (Nov 07, 2015) Peyton Barber vs San Jose State (Oct 03, 2015) Jeremy Johnson at LSU (Sep 19, 2015) Jeremy Johnson vs Jacksonville State (Sep 12, 2015) Sean White at Arkansas (Oct 24, 2015) Jeremy Johnson vs Jacksonville State (Sep 12, 2015) Sean White vs Ole Miss (Oct 31, 2015) Jeremy Johnson vs Jacksonville State (Sep 12, 2015) Jeremy Johnson vs Jacksonville State (Sep 12, 2015) Jeremy Johnson vs Idaho (Nov 21, 2015) Jeremy Johnson vs Idaho (Nov 21, 2015) Jeremy Johnson vs Alabama (Nov 28, 2015) Ricardo Louis vs Jacksonville State (Sep 12, 2015) Ricardo Louis at Kentucky (Oct 15, 2015) 10 times Jason Smith vs Alabama (Nov 28, 2015) Daniel Carlson vs Ole Miss (Oct 31, 2015) Daniel Carlson at Texas A&M (Nov 07, 2015)
Yards Rushing 159 TD Rushes 5 Long Rush 65 Pass attempts 32 Pass completions 21 Yards Passing 258 TD Passes 2 Long Pass 77 Receptions 10 Yards Receiving 154 TD Receptions 1 TD Receptions 4 Long Reception Goals 4 Long Field Goal 56	Peyton Barber at Arkansas (Oct 24, 2015) Jovon Robinson at Texas A&M (Nov 07, 2015) Peyton Barber vs San Jose State (Oct 03, 2015) Jeremy Johnson at LSU (Sep 19, 2015) Jeremy Johnson vs Jacksonville State (Sep 12, 2015) Sean White at Arkansas (Oct 24, 2015) Jeremy Johnson vs Jacksonville State (Sep 12, 2015) Sean White vs Ole Miss (Oct 31, 2015) Jeremy Johnson vs Jacksonville State (Sep 12, 2015) Jeremy Johnson vs Jacksonville State (Sep 12, 2015) Jeremy Johnson vs Idaho (Nov 21, 2015) Jeremy Johnson vs Idaho (Nov 21, 2015) Jeremy Johnson vs Alabama (Nov 28, 2015) Ricardo Louis vs Jacksonville State (Sep 12, 2015) Ricardo Louis at Kentucky (Oct 15, 2015) 10 times Jason Smith vs Alabama (Nov 28, 2015) Daniel Carlson vs Ole Miss (Oct 31, 2015) Daniel Carlson at Texas A&M (Nov 07, 2015) Daniel Carlson vs Louisville (Sep 05, 2015)
Yards Rushing 159 TD Rushes 5 Long Rush 65 Pass attempts 32 Pass completions 21 Yards Passing 258 TD Passes 2 Long Pass 77 Receptions 10 Yards Receiving 154 TD Receptions 1 Long Reception 77 Field Goals 4 Long Field Goal 56 Punts 6	Peyton Barber at Arkansas (Oct 24, 2015) Jovon Robinson at Texas A&M (Nov 07, 2015) Peyton Barber vs San Jose State (Oct 03, 2015) Jeremy Johnson at LSU (Sep 19, 2015) Jeremy Johnson vs Jacksonville State (Sep 12, 2015) Sean White at Arkansas (Oct 24, 2015) Jeremy Johnson vs Jacksonville State (Sep 12, 2015) Sean White vs Ole Miss (Oct 31, 2015) Jeremy Johnson vs Jacksonville State (Sep 12, 2015) Jeremy Johnson vs Jacksonville State (Sep 12, 2015) Jeremy Johnson vs Idaho (Nov 21, 2015) Jeremy Johnson vs Idaho (Nov 21, 2015) Jeremy Johnson vs Alabama (Nov 28, 2015) Ricardo Louis vs Jacksonville State (Sep 12, 2015) Ricardo Louis at Kentucky (Oct 15, 2015) 10 times Jason Smith vs Alabama (Nov 28, 2015) Daniel Carlson vs Ole Miss (Oct 31, 2015) Daniel Carlson at Texas A&M (Nov 07, 2015) Daniel Carlson vs Louisville (Sep 05, 2015) Kevin Phillips at LSU (Sep 19, 2015)
Yards Rushing 159 TD Rushes 5 Long Rush 65 Pass attempts 32 Pass completions 21 Yards Passing 258 TD Passes 2 Long Pass 77 Receptions 10 Yards Receiving 154 TD Receptions 1 Long Reception 77 Field Goals 4 Long Field Goal 56 Punts 6	Peyton Barber at Arkansas (Oct 24, 2015) Jovon Robinson at Texas A&M (Nov 07, 2015) Peyton Barber vs San Jose State (Oct 03, 2015) Jeremy Johnson at LSU (Sep 19, 2015) Jeremy Johnson vs Jacksonville State (Sep 12, 2015) Sean White at Arkansas (Oct 24, 2015) Jeremy Johnson vs Jacksonville State (Sep 12, 2015) Sean White vs Ole Miss (Oct 31, 2015) Jeremy Johnson vs Jacksonville State (Sep 12, 2015) Jeremy Johnson vs Jacksonville State (Sep 12, 2015) Jeremy Johnson vs Idaho (Nov 21, 2015) Jeremy Johnson vs Idaho (Nov 21, 2015) Jeremy Johnson vs Alabama (Nov 28, 2015) Ricardo Louis vs Jacksonville State (Sep 12, 2015) Ricardo Louis at Kentucky (Oct 15, 2015) 10 times Jason Smith vs Alabama (Nov 28, 2015) Daniel Carlson vs Ole Miss (Oct 31, 2015) Daniel Carlson at Texas A&M (Nov 07, 2015) Daniel Carlson vs Louisville (Sep 05, 2015) Kevin Phillips at LSU (Sep 19, 2015)
Yards Rushing 159 TD Rushes 5 Long Rush 65 Pass attempts 32 Pass completions 21 Yards Passing 258 TD Passes 2 Long Pass 77 Receptions 10 Yards Receiving 154 TD Receptions 1 Long Reception 77 Field Goals 4 Long Field Goal 56 Punts 6 Punting Avg 50.0	Peyton Barber at Arkansas (Oct 24, 2015) Jovon Robinson at Texas A&M (Nov 07, 2015) Peyton Barber vs San Jose State (Oct 03, 2015) Jeremy Johnson at LSU (Sep 19, 2015) Jeremy Johnson vs Jacksonville State (Sep 12, 2015) Sean White at Arkansas (Oct 24, 2015) Jeremy Johnson vs Jacksonville State (Sep 12, 2015) Sean White vs Ole Miss (Oct 31, 2015) Jeremy Johnson vs Jacksonville State (Sep 12, 2015) Jeremy Johnson vs Jacksonville State (Sep 12, 2015) Jeremy Johnson vs Idaho (Nov 21, 2015) Jeremy Johnson vs Idaho (Nov 21, 2015) Jeremy Johnson vs Alabama (Nov 28, 2015) Ricardo Louis vs Jacksonville State (Sep 12, 2015) Ricardo Louis at Kentucky (Oct 15, 2015) 10 times Jason Smith vs Alabama (Nov 28, 2015) Daniel Carlson vs Ole Miss (Oct 31, 2015) Daniel Carlson vs Cole Miss (Oct 31, 2015) Daniel Carlson vs Louisville (Sep 05, 2015) Kevin Phillips at LSU (Sep 19, 2015) Kevin Phillips at LSU (Sep 19, 2015)
Yards Rushing 159 TD Rushes 5 Long Rush 65 Pass attempts 32 Pass completions 21 Yards Passing 258 TD Passes 2 Long Pass 77 Receptions 10 Yards Receiving 154 TD Receptions 1 Long Reception 77 Field Goals 4 Long Field Goal 56 Punts 6 Punting Avg 50.0 Long Punt 56	Peyton Barber at Arkansas (Oct 24, 2015) Jovon Robinson at Texas A&M (Nov 07, 2015) Peyton Barber vs San Jose State (Oct 03, 2015) Jeremy Johnson at LSU (Sep 19, 2015) Jeremy Johnson vs Jacksonville State (Sep 12, 2015) Sean White at Arkansas (Oct 24, 2015) Jeremy Johnson vs Jacksonville State (Sep 12, 2015) Sean White vs Ole Miss (Oct 31, 2015) Jeremy Johnson vs Jacksonville State (Sep 12, 2015) Jeremy Johnson vs Jacksonville State (Sep 12, 2015) Jeremy Johnson vs Idaho (Nov 21, 2015) Jeremy Johnson vs Idaho (Nov 21, 2015) Jeremy Johnson vs Alabama (Nov 28, 2015) Ricardo Louis vs Jacksonville State (Sep 12, 2015) Ricardo Louis at Kentucky (Oct 15, 2015) 10 times Jason Smith vs Alabama (Nov 28, 2015) Daniel Carlson vs Ole Miss (Oct 31, 2015) Daniel Carlson vs Louisville (Sep 05, 2015) Kevin Phillips at LSU (Sep 19, 2015) Kevin Phillips at LSU (Sep 19, 2015) Kevin Phillips at LSU (Sep 19, 2015)
Yards Rushing 159 TD Rushes 5 Long Rush 65 Pass attempts 32 Pass completions 21 Yards Passing 258 TD Passes 2 Long Pass 77 Receptions 10 Yards Receiving 154 TD Receptions 1 Long Reception 77 Field Goals 4 Long Field Goal 56 Punts 6 Punting Avg 50.0	Peyton Barber at Arkansas (Oct 24, 2015) Jovon Robinson at Texas A&M (Nov 07, 2015) Peyton Barber vs San Jose State (Oct 03, 2015) Jeremy Johnson at LSU (Sep 19, 2015) Jeremy Johnson vs Jacksonville State (Sep 12, 2015) Sean White at Arkansas (Oct 24, 2015) Jeremy Johnson vs Jacksonville State (Sep 12, 2015) Sean White vs Ole Miss (Oct 31, 2015) Jeremy Johnson vs Jacksonville State (Sep 12, 2015) Jeremy Johnson vs Jacksonville State (Sep 12, 2015) Jeremy Johnson vs Idaho (Nov 21, 2015) Jeremy Johnson vs Idaho (Nov 21, 2015) Jeremy Johnson vs Alabama (Nov 28, 2015) Ricardo Louis vs Jacksonville State (Sep 12, 2015) Ricardo Louis at Kentucky (Oct 15, 2015) 10 times Jason Smith vs Alabama (Nov 28, 2015) Daniel Carlson vs Ole Miss (Oct 31, 2015) Daniel Carlson at Texas A&M (Nov 07, 2015) Daniel Carlson vs Louisville (Sep 05, 2015) Kevin Phillips at LSU (Sep 19, 2015) Kevin Phillips vs Jacksonville State (Sep 12, 2015)
Yards Rushing 159 TD Rushes 5 Long Rush 65 Pass attempts 32 Pass completions 21 Yards Passing 258 TD Passes 2 Long Pass 77 Receptions 10 Yards Receiving 154 TD Receptions 1 Long Reception 77 Field Goals 4 Long Field Goal 56 Punting Avg 50.0 Long Punt 56 Punts inside 20 3	Peyton Barber at Arkansas (Oct 24, 2015) Jovon Robinson at Texas A&M (Nov 07, 2015) Peyton Barber vs San Jose State (Oct 03, 2015) Jeremy Johnson at LSU (Sep 19, 2015) Jeremy Johnson vs Jacksonville State (Sep 12, 2015) Sean White at Arkansas (Oct 24, 2015) Jeremy Johnson vs Jacksonville State (Sep 12, 2015) Sean White vs Ole Miss (Oct 31, 2015) Jeremy Johnson vs Jacksonville State (Sep 12, 2015) Jeremy Johnson vs Jacksonville State (Sep 12, 2015) Jeremy Johnson vs Idaho (Nov 21, 2015) Jeremy Johnson vs Idaho (Nov 21, 2015) Jeremy Johnson vs Alabama (Nov 28, 2015) Ricardo Louis vs Jacksonville State (Sep 12, 2015) Ricardo Louis at Kentucky (Oct 15, 2015) 10 times Jason Smith vs Alabama (Nov 28, 2015) Daniel Carlson vs Ole Miss (Oct 31, 2015) Daniel Carlson vs Louisville (Sep 05, 2015) Kevin Phillips at LSU (Sep 19, 2015) Kevin Phillips at LSU (Sep 19, 2015) Kevin Phillips at LSU (Sep 19, 2015)
Yards Rushing 159 TD Rushes 5 Long Rush 65 Pass attempts 32 Pass completions 21 Yards Passing 258 TD Passes 2 Long Pass 77 Receptions 10 Yards Receiving 154 TD Receptions 1 Long Reception 77 Field Goals 4 Long Field Goal 56 Punts 6 Punting Avg 50.0 Long Punt 56 Punts inside 20 3	Peyton Barber at Arkansas (Oct 24, 2015) Jovon Robinson at Texas A&M (Nov 07, 2015) Peyton Barber vs San Jose State (Oct 03, 2015) Jeremy Johnson at LSU (Sep 19, 2015) Jeremy Johnson vs Jacksonville State (Sep 12, 2015) Sean White at Arkansas (Oct 24, 2015) Jeremy Johnson vs Jacksonville State (Sep 12, 2015) Sean White vs Ole Miss (Oct 31, 2015) Jeremy Johnson vs Jacksonville State (Sep 12, 2015) Jeremy Johnson vs Jacksonville State (Sep 12, 2015) Jeremy Johnson at LSU (Sep 19, 2015) Jeremy Johnson vs Idaho (Nov 21, 2015) Jeremy Johnson vs Alabama (Nov 28, 2015) Ricardo Louis vs Jacksonville State (Sep 12, 2015) Ricardo Louis at Kentucky (Oct 15, 2015) 10 times Jason Smith vs Alabama (Nov 28, 2015) Daniel Carlson vs Ole Miss (Oct 31, 2015) Daniel Carlson vs Louisville (Sep 05, 2015) Kevin Phillips at LSU (Sep 19, 2015) Kevin Phillips at LSU (Sep 19, 2015) Kevin Phillips at LSU (Sep 19, 2015) Kevin Phillips vs Jacksonville State (Sep 12, 2015) Kevin Phillips vs Alabama (Nov 28, 2015)
Yards Rushing 159 TD Rushes 5 Long Rush 65 Pass attempts 32 Pass completions 21 Yards Passing 258 TD Passes 2 Long Pass 77 Receptions 10 Yards Receiving 154 TD Receptions 1 Long Reception 77 Field Goals 4 Long Field Goal 56 Punts 6 Punting Avg 50.0 Long Punt 56 Punts inside 20 3 Long Punt Return 27 Long Kickoff Return 61 Tackles 14	Peyton Barber at Arkansas (Oct 24, 2015) Jovon Robinson at Texas A&M (Nov 07, 2015) Peyton Barber vs San Jose State (Oct 03, 2015) Jeremy Johnson at LSU (Sep 19, 2015) Jeremy Johnson vs Jacksonville State (Sep 12, 2015) Sean White at Arkansas (Oct 24, 2015) Jeremy Johnson vs Jacksonville State (Sep 12, 2015) Sean White vs Ole Miss (Oct 31, 2015) Jeremy Johnson vs Jacksonville State (Sep 12, 2015) Jeremy Johnson vs Jacksonville State (Sep 12, 2015) Jeremy Johnson vs Idaho (Nov 21, 2015) Jeremy Johnson vs Idaho (Nov 21, 2015) Jeremy Johnson vs Alabama (Nov 28, 2015) Ricardo Louis vs Jacksonville State (Sep 12, 2015) Ricardo Louis at Kentucky (Oct 15, 2015) 10 times Jason Smith vs Alabama (Nov 28, 2015) Daniel Carlson vs Ole Miss (Oct 31, 2015) Daniel Carlson at Texas A&M (Nov 07, 2015) Daniel Carlson vs Louisville (Sep 05, 2015) Kevin Phillips at LSU (Sep 19, 2015) Kevin Phillips at LSU (Sep 19, 2015) Kevin Phillips at LSU (Sep 19, 2015) Kevin Phillips vs Jacksonville State (Sep 12, 2015) Kevin Phillips vs Jacksonville State (Sep 12, 2015) Kevin Phillips vs Jacksonville State (Sep 12, 2015) Marcus Davis at LSU (Sep 19, 2015) Blake Countess vs San Jose State (Oct 03, 2015) Johnathan Ford vs San Jose State (Oct 03, 2015)
Yards Rushing 159 TD Rushes 5 Long Rush 65 Pass attempts 32 Pass completions 21 Yards Passing 258 TD Passes 2 Long Pass 77 Receptions 10 Yards Receiving 154 TD Receptions 1 Long Reception 77 Field Goals 4 Long Field Goal 56 Punts 6 Punting Avg 50.0 Long Punt 56 Punts inside 20 3 Long Punt Return 27 Long Kickoff Return 61 Tackles 14	Peyton Barber at Arkansas (Oct 24, 2015) Jovon Robinson at Texas A&M (Nov 07, 2015) Peyton Barber vs San Jose State (Oct 03, 2015) Jeremy Johnson at LSU (Sep 19, 2015) Jeremy Johnson vs Jacksonville State (Sep 12, 2015) Sean White at Arkansas (Oct 24, 2015) Jeremy Johnson vs Jacksonville State (Sep 12, 2015) Sean White vs Ole Miss (Oct 31, 2015) Jeremy Johnson vs Jacksonville State (Sep 12, 2015) Jeremy Johnson vs Jacksonville State (Sep 12, 2015) Jeremy Johnson vs Jacksonville State (Sep 12, 2015) Jeremy Johnson vs Idaho (Nov 21, 2015) Jeremy Johnson vs Alabama (Nov 28, 2015) Ricardo Louis vs Jacksonville State (Sep 12, 2015) Ricardo Louis vs Jacksonville State (Sep 12, 2015) Ricardo Louis at Kentucky (Oct 15, 2015) 10 times Jason Smith vs Alabama (Nov 28, 2015) Daniel Carlson vs Ole Miss (Oct 31, 2015) Daniel Carlson vs Louisville (Sep 05, 2015) Kevin Phillips at LSU (Sep 19, 2015) Kevin Phillips at LSU (Sep 19, 2015) Kevin Phillips at LSU (Sep 19, 2015) Kevin Phillips vs Jacksonville State (Sep 12, 2015) Kevin Phillips vs Alabama (Nov 28, 2015) Marcus Davis at LSU (Sep 19, 2015) Blake Countess vs San Jose State (Oct 03, 2015) Johnathan Ford vs San Jose State (Oct 03, 2015)
Yards Rushing 159 TD Rushes 5 Long Rush 65 Pass attempts 32 Pass completions 21 Yards Passing 258 TD Passes 7 Receptions 10 Yards Receiving 154 TD Receptions 1 Long Reception .77 Field Goals .4 Long Field Goal .56 Punts .6 Punting Avg .50.0 Long Punt .56 Punts inside 20 .3 Long Punt Return .27 Long Kickoff Return .61 Tackles .14	Peyton Barber at Arkansas (Oct 24, 2015) Jovon Robinson at Texas A&M (Nov 07, 2015) Peyton Barber vs San Jose State (Oct 03, 2015) Jeremy Johnson at LSU (Sep 19, 2015) Jeremy Johnson vs Jacksonville State (Sep 12, 2015) Sean White at Arkansas (Oct 24, 2015) Jeremy Johnson vs Jacksonville State (Sep 12, 2015) Sean White vs Ole Miss (Oct 31, 2015) Jeremy Johnson vs Jacksonville State (Sep 12, 2015) Jeremy Johnson vs Jacksonville State (Sep 12, 2015) Jeremy Johnson vs Idaho (Nov 21, 2015) Jeremy Johnson vs Idaho (Nov 21, 2015) Jeremy Johnson vs Alabama (Nov 28, 2015) Ricardo Louis vs Jacksonville State (Sep 12, 2015) Ricardo Louis at Kentucky (Oct 15, 2015) 10 times Jason Smith vs Alabama (Nov 28, 2015) Daniel Carlson vs Ole Miss (Oct 31, 2015) Daniel Carlson vs Louisville (Sep 05, 2015) Kevin Phillips at LSU (Sep 19, 2015) Kevin Phillips at LSU (Sep 19, 2015) Kevin Phillips at LSU (Sep 19, 2015) Kevin Phillips vs Jacksonville State (Sep 12, 2015) Kevin Phillips vs Alabama (Nov 28, 2015) Marcus Davis at LSU (Sep 19, 2015) Blake Countess vs San Jose State (Oct 03, 2015) Johnathan Ford vs Ole Miss (Oct 31, 2015)
Yards Rushing 159 TD Rushes 5 Long Rush 65 Pass attempts 32 Pass completions 21 Yards Passing 258 TD Passes 2 Long Pass 77 Receptions 10 Yards Receiving 154 TD Receptions 1 Long Reception 77 Field Goals 4 Long Field Goal 56 Punts 6 Punting Avg 50.0 Long Punt 56 Punts inside 20 3 Long Punt Return 27 Long Kickoff Return 61 Tackles 14 Sacks 2.0	Peyton Barber at Arkansas (Oct 24, 2015) Jovon Robinson at Texas A&M (Nov 07, 2015) Peyton Barber vs San Jose State (Oct 03, 2015) Jeremy Johnson at LSU (Sep 19, 2015) Jeremy Johnson vs Jacksonville State (Sep 12, 2015) Sean White at Arkansas (Oct 24, 2015) Jeremy Johnson vs Jacksonville State (Sep 12, 2015) Sean White vs Ole Miss (Oct 31, 2015) Jeremy Johnson vs Jacksonville State (Sep 12, 2015) Jeremy Johnson vs Jacksonville State (Sep 12, 2015) Jeremy Johnson vs Idaho (Nov 21, 2015) Jeremy Johnson vs Idaho (Nov 21, 2015) Jeremy Johnson vs Alabama (Nov 28, 2015) Ricardo Louis vs Jacksonville State (Sep 12, 2015) Ricardo Louis at Kentucky (Oct 15, 2015) 10 times Jason Smith vs Alabama (Nov 28, 2015) Daniel Carlson vs Ole Miss (Oct 31, 2015) Daniel Carlson vs Louisville (Sep 05, 2015) Kevin Phillips at LSU (Sep 19, 2015) Kevin Phillips at LSU (Sep 19, 2015) Kevin Phillips at LSU (Sep 19, 2015) Kevin Phillips vs Alabama (Nov 28, 2015) Marcus Davis at LSU (Sep 19, 2015) Kevin Phillips vs Alabama (Nov 28, 2015) Blake Countess vs San Jose State (Oct 03, 2015) Johnathan Ford at Kentucky (Oct 15, 2015) Cassanova McKinzy vs Jacksonville State (Sep 12, 2015)
Yards Rushing 159 TD Rushes 5 Long Rush 65 Pass attempts 32 Pass completions 21 Yards Passing 258 TD Passes 7 Receptions 10 Yards Receiving 154 TD Receptions 1 Long Reception .77 Field Goals .4 Long Field Goal .56 Punts .6 Punting Avg .50.0 Long Punt .56 Punts inside 20 .3 Long Punt Return .27 Long Kickoff Return .61 Tackles .14	Peyton Barber at Arkansas (Oct 24, 2015) Jovon Robinson at Texas A&M (Nov 07, 2015) Peyton Barber vs San Jose State (Oct 03, 2015) Jeremy Johnson at LSU (Sep 19, 2015) Jeremy Johnson vs Jacksonville State (Sep 12, 2015) Sean White at Arkansas (Oct 24, 2015) Jeremy Johnson vs Jacksonville State (Sep 12, 2015) Sean White vs Ole Miss (Oct 31, 2015) Jeremy Johnson vs Jacksonville State (Sep 12, 2015) Jeremy Johnson vs Jacksonville State (Sep 12, 2015) Jeremy Johnson vs Idaho (Nov 21, 2015) Jeremy Johnson vs Idaho (Nov 21, 2015) Jeremy Johnson vs Alabama (Nov 28, 2015) Ricardo Louis vs Jacksonville State (Sep 12, 2015) Ricardo Louis at Kentucky (Oct 15, 2015) 10 times Jason Smith vs Alabama (Nov 28, 2015) Daniel Carlson vs Ole Miss (Oct 31, 2015) Daniel Carlson vs Louisville (Sep 05, 2015) Kevin Phillips at LSU (Sep 19, 2015) Kevin Phillips at LSU (Sep 19, 2015) Kevin Phillips at LSU (Sep 19, 2015) Kevin Phillips vs Jacksonville State (Sep 12, 2015) Kevin Phillips vs Alabama (Nov 28, 2015) Marcus Davis at LSU (Sep 19, 2015) Blake Countess vs San Jose State (Oct 03, 2015) Johnathan Ford vs Ole Miss (Oct 31, 2015)

vs Alabama (Nov 28, 2015) at LSU (Sep 19, 2015) at LSU (Sep 19, 2015) at LSU (Sep 19, 2015) vs Ole Miss (Oct 31, 2015) vs Ole Miss (Oct 31, 2015)
at LSU (Sep 19, 2015) at LSU (Sep 19, 2015) vs Ole Miss (Oct 31, 2015) vs Ole Miss (Oct 31, 2015)
at LSU (Sep 19, 2015) vs Ole Miss (Oct 31, 2015) vs Ole Miss (Oct 31, 2015)
vs Ole Miss (Oct 31, 2015) vs Ole Miss (Oct 31, 2015)
vs Ole Miss (Oct 31, 2015)
vs Ole Miss (Oct 31, 2015)
at Kentucky (Oct 15, 2015)
at Arkansas (Oct 24, 2015)
vs Ole Miss (Oct 31, 2015)
vs Ole Miss (Oct 31, 2015)
at LSU (Sep 19, 2015)
at Arkansas (Oct 24, 2015)
at LSU (Sep 19, 2015)
at Arkansas (Oct 24, 2015)
vs Ole Miss (Oct 31, 2015)
vs Alabama (Nov 28, 2015)
vs Alabama (Nov 28, 2015)
vs San Jose State (Oct 03, 2015)
vs Louisville (Sep 05, 2015)
vs Mississippi State (Sep 26, 2015)
vs Ole Miss (Oct 31, 2015)
vs Georgia (Nov 14, 2015)
vs Alabama (Nov 28, 2015)
vs Mississippi State (Sep 26, 2015)
at Arkansas (Oct 24, 2015)
vs Georgia (Nov 14, 2015)
, o dedigita (1.6.1.1, 2015)
Opponent Individual Superlatives
Derrick Henry, vs Alabama (Nov 28, 2015)
Derrick Henry, vs Alabama (Nov 28, 2015)
L. Fournette, at LSU (Sep 19, 2015)
L. Fournette, at LSU (Sep 19, 2015)
Chad Kelly, vs Ole Miss (Oct 31, 2015)
Chad Kelly, vs Ole Miss (Oct 31, 2015)
Chad Kelly, vs Ole Miss (Oct 31, 2015)
Brandon Allen, at Arkansas (Oct 24, 2015)
Matt Linehan, vs Idaho (Nov 21, 2015)
Josh Barge, vs Jacksonville State (Sep 12, 2015)
C Hightower, vs Idaho (Nov 21, 2015)
Drew Morgan, at Arkansas (Oct 24, 2015)
C Hightower, vs Idaho (Nov 21, 2015) Adam Griffith, vs Alabama (Nov 28, 2015)
Taylor Bertolet, at Texas A&M (Nov 07, 2015)
Adam Griffith, vs Alabama (Nov 28, 2015)
Logan Cooke, vs Mississippi State (Sep 26, 2015)
JK Scott, vs Alabama (Nov 28, 2015)
Logan Cooke, vs Mississippi State (Sep 26, 2015)
Toby Baker, at Arkansas (Oct 24, 2015)
Isaiah McKenzie, vs Georgia (Nov 14, 2015)
Speedy Noil, at Texas A&M (Nov 07, 2015)
Dre Greenlaw, at Arkansas (Oct 24, 2015)
Davon Godchaux, at LSU (Sep 19, 2015)
Richie Brown, vs Mississippi State (Sep 26, 2015)
Marquis Haynes, vs Ole Miss (Oct 31, 2015)
Tim Williams, vs Alabama (Nov 28, 2015)
Richie Brown, vs Mississippi State (Sep 26, 2015)
Marquis Haynes, vs Ole Miss (Oct 31, 2015)
Harvey-Clemons, vs Louisville (Sep 05, 2015)
•

Opponent Team Superlatives

2015 Plays of 20+ Yards

Yards	Type	Player(s)	Opponent	Otr.
82 (TD)	FR	Justin Garrett	Lõuisville	2
77 (TD)	Pass	Jason Smith from Jeremy Johnson	Alabama	3
	Rush	Jeremy Johnson Blake Countess	LSU	3
61 58	KR KR	Blake Countess	San José State	3
56 56	Pass	Johnathan Ford Ricardo Louis from Jeremy Johnson	San José State Idaho	2
56 (TD)	Rush	Roc Thomas	Idaho	4
56 (TD) 51 (TD)	Pass	Roc Thomas Roc Thomas from Jeremy Johnson	Jacksonville State	3
48 (TD)	INT	Ionnathan Ford	Ídaho	2
47 (TD)	Pass	Ricardo Louis from Sean White Ricardo Louis from Sean White	Ole Miss	3
46	Pass	Ricardo Louis from Sean White	Ole Miss	
46	Pass	Jason Smith from Sean White	Arkansas In alra anyvilla Stata	4
46 45 45	KR KR	Johnathan Ford Kerryon Johnson	Jacksonville State Idaho	4
45	Rush	Jovon Robinson	Texas A&M	1
44	Pass	Tony Stevens from Jeremy Johnson	Ole Miss	4
44	Pass	Melvin Ray from Sean White	Ole Miss	3
42	Pass	Roc Thomas from Sean White	San José State	1
41	Pass	Ricardo Louis from Sean White	Kentucky	1
40	KR	Kerryon Johnson	LSU	3
36 36 (TD)	KR	Johnathan Ford	Idaho San José Stata	3 4
35	Rush INT	Peyton Barber Tray Matthews	San José State Louisville	1
35 34	Pass	Kerryon Johnson from Jeremy Johnson	Texas A&M	3
34	KR	Kerryon Johnson	Kentucky	3
34 34	Pass	Ricardo Louis from Sean White	Kentucký	4
33	Rush	Iovon Robinson	Georgia	2
33 33 (TD) 32 32 31 31 30 30 30 30 29 28 28 28 28 28 28 28 28 28 28	Pass	Ricardo Louis from Jeremy Johnson Tony Stevens from Jeremy Johnson	Louisville	3
<u>32</u>	Pass KR	Jony Stevens from Jeremy Johnson	Texas A&M	4
31	KR	Kerryon Johnson	Kentucky Ole Miss	<u>1</u>
31	Pass	Kerryon Johnson Ricardo Louis from Sean White	San José State	2
31	Rush	Sean White	Mississippi State	3
30	KR	Johnathan Ford	Idaho	1
30	KR	Blake Countess	Arkansas	3
30	KR	Kerryon Johnson	ĻŞŲ	4
29	INT	Jonathan Jones	Idaho	3
28	Pass	Peyton Barber from Jeremy Johnson	Alabama	1 2
28	Rush Pass	Ryan Davis Picardo Louis from Soan White	Texas A&M Ole Miss	3 2
20 28	Pass	Ricardo Louis from Sean White Ricardo Louis from Sean White	Arkansas	4
$\frac{20}{28}$	Rush	Peyton Barber	San José State	4
28	KR	Johnathan Ford	Louisville	3
28	KR	Kerryon Johnson Ricardo Louis from Sean White	LSU	3
27	Pass	Ricardo Louis from Sean White	Kentucky	1
27	PR	Marcus Davis	LSU	4
26	KR KR	Kerryon Johnson	Alabama	4
25	KR	Johnathan Ford Johnathan Ford	Arkansas Arkansas	2
$\frac{25}{25}$	KR	Kerryon Johnson	Kentucky	4
24	Pass	Ricardo Louis from Jeremy Johnson	Alabama	4
2 4	Rush	Jovon Robinson	Idaho	Ī
24 24	Rush	Kevin Phillips	Idaho	2
24	Rush	Jason Smith	Texas A&M	3
24	KR	Johnathan Ford	Kentucky Mississippi State	3
24	KR Rush	Johnathan Ford Jovon RObinson	Mississippi State	<u>Z</u>
24 24 23 23 23	Pass	Roc Thomas from Sean White	Georgia Ole Miss	1
23	Pass	Melvin Ray from Sean White	Arkansas	3
23	KR	Johnathan Ford	San José State	1
23 22 22 22 22 22 22 22 22 21 21	KR	Johnathan Ford	Georgia Ole Miss	4
22	Run	Jovon Robinson Ricardo Louis from Sean White	Ole Miss	3
22	Pass	Ricardo Louis from Sean White	Kentucky	1
22	Rush	Roc Thomas	San José State	3
22	KR KR	Johnathan Ford Ricardo Louis	Mississippi State Louisville	3
22	Pass	Roc Thomas from Jeremy Johnson	Jacksonville State	3
2 2	Pass	Marcus Davis from Sean White	Mississippi State	1
21	PR	Marcus Davis	Alabama	1
21	Rush	Roc Thomas	Idaho	4
21	KR	Kerryon Johnson	Texas A&M	3
21	Rush	Peyton Barber	Jacksonville State	4
20	Pass	Jovon Robinson from Jeremy Johnson Jeremy Johnson	Alabama Idaho	<u>l</u>
20	Rush KR	Kerryon Johnson	Idaho	1
20	Pass	Ricardo Louis from Sean White	Arkansas	4
$\overline{20}$	Pass KR	Kerryon Johnson	Kentucky	2
20	KR	Johnathan Ford	Kentucký	1
20	Pass	Roc Thomas from Jeremy Johnson	LSU	3
		•		

PLAY BREAKDOWN
BY PLAY Kickoff Return 28 Pass 28 Rush 17 Interception Return 3 Punt Return 2 Fumble Return 1 Missed Field Goal Return
BY GAME vs. Louisville
BY QUARTER 1st
RUSHING Jovon Robinson 5 Peyton Barber 3 Roc Thomas 3 Jeremy Johnson 2 Sean White 1 Ryan Davis 1 Jason Smith 1 Kevin Phillips 1
PASSING Sean White
RECEIVING Ricardo Louis 13 Roc Thomas 5 Melvin Ray 2 Tony Stevens 2 Marcus Davis 1 Jason Smith 2 Kerryon Johnson 1 Peyton Barber 1 Jovon Robinson 1
KICKOFF RETURN Johnathan Ford 13 Kerryon Johnson 12 Blake Countess 2 Ricardo Louis 1
PUNT RETURN Marcus Davis
INTERCEPTION RETURN Tray Matthews
FUMBLE RETURN Justin Garrett1

<u>The Last Time</u>

An Auburn Team

Had 35 First Downs ... vs. Western Carolina, 2002 (37) Had 30 First Downs ... vs. Texas A&M, 2014 (31)

Had 545 yards rushing ... vs. #5 Missouri [SECCG], 2013 (545) Had 400 yards rushing ... vs. #5 Missouri [SECCG], 2013 (545)

Had 300 yards rushing ... at #25 Texas A&M, 2015 (311)

Had 300 yards rushing in back-to-back games ... vs. Arkansas (302) and vs. San José State (358), 2014

Had 300 yards rushing in three-straight games ... vs. Western Carolina (511); at #7 Texas A&M (379); vs. FAU (422), 2013

Had 300 yards rushing in six consecutive games ... at Kentucky (311); vs. Arkansas (330); vs. LSU, (440); at Ole Miss (343); vs. Chattanooga (303); vs. Georgia (315),

Had 300 yards rushing in six consecutive SEC games ... vs. South Carolina (334); at Kentucky (311); vs. Arkansas (330); vs. LSU, (440); at Ole Miss (343); vs. Georgia

Had 70 or more rushing attempts ... vs. #5 Missouri [SECCG], 2013 (74)

Had 60 or more rushing attempts ... vs. #5 Missouri [SECCG], 2013 (74)

Had 50 or more rushing attempts ... Idaho, 2015 (51)

Had seven or more rushing TDs ... vs. #5 Missouri [SECCG], 2013 (7)

Had six or more rushing TDs ... at Arkansas, 2015 (6)

Had five or more rushing TDs ... Idaho, 2015 (5)

Had four or more rushing TDs ... Idaho, 2015 (5)

Had four or more rushing TDs in six straight games ... vs. Western Carolina (5), at #7 Texas A&M (4), vs. Florida Atlantic (4), at Arkansas (4), at Tennessee (5) & vs. #25 Georgia (4), 2013

Had 3 or more rushing TDs in seven straight games ... vs. #24 Ole Miss (3), vs. Western Carolina (5), at #7 Texas A&M (4), vs. Florida Atlantic (4), at Arkansas (4), at Tennessee (5) & vs. #25 Georgia (4), 2013

Had 3 or more rushing TDs in consecutive games ... San Jose' St. (5), at Kentucky (3), at Arkansas (6), 2015

Had 3 or more rushing TDs in three consecutive games ... San Jose' St. (5), at Kentucky (3), at Arkansas (6), 2015

Had 450 or more yards passing... at #2 Alabama, 2014 (456)

Had 400 or more yards passing... at #2 Alabama, 2014 (456)

Had 350 or more yards passing... at #2 Alabama, 2014 (456)

Had 300 or more yards passing ... #19 Ole Miss, 2015 (302)

Had 50 or more pass attempts ... vs. Mississippi State, 1997 (54)

Had 30 or more pass completions ... vs. Arkansas, 1995 (34) Had fewer than 10 pass attempts ... at Tennessee, 2013 (7)

Had fewer than 10 pass completions ... vs. San Jose State, 2015 (6)

Had fewer than 5 pass completions ... at Tennessee, 2013 (3)

Had fewer than 10 pass attempts in consecutive games ... at Arkansas (9) & at Tennessee (7), 2013

Had fewer than 10 pass completions in consecutive games ... at Arkansas (8) & at Tennessee (3), 2013

Had five TDs passing ... vs. Ball State, 2009 (5)

Had four TDs passing ... vs. Louisiana Tech, 2014 (4)

Had three TDs passing ... at #2 Alabama, 2014 (3)

Had 700 or more vards total offense ... vs. Western Carolina, 2013 (712)

Had 600 or more yards total offense ... at #2 Alabama, 2014 (630)

Had 600 or more yards total offense and lost ... at #2 Alabama, 2014 (630)

Had 500 or more yards total offense ... at #2 Alabama, 2014 (630)

Had 500 or more yards total offense in consecutive games ... vs. South Carolina, 2014 (551), at #7 Ole Miss, 2014 (507) & vs. Texas A&M (582), 2014

Had 500 or more yards total offense in three straight games ... vs. South Carolina, 2014 (551), at #7 Ole Miss, 2014 (507) & vs. Texas A&M (582), 2014

Had 1300 or more yards total offense combined in consecutive games ... vs. Western Carolina (712) & at #7 Texas A&M (615), 2013

Had 90 or more total plays... at #2 Alabama, 2014 (90)

Had 85 or more total plays ... at Arkansas, 2015 (86)

Had 80 or more total plays ... at Arkansas, 2015 (86)

Scored 70 or more points... vs. ULM, 2003 (73)

Scored 60 or more points ... vs. Western Carolina, 2013 (62)

Scored 50 or more points ... vs. Idaho, 2015 (56)

Scored 40 or more points ... at Arkansas, 2015 (46)

Scored 40 or more points in three consecutive games ... vs. Western Carolina (62); at No. 7 Texas A&M (45); vs. Florida Atlantic (45), 2013

Scored 30 or more points in 11 consecutive games ... vs. Western Carolina (62); at No. 7 Texas A&M (45); vs. Florida Atlantic (45); at Arkansas (35); at Tennessee (55); vs. #25 Georgia (43); vs. #1 Alabama (34); vs. #5 Missouri (59); vs. #1 Florida State (31), 2013; vs. Arkansas (45), vs. San José State (59), 2014

Was held scoreless ... at Alabama, 2012 (0-49)

Was held scoreless at Jordan-Hare Stadium ... vs. Georgia, 2012 (0-38)

Won a game without scoring an offensive touchdown ... at Miss. State, 2008 (3-2)

Won a game without a rushing touchdown ... at #20 Kansas State, 2014

Won a game in the last 25 seconds with a TD ... vs. #1 Alabama, 2013 (CB Chris Davis returns missed field goal 100 yards [109 yds] for a touchdown)

Had 200-yard rusher and 100-yard receiver in a game ... vs. Syracuse, 2002 (Carnell Williams [202 rush] and Marcel Willis [113 receiving])

Had 150-yard rusher and 150-yard receiver in a game ... vs. Arkansas, 2014 (Cameron Artis-Payne [177 rush] and D'haquille Williams [154 receiving]

Had two 100-yard rushers and one 100-yard receiver in a game ... vs. #15 LSU, 2014 (Cameron Artis-Payne [126 rush], Nick Marshall [119 rush], Sammie Coates

Had 100-yard receiver and 100-yard rusher in a game ... at #7 Ole Miss, 2014 (Cameron Artis-Payne [143 rush]& D'haquille Williams [122 rec])

Had 100-yard receiver and 100-yard rusher in back-to-back games ... vs. #15 LSU (Cameron Artis-Payne [126 rush], Nick Marshall [119 rush], Sammie Coates 144 rec]) & at #3 Mississippi State, 2014 (D'haquille Williams [108 rec], Nick Marshall [100 rush])

Had two 100-yard rushers in back-to-back games ... vs. Louisiana Tech, 2014 (Cameron Artis-Payne [116] and Nick Marshall [105]) & vs. #15 LSU, 2014 (Cameron Artis-Payne [126 rush] and Nick Marshall [119 rush])

Had two 100-yard rushers in a game... vs. South Carolina, 2014 (Cameron Ar-

tis-Payne [167 rush], Ricardo Louis [102 rush]) Had a 300-yard rusher & 100-yard rusher in a game... vs. #5 Missouri [SECCG], 2013 (Tre Mason [304] and Nick Marshall [101])

Had a 200-yard rusher & 100-yard rusher in a game... vs. #5 Missouri [SECCG], 2013 (Tre Mason [304] and Nick Marshall [101])

Had two 150-yard rushers in a game... vs. Mississippi State, 2003 (Brandon Jacobs [182] and Carnell Williams [164])

Had three 100-yard rushers in a game ... vs. Maryland, 1983 (Tommie Agee [219], Lionel James [115] and Bo Jackson [105])

Had two 100-yard receivers in a game... at #2 Alabama, 2014 (Sammie Coates [206] and D'haquille Williams [121])

Had a 60-yard run and a 60-yard pass in a game ... vs. Alabama, 2009 (Terrell Zachery 67 rush, Chris Todd to Darvin Adams 72 pass)

Had three players with 2 rushing TDs... vs. ULM, 2003 (Carnell Williams [2], Brandon Jacobs [2], Tre Smith [2])

Had three players with 2 TDs... vs. Georgia, 2010 (Onterio McCalebb [3 rush], Cam Newton [2 rush], Philip Lutzenkirchen [2 rec.])

Had two players with seven or more catches in a game ... Courtney Taylor (7) & Silas Daniels vs. Alabama, 2003 (7)

Had quarterback catch a pass from himself ... Nick Marshall vs. Mississippi State, 2013 (37 yards)

Scored a touchdown on offense, defense and special teams... vs. ULM, 2008 (2 offense [1 pass, 1 rush], 1 defense [fumble return], 1 special team [punt return] Scored on the first offensive play ... vs. Alabama, 2003 (Carnell Williams, 80-yd run)

Scored on first offensive series ... vs. Idaho, 2015 (Peyton Barber 2 yd run) Scored 2 touchdowns in the final 32 seconds ... vs. #1 Alabama, 2013 (Sammie Coates 39 yd pass from Nick Marshall (:32), Chris Davis 100 yd missed field goal

return (:00); other time at Georgia Tech, 1987 (records back to 1967) Returned a kickoff and a punt for a TD in the same game ... at Tennessee, 2013 (kickoff: Corey Grant, 90 yards & punt: Chris Davis, 85 yards) [1st time in Auburn history]

Returned a punt for a TD ... vs. Louisiana Tech, 2014 (Quan Bray) [76 yards] Returned a kickoff for a TD ... at Tennessee, 2013 (Corey Grant) [90 yards] Returned a missed FG for a TD...vs. Alabama, 2013 (Chris Davis) [100 yds] Returned opening kickoff for a TD ... vs. Tennessee-Martin, 2008 (Tristan Davis) [95 yards]

Returned 2nd half opening KO for TD ... at Tennessee, 2013 (Corey Grant) [90 yds] Returned three Interceptions for TDs ... vs. LSU, 1994 (Ken Alvis, Fred Smith, Brian

Returned two Interceptions for TDs ... vs. LSU, 1994 (Ken Alvis, Fred Smith, Brian Robinson)

Returned an Interception for a TD ... vs. Idaho, 2015 (Johnathan Ford) [48]

Returned two fumbles for TDs ... vs. Vanderbilt, 2002 (Spencer Johnson, Karlos

Returned a fumble for a TD ... vs. Louisville, 2015 (Justin Garrett) [82]

Had five or more fumbles ... vs. Southern Miss (5), 2008

Did not commit a turnover ... vs. Idaho, 2015

Did not commit a turnover in three consecutive games ... San Jose' St., at Kentucky, at Arkansas (2015)

Did not commit a turnover in back-to-back games ... San Jose' St., at Ken-

The Last Time

tucky, at Arkansas (2015)

Blocked a punt ... vs. Alabama, 2013 (Ryan Smith)

Blocked two punts ... vs. Virginia [Chick-fil-A] 2011 (Garrett Harper, Angelo

Blocked three punts ... vs. ULM, 2003 (3 - Justin Fetsko [2], Donnay Young) Returned a blocked punt for a TD ... vs. Florida, 2006 (Tre Smith)

Blocked a field goal ... vs. Alabama, 2013 (Nosa Eguae)

Returned a blocked field goal for a TD ... vs. Kentucky, 2009 (Neiko Thorpe) [69] Blocked two field goals in a game ... vs. ULM, 2012 (Angelo Blackson, Corey Lemonier)

Blocked a PAT attempt ... at #2 Alabama, 2014 (Angelo Blackson)

Blocked two PAT attempts ... vs. LSU, 1998 (Charles Dorsey, 2)

Had a PAT blocked ... at Tennessee, 2013 (Cody Parkey)

Missed a PAT ... at Tennessee, 2013 (Cody Parkey, blocked)

Missed a kicking PAT ... vs. Tennessee-Chattanooga, 2010 (Wes Byrum)

Made 90 straight kicking PATs ... Daniel Carlson, 2014-15 (92)

Had a punt blocked ... at Mississippi State, 2009 (Clinton Durst)

Had a field goal blocked ... vs. Texas A&M, 2014 (Daniel Carlson)

Had a field goal blocked & returned for a TD ... vs. Texas A&M, 2014 (Daniel Carlson 41-yard FGA blocked by Myles Garrett & returned by Deshazor Everett 65 yards)

Had a successful on-side kick ... vs. #5 Missouri [SECCG], 2013 (Cody Parkey)

Scored a safety ... vs. Alabama A&M, 2012 (Team)

Scored on a fake field goal ... vs. Vanderbilt, 2000 (Duval pass to Diamond)

Scored an offensive two-point conversion ... at Arkansas, 2015 (Melvin Ray pass from Sean White)

Scored two or more offensive two-point conversions ... vs. Florida, 2002 [2] Scored a defensive two-pt conversion ... vs. Ole Miss, 2009 (Demond Washington)

Held an opponent scoreless ... vs. ULM, 2008 (34-0)

Held an opponent scoreless at Jordan-Hare Stadium ... vs. ULM, 2008 (34-0)

Held an opponent to five or fewer first downs ... vs. Ball State, 2001 (5)

Held an opponent to 10 or fewer first downs ... vs. Florida Atlantic, 2013 (10)

Intercepted five or more passes ... vs. Northwestern [Outback], 2009 (5)

Intercepted four or more passes ... vs. Northwestern [Outback], 2009 (5)

Intercepted three or more passes in consecutive games ... at #2 Alabama, 2014 (3) & vs. #17 Wisconsin in Outback Bowl, 2015 (3)

Intercepted three or more passes ... at #25 Texas A&M, 2015 (3)

Allowed opponent 600 yards total offense and Auburn still won ... at #7 Texas A&M, 2013 (602)

Held an opponent to 300 or less yards total offense ... Georgia, 2015 (243)

Held an opponent to 200 or less yards total offense ... vs. Western Carolina, 2013 (173) Held an opponent to 150 or less yards total offense ... at Mississippi State, 2008 (116)

Held an opponent to 100 or less yards total offense ... vs. Ball State, 2001 (92)

Held an opponent to 100 or less yards rushing ... vs. Mississippi State, 2015 (56)

Held an opponent to 50 or less yards rushing ... at #20 Kansas State, 2014 (40)

Held an opponent to negative yards rushing ... vs. Florida, 2001 (-36) Held an opponent to 100 or less yards passing ... Georgia, 2015 (97)

Held an opponent to no third down conversions ... vs. #15 LSU, 2014 (0-of-13)

Held an opponent without a touchdown ... vs. Western Carolina, 2013

Had 10 or more penalties ... vs. Idaho, 2015 (11)

Had 1 or fewer penalty ... vs. San Jose State, 2015 (1)

Had 100 or more penalty yards ... vs. Idaho, 2015 (107)

Had 5 or fewer penalty yards ... at Tennessee, 2013 (5)

Had 35 minutes time of possession... vs. Mississippi State, 2015 (36:10)

Was involved in a game that ended in a tie ... vs. Georgia, 1994 (23-23)

Was involved in an overtime game ... at Arkansas (4 OT), 2015 (54-46 loss)

Was involved in two overtime games in a single season ... vs. Jackson ville St. (27-20 win), at Arkansas (4 OT, 54-46 loss), 2015

An Auburn Player

86

Rushed 40 times in a game ... Tre Mason (46) vs. #5 Missouri [SECCG], 2013

Rushed 35 times in a game ... Peyton Barber (37) at Arkansas, 2015

Rushed 30 times in a game ... Peyton Barber (37), at Arkansas, 2015

Rushed for 300 yards in a game ... Tre Mason (304) vs. #5 Missouri [SECCG], 2013

Rushed for 200 yards in a game ... Cameron Artis-Payne (221) vs. Texas A&M, 2014

Rushed for 150 yards in a game ... Jovon Robinson (159) at #25 Texas A&M, 2015

Rushed for 100 yards in a game ... Jovon Robinson (159) at #25 Texas A&M, 2015

Quarterback rushed for 200 yards in a game ... Nick Marshall (214) at Tennessee, 2013 Quarterback rushed for 100 yards in a game ... Nick Marshall (100) at #3 Mississippi State,

Quarterback rushed for 100 yards in back-to-back SEC games ... Nick Marshall vs. #15 LSU (119) and at #3 Mississippi State (100), 2014

Quarterback rushed for 100 yards in 3 games during a season ... Nick Marshall vs. Loui-

siana Tech (105), #15 LSU (119) and at #3 Mississippi State (100), 201

Rushed for 100 yards in six consecutive games ... Tre Mason at Arkansas (168), at Tennessee (117), vs. #25 Georgia (115), vs. #1 Alabama (164), vs. #5 Missouri [SECCG] (304), vs. #1 Florida State [BCSNC](195), 2013

Rushed for 100 yards in three consecutive games ... Cameron Artis-Payne vs. South Carolina (167), at #7 Ole Miss (143) & vs. Texas A&M (221), 2014

Rushed for 100 yards in consecutive games ... Peyton Barber vs. Mississippi St. (137), San Jose' St. (147), 2015

Rushed for 100 yards in four consecutive games vs. ranked opponents ... Tre Mason vs. #25 Georgia (115), vs. #1 Alabama (164), vs. #5 Missouri [SECCG] (304), vs. #1 Florida State [BCSNC], 2013

Rushed for 100 yards in three consecutive games vs. ranked opponents ... Tre Mason vs. #25 Georgia (115), vs. #1 Alabama (164), vs. #5 Missouri [SECCG] (304), vs. #1 Florida State [BCSNC], 2013

Rushed for 100 yards in consecutive games vs. ranked opponents ... Nick Marshall vs. #15 LSU (119) and at #3 Mississippi State (100), 2014

Rushed for 150 yards in three consecutive games ... Tre Mason vs. #1 Alabama (164), vs. #5 Missouri [SECCG] (304), vs. #1 Florida State [BCSNC] (195), 2013

Rushed for 150 yards in consecutive games ... Tre Mason vs. #1 Alabama (164), vs. #5 Missouri [SECCG] (304), vs. #1 Florida State [BCSNC] (195), 2013

Rushed for 6 or more TDs in a game ... Carnell Williams vs. Mississippi St., 2003 (6)

Rushed for 5 or more TDs in a game ... Peyton Barber vs. San Jose' St., 2015 (5)

Rushed for 4 or more TDs in a game ... Peyton Barber at Arkansas, 2015 (4)

Rushed for 3 or more TDs in a game ... Peyton Barber at Arkansas, 2015 (4)

Rushed for 2 or more TDs in a game ... Jeremy Johnson vs. Idaho, 2015 (2)

2 Players Rushed for 2 or more TDs in a game ... Nick Marshall (2) & Cameron Artis-Payne (2) vs. Texas A&M, 2014

Rushed for 3 TDs or more in consecutive games ... Tre Mason at Arkansas (4) & at Tennessee (3), 2013

QB Rushed for 2 or more TDs in a game ... Jeremy Johnson vs. Idaho, 2015

QB Rushed for 2 or more TDs in back-to-back SEC games ... Nick Marshall vs. South Carolina (3), at #7 Ole Miss (2) & vs. Texas A&M (2), 2014

QB Rushed for 2 or more TDs in 3 straight SEC games ... Nick Marshall vs. South Carolina (3), at #7 Ole Miss (2) & vs. Texas A&M (2), 2014

Rushed for 2 or more TDs in four consecutive games ... Carnell Williams vs. Western Carolina (2), vs. Vanderbilt (2), at Mississippi State (2), vs. Syracuse (2), 2002

Rushed for 2 or more TDs in three consecutive games ... Nick Marshall vs. South Carolina (3), at #7 Ole Miss (2) & vs. Texas A&M (2), 2014

Rushed for a TD in 11 consecutive games ... Tre Mason at #6 LSU (2); vs. #24 Ole Miss (1); vs. WCU (2); at #7 Texas A&M (1); vs. Florida Atlantic (1); at Arkansas (4); at Tennessee (3); vs. #25 Georgia (1); vs. #1 Alabama (1); vs. #5 Missouri [SECCG] (4); vs. #1 Florida State (1), 2013

Rushed for a TD in 10 consecutive games ... Tre Mason at #6 LSU (2); vs. #24 Ole Miss (1); vs. WCU (2); at #7 Texas A&M (1); vs. Florida Atlantic (1); at Arkansas (4); at Tennessee (3); vs. #25 Georgia (1); vs. #1 Alabama (1); vs. #5 Missouri [SECCG] (4); vs. #1 Florida State (1), 2013

Rushed for a combined 11 TDs in 3 straight games ... Peyton Barber vs. San Jose' St. (5), at Kentucky (2), at Arkansas (4), 2015

Rushed for a combined 9 TDs in 3 straight games ... Cam Newton at Kentucky (4), vs. #12 Arkansas (3) and vs. # 6 LSU (2), 2010

Rushed for a combined 8 TDs in 3 straight games ... Tre Mason at Arkansas (4), at Tennessee (3) and vs. #25 Georgia (1), 2013

Rushed for a combined 7 TDs in 3 straight games ... Nick Marshall vs. South Carolina (3), at #7 Ole Miss (2) & vs. Texas A&M (2), 2014

Rushed for a TD on his first career rush ... Jason Smith at Arkansas, 2015 (9 yds)

Passed for 450 yards in a game ... Nick Marshall at #2 Alabama, 2014 (456)

Passed for 400 yards in a game ... Nick Marshall at #2 Alabama, 2014 (456)

Passed for 300 yards in a game ... Nick Marshall at #2 Alabama, 2014 (456)

Attempted 50 passes in a game ... Dameyune Craig vs. Mississippi State, 1997 (54)

Attempted 40 passes in a game ... Nick Marshall at #2 Alabama, 2014 (43)

Threw five TDs in a game ... Chris Todd vs. Ball State, 2009 (5)

Threw four TDs in a game ... Jeremy Johnson vs. Western Carolina, 2013 (4)

Threw three TDs in a game ... Nick Marshall at #2 Alabama, 2014 (3)

Threw four TDs or more in consecutive games ... Chris Todd vs. West Virginia (4), vs. Ball State (5), 2009

Threw two TDs or more in five consecutive games ... Cam Newton at Ole Miss (2), vs. Chattanooga (4), vs. Georgia (2), at Alabama (3), vs. South Carolina (4), 2010

Threw a TD pass on Auburn's 1st pass of an SEC Championship Game ... Nick Marshall vs. #5 Missouri (38-yard TD pass to Sammie Coates in 1st qtr.), 2013

Had 500 yards total offense in a game ... Nick Marshall at #2 Alabama, 2014 (505)

Had 400 yards total offense in a game ... Nick Marshall at #2 Alabama, 2014 (505)

Had 300 yards total offense in a game ... Nick Marshall at #2 Alabama, 2014 (505) Accounted for four or more TDs in a game ... Jeremy Johnson vs. Idaho, 2015 (2 rush, 2 pass)

Auburn vs. Memphis Birmingham Bowl Dec. 30, 2015

The Last Time

```
Freshman Accounted for four or more TDs in a game ... Jeremy Johnson vs. Western Carolina,
   2013 (4)
```

Two Players Accounted for three or more TDs in a game ... Tre Mason (3 rush) & Nick Marshall (2 rush, 1 pass) at Tennessee, 2013

Accounted for three or more TDs in a game ... Jeremy Johnson vs. Idaho, 2015 (2 rush, 2 pass)

Accounted for three TDs in consecutive games ... Nick Marshall vs. South Carolina, 2014 (3 rush, 1 pass), at #7 Ole Miss (2 pass, 2 rush) & vs. Texas A&M (2 rush, 1 pass), 2014 Accounted for three TDs in three consecutive games ... Nick Marshall vs. South Carolina, 2014 (3 rush, 1 pass), at #7 Ole Miss (2 pass, 2 rush) & vs. Texas A&M (2 rush, 1 pass),

Accounted for three TDs in four consecutive games ... Cam Newton vs. Chattanooga (5), vs. Georgia (4), at Alabama (4), vs. South Carolina (6), 2010

Caught 15 passes in a game... Willie Gosha vs. Arkansas, 1995 (17)

Caught 12 or more passes in a game ... Darvin Adams vs. Northwestern [Outback], 2009

Caught 10 or more passes in a game ... Ricardo Louis vs. Jacksonville St., 2015 (10) Caught seven or more passes in a game ... Marcus Davis vs. Georgia, 2015 (8)

Had 200 or more yards receiving in a game ... Sammie Coates at #2 Alabama, 2014 (206) Had 150 or more yards receiving in a game ... Ricardo Louis at Kentucky, 2015 (154)

Had 100 yards receiving in three consecutive games ... Sammie Coates at No. 7 Texas A&M (104), vs. Florida Atlantic, 2013 & at Arkansas (102), 2013

Had 100 yards receiving in consecutive games ... Sammie Coates at No. 7 Texas A&M (104) & vs. Florida Atlantic, 2013 (113)

Had 100 or more yards receiving in a game ... Ricardo Louis vs. #19 Ole Miss, 2015 (137) Caught four or more TD passes in a game ... Alexander Wright vs. Pacific, 1989 (4)

Caught three or more TD passes in a game ... Darvin Adams vs. Furman, 2009 (3) Caught two or more TD passes in a game ... Sammie Coates at #2 Alabama, 2014 (2)

Caught a TD pass in consecutive games ... Melvin Ray vs. Jacksonville State and at LSU,

Caught a TD pass in three consecutive games ... Sammie Coates at #7 Texas A&M, vs. Florida Atlantic and at Arkansas, 2013

Caught a TD pass in six consecutive games ... Emory Blake vs. South Carolina [SECCG], vs. Oregon [BCSNCG], vs. Utah State, vs. Mississippi State, at Clemson, vs. Florida Atlantic, 2010/11

Caught a TD pass in seven consecutive games ... Emory Blake at Alabama; vs. South Carolina [SECCG], vs. Oregon [BCSNCG], vs. Utah State, vs. Mississippi State, at Clemson, vs. Florida Atlantic, 2010/11

Caught 1 TD pass & had a rushing TD in the same game... Ricardo Louis (33 yd catch/2 yd rush) vs. Louisville, 2015

Receiver caught 1 TD pass & had a rushing TD in the same game... Ricardo Louis (33 yd catch/2 yd rush) vs. Louisville, 2015

Running back caught 1 TD pass & had a rushing TD in the same game... Tre Mason (12 yd catch/37 yd rush) vs. FSU [BCSNCG], 2014

Caught 1 TD pass & had a punt return for a TD in the same game ... Quan Bray (2 TD receptions [44 & 37]) & a 76-yard punt return for a TD, vs. Louisiana Tech, 2014

Caught a TD pass on his first career catch ... Marcus Davis vs. Arkansas State, 2013 (18 yds) Quarterback caught a TD pass ... Kiehl Frazier from Quan Bray vs. ULM, 2012

Quarterback caught a pass from himself ... Nick Marshall vs. Mississippi State, 2013

Running back caught two or more TD passes in a game ... Mario Fannin vs. Arkansas St., 2010(2)

Running back caught a TD pass in consecutive games ... Mario Fannin vs. West Virginia, Ball State, 2009

Tight end caught two or more TD passes in a game ... Philip Lutzenkirchen vs. Ole Miss,

Tight end caught a TD pass in consecutive games ... CJ Uzomah vs. LA Tech, vs. LSU,

Scored 18 or more points kicking ... Daniel Carlson at #2 Alabama, 2014 (18)

Scored 15 or more points kicking ... Daniel Carlson at #2 Alabama, 2014 (18)

Kicked five or more field goals in a game ... Daniel Carlson at #2 Alabama, 2014 (18)

Kicked four or more field goals in a game ... Daniel Carlson at #25 Texas A&M, 2015 (4)

Had 150 kickoff return yards in a game ... Tre Mason vs. Utah State, 2011 (176)

Had 100 punt return yards in a game ... Chris Davis at Tennessee, 2013 (127)

Scored four or more TDs ... Peyton Barber at Arkansas, 2015 (4)

Scored three or more TDs ... Peyton Barber at Arkansas, 2015 (4)

Scored a rushing and receiving TD in a game ... Tre Mason vs. #1 Florida State [BCSNC], 2014 (1 rushing, 1 receiving)

Had an 80-yard run ... Tre Mason vs. Alabama A&M, 2012 (86)

Had a 70-yard run ... Ricardo Louis vs. South Carolina, 2014 (75)

Had a 60-yard run ... Jeremy Johnson at #13 LSU, 2015 (65)

Completed an 80-yard pass ... Nick Marshall to Sammie Coates at Arkansas, 2013 (88)

Completed a 70-yard pass ... Jeremy Johnson to Jason Smith vs. #2 Alabama, 2015 (77) Completed a 60-yard pass ... Jeremy Johnson to Jason Smith vs. #2 Alabama, 2015 (77)

Kicked a field goal of 50 or more yards ... Daniel Carlson vs. #19 Ole Miss, 2015 (52) Kicked a field goal of 50 or more yards in consecutive games ... Daniel Carlson, 2015; vs. Wisconsin [Outback Bowl] (51), vs. Louisville (56)

Kicked two field goals of 50+ yards in a game ... Win Lyle vs. Tennessee, 1987 (55, 52)

Had a 70-yard punt ... Kody Bliss vs. Tulane, 2006 (71)

Had a 60-yard punt ... Daniel Carlson vs. Arkansas, 2014 (62)

Had four punts of 50+ yards in a game ... Kevin Phillips at #13 LSU, 2015 (56, 50, 51, 52) Had three punts of 50+ yards in a game ... Kevin Phillips at #13 LSU, 2015 (56, 50, 51, 52) Had two punts of 50+ yards in a game ... Kevin Phillips vs. #19 Ole Miss, 2015 (51, 53)

Had four or more punts inside the 20 in a game ... S. Clark vs. FSU [BCSNCG], 2013 (5)

Blocked a field goal in a game ... Nosa Eguae vs. Alabama, 2013

Blocked two field goals in a game ... Alton Moore at Georgia, 2001

Blocked a PAT attempt ... Angelo Blackson at #2 Alabama, 2014 Blocked two PAT attempts ... Charles Dorsey vs. LSU, 1998 (2)

Made 50 straight PAT attempts ... Daniel Carlson, 2014-15 (91)

Blocked a punt in a game... Ryan Smith vs. Alabama, 2013

Blocked two punts in a game... Justin Fetsko vs. ULM, 2003 (2)

Had 15 or more tackles in a game... Daren Bates at Ole Miss, 2012 (16)

Intercepted three or more passes in a game ... Junior Rosegreen at Tennessee, 2004 (4) Intercepted two or more passes in a game ... Jermaine Whitehead vs. #17 Wisconsin [Outback Bowl], 2015 (2)

Intercepted a pass in consecutive games ... Blake Countess vs. #19 Ole Miss (1) & at #25 Texas A&M (1), 2015

Intercepted two or more passes in consecutive games ... Jonathan Jones at #13 Mississippi State (2) & vs. South Carolina (2), 2014

Intercepted a pass in three consecutive games ... Jerraud Powers, vs. Tennessee Tech, at Georgia; vs. Alabama, 2007

Recovered two fumbles in a game ... Eltoro Freeman at Georgia, 2011 (2)

Forced two fumbles in a game ... Corey Lemonier at Georgia, 2011 (2)

Forced and recovered a fumble ... Cassanova McKinzy at Vanderbilt, 2012

Intercepted a pass and had a fumble recovery in a game ... Montravius Adams vs. LA Tech, 2014

Had a player play on both offense and defense in the same game ... D'haquille Williams vs. South Carolina, 2014

An Auburn Opponent

Scored 60 or more points ... Texas A&M, 2012 (63)

Scored 55 or more points ... at Arkansas (4 OT), 2015 (54)

Scored 40 or more points ... at Arkansas (4 OT), 2015 (54)

Had 400 or more yards rushing ... at #13 LSU, 2015 (411)

Had 350 or more yards rushing ... at #13 LSU, 2015 (411)

Had 300 or more yards rushing ... at #13 LSU, 2015 (411) Had 250 or more yards rushing ... #2 Alabama, 2015 (286)

Had 50 or more rushing attempts ... #2 Alabama, 2015 (50)

Had five or more rushing TDs ... at #13 LSU, 2015 (5)

Had 500 yards passing ... Northwestern [Outback], 2009 (532)

Had 400 yards passing ... #19 Ole Miss, 2015 (402)

Had 350 yards passing ... Idaho, 2015 (356)

Had 300 yards passing ... Idaho, 2015 (356)

Had 60 or more pass attempts ... Washington State, 2013 (65)

Had 50 or more pass attempts ... #19 Ole Miss, 2015 (52)

Had 40 or more pass attempts ... Idaho, 2015 (48)

Had 30 or more pass completions ... #19 Ole Miss, 2015 (34)

Had 25 or more pass completions ... Idaho, 2015 (29)

Had five or more TDs passing ... South Carolina, 2014 (5)

Had four or more TDs passing ... at #2 Alabama, 2014 (4)

Had three or more TDs passing ... at Arkansas, 2015 (3)

Had five passes intercepted ... Northwestern [Outback], 2009 (5) Had four passes intercepted ... Northwestern [Outback], 2009 (5)

Had 600 yards total offense ... at #7 Texas A&M, 2013 (602)

Had 500 yards total offense ... #19 Ole Miss, 2015 (558)

Had 400 yards total offense ... #2 Alabama, 2015 (465)

Had five or more fumbles ... at #13 Mississippi State, 2014 (5) Lost four or more fumbles ... Mississippi State, 2002 (4)

Had four or more turnovers ... ULM, 2010 (3 fum/1 int)

Returned a punt for a TD ... Georgia, 2015 (Isaiah McKenzie, 53)

The Last Time

Returned a kickoff for a TD ... vs. #1 Florida State [BCSNC], 2013 (Kermit Whitfield, 100) Returned an interception for a TD ... Tennessee, 2013 (Jacques Smith, 18) Returned a fumble for a TD ... vs. #5 Missouri [SECCG], 2013 (E.J. Gaines, 11) Returned a blocked punt for a TD ... Mississippi State, 2009 (Robert Elliott, 10)

Returned a blocked field goal for a TD ... Texas A&M, 2014 (Myles Garrett blocked Daniel Carlson's 41-yd FGA & Deshazor Everett returned it 65 yards)

Blocked an Auburn punt ... Mississippi State, 2009

Blocked an Auburn field goal ... Texas A&M, 2014 (Myles Garrett blocked, Deshazor Everett returned 65 yards for a TD)

Blocked an Auburn PAT ... at Tennessee, 2013 (Daniel McCullers)

Had a successful on-side kick ... South Carolina, 2014 (Landon Ard kick, Skai Moore recovery)

Held Auburn to 300 yards total offense ... #2 Alabama, 2015 (261)

Held Auburn to 200 yards total offense ... Alabama, 2012 (163)

Held Auburn to 150 yards total offense ... Alabama, 2011 (140)

Held Auburn below 100 yards rushing ... #2 Alabama, 2015 (91)

Held Auburn below 50 yards rushing ... Arkansas, 2012 (40)

Held Auburn to negative yards rushing ... Tennessee, 1997 (-15)

Held Auburn below 100 yds. passing ... Georgia, 2015 (62) (15-27 att)

Held Auburn to 10 or fewer first downs ... Alabama, 2012 (7)

Had 10 or more penalties ... Mississippi State, 2011 (10)

Had 0 penalties ... at #20 Kansas State, 2014 (0)

Had 100 or more yards in penalties ... Arkansas, 2007 (100)

Had no third down conversions ... #15 LSU, 2014 (0-13)

Had three 100-yard receivers in a game ... at #7 Ole Miss, 2014 (Evan Engram, 123; Vince Sanders, 105; Laquon Treadwell, 103)

Had two 100-yard receivers in a game ... Idaho, 2015 (Callen Hightower 161; Trent

Had a 200-yard rusher in a game ... #2 Alabama, 2015 (Derrick Henry, 271)

Had a 200-yard receiver in a game ... at #2 Alabama, 2014 (Amari Cooper, 224)

Had a 100-yard rusher and a 100-yard receiver ... at Kentucky, 2015 (Boom Williams, 113 rush; Garrett Johnson, 160 rec.)

Had a 100-yard rusher and two 100-yard receivers ... Tulane, 2006 (Matt Forte, 117 rush; Preston Brown, 139 rec.; Damarcus Davis, 126 rec.)

Did not have a turnover ... #2 Alabama, 2015

Scored a safety ... LSU, 2012

Scored a two-point conversion ... at #Arkansas, 2015 (Jeremy Sprinkle pass from Brandon Allen & Kody Walker pass from Brandon Allen)

Had 40 minutes time of possession ... Georgia, 2011 (40:55)

An Opposing Player

Rushed for 200 yards in a game ... Derrick Henry, #2 Alabama, 2015 (271) Rushed for 150 yards in a game ... Derrick Henry, #2 Alabama, 2015 (271)

Had two players rush for 100 yards in a game ... Melvin Gordon (251) & Corey Clement (105), #17 Wisconsin [Outback Bowl], 2015 (251)

Rushed for 100 yards in a game ... Derrick Henry, #2 Alabama, 2015 (271)

Quarterback rushed for 100 yards in a game ... Lamar Jackson, vs. Louisville, 2015 (106)

Passed for 500 yards in a game ... Mike Kafka, Northwestern [Outback], 2009 (532) Passed for 400 yards in a game ... Dylan Thompson, South Carolina, 2014 (402)

Passed for 350 yards in a game ... Chad Kelly, #19 Ole Miss, 2015 (381)

Passed for 300 yards in a game ... Chad Kelly, #19 Ole Miss, 2015 (381)

Attempted 70 passes in a game ... Mike Kafka, Northwestern [Outback], 2009 (78)

Attempted 60 passes in a game ... Connor Halliday, Washington State, 2013 (65)

Attempted 50 passes in a game ... Chad Kelly, #19 Ole Miss, 2015 (51)

Attempted 40 passes in a game ... Chad Kelly, #19 Ole Miss, 2015 (51)

Completed 40 passes in a game ... Mike Kafka, Northwestern [Outback], 2009 (47)

Completed 30 passes in a game ... Chad Kelly, #19 Ole Miss, 2015 (33)

Threw five or more TD passes in a game ... Dylan Thompson, South Carolina, 2014

Threw four or more TD passes in a game ... Blake Sims, at #2 Alabama, 2014 (4)

Threw three or more TD passes in a game ... Brandon Allen, at Arkansas, 2015 (3)

Had 500 yards total offense ... Johnny Manziel, at #7 Texas A&M, 2013 (502)

Had 400 yards total offense ... Chad Kelly, #19 Ole Miss, 2014 (402)

Had 350 yards total offense ... Chad Kelly, #19 Ole Miss, 2015 (402) Accounted for 5 or more TDs ... Blake Sims, at #2 Alabama, 2014 (5)

Accounted for 5 or more TDs in back-to-back seasons ... Johnny Manziel, #22 Texas A&M, 2012 (5), and at #7 Texas A&M, 2013 (5)

Threw, Ran and Caught a TD in a game ... Bo Wallace, Ole Miss, 2012 (2 rush, 1 pass, 1 rec.)

Caught 14 or more passes ... Josh Barge, Jacksonville St., 2015 (14)

Three or more players caught seven or more passes ... Laquon Treadwell (10), Evan Engram (8), Vince Sanders (7), at #7 Ole Miss, 2014

Had 200 yards receiving ... Amari Cooper (224), at #2 Alabama, 2014

Had 100 yards receiving ... Callen Hightower (161) and Trent Cowan (118), Idaho, 2015

Caught four or more TD passes ... Mike Evans, at #7 Texas A&M, 2013 (4) Caught three or more TD passes ... Amari Cooper, at #2 Alabama, 2014 (3)

Caught two or more TD passes ... Drew Morgan, at Arkansas, 2015 (2)

Scored four TDs ... James Franklin, at #5 Missouri [SECCG], 2013 (3 pass, 1 rush) Scored three TDs ... Leonard Fournette, at #13 LSU, 2015 (3 rush)

Had a 90-yard run ... Joe Adams, Arkansas, 2011 (92 [TD]

Had an 80-yard run ... Jeff Scott, Ole Miss, 2010 (83) [TD]

Had a 70-yard run ... Leonard Fournette, at #13 LSU, 2015 (71)

Had a 60-yard run ... Boom Williams, at Kentucky, 2015 (60)

Completed a 99-yard pass ... AJ McCarron to Amari Cooper, #1 Alabama, 2013 (99)

Completed an 80-yard pass ... AJ McCarron to Amari Cooper, #1 Alabama, 2013 (99)

Completed a 70-yard pass ... Matt Linehan to Callen Hightower, vs. Idaho, 2015 (71)

Completed a 60-yard pass ... Matt Linehan to Callen Hightower, vs. Idaho, 2015 (71)

Completed a 50-yard pass ... Matt Linehan to Callen Hightower, vs. Idaho, 2015 (71)

Kicked a 50-yard field goal ... Adam Griffith, #2 Alabama, 2015 (50)

Had a 70-yard punt ... JK Scott, at #2 Alabama, 2014 (70)

Had a 60-yard punt ... JK Scott, at #2 Alabama, 2014 (70)

Made five or more FGs ... Adam Griffith, #2 Alabama, 2015 (5)

Made four or more FGs ... Adam Griffith, #2 Alabama, 2015 (5)

Made three or more FGs ... Adam Griffith, #2 Alabama, 2015 (5) Missed three or more FGS ... Jack Cantele, at #20 Kansas State, 2014 (3)

Had an 80-yard kickoff return ... K. Whitfield, vs. #1 FSU [BCS], 2013 (100, TD)

Both Teams

Had a player return an interception for a touchdown ... Mississippi State, 2011 [AU Demetruce McNeal 43 yds; MSU Johnathan Banks 27 yds]

Combined for 1,217 yards of total offense ... Auburn (615) at #7 Texas A&M (602), 2013 (1,217)

Combined for 1,200 yards of total offense ... Auburn (677) vs. #5 Missouri [SECCG] (534), 2013 (1,211)

Combined for 1,100 yards of total offense ... #15 Auburn (630) at #2 Alabama (539), 2014 (1,169)

Combined for 1,000 yards of total offense ... #15 Auburn (630) at #2 Alabama (539), 2014 (1,169)

Had both a 100-yard rusher and a 100-yard receiver ... at #6 LSU, 2013 [AU Tre Mason 132 rushing yds & Sammie Coates 139 receiving yds; LSU Jeremy Hill 184 rushing yds & Jarvis Landry 118 receiving yds]

Items in BOLD set during 2015 season

All-Time Bowl Appearances

<u>Scl</u>	nool Appeara	nces
	Alabama	63
2.	Texas	53
3.	Southern Cal	52
	Nebraska	52
5.	Tennessee	51
	Georgia	51
7.	Oklahoma	49
8.	LSU	47
	Ohio State	47
10.	Penn State	46
11.	Michigan	44
	Florida State	44
	Georgia Tech	43
14.	Florida	42
15.	Arkansas	41
16.	Auburn	40
17.	Clemson	38
18.	Miami (Fla.)	37
	Ole Miss	37
	Texas Tech	37
	Texas A&M	37
*Inoli	idea 2015 16 havel bartha	

*Includes 2015-16 bowl berths

All-Time Bowl Wins

Sch	ool	Wins
1.	Alabama	35
2.	Southern Cal	34
3.	Oklahoma	28
	Penn State	28
	Georgia	28
6.	Texas	27
7.	Florida State	26
	Tennessee	26
9.	Nebraska	25
10.	Georgia Tech	24
11.	LSU	23
	Ole Miss	23
13.	Auburn	22
	Ohio State	22
15.	Florida	21
16.	Michigan	20
17.	Clemson	19
18.	Miami (Fla.)	18
19.	Notre Dame	17
	Texas A&M	17

Auburn in Bowl Games (22-15-2)

Season	Bowl	Opponent	Score	W-L-T	AU Coach	Date
1936	Bacardi	Villanova	7-7	T	Jack Meagher	1/1/1937
1937	Orange	Michigan State	6-0	W	Jack Meagher	1/1/1938
1953	Gator	Texas Tech	13-35	L	Shug Jordan	1/1/1954
1954	Gator	Baylor	33-13	W	Shug Jordan	12/31/1954
1955	Gator	Vanderbilt	13-25	L	Shug Jordan	12/31/1955
1963	Orange	Nebraska	7-13	L	Shug Jordan	1/1/1964
1965	Liberty	Ole Miss	7-13	L	Shug Jordan	12/18/1965
1968	Sun	Arizona	34-10	W	Shug Jordan	12/28/1968
1969	Astro-Bluebonnet	Houston	7-36	L	Shug Jordan	12/31/1969
1970	Gator	Ole Miss	35-28	W	Shug Jordan	1/2/1971
1971	Sugar	Oklahoma	22-40	L	Shug Jordan	1/1/1972
1972	Gator	Colorado	24-3	W	Shug Jordan	12/30/1972
1973	Sun	Missouri	17-34	L	Shug Jordan	12/29/1973
1974	Gator	Texas	27-3	W	Shug Jordan	12/30/1974
1982	Tangerine	Boston College	33-26	W	Pat Ďye	12/18/1982
1983	Sugar	Michigan	9-7	W	Pat Dye	1/2/1984
1984	Liberty	Arkansas	21-15	W	Pat Dye	12/27/1984
1985	Cotton	Texas A&M	16-36	L	Pat Dye	1/1/1986
1986	Citrus	Southern Cal	16-7	W	Pat Dye	1/1/1987
1987	Sugar	Syracuse	16-16	T	Pat Dye	1/1/1988
1988	Sugar	Florida State	7-13	L	Pat Dye	1/2/1989
1989	Hall of Fame	Ohio State	31-14	W	Pat Dye	1/1/1990
1990	Peach	Indiana	27-23	W	Pat Dye	12/29/1990
1995	Outback	Penn State	13-43	L	Terry Bowden	1/1/1996
1996	Independence	Army	32-29	W	Terry Bowden	12/31/1996
1997	Peach	Clemson	21-17	W	Terry Bowden	1/2/1998
2000	Citrus	Michigan	28-31	L	Tommy Tuberville	1/1/2001
2001	Peach	North Carolina	10-16	L	Tommy Tuberville	12/31/2001
2002	Capital One	Penn State	13-9	W	Tommy Tuberville	1/1/2003
2003	Music City	Wisconsin	28-14	W	Tommy Tuberville	12/31/2003
2004	Sugar	Virginia Tech	16-13	W	Tommy Tuberville	1/3/2005
2005	Capital One	Wisconsin	10-24	L	Tommy Tuberville	1/2/2006
2006	Cotton	Nebraska	17-14	W	Tommy Tuberville	1/1/2007
2007	Chick-fil-A	Clemson	23-20 [OT]	W	Tommy Tuberville	12/31/2007
2009	Outback	Northwestern	38-35 [OT]	W	Gene Čhizik	1/1/2010
2010	BCS National	Oregon	22-19	W	Gene Chizik	1/10/2011
	Championship	•				
2011	Chick-fil-A	Virginia	43-24	W	Gene Chizik	12/31/2011
2014	BCS National	Florida State	31-34	L	Gus Malzahn	1/6/2014
	Championship					
2015	Outback	Wisconsin	31-34 [OT]	L	Gus Malzahn	1/1/2015

Auburn's Bowl Series Record

Bowl	Appearances	W-L-T	Pct.	Seasons
Gator	6	4-2	.667	1954-54-55-70-72-74
Sugar	5	2-2-1	.500	1971-84-88-89-04
Capital One (Citrus/Tange	erine)5	3-2	.600	1982-87-00-02-05
Chick-fil-A (Peach)	5	4-1	.800	1990-97-01-07-11
Outback (Hall of Fame)	4	2-2	.500	1990-95-09-14
Cotton	2	1-1	.500	1986-06
Sun	2	1-1	.500	1968-73
Orange	2	1-1	.500	1938-64
Liberty	2	1-1	.500	1965-84
BCS National Champions	hip2	1-1	.500	2010-13
Music City	1	1-0	1.000	2003
Independence	1	1-0	1.000	1996
Bacardi	1	0-0-1	.500	1937
Astro-Bluebonnet	1	0-1	.000	1969
TOTALS	39	22-15-2	.589	

Auburn Bowl Records

Auburn Individual Records

RUSHING ATTEMPTS

- 37 Ronnie Brown vs. Penn State, 2003 Capital One
- Tre Mason vs. Florida State, 2014 BCS Championship
- 31 Bo Jackson vs. Texas A&M, 1986 Cotton
- 28 Brent Fullwood vs. USC, 1987 Citrus
- 26 Cameron Artis-Payne vs. Wisconsin, 2015 Outback
- 25 Rudi Johnson vs. Michigan, 2001 Citrus
- 24 Kenny Irons vs. Nebraska, 2007 Cotton
- 22 Cam Newton vs. Oregon, 2011 BCS Championship
- 22 Michael Dyer vs. Oregon, 2011 BCS Championship
- 22 Kenny Irons vs. Wisconsin, 2006 Capital One
- 22 Bo Jackson vs. Michigan, 1984 Sugar

RUSHING YARDS

- 195 Tre Mason vs. Florida St. (34 carries, 1 TD), 2014 BCS Championship
- 184 Ronnie Brown vs. Penn State (37 carries, 1 TD), 2003 Capital One
- 152 Brent Fullwood vs. USC (28 carries, 1 TD), 1987 Citrus
- 143 Michael Dyer vs. Oregon (22 carries), 2011 BCS Championship
- Joe Childress vs. Baylor (20 carries, 2 TD), 1954 Gator
- Bo Jackson vs. Michigan (22 carries), 1984 Sugar
- Bo Jackson vs. Texas A&M (31 carries, 1 TD), 1986 Cotton
- 126 Cameron Artis-Payne vs. Wisconsin (26 carries, 2 TD), 2015 Outback
- 119 Stephen Davis vs. Penn State (12 carries), 1996 Outback
- 111 Tom Bryan vs. Ole Miss (19 carries, 1 TD), 1965 Liberty

MOST RUSHING TOUCHDOWNS

- 2 Ben Tate vs. Northwestern, 2010 Outback
- 2 Ronnie Brown vs. Wisconsin, 2003 Music City
- Carnell Williams vs. Wisconsin, 2003 Music City
- Ronnie Brown vs. Penn State, 2002 Capital One
- Stan White vs. Indiana, 1990 Peach
- Bo Jackson vs. Arkansas, 1984 Liberty
- 2 Bo Jackson vs. Boston College, 1982 Tangerine
- 2 Joe Childress vs. Baylor, 1954 Gator
- 2 Kiehl Frazier vs. Virginia, 2011 Chick-fil-A
- 2 Cameron Artis-Payne vs. Wisconsin, 2015 Outback

PASS ATTEMPTS

- 48 Stan White vs. Indiana, 1990 Peach
- 48 Pat Sullivan vs. Oklahoma, 1972 Sugar
- 48 Dameyune Craig vs. Clemson, 1998 Peach
- 48 Pat Sullivan vs. Ole Miss, 1971 Gator
- 42 Dameyune Craig vs. Army, 1996 Independence

PASS COMPLETIONS

- 31 Stan White vs. Indiana, 1990 Peach
- Ben Leard vs. Michigan, 2001 Citrus
- Pat Sullivan vs. Ole Miss, 1971 Gator
- 25 Brandon Cox vs. Clemson, 2007 Chick-fil-A
- 24 Jeff Burger vs. Syracuse, 1988 Sugar
- 24 Dameyune Craig vs. Army, 1996 Independence

PASSING YARDS

- 394 Ben Leard vs. Michigan (28-37-2, 3 TD), 2001 Citrus
- 370 Dameyune Craig vs. Army (24-42-1, 2 TD), 1996 Independence
- 351 Stan White vs. Indiana (31-48-0, 1 TD), 1990 Peach
- Pat Sullivan vs. Ole Miss (27-43-1, 2 TD), 1971 Gator
- 265 Cam Newton vs. Oregon (20-34-1, 2 TD), 2011 BCS Championship

MOST TOUCHDOWN PASSES

- 3 Ben Leard vs. Michigan, 2001 Citrus
- 3 Reggie Slack vs. Ohio State, 1990 Hall of Fame
- Cam Newton vs. Oregon, 2011 BCS Championship
- Dameyune Craig vs. Army, 1996 Independence
- 2 Loran Carter vs. Arizona, 1968 Sun
- 2 Pat Sullivan vs. Ole Miss, 1971 Gator
- 2 Phil Gargis vs. Missouri, 1973 Sun; vs. Texas, 1974 Gator
- 2 Nick Marshall vs. Florida St, 2014 BCS; vs. Wisconsin, 2015 Outback

RECEPTIONS

- 12 Darvin Adams vs. Northwestern (142 yards), 2010 Outback
- Willie Gosha vs. Army (132 yards, 1 TD), 1996 Independence
- Victor Hall vs. Indiana (74 yards), 1990 Peach
- Terry Beasley vs. Ole Miss (143 yards, 1 TD), 1971 Gator
- Ronney Daniels vs. Michigan (98 yards, 1TD), 2001 Citrus
- Herbert Casey vs. Indiana (159 yards), 1990 Peach
- Stacy Danley vs. Syracuse (34 yards), 1988 Sugar

RECEIVING YARDS

- 159 Herbert Casey vs. Indiana, 1990 Peach
- 143 Terry Beasley vs. Ole Miss, 1971 Gator
- Darvin Adams vs. Northwestern, 2010 Outback
- Willie Gosha vs. Army, 1996 Independence
- Lawyer Tillman vs. Syracuse, 1988 Sugar
- Karsten Bailey vs. Clemson, 1998 Peach
- Emory Blake vs. Virginia, 2011 Chick-fil-A

RECEIVING TOUCHDOWNS

- 2 Thom Gossom vs. Missouri, 1973 Sun
- 2 Ed Butler vs. Texas, 1974 Gator
- 2 Greg Taylor vs. Ohio State, 1990 Hall of Fame

SCORING

- 15 Joe Childress vs. Baylor (2 TD, 3 PAT), 1954 Gator
- 12 Carl Stewart (2 TD), 2007 Cotton
- 12 Ronnie Brown vs. Wisconsin (2 TD), 2003 Music City
- Carnell Williams vs. Wisconsin (2 TD), 2003 Music City
- 12 Ronnie Brown vs. Penn State (2 TD), 2002 Capital One
- Stan White vs. Indiana (2 TD), 1990 Peach 12
- Greg Taylor vs. Ohio State (2 TD), 1990 Hall of Fame 12
- 12 Ed Butler vs. Texas (2 TD), 1974 Gator
- 12 Thom Gossom vs. Missouri (2 TD), 1973 Sun
- 12 Kiehl Frazier vs. Virginia (2 TD), 2011 Chick-fil-A
- 12 Onterio McCalebb vs. Virginia (2TD), 2011 Chick-fil-A
- Tre Mason vs. Missouri (2 TD), 2014 BCS Championship
- Cameron Artis-Payne vs. Wisconsin (2 TD), 2015 Outback

LONGEST FIELD GOAL

- 52 Jaret Holmes vs. Clemson, 1998 Peach
- 52 John Rilev vs. Arizona, 1968 Sun
- 51 Daniel Carlson vs. Wisconsin, 2015 Outback

LONGEST TOUCHDOWN RUNS

- 44 Tom Bryan vs. Ole Miss, 1965 Liberty
- 43 Fob James vs. Baylor, 1954 Gator
- Billy Hitchcock vs. Villanova, 1937 Bicardi
- Bo Jackson vs. Arkansas, 1984 Liberty
- 37 Pat Sullivan vs. Ole Miss, 1971 Gator
- 37 Tre Mason vs. Missouri, 2014 BCS Championship

LONGEST TOUCHDOWN PASSES

- 73 Pat Washington to Bo Jackson vs. Texas A&M, 1986 Cotton
- 66 Nick Marshall to Ricardo Louis vs. Wisconsin, 2015 Outback
- 65 Loran Carter to Mickey Zofko vs. Arizona, 1968 Sun
- Nick Marshall to Melvin Ray, 2014 BCS Championship
- Chris Todd to Quindarius Carr vs. Northwestern, 2010 Outback
- Loran Carter to Tim Christian vs. Arizona, 1968 Sun Howell Tubbs to Fob James vs. Vanderbilt, 1955 Gator

LONGEST INTERCEPTION RETURN FOR A TOUCHDOWN

- Walter McFadden vs. Northwestern, 2010 Outback
- Kevin Porter vs. Arkansas, 1984 Liberty
- 32 Buddy McClinton vs. Arizona, 1968 Sun

MOST INTERCEPTIONS

- 3 Buddy McClinton vs. Arizona, 1968 Sun
- 2 Walter McFadden vs. Northwestern, 2010 Outback
- T'Sharvan Bell vs. Northwestern, 2010 Outback
- Jermaine Whitehead vs. Wisconsin, 2015 Outback

Auburn Bowl Records

Opponent Individual Records

RUSHING ATTEMPTS

- 34 Jim Strong, Houston, 1969 Astro-Bluebonnet
- 34 Melvin Gordon, Wisconsin, 2015 Outback
- 32 Anthony Thomas, Michigan, 2001 Capital One
- 30 Brian Calhoun, Wisconsin, 2006 Capital One
- 30 Jack Mildren, Oklahoma, 1972 Sugar
- 27 Ray Bybee, Missouri, 1973 Sun
- 25 Marlon Lucky, Nebraska, 2007 Cotton
- 24 Sammie Smith, Florida State, 1989 Sugar

RUSHING YARDS

- 251 Melvin Gordon, Wisconsin, 2015 Outback
- 213 Brian Calhoun, Wisconsin, 2006 Capital One
- 184 Jim Strong, Houston, 1969 Astro-Bluebonnet
- 182 Anthony Thomas, Michigan, 2001 Capital One
- 149 Jack Mildren, Oklahoma, 1972 Sugar
- 141 Bobby Cavazos, Texas Tech, 1954 Gator
- 131 Willie Parker, North Carolina, 2001 Chick-fil-A Peach

MOST RUSHING TOUCHDOWNS

- 3 Trent Green, Indiana, 1990 Peach
- 3 Jack Mildren, Oklahoma, 1972 Sugar
- 3 Melvin Gordon, Wisconsin, 2015 Outback
- 2 Anthony Thomas, Michigan, 2001 Capital One
- 2 Bobby Williams, Army, 1996 Independence
- 2 Jim Strong, Houston, 1969 Astro-Bluebonnet
- 2 Bobby Cavazos, Texas Tech, 1954 Gator

PASS ATTEMPTS

- 78 Mike Kafka, Northwestern, 2010 Outback
- 41 Michael Rocco, Virginia, 2011 Chick-fil-A
- 40 Darron Thomas, Oregon, 2011 BCS Championship
- 38 Bryan Randall, Virginia Tech, 2005 Sugar
- 38 Doug Flutie, Boston College, 1982 Tangerine
- 35 Jameis Winston, Florida State, 2014 BCS Championship
- 34 Brad Taylor, Arkansas, 1984 Liberty
- 33 Cullen Harper, Clemson, 2007 Chick-fil-A
- 31 Greg Frey, Ohio State, 1990 Hall of Fame

PASS COMPLETIONS

- 47 Mike Kafka, Northwestern, 2010 Outback
- 27 Darron Thomas, Oregon, 2011 BCS Championship
- 26 Michael Rocco, Virginia, 2011 Chick-fil-A
- 22 Doug Flutie, Boston College, 1982 Tangerine
- 21 Bryan Randall, Virginia Tech, 2005 Sugar
- 20 Jameis Winston, Florida State, 2014 BCS Championship
- 19 Archie Manning, Ole Miss, 1971 Gator
- 18 Brad Taylor, Arkansas, 1984 Liberty
- 17 Ken Johnson, Colorado, 1972 Gator

PASSING YARDS

- 532 Mike Kafka, Northwestern, 2010 Outback
- 363 Darron Thomas, Oregon, 2011 BCS Championship
- 312 Michael Rocco, Virginia, 2011 Chick-fil-A
- 301 John Stocco, Wisconsin, 2006 Capital One
- 299 Bryan Randall, Virginia Tech, 2005 Sugar
- 299 Doug Flutie, Boston College, 1982 Tangerine
- 294 Drew Henson, Michigan, 2001 Capital One Florida Citrus
- 292 Kevin Murray, Texas A&M, 1986 Cotton

MOST TOUCHDOWN PASSES

- 4 Mike Kafka, Northwestern, 2010 Outback
- 4 Wally Richardson, Penn State, 1996 Outback
- 2 by nine individuals;
 - latest, Jameis Winston, Florida State, 2014 BCS Championship

RECEPTIONS

- 12 Zeke Markshausen, Nortwestern, 2010 Outback
- 10 Sidney Stewart, Nortwestern, 2010 Outback
- 10 Bobby Joe Edmonds, Arkansas, 1984 Liberty
- 9 Jeff Maehl, Oregon, 2011 BCS Championship
- 9 Jim Poole, Ole Miss, 1971 Gator
- 9 Rashad Greene, Florida State, 2014 BCS Championship
- 7 by five individuals; latest Perry Jones, Virginia, 2012 Chick-fil-A

RECEIVING YARDS

- 173 Brandon Williams, Wisconsin, 2006 Capital One
- 149 Brian Brennan, Boston College, 1982 Tangerine
- 147 Rashad Greene, Florida State, 2014 BCS Championship
- 136 David Terrell, Michigan, 2001 Florida Citrus
- 133 Jeff Maehl, Oregon, 2011 BCS Championship
- 133 Andrew Brewer, Northwestern, 2010 Outback
- 126 Josh Morgan, Virginia Tech, 2005 Sugar
- 20 Drake Dunsmore, Northwestern, 2010 Outback
- 113 Bobby Engram, Penn State, 1996 Outback
- 111 Jim Poole, Ole Miss, 1971 Gator
- 108 Rod Bernstine, Texas A&M, 1986 Cotton
- 103 Jeff Graham, Ohio State, 1990 Hall of Fame
- 103 Kris Burd, Virginia, 2011 Chick-fil-A
- 100 Marquise Walker, Michigan, 2001 Florida Citrus

RECEIVING TOUCHDOWNS

- 2 LaMichael James, Oregon, 2011 BCS Championship
- 2 Andrew Brewer, Northwestern, 2010 Outback
- 2 Josh Morgan, Virginia Tech, 2005 Sugar
- 2 Bobby Engram, Penn State, 1996 Outback
- 2 John Kelsey, Missouri, 1973 Sun
- 2 Kris Burd, Virginia, 2011 Chick-fil-A

SCORING

- 18 Trent Green, Indiana (3 TD), 1990 Peach
- 18 Jack Mildren, Oklahoma (3 TD), 1972 Sugar
- 18 Bobby Cavazos, Texas Tech (3 TD), 1954 Gator
- 18 Melvin Gordon, Wisconsin (3 TD), 2015 Outback
- Bobby Williams, Army (2 TD, 2-pt conversion), 1996 Independence
 Brett Conway, Penn State (3 FG, 4 PAT), 1996 Outback

LONGEST FIELD GOAL

- 53 John Carroll, Oklahoma, 1972 Sugar
- 48 David Richardson, Clemson, 1998 Chick-fil-A Peach
- 42 Scott Bonnell, Indiana, 1990 Peach
- 42 Johnny Keyes, Ole Miss, 1965 Liberty
- 41 Roberto Aguayo, Florida State, 2014 BCS Championship

LONGEST TOUCHDOWN RUNS

- 83 C.J. Spiller, Clemson, 2007 Chick-fil-A
- 68 Dennis Claridge, Nebraska, 1964 Orange
- 62 Ronald Curry, North Carolina, 2001 Chick-fil-A Peach
- 59 Bobby Cavazos, Texas Tech, 1954 Gator
- 53 Melvin Gordon, Wisconsin, 2015 Outback
- 38 L.G. Dupre, Baylor, 1954 Gator
- 33 Brian Calhoun, Wisconsin, 2006 Capital One

LONGEST TOUCHDOWN PASSES

- 80 Bryan Randall to Josh Morgan, Virginia Tech, 2005 Sugar
- 66 Mike Kafka to Drake Dunsmore, Northwestern, 2010 Outback
- 53 Jack Kirkpatrick to Paul Erwin, Texas Tech, 1954 Gator
- 39 Mike Kafka to Andrew Brewer, Northwestern, 2010 Outback
- 35 Chuck Link to John Kelsey, Missouri, 1973 Sun
- 35 Mike Kafka to Andrew Brewer, Northwestern, 2010 Outback
- 34 Archie Manning to Floyd Franks, Ole Miss, 1971 Gator
- 31 Drew Henson to David Terrell, Michigan, 2001 Florida Citrus
- LONGEST INTERCEPTION RETURN FOR A TOUCHDOWN

 24 Marcus Cotton, Southern California, 1987 Citrus Bowl

Auburn Bowl Records

Auburn Team Records

SCORING

Most Auburn Points — 43 vs. Virginia, 2011 Chick-fil-A
Most Opponent Points — 43 by Penn State, 1996 Outback
Most Points, Both Teams — 73 (AU 38, Northwestern 35), 2010 Outback
Fewest Points, Both Teams — 6 (AU 6, Mich. State 0), 1938 Orange
Largest Margin of Victory, Auburn — 24 points (AU 34, Arizona 10),
1968 Sun

Largest Margin of Defeat, Auburn — 29 points (Houston 36, AU 7), 1969 Astro-Bluebonnet; (Penn State 42, AU 13), 1996 Outback

FIRST DOWNS

Most by Auburn — 28 vs. Oregon, 2011 BCS Championship Most by Opponent — 33 by Northwestern, 2010 Outback Fewest by Auburn — 9 vs. Villanova, 1937 Bacardi Fewest by Opponent — 2 by Michigan State, 1938 Orange

RUSHING

Most Yards, Auburn — 423 vs. Baylor, 1954 Gator Most Yards, Opponents — 439 by Oklahoma, 1972 Sugar Fewest Yards, Auburn — 1 vs. Houston, 1969 Astro-Bluebonnet Fewest Yards, Opponent — 32 by Michigan State, 1938 Orange

PASSING

Most Yards, Auburn — 394 vs. Michigan, 2001 Citrus
Most Yards, Opponent — 532 by Northwestern, 2010 Outback
Fewest Yards, Auburn — 21 vs. Michigan, 1984 Sugar
Fewest Yards, Opponent — 11 by Oklahoma, 1972 Sugar
Most Attempted, Auburn — 48 vs. Indiana, 1990 Peach
Most Attempted, Opponent — 78 by Northwestern, 2010 Outback
Fewest Attempted, Auburn — 6 vs. Michigan, 1984 Sugar
Fewest Attempted, Opponent — 4 by Oklahoma, 1972 Sugar
Most Completed, Auburn — 31 vs. Indiana, 1990 Peach
Most Completed, Opponent — 47 by Northwestern, 2010 Outback
Fewest Completed, Auburn — 2 vs. Villanova, 1937 Bacardi;
2 vs. Michigan, 1984 Sugar
Fewest Completed, Opponent — 1 by Oklahoma, 1972 Sugar

Fewest Completed, Opponent — 1 by Oklahoma, 1972 Sugar Best Completion Percentage, Auburn (min. 10 att.) — .757 (28-37) vs. Michigan, 2001 Citrus

Best Completion Percentage, Opponent (min. 10 att.) — .714 (15-21) by Michigan, 2001 Citrus

Worst Completion Percentage, Auburn — .167 (2-12) vs. Villanova, 1937 Bacardi

Worst Completion Percentage, Opponent — .222 (2-9) by Michigan State, 1938 Orange

TOTAL OFFENSE

Most Yards, Auburn — 559 vs. Ole Miss, 1971 Gator Most Yards, Opponent — 625 by Northwestern, 2010 Outback Fewest Yards, Auburn — 178 vs. Nebraska, 2007 Cotton Fewest Yards, Opponent — 57 by Michigan State, 1938 Orange

TOTAL OFFENSE, BOTH TEAMS

Most Yards — 1,050 in 2010 Outback (Auburn 425, Northwestern 621) Fewest Yards — 334 in 1937 Bacardi (Auburn 181, Villanova 153)

PUNTING

Best Avg., Auburn — 49.3 (9 punts) vs. North Carolina, 2001 Peach
Best Avg., Opponent — 47.3 (6 punts) by Ole Miss, 1971 Gator
Worst Avg., Auburn — 23.0 (3 punts) vs. Indiana, 1990 Peach
Worst Avg., Opponent — 13.0 (3 punts) by Virginia, 2011 Chick-fil-A
Most Punts, Auburn — 10 vs. Michigan State, 1938 Orange
Most Punts, Opponent — 12 by Michigan State, 1938 Orange
Fewest Punts, Auburn — 2 vs. Army, 1996 Independence;
2 vs. Boston College, 1982 Tangerine; 2 vs. Texas, 1974 Gator;
2 vs. Baylor, 1954 Gator
Fewest Punts, Opponent — 2 by Houston, 1969 Astro-Bluebonnet

FUMBLES

Most, Auburn — 7 vs. Texas 1974 Gator Most, Opponent — 5 by Texas, 1974 Gator Most Lost, Auburn — 5 vs. Texas, 1974 Gator 5 vs. Vanderbilt, 1955 Gator Most Lost, Opponent — 4 by Texas, 1974 Gator

PENALTY YARDS

Most, Auburn — 84 vs. Southern Cal, 1987 Citrus; 84 vs. Penn State, 2002 Capital One
Most, Opponent — 83 by Texas Tech, 1954 Gator

1937 Bacardi Bowl



Auburn 7 Villanova 7

January 1, 1937 Cuban National Sports Festival Havana, Cuba

Auburn's bowl history began in 1937 when the Tigers and Villanova tied 7-7 in the Bacardi Bowl, sometimes referred to as the Rhumba Bowl or the Cigar Bowl, the climaxing event of Cuba's annual National

Sports Festival. The game was played in Havana, Cuba, and is the first and only bowl game to ever be played outside the United States.

An Auburn drive in the first quarter stalled on the 10-yard line where the Wildcats took over on downs. After a Villanova punt, Auburn back Billy Hitchcock broke loose around left end and rambled 40 yards for the Tigers only score. The score at the half was Auburn 7, Villanova 0.

Auburn stopped a Villanova drive on its own 12-yard line during the third quarter but couldn't get field position. Villanova was able to tie the score when they blocked an Auburn quick kick and the ball bounced into the endzone where Wildcat Lineman Matthews Kuber fell on it for the score. The PAT tied up the game.

Auburn's return to the States marked an end to more than 11,000 miles of football travel for the 7-2-2 Tigers that finished the season ranked 13th in the nation under coach Jack Meagher.

The game was played in a revolutionary atmosphere. Fulgencio Batista, the dictator who would be overthrown by Fidel Castro 22 years later, had just assumed power. The game was almost canceled because

Auburn Villanova	0	7 0	0	_	Ξ	7 7				
AU - Hitchcock 40 run (kick), 2nd VU - Kuber recovered blocked kick in endzone, 4th										
			Α	U		VU				
First Downs				.9		7				
Rushing Yards						129				
Passing Yards						24				
Passing (C-A-I						2-6-2				
Total Offense						153				
Punts-Avg						37.0				
Fumbles Lost						1				
Penalty Yards						20				
Attendance: 12										

Batista's picture was not in the game program. A quick trip to the printer saved the Bacardi Bowl and allowed Auburn's bowl history to get off to a significant and historical beginning.

1938 Orange Bowl



Auburn Michigan State January 1, 1938

January 1, 1938 Orange Bowl Miami, Florida 0

Southeastern Conference officials lifted a ban which forbade SEC teams to play postseason games in bowls other than the Rose and Sugar Bowls and allowed Auburn to play Michigan State in the Orange Bowl.

A capacity crowd of 19,000 fans watched an aggressive Auburn team defeat the powerful Spartans, 6-0 limiting Michigan State to only two first downs, the first coming late in the third quarter, and 57 total offensive yards, 32 yards rushing and 25 passing. Auburn racked up 233 yards on the ground and 79 through the air for 312 total yards.

Auburn's only score was set up by a George Kenmore 60-yard punt return that put the Tigers on the Spartan 36-yard line. On the first play from scrimmage Kenmore passed to Ralph O'Gwynne at the Spartan

two-yard line. On fourth and goal from the one, O'Gwynne circled left end for the only score of the game.

Coach Jack Meagher's Tigers finished the season with a 6-2-3 record.

Auburn Michigan St.	0	6	0	0	_	6 0				
AU - O'Gwynne 2 run (kick failed), 2nd										
			Α	U	1	IISU				
First Downs				12		2				
Rushing Yards			19	97		40				
Passing Yards				31		25				
Passing (C-A-I)			. 4-12	-3		2-9-2				
Total Offense .			2	78		65				
Punts-Avg			10-32	.3	12	-40.4				
Fumbles/Lost .			0	/0		0/0				
Penalty Yards.			!	50		40				
Attendance: 18,	972									

1954 Gator Bowl



Auburn 13 Texas Tech 35

January 1, 1954 Gator Bowl Jacksonville, Florida

In Auburn's first bowl appearance in 15 years, and first bowl game under Ralph "Shug" Jordan, the Tigers starting offensive backfield included a future Governor of Alabama (Fob James) and a future coach of the

University of Georgia (Vince Dooley), but Texas Tech was not impressed and handed the Tigers a 35-13 defeat.

Dooley guided Auburn to a touchdown the first time they had the ball as the Tigers went 60 yards in 10 plays, with James' 21-yard run being a key play in the drive. Bobby Duke scored from the one. A tough Auburn defense held the Red Raiders, the nation's highest scoring team, to just 11 yards in the first quarter. But it wasn't long before they would get on track.

Texas Tech scored early in the second period on a 30-yard pass

Auburn 7 6 0 0 — 13 Texas Tech 0 7 14 14 — 35 AU - Duke 1 run (kick), 1st TT - Cavazos 30 pass from Kirkpatrick (kick), 2nd AU - Dooley 10 run (kick failed), 2nd TT - Enwin 53 pass from Kirkpatrick (kick), 3rd TT - Cavazos 2 run (kick), 3rd TT - Fumble recovered in endzone (kick), 4th TT - Cavazos 59 run (kick), 4th

AU	TT
First Downs	11
Rushing Yards	226
Passing Yards72	145
Passing (C-A-I) 6-16-2	6-12-1
Total Offense267	371
Punts-Avg 6-30.5	6-33.1
Fumbles Lost2	0
Penalty Yards	83

RUSHING: (AU) Dooley 16-56 (TD), James 6-28, Duke 4-37 (TD), Minor 4-32, Hataway 3-16; (TTU) Cavazos 13-141 (3TD), Jones 2-44, Johnson 7-31, Lewis 5-12, Green 1-11.

PASSING: (AU) Dooley 4-8-1, 49, Freeman 2-7-1, 23, Davis 0-1-0, 0; (TTU) Kirkpatrick 3-4-0, 95, Johnson 1-2-0, 6, Hill 1-1-0, 31, Lewis 1-1-0, 13. RECEIVING: (AU) N/A.

Attendance: 28,641

from Jack Kirkpatrick to Bobby Cavazos. Auburn came back after an intercepted pass, and Dooley scored on a 10-yard run to end the drive. The Tigers led 13-7 at halftime, but it was all downhill from there.

Texas Tech scored the first two times they had the ball in the second half, once after blocking an Auburn punt, to lead at the end of three quarters, 21-13. Two touchdowns on two possessions in the fourth quarter made the final score read Texas Tech 35, Auburn 13.

1954 Gator Bowl



Auburn 33
Baylor 13
December 31, 1954
Gator Bowl

Jacksonville, Florida

Auburn became the first team to play in the same bowl game twice in the same year when they defeated Baylor 33-13 in the 1954 Gator Bowl. The Tigers had met Texas Tech in the Jan. 1, 1954, Gator Bowl, but then

Gator Bowl officials decided to move the game away from New Year's Day.

Baylor fumbled the opening kickoff, Auburn recovered and five plays later "Joltin Joe" Childress scored the first Auburn touchdown.

Baylor came back with a nine-play, 63-yard drive to tie the score at 7-7 at the end of the first quarter.

Auburn's two possessions of the second quarter resulted in a pair of touchdowns, a 43-yard run by Fob James and a four-yard Bobby Freeman to Jimmy Long pass which capped a 92-yard drive. Auburn led at the half, 21-7.

The Tigers scored twice in the second half, sandwiching their scores

7 14 12 0 — 33 Baylor 7 0 6 0 — 13 AU - Childress 7 run (kick), 1st BU - Saage 1 run (kick), 1st AU - James 43 run (kick), 2nd AU - Long 4 pass from Freeman (kick), 2nd AU - Childress 3 run (kick failed), 3rd BU - Dupre 38 run (kick blocked), 3rd AU - Freeman 5 run (kick failed), 3rd ВU First Downs 16 105 Passing Yards Passing (C-A-I) 10-18-0 Total Offense 2-41.0 3-42.0 Punts-Avg.... Fumbles Lost Penalty Yards

Childress
MVP with 134
feries.
Auburn fir
with an 8-3 rec
Ralph "Shug" J

Dec. 30, 2015

RUSHING: (AU) Childress 20-134 (2TD), Freeman 12-80 (TD), Middleton 12-60, James 6-71 (TD); (BU) N/A. PASSING: (AU) Freeman 3-7-1, 53 (TD);

PASSING: (AU) Freeman 3-7-1, 53 (TD); (BU) N/A... RECEIVING: (AU) Hall 1-33 Pyborn 1-16 Long

RECEIVING: (AU) Hall 1-33, Pyborn 1-16, Long 1-4 (TD); (BU) N/A.

Attendance: 28,426

around a five-play, 66-yard drive by the Bears. Childress capped an 87-yard Auburn drive with a three-yard run, and the Tigers ended the scoring with a threeplay 67-yard drive to win going away, 33-13.

Childress was the game's MVP with 134 yards on 20 carries.

Auburn finished the season with an 8-3 record under Coach Ralph "Shug" Jordan.

Did You Know?

Auburn has played two bowl games in one calendar year 10 times. They are:

1954: Gator Bowl, Jan. 1 vs. Texas Tech and the Gator Bowl, Dec. 31 against Baylor.

1972: Sugar Bowl, Jan. 1 vs. Oklahoma and the Gator Bowl, Dec. 30 vs. Colorado

1984: Sugar Bowl, Jan. 2 vs. Michigan and the Liberty Bowl, Dec. 27 vs. Arkansas.

1990: Hall of Fame Bowl, Jan. 1 vs. Ohio State and the Peach Bowl, Dec. 29 vs. Indiana.

1996: Outback Bowl, Jan. 1 vs. Penn State and the Independence Bowl, Dec. 31 vs. Army. 2001: Citrus Bowl, Jan. 1 vs. Michigan and the Peach Bowl, Dec. 31 vs. North Carolina.

2003: Capital One Bowl, Jan. 1 vs. Penn State and the Music City Bowl, Dec. 31 vs. Wisconsin

2007: Cotton Bowl, Jan. 1 vs. Nebraska and the Chick-fil-A Bowl, Dec. 31 vs. Clemson

2011: BCS National Championship Game, Jan. 10 vs. Oregon and the Chick-fil-A Bowl, Dec. 31 vs. Virginia

2015: Outback Bowl, Jan. 1 vs. Wisconsin and the Birmingham Bowl, Dec. 30 vs. Memphis

1955 Gator Bowl



Auburn 13 Vanderbilt 25 December 31, 1955

Gator Bowl Jacksonville, Florida

It was Auburn's third straight trip to the Gator Bowl and Vanderbilt's first bowl game ever, and that might tell the story of Auburn's 25-13 upset loss to the Commodores.

Vanderbilt scored first on a sev-

set up the Tigers most disap-

pointing loss of the 1955 cam-

paign. The Tigers finished with

Joe Childress was voted Auburn's outstanding player.

an 8-2-1 record.

en-yard Don Orr to Joe Stephenson pass which was set up by a Howell Tubbs fumble, the first of three for him that day, which gave the Commodores the ball on the Tigers' 39-yard line. Auburn scored early in the second quarter, driving 72 yards for the TD. Tubbs passed to Fob James for 38 yards and the touchdown. Vanderbilt scored quickly, going 76 yards in four plays as Orr scored from the three-yard line. The extra point was not good and the Commodores led at the half, 13-7.

Another Tubbs fumble set up Vanderbilt's first scoring drive of the second half. Recovering at the Auburn 45-yard line, Vanderbilt took eight plays to score with Phil King going over from the one, giving Vanderbilt a 19-7 lead. A poor punt and a 15-yard penalty gave the Commodores the ball on the Auburn 26-yard line after the Tigers were unable to move. On the first play of the fourth quarter, Charlie Horton scored from the Auburn one to give Vanderbilt a 25-7 lead. Auburn finished the scoring with a seven-yard Jimmy Cook to Red Phillips pass at the end of a six-play, 66-yard drive to make the final score 25-13.

Auburn fumbled five times with Vanderbilt recovering all five to

Auburn Vanderbilt 6 6 VU - Stephenson 7 pass from Orr (kick), 1st AU - James 38 pass from Tubbs (kick), 2nd VU - Orr 3 run (kick failed), 2nd VU - King 1 run (kick failed), 3rd VU - Horton 1 run (kick blocked), 4th AU - Phillips 4 pass from Cook (kick failed), 4th First Downs . 15 177 94 Rushing Yards . .142 Passing Yards Passing (C-A-I) Total Offense 4-32.0 Punts-Avg... 3-29.0

RUSHING: (AU) Childress 15-58, Tubbs 11-25, James 9-43 (TD), Hoppe 6-33, Cook 2-6; (VU) Horton 13-57 (TD), Orr 10-43 (TD), Hunt 6-39, King 10-33, Morgan 1-6, Scalen 1-3, Jakaley 1,(-1), PePoy 2,(-3), ...

Morgan 1-6, Scalen 1-3, Jakaley 1-(-1), PePoy 2-(-3), PASSING: (AU) Tubbs 4-9-0, 101 (TD), Cook 3-3-0, 41 (TD), Burbank 0-1-0, 0; (VU) Orr 4-6-1, 67 (TD), Sturm 1-2-0, 27.

RECEIVING: (AU) James 2-51 (TD), Elliott 2-41, Phillips 2-28 (TD), Childress 1-22; (VU) Scalen 2-44, Stephenson 2-23, Brown 1-27.

Attendance: 32,175

Fumbles Lost . Penalty Yards .

1964 Orange Bowl



Auburn 7 Nebraska 13 January 1, 1964 Orange Bowl

Miami, Florida

A trip to the Orange Bowl capped a near perfect season for the Auburn Tigers. Coach "Shug" Jordan led his Tigers to a 9-1 record with a rugged defense and an option offense featuring All-America quarterback

Jimmy Sidle and halfback Tucker Frederickson. Auburn had defeated Alabama 10-8 to earn the chance to play the Big Eight powerhouse Nebraska Cornhuskers.

Auburn found itself in the hole on the second play from scrimmage as Nebraska quarterback Dennis Claridge sneaked off right guard for a 68-yard touchdown gallop that left Auburn trailing 7-0 before most of the fans were seated. Two Dave Theissen field goals gave the Cornhuskers a 13-0 lead with over 10 minutes remaining in the first half. That is the lead the Nebraska team took in the locker room.

The "Jekyll and Hyde" Auburn team was as dominating in the second half as they were inept in the first half. Sidle led the resurgence of the Tigers by capping off their only scoring drive with a 13-yard run in the third quarter. With only 1:30 left in the game, the Tigers were on the Nebraska 10-yard line. But a costly motion penalty and an incomplete fourth down desperation pass sealed the Cornhusker victory.

Auburn Nebraska	0 10	0 3	7 0	0	=	7 13					
NU - Claridge 68 run (Theisen kick), 13:47, 1st NU - Theisen 31 FG, 5:26, 1st NU - Theisen 36 FG, 13:05, 2nd AU - Sidle 13 run (Woodall kick), 3:32, 3rd											
			Α	·U		NU					
First Downs			-			NU 11					
First Downs . Rushing Yard				17							
Rushing Yard	ds		1	17 26		11					
Rushing Yard Passing Yard	ds Is		1	17 26 57		11 204					
Rushing Yard	ds ls -l)		1	17 26 57 7-1		11 204 30					
Rushing Yard Passing Yard Passing (C-A	ds ls -l)		1 1 14-27	17 26 57 7-1		11 204 30 4-9-0					
Rushing Yard Passing Yard Passing (C-A Total Offense	ds ls -l)		1 1 14-27 2	17 26 57 7-1 83 5.2		11 204 30 4-9-0 234					

RUSHING: (AU) Sidle 25-96 (TD), Rawson 4-14 Frederickson 3-4, Sutton 1-6, Rose 1-(-3), Griffith 1-(-3)

PASSING: (AU) Sidle 12-25, 141, Rose 2-2, 16; (NU) NIA. RECEIVING: (AU) Simpson 4-39, Rose 3-37, Waid 2-34, Ingle 2-22, Lewis 2-15, Sidle 1-10; (NU) N/A.

Attendance: 72,647

Auburn dominated in the second half, combining for 110 rushing yards and 101 passing yards while limiting Nebraska to 43 yards on the ground and nine in the air.

Sidle finished the day with 96 yards rushing on 21 carries.

1965 Liberty Bowl



7 **Auburn** Ole Miss 13

December 18, 1965 Liberty Bowl Memorial Stadium Memphis, Tennessee

It was the Seventh Annual Liberty Bowl, but the first to be played in the present site of Memphis, Tenn., that saw the Ole Miss Rebels hold off a gallant Auburn comeback to win 13-7.

Ole Miss got the scoring started

when Johnny Keyes connected on a 42-yard field goal in the first period. Auburn marched right back and scored when fullback Tom Bryan broke off left tackle and raced 44 yards for the touchdown. The score at halftime was Auburn 7, Ole Miss 3.

The Rebels took the opening kickoff and ran off nine consecutive rushing plays to march to the Tiger six-yard line. From there reserve quarterback Joe Graves went to the air and found wingback Doug Cunningham for a six-yard touchdown pass. The extra point gave Ole Miss a 10-7 lead. Keyes added another field goal to complete the scoring but not the action. Auburn marched deep into Rebel territory. But, with only seconds remaining, the Tigers' desperation fourth down pass fell incomplete, preserving the win for the Rebels.

Auburn Ole Miss	0	7 3	0 7	0 3		7 13				
OM - Keyes 42 FG, 2nd AU - Bryan 44 run (Lewis kick), 6:58, 2nd OM - Cunningham 6 pass from Graves (Keyes kick), 3rd OM - Keyes 30 FG, 11:55, 4th										
			Α	ш		OM				
First Downs						12				
Rushing Yards						189				
Passing Yards						24				
Passing (C-A-I					4	1-12-0				
Total Offense						213				
Punts-Avg						9-34.8				
Fumbles/Lost						0/0				
Penalty-Yards			4-:	29		5-25				
RUSHING: Dennis 15-75, Heic PASSING: Graves 2-10-0-15 RECEIVING (OM) Matthews 2	del 16- <i>(AU)</i> 1 TD, 6: <i>(A</i>	72, N Bow Heide	ade 13 den 11 2-2-0	3-43. 1-24- -9.	1-112;	(OM)				
Attendance: 38	3,607									

Auburn's Bryan was selected as the game's Most Valuable Player and the Outstanding Back. He finished with 111 rushing yards on 19 carries. Tiger back Robert Fulghum was selected as the Outstanding Defensive Back. Coach "Shug' Jordan's team finished with a 5-5-1 record.

1968 Sun Bowl



Auburn 34 Arizona 10

December 28, 1968 Sun Bowl Stadium El Paso, Texas

The Tigers broke open a 10-10 halftime deadlock and exploded to a 31st Annual Sun Bowl win in El Paso,

Auburn jumped to a 10-0 lead early in the game behind a 65-yard

scoring pass from quarterback Loran Carter to halfback Mickey Zofko and a 52-yard field goal by John Riley. Arizona came back with a touchdown pass and field goal of their own to tie the score as the players headed for the locker room at the half.

Auburn reserve quarterback Tommy Traylor scampered nine yards to open the second half scoring for the Tigers on their first possession of the half. Two plays later, Buddy McClinton picked off an errant Wildcat pass, one of three interceptions for McClinton, and raced

Arizona Auburn	0 10		0 14	_	_	10 34
Aubuiii	10	U	14	10		34
AU - Riley 52 FG AU - Zofko 65 pa UA - Hurley 37 F0	ss fron	n Cart	er (Rile	ey kick	x), 0:17	', 1st
UA - Aranson 12					ck), 0:	54, 2nd
AU - Traylor 9 rur						
AU - McClinton 3 2:51, 3rd		·		`),
AU - Christian 42 14:19, 4th	pass 1	from C	arter (Riley	kick),	
AU - Riley 41 FG	, 11:14	, 4th				
				IA		A11

UA	AU
First Downs	12
Rushing Yards	147
Passing Yards164	156
Passing (C-A-I) 13-44-8	7-28-3
Total Offense234	303
Punts-Avg	7-26.4
Fumbles/Lost	3/2
Penalty-Yards 4-38	4-36

RUSHING: *(UA)* Fuimaono 18-48, Hustead 16-35, Gardin 1-22, Lee 2-(-15), Driscoll 8-(-20); *(AU)* 16-35, Cardin 1-22, Lee 2-(-15), Driscoli 8-(-20); (AU) Hurston 14-49, Currier 11-29, Zofko 9-26, Traylor 4-20, Carter 7-14, Ellis 3-8, Clark 4-1, Crawford 2-0. PASSING: (UA) Lee 6-24-6-89 1 TD, Driscoll 7-20-2-75; (AU) Carter 7-28-3-156 2 TD.

RECEIVING: (UA) Gardin 5-74, Sherwood 2-40, Coddington 2-32, Fuimaono 2-4, Aranson 1-12 1 TD, Mitchell 1-2; (AU) Christian 3-62 1 TD, Zofko 1-65 1 TD, Currier 1-17, Ellis 1-7, Giffin 1-5.

Attendance: 32 302

32 yards for another Auburn score. Riley added another field goal and Carter flipped a 43-yard touchdown pass to Tim Christian to complete the Tiger

The game's oddest play occurred when Auburn punter Connie Frederick had a punt blocked by Arizona. The Wildcats almost recovered the loose ball for a touchdown but Frederick managed to get to the ball first and was able to punt the ball a second time.

Auburn's defense combined for a Sun Bowl record of eight interceptions.

McClinton was named the game's Most Valuable Player while teammate David Campbell was named Most Valuable Lineman from his defensive tackle position.

1969 Astro-Bluebonnet Bowl



Auburn 7 Houston 36

December 31, 1969
Astrodome
Houston, Texas

Auburn played its first football game indoors losing to Houston 36-7 in the Astro-Bluebonnet Bowl.

Houston executed its veer offense to perfection and executed Auburn in the process. Behind the leadership

of sophomore quarterback Gary Mullins, the Cougars piled up Astro-Bluebonnet records for rushing yards with 376 and total yards with 516.

Auburn's Terry Beasley, just a sophomore, fumbled the ball away at the Tiger 29-yard line on the opening kickoff. The Cougars covered those 29 yards in seven plays with Mullins sneaking over from the one-yard line.

Later, Houston capped an 80-yard drive with a Carlos Lopez 27-yard field goal to take a 10-0 lead early in the second quarter. A bowl record 57-yard punt by Auburn's Connie Frederick put Houston back at its own 16-yard line, but the Cougars stormed away with an 84-yard, five-play drive. Strong went 74 yards on the first play of the drive and scored the touchdown on fourth and goal from the one.

Auburn mounted its only scoring drive of the game, going 67 yards in five short plays in the second quarter. A 36-yard halfback pass from Mickey Zofko to Frederick finished the drive. The Tigers seemed to take the momentum into the locker room after blocking a Cougar 25-yard field goal attempt, late in the quarter.

Auburn Houston	0 7	7 9	0 6	_	=	7 36
UH - Mullins 1 run UH - Lopez 27 FG UH - Strong 1 run AU - Frederick 36 I UH - Heiskell 16 ru UH - Strong 12 run UH - Mazsiek 20 p	2nd (kick f pass f in (pas (kick	ailed), rom Z ss faile), 4th	ofko (ed), 3i	rd		
First Downs Rushing Yards Passing Yards Passing (C-A-I Total Offense Punts-Avg Penalty Yards))		13-3	1 188 7-2 189 6.8		25 376 140 0-19-2 516 2-42.5 63
RUSHING: (AU) Zofko 18-31 1-(-11). PASSING: 1-2-0-20 0 TD; (A 1-1-0-36 1 TD, Tra RECEIVING Odoms 2-19, Moz Beasley 6-76, Fr Schmalz 1-17, Ros	(UH) , Clari (UH) U) Su ylor 2- i: (UI tisek	Strong k 7-32 Mullin illivan -5-0-20 H) Wr 1-20 cks 3	g 34-7 , Sulli is 9-1 10-30 0, Eisr ight 4	184, H van 5 7-2-12 1-1-13 enack 1-62, T	-(-41), 20 1TD 2 0 TD er 0-1- Thoma ey 1-4;	10-70; Traylor), Clark , Zofko 1-0. s 2-35, (AU)

Attendance: 55, 203

But Houston took command early in the second half. After receiving the second half kickoff, the Cougars marched 73 yards in eight rushing plays and scored when Ted Heiskell cracked over from the one yard line. The two-point conversion attempt failed and Houston led 22-7. Auburn drove to the Houston 28-yard line before a Rat Riley 45-yard field goal was blocked. Auburn never recovered.

1971 Gator Bowl



Ole Miss 28
Auburn 35
January 2, 1971
Gator Bowl
Jacksonville, Florida

This game was billed as the "Battle of the Quarterbacks," and it was that and more. Auburn had Pat Sullivan, heir apparent to the Heisman Trophy the next year, and Ole Miss had Archie Manning, one of the top QBs

in SEC history.

Auburn started off quickly as it was the familiar combination of Sullivan to Terry Beasley for a 13-yard scoring strike with just over three minutes gone in the game. Auburn scored twice more before Ole Miss could retaliate. Sullivan connected with Alvin Bresler for an eight-yard touchdown pass. On the first play from scrimmage after the kickoff, Auburn recovered a Rebel fumble and went up 21 points as Sullivan executed the quarterback draw for 37 yards and a touchdown.

Manning led a Rebel comeback by directing his team to a 79-yard, 10-play drive capping it off with a one-yard run. Manning later connected with Floyd Franks on a 34-yard touchdown pass to cut Auburn's lead to 21-14 at the half.

A 42-yard, Sullivan-to-Beasley pass set up Auburn's first score in

 Ole Miss Auburn
 0
 14
 7
 7
 —
 28

 Auburn
 14
 7
 14
 0
 —
 35

 AU - Beasley 13 pass from Sullivan (Jett kick), 11:37, 1st

 AU - Bresler 8 pass from Sullivan (Jett kick), 1:06, 1st

 AU - Sullivan 37 run (Jett kick), 14:07, 2nd

 OM - Manning 1 run (Poole kick), 10:07, 2nd

 OM - Franks 34 pass from Manning (Poole kick), 3:47, 2nd

 AU - Zofko 6 run (Jett kick), 9:24, 3rd

 OM - Poole 23 pass from Chumbler (Poole kick), 4:49, 3rd

 AU - Willingham 55 punt return (Jett kick), 0:09, 3rd

OM	AU
First Downs	23
Rushing Yards	208
Passing Yards256	351
Passing (C-A-I) 23-39-1	27-44-1
Total Offense	559
Punts-Avg. 6-47.3	4-40.5
Fumbles/Lost 3/2	5/3
Penalty-Yards 2-13	6-63

OM - Chumbler 1 run (Poole kick), 7:06, 4th

RUSHING: (OM) Manning 11-95 1 TD, Ainsworth 11-68, Porter 6-31, Reed 4-16, Knight 1-5, Havard 1-0, Chumbler 4-(-6); (AU) Clark 14-108, Sullivan 10-35, 76fx 0.11-31, Inper 2-34, Lowry 2-4, Beasley 1-4

Zofko 11-23, Unger 2-34, Lowry 2-4, Beasley 1-4. **PASSING:** (*OM*) Manning 19-28-1-180 1 TD, Chumbler 4-11-0-76 1 TD; (*AU*) Sullivan 27-43-1-351 2 TD, Zofko 0-1-0, 0.

RECEIVING: (*OM*) Poole 9-111 1 TD, Franks 7-78 1 TD, Studdard 4-48, Ainsworth 3-19; (*AU*) Beasley 8-143 1 TD, Clark 7-23, Bresler 4-102 TD, Ross 4-37, Zofko 2-16, Lowry 1-25, Schmalz 1-5.

Attendance: 71,136

the second half, as Mickey Zofko hit off right tackle for a six yard touchdown run early in the third quarter. Manning led his team back again with a 42-yard run to put the Rebels at the Auburn 23-yard line.

Auburn's final score came on a Larry Willingham 55-yard punt return with only nine seconds remaining in the third quarter, to take the Tigers to a 35-21 advantage.

Manning was again the key to the Rebels final score as he scrambled for a 37-yard gain to the Auburn 34. From there Chumbler went over from the one to cut the Tigers' lead to seven.

1972 Sugar Bowl



Auburn 22 Oklahoma 40

January 1, 1972 Tulane Stadium New Orleans, Louisiana

The game was not as close as the score indicated and the score was bad enough. Auburn's long-dreamed-of, much-hoped-for trip to the Sugar Bowl turned into a nightmare as the Oklahoma Sooners, capitalizing on

three first half turnovers, executed their wishbone offense to perfection in building up a 31-0 halftime lead before cruising back to Norman with a 40-22 win.

The Sooners took the opening kickoff 77 yards in 13 plays and ran off over six minutes on the clock as they scored their first touchdown of the day on a Leon Crosswhite four-yard run, giving Oklahoma a quick 6-0 lead. The option was working to perfection five minutes later as quarterback Jack Mildren kept the ball for a five-yard touchdown run. A 71-yard punt return for a touchdown by Joe Wylie following Auburn's next possession opened the flood gates. Mildren scored twice more before the half on runs of four and seven yards to complete the first half whitewash and head into the locker room with a 31-0 lead.

After a 53-yard field goal by the Sooners, Auburn finally got on the scoreboard when Harry Unger dove over right guard from the one yard line. Oklahoma again scored on the option, this time Greg Pruitt sweeping around the left side from two yards out to make the

score 40-7.

Two Oklahoma fumbles set up the Tigers' last two scores as Sullivan connected with Sandy Cannon for an 11 yard touchdown pass and Unger again dove over from the one yard line. Final score, Oklahoma 40 - Auburn 22.

Oklahoma Auburn	19 0	12 0	3 7	6 15	_	40 22				
OU - Crosswhite 4 run (kick failed), 4:01, 1st OU - Mildren 5 run (Carroll kick), 3:05, 1st OU - Wylie 71 punt return (pass failed), 1:55, 1st OU - Mildren 4 run (run failed), 3:28, 2nd OU - Mildren 7 run (pass failed), 0:47, 2nd OU - Carroll 53 FG, 8:57, 3rd AU - Unger 1 run (Jett kick), 7:54, 3rd OU - Pruitz 2 run (kick failed), 9:25, 4th AU - Cannon 11 pass from Sullivan (Jett kick), 3:44, 4th AU - Unger 1 run (Beck run), 2:45, 4th										
First Downs Rushing Yard Passing Yard Passing (C-A Total Offense Punts-Avg Fumbles/Lost Penalty-Yards	ls s -l)		4	139 .11 4-0 150 5.4 5/2		AU 15 40 250 0-45-2 290 5-45.2 4/1 0-0				
Penalty-Yards										

Cannon 1-11 1 TD, Lowry 1-6, Robinette 1-0.

Attendance: 84.031

1972 Gator Bowl



Auburn Colorado

December 30, 1972 Gator Bowl Jacksonville, Florida 24

3

No one gave Auburn much of a chance in this, the 28th Annual Gator Bowl Classic. The Colorado Buffaloes were bigger, stronger and said to be quicker and meaner. Auburn lost its starting quarterback Randy Walls, to a knee injury at the start of the bowl

practice and had to bring on virtually unknown and untested Wade Whatley to lead the offense. Those experts who didn't think Auburn had a chance just didn't know these Tigers. The Tigers were predicted to finish with a 2-9 record against the nation's toughest schedule. Instead they finished with a 10-1 record and earned the nickname "The Amazin's" because they never seemed to know the odds and they never admitted defeat. The Tigers defeated No. 2 ranked and unbeaten Alabama 17-16 after blocking two consecutive punts for touchdowns in the final minutes of the game. Coach "Shug" Jordan called "The Amazin's" his favorite team.

Gardner Jett opened the Tiger scoring in the Gator Bowl with a 27-yard field goal early in the second quarter of action. A Colorado fumble on the ensuing possession gave the ball to the Tigers on the Buffalo 16-yard line. Five plays later, Whatley slid over from the one for Auburn's first touchdown.

Auburn's second touchdown of the game came with just over six minutes to play in third quarter when the Tigers executed the halfback pass to perfection. Mike Fuller received the pitch from Whatley and

connected with Rob Spivey for a 22-yard score capping a six-play, 56-yard drive. Colorado scored its only points of the game on a 33-yard Fred Lima field goal with 7:30 left to play in the game which ended an 80-yard 14-play drive.

The Tigers retaliated with a fake field goal that resulted in Auburn's final score. Holder Dave Beck took the snap, straightened up and threw to Dan Nugent for a 16-yard touchdown with one minute left to play to make the final score.

Colorado Auburn	0	0 10	0 7	3	_	3 24					
Aubuiii	U	10	'	'		24					
AU - Jett 52 FG, 14:16, 2nd AU - Whatley 1 run (Jett kick), 12:00, 2nd AU - Spivey 22 pass from Fuller (Jett kick), 3:32, 3rd CU - Lima 33 FG, 7:31, 4th											
AU - Nugent 16 pa	ass fro	m Bed	k (Jett	kick)	, 1:10,	4th					
				U		ΑU					
First Downs				_		AU 13					
First Downs Rushing Yard				14							
	s			14 63		13					
Rushing Yard	s s		2	14 63 04		13 153					
Rushing Yard Passing Yard	s s l)		2	14 63 04 -2		13 153 80					
Rushing Yard Passing Yard Passing (C-A-	s s l)		20-33	14 63 04 1-2 67		13 153 80 5-8-0					
Rushing Yard Passing Yard Passing (C-A- Total Offense	s s l)		2 20-33 2 . 5-39	14 63 04 -2 67		13 153 80 5-8-0 233					

RUSHING: (CU) Matthews 8-34, Davis 14-12, Johnson 6-10, Campbell 1-7; (AU) R.Fuller 12-72, Linderman 15-37, Henley 18-24, Whatley 13-20 1 TD. PASSING: (CU) Johnson 17-29-2-169, Duenas

Time of Possession 25:05

PASSING: (CU) Johnson 17-29-2-169, Duenas 3-4-0-35; (AU) Whatley 3-6-0-42, M.Fuller 1-1-0-22 1 TD. Beck 1-1-0-16 1 TD.

RECEIVING: (CU) Davis 7-10, Cain 4-45, Keyworth 3-55, Elwood 3-49, Collier 2-43, Campbell 1-2; (AU) Spivey 1-22 1 TD, Cannon 1-17, Nugent 1-16 1 TD, Henley 1-13, Gates 1-12.

Attendance: 71,114

1973 Sun Bowl



Auburn 17 34 Missouri **December 29, 1973**

Sun Bowl El Paso, Texas

Missouri's defense kept Auburn's offense off balance from the opening kickoff and stormed away with a 34-17 win in the 39th Annual Sun

Auburn was able to score first following a Missouri fumble which Auburn's Rusty Deen recovered at the Missouri 49. Auburn's seven play drive could only muster 30 yards and the Tigers settled for a 35-yard Roger Pruett field goal.

After an exchange of punts, Missouri recovered an Auburn fumble at the AU 35-yard line. One play later, Missouri had the lead as quarterback Chuck Link passed to John Kelsey for the TD.

Missouri scored again one minute later following another Auburn fumble. Ray Bybee scored on a two-yard run capping a three-play,

Missouri continued to move the ball, scoring on a 10 play 48-yard drive, with Ray Smith connecting with Kelsey from two yards for his

second touchdown, and a 21-3

With 3:08 to play in the first

half, Auburn started on its only

real offensive threat of the game.

Quarterback Phil Gargis passed

to Thomas Gossom from 17

yards out. Only eight seconds

remained in the half and Auburn

Missouri's John Moseley took

the ball 84 yards for the touch-

down. Missouri went to the

locker room with a comfortable

ond half scoring on a five-play,

33-yard drive that began after

recovering an Auburn fum-

ble. Smith found Jim Sharp in

the corner of the endzone on a

14-yard scoring strike to make

Missouri's lead 34-10.

Missouri opened the sec-

On the ensuing kickoff,

had cut the lead to 21-10.

Missouri lead.

28-10

Auburn Missouri	_	10 28	7 6	=	17 34	
AU - Pruett 35 FG,	13:3	9, 2nd				

- MU Kelsey 35 pass from Link (Hill kick), 10:14, 2nd MU - Bybee 2 run (Hill kick), 9:16, 2nd
- MU Kelsey 2 pass from Smith (Hill kick), 3:08, 2nd AU - Gossom 17 pass from Gargis (Pruett kick), 0:08, 2nd
- MU Moseley 84 kickoff return (Hill kick), 0:00, 2nd MU - Sharp 15 pass from Smith (kick failed), 4:11, 3rd
- AU Gossom 32 pass from Gargis (Pruett kick),

AU	MU
First Downs	20
Rushing Yards	295
Passing Yards120	95
Passing (C-A-I) 7-15-1	7-14-1
Total Offense233	390
Punts-Avg 6-45.7	6-37.0
Fumbles/Lost5/4	4/1
Penalty-Yards 1-5	2-29

RUSHING: (AU) McIntyre 10-46, Neel 7-26, Fuller 5-11, Linderman 3-9, Harbuck 2-9, Gargis 8-6, Ward 1-5, Whatley 5-1; (MU) Bybee 27-127 1 TD, Reamon 23-110, Moss 6-23, Smith 5-18, Muse 1-16,

Kelsey 2-14, Mulkey 3-4, Cook 1-2. **PASSING:** (AU) Gargis 7-15-1-120 2 TD; (MU)
Smith 7-12-0-60 2 TD, Link 1-2-1-35 1 TD.

RECEIVING: (AU) Spivey 3-56, Gossom 2-39 2 TD, Arnold 1-10, McIntyre 1-5; *(MU)* Kelsey 2-37 2 TD, Sharp 2-26 1 TD, Reamon 2-22, Bybee 2-11.

Attendance: 30.127

1974 Gator Bowl



3 Texas Auburn 27 **December 30, 1974 Gator Bowl** Jacksonville, Florida

The Auburn Tigers made their sixth Gator Bowl appearance, and their third in five years, a success when they defeated the Darrell Royalcoached Texas Longhorns 27-3. Had not Auburn fumbled seven times, a

bowl record, the score might have been even more embarrassing as the Tigers dominated from the opening kickoff.

The Tigers stopped the Longhorns on the Texas four-yard line following the opening kickoff and Texas never seemed to recover. Auburn got its first chance with the ball at its 40-yard line and promptly drove 60 yards for its first touchdown. The drive was capped when quarterback Phil Gargis connected with Ed Butler for a seven-yard score.

A Longhorn fumble gave the Tigers the ball at the Texas 27. Two Mitzi Jackson runs covered the distance to the endzone as Auburn went up 14-0 with only nine minutes gone in the game.

Texas started a drive on their own 23-yard line. The Longhorns moved the ball to the Auburn 18-yard line, behind the running of freshman running back, Earl Campbell, before the drive sputtered.

The Longhorns settled for a Billy Scott 35-yard field goal with 1:00 left to play in the first quarter and

Texas 0 0 0 — 0 11 — 27 Auburn 14 2 AU - Butler 7 pass from Gargis (Wilson kick), 8:08, 1st

AU - Jackson 2 run (Wilson kick), 6:25, 1st UT - Schott 35 FG, 0:59, 1st

AU - Wilson 28 FG, 0:09, 4th

AU - Safety, punt blocked through endzone, 6:38, 2nd AU - Butler 14 pass from Gargis (Gargis pass to Nugent), 5:34, 4th

UT	AU
First Downs	19
Rushing Yards	256
Passing Yards98	70
Passing (C-A-I) 10-21-3	7-13-2
Total Offense301	326
Punts-Avg 4-28.8	2-45.5
Fumbles/Lost 5/4	7/5
Penalty-Yards 5-37	6-70
Time of Possession 28:06	31:54

RUSHING: (UT) Campbell 23-91, Akins 11-40, Wyatt 5-33, Clayburn 5-21, Ingram 1-13, Walker 1-3, Pressley 3-2; *(AU)* McIntyre 19-89, Jackson 10-64 1 TD, Gargis 14-51, Neel 6-24, Burks 4-16, Henley 1-5, Gates 1-4, Harbuck 1-3, Ward 1-2, Vacarella 3-(-2).

PASSING: (UT) Akins 9-16-1-70, Pressley 1-5-2-28; (AU) Gargis 6-11-2-60 2 TD, Vacarella 1-1-0-10,

RECEIVING: (UT) Clayburn 3-16, Ingram 2-19, Padgett 2-15, Thompson 1-28, Samford 1-14, Wyatt 1-8; (AU) Nugent 2-22, Butler 2-21 2 TD, Neel 1-15, Henley 1-10, Gossom 1-2.

Attendance: 63 811

Auburn led 14-3.

When Texas tried to punt the ball away from inside their own 10-yard line, Auburn's Jim McKinney blocked the punt out of the endzone for a safety.

Auburn scored its final points in the fourth quarter. Gargis passed to Butler for 14 yards and a touchdown for one score. The Tiger 29-yard drive was set up by a Mike Fuller interception of a Texas pass. Gargis passed to Dan Nugent for the two-point conversion. Chris Wilson kicked a 28 yard field goal with 0:09 showing on the game clock.

Dec. 30, 2015

1982 Tangerine Bowl



Boston College 26 Auburn 33

December 18, 1982 Tangerine Bowl Orlando, Florida

The Auburn Tigers, 8-3 on the year and yearning for national recognition, defeated Boston College 33-26 before a sellout crowd of 51,296 in the Tangerine Bowl. The Tigers faced one of the nation's best passers in BC

quarterback Doug Flutie, but in the end it was Auburn, not Boston College, who lived by the pass. Auburn QB Randy Campbell was named the game's Most Valuable Player, narrowly edging teammates Lionel James who gained 101 yards on 18 carries, and Mark Dorminey, who intercepted one of Flutie's passes and was the game's most valu-

BC Auburn	7		0 10	16 0	Ξ	26 33
BC - Flutie 5 run (AU - Del Greco 19 AU - Jackson 1 ru AU - Howell 2 run BC - Snow 34 FG, AU - Jackson 6 ru AU - Del Greco 22 AU - Pratt 15 run BC - Nizolek 2 pas 10:55, 4th BC - Brennan 16 p	PFG, 9 n (Del 0 , 3:41, n (pas BFG, 8 (Del G ss fror	5:07, Greco Greco 2nd ss faile 8:44, Greco I in Fluti	lst b kick), kick), 0:4 8rd kick), 1 e (Flut	, 11:3 4:49, : 46, 2nd 1:10, 3 tie pas	2nd d ord ss to N	
			E	зс		ΔΙ

	вс	AU
First Downs	24	27
Rushing Yards	115	313
Passing Yards	299	177
Passing (C-A-I)	22-38-2	10-16-1
Total Offense	414	490
Punts-Avg	3-34.3	2-32.0
Fumbles/Lost	3/3	4/1
Penalty-Yards	2-38	3-30
Time of Possession	24:47	35:13

RUSHING: (*BC*) Stradford 15-67, Krystoforski 3-19, Brennan 1-17, Flutie 14-12 1 TD, Bell 1-0; (*AU*) James 17-101, Jackson 14-64 2 TD, Pratt 9-59, Evans 2-30, C.Campbell 2-21, R.Campbell 9-17, O'Neal 7-17, Walker 1-3, Howell 1-2, Washington 2-(-1).

PASSING: (BC) Flutie 22-38-2-299 2 TD; (AU) R.Campbell 10-16-1-177.

RECEIVING: (BC) Brennan 7-149 1 TD, Phelan 4-69, Nizolek 3-12 1 TD, Schoen 2-19, Krystoforski 2-15, Stradford 2-13, Zdanek 1-23, Biestek 1-(-1); (AU) Woods 3-67, Edwards 3-55, Beauford 1-34, West 1-14, Jackson 1-11, Walker 1-(-4).

Attendance: 51,296

able defensive player. The Tigers traveled by land as well as air. Ten Auburn backs carried the football, with James' 101 yards and Bo Jackson's two touchdowns leading the way. In all, Auburn gained 490 yards against BC; 313 rushing, 177 passing. Auburn led 23-10 at the half and stretched the lead to 33-10 before Boston College mounted a comeback against Auburn reserves. The Eagles scored on the last play of the game for the 33-26 final.

1984 Sugar Bowl



Michigan 7 Auburn 9 January 2, 1984

January 2, 1984
Louisiana Superdome
New Orleans, Louisiana

Al Del Greco's 19-yard field goal with 23 seconds remaining in the game gave Auburn a hard fought 9-7 win over Michigan and its first Sugar Bowl Championship.

It was Del Greco's third field goal

of the night as the Coral Gables, Fla., senior accounted for all of Auburn's scoring. In addition to the game winner, Del Greco had kicks of 31 and 32 yards.

Auburn's Bo Jackson was the game's leading rusher, gaining 130 yards on 22 carries. Jackson, closing out a brilliant sophomore season which saw him become a consensus All-American, was named winner of the Miller-Digby Trophy as the game's outstanding player.

Auburn's winning drive covered 60 yards in 16 plays. The Tigers took possession on their own 39 with 7:44 left in the game. The ball was on the Michigan one when Auburn elected to kick the field goal

rather than go for a touchdown on fourth and one.

Auburn 3 UM - S.Smith 4 run (Bergerno kick), 7:30, 1st AU - Del Greco 31 FG, 6:17, 3rd AU - Del Greco 32 FG. 8:51. 4th AU - Del Greco 19 FG, 0:23, 4th First Downs... Rushing Yards ... Passing Yards Passing (C-A-I). 2-6-1 Total Offense243 Punts-Avg.... Fumbles/Lost . 2/1 Penalty-Yards Time of Possession 22:28

RUSHING: *(UM)* Rogers 17-86, S.Smith 9-14 1 TD, Garrett 5-18; *(AU)* Jackson 22-130, Agee 16-93, James 18-83, Collins 2-1, Campbell 9-(-6).

PASSING: (UM) S.Smith 9-25-1-125; (AU)
Campbell 2-6-1-21.
RECEIVING: (UM) Markray 3-68, Bean 3-32,

RECEIVING: *(UM)* Markray 3-68, Bean 3-3 Nelson 3-20; *(AU)* James 1-15, Jackson 1-6.

Attendance: 77,893

Michigan

Coach Pat Dye's Tigers finished with an 11-1 record, the SEC Championship, and a third place national ranking in the AP, UPI and USA Today polls. The New York Times computer poll ranked the Tigers No. 1 based on results and schedule difficulty. Auburn's 1984 opponents averaged winning 70 percent of their games, not counting the games with Auburn.

Dec. 30, 2015

1984 Liberty Bowl



Auburn 21 Arkansas 15

December 27, 1984 Liberty Bowl Memorial Stadium Memphis, Tennessee

Halfback Bo Jackson closed out his injury-shortened junior season with a Liberty Bowl MVP performance against the Razorbacks of Arkansas. Jackson gained 88 yards on 18 carries and scored two touchdowns, with his

final score the difference in the game.

Arkansas scored first with 7:27 in the first quarter on a 31-yard field goal by Greg Horne. But with 3:00 left in the first period, Jackson capped off an 80-yard drive as he scored on a 2-yard run. Robert McGinty's PAT attempt was no good.

Auburn scored again before the first quarter was over when freshman cornerback Kevin Porter stepped in front of Arkansas quarterback Brad Taylor's intended receiver and raced 35 yards for a touchdown. Quarterback Pat Washington ran in for the two-point conversion. Porter's interception was the first of four interceptions the Auburn defense recorded in the game.

Arkansas made the score 14-9 with 11:56 remaining in the game when fullback Marshall Foreman scored from two yards out, three plays after Arkansas had recovered an Auburn fumble on the Tiger

6-yard line. The Hogs' two-point attempt failed.

> Then, with 5:38 remaining to be played, Jackson took a pitch around left end and took it 39 vards for the touchdown to make the score 21-9.

Arkansas scored with 3:10 remaining in the game on a 25-yard pass from Taylor to receiver James Shibest, but Auburn defensive end Kevin Greene blocked the extra point attempt.

The Auburn defense held strong on the final Razorback offensive series and the Tigers held on to win 21-15. The victory marked the third consecutive bowl victory for the Tigers and gave Auburn the best threeyear record in the Southeastern Conference with 29 total victo-

Auburn Arkansas 0 0 12 — 15

UA - Horne 31 FG, 7:27, 1st AU - Jackson 2 run (kick failed), 3:00, 1st AU - Porter 35 interception return (Washington run),

UA - Foreman 2 run (pass failed), 11:56, 4th AU - Jackson 39 run (Knapp kick), 5:38, 4th UA - Shibest 25 pass from Taylor (kick blocked), 3:10. 4th

	AU	UA
First Downs	13	20
Rushing Yards	168	130
Passing Yards	84	226
Passing (C-A-I)	5-15-0	19-40-4
Total Offense	252	356
Punts-Avg	9-37.9	4-38.3
Fumbles/Lost	1/1	0/0
Penalty-Yards	8-56	8-60
Time of Possession	29:42	30:18

RUSHING: (AU) Jackson 18-88 2 TD, Agee 4-29, Campbell 2-21, Ware 6-14, Jessie 3-9, Fullwood 11-4, Washington 3-4, Burger 1-1, Mann 1-(-2); (UA) Foreman 15-62 1 TD, Thomas 9-56, Forte 1-11, Edmonds 3-8, Tatum 1-3, Nutt 1-1, Taylor 7-(-11).

PASSING: (AU) Washington 5-12-0-84, Burger 0-2-0-0, Mann 0-1-0-0; (UA) Taylor 18-34-2-201 1 TD,

RECEIVING: (AU) Jackson 1-25, Beauford 1-24, Gainous 1-17, Weygand 1-10, Collins 1-8; *(UA)* Edmonds 10-68, Shibest 5-84 1 TD, Young 1-32, White 1-24, Lueders 1-15, Miller 1-3.

Attendance: 50 180

1986 Cotton Bowl



Auburn **Texas A&M** 16 36

January 1, 1986 **Cotton Bowl** Dallas, Texas

Auburn took its 8-3 regular season record to Dallas, Texas, to face SWC Champion Texas A&M in the 50th annual Cotton Bowl Classic. The bowl marked the fourth-consecutive bowl game for the Tigers and the

fulfillment of a commitment by the players to play in a New Year's Day contest.

Heisman Trophy winner Bo Jackson's five-vard touchdown burst early in the first quarter gave the Tigers an early 7-0 lead, but two score by the Aggies gave A&M the lead, 12-7, at the end of the first period.

With 8:28 remaining in the first half, Jackson took a pass from QB Pat Washington and raced 73 yards for a touchdown to again give Auburn the lead 13-12. But a 26-yard field goal by Aggie PK Scott Slater with 50 seconds remaining in the half would give Texas A&M

the lead for good.

Auburn Texas A&M 12 3 6 15 — 36 AU - Jackson 5 run (C.Johnson kick), 13:52, 1st

A&M - H.Johnson 11 run (kick failed), 6:12, 1st A&M - Woodside 22 run (pass failed), 3:00, 1st AU - Jackson 73 pass from Washington (run failed), 8:28. 2nd

A&M - Slater 26 FG, 0:50, 2nd A&M - Tony 21 run (pass failed), 12:13, 3rd AU - C.Johnson 26 FG, 7:19, 3rd A&M - Woodside 9 pass from Murray (Bernstine run),

2:22. 4th A&M - Toney 1 run (Slater kick), 0:03, 4th

AU	A&M
First Downs	21
Rushing Yards	186
Passing Yards154	292
Passing (C-A-I)7-17-2	16-26-1
Total Offense	478
Punts-Avg 5-43.8	5-45.0
Fumbles/Lost2/1	1/1
Penalty-Yards 1-5	5-45
Time of Possession 30:46	29:14

RUSHING: (AU) Jackson 31-129 1 TD, Agee 5-36, Ware 8-31, Fullwood 5-25, Washington 5-(-23); (A&M) Toney 17-72 1 TD, Vick 15-67, Woodside 3-32 1 TD, H.Johnson 5-22 1 TD, Nelson 1-2, Murray 4-(-9). PASSING: (AU) Washington 2-7-0-82 1 TD, Burger 5-10-2-72; (A&M) Murray 16-26-1-292 1 TD.

RECEIVING: (AU) Jackson 2-73 1 TD, Parks 2-32, Weygand 1-31, Agee 1-9, Tillman 1-9; (A&M) Bernstine 6-108, Woodside 3-88 1 TD, Walker 3-40, Thompson 1-19, Nelson 1-14, Harris 1-13, Webb 1-10.

Attendance: 73 137

Auburn managed only a field goal in the second half, a 26-yarder by freshman Chris Johnson, while Texas A&M romped to a 36-16 victory.

Twice in the fourth quarter, Auburn failed to convert fourth down situations, one halting a drive at the Aggie two-yard line.

QB Pat Washington was two of seven for 82 yards and was replaced due to injury in the second quarter by Jeff Burger, who was five for 10 for 72 vards. Bo Jackson capped off his Heisman season by rushing for 129 yards on 31 carries and one touchdown and catching two passes for 73 yards and a touchdown. He was named the offensive Player of the Game.

101

1987 Citrus Bowl



Auburn 16 Southern Cal 7 January 1, 1987 Florida Citrus Bowl Orlando, Florida

Auburn's January 1 date with Southern California in Orlando's Citrus Bowl marked the fifth consecutive bowl game for the Tigers, the third New Year's Day Bowl.

The Tigers' 9-2 regular season had

left them one victory shy of becoming only the fifth team in Auburn history to win 10 games in a single season. Auburn's all-time football record stood at 499 victories. A 16-7 triumph over USC, the nation's winningest bowl team, gave the Tigers their 10-2 record and the 500th all-time Auburn win.

USC was the first on the scoreboard when linebacker Marcus Cotton intercepted a Jeff Burger pass and returned it 24 yards for a Trojan touchdown. But that would be the only points USC would score the rest of the day.

In the second period, the Tigers culminated an 80-yard drive with Burger hitting tight end Walter Reeves with a three-yard touchdown pass. With 1:30 remaining in the first half, All-America tailback Brent Fullwood ran in from four yards out for a score. PK Chris Knapp kicked his second PAT of the quarter to give Auburn a 14-7 lead.

With 4:48 left, OLB Aundray Bruce hit USC QB Rodney Peete in the backfield, causing a fumble which was recovered by a teammate, Nate

Hill on the Auburn 18 ward line

Bruce, who recorded three QB sacks and caused a fumble which set up an Auburn scoring drive, was voted the overall Citrus Bowl MVP.

Auburn finished the season ranked sixth in the nation in the final AP poll and eighth in the UPI rankings.

1988 Sugar Bowl



AU - Tillman 17 pass from Burger (Lyle kick), 5:47, 1st

11-21-0

.314

2-20

SU - Glover 12 pass from McPherson (Vesling kick),

Auburn

AU - Lyle 40 FG, 0:47, 2nd SU - Vesling 27 FG, 5:34, 3rd

AU - Lyle 41 FG, 13:27, 4th

SU - Vesling 32 FG, 8:53, 4th

SU - Vesling 38 FG, 2:04, 4th AU - Lyle 30 FG, 0:01, 4th

First Downs Rushing Yards

Passing (C-A-I).
Total Offense

Punts-Avg... Fumbles/Lost

Penalty-Yards

Attendance: 75,495

Time of Possession 37:35

RUSHING: (SU) Orummon 17-82, Johnston 14-50, McPherson 20-31, Owens 4-11; (AU) Danley 13-42, Ware 4-3, Weygand 1-(-2), Burger 4-(-2).

(AU) Burger 24-33-1-171 1 TD, Donaldson 1-1-0-58. RECEIVING: (SU) Glover 6-91 1 TD, Kane 2-30,

Kelly 1-8, Johnston 1-6, Drummond 1-5; (AU) Danley

7-34, Tillman 6-125 1 TD, Donaldson 4-14, Reeves 3-20 Weygand 2-15, Ware 2-0, Bolton 1-15.

PASSING: (SU) McPherson 11-21-0-140 1 TD;

16 **Syracuse Auburn** 16 January 1, 1988 Louisiana Superdome

New Orleans, Louisiana

A 9-1-1 regular-season record and the 1987 Southeastern Conference championship earned the Tigers a trip to New Orleans and a January 1 date with unbeaten Syracuse in the USF&G Sugar Bowl.

Sophomore place-kicker Win Lyle's 30-yard field goal with one second remaining in the game gave the Sugar Bowl the first tie in its 54-year history, a 16-16 deadlock.

The game that matched the best of the South against the best of the East — the sixth-ranked Tigers and the fourth-ranked Orangemen. Auburn's first touchdown was set up on a 58-yard flanker reverse pass from wide receiver Duke Donaldson to wide receiver Lawyer Tillman. With 5:45 remaining in the first quarter, quarterback Jeff Burger hit

41

25-34-1

5-43

Tillman for a 17-yard score.

The Tigers held a 10-7 lead at halftime, but the Orangemen tied it at 10-10 by the end of the third quarter. Syracuse place-kicker Tim Vesling booted field goals of 32 and 38 yards in the fourth quarter while Auburn's Lyle was good on tries of 41 and 30 yards, the final kick tying the game for

Tillman, the game's leading receiver with six catches for 125 yards, was named the game's offensive MVP by ABC-TV.

The trip to New Orleans was Auburn's fourth New Year's Day bowl game in five years.

Tilli oli tile Auburii 40-yaru ilile.
The Auburn defense held
strong throughout the sec-
ond half. In the fourth quar-
ter, Auburn DT Tracy Rocker
dropped Peete for a 13-yard sack
and a safety, making the score
16-7.

Auburn	0	14	0	2	_	16
USC - Cotton 24 pa 10:17, 1st			`		,	
AU - Reeves 3 pass 2nd	s fro	m Burg	er (Kn	app k	ick), 8	:04,
AU - Fullwood 4 rur AU - Safety, Peete 8:35, 4th						€,
			US			AU
First Downs						19
Rushing Yards						200
Passing Yards Passing (C-A-I)						90 8-18-2
Total Offense						290
Punts-Avg						8-37.9
Fumbles/Lost .						2/2
Penalty-Yards.						9-84
Time of Posses	sic	n	23:	00		37:00
RUSHING: Emanuel 3-4, Peet TD, Harris 12-31, Joseph 3-6, Ware 2 PASSING: (0-1-0-0; (AU) Burg RECEIVING: Green 1-8, Jackson 1-2; (AU) Reeves 2-15, Harris 1-12.	e 10 lessi !-3, E (US) ler 8 ! (U 1-8 3-23	i-(-3); <i>(</i> : ie 10-2: Burger 4 C) Pee -18-2-9 (SC) Ai	(AU) I 3, Bolt 4-(-31) ete 12 0 1 TE ffholter e 1-8,	-ullwoton 1 -30-4). r 6-66 Tann	ood 28 -9, Ag -113, 6, Whit er 1-4	3-152 1 ee 2-7, Tanner te 1-17, Knight
Attendance: 51,	113					

Southern Cal 7

1989 Sugar Bowl



Florida State 13 Auburn 7

January 2, 1989 Louisiana Superdome New Orleans, Louisiana

Auburn lost to Florida State 13-7 in one of the most exciting Sugar Bowls ever played.

The Tigers spotted FSU a 13-0 lead early in the second quarter, then came roaring back and almost overtook the

Seminoles in the final seconds of the game.

Seminole tailback Sammie Smith became the first back in more than two years to gain 100 yards rushing against Auburn.

Then the Tigers began their run. Auburn scored on a 20-yard pass from Reggie Slack to All-America tight end Walter Reeves to cut the FSU lead to six points.

Florida St. Auburn	10 0	3 7	0	0	_	13 7
FSU - D.Williams FSU - Mason 35 FSU - Mason 31 AU - Reeves 20 p	FG, 5:5 FG, 11:	7, 1st 00, 2n	d	,), 2nd
			FS	U		ΑU
First Downs.				21		18
Rushing Yard	ls		1	48		108
Passing Yard	s		1	57		162

	FSU	AU
First Downs	21	18
Rushing Yards	148	108
Passing Yards	157	162
Passing (C-A-I)	14-27-1	19-33-3
Total Offense	305	270
Punts-Avg	. 4-35.0	4-35.8
Fumbles/Lost		3/2
Penalty-Yards	6-45	5-65
Time of Possession	33:35	26:25

RUSHING: (FSU) Smith 24-115, Carter 7-25, Williams 7-16 1 TD, Butts 1-6, Floyd 1-5, Dawsey 1-0, S.Ferguson 6-(-19); (AU) Danley 19-68, Joseph 8-47, Harris 4-6, Weydand 1-(-4), Slack 4-(-9).

Harris 4-6, Weygand 1-(-4), Slack 4-(-9). **PASSING:** (FSU) S.Ferguson 14-26-1-157, Johnson 0-1-0-0; (AU) Slack 19-33-3-162 1 TD.

RECEIVING: *(FSU)* Anthony 3-47, Carter 3-25, O'Malley 2-31, Williams 2-20, Dawsey 2-10, Johnson 1-16, Butts 1-8; *(AU)* Taylor 5-35, Danley 5-2, Tillman 4-48, Weygand 3-40, Reeves 2-37 1TD.

Attendance: 61,934

The Tigers had another first half threat when linebacker Smokey Hodge intercepted an FSU pass and returned it to the FSU 25, but a fumble at the 12 cost Auburn a scoring opportunity.

Time and time again in the second half, the Auburn defense stopped Florida State scoring threats, and with three minutes left, the Tigers began their move to glory from their own four-yard line.

Auburn converted three fourth down plays as it moved down field, but with five seconds left, an intercepted pass ended Auburn's hopes of victory and gave Auburn a 1-1-1 record in three Sugar Bowl appearances under Coach Pat Dye.

1990 Hall of Fame Bowl



Ohio State Auburn

14 31

January 1, 1990 Tampa Stadium Tampa, Florida

Reggie Slack led the No. 9-ranked Tigers to victory on New Year's Day as they defeated the Ohio State Buckeyes. Auburn started off slow with Slack throwing two interceptions in the first minutes of play. But when Stacy

Danley got the wind knocked out of him, the Tigers began playing a different game.

With the Buckeyes leading 14-3 in the second quarter, Shane Wasden returned a punt 34 yards to Ohio State's 33. As the clock was ticking down, Slack threw 11 yards to Greg Taylor for a touchdown.

In their first three possessions in the second half, the Tigers scored three times and led OSU 31-14. The big drive came in the second possession of third quarter with Auburn winning 17-14. The Tigers went 80 yards in 16 plays. On third and 11 at the OSU 41, Slack threw to

Ohio State Auburn	7 3	7 7		0 14		14 31
OSU - Snow 1 run (O'Morrow kick), 6:50, 1st AU - Lyle 19 FG, 2:14, 1st OSU - B. Stableim 9 pass from Frey (O'Morrow kick), 13:36, 2nd AU - Taylor 11 pass from Slack (Lyle kick), 0:11, 2nd AU - Taylor 4 pass from Slack (Lyle kick), 9:50, 3rd AU - Slack 5 run (Lyle kick), 9:22, 4th AU - Casey 2 pass from Slack (Lyle kick), 7:20, 4th						
			08	SU		AU
First Downs				.18		21
Rushing Yards	.			.66		171
Passing Yards						141
Passing (C-A-I)		16-3	1-1	1	6-23-2
Total Offices				000		240

OSU	AU
First Downs	21
Rushing Yards	171
Passing Yards232	141
Passing (C-A-I) 16-31-1	16-23-2
Total Offense298	312
Punts-Avg 7-41.1	5-40.8
Fumbles/Lost 1/0	1/0
Penalty-Yards 5-33	2-15
Time of Possession 28:13	31:47

RUSHING: *(OSU)* S.Graham 12-53, Snow 13-42 1 TD, Lee 2-0, Dumas 1-(-1), Frey 8-(-28); *(AU)* Danley 20-85, Williams 10-46, Joseph 7-43, Strong 2-7, A.Wright 1-4, Slack 5-(-14) 1 TD.

PASSING: (OSU) Frey 16-31-1-232 1 TD; (AU) Slack 16-22-2-141 3 TD, McIntosh 0-1-0-0.

RECEIVING: (OSU) J.Graham 5-103, Olive 4-55, Snow 3-30, Palmer 1-25, B.Stableim 1-9 1 TD, Lee 1-5, S.Graham 1-5; (AU) A.Wright 4-59, Taylor 4-33, 2 TD, Joseph 3-20, Casey 2-15, 1 TD, Wasden 1-9, Danley 1-8, Cherry 1-(-3).

Attendance: 61,934

Wasden for nine yards. He then threw to Alexander Wright on fourth and 2. Finally, three plays later, Slack raced up the middle seven yards for a touchdown with 8:33 to go in the game.

Auburn clinched the win with a 32-yard drive at the end of the game. When Ohio State failed at a fake punt attempt, Auburn used it to its advantage. Slack threw to Casey for a two-yard touchdown, putting the Tigers out of reach.

Reggie Slack was MVP of the game. He completed 16 of 22 passes for 141 yards, three touchdowns and rushed for a touchdown. Auburn ended the season with a 10-2 record.

1990 Peach Bowl



23 Indiana Auburn 27

December 29, 1990 **Atlanta-Fulton County Stadium** Atlanta, Georgia

Quarterback Stan White put the lid on a late Auburn come-frombehind win when he scampered one yard on a fourth-down bootleg to lift Auburn to a 27-23 win over Indiana in the 1990 Peach Bowl.

White's game-winning touchdown was his second of the day as the Tigers finished the 1990 season 8-3-1. For his efforts the freshman was named the Offensive MVP of the game. Auburn linebacker Darrel Crawford was named the Defensive MVP as the Tigers limited Indiana to just 220 yards total offense.

Auburn opened the scoring with White's first touchdown of the day, a six-yard run with 3:37 to play in the first quarter. Indiana tied the game at 7-7 on the final play of the first period when Trent Green

scored from three yards out.

0 13 — 23 Auburn 7 10 0 10 — 27 AU - White 5 run (Von Wyl kick), 11:23, 1st IU - Green 3 run (Bonnell kick), 0:00, 1st AU - Smith 11 pass from White (Von Wyl kick), 12:09, IU - Bonnell 42 FG, 5:57, 2nd AU - Von Wyl 26 FG, 1:23, 2nd AU - Von Wyl 43 FG, 11:34, 4th IU - Green 2 run (run failed), 6:32, 4th IU - Green 6 run (Bonnell kick), 2:27, 4th AU - White 1 run (Von Wyl kick), 0:39, 4th

IU	AU
First Downs	24
Rushing Yards	89
Passing Yards99	351
Passing (C-A-I) 10-19-0	31-48-0
Total Offense220	440
Punts-Avg 5-41.4	3-23.0
Fumbles/Lost1/1	2/2
Penalty-Yards 6-55	12-75
Time of Possession 31:51	28:09

RUSHING: (*IU*) Dunbar 21-81, Thompson 5-17, Miller 3-16, Green 14-7 3 TD; (*AU*) Williams 12-52, Smith 5-24, Joseph 5-20, Richardson 3-4, White 5-(-2) 2

PASSING: (IU) Green 10-19-0-99; (AU) White

RECEIVING: (IU) Thomas 3-43, Turner 3-26, Coleman 2-26, Dunbar 2-4; (AU) Hall 9-74, Casey 7-159. Baxter 4-22. Wasden 3-21. Hines 2-25. Joseph 2-16, Williams 2-12, Smith 1-11 1 TD, Overton 1-11.

Attendance: 38.912

Auburn scored on an 11-yard White to Alex Smith pass and tacked on a 26-yard Jim Von Wyl field goal to take a 17-10 lead into the half.

Following a scoreless third period, the Hoosiers took a 23-17 lead into the game's final minutes on the strength of two more touchdown runs by Green. Green's third touchdown of the day came with just 2:27 to play.

White and receiver Herbert Casey converted on a pair of critical third down situations on Auburn's final drive of the game to set up White's game winner in the last bowl game Auburn would play with Pat Dye as head coach.

1996 Outback Bowl



Penn State Auburn

January 1, 1996 Tampa Stadium Tampa, Florida

43

Under dark skies and incessant rain, Auburn's first bowl appearance in five years was anything but pleasant. Penn State routed the Tigers,

Penn State opened the game with

a 64-yard drive, but was stopped at the Auburn one after three downs inside the Tiger five. Brett Conway converted a 19-yard field goal for

Richardson was intercepted by Dell McGee at the Penn State 36. Five downs later, Nix connected with freshman receiver Robert Baker for a 25-yard touchdown and a 7-3 lead.

Conway field goals of 22- and 38-yards put Penn State on top to stay at 9-7.

Penn State	3	13	27	0 —	43
Auburn	0	7	0	7 —	14

PSU - Conway 19 FG, 8:18, 1st

AU - Baker 25 pass fro Nix (Hawkins kick), 12:39, 2nd PSU - Conway 22 FG, 9:14, 2nd

PSU - Conway 38 FG, 1:43, 2nd

PSU - Archie 8 pass from Richardson (Conway kick), 0:05, 2nd

PSU - Engram 9 pass from Richardson (Conway kick),

PSU - Pitts 4 pass from Richardson (pass failed), 7:27, 3rd

PSU - Enis 1 run (Conway kick), 4:20, 3rd

PSU - Engram 20 pass from Richardson (Conway kick) 3:21 3rd

AU - McLeod 12 run (Hawkins kick), 5:49, 4th

First Downs	19
Rushing Yards	220
Passing Yards221	94
Passing (C-A-I) 14-29-1	8-33-2
Total Offense487	314
Punts-Avg. 4-35.7	8-39.1
Fumbles/Lost 1/0	5/2
Penalty-Yards 6-35	5-39
Time of Possession 32:11	27:49

RUSHING: *(PSU)* Pitts 15-118, Milne 12-82, Archie 5-41, Enis 12-24, 1 TD, Sload 2-4, Eberly 1-(-1), McQueary 1(-1), D.Ostrosky 1(-1); *(AU)* Davis 12-119, Morrow 10-39, Craig 11-34, McLeod 2-20 1 TD, Beasley 2-9. Goodson 0-4, Nix 3-(-5).

PASSING: (PSU) Richardson 13-24-1-217 4 TD, McQueary 1-4-0-4, Archie 0-1-0-0; (AU) Nix 5-25-2-48 1 TD, Craig 3-8-0-46.

RECEIVING: (PSU) Engram 4-113 2 TD, Olsommer 2-21, Scott 2-17, Archie 2-14 1 TD, Jurevicius 1-43, Milne 1-5, Pitts 1-4 1 TD, Stephenson 1-4; (AU) Bailey 1-32, Baker 1-25 1 TD, Dillard 1-12, Hand 1-8, Goodson 1-8. Gosha 1-5. Fuller 1-4. McLeod 1-2.

Attendance: 65,313

Auburn took possession deep in its own territory with 1:43 remaining in the half. On third down with 19 seconds left, Nix, on the run, threw an ill-advised pass down the sideline that fell into the hands of free safety Kim Herring.

Penn State quickly went to work. Richardson completed a 43-yard pass down the left sideline to Joe Jurevicius at the Auburn eight. With five seconds left, Richardson found running back Mike Archie over the middle for a score.

The Nittany Lions scored on all four possessions in the third quarter. In the first drive, Richardson capped an eightyyard effort with a nine-yard strike to Engram.

Midway through the fourth, following a Penn State fumble, Auburn mounted a 43-yard scoring drive. Fullback Kevin McLeod raced up the middle for a touchdown and a final margin of 43-14.

1996 Independence Bowl



Army 29 Auburn 32

December 31, 1996 Independence Stadium Shreveport, Louisiana

Army's J. Parker's 27-yard field goal attempt with 29 seconds remaining sailed wide right as Auburn held off a late Cadet charge to win the 1996 Independence Bowl, 32-29.

In winning its first bowl game in

six years, Auburn utilized the talents of quarterback Dameyune Craig. Craig threw for an Independence and Auburn bowl record 370 yards while rushing for 75 more in earning Offensive MVP honors.

Craig led Auburn to the game's first 20 points, throwing touchdown strikes to Tyrone Goodson (30 yards) and Willie Gosha (seven yards) and setting up a pair of Jaret Holmes field goals.

Meanwhile, the Tiger defense held Army's option attack in check for most of the first half. The Cadet's finally got on the scoreboard when Bobby Williams scored with 1:27 remaining in the first half to make it 20-7, Auburn.

Auburn built its lead to 32-7 in the third quarter on a 33-yard scram-

Army Auburn	0 10	7 10	•	22 0	_	29 32
AU - Holmes 31 FC AU - Goodson 30 p 5:20, 1st				Holme	s kick)	,
AU - Gosha 7 pass 2nd	from	Craig	(Holn	nes kid	ck), 12	:17,
AU - Holmes 49 FC						
ARMY - B.Williams		,		,.	5, 2nd	
AU - Craig 33 run (
AU - R.Williams 18						
ARMY - Perry 12 r						
ADMV P Williams	1 ru	a (Darl	kor kie	V) 5.F	2 Ath	

ARMY - Richardson 30 pass from McAda (B.Williams

run), 1:27, 4th

	ARMY	AU
First Downs	21	27
Rushing AttYards	58-239	36-161
Passing Yards	148	370
Passing (C-A-I)	9-16-0	24-42-1
Total Offense		531
Punts-Avg	6-43.0	2-41.5
Fumbles/Lost	1/1	3/2
Penalty-Yards	3-20	5-47
3rd Down Conv	4-of-13	7-of-16
Time of Possession	30.12	20.48

RUSHING: (ARMY) Perry 19-80 1 TD, B.Williams 11-79 2 TD, McAda 13-46, Brizic 9-33, Hewitt 5-21, Thomas 1-(-20); (AU) Craig 13-75 1 TD, R.Williams 12-72 1 TD, Beasley 8-5, McLeod 2-5, Copper 1-4.

PASSING: (ARMY) McAda 9-16-0-148 1 TD; (AU) Craig 24-42-1-370 2 TD.

RECEIVING: (ARMY) B. Williams 3-74, Richardson 2-59 1 TD, Thomas 1-13, Brizic 1-6, Leshinski 1-5, Perry 1-(-9); (AU) Gosha 10-132 1 TD, Baker 5-103, Bailey 4-39, Goodson 2-78 1 TD, Cooper 2-15, McCovery 1-3.

Attendance: 41,366

ble by Craig and an 18-yard burst by Rusty Williams. Two-point attempts after both scores failed.

Army made a valiant comeback in the fourth quarter as Demetrius Perry and Bobby Williams both scored touchdowns to cut Auburn's lead to 32-21 with 5:52 left. Cadet quarterback Ronnie McAda then found Rod Richardson on a 30-yard catch-and-run for another touchdown with 1:27 remaining. Williams' two-point run made the score 32-29.

After recovering the ensuing on-side kick and moving the ball to Auburn's 10, Army tried the 27-yard field goal attempt by Parker on third down.

1998 Peach Bowl



Clemson 17
Auburn 21
January 2, 1998
Georgia Dome

Atlanta, Georgia

Auburn scored 15 fourth-quarter points to support a tenacious Tiger defensive effort in a 21-17 Peach Bowl win over Clemson.

Auburn trailed 17-6 entering the final stanza, but cut the lead to 17-12

on Dameyune Craig's 22-yard scramble early in the quarter.

Five minutes later, Rusty Williams put the Tigers ahead to stay, 18-17, with a seven-yard run. Jaret Holmes added a 22-yard field goal, his third of the day, with 4:11 left.

Auburn's defense dominated the game, holding Clemson under 100 yards in both rushing (60) and passing (86) and to just 146 yards total.

Auburn held Clemson to just four first downs and had just one of 14 third-down attempts converted against it.

Holmes' career-long 52-yard field goal gave Auburn a 3-0 with 9:49 left in the first quarter. But Clemson took the lead midway through the second quarter after blocking a Holmes' punt. Chad Speck returned the block 18 yards for a touchdown and a 7.3 Clemson lead.

18 yards for a touchdown and a 7-3 Clemson lead.

Auburn trimmed the lead to 7-6 with a 24-yard Holmes field goal before halftime, but another blocked punt set up another Clemson touchdown with 5:15

left in the third.

Aubuiii	•	•	٠				
AU - Holmes 52 FC CU - Speck 18 blo 6:31, 2nd	- ,	,	turn (Richa	rdson l	kick),	
AU - Holmes 24 F0	G, 4:15	, 2nd					
OLL MEH	0	D:-I		13.414	- 4-	o 1	

CU - Witherspoon 2 run (Richardson kick), 5:15, 3rd CU - Richardson 48 FG, 1:48, 3rd

AU - Craig 22 run (pass failed), 13:29, 4th AU - R.Williams 7 run (pass failed), 8:45, 4th

AU - Holmes 22 FG, 4:11, 4th

CI	U AU
First Downs	4 18
Rushing AttYards27-6	0 36-107
Passing Yards	6 259
Passing (C-A-I) 11-25-	1 15-44-0
Total Offense14	6 366
Punts-Avg 9-43.	.7 6-25.8
Fumbles/Lost	0 1/1
Penalty-Yards 5-5	9 7-63
3rd Down Conv1-of-1	4 5-of-18
Time of Possession 28:0	6 31:54


RUSHING: (CU) Priester 19-74, Austin 3-3, Witherspoon 1-2 1 TD, Greene 4-(-7); (AU) R.Williams 18-71 1 TD, Craig 9-25 1 TD, Carter 4-7, Beasley 5-4.

PASSING: (CU) Greene 11-25-1-86; (AU)

Craig 15-44-0-259. **RECEIVING:** (*CU*) Austin 3-32, Home 2-10, Hall, 2-6, Wofford, 2-5, Gardner 1-27, Lawyer 1-6: (*AU*) Bailey 4-119, Goodson 4-65, Poor 4-43, R.Williams 1-33, Lowe 1-8, Beasley 1-(-9).

Attendance: 71,212

2001 Florida Citrus Bowl



Auburn 28 Michigan 31

January 1, 2001 Florida Citrus Bowl Orlando, Florida

The 20th-ranked Auburn Tigers made a late fourth quarter charge, but fell short, losing to 17th-ranked Michigan Wolverines, 31-28, in the Capital One Florida Citrus Bowl.

The Tigers utilized the arm of senior

quarterback Ben Leard who set two Auburn bowl records by throwing for 394 yards and three touchdowns. Answering a first quarter 31-yard Wolverine touchdown pass from Drew Henson to David Terrell, Leard threw his first of touchdown to Ronney Daniels in the second quarter to tie the game at 7-7.

Auburn took the lead as Leard hit senior Clifton Robinson on a 20-yard touchdown with 11:04 before the half. But, Henson connected on a four-yard pass to B.J. Askew to tie the game at 14-14. Michigan regained the lead on an 11-yard scamper from Anthony Thomas to end the first half at 21-14.

Michigan built its lead to 28-14 in the third quarter as Thomas, named the game's MVP, entered the endzone on a 25-yard burst,

Michigan / 14 10 0 — 31
UM - Terrell 31 pass from Henson (Epstein kick), 6:27, 1st
AU - Daniels 19 pass from Leard (Duval kick), 14:17, 2nd
AU - C. Robinson 20 pass from Leard (Duval kick), 11:04, 2nd
UM - Askew 4 pass from Henson (Epstein kick), 6:41, 2nd
UM - Thomas 11 run (Epstein kick), 0:54, 2nd
UM - Thomas 25 run (Epstein kick), 6:41, 3rd
AU - Johnson 12 run (Duval kick), 4:08, 3rd
UM - Epstein 41 field goal, 1:35, 3rd
AU - Green 21 pass from Leard (Duval kick), 2:26, 4th

Auburn

	AU	UM
First Downs		21
Rushing AttYards	35-92	42-159
Passing Yards	394	294
Passing (C-A-I)	28-37-2	15-21-0
Total Offense	486	453
Punts-Avg	3-42.7	4-43.5
Fumbles/Lost	2/1	2/1
Penalty-Yards	7-60	2-20
Time of Possession	30.03	29:57

RUSHING: (AU) Johnson 25-85 (TD), Evans 3-16, C. Robinson 1-4, Carter 2-(-2), Leard 4-(-11); (UM) Thomas 32-182 (2 TD), Bellamy 3-13, Cross 1-0, Henson 6-(-36).

PASSING: (AU) Leard 28-37-2, 394 (3 TD); (UM) Henson 15-20-0, 294 (2 TD), Thomas 0-1-0, 0. RECEIVING: (AU) Daniels 7-98 (TD), Willis 5-69, Evans 4-51, Green 4-49 (TD), C. Robinson 3-70 (TD), Carler 3-42, Johnson 2-15; (UM) Terrell 4-136 (TD), Walker 4-100. Thomas 4-32. Askew 3-26 (TD).

Attendance: 66,928

his longest of the day. Auburn junior running back Rudi Johnson crossed the goal line with 4:08 to go in the third, to bring Auburn within seven, 28-21. The Wolverines connected on a 41-yard field goal by Hayden Epstein to increase their lead to 31-21 to end the quarter.

Leard responded by connecting with freshman Deandre Green on a 21-yard pass in the endzone to trim Michigan's lead to three, 31-28, with 2:26 to go.

Duval's ensuing on-side kick was recovered by Michigan and the Wolverines ran out the clock to earn the 31-28 win.

Leard was named Auburn's offensive MVP while Javor Mills, who recorded six tackles and two sacks, was the Tigers' defensive MVP.

2001 Chick-fil-A Peach Bowl



Auburn 10
North Carolina 16
December 31, 2001
Georgia Dome
Atlanta, Georgia

A New Year's Eve invitation to the Chick-fil-A Peach Bowl pitted 7-4 Auburn against 7-5 North Carolina. In a defensive battle, North Carolina held off a late fourth quarter charge to beat Auburn, 16-10, in the Georgia

Dome in Atlanta.

In the first quarter, North Carolina recovered a fumble and returned it 18 yards to the Tiger 10-yard line. Two plays later, North Carolina tailback Willie Parker took the ball off right end for the UNC touchdown.

The only other score in the half came when the Tar Heels drove the ball 84 yards resulting in a field goal by kicker Jeff Reed.

North Carolina came out of halftime and added to their lead as Peach Bowl Offensive MVP QB Ronald Curry scrambled 62 yards for a touchdown putting UNC ahead 16-0.

The Auburn defense responded well, not allowing any more points for the rest of the game and treated football fans to a play that will be remembered in Auburn football history.

An errant Darian Durant pass was snatched out of the air by whip Karlos Dansby as he was falling out of bounds. Dansby then tossed the ball to linebacker Dontarrious Thomas to complete an amazing interception. The play was later nominated for the ESPY Awards' "Most

Spectacular Play" of the year.

The Auburn offense, feeding off the momentum from the interception, moved the ball down the field. Jason Cambell connected with Casinious Moore on an 11-yard pass that set up Damon Duval's 34-yard field goal with 13:16 left in the game.

After recovering a muffed snap late in the fourth quarter, backup QB Daniel Cobb connected with tight end Lorenzo Diamond, who rumbled 12 yards for an Auburn touchdown, pulling the Tigers within six points.

North Carolina recovered the ensuing onside kick to hold on for the 16-10 win.

N. Carolina Auburn	7 0	3 0	6 0	0 10	Ξ	16 10
UNC - Parker 10 ru UNC - Reed 22 fiel UNC - Curry 62 rui	ld goa	I, 0:55	, 2nd			
AU - Duval 34 field AU - Diamond 12 p	goal,	13:16	, 4th	,		:18, 4th

UNC	AU
First Downs	12
Rushing AttYards40-174	32-31
Passing Yards114	145
Passing (C-A-I) 13-21-1	18-28-2
Total Offense288	186
Punts-Avg 3-39.8	9-49.3
Fumbles/Lost1/1	0/0
Penalty-Yards 9-73	4-26
3rd Down Conv. 4-of-15	2-of-13
Time of Possession 32:02	27:58

RUSHING: (UNC) Parker 19-131 (TD), Curry 10-67; Lewis 3-6, Williams 2-0, Team 3-(-5), Durant 2-(-12), Lafferty 1-(-13); (AU) Brown 6-28, Butler 8-22, Moore 5-21, Campbell 8-1, Johnson 1-0, Carter 1-(-7), Team 3-(-34).

PASSING: (UNC) Durant 7-14-1, 76; Curry 5-6-0, 25; Lafferty 1-1-0, 13; (AU) Campbell 12-18-1, 74; Cobb 6-10-1, 71 (TD).

RECEIVING: *(UNC)* Aiken 7-73, Parker 3-24, Daniels 3-27, Willis 3-17, Dannold 2-17 (TD), Moore 2-16, Walkins 2-16, Johnson 2-14, Carter 1-21, Ratliff 1-18, McIntyre 1-8, Brown 1-(-4)

Attendance: 71, 827

2003 Capital One Bowl



Auburn 13 Penn State 9

January 1, 2003 Florida Citrus Bowl Orlando, Florida

On a warm and windy day in Orlando, the 19th-ranked Auburn Tigers knocked off 10th-ranked Penn State behind a stymieing defense and Capital One Bowl MVP Ronnie Brown's 184 yard, two touchdown

performance. Penn State's Larry Johnson, who finished third in the Heisman Trophy balloting, was unable to get on track as Auburn's defense limited him to only 72 yards on 20 carries.

Auburn fumbled on its first possession giving Penn State the ball on the 15-yard line, but the Nittany Lions were forced to settle for a 21-yard Robbie Gould field goal.

The Auburn defense held the Nittany Lion's offense the rest of the half, allowing only a 27-yard field goal by Gould.

After a sluggish first half, the Tigers came out in the third quarter with a run-dominated offensive scheme and Ronnie Brown punished the Penn State defenders to the tune of 119 second half yards.

Auburn took its first possession of the second half and marched 74 yards, scoring on a one-yard Brown touchdown run, which put Auburn ahead, 7-6. The fast Tiger defense took control, allowing Penn State only 31 yards of offense in the third quarter.

Penn State replaced quarterback Zack Mills with Michael Robinson who sparked the Nittany Lion offense to a fourth quarter field goal, putting Penn State up 9-7.

On Auburn's next possession, Damon Duval's punt was downed

at the one-yard line pinning Penn
State deep in their own territory.

After a short punt by Penn State, Auburn drove the ball inside the red zone, where Ronnie Brown bounced a run to the outside taking it 17 yards for the game winning touchdown.

Brown's 184 yards rushing were the most ever by an Auburn player in a bowl, and it was the most yards rushing of anyone in the 2003 bowl season. Dontarrious Thomas was named the game's defensive MVP after helping hold Penn State to just 268 yards.

Penn State Auburn	3 0	3 0	0 7	3 6	=	9 13
PSU - Gould 21 fir PSU - Gould 27 fir AU - Brown 1 run PSU - Gould 31 fir AU - Brown 17 rur	eld goal (Duval eld goal	l, 1:44 kick), l, 10:1	, 2nd 3:52, 0, 4th	3rd		
			PS	U		AU
First Downs						12
Rushing Att\					5	0-200
Passing Yards						78
Passing (C-A-					10)-17-1
Total Offense					,	278
Punts-Avg Fumbles/Lost					4	1-48.2 3/1
Penalty-Yards						9-84
3rd Down Cor					7	-of-16
Time of Posse						32:11
	,,,,,,,,,,,,,,,,,,,,,,,,,,,,,,,,,,,,,,,	• · · · · ·				02
RUSHING:	(PSU)	John:	son 20	D-72, I	Mills 9-	56, M.
Robinson 5-30, Sr	nith 1-1	0, Jef	fersor	1-2;	(AU)	Brown
37-184 (2 TD), Sn						
PASSING:					M. Rob	oinson
2-3-0, 31; (AU) C						
RECEIVING						
Kranchick 2-15,						
McHugh 1-8, Willia Johnson 2-17, Dia						
1-9, M. Willis 1-6,					I-11, D	ailicis
Attendance: 6	6,334					

2003 Gaylord Hotels Music City Bowl



Wisconsin 14 Auburn 28 December 31, 2003

The Coliseum

Nashville, Tennessee

With the combination of a stellar defensive performance that included six sacks and the leadership of MVP Jason Campbell, Auburn put together 14 fourth-quarter points en route to a 28-14 Music City Bowl win over

Wisconsin.

After a scoreless first period, Wisconsin started the second quarter by driving to the Auburn seven-yard line where the Badgers had a first and goal, but Auburn's defense forced Wisconsin to settle for a 20-yard field goal for a 3-0 lead.

Auburn responded on the next drive as Ronnie Brown gained 43 yards on six carries culminating with a one-yard touchdown to give the Tigers a 7-3 lead. Wisconsin managed another field goal before the half to make the score 7-6 at the intermission.

Auburn struck first in the second half, going 80 yards on 16 plays and taking 7:16 off the clock. Carnell Williams finished the drive with a one-yard plunge up the middle for the touchdown.

In the fourth quarter, Jim Sorgi led Wisconsin on a 52-yard drive, capping it with a 12-yard pass to Lee Evans for a touchdown and a two-point conversion pass to tie the game at 14.

The Badgers seemed to have the momentum in their favor until Carlos Rogers deflected a pass that Will Herring intercepted on the Auburn 13-yard line. Two plays later, Campbell connected with Jeris McIntyre on third and eight for a 51-yard gain to the Wisconsin 34-yard

UW	AU
First Downs	15
Rushing AttYards37-128	40-203
Passing Yards203	157
Passing (C-A-I) 17-29-1	11-23-1
Total Offense331	360
Punts-Avg 4-38.5	8-45.2
Fumbles/Lost0/0	0/0
Penalty-Yards 4-25	8-66
3rd Down Conv. 6-of-14	6-of-14
Time of Possession 31:00	29:00

RUSHING: *(UW)* Davis 17-77, Evans 3-19, Bernstein 1-2, Smith 4-1, Stocco 1-(-14), Sorgi 10-(-26); *(AU)* Williams 18-68 (2 TD), Campbell 9-67, Brown 13-62 (2 TD).

PASSING: (UW) Sorgi 13-22-1, 169 (TD); Stocco 4-7-0, 34; (AU) Campbell 10-22-1, 138; Williams 1-1-0, 19.

RECEIVING: (UW) Williams 6-57, Evans 4-51, Charles 3-48, Daniels 1-14, Bernstein 1-8, Smith 1-6; (AU) McIntyre 3-74, Daniels 3-40, Johnson 2-21, Taylor 1-13, Obomanu 1-6, Brown 1-3.

Attendance: 55,109

line. It took Auburn just three more plays to put it in the end zone as Brown scored for the second time from two yards out.

Auburn put an exclamation point on the game during the ensuing Wisconsin drive when Reggie Torbor and Karlos Dansby sandwiched Sorgi, causing a fumble. T.J. Jackson recovered it, and two plays later Auburn put the final points on the board with a one-yard run by Williams to make the score 28-14.

Campbell passed for 138 yards, rushed for 67 yards and engineered two fourth-quarter scoring drives. Auburn's de-fense held Wisconsin to 261 yards. Torbor collected 2.5 sacks and Dansby totaled a team-high 10 tackles including 1.5 sacks.

107

2005 NOKIA Sugar Bowl



13 Virginia Tech **Auburn**

January 3, 2005 Louisiana Superdome **New Orleans, Louisiana**

Auburn completed a perfect season as the No. 3 Tigers held off a late Virginia Tech rally for a 16-13 victory in the NOKIA Sugar Bowl at the Louisiana Superdome. The win improved the Tigers' record to 13-0

and ensured the first 13-win season in school history.

Auburn, just the seventh team to go undefeated in league play since the Southeastern Conference went to divisional play in 1992, jumped out to a 16-0 lead in the first three quarters before the Hokies got on the board. Two late fourth-quarter scores allowed Virginia Tech back into the game, but an onside kick with two minutes left was recovered by the Tigers.

Jason Campbell, voted the NOKIA Sugar Bowl's Most Valuable Player, threw for 189 yards on 11-of-16 passing and one score. Campbell, who played his last game in an Auburn uniform, connected with Devin Aromashodu on a 5-yard touchdown pass late in the third quarter, giving the Tigers a 16-0 advantage.

The tandem of senior running backs Ronnie Brown and Carnell Williams rushed for 68 and 61 yards, respectively.

Placekicker John Vaughn connected on three field goals in the first half from 23, 19 and 24 yards to send the Tigers to a 9-0 lead entering halftime. The three field goals tied an Auburn record in a bowl game, last set by Jaret Holmes at the 1998 Peach Bowl.

After Campbell connected with Aromashodu for a 16-0

Virginia Tech 0 0 Auburn 6 3					
AU - Vaughn 23 field goal, 8:44, 1st AU - Vaughn 19 field goal, 1:10, 1st AU - Vaughn 24 field goal, 1:50, 2nd AU - Aromashodu 5 pass from Campbell (Vaughn kick), 10:39, 3rd VT - Morgan 29 pass from Randall (Randall pass failed), 6:58, 4th VT - Morgan 80 pass from Randall (Pace kick), 2:01, 4th					
	VT	AU			
First Downs		AU 14			
First Downs	19				
	19	14			
Rushing AttYards	19	14 43-110			
Rushing AttYards Passing Yards	19 22-76 299 21-38-2	14 43-110 189			
Rushing AttYards Passing Yards Passing (C-A-I)	19 22-76 299 21-38-2 375	14 43-110 189 11-16-1			
Rushing AttYards Passing Yards Passing (C-A-I) Total Offense	19 22-76 299 21-38-2 375 5-35.2	14 43-110 189 11-16-1 299			
Rushing AttYards Passing Yards Passing (C-A-I) Total Offense Punts-Avg.	19 22-76 299 21-38-2 375 5-35.2 0/0	14 43-110 189 11-16-1 299 4-43.0			
Rushing AttYards. Passing Yards Passing (C-A-I). Total Offense Punts-Avg. Fumbles/Lost Penalty-Yards 3rd Down Conv.	19 22-76 299 21-38-2 375 5-35.2 0/0 7-57 3-of-12	14 43-110 189 11-16-1 299 4-43.0 1/1			
Rushing AttYards Passing Yards Passing (C-A-I) Total Offense Punts-Avg Fumbles/Lost Penalty-Yards	19 22-76 299 21-38-2 375 5-35.2 0/0 7-57 3-of-12	14 43-110 189 11-16-1 299 4-43.0 1/1 4-35			

PASSING: (VT) Randall 21-38-2, 299 (2 TD); (AU) J. Campbell 11-16-1, 189 (TD).

Williams 2-(-6), Wallace 1-35, Aromashodu 1-5 (TD).

Attendance: 77,349

RECEIVING: (VT) Hyman 5-71, Morgan 3-126 (2 TD), Royal 3-37, King 3-12, Clowney 2-23, Mazzetta 1-20, Humes 1-10; (AU) Taylor 5-87, Mix 2-68, C. AU lead, Virginia Tech's Josh Morgan found the end zone twice -- the first on a 29-yard reception from Bryan Randall and the second on an 80-yarder with two minutes to play.

The win gave Auburn three straight bowl game victories, a first for the school since 1982-84. It also sent Auburn to its 15th straight victory dating back to the 2003 season, the program's longest since 1993-94 and second longest streak in school history. The 15 consecutive wins gave the Tigers national prominence as the third-longest in the nation at the end of the season, trailing only Southern California and Utah.

2006 Capital One Bowl



Wisconsin Auburn

24 10

January 2, 2006 Citrus Bowl Orlando, Florida

Brian Calhoun rushed for 213 yards and one touchdown and John Stocco passed for 301 yards and two scores as Wisconsin defeated Auburn, 24-10, in the 2006 Capital One Bowl. The loss snapped Auburn's three-game bowl

winning streak.

Wisconsin took a 17-0 lead into halftime, but the Tigers scored 10 straight points to pull within 17-10 early in the fourth quarter. Brandon Cox found Courtney Taylor for a 9-yard score at the 14:49 mark of the fourth to pull Auburn within seven.

However, Calhoun rushed for a 33-yard touchdown less than two minutes later, giving the Badgers the final 24-10 outcome.

Cox finished 15-of-33 for 137 yards and one touchdown, while Kenny Irons rushed for 88 yards -- giving him 1,293 on the season - the sixth-best single-season mark in Auburn history.

Ben Obomanu ended his Auburn career with five receptions for 62 yards. His senior counterpart, Anthony Mix, caught two passes for 11 yards, giving him 1,010 yards in his career.

Wisconsin opened the game's scoring when Stocco found Brandon Williams on a 30-yard reception at the 7:55 mark of the first quarter.

UW's Taylor Mehlhaff connected on his only field goal of the day, a 19-yarder, at the end of the first quarter, then watched as Stocco found

> Owen Daniels for a 13-yard touchdown pass in the second quarter.

John Vaughn connected on a 19-yard field goal, his 12th of the season, in the third quarter to put Auburn on the board.

Defensively, David Irons led the Tigers with 11 tackles.

Senior Wayne Dickens posted his second multiple-sack game of the season, finishing with two, while Stanley McClover had one.

Wisconsin	10	7	0	7	_	24	
Auburn	0	0	3	7	_	10	

UW - B. Williams 30 pass from Stocco (Mehlhaff kick),

UW - Mehlhaff 19 field goal, 0:21, 1st UW - Daniels 13 pass from Stocco (Mehlhaff kick),

AU - Vaughn 19 field goal, 11:54, 3rd AU - Taylor 9 pass from Cox (Vaughn kick), 14:49, 4th

UW - Calhoun 33 run (Mehlhaff kick), 13:22, 4th

UV	/ AU
First Downs	4 19
Rushing AttYards42-24	7 35-99
Passing Yards30	1 137
Passing (C-A-I) 15-27-	0 15-33-1
Total Offense69-54	8 68-236
Punts-Avg 3-45.	3 6-45.7
Fumbles/Lost 2/	1 1/1
Penalty-Yards 7-5	6 5-35
3rd Down Conv7-of-1	5 4-of-14
Time of Possession 31:4	8 29:12

RUSHING: (UW) Calhoun 20-213 (TD), B. Williams 4-35, Walker 2-9, Team 1-0, Stocco 5-(-10); (AU) K. Irons 22-88, Lester 7-31, Obomanu 1-8, Cox

PASSING: (UW) Stocco 15-27-0, 301 (2TD) (AU) Cox 15-33-1, 137 (TD).

RECEIVING: (UW) B. Williams 6-173 (TD), Ori 4-74, Daniels 3-46 (TD), Calhoun 1-8, J. Walker 1-0; (AU) Obomanu 5-62, Aromashodu 2-16, Taylor 2-14 (TD), Mix 2-11, K. Irons 1-21, Lester 1-9, Wallace 1-4, Slaughter 1-0.

Attendance: 57,221

2007 AT&T Cotton Bowl Classic



Auburn 17 Nebraska 14

January 1, 2007 **Cotton Bowl** Dallas, Texas

John Vaughn's 42-yard field goal in the third quarter proved to be the game winner as Auburn took the 71st AT&T Cotton Bowl Classic with a 17-14 victory over Nebraska in Dallas.

Vaughn connected on his 20th field goal of the season at the 6:20 mark of

the third quarter, the game's only points of the second half, to give Auburn its 11th win of the season for the fourth time in school history.

The Auburn defense was stout against Nebraska, limiting the Cornhuskers to just 230 yards of total offense, including 73 in the second half. Karibi Dede began the defense's dominance in the first half, intercepting a Zac Taylor pass and returning it 52 yards to the Nebraska 9-yard line.

Just two plays later, the Auburn offense punched it in the end zone when Brandon Cox found Carl Stewart for a 9-yard score with 56 seconds remaining in the first quarter, evening the score at 7.

Early in the second quarter, the Tigers recovered a fumble at the Cornhuskers' 14 on a failed fake punt attempt. Four plays later, Stewart scored his second TD on a 1-yard run.

After Vaughn's third quarter field goal, the Huskers managed to get in Auburn territory just twice. They punted from Auburn's 34 in the third quarter, and Taylor threw a fourth-down incompletion from Auburn's 30 late in the fourth quarter.

The Tiger defense finished with two sacks and 11 tackles for loss, highlighted by Sen'Derrick Marks' 2.5. Will Herring finished with seven solo

						tackles,
Auburn	7	7	3	0 —	17	was nan
labraaka	7	7	^	0	4.4	dofonoir

NU - Swift 13 pass from Taylor (Congdon kick), 7:37,

1st AU - Stewart 9 pass from Cox (Vaughn kick), 0:56, 1st AU - Stewart 1 run (Vaughn kick), 12:22, 2nd

NU - Jackson 20 run (Congdon kick), 9:00, 2nd

AU - Vaughn 42 field goal, 6:20, 3rd

AU	NU
First Downs	17
Rushing AttYards35-67	38-104
Passing Yards111	126
Passing (C-A-I) 10-21-0	14-27-1
Total Offense56-178	65-230
Punts-Avg 6-43.0	6-40.2
Fumbles/Lost 2/2	1/1
Penalty-Yards 6-45	4-45
3rd Down Conv4-of-12	5-of-14
Time of Possession 27:00	33:00

RUSHING: (AU) K. Irons 24-72, Tate 4-23, Taylor 1-3, Stewart 1-1 (TD), Cox 5-(-32); (NU) Lucky 25-88, Jackson 7-38 (TD), Nunn 1-(-2), Taylor 4-(-5), Todd 1-(-

PASSING: (AU) Cox 21-10-0, 111 (TD); (NU)

Taylor 26-14-1, 126 (TD), Team 1-0-0, 0.

RECEIVING: (AU) Taylor 6-70, Rodriguez 1-18, McKenzie 1-12, Stewart 1-9 (TD), K. Irons 1-2; (NU) Lucky 6-67, Swift 3-44 (TD), Jackson 2-(-6), Purify 1-9, Nunn 1-8. Todd 1-4.

Attendance: 66,777

, including two for loss, and ned the game's outstanding defensive player.

Cox finished the game 10-of-21 passing for 111 yards and one score. Of those 10 completions, six were to Courtney Taylor, who, on his fourth catch of the game, broke the Auburn school record for most receptions in a career. He finished with 153.

Kenny Irons paced the Tiger rushing game with 72 yards on 24

Nebraska started the game's scoring on a Nate Swift 13-yard touchdown reception from Taylor at the 7:37 mark of the first quarter.

With Auburn up 14-7 after Stewart's second quarter touchdown run, Brandon Jackson scored from 20 yards out to cap a 7-play, 72-yard drive that sent the teams into halftime tied at 14.

The win improved Auburn to 18-13-2 all-time in bowl games and 4-3 under head coach Tommy Tuberville.

2007 Chick-fil-A Bowl



20 Clemson [OT] **23** Auburn December 31, 2007 **Georgia Dome** Atlanta, Georgia

Kodi Burns scored on a 7-yard run in overtime to lift No. 22 Auburn to a 23-20 victory over No. 15 Clemson in the Chick-fil-A Bowl, in the first overtime game in Auburn's bowl history.

Burns' score put the finishing touches on a performance that saw

the Tigers record season highs in plays and yards with a spread offense. Auburn ran 90 plays for 423 yards, including 47 rushes and a season-high 43 passes.

Auburn scored first in a low-scoring first half, following a threeand-out by Clemson on the opening possession with an 11-play, 58-yard drive that culminated in Wes Byrum's 36-yard field goal.

After managing just 52 yards of offense in the first quarter, Clemson's C.J. Spiller raced 83 yards down the left sideline to give Clemson a 7-3 lead.

Auburn took the opening kickoff in the second half and marched 78 yards on 10 plays as Burns hit Mario Fannin with a 22-yard pass to give Auburn a 10-7 lead.

Clemson finished an 11-play drive with a 22-yard field goal on the first play of the fourth quarter, knotting the score at 10-10.

After Cox was intercepted, Clemson quickly drove 32 yards for the go-ahead score when James Davis plunged in from a yard out with

11:24 remaining.

Auburn answered right back, again mixing Cox and Burns in the backfield successfully during an 11-play, 70-yard drive. Cox's 18-yard pass to Robert Dunn and a 15-yard rush by Burns set up Ben Tate for a 1-yard run that tied the score at 17-17 with 8:27

In overtime, Clemson settled for a 25-yard field goal on its first posession.

On Auburn's overtime possession, Cox found Rod Smith for 12 yards on 3rd-and-13, then snuck ahead for 2 yards and the first down. Two plays later, Burns powered in for the score, sending the Auburn sideline into a frenzy.

Cox connected on 25-of-39 passes for 211 yards in his final game for Auburn.

The Auburn defense, led by defensive MVP Pat Sims, held Clemson to just 293 yards of offense and 12 first downs.

Clemson 0 7 Auburn 3 0 7 7 6 — 23

AU- Byrum 36 field goal, 4:16, 1st CU - C.J. Spiller 83 yd run (Mark Buchholz kick), 13:14. 2nd

AU - Mario Fannin 22 yd pass from Kodi Burns (Wes Byrum kick), 11:33, 3rd

CU - Mark Buchholz 22 yd field goal, 14:58, 4th CU - James Davis 1 yd run (Mark Buchholz kick),

AU - Ben Tate 1 yd run (Wes Byrum kick), 8:27, 4th

CU - Mark Buchholz 25 yd field goal, OT AU - Kodi Burns 7 yd run, OT

	CU	AU
First Downs	12	24
Rushing AttYards4	0-189	47-190
Passing Yards	104	233
Passing (C-A-I) 14	-33-0	26-43-1
Total Offense7	3-293	90-423
Punts-Avg 8	3-43.1	8-38.6
Fumbles/Lost	1/0	0/0
Penalty-Yards	1-5	6-40
3rd Down Conv5	-of-19	7-of-19
Time of Possession	29:14	30:46

RUSHING: (AU) Burns 13-69 (TD), Lester 14-57, Tate 14-54 (TD), Fannin 3-18, Cox 3-(-1); (CU) Spiller 8-112 (TD), Davis 23-72 (TD), Grisham 1-8, Harper 8-(-3) **PASSING: (AU)** Cox 39-25-1, 211, Burns 4-1-0, 22 (TD); **(CU)** Harper 33-14-0, 104

RECEIVING: (AU) Fannin 5-53 (TD), Dunn 5-39, R. Smith 4-45, Lester 3-24, Tate 3-19, Bennett 2-16, Billings 1-13, Hawthorne 1-12, Rodriguez 1-8, Trott 1-4 (CU) Kelly 4-36, Taylor 3-32, Grisham 2-24, Harris 2-12, Spiller 2-(-

Attendance: 74,413

2010 Outback Bowl



35 Northwestern [от] 38 Auburn

January 1, 2010 **Raymond James Stadium** Tampa, Florida

Neiko Thorpe tackled Zeke Markshausen at the Auburn 2-yard line on a fake field goal attempt from the 5-yard line to preserve Auburn's 38-35 overtime victory over Northwestern after Wes Byrum's 21-yard field goal gave the Tigers the lead.

With the score tied 21-21, Ben

Tate rushed for two touchdowns in the first eight minutes of the fourth quarter. The first came from 5 yards out with 10:10 left and the second was a 7-yard run that seemed to put the Tigers in control, 35-21 with 7:32 left.

Northwestern closed to 35-27 on a 2-yard Kafka touchdown run with 3:20 remaining but the PAT was blocked by Antonio Coleman. With Auburn trying to run out the clock, Brad Phillips forced a Tate fumble at the Northwestern 31 with 3:11 to play. The Wildcats then drove 69 yards to score on a 18-yard touchdown pass from Kafka to Sidney Stewart with 1:15 to play and a tied the game on a successful two-point conversion.

Auburn's Demond Washington returned the ensuing kickoff to midfield before he fumbled, giving the ball back to the Wildcats with 1:03 to play. Northwestern then drove to the Auburn 26 where Demos missed a potential game-winning 44-yard field goal as time expired.

Auburn's defense picked off five Northwestern passes, with Walter

N'Weste	rn7	0	14	14	0	_	35	
Auburn	14	7	0	14	3	_	38	

AU - Burns 1 yd run (Byrum kick), 12:25, 1st AU - McFadden 100 yd interception return (Byrum kick), 4:37, 1st

NU - Brewer 39 yd pass from Kafka (Demos kick),

AU - Carr 46 yd pass from Todd (Byrum kick), 8:54, 2nd NU - Brewer 35 pass from Kafka (Demos kick), 2:42,

NU - Dunsmore 66 yd pass from Kafka (Demos kick), 0:27, 3rd

AU - Tate 5 yd run (Byrum kick), 10:10, 4th

AU - Tate 7 yd run (Byrum kick), 7:32, 4th NU - Kafka 2 yd run (kick blocked), 3:20, 4th

NU - Stewart 18 yd pass from Kafka (Mitchell pass from Brewer), 1:15, 4th

AU - Byrum 21 yd field goal, OT

	NU AU
First Downs	.34 18
Rushing AttYards37	-89 39-190
Passing Yards	532 235
Passing (C-A-I) 47-7	8-5 20-33-2
Total Offense 115-6	521 72-425
Punts-Avg 5-3	1.6 6-42.2
Fumbles/Lost	0/0 3/2
Penalty-Yards	-25 12-140
3rd Down Conv6-of	-23 4-of-13
Time of Possession 34	:11 25:49

RUSHING: (AU) - Tate 20-108 (2 TD); Zachery 1-50; McCalebb 6-18; Burns 5-16 (TD); Fannin 2-14; Todd 4-minus 15. (NU) - Schmidt 8-36; Kafka 20-30 (TD); A. Fields 3-8; Simmons 3-7; Markshausen 2-7; Concannon

PASSING: (AU) - Todd 20-31-0-235 (TD); Burns 0-2-2-0.(NU) - Kafka 47-78-5-532 (4 TD). RECEIVING: (AU) - Adams 12-142; Fannin 3-10; Zachery 2-11; Carr 1-46 (TD); Burns 1-23; Blake 1-3.(NU) - Markshausen 12-84; Stewart 10-97 (TD); Dunsmore 9-120 (TD); Brewer 8-133 (2 TD); Ebert 6-64; D. Fields 1-26; A. Fields 1-8.

Attendance: 49,383

110

McFadden and T'Sharvan Bell collecting two each and Thorpe one. McFadden's two interceptions came on Northwestern's first two drives and helped stake Auburn to an early 14-0 lead. His second interception was returned 100 yards for a touchdown.

Auburn took a 21-7 lead on a 46-yard Chris Todd pass to Quindarius Carr with 8:54 to go in the half. Northwestern drove the ball 90 yards from its own 6-yard line late in the half before Kafka threw his third interception, as Bell picked him off in the end zone with 29 seconds remain-

Northwestern closed to within 21-14 on a 35-yard touchdown pass on another Kafka to Brewer hookup with 2:42 remaining in the third. On their next play from scrimmage, Drake Dunsmore scored on a 66-yard pass from Kafka to tie the score.

Darvin Adams was named the Outback Bowl MVP after grabbing an Outback Bowl record-tying 12 receptions for a career-high 142 vards.

Twenty-one Outback Bowl records were broken and 11 more tied during the game. The Wildcats' 115 total plays broke an NCAA record, as did the 98 plays for Kafka (78 passes, 20 rushes). The teams combined for Outback Bowl records of 73 points, 1046 yards of offense and 187 plays from scrimmage.

2011 BCS National Championship



19 Oregon **Auburn** 22

January 10, 2011 **University of Phoenix Stadium** Glendale, Arizona

Wes Byrum kicked the sixth and biggest game-winning field goal of his career on the last play of the game from 19 yards to give No. 1 Auburn a 22-19 victory over Oregon in the BCS National Championship Game. It was Auburn's second national title in history and ninth comeback win in 14 games

during the 2010 season.

After Oregon had tied the score at 19 with a touchdown and two point conversion with 2:33 to go, the biggest drive in Auburn history began at its own 25-yard line. After a 15-yard pass from Cam Newton to Emory Blake, Michael Dyer, who was named the Offensive Player of the Game after rushing for 143 yards on 22 carries, looked to be tackled after a short gain, but was never down while laying on top of an Oregon defender, and he bounced up to complete a 37-yard run to the Oregon 23.

After short gains by Dyer and Newton, Dyer followed with a 16-yard gain up the middle to the 1 with 10 seconds remaining. One play later, Byrum provided the final heroics.

Oregon scored on the second play of the second quarter on a 26-yard field goal by Rob Beard for the first points of the game. On Auburn's next possession, Newton threw a 35-yard touchdown pass to Kodi Burns for a 7-3 Auburn lead.

Oregon responded after taking over at the Duck 7 as Thomas threw an 81-yard pass on first down to Meahl, then found James on an 8-yard TD pass. A 2-point conversion run by kicker Rob Beard on a fake gave Oregon an 11-7 lead.

The Tigers then drove to the Oregon 1, but Newton's fourth-down pass

0 11 Oregon 0 8 — 19 3 — 22 0 16 3 Auburn

UO - Beard 26 yd field goal, 14:13, 2nd AU - Burns 35 yd pass from Newton (Byrum kick), 12:00. 2nd

UO - James 8 yd pass from Thomas (Beard rush), 10:58, 2nd

AU - Blanc safety, 3:26, 2nd

AU - Blake 30 yd pass from Newton (Byrum kick),

AU - Byrum 28 yd field goal, 11:30, 3rd UO - James 8 yd pass from Thomas (Maehl pass from

Thomas), 2:33, 4th AU - Byrum 19 yd field goal, 0:00, 4th

UC	UA C
First Downs	3 28
Rushing AttYards32-7	5 50-254
Passing Yards37	4 265
Passing (C-A-I) 28-41-	2 20-35-1
Total Offense73-44	9 85-519
Punts-Avg 5-36.	8 6-40.4
Fumbles/Lost 1/	0 2/1
Penalty-Yards 6-3	7 5-47
3rd Down Conv8-of-1	5 9-of-17
Time of Possession 27:0	3 32:57

RUSHING: (UO) - James 13-49; Barner 11-32; Thomas 8-(-6). **(AU)** - Dyer 22-143; Newton 22-64; McCalebb 6-47.

PASSING: (UO) - Thomas 27-40-2-363 (2TD); Rice 1-1-0-11. **(AU)** - Newton 20-34-1-265 (2TD); TEAM

RECEIVING: (UO) - Maehl 9-133; Davis 6-60; James 4-39 (2TD); Tuinei 3-75; Paulson 3-48; Barner 2-8; Johnson 1-11. **(AU)** - Zachery 6-48; Adams 4-54; Blake 4-54 (TD); Lutzenkirchen 2-48; McCalebb 2-10; Burns 1-35 (TD); Fannin 1-16.

Attendance: 78,603

to Eric Smith fell incomplete. On first down, Mike Blanc tackled James in the end zone for a safety to draw the Tigers to within 11-9 with 3:26 left in the half.

After Oregon kicked off following the safety, Auburn quickly covered 66 yards in six plays, capped by a Newton to Blake 30-yard touchdown pass to give the Tigers a 16-11 lead at the half.

On the opening drive of the second half, Wes Byrum kicked a 28-yard field goal to give Auburn a 19-11 lead.

Oregon then reached a first-andgoal on the Auburn 3, but the Tigers held the Ducks for four plays, capped by a stop on fourth and goal from the 1 as Mike McNeil and Nick Fairley hit Kenjon Barner just shy of the goal line. Fairley was named the Defensive Player of the Game after recording five tackles, including three for losses and one sack, while also forcing a

Auburn ran a season-high and BCS Championship Game record 85 plays. The Tigers outgained the Ducks 519 yards to 449 as Newton was 20-of-34 for 265 yards and two touchdowns. He also rushed for 64 yards on 22 carries.

2011 Chick-fil-A Bowl



Virginia 24 43 Auburn

December 31, 2011 **Georgia Dome** Atlanta, Georgia

Offensive MVP Onterio McCalebb rushed for a season-high 109 yards and had 180 all-purpose yards, Emory Blake caught six passes for a career-high tying 108 yards and Barrett Trotter came off the bench to throw for 175 yards and one touchdown to lead Auburn to a 43-24 victory over Virginia in the Chick-fil-A Bowl in the Georgia Dome

possession. Harper blocked the

first punt of his career as Auburn

took over on the Virginia 15. The Tigers tied it 7-7 as Frazier scored

on a 3-yard touchdown run up

the middle with 4:02 left in the

opening quarter. McCalebb set it up with a 12-yard run the play

Mason scored his first career

rushing touchdown to open the

third quarter with a 22-yarder to

put Auburn up 35-17 almost four

in the third, cutting the lead to

35-24, but the Cavaliers would

Steven Clark pinned Virginia at

its own 6-yard line and the Tigers

defense held the Cavs to three and out as Gabe Wright made his

first career sack at the 1-yard line. Then, Angelo Blackson blocked

UVa's punt out of the end zone

for a safety and a 37-24 lead with 1:57 remaining in the third. It's the first time Auburn had blocked

two punts in the same game since

kickoff and returned it 57 yards

to the Virginia 15. Parkey nailed a

45-yard field goal after a personal

foul and false start penalty to

make it 40-24 with 47 seconds to

Parkey drilled his second field

goal of the game, a 37-yarder, to

give Auburn a 43-24 lead with 8:09 remaining.

Quan Bray took the ensuing

2003 vs. Louisiana-Monroe.

Virginia scored with 6:20 left

minutes in.

come no closer.

go in the third.

Trotter completed 11-of-18 passes after he and Kiehl Frazier came in for injured starter Clint Moseley in the first quarter. Frazier had 16 carries for 55 yards and became the ninth Tiger to score two touchdowns in a bowl game. Tre Mason gained 64 yards on nine carries and had his first career rushing touchdown.

Auburn used a big second quarter as it scored 21 consecutive points to take control of the game, 28-14. After Virginia took a 14-7 lead, Auburn quickly answered as McCalebb ran it in from three yards out on third down to tie it 14-14 with 10:33 left in the half.

Then, Parkey successfully recovered his onside kick at the Auburn 41 as the Tigers went on to take the lead for good, 21-14, on Frazier's 1-yard third down rush with 8:44 left. Trotter completed a 50-yard pass to Blake to the Virginia 5. Auburn's 14 consecutive points came on 11 plays and 144 yards in 4:08.

On the ensuing possession, Chris Davis snuffed out a Virginia fake field goal after Eltoro Freeman broke up a Cavalier pass in the end zone the play before. Auburn scored a touchdown on its third-straight possession as Trotter completed a 29-yard touchdown pass to McCalebb with 59 seconds left in the half to give Auburn a 28-14 lead.

Virginia scored first, but walk-on Garrett Harper stepped up to help the Tigers even the score on the next

Virginia 7 21 12 3 — 43 Auburn

VA - Burd 27 vd pass from Rocco (Randolph kick), 8:05, 1st

AU - Frazier 3 yd run (Parkey kick), 4:02, 1st

VA - Burd 6 yd pass from Rocco (Randolph kick), 12:59, 2nd AU - McCalebb 3 yd run (Parkey kick), 10:33, 2nd AU - Frazier 1 yd run (Parkey kick), 8:44, 2nd

AU - McCalebb 25 yd pass from Trotter (Parkey kick), 0:59,

2nd 2nd
VA - Randolph 24 yd field goal, 0:00, 2nd
AU - Mason 22 yd run (Parkey kick), 11:09, 3rd
VA - Parks 1 yd run (Randolph kick), 6:20, 3rd
AU - TEAM Safety, 1:57, 3rd
AU - Parkey 45 yd field goal, 0:47, 3rd
AU - Parkey 37 yd field goal, 8:09, 4th

	VA	AU
First Downs	25	22
Rushing AttYards3	30-123	44-273
Passing Yards	312	181
Passing (C-A-I) 2	6-41-1	12-23-0
Total Offense	435	454
Punts-Avg	1-39.0	3-49.0
Fumbles/Lost	1/1	2/0
Penalty-Yards	. 3-35	6-65
3rd Down Conv	3-of-13	4-of-11
Time of Possession	28:40	31:20

RUSHING: (VA) - Parks 11-48 (TD): Richardson 6-33: Jones 8-32; Jennings 1-5; Milien 1-5; Hodges 1-3; Rocco 2-minus 3. (AU) - McCalebb 10-109 (TD); Mason 9-64 (TD); Frazier 16-55 (2TD); Trotter 5-32; Bray 1-16; Moseley 1-minus 1; TEAM 2-minus 2.

PASSING: (VA) - Rocco 26-41-1-312 (2TD). (AU) -Trotter 11-18-0-175 (TD); Moseley 1-4-0-6; Bray 0-1-0-0.

RECEIVING: (VA) - Jones 7-90; Burd 6-103 (2TD); Jennings 4-35; Keys 2-24; Milien 2-23; Phillips 2-7; Terrell 1-29; Snyder 1-5; Parks 1-minus 4. (AU) - Blake 6-108; Bray 3-12; McCalebb 2-53 (TD); Wisner 1-8.

Attendance: 72,919

2014 BCS National Championship

Auburn 31 34 Florida State January 6, 2014 Rose Bowl Pasadena, California

Auburn came with a blink of an eye of winning its second national championship in the last four years.

FSU stole a page out of Auburn's playbook for the dramatic finish when Kermi Whitfield returned a kickoff 100 yards with 4:31 for a brief lead, and then Jameis Winston threw a 2-yard touchdown pass to Kelvin Benjamin with 13 seconds remaining to send Florida State to a 34-31 victory in the BCS Champi-

onship Game on Monday night in the Rose Bowl.

It prevented the biggest comeback story in college football history, though Auburn still finished with a remarkable season and a 12-2 record. The Tigers came within seconds of winning their second national title in the last four seasons.

Oh, Auburn tried to win with its usual heroics. Tre Mason broke Bo Jackson's single-season rushing record when he scored on a 37-yard run with 1:19 remaining to give Auburn a 31-27 lead. But Winston, the Heisman Trophy winner, drove the Seminoles in for the game-winner.

Auburn had beaten Georgia, Alabama, and Missouri to get this far, and won four games in the final minute, or second. But not this night. Florida State was the one with the heroics.

Auburn led 21-3, then found itself up 21-20 with 10:55 left in the game. Florida State took the lead in the fourth quarter, but Mason's TD run gave the Tigers a

Auburn found new pages in its playbook in the first half, throwing touchdown passes to Tre Mason and Melvin Ray for the first time in their careers as Marshall out-played the Heisman winner Winston in the first half.

Marshall completed passes to seven different receivers in the first half. But even

7 14 0 10 — 31 3 7 3 21 — 34 Auburn FSU

FSU -Aguayo 35 yd field goal, 9:53, 1st AU - Mason 12 yd pass from Marshall (Parkey kick), 3:07. 1st

AU - Ray 50 yd pass from Marshall (Parkey kick), 13:48,

AU - Marshall 4 yd run (Parkey kick), 5:01, 2nd FSU - Freeman 3 yd run (Aguayo kick), 1:28, 2nd FSU - Aguayo 41 yd field goal, 6:05, 3rd FSU - Abram 11 yd pass from Winston (Aguayo kick),

AU - Parkey 22 yd field goal, 4:42, 4th FSU - Whitfield 100 yd kickoff return (Aguayo kick),

AU - Mason 37 yd run (Parkey kick), 1:19, 4th FSU - Benjamin 2 yd pass from Winston (Aguayo kick), 00:13. 4th

AU	FSU
First Downs	19
Rushing AttYards 53-232	31-148
Passing Yards	237
Passing (C-A-I) 14-27-2	20-35-0
Total Offense80-449	66-385
Punts-Avg	6-42.8
Fumbles/Lost2/0	2/1
Penalty-Yards 5-38	8-60
3rd Down Conv	2-of-12
Time of Possession	26:19

RUSHING: (AU) - Mason 34-195 (TD); Marshall 16-45 (TD); Artis-Payne 1-1; Corey Grant 1-minus 3; Ricardo Louis 1-minus 6. (FSU)

Grant 1-minus 3; Ricardo Louis 1-minus 6. (FSU) - Freeman 11-73 (TD); Winston 11-26; Williams 5-25; Wilder 3-21; Abram 1-3.

PASSING: (AU) - Marshall 14-27-1-217 (2 TD). (FSU) - Winston 20-35-0-237 (2 TD).

RECEIVING: (AU) - Coates 4-61; Bray 3-4; Louis 2-28; Uzomah 2-8; Ray 1-50 (TD); Mason 1-42 (TD); Davis 1-26. (FSU) - Green 9-147; Benjamin 4-54 (TD); Freeman 3-21; Shaw 2-4; Abram 1-11 (TD); Williams 1-0.

Attendance: 92,542

with the passing, Auburn stuck with its familiar successful formula of letting Mason run. The tailback who went for 304 yards on 46 carries hit halftime Monday night with 96 yards on 18 car-

Marshall hit the break having hit 7-of-13 passes for 113 yards and those two touchdown. Winston was only 6-of-15 passing for 62 yards and no touchdowns, though he did set up FSU's only first-half touchdown with a nice scramble to the Auburn 3.

Auburn got two early sacks against him, then forced him to fumble to set up the Tigers' third touchdown.

Credit punter Steven Clark for setting up Auburn's first touchdown when he flipped the field when he kicked the ball dead at the Florida State 2. The Seminoles couldn't move it, and, after a Chris Davis punt return, the Tigers found themselves in great field position at the FSU 25. Six plays later, Marshall threw a 12-yard touchdown pass to Mason to make it 7-3 Auburn with 3:07 left in the first quarter.

Auburn scored on its next possession in a most surprising way when Marshall found Ray running alone down the middle of the field for a 50-yard touchdown pass and a 14-3 lead with 13:48 left in the second quarter.

Auburn kept hammering away at Winston, and, after a short run, recovered his fumble at the FSU 27. Marshall made it 21-3 when he ran around end on a 4-yard run with 5:01 left in the second quarter. Florida State got that touchdown back after successfully faking a punt, watching Winston run for 21 to the Auburn 3 and scoring on the next play on a Devonta Freeman run. That made the halftime score 21-10.

2015 Outback Bowl



31 **Auburn** [от] 34 Wisconsin

> January 1, 2015 Raymond James Stadium Tampa, Florida

Auburn played it to the end, and then some, but it wasn't enough to beat Wisconsin and Melvin Gordon in the

Outback Bowl on Thursday.

The Badgers won 34-31 in overtime when they made a field goal on their first possession, and Auburn missed a 45yard try when it got the ball.

Gordon rushed for 251 yards and three touchdowns, though Auburn had the lead with eight seconds left in regulation. Wisconsin tied the game a second later on a field goal, and won it in the first overtime period.

The end of the game was like the rest of the game, a see-saw affair that fea-

tured big runs and good plays.

Auburn quarterback Nick Marshall picked one good play, and then another, in two drives near the end that gave the Tigers two leads. That's when Auburn found the proper balance between the run and the pass.

The Tigers answered two Wisconsin leads with decisive drives. Cameron Artis-Payne scored on a 2-yard run with 2:55 remaining. Before that, the Tigers had taken the lead a drive that saw Artis-Payne rip off a 21-yard run, Corey Grant run for 21, too, and Marshall throw a 21-yard touchdown pass to C.J.

Marshall came through after that, too.

He led the Tigers to the Wisconsin 7, and, on fourth down, his pass to Sammie Coates may have been a TD had it not been for pass interference. It didn't

matter. Artis-Payne scored on the next play. Auburn finished the season with a

8-5 record. Wisconsin finished at 11-

The Tigers led at the half, but n Gordon carried four times for 55 yards, including the final 25, on the first series of the second half to tie Auburn at 14-all.

On fourth-and-1, Gordon broke loose for a 53-yard touchdown run to give Wisconsin a 21-17 lead with 20 seconds left in the third quarter.

But Auburn mixed it up on the Badgers from there, with Artis-Payne ripping off a 21-yard run, with Corey Grant doing the same, and with Marshall throwing a 21-yard touchdown pass to Uzomah for a 24-21 lead with 11:21 left in the fourth quarter.

Auburn regained the lead on a career-long 51-yard field goal by Daniel

Wisconsin scored on its first series on a 7-yard pass from Joel Stave to Corey Clement, but the Tigers tied the game on a 2-yard touchdown run with 2:16 left in the first quarter, and went ahead on a Marshall 66-yard TD pass to Ricardo Louis.

Those plays, and interceptions by Trovon Reed and Jermaine Whitehead, had Auburn ahead 14-7 at the

The first half was more of the same for Marshall, who threw for a single-game school record of 456 yards against Alabama in the previous game, then threw for 131 more in the first half against Wisconsin.

Auburn hit halftime with those 131 yards passing and 46 yards rushing.

Auburn	7	7	3	14	0	_	31	
Wisconsin	7	0	14	10	3		34	
WIS - Clement 7 yd pass from Stave (Gaglianone kick), 1st 11:10 AU - Artis-Pavne 2 vd run (Carlson kick), 1st. 2:16								

AU - Louis 66 yd pass from Marshall (Carlson kick),

WIS - Gordon 25 yd run (Gaglianone kick), 3rd, 12:09 AU - Carlson 51 yd field goal, 3rd, 9:32 WIS - Gordon 53 yd run (Gaglianone kick), 3rd, :20 AU - Uzomah 20 yd pass from Marshall, 4th, 11:21 WIS - Gorodn 6 yd run (Gaglianone kick), 4th, 7:58

AU - Artis-Payne 2 yd run (Carlson kick), 4th, 2:55 WIS - Gaglianone 29 yd field goal, 4th, :07 WIS - Gaglianone 25 yd field goal, OT, 15:00

	AU	WIS
First Downs		31
Rushing AttYards	43-219	54-400
Passing Yards		121
Passing (C-A-I)	16-23-0	14-27-3
Total Offense	66-435	81-521
Punts-Avg	4-45.8	3-26.3
Fumbles/Lost	0/0	0/0
Penalty-Yards	9-75	3-28
3rd Down Conv	4-of-12	3-of-12
Time of Possession	26.56	33.04

RUSHING: (AU) - Artis-Payne 26-126 (2 TD), Louis 3-41, Grant 5-30, Marshall 7-18, Bray 1-5; (WIS) - Gordon 34-251 (3 TD), Clement 15-105, Doe 2-39, Rushing

PASSING: (AU) - Marshall 15-22-0-217 (2 TD): (WIS) - Stave 14-27-3-121 (TD).

RECEIVING: (AU) - Bray 5-63, Coates 4-24, Davis 2-21, Louis 1-66 (TD), Uzomah 1-20 (TD), Artis-Payne 1-18, Ray 1-5, Marshall 1-(-1); (WIS) - Erickson 4-38, Arneson 2-33, Fumagalli 2-18, Clement 2-11 (TD), Gordon 2-2, Doe 1-10, Fredrick 1-9.

Attendance: 44,023