

F&F Filipowski sp. j. ul. Konstantynowska 79/81, 95-200 Pabianice tel./fax (+48 42) 215 23 83 / (+48 42) 227 09 71 www.ff.com.pl: e-mail: fil@fif.com.pl

F&Waşe

#### **FW-STR1P**

Roller-blind controller 230 V AC

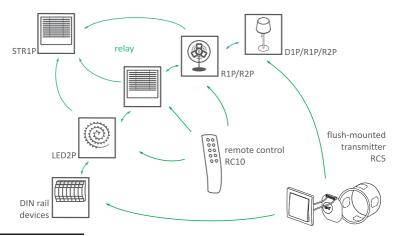


Do not dispose of this device to thrash with other unsorted wastel In accordance with the Waste Electrical and Electronic Equipment Act any household electro-waste can be turned in free of charge and in any quantity to a collection point established for this purpose, as well as to the store in the event of purchasing new equipment (as per the old for new rule, regardless of brand). Electro-waste thrown in the trash or abandoned in the bosom of nature pose a threat to the environment and human health.



### **Description of the system**

F&Wave is a family of wireless devices controlled by radio with a range of up to 100 meters\*. The receivers are available in either a DIN-rail mounting version (housing 1S) or a  $\emptyset$ 60 flush-mounted version. The transmitters are available as handheld remote controllers or as a flush-mounted version. The receivers relay control signals. The device that receives a control signal from the transmitter will automatically send it forward, which allows to increase the range of the remote control.



<sup>\*</sup> Range of up to 100 meters in open space without any interfering factors. In building conditions and in the presence of interference sources (power lines, transmitters, etc.) the actual range may be smaller.

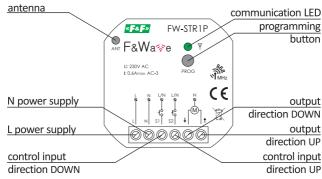


Installation of this device should be carried out by a qualified installer after reading this manual. Dismantling the casing of the device will automatically void the warranty. Before starting the assembly, make sure that the connecting wires are not live. Conditions of storage, transport and use affect the proper operation of the device.

### Features of the module

- Controller of the roller-blinds with AC motors;
- Cooperation with remote control transmitters of the F&Wave system;
- The ability to control from up to 8 transmitters;
- Two inputs for local control the ability to directly control the relay using any monostable button (for example: bell button);
- Two output contacts for both directions of the roller-blind movement with a load capacity of 0.6 A (AC-3);
- Small enclosure size;
- Screw terminals for easy installation in a Ø60 flush-mounted box;
- Retransmission of commands from the transmitter the ability to increase the range of the remote control;
- Low power consumption low operating cost;
- Built-in electronic thermal protection to prevent damage in case of excessive load of the controller;
- Electric lock to prevent power supply switching on on both windings of the motor.

## **Description of the device**



### Connection



- L power supply L
- N power supply N
- S1 control input triggered with level L or N direction DOWN
- S2 control input triggered with level L or N direction UP
- DOWN output direction DOWN
  - UP output direction UP



Control inputs do not cooperate with backlighted buttons.

# **Load capacity**

0.6 A/250 V (AC-3)

The actual maximum load depends on the nature and design of the receiver.

For more information visit: www.fif.com.pl.

## **Pairing**



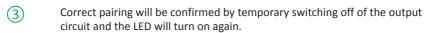


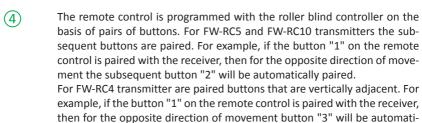
After the device is properly connected, press and hold the PROG button until the relay will switch on and the communication LED will go off.





Press the selected button on a remote control or in a flush-mounted transmitter.







The receiver can be paired with eight different transmitters (remote buttons). Pairing with more buttons will remove the first entries made.

#### **Unpairing**

To clear the list of transmitters cooperating with the receiver, press the PROG button and hold it down for at least 10 seconds. Fast flashing of communication LED will indicate that the memory of the controller has been cleared.

### **Local buttons**

Short press of a button activates the roller-blind in the selected direction of movement. Subsequent press during the roller-blind movement causes it to stop.

Long press of a button (for longer than 5 seconds) activates the programming mode of the passage time of the roller-blind.

## Passage time programming

cally paired.

The default time of roller-blind passage is 30 seconds.

To change this time you need to:

- · unroll the roller blind to the maximum by pressing the down direction button;
- when the roller-blind stops, release the down direction button and then press and hold the up direction button of the roller-blind;
- after 5 seconds the roller-blind will start to roll up, and when it stops in the utmost upper position immediately release the up direction button;
- time of the roller-blind passage can be adjusted in the range of 5÷120 seconds.

#### **Remote buttons**

The FW-RC4, FW-RC10 transmitter operate on the principle of a bistable switch: one press of a button activates the roller-blind in a selected direction of movement, the second press of a button during the movement of the roller-blind causes it to stop. The FW-RC5 transmitter also has separate inputs ON (always raise the roller-blind) and OFF (always lower the roller-blind).



Due to the nature of transmission and retransmission do not use the same button in transmitter more often than every 2 seconds. Switching of the receiver may be carried out with a short delay.



We do not recommend the use of remote bistable transmitters to control a group of receivers due to the possibility of desynchronization of the activation state (especially when operating on larger distances and/or simultaneous use of local buttons on the receivers).



Activation of the thermal protection is indicated by a steady pulsing of communication LED, switching off of the output circuit and the lack of its reactivation possibility. After lowering the temperature to a safe value the output circuit will remain switched off until restarted.

## **Devices of the F&Wave system**

Transmitters	Receivers	Box Ø60	DIN rail
flush-mounted	Single relay	FW-R1P	FW-R1D
FW-RC5	Double relay	FW-R2P	FW-R2D
remote controls	Universal dimmer	FW-D1P	FW-D1D
FW-RC4	Roller blind controller	FW-STR1P	FW-STR1D
FW-RC10	Two-channel LED controller	FW-LED2P	FW-LED2D

#### **Technical data**

power supply 85÷265 V AC

control input 85÷265 V AC; <1 mA

power consumption

operating mode 1.00 W standby 0.25 W output load capacity (AC-3) 0.6 A/250 V radio frequency 868 MHz working temperature -25-65°C

terminal 2.5 mm<sup>2</sup> screw terminals

tightening torque (max) 0.4 Nm

mounting Ø60 flush-mounted box

dimensions 48×48×25 mm

ingress protection IP20

#### Warranty

F&F products are covered by a 24 month warranty from the date of purchase.

The warranty is effective only with a proof of purchase.

Contact your dealer or directly with us.

For more information on the procedure for submitting a warranty claim visit our webpage: www.fif.com.pl/reklamacje

# **Compliance with the standards**

PN-EN 60669, PN-EN 60950, PN-EN 55024, PN-EN 61000,

PN-ETSI EN 300 220-1, PN-ETSI EN 300 220-2,

PN-ETSI EN 301 489-1, PN-ETSI EN 301 489-3.

CE declaration of conformity is available for download at: www.fif.com.pl.

FW160415 - 6 -