

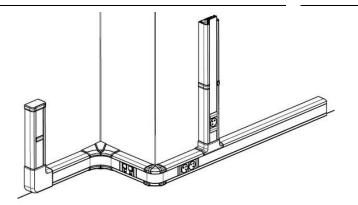
#### 87045 LIMOGES Cedex

Phone: 05 55 06 87 87 - Fax: 05 55 06 88 88

# SNAP-ON TRUNKING GREY

Number(s) 0 758 00/02/04/05/07/09/10/12/14/15/17/19, 0 758 20/22/24/25/29/30/33/35/36.

**CONTENTS** 



1.Snap-on trunking 1 to 4 2.Accessories 5 to 6 3. Finishing Accessories 7 to 9 4.Technical characteristics 9 to 10

5.Material characteristics

**PAGES** 

10

#### 1. SNAP-ON TRUNKING.

Snap-on trunking offers:

- the distribution, the protection and the derivation of the various cables in an electrical installation.
- trunkings, finishing accessories (end, joint of lid, joint of body, interior angle, exterior angle, flat angle, derivation)
   all the easy ways/advantages for the installation.
   to comply with the norm EN 50085-2-1, safety and technical
- performance
- a flexibility with the installation and maintenance:

Direct Clipping with all the functions of the Mosaic Program (and also the sockets of the market) = by associating the accessory of installation (soluclip)

Direct Clipping with the sockets for trunking Programs Mosaic and RJ45 with integrated accessory = optimal solution for the installation of the sockets into direct clipping trunking

3 new references of trunkings delivered with a cover of 45mm for clips of the equipment on all the range.

This new trunking will allow the universal direct clips of all the mechanisms 45x45 of the market

As an innovative system, the grey snap-on trunking propose optimal association for the realization of an electrical installation perfectly adapted to the needs met in the workshop for industrial buildings.

- Target sectors: hotels, stores, shopping centres, offices, buildings architectural, industrial laboratories and workshop...
- Places of installation: all potentially visible places and that one wishes to make more discrete and/or less sensitive to the stripes, stains and dust.

Communication by color codes on packaging of the products.

- Label system on the packaging to facilitate the choice of the products.
- Flexible cover with double fixing, powerful, easy to install and which is integrated well with the angles for an irreproachable aesthetic completion.
- Clips and variability of the angles.
- Pre-drilling of the funds in the trunking with 2 compartments.

#### 1. SNAP-ON TRUNKING (continued)

The IP40 is maintained everywhere thanks to the quality of the trunkings and accessories.

The fitter doesn't have to deal with the quality of the cut to the function of soluclip which hides any defect.

The function of anti-pullout makes it possible not to be intervened on the building site for problems of bad installation of equipment in the trunking.

The safety of the installation is it also increased by this function by eliminating the possibilities from pullout of a socket by an end user (while strongly drawing on a cord or while stumbling feet in the

The function the anti-slip: the fitters will appreciate not to note an inopportune displacement of the equipment at the time of the various phases of installation (poses, wiring, road repair, closing of the covers) being able to involve errors of site of equipment or disconnection.

The grey color tinted in the mass decreases the visual perception of the visible defects of cuts possible and left by the absence of the use of the above mentioned accessories

It also decreases the sensibility to dust.

#### Principle:

Integration of the color tinted in the mass for a better wear resistance and to time.

#### Completions:

Brightness to give a new aspect to the product thoughout its existance

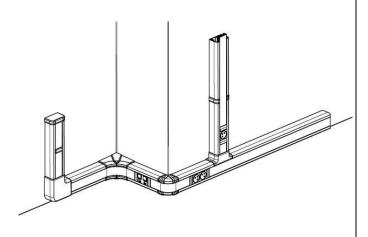
Data sheet: F01806EN/02 Updated: 05/06/2020 Created: 14/05/13

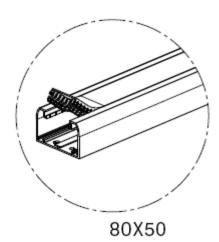
Number(s) 0 758 00/02/04/05/07/09/10/12/14/15/17/19, 0 758 20/22/24/25/29/30/33/35/36.

## 1. SNAP-ON TRUNKING (continued)

1.1 Trunking 50x80 ref 0 758 00 (boby and cover)

Trunking 1 compartment:





Delivered in length of 2m with cover width 45mm.

Grey RAL 7035.

Fixing by:

- wall plugs for immediate fixing (without screw nor nail ref. 0 308 99)
- DLP rapid wall plug ref 0 308 97 (for 10mm maxi plasterboard walls at least 20mm away from the concrete surface)
- screw, nails...

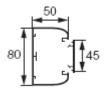
Cut out using a saw (standard hacksaw)

Pack by 20m

## 1. SNAP-ON TRUNKING (continued)

1.1 Trunking 50x80 ref 0 758 00 (boby and cover) (continued)

Dimensions:



Wiring capacity.

Ø maxi: 38mm

Cross-Section: 2934mm<sup>2</sup>

50x80



	Cross section Maxi (A)	Capacity with Mosaic support(A)
1,5mm²	177	94
2,5mm²	131	70
4mm²	115	61
6mm²	85	45
3x1,5mm²	26	13
3x2,5mm²	19	10
UTP & FTP CAT.6	58	31

Updated: 05/06/2020 Created: 14/05/13 Data sheet: F01806EN/02

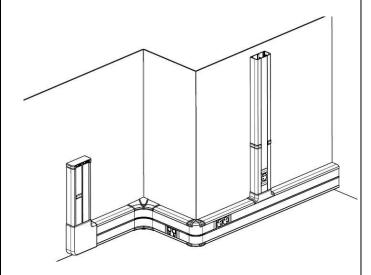


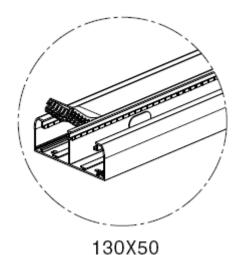
Number(s) 0 758 00/02/04/05/07/09/10/12/14/15/17/19, 0 758 20/22/24/25/29/30/33/35/36.

## 1. SNAP-ON TRUNKING (continued)

1.2 Trunking 50x130 ref 0 758 02 (boby and cover)

Trunking 2 compartments:





Delivered in length of 2m with cover width 45mm

Grey RAL 7035.

Fixing by:

- wall plugs for immediate fixing (without screw nor nail ref. 0 308 99)
   DLP rapid wall plug ref 0 308 97 (for 10mm maxi plasterboard walls at least 20mm away from the concrete surface)
   screw, nails...

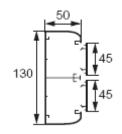
Cut out using a saw (standard hacksaw)

Pack by 12m

### 1. SNAP-ON TRUNKING (continued)

1.2 Trunking 50x130 ref 0 758 02 (boby and cover) (continued)

Dimensions:

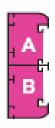


Wiring capacity.

Ø maxi: 38mm

Cross-Section: 2442mm2 in each compartment

50x130



	Cross section Maxi (A/B)	Capacity with Mosaic support(A/B)
1,5mm²	148	65
2,5mm²	109	48
4mm²	96	42
6mm²	71	31
3x1,5mm²	21	9
3x2,5mm²	16	7
UTP & FTP CAT.6	48	21

Updated: 05/06/2020 Created: 14/05/13 Data sheet: F01806EN/02

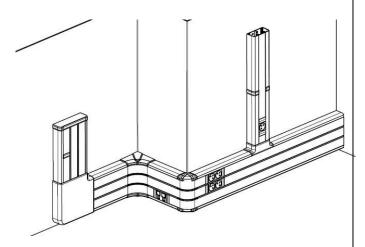


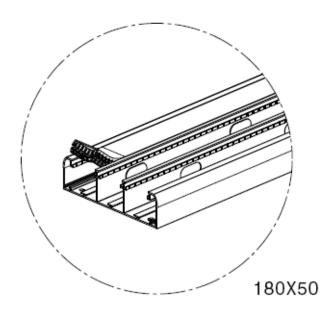
Number(s) 0 758 00/02/04/05/07/09/10/12/14/15/17/19, 0 758 20/22/24/25/29/30/33/35/36.

## 1. SNAP-ON TRUNKING (continued)

1.2 Trunking 50x180 ref 0 758 04 (boby and cover)

Trunking 2 compartments:





Delivered in length of 2m with cover width 45mm

Grey RAL 7035.

Fixing by:

- wall plugs for immediate fixing (without screw nor nail ref. 0 308 99)
   DLP rapid wall plug ref 0 308 97 (for 10mm maxi plasterboard walls at least 20mm away from the concrete surface)
   screw, nails...

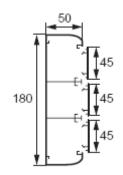
Cut out using a saw (standard hacksaw)

Pack by 12m

## 1. SNAP-ON TRUNKING (continued)

1.2 Trunking 50x180 ref 0 758 04 (boby and cover) (continued)

Dimensions:

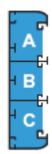


Wiring capacity.

Ø maxi : 38mm

Cross-Section: 2442mm² in each compartment

50x180



	Cross section Maxi		Capacity with Mosaic support	
	A/C	В	A/C	В
1,5mm²	148	118	65	35
2,5mm²	109	87	48	26
4mm²	96	76	42	22
6mm²	71	55	31	16
3x1,5mm²	21	17	9	5
3x2,5mm²	16	12	7	3
UTP & FTP CAT.6	48	38	21	11

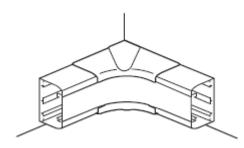
Updated: 05/06/2020 Created: 14/05/13 Data sheet: F01806EN/02

**La** legrand

Number(s) 0 758 00/02/04/05/07/09/10/12/14/15/17/19, 0 758 20/22/24/25/29/30/33/35/36.

#### 2. ACCESSORIES.

2.1 Internal angle ref. 0 758 10/12/14.



Grey RAL 7035.

The junction in interior angle of two pieces of the same section:

- avoid to miter 2 pieces of trunking
- respect of the degree protection

Assembly on the body by clipsage.

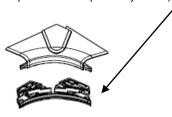
The internal angles thus ensure the continuity of the flexible cover on the angles do not require cut of cover, and look after aesthetics. Variable internal angles of 80 with 100°.

The internal angles are delivered with 2 elements (ex: for trunking 1 compartment)





The internal angles are delivered with 3 elements (ex: for trunking 2 compartments with partition junction)



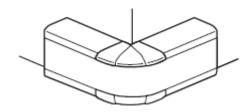


Data sheet: F01806EN/02

References	Packaging	For trunking
0 758 10	10	50x80
0 758 12	5	50x130
0 758 14	5	50x180

### 2. ACCESSORIES (continued)

2.2 External angle ref. 0 758 15/17/19.



Grey RAL 7035.

The junction in exterior angle of two pieces of the same section:

- avoid to miter 2 pieces of trunking
- respect of the degree protection

Assembly on the body by clipsage.

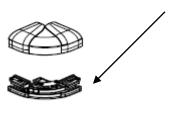
The external angles thus ensure the continuity of the flexible cover on the angles do not require cut of cover, and look after aesthetics. Variable external angles of 85 with 120°.

The external angles are delivered with 2 elements (ex: for trunking 1 compartment)





The external angles are delivered with 3 elements (ex: for trunking 2 compartment with partition junction)





Updated: 05/06/2020

References	Packaging	For trunking
0 758 15	10	50x80
0 758 17	5	50x130
0 758 19	5	50x180

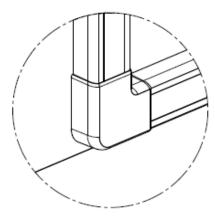
Created: 14/05/13

**La** legrand

Number(s) 0 758 00/02/04/05/07/09/10/12/14/15/17/19, 0 758 20/22/24/25/29/30/33/35/36.

## 2. ACCESSORIES (continued)

2.3 Flat angle ref. 0 758 20/22/24.



Grey RAL 7035.

The junction in flat angle of two same sections allows:

- avoid to miter 2 pieces of trunking
- respect of the degree protection
- the distribution of the various currents preserves

Assembly on the body by clipsage.

Angles not variable (fixes at 90°) The flat angles are delivered with 2 elements.

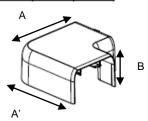




References	Packaging	For trunking
0 758 20	10	50x80
0 758 22	5	50x130
0 758 24	5	50x180

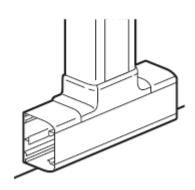
### Dimension Flat angle:

	- 1	A A	Α'	В
L 8	0 123	3,3 12	3,3 52	,3
L 1	30 175	5,3 17	5,3 52	2,8



## 2. ACCESSORIES (continued)

2.4 Flat junction ref. 0 758 25.



Grey RAL 7035.

The junction in "T" allows.

- respect of the degree protection

Assembly on the body by clipsage

Example with 80x50:





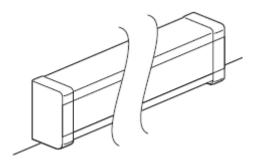
To tap-off to an 80mm wide trunking:

References	Packaging	For trunking
0 758 25	5	50x80/130/180

Number(s) 0 758 00/02/04/05/07/09/10/12/14/15/17/19, 0 758 20/22/24/25/29/30/33/35/36.

#### 3. FINISHING ACCESSORIES.

3.1. End cap ref. 0 758 05/07/09.



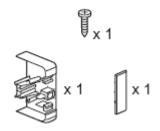
Grey RAL 7035.

Allows to block the end of the body:

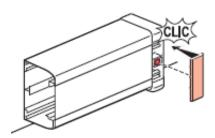
- respect of the degree protection
- improvement of aesthetics (covering of the cut)
- left or right end cap

Assembly on the body by fitment and screwing.

The end cap is delivered with a screw and of a part of closing



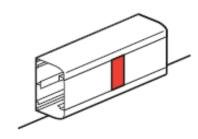
Pose (requiring more place) provided with a part of closing which facilitates the intervention on the trunking by a simple access to the compartments



References	Packaging	For trunking
0 758 05	10	50x80
0 758 07	5	50x130
0.758.09	5	50x180

### 3. FINISHING ACCESSORIES (continued)

3.2 Cover joint ref. 0 758 35



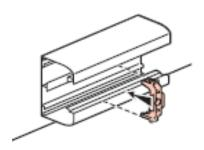
Grey RAL 7035.

### Allows:

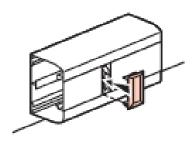
- the junction end to end of two covers
- respect of the degree protection
- to improve aesthetics (covering of the cut)

## Pack by 10

Assembly of the cover joint by clipsage of the two parts



By removing the part of completion of the cover joint, that gives access simply the cover to withdraw it and facilitates the intervention in the compartment.



Number(s) 0 758 00/02/04/05/07/09/10/12/14/15/17/19, 0 758 20/22/24/25/29/30/33/35/36.

### 3. FINISHING ACCESSORIES (continued)

3.3 Flexible cover ref 0 758 29





Grey RAL 7035.

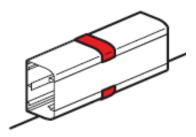
Delivered in length of 2m.

Cut out using a saw (standard hacksaw)

Assembly on the body by clipsage.

Pack by 20m

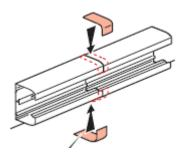
3.4 Body joint ref. 0 758 33



Grey RAL 7035.

### Allows:

- the junction end to end of two same section
- respect of the degree protection
- to improve aesthetics (covering of the cut)
- fixing by adhesive, poses at the end of the installation



Pack by 20

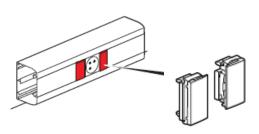
Ref. 0 758 33, adhesive body joint for trunking to small sides of 17mm (50x80 and 50x130)  $\,$ 





### 3. FINISHING ACCESSORIES (continued)

3.5 Soluclip accessory ref. 0 758 36

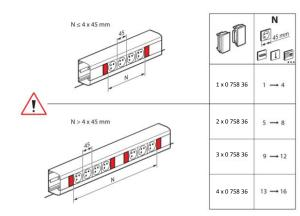


Grey RAL 7035.

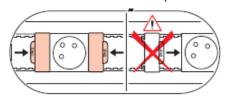
Pack by 10 (10 set of 2)

### Allows:

- anti-slip
- anti-pullout
- perfect finish
- respect of the degree protection (IP4X)

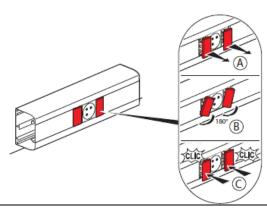


Be careful with the sens of soluclip:



Installation principle for sockets for snap-on trunking :

A= disengage the finishing piece B= rotate the finishing piece by 180° C= snap on the finishing piece

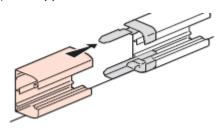




Number(s) 0 758 00/02/04/05/07/09/10/12/14/15/17/19, 0 758 20/22/24/25/29/30/33/35/36.

#### 3. FINISHING ACCESSORIES (continued)

3.6 Fishplate body joint ref. 0 758 30



Grey RAL 7035.

### Permet:

- Used to join 2 bodies and simplifies fixing sections to the wall
- respect of the degree protection
- to improve aesthetics (covering of the cut)

Pack by 10 (10 set of 2)

Ref 0 758 30, Fishplate body joint for trunking to small sides of 17mm 50x80, 50x130 or 50x180



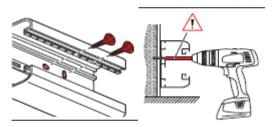


L17

# 4. TECHNICAL CHARACTERISTICS.

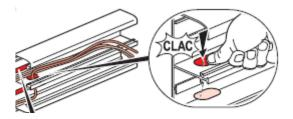
Possibility of adapting removable separations (for the separation of the currents in the same compartment)

Funds of the bodies provided with holes for fixing, facilitating the upgrade of the trunking (balance/slope)



- Bodies notched on the ends for obtaining the anti-slip function, association with the accessory Soluclip (equipment delivered equipped with the Soluclip accessory)

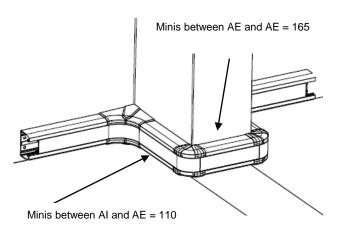
Specifications holes of partition: facilitate the passage of the cables between two compartments.



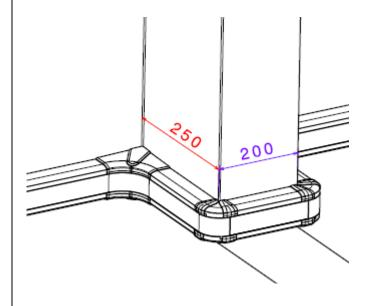
### 4. TECHNICAL CHARACTERISTICS (continued)

Information concerning the dimensions of installation of the interior angles and external:

Dimensions minimums (in mm) between angle inter/exter or angle exter/exter



Mini dimension in mm to be respected allowing the installation of angle inter/exter: (in the case of a skirting of post for example)





Number(s) 0 758 00/02/04/05/07/09/10/12/14/15/17/19, 0 758 20/22/24/25/29/30/33/35/36.

# 4. TECHNICAL CHARACTERISTICS (continued)

Classification of trunking EN 50085-2-1

6.2 Resistance to impact for installation and application	2.0J
6.3 Minimum storage and transport temperature	- 25°C
6.3 Minimum installation and application temperature	- 5°C
6.3 Maximum application temperature	+ 60°C
6.4 Resistance to flame propagation	Non-flame propagating
6.5 Electrical continuity characteristic	Without electrical continuity characteristic
6.6 Electrical insulating characteristic	With electrical insulating characteristic
6.7 Degrees of protection provided by enclosure	IP40
6.9 The system access cover retention	With a tool
6.101 The position when surface mounted	Wall fixed
	Celling fixed
6.102 The functions provided	Type 1
Rated current	500 V
Protection against mechanical shocks	IK 07

Compositions and functions of trunking (1 system per line) EN 50085-2-1:

Snap-on trunking Grey color		Endoon		
Body+cover	references	Section (mm²)	on (mm²) End cap	
50x80	0 758 00	2934	0 758 05	
50x130	0 758 02	2442/2442	0 758 07	
50x180	0 758 04	2442/1950/2442	0 758 09	

# 5. MATERIAL CHARACTERISTICS.

The trunkings, covers and partitions are in PVC Grey RAL 7035.

Plastic accessories:

The accessories are in plastic ABS Grey RAL 7035.