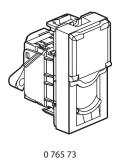
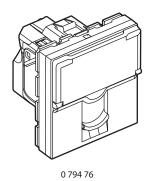


Mosaic[™] LCS² Cat. 6A STP RJ 45 socket

Cat. No(s): 0 765 08/24/25/73/76/84/99 0 791 73L/76/76L - 0 794 73/76





1. USE

Cat. 6A RJ 45 terminal socket for high speed connection to a network.

Enables data transmission at 10 Gbit/s.

Socket is used with F/UTP, S/FTP, F/FTP.

The mechanism can be flush-mounted or surface-mounted in 40 mm depth box min.

To be equipped with frame and plates. Fixing with clips.

Socket 0 765 84: This product is made of silver-ion based antimicrobial* material.

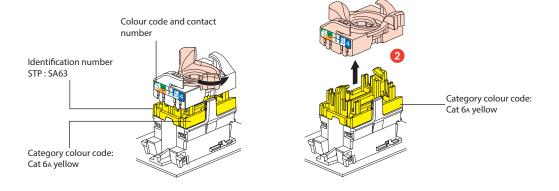
This technology eliminates bacteria, fungi and viruses without creating any immunisation or resistance effects (physical, rather than chemical, destruction). Particularly suitable for healthcare establishments (hospitals, clinics, nursing homes, laboratories, waiting rooms, etc.) and more generally for areas subject to hygiene restrictions (industrial, shared and restaurant kitchens, waste, etc.).

This product offers an additional way of ensuring the non-proliferation of bacteria, fungi and viruses without interfering with cleaning protocols.

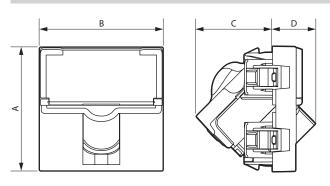
2. RANGE

Description	White	Aluminium	White antimicrobial*	Black mat
Cat. 6A STP RJ 45 - Metal shielding - 1 module	0 765 73	0 794 73	0 765 84	0 791 73L
Cat. 6A STP RJ 45 - Metal shielding - 2 modules Cat. 6A STP RJ 45 - Metal shielding - 2 modules - with green shutter Cat. 6A STP RJ 45 - Metal shielding - 2 modules - with orange shutter	0 765 76 0 765 24 0 765 25	0794 76 - -	- - -	0 791 76L - -
Cat. 6A STP RJ 45 - Metal shielding - with controlled access - 2 modules Supplied with 2 keys for 5 sockets - with red shutter	0 765 99	-	-	-
Cat. 6A STP RJ 45 - Metal shielding - 45° socket - 2 modules	0 765 08	-	-	-

Presentation



3. DIMENSIONS (mm)



References	Α	В	C	D
0 765 73/84 - 0 794 73	45	22.5	31	15.5
0 765 76/24/25 - 0 794 76 - 0 791 76	45	45	31	15.5
0 765 99	45	45	31	37.5
0 765 08	45	45	27.5	15.5

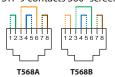
4. CONNECTION

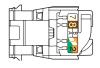
Accepts the following cable connectors:

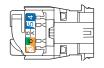
RJ 11 (4 contacts), RJ 12 (6 contacts), RJ 45 (9 contacts).

Double colour code T568A and T568B on terminals:

STP 9 contacts 360° screen



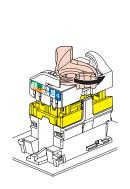




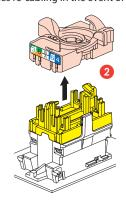
Conductors supported:

- Solid/Stranded : 0.4 to 0.65 mm, AWG 26 to 22
- Polyethylene conductor insulation: Ø 0.85 to 1.7 mm on insulation

RJ 45 connectors are equipped with a locking nut that does not require the use of a specific tool and which enables re-cabling in the event of error.

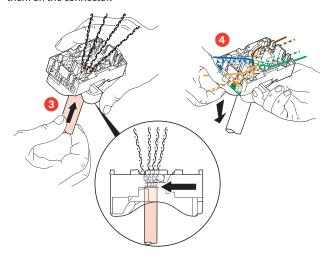


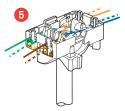
Technical data sheet: F00950EN/07



4. CONNECTION (continued)

This system allows the wire pairs to be spread easily before mounting them on the connector.



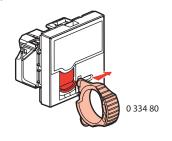


Spreading cables ensures that each pair is separated by the specified 13 mm

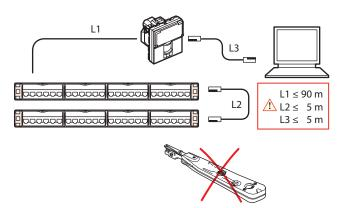
Spreading pairs by 90° in relation to the cable ensures optimum performance.

5. OPERATION

0 765 99 unlocking



Installation



6. TECHNICAL CHARACTERISTICS

■6.1 Mechanical characteristics

Impact resistance: IK 03

Penetration against solid bodies and liquids: IP 20

Max. number of connections and disconnections: 5 without refreshing the wiring.

Endurance: 2500 movements (plug insertion/withdrawal).

■6.2 Material characteristics

Contacts: Gold/nickel, minimum thickness of gold > 0.8 μm

Metal parts: Bronze, nickel, platinum, gold

For STP products the body and the spreader are made of metal alloy with a copper-nickel coating.

Base: Polycarbonate

Cover plate: Polycarbonate with antimicrobial* treatment

Base and cove Plate do not contain Halogens

UV resistant

Self-extinguishing:

- +850° C / 30 s for insulating parts holding live parts in place
- + 650° C / 30 s for the other insulating part

■6.3 Electrical characteristics

Breakdown voltage ≥ 1000 V

Contact resistance \leq 20 m Ω

Insulation resistance $\geq 500 \text{ m}\Omega$ at 100 Vdc

Tested and independently certified to comply with IEC 60512-99-001 and IEC 60512-99-002 for PoE support up to 90w (Type 4).

■6.4 Climatic characteristics

Storage temperature: -10°C to $+70^{\circ}\text{C}$ Operating temperature: -10°C to $+60^{\circ}\text{C}$

7. CLEANING

Clean the surface with a cloth.

Do not use acetone, tar-removing cleaning agents or trichloroethylene.

■7.1 Resistance to cleaning products

Resistant to the following products: hexane (NF C 61-314), methylated spirit, soapy water, diluted ammonia, bleach diluted to 10%, window-cleaning products, pre-impregnated wipes.

■7.2 Resistance to hospital grade cleaning products

Caution: Always test before using other special cleaning products.

Resistant to the following products: Anios, Surfanios, Bactilysine, diluted hydrogen peroxide (35%).

8. STANDARDS AND APPROVALS

ISO/IEC 11801 series: International standard for generic cabling for customer premises

ANSI/TIA 568 series: North American standard for generic cabling for customer premises

EN 50173 series: European standard for generic cabling for customer

IEC 60603-7 series: International standard for connector specifications

Connectors are compliant to requirements for the following remote powering applications

IEEE 802.3af , IEEE 802.3at , IEEE 802.3bt : "Power over Ethernet", Types 1 to 4, up to 90W.

^{*} Contains a silver compound to ontagonize the growth of bacteria on the surface.