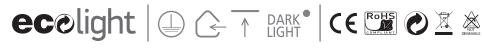
INSTALLATION MANUAL

12406C





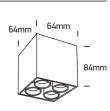










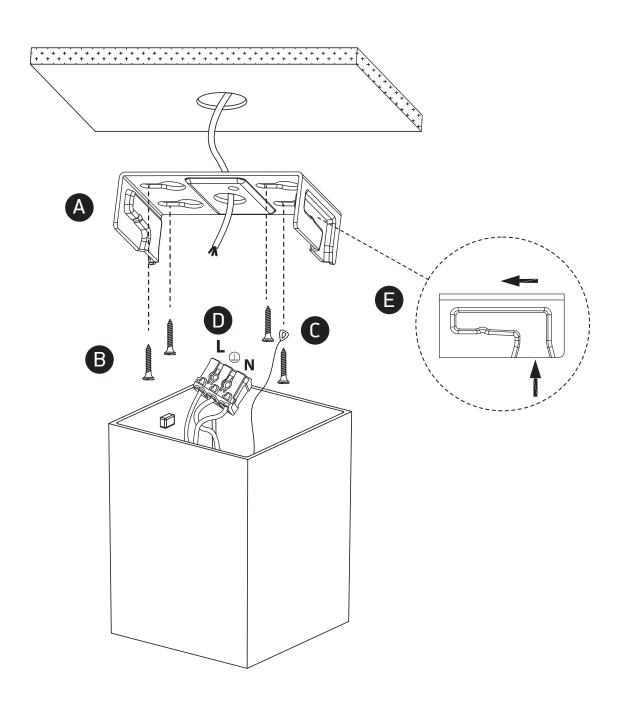




230V | SMD 3535 | 10W | IP20 | Aluminium

Complete with 700mA driver.

85 CRI



Warnings:

- 1. Make sure that the product is installed properly before connecting to electricity.
- 2. Do not cover the fitting.
- 3. Maintenance and installation should only be carried out by a professional electrician.

