10170600 DATA SHEET

Valid from: 20.10.2020

EPIC® H-BS 12 SS / H-BS 12 BS



Description

- Inserts for high currents.
- · High rating for currents up to 35 A
- Screw termination up to a conductor cross section of 6 mm²
- Two H-BS 6 inserts with different contact-numbering for one housing.



General Characteristics

Series H-BS 6

Version Male/Female(Article 10171600)

Wire protection Yes
Number of Contacts 12 + PE
Contacts 7-12

Termination Methods Screw termination: 0.5 - 6 mm²

Temperature Range -40°C to +100°C, short-term up to +125°C

Mechanical Characteristics

Cycle of mechanical operation 100

Electrical Characteristics

Rated Voltage, IEC 500 V
Rated Voltage, UL 600 V
Rated Voltage, CSA 600 V

Voltage Conductor-Conductor/Conductor-PE 690 V /400V

Rated Impulse Voltage 6 kV
Rated Current, IEC 35 A
Rated Current, UL 35 A
Rated Current, CSA 35 A
Contact Resistance < 2 mOhm

Degree of Soiling 3

Materials and Surfaces

Contacts Copper alloy, hard silver-plated

Insulating Body PC Flammability Class according to UL 94 V0

Approvals

UL-Approval, E-File-Number E75770 / E483837

VDE-tested, VDE-REG. no. B437

Standard

Safety Standard IEC 61984, UL 1977, UL2237, CSA 22.2 182.3

Creator: MANA2/PDP	Document: DB10170600EN	Page 1 of 2
Released: IVSE1/PDP	Version: 02	


10170600

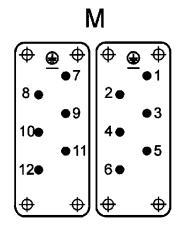
DATA SHEET

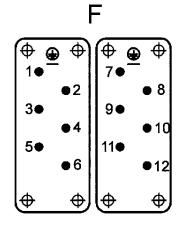
Valid from: 20.10.2020 EPIC® H-BS 12 SS / H-BS 12 BS



Technical Drawing















Industrial machinery and plant engineering



Robust



Temperature-resistant

Info

Standard insert for currents up to 35A

Application range

Plant engineering Mechanical engineering Drive systems

Remark

Photographs are not to scale and do not represent detailed images of the respective products.