# MASTER PL-L 4 Pin

#### MASTER PL-L 40W/840/4P 1CT

MASTER PL-L is a medium to high-wattage linear compact fluorescent lamp, typically used for general-illumination ceiling luminaires in retail, hospitality and office applications demanding higher lighting levels. The original Philips-invented bridge technology guarantees optimum performance in the application, enabling more light and higher efficacy than the bended technology. It is designed for operation on electromagnetic as well as electronic HF control gear and is provided with a plug-in/pull-out lamp base.

## Product data

#### • General Characteristics

System Description Cap-Base	High Frequency [High Frequency] 2G11
Cap-Base Information	4P
Life to 10% fail	14000 hr
Preheat EL,3h	75001
Life to 10% fail	7500 hr
Nonpreh EL,3h	20000 I
Life to 50% fail	20000 hr
Preheat EL,3h	400001
Life to 50% fail	10000 hr
Nonpreh EL,3h	00.0/
LSF HF Preheat	99 %
2000h Rated,3h	00.07
LSF HF Preheat	99 %
4000h Rated,3h	
LSF HF Preheat	98 %
6000h Rated,3h	
LSF HF Preheat	97 %
8000h Rated,3h	
LSF HF Preheat	94 %
12000h Rated,3h	
LSF HF Preheat	82 %
16000h Rated,3h	
LSF HF Preheat	50 %
20000h Rated,3h	

#### • Light Technical Characteristics

Color Code	840 [CCT of 4000K]
Color Rendering	82 Ra8
Index	
Color Designation	Cool White
(text)	
Color Temperature	4000 K
Luminous Flux EL	3500 Lm
25°C Rated	

Luminous Flux EL	3500 Lm		
25°C, Nominal Lum Flux Rated HF	3500 Lm		
25°C,horiz Lum Flux Nominal	3500 Lm		
HF 25°C,horiz			
Lum Efficacy Rated HF 25°C,hor	88 Lm/W		
LLMF HF 2000h	95 %		
Rated LLMF HF 4000h	94 %		
Rated LLMF HF 6000h	93 %		
Rated	73 /0		
LLMF HF 8000h Rated	92 %		
LLMF HF 12000h	91 %		
Rated LLMF HF 16000h	90 %		
Rated	00.0/		
LLMF HF 20000h Rated	90 %		
Design Temperature Chromaticity Coor- dinate X	30 C 380 -		
Chromaticity Coordinate Y	380 -		

#### • Electrical Characteristics

Lamp Wattage	40 W
Lamp Wattage EL	40.0 W
25°C, Rated	
Lamp Wattage EL	40 W
25°C, Nominal	
Lamp Voltage EL	126 V
25°C	





## **MASTER PL-L 4 Pin**

Lamp Current EL 25°C

0.320 A

Dimmable

Yes

• Environmental Characteristics

Energy Efficiency Label (EEL)

Mercury (Hg)

2.0 mg

Content

Energy consumption kWh/1000h 44 kWh

• Measuring Conditions

Calibration Current 0.320 A HF Generator Rated 254 V

Voltage Resistor

400 ohm

• Product Dimensions

Base Face to Base

509.2 (max) mm

Face A

Warnings and Safety

· Lamp light technical and electrical characteristics are influenced by operating conditions, i.e. lamp ambient temperature and operating position as well as applied control gear

Insertion Length B 535 (max) mm Overall Length C 541.6 (max) mm Diameter D 39.0 (max) mm Diameter D1 18.0 (max) mm

#### • Product Data

Order code 927908208470 927908208470 Full product code

Full product name

MASTER PL-L 40W/840/4P 1CT Order product name MASTER PL-L 40W/840/4P 1CT/25

Pieces per pack 25 Packing configuration Packs per outerbox

Bar code on pack -8711500610973

EAN1

Bar code on

outerbox - EAN3

Logistic code(s) -927908208470

12NC ILCOS code

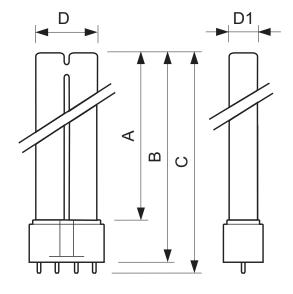
FSDH-40/40/1B-L/P-2G11

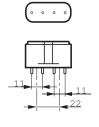
Net weight per piece 134.000 gr

• Shorter lamp life when often switching and not well pre-heated electrodes

8711500610980

## Dimensional drawing





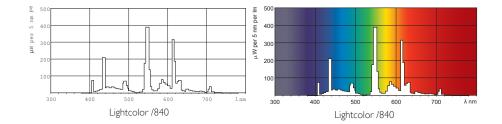
2G11

## MASTER PL-L 40W/840/4P 1CT

Product	A (Max)	B (Max)	C (Max)	D (Max)	D1 (Max)
PL-L 40W/840/4P HF	509.2	535	541.6	39.0	18.0

## MASTER PL-L 4 Pin

## Photometric data





Specifications are subject to change without notice. Trademarks are the property of Koninklijke Philips N.V. (Royal Philips) or their respective owners.