
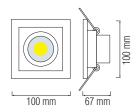
LED DOWNLIGHT

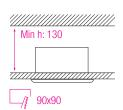




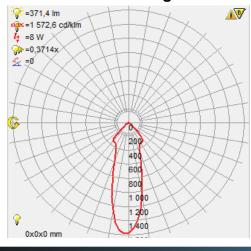


Technical Drawing





Photometric Diagram



Product&Family Code:





Technical Data	
Voltage (V)	220-240V
Product Wattage (W)	8
Equivalence with incandescent lamp	64
Colour Render Index (Ra)	>Ra80
Colour Temperature (K)	2700K / 6400K
Materials	Aluminium Die Casting Body
Protection Class	II
Dimmable	No
EEI	A to A ⁺⁺
Warm-up time up to 60 %of the full light output	Instant Full Light
Luminous Flux (Im)	371
Luminous Efficacy (Im/W)	46
Rated Life (hrs)	40.000
IP Rating	20
Power Factor	>0.7
Beam Angle	24°
Starting Time	<0.2s
Number of ON-OFF cycling	x25.000

Applications

Airport, Bathroom, Bedroom, Car Park, Cinema, Gallery, Hospital, Hotel, Kitchen, Museum etc.







Features

- High Lumen and CRI, Good quality & Constant Current driver.
- High heat dissipation, low carbon and environmental protection.
- Innovative design of assembly structure.
- Extremly Long Life.















