

Preparing for Brexit No Deal on 31st October 2019



Preparing for Brexit

Key objective: ensuring that traffic fluidity is maintained



- Eurotunnel has been working for 2 years on <u>contingency plans</u> to prepare for the possibility of a Brexit No Deal and to ensure traffic fluidity after the UK's exit from the EU.
- Working in collaboration with the French & UK Customs Authorities we have developed our Berder solution which allows us to automate the scanning of predeclared documents and share information with customs authorities.
- 20€m investment at our terminals in Coquelles & Folkestone to provide new and enhanced facilities for border checks.
 - Including a brand-new dedicated customs office (Centre Douane SIVEP) adjacent to our Coquelles terminal
- Staff are recruited & training with new specific operational roles created.

Key dependency is TRADER READINESS



Eurotunnel is an official Office of Transit

Driver requirements for crossing with Eurotunnel*

*Excludes empty trailers and postal goods

For FR/EU authorities

For UK authorities

Driver needs to have ready ... if not, the driver will need to exit

For goods travelling under Transit: a Transit MRN (or an enveloppe code number) Barcode(s) of MRN document to be scanned at FR Pit Stop			
Pre travel EU Export Declaration through local country customs system	and/or	Pre travel UK Import Declaration or Transitional Simplified Procedure through CHIEF/CDS	
Barcode(s) to be scanned at FR Pit Stop	and/or	Barcode(s) to be scanned at FR Pit Stop	
TIR or ATA carnet (goods travelling under temporary admission) Carnet to be shown at FR Pit Stop	1		

NB: Sanitary certificates are required for animal & plant origin goods but will be checked after crossing at a facility inland from the border

Accepting Eurotunnel's terms and conditions confirms that customs documents have been pre-lodged before arrival at the border



France > UK

Assistance on declarations



FR Terminal

- > All declarations must have been done before arriving to the FR terminal
- > Possibility to complete FR/EU Export declaration on site
- > No possibility of completing any UK declarations (Import) on site
- At the Export parking, a dedicated Eurotunnel team ('Eurotunnel Border Service') will assist drivers to contact the haulier/RDE to do the French/EU Export declaration

This team will be able to receive emails / faxes and can do the necessary printouts

UK Terminal

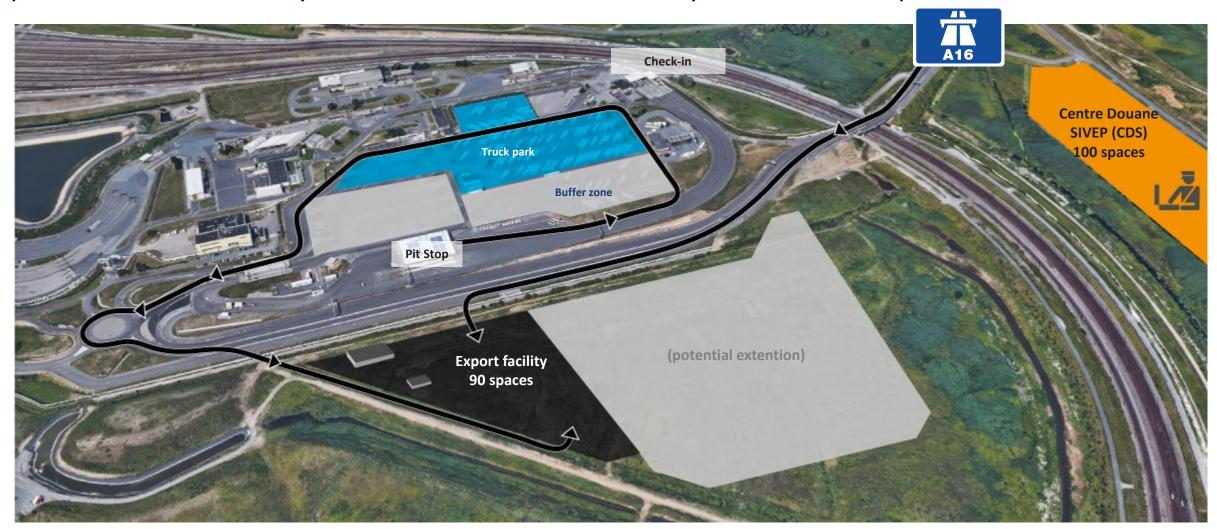
> No possibility of completing any declarations (Import/Export) on site



France > UK Export facility



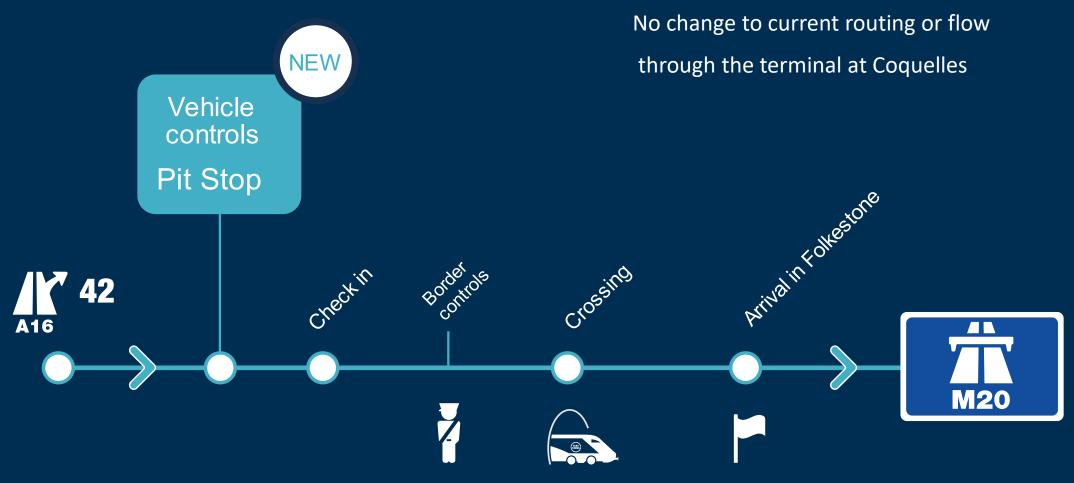
Export declaration facility: direct access from motorway or after Pit Stop



France > UK

> Overview





France > UK > Depart Calais

In case of Day 1 no deal

Automatic detection of both tractor and trailer numbers before the Pit Stop

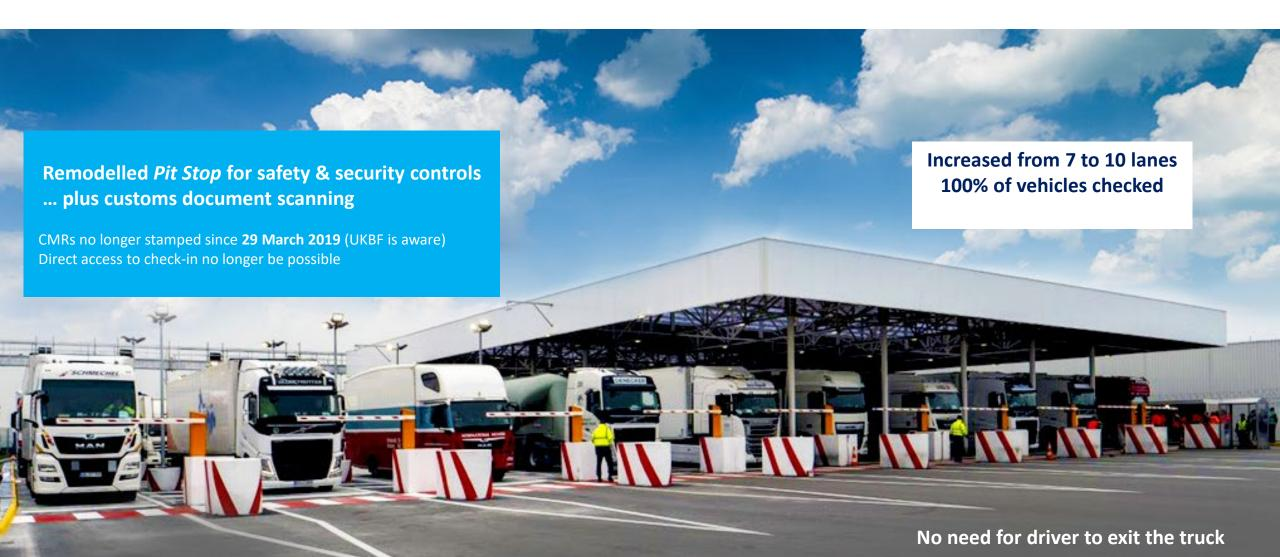


France > UK

> Depart Calais



Customs documents are scanned and data exchanged with the French & UK French authorities




France > UK

> Arrival Folkestone

In case of Day 1 no deal

No need to stop or show anything when arriving in the UK



Eurotunnel is an official Office of Transit

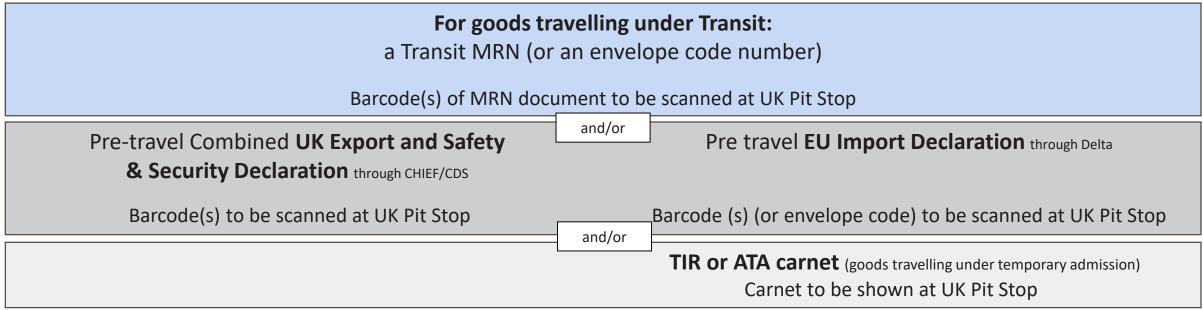
Driver requirements for crossing with Eurotunnel*

*Excludes empty trailers and postal goods

For UK authorities

For FR/EU authorities

Driver needs to have ready ... if not, the driver will need to exit

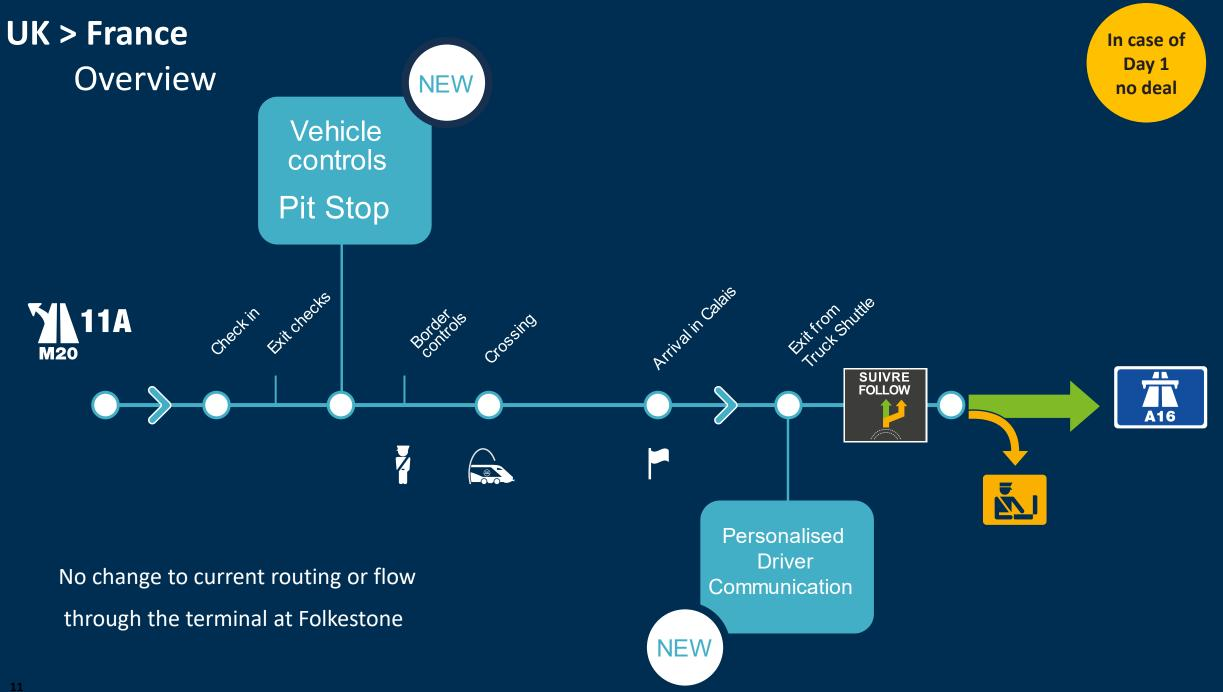


Sanitary certificates are required for animal & plant origin goods to cross and will have to be shown at UK Pit stop

The transport of sanitary or seafood goods must be declared at UK Pit Stop

Accepting Eurotunnel's terms and conditions confirms that customs documents have been pre-lodged before arrival at the border








Automatic detection of both tractor and trailer numbers before Check In

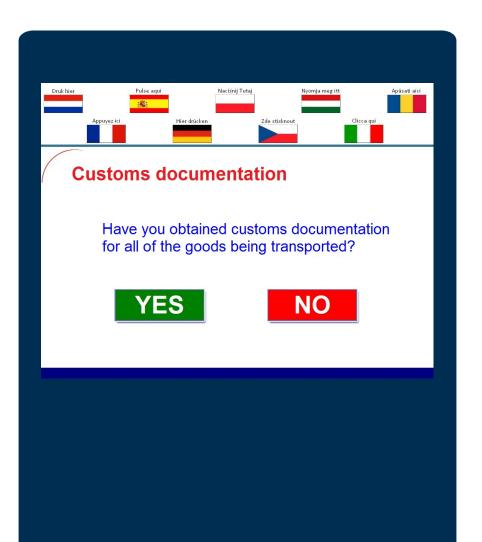


In case of Day 1 no deal

> Depart Folkestone


New screens at Check In for driver to confirm customs status







At Pit Stop, Customs documents are scanned and data exchanged with the UK & FR authorities


















> Arrive Calais

In case of Day 1 no deal

Green OK for direct exit to A16 (as today)

Orange → Controls required at the Customs Office (Centre Douane SIVEP*)





French Customs will decide which trucks they want to check during the 35 minute crossing

^{*} Vehicles carrying fish & seafood only will go directly to the SIVEP at Boulogne

> Arrive Calais

In case of Day 1 no deal





> Arrive Calais

In case of Day 1 no deal

Customs Office (Centre Douane SIVEP) – built to Douane specification



Assistance on declarations



UK Terminal

- > All declarations must have been done before arriving to the UK terminal
- ➤ No possibility of completing any declarations (Import/Export) on site

FR Terminal

- ➤ Vehicles selected to follow the green route => direct exit as today
- ➤ Vehicles selected to follow the **orange route** => must go to the **Centre Douane SIVEP**A dedicated Eurotunnel team ('Eurotunnel Border Service') will assist drivers to finalise or amend their French/EU customs formalities as required

This team will operate by contractual delegation from French registered RDE. Some RDE will be present on site

A RDE ('Représentant en Douane Enregistré' = Customs agent) is a company authorised to process French customs declarations and to access the French customs system.

List and contact details of RDE available on request



Alternative: online Customs pre-notification



My customs pre-notification

- Specifically designed for online bookings, account holder can now send their customs information / barcodes in advance
- Currently available in the Folkestone to Calais direction
- Directly associated to the booking, the customs pre-notification will be automatically identified at the UK Pit Stop by the vehicle's registration numbers
- The customs information will be sent automatically to the French Douane's IT systems

Advantages

- Your drivers can simply pick up their loads without the need to have physically their customs documents
- You can send your customs pre-notification up to 1 hour before travel
- Your drivers save time on our UK terminal as there is no need to scan their customs documents at the Pit Stop

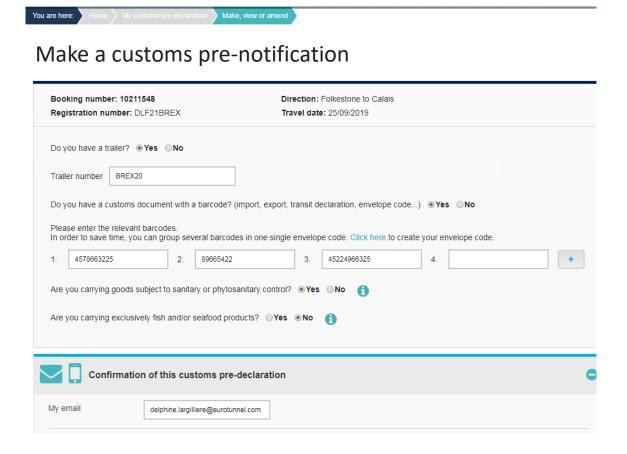


Alternative: online Customs pre-notification



How does it work?

> Simply respond to the questions relevant to your load:



> OR declare no customs document if the vehicle is empty or carries postal mail:

Make a customs pre-notification

Booking number: 10209245 Registration number: CVATEST5	Direction: Folkestone to Calais Travel date: 24/09/2019	
Do you have a trailer? ●Yes ○No		
Rear plate No		
Do you have a customs document with a barcode? (import, export, transit declaration, envelope code) ⊚ Yes ® No		
Is your vehicle empty (or are you only carrying postal mail)? ●Yes ◎No		

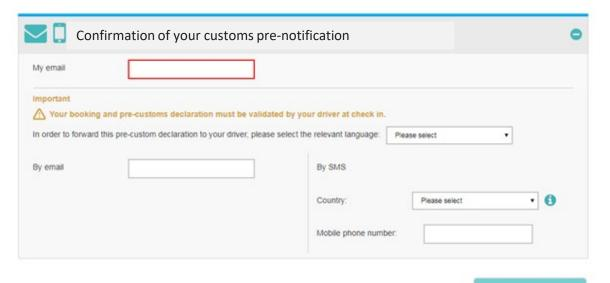


Alternative: online Customs pre-notification



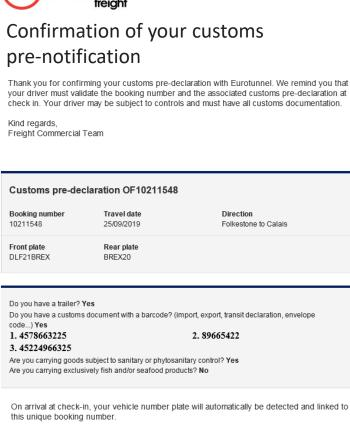
How does it work?

➤ A confirmation will then be sent back by email and can also be forwarded to your driver by email or SMS

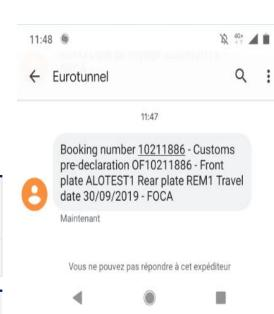


> Confirm

check in.



This customs pre-declaration may be amended or deleted up to 30 minutes before arriving at



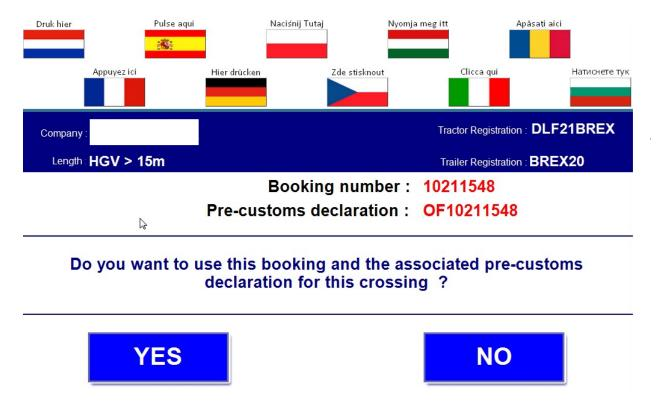


Alternative: online Customs pre-notification



How does it work?

> On arrival at check-in, your driver simply confirms on the screen that the booking is associated to the customs pre-notification



IMPORTANT - Your drivers are responsible of their loads and their customs documents, it is therefore essential that your drivers confirm the booking number(s) relating to their crossing(s).

TUNNEL

Preparing for Brexit



THANK YOU

