

Kyle Chilton, BYU Athletic Communications | O: (801) 422-4909 | C: (801) 372-2080 | kyle_chilton@byu.edu | facebook.com/byubasketball, @byubasketball

BYU 2012-13 SCHEDULE 024 Wed Cougar Tipoff (Ex) 84-70 BYUtv W, 103-57 SE Okla. State (Ex) 026 Fri N3 Findlay (Ex) BYUtv W. 90-61 Fri BYUtv N9 Tennessee State# W 81-66 N13 Tue Georgia State# **BYI Itv** W. 80-62 N16 Fri vs. Florida State# truTV L, 70-88 N17 vs. Notre Dame# truTV 1.68-78 Sat N21 Wed UT-San Antonio BYUtv W, 81-62 N24 Sat Cal State Northridge BYUtv W, 87-75 N28 Wed BYUtv vs. Montana^ W. 85-60 D1 Sat at Iowa State Cyclones.tv L, 62-83 D8 Sat Utah BYUtv W, 61-58 D15 Sat at Weber State **BYI Itv** W 78-68 D18 Tue Eastern New Mexico BYUtv W, 95-62 D21 Fri at Baylor ESPN2 L, 64-79 D27 **BYI Itv** W, 84-54 Thu Northern Arizona vs. Virginia Tech^ ESPNU W, 97-71 D29 Sat J3 Thu Loyola Marymount* BYUtv W. 92-51 J5 Sat at San Francisco* BYUtv W. 80-76 J10 Thu Pepperdine* BYUtv W, 76-51 J12 Sat at Santa Clara* TWC/Root W, 82-64 J16 Wed Saint Mary's* **ESPNU** L, 69-70 J19 Sat San Diego* BYUtv W 74-57 Thu J24 at Gonzaga* ESPN2 L. 63-83 J26 Sat at Portland* ESPNU W, 85-67 J31 Thu at Pepperdine* TWC/Root W, 63-61 F2 BYUtv W, 96-79 Sat Santa Clara* F7 BYUtv L, 68-74 Thu at San Diego' F9 Sat San Francisco* BYUtv L, 87-99 F16 Portland* BYUtv W, 86-72 Sat F19 BYUtv Tue Utah State W. 70-68 F21 Thu at Saint Mary's* ESPN2 L, 57-64 F28 Thu Gonzaga* ESPN2 L, 65-70 M2 at Loyola Marymount* **FSPNII** W, 73-70 M8 Fri vs. San Diego/Pepperdine+ ESPNU 8:30 p.m.

All times local to site

- # Acura Coaches vs. Cancer Classic
- ^ at EnergySolutions Arena
- * West Coast Conference game
- +WCC Championships at the Orleans Arena



SAN DIEGO (14-17, 7-9 WCC) **TOREROS – No. 6 Seed**

Head Coach	Bill Grier
Alma Mater	Oregon, 1990
Division I Career Record	82-110 (6th)
Record at San Diego	Same





PEPPERDINE (12-17, 4-12 WCC) WAVES – No. 7 Seed

Head Coach	. Marty Wilson
Alma Mater Pe	
Division I Career Record .	22-36 (2nd)
Record at Pepperdine	Same

GAME INFORMATION



BYU (21-10, 10-6 WCC) COUGARS - No. 3 Seed

Head Coach Dave Rose
Alma Mater Houston, 1983
Division I Career Record 206-64 (8th)
Record at BYU Same

WCC CHAMPIONSHIPS

BYU will face the winner of No. 6 seed San Diego and No. 7 seed Pepperdine on Friday, March 8, 2013, in the quarterfinals of the WCC Championships at the Orleans Arena. San Diego and Pepperdine play on Thursday at 8:30 p.m. PST. The San Diego vs. Pepperdine game will be televised live on BYUtv.

BYU'S PROJECTED STARTING LINEUP



#10 | Matt Carlino Guard

6-2 | 175 | So. Scottsdale, Ariz. Bloomington South HS



#2 | Craig Cusick Guard 6-2 | 185 | Sr.

6-2 | 185 | Sr. Orem, Utah Orem HS



#3 | Tyler Haws Guard 6-5 | 200 | So. Alpine, Utah Lone Peak HS



#13 | Brock Zylstra Guard 6-6 | 210 | Sr.

La Verne, Calif. Bonita HS

Provo HS



#0 | Brandon Davies Forward 6-9 | 235 | Sr. Provo, Utah
 GP/GS
 MPG
 Pts
 Reb
 Ast
 Stl
 FG%
 3PT%
 FT%

 31/27
 27.9
 10.6
 3.1
 4.4
 1.9
 .412
 .303
 .702

Last Game: Posted 11 points, hit 2 of 3 from three and had 7 assists at LMU **Notes:** Scored in double figures in 13 of 16 league games ... has totaled 3-plus steals 11 times this season ... Feb. 4 WCC Player of the Week

GP/GS	MPG	Pts	Reb	Ast	Stl	FG%	3PT%	FT%
31/12	20.2	4.3	2.5	22	0.9	387	414	667

Last Game: Had 3 points, 5 rebounds and 1 assist at LMU

Notes: Hit 16 of 24 (.667) from three in WCC play ... has started 12 games

GP/GS	MPG	Pts	Reb	Ast	Stl	FG%	3PT%	FT%
31/31	34.0	20.9	4.7	2.0	1.3	.471	.384	.869

Last Game: Scored 24 points and had 6 rebounds at LMU ... hit 14 of 14 from the free throw line and finished as WCC scoring champ in league games

Notes: Has scored 20-plus points 20 times and has led the team in scoring 17 times ... two-time WCC Player of the Week (Dec. 31, Jan. 14) ... earned All-WCC honors

GP/GS	MPG	Pts	Reb	Ast	Stl	FG%	3PT%	FT%
31/28	24.8	7.3	3.8	2.0	1.0	.426	.352	.707

Last Game: Had 8 points, 1 rebound and 1 assist at LMU

Notes: Has started games at both shooting guard and power forward this season \dots has hit 2-plus threes in 12 games

GP/GS	MPG	Pts	Reb	Ast	Blk	FG%	3PT%	FT%
31/31	28.6	17.5	7.8	2.4	1.0	.535	.250	.681

Last Game: Totaled 11 points, 8 rebounds and 3 steals at LMU

Notes: Is averaging at least one of everything (points, rebounds, assists, blocks, steals) and has 9 double-doubles this season ... Dec. 17 WCC Player of the Week ... earned All-WCC honors

OFF THE BENCH									
No.	Name	Pos.	Ht.	Wt.	Yr.	Pts.	Reb.	Hometown (Previous School)	Notes
1	Raul Delgado	G	6-2	195	Jr.	2.0	1.0	Chihuahua, Mexico (Western Neb. CC)	Played 2 minutes at LMU
5	Agustin Ambrosino	F	6-8	225	Jr.	2.0	1.4	Cordoba, Argentina (Salt Lake CC)	Had 3 points and 3 boards at LMU
12	Josh Sharp	F	6-7	185	So.	4.5	4.0	Highland, Utah (Utah)	Had 4 points, 4 rebounds, 1 assist and 1 steal at LMU
20	Anson Winder	G	6-3	195	So.	2.3	1.1	Las Vegas, Nev. (Bishop Gorman HS)	Played 2 minutes at LMU
23	Cory Calvert	G	6-3	185	Fr.	2.0	0.7	Parker, Colo. (Chaparral HS)	Had 4 points and 2 rebounds at LMU
30	Cooper Ainge	G	6-0	175	Fr.	_	_	Wellesley, Mass. (Wellesley HS)	Is redshirting in 2012-13
33	Nate Austin	F	6-11	230	So.	3.4	4.2	Alpine, Utah (Lone Peak HS)	Had 3 points, 2 rebounds and 1 steal at LMU
42	lan Harward	С	6-11	215	Fr.	1.0	1.0	Orem, Utah (Orem HS)	Did not play at LMU
44	Bronson Kaufusi	F	6-7	260	Fr.	1.3	1.8	Provo, Utah (Timpview HS)	Had 2 points, 1 steal and a career-high 6 boards at LMU

SAN DIEGO

Overall Series Record: BYU leads 6-1 BYU Record in Provo: 3-0 BYU Record at San Diego: 2-1 BYU Record at Neutral Sites: 1-0 BYU Record Under Dave Rose: 4-1

Last 5 vs. San Diego

12-31-11	San Diego	88-52	W			
1-16-12	at San Diego	82-63	W			
3-2-12	vs. San Diego*	73-68	W			
1-19-13	San Diego	74-57	W			
2-7-13	at San Diego	68-74	L			
*WCC Tournament						

San Diego's projected starting lineup

No.	Name	Ht.	Pos.	Ppg	Rpg
5	Chris Manresa	6-9	F	9.2	6.5
32	Ken Rancifer	6-5	F	10.3	3.7
20	Cameron Miles	6-1	G	5.1	1.7
00	Chris Anderson	5-7	G	9.1	3.9
1	Johnny Dee	6-0	G	14.6	3.2

San Diego's last game

W, 76-69 vs. Pepperdine, 3/2/13

PEPPERDINE

Overall Series Record: BYU leads 8-4 BYU Record in Provo: 5-1 BYU Record at Pepperdine: 3-1 BYU Record at Neutral Sites: 0-2 BYU Record Under Dave Rose: 6-0

Last 5 vs. Pepperdine

11-18-08	at Pepperdine	82-53	W
1-21-12	at Pepperdine	77-64	W
2-11-12	Pepperdine	86-48	W
1-10-13	Pepperdine	76-51	W
1-31-13	at Pepperdine	63-61	W

Pepperdine's projected starting lineup

No.	Name	Ht.	Pos.	Ррд	Rpg
5	Stacy Davis	6-6	F	11.0	7.1
50	Moriba De Freitas	6-9	F	2.5	4.8
0	Lorne Jackson	6-2	G	13.7	3.7
1	Jordan Baker	6-4	G	11.5	4.2
31	Nikolas Skouen	6-4	G	8.1	1.9

Pepperdine's last game

L, 69-76 at San Diego, 3/2/13

BY THE NUMBERS

- The number of players in BYU history to reach 1,000 career points as a sophomore. Danny Ainge was the first to do so and had 1,130 points in 57 games by the end of his sophomore season (1978-79). Sophomore Tyler Haws joined Ainge earlier this season when he reached the 1,000 career point mark at Gonzaga. Haws currently has 1,046 points in 66 games.
- Dave Rose and the Cougars have the second-longest current streak of consecutive 25-win campaigns in the country at six (2006-07 to 2011-12). Only Bill Self and Kansas, owners of seven-consecutive 25-win seasons (2005-06 to 2011-12), have a longer current streak. BYU has also advanced to the NCAA Tournament for six-straight seasons.
- Matt Carlino hit a three in 14-straight games before the streak ended at Saint Mary's. His streak tied Jimmer Fredette (2010) and Terrell Lyday (2001) for the eighth-longest streak of consecutive games with a 3-pointer in program history.
- Brandon Davies has taken 18 charges through 31 games, including a season high of three vs. Tennessee State. He has now taken 49 charges the last two seasons, including 31 in 2011-12. Nate Austin has taken seven charges this season after drawing 29 offensive fouls last season.
- Brandon Davies has nine double-doubles this season, with 22 points and 10 rebounds vs. UTSA, 21 and 10 vs. Montana, 26 and 17 at Baylor, 27 and 10 vs. Northern Arizona, 20 and 10 at Portland, 20 and 12 at Pepperdine, 16 and 11 vs. Santa Clara, 20 and 10 at San Diego and 12 and 11 vs. Gonzaga. He now has 22 career double-doubles, including nine last season.
- Dave Rose (2005 to present) is second all-time in BYU basketball history with 206 career victories, behind only the great Stan Watts, who coached the Cougars to 371 wins from 1949 to 1972 and was inducted into the Naismith Memorial Basketball Hall of Fame in 1986.

BYU WCC PLAYER OF THE WEEK HONORS									
Name	Date	Notes							
Brandon Davies	Dec. 17, 2012	33 points, 8 rebounds, 1 block vs. Weber State							
Tyler Haws	Dec. 31, 2012	28.5 points, 3.5 rebounds, 2.0 steals vs. Nothern Arizona, Virginia Tech, career-high 42 vs. VT							
Tyler Haws	Jan. 14, 2013	24.0 points and .643 shooting from the field, .400 from three, .909 FTs vs. Pepperdine, Santa Clara							
Matt Carlino	Feb. 2, 2013	20.0 points, 5.0 assists and 2.5 steals in wins over Pepperdine and Santa Clara							

BYU BASKETBALL ON KSL NEWSRADIO, 102.7 FM AND 1160 AM; SIRIUSXM 143

The "Voice of the Cougars" is KSL's Greg Wrubell, in his 17th season as the play-by-play broadcaster for BYU Basketball. Joining Wrubell on the broadcasts is former Cougar letterman Mark Durrant, in his 16th year as game analyst. All game broadcasts start one hour prior to tipoff with "Cougar Pregame Live."

Other Ways to Listen

Fans can listen to the radio broadcasts via ksl.com and byuradio.org, and via the KSL and KSLGameCenter apps for iPhone and Android. Those in the Marriott Center can listen to home game broadcasts by tuning their portable radios to KSL's delay-free and static-free in-arena translator at 1100 AM.

Network Affiliates

KMGR 95.9 FM - Manti, Utah KSUB 590 AM - Cedar City, UT KDXU 890 AM - St. George, Utah KTHK 105.5 FM - Idaho Falls, Idaho

"BYU Basketball with Head Coach Dave Rose" on KSL Newsradio/BYU Radio

Dave Rose's weekly radio show is broadcast live from Legends Grille on the BYU campus, Tuesdays from 7 to 8 p.m. MST. The show will feature appearances by BYU players and coaches, and a question-and-answer segment with Coach Rose.

"BYU Basketball with Head Coach Dave Rose" on KSL 5 TV

Dave Rose's weekly television show airs Sunday evenings at 11:05 p.m. MST. The show will include game recaps and previews, and an "X's and O's" segment with Coach Rose.

BYU C	ONFERENCE TOURNA	MENT HISTO	RY				
3/9/84	v. New Mexico (El Paso)	55-64 L	3/11/00	at UNLV	56-79 L	BYU C	ONFERENCE TOURNAMENT BREAKDOWN
3/04/85	Air Force (Provo)	79-82 L	3/8/01	v. Air Force (Las Vegas)	69-54 W	Confere	ence Tournament Record 28-25
3/06/86	v. New Mexico	68-79 L	3/9/01	v. Wyoming	77-66 W	First Ro	und Record
3/05/87	v. Air Force (Albuquerque)	82-79 (OT) W	3/10/01	v. New Mexico	69-65 W	Second	Round Record 8-9
3/06/87	at New Mexico	86-93 L	3/7/02	v. San Diego State (Las Vegas)	51-62 L		ionship Finals Record
3/10/88	Hawaii (Provo)	76-74 W	3/13/03	v. New Mexico (Las Vegas)	71-56 W		ournament Record (1984-1999) 12-13
3/11/88	UTEP	63-66 L	3/14/03	v. Colorado State (OT)	80-86 L	MWC T	ournament Record (2000-2011) 15-11
3/10/89	v. Hawaii (Salt Lake City)	69-72 L	3/11/04	v. Wyoming (Denver)	79-74 W	WCC To	ournament Record (2012) 1-1
3/8/90	v. Utah (El Paso)	61-62 (OT) L	3/12/04	v. Utah	51-54 L		ment Record (NEUTRAL) 27-18
3/7/91	v. CSU (Laramie)	69-56 W	3/10/05	v. New Mexico (Denver)	71-85 L	Tournar	ment Record (HOME)1-2
3/8/91	v. Hawaii	73-71 (OT) W	3/9/06	v. Utah (Denver)	70-74 L		ment Record (AWAY) 0-5
3/9/91	v. Utah	51-49 (OT) W	3/8/07	v. TCU (in Las Vegas)	77-64 W		
3/12/92	v. Air Force (Fort Collins)	72-51 W	3/9/07	v. Wyoming	96-84 W	BYU PI	LAYERS NAMED ALL-TOURNAMENT (MWC)
3/13/92	v. Utah	75-62 W	3/10/07	at UNLV	70-78 L	2000	Terrell Lyday, Jr., Guard
3/14/92	v. UTEP	73-71 W	3/13/08	v. Colorado State (Las Vegas)	89-62 W	2001	Mekeli Wesley, Sr. Forward MVP
3/11/93	v. Hawaii (Salt Lake City)	85-71 W	3/14/08	v. San Diego State	63-54 W		Terrell Lyday, Sr., Guard
3/12/93	v. New Mexico	59-68 L	3/15/08	at UNLV	61-76 L	2004	Rafael Araujo, Sr., Center
3/10/94	v. Utah (Salt Lake City)	96-65 W	3/12/09	v. Air Force (Las Vegas)	80-69 W	2007	Lee Cummard, So., Guard
3/11/94	v. Fresno State	87-72 W	3/13/09	v. San Diego State	62-64 L		Trent Plaisted, So., Forward/Center
3/12/94	v. Hawaii	66-73 L	3/11/10	v. TCU (Las Vegas)	95-85 W		Keena Young, Sr., Forward
3/9/95	v. CSU (Albuquerque)	73-75 L	3/12/10	at UNLV	66-70 L	2008	Lee Cummard, Jr., Guard
3/7/96	v. CSU (Albuquerque)	84-100 L	3/10/11	vs. TCU (Las Vegas)	64-58 W	2009	Jimmer Fredette, So., Guard
3/3/98	v. Tulsa (Las Vegas)	56-59 L	3/11/11	vs. New Mexico	87-76 W	2010	Jimmer Fredette, Jr., Guard
3/2/99	v. TCU (Las Vegas)	90-74 W	3/12/11	vs. San Diego State	54-72 L	2011	Jimmer Fredette, Sr., Guard MVP
3/4/99	v. Utah	62-81 L	3/2/12	vs. San Diego (Las Vegas)	73-68 W		
3/9/00	v. New Mexico (Las Vegas)	55-43 W	3/3/12	vs. Gonzaga	58-77 L		
3/10/00	v Utah	58-54 W					

BYU BASKETBALL NOTES

QUICK FACTS

University Information

Location: Provo, Utah 84602 Elevation: 4,553 feet Enrollment: 32,955 (Daytime) Founded: October 15, 1875

Owned: The Church of Jesus Christ of Latter-day Saints

Nickname: Cougars Mascot: Cosmo Colors: Blue and White

Arena (capacity): Marriott Center (20,900) Conference: West Coast Conference President: Cecil O. Samuelson (Utah, 1966) Athletic Director: Tom Holmoe (BYU, 1983) Athletic Website: BYUcougars.com Tickets: (801) 422-BYU1 or (800) 322-BYU1

2012-13 Preview

Lettermen Returning/Lost: 8/6

Newcomers: 4

Returning Redshirt Freshmen: 1 Starters Returning/Lost: 4/2*

Returning Points: 56.9% (1,552 of 2,727 points)
Returning Rebounds: 66.1% (890 of 1,347 rebounds)
Returning Assists: 69.1% (414 of 599 assists)
Returning Blocks: 53.2% (82 of 154 blocks)
Returning Minutes: 63.4% (4,439 of 7,000 minutes)
*Includes Tyler Haws, who started as a freshman

2011-12 Review

Overall Record: 26-9

Conference Record/Finish: 12-4 (3rd)

2012 Postseason: (1-1) Lost, NCAA Second Round (Louisville) vs. Marquette, 68-88

2012 Final National Ranking: NR/NR

BYU Coaching Staff

Head Coach: Dave Rose
Alma Mater (year): Houston (1983)
Record at School (years): 206-64 (8th year)
Career Division I Record (years): same
Basketball Office Fax: (801) 422-5965
Assistant Coaches (Alma Mater, year)
Terry Nashif (BYU, 2005)

Terry Nashif (BYU, 2005) Tim LaComb (Utah, 2006) Mark Pope (Kentucky, 1996)

Dir. of Basketball Operations: Mike Hall (BYU, 2005) Coord. of Player Development: Garrett Faucette (BYU, 2008)

BYU History

First Year of Basketball: 1903

Overall All-Time Record: 1687-1024 (.622)

Winning Seasons: 85 (last 2012)

Regular Season Conf. Championships: 29 (last 2011) Postseason Appearances (record): 37 (26-37) Total NCAA Appearances (record): 27 (15-29)

Last NCAA Appearance: 2012

First Round: W vs. No. 14 seed Iona, 78-72 Second Round: L vs. No. 3 seed Marquette, 68-88

Total NIT Appearances (Record): 10 (12-8) Last NIT Appearance: 2006 Result: (0-1) lost at Houston, 77-67

MOST POINTS IN A	3AMF - 20	12-13 NCA	Δ

Name	Opponent	Date	Pts
Nate Wolters, SDSU	IPFW	2/7/13	53
Travis Bader, Oakland	IUPUI	1/24/13	47
Kendall Williams, New Mexico	Colorado St.	2/23/13	46
Michael Lyons, Air Force	Colorado St.	2/16/13	45
Sam Prescott, Mt. St. Mary's	Bryant	2/14/13	44
Christian Williams, Jackson St.	MVSU	2/23/13	44
Tyler Haws, BYU	Virginia Tech	12/29/12	42
Kyle Vinales, Central Conn. St.	Wagner	2/14/13	42
Preston Blackman, Savannah St.	Morgan St.	1/14/13	41
Andre Hollins, Minnesota	Memphis	11/23/12	41
Trevis Simpson, UNC Greensboro	Chattanooga	1/27/13	41

2012-13 STORYLINES AND NOTES

Player and team notes

- BYU won its 20th game with a 70-68 victory against Utah State, giving the Cougars eight-straight 20-win seasons, the longest such streak in program history. All eight seasons have come under Dave Rose, a program record for 20-win seasons by one coach. Stan Watts had seven 20-win seasons.
- Dave Rose earned his 200th career victory with a 74-57 win over San Diego on Jan. 19, 2013. Stan Watts is the only other coach in BYU history with 200-plus wins. Watts won his 200th game during his 12th season at the helm on Feb. 2, 1961, at New Mexico. It was his 329th career game (Watts' career record was 371-254 in 23 seasons). Rose is in his eighth season and earned win number 200 in his 259th game.
- Tyler Haws reached 1,000 career points when he hit a jumper at the 15:30 mark in the second half at Saint Mary's. He joins Danny Ainge as the only BYU players to reach 1,000 career points as sophomores and is the 45th Cougar to reach 1,000 points. Haws now has 1,046 points and is 43rd all-time in scoring at BYU.
- BYU has completed four comebacks after trailing at the half this season. The Cougars trailed Utah and San Francisco by nine at the half and won 61-58 and 80-76. BYU trailed Pepperdine by five at the half at home and came back to win 76-51. The Cougars trailed at Pepperdine 31-20 but bounced back in the second half to win 63-61.
- The Cougars have a chance to break team records in steals in a season and steals per game for a season. BYU has 268 steals in 31 games, good for 8.6 per game. The current records of 307 steals and 8.5 steals per game were set during the 2009-10 season.
- Tyler Haws hit 14 of 14 from the free throw line at LMU on March 2, his fourth game this season shooting 100 percent from the line while attempting at least 10 free throws, a BYU single-season record. He had been tied with Russell Larson (1993-94) and Ken Roberts (1994-95) for most perfect days from the line (minimum of 10 attempts) in a single season at three. Haws has five such games in his career, also a BYU record, and one ahead of Jimmer Fredette. Danny Ainge, Lee Cummard, Larson and Roberts are tied for third on the career list with three.

Haws's big day

On Dec. 29, 2012, Tyler Haws scored a career-high 42 points against Virginia Tech as he hit 14 of 25 from the field, 6 of 8 from three and 8 of 9 from the free throw line. See below for the records Haws set in his breakout game:

- Most points scored by a BYU sophomore
- Tied for eighth-most points scored by an individual in BYU history
- Most points scored by a BYU player not named Jimmer Fredette since 1961 (Bob Skousen, 47 vs. UCLA)
- Gives BYU a father-son duo in the 40-point club (Haws's father Marty scored 40 vs. Siena in 1989)
- In the final five minutes of games this season, Tyler Haws is 32 of 49 from the field, 7 of 9 from three and 22 of 24 from the free throw line in the last five minutes of games.

Fast start for Tyler Haws

Tyler Haws opened 2012-13 with six-straight 20-point games, the second best such streak in program history. Only Devin Durrant started a season with more consecutive 20-point games, seven in 1983-84. Danny Ainge, Kresimir Cosic and Michael Smith started seasons with five-straight 20-point games.

Davies does it all

Brandon Davies has stuffed the stat sheet this season, averaging 17.5 points, 7.8 rebounds, 2.4 assists, 1.1 blocks and 1.5 steals in 31 games. Last season he became the second Cougar in program history to average at least one of everything (points, rebounds, assists, steals and blocks). Russell Larson is the only other BYU player to produce a 'one of everything' season and did so twice, in 1993-94 and 1994-95 (blocks and steals were not tracked until the 1977-78 season).

Dave Rose

BYU head coach Dave Rose has led BYU to its most successful eight-year run since taking over in 2005. His career record of 206-64 ranks him second in BYU history in total victories and first in winning percentage (.763). Rose has been named conference coach of the year three times, district coach of the year twice and has guided the Cougars to four conference titles, six NCAA Tournament appearances and six 25-win seasons. In 2010 he led BYU to its first NCAA Tournament win in 17 years and the Cougars have also won at least one tournament game in the two seasons since, including a trip to the Sweet 16 in 2011.

Rose among the nation's best

110	se annong the nation s	Dear									
Dav	ve Rose is seventh in ca	reer win	ning pe	ercenta	ge amor	ng acti	ve NCAA Division I head	coache	s (as o	f 3/4/13	3)
	Coach	Yrs.	W	L	Pct.	Co	ach	Yrs.	W	L	Pct.
1	Mark Few, Gonzaga	14	371	92	.801	6	Mike Krzyzewski, Duke	38	952	295	.763
2	Roy Williams, UNC	25	696	177	.797	7	Dave Rose, BYU	8	206	64	.763
3	Brad Stevens, Butler	6	161	47	.774	8	Bo Ryan, Wisconsin	29	671	213	.759
4	Thad Matta, Ohio State	13	344	103	.770	9	Jamie Dixon, Pittsburgh	10	261	84	.757
5	John Calipari, Kentucky	21	525	161	.765	10	Bill Self, Kansas	20	502	162	.756

ALL-WCC HONOREES

Brandon Davies

- In league games was fifth in scoring, second rebounding, sixth in field goal percentage, 14th in assists, 10th in steals and 14th in blocks
- Has scored in double figures 30 times and shot .500 or better in 19 of 31 games
- WCC Player of the Week Dec. 17
- Had four-consecutive double-doubles with 20 and 11 at Portland, 20 and 12 at Pepperdine, 16 and 11 vs. Santa Clara and 20 and 10 at San Diego
- Posted 27 points and 10 rebounds vs. Northern Arizona for his fourth double-double of the season
- Had 33 points on 14 of 17 shooting at Weber State and added 8 boards
- At Baylor had 26 points and a season-high 17 rebounds
- Totaled 21 points, 10 boards, 6 assists, 2 blocks and 4 steals vs. Montana
- Registered a double-double with 22 points and 10 rebounds vs. UTSA and added 3 assists and a block
- Posted 28 points, 9 boards, 3 assists, 3 blocks and 2 steals vs. Georgia State
- Earned a spot on the Wooden Award Preseason Top 50 and the Lute Olson Award Preseason All-America team
- Named preseason All-WCC by the league's coaches

Tyler Haws

- WCC scoring champ in league games at 20.6 points per game
- In league games was 10th in field goal percentage, fourth in free throw percentage, 12th in steals, 18th in rebounding and second in minutes played
- Has scored 20-plus points in 20 of 31 games and double figures in 29 of 31 games
- WCC Player of the Week Dec. 31 and Jan. 14
- Scored a career-high 42 points vs. Virginia Tech, the sixth-most scored in NCAA Division I this season
- Had 28 points, 8 boards, 3 assists and 2 steals against Portland
- Scored 27 points at San Diego on 10 of 17 shooting from the field and 2 of 2 from three
- Had 24 points on 8 of 14 shooting from the field and 7 of 7 from the FT line against Pepperdine
- Had 24 points on 10 of 14 shooting and added 5 rebounds and 3 steals at Santa Clara
- Totaled 23 points and 7 boards vs. Saint Mary's
- Had 23 points, 6 rebounds and 3 assists at Weber State
- Scored 32 points vs. CSUN
- Had 21 points, 8 rebounds, 4 assists and 2 steals vs. Notre Dame and earned a spot on the Acura CVC Classic All-Tournament Team
- Totaled 22 points and 4 boards and hit 8 of 9 free throws in season opener vs. Tennessee State

2012-13 BYU STARTII	NG LINEUPS				
Opponent	(1)	(2)	(3)	(4)	(5)
Tennessee State	Carlino	Zylstra	Haws	Sharp	Davies
Georgia State	Carlino	Zylstra	Haws	Sharp	Davies
vs. Florida State	Carlino	Zylstra	Haws	Sharp	Davies
vs. Notre Dame	Carlino	Zylstra	Haws	Sharp	Davies
UTSA	Carlino	Zylstra	Haws	Sharp	Davies
Cal State Northridge	Cusick	Zylstra	Haws	Ambrosino	Davies
vs. Montana	Cusick	Zylstra	Haws	Sharp	Davies
at Iowa State	Cusick	Zylstra	Haws	Sharp	Davies
Utah	Cusick	Zylstra	Haws	Sharp	Davies
at Weber State	Carlino	Cusick	Haws	Sharp	Davies
Eastern New Mexico	Carlino	Cusick	Haws	Austin	Davies
at Baylor	Carlino	Cusick	Haws	Austin	Davies
Northern Arizona	Carlino	Zylstra	Haws	Sharp	Davies
vs. Virginia Tech	Carlino	Zylstra	Haws	Sharp	Davies
Loyola Marymount	Carlino	Zylstra	Haws	Sharp	Davies
at San Francisco	Carlino	Zylstra	Haws	Sharp	Davies
Pepperdine	Carlino	Zylstra	Haws	Sharp	Davies
at Santa Clara	Carlino	Zylstra	Haws	Sharp	Davies
Saint Mary's	Carlino	Zylstra	Haws	Sharp	Davies
San Diego	Carlino	Zylstra	Haws	Sharp	Davies
at Gonzaga	Carlino	Zylstra	Haws	Sharp	Davies
at Portland	Carlino	Zylstra	Haws	Sharp	Davies
at Pepperdine	Carlino	Zylstra	Haws	Sharp	Davies
Santa Clara	Carlino	Winder	Haws	Zylstra	Davies
at San Diego	Carlino	Zylstra	Haws	Sharp	Davies
San Francisco	Carlino	Zylstra	Haws	Sharp	Davies
Portland	Carlino	Cusick	Haws	Zylstra	Davies
Utah State	Carlino	Cusick	Haws	Zylstra	Davies
at Saint Mary's	Carlino	Cusick	Haws	Zylstra	Davies
Gonzaga	Carlino	Cusick	Haws	Zylstra	Davies
at Loyola Marymount	Carlino	Cusick	Haws	Zylstra	Davies
vs. Pepperdine/San Diego					
Won-Loss Records	(1)	(2)	(3)	(4)	(5)
12-6	Carlino	Zylstra	Haws	Sharp	Davies
2-1	Cusick	Zylstra	Haws	Sharp	Davies
1-1	Carlino	Cusick	Haws	Austin	Davies
1-0	Carlino	Cusick	Haws	Sharp	Davies
1-0	Cusick	Zylstra	Haws	Ambrosino	Davies
3-2	Carlino	Cusick	Haws	Zylstra	Davies
1-0	Carlino	Winder	Haws	Zylstra	Davies

GAMES PLAYED		
	2012-13	Career
Brandon Davies	31 (21-10)	130 (104-26)
Brock Zylstra	31 (21-10)	114 (88-26)
Tyler Haws	31 (21-10)	66 (51-15)
Craig Cusick	31 (21-10)	66 (47-19)
Nate Austin	31 (21-10)	66 (47-19)
Anson Winder	27 (18-9)	61 (44-17)
Josh Sharp	31 (21-10)	59 (41-18)
Matt Carlino	31 (21-10)	56 (39-17)
Agustin Ambrosino	28 (19-9)	same
Raul Delgado	24 (18-6)	same
Cory Calvert	23 (16-7)	same
Ian Harward	21 (15-6)	same
Bronson Kaufusi	15 (10-5)	same

CTDEAKS

GAMES STARTE)	
	2012-13	Career
Brandon Davies	31 (21-10)	93 (71-22)
Tyler Haws	31 (21-10)	64 (49-15)
Brock Zylstra	28 (19-9)	56 (39-17)
Matt Carlino	27 (18-9)	51 (36-15)
Anson Winder	1 (1-0)	16 (13-3)
Craig Cusick	12 (8-4)	15 (10-5)
Josh Sharp	22 (15-7)	same
Nate Austin	2 (1-1)	3 (2-1)
Agustin Ambrosino	1 (1-0)	same

Streak	12-13	Overall
Current won/loss streak	1 win	same
At home	1 loss	same
On the road	1 win	same
On a neutral floor	2 wins	same
At home vs. Nonconference	8 wins	11 wins
At home vs. WCC	1 loss	same
On the road vs. Nonconference	1 loss	same
On the road vs. WCC	1 win	same
On a neutral floor vs. Nonconference	2 wins	same
On a neutral floor vs. WCC	_	1 loss
At regular season tournament	2 losses	same
At WCC Tournament	_	1 loss
NCAA Tournament	_	1 loss
At NIT	_	2 losses
Games with a 3-point make	31	541

LEADS AND DEFICIT	S, BYU'S BIGGEST
halftime lead	25 (twice, last vs. VT, 12/29/12)
halftime lead lost in defeat	9 (48-39 vs. USF, 2/9/13)
halftime deficit	19 (21-40 at Gonzaga, 1/24/13)
halftime deficit erased in victory	11 (20-31 at Pepperdine, 1/31/13)
overall lead	44 (92-48 vs. LMU, 1/3/13)
margin of victory	41 (92-51 vs. LMU, 1/3/13)
margin of defeat	21 (62-83 at Iowa State, 12/1/12)
lead lost in defeat	16 (20-4 vs. SMC, 1/16/13)
overall deficit	27 (50-77 vs. Florida St., 11/16/12)
deficit overcome in victory	12 (19-31 vs. Utah, 12/8/12) 12 (32-44 at USF, 1/5/13) 12 (22-34 at Pepperdine, 1/31/13)

BYU BASKETBALL NOTES

BYU CARE	ER AND S	EAS	ON RAI	NKINGS									
CAREER				24. Danny Bower	1997-99	77-211	.365	5. Marty Haws	1986-90 12	3 502 4.1	13. Bruce Burton	1960-63	21
Points				24. Matt Carlino		77-243					13. Paul Ruffner	1968-70	21
Name	Years	GP	Points	26. Travis Hansen	2000-03	76-206		Blocks			15. Fred Roberts	1978-82	20
Jimmer Fredette Danny Ainga	2007-11 1977-81	139 118	2599 2467	Tyler Haws	09-10, 12-13	63-167	.377	Name 1. Greg Kite	Years 1979-83	GP Blocks 112 208	16. Greg Kite 16. Steve Kramer	1979-83 1963-66	18 18
Danny Ainge Michael Smith	83-84, 86-89	122	2319	Rebounds				2. Shawn Bradley	1990-91	34 177	18. Trent Plaisted	2004-08	17
Devin Durrant	78-80, 82-84	117	2285	Name	Years	GP R	ebounds	2. Noah Hartsock	2008-11	129 177	18. Ken Roberts	90-91, 93-96	17
Russell Larson	1991-95	129	1885	 Michael Smith 	83-84, 86-89	122	922	Russell Larson	1991-95	100 166	20. Jim Eakins	1965-68	16
6. Fred Roberts	1978-82	119	1841	Kresimir Cosic	1970-73	79	919	5. Brandon Davie		130 120	20. Tom Gneiting	1984-87	16
7. Jeff Chatman	1984-88	122	1824	Alan Taylor Crog Kito	1976-80	110	919	6. Alan Taylor	1976-80	110 119	CEACON		
Mekeli Wesley Mark Bigelow	1997-01 98-99, 01-04	115 120	1740 1715	4. Greg Kite 5. Fred Roberts	1979-83 1978-82	112 119	847 838	7. Jeff Chatman 7. Trent Plaisted	1984-88 2004-08	122 107 103 107	SEASON Points Per Gam	•	
10. Ken Roberts	90-91, 93-96	126	1652	6. Steve Trumbo	1978-82	116	835	9. Lee Cummard	2004-00	131 106	Name	Season Gl	Points Avg
11. Brandon Davi	,	130	1587	7. Russell Larson	1991-95	129	821				1. Jimmer Fredette	2010-11 37	
12. Lee Cummard	2005-09	131	1569	8. John Benson	1954-57	78	803	Steals			2. Devin Durrant	1983-84 31	866 27.9
13. Jonathan Taverna		132	1519	9. Mark Handy	1973-77	96	801	Name	Years	GP Steals	Michael Smith	1988-89 29	
14. Kresimir Cosic	1970-73	79	1513	10. Brandon Davie		130	794	Jackson Emery	05-06, 08-11	133 249	4. Danny Ainge	1980-81 32	
15. Jay Cheesman 16. Roland Minson	1973-77 1948-51	103 106	1408 1407	11. Bruce Burton 12. Ken Roberts	1960-63 90-91, 93-96	78 126	776 753	Danny Ainge Marty Haws	1977-81 1986-90	118 195 123 182	Dick NemelkaDevin Durrant	1965-66 25 1982-83 29	
17. Andy Toolson	84-85, 87-90	117	1388	13. Herschel Pedersen		73	733 721	4. Jimmer Fredette	2007-11	139 167	7. Kresimir Cosic	1902-03 28	
18. Trent Plaisted	2004-08	103	1372	14. Jay Cheesman	1973-77	103	712	5. Jonathan Tavernari	2006-10	132 165	8. Jimmer Fredette	2009-10 34	
19. Joe Nelson	1947-50	89	1360	15. Jeff Chatman	1984-88	122	696	6. Scott Sinek	1981-85	115 140	9. Timo Saarelainen	1984-85 29	9 639 22.0
20. Marty Haws	1986-90	123	1337	16. Lee Cummard	2005-09	131	686	7. Nathan Call	86-88, 90-92	129 138	10. John Fairchild	1964-65 28	
21. Dick Nemelka	1963-66	78	1299	16. Trent Plaisted	2004-08	103	686	8. Russell Larson	1991-95	129 131	11. Michael Smith	1987-88 32	
22. Alan Taylor	1976-80	110	1284	18. John Fairchild	1963-65	53	678	9. Lee Cummard	2005-09	131 129	13. Danny Ainge	1977-78 30	
23. Jackson Emery 24. Doug Richards	05-06, 08-11 1971-74	133 78	1235 1218	 Nick Mateljan Jonathan Tavernari 	1951-54 2006-10	77 132	673 660	 Brandon Davies Matt Montague 	96-97, 99-02	130 129 122 124	12. Tyler Haws 14. John Fairchild	2012-13 3 : 1963-64 25	
25. Gary Trost	87-88, 90-93	70 114	1216	21. Kari Liimo	1966-69	76	655	12. Randy Reid	1992-96	125 118	15. Doug Richards	1903-04 20	
26. Eldon Brinley	1927-31	_	1195	22. Devin Durrant	78-80, 82-84	117	643	13. Mark Bigelow	98-99, 01-04	120 116	roi Boag riionarao	107071 20	02. 20.0
27. Noah Hartsock	2008-12	134	1191	23. Mekeli Wesley	1997-01	115	617	14. Ken Roberts	90-91, 93-96	126 104	Steals Per Gam	е	
28. Joe Richey	1950-53	89	1177					15. Justin Weidauer	91-92, 95-98	85 102	Name	Season Gl	
29. Randy Reid	1992-96	125	1170	Offensive Rebou		00	0# D - L	16. Terrell Lyday	1999-01	66 99	Jackson Emery	2010-11 37	
30. Kari Liimo	1966-69 1929-33	76 —	1156 1150	Name 1. Ken Roberts	Years 90-91, 93-96	GP 126	Off Reb 268	17. Mekeli Wesley 18. Robbie Reid	1997-01 1993-95	115 97 64 94	Jackson Emery Morty House	2009-10 35 1989-90 30	
31. Elwood Romney 32. Doug Howard	1929-33	— 79	1143	2. Russell Larson	1991-95	129	245	18. Matt Carlino	2011-13	56 94	Marty Haws A. Danny Ainge	1909-90 30	
33. Travis Hansen	2000-03	86	1137	3. Brandon Davies		130	233	20. Scott Runia	1976-80	110 92	5. Robbie Reid	1994-95 32	
34. Steve Schreiner	1988-91	93	1128	4. Trent Plaisted	2004-08	103	231	21. Mike Hall	2003-05	60 89	6. Terrell Lyday	1999-00 33	
35. Mel Hutchins	47-48, 49-51	95	1123	Gary Trost	87-88, 90-93	114	210	22. Rafael Araujo	2002-04	62 88	7. Matt Carlino	2012-13 3	
36. John Fairchild	1963-65	53	1109	6. Lee Cummard	2005-09	131	202	23. Mark Durrant	89-90, 92-95	128 87	8. Danny Ainge	1978-79 27	
37. Gary Earnest	1958-61	77 ee	1108	7. Keena Young	2004-07	188	201	24. Jimmy Balderson	01-02, 04-07	115 85	9. Marty Haws	1988-89 29 1983-84 3°	
38. Terrell Lyday 39. Mark Handy	1999-01 1973-77	66 96	1105 1098	Assists				25. Brian Taylor 25. Andy Toolson	82-84, 86-88 84-85, 87-90	118 84 117 84	10. Brett Applegate	1983-84 31	51 1.45
40. Bruce Burton	1960-63	78	1089	Name	Years	GP	Assists	27. Marty Perry	1982-85	85 83	SINGLE GAME		
41. Keena Young	2004-07	88	1068	Matt Montague	96-97, 99-02	122	570	28. Bob Capener	81-83, 85-87	97 82	Points		
42. Scott Runia	1976-80	110	1051	2. Danny Ainge	1977-81	118	539	28. Jeff Chatman	1984-88	122 82	Name	Date, Opponen	t Points
43. Tyler Haws			1046	3. Nathan Call	86-88, 90-92	129	528	30. Fred Roberts	1978-82	119 81	Jimmer Fredette	3/11/11, vs. Nev	
44. Bernie Fryer	1970-72	55	1030	4. Jimmer Fredette	2007-11	139	515	31. Brock Zylstra		114 79	2. Jimmer Fredette	12/28/09, at Ariz	
45. Dave Eastis	1958-61	69	1015	5. Marty Haws 6. Randy Reid	1986-90 1992-96	123 125	502 458	32. Devin Durrant 33. Steve Craig	78-80, 82-84 75-76, 78-81	117 77 112 76	Jimmer Fredette Bob Skousen	1/11/11, at Utah 12/2/61, UCLA	47 47
Free Throw Pero	centage (Min.	100 at	tempts)	7. Scott Runia	1976-80	110	405	33. Nathan Cooper	95-96, 98-01	122 76	5. Jimmer Fredette	3/11/10, vs. TCL	
Name		FTM-FT		8. Lee Cummard	2005-09	131	372	33. Jared Miller	1990-93	88 76	6. Dave Eastis	2/5/60, New Me	
1. Tyler Haws	09-10, 12-13	269-30	888. 8	9. Austin Ainge	2003-07	101	355	36. Austin Ainge	2003-07	101 75	7. Jimmer Fredette	1/26/11, San Die	
2. Jimmer Fredette	2007-11	627-71		10. Fred Roberts	1978-82	119	341	Brett Applegate	1982-84	60 74	8. Jimmer Fredette	1/22/11, at Colo	
3. Michael Smith	83-84, 86-89			11. Brian Taylor	82-84, 86-88	118	330	Ota ala Dan Oanna			8. Tyler Haws	12/29/12, vs.	Va. Tech 42
4. Lee Cummard 5. Reid, Randy	2005-09 1992-96	294-34 338-40		12. Steve Craig 13. Michael Smith	75-76, 78-81 83-84, 86-89	112 122	329 317	Steals Per Game Name	years G	P Steals Avg			
6. Mark Heslop		101-12		14. Jackson Emery	05-06, 08-11	133	312		5-06, 08-11 13	•			
7. Brian Taylor		229-27		15. Scott Sinek	1981-85	115	311	2. Matt Carlino					
8. Nick Sanderson	1991-93	181-21	9 .826	16. Marty Perry	1982-85	85	299	3. Danny Ainge	1977-81 11	8 195 1.65			
9. Gary Batchelor	1960-63	251-30		17. Ken Roberts	90-91, 93-96	126	272		1999-01 6				
10. Scott Runia	1976-80	161-19	5 .826	18. Devin Durrant	78-80, 82-84	117	268		2003-05 60				
3-Point Field Go	ale Made			19. Mark Bigelow 20. Mark Durrant	98-99, 01-04 89-90, 92-95	120 128	260 258	6. Marty Haws	1986-90 12	23 182 1.48			
Name		FGM-3F	GAPct	21. Matt Carlino	2011-13	56	252	Wins Played In					
Jimmer Fredette	2007-11	296-75		22. Chris Nikchevich	1982-85	88	250	Name	Years	GP Wins			
2. Jonathan Tavernari		265-69		23. Bob Capener	81-83, 85-87	97	235	 Charles Abouo 	2008-12	141 113			
Jackson Emery	05-06, 08-11			24. Robbie Reid	1993-95	64	226	2. Jimmer Fredette	2007-11	139 112			
4. Mark Bigelow	98-99, 01-04			25. Nathan Cooper	95-96, 98-01	122	208	3. Noah Hartsock	2008-12	134 107			
5. Mike Rose		163-38		26. Andy Toolson	84-85, 87-90	117	198	 Jackson Emery Brandon Davies 	05-06, 08-11	133 106			
6. Lee Cummard 7. Andy Toolson	2005-09 84-85, 87-90	153-35		26. Brandon Davie 28. Steve Trumbo	1978-82	130 116	198 195	6. Jonathan Tavemari	2009-13 2006-10	130 104 132 103			
8. Nick Sanderson		129-35		29. Kevin Santiago	1988-90	59	193	o. oondaran lavoridar	2000 10	102 100			
9. Terrell Lyday		127-32		30. Gary Trost	87-88, 90-93	114	186	Double-Doubles	i				
10. Mark Heslop		126-28	3 .445	31. Jonathan Tavemari	2006-10	132	182	Name	Years	DDs			
11. Michael Smith		116-27		32. Michael Vranes	96-97, 98-00	63	171	Kresimir Cosic Islanda Falandallal	1970-73	47			
12. Randy Reid		114-35		33. Greg Ballif	77-78, 79-82	106	168	John Fairchild Alon Toylor	1964-65	38			
13. Austin Ainge 14. Nathan Call	2003-07 86-88, 90-92	113-28		34. Brian Dignan 34. Ben Murdock	1997-99 2006-08	55 66	157 157	Alan Taylor Steve Trumbo	1976-80 1978-82	34 30			
15. Jimmy Balderson				36. Mekeli Wesley	1997-01	115	154	5. Michael Smith	83-84, 86-89	29			
16. Todd Christensen	95-96, 98-00			37. Travis Hansen	2000-03	86	150	Brett Applegate	1982-84	28			
17. Robbie Reid	1993-95	96-265	.362					7. Russell Larson	1991-95	27			
18. Brock Zylstra		93-26		Assists Per Game		_		8. Jay Cheesman	1973-77	26			
19. Mekeli Wesley	1997-01	91-257		Name		iP As		9. Rafael Araujo	2002-04	24			
20. Sam Burgess		81-196		Matt Montague 96 Danny Ainga		22 570		9. Kari Liimo	1966-69	24			
21. Shane Knight 22. Mike Hall	1991-95 2003-05	80-245 78-228		2. Danny Ainge 3. Matt Carlino 2		18 539 5 6 25 2		11. Mark Handy 11. Brandon Davi e	1973-77 es 2009-13	22 22			
		78-201			5-88, 90-92 1:			Drandon David					
Michael Vranes					, I	ے حدا	- 101						

BYU BASKETBALL


2012-13	Under Rose
21-10	206-64
13-3	115-11
6-5	62-35
2-2	29-18
2012-13	Under Rose
17-4	174-19
4-6	27-41
0-0	5-4
20-1	195-6
1-9	9-57
0-0	2-1
21-0	201-0
0-9	3-60
0-1	2-4
	6-3
	Under Rose
	9-0
4-0	34-0
	67-7
	74-20
-	19-31
	3-6
· ·	Under Rose
	1-0
	3-6
	9-22
	37-30
	92-6
	47-0
	18-0
	Under Rose
	1-4
	24-18
	82-28
	67-12
	26-2
	6-0
	Under Rose
	92-9
	13-25
	168-12
	37-50
	1-2
17-2	157-15
3-8	40-46
1-0	9-3
1-0 2012-13	9-3 Under Rose
2012-13	Under Rose
2012-13 13-7	Under Rose 153-52
2012-13 13-7 8-3	Under Rose 153-52 53-12
2012-13 13-7 8-3 15-7	Under Rose 153-52 53-12 177-50
2012-13 13-7 8-3 15-7 6-2	Under Rose 153-52 53-12 177-50 20-4
2012-13 13-7 8-3 15-7 6-2 0-1	Under Rose 153-52 53-12 177-50 20-4 9-10
2012-13 13-7 8-3 15-7 6-2 0-1 2012-13	Under Rose 153-52 53-12 177-50 20-4 9-10 Under Rose
2012-13 13-7 8-3 15-7 6-2 0-1 2012-13 0-0	Under Rose 153-52 53-12 177-50 20-4 9-10 Under Rose 2-0
2012-13 13-7 8-3 15-7 6-2 0-1 2012-13 0-0 3-0	Under Rose 153-52 53-12 177-50 20-4 9-10 Under Rose 2-0 31-3
2012-13 13-7 8-3 15-7 6-2 0-1 2012-13 0-0 3-0 2-1	Under Rose 153-52 53-12 177-50 20-4 9-10 Under Rose 2-0 31-3 47-11
	21-10 13-3 6-5 2-2 2012-13 17-4 4-6 0-0 20-1 1-9 0-0 21-0 0-9 0-1 0-0 2012-13 0-0 4-0 10-1 5-1 2-7 0-1 2012-13 0-0 0-1 0-3 6-5 10-1 5-0 0-0 2012-13 0-0 2-4 14-3 4-2 1-1 0-0 2012-13 11-2 4-8 0-0 17-2

BYU'S RECORD WHEN					
On television	2012-13	Under Rose			
All games on TV	21-9	170-57			
On BYUtv	16-2	52-6			
On ESPN	0-0	0-1			
On ESPN2	0-4	2-10			
On ESPNU	3-1	8-2			
On TWC/Root Sports	2-0	2-0			
On truTV	0-2	1-2			
On CBS	0-0	4-5			
Top 25	2012-13	Under Rose			
vs. a top 25 opponent	0-3	8-19			
as a top 25 team	0-0	57-16			
Months	2012-13	Under Rose			
November	5-2	38-8			
December	5-2	49-13			
January	7-2	49-17			
February	3-4	45-11			
March	1-0	25-15			
Margin of victory/defeat	2012-13	Under Rose			
1-4 points	5-1	21-13			
5-9 points	0-3	35-16			
10-15 points	3-3	50-20			
16-19 points	6-1	25-11			
20-29 points	4-2	46-4			
30-39 points	2-0	18-0			
40-49 points	1-0	7-0			
50+ points	0-0	4-0			

DUNKS		
	2012-13	Career
Brandon Davies	27	84
Nate Austin	5	9
Brock Zylstra	1	3
Tyler Haws	4	6
Josh Sharp	10	11
Anson Winder	1	2
Raul Delgado	1	1
Matt Carlino	1	1
BYU	50	
Opponents	35	

FREE THROW STREAKS					
Haws	50	2/13/10 - 11/9/12			
Haws	26	12/8/12 - 12/29/12			
Haws	19	11/21/12 - 11/28/12			
Haws	15	11/9/12 - 11/17/12			
Haws	15	1/16/13 - 1/25/13			
Haws	14	12/29/12 - 1/5/13			
Davies	12	11/21/12 - 11/28/12			
Haws	12	2/7/12 - 2/16/12			
Zylstra	11	3/13/12 - 11/24/12			

LATE GAME FREE THROWS					
Player	5:00-2:00	2:00-0:00			
Brandon Davies	17-25 (.680)	5-6 (.833)			
Matt Carlino	5-7 (.714)	6-9 (.667)			
Tyler Haws	16-17 (.941)	12-13 (.923)			
Craig Cusick	0-0 (.000)	6-10 (.600)			
Anson Winder	2-3 (.667)	4-8 (.500)			
Josh Sharp	1-2 (.500)	0-0 (.000)			
lan Harward	0-0 (.000)	1-2 (.500)			
Agustin Ambrosino	0-0 (.000)	2-5 (.400)			
Cory Calvert	1-2 (.500)	2-2 (1.000)			
Raul Delgado	0-0 (.000)	2-2 (1.000)			
Nate Austin	0-1 (.000)	1-2 (.500)			
Brock Zylstra	0-0 (.000)	1-2 (.500)			
Totals	42-57 (.737)	42-61 (.689)			
Under Rose	475-659 (.721)	607-803 (.756)			





vs. Florida State 35-44 -9 36.1-60.0 35-44 -9 30.8-56.0 — — — 70-88 -18 33.3-58.0 vs. Notre Dame 32-31 +1 42.3-35.5 36-47 -11 40.6-63.6 — — — 68-78 -10 38.1-52.1 UTSA 48-28 +20 55.9-39.3 33-34 -1 46.2-39.4 — — 81-62 +19 51.7-39.3 CS NORTHRIDGE 46-40 +6 42.4-46.4 41-35 +6 51.6-38.9 — — 87-75 +12 46.9-49.2 vs. Montana 42-31 +11 62.5-48.0 43-29 +14 44.1-29.2 — — 85-60 +25 51.7-38.8 at lows State 37-48 +11 42.4-51.7 25-35 -10 31.3-44.8 — — 62-83 -21 36.9-48.3 UTAH 26-35 59 29.0-46.4 35-23 +12 05.8-48.3 — —	2012-13 SCORING BY HALF (BYU-OPPONENT)												
GEORGIA STATE	Opponent	1st half	Margin	FG %	2nd half	Margin	FG %	OT	Margin	FG %	Final	Margin	FG %
vs. Florida State 35-44 -9 36.1-60.0 35-44 -9 30.8-56.0 — — — 70-88 -18 33.3-58.0 vs. Notre Dame 32-31 +11 42.3-35.5 36-47 -11 40.6-63.6 — — — 68-78 -10 38.1-52.1 LTISA 48-28 +20 55.9-39.3 33-34 -1 46.2-39.4 — — 81-62 +19 51.7-39.3 CS NORTHRIDGE 46-40 +6 42.4-46.4 41-35 +6 51.6-38.9 — — 87-75 +12 46.9-49.2 vs. Montana 42-31 +11 62.5-48.0 43-29 +14 441-29.2 — — 85-60 +25 51.7-38.8 at IVAH 26-55 -9 29.0-46.4 35-23 +12 33.3-25.0 — — 61-88 +3 31.1-3.65 at Weber State 36-26 +10 48.6-37.5 51-33 +18 58.3-35.3 — — <td>TENNESSEE STATE</td> <td>34-28</td> <td>+6</td> <td>48.3-38.5</td> <td>47-38</td> <td>+9</td> <td>61.5-31.0</td> <td>_</td> <td>_</td> <td>_</td> <td>81-66</td> <td>+15</td> <td>54.5-33.8</td>	TENNESSEE STATE	34-28	+6	48.3-38.5	47-38	+9	61.5 -31.0	_	_	_	81-66	+15	54.5-33.8
vs. Notre Dame 32-31 +1 42.3-35.5 36-47 -11 40.6-63.6 — — — 68-78 -10 38.1-52.1 UTSA 48-28 +20 55.9-99.3 33-34 -1 462-39.4 — — — 81-62 +19 51.7-39.3 CS NORTHRIDGE 46-40 +6 42.4-46.4 41-35 +6 51.6-38.9 — — 87-75 +12 46.9-42.2 vs. Montana 42-31 +11 62.5-48.0 43-29 +14 44.1-29.2 — — 65-60 +25 51.7-38.8 at Iowa State 37-48 -11 42.4-51.7 25-35 -10 31.3-44.8 — — 62-83 -21 36-948.3 UTAH 26-35 -9 29.0-46.4 35-23 +12 33.3-25.0 — — 61-58 +3 31.1-36.5 at Weber State 36-23 +10 48.0-37.5 51-33 +18 58.3-35.3 — —	GEORGIA STATE	44-26	+18	58.1-26.5	36-36	0	44.8-45.2	_	_	_	80-62	+18	51.7-35.4
UTSA	vs. Florida State	35-44	-9	36.1-60.0	35-44	-9	30.8-56.0	_	_	_	70-88	-18	33.3-58.0
CS NORTHRIDGE	vs. Notre Dame	32-31	+1	42.3-35.5	36-47	-11	40.6-63.6		_	_	68-78	-10	38.1-52.1
vs. Montana 42-31 +11 62.5-48.0 43-29 +14 44.1-29.2 85-60 +25 51.7-38.8 at lowa State 37-48 -11 42.4-51.7 25-35 -10 31.3-44.8 62-83 -21 36.9-48.3 UTAH 26-35 -9 29.0-46.4 35-23 +12 33.3-25.0 61-58 +3 31.1-36.5 EASTERN MM 44-29 +15 48.6-37.5 51-33 +18 58.3-35.3 67-68 +10 53.7-44.6 EASTERN MM 44-29 +15 48.6-37.5 51-33 +18 58.3-35.3 96-62 +33 53.5-36.4 at Baylor 31-40 -9 41.9-41.4 33-39 -6 35.5-48.4 64-79 -15 38.7-45.0 NORTH-ERN ARIZONA 48-23 +25 52.8-30.0 36-31 +5 39.4-43.3 97-71 +26 46.5-38.1 LMU 35-20 +15 43.3-23.5 57-31 +26 55.9-38.7 97-71 +26 46.5-38.1 LMU 35-20 +15 43.8-45.5 43-30 +13 54.8-40.0 80-76-51 +25 42.9-39.6 at Santa Clara 41-32 +9 53.1-41.4 42-31 +9 54.2-36.1 80-76-51 +25 42.9-39.6 at Santa Clara 41-32 +9 53.1-41.4 42-31 +9 54.2-36.1 80-76-51 +25 42.9-39.6 at Gonzaga 21-40 +19 25.8-51.7 42-43 -1 46.4-63.6 63-63 -2 63-63 -3 63-63 -2 63-63 -2 63-63 -2 63-63 -2 63-63 -3 63-63 -2 63-63 -3 63-63 -3 63-63 -3 63-63 -3 63-63 -3 63-63 -3 63-63 -3 63-63 -3 63-63 -3 63-63 -3 63-63 -3 63-63 -3 63-63 -3 63-63 -3 63-63 -3 63-63 -3 63-63 -3 63-63 -3 63-	UTSA	48-28	+20	55.9-39.3	33-34	-1	46.2-39.4	_	_	_	81-62	+19	51.7-39.3
at lows State 37-48 -11 42.4-51.7 25-35 -10 31.3-44.8 — — — 62-83 -21 36.9-48.3 UTAH 26-35 -9 29.0-46.4 35-23 +12 33.3-25.0 — — — 61-58 +3 31.1-36.5 at Weber State 36-26 +10 48.0-40.7 42-42 0 58.6-48.3 — — — 78-68 +10 53.7-44.6 EASTERN NM 44-29 +15 48.6-37.5 51-33 +18 58.3-35.3 — — — 64-79 -15 33.7-44.6 BASY 500 31-40 -9 41.9-41.4 33-39 -6 35.5-48.4 — — 64-79 -15 38.7-45.0 NORTHERN ARIZONA 48-23 +25 52.8-30.0 36-31 +5 39.4-43.3 — — 64-79 -15 38.7-46.0 VS. Virginia Tech 56-31 +25 52.8-30.0 36-31 +5 39.4-43.3 — — 97-71 +26 46-56.3 1 42.5 43.20 <td>CS NORTHRIDGE</td> <td>46-40</td> <td>+6</td> <td>42.4-46.4</td> <td>41-35</td> <td>+6</td> <td>51.6-38.9</td> <td>_</td> <td>_</td> <td>_</td> <td>87-75</td> <td>+12</td> <td>46.9-42.2</td>	CS NORTHRIDGE	46-40	+6	42.4-46.4	41-35	+6	51.6-38.9	_	_	_	87-75	+12	46.9-42.2
UTAH 26-35 -9 29.0-46.4 35-23 +12 33.3-25.0 — — — 61-58 +3 31.1-36.5 at Weber State 36-26 +10 48.0-40.7 42-42 0 58.6-48.3 — — — 78-68 +10 53.7-44.6 EASTERN NM 44-29 +15 48.6-37.5 51-33 +18 58.3-35.3 — — 95-62 +33 53.5-36.4 at Baylor 31-40 -9 41.9-41.4 33-3-39 -6 35.5-48.4 — — 64-79 -15 38.7-45.0 NORTHERN ARIZONA 48-23 +25 52.8-30.0 36-31 +5 39.4-43.3 — — 64-79 -15 38.7-35.0 46-36.7 — — 97-71 +26 46.5-38.1 LMU 35-20 +15 43.3-23.5 57-31 +26 55.9-38.7 — — 92-51 +41 50.0-30.8 at San Francisco 37-46 -9	vs. Montana	42-31	+11	62.5 -48.0	43-29	+14	44.1-29.2	_	_	_	85-60	+25	51.7-38.8
at Weber State 36-26 +10 48.0-40.7 42-42 0 58.6-48.3 — — 78-68 +10 53.7-44.6 EASTERN NM 44-29 +15 48.6-37.5 51-33 +18 58.3-35.3 — — 95-62 +33 53.5-36.4 at Baylor 31-40 -9 41.9-41.4 33-39 -6 35.5-48.4 — — 64-79 -15 38.7-45.0 NORTHERN ARIZONA 48-23 +25 52.8-30.0 36-31 +5 39.4-43.3 — — 84-54 +30 46.4-36.7 vs. Virginia Tech 56-31 +25 60.0-30.3 41-40 +1 36.6-46.7 — — 92-51 +41 50.0-30.8 at San Francisco 37-46 -9 43.8-61.5 43-30 +13 54.8-40.0 — — 80-76 +4 49.2-50.0 PEPPERDINE 30-35 -5 28.1-50.0 46-16 +30 58.1-27.3 — — 76-51 +25 42.9-39.6 at Santa Clara 41-32 +9 53.1-41.4 42-31 +9 54.2-36.1 — — 82-64 +18 53.6-38.5 SAINT MARY'S 34-27 +7 53.6-35.5 35-43 -8 52.2-48.3 — — 69-70 -1 52.9-41.7 SAN DIEGO 43-31 +12 48.5-36.0 31-26 +5 41.4-37.5 — — 74-57 +17 452-36.7 at Gonzaga 21-40 -19 25.8-51.7 42-43 -1 46.4-63.6 — — 63-63 -20 35.6-56.9 at Pepperdine 20-31 -11 31.3-39.3 43-30 +13 53.6-45.8 — — 63-61 +2 41.7-42.3 SANTA CLARA 47-46 +1 55.6-44.1 49-33 +16 60.6-31.0 — — 96-79 +17 58.3-38.1 at San Diego 36-40 -4 51.7-48.5 32-34 -2 33.3-52.2 — — 68-74 -6 41.9-50.0 SAN FRANCISCO 48-39 +9 48.6-45.2 39-60 -21 35.5-72.0 — — 86-72 +14 59.6-46.7 UTAH STATE 41-32 +9 45.8-44.0 29-36 -7 58.6-60.0 — — 86-70 -5 58.6-71 51.2-64.6 GONZAGA 31-35 -4 45.3-37.0 34-35 -1 42.1-37.5 — — 76-65-70 -5 58.5-41.5 at LMU 34-28 +6 45.2-35.5 39-42 -3 43.8-41.9 — — 77-77.0 +3 44.7-38.7 vs. Pepperdine/USD	at Iowa State	37-48	-11	42.4-51.7	25-35	-10	31.3-44.8	_	-	_	62-83	-21	36.9-48.3
EASTERN NM	UTAH	26-35	-9	29.0-46.4	35-23	+12	33.3- 25.0	_	_	_	61-58	+3	31.1-36.5
at Baylor 31-40 -9 41.9-41.4 33-39 -6 35.5-48.4 — — 64-79 -15 38.7-45.0 NORTHERN ARIZONA 48-23 +25 52.8-30.0 36-31 +5 39.4-43.3 — — 84-54 +30 46.4-36.7 vs. Virginia Tech 56-31 +25 60.0-30.3 41-40 +1 36.6-46.7 — — 97-71 +26 46.5-38.1 LMU 35-20 +15 43.3-23.5 57-31 +26 55.9-38.7 — — 92-51 +41 50.0-30.8 at Santa Clara 37-46 -9 43.8-61.5 43-30 +13 54.8-40.0 — — 80-76 +4 49.2-50.0 PEPPERDINE 30-35 -5 28.1-50.0 46-16 +30 58.1-27.3 — — 76-51 +25 42.9-39.6 at Santa Clara 41-32 +9 53.1-41.4 42-31 +9 54.2-36.1 — — 82-64 +18 53.6-38.5 SAN DIEGO 43-31 +12 48-5-36.0 31-	at Weber State	36-26	+10	48.0-40.7	42-42	0	58.6-48.3	_	l —	_	78-68	+10	53.7-44.6
NORTHERN ARIZONA 48-23	EASTERN NM	44-29	+15	48.6-37.5	51-33	+18	58.3-35.3	_	T —	_	95-62	+33	53.5-36.4
vs. Virginia Tech 56-31 +25 60.0-30.3 41-40 +1 36.6-46.7 — — 97-71 +26 46.5-38.1 LMU 35-20 +15 43.3-23.5 57-31 +26 55.9-38.7 — — 92-51 +41 50.0-30.8 at San Francisco 37-46 -9 43.8-61.5 43-30 +13 54.8-40.0 — — — 80-76 +4 49.2-50.0 PEPPERDINE 30-35 -5 28.1-50.0 46-16 +30 58.1-27.3 — — — 76-51 +25 42.9-39.6 at Santa Clara 41-32 +9 53.1-41.4 42-31 +9 54.2-36.1 — — — 69-70 -1 52.9-41.7 SANT MARY'S 34-27 +7 53.6-35.5 35-43 -8 52.2-48.3 — — 69-70 -1 52.9-41.7 SAN FRANCISCO 43-31 +12 48.5-36.0 31-26 +5 41.4-37.5 — <td>at Baylor</td> <td>31-40</td> <td>-9</td> <td>41.9-41.4</td> <td>33-39</td> <td>-6</td> <td>35.5-48.4</td> <td>_</td> <td>l —</td> <td>_</td> <td>64-79</td> <td>-15</td> <td>38.7-45.0</td>	at Baylor	31-40	-9	41.9-41.4	33-39	-6	35.5-48.4	_	l —	_	64-79	-15	38.7-45.0
LMU 35-20 +15 43.3-23.5 57-31 +26 55.9-38.7 — — 92-51 +41 50.0-30.8 at San Francisco 37-46 -9 43.8-61.5 43-30 +13 54.8-40.0 — — — 80-76 +4 49.2-50.0 PEPPERDINE 30-35 -5 28.1-50.0 46-16 +30 58.1-27.3 — — — 76-51 +25 42.9-39.6 at Santa Clara 41-32 +9 53.1-41.4 42-31 +9 54.2-36.1 — — — 69-70 -1 52.9-41.7 SANT MARY'S 34-27 +7 53.6-35.5 35-43 -8 52.2-48.3 — — 69-70 -1 52.9-41.7 SAN DIEGO 43-31 +12 48.5-36.0 31-26 +5 41.4-37.5 — — 69-70 -1 52.9-41.7 SAN FRAICH 39-29 +10 51.7-48.0 46-38 +8 51.6-45.8 — <t< td=""><td>NORTHERN ARIZONA</td><td>48-23</td><td>+25</td><td>52.8-30.0</td><td>36-31</td><td>+5</td><td>39.4-43.3</td><td>_</td><td>I —</td><td>_</td><td>84-54</td><td>+30</td><td>46.4-36.7</td></t<>	NORTHERN ARIZONA	48-23	+25	52.8-30.0	36-31	+5	39.4-43.3	_	I —	_	84-54	+30	46.4-36.7
at San Francisco 37-46 -9 43.8-61.5 43-30 +13 54.8-40.0 — — — 80-76 +4 49.2-50.0 PEPPERDINE 30-35 -5 28.1-50.0 46-16 +30 58.1-27.3 — — — 76-51 +25 42.9-39.6 at Santa Clara 41-32 +9 53.1-41.4 42-31 +9 54.2-36.1 — — — 82-64 +18 53.6-38.5 SAINT MARY'S 34-27 +7 53.6-35.5 35-43 -8 52.2-48.3 — — 69-70 -1 52.9-41.7 SAN DIEGO 43-31 +12 48.5-36.0 31-26 +5 41.4-37.5 — — 69-70 -1 52.9-41.7 SAN DIEGO 43-31 +12 48.5-36.0 31-26 +5 41.4-37.5 — — 63-83 -20 35.6-56.9 at Portland 39-29 +10 51.7-48.0 46-38 +8 51.6-45.8 — — 63-61 +2 41.7-42.3 SANTA CLARA 47-46	vs. Virginia Tech	56 -31	+25	60.0-30.3	41-40	+1	36.6-46.7	_	l —	_	97 -71	+26	46.5-38.1
PEPPERDINE 30-35 -5 28.1-50.0 46-16 +30 58.1-27.3 — — 76-51 +25 42.9-39.6 at Santa Clara 41-32 +9 53.1-41.4 42-31 +9 54.2-36.1 — — — 82-64 +18 53.6-38.5 SAINT MARY'S 34-27 +7 53.6-35.5 35-43 -8 52.2-48.3 — — — 69-70 -1 52.9-41.7 SAN DIEGO 43-31 +12 48.5-36.0 31-26 +5 41.4-37.5 — — — 74-57 +17 452-36.7 at Gonzaga 21-40 -19 25.8-51.7 42-43 -1 46.4-63.6 — — — 63-83 -20 35.6-56.9 at Portland 39-29 +10 51.7-48.0 46-38 +8 51.6-45.8 — — — 63-61 +2 41.7-42.3 SANTA CLARA 47-46 +1 55.6-44.1 49-33 +16 60	LMU	35- 20	+15	43.3- 23.5	57 -31	+26	55.9-38.7	_	_	_	92- 51	+41	50.0- 30.8
at Santa Clara 41-32 +9 53.1-41.4 42-31 +9 54.2-36.1 — — — 82-64 +18 53.6-38.5 SAINT MARY'S 34-27 +7 53.6-35.5 35-43 -8 52.2-48.3 — — — 69-70 -1 52.9-41.7 SAN DIEGO 43-31 +12 48.5-36.0 31-26 +5 41.4-37.5 — — — 74-57 +17 45.2-36.7 at Gonzaga 21-40 -19 25.8-51.7 42-43 -1 46.4-63.6 — — — 63-83 -20 35.6-56.9 at Portland 39-29 +10 51.7-48.0 46-38 +8 51.6-45.8 — — — 63-61 +2 41.7-46.9 46.9 43.30 +13 53.6-45.8 — — — 63-61 +2 41.7-42.3 53.6-56.9 41.7-42.3 41.7-46.9 41.7-42.3 41.7-46.9 41.7-42.3 41.7-46.9 41.7-42.3 41.7-46.9 41.7-42.3 41.7-46.9 41.7-42.3 41.7-42.3 41.7-42.3 41.7-42.3 41.7-42.3 41.7-42.3	at San Francisco	37-46	-9	43.8-61.5	43-30	+13	54.8-40.0	_	l —	_	80-76	+4	49.2-50.0
SAINT MARY'S 34-27 +7 53.6-35.5 35-43 -8 52.2-48.3 — — — 69-70 -1 52.9-41.7 SAN DIEGO 43-31 +12 48.5-36.0 31-26 +5 41.4-37.5 — — — 74-57 +17 45.2-36.7 at Gonzaga 21-40 -19 25.8-51.7 42-43 -1 46.4-63.6 — — — 63-83 -20 35.6-56.9 at Portland 39-29 +10 51.7-48.0 46-38 +8 51.6-45.8 — — — 63-61 +2 41.7-46.9 at Pepperdine 20-31 -11 31.3-39.3 43-30 +13 53.6-45.8 — — — 63-61 +2 41.7-42.3 SANTA CLARA 47-46 +1 55.6-44.1 49-33 +16 60.6-31.0 — — — 96-79 +17 58.3-38.1 at San Francisco 48-39 +9 48.6-45.2 39-60 <	PEPPERDINE	30-35	-5	28.1-50.0	46- 16	+30	58.1-27.3	_	_	_	76-51	+25	42.9-39.6
SAN DIEGO 43-31 +12 48.5-36.0 31-26 +5 41.4-37.5 — — 74-57 +17 45.2-36.7 at Gonzaga 21-40 -19 25.8-51.7 42-43 -1 46.4-63.6 — — — 63-83 -20 35.6-56.9 at Portland 39-29 +10 51.7-48.0 46-38 +8 51.6-45.8 — — — 85-67 +18 51.7-46.9 at Pepperdine 20-31 -11 31.3-39.3 43-30 +13 53.6-45.8 — — — 63-61 +2 41.7-42.3 SANTA CLARA 47-46 +1 55.6-44.1 49-33 +16 60.6-31.0 — — — 96-79 +17 58.3-38.1 at San Diego 36-40 -4 51.7-48.5 32-34 -2 33.3-52.2 — — — 68-74 -6 41.9-50.0 SAN FRANCISCO 48-39 +9 48.6-45.2 39-60 -21 <	at Santa Clara	41-32	+9	53.1-41.4	42-31	+9	54.2-36.1	_	_	_	82-64	+18	53.6-38.5
at Gonzaga 21-40 -19 25.8-51.7 42-43 -1 46.4-63.6 — — 63-83 -20 35.6-56.9 at Portland 39-29 +10 51.7-48.0 46-38 +8 51.6-45.8 — — 85-67 +18 51.7-46.9 at Pepperdine 20-31 -11 31.3-39.3 43-30 +13 53.6-45.8 — — 63-61 +2 41.7-42.3 SANTA CLARA 47-46 +1 55.6-44.1 49-33 +16 60.6-31.0 — — 96-79 +17 58.3-38.1 at San Diego 36-40 -4 51.7-48.5 32-34 -2 33.3-52.2 — — 68-74 -6 41.9-50.0 SAN FRANCISCO 48-39 +9 48.6-45.2 39-60 -21 35.5-72.0 — — 87-99 -12 42.4-57.1 PORTLAND 46-25 +21 60.7-33.3 40-47 -7 58.6-60.0 — — 86-72 +14 59.6-46.7 VIAH STATE 41-32 +9 45.8-44.0 29-36 -7 26.7-44.4 — — 70-68 +2 35.2-44.2 at Saint Mary's 32-28 +4 59.1-34.6 25-36 -11 42.1-37.5 — — 57-64 -7 51.2-36.0 GONZAGA 31-35 -4 35.3-37.0 34-35 -1 37.9-46.2 — — 65-70 -5 36.5-41.5 at LMU 34-28 +6 45.2-35.5 39-42 -3 43.8-41.9 — — 73-70 +3 44.7-38.7 vs. Pepperdine/USD	SAINT MARY'S	34-27	+7	53.6-35.5	35-43	-8	52.2-48.3	_	_	_	69-70	-1	52.9-41.7
at Portland 39-29 +10 51.7-48.0 46-38 +8 51.6-45.8 — — — 85-67 +18 51.7-46.9 at Pepperdine 20-31 -11 31.3-39.3 43-30 +13 53.6-45.8 — — — 63-61 +2 41.7-42.3 SANTA CLARA 47-46 +1 55.6-44.1 49-33 +16 60.6-31.0 — — — 96-79 +17 58.3-38.1 at San Diego 36-40 -4 51.7-48.5 32-34 -2 33.3-52.2 — — — 68-74 -6 41.9-50.0 SAN FRANCISCO 48-39 +9 48.6-45.2 39-60 -21 35.5-72.0 — — 87-99 -12 42.4-57.1 PORTLAND 46-25 +21 60.7-33.3 40-47 -7 58.6-60.0 — — — 86-72 +14 59.6-46.7 UTAH STATE 41-32 +9 45.8-44.0 29-36 -7 26.7-44.4 — — — 70-68 +2 35.2-44.2 <t< td=""><td>SAN DIEGO</td><td>43-31</td><td>+12</td><td>48.5-36.0</td><td>31-26</td><td>+5</td><td>41.4-37.5</td><td>_</td><td>_</td><td>_</td><td>74-57</td><td>+17</td><td>45.2-36.7</td></t<>	SAN DIEGO	43-31	+12	48.5-36.0	31-26	+5	41.4-37.5	_	_	_	74-57	+17	45.2-36.7
at Pepperdine 20-31 -11 31.3-39.3 43-30 +13 53.6-45.8 — — — 63-61 +2 41.7-42.3 SANTA CLARA 47-46 +1 55.6-44.1 49-33 +16 60.6-31.0 — — — 96-79 +17 58.3-38.1 at San Diego 36-40 -4 51.7-48.5 32-34 -2 33.3-52.2 — — — 68-74 -6 41.9-50.0 SAN FRANCISCO 48-39 +9 48.6-45.2 39-60 -21 35.5-72.0 — — — 87-99 -12 42.4-57.1 PORTLAND 46-25 +21 60.7-33.3 40-47 -7 58.6-60.0 — — — 86-72 +14 59.6-46.7 UTAH STATE 41-32 +9 45.8-44.0 29-36 -7 26.7-44.4 — — — 70-68 +2 35.2-44.2 at Saint Mary's 32-28 +4 59.1-34.6 25-36 -11 42.1-37.5 — — — 57-64 -7 51.2-36.0 <td>at Gonzaga</td> <td>21-40</td> <td>-19</td> <td>25.8-51.7</td> <td>42-43</td> <td>-1</td> <td>46.4-63.6</td> <td>_</td> <td>_</td> <td>_</td> <td>63-83</td> <td>-20</td> <td>35.6-56.9</td>	at Gonzaga	21-40	-19	25.8-51.7	42-43	-1	46.4-63.6	_	_	_	63-83	-20	35.6-56.9
SANTA CLARA 47-46 +1 55.6-44.1 49-33 +16 60.6-31.0 — — — 96-79 +17 58.3-38.1 at San Diego 36-40 -4 51.7-48.5 32-34 -2 33.3-52.2 — — — 68-74 -6 41.9-50.0 SAN FRANCISCO 48-39 +9 48.6-45.2 39-60 -21 35.5-72.0 — — — 87-99 -12 42.4-57.1 PORTLAND 46-25 +21 60.7-33.3 40-47 -7 58.6-60.0 — — — 86-72 +14 59.6 -46.7 UTAH STATE 41-32 +9 45.8-44.0 29-36 -7 26.7-44.4 — — — 70-68 +2 35.2-44.2 at Saint Mary's 32-28 +4 59.1-34.6 25-36 -11 42.1-37.5 — — — 57-64 -7 51.2-36.0 GONZAGA 31-35 -4 35.3-37.0 34-35 -1<	at Portland	39-29	+10	51.7-48.0	46-38	+8	51.6-45.8	_	_	_	85-67	+18	51.7-46.9
at San Diego 36-40 -4 51.7-48.5 32-34 -2 33.3-52.2 — — — 68-74 -6 41.9-50.0 SAN FRANCISCO 48-39 +9 48.6-45.2 39-60 -21 35.5-72.0 — — — 87-99 -12 42.4-57.1 PORTLAND 46-25 +21 60.7-33.3 40-47 -7 58.6-60.0 — — — 86-72 +14 59.6-46.7 UTAH STATE 41-32 +9 45.8-44.0 29-36 -7 26.7-44.4 — — — 70-68 +2 35.2-44.2 at Saint Mary's 32-28 +4 59.1-34.6 25-36 -11 42.1-37.5 — — — 57-64 -7 51.2-36.0 GONZAGA 31-35 -4 35.3-37.0 34-35 -1 37.9-46.2 — — — 65-70 -5 36.5-41.5 at LMU 34-28 +6 45.2-35.5 39-42 -3 43.8-41.9 — — — — 73-70 +3 44.7-38.7 vs. Pepperdine/USD — — — — — — — — — — — — <td>at Pepperdine</td> <td>20-31</td> <td>-11</td> <td>31.3-39.3</td> <td>43-30</td> <td>+13</td> <td>53.6-45.8</td> <td>_</td> <td>_</td> <td>_</td> <td>63-61</td> <td>+2</td> <td>41.7-42.3</td>	at Pepperdine	20-31	-11	31.3-39.3	43-30	+13	53.6-45.8	_	_	_	63-61	+2	41.7-42.3
SAN FRANCISCO 48-39 +9 48.6-45.2 39-60 -21 35.5-72.0 — — — 87-99 -12 42.4-57.1 PORTLAND 46-25 +21 60.7-33.3 40-47 -7 58.6-60.0 — — — 86-72 +14 59.6 -46.7 UTAH STATE 41-32 +9 45.8-44.0 29-36 -7 26.7-44.4 — — — 70-68 +2 35.2-44.2 at Saint Mary's 32-28 +4 59.1-34.6 25-36 -11 42.1-37.5 — — — 57-64 -7 51.2-36.0 GONZAGA 31-35 -4 35.3-37.0 34-35 -1 37.9-46.2 — — — 65-70 -5 36.5-41.5 at LMU 34-28 +6 45.2-35.5 39-42 -3 43.8-41.9 — — — 73-70 +3 44.7-38.7 vs. Pepperdine/USD — — — — — —<	SANTA CLARA	47-46	+1	55.6-44.1	49-33	+16	60.6-31.0		I —	_	96-79	+17	58.3-38.1
PORTLAND 46-25 +21 60.7-33.3 40-47 -7 58.6-60.0 — — — 86-72 +14 59.6-46.7 UTAH STATE 41-32 +9 45.8-44.0 29-36 -7 26.7-44.4 — — — 70-68 +2 35.2-44.2 at Saint Mary's 32-28 +4 59.1-34.6 25-36 -11 42.1-37.5 — — — 57-64 -7 51.2-36.0 GONZAGA 31-35 -4 35.3-37.0 34-35 -1 37.9-46.2 — — — 65-70 -5 36.5-41.5 at LMU 34-28 +6 45.2-35.5 39-42 -3 43.8-41.9 — — — 73-70 +3 44.7-38.7 vs. Pepperdine/USD - - - — — — — 73-70 +3 44.7-38.7	at San Diego	36-40	-4	51.7-48.5	32-34	-2	33.3-52.2	_	_	_	68-74	-6	41.9-50.0
UTAH STATE 41-32 +9 45.8-44.0 29-36 -7 26.7-44.4 70-68 +2 35.2-44.2 at Saint Mary's 32-28 +4 59.1-34.6 25-36 -11 42.1-37.5 57-64 -7 51.2-36.0 GONZAGA 31-35 -4 35.3-37.0 34-35 -1 37.9-46.2 65-70 -5 36.5-41.5 at LMU 34-28 +6 45.2-35.5 39-42 -3 43.8-41.9 73-70 +3 44.7-38.7 vs. Pepperdine/USD 73-70 +3 44.7-38.7	SAN FRANCISCO	48-39	+9	48.6-45.2	39-60	-21	35.5-72.0		_	_	87-99	-12	42.4-57.1
at Saint Mary's 32-28 +4 59.1-34.6 25-36 -11 42.1-37.5 — — 57-64 -7 51.2-36.0 GONZAGA 31-35 -4 35.3-37.0 34-35 -1 37.9-46.2 — — 65-70 -5 36.5-41.5 at LMU 34-28 +6 45.2-35.5 39-42 -3 43.8-41.9 — — 73-70 +3 44.7-38.7 vs. Pepperdine/USD	PORTLAND	46-25	+21	60.7-33.3	40-47	-7	58.6-60.0		_	_	86-72	+14	59.6 -46.7
GONZAGA 31-35 -4 35.3-37.0 34-35 -1 37.9-46.2 65-70 -5 36.5-41.5 at LMU 34-28 +6 45.2-35.5 39-42 -3 43.8-41.9 73-70 +3 44.7-38.7 vs. Pepperdine/USD	UTAH STATE	41-32	+9	45.8-44.0	29-36	-7	26.7-44.4		_	_	70-68	+2	35.2-44.2
at LMU 34-28 +6 45.2-35.5 39-42 -3 43.8-41.9 73-70 +3 44.7-38.7 vs. Pepperdine/USD	at Saint Mary's	32-28	+4	59.1-34.6	25-36	-11	42.1-37.5	_	_	_	57-64	-7	51.2-36.0
vs. Pepperdine/USD	GONZAGA	31-35	-4	35.3-37.0	34-35	-1	37.9-46.2	_	_	_	65-70	-5	36.5-41.5
	at LMU	34-28	+6	45.2-35.5	39-42	-3	43.8-41.9			_	73-70	+3	44.7-38.7
Season Totals 37.9-33.0 +4.8 46.1-41.1 38.9-36.1 +2.8 45.5-43.4 76.7-69.1 +7.6 45.8-42.3	vs. Pepperdine/USD												
	Season Totals	37.9-33.0	+4.8	46.1-41.1	38.9-36.1	+2.8	45.5-43.4	_	_	_	76.7-69.1	+7.6	45.8-42.3

^{*} Superlatives in bold

2012-13 OFFENSIVE TRENDS (BYU-OPPONENT)												
Opponent	Pts/F	Paint	Pts 0	ff TO	2nd Cha	ance Pts	Fastbre	eak Pts	Benc	h Pts	Big Run	Big Lead
TENNESSEE STATE	40-18	+22	17-17	0	2-11	-9	18-2	+16	16-13	+3	9-0/7-0	19/5
GEORGIA STATE	42-24	+18	20-15	+5	7-8	-1	14-4	+10	7-6	+1	16-0/9-0	29/-
vs. Florida State	25-34	-9	15-20	-5	15-6	+9	15-4	+11	18-37	-19	12-0/13-0	-/27
vs. Notre Dame	28-30	-2	13-8	+5	19 -4	+15	4-4	0	16-10	+6	7-0/12-0	7/10
UTSA	34-22	+12	15-9	+6	11-5	+6	12-2	+10	24-6	+18	8-0/7-0	23/2
CS NORTHRIDGE	42-32	+10	14-13	+1	13-17	-4	16-0	+16	22-16	+6	12-0/8-0	12/4
vs. Montana	32-16	+16	26 -7	+19	9-7	+2	4-0	+4	19-18	+1	12-0/6-0	25/-
at Iowa State	30-32	-2	13-21	-8	8-12	-4	4-4	0	25-19	+6	5-0/12-0	2/22
UTAH	18-22	-4	13-6	+7	9-8	+1	4-0	+4	26-23	+3	6-0/7-0	3/12
at Weber State	36-30	+6	14-18	-4	6-6	0	0-0	0	14-22	-8	8-0/9-0	15/2
EASTERN NM	45-22	+23	15-11	+4	11-12	-1	17-2	+15	43 -28	+15	10-0/9-0	37/2
at Baylor	42-34	+8	16-14	+2	12-15	-3	0-4	-4	9-15	-6	9-0/12-0	11/23
NORTHERN ARIZONA	40-18	+22	18-6	+12	11-8	+3	15-6	+9	28-19	+9	18-0 /12-0	38/2
vs. Virginia Tech	40-30	+10	14-10	+4	18-10	+8	7-6	+1	17-27	-10	9-0/12-0	32/-
LMU	36-18	+18	19-8	+11	9-2	+7	12-4	+8	28-19	+9	16-0/8-0	44 /6
at San Francisco	34-28	+6	19-13	+6	12-3	+9	2-0	+2	8-12	-4	9-0/9-0	6/12
PEPPERDINE	26-22	+4	23-2	+21	14-10	+4	16-0	+16	15-15	0	12-0/8-0	25/9
at Santa Clara	36-26	+10	18-10	+8	14-9	+5	4-0	+4	12-8	+4	18-0 /6-0	21/2
SAINT MARY'S	20-22	-2	7-13	-6	10-4	+6	8-4	+4	9-16	-7	9-0/7-0	16/6
SAN DIEGO	32-18	+14	17-0	+17	11-3	+8	16-2	+14	8-9	-1	8-0/6-0	19/5
at Gonzaga	28-42	-14	19-17	+2	13-12	+1	6-5	+1	17-10	+7	7-0/12-0	-/23
at Portland	36-24	+12	24-4	+20	11-10	+1	8-4	+4	11-20	-9	7-0/5-0	21/-
at Pepperdine	26-20	+6	21-9	+12	11-4	+7	4-10	-6	10-17	-7	9-0/6-0	4/12
SANTA CLARA	50 -20	+30	17-11	+6	15-15	0	20 -4	+16	20-17	+3	9-0/5-0	23/3
at San Diego	38-32	+6	23-15	+8	2-7	-5	8-4	+4	12-15	-3	8-0/7-0	8/11
SAN FRANCISCO	32-28	+4	12-13	-1	6-5	+1	0-2	-2	24-49	-25	9-0/12-0	15/16
PORTLAND	34-24	+10	14-8	+6	6-9	-3	6-6	0	6-34	-28	10-0/8-0	24/-
UTAH STATE	14-28	-14	18-14	+4	12-15	-3	5-6	-1	10-14	-4	10-0/8-0	11/2
at Saint Mary's	33-16	+17	9-12	-3	4-9	-5	3-0	+3	9-24	-15	6-0/7-0	7/7
GONZAGA	22-30	-8	7-12	-5	19-16	+3	2-4	-2	7-18	-11	5-0/4-0	-/11
at LMU	18-20	-2	3-22	-19	10-13	-3	0-2	-2	16-15	+1	8-0/7-0	15/6
vs. Pepperdine/USD												
Season Totals	1005-786	+219	493-358	+145	330-275	+55	250-95	+155	506-571	-65		
Times Led, Record (W/L/T)	18-4/3	-6/0-0	18-4/2	-6/1-0	12-6/7	-4/2-0	16-5/3	3-3/2-2	12-3/8	-7/1-0		
Under Rose (W/L/T)	136-22/60	0-40/10-2	161-23/3	8-39/7-2	128-23/6	5-38/13-3	146-31/40	-21/20-12	117-29/8	3-34/6-1		
* Superlatives in hold												

^{*} Superlatives in bold



2012-13 WCC Standings (as of 3/3/13)

	Overall	Pct	WCC	Pct
Gonzaga	29-2	.935	16-0	1.000
Saint Mary's	26-5	.839	14-2	.875
BYU	21-10	.677	10-6	.625
Santa Clara	21-10	.677	9-7	.562
San Francisco	14-15	.483	7-9	.438
San Diego	14-17	.452	7-9	.438
Pepperdine	12-17	.414	4-12	.250
Portland	11-20	.355	4-12	.250
Loyola Marymount	8-22	.267	1-15	.062

2012-13 All-WCC Team

Player	School	Yr.	Pos.
Brandon Davies	BYU	Sr.	F
Matthew Dellavedova	Saint Mary's	Sr.	G
Cole Dickerson	San Francisco	Jr.	F
Kevin Foster	Santa Clara	Sr.	G
Elias Harris	Gonzaga	Sr.	F
Tyler Haws	BYU	So.	G
Anthony Ireland	Loyola Marymount	Jr.	G
Kelly Olynyk	Gonzaga	Jr.	F
Kevin Pangos	Gonzaga	So.	G
Marc Trasolini	Santa Clara	Sr.	F

WCC Players of the Week

Nov. 12	Kevin Foster, Santa Clara
Nov. 19	Johnny Dee, San Diego
Nov. 26	Elias Harris, Gonzaga
Dec. 3	Cole Dickerson, San Francisco
Dec. 10	Johnny Dee, San Diego
Dec. 17	Brandon Davies, BYU
Dec. 24	Marc Trasolini, Santa Clara
Dec. 31	Tyler Haws, BYU
Jan. 7	Kelly Olynyk, Gonzaga
Jan. 14	Tyler Haws, BYU
Jan. 21	Kevin Foster, Santa Clara
Jan. 28	Beau Levesque, Saint Mary's
Feb. 4	Matt Carlino, BYU
Feb. 11	De'End Parker, San Francisco
Feb. 18	Kelly Olynyk, Gonzaga
Feb. 25	Matthew Dellavedova, Saint Mary's
March 4	Cole Dickerson, San Francisco

2012-13 WCC Preseason Poll

Te	am (First Place Votes)	Points
1.	Gonzaga (7)	63
2.	BYU (1)	55
3.	Saint Mary's (1)	52
4.	Loyola Marymount	37
5.	San Diego	36
6.	Santa Clara	35
7.	San Francisco	19
8.	Portland	15
9.	Pepperdine	12

2012-13 Preseason All-WCC Team

Player	School	Yr.	Pos.
Gary Bell, Jr.	Gonzaga	So.	G
Brandon Davies	BYU	Sr.	F
Johnny Dee	San Diego	So.	G
Matthew Dellavedova	Saint Mary's	Sr.	G
Sam Dower	Gonzaga	Jr.	С
Kevin Foster	Santa Clara	Sr.	G
Elias Harris	Gonzaga	Sr.	F
Stephen Holt	Saint Mary's	Jr.	G
Anthony Ireland	Loyola Marymount	Jr.	G
Kevin Pangos	Gonzaga	So.	G

TEAM		
WCC Stats (3/3/13)	All	Conf
Scoring Offense	2nd	2nd
Scoring Defense	7th	4th
Scoring Margin	3rd	3rd
FT Percentage	3rd	6th
FG Percentage	3rd	2nd
FG Percentage Defense	5th	3rd
3FG Percentage	8th	3rd
3FG Percentage Defense	3rd	4th
3-Point FG Made/Game	7th	6th
Rebounding Offense	1st	3rd
Rebounding Defense	T7th	4th
Rebounding Margin	3rd	3rd
Blocked Shots	7th	9th
Assists	1st	2nd
Steals	1st	1st
Turnover Margin	3rd	3rd
Assist/Turnover Ratio	2nd	2nd
Offensive Rebounds	3rd	6th
Defensive Rebounds	1st	2nd
Defensive Reb Pct	2nd	2nd
Offensive Reb Pct	6th	6th
NCAA Stats (3/3/13)	Rank	Actual
Won-Lost Percentage	76	67.7
Scoring Offense	18	76.7
Scoring Defense	237	69.1
Scoring Margin	63	7.6
Field-Goal Percentage	61	45.8
Field-Goal Pct Defense	156	42.3
3-Point Field Goals/Game	226	5.7
3-Point Field-Goal Pct	189	33.5
3-Point FG Defense	135	32.9
Free-Throw Percentage	74	72.2
Rebound Margin	83	3.3
Assists Per Game	22	15.7
Assist Turnover Ratio	28	1.29
Blocked Shots Per Game	280	2.5
	30	8.6
Steals Per Game	30	
Steals Per Game Turnovers Per Game	83	12.2
		12.2 2.1

INDIVIDUAL		
WCC (3/3/13)	Top BYU player - All	Top BYU player - Conf
Scoring	Tyler Haws - 1st	Tyler Haws - 1st
Rebounding	Brandon Davies - 4th	Brandon Davies - 2nd
FG Percentage	Brandon Davies - 5th	Brandon Davies - 6th
Assists	Matt Carlino - 6th	Matt Carlino - 4th
FT Percentage	Tyler Haws - 3rd	Tyler Haws - 4th
Steals	Matt Carlino - 3rd	Matt Carlino - 1st
3FG Percentage	Tyler Haws - 14th	Craig Cusick - 1st
3FG Made/Game	_	Matt Carlino - 11th
Blocked Shots	Brandon Davies - 6th	Austin, Davies - T14th
Assist/TO Ratio	Matt Carlino - 7th	Matt Carlino - 6th
Offensive Rebounds	Brandon Davies - 10th	Josh Sharp - T9th
Defensive Rebounds	Brandon Davies - 3rd	Brandon Davies - 2nd
Minutes Played	Tyler Haws - 3rd	Tyler Haws - 2nd
NCAA Stats (3/3/13)	BYU Player - Rank	Actual
Points Per Game	Tyler Haws - 11	20.9
	Brandon Davies - 65	17.5
Field Goal Percentage	Brandon Davies - 51	53.5
	Tyler Haws - 132	47.1
Free Throw Percentage	Tyler Haws - 28	86.9
Rebounds Per Game	Brandon Davies - 118	7.8
Assists Per Game	Matt Carlino - 104	4.4
Steals Per Game	Matt Carlino - 79	1.87
	Brandon Davies - 247	1.45
Assist/Turnover Ratio	Matt Carlino - 159	1.69
Double-Doubles	Brandon Davies - 63	9

=	YU BASKETBALL						ROSTEF	AND CAREER HIGHS
No	. Name	Pos.	Ht.	Wt.	Yr.	Hometown (Previous School)	Pronunciations	
0	Brandon Davies	F	6-9	235	Sr.	Provo, Utah (Provo HS)	- AGUSTIN AMBROSINO	ANSON WINDER
1	Raul Delgado	G	6-2	195	Jr.	Chihuahua, Mexico (Western Neb. CC)	- AH-go-steen ahm-bro-	ANSON WINDER AN-sun WINE-der
2	Craig Cusick	G	6-2	185	Sr.	Orem, Utah (Utah)	SEE-no	AN OUT WINE GO
3	Tyler Haws	G	6-5	200	So.	Alpine, Utah (Lone Peak HS)		BROCK ZYLSTRA
5	Agustin Ambrosino	F	6-8	225	Jr.	Cordoba, Argentina (Salt Lake CC)	MATT CARLINO	ZIL-stra
10	Matt Carlino	G	6-2	175	So.	Scottsdale, Ariz. (Bloomington South HS)	car-LEE-no	
12	Josh Sharp	F	6-7	185	So.	Highland, Utah (Utah)	RAUL DELGADO	TERRY NASHIF
13	Brock Zylstra	G	6-6	210	Sr.	La Verne, Calif. (Bonita HS)	rah-OOL del-GAH-doh	NASH-if
20	Anson Winder	G	6-3	195	So.	Las Vegas, Nev. (Bishop Gorman HS)		
23	Cory Calvert	G	6-3	185	Fr.	Parker, Colo. (Chaparral HS)	IAN HARWARD	ROBERT RAMOS
30	Cooper Ainge	G	6-0	175	Fr.	Wellesley, Mass. (Wellesley HS)	HAR-word	RAY-mus
33	Nate Austin	F	6-10	230	So.	Alpine, Utah (Lone Peak HS		
42	lan Harward	С	6-11	215	Fr.	Orem, Utah (Orem HS)	_	
44	Bronson Kaufusi	F	6-7	260	Fr.	Provo, Utah (Timpview HS)	_	
		011						

Head Coach: Dave Rose, 8th year (Houston, 1983)

Assistant Coaches: Terry Nashif (BYU, 2005); Tim LaComb (Utah, 2006); Mark Pope (Kentucky, 1996)

Director of Basketball Operations: Mike Hall (BYU, 2005)

Coordinator of Player Development: Garrett Faucette (BYU, 2008)

Team Trainer: Robert Ramos (BYU, 1995)

201	2-13 SEASON ANI	CAREE	R HIGHS		
#	Player		Points	Rebounds	Assists
0	Brandon Davies	Season: Career:	33 at Weber State same	17 at Baylor 22 vs. San Diego (11-12)	6 vs. Montana 6, 3 times, last vs. Montana (12-13)
1	Raul Delgado	Season: Career:	11 vs. NAU same	6 vs. ENMU same	3 vs. ENMU same
2	Craig Cusick	Season: Career:	12 vs. San Francisco 12, 3 times, last vs. USF (12-13)	8 vs. UTSA same	7 vs. Portland 8 vs. Weber State (11-12), vs. Iona (11-12)
3	Tyler Haws	Season: Career:	42 vs. Virginia Tech same	9 vs. FSU, vs. LMU 11, twice, last at UTEP (09-10)	5 vs. GSU, vs. FSU, vs. SCU 6 vs. Idaho State (09-10)
5	Agustin Ambrosino	Season: Career:	14 vs. ENMU same	8 vs. ENMU same	2 vs. UTSA, vs. ENMU, vs. NAU same
10	Matt Carlino	Season: Career:	28 vs. Santa Clara 30 at San Francisco (11-12)	7 at San Francisco 7, 3 times, last at USF (12-13)	10 vs. TSU 11 vs. Buffalo (11-12)
12	Josh Sharp	Season: Career:	14 at Gonzaga, vs. Santa Clara same	12 vs. LMU same	2, 5 times, last at San Diego 3 vs. Longwood (11-12)
13	Brock Zylstra	Season: Career:	18 vs. San Francisco 26 vs. Buffalo (11-12)	8 vs. Santa Clara 9 vs. Portland (11-12)	6 vs. Pepperdine same
20	Anson Winder	Season: Career:	10 at Santa Clara 20 vs. Buffalo (11-12)	4 at USC, vs. SMC, vs. USU 6 at San Francisco (11-12)	3 vs. ENMU, vs. Portland 9 vs. Northern Arizona (11-12)
23	Cory Calvert	Season: Career:	10 vs. ENMU same	3 vs. Virginia Tech same	2 vs. FSU, vs. ENMU, vs. Virginia Tech same
33	Nate Austin	Season: Career:	9 at Gonzaga 15 vs. Weber State (11-12)	9 vs. San Diego 10 at Gonzaga (11-12)	4 vs. ENMU same
42	lan Harward	Season: Career:	7 vs. Notre Dame same	5 vs. Virginia Tech same	1 vs. Montana same
44	Bronson Kaufusi	Season: Career:	5 vs. San Francisco same	6 at LMU same	1 at Pepperdine same

GEOGRAPHIC BREAKDOWN	
Argentina	Agustin Ambrosino
Mexico	Raul Delgado
Arizona	Matt Carlino
California	Brock Zylstra
Colorado	Cory Calvert
Massachusetts	Cooper Ainge
Nevada	Anson Winder
Utah	Nate Austin, Brandon Davies, Craig Cusick, lan Harward, Tyler Haws, Josh Sharp

Seniors	Juniors	Sophomores	Freshmen	
Craig Cusick Brandon Davies	Agustin Ambrosino Raul Delgado	Nate Austin Matt Carlino	Cooper Ainge* Cory Calvert	
Brock Zylstra		Tyler Haws Josh Sharp Anson Winder	lan Harward	
*Redshirting in 2012-13				

BYU BASKETBALL DAVE ROSE

CAREER HIGHLIGHTS

- 206-64 overall record (second all-time at BYU in wins) for a BYU record .763 winning percentage
- · With 185 victories through first seven seasons is fourth all-time for best career starts by wins in NCAA history
- With 159 victories through first six seasons is tied for third all-time for best career starts by wins in NCAA history
- Fourth among active coaches in career winning percentage, behind Roy Williams, Mark Few and John Calipari and ahead of Thad Matta and Mike Krzyzewski
- Four Mountain West Conference regular season titles, a BYU and MWC record
- Three-time MWC Coach of the Year (2006, 2007, 2011)
- Two-time USBWA District VIII Coach of the Year (2006, 2011)
- · Naismith Coach of the Year Finalist in 2011
- Finalist for the Clair Bee Award in 2010
- · Honorable Mention for National Coach of the Year by Scout.com (2006)
- · Six-consecutive trips to the NCAA Tournament, a BYU record
- · Six-consecutive 25-win seasons, a BYU record
- BYU basketball has 11 25-win seasons in its 110-year history and Rose has been the head coach of six
 of those teams
- · Holds top two spots for wins in a season in BYU history with 32 in 2010-11 and 30 in 2009-10
- · Only BYU coach to win at least 20 games in each of his first seven seasons
- Took BYU to the Sweet 16 in 2011 for the first time since 1981
- Coached Jimmer Fredette, the 2011 Consensus National Player of the Year (received the Wooden Award, Naismith Trophy, Oscar Robertson Trophy and other national awards)

COACHING EXPERIENCE

- BYU Head Coach (2005-present)
- BYU Associate Head Coach (2000-2005)
- BYU Assistant Coach (1997-2000)
- Dixie State Head Coach (1990-1997)
- Dixie State Assistant Coach (1987-1990)
- · Assistant coach at Pine View High School (1986-87)
- · Head coach at Millard High School (1983-86)

SERVICE

- A member of the National Coaches vs. Cancer Council that includes Mike Krzyzewski (Duke), Roy Williams (North Carolina), Jim Boeheim (Syracuse) and Mike Brey (Notre Dame)
- · Assisting with the Hope Lodge, a facility to be constructed in Salt Lake City to house families of cancer patients
- NABC Game Pillar Award for Service in 2008
- 63rd recipient of the Dale Rex Memorial Award
- Honorary Chair of the Children with Cancer Christmas Foundation
- Was the first coach in the state of Utah to participate in the American Cancer Society's nationwide Coaches vs. Cancer campaign
- Lobbied before Congress for more funding for cancer research in September 2010

EDUCATION

• Houston (1983, B.A.)

PLAYING CAREER

- · Played baseball and basketball at Dixie State College
- Played for Houston from 1980-83 (played in 1980-81 and 82-83, redshirted in 1981-82)
- Co-Captain on the famous "Phi-Slamma Jamma" team that featured Hakeem (then Akeem) Olajuwon and Clyde Drexler
- Helped Houston achieve a No. 1 ranking and reach the national championship game in 1983

MISSION

• Manchester England (1977-79)

PERSONAL/FAMILY

- · Wife: Chervl
- · Children: Daughter Chanell and husband Brock Reichner, son Garrett and wife Brooke, daughter Taylor
- Dave and Cheryl Rose have seven grandchildren

ROSE'	ROSE'S BYU COACHING LEDGER											
Season	Overall	Pct.	Home	Pct.	Away	Pct.	Neutral	Pct.	Conf.	Pct.	Tourney	NCAA/NIT
05-06	20-9	.690	14-1	.933	5-7	.417	1-2	.500	12-4	.750	0-1	0-1 NIT
06-07	25-9	.735	17-0	1.000	6-7	.462	2-2	.500	13-3	.813	2-1	0-1 NCAA
07-08	27-8	.771	16-0	1.000	9-3	.615	3-3	.500	14-2	.875	2-1	0-1 NCAA
08-09	25-8	.758	14-2	.875	8-5	.750	2-3	.400	12-4	.750	1-1	0-1 NCAA
09-10	30-6	.833	15-1	.938	10-4	.714	5-1	.833	13-3	.813	1-1	1-1 NCAA
10-11	32-5	.865	13-1	.929	10-1	.909	9-3	.750	14-2	.875	2-1	2-1 NCAA
11-12	26-9	.743	13-3	.813	8-3	.727	5-3	.625	12-4	.750	1-1	1-1 NCAA
12-13	21-10	.677	13-3	.813	6-5	.545	2-2	.500	10-6	.625	0-0	_
Totals	206-64	.763	115-11	.913	62-35	.639	29-18	.617	100-28	.781	9-7	4-7



Scan to view Rose's profile on BYUcougars.com



TOP CAREER START BASED ON CURRENT NUMBER OF YEARS (THROUGH 2011-12) Coach, School Yrs. W L P

Coach, School	Yrs.	W	L	Pct.
Steve Prohm, Murray State	1	31	2	.939
Andy Toole, Robert Morris	2	44	25	.638
Shaka Smart, VCU	3	84	28	.750
John Groce, Illinois	4	85	56	.603
Brad Stevens, Butler	5	139	40	.777
Anthony Grant, Alabama	6	139	64	.685
Dave Rose, BYU	7	185	54	.774
Sean Miller, Arizona	8	189	82	.697
Jamie Dixon, Pittsburgh	9	238	77	.756
Mike Anderson, Arkansas	10	218	112	.661
Randy Bennett, Saint Mary's	11	235	118	.666
Thad Matta, Ohio State	12	323	96	.771
Mark Few, Gonzaga	13	342	90	.792
Bruce Weber, Kansas State	14	313	155	.669
Mark Gottfried, NC State	15	303	167	.645

BEST CAREER STA	ARTS BY WI	NS, 7	SEAS	ONS
Coach, School	Date	W	L	Pct.
Mark Few, Gonzaga	2000-06	188	41	.821
Jamie Dixon, Pittsburgh	2004-10	188	54	.777
Everett Case, NC State	1947-53	187	45	.806
Dave Rose, BYU	2006-12	185	54	.774
Roy Williams, Kansas	1989-95	184	51	.783
Thad Matta, Butler, Xavier, OSU	2001-07	183	53	.775
Larry Brown, UCLA & Kansas	1980-81, 84-88	172	60	.741

ROSE'S MILESTONE VICTORIES							
Win	Date	Opponent	Score	Record			
25	12/06/06	San Jose State	81-69	25-11 (.694)			
50	11/23/07	vs. No. 6 Louisville	78-76	50-18 (.735)			
75	11/20/08	North Florida	74-41	75-26 (.743)			
100	11/20/09	at Hawaii	83-65	100-34 (.746)			
125	03/06/10	at TCU	107-77	125-38 (.767)			
150	02/09/11	at Air Force	90-52	150-42 (.781)			
175	01/16/12	at San Diego	82-63	175-49 (.781)			
200	01/19/12	San Diego	74-57	200-59 (.772)			

BYU BASKETBALL BRANDON DAVIES

0 - BRANDON DAVIES

6-9 • 235 • SENIOR • FORWARD • PROVO, UTAH (PROVO HS)

2012-13 SEASON - PPG: 17.5 RPG: 7.8 APG: 2.4 SPG: 1.5 BPG: 1.0 FG%: .535 3FG%: .250 FT%: .681

Last Time Out

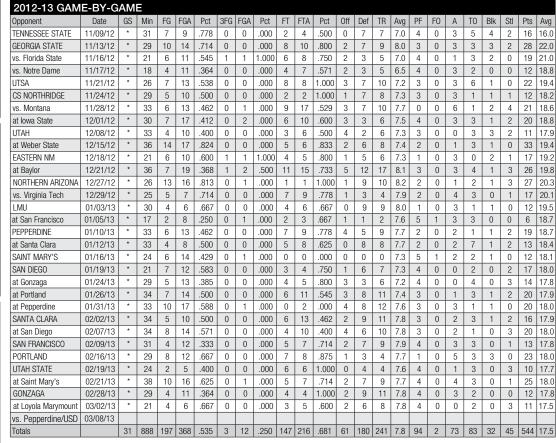
• Finished with a near double-double with 11 points and 8 rebounds at LMU, also had 3 steals

In 2012-13

- Named All-WCC
- · Has scored in double figures in 30 of 31 games and shot .500 or better in 19 of 31 games
- · Has 9 double-doubles this season, including 4-straight against Portland, Pepperdine, Santa Clara and San Diego
- · At Saint Mary's had 25 points on 10 of 16 shooting and added 9 points and 4 assists
- Had 20 points, 12 rebounds and 3 assists at Pepperdine
- Had 27 points, 10 rebounds and 3 steals vs. Northern Arizona
- Totaled 26 points, 17 rebounds, 3 assists, 1 blocks and 3 steals at Baylor ... hit 11 of 15 from the free throw line
- Posted a career-high 33 points, including 18 in the first half, against Weber State
- Has dished out 3 or more assists 12 different times this season
- · Scored 21 points and added 10 rebounds, 6 assists, 2 blocks and 4 steals vs. Montana

Other

- · Mother is Linda Kathleen Davies and has one brother and one sister
- Played for Craig Drury at Provo High School where he helped lead the Bulldogs to state titles as a sophomore and junior and a second-place finish as a senior



2012-13 SEASON HIGHS

PTS	33, Weber State – 12/15/12
1st H	18, WSU – 12/15/12, NAU 12/27/12
2nd H	17, at Baylor – 12/21/12
REB	17, at Baylor - 12/21/12
AST	6, vs. Montana – 11/28/12
STL	4, vs. Montana – 11/28/12
BLK	4, Tennessee State – 11/9/12
FGM	14, Weber State – 12/15/12
FGA	19, at Baylor – 12/21/12
3PM	1, 3 times, last at Baylor - 12/21/12
3PA	2, twice, last at Baylor - 12/21/12
FTM	11, at Baylor –12/21/12
FTA	17, vs. Montana – 11/28/12

CAREER HIGHS

CAIL	LENTINGIO
PTS	33, Weber State – 12/15/12
REB	22, San Diego – 12/31/11
AST	6, 3 times, last vs. Montana – 11/28/12
STL	8, at Portland – 2/4/12
BLK	4, Tennessee State – 11/9/12
FGM	14, Weber State – 12/15/12
FGA	19, at Baylor – 12/21/12
3PM	1, four times, last at Baylor – 12/21/12
3PA	2, twice, last at Baylor - 12/21/12
FTM	15, at Pepperdine – 1/21/12
FTA	18, at Pepperdine – 1/21/12

MISCELLANE	OUS	
	12-13	Career
Double-Figure PTS	30 (21-9)	84 (65-19)
20-plus Pts	12 (9-3)	24 (17-6)
Double-Figure REB	9 (6-3)	22 (16-6)
Double-Doubles	9 (6-3)	22 (16-6)
3-plus STL	7 (4-3)	14 (8-6)
3-plus BLK	4 (4-0)	7 (7-0)
3-plus 3-point FG	0 (0-0)	0 (0-0)
Scoring Leader	9 (5-4)	21 (12-9)
Rebound Leader	20 (13-7)	50 (35-15)
Assist Leader	6 (2-4)	11 (7-4)

CAREE	R STA	TIST	ICS (A	LL G	AMES	S)																			
Year	GP	GS	Min	Avg	FG	FGA	Pct	3FG	FGA	Pct	FT	FTA	Pct	Off	Def	TR	Avg	PF	FO	Α	TO	Blk	Stl	Pts	Avg
2009-10	35	1	474	13.5	69	128	.539	0	1	.000	50	88	.568	30	74	104	3.0	91	1	9	47	14	13	188	5.4
2010-11	29	26	721	24.9	115	219	.525	0	0	.000	93	138	.674	63	117	180	6.2	90	4	43	44	27	20	323	11.1
2011-12	35	35	1002	28.6	196	380	.516	1	3	.333	139	210	.662	79	190	269	7.7	114	4	73	100	47	51	532	15.2
2012-13	31	31	888	28.6	197	368	.535	3	12	.250	147	216	.681	61	180	241	7.8	94	2	73	83	32	45	544	17.5
TOTAL	130	93	3085	23.7	577	1095	.527	4	16	.250	429	652	.658	233	561	794	6.1	389	11	198	274	120	129	1587	12.2

CAREE	R STA	TIST	ics (c	CONF	EREN	ICE G	AME	S)																	
Year	GP	GS	Min	Avg	FG	FGA	Pct	3FG	FGA	Pct	FT	FTA	Pct	Off	Def	TR	Avg	PF	FO	Α	TO	Blk	Stl	Pts	Avg
2009-10	15	0	187	12.5	29	63	.460	0	1	.000	22	41	.537	13	35	48	3.2	35	0	3	21	5	6	80	5.3
2010-11	14	14	395	28.2	54	111	.486	0	0	.000	51	74	.689	30	72	102	7.3	46	2	29	25	16	13	159	11.4
2011-12	16	16	491	30.7	103	191	.539	0	0	.000	82	121	.678	37	92	129	8.1	54	2	35	55	25	29	288	18.0
2012-13	16	16	470	29.4	94	186	.505	0	4	.000	65	102	.637	31	95	126	7.9	52	2	35	41	10	21	253	15.8
TOTAL	61	46	1543	25.3	280	551	.508	0	5	.000	220	338	.651	111	294	405	6.6	187	6	102	142	56	69	780	12.8



BYU BASKETBALL RAUL DELGADO



1 - RAUL DELGADO

6-2 • 195 • JUNIOR • GUARD • CHIHUAHUA, MEXICO (WESTERN NEBRASKA CC)

2012-13 SEASON - PPG: 2.0 RPG: 1.0 APG: 0.5 SPG: 0.4 BPG: 0.2 FG%: .346 3FG%: .258 FT%: .800

Last Time Out

· Played 2 minutes at LMU

In 2012-13

- Scored a career-best points in back-to-back games against Baylor and Northern Arizona with 7 and 11 points, respectively
- Scored a career-high 11 points against NAU while hitting 3 3-pointers, also a career high, and adding 2 blocks
- Scored 4 points and added 6 rebounds, 3 assists and 2 steals in 16 minutes against Eastern New Mexico
- Played 12 minutes and contributed 2 points, 2 rebounds, 2 assists and 2 steals against Weber State

Scan for Delgado's bio on BYUcougars.com

Before BYU

Played two seasons at Western Nebraska Community College for Russell Beck and was a team captain

As a sophomore in 2011-12 led WNCC to a 26-7 record, averaged 18.3 points, 3.2 rebounds and 1.8 steals per game while shooting .485 from the field, .433 from three and .768 from the free throw line

Othor

- Parents are Luis Raul Delgado Torres and Maria de Los Angeles Cruz Muños and has one sister
- · Lived with his adoptive family, David and Cheri Erekson and their five children, when he came to the United States

2012-13 GAM				viu a	iiu C	ileli L	IGNO	Ulla	iiu tiie	all liv	e cii	iiui ei i,	VVIIC		Can	16 10	uic	Office	eu 3	lales	•			
		GS	Min	FG	FGA	Pct	3FG	FGA	Pct	FT	FTA	Pct	Off	Def	TR	Aug	PF	F0	Α	TO	Blk	Stl	Pts	Λ.,,,,,
Opponent TENNESSEE STATE	Date 11/09/12	us	5	0	O O	.000	0	O O	.000	0	0	.000	011	Dei 0	0	Avg 0.0	0	0	0 0	0	0 0	1	0	Avg 0.0
GEORGIA STATE	11/13/12		10	0	1	.000	0	1	.000	0	0	.000	1	3	4	2.0	2	0	1	0	0	0	0	0.0
vs. Florida State	11/13/12		7	0	2	.000	0	1	.000	0	0	.000	0	0	0	1.3	1	0	1	0	0	0	0	0.0
vs. Notre Dame	11/17/12	DNP	'			.000	U	<u>'</u>	.000	- 0		.000	U			1.3			<u>'</u>				U	0.0
UTSA	11/21/12	DINF	6	1	3	.333	0	0	.000	0	0	.000	0	0	0	1.0	1	0	1	0	0	0	2	0.5
CS NORTHRIDGE		DNP	U	<u> </u>	J	.000	0		.000	U		.000				1.0			<u> </u>					0.5
vs. Montana	11/24/12	DIVI	10	2	3	.667	1	2	.500	0	0	.000	0	0	0	0.8	2	0	1	0	0	1	5	1.4
at Iowa State	12/01/12		10	1	4	.250	0	1	.000	0	0	.000	1	1	2	1.0	1	0	0	1	0	0	2	1.5
UTAH	12/08/12		1	0	1	.000	0	1	.000	0	0	.000	1	0	1	1.0	0	0	0	0	0	0	0	1.3
at Weber State	12/15/12		12	1	2	.500	0	1	.000	0	0	.000	0	2	2	1.1	2	0	2	0	0	2	2	1.4
EASTERN NM	12/18/12		16	2	6	.333	0	2	.000	0	1	.000	1	5	6	1.7	3	0	3	3	0	2	4	1.7
at Baylor	12/21/12		17	2	5	.400	1	2	.500	2	2	1.000	0	2	2	1.7	2	0	0	0	0	0	7	2.2
NORTHERN ARIZONA	12/27/12		17	4	7	.571	3	5	.600	0	0	.000	0	0	0	1.5	0	0	2	0	2	1	11	3.0
vs. Virginia Tech	12/29/12		17	2	4	.500	1	3	.333	0	0	.000	1	2	3	1.7	3	0	0	1	0	1	5	3.2
I MU	01/03/13		9	2	6	.333	1	4	.250	2	2	1.000	1	0	1	1.6	4	0	0	2	0	1	7	3.5
at San Francisco	01/05/13		6	0	1	.000	0	1	.000	0	0	.000	0	0	0	1.5	0	0	1	0	0	0	0	3.2
PEPPERDINE	01/10/13		5	0	2	.000	0	2	.000	0	0	.000	0	0	0	1.4	1	0	0	1	0	0	0	3.0
at Santa Clara	01/12/13		0	0	0	.000	0	0	.000	0	0	.000	0	0	0	1.3	0	0	0	0	0	0	0	2.8
SAINT MARY'S	01/16/13	DNP																						
SAN DIEGO	01/19/13		2	0	0	.000	0	0	.000	0	0	.000	0	0	0	1.2	0	0	0	0	0	0	0	2.6
at Gonzaga	01/24/13		1	0	0	.000	0	0	.000	0	0	.000	0	0	0	1.2	0	0	0	0	0	0	0	2.5
at Portland	01/26/13	DNP																						
at Pepperdine	01/31/13	DNP																						
SANTA CLARA	02/02/13		2	0	1	.000	0	1	.000	0	0	.000	0	0	0	1.1	0	0	0	0	1	0	0	2.4
at San Diego	02/07/13	DNP																				•		
SAN FRANCISCO	02/09/13	DNP																						
PORTLAND	02/16/13		2	0	1	.000	0	1	.000	0	0	.000	0	0	0	1.1	0	0	0	0	0	0	0	2.3
UTAH STATE	02/19/13		2	0	0	.000	0	0	.000	0	0	.000	0	0	0	1.0	2	0	0	0	0	0	0	2.1
at Saint Mary's	02/21/13		7	1	1	1.000	1	1	1.000	0	0	.000	0	1	1	1.0	0	0	0	0	0	0	3	2.2
GONZAGA	02/28/13		3	0	1	.000	0	1	.000	0	0	.000	0	2	2	1.0	2	0	0	0	0	0	0	2.1
at Loyola Marymount	03/02/13		2	0	1	.000	0	1	.000	0	0	.000	0	0	0	1.0	2	0	0	0	0	0	0	2.0
vs. Pepperdine/USD	03/08/13																							
Totals		0	169	18	52	.346	8	31	.258	4	5	.800	6	18	24	1.0	28	0	12	8	3	9	48	2.0

CAREE	R STA	TIST	ICS (A	LL G	AME	S)																			
Year	GP	GS	Min	Avg	FG	FGA	Pct	3FG	FGA	Pct	FT	FTA	Pct	Off	Def	TR	Avg	PF	FO	Α	ТО	Blk	Stl	Pts	Avg
2012-13	24	0	169	7.0	18	52	.346	8	31	.258	4	5	.800	6	18	24	1.0	28	0	12	8	3	9	48	2.0
2012-13	24	0	169	7.0	18	52	346	8	31	258	4	5	800	6	18	24	1.0	28	0	12	8	3	9	48	20

CAREE	R STA	TIST	CS (C	ONF	EREN	ICE G	AME	S)																	
Year	GP	GS	Min	Avg	FG	FGA	Pct	3FG	FGA	Pct	FT	FTA	Pct	Off	Def	TR	Avg	PF	FO	Α	TO	Blk	Stl	Pts	Avg
2012-13	11	0	39	3.5	3	14	.214	2	12	.167	2	2	1.000	1	3	4	0.4	9	0	1	3	1	1	10	0.9
2012-13	11	0	39	3.5	3	14	.214	2	12	.167	2	2	1.000	1	3	4	0.4	9	0	1	3	1	1	10	0.9

2012-13 SEASON HIGHS 11, NAU - 12/27/12 1st H 5, VT - 12/29/12 8, NAU - 12/27/12 6, ENMU - 12/18/12 REB 3, ENMU - 12/18/12 AST 2, twice, last vs. ENMU - 12/18/12 STL 2, NAU - 12/27/12 BI K FGM 4, NAU - 12/27/12 7, NAU - 12/27/12 **FGA** 3PM 3, NAU - 12/27/12 3PA 5, NAU - 12/27/12 FTM 2, Baylor – 12/21/12, LMU – 1/3/13 FTA 2, Baylor - 12/21/12, LMU - 1/3/13

MISCELLANE	OUS	
	12-13	Career
Double-Figure PTS	1 (1-0)	1 (1-0)
20-plus Pts	0 (0-0)	0 (0-0)
Double-Figure REB	0 (0-0)	0 (0-0)
Double-Doubles	0 (0-0)	0 (0-0)
3-plus STL	0 (0-0)	0 (0-0)
3-plus BLK	0 (0-0)	0 (0-0)
3-plus 3-point FG	1 (1-0)	0 (0-0)
Scoring Leader	0 (0-0)	0 (0-0)
Rebound Leader	0 (0-0)	0 (0-0)
Assist Leader	0 (0-0)	0 (0-0)

BYU BASKETBALL CRAIG CUSICK

2 - CRAIG CUSICK

6-2 • 185 • SENIOR • GUARD • OREM, UTAH (UTAH)

2012-13 SEASON - PPG: 4.3 RPG: 2.5 APG: 2.2 SPG: 1.0 BPG: 0.0 FG%: .387 3FG%: .414 FT%: .667

Last Time Out

· Had 3 points, 5 rebounds and 1 assist at LMU

In 2012-13

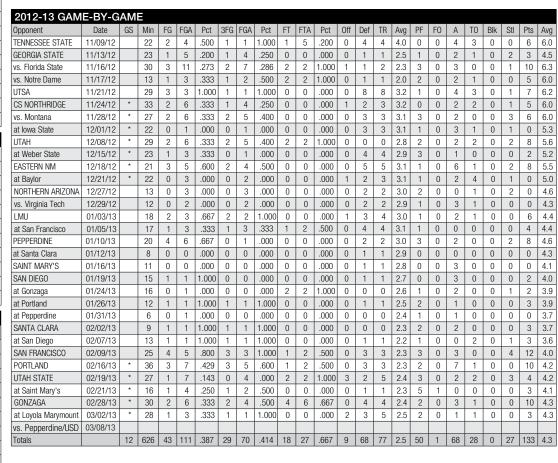
- · Has hit a three in 19 of 31 games, and posted 2-plus assists in 22 of 31 games this season
- Had 12 points against San Francisco on 4 of 5 shooting and added 3 assists and 4 steals
- Had 10 points, hit 3 of 5 threes and added 7 assists
- Tied his career highs with 12 points, 4 steals and 3 threes against San Francisco
- · Contributed a season-high 6 assists, 8 points, 5 rebounds and 2 steals against Eastern New Mexico
- · Scored 10 points and added 2 rebounds and 3 assists vs. Florida State

In 2011-12

- · Named Academic All-WCC and to the NABC Honors Court and received Silver Honors on the WCC Commissioner's Honor Roll
- Posted season highs of 12 points, 4 rebounds, 8 assists and 4 steals

Other

- Parents are Randy and Debbie Cusick
- · Wife's name is Sadie



2012-13 SEASON HIGHS

PIS	12, San Francisco – 2/9/13
1st H	6, Portland – 2/16/13
2nd H	10, twice, last vs. Gonzaga – 2/28/13
REB	8, vs. UTSA - 11/21/12
AST	7, Portland – 2/16/13
STL	4, San Francisco – 2/9/13
BLK	_
FGM	4, Pepp - 1/10/13, USF - 2/9/13
FGA	11, vs. Florida State – 11/16/12
3PM	3, USF - 2/9/13, Portland - 2/16/13
3PA	7, vs. Florida State – 11/16/12
FTM	4, Gonzaga – 2/28/13
FTA	6, Gonzaga – 2/28/13

CAREER HIGHS

CAIL	LLN IIIGIIS
PTS	12, 3 times, last vs. USF - 2/9/13
REB	8, vs. UTSA - 11/21/12
AST	8, 2 times, last vs. lona – 3/13/12
STL	4, at Portland - 2/4/12, USF - 2/9/13
BLK	_
FGM	4, 3 times, last vs. USF - 2/9/13
FGA	11, vs. Florida State – 11/16/12
3PM	3, 4 times, last at Port – 2/16/13
3PA	7, vs. Florida State – 11/16/12
FTM	4, 3 times, last vs. Gonzaga – 2/28/13
FTA	6, twice, last vs. Gonzaga – 2/28/13

MISCELLANE	OUS	
	12-13	Career
Double-Figure PTS	4 (1-3)	7 (3-4)
20-plus Pts	0 (0-0)	0 (0-0)
Double-Figure REB	0 (0-0)	0 (0-0)
Double-Doubles	0 (0-0)	0 (0-0)
3-plus STL	3 (2-1)	4 (3-1)
3-plus BLK	0 (0-0)	0 (0-0)
3-plus 3-point FG	2 (1-1)	4 (2-2)
Scoring Leader	0 (0-0)	0 (0-0)
Rebound Leader	1 (1-0)	1 (1-0)
Assist Leader	5 (3-2)	11 (6-5)

CAREE	r sta	TIST	ICS (A	ALL G	AMES	S)																			
Year	GP	GS	Min	Avg	FG	FGA	Pct	3FG	FGA	Pct	FT	FTA	Pct	Off	Def	TR	Avg	PF	FO	Α	TO	Blk	Stl	Pts	Avg
2011-12	35	3	588	16.8	33	89	.371	22	58	.379	22	34	.647	5	47	52	1.5	39	0	74	25	0	29	110	3.1
2012-13	31	12	626	20.2	43	111	.387	29	70	.414	18	27	.667	9	68	77	2.5	50	1	68	28	0	27	133	4.3
TOTAL	66	15	1214	18.4	76	200	.380	51	128	.398	40	61	.656	14	115	129	2.0	89	1	142	53	0	56	243	3.7

CAREE	R STA	TIST	ICS (C	ONF	EREN	ICE G	AME	S)																	
Year	GP	GS	Min	Avg	FG	FGA	Pct	3FG	FGA	Pct	FT	FTA	Pct	Off	Def	TR	Avg	PF	FO	Α	TO	Blk	Stl	Pts	Avg
2011-12	16	0	286	17.9	18	49	.367	14	30	.467	10	16	.625	4	21	25	1.6	17	0	29	12	0	17	60	3.8
2012-13	16	4	280	17.5	22	43	.512	16	24	.667	9	14	.643	3	28	31	1.9	26	1	30	6	0	8	69	4.3
TOTAL	32	4	566	17.7	40	92	.435	30	54	.556	19	30	.633	7	49	56	1.8	43	1	59	18	0	25	129	4.0



BYU BASKETBALL

3 — TYLER HAWS

6-5 • 200 • SOPHOMORE • GUARD • ALPINE, UTAH (LONE PEAK HS)

BYUcougars.con

2012-13 SEASON - PPG: 20.9 RPG: 4.7 APG: 2.0 SPG: 1.3 BPG: 0.1 FG%: .471 3FG%: .384 FT%: .869

· Had a team-high 24 points at LMU, went 14 for 14 from the free throw line, and had 6 rebounds

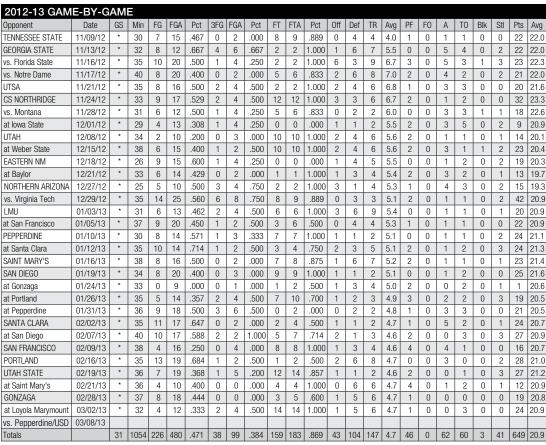
In 2012-13

- Named All-WCC
- Has scored 20-plus points in 20 of 31 games this season and scored in double figures in 29 of 31 games
- Finished the regular season as the WCC scoring leader
- Scored 24 points in consecutive games against Pepperdine and at Santa Clara
- Scored a career-high 42 points vs. Virginia Tech including 29 in the first half and added 3 boards and 2 steals
- Has shot a perfect 100 percent from the free throw line 14 times this season
- Scored 32 points and hit 12 of 12 from the free throw line vs. CSUN
- Named to the Acura Coaches vs. Cancer Classic All-Tournament Team

In 2009-10

Named to All-MWC Third Team, averaged 11.3 points and 4.2 rebounds, shot .498 on FGs, .368 from three and .917 on FTs

- Named 5A state MVP as a junior and senior by the Salt Lake Tribune and as a sophomore by the Deseret News
- · Led Lone Peak to state titles as a sophomore and junior and a second-place finish as a senior



42, vs. VT - 12/29/12 29, vs. VT - 12/29/12

2012-13 SEASON HIGHS

2nd H	17, twice, last vs. USF – 1/5/13
REB	9, FSU - 11/16/12, LMU - 1/3/13
AST	5, 3 times, last vs. Santa Clara – 2/2/13
STL	3, 5 times, last vs. USU - 2/19/13
BLK	1, 3 times, last vs. WSU - 12/15/12
FGM	14, at VT - 12/29/12
FGA	25, at VT - 12/29/12
3PM	6, at VT - 12/29/12
3PA	8, at VT - 12/29/12
FTM	14, at LMU - 3/2/13
FTA	14, USU - 2/19/13, at LMU - 3/2/13
	EED LICHS

CAR	EER HIGHS
PTS	42, vs. VT – 12/29/12
REB	11, twice, last at UTEP - 1/9/10
AST	6, Idaho State – 11/17/09
STL	4, Air Force – 2/13/10
BLK	2, Idaho State – 11/17/09
FGM	14, at VT - 12/29/12
FGA	25, at VT – 12/29/12
3PM	6, at VT - 12/29/12
3PA	8, twice, last at VT - 12/29/12
FTM	14, at LMU - 3/2/13
FTA	14, USU - 2/19/13, at LMU - 3/2/13

MISCELLANE	OUS	
	12-13	Career
Double-Figure PTS	29 (21-8)	50 (40-10)
20-plus Pts	20 (16-4)	24 (20-4)
Double-Figure REB	0 (0-0)	2 (2-0)
Double-Doubles	0 (0-0)	2 (2-0)
3-plus STL	5 (3-2)	7 (5-2)
3-plus BLK	0 (0-0)	0 (0-0)
3-plus 3-point FG	4 (4-0)	8 (7-1)
Scoring Leader	17 (13-4)	22 (18-4)
Rebound Leader	3 (2-1)	11 (9-2)
Assist Leader	6 (1-5)	8 (3-5)

CAREE	R STA	TIST	ICS (A	LL G	AMES	S)																			
Year	GP	GS	Min	Avg	FG	FGA	Pct	3FG	FGA	Pct	FT	FTA	Pct	Off	Def	TR	Avg	PF	FO	Α	TO	Blk	Stl	Pts	Avg
2009-10	35	33	924	26.4	131	263	.498	25	68	.368	110	120	.917	49	97	146	4.2	53	0	54	41	5	26	397	11.3
2012-13	31	31	1054	34.0	226	480	.471	38	99	.384	159	183	.869	43	104	147	4.7	46	0	62	60	3	41	649	20.9
TOTAL	66	64	1978	30.0	357	743	.480	63	167	.377	269	303	.888	92	201	293	4.4	99	0	116	101	8	67	1046	15.8

CAREE	KSIA	IIISII	CS (C	ONF	EKEN	ICE G	AME	5)																	
Year	GP	GS	Min	Avg	FG	FGA	Pct	3FG	FGA	Pct	FT	FTA	Pct	Off	Def	TR	Avg	PF	FO	Α	TO	Blk	StI	Pts	Avg
2009-10	16	16	424	26.5	57	129	.442	14	37	.378	51	55	.927	24	40	64	4.0	18	0	28	18	2	13	179	11.2
2012-13	16	16	562	35.1	117	247	.474	15	41	.366	80	98	.816	18	55	73	4.6	24	0	24	26	0	18	329	20.6
TOTAL	32	32	986	30.8	174	376	.463	29	78	.372	131	153	.856	42	95	137	4.3	42	0	52	44	2	31	508	15.9

BYU BASKETBALL AGUSTIN AMBROSINO



14, ENMU - 12/18/12

11, ENMU - 12/18/12

8, ENMU - 12/18/12

6. ENMU - 12/18/12

13, ENMU - 12/18/12

2, Santa Clara - 2/2/13

6. NAU - 12/27/12

MISCELLANEOUS

Double-Figure PTS

Double-Figure REB

Double-Doubles

3-plus 3-point FG

Scoring Leader

Rebound Leader

Assist Leader

20-plus Pts

3-plus STL

3-plus BLK

2, 3 times, last vs. NAU - 12/27/12

1. GSU - 11/13/12. FSU - 11/16/12

2, 3 times, last vs. NAU - 12/27/12

2, 4 times, last at LMU - 3/2/13

12-13

1 (1-0)

0(0-0)

0(0-0)

0(0-0)

0(0-0)

0(0-0)

0 (0-0)

0(0-0)

1 (1-0)

0(0-0)

Career

0 (0-0)

0(0-0)

0(0-0)

0(0-0)

0(0-0)

0 (0-0)

0 (0-0)

0 (0-0)

0(0-0)

0(0-0)

1, 3 times, last vs. LMU - 1/3/13

6, UTSA - 11/21/12

1st H

2nd F

REB

AST

STL

BI K

FGM

FGA

3PM

3PA

FTM

FTA

5 — AGUSTIN AMBROSINO 6-8 • 225 • JUNIOR • FORWARD • CORDOBA, ARGENTINA (SALT LAKE CC)

2012-13 SEASON - PPG: 2.0 RPG: 1.4 APG: 0.3 SPG: 0.1 BPG: 0.1 FG%: .400 3FG%: .344 FT%: .500

Last Time Out

· Played 8 minutes at LMU, had 3 rebounds and 3 points

In 2012-13

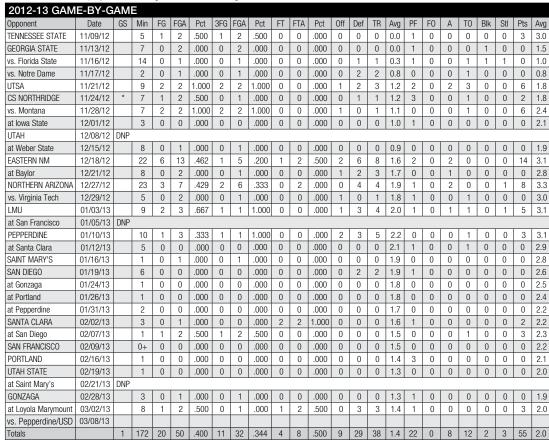
- · Had 3 points and 3 rebounds at LMU
- · Contributed career highs against Eastern New Mexico with 14 points and 8 rebounds
- Hit 2 of 2 from three for 6 points against Montana
- Posted career highs of 6 points, 2 made threes, 3 rebounds and 2 assists vs. UTSA

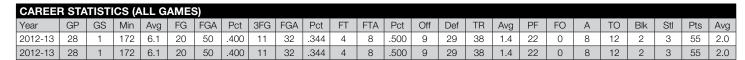
Before BYU

- Played at Salt Lake Community College for Todd Phillips in 2011-12
- Averaged 9.6 points and 5.3 rebounds while shooting .498 from the field, .438 from three and .778 from the free throw line as SLCC went 22-9
- · Earned All-SWAC honors

Other

- Parents are Nestor Ambrosino and Maria Alejandra Noriega and has two sisters
- His father Nestor played minor league basketball in Argentina





CAREE	R STA	TIST	ics (c	CONF	EREN	ICE G	AME	S)																	
Year	GP	GS	Min	Avg	FG	FGA	Pct	3FG	FGA	Pct	FT	FTA	Pct	Off	Def	TR	Avg	PF	FO	Α	ТО	Blk	Stl	Pts	Avg
2012-13	14	0	51	3.6	5	13	.385	3	7	.429	3	4	.750	3	11	14	1.0	9	0	1	4	0	1	16	1.1
2012-13	14	0	51	3.6	5	13	.385	3	7	.429	3	4	.750	3	11	14	1.0	9	0	1	4	0	1	16	1.1



BYU BASKETBALL MATT CARLING



10 — MATT CARLINO 6-2 • 175 • SOPHOMORE • GUARD • SCOTTSDALE, ARIZ. (BLOOMINGTON SOUTH HS) 2012-13 SEASON — PPG: 10.6 RPG: 3.1 APG: 4.4 SPG: 1.9 BPG: 0.0 FG%: .412 3FG%: .303 FT%: .702

Last Time Out

· Finished with 11 points, 7 assists and 3 rebounds at LMU

In 2012-13

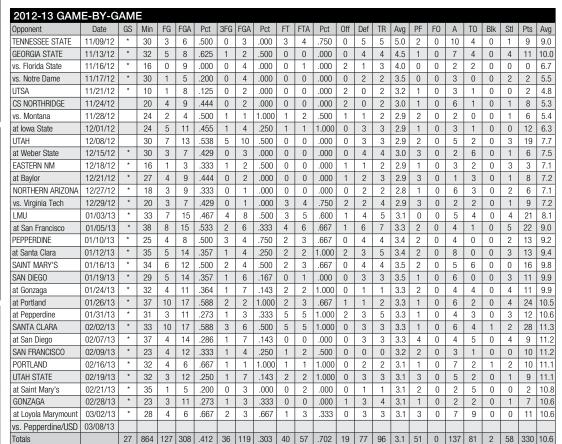
- Has posted 3-plus assists 24 times, including the first 13-straight WCC games
- Scored in double figures in the first 10-straight WCC games
- Averaged 13.8 ppg and 4.8 apg in WCC action
- Put up a season-high 28 points against Santa Clara
- · Scored 24 points, shooting 10 for 17 from the field, at Portland
- Had back-to-back 20-point games against LMU and USF with 21 and 22 points, respectively

In 2011-12

- Named All-WCC Honorable Mention and to the WCC All-Freshman Team
- Averaged 12.2 points, 4.6 assists, 3.0 rebounds and 1.4 steals and started in 24 of 25 games played
- Posted season highs of 30 points, 7 rebounds, 11 assists and 4 steals

Other

- Redshirted at BYU in 2010-11 after transferring from UCLA
- · Led Bloomington South to a 23-1 record while averaging 13.4 points, 5.9 rebounds and 4.3 assists per game



2012-13 SEASON HIGHS

PTS	28, Santa Clara – 2/2/13
1st H	12, LMU - 1/3/13
2nd H	16, at Portland – 1/26/13
REB	7, at USF - 1/5/13
AST	10, Tennessee State - 11/9/12
STL	5, at USF - 1/5/13
BLK	1, SCU - 2/2/13, Port - 2/16/13
FGM	10, at Port – 1/26/13, SCU – 2/2/13
FGA	17, at Port – 1/26/13, SCU – 2/2/13
3PM	5, Utah - 12/8/12
3PA	10, Utah – 12/8/12
FTM	5, at Pepp - 1/31/13, SCU - 2/2/13
FTA	6, at USF - 1/5/13

CAREER HIGHS

97411	LETTINGTIC
PTS	30, at San Francisco – 2/16/12
REB	7, 3 times, last at USF - 1/5/13
AST	11, Buffalo – 12/20/11
STL	5, at USF - 1/5/13
BLK	1, 9 times, last vs. Port – 2/16/13
FGM	13, at San Francisco – 2/16/12
FGA	23, at Gonzaga – 2/23/12
3PM	5, Utah - 12/8/12
3PA	10, Utah – 12/8/12
FTM	7, at Portland – 2/4/12
FTA	8, at Portland – 2/4/12

MISCELLANE	OUS	
	12-13	Career
Double-Figure PTS	16 (13-3)	30 (22-8)
20-plus Pts	4 (4-0)	7 (7-0)
Double-Figure REB	0 (0-0)	0 (0-0)
Double-Doubles	0 (0-0)	1 (1-0)
3-plus STL	11 (9-2)	16 (14-2)
3-plus BLK	0 (0-0)	0 (0-0)
3-plus 3-point FG	3 (3-0)	10 (7-3)
Scoring Leader	5 (5-0)	8 (6-2)
Rebound Leader	0 (0-0)	0 (0-0)
Assist Leader	19 (16-3)	32 (24-8)

CAREE	r sta	TIST	ICS (A	ALL G	AMES	S)																			
Year	GP	GS	Min	Avg	FG	FGA	Pct	3FG	FGA	Pct	FT	FTA	Pct	Off	Def	TR	Avg	PF	FO	Α	TO	Blk	Stl	Pts	Avg
2011-12	25	24	692	27.7	110	274	.401	41	124	.331	44	58	.759	9	66	75	3.0	58	2	115	75	7	36	305	12.2
2012-13	31	27	864	27.9	127	308	.412	36	119	.303	40	57	.702	19	77	96	3.1	51	0	137	81	2	58	330	10.6
TOTAL	56	51	1556	27.8	237	582	.407	77	243	.317	84	115	.730	28	143	171	3.1	109	2	252	156	9	94	635	11.3

CAREE	R STA	TIST	CS (C	CONF	EREN	ICE G	AME	S)																	
Year	GP	GS	Min	Avg	FG	FGA	Pct	3FG	FGA	Pct	FT	FTA	Pct	Off	Def	TR	Avg	PF	FO	Α	TO	Blk	Stl	Pts	Avg
2011-12	16	16	437	27.3	72	177	.407	23	77	.299	29	41	.707	7	43	50	3.1	37	2	74	36	4	22	196	12.3
2012-13	16	16	505	31.6	82	188	.436	26	71	.366	30	43	.698	8	44	52	3.3	27	0	77	48	2	37	220	13.8
TOTAL	32	32	942	29.4	154	365	.422	49	148	.331	59	84	.702	15	87	102	3.2	64	2	151	84	6	59	416	13.0



BYU BASKETBALL JOSH SHARP

12 - JOSH SHARP

6-7 • 185 • SOPHOMORE • FORWARD • HIGHLAND, UTAH (UTAH)

2012-13 SEASON - PPG: 4.5 RPG: 4.0 APG: 0.7 SPG: 0.4 BPG: 0.2 FG%: .563 3FG%: .333 FT%: .718

Last Time Out

• Had 4 points, 4 rebounds, 1 assist and 1 steal at LMU

In 2012-13

- Has 12 games with 5-plus rebounds
- Scored a career-high 14 points on 5 of 6 shooting from the field and 4 of 6 shooting from the free throw line at Gonzaga
- Finished with 12 rebounds against LMU, 8 on the offensive end to tie for the 2nd most in BYU history
- Tied his career-high with 14 points vs. Santa Clara, shooting 4 for 4 from the free throw line, 5 of 7 from the field
- Scored a career-high 13 points on 6 of 8 shooting and added 8 rebounds vs. Montana
- Totaled 7 points and 10 rebounds vs. Notre Dame

In 2011-12

• Played in 28 games and averaged 1.2 points and 1.4 rebounds ... received Bronze Honors on the WCC Commissioner's Honor Roll

Other

- Parents are Joe and Debbie Sharp
- Wife's name is Jordan
- · Served a mission for The Church of Jesus Christ of Latter-day Saints in Houston

2012-13 GAM	E-BY-G		=																					
Opponent	Date	GS	Min	FG	FGA	Pct	3FG	FGA	Pct	FT	FTA	Pct	Off	Def	TR	Avg	PF	F0	Α	TO	Blk	Stl	Pts	Avç
TENNESSEE STATE	11/09/12	*	26	3	5	.600	0	0	.000	1	2	.500	1	2	3	3.0	3	0	1	3	2	0	7	7.0
GEORGIA STATE	11/13/12	*	25	2	4	.500	0	0	.000	0	0	.000	3	3	6	4.5	2	0	0	1	0	1	4	5.5
vs. Florida State	11/16/12	*	9	0	0	.000	0	0	.000	0	0	.000	0	0	0	3.0	3	0	0	0	1	0	0	3.7
vs. Notre Dame	11/17/12	*	38	2	6	.333	0	1	.000	3	3	1.000	7	3	10	4.8	3	0	1	1	0	0	7	4.5
UTSA	11/21/12	*	30	4	5	.800	0	0	.000	0	0	.000	2	4	6	5.0	2	0	0	1	1	1	8	5.2
CS NORTHRIDGE	11/24/12		23	4	7	.571	0	0	.000	1	2	.500	1	2	3	4.7	3	0	1	2	2	0	9	5.8
vs. Montana	11/28/12	*	25	6	8	.750	0	0	.000	1	2	.500	5	3	8	5.1	3	0	0	1	0	0	13	6.9
at Iowa State	12/01/12	*	12	0	0	.000	0	0	.000	0	0	.000	0	2	2	4.8	1	0	0	1	1	0	0	6.0
UTAH	12/08/12	*	31	1	6	.167	0	1	.000	0	2	.000	3	6	9	5.2	4	0	0	0	0	2	2	5.6
at Weber State	12/15/12	*	8	0	0	.000	0	0	.000	0	0	.000	0	2	2	4.9	4	0	1	0	0	0	0	5.0
EASTERN NM	12/18/12		13	2	3	.667	0	0	.000	2	2	1.000	2	1	3	4.7	2	0	0	0	0	0	6	5.1
at Baylor	12/21/12		10	0	0	.000	0	0	.000	0	0	.000	0	2	2	4.5	1	0	0	0	0	0	0	4.7
NORTHERN ARIZONA	12/27/12	*	13	1	3	.333	0	0	.000	0	0	.000	0	4	4	4.5	0	0	1	1	0	0	2	4.5
vs. Virginia Tech	12/29/12	*	24	3	5	.600	0	1	.000	4	5	.800	1	2	3	4.4	2	0	1	0	0	0	10	4.9
LMU	01/03/13	*	27	3	5	.600	0	0	.000	1	2	.500	8	4	12	4.9	1	0	2	2	0	2	7	5.0
at San Francisco	01/05/13	*	35	3	4	.750	0	0	.000	0	1	.000	4	6	10	5.2	1	0	0	2	0	0	6	5.1
PEPPERDINE	01/10/13	*	19	0	3	.000	0	0	.000	0	0	.000	4	1	5	5.2	0	0	0	0	0	0	0	4.8
at Santa Clara	01/12/13	*	33	2	5	.400	1	1	1.000	0	0	.000	3	2	5	5.2	1	0	2	1	0	2	5	4.8
SAINT MARY'S	01/16/13	*	18	1	1	1.000	1	1	1.000	0	0	.000	1	1	2	5.0	2	0	2	0	0	1	3	4.7
SAN DIEGO	01/19/13	*	10	1	1	1.000	0	0	.000	1	2	.500	0	1	1	4.8	4	0	1	0	0	0	3	4.6
at Gonzaga	01/24/13	*	18	5	6	.833	0	1	.000	4	6	.667	0	1	1	4.6	4	0	0	0	0	0	14	5.0
at Portland	01/26/13	*	27	3	4	.750	0	0	.000	0	0	.000	4	1	5	4.6	3	0	2	1	0	0	6	5.1
at Pepperdine	01/31/13	*	10	0	1	.000	0	0	.000	0	0	.000	0	2	2	4.5	1	0	0	0	0	0	0	4.9
SANTA CLARA	02/02/13		24	5	7	.714	0	0	.000	4	4	1.000	4	2	6	4.6	4	0	1	0	0	1	14	5.3
at San Diego	02/07/13	*	9	0	0	.000	0	0	.000	0	0	.000	0	0	0	4.4	2	0	2	0	0	0	0	5.0
SAN FRANCISCO	02/09/13	*	23	2	3	.667	0	0	.000	2	2	1.000	3	3	6	4.5	2	0	1	1	0	1	6	5.1
PORTLAND	02/16/13		12	0	1	.000	0	0	.000	0	0	.000	1	0	1	4.3	2	0	1	0	0	0	0	4.9
UTAH STATE	02/19/13		13	0	1	.000	0	0	.000	2	2	1.000	1	1	2	4.3	1	0	0	1	0	1	2	4.8
at Saint Mary's	02/21/13		1	0	0	.000	0	0	.000	0	0	.000	0	0	0	4.1	1	0	0	1	0	0	0	4.6
GONZAGA	02/28/13		1	0	0	.000	0	0	.000	0	0	.000	0	0	0	4.0	0	0	0	0	0	0	0	4.5
at Loyola Marymount	03/02/13		19	1	2	.500	0	0	.000	2	2	1.000	1	3	4	4.0	4	0	1	1	0	1	4	4.5
vs. Pepperdine/USD	03/08/13																							
Totals		22	586	54	96	.563	2	6	.333	28	39	.718	59	64	123	4.0	66	0	21	21	7	13	138	4.5

2012-13 SEASON HIGHS 14, at Gonzaga - 1/24/13, SCU - 2/2/13 1st H 10, at Gonzaga - 1/24/13 2nd H 8, vs. VT - 12/29/12 REB 12, LMU - 1/3/13 2, 5 times, last at USD - 2/7/13 AST STL 2, 3 times, last at SCU - 1/12/13 2, twice, last CSUN - 11/24/12 BI K FGM 6, vs. Montana – 11/28/12 8, vs. Montana – 11/28/12 FGA 3PM 1, SCU - 1/12/13, SMC - 1/16/13 3PA 1, 6 times, last at Gonzaga – 1/24/13 FTM 4, 3 times, last vs. Santa Clara – 2/2/13 FTA 6, at Gonzaga - 1/24/13

CAR	EER HIGHS
PTS	14, at Gonzaga – 1/24/13, SCU – 2/2/13
REB	12, LMU – 1/3/13
AST	3, Longwood – 11/18/11
STL	2, 3 times, last at SCU - 1/12/13
BLK	2, twice, last CSUN - 11/24/12
FGM	6, vs. Montana – 11/28/12
FGA	8, vs. Montana – 11/28/12
3PM	1, 3 times, last vs. SMC - 1/16/13
3PA	1, 11 times, last at Gonzaga – 1/24/13
FTM	4, 3 times, last vs. Santa Clara – 2/2/13
FTA	6, at Gonzaga – 1/24/13

MISCELLANE	OUS	
	12-13	Career
Double-Figure PTS	4 (3-1)	4 (3-1)
20-plus Pts	0 (0-0)	0 (0-0)
Double-Figure REB	3 (2-1)	3 (2-1)
Double-Doubles	0 (0-0)	0 (0-0)
3-plus STL	0 (0-0)	0 (0-0)
3-plus BLK	0 (0-0)	0 (0-0)
3-plus 3-point FG	0 (0-0)	0 (0-0)
Scoring Leader	1 (0-1)	1 (0-1)
Rebound Leader	4 (3-1)	3 (2-1)
Assist Leader	0 (0-0)	0 (0-0)

CAREE	CAREER STATISTICS (ALL GAMES)																								
Year	GP	GS	Min	Avg	FG	FGA	Pct	3FG	FGA	Pct	FT	FTA	Pct	Off	Def	TR	Avg	PF	FO	Α	ТО	Blk	Stl	Pts	Avg
2011-12	28	0	197	7.0	9	23	.391	1	5	.200	14	23	.609	16	22	38	1.4	21	0	12	12	3	4	33	1.2
2012-13	31	22	586	18.9	54	96	.563	2	6	.333	28	39	.718	59	64	123	4.0	66	0	21	21	7	13	138	4.5
TOTAL	59	22	783	13.3	63	119	.529	3	11	.273	42	62	.677	75	86	161	2.7	87	0	33	33	10	17	171	2.9

CAREE	CAREER STATISTICS (CONFERENCE GAMES)																								
Year	GP	GS	Min	Avg	FG	FGA	Pct	3FG	FGA	Pct	FT	FTA	Pct	Off	Def	TR	Avg	PF	FO	Α	TO	Blk	StI	Pts	Avg
2011-12	13	0	63	4.8	0	4	.000	0	1	.000	10	14	.714	6	4	10	0.8	7	0	3	2	3	2	10	0.8
2012-13	16	11	286	17.9	26	43	.605	2	3	.667	14	19	.737	33	27	60	3.8	32	0	15	9	0	8	68	4.3
TOTAL	29	11	349	12.0	26	47	.553	2	4	.500	24	33	.727	39	31	70	2.4	39	0	18	11	3	10	78	2.7



BYU BASKETBALL BROCK ZYLSTRA

13 - BROCK ZYLSTRA

6-6 • 210 • SENIOR • GUARD • LA VERNE, CALIF, (BONITA HS)

2012-13 SEASON - PPG: 7.3 RPG: 3.8 APG: 1.9 SPG: 1.0 BPG: 0.2 FG%: .426 3FG%: .352 FT%: .707

Last Time Out

• Contributed 8 points, 1 rebound and 1 assist at LMU

In 2012-13

- Has hit a three in 22 of 31 games including 2-plus threes in 12 games
- Has scored in double figures 10 times, 6 of them in WCC action
- · Scored season-high points in both meetings with San Francisco 16 points on the road and 18 at home
- Had 15 points at Santa Clara on 6 of 8 shooting from the field, 3 of 4 from three
- Had 10 points on 4 of 6 shooting against Utah State
- Posted 14 points, 7 rebounds, 5 assists and 1 block vs. CSUN
- Against Florida State had 10 points, 3 rebounds, 4 assists and 4 steals

In 2011-12

- · Received the Most Improved Player Award at the team banquet and Bronze Honors on the WCC Commissioner's Honor Roll
- Posted season highs of 26 points, 9 rebounds, 5 assists and 4 steals

Other

- · Parents are Dave and Maxine Zylstra
- · Wife's name is Sarah and they have a daughter, Sophia

Opponent	Date	GS	Min	FG	FGA	Pct	3FG	FGA	Pct	FT	FTA	Pct	Off	Def	TR	Avg	PF	F0	Α	T0	Blk	Stl	Pts	Avg
TENNESSEE STATE	11/09/12	*	22	4	7	.571	2	4	.500	1	1	1.000	0	4	4	4.0	2	0	1	1	0	0	11	11.
GEORGIA STATE	11/13/12	*	16	3	7	.429	2	5	.400	0	0	.000	0	2	2	3.0	3	0	1	1	0	1	8	9.5
vs. Florida State	11/16/12	*	31	3	10	.300	2	5	.400	2	2	1.000	1	2	3	3.0	3	0	4	0	0	4	10	9.7
vs. Notre Dame	11/17/12	*	35	4	9	.444	2	4	.500	0	0	.000	0	4	4	3.3	3	0	3	2	0	0	10	9.8
UTSA	11/21/12	*	32	2	5	.400	1	3	.333	0	0	.000	0	5	5	3.6	0	0	3	0	0	1	5	8.8
CS NORTHRIDGE	11/24/12	*	36	4	9	.444	2	5	.400	4	5	.800	0	7	7	4.2	4	0	5	2	1	2	14	9.7
vs. Montana	11/28/12	*	28	3	6	.500	2	5	.400	0	0	.000	1	4	5	4.3	4	0	2	1	0	1	8	9.4
at Iowa State	12/01/12	*	28	3	8	.375	1	5	.200	1	2	.500	1	2	3	4.1	2	0	2	1	0	2	8	9.3
UTAH	12/08/12	*	21	0	6	.000	0	4	.000	0	0	.000	0	5	5	4.2	1	0	1	3	0	0	0	8.2
at Weber State	12/15/12		11	0	2	.000	0	1	.000	0	0	.000	1	1	2	4.0	0	0	0	1	0	0	0	7.4
EASTERN NM	12/18/12		11	2	3	.667	1	1	1.000	1	2	.500	0	2	2	3.8	0	0	0	0	0	0	6	7.3
at Baylor	12/21/12		11	1	1	1.000	0	0	.000	0	0	.000	0	0	0	3.5	3	0	0	0	0	0	2	6.8
NORTHERN ARIZONA	12/27/12	*	19	2	4	.500	0	1	.000	2	3	.667	2	2	4	3.5	1	0	2	0	1	3	6	6.8
vs. Virginia Tech	12/29/12	*	17	1	5	.200	0	2	.000	0	0	.000	2	2	4	3.6	1	0	4	1	0	0	2	6.4
LMU	01/03/13	*	13	1	5	.200	0	3	.000	2	2	1.000	0	3	3	3.5	2	0	0	2	0	0	4	6.3
at San Francisco	01/05/13	*	34	6	8	.750	3	4	.750	1	2	.500	1	6	7	3.8	2	0	1	1	1	2	16	6.9
PEPPERDINE	01/10/13	*	27	2	7	.286	0	4	.000	1	2	.500	0	4	4	3.8	2	0	6	1	0	3	5	6.8
at Santa Clara	01/12/13	*	23	6	8	.750	3	4	.750	0	0	.000	0	2	2	3.7	4	0	3	0	0	0	15	7.2
SAINT MARY'S	01/16/13	*	33	2	2	1.000	2	2	1.000	0	0	.000	0	4	4	3.7	0	0	3	2	1	0	6	7.2
SAN DIEGO	01/19/13	*	29	4	8	.500	1	4	.250	1	2	.500	2	5	7	3.9	0	0	4	2	0	2	10	7.3
at Gonzaga	01/24/13	*	20	1	6	.167	1	2	.500	3	3	1.000	1	3	4	3.9	2	0	1	1	0	1	6	7.2
at Portland	01/26/13	*	24	2	6	.333	1	4	.250	0	0	.000	0	3	3	3.8	5	1	3	2	0	2	5	7.1
at Pepperdine	01/31/13	*	25	0	3	.000	0	3	.000	0	0	.000	0	2	2	3.7	2	0	1	2	0	0	0	6.8
SANTA CLARA	02/02/13	*	32	3	4	.750	1	1	1.000	1	2	.500	0	8	8	3.9	1	0	3	0	0	2	8	6.9
at San Diego	02/07/13	*	28	0	7	.000	0	4	.000	0	0	.000	2	4	6	4.0	4	0	2	2	0	0	0	6.6
SAN FRANCISCO	02/09/13	*	31	6	12	.500	2	6	.333	4	4	1.000	0	3	3	4.0	2	0	1	0	0	1	18	7.0
PORTLAND	02/16/13	*	25	3	6	.500	1	3	.333	2	2	1.000	0	6	6	4.0	2	0	0	2	0	1	9	7.
UTAH STATE	02/19/13	*	20	4	6	.667	2	4	.500	0	1	.000	1	2	3	4.0	4	0	1	1	0	1	10	7.:
at Saint Mary's	02/21/13	*	25	2	3	.667	1	2	.500	1	2	.500	0	0	0	3.9	2	0	1	0	0	1	6	7.:
GONZAGA	02/28/13	*	34	3	8	.375	3	5	.600	1	2	.500	2	3	5	3.9	1	0	2	2	0	0	10	7.3
at Loyola Marymount	03/02/13	*	27	3	7	.429	1	5	.200	1	2	.500	1	0	1	3.8	2	0	1	2	0	0	8	7.3
vs. Pepperdine/USD	03/08/13																							
Totals		28	768	80	188	.426	37	105	.352	29	41	.707	18	100	118	3.8	64	1	61	35	4	30	226	7.3



2012-13 SEASON HIGHS

STL 4, vs. Florida State – 11/16/12
BLK 1, 4 times, last vs. SMC – 1/16/13
FGM 6, 3 times, last vs. USF – 2/9/13
FGA 12, USF – 2/9/13
3PM 3, at USF – 1/5/13, at SCU – 1/12/13
3PA 6, USF – 2/9/13

4, CSUN - 11/24/12, USF - 2/9/13

5, CSUN - 11/24/12

CAREER HIGHS

FTM

FTA

FTA

PTS	26, Buffalo – 12/20/11
REB	9, Portland – 2/25/12
AST	6, Pepperdine – 1/10/13
STL	4, 3 times, last vs. FSU - 11/16/12
BLK	1, 12 times, last vs. SMC - 1/16/13
FGM	9, Buffalo – 12/20/11

BLK 1, 12 times, last vs. SMC – 1/16/13
FGM 9, Buffalo – 12/20/11
FGA 16, Buffalo – 12/20/11
3PM 6, vs. San Francisco – 1/7/12
3PA 10, Buffalo – 12/20/11
FTM 6, at Portland – 2/4/12

9, at Portland - 2/4/12

MISCELLANE	OUS	
	12-13	Career
Double-Figure PTS	10 (6-4)	19 (15-4)
20-plus Pts	0 (0-0)	4 (4-0)
Double-Figure REB	0 (0-0)	0 (0-0)
Double-Doubles	0 (0-0)	0 (0-0)
3-plus STL	3 (2-1)	6 (4-2)
3-plus BLK	0 (0-0)	0 (0-0)
3-plus 3-point FG	3 (2-1)	10 (9-1)
Scoring Leader	1 (0-1)	5 (4-1)
Rebound Leader	0 (0-0)	2 (2-0)
Assist Leader	2 (2-0)	3 (2-1)

CAREE	CAREER STATISTICS (ALL GAMES)																								
Year	GP	GS	Min	Avg	FG	FGA	Pct	3FG	FGA	Pct	FT	FTA	Pct	Off	Def	TR	Avg	PF	FO	Α	TO	Blk	Stl	Pts	Avg
2009-10	20	0	63	3.2	7	18	.389	0	3	.000	5	8	.625	2	11	13	0.7	4	0	2	4	1	1	19	1.0
2010-11	29	0	150	5.2	10	32	.313	6	22	.273	7	12	.583	5	19	24	0.8	13	0	9	4	0	8	33	1.1
2011-12	34	28	959	28.2	97	213	.455	50	133	.376	38	59	.644	32	115	147	4.3	60	0	64	48	7	40	282	8.3
2012-13	31	28	768	24.8	80	188	.426	37	105	.352	29	41	.707	18	100	118	3.8	64	1	61	35	4	30	226	7.3
TOTAL	114	56	1940	17.0	194	451	.430	93	263	.354	79	120	.658	57	245	302	2.6	141	1	136	91	12	79	560	4.9

CAREE	CAREER STATISTICS (CONFERENCE GAMES)																								
Year	GP	GS	Min	Avg	FG	FGA	Pct	3FG	FGA	Pct	FT	FTA	Pct	Off	Def	TR	Avg	PF	FO	Α	TO	Blk	Stl	Pts	Avg
2009-10	8	0	24	3.0	3	7	.429	0	1	.000	2	4	.500	1	1	2	0.3	2	0	1	2	0	0	8	1.0
2010-11	11	0	40	3.6	2	7	.286	0	3	.000	3	7	.429	2	5	7	0.6	4	0	2	0	0	2	7	0.6
2011-12	15	9	426	28.4	41	88	.466	20	57	.351	20	33	.606	17	57	74	4.9	27	0	23	19	2	17	122	8.1
2012-13	16	16	430	26.9	44	100	.440	20	56	.357	18	25	.720	9	56	65	4.1	33	1	32	21	2	15	126	7.9
TOTAL	50	25	920	18.4	90	202	.446	40	117	.342	43	69	.623	29	119	148	3.0	66	1	58	42	4	34	263	5.3



BYU BASKETBALL ANSON WINDER



20 — ANSON WINDER

6-3 • 195 • SOPHOMORE • GUARD • LAS VEGAS, NEV. (BISHOP GORMAN HS)

2012-13 SEASON - PPG: 2.3 RPG: 1.1 APG: 0.6 SPG: 0.6 BPG: 0.1 FG%: .396 3FG%: .250 FT%: .645

Last Time Out

· Played 2 minutes at LMU

In 2012-13

- Scored a season-high 10 points and grabbed a season-high 4 rebounds at Santa Clara
- Had four-straight games with 6 points against San Diego, Gonzaga, Portland and Pepperdine
- · Had 6 points, 1 rebound, 2 assists and 2 steals at Gonzaga
- Had 10 points and 4 rebounds at Santa Clara
- · Had 6 points in 10 minutes vs. San Diego

In 2011-12

- Started 15 times and played in 34 games
- Posted season highs of 20 points, 4 rebounds, 9 assists, 4 steals and 2 blocks
- Was BYU's assist leader in 7 games, scored in double figures 5 times and had 3-plus steals 7 times

Other

vs. Pepperdine/USD

Totals

03/08/13

238

19 | 48 |

.396

20

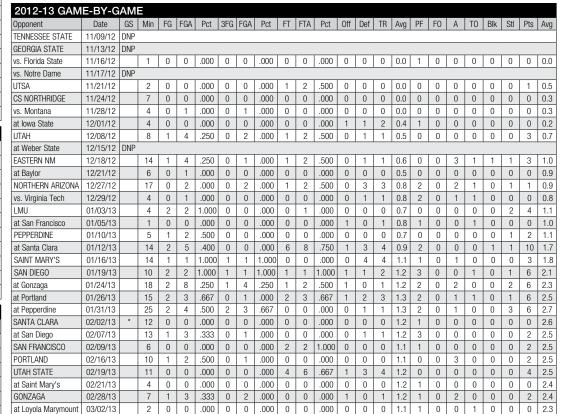
.250 | 20 | 31 |

.645

8 | 22 | 30 | 1.1 | 27

0

- · Parents are Chuck Winder and Teresa Williams
- · Also recruited by Nevada, SMU, Portland, UC Riverside and Idaho





1st H	PIS	10, at SCU – 1/12/13
REB 4, at SCU – 1/12/13, SMC – 1/16/13 AST 3, ENMU – 12/18/12, Port – 2/16/13 STL 3, at Pepperdine – 1/31/13 BLK 1, ENMU – 12/18/12 FGM 2, 5 times, last at Pepp – 1/31/13 FGA 8, at Gonzaga – 1/24/13 3PM 2, at Pepperdine – 1/31/13 3PA 4, at Gonzaga – 1/24/13 FTM 6, at SCU – 1/12/13	1st H	4, at SCU - 1/12/13
AST 3, ENMU – 12/18/12, Port – 2/16/13 STL 3, at Pepperdine – 1/31/13 BLK 1, ENMU – 12/18/12 FGM 2, 5 times, last at Pepp – 1/31/13 FGA 8, at Gonzaga – 1/24/13 3PM 2, at Pepperdine – 1/31/13 3PA 4, at Gonzaga – 1/24/13 FTM 6, at SCU – 1/12/13	2nd H	6, 3 times, last at Pepp – 1/31/13
STL 3, at Pepperdine – 1/31/13 BLK 1, ENMU – 12/18/12 FGM 2, 5 times, last at Pepp – 1/31/13 FGA 8, at Gonzaga – 1/24/13 3PM 2, at Pepperdine – 1/31/13 3PA 4, at Gonzaga – 1/24/13 FTM 6, at SCU – 1/12/13	REB	4, at SCU - 1/12/13, SMC - 1/16/13
BLK 1, ENMU – 12/18/12 FGM 2, 5 times, last at Pepp – 1/31/13 FGA 8, at Gonzaga – 1/24/13 3PM 2, at Pepperdine – 1/31/13 3PA 4, at Gonzaga – 1/24/13 FTM 6, at SCU – 1/12/13	AST	3, ENMU - 12/18/12, Port - 2/16/13
FGM 2, 5 times, last at Pepp – 1/31/13 FGA 8, at Gonzaga – 1/24/13 3PM 2, at Pepperdine – 1/31/13 3PA 4, at Gonzaga – 1/24/13 FTM 6, at SCU – 1/12/13	STL	3, at Pepperdine – 1/31/13
FGA 8, at Gonzaga – 1/24/13 3PM 2, at Pepperdine – 1/31/13 3PA 4, at Gonzaga – 1/24/13 FTM 6, at SCU – 1/12/13	BLK	1, ENMU – 12/18/12
3PM 2, at Pepperdine – 1/31/13 3PA 4, at Gonzaga – 1/24/13 FTM 6, at SCU – 1/12/13	FGM	2, 5 times, last at Pepp – 1/31/13
3PA 4, at Gonzaga – 1/24/13 FTM 6, at SCU – 1/12/13	FGA	8, at Gonzaga – 1/24/13
FTM 6, at SCU – 1/12/13	3PM	2, at Pepperdine – 1/31/13
0,00000	3PA	4, at Gonzaga – 1/24/13
FTA 8, at SCU – 1/12/13	FTM	6, at SCU - 1/12/13
	FTA	8, at SCU - 1/12/13

CA					

CAIL	LENTINGIO
PTS	20, Buffalo – 12/20/11
REB	6, at San Francisco – 2/16/12
AST	9, vs. Northern Arizona – 11/30/11
STL	4, vs. Nevada - 11/25/11
BLK	2, vs. Northern Arizona – 11/30/11
FGM	7, Buffalo – 12/20/11
FGA	9, vs. Nevada - 11/25/11
3PM	6, Buffalo – 12/20/11
3PA	7, twice, last, Pepperdine - 2/11/12
FTM	6, at SCU - 1/12/13
FTA	8, at SCU - 1/12/13

MISCELLANE	OUS	
	12-13	Career
Double-Figure PTS	1 (1-0)	6 (6-0)
20-plus Pts	0 (0-0)	1 (1-0)
Double-Figure REB	0 (0-0)	0 (0-0)
Double-Doubles	0 (0-0)	0 (0-0)
3-plus STL	1 (1-0)	8 (6-2)
3-plus BLK	0 (0-0)	0 (0-0)
3-plus 3-point FG	0 (0-0)	2 (2-0)
Scoring Leader	0 (0-0)	0 (0-0)
Rebound Leader	0 (0-0)	1 (1-0)
Assist Leader	0 (0-0)	7 (7-0)

CAREE	r sta	TIST	ICS (A	ALL G	AMES	S)																			
Year	GP	GS	Min	Avg	FG	FGA	Pct	3FG	FGA	Pct	FT	FTA	Pct	Off	Def	TR	Avg	PF	FO	Α	ТО	Blk	Stl	Pts	Avg
2011-12	34	15	551	16.2	48	131	.366	25	84	.298	26	41	.634	3	50	53	1.6	40	0	57	32	3	35	147	4.3
2012-13	27	1	238	8.8	19	48	.396	5	20	.250	20	31	.645	8	22	30	1.1	27	0	16	7	2	13	63	2.3
TOTAL	61	16	789	12.9	67	179	.374	30	104	.288	46	72	.639	11	72	83	1.4	67	0	73	39	5	48	210	3.4

CAREE	R STA	TIST	ICS (C	CONF	EREN	ICE G	AME	S)																	
Year	GP	GS	Min	Avg	FG	FGA	Pct	3FG	FGA	Pct	FT	FTA	Pct	Off	Def	TR	Avg	PF	FO	Α	TO	Blk	Stl	Pts	Avg
2011-12	16	7	238	14.9	23	62	.371	10	36	.278	11	14	.786	1	26	27	1.7	26	0	19	11	0	20	67	4.2
2012-13	16	1	160	10.0	17	35	.486	5	14	.357	12	17	.706	6	12	18	1.1	21	0	10	4	1	11	51	3.2
TOTAL	32	8	398	12.4	40	97	.412	15	50	.300	23	31	.742	7	38	45	1.4	47	0	29	15	1	31	118	3.7



63 2.3

BYU BASKETBALL CORY CALVERT



10, ENMU - 12/18/12

10, ENMU - 12/18/12

3, vs. VT - 12/29/12

4, ENMU - 12/18/12

2, ENMU - 12/18/12

3, NAU - 12/27/12

4, Weber State - 12/15/12

1st H

2nd H

REB

AST

STL

BI K FGM

FGA

3PM

3PA FTM

FTA

23 - CORY CALVERT

6-3 • 185 • FRESHMAN • GUARD • PARKER, COLO. (CHAPARRAL HS)

2012-13 SEASON - PPG: 2.0 RPG: 0.7 APG: 0.5 SPG: 0.2 BPG: 0.0 FG%: .362 3FG%: .222 FT%: .800

Last Time Out

· Had 4 points and 2 rebounds at LMU


In 2012-13

- Has played in 23 of 31 games this season
- Scored 4 points and had 2 rebounds at LMU
- Against Virginia Tech had 4 points, 3 rebounds, 2 assists and 1 steal
- Had his first double-figure point performance of the season against ENMU, tallying a carer-high 10 points and going 2 for 2 from the 3-point line
- Had 9 points on 3 of 4 shooting at Weber State

Before BYU

- Named the 2012 5A MVP in Colorado by the Denver Post and MaxPreps.com
- · Named first-team all-state, Continental League Player of the Year and the Joint Effort Co-Player of the Year
- · Led Chaparral to the 2012 5A state title and a 25-3 record while averaging 22.3 points, 6.0 rebounds and 5.1 assists

Other



MISCELLANE	OUS	
	12-13	Career
Double-Figure PTS	1 (1-0)	1 (1-0)
20-plus Pts	0 (0-0)	0 (0-0)
Double-Figure REB	0 (0-0)	0 (0-0)
Double-Doubles	0 (0-0)	0 (0-0)
3-plus STL	0 (0-0)	0 (0-0)
3-plus BLK	0 (0-0)	0 (0-0)
3-plus 3-point FG	0 (0-0)	0 (0-0)
Scoring Leader	0 (0-0)	0 (0-0)
Rebound Leader	0 (0-0)	0 (0-0)
Assist Leader	0 (0-0)	0 (0-0)

Other																								
 Parents are Co 2012-13 GAM 				d ha	s thr	ee sis	ters																	
Opponent	Date	GS	Min	FG	FGA	Pct	3FG	FGA	Pct	FT	FTA	Pct	Off	Def	TR	Avg	PF	F0	Α	T0	Blk	Stl	Pts	Avg
TENNESSEE STATE	11/09/12		10	1	3	.333	1	2	.500	0	0	.000	0	1	1	1.0	0	0	0	0	0	0	3	3.0
GEORGIA STATE	11/13/12		8	0	1	.000	0	0	.000	0	0	.000	0	0	0	0.5	0	0	0	0	0	0	0	1.5
vs. Florida State	11/16/12		12	2	5	.400	0	1	.000	0	0	.000	0	0	0	0.3	3	0	2	1	0	0	4	2.3
vs. Notre Dame	11/17/12		2	0	0	.000	0	0	.000	0	0	.000	0	0	0	0.3	1	0	0	0	0	0	0	1.8
UTSA	11/21/12		6	1	3	.333	0	2	.000	0	0	.000	0	1	1	0.4	0	0	0	0	0	1	2	1.8
CS NORTHRIDGE	11/24/12	DNP																						
vs. Montana	11/28/12		2	0	0	.000	0	0	.000	0	0	.000	0	0	0	0.3	1	0	1	0	0	0	0	1.5
at Iowa State	12/01/12		6	0	2	.000	0	1	.000	0	0	.000	0	1	1	0.4	1	0	0	1	0	0	0	1.3
UTAH	12/08/12	DNP																						
at Weber State	12/15/12		10	3	4	.750	1	1	1.000	2	2	1.000	0	1	1	0.5	1	0	0	1	0	0	9	2.3
EASTERN NM	12/18/12		16	4	5	.800	2	2	1.000	0	0	.000	0	2	2	0.7	1	0	2	0	0	0	10	3.1
at Baylor	12/21/12		10	0	2	.000	0	1	.000	0	0	.000	0	2	2	0.8	1	0	1	1	0	0	0	2.8
NORTHERN ARIZONA	12/27/12		12	1	4	.250	0	2	.000	1	3	.333	1	0	1	0.8	0	0	0	1	0	0	3	2.8
vs. Virginia Tech	12/29/12		16	1	2	.500	0	0	.000	2	2	1.000	1	2	3	1.0	2	0	2	2	0	1	4	2.9
LMU	01/03/13		3	1	1	1.000	0	0	.000	0	0	.000	0	0	0	0.9	0	0	1	0	0	0	2	2.8
at San Francisco	01/05/13	DNP																						
PEPPERDINE	01/10/13		6	0	2	.000	0	2	.000	0	0	.000	0	1	1	0.9	0	0	1	0	0	0	0	2.6
at Santa Clara	01/12/13	DNP																						
SAINT MARY'S	01/16/13	DNP																						
SAN DIEGO	01/19/13		3	0	0	.000	0	0	.000	0	0	.000	0	0	0	0.9	0	0	0	1	0	0	0	2.5
at Gonzaga	01/24/13	DNP																						
at Portland	01/26/13	DNP																						
at Pepperdine	01/31/13		5	0	1	.000	0	0	.000	0	0	.000	0	1	1	0.9	0	0	0	0	0	0	0	2.3
SANTA CLARA	02/02/13		1	0	0	.000	0	0	.000	0	0	.000	0	0	0	0.8	1	0	0	1	0	0	0	2.2
at San Diego	02/07/13	DNP																						
SAN FRANCISCO	02/09/13		8	1	3	.333	0	2	.000	1	1	1.000	0	0	0	0.8	1	0	1	0	0	0	3	2.2
PORTLAND	02/16/13		2	0	1	.000	0	0	.000	0	0	.000	0	0	0	0.7	1	0	0	0	0	0	0	2.1
UTAH STATE	02/19/13		8	1	3	.333	0	1	.000	0	0	.000	0	0	0	0.7	1	0	1	1	0	1	2	2.1
at Saint Mary's	02/21/13		3	0	0	.000	0	0	.000	0	0	.000	0	0	0	0.7	0	0	0	1	0	0	0	2.0
GONZAGA	02/28/13		3	0	1	.000	0	0	.000	0	0	.000	0	0	0	0.6	0	0	0	1	0	1	0	1.9
at Loyola Marymount	03/02/13		10	1	4	.250	0	1	.000	2	2	1.000	2	0	2	0.7	0	0	0	0	0	0	4	2.0
vs. Pepperdine/USD	03/08/13																							
Totals		0	162	17	47	.362	4	18	.222	8	10	.800	4	12	16	0.7	15	0	12	12	0	4	46	2.0

CAREE	R STA	TIST	ICS (A	ALL G	AMES	S)																			
Year	GP	GS	Min	Avg	FG	FGA	Pct	3FG	FGA	Pct	FT	FTA	Pct	Off	Def	TR	Avg	PF	FO	Α	TO	Blk	Stl	Pts	Avg
2012-13	23	0	162	7.0	17	47	.362	4	18	.222	8	10	.800	4	12	16	0.7	15	0	12	12	0	4	46	2.0
2012-13	23	0	162	7.0	17	47	.362	4	18	.222	8	10	.800	4	12	16	0.7	15	0	12	12	0	4	46	2.0

CAREE	R STA	ATIST	ics (c	CONF	EREN	ICE G	AME:	S)																	
Year	GP	GS	Min	Avg	FG	FGA	Pct	3FG	FGA	Pct	FT	FTA	Pct	Off	Def	TR	Avg	PF	FO	Α	TO	Blk	Stl	Pts	Avg
2012-13	10	0	44	4.4	3	13	.231	0	5	.000	3	3	1.000	2	2	4	0.4	3	0	3	4	0	1	9	0.9
2012-13	10	0	44	4.4	3	13	.231	0	5	.000	3	3	1.000	2	2	4	0.4	3	0	3	4	0	1	9	0.9



BYU BASKETBALL NATE AUSTIN

33 - NATE AUSTIN

6-11 • 230 • SOPHOMORE • FORWARD • ALPINE, UTAH (LONE PEAK HS)

2012-13 SEASON - PPG: 3.4 RPG: 4.2 APG: 0.5 SPG: 0.5 BPG: 0.5 FG%: .457 3FG%: .214 FT%: .543

Last Time Out

· Had 3 points, 2 rebounds and 1 steal at LMU

In 2012-13

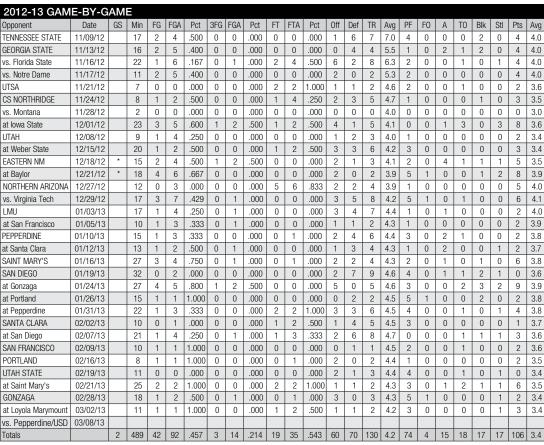
- At Gonzaga had 9 points on 4 of 5 shooting and added 5 rebounds, 3 blocks and 2 steals
- Posted 6 points, 1 block and 1 steal at Saint Mary's
- · Posted 6 points and 8 rebounds vs. Virginia Tech
- · Had 8 points, 2 rebounds, 1 block and 2 steals at Baylor
- · Tallied a season-high 8 points and hit his first 3-pointer of the season against lowa State
- Had 4 points, 8 rebounds and 1 steal vs. Florida State

In 2011-12

- Played in every game and started 1 game
- Posted season highs of 15 points, 10 rebounds, 3 assists and 2 blocks
- Career-high 15 points came on 7 of 8 shooting vs. Weber State

Other

- Served a mission for The Church of Jesus Christ of Latter-day Saints in McAllen, Texas
- · Also recruited by Boise State and Utah State





PTS	9, at Gonzaga – 1/24/13
1st H	6, at Baylor - 12/21/12
2nd H	7, at Gonzaga – 1/24/13
REB	9, vs. USD - 1/19/13
AST	4, ENMU – 12/18/12
STL	3, at Iowa State - 12/1/12
BLK	3, at Gonzaga - 1/24/13
FGM	4, twice, last at Gonzaga - 1/24/13
FGA	7, vs. VT – 12/29/12
3PM	1, 3 times, last at Gonzaga – 1/24/13
3PA	2, 3 times, last at Gonzaga – 1/24/13
FTM	5, NAU – 12/27/12
FTA	6, NAU - 12/27/12

CAR	EER HIGHS
PTS	15, Weber State - 12/07/11
REB	10, at Gonzaga – 2/23/12
AST	4, ENMU – 12/18/12
STL	3, at Iowa State - 12/01/12
BLK	3, at Gonzaga - 1/24/13
FGM	7, Weber State - 12/07/11
FGA	8, Weber State - 12/07/11
3PM	1, 10 times, last at Gonzaga - 1/24/13
3PA	2, 11 times, last at Gonzaga - 1/24/13
FTM	5, NAU – 12/27/12

6, NAU - 12/27/12

MISCELLANE	OUS	
	12-13	Career
Double-Figure PTS	0 (0-0)	2 (2-0)
20-plus Pts	0 (0-0)	0 (0-0)
Double-Figure REB	0 (0-0)	0 (0-0)
Double-Doubles	0 (0-0)	0 (0-0)
3-plus STL	1 (0-1)	0 (0-0)
3-plus BLK	1 (0-1)	1 (0-1)
3-plus 3-point FG	0 (0-0)	0 (0-0)
Scoring Leader	0 (0-0)	0 (0-0)
Rebound Leader	3 (3-0)	7 (6-1)
Assist Leader	0 (0-0)	0 (0-0)

CAREE	R STA	TIST	ICS (A	ALL G	AMES	S)																			
Year	GP	GS	Min	Avg	FG	FGA	Pct	3FG	FGA	Pct	FT	FTA	Pct	Off	Def	TR	Avg	PF	FO	Α	ТО	Blk	Stl	Pts	Avg
2011-12	35	1	450	12.9	58	107	.542	7	23	.304	20	39	.513	53	79	132	3.8	95	6	19	20	15	9	143	4.1
2012-13	31	2	489	15.8	42	92	.457	3	14	.214	19	35	.543	60	70	130	4.2	74	4	15	18	17	17	106	3.4
TOTAL	66	3	939	14.2	100	199	.503	10	37	.270	39	74	.527	113	149	262	4.0	169	10	34	38	32	26	249	3.8

CAREE	KSIA	IIISII	CS (C	ONE	EKEN	ICE G	AME	٥)																	
Year	GP	GS	Min	Avg	FG	FGA	Pct	3FG	FGA	Pct	FT	FTA	Pct	Off	Def	TR	Avg	PF	FO	Α	ТО	Blk	Stl	Pts	Avg
2011-12	16	1	230	14.4	28	52	.538	2	10	.200	12	22	.545	33	36	69	4.3	48	4	9	8	5	5	70	4.4
2012-13	16	0	281	17.6	20	39	.513	1	8	.125	7	15	.467	29	39	68	4.3	41	2	8	9	10	9	48	3.0
TOTAL	32	1	511	16.0	48	91	.527	3	18	.167	19	37	.514	62	75	137	4.3	89	6	17	17	15	14	118	3.7



BYU BASKETBALL IAN HARWARD

2012-13 SEASON HIGHS

7, vs. Notre Dame - 11/17/12

7, vs. Notre Dame - 11/17/12

2, vs. VT - 12/29/12

5, vs. VT - 12/29/12

1, vs. Montana - 11/28/12

1, 3 times, last vs. LMU - 1/3/13

1, twice, last vs. Baylor - 12/21/12

2. twice, last UTSA - 11/21/12

4, twice, last vs. VT - 12/29/12

3, vs. Notre Dame - 11/17/12

4, vs. Notre Dame - 11/17/12

12-13

0 (0-0)

0(0-0)

0(0-0)

0(0-0)

0(0-0)

0(0-0)

0 (0-0)

0(0-0)

0 (0-0)

0(0-0)

Career

0 (0-0)

0(0-0)

0(0-0)

0(0-0)

0(0-0)

0 (0-0)

0 (0-0)

0 (0-0)

0(0-0)

0(0-0)

MISCELLANEOUS

Double-Figure PTS

Double-Figure REB

Double-Doubles

3-plus 3-point FG

Scoring Leader

Rebound Leader

Assist Leader

20-plus Pts

3-plus STL

3-plus BLK

PTS

1st H

2nd H

REB

AST

STL

BI K

FGM

FGA

3PM

3PA

FTM

FTA

42 - IAN HARWARD

6-11 • 215 • FRESHMAN • CENTER • OREM, UTAH (OREM HS)

2012-13 SEASON - PPG: 1.0 RPG: 1.0 APG: 0.1 SPG: 0.2 BPG: 0.1 FG%: .333 3FG%: .000 FT%: .667

Last Time Out

· Did not play at LMU

In 2012-13

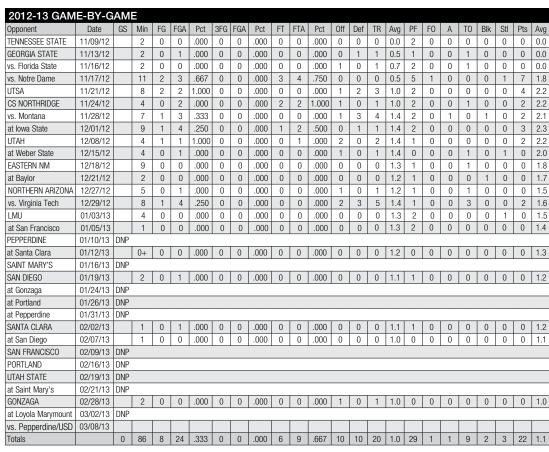
- · Had 2 points and 5 rebounds vs. Virginia Tech
- Had 2 points, a career-best 4 rebounds and his first career block and first career assist vs. Montana
- · Scored 4 points and added a career-best 3 boards vs. UTSA
- Scored 7 points vs. Notre Dame on 2 of 3 shooting from the field and 3 of 4 shooting from the free throw line and added 1 steal
- Had 1 rebound vs. Florida State and 1 vs. Georgia State

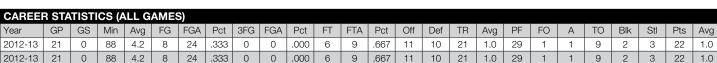
Before BYU

- Helped Orem to a 15-7 record and averaged 14.0 points per game
- · Played for the Pump 'N Run AAU team run by John Palica and coached by O'Connor and Todd Phillips

Other

- Parents are Brad and Alice Harward
- · Wife's name is Sarah






CAREE	R STA	TIST	ics (c	CONF	EREN	ICE G	AME:	S)																	
Year	GP	GS	Min	Avg	FG	FGA	Pct	3FG	FGA	Pct	FT	FTA	Pct	Off	Def	TR	Avg	PF	FO	Α	ТО	Blk	Stl	Pts	Avg
2012-13	7	0	11	1.6	0	2	.000	0	0	.000	0	0	.000	1	0	1	0.1	6	0	0	0	0	1	0	0.0
2012-13	7	0	11	1.6	0	2	.000	0	0	.000	0	0	.000	1	0	1	0.1	6	0	0	0	0	1	0	0.0



BYU BASKETBALL BRONSON KAUFUSI



5, USF - 2/9/13

5, USF - 2/9/13

6, at LMU - 3/2/13

REB

44 - BRONSON KAUFUSI

6-7 • 260 • FRESHMAN • FORWARD • PROVO, UTAH (TIMPVIEW HS)

2012-13 SEASON - PPG: 1.3 RPG: 1.8 APG: 0.1 SPG: 0.3 BPG: 0.2 FG%: .667 3FG%: .000 FT%: .273

Last Time Out

• Had a career-high 6 rebounds, 2 points and 1 steal at LMU

In 2012-13

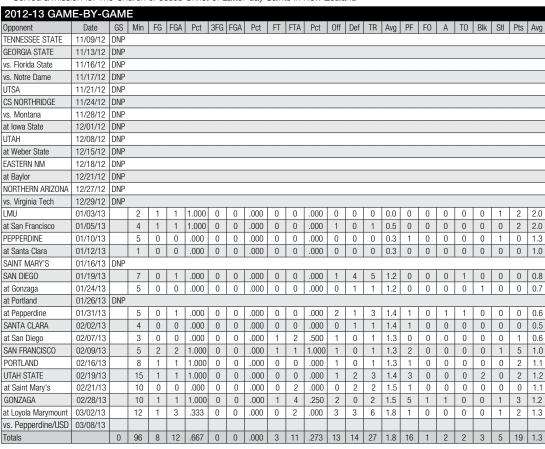
- · Scored a season-high 6 points at LMU in the final regular season game of the year
- Had 2 points and 1 steal in his collegiate basketball debut vs. LMU
- Scored a season-high 5 points against San Francisco

Before BYU

- · Played basketball and football at Timpview High School
- Averaged 16.5 points per game as a sophomore and 15.0 points per game as a junior

7thor

- · Parents are Steve (an assistant coach on the BYU football team) and Michelle and has four siblings
- Also plays for the BYU football team
- Registered 23 tackles, 5.5 tackles for loss, 4.5 sacks, 1 pass breakup and 1 fumble recovery as a freshman in 2012
- Served a mission for The Church of Jesus Christ of Latter-day Saints in New Zealand



AST	1, twice, last, vs Gonzaga – 2/28/13
STL	1, 5 times, last at LMU – 3/2/13
BLK	2, USU - 2/19/13
FGM	2, USF - 2/9/13
FGA	3, at LMU - 3/2/13
3PM	
3PA	
FTM	1, 3 times, last vs. Gonzaga – 2/28/13
FTA	4, Gonzaga – 2/28/13
MIS	CELLANEOUS

2, LMU - 1/3/13, Portland - 2/16/13

MISCELLANE	OUS	
	12-13	Career
Double-Figure PTS	0 (0-0)	0 (0-0)
20-plus Pts	0 (0-0)	0 (0-0)
Double-Figure REB	0 (0-0)	0 (0-0)
Double-Doubles	0 (0-0)	0 (0-0)
3-plus STL	0 (0-0)	0 (0-0)
3-plus BLK	0 (0-0)	0 (0-0)
3-plus 3-point FG	0 (0-0)	0 (0-0)
Scoring Leader	0 (0-0)	0 (0-0)
Rebound Leader	0 (0-0)	0 (0-0)
Assist Leader	0 (0-0)	0 (0-0)

CAREE	R STA	TIST	ICS (A	ALL G	AME:	S)																			
Year	GP	GS	Min	Avg	FG	FGA	Pct	3FG	FGA	Pct	FT	FTA	Pct	Off	Def	TR	Avg	PF	FO	Α	ТО	Blk	Stl	Pts	Avg
2012-13	15	0	96	6.4	8	12	.667	0	0	.000	3	11	.273	13	14	27	1.8	16	1	2	2	3	5	19	1.3
2012-13	15	0	96	6.4	8	12	.667	0	0	.000	3	11	.273	13	14	27	1.8	16	1	2	2	3	5	19	1.3
CAREE	р стл	пеп	CC 10	ONE	EDE	ICE C	AME	C)							,	,						,			

CAREEL	n SIA	III OII	U3 (U	ONE	-11-1	CE G	AIVIE	٥)																	
Year	GP	GS	Min	Avg	FG	FGA	Pct	3FG	FGA	Pct	FT	FTA	Pct	Off	Def	TR	Avg	PF	FO	Α	ТО	Blk	Stl	Pts	Avg
2012-13	14	0	81	5.8	7	11	.636	0	0	.000	3	11	.273	12	12	24	1.7	13	1	2	2	1	5	17	1.2
2012-13	14	0	81	5.8	7	11	.636	0	0	.000	3	11	.273	12	12	24	1.7	13	1	2	2	1	5	17	1.2



BYU BASKETBALL THE LAST TIM

5 players scored in double figures 2/9/13 vs. San Francisco, 99-76 L, Zylstra - 18, Haws - 16, Davies - 13, Cusick - 12, Carlino - 10

6 players scored in double figures
12/7/11 vs. Weber State, 94-66 W, Hartsock - 19, Austin - 15, Abouo - 15, Rogers - 15, Zylstra - 15, Davies - 11

No players scored in double figures at Air Force, 39-70 I

One player recorded a double-double

vs. Gonzaga Brandon Davies, 12 points, 11 rebounds

Two players record a double-double

at Gonzaga Brandon Davies, 23 points, 10 rebounds Charles Abouo, 10 points, 10 rebounds

Two double-digit rebounders

at Gonzaga
Davies, Abouo and Austin - 10 rebounds

Six players had 5 or more rebounds 1/1/11 vs. Fresno Pacific, C. Collinsworth-8, Rogers-5, Emery-5, Hartsock-5, Abouo-5, Davies-5

Five players had 6 or more rebounds

vs. Chicago State, Abouo-8, K. Collinsworth-7, Rogers-7, Anderson-6, C. Collinsworth-6, Davies-6

Four players had 9 or more rebounds

vs. Seton Hall, Cummard-12, Plaisted-9 Young-9, Ainge-9

Two players fouled out

vs. Gonzaga Nate Austin, Bronson Kaufusi

Three or more players fouled out
1/3/09 vs. Wake Forest
Chris Miles, Gavin MacGregor, Charles Abouo

A BYU player received a technical foul 3/2/13 at LMU, Craig Cusick

An opponent player received a technical foul 2/21/13 at Saint Mary's, Brad Waldow & Mitchell Young

BYU Coach received a technical foul 3/8/12 vs. Gonzaga - Dave Rose

An opponent Coach received a technical foul 1/19/13 vs. San Diego, Bill Grier

A BYU player ejected from a game 11/23/02 vs. Kansas State

Travis Hansen (2 technical fouls)

An opponent player ejected from a game 1/30/10 vs. Utah - Marshall Henderson (flagrant foul)

A coach ejected from the game
11/30/05 vs. Lamar (at Delta Center)
Lamar coach Billy Tubbs (2 technical fouls)

AT LEAST two players scored 20+ points 2/16/13 vs. Portland, Haws 28, Davies 20

Three players scored 20+ points 1/14/12 vs. Santa Clara, Davies 23, Carlino 21, Hartsock 21

Four players scored 20+ points
1/13/79 vs. UNM, D. Ainge-27, Scott Runia-25,
Devin Durrant-20, Alan Taylor-20

Two players scored 25+ points
3/18/10 vs. Florida-NCAA 1st Round
Jimmer Fredette 37, Michael Loyd, Jr. 26

A player scored 30+ points 12/29/12 vs. Virginia Tech, Tyler Haws, 42

A player attempted 20 or more field goals 1/5/13 at San Francisco, Tyler Haws, 20

A player with 5 or more steals 1/5/13 at San Francisco, Matt Carlino, 5

A player had double-digit assists 11/13/12 vs. Tennessee State, Matt Carlino, 10

A player made double-digit free throws 2/19/13 vs. Utah State, Tyler Haws (12-14)

A player shot 100% at the free throw line (min. 8 atts) 3/2/13 at LMU, Tyler Haws (14-14)

A player shot 100% from the floor (min. 5 atts) 1/7/12 vs. San Francisco, Brock Zylstra (8-8)

A player shot 100% on threes (min. 3 atts) 1/7/12 vs. San Francisco, Brock Zylstra (6-6)

Did not make a three 11/22/96 vs. CS Fullerton (0-9)

Last time opponent did not make a three 2/2/08 at Wyoming (0-15)

BYU had six or fewer turnovers

BYU committed 25-plus turnovers 12/15/07 vs. Pepperdine, 86-67 W (29)

BYU committed 11 or less team fouls in a game

at Pepperdine, 11

BYU scored 90 points 2/2/13 vs. Santa Clara, 96-79 W

BYU scored 100 points

vs. Wyoming, 102-78 W

BYU scored 110 points 12/22/09 vs. Nevada 110-104 W

BYU scored less than 50 points in a game 1/15/08 at UNLV 41-70 L

Held opponent to less than 50 points in a game 12/10/11 at Utah 61-42 W

BYU scored less than 40 points in a game 2/21/05 at Air Force 39-70 L

Held opponent to less than 40 points in a game 11/23/10 vs. Mississippi Valley State 83-36 W

Shot 60% from the field 3/6/10 at TCU, (.623), 38-61

Opponent shot 60% from the field 12/22/05 at Utah State, (.600), 36-60

Shot 70% from the field in a half

Did not miss a 2-point FG attempt in a half 2/23/04 vs. Air Force, 13-13 inside the arc, (14-17, .824

overall) Shot less than 30% from the field

at Air Force, (.280), 14-50

Shot 100% from the free throw line

Shot 90% from the free throw line (at least 10 attempts) 12/15/12 vs. Weber State, (.900), 18-20

Shot less than 50% from the free throw line 11/20/08 vs. North Florida, (.400), 4-10

Shot 60% on 3-pointers 1/7/12 vs. San Francisco, (.632), 12-19

Shot 70% on 3-pointers 1/26/08 vs. New Mexico, (.813), 13-16

Opponent scored less than 20 points in the 1st half 12/10/11 at Utah, 17 (25-17, 61-42 W)

Opponent scored less than 20 points in the 2nd half 1/10/13 vs. Pepperdine, 16 (46-16, 76-51 W)

BYU scored less than 20 points in the 1st half 2/21/05 at Air Force, 13 (BYU trailed 13-37)

BYU scored less than 20 points in the 2nd half 1/15/00 vs. Utah, 19

Opponent scored 50 or more points in a half 2/9/13 vs. San Francisco, 60 (second half)

BYU scored 50 or more points in the first half 12/29/12 vs. Virginia Tech, 56

BYU scored 50 or more points in the second half 1/3/13 vs. LMU, 57

BYU scored 60 or more points in the first half 11/20/10 vs. Chicago State, 60

BYU scored 60 or more points in the second half

vs. Nevada, 6

Won by 50 or more points (largest margin ever) 12/22/06 vs. W. Oregon (62) 102-40

Won by 50 or more points 11/23/10 vs. Mississippi Valley State (50) 86-36

Won by 40 or more points 1/3/13 vs. LMU (41) 92-51

Won by 30 or more points 1/3/13 vs. LMU (41) 92-51

Won by 25 or more points

vs. Pepperdine (25) 76-51

Lost by 35-plus points 11/22/04 vs. North Carolina (36) 86-50

Lost by 30-plus points 2/21/05 at Air Force (31) 39-70

Lost by 25-plus points

at UNLV (29) 70-41

Played an overtime game

vs. Florida, 74-83 (OT)

Won in single overtime 2/26/08 at New Mexico, 70-69

Lost in overtime 3/24/11 vs. Fl

vs. Florida, 74-83 (OT)

Played a double OT game 11/26/10 vs. South Florida, 77-75 (2OT)

Played a triple OT game 2/28/98 at UTEP 76-75 W (3OT)

Won 15-straight games 2009-10 (15)

Won 10-straight games 2010-11 (10)

Lost 3-straight games 2004-05 (three times) last time - @ New Mexico, @ Air Force, @ Utah

Lost 4-straight games 2004-05 @ New Mexico, @ Air Force, @ Utah, UNLV

Lost 5-straight games 2004-05 @ UNM, @ AFA, @ Utah, UNLV, vs. UNM (at MWC)

Lost 9-straight games

Lost 10-straight games 1996-97 (21) - school record

Played an NCAA tournament game 3/15/12 vs. Marquette-NCAA 2nd Round, 68-88

Won an NCAA Tournament game 3/13/12 vs. lona-NCAA 1st Round, 78-72

 Won two NCAA Tournament games

 1980-81
 Princeton 60-51, UCLA 78-55, Notre Dame 51-50, then lost to Virginia 60-74

 2010-11
 Wofford 74-66, Gonzaga 89-67

Won three NCAA Tournament games 1980-81 Princeton 60-51, UCLA 78-55, Notre Dame 51-50, then lost to Virginia 60-74

Played in the NIT 3/15/06 at Houston 67-77 L

Won an NIT game 3/14/02 vs. UC Irvine 78-55 W

Won two NIT games
1999-00 Bowling Green 81-54, So. Illinois 82-57
Then lost to Notre Dame in quarterfinals

Won three NIT games 1965-66 NIT CHAMPIONS 1950-51 NIT CHAMPIONS

Won a conference tournament

Won a regular season conference title 2010-11

Won a conference regular season outright

Defeated a ranked team

vs. Gonzaga (24/RV), 83-73

Defeated a ranked team at home 2/2/12 vs. Gonzaga (24/RV), 83-73

Defeated a ranked team on the road at SDSU (6/4), 80-67

Was ranked in the top 25 AP Poll 3/14/11 Ranked 10th

Was ranked in the top 25 Coaches Poll 3/29/11 Ranked 13th

Finished season ranked in the top 25 polls 2010-11 10th (AP), 13th (Coaches)

Official Basketball Box Score -- Game Totals -- Final Statistics Tennessee State vs BYU

11/09/12 7:05 pm at Provo, Utah, Marriott Center

Tennessee State 66 ● 0-1, 0-0 OVC

			Total	3-Ptr		Rel	boun	ds							
##	Player		FG-FGA	FG-FGA	FT-FTA	Off	Def	Tot	PF	TP	Α	TO	Blk	Stl	Min
01	THORNTON, Kellen	*	9-18	2-5	0-0	4	4	8	2	20	1	3	0	1	31
02	MILLER, Patrick	*	3-10	2-3	4-4	0	4	4	4	12	9	3	0	3	33
04	RHETT, M.J.	*	1-3	0-0	3-5	3	5	8	3	5	0	2	0	1	17
33	COVINGTON, Robert	*	2-12	0-2	5-6	1	4	5	5	9	1	1	2	2	19
45	CYPHERS, Jordan	*	2-8	1-4	2-3	0	1	1	2	7	0	3	2	1	25
03	BUTCHER, Kharon		1-6	1-4	0-0	1	2	3	4	3	2	0	0	0	21
05	HARRIS, Jay		0-0	0-0	0-2	1	0	1	3	0	1	3	0	0	13
22	FREDRICK, Tashan		0-0	0-0	0-0	0	1	1	0	0	0	0	0	0	6
24	McCLUNG, Devante		1-2	0-0	0-1	0	2	2	1	2	0	2	0	0	10
32	WELLIAN, Chaed		0-2	0-1	0-0	0	0	0	0	0	0	0	0	0	5
44	GREEN, Michael		4-7	0-2	0-2	2	2	4	0	8	1	0	0	0	20
	Team					2	1	3							
	Totals		23-68	6-21	14-23	14	26	40	24	66	15	17	4	8	200

FG % 1st Half: 10-26 38.5% 2nd half: 13-42 31.0% Game: 23-68 33.8% 3FG % 1st Half: 4-11 36.4% 2nd half: 21-10 20.0% Game: 6-21 28.6% FT % 1st Half: 4-7 57.1% 2nd half: 10-16 62.5% Game: 14-23 60.9%

Deadball Rebounds 3

BYU 81 • 1-0, 0-0 WCC

			I Utai	J-F U		. IVE	Journ	us .							
##	Player		FG-FGA	FG-FGA	FT-FTA	Off	Def	Tot	PF	TP	Α	TO	Blk	Stl	Min
00	DAVIES, Brandon	*	7-9	0-0	2-4	0	7	7	4	16	3	5	4	2	31
03	HAWS, Tyler	*	7-15	0-2	8-9	0	4	4	1	22	1	1	0	0	30
10	CARLINO, Matt	*	3-6	0-3	3-4	0	5	5	2	9	10	4	0	1	30
12	SHARP, Josh	*	3-5	0-0	1-2	1	2	3	3	7	1	3	2	0	26
13	ZYLSTRA, Brock	*	4-7	2-4	1-1	0	4	4	2	11	1	1	0	0	22
01	DELGADO, Raul		0-0	0-0	0-0	0	0	0	0	0	0	0	0	1	5
02	CUSICK, Craig		2-4	1-1	1-5	0	4	4	0	6	4	3	0	0	22
05	AMBROSINO, Agustin		1-2	1-2	0-0	0	0	0	1	3	0	0	0	0	5
23	CALVERT, Cory		1-3	1-2	0-0	0	1	1	0	3	0	0	0	0	10
33	AUSTIN, Nate		2-4	0-0	0-0	1	6	7	4	4	0	0	2	0	17
42	HARWARD, Ian		0-0	0-0	0-0	0	0	0	2	0	0	0	0	0	2
	Team					1	4	5							
	Totals		30-55	5-14	16-25	3	37	40	19	81	20	17	8	4	200

FG % 1st Half: 14-29 48.3% 2nd half: 16-26 61.5% Game: 30-55 54.5% 3FG % 1st Half: 2-9 22.2% 2nd half: 3-5 60.0% Game: 5-14 35.7% FT % 1st Half: 4-5 80.0% 2nd half: 12-20 60.0% Game: 16-25 64.0%

Deadball Rebounds

Deadball Rebounds 1

Officials: James Giron, Marc Beasley, Jeffrey Kent Technical fouls: Tennessee State-None. BYU-None Attendance: 16283

Score by periods	1st	2nd	Total
Tennessee State	28	38	66
BYU	34	47	81

Last FG - TSU 2nd-01:13, BYU 2nd-00:49. Largest lead - TSU by 5 1st-12:52, BYU by 19 2nd-02:07.

7/0 Chance Break Bench 17 11 2 13 17 2 18 16

Score tied - 5 times. Lead changed - 8 times.

Official Basketball Box Score -- Game Totals -- Final Statistics Georgia State vs BYU 11/13/12 7:05 pm at Provo, Utah, Marriott Center

Georgia State 62 ● 0-2

			Total	3-Ptr		Rel	ooun	ıds ု							
##	Player		FG-FGA	FG-FGA	FT-FTA	Off	Def	Tot	PF	TP	Α	TO	Blk	Stl	Min
12	White, Devonta	*	5-17	0-6	4-4	1	4	5	0	14	3	5	0	3	36
22	Hunter, R.J.	*	2-9	0-5	8-9	2	5	7	1	12	2	2	1	2	34
23	Atkins, Manny	*	9-18	3-6	0-0	2	6	8	2	21	1	1	0	3	36
33	Crider, Markus	*	0-0	0-0	0-0	0	1	1	1	0	0	2	0	0	13
45	Burguillos, Denny	*	4-6	0-0	1-2	3	3	6	4	9	0	0	1	1	28
02	Green, Ryann		0-1	0-1	0-0	0	0	0	0	0	0	0	0	0	1
20	Travers, David		0-0	0-0	0-0	0	0	0	0	0	1	0	0	1	3
21	Solomon, Cameron		0-3	0-0	0-0	1	0	1	0	0	0	2	0	0	5
25	Richardson, Rashaad		3-9	0-4	0-0	0	2	2	4	6	2	1	0	3	32
31	Shipes, T.J.		0-2	0-0	0-0	1	0	1	2	0	0	1	0	0	8
50	Vincent, James		0-0	0-0	0-0	1	0	1	0	0	0	0	1	0	4
	Team					0	1	1							
	Totals		23-65	3-22	13-15	11	22	33	14	62	9	14	3	13	200

FG % 1st Half: 9-34 26.5% 2nd half: 14-31 45.2% Game: 23-65 35.4% 3F6 % 1st Half: 2-12 16.7% 2nd half: 1-10 10.0% Game: 3-22 13.6% FT% 1st Half: 6-6 10.00 2nd half: 7-9 7.8% Game: 13-15 86.7%

BYU 80 • 2-0

			TOLAI	3-PU		. Rei	Journ	us .							
##	Player		FG-FGA	FG-FGA	FT-FTA	Off	Def	Tot	PF	TP	Α	TO	Blk	Stl	Min
00	DAVIES, Brandon	*	10-14	0-0	8-10	2	7	9	3	28	3	3	3	2	29
03	HAWS, Tyler	*	8-12	4-6	2-2	1	6	7	0	22	5	4	0	2	32
10	CARLINO, Matt	*	5-8	1-2	0-0	0	4	4	1	11	7	4	0	4	32
12	SHARP, Josh	*	2-4	0-0	0-0	3	3	6	2	4	0	1	0	1	25
13	ZYLSTRA, Brock	*	3-7	2-5	0-0	0	2	2	3	8	1	1	0	1	16
01	DELGADO, Raul		0-1	0-1	0-0	1	3	4	2	0	1	0	0	0	10
02	CUSICK, Craig		1-5	1-4	0-0	0	1	1	1	3	2	1	0	2	23
05	AMBROSINO, Agustin		0-2	0-2	0-0	0	0	0	1	0	0	0	1	0	7
23	CALVERT, Cory		0-1	0-0	0-0	0	0	0	0	0	0	0	0	0	8
33	AUSTIN, Nate		2-5	0-0	0-0	0	4	4	1	4	2	1	2	0	16
42	HARWARD, Ian		0-1	0-0	0-0	0	1	1	1	0	0	1	0	0	2
	Team					1	2	3							
	Totals		31-60	8-20	10-12	8	33	41	15	80	21	16	6	12	200

Officials: Michael Reed, Gregory Nixon, Mark Cook Technical fouls: Georgia State-None. BYU-None. Attendance: 13181

Score by periods	1st	2nd	Total
Georgia State	26	36	62
BYU	44	36	80

Points GSU BYU

Last FG - GSU 2nd-00:23, BYU 2nd-02:00. Largest lead - GSU None, BYU by 29 1st-10:31.

Score tied - 0 times. Lead changed - 0 times.

Official Basketball Box Score -- Game Totals -- Final Statistics Florida State vs BYU 11/16/12 7:10 p.m. at Brooklyn, N.Y. (Barclays Center)

Total 3-Ptr

Florida State 88 • 2-1

		iotai	J-PU		Rei	Jour	ius .							
##	Player	FG-FGA	FG-FGA	FT-FTA	Off	Def	Tot	PF	TP	Α	TO	Blk	Stl	Min
10	White, Okaro f	5-6	1-2	6-7	0	6	6	2	17	2	2	2	0	23
11	Turpin, Kiel c	1-3	0-0	0-0	3	2	5	1	2	1	0	2	1	14
05	Brandon, Montay g	0-3	0-2	1-4	0	3	3	3	1	3	2	0	0	19
21	Snaer, Michael g	4-9	3-5	5-5	0	10	10	2	16	4	5	0	1	32
30	Miller, Ian g	6-8	3-5	0-0	2	1	3	3	15	2	2	0	0	27
01	Bookert, Devon	5-7	3-4	2-3	1	4	5	4	15	5	2	1	1	20
02	Shannon, Terrance	4-6	0-0	0-1	0	3	3	4	8	0	1	0	0	16
14	Gilchrist, Robert	0-1	0-0	0-0	0	0	0	0	0	0	0	1	0	5
15	Bojanovsky, Boris	1-1	0-0	2-2	0	2	2	1	4	2	1	2	1	18
25	Thomas, Aaron	2-4	0-0	2-4	1	1	2	1	6	1	2	0	0	14
31	Whisnant, Terry	1-2	1-2	1-1	0	0	0	1	4	0	1	0	0	10
50	Ojo, Michael	0-0	0-0	0-0	0	0	0	1	0	0	0	0	0	2
	Team				1	1	2				2			
	Totals	29-50	11-20	19-27	8	33	41	23	88	20	20	8	4	200

Rehounds

FG % 1st Half: 15-25 60.0% 2nd half: 14-25 56.0% Game: 29-50 58.0% 3FG % 1st Half: 4-8 50.0% 2nd half: 7-12 58.3% Game: 11-20 55.0% FT % 1st Half: 10-13 76.9% 2nd half: 9-14 64.3% Game: 19-27 70.4%

Official Basketball Box Score -- Game Totals -- Final Statistics BYU vs Notre Dame 11/17/12 7:00 p.m. at Brooklyn, N.Y. (Barclays Center)

Total 3-Ptr

BYU 68 • 2-2

			local	J-FU		. IVE	Journ	ius .							
##	Player		FG-FGA	FG-FGA	FT-FTA	Off	Def	Tot	PF	TP	Α	TO	Blk	Stl	Min
00	DAVIES, Brandon	f	4-11	0-0	4-7	2	3	5	4	12	3	2	0	0	18
12	SHARP, Josh	f	2-6	0-1	3-3	7	3	10	3	7	1	1	0	0	38
03	HAWS, Tyler	g	8-20	0-2	5-6	2	6	8	2	21	4	2	0	2	40-
10	CARLINO, Matt	g	1-5	0-4	0-0	0	2	2	0	2	3	0	0	2	30
13	ZYLSTRA, Brock	g	4-9	2-4	0-0	0	4	4	3	10	3	2	0	0	35
02	CUSICK, Craig		1-3	1-2	2-2	0	1	1	2	5	2	1	0	0	13
05	AMBROSINO, Agustin		0-1	0-1	0-0	0	2	2	0	0	0	1	0	0	2
23	CALVERT, Cory		0-0	0-0	0-0	0	0	0	1	0	0	0	0	0	2
33	AUSTIN, Nate		2-5	0-0	0-0	2	0	2	2	4	0	0	0	0	11
42	HARWARD, Ian		2-3	0-0	3-4	0	0	0	5	7	0	0	0	1	11
	Team					3	0	3							
	Totals		24-63	3-14	17-22	16	21	37	22	68	16	9	0	5	200

Rehounds

BYU 70 • 2-1

			Total	3-Ptr		Rel	ooun	ıds							
##	Player		FG-FGA	FG-FGA	FT-FTA	Off	Def	Tot	PF	TP	Α	TO	Blk	Stl	Min
00	DAVIES, Brandon	f	6-11	1-1	6-8	2	3	5	4	19	1	3	2	0	21
12	SHARP, Josh	f	0-0	0-0	0-0	0	0	0	3	0	0	0	1	0	9
03	HAWS, Tyler	g	10-20	1-4	2-2	6	3	9	3	23	5	3	1	3	35
10	CARLINO, Matt	g	0-9	0-4	0-1	2	1	3	0	0	2	2	0	0	16
13	ZYLSTRA, Brock	g	3-10	2-5	2-2	1	2	3	3	10	4	0	0	4	31
01	DELGADO, Raul		0-2	0-1	0-0	0	0	0	1	0	1	0	0	0	7
02	CUSICK, Craig		3-11	2-7	2-2	1	1	2	3	10	3	0	0	1	30
05	AMBROSINO, Agustin		0-1	0-1	0-0	0	1	1	1	0	0	1	1	1	14
20	WINDER, Anson		0-0	0-0	0-0	0	0	0	1	0	0	0	0	0	1
23	CALVERT, Cory		2-5	0-1	0-0	0	0	0	3	4	2	1	0	0	12
33	AUSTIN, Nate		1-6	0-1	2-4	6	2	8	2	4	0	1	0	1	22
42	HARWARD, Ian		0-0	0-0	0-0	1	0	1	2	0	0	1	0	0	2
	Team					3	5	8							
	Totals		25-75	6-25	14-19	22	18	40	26	70	18	12	- 5	10	200

FG % 1st Half: 13-36 36.1% 2nd half: 12-39 30.8% Game: 25-75 33.3% 3FG % 1st Half: 3-12 25.0% 2nd half: 3-13 23.1% Game: 6-25 24.0% FT % 1st Half: 6-7 85.7% 2nd half: 8-12 66.7% Game: 14-19 73.7%

Officials: Karl Hess, Les Jones, Ray Natili Technical fouls: Florida State-None. BYU-None. Attendance:

Score by periods	1st	2nd	Total
Florida State	44	44	88
BYU	35	35	70

Last FG - FS 2nd-04:01, BYU 2nd-02:08. Largest lead - FS by 27 2nd-09:47, BYU None.

Score tied - 1 time. Lead changed - 0 times.

Notre Dame 78 • 3-1

			Total	3-Ptr		Rel	boun	ids							
##	Player		FG-FGA	FG-FGA	FT-FTA	Off	Def	Tot	PF	TP	Α	TO	Blk	Stl	Min
24	CONNAUGHTON, Pat	f	1-5	1-4	2-4	0	6	6	3	5	4	1	3	0	39
45	COOLEY, Jack	f	7-12	0-1	5-8	5	8	13	3	19	1	2	2	0	38
00	ATKINS, Eric	g	5-10	3-4	3-4	0	1	1	2	16	2	3	0	0	38
14	MARTIN, Scott	g	2-4	1-1	4-4	1	5	6	4	9	1	0	2	1	27
22	GRANT, Jerian	g	6-9	1-2	6-6	0	0	0	2	19	5	4	0	3	31
01	BIEDSCHEID, Cameron		2-5	0-1	2-2	0	1	1	0	6	0	0	0	0	12
11	SHERMAN, Garrick		2-3	0-0	0-0	0	2	2	2	4	1	3	0	0	15
	Team					1	4	5							
	Totals		25-48	6-13	22-28	7	27	34	16	78	14	13	7	4	200

FG % 1st Half: 1:1-26 42.3% 2nd half: 14-22 63.6% Game: 25-48 52.1% 3FG % 1st Half: 1-7 14.3% 2nd half: 5-6 83.3% Game: 6-13 46.2% FT % 1st Half: 8-10 80.0% 2nd half: 14-18 77.8% Game: 22-28 78.6%

Officials: Brian Dorsey, Tim Kelly, Jerry Heater Technical fouls: BYU-None. Notre Dame-None. Attendance:

 Score by periods
 1st
 2nd
 Total

 BYU
 32
 36
 68

 Notre Dame
 31
 47
 78

Last FG - BYU 2nd-00:36, ND 2nd-03:36. Largest lead - BYU by 7 2nd-14:45, ND by 10 2nd-00:02.

| In Off 2nd Fast | Points | Paint | T/O | Chance Break | Bench | BYU | 28 | 13 | 19 | 4 | 16 | ND | 30 | 8 | 4 | 4 | 10 | Score tied - 12 times

Lead changed - 10 times.

Official Basketball Box Score -- Game Totals -- Final Statistics UTSA vs BYU

11/21/12 7:05 pm at Provo, Utah, Marriott Center

UTSA 62 • 3-2, 0-0 WAC

UT	SA 62 • 3-2, 0-0 WAC														
			Total	3-Ptr		Rel	ooun	ids							
##	Player		FG-FGA	FG-FGA	FT-FTA	Off	Def	Tot	PF	TP	Α	TO	Blk	Stl	Min
03	Wilkins, Larry	*	2-6	0-0	0-0	0	1	1	3	4	3	2	0	0	26
11	Hale III, Michael	*	4-8	2-4	3-4	0	2	2	1	13	4	4	0	2	40-
12	Hill, Jeromie	*	5-17	1-4	1-2	0	6	6	4	12	0	1	0	1	37
22	Burrage, Kannon	*	9-21	0-4	4-4	0	3	3	1	22	2	1	0	1	37
32	Sims, Jordan	*	2-3	1-2	0-0	0	2	2	1	5	1	0	0	4	23
00	Price, A.J.		0-0	0-0	0-0	0	1	1	0	0	0	0	0	0	8
02	Thomas, Hyjii		1-2	0-0	0-1	0	2	2	1	2	0	1	0	0	11
10	Hines, Jeremy		0-0	0-0	0-0	0	0	0	0	0	0	0	0	0	0+
20	McGregor, Edrico		1-3	0-0	2-2	1	0	1	5	4	0	1	0	0	11
42	Wood, Tyler		0-1	0-1	0-0	0	0	0	0	0	0	1	0	1	7
	Team					2	1	3							
	Totals		24-61	4-15	10-13	3	18	21	16	62	10	11	0	9	200

FG % 1st Half: 11-28 39.3% 2nd half: 13-33 39.4% Game: 24-61 39.3% 3FG % 1st Half: 1-5 20.0% 2nd half: 3-10 30.0% Game: 4-15 26.7% FT % 1st Half: 5-8 62.5% 2nd half: 5-5 100.0 Game: 10-13 76.9% Deadball Rebounds

Rebounds

Total 3-Ptr

BYU 81 • 3-2, 0-0 WCC

##	Player		FG-FGA	FG-FGA	FT-FTA	Off	Def	Tot	PF	TP	Α	TO	Blk	Stl	Min
00	DAVIES, Brandon	*	7-13	0-0	8-8	3	7	10	3	22	3	6	1	0	26
03	HAWS, Tyler	*	8-16	2-4	2-2	2	4	6	1	20	3	3	0	0	35
10	CARLINO, Matt	*	1-8	0-2	0-0	2	0	2	1	2	3	1	0	0	10
12	SHARP, Josh	*	4-5	0-0	0-0	2	4	6	2	8	0	1	1	1	30
13	ZYLSTRA, Brock	*	2-5	1-3	0-0	0	5	5	0	5	3	0	0	1	32
01	DELGADO, Raul		1-3	0-0	0-0	0	0	0	1	2	1	0	0	0	6
02	CUSICK, Craig		3-3	1-1	0-0	0	8	8	1	7	4	3	0	1	29
05	AMBROSINO, Agustin		2-2	2-2	0-0	1	2	3	2	6	2	3	0	0	9
20	WINDER, Anson		0-0	0-0	1-2	0	0	0	0	1	0	0	0	0	2
23	CALVERT, Cory		1-3	0-2	0-0	0	1	1	0	2	0	0	0	1	6
33	AUSTIN, Nate		0-0	0-0	2-2	1	1	2	2	2	0	1	0	0	7
42	HARWARD, Ian		2-2	0-0	0-0	1	2	3	2	4	0	0	0	0	8
	Team					0	2	2							
	Totals		31-60	6-14	13-14	12	36	48	15	81	19	18	2	4	200

FG % 1st Half: 19-34 55.9% 2nd half: 12-26 46.2% Game: 31-60 51.7% 3FG % 1st Half: 4-8 50.0% 2nd half: 2-6 33.3% Game: 6-14 42.9% FT % 1st Half: 6-6 100.0 2nd half: 7-8 87.5% Game: 13-14 92.9%

Officials: Donald McAllister, Justin Van Duyne, Tom Nally Technical fouls: UTSA-None. BYU-None. Attendance: 16475

Score by periods	1st	2nd	Total
UTSA	28	34	62
BYU	48	33	81

Last FG - UTSA 2nd-00:39, BYU 2nd-02:30. Largest lead - UTSA by 2 1st-16:52, BYU by 23 1st-01:54.

Off 2nd Fast T/O Chance Break Bench 9 5 2 6 15 11 12 24

Score tied - 4 times. Lead changed - 8 times.

Official Basketball Box Score -- Game Totals -- Final Statistics Cal State Northridge vs BYU 11/24/12 7:05 pm at Provo, Utah, Marriott Center

Cal State Northridge 75 • 6-1, 0-0

		Lotal	3-Ptr		Rei	ooun	ıds							
##	Player	FG-FGA	FG-FGA	FT-FTA	Off	Def	Tot	PF	TP	Α	ТО	Blk	Stl	Min
00	Greene, Josh *	4-12	3-7	2-2	1	1	2	1	13	2	1	0	0	30
03	Hicks, Stephan *	7-13	2-2	9-11	3	5	8	3	25	1	1	0	1	33
21	Maxwell, Stephen *	8-13	0-0	1-2	2	3	5	4	17	3	3	0	1	24
25	Guei, Allan *	2-4	0-0	0-0	0	3	3	0	4	0	0	0	0	26
35	Hale-Edmerson, Tre *	0-2	0-1	0-1	2	1	3	2	0	5	2	0	3	26
02	Drew, Landon	2-6	0-1	0-0	0	1	1	4	4	3	2	0	0	14
12	Johnson, Donovan	0-3	0-0	0-0	1	0	1	1	0	0	1	0	0	12
22	Tilford, Morgan	0-0	0-0	0-2	0	4	4	2	0	0	2	0	0	7
30	Williams, Trevone	2-7	0-2	2-2	1	5	6	2	6	1	1	0	0	17
32	Perry, Brandon	2-4	0-0	2-2	1	0	1	4	6	0	0	0	0	11
	Team				2	1	3							
	Totals	27-64	5-13	16-22	13	24	37	23	75	15	13	0	5	200

FG % 1st Half: 13-28 46.4% 2nd half: 14-36 38.9% Game: 27-64 42.2% 3FG % 1st Half: 0-3 0.0% 2nd half: 5-10 50.0% Game: 5-13 38.5% FT% 1st Half: 14-18 77.8% 2nd half: 2-4 50.0% Game: 16-22 72.7%

Deadball Rebounds

BYU 87 • 4-2, 0-0

	· · · · -, · ·														
			Total	3-Ptr		Rel	ooun	ds							
##	Player		FG-FGA	FG-FGA	FT-FTA	Off	Def	Tot	PF	TP	Α	TO	Blk	Stl	Min
00	DAVIES, Brandon	*	5-10	0-0	2-2	1	7	8	3	12	3	1	1	1	29
02	CUSICK, Craig	*	2-6	1-4	0-0	1	2	3	0	5	2	2	0	1	33
03	HAWS, Tyler	*	9-17	2-4	12-12	3	3	6	2	32	1	2	0	0	33
05	AMBROSINO, Agustin	*	1-2	0-1	0-0	0	1	1	3	2	0	1	0	0	7
13	ZYLSTRA, Brock	*	4-9	2-5	4-5	0	7	7	4	14	5	2	1	2	36
10	CARLINO, Matt		4-9	0-2	0-0	2	0	2	1	8	6	1	0	1	20
12	SHARP, Josh		4-7	0-0	1-2	1	2	3	3	9	1	2	2	0	23
20	WINDER, Anson		0-0	0-0	0-0	0	0	0	0	0	0	0	0	0	7
33	AUSTIN, Nate		1-2	0-0	1-4	2	3	5	1	3	0	0	1	0	8
42	HARWARD, Ian		0-2	0-0	2-2	1	0	1	2	2	0	1	0	0	4
	Team					1	2	3							
	Totals		30-64	5-16	22-27	12	27	39	19	87	18	12	5	5	200

FG % 1st Half: 14-33 42.4% 2nd half: 16-31 51.6% Game: 30-64 46.9% 3FG % 1st Half: 1-9 11.1% 2nd half: 4-7 57.1% Game: 5-16 31.3% FT % 1st Half: 17-19 89.5% 2nd half: 5-8 62.5% Game: 22-27 81.5%

Deadball Rebounds

Officials: Michael Greenstein, Kurt Walker, Milton Stowe Technical fouls: Cal State Northridge-Greene, Josh. BYU-ZYLSTRA, Brock; DAVIES, Brandon. Attendance: 2090 Marriott Center sellout

Score by periods
 1st
 2nd
 Total

 40
 35
 75

 46
 41
 87
 Cal State Northridge BYU

Last FG - CSUN 2nd-04:01, BYU 2nd-00:35. Largest lead - CSUN by 4 1st-12:24, BYU by 12 2nd-00:20.

Off 2nd Fast T/O Chance Break Bench 13 17 0 16 14 13 16 22 32 42

Score tied - 9 times. Lead changed - 4 times.

Official Basketball Box Score -- Game Totals -- Final Statistics

Montana vs BYU
11/28/12 7:05 pm at Salt Lake City UT Energy Solutions Arena

Montana 60 • 3-2, 0-0 Big Sky

			Total	3-Ptr		Reb	oun	ds							
##	Player		FG-FGA	FG-FGA	FT-FTA	Off	Def	Tot	PF	TP	Α	TO	Blk	Stl	Min
02	HENDERSON, Kevin	*	0-2	0-1	0-0	0	0	0	0	0	0	0	0	0	14
20	DESHIELDS, Keron	*	3-8	1-1	5-5	1	2	3	2	12	2	3	0	0	26
32	JAMAR, Kareem	*	6-11	1-2	4-6	1	8	9	1	17	2	2	0	0	35
40	WARD, Macillas	*	3-8	0-3	1-2	0	1	1	5	7	0	3	0	0	19
41	MARTIN, Andy	*	0-2	0-0	6-6	1	2	3	5	6	0	2	1	0	19
10	GREGORY, Jordan		3-7	2-4	0-0	1	2	3	1	8	3	1	0	2	32
12	WILEY, Jake		0-1	0-0	0-0	0	2	2	2	0	0	1	0	0	11
15	EMERSON, Nick		0-0	0-0	0-0	0	0	0	0	0	0	0	0	0	2
24	COLEMAN, Spencer		1-5	1-3	0-2	0	2	2	5	3	1	2	0	1	18
33	WEISNER, Mike		3-5	1-2	0-0	0	2	2	1	7	0	3	1	1	24
	Team					5	0	5							
	Totals		19-49	6-16	16-21	9	21	30	22	60	8	17	2	4	200

FG % 1st Half: 12-25 48.0% 2nd half: 7-24 29.2% Game: 19-49 38.8% 3FG % 1st Half: 4-9 44.4% 2nd half: 2-7 28.6% Game: 6-16 37.5% FT % 1st Half: 3-4 75.0% 2nd half: 13-17 76.5% Game: 16-21 76.2%

Deadball Rebounds 6

BYU 85 • 5-2, 0-0 WCC

			Total	3-Ptr		. Kei	ooun	as .							
##	Player		FG-FGA	FG-FGA	FT-FTA	Off	Def	Tot	PF	TP	Α	TO	Blk	Stl	Min
00	DAVIES, Brandon	*	6-13	0-1	9-17	3	7	10	0	21	6	1	2	4	33
02	CUSICK, Craig	*	2-6	2-5	0-0	0	3	3	3	6	2	0	0	3	27
03	HAWS, Tyler	*	6-12	1-4	5-6	0	2	2	0	18	3	3	1	1	31
12	SHARP, Josh	*	6-8	0-0	1-2	5	3	8	3	13	0	1	0	0	25
13	ZYLSTRA, Brock	*	3-6	2-5	0-0	1	4	5	4	8	2	1	0	1	28
01	DELGADO, Raul		2-3	1-2	0-0	0	0	0	2	5	1	0	0	1	10
05	AMBROSINO, Agustin		2-2	2-2	0-0	1	0	1	0	6	0	1	0	0	7
10	CARLINO, Matt		2-4	1-1	1-2	1	1	2	2	6	2	0	0	1	24
20	WINDER, Anson		0-1	0-1	0-0	0	0	0	0	0	0	0	0	0	4
23	CALVERT, Cory		0-0	0-0	0-0	0	0	0	1	0	1	0	0	0	2
33	AUSTIN, Nate		0-0	0-0	0-0	0	0	0	0	0	0	0	0	0	2
42	HARWARD, Ian		1-3	0-0	0-0	1	3	4	2	2	1	0	1	0	7
	Team					0	0	0							
	Totals		30-58	9-21	16-27	12	23	35	17	85	18	7	4	11	200

FG % 1st Half: 15-24 62.5% 2nd half: 15-34 44.1% Game: 30-58 51.7% 3FG % 1st Half: 6-10 60.0% 2nd half: 3-11 27.3% Game: 9-21 42.9% FT % 1st Half: 6-11 54.5% 2nd half: 10-16 62.5% Game: 16-27 59.3%

Officials: Michael Irving, Brett Nansel, Courtney Holmes Technical fouls: Montana-DESHIELDS, Keron. BYU-None. Attendance: 12378

Score by periods	1st	2nd	Total
Montana	31	29	60
BYU	42	43	85

Last FG - UM 2nd-02:09, BYU 2nd-00:48. Largest lead - UM None, BYU by 25 2nd-00:48.

Score tied - 1 time. Lead changed - 0 times.

Official Basketball Box Score -- Game Totals -- Final Statistics BYU vs Iowa State 12-01-12 1 p.m. at Ames, Iowa - Hilton Coliseum

Total 3-Ptr

BYU 62 • 5-3

							,,,,,,,,,,,,,,,,,,,,,,,,,,,,,,,,,,,,,,,								
##	Player		FG-FGA	FG-FGA	FT-FTA	Off	Def	Tot	PF	TP	Α	TO	Blk	Stl	Min
00	DAVIES, Brandon	*	7-17	0-2	6-10	3	3	6	4	20	3	3	1	2	30
02	CUSICK, Craig	*	0-1	0-1	0-0	0	3	3	1	0	3	1	0	1	22
03	HAWS, Tyler	*	4-13	1-4	0-0	1	1	2	2	9	3	5	0	2	29
12	SHARF, JUSH	*	0-0	0-0	0-0	0	2	2	1	0	0	1	1	0	12
13	ZYLSTRA, Brock	*	3-8	1-5	1-2	1	2	3	2	8	2	1	0	2	28
01	DELGADO, Raul		1-4	0-1	0-0	1	1	2	1	2	0	1	0	0	10
05	AMBROSINO, Agustin		0-0	0-0	0-0	0	0	0	1	0	0	0	0	0	3
10	CARLINO, Matt		5-11	1-4	1-1	0	3	3	1	12	3	1	0	0	24
20	WINDER, Anson		0-0	0-0	0-0	1	1	2	1	0	0	0	0	0	4
23	CALVERT, Cory		0-2	0-1	0-0	0	1	1	1	0	0	1	0	0	6
33	AUSTIN, Nate		3-5	1-2	1-2	4	1	5	0	8	1	3	0	3	23
42	HARWARD, Ian		1-4	0-0	1-2	0	1	1	2	3	0	0	0	0	9
	Team					4	3	7				1			
	Totals	T	24-65	4-20	10-17	15	22	37	17	62	15	18	2	10	200

Rehounds

FG % 1st Half: 14-33 42.4% 2nd half: 10-32 31.3% Game: 24-65 36.9% 3FG % 1st Half: 3-9 33.3% 2nd half: 1-11 9.1% Game: 4-20 20.0% FT % 1st Half: 6-9 66.7% 2nd half: 4-8 50.0% Game: 10-17 58.8%

Iowa State 83 ● 5-2

		Total	3-Ptr		Rel	ooun	ds							
##	Player	FG-FGA	FG-FGA	FT-FTA	Off	Def	Tot	PF	TP	Α	TO	Blk	Stl	Min
02	Babb, Chris *	2-6	1-5	0-0	0	0	0	1	5	0	0	0	1	32
03	Ejim, Melvin *	5-8	1-2	2-2	4	4	8	1	13	2	4	1	1	28
13	Lucious, Korie *	4-9	0-3	4-4	1	1	2	0	12	9	4	0	3	30
21	Clyburn, Will	9-16	4-7	10-11	1	4	5	0	32	0	2	2	2	30
22	Booker, Anthony	1-1	0-0	0-0	1	2	3	3	2	0	0	0	1	8
11	Okoro, Nkereuwem	0-0	0-0	0-0	0	0	0	0	0	0	0	0	0	2
12	McBeth, Austin	0-0	0-0	0-0	0	0	0	1	0	0	0	0	0	1
15	Long, Naz	0-0	0-0	0-0	0	0	0	1	0	1	1	0	0	4
24	Gibson, Percy	3-6	0-0	1-4	0	7	7	3	7	0	1	0	0	27
25	McGee, Tyrus	3-9	1-4	2-2	1	6	7	0	9	2	1	0	3	23
31	Niang, Georges	1-3	0-1	1-2	1	3	4	3	3	2	2	0	1	14
33	Ellerman, Tyler	0-0	0-0	0-0	0	0	0	0	0	0	0	0	0	1
	Team				1	3	4							
	Totals	28-58	7-22	20-25	10	30	40	13	83	16	15	3	12	200

FG % 1st Half: 15-29 51.7% 2nd half: 13-29 44.8% Game: 28-58 48.3% 3FG % 1st Half: 7-14 50.0% 2nd half: 0-8 0.0% Game: 7-22 31.8% FT % 1st Half: 11-15 73.3% 2nd half: 9-10 90.0% Game: 20-25 80.0%

Officials: Duke Edsall, Rick Crawford, Jeb Hartness Technical fouls: BYU-None. Iowa State-None. Attendance: 13739

Score by periods	1st	2nd	Total
BYU	37	25	62
Iowa State	48	35	83

Last FG - BYU 2nd-01:51, ISU 2nd-01:24. Largest lead - BYU by 2 1st-10:21, ISU by 22 2nd-02:54.

Off 2nd Fast T/O Chance Break Bench 13 8 4 25 21 12 4 19 Points Paint BYU 30 ISU 32

Score tied - 1 time. Lead changed - 8 times

Official Basketball Box Score -- Game Totals -- Final Statistics UTAH vs BYU

12/08/12 7:05 pm at Provo, Utah, Marriott Center

,,															
UTAH 58 • 6-3, 0-0 Pac 12															
			Total	3-Ptr		Rel	oour	ıds							
##	Player		FG-FGA	FG-FGA	FT-FTA	Off	Def	Tot	PF	TP	Α	TO	Blk	Stl	Min
01	Dean, Glen	*	3-10	3-6	1-2	0	4	4	1	10	3	3	0	0	32
05	DuBois, Jarred	*	1-8	0-6	2-4	0	2	2	4	4	2	6	0	1	33
21	Loveridge, Jordan	*	5-11	1-2	3-3	0	0	0	1	14	1	0	1	0	36
31	Bachynski, Dallin	*	2-3	0-0	3-4	2	7	9	4	7	2	2	1	0	16
43	Martin, Cedric	*	0-4	0-2	0-0	2	4	6	3	0	2	0	0	2	25
02	Dotson, Aaron		2-3	0-1	0-0	0	0	0	1	4	2	1	0	0	9
03	Seymour, Justin		1-6	1-5	2-2	0	6	6	2	5	0	2	0	0	18
10	Lenz, Renan		1-2	1-1	2-2	0	1	1	3	5	0	0	0	0	8
42	Washburn, Jason		4-5	0-0	1-1	3	4	7	2	9	0	1	2	0	23
	Team					2	3	5							
	Totals		19-52	6-23	14-18	9	31	40	21	58	12	15	4	3	200

Deadball Rebounds 2

BYU 61 • 6-3, 0-0 WCC

			Total	3-Ptr		Rel	ooun	ds							
##	Player		FG-FGA	FG-FGA	FT-FTA	Off	Def	Tot	PF	TP	Α	TO	Blk	Stl	Min
00	DAVIES, Brandon	*	4-10	0-0	3-6	4	2	6	3	11	0	3	3	2	33
02	CUSICK, Craig	*	2-6	2-5	2-2	0	0	0	2	8	2	2	0	2	29
03	HAWS, Tyler	*	2-10	0-3	10-10	2	4	6	2	14	1	1	0	1	34
12	SHARP, Josh	*	1-6	0-1	0-2	3	6	9	4	2	0	0	0	2	31
13	ZYLSTRA, Brock	*	0-6	0-4	0-0	0	5	5	1	0	1	3	0	0	21
01	DELGADO, Raul		0-1	0-1	0-0	1	0	1	0	0	0	0	0	0	1
10	CARLINO, Matt		7-13	5-10	0-0	0	3	3	2	19	5	2	0	3	30
20	WINDER, Anson		1-4	0-2	1-2	0	1	1	0	3	0	0	0	0	8
33	AUSTIN, Nate		1-4	0-0	0-0	1	2	3	1	2	0	0	0	0	9
42	HARWARD, Ian		1-1	0-0	0-1	2	0	2	1	2	0	0	0	0	4
	Team					3	3	6							
	Totals		19-61	7-26	16-23	16	26	42	16	61	9	11	3	10	200

FG % 1st Half: 9-31 29.0% 2nd half: 10-30 33.3% Game: 19-61 31.1% 3FG % 1st Half: 3-14 21.4% 2nd half: 4-12 33.3% Game: 7-26 26.9% FT % 1st Half: 5-6 83.3% 2nd half: 11-17 64.7% Game: 16-23 96.6% Deadball Rebounds 2

Officials: Mike Scyphers, Randy McCall, Ken Ditty Technical fouls: UTAH-None. BYU-DAVIES, Brandon. Attendance: 16109

Score by periods	1st	2nd	Total
UTAH	35	23	58
BYU	26	35	61

Last FG - UTAH 2nd-07:05, BYU 2nd-02:47. Largest lead - UTAH by 12 1st-02:59, BYU by 3 2nd-00:16.

	Points UTAH BYU	Bench 23 26
--	-----------------------	-------------------

Score tied - 6 times. Lead changed - 5 times.

Official Basketball Box Score -- Game Totals -- Final Statistics BYU vs Weber State 12/15/12 7:00 p.m. at Ogden, Utah (Dee Events Center)

BYU 78 • 7-3

			Total	3-Ptr		Rel	oour	ıds							
##	Player		FG-FGA	FG-FGA	FT-FTA	Off	Def	Tot	PF	TP	Α	TO	Blk	Stl	Min
03	HAWS, Tyler	f	6-15	1-2	10-10	2	4	6	2	23	3	1	1	2	38
12	SHARP, Josh	f	0-0	0-0	0-0	0	2	2	4	0	1	0	0	0	8
00	DAVIES, Brandon	С	14-17	0-0	5-6	2	6	8	2	33	1	3	1	0	36
02	CUSICK, Craig	g	1-3	0-1	0-0	0	4	4	3	2	1	0	0	0	23
10	CARLINO, Matt	g	3-7	0-3	0-0	0	4	4	3	6	2	6	0	1	30
01	DELGADO, Raul		1-2	0-1	0-0	0	2	2	2	2	2	0	0	2	12
05	AMBROSINO, Agustin		0-1	0-1	0-0	0	0	0	0	0	0	0	0	0	8
13	ZYLSTRA, Brock		0-2	0-1	0-0	1	1	2	0	0	0	1	0	0	11
23	CALVERT, Cory		3-4	1-1	2-2	0	1	1	1	9	0	1	0	0	10
33	AUSTIN, Nate		1-2	0-0	1-2	3	3	6	3	3	0	0	0	0	20
42	HARWARD, Ian		0-1	0-0	0-0	1	0	1	0	0	0	1	0	1	4
	Team					0	0	0							
	Totals		29-54	2-10	18-20	9	27	36	20	78	10	13	2	6	200

FG % 1st Half: 12-25 48.0% 2nd half: 17-29 58.6% Game: 29-54 53.7% 3FG % 1st Half: 0-4 0.0% 2nd half: 2-6 33.3% Game: 2-10 20.0% FT % 1st Half: 12-12 100.0 2nd half: 6-8 75.0% Game: 18-20 90.0%

Weber State 68 ● 4-3

			TOLAI	3=PU		. Rei	Journ	us .							
##	Player		FG-FGA	FG-FGA	FT-FTA	Off	Def	Tot	PF	TP	Α	TO	Blk	Stl	Min
13	OTIS, Frank	f	3-4	0-0	0-1	2	5	7	1	6	1	3	0	0	25
15	BERRY, Davion	f	10-14	1-4	4-5	0	2	2	3	25	2	2	0	2	30
44	TRESNAK, Kyle	С	1-4	0-0	2-5	1	1	2	3	4	0	2	0	0	17
04	BAMFORTH, Scott	g	1-8	1-5	0-2	0	1	1	2	3	3	1	0	0	28
05	RICHARDSON, Jordan	g	3-9	2-7	0-0	0	2	2	1	8	2	0	0	0	29
00	WHEELWRIGHT, Gelaun		4-9	0-3	4-4	1	1	2	3	12	3	1	0	1	20
21	BOLOMBOY, Joel		3-5	0-0	1-4	3	4	7	3	7	0	1	1	0	27
32	WILLIAMS, Royce		0-0	0-0	3-4	0	0	0	1	3	0	0	0	0	12
45	HAJEK, James		0-3	0-0	0-0	3	1	4	2	0	0	1	0	1	12
	Team					1	0	1							
	Totals	1	25-56	4-19	14-25	11	17	28	19	68	11	11	1	4	200

Deadball Rebounds

Officials: Horace Shields, Klaus Endrissat, Deldre Carr Technical fouls: BYU-None. Weber State-None. Attendance: 8695

Score by periods	1st	2nd	Total
BYU	36	42	78
Weber State	26	42	68

Last FG - BYU 2nd-00:40, WSU 2nd-00:32. Largest lead - BYU by 15 2nd-06:01, WSU by 2 1st-17:20.

Official Basketball Box Score -- Game Totals -- Final Statistics Eastern New Mexico vs BYU 12/18/12 7:05 pm at Provo, Utah, Marriott Center

Eastern New Mexico 62 • 5-6, 0-0 LSC

			lotai	. 3-Ptr		. Kei	ooun	as .							
##	Player		FG-FGA	FG-FGA	FT-FTA	Off	Def	Tot	PF	TP	Α	TO	Blk	Stl	Min
01	BLACKMON, Rodney	*	5-12	2-3	2-2	0	1	1	3	14	6	6	0	0	32
04	LOVE, Rafael	*	1-6	1-6	0-0	1	3	4	0	3	0	1	0	1	29
10	LANTZ, Kyle	*	0-3	0-1	0-0	0	2	2	0	0	0	0	0	2	18
11	HARDWELL, Dennis	*	3-8	1-2	2-2	1	3	4	0	9	3	1	0	1	21
20	MCFARLAND, Greg	*	4-7	0-2	0-0	2	1	3	3	8	2	2	0	0	24
03	HOULIHAN, Dylan		0-2	0-2	0-0	0	2	2	2	0	1	0	0	0	7
22	ROMERO, Jordan		4-9	4-9	0-0	1	4	5	2	12	1	1	0	0	23
23	DE LA CERDA, Deyton		0-3	0-1	0-0	1	1	2	2	0	0	0	0	0	12
24	AWOYE, Jordan		0-3	0-1	0-0	0	1	1	3	0	1	0	0	0	10
30	DOMINGO, Lawrence		4-8	0-0	2-5	1	4	5	1	10	1	3	0	0	16
32	HENRY, Phil		3-5	0-0	0-1	0	1	1	3	6	0	1	0	0	8
	Team					4	3	7							
	Totals		24-66	8-27	6-10	11	26	37	19	62	15	15	0	4	200

FG % 1st Half: 12-32 37.5% 2nd half: 12-34 35.3% Game: 24-66 36.4% 3FG % 1st Half: 5-15 33.3% 2nd half: 3-12 25.0% Game: 8-27 29.6% FT% 1st Half: 0-4 0.0% 2nd half: 6-10 0.00 Game: 6-10 60.0%

Total 2 Dtr

Deadball

BYU 95 • 8-3, 0-0 WCC

		lotai	. 3-Ptr		. Kei	oour	ıas .							
##	Player	FG-FGA	FG-FGA	FT-FTA	Off	Def	Tot	PF	TP	Α	TO	Blk	Stl	Min
00	DAVIES, Brandon *	6-10	1-1	4-5	1	5	6	1	17	3	0	2	1	21
02	CUSICK, Craig *	3-5	2-4	0-0	0	5	5	1	8	6	1	0	2	21
03	HAWS, Tyler *	9-15	1-4	0-0	1	4	5	0	19	1	2	0	2	26
10	CARLINO, Matt *	1-3	1-2	0-0	1	1	2	1	3	3	2	0	3	16
33	AUSTIN, Nate *	2-4	1-2	0-0	2	1	3	2	5	4	1	1	1	15
01	DELGADO, Raul	2-6	0-2	0-1	1	5	6	3	4	3	3	0	2	16
05	AMBROSINO, Agustin	6-13	1-5	1-2	2	6	8	2	14	2	0	0	0	22
12	SHARP, Josh	2-3	0-0	2-2	2	1	3	2	6	0	0	0	0	13
13	ZYLSTRA, Brock	2-3	1-1	1-2	0	2	2	0	6	0	0	0	0	11
20	WINDER, Anson	1-4	0-1	1-2	0	1	1	0	3	3	1	1	1	14
23	CALVERT, Cory	4-5	2-2	0-0	0	2	2	1	10	2	0	0	0	16
42	HARWARD, Ian	0-0	0-0	0-0	0	0	0	1	0	0	1	0	0	9
	Team				0	1	1							
	Totals	38-71	10-24	9-14	10	34	44	14	95	27	11	4	12	200

Doboundo

FG % 1st Half: 17-35 48.6% 2nd half: 21-36 58.3% Game: 38-71 53.5% 3FG % 1st Half: 4-9 44.4% 2nd half: 6-15 40.0% Game: 10-24 41.7% FT % 1st Half: 6-8 75.0% 2nd half: 3-6 50.0% Game: 9-14 64.3%

Officials: Richard Batsell, Michael Eggers, Tom Spitznagel Technical fouls: Eastern New Mexico-None. BYU-None. Attendance: 15820

Score by periods	1st	2nd	Total
Eastern New Mexico	29	33	62
BYU	44	51	95

Last FG - ENMU 2nd-00:10, BYU 2nd-01:41. Largest lead - ENMU by 2 1st-19:27, BYU by 37 2nd-01:41.

Off 2nd Fast T/O Chance Break Bench 11 12 2 28 15 11 17 43

Score tied - 2 times. Lead changed - 3 times.

Official Basketball Box Score -- Game Totals -- Final Statistics BYU vs Baylor 12/21/12 8:00 pm at Ferrell Center; Waco, Texas

BYU 64 • 8-4

		Total	3-Ptr		Rel	boun	ds							
##	Player	FG-FGA	FG-FGA	FT-FTA	Off	Def	Tot	PF	TP	Α	TO	Blk	Stl	Min
00	DAVIES, Brandon f	7-19	1-2	11-15	5	12	17	3	26	3	4	1	3	36
33	AUSTIN, Nate f	4-6	0-0	0-0	2	0	2	5	8	0	0	1	2	18
02	CUSICK, Craig g	0-3	0-2	0-0	1	2	3	1	0	2	4	0	1	22
03	HAWS, Tyler g	6-14	0-2	1-1	1	3	4	2	13	3	2	0	1	33
10	CARLINO, Matt g	4-9	0-2	0-0	1	2	3	3	8	1	3	0	1	27
01	DELGADO, Raul	2-5	1-2	2-2	0	2	2	2	7	0	0	0	0	17
05	AMBROSINO, Agustin	0-2	0-1	0-0	1	2	3	0	0	1	0	0	0	8
12	SHARP, Josh	0-0	0-0	0-0	0	2	2	1	0	0	0	0	0	10
13	ZYLSTRA, Brock	1-1	0-0	0-0	0	0	0	3	2	0	0	0	0	11
20	WINDER, Anson	0-1	0-0	0-0	0	0	0	0	0	0	0	0	0	6
23	CALVERT, Cory	0-2	0-1	0-0	0	2	2	1	0	1	1	0	0	10
42	HARWARD, Ian	0-0	0-0	0-0	0	0	0	1	0	0	0	1	0	2
	Team				1	1	2							
	Totals	24-62	2-12	14-18	12	28	40	22	64	11	14	3	8	200

FG % 1st Half: 13-31 41.9% 2nd half: 11-31 35.5% Game: 24-62 38.7% 3FG % 1st Half: 1-3 33.5% 2nd half: 1-9 11.1% Game: 2-12 16.7% FT % 1st Half: 4-5 80.0% 2nd half: 10-13 76.9% Game: 14-18 77.8%

Baylor 79 • 8-3

			Total	3-Ptr		Re	bour	ds							
##	Player		FG-FGA	FG-FGA	FT-FTA	Off	Def	Tot	PF	TP	Α	TO	Blk	Stl	Min
34	Jefferson, Cory	f	5-10	0-0	3-5	4	12	16	2	13	0	1	0	1	33
21	Austin, Isaiah	С	5-15	1-3	3-5	4	6	10	4	14	2	3	5	0	32
05	Heslip, Brady	9	4-7	3-5	0-0	1	0	1	0	11	1	0	0	0	33
22	Walton, A.J.	9	4-6	2-3	0-0	0	3	3	2	10	4	2	0	2	24
55	Jackson, Pierre	9	4-11	1-3	7-10	0	3	3	2	16	9	3	0	4	34
01	Rose, L.J.	1	0-1	0-1	0-0	0	0	0	0	0	1	0	0	0	6
02	Gathers, Rico		3-6	0-0	1-3	2	1	3	4	7	0	1	1	0	14
04	Franklin, Gary		2-3	2-3	2-2	0	2	2	1	8	2	1	0	2	17
14	Bello, Deuce		0-1	0-0	0-0	0	1	1	0	0	0	0	0	0	4
20	Lowery, Logan		0-0	0-0	0-0	0	0	0	0	0	0	0	0	0	1
23	Neubert, Jacob		0-0	0-0	0-0	0	0	0	0	0	0	0	0	0	1
35	Prince, Taurean		0-0	0-0	0-0	0	0	0	0	0	0	0	0	0	1
	Team					2	1	3							
	Totals	7	27-60	9-18	16-25	13	29	42	15	79	19	11	6	9	200

FG % 1st Half: 12-29 41.4% 2nd half: 15-31 48.4% Game: 27-60 45.0% 3FG % 1st Half: 5-10 50.6% 2nd half: 4-8 50.0% Game: 9-18 50.0% FT % 1st Half: 11-17 64.7% 2nd half: 5-8 62.5% Game: 16-25 60.0%

Officials: Jimmy Casas, Daryl Gelinas, Casey McClellan Technical fouls: BYU-CUSICK, Craig. Baylor-Gathers, Rico. Attendance: 7239 Fouled Out: BYU #33 Austin 9:06

 Score by periods
 1st
 2nd
 Total

 BYU
 31
 33
 64

 Baylor
 40
 39
 79

Last FG - BYU 2nd-01:08, BU 2nd-03:27. Largest lead - BYU by 11 1st-12:46, BU by 23 2nd-10:19.

| In Off 2nd Fast | Points | Paint | T/O | Chance Break | Bench | BYU | 42 | 16 | 12 | 0 | 9 | BU | 34 | 15 | 15 |

Score tied - 3 times. Lead changed - 2 times.

Official Basketball Box Score -- Game Totals -- Final Statistics Northern Arizona vs BYU 12/27/12 7:05 pm at Provo, Utah, Marriott Center

Northern Arizona 54 • 4-8, 1-1

			Total	3-Ptr		Rel	ooun	ds							
##	Player		FG-FGA	FG-FGA	FT-FTA	Off	Def	Tot	PF	TP	Α	TO	Blk	Stl	Min
20	BEWERNICK, Gaellan	f	2-4	0-0	0-0	3	4	7	2	4	1	0	0	0	22
33	JACOBSEN, Max	f	3-6	0-0	0-0	1	1	2	1	6	0	2	0	2	21
11	ROGERS, Gabe	g	2-13	0-6	4-5	1	2	3	0	8	3	10	0	0	32
12	RUSSELL, DeWayne	g	4-14	1-3	0-0	0	0	0	3	9	1	4	0	1	27
21	SALDIVAR, Stallon	g	3-6	2-3	0-0	1	8	9	2	8	4	3	0	3	35
01	HAMILTON, Blake		0-1	0-1	0-0	0	0	0	0	0	0	0	0	0	0
02	DUNN, Michael		7-9	1-3	2-2	0	4	4	2	17	1	2	0	1	19
10	HEINE, Chris		0-0	0-0	0-0	0	0	0	0	0	0	0	0	1	2
23	FLORES, Luis		0-2	0-2	0-0	0	0	0	0	0	0	0	0	0	4
30	GOSAR, Bryce		0-0	0-0	0-0	0	0	0	0	0	0	1	0	0	2
34	MARTIN, Jordyn		0-1	0-0	0-1	0	4	4	5	0	0	2	1	0	22
42	EKANEM, Ephraim		1-4	0-0	0-2	0	8	8	0	2	0	0	1	2	14
	Team					3	1	4							
	Totals		22-60	4-18	6-10	9	32	41	15	54	10	24	2	10	200

FG % 1st Halfr 9-30 30.0% 2nd half: 13-30 43.3% Game: 22-60 36.7% 3FG % 1st Halfr 2-9 22.2% 2nd half: 2-9 22.2% Game: 4-18 22.2% FT % 1st Halfr 3-3 10.00 2nd half: 3-7 42.9% Game: 6-10 60.0%

BYU 84 • 9-4, 0-0

Team

Player FG-FGA FG-FGA FT-FTA Off Def Tot PF TP A TO Blk Stl Min 00 DAVIES, Brandon 12 SHARP, Josh 13-16 0-1 1-1 1-3 0-0 03 HAWS, Tyler g g 5-10 3-4 25 CARLINO, Matt ZYLSTRA, Brock 3-9 2-4 4-7 0-1 0-0 18 0-1 3-5 2-3 0-0 13 g DELGADO Raul 17 CUSICK, Craig AMBROSINO, Agustin 0-3 3-7 0-0 0-2 13 23 2-6 05 WINDER, Anson CALVERT, Cory 0-2 1-4 0-2 0-2 1-2 1-3 17 12 23 0-3 0-1 12 5 AUSTIN, Nate 0-0 5-6 HARWARD, Ian 0-0 0-0

32-69 8-25 12-19 11 32 43 12

FG % 1st Half: 19-36 52.8% 2nd half: 13-33 39.4% Game: 32-69 46.4% 3FG % 1st Half: 4-12 33.3% 2nd half: 4-13 30.8% Game: 8-25 32.0% FT % 1st Half: 6-7 85.7% 2nd half: 6-12 50.0% Game: 12-19 63.2%

Deadball Rebounds

Officials: Michael Scyphers, Tony Padilla, Mark Cook Technical fouls: Northern Arizona-None. BYU-None. Attendance: 17342

Score by periods	1st	2nd	Total
Northern Arizona	23	31	54
BYU	48	36	84

Last FG - NAU 2nd-04:56, BYU 2nd-05:51. Largest lead - NAU by 2 1st-16:46, BYU by 38 2nd-10:16.

| In Off 2nd Fast | Paint T/O Chance Break Bench 18 6 8 6 19 40 18 11 15 28

84 20 13 4 15 200

Score tied - 1 time. Lead changed - 4 times.

Deadball Rebounds

Total 3-Ptr Rebounds

Official Basketball Box Score -- Game Totals -- Final Statistics Loyola Marymount vs BYU 1/3/13 7:05 pm at Provo, Utah, Marriott Center

Total

Loyola Marymount 51 ● 7-7, 0-1 WCC

		· IOCUI				Journ	us.							
##	Player	FG-FGA	FG-FGA	FT-FTA	Off	Def	Tot	PF	TP	Α	TO	Blk	Stl	Min
03	IRELAND, Anthony *	4-13	1-4	0-0	2	1	3	4	9	2	3	0	1	32
05	HAMILTON, Ashley *	5-15	3-4	3-3	3	1	4	1	16	2	4	0	1	34
15	OSBORNE, Alex *	1-4	0-0	0-0	2	1	3	3	2	0	0	1	2	19
23	FLINT, Chase *	0-8	0-5	0-0	1	6	7	1	0	2	2	0	0	29
24	EGBEYEMI, Ayodeji *	2-7	1-4	0-0	0	6	6	2	5	3	0	3	0	30
00	WALKER, Taylor	1-1	0-0	1-1	0	0	0	1	3	0	0	0	0	3
01	ENGLISH, Bruce	3-9	1-4	1-2	1	0	1	2	8	0	4	0	0	15
11	STOVER, Nick	2-6	0-1	0-1	0	0	0	0	4	0	0	0	0	10
21	DREXLER, Adam	0-0	0-0	0-0	0	0	0	0	0	0	1	0	0	2
22	OKONJI, Godwin	2-2	0-0	0-0	0	1	1	1	4	1	1	0	0	24
42	MORNAR, Marin	0-0	0-0	0-0	0	1	1	0	0	0	1	0	0	2
	Team				1	1	2							
	Totals	20-65	6-22	5-7	10	18	28	15	51	10	16	4	4	200

Rehounds

Rehounds

FG % 1st Half: 8-34 23.5% 2nd half: 12-31 38.7% Game: 20-65 30.8% 3FG % 1st Half: 3-12 25.0% 2nd half: 3-10 30.0% Game: 6-22 27.3% FT % 1st Half: 1-1 100.0 2nd half: 4-6 66.7% Game: 5-7 71.4%

Total 3-Ptr

BYU 92 • 11-4, 1-0 WCC

##	Player		FG-FGA	FG-FGA	FT-FTA	Off	Def	Tot	PF	TP	Α	TO	Blk	Stl	Min
00	DAVIES, Brandon	*	4-6	0-0	4-6	0	9	9	1	12	3	1	1	0	30
03	HAWS, Tyler	*	6-13	2-4	6-6	3	6	9	0	20	1	1	0	1	31
10	CARLINO, Matt	*	7-15	4-8	3-5	1	4	5	0	21	5	4	0	4	33
12	SHARP, Josh	*	3-5	0-0	1-2	8	4	12	1	7	2	2	0	2	27
13	ZYLSTRA, Brock	*	1-5	0-3	2-2	0	3	3	2	4	0	2	0	0	13
01	DELGADO, Raul		2-6	1-4	2-2	1	0	1	4	7	0	2	0	1	9
02	CUSICK, Craig		2-3	2-2	0-0	1	3	4	1	6	2	1	0	0	18
05	AMBROSINO, Agustin		2-3	1-1	0-0	1	3	4	1	5	1	1	0	1	9
20	WINDER, Anson		2-2	0-0	0-1	0	0	0	0	4	0	0	0	2	4
23	CALVERT, Cory		1-1	0-0	0-0	0	0	0	0	2	1	0	0	0	3
33	AUSTIN, Nate		1-4	0-1	0-0	3	4	7	1	2	1	0	0	0	17
42	HARWARD, Ian		0-0	0-0	0-0	0	0	0	2	0	0	0	0	1	4
44	KAUFUSI, Bronson		1-1	0-0	0-0	0	0	0	0	2	0	0	0	1	2
	Team					0	1	1							
	Totals		32-64	10-23	18-24	18	37	55	13	92	16	14	1	13	200

FG % 1st Half: 13-30 43.3% 2nd half: 19-34 55.9% Game: 32-64 50.0% 3FG % 1st Half: 5-13 38.5% 2nd half: 5-10 50.0% Game: 10-23 43.5% FT % 1st Half: 4-7 57.1% 2nd half: 14-17 82.4% Game: 18-24 75.0%

Officials: Kevin Brill, Ken Ditty, Deldre Carr Technical fouls: Loyola Marymount-None. BYU-None. Attendance: 18160

Score by periods	1st	2nd	Total
Loyola Marymount	20	31	51
BYU	35	57	92

Last FG - LMU 2nd-00:02, BYU 2nd-00:06. Largest lead - LMU by 6 1st-13:54, BYU by 44 2nd-00:06.

Off 2nd Fast T/O Chance Break Bench 8 2 4 19 19 9 12 28

Score tied - 2 times. Lead changed - 3 times

Official Basketball Box Score -- Game Totals -- Final Statistics Virginia Tech vs BYU 12/29/12 12:05 pm at Salt Lake City, Utah, EnergySolutions

Virginia Tech 71 • 9-3, 0-0

		Total	3-Ptr		Rel	ooun	ds							
##	Player	FG-FGA	FG-FGA	FT-FTA	Off	Def	Tot	PF	TP	Α	TO	Blk	Stl	Min
01	Robert Brown *	J 12	0-4	3-4	0	5	5	3	13	1	2	0	1	28
04	Cadarian Raines *	0-2	0-0	0-6	2	3	5	4	0	0	1	0	1	22
11	Erick Green *	4-17	0-5	4-6	0	1	1	0	12	6	2	0	1	31
31	Jarell Eddie *	5-12	1-4	6-6	2	5	7	2	17	2	2	2	0	30
42	C.J. Barksdale *	1-1	0-0	0-0	0	0	0	1	2	0	1	1	0	8
02	Joey van Zegeren	3-4	0-0	1-4	3	1	4	4	7	0	3	1	2	18
05	Marcus Patrick	0-1	0-0	0-2	0	1	1	1	0	0	0	0	0	2
10	Marquis Rankin	0-2	0-2	2-2	0	0	0	2	2	0	0	0	0	14
14	Greg Donlon	0-0	0-0	1-2	0	0	0	0	1	0	0	0	0	2
22	Christian Beyer	4-6	0-0	1-2	6	5	11	2	9	2	3	0	0	23
24	Joey Racer	1-1	0-0	0-0	0	0	0	0	2	0	0	0	0	6
25	Will Johnston	1-5	1-5	3-4	0	1	1	0	6	0	1	0	1	16
	Team				4	0	4							
	Totals	24-63	2-20	21-38	17	22	39	19	71	11	15	4	6	200

FG % 1st Half: 10-33 30.3% 2nd half: 14-30 46.7% Game: 24-63 38.1% FG % 1st Half: 1-8 12.5% 2nd half: 1-12 8.3% Game: 2-20 10.0% FT % 1st Half: 10-19 52.6% 2nd half: 11-19 57.9% Game: 21-38 55.3%

BYU 97 • 9-4, 0-0

			local	J-FU		I.C.	Journ	ius .							
##	Player		FG-FGA	FG-FGA	FT-FTA	Off	Def	Tot	PF	TP	Α	то	Blk	Stl	Min
00	DAVIES, Brandon	*	5-7	0-0	7-9	1	3	4	2	17	4	3	0	1	25
03	HAWS, Tyler	*	14-25	6-8	8-9	0	3	3	2	42	1	1	0	2	35
10	CARLINO, Matt	*	3-7	0-1	3-4	2	2	4	3	9	2	2	0	1	20
12	SHARP, Josh	*	3-5	0-1	4-5	1	2	3	2	10	1	0	0	0	24
13	ZYLSTRA, Brock	*	1-5	0-2	0-0	2	2	4	1	2	4	1	0	0	17
01	DELGADO, Raul		2-4	1-3	0-0	1	2	3	3	5	0	1	0	1	17
02	CUSICK, Craig		0-2	0-2	0-0	0	2	2	1	0	3	1	0	0	12
05	AMBROSINO, Agustin		0-2	0-1	0-0	1	0	1	1	0	0	1	0	0	5
20	WINDER, Anson		0-1	0-0	0-0	0	1	1	2	0	1	1	0	0	4
23	CALVERT, Cory		1-2	0-0	2-2	1	2	3	2	4	2	2	0	1	16
33	AUSTIN, Nate		3-7	0-1	0-0	3	5	8	5	6	0	1	0	0	17
42	HARWARD, Ian		1-4	0-0	0-0	2	3	5	1	2	0	3	0	0	8
	Team					6	1	7							
	Totals		33-71	7-19	24-29	20	28	48	25	97	18	17	0	6	200

FG % 1st Half: 18-30 60.0% 2nd half: 15-41 36.6% Game: 33-71 46.5% 3FG % 1st Half: 7-14 50.0% 2nd half: 0-5 0.0% Game: 7-19 36.8% FT % 1st Half: 13-16 81.3% 2nd half: 11-13 84.6% Game: 24-29 82.8%

Officials: Tommy Nunez, Jimmy Casas, Horace Shields Technical fouls: Virginia Tech-TEAM. BYU-None. Attendance: 15684

Score by periods	1st	2nd	Total
Virginia Tech	31	40	71
DVII	56	41	97

Last FG - VT 2nd-00:06, BYU 2nd-02:00. Largest lead - VT None, BYU by 32 2nd-15:21.

Off 2nd Fast T/O Chance Break Bench 10 10 6 27 14 18 7 17 Points VT BYU

Deadball Rebounds

Score tied - 0 times. Lead changed - 0 times.

Official Basketball Box Score -- Game Totals -- Final Statistics BYU vs San Francisco Dons 01/05/13 7:05 pm at San Francisco, CA (Memorial Gymnasium)

Total 3-Ptr

BYU 80 • 12-4 (2-0)

			Total	3-F LI		IVE	Journ	us .							
##	Player		FG-FGA	FG-FGA	FT-FTA	Off	Def	Tot	PF	TP	Α	TO	Blk	Stl	Min
00	DAVIES, Brandon	*	2-8	0-1	2-3	1	1	2	5	6	3	3	0	0	17
03	HAWS, Tyler	*	9-20	1-2	3-6	0	4	4	1	22	1	1	0	0	37
10	CARLINO, Matt	*	8-15	2-6	4-6	1	6	7	2	22	4	1	0	5	38
12	SHARP, Josh	*	3-4	0-0	0-1	4	6	10	1	6	0	2	0	0	35
13	ZYLSTRA, Brock	*	6-8	3-4	1-2	1	6	7	2	16	1	1	1	2	34
01	DELGADO, Raul		0-1	0-1	0-0	0	0	0	0	0	1	0	0	0	6
02	CUSICK, Craig		1-3	1-3	1-2	0	4	4	1	4	0	0	0	0	17
20	WINDER, Anson		0-0	0-0	0-0	1	0	1	1	0	0	1	0	0	1
33	AUSTIN, Nate		1-3	0-1	0-0	1	1	2	1	2	0	0	0	0	10
42	HARWARD, Ian		0-0	0-0	0-0	0	0	0	2	0	0	0	0	0	1
44	KAUFUSI, Bronson		1-1	0-0	0-0	1	0	1	0	2	0	0	0	0	4
	Team					0	0	0							
	Totals		31-63	7-18	11-20	10	28	38	16	80	10	9	1	7	200

Rehounds

FG % 1st Half: 14-32 43.8% 2nd half: 17-31 54.8% Game: 31-63 49.2% 3FG % 1st Half: 5-11 45.5% 2nd half: 2-7 28.6% Game: 7-18 38.9% FT % 1st Half: 4-6 66.7% 2nd half: 7-14 50.0% Game: 11-20 55.0%

San Francisco Dons 76 • 8-7 (0-2)

		Total	J 1 CI			Journ	us .							
Player		FG-FGA	FG-FGA	FT-FTA	Off	Def	Tot	PF	TP	Α	TO	Blk	Stl	Min
ADAMS, Chris	*	3-6	3-6	0-0	0	1	1	1	9	0	0	0	0	29
XU, Tao	*	1-4	0-0	0-0	0	1	1	4	2	0	2	0	0	13
DICKERSON, Cole	*	8-13	3-4	3-6	3	6	9	3	22	2	3	0	1	36
DERKSEN, Tim	*	3-7	1-4	2-4	0	7	7	3	9	3	3	0	0	35
DOOLIN, Cody	*	8-13	2-4	4-5	0	4	4	2	22	10	4	0	1	38
CHRISTIANSEN, Matt		1-3	0-0	0-0	0	1	1	2	2	0	1	0	0	13
HOFFMANN, Gavin		0-0	0-0	0-0	0	0	0	1	0	0	0	0	0	1
HOLMES, Avry		1-4	1-2	0-0	1	2	3	2	3	0	1	0	1	17
TOLLEFSEN, Mark		3-6	1-4	0-0	0	5	5	1	7	0	0	0	0	18
ROGERS, Frank		0-0	0-0	0-0	0	0	0	0	0	0	0	0	0	0+
Team					0	3	3							
Totals		28-56	11-24	9-15	4	30	34	19	76	15	14	0	3	200
	ADAMS, Chris XU, Tao DICKERSON, Cole DERKSEN, Tim DOOLIN, Cody CHRISTIANSEN, Matt HOFFMANN, Gavin HOLMES, Avry TOLLEFSEN, Mark ROGERS, Frank Team	ADAMS, Chris XU, Tao DICKERSON, Cole DERKSEN, Tim * DOOLIN, Cody CHRISTIANSEN, Matt HOFFMANN, Gavin HOLMES, Avry TOLLEFSEN, Mark ROGERS, Frank Team	Player											

FG % 1st Half: 16-26 61.5% 2nd half: 12-30 40.0% Game: 28-56 50.0% 3FG % 1st Half: 9-13 69.2% 2nd half: 2-11 18.2% Game: 11-24 45.8% FT % 1st Half: 5-7 71.4% 2nd half: 4-8 50.0% Game: 9-15 60.0%

Deadball Rebounds 1

Deadball Rebounds

Officials: Tony Padilla, Deron White, Horace Shields Technical fouls: BYU-None. San Francisco Dons-None. Attendance: 2123

Score by periods	1st	2nd	Total
BYU	37	43	80
San Francisco Dons	46	30	76

Last FG - BYU 2nd-01:51, USF 2nd-00:25. Largest lead - BYU by 6 2nd-01:51, USF by 14 1st-03:30.

Off 2nd Fast T/O Chance Break Bench 19 12 2 8 13 3 0 12

Official Basketball Box Score -- Game Totals -- Final Statistics Pepperdine vs BYU 01/10/13 7:05 pm at Provo, Utah, Marriott Center

Pepperdine 51 • 9-7, 1-2

Pe	pperdine 51 • 9-7, 1-2														
			Total	3-Ptr		Rel	boun	ds							
##	Player		FG-FGA	FG-FGA	FT-FTA	Off	Def	Tot	PF	TP	Α	TO	Blk	Stl	Min
00	JACKSON, Lorne	*	3-8	1-5	1-2	0	0	0	2	8	0	3	0	0	21
01	BAKER, Jordan	*	7-12	2-3	4-4	1	4	5	2	20	3	6	0	0	33
05	DAVIS, Stacy	*	2-6	0-0	0-0	0	8	8	0	4	0	0	0	1	30
45	RAINES, Jett	*	1-3	0-0	0-0	0	4	4	2	2	0	3	0	0	24
55	MAEHLEN, Jan	*	1-1	0-0	0-0	2	2	4	3	2	0	0	0	0	13
11	RUSSELL, Atif		0-1	0-0	1-4	0	0	0	3	1	1	0	0	0	6
13	MILLS, Austin		1-7	1-5	1-2	0	1	1	1	4	2	1	0	0	25
31	SKOUEN, Nikolas		2-4	2-4	0-0	2	1	3	1	6	1	3	0	2	21
34	OCHENJE, Manny		1-2	0-0	0-0	0	0	0	2	2	0	0	0	0	5
50	DE FREITAS, Moriba		1-4	0-0	0-0	1	3	4	2	2	0	0	1	0	22
	Team					1	3	4							
	Totals		19-48	6-17	7-12	7	26	33	18	51	7	16	1	3	200

FG % 1st Half: 13-26 50.0% 2nd half: 6-22 27.3% Game: 19-48 39.6% 3FG % 1st Half: 5-9 55.6% 2nd half: 1-8 12.5% Game: 6-17 35.3% FT % 1st Half: 4-4 100.0 2nd half: 3-8 37.5% Game: 7-12 58.3% Deadball Rebounds

Total 3-Ptr

BYU 76 • 13-4, 3-0

			TOLAI	3=PU		Rei	Journ	ius .							
##	Player		FG-FGA	FG-FGA	FT-FTA	Off	Def	Tot	PF	TP	Α	TO	Blk	Stl	Min
00	DAVIES, Brandon	*	6-13	0-0	7-9	4	5	9	2	19	2	1	1	2	33
03	HAWS, Tyler	*	8-14	1-3	7-7	1	1	2	0	24	1	1	0	2	30
10	CARLINO, Matt	*	4-8	3-4	2-3	0	4	4	2	13	4	0	0	2	25
12	SHARP, Josh	*	0-3	0-0	0-0	4	1	5	0	0	0	0	0	0	19
13	ZYLSTRA, Brock	*	2-7	0-4	1-2	0	4	4	2	5	6	1	0	3	27
01	DELGADO, Raul		0-2	0-2	0-0	0	0	0	1	0	0	1	0	0	5
02	CUSICK, Craig		4-6	0-1	0-0	0	2	2	3	8	2	0	0	2	20
05	AMBROSINO, Agustin		1-3	1-1	0-0	2	3	5	0	3	0	1	0	0	10
20	WINDER, Anson		1-2	0-0	0-0	0	0	0	0	2	0	0	0	1	5
23	CALVERT, Cory		0-2	0-2	0-0	0	1	1	0	0	1	0	0	0	6
33	AUSTIN, Nate		1-3	0-0	0-1	2	4	6	3	2	2	1	0	0	15
44	KAUFUSI, Bronson		0-0	0-0	0-0	0	0	0	1	0	0	0	0	1	5
	Team					1	0	1							
	Totals		27-63	5-17	17-22	14	25	39	14	76	18	6	1	13	200

FG % 1st Half: 9-32 28.1% 2nd half: 18-31 58.1% Game: 27-63 42.9% 3FG % 1st Half: 2-11 18.2% 2nd half: 3-6 50.0% Game: 5-17 29.4% FT% 1st Half: 10-12 83.3% 2nd half: 7-10 70.0% Game: 17-22 77.3%

Officials: Michael Eggers, Brett Nansel, Jimmy Casas Technical fouls: Pepperdine-None. BYU-None. Attendance: 14888

Score by periods	1st	2nd	Total
Pepperdine	35	16	51
BYU	30	46	76

Last FG - PEP 2nd-02:41, BYU 2nd-01:37. Largest lead - PEP by 9 1st-04:44, BYU by 25 2nd-01:37.

	In	Off	2nd	Fast	
Points	Paint	T/O	Chance	Break	Bench
PEP	22	2	10	0	15
BYU	26	23	14	16	15

Score tied - 1 time. Lead changed - 5 times.

Official Basketball Box Score -- Game Totals -- Final Statistics BYU vs Santa Clara 01/12/13 1:30 pm at Santa Clara, Calif.

BYU 82 • 14-4, 4-0 WCC

			Total	3-Ptr		Rel	ooun	ds .							
##	Player		FG-FGA	FG-FGA	FT-FTA	Off	Def	Tot	PF	TP	Α	TO	Blk	Stl	Min
00	DAVIES, Brandon	f	4-8	0-0	5-8	0	8	8	2	13	2	7	1	2	33
12	SHARP, Josh	f	2-5	1-1	0-0	3	2	5	1	5	2	1	0	2	33
03	HAWS, Tyler	g	10-14	1-2	3-4	2	3	5	2	24	1	2	0	3	35
10	CARLINO, Matt	g	5-14	1-4	2-2	2	3	5	2	13	8	0	0	3	35
13	ZYLSTRA, Brock	g	6-8	3-4	0-0	0	2	2	4	15	3	0	0	0	23
01	DELGADO, Raul		0-0	0-0	0-0	0	0	0	0	0	0	0	0	0	0+
02	CUSICK, Craig		0-0	0-0	0-0	0	1	1	0	0	0	0	0	0	8
05	AMBROSINO, Agustin		0-0	0-0	0-0	0	0	0	1	0	0	1	0	0	5
20	WINDER, Anson		2-5	0-0	6-8	1	3	4	2	10	0	0	1	1	14
33	AUSTIN, Nate		1-2	0-1	0-0	1	3	4	1	2	2	0	0	1	13
42	HARWARD, Ian		0-0	0-0	0-0	0	0	0	0	0	0	0	0	0	0+
44	KAUFUSI, Bronson		0-0	0-0	0-0	0	0	0	0	0	0	0	0	0	1
	Team					3	0	3							
	Totals		30-56	6-12	16-22	12	25	37	15	82	18	11	2	12	200

FG % 1st Half: 17-32 53.1% 2nd half: 13-24 54.2% Game: 30-56 53.6% 3FG % 1st Half: 4-8 50.0% 2nd half: 2-4 50.0% Game: 6-12 50.0% FT % 1st Half: 3-4 75.0% 2nd half: 13-18 72.2% Game: 16-22 72.7%

Santa Clara 64 • 12-6, 1-3 WCC

Ju	11ta Clara 0-7 - 12 0, 1	_													
			Total	3-Ptr		Rel	oun	ds							
##	Player		FG-FGA	FG-FGA	FT-FTA	Off	Def	Tot	PF	TP	Α	TO	Blk	Stl	Min
15	TRASOLINI, Marc	f	8-12	0-1	1-1	6	8	14	3	17	0	3	1	1	32
42	COWELS, Raymond III	f	5-13	4-7	0-0	4	4	8	4	14	1	1	0	4	26
35	GARRETT, Robert	С	0-2	0-0	0-0	1	1	2	3	0	0	0	1	1	13
00	ROQUEMORE, Evan	g	1-10	0-4	1-4	0	0	0	2	3	8	4	1	0	33
21	FOSTER, Kevin	g	9-19	3-8	1-2	0	1	1	1	22	3	4	1	1	38
03	CLARK, Brandon		0-2	0-1	0-0	0	2	2	0	0	3	2	1	1	18
20	JOHNSON, Denzel		0-0	0-0	0-0	0	0	0	0	0	0	0	0	0	2
24	CLARKE, Julian		0-1	0-1	0-0	0	0	0	0	0	0	0	0	0	4
25	McARTHUR, John		0-0	0-0	0-0	3	0	3	4	0	0	0	1	0	8
31	HARRISON, Niyi		0-1	0-0	3-4	0	2	2	1	3	0	1	1	1	15
44	ATANGA, Yannick		2-5	0-0	1-4	3	1	4	2	5	0	0	0	0	11
	Team					2	0	2							
	Totals		25-65	7-22	7-15	19	19	38	20	64	15	15	7	q	200

FG % 1st Half: 12-29 41.4% 2nd half: 13-36 36.1% Game: 25-65 38.5% 3F6 % 1st Half: 4-10 40.0% 2nd half: 3-12 25.0% Game: 7-22 31.8% Game: The 1st Half: 4-6 66.7% 2nd half: 3-9 33.3% Game: 7-15 46.7% Deadball Rebounds 4,1

Officials: Frank Harvey, Glen Mayberry, Jeff Ketchu Technical fouls: BYU-None. Santa Clara-None. Attendance: 2853 Kevin Foster broke the WCC record for career threes made at 10:44, 1st H

core by periods	1st	2nd	Total
BYU	41	41	82
Santa Clara	32	32	64

Last FG - BYU 2nd-03:02, SCU 2nd-00:18. Largest lead - BYU by 21 2nd-00:47, SCU by 2 1st-18:37.

Score tied - 4 times. Lead changed - 5 times.

Official Basketball Box Score -- Game Totals -- Final Statistics Saint Mary's vs BYU 01/16/13 9:05 pm at Provo, Utah, Marriott Center

Saint Mary's 70 • 14-4, 3-1

			Total	3-Ptr		Reb	oun	ds							
##	Player		FG-FGA	FG-FGA	FT-FTA	Off	Def	Tot	PF	TP	Α	TO	Blk	Stl	Min
00	WALDOW, Brad	*	1-3	0-0	2-2	5	2	7	3	4	1	4	1	0	20
01	PAGE, Jorden	*	0-2	0-2	0-0	0	0	0	1	0	0	0	0	0	3
03	YOUNG, Mitchell	*	5-8	0-0	0-0	1	6	7	1	10	2	1	1	0	25
04	DELLAVEDOVA, Matthe	*	6-16	3-8	3-4	0	2	2	4	18	8	1	0	2	36
14	HOLT, Stephen	*	8-16	5-9	1-3	1	4	5	2	22	1	0	0	0	38
05	ROWLEY, Kyle		0-0	0-0	0-0	0	0	0	0	0	0	0	0	0	5
12	GIUSTI, Jordan		0-3	0-1	0-0	1	2	3	2	0	1	0	1	2	14
15	LEVESQUE, Beau		0-2	0-0	1-2	1	0	1	2	1	2	2	0	0	21
33	HODGSON, Matt		0-1	0-0	2-2	0	1	1	2	2	0	0	0	0	11
35	WALKER III, James		5-9	2-5	1-2	3	4	7	0	13	0	2	0	2	27
	Team					2	1	3							
	Totals		25-60	10-25	10-15	14	22	36	17	70	15	10	3	6	200

BYU 69 • 14-5, 4-1

ы	0 09 • 14-3, 4-1														
			Total	3-Ptr		Rel	ooun	ds							
##	Player		FG-FGA	FG-FGA	FT-FTA	Off	Def	Tot	PF	TP	Α	TO	Blk	Stl	Min
00	DAVIES, Brandon	*	6-14	0-1	0-0	0	0	0	5	12	2	2	1	0	24
03	HAWS, Tyler	*	8-16	0-2	7-8	1	6	7	2	23	1	1	0	1	38
10	CARLINO, Matt	*	6-12	2-4	2-3	0	4	4	2	16	5	6	0	0	34
12	SHARP, Josh	*	1-1	1-1	0-0	1	1	2	2	3	2	0	0	1	18
13	ZYLSTRA, Brock	*	2-2	2-2	0-0	0	4	4	0	6	3	2	1	0	33
02	CUSICK, Craig		0-0	0-0	0-0	0	1	1	0	0	3	0	0	0	11
05	AMBROSINO, Agustin		0-1	0-1	0-0	0	0	0	0	0	0	0	0	0	1
20	WINDER, Anson		1-1	1-1	0-0	0	4	4	1	3	1	0	0	0	14
33	AUSTIN, Nate		3-4	0-1	0-1	2	2	4	2	6	1	0	1	0	27
	Team					1	2	3							
	Totals		27-51	6-13	9-12	- 5	24	29	14	69	18	11	3	2	200

FG % 1st Half: 15-28 53.6% 2nd half: 12-23 52.2% Game: 27-51 52.9% 3FG % 1st Half: 3-7 42.9% 2nd half: 3-6 50.0% Game: 6-13 46.2% FT % 1st Half: 1-3 33.3% 2nd half: 8-9 88.9% Game: 9-12 75.0% Deadball Rebounds

Officials: Michael Irving, Richard Cartmell, Michael Scyphers Technical fouls: Saint Mary's-None. BYU-None. Attendance: 14857

7 4	2	
/ 4	· >	70
4 3	5	69
	4 3	4 35

Last FG - SMC 2nd-00:00, BYU 2nd-00:02. Largest lead - SMC by 6 2nd-12:19, BYU by 16 1st-12:36.

Points	In Paint	Off T/O	2nd Chance	Fast Break	Bench
SMC	22	13	4	4	16
BYU	20	7	10	8	9

Score tied - 7 times. Lead changed - 11 times.

Official Basketball Box Score -- Game Totals -- Final Statistics San Diego vs BYU 01/19/13 7:05 pm at Provo, Utah, Marriott Center

Total 3-Ptr

San Diego 57 • 11-9, 4-1

##	Player	FG-FGA	FG-FGA	FT-FTA	Off	Def	Tot	PF	TP	Α	ТО	Blk	Stl	Min
00	ANDERSON, Chris *	3-4	0-0	7-12	0	4	4	2	13	7	2	0	2	32
01	DEE, Johnny *	5-13	5-10	0-0	0	5	5	3	15	1	0	0	0	33
05	MANRESA, Chris *	3-7	0-0	1-2	0	6	6	0	7	1	1	2	0	19
25	FAJEMISIN, Simi *	1-2	0-0	3-4	2	2	4	3	5	1	3	0	0	18
32	RANCIFER, Ken *	3-8	2-5	0-0	1	1	2	5	8	1	3	0	0	23
02	DAVIS, Mike	2-5	0-2	0-0	0	0	0	0	4	0	0	0	0	17
13	STACKHOUSE, Keith	0-0	0-0	0-0	0	0	0	0	0	0	1	0	0	4
20	MILES, Cameron	0-4	0-0	0-0	0	1	1	0	0	1	1	0	0	15
23	GUIDRY, Trey	0-1	0-0	0-0	0	0	0	0	0	0	0	0	0	3
31	SINIS, John	0-3	0-2	0-0	0	1	1	0	0	0	0	0	1	10
33	KOK, Jito	0-0	0-0	3-5	0	3	3	2	3	0	1	4	0	18
40	KRAMER, Dennis	1-2	0-1	0-0	0	1	1	3	2	0	1	0	0	8
	Team				0	2	2							
	Totals	18-49	7-20	14-23	3	26	29	18	57	12	13	6	3	200

Rebounds

FG % 1st Half: 9-25 36.0% 2nd half: 9-24 37.5% Game: 18-49 36.7% 3FG % 1st Half: 5-7 71.4% 2nd half: 2-13 15.4% Game: 7-20 35.0% FT% 1st Half: 8-11 72.7% 2nd half: 6-12 50.0% Game: 14-23 60.9%

Deadball Rebounds 4

BYU 74 • 15-5, 5-1

		lotai	3-Ptr		. Kei	ooun	as .							
##	Player	FG-FGA	FG-FGA	FT-FTA	Off	Def	Tot	PF	TP	Α	TO	Blk	Stl	Min
00	DAVIES, Brandon *	7-12	0-0	3-4	1	6	7	4	17	0	2	0	2	21
03	HAWS, Tyler *	8-20	0-3	9-9	1	1	2	0	25	1	2	0	0	34
10	CARLINO, Matt *	5-14	1-6	0-1	0	3	3	1	11	6	0	0	3	29
12	SHARP, Josh *	1-1	0-0	1-2	0	1	1	4	3	1	0	0	0	10
13	ZYLSTRA, Brock *	4-8	1-4	1-2	2	5	7	0	10	4	2	0	2	29
01	DELGADO, Raul	0-0	0-0	0-0	0	0	0	0	0	0	0	0	0	2
02	CUSICK, Craig	1-1	0-0	0-0	0	1	1	0	2	3	0	0	0	15
05	AMBROSINO, Agustin	0-0	0-0	0-0	0	2	2	1	0	0	0	0	0	6
20	WINDER, Anson	2-2	1-1	1-1	1	1	2	3	6	0	1	0	1	10
23	CALVERT, Cory	0-0	0-0	0-0	0	0	0	0	0	0	1	0	0	3
33	AUSTIN, Nate	0-2	0-0	0-0	2	7	9	4	0	1	1	2	1	32
42	HARWARD, Ian	0-1	0-0	0-0	0	0	0	1	0	0	0	0	0	2
44	KAUFUSI, Bronson	0-1	0-0	0-0	1	4	5	0	0	0	1	0	0	7
	Team				3	2	5							
	Totals	28-62	3-14	15-19	11	33	44	18	74	16	10	2	9	200

FG % 1st Half: 16-33 48.5% 2nd half: 12-29 41.4% Game: 28-62 45.2% 3FG % 1st Half: 1-7 14.3% 2nd half: 2-7 28.6% Game: 3-14 21.4% FT % 1st Half: 10-12 83.3% 2nd half: 5-7 71.4% Game: 15-19 78.9% Deadball Rebounds 1

Officials: Dennis Flannery Jr., Sam Haddad, Klaus Endrissat Technical fouls: San Diego-RANCIFER, Ken; TEAM. BYU-None. Attendance: 17281

Score by periods	1st	2nd	Total
San Diego	31	26	57
BYU	43	31	74

Off 2nd Fast T/O Chance Break Bench 0 3 2 9 17 11 16 8 Points USD BYU Last FG - USD 2nd-02:21, BYU 2nd-02:54. Largest lead - USD by 5 1st-18:37, BYU by 19 1st-04:37. Score tied - 0 times. Lead changed - 1 time.

Official Basketball Box Score -- Game Totals -- Final Statistics BYU COUGARS vs GONZAGA BULLDOGS 01/24/13 8:00 pm at McCARTHEY ATHLEIC CENTER - SPOKANE, WA

BYU COUGARS 63 • 15-6; 5-2

			Total	3-Ptr		Rel	ooun	ıds į							
##	Player		FG-FGA	FG-FGA	FT-FTA	Off	Def	Tot	PF	TP	Α	TO	Blk	Stl	Min
00	DAVIES, Brandon	f	5-13	0-0	4-5	3	3	6	4	14	0	4	0	3	29
12	SHARP, Josh	f	5-6	0-1	4-6	0	1	1	4	14	0	0	0	0	18
03	HAWS, Tyler	g	0-9	0-1	1-2	1	3	4	2	1	0	2	0	1	33
10	CARLINO, Matt	g	4-11	1-7	2-2	0	1	1	2	11	4	4	0	4	32
13	ZYLSTRA, Brock	g	1-6	1-2	3-3	1	3	4	2	6	1	1	0	1	20
01	DELGADO, Raul		0-0	0-0	0-0	0	0	0	0	0	0	0	0	0	1
02	CUSICK, Craig		0-1	0-0	2-2	0	0	0	1	2	2	0	0	1	16
05	AMBROSINO, Agustin		0-0	0-0	0-0	0	0	0	0	0	0	0	0	0	1
20	WINDER, Anson		2-8	1-4	1-2	1	0	1	2	6	2	0	0	2	18
33	AUSTIN, Nate		4-5	1-2	0-0	5	0	5	3	9	0	2	3	2	27
44	KAUFUSI, Bronson		0-0	0-0	0-0	0	1	1	0	0	0	0	1	0	5
	Team					3	3	6				1			
	Totals		21-59	4-17	17-22	14	15	29	20	63	9	14	4	14	200

FG % 1st Half: 8-31 25.8% 2nd half: 13-28 46.4% Game: 21-59 35.6% 3FG % 1st Half: 1-10 10.0% 2nd half: 3-7 42.9% Game: 4-17 23.5% FT % 1st Half: 4-5 80.0% 2nd half: 13-17 75.5% Game: 17-22 73.5%

GONZAGA BULLDOGS 83 • 18-2; 5-0

			rotai	3-Ptr		Ket	oun	ıas							
##	Player		FG-FGA	FG-FGA	FT-FTA	Off	Def	Tot	PF	TP	Α	TO	Blk	Stl	Min
13	OLYNYK, Kelly	f	9-9	0-0	8-8	1	8	9	0	26	5	3	1	1	31
20	HARRIS, Elias	f	8-11	0-1	9-13	4	6	10	2	25	1	1	2	1	33
04	PANGOS, Kevin	g	4-9	4-8	0-0	1	2	3	4	12	2	4	0	3	38
05	BELL JR., Gary	g	2-10	1-6	0-0	0	2	2	3	5	4	5	0	1	27
30	HART, Mike	g	2-2	1-1	0-0	0	3	3	2	5	2	1	0	0	18
03	DRANGINIS, Kyle		0-0	0-0	0-0	0	0	0	0	0	0	1	0	1	5
10	EDI, Guy Landry		1-1	0-0	0-0	1	0	1	1	2	0	1	0	0	3
11	STOCKTON, David		1-1	0-0	2-2	0	0	0	3	4	3	1	0	2	18
24	KARNOWSKI, Przemek		1-3	0-0	0-0	0	1	1	1	2	0	1	0	0	6
35	DOWER, Sam		0-2	0-0	0-0	2	1	3	2	0	0	1	2	0	10
43	BARHAM, Drew		1-3	0-2	0-0	0	1	1	0	2	0	0	0	0	11
	Team					1	3	4							
	Totals		29-51	6-18	19-23	10	27	37	18	83	17	19	5	9	200
3FG	6 % 1st Half: 2-9 22.2%	2nd	d half: 14 d half: 4 d half: 11	-9 44.4	% Gan	ne: 2 ne: 0 ne: 1	5-18	33	.9% .3% .6%						Deadball ebounds 1

Officials: Michael Reed, Michael Scyphers, Jimmy Casas Technical fouls: BYU COUGARS-SHARP, Josh. GONZAGA BULLDOGS-None. Attendance: 6000

 1st
 2nd
 Total

 21
 42
 63

 40
 43
 83
 Score by periods GONZAGA BULLDOGS

Last FG - BYU 2nd-02:59, GON 2nd-00:26. Largest lead - BYU None, GON by 23 2nd-19:36.

Off T/O 19 17 Chance Break 13 6 12 5

Score tied - 0 times. Lead changed - 0 times.

Official Basketball Box Score -- Game Totals -- Final Statistics BYU vs Portland 01/26/13 7:30 PM at Portland, Ore. (Chiles Center)

BYU 85 • 16-6, 6-2 WCC

			Total	3-Ptr		Rel	ooun	ds							
##	Player		FG-FGA	FG-FGA	FT-FTA	Off	Def	Tot	PF	TP	Α	то	Blk	Stl	Min
00	DAVIES, Brandon	f	7-14	0-0	6-11	3	8	11	3	20	1	3	1	2	34
12	SHARP, Josh	f	3-4	0-0	0-0	4	1	5	3	6	2	1	0	0	27
03	HAWS, Tyler	g	5-14	2-4	7-10	1	2	3	3	19	2	2	0	3	35
10	CARLINO, Matt	g	10-17	2-2	2-3	1	1	2	1	24	6	2	0	4	37
13	ZYLSTRA, Brock	g	2-6	1-4	0-0	0	3	3	5	5	3	2	0	2	24
02	CUSICK, Craig		1-1	1-1	0-0	0	1	1	2	3	1	0	0	0	12
05	AMBROSINO, Agustin		0-0	0-0	0-0	0	0	0	0	0	0	0	0	0	1
20	WINDER, Anson		2-3	0-1	2-3	1	2	3	2	6	1	1	0	1	15
33	AUSTIN, Nate		1-1	0-0	0-0	0	2	2	5	2	0	0	2	0	15
	Team					0	0	0							
	Totals		31-60	6-12	17-27	10	20	30	24	85	16	11	- 3	12	200

FG % 1st Half: 15-29 51.7% 2nd half: 15-31 51.6% Game: 31-60 51.7% 3FG % 1st Half: 1-5 20.0% 2nd half: 5-7 71.4% Game: 6-12 50.0% FT % 1st Half: 8-12 66.7% 2nd half: 9-15 60.0% Game: 17-27 63.0%

Portland 67 • 8-14, 1-6 WCC

			Total	3-Ptr		Rel	boun	ds							
##	Player		FG-FGA	FG-FGA	FT-FTA	Off	Def	Tot	PF	TP	Α	TO	Blk	Stl	Min
00	BAILEY, Kevin	f	5-9	0-1	2-3	1	0	1	5	12	0	3	0	1	21
12	VAN DER MARS, Thoma	f	3-6	0-0	1-2	1	3	4	2	7	1	1	1	0	20
32	NICHOLAS, Ryan	С	6-11	2-3	2-4	1	10	11	3	16	1	3	0	2	32
15	RODGERS, Derrick	g	2-2	0-0	2-2	0	0	0	0	6	4	5	0	0	28
45	REINFELDS, Oskars	g	1-5	1-3	3-7	1	5	6	2	6	4	2	0	0	28
01	PRESSLEY, Bryce		3-5	0-1	0-0	1	2	3	1	6	4	0	0	3	27
03	RILEY, Tanner		1-1	1-1	0-0	0	1	1	1	3	0	0	0	0	1
11	EHLERS, Jake		0-1	0-0	1-2	1	0	1	2	1	1	1	0	0	11
14	BARKER, Riley		1-5	0-1	2-4	1	3	4	2	4	0	2	2	1	17
21	THIELEKE, Korey		1-4	0-2	4-6	2	0	2	1	6	0	0	2	1	15
	Team					1	2	3							
	Totals		23-49	4-12	17-30	10	26	36	19	67	15	17	5	8	200

FG % 1st Half: 12-25 48.0% 2nd half: 11-24 45.8% Game: 23-49 46.9% 3F6 % 1st Half: 2-4 50.0% 2nd half: 2-8 25.0% Game: 4-12 33.3% FT% 1st Half: 3-8 37.5% 2nd half: 14-22 63.6% Game: 17-30 56.7%

Officials: Michael Greenstein, Milton Stowe, Scott Harris Technical fouls: BYU-None. Portland-RILEY, Tanner. Attendance: 3078 POR No. 3 Tanner Riley Ejected

Score by periods	1st	2nd	Total
BYU	39	46	85
Portland	29	38	67

Last FG - BYU 2nd-00:41, POR 2nd-03:14. Largest lead - BYU by 21 2nd-14:53, POR None

Off 2nd Fast T/O Chance Break Bench 24 11 8 11 4 10 4 20

Score tied - 1 time. Lead changed - 0 times

Official Basketball Box Score -- Game Totals -- Final Statistics Brigham Young vs Pepperdine 01/31/13 7:03 p.m. at Malibu, Calif. (Firestone Fieldhouse)

Brigham Young 63 • 17-6, 7-2 WCC

			iotai	3-PU		. Kei	Journ	ius .							
##	Player		FG-FGA	FG-FGA	FT-FTA	Off	Def	Tot	PF	TP	Α	TO	Blk	Stl	Min
00	DAVIES, Brandon	f	10-17	0-1	0-2	4	8	12	3	20	3	1	1	0	33
12	SHARP, Josh	f	0-1	0-0	0-0	0	2	2	1	0	0	0	0	0	10
03	HAWS, Tyler	g	9-18	3-6	0-2	0	2	2	1	21	3	3	0	0	36
10	CARLINO, Matt	g	3-11	1-3	5-5	2	3	5	1	12	4	3	0	3	31
13	ZYLSTRA, Brock	g	0-3	0-3	0-0	0	2	2	2	0	1	2	0	0	25
02	CUSICK, Craig		0-1	0-0	0-0	0	0	0	1	0	1	0	0	0	6
05	AMBROSINO, Agustin		0-0	0-0	0-0	0	0	0	0	0	0	0	0	0	2
20	WINDER, Anson		2-4	2-3	0-0	0	1	1	2	6	1	0	0	3	25
23	CALVERT, Cory		0-1	0-0	0-0	0	1	1	0	0	0	0	0	0	5
33	AUSTIN, Nate		1-3	0-0	2-2	3	3	6	4	4	0	1	0	1	22
44	KAUFUSI, Bronson		0-1	0-0	0-0	2	1	3	1	0	1	1	0	0	5
	Team					0	2	2							
	Totals		25-60	6-16	7-11	11	25	36	16	63	14	11	1	7	200

Rehounds

3-Ptr

FG % 1st Half: 10-32 31.3% 2nd half: 15-28 53.6% Game: 25-60 41.7% 3FG % 1st Half: 0-9 0.0% 2nd half: 6-7 85.7% Game: 6-16 37.5% FT % 1st Half: 0-2 0.0% 2nd half: 7-9 77.8% Game: 7-11 63.6% Deadball Rebounds

Pepperdine 61 • 10-11, 2-6 WCC

			Total	3-Ptr		Rel	oour	ds							
##	Player		FG-FGA	FG-FGA	FT-FTA	Off	Def	Tot	PF	TP	Α	TO	Blk	Stl	Min
45	RAINES, Jett	f	4-6	0-0	0-0	1	7	8	1	8	1	1	1	1	29
50	DE FREITAS, Moriba	f	0-3	0-0	0-0	5	2	7	1	0	2	2	2	1	21
00	JACKSON, Lorne	3	3-12	0-7	2-2	0	2	2	3	8	7	4	0	5	32
01	BAKER, Jordan	9	4-10	2-4	2-5	0	2	2	2	12	2	2	0	1	24
31	SKOUEN, Nikolas	9	6-9	4-7	0-0	0	3	3	3	16	0	2	0	0	38
05	DAVIS, Stacy		5-9	0-0	7-8	1	6	7	1	17	2	1	0	0	32
11	RUSSELL, Atif		0-2	0-1	0-0	0	0	0	2	0	1	1	0	0	14
13	MILLS, Austin		0-1	0-1	0-0	0	0	0	0	0	0	0	0	0	4
55	MAEHLEN, Jan		0-0	0-0	0-0	0	0	0	2	0	0	1	0	0	6
	Team					0	4	4							
	Totals	7	22-52	6-20	11-15	7	26	33	15	61	15	14	3	8	200

FG % 1st Half: 11-28 39.3% 2nd half: 11-24 45.8% Game: 22-52 42.3% 3FG % 1st Half: 3-11 27.3% 2nd half: 3-9 33.3% Game: 6-20 30.0% FT % 1st Half: 6-6 10.00 2nd half: 5-9 55.6% Game: 11-15 73.3%

Officials: Richard Batsell, Daryl Gelinas, Deldre Carr Technical fouls: Brigham Young-None. Pepperdine-None. Attendance: 1824

Score by periods	1st	2nd	Total
Brigham Young	20	43	63
Pepperdine	31	30	61

Last FG - BYU 2nd-00:14, PEP 2nd-01:12. Largest lead - BYU by 4 2nd-04:36, PEP by 12 2nd-19:07.

 Off
 2nd
 Fast

 T/O
 Chance
 Break
 Bench

 21
 11
 4
 10

 9
 4
 10
 17

Score tied - 5 times. Lead changed - 5 times.

Official Basketball Box Score -- Game Totals -- Final Statistics Santa Clara vs BYU 02/02/13 7:05 p.m. at Marriott Center, Provo, Utah

Total 3-Ptr

Santa Clara 79 • 17-7, 6-3

						J								
##	Player	FG-FGA	FG-FGA	FT-FTA	Off	Def	Tot	PF	TP	Α	TO	Blk	Stl	Min
00	ROQUEMORE, Evan *	4-10	1-4	5-5	0	1	1	3	14	2	1	0	3	23
15	TRASOLINI, Marc *	5-10	0-0	5-6	4	4	8	1	15	0	0	0	0	32
21	FOSTER, Kevin *	6-18	3-9	3-4	0	4	4	4	18	9	4	0	1	36
42	COWELS, Raymond III *	3-9	3-8	4-4	0	3	3	2	13	0	1	0	2	31
44	ATANGA, Yannick *	1-3	0-0	0-3	4	5	9	3	2	0	2	0	0	18
03	CLARK, Brandon	4-9	1-2	2-3	0	2	2	1	11	2	1	0	0	23
04	PERRICONE, Kyle	0-0	0-0	0-0	0	0	0	0	0	0	0	0	0	1
20	JOHNSON, Denzel	0-0	0-0	2-2	0	1	1	0	2	0	0	0	0	1
24	CLARKE, Julian	1-2	1-1	0-0	1	0	1	1	3	1	0	0	0	7
25	McARTHUR, John	0-0	0-0	0-0	0	0	0	2	0	0	0	0	0	10
31	HARRISON, Niyi	0-1	0-0	1-2	2	0	2	3	1	0	2	0	0	13
35	GARRETT, Robert	0-1	0-0	0-0	0	0	0	3	0	0	0	1	0	5
	Team				1	1	2							
	Totals	24-63	9-24	22-29	12	21	33	23	79	14	11	1	6	200

Rehounds

FG % 1st Half: 15-34 44.1% 2nd half: 9-29 31.0% Game: 24-63 38.1% 3FG % 1st Half: 7-12 58.3% 2nd half: 2-12 16.7% Game: 9-24 37.5% FT% 1st Half: 9-9 100.0 2nd half: 13-20 65.0% Game: 22-29 75.9%

Deadball Rebounds 3

Deadball Rebounds

BYU 96 • 18-6, 8-2

		lotai	3-Ptr		Ret	ooun	ıas							
##	Player	FG-FGA	FG-FGA	FT-FTA	Off	Def	Tot	PF	TP	Α	TO	Blk	Stl	Min
00	DAVIES, Brandon	5-10	0-0	6-13	2	9	11	3	16	2	3	1	2	34
03	HAWS, Tyler	11-17	0-2	2-4	1	1	2	1	24	5	2	0	1	35
10	CARLINO, Matt	10-17	3-6	5-5	0	3	3	1	28	6	4	1	2	33
13	ZYLSTRA, Brock	3-4	1-1	1-2	0	8	8	1	8	3	0	0	2	32
20	WINDER, Anson	0-0	0-0	0-0	0	0	0	1	0	0	0	0	0	12
01	DELGADO, Raul	0-1	0-1	0-0	0	0	0	0	0	0	0	1	0	2
02	CUSICK, Craig	1-1	1-1	0-0	0	0	0	2	3	2	0	0	0	9
05	AMBROSINO, Agustin	0-1	0-0	2-2	0	0	0	1	2	0	0	0	0	3
12	SHARP, Josh	5-7	0-0	4-4	4	2	6	4	14	1	0	0	1	24
23	CALVERT, Cory	0-0	0-0	0-0	0	0	0	1	0	0	1	0	0	1
33	AUSTIN, Nate	0-1	0-0	1-2	1	4	5	3	1	0	0	0	0	10
42	HARWARD, Ian	0-1	0-0	0-0	0	0	0	1	0	0	0	0	0	1
44	KAUFUSI, Bronson	0-0	0-0	0-0	0	1	1	1	0	0	0	0	0	4
	Team				2	3	5							
	Totals	35-60	5-11	21-32	10	31	41	20	96	19	10	3	8	200

FG % 1st Half: 15-27 55.6% 2nd half: 20-33 60.6% Game: 35-60 58.3% 3FG % 1st Half: 25-5 40.0% 2nd half: 3-6 50.0% Game: 5-11 45.5% FT% 1st Half: 15-21 71.4% 2nd half: 6-11 54.5% Game: 21-32 65.0%

Officials: Tommy Nunez, Brett Nansel, Marc Beasley Technical fouls: Santa Clara-None. BYU-None. Attendance: 17228

Score by periods	1st	2nd	Total
Santa Clara	46	33	79
BYU	47	49	96

Last FG - SCU 2nd-00:32, BYU 2nd-02:00. Largest lead - SCU by 3 1st-17:21, BYU by 23 2nd-05:20.

Points SCU BYU

Score tied - 10 times. Lead changed - 8 times.

Official Basketball Box Score -- Game Totals -- Final Statistics BYU vs San Diego 2/7/13 7:05 pm at San Diego, CA (Jenny Craig Pavilion)

BYU 68 • 18-7 (8-3 WCC)

			Total	3-Ptr		Rel	ooun	ds							
##	Player		FG-FGA	FG-FGA	FT-FTA	Off	Def	Tot	PF	TP	Α	TO	Blk	Stl	Min
00	DAVIES, Brandon	f	8-14	0-0	4-10	4	6	10	3	20	2	1	0	3	34
12	SHARP, Josh	f	0-0	0-0	0-0	0	0	0	2	0	2	0	0	0	9
03	HAWS, Tyler	g	10-17	2-2	5-7	2	1	3	2	27	0	3	0	3	40-
10	CARLINO, Matt	g	4-14	1-7	0-0	0	3	3	4	9	4	5	0	4	37
13	ZYLSTRA, Brock	g	0-7	0-4	0-0	2	4	6	4	0	2	2	0	0	28
02	CUSICK, Craig		1-1	1-1	0-0	0	1	1	1	3	0	2	0	1	13
05	AMBROSINO, Agustin		1-2	1-2	0-0	0	0	0	0	3	0	1	0	0	1
20	WINDER, Anson		1-3	0-1	0-0	0	1	1	3	2	0	0	0	0	13
33	AUSTIN, Nate		1-4	0-1	1-3	2	6	8	0	3	0	1	1	1	21
42	HARWARD, Ian		0-0	0-0	0-0	0	0	0	0	0	0	0	0	0	1
44	KAUFUSI, Bronson		0-0	0-0	1-2	1	0	1	0	1	0	0	0	0	3
	Team					1	0	1							
	Totals		26-62	5-18	11-22	12	22	34	19	68	10	15	1	12	200

FG % 1st Half: 15-29 51.7% 2nd half: 11-33 33.3% Game: 26-62 41.9% 3FG % 1st Half: 3-10 30.0% 2nd half: 2-8 25.0% Game: 5-18 27.8% FT % 1st Half: 3-7 42.9% 2nd half: 8-15 53.3% Game: 11-22 50.0%

San Diego 74 • 13-12 (6-4 WCC)

		Total	J-PU		Rei	Journ	us							
##	Player	FG-FGA	FG-FGA	FT-FTA	Off	Def	Tot	PF	TP	Α	TO	Blk	Stl	Min
05	MANRESA, Chris f	5-11	0-0	0-0	3	7	10	1	10	1	2	0	0	28
32	RANCIFER, Ken f	6-13	3-6	1-2	1	1	2	5	16	6	1	2	0	31
40	KRAMER, Dennis f	4-7	0-1	0-2	2	8	10	4	8	2	3	1	0	19
00	ANDERSON, Chris g	2-6	0-1	2-2	0	4	4	1	6	5	6	0	4	36
01	DEE, Johnny g	6-10	3-6	4-5	1	1	2	2	19	0	3	0	0	36
13	STACKHOUSE, Keith	0-0	0-0	0-0	0	0	0	0	0	0	0	0	0	2
20	MILES, Cameron	1-2	0-1	2-2	0	4	4	0	4	0	3	0	0	15
25	FAJEMISIN, Simi	2-2	0-0	3-3	1	1	2	1	7	0	1	0	0	10
31	SINIS, John	0-2	0-2	0-0	1	1	2	1	0	2	1	0	0	11
33	KOK, Jito	2-3	0-0	0-0	0	2	2	2	4	0	0	2	0	12
	Team				0	3	3							
	Totals	28-56	6-17	12-16	9	32	41	17	74	16	20	5	4	200

FG % 1st Half: 16-33 48.5% 2nd half: 12-23 52.2% Game: 28-56 50.0% 3FG % 1st Half: 16- 16.7% 2nd half: 5:11 45.5% Game: 17-1 35.3% FT % 1st Half: 7-7 10.00 2nd half: 5-9 55.6% Game: 12-16 75.0%

Deadball

Officials: Jimmy Casas, Kurt Walker, Ronald Brokenbrough Technical fouls: BYU-None. San Diego-None. Attendance: 3296

Score by periods	1st	2nd	Total
BYU	36	32	68
San Diego	40	34	74

Last FG - BYU 2nd-00:13, USD 2nd-03:02. Largest lead - BYU by 8 1st-13:50, USD by 11 2nd-13:56.

	In	Off	2nd	Fast	
Points	Paint	T/O	Chance	Break	Bench
BYU	38	23	2	8	12
USD	32	15	7	4	15

Score tied - 5 times. Lead changed - 8 times.

Official Basketball Box Score -- Game Totals -- Final Statistics San Francisco vs BYU 02/09/13 7:05 pm at Provo, Utah, Marriott Center

San Francisco 99 • 11-13, 4-7

			Total	3-Ptr		Rel	oour	ıds							
#	# Player		FG-FGA	FG-FGA	FT-FTA	Off	Def	Tot	PF	TP	Α	TO	Blk	Stl	Min
1	o ADAMS, Chris	*	6-8	5-6	0-2	0	3	3	3	17	3	1	0	2	28
2	5 DICKERSON, Cole	*	6-9	1-4	1-2	1	10	11	4	14	3	2	1	0	31
3	CHRISTIANSEN, Matt	*	1-2	0-0	1-2	0	3	3	5	3	0	2	0	0	12
3	2 DERKSEN, Tim	*	0-5	0-2	0-0	1	4	5	0	0	1	1	1	0	13
4	5 DOOLIN, Cody	*	6-8	2-3	2-4	0	3	3	1	16	8	1	0	1	28
1	2 HOLMES, Avry		3-7	3-5	8-10	0	1	1	2	17	1	1	0	1	28
1	5 XU, Tao		1-3	0-0	1-2	3	1	4	0	3	0	2	0	0	7
2	1 PARKER, De'End		8-11	3-3	4-6	1	2	3	2	23	4	1	0	0	30
2	3 TOLLEFSEN, Mark		0-0	0-0	2-2	0	1	1	0	2	1	0	0	0	7
3	1 ROGERS, Frank		1-3	0-0	2-4	1	1	2	5	4	0	1	0	0	16
	Team					1	1	2							
	Totals		32-56	14-23	21-34	8	30	38	22	99	21	12	2	4	200

FG % 1st Half: 14-31 45.2% 2nd half: 18-25 72.0% Game: 32-56 57.1% 3FG % 1st Half: 5-13 38.5% 2nd half: 9-10 90.0% Game: 14-23 60.9% FT % 1st Half: 6-13 46.2% 2nd half: 15-21 71.4% Game: 21-34 61.8%

Total 3-Ptr

Deadball Rebounds

BYU 87 • 18-8, 8-4

		locui				Journ	us .							
##	Player	FG-FGA	FG-FGA	FT-FTA	Off	Def	Tot	PF	TP	Α	TO	Blk	Stl	Min
00	DAVIES, Brandon *	4-12	0-0	5-7	2	7	9	4	13	3	3	0	1	31
03	HAWS, Tyler *	4-16	0-4	8-8	1	3	4	4	16	4	1	0	0	38
10	CARLINO, Matt *	4-12	1-4	1-2	0	0	0	2	10	3	1	0	0	23
12	SHARP, Josh *	2-3	0-0	2-2	3	3	6	2	6	1	1	0	1	23
13	ZYLSTRA, Brock *	6-12	2-6	4-4	0	3	3	2	18	1	0	0	1	31
02	CUSICK, Craig	4-5	3-3	1-2	0	3	3	3	12	3	0	0	4	25
05	AMBROSINO, Agustin	0-0	0-0	0-0	0	0	0	0	0	0	0	0	0	0+
20	WINDER, Anson	0-0	0-0	2-2	0	0	0	1	2	0	0	0	0	6
23	CALVERT, Cory	1-3	0-2	1-1	0	0	0	1	3	1	0	0	0	8
33	AUSTIN, Nate	1-1	0-0	0-0	0	1	1	2	2	0	1	0	0	10
44	KAUFUSI, Bronson	2-2	0-0	1-1	1	0	1	2	5	0	0	0	1	5
	Team				3	0	3							
	Totals	28-66	6-19	25-29	10	20	30	23	87	16	7	0	8	200

Rehounds

FG % 1st Half: 17-35 48.6% 2nd half: 11-31 35.5% Game: 28-66 42.4% 3F6 % 1st Half: 2-9 22.2% 2nd half: 4-10 40.0% Game: 6-19 31.6% FT% 1st Half: 12-12 10.00 2nd half: 13-17 76.5% Game: 25-29 86.2%

Officials: Michael Irving, Ken Ditty, Justin Van Duyne Technical fouls: San Francisco-None. BYU-HAWS, Tyler. Attendance: 15477

Score by periods	1st	2nd	Total
San Francisco	39	60	99
BYU	48	39	87

Last FG - USF 2nd-00:23, BYU 2nd-00:08. Largest lead - USF by 16 2nd-00:45, BYU by 15 2nd-18:13.

Score tied - 4 times. Lead changed - 3 times.

Official Basketball Box Score -- Game Totals -- Final Statistics Portland vs BYU 02/16/13 7:05 pm at Provo, Utah, Marriott Center

Portland 72 • 10-18, 3-10

			Total	3-Ptr		Reb	oun	ds							
##	Player		FG-FGA	FG-FGA	FT-FTA	Off	Def	Tot	PF	TP	Α	TO	Blk	Stl	Min
00	BAILEY, Kevin	*	3-8	0-2	0-0	1	1	2	3	6	1	2	0	0	19
01	PRESSLEY, Bryce	*	1-4	0-3	0-0	0	3	3	0	2	8	1	0	4	34
12	VAN DER MARS, Thoma	*	7-10	0-0	5-7	1	3	4	3	19	2	2	0	1	22
15	RODGERS, Derrick	*	2-9	0-2	0-0	0	1	1	0	4	5	2	0	1	28
32	NICHOLAS, Ryan	*	3-7	1-1	0-0	0	3	3	3	7	0	1	0	0	26
03	RILEY, Tanner		5-8	4-6	1-2	0	1	1	0	15	2	1	0	0	19
11	EHLERS, Jake		3-4	2-3	0-0	1	3	4	0	8	1	1	0	1	18
14	BARKER, Riley		0-2	0-0	1-2	0	1	1	2	1	0	1	1	0	14
25	AHERN, David		0-0	0-0	0-1	0	0	0	0	0	0	0	0	0	0
45	REINFELDS, Oskars		4-8	2-5	0-2	2	1	3	2	10	3	1	0	0	20
	Team					5	1	6							
	Totals		28-60	9-22	7-14	10	18	28	13	72	22	12	1	7	200

FG % 1st Half: 10-30 33.3% 2nd half: 18-30 60.0% Game: 28-60 46.7% 3FG % 1st Half: 3-11 27.3% 2nd half: 6-11 54.5% Game: 9-22 40.9% FT % 1st Half: 2-5 40.0% 2nd half: 5-9 55.6% Game: 7-14 50.0%

BYU 86 • 19-8, 9-4

		lotal	3-Ptr		Rei	ooun	ids .							
##	Player	FG-FGA	FG-FGA	FT-FTA	Off	Def	Tot	PF	TP	Α	TO	Blk	Stl	Min
00	DAVIES, Brandon *	8-12	0-0	7-8	1	3	4	1	23	5	3	3	0	29
02	CUSICK, Craig *	3-7	3-5	1-2	0	3	3	2	10	7	1	0	0	36
03	HAWS, Tyler *	13-19	1-2	1-2	2	6	8	0	28	3	0	0	2	35
10	CARLINO, Matt *	4-6	1-1	1-1	0	2	2	1	10	7	2	1	2	32
13	ZYLSTRA, Brock *	3-6	1-3	2-2	0	6	6	2	9	0	2	0	1	25
01	DELGADO, Raul	0-1	0-1	0-0	0	0	0	0	0	0	0	0	0	2
05	AMBROSINO, Agustin	0-0	0-0	0-0	0	0	0	3	0	0	0	0	0	1
12	SHARP, Josh	0-1	0-0	0-0	1	0	1	2	0	1	0	0	0	12
20	WINDER, Anson	1-2	0-1	0-0	0	0	0	0	2	3	0	0	0	10
23	CALVERT, Cory	0-1	0-0	0-0	0	0	0	1	0	0	0	0	0	2
33	AUSTIN, Nate	1-1	0-0	0-1	2	0	2	1	2	0	0	0	0	8
44	KAUFUSI, Bronson	1-1	0-0	0-0	1	0	1	1	2	0	0	0	0	8
	Team				0	4	4							
	Totals	34-57	6-13	12-16	7	24	31	14	86	26	8	4	5	200

FG % 1st Half: 17-28 60.7% 2nd half: 17-29 58.6% Game: 34-57 59.6% 3FG % 1st Half: 4-8 50.0% 2nd half: 2-5 40.0% Game: 6-13 46.2% FT % 1st Half: 8-11 72.7% 2nd half: 4-5 80.0% Game: 12-16 75.0%

Deadball Rebounds 2

Officials: Richard Cartmell, Richard Batsell, James Giron Technical fouls: Portland-None. BYU-None. Attendance: 17009

Score by periods	1st	2nd	Total
Portland	25	47	72
BYLL	46	40	86

Last FG - POR 2nd-00:43, BYU 2nd-02:40. Largest lead - POR None, BYU by 24 2nd-09:17.

	In	Off	2nd	Fast	
Points	Paint	T/O	Chance	Break	Bench
POR	24	8	9	6	34
BYU	34	14	6	6	6

Score tied - 1 time. Lead changed - 0 times.

Official Basketball Box Score -- Game Totals -- Final Statistics Utah State vs BYU 02/19/13 7:05 pm at Provo, Utah, Marriott Center

Utah State 68 • 18-7, 9-5 WAC

	5														
			Total	3-Ptr		. Rei	oour	ds .							
##	Player		FG-FGA	FG-FGA	FT-FTA	Off	Def	Tot	PF	TP	Α	TO	Blk	Stl	Min
00	Davis, Marcel	*	2-6	0-3	1-2	0	2	2	4	5	0	3	0	1	34
01	Clifford, Ben	*	2-3	0-0	0-0	0	2	2	4	4	2	2	1	0	27
05	Shaw, Jarred	*	6-11	0-0	1-4	0	8	8	5	13	0	4	2	1	28
15	Jean, Marvin	*	4-11	2-8	1-2	2	2	4	1	11	4	5	1	2	37
21	Butterfield, Spencer	*	6-16	2-8	7-8	4	10	14	4	21	5	3	0	1	36
04	Lopez, Matt		0-0	0-0	0-0	0	0	0	1	0	0	0	0	0	0+
20	Roland, TeNale		1-2	1-2	2-2	1	1	2	4	5	1	1	0	0	13
25	Stone, Jordan		2-3	0-0	5-9	3	0	3	1	9	2	0	4	0	25
	Team					3	1	4							
	Totals		23-52	5-21	17-27	13	26	39	24	68	14	18	8	5	200

FG % 1st Half: 11-25 44.0% 2nd half: 12-27 44.4% Game: 23-52 44.2% 3FG % 1st Half: 2-13 15.4% 2nd half: 3-18 37.5% Game: 5-21 23.8% FT % 1st Half: 8-15 53.3% 2nd half: 9-12 75.0% Game: 17-27 63.0%

BYU 70 • 20-8, 9-4 WCC

	•		Total	3-Ptr		Rel	oour	ıds							
##	Player		FG-FGA	FG-FGA	FT-FTA	Off	Def	Tot	PF	TP	Α	TO	Blk	Stl	Min
00	DAVIES, Brandon	*	2-5	0-0	6-6	0	4	4	4	10	1	3	0	3	24
02	CUSICK, Craig	*	1-7	0-4	2-2	3	2	5	3	4	2	2	0	3	27
03	HAWS, Tyler	*	7-19	1-5	12-14	1	1	2	2	27	0	1	0	3	36
10	CARLINO, Matt	*	3-12	1-7	2-2	0	3	3	3	9	5	2	0	1	32
13	ZYLSTRA, Brock	*	4-6	2-4	0-1	1	2	3	4	10	1	1	0	1	20
01	DELGADO, Raul		0-0	0-0	0-0	0	0	0	2	0	0	0	0	0	2
05	AMBROSINO, Agustin		0-0	0-0	0-0	0	0	0	0	0	0	0	0	0	1
12	SHARP, Josh		0-1	0-0	2-2	1	1	2	1	2	0	1	0	1	13
20	WINDER, Anson		0-0	0-0	4-6	1	3	4	0	4	0	0	0	0	11
23	CALVERT, Cory		1-3	0-1	0-0	0	0	0	1	2	1	1	0	1	8
33	AUSTIN, Nate		0-0	0-0	0-0	2	1	3	4	0	0	1	0	1	11
44	KAUFUSI, Bronson		1-1	0-0	0-0	1	2	3	3	2	0	0	2	0	15
	Team					2	2	4							
	Totals		19-54	4-21	28-33	12	21	33	27	70	10	12	2	14	200

FG % 1st Half: 11-24 45.8% 2nd half: 8-30 26.7% Game: 19-54 35.2% 3FG % 1st Half: 3-11 27.3% 2nd half: 1-10 10.0% Game: 4-21 19.0% FT % 1st Half: 16-20 80.0% 2nd half: 12-13 92.3% Game: 28-33 84.8%

Officials: Larry Spaulding, Eric Curry, Tom O'Neil Technical fouls: Utah State-None. BYU-None. Attendance: 16569

Score by periods	1st	2nd	Total
Utah State	32	36	68
BYU	41	29	70

Last FG - USU 2nd-01:33, BYU 2nd-00:01. Largest lead - USU by 2 1st-18:55, BYU by 11 2nd-19:04.

Off 2nd Fast T/O Chance Break Bench 14 15 6 14 18 12 5 10

Score tied - 3 times. Lead changed - 5 times.

Official Basketball Box Score -- Game Totals -- Final Statistics BYU vs Saint Mary's (CA) 2/21/13 8pm at Moraga, Calif.

BYU 57 • 20-9, 9-5 WCC

		Total	3-Ptr		Rel	ooun	ıds ု							
##	Player	FG-FGA	FG-FGA	FT-FTA	Off	Def	Tot	PF	TP	Α	TO	Blk	Stl	Min
00	DAVIES, Brandon	10-16	0-1	5-7	2	7	9	4	25	4	3	0	1	38
02	CUSICK, Craig	1-4	1-2	0-0	0	1	1	5	3	0	0	0	0	16
03	HAWS, Tyler	4-10	0-0	4-4	0	6	6	4	12	1	2	0	1	36
10	CARLINO, Matt	1-5	0-3	0-2	0	1	1	2	2	2	5	0	0	35
13	ZYLSTRA, Brock	2-3	1-2	1-2	0	0	0	2	6	1	0	0	1	25
01	DELGADO, Raul	1-1	1-1	0-0	0	1	1	0	3	0	0	0	0	7
12	SHARP, Josh	0-0	0-0	0-0	0	0	0	1	0	0	1	0	0	1
20	WINDER, Anson	0-0	0-0	0-0	0	0	0	1	0	0	0	0	0	4
23	CALVERT, Cory	0-0	0-0	0-0	0	0	0	0	0	0	1	0	0	3
33	AUSTIN, Nate	2-2	0-0	2-2	1	1	2	3	6	1	2	1	1	25
44	KAUFUSI, Bronson	0-0	0-0	0-2	0	2	2	1	0	0	0	0	0	10
	Team				2	2	4							
	Totals	21-41	3-9	12-19	5	21	26	23	57	9	14	1	4	200

FG % 1st Half: 13-22 59.1% 2nd half: 8-19 42.1% Game: 21-41 51.2% 3FG % 1st Half: 2-5 40.0% 2nd half: 1-4 25.0% Game: 3-9 33.3% FT % 1st Half: 4-6 66.7% 2nd half: 8-13 61.5% Game: 12-19 63.2%

Saint Mary's (CA) 64 • 23-5, 12-2 WCC

			Total	3-Ptr		Rel	ooun	ıds							
##	Player		FG-FGA	FG-FGA	FT-FTA	Off	Def	Tot	PF	TP	Α	TO	Blk	Stl	Min
00	WALDOW, Brad	f	3-5	0-0	2-4	4	2	6	4	8	1	0	0	1	25
03	YOUNG, Mitchell	f	1-4	0-0	3-4	1	1	2	1	5	0	0	0	0	13
01	PAGE, Jorden	g	0-2	0-2	0-0	0	1	1	0	0	0	0	0	1	10
04	DELLAVEDOVA, Matthe	g	6-14	3-9	5-6	1	3	4	0	20	4	3	0	1	40
14	HOLT, Stephen	g	2-9	0-6	3-3	2	2	4	2	7	2	1	0	2	38
05	ROWLEY, Kyle		0-1	0-0	0-0	0	1	1	0	0	0	0	0	0	5
12	GIUSTI, Jordan		1-4	0-2	2-2	1	2	3	2	4	2	0	0	2	27
15	LEVESQUE, Beau		4-8	2-3	7-7	1	7	8	4	17	0	2	0	1	30
33	HODGSON, Matt		0-0	0-0	0-0	1	0	1	2	0	0	0	2	0	7
35	WALKER III, James		1-3	1-2	0-0	1	1	2	0	3	0	0	0	0	5
	Team					1	0	1				4			
	Totals		18-50	6-24	22-26	13	20	33	15	64	9	10	2	8	200

FG % 1st Half: 9-26 34.6% 2nd half: 9-24 37.5% Game: 18-50 36.0% 3F6 % 1st Half: 4-14 28.6% 2nd half: 2-10 20.0% Game: 62-4 25.0% FT % 1st Half: 6-9 66.7% 2nd half: 16-17 94.1% Game: 22-26 84.6%

Deadball Rebounds 3

Officials: Michael Reed, Gregory Nixon, Tommy Nunez Technical fouls: BYU-DAVIES, Brandon. Saint Mary's (CA)-WALDOW, Brad; YOUNG, Mitchell. Attendance: 3500

Score by periods	1st	2nd	Total
BYU	32	25	57
Saint Marv's (CA)	28	36	64

Last FG - BYU 2nd-02:07, SMC 2nd-02:22. Largest lead - BYU by 7 1st-14:25, SMC by 7 2nd-00:03.

Points	In Paint	Off T/O	2nd Chance	Fast Break	Bench
BYU SMC	33 16	9	4	3	9 24

Official Basketball Box Score -- Game Totals -- Final Statistics Gonzaga vs BYU 02/28/13 9:05 pm at Provo, Utah, Marriott Center

Gonzaga 70 • 28-2, 15-0

			Total	3-Ptr		Reb	ooun	ids							
##	Player		FG-FGA	FG-FGA	FT-FTA	Off	Def	Tot	PF	TP	Α	TO	Blk	Stl	Min
04	PANGOS, Kevin	*	2-13	1-12	2-2	1	2	3	3	7	1	0	0	1	35
05	BELL JR., Gary	*	5-10	4-8	1-2	1	1	2	3	15	2	1	0	0	33
13	OLYNYK, Kelly	*	7-10	0-1	5-9	1	2	3	3	19	2	2	2	0	35
20	HARRIS, Elias	*	3-6	0-1	5-8	1	8	9	2	11	4	2	0	1	26
30	HART, Mike	*	0-1	0-1	0-1	2	6	8	2	0	0	2	0	2	28
03	DRANGINIS, Kyle		1-1	1-1	0-2	0	0	0	0	3	0	0	0	0	4
10	EDI, Guy Landry		0-0	0-0	0-0	0	0	0	0	0	0	0	0	0	1
11	STOCKTON, David		1-5	0-3	2-3	0	4	4	2	4	4	0	0	1	16
24	KARNOWSKI, Przemek		0-1	0-0	0-2	0	0	0	0	0	0	0	0	0	3
35	DOWER, Sam		3-3	0-0	2-2	1	1	2	3	8	1	0	0	0	11
43	BARHAM, Drew		0-3	0-3	3-3	0	4	4	0	3	1	0	0	0	8
	Team					3	1	4							
	Totals		22-53	6-30	20-34	10	29	39	18	70	15	7	2	5	200

FG % 1st Half: 10-27 37.0% 2nd half: 12-26 46.2% Game: 22-53 41.5% 3FG % 1st Half: 3-16 18.8% 2nd half: 3-14 21.4% Game: 6-30 20.0% FT % 1st Half: 12-18 66.7% 2nd half: 8-16 50.0% Game: 20-34 58.8%

BYU 65 • 20-10.9-6

			Total	3-Ptr		Rel	ooun	ıds							
##	Player		FG-FGA	FG-FGA	FT-FTA	Off	Def	Tot	PF	TP	Α	TO	Blk	Stl	Min
00	DAVIES, Brandon	*	4-11	0-0	4-4	2	9	11	4	12	3	2	0	0	29
02	CUSICK, Craig	*	2-6	2-4	4-6	0	4	4	2	10	3	1	0	0	30
03	HAWS, Tyler	*	8-18	0-0	3-5	1	5	6	1	19	0	0	0	0	37
10	CARLINO, Matt	*	3-11	1-3	0-0	1	3	4	1	7	2	2	0	1	23
13	ZYLSTRA, Brock	*	3-8	3-5	1-2	2	3	5	1	10	2	2	0	0	34
01	DELGADO, Raul		0-1	0-1	0-0	0	2	2	2	0	0	0	0	0	3
05	AMBROSINO, Agustin		0-1	0-1	0-0	0	0	0	1	0	0	0	0	0	3
12	SHARP, Josh		0-0	0-0	0-0	0	0	0	0	0	0	0	0	0	1
20	WINDER, Anson		1-3	0-2	0-0	1	0	1	1	2	2	0	0	0	7
23	CALVERT, Cory		0-1	0-0	0-0	0	0	0	0	0	0	1	0	1	3
33	AUSTIN, Nate		1-2	0-1	0-1	3	0	3	5	2	0	0	0	1	18
42	HARWARD, Ian		0-0	0-0	0-0	1	0	1	0	0	0	0	0	0	2
44	KAUFUSI, Bronson		1-1	0-0	1-4	2	0	2	5	3	1	0	0	1	10
	Team					3	1	4							1
	Totals		23-63	6-17	13-22	16	27	43	23	65	13	8	0	4	200

FG % 1st Half: 12-34 35.3% 2nd half: 11-29 37.9% Game: 23-63 36.5% 3FG % 1st Half: 2-9 22.2% 2nd half: 4-8 50.0% Game: 6-17 35.3% FT % 1st Half: 5-11 45.5% 2nd half: 8-11 72.7% Game: 13-22 59.1%

Deadball Rebounds

Officials: Michael Greenstein, Michael Irving, Kevin Brill Technical fouls: Gonzaga-None. BYU-None. Attendance: 19731

Score by periods	1st	2nd	Total
Gonzaga	35	35	70
PVII	31	3/1	65

Off 2nd Fast T/O Chance Break Bench 12 16 4 18 7 19 2 7

Last FG - GON 2nd-00:43, BYU 2nd-02:49. Largest lead - GON by 11 2nd-10:51, BYU None. Score tied - 1 time. Lead changed - 0 times.

Official Basketball Box Score -- Game Totals -- Final Statistics BYU vs Loyola Marymount 03/02/13 8:00 p.m. at Los Angeles, CA (Gersten Pavilion)

BYU 73 • 21-10,10-6 WCC

			Total	il 3-Ptr Rebounds											
##	Player		FG-FGA	FG-FGA	FT-FTA	Off	Def	Tot	PF	TP	Α	TO	Blk	Stl	Min
00	DAVIES, Brandon	f	4-6	0-0	3-5	2	6	8	4	11	0	2	0	3	21
02	CUSICK, Craig	g	1-3	1-1	0-0	2	3	5	2	3	1	1	0	0	28
03	HAWS, Tyler	g	4-12	2-4	14-14	1	5	6	1	24	0	3	0	0	32
10	CARLINO, Matt	g	4-6	2-3	1-3	0	3	3	3	11	7	9	0	0	28
13	ZYLSTRA, Brock	g	3-7	1-5	1-2	1	0	1	2	8	1	2	0	0	27
01	DELGADO, Raul		0-1	0-1	0-0	0	0	0	2	0	0	0	0	0	2
05	AMBROSINO, Agustin		1-2	0-1	1-2	0	3	3	1	3	0	0	0	0	8
12	SHARP, Josh		1-2	0-0	2-2	1	3	4	4	4	1	1	0	1	19
20	WINDER, Anson		0-0	0-0	0-0	0	0	0	1	0	0	1	0	0	2
23	CALVERT, Cory		1-4	0-1	2-2	2	0	2	0	4	0	0	0	0	10
33	AUSTIN, Nate		1-1	0-0	1-2	1	1	2	3	3	0	0	0	1	11
44	KAUFUSI, Bronson		1-3	0-0	0-2	3	3	6	1	2	0	0	0	1	12
	Team					1	2	3							
	Totals		21-47	6-16	25-34	14	29	43	24	73	10	19	0	6	200

Loyola Marymount 70 • 8-22, 1-15 WCC

		Total	otal 3-Ptr Rebounds											
##	Player	FG-FGA	FG-FGA	FT-FTA	Off	Def	Tot	PF	TP	Α	TO	Blk	Stl	Min
05	HAMILTON, Ashley f	5-14	1-3	7-10	2	4	6	2	18	2	4	0	2	39
15	OSBORNE, Alex f	3-5	0-0	2-2	2	2	4	5	8	0	1	0	2	19
00	WALKER, Taylor g	1-4	1-3	0-0	0	0	0	5	3	0	0	0	0	12
03	IRELAND, Anthony g	9-22	4-10	2-3	0	2	2	2	24	5	2	0	0	38
23	FLINT, Chase g	1-7	0-5	0-0	0	3	3	2	2	5	0	0	4	33
01	ENGLISH, Bruce	0-3	0-1	0-0	0	1	1	0	0	0	1	0	0	12
11	STOVER, Nick	3-3	2-2	0-0	0	0	0	3	8	0	0	0	0	10
21	DREXLER, Adam	1-1	0-0	0-0	0	0	0	1	2	0	0	1	0	9
22	OKONJI, Godwin	0-0	0-0	2-4	4	3	7	5	2	0	0	3	2	15
42	MORNAR, Marin	1-3	1-1	0-0	2	0	2	1	3	0	1	3	0	13
	Team				1	1	2							
	Totals	24-62	9-25	13-19	11	16	27	26	70	12	9	7	10	200

FG % 1st Half: 11-31 35.5% 2nd half: 13-31 41.9% Game: 24-62 38.7% 3FG % 1st Half: 2-11 18.2% 2nd half: 7-14 50.0% Game: 9-25 36.0% FT % 1st Half: 4-8 50.0% 2nd half: 9-11 81.8% Game: 13-19 68.4%

FG % 1st Half: 14-31 45.2% 2nd half: 7-16 43.8% Game: 21-47 44.7% 3FG % 1st Half: 2-9 22.2% 2nd half: 4-7 57.1% Game: 6-16 37.5% FT % 1st Half: 4-5 80.0% 2nd half: 21-29 72.4% Game: 25-34 73.5%

Officials: Tommy Nunez, Tom Spitznagel, Bruce Hicks Technical fouls: BYU-CUSICK, Craig. Loyola Marymount-HAMILTON, Ashley. Attendance: 1911

Score by periods	1st	2nd	Total
BYU	34	39	73
Loyola Marymount	28	42	70

Last FG - BYU 2nd-02:42, LMU 2nd-00:02. Largest lead - BYU by 15 2nd-05:49, LMU by 6 1st-14:08.

Deadball Rebounds 3,1

2012-13 SEASON STATISTICS BYU Combined Team Statistics (as of Mar 02, 2013) All games

RECORD:	OVERALL	HOME	AWAY	NEUTRAL
ALL GAMES	21-10	13-3	6-5	2-2
CONFERENCE	10-6	5-3	5-3	0-0
NON-CONFERENCE	11-4	8-0	1-2	2-2

					Total		3-Poir	nt	F-Thro	w		Rebou	nds									
##	Player	gp-gs	min	avg	fg-fga	fg%	3fg-fga	3fg%	ft-fta	ft%	off	def	tot	avg	pf	dq	а	to	blk	stl	pts	avg
03	HAWS, Tyler	31-31	1054	34.0	226-480	.471	38-99	.384	159-183	.869	43	104	147	4.7	46	0	62	60	3	41	649	20.9
00	DAVIES, Brandon	31-31	888	28.6	197-368	.535	3-12	.250	147-216	.681	61	180	241	7.8	94	2	73	83	32	45	544	17.5
10	CARLINO, Matt	31-27	864	27.9	127-308	.412	36-119	.303	40-57	.702	19	77	96	3.1	51	0	137	81	2	58	330	10.6
13	ZYLSTRA, Brock	31-28	768	24.8	80-188	.426	37-105	.352	29-41	.707	18	100	118	3.8	64	1	61	35	4	30	226	7.3
12	SHARP, Josh	31-22	586	18.9	54-96	.563	2-6	.333	28-39	.718	59	64	123	4.0	66	0	21	21	7	13	138	4.5
02	CUSICK, Craig	31-12	626	20.2	43-111	.387	29-70	.414	18-27	.667	9	68	77	2.5	50	1	68	28	0	27	133	4.3
33	AUSTIN, Nate	31-2	489	15.8	42-92	.457	3-14	.214	19-35	.543	60	70	130	4.2	74	4	15	18	17	17	106	3.4
20	WINDER, Anson	27-1	238	8.8	19-48	.396	5-20	.250	20-31	.645	8	22	30	1.1	27	0	16	7	2	13	63	2.3
23	CALVERT, Cory	23-0	162	7.0	17-47	.362	4-18	.222	8-10	.800	4	12	16	0.7	15	0	12	12	0	4	46	2.0
01	DELGADO, Raul	24-0	169	7.0	18-52	.346	8-31	.258	4-5	.800	6	18	24	1.0	28	0	12	8	3	9	48	2.0
05	AMBROSINO, Agustin	28-1	172	6.1	20-50	.400	11-32	.344	4-8	.500	9	29	38	1.4	22	0	8	12	2	3	55	2.0
44	KAUFUSI, Bronson	15-0	96	6.4	8-12	.667	0-0	.000	3-11	.273	13	14	27	1.8	16	1	2	2	3	5	19	1.3
42	HARWARD, lan	21-0	88	4.2	8-24	.333	0-0	.000	6-9	.667	11	10	21	1.0	29	1	1	9	2	3	22	1.0
	Team										49	51	100					2				
	Total	31	6200		859-1876	.458	176-526	.335	485-672	.722	369	819	1188	38.3	582	10	488	378	77	268	2379	76.7
	Opponents	31	6200		747-1767	.423	208-633	.329	440-654	.673	315	770	1085	35.0	576	15	429	444	106	197	2142	69.1

TEAM STATISTICS	BYU	OPP	Date	Opponent		Score	Att.
SCORING	2379	2142	11/09/12	TENNESSEE STATE	W	81-66	16283
Points per game	76.7	69.1	11/13/12	GEORGIA STATE	W	80-62	13181
Scoring margin	+7.6	-	11/16/12	vs Florida State	L	70-88	6433
FIELD GOALS-ATT	859-1876	747-1767	11/17/12	vs Notre Dame	L	68-78	5502
Field goal pct	.458	.423	11/21/12	UTSA	W	81-62	16475
3 POINT FG-ATT	176-526	208-633	11/24/12	CAL STATE NORTHRIDGE	W	87-75	20900
3-point FG pct	.335	.329	11/28/12	vs Montana	W	85-60	12378
3-pt FG made per game	5.7	6.7	12/01/12	at Iowa State	L	62-83	13739
FREE THROWS-ATT	485-672	440-654	12/08/12	UTAH	W	61-58	16109
Free throw pct	.722	.673	12/15/12	at Weber State	W	78-68	8695
F-Throws made per game	15.6	14.2	12/18/12	EASTERN NEW MEXICO	W	95-62	15820
REBOUNDS	1188	1085	12/21/12	at Baylor	L	64-79	7239
Rebounds per game	38.3	35.0	12/27/12	NORTHERN ARIZONA	W	84-54	17342
Rebounding margin	+3.3	-	12/29/12	vs Virginia Tech	W	97-71	15684
ASSISTS	488	429	* 01/03/13	LOYOLA MARYMOUNT	W	92-51	18160
Assists per game	15.7	13.8	* 01/05/13	at San Francisco Dons	W	80-76	2123
TURNOVERS	378	444	* 01/10/13	PEPPERDINE	W	76-51	14888
Turnovers per game	12.2	14.3	* 01/12/13	at Santa Clara	W	82-64	2853
Turnover margin	+2.1	-	* 01/16/13	SAINT MARY'S	L	69-70	14857
Assist/turnover ratio	1.3	1.0	* 01/19/13	SAN DIEGO	W	74-57	17281
STEALS	268	197	* 01/24/13	at GONZAGA BULLDOGS	L	63-83	6000
Steals per game	8.6	6.4	* 01/26/13	at Portland	W	85-67	3078
BLOCKS	77	106	* 01/31/13	at Pepperdine	W	63-61	1824
Blocks per game	2.5	3.4	* 02/02/13	SANTA CLARA	W	96-79	17228
ATTENDANCE	267310	94255	* 02/07/13	at San Diego	L	68-74	3296
Home games-Avg/Game	16-16707	11-4933	* 02/09/13	SAN FRANCISCO	L	87-99	15477
Neutral site-Avg/Game	-	4-9999	* 02/16/13	PORTLAND	W	86-72	17009
			02/19/13	UTAH STATE	W	70-68	16569
	2nd Totals		* 2/21/13	at Saint Mary's (CA)	L	57-64	3500
	1205 2379		* 02/28/13	GONZAGA	L	65-70	19731
Opponents 1024	1118 2142		* 03/02/13	at Loyola Marymount	W	73-70	1911

^{* -} Conference game

2012-13 SEASON STATISTICS BYU Combined Team Statistics (as of Mar 02, 2013) Conference games

RECORD:	OVERALL	HOME	AWAY	NEUTRAL
ALL GAMES	10-6	5-3	5-3	0-0
CONFERENCE	10-6	5-3	5-3	0-0
NON-CONFERENCE	0-0	0-0	0-0	0-0

					Total		3-Poir	nt	F-Thro	W		Rebou	ınds									
##	Player	gp-gs	min	avg	fg-fga	fg%	3fg-fga	3fg%	ft-fta	ft%	off	def	tot	avg	pf	dq	а	to	blk	stl	pts	avg
03	HAWS, Tyler	16-16	562	35.1	117-247	.474	15-41	.366	80-98	.816	18	55	73	4.6	24	0	24	26	0	18	329	20.6
00	DAVIES, Brandon	16-16	470	29.4	94-186	.505	0-4	.000	65-102	.637	31	95	126	7.9	52	2	35	41	10	21	253	15.8
10	CARLINO, Matt	16-16	505	31.6	82-188	.436	26-71	.366	30-43	.698	8	44	52	3.3	27	0	77	48	2	37	220	13.8
13	ZYLSTRA, Brock	16-16	430	26.9	44-100	.440	20-56	.357	18-25	.720	9	56	65	4.1	33	1	32	21	2	15	126	7.9
02	CUSICK, Craig	16-4	280	17.5	22-43	.512	16-24	.667	9-14	.643	3	28	31	1.9	26	1	30	6	0	8	69	4.3
12	SHARP, Josh	16-11	286	17.9	26-43	.605	2-3	.667	14-19	.737	33	27	60	3.8	32	0	15	9	0	8	68	4.3
20	WINDER, Anson	16-1	160	10.0	17-35	.486	5-14	.357	12-17	.706	6	12	18	1.1	21	0	10	4	1	11	51	3.2
33	AUSTIN, Nate	16-0	281	17.6	20-39	.513	1-8	.125	7-15	.467	29	39	68	4.3	41	2	8	9	10	9	48	3.0
44	KAUFUSI, Bronson	14-0	81	5.8	7-11	.636	0-0	.000	3-11	.273	12	12	24	1.7	13	1	2	2	1	5	17	1.2
05	AMBROSINO, Agustin	14-0	51	3.6	5-13	.385	3-7	.429	3-4	.750	3	11	14	1.0	9	0	1	4	0	1	16	1.1
01	DELGADO, Raul	11-0	39	3.5	3-14	.214	2-12	.167	2-2	1.000	1	3	4	0.4	9	0	1	3	1	1	10	0.9
23	CALVERT, Cory	10-0	44	4.4	3-13	.231	0-5	.000	3-3	1.000	2	2	4	0.4	3	0	3	4	0	1	9	0.9
42	HARWARD, lan	7-0	11	1.6	0-2	.000	0-0	.000	0-0	.000	1	0	1	0.1	6	0	0	0	0	1	0	0.0
	Team										23	22	45					1				
	Total	16	3200		440-934	.471	90-245	.367	246-353	.697	179	406	585	36.6	296	7	238	178	27	136	1216	76.0
	Opponents	16	3200		385-895	.430	122-345	.354	216-327	.661	157	386	543	33.9	293	8	230	215	54	97	1108	69.2

TEAM STATISTICS	BYU	OPP
SCORING	1216	1108
Points per game	76.0	69.2
Scoring margin	+6.8	-
FIELD GOALS-ATT	440-934	385-895
Field goal pct	.471	.430
3 POINT FG-ATT	90-245	122-345
3-point FG pct	.367	.354
3-pt FG made per game	5.6	7.6
FREE THROWS-ATT	246-353	216-327
Free throw pct	.697	.661
F-Throws made per game	15.4	13.5
REBOUNDS	585	543
Rebounds per game	36.6	33.9
Rebounding margin	+2.6	-
ASSISTS	238	230
Assists per game	14.9	14.4
TURNOVERŠ	178	215
Turnovers per game	11.1	13.4
Turnover margin	+2.3	-
Assist/turnover ratio	1.3	1.1
STEALS	136	97
Steals per game	8.5	6.1
BLOCKS	27	54
Blocks per game	1.7	3.4
ATTENDANČE	134631	24585
Home games-Avg/Game	8-16829	8-3073
Neutral site-Avg/Game	-	0-0

Score by Periods	1st	2nd	Totals
BYU	574	642	1216
Opponents	532	576	1108

	Date	Opponent		Score	Att.
*	01/03/13	LOYOLA MARYMOUNT	W	92-51	18160
*	01/05/13	at San Francisco Dons	W	80-76	2123
*	01/10/13	PEPPERDINE	W	76-51	14888
*	01/12/13	at Santa Clara	W	82-64	2853
*	01/16/13	SAINT MARY'S	L	69-70	14857
*	01/19/13	SAN DIEGO	W	74-57	17281
*	01/24/13	at GONZAGA BULLDOGS	L	63-83	6000
*	01/26/13	at Portland	W	85-67	3078
*	01/31/13	at Pepperdine	W	63-61	1824
*	02/02/13	SANTA CLARA	W	96-79	17228
*	02/07/13	at San Diego	L	68-74	3296
*	02/09/13	SAN FRANCISCO	L	87-99	15477
*	02/16/13	PORTLAND	W	86-72	17009
*	2/21/13	at Saint Mary's (CA)	L	57-64	3500
*	02/28/13	GONZAGA	L	65-70	19731
*	03/02/13	at Loyola Marymount	W	73-70	1911

^{* -} Conference game

2012-13 SEASON STATISTICS BYU Combined Team Statistics (as of Mar 05, 2013) vs. Pepperdine

RECORD:	OVERALL	HOME	AWAY	NEUTRAL
ALL GAMES	2-0	1-0	1-0	0-0
CONFERENCE	2-0	1-0	1-0	0-0
NON-CONFERENCE	0-0	0-0	0-0	0-0

					Tota		3-Poi	nt	F-Thro	ow	Rebounds		Rebounds		Rebounds		Rebounds		Rebounds									
##	Player	gp-gs	min	avg	fg-fga	fg%	3fg-fga	3fg%	ft-fta	ft%	off	def	tot	avg	pf	dq	а	to	blk	stl	pts	avg						
03	HAWS, Tyler	2-2	66	33.0	17-32	.531	4-9	.444	7-9	.778	1	3	4	2.0	1	0	4	4	0	2	45	22.5						
00	DAVIES, Brandon	2-2	66	33.0	16-30	.533	0-1	.000	7-11	.636	8	13	21	10.5	5	0	5	2	2	2	39	19.5						
10	CARLINO, Matt	2-2	56	28.0	7-19	.368	4-7	.571	7-8	.875	2	7	9	4.5	3	0	8	3	0	5	25	12.5						
20	WINDER, Anson	2-0	30	15.0	3-6	.500	2-3	.667	0-0	.000	0	1	1	0.5	2	0	1	0	0	4	8	4.0						
02	CUSICK, Craig	2-0	26	13.0	4-7	.571	0-1	.000	0-0	.000	0	2	2	1.0	4	0	3	0	0	2	8	4.0						
33	AUSTIN, Nate	2-0	37	18.5	2-6	.333	0-0	.000	2-3	.667	5	7	12	6.0	7	0	2	2	0	1	6	3.0						
13	ZYLSTRA, Brock	2-2	52	26.0	2-10	.200	0-7	.000	1-2	.500	0	6	6	3.0	4	0	7	3	0	3	5	2.5						
05	AMBROSINO, Agustin	2-0	12	6.0	1-3	.333	1-1	1.000	0-0	.000	2	3	5	2.5	0	0	0	1	0	0	3	1.5						
44	KAUFUSI, Bronson	2-0	10	5.0	0-1	.000	0-0	.000	0-0	.000	2	1	3	1.5	2	0	1	1	0	1	0	0.0						
23	CALVERT, Cory	2-0	11	5.5	0-3	.000	0-2	.000	0-0	.000	0	2	2	1.0	0	0	1	0	0	0	0	0.0						
01	DELGADO, Raul	1-0	5	5.0	0-2	.000	0-2	.000	0-0	.000	0	0	0	0.0	1	0	0	1	0	0	0	0.0						
12	SHARP, Josh	2-2	29	14.5	0-4	.000	0-0	.000	0-0	.000	4	3	7	3.5	1	0	0	0	0	0	0	0.0						
	Team										1	2	3															
	Total	2	400		52-123	.423	11-33	.333	24-33	.727	25	50	75	37.5	30	0	32	17	2	20	139	69.5						
	Opponents	2	400		41-100	.410	12-37	.324	18-27	.667	14	52	66	33.0	33	0	22	30	4	11	112	56.0						

TEAM STATISTICS	BYU	OPP
SCORING	139	112
Points per game	69.5	56.0
Scoring margin	+13.5	-
FIELD GOALS-ATT	52-123	41-100
Field goal pct	.423	.410
3 POINT FG-ATT	11-33	12-37
3-point FG pct	.333	.324
3-pt FG made per game	5.5	6.0
FREE THROWS-ATT	24-33	18-27
Free throw pct	.727	.667
F-Throws made per game	12.0	9.0
REBOUNDS	75	66
Rebounds per game	37.5	33.0
Rebounding margin	+4.5	-
ASSISTS	32	22
Assists per game	16.0	11.0
TURNOVERŠ	17	30
Turnovers per game	8.5	15.0
Turnover margin	+6.5	-
Assist/turnover ratio	1.9	0.7
STEALS	20	11
Steals per game	10.0	5.5
BLOCKS	2	4
Blocks per game	1.0	2.0
ATTENDANČE	14888	1824
Home games-Avg/Game	1-14888	1-1824
Neutral site-Avg/Game	-	0-0
•		

Score by Periods	1st	2nd	Totals
BYU	50	89	139
Opponents	66	46	112

_	Date	Opponent		Score	Att.
*	01/10/13	PEPPERDINE	W	76-51	14888
*	01/31/13	at Pepperdine	W	63-61	1824

^{* -} Conference game

2012-13 SEASON STATISTICS BYU Combined Team Statistics (as of Mar 05, 2013) vs. San Diego

RECORD:	OVERALL	HOME	AWAY	NEUTRAL
ALL GAMES	1-1	1-0	0-1	0-0
CONFERENCE	1-1	1-0	0-1	0-0
NON-CONFERENCE	0-0	0-0	0-0	0-0

					Tota		3-Poi	nt	F-Thro	ow	Rebounds											
##	Player	gp-gs	min	avg	fg-fga	fg%	3fg-fga	3fg%	ft-fta	ft%	off	def	tot	avg	pf	dq	а	to	blk	stl	pts	avg
03	HAWS, Tyler	2-2	74	37.0	18-37	.486	2-5	.400	14-16	.875	3	2	5	2.5	2	0	1	5	0	3	52	26.0
00	DAVIES, Brandon	2-2	55	27.5	15-26	.577	0-0	.000	7-14	.500	5	12	17	8.5	7	0	2	3	0	5	37	18.5
10	CARLINO, Matt	2-2	66	33.0	9-28	.321	2-13	.154	0-1	.000	0	6	6	3.0	5	0	10	5	0	7	20	10.0
13	ZYLSTRA, Brock	2-2	57	28.5	4-15	.267	1-8	.125	1-2	.500	4	9	13	6.5	4	0	6	4	0	2	10	5.0
20	WINDER, Anson	2-0	23	11.5	3-5	.600	1-2	.500	1-1	1.000	1	2	3	1.5	6	0	0	1	0	1	8	4.0
02	CUSICK, Craig	2-0	28	14.0	2-2	1.000	1-1	1.000	0-0	.000	0	2	2	1.0	1	0	3	2	0	1	5	2.5
33	AUSTIN, Nate	2-0	53	26.5	1-6	.167	0-1	.000	1-3	.333	4	13	17	8.5	4	0	1	2	3	2	3	1.5
12	SHARP, Josh	2-2	19	9.5	1-1	1.000	0-0	.000	1-2	.500	0	1	1	0.5	6	0	3	0	0	0	3	1.5
05	AMBROSINO, Agustin	2-0	7	3.5	1-2	.500	1-2	.500	0-0	.000	0	2	2	1.0	1	0	0	1	0	0	3	1.5
44	KAUFUSI, Bronson	2-0	10	5.0	0-1	.000	0-0	.000	1-2	.500	2	4	6	3.0	0	0	0	1	0	0	1	0.5
42	HARWARD, lan	2-0	3	1.5	0-1	.000	0-0	.000	0-0	.000	0	0	0	0.0	1	0	0	0	0	0	0	0.0
01	DELGADO, Raul	1-0	2	2.0	0-0	.000	0-0	.000	0-0	.000	0	0	0	0.0	0	0	0	0	0	0	0	0.0
23	CALVERT, Cory	1-0	3	3.0	0-0	.000	0-0	.000	0-0	.000	0	0	0	0.0	0	0	0	1	0	0	0	0.0
	Team										4	2	6									
	Total	2	400		54-124	.435	8-32	.250	26-41	.634	23	55	78	39.0	37	0	26	25	3	21	142	71.0
	Opponents	2	400		46-105	.438	13-37	.351	26-39	.667	12	58	70	35.0	35	2	28	33	11	7	131	65.5

TEAM STATISTICS	BYU	OPP
SCORING	142	131
Points per game	71.0	65.5
Scoring margin	+5.5	-
FIELD GOALS-ATT	54-124	46-105
Field goal pct	.435	.438
3 POINT FG-ATT	8-32	13-37
3-point FG pct	.250	.351
3-pt FG made per game	4.0	6.5
FREE THROWS-ATT	26-41	26-39
Free throw pct	.634	.667
F-Throws made per game	13.0	13.0
REBOUNDS	78	70
Rebounds per game	39.0	35.0
Rebounding margin	+4.0	-
ASSISTS	26	28
Assists per game	13.0	14.0
TURNOVERS	25	33
Turnovers per game	12.5	16.5
Turnover margin	+4.0	-
Assist/turnover ratio	1.0	8.0
STEALS	21	7
Steals per game	10.5	3.5
BLOCKS	3	11
Blocks per game	1.5	5.5
ATTENDANCE	17281	3296
Home games-Avg/Game	1-17281	1-3296
Neutral site-Avg/Game	-	0-0

Score by Periods	1st	2nd	Totals
BYU	79	63	142
Opponents	71	60	131

_	Date	Opponent		Score	Att.
*	01/19/13	SAN DIEGO	W	74-57	17281
*	02/07/13	at San Diego	L	68-74	3296

^{* -} Conference game

BYU BASKETBALL THIS SEASON VS. PEPPERINDE

Deadball Rebounds

Official Basketball Box Score -- Game Totals -- Final Statistics Pepperdine vs BYU

01/10/13 7:05 pm at Provo, Utah, Marriott Center

Pepperdine 51 • 9-7, 1-2

FE	pperume 31 • 3-7, 1-2														
			Total	3-Ptr		Reb	oun	ds							
##	Player		FG-FGA	FG-FGA	FT-FTA	Off	Def	Tot	PF	TP	Α	TO	Blk	Stl	Min
00	JACKSON, Lorne	*	3-8	1-5	1-2	0	0	0	2	8	0	3	0	0	21
01	BAKER, Jordan	*	7-12	2-3	4-4	1	4	5	2	20	3	6	0	0	33
05	DAVIS, Stacy	*	2-6	0-0	0-0	0	8	8	0	4	0	0	0	1	30
45	RAINES, Jett	*	1-3	0-0	0-0	0	4	4	2	2	0	3	0	0	24
55	MAEHLEN, Jan	*	1-1	0-0	0-0	2	2	4	3	2	0	0	0	0	13
11	RUSSELL, Atif		0-1	0-0	1-4	0	0	0	3	1	1	0	0	0	6
13	MILLS, Austin		1-7	1-5	1-2	0	1	1	1	4	2	1	0	0	25
31	SKOUEN, Nikolas		2-4	2-4	0-0	2	1	3	1	6	1	3	0	2	21
34	OCHENJE, Manny		1-2	0-0	0-0	0	0	0	2	2	0	0	0	0	5
50	DE FREITAS, Moriba		1-4	0-0	0-0	1	3	4	2	2	0	0	1	0	22
	Team					1	3	4							
	Totals		19-48	6-17	7-12	7	26	33	18	51	7	16	1	3	200

FG % 1st Half: 13-26 50.0% 2nd half: 6-22 27.3% Game: 19-48 39.6% 3FG % 1st Half: 5-9 55.6% 2nd half: 1-8 12.5% Game: 6-17 35.3% FT % 1st Half: 4-4 10.00 2nd half: 3-8 37.5% Game: 7-12 58.3%

BYU 76 • 13-4, 3-0

	51070 - 15 - 47 5 0														
			Total	3-Ptr		Rel	boun	ds							
##	Player		FG-FGA	FG-FGA	FT-FTA	Off	Def	Tot	PF	TP	Α	TO	Blk	Stl	Min
00	DAVIES, Brandon	*	6-13	0-0	7-9	4	5	9	2	19	2	1	1	2	33
03	HAWS, Tyler	*	8-14	1-3	7-7	1	1	2	0	24	1	1	0	2	30
10	CARLINO, Matt	*	4-8	3-4	2-3	0	4	4	2	13	4	0	0	2	25
12	SHARP, Josh	*	0-3	0-0	0-0	4	1	5	0	0	0	0	0	0	19
13	ZYLSTRA, Brock	*	2-7	0-4	1-2	0	4	4	2	5	6	1	0	3	27
01	DELGADO, Raul		0-2	0-2	0-0	0	0	0	1	0	0	1	0	0	5
02	CUSICK, Craig		4-6	0-1	0-0	0	2	2	3	8	2	0	0	2	20
05	AMBROSINO, Agustin		1-3	1-1	0-0	2	3	5	0	3	0	1	0	0	10
20	WINDER, Anson		1-2	0-0	0-0	0	0	0	0	2	0	0	0	1	5
23	CALVERT, Cory		0-2	0-2	0-0	0	1	1	0	0	1	0	0	0	6
33	AUSTIN, Nate		1-3	0-0	0-1	2	4	6	3	2	2	1	0	0	15
44	KAUFUSI, Bronson		0-0	0-0	0-0	0	0	0	1	0	0	0	0	1	5
	Team					1	0	1							
	Totals		27-63	5-17	17-22	14	25	39	14	76	18	6	1	13	200

FG % 1st Halfr. 9-32 28.1% 2nd halfr. 18-31 58.1% Game: 27-63 42.9% 3FG % 1st Halfr. 2-11 18.2% 2nd halfr. 3-6 50.0% Game: 5-17 29.4% FT % 1st Halfr. 10-12 83.3% 2nd halfr. 7-10 70.0% Game: 17-22 77.3%

Officials: Michael Eggers, Brett Nansel, Jimmy Casas Technical fouls: Pepperdine-None. BYU-None. Attendance: 14888

Score by periods	1st	2nd	Total
Pepperdine	35	16	51
BYU	30	46	76

Last FG - PEP 2nd-02:41, BYU 2nd-01:37. Largest lead - PEP by 9 1st-04:44, BYU by 25 2nd-01:37.

	In	Off	2nd	Fast		
Points	Paint	T/O	Chance	Break	Bench	
PEP	22	2	10	0	15	
DVII	26	22	1.4	16	1 0	

Score tied - 1 time. Lead changed - 5 times.

Official Basketball Box Score -- Game Totals -- Final Statistics Brigham Young vs Pepperdine

01/31/13 7:03 p.m. at Malibu, Calif. (Firestone Fieldhouse)

Brigham Young 63 • 17-6, 7-2 WCC 3-Ptr

		· I Ottai				Journ	ius .							
##	Player	FG-FGA	FG-FGA	FT-FTA	Off	Def	Tot	PF	TP	Α	TO	Blk	Stl	Min
00	DAVIES, Brandon f	10-17	0-1	0-2	4	8	12	3	20	3	1	1	0	33
12	SHARP, Josh f	0-1	0-0	0-0	0	2	2	1	0	0	0	0	0	10
03	HAWS, Tyler g	9-18	3-6	0-2	0	2	2	1	21	3	3	0	0	36
10	CARLINO, Matt g	3-11	1-3	5-5	2	3	5	1	12	4	3	0	3	31
13	ZYLSTRA, Brock g	0-3	0-3	0-0	0	2	2	2	0	1	2	0	0	25
02	CUSICK, Craig	0-1	0-0	0-0	0	0	0	1	0	1	0	0	0	6
05	AMBROSINO, Agustin	0-0	0-0	0-0	0	0	0	0	0	0	0	0	0	2
20	WINDER, Anson	2-4	2-3	0-0	0	1	1	2	6	1	0	0	3	25
23	CALVERT, Cory	0-1	0-0	0-0	0	1	1	0	0	0	0	0	0	5
33	AUSTIN, Nate	1-3	0-0	2-2	3	3	6	4	4	0	1	0	1	22
44	KAUFUSI, Bronson	0-1	0-0	0-0	2	1	3	1	0	1	1	0	0	5
	Team				0	2	2							
	Totals	25-60	6-16	7-11	11	25	36	16	63	14	11	1	7	200

Rehounds

D = b =

FG % 1st Half: 10-32 31.3% 2nd half: 15-28 53.6% Game: 25-60 41.7% 3FG % 1st Half: 0-9 0.0% 2nd half: 6-7 85.7% Game: 6-16 37.5% FT% 1st Half: 0-2 0.0% 2nd half: 7-9 7.8% Game: 7-11 63.75%

Pepperdine 61 • 10-11, 2-6 WCC

		Total	3-PLF		Ret	ouri	ius							
##	Player	FG-FGA	FG-FGA	FT-FTA	Off	Def	Tot	PF	TP	Α	TO	Blk	Stl	Min
45	RAINES, Jett f	4-6	0-0	0-0	1	7	8	1	8	1	1	1	1	29
50	DE FREITAS, Moriba f	0-3	0-0	0-0	5	2	7	1	0	2	2	2	1	21
00	JACKSON, Lorne g	3-12	0-7	2-2	0	2	2	3	8	7	4	0	5	32
01	BAKER, Jordan g	4-10	2-4	2-5	0	2	2	2	12	2	2	0	1	24
31	SKOUEN, Nikolas g	6-9	4-7	0-0	0	3	3	3	16	0	2	0	0	38
05	DAVIS, Stacy	5-9	0-0	7-8	1	6	7	1	17	2	1	0	0	32
11	RUSSELL, Atif	0-2	0-1	0-0	0	0	0	2	0	1	1	0	0	14
13	MILLS, Austin	0-1	0-1	0-0	0	0	0	0	0	0	0	0	0	4
55	MAEHLEN, Jan	0-0	0-0	0-0	0	0	0	2	0	0	1	0	0	6
	Team				0	4	4							
	Totals	22-52	6-20	11-15	7	26	33	15	61	15	14	3	8	200

Officials: Richard Batsell, Daryl Gelinas, Deldre Carr Technical fouls: Brigham Young-None. Pepperdine-None. Attendance: 1824

Score by periods	1st	2nd	Total
Brigham Young	20	43	63
Pepperdine	31	30	61

Last FG - BYU 2nd-00:14, PEP 2nd-01:12. Largest lead - BYU by 4 2nd-04:36, PEP by 12 2nd-19:07.

Score tied - 5 times. Lead changed - 5 times.

BYU BASKETBALL

Official Basketball Box Score -- Game Totals -- Final Statistics San Diego vs BYU 01/19/13 7:05 pm at Provo, Utah, Marriott Center

San Diego 57 • 11-9, 4-1

		Total	3-Ptr		Rel	ooun	ıds							
##	Player	FG-FGA	FG-FGA	FT-FTA	Off	Def	Tot	PF	TP	Α	TO	Blk	Stl	Min
00	ANDERSON, Chris *	3-4	0-0	7-12	0	4	4	2	13	7	2	0	2	32
01	DEE, Johnny *	5-13	5-10	0-0	0	5	5	3	15	1	0	0	0	33
05	MANRESA, Chris *	3-7	0-0	1-2	0	6	6	0	7	1	1	2	0	19
25	FAJEMISIN, Simi *	1-2	0-0	3-4	2	2	4	3	5	1	3	0	0	18
32	RANCIFER, Ken *	3-8	2-5	0-0	1	1	2	5	8	1	3	0	0	23
02	DAVIS, Mike	2-5	0-2	0-0	0	0	0	0	4	0	0	0	0	17
13	STACKHOUSE, Keith	0-0	0-0	0-0	0	0	0	0	0	0	1	0	0	4
20	MILES, Cameron	0-4	0-0	0-0	0	1	1	0	0	1	1	0	0	15
23	GUIDRY, Trey	0-1	0-0	0-0	0	0	0	0	0	0	0	0	0	3
31	SINIS, John	0-3	0-2	0-0	0	1	1	0	0	0	0	0	1	10
33	KOK, Jito	0-0	0-0	3-5	0	3	3	2	3	0	1	4	0	18
40	KRAMER, Dennis	1-2	0-1	0-0	0	1	1	3	2	0	1	0	0	8
	Team				0	2	2							
	Totals	18-49	7-20	14-23	3	26	29	18	57	12	13	6	3	200

FG % 1st Half: 9-25 36.0% 2nd half: 9-24 37.5% Game: 18-49 36.7% 3FG % 1st Half: 5-7 71.4% 2nd half: 2-13 15.4% Game: 7-20 35.0% FT % 1st Half: 8-11 72.7% 2nd half: 6-12 50.0% Game: 14-23 60.9%

Deadball Rebounds

BYU 74 • 15-5, 5-1

٠.	0 74 - 15 5, 5 1														
			Total	3-Ptr		Rel	ooun	ds .							
##	Player		FG-FGA	FG-FGA	FT-FTA	Off	Def	Tot	PF	TP	Α	TO	Blk	Stl	Min
00	DAVIES, Brandon	*	7-12	0-0	3-4	1	6	7	4	17	0	2	0	2	21
03	HAWS, Tyler	*	8-20	0-3	9-9	1	1	2	0	25	1	2	0	0	34
10	CARLINO, Matt	*	5-14	1-6	0-1	0	3	3	1	11	6	0	0	3	29
12	SHARP, Josh	*	1-1	0-0	1-2	0	1	1	4	3	1	0	0	0	10
13	ZYLSTRA, Brock	*	4-8	1-4	1-2	2	5	7	0	10	4	2	0	2	29
01	DELGADO, Raul		0-0	0-0	0-0	0	0	0	0	0	0	0	0	0	2
02	CUSICK, Craig		1-1	0-0	0-0	0	1	1	0	2	3	0	0	0	15
05	AMBROSINO, Agustin		0-0	0-0	0-0	0	2	2	1	0	0	0	0	0	6
20	WINDER, Anson		2-2	1-1	1-1	1	1	2	3	6	0	1	0	1	10
23	CALVERT, Cory		0-0	0-0	0-0	0	0	0	0	0	0	1	0	0	3
33	AUSTIN, Nate		0-2	0-0	0-0	2	7	9	4	0	1	1	2	1	32
42	HARWARD, Ian		0-1	0-0	0-0	0	0	0	1	0	0	0	0	0	2
44	KAUFUSI, Bronson		0-1	0-0	0-0	1	4	5	0	0	0	1	0	0	7
	Team					3	2	5							
	Totals		28-62	3-14	15-19	11	33	44	18	74	16	10	2	9	200

FG % 1st Half: 16-33 48.5% 2nd half: 12-29 41.4% Game: 28-62 45.2% 3FG % 1st Half: 1-7 14.3% 2nd half: 2-7 28.6% Game: 3-14 21.4% FT % 1st Half: 10-12 83.3% 2nd half: 5-7 71.4% Game: 15-19 78.9%

Officials: Dennis Flannery Jr., Sam Haddad, Klaus Endrissat Technical fouls: San Diego-RANCIFER, Ken; TEAM. BYU-None Attendance: 17281

Score by periods	1st	2nd	Total
San Diego	31	26	57
BYU	43	31	74

Last FG - USD 2nd-02:21, BYU 2nd-02:54. Largest lead - USD by 5 1st-18:37, BYU by 19 1st-04:37.

7/0 Chance Break Bench 0 3 2 9 17 11 16 8

Score tied - 0 times. Lead changed - 1 time.

THIS SEASON VS. SAN DIEGO

Official Basketball Box Score -- Game Totals -- Final Statistics BYU vs San Diego 2/7/13 7:05 pm at San Diego, CA (Jenny Craig Pavilion)

Total 3-Dtr

BYU 68 • 18-7 (8-3 WCC)

			rotai	3-PLF		Rei	Journ	us .							
##	Player		FG-FGA	FG-FGA	FT-FTA	Off	Def	Tot	PF	TP	Α	TO	Blk	Stl	Min
00	DAVIES, Brandon	f	8-14	0-0	4-10	4	6	10	3	20	2	1	0	3	34
12	SHARP, Josh	f	0-0	0-0	0-0	0	0	0	2	0	2	0	0	0	9
03	HAWS, Tyler	9	10-17	2-2	5-7	2	1	3	2	27	0	3	0	3	40-
10	CARLINO, Matt	9	4-14	1-7	0-0	0	3	3	4	9	4	5	0	4	37
13	ZYLSTRA, Brock	9	0-7	0-4	0-0	2	4	6	4	0	2	2	0	0	28
02	CUSICK, Craig		1-1	1-1	0-0	0	1	1	1	3	0	2	0	1	13
05	AMBROSINO, Agustin		1-2	1-2	0-0	0	0	0	0	3	0	1	0	0	1
20	WINDER, Anson		1-3	0-1	0-0	0	1	1	3	2	0	0	0	0	13
33	AUSTIN, Nate		1-4	0-1	1-3	2	6	8	0	3	0	1	1	1	21
42	HARWARD, Ian		0-0	0-0	0-0	0	0	0	0	0	0	0	0	0	1
44	KAUFUSI, Bronson		0-0	0-0	1-2	1	0	1	0	1	0	0	0	0	3
	Team					1	0	1							
	Totals	T	26-62	5-18	11-22	12	22	34	19	68	10	15	1	12	200

Debounds

FG % 1st Half: 15-29 51.7% 2nd half: 11-33 33.3% Game: 26-62 41.9% 3FG % 1st Half: 3-10 30.0% 2nd half: 2-8 25.0% Game: 5-18 27.8% FT % 1st Half: 3-7 42.9% 2nd half: 8-15 53.3% Game: 11-22 50.0%

San Diego 74 • 13-12 (6-4 WCC)

		Total	3-FU		. IVE	bouil	ius ,							
##	Player	FG-FGA	FG-FGA	FT-FTA	Off	Def	Tot	PF	TP	Α	TO	Blk	Stl	Min
05	MANRESA, Chris f	5-11	0-0	0-0	3	7	10	1	10	1	2	0	0	28
32	RANCIFER, Ken f	6-13	3-6	1-2	1	1	2	5	16	6	1	2	0	31
40	KRAMER, Dennis f	4-7	0-1	0-2	2	8	10	4	8	2	3	1	0	19
00	ANDERSON, Chris g	2-6	0-1	2-2	0	4	4	1	6	5	6	0	4	36
01	DEE, Johnny g	6-10	3-6	4-5	1	1	2	2	19	0	3	0	0	36
13	STACKHOUSE, Keith	0-0	0-0	0-0	0	0	0	0	0	0	0	0	0	2
20	MILES, Cameron	1-2	0-1	2-2	0	4	4	0	4	0	3	0	0	15
25	FAJEMISIN, Simi	2-2	0-0	3-3	1	1	2	1	7	0	1	0	0	10
31	SINIS, John	0-2	0-2	0-0	1	1	2	1	0	2	1	0	0	11
33	KOK, Jito	2-3	0-0	0-0	0	2	2	2	4	0	0	2	0	12
	Team				0	3	3							
	Totals	28-56	6-17	12-16	9	32	41	17	74	16	20	5	4	200

FG % 1st Half: 16-33 48.5% 2nd half: 12-23 52.2% Game: 28-56 50.0% 3FG % 1st Half: 1-6 16.7% 2nd half: 5-11 45.5% Game: 17-1 35.3% FT % 1st Half: 7-7 10.00 2nd half: 5-9 55.6% Game: 12-16 75.0%

Officials: Jimmy Casas, Kurt Walker, Ronald Brokenbrough Technical fouls: BYU-None. San Diego-None. Attendance: 3296

Score by periods	1st	2nd	Total
BYU	36	32	68
San Diego	40	34	74

Last FG - BYU 2nd-00:13, USD 2nd-03:02. Largest lead - BYU by 8 1st-13:50, USD by 11 2nd-13:56.

Score tied - 5 times. Lead changed - 8 times.

Deadball Rebounds



MEN'S BRACKET

