BASKET

Kyle Chilton, BYU Athletic Communications | O: (801) 422-4909 | C: (801) 372-2080 | kyle_chilton@byu.edu | 30 Smith Fieldhouse • Provo, UT • 84602

BYU 2014-15 SCHEDULE 029 Wed Cougar Tipoff **BYI Itv** N1 Sat Colorado School of Mines (Exh)BYUtv W 82-64 Sat Seattle Pacific (Exh) BYUtv W. 75-44 N8 N14 Fri Long Beach State BYUtv W, 95-90 BYUtv N18 Tue Arkansas-Little Rock* W 91-62 N19 Wed Southern Virginia BYUtv W, 101-48 ESPN2 N24 Mon vs. San Diego State* 6:30 p.m. N25 Tue vs. Chaminade or Pittsburgh* ESPN or ESPN2 TRA N26 Wed vs. TBA* ESPN Network TBA N29 Sat 7 p.m. Eastern Kentucky **BYUtv** D2 Tue at Utah State CBS SN 7 p.m. D6 vs Hawai`i# **BYI Itv** Sat 4 p.m. D10 Wed Utah **ESPNU** 7 p.m. at Weber State K.177 D13 Sat 7 p.m. Stanford **ESPNU** D20 Sat 9 p.m. HMass **BYI Itv** D23 Tue 7 p.m. ESPN2 D27 Sat Gonzaga 4 p.m. D29 Mon Portland BYUtv 7 p.m. <u>J1</u> Thu at Santa Clara BYUtv 2 p.m. J3 Sat at San Francisco CSN Bay Area 8 p.m. Thu **ESPNU** J8 Pepperdine 9 n.m. J10 Sat Loyola Marymount BYUtv 7 p.m. J15 at Pacific **ESPNII** Thu 8 p.m. J17 Sat at Saint Mary's ESPN2 8 p.m. J24 Sat at San Diego TWC/Root/CSN CA 1 p.m. J29 Thu San Francisco **ESPNU** 9 n.m. J31 Sat Santa Clara **BYUtv** 7 p.m. TWC F5 at Pepperdine 8 p.m. Thu F7 Sat at Loyola Marymount TWC/Root/CSN CA 1 p.m. F12 Thu Saint Mary's ESPN or ESPN2 7 p.m. F14 Sat Pacific **BYUtv** 7 p.m. **ESPNU** F19 Thu San Diego 8 p.m. F26 Thu at Portland Root 7 p.m. ESPN or ESPN 2 F28 Sat at Gonzaga TBA

^ Exhibition

* EA SPORTS Maui Invitational # at EnergySolutions Arena

SOCIAL MEDIA



OFF THE DVII DENCH

All times local to site

Website: www.BYUcougars.com Facebook: /BYUbasketball | /BYUcougars Twitter: @BYUbasketball | @BYUcougars Instagram: BYUcougars Vine: BYUcougars Hashtag: #BYUhoops



San Diego State (3-0, 0-0 MW) AZTEČS

Head Coach	Steve Fisher
Alma Mater Illi	nois State, 1967
Division I Career Record .	. 499-258 (24th)
Record at SDSU	315-176 (16th)

GAME INFORMATION

TVESPN2	
TV Talent Sean McDonough (play-by-play)	1
Fran Fraschilla (analyst)	1
Live Video WatchESPN.com	ı
Radio Cougar IMG Sports Network	:
KSL 102.7 FM / 1160 AM	
Radio Talent Greg Wrubell (play-by-play)	1
	1
Live Stats BYUcougars.com	1

SERIES INFORMATION

Series Record BYU leads 48-2	23
Last Meeting . SDSU won 72-54, 3/12/	11
H/A/N 29-3/18-17/1	-3



BYU (3-0, 0-0 WCC) COUGARS

1000
, 1983
(10th)
Same

BYU IN THE MAUI INVITATIONAL

BYU begins play in the 2014 EA SPORTS Maui Invitational on Monday against San Diego State at 6:30 p.m. HST in the Lahaina Civic Center on the Island of Maui. See how BYU fared in its other two appearances in the Maui Invitational below:

Dec. 21	vs. No. 9 Oklahoma	W, 76-75
Dec. 22	vs. Memphis State (OT)	W, 73-67
Dec. 23	vs. No. 1 Duke	L, 66-89

2004

Nov. 22	vs. No. 4 North Carolina	L, 50-86
Nov. 23	vs. Stanford	L, 53-62
Nov 24	ve Chaminada	W 77-56

the NCAA in rebounding, assists and steals ... a team captain

Reb



FG% 3PT% FT%

BYU'S PROJECTED STARTING LINEUP



#5 | Kyle Collinsworth GP/GS MPG Pts Guard 6-6 | 210 | Jr. Provo, Utah Provo HS



#1 | Chase Fischer Guard 6-3 | 195 | Jr. Ripley, West Virginia Wake Forest



#3 | Tyler Haws Guard 6-5 | 195 | Sr. Alpine, Utah Lone Peak HS



#33 | Nate Austin Alpine, Utah



Forward 6-11 | 230 | Sr.

Utah

Forward 6-10 | 235 | So. Mequon, Wisconsin Homestead HS

#41 | Luke Worthington

Ast 15.0 5.5 5.0 3.5 Last Game: Did not play vs. Southern Virginia Notes: Named All-WCC First Team in 2013-14 ... led BYU in rebounding and assists and was second on the team in steals and scoring last season ... was ranked in the top 100 in

GP/GS	MPG	Pts	Reb	Ast	Stl	FG%	3PT%	FT%
3/3	25.0	15.3	2.7	3.0	0.7	.500	.421	.800

Last Game: Scored 10 points and added 3 rebounds and 3 assists vs. Southern Virginia Notes: Has scored in double figures in all three games to start the season ... has hit a team-high 8 3-pointers

GP/GS	MPG	Pts	Reb	Ast	Stl	FG%	3PT%	FT%
3/3	26.7	17.3	3.3	2.3	1.7	.471	.273	.895

Last Game: Scored 13 points and had 3 rebounds vs. Southern Virginia ... hit 7 of 7 from the free throw line

Notes: A preseason AP All-America honorable mention ... a team captain ... has scored in double figures in 51-consecutive games ... needs 4 points to reach 2,000 for his career

-	GP/GS	MPG	Pts	Reb	Ast	Blk	FG%	3PT%	FT%
	3/3	22.3	4.7	7.7	1.0	0.7	.714	1.000	.750

Last Game: Had 3 rebounds and 1 steal vs. Southern Virginia

Notes: Has started BYU's last 43 games, dating back to the last five games of the 2012-13 season ... had a season-high 11 rebounds against UALR

GP/GS	MPG	Pts	Reb	Ast	Stl	FG%	3PT%	FT%
3/3	14.0	7.0	3.3	0.0	1.0	.625	.000	.333

Last Game: Set a new career high with 12 points on a career-best 6 of 7 shooting from the field vs. Southern Virginia ... added 4 boards and 2 steals

Notes: Started three games in 2013-14 and started both of BYU's exhibitions ... averaging 9.5 points and 4.0 rebounds in BYU's last two games

FF INE BIU B	ENCH							
Name	Pos.	Ht.	Wt.	Yr.	Pts.	Reb.	Hometown (Previous School)	Notes
Jordan Ellis	G	6-1	180	Jr.	2.0	0.0	Medford, Ore. (Portland State)	Scored his first career points in BYU's win over Southern Virginia
Ryan Andrus	F	6-11	215	Fr.	1.5	1.5	American Fork, Utah (American Fork HS)	Posted 3 points, 3 rebounds and 1 assist vs. Southern Virginia
Josh Sharp	F	6-7	190	Sr.	2.3	1.7	Highland, Utah (Utah)	Had 4 points, 4 boards, 1 assist, 1 block and 1 steal vs. Southern Virginia
Jake Toolson	G	6-5	215	Fr.	6.0	4.0	Gilbert, Ariz. (Highland HS)	Hit 5 threes for 15 points and added 7 boards, 4 assists and 4 steals vs. SVU
Anson Winder	G	6-3	190	Sr.	10.3	3.7	Las Vegas, Nev. (Bishop Gorman HS)	Scored 10 points and had 2 blocks and 2 steals vs. Southern Virginia
Skyler Halford	G	6-1	175	Sr.	7.3	3.7 (apg)	Orem, Utah (SLCC)	Played just 2 minutes after starting vs. Southern Virginia due to a sore hip
Frank Bartley IV	G	6-3	200	So.	3.0	2.7	Baton Rouge, La. (Future College Prep)	Had 4 points, 6 boards, a career-high 7 assists, 2 blocks and 4 steals vs. SVU
Jordan Chatman	G	6-5	190	Fr.	0.0	0.0	Vancouver, Wash. (Union HS)	Gatorade state player of the year as a HS senior averaged 21 points, 6 rebounds
Dalton Nixon	F	6-7	215	Fr.	4.7	1.3	Orem, Utah (Orem HS)	Scored 10 points and added 3 boards and 2 assists vs. Southern Virginia
Isaac Neilson	С	6-11	225	Fr.	9.0	3.3	Mission Viejo, Calif. (Mission Viejo HS)	Had 13 points on 5 of 8 shooting and added 7 boards and 4 steals vs. SVU
Corbin Kaufusi	С	6-10	245	Fr.	3.3	3.0	Provo, Utah (Timpview HS)	Totaled 5 points, 4 boards and 1 assist vs. Southern Virginia
	Name Jordan Ellis Ryan Andrus Josh Sharp Jake Toolson Anson Winder Skyler Halford Frank Bartley IV Jordan Chatman Dalton Nixon Isaac Neilson	Jordan Ellis G Ryan Andrus F Josh Sharp F Jake Toolson G Anson Winder G Skyler Halford G Frank Bartley IV G Jordan Chatman G Dalton Nixon F Isaac Neilson C	Name Pos. Ht. Jordan Ellis G 6-1 Ryan Andrus F 6-11 Josh Sharp F 6-7 Jake Toolson G 6-5 Anson Winder G 6-3 Skyler Halford G 6-1 Frank Bartley IV G 6-3 Jordan Chatman G 6-5 Dalton Nixon F 6-7 Isaac Neilson C 6-11	Name Pos. Ht. Wt. Jordan Ellis G 6-1 180 Ryan Andrus F 6-11 215 Josh Sharp F 6-7 190 Jake Toolson G 6-5 215 Anson Winder G 6-3 190 Skyler Halford G 6-1 175 Frank Bartley IV G 6-3 200 Jordan Chatman G 6-5 190 Dalton Nixon F 6-7 215 Isaac Neilson C 6-11 225	Name Pos. Ht. Wt. Yr. Jordan Ellis G 6-1 180 Jr. Ryan Andrus F 6-11 215 Fr. Josh Sharp F 6-7 190 Sr. Jake Toolson G 6-5 215 Fr. Anson Winder G 6-3 190 Sr. Skyler Halford G 6-1 175 Sr. Frank Bartley IV G 6-3 200 So. Jordan Chatman G 6-5 190 Fr. Daiton Nixon F 6-7 215 Fr. Isaac Neilson C 6-11 225 Fr.	Name Pos. Ht. Wt. Yr. Pts. Jordan Ellis G 6-1 180 Jr. 2.0 Ryan Andrus F 6-11 215 Fr. 1.5 Josh Sharp F 6-7 190 Sr. 2.3 Jake Toolson G 6-5 215 Fr. 6.2 Anson Winder G 6-3 190 Sr. 10.3 Skyler Halford G 6-1 175 Sr. 7.3 Frank Bartley IV G 6-3 200 So. 3.0 Jordan Chatman G 6-5 190 Fr. 0.0 Dalton Nixon F 6-7 215 Fr. 4.7 Isaac Neilson C 6-11 225 Fr. 9.0	Name Pos. Ht. Wt. Yr. Pts. Reb. Jordan Ellis G 6-1 180 Jr. 2.0 0.0 Ryan Andrus F 6-11 215 Fr. 1.5 1.5 Josh Sharp F 6-7 190 Sr. 2.3 1.7 Jake Toolson G 6-5 215 Fr. 6.0 4.0 Anson Winder G 6-3 190 Sr. 10.3 3.7 Skyler Halford G 6-1 175 Sr. 7.3 3.7 (apg) Frank Bartley IV G 6-3 200 So. 3.0 2.7 Jordan Chatman G 6-5 190 Fr. 0.0 0.0 Dalton Nixon F 6-7 215 Fr. 4.7 1.3 Isaac Neilson C 6-11 225 Fr. 9.0 3.3	Name Pos. Ht. Wt. Yr. Pts. Reb. Hometown (Previous School) Jordan Ellis G 6-1 180 Jr. 2.0 0.0 Medford, Ore. (Portland State) Ryan Andrus F 6-11 215 Fr. 1.5 American Fork, Utah (American Fork HS) Josh Sharp F 6-7 190 Sr. 2.3 1.7 Highland, Utah (Utah) Jake Toolson G 6-5 215 Fr. 6.0 4.0 Gilbert, Ariz. (Highland HS) Anson Winder G 6-3 190 Sr. 10.3 3.7 Las Vegas, Nev. (Bishop Gorman HS) Skyler Halford G 6-1 175 Sr. 7.3 3.7 (apg) Orem, Utah (SLCC) Frank Bartley IV G 6-3 200 So. 3.0 2.7 Baton Rouge, La. (Future College Prep) Jordan Chatman G 6-5 190 Fr. 0.0 0.0 Vancouver, Wash. (Union HS) Isaac Neilson C 6-11 </td

BYU BASKETBALL DAVE ROSE

CAREER HIGHLIGHTS

- 235-78 overall record (second all-time at BYU in wins) for a BYU record .751 winning percentage
- · Currently 10th among active coaches in the NCAA in career winning percentage
- Reached 200 career victories in his 259th game as a head coach, 15th fastest in NCAA history
- With 232 victories through nine seasons is fifth all-time for best career starts by wins in NCAA history
- · With 209 victories through first eight seasons is fourth all-time for best career starts by wins in NCAA history
- With 185 victories through first seven seasons is fourth all-time for best career starts by wins in NCAA history
 With 150 interior through first six access in first for third all time for best career starts by wins in NCAA history
- With 159 victories through first six seasons is tied for third all-time for best career starts by wins in NCAA history
- · With 127 victories through five seasons is sixth all-time for best career starts by wins in NCAA history
- Streak of nine-consecutive 20-win seasons is tied for 20th all-time in NCAA history and tied for the 10th longest current streak
- · Four Mountain West Conference regular season titles, a BYU and MWC record
- Three-time MWC Coach of the Year (2006, 2007, 2011)
- Two-time USBWA District VIII Coach of the Year (2006, 2011)
- · Naismith Coach of the Year Finalist in 2011
- · Honorable Mention for National Coach of the Year by Scout.com (2006)
- Seven trips to the NCAA tournament (a BYU record), including six-consecutive trips from 2007 to 2012 (a BYU record)
- Six-consecutive 25-win seasons (2006-11), and nine-consecutive 20-win seasons, both BYU records
- Holds top two spots for wins in a season in BYU history with 32 in 2010-11 and 30 in 2009-10
- Only BYU coach to win at least 20 games in each of his first nine seasons
- · Took BYU to the Sweet 16 in 2011 for the first time since 1981
- · Coached Jimmer Fredette, the 2011 Consensus National Player of the Year
- Inducted into the Dixie State Athletics Hall of Fame on Sept. 14, 2013

COACHING EXPERIENCE

- BYU Head Coach (2005-present)
- BYU Associate Head Coach (2000-2005)
- BYU Assistant Coach (1997-2000)
- Dixie State Head Coach (1990-1997)
- Dixie State Assistant Coach (1987-1990)
- · Assistant coach at Pine View High School (1986-87)
- · Head coach at Millard High School (1983-86)

SERVICE

- · A member of the National Coaches vs. Cancer Council
- · Assisting with the Hope Lodge, a facility to be constructed in Salt Lake City to house families of cancer patients
- NABC Game Pillar Award for Service in 2008
- 63rd recipient of the Dale Rex Memorial Award
- Honorary Chair of the Children with Cancer Christmas Foundation
- Was the first coach in the state of Utah to participate in the American Cancer Society's nationwide Coaches vs. Cancer campaign
- Lobbied before Congress for more funding for cancer research in September 2010

EDUCATION

• Houston (1983, B.A.)

PLAYING CAREER

- Played baseball and basketball at Dixie State College
- Played for Houston from 1980-83 (played in 1980-81 and 82-83, redshirted in 1981-82)
- Co-Captain on the famous "Phi-Slamma Jamma" team that featured Hakeem (then Akeem) Olajuwon and Clyde Drexler
- · Helped Houston achieve a No. 1 ranking and reach the national championship game in 1983


MISSION

• Manchester England (1977-79)

PERSONAL/FAMILY

- · Wife: Chervl
- · Children: Daughter Chanell and husband Brock Reichner, son Garrett and wife Brooke, daughter Taylor
- · Dave and Cheryl Rose have seven grandchildren

ROSE'	ROSE'S BYU COACHING LEDGER														
Season	Overall	Pct.	Home	Pct.	Away	Pct.	Neutral	Pct.	Conf.	Pct.	Tourney	NCAA/NIT			
05-06	20-9	.690	14-1	.933	5-7	.417	1-2	.500	12-4	.750	0-1	0-1 NIT			
06-07	25-9	.735	17-0	1.000	6-7	.462	2-2	.500	13-3	.813	2-1	0-1 NCAA			
07-08	27-8	.771	16-0	1.000	9-3	.615	3-3	.500	14-2	.875	2-1	0-1 NCAA			
08-09	25-8	.758	14-2	.875	8-5	.750	2-3	.400	12-4	.750	1-1	0-1 NCAA			
09-10	30-6	.833	15-1	.938	10-4	.714	5-1	.833	13-3	.813	1-1	1-1 NCAA			
10-11	32-5	.865	13-1	.929	10-1	.909	9-3	.750	14-2	.875	2-1	2-1 NCAA			
11-12	26-9	.743	13-3	.813	8-3	.727	5-3	.625	12-4	.750	1-1	1-1 NCAA			
12-13	24-12	.667	15-3	.833	7-5	.583	2-4	.333	10-6	.625	0-1	3-1 NIT			
13-14	23-12	.657	14-1	.933	5-8	.385	4-3	.571	13-5	.722	2-1	0-1 NCAA			
14-15	3-0	1.000	3-0	1.000	0-0	.000	0-0	.000	0-0	.000	0-0	0-0			
Totals	235-78	.751	134-12	.918	68-43	.613	33-23	.589	113-33	.774	11-9	7-9			



TOP CAREER START BASED ON CURREN	VΤ
NUMBER OF YEARS (THROUGH 2013-14)	

•				
Coach, School	Yrs.	W	L	Pct.
Brad Underwood, Stephen F. Austin	1	32	3	.914
Kevin Ollie, UConn	2	52	18	.743
Steve Prohm, Murray State	3	75	23	.765
Fred Hoiberg, Iowa State	4	90	47	.657
Andy Toole, Robert Morris	4	90	50	.643
Shaka Smart, VCU	5	137	46	.749
John Groce, Illinois	6	128	84	.604
Buzz Williams, Virginia Tech	7	153	86	.640
Tim Cluess, Iona	8	190	68	.736
Dave Rose, BYU	9	232	78	.748
Sean Miller, Arizona	10	249	95	.724
Jamie Dixon, Pittsburgh	11	288	96	.750
Mike Anderson, Arkansas	12	259	137	.654
Randy Bennett, Saint Mary's	13	286	137	.676
Thad Matta, Ohio State	14	377	114	.768
Mark Few, Gonzaga	15	403	100	.801

BEST CAREER STA	ARTS BY WI	NS, 9	SEAS	ONS
Coach, School	Date	W	L	Pct.
Roy Williams, Kansas	1989-97	247	58	.810
Everett Case, NC State	1947-55	241	56	.811
Jamie Dixon, Pittsburgh	2004-12	238	77	.756
Mark Few, Gonzaga	2000-08	236	60	.797
Dave Rose, BYU	2006-14	232	78	.748
Thad Matta, Butler, Xavier, OSU	2001-09	229	77	.748
Denny Crum, Louisville	1972-80	219	55	.799
Jerry Tarkanian, LBSU, UNLV	1969-76	218	33	.869
Sean Miller, Xavier, Arizona	2005-13	216	90	.706
Bruce Weber, S. III., Illinois	1999-07	215	82	.724

	ROSE'S MILESTONE VICTORIES						
	Win	Date	Opponent	Score	Record		
	25	12/06/06	San Jose State	81-69	25-11 (.694)		
1	50	11/23/07	vs. No. 6 Louisville	78-76	50-18 (.735)		
(75	11/20/08	North Florida	74-41	75-26 (.743)		
(100	11/20/09	at Hawaii	83-65	100-34 (.746)		
	125	03/06/10	at TCU	107-77	125-38 (.767)		
1	150	02/09/11	at Air Force	90-52	150-42 (.781)		
(175	01/16/12	at San Diego	82-63	175-49 (.781)		
	200	01/19/13	San Diego	74-57	200-59 (.772)		
\	225	02/06/14	Santa Clara	89-76	225-75 (.750)		

BYU BASKETBALL NOTES

BYU VS. SAN DIEGO STATE

Overall Series Record: BYU leads 48-23

BYU Record in Provo: 29-3

BYU Record at SDSU: 18-17

BYU Record at Neutral Sites: 1-3

BYU Record Under Dave Rose: 10-5

Last 10 games vs. San Diego State

3-12-11	vs. San Diego State	54-72	L
2-26-11	at San Diego State	80-67	W
1-26-11	San Diego State	71-58	W
2-24-10	San Diego State	82-68	W
1-23-10	at San Diego State	71-69	W
3-13-09	vs. San Diego State	62-64	L
2-24-09	at San Diego State	69-59	W
1-24-09	San Diego State	77-71	W
3-14-08	vs. San Diego State	63-54	W
2-23-08	at San Diego State	65-69	L

San Diego State's projected starting lineup

No.	Name	Ht.	Pos.	Ppg	Rpg
12	Trey Kell	6-4	G	3.0	3.7
5	Dwayne Polee II	6-7	F	10.7	3.7
20	JJ O'Brien	6-7	F	10.0	7.3
13	Winston Shepard	6-8	F	8.7	4.0
0	Skylar Spencer	6-10	F	3.0	4.7

San Diego State's last game

W, 51-27 vs. Bakersfield, 11/19/14

BYU	CATEGORY	SDSU
3-0, 0-0	W-L	3-0, 0-0
8-2	Last 10	8-2
3-2	Last 5	4-1
95.7	PPG	61.0
66.7	Opp PPG	44.7
+29.0	Margin	+16.3
.534	FG%	.358
.391	FG% Def	.317
.354	3FG%	.226
7.7	3FG/Game	4.0
.361	Opp 3FG%	.176
.698	FT%	.671
43.7	RPG	39.3
31.7	Opp RPG	39.0
+12.0	Margin	+0.3
21.7	Assist/Game	9.0
15.0	TO/Game	12.0
19.3	Opp TO/Game	19.3
+4.3	Margin	+7.3
11.3	Steals/Game	11.7
2.7	Blocks/Game	6.3

BY THE NUMBERS

- Tyler Haws is the only player in BYU history to surpass 1,700, 1,800 or 1,900 career points during his junior season. The previous record holder for points through a junior season by a Cougar was Danny Ainge, who scored 1,685 in his first three years at BYU. Haws and Ainge are the only Cougars to reach 1,000 career points as sophomores.
- The number of players in the NCAA ranked in the top 100 in the country in rebounds, assists and steals in 2013-14: Kyle Collinsworth and UCLA's Kyle Anderson. Collinsworth averaged 8.1 boards, 4.6 assists and 1.7 steals to rank 86th, 83rd and 89th in each category, respectively.
- The number of conference players of the year for BYU since Dave Rose became head coach in 2005. Keena Young (2007), Lee Cummard (2008) and Jimmer Fredette all earned Mountain West Conference Player of the Year honors. Tyler Haws became BYU's first West Coast Conference Player of the Year in 2014.
- The number of times a player in the West Coast Conference has scored 35 points or more in a single game since BYU joined the league in 2011. Five of the seven instances have been achieved by Tyler Haws: 42 vs. Virginia Tech on 12/29/12, 37 vs. Washington on 3/19/13, 35 vs. Pepperdine on 1/9/14, 48 at Portland on 1/23/14 and 38 vs. Pacific on 1/30/14. The other two players to reach 35 are Stephen Holt of Saint Mary's (35 on 2/22/14) and Jared Brownridge of Santa Clara (38 on 3/1/14).
- The number of players who scored in double figures vs. Southern Virginia on Nov. 19, at 101-48 BYU win. Jake Toolson led the way with 15 points, Tyler Haws and Isaac Neilson added 13 apiece, Luke Worthington had 12 and Chase Fischer, Anson Winder and Dalton Nixon each had 10. It was the first time since Jan. 25, 1975 and only the second time in program history that seven players reached double digits. That night, Grig Clawson (16), Jay Cheesman (13), Mark Handy (12), Troy Jones (12), Brian Frishman (10), Greg Snow (10) and Veryl Law (10) led the Cougars to a 96-78 win at New Mexico.
- The number of career games for Tyler Haws shooting 100 percent from the free throw line with a minimum of 10 attempts, a BYU record. He hit 10 of 10 at Wyoming on Feb. 20, 2010, 12 of 12 vs. Cal State Northridge on Nov. 24, 2012, 10 of 10 vs. Utah on Dec. 8, 2012, 10 of 10 at Weber State on Dec. 15, 2012, 14 of 14 at Loyola Marymount on March 2, 2013, 11 of 11 vs. Wichita State on Nov. 26, 2013, 14 of 14 vs. San Francisco on March 10, 2014 and 11 of 11 vs. Gonzaga on March 11, 2014.
- Including an at-large bid to the 2014 NCAA Tournament, BYU has reached the postseason in nine-straight years under BYU coach Dave Rose. In his first season on the job, he took the Cougars to the 2006 NIT. That was followed by six-straight trips to the NCAA tournament (2007 to 2012) and a bid to the 2013 NIT.
- 9 The number of seasons Dave Rose has been BYU's head coach and the number of consecutive seasons BYU has won at least 20 games, the longest streak in program history.
- The number of consecutive games Tyler Haws has scored in double figures, a career-best streak and tied for the 3rd-best streak in BYU history.
- **88.7** Tyler Haws' career free-throw percentage, first all-time in BYU history. He has hit 535 of 603 from the line in his career.
- **90.0** BYU's winning percentage in home openers under Dave Rose (9-1). The Cougars opened this season with a 95-90 win over Long Beach State on Nov. 14. Last year, BYU defeated Weber State 81-72 in the season/home opener. Rose lost his first home opener (also the season opener in 2005) but has since won the last nine home openers.
- Dave Rose (2005 to present) is second all-time in BYU basketball history with 235 career victories, behind only the great Stan Watts, who coached the Cougars to 371 wins from 1949 to 1972 and was inducted into the Naismith Memorial Basketball Hall of Fame in 1986. Rose and Watts are the only BYU coaches to coach at least 300 career games.
- 1,996 The number of points Tyler Haws has scored in his career, good for 5th all-time and 289 from tying Devin Durrant for 4th. He needs four to reach the 2,000 career-points milestone.

LAST TIME OUT - COUGARS ROUT KNIGHTS IN 101-48 WIN

PROVO, Utah – The BYU men's basketball team defeated Southern Virginia 101-48 with a strong team effort on Wednesday night at the Marriott Center.

"It was a scrappy game," BYU basketball coach Dave Rose said. "A positive thing for us is we got to play a lot of guys a lot of minutes. For the most part we stayed within what we wanted to do. There were a couple times where we got a little ragged but defensively we stayed within our system."

Freshman Jake Toolson finished with a game-high 15 points, 5 of 8 from beyond the arc, seven rebounds, four assists and four steals. Tyler Haws contributed 13 points and Isaac Neilson added 13 points, seven rebounds and four assists in 16 minutes off the bench.

Luke Worthington finished with a career-high 12 points with Chase Fischer, Anson Winder, and Dalton Nixon adding 10 points each. Frank Bartley IV played an all-around game with four points, six rebounds, seven assists, four steals and two blocks.

Haws and Worthington scored the first seven points with Haws scoring the first bucket of the game on a jumper at the 19:49 mark. Worthington followed it up with two dunks with Winder's assist on the break and another coming off of Bartley's steal at the 13:40 mark to extend BYU's lead to 17-4.

After the Knights put together a 7-0 run to cut their deficit to four at 21-17, the Cougars responded with a 19-5 run that included three shots from downtown by Toolson and a 21-point lead with 2:30 remaining in the half. BYU held SVU without a field goal the last 2:30 of the half and ended the half on a 12-0 run to stay up 49-22.

Haws and Toolson led all scorers with nine points at halftime with Toolson going 3 of 5 from beyond the arc. Bartley led the game in assists and rebounds with five each, while Worthington added eight points and four rebounds.

BYU continued its strong play with a 27-6 run over the first 7:55 of the second half. Winder showed energy on both ends of the court to start the half with the steal and a bucket on one end and a block on the other end. The Cougar run extended their lead to 48 points.

Following a 6-0 run by SVU, Corbin Kaufusi's free throw and a dunk by Nixon at the 7:11 mark maintained BYU's 45-point lead. With 5:01 remaining, Toolson assisted Josh Sharp on an alley-oop dunk and was followed by another shot from beyond the arc by Toolson to put BYU up 88-38. Isaac Neilson's free throw gave the Cougars their largest lead of the night at 56 points with 2:08 remaining and took the game 101-48 on Toolson's fifth 3-pointer.

BYU shot 54.4 percent from the field, outrebounded the Knights 51-33 and scored 35 points off Sourthern Virginia turnovers.

BYU BASKETBALL

QUICK FACTS

University Information

Location: Provo, Utah 84602 Elevation: 4,553 feet Enrollment: 33,336 (Daytime) Founded: October 15, 1875

Owned: The Church of Jesus Christ of Latter-day Saints

Nickname: Cougars Mascot: Cosmo Colors: Blue and White

Arena (capacity): Marriott Center (20,900)
Conference: West Coast Conference
President: Kevin J Worthen (BYU, 1979)
Athletic Director: Tom Holmoe (BYU, 1983)
Athletic Website: BYUcougars.com
Tickets: (801) 422-BYU1 or (800) 322-BYU1

2014-15 Preview

Lettermen Returning/Lost: 8/4

Newcomers: 6

Starters Returning/Lost: 4/1

Returning Scoring: 70.3% (2,061 of 2,931 pts)
Returning Rebounding: 67.9% (972 of 1,432 reb)
Returning Assists: 66.4% (361 of 544 ast)
Returning Blocks: 71.8% (74 of 103)
Returning Minutes: 74.6% (5,317 of 7,125)

2013-14 Review

Overall Record: 23-12 Conference Record/Finish: 13-5 (2nd) 2014 Postseason: (0-1 in the NCAA tournament) 2nd Round: Oregon – L, 68-87 2014 Final National Ranking: NR/NR

BYU Coaching Staff

Head Coach: Dave Rose
Alma Mater (year): Houston (1983)
Record at School (years): 235-78 (10th year)
Career Division I Record (years): same
Basketball Office Fax: (801) 422-5965
Assistant Coaches (Alma Mater, year)
Terry Nashif (BYU, 2005)
Tim LaComb (Utah, 2006)

Mark Pope (Kentucky, 1996) Dir. of Basketball Operations: Cody Fueger (Utah, 2006)

BYU History

First Year of Basketball: 1903 All-Time Record: 1716-1038 (.623) Winning Seasons: 87 (last 2014)

Regular Season Conf. Championships: 29 (last 2011) Postseason Appearances (record): 39 (30-40) Total NCAA Appearances (record): 28 (15-31)

Last NCAA Appearance: 2014

Second Round: Lvs. No. 7 seed Oregon, 68-87 Total NIT Appearances (Record): 11 (15-9)

Last NIT Appearance: 2013 Result: Advanced to the semifinals

Opponent (1) (2) (3) (4) (5) Long Beach State Collinsworth Fischer Haws Austin Worthington Arkansas-Little Rock Collinsworth Fischer Haws Austin Worthington Southern Virginia Halford Fischer Haws Austin Worthington vs. Pittsburgh/Chaminade Pittsburgh/Chaminade Vs. Pittsburgh/Chaminade Vs. Pittsburgh/Chaminade Vs. Pittsburgh/Chaminade Vs. Pittsburgh/Chaminade Vs. Pittsburgh/Chaminade </th <th>2014-15 BYU STARTI</th> <th>NG LINEUPS</th> <th></th> <th></th> <th></th> <th></th>	2014-15 BYU STARTI	NG LINEUPS				
Arkansas-Little Rock Collinsworth Fischer Haws Austin Worthington Southern Virginia Halford Fischer Haws Austin Worthington Vs. San Diego State vs. Pittsburgh/Chaminade vs. TBD Eastern Kentucky at Utah State vs. Hawai'i Utah at Weber State Stanford UMass Gonzaga Portland at Santa Clara at Santa Clara at Santa Clara at Santa Clara at Santa Mary's Pasington San Francisco Pepperdine Loyola Marymount at Pepperdine at Loyola Marymount Saint Mary's at Santa Clara at Toyola Marymount Saint Mary's Sant Diego at Portland at Toyola Marymount Saint Mary's San Diego at Portland at Gonzaga San Francisco San Diego at Portland at Gonzaga San Francisco San Diego at Portland at Gonzaga San Francisco San Diego San Francisco San Diego San Francisco San Diego San Francisco San Diego San Francisco Santa Clara at Diego San Francisco Santa Clara	Opponent	(1)	(2)	(3)	(4)	(5)
Southern Virginia Halford Fischer Haws Austin Worthington vs. San Diego State vs. Pittsburgh/Chaminade vs. Pittsburgh/Chaminade vs. TBD Eastern Kentucky at Utah State vs. Hawai'i Utah at Weber State Stanford Umass Gonzaga Portland at Santa Clara at Santa Clara at San Francisco Pepperdine Loyola Marymount at Pacific at San Diego San Francisco Santa Clara at Loyola Marymount Saint Mary's at Pepperdine at Loyola Marymount Saint Mary's Santa Clara at Pepperdine Santa Clara at San Francisco Santa Clara at San Francisco Santa Clara at Santa Clara at Saint Mary's at San Diego San Francisco Santa Clara at Pepperdine Santa Clara at Pepperdine Santa Clara at Pepperdine Santa Clara at Pepperdine at Loyola Marymount Saint Mary's Santa Clara at Pepperdine at Loyola Marymount Saint Mary's Santa Clara at Pepperdine at Loyola Marymount Saint Mary's Santa Clara at Pepperdine at Loyola Marymount Saint Mary's Santa Clara at Pepperdine at Loyola Marymount Saint Mary's Santa Clara Saint Mary's Santa Cl	Long Beach State	Collinsworth	Fischer	Haws	Austin	Worthington
vs. San Diego State 9. Pittsburgh/Chaminade vs. TBD 8. Eastern Kentucky at Utah State 9. Eastern Kentucky vs. Hawai'i 9. Eastern Kentucky Utah 9. Eastern Kentucky at Weber State 9. Eastern Kentucky Stanford 9. Eastern Kentucky UMas 9. Eastern Kentuck UMas	Arkansas-Little Rock	Collinsworth	Fischer	Haws	Austin	Worthington
vs. Pittsburgh/Chaminade vs. TBD Eastern Kentucky at Utah State vs. Hawai'i utah Utah dt. Weber State Stanford utah UMass gonzaga Portland dt. Santa Clara at Santa Clara dt. San Francisco Pepperdine pepperdine Loyola Marymount dt. Pacific at Saint Mary's dt. San Diego San Francisco santa Clara at Pepperdine dt. Saint Mary's at San Diego dt. Saint Mary's at Pepperdine dt. Saint Mary's wt Pepperdine dt. Saint Mary's w	Southern Virginia	Halford	Fischer	Haws	Austin	Worthington
vs. TBD Eastern Kentucky at Utah State	vs. San Diego State					
Eastern Kentucky at Utah State vs. Hawai'i Utah at Weber State Stanford UMass Gonzaga Portland at Santa Clara at San Francisco Pepperdine Loyola Marymount at Pacific at Saint Mary's at San Diego San Francisco Santa Clara at Loyola Marymount saint Mary's at San Diego San Francisco Santa Clara at Loyola Marymount saint Mary's at San Diego San Francisco Santa Clara at Pepperdine loyola Marymount saint Mary's at San Diego San Francisco Santa Clara at Pepperdine at Loyola Marymount Saint Mary's Facific San Diego at Portland at Clara at Clara at Loyola Marymount Saint Mary's Pacific San Diego at Portland at Gonzaga Won-Loss Records (1) (2) (3) (4) (5) 2-0 Collinsworth Fischer Haws Austin Worthington	vs. Pittsburgh/Chaminade					
at Utah State vs. Hawai'i Utah at Weber State Stanford UMass Gonzaga Portland at Santa Clara at Sant Santa Clara at Sant Francisco Pepperdine Loyola Marymount at Pacific at Sant Mary's at San Diego San Francisco Santa Clara at Loyola Marymount at Pacific at San Mary's at San Diego San Francisco Santa Clara at Loyola Marymount at Pacific at San Diego San Francisco Santa Clara at Pacific san Diego at Portland at Loyola Marymount Saint Mary's Pacific San Diego at Portland at Gonzaga Won-Loss Records (1) (2) (3) (4) (5) 2-0 Collinsworth Fischer Haws Austin Worthington	vs. TBD					
vs. Hawai'i Utah at Weber State Stanford UMass Usage Gonzaga Fortland pertland at Santa Clara at Santa Clara at Santa Clara at Sant Maryis Fortland at Pacific Fortland at Saint Mary's Fortland at San Diego Fortland at Pepperdine Fortland at Loyola Marymount Fortland at Portland Fortland at Gonzaga Fischer Won-Loss Records (1) (2) (3) (4) Haws Austin Worthington	Eastern Kentucky					
Utah at Weber State Stanford UMass Gonzaga Gonzaga Portland at Santa Clara at San Francisco Pepperdine Loyola Marymount at Pacific at Saint Mary's at San Diego San Francisco Santa Clara at Pepperdine at Pepperdine at Pepperdine at Pepperdine at Loyola Marymount saint Mary's Sant Clara at Loyola Marymount Saint Mary's Pacific San Diego at Portland at Gonzaga at Gonzaga Won-Loss Records (1) (2) (3) (4) (5) 2-0 Collinsworth Fischer Haws Austin Worthington	at Utah State					
at Weber State Stanford UMass Gonzaga Portland at Santa Clara at San Francisco Pepperdine Loyola Marymount at Pacific at Saint Mary's at San Diego San Francisco Santa Clara at Pepperdine at Loyola Marymount at Pacific at Saint Mary's at San Diego San San Diego Santa Clara at Pepperdine at Loyola Marymount	vs. Hawai'i					
Stanford UMass Gonzaga Portland at Santa Clara at San Francisco Pepperdine Umass Loyola Marymount Umass at Saint Mary's Umass at Saint Mary's Umass at San Diego Umass Santa Clara Umass at Pepperdine Umass at Loyola Marymount Umass Saint Mary's Umass Pacific Umass San Diego Umass at Portland Umass at Gonzaga Umass Won-Loss Records (1) (2) (3) (4) (5) 2-0 Collinsworth Fischer Haws Austin Worthington	Utah					
UMass Gonzaga Portland at Santa Clara at San Francisco Pepperdine Loyola Marymount Experimental at Saint Mary's Experimental at Saint Mary's Experimental San Francisco Santa Clara Experimental Experimental	at Weber State					
Gonzaga Gonz	Stanford					
Portland at Santa Clara at Santa Clara at Santa Clara at San Francisco Pepperdine Loyola Marymount Loyola Marymount at Saint Mary's at San Diego San Francisco Santa Clara at Pepperdine at Loyola Marymount Saint Mary's Pacific San Diego at Portland at Portland at Gonzaga Won-Loss Records (1) (2) (3) (4) (5) 2-0 Collinsworth Fischer Haws Austin Worthington	UMass					
at Santa Clara at San Francisco Pepperdine Loyola Marymount at Pacific at Saint Mary's at San Diego San Francisco Santa Clara at Loyola Marymount at Experdine at Saint Mary's at San Diego San Francisco Santa Clara at Pepperdine at Loyola Marymount Saint Mary's Pacific San Diego at Portland at Gonzaga Won-Loss Records (1) (2) (3) (4) (5) 2-0 Collinsworth Fischer Haws Austin Worthington	Gonzaga					
at San Francisco Pepperdine Loyola Marymount at Pacific at Saint Mary's at San Diego San Francisco San Francisco Santa Clara at Pepperdine at Loyola Marymount Saint Mary's Pacific San Diego at Loyola Marymount Saint Mary's Pacific San Diego at Portland at Gonzaga Won-Loss Records (1) (2) (3) (4) (5) 2-0 Collinsworth Fischer Haws Austin Worthington	Portland					
Pepperdine Loyola Marymount at Pacific at Saint Mary's at San Diego San Francisco Santa Clara Santa Clara at Loyola Marymount Saint Mary's Pacific San Diego San Diego San Diego at Portland San Diego at Portland San Diego at Gonzaga Won-Loss Records (1) (2) (3) (4) (5) 2-0 Collinsworth Fischer Haws Austin Worthington	at Santa Clara					
Loyola Marymount at Pacific at Saint Mary's at San Diego San Francisco Santa Clara at Pepperdine at Loyola Marymount Saint Mary's Pacific San Diego at Portland at Fortland at Gonzaga Won-Loss Records (1) (2) (3) (4) (5) 2-0 Collinsworth Fischer Haws Austin Worthington	at San Francisco					
at Pacific at Saint Mary's at San Diego San Francisco Santa Clara at Pepperdine at Loyola Marymount Saint Mary's Pacific San Diego at Portland at Gonzaga Won-Loss Records (1) (2) (3) (4) (5) 2-0 Collinsworth Fischer Haws Austin Worthington	Pepperdine					
at Saint Mary's at San Diego San Francisco Santa Clara at Pepperdine at Loyola Marymount Saint Mary's Pacific San Diego at Portland at Gonzaga Won-Loss Records (1) (2) (3) (4) (5) 2-0 Collinsworth Fischer Haws Austin Worthington	Loyola Marymount					
at San Diego San Francisco Santa Clara at Pepperdine at Loyola Marymount Saint Mary's Pacific San Diego at Portland at Gonzaga Won-Loss Records (1) (2) (3) (4) (5) 2-0 Collinsworth Fischer Haws Austin Worthington						
San Francisco Santa Clara at Pepperdine at Loyola Marymount Saint Mary's Pacific San Diego at Portland at Gonzaga (1) (2) (3) (4) (5) 2-0 Collinsworth Fischer Haws Austin Worthington	at Saint Mary's					
Santa Clara at Pepperdine at Loyola Marymount saint Mary's Pacific San Diego at Portland at Gonzaga Won-Loss Records (1) (2) (3) (4) (5) 2-0 Collinsworth Fischer Haws Austin Worthington						
at Pepperdine at Loyola Marymount Saint Mary's Pacific San Diego at Portland at Gonzaga Won-Loss Records (1) (2) (3) (4) (5) 2-0 Collinsworth Fischer Haws Austin Worthington	San Francisco					
at Loyola Marymount Saint Mary's Pacific San Diego at Portland at Gonzaga Won-Loss Records (1) (2) (3) (4) (5) 2-0 Collinsworth Fischer Haws Austin Worthington	Santa Clara					
Saint Mary's Pacific Pacific San Diego San Diego at Portland at Gonzaga (3) Won-Loss Records (1) (2) (3) (4) (5) 2-0 Collinsworth Fischer Haws Austin Worthington	at Pepperdine					
Pacific San Diego at Portland Image: Company of the company of						
San Diego at Portland at Gonzaga (1) (2) (3) (4) (5) 2-0 Collinsworth Fischer Haws Austin Worthington	Saint Mary's					
at Portland at Gonzaga Won-Loss Records (1) (2) (3) (4) (5) 2-0 Collinsworth Fischer Haws Austin Worthington	Pacific					
at Gonzaga (1) (2) (3) (4) (5) 2-0 Collinsworth Fischer Haws Austin Worthington	San Diego					
Won-Loss Records (1) (2) (3) (4) (5) 2-0 Collinsworth Fischer Haws Austin Worthington	at Portland					
2-0 Collinsworth Fischer Haws Austin Worthington	at Gonzaga					
	Won-Loss Records	(1)	(2)	(3)	(4)	(5)
1-0 Halford Fischer Haws Austin Worthington	2-0	Collinsworth	Fischer	Haws	Austin	Worthington
Tidilord Floorion Hawo Adolli Worthington	1-0	Halford	Fischer	Haws	Austin	Worthington

GAMES PLAYED	(RECORD)	
	2014-15	Career
Tyler Haws	3 (3-0)	107 (78-29)
Nate Austin	3 (3-0)	109 (76-33)
Anson Winder	3 (3-0)	103 (73-30)
Josh Sharp	3 (3-0)	95 (65-30)
Kyle Collinsworth	2 (2-0)	72 (56-16)
Skyler Halford	3 (3-0)	38 (26-12)
Frank Bartley IV	3 (3-0)	37 (26-11)
Luke Worthington	3 (3-0)	34 (24-10)
Ryan Andrus	2 (2-0)	same
Jordan Ellis	1 (1-0)	same
Chase Fischer	3 (3-0)	same
Corbin Kaufusi	3 (3-0)	same
Isaac Neilson	3 (3-0)	same
Dalton Nixon	3 (3-0)	same
Jake Toolson	3 (3-0)	same

GAMES STARTED (RECORD)						
	2014-15	Career				
Tyler Haws	3 (3-0)	105 (76-29)				
Kyle Collinsworth	2 (2-0)	63 (48-15)				
Anson Winder	0 (0-0)	25 (20-5)				
Nate Austin	3 (3-0)	46 (31-15)				
Josh Sharp	0 (0-0)	25 (18-7)				
Skyler Halford	1 (1-0)	14 (11-3)				
Luke Worthington	3 (3-0)	6 (6-0)				
Chase Fischer	3 (3-0)	same				

STREAKS	0044.45	0
Streak	2014-15	Overall
Current won/loss streak	3 wins	same
At home	3 wins	14 wins
On the road	_	2 wins
On a neutral floor	_	2 losses
At home vs. Nonconference	3 wins	5 wins
At home vs. WCC	_	9 wins
On the road vs. Nonconference	_	3 losses
On the road vs. WCC	_	2 wins
On a neutral floor vs. Nonconference	_	1 loss
On a neutral floor vs. WCC	_	1 loss
At regular season tournament	1 win	same
At WCC Tournament	_	1 loss
NCAA Tournament	_	2 losses
At NIT	_	1 loss
Games with a 3-point make	3 games	6 games
Vs. In-state teams	_	1 loss
At home vs. in-state teams	_	17 wins
On the road vs. in-state teams	_	1 loss

	LEADS AND DEFICIT	S, BYU'S BIGGEST
1	Halftime lead	27 (49-22 vs. SVU)
	Halftime lead lost in defeat	
1	Halftime deficit	1 (46-47 vs. Long Beach State)
	Halftime deficit erased in victory	1 (46-47 vs. Long Beach State)
	Overall lead	56 (97-41 vs. SVU)
	Margin of victory	53 (101-48 vs. SVU)
	Margin of defeat	
	Lead lost in defeat	_
	Overall deficit	5 (30-35 vs. Long Beach State)
1	Deficit overcome in victory	5 (30-35 vs. Long Beach State)

BYU BASKETBALL NOTES

HONORS CANDIDATES

Tyler Haws • All-America Candidate

- Named to the Wooden Award Preseason Top 50
- Named preseason All-America honorable mention by the Associated Press
- Selected to the preseason All-WCC team by the league's coaches
- Named All-America Honorable Mention, WCC Player of the Year, All-WCC First Team, USBWA All-District VIII First Team, WCC All-Tournament and the CollegeSportsMadness.com All-High Major First Team
- Season averages of 23.2 ppg, 3.8 rpg, 1.5 apg and 1.0 spg and season shooting percentages of .463 from the field, .404 from three and .881 from the free throw line
- Had season highs of 48 points, 13 rebounds, 5 assists, 3 steals and 4 made 3-pointers
- Scored in double figures in all 33 games played, 20-plus points 21 times, 30-plus points 7 times and 40-plus points once
- In all games was: 1st in the WCC in scoring in scoring, 3rd in free throw percentage, 13th in 3-point field goal percentage, 4th in minutes played, T-15th in steals
- Named to the All-Junior Team by ESPN's Rece Davis
- Named USBWA and NABC All-District

Kyle Collinsworth • All-WCC, All-District Candidate

- Named All-WCC First Team
- Season averages of 14.0 ppg, 8.1 rpg, 4.6 apg and 1.7 spg and season shooting percentages of .497 from the field and .364 from three
- Had season highs of 20 points, 13 rebounds, 9 assists, 3 blocks and 5 steals
- Scored in double figures in 30 games, including a streak of 20-straight games
- Had 7 double-doubles
- In all games was: 14th in the WCC in scoring, 2nd in rebounding, 13th in field goal percentage, 3rd in assists, 3rd in steals, 11th in assist/turnover ratio, 5th in offensive rebounds, 3rd in defensive rebounds and 6th in minutes played (as of 3/12/14)
- In league games was: 13th in scoring, T-5th in rebounding, 9th in field goal percentage, 4th in assists, 1st in steals, 10th in assist/turnover ratio, 3rd in offensive rebounds, T-9th in defensive rebounds

Preseason Projections

Lindy's Sports College Basketball Preview

- Senior guard Tyler Haws ranked No. 1 in the nation among shooting guards
- Junior guard Kyle Collinsworth ranked No. 20 in the nation among small forwards (even though he plays the point)
- BYU picked to finish second in the WCC
- Tyler Haws named the preseason player of the year and to the five-man All-WCC first-team
- Kyle Collinsworth named to the five-man All-WCC second-team

Sporting News College Basketball Year Book

- Senior guard Tyler Haws and junior guard Kyle Collinsworth named to the 10-man all-conference team
- Chase Fischer named to the five-man all-newcomer team
- The Marriott Center named the top venue in the WCC
- BYU picked to finish second in the WCC

Athlon Sports College Basketball Preview

- Senior guard Tyler Haws ranked the second-best scorer in the country
- Senior guard Tyler Haws named the WCC preseason player of the year and to the five-man All-WCC first-team

Online Previews

- Yahoo! Sports named Tyler Haws and Kyle Collinsworth to its five-man All-WCC team and selected Haws as the preseason player of the year
- Sl.com projects Tyler Haws to lead the nation in scoring in 2014-15
- CampusInsiders.com projects Tyler Haws to lead the nation in scoring in 2014-15

2014-15 STORYLINES AND NOTES

Dave Rose

BYU head coach Dave Rose has led BYU to one of the most successful runs in program history since taking over in 2005. His career record of 235-78 ranks him second in BYU history in total victories and first in winning percentage (.751). Rose has been named conference coach of the year three times, district coach of the year twice, led the Cougars to four conference titles, seven NCAA tournament appearances, two NIT appearances, six 25-win seasons and nine 20-win seasons. In 2010, he led BYU to its first NCAA tournament win in 17 years and the Cougars won at least one postseason game in the next three seasons, including a spot in the Sweet 16 in 2011, a win in the 2012 NCAA tournament and a trip to the NIT semifinals in 2013.

Record streaks

The Cougars will be looking to keep several program-record streaks intact during 2014-15. Coming into the season, Dave Rose has led the Cougars to nine-straight 20-win seasons, nine-straight postseason appearances and nine-straight seasons with 10-plus conference victories.

Rose vs. the state

BYU basketball coach Dave Rose has compiled a record of 29-7 vs. in-state opponents since taking over in 2005-06. He has the best winning percentage (.806) of any coach vs. in-state teams during that time and is second in wins (Utah State's Stew Morrill is 30-10 vs. in-state teams since 2005-06, a .750 winning percentage). BYU plays at Utah State on Dec. 2, hosts Utah on Dec. 10 and plays at Weber State on Dec. 13.

Opponent	W	L	Opponent	W	L
Utah	12	4	Weber State	9	0
Utah State	5	3	Southern Utah	3	0

Cougars leading the league

In each of BYU's three seasons in the WCC, the Cougars have had the leading scorer in all games (Noah Hartsock in 2011-12, Tyler Haws in 2012-13 and 2013-14) and in league games (Brandon Davies in 2011-12, Haws in 2012-13 and 2013-14). Only one other school (Loyola Marymount from 1988-89 to 1991-92) has had the league's leading scorer in at least three-straight seasons in all games. In league games, a school has had the league's leading scorer in at least three-straight seasons three other times (San Francisco from 2006-07 to 2008-09, Loyola Marymount from 1982-83 to 1985-86 and Loyola Marymount from 1987-88 to 1991-92).

Rose among the nation's best

Dave Rose is 10th in career winning percentage among active NCAA Division I head coaches (as of Nov. 21, 2014).												
Rk	Coach	Yrs.	W	L	Pct.	Γ	Rk	Coach	Yrs.	W	L	Pct.
1	Mark Few, Gonzaga	16	406	100	.8024		7	Bo Ryan, Wisconsin	31	707	224	.7594
2	Roy Williams, UNC	27	726	190	.7926		8	Bill Self, Kansas	22	533	175	.7528
3	Thad Matta, Ohio State	15	379	114	.7688		9	Shaka Smart, VCU	6	140	46	.7527
4	Mike Krzyzewski, Duke	40	987	306	.7633		10	Dave Rose, BYU	10	235	78	.7508
5	John Calipari, Kentucky	23	559	175	.7616		11	Jamie Dixon, Pittsburgh	12	290	97	.7494
6	Bruce Pearl, Aubrun	20	464	146	.7607		12	Jim Boeheim, Syracuse	39	951	321	.7476

Number of games to...

See the table below for the number of games it has taken BYU's best scorers to reach various milestones.

1,100 Points	1,200 Points	1,300 Points	1,400 Points
John Fairchild - 53	Danny Ainge - 61	Danny Ainge - 66	Danny Ainge - 70
Danny Ainge - 56	Kresimir Cosic - 64	Kresimir Cosic - 69	Kresimir Cosic - 73
Kresimir Cosic - 58	Tyler Haws - 72	Tyler Haws - 77	Tyler Haws - 81
Terrell Lyday - 66	Dick Nemelka - 75	Devin Durrant - 81	Devin Durrant - 85
Tyler Haws - 68	Michael Smith - 76	Michael Smith - 81	Michael Smith - 86
Dick Nemelka - 70	Devin Durrant - 76	Fred Roberts - 85	Fred Roberts - 91
1,600 Points	1,700 Points	1,800 Points	1,900 Points
Danny Ainge - 82	Danny Ainge - 87	Danny Ainge - 91	Danny Ainge - 96
Tyler Haws - 90	Tyler Haws - 93	Tyler Haws - 97	Devin Durrant - 102
Devin Durrant - 93	Devin Durrant - 96	Devin Durrant - 99	Tyler Haws - 102
Michael Smith - 95	Michael Smith - 99	Michael Smith - 103	Michael Smith - 107
Fred Roberts - 103	Jimmer Fredette - 110	Jimmer Fredette - 114	Jimmer Fredette - 118
Jimmer Fredette - 105	Fred Roberts - 111	Fred Roberts - 118	
2,100 Points	2,200	2,300	2,400
Danny Ainge - 102	Danny Ainge - 107	Danny Ainge - 112	Danny Ainge - 115
Devin Durrant - 111	Devin Durrant - 114	Michael Smith - 122	Jimmer Fredette - 134
Michael Smith - 115	Michael Smith - 119	Jimmer Fredette - 131	
Jimmer Fredette - 123	Jimmer Fredette - 127		
	John Fairchild - 53 Danny Ainge - 56 Kresimir Cosic - 58 Terrell Lyday - 66 Tyler Haws - 68 Dick Nemelka - 70 1,600 Points Danny Ainge - 82 Tyler Haws - 90 Devin Durrant - 93 Michael Smith - 95 Fred Roberts - 103 Jimmer Fredette - 105 2,100 Points Danny Ainge - 102 Devin Durrant - 111 Michael Smith - 115	John Fairchild - 53	John Fairchild - 53

2014 EA SPORTS Maui Invitational

BYU will play in the 31st annual EA SPORTS™ Maui Invitational® this season. The 2014 Championship Round of the premier early-season college basketball tournament will take place at the Lahaina Civic Center on the beautiful island of Maui from Nov. 24-26.

The Championship Round will feature Arizona, BYU, Kansas State, Missouri, Pittsburgh, Purdue, San Diego Stateand host Chaminade. The seven Division I teams have each appeared in the NCAA Tournament since 2012, with five earning berths in 2014, including Arizona's run to the Elite Eight. Chaminade has advanced to the previous two NCAA Division II Tournaments.

BYU will take on former Mountain West Conference foe San Diego State in the first round on Monday, Nov. 24, at 9:30 p.m. MST on ESPN2. The Cougars own a 48-23 advantage in the all-time series against the Aztecs, including seven wins in the last nine meetings.

ESPN, ESPN2 and ESPNU will offer live, high-definition television coverage of all 12 Championship Round contests. Games will also be broadcast live on the WatchESPN app and WatchESPN.com. See the complete bracket on page 21 of this release.

CAREER Points

Rk Name, Years	Pts
1 Jimmer Fredette, 2007-11	2,599
2 Danny Ainge, 1977-81	2,467
3 Michael Smith, 1983-84, 86-89	2,319
4 Devin Durrant, 1978-80, 82-84	2,285
5 Tyler Haws, 2009-10, 12-present	1,996
6 Russell Larson, 1991-95	1,885
7 Fred Roberts, 1978-82	1,841
8 Jeff Chatman, 1984-88	1,824
9 Mekeli Wesley, 1997-01	1,740
10 Mark Bigelow, 1998-99, 01-04	1,715
11 Brandon Davies, 2009-13	1,680
12 Ken Roberts, 1990-91, 93-96	1,652
13 Lee Cummard, 2005-09	1,569
14 Jonathan Tavernari, 2006-10	1,519
15 Kresimir Cosic, 1970-73	1,513
16 Joe Nelson, 1947-50	1,494
17 Jay Cheesman, 1973-77	1,408
18 Roland Minson, 1948-51	1,407
19 Andy Toolson, 1984-85, 87-90	1,388
20 Trent Plaisted, 2004-08	1,372
21 Marty Haws, 1986-90	1,337
22 Dick Nemelka, 1963-66	1,299
23 Alan Taylor, 1976-80	1,284
24 Jackson Emery, 2005-06, 08-11	1,235
25 Doug Richards, 1971-74	1,218
26 Gary Trost, 1987-88, 90-93	1,205
27 Matt Carlino, 2011-14	1,201
28 Eldon Brinley, 1927-31	1,195
29 Noah Hartsock, 2008-12	1,191
30 Joe Richev. 1950-53	1,177

Points Per Game

Rk	Name, Years	G	Pts	Avg
1_	John Fairchild, 1963-65	53	1,109	20.92
2	Danny Ainge, 1977-81	118	2,467	20.91
3	Devin Durrant, 1978-80, 82-84	117	2,285	19.5
4	Kresimir Cosic, 1970-73	79	1,513	19.2
5	Michael Smith, 1983-84, 86-89	122	2,319	19.0
6	Bernie Fryer, 1970-72	55	1,030	18.73
7	Jimmer Fredette, 2007-11	139	2,599	18.70
8	Tyler Haws, 2009-10, 12-preser	nt 107	1,996	18.65
9	Terrell Lyday, 1999-01	66	1,105	16.74
10	Dick Nemelka, 1963-66	78	1,299	16.65

Field Goals Made

Rk	Name, Years	FT
1	Danny Ainge, 1977-81	987
2	Michael Smith, 1983-84, 86-89	886
3	Jimmer Fredette, 2007-11	838
4	Devin Durrant, 1978-80, 82-84	832
5	Jeff Chatman, 1984-88	751
6	Fred Roberts, 1978-82	687
7	Tyler Haws, 2009-10, 12-present	675
8	Russell Larson, 1991-95	660
9	Brandon Davies, 2009-13	609
10	Mekeli Wesley 1997-01	570

Free Throws Made

Rk	Name, Years	FT
1	Jimmer Fredette, 2007-11	627
2	Devin Durrant, 1978-80, 82-84	621
3	Russell Larson, 1991-95	541
4	Tyler Haws, 2009-10, 12-present	535
5	Ken Roberts, 1990-91, 93-96	511
6	Mekeli Wesley, 1997-01	509
7	Danny Ainge, 1977-81	493
8	Fred Roberts, 1978-82	467
9	Brandon Davies, 2009-13	456
10	Michael Smith, 1983-84, 86-89	431
11	Mark Bigelow, 1998-99, 01-04	414
12	Joe Nelson, 1947-50	390
13	Kresimir Cosic, 1970-73	381
14	Gary Trost, 1987-88, 90-93	359
15	Trent Plaisted 2004-08	346

Free Throw Percentage*

Rk	Name, Years	FT	FTA	Pct
1	Tyler Haws, 2009-10, 12-present	535	603	.887
2	Jimmer Fredette, 2007-11	627	711	.882
3	Michael Smith, 1983-84, 86-89	431	491	.878
4	Lee Cummard, 2005-09	294	349	.842
5	Randy Reid, 1992-96	338	407	.830
6	Brian Taylor, 1982-84, 86-88	229	277	.827
7	Gary Batchelor, 1960-63	251	304	.826
8	Noah Hartsock, 2008-12	230	281	.819
9	Danny Ainge, 1977-81	493	604	.816
10	Doug Howard, 1967-70	287	353	.813
*M	inimum 200 FT Made			

3-Point Field Goals Made

Rk Name, Years	3FG
1 Jimmer Fredette, 2007-11	296
2 Jonathan Tavernari, 2006-10	265
3 Jackson Emery, 2005-06, 08-11	230
4 Mark Bigelow, 1998-99, 01-04	213
5 Mike Rose, 2003-07	163
6 Matt Carlino, 2011-14	157
7 Lee Cummard, 2005-09	153
8 Andy Toolson, 1984-85, 87-90	141
9 Nick Sanderson, 1991-93	129
10 Terrell Lyday, 1999-01	127
11 Mark Heslop, 1988-92	126
12 Michael Smith, 1983-84, 86-89	116
13 Randy Reid, 1992-96	114
14 Austin Ainge, 2003-07	113
15 Tyler Haws, 09-10, 12-present	111
16 Nathan Call, 1986-88, 90-92	110
17 Jimmy Balderson, 2001-02, 04-07	109
18 Todd Christensen, 1995-96, 98-00	104
19 Brock Zylstra, 2009-13	102
20 Robbie Reid, 1993-95	96

Steals

Rk	Name, Years	G	StI	Avg
1	Jackson Emery, 2005-06, 08-11	133	249	1.9
2	Danny Ainge, 1977-81	118	195	1.7
3	Marty Haws, 1986-90	123	182	1.5
4	Jimmer Fredette, 2007-11	139	167	1.2
5	Jonathan Tavernari, 2006-10	132	165	1.3
6	Matt Carlino, 2011-14	96	161	1.7
7	Scott Sinek, 1981-85	115	140	1.2
8	Nathan Call, 1986-88, 90-92	129	138	1.1
9	Brandon Davies, 2009-13	135	132	1.0
10	Russell Larson, 1991-95	129	131	1.0
11	Lee Cummard, 2005-09	131	129	1.0
12	Matt Montague, 1996-97, 99-02	122	124	1.0
13	Randy Reid, 1992-96	125	118	0.9
14	Mark Bigelow, 1998-99, 01-04	120	116	1.0
15	Tyler Haws, 2009-10, 12-present	107	110	1.0
16	Ken Roberts, 1990-91, 93-96	126	104	3.0
17	Justin Weidauer, 1991-92, 95-98	85	102	1.2
18	Terrell Lyday, 1999-01	66	99	1.5
	Kyle Collinsworth, 2010-11, 12-presen	t 72	98	1.36
20	Mekeli Wesley, 1997-01	115	97	0.8

Steals Per Game

		_		
Rk	Name, Years	G	Stl	Avg
1	Jackson Emery, 2005-06, 08-11	133	249	1.87
2	Matt Carlino, 2011-present	96	161	1.677
3	Danny Ainge, 1977-81	118	195	1.652
4	Terrell Lyday, 1999-01	66	99	1.50
5	Mike Hall, 2003-05	60	89	1.48
6	Marty Haws, 1986-90	123	182	1.48
7	Robbie Reid, 1993-95	64	94	1.47
8	Rafael Araujo, 2002-04	62	88	1.42
9	Kyle Collinsworth, 2010-11, 12-presen	t 72	98	1.36
10	Jonathan Tavernari, 2006-10	132	165	1.25
11	Brett Applegate, 1982-84	60	74	1.23
12	Scott Sinek, 1981-85	115	140	1.22
13	Jimmer Fredette, 2007-11	139	167	1.20
14	Justin Weidauer, 1991-92, 95-98	85	102	1.20
15	Michael Vranes, 1996-97, 98-00	63	71	1.13
16	Nathan Call, 1986-88, 90-92	129	138	1.07
17	Kevin Woodberry, 2002-04	62	65	1.05
18	Kevin Santiago, 1988-90	59	61	1.034
19	Tyler Haws, 2009-10, 12-present	107	110	1.028
20	Matt Montague, 1996-97, 99-02	122	124	1.0164
21	Russell Larson, 1991-95	129	131	1.0155

Blocks

Name, Years	G	Blk	Avg
Greg Kite, 1979-83	112	208	1.9
Noah Hartsock, 2008-12	134	177	1.3
Shawn Bradley , 1990-91	34	177	5.2
Russell Larson, 1991-95	129	166	1.3
Brandon Davies , 2009-13	135	123	0.9
Alan Taylor, 1976-80	110	119	1.1
Trent Plaisted , 2004-08	103	107	1.0
Jeff Chatman , 1984-88	122	107	0.9
Lee Cummard, 2005-09	131	106	0.8
Chris Miles , 2004-05, 07-10	131	89	0.7
Jim Usevitch , 1982-84, 86-88	107	84	0.8
Mekeli Wesley, 1997-01	115	82	0.7
Fred Roberts , 1978-82	119	75	0.6
Eric Nielsen , 1996-97, 99-02	122	74	0.6
Ken Roberts , 1990-91, 93-96	126	73	0.6
Nate Austin, 2011-present	108	71	0.7
Alan Pollard , 1984-86	60	62	1.0
Jared Miller 1990-93	88	60	0.7
	Greg Kite, 1979-83 Noah Hartsock, 2008-12 Shawn Bradley, 1990-91 Russell Larson, 1991-95 Brandon Davies, 2009-13 Alan Taylor, 1976-80 Trent Plaisted, 2004-08 Jeff Chatman, 1984-88 Lee Cummard, 2005-09 Chris Miles, 2004-05, 07-10 Jim Usevitch, 1982-84, 86-88 Mekell Wesley, 1997-01 Fred Roberts, 1978-82 Eric Nielsen, 1996-97, 99-02 Ken Roberts, 1990-91, 93-96 Mate Austin, 2011-present Alan Pollard, 1984-86	Greg Kite, 1979-83 112 Noah Hartsock, 2008-12 134 Shawn Bradley, 1990-91 34 Russell Larson, 1991-95 129 Brandon Davies, 2009-13 135 Alan Taylor, 1976-80 110 Trent Plaisted, 2004-08 103 Jeff Chatman, 1984-88 122 Lee Cummard, 2005-09 131 Chris Miles, 2004-05, 07-10 131 Jim Usevitch, 1982-84, 86-88 107 Mekeli Wesley, 1997-01 115 Fred Roberts, 1978-82 119 Eric Nielsen, 1996-97, 99-02 122 Ken Roberts, 1990-91, 93-96 126 Mate Austin, 2011-present 108 Alan Pollard, 1984-86 60	Greg Kite, 1979-83 112 208 Noah Hartsock, 2008-12 134 177 Shawn Bradley, 1990-91 34 177 Russell Larson, 1991-95 129 166 Brandon Davies, 2009-13 135 123 Alan Taylor, 1976-80 110 119 Trent Plaisted, 2004-08 103 107 Jeff Chatman, 1984-88 122 107 Lee Cummard, 2005-09 131 106 Chris Miles, 2004-05, 07-10 131 89 Jim Usevitch, 1982-84, 86-88 107 84 Mekeli Wesley, 1997-01 115 82 Fred Roberts, 1978-82 119 75 Eric Nielsen, 1996-97, 99-02 122 74 Ken Roberts, 1990-91, 93-96 126 73 Aste Austin, 2011-present 108 71 Alan Pollard, 1984-86 60 62

Offensive Rebounds

Rk	Name, Years	G	StI	Avg
1	Ken Roberts, 1990-91, 93-96	126	268	2.13
2	Brandon Davies, 2009-13	135	246	1.82
3	Russell Larson, 1991-95	129	245	1.90
4	Trent Plaisted, 2004-08	103	231	2.24
5	Nate Austin, 2011-present	109	225	2.06
6	Gary Trost, 1987-88, 90-93	114	210	1.84
7	Lee Cummard, 2005-09	131	202	1.54
8	Keena Young, 2004-07	88	201	2.28
9	Noah Hartsock, 2008-12	134	194	1.45
10	Mekeli Wesley, 1997-01	115	182	1.58
11	Rafael Araujo, 2002-04	62	178	2.87
12	Charles Abouo, 2008-12	141	177	1.26
13	Justin Weidauer, 1991-92, 95-98	85	176	2.07
14	Nathan Cooper, 1995-96, 98-01	122	172	1.41
15	Jared Miller, 1990-93	88	166	1.89
16	Jared Jensen, 2001-2005	118	161	1.36
17	Eric Nielsen, 1996-97, 99-02	122	151	1.24
18	Mark Durrant, 1989-90, 92-95	128	150	1.17
19	Kyle Collinsworth, 2010-11, 13-presen	t 72	144	2.00
20	Chris Miles, 2004-05, 07-10	131	134	1.02

Most 20-Point Games

Rk	Name, Years	#
1_	Michael Smith, 1983-84, 86-89	67
2	Danny Ainge, 1977-81	65
3	Jimmer Fredette, 2007-11	63
4	Devin Durrant, 1978-80, 82-84	57
5	Tyler Haws, 2009-10, 12-present	51
6	Kresimir Cosic, 1970-73	38
7	Jeff Chatman, 1984-88	36
8	Russell Larson, 1991-95	34
9	Fred Roberts, 1978-82	33
10	Ken Roberts, 1990-91, 93-96	31
11	John Fairchild, 1963-65	30
	Mekeli Wesley, 1997-01	30

Consecutive 20-Point Games

Rk	Name, Years	Pts
1	Jimmer Fredette, 1/5/11 to 3/24/11	22
2	Danny Ainge, 12/19/80 to 1/24/81	12
	Michael Smith, 12/17/88 to 2/2/89	12
4	Devin Durrant, 12/28/83 to 2/8/84	11
	Tyler Haws, 3/2/13 to 11/25/13	11
6	Michael Smith, 2/9/89 to 3/10/89	10
7	Timo Saarelainen, 1/17/85 to 2/9/85	8
	Michael Smith, 3/11/88 to 12/9/88	8
9	Devin Durrant, 11/26/83 to 12/21/83	7
	Devin Durrant, 2/25/84 to 3/17/84	7
	Jimmer Fredette, 3/11/10 to 11/20/10	7
	Tyler Haws, 12/29/12 to 1/19/13	7
	Russell Larson, 12/6/94 to 12/30/94	7
14	Devin Durrant, 1/14/83 to 1/27/83	6
	Jimmer Fredette, 12/8/10 to 12/30/10	6
	Tyler Haws, 11/9/12 to 11/24/12	6
	Kenneth Roberts, 2/15/96 to 3/7/96	6

Most 30-Point Games

Rk	Name, Years	#
1	Jimmer Fredette, 2007-11	24
2	Michael Smith, 1983-84, 86-89	17
	Devin Durrant, 1978-80, 82-84	17
4	Danny Ainge, 1977-81	12
5	Kresimir Cosic, 1970-73	10
	Tyler Haws, 2009-10, 12-present	10
7	Dick Nemelka, 1963-66	8
8	John Fairchild, 1963-65	7
9	Timo Saarelainen, 1980-85	5
10	Russell Larson, 1991-95	4
	Ken Roberts, 1990-91, 93-96	4
	Mekeli Wesley, 1997-01	4

Consecutive Games in Double Figures

Rk	Name, Years	Pts
1	Danny Ainge, 12/13/77 to 3/21/81	112
2	Michael Smith, 1/10/87 to 3/10/89	77
3	Devin Durrant, 11/26/82 to 2/16/84	51
	Tyler Haws, 1/26/13 to present	51
5	Jeff Chatman, 1/24/87 to 3/19/88	44
	Russell Larson, 12/10/93 to 1/9/95	44
7	Jimmer Fredette, 3/6/10 to 3/24/11	42
8	Bernie Fryer, 12/4/70 to 12/22/71	37
9	John Fairchild, 2/22/64 to 3/14/65	33
10	Dave Eastis, 12/4/59 to 12/20/60	32
11	Kresimir Cosic, 2/26/71 to 3/3/72	30

BYU BASKETBALL

BYU'S RECORD WHEN										
Venue	14-15	Н	Α	N	Under Rose					
Overall	3-0	3-0	0-0	0-0	235-78					
Home	3-0		_	_	134-12					
Away	0-0	_	—	_	68-43					
Neutral	0-0	_	_	_	33-23					
Lead at the half/end of game	14-15	Н	Α	N	Under Rose					
BYU leads at the half	2-0	2-0	0-0	0-0	195-23					
Opponent leads at the half	1-0	1-0	0-0	0-0	35-51					
Score tied at the half	0-0	0-0	0-0	0-0	6-4					
BYU leads w/5 min left	3-0	3-0	0-0	0-0	222-8					
Opponent leads w/5 min left	0-0	0-0	0-0	0-0	11-69					
Score tied w/5 min left	0-0	0-0	0-0	0-0	2-1					
BYU leads w/1 min left	3-0	3-0	0-0	0-0	229-1					
Opponent leads w/1 min left	0-0	0-0	0-0	0-0	3-73					
Score tied w/1 min left	0-0	0-0	0-0	0-0	3-4					
Game goes into overtime	0-0	0-0	0-0	0-0	7-5					
BYU scores	14-15	Н	A	N	Under Rose					
100-plus points	1-0	1-0	0-0	0-0	13-1					
90-99 points	2-0	2-0	0-0	0-0	41-2					
80-89 points	0-0	0-0	0-0	0-0	79-9					
70-79 points	0-0	0-0	0-0	0-0	78-23 20-37					
60-69 points	0-0	0-0	0-0	0-0	4-6					
60 or less points	14-15	U-U	0-0 A	N	Under Rose					
Opponent scores	0-0	0-0	0-0	0-0	2-3					
100-plus points 90-99 points	1-0	1-0	0-0	0-0	3-7					
80-89 points	0-0	0-0	0-0	0-0	11-28					
70-79 points	0-0	0-0	0-0	0-0	51-34					
60-69 points	1-0	1-0	0-0	0-0	99-6					
50-59 points	0-0	0-0	0-0	0-0	50-0					
50 or less points	1-0	0-0	0-0	0-0	19-0					
BYU double figure scorers	14-15	Н	A	N	Under Rose					
One player in double figures	0-0	0-0	0-0	0-0	1-4					
Two players in double figures	1-0	1-0	0-0	0-0	27-19					
Three players in double figures	0-0	0-0	0-0	0-0	85-34					
Four players in double figures	0-0	0-0	0-0	0-0	80-17					
Five players in double figures	1-0	1-0	0-0	0-0	31-4					
Six players in double figures	0-0	0-0	0-0	0-0	10-0					
Seven players in double figures	1-0	1-0	0-0	0-0	1-0					
Shooting, rebounding and TOs	14-15	Н	Α	N	Under Rose					
BYU shoots 50% or better	3-0	3-0	0-0	0-0	104-9					
Opponent shoots 50% or better	1-0	1-0	0-0	0-0	15-31					
BYU outshoots opponent	2-0	2-0	0-0	0-0	192-15					
Opponent outshoots BYU	1-0	1-0	0-0	0-0	42-61					
Teams shoot equal FG%	0-0	0-0	0-0	0-0	1-2					
BYU outrebounds opponent	3-0	3-0	0-0	0-0	179-23					
Opponent outrebounds BYU	0-0	0-0	0-0	0-0	45-52					
BYU, opponent tie in rebounds	0-0	0-0	0-0	0-0	11-3					
BYU has a positive TO margin	3-0	3-0	0-0	0-0	151-30					
BYU has a negative TO margin	0-0	0-0	0-0	0-0	61-41					
BYU, opponent tie in TOs	0-0	0-0	0-0	0-0	23-7					
Wins, losses and rest	14-15	Н	A	N	Under Rose					
Coming off a win	2-0	2-0	0-0	0-0	173-61					
Coming off a loss	1-0	1-0	0-0	0-0	62-17					
Two-plus days between games	2-0	2-0	0-0	0-0	196-60					
One day between games	0-0	0-0	0-0	0-0	28-6					
Playing the next day	1-0	1-0	0-0	0-0	11-12					
Days	14-15 0-0	Н	A	N	Under Rose					
Monday	1-0	0-0 1-0	0-0	0-0	6-1 34-6					
Tuesday	1-0	1-0	0-0	0-0	50-12					
Wednesday Thursday	0-0	0-0	0-0	0-0	26-18					
Friday	1-0	1-0	0-0	0-0	24-7					
Saturday	0-0	0-0	0-0	0-0	95-34					
	0-0	0.0	0.0	0.0	JU .U4					
DUNKS										

00 00 00	0 0 30 04
2014-15	Career
0	16
2	16
1	13
1	3
0	2
0	28
0	2
3	3
3	3
10	
0	
	0 2 1 1 0 0 0 0 3 3 3

BYU'S RECORD WHEN	۱				
On television	14-15	Н	Α	N	Under Rose
All games on TV	3-0	3-0	0-0	0-0	199-72
On BYUtv	3-0	3-0	0-0	0-0	66-6
On ESPN	0-0	0-0	0-0	0-0	1-2
On ESPN2	0-0	0-0	0-0	0-0	7-13
On ESPNU	0-0	0-0	0-0	0-0	12-4
On ESPNEWS	0-0	0-0	0-0	0-0	1-0
On TWC/ROOT Sports	0-0	0-0	0-0	0-0	4-4
On truTV	0-0	0-0	0-0	0-0	1-3
On CBS	0-0	0-0	0-0	0-0	4-5
On CBS Sports Network	0-0	0-0	0-0	0-0	14-7
On Pac-12 Network	0-0	0-0	0-0	0-0	0-2
Top 25	14-15	Н	Α	N	Under Rose
vs. a top 25 opponent	0-0	0-0	0-0	0-0	9-24
as a top 25 team	0-0	0-0	0-0	0-0	57-16
Months	14-15	Н	Α	N	Under Rose
November	3-0	3-0	0-0	0-0	47-10
December	0-0	0-0	0-0	0-0	51-18
January	0-0	0-0	0-0	0-0	55-19
February	0-0	0-0	0-0	0-0	51-12
March	0-0	0-0	0-0	0-0	31-18
April	0-0	0-0	0-0	0-0	0-1
Margin of victory/defeat	14-15	Н	Α	N	Under Rose
1-4 points	0-0	0-0	0-0	0-0	24-17
5-9 points	1-0	1-0	0-0	0-0	42-20
10-15 points	0-0	0-0	0-0	0-0	58-24
16-19 points	0-0	0-0	0-0	0-0	28-12
20-29 points	1-0	1-0	0-0	0-0	49-5
30-39 points	0-0	0-0	0-0	0-0	21-0
40-49 points	0-0	0-0	0-0	0-0	8-0
50+ points	1-0	1-0	0-0	0-0	5-0

FREE THROW STREAKS Haws 31 3/8/14 - 11/14/14 Halford 12 2/13/14 - present

Player	Season	Career			
Nate Austin	0-0 (.000)	3-8 (.375)			
Kyle Collinsworth	0-0 (.000)	16-30 (.533)			
Tyler Haws	6-6 (1.000)	69-76 (.908)			
Josh Sharp	0-0 (.000)	4-8 (.500)			
Anson Winder	0-0 (.000)	9-13 (.692)			
Skyler Halford	0-0 (.000)	7-8 (.875)			
Frank Bartley IV	0-0 (.000)	1-2 (.500)			
Luke Worthington	0-0 (.000)	1-2 (.500)			
Isaac Neilson	1-2 (.500)	1-2 (.500)			
Totals	7-8 (.875)				
Under Rose	572-789 (.725)				

LATE GAME FREE THROWS, 2:00-0:00									
Player	Season	Career							
Nate Austin	1-2 (.500)	12-18 (.667)							
Kyle Collinsworth	0-0 (.000)	15-32 (.469)							
Tyler Haws	0-0 (.000)	71-77 (.922)							
Josh Sharp	0-0 (.000)	8-12 (.667)							
Anson Winder	1-2 (.500)	19-29 (.655)							
Luke Worthington	0-0 (.000)	2-4 (.500)							
Frank Bartley IV	0-1 (.000)	1-8 (.125)							
Skyler Halford	2-2 (1.000)	14-14 (1.000)							
Chase Fischer	2-2 (1.000)	2-2 (1.000)							
Isaac Neilson	1-2 (.500)	1-2 (.500)							
Totals	7-11 (.636)								
Under Rose	737-990 (.744)								

BYU BASKETBALL

2014-15 SCORING BY HALF (BYU-OPPONENT)												
Opponent	1st half	Margin	FG %	2nd half	Margin	FG %	OT	Margin	FG %	Final	Margin	FG %
Long Beach State	46-47	-1	53.8 -50.0	49-43	+6	50.0-58.6	_		_	95-90	+5	51.9-54.1
Arkansas-Little Rock	37-28	+9	46.7-25.8	54 -34	+20	59.0-43.3	_	_	_	91-62	+29	53.6-34.4
Southern Virginia	49 -22	+27	47.2-28.6	52-26	+26	62.5 -29.6	_	_	_	101 -48	+53	54.4 -29.0
vs. San Diego State												
vs. Pitt/Chaminade												
vs. TBD												
Eastern Kentucky												
at Utah State												
vs. Hawai'i												
Utah												
at Weber State												
Stanford												
UMass												
Gonzaga												
Portland												
at Santa Clara												
at San Francisco												
Pepperdine												
Loyola Marymount												
at Pacific												
at Saint Mary's												
at San Diego												
San Francisco												
Santa Clara												
at Pepperdine												
at Loyola Marymount												
Saint Mary's												
Pacific												
San Diego												
at Portland												
at Gonzaga												
Season Totals	44.0-32.3	+11.7	48.9-34.7	51.7-34.3	+17.3	57.6-44.2			_	95.7-66.7	+29.0	53.4-39.1

^{*} Superlatives in bold

Opponent	Points	/Paint	Points Off TO		2nd Char	nce Points	Fastbreak Points		Bench Points		Big Run	Big Lead
Long Beach State	24	34	19	15	4	13	9	7	43	26	9-0/6-0	10/5
Arkansas-Little Rock	52	20	24	7	10	13	14	0	34	21	14-0/8-0	31/3
Southern Virginia	54	16	35	8	20	12	24	2	66	26	16-0/7-0	56/-
vs. San Diego State												
vs. Pitt/Chaminade												
vs. TBD												
Eastern Kentucky												
at Utah State												
vs. Hawai'i												
Utah												
at Weber State												
Stanford												
UMass												
Gonzaga												
Portland												
at Santa Clara												
at San Francisco												
Pepperdine												
Loyola Marymount												
at Pacific												
at Saint Mary's												
at San Diego												
San Francisco												
Santa Clara												
at Pepperdine												
at Loyola Marymount												
Saint Mary's												
Pacific												
San Diego												
at Portland												
at Gonzaga												
Season Totals	130	70	78	30	34	38	47	9	143	73		
Times Led, Record (W/L/T)	2-0/0	-0/1-0	3-0/0	-0/0-0	1-0/0	-0/2-0	3-0/0	3-0/0-0/0-0		3-0/0-0/0-0		
Under Rose (W/L/T)	152-28/6	8-48/15-2	185-28/4	13-47/7-3	148-32/7	2-43/15-3	169-41/4	1-25/24-12	134-32/95-43/6-3			

^{*} Superlatives in bold



2014-15 WCC Standings (as of 11/21/14)

	Overall	Pct	WCC	Pct
BYU	3-0	1.000	0-0	.000
Gonzaga	3-0	1.000	0-0	.000
Pepperdine	3-0	1.000	0-0	.000
Saint Mary's	3-0	1.000	0-0	.000
Portland	2-0	1.000	0-0	.000
San Francisco	2-0	1.000	0-0	.000
Pacific	2-1	.667	0-0	.000
San Diego	2-1	.667	0-0	.000
Santa Clara	2-1	.667	0-0	.000
Loyola Marymount	t 1-2	.333	0-0	.000

2014-15 WCC Players of the Week

Nov. 17 Brandon Clark, Santa Clara

2014-15 Preseason All-WCC Team

Player	School	Yr.	Pos.
Jared Brownridge	Santa Clara	So.	G
Kyle Collinsworth	BYU	Jr.	G
Stacy Davis	Pepperdine	Jr.	F
Johnny Dee	San Diego	Sr.	G
Tyler Haws	BYU	Sr.	G
Przemek Karnowski	Gonzaga	Jr.	С
Kevin Pangos	Gonzaga	Sr.	G
Kriuze Pinkins	San Francisco	Sr.	F
Thomas van der Mars	Portland	Sr.	С
Brad Waldow	Saint Mary's	Sr.	С

2014-15 WCC Preseason Poll

Team (First Place Votes)	Points
1. Gonzaga (9)	81
2. BYU (1)	69
3. Saint Mary's	62
4. San Francisco	59
5. San Diego	47
6. Portland	45
7. Pepperdine	29
7. Santa Clara	29
9. Loyola Marymount	19
10. Pacific	10

TEAM		
WCC Stats	All	Conf
Scoring Offense		
Scoring Defense		
Scoring Margin		
FT Percentage		
FG Percentage		
FG Percentage Defense		
3FG Percentage		
3FG Percentage Defense		
3-Point FG Made/Game		
Rebounding Offense		
Rebounding Defense		
Rebounding Margin		
Blocked Shots		
Assists		
Steals		
Turnover Margin		
Assist/Turnover Ratio		
Offensive Rebounds		
Defensive Rebounds		
Defensive Reb Pct		
Offensive Reb Pct		
NCAA Stats	Rank	Actual
Won-Lost Percentage		
	- 1	
Scoring Offense		
Scoring Offense Scoring Defense		
Scoring Defense		
Scoring Defense Scoring Margin		
Scoring Defense Scoring Margin Field-Goal Percentage		
Scoring Defense Scoring Margin Field-Goal Percentage Field-Goal Pct Defense		
Scoring Defense Scoring Margin Field-Goal Percentage Field-Goal Pct Defense 3-Point Field Goals/Game		
Scoring Defense Scoring Margin Field-Goal Percentage Field-Goal Pct Defense 3-Point Field Goals/Game 3-Point Field-Goal Pct		
Scoring Defense Scoring Margin Field-Goal Percentage Field-Goal Pct Defense 3-Point Field Goals/Game 3-Point Field-Goal Pct 3-Point FG Defense		
Scoring Defense Scoring Margin Field-Goal Percentage Field-Goal Pct Defense 3-Point Field Goals/Game 3-Point Field-Goal Pct 3-Point FG Defense Free-Throw Percentage		
Scoring Defense Scoring Margin Field-Goal Percentage Field-Goal Pct Defense 3-Point Field Goals/Game 3-Point Field-Goal Pct 3-Point FG Defense Free-Throw Percentage Rebound Margin		
Scoring Defense Scoring Margin Field-Goal Percentage Field-Goal Pct Defense 3-Point Field Goals/Game 3-Point Field-Goal Pct 3-Point FG Defense Free-Throw Percentage Rebound Margin Assists Per Game		
Scoring Defense Scoring Margin Field-Goal Percentage Field-Goal Pct Defense 3-Point Field Goals/Game 3-Point Field-Goal Pct 3-Point FG Defense Free-Throw Percentage Rebound Margin Assists Per Game Assist Turnover Ratio		
Scoring Defense Scoring Margin Field-Goal Percentage Field-Goal Pct Defense 3-Point Field Goals/Game 3-Point Field-Goal Pct 3-Point FG Defense Free-Throw Percentage Rebound Margin Assists Per Game Assist Turnover Ratio Blocked Shots Per Game		
Scoring Defense Scoring Margin Field-Goal Percentage Field-Goal Pct Defense 3-Point Field Goals/Game 3-Point Field-Goal Pct 3-Point FG Defense Free-Throw Percentage Rebound Margin Assists Per Game Assist Turnover Ratio Blocked Shots Per Game Steals Per Game		

INDIVIDUAL				
WCC	Top BYU player - All	Rank	Top BYU player - Conf	Rank
Scoring				
Rebounding				
FG Percentage				
Assists				
FT Percentage				
Steals				
3FG Percentage				
3FG Made/Game				
Blocked Shots				
Assist/TO Ratio				
Offensive Rebounds				
Defensive Rebounds				
Minutes Played				
NCAA State	RVI I Player	Rank	Actual	

NCAA Stats	BYU Player	Rank	Actual
Assist Turnover Ratio			
Assists Per Game			
Field Goal Percentage			
Free Throw Percentage			
Points Per Game			
Rebounds Per Game			
Steals Per Game			

В	YU BASKETBALL						ROSTE	R AND CAREER HIGHS
No	. Name	Pos.	Ht.	Wt.	Yr.	Hometown (Previous School)	Pronunciations	
1	Chase Fischer	G	6-3	195	Jr.	Ripley, W.Va. (Wake Forest)	- JAMAL AYTES	BOB MEDINA
2	Jordan Ellis	G	6-1	185	Jr.	Medford, Ore. (North Medford HS)	- ATE-s or 8's	meh-DEE-nuh
3	Tyler Haws	G	6-5	200	Sr.	Alpine, Utah (Lone Peak HS)	-	
5	Kyle Collinsworth	G	6-6	215	Jr.	Provo, Utah (Provo HS)	SKYLER HALFORD	TERRY NASHIF
10	Ryan Andrus	G	6-10	220	Fr.	American Fork, Utah (American Fork HS)	HAL-ford	NASH-if
12	Josh Sharp	F	6-7	185	Sr.	Highland, Utah (Utah)	- CORBIN KAUFUSI	ROBERT RAMOS
15	Jake Toolson	G	6-5	210	Fr.	Gilbert, Ariz. (Highland HS)	- KAW-foo-see	RAY-mus
20	Anson Winder	G	6-3	195	Sr.	Las Vegas, Nev. (Bishop Gorman HS)	_	
21	Kyle Davis*	F	6-7	225	Jr.	Draper, Utah (Utah State)	ANSON WINDER	
23	Skyler Halford	G	6-1	180	Sr.	Orem, Utah (SLCC)	AN-sun WINE-der	
24	Frank Bartley IV	G	6-3	200	So.	Baton Rouge, La. (Future College Prep)	_	
25	Jordan Chatman	G	6-4	195	Fr.	Vancouver, Wash. (Union HS)	_	
30	Dalton Nixon	F	6-8	230	Fr.	Orem, Utah (Orem HS)	_	
33	Nate Austin	F	7-0	230	Sr.	Alpine, Utah (Lone Peak HS)	_	
35	Isaac Neilson	С	6-10	230	Fr.	Mission Viejo, Calif. (Mission Viejo HS)	_	
40	Jamal Aytes	F	6-6	230	So.	San Diego, Calif. (JSerra Catholic HS)	_	
41	Luke Worthington	F	6-10	245	So.	Mequon, Wis. (Homestead HS)	_	
44	Corbin Kaufusi	С	6-10	260	Fr.	Provo, Utah (Timpview HS)	_	

Head Coach: Dave Rose, 10th year (Houston, 1983)

Assistant Coaches: Terry Nashif (BYU, 2005); Tim LaComb (Utah, 2006); Mark Pope (Kentucky, 1996)

Director of Basketball Operations: Cody Fueger (Utah, 2006) Coordinator of Player Development: Garrett Faucette (BYU, 2008)

Team Trainer: Robert Ramos (BYU, 1995)

Strength and Conditioning Coach: Bob Medina (UNLV, 1988)

201	4-15 SEASON AN	ID CAREE	ER HIGHS		
#	Player		Points	Rebounds	Assists
1	Chase Fischer	Season Career	19 vs. Arkansas-Little Rock same	3, 2 times, last vs. Southern Virginia same	5 vs. Long Beach State same
3	Tyler Haws	Season Career	21 vs. Long Beach State 48 at Portland (13-14)	4 vs. Arkansas-Little Rock 13 vs. Weber State (13-14)	5 vs. Arkansas-Little Rock 6 vs. Idaho State (09-10)
5	Kyle Collinsworth	Season Career	6 vs. Long Beach State 23 vs. Loyola Marymount (13-14)	8 vs. Arkansas-Little Rock 16 vs. Loyola Marymount (13-14)	6 vs. Arkansas-Little Rock 9 at Stanford (13-14), vs. Pepperdine (13-14)
12	Josh Sharp	Season Career	4 vs. Southern Virginia 14 at Gonzaga (12-13), vs. SCU (12-13)	4 vs. Southern Virginia 12 vs. LMU (12-13)	1 vs. Southern Virginia 3, 3 times, last vs. Oregon (13-14)
15	Jake Toolson	Season Career	15 vs. Southern Virginia same	7 vs. Southern Virginia same	4 vs. Southern Virginia same
20	Anson Winder	Season Career	12 vs. Long Beach State 22 vs. Mount St. Mary's (13-14)	6 vs. Long Beach State 6, 3 times, last vs. LBSU (14-15)	2, 2 times, last vs. Arkansas-Little Rock 9 vs. Northern Arizona (11-12)
23	Skyler Halford	Season Career	18 vs. Long Beach State 28 vs. San Diego (13-14)	7 vs. Long Beach State same	3 vs. Long Beach State same
24	Frank Bartley IV	Season Career	4 vs. Southern Virginia 16 vs. Mount St. Mary's (13-14)	6 vs. Southern Virginia 7 vs. Mount St. Mary's, at LMU (13-14)	7 vs. Southern Virginia same
30	Dalton Nixon	Season Career	10 vs. Southern Virginia same	3 vs. Southern Virginia same	2 vs. Southern Virginia same
33	Nate Austin	Season Career	8 vs. Arkansas-Little Rock 15 vs. Weber State (11-12)	11 vs. Arkansas-Little Rock 16 vs. San Francisco (13-14)	3 vs. Long Beach State 4 vs. ENMU (12-13), vs. PVAMU (13-14)
35	Isaac Neilson	Season Career	13 vs. Southern Virginia same	7 vs. Southern Virginia same	2 vs. Southern Virginia same
41	Luke Worthington	Season Career	12 vs. Southern Virginia same	4, 2 times, vs. UALR, vs. SVU 4, 3 times, last vs. Southern Virginia (14-15)	1, 4 times, last vs. Portland same
44	Corbin Kaufusi	Season Career	5, 2 times, vs. UALR, vs. SVU same	4 2 times, vs. UALR, vs. SVU same	1 vs. Southern Virginia same

GEOGRAPHIC BREAKDOWN	
Arizona	Jake Toolson
California	Jamal Aytes, Isaac Neilson
Louisiana	Frank Bartley IV
Nevada	Anson Winder
Oregon	Jordan Ellis
Utah	Ryan Andrus, Nate Austin, Kyle Collinsworth, Kyle Davis, Skyler Halford, Tyler Haws, Corbin Kaufusi, Dalton Nixon, Josh Sharp
Washington	Jordan Chatman
West Virginia	Chase Fischer
Wisconsin	Luke Worthington

CLASS BREAKDOWN								
Seniors	Juniors	Sophomores	Freshmen					
Nate Austin Skyler Halford Tyler Haws Josh Sharp Anson Winder	Kyle Collinsworth Kyle Davis* Jordan Ellis Chase Fischer	Jamal Aytes Frank Bartley IV Luke Worthington	Ryan Andrus Jake Toolson Jordan Chatman Dalton Nixon Isaac Neilson Corbin Kaufusi					
9	*Sitting out in 2014-15 due to NCAA transfer rules							

BYU BASKETBALL **CHASE FISCHER**

#1 • CHASE FISCHER 6-3 • 195 • JR • GUARD



RIPLEY, WEST VIRGINIA

WAKE FOREST 2014-15 SEASON HIGHS

2014	-15 SEASON HIGHS
PTS	19 vs. UALR - 11/18/14
1st H	9, twice, last vs. UALR - 11/18/14
2nd H	10 vs. UALR - 11/18/14
REB	3, twice, last vs. SVU - 11/19/14
AST	5 vs. LBSU - 11/14/14
STL	1, twice, last vs. UALR - 11/18/14
BLK	_
FGM	7 vs. UALR - 11/18/14
FGA	12 vs. UALR - 11/18/14
3РМ	4, twice, last vs. UALR - 11/18/14
3PA	8 vs. LBSU - 11/14/14
FTM	5 vs. LBSU - 11/14/14
FTA	5 vs. LBSU - 11/14/14

MISCELLANEOUS							
	14-15	Career					
Double-Figure Points	3 (3-0)	3 (3-0)					
20-plus Points	0 (0-0)	0 (0-0)					
Double-Figure Reb	0 (0-0)	0 (0-0)					
Double-Doubles	0 (0-0)	0 (0-0)					
3-plus Steals	0 (0-0)	0 (0-0)					
3-plus Blocks	0 (0-0)	0 (0-0)					
3-plus 3-point FG	2 (2-0)	2 (2-0)					
Scoring Leader	1 (1-0)	1 (1-0)					
Rebound Leader	0 (0-0)	0 (0-0)					
Assist Leader	0 (0-0)	0 (0-0)					

CAREER STATISTICS (ALL GAMES)

2014-15 SEASON - PPG: 15.3 RPG: 2.7 APG: 3.0 SPG: 0.7 BPG: 0.0 FG%: .500 3FG%: .421 FT%: .800

Last Time Out

• Scored 10 points, added 3 rebounds and 3 assists vs. SVU

In 2014-15 • Junior

- · A team captain
- Scored 17 points on 4 of 8 3-point shooting and 5 of 5 from the free throw line ... also had 5 assists, 3 rebounds and 1 steal vs. Long Beach State
- Totaled 19 points on 7 of 12 shooting, 4 of 7 from three, vs. UALR

Before BYU

- Played in 62 games and started six times for the Wake Forest Demon Deacons in 2011-12 and 2012-13
- A team captain as a sophomore in 2012-13
- As a sophomore averaged 4.5 points and 1.1 rebounds in 14.2 minutes per game while shooting .395 from the field, .422 from three and .600 from the free-throw line
- Scored a career-high 15 points while hitting a career-best 5 of 8 from three vs. High Point on Dec. 5, 2012
- Scored in double figures five times and hit two-plus threes 10 times
- As a freshman in 2011-12 averaged 6.3 points, 2.2 rebounds and 1.5 assists in 26.1 minutes per game and shot .350 from the field, .320 from three and .821 from the free-throw line
- Scored in double figures nine times and hit two-plus threes 12 times
- Prepped at Ripley High School
- A 2011 first-team Parade All-American
- 2011 Gatorade Boys Basketball Player of the Year for the state of West Virginia and a McDonald's All-America nominee

- Two-time first team all-state selection in 2009-10 and 2010-11
- Received the 2011 Bill Evans Award, which goes to the state's player of the year (was second in the voting as a junior)

- Parents are John and Robin Fischer
- Older brother Noah played college basketball at Marshall and University of Charleston
- · Before committing to Wake Forest was also recruited by Marshall, Ohio, UCF and VCU

2014-15 GAME				ICHICE	HOIT	III ICC	_	_		_	_		_	_	_			_	_	_		_		_
Opponent	Date	GS	Min	FG	FGA	Pct	3FG	FGA	Pct	FT	FTA	Pct	Off	Def	TR	Avg	PF	F0	А	TO	Blk	Stl	Pts	Avg
Long Beach State	11/14/14	*	31	4	9	.444	4	8	.500	5	5	1.000	0	3	3	3.0	3	0	5	2	0	1	17	17.0
Arkansas-Little Rock	11/18/14	*	28	7	12	.583	4	7	.571	1	1	1.000	0	2	2	2.5	1	0	1	2	0	1	19	18.0
Southern Virginia	11/19/14	*	16	4	9	.444	0	4	.000	2	4	.500	0	3	3	2.7	1	0	3	2	0	0	10	15.3
vs. San Diego State	11/24/14																							
vs. Pitt/Chaminade	11/25/14																							
vs. TBD	11/26/14																							
Eastern Kentucky	11/29/14																							
at Utah State	12/02/14																							
vs. Hawai'i	12/06/14																							
Utah	12/10/14																							
at Weber State	12/13/14																							
Stanford	12/20/14																							
UMass	12/23/14																							
Gonzaga	12/27/14																							
Portland	12/29/14																							
at Santa Clara	01/01/15																							
at San Francisco	01/03/15																							
Pepperdine	01/08/15																							
Loyola Marymount	01/10/15																							
at Pacific	01/15/15																							
at Saint Mary's	01/17/15																							
at San Diego	01/24/15																							
San Francisco	01/29/15																							
Santa Clara	01/31/15																							
at Pepperdine	02/05/15																							
at Loyola Marymount	02/07/15																							
Saint Mary's	02/12/15																							
Pacific	02/14/15																							
San Diego	02/19/15																							
at Portland	02/26/15																							
at Gonzaga	02/28/15																							
Totals		3	75	15	30	.500	8	19	.421	8	10	.800	0	8	8	2.7	5	0	9	6	0	2	46	15.3

Year	GP	GS	Min	Avg	FG	FGA	Pct	3FG	FGA	Pct	FT	FTA	Pct	Off	Def	TR	Avg	PF	FO	Α	TO	Blk	Stl	Pts	Avg
2014-15	3	3	75	25.0	15	30	.500	8	19	.421	8	10	.800	0	8	8	2.7	5	0	9	6	0	2	46	15.3
TOTAL	3	3	75	25.0	15	30	.500	8	19	.421	8	10	.800	0	8	8	2.7	5	0	9	6	0	2	46	15.3
CAREE	R STA	TIST	CS (C	ONF	EREN	ICE G	AME	S)																	
Year	GP	GS	Min	Avg	FG	FGA	Pct	3FG	FGA	Pct	FT	FTA	Pct	Off	Def	TR	Avg	PF	FO	Α	TO	Blk	Stl	Pts	Avg
2014-15																									
TOTAL																									

BYU BASKETBALL JORDAN ELLIS

#2 • JORDAN ELLIS 6-1 • 180 • JR • GUARD

6-1 • 180 • JR • GUARD

MEDFORD, OREGON PORTLAND STATE

2014-15 SEASON — PPG: 2.0 RPG: 0.0 APG: 0.0 SPG: 0.0 BPG: 0.0 FG%: 1.000 3FG%: .000 FT%: .000

Last Time Out

Scored 2 points in 16 minutes during his BYU debut against SVU

In 2014-15 • Junior
• Scored 2 points in 16 minutes during his BYU debut against SVU

Before BYU

- A three-time letterwinner at North Medford High School
- A three-time first-team all-conference honoree
- North Medford's all-time leading scorer
- Lettered in football and track
- Also attended Grayson County College in Texas and Portland State prior to BYU

Personal

- Parents are Jerry and Dee Ellis
- · Has two brothers and one sister
- Served a two-year mission for The Church of Jesus Christ of Latterday Saints in Boston, Massachusetts

2014	-15 SEASON HIGHS
PTS	2 vs. SVU - 11/19/14
1st H	_
2nd H	2 vs. SVU - 11/19/14
REB	_
AST	_
STL	_
BLK	_
FGM	1 vs. SVU - 11/19/14
FGA	1 vs. SVU - 11/19/14
3PM	_
3PA	_
FTM	_
FTA	_

MISCELLANE	OUS	
	14-15	Career
Double-Figure Points	0 (0-0)	0 (0-0)
20-plus Points	0 (0-0)	0 (0-0)
Double-Figure Reb	0 (0-0)	0 (0-0)
Double-Doubles	0 (0-0)	0 (0-0)
3-plus Steals	0 (0-0)	0 (0-0)
3-plus Blocks	0 (0-0)	0 (0-0)
3-plus 3-point FG	0 (0-0)	0 (0-0)
Scoring Leader	0 (0-0)	0 (0-0)
Rebound Leader	0 (0-0)	0 (0-0)
Assist Leader	0 (0-0)	0 (0-0)

2014-15 GAM	E-BY-GA	ME																						
Opponent	Date	GS	Min	FG	FGA	Pct	3FG	FGA	Pct	FT	FTA	Pct	Off	Def	TR	Avg	PF	F0	Α	TO	Blk	StI	Pts	Avg
Long Beach State	11/14/14											D۱	IΡ											
Arkansas-Little Rock	11/18/14											D۱	IΡ											
Southern Virginia	11/19/14		16	1	1	1.000	0	0	.000	0	0	.000	0	0	0	0.0	1	0	0	0	0	0	2	2.0
vs. San Diego State	11/24/14																							
vs. Pitt/Chaminade	11/25/14																							
vs. TBD	11/26/14																							
Eastern Kentucky	11/29/14																							
at Utah State	12/02/14																							
vs. Hawai'i	12/06/14																							
Utah	12/10/14																							
at Weber State	12/13/14																							
Stanford	12/20/14																							
UMass	12/23/14																							
Gonzaga	12/27/14																							
Portland	12/29/14																							
at Santa Clara	01/01/15																							
at San Francisco	01/03/15																							
Pepperdine	01/08/15																							
Loyola Marymount	01/10/15																							
at Pacific	01/15/15																							
at Saint Mary's	01/17/15																							
at San Diego	01/24/15																							
San Francisco	01/29/15																							
Santa Clara	01/31/15																							
at Pepperdine	02/05/15																							
at Loyola Marymount	02/07/15																							
Saint Mary's	02/12/15																							
Pacific	02/14/15																							
San Diego	02/19/15																							
at Portland	02/26/15																							
at Gonzaga	02/28/15																							
Totals		0	16	1	1	1.000	0	0	.000	0	0	.000	0	0	0	0.0	1	0	0	0	0	0	2	2.0

CAREE	D GT/	TIET	C6 1/	II G	^ N / □ (21																			
Year	GP	GS	Min	Ava	FG	FGA	Pct	3FG	FGA	Pct	FT	FTA	Pct	Off	Def	TR	Avg	PF	FO	Α	TO	Blk	Stl	Pts	Avg
2014-15	1	0	16	16.0	1	1	1.000	0	0	.000	0	0	.000	0	0	0	0.0	1	0	0	0	0	0	2	2.0
TOTAL	1	0	16	16.0	1	1	1.000	0	0	.000	0	0	.000	0	0	0	0.0	1	0	0	0	0	0	2	2.0
CAREE	R STA	TIST	CS (C	ONF	EREN	ICE G	AME	S)																	
Year	GP	GS	Min	Avg	FG	FGA	Pct	3FG	FGA	Pct	FT	FTA	Pct	Off	Def	TR	Avg	PF	FO	Α	TO	Blk	Stl	Pts	Avg
2014-15																									

TOTAL

BYU BASKETBALL

#3 • TYLER HAWS 6-5 • 195 • SR • GUARD



ALPINE, UTAH LONE PEAK HS

2014 15 SEASON LICUS

2014	- 15 SEASON HIGHS
PTS	21 vs. LBSU - 11/14/14
1st H	9, twice, last vs. SVU - 11/19/14
2nd H	13 vs. LBSU - 11/14/14
REB	4 vs. UALR - 11/18/14
AST	5 vs. UALR - 11/18/14
STL	3 vs. LBSU - 11/14/14
BLK	1 vs. LBSU - 11/14/14
FGM	7 vs. LBSU - 11/14/14
FGA	13 vs. LBSU - 11/14/14
3PM	2 vs. LBSU - 11/14/14
3PA	5 vs. LBSU - 11/14/14
FTM	7 vs. SVU – 11/19/14
FTA	7 vs. SVU - 11/19/14

CAR	EER HIGHS
PTS	48 at Portland - 1/23/14
1st H	29, vs. Virginia Tech – 12/29/12
2nd H	32 at Portland – 1/23/14 (includes OT)
REB	13 vs. Weber State - 11/08/13
AST	6 vs. Idaho State - 11/17/09
STL	4 vs. Air Force – 2/13/10
BLK	2, twice, last vs. LMU - 1/11/14
FGM	17 at Portland – 1/23/14
FGA	34 at Portland - 1/23/14
3РМ	6 vs. Virginia Tech – 12/29/12
3PA	8, 3 times, last at Portland - 1/23/14
FTM	14, twice, last vs. USF - 3/10/14
FTA	14. 4 times, last vs. USF - 3/10/14

, , , , , , , , , , , , , , , , , , , ,		
MISCELLANE	OUS	
	14-15	Career
Double-Figure Points	3 (3-0)	91 (67-24)
20-plus Points	1 (1-0)	51 (37-14)
Double-Figure Reb	0 (0-0)	3 (3-0)
Double-Doubles	0 (0-0)	3 (3-0)
3-plus Steals	1 (1-0)	12 (10-2)
3-plus Blocks	0 (0-0)	0 (0-0)
3-plus 3-point FG	0 (0-0)	12 (10-2)
Scoring Leader	1 (1-0)	50 (34-16)
Rebound Leader	0 (0-0)	13 (10-3)
Assist Leader	0 (0-0)	12 (7-5)

CAREER STATISTICS (ALL GAMES)

2013-14

2014-15 TOTAL

18

50

18 617

50

34.3

1603 32.1

143 298

317

674

.480 23

.470 52 50

128

.460 114 131

.406 245 284

2014-15 SEASON - PPG: 17.3 RPG: 3.3 APG: 2.3 SPG: 1.7 BPG: 0.3 FG%: .471 3FG%: .273 FT%: .895

Last Time Out

Scored 13 points, grabbed 3 rebounds and made an assist vs. SVIJ

In 2014-15 • Senior

- A team captain
- Named Preseason All-WCC as voted on by the league's coaches
- Scored 21 points, grabbed 3 rebounds, 3 steals and had a block and an assist vs. Long Beach State
- Had 18 points, 5 assists and 2 steals vs. UALR

In 2013-14 • Junior

- A team captain
- Named an Honorable Mention All-American by the Associated Press Named WCC Player of the Year, to the All-WCC Team and the WCC All-
- Tournament Team Named to the USBWA All-District VIII First Team, the NABC All-District 9 First Team and the Basketball Times All-District Team (Rockies)
- Named to the All-High Major First Team, the WCC Player of the Year and to the All-WCC First Team by CollegeSportsMadness.com
- Two-time WCC Player of the Week (Jan. 13, Feb. 1)
- Named the Co-Male Athlete of the Year and received the Floyd Johnson Service Award at the 2014 Y Awards
- Ranked 6th in the nation in points per game at 23.2 (6th all-time at BYU for a single season), 5th in total points, 6th in field goal attempts and field goals made, 5th in free throws made, 27th in attempts and 19th in free throw
- Ranked 1st in the WCC in scoring, 3rd in free throw percentage, 13th in 3-point field goal percentage, 4th in minutes played, T-15th in steals
- Set the WCC tournament record for free throws made with 29

Scored a career-high 48 points against Portland, 3rd all-time in BYU history and tied for the most in the NCAA in 2013-14, also set career highs in field goals made and attempted and 3-point field goals attempted

- In 2012-13 Sophomore

 Named to All-West Coast Conference Team, USBWA All-District VIII First Team and NABC All-District 9 First Team
- Ranked 7th in the NCAA in scoring (the only BYU sophomore to finish in the top 10 and only the fifth Cougar to do so), 102nd in field goal percentage and 17th in free throw percentage

In 2011-12 • Freshman

- Named to All-MWC Third Team, Academic All-MWC and the HoopTV Las Vegas Classic All-Tournament Team
- Averaged 11.3 points and 4.2 rebounds and shot .498 from the field, .368 from three and .917 from the free throw line

Before BYU

- Played for Quincy Lewis at Lone Peak High School
- · Named Deseret News Mr. Basketball as a junior and senior
- · Led Lone Peak to state titles as a sophomore and junior
- · Participated in the NBA Top 100 camp in Charlottesville, Va., and the Reebok All-America camp in Philadelphia in summer of 2008

Personal

- Parents are Marty and Tiffanie Haws
- Served a mission for The Church of Jesus Christ of Latter-day Saints in the Philippines
- Was born in Belgium

2014-15 GAM	E-BY-GA	ME																						
Opponent	Date	GS	Min	FG	FGA	Pct	3FG	FGA	Pct	FT	FTA	Pct	Off	Def	TR	Avg	PF	F0	Α	TO	Blk	Stl	Pts	Avg
Long Beach State	11/14/14	*	33	7	13	.538	2	5	.400	5	6	.833	0	3	3	3.0	3	0	1	4	1	3	21	21.0
Arkansas-Little Rock	11/18/14	*	30	6	11	.545	1	4	.250	5	6	.833	0	4	4	3.5	0	0	5	1	0	2	18	19.5
Southern Virginia	11/19/14	*	17	3	10	.300	0	2	.000	7	7	1.000	1	2	3	3.3	2	0	1	2	0	0	13	17.3
vs. San Diego State	11/24/14																							
vs. Pitt/Chaminade	11/25/14																							
vs. TBD	11/26/14																							
Eastern Kentucky	11/29/14																							
at Utah State	12/02/14																							
vs. Hawai'i	12/06/14																							
Utah	12/10/14																							
at Weber State	12/13/14																							
Stanford	12/20/14																							
UMass	12/23/14																							
Gonzaga	12/27/14																							
Portland	12/29/14																							
at Santa Clara	01/01/15																							
at San Francisco	01/03/15																							
Pepperdine	01/08/15																							
Loyola Marymount	01/10/15																							
at Pacific	01/15/15																							
at Saint Mary's	01/17/15																							
at San Diego	01/24/15																							
San Francisco	01/29/15																							
Santa Clara	01/31/15																							
at Pepperdine	02/05/15																							
at Loyola Marymount	02/07/15																							
Saint Mary's	02/12/15																							
Pacific	02/14/15																							
San Diego	02/19/15																							
at Portland	02/26/15																							
at Gonzaga	02/28/15																_		_					
Totals		3	80	16	34	.471	3	11	.273	17	19	.895	1	9	10	3.3	5	0	7	7	1	5	52	17.3

Year	GP	GS	Min	Avg	FG	FGA	Pct	3FG	FGA	Pct	FT	FTA	Pct	Off	Def	TR	Avg	PF	FO	Α	TO	Blk	Stl	Pts	Avg
2009-10	35	33	924	26.4	131	263	.498	25	68	.368	110	120	.917	49	97	146	4.2	53	0	54	41	5	26	397	11.3
2012-13	36	36	1235	34.3	276	571	.483	43	113	.381	185	211	.877	49	116	165	4.6	54	0	71	71	5	45	780	21.7
2013-14	33	33	1143	34.6	252	544	.463	40	99	.404	223	253	.881	33	93	126	3.8	75	1	49	63	9	34	767	23.2
2014-15	3	3	80	26.7	16	34	.471	3	11	.273	17	19	.895	1	9	10	3.3	5	0	7	7	1	5	52	17.3
TOTAL	107	105	3382	31.6	675	1412	.478	111	291	.381	535	603	.887	132	315	447	4.2	187	1	181	182	20	110	1996	18.7
CAREE	R STA	TIST	CS (C	ONF	EREN	ICE G	AMES	S)																	
Year	GP	GS	Min	Avg	FG	FGA	Pct	3FG	FGA	Pct	FT	FTA	Pct	Off	Def	TR	Avg	PF	FO	Α	TO	Blk	Stl	Pts	Avg
2009-10	16	16	424	26.5	57	129	.442	14	37	.378	51	55	.927	24	40	64	4.0	18	0	28	18	2	13	179	11.2
2012-13	16	16	562	35.1	117	247	.474	15	41	.366	80	98	.816	18	55	73	4.6	24	0	24	26	0	18	329	20.6

.870 13

.863 55 40 53

135 190 3.8 82

2.9 40 29

81

1

1

34

78 9

7


19

423 23.5

50 931 18.6

BYU BASKETBALL KYLE COLLINSWORTH

#5 • KYLE COLLINSWORTH 6-6 • 210 • JR • GUARD



PROVO, UTAH PROVO HS

2014-15 SEASON HIGHS

PTS	6 vs. LBSU - 11/14/14
1st H	2, twice, last vs. UALR - 11/18/14
2nd H	4 vs. LBSU - 11/14/14
REB	5 vs. UALR - 11/18/14
AST	6 vs. UALR - 11/18/14
STL	1, twice, last vs. UALR - 11/18/14
BLK	_
FGM	3 vs. LBSU - 11/14/14
FGA	6 vs. LBSU - 11/14/14
3PM	_
3PA	1 vs. LBSU - 11/14/14
FTM	1 vs. UALR - 11/18/14
FTA	4 vs. UALR - 11/18/14

CAREER HIGHS 23 vs. LMU - 3/8/14 16 vs. I MU - 3/8/14 1st H 13, twice, last at USF - 1/16/14 RFB 16 vs. I MU - 3/8/14 AST 9, twice, last vs. Pepperdine - 1/09/14 5, twice, last vs. Santa Clara - 2/6/14 STL BI K 3, twice, last vs. LMU - 1/11/14 10 vs. LMU - 3/8/14 FGM 16 vs. San Francisco - 3/10/14 FGA 3PM 2, twice, last at UMass - 1/1/11 3PA 5 vs. Fresno Pacific - 1/1/11 FTM 8, twice, last vs. SMC - 2/1/14 12, twice, last at Portland - 1/23/14 FTA

MISCELLANE	ous	
	14-15	Career
Double-Figure Points	0 (0-0)	40 (30-10)
20-plus Points	0 (0-0)	3 (3-0)
Double-Figure Reb	0 (0-0)	13 (10-3)
Double-Doubles	0 (0-0)	8 (6-2)
3-plus Steals	0 (0-0)	13 (11-2)
3-plus Blocks	0 (0-0)	1 (1-0)
3-plus 3-point FG	0 (0-0)	0 (0-0)
Scoring Leader	0 (0-0)	6 (5-1)
Rebound Leader	0 (0-0)	25 (20-5)
Assist Leader	1 (1-0)	23 (15-8)

2014-15 SEASON - PPG: 5.5 RPG: 5.0 APG: 3.5 SPG: 1.0 BPG: 0.0 FG%: .455 3FG%: .000 FT%: .250

Last Time Out

 Led the team in assists with 6 and added 8 rebounds, 5 points and a steal against Arkansas-Little Rock

In 2014-15 • Junior

- A team captain
- Named Preseason All-WCC as voted on by the league's coaches

In 2013-14 • Sophomore

- A team captain
- Named to the All-WCC Team and the WCC All-Tournament Team
- Named to the CollegeSportsMadness.com All-WCC Third Team
- Ranked 83rd in the nation in assists per game, 89th in steals per game, 86th in rebounds per game, 60th in total assists and 58th in total rebounds
- Ranked 2nd in the WCC in rebounding, 3rd in steals, 3rd in assists, 3rd in defensive rebounds, 5th in offensive rebounds, 7th in minutes played, 11th in assist/turnover ratio, 13th in field goal percentage and 14th in scoring
- One of four players in the NCAA ranked in the top 100 in rebounds and assists
- In the BYU record book, totaled the 7th most offensive rebounds in a season, 7th most offensive rebounds per game, 7th most 3 steal games, 8th most 5 steal games, 9th most assists, 9th most steals and 9th most steals per game
- Posted season highs of 23 points (Loyola Marymount), 16 rebounds (Loyola Marymount), 8 assists (twice), 5 steals (twice), 3 blocks

In 2010-11 • Freshman

- Averaged 5.8 points, 5.1 rebounds, 2.1 assists and 1.1 steals while shooting .481 from the field, .259 from three and .568 from the free throw line
- Posted season highs of 16 points, 15 rebounds, 6 assists, 4 steals and 3 blocks

Before BYU

- Played for Craig Drury and helped Provo High to state titles as a freshman and sophomore, a second-place state finish as a junior and a trip to the state semifinals as a senior
- Participated in the NBA Players' Association Top 100 camp in Virginia in the summer of 2009
- Named to Long Beach Press-Telegram Best in the West First Team
 Played in the High School Academic All-American Classic and received the Shooter's Touch Community Service Award at the classic
- Named Deseret News Mr. Basketball, Salt Lake Tribune Male Athlete
 of the Year and Utah Gatorade Player of the Year as a senior and
 earned first-team all-state honors from the Deseret News and the Salt
 Lake Tribune and was the Daily Herald's All-Valley Player of the Year

Personal

- Parents are Jeff and Alisa
- · Has two sisters and two brothers
- Brother is Chris Collinsworth, a former forward for the Cougars
- Served a mission for The Church of Jesus Christ of Latter-day Saints in Russia

2014-15 GAMI	E-BY-G <i>A</i>	ME																						
Opponent	Date	GS	Min	FG	FGA	Pct	3FG	FGA	Pct	FT	FTA	Pct	Off	Def	TR	Avg	PF	F0	Α	TO	Blk	Stl	Pts	Avg
Long Beach State	11/14/14	*	13	3	6	.500	0	1	.000	0	0	.000	1	1	2	2.0	3	0	1	5	0	1	6	6.0
Arkansas-Little Rock	11/18/14	*	17	2	5	.400	0	0	.000	1	4	.250	3	5	8	5.0	3	0	6	4	0	1	5	5.5
Southern Virginia	11/19/14											DN	VΡ											
vs. San Diego State	11/24/14																							
vs. Pitt/Chaminade	11/25/14																							
vs. TBD	11/26/14																							
Eastern Kentucky	11/29/14																							
at Utah State	12/02/14																							
vs. Hawai'i	12/06/14																							
Utah	12/10/14																							
at Weber State	12/13/14																							
Stanford	12/20/14																							
UMass	12/23/14																							
Gonzaga	12/27/14																							
Portland	12/29/14																							
at Santa Clara	01/01/15																							
at San Francisco	01/03/15																							
Pepperdine	01/08/15																							
Loyola Marymount	01/10/15																							
at Pacific	01/15/15																							
at Saint Mary's	01/17/15																							
at San Diego	01/24/15																							
San Francisco	01/29/15																							
Santa Clara	01/31/15																							
at Pepperdine	02/05/15																							
at Loyola Marymount	02/07/15																							
Saint Mary's	02/12/15																							
Pacific	02/14/15																							
San Diego	02/19/15																							
at Portland	02/26/15																							
at Gonzaga	02/28/15																							
Totals		2	30	5	11	.455	0	1	.000	1	4	.250	4	6	10	5.0	6	0	7	9	0	2	11	5.5

CAREE	KSIA	AHSH	ICS (F	ALL G	AME	5)																			
Year	GP	GS	Min	Avg	FG	FGA	Pct	3FG	FGA	Pct	FT	FTA	Pct	Off	Def	TR	Avg	PF	FO	Α	TO	Blk	Stl	Pts	Avg
2010-11	36	27	926	25.7	78	162	.481	7	27	.259	46	81	.568	55	128	183	5.1	73	1	75	56	16	39	209	5.8
2013-14	34	34	1136	33.4	175	352	.497	8	22	.364	117	203	.576	85	190	275	8.1	82	1	156	89	15	57	475	14.0
2014-15	2	2	30	15.0	5	11	.455	0	1	.000	1	4	.250	4	6	10	5.0	6	0	7	9	0	2	11	5.5
TOTAL	72	63	2092	29.1	258	525	.491	15	50	.300	164	288	.569	144	324	468	6.5	161	2	238	154	31	98	695	9.7
CAREE	R STA	TIST	ICS (C	CONF	EREN	ICE G	AME	S)																	
Year	GP	GS	Min	Avg	FG	FGA	Pct	3FG	FGA	Pct	FT	FTA	Pct	Off	Def	TR	Avg	PF	FO	Α	TO	Blk	Stl	Pts	Avg
2010-11	15	10	365	24.3	26	57	.456	3	8	.375	23	31	.742	20	59	79	5.3	31	1	32	26	8	10	78	5.2
2013-14	18	18	583	32.4	93	181	.514	3	8	.375	65	112	.580	51	86	137	7.6	43	1	82	48	6	37	254	14.1
2014-15																									

33 28 948 28.7 119 238 .500 6 16 .375 88 143 .615 71 145 216 6.5 74 2 114 74 14 47 332 10.1

BYU BASKETBALL **RYAN ANDRUS**

#10 • RYAN ANDRUS 6-11 • 215 • FR • FORWARD



AMERICAN FORK, UTAH AMERICAN FORK HS

2014 15 SEASON HIGHS

2014	- IS SEASON HIGHS
PTS	3 vs. SVU - 11/19/14
1st H	1 vs. SVU - 11/19/14
2nd H	2 vs. SVU - 11/19/14
REB	3 vs. SVU - 11/19/14
AST	1 vs. SVU - 11/19/14
STL	_
BLK	_
FGM	1 vs. SVU - 11/19/14
FGA	2 vs. SVU - 11/19/14
3PM	_
3PA	_
FTM	1 vs. SVU - 11/19/14
FTA	2 vs. SVU - 11/19/14

MISCELLANE	ous	
	14-15	Career
Double-Figure Points	0 (0-0)	0 (0-0)
20-plus Points	0 (0-0)	0 (0-0)
Double-Figure Reb	0 (0-0)	0 (0-0)
Double-Doubles	0 (0-0)	0 (0-0)
3-plus Steals	0 (0-0)	0 (0-0)
3-plus Blocks	0 (0-0)	0 (0-0)
3-plus 3-point FG	0 (0-0)	0 (0-0)
Scoring Leader	0 (0-0)	0 (0-0)
Rebound Leader	0 (0-0)	0 (0-0)
Assist Leader	0 (0-0)	0 (0-0)

CAREER STATISTICS (ALL GAMES)

2014-15 SEASON - PPG: 1.5 RPG: 1.5 APG: 0.5 SPG: 0.0 BPG: 0.0 FG%: .500 3FG%: .000 FT%: .500

Last Time Out

· Scored 3 points, grabbed 3 rebounds and made an assist in 16 minutes against Southern Virginia

 Scored 3 points, grabbed 3 rebounds and made an assist in 16 minutes against Southern Virginia

Before BYU

- A four-year letterman playing for Doug Meacham at American Fork High School
- As a senior averaged 14.9 points, 7.7 rebounds and 1.7 assists as American Fork finished 17-9 overall and 8-4 in region play and advanced to the 5A state semifinals
- Named first-team all-state by the Deseret News and the Salt Lake
- As a junior averaged 19.4 points, 6.5 rebounds, 1.5 assists and 1.1 steals as American Fork finished 17-9 overall and 7-3 in region play and advanced to the 5A state semifinals
- Named first-team all-state by the Deseret News, second-team allstate by the Salt Lake Tribune, All-Valley by the Daily Herald
- As a sophomore averaged 5.8 points and 3.8 rebounds as American
- Fork finished 19-3 overall and 9-1 in region play • Played for DreamVision during the AAU season

2014-15 GAME-BY-GAME

- · Parents are David and Yvonne Andrus
- · Has two brothers and one sister
- Also recruited by Utah and Utah State

Opponent	Date	GS	Min	FG	FGA	Pct	3FG	FGA	Pct	FT	FTA	Pct	Off	Def	TR	Avg	PF	F0	Α	TO	Blk	Stl	Pts	Avg
Long Beach State	11/14/14											DN	NP.											
Arkansas-Little Rock	11/18/14		1	0	0	.000	0	0	.000	0	0	.000	0	0	0	0.0	0	0	0	0	0	0	0	0.0
Southern Virginia	11/19/14		16	1	2	.500	0	1	.000	1	2	.500	1	2	3	1.5	1	0	1	0	0	0	3	1.5
vs. San Diego State	11/24/14																							
vs. Pitt/Chaminade	11/25/14																							
vs. TBD	11/26/14																							
Eastern Kentucky	11/29/14																							
at Utah State	12/02/14																							
vs. Hawai'i	12/06/14																							
Utah	12/10/14																							
at Weber State	12/13/14																							
Stanford	12/20/14																							
UMass	12/23/14																							
Gonzaga	12/27/14																							
Portland	12/29/14																							
at Santa Clara	01/01/15																							
at San Francisco	01/03/15																							
Pepperdine	01/08/15																							
Loyola Marymount	01/10/15																							
at Pacific	01/15/15																							
at Saint Mary's	01/17/15																							
at San Diego	01/24/15																							
San Francisco	01/29/15																							
Santa Clara	01/31/15																							
at Pepperdine	02/05/15																							
at Loyola Marymount	02/07/15																							
Saint Mary's	02/12/15																							
Pacific	02/14/15																							
San Diego	02/19/15																							
at Portland	02/26/15																							
at Gonzaga	02/28/15																							
Totals		0	17	1	2	.500	0	1	.000	1	2	.500	1	2	3	1.5	1	0	1	0	0	0	3	1.5

Year	GP	GS	Min	Avg	FG	FGA	Pct	3FG	FGA	Pct	FT	FTA	Pct	Off	Def	TR	Avg	PF	FO	Α	ТО	Blk	Stl	Pts	Avg
2014-15	2	0	17	8.5	1	2	.500	0	1	.000	1	2	.500	1	2	3	1.5	1	0	1	0	0	0	3	1.5
TOTAL	2	0	17	8.5	1	2	.500	0	1	.000	1	2	.500	1	2	3	1.5	1	0	1	0	0	0	3	1.5
CAREE	R STA	TIST	ICS (C	ONF	EREN	ICE G	AME	S)																	
Year	GP	GS	Min	Avg	FG	FGA	Pct	3FG	FGA	Pct	FT	FTA	Pct	Off	Def	TR	Avg	PF	FO	Α	TO	Blk	Stl	Pts	Avg
2014-15																									
TOTAL																									

BYU BASKETBALL JOSH SHARP

#12 • JOSH SHARP 6-7 • 190 • SR • FORWARD



HIGHLAND, UTAH UTAH

014-15 SEASON HIGHS

2014	-15 SEASON HIGHS
PTS	4 vs. SVU - 11/19/14
1st H	1 vs. UALR - 11/18/14
2nd H	4 vs. SVU - 11/19/14
REB	4 vs. SVU - 11/19/14
AST	1 vs. SVU - 11/19/14
STL	1 vs. SVU - 11/19/14
BLK	1 vs. SVU - 11/19/14
FGM	2 vs. SVU - 11/19/14
FGA	2 vs. SVU - 11/19/14
3PM	_
3PA	_
FTM	1 vs. UALR - 11/18/14
FTA	2 vs. UALR - 11/18/14

CAREER HIGHS

PTS	14 at Gonzaga – 1/24/13, SCU – 2/2/13
1st H	10 at Gonzaga – 1/24/13
2nd H	8 vs. Virginia Tech – 12/29/12
REB	12 vs. LMU - 1/3/13
AST	3, twice, last vs. San Diego - 1/04/14
STL	2, 4 times, last at USD - 3/01/14
BLK	2, twice, last vs. CSUN - 11/24/12
FGM	6 vs. Montana – 11/28/12
FGA	8 vs. Montana – 11/28/12
3PM	1, 3 times, last vs. SMC - 1/16/13
3PA	1, 13 times, last at Pepperdine – 12/30/13
FTM	4, 4 times, last vs. LMU - 1/11/14
FTA	6 at Gonzaga – 1/24/13

MISCELLANE	ous	
	14-15	Career
Double-Figure Points	0 (0-0)	5 (4-1)
20-plus Points	0 (0-0)	0 (0-0)
Double-Figure Reb	0 (0-0)	3 (2-1)
Double-Doubles	0 (0-0)	0 (0-0)
3-plus Steals	0 (0-0)	0 (0-0)
3-plus Blocks	0 (0-0)	0 (0-0)
3-plus 3-point FG	0 (0-0)	0 (0-0)
Scoring Leader	0 (0-0)	1 (0-1)
Rebound Leader	0 (0-0)	4 (3-1)
Assist Leader	0 (0-0)	1 (1-0)

2014-15 SEASON - PPG: 2.3 RPG: 1.7 APG: 0.3 SPG: 0.3 BPG: 0.3 FG%: 1.000 3FG%: .000 FT%: .500

Last Time Out

 Scored 4 points, grabbed 4 rebounds and added an assist, a steal and a block against Southern Virginia

In 2014-15 • Senior

Scored 3 points and grabbed 1 rebound against Arkansas-Little Rock

In 2013-14 • Junior

- Posted season highs of 10 points (Loyola Marymount), 7 rebounds (Pacific), 3 assists (San Diego), 2 steals (at San Diego), 3 field goals made (Loyola Marymount), 4 free throws made (Loyola Marymount)
- Scored 10 points and grabbed four rebounds against Loyola Marymount on Jan. 11
- Grabbed seven rebounds and had 2 assists against Pacific on Jan.
 30
- Averaged 1.4 points and 2.4 rebounds and shot .630 from the field and .579 from the free throw line

In 2012-13 • Sophomore

- Was 15th in the WCC in all games in offensive rebounds and 9th in the WCC in conference games
- Played in 32 games, started 22, recorded double-figure points 4 times, double-figure rebounds 3 times ... did not play in the last four games of the season due to a strained Achilles
- Had 3 or more offensive rebounds 11 times
- Tied for second all-time at BYU with 9 offensive rebounds against Loyola Marymount in Provo

- Led team in scoring once against No. 10 Gonzaga and in rebounding 4 times
- Posted season highs of 14 points (at Gonzaga, vs. Santa Clara), 12 rebounds (vs. LMU), 2 assists (5 times), 2 steals (three times) and 2 blocks (twice)
- Averaged 4.4 points, 3.9 rebounds, 0.7 assists and 0.4 steals, shot .567 from the field and .718 from the free throw line

In 2011-12 • Freshman

- Played in 28 games
- Received Bronze Honors on the WCC Commissioner's Honor Roll
- Posted season highs of 5 points, 6 rebounds, 3 assists, 1 block and 1 steal
- Had at least 1 offensive rebound in 11 games
- Averaged 1.2 points and 1.4 rebounds

Before BYU

- Played for Quincy Lewis
- Helped the Knights to back-to-back state titles in 2007-08
- Named first-team all-state by the Deseret News and Salt Lake Tribune
- A team captain as a senior and averaged 13.5 points and 6.3 rebounds as a senior

- Parents are Joe and Debbie Sharp
- Wife's name is Jordan and they have a daughter, Jaycee
- Served a mission for The Church of Jesus Christ of Latter-day Saints in Houston

2014-15 GAMI	E-BY-GA	ME																						
Opponent	Date	GS	Min	FG	FGA	Pct	3FG	FGA	Pct	FT	FTA	Pct	Off	Def	TR	Avg	PF	F0	Α	TO	Blk	Stl	Pts	Avg
Long Beach State	11/14/14		4	0	0	.000	0	0	.000	0	0	.000	0	0	0	0.0	0	0	0	0	0	0	0	0.0
Arkansas-Little Rock	11/18/14		5	1	1	1.000	0	0	.000	1	2	.500	1	0	1	0.5	3	0	0	0	0	0	3	1.5
Southern Virginia	11/19/14		10	2	2	1.000	0	0	.000	0	0	.000	3	1	4	1.7	0	0	1	0	1	1	4	2.3
vs. San Diego State	11/24/14																							
vs. Pitt/Chaminade	11/25/14																							
vs. TBD	11/26/14																							
Eastern Kentucky	11/29/14																							
at Utah State	12/02/14																							
vs. Hawai'i	12/06/14																							
Utah	12/10/14																							
at Weber State	12/13/14																							
Stanford	12/20/14																							
UMass	12/23/14																							
Gonzaga	12/27/14																							
Portland	12/29/14																							
at Santa Clara	01/01/15																							
at San Francisco	01/03/15																							
Pepperdine	01/08/15																							
Loyola Marymount	01/10/15																							
at Pacific	01/15/15																							
at Saint Mary's	01/17/15																							
at San Diego	01/24/15																							
San Francisco	01/29/15																							
Santa Clara	01/31/15																							
at Pepperdine	02/05/15																							
at Loyola Marymount	02/07/15																							
Saint Mary's	02/12/15																							
Pacific	02/14/15																							
San Diego	02/19/15																							
at Portland	02/26/15																							
at Gonzaga	02/28/15																							
Totals		0	19	3	3	1.000	0	0	.000	1	2	.500	4	1	5	1.7	3	0	1	0	1	1	7	2.3

CAREE	R STA	TIST	ICS (A	LL G	AME	S)																			
Year	GP	GS	Min	Avg	FG	FGA	Pct	3FG	FGA	Pct	FT	FTA	Pct	Off	Def	TR	Avg	PF	FO	Α	TO	Blk	Stl	Pts	Avg
2011-12	28	0	197	7.0	9	23	.391	1	5	.200	14	23	.609	16	22	38	1.4	21	0	12	12	3	4	33	1.2
2012-13	32	22	592	18.5	55	97	.567	2	6	.333	28	39	.718	60	64	124	3.9	68	0	21	21	7	13	140	4.4
2013-14	32	3	352	11.0	17	27	.630	0	2	.000	11	19	.579	26	51	77	2.4	52	0	14	6	8	5	45	1.4
2014-15	3	0	19	6.3	3	3	1.000	0	0	.000	1	2	.500	4	1	5	1.7	3	0	1	0	1	1	7	2.3
TOTAL	95	25	1160	12.2	84	150	.560	3	13	.231	54	83	.651	106	138	244	2.6	144	0	48	39	19	23	225	2.4

CAREE	R STA	ITSIT	ics (c	CONF	EREN	ICE G	AMES	S)																	
Year	GP	GS	Min	Avg	FG	FGA	Pct	3FG	FGA	Pct	FT	FTA	Pct	Off	Def	TR	Avg	PF	FO	Α	TO	Blk	Stl	Pts	Avg
2011-12	13	0	63	4.8	0	4	.000	0	1	.000	10	14	.714	6	4	10	0.8	7	0	3	2	3	2	10	0.8
2012-13	16	11	286	17.9	26	43	.605	2	3	.667	14	19	.737	33	27	60	3.8	32	0	15	9	0	8	68	4.3
2013-14	18	3	244	13.6	12	17	.706	0	1	.000	9	16	.563	15	31	46	2.6	38	0	9	2	4	5	33	1.8
2014-15																									
TOTAL	47	14	593	12.6	38	64	.594	2	5	.400	33	49	.673	54	62	116	2.5	77	0	27	13	7	15	111	2.4

BYU BASKETBALL JAKE TOOLSON

#15 • JAKE TOOLSON 6-5 • 215 • FR • GUARD



GILBERT, ARIZONA HIGHLAND HS

2014-15 SEASON HIGHS

LUIT	- 10 OLAGOIT IIIGIIG
PTS	15 vs. SVU - 11/19/14
1st H	9 vs. SVU - 11/19/14
2nd H	6 vs. SVU - 11/19/14
REB	7 vs. SVU - 11/19/14
AST	4 vs. SVU - 11/19/14
STL	4 vs. SVU - 11/19/14
BLK	_
FGM	5 vs. SVU - 11/19/14
FGA	9 vs. SVU - 11/19/14
3РМ	5 vs. SVU - 11/19/14
3PA	8 vs. SVU - 11/19/14
FTM	_
FTA	_

MISCELLANE	ous	
	14-15	Career
Double-Figure Points	1 (1-0)	1 (1-0)
20-plus Points	0 (0-0)	0 (0-0)
Double-Figure Reb	0 (0-0)	0 (0-0)
Double-Doubles	0 (0-0)	0 (0-0)
3-plus Steals	1 (1-0)	1 (1-0)
3-plus Blocks	0 (0-0)	0 (0-0)
3-plus 3-point FG	1 (1-0)	1 (1-0)
Scoring Leader	1 (1-0)	1 (1-0)
Rebound Leader	1 (1-0)	1 (1-0)
Assist Leader	0 (0-0)	0 (0-0)

CAREER STATISTICS (ALL GAMES)

2014-15 SEASON - PPG: 6.0 RPG: 4.0 APG: 1.7 SPG: 1.7 BPG: 0.0 FG%: .600 3FG%: .667 FT%: .000

Last Time Out

• Led the team with 15 points, also set a team season high with 5 3-pointers against SVU ... added 7 boards, 4 assists and 4 steals

In 2014-15 • Freshman

- Scored 3 points, grabbed 3 rebounds and added an assist and a steal in 10 minutes of playing time against Arkansas-Little Rock
- Led the team with 15 points, also set a team season high with 5 3-pointers against SVU ... added 7 boards, 4 assists and 4 steals

Before BYU

- A four-year letterman and two-time first-team all-state honoree playing for Derrick Donaldson at Highland High School
- Scored 2,007 career points at Highland and averaged 19.1 points per game
- As a senior averaged 27.3 points, 12.1 rebounds, 3.5 assists and 1.6 steals per game and hit 59 threes
- Shot .522 from the field, .380 from three and .838 from the free-throw
- · Named first-team Division I All-Arizona by AZcentral.com and firstteam All-Tribune by the East Valley Tribune
- As a junior averaged 18.9 points, 8.0 rebounds, 4.0 assists, 1.6 steals and 1.0 blocks and hit 34 threes while Highland finish 18-10 overall and 11-6 in league play
- Named first-team Division I All-Arizona by AZcentral.com and first-team All-Tribune by the East Valley Tribune
 As a sophomore averaged 18.4 points, 6.3 rebounds, 1.6 assists and
- 1.5 steals and hit 49 threes

- Named All-Tribune honorable mention by the East Valley Tribune
- As a freshman averaged 10.2 points, 7.2 rebounds, 1.7 assists and 1.4 steals and hit 47 threes
- Played for Nevada Select during the AAU season
- Played for the Arizona Power during the AAU season

- Parents are Troy and Sheila Toolson
- Has one brother and two sisters
- Also recruited by Arizona State, Boston College, Utah State and Saint Mary's
- · Nephew of former BYU great Danny Ainge

2014-15 GAME	-BY-GA	ME																						
Opponent	Date	GS	Min	FG	FGA	Pct	3FG	FGA	Pct	FT	FTA	Pct	Off	Def	TR	Avg	PF	F0	Α	TO	Blk	StI	Pts	Avg
Long Beach State	11/14/14		4	0	0	.000	0	0	.000	0	0	.000	0	2	2	2.0	0	0	0	0	0	0	0	0.0
Arkansas-Little Rock	11/18/14		10	1	1	1.000	1	1	1.000	0	0	.000	1	2	3	2.5	0	0	1	1	0	1	3	1.5
Southern Virginia	11/19/14		25	5	9	.556	5	8	.625	0	0	.000	0	7	7	4.0	2	0	4	1	0	4	15	6.0
vs. San Diego State	11/24/14																							
vs. Pitt/Chaminade	11/25/14																							
vs. TBD	11/26/14																							
Eastern Kentucky	11/29/14																							
at Utah State	12/02/14																							
vs. Hawai'i	12/06/14																							
Utah	12/10/14																							
at Weber State	12/13/14																							
Stanford	12/20/14																							
UMass	12/23/14																							
Gonzaga	12/27/14																							
Portland	12/29/14																							
at Santa Clara	01/01/15																							
at San Francisco	01/03/15																							
Pepperdine	01/08/15																							
Loyola Marymount	01/10/15																							
at Pacific	01/15/15																							
at Saint Mary's	01/17/15																							
at San Diego	01/24/15																							
San Francisco	01/29/15																							
Santa Clara	01/31/15																							
at Pepperdine	02/05/15																							
at Loyola Marymount	02/07/15																							
Saint Mary's	02/12/15																							
Pacific	02/14/15																							
San Diego	02/19/15																							
at Portland	02/26/15																							
at Gonzaga	02/28/15																							
Totals		0	39	6	10	.600	6	9	.667	0	0	.000	1	11	12	4.0	2	0	5	2	0	5	18	6.0

O'ALLEE L	•		·,	~	, w	-,																			
Year	GP	GS	Min	Avg	FG	FGA	Pct	3FG	FGA	Pct	FT	FTA	Pct	Off	Def	TR	Avg	PF	FO	Α	TO	Blk	Stl	Pts	Avg
2014-15	3	0	39	13.0	6	10	.600	6	9	.667	0	0	.000	1	11	12	4.0	2	0	5	2	0	5	18	6.0
TOTAL	3	0	39	13.0	6	10	.600	6	9	.667	0	0	.000	1	11	12	4.0	2	0	5	2	0	5	18	6.0
CAREE	R STA	TISTI	CS (C	ONF	EREN	ICE G	AMES	S)																	
Year	GP	GS	Min	Avg	FG	FGA	Pct	3FG	FGA	Pct	FT	FTA	Pct	Off	Def	TR	Avg	PF	FO	Α	TO	Blk	Stl	Pts	Avg
2014-15																									
TOTAL																									

BYU BASKETBALL **ANSON WINDER**

#20 • ANSON WINDER 6-3 • 190 • SR • GUARD



LAS VEGAS, NEVADA **BISHOP GORMAN**

2014-15 SEASON HIGHS

12 vs. LBSU - 11/14/14

6 vs. SVU - 11/19/14 7, twice, last vs. UALR - 11/18/14

6 vs. LBSU - 11/14/14

2 vs. SVU - 11/19/14

2 vs. SVU - 11/19/14

9 vs. UALR - 11/18/14

CAREER HIGHS

2, twice, last vs. UALR - 11/18/14

4, 3x, last vs. SVU - 11/19/14

1st H

RFB

AST

STL

BI K

FGM

FGA

3PM

3PA

FTM

FTA

1st H

RFB

AST

BI K

FGM

FGA

3PM

3PA

FTM

Last Time Out

• Tallied 10 points, 2 blocks, 2 steals and an assist vs. SVU

In 2014-15 • Senior

 Scored 12 points, grabbed 6 rebounds, dished out 2 assists and made a steal coming off the bench vs. Long Beach State

In 2013-14 • Junior

- Posted season highs of 22 points (Mount St. Mary's), 6 rebounds (Santa Clara), 6 assists (Mount St. Mary's), 6 steals (Loyola Marymount), 9 field goals made (Mount St. Mary's), 3 3-pointers made (Prairie View A&M), 10 free throws made (Gonzaga)
- Scored in double figures in five consecutive games from Feb. 20 until March 10
- In the WCC tournament, scored 16 points, hit 8 of 8 from the free throw line and added a career-best 6 steals vs. Loyola Marymount
- Scored a team-high 17 points and hit a career-best 10 of 10 from the free throw line in a home win against Gonzaga
- Scored 16 points, all in the first half, at Santa Clara
- Scored in double figures 10 times, had 20-plus points once, led the team in scoring twice and assists once

In 2012-13 • Sophomore

- Averaged 2.1 points, 1.9 rebounds, 0.5 assists and shot .380 from
- Played in 25-straight games between Dec. 18 and March 27 where he improved his points per game average from 1.0 to 2.1

In 2011-12 • Freshman

- · Started 15 times and played in 34 games
- Posted season highs of 20 points, 4 rebounds, 9 assists, 4 steals and 2 blocks
- Got first start in 14 games vs. Gonzaga and posted 10 points, 5 assists, 4 boards and 3 steals
- Hit 7 of 8 from the field and 6 of 7 from downtown for a then careerbest 20 points vs. Buffalo
- · Averaged 4.3 points, 1.7 assists, 1.6 rebounds and 1.0 steals

Before BYU

2014-15 SEASON - PPG: 10.3 RPG: 3.7 APG: 1.7 SPG: 1.3 BPG: 0.7 FG%: .522 3FG%: .300 FT%: .800

- Coached by Grant Rice at Bishop Gorman High School
- Helped lead Bishop Gorman to back-to-back Nevada 4A state titles
- Averaged 17 points and 7 boards as a senior and led Bishop Gorman to a 30-2 record
- Earned first-team All-Southwest League and first-team All-Sunset Division honors
- As a junior averaged 13.8 points, 8.2 rebounds and 3.0 assists and helped Bishop Gorman to a 28-5 record
- Earned All-Southwest League honors and Bishop Gorman's Sportsmanship Award as a junior
- Earned all-tournament honors at the Wyoming Energy Classic
- Played for Triple Double Elite AAU team coached by Terrell Jamerson

- · Parents are Chuck Winder and Teresa Williams
- · Has one sister
- · Also recruited by Nevada, SMU, Portland, UC Riverside and Idaho

	9 vs. UALR —			Arkansas-Little Ro
	2 vs. LBSU -	11/14/14		Southern Virginia
	4, twice, last v	s. UALR – 11/	18/14	vs. San Diego Stat
	2, twice, last v	rs. SVU – 11/1	9/14	vs. Pitt/Chaminade
	3 vs. LBSU -	11/14/14		vs. TBD
	EER HIGI	ue .		Eastern Kentucky
١			14540	at Utah State
_	22 vs. Mount			vs. Hawai'i
_	16 at Santa C		4	Utah
	12 vs. Gonzag			at Weber State
	6, 3 time, last	vs. LBSU - 1	1/14/14	Stanford
	9 vs. Northern	Arizona – 11	/30/11	UMass
	6 vs. LMU – 3.	/8/14		Gonzaga
	2, twice, last v	rs. SVU – 11/1	9/14	Portland
	9 vs. Mount S	t. Mary's – 11	/15/13	at Santa Clara
	14 vs. Colorac	do Mesa – 11/	16/13	at San Francisco
	6 vs. Buffalo -	- 12/20/11		Pepperdine
	7, 3 times, las	t vs. CMU - 1	1/16/13	Loyola Marymount
	10 vs. Gonzag	a - 2/20/14		at Pacific
	10 vs. Gonzag	a - 2/20/14		at Saint Mary's
7	CELLANE			at San Diego
	/LLLAINL		Career	San Francisco
_	Flavor Datata	14-15		Santa Clara
=	Figure Points	2 (2-0)	18 (18-0)	at Pepperdine
	Points	0 (0-0)	2 (2-0)	at Loyola Marymo
	Figure Reb	0 (0-0)	0 (0-0)	Saint Mary's
-	Doubles	0 (0-0)	0 (0-0)	Pacific

FTA 10 vs. Gonzag	ja – 2/20/14	
MISCELLANE	ous	
	14-15	Career
Double-Figure Points	2 (2-0)	18 (18-0)
20-plus Points	0 (0-0)	2 (2-0)
Double-Figure Reb	0 (0-0)	0 (0-0)
Double-Doubles	0 (0-0)	0 (0-0)
3-plus Steals	0 (0-0)	9 (7-2)
3-plus Blocks	0 (0-0)	0 (0-0)
3-plus 3-point FG	0 (0-0)	3 (3-0)
Scoring Leader	0 (0-0)	2 (2-0)
Rebound Leader	0 (0-0)	1 (1-0)
Assist Leader	0 (0-0)	8 (8-0)

2014-15 GAMI	E-BY-GA	ME																						
Opponent	Date	GS	Min	FG	FGA	Pct	3FG	FGA	Pct	FT	FTA	Pct	Off	Def	TR	Avg	PF	F0	Α	TO	Blk	Stl	Pts	Avg
Long Beach State	11/14/14		24	4	7	.571	2	4	.500	2	3	.667	0	6	6	6.0	1	0	2	0	0	1	12	12.0
Arkansas-Little Rock	11/18/14		18	4	9	.444	1	4	.250	0	0	.000	0	5	5	5.5	2	0	2	0	0	1	9	10.5
Southern Virginia	11/19/14		15	4	7	.571	0	2	.000	2	2	1.000	0	0	0	3.7	2	0	1	1	2	2	10	10.3
vs. San Diego State	11/24/14																							
vs. Pitt/Chaminade	11/25/14																							
vs. TBD	11/26/14																							
Eastern Kentucky	11/29/14																							
at Utah State	12/02/14																							
vs. Hawai'i	12/06/14																							
Utah	12/10/14																							
at Weber State	12/13/14																							
Stanford	12/20/14																							
UMass	12/23/14																							
Gonzaga	12/27/14																							
Portland	12/29/14																							
at Santa Clara	01/01/15																							
at San Francisco	01/03/15																							
Pepperdine	01/08/15																							
Loyola Marymount	01/10/15																							
at Pacific	01/15/15																							
at Saint Mary's	01/17/15																							
at San Diego	01/24/15																							
San Francisco	01/29/15																							
Santa Clara	01/31/15																							
at Pepperdine	02/05/15																							
at Loyola Marymount	02/07/15																							
Saint Mary's	02/12/15																							
Pacific	02/14/15																							
San Diego	02/19/15																							
at Portland	02/26/15																							
at Gonzaga	02/28/15																							
Totals		0	57	12	23	.522	3	10	.300	4	5	.800	0	11	11	3.7	5	0	5	1	2	4	31	10.3

CAREE	r sta	TISTI	CS (A	LL G	AMES	S)																			
Year	GP	GS	Min	Avg	FG	FGA	Pct	3FG	FGA	Pct	FT	FTA	Pct	Off	Def	TR	Avg	PF	FO	Α	TO	Blk	Stl	Pts	Avg
2011-12	34	15	551	16.2	48	131	.366	25	84	.298	26	41	.634	3	50	53	1.6	40	0	57	32	3	35	147	4.3
2012-13	31	1	250	8.1	19	50	.380	5	20	.250	21	33	.636	8	24	32	1.0	28	0	16	9	2	13	64	2.1
2013-14	35	9	586	16.7	76	141	.539	25	62	.403	51	69	.739	6	56	62	1.8	55	0	45	19	2	20	228	6.5
2014-15	3	0	57	19.0	12	23	.522	3	10	.300	4	5	.800	0	11	11	3.7	5	0	5	1	2	4	31	10.3
TOTAL	103	25	1444	14.0	155	345	.449	58	176	.330	102	148	.689	17	141	158	1.5	128	0	123	61	9	72	470	4.6
CAREE	R STA	TIST	CS (C	ONF	EREN	ICE G	AME	S)																	
Year	GP	GS	Min	Avg	FG	FGA	Pct	3FG	FGA	Pct	FT	FTA	Pct	Off	Def	TR	Avg	PF	FO	А	TO	Blk	Stl	Pts	Avg

								-,																	
Year	GP	GS	Min	Avg	FG	FGA	Pct	3FG	FGA	Pct	FT	FTA	Pct	Off	Def	TR	Avg	PF	FO	Α	TO	Blk	Stl	Pts	Avg
2011-12	16	7	238	14.9	23	62	.371	10	36	.278	11	14	.786	1	26	27	1.7	26	0	19	11	0	20	67	4.2
2012-13	16	1	160	10.0	17	35	.486	5	14	.357	12	17	.706	6	12	18	1.1	21	0	10	4	1	11	51	3.2
2013-14	18	3	280	15.6	35	63	.556	12	27	.444	29	41	.707	3	26	29	1.6	24	0	17	13	1	4	111	6.2
2014-15																									
TOTAL	50	11	678	13.6	75	160	.469	27	77	.351	52	72	.722	10	64	74	1.5	71	0	46	28	2	35	229	4.6

BYU BASKETBALL SKYLER HALFORD

#23 • SKYLER HALFORD 6-1 • 175 • SR. • GUARD



OREM, UTAH SALT LAKE CC

2014-15 SEASON HIGHS

PTS	18 vs. LBSU - 11/14/14
1st H	7 vs. LBSU - 11/14/14
2nd H	11 vs. LBSU - 11/14/14
REB	_
AST	7 vs. LBSU - 11/14/14
STL	_
BLK	_
FGM	5 vs. LBSU - 11/14/14
FGA	7 vs. LBSU - 11/14/14
3PM	2 vs. LBSU - 11/14/14
3PA	3, twice, last vs. UALR - 11/18/14
FTM	6 vs. LBSU - 11/14/14
FTA	6 vs. LBSU - 11/14/14

CAREER HIGHS

MICCELLANICOLIC

PTS	28 vs. San Diego – 1/04/14
1st H	15 vs. San Diego – 1/04/14
2nd H	14 at USF - 1/16/14
REB	6, twice, last vs. Santa Clara – 2/6/14
AST	7, vs. LBSU - 11/14/14
STL	3 at San Francisco – 1/16/14
BLK	1 at Pacific - 2/13/14
FGM	11 vs. San Diego – 1/04/14
FGA	16 vs. San Diego – 1/04/14
3PM	4 vs. San Diego – 1/04/14
3PA	9 vs. Pacific - 1/30/14
FTM	11 at USF - 1/16/14
FTA	12 at USF - 1/16/14

MISCELLANE	.003	
	14-15	Career
Double-Figure Points	1 (1-0)	14 (10-4)
20-plus Points	0 (0-0)	1 (1-0)
Double-Figure Reb	0 (0-0)	0 (0-0)
Double-Doubles	0 (0-0)	0 (0-0)
3-plus Steals	0 (0-0)	1 (1-0)
3-plus Blocks	0 (0-0)	0 (0-0)
3-plus 3-point FG	0 (0-0)	3 (3-0)
Scoring Leader	0 (0-0)	1 (1-0)
Rebound Leader	0 (0-0)	0 (0-0)
Assist Leader	1 (1-0)	3 (3-0)

2014-15 SEASON - PPG: 7.3 RPG: 0.0 APG: 3.7 SPG: 0.0 BPG: 0.0 FG%: .500 3FG%: .286 FT%: 1.000

Last Time Out

Started and added an assist in two minutes on the court vs. SVU

In 2014-15 • Senior

 Scored 18 points coming off the bench and led the team with a career-best 7 assists vs. Long Beach State

In 2013-14 • Junior

- Named WCC Player of the Week Jan. 6 for scoring 28 points on 11 of 16 shooting against San Diego while adding 3 assists, 2 rebounds and 1 steal
- Posted season highs of 28 points (San Diego), 6 rebounds (twice), 4 assists (Santa Clara), 3 steals (at San Francisco), 11 field goals made (San Diego), 4 made threes (San Diego) and 11 free throws made (at San Francisco)
- Scored 28 points and had 3 assists against San Diego on Jan. 4
- Scored 18 points against Pepperdine and grabbed 6 rebounds on Jan. 9
- Scored 12 points, grabbed 6 rebounds and had 4 assists against Santa Clara on Feb. 6
- Scored in double figures 13 times, had 20-plus points once and 3-plus threes 3 times
- Averaged 7.0 points, 1.4 rebounds and 1.0 assists and shot .431 from the field, .312 from three and .845 from the free throw line

Before BYU

 Named an NJCAA All-America First Team honoree as a sophomore at Salt Lake CC

- Region 18 MVP and Scenic West Athletic Conference Player of the Year
- Led SLCC to a record of 29-5 overall and 14-1 in the SWAC
- Led SLCC to the SWAC and Region 18 titles and to the round of 16 in the N.ICAA Tournament
- Averaged 17.4 points, 4.5 rebounds, 4.0 assists and 1.6 steals
- Shot .461 from the field, .393 from three and .908 from the free throw line
- Averaged 10.6 points, 3.1 rebounds, 1.8 assists and 1.1 steals as a freshman
- Shot .452 from the field, .450 from three and .819 from the free throw line
- Earned second-team all-region honors
- Led SLCC to a record of 22-9 overall and 9-6 in the SWAC
- As a senior at Timpanogos High School was second in 5A in scoring at 23.6 points per game
- Also averaged 5.0 rebounds and 4.5 assists as a senior and led the Timberwolves to the state tournament
- · Averaged 19.8 points per game as a junior
- Averaged 13.2 points per game as sophomore

- Parents are Rod and Jill
- Has four siblings
- Served a mission for The Church of Jesus Christ of Latter-day Saints in Brazil

2014-15 GAME	E-BY-GA	ME																						
Opponent	Date	GS	Min	FG	FGA	Pct	3FG	FGA	Pct	FT	FTA	Pct	Off	Def	TR	Avg	PF	F0	Α	T0	Blk	Stl	Pts	Avg
Long Beach State	11/14/14		24	5	7	.714	2	3	.667	6	6	1.00	0	0	0	0.0	3	0	7	2	0	0	18	18.0
Arkansas-Little Rock	11/18/14		16	2	6	.333	0	3	.000	0	0	.000	0	0	0	0.0	0	0	3	2	0	0	4	11.0
Southern Virginia	11/19/14	*	2	0	1	.000	0	1	.000	0	0	.000	0	0	0	0.0	0	0	1	1	0	0	0	7.3
vs. San Diego State	11/24/14																							
vs. Pitt/Chaminade	11/25/14																							
vs. TBD	11/26/14																							
Eastern Kentucky	11/29/14																							
at Utah State	12/02/14																							
vs. Hawai'i	12/06/14																							
Utah	12/10/14																							
at Weber State	12/13/14																							
Stanford	12/20/14																							
UMass	12/23/14																							
Gonzaga	12/27/14																							
Portland	12/29/14																							
at Santa Clara	01/01/15																							
at San Francisco	01/03/15																							
Pepperdine	01/08/15																							
Loyola Marymount	01/10/15																							
at Pacific	01/15/15																							
at Saint Mary's	01/17/15																							
at San Diego	01/24/15																							
San Francisco	01/29/15																							
Santa Clara	01/31/15																							
at Pepperdine	02/05/15																							
at Loyola Marymount	02/07/15																							
Saint Mary's	02/12/15																							
Pacific	02/14/15																							
San Diego	02/19/15																							
at Portland	02/26/15																							
at Gonzaga	02/28/15																							
Totals		1	42	7	14	.500	2	7	.286	6	6	1.000	0	0	0	0.0	3	0	11	5	0	0	22	7.3

CAREE	R STA	TISTI	ICS (A	LLL G.	AMES	S)																			
Year	GP	GS	Min	Avg	FG	FGA	Pct	3FG	FGA	Pct	FT	FTA	Pct	Off	Def	TR	Avg	PF	FO	Α	TO	Blk	Stl	Pts	Avg
2013-14	35	13	528	15.1	84	195	.431	29	93	.312	49	58	.845	6	44	50	1.4	49	0	35	29	1	15	246	7.0
2014-15	3	1	42	14.0	7	14	.500	2	7	.286	6	6	1.000	0	0	0	0.0	3	0	11	5	0	0	22	7.3
TOTAL	38	14	570	15.0	91	209	.435	31	100	.310	55	64	.859	6	44	50	1.3	52	0	46	34	1	15	268	7.1

CAREE	KSIA	111511	CS (C	ONF	EKEN	ICE G	AME	5)																	
Year	GP	GS	Min	Avg	FG	FGA	Pct	3FG	FGA	Pct	FT	FTA	Pct	Off	Def	TR	Avg	PF	FO	Α	TO	Blk	Stl	Pts	Avg
2013-14	18	13	346	19.2	52	130	.400	19	64	.297	35	40	.875	5	32	37	2.1	25	0	23	21	1	7	158	8.8
2014-15																									
TOTAL	18	13	346	19.2	52	130	.400	19	64	.297	35	40	.875	5	32	37	2.1	25	0	23	21	1	7	158	8.8

BYU BASKETBALL FRANK BARTLEY IV

#24 • FRANK BARTLEY IV 6-3 • 200 • SO • GUARD



BATON ROUGE, LOUISIANA

FUTURE COLLEGE PREP

2014-15 SEASON HIGHS 4 vs. SVU - 11/19/14 1st H 4 vs. SVU - 11/19/14 2 vs. UALR - 11/18/14 6 vs. SVU - 11/19/14 RFB AST 7 vs. SVU - 11/19/14 STL 4 vs. SVU - 11/19/14 BI K 2 vs. SVU - 11/19/14 FGM 2 vs. SVU - 11/19/14 3 vs. SVU - 11/19/14 FGA 3PM 3PA 1 vs. LBSU - 11/14/14 FTM 1 vs. LBSU - 11/14/14 2 vs. LBSU - 11/14/14 FTA

CAR	EER HIGHS
PTS	16 vs. Mount St. Mary's - 11/15/13
1st H	10 vs. Mount St. Mary's - 11/15/13
2nd H	11 vs. Utah State – 11/30/13
REB	7, twice, last vs. LMU - 12/28/13
AST	7 vs. SVU – 11/19/14
STL	2, twice, last vs. North Texas - 12/3/13
BLK	1, 6 times, last vs. Portland – 2/24/14
FGM	6 vs. Mount St. Mary's – 11/15/13
FGA	11 vs. Utah State – 11/30/13
3PM	3 vs. Texas - 11/25/13
3PA	5 vs. Wichita State - 11/26/13
FTM	6, twice, last at UMass - 12/7/13
FTA	8, twice, last at UMass - 12/7/13

MISCELLANE	ous	
	14-15	Career
Double-Figure Points	0 (0-0)	6 (4-2)
20-plus Points	0 (0-0)	0 (0-0)
Double-Figure Reb	0 (0-0)	0 (0-0)
Double-Doubles	0 (0-0)	0 (0-0)
3-plus Steals	0 (0-0)	0 (0-0)
3-plus Blocks	0 (0-0)	0 (0-0)
3-plus 3-point FG	0 (0-0)	1 (1-0)
Scoring Leader	0 (0-0)	0 (0-0)
Rebound Leader	0 (0-0)	0 (0-0)
Assist Leader	1 (1-0)	2 (1-1)

CAREER STATISTICS (CONFEDENCE CANES)

2014-15 SEASON - PPG: 3.0 RPG: 2.7 APG: 3.0 SPG: 1.3 BPG: 0.7 FG%: .667 3FG%: .000 FT%: .333

Last Time Out

• Set career-high with 7 assists and added 6 rebounds, 4 points, 4 steals and a career-high 2 blocks against Southern Virginia

In 2014-15 • Sophomore

• Scored 3 points and grabbed 1 rebound in 4 minutes vs. Long Beach State

In 2013-14 • Freshman

- Posted season highs of 16 points (Mount St. Mary's), 7 rebounds (twice), 6 assists (Prairie View A&M), 2 steals (twice), 6 field goals made (Mount St. Mary's), 3 3-pointers made (Texas), 6 free throws
- Scored 14 points and grabbed five rebounds against Utah State on Nov. 30
- Scored 5 points and had 6 assists to go along with 4 rebounds against Prairie View A&M on Dec. 11
- Scored 6 points, grabbed 7 rebounds and had 4 assists against Lovola Marymount on Dec. 28
- Scored in double figures 5 times, hit 3 threes once and led the team in assists twice
- Averaged 3.9 points and 2.1 rebounds and totaled 25 assists and 13 steals

Before BYU

- Played in 2012-13 at Future College Prep for Les Bean
- Led Future College Prep to a record of 52-13 and the West Coast Prep title

- Averaged 19.7 points, 8.5 rebounds, 6.7 assists, 3.3 steals and 1.0 blocks
- · Played three years of high school basketball at Christian Life Academy • As a senior led Christian Life to a 26-7 overall record and the 1A state title
- · Was named LSWA Class 1A MVP, first-team all-state and District 7-1A co-MVP while averaging 14.2 points, 6.2 rebounds and 3.3 assists
- · As a junior earned District 7-1A MVP honors and was named all-state and all-metro
- Was a member of the state championship team as a sophomore
- · Played football at Christian Life, earned all-district honors and recorded 800-plus receiving yards as a senior

- Parents are Frank Bartley III and Janice
- · Has three sisters
- Also recruited by Auburn, Fordham, George Mason, Marquette, San Diego State and Utah


2014-15 GAME	E-BY-GA	ME																						
Opponent	Date	GS	Min	FG	FGA	Pct	3FG	FGA	Pct	FT	FTA	Pct	Off	Def	TR	Avg	PF	F0	Α	TO	Blk	Stl	Pts	Avg
Long Beach State	11/14/14		4	1	2	.500	0	1	.000	1	2	.500	0	1	1	1.0	0	0	0	1	0	0	3	3.0
Arkansas-Little Rock	11/18/14		4	1	1	1.000	0	0	.000	0	1	.000	0	1	1	1.0	0	0	2	0	0	0	2	2.5
Southern Virginia	11/19/14		16	2	3	.667	0	0	.000	0	0	.000	0	6	6	2.7	0	0	7	3	2	4	4	3.0
vs. San Diego State	11/24/14																							
vs. Pitt/Chaminade	11/25/14																							
vs. TBD	11/26/14																							
Eastern Kentucky	11/29/14																							
at Utah State	12/02/14																							
vs. Hawai'i	12/06/14																							
Utah	12/10/14																							
at Weber State	12/13/14																							
Stanford	12/20/14																							
UMass	12/23/14																							
Gonzaga	12/27/14																							
Portland	12/29/14																							
at Santa Clara	01/01/15																							
at San Francisco	01/03/15																							ш
Pepperdine	01/08/15																							
Loyola Marymount	01/10/15																							ш
at Pacific	01/15/15																							
at Saint Mary's	01/17/15																							ш
at San Diego	01/24/15																							
San Francisco	01/29/15																							ш
Santa Clara	01/31/15																							
at Pepperdine	02/05/15																							ш
at Loyola Marymount	02/07/15																							
Saint Mary's	02/12/15																							ш
Pacific	02/14/15																							
San Diego	02/19/15																							
at Portland	02/26/15																							
at Gonzaga	02/28/15																							
Totals		0	24	4	6	.667	0	1	.000	1	3	.333	0	8	8	2.7	0	0	9	4	2	4	9	3.0

CAREE	R STA	TIST	CS (A	LL G	AMES	S)																			
Year	GP	GS	Min	Avg	FG	FGA	Pct	3FG	FGA	Pct	FT	FTA	Pct	Off	Def	TR	Avg	PF	FO	Α	TO	Blk	Stl	Pts	Avg
2013-14	34	0	370	10.9	44	119	.370	12	36	.333	32	62	.516	21	51	72	2.1	26	0	25	15	6	13	132	3.9
2014-15	3	0	24	8.0	4	6	.667	0	1	.000	1	3	.333	0	8	8	2.7	0	0	9	4	2	4	9	3.0
TOTAL	37	0	394	10.6	48	125	.384	12	37	.324	33	65	.508	21	59	80	2.2	26	0	34	19	8	17	141	3.8

CAREE	KSIA	(11911	105 (C	ONE	EKEN	NCE G	AWE	>)																	
Year	GP	GS	Min	Avg	FG	FGA	Pct	3FG	FGA	Pct	FT	FTA	Pct	Off	Def	TR	Avg	PF	FO	А	TO	Blk	Stl	Pts	Avg
2013-14	17	0	99	5.8	8	33	.242	0	7	.000	2	13	.154	8	13	21	1.2	3	0	11	2	1	3	18	1.1
2014-15																									
TOTAL	17	0	99	5.8	8	33	.242	0	7	.000	2	13	.154	8	13	21	1.2	3	0	11	2	1	3	18	1.1

BYU BASKETBALL DALTON NIXON

#30 • DALTON NIXON 6-7 • 215 • FR • FORWARD



OREM, UTAH OREM HS

2014-15 SEASON HIGHS

2017	- 10 OLAGOIT HIGH
PTS	10 vs. SVU - 11/19/14
1st H	4 vs. SVU – 11/19/14
2nd H	6 vs. SVU – 11/19/14
REB	3 vs. SVU - 11/19/14
AST	2 vs. SVU - 11/19/14
STL	1 vs. SVU - 11/19/14
BLK	_
FGM	4 vs. SVU – 11/19/14
FGA	9 vs. SVU – 11/19/14
3PM	_
3PA	2 vs. SVU - 11/19/14
FTM	2 vs. SVU - 11/19/14
FTA	2 vs. SVU – 11/19/14

MISCELLANE	ous	
	14-15	Career
Double-Figure Points	1 (1-0)	1 (1-0)
20-plus Points	0 (0-0)	0 (0-0)
Double-Figure Reb	0 (0-0)	0 (0-0)
Double-Doubles	0 (0-0)	0 (0-0)
3-plus Steals	0 (0-0)	0 (0-0)
3-plus Blocks	0 (0-0)	0 (0-0)
3-plus 3-point FG	0 (0-0)	0 (0-0)
Scoring Leader	0 (0-0)	0 (0-0)
Rebound Leader	0 (0-0)	0 (0-0)
Assist Leader	0 (0-0)	0 (0-0)

CAREER STATISTICS (ALL GAMES)

0

31

10.3

6

13

.462

0

3

2014-15

3

2014-15 SEASON - PPG: 4.7 RPG: 1.3 APG: 1.0 SPG: 0.3 BPG: 0.0 FG%: .462 3FG%: .000 FT%: 1.000

Last Time Out

• Scored 10 points, grabbed 3 boards, 2 assists and a steal vs. SVU

In 2014-15 • Freshman

• Had 4 points, the first points of his BYU career, against UALR

Before BYU

- A four-year letterman playing for Golden Holt at Orem High School
- Orem's all-time leading scorer with 1,367 points and a three-time first-team all-state honoree
- As a senior averaged 20.2 points, 8.9 rebounds, 1.7 assists and 1.1 steals as Orem finished 18-9 overall, 10-2 in region play and advanced to the 4A state championship game
- Named first-team all-state by the Deseret News and the Salt Lake Tribune
- As a junior averaged 17.5 points, 8.2 rebounds, 1.7 assists and 1.3 steals and hit 21 threes as Orem finished 20-4 overall and 13-1 in region play
- Named first-team all-state by the Deseret News and the Salt Lake Tribune, All-Valley by the Daily Herald
- As a sophomore averaged 12.5 points and 5.5 rebounds and hit 33 threes as Orem finished 24-1 overall, 14-0 in region play and won the 4A Utah state title
- Named first-team all-state by the Deseret News and the Salt Lake Tribune and All-Valley by the Daily Herald
- Named the 4A Tournament MVP as a sophomore
- National position recruiting rankings: 51st by ESPN
- Played for the Utah Prospects during the AAU season

Personal

- Parents are Kevin and Stephanie Nixon
- Has two sisters
- His father Kevin Nixon played at BYU from 1991-93
- Also recruited by Arizona State, Creighton, Hawaii, San Diego, San Francisco, Utah, Utah State and Weber State

Α

3

0

TO Blk Stl Pts Avg

14 | 4.7

0

Flayed for the Ota				10 7 0	10 00	aoon	-																	
2014-15 GAMI	E-BY-G <i>A</i>	ME																						
Opponent	Date	GS	Min	FG	FGA	Pct	3FG	FGA	Pct	FT	FTA	Pct	Off	Def	TR	Avg	PF	F0	Α	TO	Blk	StI	Pts	Avg
Long Beach State	11/14/14		7	0	1	.000	0	1	.000	0	0	.000	0	1	1	1.0	2	0	0	0	0	0	0	0.0
Arkansas-Little Rock	11/18/14		7	2	3	.667	0	0	.000	0	0	.000	0	0	0	0.5	1	0	1	0	0	0	4	2.0
Southern Virginia	11/19/14		17	4	9	.444	0	2	.000	2	2	1.000	1	2	3	1.3	0	0	2	1	0	1	10	4.7
vs. San Diego State	11/24/14																							
vs. Pitt/Chaminade	11/25/14																							
vs. TBD	11/26/14																							
Eastern Kentucky	11/29/14																							
at Utah State	12/02/14																							
vs. Hawai'i	12/06/14																							
Utah	12/10/14																							
at Weber State	12/13/14																							
Stanford	12/20/14																							
UMass	12/23/14																							
Gonzaga	12/27/14																							
Portland	12/29/14																							
at Santa Clara	01/01/15																							
at San Francisco	01/03/15																							
Pepperdine	01/08/15																							
Loyola Marymount	01/10/15																							
at Pacific	01/15/15																							
at Saint Mary's	01/17/15																							
at San Diego	01/24/15																							
San Francisco	01/29/15																							
Santa Clara	01/31/15																							
at Pepperdine	02/05/15																							
at Loyola Marymount	02/07/15																							
Saint Mary's	02/12/15																							
Pacific	02/14/15																							
San Diego	02/19/15																							
at Portland	02/26/15																							
at Gonzaga	02/28/15																							
Totals		0	31	6	13	.462	0	3	.000	2	2	1.000	1	3	4	1.3	3	0	3	1	0	1	14	4.7

3 4

1.3 3

3	0	31	10.3	6	13	.462	0	3	.000	2	2	1.000	1	3	4	1.3	3	0	3	1	0	1	14	4.7
STA	TISTI	CS (C	ONF	EREN	ICE G	AME	S)																	
GP	GS	Min	Avg	FG	FGA	Pct	3FG	FGA	Pct	FT	FTA	Pct	Off	Def	TR	Avg	PF	FO	Α	TO	Blk	Stl	Pts	Avg
_			STATISTICS (C	STATISTICS (CONF	STATISTICS (CONFEREN	STATISTICS (CONFERENCE G	STATISTICS (CONFERENCE GAMES	STATISTICS (CONFERENCE GAMES)																

1.000

GS Min Avg FG FGA Pct 3FG FGA Pct FT FTA Pct Off Def TR Avg PF FO

2

.000

BYU BASKETBALL NATE AUSTIN

#33 • NATE AUSTIN 6-11 • 230 • SR • FORWARD



ALPINE, UTAH LONE PEAK HS

2014-15 SEASON HIGHS

PTS	8 vs. UALR - 11/18/14
1st H	2, twice, last vs. UALR - 11/18/14
2nd H	6 vs. UALR - 11/18/14
REB	11 vs. UALR - 11/18/14
AST	3 vs. LBSU - 11/14/14
STL	2 vs. UALR - 11/18/14
BLK	2 vs. LBSU - 11/14/14
FGM	4 vs. UALR - 11/18/14
FGA	4 vs. UALR - 11/18/14
3PM	1 vs. LBSU - 11/14/14
3PA	1 vs. LBSU - 11/14/14
FTM	3 vs. LBSU - 11/14/14
FTA	4 vs. LBSU - 11/14/14

CAREER HIGHS 15 vs. Weber State - 12/07/11 1st H 9, twice, last vs. Baylor - 4/2/13 13 vs. Weber State - 12/7/11 16 vs. San Francisco - 2/08/14 RFB AST 4, twice, last vs. PVAMU - 12/11/13 4 vs. Prairie View A&M - 12/11/13 BI K 3, 3 times, last vs. North Texas -12/3/13 FGM 7 vs. Weber State - 12/07/11 8 vs. Weber State - 12/07/11 FGA 3PM 1, 13x, last vs. LBSU - 11/14/14 2, 13 times, last vs. MSM - 11/15/13 3PA FTM 5, 3 times, last at San Diego - 3/1/14 FTA 6, 3 times, last vs. Saint Mary's - 2/1/14

MISCELLANE	ous	
	14-15	Career
Double-Figure Points	0 (0-0)	4 (4-0)
20-plus Points	0 (0-0)	0 (0-0)
Double-Figure Reb	1 (1-0)	13 (7-6)
Double-Doubles	0 (0-0)	1 (1-0)
3-plus Steals	0 (0-0)	2 (1-1)
3-plus Blocks	0 (0-0)	3 (2-1)
3-plus 3-point FG	0 (0-0)	0 (0-0)
Scoring Leader	0 (0-0)	0 (0-0)
Rebound Leader	2 (2-0)	26 (19-7)
Assist Leader	0 (0-0)	1 (1-0)

2014-15 SEASON - PPG: 4.7 RPG: 7.7 APG: 1.0 SPG: 1.0 BPG: 0.7 FG%: .714 3FG%: 1.000 FT%: .750

Last Time Out

• Grabbed 3 rebounds and a steal against Southern Virginia

In 2014-15 • Senior

- Scored 6 points, grabbed 9 rebounds, had 3 assists and 2 blocks against Long Beach State
- Had 8 points and 11 boards vs. UALR

In 2013-14 • Junior

- Ranked 53rd in the nation in total rebounds and 97th in rebounds per game
- Ranked 4th in the WCC in rebounding, 4th in offensive rebounds, 4th in defensive rebounds and 9th in blocks
- In the BYU record book, totaled the 3rd most offensive rebounds in a season, 2nd most personal fouls in a season and 5th most games started in a season
- Posted season highs of 12 points (at Stanford), 16 rebounds (San Francisco), 4 assists (Prairie View A&M), 4 steals (Prairie View A&M), 3 blocks (North Texas), 5 field goals made (at Stanford) and 5 free throws made (at Portland)
- Scored in double figures twice, had double figure rebounds 10 times, had 1 double-double and had 3-plus steals once and 3-plus blocks once

In 2012-13 • Sophomore

- Was 17th in the WCC in rebounding, 13th in blocked shots, 9th in offensive rebounds
- Played in all 36 games and started 7, including the last 5-straight

 Posted season highs of 9 points (at Gonzaga, vs. Baylor), 11 rebounds (vs. Baylor), 4 assists (vs. Eastern New Mexico), 3 steals (at lowa State) and 3 blocks (twice)

In 2011-12 • Freshman

- Played in every game this season and started 1 game
- Posted season highs of 15 points, 10 rebounds, 3 assists and 2 blocks
- Tied for 10th in the WCC in offensive rebounds in league games
- Career-high 15 points came on 7 of 8 shooting vs. Weber State

Before BYU

- · Helped Lone Peak to a 22-3 record as a senior
- · Earned first-team all-state honors as a senior
- Averaged 11.5 points while helping the Knights to a trip to the state title game in 2009
- Helped Lone Peak win the 2008 state title
- Played with fellow Cougars Tyler Haws and Josh Sharp at Lone Peak
- Coached by Quincy Lewis
- Played for Salt Lake Metro club team directed by Dave Hammer and coached by Marty Haws

- Parents are Randy and Leslie Austin
- Served a mission for The Church of Jesus Christ of Latter-day Saints in McAllen, Texas
- Also recruited by Boise State and Utah State

2014-15 GAMI	E-BY-GA	ME																						
Opponent	Date	GS	Min	FG	FGA	Pct	3FG	FGA	Pct	FT	FTA	Pct	Off	Def	TR	Avg	PF	F0	Α	TO	Blk	Stl	Pts	Avg
Long Beach State	11/14/14	*	26	1	3	.333	1	1	1.00	3	4	.750	3	6	9	9.0	2	0	3	1	2	0	6	6.0
Arkansas-Little Rock	11/18/14	*	30	4	4	1.000	0	0	.000	0	0	.000	2	9	11	10.0	2	0	0	0	0	2	8	7.0
Southern Virginia	11/19/14	*	11	0	0	.000	0	0	.000	0	0	.000	0	3	3	7.7	2	0	0	0	0	1	0	4.7
vs. San Diego State	11/24/14																							
vs. Pitt/Chaminade	11/25/14																							
vs. TBD	11/26/14																							
Eastern Kentucky	11/29/14																							
at Utah State	12/02/14																							
vs. Hawai'i	12/06/14																							
Utah	12/10/14																							
at Weber State	12/13/14																							
Stanford	12/20/14																							
UMass	12/23/14																							
Gonzaga	12/27/14																							
Portland	12/29/14																							
at Santa Clara	01/01/15																							
at San Francisco	01/03/15																							
Pepperdine	01/08/15																							
Loyola Marymount	01/10/15																							
at Pacific	01/15/15																							
at Saint Mary's	01/17/15																							
at San Diego	01/24/15																							
San Francisco	01/29/15																							
Santa Clara	01/31/15																							
at Pepperdine	02/05/15																							
at Loyola Marymount	02/07/15																							
Saint Mary's	02/12/15																							
Pacific	02/14/15																							
San Diego	02/19/15																							
at Portland	02/26/15																							
at Gonzaga	02/28/15																							
Totals		3	67	5	7	.714	1	1	1.000	3	4	.750	5	18	23	7.7	6	0	3	1	2	3	14	4.7

CAREE	R STA	TIST	ICS (A	LLL G	AMES	S)																			
Year	GP	GS	Min	Avg	FG	FGA	Pct	3FG	FGA	Pct	FT	FTA	Pct	Off	Def	TR	Avg	PF	FO	Α	TO	Blk	Stl	Pts	Avg
2011-12	35	1	450	12.9	58	107	.542	7	23	.304	20	39	.513	53	79	132	3.8	95	6	19	20	15	9	143	4.1
2012-13	36	7	631	17.5	52	109	.477	3	15	.200	24	41	.585	77	88	165	4.6	92	5	20	21	23	21	131	3.6
2013-14	35	35	934	26.7	48	88	.545	2	4	.500	34	52	.654	90	188	278	7.9	119	6	32	38	31	26	132	3.8
2014-15	3	3	67	22.3	5	7	.714	1	1	1.000	3	4	.750	5	18	23	7.7	6	0	3	1	2	3	14	4.7
TOTAL	109	46	2082	19.1	163	311	.524	13	43	.302	81	136	.596	225	373	598	5.5	312	17	74	80	71	59	420	3.9

CAREE	R STA	TIST	ics (c	CONF	EREN	ICE G	AMES	S)																	
Year	GP	GS	Min	Avg	FG	FGA	Pct	3FG	FGA	Pct	FT	FTA	Pct	Off	Def	TR	Avg	PF	FO	Α	TO	Blk	Stl	Pts	Avg
2011-12	16	1	230	14.4	28	52	.538	2	10	.200	12	22	.545	33	36	69	4.3	48	4	9	8	5	5	70	4.4
2012-13	16	0	281	17.6	20	39	.513	1	8	.125	7	15	.467	29	39	68	4.3	41	2	8	9	10	9	48	3.0
2013-14	18	18	505	28.1	24	42	.571	0	0	.000	21	32	.656	50	94	144	8.0	59	3	13	21	15	9	69	3.8
2014-15																									
TOTAL	50	19	1016	20.3	72	133	.541	3	18	.167	40	69	.580	112	169	281	5.6	148	9	30	38	30	23	187	3.7

BYU BASKETBALL ISAAC NEILSON

#35 • ISAAC NEILSON 6-11 • 225 • FR • FORWARD

2014-15 SEASON - PPG: 9.0 RPG: 3.3 APG: 1.0 SPG: 1.3 BPG: 0.0 FG%: .563 3FG%: .000 FT%: .643

Last Time Out

MISSION VIEJO, CALIFORNIA MISSION VIEJO HS

• Scored 13 points and added 7 rebounds, 2 assists and 4 steals against Southern Virginia

In 2014-15 • Freshman

 Became the first freshman since 2005 to score in double digits in the season opener with 10 points, also grabbed 1 rebound vs. Long Beach State

Before BYU

- Played for Troy Roelen at Mission Viejo
- As a senior averaged 15.3 points, 11.3 rebounds and 5.0 blocks while Mission Viejo finished 29-3 overall and 7-1 in league play
- Posted season highs of 29 points, 25 rebounds and 11 blocks
- Named MaxPreps All-State Division II Second Team, All-CIF Southern Section Team Division 2AA, Orange County Register All-County Team
- Named MVP of the 2010 Diablo Inferno Tournament where he averaged 14 points, 12 rebounds and 8 blocks
- As a junior averaged 9.0 points, 9.0 rebounds and 4.5 blocks
- Named first-team All-South Coast Conference

2014-15 SEASON HIGHS

PTS	13 vs. SVU - 11/19/14
1st H	8 vs. LBSU - 11/14/14
2nd H	11 vs. SVU - 11/19/14
REB	7 vs. SVU - 11/19/14
AST	2 vs. SVU - 11/19/14
STL	4 vs. SVU - 11/19/14
BLK	_
FGM	5 vs. SVU - 11/19/14
FGA	8 vs. SVU - 11/19/14
3PM	_
3PA	1 vs. UALR - 11/18/14
FTM	6 vs. LBSU - 11/14/14
FTA	7 vs. LBSU - 11/14/14

MISCELLANE	ous	
	14-15	Career
Double-Figure Points	2 (2-0)	2 (2-0)
20-plus Points	0 (0-0)	0 (0-0)
Double-Figure Reb	0 (0-0)	0 (0-0)
Double-Doubles	0 (0-0)	0 (0-0)
3-plus Steals	0 (0-0)	0 (0-0)
3-plus Blocks	0 (0-0)	0 (0-0)
3-plus 3-point FG	0 (0-0)	0 (0-0)
Scoring Leader	0 (0-0)	0 (0-0)
Rebound Leader	1 (1-0)	1 (1-0)
Assist Leader	0 (0-0)	0 (0-0)

- Served a two-year mission for The Church of Jesus Christ of Latterday Saints in Alabama
- Parents are Jim and Janice
- Has three brothers and two sisters

2014-15 GAME	E-BY-GA	ME																						
Opponent	Date	GS	Min	FG	FGA	Pct	3FG	FGA	Pct	FT	FTA	Pct	Off	Def	TR	Avg	PF	F0	Α	TO	Blk	Stl	Pts	Avg
Long Beach State	11/14/14		11	2	3	.667	0	0	.000	6	7	.857	1	0	1	1.0	0	0	0	0	0	0	10	10.0
Arkansas-Little Rock	11/18/14		6	2	5	.400	0	1	.000	0	1	.000	1	1	2	1.5	2	0	1	0	0	0	4	7.0
Southern Virginia	11/19/14		16	5	8	.625	0	1	.000	3	6	.500	5	2	7	3.3	4	0	2	1	0	4	13	9.0
vs. San Diego State	11/24/14																							
vs. Pitt/Chaminade	11/25/14																							
vs. TBD	11/26/14																							
Eastern Kentucky	11/29/14																							
at Utah State	12/02/14																							
vs. Hawai'i	12/06/14																							
Utah	12/10/14																							
at Weber State	12/13/14																							
Stanford	12/20/14																							
UMass	12/23/14																							
Gonzaga	12/27/14																							
Portland	12/29/14																							
at Santa Clara	01/01/15																							
at San Francisco	01/03/15																							
Pepperdine	01/08/15																							
Loyola Marymount	01/10/15																							
at Pacific	01/15/15																							
at Saint Mary's	01/17/15																							
at San Diego	01/24/15																							
San Francisco	01/29/15																							
Santa Clara	01/31/15																							
at Pepperdine	02/05/15																							
at Loyola Marymount	02/07/15																							
Saint Mary's	02/12/15																							
Pacific	02/14/15																							
San Diego	02/19/15																							
at Portland	02/26/15																							
at Gonzaga	02/28/15																							
Totals		0	33	9	16	.563	0	2	.000	9	14	.643	7	3	10	3.3	6	0	3	1	0	4	27	9.0

CAREE	R STA	TIST	ICS (A	ALL G	AMES	S)																			
Year	GP	GS	Min	Avg	FG	FGA	Pct	3FG	FGA	Pct	FT	FTA	Pct	Off	Def	TR	Avg	PF	FO	Α	TO	Blk	Stl	Pts	Avg
2014-15	3	0	33	11.0	9	16	.563	0	2	.000	9	14	.643	7	3	10	3.3	6	0	3	1	0	4	27	9.0
TOTAL	3	0	33	11.0	9	16	.563	0	2	.000	9	14	.643	7	3	10	3.3	6	0	3	1	0	4	27	9.0
CAREE	R STA	TIST	CS (C	ONF	EREN	ICE G	AMES	S)																	
Year	GP	GS	Min	Avg	FG	FGA	Pct	3FG	FGA	Pct	FT	FTA	Pct	Off	Def	TR	Avg	PF	FO	Α	TO	Blk	Stl	Pts	Avg
2014-15																									

BYU BASKETBALL LUKE WORTHINGTON

#41 • LUKE WORTHINGTON 6-10 • 235 • SO • FORWARD



MEQUON, WISCONSIN HOMESTEAD HS

2014-15 SEASON HIGHS

2017	- 10 OLAGOIT HIGH
PTS	12 vs. SVU - 11/19/14
1st H	8 vs. SVU - 11/19/14
2nd H	4 vs. SVU – 11/19/14
REB	4, twice, last vs. SVU - 11/19/14
AST	_
STL	2 vs. SVU - 11/19/14
BLK	_
FGM	6 vs. SVU – 11/19/14
FGA	7, twice, last vs. SVU - 11/19/14
3PM	_
3PA	_
FTM	1 vs. UALR - 11/18/14
FTA	2 vs. UALR - 11/18/14

CAR	EER HIGHS
PTS	12 vs. Southern Virginia – 11/19/14
1st H	8 vs. Southern Virginia – 11/19/14
2nd H	4 vs. Southern Virginia – 11/19/14
REB	4, 3x, last vs. SVU - 11/19/14
AST	1, 3 times, last vs. San Diego - 1/4/14
STL	2 vs. Southern Virginia – 11/19/14
BLK	1, twice, last at San Diego - 3/1/14
FGM	6 vs. Southern Virginia – 11/19/14
FGA	7, twice, last vs. SVU - 11/19/14
3PM	_
3PA	_
FTM	3 vs. Santa Clara – 2/6/14
FTA	4 vs. Santa Clara – 2/6/14

MISCELLANE	OUS	
	14-15	Career
Double-Figure Points	1 (1-0)	1 (1-0)
20-plus Points	0 (0-0)	0 (0-0)
Double-Figure Reb	0 (0-0)	0 (0-0)
Double-Doubles	0 (0-0)	0 (0-0)
3-plus Steals	0 (0-0)	0 (0-0)
3-plus Blocks	0 (0-0)	0 (0-0)
3-plus 3-point FG	0 (0-0)	0 (0-0)
Scoring Leader	0 (0-0)	0 (0-0)
Rebound Leader	0 (0-0)	0 (0-0)
Assist Leader	0 (0-0)	0 (0-0)

CAREER STATISTICS (ALL GAMES)

.500

2014-15 SEASON - PPG: 7.0 RPG: 3.3 APG: 0.0 SPG: 1.0 BPG: 0.0 FG%: .625 3FG%: .000 FT%: .333

· Set a career-high in points with 12 and steals with 2, while tying a career-high with 4 rebounds against Southern Virginia

In 2014-15 • Sophomore

Had 7 points, 4 rebounds and a steal vs. UALR

In 2013-14 • Freshman

- Posted season highs of 7 points (Santa Clara), 4 rebounds (at Saint Mary's), 2 field goals made (twice), 3 free throws made (Santa Clara).
- Hit 2 of 3 from the field and 3 of 4 from the free throw line to score 7 points against Santa Clara on Feb. 6
- Grabbed 4 rebounds, including 3 on the offensive end, and scored a point against Saint Mary's on Feb. 15
- Started in games against Portland, San Diego and Loyola Marymount from Feb. 22 until March 8
- Scored 5 points against Portland on Feb. 22
- Scored 4 points against Mount St. Mary's
 Averaged 1.0 points and 0.9 rebounds and shot .462 from the field

Before BYU

- Played for Kevin McKenna at Homestead High School
- Ranked the No. 7 prospect in the class of 2013 in the state of Wisconsin and No. 43 among power forwards nationally by ESPN.
- One of seven Wisconsin players nominated for the McDonald's All-America Game

- As a senior was a team captain and averaged 13.6 points and 10.0 rebounds per game
- Led Homestead to a record of 13-7 overall and 8-4 in league play • Named Wisconsin Basketball Coaches Association Division I All-State Honorable Mention
- Named third-team All-Area by the Milwaukee Wisconsin Journal Sentinel
- Named first-team All-North Shore Conference
- As a junior, averaged 12 points, 9 rebounds and 2 blocks
- Led Homestead to a record of 15-5 overall and 10-3 in league play
- Named first-team All-North Shore Conference
- Played for Wisconsin Playground Elite coached by Duane "Ike" Wilson
- Played football at Homestead, was a team captain and helped lead team to the 2012 Wisconsin state title
- Received all-conference, all-region and all-state honors in football
 Recruited by BYU and Wisconsin to play football
- Maintained a GPA above 4.0 and was a member of the National Honor Society

Personal

- Parents are John and Kris Worthington
- Has one brother and two sisters
- Also recruited by Butler, Princeton, Penn, Davidson, Yale, DePaul, Lehigh, Bucknell, Utah State and Saint Louis

Opponent	Date	GS	Min	FG	FGA	Pct	3FG	FGA	Pct	FT	FTA	Pct	Off	Def	TR	Avg	PF	F0	Α	TO	Blk	Stl	Pts	Avg
Long Beach State	11/14/14	*	13	1	2	.500	0	0	.000	0	0	.000	1	1	2	2.0	2	0	0	1	0	0	2	2.0
Arkansas-Little Rock	11/18/14	*	16	3	7	.429	0	0	.000	1	2	.500	1	3	4	3.0	2	0	0	0	0	1	7	4.5
Southern Virginia	11/19/14	*	13	6	7	.857	0	0	.000	0	1	.000	4	0	4	3.3	2	0	0	3	0	2	12	7.0
vs. San Diego State	11/24/14																							
vs. Pitt/Chaminade	11/25/14																							
vs. TBD	11/26/14																							
Eastern Kentucky	11/29/14																							
at Utah State	12/02/14																							
vs. Hawai'i	12/06/14																							
Utah	12/10/14																							
at Weber State	12/13/14																							
Stanford	12/20/14																							
UMass	12/23/14																							
Gonzaga	12/27/14																							
Portland	12/29/14																							
at Santa Clara	01/01/15																							
at San Francisco	01/03/15																							
Pepperdine	01/08/15																							
Loyola Marymount	01/10/15																							
at Pacific	01/15/15																							
at Saint Mary's	01/17/15																							
at San Diego	01/24/15																							
San Francisco	01/29/15																							
Santa Clara	01/31/15																							
at Pepperdine	02/05/15																							
at Loyola Marymount	02/07/15																							
Saint Mary's	02/12/15																							
Pacific	02/14/15																							
San Diego	02/19/15																							
at Portland	02/26/15																							
at Gonzaga	02/28/15																							
Totals		3	42	10	16	.625	0	0	.000	1	3	.333	6	4	10	3.3	6	0	0	4	0	3	21	7.0

OAHLEL		(1101)	ין טטו	TEE G		ر د																			
Year	GP	GS	Min	Avg	FG	FGA	Pct	3FG	FGA	Pct	FT	FTA	Pct	Off	Def	TR	Avg	PF	FO	Α	TO	Blk	Stl	Pts	Avg
2013-14	31	3	251	8.1	12	26	.462	0	0	.000	8	20	.400	13	16	29	0.9	56	2	4	14	2	4	32	1.0
2014-15	3	3	42	14.0	10	16	.625	0	0	.000	1	3	.333	6	4	10	3.3	6	0	0	4	0	3	21	7.0
TOTAL	34	6	293	8.6	22	42	.524	0	0	.000	9	23	.391	19	20	39	1.1	62	2	4	18	2	7	53	1.6
CAREE	R STA	TIST	ics (c	CONF	EREN	ICE G	AME	S)																	
Year	GP	GS	Min	Avg	FG	FGA	Pct	3FG	FGA	Pct	FT	FTA	Pct	Off	Def	TR	Avg	PF	FO	Α	TO	Blk	Stl	Pts	Avg
2013-14	16	2	147	9.2	5	10	.500	0	0	.000	7	12	.583	11	8	19	1.2	33	2	2	7	2	4	17	1.1

12

.583

19

.000

2014-15 TOTAL

BYU BASKETBALL **CORBIN KAUFUSI**

#44 • CORBIN KAUFUSI 6-10 • 245 • FR • CENTER

PROVO, UTAH TIMPVIEW HS

2014-15 SEASON HIGHS

-	
PTS	5, twice, last vs. SVU - 11/19/14
1st H	3 vs. UALR - 11/18/14
2nd H	3 vs. SVU – 11/19/14
REB	4, twice, last vs. SVU - 11/19/14
AST	1 vs. SVU - 11/19/14
STL	_
BLK	_
FGM	2 vs. UALR - 11/18/14
FGA	4 vs. UALR - 11/18/14
3PM	_
3PA	_
FTM	5 vs. SVU - 11/19/14
FTA	9 vs. SVU - 11/19/14

MISCELLANE	ous	
	14-15	Career
Double-Figure Points	0 (0-0)	0 (0-0)
20-plus Points	0 (0-0)	0 (0-0)
Double-Figure Reb	0 (0-0)	0 (0-0)
Double-Doubles	0 (0-0)	0 (0-0)
3-plus Steals	0 (0-0)	0 (0-0)
3-plus Blocks	0 (0-0)	0 (0-0)
3-plus 3-point FG	0 (0-0)	0 (0-0)
Scoring Leader	0 (0-0)	0 (0-0)
Rebound Leader	0 (0-0)	0 (0-0)
Assist Leader	0 (0-0)	0 (0-0)

2014-15 SEASON - PPG: 3.3 RPG: 3.0 APG: 0.3 SPG: 0.0 BPG: 0.0 FG%: .400 3FG%: .000 FT%: .500

Last Time Out

• Tied his season-high with 5 points, 4 rebounds and 1 assist vs. SVU

In 2014-15 • Freshman

• Had 5 points and 4 boards vs. UALR

Before BYU

- Coached by Perry Wildeboer at Timpview High School
 As a junior averaged 11.6 points while helping Timpview to a record of 19-6
- As a sophomore helped Timpview win the 4A state title and finish with a record of 19-7
- Played in the 2011 All-Valley Basketball All-Star Classic
- Played football and helped Timpview win state titles in 2008 and 2009
- Second-team all-state in football in 2011
- A member of the National Honors Society and a four-year academic
- · Also recruited by Stanford to play football

- Parents are Steve (an assistant coach on the BYU football team) and Michelle and has four siblings
- Brother Bronson plays football at BYU and played basketball for the Cougars in 2012-13
- Served a two-year mission for The Church of Jesus Christ of Latterday Saints in South Korea
- An Eagle Scout

2014-15 GAME	E-BY-GA	ME																						
Opponent	Date	GS	Min	FG	FGA	Pct	3FG	FGA	Pct	FT	FTA	Pct	Off	Def	TR	Avg	PF	F0	Α	TO	Blk	Stl	Pts	Avg
Long Beach State	11/14/14		6	0	1	.000	0	0	.000	0	0	.000	1	0	1	1.0	3	0	0	1	0	0	0	0.0
Arkansas-Little Rock	11/18/14		12	2	4	.500	0	0	.000	1	3	.333	3	1	4	2.5	2	0	0	1	0	0	5	2.5
Southern Virginia	11/19/14		10	0	0	.000	0	0	.000	5	9	.556	0	4	4	3.0	1	0	1	2	0	0	5	3.3
vs. San Diego State	11/24/14																							
vs. Pitt/Chaminade	11/25/14																							
vs. TBD	11/26/14																							
Eastern Kentucky	11/29/14																							
at Utah State	12/02/14																							
vs. Hawai'i	12/06/14																							
Utah	12/10/14																							
at Weber State	12/13/14																							
Stanford	12/20/14																							
UMass	12/23/14																							
Gonzaga	12/27/14																							
Portland	12/29/14																							
at Santa Clara	01/01/15																							
at San Francisco	01/03/15																							
Pepperdine	01/08/15																							
Loyola Marymount	01/10/15																							
at Pacific	01/15/15																							
at Saint Mary's	01/17/15																							
at San Diego	01/24/15																							
San Francisco	01/29/15																							
Santa Clara	01/31/15																							
at Pepperdine	02/05/15																							
at Loyola Marymount	02/07/15																							
Saint Mary's	02/12/15																							
Pacific	02/14/15																							
San Diego	02/19/15																							
at Portland	02/26/15																							
at Gonzaga	02/28/15																							
Totals		0	28	2	5	.400	0	0	.000	6	12	.500	4	5	9	3.0	6	0	1	4	0	0	10	3.3

CAREE	K 31#	(11911	103 (F	ILL G	AIVIE	>)																			
Year	GP	GS	Min	Avg	FG	FGA	Pct	3FG	FGA	Pct	FT	FTA	Pct	Off	Def	TR	Avg	PF	FO	Α	TO	Blk	Stl	Pts	Avg
2014-15	3	0	28	9.3	2	5	.400	0	0	.000	6	12	.500	4	5	9	3.0	6	0	1	4	0	0	10	3.3
TOTAL	3	0	28	9.3	2	5	.400	0	0	.000	6	12	.500	4	5	9	3.0	6	0	1	4	0	0	10	3.3
CAREE	R STA	TIST	CS (C	ONF	EREN	ICE G	AME	S)																	
Year	GP	GS	Min	Avg	FG	FGA	Pct	3FG	FGA	Pct	FT	FTA	Pct	Off	Def	TR	Avg	PF	FO	Α	TO	Blk	Stl	Pts	Avg
2014-15																									

BYU BASKETBALL THE LAST TIME

5 players scored in double figures 11/19/14 vs. SVU, Toolson 15, Neilson 13, Haws 13, Fischer 10, Winder 10, Nixon 10

6 players scored in double figures

vs. SVU, Toolson 15, Neilson 13, Haws 13, Fischer 10, Winder 10, Nixon 10

No players scored in double figures 2/21/05 at Air Force, 39-70 L

One player recorded a double-double
3/10/14 vs. San Francisco
Kyle Collinsworth, 18 points, 12 rebounds Eric Mika, 11 points, 10 rebounds

Two players recorded a double-double

vs. San Francisco Kyle Collinsworth, 18 points, 12 rebounds Eric Mika, 11 points, 10 rebounds

Two double-digit rebounders

vs. San Francisco Collinsworth and Mika - 12 and 10 rebounds

Six players had 5 or more rebounds 1/1/11 vs. Fresno Pacific, C. Collinsworth-8, Rogers-5, Emery-5, Hartsock-5, Abouo-5, Davies-5

Five players had 6 or more rebounds

vs. Chicago State, Abouo-8, K. Collinsworth-7, Rogers-7, Anderson-6, C. Collinsworth-6, Davies-6

Four players had 9 or more rebounds

vs. Seton Hall, Cummard-12, Plaisted-9 Young-9, Ainge-9

Two players fouled out

at Portland Nate Austin, Eric Mika

Three or more players fouled out
1/3/09 vs. Wake Forest
Chris Miles, Gavin MacGregor, Charles Abouo

A BYU player received a technical foul 1/30/14 vs. Pacific, Kyle Collinsworth

An opponent player received a technical foul 1/30/14 vs. Pacific, Trevin Harris

BYU coach received a technical foul 11/26/13 vs. Wichita State, Dave Ros

An opponent Coach received a technical foul 11/18/14 vs. Arkansas-Little Rock

A BYU player ejected from a game 12/14/13 at Utah, Eric Mika (flagrant 2 foul)

An opponent player ejected from a game 2/1/14 vs. Saint Mary's, Garrett Jackson (flagrant 2 foul)

coach ejected from the game

vs. Lamar (at Delta Center) Lamar coach Billy Tubbs (2 technical fouls) 11/30/05

AT LEAST two players scored 20+ points 3/8/14 vs. Loyola Marymount, Collinsworth 23, Haws 22

Three players scored 20+ points 3/19/13 vs. Washington, Haws 37, Davies 22, Carlino 20

Four players scored 20+ points

vs. New Mexico, D. Ainge-27, Scott Runia-25, Devin Durrant-20, Alan Taylor-20

Two players scored 25+ points
3/18/10 vs. Florida-NCAA 1st Round
Jimmer Fredette 37, Michael Loyd, Jr. 26

A player scored 30+ points 2/22/14 vs. Saint Mary's, Matt Carlino 30

A player scored 40+ points 1/23/14 at Portland, Tyler Haws 48

A player attempted 20 or more field goals 3/8/14 vs. Loyola Marymount, Tyler Haws 22

A player with 5 or more steals 3/8/14 vs. Loyola Marymount, Anson Winder 6

A player had double-digit assists 12/03/13 vs. North Texas, Matt Carlino 11

A player made double-digit free throws 3/20/14 vs. Oregon, Eric Mika (11-16)

A player shot 100% at the free throw line (min. 8 atts) 3/11/14 vs. Gonzaga, Tyler Haws (11-11) vs. Gonzaga, Tyler Haws (11-11)

A player shot 100% from the floor (min. 5 atts) 1/7/12 vs. San Francisco, Brock Zylstra (8-8)

A player shot 100% on threes (min. 3 atts) 12/11/13 vs. Prairie View A&M, Anson Winder (3-3)

Did not make a three

vs. Loyola Marymount (0-12)

Last time opponent did not make a three 2/2/08 at Wyoming (0-15)

BYU had six or fewer turnovers

BYU committed 25-plus turnovers 12/15/07 vs. Pepperdine, 86-67 W (29)

BYU committed 11 or less team fouls in a game at Pepperdine, 11

BYU scored 90 points 11/19/14 vs. SVU, 101

BYU scored 100 points

BYU scored 110 points 1/23/14 at Portland, 114-110 L

BYU scored less than 50 points in a game 1/15/08 at UNLV 41-70 L

Held opponent to less than 50 points in a game 11/19/14 vs. SVU 101-48 W

BYU scored less than 40 points in a game 2/21/05 at Air Force 39-70 L

Held opponent to less than 40 points in a game 11/23/10 vs. Mississippi Valley State 83-36 W

Shot 60% from the field 1/18/14 at Santa Clara (.615) 32-52

Opponent shot 60% from the field 12/22/05 at Utah State (.600) 36-60

Shot 70% from the field in a half

Did not miss a 2-point FG attempt in a half 2/23/04 vs. Air Force, 13-13 inside the arc, (14-17, .824 overall)

Shot less than 30% from the field

at Air Force, (.280), 14-50

Shot 100% from the free throw line

Shot 90% from the free throw line (at least 10 attempts) 3/19/13 vs. Washington, (.913), 21-23

Shot less than 50% from the free throw line 2/8/14 vs. San Francisco, (.483), 14-29

Shot 60% on 3-pointers 1/18/14 at Santa Clara (.636), 7-11

Shot 70% on 3-pointers 12/11/13 vs. Prairie View A&M (.714), 10-14

Opponent scored less than 20 points in the 1st half 12/10/11 at Utah, 17 (25-17, 61-42 W)

Opponent scored less than 20 points in the 2nd half 1/10/13 vs. Pepperdine, 16 (46-16, 76-51 W)

BYU scored less than 20 points in the 1st half 2/21/05 at Air Force, 13 (BYU trailed 13-37)

BYU scored less than 20 points in the 2nd half

Opponent scored 50 or more points in a half 2/13/14 at Pacific, 54 (2nd half)

BYU scored 50 or more points in the first half 2/6/14 vs. Santa Clara, 53

BYU scored 50 or more points in the second half $\frac{11}{19}$ 14 vs. SVU, 52

BYU scored 60 or more points in the first half 11/20/10 vs. Chicago State, 60

BYU scored 60 or more points in the second half

Won by 50 or more points (largest margin ever) 12/22/06 vs. W. Oregon (62) 102-40

vs. Nevada, 64

Won by 50 or more points 11/19/14 vs. SVU (53) 101-48

Won by 40 or more points

12/11/13 vs. Prairie View A&M (48) 100-52

Won by 30 or more points 1/04/14 vs. San Diego (34) 87-53

Won by 25 or more points 11/15/13 vs. Mount St. Mary's (32) 108-76

Lost by 35-plus points 11/22/04 vs. North Carolina (36) 86-50

Lost by 30-plus points 2/21/05 at Air Force (31) 39-70

Lost by 25-plus points at UNLV (29) 70-41 Played an overtime game

vs. San Francisco, 79-77 W (OT)

Won in single overtime

vs. San Francisco, 79-77 W (OT)

Lost in overtime 1/23/14 at Portland, 114-110 L (3OT)

Played a double OT game 11/26/10 vs. South Florida, 77-75 (2OT)

Played a triple OT game 1/23/14 at Portland, 114-110 L (3OT)

Won 15-straight games 2009-10 (15)

Won 10-straight games 2010-11 (10)

Lost 3-straight games 2013-14 @ Oregon, @ LMU, @ Pepperdine

Lost 4-straight games 2013-14 @ Utah, @ Oregon, @ LMU, @ Pepperdine

Lost 5-straight games 2004-05 @ UNM, @ AFA, @ Utah, UNLV, vs. UNM (at MWC)

Lost 9-straight games 1997-98

Lost 10-straight games 1996-97 (21) - school record

Played an NCAA tournament game 3/20/14 vs. Oregon-NCAA 2nd Round, 68-87

Won an NCAA Tournament game 3/13/12 vs. lona-NCAA 1st Round, 78-72

Won two NCAA Tournament games
1980-81 Princeton 60-51, UCLA 78-55, Notre Dame
51-50, then lost to Virginia 60-74

2010-11 Wofford 74-66, Gonzaga 89-67

Won three NCAA Tournament games
1980-81 Princeton 60-51, UCLA 78-55, Notre Dame
51-50, then lost to Virginia 60-74

Played in the NIT vs. Baylor, 76-70 L

Won an NIT game 3/27/13 at Southern Miss 79-62 W

Won two NIT games Washington, 90-79, Mercer 90-79, Southern Miss 79-62 2012-13

Won three NIT games

2012-13 Advanced to NIT semifinals 1965-66 NIT CHAMPIONS 1950-51 NIT CHAMPIONS

Won a conference tournament

Won a regular season conference title

Won a conference regular season outright 2007-08

Defeated a ranked team

vs. Gonzaga (25/22), 73-65 Defeated a ranked team at home

Defeated a ranked team on the road

2/26/11 at SDSU (6/4), 80-67

Was ranked in the top 25 AP Poll 3/14/11 Ranked 10th

Was ranked in the top 25 Coaches Poll 3/29/11 Ranked 13th

Finished season ranked in the top 25 polls

BYU BASKETBALL 2014-15 BOX SCORES

Official Basketball Box Score -- Game Totals -- Final Statistics Long Beach State vs BYU 11/14/14 5:05 pm at Provo, Utah, Marriott Center

Long Beach State 90 • 0-1

		Total	3-Ptr		Ret	ooun	ıds							
##	Player	FG-FGA	FG-FGA	FT-FTA	Off	Def	Tot	PF	TP	Α	TO	Blk	Stl	Min
05	Caffey, Mike *	10-16	4-5	2-3	3	2	5	3	26	6	7	0	5	33
11	Samuels, David *	4-7	0-0	0-0	2	1	3	2	8	0	2	1	0	18
14	Jones, Branford *	2-5	0-1	0-1	0	3	3	3	4	2	2	0	1	25
31	LaSalle, McKay *	5-8	5-8	1-2	0	1	1	2	16	1	0	0	1	32
35	Williams, Jack *	4-7	2-4	0-0	1	1	2	3	10	1	1	0	1	20
04	Yussuf, Temidayo	0-1	0-0	4-8	1	2	3	5	4	0	1	1	0	13
12	McKnight, Eric	2-4	0-0	0-0	1	2	3	3	4	0	1	1	0	19
13	North, Deontae	5-12	2-4	4-6	1	3	4	3	16	2	3	0	2	30
21	Bibbins, Justin	1-1	0-0	0-0	0	0	0	1	2	3	1	0	0	10
	Team				2	3	5							
	Totals	33-61	13-22	11-20	11	18	29	25	90	15	18	3	10	200

FG % 1st Half: 16-32 50.0% 2nd half: 17-29 58.6% Game: 33-61 54.1% 3FG % 1st Half: 7-12 58.3% 2nd half: 6-10 60.0% Game: 13-22 59.1% FT% 1st Half: 8-15 53.3% 2nd half: 3-5 60.0% Game: 11-20 55.0%

Deadball Rebounds 2

BYU 95 • 1-0

			lotal	3-Ptr		Rei	oour	ıds .							
##	Player		FG-FGA	FG-FGA	FT-FTA	Off	Def	Tot	PF	TP	Α	TO	Blk	Stl	Min
01	FISCHER, Chase	*	4-9	4-8	5-5	0	3	3	3	17	5	2	0	1	31
03	HAWS, Tyler	*	7-13	2-5	5-6	0	3	3	3	21	1	4	1	3	33
05	COLLINSWORTH, Kyle	*	3-6	0-1	0-0	1	1	2	3	6	1	5	0	1	13
33	AUSTIN, Nate	*	1-3	1-1	3-4	3	6	9	2	6	3	1	2	0	26
41	WORTHINGTON, Luke	*	1-2	0-0	0-0	1	1	2	2	2	0	1	0	0	13
12	SHARP, Josh		0-0	0-0	0-0	0	0	0	0	0	0	0	0	0	4
15	TOOLSON, Jake		0-0	0-0	0-0	0	2	2	0	0	0	0	0	0	4
20	WINDER, Anson		4-7	2-4	2-3	0	6	6	1	12	2	0	0	1	24
23	HALFORD, Skyler		5-7	2-3	6-6	0	0	0	3	18	7	2	0	0	24
24	BARTLEY IV, Frank		1-2	0-1	1-2	0	1	1	0	3	0	1	0	0	4
30	NIXON, Dalton		0-1	0-1	0-0	0	1	1	2	0	0	0	0	0	7
35	NEILSON, Isaac		2-3	0-0	6-7	1	0	1	0	10	0	0	0	0	11
44	KAUFUSI, Corbin		0-1	0-0	0-0	1	0	1	3	0	0	1	0	0	6
	Team					2	0	2							
	Totals		28-54	11-24	28-33	9	24	33	22	95	19	17	3	6	200

FG % 1st Half: 14-26 53.8% 2nd half: 14-28 50.0% Game: 28-54 51.9% 3FG % 1st Half: 5-12 41.7% 2nd half: 6-12 50.0% Game: 11-24 45.8% FT % 1st Half: 13-15 86.7% 2nd half: 15-18 83.3% Game: 28-33 84.8%

Deadball Rebounds

Officials: Brady Chelette, Martin Cichocki, Ryan McCarty Technical fouls: Long Beach State-None. BYU-None. Attendance: 16778

Score by periods	1st	2nd	Total
Long Beach State	47	43	90
BYU	46	49	95

Last FG - LBSU 2nd-00:00, BYU 2nd-00:54. Largest lead - LBSU by 5 1st-06:48, BYU by 10 2nd-04:57. LBSU led for 05:51. BYU led for 30:38. Game was tied for 03:24. | In Off 2nd Fast | Points | Paint T/O | Chance Break | Bench | LBSU | 34 | 15 | 13 | 7 | 26 | BYU | 24 | 19 | 4 | 9 | 43

Score tied - 9 times. Lead changed - 10 times.

Official Basketball Box Score -- Game Totals -- Final Statistics Arkansas-Little Rock vs BYU 11/18/14 7:35 pm at Provo, Utah, Marriott Center

Arkansas-Little Rock 62 • 1-1

		Total	3-Ptr		Rel	bour	ıds							
Player		FG-FGA	FG-FGA	FT-FTA	Off	Def	Tot	PF	TP	Α	TO	Blk	StI	Min
Woods, Roger	*	6-11	2-3	5-7	2	7	9	0	19	0	2	1	1	19
Thomas, J.T.	*	1-7	0-2	0-0	0	0	0	1	2	6	1	0	1	22
Reid, James	*	4-7	2-4	0-0	0	3	3	3	10	0	1	0	0	29
Dillard, Ben	*	0-4	0-3	4-4	0	0	0	2	4	3	2	0	0	23
White, James	*	3-9	0-0	0-0	1	8	9		6	0	4	2	0	27
Brown, Andre		0-0	0-0	0-0	0	0	0	0	0	0	0	0	0	3
Washington, Jerron		1-1	0-0	1-2	0	0	0	1	3	0	1	0	0	3
Hagins, Josh		2-9	1-3	0-0	0	1	1	1	5	1	0	0	0	21
Hill, Maurius		2-4	1-1	1-2	3	1	4	2	6	0	2	0	1	16
Smith, DeVonte		0-2	0-0	0-0	0	1	1	1	0	0	0	0	0	18
Isom, Mareik		1-5	0-2	3-4	1	0	1	2	5	0	1	0	0	13
Leeper, Gus		1-2	0-0	0-0	0	0	0	3	2	0	0	1	0	6
Team					2	3	5	1						
Totals		21-61	6-18	14-19	9	24	33	19	62	10	14	4	3	200
	Woods, Roger Thomas, J.T. Reid, James Dillard, Ben White, James Brown, Andre Washington, Jerron Hagins, Josh Hill, Maurius Smith, DeVonte Isom, Mareik Leeper, Gus Team	Woods, Roger Thomas, J.T.	Woods, Roger	Woods, Roger * 6-11 2-3 Thomas, J.T. * 1-7 0-2 Reid, James * 4-7 2-4 Dillard, Ben * 0-4 0-3 White, James * 3-9 0-0 Brown, Andre 0-0 0-0 0-0 Washington, Jerron 1-1 0-0 1-0 Haggins, Josh 2-9 1-3 1-1 Smith, DeVonte 0-2 0-0 1-2 Isom, Mareik 1-5 0-2 Leeper, Gus 1-2 0-0 Team 0-0 0-0	Woods, Roger * 6-11 2-3 5-7 Thomas, J.T. * 1-7 0-2 0-0 Reid, James * 4-7 2-4 0-0 Dillard, Ben * 0-4 0-3 4-4 White, James * 3-9 0-0 0-0 Brown, Andre 0-0 0-0 0-0 0-0 Washington, Jerron 1-1 0-0 1-2 Hagins, Josh 2-9 1-3 0-0 Hill, Maurius 2-4 1-1 1-2 Smith, DeVorte 0-2 0-0 0-0 Isom, Mareik 1-5 0-2 3-4 Leeper, Gus 1-2 0-0 0-0 Team 0-0 0-0 0-0	Woods, Roger * 6-11 2-3 5-7 2 Thomas, J.T. * 1-7 0-2 0-0 0 Reid, James * 4-7 2-4 0-0 0 Dillard, Ben * 0-4 0-3 4-4 0 White, James * 3-9 0-0 0-0 0 0 Brown, Andre 0-0 0-0 0-0 0 0 0 Washington, Jerron 1-1 0-0 1-2 0 0 0 Hill, Maurius 2-9 1-3 0-0 0 1 1 1-2 0 0 0 0 0 0 0 0 0 0 0 0 0 0 0 0 0 0 0 0 0 0 0 0 0 0 0 0 0 0 0 0 0 0 0 0 0 0 0 <	Woods, Roger * 6-11 2-3 5-7 2 7 Thomas, J.T. * 1-7 0-2 0-0 0 0 Reid, James * 4-7 2-4 0-0 0 3 Dillard, Ben * 0-4 0-3 4-4 0 0 White, James * 3-9 0-0 0-0 1 1 0 0 0 0 0 0 0 0 0 0 0 0 0 0 0 0 0 0 0 0 0 0 0 0 0 0 0 0 0 0 0 0 0 0 0 0 0 0 0 0 0 0 0 0 0 0 0 0 0 0 0 0 0 0 0 0 0 1 1 0 0 0 0	Woods, Roger * 6-11 2-3 5-7 2 7 9 Thomas, J.T. * 1-7 0-2 0-0 0 0 0 3 3 Beid, James * 4-7 2-4 0-0 0 3 3 Dillard, Ben * 0-4 0-3 4-4 0 0 0 0 0 0 0 0 0 0 0 0 0 0 0 0 0 0 0 0 0 0 0 0 0 0 0 0 0 0 0 0 0 0 0 0 0 0 0 0 0 0 0 0 0 0 0 0 0 0 0 0 0 0 0 0 0 0 0 0 0 0 0 0 0 0 1 1 1 <t< td=""><td>Woods, Roger * 6-11 2-3 5-7 2 7 9 0 Thomas, J.T. * 1-7 0-2 0-0 0 0 0 1 3 3 3 3 3 3 3 3 3 3 3 3 3 3 3 3 3 3 3 3 3 3 3 4 4 0 0 0 0 0 0 0 0 0 0 0 0 0 0 0 0 0 0 0 0 0 0 0 0 0 0 0 0 0 0 0 0 0 0 0 0 0 0 0 0 0 0 0 0 0 0 0 0 0 0 0 0 0 0 0 0 1 1 1 1 1</td><td>Woods, Roger * 6-11 2-3 5-7 2 7 9 0 19 Thomas, J.T. * 1-7 0-2 0-0 0 0 0 1 2 Reid, James * 4-7 2-4 0-0 0 3 3 3 3 3 3 10 0 0 0 0 2 4 4 0 0 0 2 2 4 4 0 0 0 2 2 4 4 0 0 0 2 2 4 4 0 0 0 2 2 4 4 0 0 0 2 2 4 8 2 0 0 0 0 0 0 0 0 0 0 0 0 0 0 0 0 0 0 0 0 0 0 0 0 0 0</td><td>Woods, Roger * 6-11 2-3 5-7 2 7 9 0 19 0 Thomas, J.T. * 1-7 0-2 0-0 0 0 0 1 2 6 Reid, James * 4-7 2-4 0-0 0 3 3 3 10 0 Dillard, Ben * 0-4 0-3 4-4 0 0 0 2 4 3 9 2 6 0 0 0 1 8 9 2 6 0 0 0 0 0 0 0 0 0 0 0 0 0 0 0 0 0 0 0 0 0 0 0 0 0 0 0 0 0 0 0 0 0 0 0 0 0 0 0 0 0 0 0 0 0</td><td>Woods, Roger * 6-11 2-3 5-7 2 7 9 0 19 0 2 Thomas, J.T. * 1-7 0-2 0-0 0 0 0 1 2 6 0 0 0 1 2 6 0 0 0 0 0 0 0 0 0 0 0 0 0 0 0 0 0 0 0 0 0 0 0 0 0 0 0 0 0 0 0 0 0 0 0 0 0 0 0 0 0 0 0 0 0 0 0 0 0 0 0 0 0 0 0 0 0 0 0 0 0 0 0 0 0 0 0 0 0 0 0 0 0 0 0</td><td>Woods, Roger * 6-11 2-3 5-7 2 7 9 0 19 0 2 1 Thomas, J.T. * 1-7 0-2 0-0 0 0 0 1 2 1 0 1 0 1 0 1 0 1 0 1 0 1 0 1 0 0 0 0 1 2 4 3 2 0 0 0 0 0 0 0 0 0 0 0 0 0 0 0 0 0 0 0 0 0 0 0 0 0 0 0 0 0 0 0 0 0 0 0 0 0 0 0 0 0 0 0 0 0 0 0 0 0 0 0 0 0 0 0 0 0</td><td>Woods, Roger * 6-11 2-3 5-7 2 7 9 0 19 0 2 1 1 Thomas, J.T. * 1-7 0-2 0-0 0 0 0 1 2 6 1 0 1 0 1 0 1 0 1 0 1 0 1 0 1 0 0 1 2 4 3 2 0 0 0 0 2 4 3 2 0 0 0 0 2 4 3 2 0 0 0 0 2 4 3 2 0 0 0 0 0 0 0 0 0 0 0 0 0 0 0 0 0 0 0 0 0 0 0 0 0 0 0 0 0 0 0 0 0</td></t<>	Woods, Roger * 6-11 2-3 5-7 2 7 9 0 Thomas, J.T. * 1-7 0-2 0-0 0 0 0 1 3 3 3 3 3 3 3 3 3 3 3 3 3 3 3 3 3 3 3 3 3 3 3 4 4 0 0 0 0 0 0 0 0 0 0 0 0 0 0 0 0 0 0 0 0 0 0 0 0 0 0 0 0 0 0 0 0 0 0 0 0 0 0 0 0 0 0 0 0 0 0 0 0 0 0 0 0 0 0 0 0 1 1 1 1 1	Woods, Roger * 6-11 2-3 5-7 2 7 9 0 19 Thomas, J.T. * 1-7 0-2 0-0 0 0 0 1 2 Reid, James * 4-7 2-4 0-0 0 3 3 3 3 3 3 10 0 0 0 0 2 4 4 0 0 0 2 2 4 4 0 0 0 2 2 4 4 0 0 0 2 2 4 4 0 0 0 2 2 4 4 0 0 0 2 2 4 8 2 0 0 0 0 0 0 0 0 0 0 0 0 0 0 0 0 0 0 0 0 0 0 0 0 0 0	Woods, Roger * 6-11 2-3 5-7 2 7 9 0 19 0 Thomas, J.T. * 1-7 0-2 0-0 0 0 0 1 2 6 Reid, James * 4-7 2-4 0-0 0 3 3 3 10 0 Dillard, Ben * 0-4 0-3 4-4 0 0 0 2 4 3 9 2 6 0 0 0 1 8 9 2 6 0 0 0 0 0 0 0 0 0 0 0 0 0 0 0 0 0 0 0 0 0 0 0 0 0 0 0 0 0 0 0 0 0 0 0 0 0 0 0 0 0 0 0 0 0	Woods, Roger * 6-11 2-3 5-7 2 7 9 0 19 0 2 Thomas, J.T. * 1-7 0-2 0-0 0 0 0 1 2 6 0 0 0 1 2 6 0 0 0 0 0 0 0 0 0 0 0 0 0 0 0 0 0 0 0 0 0 0 0 0 0 0 0 0 0 0 0 0 0 0 0 0 0 0 0 0 0 0 0 0 0 0 0 0 0 0 0 0 0 0 0 0 0 0 0 0 0 0 0 0 0 0 0 0 0 0 0 0 0 0 0	Woods, Roger * 6-11 2-3 5-7 2 7 9 0 19 0 2 1 Thomas, J.T. * 1-7 0-2 0-0 0 0 0 1 2 1 0 1 0 1 0 1 0 1 0 1 0 1 0 1 0 0 0 0 1 2 4 3 2 0 0 0 0 0 0 0 0 0 0 0 0 0 0 0 0 0 0 0 0 0 0 0 0 0 0 0 0 0 0 0 0 0 0 0 0 0 0 0 0 0 0 0 0 0 0 0 0 0 0 0 0 0 0 0 0 0	Woods, Roger * 6-11 2-3 5-7 2 7 9 0 19 0 2 1 1 Thomas, J.T. * 1-7 0-2 0-0 0 0 0 1 2 6 1 0 1 0 1 0 1 0 1 0 1 0 1 0 1 0 0 1 2 4 3 2 0 0 0 0 2 4 3 2 0 0 0 0 2 4 3 2 0 0 0 0 2 4 3 2 0 0 0 0 0 0 0 0 0 0 0 0 0 0 0 0 0 0 0 0 0 0 0 0 0 0 0 0 0 0 0 0 0

FG % 1st Half: 8-31 25.8% 2nd half: 13-30 43.3% Game: 21-61 34.4% 3FG % 1st Half: 2-9 22.2% 2nd half: 4-9 44.4% Game: 6-18 33.3% FT % 1st Half: 10-12 83.3% 2nd half: 4-7 57.1% Game: 14-19 73.4%

Deadball Rebounds

BYU 91 • 2-0

		To	tal	3-Ptr		Rel	bour	ıds							
##	Player	FG-	FGA	FG-FGA	FT-FTA	Off	Def	Tot	PF	TP	Α	TO	Blk	Stl	Min
01	FISCHER, Chase	- 7-	12	4-7	1-1	0	2	2	1	19	1	2	0	1	28
03	HAWS, Tyler	· 6-	11	1-4	5-6	0	4	4	0	18	5	1	0	2	30
05	COLLINSWORTH, Kyle	£ 2	-5	0-0	1-4	3	5	8	3	5	6	4	0	1	17
33	AUSTIN, Nate	4	-4	0-0	0-0	2	9	11	2	8	0	0	0	2	30
41	WORTHINGTON, Luke	3	-7	0-0	1-2	1	3	4	2	7	0	0	0	1	16
10	ANDRUS, Ryan	0	-0	0-0	0-0	0	0	0	0	0	0	0	0	0	1
12	SHARP, Josh	1	-1	0-0	1-2	1	0	1	3	3	0	0	0	0	5
15	TOOLSON, Jake	1	-1	1-1	0-0	1	2	3	0	3	1	1	0	1	10
20	WINDER, Anson	4	-9	1-4	0-0	0	5	5	2	9	2	0	0	1	18
23	HALFORD, Skyler	2	-6	0-3	0-0	0	0	0	0	4	3	2	0	0	16
24	BARTLEY IV, Frank	1.	-1	0-0	0-1	0	1	1	0	2	2	0	0	0	4
30	NIXON, Dalton	2	-3	0-0	0-0	0	0	0	1	4	1	0	0	0	7
35	NEILSON, Isaac	2	-5	0-1	0-1	1	1	2	2	4	1	0	0	0	6
44	KAUFUSI, Corbin	2	-4	0-0	1-3	3	1	4	2	5	0	1	0	0	12
	Team					1	1	2							
	Totals	37	-69	7-20	10-20	13	34	47	18	91	22	11	0	9	200

FG % 1st Half: 14-30 46.7% 2nd half: 23-39 59.0% Game: 37-69 53.6% 3FG % 1st Half: 2-6 33.3% 2nd half: 3-14 35.7% Game: 7-20 35.0% FT % 1st Half: 7-14 50.0% 2nd half: 3-6 50.0% Game: 10-20 50.0%

Deadball Rebound:

Officials: Michael Irving, Sam Haddad, Kevin Brill Technical fouls: Arkansas-Little Rock-TEAM 2. BYU-None. Attendance: 12469

Score by periods	1st	2nd	Total
Arkansas-Little Rock	28	34	62
BYU	37	54	91

Last FG - UALR 2nd-00:05, BYU 2nd-00:30. Largest lead - UALR by 3 1st-19:37, BYU by 31 2nd-00:30. UALR led for 01:31. BYU led for 35:27. Game was tied for 03:02. In Off 2nd Fast
nts Paint T/O Chance Break Bench
LR 20 7 13 0 21
J 52 24 10 14 34

Score tied - 5 times. Lead changed - 1 time.

Official Basketball Box Score -- Game Totals -- Final Statistics Southern Virginia vs BYU

11/19/14 7:05 pm at Provo, Utah, Marriott Center

Southern Virginia 48 • 1-1, 0-0
Total 3-Ptr

				IULai	3-F LI		Ker	Journ							1	
##	Player			FG-FGA	FG-FGA	FT-FTA	Off	Def	Tot	PF	TP	Α	TO	Blk	Stl	Min
01	Preston Eaton		*	2-11	0-3	7-8	2	3	5	2	11	3	1	0	0	24
04	Wesley Evans		*	1-4	1-3	0-0	0	0	0	3	3	0	0	0	3	20
21	Kaleio Manuela		*	1-4	0-1	0-0	1	3	4	4	2	0	0	0	0	19
30	Kevin Walker		*	1-5	0-1	0-1	2	0	2	2	2	1	10	0	2	20
45	Justin Langford		*	2-2	0-0	0-0	1	1	2	2	4	0	1	0	0	11
02	Cody Hosier			0-3	0-2	0-0	1	0	1	1	0	0	1	0	1	8
05	Kyle Dragnich			0-3	0-0	0-0	0	2	2	1	0	0	0	0	0	8
11	David Baety			3-13	1-6	0-0	0	2	2	2	7	1	5	0	1	18
12	Emmitt Mosely			0-3	0-1	0-0	0	0	0	0	0	1	3	0	0	14
20	Austin Wood			1-3	0-1	0-0	0	0	0	0	2	1	0	0	0	8
23	Joseph Ojelade			0-0	0-0	0-0	0	1	1	1	0	0	0	0	0	2
32	Taylor Larson			2-3	0-1	0-0	2	3	5	2	4	0	1	1	1	17
33	Aarun Rumbaugh			2-3	1-1	0-0	0	0	0	2	5	0	0	0	0	6
44	Ben Canevari			3-5	0-1	0-0	1	0	1	2	6	0	2	0	1	13
50	Michael Neufville			0-0	0-0	2-2	0	3	3	1	2	1	0	0	0	7
55	Cale Thornton			0-0	0-0	0-0	0	1	1	1	0	0	2	0	0	5
	Team						3	1	4							
	Totals			18-62	3-21	9-11	13	20	33	26	48	8	26	1	9	200
3FG	6 % 1st Half: 10-35 6 % 1st Half: 2-13 7 % 1st Half: 0-0	28.6% 15.4% 0.0%	2nc	l half: 1	-27 29.6 -8 12.5 -11 81.8	% Gan		8-62 3-21 9-11	14	.0% .3% .8%						Deadball ebounds 0

Rehounds

BYU 101 • 3-0, 0-0

	· · · · · ·		Total	3-Ptr		Rel	ooun	ıds							
##	Player			FG-FGA	FT-FTA				PF	TP	Α	TO	Blk	Stl	Min
01	FISCHER, Chase	*	4-9	0-4	2-4	0	3	3	1	10	3	2	0	0	16
03	HAWS, Tyler	*	3-10	0-2	7-7	1	2	3	2	13	1	2	0	0	17
23	HALFORD, Skyler	*	0-1	0-1	0-0	0	0	0	0	0	1	1	0	0	2
33	AUSTIN, Nate	*	0-0	0-0	0-0	0	3	3	2	0	0	0	0	1	11
41	WORTHINGTON, Luke	*	6-7	0-0	0-1	4	0	4	2	12	0	3	0	2	13
02	ELLIS, Jordan		1-1	0-0	0-0	0	0	0	1	2	0	0	0	0	16
10	ANDRUS, Ryan		1-2	0-1	1-2	1	2	3	1	3	1	0	0	0	16
12	SHARP, Josh		2-2	0-0	0-0	3	1	4	0	4	1	0	1	1	10
15	TOOLSON, Jake		5-9	5-8	0-0	0	7	7	2	15	4	1	0	4	25
20	WINDER, Anson		4-7	0-2	2-2	0	0	0	2	10	1	1	2	2	15
24	BARTLEY IV, Frank		2-3	0-0	0-0	0	6	6	0	4	7	3	2	4	16
30	NIXON, Dalton		4-9	0-2	2-2	1	2	3	0	10	2	1	0	1	17
35	NEILSÓN, Isaac		5-8	0-1	3-6	5	2	7	4	13	2	1	0	4	16
44	KAUFUSI, Corbin		0-0	0-0	5-9	0	4	4	1	5	1	2	0	0	10
	Team					3	1	4							
	Totals		37-68	5-21	22-33	18	33	51	18	101	24	17	- 5	19	200

FG % 1st Half: 17-36 47.2% 2nd half: 20-32 62.5% Game: 37-68 54.4% 3FG % 1st Half: 3-12 25.0% 2nd half: 2-9 22.2% Game: 52-12 3.8% FT % 1st Half: 12-16 75.0% 2nd half: 10-17 S.8.8% Game: 22-33 66.7%

Rebounds

Officials: Glen Mayberry, Nate Harris, Scott Brown Technical fouls: Southern Virginia-None. BYU-None. Attendance: 13099

Score by periods			Total
Southern Virginia			48
BYU	49	52	101

Last FG - SVU 2nd-00:17, BYU 2nd-00:02. Largest lead - SVU None, BYU by 56 2nd-02:08. SVU led for 00:00. BYU led for 39:50. Game was tied for 00:10.

THE STAT CREW SYSTEM BYU Combined Team Statistics (as of Nov 19, 2014) All games

RECORD:	OVERALL	HOME	AWAY	NEUTRAL
ALL GAMES	3-0	3-0	0-0	0-0
CONFERENCE	0-0	0-0	0-0	0-0
NON-CONFERENCE	3-0	3-0	0-0	0-0

					Total		3-Poi	nt	F-Thro	ow	F	Rebou	nds									
##	Player	gp-gs	min	avg	fg-fga	fg%	3fg-fga	3fg%	ft-fta	ft%	off	def	tot	avg	pf	dq	а	to	blk	stl	pts	avg
03	HAWS, Tyler	3-3	80	26.7	16-34	.471	3-11	.273	17-19	.895	1	9	10	3.3	5	0	7	7	1	5	52	17.3
01	FISCHER, Chase	3-3	75	25.0	15-30	.500	8-19	.421	8-10	.800	0	8	8	2.7	5	0	9	6	0	2	46	15.3
20	WINDER, Anson	3-0	57	19.0	12-23	.522	3-10	.300	4-5	.800	0	11	11	3.7	5	0	5	1	2	4	31	10.3
35	NEILSON, Isaac	3-0	33	11.0	9-16	.563	0-2	.000	9-14	.643	7	3	10	3.3	6	0	3	1	0	4	27	9.0
23	HALFORD, Skyler	3-1	42	14.0	7-14	.500	2-7	.286	6-6	1.000	0	0	0	0.0	3	0	11	5	0	0	22	7.3
41	WORTHINGTON, Luke	3-3	42	14.0	10-16	.625	0-0	.000	1-3	.333	6	4	10	3.3	6	0	0	4	0	3	21	7.0
15	TOOLSON, Jake	3-0	39	13.0	6-10	.600	6-9	.667	0-0	.000	1	11	12	4.0	2	0	5	2	0	5	18	6.0
05	COLLINSWORTH, Kyl	2-2	30	15.0	5-11	.455	0-1	.000	1-4	.250	4	6	10	5.0	6	0	7	9	0	2	11	5.5
33	AUSTIN, Nate	3-3	67	22.3	5-7	.714	1-1	1.000	3-4	.750	5	18	23	7.7	6	0	3	1	2	3	14	4.7
30	NIXON, Dalton	3-0	31	10.3	6-13	.462	0-3	.000	2-2	1.000	1	3	4	1.3	3	0	3	1	0	1	14	4.7
44	KAUFUSI, Corbin	3-0	28	9.3	2-5	.400	0-0	.000	6-12	.500	4	5	9	3.0	6	0	1	4	0	0	10	3.3
24	BARTLEY IV, Frank	3-0	24	8.0	4-6	.667	0-1	.000	1-3	.333	0	8	8	2.7	0	0	9	4	2	4	9	3.0
12	SHARP, Josh	3-0	19	6.3	3-3	1.000	0-0	.000	1-2	.500	4	1	5	1.7	3	0	1	0	1	1	7	2.3
02	ELLIS, Jordan	1-0	16	16.0	1-1	1.000	0-0	.000	0-0	.000	0	0	0	0.0	1	0	0	0	0	0	2	2.0
10	ANDRUS, Ryan	2-0	17	8.5	1-2	.500	0-1	.000	1-2	.500	1	2	3	1.5	1	0	1	0	0	0	3	1.5
	Team										6	2	8									
	Total	3	600		102-191	.534	23-65	.354	60-86	.698	40	91	131	43.7	58	0	65	45	8	34	287	95.7
	Opponents	3	600		72-184	.391	22-61	.361	34-50	.680	33	62	95	31.7	70	1	33	58	8	22	200	66.7

TEAM STATISTICS	BYU	OPP
SCORING	287	200
Points per game	95.7	66.7
Scoring margin	+29.0	-
FIELD GOALS-ATT	102-191	72-184
Field goal pct	.534	.391
3 POINT FG-ATT	23-65	22-61
3-point FG pct	.354	.361
3-pt FG made per game	7.7	7.3
FREE THROWS-ATT	60-86	34-50
Free throw pct	.698	.680
F-Throws made per game	20.0	11.3
REBOUNDS	131	95
Rebounds per game	43.7	31.7
Rebounding margin	+12.0	-
ASSISTS	65	33
Assists per game	21.7	11.0
TURNOVERS	45	58
Turnovers per game	15.0	19.3
Turnover margin	+4.3	-
Assist/turnover ratio	1.4	0.6
STEALS	34	22
Steals per game	11.3	7.3
BLOCKS	8	8
Blocks per game	2.7	2.7
ATTENDANCE	42346	0
Home games-Avg/Game	3-14115	0-0
Neutral site-Avg/Game	-	0-0

Score by Periods	1st	2nd	Totals
BYU	132	155	287
Opponents	97	103	200

Date	Opponent		Score	Att.
11/14/14	LONG BEACH STATE	W	95-90	16778
11/18/14	ARKANSAS-LITTLE ROCK	W	91-62	12469
11/19/14	SOUTHERN VIRGINIA	W	101-48	13099

^{* -} Conference game



COM | GEASPORISMAUTINV | #MAUTHOOPS | WELL

OPENING GAMES

NOVEMBER 2014 | VARIOUS DATES AND LOCATIONS | ALL GAMES EASTERN TIME

November 14	Samford @ Purdue	Mackey Arena West Lafayette, IN	Game Time TBD
	CSUN @ San Diego State	Viejas Arena San Diego, CA	Game Time TBD
	UMKC @ Missouri	Mizzou Arena Columbia, MO	Game Time TBD
November 16	Samford @ Pittsburgh	Petersen Events Center Pittsburgh, PA	Game Time TBD
	CSUN @ Arizona	McKale Center Tucson, AZ	Game Time TBD
November 17	UMKC @ Kansas State	Bramlage Coliseum Manhattan, KS	Game Time TBD
November 18	UALR @ BYU	Marriott Center Provo, UT	Game Time TBD

REGIONAL GAMES

NOVEMBER 22-23, 2014 | JACK STEPHENS CENTER | LITTLE ROCK, AR | GAME TIMES TBD

November 22 Samford vs. CSUN November 23 CSUN vs. UMKC/UALR UMKC vs. UALR Samford vs. UMKC/UALR

CHAMPIONSHIP ROUND

NOVEMBER 24-26, 2014 | LAHAINA CIVIC CENTER | MAUI, HI

