GAME 9 | BYU at Middle Tennessee | Saturday, Nov. 1 | 2:30 p.m. CDT | Murfreesboro, Tenn. | Floyd Stadium | CBS Sports | KSL Radio | www.BYUcougars.com



Date	Day	Opponent	Time/Result	TV
8/29	Fri	@ UConn	W, 35-10	ESPN
9/6	Sat	@ No. 24 Texas	W, 41-7	Fox S 1
9/11	Thu	Houston	W, 33-25	ESPN
9/20	Sat	Virginia	W, 41-33	ESPN
10/3	Fri	Utah State	L, 35-20	ESPN
10/9	Thu	@ Central Florida	L, 31-24	ESPN
10/18	Sat	Nevada	L, 42-35	ESPN2
10/24	Fri	@ Boise State	L, 55-30	ESPN
11/1	Sat	@ MIddle Tennessee	2:30	CBSS
11/15	Sat	UNLV	TBA	TBA
11/22	Sat	Savannah State	1 p.m.	BYUtv
11/29	Sat	@ California	TBA	TBA
All time	es loc	al to site		

### PROGRAM HIGHLIGHTS

 No. 5 in total wins (357) since 1974 (40 years)— the top five include Nebraska (395), Oklahoma (372), Ohio State (367), Florida State (359) and BYU (357)

• Tops all FBS programs for most players selected (35) to NFF Hampshire Honor Society since program began in 2007 (starter/significant contributer finishing career with 3.2 GPA or better)

 One of six schools with winners of the Heisman Trophy, Outland Trophy, Davey O'Brien Award and Doak Walker Award (BYU, Ohio State, Texas, Penn State, Iowa, Boston College)

 BYU and Penn State are the only schools in the nation to boast winners of the Heisman Trophy, Outland Trophy, Doak Walker Award, Davey O'Brien Award and Sammy Baugh Trophy.


• BYU has won a game against a Power 5 team in the last nine seasons, the longest streak among non Power 5 teams

Five 10-win seasons since 2005 ranks No. 10 nationally

• Nine-straight bowl appearances; 6-3 record, including wins over Oregon, UCLA, Oregon State and San Diego State.

#### **TEAM COMPARISON** (as of 10/27)

	```	
BYU	CATEGORY	MTSU
32.4	Scoring Offense	36.0
29.8	Scoring Defense	31.9
25.25	First Downs	21.75
190.0	Rushing Off.	218.2
113.2	Rushing Def.	179.9
245.9	Passing Off.	243.2
305.5	Passing Def.	284.1
435.9	Total Offense	461.5
418.8	Total Defense	464.0
22	Kickoff Return	20.1
7.1	Punt Return	13.9
87.2	Penalties (YPG)	69.1
41.0	Net Punting	35.2
26:59	Time of Poss.	29:01
44%	3rd Down %	42%
58%	4th Down %	44%
14-70	Sacks-Yards	20-136
26-135	Sacks Allowed	16-108
84%	Blue Zone %	91%
86%	Opp. Blue Zone %	84%



TV..... CBS Sports Rich Waltz (play-by-play), Jay Feely (analyst), Cassie Gallo (sideline) Radio ..... Cougar IMG Sports Network (KSL 1160 AM, 102.7 FM, KSL.com, BYUcougars.com, BYU Radio Sirius XM 143) Greg Wrubell (play-by-play), Marc Lyons (analyst), Nate Meikle (sideline) 



Head Coach. . . . . . . . Rick Stockstill Alma Mater . . . . . Florida State, 1979 Record at MTSU. . . . . . . . . . . . Same Record vs. BYU .....0-1

#### **BYU STORYLINES**

- Last meeting. BYU and Middle Tennessee met for the first time last season when the Cougars pulled off a 37-10 victory in Provo.
- BYU vs. C-USA. BYU is 34-11-1 against Conference USA opponents. Its last matchup with a C-USA team was the Middle Tennessee game in 2013.
- 10 seasons. Bronco Mendenhall is now in his 10th season as head coach of the Cougars. Mendenhall has an 86-38 record, and BYU ranks 12th in total wins nationally during his tenure.
- Beating the best. Since 2003, BYU has 17 wins against Power 5 schools, which ranks second among non-Power 5 schools behind fellow independent Navy. BYU has the longest season streak, with nine straight seasons with a Power 5 win.
- No. 3. Sophomore receiver Colby Pearson hauled in a career-high 109 yards against Boise State Oct. 24 and had an 81-yard touchdown run, the longest of his career.
- CStew. Christian Stewart recorded 259 pass yards against Boise State, the second most in his career. He also earned his first rushing touchdown as a Cougar, as well as his longest pass (81 yards to Colby Pearson).
- 9 weeks in the spotlight. BYU's game Saturday will be its ninth straight on national TV. BYU has been on ESPN six times, ESPN2 once and Fox Sports 1 once. Saturday's game will be broadcast on the CBS Sports Network.

#### **BYU PROJECTED DEPTH CHART**

		OFFENSE						DEFEN
QB	7 17	Christian Stewart McCoy Hill	6-2 6-6	208 230	Sr. Fr.	LE	92 62	Graham Rowley Logan Taele
RB	21 26	Jamaal Williams Nate Carter	6-0 5-9	206 185	Jr. Jr.	NT	91 99	Travis Tuiloma Marques Johnson
FB	33 45	Paul Lasike Toloa'i Ho Ching	5-11 6-1	232 242	Sr. Fr.	RE	44 48	Remington Peck Tomasi Laulile
HB	87 86	Mitchell Juergens Trey Dye	5-10 5-9	182 175	So. Fr.	SLB	5 34	Alani Fua Fred Warner
WR	10 13	Mitch Mathews Kurt Henderson	6-6 6-1	215 185	Jr. Jr.	MLB	21 47 25	Harvey Langi Zac Stout Teu Kautai
WR or	9 19 18	Jordan Leslie Devon Blackmon Keanu Nelson	6-3 6-1 5-11	215 185 184	Sr. Jr. Sr.	BLB	22 43	Manoa Pikula Jherremya Leuta-De
IR	11 3	Terenn Houk Colby Pearson	6-5 6-0	223 191	Jr. So.	WLB	90 42 31	Bronson Kaufusi Michael Alisa Sae Tautu
TE	84 85	Devin Mahina Bryan Sampson	6-6 6-4	251 221	Sr. So.	FC	15 4	Michael Davis Roberston Daniel
LT	71 72	Ului Lapuaho Ryker Mathews	6-7 6-6	333 320	Fr. Jr.	BC	4 11	Roberston Daniel Jordan Preator
LG	67 73	Kyle Johnson Solomone Kafu	6-4 6-2	303 338	So. Sr.	KAT	2 12	Dallin Leavitt Kai Nacua
С	56 50	Tejan Koroma Edward Fusi	6-0 6-0	280 322	Fr. Sr.		1	Harvey Jackson
RG	78 70	Tuni Kanuch Terrance Alletto	6-3 6-3	325 305	Fr. Jr.	FS	20 7	Craig Bills Skye PoVey
RT	57 77	De'Ondre Wesley Michael Yeck	6-7 6-8	330 305	Sr. Sr.			
K KO P	27 29 23	SPECIAL TEAM Trevor Samson Andrew Mikkelsen Scott Arellano	<b>S</b> 5-11 6-0 6-1	183 200 190	Sr. Fr. Sr.	DS H PR KR and	96 23 87 18 87 33	SPECIAL T Kevin O'Mary Scott Arellano Mitchell Juergens Keanu Nelson Mitchell Juergens Paul Lasike

		DEFENSE			
LE	92 62	Graham Rowley Logan Taele	6-4 6-2	280 280	Jr. Jr.
NT	91 99	Travis Tuiloma Marques Johnson	6-2 6-2	285 308	So. Sr.
RE	44 48	Remington Peck Tomasi Laulile	6-4 6-3	271 285	Jr. So.
SLB	5 34	Alani Fua Fred Warner	6-5 6-3	234 220	Sr. Fr.
MLB	21 47 25	Harvey Langi Zac Stout Teu Kautai	6-2 6-1 6-1	240 235 231	So. Sr. Jr.
BLB	22 43	Manoa Pikula Jherremya Leuta-Douyere	6-1 e6-1	235 236	Jr. Jr.
WLB	90 42 31	Bronson Kaufusi Michael Alisa Sae Tautu	6-7 6-1 6-3	265 228 235	Jr. Sr. So.
FC	15 4	Michael Davis Roberston Daniel	6-2 6-1	181 205	So. Sr.
BC	4 11	Roberston Daniel Jordan Preator	6-1 6-0	205 183	Sr. Fr.
KAT	2 12 1	Dallin Leavitt Kai Nacua Harvey Jackson	5-11 6-1 6-3	200 207 215	So. So. Sr.
FS	20 7	Craig Bills Skye PoVey	6-1 6-0	205 200	Sr. Sr.
		SPECIAL TEAMS	S		
DS H PR or	96 23 87 18	Kevin O'Mary Scott Arellano Mitchell Juergens Keanu Nelson	6-4 6-1 5-10 5-11	240 190 182 184	Sr. Sr. So. Sr.

5-10 182 So.

#### **MEDIA INFORMATION-2**

#### **FOOTBALL CONTACTS**

Football SIDBrett Pyne
Office
Cell
Emailbrett_pyne@byu.edu
Assistant SID Rachel Hawks
Cell
Email footballpr@byu.edu
Assistant SID McKay Perry
Cell707-533-7420
Email cougarpr@byu.edu
Assistant SID Office
Associate AD/Communications
Office
Email duff_tittle@byu.edu
Media Relations Main Office
Media Relations Fax
LaVell Edwards Stadium Press Box801-422-2609
Website www.byucougars.com
Twitter
Facebook facebook.com/byufootball
Address 30 Smith Fieldhouse, Provo, UT 84602

#### **2014 QUICK FACTS**

Location Provo, Utah 84602
Elevation
Enrollment
FoundedOctober 15, 1875
Owned LDS Church
Nickname Cougars
MascotCosmo the Cougar
Colors Dark Blue and White
Stadium LaVell Edwards Stadium
Surface Natural Grass
BYU President Kevin J Worthen (BYU, 1982)
Athletics Director
Head Coach Bronco Mendenhall (Oreg. St., '88)
Seasons10th yr.
Career Record
Record at BYU Same
Defensive Set
Offensive Set Multiple Formation
2014 Record 4-4
2014 National RankingN/A
2013 Record
Offensive Starters Returning/Lost
Other Offensive Returners with Starting Exp 12
Defensive Starters Returning/Lost
Other Defensive Returners with Starting Exp 4
Letterwinners Returning/Lost
Offensive Letterwinners Returning/Lost 25/10
Defensive Letterwinners Returning/Lost 19/11
Specialists Letterwinners Returning/Lost
National Championships 1 (1984)
Bowl Appearances
Bowl Record 13-18-1
Bowl Record under Mendenhall
Last Bowl Appearance2013 Fight Hunger Bowl
L, 31-16 vs. Washington
Last Bowl Victory
Bowl Appearance Streak 9 (6-3 record)
Bowl Win Streak
First Year of Football
All-time Record
All-time Home Record
All-time Road Record
All-time Neutral Record
All-time Neutral Record
All-time Neutral Record

#### MEDIA AVAILABILITY AND POLICY

#### WEEKLY GAME NOTES

Thank you for your coverage of BYU football for the 2014 season. These game notes have been designed to provide local, regional and national media with useful information about the BYU football program, specific to this week's game. Additional information on BYU's history and tradition, along with much more in-depth team information can be found in your copy of the 2014 BYU Football Almanac. You can also find more information at BYUcougars.com. Should you need additional information such as photographs, video or additional almanacs, please contact the BYU Athletic Communications office at (801) 422-8948.

#### BYUtv PREGAME AND POSTGAME SHOWS

Watch the football pregame and postgame shows before every kickoff and after the game on BYUtv and BYUtvsports.com. Also tune into BYUtv and BYUtvsports.com for complete replays of every home game.

#### BYUCOUGARS.COM

Please visit byucougars.com for press releases, updated player and coach bios, statistics, game notes, press conference transcripts and schedules. With one of the best video players of any collegiate athletics website in the country, numerous videos of highlights, interviews and features are posted daily. The 2014 BYU Football Almanac is also available online in PDF at ww.byucougars.com/almanac/m-football/2014.

#### PRACTICES AND MEDIA AVAILABILITY

Members of the media will be invited to conduct interviews at the conclusion of select practices. Please give at least 24 hours notice with special requests. (PLEASE NOTE THE CALENDAR BELOW FOR MEDIA AVAIL-ABILITY FOR THE WEEK.)

#### ATHLETIC STAFF INTERVIEWS

Interview requests for director of athletics Tom Holmoe or any other member of the athletic administration should be directed to associate director of athletics Duff Tittle. Duff can be contacted at duff\_tittle@byu.edu or at (801) 422-4910.

#### **IN-GAME NOTES**

To follow the most up-to-date notes and milestones during games, follow @BYUgamenotes on Twitter.

#### SOCIAL MEDIA

Bronco Mendenhall: @Bronco\_BYU BYU Athletics: @BYUcougars Instagram: BYUcougars Facebook: BYU Football

#### POSTGAME MEDIA AVAILABILITY

After home games, postgame press conference will be conducted in the LaVell Edwards Stadium press room, located on the southeast end of the stadium next to the BYU locker room. At the descretion of the visiting team, opponent interviews will be conducted in the Blue Zone, near the opponent's locker room located on northwest end of the stadium. Coach Mendenhall and select players will be available following the NCAA mandatory cooling off period. Members of the media are invited to move from the press box down to the field and to the press room four minutes prior to the ending of the game. A direct video feed will also be sent to the press box from the BYU postgame press conference. A basic transcript of Mendenhall's comments from the postgame press conference will be provided. For road games, BYU will conduct interviews outside the locker room or in a location designated by the host school.

#### POLICY REMINDERS

Other than during the recognized interview time after practice sessions, press conferences and other organized media availability, interviews and information inquiries must be initiated and arranged through the Athletic Communications office prior to being conducted. Media members should not contact directly BYU players, coaches, support staff or other athletic department personnel for any reason. Some players may not be available at every practice depending on circumstances such as classes, exams or other obligations.

We support and maintain the philosophy that reports submitted via blog, Twitter or any other form of social media or mass communication should maintain the same standards of professional conduct, judgment and ethics as would any reports broadcast or published by your organization under the scrutiny of standard professional editorial guidelines and principles. We request your cooperation in our efforts to maintain a professional environment.

BYU MEDIA A	AILABILITY (sul	bject to change)			
MON 10/27 Weekly press briefing - Bronco Menden- hall and select players available. Meet in football lobby (2nd floor Student Athlete Building).	TUE 10/28 11:10 a.m. Post-practice media availability - defensive coaches and players available. Meet in football lobby (2nd floor Student Athlete Building). Cougar IMG Sports Network coach's show 7 p.m.	WED 10/29 10:10 a.m. Post-practice media availability - offensive coaches and players available. Meet in football lobby (2nd floor Student Athlete Building).	THU 10/30 No media availability.	FRI 10/31 No media availability.	SAT 11/1 2:34 p.m.CDT Kickoff BYU at MTSU Postgame media availability with Bronco Mendenhall and select players

LAST GAME/OPPONENT OUTLOOK-3

#### BYU VS. BOISE STATE

BYU gave up 637 yards to Boise State as the Cougars dropped their fourth game in a row Saturday night in Boise, 55-30.

Boise State (6-2, 3-0) jumped out to a 20-0 lead with 13:31 left in the first half. In the first quarter, the Broncos used a field goal on their first possession and 12-yard touchdown rush from quarterback Grant Hedrick to gain a 10-0 advantage. After kicking another field goal on the first play of the second half, Boise State used a 78-yard touchdown pass from Hedrick to receiver Thomas Sperbeck to give the Broncos a 20-point advantage.

BYU (4-4) scored its first touchdown with 9:12 left in the half, keying on plays from running backs Jarnaal Williams and Paul Lasike. Williams ran it in from 17 yards out to put the score at 20-7.

Boise State added two touchdowns in the fourth quarter before BYU's Stewart called his own number, scoring on a 2-yard rush with 5:11 left in the game. Stewart's touchdown made the score 55-30. From there, the Broncos converted on a few first downs and ran out the clock.

#### **BYU PLAYER HIGHLIGHTS**

- Senior punter Scott Arellano had three punts of at least 50 yards, bringing his season total to 15 and surpassing his 2013 total of 13. He averaged 48.4 yards per punt in the game and registered a career-long 76-yarder.
- Junior running back Jamaal Williams returned from injury and scored BYU's first touchdown of the game on a 17-yard run with 9:12 left in the second quarter. He carried the ball 16 times for 70 yards on the night.
- Sophomore receiver Colby Pearson caught his second touchdown pass of the year. He is the third Cougar to have over 100 receiving yards in a game this season and ended the game with 109 yards on five receptions.
- Freshman linebacker Fred Warner returned Grant Hedrick's interception 20 yards for the touchdown, both firsts for Warner. He tallied four total tackles including three solo in the loss.
- Senior quarterback Christian Stewart recorded his first rushing TD of the year (2-yard run). His string of consecutive pass attempts without an interception ended at 110, ranking 11th all-time among BYU quarterbacks. Stewart ended the game throwing 23 for 38 with 259 yards, one touchdown and one interception.



#### MIDDLE TENNESSEE VS. UAB

Middle Tennessee scored 13 unanswered points in the fourth quarter to secure a riveting come-from-behind 34-22 Homecoming win against UAB in front of 18,717 at Floyd Stadium Saturday.

The win enabled the Blue Raiders (5-3, 4-1) to improve to 4-0 at home this season and move to within one win of becoming bowl eligible for the sixth time in nine seasons under head coach Rick Stockstill.

Middle Tennessee's much-maligned defense came up huge against the Blazers. The Blue Raider defense gave up some yards as UAB managed 405 in total offense; however, they had to settle for three field goals as Middle Tennessee's stop squad came up huge on critical third-down plays.

The defense also helped spark the comeback with two key fourth-quarter interceptions. The first came when Xavier Walker tipped a pass that was caught by T.T. Barber to stall a drive. Trailing 22-21, Kevin Byard came up with his 14th career interception midway through the fourth quarter.

#### **MTSU PLAYER HIGHLIGHTS**

- Jeremiah Bryson turned in his best game of the season against UAB. The junior rushed for a season-high 64 yards or just nine attempts for a 7.1 per carry average. The Smyrna product also added two scores on the ground to equal his personal-best.
   Bryson added a 34-yard run in the second quarter for his longest play of the year.
- Austin Grammer's 65-yard touchdown pass to Chris Perkins was the longest of his career and bested his previous mark of 59 yards set against Southern Miss on Oct. 4. The 65-yard reception also went down as the longest for receiver Chris Perkins. Perkins' previous high was 31 yards set against FIU in 2013.
- RB Reggie Whatley recorded his second 100yard rushing game of the season when he collected 100 yards on seven carries against UAB. Whatley now has five for his career. The senior's 67-yard touchdown run in the fourth quarter was the longest of his career and was the longest for the Blue Raiders this season.
- Kevin Byard did what he does best in gaining a turnover but none bigger than his fourth quarter leaping pick along the sidelines against UAB. The interception was his fifth of the season and the 14th of his career. Byard is now ranked second all-time at MT in interceptions and trails only leader James Griffin (17). Byard's five picks this season matches his career-best and ties for 8th all-time.

#### MIDDLE TENNESSEE PLAYERS TO WATCH

GP	EFFIC	COMP	ATT	YDS	Y/A	PCT	LNG	INT	TD	R ATT	YDS	Y/A	LNG	TD
8	147.96	155	230	1893	8.2	67.4	65	5	11	80	273	3.4	59	5
20   1	REGGIE		RUS		1/9 3	YDS	JIVIE, G				LNG		TD	
	8		75	1		522				67	_	4		
#19   MARCUS HENRY   WR   6-0   195   SR.   COURTLAND, MS   NW MISS. CC														
19	GP		REC			YDS								

#### #38 | T.T. BARBER | LB | 6-1 | 223 | JR. | COLQUITT, GA | MILLER COUNTY HS

[	GP	SOL0	AST	TOT	TFL/Y	SACK	YDS	INT	YDS	FF	FR	FRYD	QBH	PBU	BLKD
[	8	38	18	56	5.5/15	1	2	2	22	1	0	0	2	0	0

#### BYU VS. C-USA

Florida International
Florida Atlantic 0-0
Louisiana Tech
Marshall 0-1
Middle Tennessee 1-0
North Texas
Old Dominion
Rice
Southern Miss 1-1
UAB0-0
UTEP
UTSA 0-0
Western Kentucky 0-0
Total

### MIDDLE TENNESSEE 2014 SCHEDULE

11/1 11/15 11/22 11/29	Day Sat Sat Sat Sat Sat Sat Sat Sat Sat Sat	Opponent Savannah State @ Minnesota W. Kentucky @ Memphis @ Old Dominior Southern Miss @ Marshall UAB BYU @ FIU Florida Atlantic @ UTEP	L, 35-24 W, 50-47 L, 36-17 W, 38-28 W, 37-31 L, 49-24 W, 34-22 2:30 p.m. CBSS 2:30 p.m. ASN 6 p.m. ASN 6 p.m. ASN
11/29 12/6	Sat Sat	@ UTEP C-USA Champi	

#### MTSU IN THE NCAA (as of 10/27)

Total Offense
Total Defense
Passing Offense
Pass Defense
Passing Efficiency147.76 (32)
Pass Efficiency Defense 135.52 (86)
Rushing Offense
Rushing Defense
Scoring Offense
Scoring Defense
First Downs 174 (44)
Third Down Conversions
Net Punting
Kickoff Returns
Turnover Margin
Sacks
Tackles for loss
Sacks Allowed

#### BYU IN THE NCAA (as of 10/27)

Total Offense	
Total Defense	
Passing Offense	
Pass Defense	
Passing Efficiency	
Pass Efficiency Defense	
Rushing Offense	
Rushing Defense	
Scoring Offense	
Scoring Defense	
First Downs 183 (99)	
Third Down Conversions	
Net Punting	
Kickoff Returns	
Turnover Margin	
Sacks	
Tackles for loss	
Sacks Allowed	

#### **INDEPENDENCE: YEAR FOUR**

The 12-game independent slate features teams from 10 states and seven conferences, including the American Athletic, Atlantic Coast, Big 12, Pac-12, Conference USA, Mountain West and Mid-Eastern Athletic.

The Cougars will play six home games and six road contests in 2014. BYU will face teams that hail from Connecticut, Virginia, Florida, Georgia, Tennessee, Texas, Utah, Idaho, Nevada and California, including seven programs-Texas, Houston, Utah State, Central Florida, Boise State, Middle Tennessee and UNLV-that gualified for a bowl game last season.

#### FLAG BEARERS

BYU has a tradition of selecting a player before each game to run the team flag and alumni flag. The team selects a former Cougar to carry out the alumni flag, along with the chosen current player who runs out with the current team flag. The team flag has been signed by each member of the team, while the alumni flag has been signed by former BYU payers. In 2011, the team added a special teams flag, donned by a vintage BYU logo adopted by the special teams, following the same protocol as the team flag with an exemplary special

#### teams player being chosen to carry it each week. Game Team Special Teams Alumni

UConn	Adam Hine	Michael Alisa	Brian Hughes
Texas	Harvey Langi	Mitchell Juergens	Chris Germann
Houston	C. Stewart	Michael Alisa	Michael Reed
Virginia	Logan Taele	Sione Takitaki	Leon White
Utah St.	B. Stringham	Scott Arellano	Skyler Ridley
UCF	Travis Tuiloma	Scott Arellano	Brad Smith

#### Game Team Special Teams Alumni Nevada De'Ondre Wesley Algernon Brown Kalin Hall Boise St. Kai Nacua Kevin O'Marv

Spencer Nead

#### **TEAM CAPTAINS**

Selected by their peers, quarterback Taysom Hill, running back Paul Lasike, safety Craig Bills and defensive lineman Remington Peck have been named team captains for the 2014 season.

#### LAVELL EDWARDS STADIUM

LaVell Edwards Stadium with its 63,470-seat capacity is home to BYU football. Originally Cougar Stadium, it was built in 1964 and seated 30,000. It was expanded in 1982 to seat 65,000 permanent seats before official capacity became 64,045 after refurbishing the middle of the east section. The capacity now sits at 63,470 due to accomodations for wheelchair access. For the 2012 season the stadium featured new video walls and LED ribbons on the north and south end zone stands. BYU's 2012 average attendance of 61,161 ranked No. 3 in the West behind only USC (87,945) and UCLA (68,481).

Stadium record: 223-69 (.764) 2014 stadium record: 2-2 (.500) Under Mendenhall: 47-11 (.810)

#### MISSIONS

Brigham Young University is owned and operated by The Church of Jesus Christ of Latter-day Saints. The missionary emphasis of the Church is perhaps one of its most recognized characteristics.

Since the organization of the Church in 1830, over one million missionaries have served. The Church operates missions around the world in 145 nations speaking 164 languages. More than 88,000 missionaries representing the Church are serving proselytizing missions in 406 missions around the world. Seventy-five percent of the Church's proselytizing missionaries are young men between the ages of 18 and 26. A substantial number of young women and older couples also serve proselytizing missions. Missionaries work long hours-seven days a week for two years (or 18 months for women and couples)-teaching the Gospel of Jesus Christ and participating in community service.

Eighty-eight members of the 2014 team have served church missions. Members of the team have served in 28 countries and six of the seven continents around the globe.

#### FIRESIDES

The BYU football team will participate in hour-long devotionals prior or team service activities the night before each game this season. The team will conduct devotionals before eight games. These devotionals are referred to as "firesides" and are intended to help players, coaches and those who attend strengthen or gain a knowledge of our purpose here on earth. Firesides typically include a musical number from members of the team and talks from selected players, along with coach Bronco Mendenhall.

#### **FBS INDEPENDENT PLAYERS OF THE WEEK**

Week of	Offense
9/1	BYU QB Taysom Hill
9/8	BYU QB Taysom Hill
9/15	BYU QB Taysom Hill
9/22	BYU QB Taysom Hill
9/29	ND QB Everett Golson
10/5	ND QB Everett Golson
10/13	ND RB Tarean Folston
10/20	ND QB Everett Golson
10/27	Navy QB Keenan Reynolds

#### Defense BYU LB Bronson Kaufusi ND DB Elijah Shumate ND DE Romeo Okwara Army LB Jeremy Timpf Army LB Jeremy Timpf ND CB Cole Luke ND LB Joe Schmidt Army DB Josh Jenkins Navy S Kwazel Bertrand

**Special Teams** ND K/P Kyle Brindza ND K/P Kyle Brindza ND K/P Kyle Brindza **BYU P Scott Arellano** ND K/P Kyle Brindza Army K Daniel Grochowski Navy K Austin Grebe ND K/P Kyle Brindza **BYU P Scott Arellano** 

### PRESEASON RANKINGS Accordiated Proce Top 25

	ASSOCIALE	u riess	100 25
#	Team (1st place)		
1	Mississippi State (4	6)	7-01486
2 3 4 5	Florida State (14)	7-0	1453
3	Alabama	7-1	1290
4	Auburn	6-1	1267
5	Oregon	7-1	1199
6 7	Notre Dame	6-1	1161
7		7-1	1095
8 9	Michigan State	7-1	1086
9	Georgia	6-1	1074
10	TCU	6-1	1030
11	Kansas State	6-1	930
12	Baylor	6-1	839
13	Ohio State	6-1	676
	Arizona	6-1	669
		6-1	667
	LSU	7-2	574
	Nebraska	7-1	535
	Utah	6-1	524
	Oklahoma	5-2	430
		6-2	379
21	East Carolina	6-1	366
	Clemson	6-2	265
	Marshall	8-0	184
	Duke	6-1	121
25	UCLA	6-2	106

Dropped from rankings: USC 20

Others receiving votes: Colorado State 29, USC 22, Wisconsin 14, Stanford 9, Louisville 8, Missouri 7, North Dakota State 3, Oklahoma State 2

	USA Tod	ay Coach	es Poll
#	Team (1st place)	Record	Votes
	Mississippi State (4	41)	7-01528
2	Florida State (21)	7-0	1508
3	Alabama	7-1	1351
1 2 3 4	Auburn	6-1	1276
5	Michigan State	7-1	1269
6	Oregon	7-1	1217
7	Notre Dame	6-1	1170
8	Georgia	6-1	1069
9	Ole Miss	7-1	1067
	TCU	6-1	1057
11	Kansas State	6-1	979
12	Baylor	6-1	848
	Ohio State	6-1	817
	Arizona State	6-1	712
	Arizona	6-1	652
	Nebraska	7-1	623
	LSU	7-2	455
	Utah	6-1	454
	East Carolina	6-1	448
	Oklahoma	5-2	444
21	Clemson	6-2	304
22	West Virginia Marshall	6-2	290
		8-0	217
	Duke	6-1	134
25	UCLA	6-2	107

Dropped from rankings: USC 21, Minnesota 24

Others receiving votes: Wisconsin 44, Colorado State 35, Missouri 22, Minnesota 14, Georgia Tech 13, Stanford 10, USC 8, Boise State 4, Louisville 3, Texas A&M 1

#### INDEPENDENTS SNAPSHOT

BYU is one of four FBS Division I Independents in 2014 after Idaho and New Mexico State joined the Sun Belt. Here is a look at how the Cougars and the five other independents did last year.

Team	Record	Last Game	Result
Army	2-5	Bye	
BYU	4-4	Boise St.	L, 55-30
Navy	4-4	SJSU	W, 41-31
Notre Dame	6-1	Bye	

R	0	SI	Έ	R	-5

NU	MERICAL ROSTER		
No. 1	Name Apo, Ross	Pos. WR	2
1	Jackson, Harvey	DB	
1 2	Lee, Sam Leavitt, Dallin	DB DB	1
2 3	Moore, Hunter Pearson, Colby	QB WR	4
4	Daniel, Robertson	DB	0
4 5	Hill, Taysom Fua, Alani	QB LB	400
5 6	Kurtz, Nick Johnson, Jordan	WR DB	
7	PoVey, Skye	DB	747
7 9	Stewart, Christian Leslie, Jordan	QB WR	K4 K5 100 K4 100
10 11	Mathews, Mitch Houk, Terenn	WR WR	4
11	Preator, Jordan	DB	2
12 13	Nacua, Kai Henderson, Kurt	DB WR	147147
13 15	Trammell, Trent Davis, Michael	DB DB	5
15	Griffitts, Hayden	QB	
16 17	Shelton, Michael Badger, Chris	DB DB	Q
17 17	Badger, Chris McCoy Hill Jorgensen, Colby	QB TE	
18	Nelson, Keanu	WR	8
18 19	Bond, Cody Blackmon, Devon	WR WR	14014011
20 21	Bills, Craig	DB RB	
21	Langi, Harvey	LB	Z
22 23	Pikula, Manoa Arellano, Scott	LB P	-
23 24	Juergens, Garrett	DB RB	
25	Kautai, Teu	LB	4
26 27	Carter, Nate	RB K	3
28 29		RB K/P	0
30	Wadsworth, Mike	DB	Ē
31 32	Tautu, Sae Welsh, Peter	LB RB	Q
33 34	Lasike, Paul Warner, Fred	RB LB	0017
34	Moore, AJ		4
35 36	Fonua, Kavika Hinds, Troy	DB LB	1
36 37	Whippy, Joshua Edwards, Corey	RB K	
37	Jones, Grant	DB	0
38 39	Bingham, Vance "Moose" Amone, Phillip	K LB	1
39 41	Brown, Chasen Heder, Austin	P LB	
42	Alisa, Michael	LB	10
43 44	Leuta-Douyere, Jherremya Peck, Remington	DL	
45 45	Ho Ching, Toloa'i Pulsipher, Adam	RB LB	Ę
47 48	Stout, Zac	LB	
49	Laulile, Tomasi Egbert, Jordan	DL LB	ē
50 50	Doman, DJ Fusi, Edward	LB OL	0000
51 53	Niumatalolo, Va'a	LB LB	ç
54	Dawe, Parker	OL	4
55 56	Kearsley, Brayden Koroma, Tejan	OL OL	8
57 58	Wesley, De'Ondre	OL OL	
61	Larson, Chase Lawlor, Quinn	OL	
62 66	Iaele, Logan Mulitalo, Manu	DL OL	6
67 68	Johnson, Kyle Rawlinson, Brian	OL OL	in in
70	Alletto, Terrance	OL	Ę
71 72	Lapuaho, Ului Mathews, Ryker	OL OL	10101010
73 74	Kafu, Solomone Stringham, Brock	OL OL	1
75	Wilcox, Brad	OL	
76 77	Kaluhiokalani, Kamalani Yeck, Michael	DL OL	4
78 80	Kanuch, Tuni Sumsion, Matt	OL TE	6
82	Frey, Travis	WR	0
82 83	Ziolkowski, Jake Kessler, David	WR WR	0141
84 85	Mahina, Devin Sampson, Bryan	TE TE	1
86	Dye, Trey Frei, Chase	WR	2
86 87	Juergens, Mitchell	WR WR	
88 88	Cook, Tyler Leonard, Alex	LB WR	6
89	Richards, Steven	DL	N CO ICO IN
90 91	Kaufusi, Bronson Tuiloma, Travis	LB DL	101
92 93	Tuiloma, Travis Rowley, Graham Carter, Josh	DL DL	0000
94	Tausinga, Kesni	DL	10010
95 95	Gulley, Jaterrius El-Bakri, Bracken	DL DL	
96 96	Ingersoll, Adam O'Mary, Kevin	DL DS	
97	King, Theodore	DL	
98 99	Balderree, Tanner Johnson, Marques	DL DL	8

A 1					
	PHABETICAL ROST Name	ER Pos.	Ht.	Wt.	Y
42 70	Alisa, Michael	LB	6-1 6-3	220 305	S
39	Alletto, Terrance Amone, Phillip	LB	5-11	230	Fr
1 23	Apo, Ross Arellano, Scott	WR	6-3 6-1	210 190	S
17 98	Arellano, Scott Badger, Chris	DB DL	6-1 6-1 6-2	197 250	S
20	Balderree, Tanner Bills, Craig	DB	6-1	205	S
38 19	Bingham, Vance "Moose" Blackmon, Devon	K WR	5-10 6-1	180 185	S Ji
18	Bond, Cody	WR	5-7	175	S
24 39	Brown, Algernon Brown, Chasen	RB P	6-1 6-0	229 173	S
93 26	Cortor Jooh	DL RB	6-5 5-9	296 185	S Jt
88	Carter, Nate Cook, Tyler Daniel, Robertson Davis, Michael	LB	6-3 6-1	220	٦F
4 15	Daniel, Robertson Davis, Michael	DB DB	6-1 6-2	205 181	S
54	Dawe, Parker	OL	6-3	285	S
50 86	Doman, DJ Dye, Trey	LB WR	6-0 5-9	203 175	S
37 49	Edwards, Corey Egbert, Jordan	K LB	5-11 6-3	208 231	Fr
95	FI-Bakri, Bracken	DL	6-3	262	F
35 86	Fonua, Kavika Frei, Chase	DB WR	6-0 6-3	200 215	Fi Ji
82 5	Frei, Chase Frey, Travis Fua, Alani	WR LB	6-2	187 234	S
50	rusi, Euwaru	OL	6-5 6-0	322	S
15 99	Griffitts, Hayden Gulley, Jaterrius	QB DL	6-2 6-3	222 346	Fr Fr
41	Heder, Austin	LB	6-2	234	S
13 17	Henderson, Kurt Hill, McCoy	WR QB	6-1 6-6	185 230	Jr Fi
4 36	Hill Taysom	QB	6-2	232 235	Jr Fr
28	Hinds, Troy Hine, Adam Ho Ching, Toloa'i	LB RB	6-5 6-1	208	Jr
45 11	Ho Ching, Toloa'i Houk, Terenn	RB WR	6-1 6-5	242 223	Fi Ji
96	Ingersoll, Adam	DL	6-5	250	S
$\frac{1}{6}$	Jackson, Harvey Johnson, Jordan	DB DB	6-3 5-10	215 189	S
67	Johnson, Kyle	OL	6-4	303	S
99 37	Johnson, Marques Jones, Grant	DL DB	6-2 6-5	308 210	٦F
17 23	Jorgensen, Colby	TE DB	6-7 5-10	230 185	Fr
87	Jorgensen, Colby Juergens, Garrett Juergens, Mitchell	WR	5-10	182	S
73 76	Kafu, Solomone Kaluhiokalani, Kamalani	OL DL	6-2 6-1	338 251	S
78 90	Kanuch, Tuni	OL LB	6-3 6-7	325 265	Fi Jr
25	Kanuch, Tuni Kaufusi, Bronson Kautai, Teu	LB	6-1	231	J
55 83	Kearsley, Brayden Kessler, David	OL WR	6-4 6-2	295 202	S
97	King, Theodore	DL OL	6-2	265	S
56 5	Koroma, Tejan Kurtz, Nick	WR	6-0 6-6	280 205	J
21 71	Langi, Harvey	LB OL	6-2 6-7	240 333	S
58	Lapuaho, Ului Larson, Chase	OL	6-3	280	Jr
33 48	Lasike, Paul Laulile, Tomasi Lawlor, Quinn	RB DL	5-11 6-3	232 285	S
61	Lawlor, Quinn	OL	6-4	306	S
2 88	Leavitt, Dallin Leonard, Alex	DB WR	5-11 6-2	200 195	S
1 9	Lee, Sam	DB WR	6-1 6-3	186	lL 2
43	Leslie, Jordan Leuta-Douyere, Jherremya	ιLB	6-1	215	S Jt
84 10	Mahina, Devin Mathews, Mitch	TE WR	6-6 6-6	251 215	S Ji
72	Mathews, Ryker	OL	6-6	320	JI
29 34	Mikkelsen, Andrew Moore, AJ	K/P RB	6-0 5-9	200 195	Fr
2	Moore, AJ Moore, Hunter	QB OL	6-2	190	S
66 12	Mulitalo, Manu Nacua, Kai	DB	6-2 6-1	373 207	S
18 51	Nelson, Keanu Niumatalolo, Va'a	WR LB	5-11 6-1	184 227	S
96	O'Mary, Kevin	DS	6-4	240	S
3 44	Pearson, Colby Peck, Remington	WR DL	6-0 6-4	191 271	S Jr
22 7	Pikula, Manoa	LB DB	6-1 6-0	235 200	J
11	PoVey, Skye Preator, Jordan	DB	6-0	183	S
45 68	Pulsipher, Adam Rawlinson, Brian	LB	6-2 6-6	225 285	Fr
89	Richards, Steven	DL	6-3	230	H
92 85	Rowley, Graham Sampson, Bryan	DL TE	6-4 6-4	280 221	Jr S
27 16	Samson, Trevor Shelton, Michael	K DB	5-11 5-9	183 180	S
7	Stewart Christian	QB	6-2	208	S
47 74	Stout, Zac Stringham, Brock	LB OL	6-1 6-6	235 310	S
80	Sumsion, Matt	TE	6-8	250	Fr
62 53	Taele, Logan Takitaki, Sione	LB	6-2 6-2	280 240	Jr Fi
94 31	Tausinga, Kesni	DL	6-1 6-3	308 235	Fr
13	Tautu, Sae Trammell, Trent	DB	5-11	185	Jr
91 30	Tuiloma, Travis Wadsworth, Mike	DL DB	6-2 6-1	285 210	S
34	Warner, Fred	LB	6-3	220	Fr
32 57	Warner, Fred Welsh, Peter Wesley, De'Ondre	RB OL	6-3 5-11 6-7 6-1	215 330	Fi
36	whippy, Joshua	RB	6-1	220 305	
75 21	Wilcox, Brad Williams, Jamaal	OL RB	6-0	206	S Ji
77 82	Yeck, Michael Ziolkowski, Jake	OL WR	6-8 6-0	305 195	S
02		**! 1	00	100	0

Yr.	Hometown/Last School
Sr. Jr.	Hometown/Last School Provo, UT / Timpview HS Parker, CO / Ponderosa HS
Fr.	Orlando, FL / Dr. Phillips HS
Sr.	
Sr. So.	Provo, UT / Notre Dame
Fr	Allin gloh, TA. The Oaknoby School Santa Ynez, CA. / Foothill College Provo, UT / Notre Dame Sherwood, OR / Sherwood HS Provo, UT / Timpview HS Draper, UT / Alta HS Fontana, CA / Riverside City College Keizer, OR / McNary HS Magna, UT / Skyline HS Las Vedas, NV/Westlake HS
Sr. So.	Provo, UT / Timpview HS Draper LIT / Alta HS
Jr.	Fontana, CA / Riverside City College
So.	Keizer, OR / McNary HS
So. Fr.	Las Vegas, NV/Westlake HS
Sr.	Tuscon, AZ / Eastern Arizona College
Jr. Fr.	St Goorgo LIT / Divio US
Sr	Brooklyn, NY / De Anza CC
So.	Murrieta, CA / Vista Murrieta HS Brooklyn, NY / De Anza CC Glendale, CA / Glendale HS Pleasant Grove, UT / Pleasant Grove HS Liadon, UT / Pleasant Grove HS
So. So.	Lindon, UT / Pleasant Grove HS
Fr.	Pleasant Grove, U1 / Pleasant Grove HS Lindon, UT / Pleasant Grove HS Abilene, TX / Cooper HS Hurricane, UT / Hurricane HS Orem. UT / Orem HS
Fr. So.	Hurricane, UT / Hurricane HS Orem, UT / Orem HS
Fr.	Cottonwood Heights, UT/Brighton
Fr.	Syracuse, UT / Syracuse HS
Jr. So.	Bountiful, UT / Utah State
Sr.	San Fernando Valley, CA / Oaks Christian
Sr. Fr.	Corona, CA / Mt. San Antonio CC Windermare, Florida / West Orange HS
Fr.	Santa Clara, UT / Dixie State College Bountiful, UT / Utah State San Fernando Valley, CA / Oaks Christian Corona, CA / Mt. San Antonio CC Windermere, Florida / West Orange HS Hoover, AL / Hoover HS Pleasant Grove, UT / Pleasant Grove HS St. George, UT / Snow Canyon HS Sandy UT / Index HS
So. Jr.	Pleasant Grove, UT / Pleasant Grove HS
Jr. Fr.	St. George, UT / Snow Canyon HS Sandy, UT / Jordan HS
Jr.	Pocatello, ID / Highland HS
Fr. Jr.	Kaysville, UT / Davis HS Santa Clara, UT / Snow Canvon HS
Fr.	Sandy, UT / Alta HS
Jr. So.	Enumclaw, WA / Enumclaw HS
Sr.	Kaysville, UT / Davis HS Santa Clara, UT / Snow Canyon HS Sandy, UT / Alta HS Enumclaw, WA / Enumclaw HS Boise, ID / Centennial HS Fresno, TX / Nebraska Sprindfield. MA / Brooks School
Sr.	
So. Sr.	Los Angeles, CA / El Camino CC
Fr.	Concord, CA / Ygnacio Valley HS Provo, UT / Timpview HS
Fr. So.	Provo, UT / Timpview HS
So.	Houston, TX / Langham Creek HS
Sr.	Houston, TX / Langham Creek HS Houston, TX / Langham Creek HS Rio Linda, CA / Rio Linda HS Kane'ohe, H//Kamehameha HS
Fr. Fr.	South Jordan, UT / Bingham HS
Jr.	Provo, UT / Timpview HS Arlington, TX / The Oakridge School
Jr. So.	Arlington, TX / The Oakridge School Aloha, OR / Aloha HS
So.	Bancho Cucamonga, CA / Claremont HS
So. Fr.	San Jose, Calif. / Valley Christian School Allen, TX / Allen HS
Jr.	Alleri, TA / Aueri Fris El Cajon, CA / Grossmont College South Jordan, UT / Utah West Valley, UT / Hunter HS Springville, UT / Snow College Auckland, New Zeal. / CC of NZ Westlake CA / Westlake HS
So. Fr.	South Jordan, UT / Utah
Jr.	Springville, UT / Snow College
Sr.	Auckland, New Zeal. / CC of NZ
So. Sr.	Orem LIT / Orem HS
So.	Portland, OR / Central Catholic HS Fort Collins, CO / Fossil Ridge HS Brandywine, MD / College of the Canyons Houston, TX / UTEP Garden Grove, CA / Senite HS
Fr. Jr.	Brandywine, MD / College of the Canyons
Sr.	Houston, TX / UTEP
Jr. Sr.	Garden Grove, CA / Servite HS Upland, CA / Upland HS Requester OR / Southridge HS
Jr.	Beaverton, OR / Southridge HS American Fork, UT / American Fork HS
Jr. Jr.	American Fork, UT / American Fork HS
Fr. So.	Canby, OR / Oregon State Murrieta, CA / Murrieta Valley HS
Fr.	San Marcos, CA / Mission Hills HS
So. So.	vvest valley, UT / Granger HS Las Vegas, NV / Libertv HS
Sr.	Murrieta, CA / Murrieta Valley HS San Marcos, CA / Mission Hills HS West Valley, UT / Granger HS Las Vegas, NV / Liberty HS Tucson, AZ / Stanford Annapolis, MD / Broadneck HS San Diego, CA / Mira Mesa HS Blackfoot, ID / Blackfoot HS South Jordan, UT / Bingham HS South Jordan, UT / Bingham HS South Jordan, UT / Bingham HS
Fr. Sr.	Annapolis, MD / Broadneck HS San Diego, CA / Mira Mesa HS
So.	Blackfoot, ID / Blackfoot HS
Jr. Jr.	South Jordan, UT / Bingham HS
Sr.	
Fr.	Plain City, UT / Fremont HS
Fr. Fr.	Temecula, CA / Temecula Valley HS Oologah, OK / Oologah-Talala HS
Fr.	Sandy, UT / Alta HS
lu.	vvaialua, HI / vvaialua HS
Jr.	Pleasant Grove. UT / Pleasant Grove HS
Jr. So. Sr.	Pleasant Grove, UT / Pleasant Grove HS Fresno, CA / Fresno City JC
Jr. So. Sr. Fr.	Pleasant Grove, UT / Pleasant Grove HS Fresno, CA / Fresno City JC Raleigh, NC / Wakefield HS Orem, UT / Snow College
Jr. So. Sr. Fr. Sr. Sr.	Solidgari, CM-Vologari-Tatala HS Sandy, UT / Alta HS Walalua, HI / Walalua HS Pleasant Grove, UT / Pleasant Grove HS Fresno, CA / Fresno City JC Raleigh, NC / Wakefield HS Orem, UT / Snow College Moorpark, CA / Oaks Christian HS
Jr. So. Sr. Fr. Sr. Sr. Sr.	WOULDALK, CA / Oaks Chinstian HS
Jr. So. Sr. Fr. Sr. Sr. Sr. Fr. Jr.	WOULDALK, CA / Oaks Chinstian HS
Jr. So. Sr. Fr. Sr. Sr. Sr. Fr. Jr. Fr.	WOULDALK, CA / Oaks Chinstian HS
Jr. So. Sr. Fr. Sr. Sr. Sr. Fr. Jr. Fr. Fr.	WOULDALK, CA / Oaks Chinstian HS
Jr. So. Sr. Fr. Sr. Sr. Sr. Fr. Jr. Fr. So. Jr.	WOULDALK, CA / Oaks Chinstian HS
Jr. So. Sr. Fr. Sr. Sr. Sr. Fr. Jr. Fr. So. Jr.	Modipark, CA / Oaks Critistian HS Highlands Ranch, CO / Mountain Vista HS Columbus, OH / Dixie HS Fontana, CA / Heritage HS South Jordan, UT / Bingham HS Alpine, UT / Lone Peak HS Oakland, CA / CC of San Francisco Topeka, KS / Washburn Rural HS
Jr. So. Sr. Sr. Sr. Sr. Sr. Sr. Fr. Jr. Fr. Jr. So. Jr. So. Jr.	Modpark, CA / Darks Cinfigural rhS Highlands Ranch, CO / Mountain Vista HS Springville, UT / Springville HS Columbus, OH / Dixle HS Fontana, CA / Heritage HS South Jordan, UT / Bingham HS Alpine, UT / Lone Peak HS Oakland, CA / CC of San Francisco Topeka, KS / Washburn Rural HS Orem, UT / Hawai'i San Marcos, CA / Mission Hills HS
Jr. So. Sr. Fr. Sr. Sr. Sr. Fr. Fr. Fr. So. Jr. So. Jr. Fr. Fr. Fr.	Moupark, CA / Voaks Ciritiani Nista HS Highlands Ranch, CO / Mountain Nista HS Springville, UT / Springville HS Columbus, OH / Divie HS Fontana, CA / Heritage HS South Jordan, UT / Bingham HS Apine, UT / Lone Peak HS Oakland, CA / CC of San Francisco Topeka, KS / Washburn Rural HS Orem, UT / Hawal'i San Marcos, CA / Mission Hills HS Bakersfield CA / Bakersfield HS
Jr. So. Sr. Sr. Sr. Sr. Sr. Fr. Jr. Fr. Jr. So. Jr. Fr. So. Jr. Sr.	Modpark, CA / Darks Ciritatian Nista HS Highlands Ranch, CO / Mountain Nista HS Springville, UT / Springville HS Columbus, OH / Divie HS Fontana, CA / Heritage HS South Jordan, UT / Bingham HS Alpine, UT / Lone Peak HS Oakland, CA / CC of San Francisco Topeka, KS / Washburn Rural HS Orem, UT / Hawai'i San Marcos, CA / Mission Hills HS Bakersfield, CA / Bakersfield HS Pleasant Hill, CA / Diablo Valley CC Sura, Eii' (Church College of NZ
Jr. So. Sr. Fr. Sr. Sr. Fr. Jr. Fr. So. Jr. Fr. So. Jr. Fr. So. So. So. So. So. So. So. So. So. So	Modpark, CA / Darks Ciritatian Nista HS Highlands Ranch, CO / Mountain Nista HS Springville, UT / Springville HS Columbus, OH / Divie HS Fontana, CA / Heritage HS South Jordan, UT / Bingham HS Alpine, UT / Lone Peak HS Oakland, CA / CC of San Francisco Topeka, KS / Washburn Rural HS Orem, UT / Hawai'i San Marcos, CA / Mission Hills HS Bakersfield, CA / Bakersfield HS Pleasant Hill, CA / Diablo Valley CC Sura, Eii' (Church College of NZ
Jr. So. Sr. Fr. Sr. Sr. Sr. Fr. Jr. Jr. Jr. Jr. Jr. So. Jr. Fr. So. Jr. So. Jr.	Modpark, CA / Darks Ciritatian Nista HS Highlands Ranch, CO / Mountain Nista HS Springville, UT / Springville HS Columbus, OH / Divie HS Fontana, CA / Heritage HS South Jordan, UT / Bingham HS Alpine, UT / Lone Peak HS Oakland, CA / CC of San Francisco Topeka, KS / Washburn Rural HS Orem, UT / Hawai'i San Marcos, CA / Mission Hills HS Bakersfield, CA / Bakersfield HS Pleasant Hill, CA / Diablo Valley CC Sura, Eii' (Church College of NZ
Jr. So. Sr. Fr. Sr. Sr. Fr. Jr. Fr. So. Jr. Fr. So. Jr. Fr. So. So. So. So. So. So. So. So. So. So	Moupark, CA / Voaks Ciritiani Nista HS Highlands Ranch, CO / Mountain Nista HS Springville, UT / Springville HS Columbus, OH / Divie HS Fontana, CA / Heritage HS South Jordan, UT / Bingham HS Apine, UT / Lone Peak HS Oakland, CA / CC of San Francisco Topeka, KS / Washburn Rural HS Orem, UT / Hawal'i San Marcos, CA / Mission Hills HS Bakersfield CA / Bakersfield HS

PRONUNCIATION GUIDE
Michael Alisaah-LEES-ah
Phillip Amone Ah-MOH-nay
Ross Apo AH-poh
Scott Arellano
Devon Blackmon Deh-VAHN
Bracken El-BakriEhl-BACK-ree
Alani Fua Ah-LAH-nee FOO-ah
Edward Fusi FOO-see
Taysom Hill
Adam Hine
Toloa'i Ho Ching
Terenn Houk
Marques Johnson MAR-cuhs
Solomone KafuSoh-loh-MOH-nay KAW-foo
Solomone KaluSon-Ion-IviOH-nay KAVV-Ioo
Kamalani Kaluhiokalani Kah-mah-LAH-nee
Kah-LOO-hee-oh-kah-LAH-nee
Tuni Kanuch
Bronson Kaufusi BRAWN-suhn Kaw-FOO-see
Teu KautaiTAY-oo KOW-tigh
Tejan Koroma Tee-JAHN Koh-ROH-mah
Harvey Langi LONG-ee
Ului Lapuaho
Paul LasikeLaw-SEE-kay
Tomasi Laulile
Jherremya Leuta-Douyere Jeremiah Lay-oo-tah
Doo-yair
Devin Mahina Mah-HEE-nah
Kai NacuaKigh Nah-KOO-ah
Keanu NelsonKee-AH-noo
Va'a Niumatalolo Vah-ah Nee-oo-MAH-TAH-loh-loh
Manoa Pikula Mah-NOH-ah Pee-KOO-lah
Skye PoVeyPoh-VAY
Jordan Preator
Graham RowleyROH-lee
Logan Taele
Sione Takitaki See-OH-nay TAH-kee-TAH-kee
Kesni Tausinga KEHZ-nee Tauw-SING-ah
Sae Tautu
Travis Tuiloma
Jake ZiolkowskiZihl-KAUW-skee
Coaches

#### Coaches

Robert Anae						 		Ah-NIGH
Mark Atuaia						 		.Ah-too-igh-ah
Garett Tujague						 		TOO-jay



2014 B	YU FOO	OTBALL								2014	GAN	/IE-BY-0	GAME S	TARTERS/S	UPERLATIVES/S	SCORING DRIVES-6
2014	OFFE	NSIVE	STAR	TER	S										2014 BYU 9	<b>UPERLATIVES</b>
GAME	<b>QB</b> Hill	RB	WR/RB		NR A Mathau		NR/TE	LT	LG		C	RG Ottai		RT	Overall record	4-4
UConn Texas	Hill	Lasike Lasike	M. Juerge Williams		M. Mathew M. Mathew		Mahina Mahina	Lapuah		ohnson ohnson			ngham ngham	Wesley Wesley	Home record	2-2
Houston	Hill	Williams	M. Juerge		M. Mathew		Vahina	Lapuah		ohnson			ngham	Wesley	Current streak	L2
Virginia	Hill	Lasike			M. Mathew		Houk	Lapuah		ohnson			ngham	Wesley	Road record	2-2
Utah St	Hill	Williams	M. Juerge	ens N	M. Mathew	rs Leslie H	Houk	Lapuah	io K.J	ohnson	Koror	na Kea	arsley	Wesley	Current streak	L2
UCF		Williams	Lasike		M. Mathew		Pearson	Lapuah		ohnson			nuch	Wesley	Neutral record	0-0
Nevada	Stewart		M. Juerge		M. Mathew		Houk		news K. J				nuch	Wesley	Current streak	N/A
BSU	Stewart			ens iv	M. Mathew	's Leslie i	Mahina	Lapuah	10 K.J	ohnson	Koror	ma Alle	πο	Wesley	Day games	1-0
			TERS												Current streak	1-0
GAME	LE	NT	-	RE		MLB	BLB		WLB	FC		BC	FS	KAT	Night games	3-4
UConn Texas	Rowle Rowle	,		Peck Peck		Stout Stout		louyere		Davis Davis		Preator Daniel	Bills Bills	PoVey Leavitt	Current streak	L4
Houston	Rowle	· · · · ·		Peck		Stout	Pikula		Alisa	Davis Davis		Daniel	Bills	Leavitt	Thursday game	s 1-1
Virginia	Rowle	· · · · ·		Peck		Stout		ouvere		J. John		Daniel	Bills	Leavitt	Current streak	L1
Utah St	Rowle	·	ma F	Peck	_	Leuta-Douyere			Kaufusi	J. John		Daniel	Bills	Leavitt	Friday games	1-2
UCF	Rowle			Peck		Stout	Pikula		Kaufusi	J. John		Davis	Bills	PoVey	Current streak	L2
Nevada	Rowle	·		Peck		Langi	Pikula		Kaufusi	Davis		Daniel	Nacua		BYU wins toss	3-3
BSU	Rowle	ey Tuilo	ina F	Peck	Warner	Stout	Pikula		Kaufusi	Davis		Daniel	Bills	PoVey	PVI Llogon toon	4.4

2014	BYU SCORIN	G DRIVES	
OTR	OPP.	SCORING PLAY	PLAYS-YDS-TOP
1st	UConn	Taysom Hill 7 yd run (Trevor Samson kick)	15-75-5:04
1st	UConn	Mitch Mathews 26 yd pass from Taysom Hill (Trevor Samson kick)	1-26-0:06
2nd	UConn	Adam Hine 7 vd pass from Taysom Hill (Trevor Samson kick)	5-46-1:21
2nd	UConn	Terenn Houk 35 yd pass from Taysom Hill (Trevor Samson kick)	5-69-1:30
4th	UConn	Taysom Hill 26 yd run (Trevor Samson kick)	6-90-1:35
1st	Texas	Trevor Samson 21 yd field goal	8-71-2:54
2nd	Texas	Trevor Samson 23 yd field goal	6-12-2:16
3rd	Texas	Taysom Hill 30 yd run (Trevor Samson kick)	9-75-2:54
3rd	Texas	Adam Hine 16 vd run (Trevor Samson kick)	5-55-1:09
3rd	Texas	Taysom Hill 2 yd run (Trevor Samson kick)	7-29-2:31
3rd	Texas	Taysom Hill 1 yd run (Trevor Samson kick)	4-24-1:08
4th	Texas	Adam Hine 8 yd run (Trevor Samson kick)	9-45-3:35
1st	Houston	Zac Stout safety	
1st	Houston	Jamaal Williams 11 yd run (Trevor Samson kick)	5-64-1:17
1st	Houston	Taysom Hill 5 yd run (Trevor Samson kick)	8-70-2:43
2nd	Houston	Mitch Mathews 6 yd pass from Taysom Hill (Trevor Samson kick)	16-87-5:14
3rd	Houston	Trevor Samson 26 yd field goal	17-82-5:37
4th	Houston	Jamaal Williams 2 yd run (Trevor Samson kick)	8-56-2:50
1st	Virginia	Trevor Samson 28 yd field goal	10-66-3:00
2nd	Virginia	Jordan Leslie 8 vd pass from Taysom Hill (Trevor Samson kick)	5-75-1:07
2nd	Virginia	Trevor Samson 37 yd field goal	4-4-1:00
3rd	Virginia	Taysom Hill 15 yd run (Trevor Samson kick)	6-49-1:43
Brd	Virginia	Jamaal Williams 2 vd run (Trevor Samson kick)	10-73-2:05
4th	Virginia	Mitch Juergens 50 vd pass from Taysom Hill (Trevor Samson kick)	6-66-1:49
4th	Virginia	Adam Hine 99 yd kickoff return (Trevor Samson kick)	
1st	Utah St	Taysom Hill 11 yd run (Trevor Samson kick)	5-75-1:16
2nd	Utah St	Mitch Mathews 25 yd pass from Taysom Hill (Trevor Samson kick)	9-75-2:44
Brd	Utah St	Trevor Samson 41 yd field goal	6-15-1:39
4th	Utah St	Trevor Samson 24 yd field goal	8-52-1:33
2nd	UCF	Trevor Samson 32 yd field goal	10-41-3:23
Brd	UCF	Colby Pearson 4 yd pass from Christian Stewart (Trevor Samson kick)	10-64-3:04
Brd	UCF	Devin Mahina 15 vd pass from Christian Stewart (Trevor Samson kick)	2-25-0:25
Brd	UCF	Devin Mahina 14 yd pass from Christian Stewart (Trevor Samson kick)	1-14-0:07
1st	Nevada	Paul Lasike 1 yd run (Trevor Samson kick)	12-97-3:03
2nd	Nevada	Paul Lasike 20 yd pass from Christian Stewart (Trevor Samson kick)	14-72-2:52
2nd	Nevada	Mitch Mathews 20 vd pass from Christian Stewart (Trevor Samson kick)	6-60-1:42
2nd	Nevada	Mitch Mathews 20 ya pass from Christian Stewart (Trevor Samson Kick)	16-90-4:11
1th	Nevada	Keanu Nelson 8 vd pass from Christian Stewart (Trevor Samson kick)	15-75-3:20
2nd	Boise State	Jamaal Williams 17 yd run (Trevor Samson kick)	13-65-4:19
2nd	Boise State	Colby Pearson 81 vd pass from Christian Stewart (Trevor Samson kick)	1-81-0:18
2nd 2nd	Boise State	Logan Taele safety	
3rd	Boise State	Fred Warner 20 yd interception return (Trevor Samson kick)	
4th	Boise State	Christian Stewart 2 yd run (Trevor Samson kick)	10-77-3:10

### ERLATIVES/SCORING DRIVES-6

BYU loses toss

BYU scores first Opp. scores first

BYU leads after 1Q

BYU trails after 1Q Tied after 1Q

BYU leads at half

BYU trails at half Tied at the half

BYU leads after 3Q

BYU trails after 3Q

BYU has more yards

Opp. has more yards

Turnovers are equal

Record in August

Record in September

Record in October

Vs. top-25 teams Streak

Vs. non-ranked teams

Streak

Streak

Streak

Streak

On ESPN

On ESPN2

On ESPNU

On ESPN3

On ABC

On NBC On Fox Sports

On BYUtv

On ESPNWS

On CBS Sports

BYU has more turnovers

Opp. has more turnovers

BYU scores 24 or more

Opp. scores 24 or more

BYU scores less than 24

Tied after 3Q

1-1 3-1

1-3

3-1 1-2

0-1

3-1 1-3

0-0

4-2

0-2

0-0

3-1

1-3

1-3

2-1

1-0

4-3

2-4

0-1

1-0

W1

3-0 WЗ

0-4

L4 1-0

W1

3-4

L4

3-3

0-1

0-0

0-0

0-0

0-0 0-0

1-0

0-0

0-0

#### **OFFENSIVE NOTES-7**

#### **BYU OFFENSE BY THE NUMBERS**



Senior quarterback Christian Stewart recorded his first rushing touchdown as a Cougar on a 2-yard run in the fourth quarter of the loss to Boise State.

Junior wide receiver Mitch Mathews had the No. 2 receiving game in BYU history with 16 catch-16 es vs. Nevada, the most since Jay Miller set an NCAA record with 22 catches in 1973. The next highest total for receptions in a game was 14 set by Reno Mahe in 2001 against Hawaii and Phil Odle in 1966 against UTEP.

Jamaal Williams needs 17 vards to pass Luke Stalev for sixth on the all-time rushing list at BYU. The junior also moved into a tie with Brian McKenzie for ninth in career rushing TDs with his fourth of the season and 23rd of his career.

36 Senior receiver our dar and the No. 5 longest active streak. Senior receiver Jordan Leslie has caught a pass in 36 consecutive games-tied for the

In the second quarter against Boise State Christian Stewart threw an 81-yard touchdown pass to Colby Pearson for the longest play from scrimmage this year and since McKay Jacobson's 79-yard touchdown catch from Max Hall in 2009 in a 52-0 win over Wyoming.

#21	JAMAA		IAMS	RB   6-0	0   206	JR.   F	ONTAN	A, CA   :	SUMM	IIT HS				
<ul> <li>Phil Steele Preseason All-Ind</li> <li>Named to watch lists for the ning Back Awards</li> <li>Has never lost a fumble in 4</li> <li>Moved into tie for 9th all-tim 17 yds to pass Luke Staley</li> </ul>						Maxwell, 6 career BYU ca	, Doak V rush att ireer rusl	Valker ai tempts h TDs (2	CAREER HIGHS Rushing Yards 219, @Nevada (2013) Long Rush 70, Idaho State (2013) Rushing TD 3, twice Receptions 7, @Notre Dame (2012) Receiving TD 1, @Georgia Tech (2012) Long Reception 39, @Georgia Tech (2012) All-purpose Yards 226, @Nevada (2013)					
GP	A	TT	YDS	Y/A	. I	NG	TD	RE	C	YDS	Y/R	LI	NG	TD
6	9	93	469	5.0		31	4	6		23	3.8	1	2	0
#7   C	HRISTI	AN ST	EWART	QB   6	6-2   208	3   SR.	OREM,	UT   SI	10M (	OLLEG	Ε			
• Became E season ag • Majoring in • Was No. 2 (2,881) at • Went 110 Boise Stat			on again ring in a No. 2 in 1) at Sn 110 co	st Utah ccounti the NJ ow Coll nsecuti	NState ng with CAA in lege in 2 ve pass	a mino TDs (37 2012 attemp	r in Jap 7) and N	anese Io. 6 in	pass y	rards	CARE Passing Y Att Comp Passing T Rush Att Rush YDS Rushing T	ards D	408 63 39 4 16 52	8, NEV (2014) 9, NEV (2014) 9, NEV (2014) 9, NEV (2014) 9, NEV (2014) 9, NEV (2014) 9, UCF (2014) 9, BSU (2014)
GP	EFFIC	COMP	ATT	YDS	Y/A	PCT	LNG	INT	TD	ATT	YDS	Y/A	LNG	TD
6	116.00	94	167	992	5.9	56.3	81	5	8	42	99	2.4	20	1
GP	EFFIC	(2,88 • Went Boise s	1) at Sn 110 co State ( <b>ATT</b>	ow Coll nsecuti 11th all- <b>YDS</b>	lege in 2 ve pass -time B <b>Y/A</b>	2012 attemp YU) <b>PCT</b>	ots befo	re throv	ving pi	ck vs. Rushing	Rush Att Rush YDS Rushing T STATS YDS	D Y/A	16 52 1 <b>LNG</b>	, NEV (201 , UCF (201 , BSU (201

#### #10 | MITCH MATHEWS | WR | 6-6 | 215 | JR. | BEAVERTON, OR | SOUTHRIDGE HS

	Against Nevada registered No. 2 receiving game in BYU history	CAREER HIGHS	
	with 16 catches, the most since Jay Miller set an NCAA record	Receptions Receiving Yards	16, NEV (2014) 182, NEV (2014)
- 0	with 22 catches in 1973	Receiving TD	3, @USU (2013)
2 3	• Totaled 182 yards and two touchdowns in 42-35 loss to Nevada		43, @USU (2013)
-11-	<ul> <li>Named CFPA Wide Receiver Honorable Mention (10/20)</li> </ul>	All-Purpose Yards	182, NEV (2014)
	Phil Steele Midseason All-Independent		

2014 RECEIVING STATS

GP	REC	YDS	Y/R	LNG	TD				
8	47	511	10.9	28	5				
#9   JORDAN LESLIE   WR   6-3   215   SR.   HOUSTON, TX   UTEP									

<ul> <li>Transferred to BYU with one year of eligibility left</li> <li>Caught six passes for 47 yards in loss vs. Nevada</li> <li>Notched a team-high 135 receiving yards vs. Utah State</li> <li>Graduated from UTEP with an electrical engineering degree</li> <li>Phil Steele Midseason All-Independent</li> </ul>	CAREER (@B' Receiving Yards Receiving TD Long Reception All-Purpose Yards	YU) HIGHS 7, @Texas 135, USU (2014) 1, UVa 53, USU (2014) 135, USU (2014)

#### 2014 RECEIVING STATS

GP	REC	YDS	Y/R	LNG	TD			
8	38	464	12.2	53	1			
#84   DEVIN MAHINA   TE   6-6   251   SB   ONTABIO, CA   UPLAND HS								

<ul> <li>Phil Steele Preseason All-Independent Second Team</li> <li>Named to the John Mackey Award Preseason Watch List</li> <li>First two TDs this season came just 25 seconds apart vs. UCF</li> <li>TD receptions against UCF were most by a BYU receiver since Cody Hoffman's at Wisconsin in 2013</li> <li>Received CFPA Tight End of the Week (10/13)</li> </ul>	CAREER HIGHS Receiving Yards Receiving TD Long Reception	4, twice 46, UCF (2014) 2, UCF (2014) 38, SDSU (2012)

#### 2014 RECEIVING STATS

GP	REC	YDS	Y/R	LNG	TD
8	11	103	9.4	16	2

#### BYU OFFENSE IN THE NCAA (as of 10/27) TEAM

Total Offense
Passing Offense
Rushing Offense
Scoring Offense
First Downs 25.3 (T-15)
3rd Down Conversions
4th Down Conversions
Blue Zone Conversions
Time of Possession
Sacks Allowed/game 3.25 (T-112)
Tackles for Loss Allowed/game 5.75 (61)

#### INDIVIDUAL

Receiving Touchdowns Mitch Mathews, 5 (T-40)	
Receiving Yards Mitch Mathews, 511 (71)	
Jordan Leslie, 464 (89)	
Receiving Yards/Game . Mitch Mathews, 63.7 (80)	
Receptions/Game Mitch Mathews, 5.9 (T-36)	
Jordan Leslie, 4.8 (T-79)	
Rushing Yards/Carry Jamaal Williams, 5.04 (66)	
Rushing Yards Jamaal Williams, 469 (91)	
Rushing Yards/Game . Jamaal Williams, 78.2 (60)	

#### **MAGIC NUMBERS RECORD UNDER MENDENHALL**

Scores 24 points or more
Scores less than 24 points
Scores more than 30 58-4
Scores more than 40 38-2
Scores more than 50 13-1

#### OTHER OFFENSIVE PLAYERS TO WATCH

#### #33 Paul Lasike, RB, Sr.

A former walk-on, Lasike was voted a team captain by his teammates and coaches this season. He is also an All-American rugby player at BYU. The senior caught his first receiving touchdown of his career in the loss to Nevada.

#### #28 Adam Hine, RB/KR, Jr.

At 6-foot-1 and 208 pounds, the junior back and kick returner uses his explosive speed to blow past opposing players. He returned a kickoff 99 yards for a touchdown against Virginia.

#### #19 Devon Blackmon, WR, Jr.

The transfer from Riverside Community College, Devon Blackmon, owns the longest play from scrimmage with a 56-yard reception against Virginia. He returns punts as well as lines up as a receiver on offense.

#### #57 De'Ondre Wesley, OL, Sr.

Wesley came to BYU in 2013 as a transfer from Diablo Valley College. He has started every game this season.

#### #24 Algernon Brown, RB, So.

"Algie" Brown, a sophomore, rushed for 234 yards and two touchdowns last season. In his second game back from injury, he led the team in rushing with 80 yards and recovered a fumble on punt coverage against UCF.

#### #56 Tejan Koroma, OL, Fr.

A true freshman and 5-A all-state player from Allen, Texas, Koroma earned a starting spot at center during fall camp.

### #87 Mitchell Juergens, WR, So.

With the graduation of JD Falslev, sophomore Mitchell Juergens has stepped in to fill the vacancy. He has 13 receptions for 188 yards and one touchdown.

#### **CHART TOPPERS**

#### **Rushing Yards (Career)**

1. Harvey Unga	5
6. Luke Staley	3
7. Jamaal Williams	7
8. Peter Van Valkenberg	2
9. John Ogden	3
10. Taysom Hill	)

#### **Rushing Touchdowns (Career)**

1. Luke Staley				 					41
6. Waymon Hamilton				 			 		29
8. Ronney Jenkins				 			 		24
8. Pete Van Valkenbur	g			 			 		24
9. Brian McKenzie				 			 		23
9. Jamaal Williams									23
11. Taysom Hill									22

#### QB Passing Yards (Career)

1. Ty Detmer	)31
14. Sean Covey	47
15. Brandon Doman	354
16. Taysom Hill	338

#### **QB** Rushing Yards (Career)

1. Taysom Hill
2. Eldon Fortie
3. Virgil Carter
4. Steve Young 1,084

#### THE BYU OFFENSE

- Go fast, go hard has been the mantra of offensive coordinator Robert Anae. In 2014 the team is averaging one play every 20.15 seconds for 80.38 plays per game. Last year with a new offense, the Cougars averaged 89.9 plays per game, the second most of any team in the country only behind Texas Tech. Comparatively, BYU ran 79.2 plays per game in 2012.
- BYU has not been shut out for 132 consecutive games. The last time the Cougars failed to score was in 2003 in a 3-0 loss to Utah. That loss was the only time BYU has not produced points since 1975. BYU has scored in the last 489 of 490 games since 1975.
- Running back Jamaal Williams is moving up the rushing leader boards at BYU. The junior is No. 7 at BYU in career rushing yards (2,477). He also earned the No. 7 spot in school history for career carries (476) and is ninth in BYU career rushing touchdowns (23).
- Quick scoring drive. The 81-yard TD pass to Colby Pearson constituted BYU's third-quickest scoring drive of the season.
- First downs. BYU's offense is averaging 25.3 first downs per game, tying it for No. 15 in the nation along with Nebraska and Marshall.
- Midseason All-Independent. Mitch Mathews, Jordan Leslie, Adam Hine and Ului Lapuaho were named Phil Steele Midseason All-Independent.

#### OFFENSIVE PLAYERS SEASON/CAREER HIGHS IN A GAME

Renialitan I G
DI PRIVERS LE DI PRIVERS LE UNIVERSIDO COM

#3 Rec. Rec. Yds Rec. TD Long Rec.	COLBY PEARSON WR 5, @BSU/same 109, @BSU/same 1, twice/same 81, @BSU/same	Rec. Rec. Yds Rec. TD	ON BLACKMON WR/PR 2, UVa/same 55, UVa/same 0/same 56, UVa/same 3, USU/same	Rec. TD Long Rec. K Ret. K Ret. Yds	25, @UConn/same 1, @UConn/same 9, @UConn/same 2, UVas/3, @UVa '13 132, UVa/same 1, UVa/same
<b>#7 CH</b> Comp.	<b>RISTIAN STEWART QB</b> 39, Nevada/same	P Ret. Yds	25, UVa/same 0/same		,
Attempts Pass Yds	63, Nevada/same 408, Nevada/same	Long P Ret	25, UVa/same	Rushes	<b>#33 PAUL LASIKE RB</b> 12, twice/15, TEX '13
Pass TD Long Pass	4, Nevada/same		AMAAL WILLIAMS RB 28, HOU/33, @UVa '13	Rush Yds	51, @UCF/101, @ND '13 1, Nevada/2, Hawai'i
Rushes	16, Nevada/same		139, HOU/		'12
Rush Yds Rush TD	52, @UCF/same 1, @BSU/same		219, @Nevada '13 2, HOU/3, twice	Rec.	14, HOU/46, @ND '13 5, Nevada/same
Long Rush		Ū.	31, @Texas/70, Idaho State '13	Rec. TD	69, Nevada/same 1, Nevada/same
#9 JORD	AN LESLIE WR(@UTEP 11-13)	Rec.	3, @BSU/7, @Notre Dame '12	Long Rec.	20, Nevada/25, Hawai'i '12
Rec.	7, @Texas/10, @Tulsa '12	Rec. Yards	12, @Texas/76, Oregon St. '12	#	84 DEVIN MAHINA TE
Rec. Yds	135, USU/218, @Tulsa '12		0/1, @GT '12 12, @Texas/39, @GT		4, @UCF/4, twice 46, @UCF/same
Rec. TD	1, UVa/two times 53, USU/75, @CSU '13	5		Rec. TD Long Rec.	2, @UCF/same 16, HOU/38, San Diego
Long noo.	00, 000/10, 0000 10	#24 AL	GERNON BROWN RB	Long 1000.	St.'12
#10	MITCH MATHEWS WR	Rushes	16, @UCF/twice		
Rec.	16, Nevada/same		80, @UCF/same		HELL JUERGENS WR/PR
Rec. Yds	182, Nevada/same		0/1, twice		4, Nevada/same
Rec. TD	2, Nevada/3, @USU '13	Long Rush	15, @Texas/23, Idaho		53, UVa/same
Long Rec.	28, USU/43, @USU '13	Dee	State '13		1, UVa/same
		Rec.	4, twice/same	0	50, UVa/same
Rec.	4, @UConn/same		44, @UConn/same	P Rel. P Ret. Yds	3, @Texas/same 26, @Texas/same
Rec. Yds	58, @UConn/same		25, @UConn/same		20, @ lexas/same 0/same
Rec. TD	1, @UConn/same	Long nec.	20, @000111/3d1116	Long P Ref	
Long Rec.	35, @UConn/same	#	28 ADAM HINE RB/KR	Long T ho	same
Long noo.	00, 600011/001110	Rushes "	6, @UConn/12, @HOU	K Ret.	3, Nevada/same
#13 K	URT HENDERSON WR	11001100	, , ,	K Ret. Yds	66, Nevada/same
Rec.	1, HOU/1, six times	Rush Yds	29, @Texas/141, Idaho	K Ret. TD	0/same
Rec. Yds	11, HOU/60, @USU '13			Long K Ret.	24, Nevada/same
Rec. TD	0/same	Rush TD	2, @Texas/same	-	
Long Rec.	11, HOU/60, @USU '13	Long Rush	16, @Texas/ 64, Idaho State '13		

3, @UConn/same

3.17

#### **BYU DEFENSE BY THE NUMBERS**

The defense is No. 17 in the country in opponent yards per rush attempt with 3.17.

The Cougar defense was responsible for nine points against Boise State with a second-quarter safety by Logan Taele and a third-quarter interception return for a touchdown by Fred Warner.

Senior defensive back Robertson Daniel is averaging 1.4 passes defended per game, ranking him in a tie for No. 15 among all FBS players.

20

15

The Cougars are tied for No. 20 in the nation for rushing plays of 10 or more yards allowed in 2014 with 27.



The Cougar defense ranks in a tie for 10th in the nation in rushing yards allowed per game with 113.3.

		• Name	ed to Na	234   SR agurski, v watch	Lomba							ER HIG	i <b>HS</b> 12, vs. Bois	e St. (201:
R	ALL ALL	<ul> <li>Tallied</li> <li>Notch Virgin</li> <li>Phil S</li> </ul>	d a pair ned nine iia	of sack e total ta lidseasc	s in the ackles, i	ncludin	g eight			vin over	Solo Assisted		8, vs. 6, vs. Bois	UVa (201-
014 DEF	ENSIVE ST	ATS AST	TOT	TFL/Y	SACK	YDS	INT	YDS	FF	FR	FRYD	QBH	PBU	BLKD
5	20	10	30	4.5/14	3.0	11	0	0	0	0	0	3	1	0
#20	CRAIG	BILLS	DB   6-	1   205	SR.   F	PROVO.	UT   TI	MPVIEV	V HS					
6		<ul> <li>Finish</li> <li>Playe</li> <li>Votec</li> <li>Phil S</li> </ul>	ned sec d in 40 d a 2014	e Nagur ond on games 4 team o lidseaso	the tear in his ca captain	n with 7 areer (o by tean	79 tackl nly miss nmates	sed one		3)	CARE Tackles Solo Assisted TFL INT	9 11	, @Notre D , vs Washir , @Notre D 5, @Notre I	gton (201 ame (201
014 DEF	ENSIVE ST	ATS AST	TOT	TFL/YDS	SACK	YDS	INT	YDS	FF	FR	FRYD	QBH	PBU	BLKD
7	34	13	47	0.5/1	0.0	0	1	0	0	0	0	0	2	0
44						10100 11	ne coac	hmarı	ried to I	BYU	Assisted TFL			
	ENSIVE ST	• Tallied break	up in th	ack on ne past t	the yea four gar	r vs. Bo nes	oise Sta	te and f	ifth pas	S	TFL Sacks		3, @Ne 2.1	vada (201 ), two tim
14 DEF GP 6	ENSIVE ST SOLO 16	<ul> <li>Tallied break</li> </ul>	d third s	ack on	the yea	r vs. Bo					TFL	<b>QBH</b> 4	3, @Ne	vada (201 ), two tim
<b>GP</b> 6	SOLO	Talliec break     Talliec     Son D     Phil S     He ha     and a     CFPA     Talliec	d third s tup in th TOT 22 ANIEL Steele P ad six ta a pass b A Honor d 10 tot ned six	ack on the past t <b>TFL/Y</b> 6.5/24	the yea four gar <b>SACK</b> 3.0 <b>-1   198</b> n All-Ind wo fum vs Texa ention D es in roa	r vs. Bo nes <b>YDS</b> 19 <b>  SR.   E</b> depend ble reco is efensive ad loss	INT 0 BROOK ent Firs overies, e Back at UCF	te and f YDS 0 LYN, N t Team one for of the V	ifth pas FF 0 Y   DE A rced fur Veek (9)	S FR 1 NZA JO nble (8)	TFL Sacks FRYD 0	QBH 4 Er Hig	3, @Ne 2. PBU 5 10, @Uta 7, @Uta , @Notre 1, @Hou	wada (201           D, two tim           BLKD           0           ah St (201           ah St (201           stor (201           stor (201
GP 6 #4   R	SOLO 16 COBERT	Talliec break Ars AST 6 SON D Phil S He ha and a CFPA Talliec Notch Neva Ars	d third s tup in th TOT 22 ANIEL Steele P ad six ta a pass b A Honor d 10 tot hed six da	ack on he past for the past of	the yea four gar <b>SACK</b> 3.0 •1 198 •1	r vs. Bo nes 19 SR. I ble reco s efensive ad loss d two p	INT 0 BROOK ent Firs overies, e Back at UCF ass bre	te and f YDS 0 LYN, NY t Team one for of the V akups i	ifth pas <b>FF</b> 0 <b>Y   DE A</b> rced fur Veek (9 n loss t	S FR 1 NZA JC nble (8) 0	TFL Sacks FRYD 0 CARE Tackles Solo Assisted TFL INT	QBH 4 ER HIG	3, @Ne 2, PBU 5 10, @Ut 7, @Ut 1, @Hou 1, @Hou	ah St (201 ah St (201 ame (201 iston (201 1, two time
GP 6 #4   R	SOLO 16 COBERT	<ul> <li>Talliec break</li> <li>ATS</li> <li>AST</li> <li>6</li> <li>SON D</li> <li>Phil S</li> <li>He ha and a</li> <li>CFPA</li> <li>Talliec</li> <li>Notch Neva</li> </ul>	d third s tup in th TOT 22 ANIEL Steele P ad six ta a pass b A Honor d 10 tot ned six	TFL/Y 6.5/24 DB 6- reseaso ackles, t preakup able Me al tackle	the yea four gar <b>SACK</b> 3.0 <b>-1   198</b> n All-Ind wo fum vs Texa ention D es in roa	r vs. Bo nes <b>YDS</b> 19 <b>  SR.   E</b> depend ble reco is efensive ad loss	INT 0 BROOK ent Firs overies, e Back at UCF	te and f YDS 0 LYN, N t Team one for of the V	ifth pas FF 0 Y   DE A rced fur Veek (9)	S FR 1 NZA JO nble (8)	TFL Sacks FRYD 0 CARE Tackles Solo Assisted TFL	QBH 4 Er Hig	3, @Ne 2. PBU 5 10, @Uta 7, @Uta , @Notre 1, @Hou	BLK BLK 0 ah St (2 ame (2 ston (2 ston (2 t, two t
GP 6 #4   R 014 DEF GP 7	SOLO 16 COBERT	Talliec break Ars Ast 6 Son D Phil S Phil S Phil S Phil S CFPA Talliec Notch Retur Playe Notch	d third s tup in th TOT 22 ANIEL Steele P ad six ta a pass b Honor d 10 tot ned six da TOT 33 MAI DL med fro d in all	ack on he past for the past of	the yea four gar SACK 3.0 -1   198 m All-Ind wo furm vs Texa ntion D es in roa kiles an SACK 0.0 235   SO mission es in 20	r vs. Bones YDS 19 SR. I depend ble reconstruction sefensive ad loss of d two p YDS 0 YDS 0 .   TOP in Sam 11	INT 0 BROOK ent Firs overies, a Back at UCF ass bre 1 1 EKA, K	te and f YDS 0 LYN, NY t Team one for one for of the V akups i YDS 32 S   WAS	ifth pas FF 0 Y   DE A ced fur Veek (9 n loss t FF 0 SHBUR	s <b>FR</b> 1 <b>INZA JO</b> nble (8) 0 <b>FR</b> 1 <b>N RURA</b>	TFL Sacks FRYD 0 CARE Tackles Solo Assisted TFL INT FRYD 2 XL HS	QBH 4 ER HIG 4 QBH	3, @Ne 2,1 PBU 5 iHS 10, @Uta 7, @Uta 7, @Uta 1, @Hou 1, @Hou 9 9	Ah St (20 ah St (20 ah St (20 ame (20 ston (20
GP         6           #4         R           014         DEF           014         DEF           7         7           #91         1	SOLO 16 COBERT ENSIVE ST SOLO 28	<ul> <li>Talliec break</li> <li>Ars</li> <li>AST</li> <li>6</li> <li>Son D</li> <li>Phil S</li> <li>He ha and a c CFPA</li> <li>Talliec</li> <li>Notch Neva</li> <li>AST</li> <li>5</li> <li>TUILO</li> <li>Retur</li> <li>Playe</li> <li>Notch again</li> </ul>	A third scup in the scup interval inter	ack on he past final formation of the past	the yea four gar SACK 3.0 -1   198 m All-Ind wo furm vs Texa ntion D es in roa kiles an SACK 0.0 235   SO mission es in 20	r vs. Bones YDS 19 SR. I Bole records efensive ad loss ad d two p YDS 0 YDS 0 .   TOP in Sam 11	INT 0 BROOK ent Firs overies, a Back at UCF ass bre 1 1 EKA, K	te and f YDS 0 LYN, NY t Team one for one for of the V akups i YDS 32 S   WAS	ifth pas FF 0 Y   DE A ced fur Veek (9 n loss t FF 0 SHBUR	s <b>FR</b> 1 <b>INZA JO</b> nble (8) 0 <b>FR</b> 1 <b>N RURA</b>	TFL Sacks FRYD 0 CARE Tackles Solo Assisted TFL INT FRYD 2 L HS CARE Tackles Solo Assisted Assisted	<b>QBH</b> 4 ER HIG 4 <b>QBH</b> 0	3, @Ne 2,1 PBU 5 iHS 10, @Uta 7, @Uta , @Notre 1, @Hou 9 9 iHS 5, @ 4, @ 2, 1, 1	BLKI           0           ah St (2C           ah St (2C

#### **DEFENSIVE NOTES-9**

#### BYU DEFENSE IN THE NCAA (as of 10/27) TEAM

Total Defense
Passing Defense
Rushing Defense 113.3 (T-10)
Scoring Defense
First Downs Allowed/Game 22.9 (T-96)
3rd Down Conversions
4th Down Conversions
Blue Zone Conversions
Sacks/Game 1.88 (T-78)
Tackles for Loss/Game 6.0 (T-63)
Turnovers Gained
Yards allowed per play 5.37 (T-60)
Passes broken up

#### INDIVIDUAL

Fumbles Forced Jherremya Leuta-Douyere, 2 (T-23)
Fumbles Recovered Rob Daniel, 2 (T-13)
Passes Defended/Game Rob Daniel, 1.4 (T-15)

#### MAGIC NUMBERS RECORD UNDER MENDENHALL

Allows 24 points or less	 	 75-11
Allows more than 24 points	 	 11-27

#### OTHER DEFENSIVE PLAYERS TO WATCH

#### #44 Remington Peck, DL, Jr.

A junior defensive end, Peck is the only starter from last season's D-line to return to the starting lineup (Manumaleuna went to the NFL, Kaufusi switched to linebacker). He was named a team captain by his peers for the 2014 season.

#### #42 Michael Alisa, LB, Sr.

Originally recruited as a linebacker, Alisa played that position as a freshman before switching to running back as a sophomore and junior. He had a sack in the loss to Nevada

#### #2 Dallin Leavitt, DB, So.

As a true freshman, Leavitt saw time in all 13 games last season and started one. He earned the starting nod to replace three-year starter Daniel Sorensen (now with the Kansas City Chiefs) at the KAT position. He has 31 tackles through seven games.

#### #15 Michael Davis, DB, So.

Originally recruited to BYU as a wide receiver, Davis made the switch to defense last year. He played WR in spring but was switched back to DB in fall camp. Davis is the fastest player on the team, running a 4.4 40-yard dash. He led the team against Nevada with a career highs of nine tackles and eight solo tackles. He also registered two pass breakups.

#### #43 Jherremya Leuta-Douyere, LB, Jr.

Forced a fumble in the game at UCONN and Texas. Achieved a career-high seven tackles, five solo, against UVa.

#### #47 Zac Stout, LB, Sr.

Reunited with high school teammate Alani Fua for his senior season, Stout played on the BYU roster from 2010-2012. He led the team with 10 total tackles against UConn and recorded a safety for first points of the game against Houston.

#### #92 Graham Rowley, DL, Jr.

Rowley played in all 13 games and started three in 2011 as a sophomore before leaving BYU to serve an LDS mission in Chicago. A native of Hawaii, Rowley earned a starting spot on the defensive line after not being on a roster since 2011.

#### #12 Kai Nacua, DB, So.

After Craig Bills left the UCF game due to injury, Las Vegas native Kai Nacua came in and made a career-high seven total tackles and an interception. He started against Nevada and totaled four total tackles and one tackle for loss.



#### THE BYU DEFENSE

**BYU's run defense has been dominant.** At 113.3 rushing yards allowed per game, BYU ranks in a tie for No. 10 in the country.

• In the past nine seasons, BYU has finished ranked in the top 25 in various national statistical categories 61 times on defense. Currently, BYU ranks in the top 25 in defensive rushing yards per game and in opponent rushing yards per attempt and total pass breakups.


Lengthening the field. The Cougars have allowed 27 rushing plays of 10 or more yards this season, ranking them in a tie at No. 20 in the nation. For the 2013 season, BYU allowed opponents 54 run plays of 10 yards or more to rank No. 26 in the country.


• **Defensive touchdown.** Against Boise State, freshman linebacker Fred Warner had BYU's first defensive touchdown on a 20-yard interception return in the third quarter. It was the first since Bronson Kaufusi's against Idaho State in 2013.

• Safety. Junior defensive lineman Logan Taele tackled Boise State's Jay Ajayi in the end zone for the defense's second safety of the year. The other one came on Zac Stout's tackle for loss against Houston.

#### **DEFENSIVE PLAYERS SEASON/CAREER HIGHS IN A GAME**

		#2 DALLIN LEAVITT DB	TFL	1, Nevada/1, two times	Sacks	1, @UConn/same
	Tackles	7, @Texas/same	Sacks	0/same		
	Solo	6, @Texas/same		#20 CRAIG BILLS DB		#53 SIONE TAKITAKI LB
	Assisted	3, @UConn/3 two times	Tackles	10, UVa/15, @ND '13	Tackles	3, @UConn/same
	TFL	2, @Texas/same	Solo	8, USU/9, Wash. '13	Solo	2, twice/same
den an	Sacks	1, @Texas/same	Assisted	5, UVa/11, @ND '13	Assisted	2, @UConn/same
			TFL	0.5, UVa/1.5, @ND '13	TFL	2, @UCF/same
	#41	ROBERTSON DANIEL DB	Sacks	0/same	Sacks	2, @UCF/same
	Tackles	10, @UCF/ 10, two				
		times		#22 MANOA PIKULA LB		#62 LOGAN TAELE DL
L	Solo	7, @UCF/7, two times	Tackles	6, @BSU/same	Tackles	4, twice/same
	Assisted	3, @UCF/3, four times	Solo	4, twice/4, three times	Solo	4, @Texas/same
	TFL	0/1, @HOU	Assisted	3, @UCF/4, @ ND '13	Assisted	3, Nevada/same
	Sacks	0/1, @HOU	TFL	1, twice/2, @Nevada '13	TFL	1, twice/2, ISU '13
			Sacks	0/1, three times		0/1, ISU '13
		#5 ALANI FUA LB		,		
	Tackles	9, UVa/12, Boise St. '13		#34 FRED WARNER LB	#9	) BRONSON KAUFUSI LE
	Solo	8, UVa/same	Tackles	6, @UCF/same		7, @BSU/7, GT '13
	Assisted	3, @UConn/6, two times		5, USU/same		5, twice/5, three times
-	TFL	1, three times/2, Texas		2, @UCF/same		, ,
			TFL	1, USU/same		2, twice/3, @Nevada '13
and a	Sacks	2, HOU/2, two times		0/same		2, @UConn/2, two times
2	ouono	2,1100,2,010 41100	Guono	0,04110	Cacho	2, 000011, 2, 000 0.000
		#7 SKYE POVEY DB		#42 MICHAEL ALISA LB		#91 TRAVIS TUILOMA DL
	Tackles	10, @UConn/same	Tackles	4, twice/same	Tackles	5, @UCF/same
	Solo	7, UVa/same	Solo	3, twice/same	Solo	4, @UCF/4, two times
	Assisted	5, @UConn/same	Assisted	3, @UConn/same	Assisted	2, twice/same
R	TFL	1, two times/1, three	TFL	1, twice/1 three times	TFL	3, @UCF/same
		times	Sacks	1, Nevada/same	Sacks	0/0
2	Sacks	1, @UConn/same				
			#43 JHE	RREMYA LEUTA-DOUYERE LB	#	92 GRAHAM ROWLEY DL
	#1	1 JORDAN PREATOR DB	Tackles	6, UVa/same	Tackles	3, twice/3, three times
	Tackles	5, @Texas/same	Solo	5, UVa/2, three times	Solo	2, three times/same
5	Solo	5, @Texas/same	Assisted	4, @UConn/same	Assisted	1, six times/3, UCF '11
	Assisted	1, twice/same	TFL	1, @BSU/1.5, @UVa '13	TFL	0/1.5, New Mexico St
1000	TFL	1, twice/same	Sacks	0/same		'11
1		T, LWICE/Sallie	000010	0/001110		
	Sacks	1, @Texas/same	Cacho	0/84110	Sacks	0/1, two times
		,		4 REMINGTON PECK DL	Sacks	0/1, two times
		,	#4			0/1, two times
		1, @Texas/same	<b>#4</b> Tackles	4 REMINGTON PECK DL	#99	
	Sacks	1, @Texas/same #12 KAI NACUA DB	#4 Tackles Solo	4 REMINGTON PECK DL 4, USU/7, Utah '13	<b>#99</b> Tackles	MARQUES JOHNSON DL
	Sacks Tackles	1, @Texas/same #12 KAI NACUA DB 7, @UCF/same	#4 Tackles Solo Assisted	4 REMINGTON PECK DL 4, USU/7, Utah '13 2, USU/4, GT '13	<b>#99</b> Tackles Solo	MARQUES JOHNSON DL 4, twice/7, @Nevada '13 4, USU/7, @Nevada '13
	Sacks Tackles Solo Assisted	1, @Texas/same #12 KAI NACUA DB 7, @UCF/same 6, @UCF/two times	#4 Tackles Solo Assisted TFL	<b>4 REMINGTON PECK DL</b> 4, USU/7, Utah '13 2, USU/4, GT '13 2, twice/3, Utah '13	<b>#99</b> Tackles Solo Assisted	MARQUES JOHNSON DL 4, twice/7, @Nevada '13 4, USU/7, @Nevada '13
ときたした	Sacks Tackles Solo	1, @Texas/same #12 KAI NACUA DB 7, @UCF/same 6, @UCF/two times 1, three times/four times	#4 Tackles Solo Assisted TFL	4 REMINGTON PECK DL 4, USU/7, Utah '13 2, USU/4, GT '13 2, twice/3, Utah '13 1.5, USU/same	<b>#99</b> Tackles Solo Assisted	MARQUES JOHNSON DL 4, twice/7, @Nevada '13 4, USU/7, @Nevada '13 3, @UCF/same .5, @UCF/2, @Nevada
	Sacks Tackles Solo Assisted TFL	1, @Texas/same #12 KAI NACUA DB 7, @UCF/same 6, @UCF/two times 1, three times/four times 0/2, ISU '13	#4 Tackles Solo Assisted TFL	4 REMINGTON PECK DL 4, USU/7, Utah '13 2, USU/4, GT '13 2, twice/3, Utah '13 1.5, USU/same	<b>#99</b> Tackles Solo Assisted TFL	MARQUES JOHNSON DL 4, twice/7, @Nevada '13 4, USU/7, @Nevada '13 3, @UCF/same
とれたと	Sacks Tackles Solo Assisted TFL	1, @Texas/same #12 KAI NACUA DB 7, @UCF/same 6, @UCF/two times 1, three times/four times 0/2, ISU '13	#4 Tackles Solo Assisted TFL Sacks	4 REMINGTON PECK DL 4, USU/7, Utah '13 2, USU/4, GT '13 2, twice/3, Utah '13 1.5, USU/same 1, USU/1, four times	<b>#99</b> Tackles Solo Assisted TFL	MARQUES JOHNSON DL 4, twice/7, @Nevada '13 4, USU/7, @Nevada '13 3, @UCF/same .5, @UCF/2, @Nevada '13
とれられ	Sacks Tackles Solo Assisted TFL	1, @Texas/same #12 KAI NACUA DB 7, @UCF/same 6, @UCF/two times 1, three times/four times 0/2, ISU '13 0	#4 Tackles Solo Assisted TFL Sacks Tackles	4 REMINGTON PECK DL 4, USU/7, Utah '13 2, USU/4, GT '13 2, twice/3, Utah '13 1.5, USU/same 1, USU/1, four times #47 ZAC STOUT LB	<b>#99</b> Tackles Solo Assisted TFL	MARQUES JOHNSON DL 4, twice/7, @Nevada '13 4, USU/7, @Nevada '13 3, @UCF/same .5, @UCF/2, @Nevada '13
とれたってし	Sacks Tackles Solo Assisted TFL Sacks	1, @Texas/same #12 KAI NACUA DB 7, @UCF/same 6, @UCF/two times 1, three times/four times 0/2, ISU '13 0 #15 MICHAEL DAVIS DB	#4 Tackles Solo Assisted TFL Sacks Tackles Solo	4 REMINGTON PECK DL 4, USU/7, Utah '13 2, USU/4, GT '13 2, twice/3, Utah '13 1.5, USU/same 1, USU/1, four times #47 ZAC STOUT LB 10, @UConn/same	<b>#99</b> Tackles Solo Assisted TFL	MARQUES JOHNSON DL 4, twice/7, @Nevada '13 4, USU/7, @Nevada '13 3, @UCF/same .5, @UCF/2, @Nevada '13





#### **SPECIAL TEAMS NOTES-11**

#### **BYU SPECIAL TEAMS BY THE NUMBERS**

Junior Adam Hine is No. 4 in the nation in yards per kickoff return with 34.57.

In 2014 punter Scott Arellano already has 15 punts of 50 or more yards. His 2013 season total 15 was 13. 44.6

BYU is averaging 44.6 yards per punt in 2014, ranking No. 13 nationally.



Scott Arelleno's 76-yard punt surpassed his career-high of 73 set last year against Wisconsin.



Kicker Trevor Samson is 100 percent on PATs with a perfect 33 of 33. The last time BYU missed an extra-point kick was in 2012.

#### ABELLANO | P/H | 6-1 | 190 | SB | SANTA YNEZ CA | FOOTHILL COLLEG #23 | SC

	ARELLAND [F/II] 0-1 [ 190 ] Sh. [ SANIA TNEZ, CA [ 100 THEE C	OLLLGL	
	Phil Steele Preseason All-Independent Second Team	CAREER HIGH	IS
	CFPA Honorable Mention Punter of the Week (9/8)	Punts	10, @UCF (2014)
0	CFPA National Punt Performer of the Week (9/22)	Yards Punt Average	435, @UCF (2014) 55.0, UVa (2014)
3	• FBS Independent Special Teams Player of the Week (9/22, 10/27)	Long Punt	55.0, 0Va (2014) 76. @BSU (2014)
	Already has 15 punts of 50 or more yards–2013 total was 13	Punts inside 20	4, three times
	Phil Steele Midseason All-Independent	Punts 50+	3, four times (2014)

#### 2014 PUNTING STATS

ſ	PUNT	YDS	AVG	LNG	IN20	50+	FC	TB	BLK
[	40	1784	44.6	76	14	15	12	1	0

#### #28 | ADAM HINE | KR/RB | 6-1 | 208 | JR. | SANTA CLARA, UT | SNOW CANYON HS

Phil Steele Preseason All-Independent First Team as a kick returner     Second taughteurse receiving a making and returning a kick off	CAREER HIGHS
I I	

• Return	euar	KICKOII	99 .	yarus	101	а	louchdown	vs.	virginia	

2014 PUN	NT RETUR	RN STATS				RUSHING	STATS				KICK RE	TURN STA	ATS		
GP	ATT	YDS	Y/A	LNG	TD	ATT	YDS	Y/A	LNG	TD	KR	YDS	AVG	LONG	TD
2	0	0	N/A	N/A	0	19	55	2.9	16	2	7	242	34.6	99	1

#### #27 | TREVOR SAMPSON | K | 5-11 | 183 | SR. | FRESNO, CA | FRESNO CITY COLLEGE

- Went 5-5 on PATs in season opener at UConn
- Scored 11 points in wins 5-5 on PATs and 2-2 on F

at Texas and against Virginia, going	Lo
FGs	M
00	

CAREER H	IGHS
ongest FG	37 yards, UVa (2014)
Aost PATs	5, twice (2014
Aost Points	11 . UVa (2014

5, @Wisc (2013)

132, UVa (2014) 66.0, UVa (2014) 99, UVa (2014)

2014 KICKOFF STATS FIELD GOAL STATS									PAT STAT	s						
6	GΡ	NO	YDS	AVG	0-19	20-29	30-39	40-49	50+	FGM	FGA	PCT	XPM	XPA	PCT	PTS
	7	7	359	51.3	0-0	5-5	2-3	1-2	0-0	8	10	80.0	33	33	100.0	57



#### BYU SP. TEAMS IN THE NCAA (as of 10/27

TEAM
Yards/Punt Return
Yards/Kick Return
Punting Average
Net Punting
Kickoffs
Opponent Kick Returns
Opponent Punt Returns
Field Goal Percentage80.0% (T-31)
Field Goals Made
PAT Kicking 100% (T-1)

#### INDIVIDUAL

Punt Yards/Game S	cott Arellano, 223.0 (46)
Yards/Punt	Scott Arellano, 44.6 (16)
Kickoff Return Yards/Gam	eAdam Hine, 40.3
(T-67)	
Yards/Kickoff Return	Adam Hine, 34.57 (4)

### OTHER SPECIAL TEAMERS

#### #96 Kevin O'Mary, DS, Sr.

The senior returns for his second season as the deep snapper. O'Mary, who is 6-foot-4, 241 pounds will use his size and speed to lead the punt coverage team this season.

#### #19 Devon Blackmon, WR/PR, Jr.

Riverside City College transfer Devon Blackmon has chipped in on punt return duties, averaging 6.6 yards per return with a long of 25.

#87 Mitchell Juergens, WR/PR/KR, So. Sophomore Mitchell Juergens has stepped in to help out with return duties. Against Nevada he had three kickoff returns for 66 yards, including a long of 24.

#### #23 Garrett Juergens, DB/KR, So.

Sophomore Garrett Juergens, twin brother of Mitchell, stepped in to assist on kick returns against Boise State. He finished the game with 99 yards on five returns with a long of 31.

#### SPECIAL TEAMS LOOK

With an emphasis on special teams, the 2011 squad adopted an "old school" Cougar logo to represent the special teams. The Cougar head with the cap became the face of the team, donning special teamers practice gear along with the special teams flag carried out each game by a selected special teams player.



#### HEAD COACH BRONCO MENDENHALL YEARS AT BYU

10th year as head coach, 12th at BYU YEARS OVERALL 26th year

Entering his tenth season as head coach at Brigham Young University, Bronco Mendenhall has restored the Cougars' reputation as one of the nation's top college football programs. Taking over a BYU team that in 2005 was coming off three consecutive losing seasons, Mendenhall has guided his teams to nine straight bowl appearances, two outright conference championships before football independence in 2011, and regular national top-25 rankings.

Under Mendenhall's leadership, BYU has earned an 86-38 record to rank 12th in total wins among all FBS teams since 2005. Mendenhall also ranks 12th in winning percentage at .694 among active coaches with at least five years of FBS experience.

The Cougars finished the 2013 season with an 8-5 record after playing one of the toughest schedules in school history. BYU earned six of its eight wins over bowl teams, including then-No. 15 Texas, and faced nine bowl teams overall. Under Mendenhall BYU is one of only 12 programs to earn a bowl invitation each of the past nine years. Only Florida State (7) has achieved more than BYU's six bowl victories over that timeframe.

The Cougars set a program record with four consecutive bowl wins from 2009-12, helping Mendenhall become the first BYU head coach to win six bowls in a seven-year span. The Cougars received nine straight bowl invitations for the first time since a string of 17 consecutive bowl bids under Hall of Fame coach LaVell Edwards from 1978 through 1994. Mendenhall is the only coach in BYU football history to take his first nine teams to a bowl game, and is winning at the same pace as the legendary Edwards. Through his 116 games as BYU head coach, Mendenhall has a record of 82-34—almost identical to Edwards' 116-game mark of 83-32-1.

In 2006, Mendenhall was named the American Football Coaches Association Region IV Coach of the Year following an 11-2 season In addition, the Football Writers Association

an 11-2 season. In addition, the Football Writers Association of America named Mendenhall one of nine finalists for the prestigious Eddie Robinson Coach of the Year Award.

He has also served as the defensive coordinator for much of his tenure as the head coach. BYU has consistently fielded one of the nation's strongest defenses under Mendenhall's direction. Mendenhall's defense excels at keeping opponents out of the end zone, averaging a No. 20 national ranking in scoring defense over the past eight seasons, including three top-10 ratings. In 2012, the Cougars featured one of the greatest defenses in school history, allowing just 266.1 yards, including 86.9 rushing yards, and 14.0 points per game. Ranked No. 3 in total defense, No. 3 in scoring defense and No. 2 in rushing defense, the Mendenhall-coached unit held its first six opponents under 300 total yards (part of a streak of 12 consecutive such games dating back to 2011) and kept opposing offenses without a touchdown six times during the year. Adjusting to the team's up-tempo offense in 2013, BYU's defense ranked No. 12 in yards per play allowed despite defending more plays than all but four teams nationally. Only two teams that defended as many plays ranked better than the Cougars at defending their turf.

Another hallmark of Mendenhall's program has been the emphasis on balance and priorities in the many other facets of life outside of football. Reflecting that emphasis, BYU consistently received the most academic all-conference honorees each season as a conference member, while six Cougar student-athletes have earned seven Academic All-America citations under Mendenhall. Only four programs have had more Academic All-America citations during Mendenhal's tenure. In addition, BYU tops all FBS programs for the most selections to the NFF Hampshire Honor Society (3.2 GPA over college career) since the program began in 2007.

Mendenhall was elected in 2013 to the American Football Coaches Association Board of Trustees as the District 8 Representative and also serves on the Ethics Committee. He began his coaching career as a graduate assistant at his alma mater, Oregon State. He later coached at Snow College, Northern Arizona, became the youngest defensive coordinator in the Pac-10 at Oregon State, then went to Louisiana Tech and New Mexico before coming to BYU as a defensive coordinator in 2003.

COACHING EXPERIENCE Brigham Young (2003-present) Head coach (2005-present) Defensive Coordinator (2003-04)

New Mexico (1998-2002) Assistant Head Coach (2002) Defensive Coordinator; Secondary (1998-2002)

Louisiana Tech (1997) Secondary

Oregon State (1995-96) Defensive Coordinator; Secondary (1996) Defensive Line (1995)

Northern Arizona (1993-94) Co-Defensive Coordinator; Secondary (1994) Secondary (1993)

Snow College (1991-92) Defensive Coordinator; Secondary

Oregon State (1989-90) Graduate Assistant; Defensive Line

#### PLAYING CAREER

Two-year starter at Oregon State (1986-87); Played safety and linebacker; Team Captain ('87); Leo Gribkoff Memorial Award ('87) given to the most inspirational player; played at Snow College JC (1984-85) and was a Gridwire All-American; Team Captain; NJCAA National Champions (11-0); played at American Fork H.S. (1980-83)

EDUCATION American Fork High School (1984) Oregon State (1988; B.S., Phys. Ed.) Oregon State (1990; Masters of Education, Exercise Physiology)

HOMETOWN Alpine, Utah

#### PERSONAL/FAMILY

Married to Holly Johnston of Missoula, Mont. They have three sons, Cutter, Breaker and Raeder. His older brother, Mat, played football at BYU from 1975-79, before spending four years in the NFL with the Washington Redskins. Another brother, Marty, was a former Mr. Utah bodybuilder. Mendenhall's father, Paul, was a defensive end at BYU from 1953-54.

#### COACH MENDENHALL/COACHES NOTES-12

#### **BYU OFFENSIVE STAFF**

Off. coord./Asst. HC Robert Anae (Field)

2013-present BYU offensive coordinator, assistant head coach; 2011-12 Arizona offensive line coach and run game coordinator; 2005-10 BYU offensive coordinator, inside receivers coach; 2000-04 Texas Tech offensive line coach; 1997-98 UNLV offensive line and run game coordinator; 1996 Boise State offensive line coach; 1992-05 Ricks College offensive line coach; 1990-91 BYU offensive grad assistant; 1986-87 Hawai'i offensive grad assistant.

### Quarterbacks Jason Beck (Booth)

2013-present BYU quarterbacks coach; 2012 - Simon Fraser offensive coordinator; 2009-11 Weber State quarterbacks coach; 2008 LSU offensive intern; 2007 BYU offensive intern.

#### Running Backs Mark Atuaia (Field) 2013-present BYU running backs coach.

Offensive Line Garett Tujague (Field)

2013-present BYU offensive line coach; 2007-12 College of the Canyons head coach; 1998-06 College of the Canyons assistant head coach, offensive line coach.

#### Receivers

Guy Holliday (Booth)

2013-present BYU receivers coach; 2008-12 UTEP wide receivers coach and recruiting coordinator; 2007 Cornell wide receivers coach; 2003-06 Mississippi State wide receivers coach; 2000-02 Wide receivers and tight ends coach; 1995, 1998-99 Alabama State offensive coordinator and receivers state; 1995: Alabama State quarterbacks coach; 1992-94 Tuskegee offensive coordinator and running backs coach; 1991 Clark-Atlanta running backs coach

Grad. Asst.	(Offense)
Grad. Asst.	(Offense)

Matt Edwards (Field) Preston Hadley (Field)

#### **BYU DEFENSIVE STAFF**

#### Def. Coord./Secondary Nick Howell (Field)

2013-present BYU defensive coordinator and secondary coach; 2011-2012 BYU secondary coach and special teams coach; 2010 BYU outside linebackers coach; 2008-09 BYU defensive graduate assistant; 2007 BYU defensive intern; 2004-06 Ben Lomond High (Ogden, UT) head coach; 2003 Weber High (North Ogden, UT) defensive coordinator; 2002 Sky View High (Smithfield, UT) defensive line coach.

#### Defensive Line Steve Kaufusi (Field)

2002-present BYU defensive line coach; 1997-01 Utah defensive ends coach; 1995-96 Utah defensive line coach; 1994 Utah graduate assistant.

#### Inside Linebackers

#### Paul Tidwell (Field)

2011-present BYU inside linebackers coach; 2005-10 BYU inside linebackers/recruiting coordinator; 2004 BYU special teams coordinator; 2002-03 BYU running backs/special teams coordinator; 2000-01 BYU running backs/recruiting coordinator; 1999-00 Louisiana Tech tight ends and special teams coach; 1998 Louisiana Tech defensive backs coach; 1995-97 Eastern Arizona Junior College head coach; 1988-94 Snow College head coach; 1984-87 Snow College defensive coordinator; 1979-83 North Sanpete (Mt. Pleasant, UT) head coach; 1978 Richfield High (Richfield, UT) head coach.

#### Out. LB /Sp. Teams Kelly Poppinga (Booth)

2013-present BYU outside linebackers and special teams coach; 2011-2012 BYU outside linebackers coach; 2010 BYU defensive graduate assistant and interim outside linebacker coach; 2009 BYU defensive intern.

Grad. Asst. (Defense) Brandon Bradley (Booth) Grad. Asst. (Defense) Shane Hunter (Booth)



TEAM OFFENSE SCORED 70 POINTS OR MORE: BYU: 2001, Tulane (W, 70-35) Opp: 2001, Hawaii (L, 72-45)

SCORED 60-69 POINTS: BYU: 2005, vs. Air Force (W, 62-41) Opp: 2001, Hawai'i (L, 72-45)

SCORED 50-59 POINTS: BYU: 2013, Idaho State (W, 59-13) Opp: 2014, at Boise State (L, 55-30)

### SCORED DOUBLE-DIGITS EVERY QUARTER:

BYU: 2009, 10, 14, 21, 14 at UNLV (W, 59-21) Opp: 2007, 14, 17, 14, 10 at Tulsa (L, 47-55)

#### DID NOT SCORE A TOUCHDOWN: BYU: 2010, at TCU (L, 3-31) Opp: 2012, vs. San Diego State (W, 20-6)

**TOTAL OFFENSE 600 YARDS OR MORE:** BYU: 2014, 601 vs. NEV (L, 42-35) Opp: 2014, 637 at Boise State (L, 55-30)

TOTAL OFFENSE 500-599 YARDS: BYU: 2014, 523 vs. Houston (W, 33-25) Opp: 2014, 519 vs. UVa (W, 41-33)

#### TOTAL OFFENSE 200 YARDS OR LESS: BYU: 2012, 200 at Boise State (L, 7-6)

Opp: 2012, 187 at New Mexico State (W, 50-14)

# **PASSING 500 YARDS OR MORE:** BYU: 2007, 537 at Tulsa (L, 47-55) Opp: 2001, 543 at Hawaii (L, 45-72)

PASSING 400-499 YARDS: BYU: 2014, 408 vs. NEV (L, 42-35) Opp: 2014, 410 at Boise State (L, 55-30)

PASSING 300-399 YARDS: BYU: 2014, 308 at UConn (W, 35-10) Opp: 2014, 389 at UCF (L, 31-24)

PASSING 51-100 YARDS: BYU: 2013, 98 at Nevada (W, 28-23) Opp: 2012, 40 at Georgia Tech (W, 41-17)

PASSING 50 YARDS OR LESS: BYU: 2003, 41 vs. Utah (L, 3-0) Opp: 2012, 40 at Georgia Tech (W, 41-17)

### PASSING 10 COMPLETIONS OR LESS: BYU: 2012, 8 at Boise State (L, 7-6) Opp: 2013, 10 Georgia Tech (W, 38-20)

PASSING 5 TOUCHDOWNS OR MORE: BYU: 2012, 6 at New Mexico State (W, 50-14) Opp: 2008, 5 at Utah (L, 48-24)

RUSHING 300 YARDS OR MORE: BYU: 2014, 323 vs Houston (W, 33-25) Opp: 2010, 409 at Air Force (L, 14-35)

**RUSHING 200-299 Yards:** BYU: 2014, 248 at Texas (W, 41-7) Opp: 2014, 227 at Boise State (L, 55-30)

RUSHING 51-100 YARDS: BYU: 2014, 63 at Boise State (L, 55-30) Opp: 2014, 63 at UCF (L, 31-24)

RUSHING 50 YARDS OR LESS: BYU: 2011, 11 vs. Utah (L, 54-10) Opp: 2014, 10 vs. Houston (W, 33-25)

RUSHING ZERO YARDS OR LESS: Opp: 2012, minus-5 vs. WSU (W, 30-6)

RUSHING 60 ATTEMPTS OR MORE: BYU: 2014, 62 vs Houston (W, 33-25) Opp: 2010, 65 at Air Force (L, 14-35)

**RUSHING 50-59 ATTEMPTS:** BYU: 2014, 59 at Texas (W, 41-7) Opp: 2013, 53 Georgia Tech (W, 38-20)

# RUSHING 4 TOUCHDOWNS OR MORE: BYU: 2014, 5 at Texas (W, 41-7) Opp: 2010, 4 vs. Air Force (L, 14-35) **FIRST DOWNS 30 OR MORE:** BYU: 2014, 38 vs. NEV (L, 42-35) Opp: 2014, 35 vs. UVa (W, 41-33)

FIRST DOWNS 10 OR LESS: BYU: 2010, 10 at TCU (L, 3-31) Opp: 2012, 10 at New Mexico State (W, 50-14)

#### THIRD-DOWN CONVERSION 70% OR MORE:

BYU: 2011, 71% (10/14) vs. New Mexico St (W, 42-7) Opp: 2005, 78% (7/9) at Wyoming (W, 35-21)

THIRD-DOWN CONVERSION 75% OR MORE: BYU: 2011, 79% (11/14) at Oregon State (W, 38-28) Opp: 2005, 78% (7/9) at Wyoming (W, 35-21)

THIRD-DOWN CONVERSION 80% OR MORE: BYU: 2010, 92% (12/13) vs. Colorado State (W, 49-10)

THIRD-DOWN CONVERSION 90% OR MORE: BYU: 2010, 92% (12/13) vs. Colorado State (W, 49-10)

#### INDIVIDUAL OFFENSE ALL-PURPOSE 200-299 YARDS:

BYU: 2013, J. Williams 226 at Nevada (W, 28-23) Opp: 2011, J. Poyer 222 at Oregon State (W, 38-28)

ALL-PURPOSE 300 YARDS OR MORE: BYU: 2007, A. Collie 366 at Tulsa (L, 47-55)

#### ALL-PURPOSE 2 PLAYERS 100 YARDS OR MORE: BYU: 2014, J. Williams 139, T. Hill 160 vs. Houston (W, 33-25)

Opp: 2014, D. Spencer 133, D. Ayers 107 vs. Houston (W. 33-25)

#### ALL-PURPOSE 3 PLAYERS 100 YARDS OR MORE:

BYU: 2014, M. Juergens 112, P. Lasike 140, M. Mathews 182, vs. NEV (L, 42-35) Opp: 2014, S. Williams-Rhodes 108, J. McNichols 128, J. Ajayi 144, T. Sperbeck 148, at Boise State (L, 55-30)

#### TOUCHDOWNS SCORED 4 OR MORE IN A QUARTER:

BYU: 1952, D. Felt (4 rushing) at San Jose State (L. 44-27) NCAA Record

TOUCHDOWNS SCORED 4 OR MORE IN A HALF: BYU: 2010, L. Ashworth (4 receiving) at CSU (W, 49-10)\*

#### **INDIVIDUAL PASSING** PASSING 600 YARDS OR MORE:

BYU: 1993, J. Walsh 619 at Utah State (L, 56-58) Opp: Never

### PASSING 500-599 YARDS:

BYU: 2007, M. Hall 537 yds at Tulsa (L, 55-47) Opp: 2001, N. Rolovich 543 Hawaîi (L, 72-45)

### PASSING 400-499 YARDS: BYU: 2014, C. Stewart 408 vs. NEV (L, 42-35) Opp: 2014, G. Hedrick 410 at Boise State (L, 55-30)

PASSING NO TOUCHDOWNS: BYU: 2014, T. Hill at Texas (W, 41-7) Opp: 2014, G. Lambert vs. UVa (W, 41-33)

#### PASSING 25-29 COMPLETIONS: BYU: 2014, T. Hill 28 at UConn (W, 35-10) Opp: 2014, C. Fajardo 26 vs. NEV (L, 42-35)

PASSING 30-39 COMPLETIONS: BYU: 2014, C. Stewart 39 vs. NEV (L, 42-35) Opp: 2014, J. Holman 30 at UCF (L, 31-24)

PASSING 40-49 COMPLETIONS: BYU: 2005, J. Beck 41 vs. Boston College (L, 3-20)

PASSING 50 ATTEMPTS OR MORE: BYU: 2014, C. Stewart 63 vs. NEV (L, 42-35) Opp: 2014, J. Holman 51 at UCF (L, 31-24)

# PASSING 3 TOUCHDOWNS: BYU: 2014, C. Stewart 3 at UCF (L, 31-24) Opp: 2014, D. Garretson 3 vs. USU (L, 35-20)

PASSING 4 TOUCHDOWNS: BYU: 2014, C. Stewart 4 vs. NEV (L, 42-35) Opp: 2014, G. Hedrick 4 at Boise State (L, 55-30)

## PASSING 5 TOUCHDOWNS:

BYU: 2012, J. Lark 6 at New Mexico State (W, 50-14)

PASSING 6 TOUCHDOWNS: BYU: 2012, J. Lark 6 at New Mexico State (W. 50-14)

PASSING 7 TOUCHDOWNS OR MORE: BYU: 2008, M. Hall 7 vs. UCLA (W, 59-0)

### INDIVIDUAL RECEIVING

RECEIVING 150-199 YARDS: BYU: 2014, M. Mathews 182 vs. NEV (L, 42-35) Opp: 2013, D. Spencer 186 at HOU (W, 47-46)

THE LAST TIME . . . (OFFENSE)-13

RECEIVING 200 YARDS OR MORE: BYU: 2008, D. Pitta 213 vs. Northern Iowa (W, 41-17)

#### RECEIVING 10-14 RECEPTIONS:

BYU: 2013, C. Hoffman 12 vs. Washington (L, 31-16) Opp: 2014, D. Spencer 10 vs. Houston (W, 33-25)

RECEIVING 15 RECEPTIONS OR MORE:

BYU: 2014, M. Mathews 16 vs. NEV (L, 42-35)

#### 10 RECEIVERS WITH AT LEAST 1 CATCH:

BYU: 2014, 10 vs. NEV (L, 42-35) Opp: 2014, 11 vs. UVa (W, 41-33)

#### **RECEIVING 3 TOUCHDOWNS:**

BYU: 2013, Mitch Mathews 3 at Utah State (W, 31-14) Opp: 2007, C. Heinz 3 at Tulsa (L, 55-47)

**RECEIVING 4 TOUCHDOWNS OR MORE:** 

BYU: 2012, C. Hoffman 5 at New Mexico State (W, 50-14)

#### RECEIVING 50-69 YARD TOUCHDOWN:

BYU: 2014, M. Juergens 50 yards from T. Hill vs. UVa (W, 41-33) Opp: 2013, D. Daniels 61 yards from T. Rees at Notre Dame (L, 23-13)

RECEIVING 70-YARD TOUCHDOWN OR MORE: BYU: 2014, C. Pearson 81 at Boise State (L, 55-30) Opp: 2014, T. Sperbeck 78 at Boise State (L, 55-30)

#### RECEIVING TWO 100-YARD RECEIVERS:

BYU: 2014, J. Leslie 135, M. Mathews 117 vs. USU (L, 35-20)

## INDIVIDUAL RUSHING RUSHING 20-29 CARRIES:

BYU: 2014, T. Hill 26, J. Williams 24 vs Houston (W, 33-25) Opp: 2014, J. Ajayi 26 at Boise State (L, 55-30)

RUSHING 30-34 CARRIES:

BYU: 2013, T. Hill 31 vs. Washington (L, 31-16) Opp: 2012, D.J. Harper 31 at Boise State (L, 7-6)

RUSHING 35 CARRIES OR MORE:

BYU: 1976, J. Blanc 36 vs. Wyoming (L, 29-34) Opp: 2003, J. Jones 35 at Notre Dame (L, 33-14)

#### RUSHING 100-149 YARDS: BYU: 2014, J. Williams 139 vs. Houston (W, 33-25)

Opp: 2014, J. Ajayi 118 at Boise State (L, 55-30)

RUSHING 150-199 YARDS: BYU: 2014, T. Hill 160 vs. Houston (W, 33-25) Opp: 2013, J. White 150 at Wisconsin (L, 27-17)

#### RUSHING 200 YARDS OR MORE:

BYU: 2013, J. Williams 219 at Nevada (W, 28-23) Opp: 2001, H. Childs 237 vs. Colorado State (W, 56-34)

#### RUSHING TWO 100-YARD RUSHERS:

BYU: 2014, T. Hill 160, J. Williams 139 vs. Houston (W, 33-25) Opp: 2012, Riddick 143, C. Wood 114 at Notre Dame (L, 17-14)

#### RUSHING THREE 100-YARD RUSHERS:

BYU: 2001, L. Staley 142, B. Doman 116, B. McDonald 110; vs. Tulane (W, 70-35)

#### RUSHING 5 TOUCHDOWNS OR MORE:

BYU: 2001, L. Staley 5 vs. Colorado State (W, 56-34)

**RUSHING 4 TOUCHDOWNS:** 

BYU: 2005, C. Brown 4 vs. Air Force (W, 62-41) Opp: 2002, C. Harridge 4 Air Force (L, 52-9)

RUSHING 3 TOUCHDOWNS: BYU: 2014, T. Hill 3 at Texas (W, 41-7) Opp: 2011, J. White 3 vs. Utah (L, 54-10)

RUSHING 50-69-YARD TOUCHDOWN: BYU: 2013, J. Williams 66 yards at Nevada (W, 28-23) Opp: 2011, P. McCarty 82 yards vs. Idaho (W, 42-7)

RUSHING 70-YARD TOUCHDOWN OR MORE:

DYU: 2013, J. Williams 70 yards vs. Idaho State (W, 59-13) Opp: 2011, P. McCarty 82 yards vs. Idaho (W, 42-7)

#### **TEAM DEFENSE**

TACKLES 90-99: BYU: 2013, 96 vs. Boise State (W, 37-20) Opp: 2014, 95 vs. Houston (W, 33-25)

TACKLES 100 OR MORE: BYU: 2009, 110 vs. Air Force (W, 38-21) Opp: 2013, 117 at Houston (W, 47-46)

TACKLES 3 WITH DOUBLE-DIGITS: BYU: 2013, U. Unga 17, S. Hadley 12, A. Fua 12 vs. Boise State (W, 37-20) Opp: 2014, J. McNeal 11, C. Garrett 10, E. Mitchell 10 vs. NEV (L, 42-35)

#### TACKLES 4 WITH DOUBLE-DIGITS:

BYU: 2009, Denney 13, Johnson 11, Doman 11, Jorgensen 10 vs. Air Force (W, 38-21) Opp: 2013, Oliphant 16, Taylor 15, McDonald 13, Mathews 12, Stewart 10, McMillian 10 at HOU (W, 47-46)

SACKS 5 OR MORE: BYU: 2012, 5 at New Mexico State (50-14) Opp: 2014, 6 vs. NEV (L, 42-35)

**TURNOVERS CAUSED 4-5:** BYU: 2014, 4 at UCF (L, 31-24) Opp: 2014, 4 vs. USU (L, 35-20)

TURNOVERS CAUSED 6 OR MORE: BYU: 2008, 6 vs. Wyoming (W, 44-0) Opp: 2011, 7 vs. Utah (L, 54-10)

INTERCEPTIONS 4 OR MORE: BYU: 2006, 4 vs. UNLV (W, 52-7) Opp: 2008, 5 at Utah (L, 24-48)

FUMBLES RECOVERED 3-4: BYU: 2014, 3 at Texas (W, 41-7) Opp: 2014, 3 vs. NEV (L, 42-35)

FUMBLES RECOVERED 5 OR MORE: Opp: 2011, 6 vs. Utah (L, 54-10)

FUMBLES FORCED 5 OR MORE: BYU: 2008, 5 vs. Northern Iowa (W, 41-17) Opp: 2011, 7 vs. Utah (L, 54-10)

SAFETY WAS SCORED: BYU: 2014, at Boise State (L, 55-30) Opp: 2013, at Houston (W, 47-46)

#### **INDIVIDUAL DEFENSE** TACKLES 15 OR MORE:

BYU: 2013, U. Unga 19, C. Bills 15 at Notre Dame (L, 23-13) Opp: 2014, T. Plummer 17 at UCF (L, 31-24)

TACKLES FOR LOSS 4 OR MORE: BYU: 2012, K. Van Noy 4.5 at Utah (L, 24-21) Opp: 2014, T. Plummer 4.5 at UCF (L, 31-24)

SACKS 2: BYU: 2014, S. Takitaki 2 at UCF (L, 31-24) Opp: 2014, K. Correa 2 at Boise State (L, 55-30)

SACKS 3:

BYU: 2007, J. Jorgensen 3 vs. Colo. St. (W, 35-16) Opp: 2014, M. Brown 3 at Texas (W, 41-7)

SACKS 4 OR MORE: BYU: 1999, S. Gali 4 vs. New Mexico (W, 31-7) Opp: 2008, J. Hughes 4 vs. TCU (L, 32-7)

INTERCEPTION RETURNED FOR A TD:

BYU: 2014, F. Warner at Boise State (20 yds) (L, 55-30) Opp: 2013, D. Mathews at HOU (29 yds) (W, 47-46)

INTERCEPTIONS 2:

BYU: 2010, A. Rich vs. UTEP (W, 52-24) Opp: 2013, T. Bates at HOU (W, 47-46)

INTERCEPTIONS 3 OR MORE:

BYU: 2000, T. Smith vs. Wyoming (W, 19-7)

#### FUMBLE WAS RETURNED FOR A TD:

BYU: 2012, K. Van Noy vs. San Diego State (N) (W, 23-6) Opp: 2012, M. Lee at Utah (L, 24-21)

#### FUMBLE FORCED 2:

BYU: 2011, B. Ogletree 2 vs. Oregon St (W, 38-28) Opp: 2012, K. Smith 2 at San Jose State (L, 20-14)

FUMBLE RECOVERIES 3 OR MORE: BYU: 2005, J. Luettgerodt at Wyoming (W, 35-21)

SPECIAL TEAMS SCORED 15 OR MORE POINTS KICKING: BYU: 2013, J. Sorensen 16 vs. Texas (W, 40-21) Opp: 2014, I. Frye 15 vs. UVa (W, 41-33)

FIELD GOAL 40-49 YARDS: BYU: 2014, T. Samson 41 vs. USU (L, 35-20) Opp: 2014, B. Zuzo 44 vs. NEV (L, 42-35)

FIELD GOAL 50 YARDS OR MORE: BYU: 2006, J. McLaughlin 53 yards at Air Force (W, 33-14) Opp: 2013, K. Brindza 51 yards at Notre Dame (L, 23-13)

FIELD GOAL WAS BLOCKED: BYU: 2014, M. Mathews at UCF (L, 31-24) Opp: 2013, J. Jones at Notre Dame (L, 23-13)

FIELD GOAL BLOCKED FOR A TOUCHDOWN: BYU: 2001, R. Denney at SDSU (W, 59-21)

FIELD GOALS 4 OR MORE CONVERTED: BYU: 2013, J. Sorensen 4 vs. Texas (W, 40-21) Opp: 2014, I. Frye 4 vs. UVa (W, 41-33)

FIELD GOAL GAME-WINNING: BYU: 2001, at Mississippi State (W, 41-38) Opp: 2006, at Arizona (L, 16-13)

PAT 10 OR MORE CONVERTED: BYU: 2001, M. Payne 10 vs. Tulane (W, 70-35)

BLOCKED A PAT: BYU: 2012, R. Tiavalea at San Jose State (L, 20-14) Opp: 2012, B. Yap vs. Hawaii (W, 47-0)

TWO-POINT PAT WAS CONVERTED: BYU: 2011, R. Nelson vs. TCU (L, 38-28) Opp: 2014, H. Henderson vs. NEV (L, 42-35)

KICKOFF RETURN TEAM 150 YARDS OR MORE: BYU: 2011, 167 vs. TCU (L, 38-28) Opp: 2013, 168 vs. Washington (L, 31-16)

KICKOFF RETURN 100 TOTAL YARDS OR MORE: BYU: 2014, A. Hine 132 vs. UVa (W, 41-33) Opp: 2014, M. Johnson 142 at Texas (W, 41-7)

KICKOFF RETURN 50-99 YARDS: BYU: 2014, A. Hine 99 vs. UVa (W, 41-33) Opp: 2014, R. Hall 58 at UCF (L, 31-24)

KICKOFF RETURN 100 YARDS: BYU: 1996, J. Dye vs. UTEP (W, 40-18)

KICKOFF RETURN FOR A TOUCHDOWN: BYU: 2014, A. Hine vs. UVa (W, 41-33) Opp: 2013, J. Ross vs. Washington (L, 31-16)

PUNT RETURN TEAM 100 YARDS OR MORE: BYU: 2013, 107 vs. Mid. Tenn. (W, 37-10)

PUNT RETURN FOR A TD:

BYU: 2013, J. Falslev vs. MTSU (W, 37-10) Opp: 2001, C. Owens at Hawaîî (L, 72-45)

#### PUNT WAS BLOCKED:

BYU: 2012, by K. Van Noy at San Diego State (N) (W, 23-6)

Opp: 2013, by C. Milton Georiga Tech (W, 38-20)

PUNT BLOCKED FOR A TOUCHDOWN: BYU: 2004, by G. Lovely at Air Force (W, 41-24) Opp: 2005, by C. Wells, TD by G. Rybak vs. Air Force (W, 62-41)

#### PUNT 60-69 YARDS:

BYU: 2014, S. Arellano 65 vs. UVa (W, 41-33) Opp: 2014, A. Vozenilek 62 vs. UVa (W, 41-33)

#### PUNT 70 YARDS OR MORE:

BYU: 2014, S. Arellano 76 at Boise State (L, 55-30) Opp: 2011, T. Campbell 73 at Ole Miss (W, 14-13)

#### THE LAST TIME . . . (DEFENSE, SPEC. TEAMS, GENERAL)-14

PUNT AVERAGE 50 OR MORE (min. 3): BYU: 2014, S. Arellano 55.0 vs. UVa (W, 41-33) Opp: 2014, A. Vozenilek 50.7 vs. UVa (W, 41-33)

DID NOT PUNT DURING ENTIRE GAME: BYU: 2011, vs. San Jose State (W, 29-16)

GENERAL DEFEATED A RANKED OPPONENT: BYU: 2014, at No. 25 Texas (W, 41-7) Opp: 2014 vs USU (L, 35-20)

THE LAST TIME OVERTIME WAS PLAYED: BYU: 2014, at UCF (L, 31-24)

TEAM WAS AHEAD AT HALF AND LOST: BYU: 2014, vs. NEV (ahead 28-13, lost 42-35) Opp: 2014, vs. UVa (ahead 16-13, lost 41-33)

SHUTOUT BY OPPONENT IN FIRST HALF: BYU: 2013, at Nevada (W, 28-23) Opp: 2014, at Texas (W, 41-7)

SHUTOUT BY OPPONENT IN SECOND HALF: BYU: 2013, vs. Washington (L, 31-16) Opp: 2012, vs. San Diego State (W, 23-6)

SHUTOUT BY OPPONENT: BYU: 2003, vs. Utah (L, 3-0) Opp: 2012, vs. Hawaii (W, 47-0)

PENALTIES 10 OR MORE: BYU: 2014, 12 vs. UVa (W, 41-33) Opp: 2014, 12 vs USU (L, 35-20)

PENALTY YARDS 100 OR MORE: BYU: 2014, 133 vs. UVa (W, 41-33) Opp: 2014, 105 vs USU (L, 35-20)

PENALTIES 1 OR LESS: BYU: 2010, vs. Nevada (L, 13-27) Opp: 2011, vs. Tulsa (W, 24-21)

NO TURNOVERS: BYU: 2014 vs. UVa (W, 41-33) Opp: 2014 vs. NEV (L, 42-35)

TIME OF POSSESSION 40 MINUTES OR MORE: BYU: 2010, 45:01 vs. San Diego State (W, 24-21) Opp: 2014, 40:55 vs. UVa (W, 41-33)



## Box Score (Final) 2014 BYU Cougars BYU Cougars vs UConn (Aug 29, 2014 at East Hartford, Conn.)

Score by Ouarters	1	2	3	4	Total
BYU Cougars	14	14	0	7	35
UConn	0	7	0	3	10

- Qtr
   Time
   Scoring play

   1st
   09:56
   BYU HILL, Taysom 7 yd run (SAMSON, Trevor kick), 15-75 5:04

   09:35
   BYU MATHEWS, Mitch 26 yd pass from HILL, Taysom (SAMSON, Trevor kick), 1-26 0:06

   2nd
   09:13
   BYU MATHEWS, Mitch 26 yd pass from HILL, Taysom (SAMSON, Trevor kick), 5-46 1:21

   02:33
   UCONN MARRINER, Josh 1 yd run (PUVOL, Bobby kick), 6-52 2:16
   01:03

   01:03
   BYU HOUK, Terenn 35 yd pass from HILL, Taysom (SAMSON, Trevor kick), 5-69 1:30

   4th
   11:48
   UCONN PUVOL, Bobby 35 yd field goal, 10-37 3:58

   04:06
   BYU HILL, Taysom 26 yd run (SAMSON, Trevor kick), 6-90 1:35

	BYU	UCONN
FIRST DOWNS	27	23
RUSHES-YARDS (NET)	37-205	31-71
PASSING YDS (NET)	308	284
Passes Att-Comp-Int	36-28-0	48-25-1
TOTAL OFFENSE PLAYS-YARDS	73-513	79-355
Fumble Returns-Yards	0-0	0-0
Punt Returns-Yards	2-24	11
Kickoff Returns-Yards	2-45	6-114
Interception Returns-Yards	1-0	0-0
Punts (Number-Avg)	3-43.0	4-35.8
Fumbles-Lost	2-2	1-1
Penalties-Yards	15-150	8-90
Possession Time	26:28	33:32
Third-Down Conversions	5 of 12	8 of 17
Fourth-Down Conversions	1 of 1	1 of 4
Red-Zone Scores-Chances	2-3	2-5
Sacks By: Number-Vards	4-18	1-1

RUSHING: BYU Cougars-HILL, Taysom 12-97; LASIKE, Paul 9-49; BROWN, Algernon 6-35; HINE, Adam 6-15; JUERGENS, Mitch 1-5; CARTER, Nate 3-4, UConn-DELORENZO, Max 9-38; MARRINER, Josh 9-27; NEWSOME, Arkeel 3-10; JOHNSON, Ron 3-9; FEAGLES, Blake 1-6; COCHRAN, Casey 1-minus 6; WHITMER, Chan 5-minus 13.

PASSING: BYU Cougars-HILL, Taysom 28-36-0-308. UConn-COCHRAN, Casey 17-31-1-171; WHITMER, Chan 8-17-0-113

RECEIVING: BYU Cougars-MATHEWS,Mitch 5-62; HOUK,Terenn 4-58; BROWN,Algernon 4-44; LASIKE,Paul 4-23; PEARSON,Colby 3-47; HINE,Adam 3-25; LESLIE,Jordan 2-22; JUERGENS,Mitch 2-19; MAHINA,Devin 1-8. UConn-DAVIS, Geremy 7-96; SRBAMS, Kamal 3-38; MCQUILLAN, Sean 3-33; BLOOM, Alec 2-24; THOMAS, Noel 2-18; FOXX, Deshon 2-6; NEWSOME, Arkeel 1-18; MARRINER, Josh 1-17; BRADLEY, Dhamee 1-15; JOHNSON, Ron 1-11; MYERS, Tommy 1-3; CLAX, Jazzmar 1-3.

INTERCEPTIONS: BYU Cougars-BILLS.Craig 1-0, UConn-None.

FUMBLES: BYU Cougars-BROWN, Algernon 1-1; MATHEWS, Mitch 1-1. UConn-DELORENZO, Max 1-1.

BYU Cougars (1-0) vs. UConn (0-1) Date: Aug 29, 2014 • Site: East Hartford, Conn. • Stadium: Rentschler Field Attendance: 35150

Kickoff time: 7:02 pm • End of Game: 10:31 pm • Total elapsed time: 3:29 Officials: Referee: Tracy Jones; Umpire: Greg Brenner; Linesman: Chad Lorance; Line Judge: Lance Thompson; Back Judge: Keith Parham; Field Judge: Dan Gallagher; Side Judge: George Liotus; Alternate: Andy Prince; Temperature: 75 • Wind: S at 7 • Weather: Clear and mild

# Box Score (Final) 2014 BYU Cougars BYU Cougars vs No. 25 Texas (Sep 06, 2014 at Austin, Texas)

Score by Quarters	1	2	3	4	Total
BYU Cougars	3	3	28	7	41
No. 25 Texas	0	0	7	0	7

Qtr	Time	Scoring play
1	02.20	DVU CANCON Travers 21 and field evel 0, 71 2-54

- 2nd 3rd

- 03:30 BYU SAMSON, Trevor 21 yd field goal, 6-71 2:54 06:34 BYU SAMSON, Trevor 29 yd field goal, 6-12 2:16 12:06 BYU HILL, Taysom 30 yd run (SAMSON, Trevor kick), 9-75 2:54 09:22 BYU HINE, Adam 16 yd run (SAMSON, Trevor kick), 7-55 1:09 05:51 BYU HILL, Taysom 2 yd run (SAMSON, Trevor kick), 7-29 2:31 04:33 BYU HILL, Taysom 1 yd run (SAMSON, Trevor kick), 4-24 1:08 00:29 UT Harris, John 13 yd pass from Swoopes, Tyrone (Rose, Nick kick), 13-75 4:04 08:05 BYU HINE, Adam 8 yd run (SAMSON, Trevor kick), 9-45 3:35 4th

	BYU	UT
FIRST DOWNS	28	15
RUSHES-YARDS (NET)	60-248	35-82
PASSING YDS (NET)	181	176
Passes Att-Comp-Int	28-18-1	31-20-1
TOTAL OFFENSE PLAYS-YARDS	88-429	66-258
Fumble Returns-Yards	0-0	1-4
Punt Returns-Yards	4-24	1-6
Kickoff Returns-Yards	1-19	7-142
Interception Returns-Yards	1-30	1-0
Punts (Number-Avg)	4-47.2	8-42.6
Fumbles-Lost	2-1	3-3
Penalties-Yards	6-40	6-64
Possession Time	34:13	25:47
Third-Down Conversions	6 of 15	3 of 15
Fourth-Down Conversions	1 of 2	1 of 2
Red-Zone Scores-Chances	6-6	1-2
Sacks By: Number-Yards	3-18	6-35

RUSHING: BYU Cougars-HILL,Taysom 24-99; WILLIAMS,Jamaa 19-89; HINE,Adam 4-29; BROWN,Algernon 6-29; CARTER,Nate 3-4; LASIKE,Paul 1-2; Team 3-minus 4. No. 25 Texas-Gray, Johnathan 14-47; Brown, Malcolm 14-28; Swoopes, Tyrone 7-7.

PASSING: BYU Cougars-HILL.Taysom 18-28-1-181, No. 25 Texas-Swoopes, Tyrone 20-31-1-176.

RECEIVING: BYU Cougars-LESLIE,Jordan 7-85; BROWN,Algernon 4-40; MATHEWS,Mitch 4-24; HOUK,Terenn 1-14; WILLIAMS,Jamaa 1-12; MAHINA,Devin 1-6. No. 25 Texas-Harris, John 8-77; Shipley, Jaxon 5-36; Johnson, Marcus 2-20; Swaim, Geoff 2-14; Joe, Lorenzo 1-22; Gray, Johnathan 1-5; Brown, Malcolm 1-2.

INTERCEPTIONS: BYU Cougars-ALISA, Mike 1-30. No. 25 Texas-Diggs, Quandre 1-0

FUMBLES: BYU Cougars-WILLIAMS, Jamaa 1-0; HILL, Taysom 1-1. No. 25 Texas-Harris, John 1-1; Gray, Johnathan 1-1; Johnson, Marcus 1-1.

#### BYU Cougars (2-0) vs. No. 25 Texas (1-1) Date: Sep 06, 2014 • Site: Austin, Texas • Stadium: DKR Texas Memorial Attendance: 93463

Kickoff time: 6:36 PM • End of Game: 9:54 PM • Total elansed time: 3:18 Alckon Line: 0:30 PM • End or Game: 9:34 PM • Idial elapsed Line: 3:18 Officials: Referee: Mike Defey Linpire: Robert Richeson, Linesman: Al Green, Line judge: Walt Coleman; Back judge: Terry White; Field judge: Nick Lave; Side judge: Shane Standley; Alternate: Carlos Owens; Temperature: 95 • Wind: SE 9 mph • Weather: Sunny; 39% humidity

SACKS (UA-A): BYU Cougars-KAUFUSI, Bronso 2-0; STOUT, Zac 1-0; POVEY, Skye 1-0. UConn-ASHIRU, Jeffers 0-1; STAPLETON, Cam 0-1.

TACKLES (UA-A): BYU Cougars-STOUT,Zac 6-4; POVEY,Skye 5-5; DAVIS,Michael 7-1; BILLS,Craig 4-1; LEUTA-DOUYERE 1-4; KAUFUSI,Bronso 3-1; LEAVITT,Dalin 1-3; ALISA,Mike 1-3; PREATOR,OR,Jordan 2-1; TAKITAKI,Sione 1-2; HEDER,Austin 1-2; FUA,Alani 0-3; PEARSON,Colby 1-1; KAUTAI,Teu 1-1; PECK,Remington 0-2; TUILOMA,Travis 0-2; PIKULA,Manoa 1-0; TAELE,Logan 1-0; HINE,Adam 1-0; MAHINA,Devin 1-0; WARNER,FRED 0-1; ROWLEY,Graham 0-1. UCOnn-STEWART, Graham 5-6; VANN, Marquise 5-6; ASHIRU, Jeffers 4-7; ADAMS, Andrew 5-3; JONES, Byron 2-3; FRANK, Reuben 0-5; JOSEPH, Junior 1-3; SUMMERS, Jamar 2-1; ADEYEMI, Kenton 2-1; MELIFONWU, Obi 2-1; MCBRYDE, B.J. 0-3; FAUKASI, Foley 2-0; MYERS, Mikal 1-1; WILLIMS, Jhavo 1-1; CAMPENNI, Julia 0-2; ORMSBY, Cole 1-0; THOMAS, Noel 1-0; MARDER, Ellis 1-0; WALSH, Matthew 1-0; STAPLETON, Cam 0-1; HICKS, Jon 0-1; GREEN, John 0-1.

UConn

#### Game Starters DVII Courses

ыю	Couga	ars	UCon	n	
Pos	##	OFFENSE	Pos	##	OFFENSE
WR	10	MATHEWS, Mitch	WR	4	FOXX, Deshon
WR	9	LESLIE, Jordan	WR	85	DAVIS, Geremy
LT	71	LAPUAHO,Ului	LT	71	LEVY, Richard
LG	67	JOHNSON, Kyle	LG	65	CRUZ, Gus
С	56	KOROMA, Tejan	С	73	MATEAS, Alex
RG	74	STRINGHAM, Broc	RG	60	SAMRA, Tyler
RT	57	WESLEY, De'Ondr	RT	78	GIFFORD, Dalton
QB	4	HILL, Taysom	TE	49	MCQUILLAN, Sean
WR	87	JUERGENS, Mitch	QB	12	COCHRAN, Casey
FB	33	LASIKE,Paul	TB	44	DELORENZO, Max
TE	84	MAHINA, Devin	FB	34	CLAX, Jazzmar
Pos	##	DEFENSE	Pos	##	DEFENSE
DE	92	ROWLEY, Graham	DE	56	PRUITT, Angelo
					PRUITT, Angelo MCBRYDE, B.J.
DE	92 91 44	ROWLEY, Graham TUILOMA, Travis PECK, Remington	DE	56	PRUITT, Angelo MCBRYDE, B.J. CAMPENNI, Julia
DE NT DE LB	92 91 44 5	ROWLEY, Graham TUILOMA, Travis	DE DT	56 97 90 47	PRUITT, Angelo MCBRYDE, B.J.
DE NT DE LB LB	92 91 44 5 47	ROWLEY,Graham TUILOMA,Travis PECK,Remington FUA,Alani STOUT,Zac	DE DT NG DE LB	56 97 90 47 2	PRUITT, Angelo MCBRYDE, B.J. CAMPENNI, Julia FRANK, Reuben STEWART, Graham
DE NT DE LB LB LB	92 91 44 5 47 43	ROWLEY, Graham TUILOMA, Travis PECK, Remington FUA, Alani STOUT, Zac LEUTA-DOUYERE	DE DT NG DE LB LB	56 97 90 47 2 32	PRUITT, Angelo MCBRYDE, B.J. CAMPENNI, Julia FRANK, Reuben STEWART, Graham ASHIRU, Jeffers
DE NT DE LB LB LB LB	92 91 44 5 47 43 90	ROWLEY,Graham TUILOMA,Travis PECK,Remington FUA,Alani STOUT,Zac LEUTA-DOUYERE KAUFUSI,Bronso	DE DT NG DE LB LB LB	56 97 90 47 2 32 46	PRUITT, Angelo MCBRYDE, B.J. CAMPENNI, Julia FRANK, Reuben STEWART, Graham ASHIRU, Jeffers VANN, Marquise
DE NT DE LB LB LB LB DB	92 91 44 5 47 43 90 15	ROWLEY,Graham TUILOMA,Travis PECK,Remington FUA,Alani STOUT,Zac LEUTA-DOUYERE KAUFUSI,Bronso DAVIS,Michael	DE DT NG DE LB LB LB CB	56 97 90 47 2 32 46 16	PRUITT, Angelo MCBRYDE, B.J. CAMPENNI, Julia FRANK, Reuben STEWART, Graham ASHIRU, Jeffers VANN, Marquise JONES, Byron
DE NT DE LB LB LB DB DB	92 91 44 5 47 43 90 15 2J	ROWLEY,Graham TULLOMA,Travis PECK, Remington FUA,Alani STOUT,Zac LEUTA-DOUYERE KAUFUSI,Bronso DAVIS,Michael PREATOR,Jordan	DE DT NG DE LB LB CB S	56 97 90 47 2 32 46 16 20	PRUITT, Angelo MCBRYDE, B.J. CAMPENNI, Julia FRANK, Reuben STEWART, Graham ASHIRU, Jeffers VANN, Marquise JONES, Byron MELIFONWU, Obi
DE NT LB LB LB LB DB DB DB	92 91 44 5 47 43 90 15 2J 20	ROWLEY,Graham TUILOMA,Travis PECK,Remington FUA,Alani STOUT,Zac LEUTA-DOUYERE KAUFUSJ,Bronso DAVIS,Michael PREATOR,Jordan BILLS,Craig	DE DT NG DE LB LB CB S S	56 97 90 47 2 32 46 16 20 22	PRUITT, Angelo MCBRYDE, B.J. CAMPENNI, Julia FRANK, Reuben STEWART, Graham ASHIRU, Jeffers VANN, Marquise JONES, Byron MELIFONWU, Obi ADAMS, Andrew
DE NT DE LB LB LB DB DB	92 91 44 5 47 43 90 15 2J	ROWLEY,Graham TULLOMA,Travis PECK, Remington FUA,Alani STOUT,Zac LEUTA-DOUYERE KAUFUSI,Bronso DAVIS,Michael PREATOR,Jordan	DE DT NG DE LB LB CB S	56 97 90 47 2 32 46 16 20	PRUITT, Angelo MCBRYDE, B.J. CAMPENNI, Julia FRANK, Reuben STEWART, Graham ASHIRU, Jeffers VANN, Marquise JONES, Byron MELIFONWU, Obi

BYU Cougars: 0H-STEWART,Christ, 0B-JACKSON,Harvey, 1C-NACUA,Kai, 1-APO,Ross, 2-LEAVITT,Dallin, 3-PEARSON,Colby, 11-HOUK,Terenn, 13-HENDERSON,Kurt, 17-BADGER, Chris, 22-PIKULA,Manoa, 23-ARELLANO,Socti, 24-BROWN,Algernon, 25-KAUTAI,Teu, 26-CARTER,Nate, 27-SAMSON,Trevor, 28-HINE,Adam, 30-WADSWORTH,Mike, 34-WARNER,FRED, 35-FONUA,Kavika, 41-HEDER,Austin, 42-ALISA,Mike, 45-HO CHING,Toloa, 48-LAULLE,Tomasi, 49-EGBERT,Jordan, 50-FUSI,Edward, 53-TAKITAKI,Sione, 55-KEARSLEY,Brayd, 62-TAELE,Loggan, 70-ALLETTO,Terran, 75-WILCOX,Brad, 78-KANUCH,Tuni, 82-ZIOLKOWSKI,Jak, 86-DYE,Trey, 96-O'MARY,Kevin.

UConn: 18-DEBERRY, Chris, 1G-STAPLETON, Cam, 1-BRADLEY, Dhamee, 2A-NEWSOME, Arkeel, 3-JOHNSON, Ron, 5-THOMAS, Noel, 7-GREEN, John, 9-ABRANS, Kamal, 10-WHITMER, Chan, 15-CARREZOLA, Luke, 17-PUVOL, Bobby, 19-LIMELLE, Brian, 19-MARDER, Ellis, 21-SUMMERS, Jamar, 23-LEE, Junio, 26-MARRINER, Josh, 28-FLCYD, Jordan, 36-WALSH, Matthew, 39-JOSEPH, Junior, 42-WAIN, Justin, 54-STEPHENS, Omain, 55-HICKS, Jon, 57-OKMSBY, Cole, 59-DIGGS, Wontae, 62-HOPKINS, Tommy, 63-CROZIER, Ryan, 66-MARCO, Dominick, 70-BOCKELOH, Kyle, 77-RUTHER70RD, Tre, 80-WYERS, Tommy, 82-FEAGLES, Blake, 86-BLOOM, Alec, 92-MYERS, Mikal, 93-FATUKASI, Foley, 95-ADEYEM, Kenton.

SACKS (UA-A): BYU Cougars-FUA.Alani 1-0; PREATOR.Jordan 1-0; LEAVITT.Dallin 1-0, No, 25 Texas-Brown, Malcom 2-1; Davis, Shiro 1-1; Reed, Cedric 0-1; Edmond, Steve 0-1; Bluiett, Caleb 0-1; Hicks, Jordan 0-1

TACKLES (UA-A): BYU Cougars-LEAVITT,Dallin 6-1; STOUT,Zac 5-1; DANIEL,Roberts 5-1; PREATOR,Jordan 5-0; FUA,Alani 3-2; TAELE,Logan 4-0; BILLS,Craig 4-0; PIKULA,Manoa 3-1; ALTSA,Mike 3-1; DAVIS,Michael 2-2; HEDER,Austin 2-0; JACKSON,Harvey 2-0; LEUTA-DOUYTRE 1-1; TAUTU,Sae 1-1; ROWLEY,Graham 1-1; JOHNSON,Marque 1-1; TAKTAKI,Sione 1-1; PECK,Remington 1-1; KAUTUSI,Bronsos 1-0; LAPUAHO,Ului 1-0; WARNER,FRED 0-1; NACUA,Kai 0-1; POVEY,Skye 0-1. No. 25 Texas-Hicks, Jordan 5-6; Brown, Malcom 5-5; Edmond, Steve 3-7; Thompson, Mykke 6-2; Bluiett, Caleb 3-3; Diggs, Quandre 4-1; Echols, Bryson 4-1; Jackson, Desmon 4-1; Davis, Shiro 2-3; Haines, Dylan 1-4; Colbert, Adrian 4-0; Boyette Jr., Pa 1-2; Reed, Cedric 1-2; Thomas, Duke 2-0; Cottrell, Bryce 1-1; Beck, Andrew 1-1; Jinkens, Peter 0-2; Ridgeway, Hassa 0-2; Santos, Dalton 1-0; Swoopes, Tyrone 1-0; Cobbs, Demarco 0-1.

No. 25 Texas

#### Game Starters:

**BYU** Cougars

Pos	##	OFFENSE	Pos	##	OFFENSE	
TE	84	MAHINA, Devin	WRH	8	Shipley, Jaxon	
LT	71	LAPUAHO, Ului	WRZ	7	Johnson, Marcus	
LG	67	JOHNSON, Kyle	TE	82	Swaim, Geoff	
С	56	KOROMA, Tejan	RT	76	Perkins, Kent	
RG	74	STRINGHAM, Broc	RG	74	Doyle, Taylor	
RT	57	WESLEY, De'Ondr	С	50	Raulerson, Jake	
QB	4	HILL, Taysom	LG	66	Flowers, Sedric	
RB	21	WILLIAMS, Jamaa	LT	65	Hutchins, Marcu	
FB	33	LASIKE,Paul	WRX	9	Harris, John	
WR	10	MATHEWS, Mitch	QB	18	Swoopes, Tyrone	
WR	9	LESLIE, Jordan	TB	28	Brown, Malcolm	
Pos	##	DEFENSE	Pos	##	DEFENSE	
LE	92	ROWLEY, Graham	SE	88	Reed, Cedric	
NT	99	JOHNSON, Marque	DT	90	Brown, Malcom	
RE	44	PECK,Remington	DTN	99	Jackson, Desmon	
SLB	5	FUA, Alani	FE	1	Davis, Shiro	
MLB	47	STOUT,Zac	MLB	33	Edmond, Steve	
BLB	43	LEUTA-DOUYERE	WLB	3	Hicks, Jordan	
WLB	90	KAUFUSI,Bronso	S	26	Colbert, Adrian	
FC	15	DAVIS,Michael	CB	6	Diggs, Quandre	
BC	0E	DANIEL,Roberts	FS	2	Thompson, Mykke	
FS	20	BILLS,Craig	S	44	Haines, Dylan	
KAT	2	LEAVITT, Dallin	CB	21	Thomas, Duke	

BYU Cougars: 0B-JACKSON,Harvey, 0H-STEWART,Christ, 1-APO,Ross, 2J-PREATOR,Jordan, 3G-HINDS,Troy, 6-JOHNSON,JORDAN, 7-POVEY,Skye, 11-HOUK, Terenn, 12-NACUA,Kai, 17-BADGER,Chris, 18-MELSON,Keanu, 19-BLACKMON,Devon, 22-PIKULA,Manoa, 23-ARELLANO,Scott, 24-BROWN,Algernon, 25-KAUTAI,Teu, 26-CARTER,Nate 27-SAMSON,Trevor, 28-HINE,Adam, 29-MIKKELSEN,Andre, 30-WADSWORTH,Mike, 31-TAUTU,Sae, 34-WARNER,FRED, 41-HEDER,Austin, 42-ALISA,Mike, 48-LAULLE,TOmasi, 50-FUSI,Edward, 53-TAKITAKT,Sione, 55-KARSLEY,Brayd, 59-LANGI,Harvey, 62-TAELE,Logan, 70-ALLETTO,Terran, 75-WILCOX,Brad, 77-YECK,Michael, 78-KANCH,Tuni, 82-ZIOLKOWSKI,Jak, 86-DYE,Trey, 87-JUERGENS,Mitch, 91-TUILOMA,Travis, 94-TAUSINGA,Kesni, 96-O'MARY,Kevin.

No. 25 Texas: 1V-Vaccaro, Kevin, 28-Rose, Nick, 4-Russ, William, 7C-Cobbs, Demaco, 81-Templin, Ty, 11-Warrick, Jacore, 15-Echols, Bryson, 19-Jinkens, Peter, 23-Johnson, Daje, 25-Davis, Antwuan, 30-Cole, Timothy, 31-Hall, Jason, 32-Gray, Johnsthan, 36-De La Torre, Al, 37-Boyer, Nake, 40-Hughes, Naashon, 42-Bluiett, Caleb, 47-Beck, Andrew, 48-Cruciani, Domin, 55-Santos, Dalton, 62-Riser, Curtis, 83-Foreman, Armant, 84-Joe, Lorenzo, 85-McFarland, M.J., 91-Cottrell, Bryce, 93-Boyette Jr., Pa, 94-Norman, Alex, 95-Ridgeway, Hassa.

Box Score (Final) 2014 BYU Cougars Houston vs BYU Cougars (Sep 11, 2014 at Provo, Utah)

Score by Quarters	1	2	3	4	Total
Houston	0	15	0	10	25
BYU Cougars	16	7	3	7	33

- Qtr
   Time
   Scoring play

   1st
   10:37
   BYU STOUT,Zac safety

   09:12
   BYU WILLIANS,Jamaa 11 yd run (SAMSON,Trevor kick), 5-64 1:17

   03:24
   BYU HILL,Taysom 5 yd run (SAMSON,Trevor kick), 8-70 2:43

   2nd
   8:57
   BYU HILL,Taysom 5 yd run (SAMSON,Trevor kick), 8-70 2:43

   2nd
   08:57
   BYU HILL,Taysom 5 yd run (SAMSON,Trevor kick), 8-70 2:43

   101:17
   HOU BULLARD, Kyle 2yd field goal, 17-82 5:37

   11:17
   HOU GREENBERRY, D. 7 yd pass from O'KORN, John (BULLARD, Kyle kick failed), 6-29 1:41

   00:51
   BYU SAMSON,Trevor 26 yd field goal, 15-53 6:15

   4th
   11:47
   BYU SAMSON,Trevor 26 yd field goal, 15-53 6:15

   4th
   BYU WILLIAMS,Jamaa 2 yd run (SAMSON,Trevor Kick), 8-56 2:50

   09:90
   HOU GREENBERRY, D. 15 yd pass from O'KORN, John (BULLARD, Kyle kick), 7-68 2:31

   07:18
   HOU BULLARD, Kyle 36 yd field goal, 4-8 0:56

	нои	BYU
FIRST DOWNS	18	32
RUSHES-YARDS (NET)	13-9	62-323
PASSING YDS (NET)	315	200
Passes Att-Comp-Int	53-31-0	34-21-2
TOTAL OFFENSE PLAYS-YARDS	66-324	96-523
Fumble Returns-Yards	1-28	0-0
Punt Returns-Yards	0-0	3-16
Kickoff Returns-Yards	6-93	3-78
Interception Returns-Yards	2-0	0-0
Punts (Number-Avg)	6-41.5	3-38.3
Fumbles-Lost	0-0	2-1
Penalties-Yards	8-83	11-99
Possession Time	24:30	35:30
Third-Down Conversions	6 of 16	10 of 18
Fourth-Down Conversions	0 of 0	1 of 2
Red-Zone Scores-Chances	4-4	5-5
Sacks By: Number-Yards	4-18	2-4

RUSHING: Houston-FARROW, Kenneth 3-7; O'KORN, John 6-3; WARD Jr., Greg 1-0; JACKSON, Ryan 3-minus 1. BYU Cougars-HILL,Taysom 26-160; WILLIAMS,Jamaa 28-139; LASIKE,Paul 3-21; HINE,Adam 3-6; ARELLANO,Scott 1-minus 1; Team 1-minus 2.

PASSING: Houston-O'KORN, John 30-52-0-307; WARD Jr., Greg 1-1-0-8. BYU Cougars-HILL, Taysom 21-34-2-200.

RECEIVING: Houston-SPENCER, Daniel 10-133; GREENBERRY, D. 6-74; FARROW, Kenneth 5-25; AMBLES, M. 3-32; WARD Jr., Greg 3-24; JACKSON, Ryan 2-4; AYERS, Demarcus 1-14; BEADLE, Wayne 1-9. BYU Cougars-LESLIE,Jordan 6-79; MATHEWS,Mitch 4-22; LASIKE,Paul 2-8; DYE,Trey 2-4; JUERGENS,Mitch 1-38; MAHINA,Devin 1-16; HENDERSON,Kurt 1-11; WILLIAMS,Jamaa 1-9; HOUK,Terenn 1-7; HINE,Adam 1-5; BLACKMON,Devon 1-1.

INTERCEPTIONS: Houston-MBU, Joey 1-0; STEWART, Trevon 1-0. BYU Cougars-None.

FUMBLES: Houston-None. BYU Cougars-JUERGENS, Mitch 1-1; HILL, Taysom 1-0.

Houston (1-2) vs. BYU Cougars (3-0) Date: Sep 11, 2014 • Site: Provo, Utah • Stadium: LaVell Edwards Attendance: 57630

Kickoff time: 7:02 • End of Game: 10:23 • Total elapsed time: 3:21 Officials: Referee: Todd LaPenta; Umpire: Richard Feeney; Linesman: Jon Stabile; Line judge: Kevin Codey; Back judge: Victor Firth; Field judge: Glenn Crowther; Side judge: Jeremy Lomax;

		Virgi	inia vs	BYU	20	14 BY	ore (Fin U Cou <u>c</u> Sep 20,	
Sco	re by	Quarters	1	2	3	4	Total	
Virg	inia		7	9	0	17	33	
BYL	l Couga	irs	3	10	14	14	41	
Qtr		Scoring pla						
1st		VA - Lamber						
	05:10	0 BYU - SAMSON,Trevor 28 yd field goal, 10-66 3:00						
2nd	14:55							
	13:48	13:48 BYU - LESLIE, Jordan 8 yd pass from HILL, Taysom (SAMSON, Trevor kick), 5-75 1:07						
2nd	14:55	4:55 VA - Frye, I 23 yd field goal, 12-69 5:15						

- 3rd
- 4th
- 13:48
   BYU LÉSLELJordan 8 vd pass from HILL,Taysom (SAMSON,Trevor kick), 5-75 1:07

   09:43
   VA Frye, I 41 yd field goal, 10-39 4:05

   09:43
   VA Frye, I 41 yd field goal, 10-70 4:39

   09:00
   VA Frye, I 22 yd field goal, 10-70 4:39

   09:01
   VA Frye, I 22 yd field goal, 10-70 4:39

   09:02
   BYU HILL,Taysom 15 yd run (SAMSON,Trevor kick), 6-49 1:43

   02:23
   BYU WILLIAMS,Jamaa 2 yd run (SAMSON,Trevor kick), 0-73 2:05

   12:14
   VA Frye, I 24 dy field goal, 12-46 5:09

   10:17
   BYU UHECAGNS,Mitch 50 yd pass from HILL,Taysom (SAMSON,Trevor kick), 6-66 1:49

   08:06
   VA Shepherd, K 9 yd run (Frye, I kick), 9-75 2:11

   07:50
   BYU HINE,Adam 9 yd kickoff retum (SAMSON,Trevor kick)

   07:50
   BYU HINE,Adam 9 yd kickoff retum (SAMSON,Trevor kick)

   01:48
   VA Dockins, K 11 yd pass from Johns, M (Frye, I kick), 13-98 3:33

	VA	BYU
FIRST DOWNS	35	16
RUSHES-YARDS (NET)	44-192	37-145
PASSING YDS (NET)	327	187
Passes Att-Comp-Int	58-35-1	23-13-0
TOTAL OFFENSE PLAYS-YARDS	102-519	60-332
Fumble Returns-Yards	0-0	0-0
Punt Returns-Yards	2-8	1-25
Kickoff Returns-Yards	4-83	3-132
Interception Returns-Yards	0-0	1-32
Punts (Number-Avg)	3-50.7	5-55.0
Fumbles-Lost	2-1	1-0
Penalties-Yards	8-86	12-133
Possession Time	40:55	19:05
Third-Down Conversions	10 of 22	6 of 14
Fourth-Down Conversions	2 of 4	0 of 0
Red-Zone Scores-Chances	5-5	5-5
Sacks By: Number-Yards	2-11	0-0

RUSHING: Virginia-Shepherd, K 14-73; Lambert, G 5-49; Parks, K 11-24; Johns, M 3-22; Mizzell, T 8-16; Jennings, D 3-8. BYU Cougars-HILL,Taysom 17-72; WILLIAMS,Jamaa 13-68; LASIKE,Paul 2-5; JUERGENS,Mirch 1-3; HINE,Adam 1-0; Team 3-minus 3.

PASSING: Virginia-Lambert, G 21-35-1-188; Johns, M 14-23-0-139. BYU Cougars-HILL, Taysom 13-23-0-187.

RECEIVING: Virginia-Gooch, M 6-65; Parks, K 6-33; Severin, C 4-58; Dowling, D 4-36; Levrone, A 3-46; Jennings, D 3-35; Johnson, K 3-21; Mizzell, T 2-10; Shepherd, K 2-4; Dockins, K 1-11; Burns, R 1-8. BVU Cougars-LESLEJ.pordan 4-11; MATHEWS, Mitch 3-26; BLACKMON, Devon 2-55; JUERGENS, Mitch 2-53; HOUK, Terenn 1-8; MAHINA, Devin 1-4.

INTERCEPTIONS: Virginia-None. BYU Cougars-DANIEL, Roberts 1-32.

FUMBLES: Virginia-Shepherd, K 1-0; Lambert, G 1-1. BYU Cougars-HILL, Taysom 1-0.

Virginia (2-2) vs. BYU Cougars (4-0) Date: Sep 20, 2014 • Site: Provo, Utah • Stadium: LaVell Edwards Attendance: 59023

Kickoff time: 1:35 pm • End of Game: 05:15 pm • Total elapsed time: 3:40 Officials: Referee: Jerry Magallane; Umpire: Terrence Ramsey; Linesman: Kavin McGrath; Line judge: Tommy Giles; Back judge: Robert Luklan; Field judge: Bill Dolbow; Side judge: Michael McCarth; Temperature: 73 • Wind: N 6mph • Weather: Sunny and clear

#### BOX SCORES-16

SACKS (UA-A): Houston-MBU, Joey 1-0; MATHEWS, D. 1-0; ADAMS, Matthew 1-0; BOWSER, Tyus 1-0. BYU Cougars-FUA Alani 2-0.

ACKLES (UA-A): Houston-MATHEWS, D. 14-0; OLIPHANT, Efrem 7-5; TAYLOR, Steven 6-4; McDONALD, A. 7-2; STEWART, Trevon 5-3; SINGLETON, B.J. 3-2; HARRIS, Trevor 2-2; EILAND, Eric 2-2; STANSBURY, G. 2-2; JACKSON, W. 3-0; WILSON, Brandon 3-0; HIGHTOWER, Lee 2-1; CUMMINGS, Ty 2-0; FARLEY, J. 2-0; MBU, Joey 1-1; ADAMS, Matthew 1-0; WILSON, Howard 1-0; BOWSER, Tyus 1-0; JACKSON, C. 1-0; WALKER, Turon 0-1; ROS, Shane 0-1; STICE, Luke 0-1; HOLLIMON, R. 0-1; MARK, Tomme 0-1; FRESE, Nolan 0-1. BYU Cougars-BILLS,Craig 6-1; FUA,Alani 5-2; POVEY,Skye 4-1; KAUTAI,Teu 4-1; STOUT,Zac 3-1; PIKULA,Manoa 3-1; LEAVITT, Jollin 2-2; JOHNSON,JORDAN 2-0; ALISA,MIKE 2-0; JACKSON, Anarvey 2-0; TAKITAKL,Sione 1-1; ROWLEY,Graham 1-1; HINDS,Troy 1-0; WARNER,FRED 1-0; LAPUAHO,Ului 1-0; DANIEL,Roberts 1-0; EUTA-DOLYDEF 0-1 LEUTA-DOUYERE 0-1.

#### Game Starters:

Houston			BYU	Couga	irs
Pos	##	OFFENSE	Pos	##	OFFENSE
LT	68	CROSS, Travis	WR	10	MATHEWS, Mitch
LG	63	DEW, Ben	WR	9	LESLIE, Jordan
С	58	REDMAN, Bryce	TE	84	MAHINA, Devin
RG	74	HARPER, Rowdy	LT	71	LAPUAHO,Ului
RT	60	COOPER, Alex	LG	67	JOHNSON,Kyle
Y	3	GREENBERRY, D.	С	56	KOROMA, Tejan
Х	10	AYERS, Demarcus	RG	74	STRINGHAM, Broc
н	4	SPENCER, Daniel	RT	57	WESLEY, De'Ondr
Z	1	WARD Jr., Greg	QB	4	HILL, Taysom
QB	5	O'KORN, John	RB	21	WILLIAMS, Jamaa
RB	35	FARROW, Kenneth	WR	87	JUERGENS, Mitch
Pos	##	DEFENSE	Pos	##	DEFENSE
DE	72	STANSBURY, G.	LE	92	ROWLEY, Graham
DT	92	MBU, Joey	NT	91	TUILOMA, Travis
DT	93	SINGLETON, B.J.	RE	44	PECK,Remington
DE	2C	EILAND, Eric	SLB	5	FUA,Alani
CB	26	WILSON, Brandon	MLB	47	STOUT,Zac
MLB	49	MATHEWS, D.	BLB	22	PIKULA, Manoa
SLB	50	OLIPHANT, Efrem	WLB	42	ALISA,Mike
CB	18	HIGHTOWER, Lee	FC	15	DAVIS,Michael
SS	16	McDONALD, A.	BC	0E	DANIEL,Roberts
FS	23	STEWART, Trevon	FS	20	BILLS,Craig
CB	3A	JACKSON, W.	KAT	2	LEAVITT, Dallin

Houston: 1A-HINES, D'Juan, 3C-DANIELS, Hayden, 3D-BULLARD, Kyle, 5A-WALKER, Turon, 6-WILSON, Howard, 7A-OKAFOR, Emeka, 8-TUCKER, Caleb, 9-ADAMS, Matthew, 17-JACKSON, C., 19-ROS, Shane, 21-AMBILES, M., 22-JACKSON, Yann, 28-WHITE, Tyler, 30-FOSTER, Earl, 31-PIPER, Logan, 34-HOLLIMON, R., 36-FRUGE, Honmuluis, 37-STICE, Luke, 38-SEIBERT, Dylan, 39-AIKENS, Steven, 41-TAVIOR, Steven, 44-ROBERTS, E., 45-MCLOSKEY, T., 46-HARRIS, Trevor, 47-CUMMINGS, Ty, 53-FRESE, Nolan, 75-OLIVER, Marcus, 79-THOMAS, Josh, 81-BOWSER, Tyus, 84-BEADLE, Wayne, 88-DUNBAR, Steven, 94-MALVEAUX, C., 95-MARK, Tomme, 96-FARLEY, J..

BYU Cougars: 08-JACKSON, Harvey, 1-APO, Ross, 2J-PREATOR, Jordan, 3-PEARSON, Colby, 3G-HINDS, Troy, 6-JOHNSON, JORDAN, 7-POVEY, Skye, 11-HOUK, Terenn, 12-VACUA, Kai, 13-HENDERSON, Kurt, 17-BADGER, Chris, 19-BIACKMON, Devon, 23-ARELLANO, Soctu, 25-KAUTAI, Teu, 27-SAMSON, Trevor, 28-HINE, Adam, 29-MIKKEISEN, Andre, 30-WADSWORTH, Mike, 31-TAUTU, Jsae, 33-LASIKE, Paul, 34-WARNER, FRED, 37-JONES, Grant, 41-HEDER, Austin, 43-LEUTA-DOUYERE, 48-LAULLE, Tomasi, 35-TAKITAKI, Sone, 59-LANGLinArvey, 62-TAELE, Logan, 72-MATHEWS, Ryker, 75-WILCOX, Brad, 78-KANUCH, Tuni, 85-SAMPSON, Bryan, 86-DYE, Trey, 96-O'MARY, Kevin, 99-JOHNSON, Marque.

SACKS (UA-A): Virginia-Coley, H 0-1; Harold, E 0-1; Valles, M 1-0. BYU Cougars-None

TACKLES (UA-A): Virginia-Blanding, Q 7-1; Romero, D 6-2; Harris, A 2-4; Valles, M 3-2; Phelps, B 4-0; Harold, E 1-3; Dean, D 3-0; Canady, M 2-1; Coley, H 1-2; Hoskey, D 1-0; Moore, M 1-0; Kiser, M 1-0; Dowling, D 1-0; Sims, D 1-0; Wilkins, D 0-1; Corney, T 0-1; Moore, K 0-1. BYU Cougars-BILS,Craig 5-5; FUA,Alani 8-1; POVEY,Skye 7-2; STOUTZ,ac 5-2; LEUTA-DOUYERE 5-1; TAUTU,Sae 4-1; LEAVITT,Dallin 3-2; PIKULA,Manoa 3-2; DANIEL,Roberts 4-0; JOHNSON,JORDAN 2-2; WARNER,FRED 3-0; TUILDMA,Travis 2-0; TAKITAKI,Sione 2-0; LAULILE,Tomasi 1-1; JOHNSON,Marque 1-1; ROWLEY,Graham 1-1; DAVIS,Michael 1-0; MIKKELSEN,Andre 1-0; HINDS,Troy 1-0; Team 1-0; JACKSON,Harvey 1-0; KAUTAI,Teu 1-0; ALISA,Mike 1-0; PREATOR,Jordan 1-0; PECK,Remington 0-1.

#### Game Starters:

Virginia			BYU Cougars			
Pos	##	OFFENSE	Pos	##	OFFENSE	
WR	6	Jennings, D	WR	10	MATHEWS, Mitch	
LT	76	Mooney, M	WR	9	LESLIE, Jordan	
LG	63	Doull, R	IR	87	JUERGENS, Mitch	
С	65	Burbank, R	LT	71	LAPUAHO,Ului	
RG	74	Davis, C	LG	67	JOHNSON,Kyle	
RT	72	Smith, E	С	56	KOROMA, Tejan	
TE	49	Swanson, Z	RG	74	STRINGHAM, Broc	
QB	11	Lambert, G	RT	57	WESLEY, De'Ondr	
TB	25	Parks, K	QB	4	HILL, Taysom	
WR	17	Gooch, M	ŴR	11	HOUK, Terenn	
WR	9S	Severin, C	FB	33	LASIKE, Paul	
Pos	##	DEFENSE	Pos	##	DEFENSE	
DE	32	Moore, M	LE	92	ROWLEY, Graham	
DT	55	Dean, D	NT	91	TUILOMA, Travis	
CB	5	Harris, T	RE	44	PECK,Remington	
DE	7	Harold, E	SLB	5	FUA,Alani	
SLB	88	Valles, M	MLB	47	STOUT,Zac	
MLB	44	Coley, H	BLB	42	ALISA,Mike	
WLB	13	Romero, D	WLB	43	LEUTA-DOUYERE	
CB	21	Phelps, B	FC	6	JOHNSON, JORDAN	
FS	3	Blanding, Q	BC	0E	DANIEL,Roberts	
SS	8	Harris, A	KAT	2	LEAVITT, Dallin	
CB	26	Canady, M	FS	20	BILLS,Craig	

Virginia: 1F-Frye, I, 1W-Walker, D, 1K-Kamara, J, 2H-Hamm, D, 2-Gamer, K, 2M-Mars, D, 3V-Vozenliek, A, 4-Mizzell, T, 14-Leurone, A, 15-Johns, M, 19-Dowling, D, 22-Hoskey, D, 23-Shepherd, K, 28-Wahe, W, 29-Hill, D, 34-Moore, K, 38-Rainey, K, 40-Lee, D, 41-Wingo-Reeves, C, 42-Shirley, T, 43-Comey, T, 47-Croce, V, 50-Matteo, J, 51-Bradshaw, Z, 53-Kiser, M, 59-Hall, M, 61-Wallace, C, 62-Karl, S, 67-English, J, 71-McDonald, J, 75-Olanerweiju, S, 85-Johnson, K, 87-Dockins, K, 89-Bums, R, 91-Sims, D, 93-Wilkins, D.

BYU Cougars: 0B-JACKSON,Harvey, 1-APO,Ross, 2J-PREATOR,Jordan, 3-PEARSON,Colby, 3G-HINDS,Troy, 7-POVEY,Skye, 12-MACUA,Kai, 13-HENDERSON,Kurt, 15-DAVIS,Michael, 17-BADGER,Chris, 18-NELSON,Keanu, 19-BLACKMON,Devon, 21-WILLIAMS,Jamaa, 22-PIKULA,Manoa, 23-ARELLANO,Scott, 25-KAUTAJ,Teu, 27-SAMSON,Trevor, 28-HINE,Adam, 29-MIKKELSEN,Andre, 30-WADSWORTH,Mike, 31-TAITU,Sae, 34-WARNER,RED, 35-FONUA,Kavika, 41-HEDER,Austin, 48-LAULLE,Tomasi, 50-FUSI,Edward, 53-TAKITAKI,Sione, 59-LANG,Harvey, 62-TAELE,Logan, 75-WILCOX,Brad, 78-KANUCH,Tuni, 82-ZIOLKOWSKI,Jak, 83-KESSLER,David, 84-MAHINA,Devin, 85-SAMPSON,Bryan, 96-O'MARY,Kevin, 99-JOHNSON,Marque.

Box Score (Final)
2014 BYU Cougars
Utah State vs BYU Cougars (Oct 03, 2014 at Provo, Utah)

Score by Quarters	1	2	3	4	Total
Utah State	7	21	7	0	35
BYU Cougars	7	7	3	3	20

Otr	Time	Scoring play	

- Time
   Scoring play

   13:44
   BYU HILL, Taysom 11 yd run (SAMSON, Trevor kick), 5-75 1:16

   00:50
   USU ROBINSON, Devon 7 yd pass from GARRETSON, Dare (DIAZ, Nick kick), 10-85 4:33

   13:06
   BYU MATHEWS, Mitch 25 yd pass from HILL, Taysom (SAMSON, Trevor kick), 9-75 2:44

   04:40
   USU GARRETSON, Dare 5 yd run (DIAZ, Nick kick), 13-88 8:20

   04:27
   USU GARRETSON, Dare 5 yd run (DIAZ, Nick kick), 13-88 8:20

   04:29
   USU ROBINSON, Devon 22 yd pass from GARRETSON, Dare (DIAZ, Nick kick), 1-22 0:07

   05:5
   USU SHARP, Hunter 72 yd pass from GARRETSON, Dare (DIAZ, Nick kick), 3-87 0:45

   04:49
   USU SAMSON, Trevor 41 yd field goal, 6-15 1:39

   01:49
   USU VIGIL, Nick 1 yd run (DIAZ, Nick kick), 6-76 2:39

   08:39
   BYU SAMSON, Trevor 24 yd field goal, 8-52 1:33
   1st
- 2nd

- 3rd
- 4th

	USU	BYU
FIRST DOWNS	22	23
RUSHES-YARDS (NET)	46-136	34-154
PASSING YDS (NET)	321	271
Passes Att-Comp-Int	25-19-0	40-18-3
TOTAL OFFENSE PLAYS-YARDS	71-457	74-425
Fumble Returns-Yards	0-0	0-0
Punt Returns-Yards	0-0	3-9
Kickoff Returns-Yards	3-43	2-41
Interception Returns-Yards	3-55	0-0
Punts (Number-Avg)	7-38.6	4-36.5
Fumbles-Lost	1-1	1-1
Penalties-Yards	12-105	9-60
Possession Time	37:51	22:09
Third-Down Conversions	5 of 15	4 of 13
Fourth-Down Conversions	0 of 0	0 of 1
Red-Zone Scores-Chances	3-3	2-3
Sacks By: Number-Yards	2-16	1-2

RUSHING: Utah State-VIGIL, Nick 16-57; HILL, Joe 18-54; HALL, Rashad 3-10; WILLIAMS, Kenne 2-10; HUNT, LaJuan 3-8; NATSON, JoJo 1-6; GARRETSON, Dare 3-minus 9. BYU Cougars-WILLIAMS,Jamaa 16-102; HILL,Taysom 8-32; STEWART,Christ 7-11; LASIKE,Paul 2-6; BROWN,Algernon 1-3.

PASSING: Utah State-GARRETSON, Dare 19-25-0-321. BYU Cougars-STEWART, Christ 10-29-3-172; HILL, Taysom 8-11-0-99

RECEIVING: Utah State-ROBINSON, Devon 6-98; SHARP, Hunter 5-173; NATSON, JoJo 5-34; HILL, Joe 2-11; BUTLER, Ronald 1-5. BYU Cougars-MATHEWS, Mitch 8-117; LESLIE, Jordan 4-135; HOUK, Terenn 3-7; LASIKE, Paul 1-7; HINE, Adam 1-4; WILLIAMS, Jamaa 1-1.

INTERCEPTIONS: Utah State-CENTERS, Devin 1-34; SUTERA, Frankie 1-21; GREEN, Torrey 1-0. BYU Cougars-None.

FUMBLES: Utah State-GARRETSON, Dare 1-1. BYU Cougars-HILL, Taysom 1-1.

Utah State (3-2) vs. BYU Cougars (4-1) Date: Oct 03, 2014 • Site: Provo, Utah • Stadium: LaVell Edwards Attendance: 64090

Kickoff time: 8:26 pm • End of Game: 11:57 pm • Total elapsed time: 3:31 Officials: Referee: Rick Loumiet; Umpire: Jim Adams; Linesman: Cal McNeill; Line judge: Kelly Deterding; Back judge: Terry Jones; Field judge: Joe Blubaugh; Side judge: Freeman Jones;

### Box Score (Final) BYU vs UCF (Oct 09, 2014 at Orlando, Fla.)

Score by Quarters	1	2	3	4	OT	01	Total
BYU	0	3	21	0	0	0	24
UCF	10	0	7	7	7	7	31

- 3rd
- Scoring play

   08:54
   UCF HOLMAN, Justin 5 yd run (MOFFITT, Shawn kick), 12-79 6:06

   04:37
   UCF MOFFITT, Shawn 42 yd field goal, 6-19 3:17

   05:12
   BYU SAMSON, Trevor 32 yd field goal, 10-41 3:23

   11:56
   BYU PEARSON, Colby 4 yd pass from STEWART, Christ (SAMSON, Trevor kick), 10-64 3:04

   09:30
   BYU MAHINA, Devin 15 yd pass from STEWART, Christ (SAMSON, Trevor kick), 2-25 0:25

   09:05
   BYU MAHINA, Devin 14 yd pass from STEWART, Christ (SAMSON, Trevor kick), 1-14 0:07

   05:37
   UCF STANBACK, W. 2 yd run (MOFFITT, Shawn kick), 8-37 3:28

   10:17
   UCF REESE, Josh 37 yd pass from HOLMAN, Justin (MOFFITT, Shawn kick), 5-25 0:00

   15:00
   UCF STANBACK, W. 4 yd pass from HOLMAN, Justin (MOFFITT, Shawn kick), 5-25 0:00
- 4th
- OT

	BYU	UCF
FIRST DOWNS	21	22
RUSHES-YARDS (NET)	49-189	33-63
PASSING YDS (NET)	153	326
Passes Att-Comp-Int	37-22-1	52-30-2
TOTAL OFFENSE PLAYS-YARDS	86-342	85-389
Fumble Returns-Yards	0-0	0-0
Punt Returns-Yards	3-29	6-74
Kickoff Returns-Yards	4-69	5-130
Interception Returns-Yards	2-30	1-0
Punts (Number-Avg)	10-43.5	7-40.3
Fumbles-Lost	2-1	2-2
Penalties-Yards	9-71	4-44
Possession Time	28:07	31:53
Third-Down Conversions	6 of 18	5 of 16
Fourth-Down Conversions	0 of 1	2 of 2
Red-Zone Scores-Chances	4-7	3-4
Sacks By: Number-Yards	2-18	2-13

RUSHING: BYU-BROWN, Algernon 16-80; STEWART, Christ 13-52; LASIKE, Paul 12-51; HINE, Adam 5-5; JUERGENS, Mitch 1-2; WILLIAMS, Jamaa 1-1; Team 1-minus 2. UCF-STANBACK, W. 22-44; HOLMAN, Justin 10-26; TEAM 1-minus 7.

PASSING: BYU-STEWART, Christ 22-37-1-153. UCF-HOLMAN, Justin 30-51-2-326; TEAM 0-1-0-0.

RECEIVING: BYU-MAHINA.Devin 4-46: LESLIE.Jordan 4-21: MATHEWS.Mitch 3-24: PEARSON.Colby 3-22: RUERGENS, Mitch 3-14; BOWN, Algemon 2-6; LASIKE Paul 1-19; NELSON, Kenor 1-3; HINE, Addin, Johnson 2, JUERGENS, Mitch 3-14; BOWN, Algemon 2-6; LASIKE Paul 1-19; NELSON, Kenor 1-3; HINE, Addin 1-minus 2. UCF-HALL, Rannell 8-71; PERRIMAN, B. 6-83; REESE, Josh 5-87; WORTON, J.J. 3-22; HINES, Justin 3-15; STANBACK, W. 2-18; AKINS, Jordan 1-14; WILLIAMS, J. 1-10; MILLER, Kevin 1-6.

INTERCEPTIONS: BYU-NACUA, Kai 1-15; POVEY, Skye 1-15. UCF-GLENN, Jacoby 1-0.

FUMBLES: BYU-LASIKE, Paul 1-0; BROWN, Algernon 1-1. UCF-TEAM 1-1; HOLMAN, Justin 1-1.

BYU (4-2) vs. UCF (3-2) Date: Oct 09, 2014 • Site: Orlando, Fla. • Stadium: BHNS Attendance: 41547

Kickoff time: 7:32 pm • End of Game: 11:17 pm • Total elapsed time: 3:45 Officials: Referee: Kevin Mar; Umpire: Joel Bellinger; Linesman: John Braun; Line Judge: Scott Reilly; Back Judge: Corey Luxner; Field Judge: Kirk Wisnewski; Side Judge: Tuta Salaam; Temperature: 81 • Wind: E 11 mph • Weather: Partly Cloudy

SACKS (UA-A): Utah State-KAMANA-MATAGI, 1-0; GREEN, Torrey 1-0. BYU Cougars-PECK, Remington 1-0.

-----

TACKLES (UA-A): Utah State-VIGIL, Nick 7-2; DAVIS, Jalen 6-0; SUTERA, Frankie 5-0; LARSEN, B.J. 3-2; VIGIL, Zach 3-2; FILIAGA, LT 3-0; STEWART, Rashar 3-0; GALEA'I, Salano 2-0; GRAY, Daniel 2-0; NIELSEN, Jordan 2-0; GREEN, Torrey 1-1; CENTERS, Devin 1-1; SEEFELDT, Travi 1-0; HINES, Deshane 1-0; FLOYD, Tyler 1-0; HAYES, Byrant 1-0; TAUFA, Siua 1-0; OKONKWO, Nichae 1-0; KAMAN-MATAGI, 1-0; SUTE, Brian 1-0. BYU Cougars-BILLS,Craig 8-1; FUA,Alani 4-2; WARNER,FRED 5-0; LEAUTT,Dalin 4-1; PIKULA,Mana 3-2; JOHNSON,Marque 4-0; LEUTA-DOUYERE 3-1; TULIOMA,Travis 2-2; POVEY,Skye 2-2; PECK,Remington 2-2; KAUFUSI,Bronso 2-1; DANIEL,Roberts 2-1; ROWLEY,Graham 2-1; STOUT,Zac 2-0; JOHNSON,JORDAN 2-0; KAUTAI,Teu 1-1; HINE,Adam 1-0; PEARSON,Colby 1-0; JOHNSON,Kyle 1-0; NACUA,Kai 0-1; FONUA,Kavika 0-1; TAELE,Logan 0-1.

#### Game Starters:

litah Ftat

Utah State			BYU	BYU Cougars					
Pos	##	OFFENSE	Pos	##	OFFENSE				
WR	4	SHARP, Hunter	WR	10	MATHEWS, Mitch				
WR	03	NATSON, JoJo	WR	9	LESLIE, Jordan				
LT	74	WHIMPEY, Kevin	WR	87	JUERGENS, Mitch				
LG	72	MOSLEY, Tyshon	LT	71	LAPUAHO, Ului				
С	59	STEPHENS, Austi	LG	67	JOHNSON, Kyle				
RG	75	FISILAU, Taani	С	56	KOROMA, Tejan				
RT	76	SIMONICH, Jake	RG	55	KEARSLEY, Brayd				
TE	33	COURT, Jefferso	RT	57	WESLEY, De'Ondr				
WR	84	PATTERSON, Damo	QB	4	HILL, Taysom				
RB	32	HILL, Joe	RB	21	WILLIAMS, Jamaa				
QB	10	GARRETSON, Dare	WR	11	HOUK,Terenn				
Pos	##	DEFENSE	Pos	##	DEFENSE				
DE	99	LARSEN, B.J.	LE	92	ROWLEY, Graham				
NG	96	KAMANA-MATAGI,	NT	91	TUILOMA, Travis				
DE	97	NIELSEN, Jordan	RE	44	PECK,Remington				
OLB	39	GREEN, Torrey	SLB	5	FUA,Alani				
ILB	53	VIGIL, Zach	MLB	43	LEUTA-DOUYERE				
ILB	5	FILIAGA, LT	BLB	22	PIKULA,Manoa				
OLB	41	VIGIL, Nick	WLB	90	KAUFUSI,Bronso				
CB	1	GRAY, Daniel	FC	6	JOHNSON, JORDAN				
FS	21	SUITÉ, Brian	BC	0E	DANIEL, Roberts				
SS	46	SUTERA, Frankie	KAT	2	LEAVITT, Dallin				
CB	13	DAVIS, Jalen	FS	20	BILLS,Craig				

Utah State: 1G-WILLIAMS, Antho, 28-HUNT, LaJuan, 2-ELLISON, Marqua, 3-ROBINSON, Devon, 6-STEWART, Rashar, 15-FLOYD, Tyler, 17-HINES, Deshane, 18-BUTLER, Ronald, 19-TOGIAI, Ian, 20-HALL, Rashad, 22-HAYES, Bryant, 23-OKONKWO, Nichae, 24-EVANS, Marvin, 25-WEICHERS, Hayde, 26-WILLIAMS, Kenne, 31-PAINTER, Ientz, 36-THOMPSON, Jake, 37-CENTERS, Devin, 38-BENTRUDE, Jaron, 40-CHENEY, Austin, 45-BALDOMERO, Jaro, 51-MOALA, David, 52-TAVLOR, John, 58-GALEATI, Salano, 62-WALKER, Bryce, 65-ALBRECHT, Austi, 70-SEEFELDT, Travi, 83-HOUSTON, Wyatt, 85-WEESE, Tyler, 91-TAUFA, Siua, 93-DIAZ, Nick, 95-ALI'IFUA, Ricky.

BYU Cougars: 0F-KURTZ,Nick, 0H-STEWART,Christ, 0B-JACKSON,Harvey, 1-APO,Ross, 2J-PREATOR,Jordan, 3-PEARSON,Colby, 3G-HINDS,Troy, 7-POVEY,Skye, 12-NACUJA,Kai, 15-DAVIS,Michael, 19-BLACKMON,Devon, 23-ARELLANO,Scott, 24-BROWN,Algeromo, 25-KAUTA,ITe, uz, 72-SAMSON,Trevor, 28-HINE,Adam, 29-MIKKELSEN,Andre, 30-WADSWORTH,Mike, 31-TAUTU,Sae, 33-LASIKE,Paul, 34-WARNER,FRED, 35-FONUA,Kavika, 42-ALISA,Mike, 47-STOUT,Zac, 48-LAULLEF,TOmasis, 53-TAKITAKI,Sione, 59-LANGI,Harvey, 62-TAELE,LOgan, 70-ALIETOT,Terran, 72-MATTHEWS,Ryker, 75-WILCOX,Brad, 78-KANUCH,Tuni, 82-ZIOLKOWSKI,Jak, 84-MAHINA,Devin, 96-O'MARY,Kevin, 99-JOHNSON,Marque.

SACKS (UA-A): BYU-TAKITAKI, Sione 2-0. UCF-NILES, Thomas 1-0; PLUMMER, T. 1-0.

TACKLES (UA-A): BYU-DANTEL Roberts 7-3: NACUA Kai 6-1: WARNER FRED 4-2: POVEY Skye 3-3: LANGL Harvey TACKLES (UA-A): BYU-DANIEL, Roberts 7-3; NACUA, Kai 6-1; WARNER, FRED 4-2; POVEY, Skye 3-3; LANGL, 4-1; TUILOMA, Travis 4-1; PIKULA, Manoa 2-3; DAVIS, Michael 4-0; JOHNSON, Marque 1-3; BILLS, Craig 1-3; TAKITAKI, Sione 2-0; FONUA, Kavika 2-0; PECK, Remington 1-1; BROWN, Algernon 1-1; ALISA, Mike 1-1; ZIOLKOWSKI, Jak 1-1; STOUT, Zac 1-1; KAUFUSI, Bronso 0-2; LEUTA-DOUYERE 1-0; ROWLEY, Graham 1-0; ARELLANO, Scott 1-0; HINDS, Troy 0-1; TAUTU, Sae 0-1; JOHNSON, JORDAN 0-1. UCC-PLUMMER, T. 11-6; ALEXANDER, B. 6-5; BURKETT, C. 6-3; GRAY, Troy 6-2; GEATHERS, C. 5-2; OZERITIES, J. 5-1; MAMEA, Jaryl 4-1; NILES, Thomas 2-2; GNIFFIN, Shajl 2-1; GLENN, Jacoby 1-1; ANDERSON, D. 1-1; PITTMAN, J. 1-1; ADAMS, Luke 1-1; BECKTON, Sean 1-0; JOHNSON, Drico 1-0; PACE, MIGEs 1-0; PERRIMAN, B. 1-0; TUKES, Justin 1-0; KILLINGS, D.J. 0-1; EASTON, Michael 0-1; TEAL, Scott 0-1.

#### Game Starters:

BYU			UCF		
Pos	##	OFFENSE	Pos	##	OFFENSE
QB	0H	STEWART, Christ	WR	11	PERRIMAN, B.
RB	21	WILLIAMS, Jamaa	WR	6	HALL, Rannell
RB	33	LASIKE, Paul	LT	72	WILSON, Torrian
WR	10	MATHEWS, Mitch	LG	74	CAMPBELL, M.
WR	9	LESLIE, Jordan	С	55	GRANT, Joey
TE	3	PEARSON,Colby	RG	61	COOK, Tarik
LT	71	LAPUAHO, Ului	RT	79	DICKEY, Chavis
LG	67	JOHNSON, Kyle	TE	84	TUKES, Justin
С	56	KOROMA, Tejan	HB	85	MILLER, Kevin
RG	78	KANUCH, Tuni	QB	13	HOLMAN, Justin
RT	57	WESLEY, De'Ondr	RB	28	STANBACK, W.
Pos	##	DEFENSE	Pos	##	DEFENSE
Pos LE	<b>##</b> 92	ROWLEY, Graham	Pos DE	<b>##</b> 92	ADAMS, Luke
					ADAMS, Luke PITTMAN, J.
LE	92	ROWLEY, Graham	DE	92	ADAMS, Luke
LE NT	92 91	ROWLEY, Graham TUILOMA, Travis	DE DT	92 95 99 69	ADAMS, Luke PITTMAN, J. MAMEA, Jaryl NILES, Thomas
LE NT RE	92 91 44	ROWLEY, Graham TUILOMA, Travis PECK, Remington	DE DT DT	92 95 99	ADAMS, Luke PITTMAN, J. MAMEA, Jaryl
LE NT RE SLB	92 91 44 34	ROWLEY, Graham TUILOMA, Travis PECK, Remington WARNER, FRED	DE DT DT DE	92 95 99 69	ADAMS, Luke PITTMAN, J. MAMEA, Jaryl NILES, Thomas
LE NT RE SLB MLB	92 91 44 34 47	ROWLEY, Graham TUILOMA, Travis PECK, Remington WARNER, FRED STOUT, Zac	DE DT DT DE OLB	92 95 99 69 57	ADAMS, Luke PITTMAN, J. MAMEA, Jaryl NILES, Thomas GRAY, Troy PLUMMER, T. BURKETT, C.
LE NT RE SLB MLB BLB	92 91 44 34 47 22	ROWLEY,Graham TUILOMA,Travis PECK,Remington WARNER,FRED STOUT,Zac PIKULA,Manoa	DE DT DT DE OLB MLB	92 95 99 69 57 41	ADAMS, Luke PITTMAN, J. MAMEA, Jaryl NILES, Thomas GRAY, Troy PLUMMER, T. BURKETT, C. GLENN, Jacoby
LE NT RE SLB MLB BLB WLB	92 91 44 34 47 22 90	ROWLEY,Graham TUILOMA,Travis PECK,Remington WARNER,FRED STOUT,Zac PIKULA,Manoa KAUFUSI,Bronso	DE DT DT DE OLB MLB OLB	92 95 99 69 57 41 40	ADAMS, Luke PITTMAN, J. MAMEA, Jaryl NILES, Thomas GRAY, Troy PLUMMER, T. BURKETT, C.
LE NT RE SLB MLB BLB WLB FC	92 91 44 34 47 22 90 6	ROWLEY, Graham TUILOMA, Travis PECK, Remington WARNER, FRED STOUT, Zac PIKULA, Manoa KAUFUSI, Bronso JOHNSON, JORDAN	DE DT DE OLB MLB OLB CB	92 95 99 69 57 41 40 12	ADAMS, Luke PITTMAN, J. MAMEA, Jaryl NILES, Thomas GRAY, Troy PLUMMER, T. BURKETT, C. GLENN, Jacoby
LE NT RE SLB MLB BLB WLB FC BC	92 91 44 34 47 22 90 6 15	ROWLEY, Graham TUILOMA, Travis PECK, Remington WARNER, FRED STOUT, Zac PIKULA, Manoa KAUFUSI, Bronso JOHNSON, JORDAN DAVIS, Michael	DE DT DE OLB MLB OLB CB SS	92 95 99 69 57 41 40 12 26	ADAMS, Luke PITTMAN, J. MAMEA, Jaryl NILES, Thomas GRAY, Troy PLUMMER, T. BURKETT, C. GLENN, Jacoby GEATHERS, C.

BYU: 0B-JACKSON,Harvey, 0E-DANIEL,Roberts, 2J-PREATOR,Jordan, 3G-HINDS,Troy, 4-HILL,Taysom, 12-NACUA,Kai, 13-HENDERSON,Kurt, 17-BADGER, Chris, 18-NELSON,Keanu, 19-BLACKMON,Devon, 23-ARELLANO,Sott, 24-BROWN,Algernon, 25-KAUTAI,Tau, 27-SAMSON, Trevor, 28-HINE,Radam, 29-MIXKELSEN,Andre, 30-MADSWORTH,Mike, 31-TAUTU,Sae, 35-FONUA,Kavika, 41-HEDER,Austin, 42-ALISA,Mike, 43-LEUTA-DOUYERE, 48-LAULILE,Tomasi, 50-HISI,Edward, 53-TAKITAKI,Sione, 58-LARSON (Chaes, 93-LANG),Harvey, 62-TAELE,Lagam, 72-MATHEWS,Ryker, 75-WILCOX,Brad, 82-ZIOLKOWSKI,Jak, 84-MAHINA,Devin, 87-JUERGENS,Mitch, 96-O'MARY,Kevin, 99-JOHNSON,Marque.

UCF: 1A-GRIFFIN, Shqli, 2G-BECKTON, Sean, 2E-KILLINGS, D.J., 3-WILLIAMS, J., 4C-PACE, Miles, 4E-FRANKS, Jordan, 4G-GREEN, Deion, 5A-CLARKE, Errol, 9-WORTON, J.J., 15-EASTON, Michael, 16-RUCKER, Mark, 17-HOMPSON, C., 19-RESES, Josh, 20-OLDHAM, Taylor, 21-JOHNSON, Drico, 34-MCDONALD, J., 35-GAUTN, Sean, 36-HOUSTON, Caleb, 39-PUOPOLO, Joseph, 42-SYLVERAIN, S., 50-SPENCER, D., 52-RUSSELL, M., 56-TEAL, Scott, 62-ANDERSON, Micah, 63-MILNER, Tarik, 66-EVANS, Aaron, 71-BROWN, Chester, 73-RAE, Jason, 83-MOFFITT, Shawn, 87-BLOOM, Cal, 88-AKINS, Jordan, 94-ANDERSON, D..

Box Score (Final) Nevada vs BYU (Oct 18, 2014 at Provo, Utah)

Score by Quarters	1	2	3	4	Total
Nevada	3	10	7	22	42
BYU	7	21	0	7	35

- Qtr
   Time
   Scoring play

   1st
   11:13
   NEV ZUZO, Brent 44 yd field goal, 11-49 3:47

   04:00
   BVU LASIKE, Paul 1 yd run (SAMSON, Trevor kick), 12-97 3:03

   2nd
   14:41
   BYU LASIKE, Paul 20 yd pass from STEWART, Christ (SAMSON, Trevor kick), 14-72 2:52

   13:40
   NEV BUTLER, James 9 yd run (ZUZO, Brent kick), 3-75 1:01

   11:48
   BYU MASIMEWS, Mitch 20 yd pass from STEWART, Christ (SAMSON, Trevor kick), 6-60 1:42

   05:24
   NEV ZUZO, Brent 26 yd field goal, 14-57 6:24

   01:00
   BYU MATHEWS, Mitch 20 yd pass from STEWART, Christ (CAMCON, Trevor kick), 6-60 1:42

   01:00
   BYU MATHEWS, Mitch 20 yd pass from STEWART, Christ (SAMSON, Trevor kick), 6-60 1:42

   05:24
   NEV ZUZO, Brent 26 yd field goal, 14-57 6:24
- 4th

 05:24
 NEV - ZUZO, Breint 26 yd field goal, 14-57 6:24

 01:00
 BYU - MATHEWS,Mitch 11 yd pass from STEWART,Christ (SAMSON,Trevor kick), 16-90 4:11

 08:16
 NEV - FAJARDO, Cody 1 yd run (ZUZO, Brent kick), 13-74 5:04

 11:18
 NEV - TURNER, Richy 18 yd pass from FAJARDO, Cody (HENDERSON, H. pass from FAJARDO, Cody),

 07:34
 NEV - FAJARDO, Cody 25 yd run (ZUZO, Brent kick), 5-49 2:14

 05:54
 NEV - BUTLER, James 6 yd run (ZUZO, Brent kick), 3-20 1:26

 02:34
 BYU - NELSON,Keanu 8 yd pass from STEWART,Christ (SAMSON,Trevor kick), 15-75 3:20

	NEV	BYU
FIRST DOWNS	20	38
RUSHES-YARDS (NET)	36-126	39-193
PASSING YDS (NET)	285	408
Passes Att-Comp-Int	40-26-0	63-39-0
TOTAL OFFENSE PLAYS-YARDS	76-411	102-601
Fumble Returns-Yards	2-19	0-0
Punt Returns-Yards	1-20	1-1
Kickoff Returns-Yards	1-19	6-108
Interception Returns-Yards	0-0	0-0
Punts (Number-Avg)	4-38.5	3-36.0
Fumbles-Lost	0-0	3-3
Penalties-Yards	6-36	6-75
Possession Time	33:11	26:49
Third-Down Conversions	7 of 17	13 of 21
Fourth-Down Conversions	4 of 4	4 of 4
Red-Zone Scores-Chances	5-5	5-5
Sacks By: Number-Yards	6-25	1-1

RUSHING: Nevada-JACKSON, Don 18-62; FAJARDO, Cody 8-47; BUTLER, James 9-19; TEAM 1-minus 2. BYU-CARTER.Nate 7-87; STEWART, Christ 16-47; LASIKE,Paul 12-46; BROWN, Algernon 1-11; JUERGENS, Mitch 1-5; LESLEJ.ordan 1-1; HOUK, Terenn 1-minus 4.

PASSING: Nevada-FAJARDO, Cody 26-40-0-285. BYU-STEWART, Christ 39-63-0-408.

RECEIVING: Nevada-TURNER, Richy 9-56; HENDERSON, H. 6-47; GIPSON, Jarred 4-61; JACKSON, Don 3-95; BROCK, Kendall 3-21; BUTLER, James 1-5. BYU-MATHEWS, Mitch 16-182; LESLIE, Jordan 6-47; LASIKE, Paul 5-69; JUERGENS, Mitch 4-41; MAHINA, Devin 2-19; NELSON, Keanu 2-13; PEARSON, Colby 1-13; BROWN, Algerron 1-11; HOUK, Terenn 1-9; DYE, Trey 1-4.

INTERCEPTIONS: Nevada-None, BYU-None,

FUMBLES: Nevada-None. BYU-STEWART, Christ 2-2; HOUK, Terenn 1-1.

Nevada (4-3,1-2) vs. BYU (4-3) Date: Oct 18, 2014 • Site: Provo, Utah • Stadium: LaVell Edwards Attendance: 56355

Kickoff time: 8:26 pm • End of Game: 12:01 am • Total elapsed time: 3:35 Officials: Referee: David Alvarez; Umpire: Marlow Fitzgera; Linesman: Greg Downum; Line judge: Steve Hoslett; Back judge: Michael Aaronia; Field judge: Richard Almerot; Side judge: Rick Ockey;

	Score				
BYU vs Boise State	(Oct 24,	, 2014	at Boise	, Idaho)	

Score by Quarters	1	2	3	4	Total
BYU	0	16	7	7	30
Boise State	10	31	7	7	55

- Otr
   Time
   Scoring play

   151
   12:21
   BSU 600DALE, Dan 21 yd field goal, 7-60 2:39

   05:33
   BSU HEDRICK, Grant 12 yd run (GODDALE, Dan kick), 10-76 5:34

   104 14:56
   BSU 600DALE, Dan 22 yd field goal, 4-5 1:33

   13:31
   BSU SPERBECK, T. 78 yd pass from HEDRICK, Grant (GODDALE, Dan kick), 2-94 0:36

   09:12
   BYU WILLIAMS,Jamaa 17 yd run (SMSON,Trevor kick), 13-65 4:19

   08:05
   BSU MULLIAMS,RHODES 49 yd pass from HEDRICK, Grant (GODDALE, Dan kick), 3-78 1:07

   07:47
   BYU PERESON,Colloy BJ yd pass from HEDRICK, Grant (GODDALE, Dan kick), 1-81 0:18

   03:39
   BSU AJAYI, Jay 3 yd run (GODDALE, Dan kick), 9-77 4:08

   01:26
   BYU TAELE,Logan safety

   01:26
   BSU MARER, FRED 20 yd interception return (SAMSON,Trevor kick)

   06:54
   BSU AJAYI, Jay 2 yd run (GODDALE, Dan kick), 10-80 4:21

   06:51
   BSU AJAYI, Jay 2 yd run (GODDALE, Dan kick), 10-77 3:10

	BYU	BSU
FIRST DOWNS	17	28
RUSHES-YARDS (NET)	26-63	48-227
PASSING YDS (NET)	259	410
Passes Att-Comp-Int	38-23-1	31-24-1
TOTAL OFFENSE PLAYS-YARDS	64-322	79-637
Fumble Returns-Yards	0-0	0-0
Punt Returns-Yards	3-13	2-19
Kickoff Returns-Yards	8-147	5-70
Interception Returns-Yards	1-20	1-2
Punts (Number-Avg)	8-48.4	4-45.2
Fumbles-Lost	2-1	0-0
Penalties-Yards	7-70	8-70
Possession Time	23:34	36:26
Third-Down Conversions	5 of 14	7 of 13
Fourth-Down Conversions	0 of 1	0 of 0
Red-Zone Scores-Chances	2-3	7-7
Sacks By: Number-Yards	2-10	3-16

RUSHING: BYU-WILLIAMS, Jamaa 16-70; LASIKE, Paul 3-4; CARTER, Nate 1-0; STEWART, Christ 6-minus 11. Boise State-AJAYI, Jay 26-118; DEMAS, Devan 6-32; MCNICHOLS, J. 4-32; HEDRICK, Grant 8-29; FINLEY, Ryan 1-21; ANDRESRON, Chaz 1-minus 1; TEAM 2-minus 4.

PASSING: BYU-STEWART, Christ 23-38-1-259. Boise State-HEDRICK, Grant 24-31-1-410.

RECEIVING: BYU-PEARSON,Colby 5-109; LESLIE,Jordan 5-34; MATHEWS,Mitch 4-54; LASIKE,Paul 3-29; WILLIAMS,Jama 3-1; JUERGENS,Mitch 1-23; HOUK,Terenn 1-5; MANINA,Devin 1-4, Boise State-SPERBECK, T. 6-149; WILLIAMS-RHODES 6-89; ANDERSON, Chaz 3-78; MCNICHOLS, J. 2-26; AIAYI, Jay 2-26; PONH, Jake 2-14; WARE, Troy 1-19; BURROUGHS, D. 1-6; HUFF, Holden 1-4.

INTERCEPTIONS: BYU-WARNER, FRED 1-20. Boise State-THOMPSON, D. 1-2.

FUMBLES: BYU-JUERGENS, Mitch 1-1; STEWART, Christ 1-0. Boise State-None.

BYU (4-4) vs. Boise State (6-2,3-1) Date: Oct 24, 2014 • Site: Boise, Idaho • Stadium: Albertsons Stadium Attendance: 36752

Kickoff time: 7:01pm • End of Game: 10:16 • Total elapsed time: 3:15 Officials: Referee: Reggie Smith; Umpire: Mike Cooper, Linesman: Mike Moeller; Line judge: Mark Stewart; Back judge: Lyndon Nixon; Field judge: Matt Mills; Side judge: Tim Murray; Alternate: Dan Scanlon; Temperature: 60f • Wind: WNW 8MPH • Weather: Clear

#### **BOX SCORES-18**

SACKS (UA-A): Nevada-SEAU, Ian 2-0; HEKKING, Brock 1-1; WORKMAN, Duran 1-0; CHOUDJA, P. 1-0; JONES, Lenny 0-1. BYU-ALISA,Mike 1-0.

TACKLES (UA-A): Nevada-MCNEAL, J. 8-3; GARRETT, C. 9-1; MITCHELL, E. 8-2; UZOMA, Randy 7-1; HAIKINS, Nigel 6-2; HEKKING, Brock 2-2; CHOUDJA, P. 3-0; SEAU, Ian 3-0; BERTRANDO, Alex 2-1; WORKMAN, Duran 2-1; JONES, Lenny 1-2; YATES, Rykeem 2-0; JOHNSON, K. 2-0; FARAIMO, Salesa 2-0; CALLOWAY, Tere 1-0; JACKSON, LJ. 0-1; DOBRICH, Jordan 0-1; FAAITUALA, F. 0-1; DIKE, Kaodi 0-1; LYONS, Matthew 0-1. BYU-DAVIS,Michael 8-1; DANIEL, Roberts 6-0; KAUFUSI,Bronso 5-0; PIKULA,Manoa 4-1; NACUA,Kai 3-1; STOUT,Zac 2-2; TAELE, Logan 1-3; TULIOMA,Travis 3-0; POVEY,SKV9 3-0; JACKSON,Harvey 3-0; LEUTA-DOUYERE 1-2; ROWLEY,Graham 2-0; LEAVITT,Dallin 2-0; LANGI,Harvey 2-0; JOHNSON,Marque 1-1; ALISA,Mike 1-0; FONUA,Kavika 1-0; LASIKE,Paul 1-0; WESLEY,De'Ondr 1-0; PECK,Remington 1-0; O'MARY,Kevin 1-0; KAUTAI,Teu 0-1.

#### Game Starters:

Neva	da		BYU		
Pos	##	OFFENSE	Pos	##	OFFENSE
LT	73	CORBETT, Austin	QB	0H	STEWART, Christ
LG	61	ANGLEMIRE, Joey	WR	87	JUERGENS, Mitch
С	65	GALAS, Matt	RB	33	LASIKE,Paul
RG	57	TALBOTT, Connor	WR	10	MATHEWS, Mitch
RT	66	ROBERTS, Kyle	WR	9	LESLIE, Jordan
TE	47	GIPSON, Jarred	TE	11	HOUK, Terenn
TE	85	MOEN, Matt	LT	72	MATHEWS,Ryker
WR	12	HENDERSON, H.	LG	67	JOHNSON, Kyle
WR	84	RICHARDSON, J.	С	56	KOROMA, Tejan
RB	6	JACKSON, Don	RG	78	KANUCH,Tuni
QB	17	FAJARDO, Cody	RT	57	WESLEY,De'Ondr
Pos	##	DEFENSE	Pos	##	DEFENSE
DE	8	SEAU, Ian	LE	92	ROWLEY,Graham
NT	92	HANSON, Jordan	NT	91	TUILOMA, Travis
DT	55	YATES, Rykeem	RE	44	PECK,Remington
DE	53	HEKKING, Brock	SLB	34	WARNER, FRED
LB	25	LANE JR., Bryan	MLB	59	LANGI,Harvey
LB	50	MCNEAL, J.	BLB	22	PIKULA, Manoa
LB	9	LYONS, Matthew	WLB	90	KAUFUSI,Bronso
CB	26	JOHNSON, K.	FC	15	DAVIS,Michael
SS	7	WORKMAN, Duran	BC	0E	DAVIS, Nichder
FS	23	HAIKINS, Nigel	KAT	7	POVEY,Skye
CB	24	GARRETT, C.	FS	12	NACUA,Kai

Nevada: 2-TURNER, Richy, 3-DIKE, Kaodi, 4-BROCK, Kendall, 5-FAAITUALA, F., 16-SAWYER, Jaden, 20-BUTLER, James, 28-MITCHELL, E., 29-JACKSON, L.J., 30-CALLOWAY, Tere, 31-UZOMA, Randy, 32-STEWART, D., 39-MCLURUR, Nate, 40-ZUZD, Brent, 45-CARROW, Austin, 46-BOY, Alex, 48-BRICKELL, 2ach, 49-DOBRICH, Jordan, 51-CONCELLOS, C., 52-TAFT, Trevor, 56-BERTRANDO, Alex, 58-DAMBACHER, N., 60-KHOURI, Adam, 87-SANCHEZ, B., 93-ROBERTS-JORDAN, 94-JONES, Lenny, 95-CHOUDIA, P., 96-WILCON, Tyler, 97-FARAINO, Salesa.

BYU: 0B-JACKSON, Harvey, 1-APO, Ross, 2J-PREATOR, Jordan, 2D-JUERGENS, Garret, 2-LEAVITT, Dallin, 3-PEARSON, Colby, 3G-HINDS, Troy, 13-HENDERSON, Kurt, 17-BADGER, Chris, 18-NELSON, Keanu, 23-ARELLANO, Socit, 24-BROWN, Algerono, 25-KAUTAI, Teu, 26-CARTER, Mate, 27-SAMSON, Trevor, 29-MIXKELSEN, Andres, 30-WADSWORTH, Mike, 31-TAUTU, Sae, 35-FONUA, Kavika, 42-ALISA, Mike, 43-LEUTA-DOUYERE, 45-HO CHING, Toloa, 47-STOUT, Zac, 48-LAULILE, Tomasi, 62-TAELE, Logan, 71-LAPUAHO, Ului, 75-WILCOX, Brad, 84-MAHINA, Devin, 86-DYE, Trey, 96-O'MARY, Kevin, 99-JOHNSON, Marque.

SACKS (UA-A): BYU-PECK, Remington 0-1; KAUFUSI, Bronso 1-0; LEAVITT, Dallin 0-1. Boise State-CORREA, Kamalei 2-0; HOYTE, Elliot 1-0.

TACKLES (UA-A): BYU-POVEY,Skye 6-2; BILLS,Craig 6-2; KAUFUSI,Bronso 5-2; STOUT,Zac 3-4; PIKULA,Manoa 4-2; PREATOR,Jordan 4-0; WARNER,FRED 3-1; LEAVITT,Dallin 2-2; ALISA,Mike 3-0; DANIEL,Roberts 3-0; PECK,Remington 2-1; ROWLEY,Graham 2-1; TAELE,Logan 1-2; NACUA,Kai 2-0; LEUTA-DOUYERE 1-1; JOHNSON,Marque 1-1; LANGI,Harvey 1-1; LAULLE,Tomasi 0-2; DAVIS,Michael 1-0; BADGER, Chris 1-0; TUILOMA,Travis 1-0; JUERGENS,Garret 1-0; JUERGENS,Mitch 1-0. Boise State-GRAY, Tyter 7-3; THOMPSON, 0. 4-3; CORREA, Kamalei 3-2; RENAUD, Blake 2-2; BELL, Corey 2-2; BOESEN, Mat 3-0; MOXEY, Jonathan 3-0; VALLEIO, Tanner 2-1; FISHER, Dusty 1-2; DEAYON, Donte 1-2; MARTIN, Beau 2-0; JAMES, C. 2-0; LEE, Darren 2-0; McCASKILL, Sam 1-1; SUMNER-GARDNER 1-1; HOYTE, Elliot 1-0; NANCE, Armand 1-0; WEAVER, Ben 1-0; PEREZ, Gabe 1-0; DEMAS, Devan 1-0; MCNCHOLS, J. 1-0; HARTSFIELD, C. 0-1; GOODALE, Dan 0-1; MARTARANO, J. 0-1; LUKEHART, D. 0-1; TURNER, Antoine 0-1.

#### Game Starters:

BYU	Boise State					
Pos	##	OFFENSE	Pos	##	OFFENSE	
QB	0H	STEWART, Christ	Х	82	SPERBECK, T.	
WR	87	JUERGENS, Mitch	Z	81	BURROUGHS, D.	
FB	33	LASIKE,Paul	н	11	WILLIAMS-RHODES	
WR	10	MATHEWS, Mitch	LT	71	ODHIAMBO, Rees	
WR	9	LESLIE, Jordan	LG	73	AVERILL, Travis	
TE	84	MAHINA, Devin	С	72	HENRY, Marcus	
LT	71	LAPUAHO,Ului	RG	66	YAKOO, Mario	
LG	67	JOHNSON,Kyle	RT	70	BAGGETT, Steven	
С	56	KOROMA, Tejan	TE	88	ROH, Jake	
RG	70	ALLETTO, Terran	QB	9	HEDRICK, Grant	
RT	57	WESLEY, De'Ondr	RB	27	AJAYI, Jay	
Pos	##	DEFENSE	Pos	##	DEFENSE	
LE	92	ROWLEY, Graham	DE	53	MARTIN, Beau	
NT	91	TUILOMA, Travis	NT	40	NANCE, Armand	
RE	44	PECK,Remington	DT	94	McCASKILL, Sam	
SLB	34	WARNER, FRED	STUD	8	CORREA, Kamalei	
MLB	47	STOUT,Zac	WLB	51	WEAVER, Ben	
BLB	22	PIKULA,Manoa	MLB	20	VALLEJO, Tanner	
WLB	90	KAUFUSI,Bronso	N	38	BELL, Corey	
FC	15	DAVIS,Michael	CB	5	DEAYON, Donte	
BC	0E	DANIEL,Roberts	S	10	IOANE, Jeremy	
KAT	7	POVEY,Skye	S	4	THOMPSON, D.	
FS	20	BILLS,Craig	CB	30	MOXEY, Jonathan	

BYU: 0B-JACKSON, Harvey, 1-APO, Ross, 2-LEAVITT, Dallin, 2J-PREATOR, Jordan, 2D-JUERGENS, Garret, 3-PEARSON, Colby, 3C+HINDS, Troy, 5-FUD, Alani, 11-HOUK, Terenn, 12-NACUA, Kai, 13-HENDERSON, Kurt, 17-BADCER, Chris, 18-NELSON, Keanu, 21-VIILLIANS, Jiamaa, 23-ARELLANO, Scott, 25-KANITAJ, Teu, 26-CARTER, NARE, 27-SANSON, Trevor, 29-MIKKELSEN, Andre, 30-WADSWORTH, Mike, 31-TAUTU, Sae, 35-FONUA, Kavika, 41-HEDER, Austin, 42-AUSA, Mike, 43-LEUTA-DOUYREF, 45-HO CHING, Tooa, 48-LAULLE, Tomasi, 50-FUSI, Edward, 53-TAKITAK, Sione, 59-LANG, Harvey, 62-TAEEL, Logan, 72-MATHEWS, Ryker, 75-WILCOX, Brad, 78-KANUCH, Tuni, 86-DYE, Trev, 96-O'MARY, Kevin, 99-JOHNSON, Marque.

Boise State: 1C-MCNICHOLS, J., 1-DOUGLAS, Bryan, 11-POPE, Taylor, 3-PAGE, Cleshawn, 6-ANDERSON, Chaz, 7-MARTARANO, J., 13-RENAUD, Blake, 14-WARE, Troy, 15-FINLEY, Ryan, 19-WALE, Sean, 21-FIELDS, Jack, 22-JAMES, C., 24-FISHER, Dusty, 25-SANTINI, Chriz, 26-DEMAS, Devan, 22-AUKEHART, D., 29-SUMNER-GARDNER, 33-PEREZ, Gabe, 35-BERTOLI, C., 36-GRAY, Tyler, 37-HARTSFIELD, C., 41-GODDALE, Dan, 44-LEB, Darren, 46-KEANE, Kevin, 54-BOESEN, Mat, 58-ASH, Robert, 59-HAMPTON, Mason, 60-BUHR, Kellen, 84-HARDEE, Jake, 85-HUFF, Holden, 87-DHAENENS, Alec, 89-PETERS, Connor, 93-DUNN, Brennyn, 96-HOYTE, Elliot, 98-TUNRER, Antoine.

### BYU Combined Team Statistics (as of Oct 21, 2014) All games

Aug 29, 2014 Sep 06, 2014 Sep 11, 2014 Sep 20, 2014 Oct 03, 2014 Oct 09, 2014 Oct 18, 2014	Opponent at UCONN at #25 Texas HOUSTON VIRGINIA UTAH STATE at UCF NEVADA at Boise State		W W W L L L L	Score 35-10 41-7 33-25 41-33 20-35 24-31 35-42 30-55	Att. 35150 93463 57630 59023 64090 41547 56355 36752
Rushing WILLIAMS, Jamaa HILL, Taysom LASIKE, Paul BROWN, Algernon STEWART, Christ CARTER, Nate HINE, Adam JUERGENS, Mitch LESLIE, Jordan ARELLANO, Scott HOUK, Terenn Team Total Opponents	6 42 4 14 6 19	gainloss4781254279188416021636495058315010010401117001801059153	net av 466 5. 463 5. 184 4. 158 5. 99 2. 95 6. 55 2. 15 3. 1 1. -1 -1. -4 -4. -11 -1. 1520 4. 906 3.		lg         avg/g           31         77.7           30         92.6           14         23.0           15         31.6           20         16.5           22         23.8           16         9.2           5         1.9           1         0.1           0         -0.1           0         -2.8           31         190.0           37         113.2
Passing STEWART,Christ HILL,Taysom Total Opponents	gp eff 6 116.0 5 141.6 8 127.3 8 133.9	57 88-132-3 3 182-299-8	56.3 66.7 8 60.9	992 975 1967 1	ld lg avg/g 8 81 165.3 7 56 195.0 5 81 245.9 5 78 305.5
Receiving MATHEWS, Mitch LESLIE, Jordan LASIKE, Paul JUERGENS, Mitch PEARSON, Colby HOUK, Terenn MAHINA, Devin BROWN, Algernon HINE, Adam WILLIAMS, Jamaa BLACKMON, Devo NELSON, Keanu DYE, Trey HENDERSON, Kur Total Opponents	7 12 7 12 8 11 5 11 6 6 6 6 5 3 5 3 5 3 t 6 1 8 182	yds         avg           511         10.9           464         12.2           155         9.7           188         14.5           191         15.9           103         9.0           103         9.2           32         5.3           23         3.8           56         18.7           16         5.3           8         2.7           11         11.0           1967         10.8           2444         11.6	5 2 1 5 1 2 1 2 1 3 2 1 0 2 1 0 1 0 1 0 1 15 8	g         avg/g           8         63.9           3         58.0           0         19.4           0         23.5           15         15.4           6         12.9           5         50.2           9         5.3           2         3.8           6         11.2           8         3.2           4         1.6           1         1.8           11         245.9           8         305.5	
Field Goals SAMSON,Trevor			-29 30-39 -5 2-3	40-49 1-2	50-99 lg blk 0-0 41 0
Scoring SAMSON, Trevor HILL, Taysom MATHEWS, Mitch WILLIAMS, Jamaa HINE, Adam MAHINA, Devin LASIKE, Paul PEARSON, Colby WARNER, FRED NELSON, Keanu HOUK, Terenn JUERGENS, Mitch LESLIE, Jordan STEWART, Christ STOUT, Zac TAELE, Logan Total Opponents	td fg - 8-10 8 - 5 - 4 - 2 - 2 - 2 - 2 - 1 - 1 - 1 - 1 - 1 - 1 - 33 8-10 29 12-1	0 33-33 - - - - - - - - - - - - - - - - -	PAT ush rcv                                                                                                                            		txp     saf     pts       -     -     57       -     -     48       -     -     24       -     -     24       -     -     12       -     -     12       -     -     6       -     -     6       -     -     6       -     -     6       -     -     6       -     -     6       -     -     6       -     -     6       -     -     6       -     -     6       -     -     6       -     -     1       -     1     2       -     2     259       -     238
Score by Quarter BYU Opponents	s 1st 50 37	2nd 3rd 81 76 93 35		<u>⊤ Tot</u> 0 25 7 23	<del>19</del>

Record: All games Conference Non-Conference	Overall 4-4 0-0 4-4	2 0	me -2 -0 -2	Away 2-2 0-0 2-2	Neutral 0-0 0-0 0-0
Team Statistics FIRST DOWNS Rushing Passing Penalty RUSHING YARDAG Rushing Attempts Average Per Rush Average Per Game TDs Rushing PASSING YARDAG Comp-Att-Int Average Per Game TDs Passing TOTAL OFFENSE Average Per Game TDS Passing TOTAL OFFENSE Average Per Game KICK RETURNS: #- PUNT RETURNS: #- PUNT RETURNS: #- FUMBLES-LOST PENALTIES-Yards PUNTS-AVG TIME OF POSSESS 3RD-DOWN Conversed	E Yards -Yards ards ION/Gam sions		2 2 7 4(	BYU 202 95 93 14 1520 344 4.4 190.0 16 1967 299-8 6.6 10.8 245.9 15 3487 5.4 435.9 9-639 0-141 6-112 15-10 5-698 0-141.6 26:59 5/125 7/12	OPP 183 52 110 21 906 286 3.2 113.2 14 2444 210-338-6 7.2 11.6 305.5 15 3350 5.4 418.8 39-694 13-126 8-57 9-8 60-578 43-41.2 33:01 51/131 10/16
Interceptions POVEY,Skye ALISA,Mike WARNER,FRED BILLS,Craig DANIEL,Roberts NACUA,Kai	no. 1 1 1 1 1	15 30 20 0	15.0 30.0 20.0 0.0 32.0 15.0	td lg 0 15 0 30 1 20 0 0 0 32 0 15	
Punting ARELLANO,Scott		yds a 784 44			i20 50+ blk 14 15 0
Punt Returns BLACKMON,Devon JUERGENS,Mitch NELSON,Keanu Total Opponents	no. 8 7 5 20 13	yds 53 53 35 141 126	avg 6.6 7.6 7.0 7.1 9.7	td lg 0 25 0 24 0 17 0 25 0 32	
Kick Returns HINE,Adam JUERGENS,Mitch JUERGENS,Garret LASIKE,Paul DAVIS,Michael DYE,Trey FUA,Alani PIKULA,Manoa MAHINA,Devin Total Opponents	no. 7 5 4 3 2 1 1 1 29 39	yds 242 112 99 73 62 35 0 0 16 639 694	avg 34.6 22.4 19.8 18.2 20.7 17.5 0.0 0.0 16.0 22.0 17.8	td     lg       1     99       0     26       0     31       0     25       0     28       0     18       0     0       0     16       1     99       0     58	
MATHEWS,Mitc WILLIAMS,Jama LESLIE,Jordan HILL,Taysom LASIKE,Paul Total	g rush 8 0 6 466 8 1 5 463 8 184 8 1520 8 906			kr         ir           0         0           0         0           0         0           0         0           73         0           39         112           94         57	totalavg/g51163.948981.546558.146392.641251.54379547.44227528.4
Total Offense HILL,Taysom STEWART,Christ WILLIAMS,Jamaa LASIKE,Paul BROWN,Algernon Total	g5 6 6 8 5 8	plays 218 209 94 44 30 643	rush 463 99 466 184 158 1520	975 14 992 10 0 4 0 7	otal avg/g 438 287.6 091 181.8 466 77.7 184 23.0 158 31.6 487 435.9

### BYU Game Results (as of Oct 21, 2014) All games

Date	Opponent		Score	Overall	Conference	Time	Attend
Aug 29, 2014	at UCONN	W	35-10	1-0	0-0	3:29	35150
Sep 06, 2014	at #25 Texas	W	41-7	2-0	0-0	3:18	93463
Sep 11, 2014	HOUSTON	W	33-25	3-0	0-0	3:21	57630
Sep 20, 2014	VIRGINIA	W	41-33	4-0	0-0	3:40	59023
Oct 03, 2014	UTAH STATE	L	20-35	4-1	0-0	3:31	64090
Oct 09, 2014	at UCF	Lo	24-31	4-2	0-0	3:45	41547
Oct 18, 2014	NEVADA	L	35-42	4-3	0-0	3:35	56355
Oct 24, 2014	at Boise State	L	30-55	4-4	0-0	3:15	36752

### BYU Overall Team Statistics (as of Oct 21, 2014) All games

Team Statistics	BYU	OPP
SCORING	259	238
Points Per Game	32.4	29.8
FIRST DOWNS	202	183
Rushing	95	52
Passing	93	110
Penalty	14	21
RUSHING YARDAGE	1520	906
Yards gained rushing	1700	1059
Yards lost rushing	180	153
Rushing Attempts	344	286
Average Per Rush	4.4	3.2
Average Per Game	190.0	113.2
TDs Rushing	16	14
PASSING YARDAGE	1967	2444
Comp-Att-Int	182-299-8	210-338-6
Average Per Pass	6.6	7.2
Average Per Catch	10.8	11.6
Average Per Game	245.9	305.5
TDs Passing	15	15
TOTAL OFFENSE	3487	3350
Total Plays	643	624
	5.4	5.4
Average Per Play		
Average Per Game	435.9	418.8 39-694
KICK RETURNS: #-Yards	29-639	
PUNT RETURNS: #-Yards	20-141	13-126
INT RETURNS: #-Yards	6-112	8-57
KICK RETURN AVERAGE	22.0	17.8
PUNT RETURN AVERAGE	7.1	9.7
INT RETURN AVERAGE	18.7	7.1
FUMBLES-LOST	15-10	9-8
PENALTIES-Yards	75-698	60-578
Average Per Game	87.2	72.2
PUNTS-Yards	40-1784	43-1772
Average Per Punt	44.6	41.2
Net punt average	41.0	37.5
KICKOFFS-Yards	49-2866	48-2962
Average Per Kick	58.5	61.7
Net kick average	39.2	39.0
TIME OF POSSESSION/Game	26:59	33:01
3RD-DOWN Conversions	55/125	51/131
3rd-Down Pct	44%	39%
4TH-DOWN Conversions	7/12	10/16
4th-Down Pct	58%	62%
SACKS BY-Yards	14-70	26-135
MISC YARDS	1	0
TOUCHDOWNS SCORED	33	29
FIELD GOALS-ATTEMPTS	8-10	12-17
ON-SIDE KICKS	0-0	0-0
RED-ZONE SCORES	(31-37) 84%	(30-35) 86%
RED-ZONE TOUCHDOWNS	(24-37) 65%	(22-35) 63%
PAT-ATTEMPTS	(33-33) 100%	(26-28) 93%
ATTENDANCE	237098	206912
Games/Avg Per Game	4/59274	4/51728
	4/09274	
Neutral Site Games		0/0
Score by Quarters 1st 2nd 3rd 4th OT Tot		
BYU 50 81 76 52 0 25	59	
Opponents 37 93 35 66 7 23	38	

### BYU Overall Individual Statistics (as of Oct 21, 2014) All games

Rushing	gp	att	gain	loss	net	avg	td	lg	avg	/g
WILLIAMS, Jamaa	6	94	478	12	466	5.0	4	31	77	.7
HILL, Taysom	5	86	542	79	463	5.4	8	30	92	.6
LASIKE, Paul	8	44	188	4	184	4.2	1	14	23	.0
BROWN,Algernon	5	30	160	2	158	5.3	0	15	31	.6
STEWART, Christ	6	42	163	64	99	2.4	1	20	16	.5
CARTER, Nate	4	14	95	0	95	6.8	0	22	23	.8
HINE,Adam	6	19	58	3	55	2.9	2	16	9	.2
JUERGENS, Mitch	8	4	15	0	15	3.8	0	5	1	.9
LESLIE, Jordan	8	1	1	0	1	1.0	0	1	0	.1
ARELLANO,Scott	8	1	0	1	-1	-1.0	0	0	-0	.1
HOUK, Terenn	7	1	0	4	-4	-4.0	0	0	-0	.6
Team	4	8	0	11	-11	-1.4	0	0	-2	.8
Total	8	344	1700		1520	4.4	16		190	.0
Opponents	8	286	1059	153	906	3.2	14	37	113	.2
Passing	gp			p-att-in			yds	td	lg	avg/g
STEWART, Christ	6	116.0		-167-5	56		992	8	81	165.3
HILL, Taysom	5	141.6		-132-3	66		975	7		195.0
Total	8	127.3		2-299-8			967	15		245.9
Opponents	8	133.9	6 210	)-338-6	62	.1 24	444	15	78	305.5
Receiving	gp	no.	yds	avg	td	lg	avg			
MATHEWS, Mitch	8	47	511	10.9	5	28	63			
LESLIE, Jordan	8	38	464	12.2	1	53	58			
LASIKE,Paul	8	16	155	9.7	1	20	19			
JUERGENS, Mitch	8	13	188	14.5	1	50	23			
PEARSON,Colby	7	12	191	15.9	2	81	27			
HOUK, Terenn	7	12	108	9.0	1	35	15			
MAHINA, Devin	8	11	103	9.4	2	16	12			
BROWN, Algernon	5	11	101	9.2	0	25	20			
HINE,Adam	6	6	32	5.3	1	9		.3		
WILLIAMS, Jamaa	6	6	23	3.8	0	12		.8		
BLACKMON, Devon	5	3	56	18.7	0	56	11			
NELSON,Keanu	5	3	16	5.3	1	8		.2		
DYE,Trey	5	3	8	2.7	0	4		.6		
HENDERSON, Kurt	6	1	11	11.0	0	11		.8		
Total	8	182	1967	10.8	15	81	245			
Opponents	8	210	2444	11.6	15	78	305	.5		

Punt Returns	no.	yds	avg	td	lg
BLACKMON, Devon	8	53	6.6	0	25
JUERGENS, Mitch	7	53	7.6	0	24
NELSON,Keanu	5	35	7.0	0	17
Total	20	141	7.1	0	25
Opponents	13	126	9.7	0	32
Interceptions	no.	yds	avg	td	lg
ALISA,Mike	1	30	30.0	0	30
DANIEL, Roberts	1	32	32.0	0	32
NACUA,Kai	1	15	15.0	0	15
BILLS,Craig	1	0	0.0	0	0
WARNER, FRED	1	20	20.0	1	20
POVEY,Skye	1	15	15.0	0	15
Total	6	112	18.7	1	32
Opponents	8	57	7.1	0	34
Kick Returns	no.	yds	avg	td	lg
HINE,Adam	7	242	34.6	1	99
HINE,Adam JUERGENS,Garret	7 5	242 99	34.6 19.8	1 0	99 31
				•	
JUERGENS, Garret	5	99 112	19.8	0	31
JUERGENS,Garret JUERGENS,Mitch	5 5	99 112	19.8 22.4	0	31 26
JUERGENS,Garret JUERGENS,Mitch LASIKE,Paul	5 5 4	99 112 73	19.8 22.4 18.2	0 0 0	31 26 25
JUERGENS,Garret JUERGENS,Mitch LASIKE,Paul DAVIS,Michael	5 5 4 3	99 112 73 62	19.8 22.4 18.2 20.7	0 0 0 0	31 26 25 28
JUERGENS,Garret JUERGENS,Mitch LASIKE,Paul DAVIS,Michael DYE,Trey	5 5 4 3 2	99 112 73 62 35	19.8 22.4 18.2 20.7 17.5	0 0 0 0 0	31 26 25 28 18
JUERGENS,Garret JUERGENS,Mitch LASIKE,Paul DAVIS,Michael DYE,Trey PIKULA,Manoa MAHINA,Devin	5 5 4 3 2 1	99 112 73 62 35 0	19.8 22.4 18.2 20.7 17.5 0.0	0 0 0 0 0 0	31 26 25 28 18 0
JUERGENS,Garret JUERGENS,Mitch LASIKE,Paul DAVIS,Michael DYE,Trey PIKULA,Manoa	5 4 3 2 1	99 112 73 62 35 0 16	19.8 22.4 18.2 20.7 17.5 0.0 16.0	0 0 0 0 0 0 0	31 26 25 28 18 0 16
JUERGENS,Garret JUERGENS,Mitch LASIKE,Paul DAVIS,Michael DYE,Trey PIKULA,Manoa MAHINA,Devin FUA,Alani Total	5 5 4 3 2 1 1	99 112 73 62 35 0 16 0	19.8 22.4 18.2 20.7 17.5 0.0 16.0 0.0	0 0 0 0 0 0 0 0	31 26 25 28 18 0 16 0
JUERGENS,Garret JUERGENS,Mitch LASIKE,Paul DAVIS,Michael DYE,Trey PIKULA,Manoa MAHINA,Devin FUA,Alani	5 5 4 3 2 1 1 1 29	99 112 73 62 35 0 16 0 639	19.8 22.4 18.2 20.7 17.5 0.0 16.0 0.0 22.0	0 0 0 0 0 0 0 0 0 0	31 26 25 28 18 0 16 0 99
JUERGENS,Garret JUERGENS,Mitch LASIKE,Paul DAVIS,Michael DYE,Trey PIKULA,Manoa MAHINA,Devin FUA,Alani Total	5 5 4 3 2 1 1 1 29	99 112 73 62 35 0 16 0 639	19.8 22.4 18.2 20.7 17.5 0.0 16.0 0.0 22.0	0 0 0 0 0 0 0 0 0 0	31 26 25 28 18 0 16 0 99
JUERGENS,Garret JUERGENS,Mitch LASIKE,Paul DAVIS,Michael DYE,Trey PIKULA,Manoa MAHINA,Devin FUA,Alani Total Opponents	5 5 4 3 2 1 1 1 29 39	99 112 73 62 35 0 16 0 639 694	19.8 22.4 18.2 20.7 17.5 0.0 16.0 0.0 22.0 17.8	0 0 0 0 0 0 0 0 0 1 0	31 26 25 28 18 0 16 0 99 58
JUERGENS,Garret JUERGENS,Mitch LASIKE,Paul DAVIS,Michael DYE,Trey PIKULA,Manoa MAHINA,Devin FUA,Alani Total Opponents Fumble Returns	5 5 4 3 2 1 1 1 29 39 39 no.	99 112 73 62 35 0 16 0 639 694 yds	19.8 22.4 18.2 20.7 17.5 0.0 16.0 0.0 22.0 17.8 avg	0 0 0 0 0 0 0 0 0 0 1 0 1 0	31 26 25 28 18 0 16 0 99 58 Ig

### BYU Overall Individual Statistics (as of Oct 21, 2014) All games

				PAT				
Scoring	td	fg	kick	rush	rcv pass	dxp	saf	pts
SAMSON, Trevor	-	8-10	33-33	-		-	-	57
HILL, Taysom	8	-	-	-		-	-	48
MATHEWS, Mitch	5	-	-	-		-	-	30
HINE,Adam	4	-	-	-		-	-	24
WILLIAMS, Jamaa	4	-	-	-		-	-	24
MAHINA, Devin	2	-	-	-		-	-	12
PEARSON,Colby	2	-	-	-		-	-	12
LASIKE, Paul	2	-	-	-		-	-	12
HOUK, Terenn	1	-	-	-		-	-	6
NELSON, Keanu	1	-	-	-		-	-	6
JUERGENS, Mitch	1	-	-	-		-	-	6
WARNER, FRED	1	-	-	-		-	-	6
LESLIE, Jordan	1	-	-	-		-	-	6
STEWART, Christ	1	-	-	-		-	-	6
STOUT,Zac	-	-	-	-		-	1	2
TAELE,Logan	-	-	-	-		-	1	2
Total	33	8-10	33-33	-		-	2	259
Opponents	29	12-17	26-28	-	1 1-1	-	-	238

Total Offense	g	plays	rush	pass	total	avg/g
HILL, Taysom	5	218	463	975	1438	287.6
STEWART, Christ	6	209	99	992	1091	181.8
WILLIAMS, Jamaa	6	94	466	0	466	77.7
LASIKE, Paul	8	44	184	0	184	23.0
BROWN, Algernon	5	30	158	0	158	31.6
CARTER,Nate	4	14	95	0	95	23.8
HINE,Adam	6	19	55	0	55	9.2
JUERGENS, Mitch	8	4	15	0	15	1.9
LESLIE, Jordan	8	1	1	0	1	0.1
ARELLANO,Scott	8	1	-1	0	-1	-0.1
HOUK, Terenn	7	1	-4	0	-4	-0.6
Team	4	8	-11	0	-11	-2.8
Total	8	643	1520	1967	3487	435.9
Opponents	8	624	906	2444	3350	418.8

Field Goals	fg	pct. 01-19	20-29	30-39	40-49	50-99	lg k	
SAMSON, Trevor	8-10	80.0 0-0	5-5	2-3	1-2	0-0	41	
FG Sequence	BYU			Орро	nents			
UCONN	33			(35)				
Texas	(21),(2	9)		43				
Houston	(26)			39,(29),(36)				
Virginia	(28),(3	7)		(23),(41),(22),(46)				
Utah State	(41),(2-	4)		44				
UCF	(32)			(42),4	6,50			
Nevada	44			(44),(	26)			
Boise State	-			(21),(	25)			

g blk	Punting	no.	yds	avg	lg	tb	fc	i20	50+	blk
1 0	ARELLANO,Scott	40	1784	44.6	76	1	12	14	15	0
	Total	40	1784	44.6	76	1	12	14	15	0
	Opponents	43	1772	41.2	62	1	14	15	6	0
	Kickoffs	no.	yds	avg	tb	ob	retr	n n	iet y	/dln
	Kickoffs MIKKELSEN,Andre	-	1	avg 59.7		ob 2	retr	n n	iet y	/dln
		-	2507	0			retr	<u>1</u>	iet y	<u>/dln</u>
	MIKKELSEN, Andre	42 : 7	2507 359	59.7	10 0	2 0				<u>/dln</u> 25
	MIKKELSEN,Andre SAMSON,Trevor	42 2 7 49 2	2507 359 2866	59.7 51.3	10 0 10	2 0 2		3 39	.2	

Numbers in (parentheses) indicate field goal was made.

### BYU Overall Individual Statistics (as of Oct 21, 2014) All games

All Purpose	g	rush	rcv	pr	kr	ir	total	avg/g
MATHEWS, Mitc	8	0	511	0	0	0	511	63.9
WILLIAMS, Jam	6	466	23	0	0	0	489	81.5
LESLIE, Jordan	8	1	464	0	0	0	465	58.1
HILL, Taysom	5	463	0	0	0	0	463	92.6
LASIKE,Paul	8	184	155	0	73	0	412	51.5
JUERGENS,Mit	8	15	188	53	112	0	368	46.0
HINE, Adam	6	55	32	0	242	0	329	54.8
BROWN,Algern	5	158	101	0	0	0	259	51.8
PEARSON,Colb	7	0	191	0	0	0	191	27.3
MAHINA, Devin	8	0	103	0	16	0	119	14.9
BLACKMON, De	5	0	56	53	0	0	109	21.8
HOUK, Terenn	7	-4	108	0	0	0	104	14.9
STEWART, Chri	6	99	0	0	0	0	99	16.5
JUERGENS,Gar	2	0	0	0	99	0	99	49.5
CARTER,Nate	4	95	0	0	0	0	95	23.8
DAVIS,Michael	8	0	0	0	62	0	62	7.8
NELSON,Keanu	5	0	16	35	0	0	51	10.2
DYE,Trey	5	0	8	0	35	0	43	8.6
DANIEL, Roberts	7	0	0	0	0	32	32	4.6
ALISA,Mike	8	0	0	0	0	30	30	3.8
WARNER, FRE	8	0	0	0	0	20	20	2.5
POVEY,Skye	8	0	0	0	0	15	15	1.9
NACUA,Kai	8	0	0	0	0	15	15	1.9
HENDERSON,K	6	0	11	0	0	0	11	1.8
ARELLANO,Sco	8	-1	0	0	0	0	-1	-0.1
Team	4	-11	0	0	0	0	-11	-2.8
Total	8	1520	1967	141	639	112	4379	547.4
Opponents	8	906	2444	126	694	57	4227	528.4

### BYU Overall Defensive Statistics (as of Oct 21, 2014) All games

				Ta	ackles		Sacks	Pass d	efense		Fumbles		blkd	
##	Defensive Leaders	gp	ua	а	tot	tfl/yds	no-yds	int-yds	brup	qbh	rcv-yds	ff	kick	saf
20	BILLS,Craig	7	34	13	47	0.5-1		1-0	2					
7	POVEY, Skye	8	30	16	46	2.0-7	1.0-5	1-15	1					
47	STOUT,Zac	8	27	15	42	6.5-12	1.0-2							1
22	PIKULA,Manoa	8	23	12	35	2.0-4			1					
0E	DANIEL, Roberts	7	28	5	33			1-32	8		2-0	1		
2	LEAVITT, Dallin	7	20	11	31	3.5-10	1.5-6		1	1				
5	FUA,Alani	6	20	10	30	4.5-14	3.0-11		1	3				
15	DAVIS,Michael	8	23	4	27				3					
43	LEUTA-DOUYERE	8	13	11	24	2.0-4			3	1		2		
90	KAUFUSI,Bronso	6	16	6	22	6.5-24	3.0-19		5	4	1-0			
34	WARNER, FRED	8	16	5	21	1.0-7		1-20	1					
91	TUILOMA, Travis	8	12	5	17	4.0-5								
42	ALISA,Mike	8	12	5	17	2.0-3	1.0-1	1-30				1		
99	JOHNSON, Marque	7	9	7	16	0.5-0								
92	ROWLEY, Graham	8	10	6	16	1.0-1			1					
1C	NACUA,Kai	8	11	4	15	1.0-4		1-15	1		•			
44	PECK,Remington	8	7	8	15	2.0-4	1.5-3			2				
62	TAELE,Logan	8	7	6	13	2.0-6	110 0		1	1				1
2J	PREATOR, Jordan	8	12	1	13	2.0-7	1.0-6	•	2		·		•	
53	TAKITAKI,Sione	7	7	4	11	2.0-18	2.0-18		-	3	1-0	1	·	
25	KAUTAI, Teu	8	, 7	4	11	2.0 10	2.0 10	•	2	Ŭ	10		•	•
46	LANGI, Harvey	7	7	2	9				2					•
6	JOHNSON, JORDAN	5	6	3	9	1.0-1		•	•		1-0		•	•
31	TAUTU,Sae	7	5	3	8	1.5-3			•		10			•
0B	JACKSON,Harvey	8	8		8	1.0 0		•	3	1	1-0		•	•
41	HEDER, Austin	6	3	2	5				1		10			•
35	FONUA,Kavika	6	3	1	4			•	•				•	•
48	LAULILE, Tomasi	8	1	3	4	0.5-1			•	1	1-0			•
40 3G	HINDS, Troy	7	2	1	3	0.0 1		•	•	1	10		•	•
3	PEARSON,Colby	7	2	1	3				•					•
3 82	ZIOLKOWSKI, Jak	5	1	1	2			•	•				•	•
24	BROWN,Algernon	5	1	1	2				•		1-0			•
71	LAPUAHO,Ului	8	2		2			•	•	•	10		•	•
28	HINE,Adam	6	2	·	2				•					•
20	MIKKELSEN, Andre	7	1	•	1			•	•				•	•
23	ARELLANO, Scott	8	1	•	1			•	•				·	•
23 57	WESLEY, De'Ondr	8	1	•	1			•	•	•	•		•	•
84	MAHINA, Devin	8	1	•	1				•					·
TM	Team	4	1	•	1			•	•		•		1	•
67	JOHNSON,Kyle	8	1	•	1			•	•			- 1		
2D	JUERGENS,Garret		1	•	1			•	•	•	•		·	•
17	BADGER, Chris	2 7	1	•	1			•	•				·	
96	O'MARY,Kevin	8	1	•	1			•	•	•	•		·	•
87	JUERGENS,Mitch	8	1	•	1	•		•	•				·	
87 33	LASIKE, Paul	8	1		1			•	•			·		•
33 10	MATHEWS, Mitch	8	I	•	1				•			•	1	•
10	Total	8	398	. 176	574	48-136	14-70	6-112	37	17	8-0	6	2	. 2
	Opponents	8	396	220	606	46-175	26-135	8-57	31	8	10-51	10	۷	2
	орронона	0	500	220	000	-1/J	20-133	0-37	51	0	10-51	10	•	٠

### BYU Team Game-by-Game (as of Oct 21, 2014) All games

### TEAM STATISTICS

		1	F	Rushing		1	Receivin	a	I I	Pas	ssing			Kick F	eturn	s I	Pur	nt Retu	Irns	I	tot
Date	Opponent		no.	5	td I	g no.		td Ic	l cm	p-att-int	yds	td		o. yc			no.	yds	td	Iq	off
Aug 29	at UCONN		37	205	2 2		308	3 35		28-36-0	308		~		5 (		2	24			513
Sep 06	at Texas		60	248	53		181	0 27		18-28-1	181	0 2		1 1	9 (	) 19	4	24	0	18	429
Sep 11	HOUSTON		62	323	3 2		200	1 38		21-34-2	200		38		8 (		3	16			523
Sep 20	VIRGINIA		37	145	2 1	5 13	187	2 56	5	13-23-0	187	2 5	6	3 13	2 1	99	1	25	0	25	332
Oct 03	UTAH STATE		34	154	1 2	0 18	271	1 53		18-40-3	271		53	2 4	1 (	) 21	3	9	0	4	425
Oct 09	at UCF		49	189	0 2		153	3 19		22-37-1	153	3 1	9	4 6	9 (		3	29	0	17	342
Oct 18	NEVADA		39	193	1 2		408	4 23	3 3	39-63-0	408	4 2	23	6 10	8 (	) 25	1	1	0	1	601
Oct 24	at Boise State		26	63	2 1		259	1 81		23-38-1	259	18	31	8 14		) 31	3	13	0		322
BYU					63			15 81		2-299-8	1967	15 8		9 63			20	141			487
			286	906 1	4 3	7 210	2444	15 78	3 210	)-338-6	2444	15 7	18 3	9 69	4 (	) 58	13	126	0	32 3	350
Games p	layed: 8																				
Avg per r	rush: 4.4																				
Avg per o	catch: 10.8																				
Pass effic	ciency: 127.33																				
Kick ret a																					
Punt ret a																					
	se avg/game: 547.4																				
Total offe	ense avg/gm: 435.9																				
			Т	ackles			Sac	cks	Fumb	le	Pass	s Defe	nse		Blkd		F Atter				
	Dpponent	ua	а	tota		tfl-yds	no-y			fr-yds	int-yds			rup	kick		ck rus		_	saf	pts
	at UCONN	38	38	76		7.0-23	4.0-	-	1	1-0	1-0		2	6	0	5-			0	0	35
Sep 06 a		52	18	70		7.0-24	3.0-		3	3-0	1-30		1	3	0	5-			0	0	41
	HOUSTON	39	12	51		4.0-10	1.0		0	0-0	0-0		2	1	1	4-			0	1	33
Sep 20 \		64	22	86		5.0-9	0.0		1	1-0	1-32		7	8	0	5-			0	0	41
	JTAH STATE	51	20	71		7.0-18	1.0		0	1-0	0-0		1	3	0	2-			0	0	20
Oct 09 a		48	30	78		6.0-23	2.0-		1	2-0	2-30		4	6	1	3-			0	0	24
	NEVADA	52	12	64		6.0-10	1.0		0	0-0	0-0		0	8	0	5-		v	0	0	35
	at Boise State	54	24	78		6.0-19	2.0-		0	0-0	1-20		0	2	0	4-			0	1	30
BYU		398	176	574		3.0-136	15.0-		6	8-0	6-112		7	37	2	33-3			0		259
		386	220	606	40	5.0-175	26.0-1	35	10	10-51	8-57		8	31	0	26-2	8	0	1	0	238
	I					Pun	tina				I	F	ield G	Cals	1			Kicko	ffc		
Date C	Opponent	no.	yd	s av	'n	long	blkd	tb	fc	50+	i20	md			blkd	no.	yds		avq	tb	ob
	at UCONN	3	129			51	0	0	0		0		0-1	0	0	6	326		4.3	0	0
Sep 06 a		4	189			64	Ő	0	1		2		2-2	29	0	8	499		2.4	1	Ũ
	HOUSTON	3	115			54	0	0	2		3		1-1	26	0	6	365		0.8	0	0
Sep 20 \		5	275			65	Ő	0	1		4		2-2	37	0	8	475		9.4	4	0
	JTAH STATE	4	140			43	0	0	4		2		2-2	41	Ő	5	292		8.4	2	0
Oct 09 a		10	435			59	0	1	1		1		1-1	32	0	5	298		9.6	0	0
	NEVADA	3	108			53	Ő	0	1		0		0-1	0	0	6	334		5.7	3	2
	at Boise State	8	387			76	0	0	2		2		0-0	0	0	5	277		5.4	0	0
BYU		40	1784			76	0	1	12		14		-10	41	0	49	2866		8.5	10	2
2.5		43	1772			62	0	1	14		15		-17	46	2	48	2962		1.7	18	1
		10			-	52	v			5	10	12	•••	.0	-	10	2702	. 0		. 0	

### INDIVIDUAL GAME HIGHS

Rushes	28	WILLIAMS, Jamaa vs Houston (Sep 11, 2014)
Yards Rushing	160	HILL,Taysom vs Houston (Sep 11, 2014)
TD Rushes	3	HILL,Taysom at Texas (Sep 06, 2014)
Long Rush	31	WILLIAMS, Jamaa at Texas (Sep 06, 2014)
Pass attempts	63	STEWART, Christ vs Nevada (Oct 18, 2014)
Pass completions	39	STEWART, Christ vs Nevada (Oct 18, 2014)
Yards Passing	408	STEWART, Christ vs Nevada (Oct 18, 2014)
TD Passes	4	STEWART, Christ vs Nevada (Oct 18, 2014)
Long Pass	81	STEWART, Christ at Boise State (Oct 24, 2014)
Receptions	16	MATHEWS, Mitch vs Nevada (Oct 18, 2014)
Yards Receiving	182	MATHEWS, Mitch vs Nevada (Oct 18, 2014)
TD Receptions	2	MAHINA, Devin at UCF (Oct 09, 2014)
	2	MATHEWS, Mitch vs Nevada (Oct 18, 2014)
Long Reception	81	PEARSON,Colby at Boise State (Oct 24, 2014)
Field Goals	2	SAMSON, Trevor at Texas (Sep 06, 2014)
	2	SAMSON, Trevor vs Virginia (Sep 20, 2014)
	2	SAMSON, Trevor vs Utah State (Oct 03, 2014)
Long Field Goal	41	SAMSON, Trevor vs Utah State (Oct 03, 2014)
Punts	10	ARELLANO, Scott at UCF (Oct 09, 2014)
Punting Avg	55.0	ARELLANO, Scott vs Virginia (Sep 20, 2014)
Long Punt	76	ARELLANO, Scott at Boise State (Oct 24, 2014)
Punts inside 20	4	ARELLANO, Scott vs Virginia (Sep 20, 2014)
Long Punt Return	25	BLACKMON, Devon vs Virginia (Sep 20, 2014)
Long Kickoff Return	99	HINE,Adam vs Virginia (Sep 20, 2014)
Tackles	10	POVEY, Skye at UCONN (Aug 29, 2014)
	10	STOUT,Zac at UCONN (Aug 29, 2014)
	10	BILLS, Craig vs Virginia (Sep 20, 2014)
	10	DANIEL, Roberts at UCF (Oct 09, 2014)
Sacks	2.0	KAUFUSI, Bronso at UCONN (Aug 29, 2014)
	2.0	FUA,Alani vs Houston (Sep 11, 2014)
	2.0	TAKITAKI, Sione at UCF (Oct 09, 2014)
Tackles For Loss	3.0	TUILOMA, Travis at UCF (Oct 09, 2014)
Interceptions	1	BILLS, Craig at UCONN (Aug 29, 2014)
	1	ALISA, Mike at Texas (Sep 06, 2014)
	1	DANIEL, Roberts vs Virginia (Sep 20, 2014)
	1	POVEY, Skye at UCF (Oct 09, 2014)
	1	NACUA,Kai at UCF (Oct 09, 2014)
	1	WARNER, FRED at Boise State (Oct 24, 2014)

### TEAM GAME HIGHS

Rushes	62	vs Houston (Sep 11, 2014)
Yards Rushing	323	vs Houston (Sep 11, 2014)
Yards Per Rush	5.5	at UCONN (Aug 29, 2014)
TD Rushes	5	at Texas (Sep 06, 2014)
Pass attempts	63	vs Nevada (Oct 18, 2014)
Pass completions	39	vs Nevada (Oct 18, 2014)
Yards Passing	408	vs Nevada (Oct 18, 2014)
Yards Per Pass	8.6	at UCONN (Aug 29, 2014)
TD Passes	4	vs Nevada (Oct 18, 2014)
Total Plays	102	vs Nevada (Oct 18, 2014)
Total Offense	601	vs Nevada (Oct 18, 2014)
Yards Per Play	7.0	at UCONN (Aug 29, 2014)
Points	41	at Texas (Sep 06, 2014)
	41	vs Virginia (Sep 20, 2014)
Sacks By	4	at UCONN (Aug 29, 2014)
First Downs	38	vs Nevada (Oct 18, 2014)
Penalties	15	at UCONN (Aug 29, 2014)
Penalty Yards	150	at UCONN (Aug 29, 2014)
Turnovers	4	vs Utah State (Oct 03, 2014)
Interceptions By	2	at UCF (Oct 09, 2014)
Punts	10	at UCF (Oct 09, 2014)
Punting Avg	55.0	vs Virginia (Sep 20, 2014)
Long Punt	76	at Boise State (Oct 24, 2014)
Punts inside 20	4	vs Virginia (Sep 20, 2014)
Long Punt Return	25	vs Virginia (Sep 20, 2014)

### OPPONENT INDIVIDUAL GAME HIGHS

Duchas	24	
Rushes	26	AJAYI, Jay, at Boise State (Oct 24, 2014)
Yards Rushing	118	AJAYI, Jay, at Boise State (Oct 24, 2014)
TD Rushes	2	FAJARDO, Cody, vs Nevada (Oct 18, 2014)
	2	BUTLER, James, vs Nevada (Oct 18, 2014)
	2	AJAYI, Jay, at Boise State (Oct 24, 2014)
Long Rush	37	Lambert, G, vs Virginia (Sep 20, 2014)
Pass attempts	52	O'KORN, John, vs Houston (Sep 11, 2014)
Pass completions	30	O'KORN, John, vs Houston (Sep 11, 2014)
	30	HOLMAN, Justin, at UCF (Oct 09, 2014)
Yards Passing	410	HEDRICK, Grant, at Boise State (Oct 24, 2014)
TD Passes	4	HEDRICK, Grant, at Boise State (Oct 24, 2014)
Long Pass	78	HEDRICK, Grant, at Boise State (Oct 24, 2014)
Receptions	10	SPENCER, Daniel, vs Houston (Sep 11, 2014)
Yards Receiving	173	SHARP, Hunter, vs Utah State (Oct 03, 2014)
TD Receptions	2	GREENBERRY, D., vs Houston (Sep 11, 2014)
	2	ROBINSON, Devon, vs Utah State (Oct 03, 2014)
Long Reception	78	SPERBECK, T., at Boise State (Oct 24, 2014)
Field Goals	4	Frye, I, vs Virginia (Sep 20, 2014)
Long Field Goal	46	Frye, I, vs Virginia (Sep 20, 2014)
Punts	8	Russ, William, at Texas (Sep 06, 2014)
Punting Avg	50.7	Vozenilek, A, vs Virginia (Sep 20, 2014)
Long Punt	62	Vozenilek, A, vs Virginia (Sep 20, 2014)
Punts inside 20	3	HOUSTON, Caleb, at UCF (Oct 09, 2014)
	3	BOY, Alex, vs Nevada (Oct 18, 2014)
Long Punt Return	32	WORTON, J.J., at UCF (Oct 09, 2014)
Long Kickoff Return	58	HALL, Rannell, at UCF (Oct 09, 2014)
Tackles	17	PLUMMER, T., at UCF (Oct 09, 2014)
Sacks	2.5	Brown, Malcom, at Texas (Sep 06, 2014)
Tackles For Loss	4.5	PLUMMER, T., at UCF (Oct 09, 2014)
Interceptions	1	Diggs, Quandre, at Texas (Sep 06, 2014)
interesptiente	1	STEWART, Trevon, vs Houston (Sep 11, 2014)
	1	MBU, Joey, vs Houston (Sep 11, 2014)
	1	CENTERS, Devin, vs Utah State (Oct 03, 2014)
	1	GREEN, Torrey, vs Utah State (Oct 03, 2014)
	1	SUTERA, Frankie, vs Utah State (Oct 03, 2014)
	1	GLENN, Jacoby, at UCF (Oct 09, 2014)
	1	THOMPSON, D., at Boise State (Oct 24, 2014)
	11	וויטויוי שטוא, ש., מו שטוש שומול (טנו צל, צט ול)

### OPPONENT TEAM GAME HIGHS

Rushes	48	at Boise State (Oct 24, 2014)
Yards Rushing	227	at Boise State (Oct 24, 2014)
Yards Per Rush	4.7	at Boise State (Oct 24, 2014)
TD Rushes	4	vs Nevada (Oct 18, 2014)
Pass attempts	58	vs Virginia (Sep 20, 2014)
Pass completions	35	vs Virginia (Sep 20, 2014)
Yards Passing	410	at Boise State (Oct 24, 2014)
Yards Per Pass	13.2	at Boise State (Oct 24, 2014)
TD Passes	4	at Boise State (Oct 24, 2014)
Total Plays	102	vs Virginia (Sep 20, 2014)
Total Offense	637	at Boise State (Oct 24, 2014)
Yards Per Play	8.1	at Boise State (Oct 24, 2014)
Points	55	at Boise State (Oct 24, 2014)
Sacks By	6	at Texas (Sep 06, 2014)
	6	vs Nevada (Oct 18, 2014)
First Downs	35	vs Virginia (Sep 20, 2014)
Penalties	12	vs Utah State (Oct 03, 2014)
Penalty Yards	105	vs Utah State (Oct 03, 2014)
Turnovers	4	at Texas (Sep 06, 2014)
	4	at UCF (Oct 09, 2014)
Interceptions By	3	vs Utah State (Oct 03, 2014)
Punts	8	at Texas (Sep 06, 2014)
Punting Avg	50.7	vs Virginia (Sep 20, 2014)
Long Punt	62	vs Virginia (Sep 20, 2014)
Punts inside 20	3	at UCF (Oct 09, 2014)
	3	vs Nevada (Oct 18, 2014)
Long Punt Return	32	at UCF (Oct 09, 2014)

### BYU By-Quarter Statistics (as of Oct 21, 2014) All games

### 3rd-Down Conversions

Date	Opponent		Score	Overa	all	1st Q	tr	2nd C	2tr	3rd C	2tr	4th C	tr	Overti	ime
Aug 29, 2014	at UCONN	W	35-10	5-12	41.7	2-4	50.0	2-3	66.7	1-3	33.3	0-2	0.0		
Sep 06, 2014	at Texas	W	41-7	6-15	40.0	1-3	33.3	1-5	20.0	2-2	100.0	2-5	40.0		
Sep 11, 2014	HOUSTON	W	33-25	10-18	55.6	2-3	66.7	3-5	60.0	4-7	57.1	1-3	33.3		
Sep 20, 2014	VIRGINIA	W	41-33	6-14	42.9	1-3	33.3	1-3	33.3	2-4	50.0	2-4	50.0		
Oct 03, 2014	UTAH STATE	L	20-35	4-13	30.8	0-2	0.0	2-3	66.7	1-3	33.3	1-5	20.0		
Oct 09, 2014	at UCF	L	24-31	6-18	33.3	0-3	0.0	1-4	25.0	3-4	75.0	2-6	33.3	0-1	0.0
Oct 18, 2014	NEVADA	L	35-42	13-21	61.9	3-6	50.0	3-4	75.0	3-5	60.0	4-6	66.7		
Oct 24, 2014	at Boise State	L	30-55	5-14	35.7	0-2	0.0	3-5	60.0	0-4	0.0	2-3	66.7		
	BYU			55-125	44.0	9-26	34.6	16-32	50.0	16-32	50.0	14-34	41.2	0-1	0.0
	Opponents			51-131	38.9	11-30	36.7	18-36	50.0	8-28	28.6	13-36	36.1	1-1	100.0

### 4th-Down Conversions

Date	Opponent		Score	Over	all	1st (	2tr	2nd	Qtr	3rd C	2tr	4th C	2tr	Overtir	ne
Aug 29, 2014	at UCONN	W	35-10	1-1	100.0	1-1	100.0	0-0	0.0	0-0	0.0	0-0	0.0		
Sep 06, 2014	at Texas	W	41-7	1-2	50.0	0-1	0.0	1-1	100.0	0-0	0.0	0-0	0.0		
Sep 11, 2014	HOUSTON	W	33-25	1-2	50.0	0-0	0.0	1-1	100.0	0-1	0.0	0-0	0.0		
Sep 20, 2014	VIRGINIA	W	41-33	0-0	0.0	0-0	0.0	0-0	0.0	0-0	0.0	0-0	0.0		
Oct 03, 2014	UTAH STATE	L	20-35	0-1	0.0	0-0	0.0	0-0	0.0	0-0	0.0	0-1	0.0		
Oct 09, 2014	at UCF	L	24-31	0-1	0.0	0-0	0.0	0-0	0.0	0-0	0.0	0-0	0.0	0-1	0.0
Oct 18, 2014	NEVADA	L	35-42	4-4	100.0	2-2	100.0	1-1	100.0	0-0	0.0	1-1	100.0		
Oct 24, 2014	at Boise State	L	30-55	0-1	0.0	0-0	0.0	0-0	0.0	0-1	0.0	0-0	0.0		
	BYU			7-12	58.3	3-4	75.0	3-3	100.0	0-2	0.0	1-2	50.0	0-1	0.0
	Opponents			10-16	62.5	1-1	100.0	1-1	100.0	3-5	60.0	5-9	55.6	0-0	0.0

### Time of Possession

Date	Opponent		Score	Overall	1st Qtr	2nd Qtr	3rd Qtr	4th Qtr	Overtime
Aug 29, 2014	at UCONN	W	35-10	26:28	9:36	6:50	5:03	4:59	
Sep 06, 2014	at Texas	W	41-7	34:13	6:04	11:09	8:11	8:49	
Sep 11, 2014	HOUSTON	W	33-25	35:30	7:00	6:42	11:10	10:38	
Sep 20, 2014	VIRGINIA	W	41-33	19:05	4:33	4:00	5:59	4:33	
Oct 03, 2014	UTAH STATE	L	20-35	22:09	5:21	5:42	4:39	6:27	
Oct 09, 2014	at UCF	L	24-31	28:07	3:14	8:02	10:15	6:36	0:00
Oct 18, 2014	NEVADA	L	35-42	26:49	6:52	6:35	7:28	5:54	
Oct 24, 2014	at Boise State	L	30-55	23:34	2:35	8:31	8:04	4:24	
	BYU		Total	215:55	45:15	57:31	60:49	52:20	0:00
			Avg.	26:59	5:39	7:11	7:36	6:32	0:00
	Opponents		Total	264:05	74:45	62:29	59:11	67:40	0:00
			Avg.	33:00	9:20	7:48	7:23	8:27	0:00

### BYU Games Played (as of Oct 21, 2014) All games

##	PLAYER	GP-GS	UCONN	UT	HOU	VA	USU	UCF	NEV	BSU
42	ALISA,Mike	8/2	XXX	XXX	START	START	XXX	XXX	XXX	XXX
70	ALLETTO, Terran	4/1	XXX	XXX			XXX			START
1	APO,Ross	7/-	XXX	XXX	XXX	XXX	XXX		XXX	XXX
23	ARELLANO,Scott	8/-	XXX	XXX	XXX	XXX	XXX	XXX	XXX	XXX
17	BADGER, Chris	7/-	XXX	XXX	XXX	XXX		XXX	XXX	XXX
20	BILLS,Craig	7/7	START	START	START	START	START	START		START
19	BLACKMON, Devon	5/-		XXX	XXX	XXX	XXX	XXX		
24	BROWN,Algernon	5/-	XXX	XXX			XXX	XXX	XXX	
26	CARTER,Nate	4/-	XXX	XXX					XXX	XXX
0E	DANIEL, Roberts	7/6		START	START	START	START	XXX	START	START
15	DAVIS,Michael	8/6	START	START	START	XXX	XXX	START	START	START
86	DYE,Trey	5/-	XXX	XXX	XXX				XXX	XXX
49	EGBERT, Jordan	1/-	XXX							
35	FONUA,Kavika	6/-	XXX			XXX	XXX	XXX	XXX	XXX
5	FUA,Alani	6/5	START	START	START	START	START			XXX
50	FUSI,Edward	5/-	XXX	XXX		XXX		XXX		XXX
41	HEDER,Austin	6/-	XXX	XXX	XXX	XXX		XXX		XXX
13	HENDERSON,Kurt	6/-	XXX		XXX	XXX		XXX	XXX	XXX
4	HILL, Taysom	5/5	START	START	START	START	START			
3G	HINDS, Troy	7/-		XXX	XXX	XXX	XXX	XXX	XXX	XXX
28	HINE, Adam	6/-	XXX	XXX	XXX	XXX	XXX	XXX		
45	HO CHING, Toloa	3/-	XXX						XXX	XXX
11	HOUK,Terenn	7/3	XXX	XXX	XXX	START	START		START	XXX
0B	JACKSON, Harvey	8/-	XXX	XXX	XXX	XXX	XXX	XXX	XXX	XXX
6	JOHNSON, JORDAN	5/3		XXX	XXX	START	START	START		
67	JOHNSON,Kyle	8/8	START	START	START	START	START	START	START	START
99	JOHNSON, Marque	7/1		START	XXX	XXX	XXX	XXX	XXX	XXX
37	JONES, Grant	1/-			XXX					
2D	JUERGENS, Garret	2/-							XXX	XXX
87	JUERGENS,Mitch	8/6	START	XXX	START	START	START	XXX	START	START
78	KANUCH,Tuni	8/2	XXX	XXX	XXX	XXX	XXX	START	START	XXX
90	KAUFUSI, Bronso	6/6	START	START			START	START	START	START
25	KAUTAI,Teu	8/-	XXX	XXX	XXX	XXX	XXX	XXX	XXX	XXX
55	KEARSLEY, Brayd	3/1	XXX	XXX			START			
83	KESSLER, David	1/-	 CTADT			XXX			 CTADT	
56	KOROMA, Tejan	8/8	START	START	START	START	START	START	START	START
59	LANGI, Harvey	7/1	 CTADT	XXX	XXX	XXX	XXX	XXX	START	XXX
71	LAPUAHO,Ului	8/7	START	START	START	START	START	START	XXX	START
58	LARSON, Chase	1/-	 CTADT	 CTADT		 CTADT		XXX		
33	LASIKE, Paul	8/6	START	START	XXX	START	XXX	START	START	START
48	LAULILE, Tomasi	8/-	XXX	XXX	XXX	XXX	XXX	XXX	XXX	XXX
2	LEAVITT, Dallin	7/4	XXX	START	START	START	START	 CTADT	XXX	XXX
9	LESLIE, Jordan	8/8	START	START	START	START	START	START	START	START
43	LEUTA-DOUYERE	8/4	START	START	XXX	START	START	XXX	XXX	XXX
84	MAHINA, Devin	8/4	START	START	START	XXX	XXX	XXX	XXX	START
10	MATHEWS, Mitch	8/8 E/1	START	START	START	START	START	START	START	START
72	MATHEWS,Ryker	5/1			XXX		XXX	XXX	START	XXX

## BYU Games Played (as of Oct 21, 2014) All games

##	PLAYER	GP-GS	UCONN	UT	HOU	VA	USU	UCF	NEV	BSU
29	MIKKELSEN, Andre	7/-		XXX						
1C	NACUA,Kai	8/1	XXX	XXX	XXX	XXX	XXX	XXX	START	XXX
18	NELSON,Keanu	5/-		XXX		XXX		XXX	XXX	XXX
96	O'MARY,Kevin	8/-	XXX							
3	PEARSON,Colby	7/1	XXX		XXX	XXX	XXX	START	XXX	XXX
44	PECK,Remington	8/8	START							
22	PIKULA,Manoa	8/5	XXX	XXX	START	XXX	START	START	START	START
7	POVEY,Skye	8/4	START	XXX	XXX	XXX	XXX	START	START	START
2J	PREATOR, Jordan	8/1	START	XXX						
92	ROWLEY, Graham	8/8	START							
85	SAMPSON, Bryan	2/-			XXX	XXX				
27	SAMSON, Trevor	8/-	XXX							
0H	STEWART, Christ	6/3	XXX	XXX			XXX	START	START	START
47	STOUT,Zac	8/6	START	START	START	START	XXX	START	XXX	START
74	STRINGHAM, Broc	4/4	START	START	START	START				
62	TAELE,Logan	8/-	XXX							
53	TAKITAKI,Sione	7/-	XXX	XXX	XXX	XXX	XXX	XXX		XXX
94	TAUSINGA,Kesni	1/-		XXX						
31	TAUTU,Sae	7/-		XXX						
91	TUILOMA, Travis	8/7	START	XXX	START	START	START	START	START	START
30	WADSWORTH,Mike	8/-	XXX							
34	WARNER, FRED	8/3	XXX	XXX	XXX	XXX	XXX	START	START	START
57	WESLEY, De'Ondr	8/8	START							
75	WILCOX,Brad	8/-	XXX							
21	WILLIAMS, Jamaa	6/4		START	START	XXX	START	START		XXX
77	YECK,Michael	1/-		XXX						
82	ZIOLKOWSKI, Jak	5/-	XXX	XXX		XXX	XXX	XXX		

### BYU Total Tackles Game-by-Game (as of Oct 21, 2014) All games

Total Tackles	UA-A		UCONN	UT	HOU	VA	USU	UCF	NEV	BSU
BILLS,Craig	34-13	47	4-1	4-0	6-1	5-5	8-1	1-3	DNP	6-2
POVEY,Skye	30-16	46	5-5	0-1	4-1	7-2	2-2	3-3	3-0	6-2
STOUT,Zac	27-15	42	6-4	5-1	3-1	5-2	2-0	1-1	2-2	3-4
PIKULA,Manoa	23-12	35	1-0	3-1	3-1	3-2	3-2	2-3	4-1	4-2
DANIEL, Roberts	28-5	33	DNP	5-1	1-0	4-0	2-1	7-3	6-0	3-0
LEAVITT, Dallin	20-11	31	1-3	6-1	2-2	3-2	4-1	DNP	2-0	2-2
FUA,Alani	20-10	30	0-3	3-2	5-2	8-1	4-2	DNP	DNP	-
DAVIS,Michael	23-4	27	7-1	2-2	-	1-0	-	4-0	8-1	1-0
LEUTA-DOUYERE	13-11	24	1-4	1-1	0-1	5-1	3-1	1-0	1-2	1-1
KAUFUSI,Bronso	16-6	22	3-1	1-0	DNP	DNP	2-1	0-2	5-0	5-2
WARNER, FRED	16-5	21	0-1	0-1	1-0	3-0	5-0	4-2	-	3-1
TUILOMA, Travis	12-5	17	0-2	-	-	2-0	2-2	4-1	3-0	1-0
ALISA,Mike	12-5	17	1-3	3-1	2-0	1-0	-	1-1	1-0	3-0
ROWLEY, Graham	10-6	16	0-1	1-1	1-1	1-1	2-1	1-0	2-0	2-1
JOHNSON, Marque	9-7	16	DNP	1-1	-	1-1	4-0	1-3	1-1	1-1
PECK, Remington	7-8	15	0-2	1-1	-	0-1	2-2	1-1	1-0	2-1
NACUA,Kai	11-4	15	-	0-1	-	-	0-1	6-1	3-1	2-0
TAELE,Logan	7-6	13	1-0	4-0	-	-	0-1	_	1-3	1-2
PREATOR, Jordan	12-1	13	2-1	5-0	-	1-0	-	-	-	4-0
TAKITAKI, Sione	7-4	11	1-2	1-1	1-1	2-0	-	2-0	DNP	-
KAUTAI,Teu	7-4	11	1-1	-	4-1	1-0	1-1	-	0-1	-
LANGI, Harvey	7-2	9	DNP	-	-	-	-	4-1	2-0	1-1
JOHNSON, JORDAN	6-3	9	DNP	-	2-0	2-2	2-0	0-1	DNP	DNP
JACKSON, Harvey	8-0	8	-	2-0	2-0	1-0	-	-	3-0	-
TAUTU,Sae	5-3	8	DNP	1-1	-	4-1	-	0-1	-	-
HEDER, Austin	3-2	5	1-2	2-0	-	-	DNP	_	DNP	-
FONUA, Kavika	3-1	4	-	DNP	DNP	-	0-1	2-0	1-0	-
LAULILE, Tomasi	1-3	4	-	-	-	1-1	-	-	-	0-2
PEARSON, Colby	2-1	3	1-1	DNP	-	-	1-0	-	-	-
HINDS, Troy	2-1	3	DNP	-	1-0	1-0	-	0-1	-	-
LAPUAHO,Ului	2-0	2	-	1-0	1-0	-	-	-	-	-
HINE, Adam	2-0	2	1-0	-	-	-	1-0	-	DNP	DNP
ZIOLKOWSKI, Jak	1-1	2	-	-	DNP	-	-	1-1	DNP	DNP
BROWN, Algernon	1-1	2	-	-	DNP	DNP	-	1-1	-	DNP
JOHNSON, Kyle	1-0	1	-	-	-	-	1-0	-	-	-
WESLEY, De'Ondr	1-0	1	-	-	-	-	-	-	1-0	-
MAHINA, Devin	1-0	1	1-0	-	-	-	-	-	-	-
JUERGENS, Mitch	1-0	1	-	-	-	-	-	-	-	1-0
LASIKE, Paul	1-0	1			-	-	-	-	1-0	-
O'MARY,Kevin	1-0	1	-	-	-	-	-	-	1-0	-
Team	1-0	1			-	1-0	-	-	-	-
ARELLANO, Scott	1-0	1	-	-	-	-	-	1-0	-	-
BADGER, Chris	1-0	1	-	-	-	-	DNP	-	-	1-0
MIKKELSEN, Andre	1-0	1	DNP		-	1-0	-	-	-	-
JUERGENS, Garret	1-0	1	DNP	DNP	DNP	DNP	DNP	DNP	-	1-0
JULINO DUINC	1-U	I			DINI					10

### BYU Passing Game-by-Game (as of Oct 21, 2014) All games

#0H STEWART, Christ	Comp	Att	Int	Pct	Yards	TD	Long	Sacked	Effic
Utah State	10	29	3	34.5	172	0	41	1-9	63.61
UCF	22	37	1	59.5	153	3	19	2-13	115.55
Nevada	39	63	0	61.9	408	4	23	6-25	137.26
Boise State	23	38	1	60.5	259	1	81	3-16	121.20
TOTALS	94	167	5	56.3	992	8	81	12-63	116.00
#4 HILL,Taysom	Comp	Att	Int	Pct	Yards	TD	Long	Sacked	Effic
#4 HILL,Taysom UCONN	Comp 28	Att 36	Int 0	Pct 77.8	Yards 308	TD 3	Long 35	Sacked 1-1	Effic 177.14
· J			-				5		
UCONN	28	36	-	77.8	308	3	35	1-1	177.14
UCONN Texas	28 18	36 28	0	77.8 64.3	308 181	3 0	35 27	1-1 6-35	177.14 111.44
UCONN Texas Houston	28 18 21	36 28 34	0 1 2	77.8 64.3 61.8	308 181 200	3 0 1	35 27 38	1-1 6-35 4-18	177.14 111.44 109.12

## BYU Rushing/Receiving Game-by-Game (as of Oct 21, 2014) All games

RUSHING	No-Yds/TD	UCONN	UT	HOU	VA	USU	UCF	NEV	BSU
WILLIAMS, Jamaa	94-466/4	DNP	19-89/0	28-139/2	13-68/1	17-99/0	1-1/0	DNP	16-70/1
HILL, Taysom	86-463/8	12-97/2	24-99/3	26-160/1	17-72/1	7-35/1	DNP	DNP	DNP
LASIKE,Paul	44-184/1	9-49/0	1-2/0	3-21/0	2-5/0	2-6/0	12-51/0	12-46/1	3-4/0
BROWN,Algernon	30-158/0	6-35/0	6-29/0	DNP	DNP	1-3/0	16-80/0	1-11/0	DNP
STEWART, Christ	42-99/1	-	-	DNP	DNP	7-11/0	13-52/0	16-47/0	611/1
CARTER,Nate	14-95/0	3-4/0	3-4/0	DNP	DNP	DNP	DNP	7-87/0	1-0/0
HINE,Adam	19-55/2	6-15/0	4-29/2	3-6/0	1-0/0	-	5-5/0	DNP	DNP
JUERGENS,Mitch	4-15/0	1-5/0	-	-	1-3/0	-	1-2/0	1-5/0	-
LESLIE, Jordan	1-1/0	-	-	-	-	-	-	1-1/0	-
ARELLANO,Scott	11/0	-	-	11/0	-	-	-	-	-
HOUK,Terenn	14/0	-	-	-	-	-	DNP	14/0	-
Team	811/0	DNP	34/0	12/0	33/0	DNP	12/0	DNP	DNP
RECEIVING	No-Yds/TD	UCONN	UT	HOU	VA	USU	UCF	NEV	BSU
RECEIVING MATHEWS,Mitch	No-Yds/TD 47-511/5	UCONN 5-62/1	UT 4-24/0	HOU 4-22/1	VA 3-26/0	USU 8-117/1	UCF 3-24/0	NEV 16-182/2	BSU 4-54/0
			-						
MATHEWS, Mitch	47-511/5	5-62/1	4-24/0	4-22/1	3-26/0	8-117/1	3-24/0	16-182/2	4-54/0
MATHEWS,Mitch LESLIE,Jordan	47-511/5 38-464/1	5-62/1 2-22/0	4-24/0 7-85/0	4-22/1 6-79/0	3-26/0 4-41/1	8-117/1	3-24/0 4-21/0	16-182/2 6-47/0	4-54/0 5-34/0
MATHEWS,Mitch LESLIE,Jordan PEARSON,Colby	47-511/5 38-464/1 12-191/2	5-62/1 2-22/0 3-47/0	4-24/0 7-85/0 DNP	4-22/1 6-79/0 -	3-26/0 4-41/1	8-117/1 4-135/0 -	3-24/0 4-21/0 3-22/1	16-182/2 6-47/0 1-13/0	4-54/0 5-34/0 5-109/1
MATHEWS,Mitch LESLIE,Jordan PEARSON,Colby JUERGENS,Mitch	47-511/5 38-464/1 12-191/2 13-188/1	5-62/1 2-22/0 3-47/0 2-19/0	4-24/0 7-85/0 DNP -	4-22/1 6-79/0 - 1-38/0	3-26/0 4-41/1 - 2-53/1	8-117/1 4-135/0 - -	3-24/0 4-21/0 3-22/1 3-14/0	16-182/2 6-47/0 1-13/0 4-41/0	4-54/0 5-34/0 5-109/1 1-23/0
MATHEWS,Mitch LESLIE,Jordan PEARSON,Colby JUERGENS,Mitch LASIKE,Paul	47-511/5 38-464/1 12-191/2 13-188/1 16-155/1	5-62/1 2-22/0 3-47/0 2-19/0 4-23/0	4-24/0 7-85/0 DNP -	4-22/1 6-79/0 - 1-38/0 2-8/0	3-26/0 4-41/1 - 2-53/1 -	8-117/1 4-135/0 - - 1-7/0	3-24/0 4-21/0 3-22/1 3-14/0 1-19/0	16-182/2 6-47/0 1-13/0 4-41/0 5-69/1	4-54/0 5-34/0 5-109/1 1-23/0 3-29/0
MATHEWS,Mitch LESLIE,Jordan PEARSON,Colby JUERGENS,Mitch LASIKE,Paul HOUK,Terenn	47-511/5 38-464/1 12-191/2 13-188/1 16-155/1 12-108/1	5-62/1 2-22/0 3-47/0 2-19/0 4-23/0 4-58/1	4-24/0 7-85/0 DNP - - 1-14/0	4-22/1 6-79/0 - 1-38/0 2-8/0 1-7/0	3-26/0 4-41/1 - 2-53/1 - 1-8/0	8-117/1 4-135/0 - - 1-7/0 3-7/0	3-24/0 4-21/0 3-22/1 3-14/0 1-19/0 DNP	16-182/2 6-47/0 1-13/0 4-41/0 5-69/1 1-9/0	4-54/0 5-34/0 5-109/1 1-23/0 3-29/0 1-5/0
MATHEWS,Mitch LESLIE,Jordan PEARSON,Colby JUERGENS,Mitch LASIKE,Paul HOUK,Terenn MAHINA,Devin	47-511/5 38-464/1 12-191/2 13-188/1 16-155/1 12-108/1 11-103/2	5-62/1 2-22/0 3-47/0 2-19/0 4-23/0 4-58/1 1-8/0	4-24/0 7-85/0 DNP - - 1-14/0 1-6/0	4-22/1 6-79/0 - 1-38/0 2-8/0 1-7/0 1-16/0	3-26/0 4-41/1 2-53/1 - 1-8/0 1-4/0	8-117/1 4-135/0 - - 1-7/0 3-7/0 -	3-24/0 4-21/0 3-22/1 3-14/0 1-19/0 DNP 4-46/2	16-182/2 6-47/0 1-13/0 4-41/0 5-69/1 1-9/0 2-19/0	4-54/0 5-34/0 5-109/1 1-23/0 3-29/0 1-5/0 1-4/0
MATHEWS,Mitch LESLIE,Jordan PEARSON,Colby JUERGENS,Mitch LASIKE,Paul HOUK,Terenn MAHINA,Devin BROWN,Algernon	47-511/5 38-464/1 12-191/2 13-188/1 16-155/1 12-108/1 11-103/2 11-101/0	5-62/1 2-22/0 3-47/0 2-19/0 4-23/0 4-58/1 1-8/0 4-44/0	4-24/0 7-85/0 DNP - - 1-14/0 1-6/0	4-22/1 6-79/0 - 1-38/0 2-8/0 1-7/0 1-16/0 DNP	3-26/0 4-41/1 - 2-53/1 - 1-8/0 1-4/0 DNP	8-117/1 4-135/0 - - 1-7/0 3-7/0 - -	3-24/0 4-21/0 3-22/1 3-14/0 1-19/0 DNP 4-46/2	16-182/2 6-47/0 1-13/0 4-41/0 5-69/1 1-9/0 2-19/0 1-11/0	4-54/0 5-34/0 5-109/1 1-23/0 3-29/0 1-5/0 1-4/0 DNP
MATHEWS,Mitch LESLIE,Jordan PEARSON,Colby JUERGENS,Mitch LASIKE,Paul HOUK,Terenn MAHINA,Devin BROWN,Algernon BLACKMON,Devon	47-511/5 38-464/1 12-191/2 13-188/1 16-155/1 12-108/1 11-103/2 11-101/0 3-56/0	5-62/1 2-22/0 3-47/0 2-19/0 4-23/0 4-58/1 1-8/0 4-44/0 DNP	4-24/0 7-85/0 DNP - - 1-14/0 1-6/0	4-22/1 6-79/0 - 1-38/0 2-8/0 1-7/0 1-16/0 DNP 1-1/0	3-26/0 4-41/1 - 2-53/1 - 1-8/0 1-4/0 DNP 2-55/0	8-117/1 4-135/0 - - 1-7/0 3-7/0 - - -	3-24/0 4-21/0 3-22/1 3-14/0 1-19/0 DNP 4-46/2 2-6/0	16-182/2 6-47/0 1-13/0 4-41/0 5-69/1 1-9/0 2-19/0 1-11/0 DNP	4-54/0 5-34/0 5-109/1 1-23/0 3-29/0 1-5/0 1-4/0 DNP DNP
MATHEWS,Mitch LESLIE,Jordan PEARSON,Colby JUERGENS,Mitch LASIKE,Paul HOUK,Terenn MAHINA,Devin BROWN,Algernon BLACKMON,Devon HINE,Adam	47-511/5 38-464/1 12-191/2 13-188/1 16-155/1 12-108/1 11-103/2 11-101/0 3-56/0 6-32/1	5-62/1 2-22/0 3-47/0 2-19/0 4-23/0 4-58/1 1-8/0 4-44/0 DNP 3-25/1	4-24/0 7-85/0 DNP - - 1-14/0 1-6/0 4-40/0 -	4-22/1 6-79/0 - 1-38/0 2-8/0 1-7/0 1-16/0 DNP 1-1/0 1-5/0	3-26/0 4-41/1 - 2-53/1 - 1-8/0 1-4/0 DNP 2-55/0 -	8-117/1 4-135/0 - - 1-7/0 3-7/0 - - - - 1-4/0	3-24/0 4-21/0 3-22/1 3-14/0 1-19/0 DNP 4-46/2 2-6/0 - 12/0	16-182/2 6-47/0 1-13/0 4-41/0 5-69/1 1-9/0 2-19/0 1-11/0 DNP DNP	4-54/0 5-34/0 5-109/1 1-23/0 3-29/0 1-5/0 1-4/0 DNP DNP DNP
MATHEWS,Mitch LESLIE,Jordan PEARSON,Colby JUERGENS,Mitch LASIKE,Paul HOUK,Terenn MAHINA,Devin BROWN,Algernon BLACKMON,Devon HINE,Adam WILLIAMS,Jamaa	47-511/5 38-464/1 12-191/2 13-188/1 16-155/1 12-108/1 11-103/2 11-101/0 3-56/0 6-32/1 6-23/0	5-62/1 2-22/0 3-47/0 2-19/0 4-23/0 4-58/1 1-8/0 4-58/1 1-8/0 4-44/0 DNP 3-25/1 DNP	4-24/0 7-85/0 DNP - - 1-14/0 1-6/0 4-40/0 - - 1-12/0	4-22/1 6-79/0 - 1-38/0 2-8/0 1-7/0 1-16/0 DNP 1-1/0 1-5/0 1-9/0	3-26/0 4-41/1 - 2-53/1 - 1-8/0 1-4/0 DNP 2-55/0 -	8-117/1 4-135/0 - - 1-7/0 3-7/0 - - - 1-4/0 1-1/0	3-24/0 4-21/0 3-22/1 3-14/0 1-19/0 DNP 4-46/2 2-6/0 - 12/0	16-182/2 6-47/0 1-13/0 4-41/0 5-69/1 1-9/0 2-19/0 1-11/0 DNP DNP DNP	4-54/0 5-34/0 5-109/1 1-23/0 3-29/0 1-5/0 1-4/0 DNP DNP DNP 3-1/0
MATHEWS,Mitch LESLIE,Jordan PEARSON,Colby JUERGENS,Mitch LASIKE,Paul HOUK,Terenn MAHINA,Devin BROWN,Algernon BLACKMON,Devon HINE,Adam WILLIAMS,Jamaa NELSON,Keanu	47-511/5 38-464/1 12-191/2 13-188/1 16-155/1 12-108/1 11-103/2 11-101/0 3-56/0 6-32/1 6-23/0 3-16/1	5-62/1 2-22/0 3-47/0 2-19/0 4-23/0 4-58/1 1-8/0 4-58/1 1-8/0 4-44/0 DNP 3-25/1 DNP	4-24/0 7-85/0 DNP - - 1-14/0 1-6/0 4-40/0 - - 1-12/0 -	4-22/1 6-79/0 - 1-38/0 2-8/0 1-7/0 1-16/0 DNP 1-1/0 1-5/0 1-9/0 DNP	3-26/0 4-41/1 - 2-53/1 - 1-8/0 1-4/0 DNP 2-55/0 - - -	8-117/1 4-135/0 - - 1-7/0 3-7/0 - - - - 1-4/0 1-1/0 DNP	3-24/0 4-21/0 3-22/1 3-14/0 1-19/0 DNP 4-46/2 2-6/0 - 12/0	16-182/2 6-47/0 1-13/0 4-41/0 5-69/1 1-9/0 2-19/0 1-11/0 DNP DNP DNP	4-54/0 5-34/0 5-109/1 1-23/0 3-29/0 1-5/0 1-4/0 DNP DNP DNP 3-1/0