# BASKET

(yle Chilton, BYU Athletic Communications | O: (801) 422-4909 | C: (801) 372-2080 | kyle\_chilton@byu.edu | 30 Smith Fieldhouse • Provo, UT • 84602

#### BYU 2013-14 SCHEDULE Wed Cougar Tipoff 023 BYLltysports.com Colorado College (Exh) 026 Sat BYI Itv W 94-59 N2 Sat Alaska Anchorage (Exh) BYUtv W, 99-68 N8 Fri Weber State BYUtv W, 81-72 FSPN2 W 112-103 N11 Mon at Stanford^ N15 Fri Mount St. Mary's\* BYUtv W, 108-76 N16 Sat Colorado Mesa\* BYUtv W, 84-60 Wed No. 21/rv lowa State **ESPNU** L, 88-90 N20 N25 Mon vs. Texas\* ESPNU W, 86-82 vs. No. 12/12 Wichita State\* ESPN2 N26 Tue 1 62-75 N30 Sat vs. Utah State# BYUtv W, 85-74 D3 Tue North Texas BYUtv W, 97-67 D7 vs. No. 21/22 UMass~ CBS Sports L, 96-105 Sat Wed Prairie View A&M BYUtv W, 100-52 D11 D14 Sat at I Itah Pac-12 Net L, 64-81 D21 at No. 13/11 Oregon Pac-12 Net 7:30 p.m. Sat D28 at Loyola Marymount TWC/Root Sat 1 p.m. D30 Mon at Pepperdine TWC 7 p.m. .14 Sat **BYI Itv** San Diego 7 p.m. 7 p.m. J9 Thu Pepperdine BYUtv J11 Sat Loyola Marymount BYUtv 7 p.m. Thu at San Francisco **ESPNU** J16 6 p.m. at Santa Clara J18 Sat Root 7 p.m. J23 Thu at Portland Root 7 p.m. at Gonzaga ESPN2 .125 Sat 7 n m J30 Thu Pacific **BYI Itv** 7 p.m. F1 Saint Mary's ESPN2 Sat 8 p.m. F6 Thu Santa Clara **FSPNII** 9 p.m. BYUtv F8 Sat San Francisco 7 p.m. F13 Thu at Pacific Root 8 p.m. F15 Sat at Saint Mary's ESPN2 5 p.m. F20 Thu Gonzaga FSPN/FSPN2 7 p.m. Portland F22 Sat BYUtv 7 p.m. M1 TWC Sat at San Diego 1 p.m. Mar. 6-11 at WCC Championships ESPN/ESPN2/ESPNU


- ^ Exhibition
- \* College Basketball Experience Hall of Fame Classic
- # at EnergySolutions Arena
- ~ Basketball Hall of Fame Holiday Showcase All times local to site

### SOCIAL MEDIA



Website: www.BYUcougars.com Facebook: /BYUbasketball | /BYUcougars Twitter: @BYUbasketball | @BYUcougars Instagram: BYUcougars Vine: BYUcougars

Hashtag: #BYUhoops Blog: byucougars.com/blog/m-basketball



#### No. 13/11 Oregon (10-0, 0-0 Pac-12) **DUCKS**

Head Coach. . . . . . . . . Dana Altman Alma Mater. . Eastern New Mexico, 1980 Division I Career Record . . 493-280 (25th) Record at Oregon. . . . . . . 83-37 (4th)

### GAME INFORMATION

MAINE IN CHINATION
TVPac-12 Network
TV Talent Ted Robinson (play-by-play)
Ernie Kent (analyst)
Live Video N/A
Radio Cougar IMG Sports Network
KSL 102.7 FM / 1160 AM
BYU Radio - Sirius XM 143
Radio Talent Greg Wrubell (play-by-play)
Mark Durrant (analyst)
Mark Durrant (analyst) Live Audio/Stats BYUcougars.com

### SERIES INFORMATION

Series Record . . . . . Oregon leads 12-9 Last Meeting . . BYU won 79-65, 12/3/11 H/A/N . . . . . . . . . . . . . . . . . 6-3/1-7/2-2



## BYU (8-4, 0-0 WCC) **COUGARS**

Head Coach Dave Rose
Alma Mater
Division I Career Record 217-70 (9th)
Record at BYU Same

### **BYU STORYLINES**

- BYU concludes its nonconference schedule on Saturday at No. 13/11 Oregon. The Ducks are BYU's third Pac-12 opponent — all on the road — as the Cougars have also faced Stanford and Utah. During the nonconference season, BYU has faced teams from the following conferences: Big Sky, Northeast, Big 12, Missouri Valley, Mountain West, Conference USA, Atlantic 10, SWAC and RMAC.
- · BYU's matchup with Oregon will be its fourth game against a ranked nonconference team. The last time the Cougars played four games against ranked opponents during the nonconference portion of the regular season was during the 1970-71 season. BYU faced No. 9 USC, No. 15 Utah State, No. 11 Villanova and No. 12 Utah State. The Cougars played two more games against ranked teams during the 1971 NCAA Tournament.

### BYU'S PROJECTED STARTING LINEUP



#2 | Matt Carlino Guard 6-2 | 175 | Jr. Arcadia, Ariz.

Bloomington South HS



#5 | Kyle Collinsworth Guard 6-6 | 215 | So. Provo, Utah Provo HS



#3 | Tyler Haws Guard 6-5 | 200 | Jr. Alpine, Utah Lone Peak HS



#33 | Nate Austin Forward 6-11 | 230 | Jr. Alpine, Utah Lone Peak HS



#00 | Eric Mika Forward 6-10 | 230 | Fr. Alpine, Utah Lone Peak HS

GP/GS MPG Pts Reb Ast Stl FG% 3PT% FT% 12/12 29.5 16.2 5.0 5.1 2.1 .387 .281 .680

Last Game: Totaled 7 points, 4 rebounds and 2 steals at Utah Notes: With 125 career steals is 11th all-time at BYU ... with 347 assists is 10th all-time at BYU ... nick-named 'Matty Basketball' by ESPN's Seth Greenberg

GP/GS	MPG	Pts	Reb	Ast	Stl	FG%	3PT%	FT%
12/12	34.1	12.7	8.3	5.1	1.3	.466	.455	.574

Last Game: Totaled 12 points, 9 rebounds, 4 assists, 1 block and 1 steal at Utah Notes: Has two double-doubles this season ... has dished out at least 4 assists in 9 of 12 games ... has scored in double figures in 10 of 12 games

GP/GS	MPG	Pts	Reb	Ast	Stl	FG%	3PT%	FT%
10/10	33.1	22.3	5.2	1.4	1.0	.454	.424	.855

Last Game: Scored 14 points and added 6 rebounds, 1 assist and 1 steal at Utah Notes: Is tied for 6th at BYU with 36 career 20-point games ... had a streak of 30-straight free throws this season ... has scored in double figures in all 10 games played in this season

GP/GS	MPG	Pts	Reb	Ast	Blk	FG%	3PT%	FT%
12/12	25.8	4.4	8.4	1.4	1.2	.556	.500	.733

Last Game: Had 2 points, 3 rebounds, 2 blocks and 1 steal at Utah

Notes: Has totaled double figure rebounds 5 times this season and 8-plus rebounds 8 times ... is averaging at least one of everything (points, rebounds, assists, blocks, steals)

GP/GS	MPG	Pts	Reb	Ast	Blk	FG%	3PT%	FT%
12/12	25.8	14.1	6.4	1.2	0.8	.537	.000	.609

Last Game: Had a double-double against Utah with 12 points, 10 rebounds, 2 assists, 1 block and 1 steal at Utah

Notes: Has scored in double figures in 11-straight games ... has shot .500 or better from the field in 10 of 12 games ... has two double-doubles

THE 2013-14 BYU COUGARS										
No. Name	Pos.	Ht.	Wt.	Yr.	Pts.	Reb.	Hometown (Previous School)	Notes		
12 Josh Sharp	F	6-7	185	Jr.	1.3	2.6	Highland, Utah (Utah)	Totaled 4 points, 3 rebounds, 1 assist and 1 block at Utah		
13 Andrew Johnston	G	6-3	185	So.	1.0	0.8	St. George, Utah (Snow Canyon HS)	Hit his first career field goal, a three, vs. Prairie View A&M		
20 Anson Winder	G	6-3	195	Jr.	6.6	1.8	Las Vegas, Nev. (Bishop Gorman HS)	Scored 7 points and added 1 rebound, 1 assist and 1 steal at Utah		
23 Skyler Halford	G	6-1	180	Jr.	6.3	0.7	Orem, Utah (Salt Lake CC)	Hit 2 of 2 from three for 6 points at Utah		
24 Frank Bartley IV	G	6-3	200	Fr.	7.4	3.0	Baton Rouge, La. (Future College Prep)	Had 3 rebounds, 1 assist and 1 block at Utah		
30 Chase Fischer	G	6-3	195	Jr.	_	_	Ripley, W.Va. (Wake Forest)	A transfer from Wake Forest sitting out due to NCAA transfer rules		
41 Luke Worthington	F	6-10	245	Fr.	1.1	0.6	Mequon, Wis. (Homestead HS)	Played 3 minutes at Utah		
45 Graham Pingree	F	6-8	235	Fr.	0.0	0.3	Greenwood Village, Colo. (Cherry Creek HS	S) Played 2 minutes vs. Prairie View A&M		

BYU BASKETBALL DAVE ROSE

#### **CAREER HIGHLIGHTS**

- 217-70 overall record (second all-time at BYU in wins) for a BYU record .756 winning percentage
- · Currently eighth among active coaches in career winning percentage
- · Reached 200 career victories in his 259th game as a head coach, 15th fastest in NCAA history
- · With 209 victories through first eight season is fourth all-time for best career starts by wins in NCAA history
- · With 185 victories through first seven seasons is fourth all-time for best career starts by wins in NCAA history
- · With 159 victories through first six seasons is tied for third all-time for best career starts by wins in NCAA history
- Four Mountain West Conference regular season titles, a BYU and MWC record
- Three-time MWC Coach of the Year (2006, 2007, 2011)
- Two-time USBWA District VIII Coach of the Year (2006, 2011)
- Naismith Coach of the Year Finalist in 2011
- Finalist for the Clair Bee Award in 2010
- · Honorable Mention for National Coach of the Year by Scout.com (2006)
- · Six-consecutive trips to the NCAA Tournament, a BYU record
- · Six-consecutive 25-win seasons, and eight-consecutive 20-win seasons, both BYU records
- BYU basketball has 11 25-win seasons in its 110-year history and Rose has been the head coach of six
  of those teams
- Holds top two spots for wins in a season in BYU history with 32 in 2010-11 and 30 in 2009-10
- · Only BYU coach to win at least 20 games in each of his first eight seasons
- Took BYU to the Sweet 16 in 2011 for the first time since 1981
- Coached Jimmer Fredette, the 2011 Consensus National Player of the Year (received the Wooden Award, Naismith Trophy, Oscar Robertson Trophy and other national awards)
- Inducted into the Dixie State Athletics Hall of Fame on Sept. 14, 2013



- BYU Head Coach (2005-present)
- BYU Associate Head Coach (2000-2005)
- BYU Assistant Coach (1997-2000)
- Dixie State Head Coach (1990-1997)
- Dixie State Assistant Coach (1987-1990)
- · Assistant coach at Pine View High School (1986-87)
- Head coach at Millard High School (1983-86)

#### **SERVICE**

- · A member of the National Coaches vs. Cancer Council
- · Assisting with the Hope Lodge, a facility to be constructed in Salt Lake City to house families of cancer patients
- NABC Game Pillar Award for Service in 2008
- 63rd recipient of the Dale Rex Memorial Award
- Honorary Chair of the Children with Cancer Christmas Foundation
- Was the first coach in the state of Utah to participate in the American Cancer Society's nationwide Coaches vs. Cancer campaign
- Lobbied before Congress for more funding for cancer research in September 2010

#### **EDUCATION**

• Houston (1983, B.A.)

### **PLAYING CAREER**

- Played baseball and basketball at Dixie State College
- Played for Houston from 1980-83 (played in 1980-81 and 82-83, redshirted in 1981-82)
- Co-Captain on the famous "Phi-Slamma Jamma" team that featured Hakeem (then Akeem) Olajuwon and Clyde Drexler
- Helped Houston achieve a No. 1 ranking and reach the national championship game in 1983


### MISSION

• Manchester England (1977-79)

### PERSONAL/FAMILY

- Wife: Cheryl
- · Children: Daughter Chanell and husband Brock Reichner, son Garrett and wife Brooke, daughter Taylor
- · Dave and Cheryl Rose have seven grandchildren

ROSE'	ROSE'S BYU COACHING LEDGER												·
Season	Overall	Pct.	Home	Pct.	Away	Pct.	Neutral	Pct.	Conf.	Pct.	Tourney	NCAA/NIT	L
05-06	20-9	.690	14-1	.933	5-7	.417	1-2	.500	12-4	.750	0-1	0-1 NIT	I
06-07	25-9	.735	17-0	1.000	6-7	.462	2-2	.500	13-3	.813	2-1	0-1 NCAA	١
07-08	27-8	.771	16-0	1.000	9-3	.615	3-3	.500	14-2	.875	2-1	0-1 NCAA	2
08-09	25-8	.758	14-2	.875	8-5	.750	2-3	.400	12-4	.750	1-1	0-1 NCAA	Ę
09-10	30-6	.833	15-1	.938	10-4	.714	5-1	.833	13-3	.813	1-1	1-1 NCAA	Ī
10-11	32-5	.865	13-1	.929	10-1	.909	9-3	.750	14-2	.875	2-1	2-1 NCAA	-
11-12	26-9	.743	13-3	.813	8-3	.727	5-3	.625	12-4	.750	1-1	1-1 NCAA	-
12-13	24-12	.667	15-3	.833	7-5	.583	2-4	.333	10-6	.625	0-1	3-1 NIT	
13-14	8-4	.667	5-1	.833	1-2	.333	2-1	.667	0-0	.000	0-0		
Totals	217-70	.756	122-12	.910	64-37	.634	31-21	.596	100-28	.781	9-8	7-8	2



TOP CAREER START BASED ON CURRENT NUMBER OF YEARS (THROUGH 2012-13)								
Coach, School	Yrs.	W	L	Pct.				
Kevin Ollie, Connecticut	1	20	10	.667				
Steve Prohm, Murray State	2	52	12	.813				
Andy Toole, Robert Morris	3	68	36	.654				
Shaka Smart, VCU	4	111	37	.750				
John Groce, Illinois	5	108	69	.610				
Buzz Williams, Marquette	6	136	71	.657				
Anthony Grant, Alabama	7	162	77	.678				
Dave Rose, BYU	8	209	66	.760				
Sean Miller, Arizona	9	216	90	.706				
Jamie Dixon, Pittsburgh	10	262	86	.753				
Mike Anderson, Arkansas	11	237	125	.655				
Randy Bennett, Saint Mary's	12	263	125	.678				
Thad Matta, Ohio State	13	352	104	.772				
Mark Few, Gonzaga	14	374	93	.801				
Bruce Weber, Kansas State	15	340	163	.676				

BEST CAREER STA	BEST CAREER STARTS BY WINS, 8 SEASONS									
Coach, School	Date	W	L	Pct.						
Jamie Dixon, Pittsburgh	2004-11	216	60	.783						
Everett Case, NC State	1947-54	213	52	.804						
Roy Williams, Kansas	1989-96	213	56	.792						
Mark Few, Gonzaga	2000-07	211	52	.802						
Dave Rose, BYU	2006-13	209	66	.760						
Thad Matta, Butler, Xavier, OSU	2001-08	207	66	.758						
Bruce Weber, S. III., Illinois	1999-06	192	70	.733						
Bruce Weber, S. III., Illinois Jerry Tarkanian, LBSU, UNLV	1999-06 1969-76	192 189	70 30	.733 .863						

	10111	izzo, iviiciliy	an state   1990-03	109	10 .100
	RO	SE'S MIL	ESTONE VICTO	ORIES	
1	Win	Date	Opponent	Score	Record
١	25	12/06/06	San Jose State	81-69	25-11 (.694)
١	50	11/23/07	vs. No. 6 Louisville	78-76	50-18 (.735)
١	75	11/20/08	North Florida	74-41	75-26 (.743)
١	100	11/20/09	at Hawaii	83-65	100-34 (.746)
١	125	03/06/10	at TCU	107-77	125-38 (.767)
	150	02/09/11	at Air Force	90-52	150-42 (.781)
	175	01/16/12	at San Diego	82-63	175-49 (.781)
	200	01/19/12	San Diego	74-57	200-59 (.772)

### BYU VS. NO. 13/11 OREGON

Overall Series Record: Oregon leads 12-9

BYU Record in Provo: 6-3
BYU Record at Oregon: 1-7
BYU Record at Neutral Sites: 2-2
BYU Record Under Dave Rose: 1-0

#### Last 10 games vs. Oregon

12-28-63	vs. Oregon	80-70	W
12-4-64	Oregon	99-70	W
12-5-64	Oregon	98-79	W
12-28-68	vs. Oregon	74-82	L (OT)
12-21-83	Oregon	79-78	W
12-21-85	at Oregon	69-72	L
12-28-92	vs. Oregon	70-76	L
12-21-97	Oregon	67-74	L
12-5-98	at Oregon	62-93	L
12-3-11	vs. Oregon	79-65	W

### Oregon's projected starting lineup

No.	Name	Ht.	Pos.	Ppg	Rpg
3	Joseph Young	6-2	G	19.3	3.6
0	Mike Moser	6-8	F	14.9	7.4
10	Johnathan Loyd	5-8	G	10.4	1.8
21	Damyean Dotson	6-5	G	10.6	4.5
20	Waverly Austin	6-11	С	3.5	2.5

#### Oregon's last game

W, 91-63 vs. UC Irvine, 12/17/13

BYU	CATEGORY	OREGON
8-4, 0-0	W-L	10-0, 0-0
6-4	Last 10	10-0
3-2	Last 5	5-0
88.6	PPG	89.3
78.1	Opp PPG	72.5
+10.5	Margin	+16.8
.466	FG%	.526
.409	FG% Def	.412
.358	3FG%	.444
5.3	3FG/Game	7.9
.295	Opp 3FG%	.299
.679	FT%	.754
43.8	RPG	35.9
38.8	Opp RPG	31.7
+5.0	Margin	+4.2
17.9	Assist/Game	16.3
11.0	TO/Game	12.2
13.8	Opp TO/Game	13.6
+2.8	Margin	+1.4
7.7	Steals/Game	7.9
3.4	Blocks/Game	3.4

### BY THE NUMBERS

- Matt Carlino's career steals average, second all-time in BYU history. His 125 career steals are 11th all-time and the 64 he totaled in 2012-13 as a sophomore are the fourth most in team history.
  - The number of players in BYU history to reach 1,000 career points as a sophomore. Danny Ainge was the first to do so and had 1,130 points in 57 games by the end of his sophomore season (1978-79). Sophomore Tyler Haws joined Ainge when he reached the 1,000 career point mark at Saint Mary's on Feb. 21, 2013.
  - The number of players with double-doubles against North Texas: Matt Carlino (10 rebounds, 11 assists), Eric Mika (17 points, 11 rebounds), Nate Austin (10 points, 13 rebounds). It was the first time since March 15, 1984, that BYU had three players with double-doubles in a single game.
- Matt Carlino's career assist average, first all-time in BYU history. As a freshman in 2011-12, he averaged 4.6 assists and in 2012-13, he averaged 4.8. His 171 assists last season are the third most in team history. Carlino is averaging 5.1 assists per game this season and tied his career high with 11 against North Texas.
  - The number of career games for Tyler Haws shooting 100 percent from the free throw line with a minimum of 10 attempts, a BYU record. He hit 10 of 10 on Feb. 20, 2010 at Wyoming, 12 of 12 vs. Cal State Northridge on Nov. 24, 2012, 10 of 10 vs. Utah on Dec. 8, 2012, 10 of 10 at Weber State on Dec. 15, 2012, 14 of 14 at Loyola Marymount on March 2, 2013 and 11 of 11 vs. Wichita State on Nov. 26, 2013.
  - With a bid to the 2013 NIT, Dave Rose and the Cougars reached the postseason for a BYU record eighth-straight season. In his first year as head coach, Rose and the Cougars went to the 2006 NIT. That was followed by six-straight trips to the NCAA Tournament and last season's NIT bid. BYU has also won 20-plus games in each of Rose's eight seasons.
- **25** The number of consecutive games Tyler Haws has scored in double figures, a career-best streak.
- The number of 20-point games Haws has in his career at BYU, tied for sixth all-time in team history. He had 25 20-point games in 2012-13, fourth all-time in a single season.
- BYU's 3-point percentage against Texas (10 of 12), a BYU single-game record (minimum 10 3-pointers attempted). Matt Carlino hit 5 of 7, Frank Bartley IV hit 3 of 3 and Tyler Haws hit 2 of 2.
- **88.4** Tyler Haws' career free-throw percentage, first all-time in BYU history. He has hit 366 of 414 from the line in his career.
- **90.0** Eric Mika's shooting percentage against Mount St. Mary's, tied for the BYU freshman record for field goal percentage in a game (minimum 10 attempts). The freshman from Alpine, Utah, hit 9 of 10 from the field and scored 20 points. He shares the record with Fred Roberts, who also hit 9 of 10 vs. Utah State on Dec. 6. 1978.
  - BYU's point total against Stanford, a 112-103 road win. The point total is the most by a BYU team under Dave Rose and the most since Feb. 25, 1993, when the Cougars scored 128 at home against Sacramento State. It also marked a BYU record for points scored against a Pac-12 team.
  - Dave Rose (2005 to present) is second all-time in BYU basketball history with 217 career victories, behind only the great Stan Watts, who coached the Cougars to 371 wins from 1949 to 1972 and was inducted into the Naismith Memorial Basketball Hall of Fame in 1986.
- 1,400

The number of points Tyler Haws has scored in his career, good for 18th all-time and seven from tying Roland Minson for 17th. Haws holds the BYU record for most points scored during freshman and sophomore seasons combined. With 914 career points, Matt Carlino is on pace to become the next BYU player to reach 1,000 career points.

### BYU in the kenpom.com rankings (as of 12/16/13)

The stats prove that BYU is one of the best offensive teams in the nation. The advanced stats do as well. See where BYU is ranked in a variety of categories by basketball stats guru Ken Pomeroy. Pomeroy's rankings only include games against NCAA Division I opponents.

Category	Stat	Rank	Category	Stat	Rank
Adjusted tempo	78.9	2	3-point %	39.9	31
Averaged possession length	12.1	1	3-point % defense	28.8	40
Adjusted offensive efficiency	110.3	52	2-point %	48.8	176
Adjusted defensive efficiency	98.0	62	Steal percentage	8.1	100
Effective FG%	51.1	104	Opponent Offensive Reb. %	26.1	21
Effective FG% defense	46.7	90	Average height	77.6	60
Turnover %	14.0	8			
FTA/FGA defense	30.8	25			

#### **COUGARS FALL TO THE UTES**

SALT LAKE CITY- The BYU men's basketball team fell 81-64 to the Utah Utes on Saturday at the Huntsman Center.

"We never really found ourselves," BYU basketball coach Dave Rose said. "Our shooting percentage was so bad, I think that guys tried to take it on themselves to maybe get a little too deep with the ball or get to the rim and score."

Tyler Haws finished with a team-high 14 points to go along with six rebounds, while Eric Mika finished with a double-double, 12 points and 10 rebounds, and a block. Kyle Collinsworth went for 14 points, nine rebounds and four assists and Matt Carlino added seven points and four rebounds. Anson Winder came off the bench and scored seven points.

BYU (8-4) trailed 42-29 at the half despite Mika scoring the first BYU points on a putback and recording his first block at the 17:48 mark. The Cougars trailed early 18-5 after Utah (9-1) went on an 18-3 run. Collinsworth and Haws both made layups in transition to cut the deficit to 13. With 9:51 left in the half, Collinsworth made a running jumper, which was followed by a layup by Mika from the inbound pass to make it 29-14.

Carlino connected on a 3-pointer at the 8:02 mark trailing 32-19, which was followed by a Mika layup with his back to the basket. Frank Bartley IV got his only block with 6:32 remaining in the half followed by a 3-pointer by Haws to trail by 12 points. Josh Sharp came off the bench and made a layup with 1:30 left in the half. Mika made the last bucket before the half on a fall-away jumper to cut the deficit 40-29.

Collinsworth finished with a team-high 10 points and seven rebounds at the half, while Mika contributed nine points and six rebounds. BYU forced Utah to go 3 of 14 from the field to end the half in cutting the lead to as little as 11 hefore halftime

The Utes started the second half on a 5-0 run until Haws went to the charity stripe to score two. At the 17:39 mark, Haws made a jumper, which was followed by a putback by Nate Austin to trail 50-35. Sharp made a tough layup under the basket to draw the foul, but couldn't convert the three-point play. With under 12 minutes to play, Utah grabbed a 21-point lead.

With 8:28 remaining, Mika was ejected on a flagrant 2 foul, finishing with a double-double. Carlino banked in a jumper at the 7:45 mark, but BYU couldn't make a late run to overcome the deficit. Utah took its largest lead of the night with over five minutes remaining with a 23-point lead. Winder converted a 3-point play to make it a 20-point game with three minutes left and followed it up with a 3-pointer with 1:35 remaining.

The Cougars finished the night shooting 21 of 64 for 32 percent from the field. They were 26 percent from behind the 3-point line and shot 54 percent at the charity stripe. Utah shot 41 percent from the field, 31 percent from the behind the arc and 78 percent at the line. The loss ended BYU's seven-game winning streak against Utah.

### **QUICK FACTS**

#### University Information

Location: Provo, Utah 84602 Elevation: 4,553 feet Enrollment: 33.336 (Davtime) Founded: October 15, 1875

Owned: The Church of Jesus Christ of Latter-day Saints

Nickname: Cougars Mascot: Cosmo Colors: Blue and White Arena (capacity): Marriott Center (20,900)

Conference: West Coast Conference President: Cecil O. Samuelson (Utah, 1966) Athletic Director: Tom Holmoe (BYU, 1983) Athletic Website: BYUcougars.com

Tickets: (801) 422-BYU1 or (800) 322-BYU1

#### 2013-14 Preview

Lettermen Returning/Lost: 6/8\*

Newcomers: 7

Starters Returning/Lost: 4/2\*

Returning Scoring: 55.1% (1,530 of 2,777 points) Returning Rebounding: 43.9% (614 of 1,399 rebounds) Returning Assists: 52.0% (299 of 575 assists) Returning Blocks: 43.8% (39 of 89 blocks) Returning Minutes: 52.0% (3,742 of 7,200 minutes) \*Includes Kyle Collinsworth, who started as a fresh-

\*\*Returning statistics include only those that played in 2012-13

#### 2012-13 Review

man in 2010-11

Overall Record: 24-12 Conference Record/Finish: 10-6 (3rd) 2013 Postseason: (3-1 in the NIT) 1st Round: Washington - W, 90-79 2nd Round: Mercer - W, 90-71 Quarterfinals: at Southern Miss - W, 79-62 Semifinals: vs. Baylor - L. 70-76

### **BYU Coaching Staff**

Head Coach: Dave Rose Alma Mater (year): Houston (1983) Record at School (years): 217-70 (9th year) Career Division I Record (years): same Basketball Office Fax: (801) 422-5965 Assistant Coaches (Alma Mater, year) Terry Nashif (BYU, 2005) Tim LaComb (Utah, 2006) Mark Pope (Kentucky, 1996)

2013 Final National Ranking: NR/NR

Dir. of Basketball Operations: Cody Fueger (Utah, 2006)

#### **BYU History**

First Year of Basketball: 1903 All-Time Record: 1698-1030 (.622) Winning Seasons: 86 (last 2013)

Regular Season Conf. Championships: 29 (last 2011) Postseason Appearances (record): 38 (30-39) Total NCAA Appearances (record): 27 (15-30)

Last NCAA Appearance: 2012

Result: See 2012-13 review

First Round: W vs. No. 14 seed Iona, 78-72 Second Round: L vs. No. 3 seed Marquette, 68-88

Total NIT Appearances (Record): 11 (15-9) Last NIT Appearance: 2013

#### 2013-14 STORYLINES AND NOTES

#### Dave Rose

BYU head coach Dave Rose has led BYU to one of the most successful runs in program history since taking over in 2005. His career record of 217-70 ranks him second in BYU history in total victories and first in winning percentage (.756). Rose has been named conference coach of the year three times, district coach of the year twice, led the Cougars to four conference titles, six NCAA Tournament appearances, two NIT appearances, six 25-win seasons and eight 20-win seasons. In 2010, he led BYU to its first NCAA Tournament win in 17 years and the Cougars have also won at least one postseason game in the three seasons since, including a spot in the Sweet 16 in 2011 and a trip to the NIT semifinals in 2013.

#### Return of Kyle Collinsworth

The 2013-14 season marks the return of sophomore guard Kyle Collinsworth, who spent the last two years serving a mission for The Church of Jesus Christ of Latter-day Saints in Russia. As a freshman in 2010-11 he averaged 5.8 points and 5.1 rebounds, 2.1 assists and 1.1 steals while shooting .481 from the field. Collinsworth started 27 games on a BYU team that won a team record 32 games and advanced to the Sweet 16 of the 2011 NCAA Tournament. Collinsworth is averaging 12.7 points, 8.3 rebounds, 5.1 assists and 1.3 steals this season.

#### Record streaks

The Cougars are looking to keep several program-record streaks intact during 2013-14. Coming into the season, Dave Rose has led the Cougars to eight-straight 20-win seasons and eight-straight postseason appearances, eightstraight seasons with 10-plus conference victories and four-straight seasons with a postseason victory.

#### BYU's newcomers

This season's roster includes five newcomers - three freshmen, a junior college transfer and an NCAA Division l transfer. The freshmen are Frank Bartley IV from Baton Rouge, La., Eric Mika from Alpine, Utah, and Luke Worthington from Meguon, Wis. Skyler Halford comes to BYU from Salt Lake Community College and Chase Fischer is a transfer from Wake Forest.

- Bartley prepped last season at Future College Prep in California last season and averaged 19.7 points, 8.5 rebounds, 6.7 assists, 3.3 steals and 1.0 blocks while leading his team to the West Coast Prep title.
- Mika earned third-team All-America honors last season while leading Lone Peak to the MaxPreps.com national title and the 5A Utah state title. He averaged 16.4 points, 11.2 rebounds and 1.7 blocks.
- Worthington averaged 13.6 points and 10.0 rebounds while leading Homestead High School to a 13-7 record. He was named first-team All-North Shore Conference and all-state honorable mention.
- Halford was a first-team NJCAA All-American and averaged 17.4 points, 4.5 rebounds, 4.0 assists and 1.6 steals at SLCC. He led SLCC to the SWAC and Region 18 titles.
- Fischer played two season at Wake Forest after a successful prep career at Ripley High in Ripley, W.Va. He averaged 4.5 points and 1.1 rebounds and shot .422 from three last season.

#### Rose vs. the state

BYU basketball coach Dave Rose has compiled a record of 29-7 vs. in-state opponents since taking over in 2005-06. He has the best winning percentage (.806) of any coach vs. in-state teams during that time and the most wins (Utah State's Stew Morrill is second in both categories with a 27-10 record vs. in-state teams since 2005-06 for a .730 winning percentage). BYU defeated Weber State 81-72 in the season opener, defeated Utah State 85-74 at EnergySolutions Arena on Nov. 30 and lost 81-64 to Utah on Dec. 14.

Rose vs.	w	L	Rose vs.	W	L
Utah	12	4	Weber State	9	0
Utah State	5	3	Southern Utah	3	0

### Rose among the nation's best

Dave Rose is eighth in career winning percentage among active NCAA Division I head coaches (as of 12/16/13). Coach Yrs. w Pct. Coach Yrs. w Pct. Mark Few, Gonzaga 15 384 94 .8033 Bo Ryan, Wisconsin 30 686 216 .7605 Roy Williams, UNC Jamie Dixon, Pittsburgh 26 707 182 .7953 11 272 86 .7598 Thad Matta, Ohio State Dave Rose, BYU 14 362 104 .7768 9 217 70 .7561 Mike Krzyzewski, Duke 39 964 .7633 Bill Self, Kansas 21 514 .7548 299 9 167 John Calipari, Kentucky 22 534 167 .7618 10 Jim Boeheim, Syracuse 38 .7476 930 314

#### Number of games to...

Michael Smith - 110

Jimmer Fredette - 120

Michael Smith - 115

Jimmer Fredette - 123

See the table below for the number of games it has taken BYU's best scorers to reach various milestones.

	1,000 Points	1,100 Points	1,200 Points	1,300 Points	1,400 Points
	John Fairchild - 48	John Fairchild - 53	Danny Ainge - 61	Danny Ainge - 66	Danny Ainge - 70
	Danny Ainge - 49	Danny Ainge - 56	Kresimir Cosic - 64	Kresimir Cosic - 69	Kresimir Cosic - 73
	Bernie Fryer - 53	Kresimir Cosic - 58	Tyler Haws - 72	Tyler Haws - 77	Tyler Haws - 81
	Kresimir Cosic - 54	Terrell Lyday - 66	Dick Nemelka - 75	Devin Durrant - 81	Devin Durrant - 85
	Terrell Lyday - 61	Tyler Haws - 68	Michael Smith - 76	Michael Smith - 81	Michael Smith - 86
	Tyler Haws - 64	Dick Nemelka - 70	Devin Durrant - 76	Fred Roberts - 85	Fred Roberts - 91
-	1.500 Points	1.600 Points	1.700 Points	1.800 Points	1.900 Points
ı	Danny Ainge - 77	Danny Ainge - 82	Danny Ainge - 87	Danny Ainge - 91	Danny Ainge - 96
Ì	Kresimir Cosic - 79	Devin Durrant - 93	Devin Durrant - 96	Devin Durrant - 99	Devin Durrant - 102
ĺ	Devin Durrant - 89	Michael Smith - 95	Michael Smith - 99	Michael Smith - 103	Michael Smith - 107
	Michael Smith - 91	Fred Roberts - 103	Jimmer Fredette - 110	Jimmer Fredette - 114	Jimmer Fredette - 118
	Fred Roberts - 98	Jimmer Fredette - 105	Fred Roberts - 111	Fred Roberts - 118	
	Jimmer Fredette - 101	Chatman/Wesley - 110	Mekeli Wesley - 114	Jeff Chatman - 121	
	2,000 Points	2,100 Points	2,200	2,300	2,400
ĺ	Danny Ainge - 99	Danny Ainge - 102	Danny Ainge - 107	Danny Ainge - 112	Danny Ainge - 115
Ì	Devin Durrant - 106	Devin Durrant - 111	Devin Durrant - 114	Michael Smith - 122	Jimmer Fredette - 134

Michael Smith - 119

Jimmer Fredette - 127

Jimmer Fredette - 131

### **HONORS CANDIDATES**

#### Tyler Haws • All-America Candidate

- Had a streak of 30-consecutive free throw attempts without a miss this season
- Has scored in double figures in all 10 games played
- Has scored 20-plus points 7 times
- Scored 23 point vs. North Texas to pass his father Marty Haws on BYU's all-time scoring list
- Scored 23 of his 25 points vs. Texas in the 2nd half
- Posted a season-high 31 points at Stanford and added 8 boards, 3 assists and 3 steals
- Opened the season with 28 points and 13 boards vs. Weber State
- A Wooden Award and Naismith Trophy candidate
- A Lute Olson Preseason All-American
- Named to the 2013-14 Athlon Sports Preseason All-America Second Team
- Named the nation's No. 3 shooting guard in the NBC Sports College Basketball Talk season preview
- Ranked 4th in Lindy's Sports nation's "Top Shooting Guards" and named to the WCC All-Conference First Team
- Named to College Sports Madness Preseason All-High Major First Team
- Named preseason All-WCC by the league's coaches
- Ranked fourth on Jay Bilas' list of 'Players I'd want to take the last shot'
- Named to the 2013 All-West Coast Conference Team and first-team All-District by the USBWA and the NABC

#### Matt Carlino • All-WCC Candidate

- Has dished out 6-plus assists seven times
- Totaled 10 rebounds, 11 assists, 5 points and 3 steals vs. North Texas
- Scored 20 points and added 6 boards, 6 assists vs. Texas
- Totaled 26 points, 5 boards and 3 assists at Stanford
- Opened the season with 22 points, 6 rebounds, 6 assists and 2 steals vs. Weber State
- Averaged 11.5 points, 3.6 rebounds, 4.8 assists and 1.8 steals, shot .408 from the field and .335 from the 3-point line in 2012-13
- Named WCC Player of the Week on Feb. 2, 2013 after averaging 20.5 points, 5.0 assists and 2.5 steals against Pepperdine and Santa Clara
- BYU's career leader in assists per game at 4.7 and third all-time in steals per game at 1.6
- Scored in double figures 21 times, scored 20-plus points 5 times, led the team in scoring 5 times and assists 23 times

### Kyle Collinsworth • All-WCC Candidate

- Has scored in double figures in 10 games
- Has 2 double-doubles
- Has dished out 4-plus assists in 9 of 12 games this season
- Scored a career-best 17 points and added 5 rebounds and 6 assists vs. North Texas
- Totaled 7 points, 13 boards, 8 assists, 2 blocks, 2 steals vs. Utah State
- Had 13 points, 8 rebounds, 5 assists vs. Texas
- Had 14 points, 7 rebounds, 9 assists and 3 steals at Stanford
- Opened the season with 11 points, 10 rebounds, 6 assists, 1 block and 1 steal vs. Weber State

2013-14 BYU STARTING LINEUPS						
Opponent	(1)	(2)	(3)	(4)	(5)	
Weber State	Carlino	Collinsworth	Haws	Austin	Mika	
at Stanford	Carlino	Collinsworth	Haws	Austin	Mika	
Mount St. Mary's	Carlino	Collinsworth	Winder	Austin	Mika	
Colorado Mesa	Carlino	Collinsworth	Winder	Austin	Mika	
Iowa State	Carlino	Collinsworth	Haws	Austin	Mika	
vs. Texas	Carlino	Collinsworth	Haws	Austin	Mika	
vs. Wichita State	Carlino	Collinsworth	Haws	Austin	Mika	
vs. Utah State	Carlino	Collinsworth	Haws	Austin	Mika	
North Texas	Carlino	Collinsworth	Haws	Austin	Mika	
vs. UMass	Carlino	Collinsworth	Haws	Austin	Mika	
Prairie View A&M	Carlino	Collinsworth	Haws	Austin	Mika	
at Utah	Carlino	Collinsworth	Haws	Austin	Mika	
at Oregon						
at Loyola Marymount						
at Pepperdine						
San Diego						
Pepperdine						
Loyola Marymount						
at San Francisco						
at Santa Clara						
at Portland						
at Gonzaga						
Pacific						
Saint Mary's						
Santa Clara						
San Francisco						
at Pacific						
at Saint Mary's						
Gonzaga						
Portland						
San Diego						
Won-Loss Records	(1)	(2)	(3)	(4)	(5)	
6-4	Carlino	Collinsworth	Haws	Austin	Mika	
2-0	Carlino	Collinsworth	Winder	Austin	Mika	

<b>GAMES PLAYED</b>	(RECORD)	
	2013-14	Career
Tyler Haws	10 (6-4)	81 (60-21)
Nate Austin	12 (8-4)	83 (58-25)
Anson Winder	12 (8-4)	77 (55-22)
Josh Sharp	9 (6-3)	69 (47-22)
Matt Carlino	12 (8-4)	73 (50-23)
Kyle Collinsworth	12 (8-4)	48 (39-9)
Eric Mika	12 (8-4)	same
Skyler Halford	12 (8-4)	same
Frank Bartley IV	12 (8-4)	same
Luke Worthington	11 (8-3)	same
Andrew Johnston	4 (4-0)	same
Graham Pingree	4 (4-0)	same

GAMES STARTED (RECORD)					
	2013-14	Career			
Tyler Haws	10 (6-4)	79 (58-21)			
Matt Carlino	12 (8-4)	68 (47-21)			
Kyle Collinsworth	12 (8-4)	39 (31-8)			
Anson Winder	2 (2-0)	18 (15-3)			
Josh Sharp	0 (0-0)	22 (15-7)			
Nate Austin	12 (8-4)	20 (13-7)			
Eric Mika	12 (8-4)	same			

STREAKS		
Streak	13-14	Overall
Current won/loss streak	1 loss	same
At home	2 wins	same
On the road	2 losses	same
On a neutral floor	1 win	same
At home vs. Nonconference	2 wins	same
At home vs. WCC	_	1 loss
On the road vs. Nonconference	2 losses	same
On the road vs. WCC	_	1 win
On a neutral floor vs. Nonconference	1 win	same
On a neutral floor vs. WCC	_	2 losses
At regular season tournament	1 loss	same
At WCC Tournament	_	2 losses
NCAA Tournament	_	1 loss
At NIT	_	1 loss
Games with a 3-point make	12	558
Vs. In-state teams	1 loss	same
At home vs. in-state teams	1 win	17 wins
On the road vs. in-state teams	1 loss	same

ı	LEADS AND DEFICIT	S, BYU'S BIGGEST
	Halftime lead	20, 54-34 vs. Mount St. Mary's
1	Halftime lead lost in defeat	5, 47-42 vs. Iowa State
	Halftime deficit	13, 29-42 at Utah
1	Halftime deficit erased in victory	5, 39-44 vs. Utah State
	Overall lead	54, 100-46 vs. PVAMU
1	Margin of victory	48, 100-52 vs. PVAMU
	Margin of defeat	17, 64-81 at Utah
	Lead lost in defeat	13, 21-8 vs. Wichita State
	Overall deficit	23, 52-75 at Utah
	Deficit overcome in victory	6, 49-55 vs. Utah State

## **BYU BASKETBALL** CAREER Points

Points	
Rk Name, Years	Pts
1 Jimmer Fredette, 2007-11	2,599
2 Danny Ainge, 1977-81	2,467
3 Michael Smith, 1983-84, 86-89	2,319
4 Devin Durrant, 1978-80, 82-84	2,285
5 Russell Larson, 1991-95	1,885
6 Fred Roberts, 1978-82	1,841
7 Jeff Chatman, 1984-88	1,824
8 Mekeli Wesley, 1997-01	1,740
9 Mark Bigelow, 1998-99, 01-04	1,715
10 Brandon Davies, 2009-13	1,680
11 Ken Roberts, 1990-91, 93-96	1,652
12 Lee Cummard, 2005-09	1,569
13 Jonathan Tavernari, 2006-10	1,519
14 Kresimir Cosic, 1970-73	1,513
15 Joe Nelson, 1947-50	1,494
16 Jay Cheesman, 1973-77	1,408
17 Roland Minson, 1948-51	1,407
18 Tyler Haws, 2009-10, 12-present	1,400
19 Andy Toolson, 1984-85, 87-90	1,388
20 Trent Plaisted, 2004-08	1,372
21 Marty Haws, 1986-90	1,337
22 Dick Nemelka, 1963-66	1,299
23 Alan Taylor, 1976-80	1,284
24 Jackson Emery, 2005-06, 08-11	1,235
25 Doug Richards, 1971-74	1,218
26 Gary Trost, 1987-88, 90-93	1,205
27 Eldon Brinley, 1927-31	1,195
28 Noah Hartsock, 2008-12	1,191
29 Joe Richey, 1950-53	1,177
30 Randy Reid, 1992-96	1,170
31 Kari Liimo, 1966-69	1,156
32 Elwood Romney, 1929-33	1,150
33 Doug Howard, 1967-70	1,143
34 Mel Hutchins, 1947-48, 49-51	1,141
35 Travis Hansen, 2000-03	1,137
36 Steve Schreiner, 1988-91	1,128
37 John Fairchild, 1963-65	1,109
38 Gary Earnest, 1958-61	1,108
39 Terrell Lyday, 1999-01	1,105
40 Mark Handy, 1973-77	1,098
41 Bruce Burton, 1960-63	1,089
42 Keena Young, 2004-07	1,068
43 Scott Runia, 1976-80	1,051
44 Bernie Fryer, 1970-72	1,030
45 Dave Eastis, 1958-61	1,015
Matt Carlino, 2011-present	914

### Free Throws Made

Rk Name, Y	'ears	FT
1 Jimmer F	redette, 2007-11	627
2 Devin Du	rrant, 1978-80, 82-84	621
3 Russell L	arson, 1991-95	541
4 Ken Robe	erts, 1990-91, 93-96	511
5 Mekeli W	esley, 1997-01	509
6 Danny Ai	nge, 1977-81	493
7 Fred Rob	erts, 1978-82	467
8 Brandon	Davies, 2009-13	456
9 Michael \$	Smith, 1983-84, 86-89	431
10 Mark Big	elow, 1998-99, 01-04	414
11 Joe Nels	on, 1947-50	390
12 Kresimir	Cosic, 1970-73	381
13 Tyler Ha	ws, 2009-10, 12-present	366
14 Gary Tros	st, 1987-88, 90-93	359
15 Trent Pla	isted, 2004-08	346
16 Randy Re	eid, 1992-96	338
17 Travis Ha	nsen, 2000-03	329
18 Marty Ha	ws, 1986-90	326
19 Jeff Chat	man, 1984-88	322
20 John Ber	nson, 1954-57	314
21 Andy Too	lson, 1984-85, 87-90	305

### Scoring Average

Rk	Name, Years	G	Pts	Avg
1	John Fairchild, 1963-65	53	1,109	20.92
2	Danny Ainge, 1977-81	118	2,467	20.91
3	Devin Durrant, 1978-80, 82-84	117	2,285	19.5
4	Kresimir Cosic, 1970-73	79	1,513	19.2
5	Michael Smith, 1983-84, 86-89	122	2,319	19.0
6	Tyler Haws, 2009-10, 12-prese	nt 81	1,400	17.3
7	Terrell Lyday, 1999-01	66	1,105	16.74
8	Bernie Fryer, 1970-72	55	1,030	18.73
9	Jimmer Fredette, 2007-11	139	2,599	18.70
10	Dick Nemelka, 1963-66	78	1,299	16.65

### Free Throw Percentage\*

R	k Name, Years	FT	FTA	Pct
1	Tyler Haws, 2009-10, 12-present	366	414	.884
2	Jimmer Fredette, 2007-11	627	711	.882
3	Michael Smith, 1983-84, 86-89	431	491	.878
4	Lee Cummard, 2005-09	294	349	.842

5	Randy Reid, 1992-96	338	407	.830
6	Brian Taylor, 1982-84, 86-88	229	277	.827
7	Gary Batchelor, 1960-63	251	304	.826
8	Noah Hartsock, 2008-12	230	281	.819
9	Danny Ainge, 1977-81	493	604	.816
10	Doug Howard, 1967-70	287	353	.813
*M	inimum 200 FT Made			

#### 3-Point Field Goals Made

Rk	Name, Years	3FG
1	Jimmer Fredette, 2007-11	296
2	Jonathan Tavernari, 2006-10	265
3	Jackson Emery, 2005-06, 08-11	230
	Mark Bigelow, 1998-99, 01-04	213
<u>4</u> 5	Mike Rose, 2003-07	163
6	Lee Cummard, 2005-09	153
7	Andy Toolson, 1984-85, 87-90	141
8	Nick Sanderson, 1991-93	129
9	Terrell Lyday, 1999-01	127
10	Mark Heslop, 1988-92	126
11	Michael Smith, 1983-84, 86-89	116
12	Randy Reid, 1992-96	114
13	Austin Ainge, 2003-07	113
	Matt Carlino, 2011-present	113
15	Nathan Call, 1986-88, 90-92	110
16	Jimmy Balderson, 2001-02, 04-07	109
17	Todd Christensen, 1995-96, 98-00	104
18	Brock Zylstra, 2009-13	102
19	Robbie Reid, 1993-95	96
20	Mekeli Wesley, 1997-01	91
	Tyler Haws, 09-10, 12-present	82

### 3-Point Field Goal Attempts

Rk	Name, Years	3FGA
1	Jimmer Fredette, 2007-11	752
2	Jonathan Tavernari, 2006-10	698
3	Jackson Emery, 2005-06, 08-11	601
4	Mark Bigelow, 1998-99, 01-04	559
5	Mike Rose, 2003-07	381
6	Lee Cummard, 2005-09	355
7	Randy Reid, 1992-96	355
8	Nick Sanderson, 1991-93	350
9	Matt Carlino, 2011-present	348
10	Andy Toolson, 1984-85, 87-90	323
11	Terrell Lyday, 1999-01	321
12	Jimmy Balderson, 2001-02, 04-07	294

#### Assists

Rk	Name, Years	G	Ast	Avg
1	Matt Montague, 1996-97, 99-02	122	570	4.7
2	Danny Ainge, 1977-81	118	539	4.6
3	Nathan Call, 1986-88, 90-92	129	528	4.1
4	Jimmer Fredette, 2007-11	139	515	3.7
5	Marty Haws, 1986-90	123	502	4.1
6	Randy Reid, 1992-96	125	458	3.7
7	Scott Runia, 1976-80	110	405	3.7
8	Lee Cummard, 2005-09	131	372	2.8
9	Austin Ainge, 2003-07	101	355	3.5
10	Matt Carlino, 2011-present	73	347	4.8
11	Fred Roberts, 1978-82	119	341	2.9
12	Brian Taylor, 1982-84, 86-88	118	330	2.8
13	Steve Craig, 1975-76, 78-81	112	329	2.9
14	Michael Smith, 1983-84, 86-89	122	317	2.6
15	Jackson Emery, 2005-06, 08-11	133	312	2.3
16	Scott Sinek, 1981-85	115	311	2.7
17	Marty Perry, 1982-85	85	299	3.5

### Assists Per Game\*

Rk	Name, Years	G	Ast	Avg
1	Matt Carlino, 2011-present	73	347	4.75
2	Matt Montague, 1996-97, 99-02	122	570	4.67
3	Danny Ainge, 1977-81	118	539	4.6
4	Nathan Call, 1986-88, 90-92	129	528	4.09
5	Marty Haws, 1986-90	123	502	4.08

### Steals

Rk	Name, Years	G	StI	Avg
1	Jackson Emery, 2005-06, 08-11	133	249	1.9
2	Danny Ainge, 1977-81	118	195	1.7
3	Marty Haws, 1986-90	123	182	1.5
4	Jimmer Fredette, 2007-11	139	167	1.2
5	Jonathan Tavernari, 2006-10	132	165	1.3
6	Scott Sinek, 1981-85	115	140	1.2
7	Nathan Call, 1986-88, 90-92	129	138	1.1
8	Brandon Davies, 2009-13	135	132	1.0
9	Russell Larson, 1991-95	129	131	1.0
10	Lee Cummard, 2005-09	131	129	1.0
11	Matt Carlino, 2011-present	72	125	1.7
12	Matt Montague, 1996-97, 99-02	122	124	1.0
13	Randy Reid, 1992-96	125	118	0.9
14	Mark Bigelow, 1998-99, 01-04	120	116	1.0
15	Ken Roberts, 1990-91, 93-96	126	104	0.8

16	Justin Weidauer, 1991-92, 95-98	85	102	1.2	
17	Terrell Lyday, 1999-01	66	99	1.5	
18	Mekeli Wesley, 1997-01	115	97	0.8	
19	Charles Abouo, 2008-12	141	96	0.7	
20	Robbie Reid, 1993-95	64	94	1.5	

### Steals Per Game\*

Rk	Name, Years	G	StI	Avg
1	Jackson Emery, 2005-06, 08-11	133	249	1.87
2	Matt Carlino, 2011-present	72	125	1.74
3	Danny Ainge, 1977-81	118	195	1.65
4	Terrell Lyday, 1999-01	66	99	1.50
5	Mike Hall, 2003-05	60	89	1.48
6	Marty Haws, 1986-90	123	182	1.48
7	Robbie Reid, 1993-95	64	94	1.47
8	Rafael Araujo, 2002-04	62	88	1.42
9	Jonathan Tavernari, 2006-10	132	165	1.25
10	Brett Applegate, 1982-84	60	74	1.23
11	Scott Sinek, 1981-85	115	140	1.22
12	Jimmer Fredette, 2007-11	139	167	1.20
13	Justin Weidauer, 1991-92, 95-98	85	102	1.20
14	Michael Vranes, 1996-97, 98-00	63	71	1.13
15	Nathan Call, 1986-88, 90-92	129	138	1.07
16	Kevin Woodberry, 2002-04	62	65	1.05
17	Kevin Santiago, 1988-90	59	61	1.03
18	Matt Montague, 1996-97, 99-02	122	124	1.02
19	Russell Larson, 1991-95	129	131	1.02
20	Tyler Haws, 2009-10, 12-13	81	81	1.00

#### Most 20-Point Games

Rk	Name, Years	#
1	Michael Smith, 1983-84, 86-89	67
2	Danny Ainge, 1977-81	65
3	Jimmer Fredette, 2007-11	63
4	Devin Durrant, 1978-80, 82-84	57
5	Kresimir Cosic, 1970-73	38
6	Jeff Chatman, 1984-88	36
	Tyler Haws, 2009-10, 12-present	36
8	Russell Larson, 1991-95	34
9	Fred Roberts, 1978-82	33
10	Ken Roberts, 1990-91, 93-96	31
11	John Fairchild, 1963-65	30
	Mekeli Wesley, 1997-01	30

#### Consecutive 20-Point Games

Rk	Name, Years	Pts
1	Jimmer Fredette, 1/5/11 to 3/24/11	22
2	Danny Ainge, 12/19/80 to 1/24/81	12
	Michael Smith, 12/17/88 to 2/2/89	12
4	Devin Durrant, 12/28/83 to 2/8/84	11
5	Michael Smith, 2/9/89 to 3/10/89	10
	Tyler Haws, 3/2/13 to 11/25/13	10
7	Timo Saarelainen, 1/17/85 to 2/9/85	8
	Michael Smith, 3/11/88 to 12/9/88	8
9	Devin Durrant, 11/26/83 to 12/21/83	7
	Devin Durrant, 2/25/84 to 3/17/84	7
	Jimmer Fredette, 3/11/10 to 11/20/10	7
	Tyler Haws, 12/29/12 to 1/19/13	7
	Russell Larson, 12/6/94 to 12/30/94	7
14	Devin Durrant, 1/14/83 to 1/27/83	6
	Jimmer Fredette, 12/8/10 to 12/30/10	6
	Tyler Haws, 11/9/12 to 11/24/12	6
	Kenneth Roberts, 2/15/96 to 3/7/96	6

### Most 30-Point Games

Rk Name, Years	#
<ol> <li>Jimmer Fredette, 2007-11</li> </ol>	24
2 Michael Smith, 1983-84, 86-	89 17
Devin Durrant, 1978-80, 82-8	34 17
4 Danny Ainge, 1977-81 5 Kresimir Cosic, 1970-73	12
5 Kresimir Cosic, 1970-73	10
6 Dick Nemelka, 1963-66	8
7 John Fairchild, 1963-65	7
8 Timo Saarelainen, 1980-85	5
9 Russell Larson, 1991-95	4
Tyler Haws, 2009-10, 12-pre	esent 4
Ken Roberts, 1990-91, 93-96	6 4
Mekeli Wesley, 1997-01	4
12 Fred Roberts, 1978-82	3
Jay Cheesman, 1973-77	3
Andy Toolson, 1984-85, 87-9	0 3
Terrell Lyday, 1999-01	3
Dave Eastis, 1958-61	3
Bruce Burton, 1960-63	3
Rafael Araujo, 2002-04	3
Paul Ruffner, 1968-70	3
Bob Skousen, 1958-59, 61-6	3 3

BYU'S RECORD WHEN	l	
Venue	2013-14	Under Rose
Overall	8-4	217-70
Home	5-1	122-12
Away	1-2	64-37
Neutral	2-1	31-21
Lead at the half/end of game	2013-14	Under Rose
BYU leads at the half	7-2	183-21
Opponent leads at the half	1-2	29-45
Score tied at the half	0-0	5-4
BYU leads w/5 min left	7-0	205-7
Opponent leads w/5 min left	1-4	10-62
Score tied w/5 min left	0-0	2-1
BYU leads w/1 min left	8-0	212-0
Opponent leads w/1 min left	0-4	3-66
Score tied w/1 min left	0-0	2-4
Game goes into overtime	0-0	6-3
BYU scores	2013-14	Under Rose
100-plus points	3-0	12-0
90-99 points	1-1	37-1
80-89 points	4-1	71-8
70-79 points	0-0	75-21
60-69 points	0-2	19-34
60 or less points	0-0	3-6
Opponent scores	2013-14	Under Rose
100-plus points	1-1	2-1
90-99 points	0-1	3-7
80-89 points	1-1	10-23
70-79 points	3-1	42-33
60-69 points	2-0	95-6
50-59 points	1-0	48-0
50 or less points	0-0	18-0
BYU double figure scorers  One player in double figures	2013-14 0-0	Under Rose 1-4
Two players in double figures	0-0	24-18
Three players in double figures	1-2	84-32
Four players in double figures	2-1	71-13
Five players in double figures	2-1	28-3
Six players in double figures	3-0	9-0
Shooting and rebounding	2013-14	Under Rose
BYU shoots 50% or better	3-0	95-9
Opponent shoots 50% or better	0-2	13-27
BYU outshoots opponent	7-0	178-13
Opponent outshoots BYU	1-4	38-55
Teams shoot equal FG%	0-0	1-2
BYU outrebounds opponent	5-1	165-18
Opponent outrebounds BYU	2-3	42-49
BYU, opponent tie in rebounds	1-0	10-3
Wins, losses and rest	2013-14	Under Rose
Coming off a win	4-4	159-58
Coming off a loss	4-0	58-12
Two-plus days between games	7-3	186-55
One day between games	0-0	21-4
Playing the next day	1-1	10-11
Days	2013-14	Under Rose
Monday	2-0	5-0
Tuesday	1-1	33-5
Wednesday	1-1	49-12
Thursday	0-0	21-15
Friday	2-0	23-7
Saturday	2-2	86-31
DUNKS		

DUNKS							
	2013-14	Career					
Nate Austin	0	11					
Tyler Haws	2	10					
Josh Sharp	1	12					
Anson Winder	0	2					
Matt Carlino	0	1					
Kyle Collinsworth	9	17					
Eric Mika	13	13					
Frank Bartley IV	2	2					
BYU	27						
Opponents	21						


BYU'S RECORD WHEN					
On television	2013-14	Under Rose			
All games on TV	8-4	181-62			
On BYUtv	6-0	58-6			
On ESPN	0-0	1-1			
On ESPN2	1-1	3-12			
On ESPNU	1-1	10-4			
On ESPNEWS	0-0	1-0			
On TWC/Root Sports	0-0	2-0			
On truTV	0-0	1-2			
On CBS	0-0	4-5			
On CBS Sports Network	0-1	14-7			
On Pac-12 Network	0-1	0-1			
Top 25	2013-14	Under Rose			
vs. a top 25 opponent	0-3	8-22			
as a top 25 team	0-0	57-16			
Months	2013-14	Under Rose			
November	6-2	44-10			
December	2-2	51-15			
January	0-0	49-17			
February	0-0	45-11			
March	0-0	28-16			
April	0-0	0-1			
Margin of victory/defeat	2013-14	Under Rose			
1-4 points	1-1	22-15			
5-9 points	2-1	37-18			
10-15 points	1-1	52-21			
16-19 points	0-1	27-12			
20-29 points	1-0	47-4			
30-39 points	2-0	20-0			
40-49 points	1-0	8-0			
50+ points	0-0	4-0			

FREE TH	ROW	STREAKS
Haws	30	11/25/13 - 12/11/13
Haws	15	11/20/13 - 11/25/13
Sharp	13	1/24/13 - 12/14/13
Haws	12	11/25/13 - 11/26/13
Haws	11	3/27/13 - 11/8/13
Winder	7	11/16/13 - 11/20/13

LATE GAME	FREE THROWS	. 5:00-2:00
Player	Season	Career
Nate Austin	0-0 (.000)	2-6 (.333)
Matt Carlino	6-10 (.600)	17-27 (.630)
Kyle Collinsworth	2-4 (.500)	13-24 (.542)
Tyler Haws	20-20 (1.000)	46-47 (.979)
Josh Sharp	0-0 (.000)	3-6 (.500)
Anson Winder	2-3 (.667)	6-9 (.667)
Eric Mika	7-8 (.875)	7-8 (.875)
Skyler Halford	1-1 (1.000)	1-1 (1.000)
Frank Bartley IV	2-4 (.500)	1-2 (.500)
Totals	40-50 (.800)	
Under Rose	525-721 (.728)	

LATE GAME	<b>FREE THROWS</b>	, 2:00-0:00
Player	Season	Career
Nate Austin	0-0 (.000)	6-10 (.600)
Matt Carlino	3-6 (.500)	24-35 (.686)
Kyle Collinsworth	2-5 (.400)	3-10 (.300)
Tyler Haws	11-14 (.786)	47-53 (.887)
Josh Sharp	0-0 (.000)	7-10 (.700)
Anson Winder	1-2 (.500)	13-21 (.619)
Luke Worthington	0-2 (.000)	0-2 (.000)
Andrew Johnston	1-2 (.500)	1-2 (.500)
Frank Bartley IV	1-3 (.333)	1-3 (.333)
Skyler Halford	2-2 (1.000)	2-2 (1.000)
Totals	21-36 (.583)	
Under Rose	641-857 (.748)	





2013-14 SCOR	2013-14 SCORING BY HALF (BYU-OPPONENT)											
Opponent	1st half	Margin	FG %	2nd half	Margin	FG %	OT	Margin	FG %	Final	Margin	FG %
WEBER STATE	44-33	+11	42.5-40.6	37-39	-2	46.9-38.2	_		_	81-72	+9	44.4-39.4
at Stanford	<b>54</b> -46	+8	<b>53.7</b> -41.7	<b>58</b> -57	+1	53.3-50.0	_	_	_	<b>112</b> -103	+9	53.5-45.9
MOUNT ST. MARY'S	<b>54</b> -34	+20	51.4-38.2	54-42	+12	<b>69.7</b> -36.1	_		_	108-76	+32	60.3-37.1
COLORADO MESA	36-28	+8	39.3-45.5	48-32	+16	44.1-25.9	_	_	_	84-60	+24	41.9-34.7
IOWA STATE	47-42	+5	46.8-45.9	41-48	-7	37.8-57.6	_	_	_	88-90	-2	42.9-51.4
vs. Texas	43-42	+1	45.7-35.9	43-40	+3	44.4-40.0	_	_	_	86-82	+4	45.2-37.8
vs. Wichita State	36-34	+2	42.9-33.3	26-41	-15	20.0-37.9	_	_	_	62-75	-13	31.0-35.3
vs. Utah State	39-44	-5	45.7-59.4	46-30	+16	47.1-35.3	_		_	85-74	+11	46.4-47.0
NORTH TEXAS	42-35	+7	48.6-39.0	55-32	+23	50.0-31.6	_	_	_	97-67	+30	49.4-35.4
vs. UMass	41-52	-11	50.0-52.9	55-53	+2	47.5-58.6	_		_	96-105	-9	48.5-55.6
PRAIRIE VIEW A&M	46-28	+18	55.2-32.3	54-24	+30	67.9-26.5	_	_	_	100-52	+48	<b>61.4</b> -29.2
at Utah	29-42	-13	31.4-42.1	35-39	-4	34.5-40.7	_	_	_	64-81	-17	32.8-41.5
at Oregon												
at Loyola Marymount												
at Pepperdine												
SAN DIEGO												
PEPPERDINE												
LOYOLA MARYMOUNT												
at San Francisco												
at Santa Clara												
at Portland												
at Gonzaga												
PACIFIC												
SAINT MARY'S												
SANTA CLARA												
SAN FRANCISCO												
at Pacific												
at Saint Mary's												
GONZAGA												
PORTLAND												
at San Diego												
Season Totals	42.6-38.3	+4.3	46.2-41.9	46.0-39.8	+6.3	47.0-39.8	_		_	88.6-78.1	+10.5	46.6-40.9

<sup>\*</sup> Superlatives in bold

2013-14 OFFENSIVE TRENDS (BYU-OPPONENT)												
Opponent	Pts/I	Paint	Pts C	Off TO	2nd Cha	ance Pts	Fastbre	eak Pts	Beno	h Pts	Big Run	Big Lead
WEBER STATE	40	36	12	9	12	8	10	6	11	0	10-0/8-0	20/-
at Stanford	28	34	28	11	14	17	2	2	17	15	9-0/6-0	19/3
MOUNT ST. MARY'S	58	10	16	13	12	9	24	0	38	30	13-0/7-0	36/2
COLORADO MESA	42	12	23	4	21	4	4	6	24	17	9-0/10-0	28/2
IOWA STATE	44	50	20	10	11	10	8	10	15	9	8-0/10-0	12/5
vs. Texas	32	34	11	14	5	24	14	9	11	32	10-0/10-0	9/5
vs. Wichita State	20	28	8	11	8	17	3	0	8	17	11-0/11-0	13/13
vs. Utah State	54	38	19	6	9	10	20	0	22	16	9-0/5-0	12/6
NORTH TEXAS	58	30	18	12	13	5	26	2	25	36	8-0/5-0	30/5
vs. UMass	42	50	20	15	13	7	8	9	16	23	10-0/11-0	5/17
PRAIRIE VIEW A&M	44	12	24	8	13	6	12	0	32	28	<b>20-0</b> /6-0	<b>54</b> /1
at Utah	26	28	8	10	13	9	6	9	17	28	5-0/10-0	2/23
at Oregon												
at Loyola Marymount												
at Pepperdine												
SAN DIEGO												
PEPPERDINE												
LOYOLA MARYMOUNT												
at San Francisco												
at Santa Clara												
at Portland												
at Gonzaga												
PACIFIC												
SAINT MARY'S												
SANTA CLARA												
SAN FRANCISCO												
at Pacific												
at Saint Mary's												
GONZAGA												
PORTLAND												
at San Diego												
Season Totals	488	362	207	123	133	126	129	43	246	251		
Times Led, Record (W/L/T)	6-0/2			-2/0-0		-1/0-0		-2/1-0		-3/0-0		
Under Rose (W/L/T)	143-23/6	4-45/10-2	170-25/4	10-43/7-2	135-28/6	9-39/13-3	154-34/41	-24/22-12	123-30/8	38-39/6-1		

<sup>\*</sup> Superlatives in bold



### 2013-14 WCC Standings (as of 12/17/13)

	Overal	l Pct	WCC	Pct
Saint Mary's	8-0	1.000	0-0	.000
Gonzaga	10-1	.909	0-0	.000
Pacific	8-1	.889	0-0	.000
BYU	8-4	.667	0-0	.000
San Diego	8-4	.667	0-0	.000
Loyola Marymount	7-4	.636	0-0	.000
Portland	6-4	.600	0-0	.000
San Francisco	6-4	.600	0-0	.000
Pepperdine	6-5	.545	0-0	.000
Santa Clara	5-5	.500	0-0	.000

### 2013-14 WCC Players of the Week

Nov. 11	Tony Gill, Pacific
Nov. 18	Stacy Davis, Pepperdine
Nov. 25	Kevin Pangos, Gonzaga
Dec. 2	Kevin Pangos, Gonzaga
Dec. 9	Thomas van der Mars, Portland

### 2013-14 Preseason All-WCC Team

Player	School	Yr.	Pos.
Gary Bell, Jr.	Gonzaga	Jr.	G
Stacy Davis	Pepperdine	So.	F
Johnny Dee	San Diego	Jr.	G
Cole Dickerson	San Francisco	Sr.	F
Cody Doolin	San Francisco	Sr.	G
Tyler Haws	BYU	Jr.	G
Stephen Holt	Saint Mary's	Sr.	G
Anthony Ireland	Loyola Marymount	Sr.	G
Kevin Pangos	Gonzaga	Jr.	G
Brad Waldow	Saint Mary's	Jr.	F

### 2013-14 WCC Preseason Poll

Tea	am (First Place Votes)	Poin
1.	Gonzaga (8)	80
2.	BYU (1)	72
3.	Saint Mary's (1)	66
4.	San Francisco	51
5.	San Diego	50
6.	Loyola Marymount	44
7.	Pacific	28
8.	Santa Clara	25
9.	Portland	24
10.	Pepperdine	10

TEAM		
WCC Stats (12/17/13)	All	Conf
Scoring Offense	1	_
Scoring Defense	10	-
Scoring Margin	3	_
FT Percentage	7	-
FG Percentage	6	_
FG Percentage Defense	3	_
3FG Percentage	7	_
3FG Percentage Defense	3	-
3-Point FG Made/Game	9	_
Rebounding Offense	1	_
Rebounding Defense	10	_
Rebounding Margin	3	_
Blocked Shots	7	_
Assists	1	_
Steals	1	_
Turnover Margin	2	_
Assist/Turnover Ratio	1	_
Offensive Rebounds	5	_
Defensive Rebounds	1	_
Defensive Reb Pct	1	_
Offensive Reb Pct	9	_

NCAA Stats (12/15/13)	Rank	Actual
Won-Lost Percentage	103	66.7
Scoring Offense	8	88.6
Scoring Defense	300	78.1
Scoring Margin	61	10.5
Field-Goal Percentage	98	46.6
Field-Goal Pct Defense	92	40.9
3-Point Field Goals/Game	255	5.3
3-Point Field-Goal Pct	112	35.8
3-Point FG Defense	59	29.5
Free-Throw Percentage	216	67.9
Rebound Margin	63	5.0
Assists Per Game	9	17.9
Assist Turnover Ratio	12	1.63
Blocked Shots Per Game	192	3.4
Steals Per Game	65	7.7
Turnovers Per Game	55	11.0
Turnover Margin	53	2.8
Personal Fouls Per Game	104	18.5

INDIVIDUAL				
WCC (12/17/13)	Top BYU player - All	Rank	Top BYU player - Conf	Rank
Scoring	Tyler Haws	1	_	-
Rebounding	Nate Austin	3	_	_
FG Percentage	Eric Mika	15	_	_
Assists	Carlino/Collinsworth	T4	-	_
FT Percentage	Tyler Haws	6	_	-
Steals	Matt Carlino	1	_	_
3FG Percentage	Tyler Haws	11	_	_
3FG Made/Game	Tyler Haws	14	-	_
Blocked Shots	Nate Austin	9	-	-
Assist/TO Ratio	Kyle Collinsworth	8	_	_
Offensive Rebounds	Eric Mika	2	_	_
Defensive Rebounds	Kyle Collinsworth	2	_	_
Minutes Played	Kyle Collinsworth	3	_	_

NCAA Stats (12/15/13)	BYU Player	Rank	Actual
Assist Turnover Ratio	Kyle Collinsworth	123	2.18
	Matt Carlino	244	1.61
Assists Per Game	Kyle Collinsworth	64	5.1
	Matt Carlino	64	5.1
Field Goal Percentage	Eric Mika	102	53.7
Free Throw Percentage	Tyler Haws	104	85.5
Points Per Game	Tyler Haws	12	22.3
	Matt Carlino	208	16.2
Rebounds Per Game	Nate Austin	84	8.4
	Kyle Collinsworth	95	8.3
Steals Per Game	Matt Carlino	61	2.08

<b>BYU BASKETBALL</b>						ROSTE	ER AND CAREER HIGHS
No. Name	Pos.	Ht.	Wt.	Yr.	Hometown (Previous School)	Pronunciations	
00 Eric Mika	F	6-10	230	Fr.	Alpine, Utah (Lone Peak HS)	MATT CARLINO	TERRY NASHIF
2 Matt Carlino	G	6-2	175	Jr.	Arcadia, Ariz. (Bloomington South HS)	car-LEE-no	NASH-if
3 Tyler Haws	G	6-5	200	Jr.	Alpine, Utah (Lone Peak HS)	our LLL 110	14/10/11
5 Kyle Collinsworth	G	6-6	215	So.	Provo, Utah (Provo HS)	SKYLER HALFORD	ROBERT RAMOS
12 Josh Sharp	F	6-7	185	Jr.	Highland, Utah (Utah)	HAL-ford	RAY-mus
13 Andrew Johnston	ston G 6-3 185 So.		So.	St. George, Utah (Snow Canyon HS)	ERIC MIKA	BOB MEDINA	
20 Anson Winder	G	6-3	195	Jr.	Las Vegas, Nev. (Bishop Gorman HS)	MEE-kuh	meh-DEE-nuh
23 Skyler Halford	G	6-1	180	Jr.	Orem, Utah (SLCC)		
24 Frank Bartley IV	G	6-3	200	Fr.	Baton Rouge, La. (Future College Prep)	ANSON WINDER	
30 Chase Fischer	G	6-3	195	Jr.	Ripley, W.Va. (Wake Forest)	AN-sun WINE-der	
33 Nate Austin	F	6-11	230	Jr.	Alpine, Utah (Lone Peak HS)		
41 Luke Worthington	F	6-10	245	Fr.	Mequon, Wis. (Homestead HS)		
45 Graham Pingree	F	6-8	235	Fr.	Greenwood Village, Colo. (Cherry Creek HS)		
Head Coach: Dave Rose.	8th vear	(Houston	n. 1983	)			

Assistant Coaches: Terry Nashif (BYU, 2005); Tim LaComb (Utah, 2006); Mark Pope (Kentucky, 1996)

Director of Basketball Operations: Cody Fueger (Utah, 2006) Coordinator of Player Development: Garrett Faucette (BYU, 2008)

Team Trainer: Robert Ramos (BYU, 1995)

Strength and Conditioning Coach: Bob Medina (UNLV, 1988)

2013	3-14 SEASON ANI	D CAREE	R HIGHS		
#	Player		Points	Rebounds	Assists
00	Eric Mika	Season Career	20 vs. Mount St. Mary's same	11 vs. North Texas same	2, 5 times, last at Utah same
2	Matt Carlino	Season Career	26 at Stanford 30 at San Francisco (11-12)	10 vs. North Texas same	11 vs. North Texas 11 vs. Buffalo (11-12), North Texas (13-14)
3	Tyler Haws	Season Career	31 at Stanford 42 vs. Virginia Tech (12-13)	13 vs. Weber State same	3 at Stanford, vs. Utah State 6 vs. Idaho State (09-10)
5	Kyle Collinsworth	Season Career	19 vs. PVAMU same	13 vs. Utah State 15 vs. Florida (10-11)	9 at Stanford same
12	Josh Sharp	Season Career	4 vs. PVAMU, at Utah 14 at Gonzaga, vs. Santa Clara (12-13)	5 vs. Mount St. Mary's, vs. North Texas 12 vs. LMU (12-13)	s — 3 vs. Longwood (11-12)
13	Andrew Johnston	Season Career	3 vs. PVAMU same	1 vs. Mount St. Mary's, vs. PVAMU same	1 vs. Mount St. Mary's same
20	Anson Winder	Season Career	22 vs. Mount St. Mary's same	5 vs. Colorado Mesa 6 at San Francisco (11-12)	6 vs. Mount St. Mary's 9 vs. Northern Arizona (11-12)
23	Skyler Halford	Season Career	16 vs. North Texas same	2 vs. Colorado Mesa, vs. North Texas same	3 vs. PVAMU same
24	Frank Bartley IV	Season Career	16 vs. Mount St. Mary's same	7 vs. Mount St. Mary's same	6 vs. PVAMU same
33	Nate Austin	Season Career	12 at Stanford 15 vs. Weber State (11-12)	13 vs. lowa State, vs. North Texas same	4 vs. PVAMU 4 vs. ENMU (12-13), vs. PVAMU (13-14)
41	Luke Worthington	Season Career	4 vs. Mount St. Mary's same	2 vs. North Texas same	1 vs. Mount St. Mary's, vs. PVAMU same
45	Graham Pingree	Season Career	<del>-</del>	1 vs. Mount St. Mary's same	-

GEOGRAPHIC BREAKDOWN	
Arizona	Matt Carlino
Colorado	Graham Pingree
Louisiana	Frank Bartley IV
Nevada	Anson Winder
Utah	Nate Austin, Kyle Collinsworth, Skyler Halford, Tyler Haws, Eric Mika, Josh Sharp, Andrew Johnston
West Virginia	Chase Fischer
Wisconsin	Luke Worthington

CLASS BREAKD	OWN		
Seniors	Juniors	Sophomores	Freshmen
None	Nate Austin Matt Carlino Chase Fischer* Skyler Halford Tyler Haws Josh Sharp Anson Winder	Kyle Collinsworth Andrew Johnston	Frank Bartley IV Eric Mika Graham Pingree Luke Worthington
1	*Sitting out in 2013-14 d	ue to NCAA transfer rules	3

2013-14 SEASON - PPG: 14.1 RPG: 6.4 APG: 1.2 SPG: 0.6 BPG: 0.8 FG%: .537 3FG%: .000 FT%: .609

## #00 • ERIC MIKA 6-10 • 230 • FR. • FORWARD



ALPINE, UTAH LONE PEAK HS

20 vs. Mount St. Mary's - 11/15/13

12, twice, last vs. Texas - 11/25/13

15 vs. Mount St. Mary's - 11/15/13

2. 4 times, last vs. Texas - 11/25/13

2, twice, last vs. Texas - 11/25/13

9 vs. Mount St. Mary's - 11/15/13

3 vs. Weber State - 11/08/13

16 vs. North Texas - 12/3/13

11 vs. North Texas - 12/3/13

2013-14 SEASON HIGHS

1st H

2nd H

REB

AST

STL

BLK

FGM

FGA

3PM

#### Last Time Out...

Recorded his second career double-double with 12 points and 10 rebounds against Utah

#### In 2013-14 • Freshman

- Set career highs in free throws made (7) and attempted (11) against Prairie View A&M
- · Set career highs in rebounds and field goal attempts in his first career double-double against North Texas
- Scored 17 points on 8 of 15 shooting and grabbed a career-best 9 rebounds to go with 2 assists vs. Iowa State
- Tied a BYU freshman record for field goal percentage (minimum 10 attempts) by hitting 9 of 10 against Mount St. Mary's
- Posted 12 points, 4 rebounds and 2 assists at Stanford
- Against Weber State, became the first true freshman to start a season opener at BYU since 1998
- Named the Preseason All-High Major Freshman of the Year by College Sports Madness
- Ranked 33rd in Sporting News Top 247 Incoming Freshmen
  Ranked 39th in Athlon Sports 2013-14 recruiting report
- Ranked 48th in Lindy's Sports Top 100 Incoming Freshman

#### Before BYU

- Played for Quincy Lewis and helped lead Lone Peak to a 26-1 record, the 2012-13 MaxPreps.com National Title and the 5A Utah state title
- Named a third-team All-American by MaxPreps.com

2012 14 CAME DY CAME

· Named first-team all-state by the Deseret News and the Salt Lake Tribune

- Averaged 16.4 points, 11.2 rebounds, 1.7 blocks 1.0 assists per game and shot .671 from the field
- Earned MVP honors in the West Coast All-Star Classic as he scored a game-high 28 points for the East Team
- Scored 24 points to lead the North to a 118-114 win over the South in the Utah Valley All-Star game
- In the class of 2013 is ranked No. 28 by ESPN.com, No. 37 in Scout. com and No. 49 by Rivals.com
- Ranked No. 3 among centers by ESPN.com and Scout.com
- Ranked No. 14 among power forwards by Rivals.com
- Played his freshman and sophomore seasons at The Waterford School in Salt Lake City
- Averaged 17.1 points, 12.2 rebounds and 3.9 blocks as a sophomore at Waterford
- Named first-team all-state as a sophomore at Waterford
- Played AAU for the Utah Reign and the Utah Pump-N-Run for John Palica
- Played his freshman and sophomore seasons at The Waterford
- School in Salt Lake City
  Averaged 17.1 points, 12.2 rebounds and 3.9 blocks as a sophomore at Waterford
- · Named first-team all-state as a sophomore at Waterford

- Parents are Ron and Sue Mika
- · Has six siblings
- · Also recruited by Weber State, Utah State, Utah, Stanford and Boston College

3PA	_		
FTM	7 vs. Prairie V	iew A&M – 12	2/11/13
FTA	11 vs. Prairie	View A&M – 1	2/11/13
MISO	CELLANE	OUS	
IVIIO	JEEEAINE	13-14	Career
		13-14	Gareer
Double-	Figure Points	11 (7-4)	11 (7-4)
20-plus	Points	1 (1-0)	1 (1-0)
Double-	Figure Reb	2 (1-1)	2 (1-1)
Double-	Doubles	2 (1-1)	2 (1-1)
3-plus	Steals	0 (0-0)	0 (0-0)
3-plus l	Blocks	1 (1-0)	1 (1-0)
3-plus	3-point FG	0 (0-0)	0 (0-0)
Scoring	Leader	0 (0-0)	0 (0-0)
Reboun	d Leader	2 (0-2)	2 (0-2)
Assist L	eader	0 (0-0)	0 (0-0)

2013-14 GAME	-DI-GA	IVIE																						
Opponent	Date	GS	Min	FG	FGA	Pct	3FG	FGA	Pct	FT	FTA	Pct	Off	Def	TR	Avg	PF	F0	Α	TO	Blk	Stl	Pts	Avg
WEBER STATE	11/08/13	*	24	3	6	.500	0	0	.000	1	2	.500	1	4	5	5.0	4	0	2	0	3	0	7	7.0
at Stanford	11/11/13	*	26	4	8	.500	0	0	.000	4	7	.571	2	2	4	4.5	3	0	2	0	0	0	12	9.5
MOUNT ST. MARY'S	11/15/13	*	21	9	10	.900	0	0	.000	2	4	.500	2	2	4	4.3	3	0	1	1	2	0	20	13.0
COLORADO MESA	11/16/13	*	19	3	5	.600	0	0	.000	5	7	.714	2	1	3	4.0	4	0	0	0	0	2	11	12.5
IOWA STATE	11/20/13	*	32	8	15	.533	0	0	.000	1	4	.250	5	4	9	5.0	3	0	2	1	1	0	17	13.4
vs. Texas	11/25/13	*	26	6	14	.429	0	0	.000	3	4	.750	1	6	7	5.3	4	0	2	1	0	2	15	13.7
vs. Wichita State	11/26/13	*	25	3	6	.500	0	0	.000	4	6	.667	1	0	1	4.7	4	0	1	1	0	0	10	13.1
vs. Utah State	11/30/12	*	34	7	12	.583	0	0	.000	1	1	1.000	5	4	9	5.3	1	0	1	2	0	1	15	13.4
NORTH TEXAS	12/03/13	*	29	7	16	.438	0	0	.000	3	5	.600	5	6	11	5.9	1	0	0	1	1	0	17	13.8
vs. UMass	12/07/13	*	28	6	11	.545	0	0	.000	6	7	.857	5	3	8	6.1	4	0	0	0	0	1	18	14.2
PRAIRIE VIEW A&M	12/11/13	*	18	4	8	.500	0	0	.000	7	11	.636	3	3	6	6.1	3	0	1	3	1	0	15	14.3
at Utah	12/14/13	*	28	5	10	.500	0	0	.000	2	6	.333	7	3	10	6.4	2	0	2	2	1	1	12	14.1
at Oregon	12/21/13																							
at Loyola Marymount	12/28/13																							
at Pepperdine	12/30/13																							
SAN DIEGO	01/04/14																							
PEPPERDINE	01/09/14																							
LOYOLA MARYMOUNT	01/11/14																							
at San Francisco	01/16/14																							
at Santa Clara	01/18/14																							
at Portland	01/23/14																							
at Gonzaga	01/25/14																							
PACIFIC	01/30/14																							
SAINT MARY'S	02/01/14																							
SANTA CLARA	02/06/14																							
SAN FRANCISCO	02/08/14																							
at Pacific	02/13/14																							
at Saint Mary's	02/15/14																							
GONZAGA	02/20/14																							
PORTLAND	02/22/14																							
at San Diego	03/01/14																							
Totals		12	310	65	121	.537	0	0	.000	39	64	.609	39	38	77	6.4	36	0	14	12	9	7	169	14.1

CAREE	CAREER STATISTICS (ALL GAMES)																								
Year	GP	GS	Min	Avg	FG	FGA	Pct	3FG	FGA	Pct	FT	FTA	Pct	Off	Def	TR	Avg	PF	FO	Α	TO	Blk	Stl	Pts	Avg
2013-14	12	12	310	25.8	65	121	.537	0	0	.000	39	64	.609	39	38	77	6.4	36	0	14	12	9	7	169	14.1
TOTAL	12	12	310	25.8	65	121	.537	0	0	.000	39	64	.609	39	38	77	6.4	36	0	14	12	9	7	169	14.1

CAREE	R STA	TIST	CS (C	CONF	EREN	ICE G	AME	S)																	
Year	GP	GS	Min	Avg	FG	FGA	Pct	3FG	FGA	Pct	FT	FTA	Pct	Off	Def	TR	Avg	PF	FO	Α	ТО	Blk	Stl	Pts	Avg
2013-14																									
TOTAL																									

BYU BASKETBALL MATT CARLINO

### #2 • MATT CARLINO 6-2 • 175 • JR. • GUARD



ARCADIA, ARIZONA BLOOMINGTON SOUTH HS

#### 2013-14 SEASON HIGHS

PTS	26 at Stanford - 11/11/13
1st H	18 vs. Wichita State - 11/26/13
2nd H	19 at Stanford - 11/11/13
REB	10 vs. North Texas – 12/3/13
AST	11 vs. North Texas – 12/3/13
STL	4, twice, last vs. PVAMU - 12/11/13
BLK	1 vs. Mount St. Mary's - 11/15/13
FGM	10 vs. Weber State - 11/08/13
FGA	22 vs. Weber State - 11/08/13
3PM	5 vs. Texas - 11/25/13
3PA	9 vs. Wichita State - 11/26/13
FTM	9 at Stanford – 11/11/13
FTA	12 at Stanford - 11/11/13

### CAREER HIGHS

PTS	30 at San Francisco – 2/16/12
REB	10 vs. North Texas - 12/3/13
AST	11, twice, last vs. North Texas - 12/3/13
STL	5 at USF - 1/5/13
BLK	1, 9 times, last vs. Portland – 2/16/13
FGM	13 at San Francisco – 2/16/12
FGA	23 at Gonzaga – 2/23/12
3PM	5, 4 times, last vs. Texas - 11/25/13
3PA	14 vs. Baylor – 4/2/13
FTM	9 at Stanford – 11/11/13
FTA	12 at Stanford – 11/11/13

MISCELLANE	ous	
	13-14	Career
Double-Figure Points	8 (6-2)	44 (31-13)
20-plus Points	5 (3-2)	13 (11-2)
Double-Figure Reb	0 (0-0)	0 (0-0)
Double-Doubles	1 (1-0)	2 (2-0)
3-plus Steals	4 (3-1)	21 (18-3)
3-plus Blocks	0 (0-0)	0 (0-0)
3-plus 3-point FG	2 (1-1)	17 (12-5)
Scoring Leader	1 (0-1)	9 (6-3)
Rebound Leader	0 (0-0)	0 (0-0)
Assist Leader	7 (5-2)	46 (34-12)

### 2013-14 SEASON - PPG: 16.2 RPG: 5.0 APG: 5.1 SPG: 2.1 BPG: 0.2 FG%: .387 3FG%: .281 FT%: .680

#### **Last Time Out**

Totaled 7 points, 2 steals and 4 rebounds against Utah

#### In 2013-14 • Junior

- Recorded a double-double with a career-high 10 rebounds and 11 assists to go with 5 points and 3 steals against North Texas
- Totaled 20 points, 6 boards, 6 assists and 2 steals vs. Texas ... tied his career high with 5 threes vs. the Longhorns
- Against Iowa State had 19 points, 7 assists, 4 rebounds and 4 steals
   Scored 26 points in 22 minutes and added 5 rebounds and 3 assists
- Scored 26 points in 22 minutes and added 5 rebounds and 3 assists at Stanford
- Posted 22 points, 6 assists, 6 rebounds and 6 steals vs. Weber State
- A team captain

#### In 2012-13 • Sophomore

- WCC Player of the Week on Feb. 2, 2013, after he averaged 20.5 points, 5.0 assists and 2.5 steals in wins against Pepperdine and Santa Clara
- Was 19th in the WCC in scoring, 5th in assists per game, 3rd in steals, 9th in 3-point field goals, 7th in assist/turnover ratio; was 1st in steals conference games only
- Was 84th in the NCAA in assists per game, 99th in steals per game and 140th in assist to turnover ratio
- His 64 steals are fourth most in a season in BYU history and 1.8 steals per game is eighth-best average
- His 171 steals are third most in a season in BYU history and 4.8 assists per game is 11th-best average
- Hit a 3-pointer in 14-straight games between Jan. 3 and Feb. 19 to tie for the eighth-longest streak of consecutive games with a 3-pointer

#### In 2011-12 • Freshman

- Named All-WCC Honorable Mention and to the WCC All-Freshman Team
- Averaged 12.2 points, 4.6 assists, 3.0 rebounds and 1.4 steals and started in 24 of 25 games played
- Posted season highs of 30 points, 7 rebounds, 11 assists and 4 steals
- In league games was 14th in scoring, 4th in assists, T-9th in steals, T-12th in 3-point FGs and 3rd in assist/turnover ratio
- Had 3-plus threes 7 times, 3-plus steals 6 times and 20-plus points 3 times
- Scored in double figures in 15 games and led the team in scoring 4 times and assists 16 times

### Before BYU

- Led Bloomington South to a 23-1 record while averaging 13.4 points, 5.9 rebounds and 4.3 assists per game
- Led Bloomington South to the 4A State Regional Finals and a No. 1 ranking for much of the season
- Named to Indiana Junior All-Star Team and All-Conference Indiana

- Parents are Mark and Brett Carlino
- Has one younger sister, Cate, and one younger brother, Jack
- Father, Mark, played basketball at Arizona State and uncle Brock Brunkhorst played basketball at Arizona

2013-14 GAME	-br-GA	IVIE																						
Opponent	Date	GS	Min	FG	FGA	Pct	3FG	FGA	Pct	FT	FTA	Pct	Off	Def	TR	Avg	PF	F0	Α	TO	Blk	Stl	Pts	Avg
WEBER STATE	11/08/13	*	36	10	22	.455	1	4	.250	1	1	1.000	3	3	6	6.0	0	0	6	2	0	2	22	22.0
at Stanford	11/11/13	*	22	8	16	.500	1	4	.250	9	12	.750	2	3	5	5.5	3	0	3	7	0	0	26	24.0
MOUNT ST. MARY'S	11/15/13	*	25	3	13	.231	2	6	.333	2	4	.500	1	5	6	5.7	3	0	8	3	1	3	10	19.3
COLORADO MESA	11/16/13	*	32	5	17	.294	0	6	.000	6	8	.750	1	4	5	5.5	0	0	3	2	1	2	16	18.5
IOWA STATE	11/20/13	*	29	9	20	.450	1	5	.200	0	0	.000	1	3	4	5.2	1	0	7	0	0	4	19	18.6
vs. Texas	11/25/13	*	34	7	16	.438	5	7	.714	1	2	.500	1	5	6	5.3	2	0	6	4	0	2	20	18.8
vs. Wichita State	11/26/13	*	39	7	19	.368	4	9	.444	3	5	.600	0	6	6	5.4	2	0	2	2	0	1	21	19.1
vs. Utah State	11/30/12	*	35	7	17	.412	0	4	.000	4	6	.667	2	2	4	5.3	1	0	2	2	0	2	18	19.0
NORTH TEXAS	12/03/13	*	29	2	11	.182	0	2	.000	1	2	.500	0	10	10	5.8	1	0	11	7	0	3	5	17.4
vs. UMass	12/07/13	*	28	9	18	.500	1	5	.200	4	4	1.000	0	3	3	5.5	2	0	6	1	0	0	23	18.0
PRAIRIE VIEW A&M	12/11/13	*	25	2	2	1.000	0	0	.000	3	4	.750	0	1	1	5.1	1	0	7	6	0	4	7	17.0
at Utah	12/14/13	*	20	3	15	.200	1	5	.200	0	2	.000	0	4	4	5.0	3	0	0	2	0	2	7	16.2
at Oregon	12/21/13																							
at Loyola Marymount	12/28/13																							
at Pepperdine	12/30/13																							
SAN DIEGO	01/04/14																							
PEPPERDINE	01/09/14																							
LOYOLA MARYMOUNT	01/11/14																							
at San Francisco	01/16/14																							
at Santa Clara	01/18/14																							
at Portland	01/23/14																							
at Gonzaga	01/25/14																							
PACIFIC	01/30/14																							
SAINT MARY'S	02/01/14																							
SANTA CLARA	02/06/14																							
SAN FRANCISCO	02/08/14																							
at Pacific	02/13/14																							
at Saint Mary's	02/15/14																							
GONZAGA	02/20/14																							
PORTLAND	02/22/14																							
at San Diego	03/01/14																							
Totals		12	354	72	186	.387	16	57	.281	34	50	.680	11	49	60	5.0	19	0	61	38	2	25	194	16.2

CAREE	R STA	TIST	ICS (A	LL G	AMES	S)																			
Year	GP	GS	Min	Avg	FG	FGA	Pct	3FG	FGA	Pct	FT	FTA	Pct	Off	Def	TR	Avg	PF	FO	Α	ТО	Blk	Stl	Pts	Avg
2011-12	25	24	692	27.7	110	274	.401	41	124	.331	44	58	.759	9	66	75	3.0	58	2	115	75	7	36	305	12.2
2012-13	36	32	1034	28.7	154	377	.408	56	167	.335	51	71	.718	23	105	128	3.6	58	0	171	98	2	64	415	11.5
2013-14	12	12	354	29.5	72	186	.387	16	57	.281	34	50	.680	11	49	60	5.0	19	0	61	38	2	25	194	16.2
TOTAL	73	68	2080	28.5	336	837	401	113	348	325	129	179	721	43	220	263	3.6	135	2	347	211	11	125	914	12.5

CAREE	R STA	TIST	ics (c	CONF	EREN	ICE G	AME	S)																	
Year	GP	GS	Min	Avg	FG	FGA	Pct	3FG	FGA	Pct	FT	FTA	Pct	Off	Def	TR	Avg	PF	FO	Α	TO	Blk	Stl	Pts	Avg
2011-12	16	16	437	27.3	72	177	.407	23	77	.299	29	41	.707	7	43	50	3.1	37	2	74	36	4	22	196	12.3
2012-13	16	16	505	31.6	82	188	.436	26	71	.366	30	43	.698	8	44	52	3.3	27	0	77	48	2	37	220	13.8
TOTAL	32	32	942	29.4	154	365	.422	49	148	.331	59	84	.702	15	87	102	3.2	64	2	151	84	6	59	416	13.0

BYU BASKETBALL TYLER HAWS

### #3 • TYLER HAWS 6-5 • 200 • JR. • GUARD



ALPINE, UTAH LONE PEAK HS

### 2013-14 SEASON HIGHS

PTS	31 at Stanford – 11/11/13
1st H	19 vs. Prairie View A&M – 12/11/13
2nd H	23 vs. Texas - 11/25/13
REB	13 vs. Weber State - 11/08/13
AST	3, twice, last vs. Utah State - 11/30/13
STL	3 at Stanford – 11/11/13
BLK	1 at UMass - 12/7/13
FGM	10 at Stanford – 11/11/13
FGA	21 vs. Weber State - 11/08/13
3PM	4 vs. Prairie View A&M – 12/11/13
3PA	6 vs. Prairie View A&M – 12/11/13
FTM	11 vs. Wichita State – 11/26/13
FTA	13 at Stanford – 11/11/13

### CAREER HIGHS

PTS	42 vs. Virginia Tech – 12/29/12
REB	13 vs. Weber State - 11/08/13
AST	6 vs. Idaho State – 11/17/09
STL	4 vs. Air Force – 2/13/10
BLK	2 vs. Idaho State – 11/17/09
FGM	15 vs. Washington – 3/19/13
FGA	25 vs. Virginia Tech – 12/29/12
3PM	6 vs. Virginia Tech – 12/29/12
3PA	8, twice, last vs. Virginia Tech - 12/29/12
FTM	14 at LMU - 3/2/13
FTA	14 vs. USU - 2/19/13, at LMU - 3/2/13

MISCELLANE	ous	
	13-14	Career
Double-Figure Points	10 (6-4)	65 (49-16)
20-plus Points	7 (5-2)	36 (30-8)
Double-Figure Reb	1 (1-0)	3 (3-0)
Double-Doubles	1 (1-0)	3 (3-0)
3-plus Steals	1 (1-0)	8 (6-2)
3-plus Blocks	0 (0-0)	0 (0-0)
3-plus 3-point FG	1 (1-0)	9 (8-1)
Scoring Leader	9 (6-3)	34 (24-10)
Rebound Leader	2 (2-0)	13 (10-3)
Assist Leader	0 (0-0)	9 (4-5)

#### 2013-14 SEASON - PPG: 22.3 RPG: 5.2 APG: 1.4 SPG: 1.0 BPG: 0.1 FG%: .454 3FG%: .424 FT%: .855

#### Last Time Out

 Totaled 14 points, 6 rebounds, 1 assist and 1 steal vs. Utah ... scored his 1,400th career point

#### In 2013-14 • Junior

- Passed his father, Marty Haws, for 20th on the career points list with 23 points against North Texas
- · Has scored 20-plus points six times this season
- Posted his fourth career 30-point game with 31 at Stanford
- Set a career high in rebounds vs. Weber State with 13
- A candidate for the Wooden Award and the Naismith Trophy
- A Lute Olson Preseason All-American and an Athlon Sports Preseason All-America Second Team honoree
- Named the nation's No. 3 shooting guard in the NBC Sports College Basketball Talk season preview
- Ranked 4th in Lindy's Sports nation's "Top Shooting Guards" and named to the WCC All-Conference First Team
- Named preseason All-WCC by the leagues coaches

#### In 2012-13 • Sophomore

COAC AA CANE DY CANE

- Named to All-West Coast Conference Team, USBWA All-District VIII First Team and NABC All-District 9 First Team
- Ranked 7th in the NCAA in scoring (the only BYU sophomore to finish in the top 10 and only the fifth Cougar to do so), 102nd in field goal percentage and 17th in free throw percentage
- Ranked 1st in the WCC in scoring, T17th in rebounding, 9th in field goal percentage, 2nd in free throw percentage, 12th in steals, 13th in 3-point field goal percentage and 3rd in minutes played

- Set the BYU sophomore records for points scored with 780 (4th alltime) and points per game at 21.7 (10th all-time)
- Scored in double figures 34 times, 20-plus points 25 times, 30-plus points 3 times and 40-plus points once

#### In 2011-12 • Freshman

- Named to All-MWC Third Team, Academic All-MWC and the HoopTV Las Vegas Classic All-Tournament Team
- Named Male Rookie of the Year at the Y Awards and was named team's Most Inspirational Player at the team banquet
- Averaged 11.3 points and 4.2 rebounds and shot .498 from the field, .368 from three and .917 from the free throw line

### Before BYU

- Played for Quincy Lewis at Lone Peak High School where he was the all-time leading scorer (1,772 points)
- Named Deseret News Mr. Basketball as a junior and senior, only the second in the history of the state to earn the honor in back-to-back years
- Led Lone Peak to state titles as a sophomore and junior and a second-place finish as a senior
- Participated in the NBA Top 100 camp in Charlottesville, Va., and the Reebok All-America camp in Philadelphia in summer of 2008

- · Parents are Marty and Tiffanie Haws
- Served a mission for The Church of Jesus Christ of Latter-day Saints in the Philippines
- Was born in Belgium
- Father Marty Haws played point guard for BYU from 1986-90

1	2013-14 GAME	-BY-GA	ME																						
┨	Opponent	Date	GS	Min	FG	FGA	Pct	3FG	FGA	Pct	FT	FTA	Pct	Off	Def	TR	Avg	PF	F0	Α	TO	Blk	StI	Pts	Avg
4	WEBER STATE	11/08/13	*	36	9	21	.429	1	2	.500	9	12	.750	4	9	13	13	2	0	1	1	0	0		28.0
1	at Stanford	11/11/13	*	35	10	18	.556	2	3	.667	9	13	.692	1	7	8	10.5	2	0	3	1	0	3	31	29.5
	MOUNT ST. MARY'S	11/15/13	DNP																						
1	COLORADO MESA	11/16/13	DNP																						
1	IOWA STATE	11/20/13	*	33	6	19	.316	1	3	.333	7	8	.875	1	2	3	8.0	3	0	0	3	0	1	20	26.3
+	vs. Texas	11/25/13	*	37	7	16	.438	2	2	1.000	9	10	.900	1	4	5	7.3	2	0	2	2	0	0	25	26.0
	vs. Wichita State	11/26/13	*	38	3	15	.200	0	3	.000	11	11	1.000	1	2	3	6.4	2	0	1	3	0	2	$\overline{}$	24.2
	vs. Utah State	11/30/12	*	34	6	13	.462	1	5	.200	8	8	1.000	0	2	2	5.7	2	0	3	1	0	2	_	23.7
	NORTH TEXAS	12/03/13	*	29	9	12	.750	1	2	.500	4	4	1.000	1	3	4	5.4	2	0	1	1	0	0	23	23.6
4	vs. UMass	12/07/13	*	35	9	16	.563	1	3	.333	6	6	1.000	1	2	3	5.1	4	0	1	2	1	0		23.8
4	PRAIRIE VIEW A&M	12/11/13	*	20	7	11	.636	4	6	.667	1	2	.500	1	4	5	5.1	1	0	1	2	0	1	_	23.2
	at Utah	12/14/13	*	34	3	11	.273	1	4	.250	7	9	.778	0	6	6	5.2	2	0	1	0	0	1	14	22.3
1	at Oregon	12/21/13																							
1	at Loyola Marymount	12/28/13																							
+	at Pepperdine	12/30/13																							
4	SAN DIEGO	01/04/14																							
4	PEPPERDINE	01/09/14																							
	LOYOLA MARYMOUNT	01/11/14																							
1	at San Francisco	01/16/14																							
1	at Santa Clara	01/18/14																							
┨	at Portland	01/23/14																							
	at Gonzaga	01/25/14																							
	PACIFIC	01/30/14																							
	SAINT MARY'S	02/01/14																							
4	SANTA CLARA	02/06/14																							
4	SAN FRANCISCO	02/08/14																							
	at Pacific	02/13/14																							
	at Saint Mary's	02/15/14																							
1	GONZAGA	02/20/14																							
$\forall$	PORTLAND	02/22/14																							
4	at San Diego	03/01/14																							
4	Totals		10	331	69	152	.454	14	33	.424	71	83	.855	11	41	52	5.2	22	0	14	16	1	10	223	22.3

CAREE	R STA	TIST	ICS (A	ALL G	AME	S)																			
Year	GP	GS	Min	Avg	FG	FGA	Pct	3FG	FGA	Pct	FT	FTA	Pct	Off	Def	TR	Avg	PF	FO	Α	ТО	Blk	Stl	Pts	Avg
2009-10	35	33	924	26.4	131	263	.498	25	68	.368	110	120	.917	49	97	146	4.2	53	0	54	41	5	26	397	11.3
2012-13	36	36	1235	34.3	276	571	.483	43	113	.381	185	211	.877	49	116	165	4.6	54	0	71	71	5	45	780	21.7
2013-14	10	10	331	33.1	69	152	.454	14	33	.424	71	83	.855	11	41	52	5.2	22	0	14	16	1	10	223	22.3
TOTAL	81	79	2490	30.7	476	986	483	82	214	383	366	414	884	109	254	363	4.5	129	0	139	128	11	81	1400	17.3

CAREE	R STA	TIST	ics (c	CONF	EREN	ICE G	AME	S)																	
Year	GP	GS	Min	Avg	FG	FGA	Pct	3FG	FGA	Pct	FT	FTA	Pct	Off	Def	TR	Avg	PF	FO	Α	ТО	Blk	Stl	Pts	Avg
2009-10	16	16	424	26.5	57	129	.442	14	37	.378	51	55	.927	24	40	64	4.0	18	0	28	18	2	13	179	11.2
2012-13	16	16	562	35.1	117	247	.474	15	41	.366	80	98	.816	18	55	73	4.6	24	0	24	26	0	18	329	20.6
TOTAL	32	32	986	30.8	174	376	.463	29	78	.372	131	153	.856	42	95	137	4.3	42	0	52	44	2	31	508	15.9

BYU BASKETBALL KYLE COLLINSWORTH

### #5 • KYLE COLLINSWORTH 6-6 • 215 • SO. • GUARD



PROVO, UTAH PROVO HS

### 2012 14 SEASON HIGHS

- 14 SEASON RIGHS
19 vs. Prairie View A&M – 12/11/13
12 at Stanford – 11/11/13
13 vs. North Texas - 12/3/13
13 vs. Utah State – 11/15/13
9 at Stanford – 11/11/13
4 vs. Colorado Mesa - 11/16/13
2 vs. Utah State - 11/30/13
8 vs. North Texas - 12/3/13
12, twice, last vs. UNT - 12/3/13
2 at UMass - 12/7/13
3, twice, last at UMass - 12/7/13
6 at Utah - 12/14/13
10 at Utah - 12/14/13

#### **CAREER HIGHS** 17 vs. North Texas - 12/3/13 **RFB** 15 vs. Florida - 3/24/11 AST 9 at Stanford - 11/11/13 STL $4\ vs.\ Wofford-3/17/11$ BI K 3 at Weber State - 12/21/10 FGM 6 twice last at Colorado State - 1/22/11 FGA 12 vs. lowa State - 11/20/13 3PM 2. twice, last at UMass - 1/1/11 5 vs. Fresno Pacific - 1/1/11 3PA FTM 6 at Utah - 12/14/13 FTA 10 at Utah - 12/14/13

<b>MISCELLANE</b>	ous	
	13-14	Career
Double-Figure Points	10 (7-3)	20 (17-3)
20-plus Points	0 (0-0)	0 (0-0)
Double-Figure Reb	3 (3-0)	7 (6-1)
Double-Doubles	2 (2-0)	3 (3-0)
3-plus Steals	1 (1-0)	6 (6-0)
3-plus Blocks	0 (0-0)	1 (1-0)
3-plus 3-point FG	0 (0-0)	0 (0-0)
Scoring Leader	1 (1-0)	1 (1-0)
Rebound Leader	3 (3-0)	14 (12-2)
Assist Leader	6 (4-2)	11 (7-4)

#### 2013-14 SEASON - PPG: 12.7 RPG: 8.3 APG: 5.1 SPG: 1.3 BPG: 0.6 FG%: .466 3FG%: .455 FT%: .574

#### Last Time Out

 Totaled 12 points, 9 rebounds, 4 assists, 1 block and 1 steal against Utah

#### In 2013-14 • Sophomore

- · Scored a then-career-high 17 points against North Texas
- Posted 14 points, 7 rebounds, 9 assists, 1 block and 3 steals at Stanford
- Posted 11 points, 10 rebounds, 6 assists, a block and a steal vs.
   Weber State
- · Set a career high with 9 assists at Stanford

#### In 2010-11 • Freshman

- Averaged 5.8 points, 5.1 rebounds, 2.1 assists and 1.1 steals while shooting .481 from the field, .259 from three and .568 from the free throw line
- Posted season highs of 16 points, 15 rebounds, 6 assists, 4 steals and 3 blocks
- Scored in double figures 10 times, had double-figure rebounds 3 times and had 1 double-double
- Led the team in rebounds 11 times and assists 5 times
- Posted 15 rebounds against Florida in the NCAA Tournament
- Had 11 points and 9 boards vs. New Mexico in the MWC Tournament

#### Before BYU

 Played for Craig Drury and helped Provo High to state titles as a freshman and sophomore, a second-place state finish as a junior and a trip to the state semifinals as a senior

- Participated in the NBA Players' Association Top 100 camp in Virginia in the summer of 2009
- Named to Long Beach Press-Telegram Best in the West First Team
- Played in the High School Academic All-American Classic and received the Shooter's Touch Community Service Award at the classic
- Named Deseret News Mr. Basketball, Salt Lake Tribune Male Athlete
  of the Year and Utah Gatorade Player of the Year as a senior and
  earned first-team all-state honors from the Deseret News and the Salt
  Lake Tribune and was the Daily Herald's All-Valley Player of the Year
- Averaged 23.7 points, 10.0 rebounds, 7.8 assists and 3.4 steals and recorded five triple-doubles and led Provo to a 19-4 record
- Earned first-team all-state honors as a junior and averaged 18.4 points, 5.4 rebounds and 7.0 assists and led Provo to a 24-1 record
- Named first-team all-state as a sophomore and averaged 14.7 points,
   4.8 rebounds and 3.0 assists and led Provo to a 22-3 record
- Played for Utah Pump 'N Run Red AAU team

- Parents are Jeff and Alisa
- Has two sisters and two brothers
- Brother is Chris Collinsworth, a former forward for the Cougars
- Served a mission for The Church of Jesus Christ of Latter-day Saints in Russia
- Also recruited by Kansas, Oklahoma State, Arizona State, Utah, Marquette, Virginia, Stanford and USC

2013-14 GAME	-BY-GA	ME																						
Opponent	Date	GS	Min	FG	FGA	Pct	3FG	FGA	Pct	FT	FTA	Pct	Off	Def	TR	Avg	PF	F0	Α	T0	Blk	Stl	Pts	Avg
WEBER STATE	11/08/12	*	37	4	9	.444	0	0	.000	3	4	.750	2	8	10	10	3	0	6	2	1	1	11	11.0
at Stanford	11/11/13	*	36	4	11	.364	1	1	1.000	5	8	.625	2	5	7	8.5	4	0	9	3	1	3	14	12.5
MOUNT ST. MARY'S	11/15/13	*	32	5	7	.714	1	1	1.000	2	4	.500	0	10	10	9.0	1	0	4	1	0	1	13	12.7
COLORADO MESA	11/16/13	*	33	5	11	.455	1	3	.333	4	7	.571	2	4	6	8.3	2	0	6	1	0	4	15	13.3
IOWA STATE	11/20/13	*	34	4	12	.333	0	0	.000	3	4	.750	1	8	9	8.4	2	0	4	0	0	0	11	12.8
vs. Texas	11/25/13	*	35	5	9	.556	0	0	.000	3	5	.600	0	8	8	8.3	4	0	5	6	0	1	13	12.8
vs. Wichita State	11/26/13	*	31	2	6	.333	0	0	.000	2	6	.333	2	7	9	8.4	4	0	3	4	0	1	6	11.9
vs. Utah State	11/30/12	*	38	3	7	.429	0	0	.000	1	4	.250	4	9	13	9.0	2	0	8	1	2	2	7	11.3
NORTH TEXAS	12/03/13	*	25	8	12	.667	0	0	.000	1	1	1.000	2	3	5	8.6	3	0	6	3	0	1	17	11.9
vs. UMass	12/07/13	*	37	4	9	.444	2	3	.667	4	7	.571	1	6	7	8.4	3	0	3	5	0	0	14	12.1
PRAIRIE VIEW A&M	12/11/13	*	34	7	12	.583	0	1	.000	5	8	.625	1	5	6	8.2	1	0	3	0	2	0	19	12.7
at Utah	12/14/13	*	37	3	11	.273	0	2	.000	6	10	.600	2	7	9	8.3	0	0	4	2	1	1	12	12.7
at Oregon	12/21/13																							
at Loyola Marymount	12/28/13																							
at Pepperdine	12/30/13																							
SAN DIEGO	01/04/14																							
PEPPERDINE	01/09/14																							
LOYOLA MARYMOUNT	01/11/14																							
at San Francisco	01/16/14																							
at Santa Clara	01/18/14																							
at Portland	01/23/14																							
at Gonzaga	01/25/14																							
PACIFIC	01/30/14																							
SAINT MARY'S	02/01/14																							
SANTA CLARA	02/06/14																							
SAN FRANCISCO	02/08/14																							
at Pacific	02/13/14																							
at Saint Mary's	02/15/14																							
GONZAGA	02/20/14																							
PORTLAND	02/22/14																							
at San Diego	03/01/14																							
Totals		12	409	54	116	.466	5	11	.455	39	68	.574	19	80	99	8.3	29	0	61	28	7	15	152	12.7

CAREE	r sta	TIST	ICS (A	ALL G	AMES	S)																			
Year	GP	GS	Min	Avg	FG	FGA	Pct	3FG	FGA	Pct	FT	FTA	Pct	Off	Def	TR	Avg	PF	FO	Α	ТО	Blk	Stl	Pts	Avg
2010-11	36	27	926	25.7	78	162	.481	7	27	.259	46	81	.568	55	128	183	5.1	73	1	75	56	16	39	209	5.8
2013-14	12	12	409	34.1	54	116	.466	5	11	.455	39	68	.574	19	80	99	8.3	29	0	61	28	7	15	152	12.7
TOTAL	48	39	1335	27.8	132	278	.475	12	38	.316	85	149	.570	74	208	282	5.9	102	1	136	84	23	54	361	7.5

CAREE	r sta	TIST	CS (C	ONF	EREN	ICE G	AME:	S)																	
Year	GP	GS	Min	Avg	FG	FGA	Pct	3FG	FGA	Pct	FT	FTA	Pct	Off	Def	TR	Avg	PF	FO	Α	TO	Blk	Stl	Pts	Avg
2010-11	15	10	365	24.3	26	57	.456	3	8	.375	23	31	.742	20	59	79	5.3	31	1	32	26	8	10	78	5.2
TOTAL	15	10	365	24.3	26	57	.456	3	8	.375	23	31	.742	20	59	79	5.3	31	1	32	26	8	10	78	5.2

BYU BASKETBALL JOSH SHARP

### #12 • JOSH SHARP 6-7 • 185 • JR. • FORWARD



HIGHLAND, UTAH UTAH

### 2013-14 SEASON HIGHS

2013	- 14 SEASON HIGHS
PTS	4 vs. Prairie View A&M – 12/11/13
1st H	2 at Stanford – 11/11/13
2nd H	4 vs. Prairie View A&M – 12/11/13
REB	5, twice, last vs. North Texas - 12/3/13
AST	_
STL	_
BLK	1, twice, last at Utah - 12/14/13
FGM	2, twice, last at Utah - 12/14/13
FGA	3, twice, last at Utah – 12/14/13
3PM	_
3PA	_
FTM	2 vs. Mount St. Mary's – 11/15/13
FTA	2 vs. Mount St. Mary's - 11/15/13

### CAREER HIGHS

PTS	14 at Gonzaga – 1/24/13, SCU – 2/2/13
REB	12 vs. LMU – 1/3/13
AST	3 vs. Longwood – 11/18/11
STL	2, 3 times, last at SCU - 1/12/13
BLK	2, twice, last vs. CSUN - 11/24/12
FGM	6 vs. Montana – 11/28/12
FGA	8 vs. Montana – 11/28/12
3PM	1, 3 times, last vs. SMC - 1/16/13
3PA	1, 11 times, last at Gonzaga – 1/24/13
FTM	4, 3 times, last vs. Santa Clara – 2/2/13
FTA	6 at Gonzaga – 1/24/13

<b>MISCELLANE</b>	OUS	
	13-14	Career
Double-Figure Points	0 (0-0)	4 (3-1)
20-plus Points	0 (0-0)	0 (0-0)
Double-Figure Reb	0 (0-0)	3 (2-1)
Double-Doubles	0 (0-0)	0 (0-0)
3-plus Steals	0 (0-0)	0 (0-0)
3-plus Blocks	0 (0-0)	0 (0-0)
3-plus 3-point FG	0 (0-0)	0 (0-0)
Scoring Leader	0 (0-0)	1 (0-1)
Rebound Leader	0 (0-0)	4 (3-1)
Assist Leader	0 (0-0)	0 (0-0)

### 2013-14 SEASON - PPG: 1.3 RPG: 2.6 APG: 0.0 SPG: 0.0 BPG: 0.2 FG%: .556 3FG%: .000 FT%: .667

#### Last Time Out

 Scored a season-high 4 points and added 3 rebounds and 1 block in 15 minutes against Utah

#### In 2013-14 • Junior

- Scored a season-high 4 points and pulled down 2 rebounds in 6 minutes against Prairie View A&M
- Grabbed 5 rebounds in 3 minutes against North Texas
- Pulled down 2 rebounds in 4 minutes vs. Weber State
- Had 4 rebounds in 8 minutes vs. Colorado Mesa

#### In 2012-13 • Sophomore

- Was 15th in the WCC in all games in offensive rebounds and 9th in the WCC in conference games
- Played in 32 games, started 22, recorded double-figure points 4 times, double-figure rebounds 3 times ... did not play in the last four games of the season due to a strained Achilles
- Had 3 or more offensive rebounds 11 times
- Tied for second all-time at BYU with 9 offensive rebounds against Lovola Marymount in Provo
- Led team in scoring once against No. 10 Gonzaga and in rebounding 4 times
  Posted season highs of 14 points (at Gonzaga, vs. Santa Clara), 12
- Posted season highs of 14 points (at Gonzaga, vs. Santa Clara), 12 rebounds (vs. LMU), 2 assists (5 times), 2 steals (three times) and 2 blocks (twice)
- Averaged 4.4 points, 3.9 rebounds, 0.7 assists and 0.4 steals, shot .567 from the field and .718 from the free throw line

#### In 2011-12 • Freshman

- · Played in 28 games
- Received Bronze Honors on the WCC Commissioner's Honor Roll
- Posted season highs of 5 points, 6 rebounds, 3 assists, 1 block and 1 steal
- Had at least 1 offensive rebound in 11 games
- Averaged 1.2 points and 1.4 rebounds
- Knocked down first career 3-pointer vs. Prairie View A&M
- Shot .391 from the field and .609 from the free throw line

#### Before BYU

- Played for Quincy Lewis
- Helped the Knights to back-to-back state titles in 2007-08
- Named first-team all-state by the Deseret News and Salt Lake Tribune
- · A team captain as a senior
- Averaged 13.5 points and 6.3 rebounds as a senior
- Redshirted the 2008-09 season at Utah after graduating from Lone Peak

- Parents are Joe and Debbie Sharp
- Wife's name is Jordan
- Served a mission for The Church of Jesus Christ of Latter-day Saints in Houston

┨	2013-14 GAME	-BY-GA	ME																						
┨	Opponent	Date	GS	Min	FG	FGA	Pct	3FG	FGA	Pct	FT	FTA	Pct	Off	Def	TR	Avg	PF	F0	Α	TO	Blk	StI	Pts	Avg
4	WEBER STATE	11/08/12		4	0	1	.000	0	0	.000	0	0	.000	1	1	2	2.0	0	0	0	0	0	0	0	0.0
1	at Stanford	11/11/13		4	1	1	1.000	0	0	.000	0	0	.000	1	0	1	1.5	1	0	0	0	0	0	2	1.0
	MOUNT ST. MARY'S	11/15/13		9	0	1	.000	0	0	.000	2	2	1.000	1	4	5	2.7	0	0	0	0	1	0	2	1.3
	COLORADO MESA	11/16/13		8	0	0	.000	0	0	.000	0	0	.000	0	4	4	3.0	0	0	0	0	0	0	0	1.0
1	IOWA STATE	11/20/12	DNP																						
┨	vs. Texas	11/25/13	DNP																						
J	vs. Wichita State	11/26/13		2	0	0	.000	0	0	.000	0	0	.000	0	0	0	2.4	0	0	0	0	0	0	0	0.8
	vs. Utah State	11/30/12	DNP																						
1	NORTH TEXAS	12/03/13		3	0	0	.000	0	0	.000	0	0	.000	1	4	5	2.8	0	0	0	1	0	0	0	0.7
+	vs. UMass	12/07/13		2	0	0	.000	0	0	.000	0	0	.000	0	1	1	2.6	0	0	0	1	0	0	0	0.6
4	PRAIRIE VIEW A&M	12/11/13		6	2	3	.667	0	0	.000	0	0	.000	1	1	2	2.5	0	0	0	0	0	0	4	1.0
	at Utah	12/14/13		15	2	3	.667	0	1	.000	0	1	.000	1	2	3	2.6	2	0	1	0	1	0	4	1.3
	at Oregon	12/21/13																							
1	at Loyola Marymount	12/28/13																							
1	at Pepperdine	12/30/13																							
+	SAN DIEGO	01/04/14																							
4	PEPPERDINE	01/09/14																							
	LOYOLA MARYMOUNT	01/11/14																							
	at San Francisco	01/16/14																							
1	at Santa Clara	01/18/14																							
┨	at Portland	01/23/14																							
J	at Gonzaga	01/25/14																							
	PACIFIC	01/30/14																							
	SAINT MARY'S	02/01/14																							
1	SANTA CLARA	02/06/14																							
4	SAN FRANCISCO	02/08/14																							
	at Pacific	02/13/14																							
	at Saint Mary's	02/15/14																							
1	GONZAGA	02/20/14																							
1	PORTLAND	02/22/14																							
+	at San Diego	03/01/14																							
	Totals		0	53	5	9	.556	0	1	.000	2	3	.667	6	17	23	2.6	3	0	1	2	2	0	12	1.3

CAREE	R STA	TIST	ICS (A	ALL G	AME	S)																			
Year	GP	GS	Min	Avg	FG	FGA	Pct	3FG	FGA	Pct	FT	FTA	Pct	Off	Def	TR	Avg	PF	FO	Α	TO	Blk	Stl	Pts	Avg
2011-12	28	0	197	7.0	9	23	.391	1	5	.200	14	23	.609	16	22	38	1.4	21	0	12	12	3	4	33	1.2
2012-13	32	22	592	18.5	55	97	.567	2	6	.333	28	39	.718	60	64	124	3.9	68	0	21	21	7	13	140	4.4
2013-14	9	0	53	5.9	5	9	.556	0	1	.000	2	3	.667	6	17	23	2.6	3	0	1	2	2	0	12	1.3
TOTAL	69	22	842	12.2	69	129	.535	3	12	.250	44	65	.677	82	103	185	2.7	92	0	34	35	12	17	185	2.7

CAREE	R STA	TIST	CS (C	ONF	EREN	ICE G	AME	S)																	
Year	GP	GS	Min	Avg	FG	FGA	Pct	3FG	FGA	Pct	FT	FTA	Pct	Off	Def	TR	Avg	PF	FO	Α	OT	Blk	Stl	Pts	Avg
2011-12	13	0	63	4.8	0	4	.000	0	1	.000	10	14	.714	6	4	10	0.8	7	0	3	2	3	2	10	0.8
2012-13	16	11	286	17.9	26	43	.605	2	3	.667	14	19	.737	33	27	60	3.8	32	0	15	9	0	8	68	4.3
TOTAL	29	11	349	12.0	26	47	.553	2	4	.500	24	33	.727	39	31	70	2.4	39	0	18	11	3	10	78	2.7

BYU BASKETBALL ANDREW JOHNSTON

### #13 • ANDREW JOHNSTON 6-3 • 185 • SO. • GUARD



ST. GEORGE, UTAH SNOW CANYON HS

### 012 14 SEASON LICUS

2013	-14 SEASON HIGHS
PTS	3 vs. Prairie Vie A&M – 12/11/13
1st H	_
2nd H	3 vs. Prairie View A&M – 12/11/13
REB	1, 3x, last vs. PVAMU - 12/11/13
AST	1 vs. Mount St. Mary's - 11/15/13
STL	_
BLK	_
FGM	1 vs. Prairie View A&M – 12/11/13
FGA	1, twice, last vs. PVAMU - 12/11/13
3PM	1 vs. Prairie View A&M – 12/11/13
3PA	1, 3x, last vs. PVAMU – 12/3/13
FTM	1 vs. Mount St. Mary's - 11/15/13
FTA	2 vs. Mount St. Mary's - 11/15/13

MISCELLANE	OUS	
	13-14	Career
Double-Figure Points	0 (0-0)	0 (0-0)
20-plus Points	0 (0-0)	0 (0-0)
Double-Figure Reb	0 (0-0)	0 (0-0)
Double-Doubles	0 (0-0)	0 (0-0)
3-plus Steals	0 (0-0)	0 (0-0)
3-plus Blocks	0 (0-0)	0 (0-0)
3-plus 3-point FG	0 (0-0)	0 (0-0)
Scoring Leader	0 (0-0)	0 (0-0)
Rebound Leader	0 (0-0)	0 (0-0)
Assist Leader	0 (0-0)	0 (0-0)

### 2013-14 SEASON - PPG: 1.0 RPG: 0.8 APG: 0.3 SPG: 0.0 BPG: 0.0 FG%: .333 3FG%: .333 FT%: .500

#### Last Time Out

• Did not play against Utah

#### In 2013-14 • Freshman

- Made his first career field goal, a 3-pointer, against Prairie View A&M
- Played 2 mintues and attempted a 3-pointer vs. North Texas
- Saw the first action of his career against Mount St. Mary's and had 1 point, 1 rebound and 1 assist

#### Before BYU

- Played for James Brown
- Led Snow Canyon to records of 16-7 as a junior and 15-8 as a senior
- Named Region IX MVP and academic all-state as a senior
- Also played football at Snow Canyon and totaled four interceptions as a senior

- Parents are Dave and Jan Johnston
- Has two sisters
- Sister Jordan plays volleyball at University of Charleston-Beckley
- Served a mission for The Church of Jesus Christ of Latter-day Saints in Osorno, Chile

+	2013-14 GAME	-BY-GA	ME																						
┨	Opponent	Date	GS	Min	FG	FGA	Pct	3FG	FGA	Pct	FT	FTA	Pct	Off	Def	TR	Avg	PF	F0	Α	TO	Blk	StI	Pts	Avg
4	WEBER STATE	11/08/12	DNP																						
	at Stanford	11/11/13	DNP																						
	MOUNT ST. MARY'S	11/15/13		3	0	0	.000	0	0	.000	1	2	.500	0	1	1	1.0	1	0	1	0	0	0	1	1.0
1	COLORADO MESA	11/16/13		3	0	1	.000	0	1	.000	0	0	.000	0	1	1	1.0	1	0	0	1	0	0	0	0.5
┨	IOWA STATE	11/20/12	DNP																						
+	vs. Texas	11/25/13	DNP																						
╛	vs. Wichita State	11/26/12	DNP																						
	vs. Utah State	11/30/12	DNP																						
	NORTH TEXAS	12/03/13		2	0	1	.000	0	1	.000	0	0	.000	0	0	0	0.7	0	0	0	0	0	0	0	0.3
4	vs. UMass	12/07/13	DNP																						
1	PRAIRIE VIEW A&M	12/11/13		2	1	1	1.000	1	1	1.000	0	0	.000	0	1	1	0.8	0	0	0	0	0	0	3	1.0
	at Utah	12/14/13	DNP																						
1	at Oregon	12/21/13																							
1	at Loyola Marymount	12/28/13																							
┨	at Pepperdine	12/30/13																							
4	SAN DIEGO	01/04/14																							
1	PEPPERDINE	01/09/14																							
	LOYOLA MARYMOUNT	01/11/14																							
1	at San Francisco	01/16/14																							
1	at Santa Clara	01/18/14																							
┨	at Portland	01/23/14																							
	at Gonzaga	01/25/14																							
	PACIFIC	01/30/14																							
	SAINT MARY'S	02/01/14																							
	SANTA CLARA	02/06/14																							
	SAN FRANCISCO	02/08/14																							
	at Pacific	02/13/14																							
	at Saint Mary's	02/15/14																							
	GONZAGA	02/20/14																							
	PORTLAND	02/22/14																							
	at San Diego	03/01/14																							
	Totals		0	10	1	3	.333	1	3	.333	1	2	.500	0	3	3	0.8	2	0	1	1	0	0	4	1.0

CAREE	R STA	TIST	CS (A	LL G	AME	S)																			
Year	GP	GS	Min	Avg	FG	FGA	Pct	3FG	FGA	Pct	FT	FTA	Pct	Off	Def	TR	Avg	PF	FO	Α	TO	Blk	Stl	Pts	Avg
2013-14	4	0	10	2.5	1	3	.333	1	3	.333	1	2	.500	0	3	3	0.8	2	0	1	1	0	0	4	1.0
TOTAL	4	0	10	2.5	1	3	.333	1	3	.333	1	2	.500	0	3	3	0.8	2	0	1	1	0	0	4	1.0

CAREE	R STA	TIST	ics (c	CONF	EREN	ICE G	AME:	S)																	
Year	GP	GS	Min	Avg	FG	FGA	Pct	3FG	FGA	Pct	FT	FTA	Pct	Off	Def	TR	Avg	PF	FO	Α	TO	Blk	Stl	Pts	Avg
2013-14																									
TOTAL																									

BYU BASKETBALL ANSON WINDER

### #20 • ANSON WINDER 6-3 • 195 • JR. • GUARD



LAS VEGAS, NEV. BISHOP GORMAN

### 2013-14 SEASON HIGHS

PTS	22 vs. Mount St. Mary's – 11/15/13
1st H	14 vs. Mount St. Mary's – 11/15/13
2nd H	11 vs. Prairie View A&M – 12/11/13
REB	5 vs. Colorado Mesa – 11/16/13
AST	6 vs. Mount St. Mary's – 11/15/13
STL	1, 6 times, last at Utah - 12/14/13
BLK	1 vs. lowa State - 11/20/13
FGM	9 vs. Mount St. Mary's – 11/15/13
FGA	12 vs. Mount St. Mary's – 11/15/13
3PM	3 vs. Prairie View A&M – 12/11/13
3PA	7 vs. Colorado Mesa – 11/16/13
FTM	6, vs. Colorado Mesa – 11/16/13
FTA	6, vs. Colorado Mesa – 11/16/13

### **CAREER HIGHS**

PTS	22 vs. Mount St. Mary's – 11/15/13
REB	6 at San Francisco – 2/16/12
AST	9 vs. Northern Arizona – 11/30/11
STL	4 vs. Nevada – 11/25/11
BLK	2 vs. Northern Arizona – 11/30/11
FGM	9 vs. Mount St. Mary's - 11/15/13
FGA	12 vs. Mount St. Mary's – 11/15/13
3PM	6 vs. Buffalo – 12/20/11
3PA	7, twice, last vs. Pepperdine - 2/11/12
FTM	6, twice, last vs. CMU - 11/16/13
FTA	8 at SCU - 1/12/13

MISCELLANE	ous	
	13-14	Career
Double-Figure Points	3 (3-0)	9 (9-0)
20-plus Points	1 (1-0)	2 (2-0)
Double-Figure Reb	0 (0-0)	0 (0-0)
Double-Doubles	0 (0-0)	0 (0-0)
3-plus Steals	0 (0-0)	8 (6-2)
3-plus Blocks	0 (0-0)	0 (0-0)
3-plus 3-point FG	1 (1-0)	3 (3-0)
Scoring Leader	1 (1-0)	1 (1-0)
Rebound Leader	0 (0-0)	1 (1-0)
Assist Leader	0 (0-0)	7 (7-0)

### 2013-14 SEASON - PPG: 6.6 RPG: 1.8 APG: 1.8 SPG: 0.5 BPG: 0.1 FG%: .527 3FG%: .385 FT%: .733

#### **Last Time Out**

Totaled 7 points, 1 rebound, 1 assist and 1 steal at Utah

#### In 2013-14 • Junior

- Totaled 10 points on 4 of 5 shooting from the field and 2 of 3 from three and added 5 assists at Stanford
- Had 5 points, 1 assist and 1 steal vs. Weber State

#### In 2012-13 • Sophomore

- Played in 31 games
- Scored in double figures once at Santa Clara
- Recorded 3-plus steals once at Pepperdine
- Posted season highs of 10 points (at Santa Clara), 4 rebounds (3 times), 3 steals (at Pepperdine) and 3 assists (twice)
- Averaged 2.1 points, 1.9 rebounds, 0.5 assists and shot .380 from the field
- Played in 25-straight games between Dec. 18 and March 27 where he improved his points per game average from 1.0 to 2.1

#### In 2011-12 • Freshman

- Started 15 times and played in 34 games
- Posted season highs of 20 points, 4 rebounds, 9 assists, 4 steals and 2 blocks
- Was 14th in the WCC in steals
- Was BYU's assist leader in 7 games, scored in double figures 5 times and had 3-plus steals 7 times
- Got first start in 14 games vs. Gonzaga and posted 10 points, 5 assists, 4 boards and 3 steals

- Hit 7 of 8 from the field and 6 of 7 from downtown for a career-best 20 points vs. Buffalo
- Had 9 points, 4 rebounds, 4 assists and 4 steals against Nevada, his first career start
- Averaged 4.3 points, 1.7 assists, 1.6 rebounds and 1.0 steals

#### Before BYU

- Coached by Grant Rice at Bishop Gorman High School
- Helped lead Bishop Gorman to back-to-back Nevada 4A state titles
- Averaged 17 points and 7 boards as a senior and led Bishop Gorman to a 30-2 record
- Earned first-team All-Southwest League and first-team All-Sunset Division honors
- As a junior averaged 13.8 points, 8.2 rebounds and 3.0 assists and helped Bishop Gorman to a 28-5 record
- Earned All-Southwest League honors and Bishop Gorman's Sportsmanship Award as a junior
- Earned all-tournament honors at the Wyoming Energy Classic
- Played for Triple Double Elite AAU team coached by Terrell Jamerson

- Parents are Chuck Winder and Teresa Williams
- · Has one sister
- Also recruited by Nevada, SMU, Portland, UC Riverside and Idaho

ı	2013-14 GAME	-BY-GA	ME																						
1	Opponent	Date	GS	Min	FG	FGA	Pct	3FG	FGA	Pct	FT	FTA	Pct	Off	Def	TR	Avg	PF	F0	Α	TO	Blk	Stl	Pts	Avg
ļĪ	WEBER STATE	11/08/12		17	2	5	.400	1	2	.500	0	0	.000	0	0	0	0.0	1	0	1	0	0	1	5	5.0
	at Stanford	11/11/13		21	4	5	.800	2	3	.667	0	0	.000	0	2	2	1.0	4	0	5	0	0	0	10	7.5
ו	MOUNT ST. MARY'S	11/15/13	*	30	9	12	.750	2	4	.500	2	4	.500	0	3	3	1.7	2	0	6	1	0	1	22	12.3
	COLORADO MESA	11/16/13	*	27	4	14	.286	0	7	.000	6	6	1.000	1	4	5	2.5	2	0	1	0	0	1	14	12.8
1	OWA STATE	11/20/13		21	2	7	.286	1	3	.333	1	2	.500	1	2	3	2.6	0	0	2	2	1	1	6	11.4
{ [·	vs. Texas	11/25/13		13	0	0	.000	0	0	.000	0	0	.000	0	1	1	2.3	1	0	1	0	0	0	0	9.5
] [	vs. Wichita State	11/26/13		7	0	1	.000	0	1	.000	0	0	.000	0	0	0	2.0	2	0	0	0	0	0	0	8.1
	vs. Utah State	11/30/12		1	0	0	.000	0	0	.000	0	0	.000	0	0	0	1.8	1	0	1	0	0	0	0	7.1
l	NORTH TEXAS	12/03/13		14	2	2	1.000	0	0	.000	0	0	.000	0	2	2	1.8	1	0	2	0	0	0	4	6.8
l F	vs. UMass	12/07/13		6	0	1	.000	0	0	.000	0	0	.000	0	1	1	1.7	1	0	0	0	0	0	0	6.1
ļ	Prairie view A&M	12/11/13		16	4	4	1.000	3	3	1.000	0	0	.000	0	3	3	1.8	2	0	1	0	0	1	11	6.5
J	at Utah	12/14/13		13	2	4	.500	1	3	.333	2	3	.667	0	1	1	1.8	1	0	1	1	0	1	7	6.6
ı ⊢	at Oregon	12/21/13																							
	at Loyola Marymount	12/28/13																							
ı ⊢	at Pepperdine	12/30/13																							
1 1	SAN DIEGO	01/04/14																							
-l	PEPPERDINE	01/09/14																							
I -	LOYOLA MARYMOUNT	01/11/14																							
	at San Francisco	01/16/14																							
I -	at Santa Clara	01/18/14																							
l ⊢	at Portland	01/23/14																							
-	at Gonzaga	01/25/14																							
	PACIFIC	01/30/14																							
I ⊢	SAINT MARY'S	02/01/14																							
I ⊢	SANTA CLARA	02/06/14																							$\vdash$
{ L	SAN FRANCISCO	02/08/14																							
l ⊢	at Pacific	02/13/14																							
ı ⊨	at Saint Mary's	02/15/14																							
I ⊢	GONZAGA PORTI AND	02/20/14																							$\vdash$
I ⊢		02/22/14																							
ı ∟	at San Diego	03/01/14	0	100	00	FF	F07	10	00	205	-1-1	4.5	700	0	10	01	1.0	10	0	01	4	4		70	0.0
L	Totals		2	186	29	55	.527	10	26	.385	11	15	.733	2	19	21	1.8	18	0	21	4	1	6	79	6.6

CAREE	R STA	TIST	ICS (A	ALL G	AME	S)																			
Year	GP	GS	Min	Avg	FG	FGA	Pct	3FG	FGA	Pct	FT	FTA	Pct	Off	Def	TR	Avg	PF	FO	Α	ТО	Blk	Stl	Pts	Avg
2011-12	34	15	551	16.2	48	131	.366	25	84	.298	26	41	.634	3	50	53	1.6	40	0	57	32	3	35	147	4.3
2012-13	31	1	250	8.1	19	50	.380	5	20	.250	21	33	.636	8	24	32	1.0	28	0	16	9	2	13	64	2.1
2013-14	12	2	186	15.5	29	55	.527	10	26	.385	11	15	.733	2	19	21	1.8	18	0	21	4	1	6	79	6.6
TOTAL	77	18	987	12.8	96	236	.407	40	130	.308	58	89	.652	13	93	106	1.4	86	0	94	45	6	54	290	3.8

CAREE	R STA	TIST	CS (C	ONF	EREN	ICE G	AME	S)																	
Year	GP	GS	Min	Avg	FG	FGA	Pct	3FG	FGA	Pct	FT	FTA	Pct	Off	Def	TR	Avg	PF	FO	Α	TO	Blk	Stl	Pts	Avg
2011-12	16	7	238	14.9	23	62	.371	10	36	.278	11	14	.786	1	26	27	1.7	26	0	19	11	0	20	67	4.2
2012-13	16	1	160	10.0	17	35	.486	5	14	.357	12	17	.706	6	12	18	1.1	21	0	10	4	1	11	51	3.2
TOTAL	32	8	398	12.4	40	97	.412	15	50	.300	23	31	.742	7	38	45	1.4	47	0	29	15	1	31	118	3.7

BYU BASKETBALL SKYLER HALFORD

### #23 • SKYLER HALFORD 6-1 • 180 • JR. • GUARD



OREM, UTAH SALT LAKE CC

### 2013-14 SEASON HIGHS

2010	- IT OLAGOIT IIIGIIG
PTS	16 vs. North Texas – 12/3/13
1st H	5, twice, last vs. North Texas - 12/3/13
2nd H	11, twice, last vs. North Texas - 12/3/13
REB	2, twice, last vs. North Texas - 12/3/13
AST	3 vs. Prairie View A&M – 12/11/13
STL	2 vs. Prairie View A&M – 12/11/13
BLK	_
FGM	6 vs. Mount St. Mary's - 11/15/13
FGA	11 vs. Mount St. Mary's - 11/15/13
3PM	3 vs. North Texas - 12/3/13
3PA	5, twice, last vs. North Texas - 12/3/13
FTM	3 vs. North Texas – 12/3/13
FTA	4 vs. North Texas – 12/3/13

MISCELLANE	OUS	
	13-14	Career
Double-Figure Points	3 (3-0)	3 (3-0)
20-plus Points	0 (0-0)	0 (0-0)
Double-Figure Reb	0 (0-0)	0 (0-0)
Double-Doubles	0 (0-0)	0 (0-0)
3-plus Steals	0 (0-0)	0 (0-0)
3-plus Blocks	0 (0-0)	0 (0-0)
3-plus 3-point FG	1 (1-0)	1 (1-0)
Scoring Leader	0 (0-0)	0 (0-0)
Rebound Leader	0 (0-0)	0 (0-0)
Assist Leader	0 (0-0)	0 (0-0)

### 2013-14 SEASON - PPG: 6.3 RPG: 0.7 APG: 0.8 SPG: 0.5 BPG: 0.0 FG%: .549 3FG%: .381 FT%: .750

#### **Last Time Out**

 Totaled 6 points on 2 of 2 shooting from three and 1 steal against Utah

#### In 2013-14 • Junior

- Set eight different season highs against North Texas
- Scored a career-high 15 points against Mount St. Mary's
- Posted 2 points and 1 board at Stanford
- Scored 2 points vs. Weber State

#### Before BYU

- Named an NJCAA All-America First Team honoree as a sophomore at Salt Lake CC
- Region 18 MVP and Scenic West Athletic Conference Player of the Year
- Led SLCC to a record of 29-5 overall and 14-1 in the SWAC
- Led SLCC to the SWAC and Region 18 titles and to the round of 16 in the NJCAA Tournament
- Averaged 17.4 points, 4.5 rebounds, 4.0 assists and 1.6 steals
   Shot .461 from the field, .393 from three and .908 from the free throw
- Shot .461 from the field, .393 from three and .908 from the free throw line
- Averaged 10.6 points, 3.1 rebounds, 1.8 assists and 1.1 steals as a freshman
- Shot .452 from the field, .450 from three and .819 from the free throw line
- Earned second-team all-region honors
- Led SLCC to a record of 22-9 overall and 9-6 in the SWAC
- As a senior at Timpanogos High School was second in 5A in scoring at 23.6 points per game

- Also averaged 5.0 rebounds and 4.5 assists as a senior and led the Timberwolves to the state tournament
- · Averaged 19.8 points per game as a junior
- Averaged 13.2 points per game as sophomore

- Parents are Rod and Jill
- Has four siblings
- Served a mission for The Church of Jesus Christ of Latter-day Saints in Brazil

WEBER STATE  11/08/12  5 1 2 5,500 0 1 1 0,000 0 0 0 0 0 0 0 0 0 0 0 0 0	at 23.6 points per	game																							
WEBER STATE 11/08/12 5 1 2 .500 0 1 .000 0 0 .000 0 0 .00 0 0 0 0 0 0	2013-14 GAME	-BY-GA	ME																						
at Stanford  11/11/13  8 1 2 5.00 0 0 0.000 0 0 0.000 0 1 1 0.05 0 0 0 0 0 0 0 0 0 2 2 0  MOUNT ST. MARY'S  11/15/13  26 6 11 545 1 5 5.200 2 3 .667 0 1 1 0.77 4 0 1 1 1 0 0 15 6.3  COLORADO MESA  11/16/13  22 4 7 7 .571 0 2 .000 4 4 1.000 0 0 2 2 2 1.00 1 0 1 2 0 0 1 1 2 7.8  HOWA STATE  11/20/13  5 2 2 1 .000 1 1 1 .000 0 0 .000 0 0 0 0 0 0	Opponent	Date	GS	Min	FG	FGA	Pct	3FG	FGA	Pct	FT	FTA	Pct	Off	Def	TR	Avg	PF	F0	Α	TO	Blk	Stl	Pts	Avg
MOUNT ST. MARY'S 11/15/13	WEBER STATE	11/08/12		5	1	2	.500	0	1	.000	0	0	.000	0	0	0	0.0	2	0	0	0	0	0	2	2.0
COLORADO MESA 11/16/13 22 4 7 7 .571 0 2 .000 4 4 1 .000 0 2 2 .2 1.0 1 0 1 2 0 0 1 1 2 7.8  IOWA STATE 11/20/13 5 2 2 1.000 1 1 1 .000 0 0 .000 0 0 0 0 0 0 0	at Stanford	11/11/13		8	1	2	.500	0	0	.000	0	0	.000	0	1	1	0.5	0	0	0	0	0	0	2	2.0
Independent	MOUNT ST. MARY'S	11/15/13		26	6	11	.545	1	5	.200	2	3	.667	0	1	1	0.7	4	0	1	1	0	0	15	6.3
VS. Texas	COLORADO MESA	11/16/13		22	4	7	.571	0	2	.000	4	4	1.000	0	2	2	1.0	1	0	1	2	0	1	12	
vs. Wichita State 11/26/13   5   0   2   0.000   0   2   0.000   1   2   0.500   0   0   0   0   0   0   0   0   0	IOWA STATE	11/20/13		5	2	2	1.000	1	1	1.000	0	0	.000	0	0	0	0.8	0	0	0	0	0	0	5	7.2
vs. Utan State         11/30/12         13         4         7         .571         0         1         .000         0         .000         0         1         1         0.6         2         0         1         0         0         1         8         5.6                    NORTH TEXAS             12/03/13             20             5             7             .714             3             5             .600             3             4             .750             0             2             2             0             1             0              0             0             0             0             0             0	vs. Texas	11/25/13		2	0	0	.000	0	0	.000	0	0	.000	0	0	0	0.7	2	0	0	0	0	0	0	6.0
NORTH TEXAS 12/03/13	vs. Wichita State	11/26/13		_	0	2	.000	0	2	.000	1	2	.500	0	0	0	0.6	1	0	0	0	0	0	1	5.3
VS. UMASS 12/07/13 14 1 3 .333 0 0 .000 0 1 .000 0 1 0.00 0 1 0.00 0 1 0 .00 0 1 0 .00 0 1 0 .00 0 1 0 .00 0 0 1 0 .00 0 0 0	vs. Utah State	11/30/12		13	4	7	.571	0	1	.000	0	0	.000	0	1	1	0.6	2	0	1	0	0	1	8	5.6
PRAIRIE VIEW A&M 12/11/13 15 2 5 .400 1 2 .500 2 2 1.000 0 0 0 0 0.7 1 0 3 1 0 2 7 6.4 at Utah 12/14/13 12 2 3 .667 2 2 1.000 0 0 0 .000 0 0 0 0 0.7 3 0 0 0 1 0 1 0 1 6 6.3 at Oregon 12/21/13	NORTH TEXAS	12/03/13		20	5	7	.714	3	5	.600	3	4	.750	0	2	2	0.8	2	0	1	0	0	0	16	6.8
at Utah	vs. UMass	12/07/13		14	1	3	.333	0	0	.000	0	1	.000	0	1	1	0.8	1	0	2	0	0	1	2	6.3
at Degon 12/21/13	PRAIRIE VIEW A&M	12/11/13		15	2	5	.400	1	2	.500	2	2	1.000	0	0	0	0.7	1	0	3	1	0	2	7	6.4
at Loyola Marymount	at Utah	12/14/13		12	2	3	.667	2	2	1.000	0	0	.000	0	0	0	0.7	3	0	0	1	0	1	6	6.3
at Pepperdine 12/30/13	at Oregon	12/21/13																							
SAN DIEGO 01/04/14 PEPPERDINE 01/09/14 U.OYOLA MARYMOUNT 01/11/14 at San Francisco 01/16/14 at San Francisco 01/16/14 at San Francisco 01/16/14 at Portland 01/23/14 at Portland 01/23/14 at Gonzaga 01/25/14 PACIFIC 01/30/14 SAN FRANCISCO 02/01/14 SANTA CLARA 02/06/14 SANTA CLARA 02/06/14 SANTA GLARA 02/13/14 at Sant Mary's 02/13/14 at Sant Diego 03/01/14 SANTA O2/22/14 at San Diego 03/01/14	at Loyola Marymount	12/28/13																							
PEPPERDINE 01/09/14	at Pepperdine	12/30/13																							
LOYOLA MARYMOUNT 01/11/14 at San Francisco 01/16/14 at Santa Clara 01/18/14 at Portland 01/23/14 at Gonzaga 01/25/14 pACIFIC 01/30/14 at Santa Clara 01/30/14 at Gonzaga 01/25/14 pACIFIC 01/30/14 at Santa Clara 01/26/14 pACIFIC 01/30/14 at Santa Clara 02/06/14 s	SAN DIEGO	01/04/14																							
at San Francisco 01/16/14 at Santa Clara 01/18/14 at Portland 01/23/14 at Gonzaga 01/25/14 because of the state of the sta	PEPPERDINE	01/09/14																							
at Santa Clara	LOYOLA MARYMOUNT	01/11/14																							
at Portland 01/23/14	at San Francisco	01/16/14																							
at Gonzaga 01/25/14	at Santa Clara	01/18/14																							
PACIFIC 01/30/14	at Portland	01/23/14																							
SAINT MARY'S 02/01/14 SANTA CLARA 02/06/14 SANTA RANCISCO 02/08/14 SANTA RANCISCO 02/08/14 SANTA RANCISCO 02/13/14 SANTA CLARA 02/15/14 SANTA CLARA 02/15/14 SANTA CLARA SANTA MARY'S 02/15/14 SANTA S	at Gonzaga	01/25/14																							
SANTA CLARA 02/06/14	PACIFIC	01/30/14																							
SAN FRANCISCO       02/08/14	SAINT MARY'S	02/01/14																							
at Pacific 02/13/14	SANTA CLARA	02/06/14																							
at Saint Mary's 02/15/14	SAN FRANCISCO	02/08/14																							
GONZAGA 02/20/14	at Pacific	02/13/14																							
PORTLAND 02/22/14 at San Diego 03/01/14 at S	at Saint Mary's	02/15/14																							
at San Diego 03/01/14	GONZAGA	02/20/14																							
	PORTLAND	02/22/14																							
Totals 0   135   26   48   .542   6   19   .316   12   16   .750   0   8   8   0.7   16   0   9   4   0   5   70   6.4	at San Diego	03/01/14																							
	Totals		0	135	26	48	.542	6	19	.316	12	16	.750	0	8	8	0.7	16	0	9	4	0	5	70	6.4

CAREE	R STA	TIST	ICS (A	ALL G	AME:	S)																			
Year	GP	GS	Min	Avg	FG	FGA	Pct	3FG	FGA	Pct	FT	FTA	Pct	Off	Def	TR	Avg	PF	FO	Α	TO	Blk	Stl	Pts	Avg
2013-14	12	0	147	12.3	28	51	.549	8	21	.381	12	16	.750	0	8	8	0.7	19	0	9	5	0	6	76	6.3
TOTAL	12	0	147	12.3	28	51	.549	8	21	.381	12	16	.750	0	8	8	0.7	19	0	9	5	0	6	76	6.3

CAREE	r sta	TIST	ICS (C	ONF	EREN	ICE G	AME	S)																	
Year	GP	GS	Min	Avg	FG	FGA	Pct	3FG	FGA	Pct	FT	FTA	Pct	Off	Def	TR	Avg	PF	FO	Α	TO	Blk	Stl	Pts	Avg
2013-14																									
TOTAL																									

BYU BASKETBALL FRANK BARTLEY IV

### #24 • FRANK BARTLEY IV 6-3 • 200 • FR. • GUARD



BATON ROUGE, LA. FUTURE COLLEGE PREP

### 0040 44 CEACON HIGHS

2013	-14 SEASON HIGHS
PTS	16 vs. Mount St. Mary's - 11/15/13
1st H	10 vs. Mount St. Mary's - 11/15/13
2nd H	11 vs. Utah State – 11/30/13
REB	7 vs. Mount St. Mary's - 11/15/13
AST	6 vs. Prairie View A&M – 12/11/13
STL	2 vs. Colorado Mesa – 11/16/13
BLK	1, 4 times, last vs. PVAMU - 12/11/13
FGM	6 vs. Mount St. Mary's - 11/15/13
FGA	11 vs. Utah State – 11/30/13
3PM	3 vs. Texas - 11/25/13
3PA	5 vs. Wichita State - 11/26/13
FTM	6, twice, last at UMass - 12/7/13
FTA	8, twice, last at UMass - 12/7/13

MISCELLANE	OUS	
	13-14	Career
Double-Figure Points	5 (4-1)	5 (4-1)
20-plus Points	0 (0-0)	0 (0-0)
Double-Figure Reb	0 (0-0)	0 (0-0)
Double-Doubles	0 (0-0)	0 (0-0)
3-plus Steals	0 (0-0)	0 (0-0)
3-plus Blocks	0 (0-0)	0 (0-0)
3-plus 3-point FG	1 (1-0)	1 (1-0)
Scoring Leader	0 (0-0)	0 (0-0)
Rebound Leader	0 (0-0)	0 (0-0)
Assist Leader	0 (0-0)	0 (0-0)

### 2013-14 SEASON - PPG: 7.4 RPG: 3.0 APG: 1.2 SPG: 0.8 BPG: 0.4 FG%: .420 3FG%: .348 FT%: .639

#### Last Time Out

Totaled 3 rebounds, 1 assist and 1 block at Utah

#### In 2013-14 • Freshman

- Had 14 points, five rebounds, a block and a steal vs. Utah State
- Had 11 points, 4 boards, 2 assists and 1 block vs. Texas ... hit 3 of 3 from three
- Scored a career-best 16 points on 6 of 7 shooting vs. Mount St. Mary's
- Hit his first career three at Stanford and finished with 3 points, 1 board and 1 steal
- Scored 2 points vs. Weber State

#### Before BYU

- Played in 2012-13 at Future College Prep for Les Bean
- Led Future College Prep to a record of 52-13 and the West Coast Prep title
- Averaged 19.7 points, 8.5 rebounds, 6.7 assists, 3.3 steals and 1.0 blocks
- Played three years of high school basketball at Christian Life Academy
   As a senior led Christian Life to a 26-7 overall record and the 1A state
- Was named LSWA Class 1A MVP, first-team all-state and District
   7-1A co-MVP while averaging 14.2 points, 6.2 rebounds and 3.3
- assists
   As a junior earned District 7-1A MVP honors and was named all-state and all-matro.
- Was a member of the state championship team as a sophomore

Played football at Christian Life, earned all-district honors and recorded 800-plus receiving yards as a senior

- Parents are Frank Bartley III and Janice
- · Has three sisters
- Also recruited by Auburn, Fordham, George Mason, Marquette, San Diego State and Utah

2013-14 GAME	-BY-GA	ME																						
Opponent	Date	GS	Min	FG	FGA	Pct	3FG	FGA	Pct	FT	FTA	Pct	Off	Def	TR	Avg	PF	F0	Α	TO	Blk	Stl	Pts	Avg
WEBER STATE	11/08/12		5	1	2	.500	0	0	.000	0	1	.000	0	0	0	0.0	3	0	0	1	0	0	2	2.0
at Stanford	11/11/13		11	1	3	.333	1	2	.500	0	0	.000	1	0	1	0.5	0	0	0	0	0	1	3	2.5
MOUNT ST. MARY'S	11/15/13		19	6	7	.857	1	1	1.000	3	3	1.000	2	5	7	2.7	2	0	1	1	0	1	16	7.0
COLORADO MESA	11/16/13		17	2	4	.500	0	2	.000	6	7	.857	1	2	3	2.8	3	0	1	0	0	2	10	7.8
IOWA STATE	11/20/13		8	2	3	.667	0	1	.000	0	2	.000	0	1	1	2.4	2	0	0	0	0	0	4	7.0
vs. Texas	11/25/13		26	3	3	1.000	3	3	1.000	2	5	.400	0	4	4	2.7	2	0	2	2	1	0	11	7.7
vs. Wichita State	11/26/13		20	3	8	.375	1	5	.200	0	0	.000	2	1	3	2.7	1	0	0	0	0	0	7	7.6
vs. Utah State	11/30/12		20	4	11	.364	1	2	.500	5	8	.625	0	5	5	3.0	0	0	1	0	1	1	14	8.4
NORTH TEXAS	12/03/13		13	1	8	.125	0	2	.000	1	2	.500	1	2	3	3.0	1	0	1	0	1	2	3	7.8
vs. UMass	12/07/13		24	4	10	.400	0	2	.000	6	8	.750	1	1	2	2.9	2	0	1	1	0	1	14	8.4
PRAIRIE VIEW A&M	12/11/13		25	2	5	.400	1	1	1.000	0	0	.000	0	4	4	3.0	1	0	6	3	1	1	5	8.1
at Utah	12/14/13		19	0	5	.000	0	2	.000	0	0	.000	0	3	3	3.0	1	0	1	1	1	0	0	7.4
at Oregon	12/21/13																							
at Loyola Marymount	12/28/13																							
at Pepperdine	12/30/13																							
SAN DIEGO	01/04/14																							
PEPPERDINE	01/09/14																							
LOYOLA MARYMOUNT	01/11/14																							
at San Francisco	01/16/14																							
at Santa Clara	01/18/14																							
at Portland	01/23/14																							
at Gonzaga	01/25/14																							
PACIFIC	01/30/14																							
SAINT MARY'S	02/01/14																							
SANTA CLARA	02/06/14																							
SAN FRANCISCO	02/08/14																							
at Pacific	02/13/14																							
at Saint Mary's	02/15/14																							
GONZAGA	02/20/14																							
PORTLAND	02/22/14																							
at San Diego	03/01/14																							
Totals		0	207	29	69	.420	8	23	.348	23	36	.639	8	28	36	3.0	18	0	14	9	5	9	89	7.4

CAREE	R STA	TIST	ICS (A	LL G	AMES	S)																			
Year	GP	GS	Min	Avg	FG	FGA	Pct	3FG	FGA	Pct	FT	FTA	Pct	Off	Def	TR	Avg	PF	FO	Α	TO	Blk	Stl	Pts	Avg
2013-14	12	0	207	17.3	29	69	.420	8	23	.348	23	36	.639	8	28	36	3.0	18	0	14	9	5	9	89	7.4
TOTAL	12	0	207	17.3	29	69	.420	8	23	.348	23	36	.639	8	28	36	3.0	18	0	14	9	5	9	89	7.4
			•														•								

CAREE	R STA	TIST	ics (c	CONF	EREN	ICE G	AME	S)																	
Year	GP	GS	Min	Avg	FG	FGA	Pct	3FG	FGA	Pct	FT	FTA	Pct	Off	Def	TR	Avg	PF	FO	Α	TO	Blk	Stl	Pts	Avg
2013-14																									
TOTAL																									

BYU BASKETBALL NATE AUSTIN

### #33 • NATE AUSTIN 6-11 • 230 • JR. • FORWARD



ALPINE, UTAH LONE PEAK HS

### 2013-14 SEASON HIGHS

PTS	12 at Stanford – 11/11/13
1st H	6 vs. Prairie View A&M – 12/11/13
2nd H	10, twice, last vs. North Texas - 12/3/13
REB	13, twice, last vs. North Texas - 12/3/13
AST	4 vs. Prairie View A&M – 12/11/13
STL	4 vs. Prairie View A&M – 12/11/13
BLK	3 vs. North Texas - 12/3/13
FGM	5 at Stanford – 11/11/13
FGA	7 at Stanford – 11/11/13
3PM	1, twice, last vs. Mt. St. Mary's - 11/15/13
3PA	2 at Stanford - 11/11/13
FTM	4 vs. North Texas - 12/3/13
FTA	5 vs. North Texas - 12/3/13

### **CAREER HIGHS**

PTS	15 vs. Weber State - 12/07/11
REB	13, twice, last vs. North Texas – 12/3/13
AST	4, twice, last vs. PVAMU - 12/11/13
STL	4 vs. Prairie View A&M – 12/11/13
BLK	3, three times, last vs. UNT -12/3/13
FGM	7 vs. Weber State - 12/07/11
FGA	8 vs. Weber State - 12/07/11
3PM	1, 12 times, last vs. Mt. St. Mary's – 11/15/13
3PA	2, 12 times, last at Stanford – 11/11/13
FTM	5 vs. NAU – 12/27/12
FTA	6 vs. NAU - 12/27/12

<b>MISCELLANE</b>	ous	
	13-14	Career
Double-Figure Points	2 (2-0)	4 (4-0)
20-plus Points	0 (0-0)	0 (0-0)
Double-Figure Reb	5 (3-2)	7 (3-4)
Double-Doubles	1 (1-0)	1 (1-0)
3-plus Steals	1 (1-0)	2 (1-1)
3-plus Blocks	1 (1-0)	3 (2-1)
3-plus 3-point FG	0 (0-0)	0 (0-0)
Scoring Leader	0 (0-0)	0 (0-0)
Rebound Leader	6 (4-2)	13 (9-4)
Assist Leader	0 (0-0)	0 (0-0)

### 2013-14 SEASON - PPG: 4.4 RPG: 8.4 APG: 1.4 SPG: 1.2 BPG: 1.2 FG%: .556 3FG%: .500 FT%: .733

#### **Last Time Out**

Totaled 3 rebounds, 2 points, 2 blocks and 1 steal at Utah

#### In 2013-14 • Junior

- Recorded first career double-double with 13 rebounds and 10 points against North Texas
- Pulled down a career-best 13 boards vs. lowa State and added 6 points, 1 block and 2 steals
- Scored 12 points on 5 of 7 shooting and added 8 rebounds, 2 blocks and 1 steal at Stanford
- Totaled 4 points and a career-high 12 rebounds along with 2 assists and 2 blocks vs. Colorado Mesa

#### In 2012-13 • Sophomore

- Was 17th in the WCC in rebounding, 13th in blocked shots, 9th in offensive rebounds
- Played in all 36 games and started 7, including the last 5-straight
- Recorded 3-plus steals once and at least one block in 14 games
- Recorded double-figure rebounds once, against Baylor in the final game of the season
- Let the team in rebounding 4 times

COLO 14 CAME DV CAME

- Posted season highs of 9 points (at Gonzaga, vs. Baylor), 11 rebounds (vs. Baylor), 4 assists (vs. Eastern New Mexico), 3 steals (at lowa State) and 3 blocks (twice)
- Averaged 3.6 points, 4.6 rebounds and 0.6 blocks, shot .477 from the field and .585 from the free throw line
- Hit 14 of 22 from the field (.636) in the last 8 games of the season

#### In 2011-12 • Freshman

- Played in every game this season and started 1 game
- Posted season highs of 15 points, 10 rebounds, 3 assists and 2 blocks
- Tied for 10th in the WCC in offensive rebounds in league games
- Career-high 15 points came on 7 of 8 shooting vs. Weber State
- Hit 3-pointers in four-straight games (Northern Arizona, Oregon, Weber State, Utah)

#### Before BYU

- Helped Lone Peak to a 22-3 record as a senior
- Earned first-team all-state honors as a senior
- Averaged 11.5 points while helping the Knights to a trip to the state title game in 2009
- Helped Lone Peak win the 2008 state title
- Played with fellow Cougars Tyler Haws and Josh Sharp at Lone Peak
- · Coached by Quincy Lewis
- Played for Salt Lake Metro club team directed by Dave Hammer and coached by Marty Haws
- At Las Vegas Spring Showcase scored 24 points and grabbed 22 rebounds in a gold bracket quarterfinal game

- · Parents are Randy and Leslie Austin
- Served a mission for The Church of Jesus Christ of Latter-day Saints in McAllen, Texas
- · Also recruited by Boise State and Utah State

1	2013-14 GAME	:-BY-GA	ME																						
┨	Opponent	Date	GS	Min	FG	FGA	Pct	3FG	FGA	Pct	FT	FTA	Pct	Off	Def	TR	Avg	PF	F0	Α	TO	Blk	StI	Pts	Avg
-	WEBER STATE	11/08/12	*	26	1	2	.500	0	0	.000	0	0	.000	1	7	8	8.0	4	0	2	0	1	0	2	2.0
1	at Stanford	11/11/13	*	26	5	7	.714	1	2	.500	1	2	.500	3	5	8	8.0	4	0	1	0	2	1	12	7.0
	MOUNT ST. MARY'S	11/15/13	*	25	1	2	.500	1	1	1.000	2	2	1.000	3	6	9	8.3	3	0	3	2	1	1	5	6.3
1	COLORADO MESA	11/16/13	*	31	2	2	1.000	0	0	.000	0	2	.000	3	9	12	9.3	3	0	2	1	2	0	4	5.8
1	IOWA STATE	11/20/13	*	35	3	5	.600	0	1	.000	0	0	.000	5	8	13	10.0	4	0	0	2	1	2	6	5.8
┨	vs. Texas	11/25/13	*	22	0	2	.000	0	0	.000	2	2	1.000	1	3	4	9.0	4	0	0	1	1	2	2	5.2
	vs. Wichita State	11/26/13	*	29	0	1	.000	0	0	.000	0	0	.000	2	10	12	9.4	3	0	0	2	1	1	0	4.4
	vs. Utah State	11/30/12	*	25	1	2	.500	0	0	.000	0	0	.000	2	1	3	8.6	0	0	1	1	0	1	2	4.1
1	NORTH TEXAS	12/03/13	*	29	3	6	.500	0	0	.000	4	5	.800	2	11	13	9.1	4	0	2	2	3	1	10	4.8
-	vs. UMass	12/07/13	*	19	0	0	.000	0	0	.000	0	0	.000	1	4	5	8.7	5	1	2	0	0	0	0	4.3
4	PRAIRIE VIEW A&M	12/11/13	*	28	3	5	.600	0	0	.000	2	2	1.000	2	9	11	8.9	1	0	4	0	0	4	8	4.6
	at Utah	12/14/13	*	19	1	2	.500	0	0	.000	0	0	.000	2	1	3	8.4	4	0	0	1	2	1	2	4.4
1	at Oregon	12/21/13																							
1	at Loyola Marymount	12/28/13																							
┨	at Pepperdine	12/30/13																							
4	SAN DIEGO	01/04/14																							
1	PEPPERDINE	01/09/14																							
	LOYOLA MARYMOUNT	01/11/14																							
1	at San Francisco	01/16/14																							
1	at Santa Clara	01/18/14																							
┨	at Portland	01/23/14																							
	at Gonzaga	01/25/14																							
	PACIFIC	01/30/14																							
	SAINT MARY'S	02/01/14																							
4	SANTA CLARA	02/06/14																							
1	SAN FRANCISCO	02/08/14																							
	at Pacific	02/13/14																							
1	at Saint Mary's	02/15/14																							
1	GONZAGA	02/20/14																							
+	PORTLAND	02/22/14																							
1	at San Diego	03/01/14																							
1	Totals		12	314	20	36	.556	2	4	.500	11	15	.733	27	74	101	8.4	39	1	17	12	14	14	53	4.4

CAREE	R STA	TIST	CS (A	LL G	AMES	S)																			
Year	GP	GS	Min	Avg	FG	FGA	Pct	3FG	FGA	Pct	FT	FTA	Pct	Off	Def	TR	Avg	PF	FO	Α	TO	Blk	Stl	Pts	Avg
2011-12	35	1	450	12.9	58	107	.542	7	23	.304	20	39	.513	53	79	132	3.8	95	6	19	20	15	9	143	4.1
2012-13	36	7	631	17.5	52	109	.477	3	15	.200	24	41	.585	77	88	165	4.6	92	5	20	21	23	21	131	3.6
2013-14	12	12	314	26.2	20	36	.556	2	4	.500	11	15	.733	27	74	101	8.4	39	1	17	12	14	14	53	4.4
TOTAL	83	20	1395	16.8	130	252	.516	12	42	.286	55	95	.579	157	241	398	4.8	226	12	56	53	52	44	327	3.9

CAREE	R STA	TIST	ics (d	CONF	EREN	ICE G	AME	S)																	
Year	GP	GS	Min	Avg	FG	FGA	Pct	3FG	FGA	Pct	FT	FTA	Pct	Off	Def	TR	Avg	PF	FO	Α	TO	Blk	StI	Pts	Avg
2011-12	16	1	230	14.4	28	52	.538	2	10	.200	12	22	.545	33	36	69	4.3	48	4	9	8	5	5	70	4.4
2012-13	16	0	281	17.6	20	39	.513	1	8	.125	7	15	.467	29	39	68	4.3	41	2	8	9	10	9	48	3.0
TOTAL	32	1	511	16.0	48	91	.527	3	18	.167	19	37	.514	62	75	137	4.3	89	6	17	17	15	14	118	3.7

BYU BASKETBALL LUKE WORTHINGTON

### #41 • LUKE WORTHINGTON 6-10 • 245 • FR. • FORWARD



MEQUON, WIS. HOMESTEAD HS

#### 2-14 SEASON HIGHS

2013	-14 SEASON HIGHS
PTS	4 vs. Mount St. Mary's – 11/15/13
1st H	2, 3 times, last vs. UNT - 12/3/13
2nd H	2, 3 times, last vs. PVAMU - 11/16/13
REB	2 vs. North Texas – 12/3/13
AST	1 vs. Mount St. Mary's - 11/15/13
STL	_
BLK	_
FGM	2 vs. Mount St. Mary's - 11/15/13
FGA	5 vs. Mount St. Mary's - 11/15/13
3PM	_
3PA	_
FTM	_
FTA	2, twice, last vs. CMU - 11/16/13

MISCELLANE	OUS	
	13-14	Career
Double-Figure Points	0 (0-0)	0 (0-0)
20-plus Points	0 (0-0)	0 (0-0)
Double-Figure Reb	0 (0-0)	0 (0-0)
Double-Doubles	0 (0-0)	0 (0-0)
3-plus Steals	0 (0-0)	0 (0-0)
3-plus Blocks	0 (0-0)	0 (0-0)
3-plus 3-point FG	0 (0-0)	0 (0-0)
Scoring Leader	0 (0-0)	0 (0-0)
Rebound Leader	0 (0-0)	0 (0-0)
Assist Leader	0 (0-0)	0 (0-0)

### 2013-14 SEASON - PPG: 1.2 RPG: 0.7 APG: 0.2 SPG: 0.0 BPG: 0.0 FG%: .429 3FG%: .000 FT%: .000

#### Last Time Out

• Played 3 minutes against Utah

#### In 2013-14 • Freshman

- Totaled 2 points and 2 rebounds against North Texas
- Scored 4 points vs. Mount St. Mary's
- Scored 2 points and grabbed 1 rebound vs. Weber State

#### Before BYU

- Played for Kevin McKenna at Homestead High School
- Ranked the No. 7 prospect in the class of 2013 in the state of Wisconsin and No. 43 among power forwards nationally by ESPN. com
- One of seven Wisconsin players nominated for the McDonald's All-America Game
- As a senior was a team captain and averaged 13.6 points and 10.0 rebounds per game
- Led Homestead to a record of 13-7 overall and 8-4 in league play
- Named Wisconsin Basketball Coaches Association Division I All-State Honorable Mention
- Named third-team All-Area by the Milwaukee Wisconsin Journal Sentinel
- Named first-team All-North Shore Conference
- · As a junior, averaged 12 points, 9 rebounds and 2 blocks
- Led Homestead to a record of 15-5 overall and 10-3 in league play
- Named first-team All-North Shore Conference
- Played for Wisconsin Playground Elite coached by Duane "Ike" Wilson
- Played football at Homestead, was a team captain and helped lead team to the 2012 Wisconsin state title

- Received all-conference, all-region and all-state honors in football
- Recruited by BYU and Wisconsin to play football
- Maintained a GPA above 4.0 and was a member of the National Honor Society

- Parents are John and Kris Worthington
- · Has one brother and two sisters
- Also recruited by Butler, Princeton, Penn, Davidson, Yale, DePaul, Lehigh, Bucknell, Utah State and Saint Louis

100 10 1 2012		Otate																						
2013-14 GAME	-BY-GA	ME																						
Opponent	Date	GS	Min	FG	FGA	Pct	3FG	FGA	Pct	FT	FTA	Pct	Off	Def	TR	Avg	PF	F0	Α	TO	Blk	Stl	Pts	Avg
WEBER STATE	11/08/12		10	1	2	.500	0	0	.000	0	0	.000	1	0	1	1.0	1	0	0	1	0	0	2	2.0
at Stanford	11/11/13		11	0	0	.000	0	0	.000	0	1	.000	0	0	0	0.5	3	0	0	0	0	0	0	1.0
MOUNT ST. MARY'S	11/15/13		7	2	5	.400	0	0	.000	0	2	.000	0	1	1	0.7	0	0	1	2	0	0	4	2.0
COLORADO MESA	11/16/13		7	1	1	1.000	0	0	.000	0	2	.000	0	0	0	0.5	3	0	0	0	0	0	2	2.0
IOWA STATE	11/20/13		3	0	1	.000	0	0	.000	0	0	.000	0	0	0	0.4	0	0	0	0	0	0	0	1.6
vs. Texas	11/25/13		5	0	2	.000	0	0	.000	0	0	.000	0	1	1	0.5	2	0	0	0	0	0	0	1.3
vs. Wichita State	11/26/13		4	0	0	.000	0	0	.000	0	0	.000	0	1	1	0.6	2	0	0	1	0	0	0	1.1
vs. Utah State	11/30/12	DNP																						
NORTH TEXAS	12/03/13		6	1	2	.500	0	0	.000	0	1	.000	0	2	2	0.8	0	0	0	0	0	0	2	1.3
vs. UMass	12/07/13		7	0	0	.000	0	0	.000	0	0	.000	0	0	0	0.7	2	0	0	1	0	0	0	1.1
PRAIRIE VIEW A&M	12/11/13		9	1	1	1.000	0	0	.000	0	0	.000	1	0	1	0.7	1	0	1	0	0	0	2	1.2
at Utah	12/14/13		3	0	0	.000	0	0	.000	0	0	.000	0	0	0	0.6	1	0	0	0	0	0	0	1.1
at Oregon	12/21/13																							
at Loyola Marymount	12/28/13																							
at Pepperdine	12/30/13																							
SAN DIEGO	01/04/14																							
PEPPERDINE	01/09/14																							
LOYOLA MARYMOUNT	01/11/14																							
at San Francisco	01/16/14																							
at Santa Clara	01/18/14																							
at Portland	01/23/14																							
at Gonzaga	01/25/14																							
PACIFIC	01/30/14																							
SAINT MARY'S	02/01/14																							
SANTA CLARA	02/06/14																							
SAN FRANCISCO	02/08/14																							
at Pacific	02/13/14																							
at Saint Mary's	02/15/14																							
GONZAGA	02/20/14																							
PORTLAND	02/22/14																							
at San Diego	03/01/14																							
Totals		0	72	6	14	.429	0	0	.000	0	6	.000	2	5	7	0.6	15	0	2	5	0	0	12	1.1

CAREE	R STA	TIST	ICS (A	LL G	AMES	S)																			
Year	GP	GS	Min	Avg	FG	FGA	Pct	3FG	FGA	Pct	FT	FTA	Pct	Off	Def	TR	Avg	PF	FO	Α	TO	Blk	Stl	Pts	Avg
2013-14	11	0	72	6.5	6	14	.429	0	0	.000	0	6	.000	2	5	7	0.6	15	0	2	5	0	0	12	1.1
TOTAL	11	0	72	6.5	6	14	.429	0	0	.000	0	6	.000	2	5	7	0.6	15	0	2	5	0	0	12	1.1

CAREE	r sta	TIST	ics (c	CONF	EREN	ICE G	AME	S)																	
Year	GP	GS	Min	Avg	FG	FGA	Pct	3FG	FGA	Pct	FT	FTA	Pct	Off	Def	TR	Avg	PF	FO	Α	TO	Blk	Stl	Pts	Avg
2013-14																									
TOTAL																									

BYU BASKETBALL **GRAHAM PINGREE** 

## #45 • GRAHAM PINGREE 6-8 • 235 • FR. • FORWARD



GREENWOOD VILLAGE, COLO. **CHERRY CREEK HS** 

2013	-14 SEASON HIGHS
PTS	_
1st H	_
2nd H	_
REB	1 vs. Mount St. Mary's - 11/15/13
AST	_
STL	_
BLK	_
FGM	_
FGA	_
3PM	_
3PA	_
FTM	<u> </u>
FTA	_

MISCELLANE	OUS	
	13-14	Career
Double-Figure Points	0 (0-0)	0 (0-0)
20-plus Points	0 (0-0)	0 (0-0)
Double-Figure Reb	0 (0-0)	0 (0-0)
Double-Doubles	0 (0-0)	0 (0-0)
3-plus Steals	0 (0-0)	0 (0-0)
3-plus Blocks	0 (0-0)	0 (0-0)
3-plus 3-point FG	0 (0-0)	0 (0-0)
Scoring Leader	0 (0-0)	0 (0-0)
Rebound Leader	0 (0-0)	0 (0-0)
Assist Leader	0 (0-0)	0 (0-0)

### 2013-14 SEASON - PPG: 0.0 RPG: 0.3 APG: 0.0 SPG: 0.0 BPG: 0.0 FG%: .000 3FG%: .000 FT%: .000

#### Last Time Out

Did not play against Utah

#### In 2013-14 • Freshman

- Grabbed one rebound in first career action vs. Information .....
   Grabbed two rebounds in an exhibition vs. Colorado College Grabbed one rebound in first career action vs. Mount St. Mary's

- Averaged 11.5 points, 5.5 rebounds and 1.2 assists as a senior at Cherry Creek High School playing for Mike Brookhart
- Shot .557 from the field and .838 from the free throw line as a senior
- Led Cherry Creek to a 14-12 record and a spot in the state playoffs
- Named second-team all-conference as a senior
- Earned academic all-state honors as a junior and senior
   Played AAU ball for BCC for Jason Wilkins and the Elevation for Drew Peterson

- Parents are Tim and LouAnn Pingree
- Has three siblings
- Planning to serve a mission for The Church of Jesus Christ of Latterday Saints in May 2014

2013-14 GAME	-BY-GA	ME																						
Opponent	Date	GS	Min	FG	FGA	Pct	3FG	FGA	Pct	FT	FTA	Pct	Off	Def	TR	Avg	PF	F0	Α	TO	Blk	Stl	Pts	Avg
WEBER STATE	11/08/12	DNP																						
at Stanford	11/11/13	DNP																						
MOUNT ST. MARY'S	11/15/13		3	0	0	.000	0	0	.000	0	0	.000	0	1	1	1.0	1	0	0	0	0	0	0	0.0
COLORADO MESA	11/16/13		1	0	0	.000	0	0	.000	0	0	.000	0	0	0	0.5	0	0	0	0	0	0	0	0.0
IOWA STATE	11/20/12	DNP																						
vs. Texas	11/25/13	DNP																						
vs. Wichita State	11/26/12	DNP																						
vs. Utah State	11/30/12	DNP																						
NORTH TEXAS	12/03/13		1	0	0	.000	0	0	.000	0	0	.000	0	0	0	0.3	0	0	0	0	0	0	0	0.0
vs. UMass	12/07/13	DNP																						
PRAIRIE VIEW A&M	12/11/13		2	0	0	.000	0	0	.000	0	0	.000	0	0	0	0.3	1	0	0	0	0	0	0	0.0
at Utah	12/14/13	DNP																						
at Oregon	12/21/13																							
at Loyola Marymount	12/28/13																							
at Pepperdine	12/30/13																							
SAN DIEGO	01/04/14																							
PEPPERDINE	01/09/14																							
LOYOLA MARYMOUNT	01/11/14																							
at San Francisco	01/16/14																							
at Santa Clara	01/18/14																							
at Portland	01/23/14																							
at Gonzaga	01/25/14																							
PACIFIC	01/30/14																							
SAINT MARY'S	02/01/14																							
SANTA CLARA	02/06/14																						ш	
SAN FRANCISCO	02/08/14																							
at Pacific	02/13/14																						$\Box$	
at Saint Mary's	02/15/14																							
GONZAGA	02/20/14																							
PORTLAND	02/22/14																							
at San Diego	03/01/14																							
Totals		0	7	0	0	.000	0	0	.000	0	0	.000	0	1	1	0.3	2	0	0	0	0	0	0	0.0

CAREE	R STA	TIST	CS (A	LL G	AME	S)																			
Year	GP	GS	Min	Avg	FG	FGA	Pct	3FG	FGA	Pct	FT	FTA	Pct	Off	Def	TR	Avg	PF	FO	Α	TO	Blk	Stl	Pts	Avg
2013-14	4	0	7	1.8	0	0	.000	0	0	.000	0	0	.000	0	1	1	0.3	2	0	0	0	0	0	0	0.0
TOTAL	4	0	7	1.8	0	0	.000	0	0	.000	0	0	.000	0	1	1	0.3	2	0	0	0	0	0	0	0.0

CAREE	R STA	TIST	ics (c	CONF	EREN	ICE G	AME:	S)																	
Year	GP	GS	Min	Avg	FG	FGA	Pct	3FG	FGA	Pct	FT	FTA	Pct	Off	Def	TR	Avg	PF	FO	Α	TO	Blk	Stl	Pts	Avg
2013-14																									
TOTAL																									

**BYU BASKETBALL** THE LAST TIME

5 players scored in double figures 12/07/13 at UMass, Haws 25, Carlino 23, Mika 18, Collinsworth 14, Bartley IV 14

6 players scored in double figures 11/16/13 vs. Colorado Mesa, Carlino 16, Collinsworth 15, Winder 14, Halford 12, Mika 11, Bartley IV 10

No players scored in double figures at Air Force, 39-70 L

One player recorded a double-double

at Utah Eric Mika, 12 points, 10 rebounds

Two players recorded a double-double

vs. North Texas Matt Carlino, 11 assists, 10 rebounds Nate Austin, 13 rebounds, 10 points Eric Mika, 17 points, 11 rebounds

Two double-digit rebounders

vs. Weber State Austin, Mika and Carlino - 13, 11 and 10 rebounds

Six players had 5 or more rebounds 1/1/11 vs. Fresno Pacific, C. Collinsworth-8, Rogers-5, Emery-5, Hartsock-5, Abouo-5, Davies-5

Five players had 6 or more rebounds 11/20/10 vs. Chicago State, Abouo-8, K. Collinsworth-7, Rogers-7, Anderson-6, C. Collinsworth-6, Davies-6

Four players had 9 or more rebounds 12/30/06 vs. Seton Hall, Cummard-12, Plaisted-9 Young-9, Ainge-9

Two players fouled out 2/28/13 vs. Gonzage

vs. Gonzaga Nate Austin, Bronson Kaufusi

Three or more players fouled out
1/3/09 vs. Wake Forest
Chris Miles, Gavin MacGregor, Charles Abouo

A BYU player received a technical foul 12/7/13 at UMass, Eric Mika, Tyler Haws

An opponent player received a technical foul 12/7/13 at UMass, Chaz Williams

BYU coach received a technical foul 11/26/13 vs. Wichita State, Dave Rose

An opponent Coach received a technical foul 1/19/13 vs. San Diego, Bill Grier

A BYU player ejected from a game 12/14/13 at Utah, Eric Mika (flagrant 2 foul)

**An opponent player ejected from a game** 11/20/13 vs. lowa State, DeAndre Kane (flagrant 2 foul)

A coach ejected from the game
11/30/05 vs. Lamar (at Delta Center)
Lamar coach Billy Tubbs (2 technical fouls)

AT LEAST two players scored 20+ points 12/7/13 at UMass, Haws 25, Carlino 23

Three players scored 20+ points 3/19/13 vs. Washington, Haws 37, Davies 22, Carlino 20

Four players scored 20+ points
1/13/79 vs. UNM, D. Ainge-27, Scott Runia-25,
Devin Durrant-20, Alan Taylor-20

Two players scored 25+ points
3/18/10 vs. Florida-NCAA 1st Round
Jimmer Fredette 37, Michael Loyd, Jr. 26

A player scored 30+ points 11/11/13 at Stanford, Tyler Haws, 31

A player attempted 20 or more field goals 11/08/13 vs. Weber State, Tyler Haws, 22, Matt Carlino, 21

A player with 5 or more steals 1/5/13 at San Francisco, Matt Carlino, 5

A player had double-digit assists 12/03/13 vs. North Texas, Matt Carlino, 11

A player made double-digit free throws 11/26/13 vs. Wichita State, Tyler Haws (11-11)

A player shot 100% at the free throw line (min. 8 atts) 11/26/13 vs. Wichita State, Tyler Haws (11-11)

A player shot 100% from the floor (min. 5 atts) 1/7/12 vs. San Francisco, Brock Zylstra (8-8)

A player shot 100% on threes (min. 3 atts) 12/11/13 vs. Prairie View A&M, Anson Winder (3-3)

Did not make a three 11/22/96 vs. CS Fullerton (0-9)

Last time opponent did not make a three 2/2/08 at Wyoming (0-15)

BYU had six or fewer turnovers vs. Pepperdine, 6

BYU committed 25-plus turnovers

**BYU** committed 11 or less team fouls in a game 1/21/12 at Pepperdine, 11

**BYU scored 90 points** 12/07/13 at UMass, 105-96 L

BYU scored 100 points 12/11/13 vs. Prairie View A&M, 100-52 W

**BYU scored 110 points** 11/15/13 vs. Mount St. Mary's, 108-76 W

BYU scored less than 50 points in a game 1/15/08 at UNLV 41-70 L

Held opponent to less than 50 points in a game 12/10/11 at Utah 61-42 W

BYU scored less than 40 points in a game 2/21/05 at Air Force 39-70 L

**Held opponent to less than 40 points in a game** 11/23/10 vs. Mississippi Valley State 83-36 W

**Shot 60% from the field** 12/11/13 vs. Prairie View A&M (.614) 41-68

Opponent shot 60% from the field 12/22/05 at Utah State (.600) 36-60

**Shot 70% from the field in a half** 3/6/10 at TCU (.720) 18-25

Did not miss a 2-point FG attempt in a half 2/23/04 vs. Air Force, 13-13 inside the arc, (14-17, .824 overall)

Shot less than 30% from the field

at Air Force, (.280), 14-50

Shot 100% from the free throw line

Shot 90% from the free throw line (at least 10 attempts) 3/19/13 vs. Washington, (.913), 21-23

Shot less than 50% from the free throw line

11/20/08 vs. North Florida, (.400), 4-10

**Shot 60% on 3-pointers** 12/11/13 vs. Prairie View A&M (.714), 10-14

**Shot 70% on 3-pointers** 12/11/13 vs. Prairie View A&M (.714), 10-14

Opponent scored less than 20 points in the 1st half 12/10/11 at Utah, 17 (25-17, 61-42 W)

**Opponent scored less than 20 points in the 2nd half** 1/10/13 vs. Pepperdine, 16 (46-16, 76-51 W)

**BYU** scored less than 20 points in the 1st half 2/21/05 at Air Force, 13 (BYU trailed 13-37)

BYU scored less than 20 points in the 2nd half 1/15/00 vs. Utah, 19

Opponent scored 50 or more points in a half 12/07/13 at UMass, 53 (2nd half)

**BYU** scored 50 or more points in the first half 11/15/13 vs. Mount St. Mary's, 54

BYU scored 50 or more points in the second half 12/11/13 vs. Prairie View A&M, 54

**BYU** scored 60 or more points in the first half 11/20/10 vs. Chicago State, 60

**BYU** scored 60 or more points in the second half 12/22/09 vs. Nevada, 64

**Won by 50 or more points (largest margin ever)** 12/22/06 vs. W. Oregon (62) 102-40

Won by 50 or more points 11/23/10 vs. Mississippi Valley State (50) 86-36

Won by 40 or more points 12/11/13 vs. Prairie View A&M (48) 100-52

Won by 30 or more points 12/03/13 vs. North Texas (30) 97-67

**Won by 25 or more points** 11/15/13 vs. Mount St. Mary's (32) 108-76

**Lost by 35-plus points** 11/22/04 vs. North Carolina (36) 86-50

Lost by 30-plus points

at Air Force (31) 39-70 **Lost by 25-plus points** 1/15/08 at UNLV (29) 70-41

Played an overtime game

vs. Florida, 74-83 (OT)

Won in single overtime

at New Mexico, 70-69

Lost in overtime 3/24/11 vs. Florida, 74-83 (OT)

Played a double OT game 11/26/10 vs. South Florida, 77-75 (2OT)

Played a triple OT game 2/28/98 at UTEP 76-75 W (3OT)

Won 15-straight games

Won 10-straight games

Lost 3-straight games 2004-05 (three times) last time - @ New Mexico, @ Air Force, @ Utah

Lost 4-straight games 2004-05 @ New Mexico, @ Air Force, @ Utah, UNLV

Lost 5-straight games 2004-05 @ UNM, @ AFA, @ Utah, UNLV, vs. UNM (at MWC)

Lost 9-straight games 1997-98

Lost 10-straight games

Played an NCAA tournament game 3/15/12 vs. Marquette-NCAA 2nd Round, 68-88

Won an NCAA Tournament game 3/13/12 vs. Iona-NCAA 1st Round, 78-72

 Won two NCAA Tournament games

 1980-81
 Princeton 60-51, UCLA 78-55, Notre Dame

 51-50, then lost to Virginia 60-74

 Wofford 74-66, Gonzaga 89-67

Won three NCAA Tournament games Princeton 60-51, UCLA 78-55, Notre Dame 51-50, then lost to Virginia 60-74 1980-81

Played in the NIT

vs. Baylor, 76-70 L

Won an NIT game 3/27/13 at Southern Miss 79-62 W

Won two NIT games

Washington, 90-79, Mercer 90-79, Southern Miss 79-62

Won three NIT games 2012-13 Advanced to NIT semifinals 1965-66 NIT CHAMPIONS 1950-51 NIT CHAMPIONS

Won a conference tournament

Won a regular season conference title 2010-11 Won a conference regular season outright

Defeated a ranked team 2/2/12 vs. Gonzaga (24/RV), 83-73

Defeated a ranked team at home 2/2/12 vs. Gonzaga (24/RV), 83-73

Defeated a ranked team on the road 2/26/11 at SDSU (6/4), 80-67

Was ranked in the top 25 AP Poll 3/14/11 Ranked 10th

Was ranked in the top 25 Coaches Poll

Ranked 13th Finished season ranked in the top 25 polls 2010-11 10th (AP), 13th (Coaches) **BYU BASKETBALL** 2013-14 BOX SCORES

### Official Basketball Box Score -- Game Totals -- Final Statistics Weber State vs BYU 11/08/13 7:05pm at Provo, Utah, Marriott Center

#### Weber State 72 ● 0-1

			Total	3-Ptr		Rel	ooun	ıds į							
##	Player		FG-FGA	FG-FGA	FT-FTA	Off	Def	Tot	PF	TP	Α	TO	Blk	Stl	Min
05	RICHARDSON, Jordan	*	0-4	0-4	0-0	0	1	1	1	0	3	1	0	0	28
15	BERRY, Davion	*	8-16	3-6	4-5	0	5	5	1	23	2	2	0	0	34
21	BOLOMBOY, Joel	*	4-12	0-0	3-6	6	7	13	3	11	0	1	2	0	34
30	SENGLIN, Jeremy	*	4-11	3-5	3-4	1	5	6	3	14	2	2	0	1	35
44	TRESNAK, Kyle	*	10-16	0-0	4-4	1	5	6	3	24	1	3	1	0	33
23	GITTENS, Richaud		0-1	0-0	0-2	1	1	2	2	0	1	1	0	1	10
32	WILLIAMS, Royce		0-3	0-2	0-0	0	1	1	1	0	0	0	2	0	12
35	HILL, Kyndahl		0-3	0-1	0-0	0	1	1	3	0	0	0	2	1	14
	Team					1	4	5							
	Totals		26-66	6-18	14-21	10	30	40	17	72	9	10	7	3	200

Deadball Rebounds

Doboundo

#### BYU 81 • 1-0

			Total	3-PLF		Rei	Journ	ius .							
##	Player		FG-FGA	FG-FGA	FT-FTA	Off	Def	Tot	PF	TP	Α	TO	Blk	Stl	Min
00	MIKA, Eric	*	3-6	0-0	1-2	1	4	5	4	7	2	0	3	0	24
02	CARLINO, Matt	*	10-22	1-4	1-1	3	3	6	0	22	6	2	0	2	36
03	HAWS, Tyler	*	9-21	1-2	9-12	4	9	13	2	28	1	1	0	0	36
05	COLLINSWORTH, Kyle	*	4-9	0-0	3-4	2	8	10	3	11	6	2	1	1	37
33	AUSTIN, Nate	*	1-2	0-0	0-0	1	7	8	4	2	2	0	1	0	26
12	SHARP, Josh		0-1	0-0	0-0	1	1	2	0	0	0	0	0	0	4
20	WINDER, Anson		2-5	1-2	0-0	0	0	0	1	5	1	0	0	1	17
23	HALFORD, Skyler		1-2	0-1	0-0	0	0	0	2	2	0	0	0	0	5
24	BARTLEY IV, Frank		1-2	0-0	0-1	0	0	0	3	2	0	1	0	0	5
41	WORTHINGTON, Luke		1-2	0-0	0-0	1	0	1	1	2	0	1	0	0	10
	Team					0	1	1							
	Totals		32-72	3-9	14-20	13	33	46	20	81	18	7	5	4	200

FG % 1st Half: 17-40 42.5% 2nd half: 15-32 46.9% Game: 32-72 44.4% 37G % 1st Half: 3-5 60.0% 2nd half: 0-4 0.0% Game: 3-9 33.3% FT % 1st Half: 7-10 70.0% 2nd half: 7-10 70.0% Game: 14-20 70.0%

Total 2 Dtr

Officials: Mark Cook, Michael Rapp, Matt Morales Technical fouls: Weber State-BOLOMBOY, Joel. BYU-None. Attendance: 15696

Score by periods	1st	2nd	Total
Weber State	33	39	72
BYU	44	37	81

Last FG - WSU 2nd-01:09, BYU 2nd-03:19. Largest lead - WSU None, BYU by 20 2nd-13:00.

Points Paint T/O Chance Break Bench WSU 36 9 8 6 0 8 H 12 12 10 11

Score tied - 1 time. Lead changed - 0 times.

Deadball Rebounds 3

#### Official Basketball Box Score -- Game Totals -- Final Statistics BYU vs Stanford 11/11/13 8 p.m. at Stanford, CA

#### BYU 112 • 2-0

			Total	3-Ptr		Rel	ooun	ds							
##	Player		FG-FGA	FG-FGA	FT-FTA	Off	Def	Tot	PF	TP	Α	TO	Blk	Stl	Min
00	MIKA, Eric	f	4-8	0-0	4-7	2	2	4	3	12	2	0	0	0	26
33	AUSTIN, Nate	f	5-7	1-2	1-2	3	5	8	4	12	1	0	2	1	26
02	CARLINO, Matt	g	8-16	1-4	9-12	2	3	5	3	26	3	7	0	0	22
03	HAWS, Tyler	g	10-18	2-3	9-13	1	7	8	2	31	3	1	0	3	35
05	COLLINSWORTH, Kyle	g	4-11	1-1	5-8	2	5	7	4	14	9	3	1	3	36
12	SHARP, Josh		1-1	0-0	0-0	1	0	1	1	2	0	0	0	0	4
20	WINDER, Anson		4-5	2-3	0-0	0	2	2	4	10	5	0	0	0	21
23	HALFORD, Skyler		1-2	0-0	0-0	0	1	1	0	2	0	0	0	0	8
24	BARTLEY IV, Frank		1-3	1-2	0-0	1	0	1	0	3	0	0	0	1	11
41	WORTHINGTON, Luke		0-0	0-0	0-1	0	0	0	3	0	0	0	0	0	11
	Team					2	0	2							
	Totals		38-71	8-15	28-43	14	25	39	24	112	23	11	3	8	200

FG % 1st Half: 22-41 53.7% 2nd half: 16-30 53.3% Game: 38-71 53.5% 3FG % 1st Half: 5-9 55.6% 2nd half: 3-6 50.0% Game: 8-15 53.3% FT % 1st Half: 5-11 45.5% 2nd half: 23-32 71.9% Game: 28-43 65.1% Deadball Rebounds 12,1

Rehounds

#### Stanford 103 • 1-1

		· IOCUI				Journ	us .							
##	Player	FG-FGA	FG-FGA	FT-FTA	Off	Def	Tot	PF	TP	Α	TO	Blk	Stl	Min
24	Huestis, Josh f	3-12	0-4	1-2	4	5	9	3	7	2	1	2	0	32
33	Powell, Dwight f	10-15	1-1	7-10	4	3	7	4	28	3	5	0	3	39
04	Nastic, Stefan c	1-3	0-0	2-2	0	2	2	2	4	0	1	0	1	12
05	Randle, Chasson g	12-23	2-7	7-9	2	5	7	4	33	2	3	1	1	38
21	Brown, Anthony g	4-11	2-6	6-7	2	3	5	4	16	2	4	0	0	33
02	Bright, Aaron	0-5	0-4	3-4	0	0	0	2	3	3	0	0	0	18
10	Lemons, Robbie	0-0	0-0	0-0	0	0	0	1	0	0	0	0	0	5
30	Verhoeven, Grant	0-0	0-0	0-0	0	1	1	3	0	0	0	0	0	6
40	Gage, John	4-5	4-5	0-0	2	1	3	5	12	2	2	1	0	17
	Team				3	2	5							
	Totals	34-74	9-27	26-34	17	22	39	28	103	14	16	4	5	200

Total 3-Ptr

FG % 1st Half: 15-36 41.7% 2nd half: 19-38 50.0% Game: 34-74 45.9% 3FG % 1st Half: 2-11 18.2% 2nd half: 7-16 43.8% Game: 9-27 33.3% FT % 1st Half: 14-18 77.8% 2nd half: 12-16 75.0% Game: 26-34 76.5%

Officials: Ken Ditty, David Hall, Deron White Technical fouls: BYU-None. Stanford-None. Attendance: 5994

Score by periods	1st	2nd	Total
BYU	54	58	112
Stanford	46	57	103

Last FG - BYU 2nd-02:11, STAN 2nd-00:08. Largest lead - BYU by 19 2nd-06:30, STAN by 3 1st-18:05.

Score tied - 5 times. Lead changed - 1 time.

### Official Basketball Box Score -- Game Totals -- Final Statistics Mount St. Mary's vs BYU 11/15/13 7:30 pm at Provo, Utah, Marriott Center

### Mount St. Mary's 76 ● 0-3, 0-0

		Total	3-PLF		Rei	Journ	us .							
##	Player	FG-FGA	FG-FGA	FT-FTA	Off	Def	Tot	PF	TP	Α	ТО	Blk	Stl	Min
02	ASHE, Byron *	4-10	3-9	0-0	1	0	1	3	11	0	0	0	1	25
03	PRESCOTT, Sam *	3-8	1-4	0-1	1	1	2	4	7	0	0	0	1	20
13	KRAJINA, Kristijan *	2-4	0-0	0-1	0	2	2	5	4	0	1	0	1	14
15	GRAVES, Gregory *	3-6	1-3	0-1	0	2	2	4	7	0	0	2	1	22
23	NORFLEET, Julian *	7-14	2-4	1-2	0	3	3	1	17	6	2	1	0	27
04	NWANDU, Khalid	0-1	0-0	3-4	2	2	4	2	3	6	2	0	2	20
05	McMANIMON, Liam	0-2	0-2	0-0	0	1	1	1	0	0	0	0	0	3
11	MILLER, Will	2-10	2-10	0-0	1	3	4	3	6	0	1	0	0	22
22	WHACK, Rashad	5-15	3-8	6-6	1	5	6	3	19	1	4	0	4	26
50	DANAHER, Taylor	0-0	0-0	2-3	1	4	5	2	2	0	0	2	0	21
	Team				2	0	2							
	Totals	26-70	12-40	12-18	9	23	32	28	76	13	10	5	10	200

Total 3-Ptr

### BYU 108 • 3-0, 0-0

		1 Octai	310		1100	Journ	ius							
##	Player	FG-FGA	FG-FGA	FT-FTA	Off	Def	Tot	PF	TP	Α	TO	Blk	Stl	Min
00	MIKA, Eric *	9-10	0-0	2-4	2	2	4	3	20	1	1	2	0	21
02	CARLINO, Matt *	3-13	2-6	2-4	1	5	6	3	10	8	3	1	3	25
05	COLLINSWORTH, Kyle *	5-7	1-1	2-4	0	10	10	1	13	4	1	0	1	32
20	WINDER, Anson *	9-12	2-4	2-4	0	3	3	2	22	6	1	0	1	30
33	AUSTIN, Nate *	1-2	1-1	2-2	3	6	9	3	5	3	2	1	1	25
12	SHARP, Josh	0-1	0-0	2-2	1	4	5	0	2	0	0	1	0	9
13	JOHNSTON, Andrew	0-0	0-0	1-2	0	1	1	1	1	1	0	0	0	3
23	HALFORD, Skyler	6-11	1-5	2-3	0	1	1	4	15	1	1	0	0	26
24	BARTLEY IV, Frank	6-7	1-1	3-3	2	5	7	2	16	1	1	0	1	19
41	WORTHINGTON, Luke	2-5	0-0	0-2	0	1	1	0	4	1	2	0	0	7
45	PINGREE, Graham	0-0	0-0	0-0	0	1	1	1	0	0	0	0	0	3
	Team				3	1	4							
	Totals	41-68	8-18	18-30	17	40	52	20	108	26	12	5	7	200

Rehounds

FG % 1st Half: 18-35 51.4% 2nd half: 23-33 69.7% Game: 41-68 60.3% 3FG % 1st Half: 6-12 50.0% 2nd half: 2-6 33.3% Game: 8-18 44.4% FT % 1st Half: 12-17 70.6% 2nd half: 6-13 46.2% Game: 18-30 60.0% Officials: Hal Lusk, K.C. Ely, Byron Jarrett Technical fouls: Mount St. Mary's-None. BYU-None. Attendance: 16481 CBE Hall of Fame Classic

 
 Score by periods
 1st
 2nd
 Total

 Mount St. Mary's
 34
 42
 76

 BYU
 54
 54
 108
 BYU

Last FG - MOUNT 2nd-01:32, BYU 2nd-01:37. Largest lead - MOUNT by 2 1st-19:18, BYU by 36 2nd-04:57.

Off 2nd Fast T/O Chance Break Bench 13 9 0 30 16 12 24 38

Score tied - 2 times. Lead changed - 5 times.

### Official Basketball Box Score -- Game Totals -- Final Statistics Colorado Mesa vs BYU 11/16/13 7:30 pm at Provo, Utah, Marriott Center

### Colorado Mesa 60 • 0-3, 0-0

CO	iorado mesa 60 • 0-3, 0	,-(	,												
			Total	3-Ptr		Rel	ooun	ds							
##	Player		FG-FGA	FG-FGA	FT-FTA	Off	Def	Tot	PF	TP	Α	TO	Blk	Stl	Min
04	Landon Vermeer	*	6-13	5-8	6-6	2	0	2	3	23	2	2	0	0	32
13	Jon Orr	*	2-5	2-5	3-8	0	5	5	3	9	0	1	2	0	27
23	Ryan Stephan	*	1-6	0-1	2-4	2	3	5	5	4	0	4	0	0	16
31	Joe Kiely	*	0-5	0-1	0-0	0	6	6	2	0	7	2	0	1	31
32	Mike Melillo	*	3-6	1-2	0-2	0	3	3	3	7	0	0	0	0	23
00	Kane Gunther		0-1	0-1	0-0	0	1	1	0	0	0	0	0	0	3
15	Clay Kame		0-1	0-0	3-4	0	3	3	3	3	3	3	0	3	17
20	Jerry Duckworth		4-7	1-4	3-3	1	2	3	5	12	0	5	0	0	14
21	Carlos Perez		0-3	0-0	0-0	0	2	2	2	0	0	1	0	0	18
22	Daniel Estes		0-0	0-0	0-0	0	0	0	1	0	1	2	0	0	8
24	Mac Alexander		0-0	0-0	0-0	0	0	0	0	0	0	0	0	0	2
33	Nate Hawley		0-1	0-1	0-0	0	0	0	0	0	0	0	0	0	1
35	Jake Ames		0-0	0-0	0-0	0	0	0	0	0	0	0	0	0	1
42	Taylor Shaffer		0-0	0-0	0-0	0	0	0	0	0	0	0	0	0	1
50	Trevor VanTassel		1-1	0-0	0-0	0	0	0	1	2	0	0	0	0	6
	Team					1	3	4							
	Totals		17-49	9-23	17-27	6	28	34	28	60	13	20	2	4	200

Pohoundo

FG % 1st Half: 10-22 45.5% 2nd half: 7-27 25.9% Game: 17-49 34.7% Game: 9-23 39.1% FT % 1st Half: 3-8 37.5% 2nd half: 4-13 73.7% Game: 17-27 63.0%

Total 3-Dtr

### BYU 84 • 4-0, 0-0

			Total	, 3=PU		Rei	Journ	us .							
##	Player		FG-FGA	FG-FGA	FT-FTA	Off	Def	Tot	PF	TP	Α	TO	Blk	Stl	Min
00	MIKA, Eric	*	3-5	0-0	5-7	2	1	3	4	11	0	0	0	2	19
02	CARLINO, Matt	*	5-17	0-6	6-8	1	4	5	0	16	3	2	1	2	32
05	COLLINSWOKTH, Kyle	*	5-11	1-3	4-7	2	4	6	2	15	6	1	0	4	33
20	WINDER, Anson	*	4-14	0-7	6-6	1	4	5	2	14	1	0	0	1	27
33	AUSTIN, Nate	*	2-2	0-0	0-2	3	9	12	3	4	2	1	2	0	31
12	SHARP, Josh		0-0	0-0	0-0	0	4	4	0	0	0	0	0	0	8
13	JOHNSTON, Andrew		0-1	0-1	0-0	0	1	1	1	0	0	1	0	0	3
23	HALFORD, Skyler		4-7	0-2	4-4	0	2	2	1	12	1	2	0	1	22
24	BARTLEY IV, Frank		2-4	0-2	6-7	1	2	3	3	10	1	0	0	2	17
41	WORTHINGTON, Luke		1-1	0-0	0-2	0	0	0	3	2	0	0	0	0	7
45	PINGREE, Graham		0-0	0-0	0-0	0	0	0	0	0	0	0	0	0	1
	Team					2	1	3							
	Totals	7	26-62	1-21	31-43	12	32	44	19	84	14	7	3	12	200

FG % 1st Half: 11-28 39.3% 2nd half: 15-34 44.1% Game: 26-62 41.9% 3FG % 1st Half: 0-9 0.0% 2nd half: 1-12 8.3% Game: 1-21 4.8% FT % 1st Half: 14-16 87.5% 2nd half: 17-27 63.0% Game: 31-43 72.1%

Officials: Terry Davis, Toby Martinez, Pat Boeh Technical fouls: Colorado Mesa-None. BYU-None. Attendance: 16018 CBE HALL OF FAME CLASSIC

Score by periods
Colorado Mesa 
 1st
 2nd
 Total

 28
 32
 60

 36
 48
 84
 BYU

Last FG - CMU 2nd-02:24, BYU 2nd-00:30. Largest lead - CMU by 2 1st-15:42, BYU by 28 2nd-12:16.

| In Off 2nd Fast | Points | Paint | T/O | Chance Break | Bench | CMU | 12 | 4 | 6 | 17 | BYU | 42 | 23 | 21 | 4 | 24 | Score tied - 4 times

Lead changed - 2 times.

**BYU BASKETBALL** 2013-14 BOX SCORES

### Official Basketball Box Score -- Game Totals -- Final Statistics Iowa State vs BYU 11/20/13 7:35 pm at Provo, Utah, Marriott Center

#### Iowa State 90 ● 4-0, 0-0

		Total	3-Ptr		Reb	ooun	ıds į							
##	Player	FG-FGA	FG-FGA	FT-FTA	Off	Def	Tot	PF	TP	Α	TO	Blk	Stl	Min
03	Ejim, Melvin *	8-15	3-6	2-2	0	4	4	5	21	3	4	0	1	28
21	Thomas, Matt *	5-8	2-5	0-0	1	5	6	2	12	0	3	0	2	34
22	Hogue, Dustin *	4-6	0-0	0-0	2	8	10	5	8	1	0	2	1	33
31	Niang, Georges *	9-19	1-5	0-0	0	5	5	3	19	8	2	1	0	36
50	Kane, DeAndre *	9-15	0-2	3-4	3	8	11	3	21	3	3	0	2	28
11	Morris, Monté	0-3	0-2	3-5	0	0	0	2	3	1	1	0	0	13
15	Long, Naz	1-4	1-4	2-4	0	1	1	0	5	0	0	0	0	21
23	Bluford, K.J.	0-0	0-0	0-0	0	0	0	0	0	0	0	0	0	0+
42	Edozie, Daniel	0-0	0-0	1-2	1	1	2	0	1	0	0	1	0	7
	Team				1	6	7							
	Totals	36-70	7-24	11-17	8	38	46	20	90	16	13	4	6	200

Deadball Rebounds 2,1

#### BYU 88 • 4-1, 0-0

			lotai	3-Ptr		Ker	ooun	as .							
##	Player		FG-FGA	FG-FGA	FT-FTA	Off	Def	Tot	PF	TP	Α	TO	Blk	Stl	Min
00	MIKA, Eric	*	8-15	0-0	1-4	5	4	9	3	17	2	1	1	0	32
02	CARLINO, Matt	*	9-20	1-5	0-0	1	3	4	1	19	7	0	0	4	29
03	HAWS, Tyler	*	6-19	1-3	7-8	1	2	3	3	20	0	3	0	1	33
05	COLLINSWORTH, Kyle	*	4-12	0-0	3-4	1	8	9	2	11	4	0	0	0	34
33	AUSTIN, Nate	*	3-5	0-1	0-0	5	8	13	4	6	0	2	1	2	35
20	WINDER, Anson		2-7	1-3	1-2	1	2	3	0	6	2	2	1	1	21
23	HALFORD, Skyler		2-2	1-1	0-0	0	0	0	0	5	0	0	0	0	5
24	BARTLEY IV, Frank		2-3	0-1	0-2	0	1	1	2	4	0	0	0	0	8
41	WORTHINGTON, Luke		0-1	0-0	0-0	0	0	0	0	0	0	0	0	0	3
	Team					0	2	2							
	Totals		36-84	4-14	12-20	14	30	44	15	88	15	8	3	8	200

FG % 1st Half: 22-47 46.8% 2nd half: 14-37 37.8% Game: 36-84 42.9% 3FG % 1st Half: 2-8 25.0% 2nd half: 2-6 33.3% Game: 4-14 28.6% FT % 1st Half: 1-3 33.3% 2nd half: 11-17 64.7% Game: 12-20 60.0%

Officials: Micahel Reed, Gregory Nixon, Ken Ditty Technical fouls: Iowa State-Kane, DeAndre. BYU-None. Attendance: 15808 ISU #50 called for Flagrant 2 and disqualified

Score by periods	1st	2nd	Total
Iowa State	42	48	90
BYU	47	41	88

Last FG - ISU 2nd-01:23, BYU 2nd-00:35. Largest lead - ISU by 5 1st-17:51, BYU by 12 1st-05:53.

 Off
 2nd
 Fast

 T/O
 Chance
 Break
 Bench

 10
 10
 10
 9

 20
 11
 8
 15

Deadball Rebounds 3

Score tied - 4 times. Lead changed - 6 times.

### Official Basketball Box Score -- Game Totals -- Final Statistics 11/25/13 6:30 p.m. at Kansas City, Mo. - Sprint Center

#### BYU 86 • 5-1

			Total	3-Ptr		Re	boun	ids							
##	Player		FG-FGA	FG-FGA	FT-FTA	Off	Def	Tot	PF	TP	Α	TO	Blk	StI	Min
00	MIKA, Eric	f	6-14	0-0	3-4	1	6	7	4	15	2	1	0	2	26
33	AUSTIN, Nate	f	0-2	0-0	2-2	1	3	4	4	2	0	1	1	2	22
02	CARLINO, Matt	g	7-16	5-7	1-2	1	5	6	2	20	6	4	0	2	34
03	HAWS, Tyler	g	7-16	2-2	9-10	1	4	5	2	25	2	2	0	0	37
05	COLLINSWORTH, Kyle	g	5-9	0-0	3-5	0	8	8	4	13	5	6	0	1	35
20	WINDER, Anson		0-0	0-0	0-0	0	1	1	1	0	1	0	0	0	13
23	HALFORD, Skyler		0-0	0-0	0-0	0	0	0	2	0	0	0	0	0	2
24	BARTLEY IV, Frank		3-3	3-3	2-5	0	4	4	2	11	2	2	1	0	26
41	WORTHINGTON, Luke		0-2	0-0	0-0	0	1	1	2	0	0	0	0	0	5
	Team					3	1	4							
	Totals		28-62	10-12	20-28	7	33	40	23	86	18	16	2	7	200

FG % 1st Half: 16-35 45.7% 2nd half: 12-27 44.4% Game: 28-62 45.2% 3FG % 1st Half: 7-9 77.8% 2nd half: 3-3 100.0 Game: 10-12 83.3% FT % 1st Half: 4-6 66.7% 2nd half: 16-22 72.7% Game: 20-28 71.4%

Rebounds

Total 3-Ptr

#### Texas 82 • 4-1

##	Player	FG-FGA	FG-FGA	FT-FTA	Off	Def	Tot	PF	TP	Α	TO	Blk	Stl	Min
10	Holmes, Jonathan f	4-8	0-1	2-3	4	6	10	2	10	0	1	1	2	31
55	Ridley, Cameron c	4-7	0-0	4-8	4	6	10	2	12	1	3	6	1	29
01	Taylor, Isaiah g	0-5	0-1	7-10	1	1	2	1	7	3	3	0	0	23
02	Holland, Demarcus g	3-11	1-3	0-0	1	4	5	4	7	5	3	0	3	38
05	Croaker, Damarcus g	4-11	3-9	3-3	0	4	4	2	14	0	1	0	0	17
00	Yancy, Kendal	1-2	0-1	0-0	0	1	1	0	2	0	0	0	0	3
03	Felix, Javan	6-18	2-7	3-5	0	3	3	3	17	4	0	0	4	35
21	Lammert, Connor	0-1	0-1	0-0	0	3	3	4	0	0	0	0	0	10
24	Walker, Martez	1-2	0-1	0-0	0	1	1	0	2	0	1	0	0	2
44	Ibeh, Prince	5-9	0-0	1-2	5	1	6	4	11	0	1	2	2	12
	Team				2	0	2							
	Totals	28-74	6-24	20-31	17	30	47	22	82	13	13	9	12	200

FG % 1st Half: 14-39 35.9% 2nd half: 14-35 40.0% Game: 28-74 37.8% 3F6 % 1st Half: 2-12 16.7% 2nd half: 4-12 33.3% Game: 62-4 25.0% FT % 1st Half: 12-19 63.2% 2nd half: 8-12 66.7% Game: 20-31 64.5%

Officials: Kelly Self, Kipp Kissinger, Terry Oglesby Technical fouls: BYU-None. Texas-None. Attendance: 7682 Game one of CBE Hall of Fame Classic.

Score by periods	1st	2nd	Total
BYU	43	43	86
Texas	42	40	82

Last FG - BYU 2nd-00:43, UT 2nd-00:19. Largest lead - BYU by 9 1st-13:38, UT by 5 2nd-10:59.

### Official Basketball Box Score -- Game Totals -- Final Statistics BYU vs Wichita State 11/26/13 9:20 p.m. at Kansas City, Mo. - Sprint Center

Total 3-Ptr

#### BYU 62 • 5-2

			Total	J-F U		IVE	Journ	ius							
##	Player		FG-FGA	FG-FGA	FT-FTA	Off	Def	Tot	PF	TP	Α	TO	Blk	Stl	Min
00	MIKA, Eric	f	3-6	0-0	4-6	1	0	1	4	10	1	1	0	0	25
33	AUSTIN, Nate	f	0-1	0-0	0-0	2	10	12	3	0	0	2	1	1	29
02	CARLINO, Matt	g	7-19	4-9	3-5	0	6	6	2	21	2	2	0	1	39
03	HAWS, Tyler	g	3-15	0-3	11-11	1	2	3	2	17	1	3	0	2	38
05	COLLINSWORTH, Kyle	g	2-6	0-0	2-6	2	7	9	4	6	3	4	0	1	31
12	SHARP, Josh		0-0	0-0	0-0	0	0	0	0	0	0	0	0	0	2
20	WINDER, Anson		0-1	0-1	0-0	0	0	0	2	0	0	0	0	0	7
23	HALFORD, Skyler		0-2	0-2	1-2	0	0	0	1	1	0	0	0	0	5
24	BARTLEY IV, Frank		3-8	1-5	0-0	2	1	3	1	7	0	0	0	0	20
41	WORTHINGTON, Luke		0-0	0-0	0-0	0	1	1	2	0	0	1	0	0	4
	Team					5	2	7							
	Totals		18-58	5-20	21-30	13	29	42	21	62	7	13	1	5	200

Rehounds

FG % 1st Half: 12-28 42.9% 2nd half: 6-30 20.0% Game: 18-58 31.0% 3FG % 1st Half: 5-10 50.0% 2nd half: 0-10 0.0% Game: 5-20 25.0% FT % 1st Half: 7-13 53.8% 2nd half: 14-17 82.4% Game: 21-30 70.0%

### Wichita State 75 • 7-0

			rotai	3-Ptr		Kei	ooun	as							
##	Player	l	FG-FGA	FG-FGA	FT-FTA	Off	Def	Tot	PF	TP	Α	TO	Blk	Stl	Min
11	Early, Cleanthony f	Ŧ	4-14	0-3	4-5	1	5	6	3	12	3	4	0	2	35
20	Coleby, Kadeem	:	2-4	0-0	0-0	2	2	4	1	4	0	0	0	0	11
23	VanVleet, Fred	3	5-10	2-4	0-0	1	3	4	3	12	3	0	1	1	34
31	Baker, Ron g	3	5-16	2-11	11-11	1	6	7	4	23	3	0	2	2	33
32	Cotton, Tekele	3	3-6	1-3	0-0	2	4	6	4	7	3	0	0	0	23
00	Lufile, Chadrack	1	0-0	0-0	0-0	1	1	2	2	0	0	3	1	0	11
01	Green, Derail		0-0	0-0	0-0	0	0	0	0	0	0	0	0	0	0+
03	Wessel, Evan	1	0-1	0-1	0-0	1	1	2	2	0	0	0	0	0	9
05	Bush, Zach		0-0	0-0	0-0	0	0	0	0	0	0	0	0	0	0+
12	Carter, Darius	1	3-9	0-0	3-5	2	3	5	1	9	0	1	1	0	21
14	Simon, John Robert		0-0	0-0	1-2	0	0	0	0	1	0	0	0	0	0+
15	Wiggins, Nick	1	2-8	1-6	2-2	3	5	8	3	7	1	3	1	1	23
	Team					1	1	2							
	Totals	Т	24-68	6-28	21-25	15	31	46	23	75	13	11	6	6	200

FG % 1st Half: 13-39 33.3% 2nd half: 11-29 37.9% Game: 24-68 35.3% 3FG % 1st Half: 3-17 17.6% 2nd half: 3-11 27.3% Game: 6-28 21.4% FT % 1st Half: 5-7 71.4% 2nd half: 16-18 88.9% Game: 21-25 84.0% Deadball Rebounds 3,1

Officials: Duke Edsall, Rick Crawford, Ray Natili Technical fouls: BYU-TEAM. Wichita State-None. Attendance: 8324 Championship Game of 2013 CBE Hall of Fame Classic. #33 for BYU ejected for Flagrant #2 Foul with :45.3 left in game.

Score by periods	1st	2nd	Total
BYU	36	26	62
Wichita State	34	41	75

Last FG - BYU 2nd-08:37, WSU 2nd-01:30. Largest lead - BYU by 13 1st-12:59, WSU by 13 2nd-00:24.

Off 2nd Fast T/O Chance Break Bench 8 8 3 8 11 17 0 17 WSU

Official Basketball Box Score -- Game Totals -- Final Statistics Utah State vs BYU 11/30/13 7:05 pm at Salt Lake City, EnergySolutions Arena

Total 3-Ptr

### Utah State 74 ● 5-1, 0-0

05         SHAW, Jarred         *         6-13         0-0         0-0         2         2 11         13         4         12         3         3         1         1           13         MEDLIN, Preston         *         3-12         2-7         2-4         0         3         3         1         7         3         1         2           20         ROLAND, TeNale         *         0-2         2-0         0         0         1         2         0         2         1         0         0           21         BUTTERFIELD, Spencer         *         8-15         4-8         0-0         1         6         7         4         20         0         4         1         1           23         DAVIS, Kyle         *         7-11         0-0         2-2         4         5         9         2         16         3         2         1         1           20         DAVIS, Marcel         3-5         1-2         0-0         0         0         0         0         0         0         0         0         0         0         0         0         0         0         0         0         0																
3   MEDLIN, Preston   3-12   2-7   2-4   0   3   3   3   10   7   3   0   1	#	# Player		FG-FGA	FG-FGA	FT-FTA	Off	Def	Tot	PF	TP	Α	TO	Blk	Stl	Min
13   27   27   27   27   27   27   27   2	05	SHAW, Jarred	*	6-13	0-0	0-0	2	11	13	4	12	3	3	1	1	30
21 BUTTERFIELD, Spencer * 8-15 4-8 0-0 1 6 7 4 20 0 4 1 1 2 2 3 DAVIS, Kyle * 7-11 0-0 2-2 4 5 5 9 2 16 3 2 1 1 2 3 DAVIS, Marcel 3-5 1-2 0-0 0 0 0 1 7 3 1 0 0 2 0 1 2 2 2 2 2 2 2 2 2 2 2 2 2 2	13	MEDLIN, Preston	*	3-12	2-7	2-4	0	3	3	3	10	7	3	0	1	35
23 DAVIS, Kyle * 7-11 0-0 2-2 4 5 9 2 16 3 2 1 1 1 0 0 DAVIS, Marcel 3-5 1-2 0-0 0 0 0 1 7 3 1 0 0 2 1 1 1 0 0 1 1 1 1 0 1 1 0 1 1 1 1	20	ROLAND, TeNale	*	0-3	0-2	0-0	0	1	1	2	0	2	1	0	0	20
00 DAVIS, Marcel         3-5         1-2         0-0         0         0         1         7         3         1         0         0           01 CLIFFORD, Ben         0-0         0-0         0-0         0         0         1         0         0         0         0           12 BERGER, Danny         0-1         0-1         0-1         0-0         0	21	BUTTERFIELD, Spencer	*	8-15	4-8	0-0	1	6	7	4	20	0	4	1	1	33
01 CLIFFORD, Ben 0-0 0-0 0-0 0 0 0 1 0 0 0 0 0 0 1 1 0 0 0 0	23	DAVIS, Kyle	*	7-11	0-0	2-2	4	5	9	2	16	3	2	1	1	29
12     BERGER, Danny     0-1     0-1     0-0     0	00	DAVIS, Marcel		3-5	1-2	0-0	0	0	0	1	7	3	1	0	0	20
14 MOORE, Jalen     3-5     1-2     0-0     1     2     3     0     7     1     2     0     0       24 MCGLASTON, JoJo     0-0     0-0     0-0     0	01	CLIFFORD, Ben		0-0	0-0	0-0	0	0	0	1	0	0	0	0	0	3
24 MCGLASTON, JoJo 0-0 0-0 0-0 0 0 0 0 0 0 0 0 0 0 0 0 0	12	BERGER, Danny		0-1	0-1	0-0	0	0	0	0	0	0	0	0	0	2
25 STONE, Jordan 1-1 0-0 0-0 1 0 1 0 2 0 0 0 0 1 Team	14	MOORE, Jalen		3-5	1-2	0-0	1	2	3	0	7	1	2	0	0	16
	24	MCGLASTON, JoJo		0-0	0-0	0-0	0	0	0	0	0	0	0	0	0	2
	25	STONE, Jordan		1-1	0-0	0-0	1	0	1	0	2	0	0	0	0	10
Totals 31-66 8-22 4-6 11 28 39 17 74 19 16 3 4 20		Team					2	0	2							
		Totals		31-66	8-22	4-6	11	28	39	17	74	19	16	3	4	200

Rebounds

FG % 1st Half: 19-32 59.4% 2nd half: 12-34 35.3% Game: 31-66 47.0% 3FG % 1st Half: 5-11 45.5% 2nd half: 3-11 27.3% Game: 8-2 36.4% FT% 1st Half: 1-2 50.0% 2nd half: 3-4 75.0% Game: 4-6 66.7% Deadball Rebounds 1

#### BYU 85 • 6-2, 0-0

			IULai	3=PU		. Rei	Journ	us .							
##	Player		FG-FGA	FG-FGA	FT-FTA	Off	Def	Tot	PF	TP	Α	TO	Blk	Stl	Min
00	MIKA, Eric	*	7-12	0-0	1-1	5	4	9	1	15	1	2	0	1	34
02	CARLINO, Matt	*	7-17	0-4	4-6	2	2	4	1	18	2	2	0	2	35
03	HAWS, Tyler	*	6-13	1-5	8-8	0	2	2	2	21	3	1	0	2	34
05	COLLINSWORTH, Kyle	*	3-7	0-0	1-4	4	9	13	2	7	8	1	2	2	38
33	AUSTIN, Nate	*	1-2	0-0	0-0	2	1	3	0	2	1	1	0	1	25
20	WINDER, Anson		0-0	0-0	0-0	0	0	0	1	0	1	0	0	0	1
23	HALFORD, Skyler		4-7	0-1	0-0	0	1	1	2	8	1	0	0	1	13
24	BARTLEY IV, Frank		4-11	1-2	5-8	0	5	5	0	14	1	0	1	1	20
	Team					0	1	1							
	Totals		32-69	2-12	19-27	13	25	38	9	85	18	7	3	10	200

FG % 1st Half: 16-35 45.7% 2nd half: 16-34 47.1% Game: 32-69 46.4% 376 % 1st Half: 1-7 14.3% 2nd half: 1-5 20.0% Game: 2-12 16.7% FT % 1st Half: 6-9 66.7% 2nd half: 13-18 72.2% Game: 19-27 70.4%

Total 2 Dtr

Officials: Mike Reed, Mike Scyphers, Tommy Nunez Technical fouls: Utah State-TEAM. BYU-None. Attendance: 18235

Score by periods	1st	2nd	Total
Utah State	44	30	74
BYU	39	46	85

Last FG - USU 2nd-00:49, BYU 2nd-03:56. Largest lead - USU by 6 2nd-15:11, BYU by 12 2nd-03:39.

BYU BASKETBALL **2013-14 BOX SCORES** 

Official Basketball Box Score -- Game Totals -- Final Statistics North Texas vs BYU 12/03/13 7:05 pm at Provo, Utah, Marriott Center

Total 3-Ptr

#### North Texas 67 • 5-4, 0-0

			Total	3-Ptr		Rel	oour	nds							
##	Player		FG-FG	FG-FG	FT-FT	Of	De	To	PF	TP	Α	Т	Ы	Stl	Min
00	VAUGHNS, Vertrail	*	4-14	1-5	0-0	0	3	3	2	9	3	2	0	1	24
03	WILLIAMS, Alzee	*	3-7	0-0	0-3	1	2	3	1	6	0	1	0	1	30
05	JONES, Chris	*	3-12	0-0	3-5	0	2	2	3	9	6	3	0	0	21
33	VOSS, Colin	*	1-4	0-0	0-0	1	2	3	2	2	0	0	0	1	31
44	COLEMAN, Keith	*	2-3	0-0	1-2	2	4	6	3	5	0	3	3	0	29
01	ANIEFIOK, Maurice		4-7	3-5	0-0	0	6	6	4	11	2	1	1	0	11
02	WALTON, Brandan		1-7	1-5	0-0	0	4	4	3	3	0	0	0	0	20
04	FLANNIGAN, Armani		3-3	0-0	0-0	0	1	1	0	6	0	0	1	1	5
21	TAYLOR, T.J.		4-8	1-3	0-2	1	0	1	2	9	2	1	0	2	19
23	WILLIAMS, Jordan		3-14	0-5	1-2	3	2	5	0	7	0	1	0	2	10
	Team					0	4	4							
	Totals		28-79	6-23	5-14	8	30	38	20	67	13	12	5	8	200

FG % 1st Half 16-4 39.0 3FG % 1st Ha 3-12 25.0 FT % 1st Half 0-2 0.0% 2nd half 12-3 2nd half 3-11 2nd half 5-12 Deadball Rebounds Game: 6-23 Game: 5-14

Rehounds

#### BYU 97 • 7-2, 0-0

			. 1000	5 1 11			Jour	ius ,								
##	Player		FG-FG	FG-FG	FT-FT	Of	De	То	PF	TP	Α	Т	ВІ	Stl	Min	
00	MIKA, Eric	*	7-16	0-0	3-5	5	6	11	1	17	0	1	1	0	29	
02	CARLINO, Matt	*	2-11	0-2	1-2	0	10	10	1	5	11	7	0	3	29	
03	HAWS, Tyler	*	9-12	1-2	4-4	1	3	4	2	23	1	1	0	0	29	
05	COLLINSWORTH, Kyl	*	8-12	0-0	1-1	2	3	5	3	17	6	3	0	1	25	
33	AUSTIN, Nate	*	3-6	0-0	4-5	2	11	13	4	10	2	2	3	1	29	
12	SHARP, Josh		0-0	0-0	0-0	1	4	5	0	0	0	1	0	0	3	
13	JOHNSTON, Andrew		0-1	0-1	0-0	0	0	0	0	0	0	0	0	0	2	
20	WINDER, Anson		2-2	0-0	0-0	0	2	2	1	4	2	0	0	0	14	
23	HALFORD, Skyler		5-7	3-5	3-4	0	2	2	2	16	1	0	0	0	20	
24	BARTLEY IV, Frank		1-8	0-2	1-2	1	2	3	1	3	1	0	1	2	13	
41	WORTHINGTON, Luke		1-2	0-0	0-1	0	2	2	0	2	0	0	0	0	6	
45	PINGREE, Graham		0-0	0-0	0-0	0	0	0	0	0	0	0	0	0	1	
	Team					1	2	3								
	Totals		38-77	4-12	17-24	13	47	60	15	97	24	15	5	7	200	
	% 1st Half 17-3 48.6		2nd half		50.0		me:	38-		49.4						Deadball
	% 1st Ha 2-6 33.3		2nd half		33.3		me:	4-1		33.3						Rebounds
FT	% 1st Half 6-9 66.7		2nd half	11-1	73.3	Ga	me:	17-	-2	70.8						3

Officials: Michael Greenstein, Michael Scyphers, Rob Rorke Technical fouls: North Texas-None. BYU-None. Attendance: 13908

Score by periods	1st	2nd	Total
North Texas	35	32	67
BYU	42	55	97

Last FG - NT 2nd-00:41, BYU 2nd-00:30. Largest lead - NT by 5 1st-18:01, BYU by 30 2nd-02:55.

Points Paint NT 30 BYU 58 Off 2nd Fast T/O Chance Break Bench 12 5 2 36 18 13 26 25

### Official Basketball Box Score -- Game Totals -- Final Statistics Brigham Young vs Massachusetts 12/07/13 1:30 PM at Springfield, Mass. (Mass Mutual Center)

#### Brigham Young 96 • 7-3

			Total	3-Ptr		Rel	ooun	ıds .							
##	Player		FG-FGA	FG-FGA	FT-FTA	Off	Def	Tot	PF	TP	Α	TO	Blk	Stl	Min
00	MIKA, Eric	f	6-11	0-0	6-7	5	3	8	4	18	0	0	0	1	28
33	AUSTIN, Nate	f	0-0	0-0	0-0	1	4	5	5	0	2	0	0	0	19
02	CARLINO, Matt	g	9-18	1-5	4-4	0	3	3	2	23	6	1	0	0	28
03		g	9-16	1-3	6-6	1	2	3	4	25	1	2	1	0	35
05	COLLINSWORTH, Kyle	g	4-9	2-3	4-7	1	6	7	3	14	3	5	0	0	37
12	SHARP, Josh		0-0	0-0	0-0	0	1	1	0	0	0	1	0	0	2
20	WINDER, Anson		0-1	0-0	0-0	0	1	1	1	0	0	0	0	0	6
23	HALFORD, Skyler		1-3	0-0	0-1	0	1	1	1	2	2	0	0	1	14
24	BARTLEY IV, Frank		4-10	0-2	6-8	1	1	2	2	14	1	1	0	1	24
41	WORTHINGTON, Luke		0-0	0-0	0-0	0	0	0	2	0	0	1	0	0	7
	Team					2	0	2							
	Totals		33-68	4-13	26-33	11	22	33	24	96	15	11	1	3	200

FG % 1st Half: 14-28 50.0% 2nd half: 19-40 47.5% Game: 33-68 48.5% 3FG % 1st Half: 2-6 33.3% 2nd half: 2-7 28.6% Game: 4-13 30.8% FT % 1st Half: 11-14 78.6% 2nd half: 15-19 78.9% Game: 26-33 78.8%

Total 3-Ptr

Massachusetts 105 ● 8-0

##	Player		FG-FGA	FG-FGA	FT-FTA	Off	Def	Tot	PF	TP	Α	ТО	Blk	Stl	Min
22	CARTER, Sampson	f	7-10	1-3	5-6	1	2	3	5	20	1	4	0	0	30
34	PUTNEY, Raphiael	f	4-7	3-6	4-5	0	2	2	3	15	1	1	0	0	22
25	LALANNE, Cady	С	2-3	0-0	1-1	0	3	3	4	5	0	2	2	0	21
02	GORDON, Derrick	g	4-9	0-1	2-4	0	2	2	1	10	6	2	0	2	36
03	WILLIAMS, Chaz	g	9-14	5-7	9-9	1	2	3	3	32	15	1	0	0	34
00	DYSON, Demetrius		0-0	0-0	0-0	0	1	1	1	0	0	0	0	0	3
01	ESHO, Maxie		6-10	0-1	0-0	0	6	6	3	12	0	2	2	2	26
05	SANTEE, Clyde		0-0	0-0	0-0	0	0	0	0	0	0	0	0	0	0+
11	BERGANTINO, Tyler		0-0	0-0	0-0	0	1	1	4	0	0	0	2	0	11
12	DAVIS, Trey		3-10	0-5	5-6	0	3	3	0	11	6	2	0	0	17
24	BERGER, Seth		0-0	0-0	0-0	0	0	0	0	0	0	0	0	0	0+
	Team					2	3	5							
	Totals		35-63	9-23	26-31	4	25	29	24	105	29	14	6	4	200

Rebounds

FG % 1st Halfr. 18-34 52.9% 2nd half: 17-29 58.6% Game: 35-63 55.6% 3FG % 1st Halfr. 5-15 33.3% 2nd half: 4-8 50.0% Game: 9-23 39.1% FT % 1st Halfr. 11-13 84.6% 2nd half: 15-18 83.3% Game: 26-31 83.9%

Officials: Tony Crisp, Damon Williams, Ty Meixsell Technical fouls: Brigham Young-MIKA, Eric; HAWS, Tyler. Massachusetts-WILLIAMS, Chaz. Attendance: 7331

Sellout

Score by periods	1st	2nd	Total
Brigham Young	41	55	96
Massachusetts	52	53	105

Last FG - BYU 2nd-00:13, UMASS 2nd-02:41. Largest lead - BYU by 5 1st-16:20, UMASS by 17 2nd-05:25.

Deadball Rebounds 5,2

Deadball

Rebounds 5,1

Score tied - 1 time. Lead changed - 1 time.

### Official Basketball Box Score -- Game Totals -- Final Statistics Prairie View A&M vs BYU 12/11/13 7:05 pm at Provo, Utah, Marriott Center

### Prairie View A&M 52 ● 2-7, 0-0

	anic view Adri 52 v 2	•,													
			Total	3-Ptr		Reb	oun	ds							
##	Player		FG-FGA	FG-FGA	FT-FTA	Off	Def	Tot	PF	TP	Α	TO	Blk	Stl	Min
05	Hagood,Tre	*	1-1	1-1	0-0	2	2	4	1	3	2	4	0	1	31
11	Robinson, Hershey	*	5-11	2-7	0-2	2	2	4	2	12	2	2	0	1	29
12	Brisco, John	*	3-14	0-5	0-0	0	0	0	2	6	2	2	0	1	26
31	Scott, Montrael	*	1-5	1-4	0-0	0	0	0	1	3	0	2	0	3	11
35	Onwukamuche,Reggis	*	0-0	0-0	0-0	1	1	2	4	0	0	1	1	0	19
00	Adams, Andre		1-2	0-0	2-2	0	0	0	1	4	1	1	0	1	12
01	Surles,Rashaan		2-4	0-1	0-0	0	1	1	0	4	0	1	0	0	9
03	Munks,Louis		1-9	0-6	5-6	0	1	1	0	7	1	3	0	0	14
15	Agho,Patrick		2-4	0-0	0-0	1	3	4	2	4	0	1	1	0	13
20	Montgomery, Jules		1-5	0-0	1-2	1	1	2	4	3	0	1	0	0	11
22	Jenkins,Rasi		0-0	0-0	2-2	0	2	2	1	2	0	0	0	0	10
30	York,Karim		2-10	0-3	0-0	2	2	4	2	4	0	2	0	0	15
	Team					4	3	7							
	Totals		19-65	4-27	10-14	13	18	31	20	52	8	20	2	7	200
3FG	6 % 1st Half: 10-31 32.3% 6 % 1st Half: 4-18 22.2% 7 % 1st Half: 4-6 66.7%	2nc	half: 0	-34 26.5 i-9 0.0 i-8 75.0	% Gan	ne:	.9-65 4-27 .0-14	14	.2% .8% .4%						Deadball ebounds 2

### BYU 100 • 8-3, 0-0

		Total	3-Ptr		Rel	bour	ıds							
##	Player	FG-FGA	FG-FGA	FT-FTA	Off	Def	Tot	PF	TP	Α	TO	Blk	Stl	Min
00	MIKA, Eric *	4-8	0-0	7-11	3	3	6	3	15	1	3	1	0	18
02	CARLINO, Matt *	2-2	0-0	3-4	0	1	1	1	7	7	6	0	4	25
03	HAWS, Tyler *	7-11	4-6	1-2	1	4	5	1	19	1	2	0	1	20
05	COLLINSWORTH, Kyle *	7-12	0-1	5-8	1	5	6	1	19	3	0	2	0	34
33	AUSTIN, Nate *	3-5	0-0	2-2	2	9	11	1	8	4	0	0	4	28
12	SHARP, Josh	2-3	0-0	0-0	1	1	2	0	4	0	0	0	0	6
13	JOHNSTON, Andrew	1-1	1-1	0-0	0	1	1	0	3	0	0	0	0	2
20	WINDER, Anson	4-4	3-3	0-0	0	3	3	2	11	1	0	0	1	16
23	HALFORD, Skyler	2-5	1-2	2-2	0	0	0	1	7	3	1	0	2	15
24	BARTLEY IV, Frank	2-5	1-1	0-0	0	4	4	1	5	6	3	1	1	25
41	WORTHINGTON, Luke	1-1	0-0	0-0	1	0	1	1	2	1	0	0	0	9
45	PINGREE, Graham	0-0	0-0	0-0	0	0	0	1	0	0	0	0	0	2
	Team				0	4	4							
	Totals	35-57	10-14	20-29	9	35	44	13	100	27	15	4	13	200

FG % 1st Half: 16-29 55.2% 2nd half: 19-28 67.9% Game: 35-57 61.4% 3FG % 1st Half: 4-8 50.0% 2nd half: 6-6 100.0 Game: 10-14 71.4% FT % 1st Half: 10-17 58.8% 2nd half: 10-12 83.3% Game: 20-29 69.0%

Deadball Rebounds

Officials: Gregory Nixon, Deron White, Brett Nansel Technical fouls: Prairie View A&M-None. BYU-None. Attendance: 15194

Score by periods	1st	2nd	Total
Prairie View A&M	28	24	52
BYLL	46	54	100

### Official Basketball Box Score -- Game Totals -- Final Statistics BYU vs Utah 12/14/13 8:00 pm at Salt Lake City, UT (Huntsman Center)

Total 3-Ptr

#### BYU 64 • 8-4

			IULai	J-F (I		IVE	Jour	ius							
##	Player		FG-FGA	FG-FGA	FT-FTA	Off	Def	Tot	PF	TP	Α	TO	Blk	Stl	Min
00	MIKA, Eric	f	5-10	0-0	2-6	7	3	10	2	12	2	2	1	1	28
33	AUSTIN, Nate	f	1-2	0-0	0-0	2	1	3	4	2	0	1	2	1	19
02	CARLINO, Matt	g	3-15	1-5	0-2	0	4	4	3	7	0	2	0	2	20
03	HAWS, Tyler	g	3-11	1-4	7-9	0	6	6	2	14	1	0	0	1	34
05	COLLINSWORTH, Kyle	g	3-11	0-2	6-10	2	7	9	0	12	4	2	1	1	37
12	SHARP, Josh		2-3	0-1	0-1	1	2	3	2	4	1	0	1	0	15
20	WINDER, Anson		2-4	1-3	2-3	0	1	1	1	7	1	1	0	1	13
23	HALFORD, Skyler		2-3	2-2	0-0	0	0	0	3	6	0	1	0	1	12
24	BARTLEY IV, Frank		0-5	0-2	0-0	0	3	3	1	0	1	1	1	0	19
41	WORTHINGTON, Luke		0-0	0-0	0-0	0	0	0	1	0	0	0	0	0	3
	Team					3	2	5							
	Totals		21-64	5-19	17-31	15	29	44	19	64	10	10	6	8	200

Rehounds

FG % 1st Half: 11-35 31.4% 2nd half: 10-29 34.5% Game: 21-64 32.8% 3FG % 1st Half: 2-9 22.2% 2nd half: 3-10 30.0% Game: 5-19 26.3% FT % 1st Half: 5-12 41.7% 2nd half: 12-19 63.2% Game: 17-31 54.8%

### Utah 81 • 9-1

Ott	311 01 4 3-1														
			Total	3-Ptr		Rel	ooun	ds							
##	Player		FG-FGA	FG-FGA	FT-FTA	Off	Def	Tot	PF	TP	Α	TO	Blk	Stl	Min
10	Lenz, Renan	f	0-0	0-0	0-0	0	2	2	2	0	0	1	0	1	8
21	Loveridge, Jordan	f	7-18	3-9	4-4	1	5	6	3	21	5	2	1	1	38
11	Taylor, Brandon	g	2-11	2-6	2-2	1	1	2	4	8	5	2	1	2	30
14	Tucker, Dakarai	g	2-7	2-6	2-4	0	3	3	1	8	1	0	0	0	26
55	Wright, Delon	g	5-10	0-2	6-6	1	5	6	3	16	7	4	1	1	38
03	Onwas, Princeton		1-4	0-2	0-1	1	4	5	3	2	0	0	0	1	17
05	Van Dyke, Parker		2-4	2-4	0-0	0	2	2	1	6	0	0	0	0	11
31	Bachynski, Dallin		4-6	0-0	3-4	2	6	8	3	11	0	0	2	0	19
41	Olsen, Jeremy		4-5	0-0	1-2	0	4	4	2	9	0	0	2	1	13
	Team					5	2	7				1			
	Totals		27-65	9-29	18-23	11	34	45	22	81	18	10	7	7	200

Deadball Rebounds 3

Officials: Mike Greenstein, Kevin Brill, Deldre Carr Technical fouls: BYU-None. Utah-None. Attendance: 13733

Score by periods	1st	2nd	Total
BYU	29	35	64
Litah	42	39	81

Last FG - BYU 2nd-00:44, UTAH 2nd-00:52. Largest lead - BYU by 2 1st-19:45, UTAH by 23 2nd-05:30.

# THE STAT CREW SYSTEM BYU Combined Team Statistics (as of Dec 14, 2013) All games

RECORD:	OVERALL	HOME	AWAY	NEUTRAL
ALL GAMES	8-4	5-1	1-2	2-1
CONFERENCE	0-0	0-0	0-0	0-0
NON-CONFERENCE	8-4	5-1	1-2	2-1

					Total		3-Poi	nt	F-Thro	w		Rebou	ınds									
##	Player	gp-gs	min	avg	fg-fga	fg%	3fg-fga	3fg%	ft-fta	ft%	off	def	tot	avg	pf	dq	а	to	blk	stl	pts	avg
03	HAWS, Tyler	10-10	331	33.1	69-152	.454	14-33	.424	71-83	.855	11	41	52	5.2	22	0	14	16	1	10	223	22.3
02	CARLINO, Matt	12-12	354	29.5	72-186	.387	16-57	.281	34-50	.680	11	49	60	5.0	19	0	61	38	2	25	194	16.2
00	MIKA, Eric	12-12	310	25.8	65-121	.537	0-0	.000	39-64	.609	39	38	77	6.4	36	0	14	12	9	7	169	14.1
05	COLLINSWORTH, Kyl	12-12	409	34.1	54-116	.466	5-11	.455	39-68	.574	19	80	99	8.3	29	0	61	28	7	15	152	12.7
24	BARTLEY IV, Frank	12-0	207	17.3	29-69	.420	8-23	.348	23-36	.639	8	28	36	3.0	18	0	14	9	5	9	89	7.4
20	WINDER, Anson	12-2	186	15.5	29-55	.527	10-26	.385	11-15	.733	2	19	21	1.8	18	0	21	4	1	6	79	6.6
23	HALFORD, Skyler	12-0	147	12.3	28-51	.549	8-21	.381	12-16	.750	0	8	8	0.7	19	0	9	5	0	6	76	6.3
33	AUSTIN, Nate	12-12	314	26.2	20-36	.556	2-4	.500	11-15	.733	27	74	101	8.4	39	1	17	12	14	14	53	4.4
12	SHARP, Josh	9-0	53	5.9	5-9	.556	0-1	.000	2-3	.667	6	17	23	2.6	3	0	1	2	2	0	12	1.3
41	WORTHINGTON, Luke	11-0	72	6.5	6-14	.429	0-0	.000	0-6	.000	2	5	7	0.6	15	0	2	5	0	0	12	1.1
13	JOHNSTON, Andrew	4-0	10	2.5	1-3	.333	1-3	.333	1-2	.500	0	3	3	8.0	2	0	1	1	0	0	4	1.0
45	PINGREE, Graham	4-0	7	1.8	0-0	.000	0-0	.000	0-0	.000	0	1	1	0.3	2	0	0	0	0	0	0	0.0
	Team										21	17	38									
	Total	12	2400		378-812	.466	64-179	.358	243-358	.679	146	380	526	43.8	222	1	215	132	41	92	1063	88.6
	Opponents	12	2400		331-809	.409	91-308	.295	184-261	.705	129	337	466	38.8	269	7	178	165	60	76	937	78.1

TEAM STATISTICS	BYU	OPP
SCORING	1063	937
Points per game	88.6	78.1
Scoring margin	+10.5	-
FIELD GOALS-ATT	378-812	331-809
Field goal pct	.466	.409
3 POINT FG-ATT	64-179	91-308
3-point FG pct	.358	.295
3-pt FG made per game	5.3	7.6
FREE THROWS-ATT	243-358	184-261
Free throw pct	.679	.705
F-Throws made per game	20.3	15.3
REBOUNDS	526	466
Rebounds per game	43.8	38.8
Rebounding margin	+5.0	-
ASSISTS	215	178
Assists per game	17.9	14.8
TURNOVERŠ	132	165
Turnovers per game	11.0	13.8
Turnover margin	+2.8	-
Assist/turnover ratio	1.6	1.1
STEALS	92	76
Steals per game	7.7	6.3
BLOCKS	41	60
Blocks per game	3.4	5.0
ATTENDANČE	93105	61299
Home games-Avg/Game	6-15518	3-9019
Neutral site-Avg/Game	-	3-11414
•		

Score by Periods	1st	2nd	Totals
BYU	511	552	1063
Opponents	460	477	937

Date	Opponent		Score	Att.
11/08/13	WEBER STATE	W	81-72	15696
11/11/13	at Stanford	W	112-103	5994
11/15/13	MOUNT ST. MARY'S	W	108-76	16481
11/16/13	COLORADO MESA	W	84-60	16018
11/20/13	IOWA STATE	L	88-90	15808
11/25/13	vs Texas	W	86-82	7682
11/26/13	vs Wichita State	L	62-75	8324
11/30/13	vs Utah State	W	85-74	18235
12/03/13	NORTH TEXAS	W	97-67	13908
12/07/13	at Massachusetts	L	96-105	7331
12/11/13	PRAIRIE VIEW A&M	W	100-52	15194
12/14/13	at Utah	L	64-81	13733

<sup>\* -</sup> Conference game