

Kyle Chilton, BYU Athletic Communications | O: (801) 422-4909 | C: (801) 372-2080 | kyle\_chilton@byu.edu | facebook.com/byubasketball, @byubasketball

	В	/U 2012-13 SC	HEDUL	E
024	Wed	Cougar Tipoff (Ex)		84-70
026	Fri	SE Okla. State (Ex)	BYUtv	W, 103-57
N3	Sat	Findlay (Ex)	BYUtv	W, 90-61
N9	Fri	Tennessee State#	BYUtv	W, 81-66
N13	Tue	Georgia State#	BYUtv	W, 80-62
N16	Fri	vs. Florida State#	truTV	L, 70-88
N17	Sat	vs. Notre Dame#	truTV	L, 68-78
N21	Wed	UT-San Antonio	BYUtv	W, 81-62
N24	Sat	Cal State Northridge	BYUtv	W, 87-75
N28	Wed	vs. Montana^	BYUtv	W, 85-60
D1	Sat	at Iowa State	Cyclones.tv	L, 62-83
D8	Sat	Utah	BYUtv	W, 61-58
D15	Sat	at Weber State	BYUtv	W, 78-68
D18	Tue	Eastern New Mexico	BYUtv	W, 95-62
D21	Fri	at Baylor	ESPN2	L, 64-79
D27	Thu	Northern Arizona	BYUtv	W, 84-54
D29	Sat	vs. Virginia Tech^	ESPNU	W, 97-71
J3	Thu	Loyola Marymount*	BYUtv	W, 92-51
J5	Sat	at San Francisco*	BYUtv	W, 80-76
J10	Thu	Pepperdine*	BYUtv	W, 76-51
J12	Sat	at Santa Clara*	TWC/Root	W, 82-64
J16	Wed	Saint Mary's*	ESPNU	L, 69-70
J19	Sat	San Diego*	BYUtv	W, 74-57
J24	Thu	at Gonzaga*	ESPN2	L, 63-83
J26	Sat	at Portland*	ESPNU	W, 85-67
<u>J31</u>	Thu	at Pepperdine*	TWC/Root	W, 63-61
F2	Sat	Santa Clara*	BYUtv	W, 96-79
F7	Thu	at San Diego*	BYUtv	L, 68-74
F9	Sat	San Francisco*	BYUtv	7 p.m.
F16	Sat	Portland*	BYUtv	7 p.m.
F19	Tue	Utah State	BYUtv	7 p.m.
F21	Thu	at Saint Mary's*	ESPN2	8 p.m.
F28	Thu	Gonzaga*	ESPN2	9 p.m.
M2	Sat	at Loyola Marymount*	ESPNU	8 p.m.

M6-11 WCC Championships

ESPNU/ESPN2/ESPN

All times local to site

# Acura Coaches vs. Cancer Classic

^ at EnergySolutions Arena

\* West Coast Conference game



# SAN FRANCISCO (10-13, 3-7 WCC)

Head Coach	Rex Walters
Alma Mater	. Kansas, 1993
Division I Career Record .	. 103-112 (7th)
Record at USF	72-79 (5th)

### **GAME INFORMATION**

IVBYUtv
TV Talent Dave McCann (play-by-play)
Steve Cleveland (analyst)
Robbie Bullough (reporter)
Live Video BYUtvsports.com
Radio KSL 102.7 FM / 1160 AM
BYU Radio - Sirius XM 143
Radio Talent Greg Wrubell (play-by-play)
Mark Durrant (analyst)
Live Audio KSL.com
Live Stats BYUcougars.com

# **SERIES INFORMATION**

Series Record	BYU leads 8-5
Last Meeting BYU won H/A/N	80-76, 1/5/13
H/A/N	4-0/2-4/2-1



### BYU (18-7, 8-3 WCC) **COUGARS**

Head Coach
Alma Mater Houston, 1983
Division I Career Record 203-61 (8th)
Record at BYU Same

### **BYU STORYLINES**

- BYU fell to 18-7 overall and 8-3 in WCC play with a 74-68 loss at San Diego on Thursday. Tyler Haws scored 27 points on 10 of 17 shooting and Brandon Davies had his fourth-straight double-double with 20 points and 10 rebounds. Matt Carlino added 9 points, 3 rebounds, 4 assists and 4 steals.
- Tyler Haws has scored 20-plus points in 17 games and Matt Carlino has scored in double figures in 10 of 11 conference games. Brandon Davies has 8 double-doubles this season.
- BYU is 8-5 all-time against San Francisco, including 4-0 under Dave Rose. The Cougars won at San Francisco 80-76 behind 22 points apiece from Tyler Haws and Matt Carlino. Carlino also had 7 rebounds, 5 steals and 4 assists and Brock Zylstra scored 16 points and added 7 rebounds and 2 steals.

### **BYU'S PROJECTED STARTING LINEUP**



#10 | Matt Carlino
Guard
6-2 | 175 | So.
Scottsdale, Ariz.
Bloomington South HS

| GP/0
| 25/2
| Notes | 11 tim



#13 | Brock Zylstra Guard 6-6 | 210 | Sr. La Verne, Calif. Bonita HS



#3 | Tyler Haws Guard 6-5 | 200 | So. Alpine, Utah Lone Peak HS



#12 | Josh Sharp Forward 6-7 | 185 | So. Highland, Utah Lone Peak HS



#0 | Brandon Davies
Forward
6-9 | 235 | Sr.
Provo, Utah
Provo HS

 GP/GS
 MPG
 Pts
 Reb
 Ast
 Stl
 FG%
 3PT%
 FT%

 25/21
 27.6
 11.2
 3.3
 4.4
 2.2
 .422
 .306
 .745

Last Game: Totaled 9 points, 3 rebounds, 4 assists and 4 steals at San Diego Notes: Has scored in double figures in 10 of 11 league games ... has totaled 3-plus steals 11 times this season, including 8 times in the last 11 games ... Feb. 4 WCC Player of the

GP/GS	MPG	Pts	Reb	Ast	Stl	FG%	3PT%	FT%
25/22	24.2	6.6	4.0	2.2	1.0	.404	.338	.714

Last Game: Had 6 rebounds and 2 assists at San Diego

**Notes:** Has collected 2-plus steals 9 times this season, including a season-high 4 against Florida State and 3 against NAU and Pepperdine

GP/GS	MPG	Pts	Reb	Ast	Stl	FG%	3PT%	FT%
25/25	33.6	20.9	4.6	2.2	1.4	.482	.405	.860

**Last Game:** Scored a game-high 27 points on 10 of 17 shooting and added 3 boards and 3 steals at San Diego

Notes: Has scored 20-plus points 17 times and has led the team in scoring 13 times ... two-time WCC Player of the Week (Dec. 31, Jan. 14)

GP/GS	MPG	Pts	Reb	Ast	Stl	FG%	3PT%	FT%
25/21	20.7	5.0	4.4	0.7	0.4	.573	.333	.667

Last Game: Had 2 assists in 9 minutes at San Diego

 $\mbox{\bf Notes:}$  Has scored in double figures 4 times this season and has posted 5 or more rebounds 11 times

GP/GS	MPG	Pts	Reb	Ast	Blk	FG%	3PT%	FT%
25/25	28.8	18.0	7.8	2.4	1.2	.539	.273	.654

Last Game: Posted a double-double with 20 points, 10 rebounds, 2 assists and 3 steals at San Diego

**Notes:** Is averaging at least one of everything (points, rebounds, assists, blocks, steals) and has 8 double-doubles this season ... Dec. 17 WCC Player of the Week

OFF THE BENCH									
No.	Name	Pos.	Ht.	Wt.	Yr.	Pts.	Reb.	Hometown (Previous School)	Notes
1	Raul Delgado	G	6-2	195	Jr.	2.4	1.1	Chihuahua, Mexico (Western Neb. CC)	Did not play at San Diego
2	Craig Cusick	G	6-2	185	Sr.	3.6	2.2	Orem, Utah (Utah)	Had 3 points and 1 steal at San Diego
5	Agustin Ambrosino	F	6-8	225	Jr.	2.3	1.5	Cordoba, Argentina (Salt Lake CC)	Hit a three in 1 minute at San Diego
20	Anson Winder	G	6-3	195	So.	2.5	1.2	Las Vegas, Nev. (Bishop Gorman HS)	Had 2 points and 1 rebound at San Diego
23	Cory Calvert	G	6-3	185	Fr.	2.2	8.0	Parker, Colo. (Chaparral HS)	Did not play at San Diego
30	Cooper Ainge	G	6-0	175	Fr.	_	_	Wellesley, Mass. (Wellesley HS)	Is redshirting in 2012-13
33	Nate Austin	F	6-11	230	So.	3.6	4.7	Alpine, Utah (Lone Peak HS)	Had 3 points, 8 rebounds, 1 block and 1 steal at San Diego
42	lan Harward	С	6-11	215	Fr.	1.1	1.0	Orem, Utah (Orem HS)	Played 1 minute at San Diego
44	Bronson Kaufusi	F	6-7	260	Fr.	0.6	1.3	Provo, Utah (Timpview HS)	Had 1 point and 1 rebound at San Diego

### **BYU BASKETBALL**

### **SAN FRANCISCO**

Overall Series Record: BYU leads 8-5 BYU Record in Provo: 4-0 BYU Record in San Francisco: 2-4

BYU Record at Neutral Sites: 2-1
BYU Record Under Dave Rose: 4-0

### Last 10 games vs. San Francisco

12-13-68	at San Francisco*	75-79	L
12-13-74	at San Francisco	84-103	L
3-10-79	San Francisco#	63-86	L
11-30-00	at San Francisco	70-80	L
1-2-02	San Francisco	65-51	W
12-23-02	at San Francisco	72-84	L
12-5-09	vs. San Francisco~	69-43	W
1-7-12	San Francisco	81-56	W
2-16-12	at San Francisco	85-84	W
1-5-13	at San Francisco	80-76	W
* Cable Ca	r Classic # NCAA (T	ucson)	
~ at Energy	ySolutions Arena		

### San Francisco's projected starting lineup

No.	Name	Ht.	Pos.	Ppg	Rpg
45	Cody Doolin	6-2	G	12.2	3.1
32	Tim Derksen	6-3	G	8.2	3.9
10	Chris Adams	6-4	G	3.5	1.2
25	Cole Dickerson	6-7	F	14.5	9.9
3	Matt Christiansen	6-9	F	3.5	1.2

### San Francisco's last game

W, 86-78 at Pepperdine, 2/2/13

BYU	CATEGORY	USF
18-7, 8-3	W-L	10-13, 3-7
7-3	Last 10	3-7
3-2	Last 5	3-2
77.6	PPG	68.9
68.0	Opp PPG	69.1
+9.7	Margin	-0.2
.461	FG%	.451
.418	FG% Def	.442
.336	3FG%	.396
5.8	3FG/Game	7.6
.326	Opp 3FG%	.361
.713	FT%	.664
39.3	RPG	32.3
35.2	Opp RPG	34.6
+4.0	Margin	-2.3
16.2	Assist/Game	11.8
12.4	TO/Game	12.3
15.0	Opp TO/Game	11.7
+2.6	Margin	-0.6
9.1	Steals/Game	5.3
2.8	Blocks/Game	2.0

### **BY THE NUMBERS**

Dave Rose and the Cougars have the second-longest current streak of consecutive 25-win campaigns in the country at six (2006-07 to 2011-12). Only Bill Self and Kansas, owners of seven-consecutive 25-win seasons (2005-06 to 2011-12), have a longer current streak. BYU has also advanced to the NCAA Tournament for six-straight seasons.

Brandon Davies picked up where he left off last season, taking 17 charges through 25 games, including a season high of three vs. Tennessee State. He has now taken 48 charges since the beginning of last season. Nate Austin has taken seven charges this season after drawing 29 offensive fouls last season.

Brandon Davies has eight double-doubles this season, with 22 points and 10 rebounds vs. UTSA, 21 and 10 vs. Montana, 26 and 17 at Baylor, 27 and 10 vs. Northern Arizona, 20 and 10 at Portland, 20 and 12 at Pepperdine, 16 and 11 vs. Santa Clara and 20 and 10 at San Diego. He now has 21 career double-doubles, including nine last season.

The number of points Tyler Haws scored against Virginia Tech, a career high and the second-most scored by an individual in the NCAA Division I this season. The 42 points are also a BYU sophomore record and tied for the eighth most in program history. Haws also broke the family record of 40 set by his father Marty Haws in 1989.

Dave Rose (2005 to present) is second all-time in BYU basketball history with 203 career victories, behind only the great Stan Watts, who coached the Cougars to 371 wins from 1949 to 1972 and was inducted into the Naismith Memorial Basketball Hall of Fame in 1986.

### **CARLINO NAMED WCC PLAYER OF THE WEEK - FEB. 2, 2013**

Matt Carlino was named WCC Player of the Week after leading BYU to wins over Pepperdine and Santa Clara while averaging 20.0 points, 5.0 assists and 2.5 steals while shooting .464 on FGs, .444 from three and 1.000 on FTs.

### HAWS NAMED WCC PLAYER OF THE WEEK - JAN. 14, 2013

Tyler Haws was named WCC Player of the Week after leading BYU to wins over Pepperdine and Santa Clara while averaging 24.0 points and shooting .643 from the field, .400 from three and .909 from the free throw line.

### HAWS NAMED WCC, SI.COM, NBC SPORTS PLAYER OF THE WEEK - DEC. 31, 2012

Tyler Haws was named player of the week by the WCC, Sl.com and NBC Sports after leading BYU to wins over Northern Arizona and Virginia Tech. Haws averaged 28.5 points, 3.5 rebounds, 2.5 assists and 2.0 steals.

### DAVIES NAMED WCC PLAYER OF THE WEEK - DEC. 17, 2012

The WCC named Brandon Davies the Men's Basketball Player of the Week for his career-high 33 points and added eight rebounds and one block in BYU's 78-68 victory at Weber State.

### BYU BASKETBALL ON KSL NEWSRADIO, 102.7 FM AND 1160 AM; SIRIUSXM 143

The "Voice of the Cougars" is KSL's Greg Wrubell, in his 17th season as the play-by-play broadcaster for BYU Basketball. Joining Wrubell on the broadcasts is former Cougar letterman Mark Durrant, in his 16th year as game analyst. All game broadcasts start one hour prior to tipoff with "Cougar Pregame Live."

### Other Ways to Listen

Fans can listen to the radio broadcasts via ksl.com and byuradio.org, and via the KSL and KSLGameCenter apps for iPhone and Android. Those in the Marriott Center can listen to home game broadcasts by tuning their portable radios to KSL's delay-free and static-free in-arena translator at 1100 AM.

### **Network Affiliates**

KMGR 95.9 FM - Manti, Utah KSUB 590 AM - Cedar City, UT KDXU 890 AM - St. George, Utah KTHK 105.5 FM - Idaho Falls, Idaho

### "BYU Basketball with Head Coach Dave Rose" on KSL Newsradio/BYU Radio

Dave Rose's weekly radio show is broadcast live from Legends Grille on the BYU campus, Tuesdays from 7 to 8 p.m. MST. The show will feature appearances by BYU players and coaches, and a question-and-answer segment with Coach Rose.

### "BYU Basketball with Head Coach Dave Rose" on KSL 5 TV

Dave Rose's weekly television show airs Sunday evenings at 11:05 p.m. MST. The show will include game recaps and previews, and an "X's and O's" segment with Coach Rose.

### LAST TIME OUT - HAWS'S 27 NOT ENOUGH FOR COUGAR COMEBACK

SAN DIEGO, Calif. – Tyler Haws's 27 points were not enough to finish a BYU second half comeback as the Cougars fell to San Diego 74-68 at the Jenny Craig Pavilion on Thursday night.

"Tonight they (San Diego) were good," said BYU head coach Dave Rose. "There are a lot of issues for us that we need to correct but you have to give credit to San Diego for the plays, the big plays, they made to hold us back. We got into trouble at the start of the second half but tried to make a comeback. Playing from behind, you can't make the mistakes we made."

BYU (18-7, 8-3) dropped its second conference match on the road as San Diego (13-12, 6-4) won its ninth home

Early in the game, Matt Carlino and Tyler Haws traded baskets back and forth to give BYU a 12-8 lead. Maintaining a fast pace, BYU began to pull away early in the first half going on an 8-2 run. Carlino stole the ball in the backcourt and sent a transition pass to Haws who slammed home a dunk to extend the Cougars' lead to 18-10 with 12:07 remaining in the first half.

San Diego battled back going on a 10-2 run capped by a Johnny Dee baseline jumper to tie the score at 20 apiece. Haws answered back for the Cougars to end the run with a big 3-pointer to extend the BYU lead to 23-20 with 8:09 remaining in the first half.

Both teams continued to trade points back and forth late in the first half. Ambrosino hit a three from the left arc to put BYU up by one, 32-31 with 3:20 remaining in the first half, before Dennis Kramer answered with back-to-back jumpers to extend the Toreros lead to 35-32.

San Diego finished the half with a 40-36 lead after Chris Manresa converted a layup with 33 seconds remaining.

In the second half, Brandon Davies came out strong stuffing a big dunk with 17:03 remaining to bring the Cougars within five, down 46-41. San Diego continued its strong offensive play piecing together a 7-1 run capped off by a Jito Kok jumper go up by 11, 53-42, the largest lead of the game for the Toreros.

BYU battled back as Davies went to work one-on-one with Kramer, scoring eight-straight points to bring the Cougars within three, down 56-53 with just over nine minutes remaining in regulation.

Down by seven, Haws began to take over for the Cougars, keeping them within striking distance with back-to-back layups. Haws hit two free throws at the 3:32 mark to bring the Cougars within 3 at 67-64, but the Cougars couldn't generate enough offense down the stretch. Dee hit three free throws late in the game to all but end BYU's comeback hopes and seal the victory for the Torens.

BYU BASKETBALL NOTES

## **QUICK FACTS**

### **University Information**

Location: Provo, Utah 84602 Elevation: 4,553 feet Enrollment: 32,955 (Daytime) Founded: October 15, 1875

Owned: The Church of Jesus Christ of Latter-day Saints

Nickname: Cougars Mascot: Cosmo Colors: Blue and White

Arena (capacity): Marriott Center (20,900) Conference: West Coast Conference President: Cecil O. Samuelson (Utah, 1966) Athletic Director: Tom Holmoe (BYU, 1983) Athletic Website: BYUcougars.com Tickets: (801) 422-BYU1 or (800) 322-BYU1

### 2012-13 Preview

Lettermen Returning/Lost: 8/6

Newcomers: 4

Returning Redshirt Freshmen: 1 Starters Returning/Lost: 4/2\*

Returning Points: 56.9% (1,552 of 2,727 points)
Returning Rebounds: 66.1% (890 of 1,347 rebounds)
Returning Assists: 69.1% (414 of 599 assists)
Returning Blocks: 53.2% (82 of 154 blocks)
Returning Minutes: 63.4% (4,439 of 7,000 minutes)
\*Includes Tyler Haws, who started as a freshman

### 2011-12 Review

Overall Record: 26-9

Conference Record/Finish: 12-4 (3rd)

2012 Postseason: (1-1) Lost, NCAA Second Round (Louisville) vs. Marquette, 68-882012 Final National Ranking: NR/NR

### **BYU Coaching Staff**

Head Coach: Dave Rose

Alma Mater (year): Houston (1983)

Record at School (years): 203-61 (8th year) Career Division I Record (years): same Basketball Office Fax: (801) 422-5965 Assistant Coaches (Alma Mater, year)

Terry Nashif (BYU, 2005) Tim LaComb (Utah, 2006) Mark Pope (Kentucky, 1996)

Dir. of Basketball Operations: Mike Hall (BYU, 2005) Coord. of Player Development: Garrett Faucette (BYU, 2008)

### **BYU History**

First Year of Basketball: 1903

Overall All-Time Record: 1684-1021 (.622)

Winning Seasons: 85 (last 2012)

Regular Season Conf. Championships: 29 (last 2011)

Postseason Appearances (record): 37 (26-37)
Total NCAA Appearances (record): 27 (15-29)

Last NCAA Appearance: 2012

First Round: W vs. No. 14 seed Iona, 78-72 Second Round: L vs. No. 3 seed Marquette, 68-88 Total NIT Appearances (Record): 10 (12-8)

Last NIT Appearance: 2006 Result: (0-1) lost at Houston, 77-67

MOST POIN	ITC IN A CA	ME _ 2011	2-13 NC A A

Name	Opponent	Date	Pts
Nate Wolters, SDSU	IPFW	2/7/13	53
Travis Bader, Oakland	IUPUI	1/24/13	47
Tyler Haws, BYU	Virginia Tech	12/29/12	42
Preston Blackman, Savannah St.	Morgan St.	1/14/13	41
Andre Hollins, Minnesota	Memphis	11/23/12	41
Trevis Simpson, UNC Greensboro	Chattanooga	1/27/13	41
Corey Hawkins, UC Davis	Hawaii	1/19/13	40
Matt Hunter, Central Conn. St.	Indiana	12/8/12	40
Lamont Jones, Iona	Quinnipiac	11/16/12	40
Elston Turner, Texas A&M	Kentucky	1/12/13	40

### 2012-13 STORYLINES AND NOTES

### Player and team notes

- Dave Rose earned his 200th career victory with a 74-57 win over San Diego on Jan. 19, 2013. Stan Watts is the only other coach in BYU history with 200-plus wins. Watts won his 200th game during his 12th season at the helm on Feb. 2, 1961 at New Mexico. It was his 329th career game (Watts' career record was 371-254 in 23 seasons). Rose is in his eighth season and earned win number 200 in his 259th game.
- Tyler Haws has scored 20-plus points 17 times this season. He opened the year with six-straight 20-point games and later had a streak of seven-consecutive 20-point games.
- Matt Carlino has scored in double figures in 10 of 11 WCC games. During that stretch he is averaging 16.4 points, 3.8 rebounds, 5.1 assists and 3.1 steals while shooting .446 from the field, .368 from three and .771 from the free throw line. His assist to turnover ratio during that time is 1.9 to 1.
- BYU has completed four comebacks after trailing at the half this season. The Cougars trailed Utah and San Francisco by nine at the half and won 61-58 and 80-76. BYU trailed Pepperdine by five at the half at home and came back to win 76-51. The Cougars trailed at Pepperdine 31-20 but bounced back in the second half to win 63-61.
- BYU's 96 points scored against Santa Clara on Feb. 2 are the most scored by the Cougars in a WCC game since joining the league last season. The previous high was 95 in a home game against Santa Clara in 2012.
   BYU also shot a season-best 58.3 percent against the Broncos while hitting 55.6 percent in the first half and 60.6 percent in the second half.
- BYU has been a better shooting team since starting league play. The Cougars are shooting better from the field (.474 in WCC play to .450 in nonconference games) and from three (.368 to .315). BYU has also shown big improvements in the steals category, increasing its per game average from 8.4 per game in non-league games to 9.9 per game in WCC games. At 9.1 steals per game in all games, the Cougars are on pace to set the program record for steals per game and steals in a season.
- Tyler Haws has shot 100 percent from the line while attempting at least 10 free throws in three games this
  season, tied with Russell Larson (1993-94) and Ken Roberts (1994-95) for most perfect days from the line
  (minimum of 10 attempts) in a season with three. Haws has four such games in his career, tied for the most in
  BYU history with Jimmer Fredette. Danny Ainge, Lee Cummard, Larson and Roberts are tied for second on the
  career list with three.

### Haws's big day

On Dec. 29, Tyler Haws scored a career-high 42 points against Virginia Tech as he hit 14 of 25 from the field, 6 of 8 from three and 8 of 9 from the free throw line. See below for some of the records Haws set in his breakout game:

- Most points scored by a BYU sophomore
- Tied for eighth-most points scored by an individual in BYU history
- Most points scored by a BYU player not named Jimmer Fredette since 1961 (Bob Skousen, 47 vs. UCLA)
- Gives BYU a father-son duo in the 40-point club (Haws's father Marty scored 40 vs. Siena in 1989)

### Haws the closer

Tyler Haws has played some of his best basketball in the final five minutes of games this season. Against Cal State Northridge, BYU trailed 74-73 with less than four minutes remaining. Haws hit a jumper with 3:44 to go to give BYU the lead and had 10 of the Cougars' final 14 points to help secure the 87-75 win. Against Utah, BYU trailed 58-56 before Haws completed a three-point play with 2:47 to go. He added two free throws with 16 seconds remaining to secure the 61-58 win. After struggling from the field the first 35 minutes at Weber State, Haws scored nine points in the last five minutes on 3 of 3 shooting from the field and 2 of 2 from the free throw line. Against Saint Mary's he scored six points in the final five minutes, including four in the last 41 seconds. For the season, Haws is 28 of 40 from the field, 6 of 7 from three and 20 of 22 from the free throw line in the last five minutes of games.

### **Fast start for Tyler Haws**

Tyler Haws opened 2012-13 with six-straight 20-point games, the second best such streak in program history. Only Devin Durrant started a season with more consecutive 20-point games, seven in 1983-84. Danny Ainge, Kresimir Cosic and Michael Smith started seasons with five-straight 20-point games.

### Davies does it all

Brandon Davies has stuffed the stat sheet this season, averaging 18.0 points, 7.8 rebounds, 2.3 assists, 1.2 blocks and 1.5 steals in 25 games. Last season he became the second Cougar in program history to average at least one of everything (points, rebounds, assists, steals and blocks). Russell Larson is the only other BYU player to produce a 'one of everything' season and did so twice, in 1993-94 and 1994-95 (blocks and steals were not tracked until the 1977-78 season).

### **Dave Rose**

BYU head coach Dave Rose has led BYU to its most successful eight-year run since taking over in 2005. His career record of 203-61 ranks him second in BYU history in total victories and first in winning percentage (.769). Rose has been named conference coach of the year three times, district coach of the year twice and has guided the Cougars to four conference titles, six NCAA Tournament appearances and six 25-win seasons. In 2010 he led BYU to its first NCAA Tournament win in 17 years and the Cougars have also won at least one tournament game in the two seasons since, including a trip to the Sweet 16 in 2011.

### Rose among the nation's best

Dave Rose is fifth in career winning percentage among active NCAA Division I head coaches (as of 2/7/13). Coach W Pct. W Yrs. Coach Yrs. Roy Williams, UNC John Calipari, Kentucky 691 175 798 6 521 158 25 21 Mark Few, Gonzaga 14 364 92 .798 7 Mike Krzyzewski, Duke 38 947 293

Brad Stevens, Butler 6 158 44 .782 8 Bo Ryan, Wisconsin 29 667 211 .760 Thad Matta, Ohio State 13 340 101 .771 9 Jamie Dixon, Pittsburgh 10 257 82 .758 Dave Rose, BYU 10 Bill Self, Kansas 203 61 .769 20 495 161 .755

Pct.

.767

.764

### **HONORS CANDIDATES**

### **Brandon Davies • All-Conference Candidate**

- Has scored in double figures 24 times and shot .500 or better in 16 of 25 games
- · WCC Player of the Week Dec. 17
- Has four-consecutive double-doubles with 20 and 11 at Portland, 20 and 12 at Pepperdine, 16 and 11 vs. Santa Clara and 20 and 10 at San Diego
- Posted 27 points and 10 rebounds vs. Northern Arizona for his fourth double-double of the season
- Had 33 points on 14 of 17 shooting at Weber State and added 8 boards
- At Baylor had 26 points and a season-high 17 rebounds
- Totaled 21 points, 10 boards, 6 assists, 2 blocks and 4 steals vs. Montana
- Registered a double-double with 22 points and 10 rebounds vs. UTSA and added 3 assists and a block
- Posted 28 points, 9 boards, 3 assists, 3 blocks and 2 steals vs. Georgia State
- Earned a spot on the Wooden Award Preseason Top 50 and the Lute Olson Award Preseason All-America team
- Named preseason All-WCC by the league's coaches

### Tyler Haws • All-WCC Candidate

- Has scored 20-plus points in 17 of 25 games and double figures in 23 of 25 games
- WCC Player of the Week Dec. 31 and Jan. 14
- Scored a career-high 42 points vs. Virginia Tech, the most scored in NCAA Division I this season
- Scored 27 points at San Diego on 10 of 17 shooting from the field and 2 of 2 from three
- Had 24 points on 8 of 14 shooting from the field and 7 of 7 from the free throw line against Pepperdine
- Had 24 points on 10 of 14 shooting and added 5 rebounds and 3 steals at Santa Clara
- Totaled 23 points and 7 boards vs. Saint Mary's
- Had 23 points, 6 rebounds and 3 assists at Weber State
- Scored 32 points vs. CSUN
- Scored 20 points and added 6 rebounds and 3 assists vs. UTSA
- Had 21 points, 8 rebounds, 4 assists and 2 steals vs. Notre Dame and earned a spot on the Acura CVC Classic All-Tournament Team
- Totaled 22 points and 4 boards and hit 8 of 9 free throws in season opener vs. Tennessee State

### Matt Carlino • All-WCC Candidate

- In league games is averaging 16.4 points, 3.8 rebounds, 5.1 assists and 3.1 steals per game
- Named WCC Player of the Week, Feb. 4
- Scored 28 and added 6 assists and 2 steals vs.
   Pepperdine
- Scored 20-plus points in consecutive games for the first time in his career (vs. LMU and at San Francisco)
- Has posted 3-plus steals in 7 of 10 games
- At Santa Clara had 13 points, 8 assists, 5 rebounds and 3 steals
- Had 12 points, 5 rebounds, 4 assists and 3 steals at Pepperdine
- Totaled 13 points, 4 assists, 4 rebounds and 2 steals vs. Pepperdine
- At San Francisco scored a season-high 22 points and added 7 rebounds, 4 assists and 5 steals
- Had 21 points, 5 rebounds, 5 assists and 4 steals in the WCC opener vs. LMU
- Against Utah had 19 points, hit 5 3-pointers and added 5 assists and 3 steals

2012-13 BYU STARTING LINEUPS						
Opponent	(1)	(2)	(3)	(4)	(5)	
Tennessee State	Carlino	Zylstra	Haws	Sharp	Davies	
Georgia State	Carlino	Zylstra	Haws	Sharp	Davies	
vs. Florida State	Carlino	Zylstra	Haws	Sharp	Davies	
vs. Notre Dame	Carlino	Zylstra	Haws	Sharp	Davies	
UTSA	Carlino	Zylstra	Haws	Sharp	Davies	
Cal State Northridge	Cusick	Zylstra	Haws	Ambrosino	Davies	
vs. Montana	Cusick	Zylstra	Haws	Sharp	Davies	
at Iowa State	Cusick	Zylstra	Haws	Sharp	Davies	
Utah	Cusick	Zylstra	Haws	Sharp	Davies	
at Weber State	Carlino	Cusick	Haws	Sharp	Davies	
Eastern New Mexico	Carlino	Cusick	Haws	Austin	Davies	
at Baylor	Carlino	Cusick	Haws	Austin	Davies	
Northern Arizona	Carlino	Zylstra	Haws	Sharp	Davies	
vs. Virginia Tech	Carlino	Zylstra	Haws	Sharp	Davies	
Loyola Marymount	Carlino	Zylstra	Haws	Sharp	Davies	
at San Francisco	Carlino	Zylstra	Haws	Sharp	Davies	
Pepperdine	Carlino	Zylstra	Haws	Sharp	Davies	
at Santa Clara	Carlino	Zylstra	Haws	Sharp	Davies	
Saint Mary's	Carlino	Zylstra	Haws	Sharp	Davies	
San Diego	Carlino	Zylstra	Haws	Sharp	Davies	
at Gonzaga	Carlino	Zylstra	Haws	Sharp	Davies	
at Portland	Carlino	Zylstra	Haws	Sharp	Davies	
at Pepperdine	Carlino	Zylstra	Haws	Sharp	Davies	
Santa Clara	Carlino	Winder	Haws	Zylstra	Davies	
at San Diego	Carlino	Zylstra	Haws	Sharp	Davies	
San Francisco						
Portland						
Utah State						
at Saint Mary's						
Gonzaga						
at Loyola Marymount						
Won-Loss Records	(1)	(2)	(3)	(4)	(5)	
12-5	Carlino	Zylstra	Haws	Sharp	Davies	
2-1	Cusick	Zylstra	Haws	Sharp	Davies	
1-1	Carlino	Cusick	Haws	Austin	Davies	
1-0	Carlino	Cusick	Haws	Sharp	Davies	
1-0	Cusick	Zylstra	Haws	Ambrosino	Davies	
1-0	Carlino	Winder	Haws	Zylstra	Davies	

<b>GAMES PLAYED</b>		
	2012-13	Career
Brandon Davies	25 (18-7)	124 (101-23)
Brock Zylstra	25 (18-7)	108 (85-23)
Tyler Haws	25 (18-7)	60 (48-12)
Craig Cusick	25 (18-7)	60 (44-16)
Nate Austin	25 (18-7)	60 (44-16)
Anson Winder	21 (15-6)	55 (41-14)
Josh Sharp	25 (18-7)	53 (38-15)
Matt Carlino	25 (18-7)	50 (36-14)
Agustin Ambrosino	23 (16-7)	same
Raul Delgado	19 (15-4)	same
Cory Calvert	17 (13-4)	same
Ian Harward	20 (15-5)	same
Bronson Kaufusi	9 (7-2)	same

GAMES STARTE		
	2012-13	Career
Brandon Davies	25 (18-7)	87 (68-19)
Tyler Haws	25 (18-7)	58 (46-12)
Brock Zylstra	22 (16-6)	50 (36-14)
Matt Carlino	21 (15-6)	45 (33-12)
Anson Winder	1 (1-0)	16 (13-3)
Craig Cusick	7 (5-2)	10 (7-3)
Josh Sharp	21 (15-6)	same
Nate Austin	2 (1-1)	3 (2-1)
Agustin Ambrosino	1 (1-0)	same
·		

Streak	12-13	Overall
Current won/loss streak	1 loss	same
At home	2 wins	same
On the road	1 loss	same
On a neutral floor	2 wins	same
At home vs. Nonconference	7 wins	10 wins
At home vs. WCC	2 wins	same
On the road vs. Nonconference	1 loss	same
On the road vs. WCC	1 loss	same
On a neutral floor vs. Nonconference	2 wins	same
On a neutral floor vs. WCC	_	1 loss
At regular season tournament	2 losses	same
At WCC Tournament	_	1 loss
NCAA Tournament	_	1 loss
At NIT	_	2 losses
Games with a 3-point make	25	535

LEADS AND DEFICIT	S, BYU'S BIGGEST
halftime lead	25 (twice, last vs. VT, 12/29/12)
halftime lead lost in defeat	7 (34-27 vs. SMC, 1/16/13)
halftime deficit	19 (21-40 at Gonzaga, 1/24/13)
halftime deficit erased in victory	11 (20-31 at Pepperdine, 1/31/13)
overall lead	44 (92-48 vs. LMU, 1/3/13)
margin of victory	41 (92-51 vs. LMU, 1/3/13)
margin of defeat	21 (62-83 at Iowa State, 12/1/12)
lead lost in defeat	16 (20-4 vs. SMC, 1/16/13)
overall deficit	27 (50-77 vs. Florida St., 11/16/12)
deficit overcome in victory	12 (19-31 vs. Utah, 12/8/12) 12 (32-44 at USF, 1/5/13) 12 (22-34 at Pepperdine, 1/31/13)

BYU BASKETBALL NOTES

Points   Name   Years   GP   Points   Name   Years   GP   Points   15. Fred Ro Name   Name   Years   GP   Blocks   15. Fred Ro Name   Name   Years   Year	erts 1978-82 2 9 1979-83 2 amer 1963-66 2 1sted 2004-08 2 erts 90-91,93-96 2 ns 1965-68	<b>21</b> 20 18 18 17 17
Same   Name	erts 1978-82 2 9 1979-83 amer 1963-66 isted 2004-08 erts 90-91,93-96 ns 1965-68	20 18 18 17 17
Name   Vears   GP   Points   Same	erts 1978-82 2 9 1979-83 amer 1963-66 isted 2004-08 erts 90-91,93-96 ns 1965-68	20 18 18 17 17
Name	e 1979-83 amer 1963-66 isted 2004-08 erts 90-91, 93-96 ns 1965-68	18 18 17 17
1.JummarFredette	amer 1963-66 : isted 2004-08 : ents 90-91, 93-96 : ns 1965-68 :	18 17 17
3. Michael Smith	erts 90-91, 93-96 f ns 1965-68	17
4. Devin Durant         78-80, 82-84         117         2285         Name         Years         CPR Rebounds         2. Neah Hartsock         2008-11         129         177         20. Jim Eak           6. Freid Roberts         1978-82         119         1841         2. Kresimir Cosic         1970-73         79         919         5. Akan Taylor         1976-80         110         110         197           7. Jeff Charbman         1984-88         122         182         184         2. Akan Taylor         1976-80         110         199         6. Brandon Davies         2009-13         124         177         SEASON           8. Mekell Wesley         1997-01         115         174         4. Greg Kite         1978-82         118         83         7. Trent Plaisted         2004-08         103         107         Name           9. Mark Bigelow         99-91, 93-96         126         1652         6. Steve Tumbo         1978-82         116         835         9. Lee Cummand         2005-09         131         106         1	ns 1965-68	
5. Russell Larson   1991-95   129   1885   1. Michael Smith   83-84, 86-89   122   922   4. Russell Larson   1991-95   100   166   20. Tom Gn   6. Fred Roberts   1978-82   119   1841   2. Kresimir Cosic   1970-73   79   919   5. Akan Taylor   1976-80   110   119   110   119   110   119   111		
6. Fred Roberts 1978-82 119 1841 2. Kresimir Cosic 1970-73 79 919 5. Alan Taylor 1976-80 110 119 7. Jeft Chatman 1984-88 122 1824 2. Alan Taylor 1976-80 110 1976-80 110 1970-80 110 1970-80 110 1970-80 110 1970-80 110 1970-80 110 1970-80 110 1970-80 110 1970-80 110 1970-80 110 1970-80 110 1970-80 110 1970-80 110 1970-80 110 1970-80 110 1970-80 110 1970-80 110 1970-80 110 1970-80 110 110 1970-80 110 1970-80 110 110 1970-80 110 110 1970-80 110 110 1970-80 110 110 1970-80 110 110 1970-80 110 110 1970-80 110 110 1970-80 110 110 1970-80 110 110 1970-80 110 110 1970-80 110 110 110 110 110 110 110 110 110 1	iung 1904-07	16 16
7. Jeff Chatman 1984-88 122 1824 2. Alan Taylor 1976-80 110 919 6. Brandon Davies 2009-13 124 117 Points P. Points P		10
8. Makeli Wesley   1997-01   115   1740   4. Greg Kite   1979-83   112   847   7. Jeff Chatman   1984-88   122   107   Name   Na		
10. Ken Röberts 90-91, 93-96 126 1652 6. Steve Trumbo 1978-82 116 835 9. Lee Cummard 2005-09 131 1569 7. Russell Larson 1991-95 129 821 11. Lee Cummard 2005-09 131 1569 7. Russell Larson 1991-95 129 821 12. Jonathan Tavernari 2006-10 132 1519 8. John Benson 1954-57 78 803 Steals 3. Michael S. John Benson 1954-57 78 803 Steals 3. Michael S. John Benson 1977-73 79 1513 9. Mark Handy 1973-77 99 80 11. Jackson Emery 05-06, 08-11 133 249 15. Dick Nær 14. Brandon Davies 2009-13 124 1493 10. Bruce Burton 1960-63 78 776 753 2. Danny Ainge 1977-81 118 195 6. Devin Duri 15. Ayo Cheesman 1973-77 103 1408 11. Ken Roberts 90-91, 93-96 126 753 2. Danny Ainge 1977-81 118 195 6. Devin Duri 15. Roland Minson 1948-51 106 1407 12. Brandon Davies 2009-13 124 749 3. Marty Haws 1986-90 123 182 7. Kresimir 17. Andy Toolson 84-85, 87-90 117 138 13. Herschel Pedersen 1953-56 73 721 4. Jummer Fedette 2007-11 139 167 8. Jummer 19. Jummer	r Game	
11. Lee Cummard   2005-09   131   1569   7. Russell Larson   1991-95   129   821   12. Jonathan Tavernari   2006-10   132   1519   8. John Berson   1954-57   78   803   801   Name   Years   GP   Steals   4. Danny Airy   14. Brandon Davies 2009-13   124   1493   10. Bruce Burton   1960-63   78   776   1. Jackson Emery   05-06, 08-11   133   249   5. Dick Nem   15. Jay Cheesman   1973-77   103   1408   11. Ken Roberts   90-91, 93-91   126   753   2. Danny Airge   1977-81   118   195   6. Devin Duri   17. Andy Toolson   84-85, 87-90   117   1388   13. Herschel Pedersen   1953-56   73   721   4. Jay Cheesman   1973-77   103   1372   14. Jay Cheesman   1973-77   103   712   5. Jonathan Tavernari   2006-10   132   165   9. Timo Saa   19. Just Newson   1947-50   89   1360   15. Jeff Chatman   1984-88   122   696   6. Scott Sinek   1981-85   115   140   10. John Fa   22. Alan Taylor   1976-80   110   1284   18. John Fairchild   1963-65   53   678   9. Lee Cummard   2005-09   131   120   13. Tyler   22. Devin Durrant   78-80, 82-84   117   643   13. Mark Heiseld   1992-96   125   118   117   118   117   118   117   118   117   118   117   118   117   118   117   118   11		Points Avg
12. Jonathan Tavermari   2006-10   132   1519   8. John Benson   1954-57   78   803   Steals   1970-73   79   1513   9. Mark Handy   1973-77   96   801   Name   Years   GP   Steals   4. Darny Aing   1973-77   10. Bruce Burton   1960-63   78   776   1. Jackson Emery   05-06, 08-11   133   249   5. Dick Nem   1973-77   10. Bruce Burton   1960-63   78   776   1. Jackson Emery   05-06, 08-11   133   249   5. Dick Nem   1973-77   10. Bruce Burton   1960-63   78   776   1. Jackson Emery   05-06, 08-11   133   249   5. Dick Nem   15. Jay Cheesman   1973-77   103   1408   11. Ken Roberts   90-91, 93-96   126   753   2. Darny Ainge   1977-81   118   195   6. Devin Duri   16. Roland Minson   1948-51   106   1407   12. Brandon Davies   2009-13   124   749   3. Marty Haws   1986-90   123   182   7. Kresimir   17. Andy Toolson   84-85, 87-90   117   1388   13. Herschel Pedersen   1953-77   103   712   5. Jonathan Tavemari   2006-10   132   165   9. Timo Saa   19. Joe Nelson   1947-50   89   1360   15. Jeff Chatman   1984-88   122   696   6. Scott Sinek   1981-85   115   140   10. John Fa   19. Like Nemelka   1963-66   78   1299   16. Teret Plaisted   2004-08   103   686   8. Russell Larson   1991-95   129   131   12. Darny Pa   22. Alan Taylor   1976-80   110   1284   18. John Fairchild   1963-65   53   678   9. Lee Cummard   2005-09   131   129   13. Tyler   23. Jackson Emery   05-06, 08-11   133   1235   19. Nick Mateljian   1951-54   77   673   10. Matt Montague   96-97, 99-02   122   124   14. John Fa   125. Gary Trost   87-88, 90-93   114   1205   21. Kari Limo   1966-69   76   655   12. Rardy Reid   1992-96   125   118   23. Mekeli Wesley   1997-01   115   617   14. Ken Roberts   99-9, 91, 93-96   126   104   Name   Years   1966-69   76   156   104   Name   Years		1068 28.9
13. Kresimir Cosic 1970-73 79 1513 9. Mark Handy 1973-77 96 801 Name Years GP Steals 4. Danny Air 14. Brandon Davies 2009-13 124 1433 10. Bruce Burton 1960-63 78 776 1. Jackson Emery 05-06, 08-11 133 249 5. Dick Nem 15. Jay Cheesman 1973-77 103 1408 11. Ken Roberts 90-91, 93-96 16 753 2. Danny Ainge 1977-81 118 195 6. Devin Duris 17. Andy Toolson 84-85, 87-90 117 1388 13. Herschel Pedersen 1953-56 73 721 4. Jimmer Fredette 2007-11 139 167 8. Jimmer Flaisted 2004-08 103 1372 14. Jay Cheesman 1973-77 103 712 5. Jonathan Tavemari 2006-10 132 165 9. Timo Saa 19. Devis Nemelka 1986-90 123 1337 16. Lee Cummard 2005-09 131 686 7. Nathan Call 86-88, 90-92 129 138 11. Michael 20. Marty Haws 1986-90 123 1337 16. Lee Cummard 2005-09 131 686 7. Nathan Call 86-88, 90-92 129 133 11. Michael 20. Marty Haws 1966-60 78 1299 16. Ternt Plaisted 2004-08 103 686 8. Russell Larson 1991-95 129 131 12. Danny Air 24. Devis Nate Plant Plaisted 20. Dough Richards 1971-74 78 1218 20. Jonathan Tavemari 2006-10 132 660 11. Brandon Davies 2009-2013 124 121 15. Deugh Richards 1971-74 78 1218 20. Jonathan Tavemari 2006-10 132 660 11. Brandon Davies 2009-2013 124 121 15. Deugh Richards 1971-74 78 1218 20. Jonathan Tavemari 2006-10 132 660 11. Brandon Davies 2009-2013 124 121 15. Deugh Richards 1971-74 78 1218 20. Jonathan Tavemari 2006-10 132 660 11. Brandon Davies 2009-2013 124 121 15. Deugh Richards 1971-74 78 1218 20. Jonathan Tavemari 2006-10 132 660 11. Brandon Davies 2009-2013 124 121 15. Deugh Richards 1971-74 78 1218 20. Jonathan Tavemari 2006-10 132 660 11. Brandon Davies 2009-2013 124 121 15. Deugh Richards 1971-74 78 1218 20. Jonathan Tavemari 2006-10 132 660 11. Brandon Davies 2009-2013 124 121 15. Deugh Richards 1971-74 78 1218 20. Jonathan Tavemari 2006-10 132 660 11. Brandon Davies 2009-2013 124 121 15. Deugh Richards 1971-74 78 1218 20. Jonathan Tavemari 2006-10 132 660 11. Brandon Davies 2009-2013 124 121 15. Deugh Richards 1971-74 78 1218 120. Brandon Brandon Richards 1971-74 78 1218 120. Brandon Brandon Richards 1971-74 78 12		866 27.9
14. Brandon Davies         2009-13         124         1493         10. Bruce Burton         1960-63         78         776         1. Jackson Emery         05-06, 08-11         133         249         5. Dick Nem           15. Jay Cheesman         1973-77         103         1408         11. Ken Roberts         90-91, 93-96         126         753         2. Danny Ainge         1977-81         118         195         6. Devin Durant           17. Andy Toolson         84-85, 87-90         117         1388         13. Herschel Pedersen         1953-56         73         721         4. Jimmer Fredette         2007-11         139         167         8. Jimmer F           18. Trent Plaisted         2004-08         103         1372         14. Jay Cheesman         1973-77         103         712         5. Jonathan Tavemari         2006-10         132         165         9. Timo Saa           19. Joe Nelson         1947-50         89         1360         15. Jeff Chatman         1984-88         122         696         6. Scott Sinek         1981-85         115         140         10. John Fa           21. Dick Nemelka         1963-66         78         1299         16. Trent Plaisted         2004-08         131         686         7. Nathan Call         86-		765 26.4 782 24.4
15. Jay Cheesman 1973-77 103 1408 11. Ken Roberts 90-91, 93-96 126 753 2. Danny Ainge 1977-81 118 195 6. Devin Dut 16. Roland Minson 1948-51 106 1407 12. Branchon Davies 2009-13 124 749 3. Marty Haws 1986-90 123 182 7. Kresimir 17. Andy Toolson 84-85, 87-90 117 1388 13. Herschel Pedersen 1953-56 73 721 4. Jimmer Fredette 2007-11 139 167 8. Jimmer Fredette 2007-10 132 165 9. Timo Saa 19. Joe Nelson 1947-50 89 1360 15. Jeff Chatman 1984-88 122 696 6. Scott Sinek 1981-85 115 140 10. John Fa 20. Marty Haws 1986-90 123 1337 16. Lee Cummard 2005-09 131 686 7. Nathan Call 86-88, 90-92 129 138 11. Michael 21. Dick Nemelka 1963-66 78 1299 16. Irent Plaisted 2004-08 103 686 8. Russell Larson 1991-95 129 131 12. Danny Ainge 1970-80 110 1284 18. John Fairchild 1963-65 53 678 9. Lee Cummard 2005-09 131 129 131 12. Danny Ainge 1970-70 130 712 5. John Fairchild 1963-65 13. GRB 1971-74 78 1218 20. Jonathan Tavemari 2006-10 132 660 11. Brancho Davies 2009-2013 124 121 15. Doug Richards 1971-74 78 1218 20. Jonathan Tavemari 2006-10 132 660 11. Brancho Davies 2009-2013 124 121 15. Doug Richards 1971-74 78 1218 20. Jonathan Tavemari 2006-10 132 660 11. Brancho Davies 2009-2013 124 121 15. Doug Richards 1971-74 78 1218 20. Jonathan Tavemari 2006-10 132 660 11. Brancho Davies 2009-2013 124 121 15. Doug Richards 1971-74 78 1218 20. Jonathan Tavemari 2006-10 132 660 11. Brancho Davies 2009-2013 124 121 15. Doug Richards 1971-74 78 1218 20. Jonathan Tavemari 2006-10 132 660 11. Brancho Davies 2009-2013 124 121 15. Doug Richards 1971-74 78 1218 20. Jonathan Tavemari 2006-10 132 660 11. Brancho Davies 2009-2013 124 121 15. Doug Richards 1971-74 78 1218 20. Jonathan Tavemari 2006-10 132 660 11. Brancho Davies 2009-2013 124 121 15. Doug Richards 1971-74 78 1218 20. Jonathan Tavemari 2006-10 132 660 11. Brancho Davies 2009-2013 124 121 15. Doug Richards 1971-74 78 1218 20. Devin Durrant 78-80, 82-84 117 643 13. Mark Bigelow 98-90, 01-04 120 116 Steals Pa 125 125 118 125 125 125 125 125 125 125 125 125 125	•	599 24.0
17. Andy Toolson         84-85, 87-90         117         1388         13. Herschel Pedersen         1953-56         73         721         4. Jimmer Fredette         2007-11         139         167         8. Jimmer Fredette           18. Tient Plaisted         2004-08         103         1372         14. Jay Cheesman         1973-77         103         712         5. Jonathan Tavernari         2006-10         132         165         9. Timo Saa           19. Joe Nelson         1947-50         89         1360         15. Jeff Chatman         1984-88         122         696         6. Scott Sinek         1981-85         115         140         10. John Fa           20. Marty Haws         1986-90         123         1337         16. Lee Cummard         2005-09         131         686         7. Nathan Call         86-88, 90-92         129         131         12. Danry A           22. Alan Taylor         1976-80         110         1284         18. John Fairchild         1963-65         53         678         9. Lee Cummard         2005-09         131         129         133         17. Jero         132         160         11. Jero         132         10. Matt Mortague         96-97, 99-02         122         124         14. John Fairchild         1963-65		662 22.8
18. Trent Plaisted         2004-08         103         1372         14. Jay Cheesman         1973-77         103         712         5. Jonathan Tavermari         2006-10         132         165         9. Timo Saa           19. Joe Nelson         1947-50         89         1360         15. Jeff Chatman         1984-88         122         696         6. Soott Sinek         1981-85         115         140         10. John Far           20. Marty Haws         1986-90         123         1337         16. Lee Cummard         2005-09         131         686         7. Nathan Call         86-88, 90-92         129         131         11. Michael           21. Dick Nemelka         1963-66         78         1299         16. Trent Plaisted         2004-08         103         686         8. Russell Larson         1991-95         129         131         12. Danny P           22. Alan Taylor         1976-80         110         1284         18. John Fairchild         1963-65         53         678         9. Lee Cummard         2005-09         131         129         133         122         124         14. John Fa           24. Doug Richards         1971-74         78         1218         20. Jonathan Tavermari         2006-10         132         660	osic 1971-72 26	581 22.3
19. Joe Nelson 1947-50 89 1360 15. Jeff Chatman 1984-88 122 696 6. Scott Sinek 1981-85 115 140 10. John Fa 20. Marty Haws 1986-90 123 1337 16. Lee Cummard 2005-09 131 686 7. Nathan Call 86.88, 80-92 129 138 11. Michael 1963-66 78 1299 16. Trent Plaisted 2004-08 103 686 8. Russell Larson 1991-95 129 131 12. Danny A 22. Alan Taylor 1976-80 110 1284 18. John Fairchild 1963-65 53 678 9. Lee Cummard 2005-09 131 129 131 12. Danny A 22. Alan Taylor 1976-80 110 1284 18. John Fairchild 1963-65 53 678 9. Lee Cummard 2005-09 131 129 131 12. Danny A 24. Doug Richards 1971-74 78 1218 20. Jonathan Tavernari 2006-10 132 660 11. Brandon Davies 2009-2013 124 121 15. Doug Ri 25. Gary Trost 87-88, 90-93 114 1205 21. Kari Lilmo 1966-69 76 655 12. Randy Reid 1992-96 125 118 23. Mekeli Wesley 1997-01 115 617 14. Ken Roberts 90-91, 93-96 126 104 Name 28. Joe Richey 1927-33 89 1177 29. Randy Reid 1992-96 125 1170 Offensive Rebounds 15. Justin Weldauer 91-92, 95-98 85 102 1. Jackson 1929-96 125 1170 Offensive Rebounds 16. Terrell Lyday 1999-01 66 99 2. Jackson 1929-93 3 — 1150 1. Ken Roberts 90-91, 93-96 126 126 288 18. Robbie Reid 1993-95 64 94 4. Marty Carlo Roberts 1929-33 — 1150 1. Ken Roberts 90-91, 93-96 126 120. Danny Air St. Ken Roberts 198-91 93 1128 4. Brandon Davies 2009-01 31 202 29. Mark Durrant 1976-80 110 92 5. Danny Air 33. Tirent Plaisted 2004-08 103 231 202. Mark Durrant 89-90, 92-95 128 87 9. Marty Ha 36. John Fairchild 1963-65 53 1109 6. Lee Cummard 2005-09 131 202 23. Mark Durrant 89-90, 92-95 128 87 9. Marty Ha 36. John Fairchild 1963-65 53 1109 6. Lee Cummard 2005-09 131 202 23. Mark Durrant 89-90, 92-95 128 87 9. Marty Ha 36. John Fairchild 1963-65 53 1109 6. Lee Cummard 2005-09 131 202 23. Mark Durrant 89-90, 92-95 128 87 9. Marty Ha 36. John Fairchild 1963-65 53 1109 6. Lee Cummard 2005-09 131 202 23. Mark Durrant 89-90, 92-95 128 87 9. Marty Ha 36. John Fairchild 1963-65 53 1109 6. Lee Cummard 2005-09 131 202 23. Mark Durrant 89-90, 92-95 128 87 9. Marty Ha 36. John Fairchild 1963-65 53 1109 6. Lee Cummard 20		751 22.1
20. Marty Haws 1986-90 123 1337 16. Lee Cummard 2005-09 131 686 7. Nathan Call 86-88, 90-92 129 138 11. Michael 21. Dick Nemelka 1963-66 78 1299 16. Trent Plaisted 2004-08 103 686 8. Russell Larson 1991-95 129 131 12. Danny P 22. Alan Taylor 1976-80 110 1284 18. John Fairchild 1963-65 53 678 9. Lee Cummard 2005-09 131 129 13. Type 22. Alan Taylor 1976-80 110 1284 18. John Fairchild 1963-65 53 678 9. Lee Cummard 2005-09 131 129 13. Type 23. Jackson Emery 05-06, 08-11 133 1235 19. Nick Mateljain 1951-54 77 673 10. Matt Montague 96-97, 99-02 122 124 14. John Fa 24. Doug Richards 1971-74 78 1218 20. Jonathan Tavemari 2006-10 132 660 11. Brandon Davies 2009-2013 124 121 15. Doug Ri 25. Gary Trost 87-88, 90-93 114 1205 21. Kari Liimo 1966-69 76 655 12. Randy Reid 1992-96 125 118 22. Devin Durrant 78-80, 82-84 117 643 13. Mark Bigelow 98-99, 01-04 120 116 Steals Pc 27. Noah Hartsock 2008-12 134 1191 23. Mekeli Wesley 1997-01 115 617 14. Ken Roberts 90-91, 93-96 126 104 Name 28. Joe Richey 1992-93 89 1177 22. Randy Reid 1992-96 125 1170 Offensive Rebounds 15. Justin Weidauer 91-92, 95-98 85 102 1. Jackson 1992-96 126 126 104 Name 15. Justin Weidauer 91-92, 95-98 85 102 1. Jackson 1992-96 126 126 126 126 126 126 126 126 126 12		639 22.0
21. Dick Nemelka 1963-66 78 1299 16. Trent Plaisted 2004-08 103 686 8. Russell Larson 1991-95 129 131 12. Danny A 22. Alan Taylor 1976-80 110 1284 18. John Fairchild 1963-65 53 678 9. Lee Cummard 2005-09 131 129 131 12. Danny A 22. Alan Taylor 1976-80 110 1284 18. John Fairchild 1963-65 53 678 9. Lee Cummard 2005-09 131 129 131 129 13. Tyler 23. Jackson Emery 05-06, 08-11 133 1235 19. Nick Mateljan 1951-54 77 673 10. Matt Montague 96-79, 99-02 122 124 14. John Fairchild 1967-67 673 10. Matt Montague 96-79, 99-02 122 124 14. John Fairchild 1971-74 78 1218 20. Jonathan Tavemari 2006-10 132 660 11. Brandon Davies 2009-2013 124 121 15. Doug Ri 25. Gary Trost 87-88, 90-93 114 1205 21. Kari Liimo 1966-69 76 655 12. Randy Reid 1992-96 125 118 22. Devin Durrant 78-80, 82-84 117 643 13. Mark Bigelow 98-99, 01-04 120 116 Steals Pc 27. Noah Hartsock 2008-12 134 1191 23. Mekeli Wesley 1997-01 115 617 14. Ken Roberts 90-91, 93-96 126 104 Name 28. Joe Richey 1950-53 89 1177 170 Offensive Rebounds 16. Terrell Lyday 1999-01 66 99 2. Jackson 130. Karl Liimo 1966-69 76 1156 Name Years GP Off Reb 17. Mekeli Wesley 1997-01 115 97 3. Marty Hart 131. Elwood Romney 1929-33 — 1150 1. Ken Roberts 90-91, 93-96 126 268 18. Robbie Reid 1993-95 64 94 4. Matt C 32. Doug Howard 1967-70 79 1143 2. Russell Larson 1991-95 129 245 19. Scott Runia 1976-80 110 92 5. Danny Air 33. Travis Hansen 2000-70 88 1137 3. Trarit Plaisted 2004-08 103 231 200. Matt Carlino 2011-13 50 90 6. Robbie Rid 34. Steve Schreiner 1988-91 93 1128 4. Brandon Davies 2009-13 124 224 21. Mike Hall 2003-05 60 89 7. Terrell Lyd 36. John Fairchild 1963-65 53 1109 6. Lee Cummard 2005-09 131 202 23. Mark Durrant 89-90, 92-95 128 87 9. Marty Har 36. John Fairchild 2005-09 131 202 23. Mark Durrant 89-90, 92-95 128 87 9. Marty Har 36. John Fairchild 2005-09 2005-04 62 88 8. Danny Air 36. John Fairchild 2005-09 2005-04 62 88 8. Danny Air 36. John Fairchild 2005-09 2005-04 62 28. Mark Durrant 89-90, 92-95 128 87 9. Marty Har 2005-09 2005-04 62 28. Mark Durrant 89-90, 92-95 128 87 9.		602 21.5
22. Alan Taylor 1976-80 110 1284 18. John Fairchild 1963-65 53 678 9. Lee Cummard 2005-09 131 129 13. Tyler 23. Jackson Emery 05-06, 08-11 133 129 13. Tyler 23. Jackson Emery 05-06, 08-11 133 129 13. Tyler 23. Jackson Emery 05-06, 08-11 133 129 13. Tyler 23. Jackson Emery 05-06, 08-11 133 129 13. Tyler 23. Jackson Emery 05-06, 08-11 133 129 13. Tyler 23. Jackson Emery 05-06, 08-11 133 129 13. Tyler 23. Jackson Emery 05-06, 08-11 133 129 13. Tyler 23. Jackson Emery 05-06, 08-11 133 129 13. Tyler 23. Jackson Emery 05-06, 08-11 133 129 13. Tyler 23. Jackson Emery 05-06, 08-11 133 129 13. Tyler 23. Jackson Emery 05-06, 08-11 133 129 13. Tyler 24. Doug Richards 1977-74 78 1218 20. Jonathan Tavemari 2006-10 132 660 11. Brandon Davies 2009-2013 124 121 15. Doug Ri 25. Gary Trost 87-88, 90-93 114 120 120. Jackson I 1966-69 76 125 1170 116 15. Justin Weidauer 91-92, 95-98 85 102 1. Jackson I 1980-96 125 1170 1170 1170 1170 1170 1170 1170 117		679 21.2
23. Jackson Emery 05-06, 08-11 133 1235 19. Nick Mateljan 1951-54 77 673 10. Matt Montague 96-97, 99-02 122 124 14. John Fa 24. Doug Richards 1971-74 78 1218 20. Jonathan Tavernari 2006-10 132 660 11. Brandon Davies 2009-2013 124 121 15. Doug Ri 25. Gary Trost 87-88, 90-93 114 1205 21. Kari Limo 1966-69 76 655 1126 118 20. Brandon Davies 2009-2013 124 121 15. Doug Ri 25. Gary Trost 87-88, 90-93 114 1205 21. Kari Limo 1966-69 76 655 1126 125 118 20. Brandon Davies 2009-2013 124 121 15. Doug Ri 25. Gary Trost 87-88, 90-93 114 191 23. Mekeli Wesley 1997-01 115 617 14. Ken Roberts 90-91, 93-96 126 104 Name 28. Jose Richey 1950-53 89 1177 23. Mekeli Wesley 1997-01 115 617 14. Ken Roberts 90-91, 93-96 126 104 Name 29. Randy Reid 1992-96 125 1170 15. Justin Weidauer 91-92, 95-98 85 102 1. Jackson I 5. Justin Weidauer 91-92, 95-98 85 102 1. Jackson I 5. Justin Weidauer 91-92, 95-98 85 102 1. Jackson I 5. Justin Weidauer 91-92, 95-98 85 102 1. Jackson I 5. Justin Weidauer 91-92, 95-98 85 102 1. Jackson I 5. Justin Weidauer 91-92, 95-98 85 102 1. Jackson I 5. Justin Weidauer 91-92, 95-98 85 102 1. Jackson I 5. Justin Weidauer 91-92, 95-98 85 102 1. Jackson I 5. Justin Weidauer 91-92, 95-98 85 102 1. Jackson I 5. Justin Weidauer 91-92, 95-98 85 102 1. Jackson I 15. Justin Weidauer 91-92, 95-98 85 102 1. Jackson I 15. Justin Weidauer 91-92, 95-98 85 102 1. Jackson I 15. Justin Weidauer 91-92, 95-98 85 102 1. Jackson I 15. Justin Weidauer 91-92, 95-98 85 102 1. Jackson I 15. Justin Weidauer 91-92, 95-98 85 102 1. Jackson I 15. Justin Weidauer 91-92, 95-98 85 102 1. Jackson I 15. Justin Weidauer 91-92, 95-98 85 102 1. Jackson I 15. Justin Weidauer 91-92, 95-98 85 102 1. Jackson I 15. Justin Weidauer 91-92, 95-98 85 102 1. Jackson I 15. Justin Weidauer 91-92, 95-98 85 102 1. Jackson I 15. Justin Weidauer 91-92, 95-98 85 102 1. Jackson I 15. Justin Weidauer 91-92, 95-98 85 102 1. Jackson I 15. Justin Weidauer 91-92, 95-98 85 102 1. Jackson I 15. Justin Weidauer 91-92, 95-98 85 102 1. Jackson I 15. Justin Weidauer 91-92, 95-98	•	632 21.1 <b>523 20.9</b>
24. Doug Richards 1971-74 78 1218 20. Jonathan Tavemari 2006-10 132 660 <b>11. Brandon Davies 2009-2013 124 121</b> 15. Doug Ri 25. Gary Trost 87-88, 90-93 114 1205 21. Kari Liimo 1966-69 76 655 12. Randy Reid 1992-96 125 118 22. Devin Durrant 78-80, 82-84 117 643 13. Mark Bigelow 98-99, 01-04 120 116 <b>Steals Pe</b> 27. Noah Hartsock 2008-12 134 1191 23. Mekeli Wesley 1997-01 115 617 14. Ken Roberts 90-91, 93-96 126 104 <b>Name</b> 28. Joe Richey 1950-53 89 1177 23. Mekeli Wesley 1997-01 115 617 14. Ken Roberts 90-91, 93-96 126 104 Name 29. Pandy Reid 1992-96 125 1170 <b>Offensive Rebounds</b> 16. Terrell Lyday 1999-01 66 99 2. Jackson 1966-69 76 1156 <b>Name Years GP Off Reb</b> 17. Mekeli Wesley 1997-01 115 97 3. Marty Har 31. Elwood Romney 1929-33 — 1150 1. Ken Roberts 90-91, 93-96 126 288 18. Robbie Reid 1993-95 64 94 <b>4. Mart C</b> 32. Doug Howard 1967-70 79 1143 2. Russell Larson 1991-95 129 245 19. Scott Runia 1976-80 110 92 5. Danny Air 34. Steve Schreiner 1988-91 93 1128 <b>4. Brandon Davies 2009-13</b> 124 224 21. Mike Hall 2003-05 60 89 7. Terrell Lyday 6. Lee Cummard 2005-09 131 202 23. Mark Durrant 89-90, 92-95 128 87 9. Marty Har 36. John Fairchild 1963-65 53 1109 6. Lee Cummard 2005-09 131 202 23. Mark Durrant 89-90, 92-95 128 87 9. Marty Har 31. Dough Richard 1967-60 128 87 9. Marty Har 31. Dough Richard 1967-60 129 2002-04 62 88 8. Danny Air 36. John Fairchild 1963-65 53 1109 6. Lee Cummard 2005-09 131 202 23. Mark Durrant 89-90, 92-95 128 87 9. Marty Har 36. John Fairchild 1963-65 53 109 9. Marty Har 3006-09 131 202 23. Mark Durrant 89-90, 92-95 128 87 9. Marty Har 36. John Fairchild 1963-65 53 109 9. Marty Har 3006-09 131 202 23. Mark Durrant 89-90, 92-95 128 87 9. Marty Har 3006-09 131 202 23. Mark Durrant 89-90, 92-95 128 87 9. Marty Har 3006-09 131 202 23. Mark Durrant 89-90, 92-95 128 87 9. Marty Har 3006-09 131 202 23. Mark Durrant 89-90, 92-95 128 87 9. Marty Har 3006-09 131 202 23. Mark Durrant 89-90, 92-95 128 87 9. Marty Har 3006-09 131 202 23. Mark Durrant 89-90, 92-95 128 87 9. Marty Har 3006-09 131 202 23. Ma		507 20.3
25. Gary Trost 87-88, 90-93 114 1205 21. Kari Lilimo 1966-69 76 655 12. Randy Reid 1992-96 125 118 26. Eldon Brinley 1927-31 — 1195 22. Devin Durrant 78-80, 82-84 117 643 13. Mark Bigelow 98-99, 01-04 120 116 <b>Steals Po</b> 27. Noah Hartsock 2008-12 134 1191 23. Mekeli Wesley 1997-01 115 617 14. Ken Roberts 90-91, 93-96 126 104 <b>Name</b> 28. Joe Richey 1992-96 125 1177 51. Justin Weidauer 91-92, 95-98 85 102 1. Jackson 129.		527 20.3
27. Noah Hartsock         2008-12         134         1191         23. Mekeli Wesley         1997-01         115         617         14. Ken Roberts         90-91, 93-96         126         104         Name           28. lose Richey         1950-53         89         1177         Toffensive Rebounds         15. Justin Weidauer         91-92, 95-98         85         102         1. Jackson I           29. Randy Reid         1996-69         76         1156         Name         Years         GP         Off Reb         17. Mekell Wesley         1997-01         115         97         3. Marty Har           31. Elwood Romney         1929-33         —         1150         1. Ken Roberts         90-91, 93-96         126         268         18. Robbie Reid         1993-95         64         94         4. Marty Har           32. Doug Howard         1967-70         79         1143         2. Russell Larson         1991-95         129         245         19. Scott Runia         1976-80         110         92         5. Danny Air           33. Tirent Plaisted         2000-03         86         1137         3. Trent Plaisted         2004-08         103         231         20. Martty Claratino         2011-13         50         90         6. Robbie Reid <td></td> <td></td>		
28. Joe Richey 1950-53 89 1177 15. Justin Weidauer 91-92, 95-98 85 102 1. Jackson I 1982-96 125 1170 Offensive Rebounds 16. Terrell Lyday 1999-01 66 99 2. Jackson I 16. Terrell Lyday 1999-01 66 99 2. Jackson I 15. Justin Weidauer 1962-93 116 Name Years GP Off Reb 17. Mekeli Wesley 1997-01 115 97 3. Marty Har 31. Etwood Romney 1929-33 — 1150 1. Ken Roberts 90-91, 93-96 126 268 18. Robbie Reid 1993-95 64 94 4. Marty Har 32. Doug Howard 1967-70 79 1143 2. Russell Larson 1991-95 129 245 19. Scott Runia 1976-80 110 92 5. Danny Air 33. Traits Hansen 2000-03 86 1137 3. Trent Plaisted 2004-08 103 231 220. Mart Cardino 2011-13 50 90 6. Robbie Reid 34. Steve Schreiner 1988-91 93 1128 4. Brandon Davies 2009-13 124 224 21. Mike Hall 2003-05 60 89 7. Terrell Lyda 36. John Fairchild 1963-65 53 1109 6. Lee Cummard 2005-09 131 202 23. Mark Durrant 89-90, 92-95 128 87 9. Marty Har	r Game	
29. Randy Reid 1992-96 125 1170 <b>Offensive Rebounds</b> 16. Terrell Lyday 1999-01 66 99 2. Jackson I 30. Kari Limo 1966-69 76 1156 <b>Name Years GP Off Reb</b> 17. Mekell Wesley 1997-01 115 97 3. Marty Har 31. Etwood Romney 1929-33 — 1150 1. Ken Roberts 90-91, 93-96 126 268 18. Robbie Reid 1993-95 64 94 <b>4. Mart C</b> 32. Dug Howard 1967-70 79 1143 2. Russell Larson 1991-95 129 245 19. Scott Runia 1976-80 110 92 5. Danny Air 33. Travis Hansen 2000-03 86 1137 3. Trent Plaisted 2004-08 103 231 <b>20. Mart Carlino 2011-13 50 90</b> 6. Robbie R 34. Steve Schreiner 1988-91 93 1128 <b>4. Brandon Davies 2009-13 124 224</b> 21. Mike Hall 2003-05 60 89 7. Terrell Lyday 1999-01 66 99 2. Jackson I 4. Mart Carlino 2011-13 50 90 6. Robbie R 34. Steve Schreiner 1988-91 93 1128 <b>4. Brandon Davies 2009-13 124 224</b> 21. Mike Hall 2003-05 60 89 7. Terrell Lyday 1999-01 66 99 2. Jackson I 50 5. Gary Trost 87-88, 90-93 114 210 22. Rafael Araujo 2001-04 62 88 8. Danny Air 36. John Fairchild 1963-65 53 1109 6. Lee Cummard 2005-09 131 202 23. Mark Durrant 89-90, 92-95 128 87 9. Marty Har		Steals Avg
30. Kari Limo 1966-69 76 1156 Name Years GP Off Reb 17. Mekeli Wesley 1997-01 115 97 3. Marty Har 31. Elwood Romney 1929-33 — 1150 1. Ken Roberts 90-91, 93-96 126 268 18. Robbie Reid 1993-95 64 94 4. Matt C 32. Doug Howard 1967-70 79 1143 2. Russell Larson 1991-95 129 245 19. Scott Runia 1976-80 110 92 5. Danny Air 33. Travis Hansen 2000-03 86 1137 3. Trent Plaisted 2004-08 103 231 20. Matt Carlino 2011-13 50 90 6. Robbie Rid 34. Steve Schreiner 1988-91 93 1128 4. Brandon Davies 2009-13 124 224 21. Mike Hall 2003-05 60 89 7. Terrell Lyr 35. Mel Hutchins 47-48, 49-51 95 1123 5. Gay Trost 87-88, 90-93 114 210 22. Rafael Araujo 2002-04 62 88 8. Danny Air 36. John Fairchild 1963-65 53 1109 6. Lee Cummard 2005-09 131 202 23. Mark Durrant 89-90, 92-95 128 87 9. Marty Har		101 2.73
31. Elwood Romney 1929-33 — 1150 1. Ken Roberts 90-91, 93-96 126 268 18. Robbie Reid 1993-95 64 94 <b>4. Matt C</b> 32. Doug Howard 1967-70 79 1143 2. Russell Larson 1991-95 129 245 19. Scott Runia 1976-80 110 92 5. Danny Air 33. Transk Hansen 2000-03 86 1137 3. Trent Plaisted 2004-08 103 231 <b>20. Matt Carlino 2011-13 50 90</b> 6. Robbie R 34. Steve Schreiner 1988-91 93 1128 <b>4. Brandon Davies 2009-13 124 224</b> 21. Mike Hall 2003-05 60 89 7. Terrell Lyd 35. Mel Hutchins 47-48, 49-51 95 1123 5. Gary Trost 87-88, 90-93 114 210 22. Rafael Araujo 2002-04 62 88 8. Danny Air 36. John Fairchild 1963-65 53 1109 6. Lee Cummard 2005-09 131 202 23. Mark Durrant 89-90, 92-95 128 87 9. Marty Har		91 2.60
32. Doug Howard 1967-70 79 1143 2. Russell Larson 1991-95 129 245 19. Scott Runia 1976-80 110 92 5. Danny Air 33. Travis Hansen 2000-03 86 1137 3. Trent Plaisted 2004-08 103 231 220. Matt Cardino 2011-13 50 90 6. Robbie R. 34. Steve Schreiner 1988-91 93 1128 4. Brandon Davies 2009-13 124 224 21. Milke Hall 2003-05 60 89 7. Terrell Lyd 36. John Fairchild 1963-65 53 1109 6. Lee Cummard 2005-09 131 202 23. Mark Durrant 89-90, 92-95 128 87 9. Marty Har		66 2.20 <b>54 2.16</b>
33. Traviš Hansen 2000-03 86 1137 3. Trent Plaisted 2004-08 103 231 <b>20. Matt Carlino 2011-13 50 90</b> 6. Robbie Ri 34. Steve Schreiner 1988-91 93 1128 <b>4. Brandon Davies 2009-13 124 224</b> 21. Mike Hall 2003-05 60 89 7. Terrell Lyc 35. Mel Hutchins 47-48, 49-51 95 1123 5. Gary Trost 87-88, 90-93 114 210 22. Rafael Araujo 2002-04 62 88 8. Danny Air 36. John Fairchild 1963-65 53 1109 6. Lee Cummard 2005-09 131 202 23. Mark Durrant 89-90, 92-95 128 87 9. Marty Har		60 2.00
34. Steve Schreiner 1988-91 93 1128 <b>4. Brandon Davies 2009-13 124 224</b> 21. Mike Hall 2003-05 60 89 7. Terrell Lyr. 35. Mel Hutchins 47-48, 49-51 95 1123 5. Gary Trost 87-88, 90-93 114 210 22. Rafael Araujo 2002-04 62 88 8. Danny Air 36. John Fairchild 1963-65 53 1109 6. Lee Cummard 2005-09 131 202 23. Mark Durrant 89-90, 92-95 128 87 9. Marty Har		61 1.91
35. Mel Hutchins 47-48, 49-51 95 1123 5. Gary Trost 87-88, 90-93 114 210 22. Rafael Araujo 2002-04 62 88 8. Danny Åi 36. John Fairchild 1963-65 53 1109 6. Lee Cummard 2005-09 131 202 23. Mark Durrant 89-90, 92-95 128 87 9. Marty Har		62 1.88
		46 1.70
97 Cons Fernant 1000 C1 77 1100 7 Vegans Vegans 0004 07 400 04 07 445 05 100 04	ıs 1988-89 29	48 1.66
37. Gary Earnest 1958-61 77 1108 7. Keena Young 2004-07 188 201 24. Jimmy Balderson 01-02, 04-07 115 85 10. Brett Ap	olegate 1983-84 31	51 1.45
38. Terrell Lyday 1999-01 66 1105 25. Brian Taylor 82-84, 86-88 118 84		
39. Mark Handy 1973-77 96 1098 <b>Assists</b> 25. Andy Toolson 84-85, 87-90 117 84 <b>SINGLE</b>	iAME	
40. Bruce Burton 1960-63 78 1089 <b>Name Years GP Assists</b> 27. Marty Perry 1982-85 85 83 <b>Points</b> 41. Keena Young 2004-07 88 1068 1. Matt Montague 96-97, 99-02 122 570 28. Bob Capener 81-83, 85-87 97 82 <b>Name</b>	Date, Opponent	Points
41. Neetla tudiig 200-7 00 1000 1. India Miningue 3-07, 3-902 122 7/0 20 b00 capinal 01-03, 00-07 37 02 National 42. Soot Runia 1976-80 110 1051 2. Danny Ainge 1977-81 118 539 28. Jeff Chatman 1984-88 122 82 1. Jimmer F	,	
43. Bernie Fryer 1970-72 55 1030 3. Nathan Call 86-88, 90-92 129 528 30. Fred Roberts 1978-82 119 81 2. Jimmer F		
44. Dave Eastis 1958-61 69 1015 4. Jimmer Fredette 2007-11 139 515 31. Devin Durrant 78-80, 82-84 117 77 3. Jimmer F		47
<b>Tyler Haws 09-10, 12-13 60 920</b> 5. Marty Haws 1986-90 123 502 32. Steve Craig 75-76, 78-81 112 76 3. Bob Skou		47
6. Randy Reid 1992-96 125 458 32. Nathan Cooper 95-96, 98-01 122 76 5. Jimmer F		45
Free Throw Percentage (Min. 100 attempts) 7. Scott Runia 1976-80 110 405 32. Jared Miller 1990-93 88 76 6. Dave Eas		
Name Years FTM-FTA Pct 8. Lee Cummard 2005-09 131 372 35. Austin Ainge 2003-07 101 75 7. Jimmer F 1. Tyler Haws 09-10, 12-13 227-256 .887 9. Austin Ainge 2003-07 101 355 35. Brock Zylstra 2009-13 108 75 8. Jimmer F		
2. Jimmer Fredette 2007-11 627-711 .882 10. Fred Roberts 1978-82 119 341 37. Brett Applegate 1982-84 60 74 <b>8. Tyler F</b>		
3. Michael Smith 83-84, 86-89 431-491 878 11. Brian Taylor 82-84, 86-88 118 330	12/20/12, 10. 10	10011-1 <u>2</u>
4. Lee Cummard 2005-09 294-349 .842 12. Steve Craig 75-76, 78-81 112 329 <b>Steals Per Game</b>		
5. Reid, Randy 1992-96 338-407 .830 13. Michael Smith 83-84, 86-89 122 317 <b>Name Years GP Steals Avg</b>		
6. Mark Heslop 1988-92 101-122 .828 14. Jackson Emery 05-06, 08-11 133 312 1. Jackson Emery 05-06, 08-11 133 249 1.87		
7. Brian Taylor 82-84, 86-88 229-277 .827 15. Scott Sinek 1981-85 115 311 <b>2. Matt Carlino 2011-13 50 90 1.80</b>		
8. Nick Sanderson 1991-93 181-219 826 16. Marty Perry 1982-85 85 299 3. Danny Ainge 1977-81 118 195 1.65		
9. Gary Batchelor 1960-63 251-304 .826 17. Ken Roberts 90-91, 93-96 126 272 4. Terrell Lyday 1999-01 66 99 1.50 10. Scott Runia 1976-80 161-195 .826 18. Devin Durrant 78-80, 82-84 117 268 5. Mike Hall 2003-05 60 89 1.48		
19. Berlin British 19. See 19. 19. 19. 19. 19. 19. 19. 19. 19. 19.		
3-Point Field Goals Made 20. Mark Durrant 89-90, 92-95 128 258		
Name Years 3FGM-3FGAPct 21. Chris Nikchevich 1982-85 88 250 Wins Played In		
1. Jimmer Fredette 2007-11 296-752 .394 22. Bob Capener 81-83, 85-87 97 235 <b>Name Years GP Wins</b>		
2. Jonathan Tavermari 2006-10 265-698 .380 23. Robbie Reid 1993-95 64 226 1. Charles Abouo 2008-12 141 113		
3. Jackson Emery 05-06, 08-11 230-601 383 23. Matt Carlino 2011-13 50 226 2. Jimmer Fredette 2007-11 139 112		
4. Mark Bigelow 98-99, 01-04 213-559 381 25. Nathan Cooper 95-96, 98-01 122 208 3. Noah Hartsock 2008-12 134 107		
5. Mike Rose 2003-07 163-381 .428 26. Andy Toolson 84-85, 87-90 117 198 4. Jackson Emery 05-06, 08-11 133 106 6. Lee Cummard 2005-09 153-355 .431 27. Steve Trumbo 1978-82 116 195 5. Jonathan Tavemari 2006-10 132 103		
0. Lee Culliniau 2007-09 193-93 - 491 27. sleve fullinibu 1970-02 110 199 3. Julialural ravental 2009-19 192 192 193 193 - Brandon Davies 2009-19 192 109 193 1989-90 199 193 Brandon Davies 2009-19 192 109 193 194 101		
8. Nick Sanderson 1991-93 129-350 .369 29. Gary Trost 87-88, 90-93 114 186		
9. Terrell Lyday 1999-01 127-321 .396 30 . Jonathan Tavernari 2006-10 132 182 <b>Double-Doubles</b>		
10. Mark Heslop 1988-92 126-283 .445 <b>30. Brandon Davies 2009-13 124 182 Name Years DDs</b>		
11. Michael Smith 83-84, 86-89 116-270 .430 32. Michael Vranes 96-97, 98-00 63 171 1. Kresimir Cosic 1970-73 47		
12. Randy Reid 1992-96 114-355 .321 33. Greg Ballif 77-78, 79-82 106 168 2. John Fairchild 1964-65 38		
13. Austin Ainge 2003-07 113-281 .402 34. Brian Dignan 1997-99 55 157 3. Alan Taylor 1976-80 34		
14. Nathan Call     86-88, 90-92     110-241     .456     34. Ben Murdock     2006-08     66     157     4. Steve Trumbo     1978-82     30       15. Jimmy Balderson     01-02, 04-07     109-294     .371     36. Mekeli Wesley     1997-01     115     154     5. Michael Smith     83-84, 86-89     29		
16. Todd Christensen 95-96, 98-00 104-264 .394 37. Travis Hansen 2000-03 86 150 6. Brett Applegate 1982-84 28		
17. Robbie Reid 1993-95 96-265 .362 7. Revisit Rangel 2004-05 06 150 6. Deturplying data 32-59, 392-04 20 17. Robbie Reid 1993-95 96-265 .362 7. Russell Larson 1991-95 27		
18. Mekeli Wesley 1997-01 91-257 .354 <b>Assists Per Game</b> 8. Jay Cheesman 1973-77 26		
<b>19. Brock Zylstra 2009-13 83-238 .349 Name Years GP Ast Avg</b> 9. Rafael Araujo 2002-04 24		
20. Sam Burgess 04-05, 06-08 81-196 .413 1. Matt Montague 96-97, 99-02 122 570 4.7 9. Kari Liimo 1966-69 24		
21. Shane Knight 1991-95 80-245 .327 2. Danny Ainge 1977-81 118 539 4.6 11. Mark Handy 1973-77 22		
22. Mike Hall 2003-05 78-228 .342 <b>3. Matt Carlino 2011-13 50 226 4.5</b> 12. Bruce Burton 1960-63 21		
22. Michael Vranes 96-97, 98-00 78-201 .388 4. Nathan Call 86-88, 90-92 129 528 4.1 12. Paul Ruffner 1968-70 21		

# BYU BASKETBALL


BYU'S RECORD WHEN		
Venue	2012-13	Under Rose
Overall	18-7	203-61
Home	11-1	113-9
Away	5-4	61-34
Neutral	2-2	29-18
Lead at the half/end of game	2012-13	Under Rose
BYU leads at the half	14-2	171-17
Opponent leads at the half	4-5	27-40
Score tied at the half	0-0	5-4
BYU leads w/5 min left	17-1	192-6
Opponent leads w/5 min left	1-6	9-54
Score tied w/5 min left	0-0	2-1
BYU leads w/1 min left	18-0	198-0
Opponent leads w/1 min left	0-6	3-57
Score tied w/1 min left	0-1	2-4
Game goes into overtime	0-0	6-3
BYU scores	2012-13	Under Rose
100-plus points	0-0	9-0
90-99 points	4-0	34-0
80-89 points	9-0	66-6
70-79 points	3-1	72-20
60-69 points	2-6	19-30
60 or less points	0-0	3-5
Opponent scores	2012-13	Under Rose
100-plus points	0-0	1-0
90-99 points	0-0	3-5
80-89 points	0-3	9-22
70-79 points	4-4	35-29
60-69 points	9-0	91-5
50-59 points	5-0	47-0
50 or less points	0-0	18-0
BYU double figure scorers	2012-13	Under Rose
One player in double figures	0-0	1-4
Two players in double figures	2-3	24-17
Three players in double figures	12-3	80-28
Four players in double figures	3-1	66-11
Five players in double figures	1-0	26-1
Six players in double figures	0-0	6-0
Shooting and rebounding	2012-13	Under Rose
BYU shoots 50% or better	10-1	91-8
Opponent shoots 50% or better	1-3	13-24
BYU outshoots opponent	15-1	166-11
Opponent outshoots BYU	3-6	36-48
Teams shoot equal FG%	0-0	1-2
BYU outrebounds opponent	16-2	156-15
Opponent outrebounds BYU	0-6	37-44
BYU, opponent tie in rebounds	1-0	9-3
Wins, losses and rest	2012-13	Under Rose
Coming off a win	12-6	152-51
Coming off a loss	6-1	51-10
Two-plus days between games	13-6	175-49
One day between games	5-0	19-2
Playing the next day	0-1	9-10
	2012-13	Under Rose
Days		
Monday	0-0	2-0
Tuesday	2-0	30-3
Wednesday	2-1	47-11
Thursday	4-2	21-13
Friday	1-2	21-6
Saturday	9-2	82-28

BYU'S RECORD WHEN		
On television	2012-13	Under Rose
All games on TV	18-6	167-54
On BYUtv	14-1	50-5
On ESPN	0-0	0-1
On ESPN2	0-2	2-8
On ESPNU	2-1	7-2
On TWC/Root Sports	2-0	2-0
On truTV	0-2	1-2
On CBS	0-0	4-5
Top 25	2012-13	Under Rose
vs. a top 25 opponent	0-2	8-18
as a top 25 team	0-0	57-16
Months	2012-13	Under Rose
November	5-2	38-8
December	5-2	49-13
January	7-2	49-17
February	1-1	43-8
March	0-0	24-15
Margin of victory/defeat	2012-13	Under Rose
1-4 points	3-1	19-13
5-9 points	0-1	35-14
10-15 points	2-2	49-19
16-19 points	6-1	25-11
20-29 points	4-2	46-4
30-39 points	2-0	18-0
40-49 points	1-0	7-0
50+ points	0-0	4-0

2012-13	Career
24	81
4	8
_	2
4	6
9	10
1	2
1	1
1	1
44	
30	
	24 4 — 4 9 1 1 1 44

FREE THROW STREAKS						
Haws	50	2/13/10 - 11/9/12				
Haws	26	12/8/12 - 12/29/12				
Haws	19	11/21/12 - 11/28/12				
Haws	15	11/9/12 - 11/17/12				
Haws	15	1/16/13 - 1/25/13				
Haws	14	12/29/12 - 1/5/13				
Davies	12	11/21/12 - 11/28/12				
Zylstra	11	3/13/12 - 11/24/12				

LATE GAME FREE THROWS							
Player	5:00-2:00	2:00-0:00					
Brandon Davies	13-20 (.650)	2-2 (1.000)					
Matt Carlino	7-9 (.778)	6-7 (.857)					
Tyler Haws	12-13 (.923)	6-7 (.857)					
Craig Cusick	0-0 (.000)	3-6 (.500)					
Anson Winder	0-1 (.000)	4-8 (.500)					
Josh Sharp	1-2 (.500)	0-0 (.000)					
lan Harward	0-0 (.000)	1-2 (.500)					
Agustin Ambrosino	0-0 (.000)	2-5 (.400)					
Cory Calvert	1-2 (.500)	2-2 (1.000)					
Raul Delgado	0-0 (.000)	2-2 (1.000)					
Nate Austin	0-1 (.000)	1-2 (.500)					
Totals	34-48 (.708)	29-43 (.674)					
Under Rose	467-650 (.718)	594-785 (.757)					





# BYU BASKETBALL

2012-13 SCOR	ING BY I	HALF (	BYU-OP	PONENT	Γ)							
Opponent	1st half	Margin	FG %	2nd half	Margin	FG %	OT	Margin	FG %	Final	Margin	FG %
TENNESSEE STATE	34-28	+6	48.3-38.5	47-38	+9	<b>61.5</b> -31.0	_	I —	_	81-66	+15	54.5-33.8
GEORGIA STATE	44-26	+18	58.1-26.5	36-36	0	44.8-45.2	_	I —	_	80-62	+18	51.7-35.4
vs. Florida State	35-44	-9	36.1-60.0	35-44	-9	30.8-56.0	_	I —	_	70-88	-18	33.3-58.0
vs. Notre Dame	32-31	+1	42.3-35.5	36-47	-11	40.6-63.6	_	I —	_	68-78	-10	38.1-52.1
UTSA	48-28	+20	55.9-39.3	33-34	-1	46.2-39.4	_	T —	_	81-62	+19	51.7-39.3
CS NORTHRIDGE	46-40	+6	42.4-46.4	41-35	+6	51.6-38.9	_	I —	_	87-75	+12	46.9-42.2
vs. Montana	42-31	+11	<b>62.5</b> -48.0	43-29	+14	44.1-29.2	_	T —	_	85-60	+25	51.7-38.8
at Iowa State	37-48	-11	42.4-51.7	25-35	-10	31.3-44.8	_	I —	_	62-83	-21	36.9-48.3
UTAH	26-35	-9	29.0-46.4	35-23	+12	33.3- <b>25.0</b>	_	I —	_	61-58	+3	31.1-36.5
at Weber State	36-26	+10	48.0-40.7	42-42	0	58.6-48.3	_	-	_	78-68	+10	53.7-44.6
EASTERN NM	44-29	+15	48.6-37.5	51-33	+18	58.3-35.3	_	-	_	95-62	+33	53.5-36.4
at Baylor	31-40	-9	41.9-41.4	33-39	-6	35.5-48.4	_	<u> </u>	_	64-79	-15	38.7-45.0
NORTHERN ARIZONA	48-23	+25	52.8-30.0	36-31	+5	39.4-43.3	_	-	_	84-54	+30	46.4-36.7
vs. Virginia Tech	<b>56</b> -31	+25	60.0-30.3	41-40	+1	36.6-46.7	_	-	_	<b>97</b> -71	+26	46.5-38.1
LMU	35- <b>20</b>	+15	43.3- <b>23.5</b>	<b>57</b> -31	+26	55.9-38.7	_	-	_	92- <b>51</b>	+41	50.0- <b>30.8</b>
at San Francisco	37-46	-9	43.8-61.5	43-30	+13	54.8-40.0	_	-	_	80-76	+4	49.2-50.0
PEPPERDINE	30-35	-5	28.1-50.0	46- <b>16</b>	+30	58.1-27.3	_	_	_	76-51	+25	42.9-39.6
at Santa Clara	41-32	+9	53.1-41.4	42-31	+9	54.2-36.1	_	_	_	82-64	+18	53.6-38.5
SAINT MARY'S	34-27	+7	53.6-35.5	35-43	-8	52.2-48.3	_	_	_	69-70	-1	52.9-41.7
SAN DIEGO	43-31	+12	48.5-36.0	31-26	+5	41.4-37.5	_	-	_	74-57	+17	45.2-36.7
at Gonzaga	21-40	-19	25.8-51.7	42-43	-1	46.4-63.6	_	-	_	63-83	-20	35.6-56.9
at Portland	39-29	+10	51.7-48.0	46-38	+8	51.6-45.8	_	-	_	85-67	+18	51.7-46.9
at Pepperdine	20-31	-11	31.3-39.3	43-30	+13	53.6-45.8	_	-	_	63-61	+2	41.7-42.3
SANTA CLARA	47-46	+1	55.6-44.1	49-33	+16	60.6-31.0	_	_	_	96-79	+17	<b>58.3</b> -38.1
at San Diego	36-40	-4	51.7-48.5	32-34	-2	33.3-52.2	_	-	-	68-74	-6	41.9-50.0
SAN FRANCISCO												
PORTLAND												
UTAH STATE												
at Saint Mary's												
GONZAGA												
at LMU												
Season Totals	37.7-33.5	+4.2	45.6-41.8	40.0-34.5	+5.5	46.5-41.9	_		_	77.6-68.0	+9.7	46.1-41.8

<sup>\*</sup> Superlatives in bold

2012-13 OFFENSIVE TRENDS (BYU-OPPONENT)												
Opponent	Pts/I	Paint	Pts 0	off TO	2nd Cha	ance Pts	Fastbre	eak Pts	Bend	h Pts	Big Run	Big Lead
TENNESSEE STATE	40-18	+22	17-17	0	2-11	-9	18-2	+16	16-13	+3	9-0/7-0	19/5
GEORGIA STATE	42-24	+18	20-15	+5	7-8	-1	14-4	+10	7-6	+1	16-0/9-0	29/-
vs. Florida State	25-34	-9	15-20	-5	15-6	+9	15-4	+11	18-37	-19	12-0/13-0	-/27
vs. Notre Dame	28-30	-2	13-8	+5	<b>19</b> -4	+15	4-4	0	16-10	+6	7-0/12-0	7/10
UTSA	34-22	+12	15-9	+6	11-5	+6	12-2	+10	24-6	+18	8-0/7-0	23/2
CS NORTHRIDGE	42-32	+10	14-13	+1	13-17	-4	16-0	+16	22-16	+6	12-0/8-0	12/4
vs. Montana	32-16	+16	<b>26</b> -7	+19	9-7	+2	4-0	+4	19-18	+1	12-0/6-0	25/-
at Iowa State	30-32	-2	13-21	-8	8-12	-4	4-4	0	25-19	+6	5-0/12-0	2/22
UTAH	18-22	-4	13-6	+7	9-8	+1	4-0	+4	26-23	+3	6-0/7-0	3/12
at Weber State	36-30	+6	14-18	-4	6-6	0	0-0	0	14-22	-8	8-0/9-0	15/2
EASTERN NM	45-22	+23	15-11	+4	11-12	-1	17-2	+15	<b>43</b> -28	+15	10-0/9-0	37/2
at Baylor	42-34	+8	16-14	+2	12-15	-3	0-4	-4	9-15	-6	9-0/12-0	11/23
NORTHERN ARIZONA	40-18	+22	18-6	+12	11-8	+3	15-6	+9	28-19	+9	<b>18-0</b> /12-0	38/2
vs. Virginia Tech	40-30	+10	14-10	+4	18-10	+8	7-6	+1	17-27	-10	9-0/12-0	32/-
LMU	36-18	+18	19-8	+11	9-2	+7	12-4	+8	28-19	+9	16-0/8-0	<b>44</b> /6
at San Francisco	34-28	+6	19-13	+6	12-3	+9	2-0	+2	8-12	-4	9-0/9-0	6/12
PEPPERDINE	26-22	+4	23-2	+21	14-10	+4	16-0	+16	15-15	0	12-0/8-0	25/9
at Santa Clara	36-26	+10	18-10	+8	14-9	+5	4-0	+4	12-8	+4	<b>18-0</b> /6-0	21/2
SAINT MARY'S	20-22	-2	7-13	-6	10-4	+6	8-4	+4	9-16	-7	9-0/7-0	16/6
SAN DIEGO	32-18	+14	17-0	+17	11-3	+8	16-2	+14	8-9	-1	8-0/6-0	19/5
at Gonzaga	28-42	-14	19-17	+2	13-12	+1	6-5	+1	17-10	+7	7-0/12-0	-/23
at Portland	36-24	+12	24-4	+20	11-10	+1	8-4	+4	11-20	-9	7-0/5-0	21/–
at Pepperdine	26-20	+6	21-9	+12	11-4	+7	4-10	-6	10-17	-7	9-0/6-0	4/12
SANTA CLARA	<b>50</b> -20	+30	17-11	+6	15-15	0	<b>20</b> -4	+16	20-17	+3	9-0/5-0	23/3
at San Diego	38-32	+6	23-15	+8	2-7	-5	8-4	+4	12-15	-3	8-0/7-0	8/11
SAN FRANCISCO												
PORTLAND												
UTAH STATE												
at Saint Mary's												
GONZAGA												
at LMU												
Season Totals	856-636	+220	430-277	+153	273-209	+64	234-75	+159	424-417	+7		
Times Led, Record (W/L/T)	17-2/1	-5/0-0	16-4/1	-3/1-0	12-4/4	-3/2-0	16-4/1	-1/1-2	11-3/6	6-4/1-0		
Under Rose (W/L/T)	135-20/5	8-39/10-2	159-23/3	7-36/7-2	128-21/6	2-37/13-3	146-30/38	3-19/19-12	116-29/8	31-31/6-1		

<sup>\*</sup> Superlatives in bold



## 2012-13 WCC Standings (as of 2/8/13)

	Overall	Pct	WCC	Pct
Gonzaga	22-2	.917	9-0	1.000
Saint Mary's	20-4	.833	9-1	.900
BYU	18-7	.720	8-3	.727
Santa Clara	17-8	.680	5-5	.500
San Diego	13-12	.520	6-4	.600
San Francisco	10-13	.435	3-7	.300
Pepperdine	10-13	.435	2-8	.800
Portland	9-16	.360	2-8	.200
Loyola Marymount	8-15	.348	1-9	.100

## WCC Players of the Week

Nov. 12	Kevin Foster, Santa Clara
Nov. 19	Johnny Dee, San Diego
Nov. 26	Elias Harris, Gonzaga
Dec. 3	Cole Dickerson, San Francisco
Dec. 10	Johnny Dee, San Diego
Dec. 17	Brandon Davies, BYU
Dec. 24	Marc Trasolini, Santa Clara
Dec. 31	Tyler Haws, BYU
Jan. 7	Kelly Olynyk, Gonzaga
Jan. 14	Tyler Haws, BYU
Jan. 21	Kevin Foster, Santa Clara
Jan. 28	Beau Levesque, Saint Mary's
Feb. 4	Matt Carlino, BYU

## 2012-13 WCC Preseason Poll

Team (First Place Votes)	Points
1. Gonzaga (7)	63
2. BYU (1)	55
3. Saint Mary's (1)	52
4. Loyola Marymount	37
5. San Diego	36
6. Santa Clara	35
7. San Francisco	19
8. Portland	15

### 2012-13 Preseason All-WCC Team

Player	School	Yr.	Pos.
Gary Bell, Jr.	Gonzaga	So.	G
Brandon Davies	BYU	Sr.	F
Johnny Dee	San Diego	So.	G
Matthew Dellavedova	Saint Mary's	Sr.	G
Sam Dower	Gonzaga	Jr.	С
Kevin Foster	Santa Clara	Sr.	G
Elias Harris	Gonzaga	Sr.	F
Stephen Holt	Saint Mary's	Jr.	G
Anthony Ireland	Loyola Marymount	Jr.	G
Kevin Pangos	Gonzaga	So.	G

TEAM		
WCC Stats (2/8/13)	All	Conf
Scoring Offense	3rd	2nd
Scoring Defense	7th	4th
Scoring Margin	3rd	3rd
FT Percentage	3rd	8th
FG Percentage	3rd	3rd
FG Percentage Defense	3rd	2nd
3FG Percentage	8th	5th
3FG Percentage Defense	2nd	3rd
3-Point FG Made/Game	7th	6th
Rebounding Offense	1st	1st
Rebounding Defense	8th	7th
Rebounding Margin	3rd	2nd
Blocked Shots	6th	T8th
Assists	1st	2nd
Steals	1st	1st
Turnover Margin	3rd	2nd
Assist/Turnover Ratio	2nd	2nd
Offensive Rebounds	3rd	4th
Defensive Rebounds	1st	1st
Defensive Reb Pct	2nd	2nd
Offensive Reb Pct	7th	7th
NCAA Stats (2/8/13)	Rank	Actual
Won-Lost Percentage	65	72.0
Scoring Offense	17	77.6
Scoring Defense	215	68.0
Scoring Margin	50	9.7
Field-Goal Percentage	52	46.1
Field-Goal Pct Defense	145	41.8
3-Point Field Goals/Game	212	5.8
3-Point Field-Goal Pct	171	33.6
3-Point FG Defense	130	32.6
Free-Throw Percentage	93	71.3
Rebound Margin	70	4.0
Assists Per Game	13	16.2
Assist Turnover Ratio	27	1.3
Blocked Shots Per Game	250	2.8
Steals Per Game	19	91
Turnovers Per Game	86	12.4
Turnover Margin	47	2.6
Personal Fouls Per Game	200	17.9

INDIVIDUAL		
WCC (2/8/13)	Top BYU player - All	Top BYU player - Conf
Scoring	Tyler Haws - 1st	Tyler Haws - 1st
Rebounding	Brandon Davies - 4th	Brandon Davies - 4th
FG Percentage	Brandon Davies - 4th	Brandon Davies - 7th
Assists	Matt Carlino - 6th	Matt Carlino - 3rd
FT Percentage	Tyler Haws - 3rd	Matt Carlino - 12th
Steals	Matt Carlino - 3rd	Matt Carlino - 1st
3FG Percentage	Tyler Haws - 10th	Tyler Haws - 13th
3FG Made/Game	_	Matt Carlino - 7th
Blocked Shots	Brandon Davies - 5th	Nate Austin - 10th
Assist/TO Ratio	Matt Carlino - 7th	Matt Carlino - 4th
Offensive Rebounds	Josh Sharp - 9th	Josh Sharp - 6th
Defensive Rebounds	Brandon Davies - 3rd	Brandon Davies - 4th
Minutes Played	Tyler Haws - 5th	Tyler Haws - 4th
NCAA Stats (2/8/13)	BYU Player - Rank	Actual
Points Per Game	Tyler Haws - 9	20.9
	Brandon Davies - 49	18.0
Field Goal Percentage	Brandon Davies - 44	53.9
	Tyler Haws - 106	48.2
Free Throw Percentage	Tyler Haws - 41	86.0
Rebounds Per Game	Brandon Davies - 111	7.8
Assists Per Game	Matt Carlino - 101	4.4
Blocked Shots Per Game	Brandon Davies - 210	1.16
Steals Per Game	Matt Carlino - 39	2.15
Assist/Turnover Ratio	Matt Carlino - 120	1.85
Double-Doubles	Brandon Davies - 31	8

<b>BYU BASKETBALL</b>						ROSTER	R AND CAREER HIGHS
No. Name	Pos.	Ht.	Wt.	Yr.	Hometown (Previous School)	Pronunciations	
0 Brandon Davies	F	6-9	235	Sr.	Provo, Utah (Provo HS)	- ACLICTINI ANADDOCINIO	ANSON WINDER
1 Raul Delgado	G	6-2	195	Jr.	Chihuahua, Mexico (Western Neb. CC)	- AGUSTIN AMBROSINO - AH-go-steen ahm-bro-	ANSON WINDER  AN-sun WINE-der
2 Craig Cusick	G	6-2	185	Sr.	Orem, Utah (Utah)	SEE-no	7 II V Sail VVIIVE aci
3 Tyler Haws	G	6-5	200	So.	Alpine, Utah (Lone Peak HS)	_	BROCK ZYLSTRA
5 Agustin Ambrosino	F	6-8	225	Jr.	Cordoba, Argentina (Salt Lake CC)	MATT CARLINO	ZIL-stra
10 Matt Carlino	G	6-2	175	So.	Scottsdale, Ariz. (Bloomington South HS)	car-LEE-no	
12 Josh Sharp	F	6-7	185	So.	Highland, Utah (Utah)	- RAUL DELGADO	TERRY NASHIF
13 Brock Zylstra	G	6-6	210	Sr.	La Verne, Calif. (Bonita HS)	rah-OOL del-GAH-doh	NASH-if
20 Anson Winder	G	6-3	195	So.	Las Vegas, Nev. (Bishop Gorman HS)	_	
23 Cory Calvert	G	6-3	185	Fr.	Parker, Colo. (Chaparral HS)	IAN HARWARD	ROBERT RAMOS
30 Cooper Ainge	G	6-0	175	Fr.	Wellesley, Mass. (Wellesley HS)	- HAR-word	RAY-mus
33 Nate Austin	F	6-10	230	So.	Alpine, Utah (Lone Peak HS	_	
42 Ian Harward	С	6-11	215	Fr.	Orem, Utah (Orem HS)	_	
44 Bronson Kaufusi	F	6-7	260	Fr.	Provo, Utah (Timpview HS)	_	
Hood Cooch, Dava Book	Oth voor	/Lloueto	n 1000	\			

Head Coach: Dave Rose, 8th year (Houston, 1983)

Assistant Coaches: Terry Nashif (BYU, 2005); Tim LaComb (Utah, 2006); Mark Pope (Kentucky, 1996)

Director of Basketball Operations: Mike Hall (BYU, 2005)

Coordinator of Player Development: Garrett Faucette (BYU, 2008)

Team Trainer: Robert Ramos (BYU, 1995)

201	2-13 SEASON AND	CAREE	R HIGHS		
#	Player		Points	Rebounds	Assists
0	Brandon Davies	Season: Career:	33 at Weber State same	17 at Baylor 22 vs. San Diego (11-12)	6 vs. Montana 6, 3 times, last vs. Montana (12-13)
1	Raul Delgado	Season: Career:	11 vs. NAU same	6 vs. ENMU same	3 vs. ENMU same
2	Craig Cusick	Season: Career:	10 vs. FSU 12 at Portland, vs. Marquette (11-12)	8 vs. UTSA same	6 vs. ENMU 8 vs. Weber State (11-12), vs. lona (11-12)
3	Tyler Haws	Season: Career:	42 vs. Virginia Tech same	9 vs. FSU, vs. LMU 11, twice, last at UTEP (09-10)	5 vs. GSU, vs. FSU, vs. SCU 6 vs. Idaho State (09-10)
5	Agustin Ambrosino	Season: Career:	14 vs. ENMU same	8 vs. ENMU same	2 vs. UTSA, vs. ENMU, vs. NAU same
10	Matt Carlino	Season: Career:	28 vs. Santa Clara 30 at San Francisco (11-12)	7 at San Francisco 7 vs. 3 times, last at USF (12-13)	10 vs. TSU 11 vs. Buffalo (11-12)
12	Josh Sharp	Season: Career:	14 at Gonzaga, vs. Santa Clara same	12 vs. LMU same	2, 5 times, last at San Diego 3 vs. Longwood (11-12)
13	Brock Zylstra	Season: Career:	16 at San Francisco 26 vs. Buffalo (11-12)	8 vs. Santa Clara 9 vs. Portland (11-12)	6 vs. Pepperdine same
20	Anson Winder	Season: Career:	10 at Santa Clara 20 vs. Buffalo (11-12)	4 at Santa Clara, vs. Saint Mary's 6 at San Francisco (11-12)	3 vs. ENMU 9 vs. Northern Arizona (11-12)
23	Cory Calvert	Season: Career:	10 vs. ENMU same	3 vs. Virginia Tech same	2 vs. FSU, vs. ENMU, vs. Virginia Tech same
33	Nate Austin	Season: Career:	9 at Gonzaga 15 vs. Weber State (11-12)	9 vs. San Diego 10 at Gonzaga (11-12)	4 vs. ENMU same
42	lan Harward	Season: Career:	7 vs. Notre Dame same	5 vs. Virginia Tech same	1 vs. Montana same
44	Bronson Kaufusi	Season: Career:	2 vs. LMU, at USF same	5 vs. San Diego same	1 at Pepperdine same

GEOGRAPHIC BREAKDOWN	
Argentina	Agustin Ambrosino
Mexico	Raul Delgado
Arizona	Matt Carlino
California	Brock Zylstra
Colorado	Cory Calvert
Massachusetts	Cooper Ainge
Nevada	Anson Winder
Utah	Nate Austin, Brandon Davies, Craig Cusick, Ian Harward, Tyler Haws, Josh Sharp

<b>CLASS BREAKD</b>	OWN		
Seniors	Juniors	Sophomores	Freshmen
Craig Cusick Brandon Davies Brock Zylstra	Agustin Ambrosino Raul Delgado	Nate Austin Matt Carlino Tyler Haws Josh Sharp Anson Winder	Cooper Ainge* Cory Calvert Ian Harward
	*Redshirting	in 2012-13	

BYU BASKETBALL DAVE ROSE

### **CAREER HIGHLIGHTS**

- 203-61 overall record (second all-time at BYU in wins) for a BYU record .769 winning percentage
- · With 185 victories through first seven seasons is fourth all-time for best career starts by wins in NCAA history
- · With 159 victories through first six seasons is tied for third all-time for best career starts by wins in NCAA history
- Fourth among active coaches in career winning percentage, behind Roy Williams, Mark Few and John Calipari and ahead of Thad Matta and Mike Krzyzewski
- Four Mountain West Conference regular season titles, a BYU and MWC record
- Three-time MWC Coach of the Year (2006, 2007, 2011)
- Two-time USBWA District VIII Coach of the Year (2006, 2011)
- · Naismith Coach of the Year Finalist in 2011
- Finalist for the Clair Bee Award in 2010
- · Honorable Mention for National Coach of the Year by Scout.com (2006)
- · Six-consecutive trips to the NCAA Tournament, a BYU record
- · Six-consecutive 25-win seasons, a BYU record
- BYU basketball has 11 25-win seasons in its 110-year history and Rose has been the head coach of six
  of those teams
- Holds top two spots for wins in a season in BYU history with 32 in 2010-11 and 30 in 2009-10
- · Only BYU coach to win at least 20 games in each of his first seven seasons
- Took BYU to the Sweet 16 in 2011 for the first time since 1981
- Coached Jimmer Fredette, the 2011 Consensus National Player of the Year (received the Wooden Award, Naismith Trophy, Oscar Robertson Trophy and other national awards)

### **COACHING EXPERIENCE**

- BYU Head Coach (2005-present)
- BYU Associate Head Coach (2000-2005)
- BYU Assistant Coach (1997-2000)
- Dixie State Head Coach (1990-1997)
- Dixie State Assistant Coach (1987-1990)
- Assistant coach at Pine View High School (1986-87)
- · Head coach at Millard High School (1983-86)

### **SERVICE**

- A member of the National Coaches vs. Cancer Council that includes Mike Krzyzewski (Duke), Roy Williams (North Carolina), Jim Boeheim (Syracuse) and Mike Brey (Notre Dame)
- · Assisting with the Hope Lodge, a facility to be constructed in Salt Lake City to house families of cancer patients
- · NABC Game Pillar Award for Service in 2008
- 63rd recipient of the Dale Rex Memorial Award
- Honorary Chair of the Children with Cancer Christmas Foundation
- Was the first coach in the state of Utah to participate in the American Cancer Society's nationwide Coaches vs. Cancer campaign
- Lobbied before Congress for more funding for cancer research in September 2010

### EDUCATION

• Houston (1983, B.A.)

### PLAYING CAREER

- · Played baseball and basketball at Dixie State College
- Played for Houston from 1980-83 (played in 1980-81 and 82-83, redshirted in 1981-82)
- Co-Captain on the famous "Phi-Slamma Jamma" team that featured Hakeem (then Akeem) Olajuwon and Clyde Drexler
- Helped Houston achieve a No. 1 ranking and reach the national championship game in 1983

### **MISSION**

• Manchester England (1977-79)

### PERSONAL/FAMILY

- · Wife: Chervl
- · Children: Daughter Chanell and husband Brock Reichner, son Garrett and wife Brooke, daughter Taylor
- · Dave and Cheryl Rose have seven grandchildren

ROSE'	S BYU	COACH	HING LE	<b>EDGER</b>								
Season	Overall	Pct.	Home	Pct.	Away	Pct.	Neutral	Pct.	Conf.	Pct.	Tourney	NCAA/NIT
05-06	20-9	.690	14-1	.933	5-7	.417	1-2	.500	12-4	.750	0-1	0-1 NIT
06-07	25-9	.735	17-0	1.000	6-7	.462	2-2	.500	13-3	.813	2-1	0-1 NCAA
07-08	27-8	.771	16-0	1.000	9-3	.615	3-3	.500	14-2	.875	2-1	0-1 NCAA
08-09	25-8	.758	14-2	.875	8-5	.750	2-3	.400	12-4	.750	1-1	0-1 NCAA
09-10	30-6	.833	15-1	.938	10-4	.714	5-1	.833	13-3	.813	1-1	1-1 NCAA
10-11	32-5	.865	13-1	.929	10-1	.909	9-3	.750	14-2	.875	2-1	2-1 NCAA
11-12	26-9	.743	13-3	.813	8-3	.727	5-3	.625	12-4	.750	1-1	1-1 NCAA
12-13	18-7	.720	11-1	.917	5-4	.556	2-2	.500	8-3	.727	0-0	_
Totals	203-61	.769	113-9	.926	61-34	.642	29-18	.617	98-25	.797	9-7	4-7



Scan to view Rose's profile on BYUcougars.com



TOP CAREER START B NUMBER OF YEARS (T				NT
Coach, School	Yrs.	W	L	Pct.
Steve Prohm, Murray State	1	31	2	.939
Andy Toole, Robert Morris	2	44	25	.638
Shaka Smart, VCU	3	84	28	.750
John Groce, Illinois	4	85	56	.603
Brad Stevens, Butler	5	139	40	.777
Anthony Grant, Alabama	6	139	64	.685
Dave Rose, BYU	7	185	54	.774
Sean Miller Arizona	g.	180	82	607

Sean Miller, Arizona	8	189	82	.697
Jamie Dixon, Pittsburgh	9	238	77	.756
Mike Anderson, Arkansas	10	218	112	.661
Randy Bennett, Saint Mary's	11	235	118	.666
Thad Matta, Ohio State	12	323	96	.771
Mark Few, Gonzaga	13	342	90	.792
Bruce Weber, Kansas State	14	313	155	.669
Mark Gottfried, NC State	15	303	167	.645
BEST CAREER STARTS	BY W	NS, 7	SEAS	ONS

BEST CAREER STA	ARISBY WI	NS, /	SEAS	ONS
Coach, School	Date	W	L	Pct.
Mark Few, Gonzaga	2000-06	188	41	.821
Jamie Dixon, Pittsburgh	2004-10	188	54	.777
Everett Case, NC State	1947-53	187	45	.806
Dave Rose, BYU	2006-12	185	54	.774
Roy Williams, Kansas	1989-95	184	51	.783
Thad Matta, Butler, Xavier, OSU	2001-07	183	53	.775
Larry Brown, UCLA & Kansas	1980-81, 84-88	172	60	.741

	RO	SE'S MIL	ESTONE VICTO	DRIES	
١	Win	Date	Opponent	Score	Record
	25	12/06/06	San Jose State	81-69	25-11 (.694)
;	50	11/23/07	vs. No. 6 Louisville	78-76	50-18 (.735)
][	75	11/20/08	North Florida	74-41	75-26 (.743)
	100	11/20/09	at Hawaii	83-65	100-34 (.746)
][-	125	03/06/10	at TCU	107-77	125-38 (.767)
	150	02/09/11	at Air Force	90-52	150-42 (.781)
	175	01/16/12	at San Diego	82-63	175-49 (.781)
2	200	01/19/12	San Diego	74-57	200-59 (.772)

BYU BASKETBALL BRANDON DAVIES

### 0 — BRANDON DAVIES

6-9 • 235 • SENIOR • FORWARD • PROVO, UTAH (PROVO HS)

BYUcougars.com

### 2012-13 SEASON - PPG: 18.0 RPG: 7.8 APG: 2.3 SPG: 1.5 BPG: 1.2 FG%: .539 3FG%: .273 FT%: .654

### Last Time Out

• Had his fourth-straight double-double with 20 points and 10 rebounds at San Diego

### In 2012-13

- · Has scored in double figures in 24 of 25 games and shot .500 or better in 16 of 25 games
- Has eight double-doubles this season including each of the last 4 games
- Had 27 points, 10 rebounds and 3 steals vs. Northern Arizona
- Totaled 26 points, 17 rebounds, 3 assists, 1 blocks and 3 steals at Baylor ... hit 11 of 15 from the free throw line
- Posted a career-high 33 points, including 18 in the first half, against Weber State
- Has dished out 3 or more assists 12 different times this season
- Scored 21 points and added 10 rebounds, 6 assists, 2 blocks and 4 steals vs. Montana
- Scored 22 points on 10 of 14 shooting from the field and 8 of 10 from the free throw line and added 9 boards, 3 assists, 3 blocks and 2 steals vs. Georgia State
- · Named to the Wooden Award Preseason Top 50 list, the Lute Olson Preseason All-America team and the preseason All-WCC Team

### Other

- Mother is Linda Kathleen Davies and has one brother and one sister
- Played for Craig Drury at Provo High School where he helped lead the Bulldogs to state titles as a sophomore and junior and a second-place finish as a senior

2012-13 GAM	E-BY-G	AM	3																					
Opponent	Date	GS	Min	FG	FGA	Pct	3FG	FGA	Pct	FT	FTA	Pct	Off	Def	TR	Avg	PF	F0	Α	TO	Blk	Stl	Pts	Avg
TENNESSEE STATE	11/09/12	*	31	7	9	.778	0	0	.000	2	4	.500	0	7	7	7.0	4	0	3	5	4	2	16	16.0
GEORGIA STATE	11/13/12	*	29	10	14	.714	0	0	.000	8	10	.800	2	7	9	8.0	3	0	3	3	3	2	28	22.0
vs. Florida State	11/16/12	*	21	6	11	.545	1	1	1.000	6	8	.750	2	3	5	7.0	4	0	1	3	2	0	19	21.0
vs. Notre Dame	11/17/12	*	18	4	11	.364	0	0	.000	4	7	.571	2	3	5	6.5	4	0	3	2	0	0	12	18.8
UTSA	11/21/12	*	26	7	13	.538	0	0	.000	8	8	1.000	3	7	10	7.2	3	0	3	6	1	0	22	19.4
CS NORTHRIDGE	11/24/12	*	29	5	10	.500	0	0	.000	2	2	1.000	1	7	8	7.3	3	0	3	1	1	1	12	18.2
vs. Montana	11/28/12	*	33	6	13	.462	0	1	.000	9	17	.529	3	7	10	7.7	0	0	6	1	2	4	21	18.6
at Iowa State	12/01/12	*	30	7	17	.412	0	2	.000	6	10	.600	3	3	6	7.5	4	0	3	3	1	2	20	18.8
UTAH	12/08/12	*	33	4	10	.400	0	0	.000	3	6	.500	4	2	6	7.3	3	0	0	3	3	2	11	17.9
at Weber State	12/15/12	*	36	14	17	.824	0	0	.000	5	6	.833	2	6	8	7.4	2	0	1	3	1	0	33	19.4
EASTERN NM	12/18/12	*	21	6	10	.600	1	1	1.000	4	5	.800	1	5	6	7.3	1	0	3	0	2	1	17	19.2
at Baylor	12/21/12	*	36	7	19	.368	1	2	.500	11	15	.733	5	12	17	8.1	3	0	3	4	1	3	26	19.8
NORTHERN ARIZONA	12/27/12	*	26	13	16	.813	0	1	.000	1	1	1.000	1	9	10	8.2	2	0	1	2	1	3	27	20.3
vs. Virginia Tech	12/29/12	*	25	5	7	.714	0	0	.000	7	9	.778	1	3	4	7.9	2	0	4	3	0	1	17	20.1
LMU	01/03/13	*	30	4	6	.667	0	0	.000	4	6	.667	0	9	9	8.0	1	0	3	1	1	0	12	19.5
at San Francisco	01/05/13	*	17	2	8	.250	0	1	.000	2	3	.667	1	1	2	7.6	5	1	3	3	0	0	6	18.7
PEPPERDINE	01/10/13	*	33	6	13	.462	0	0	.000	7	9	.778	4	5	9	7.7	2	0	2	1	1	2	19	18.7
at Santa Clara	01/12/13	*	33	4	8	.500	0	0	.000	5	8	.625	0	8	8	7.7	2	0	2	7	1	2	13	18.4
SAINT MARY'S	01/16/13	*	24	6	14	.429	0	1	.000	0	0	.000	0	0	0	7.3	5	1	2	2	1	0	12	18.1
SAN DIEGO	01/19/13	*	21	7	12	.583	0	0	.000	3	4	.750	1	6	7	7.3	4	0	0	2	0	2	17	18.0
at Gonzaga	01/24/13	*	29	5	13	.385	0	0	.000	4	5	.800	3	3	6	7.2	4	0	0	4	0	3	14	17.8
at Portland	01/26/13	*	34	7	14	.500	0	0	.000	6	11	.545	3	8	11	7.4	3	0	1	3	1	2	20	17.9
at Pepperdine	01/31/13	*	33	10	17	.588	0	1	.000	0	2	.000	4	8	12	7.6	3	0	3	1	1	0	20	18.0
SANTA CLARA	02/02/13	*	34	5	10	.500	0	0	.000	6	13	.462	2	9	11	7.8	3	0	2	3	1	2	16	17.9
at San Diego	02/07/13	*	34	8	14	.571	0	0	.000	4	10	.400	4	6	10	7.8	3	0	2	1	0	3	20	18.0
SAN FRANCISCO	02/09/13																							
PORTLAND	02/16/13																							
UTAH STATE	02/19/13																							
at Saint Mary's	02/21/13																							
GONZAGA	02/28/13																							
at LMU	03/02/13																							
Totals		25	716	165	306	.539	3	11	.273	117	179	.654	52	144	196	7.8	73	2	57	67	29	37	450	18.0

### 2012-13 SEASON HIGHS 33, Weber State - 12/15/12 18, WSU - 12/15/12, NAU 12/27/12 1st H 2nd H 17, at Baylor - 12/21/12 17, at Baylor - 12/21/12 REB 6, vs. Montana - 11/28/12 AST STL 4, vs. Montana - 11/28/12 4, Tennessee State - 11/9/12 BI K 14, Weber State - 12/15/12 FGM 19, at Baylor - 12/21/12 **FGA** 3PM 1, 3 times, last at Baylor - 12/21/12 3PA 2, twice, last at Baylor - 12/21/12

11, at Baylor -12/21/12

17, vs. Montana - 11/28/12

FTM

FTA

CAR	EER HIGHS
PTS	33, Weber State - 12/15/12
REB	22, San Diego – 12/31/11
AST	6, 3 times, last vs. Montana – 11/28/12
STL	8, at Portland – 2/4/12
BLK	4, Tennessee State – 11/9/12
FGM	14, Weber State - 12/15/12
FGA	19, at Baylor – 12/21/12
3PM	1, four times, last at Baylor - 12/21/12
3PA	2, twice, last at Baylor - 12/21/12
FTM	15, at Pepperdine – 1/21/12
FTA	18. at Pepperdine – 1/21/12

MISCELLANE	OUS	
	12-13	Career
Double-Figure PTS	24 (18-6)	78 (62-16)
20-plus Pts	10 (7-3)	22 (16-5)
Double-Figure REB	8 (6-2)	21 (16-5)
Double-Doubles	8 (6-2)	21 (16-5)
3-plus STL	5 (2-3)	12 (6-6)
3-plus BLK	3 (3-0)	6 (6-0)
3-plus 3-point FG	0 (0-0)	0 (0-0)
Scoring Leader	8 (5-3)	20 (12-8)
Rebound Leader	16 (12-4)	46 (34-12)
Assist Leader	4 (2-2)	9 (7-2)

CAREER STATISTICS (ALL GAMES)																									
Year	GP	GS	Min	Avg	FG	FGA	Pct	3FG	FGA	Pct	FT	FTA	Pct	Off	Def	TR	Avg	PF	FO	Α	TO	Blk	Stl	Pts	Avg
2009-10	35	1	474	13.5	69	128	.539	0	1	.000	50	88	.568	30	74	104	3.0	91	1	9	47	14	13	188	5.4
2010-11	29	26	721	24.9	115	219	.525	0	0	.000	93	138	.674	63	117	180	6.2	90	4	43	44	27	20	323	11.1
2011-12	35	35	1002	28.6	196	380	.516	1	3	.333	139	210	.662	79	190	269	7.7	114	4	73	100	47	51	532	15.2
2012-13	25	25	716	28.6	165	306	.539	3	11	.273	117	179	.654	52	144	196	7.8	73	2	57	67	29	37	450	18.0
TOTAL	124	87	2913	23.5	545	1033	.528	4	15	.267	399	615	.649	224	525	749	6.0	368	11	182	258	117	121	1493	12.0

CAREE	CAREER STATISTICS (CONFERENCE GAMES)																								
Year	GP	GS	Min	Avg	FG	FGA	Pct	3FG	FGA	Pct	FT	FTA	Pct	Off	Def	TR	Avg	PF	FO	Α	TO	Blk	Stl	Pts	Avg
2009-10	15	0	187	12.5	29	63	.460	0	1	.000	22	41	.537	13	35	48	3.2	35	0	3	21	5	6	80	5.3
2010-11	14	14	395	28.2	54	111	.486	0	0	.000	51	74	.689	30	72	102	7.3	46	2	29	25	16	13	159	11.4
2011-12	16	16	491	30.7	103	191	.539	0	0	.000	82	121	.678	37	92	129	8.1	54	2	35	55	25	29	288	18.0
2012-13	11	11	322	29.3	64	129	.496	0	3	.000	41	71	.577	22	63	85	7.7	35	2	20	28	7	16	169	15.4
TOTAL	56	41	1395	24.9	250	494	.506	0	4	.000	196	307	.638	102	262	364	6.5	170	6	87	129	53	64	696	12.4



BYU BASKETBALL RAUL DELGADO



1 - RAUL DELGADO

6-2 • 195 • JUNIOR • GUARD • CHIHUAHUA, MEXICO (WESTERN NEBRASKA CC)

### 2012-13 SEASON - PPG: 2.4 RPG: 1.1 APG: 0.6 SPG: 0.5 BPG: 0.2 FG%: .354 3FG%: .259 FT%: .800

### Last Time Out

· Did not play at San Diego

### In 2012-13

- Scored a career-best points in back-to-back games against Baylor and Northern Arizona with 7 and 11 points, respectively
- · Scored a career-high 11 points against NAU while hitting 3 3-pointers, also a career high, and adding 2 blocks
- Scored 4 points and added 6 rebounds, 3 assists and 2 steals in 16 minutes against Eastern New Mexico
- · Played 12 minutes and contributed 2 points, 2 rebounds, 2 assists and 2 steals against Weber State

BYUcougars.con

### Refore RYU

Played two seasons at Western Nebraska Community College for Russell Beck and was a team captain

As a sophomore in 2011-12 led WNCC to a 26-7 record, averaged 18.3 points, 3.2 rebounds and 1.8 steals per game while shooting .485 from the field, .433 from three and .768 from the free throw line

- Parents are Luis Raul Delgado Torres and Maria de Los Angeles Cruz Muños and has one sister
- · Lived with his adoptive family, David and Cheri Erekson and their five children, when he came to the United States

2012-13 GAM	IE-BY-G	AMI																						
Opponent	Date	GS	Min	FG	FGA	Pct	3FG	FGA	Pct	FT	FTA	Pct	Off	Def	TR	Avg	PF	F0	Α	TO	Blk	Stl	Pts	Avg
TENNESSEE STATE	11/09/12		5	0	0	.000	0	0	.000	0	0	.000	0	0	0	0.0	0	0	0	0	0	1	0	0.0
GEORGIA STATE	11/13/12		10	0	1	.000	0	1	.000	0	0	.000	1	3	4	2.0	2	0	1	0	0	0	0	0.0
vs. Florida State	11/16/12		7	0	2	.000	0	1	.000	0	0	.000	0	0	0	1.3	1	0	1	0	0	0	0	0.0
vs. Notre Dame	11/17/12	DNP																						
UTSA	11/21/12		6	1	3	.333	0	0	.000	0	0	.000	0	0	0	1.0	1	0	1	0	0	0	2	0.5
CS NORTHRIDGE	11/24/12	DNP																						
vs. Montana	11/28/12		10	2	3	.667	1	2	.500	0	0	.000	0	0	0	0.8	2	0	1	0	0	1	5	1.4
at Iowa State	12/01/12		10	1	4	.250	0	1	.000	0	0	.000	1	1	2	1.0	1	0	0	1	0	0	2	1.5
UTAH	12/08/12		1	0	1	.000	0	1	.000	0	0	.000	1	0	1	1.0	0	0	0	0	0	0	0	1.3
at Weber State	12/15/12		12	1	2	.500	0	1	.000	0	0	.000	0	2	2	1.1	2	0	2	0	0	2	2	1.4
EASTERN NM	12/18/12		16	2	6	.333	0	2	.000	0	1	.000	1	5	6	1.7	3	0	3	3	0	2	4	1.7
at Baylor	12/21/12		17	2	5	.400	1	2	.500	2	2	1.000	0	2	2	1.7	2	0	0	0	0	0	7	2.2
NORTHERN ARIZONA	12/27/12		17	4	7	.571	3	5	.600	0	0	.000	0	0	0	1.5	0	0	2	0	2	1	11	3.0
vs. Virginia Tech	12/29/12		17	2	4	.500	1	3	.333	0	0	.000	1	2	3	1.7	3	0	0	1	0	1	5	3.2
LMU	01/03/13		9	2	6	.333	1	4	.250	2	2	1.000	1	0	1	1.6	4	0	0	2	0	1	7	3.5
at San Francisco	01/05/13		6	0	1	.000	0	1	.000	0	0	.000	0	0	0	1.5	0	0	1	0	0	0	0	3.2
PEPPERDINE	01/10/13		5	0	2	.000	0	2	.000	0	0	.000	0	0	0	1.4	1	0	0	1	0	0	0	3.0
at Santa Clara	01/12/13		0	0	0	.000	0	0	.000	0	0	.000	0	0	0	1.3	0	0	0	0	0	0	0	2.8
SAINT MARY'S	01/16/13	DNP																						
SAN DIEGO	01/19/13		2	0	0	.000	0	0	.000	0	0	.000	0	0	0	1.2	0	0	0	0	0	0	0	2.6
at Gonzaga	01/24/13		1	0	0	.000	0	0	.000	0	0	.000	0	0	0	1.2	0	0	0	0	0	0	0	2.5
at Portland	01/26/13	DNP																						
at Pepperdine	01/31/13	DNP																						
SANTA CLARA	02/02/13		2	0	1	.000	0	1	.000	0	0	.000	0	0	0	1.1	0	0	0	0	1	0	0	2.4
at San Diego	02/07/13	DNP																						
SAN FRANCISCO	02/09/13																							
PORTLAND	02/16/13																							
UTAH STATE	02/19/13																							
at Saint Mary's	02/21/13																							
GONZAGA	02/28/13																							
at LMU	03/02/13																							
Totals		0	153	17	48	.354	7	27	.259	4	5	.800	6	15	21	1.1	22	0	12	8	3	9	45	2.4

CAREE	CAREER STATISTICS (ALL GAMES)																								
Year	GP	GS	Min	Avg	FG	FGA	Pct	3FG	FGA	Pct	FT	FTA	Pct	Off	Def	TR	Avg	PF	FO	Α	TO	Blk	Stl	Pts	Avg
2012-13	19	0	153	8.1	17	48	.354	7	27	.259	4	5	.800	6	15	21	1.1	22	0	12	8	3	9	45	2.4
2012-13	19	0	153	8.1	17	48	.354	7	27	.259	4	5	.800	6	15	21	1.1	22	0	12	8	3	9	45	2.4

CAREER STATISTICS (CONFERENCE GAMES)																									
Year	GP	GS	Min	Avg	FG	FGA	Pct	3FG	FGA	Pct	FT	FTA	Pct	Off	Def	TR	Avg	PF	FO	Α	TO	Blk	Stl	Pts	Avg
2012-13	7	0	25	3.6	2	10	.200	1	8	.125	2	2	1.000	1	0	1	0.1	5	0	1	3	1	1	7	1.0
2012-13	7	0	25	3.6	2	10	.200	1	8	.125	2	2	1.000	1	0	1	0.1	5	0	1	3	1	1	7	1.0

2012	-13 SEASON HIGHS
PTS	11, NAU – 12/27/12
1st H	5, VT - 12/29/12
2nd H	8, NAU - 12/27/12
REB	6, ENMU – 12/18/12
AST	3, ENMU - 12/18/12
STL	2, twice, last vs. ENMU - 12/18/12
BLK	2, NAU - 12/27/12
FGM	4, NAU - 12/27/12
FGA	7, NAU – 12/27/12
3PM	3, NAU - 12/27/12
3PA	5, NAU - 12/27/12
FTM	2, Baylor - 12/21/12, LMU - 1/3/13
FTA	2 Baylor - 12/21/12   MIJ - 1/3/13

MISCELLANE	:005	
	12-13	Career
Double-Figure PTS	1 (1-0)	1 (1-0)
20-plus Pts	0 (0-0)	0 (0-0)
Double-Figure REB	0 (0-0)	0 (0-0)
Double-Doubles	0 (0-0)	0 (0-0)
3-plus STL	0 (0-0)	0 (0-0)
3-plus BLK	0 (0-0)	0 (0-0)
3-plus 3-point FG	1 (1-0)	0 (0-0)
Scoring Leader	0 (0-0)	0 (0-0)
Rebound Leader	0 (0-0)	0 (0-0)
Assist Leader	0 (0-0)	0 (0-0)

MICCELLANICOLIC

BYU BASKETBALL CRAIG CUSICK

### 2 - CRAIG CUSICK

6-2 • 185 • SENIOR • GUARD • OREM, UTAH (UTAH)

### 2012-13 SEASON - PPG: 3.6 RPG: 2.2 APG: 2.1 SPG: 0.8 BPG: 0.0 FG%: .392 3FG%: .373 FT%: .667

### Last Time Out

· Had 3 points, 1 rebound and 1 steal at San Diego

### In 2012-13

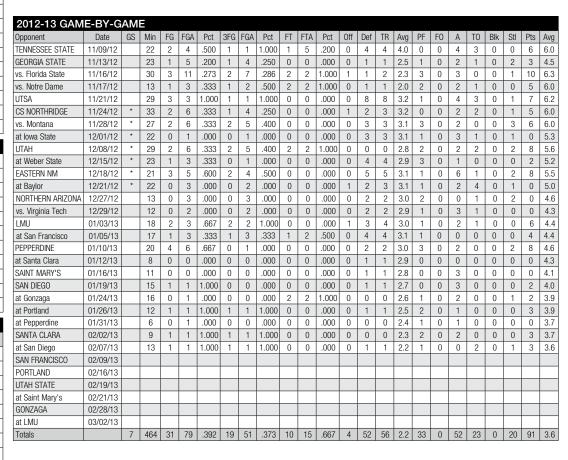
- · Has hit a three in 14 of 25 games, and posted 2-plus assists in 18 of 25 games this season
- Had 8 points, 2 rebounds, 2 steals and 2 assists against Pepperdine
- · Contributed a season-high 6 assists, 8 points, 5 rebounds and 2 steals against Eastern New Mexico
- Totaled 6 points, 3 rebounds, 2 assists and 3 steals vs. Montana
- Posted 7 points on 3 of 3 shooting, a career-high 8 rebounds, 4 assists and 1 steal vs. UTSA
- Scored 10 points and added 2 rebounds and 3 assists vs. Florida State

### In 2011-12

- Named Academic All-WCC and to the NABC Honors Court and received Silver Honors on the WCC Commissioner's Honor Roll
- Posted season highs of 12 points, 4 rebounds, 8 assists and 4 steals

### Other

- Parents are Randy and Debbie Cusick
- · Wife's name is Sadie



### 2012-13 SEASON HIGHS

PTS	10, vs. Florida State – 11/16/12
1st H	5 vs. Utah – 12/8/12
2nd H	10, vs. Florida State – 11/16/12
REB	8, vs. UTSA - 11/21/12
AST	6, ENMU – 12/18/12
STL	3, vs. Montana – 11/28/12
BLK	_
FGM	4, Pepperdine – 1/10/13
FGA	11, vs. Florida State – 11/16/12
3PM	2, 5 times, last vs. LMU - 1/3/13
3PA	7, vs. Florida State – 11/16/12
FTM	2, 4 times, last vs. Gonzaga – 1/24/13
FTA	5, Tennessee State – 11/9/12

# CAREER HIGHS

PTS	12, twice, last vs. Marquette - 3/15/12
REB	8, vs. UTSA - 11/21/12
AST	8, 2 times, last vs. lona - 3/13/12
STL	4, at Portland – 2/4/12
BLK	_
FGM	4, at Port - 2/4/12, Pepp - 1/10/13
FGA	11, vs. Florida State – 11/16/12
3PM	3, twice, last vs. Marquette - 3/15/12
3PA	7, vs. Florida State – 11/16/12
FTM	4, twice, last at Pepperdine - 1/21/12
FTA	6, at Pepperdine - 1/21/12

MISCELLANE	OUS	
	12-13	Career
Double-Figure PTS	1 (0-1)	4 (2-2)
20-plus Pts	0 (0-0)	0 (0-0)
Double-Figure REB	0 (0-0)	0 (0-0)
Double-Doubles	0 (0-0)	0 (0-0)
3-plus STL	1 (1-0)	2 (2-0)
3-plus BLK	0 (0-0)	0 (0-0)
3-plus 3-point FG	0 (0-0)	2 (1-1)
Scoring Leader	0 (0-0)	0 (0-0)
Rebound Leader	0 (0-0)	0 (0-0)
Assist Leader	3 (2-1)	9 (5-4)

### **CAREER STATISTICS (ALL GAMES)** GS Min Avg FG **FGA** Pct 3FG FGA Pct FT FTA Pct Off Def TR Avg PF FO Α TO Blk Stl Pts Avg Year 2011-12 35 3 588 16.8 33 89 .371 22 58 .379 22 34 647 5 47 52 1.5 39 0 74 25 0 29 110 3.1 7 2012-13 464 18.6 31 79 392 19 51 .373 10 15 667 4 52 56 22 33 Λ 52 23 0 20 91 36 10 41 .376 .653 9 1.8 72 48 49 3.4 TOTAL 60 1052 17.5 64 168 .381 109 32 49 99 108 0 126 0 201

CAREE	CAREER STATISTICS (CONFERENCE GAMES)																								
Year	GP	GS	Min	Avg	FG	FGA	Pct	3FG	FGA	Pct	FT	FTA	Pct	Off	Def	TR	Avg	PF	FO	A	ТО	Blk	Stl	Pts	Avg
2011-12	16	0	286	17.9	18	49	.367	14	30	.467	10	16	.625	4	21	25	1.6	17	0	29	12	0	17	60	3.8
2012-13	11	0	145	13.2	11	18	.611	6	9	.667	3	4	.750	1	14	15	1.4	12	0	16	3	0	4	31	2.8
TOTAL	27	0	431	16.0	29	67	.433	20	39	.513	13	20	.650	5	35	40	1.5	29	0	45	15	0	21	91	3.4



**BYU BASKETBALL** 

### 3 - TYLER HAWS

6-5 • 200 • SOPHOMORE • GUARD • ALPINE, UTAH (LONE PEAK HS)

BYUcougars.con

### 2012-13 SEASON - PPG: 20.9 RPG: 4.6 APG: 2.2 SPG: 1.4 BPG: 0.1 FG%: .482 3FG%: .405 FT%: .860

### Last Time Out

• Scored a team-high 27 points with 3 rebounds and 3 steals at San Diego

### In 2012-13

- Has scored 20-plus points in 17 of 25 games this season and scored in double figures in 23 of 25 games
- Scored 24 points in consecutive games against Pepperdine and at Santa Clara
- Scored a career-high 42 points vs. Virginia Tech including 29 in the first half and added 3 boards and 2 steals
- Has shot a perfect 100 percent from the free throw line 12 times this season
- Scored 32 points and hit a career-best 12 of 12 from the free throw line vs. CSUN
- Named to the Acura Coaches vs. Cancer Classic All-Tournament Team
- Posted a near double-double with 23 points, 9 rebounds, 5 steals, 1 block and 3 steals vs. Florida State

### In 2009-10

• Named to All-MWC Third Team, averaged 11.3 points and 4.2 rebounds, shot .498 on FGs, .368 from three and .917 on FTs

- · Named 5A state MVP as a junior and senior by the Salt Lake Tribune and as a sophomore by the Deseret News
- · Led Lone Peak to state titles as a sophomore and junior and a second-place finish as a senior

Opponent	Date	GS	Min	FG	FGA	Pct	3FG	FGA	Pct	FT	FTA	Pct	Off	Def	TR	Avg	PF	F0	Α	TO	Blk	Stl	Pts	Av
TENNESSEE STATE	11/09/12	*	30	7	15	.467	0	2	.000	8	9	.889	0	4	4	4.0	1	0	1	1	0	0	22	22
GEORGIA STATE	11/13/12	*	32	8	12	.667	4	6	.667	2	2	1.000	1	6	7	5.5	0	0	5	4	0	2	22	22
vs. Florida State	11/16/12	*	35	10	20	.500	1	4	.250	2	2	1.000	6	3	9	6.7	3	0	5	3	1	3	23	22
vs. Notre Dame	11/17/12	*	40	8	20	.400	0	2	.000	5	6	.833	2	6	8	7.0	2	0	4	2	0	2	21	22
UTSA	11/21/12	*	35	8	16	.500	2	4	.500	2	2	1.000	2	4	6	6.8	1	0	3	3	0	0	20	21
CS NORTHRIDGE	11/24/12	*	33	9	17	.529	2	4	.500	12	12	1.000	3	3	6	6.7	2	0	1	2	0	0	32	23
vs. Montana	11/28/12	*	31	6	12	.500	1	4	.250	5	6	.833	0	2	2	6.0	0	0	3	3	1	1	18	22
at Iowa State	12/01/12	*	29	4	13	.308	1	4	.250	0	0	.000	1	1	2	5.5	2	0	3	5	0	2	9	20
UTAH	12/08/12	*	34	2	10	.200	0	3	.000	10	10	1.000	2	4	6	5.6	2	0	1	1	0	1	14	20
at Weber State	12/15/12	*	38	6	15	.400	1	2	.500	10	10	1.000	2	4	6	5.6	2	0	3	1	1	2	23	20
EASTERN NM	12/18/12	*	26	9	15	.600	1	4	.250	0	0	.000	1	4	5	5.5	0	0	1	2	0	2	19	20
at Baylor	12/21/12	*	33	6	14	.429	0	2	.000	1	1	1.000	1	3	4	5.4	2	0	3	2	0	1	13	19
NORTHERN ARIZONA	12/27/12	*	25	5	10	.500	3	4	.750	2	2	1.000	3	1	4	5.3	1	0	4	3	0	2	15	19
vs. Virginia Tech	12/29/12	*	35	14	25	.560	6	8	.750	8	9	.889	0	3	3	5.1	2	0	1	1	0	2	42	20
LMU	01/03/13	*	31	6	13	.462	2	4	.500	6	6	1.000	3	6	9	5.4	0	0	1	1	0	1	20	20
at San Francisco	01/05/13	*	37	9	20	.450	1	2	.500	3	6	.500	0	4	4	5.3	1	0	1	1	0	0	22	20
PEPPERDINE	01/10/13	*	30	8	14	.571	1	3	.333	7	7	1.000	1	1	2	5.1	0	0	1	1	0	2	24	21
at Santa Clara	01/12/13	*	35	10	14	.714	1	2	.500	3	4	.750	2	3	5	5.1	2	0	1	2	0	3	24	21
SAINT MARY'S	01/16/13	*	38	8	16	.500	0	2	.000	7	8	.875	1	6	7	5.2	2	0	1	1	0	1	23	21
SAN DIEGO	01/19/13	*	34	8	20	.400	0	3	.000	9	9	1.000	1	1	2	5.1	0	0	1	2	0	0	25	21
at Gonzaga	01/24/13	*	33	0	9	.000	0	1	.000	1	2	.500	1	3	4	5.0	2	0	0	2	0	1	1	20
at Portland	01/26/13	*	35	5	14	.357	2	4	.500	7	10	.700	1	2	3	4.9	3	0	2	2	0	3	19	20
at Pepperdine	01/31/13	*	36	9	18	.500	3	6	.500	0	2	.000	0	2	2	4.8	1	0	3	3	0	0	21	20
SANTA CLARA	02/02/13	*	35	11	17	.647	0	2	.000	2	4	.500	1	1	2	4.7	1	0	5	2	0	1	24	20
at San Diego	02/07/13	*	40	10	17	.588	2	2	1.000	5	7	.714	2	1	3	4.6	2	0	0	3	0	3	27	20
SAN FRANCISCO	02/09/13																							
PORTLAND	02/16/13																							
UTAH STATE	02/19/13																							
at Saint Mary's	02/21/13																							Γ
GONZAGA	02/28/13																							П
at LMU	03/02/13																							
Totals		25	840	186	386	.482	34	84	.405	117	136	.860	37	78	115	4.6	34	0	54	53	3	35	523	20



CAR	EER HIGHS
PTS	42, vs. VT – 12/29/12
REB	11, twice, last at UTEP - 1/9/10
AST	6, Idaho State – 11/17/09
STL	4, Air Force – 2/13/10
BLK	2, Idaho State – 11/17/09
FGM	14, at VT – 12/29/12
FGA	25, at VT – 12/29/12
3PM	6, at VT - 12/29/12
3PA	8, twice, last at VT - 12/29/12
FTM	12, CSUN - 11/24/12
FTA	12, CSUN - 11/24/12

MISCELLANE	OUS	
	12-13	Career
Double-Figure PTS	23 (19-4)	44 (38-6)
20-plus Pts	17 (13-4)	21 (17-4)
Double-Figure REB	0 (0-0)	2 (2-0)
Double-Doubles	0 (0-0)	2 (2-0)
3-plus STL	4 (2-2)	6 (4-2)
3-plus BLK	0 (0-0)	0 (0-0)
3-plus 3-point FG	4 (4-0)	8 (7-1)
Scoring Leader	13 (10-3)	18 (15-3)
Rebound Leader	2 (1-1)	10 (8-2)
Assist Leader	5 (1-4)	7 (3-4)

CAREE	R STA	TIST	ICS (A	LL G	AMES	S)																			
Year	GP	GS	Min	Avg	FG	FGA	Pct	3FG	FGA	Pct	FT	FTA	Pct	Off	Def	TR	Avg	PF	FO	Α	TO	Blk	Stl	Pts	Avg
2009-10	35	33	924	26.4	131	263	.498	25	68	.368	110	120	.917	49	97	146	4.2	53	0	54	41	5	26	397	11.3
2012-13	25	25	840	33.6	186	386	.482	34	84	.405	117	136	.860	37	78	115	4.6	34	0	54	53	3	35	523	20.9
TOTAL	60	58	1764	29.4	317	649	.488	59	152	.388	227	256	.887	86	175	261	4.4	87	0	108	94	8	61	920	15.3

CAREE	KSIA	IISII	CS (C	JONE	EKEN	ICE G	AME	5)																	
Year	GP	GS	Min	Avg	FG	FGA	Pct	3FG	FGA	Pct	FT	FTA	Pct	Off	Def	TR	Avg	PF	FO	Α	TO	Blk	StI	Pts	Avg
2009-10	16	16	424	26.5	57	129	.442	14	37	.378	51	55	.927	24	40	64	4.0	18	0	28	18	2	13	179	11.2
2012-13	11	11	384	34.9	84	172	.488	12	31	.387	50	65	.769	13	30	43	3.9	14	0	16	20	0	15	230	20.9
TOTAL	27	27	808	29.9	141	301	.468	26	68	.382	101	120	.842	37	70	107	4.0	32	0	44	38	2	28	409	15.1

BYU BASKETBALL AGUSTIN AMBROSINO



2012-13 SEASON HIGHS

14, ENMU – 12/18/12 6, UTSA – 11/21/12

11, ENMU - 12/18/12

8, ENMU - 12/18/12

6. ENMU - 12/18/12

13, ENMU - 12/18/12

6. NAU - 12/27/12

**MISCELLANEOUS** 

Double-Figure PTS

Double-Figure REB

Double-Doubles

3-plus 3-point FG

Scoring Leader

Rebound Leader

Assist Leader

20-plus Pts

3-plus STL

3-plus BLK

1, ENMU - 12/18/12

2, 3 times, last vs. NAU - 12/27/12

1. GSU - 11/13/12. FSU - 11/16/12

2, 3 times, last vs. NAU - 12/27/12

2, twice, last vs. NAU - 12/27/12

12-13

1 (1-0)

0(0-0)

0(0-0)

0(0-0)

0(0-0)

0(0-0)

0 (0-0)

0(0-0)

1 (1-0)

0(0-0)

Career

0 (0-0)

0(0-0)

0(0-0)

0(0-0)

0(0-0)

0(0-0)

0 (0-0)

0 (0-0)

0(0-0)

0(0-0)

1, 3 times, last vs. LMU - 1/3/13

1st H

2nd F

REB

AST

STL

BI K

FGM

**FGA** 

3PM

3PA

FTM

FTA

5 — AGUSTIN AMBROSINO 6-8 • 225 • JUNIOR • FORWARD • CORDOBA, ARGENTINA (SALT LAKE CC)

### 2012-13 SEASON - PPG: 2.3 RPG: 1.5 APG: 0.4 SPG: 0.1 BPG: 0.1 FG%: .404 3FG%: .367 FT%: .500

### Last Time Out

· Played 1 minute at San Diego, had 3 points

### In 2012-13

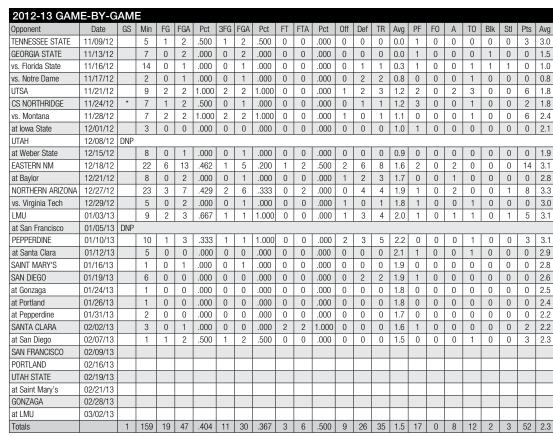
- Contributed career highs against Eastern New Mexico with 14 points and 8 rebounds
- Hit 2 of 2 from three for 6 points against Montana
- Posted career highs of 6 points, 2 made threes, 3 rebounds and 2 assists vs. UTSA
- Post 3 points in his BYU debut vs. Tennessee State

### Before BYU

- Played at Salt Lake Community College for Todd Phillips in 2011-12
- Averaged 9.6 points and 5.3 rebounds while shooting .498 from the field, .438 from three and .778 from the free throw line as SLCC went 22-9
- · Earned All-SWAC honors

### Other

- Parents are Nestor Ambrosino and Maria Alejandra Noriega and has two sisters
- · His father Nestor played minor league basketball in Argentina



### CAREER STATISTICS (ALL GAMES) GP GS Min Avg FG **FGA** Pct 3FG FGA Pct FT FTA Pct Off Def TR Avg PF FO Α TO Blk Stl Pts Avg 69 47 35 17 8 2 2.3 2012-13 23 1 159 19 404 11 30 367 3 6 500 9 26 1.5 Ω 12 3 52 2012-13 23 1 159 6.9 19 47 .404 11 30 .367 3 6 .500 9 26 35 1.5 17 0 8 12 2 3 52 2.3

CAREE	R STA	TIST	ics (c	CONF	EREN	ICE G	AME	S)																	
Year	GP	GS	Min	Avg	FG	FGA	Pct	3FG	FGA	Pct	FT	FTA	Pct	Off	Def	TR	Avg	PF	FO	Α	TO	Blk	StI	Pts	Avg
2012-13	10	0	39	3.9	4	10	.400	3	5	.600	2	2	1.000	3	8	11	1.1	4	0	1	4	0	1	13	1.3
2012-13	10	0	39	3.9	4	10	.400	3	5	.600	2	2	1.000	3	8	11	1.1	4	0	1	4	0	1	13	1.3



BYU BASKETBALL MATT CARLINO



# 10 — MATT CARLINO 6-2 • 175 • SOPHOMORE • GUARD • SCOTTSDALE, ARIZ. (BLOOMINGTON SOUTH HS) 2012-13 SEASON — PPG: 11.2 RPG: 3.3 APG: 4.4 SPG: 2.2 BPG: 0.0 FG%: .422 3FG%: .306 FT%: .745

### Last Time Out

• Finished with 9 points, 3 rebounds, 4 assists and 4 steals at San Diego

### In 2012-13

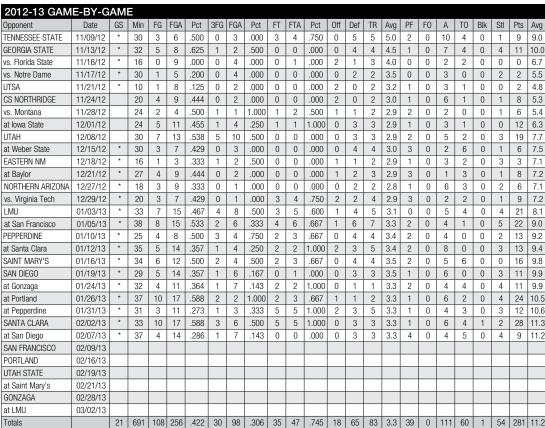
- Has posted 3-plus assists 20 times, including the last 11 games
- Scored in double figures in the first 10-straight WCC games
- Is averaging 16.4 ppg and 5.1 apg through WCC action
- Put up a season-high 28 points against Santa Clara
- · Scored a season-high 24 points, shooting 10 for 17 from the field, at Portland
- · Scored back-to-back season-high points against LMU and USF with 21 and 22 points, respectively

### In 2011-12

- Named All-WCC Honorable Mention and to the WCC All-Freshman Team
- · Averaged 12.2 points, 4.6 assists, 3.0 rebounds and 1.4 steals and started in 24 of 25 games played
- Posted season highs of 30 points, 7 rebounds, 11 assists and 4 steals

### Other

- Redshirted at BYU in 2010-11 after transferring from UCLA
- · Led Bloomington South to a 23-1 record while averaging 13.4 points, 5.9 rebounds and 4.3 assists per game



FO A

0

115 75

111 60

130

.0 | 58 | 2

39

55

TO Blk

65

7

Stl

36

54

Pts Avg

305

281 | 11.2

12.2

### 2012-13 SEASON HIGHS

PTS	28, Santa Clara – 2/2/13
1st H	12, LMU – 1/3/13
2nd H	16, at Portland – 1/26/13
REB	7, at USF - 1/5/13
AST	10, Tennessee State – 11/9/12
STL	5, at USF - 1/5/13
BLK	1, Santa Clara – 2/2/13
FGM	10, at Portland – 1/26/13
FGA	17, at Portland – 1/26/13
3PM	5, Utah - 12/8/12
3PA	10, Utah – 12/8/12
FTM	5, at Pepp - 1/31/13, SCU - 2/2/13
FTA	6, at USF - 1/5/13

### **CAREER HIGHS**

_	
PTS	30, at San Francisco – 2/16/12
REB	7, 3 times, last at USF – 1/5/13
AST	11, Buffalo – 12/20/11
STL	5, at USF - 1/5/13
BLK	1, 7 times, last vs. San Diego – 3/2/12
FGM	13, at San Francisco – 2/16/12
FGA	23, at Gonzaga – 2/23/12
3PM	5, Utah - 12/8/12
3PA	10, Utah – 12/8/12
FTM	7, at Portland – 2/4/12
FTA	8, at Portland – 2/4/12

MISCELLANE	OUS	
	12-13	Career
Double-Figure PTS	13 (11-2)	27 (20-7)
20-plus Pts	4 (4-0)	7 (7-0)
Double-Figure REB	0 (0-0)	0 (0-0)
Double-Doubles	0 (0-0)	1 (1-0)
3-plus STL	11 (9-2)	16 (14-2)
3-plus BLK	0 (0-0)	0 (0-0)
3-plus 3-point FG	3 (3-0)	10 (7-3)
Scoring Leader	5 (5-0)	8 (6-2)
Rebound Leader	0 (0-0)	0 (0-0)
Assist Leader	16 (13-3)	29 (21-8)

CAREE	r sta	TISTI	ICS (A	ALL G	AMES	S)											
Year	GP	GS	Min	Avg	FG	FGA	Pct	3FG	FGA	Pct	FT	FTA	Pct	Off	Def	TR	Avg
2011-12	25	24	692	27.7	110	274	.401	41	124	.331	44	58	.759	9	66	75	3.0
2012-13	25	21	691	27.6	108	256	.422	30	98	.306	35	47	.745	18	65	83	3.3

44

134 .328 56

138 325 .425

TOTAL	50	45	1383	27.7	218	530	.411	71	222	.320	79	105	.752	27	131	158	3.2	97	2	226	135	8	90	586	11.7
CAREE	R STA	TIST	ics (c	ONF	EREN	ICE G	AME	S)																	
Year	GP	GS	Min	Avg	FG	FGA	Pct	3FG	FGA	Pct	FT	FTA	Pct	Off	Def	TR	Avg	PF	FO	Α	ТО	Blk	Stl	Pts	Avg
2011-12	16	16	437	27.3	72	177	.407	23	77	.299	29	41	.707	7	43	50	3.1	37	2	74	36	4	22	196	12.3
2012-13	11	11	364	33.1	66	148	.446	21	57	.368	27	35	.771	7	35	42	3.8	18	0	56	29	1	34	180	16.4

76



TOTAL

BYU BASKETBALL JOSH SHARP

### 12 - JOSH SHARP

6-7 • 185 • SOPHOMORE • FORWARD • HIGHLAND, UTAH (UTAH)

### 2012-13 SEASON - PPG: 5.0 RPG: 4.4 APG: 0.7 SPG: 0.4 BPG: 0.3 FG%: .573 3FG%: .333 FT%: .667

### Last Time Out

• Played 9 minutes at San Diego, had 2 assists

### In 2012-13

- Scored a career-high 14 point on 5 of 6 shooting from the field and 4 of 6 shooting from the free throw line
- Finished with 12 rebounds against LMU, 8 of them coming on the offensive end to tie for the 2nd most in BYU history
- Tied his career-high 14 points against Santa Clara, shooting 4 for 4 from the free throw line
- Scored a career-high 13 points on 6 of 8 shooting and added 8 rebounds vs. Montana
- Scored a then career-best 9 points and added 3 rebounds and 2 blocks vs. CSUN
- Totaled 7 points and 10 rebounds vs. Notre Dame

### In 2011-12

• Played in 28 games and averaged 1.2 points and 1.4 rebounds ... received Bronze Honors on the WCC Commissioner's Honor Roll

### Other

- Parents are Joe and Debbie Sharp
- · Wife's name is Jordan
- Served a mission for The Church of Jesus Christ of Latter-day Saints in Houston

2012-13 GAM	Date	GS	Min	FG	FGA	Pct	3FG	FGA	Pct	FT	FTA	Pct	Off	Def	TR	Avg	PF	F0	Α	TO	Blk	Stl	Pts	Avg
TENNESSEE STATE	11/09/12	*	26	3	5	.600	0	0	.000	1	2	.500	1	2	3	3.0	3	0	1	3	2	0	7	7.0
GEORGIA STATE	11/13/12	*	25	2	4	.500	0	0	.000	0	0	.000	3	3	6	4.5	2	0	0	1	0	1	4	5.5
vs. Florida State	11/16/12	*	9	0	0	.000	0	0	.000	0	0	.000	0	0	0	3.0	3	0	0	0	1	0	0	3.7
vs. Notre Dame	11/17/12	*	38	2	6	.333	0	1	.000	3	3	1.000	7	3	10	4.8	3	0	1	1	0	0	7	4.5
UTSA	11/21/12	*	30	4	5	.800	0	0	.000	0	0	.000	2	4	6	5.0	2	0	0	1	1	1	8	5.2
CS NORTHRIDGE	11/24/12		23	4	7	.571	0	0	.000	1	2	.500	1	2	3	4.7	3	0	1	2	2	0	9	5.8
vs. Montana	11/28/12	*	25	6	8	.750	0	0	.000	1	2	.500	5	3	8	5.1	3	0	0	1	0	0	13	6.9
at Iowa State	12/01/12	*	12	0	0	.000	0	0	.000	0	0	.000	0	2	2	4.8	1	0	0	1	1	0	0	6.0
LITAH	12/08/12	*	31	1	6	.167	0	1	.000	0	2	.000	3	6	9	5.2	4	0	0	0	0	2	2	5.6
at Weber State	12/15/12	*	8	0	0	.000	0	0	.000	0	0	.000	0	2	2	4.9	4	0	1	0	0	0	0	5.0
EASTERN NM	12/18/12		13	2	3	.667	0	0	.000	2	2	1.000	2	1	3	4.7	2	0	0	0	0	0	6	5.
at Baylor	12/21/12		10	0	0	.000	0	0	.000	0	0	.000	0	2	2	4.5	1	0	0	0	0	0	0	4.7
NORTHERN ARIZONA	12/27/12	*	13	1	3	.333	0	0	.000	0	0	.000	0	4	4	4.5	0	0	1	1	0	0	2	4.5
vs. Virginia Tech	12/29/12	*	24	3	5	.600	0	1	.000	4	5	.800	1	2	3	4.4	2	0	1	0	0	0	10	4.9
LMU	01/03/13	*	27	3	5	.600	0	0	.000	1	2	.500	8	4	12	4.9	1	0	2	2	0	2	7	5.0
at San Francisco	01/05/13	*	35	3	4	.750	0	0	.000	0	1	.000	4	6	10	5.2	1	0	0	2	0	0	6	5.1
PEPPERDINE	01/10/13	*	19	0	3	.000	0	0	.000	0	0	.000	4	1	5	5.2	0	0	0	0	0	0	0	4.8
at Santa Clara	01/12/13	*	33	2	5	.400	1	1	1.000	0	0	.000	3	2	5	5.2	1	0	2	1	0	2	5	4.8
SAINT MARY'S	01/16/13	*	18	1	1	1.000	1	1	1.000	0	0	.000	1	1	2	5.0	2	0	2	0	0	1	3	4.7
SAN DIEGO	01/19/13	*	10	1	1	1.000	0	0	.000	1	2	.500	0	1	1	4.8	4	0	1	0	0	0	3	4.6
at Gonzaga	01/24/13	*	18	5	6	.833	0	1	.000	4	6	.667	0	1	1	4.6	4	0	0	0	0	0	14	5.0
at Portland	01/26/13	*	27	3	4	.750	0	0	.000	0	0	.000	4	1	5	4.6	3	0	2	1	0	0	6	5.1
at Pepperdine	01/31/13	*	10	0	1	.000	0	0	.000	0	0	.000	0	2	2	4.5	1	0	0	0	0	0	0	4.9
SANTA CLARA	02/02/13		24	5	7	.714	0	0	.000	4	4	1.000	4	2	6	4.6	4	0	1	0	0	1	14	5.3
at San Diego	02/07/13	*	9	0	0	.000	0	0	.000	0	0	.000	0	0	0	4.4	2	0	2	0	0	0	0	5.0
SAN FRANCISCO	02/09/13																							
PORTLAND	02/16/13																							
UTAH STATE	02/19/13																							
at Saint Mary's	02/21/13																							
GONZAGA	02/28/13																							
at LMU	03/02/13																							
Totals		21	517	51	89	.573	2	6	.333	22	33	.667	53	57	110	4.4	56	0	18	17	7	10	126	5.0



CAR	EER HIGHS
PTS	14, at Gonzaga – 1/24/13, SCU – 2/2/13
REB	12, LMU – 1/3/13
AST	3, Longwood – 11/18/11
STL	2, Utah - 12/8/12, LMU - 1/3/13
BLK	2, twice, last CSUN - 11/24/12
FGM	6, vs. Montana – 11/28/12
FGA	8, vs. Montana – 11/28/12
3PM	1, 3 times, last vs. SMC - 1/16/13
3PA	1, 11 times, last at Gonzaga – 1/24/13
FTM	4, 3 times, last vs. Santa Clara – 2/2/13
FTA	6, at Gonzaga – 1/24/13

MISCELLANE	OUS	
	12-13	Career
Double-Figure PTS	4 (3-1)	4 (3-1)
20-plus Pts	0 (0-0)	0 (0-0)
Double-Figure REB	3 (2-1)	3 (2-1)
Double-Doubles	0 (0-0)	0 (0-0)
3-plus STL	0 (0-0)	0 (0-0)
3-plus BLK	0 (0-0)	0 (0-0)
3-plus 3-point FG	0 (0-0)	0 (0-0)
Scoring Leader	1 (0-1)	1 (0-1)
Rebound Leader	4 (3-1)	3 (2-1)
Assist Leader	0 (0-0)	0 (0-0)

CAREE	R STA	TIST	ICS (A	ALL G	AMES	S)																			
Year	GP	GS	Min	Avg	FG	FGA	Pct	3FG	FGA	Pct	FT	FTA	Pct	Off	Def	TR	Avg	PF	FO	Α	TO	Blk	Stl	Pts	Avg
2011-12	28	0	197	7.0	9	23	.391	1	5	.200	14	23	.609	16	22	38	1.4	21	0	12	12	3	4	33	1.2
2012-13	24	20	508	21.2	51	89	.573	2	6	.333	22	33	.667	53	57	110	4.6	54	0	16	17	7	10	126	5.3
TOTAL	52	20	705	13.6	60	112	.536	3	11	.273	36	56	.643	69	79	148	2.8	75	0	28	29	10	14	159	3.1

CAREE	R STA	ITSTI	CS (C	ONF	EREN	ICE G	AME	S)																	
Year	GP	GS	Min	Avg	FG	FGA	Pct	3FG	FGA	Pct	FT	FTA	Pct	Off	Def	TR	Avg	PF	FO	Α	TO	Blk	Stl	Pts	Avg
2011-12	13	0	63	4.8	0	4	.000	0	1	.000	10	14	.714	6	4	10	0.8	7	0	3	2	3	2	10	0.8
2012-13	10	9	221	22.1	23	37	.622	2	3	.667	10	15	.667	28	21	49	4.9	21	0	10	6	0	6	58	5.8
TOTAL	23	9	284	12.3	23	41	.561	2	4	.500	20	29	.690	34	25	59	2.6	28	0	13	8	3	8	68	3.0



**BYU BASKETBALL BROCK ZYLSTRA** 

### 13 - BROCK ZYLSTRA

6-6 • 210 • SENIOR • GUARD • LA VERNE, CALIF, (BONITA HS)

## 2012-13 SEASON - PPG: 6.6 RPG: 4.0 APG: 2.2 SPG: 1.0 BPG: 0.2 FG%: .404 3FG%: .338 FT%: .714

### Last Time Out

• Contributed 6 rebounds and 2 assists at San Diego

### In 2012-13

- Has hit a three in 16 of 25 games including 2+ threes in 9 games and has scored in double figures 7 times
- Posted season highs of 14 points, 7 rebounds, 5 assists and 1 block vs. CSUN
- Had 10 points, 4 rebounds and 3 assists vs. Notre Dame
- Against Florida State had 10 points, 3 rebounds, 4 assists and 4 steals
- Against Tennessee State posted 11 points, 4 rebounds and 1 assist and hit 2 threes

### In 2011-12

- Received the Most Improved Player Award at the team banquet and Bronze Honors on the WCC Commissioner's Honor Roll
- · Posted season highs of 26 points, 9 rebounds, 5 assists and 4 steals

### Other

- · Parents are Dave and Maxine Zylstra
- · Wife's name is Sarah and they have a daughter, Sophia



BYUcougars.con

2012-13 GAM	E-BY-G																							
Opponent	Date	GS	Min	FG	FGA	Pct	3FG	FGA	Pct	FT	FTA	Pct	Off	Def	TR	Avg	PF	F0	Α	TO	Blk	Stl	Pts	Av
TENNESSEE STATE	11/09/12	*	22	4	7	.571	2	4	.500	1	1	1.000	0	4	4	4.0	2	0	1	1	0	0	11	11.
GEORGIA STATE	11/13/12	*	16	3	7	.429	2	5	.400	0	0	.000	0	2	2	3.0	3	0	1	1	0	1	8	9.5
vs. Florida State	11/16/12	*	31	3	10	.300	2	5	.400	2	2	1.000	1	2	3	3.0	3	0	4	0	0	4	10	9.
vs. Notre Dame	11/17/12	*	35	4	9	.444	2	4	.500	0	0	.000	0	4	4	3.3	3	0	3	2	0	0	10	9.8
UTSA	11/21/12	*	32	2	5	.400	1	3	.333	0	0	.000	0	5	5	3.6	0	0	3	0	0	1	5	8.8
CS NORTHRIDGE	11/24/12	*	36	4	9	.444	2	5	.400	4	5	.800	0	7	7	4.2	4	0	5	2	1	2	14	9.7
vs. Montana	11/28/12	*	28	3	6	.500	2	5	.400	0	0	.000	1	4	5	4.3	4	0	2	1	0	1	8	9.4
at Iowa State	12/01/12	*	28	3	8	.375	1	5	.200	1	2	.500	1	2	3	4.1	2	0	2	1	0	2	8	9.3
UTAH	12/08/12	*	21	0	6	.000	0	4	.000	0	0	.000	0	5	5	4.2	1	0	1	3	0	0	0	8.2
at Weber State	12/15/12		11	0	2	.000	0	1	.000	0	0	.000	1	1	2	4.0	0	0	0	1	0	0	0	7.4
EASTERN NM	12/18/12		11	2	3	.667	1	1	1.000	1	2	.500	0	2	2	3.8	0	0	0	0	0	0	6	7.3
at Baylor	12/21/12		11	1	1	1.000	0	0	.000	0	0	.000	0	0	0	3.5	3	0	0	0	0	0	2	6.8
NORTHERN ARIZONA	12/27/12	*	19	2	4	.500	0	1	.000	2	3	.667	2	2	4	3.5	1	0	2	0	1	3	6	6.8
vs. Virginia Tech	12/29/12	*	17	1	5	.200	0	2	.000	0	0	.000	2	2	4	3.6	1	0	4	1	0	0	2	6.4
LMU	01/03/13	*	13	1	5	.200	0	3	.000	2	2	1.000	0	3	3	3.5	2	0	0	2	0	0	4	6.3
at San Francisco	01/05/13	*	34	6	8	.750	3	4	.750	1	2	.500	1	6	7	3.8	2	0	1	1	1	2	16	6.9
PEPPERDINE	01/10/13	*	27	2	7	.286	0	4	.000	1	2	.500	0	4	4	3.8	2	0	6	1	0	3	5	6.8
at Santa Clara	01/12/13	*	23	6	8	.750	3	4	.750	0	0	.000	0	2	2	3.7	4	0	3	0	0	0	15	7.2
SAINT MARY'S	01/16/13	*	33	2	2	1.000	2	2	1.000	0	0	.000	0	4	4	3.7	0	0	3	2	1	0	6	7.2
SAN DIEGO	01/19/13	*	29	4	8	.500	1	4	.250	1	2	.500	2	5	7	3.9	0	0	4	2	0	2	10	7.3
at Gonzaga	01/24/13	*	20	1	6	.167	1	2	.500	3	3	1.000	1	3	4	3.9	2	0	1	1	0	1	6	7.2
at Portland	01/26/13	*	24	2	6	.333	1	4	.250	0	0	.000	0	3	3	3.8	5	1	3	2	0	2	5	7.1
at Pepperdine	01/31/13	*	25	0	3	.000	0	3	.000	0	0	.000	0	2	2	3.7	2	0	1	2	0	0	0	6.8
SANTA CLARA	02/02/13	*	32	3	4	.750	1	1	1.000	1	2	.500	0	8	8	3.9	1	0	3	0	0	2	8	6.9
at San Diego	02/07/13	*	28	0	7	.000	0	4	.000	0	0	.000	2	4	6	4.0	4	0	2	2	0	0	0	6.6
SAN FRANCISCO	02/09/13																							
PORTLAND	02/16/13																							
UTAH STATE	02/19/13																							
at Saint Mary's	02/21/13																							
GONZAGA	02/28/13																							
at LMU	03/02/13																							
Totals		22	606	59	146	.404	27	80	.338	20	28	.714	14	86	100	4.0	51	1	55	28	4	26	165	6.6

### 16, at USF - 1/5/13 1st H 13, at SCU - 1/12/13 2nd H 9, CSUN - 11/24/12

2012-13 SEASON HIGHS

REB 8, Santa Clara - 2/2/13 AST 6, Pepperdine - 1/10/13 STL 4, vs. Florida State - 11/16/12 BI K 1, 4 times, last vs. SMC - 1/16/13 FGM 6, at USF - 1/5/13, at SCU - 1/12/13 **FGA** 10, vs. Florida State – 11/16/12

3, at USF - 1/5/13, at SCU - 1/12/13 3PA 5, 5 times, last at lowa State – 12/1/12 FTM 4, CSUN - 11/24/12

FTA 5, CSUN - 11/24/12

**CAREER HIGHS** 

3PM

FGA

### PTS 26, Buffalo - 12/20/11 REB 9, Portland – 2/25/12 AST 6, Pepperdine – 1/10/13 STL 4, three times, last vs. FSU - 11/16/12 1, 11 times, last at USF - 1/5/13 BLK FGM 9, Buffalo - 12/20/11

3PM 6. vs. San Francisco - 1/7/12 3PA 10, Buffalo - 12/20/11 FTM 6, at Portland - 2/4/12 FTA 9, at Portland - 2/4/12

16, Buffalo - 12/20/11

MISCELLANE	OUS	
	12-13	Career
Double-Figure PTS	7 (5-2)	16 (14-2)
20-plus Pts	0 (0-0)	4 (4-0)
Double-Figure REB	0 (0-0)	0 (0-0)
Double-Doubles	0 (0-0)	0 (0-0)
3-plus STL	3 (2-1)	6 (4-2)
3-plus BLK	0 (0-0)	0 (0-0)
3-plus 3-point FG	2 (2-0)	9 (9-0)
Scoring Leader	0 (0-0)	4 (4-0)
Rebound Leader	0 (0-0)	2 (2-0)
Assist Leader	2 (2-0)	3 (2-1)

CAREE	R STA	TIST	ICS (A	LL G	AMES	S)																			
Year	GP	GS	Min	Avg	FG	FGA	Pct	3FG	FGA	Pct	FT	FTA	Pct	Off	Def	TR	Avg	PF	FO	Α	TO	Blk	Stl	Pts	Avg
2009-10	20	0	63	3.2	7	18	.389	0	3	.000	5	8	.625	2	11	13	0.7	4	0	2	4	1	1	19	1.0
2010-11	29	0	150	5.2	10	32	.313	6	22	.273	7	12	.583	5	19	24	0.8	13	0	9	4	0	8	33	1.1
2011-12	34	28	959	28.2	97	213	.455	50	133	.376	38	59	.644	32	115	147	4.3	60	0	64	48	7	40	282	8.3
2012-13	25	22	606	24.2	59	146	.404	27	80	.338	20	28	.714	14	86	100	4.0	51	1	55	28	4	26	165	6.6
TOTAL	108	50	1778	16.5	173	409	.423	83	238	.349	70	107	.654	53	231	284	2.6	128	1	130	84	12	75	499	4.6

CAREE	R STA	TIST	CS (C	ONF	EREN	ICE G	AMES	S)																	
Year	GP	GS	Min	Avg	FG	FGA	Pct	3FG	FGA	Pct	FT	FTA	Pct	Off	Def	TR	Avg	PF	FO	Α	TO	Blk	Stl	Pts	Avg
2009-10	8	0	24	3.0	3	7	.429	0	1	.000	2	4	.500	1	1	2	0.3	2	0	1	2	0	0	8	1.0
2010-11	11	0	40	3.6	2	7	.286	0	3	.000	3	7	.429	2	5	7	0.6	4	0	2	0	0	2	7	0.6
2011-12	15	9	426	28.4	41	88	.466	20	57	.351	20	33	.606	17	57	74	4.9	27	0	23	19	2	17	122	8.1
2012-13	11	11	288	26.2	27	64	.422	12	35	.343	9	13	.692	6	44	50	4.5	24	1	27	15	2	12	75	6.8
TOTAL	45	20	778	17.3	73	166	.440	32	96	.333	34	57	.596	26	107	133	3.0	57	1	53	36	4	31	212	4.7

BYU BASKETBALL ANSON WINDER

20 - ANSON WINDER

6-3 • 195 • SOPHOMORE • GUARD • LAS VEGAS, NEV. (BISHOP GORMAN HS)

### 2012-13 SEASON - PPG: 2.5 RPG: 1.2 APG: 0.5 SPG: 0.5 BPG: 0.1 FG%: .395 3FG%: .294 FT%: .609

### Last Time Out

· Had 2 points and 1 rebound at San Diego

### In 2012-13

- Scored a season-high 10 points and grabbed a season-high 4 rebounds at Santa Clara
- Had four-straight games with 6 points against San Diego, Gonzaga, Portland and Pepperdine
- · Had 6 points, 1 rebound, 2 assists and 2 steals at Gonzaga
- · Had 10 points and 4 rebounds at Santa Clara
- · Had 6 points in 10 minutes vs. San Diego

### In 2011-12

- Started 15 times and played in 34 games
- Posted season highs of 20 points, 4 rebounds, 9 assists, 4 steals and 2 blocks
- · Was BYU's assist leader in 7 games, scored in double figures 5 times and had 3-plus steals 7 times

### Other

at Saint Mary's

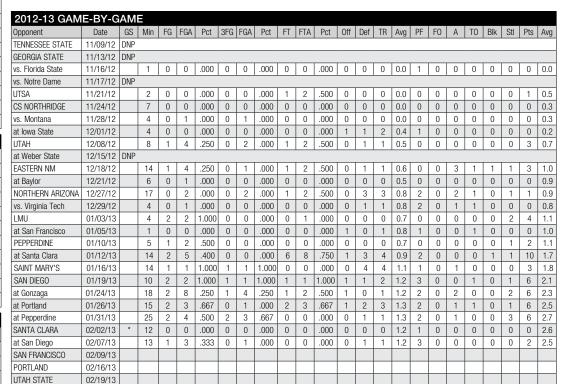
GONZAGA at LMU

Totals

02/21/13 02/28/13

03/02/13

- Parents are Chuck Winder and Teresa Williams
- · Also recruited by Nevada, SMU, Portland, UC Riverside and Idaho



1 198 17 43 .395 5 17 .294 14 23 .609 6 19 25 1.2 23 0



2nd H 6,3 times, last at Pepp – 1/31/13

REB 4, at SCU – 1/12/13, SMC – 1/16/13

AST 3, ENMU – 12/18/12

STL 3, at Pepperdine – 1/31/13

BLK 1, ENMU – 12/18/12

FGM 2,5 times, last at Pepp – 1/31/13

3PA 4, at Gonzaga – 1/24/13 FTM 6, at SCU – 1/12/13 FTA 8, at SCU – 1/12/13

8, at Gonzaga - 1/24/13

2, at Pepperdine - 1/31/13

**FGA** 

3PM

**CAREER HIGHS** PTS 20, Buffalo - 12/20/11 RFB 6, at San Francisco - 2/16/12 **AST** 9, vs. Northern Arizona - 11/30/11 4. vs. Nevada - 11/25/11 STI **BLK** 2, vs. Northern Arizona - 11/30/11 FGM 7, Buffalo - 12/20/11 FGA 9, vs. Nevada - 11/25/11 3PM 6, Buffalo - 12/20/11 7, twice, last, Pepperdine - 2/11/12 3PA

FTM 6, at SCU – 1/12/13 FTA 8, at SCU – 1/12/13

<b>MISCELLANE</b>	OUS	
	12-13	Career
Double-Figure PTS	1 (1-0)	6 (6-0)
20-plus Pts	0 (0-0)	1 (1-0)
Double-Figure REB	0 (0-0)	0 (0-0)
Double-Doubles	0 (0-0)	0 (0-0)
3-plus STL	1 (1-0)	8 (6-2)
3-plus BLK	0 (0-0)	0 (0-0)
3-plus 3-point FG	0 (0-0)	2 (2-0)
Scoring Leader	0 (0-0)	0 (0-0)
Rebound Leader	0 (0-0)	1 (1-0)
Assist Leader	0 (0-0)	7 (7-0)

CAREE	R STA	TIST	CS (A	LL G	AME	S)																			
Year	GP	GS	Min	Avg	FG	FGA	Pct	3FG	FGA	Pct	FT	FTA	Pct	Off	Def	TR	Avg	PF	FO	Α	ТО	Blk	Stl	Pts	Avg
2011-12	34	15	551	16.2	48	131	.366	25	84	.298	26	41	.634	3	50	53	1.6	40	0	57	32	3	35	147	4.3
2012-13	21	1	198	9.4	17	43	.395	5	17	.294	14	23	.609	6	19	25	1.2	23	0	11	6	2	13	53	2.5
TOTAL	55	16	749	13.6	65	174	.374	30	101	.297	40	64	.625	9	69	78	1.4	63	0	68	38	5	48	200	3.6

CAREE	R STA	TIST	CS (C	ONF	EREN	ICE G	AME	S)																	
Year	GP	GS	Min	Avg	FG	FGA	Pct	3FG	FGA	Pct	FT	FTA	Pct	Off	Def	TR	Avg	PF	FO	Α	TO	Blk	Stl	Pts	Avg
2011-12	16	7	238	14.9	23	62	.371	10	36	.278	11	14	.786	1	26	27	1.7	26	0	19	11	0	20	67	4.2
2012-13	11	1	131	11.9	15	30	.500	5	11	.455	10	15	.667	5	12	17	1.5	17	0	5	3	1	11	45	4.1
TOTAL	26	8	356	13.7	37	89	.416	15	46	.326	21	29	.724	6	37	43	1.7	40	0	24	14	1	31	110	4.2



11 6

13 | 53 |

BYU BASKETBALL CORY CALVERT



23 - CORY CALVERT

6-3 • 185 • FRESHMAN • GUARD • PARKER, COLO. (CHAPARRAL HS)

## 2012-13 SEASON - PPG: 2.2 RPG: 0.8 APG: 0.6 SPG: 0.1 BPG: 0.0 FG%: .400 3FG%: .286 FT%: .714

### Last Time Out

· Did not play at San Diego

### In 2012-13

- Against Virginia Tech had 4 points, 3 rebounds, 2 assists and 1 steal
- Has played in 16 of 23 games this season
- Had his first double-figure point performance of the season against ENMU, tallying a carer-high 10 points and going 2 for 2 from the 3-point line
- Had 9 points on 3 of 4 shooting at Weber State

### Refore BYU

- Named the 2012 5A MVP in Colorado by the Denver Post and MaxPreps.com
- Named first-team all-state, Continental League Player of the Year and the Joint Effort Co-Player of the Year
- Led Chaparral to the 2012 5A state title and a 25-3 record while averaging 22.3 points, 6.0 rebounds and 5.1 assists

### Other

• Parents are Cory and Michelle and has three sisters



BYUcougars.com

2012-13 GAM	E-BY-G	AMI																						
Opponent	Date	GS	Min	FG	FGA	Pct	3FG	FGA	Pct	FT	FTA	Pct	Off	Def	TR	Avg	PF	F0	Α	TO	Blk	Stl	Pts	Avg
TENNESSEE STATE	11/09/12		10	1	3	.333	1	2	.500	0	0	.000	0	1	1	1.0	0	0	0	0	0	0	3	3.0
GEORGIA STATE	11/13/12		8	0	1	.000	0	0	.000	0	0	.000	0	0	0	0.5	0	0	0	0	0	0	0	1.5
vs. Florida State	11/16/12		12	2	5	.400	0	1	.000	0	0	.000	0	0	0	0.3	3	0	2	1	0	0	4	2.3
vs. Notre Dame	11/17/12		2	0	0	.000	0	0	.000	0	0	.000	0	0	0	0.3	1	0	0	0	0	0	0	1.8
UTSA	11/21/12		6	1	3	.333	0	2	.000	0	0	.000	0	1	1	0.4	0	0	0	0	0	1	2	1.8
CS NORTHRIDGE	11/24/12	DNP																						
vs. Montana	11/28/12		2	0	0	.000	0	0	.000	0	0	.000	0	0	0	0.3	1	0	1	0	0	0	0	1.5
at Iowa State	12/01/12		6	0	2	.000	0	1	.000	0	0	.000	0	1	1	0.4	1	0	0	1	0	0	0	1.3
UTAH	12/08/12	DNP																						
at Weber State	12/15/12		10	3	4	.750	1	1	1.000	2	2	1.000	0	1	1	0.5	1	0	0	1	0	0	9	2.3
EASTERN NM	12/18/12		16	4	5	.800	2	2	1.000	0	0	.000	0	2	2	0.7	1	0	2	0	0	0	10	3.1
at Baylor	12/21/12		10	0	2	.000	0	1	.000	0	0	.000	0	2	2	0.8	1	0	1	1	0	0	0	2.8
NORTHERN ARIZONA	12/27/12		12	1	4	.250	0	2	.000	1	3	.333	1	0	1	0.8	0	0	0	1	0	0	3	2.8
vs. Virginia Tech	12/29/12		16	1	2	.500	0	0	.000	2	2	1.000	1	2	3	1.0	2	0	2	2	0	1	4	2.9
LMU	01/03/13		3	1	1	1.000	0	0	.000	0	0	.000	0	0	0	0.9	0	0	1	0	0	0	2	2.8
at San Francisco	01/05/13	DNP																						
PEPPERDINE	01/10/13		6	0	2	.000	0	2	.000	0	0	.000	0	1	1	0.9	0	0	1	0	0	0	0	2.6
at Santa Clara	01/12/13	DNP																						
SAINT MARY'S	01/16/13	DNP																						
SAN DIEGO	01/19/13		3	0	0	.000	0	0	.000	0	0	.000	0	0	0	0.9	0	0	0	1	0	0	0	2.5
at Gonzaga	01/24/13	DNP																						
at Portland	01/26/13	DNP																						
at Pepperdine	01/31/13		5	0	1	.000	0	0	.000	0	0	.000	0	1	1	0.9	0	0	0	0	0	0	0	2.3
SANTA CLARA	02/02/13		1	0	0	.000	0	0	.000	0	0	.000	0	0	0	0.8	1	0	0	1	0	0	0	2.2
at San Diego	02/07/13	DNP																						
SAN FRANCISCO	02/09/13																							
PORTLAND	02/16/13																							
UTAH STATE	02/19/13																							
at Saint Mary's	02/21/13																							
GONZAGA	02/28/13																							
at LMU	03/02/13																							
Totals		0	128	14	35	.400	4	14	.286	5	7	.714	2	12	14	0.8	12	0	10	9	0	2	37	2.2

CAREE	R STA	TIST	ICS (A	LL G	AMES	S)																			
Year	GP	GS	Min	Avg	FG	FGA	Pct	3FG	FGA	Pct	FT	FTA	Pct	Off	Def	TR	Avg	PF	FO	Α	TO	Blk	Stl	Pts	Avg
2012-13	17	0	128	7.5	14	35	.400	4	14	.286	5	7	.714	2	12	14	0.8	12	0	10	9	0	2	37	2.2
2012-13	17	0	128	7.5	14	35	.400	4	14	.286	5	7	.714	2	12	14	0.8	12	0	10	9	0	2	37	2.2

CAREE	R STA	ATIST	ics (c	CONF	EREN	ICE G	AME:	S)																	
Year	GP	GS	Min	Avg	FG	FGA	Pct	3FG	FGA	Pct	FT	FTA	Pct	Off	Def	TR	Avg	PF	FO	Α	TO	Blk	Stl	Pts	Avg
2012-13	5	0	18	3.6	1	4	.250	0	2	.000	0	0	.000	0	2	2	0.4	1	0	2	2	0	0	2	0.4
2012-13	5	0	18	3.6	1	4	.250	0	2	.000	0	0	.000	0	2	2	0.4	1	0	2	2	0	0	2	0.4

2012	- 13 SEASON HIGHS
PTS	10, ENMU – 12/18/12
1st H	4, Weber State - 12/15/12
2nd H	10, ENMU – 12/18/12
REB	3, vs. VT – 12/29/12
AST	2, 3 times, last vs. VT - 12/29/12
STL	1, twice, last vs. VT - 12/29/12
BLK	_
FGM	4, ENMU – 12/18/12
FGA	5, twice, last vs. ENMU - 12/18/12
3PM	2, ENMU – 12/18/12
3PA	2, 5 times, last vs. Pepp - 1/10/13
FTM	2, twice, last vs. VT - 12/29/12
FTA	3, NAU - 12/27/12

MISCELLANE	OUS	
	12-13	Career
Double-Figure PTS	1 (1-0)	1 (1-0)
20-plus Pts	0 (0-0)	0 (0-0)
Double-Figure REB	0 (0-0)	0 (0-0)
Double-Doubles	0 (0-0)	0 (0-0)
3-plus STL	0 (0-0)	0 (0-0)
3-plus BLK	0 (0-0)	0 (0-0)
3-plus 3-point FG	0 (0-0)	0 (0-0)
Scoring Leader	0 (0-0)	0 (0-0)
Rebound Leader	0 (0-0)	0 (0-0)
Assist Leader	0 (0-0)	0 (0-0)

BYU BASKETBALL NATE AUSTIN

### 33 - NATE AUSTIN

6-11 • 230 • SOPHOMORE • FORWARD • ALPINE, UTAH (LONE PEAK HS)

### 2012-13 SEASON - PPG: 3.6 RPG: 4.7 APG: 0.6 SPG: 0.5 BPG: 0.6 FG%: .424 3FG%: .231 FT%: .552

### Last Time Out

· Scored 3 points and had 8 rebounds at San Diego

### In 2012-13

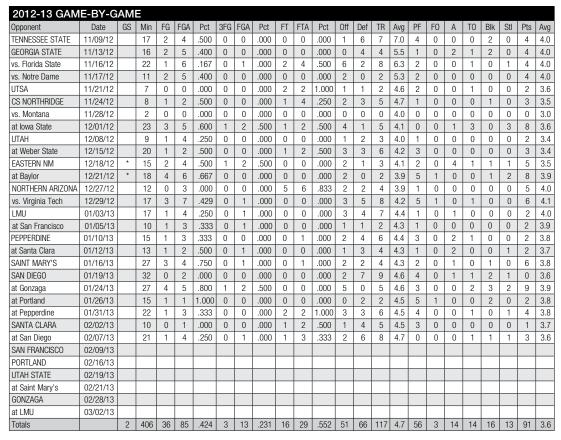
- · Posted 6 points and 8 rebounds vs. Virginia Tech
- · Had 8 points, 2 rebounds, 1 block and 2 steals at Baylor
- Made his first start of the season at ENMU; contributed 5 points, 3 rebounds and a career-high 4 assists
- · Tallied a season-high 8 points and hit his first 3-pointer of the season against lowa State
- Had 4 points, 8 rebounds and 1 steal vs. Florida State

### In 2011-12

- Played in every game this season and started 1 game
- Posted season highs of 15 points, 10 rebounds, 3 assists and 2 blocks
- · Career-high 15 points came on 7 of 8 shooting vs. Weber State

### Other

- · Served a mission for The Church of Jesus Christ of Latter-day Saints in McAllen, Texas
- · Also recruited by Boise State and Utah State





PTS	9, at Gonzaga - 1/24/13
1st H	6, at Baylor - 12/21/12
2nd H	7, at Gonzaga – 1/24/13
REB	9, vs. USD - 1/19/13
AST	4, ENMU - 12/18/12
STL	3, Iowa State - 12/01/12
BLK	3, at Gonzaga – 1/24/13
FGM	4, twice, last at Gonzaga - 1/24/13
FGA	7, vs. VT – 12/29/12
3PM	1, 3 times, last at Gonzaga - 1/24/13
3PA	2, 3 times, last at Gonzaga - 1/24/13
FTM	5, NAU – 12/27/12
FTA	6, NAU – 12/27/12

CAR	EER HIGHS
PTS	15, Weber State - 12/07/11
REB	10, at Gonzaga – 2/23/12
AST	4, ENMU – 12/18/12
STL	3, Iowa State - 12/01/12
BLK	3, at Gonzaga – 1/24/13
FGM	7, Weber State - 12/07/11
FGA	8, Weber State - 12/07/11
3PM	1, 10 times, last at Gonzaga - 1/24/13
3PA	2, 11 times, last at Gonzaga - 1/24/13
FTM	5, NAU – 12/27/12
FTA	6, NAU - 12/27/12

MISCELLANE	OUS	
	12-13	Career
Double-Figure PTS	0 (0-0)	2 (2-0)
20-plus Pts	0 (0-0)	0 (0-0)
Double-Figure REB	0 (0-0)	0 (0-0)
Double-Doubles	0 (0-0)	0 (0-0)
3-plus STL	1 (0-1)	0 (0-0)
3-plus BLK	1 (0-1)	1 (0-1)
3-plus 3-point FG	0 (0-0)	0 (0-0)
Scoring Leader	0 (0-0)	0 (0-0)
Rebound Leader	3 (3-0)	7 (6-1)
Assist Leader	0 (0-0)	0 (0-0)

CAREE	R STA	TIST	ICS (A	ALL G	AMES	S)																			
Year	GP	GS	Min	Avg	FG	FGA	Pct	3FG	FGA	Pct	FT	FTA	Pct	Off	Def	TR	Avg	PF	FO	Α	TO	Blk	Stl	Pts	Avg
2011-12	35	1	450	12.9	58	107	.542	7	23	.304	20	39	.513	53	79	132	3.8	95	6	19	20	15	9	143	4.1
2012-13	25	2	406	16.2	36	85	.424	3	13	.231	16	29	.552	51	66	117	4.7	56	3	14	14	16	13	91	3.6
TOTAL	60	3	856	14.3	94	192	.490	10	36	.278	36	68	.529	104	145	249	4.2	151	9	33	34	31	22	234	3.9

CAREE	RSTA	TIST	CS (C	CONF	EREN	ICE G	AME	S)																	
Year	GP	GS	Min	Avg	FG	FGA	Pct	3FG	FGA	Pct	FT	FTA	Pct	Off	Def	TR	Avg	PF	FO	Α	ТО	Blk	Stl	Pts	Avg
2011-12	16	1	230	14.4	28	52	.538	2	10	.200	12	22	.545	33	36	69	4.3	48	4	9	8	5	5	70	4.4
2012-13	11	0	209	19.0	14	32	.438	1	7	.143	4	9	.444	22	36	58	5.3	27	1	7	6	9	6	33	3.0
TOTAL	27	1	439	16.3	42	84	.500	3	17	.176	16	31	.516	55	72	127	4.7	75	5	16	14	14	11	103	3.8



BYU BASKETBALL IAN HARWARD

# 2012-13 SEASON HIGHS

7, vs. Notre Dame - 11/17/12

7, vs. Notre Dame - 11/17/12

2, vs. VT - 12/29/12

5, vs. VT - 12/29/12

1, vs. Montana - 11/28/12

1, twice, last vs. Weber St. - 12/15/12

1, twice, last vs. Baylor - 12/21/12

2. twice, last UTSA - 11/21/12

4, twice, last vs. VT - 12/29/12

3, vs. Notre Dame - 11/17/12

4, vs. Notre Dame - 11/17/12

12-13

0 (0-0)

0(0-0)

0(0-0)

0(0-0)

0(0-0)

0(0-0)

0 (0-0)

0(0-0)

0 (0-0)

0(0-0)

Career

0 (0-0)

0(0-0)

0(0-0)

0(0-0)

0(0-0)

0(0-0)

0 (0-0)

0 (0-0)

0(0-0)

0(0-0)

**MISCELLANEOUS** 

Double-Figure PTS

Double-Figure REB

Double-Doubles

3-plus 3-point FG

Scoring Leader

Rebound Leader

Assist Leader

20-plus Pts

3-plus STL

3-plus BLK

1st H

2nd H

REB

AST

STL

BI K

FGM

**FGA** 

3PM

3PA

FTM

FTA

### 42 - IAN HARWARD

6-11 • 215 • FRESHMAN • CENTER • OREM, UTAH (OREM HS)

### 2012-13 SEASON - PPG: 1.1 RPG: 1.0 APG: 0.1 SPG: 0.2 BPG: 0.1 FG%: .333 3FG%: .000 FT%: .667

### Last Time Out

• Played 1 minute at San Diego

### In 2012-13

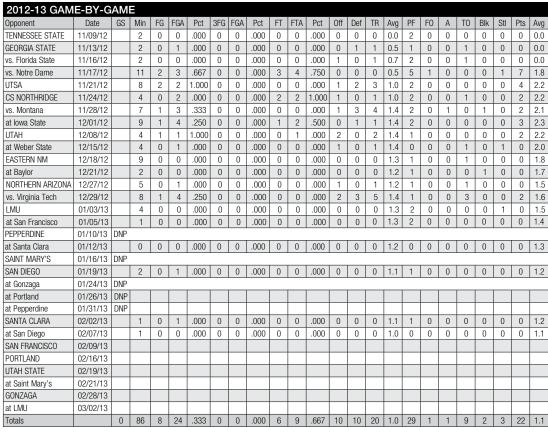
- · Had 2 points and 5 rebounds vs. Virginia Tech
- Had 2 points, a career-best 4 rebounds and his first career block and first career assist vs. Montana
- · Scored 4 points and added a career-best 3 boards vs. UTSA
- Scored 7 points vs. Notre Dame on 2 of 3 shooting from the field and 3 of 4 shooting from the free throw line and added 1 steal
- Had 1 rebound vs. Florida State and 1 vs. Georgia State

### Before BYU

- Helped Orem to a 15-7 record and averaged 14.0 points per game
- · Played for the Pump 'N Run AAU team run by John Palica and coached by O'Connor and Todd Phillips

### Other

- Parents are Brad and Alice Harward
- · Wife's name is Sarah



### **CAREER STATISTICS (ALL GAMES)** GP GS Min Avg FG **FGA** Pct 3FG FGA Pct FT FTA Pct Off Def TR Avg PF FO Α TO Blk Stl Pts Avg 20 43 24 9 10 20 29 2 22 1.1 2012-13 Ω 86 8 333 Ω Ω 0006 667 10 10 1 1 9 3 2012-13 20 0 86 4.3 8 24 .333 0 0 .000 9 .667 10 10 20 1.0 29 9 2 3 22 1.1 6 1

CAREE	R STA	ATIST	ics (c	CONF	EREN	ICE G	AME:	S)																	
Year	GP	GS	Min	Avg	FG	FGA	Pct	3FG	FGA	Pct	FT	FTA	Pct	Off	Def	TR	Avg	PF	FO	Α	TO	Blk	Stl	Pts	Avg
2012-13	6	0	9	1.5	0	2	.000	0	0	.000	0	0	.000	0	0	0	0.0	6	0	0	0	0	1	0	0.0
2012-13	6	0	9	1.5	0	2	.000	0	0	.000	0	0	.000	0	0	0	0.0	6	0	0	0	0	1	0	0.0



BYU BASKETBALL **BRONSON KAUFUSI** 



PTS 2, LMU - 1/3/13, at USF - 1/5/13

1st H 2, at USF - 1/5/13

44 - BRONSON KAUFUSI

6-7 • 260 • FRESHMAN • FORWARD • PROVO, UTAH (TIMPVIEW HS)

### 2012-13 SEASON - PPG: 0.6 RPG: 1.3 APG: 0.0 SPG: 0.3 BPG: 0.0 FG%: .500 3FG%: .000 FT%: .500

### Last Time Out

• Played 4 minutes against Santa Clara, had 1 rebound

### In 2012-13

• Had 2 points and 1 steal in his collegiate basketball debut vs. LMU

### Before BYU

- Played basketball and football at Timpview High School
  Averaged 16.5 points per game as a sophomore and 15.0 points per game as a junior

### Other

- Parents are Steve (an assistant coach on the BYU football team) and Michelle and has four siblings
- Also plays for the BYU football team
- Registered 23 tackles, 5.5 tackles for loss, 4.5 sacks, 1 pass breakup and 1 fumble recovery as a freshman in 2012
- Served a mission for The Church of Jesus Christ of Latter-day Saints in New Zealand



BYUcougars.com

2nd H	2, vs. LMU -	- 1/3/13	
REB	5, vs. USD -	1/19/13	
AST	1, at Pepper	dine – 1/31/13	3
STL	1, vs. LMU -	- 1/3/13, Pepp	- 1/10/13
BLK	1, at Gonzag	ja – 1/24/13	
FGM	1, LMU – 1/3	3/13, at USF -	1/5/13
FGA	1, 4 times, la	ast at Pepp – 1	1/31/13
3PM			
3PA			
FTM	1, at USD - 2	2/7/13	
FTA	2, at USD - 2	2/7/13	
MISC	CELLANE	OUS	
MICK	47774INI	12-13	Career
		-	
Double	-Figure PTS	0 (0-0)	0 (0-0)
20-plus	s Pts	0 (0-0)	0 (0-0)
D . 1.1.	C' . DED	0 (0 0)	0 (0 0)

MISCELLANE	OUS	
	12-13	Career
Double-Figure PTS	0 (0-0)	0 (0-0)
20-plus Pts	0 (0-0)	0 (0-0)
Double-Figure REB	0 (0-0)	0 (0-0)
Double-Doubles	0 (0-0)	0 (0-0)
3-plus STL	0 (0-0)	0 (0-0)
3-plus BLK	0 (0-0)	0 (0-0)
3-plus 3-point FG	0 (0-0)	0 (0-0)
Scoring Leader	0 (0-0)	0 (0-0)
Rebound Leader	0 (0-0)	0 (0-0)
Assist Leader	0 (0-0)	0 (0-0)

2012-13 GAM	E-BY-G	AM	E																					
Opponent	Date	GS	Min	FG	FGA	Pct	3FG	FGA	Pct	FT	FTA	Pct	Off	Def	TR	Avg	PF	F0	Α	T0	Blk	Stl	Pts	Avg
TENNESSEE STATE	11/09/12	DNP																						
GEORGIA STATE	11/13/12	DNP																						
vs. Florida State	11/16/12	DNP																						
vs. Notre Dame	11/17/12	DNP																						
UTSA	11/21/12	DNP																						
CS NORTHRIDGE	11/24/12	DNP																						
vs. Montana	11/28/12	DNP																						
at Iowa State	12/01/12	DNP																						
UTAH	12/08/12	DNP																						
at Weber State	12/15/12	DNP																						
EASTERN NM	12/18/12	DNP																						
at Baylor	12/21/12	DNP																						
NORTHERN ARIZONA	12/27/12	DNP																						
vs. Virginia Tech	12/29/12	DNP																						
LMU	1/3/13		2	1	1	1.000	0	0	.000	0	0	.000	0	0	0	0.0	0	0	0	0	0	1	2	2.0
at San Francisco	01/05/13		4	1	1	1.000	0	0	.000	0	0	.000	1	0	1	0.5	0	0	0	0	0	0	2	2.0
PEPPERDINE	01/10/13		5	0	0	.000	0	0	.000	0	0	.000	0	0	0	0.3	1	0	0	0	0	1	0	1.3
at Santa Clara	01/12/13		1	0	0	.000	0	0	.000	0	0	.000	0	0	0	0.3	0	0	0	0	0	0	0	1.0
SAINT MARY'S	01/16/13	DNP																						
SAN DIEGO	01/19/13		7	0	1	.000	0	0	.000	0	0	.000	1	4	5	1.2	0	0	0	1	0	0	0	0.8
at Gonzaga	01/24/13		5	0	0	.000	0	0	.000	0	0	.000	0	1	1	1.2	0	0	0	0	1	0	0	0.7
at Portland	01/26/13	DNP																						
at Pepperdine	01/31/13		5	0	1	.000	0	0	.000	0	0	.000	2	1	3	1.4	1	0	1	1	0	0	0	0.6
SANTA CLARA	02/02/13		4	0	0	.000	0	0	.000	0	0	.000	0	1	1	1.4	1	0	0	0	0	0	0	0.5
at San Diego	02/07/13		3	0	0	.000	0	0	.000	1	2	.500	1	0	1	1.3	0	0	0	0	0	0	1	0.6
SAN FRANCISCO	02/09/13																							
PORTLAND	02/16/13																							
UTAH STATE	02/19/13																							
at Saint Mary's	02/21/13																							
GONZAGA	02/28/13																							
at LMU	03/02/13																							
Totals		0	36	2	4	.500	0	0	.000	1	2	.500	5	7	12	1.3	3	0	1	2	1	2	5	0.6

CAREE	R STA	TIST	ICS (A	LL G	AME	S)																			
Year	GP	GS	Min	Avg	FG	FGA	Pct	3FG	FGA	Pct	FT	FTA	Pct	Off	Def	TR	Avg	PF	FO	Α	TO	Blk	Stl	Pts	Avg
2012-13	9	0	36	4.0	2	4	.500	0	0	.000	1	2	.500	5	7	12	1.3	3	0	1	2	1	2	5	0.6
2012-13	9	0	36	4.0	2	4	.500	0	0	.000	1	2	.500	5	7	12	1.3	3	0	1	2	1	2	5	0.6

CAREE	R STA	TEIT	ics (c	CONF	EREN	ICE G	AME	S)																	
Year	GP	GS	Min	Avg	FG	FGA	Pct	3FG	FGA	Pct	FT	FTA	Pct	Off	Def	TR	Avg	PF	FO	Α	ТО	Blk	Stl	Pts	Avg
2012-13	9	0	36	4.0	2	4	.500	0	0	.000	1	2	.500	5	7	12	1.3	3	0	1	2	1	2	5	0.6
2012-13	9	0	36	4.0	2	4	.500	0	0	.000	1	2	.500	5	7	12	1.3	3	0	1	2	1	2	5	0.6

**BYU BASKETBALL** THE LAST TIM

5 players scored in double figures 1/12/13 at Santa Clara, 82-64 W, Haws - 23, Zylstra - 15, Davies - 13, Carlino - 13, Winder - 10

6 players scored in double figures
12/7/11 vs. Weber State, 94-66 W, Hartsock - 19, Austin - 15, Abouo - 15, Rogers - 15, Zylstra - 15, Davies - 11

No players scored in double figures at Air Force, 39-70 I

One player recorded a double-double

at San Diego Brandon Davies, 20 points, 10 rebounds

Two players record a double-double

at Gonzaga Brandon Davies, 23 points, 10 rebounds Charles Abouo, 10 points, 10 rebounds

Two double-digit rebounders

at Gonzaga
Davies, Abouo and Austin - 10 rebounds

Six players had 5 or more rebounds 1/1/11 vs. Fresno Pacific, C. Collinsworth-8, Rogers-5, Emery-5, Hartsock-5, Abouo-5, Davies-5

Five players had 6 or more rebounds

vs. Chicago State, Abouo-8, K. Collinsworth-7, Rogers-7, Anderson-6, C. Collinsworth-6, Davies-6

Four players had 9 or more rebounds

vs. Seton Hall, Cummard-12, Plaisted-9 Young-9, Ainge-9

Two players fouled out

at Portland Brock Zylstra, Nate Austin

Three or more players fouled out
1/3/09 vs. Wake Forest
Chris Miles, Gavin MacGregor, Charles Abouo

A BYU player received a technical foul 1/24/13 at Gonzaga, Josh Sharp

**An opponent player received a technical foul** 1/26/13 at Portland, Tanner Riley

**BYU Coach received a technical foul** 3/8/12 vs. Gonzaga - Dave Rose

An opponent Coach received a technical foul 1/19/13 vs. San Diego, Bill Grier

A BYU player ejected from a game 11/23/02 vs. Kansas State

Travis Hansen (2 technical fouls)

**An opponent player ejected from a game** 1/30/10 vs. Utah - Marshall Henderson (flagrant foul)

A coach ejected from the game 11/30/05 vs. Lamar (at Delta Center)

Lamar coach Billy Tubbs (2 technical fouls)

AT LEAST two players scored 20+ points 2/7/13 at San Diego, Haws 27, Davies 20

Three players scored 20+ points 1/14/12 vs. Santa Clara, Davies 23, Carlino 21, Hartsock 21

Four players scored 20+ points
1/13/79 vs. UNM, D. Ainge-27, Scott Runia-25,
Devin Durrant-20, Alan Taylor-20

Two players scored 25+ points
3/18/10 vs. Florida-NCAA 1st Round
Jimmer Fredette 37, Michael Loyd, Jr. 26

A player scored 30+ points 12/29/12 vs. Virginia Tech, Tyler Haws, 42

A player attempted 20 or more field goals 1/5/13 at San Francisco, Tyler Haws, 20

A player with 5 or more steals 1/5/13 at San Francisco, Matt Carlino, 5

A player had double-digit assists 11/13/12 vs. Tennessee State, Matt Carlino, 10

A player made double-digit free throws 12/15/12 vs. Weber State, Tyler Haws (10-10)

A player shot 100% at the free throw line (min. 8 atts) 1/19/13 vs. USD, Tyler Haws (9-9)

A player shot 100% from the floor (min. 5 atts) 1/7/12 vs. San Francisco, Brock Zylstra (8-8)

A player shot 100% on threes (min. 3 atts) 1/7/12 vs. San Francisco, Brock Zylstra (6-6)

Did not make a three 11/22/96 vs. CS Fullerton (0-9)

Last time opponent did not make a three 2/2/08 at Wyoming (0-15)

BYU had six or fewer turnovers

BYU committed 25-plus turnovers 12/15/07 vs. Pepperdine, 86-67 W (29)

BYU committed 11 or less team fouls in a game

at Pepperdine, 11

BYU scored 90 points 2/2/13 vs. Santa Clara, 96-79 W

BYU scored 100 points

vs. Wyoming, 102-78 W

**BYU scored 110 points** 12/22/09 vs. Nevada 110-104 W

BYU scored less than 50 points in a game 1/15/08 at UNLV 41-70 L

Held opponent to less than 50 points in a game 12/10/11 at Utah 61-42 W

BYU scored less than 40 points in a game 2/21/05 at Air Force 39-70 L

**Held opponent to less than 40 points in a game** 11/23/10 vs. Mississippi Valley State 83-36 W

**Shot 60% from the field** 3/6/10 at TCU, (.623), 38-61

Opponent shot 60% from the field 12/22/05 at Utah State, (.600), 36-60

Shot 70% from the field in a half

Did not miss a 2-point FG attempt in a half 2/23/04 vs. Air Force, 13-13 inside the arc, (14-17, .824 overall)

Shot less than 30% from the field

at Air Force, (.280), 14-50

Shot 100% from the free throw line

Shot 90% from the free throw line (at least 10 attempts) 12/15/12 vs. Weber State, (.900), 18-20

Shot less than 50% from the free throw line 11/20/08 vs. North Florida, (.400), 4-10

**Shot 60% on 3-pointers** 1/7/12 vs. San Francisco, (.632), 12-19

**Shot 70% on 3-pointers** 1/26/08 vs. New Mexico, (.813), 13-16

Opponent scored less than 20 points in the 1st half 12/10/11 at Utah, 17 (25-17, 61-42 W)

Opponent scored less than 20 points in the 2nd half 1/10/13 vs. Pepperdine, 16 (46-16, 76-51 W)

**BYU** scored less than 20 points in the 1st half 2/21/05 at Air Force, 13 (BYU trailed 13-37)

BYU scored less than 20 points in the 2nd half 1/15/00 vs. Utah, 19

Opponent scored 50 or more points in a half 3/13/12 vs. lona, 55 (first half)

BYU scored 50 or more points in the first half 12/29/12 vs. Virginia Tech, 56

BYU scored 50 or more points in the second half 1/3/13 vs. LMU, 57

**BYU** scored 60 or more points in the first half 11/20/10 vs. Chicago State, 60

BYU scored 60 or more points in the second half

vs. Nevada, 6

Won by 50 or more points (largest margin ever) 12/22/06 vs. W. Oregon (62) 102-40

Won by 50 or more points 11/23/10 vs. Mississippi Valley State (50) 86-36

Won by 40 or more points 1/3/13 vs. LMU (41) 92-51

Won by 30 or more points 1/3/13 vs. LMU (41) 92-51

Won by 25 or more points

vs. Pepperdine (25) 76-51

Lost by 35-plus points 11/22/04 vs. North Carolina (36) 86-50

**Lost by 30-plus points** 2/21/05 at Air Force (31) 39-70

Lost by 25-plus points

at UNLV (29) 70-41

Played an overtime game

vs. Florida, 74-83 (OT)

Won in single overtime 2/26/08 at New Mexico, 70-69

Lost in overtime 3/24/11 vs. Fl

vs. Florida, 74-83 (OT)

Played a double OT game 11/26/10 vs. South Florida, 77-75 (2OT)

Played a triple OT game 2/28/98 at UTEP 76-75 W (3OT)

**Won 15-straight games** 2009-10 (15)

Won 10-straight games 2010-11 (10)

Lost 3-straight games 2004-05 (three times) last time - @ New Mexico, @ Air Force, @ Utah

Lost 4-straight games 2004-05 @ New Mexico, @ Air Force, @ Utah, UNLV

Lost 5-straight games 2004-05 @ UNM, @ AFA, @ Utah, UNLV, vs. UNM (at MWC)

Lost 9-straight games

Lost 10-straight games 1996-97 (21) - school record

Played an NCAA tournament game 3/15/12 vs. Marquette-NCAA 2nd Round, 68-88

Won an NCAA Tournament game 3/13/12 vs. lona-NCAA 1st Round, 78-72

 Won two NCAA Tournament games

 1980-81
 Princeton 60-51, UCLA 78-55, Notre Dame 51-50, then lost to Virginia 60-74

 2010-11
 Wofford 74-66, Gonzaga 89-67

Won three NCAA Tournament games 1980-81 Princeton 60-51, UCLA 78-55, Notre Dame 51-50, then lost to Virginia 60-74

Played in the NIT 3/15/06 at Houston 67-77 L

Won an NIT game 3/14/02 vs. UC Irvine 78-55 W

Won two NIT games 1999-00 Bowling Green 81-54, So. Illinois 82-57 Then lost to Notre Dame in quarterfinals

Won three NIT games 1965-66 NIT CHAMPIONS 1950-51 NIT CHAMPIONS

Won a conference tournament

Won a regular season conference title 2010-11 Won a conference regular season outright

Defeated a ranked team

vs. Gonzaga (24/RV), 83-73

**Defeated a ranked team at home** 2/2/12 vs. Gonzaga (24/RV), 83-73

Defeated a ranked team on the road at SDSU (6/4), 80-67

Was ranked in the top 25 AP Poll 3/14/11 Ranked 10th

Was ranked in the top 25 Coaches Poll 3/29/11 Ranked 13th

Finished season ranked in the top 25 polls 2010-11 10th (AP), 13th (Coaches)

Official Basketball Box Score -- Game Totals -- Final Statistics Tennessee State vs BYU

11/09/12 7:05 pm at Provo, Utah, Marriott Center

# Tennessee State 66 ● 0-1, 0-0 OVC

			Total	3-Ptr		Rel	boun	ds							
##	Player		FG-FGA	FG-FGA	FT-FTA	Off	Def	Tot	PF	TP	Α	TO	Blk	Stl	Min
01	THORNTON, Kellen	*	9-18	2-5	0-0	4	4	8	2	20	1	3	0	1	31
02	MILLER, Patrick	*	3-10	2-3	4-4	0	4	4	4	12	9	3	0	3	33
04	RHETT, M.J.	*	1-3	0-0	3-5	3	5	8	3	5	0	2	0	1	17
33	COVINGTON, Robert	*	2-12	0-2	5-6	1	4	5	5	9	1	1	2	2	19
45	CYPHERS, Jordan	*	2-8	1-4	2-3	0	1	1	2	7	0	3	2	1	25
03	BUTCHER, Kharon		1-6	1-4	0-0	1	2	3	4	3	2	0	0	0	21
05	HARRIS, Jay		0-0	0-0	0-2	1	0	1	3	0	1	3	0	0	13
22	FREDRICK, Tashan		0-0	0-0	0-0	0	1	1	0	0	0	0	0	0	6
24	McCLUNG, Devante		1-2	0-0	0-1	0	2	2	1	2	0	2	0	0	10
32	WELLIAN, Chaed		0-2	0-1	0-0	0	0	0	0	0	0	0	0	0	5
44	GREEN, Michael		4-7	0-2	0-2	2	2	4	0	8	1	0	0	0	20
	Team					2	1	3							
	Totals		23-68	6-21	14-23	14	26	40	24	66	15	17	4	8	200

FG % 1st Half: 10-26 38.5% 2nd half: 13-42 31.0% Game: 23-68 33.8% 3FG % 1st Half: 4-11 36.4% 2nd half: 21-10 20.0% Game: 6-21 28.6% FT % 1st Half: 4-7 57.1% 2nd half: 10-16 62.5% Game: 14-23 60.9%

Deadball Rebounds 3

### BYU 81 • 1-0, 0-0 WCC

			I Utai	J-F U		. IVE	Journ	us .							
##	Player		FG-FGA	FG-FGA	FT-FTA	Off	Def	Tot	PF	TP	Α	TO	Blk	Stl	Min
00	DAVIES, Brandon	*	7-9	0-0	2-4	0	7	7	4	16	3	5	4	2	31
03	HAWS, Tyler	*	7-15	0-2	8-9	0	4	4	1	22	1	1	0	0	30
10	CARLINO, Matt	*	3-6	0-3	3-4	0	5	5	2	9	10	4	0	1	30
12	SHARP, Josh	*	3-5	0-0	1-2	1	2	3	3	7	1	3	2	0	26
13	ZYLSTRA, Brock	*	4-7	2-4	1-1	0	4	4	2	11	1	1	0	0	22
01	DELGADO, Raul		0-0	0-0	0-0	0	0	0	0	0	0	0	0	1	5
02	CUSICK, Craig		2-4	1-1	1-5	0	4	4	0	6	4	3	0	0	22
05	AMBROSINO, Agustin		1-2	1-2	0-0	0	0	0	1	3	0	0	0	0	5
23	CALVERT, Cory		1-3	1-2	0-0	0	1	1	0	3	0	0	0	0	10
33	AUSTIN, Nate		2-4	0-0	0-0	1	6	7	4	4	0	0	2	0	17
42	HARWARD, Ian		0-0	0-0	0-0	0	0	0	2	0	0	0	0	0	2
	Team					1	4	5							
	Totals		30-55	5-14	16-25	3	37	40	19	81	20	17	8	4	200

FG % 1st Half: 14-29 48.3% 2nd half: 16-26 61.5% Game: 30-55 54.5% 3FG % 1st Half: 2-9 22.2% 2nd half: 3-5 60.0% Game: 5-14 35.7% FT % 1st Half: 4-5 80.0% 2nd half: 12-20 60.0% Game: 16-25 64.0%

Deadball Rebounds

Deadball Rebounds 1

Officials: James Giron, Marc Beasley, Jeffrey Kent Technical fouls: Tennessee State-None. BYU-None Attendance: 16283

Score by periods	1st	2nd	Total
Tennessee State	28	38	66
BYU	34	47	81

Last FG - TSU 2nd-01:13, BYU 2nd-00:49. Largest lead - TSU by 5 1st-12:52, BYU by 19 2nd-02:07.

7/0 Chance Break Bench 17 11 2 13 17 2 18 16

Score tied - 5 times. Lead changed - 8 times.

### Official Basketball Box Score -- Game Totals -- Final Statistics Georgia State vs BYU 11/13/12 7:05 pm at Provo, Utah, Marriott Center

### Georgia State 62 ● 0-2

			Total	3-Ptr		Rel	ooun	ıds ု							
##	Player		FG-FGA	FG-FGA	FT-FTA	Off	Def	Tot	PF	TP	Α	TO	Blk	Stl	Min
12	White, Devonta	*	5-17	0-6	4-4	1	4	5	0	14	3	5	0	3	36
22	Hunter, R.J.	*	2-9	0-5	8-9	2	5	7	1	12	2	2	1	2	34
23	Atkins, Manny	*	9-18	3-6	0-0	2	6	8	2	21	1	1	0	3	36
33	Crider, Markus	*	0-0	0-0	0-0	0	1	1	1	0	0	2	0	0	13
45	Burguillos, Denny	*	4-6	0-0	1-2	3	3	6	4	9	0	0	1	1	28
02	Green, Ryann		0-1	0-1	0-0	0	0	0	0	0	0	0	0	0	1
20	Travers, David		0-0	0-0	0-0	0	0	0	0	0	1	0	0	1	3
21	Solomon, Cameron		0-3	0-0	0-0	1	0	1	0	0	0	2	0	0	5
25	Richardson, Rashaad		3-9	0-4	0-0	0	2	2	4	6	2	1	0	3	32
31	Shipes, T.J.		0-2	0-0	0-0	1	0	1	2	0	0	1	0	0	8
50	Vincent, James		0-0	0-0	0-0	1	0	1	0	0	0	0	1	0	4
	Team					0	1	1							
	Totals		23-65	3-22	13-15	11	22	33	14	62	9	14	3	13	200

FG % 1st Half: 9-34 26.5% 2nd half: 14-31 45.2% Game: 23-65 35.4% 3F6 % 1st Half: 2-12 16.7% 2nd half: 1-10 10.0% Game: 3-22 13.6% FT% 1st Half: 6-6 10.00 2nd half: 7-9 7.8% Game: 13-15 86.7%

### BYU 80 • 2-0

			TOLAI	3-PU		. Rei	Journ	us .							
##	Player		FG-FGA	FG-FGA	FT-FTA	Off	Def	Tot	PF	TP	Α	TO	Blk	Stl	Min
00	DAVIES, Brandon	*	10-14	0-0	8-10	2	7	9	3	28	3	3	3	2	29
03	HAWS, Tyler	*	8-12	4-6	2-2	1	6	7	0	22	5	4	0	2	32
10	CARLINO, Matt	*	5-8	1-2	0-0	0	4	4	1	11	7	4	0	4	32
12	SHARP, Josh	*	2-4	0-0	0-0	3	3	6	2	4	0	1	0	1	25
13	ZYLSTRA, Brock	*	3-7	2-5	0-0	0	2	2	3	8	1	1	0	1	16
01	DELGADO, Raul		0-1	0-1	0-0	1	3	4	2	0	1	0	0	0	10
02	CUSICK, Craig		1-5	1-4	0-0	0	1	1	1	3	2	1	0	2	23
05	AMBROSINO, Agustin		0-2	0-2	0-0	0	0	0	1	0	0	0	1	0	7
23	CALVERT, Cory		0-1	0-0	0-0	0	0	0	0	0	0	0	0	0	8
33	AUSTIN, Nate		2-5	0-0	0-0	0	4	4	1	4	2	1	2	0	16
42	HARWARD, Ian		0-1	0-0	0-0	0	1	1	1	0	0	1	0	0	2
	Team					1	2	3							
	Totals		31-60	8-20	10-12	8	33	41	15	80	21	16	6	12	200

Officials: Michael Reed, Gregory Nixon, Mark Cook Technical fouls: Georgia State-None. BYU-None. Attendance: 13181

Score by periods	1st	2nd	Total
Georgia State	26	36	62
BYU	44	36	80

Points GSU BYU

Last FG - GSU 2nd-00:23, BYU 2nd-02:00. Largest lead - GSU None, BYU by 29 1st-10:31.

Score tied - 0 times. Lead changed - 0 times.

Official Basketball Box Score -- Game Totals -- Final Statistics Florida State vs BYU 11/16/12 7:10 p.m. at Brooklyn, N.Y. (Barclays Center)

Total 3-Ptr

### Florida State 88 • 2-1

		iotai	J-PU		Rei	Jour	ius .							
##	Player	FG-FGA	FG-FGA	FT-FTA	Off	Def	Tot	PF	TP	Α	TO	Blk	Stl	Min
10	White, Okaro f	5-6	1-2	6-7	0	6	6	2	17	2	2	2	0	23
11	Turpin, Kiel c	1-3	0-0	0-0	3	2	5	1	2	1	0	2	1	14
05	Brandon, Montay g	0-3	0-2	1-4	0	3	3	3	1	3	2	0	0	19
21	Snaer, Michael g	4-9	3-5	5-5	0	10	10	2	16	4	5	0	1	32
30	Miller, Ian g	6-8	3-5	0-0	2	1	3	3	15	2	2	0	0	27
01	Bookert, Devon	5-7	3-4	2-3	1	4	5	4	15	5	2	1	1	20
02	Shannon, Terrance	4-6	0-0	0-1	0	3	3	4	8	0	1	0	0	16
14	Gilchrist, Robert	0-1	0-0	0-0	0	0	0	0	0	0	0	1	0	5
15	Bojanovsky, Boris	1-1	0-0	2-2	0	2	2	1	4	2	1	2	1	18
25	Thomas, Aaron	2-4	0-0	2-4	1	1	2	1	6	1	2	0	0	14
31	Whisnant, Terry	1-2	1-2	1-1	0	0	0	1	4	0	1	0	0	10
50	Ojo, Michael	0-0	0-0	0-0	0	0	0	1	0	0	0	0	0	2
	Team				1	1	2				2			
	Totals	29-50	11-20	19-27	8	33	41	23	88	20	20	8	4	200

Rehounds

FG % 1st Half: 15-25 60.0% 2nd half: 14-25 56.0% Game: 29-50 58.0% 3FG % 1st Half: 4-8 50.0% 2nd half: 7-12 58.3% Game: 11-20 55.0% FT % 1st Half: 10-13 76.9% 2nd half: 9-14 64.3% Game: 19-27 70.4%

# Official Basketball Box Score -- Game Totals -- Final Statistics BYU vs Notre Dame 11/17/12 7:00 p.m. at Brooklyn, N.Y. (Barclays Center)

Total 3-Ptr

### BYU 68 • 2-2

			local	J-FU		. IVE	Journ	ius .							
##	Player		FG-FGA	FG-FGA	FT-FTA	Off	Def	Tot	PF	TP	Α	TO	Blk	Stl	Min
00	DAVIES, Brandon	f	4-11	0-0	4-7	2	3	5	4	12	3	2	0	0	18
12	SHARP, Josh	f	2-6	0-1	3-3	7	3	10	3	7	1	1	0	0	38
03	HAWS, Tyler	g	8-20	0-2	5-6	2	6	8	2	21	4	2	0	2	40-
10	CARLINO, Matt	g	1-5	0-4	0-0	0	2	2	0	2	3	0	0	2	30
13	ZYLSTRA, Brock	g	4-9	2-4	0-0	0	4	4	3	10	3	2	0	0	35
02	CUSICK, Craig		1-3	1-2	2-2	0	1	1	2	5	2	1	0	0	13
05	AMBROSINO, Agustin		0-1	0-1	0-0	0	2	2	0	0	0	1	0	0	2
23	CALVERT, Cory		0-0	0-0	0-0	0	0	0	1	0	0	0	0	0	2
33	AUSTIN, Nate		2-5	0-0	0-0	2	0	2	2	4	0	0	0	0	11
42	HARWARD, Ian		2-3	0-0	3-4	0	0	0	5	7	0	0	0	1	11
	Team					3	0	3							
	Totals		24-63	3-14	17-22	16	21	37	22	68	16	9	0	5	200

Rehounds

# BYU 70 • 2-1

			Total	3-Ptr		Rel	ooun	ds							
##	Player		FG-FGA	FG-FGA	FT-FTA	Off	Def	Tot	PF	TP	Α	TO	Blk	Stl	Min
00	DAVIES, Brandon	f	6-11	1-1	6-8	2	3	5	4	19	1	3	2	0	21
12	SHARP, Josh	f	0-0	0-0	0-0	0	0	0	3	0	0	0	1	0	9
03	HAWS, Tyler	g	10-20	1-4	2-2	6	3	9	3	23	5	3	1	3	35
10	CARLINO, Matt	g	0-9	0-4	0-1	2	1	3	0	0	2	2	0	0	16
13	ZYLSTRA, Brock	g	3-10	2-5	2-2	1	2	3	3	10	4	0	0	4	31
01	DELGADO, Raul		0-2	0-1	0-0	0	0	0	1	0	1	0	0	0	7
02	CUSICK, Craig		3-11	2-7	2-2	1	1	2	3	10	3	0	0	1	30
05	AMBROSINO, Agustin		0-1	0-1	0-0	0	1	1	1	0	0	1	1	1	14
20	WINDER, Anson		0-0	0-0	0-0	0	0	0	1	0	0	0	0	0	1
23	CALVERT, Cory		2-5	0-1	0-0	0	0	0	3	4	2	1	0	0	12
33	AUSTIN, Nate		1-6	0-1	2-4	6	2	8	2	4	0	1	0	1	22
42	HARWARD, Ian		0-0	0-0	0-0	1	0	1	2	0	0	1	0	0	2
	Team					3	5	8							
	Totals		25-75	6-25	14-19	22	18	40	26	70	18	12	- 5	10	200

FG % 1st Half: 13-36 36.1% 2nd half: 12-39 30.8% Game: 25-75 33.3% 3FG % 1st Half: 3-12 25.0% 2nd half: 3-13 23.1% Game: 6-25 24.0% FT % 1st Half: 6-7 85.7% 2nd half: 8-12 66.7% Game: 14-19 73.7%

Officials: Karl Hess, Les Jones, Ray Natili Technical fouls: Florida State-None. BYU-None. Attendance:

Score by periods	1st	2nd	Total
Florida State	44	44	88
BYU	35	35	70

Last FG - FS 2nd-04:01, BYU 2nd-02:08. Largest lead - FS by 27 2nd-09:47, BYU None.

| In Off 2nd Fast Points | Paint T/O Chance Break Bench | FS 34 20 6 4 37 | BYU 25 15 15 18 |

Score tied - 1 time. Lead changed - 0 times.

### Notre Dame 78 • 3-1

			Total	3-Ptr		Rel	boun	ids .							
##	Player		FG-FGA	FG-FGA	FT-FTA	Off	Def	Tot	PF	TP	Α	TO	Blk	Stl	Min
24	CONNAUGHTON, Pat	f	1-5	1-4	2-4	0	6	6	3	5	4	1	3	0	39
45	COOLEY, Jack	f	7-12	0-1	5-8	5	8	13	3	19	1	2	2	0	38
00	ATKINS, Eric	g	5-10	3-4	3-4	0	1	1	2	16	2	3	0	0	38
14	MARTIN, Scott	g	2-4	1-1	4-4	1	5	6	4	9	1	0	2	1	27
22	GRANT, Jerian	g	6-9	1-2	6-6	0	0	0	2	19	5	4	0	3	31
01	BIEDSCHEID, Cameron		2-5	0-1	2-2	0	1	1	0	6	0	0	0	0	12
11	SHERMAN, Garrick		2-3	0-0	0-0	0	2	2	2	4	1	3	0	0	15
	Team					1	4	5							
	Totals		25-48	6-13	22-28	7	27	34	16	78	14	13	7	4	200

FG % 1st Half: 1:1-26 42.3% 2nd half: 14-22 63.6% Game: 25-48 52.1% 3FG % 1st Half: 1-7 14.3% 2nd half: 5-6 83.3% Game: 6-13 46.2% FT % 1st Half: 8-10 80.0% 2nd half: 14-18 77.8% Game: 22-28 78.6%

Officials: Brian Dorsey, Tim Kelly, Jerry Heater Technical fouls: BYU-None. Notre Dame-None. Attendance:

 Score by periods
 1st
 2nd
 Total

 BYU
 32
 36
 68

 Notre Dame
 31
 47
 78

Last FG - BYU 2nd-00:36, ND 2nd-03:36. Largest lead - BYU by 7 2nd-14:45, ND by 10 2nd-00:02.

| In Off 2nd Fast | Points | Paint | T/O | Chance Break | Bench | BYU | 28 | 13 | 19 | 4 | 16 | ND | 30 | 8 | 4 | 4 | 10 | Score tied - 12 times

Lead changed - 10 times.

### Official Basketball Box Score -- Game Totals -- Final Statistics UTSA vs BYU

11/21/12 7:05 pm at Provo, Utah, Marriott Center

### UTSA 62 • 3-2, 0-0 WAC

UT	SA 62 • 3-2, 0-0 WAC														
			Total	3-Ptr		Rel	ooun	ids							
##	Player		FG-FGA	FG-FGA	FT-FTA	Off	Def	Tot	PF	TP	Α	TO	Blk	Stl	Min
03	Wilkins, Larry	*	2-6	0-0	0-0	0	1	1	3	4	3	2	0	0	26
11	Hale III, Michael	*	4-8	2-4	3-4	0	2	2	1	13	4	4	0	2	40-
12	Hill, Jeromie	*	5-17	1-4	1-2	0	6	6	4	12	0	1	0	1	37
22	Burrage, Kannon	*	9-21	0-4	4-4	0	3	3	1	22	2	1	0	1	37
32	Sims, Jordan	*	2-3	1-2	0-0	0	2	2	1	5	1	0	0	4	23
00	Price, A.J.		0-0	0-0	0-0	0	1	1	0	0	0	0	0	0	8
02	Thomas, Hyjii		1-2	0-0	0-1	0	2	2	1	2	0	1	0	0	11
10	Hines, Jeremy		0-0	0-0	0-0	0	0	0	0	0	0	0	0	0	0+
20	McGregor, Edrico		1-3	0-0	2-2	1	0	1	5	4	0	1	0	0	11
42	Wood, Tyler		0-1	0-1	0-0	0	0	0	0	0	0	1	0	1	7
	Team					2	1	3							
	Totals		24-61	4-15	10-13	3	18	21	16	62	10	11	0	9	200

FG % 1st Half: 11-28 39.3% 2nd half: 13-33 39.4% Game: 24-61 39.3% 3FG % 1st Half: 1-5 20.0% 2nd half: 3-10 30.0% Game: 4-15 26.7% FT % 1st Half: 5-8 62.5% 2nd half: 5-5 100.0 Game: 10-13 76.9% Deadball Rebounds

Rebounds

Total 3-Ptr

### BYU 81 • 3-2, 0-0 WCC

##	Player		FG-FGA	FG-FGA	FT-FTA	Off	Def	Tot	PF	TP	Α	TO	Blk	Stl	Min
00	DAVIES, Brandon	*	7-13	0-0	8-8	3	7	10	3	22	3	6	1	0	26
03	HAWS, Tyler	*	8-16	2-4	2-2	2	4	6	1	20	3	3	0	0	35
10	CARLINO, Matt	*	1-8	0-2	0-0	2	0	2	1	2	3	1	0	0	10
12	SHARP, Josh	*	4-5	0-0	0-0	2	4	6	2	8	0	1	1	1	30
13	ZYLSTRA, Brock	*	2-5	1-3	0-0	0	5	5	0	5	3	0	0	1	32
01	DELGADO, Raul		1-3	0-0	0-0	0	0	0	1	2	1	0	0	0	6
02	CUSICK, Craig		3-3	1-1	0-0	0	8	8	1	7	4	3	0	1	29
05	AMBROSINO, Agustin		2-2	2-2	0-0	1	2	3	2	6	2	3	0	0	9
20	WINDER, Anson		0-0	0-0	1-2	0	0	0	0	1	0	0	0	0	2
23	CALVERT, Cory		1-3	0-2	0-0	0	1	1	0	2	0	0	0	1	6
33	AUSTIN, Nate		0-0	0-0	2-2	1	1	2	2	2	0	1	0	0	7
42	HARWARD, Ian		2-2	0-0	0-0	1	2	3	2	4	0	0	0	0	8
	Team					0	2	2							
	Totals		31-60	6-14	13-14	12	36	48	15	81	19	18	2	4	200

FG % 1st Half: 19-34 55.9% 2nd half: 12-26 46.2% Game: 31-60 51.7% 3FG % 1st Half: 4-8 50.0% 2nd half: 2-6 33.3% Game: 6-14 42.9% FT % 1st Half: 6-6 100.0 2nd half: 7-8 87.5% Game: 13-14 92.9%

Officials: Donald McAllister, Justin Van Duyne, Tom Nally Technical fouls: UTSA-None. BYU-None. Attendance: 16475

Score by periods	1st	2nd	Total
UTSA	28	34	62
BYU	48	33	81

Last FG - UTSA 2nd-00:39, BYU 2nd-02:30. Largest lead - UTSA by 2 1st-16:52, BYU by 23 1st-01:54.

Off 2nd Fast T/O Chance Break Bench 9 5 2 6 15 11 12 24

Score tied - 4 times. Lead changed - 8 times.

### Official Basketball Box Score -- Game Totals -- Final Statistics Cal State Northridge vs BYU 11/24/12 7:05 pm at Provo, Utah, Marriott Center

# Cal State Northridge 75 • 6-1, 0-0

		Lotal	3-Ptr		Ret	ooun	ıds							
##	Player	FG-FGA	FG-FGA	FT-FTA	Off	Def	Tot	PF	TP	Α	ТО	Blk	Stl	Min
00	Greene, Josh *	4-12	3-7	2-2	1	1	2	1	13	2	1	0	0	30
03	Hicks, Stephan *	7-13	2-2	9-11	3	5	8	3	25	1	1	0	1	33
21	Maxwell, Stephen *	8-13	0-0	1-2	2	3	5	4	17	3	3	0	1	24
25	Guei, Allan *	2-4	0-0	0-0	0	3	3	0	4	0	0	0	0	26
35	Hale-Edmerson, Tre *	0-2	0-1	0-1	2	1	3	2	0	5	2	0	3	26
02	Drew, Landon	2-6	0-1	0-0	0	1	1	4	4	3	2	0	0	14
12	Johnson, Donovan	0-3	0-0	0-0	1	0	1	1	0	0	1	0	0	12
22	Tilford, Morgan	0-0	0-0	0-2	0	4	4	2	0	0	2	0	0	7
30	Williams, Trevone	2-7	0-2	2-2	1	5	6	2	6	1	1	0	0	17
32	Perry, Brandon	2-4	0-0	2-2	1	0	1	4	6	0	0	0	0	11
	Team				2	1	3							
	Totals	27-64	5-13	16-22	13	24	37	23	75	15	13	0	5	200

FG % 1st Half: 13-28 46.4% 2nd half: 14-36 38.9% Game: 27-64 42.2% 3FG % 1st Half: 0-3 0.0% 2nd half: 5-10 50.0% Game: 5-13 38.5% FT% 1st Half: 14-18 77.8% 2nd half: 2-4 50.0% Game: 16-22 72.7%

Deadball Rebounds

### BYU 87 • 4-2, 0-0

	· · · · -, · ·														
			Total	3-Ptr		Rel	boun	ds							
##	Player		FG-FGA	FG-FGA	FT-FTA	Off	Def	Tot	PF	TP	Α	TO	Blk	Stl	Min
00	DAVIES, Brandon	*	5-10	0-0	2-2	1	7	8	3	12	3	1	1	1	29
02	CUSICK, Craig	*	2-6	1-4	0-0	1	2	3	0	5	2	2	0	1	33
03	HAWS, Tyler	*	9-17	2-4	12-12	3	3	6	2	32	1	2	0	0	33
05	AMBROSINO, Agustin	*	1-2	0-1	0-0	0	1	1	3	2	0	1	0	0	7
13	ZYLSTRA, Brock	*	4-9	2-5	4-5	0	7	7	4	14	5	2	1	2	36
10	CARLINO, Matt		4-9	0-2	0-0	2	0	2	1	8	6	1	0	1	20
12	SHARP, Josh		4-7	0-0	1-2	1	2	3	3	9	1	2	2	0	23
20	WINDER, Anson		0-0	0-0	0-0	0	0	0	0	0	0	0	0	0	7
33	AUSTIN, Nate		1-2	0-0	1-4	2	3	5	1	3	0	0	1	0	8
42	HARWARD, Ian		0-2	0-0	2-2	1	0	1	2	2	0	1	0	0	4
	Team					1	2	3							
	Totals		30-64	5-16	22-27	12	27	39	19	87	18	12	5	5	200

FG % 1st Half: 14-33 42.4% 2nd half: 16-31 51.6% Game: 30-64 46.9% 3FG % 1st Half: 1-9 11.1% 2nd half: 4-7 57.1% Game: 5-16 31.3% FT % 1st Half: 17-19 89.5% 2nd half: 5-8 62.5% Game: 22-27 81.5%

Deadball Rebounds

Officials: Michael Greenstein, Kurt Walker, Milton Stowe Technical fouls: Cal State Northridge-Greene, Josh. BYU-ZYLSTRA, Brock; DAVIES, Brandon. Attendance: 2090 Marriott Center sellout

Score by periods 
 1st
 2nd
 Total

 40
 35
 75

 46
 41
 87
 Cal State Northridge BYU

Last FG - CSUN 2nd-04:01, BYU 2nd-00:35. Largest lead - CSUN by 4 1st-12:24, BYU by 12 2nd-00:20.

Off 2nd Fast T/O Chance Break Bench 13 17 0 16 14 13 16 22 32 42

Score tied - 9 times. Lead changed - 4 times.

# Official Basketball Box Score -- Game Totals -- Final Statistics

Montana vs BYU
11/28/12 7:05 pm at Salt Lake City UT Energy Solutions Arena

### Montana 60 • 3-2, 0-0 Big Sky

			Total	3-Ptr		Reb	ooun	ds							
##	Player		FG-FGA	FG-FGA	FT-FTA	Off	Def	Tot	PF	TP	Α	TO	Blk	Stl	Min
02	HENDERSON, Kevin	*	0-2	0-1	0-0	0	0	0	0	0	0	0	0	0	14
20	DESHIELDS, Keron	*	3-8	1-1	5-5	1	2	3	2	12	2	3	0	0	26
32	JAMAR, Kareem	*	6-11	1-2	4-6	1	8	9	1	17	2	2	0	0	35
40	WARD, Macillas	*	3-8	0-3	1-2	0	1	1	5	7	0	3	0	0	19
41	MARTIN, Andy	*	0-2	0-0	6-6	1	2	3	5	6	0	2	1	0	19
10	GREGORY, Jordan		3-7	2-4	0-0	1	2	3	1	8	3	1	0	2	32
12	WILEY, Jake		0-1	0-0	0-0	0	2	2	2	0	0	1	0	0	11
15	EMERSON, Nick		0-0	0-0	0-0	0	0	0	0	0	0	0	0	0	2
24	COLEMAN, Spencer		1-5	1-3	0-2	0	2	2	5	3	1	2	0	1	18
33	WEISNER, Mike		3-5	1-2	0-0	0	2	2	1	7	0	3	1	1	24
	Team					5	0	5							
	Totals	T	19-49	6-16	16-21	9	21	30	22	60	8	17	2	4	200

FG % 1st Half: 12-25 48.0% 2nd half: 7-24 29.2% Game: 19-49 38.8% 3FG % 1st Half: 4-9 44.4% 2nd half: 2-7 28.6% Game: 6-16 37.5% FT % 1st Half: 3-4 75.0% 2nd half: 13-17 76.5% Game: 16-21 76.2%

Deadball Rebounds 6

### BYU 85 • 5-2, 0-0 WCC

			Total	3-Ptr		. Kei	ooun	as .							
##	Player		FG-FGA	FG-FGA	FT-FTA	Off	Def	Tot	PF	TP	Α	TO	Blk	Stl	Min
00	DAVIES, Brandon	*	6-13	0-1	9-17	3	7	10	0	21	6	1	2	4	33
02	CUSICK, Craig	*	2-6	2-5	0-0	0	3	3	3	6	2	0	0	3	27
03	HAWS, Tyler	*	6-12	1-4	5-6	0	2	2	0	18	3	3	1	1	31
12	SHARP, Josh	*	6-8	0-0	1-2	5	3	8	3	13	0	1	0	0	25
13	ZYLSTRA, Brock	*	3-6	2-5	0-0	1	4	5	4	8	2	1	0	1	28
01	DELGADO, Raul		2-3	1-2	0-0	0	0	0	2	5	1	0	0	1	10
05	AMBROSINO, Agustin		2-2	2-2	0-0	1	0	1	0	6	0	1	0	0	7
10	CARLINO, Matt		2-4	1-1	1-2	1	1	2	2	6	2	0	0	1	24
20	WINDER, Anson		0-1	0-1	0-0	0	0	0	0	0	0	0	0	0	4
23	CALVERT, Cory		0-0	0-0	0-0	0	0	0	1	0	1	0	0	0	2
33	AUSTIN, Nate		0-0	0-0	0-0	0	0	0	0	0	0	0	0	0	2
42	HARWARD, Ian		1-3	0-0	0-0	1	3	4	2	2	1	0	1	0	7
	Team					0	0	0							
	Totals		30-58	9-21	16-27	12	23	35	17	85	18	7	4	11	200

FG % 1st Half: 15-24 62.5% 2nd half: 15-34 44.1% Game: 30-58 51.7% 3FG % 1st Half: 6-10 60.0% 2nd half: 3-11 27.3% Game: 9-21 42.9% FT % 1st Half: 6-11 54.5% 2nd half: 10-16 62.5% Game: 16-27 59.3%

Officials: Michael Irving, Brett Nansel, Courtney Holmes Technical fouls: Montana-DESHIELDS, Keron. BYU-None. Attendance: 12378

Score by periods	1st	2nd	Total
Montana	31	29	60
BYU	42	43	85

Last FG - UM 2nd-02:09, BYU 2nd-00:48. Largest lead - UM None, BYU by 25 2nd-00:48.

Score tied - 1 time. Lead changed - 0 times.

### Official Basketball Box Score -- Game Totals -- Final Statistics BYU vs Iowa State 12-01-12 1 p.m. at Ames, Iowa - Hilton Coliseum

Total 3-Ptr

### BYU 62 • 5-3

							,,,,,,,,,,,,,,,,,,,,,,,,,,,,,,,,,,,,,,,								
##	Player		FG-FGA	FG-FGA	FT-FTA	Off	Def	Tot	PF	TP	Α	TO	Blk	Stl	Min
00	DAVIES, Brandon	*	7-17	0-2	6-10	3	3	6	4	20	3	3	1	2	30
02	CUSICK, Craig	*	0-1	0-1	0-0	0	3	3	1	0	3	1	0	1	22
03	HAWS, Tyler	*	4-13	1-4	0-0	1	1	2	2	9	3	5	0	2	29
12	SHARF, JUSH	*	0-0	0-0	0-0	0	2	2	1	0	0	1	1	0	12
13	ZYLSTRA, Brock	*	3-8	1-5	1-2	1	2	3	2	8	2	1	0	2	28
01	DELGADO, Raul		1-4	0-1	0-0	1	1	2	1	2	0	1	0	0	10
05	AMBROSINO, Agustin		0-0	0-0	0-0	0	0	0	1	0	0	0	0	0	3
10	CARLINO, Matt		5-11	1-4	1-1	0	3	3	1	12	3	1	0	0	24
20	WINDER, Anson		0-0	0-0	0-0	1	1	2	1	0	0	0	0	0	4
23	CALVERT, Cory		0-2	0-1	0-0	0	1	1	1	0	0	1	0	0	6
33	AUSTIN, Nate		3-5	1-2	1-2	4	1	5	0	8	1	3	0	3	23
42	HARWARD, Ian		1-4	0-0	1-2	0	1	1	2	3	0	0	0	0	9
	Team					4	3	7				1			
	Totals	T	24-65	4-20	10-17	15	22	37	17	62	15	18	2	10	200

Rehounds

FG % 1st Half: 14-33 42.4% 2nd half: 10-32 31.3% Game: 24-65 36.9% 3FG % 1st Half: 3-9 33.3% 2nd half: 1-11 9.1% Game: 4-20 20.0% FT % 1st Half: 6-9 66.7% 2nd half: 4-8 50.0% Game: 10-17 58.8%

### Iowa State 83 ● 5-2

			Total	3-Ptr		Ret	ooun	ds							
##	Player	F	G-FGA	FG-FGA	FT-FTA	Off	Def	Tot	PF	TP	Α	TO	Blk	Stl	Min
02	Babb, Chris	k	2-6	1-5	0-0	0	0	0	1	5	0	0	0	1	32
03	Ejim, Melvin	k	5-8	1-2	2-2	4	4	8	1	13	2	4	1	1	28
13	Lucious, Korie	k	4-9	0-3	4-4	1	1	2	0	12	9	4	0	3	30
21	Clyburn, Will	k	9-16	4-7	10-11	1	4	5	0	32	0	2	2	2	30
22	Booker, Anthony	k	1-1	0-0	0-0	1	2	3	3	2	0	0	0	1	8
11	Okoro, Nkereuwem		0-0	0-0	0-0	0	0	0	0	0	0	0	0	0	2
12	McBeth, Austin		0-0	0-0	0-0	0	0	0	1	0	0	0	0	0	1
15	Long, Naz		0-0	0-0	0-0	0	0	0	1	0	1	1	0	0	4
24	Gibson, Percy		3-6	0-0	1-4	0	7	7	3	7	0	1	0	0	27
25	McGee, Tyrus		3-9	1-4	2-2	1	6	7	0	9	2	1	0	3	23
31	Niang, Georges		1-3	0-1	1-2	1	3	4	3	3	2	2	0	1	14
33	Ellerman, Tyler		0-0	0-0	0-0	0	0	0	0	0	0	0	0	0	1
	Team					1	3	4							
	Totals	2	28-58	7-22	20-25	10	30	40	13	83	16	15	3	12	200

FG % 1st Half: 15-29 51.7% 2nd half: 13-29 44.8% Game: 28-58 48.3% 3FG % 1st Half: 7-14 50.0% 2nd half: 0-8 0.0% Game: 7-22 31.8% FT % 1st Half: 11-15 73.3% 2nd half: 9-10 90.0% Game: 20-25 80.0%

Officials: Duke Edsall, Rick Crawford, Jeb Hartness Technical fouls: BYU-None. Iowa State-None. Attendance: 13739

Score by periods	1st	2nd	Total
BYU	37	25	62
Iowa State	48	35	83

Last FG - BYU 2nd-01:51, ISU 2nd-01:24. Largest lead - BYU by 2 1st-10:21, ISU by 22 2nd-02:54.

Off 2nd Fast T/O Chance Break Bench 13 8 4 25 21 12 4 19 Points Paint BYU 30 ISU 32

Score tied - 1 time. Lead changed - 8 times

### Official Basketball Box Score -- Game Totals -- Final Statistics UTAH vs BYU

### 12/08/12 7:05 pm at Provo, Utah, Marriott Center

	, , ,		,,												
UT	AH 58 • 6-3, 0-0 Pac 1	2													
			Total	3-Ptr		Rel	oour	ıds							
##	Player		FG-FGA	FG-FGA	FT-FTA	Off	Def	Tot	PF	TP	Α	TO	Blk	Stl	Min
01	Dean, Glen	*	3-10	3-6	1-2	0	4	4	1	10	3	3	0	0	32
05	DuBois, Jarred	*	1-8	0-6	2-4	0	2	2	4	4	2	6	0	1	33
21	Loveridge, Jordan	*	5-11	1-2	3-3	0	0	0	1	14	1	0	1	0	36
31	Bachynski, Dallin	*	2-3	0-0	3-4	2	7	9	4	7	2	2	1	0	16
43	Martin, Cedric	*	0-4	0-2	0-0	2	4	6	3	0	2	0	0	2	25
02	Dotson, Aaron		2-3	0-1	0-0	0	0	0	1	4	2	1	0	0	9
03	Seymour, Justin		1-6	1-5	2-2	0	6	6	2	5	0	2	0	0	18
10	Lenz, Renan		1-2	1-1	2-2	0	1	1	3	5	0	0	0	0	8
42	Washburn, Jason		4-5	0-0	1-1	3	4	7	2	9	0	1	2	0	23
	Team					2	3	5							
	Totals		19-52	6-23	14-18	9	31	40	21	58	12	15	4	3	200

Deadball Rebounds 2

### BYU 61 • 6-3, 0-0 WCC

			Total	3-Ptr		Rel	ooun	ds							
##	Player		FG-FGA	FG-FGA	FT-FTA	Off	Def	Tot	PF	TP	Α	TO	Blk	Stl	Min
00	DAVIES, Brandon	*	4-10	0-0	3-6	4	2	6	3	11	0	3	3	2	33
02	CUSICK, Craig	*	2-6	2-5	2-2	0	0	0	2	8	2	2	0	2	29
03	HAWS, Tyler	*	2-10	0-3	10-10	2	4	6	2	14	1	1	0	1	34
12	SHARP, Josh	*	1-6	0-1	0-2	3	6	9	4	2	0	0	0	2	31
13	ZYLSTRA, Brock	*	0-6	0-4	0-0	0	5	5	1	0	1	3	0	0	21
01	DELGADO, Raul		0-1	0-1	0-0	1	0	1	0	0	0	0	0	0	1
10	CARLINO, Matt		7-13	5-10	0-0	0	3	3	2	19	5	2	0	3	30
20	WINDER, Anson		1-4	0-2	1-2	0	1	1	0	3	0	0	0	0	8
33	AUSTIN, Nate		1-4	0-0	0-0	1	2	3	1	2	0	0	0	0	9
42	HARWARD, Ian		1-1	0-0	0-1	2	0	2	1	2	0	0	0	0	4
	Team					3	3	6							
	Totals		19-61	7-26	16-23	16	26	42	16	61	9	11	3	10	200

FG % 1st Half: 9-31 29.0% 2nd half: 10-30 33.3% Game: 19-61 31.1% 3FG % 1st Half: 3-14 21.4% 2nd half: 4-12 33.3% Game: 7-26 26.9% FT % 1st Half: 5-6 83.3% 2nd half: 11-17 64.7% Game: 16-23 96.6% Deadball Rebounds 2

Officials: Mike Scyphers, Randy McCall, Ken Ditty Technical fouls: UTAH-None. BYU-DAVIES, Brandon. Attendance: 16109

Score by periods	1st	2nd	Total
UTAH	35	23	58
BYU	26	35	61

Last FG - UTAH 2nd-07:05, BYU 2nd-02:47. Largest lead - UTAH by 12 1st-02:59, BYU by 3 2nd-00:16.

	Points UTAH BYU	In Paint 22 18	T/O 6 13	Chance 8 9	0	Bench 23 26
--	-----------------------	-------------------------	----------------	------------------	---	-------------------

Score tied - 6 times. Lead changed - 5 times.

### Official Basketball Box Score -- Game Totals -- Final Statistics BYU vs Weber State 12/15/12 7:00 p.m. at Ogden, Utah (Dee Events Center)

### BYU 78 • 7-3

			Total	3-Ptr		Rel	oour	ıds							
##	Player		FG-FGA	FG-FGA	FT-FTA	Off	Def	Tot	PF	TP	Α	TO	Blk	Stl	Min
03	HAWS, Tyler	f	6-15	1-2	10-10	2	4	6	2	23	3	1	1	2	38
12	SHARP, Josh	f	0-0	0-0	0-0	0	2	2	4	0	1	0	0	0	8
00	DAVIES, Brandon	С	14-17	0-0	5-6	2	6	8	2	33	1	3	1	0	36
02	CUSICK, Craig	g	1-3	0-1	0-0	0	4	4	3	2	1	0	0	0	23
10	CARLINO, Matt	g	3-7	0-3	0-0	0	4	4	3	6	2	6	0	1	30
01	DELGADO, Raul		1-2	0-1	0-0	0	2	2	2	2	2	0	0	2	12
05	AMBROSINO, Agustin		0-1	0-1	0-0	0	0	0	0	0	0	0	0	0	8
13	ZYLSTRA, Brock		0-2	0-1	0-0	1	1	2	0	0	0	1	0	0	11
23	CALVERT, Cory		3-4	1-1	2-2	0	1	1	1	9	0	1	0	0	10
33	AUSTIN, Nate		1-2	0-0	1-2	3	3	6	3	3	0	0	0	0	20
42	HARWARD, Ian		0-1	0-0	0-0	1	0	1	0	0	0	1	0	1	4
	Team					0	0	0							
	Totals		29-54	2-10	18-20	9	27	36	20	78	10	13	2	6	200

FG % 1st Half: 12-25 48.0% 2nd half: 17-29 58.6% Game: 29-54 53.7% 3FG % 1st Half: 0-4 0.0% 2nd half: 2-6 33.3% Game: 2-10 20.0% FT % 1st Half: 12-12 100.0 2nd half: 6-8 75.0% Game: 18-20 90.0%

### Weber State 68 ● 4-3

			TOLAI	3=PU		. Rei	Journ	us .							
##	Player		FG-FGA	FG-FGA	FT-FTA	Off	Def	Tot	PF	TP	Α	TO	Blk	Stl	Min
13	OTIS, Frank	f	3-4	0-0	0-1	2	5	7	1	6	1	3	0	0	25
15	BERRY, Davion	f	10-14	1-4	4-5	0	2	2	3	25	2	2	0	2	30
44	TRESNAK, Kyle	С	1-4	0-0	2-5	1	1	2	3	4	0	2	0	0	17
04	BAMFORTH, Scott	g	1-8	1-5	0-2	0	1	1	2	3	3	1	0	0	28
05	RICHARDSON, Jordan	g	3-9	2-7	0-0	0	2	2	1	8	2	0	0	0	29
00	WHEELWRIGHT, Gelaun		4-9	0-3	4-4	1	1	2	3	12	3	1	0	1	20
21	BOLOMBOY, Joel		3-5	0-0	1-4	3	4	7	3	7	0	1	1	0	27
32	WILLIAMS, Royce		0-0	0-0	3-4	0	0	0	1	3	0	0	0	0	12
45	HAJEK, James		0-3	0-0	0-0	3	1	4	2	0	0	1	0	1	12
	Team					1	0	1							
	Totals	1	25-56	4-19	14-25	11	17	28	19	68	11	11	1	4	200

Deadball Rebounds

Officials: Horace Shields, Klaus Endrissat, Deldre Carr Technical fouls: BYU-None. Weber State-None. Attendance: 8695

Score by periods	1st	2nd	Total
BYU	36	42	78
Weber State	26	42	68

Last FG - BYU 2nd-00:40, WSU 2nd-00:32. Largest lead - BYU by 15 2nd-06:01, WSU by 2 1st-17:20.

### Official Basketball Box Score -- Game Totals -- Final Statistics Eastern New Mexico vs BYU 12/18/12 7:05 pm at Provo, Utah, Marriott Center

### Eastern New Mexico 62 • 5-6, 0-0 LSC

			lotai	. 3-Ptr		. Kei	ooun	as .							
##	Player		FG-FGA	FG-FGA	FT-FTA	Off	Def	Tot	PF	TP	Α	TO	Blk	Stl	Min
01	BLACKMON, Rodney	*	5-12	2-3	2-2	0	1	1	3	14	6	6	0	0	32
04	LOVE, Rafael	*	1-6	1-6	0-0	1	3	4	0	3	0	1	0	1	29
10	LANTZ, Kyle	*	0-3	0-1	0-0	0	2	2	0	0	0	0	0	2	18
11	HARDWELL, Dennis	*	3-8	1-2	2-2	1	3	4	0	9	3	1	0	1	21
20	MCFARLAND, Greg	*	4-7	0-2	0-0	2	1	3	3	8	2	2	0	0	24
03	HOULIHAN, Dylan		0-2	0-2	0-0	0	2	2	2	0	1	0	0	0	7
22	ROMERO, Jordan		4-9	4-9	0-0	1	4	5	2	12	1	1	0	0	23
23	DE LA CERDA, Deyton		0-3	0-1	0-0	1	1	2	2	0	0	0	0	0	12
24	AWOYE, Jordan		0-3	0-1	0-0	0	1	1	3	0	1	0	0	0	10
30	DOMINGO, Lawrence		4-8	0-0	2-5	1	4	5	1	10	1	3	0	0	16
32	HENRY, Phil		3-5	0-0	0-1	0	1	1	3	6	0	1	0	0	8
	Team					4	3	7							
	Totals		24-66	8-27	6-10	11	26	37	19	62	15	15	0	4	200

FG % 1st Half: 12-32 37.5% 2nd half: 12-34 35.3% Game: 24-66 36.4% 3FG % 1st Half: 5-15 33.3% 2nd half: 3-12 25.0% Game: 8-27 29.6% FT% 1st Half: 0-4 0.0% 2nd half: 6-10 0.00 Game: 6-10 60.0%

Total 2 Dtr

Deadball

### BYU 95 • 8-3, 0-0 WCC

		lotai	. 3-Ptr		. Kei	oour	ıas .							
##	Player	FG-FGA	FG-FGA	FT-FTA	Off	Def	Tot	PF	TP	Α	TO	Blk	Stl	Min
00	DAVIES, Brandon *	6-10	1-1	4-5	1	5	6	1	17	3	0	2	1	21
02	CUSICK, Craig *	3-5	2-4	0-0	0	5	5	1	8	6	1	0	2	21
03	HAWS, Tyler *	9-15	1-4	0-0	1	4	5	0	19	1	2	0	2	26
10	CARLINO, Matt *	1-3	1-2	0-0	1	1	2	1	3	3	2	0	3	16
33	AUSTIN, Nate *	2-4	1-2	0-0	2	1	3	2	5	4	1	1	1	15
01	DELGADO, Raul	2-6	0-2	0-1	1	5	6	3	4	3	3	0	2	16
05	AMBROSINO, Agustin	6-13	1-5	1-2	2	6	8	2	14	2	0	0	0	22
12	SHARP, Josh	2-3	0-0	2-2	2	1	3	2	6	0	0	0	0	13
13	ZYLSTRA, Brock	2-3	1-1	1-2	0	2	2	0	6	0	0	0	0	11
20	WINDER, Anson	1-4	0-1	1-2	0	1	1	0	3	3	1	1	1	14
23	CALVERT, Cory	4-5	2-2	0-0	0	2	2	1	10	2	0	0	0	16
42	HARWARD, Ian	0-0	0-0	0-0	0	0	0	1	0	0	1	0	0	9
	Team				0	1	1							
	Totals	38-71	10-24	9-14	10	34	44	14	95	27	11	4	12	200

Doboundo

FG % 1st Half: 17-35 48.6% 2nd half: 21-36 58.3% Game: 38-71 53.5% 3FG % 1st Half: 4-9 44.4% 2nd half: 6-15 40.0% Game: 10-24 41.7% FT % 1st Half: 6-8 75.0% 2nd half: 3-6 50.0% Game: 9-14 64.3%

Officials: Richard Batsell, Michael Eggers, Tom Spitznagel Technical fouls: Eastern New Mexico-None. BYU-None. Attendance: 15820

Score by periods	1st	2nd	Total
Eastern New Mexico	29	33	62
BYU	44	51	95

Last FG - ENMU 2nd-00:10, BYU 2nd-01:41. Largest lead - ENMU by 2 1st-19:27, BYU by 37 2nd-01:41.

Off 2nd Fast T/O Chance Break Bench 11 12 2 28 15 11 17 43

Score tied - 2 times. Lead changed - 3 times.

### Official Basketball Box Score -- Game Totals -- Final Statistics BYU vs Baylor 12/21/12 8:00 pm at Ferrell Center; Waco, Texas

### BYU 64 • 8-4

		Total	3-Ptr		Rel	boun	ds							
##	Player	FG-FGA	FG-FGA	FT-FTA	Off	Def	Tot	PF	TP	Α	TO	Blk	Stl	Min
00	DAVIES, Brandon f	7-19	1-2	11-15	5	12	17	3	26	3	4	1	3	36
33	AUSTIN, Nate f	4-6	0-0	0-0	2	0	2	5	8	0	0	1	2	18
02	CUSICK, Craig g	0-3	0-2	0-0	1	2	3	1	0	2	4	0	1	22
03	HAWS, Tyler g	6-14	0-2	1-1	1	3	4	2	13	3	2	0	1	33
10	CARLINO, Matt g	4-9	0-2	0-0	1	2	3	3	8	1	3	0	1	27
01	DELGADO, Raul	2-5	1-2	2-2	0	2	2	2	7	0	0	0	0	17
05	AMBROSINO, Agustin	0-2	0-1	0-0	1	2	3	0	0	1	0	0	0	8
12	SHARP, Josh	0-0	0-0	0-0	0	2	2	1	0	0	0	0	0	10
13	ZYLSTRA, Brock	1-1	0-0	0-0	0	0	0	3	2	0	0	0	0	11
20	WINDER, Anson	0-1	0-0	0-0	0	0	0	0	0	0	0	0	0	6
23	CALVERT, Cory	0-2	0-1	0-0	0	2	2	1	0	1	1	0	0	10
42	HARWARD, Ian	0-0	0-0	0-0	0	0	0	1	0	0	0	1	0	2
	Team				1	1	2							
	Totals	24-62	2-12	14-18	12	28	40	22	64	11	14	3	8	200

FG % 1st Half: 13-31 41.9% 2nd half: 11-31 35.5% Game: 24-62 38.7% 3FG % 1st Half: 1-3 33.5% 2nd half: 1-9 11.1% Game: 2-12 16.7% FT % 1st Half: 4-5 80.0% 2nd half: 10-13 76.9% Game: 14-18 77.8%

### Baylor 79 • 8-3

			Total	3-Ptr		Rel	ooun	ds							
##	Player		FG-FGA	FG-FGA	FT-FTA	Off	Def	Tot	PF	TP	Α	TO	Blk	Stl	Min
34	Jefferson, Cory	f	5-10	0-0	3-5	4	12	16	2	13	0	1	0	1	33
21	Austin, Isaiah	c	5-15	1-3	3-5	4	6	10	4	14	2	3	5	0	32
05	Heslip, Brady	g	4-7	3-5	0-0	1	0	1	0	11	1	0	0	0	33
22	Walton, A.J.	g	4-6	2-3	0-0	0	3	3	2	10	4	2	0	2	24
55	Jackson, Pierre	g l	4-11	1-3	7-10	0	3	3	2	16	9	3	0	4	34
01	Rose, L.J.	1	0-1	0-1	0-0	0	0	0	0	0	1	0	0	0	6
02	Gathers, Rico		3-6	0-0	1-3	2	1	3	4	7	0	1	1	0	14
04	Franklin, Gary		2-3	2-3	2-2	0	2	2	1	8	2	1	0	2	17
14	Bello, Deuce		0-1	0-0	0-0	0	1	1	0	0	0	0	0	0	4
20	Lowery, Logan		0-0	0-0	0-0	0	0	0	0	0	0	0	0	0	1
23	Neubert, Jacob		0-0	0-0	0-0	0	0	0	0	0	0	0	0	0	1
35	Prince, Taurean		0-0	0-0	0-0	0	0	0	0	0	0	0	0	0	1
	Team					2	1	3							
	Totals	1	27-60	9-18	16-25	13	29	42	15	79	19	11	6	9	200

FG % 1st Half: 12-29 41.4% 2nd half: 15-31 48.4% Game: 27-60 45.0% 3FG % 1st Half: 5-10 50.6% 2nd half: 4-8 50.0% Game: 9-18 50.0% FT % 1st Half: 11-17 64.7% 2nd half: 5-8 62.5% Game: 16-25 60.0%

Officials: Jimmy Casas, Daryl Gelinas, Casey McClellan Technical fouls: BYU-CUSICK, Craig. Baylor-Gathers, Rico. Attendance: 7239 Fouled Out: BYU #33 Austin 9:06

 
 Score by periods
 1st
 2nd
 Total

 BYU
 31
 33
 64

 Baylor
 40
 39
 79
 Last FG - BYU 2nd-01:08, BU 2nd-03:27. Largest lead - BYU by 11 1st-12:46, BU by 23 2nd-10:19.

| In Off 2nd Fast | Points | Paint | T/O | Chance Break | Bench | BYU | 42 | 16 | 12 | 0 | 9 | BU | 34 | 15 | 15 |

Score tied - 3 times. Lead changed - 2 times.

Official Basketball Box Score -- Game Totals -- Final Statistics Northern Arizona vs BYU 12/27/12 7:05 pm at Provo, Utah, Marriott Center

Northern Arizona 54 • 4-8, 1-1

			Total	3-Ptr		Rel	ooun	ds							
##	Player		FG-FGA	FG-FGA	FT-FTA	Off	Def	Tot	PF	TP	Α	TO	Blk	Stl	Min
20	BEWERNICK, Gaellan	f	2-4	0-0	0-0	3	4	7	2	4	1	0	0	0	22
33	JACOBSEN, Max	f	3-6	0-0	0-0	1	1	2	1	6	0	2	0	2	21
11	ROGERS, Gabe	g	2-13	0-6	4-5	1	2	3	0	8	3	10	0	0	32
12	RUSSELL, DeWayne	g	4-14	1-3	0-0	0	0	0	3	9	1	4	0	1	27
21	SALDIVAR, Stallon	g	3-6	2-3	0-0	1	8	9	2	8	4	3	0	3	35
01	HAMILTON, Blake		0-1	0-1	0-0	0	0	0	0	0	0	0	0	0	0
02	DUNN, Michael		7-9	1-3	2-2	0	4	4	2	17	1	2	0	1	19
10	HEINE, Chris		0-0	0-0	0-0	0	0	0	0	0	0	0	0	1	2
23	FLORES, Luis		0-2	0-2	0-0	0	0	0	0	0	0	0	0	0	4
30	GOSAR, Bryce		0-0	0-0	0-0	0	0	0	0	0	0	1	0	0	2
34	MARTIN, Jordyn		0-1	0-0	0-1	0	4	4	5	0	0	2	1	0	22
42	EKANEM, Ephraim		1-4	0-0	0-2	0	8	8	0	2	0	0	1	2	14
	Team					3	1	4							
	Totals		22-60	4-18	6-10	9	32	41	15	54	10	24	2	10	200

FG % 1st Halfr 9-30 30.0% 2nd half: 13-30 43.3% Game: 22-60 36.7% 3FG % 1st Halfr 2-9 22.2% 2nd half: 2-9 22.2% Game: 4-18 22.2% FT % 1st Halfr 3-3 10.00 2nd half: 3-7 42.9% Game: 6-10 60.0%

BYU 84 • 9-4, 0-0

Team

## Player FG-FGA FG-FGA FT-FTA Off Def Tot PF TP A TO Blk Stl Min 00 DAVIES, Brandon 12 SHARP, Josh 13-16 0-1 1-1 1-3 0-0 03 HAWS, Tyler g g 5-10 3-4 25 CARLINO, Matt ZYLSTRA, Brock 3-9 2-4 4-7 0-1 0-0 18 0-1 3-5 2-3 0-0 13 g DELGADO Raul 17 CUSICK, Craig AMBROSINO, Agustin 0-3 3-7 0-0 0-2 13 23 2-6 05 WINDER, Anson CALVERT, Cory 0-2 1-4 0-2 0-2 1-2 1-3 17 12 23 0-3 0-1 12 5 AUSTIN, Nate 0-0 5-6 HARWARD, Ian 0-0 0-0

32-69 8-25 12-19 11 32 43 12

FG % 1st Half: 19-36 52.8% 2nd half: 13-33 39.4% Game: 32-69 46.4% 3FG % 1st Half: 4-12 33.3% 2nd half: 4-13 30.8% Game: 8-25 32.0% FT % 1st Half: 6-7 85.7% 2nd half: 6-12 50.0% Game: 12-19 63.2%

Deadball Rebounds

Officials: Michael Scyphers, Tony Padilla, Mark Cook Technical fouls: Northern Arizona-None. BYU-None. Attendance: 17342

Score by periods	1st	2nd	Total
Northern Arizona	23	31	54
BYU	48	36	84

Last FG - NAU 2nd-04:56, BYU 2nd-05:51. Largest lead - NAU by 2 1st-16:46, BYU by 38 2nd-10:16.

| In Off 2nd Fast | Paint T/O Chance Break Bench 18 6 8 6 19 40 18 11 15 28

84 20 13 4 15 200

Score tied - 1 time. Lead changed - 4 times.

Deadball Rebounds

Total 3-Ptr Rebounds

# Official Basketball Box Score -- Game Totals -- Final Statistics Loyola Marymount vs BYU 1/3/13 7:05 pm at Provo, Utah, Marriott Center

Total

Loyola Marymount 51 ● 7-7, 0-1 WCC

		· IOCUI				Journ	us.							
##	Player	FG-FGA	FG-FGA	FT-FTA	Off	Def	Tot	PF	TP	Α	TO	Blk	Stl	Min
03	IRELAND, Anthony *	4-13	1-4	0-0	2	1	3	4	9	2	3	0	1	32
05	HAMILTON, Ashley *	5-15	3-4	3-3	3	1	4	1	16	2	4	0	1	34
15	OSBORNE, Alex *	1-4	0-0	0-0	2	1	3	3	2	0	0	1	2	19
23	FLINT, Chase *	0-8	0-5	0-0	1	6	7	1	0	2	2	0	0	29
24	EGBEYEMI, Ayodeji *	2-7	1-4	0-0	0	6	6	2	5	3	0	3	0	30
00	WALKER, Taylor	1-1	0-0	1-1	0	0	0	1	3	0	0	0	0	3
01	ENGLISH, Bruce	3-9	1-4	1-2	1	0	1	2	8	0	4	0	0	15
11	STOVER, Nick	2-6	0-1	0-1	0	0	0	0	4	0	0	0	0	10
21	DREXLER, Adam	0-0	0-0	0-0	0	0	0	0	0	0	1	0	0	2
22	OKONJI, Godwin	2-2	0-0	0-0	0	1	1	1	4	1	1	0	0	24
42	MORNAR, Marin	0-0	0-0	0-0	0	1	1	0	0	0	1	0	0	2
	Team				1	1	2							
	Totals	20-65	6-22	5-7	10	18	28	15	51	10	16	4	4	200

Rehounds

Rehounds

FG % 1st Half: 8-34 23.5% 2nd half: 12-31 38.7% Game: 20-65 30.8% 3FG % 1st Half: 3-12 25.0% 2nd half: 3-10 30.0% Game: 6-22 27.3% FT % 1st Half: 1-1 100.0 2nd half: 4-6 66.7% Game: 5-7 71.4%

Total 3-Ptr

BYU 92 • 11-4, 1-0 WCC

##	Player		FG-FGA	FG-FGA	FT-FTA	Off	Def	Tot	PF	TP	Α	TO	Blk	Stl	Min
00	DAVIES, Brandon	*	4-6	0-0	4-6	0	9	9	1	12	3	1	1	0	30
03	HAWS, Tyler	*	6-13	2-4	6-6	3	6	9	0	20	1	1	0	1	31
10	CARLINO, Matt	*	7-15	4-8	3-5	1	4	5	0	21	5	4	0	4	33
12	SHARP, Josh	*	3-5	0-0	1-2	8	4	12	1	7	2	2	0	2	27
13	ZYLSTRA, Brock	*	1-5	0-3	2-2	0	3	3	2	4	0	2	0	0	13
01	DELGADO, Raul		2-6	1-4	2-2	1	0	1	4	7	0	2	0	1	9
02	CUSICK, Craig		2-3	2-2	0-0	1	3	4	1	6	2	1	0	0	18
05	AMBROSINO, Agustin		2-3	1-1	0-0	1	3	4	1	5	1	1	0	1	9
20	WINDER, Anson		2-2	0-0	0-1	0	0	0	0	4	0	0	0	2	4
23	CALVERT, Cory		1-1	0-0	0-0	0	0	0	0	2	1	0	0	0	3
33	AUSTIN, Nate		1-4	0-1	0-0	3	4	7	1	2	1	0	0	0	17
42	HARWARD, Ian		0-0	0-0	0-0	0	0	0	2	0	0	0	0	1	4
44	KAUFUSI, Bronson		1-1	0-0	0-0	0	0	0	0	2	0	0	0	1	2
	Team					0	1	1							
	Totals		32-64	10-23	18-24	18	37	55	13	92	16	14	1	13	200

FG % 1st Half: 13-30 43.3% 2nd half: 19-34 55.9% Game: 32-64 50.0% 3FG % 1st Half: 5-13 38.5% 2nd half: 5-10 50.0% Game: 10-23 43.5% FT % 1st Half: 4-7 57.1% 2nd half: 14-17 82.4% Game: 18-24 75.0%

Officials: Kevin Brill, Ken Ditty, Deldre Carr Technical fouls: Loyola Marymount-None. BYU-None. Attendance: 18160

Score by periods	1st	2nd	Total
Loyola Marymount	20	31	51
BYU	35	57	92

Last FG - LMU 2nd-00:02, BYU 2nd-00:06. Largest lead - LMU by 6 1st-13:54, BYU by 44 2nd-00:06.

Off 2nd Fast T/O Chance Break Bench 8 2 4 19 19 9 12 28

Score tied - 2 times. Lead changed - 3 times

Official Basketball Box Score -- Game Totals -- Final Statistics Virginia Tech vs BYU 12/29/12 12:05 pm at Salt Lake City, Utah, EnergySolutions

Virginia Tech 71 • 9-3, 0-0

		Total	3-Ptr		Rel	ooun	ids							
##	Player	FG-FGA	FG-FGA	FT-FTA	Off	Def	Tot	PF	TP	Α	TO	Blk	Stl	Min
01	Robert Brown *	2 12	0-4	3-4	0	5	5	3	13	1	2	0	1	28
04	Cadarian Raines *	0-2	0-0	0-6	2	3	5	4	0	0	1	0	1	22
11	Erick Green *	4-17	0-5	4-6	0	1	1	0	12	6	2	0	1	31
31	Jarell Eddie *	5-12	1-4	6-6	2	5	7	2	17	2	2	2	0	30
42	C.J. Barksdale *	1-1	0-0	0-0	0	0	0	1	2	0	1	1	0	8
02	Joey van Zegeren	3-4	0-0	1-4	3	1	4	4	7	0	3	1	2	18
05	Marcus Patrick	0-1	0-0	0-2	0	1	1	1	0	0	0	0	0	2
10	Marquis Rankin	0-2	0-2	2-2	0	0	0	2	2	0	0	0	0	14
14	Greg Donlon	0-0	0-0	1-2	0	0	0	0	1	0	0	0	0	2
22	Christian Beyer	4-6	0-0	1-2	6	5	11	2	9	2	3	0	0	23
24	Joey Racer	1-1	0-0	0-0	0	0	0	0	2	0	0	0	0	6
25	Will Johnston	1-5	1-5	3-4	0	1	1	0	6	0	1	0	1	16
	Team				4	0	4							
	Totals	24-63	2-20	21-38	17	22	39	19	71	11	15	4	6	200

FG % 1st Half: 10-33 30.3% 2nd half: 14-30 46.7% Game: 24-63 38.1% 3FG % 1st Half: 1-8 12.5% 2nd half: 1-12 8.3% Game: 2-20 10.0% FT % 1st Half: 10-19 5.2.6% 2nd half: 11-19 57.9% Game: 21-38 55.3%

BYU 97 • 9-4, 0-0

			local	J-FU		. IVE	Journ	ius .							
##	Player		FG-FGA	FG-FGA	FT-FTA	Off	Def	Tot	PF	TP	Α	то	Blk	Stl	Min
00	DAVIES, Brandon	*	5-7	0-0	7-9	1	3	4	2	17	4	3	0	1	25
03	HAWS, Tyler	*	14-25	6-8	8-9	0	3	3	2	42	1	1	0	2	35
10	CARLINO, Matt	*	3-7	0-1	3-4	2	2	4	3	9	2	2	0	1	20
12	SHARP, Josh	*	3-5	0-1	4-5	1	2	3	2	10	1	0	0	0	24
13	ZYLSTRA, Brock	*	1-5	0-2	0-0	2	2	4	1	2	4	1	0	0	17
01	DELGADO, Raul		2-4	1-3	0-0	1	2	3	3	5	0	1	0	1	17
02	CUSICK, Craig		0-2	0-2	0-0	0	2	2	1	0	3	1	0	0	12
05	AMBROSINO, Agustin		0-2	0-1	0-0	1	0	1	1	0	0	1	0	0	5
20	WINDER, Anson		0-1	0-0	0-0	0	1	1	2	0	1	1	0	0	4
23	CALVERT, Cory		1-2	0-0	2-2	1	2	3	2	4	2	2	0	1	16
33	AUSTIN, Nate		3-7	0-1	0-0	3	5	8	5	6	0	1	0	0	17
42	HARWARD, Ian		1-4	0-0	0-0	2	3	5	1	2	0	3	0	0	8
	Team					6	1	7							
	Totals		33-71	7-19	24-29	20	28	48	25	97	18	17	0	6	200

FG % 1st Half: 18-30 60.0% 2nd half: 15-41 36.6% Game: 33-71 46.5% 3FG % 1st Half: 7-14 50.0% 2nd half: 0-5 0.0% Game: 7-19 36.8% FT % 1st Half: 13-16 81.3% 2nd half: 11-13 84.6% Game: 24-29 82.8%

Officials: Tommy Nunez, Jimmy Casas, Horace Shields Technical fouls: Virginia Tech-TEAM. BYU-None. Attendance: 15684

Score by periods	1st	2nd	Total
Virginia Tech	31	40	71
DVII	56	41	07

Last FG - VT 2nd-00:06, BYU 2nd-02:00. Largest lead - VT None, BYU by 32 2nd-15:21.

Off 2nd Fast T/O Chance Break Bench 10 10 6 27 14 18 7 17 Points VT BYU

Deadball Rebounds

Score tied - 0 times. Lead changed - 0 times.

### Official Basketball Box Score -- Game Totals -- Final Statistics BYU vs San Francisco Dons 01/05/13 7:05 pm at San Francisco, CA (Memorial Gymnasium)

Total 3-Ptr

BYU 80 • 12-4 (2-0)

			Total	3-F LI		IVE	Journ	us .							
##	Player		FG-FGA	FG-FGA	FT-FTA	Off	Def	Tot	PF	TP	Α	TO	Blk	Stl	Min
00	DAVIES, Brandon	*	2-8	0-1	2-3	1	1	2	5	6	3	3	0	0	17
03	HAWS, Tyler	*	9-20	1-2	3-6	0	4	4	1	22	1	1	0	0	37
10	CARLINO, Matt	*	8-15	2-6	4-6	1	6	7	2	22	4	1	0	5	38
12	SHARP, Josh	*	3-4	0-0	0-1	4	6	10	1	6	0	2	0	0	35
13	ZYLSTRA, Brock	*	6-8	3-4	1-2	1	6	7	2	16	1	1	1	2	34
01	DELGADO, Raul		0-1	0-1	0-0	0	0	0	0	0	1	0	0	0	6
02	CUSICK, Craig		1-3	1-3	1-2	0	4	4	1	4	0	0	0	0	17
20	WINDER, Anson		0-0	0-0	0-0	1	0	1	1	0	0	1	0	0	1
33	AUSTIN, Nate		1-3	0-1	0-0	1	1	2	1	2	0	0	0	0	10
42	HARWARD, Ian		0-0	0-0	0-0	0	0	0	2	0	0	0	0	0	1
44	KAUFUSI, Bronson		1-1	0-0	0-0	1	0	1	0	2	0	0	0	0	4
	Team					0	0	0							
	Totals		31-63	7-18	11-20	10	28	38	16	80	10	9	1	7	200

Rehounds

FG % 1st Half: 14-32 43.8% 2nd half: 17-31 54.8% Game: 31-63 49.2% 3FG % 1st Half: 5-11 45.5% 2nd half: 2-7 28.6% Game: 7-18 38.9% FT% 1st Half: 4-6 66.7% 2nd half: 7-14 50.0% Game: 11-20 55.0%

San Francisco Dons 76 • 8-7 (0-2)

			IUtai	J-FU			Journ	us .							
##	Player		FG-FGA	FG-FGA	FT-FTA	Off	Def	Tot	PF	TP	Α	TO	Blk	Stl	Min
10	ADAMS, Chris	*	3-6	3-6	0-0	0	1	1	1	9	0	0	0	0	29
15	XU, Tao	*	1-4	0-0	0-0	0	1	1	4	2	0	2	0	0	13
25	DICKERSON, Cole	*	8-13	3-4	3-6	3	6	9	3	22	2	3	0	1	36
32	DERKSEN, Tim	*	3-7	1-4	2-4	0	7	7	3	9	3	3	0	0	35
45	DOOLIN, Cody	*	8-13	2-4	4-5	0	4	4	2	22	10	4	0	1	38
03	CHRISTIANSEN, Matt		1-3	0-0	0-0	0	1	1	2	2	0	1	0	0	13
11	HOFFMANN, Gavin		0-0	0-0	0-0	0	0	0	1	0	0	0	0	0	1
12	HOLMES, Avry		1-4	1-2	0-0	1	2	3	2	3	0	1	0	1	17
23	TOLLEFSEN, Mark		3-6	1-4	0-0	0	5	5	1	7	0	0	0	0	18
31	ROGERS, Frank		0-0	0-0	0-0	0	0	0	0	0	0	0	0	0	0+
	Team					0	3	3							
	Totals		28-56	11-24	0_15	1	30	3/1	10	76	15	1/1	0	'n	200

FG % 1st Half: 16-26 61.5% 2nd half: 12-30 40.0% Game: 28-56 50.0% 3FG % 1st Half: 9-13 69.2% 2nd half: 2-11 18.2% Game: 11-24 45.8% FT % 1st Half: 5-7 71.4% 2nd half: 4-8 50.0% Game: 9-15 60.0%

Deadball Rebounds 1

Deadball Rebounds

Officials: Tony Padilla, Deron White, Horace Shields Technical fouls: BYU-None. San Francisco Dons-None. Attendance: 2123

Score by periods	1st	2nd	Total
BYU	37	43	80
San Francisco Dons	46	30	76

Last FG - BYU 2nd-01:51, USF 2nd-00:25. Largest lead - BYU by 6 2nd-01:51, USF by 14 1st-03:30.

Off 2nd Fast T/O Chance Break Bench 19 12 2 8 13 3 0 12

### Official Basketball Box Score -- Game Totals -- Final Statistics Pepperdine vs BYU 01/10/13 7:05 pm at Provo, Utah, Marriott Center

Pepperdine 51 • 9-7, 1-2

##         Player         FG-FGA   FG-FGA   FT-FTA   Off Def Tot   PF   TP   A TO   Blk   St           St   DF   TF   TT   OFF   OF	Pepperdine 51 ● 9-7, 1-2														Pe	
00     JACKSON, Lorne     *     3-8     1-5     1-2     0     0     0     2     8     0     3     0     0       01     BAKER, Jordan     *     7-12     2-3     4-4     1     4     5     2     20     3     6     0     0       05     DAVIS, Stacy     *     2-6     0-0     0-0     0     8     8     0     4     0     0     0     1								ds	boun	Re		3-Ptr	Total			
01 BAKER, Jordan	Min	Stl	Blk	TO	Α	TP	PF	Tot	Def	Off	FT-FTA	FG-FGA	FG-FGA		Player	##
05 DAVIS, Stacy * 2-6 0-0 0-0 0 8 8 0 4 0 0 0 1	21	0	0	3	0	8	2	0	0	0	1-2	1-5	3-8	*	JACKSON, Lorne	00
,,	33	0	0	6	3	20	2	5	4	1	4-4	2-3	7-12	*	BAKER, Jordan	01
	30	1	0	0	0		0	8	8	0	0-0	0-0	2-6	*	DAVIS, Stacy	05
45 RAINES, Jett *   1-3   0-0   0-0   0 4 4 2 2 2 0 3 0 0	24	0	0	3	0	2	2	4	4	0	0-0	0-0	1-3	*	RAINES, Jett	45
55 MAEHLEN, Jan * 1-1 0-0 0-0 2 2 4 3 2 0 0 0 0	13	0	0	0	0	2	3	4	2	2	0-0	0-0	1-1	*	MAEHLEN, Jan	55
11 RUSSELL, Atif   0-1   0-0   1-4   0 0 0   3 1   1 0 0 0	6	0	0	0	1	1	3	0	0	0	1-4	0-0	0-1		RUSSELL, Atif	11
13 MILLS, Austin   1-7   1-5   1-2   0 1 1   1 4 2 1 0 0	25	0	0	1	2	4	1	1	1	0	1-2	1-5	1-7		MILLS, Austin	13
31 SKOUEN, Nikolas   2-4   2-4   0-0   2 1 3   1 6   1 3 0 2	21	2	0	3	1	6	1	3	1	2	0-0	2-4	2-4		SKOUEN, Nikolas	31
34 OCHENJE, Manny   1-2   0-0   0-0   0 0 0 2 2 0 0 0 0	5	0	0	0	0	2	2	0	0	0	0-0	0-0	1-2		OCHENJE, Manny	34
50 DE FREITAS, Moriba   1-4   0-0   0-0   1 3 4 2 2 0 0 1 0	22	0	1	0	0	2	2	4	3	1	0-0	0-0	1-4		DE FREITAS, Moriba	50
Team								4	3	1					Team	
Totals   19-48   6-17   7-12   7 26 33 18 51   7 16 1 3	200	3	1	16	7	51	18	33	26	7	7-12	6-17	19-48		Totals	

FG % 1st Half: 13-26 50.0% 2nd half: 6-22 27.3% Game: 19-48 39.6% 3FG % 1st Half: 5-9 55.6% 2nd half: 1-8 12.5% Game: 6-17 35.3% FT % 1st Half: 4-4 100.0 2nd half: 3-8 37.5% Game: 7-12 58.3% Deadball Rebounds

Total 3-Ptr

BYU 76 • 13-4, 3-0

			TOLAI	J=PU		Rei	Journ	ius .							
##	Player		FG-FGA	FG-FGA	FT-FTA	Off	Def	Tot	PF	TP	Α	TO	Blk	Stl	Min
00	DAVIES, Brandon	*	6-13	0-0	7-9	4	5	9	2	19	2	1	1	2	33
03	HAWS, Tyler	*	8-14	1-3	7-7	1	1	2	0	24	1	1	0	2	30
10	CARLINO, Matt	*	4-8	3-4	2-3	0	4	4	2	13	4	0	0	2	25
12	SHARP, Josh	*	0-3	0-0	0-0	4	1	5	0	0	0	0	0	0	19
13	ZYLSTRA, Brock	*	2-7	0-4	1-2	0	4	4	2	5	6	1	0	3	27
01	DELGADO, Raul		0-2	0-2	0-0	0	0	0	1	0	0	1	0	0	5
02	CUSICK, Craig		4-6	0-1	0-0	0	2	2	3	8	2	0	0	2	20
05	AMBROSINO, Agustin		1-3	1-1	0-0	2	3	5	0	3	0	1	0	0	10
20	WINDER, Anson		1-2	0-0	0-0	0	0	0	0	2	0	0	0	1	5
23	CALVERT, Cory		0-2	0-2	0-0	0	1	1	0	0	1	0	0	0	6
33	AUSTIN, Nate		1-3	0-0	0-1	2	4	6	3	2	2	1	0	0	15
44	KAUFUSI, Bronson		0-0	0-0	0-0	0	0	0	1	0	0	0	0	1	5
	Team					1	0	1							
	Totals		27-63	5-17	17-22	14	25	39	14	76	18	6	1	13	200

FG % 1st Half: 9-32 28.1% 2nd half: 18-31 58.1% Game: 27-63 42.9% 3FG % 1st Half: 2-11 18.2% 2nd half: 3-6 50.0% Game: 5-17 29.4% FT % 1st Half: 10-12 83.3% 2nd half: 7-10 70.0% Game: 17-22 77.3%

Officials: Michael Eggers, Brett Nansel, Jimmy Casas Technical fouls: Pepperdine-None. BYU-None. Attendance: 14888

Score by periods	1st	2nd	Total
Pepperdine	35	16	51
BYU	30	46	76

Last FG - PEP 2nd-02:41, BYU 2nd-01:37. Largest lead - PEP by 9 1st-04:44, BYU by 25 2nd-01:37.

	In	Off	2nd	Fast	
Points	Paint	T/O	Chance	Break	Bench
PEP	22	2	10	0	15
BYU	26	23	14	16	15

Score tied - 1 time. Lead changed - 5 times.

Official Basketball Box Score -- Game Totals -- Final Statistics BYU vs Santa Clara 01/12/13 1:30 pm at Santa Clara, Calif.

BYU 82 • 14-4, 4-0 WCC

			Total	3-Ptr		Rel	ooun	ds .							
##	Player		FG-FGA	FG-FGA	FT-FTA	Off	Def	Tot	PF	TP	Α	TO	Blk	Stl	Min
00	DAVIES, Brandon	f	4-8	0-0	5-8	0	8	8	2	13	2	7	1	2	33
12	SHARP, Josh	f	2-5	1-1	0-0	3	2	5	1	5	2	1	0	2	33
03	HAWS, Tyler	g	10-14	1-2	3-4	2	3	5	2	24	1	2	0	3	35
10	CARLINO, Matt	g	5-14	1-4	2-2	2	3	5	2	13	8	0	0	3	35
13	ZYLSTRA, Brock	g	6-8	3-4	0-0	0	2	2	4	15	3	0	0	0	23
01	DELGADO, Raul		0-0	0-0	0-0	0	0	0	0	0	0	0	0	0	0+
02	CUSICK, Craig		0-0	0-0	0-0	0	1	1	0	0	0	0	0	0	8
05	AMBROSINO, Agustin		0-0	0-0	0-0	0	0	0	1	0	0	1	0	0	5
20	WINDER, Anson		2-5	0-0	6-8	1	3	4	2	10	0	0	1	1	14
33	AUSTIN, Nate		1-2	0-1	0-0	1	3	4	1	2	2	0	0	1	13
42	HARWARD, Ian		0-0	0-0	0-0	0	0	0	0	0	0	0	0	0	0+
44	KAUFUSI, Bronson		0-0	0-0	0-0	0	0	0	0	0	0	0	0	0	1
	Team					3	0	3							
	Totals		30-56	6-12	16-22	12	25	37	15	82	18	11	2	12	200

FG % 1st Half: 17-32 53.1% 2nd half: 13-24 54.2% Game: 30-56 53.6% 3FG % 1st Half: 4-8 50.0% 2nd half: 2-4 50.0% Game: 6-12 50.0% FT % 1st Half: 3-4 75.0% 2nd half: 13-18 72.2% Game: 16-22 72.7%

Santa Clara 64 • 12-6, 1-3 WCC

Ju	11ta Clara 0-7 - 12 0, 1	_													
			Total	3-Ptr		Rel	oun	ds							
##	Player		FG-FGA	FG-FGA	FT-FTA	Off	Def	Tot	PF	TP	Α	TO	Blk	Stl	Min
15	TRASOLINI, Marc	f	8-12	0-1	1-1	6	8	14	3	17	0	3	1	1	32
42	COWELS, Raymond III	f	5-13	4-7	0-0	4	4	8	4	14	1	1	0	4	26
35	GARRETT, Robert	С	0-2	0-0	0-0	1	1	2	3	0	0	0	1	1	13
00	ROQUEMORE, Evan	g	1-10	0-4	1-4	0	0	0	2	3	8	4	1	0	33
21	FOSTER, Kevin	g	9-19	3-8	1-2	0	1	1	1	22	3	4	1	1	38
03	CLARK, Brandon		0-2	0-1	0-0	0	2	2	0	0	3	2	1	1	18
20	JOHNSON, Denzel		0-0	0-0	0-0	0	0	0	0	0	0	0	0	0	2
24	CLARKE, Julian		0-1	0-1	0-0	0	0	0	0	0	0	0	0	0	4
25	McARTHUR, John		0-0	0-0	0-0	3	0	3	4	0	0	0	1	0	8
31	HARRISON, Niyi		0-1	0-0	3-4	0	2	2	1	3	0	1	1	1	15
44	ATANGA, Yannick		2-5	0-0	1-4	3	1	4	2	5	0	0	0	0	11
	Team					2	0	2							
	Totals		25-65	7-22	7-15	19	19	38	20	64	15	15	7	q	200

FG % 1st Half: 12-29 41.4% 2nd half: 13-36 36.1% Game: 25-65 38.5% 3F6 % 1st Half: 4-10 40.0% 2nd half: 3-12 25.0% Game: 7-22 31.8% Game: The 1st Half: 4-6 66.7% 2nd half: 3-9 33.3% Game: 7-15 46.7% Deadball Rebounds 4,1

Officials: Frank Harvey, Glen Mayberry, Jeff Ketchu Technical fouls: BYU-None. Santa Clara-None. Attendance: 2853 Kevin Foster broke the WCC record for career threes made at 10:44, 1st H

core by periods	1st	2nd	Total
BYU	41	41	82
Santa Clara	32	32	64

Last FG - BYU 2nd-03:02, SCU 2nd-00:18. Largest lead - BYU by 21 2nd-00:47, SCU by 2 1st-18:37.

Score tied - 4 times. Lead changed - 5 times.

### Official Basketball Box Score -- Game Totals -- Final Statistics Saint Mary's vs BYU 01/16/13 9:05 pm at Provo, Utah, Marriott Center

Saint Mary's 70 • 14-4, 3-1

			Total	3-Ptr		Reb	oun	ds							
##	Player		FG-FGA	FG-FGA	FT-FTA	Off	Def	Tot	PF	TP	Α	TO	Blk	Stl	Min
00	WALDOW, Brad	*	1-3	0-0	2-2	5	2	7	3	4	1	4	1	0	20
01	PAGE, Jorden	*	0-2	0-2	0-0	0	0	0	1	0	0	0	0	0	3
03	YOUNG, Mitchell	*	5-8	0-0	0-0	1	6	7	1	10	2	1	1	0	25
04	DELLAVEDOVA, Matthe	*	6-16	3-8	3-4	0	2	2	4	18	8	1	0	2	36
14	HOLT, Stephen	*	8-16	5-9	1-3	1	4	5	2	22	1	0	0	0	38
05	ROWLEY, Kyle		0-0	0-0	0-0	0	0	0	0	0	0	0	0	0	5
12	GIUSTI, Jordan		0-3	0-1	0-0	1	2	3	2	0	1	0	1	2	14
15	LEVESQUE, Beau		0-2	0-0	1-2	1	0	1	2	1	2	2	0	0	21
33	HODGSON, Matt		0-1	0-0	2-2	0	1	1	2	2	0	0	0	0	11
35	WALKER III, James		5-9	2-5	1-2	3	4	7	0	13	0	2	0	2	27
	Team					2	1	3							
	Totals		25-60	10-25	10-15	14	22	36	17	70	15	10	3	6	200

### BYU 69 • 14-5, 4-1

ы	0 09 • 14-3, 4-1														
			Total	3-Ptr		Rel	ooun	ds							
##	Player		FG-FGA	FG-FGA	FT-FTA	Off	Def	Tot	PF	TP	Α	TO	Blk	Stl	Min
00	DAVIES, Brandon	*	6-14	0-1	0-0	0	0	0	5	12	2	2	1	0	24
03	HAWS, Tyler	*	8-16	0-2	7-8	1	6	7	2	23	1	1	0	1	38
10	CARLINO, Matt	*	6-12	2-4	2-3	0	4	4	2	16	5	6	0	0	34
12	SHARP, Josh	*	1-1	1-1	0-0	1	1	2	2	3	2	0	0	1	18
13	ZYLSTRA, Brock	*	2-2	2-2	0-0	0	4	4	0	6	3	2	1	0	33
02	CUSICK, Craig		0-0	0-0	0-0	0	1	1	0	0	3	0	0	0	11
05	AMBROSINO, Agustin		0-1	0-1	0-0	0	0	0	0	0	0	0	0	0	1
20	WINDER, Anson		1-1	1-1	0-0	0	4	4	1	3	1	0	0	0	14
33	AUSTIN, Nate		3-4	0-1	0-1	2	2	4	2	6	1	0	1	0	27
	Team					1	2	3							
	Totals		27-51	6-13	9-12	- 5	24	29	14	69	18	11	3	2	200

FG % 1st Half: 15-28 53.6% 2nd half: 12-23 52.2% Game: 27-51 52.9% 3FG % 1st Half: 3-7 42.9% 2nd half: 3-6 50.0% Game: 6-13 46.2% FT % 1st Half: 1-3 33.3% 2nd half: 8-9 88.9% Game: 9-12 75.0% Deadball Rebounds

Officials: Michael Irving, Richard Cartmell, Michael Scyphers Technical fouls: Saint Mary's-None. BYU-None. Attendance: 14857

27	43	70
34	35	69
3	!7 34	., 13

Last FG - SMC 2nd-00:00, BYU 2nd-00:02. Largest lead - SMC by 6 2nd-12:19, BYU by 16 1st-12:36.

Points	In Paint	Off T/O	2nd Chance	Fast Break	Bench
SMC	22	13	4	4	16
BYU	20	7	10	8	9

Score tied - 7 times. Lead changed - 11 times.

### Official Basketball Box Score -- Game Totals -- Final Statistics San Diego vs BYU 01/19/13 7:05 pm at Provo, Utah, Marriott Center

Total 3-Ptr

San Diego 57 • 11-9, 4-1

##	Player	FG-FGA	FG-FGA	FT-FTA	Off	Def	Tot	PF	TP	Α	TO	Blk	Stl	Min
00	ANDERSON, Chris *	3-4	0-0	7-12	0	4	4	2	13	7	2	0	2	32
01	DEE, Johnny *	5-13	5-10	0-0	0	5	5	3	15	1	0	0	0	33
05	MANRESA, Chris *	3-7	0-0	1-2	0	6	6	0	7	1	1	2	0	19
25	FAJEMISIN, Simi *	1-2	0-0	3-4	2	2	4	3	5	1	3	0	0	18
32	RANCIFER, Ken *	3-8	2-5	0-0	1	1	2	5	8	1	3	0	0	23
02	DAVIS, Mike	2-5	0-2	0-0	0	0	0	0	4	0	0	0	0	17
13	STACKHOUSE, Keith	0-0	0-0	0-0	0	0	0	0	0	0	1	0	0	4
20	MILES, Cameron	0-4	0-0	0-0	0	1	1	0	0	1	1	0	0	15
23	GUIDRY, Trey	0-1	0-0	0-0	0	0	0	0	0	0	0	0	0	3
31	SINIS, John	0-3	0-2	0-0	0	1	1	0	0	0	0	0	1	10
33	KOK, Jito	0-0	0-0	3-5	0	3	3	2	3	0	1	4	0	18
40	KRAMER, Dennis	1-2	0-1	0-0	0	1	1	3	2	0	1	0	0	8
	Team				0	2	2							
	Totals	18-49	7-20	14-23	3	26	29	18	57	12	13	6	3	200

Rebounds

FG % 1st Half: 9-25 36.0% 2nd half: 9-24 37.5% Game: 18-49 36.7% 3FG % 1st Half: 5-7 71.4% 2nd half: 2-13 15.4% Game: 7-20 35.0% FT% 1st Half: 8-11 72.7% 2nd half: 6-12 50.0% Game: 14-23 60.9%

Deadball Rebounds 4

BYU 74 • 15-5, 5-1

		Total	3-PLF		Rei	Jouri	us .							
##	Player	FG-FGA	FG-FGA	FT-FTA	Off	Def	Tot	PF	TP	Α	TO	Blk	Stl	Min
00	DAVIES, Brandon *	7-12	0-0	3-4	1	6	7	4	17	0	2	0	2	21
03	HAWS, Tyler *	8-20	0-3	9-9	1	1	2	0	25	1	2	0	0	34
10	CARLINO, Matt *	5-14	1-6	0-1	0	3	3	1	11	6	0	0	3	29
12	SHARP, Josh *	1-1	0-0	1-2	0	1	1	4	3	1	0	0	0	10
13	ZYLSTRA, Brock *	4-8	1-4	1-2	2	5	7	0	10	4	2	0	2	29
01	DELGADO, Raul	0-0	0-0	0-0	0	0	0	0	0	0	0	0	0	2
02	CUSICK, Craig	1-1	0-0	0-0	0	1	1	0	2	3	0	0	0	15
05	AMBROSINO, Agustin	0-0	0-0	0-0	0	2	2	1	0	0	0	0	0	6
20	WINDER, Anson	2-2	1-1	1-1	1	1	2	3	6	0	1	0	1	10
23	CALVERT, Cory	0-0	0-0	0-0	0	0	0	0	0	0	1	0	0	3
33	AUSTIN, Nate	0-2	0-0	0-0	2	7	9	4	0	1	1	2	1	32
42	HARWARD, Ian	0-1	0-0	0-0	0	0	0	1	0	0	0	0	0	2
44	KAUFUSI, Bronson	0-1	0-0	0-0	1	4	5	0	0	0	1	0	0	7
	Team				3	2	5							
	Totals	28-62	3-14	15-19	11	33	44	18	74	16	10	2	9	200

FG % 1st Half: 16-33 48.5% 2nd half: 12-29 41.4% Game: 28-62 45.2% 3FG % 1st Half: 1-7 14.3% 2nd half: 2-7 28.6% Game: 3-14 21.4% FT % 1st Half: 10-12 83.3% 2nd half: 5-7 71.4% Game: 15-19 78.9% Deadball Rebounds 1

Officials: Dennis Flannery Jr., Sam Haddad, Klaus Endrissat Technical fouls: San Diego-RANCIFER, Ken; TEAM. BYU-None. Attendance: 17281

Score by periods	1st	2nd	Total
San Diego	31	26	57
BYU	43	31	74

Last FG - USD 2nd-02:21, BYU 2nd-02:54. Largest lead - USD by 5 1st-18:37, BYU by 19 1st-04:37.

Off 2nd Fast T/O Chance Break Bench 0 3 2 9 17 11 16 8 Points USD BYU Score tied - 0 times. Lead changed - 1 time.

Official Basketball Box Score -- Game Totals -- Final Statistics BYU COUGARS vs GONZAGA BULLDOGS 01/24/13 8:00 pm at McCARTHEY ATHLEIC CENTER - SPOKANE, WA

### BYU COUGARS 63 • 15-6; 5-2

			Total	3-Ptr		Rel	ooun	ıds ု							
##	Player		FG-FGA	FG-FGA	FT-FTA	Off	Def	Tot	PF	TP	Α	TO	Blk	Stl	Min
00	DAVIES, Brandon	f	5-13	0-0	4-5	3	3	6	4	14	0	4	0	3	29
12	SHARP, Josh	f	5-6	0-1	4-6	0	1	1	4	14	0	0	0	0	18
03	HAWS, Tyler	g	0-9	0-1	1-2	1	3	4	2	1	0	2	0	1	33
10	CARLINO, Matt	g	4-11	1-7	2-2	0	1	1	2	11	4	4	0	4	32
13	ZYLSTRA, Brock	g	1-6	1-2	3-3	1	3	4	2	6	1	1	0	1	20
01	DELGADO, Raul		0-0	0-0	0-0	0	0	0	0	0	0	0	0	0	1
02	CUSICK, Craig		0-1	0-0	2-2	0	0	0	1	2	2	0	0	1	16
05	AMBROSINO, Agustin		0-0	0-0	0-0	0	0	0	0	0	0	0	0	0	1
20	WINDER, Anson		2-8	1-4	1-2	1	0	1	2	6	2	0	0	2	18
33	AUSTIN, Nate		4-5	1-2	0-0	5	0	5	3	9	0	2	3	2	27
44	KAUFUSI, Bronson		0-0	0-0	0-0	0	1	1	0	0	0	0	1	0	5
	Team					3	3	6				1			
	Totals		21-59	4-17	17-22	14	15	29	20	63	9	14	4	14	200

FG % 1st Half: 8-31 25.8% 2nd half: 13-28 46.4% Game: 21-59 35.6% 3FG % 1st Half: 1-10 10.0% 2nd half: 3-7 42.9% Game: 4-17 23.5% FT % 1st Half: 4-5 80.0% 2nd half: 13-17 75.5% Game: 17-22 73.5%

# GONZAGA BULLDOGS 83 • 18-2; 5-0

			rotar	3-Ptr		Ket	oun	ıas							
##	Player		FG-FGA	FG-FGA	FT-FTA	Off	Def	Tot	PF	TP	Α	TO	Blk	Stl	Min
13	OLYNYK, Kelly	f	9-9	0-0	8-8	1	8	9	0	26	5	3	1	1	31
20	HARRIS, Elias	f	8-11	0-1	9-13	4	6	10	2	25	1	1	2	1	33
04	PANGOS, Kevin	g	4-9	4-8	0-0	1	2	3	4	12	2	4	0	3	38
05	BELL JR., Gary	g	2-10	1-6	0-0	0	2	2	3	5	4	5	0	1	27
30	HART, Mike	g	2-2	1-1	0-0	0	3	3	2	5	2	1	0	0	18
03	DRANGINIS, Kyle		0-0	0-0	0-0	0	0	0	0	0	0	1	0	1	5
10	EDI, Guy Landry		1-1	0-0	0-0	1	0	1	1	2	0	1	0	0	3
11	STOCKTON, David		1-1	0-0	2-2	0	0	0	3	4	3	1	0	2	18
24	KARNOWSKI, Przemek		1-3	0-0	0-0	0	1	1	1	2	0	1	0	0	6
35	DOWER, Sam		0-2	0-0	0-0	2	1	3	2	0	0	1	2	0	10
43	BARHAM, Drew		1-3	0-2	0-0	0	1	1	0	2	0	0	0	0	11
	Team					1	3	4							
	Totals		29-51	6-18	19-23	10	27	37	18	83	17	19	5	9	200
										eadball ebounds					
	70 13c 1.G.1. 3 10 00.070		11	15 04.0	out Gui	1	- 2.	. 02	.0 /0						

Officials: Michael Reed, Michael Scyphers, Jimmy Casas Technical fouls: BYU COUGARS-SHARP, Josh. GONZAGA BULLDOGS-None. Attendance: 6000

 
 1st
 2nd
 Total

 21
 42
 63

 40
 43
 83
 Score by periods GONZAGA BULLDOGS

Last FG - BYU 2nd-02:59, GON 2nd-00:26. Largest lead - BYU None, GON by 23 2nd-19:36.

Off T/O 19 17 Chance Break 13 6 12 5

Score tied - 0 times. Lead changed - 0 times.

### Official Basketball Box Score -- Game Totals -- Final Statistics BYU vs Portland 01/26/13 7:30 PM at Portland, Ore. (Chiles Center)

### BYU 85 • 16-6, 6-2 WCC

			Total	3-Ptr		Rel	ooun	ds							
##	Player		FG-FGA	FG-FGA	FT-FTA	Off	Def	Tot	PF	TP	Α	то	Blk	Stl	Min
00	DAVIES, Brandon	f	7-14	0-0	6-11	3	8	11	3	20	1	3	1	2	34
12	SHARP, Josh	f	3-4	0-0	0-0	4	1	5	3	6	2	1	0	0	27
03	HAWS, Tyler	g	5-14	2-4	7-10	1	2	3	3	19	2	2	0	3	35
10	CARLINO, Matt	g	10-17	2-2	2-3	1	1	2	1	24	6	2	0	4	37
13	ZYLSTRA, Brock	g	2-6	1-4	0-0	0	3	3	5	5	3	2	0	2	24
02	CUSICK, Craig		1-1	1-1	0-0	0	1	1	2	3	1	0	0	0	12
05	AMBROSINO, Agustin		0-0	0-0	0-0	0	0	0	0	0	0	0	0	0	1
20	WINDER, Anson		2-3	0-1	2-3	1	2	3	2	6	1	1	0	1	15
33	AUSTIN, Nate		1-1	0-0	0-0	0	2	2	5	2	0	0	2	0	15
	Team					0	0	0							
	Totals		31-60	6-12	17-27	10	20	30	24	85	16	11	- 3	12	200

FG % 1st Half: 15-29 51.7% 2nd half: 15-31 51.6% Game: 31-60 51.7% 3FG % 1st Half: 1-5 20.0% 2nd half: 5-7 71.4% Game: 6-12 50.0% FT % 1st Half: 8-12 66.7% 2nd half: 9-15 60.0% Game: 17-27 63.0%

### Portland 67 • 8-14, 1-6 WCC

			Total	3-Ptr		Rel	boun	ds							
##	Player		FG-FGA	FG-FGA	FT-FTA	Off	Def	Tot	PF	TP	Α	TO	Blk	Stl	Min
00	BAILEY, Kevin	f	5-9	0-1	2-3	1	0	1	5	12	0	3	0	1	21
12	VAN DER MARS, Thoma	f	3-6	0-0	1-2	1	3	4	2	7	1	1	1	0	20
32	NICHOLAS, Ryan	С	6-11	2-3	2-4	1	10	11	3	16	1	3	0	2	32
15	RODGERS, Derrick	g	2-2	0-0	2-2	0	0	0	0	6	4	5	0	0	28
45	REINFELDS, Oskars	g	1-5	1-3	3-7	1	5	6	2	6	4	2	0	0	28
01	PRESSLEY, Bryce		3-5	0-1	0-0	1	2	3	1	6	4	0	0	3	27
03	RILEY, Tanner		1-1	1-1	0-0	0	1	1	1	3	0	0	0	0	1
11	EHLERS, Jake		0-1	0-0	1-2	1	0	1	2	1	1	1	0	0	11
14	BARKER, Riley		1-5	0-1	2-4	1	3	4	2	4	0	2	2	1	17
21	THIELEKE, Korey		1-4	0-2	4-6	2	0	2	1	6	0	0	2	1	15
	Team					1	2	3							
	Totals		23-49	4-12	17-30	10	26	36	19	67	15	17	5	8	200

FG % 1st Half: 12-25 48.0% 2nd half: 11-24 45.8% Game: 23-49 46.9% 3F6 % 1st Half: 2-4 50.0% 2nd half: 2-8 25.0% Game: 4-12 33.3% FT% 1st Half: 3-8 37.5% 2nd half: 14-22 63.6% Game: 17-30 56.7%

Officials: Michael Greenstein, Milton Stowe, Scott Harris Technical fouls: BYU-None. Portland-RILEY, Tanner. Attendance: 3078 POR No. 3 Tanner Riley Ejected

Score by periods	1st	2nd	Total
BYU	39	46	85
Portland	29	38	67

Last FG - BYU 2nd-00:41, POR 2nd-03:14. Largest lead - BYU by 21 2nd-14:53, POR None

Off 2nd Fast T/O Chance Break Bench 24 11 8 11 4 10 4 20

Score tied - 1 time. Lead changed - 0 times

### Official Basketball Box Score -- Game Totals -- Final Statistics Brigham Young vs Pepperdine 01/31/13 7:03 p.m. at Malibu, Calif. (Firestone Fieldhouse)

### Brigham Young 63 • 17-6, 7-2 WCC

			iotai	3-PU		. Kei	Douil	ius .							
##	Player		FG-FGA	FG-FGA	FT-FTA	Off	Def	Tot	PF	TP	Α	TO	Blk	Stl	Min
00	DAVIES, Brandon	f	10-17	0-1	0-2	4	8	12	3	20	3	1	1	0	33
12	SHARP, Josh	f	0-1	0-0	0-0	0	2	2	1	0	0	0	0	0	10
03	HAWS, Tyler	g	9-18	3-6	0-2	0	2	2	1	21	3	3	0	0	36
10	CARLINO, Matt	g	3-11	1-3	5-5	2	3	5	1	12	4	3	0	3	31
13	ZYLSTRA, Brock	g	0-3	0-3	0-0	0	2	2	2	0	1	2	0	0	25
02	CUSICK, Craig		0-1	0-0	0-0	0	0	0	1	0	1	0	0	0	6
05	AMBROSINO, Agustin		0-0	0-0	0-0	0	0	0	0	0	0	0	0	0	2
20	WINDER, Anson		2-4	2-3	0-0	0	1	1	2	6	1	0	0	3	25
23	CALVERT, Cory		0-1	0-0	0-0	0	1	1	0	0	0	0	0	0	5
33	AUSTIN, Nate		1-3	0-0	2-2	3	3	6	4	4	0	1	0	1	22
44	KAUFUSI, Bronson		0-1	0-0	0-0	2	1	3	1	0	1	1	0	0	5
	Team					0	2	2							
	Totals		25-60	6-16	7-11	11	25	36	16	63	14	11	1	7	200

Rehounds

3-Ptr

FG % 1st Half: 10-32 31.3% 2nd half: 15-28 53.6% Game: 25-60 41.7% 3FG % 1st Half: 0-9 0.0% 2nd half: 6-7 85.7% Game: 6-16 37.5% FT % 1st Half: 0-2 0.0% 2nd half: 7-9 77.8% Game: 7-11 63.6% Deadball Rebounds

### Pepperdine 61 • 10-11, 2-6 WCC

			Total	3-Ptr		Rel	oour	ds							
##	Player		FG-FGA	FG-FGA	FT-FTA	Off	Def	Tot	PF	TP	Α	TO	Blk	Stl	Min
45	RAINES, Jett	f	4-6	0-0	0-0	1	7	8	1	8	1	1	1	1	29
50	DE FREITAS, Moriba	f	0-3	0-0	0-0	5	2	7	1	0	2	2	2	1	21
00	JACKSON, Lorne	3	3-12	0-7	2-2	0	2	2	3	8	7	4	0	5	32
01	BAKER, Jordan	9	4-10	2-4	2-5	0	2	2	2	12	2	2	0	1	24
31	SKOUEN, Nikolas	9	6-9	4-7	0-0	0	3	3	3	16	0	2	0	0	38
05	DAVIS, Stacy		5-9	0-0	7-8	1	6	7	1	17	2	1	0	0	32
11	RUSSELL, Atif		0-2	0-1	0-0	0	0	0	2	0	1	1	0	0	14
13	MILLS, Austin		0-1	0-1	0-0	0	0	0	0	0	0	0	0	0	4
55	MAEHLEN, Jan		0-0	0-0	0-0	0	0	0	2	0	0	1	0	0	6
	Team					0	4	4							
	Totals	7	22-52	6-20	11-15	7	26	33	15	61	15	14	3	8	200

FG % 1st Half: 11-28 39.3% 2nd half: 11-24 45.8% Game: 22-52 42.3% 3FG % 1st Half: 3-11 27.3% 2nd half: 3-9 33.3% Game: 6-20 30.0% FT % 1st Half: 6-6 10.00 2nd half: 5-9 55.6% Game: 11-15 73.3%

Officials: Richard Batsell, Daryl Gelinas, Deldre Carr Technical fouls: Brigham Young-None. Pepperdine-None. Attendance: 1824

Score by periods	1st	2nd	Total
Brigham Young	20	43	63
Pepperdine	31	30	61

Last FG - BYU 2nd-00:14, PEP 2nd-01:12. Largest lead - BYU by 4 2nd-04:36, PEP by 12 2nd-19:07.

 Off
 2nd
 Fast

 T/O
 Chance
 Break
 Bench

 21
 11
 4
 10

 9
 4
 10
 17

Score tied - 5 times. Lead changed - 5 times.

### Official Basketball Box Score -- Game Totals -- Final Statistics Santa Clara vs BYU 02/02/13 7:05 p.m. at Marriott Center, Provo, Utah

Total 3-Ptr

### Santa Clara 79 • 17-7, 6-3

##	Player	FG-FGA	FG-FGA	FT-FTA	Off	Def	Tot	PF	TP	Α	TO	Blk	Stl	Min
00	ROQUEMORE, Evan *	4-10	1-4	5-5	0	1	1	3	14	2	1	0	3	23
15	TRASOLINI, Marc *	5-10	0-0	5-6	4	4	8	1	15	0	0	0	0	32
21	FOSTER, Kevin *	6-18	3-9	3-4	0	4	4	4	18	9	4	0	1	36
42	COWELS, Raymond III *	3-9	3-8	4-4	0	3	3	2	13	0	1	0	2	31
44	ATANGA, Yannick *	1-3	0-0	0-3	4	5	9	3	2	0	2	0	0	18
03	CLARK, Brandon	4-9	1-2	2-3	0	2	2	1	11	2	1	0	0	23
04	PERRICONE, Kyle	0-0	0-0	0-0	0	0	0	0	0	0	0	0	0	1
20	JOHNSON, Denzel	0-0	0-0	2-2	0	1	1	0	2	0	0	0	0	1
24	CLARKE, Julian	1-2	1-1	0-0	1	0	1	1	3	1	0	0	0	7
25	McARTHUR, John	0-0	0-0	0-0	0	0	0	2	0	0	0	0	0	10
31	HARRISON, Niyi	0-1	0-0	1-2	2	0	2	3	1	0	2	0	0	13
35	GARRETT, Robert	0-1	0-0	0-0	0	0	0	3	0	0	0	1	0	5
	Team				1	1	2							
	Totals	24-63	9-24	22-29	12	21	33	23	79	14	11	1	6	200

Rehounds

FG % 1st Half: 15-34 44.1% 2nd half: 9-29 31.0% Game: 24-63 38.1% 3FG % 1st Half: 7-12 58.3% 2nd half: 2-12 16.7% Game: 9-24 37.5% FT% 1st Half: 9-9 100.0 2nd half: 13-20 65.0% Game: 22-29 75.5%

Deadball Rebounds 3

Deadball Rebounds

### BYU 96 • 18-6, 8-2

		lotai	3-Ptr		Ret	ooun	ıas							
##	Player	FG-FGA	FG-FGA	FT-FTA	Off	Def	Tot	PF	TP	Α	TO	Blk	Stl	Min
00	DAVIES, Brandon *	5-10	0-0	6-13	2	9	11	3	16	2	3	1	2	34
03	HAWS, Tyler *	11-17	0-2	2-4	1	1	2	1	24	5	2	0	1	35
10	CARLINO, Matt *	10-17	3-6	5-5	0	3	3	1	28	6	4	1	2	33
13	ZYLSTRA, Brock *	3-4	1-1	1-2	0	8	8	1	8	3	0	0	2	32
20	WINDER, Anson *	0-0	0-0	0-0	0	0	0	1	0	0	0	0	0	12
01	DELGADO, Raul	0-1	0-1	0-0	0	0	0	0	0	0	0	1	0	2
02	CUSICK, Craig	1-1	1-1	0-0	0	0	0	2	3	2	0	0	0	9
05	AMBROSINO, Agustin	0-1	0-0	2-2	0	0	0	1	2	0	0	0	0	3
12	SHARP, Josh	5-7	0-0	4-4	4	2	6	4	14	1	0	0	1	24
23	CALVERT, Cory	0-0	0-0	0-0	0	0	0	1	0	0	1	0	0	1
33	AUSTIN, Nate	0-1	0-0	1-2	1	4	5	3	1	0	0	0	0	10
42	HARWARD, Ian	0-1	0-0	0-0	0	0	0	1	0	0	0	0	0	1
44	KAUFUSI, Bronson	0-0	0-0	0-0	0	1	1	1	0	0	0	0	0	4
	Team				2	3	5							
	Totals	35-60	5-11	21-32	10	31	41	20	96	19	10	3	8	200

FG % 1st Half: 15-27 55.6% 2nd half: 20-33 60.6% Game: 35-60 58.3% 3FG % 1st Half: 25-4 40.0% 2nd half: 3-6 50.0% Game: 5-11 45.5% FT% 1st Half: 15-21 71.4% 2nd half: 6-11 54.5% Game: 21-32 65.0%

Officials: Tommy Nunez, Brett Nansel, Marc Beasley Technical fouls: Santa Clara-None. BYU-None. Attendance: 17228

Score by periods	1st	2nd	Total
Santa Clara	46	33	79
BYU	47	49	96

Last FG - SCU 2nd-00:32, BYU 2nd-02:00. Largest lead - SCU by 3 1st-17:21, BYU by 23 2nd-05:20.

Score tied - 10 times. Lead changed - 8 times.

## Official Basketball Box Score -- Game Totals -- Final Statistics BYU vs San Diego 2/7/13 7:05 pm at San Diego, CA (Jenny Craig Pavilion)

### BYU 68 • 18-7 (8-3 WCC)

			Total	3-Ptr		Reb	ooun	ıds ˌ							
##	Player		FG-FGA	FG-FGA	FT-FTA	Off	Def	Tot	PF	TP	Α	TO	Blk	Stl	Min
00	DAVIES, Brandon	f	8-14	0-0	4-10	4	6	10	3	20	2	1	0	3	34
12	SHARP, Josh	f	0-0	0-0	0-0	0	0	0	2	0	2	0	0	0	9
03	HAWS, Tyler	g	10-17	2-2	5-7	2	1	3	2	27	0	3	0	3	40-
10	CARLINO, Matt	g	4-14	1-7	0-0	0	3	3	4	9	4	5	0	4	37
13	ZYLSTRA, Brock	g	0-7	0-4	0-0	2	4	6	4	0	2	2	0	0	28
02	CUSICK, Craig		1-1	1-1	0-0	0	1	1	1	3	0	2	0	1	13
05	AMBROSINO, Agustin		1-2	1-2	0-0	0	0	0	0	3	0	1	0	0	1
20	WINDER, Anson		1-3	0-1	0-0	0	1	1	3	2	0	0	0	0	13
33	AUSTIN, Nate		1-4	0-1	1-3	2	6	8	0	3	0	1	1	1	21
42	HARWARD, Ian		0-0	0-0	0-0	0	0	0	0	0	0	0	0	0	1
44	KAUFUSI, Bronson		0-0	0-0	1-2	1	0	1	0	1	0	0	0	0	3
	Team					1	0	1							
	Totals	П	26-62	5-18	11-22	12	22	34	19	68	10	15	1	12	200

FG % 1st Half: 15-29 51.7% 2nd half: 11-33 33.3% Game: 26-62 41.9% 3FG % 1st Half: 3-10 30.0% 2nd half: 2-8 25.0% Game: 5-18 27.8% FT % 1st Half: 3-7 42.9% 2nd half: 8-15 53.3% Game: 11-22 50.0%

### San Diego 74 • 13-12 (6-4 WCC)

		Total	3-Ptr		Rel	oun	ds							
##	Player	FG-FGA	FG-FGA	FT-FTA	Off	Def	Tot	PF	TP	Α	TO	Blk	Stl	Min
05	MANRESA, Chris f	5-11	0-0	0-0	3	7	10	1	10	1	2	0	0	28
32	RANCIFER, Ken f	6-13	3-6	1-2	1	1	2	5	16	6	1	2	0	31
40	KRAMER, Dennis f	4-7	0-1	0-2	2	8	10	4	8	2	3	1	0	19
00	ANDERSON, Chris	2-6	0-1	2-2	0	4	4	1	6	5	6	0	4	36
01	DEE, Johnny	6-10	3-6	4-5	1	1	2	2	19	0	3	0	0	36
13	STACKHOUSE, Keith	0-0	0-0	0-0	0	0	0	0	0	0	0	0	0	2
20	MILES, Cameron	1-2	0-1	2-2	0	4	4	0	4	0	3	0	0	15
25	FAJEMISIN, Simi	2-2	0-0	3-3	1	1	2	1	7	0	1	0	0	10
31	SINIS, John	0-2	0-2	0-0	1	1	2	1	0	2	1	0	0	11
33	KOK, Jito	2-3	0-0	0-0	0	2	2	2	4	0	0	2	0	12
	Team				0	3	3							
	Totals	28-56	6-17	12-16	9	32	41	17	74	16	20	5	4	200

FG % 1st Half: 16-33 48.5% 2nd half: 12-23 52.2% Game: 28-56 50.0% 3FG % 1st Half: 1-6 16.7% 2nd half: 5-11 45.5% Game: 6-17 35.3% FT % 1st Half: 7-7 100.0 2nd half: 5-9 55.6% Game: 12-16 75.0%

Deadball Rebounds 1

Officials: Jimmy Casas, Kurt Walker, Ronald Brokenbrough Technical fouls: BYU-None. San Diego-None. Attendance: 3296

Score by periods	1st	2nd	Total
BYU	36	32	68
San Diego	40	34	74

Last FG - BYU 2nd-00:13, USD 2nd-03:02. Largest lead - BYU by 8 1st-13:50, USD by 11 2nd-13:56.

Score tied - 5 times. Lead changed - 8 times.

# **2012-13 SEASON STATISTICS** BYU Combined Team Statistics (as of Feb 07, 2013) All games

RECORD:	OVERALL	HOME	AWAY	NEUTRAL
ALL GAMES	18-7	11-1	5-4	2-2
CONFERENCE	8-3	4-1	4-2	0-0
NON-CONFERENCE	10-4	7-0	1-2	2-2

					Total		3-Poir	nt	F-Thro	W		Rebou	ınds									
##	Player	gp-gs	min	avg	fg-fga	fg%	3fg-fga	3fg%	ft-fta	ft%	off	def	tot	avg	pf	dq	а	to	blk	stl	pts	avg
03	HAWS, Tyler	25-25	840	33.6	186-386	.482	34-84	.405	117-136	.860	37	78	115	4.6	34	0	54	53	3	35	523	20.9
00	DAVIES, Brandon	25-25	716	28.6	165-306	.539	3-11	.273	117-179	.654	52	144	196	7.8	73	2	57	67	29	37	450	18.0
10	CARLINO, Matt	25-21	691	27.6	108-256	.422	30-98	.306	35-47	.745	18	65	83	3.3	39	0	111	60	1	54	281	11.2
13	ZYLSTRA, Brock	25-22	606	24.2	59-146	.404	27-80	.338	20-28	.714	14	86	100	4.0	51	1	55	28	4	26	165	6.6
12	SHARP, Josh	25-21	517	20.7	51-89	.573	2-6	.333	22-33	.667	53	57	110	4.4	56	0	18	17	7	10	126	5.0
02	CUSICK, Craig	25-7	464	18.6	31-79	.392	19-51	.373	10-15	.667	4	52	56	2.2	33	0	52	23	0	20	91	3.6
33	AUSTIN, Nate	25-2	406	16.2	36-85	.424	3-13	.231	16-29	.552	51	66	117	4.7	56	3	14	14	16	13	91	3.6
20	WINDER, Anson	21-1	198	9.4	17-43	.395	5-17	.294	14-23	.609	6	19	25	1.2	23	0	11	6	2	13	53	2.5
01	DELGADO, Raul	19-0	153	8.1	17-48	.354	7-27	.259	4-5	.800	6	15	21	1.1	22	0	12	8	3	9	45	2.4
05	AMBROSINO, Agustin	23-1	159	6.9	19-47	.404	11-30	.367	3-6	.500	9	26	35	1.5	17	0	8	12	2	3	52	2.3
23	CALVERT, Cory	17-0	128	7.5	14-35	.400	4-14	.286	5-7	.714	2	12	14	8.0	12	0	10	9	0	2	37	2.2
42	HARWARD, lan	20-0	86	4.3	8-24	.333	0-0	.000	6-9	.667	10	10	20	1.0	29	1	1	9	2	3	22	1.1
44	KAUFUSI, Bronson	9-0	36	4.0	2-4	.500	0-0	.000	1-2	.500	5	7	12	1.3	3	0	1	2	1	2	5	0.6
	Team										38	40	78					2				
	Total	25	5000		713-1548	.461	145-431	.336	370-519	.713	305	677	982	39.3	448	7	404	310	70	227	1941	77.6
	Opponents	25	5000		600-1434	.418	159-488	.326	340-500	.680	250	631	881	35.2	458	9	336	376	84	158	1699	68.0

TEAM STATISTICS	BYU	OPP		Date	Opponent		Score	Att.
SCORING	1941	1699	_	11/09/12	TENNESSEE STATE	W	81-66	16283
Points per game	77.6	68.0		11/13/12	GEORGIA STATE	W	80-62	13181
Scoring margin	+9.7	-		11/16/12	vs Florida State	L	70-88	6433
FIELD GOALS-ATT	713-1548	600-1434		11/17/12	vs Notre Dame	L	68-78	5502
Field goal pct	.461	.418		11/21/12	UTSA	W	81-62	16475
3 POINT FG-ATT	145-431	159-488		11/24/12	CAL STATE NORTHRIDGE	W	87-75	20900
3-point FG pct	.336	.326		11/28/12	vs Montana	W	85-60	12378
3-pt FG made per game	5.8	6.4		12/01/12	at Iowa State	L	62-83	13739
FREE THROWS-ATT	370-519	340-500		12/08/12	UTAH	W	61-58	16109
Free throw pct	.713	.680		12/15/12	at Weber State	W	78-68	8695
F-Throws made per game	14.8	13.6		12/18/12	EASTERN NEW MEXICO	W	95-62	15820
REBOUNDS	982	881		12/21/12	at Baylor	L	64-79	7239
Rebounds per game	39.3	35.2		12/27/12	NORTHERN ARIZONA	W	84-54	17342
Rebounding margin	+4.0	-		12/29/12	vs Virginia Tech	W	97-71	15684
ASSISTS	404	336	*	01/03/13	LOYOLA MARYMOUNT	W	92-51	18160
Assists per game	16.2	13.4	*	01/05/13	at San Francisco Dons	W	80-76	2123
TURNOVERS	310	376	*	01/10/13	PEPPERDINE	W	76-51	14888
Turnovers per game	12.4	15.0	*	01/12/13	at Santa Clara	W	82-64	2853
Turnover margin	+2.6	-	*	01/16/13	SAINT MARY'S	L	69-70	14857
Assist/turnover ratio	1.3	0.9	*	01/19/13	SAN DIEGO	W	74-57	17281
STEALS	227	158	*	01/24/13	at GONZAGA BULLDOGS	L	63-83	6000
Steals per game	9.1	6.3	*	01/26/13	at Portland	W	85-67	3078
BLOCKS	70	84	*	01/31/13	at Pepperdine	W	63-61	1824
Blocks per game	2.8	3.4	*	02/02/13	SANTA CLARA	W	96-79	17228
ATTENDANCE	198524	88844	*	2/7/13	at San Diego	L	68-74	3296
Home games-Avg/Game	12-16544	9-5427			-			
Neutral site-Avg/Game	-	4-9999	*	- Conference	game			

Score by Periods	1st	2nd	Totals
BYU	942	999	1941
Opponents	837	862	1699

32 #BYUhoops #BYUhoops 31

# 2012-13 SEASON STATISTICS BYU Combined Team Statistics (as of Feb 07, 2013) Conference games

RECORD:	OVERALL	HOME	AWAY	NEUTRAL
ALL GAMES	8-3	4-1	4-2	0-0
CONFERENCE	8-3	4-1	4-2	0-0
NON-CONFERENCE	0-0	0-0	0-0	0-0

					Total		3-Poi	3-Point F-Throw Rebounds														
##	Player	gp-gs	min	avg	fg-fga	fg%	3fg-fga	3fg%	ft-fta	ft%	off	def	tot	avg	pf	dq	а	to	blk	stl	pts	avg
03	HAWS, Tyler	11-11	384	34.9	84-172	.488	12-31	.387	50-65	.769	13	30	43	3.9	14	0	16	20	0	15	230	20.9
10	CARLINO, Matt	11-11	364	33.1	66-148	.446	21-57	.368	27-35	.771	7	35	42	3.8	18	0	56	29	1	34	180	16.4
00	DAVIES, Brandon	11-11	322	29.3	64-129	.496	0-3	.000	41-71	.577	22	63	85	7.7	35	2	20	28	7	16	169	15.4
13	ZYLSTRA, Brock	11-11	288	26.2	27-64	.422	12-35	.343	9-13	.692	6	44	50	4.5	24	1	27	15	2	12	75	6.8
12	SHARP, Josh	11-10	230	20.9	23-37	.622	2-3	.667	10-15	.667	28	21	49	4.5	23	0	12	6	0	6	58	5.3
20	WINDER, Anson	11-1	131	11.9	15-30	.500	5-11	.455	10-15	.667	5	12	17	1.5	17	0	5	3	1	11	45	4.1
33	AUSTIN, Nate	11-0	209	19.0	14-32	.438	1-7	.143	4-9	.444	22	36	58	5.3	27	1	7	6	9	6	33	3.0
02	CUSICK, Craig	11-0	145	13.2	11-18	.611	6-9	.667	3-4	.750	1	14	15	1.4	12	0	16	3	0	4	31	2.8
05	AMBROSINO, Agustin	10-0	39	3.9	4-10	.400	3-5	.600	2-2	1.000	3	8	11	1.1	4	0	1	4	0	1	13	1.3
01	DELGADO, Raul	7-0	25	3.6	2-10	.200	1-8	.125	2-2	1.000	1	0	1	0.1	5	0	1	3	1	1	7	1.0
44	KAUFUSI, Bronson	9-0	36	4.0	2-4	.500	0-0	.000	1-2	.500	5	7	12	1.3	3	0	1	2	1	2	5	0.6
23	CALVERT, Cory	5-0	18	3.6	1-4	.250	0-2	.000	0-0	.000	0	2	2	0.4	1	0	2	2	0	0	2	0.4
42	HARWARD, lan	6-0	9	1.5	0-2	.000	0-0	.000	0-0	.000	0	0	0	0.0	6	0	0	0	0	1	0	0.0
	Team										14	13	27					1				
	Total	11	2200		313-660	.474	63-171	.368	159-233	.682	127	285	412	37.5	189	4	164	122	22	109	848	77.1
	Opponents	11	2200		261-614	.425	78-221	.353	133-200	.665	105	273	378	34.4	199	3	151	165	40	63	733	66.6

TEAM STATISTICS	BYU	OPP
SCORING	848	733
Points per game	77.1	66.6
Scoring margin	+10.5	-
FIELD GOALS-ATT	313-660	261-614
Field goal pct	.474	.425
3 POINT FG-ATT	63-171	78-221
3-point FG pct	.368	.353
3-pt FG made per game	5.7	7.1
FREE THROWS-ATT	159-233	133-200
Free throw pct	.682	.665
F-Throws made per game	14.5	12.1
REBOUNDS	412	378
Rebounds per game	37.5	34.4
Rebounding margin	+3.1	-
ASSISTS	164	151
Assists per game	14.9	13.7
TURNOVERS	122	165
Turnovers per game	11.1	15.0
Turnover margin	+3.9	-
Assist/turnover ratio	1.3	0.9
STEALS	109	63
Steals per game	9.9	5.7
BLOCKS	22	40
Blocks per game	2.0	3.6
ATTENDANCE	82414	19174
Home games-Avg/Game	5-16483	6-3196
Neutral site-Avg/Game	-	0-0

Score by Periods	1st	2nd	Totals
BYU	383	465	848
Opponents	377	356	733

	Date	Opponent		Score	Att.
*	01/03/13	LOYOLA MARYMOUNT	W	92-51	18160
*	01/05/13	at San Francisco Dons	W	80-76	2123
*	01/10/13	PEPPERDINE	W	76-51	14888
*	01/12/13	at Santa Clara	W	82-64	2853
*	01/16/13	SAINT MARY'S	L	69-70	14857
*	01/19/13	SAN DIEGO	W	74-57	17281
*	01/24/13	at GONZAGA BULLDOGS	L	63-83	6000
*	01/26/13	at Portland	W	85-67	3078
*	01/31/13	at Pepperdine	W	63-61	1824
*	02/02/13	SANTA CLARA	W	96-79	17228
*	2/7/13	at San Diego	L	68-74	3296

<sup>\* -</sup> Conference game

# Individual Career History vs San Francisco Dons

AUSTIN, Nate																			
			Total		3-Point		F-Throws	s		Rebou	unds								Scoring
Season	gp-gs	min/avg	fg-fga	pct	fg-fga	pct	ft-fta	pct	off	def	tot	avg	pf	fo	ast	to	blk	stl	pts avg
2011-12 2012-13	2-0 1-0	34/17.0 10/10.0	5-8 1-3	.625 .333	0-1 0-1	.000	0-2 0-0	.000	3 1	9 1	12 2	6.0 2.0	6 1	1	1 0	0	2 0	1	10 5.0 2 2.0
TOTAL	3-0	44/14.7	6-11	.545	0-2	.000	0-2	.000	4	10	14	4.7	7	1	1	0	2	1	12 4.0
							CARLINO	, Matt											
			Total		3-Point		F-Throws	s		Rebou	unds								Scoring
Season 2011-12	<b>gp-gs</b> 2-2	min/avg 68/34.0	<b>fg-fga</b> 17-25	.680	<b>fg-fga</b> 6-10	.600	<b>ft-fta</b> 2-3	.667	<b>off</b> 0	def 5	<b>tot</b> 5	<b>avg</b> 2.5	pf 2	<b>fo</b> 0	ast 7	to5	<b>blk</b> 0	stl 6	pts avg 42 21.0
2011-12	2-2 1-1	38/38.0	8-15	.533	2-6	.333	2-3 4-6	.667	1	6	7	7.0	2	0	4	1	0	5	22 22.0
TOTAL	3-3	106/35.3	25-40	.625	8-16	.500	6-9	.667	1	11	12	4.0	4	0	11	6	0	11	64 21.3
							CUSICK,	Craig											
			Total		3-Point		F-Throws	s		Rebou	unds							1	Scoring
Season	gp-gs	min/avg	fg-fga	pct	fg-fga	pct	ft-fta	pct	off	def	tot	avg	pf	fo	ast	to	blk	stl	pts avg
2011-12 2012-13	2-0 1-0	23/11.5 17/17.0	1-5 1-3	.200	1-3 1-3	.333	1-2 1-2	.500 .500	0	1 4	1 4	0.5 4.0	1 1	0	3 0	1	0	1	4 2.0 4 4.0
TOTAL	3-0	40/13.3	2-8	.250	2-6	.333	2-4	.500	0	5	5	1.7	2	0	3	1	0	1	8 2.7
							DAVIES, B	rando	n										
		1	Total	1	3-Point		F-Throws	s		Rebou	unds							- 1	Scoring
Season	gp-gs	min/avg	fg-fga	pct	fg-fga	pct	ft-fta	pct	off	def	tot	avg	pf	fo	ast	to	blk	stl	pts avg
2009-10	1-0	15/15.0	1-2 8-16	.500	0-0 0-0	.000	2-2 2-4	1.000	0	3	3 11	3.0	3	0	0	4	1	0	4 4.0
2011-12 2012-13	2-2 1-1	43/21.5 17/17.0	2-8	.500 .250	0-0 0-1	.000	2-4 2-3	.500 .667	2 1	9 1	2	5.5 2.0	8 5	1	8 3	4	4 0	2	18 9.0 6 6.0
TOTAL	4-3	75/18.8	11-26	.423	0-1	.000	6-9	.667	3	13	16	4.0	16	1	11	11	5	2	28 7.0
							DELGADO	), Rau											
			Total		3-Point		F-Throws	s		Rebo	unds								Scoring
Season	gp-gs	min/avg	fg-fga	pct	fg-fga	pct	ft-fta	pct	off	def	tot	avg	pf	fo	ast	to	blk	stl	pts avg
2012-13 TOTAL	1-0 1-0	6/6.0 6/6.0	0-1 0-1	.000	0-1 0-1	.000	0-0 0-0	.000	0	0 0	0 0	0.0	0 0	0	1 1	0	0 0	0	0 0.0 0 0.0
						·	HARWAR	D, lan											
		1	Total		3-Point	1	F-Throws	s		Rebou	unds								Scoring
Season	gp-gs	min/avg	fg-fga	pct	fg-fga	pct	ft-fta	pct	off	def	tot	avg	pf	fo	ast	to	blk	stl	pts avg
2012-13 TOTAL	1-0 1-0	1/1.0 1/1.0	0-0 0-0	.000	0-0 0-0	.000.	0-0 0-0	.000	0	0 0	0	0.0	2 2	0	0	0	0	0	0 0.0 0 0.0
TOTAL	1-0	1/1.0	0-0	.000	0-0	.0001	HAWS, 7					0.0	2	U	U	U	U	Ч	0 0.0
						1	navvo,	ı yıeı											
Sassar	an ~-	minle	Total	201	3-Point	24	F-Throws		٠ŧ٤	Rebou		21.2	n.£	٤,	204	4.	hll-	641	Scoring
Season 2009-10	<b>gp-gs</b> 1-1	min/avg 26/26.0	<b>fg-fga</b> 5-8	.625	<b>fg-fga</b> 0-3	.000	ft-fta 2-2	1.000	<b>off</b> 0	def 0	<u>tot</u> 0	<b>avg</b> 0.0	<u>pf</u> 2	<b>fo</b> 0	<b>ast</b> 0	<u>to</u> 1	<b>blk</b> 0	<b>stl</b> 0	pts avg 12 12.0
2012-13	1-1	37/37.0	9-20	.450	1-2	.500	3-6	.500	0	4	4	4.0	1	0	1	1	0	0	22 22.0
TOTAL	2-2	63/31.5	14-28	.500	1-5	.200	5-8	.625	0	4	4	2.0	3	0	1	2	0	0	34 17.0
						K	AUFUSI, E	Brons	on										
			Total		3-Point		F-Throws	s		Rebou	unds								Scoring
Season	gp-gs	min/avg	fg-fga	pct	fg-fga	pct	ft-fta	pct	off	def	tot	avg	pf	fo	ast	to	blk	stl	pts avg
2012-13 TOTAL	1-0 1-0	4/4.0 4/4.0		1.000	0-0 0-0	.000	0-0 0-0	.000	1 1	0 0	1 1	1.0 1.0	0	0	0	0	0	0	2 2.0 2 2.0
'		•		•		•		•				,							

# Individual Career History vs San Francisco Dons

							SHARP,													
			Total		3-Point	3-Point F-Throws Rebounds													Scori	ng
Season	gp-gs	min/avg	fg-fga	pct	fg-fga	pct	ft-fta	pct	off	def	tot	avg	pf	fo	ast	to	blk	stl	pts	avg
2011-12	2-0	13/6.5	0-2	.000	0-0	.000	1-2	.500	0	0	0	0.0	2	0	0	0	1	0	1	0.5
2012-13	1-1	35/35.0	3-4	.750	0-0	.000	0-1	.000	4	6	10	10.0	1	0	0	2	0	0	6	6.0
TOTAL	3-1	48/16.0	3-6	.500	0-0	.000	1-3	.333	4	6	10	3.3	3	0	0	2	1	0	7	2.3
							WINDER,	Ancon												
							WINDER,	Alison												
			Total		3-Point		F-Throw	s		Rebou	unds								Scori	ng
Season	gp-gs	min/avg	fg-fga	pct	fg-fga	pct	ft-fta	pct	off	def	tot	avg	pf	fo	ast	to	blk	stl	pts	avg
2011-12	2-1	31/15.5	4-7	.571	1-1	1.000	4-4	1.000	0	8	8	4.0	6	0	4	3	0	1	13	6.5
2012-13	1-0	1/1.0	0-0	.000	0-0	.000	0-0	.000	1	0	1	1.0	1	0	0	1	0	0	0	0.0
TOTAL	3-1	32/10.7	4-7	.571	1-1	1.000	4-4	1.000	1	8	9	3.0	7	0	4	4	0	1	13	4.3
							ZVI CTDA	Duasi												
							ZYLSTRA	Broci	(											
			Total		3-Point		F-Throw	s		Rebou	unds								Scori	ng
Season	gp-gs	min/avg	fg-fga	pct	fg-fga	pct	ft-fta	pct	off	def	tot	avg	pf	fo	ast	to	blk	stl	pts	avg
2009-10	1-0	2/2.0	0-0	.000	0-0	.000	0-0	.000	0	0	0	0.0	0	0	0	0	0	0	0	0.0
2011-12	2-1	43/21.5	9-13	.692	6-9	.667	1-2	.500	1	9	10	5.0	2	0	4	4	0	2	25	12.5
2012-13	1-1	34/34.0	6-8	.750	3-4	.750	1-2	.500	1	6	7	7.0	2	0	1	1	1	2	16	16.0
TOTAL	4-2	79/19.8	15-21	.714	9-13	.692	2-4	.500	2	15	17	4.3	4	0	5	5	1	4	41	10.3

# Official Basketball Box Score -- Game Totals -- Final Statistics **BYU vs San Francisco Dons** 01/05/13 7:05 pm at San Francisco, CA (Memorial Gymnasium)

## BYU 80 • 12-4 (2-0)

			Total	3-Ptr		Reb	oun	ds į							
##	Player		FG-FGA	FG-FGA	FT-FTA	Off	Def	Tot	PF	TP	Α	TO	Blk	Stl	Min
00	DAVIES, Brandon	*	2-8	0-1	2-3	1	1	2	5	6	3	3	0	0	17
03	HAWS, Tyler	*	9-20	1-2	3-6	0	4	4	1	22	1	1	0	0	37
10	CARLINO, Matt	*	8-15	2-6	4-6	1	6	7	2	22	4	1	0	5	38
12	SHARP, Josh	*	3-4	0-0	0-1	4	6	10	1	6	0	2	0	0	35
13	ZYLSTRA, Brock	*	6-8	3-4	1-2	1	6	7	2	16	1	1	1	2	34
01	DELGADO, Raul		0-1	0-1	0-0	0	0	0	0	0	1	0	0	0	6
02	CUSICK, Craig		1-3	1-3	1-2	0	4	4	1	4	0	0	0	0	17
20	WINDER, Anson		0-0	0-0	0-0	1	0	1	1	0	0	1	0	0	1
33	AUSTIN, Nate		1-3	0-1	0-0	1	1	2	1	2	0	0	0	0	10
42	HARWARD, Ian		0-0	0-0	0-0	0	0	0	2	0	0	0	0	0	1
44	KAUFUSI, Bronson		1-1	0-0	0-0	1	0	1	0	2	0	0	0	0	4
	Team					0	0	0							
	Totals		31-63	7-18	11-20	10	28	38	16	80	10	9	1	7	200

FG % 1st Half: 14-32 43.8% 2nd half: 17-31 54.8% Game: 31-63 49.2% Deadball 3FG % 1st Half: 5-11 45.5% 2nd half: 2-7 28.6% Game: 7-18 38.9% Rebounds 66.7% 2nd half: 7-14 50.0% Game: 11-20 55.0% FT % 1st Half: 4-6

# **San Francisco Dons 76 ● 8-7 (0-2)**

			Total	3-Ptr		Reb	oun	ds							
##	Player		FG-FGA	FG-FGA	FT-FTA	Off	Def	Tot	PF	TP	Α	TO	Blk	Stl	Min
10	ADAMS, Chris	*	3-6	3-6	0-0	0	1	1	1	9	0	0	0	0	29
15	XU, Tao	*	1-4	0-0	0-0	0	1	1	4	2	0	2	0	0	13
25	DICKERSON, Cole	*	8-13	3-4	3-6	3	6	9	3	22	2	3	0	1	36
32	DERKSEN, Tim	*	3-7	1-4	2-4	0	7	7	3	9	3	3	0	0	35
45	DOOLIN, Cody	*	8-13	2-4	4-5	0	4	4	2	22	10	4	0	1	38
03	CHRISTIANSEN, Matt		1-3	0-0	0-0	0	1	1	2	2	0	1	0	0	13
11	HOFFMANN, Gavin		0-0	0-0	0-0	0	0	0	1	0	0	0	0	0	1
12	HOLMES, Avry		1-4	1-2	0-0	1	2	3	2	3	0	1	0	1	17
23	TOLLEFSEN, Mark		3-6	1-4	0-0	0	5	5	1	7	0	0	0	0	18
31	ROGERS, Frank		0-0	0-0	0-0	0	0	0	0	0	0	0	0	0	0+
	Team					0	3	3							
	Totals		28-56	11-24	9-15	4	30	34	19	76	15	14	0	3	200

FG % 1st Half: 16-26 61.5% 2nd half: 12-30 40.0% Game: 28-56 50.0% Deadball 3FG % 1st Half: 9-13 69.2% 2nd half: 2-11 Rebounds 18.2% Game: 11-24 45.8% 1 FT % 1st Half: 5-7 71.4% 2nd half: 4-8 50.0% Game: 9-15 60.0%

Officials: Tony Padilla, Deron White, Horace Shields Technical fouls: BYU-None. San Francisco Dons-None.

Attendance: 2123

Score by periods	1st	2nd	Total		In
BYU	37	43	80	Points	Paint
San Francisco Dons	46	30	76	BYU USF	34 28

Last FG - BYU 2nd-01:51, USF 2nd-00:25. Largest lead - BYU by 6 2nd-01:51, USF by 14 1st-03:30.

Score tied - 0 times. Lead changed - 6 times.

2nd

12

Chance Break

Fast

2

Bench

8

12

Off

T/O

19

13

2