(yle Chilton, BYU Athletic Communications | O: (801) 422-4909 | C: (801) 372-2080 | kyle_chilton@byu.edu | 30 Smith Fieldhouse • Provo, UT • 84602

BYU 2013-14 SCHEDULE Wed Cougar Tipoff 023 BYLltysports.com 026 Sat Colorado College (Exh) BYI Itv W 94-59 N2 Sat Alaska Anchorage (Exh) BYUtv W, 99-68 N8 Fri Weber State BYUtv W 81-72 FSPN2 W 112-103 N11 Mon at Stanford^ N15 Fri Mount St. Mary's* BYUtv W, 108-76 N16 Sat Colorado Mesa* BYUtv W, 84-60 Wed No. 21/rv Iowa State ESPNU L, 88-90 N20 N25 Mon vs. Texas* ESPNU W, 86-82 vs. No. 12/12 Wichita State* ESPN2 N26 Tue 1.62-75 N30 Sat vs. Utah State# BYUtv W, 85-74 D3 Tue North Texas BYUtv W, 97-67 D7 vs. No. 21/22 UMass~ CBS Sports L, 96-105 Sat Prairie View A&M BYUtv W, 100-52 D11 Wed D14 Sat at Utah Pac-12 Net L, 64-81 D21 at No. 13/11 Oregon Pac-12 Net L. 96-100 (OT) Sat at Loyola Marymount TWC/ROOT L, 76-87 D28 Sat D30 Mon at Pepperdine TWC L, 74-80 .14 Sat **BYI Itv** W, 87-53 San Diego J9 Thu Pennerdine BYUtv W 84-72 J11 Sat Loyola Marymount BYUtv W, 91-68 Thu at San Francisco **ESPNU** W, 83-76 J16 J18 Sat at Santa Clara ROOT W. 91-81 J23 Thu at Portland ROOT L, 110-114 (30T) at No. RV/21 Gonzaga ESPN2 L. 69-84 .125 Sat .130 Thu Pacific BYI Itv W, 88-78 F1 Saint Mary's ESPN2 W, 84-71 Sat ESPNU F6 Thu Santa Clara W. 89-76 BYUtv F8 Sat San Francisco W 68-63 F13 Thu at Pacific R00T 8 p.m. F15 Sat at Saint Mary's ESPN2 5 p.m. F20 Thu Gonzaga ESPN/ESPN2 7 p.m. Portland F22 Sat BYUtv 7 p.m. M1 TWC Sat at San Diego 1 p.m. M6-11 at WCC Championships ESPN/ESPN2/ESPNU

- ^ Exhibition
- * College Basketball Experience Hall of Fame Classic
- # at EnergySolutions Arena
- ~ Basketball Hall of Fame Holiday Showcase All times local to site

SOCIAL MEDIA



OFF THE DVIL DENGLI

Website: www.BYUcougars.com Facebook: /BYUbasketball | /BYUcougars Twitter: @BYUbasketball | @BYUcougars Instagram: BYUcougars Vine: BYUcougars

Hashtag: #BYUhoops

Blog: byucougars.com/blog/m-basketball



Pacific (13-10, 4-8 WCC) TIGERS


Head Coach Ron Verli	n
Alma Mater Sacramento State, 199	0
Division I Career Record 13-10 (1s	t)
Record at Pacific Sam	е

GAME INFORMATION

TV ROOT Sports NW/RM
TV Talent Barry Tompkins (play-by-play)
Dan Belluomini (analyst)
Live Video TheW.tv (out of region)
Radio Cougar IMG Sports Network
KSL 102.7 FM / 1160 AM
BYU Radio – Sirius XM 143
Radio Talent Greg Wrubell (play-by-play)
Craig Cusick (analyst)
Live Audio/Stats BYUcougars.com

SERIES INFORMATION

Series Record BYU leads 4-3
Last Meeting BYU won 88-78, 1/30/14
Last Meeting BYU won 88-78, 1/30/14 H/A/N



BYU (17-9, 9-4 WCC) **COUGARS**

Head Coach Dave Ro	se
Alma Mater	33
Division I Career Record 226-75 (9)	th)
Record at BYU Sar	ne

BYU STORYLINES

- BYU has won four-straight games to improve to 17-9 overall and 9-4 in WCC play. The Cougars are now second-place in the league standings behind Gonzaga. This week, BYU plays at Pacific on Thursday and at Saint Mary's on Saturday. The Cougars lead Saint Mary's by one victory in the league standings
- · Guard Tyler Haws is having another prolific season scoring the basketball. He is currently first in the WCC and third in the country in scoring at 24.5 points per game. Haws is ranked eighth all-time at BYU in career scoring and is 60 points from moving up to seventh.
- BYU has come on strong with the new calendar year. The Cougars finished 2013 at 8-7 overall and 0-2 in WCC play. Since the start of 2014, BYU is 9-2 (all WCC games).

BYU'S PROJECTED STARTING LINEUP



Guard 6-6 | 215 | So. Provo, Utah



#23 | Skyler Halford Guard 6-1 | 180 | Jr. Orem, Utah Salt Lake CC

Provo HS



#3 | Tyler Haws Guard 6-5 | 200 | Jr. Alpine, Utah Lone Peak HS



#33 | Nate Austin Forward 6-11 | 230 | Jr. Alpine, Utah



Lone Peak HS #00 | Eric Mika Forward 6-10 | 230 | Fr. Alpine, Utah Lone Peak HS

#5 | Kyle Collinsworth GP/GS MPG PPG RPG APG SPG FG% 3FG% FT% 26/26 33.9 14.3 8.0 4.9 1.7 .494 .412 .593

> Last Game: Totaled 19 points, 8 rebounds, 4 assists and 2 steals against San Francisco Notes: Has 5 double-doubles ... has scored in double figures in 24 of 26 games, including BYU's last 18 games

00/44 47.4 0.0 4.0 0.5 470 0.00	GP/GS	MPG	PPG	RPG	APG	SPG	FG%	3FG%	FT%
26/11 17.4 8.6 1.6 1.0 0.5 .473 .360	26/11	17.4	8.6	1.6	1.0		.473	.360	.833

Last Game: Had 2 points, 1 rebound and 1 assist vs. San Francisco

Notes: Has scored in double figures 12 times ... in WCC play has scored in double figures 8 times and is averaging 10.4 points per game

GP/GS	MPG	PPG	RPG	APG	SPG	FG%	3FG%	FT%
24/24	33.9	24.5	3.9	1.2	1.0	.480	.447	.870

Last Game: Totaled 19 points, 1 rebound, 1 assist, 1 block and 1 steal vs. San Francisco Notes: Is 5th at BYU w/45 career 20-point games, tied for 5th w/10 career 30-point games, second w/2 40-point games ... has scored in double figures in all 24 games played this season

GP/GS	MPG	PPG	RPG	APG	BPG	FG%	3FG%	FT%
26/26	27.4	4.1	8.4	1.2	1.0	.549	.500	.643

Last Game: Grabbed a career-best 16 rebounds and scored 4 points against San Francisco ... had 8 offensive rebounds, tied for the second-most in BYU history

Notes: Has totaled double figure rebounds 8 times this season and 8-plus rebounds 16 times ... has shot .500 or better in 17 games this season

GP/GS	MPG	PPG	RPG	APG	BPG	FG%	3FG%	FT%
24/24	26.4	13.0	6.8	1.0	0.8	547	000	615

Last Game: Had his second-consecutive double-double 13 points and a career-best 13 rebounds vs. San Francisco

Notes: Has scored in double figures in 21 games ... has shot .500 or better from the field in 17 of 24 games ... has 4 double-doubles

OFF THE BYU	BENCH							
No. Name	Pos.	Ht.	Wt.	Yr.	Pts.	Reb.	Hometown (Previous School)	Notes
2 Matt Carlino	G	6-2	175	Jr.	13.3	3.8	Arcadia, Ariz. (Bloomington South)	Had 11 points, 9 assists, 3 steals and 0 turnovers vs. San Francisco
12 Josh Sharp	F	6-7	185	Jr.	1.6	3.0	Highland, Utah (Utah)	Played 10 minutes vs. San Francisco
13 Andrew Johnston	G	6-3	185	So.	0.6	0.4	St. George, Utah (Snow Canyon HS)	Did not play vs. San Francisco
20 Anson Winder	G	6-3	195	Jr.	5.1	1.5	Las Vegas, Nev. (Bishop Gorman HS)	Played 3 minutes vs. San Francisco
24 Frank Bartley IV	G	6-3	200	Fr.	4.4	2.3	Baton Rouge, La. (Future College Prep)	Played 1 minute vs. San Francisco
30 Chase Fischer	G	6-3	195	Jr.	_	_	Ripley, W.Va. (Wake Forest)	A transfer from Wake Forest sitting out due to NCAA transfer rules
35 Isaac Neilson	С	6-10	230	Fr.	_	_	Mission Viejo, Calif. (Mission Viejo HS)	Returned in December from a two-year LDS mission in Alabama redshirting
40 Jamal Aytes	F	6-6	230	Fr.	_	_	San Diego, Calif. (UNLV)	A transfer from UNLV sitting out due to NCAA transfer rules
41 Luke Worthington	F	6-10	245	Fr.	1.0	0.7	Mequon, Wis. (Homestead HS)	Played 5 minutes vs. San Francisco and had a career-high 3 rebounds
45 Graham Pingree	F	6-8	235	Fr.	0.0	0.2	Greenwood Village, Colo. (Cherry Creek HS	S) Did not play vs. San Francisco

BYU BASKETBALL DAVE ROSE

CAREER HIGHLIGHTS

- 226-75 overall record (second all-time at BYU in wins) for a BYU record .751 winning percentage
- · Currently 9th among active coaches in career winning percentage
- Reached 200 career victories in his 259th game as a head coach, 15th fastest in NCAA history
- · With 209 victories through first eight season is fourth all-time for best career starts by wins in NCAA history
- · With 185 victories through first seven seasons is fourth all-time for best career starts by wins in NCAA history
- · With 159 victories through first six seasons is tied for third all-time for best career starts by wins in NCAA history
- Four Mountain West Conference regular season titles, a BYU and MWC record
- Three-time MWC Coach of the Year (2006, 2007, 2011)
- Two-time USBWA District VIII Coach of the Year (2006, 2011)
- Naismith Coach of the Year Finalist in 2011
- Finalist for the Clair Bee Award in 2010
- · Honorable Mention for National Coach of the Year by Scout.com (2006)
- · Six-consecutive trips to the NCAA Tournament, a BYU record
- · Six-consecutive 25-win seasons, and eight-consecutive 20-win seasons, both BYU records
- BYU basketball has 11 25-win seasons in its 110-year history and Rose has been the head coach of six
 of those teams
- · Holds top two spots for wins in a season in BYU history with 32 in 2010-11 and 30 in 2009-10
- · Only BYU coach to win at least 20 games in each of his first eight seasons
- Took BYU to the Sweet 16 in 2011 for the first time since 1981
- Coached Jimmer Fredette, the 2011 Consensus National Player of the Year (received the Wooden Award, Naismith Trophy, Oscar Robertson Trophy and other national awards)
- Inducted into the Dixie State Athletics Hall of Fame on Sept. 14, 2013



- BYU Head Coach (2005-present)
- BYU Associate Head Coach (2000-2005)
- BYU Assistant Coach (1997-2000)
- Dixie State Head Coach (1990-1997)
- Dixie State Assistant Coach (1987-1990)
- · Assistant coach at Pine View High School (1986-87)
- Head coach at Millard High School (1983-86)

SERVICE

- · A member of the National Coaches vs. Cancer Council
- · Assisting with the Hope Lodge, a facility to be constructed in Salt Lake City to house families of cancer patients
- NABC Game Pillar Award for Service in 2008
- 63rd recipient of the Dale Rex Memorial Award
- Honorary Chair of the Children with Cancer Christmas Foundation
- Was the first coach in the state of Utah to participate in the American Cancer Society's nationwide Coaches vs. Cancer campaign
- Lobbied before Congress for more funding for cancer research in September 2010

EDUCATION

• Houston (1983, B.A.)

PLAYING CAREER

- Played baseball and basketball at Dixie State College
- Played for Houston from 1980-83 (played in 1980-81 and 82-83, redshirted in 1981-82)
- Co-Captain on the famous "Phi-Slamma Jamma" team that featured Hakeem (then Akeem) Olajuwon and Clyde Drexler
- Helped Houston achieve a No. 1 ranking and reach the national championship game in 1983


MISSION

• Manchester England (1977-79)

PERSONAL/FAMILY

- Wife: Cheryl
- · Children: Daughter Chanell and husband Brock Reichner, son Garrett and wife Brooke, daughter Taylor
- · Dave and Cheryl Rose have seven grandchildren

ROSE ⁵	'S BYU	COACH	HING LE	EDGER									Ŀ
Season	Overall	Pct.	Home	Pct.	Away	Pct.	Neutral	Pct.	Conf.	Pct.	Tourney	NCAA/NIT	I
05-06	20-9	.690	14-1	.933	5-7	.417	1-2	.500	12-4	.750	0-1	0-1 NIT	١
06-07	25-9	.735	17-0	1.000	6-7	.462	2-2	.500	13-3	.813	2-1	0-1 NCAA	2
07-08	27-8	.771	16-0	1.000	9-3	.615	3-3	.500	14-2	.875	2-1	0-1 NCAA	
08-09	25-8	.758	14-2	.875	8-5	.750	2-3	.400	12-4	.750	1-1	0-1 NCAA	Ŀ
09-10	30-6	.833	15-1	.938	10-4	.714	5-1	.833	13-3	.813	1-1	1-1 NCAA	Ŀ
10-11	32-5	.865	13-1	.929	10-1	.909	9-3	.750	14-2	.875	2-1	2-1 NCAA	Ŀ
11-12	26-9	.743	13-3	.813	8-3	.727	5-3	.625	12-4	.750	1-1	1-1 NCAA	Ŀ
12-13	24-12	.667	15-3	.833	7-5	.583	2-4	.333	10-6	.625	0-1	3-1 NIT	Ŀ
13-14	17-9	.654	12-1	.923	3-7	.300	2-1	.667	9-4	.692	0-0		2
Totals	226-75	.751	129-12	.915	66-42	.611	31-21	.596	109-32	.773	9-8	7-8	1



TOP CAREER START B NUMBER OF YEARS (T				
Coach, School	Yrs.	W	L	Pct
Kevin Ollie, Connecticut	1	20	10	.66
Otavia Disabasa Massasa Otata	2	E0.	10	01

000011, 0011001	110.	**	_	1 01.
Kevin Ollie, Connecticut	1	20	10	.667
Steve Prohm, Murray State	2	52	12	.813
Andy Toole, Robert Morris	3	68	36	.654
Shaka Smart, VCU	4	111	37	.750
John Groce, Illinois	5	108	69	.610
Buzz Williams, Marquette	6	136	71	.657
Anthony Grant, Alabama	7	162	77	.678
Dave Rose, BYU	8	209	66	.760
Sean Miller, Arizona	9	216	90	.706
Jamie Dixon, Pittsburgh	10	262	86	.753
Mike Anderson, Arkansas	11	237	125	.655
Randy Bennett, Saint Mary's	12	263	125	.678
Thad Matta, Ohio State	13	352	104	.772
Mark Few, Gonzaga	14	374	93	.801
Bruce Weber, Kansas State	15	340	163	.676

BEST CAREER STA	ARTS BY WI	NS, 8	SEAS	ONS
Coach, School	Date	W	L	Pct.
Jamie Dixon, Pittsburgh	2004-11	216	60	.783
Everett Case, NC State	1947-54	213	52	.804
Roy Williams, Kansas	1989-96	213	56	.792
Mark Few, Gonzaga	2000-07	211	52	.802
Dave Rose, BYU	2006-13	209	66	.760
Thad Matta, Butler, Xavier, OSU	2001-08	207	66	.758
Bruce Weber, S. III., Illinois	1999-06	192	70	.733
Jerry Tarkanian, LBSU, UNLV	1969-76	189	30	.863
John Calipari, UMass	1989-96	189	70	.730
Tom Izzo, Michigan State	1996-03	189	78	.708

ı	_	-, - 3			
	RO	SE'S MIL	ESTONE VICTO	ORIES	
٦	Win	Date	Opponent	Score	Record
	25	12/06/06	San Jose State	81-69	25-11 (.694)
	50	11/23/07	vs. No. 6 Louisville	78-76	50-18 (.735)
	75	11/20/08	North Florida	74-41	75-26 (.743)
	100	11/20/09	at Hawaii	83-65	100-34 (.746)
	125	03/06/10	at TCU	107-77	125-38 (.767)
	150	02/09/11	at Air Force	90-52	150-42 (.781)
	175	01/16/12	at San Diego	82-63	175-49 (.781)
	200	01/19/13	San Diego	74-57	200-59 (.772)
Ì	225	02/06/14	Santa Clara	89-76	225-75 (.750)

BYU BASKETBALL

BYU VS. PACIFIC

Overall Series Record: BYU leads 4-3

BYU Record in Provo: 2-1
BYU Record at Pacific: 1-1
BYU Record at Neutral Sites: 1-1
BYU Record Under Dave Rose: 1-0

Series vs. Pacific

12-22-61	Pacific	69-67	W
3-20-71	vs. Pacific*	81-84	L
12-4-75	at Pacific	66-71	L
12-6-75	at Pacific	89-62	W
12-1-84	vs. Pacific#	72-63	W
11-30-96	Pacific	58-80	L
1-30-14	Pacific	88-78	W
*NCAA To	urnament		

#Stanford Invitational

Pacific's projected starting lineup

No.	Name	Ht.	Pos.	Ppg	Rpg
1	Trevin Harris	6-5	F	7.1	3.7
33	Tony Gill	6-8	F	11.4	5.9
13	Khalil Kelley	6-8	F	6.4	4.7
3	Sama Taku	6-2	G	11.4	4.2
12	Andrew Bock	6-2	G	12.3	2.0

Pacific's last game

W, 82-72 at Loyola Marymount, 2/8/14

BYU	CATEGORY	PACIFIC
17-9, 9-4	W-L	13-10, 4-8
8-2	Last 10	3-2
4-1	Last 5	4-6
86.7	PPG	75.6
78.5	Opp PPG	75.5
+8.2	Margin	+0.1
.469	FG%	.451
.427	FG% Def	.458
.366	3FG%	.377
5.2	3FG/Game	6.7
.340	Opp 3FG%	.401
.688	FT%	.774
42.3	RPG	35.0
35.7	Opp RPG	31.4
+6.6	Margin	+3.6
16.4	Assist/Game	12.8
11.3	TO/Game	12.5
12.5	Opp TO/Game	11.9
+1.2	Margin	-0.6
7.0	Steals/Game	5.4
3.3	Blocks/Game	2.0

BY THE NUMBERS

- Matt Carlino's career steals average, second all-time in BYU history. His 148 career steals are sixth all-time and the 64 he totaled in 2012-13 as a sophomore are the fourth most in team history.
 - The number of players in BYU history to reach 1,000 career points as a sophomore. Danny Ainge was the first to do so and had 1,130 points in 57 games by the end of his sophomore season (1978-79). Sophomore Tyler Haws joined Ainge when he reached the 1,000 career point mark at Saint Mary's on Feb. 21, 2013.
 - The number of players in the NCAA ranked in the top 150 in both rebounding and assists: BYU's Kyle Collinsworth (61st in assists, 90th in rebounding), UCLA's Kyle Anderson (7th in assists, T-48th in rebounding), Saint Joseph's Halil Kanacevic (100th in assists and T-48th in rebounding) and Vermont's Brian Voelkel (T-21st in assists and 76th in rebounding). Rankings as of 2/9/14.
- Matt Carlino's career assist average, first all-time in BYU history. As a freshman in 2011-12, he averaged 4.6 assists and in 2012-13, he averaged 4.8. Carlino is averaging 4.7 assists per game this season.
 - The number of times a player in the West Coast Conference has scored 35 points or more in a single game since BYU joined the league in 2011. All five instances have been achieved by Tyler Haws: 42 vs. Virginia Tech on 12/29/12, 37 vs. Washington on 3/19/13, 35 vs. Pepperdine on 1/9/14, 48 at Portland on 1/23/14 and 38 vs. Pacific on 1/30/14. The last time a WCC player not named Tyler Haws scored 35 or more came on March 25, 2011 when Santa Clara's Kevin Foster scored 35 against Southern Methodist.
 - The number of career games for Tyler Haws shooting 100 percent from the free throw line with a minimum of 10 attempts, a BYU record. He hit 10 of 10 on Feb. 20, 2010 at Wyoming, 12 of 12 vs. Cal State Northridge on Nov. 24, 2012, 10 of 10 vs. Utah on Dec. 8, 2012, 10 of 10 at Weber State on Dec. 15, 2012, 14 of 14 at Loyola Marymount on March 2, 2013 and 11 of 11 vs. Wichita State on Nov. 26, 2013.
 - With a bid to the 2013 NIT, Dave Rose and the Cougars reached the postseason for a BYU record eighth-straight season. In his first year as head coach, Rose and the Cougars went to the 2006 NIT. That was followed by six-straight trips to the NCAA Tournament and last season's NIT bid. BYU has also won 20-plus games in each of Rose's eight seasons.
- The number of consecutive games Tyler Haws has scored in double figures, a career-best streak and the 7th-best in BYU history.
- The number of 20-point games Haws has in his career at BYU, fifth all-time in program history. He had 25 20-point games in 2012-13, fourth all-time in a single season. He has 16 this season, tied for 13th most in BYU history.
- Matt Carlino became the 46th BYU player to score 1,000 career points when he reached the milestone against Santa Clara on Jan. 19, 2014, his 81st career game. He currently has 1,065 career points and is 3 from tying Keena Young for 42nd all-time.
- **88.3** Tyler Haws' career free-throw percentage, first all-time in BYU history. He has hit 469 of 531 from the line in his career.
 - BYU's point total against Stanford, a 112-103 road win. The point total is the most by a BYU team under Dave Rose and the most since Feb. 25, 1993, when the Cougars scored 128 at home against Sacramento State. It also marked a BYU record for points scored against a Pac-12 team.
- Dave Rose (2005 to present) is second all-time in BYU basketball history with 226 career victories, behind only the great Stan Watts, who coached the Cougars to 371 wins from 1949 to 1972 and was inducted into the Naismith Memorial Basketball Hall of Fame in 1986. Rose and Watts are the only BYU coaches to coach at least 300 career games.
- **1,765** The number of points Tyler Haws has scored in his career, good for 8th all-time and 59 from tying Jeff Chatman for 7th. Haws holds the BYU record for most points scored during freshman and sophomore seasons combined.

BYU in the kenpom.com rankings (as of 2/9/14)

The stats prove that BYU is one of the top scoring teams in the country – the Cougars are currently third in the country in scoring. The advanced stats explain why. See where BYU is ranked in a variety of categories by basketball stats guru Ken Pomeroy. Pomeroy's rankings only include games against NCAA Division I opponents.

Category	Stat	Rank	Category	Stat	Rank	Category	Stat	Rank
Adjusted tempo	73.6	6	Turnover %	14.9	13	Steal percentage	8.2	85
Averaged possession length	13.6	1	FTA/FGA	47.9	42	Offensive Rebound %	34.8	76
Adjusted offensive efficiency	114.2	26	FTA/FGA defense	35.1	69	Opponent Offensive Reb. %	27.0	18
Adjusted defensive efficiency	101.6	116	3-point %	38.4	33	Average height	77.9	49
Effective FG%	51.2	99	3-point % defense	33.7	143			
Effective FG% defense	48.9	138	2-point %	49.5	132			

CARLINO COMES OFF THE BENCH TO LEAD COUGARS PAST DONS

PROVO, Utah – Matt Carlino came off the bench for 11 points and nine assists to help the BYU men's basketball team overcome a second-half deficit and win 68-63 against San Francisco on Saturday. The win puts BYU (17-9, 9-4 WCC) in sole possession of second place in the West Coast Conference standings with five games left to play.

"It's a great team win," BYU basketball coach Dave Rose said. "All wins are really good, but when your guys play so hard, and everything came really difficult tonight – there was nothing easy. It had a whole different feel to the game than the last couple of games in the Marriott Center where we scored the ball well."

Carlino's 11 points all came in the second half and also added three steals in the win. Kyle Collinsworth finished the game with 19 points, eight rebounds, four assists and two steals, while Nate Austin crashed the boards with a career-high 16 to go along with four points and a block.

Eric Mika finished with a second straight double-double, 13 points and a career-high 13 rebounds, with Tyler Haws adding 19 points. The Cougars got off to a 9-6 start with Mika scoring five of those points in four minutes. San Francisco (15-10, 8-5 WCC) grabbed a short-lived, one-point lead until Collinsworth answered with a layup, a dunk and a three-point play to give the Cougars a 16-12 lead with 11:40 left in the half.

Haws' first field goal came at the 11:03 mark, which was followed by a Collinsworth 3-pointer to extend the lead to 21-14. The Dons tied the game at 27 a piece with 2:12 remaining, but the Cougars responded with an Austin

block that led to a Haws bucket at the other end. With under a minute left, Haws completed a three-point play for a five-point lead and the Dons added a jumper to make it 32-29 at the break.

Collinsworth led all players at the half with 13 points, while Austin added 10 rebounds. Mika contributed eight points and eight rebounds with BYU outrebounding USF 29-13.

USF got off to a 4-0 start to take a 33-32 lead with Collinsworth answering with a fadeaway for a one-point lead. After the Dons extended their lead to 37-34, Carlino connected on two from beyond the arc to tie it at 43-43 with 13:40 remaining. After San Francisco jumped out to a five-point lead at 52-47, Carlino's alley-oop on an inbounds play to Mika for the dunk and a Haws jumper cut BYU's deficit to one at the 9:28 mark.

With under six minutes to play, Haws' trip to the charity stripe gave BYU a 57-55 lead, its first since the 17:50 mark of the second half. Austin drew a charge and had a putback dunk at the other end that was followed with a Haws floater for a six-point lead.

Carlino connected on his third 3-pointer after an offensive rebound and assist from Collinsworth to push the lead 65-60 with 2:37 remaining. Mika's bucket made it a seven-point game with 2:02 to go but San Francisco hit a three to cut it back to four just 13 seconds later. A Carlino free-throw ended the scoring and the Cougars claimed the five-point win.

The Cougars grabbed 20 offensive rebounds for 16 second-chance points and outrebounded the Dons 47-29.

BYU BASKETBALL NOTES

QUICK FACTS

University Information

Location: Provo, Utah 84602 Elevation: 4,553 feet Enrollment: 33,336 (Daytime) Founded: October 15, 1875

Owned: The Church of Jesus Christ of Latter-day Saints

Nickname: Cougars Mascot: Cosmo Colors: Blue and White Arena (capacity): Marriott Center (20,900)

Conference: West Coast Conference President: Cecil O. Samuelson (Utah, 1966) Athletic Director: Tom Holmoe (BYU, 1983) Athletic Website: BYUcougars.com Tickets: (801) 422-BYU1 or (800) 322-BYU1

2013-14 Preview

Lettermen Returning/Lost: 6/8*

Newcomers: 7

Starters Returning/Lost: 4/2*

Returning Scoring: 55.1% (1,530 of 2,777 points)
Returning Rebounding: 43.9% (614 of 1,399 rebounds)
Returning Assists: 52.0% (299 of 575 assists)
Returning Blocks: 43.8% (39 of 89 blocks)
Returning Minutes: 52.0% (3,742 of 7,200 minutes)
*Includes Kyle Collinsworth, who started as a fresh-

man in 2010-11

**Returning statistics include only those that played in 2012-13

2012-13 Review

Overall Record: 24-12

Conference Record/Finish: 10-6 (3rd)
2013 Postseason: (3-1 in the NIT)
1st Round: Washington – W, 90-79
2nd Round: Mercer – W, 90-71
Quarterfinals: at Southern Miss – W, 79-62
Semifinals: vs. Baylor – L, 70-76
2013 Final National Ranking: NR/NR

BYU Coaching Staff

Head Coach: Dave Rose
Alma Mater (year): Houston (1983)
Record at School (years): 226-75 (9th year)
Career Division I Record (years): same
Basketball Office Fax: (801) 422-5965
Assistant Coaches (Alma Mater, year)
Terry Nashif (BYU, 2005)
Tim LaComb (Utah, 2006)
Mark Pope (Kentucky, 1996)

Dir. of Basketball Operations: Cody Fueger (Utah, 2006)

BYU History

First Year of Basketball: 1903 All-Time Record: 1707-1035 (.623) Winning Seasons: 86 (last 2013)

Regular Season Conf. Championships: 29 (last 2011) Postseason Appearances (record): 38 (30-39) Total NCAA Appearances (record): 27 (15-30)

Last NCAA Appearance: 2012

First Round: W vs. No. 14 seed Iona, 78-72 Second Round: L vs. No. 3 seed Marquette, 68-88

Total NIT Appearances (Record): 11 (15-9) Last NIT Appearance: 2013

Result: See 2012-13 review

2013-14 STORYLINES AND NOTES

Dave Rose

BYU head coach Dave Rose has led BYU to one of the most successful runs in program history since taking over in 2005. His career record of 226-75 ranks him second in BYU history in total victories and first in winning percentage (.751). Rose has been named conference coach of the year three times, district coach of the year twice, led the Cougars to four conference titles, six NCAA Tournament appearances, two NIT appearances, six 25-win seasons de ight 20-win seasons. In 2010, he led BYU to its first NCAA Tournament win in 17 years and the Cougars have also won at least one postseason game in the three seasons since, including a spot in the Sweet 16 in 2011 and a trip to the NIT semifinals in 2013.

Kyle of all trades

In his first season since serving a two-year mission for The Church of Jesus Christ of Latter-day Saints in Russia, Kyle Collinsworth is averaging 14.3 points, 8.0 rebounds, 4.9 assists and 1.7 steals per game. He is proving to be one of the most versatile players in the WCC, especially in league games. Through 13 WCC games (as of 2/9/14), he ranks in the top 10 in the four of the five major statistical categories: 8th in scoring, 5th in rebounding, 4th in assists and 1st in steals. He is also top 14 in five other categories: 7th in FG percentage,14th in assist/turnover ratio, 3rd in offensive rebounds, tied for 11th in defensive rebounds and 7th in minutes played.

We talkin' about a half, not a (full) game, not a (full) game, not a (full) game. We talkin' about a half!

In 2002, NBA star Allen Iverson didn't wanted to talk about practice. With BYU's leading scorer Tyler Haws, we don't want to talk about a full game, but just a half. In his career, Haws has scored 20 or more in a half nine times, including seven this season. See the chart below.

Date	Opponent	Half	Points	Date	Opponent	Half	Points
12/29/12	vs. Virginia Tech	First	29	1/11/14	Loyola Marymount	Second	24
3/19/13	Washington	Second	20	1/23/14	at Portland	Second	21
11/11/13	at Stanford	Second	22	1/30/14	Pacific	First	24
11/25/13	vs. Texas	Second	23	2/1/14	Saint Mary's	Second	22
1/9/14	Pepperdine	Second	22				

30 the old fashioned way

Tyler Haws scored 31 points against Loyola Marymount while hitting 9 of 19 from the field and 13 of 14 from the free throw line. He joined Brandon Davies (33 vs. Weber State on Dec. 15, 2012) as the only other player to score 30-plus points without hitting a three since Keena Young scored 34 vs. UNLV on March 10, 2007. The last BYU wing/guard to score 30 without hitting a three was Travis Hansen on Jan. 5, 2002 when he netted 30 against Pepperdine. Prior to Hansen, the last guard to score 30-plus without a three was Marty Haws, Tyler's father, on Jan. 4, 1990 vs. Hawaii.

The mythical 5x3 and the 4x3+2

A 5x3 is when a player records at least three in each of the major statistical categories (points, rebounds, assists, steals and blocks). Only one BYU player – Rafael Araujo – has recorded a 5x3 since blocks and steals were first recorded beginning with the 1977-78 season. He did so with 24 points, 9 rebounds, 3 assists, 3 blocks and 3 steals vs. Wyoming on Jan. 19, 2004. Kyle Collinsworth has joined 11 other BYU players who have fallen one stat shy of a 5x3 and recorded a 4x3+2 (at least three in four of the categories plus two in the other). He had 11 points, 13 rebounds, 7 assists, 2 blocks and 5 steals at Pepperdine and 20 points, 9 rebounds, 5 assists, 3 blocks and 2 steals vs. LMU. Danny Ainge (2), Lee Cummard (6), Brandon Davies (3) and Greg Kite (2) are the only others to record more than one 4x3+2.

Fantastic freshman

Big man Eric Mika is having one of the top freshman campaigns in BYU history. He is currently ranked in the top 10 in several categories in the BYU record book, including: scoring (8th), rebounding (5th), field goal percentage (2nd), offensive rebounds (2nd), double-figure scoring games (T-5th) and consecutive games scoring in double figures (2nd).

Rose among the nation's best

Dave Rose is tied for 9th in career winning percentage among active NCAA Division I head coaches (as of 2/9/14).

Rk	Coach	Yrs.	W	L	Pct.	F	Rk	Coach	Yrs.	W	L	Pct.
1	Mark Few, Gonzaga	15	395	97	.8028	6	3	Bo Ryan, Wisconsin	30	693	221	.7582
2	Roy Williams, UNC	26	716	187	.7929	7	7	Jamie Dixon, Pittsburgh	11	282	90	.7581
3	Thad Matta, Ohio State	14	371	109	.7729	8	3	Bill Self, Kansas	21	525	169	.7565
4	Mike Krzyzewski, Duke	39	976	302	.7637	S	9	Dave Rose, BYU	9	226	75	.7508
5	John Calipari, Kentucky	22	544	169	.7630	1	10	Jim Boeheim, Syracuse	38	943	314	.7502

Number of games to...

Fred Roberts - 98

See the table below for the number of games it has taken BYU's best scorers to reach various milestones.

OCC THE TABLE BELOW TO	de the table below for the namber of games it has taken by 0 5 best soorers to reach various milestones.					
1,000 Points	1,000 Points 1,100 Points		1,300 Points	1,400 Points		
John Fairchild - 48	John Fairchild - 53	Danny Ainge - 61	Danny Ainge - 66	Danny Ainge - 70		
Danny Ainge - 49	Danny Ainge - 56	Kresimir Cosic - 64	Kresimir Cosic - 69	Kresimir Cosic - 73		
Bernie Fryer - 53	Kresimir Cosic - 58	Tyler Haws - 72	Tyler Haws - 77	Tyler Haws - 81		
Kresimir Cosic - 54	Terrell Lyday - 66	Dick Nemelka - 75	Devin Durrant - 81	Devin Durrant - 85		
Terrell Lyday - 61	Tyler Haws - 68	Michael Smith - 76	Michael Smith - 81	Michael Smith - 86		
Tyler Haws - 64	Dick Nemelka - 70	Devin Durrant - 76	Fred Roberts - 85	Fred Roberts - 91		
1,500 Points	1,600 Points	1,700 Points	1,800 Points	1,900 Points		
Danny Ainge - 77	Danny Ainge - 82	Danny Ainge - 87	Danny Ainge - 91	Danny Ainge - 96		
Kresimir Cosic - 79	Tyler Haws - 90	Tyler Haws - 93	Devin Durrant - 99	Devin Durrant - 102		
Tyler Haws - 86	Devin Durrant - 93	Devin Durrant - 96	Michael Smith - 103	Michael Smith - 107		
Devin Durrant - 89	Michael Smith - 95	Michael Smith - 99	Jimmer Fredette - 114	Jimmer Fredette - 118		
Michael Smith - 91	Fred Roberts - 103	Jimmer Fredette - 110	Fred Roberts - 118			

2,000 Points	2,100 Points	2,200	2,300	2,400
Danny Ainge - 99	Danny Ainge - 102	Danny Ainge - 107	Danny Ainge - 112	Danny Ainge - 115
Devin Durrant - 106	Devin Durrant - 111	Devin Durrant - 114	Michael Smith - 122	Jimmer Fredette - 134
Michael Smith - 110	Michael Smith - 115	Michael Smith - 119	Jimmer Fredette - 131	
Jimmer Fredette - 120	Jimmer Fredette - 123	Jimmer Fredette - 127		
	Danny Ainge - 99 Devin Durrant - 106 Michael Smith - 110	Danny Ainge - 99 Danny Ainge - 102 Devin Durrant - 106 Devin Durrant - 111 Michael Smith - 110 Michael Smith - 115	Danny Ainge - 99 Danny Ainge - 102 Danny Ainge - 107 Devin Durrant - 106 Devin Durrant - 111 Devin Durrant - 114 Michael Smith - 110 Michael Smith - 115 Michael Smith - 119	Danny Ainge - 99 Danny Ainge - 102 Danny Ainge - 107 Danny Ainge - 112 Devin Durrant - 106 Devin Durrant - 111 Devin Durrant - 114 Michael Smith - 122 Michael Smith - 110 Michael Smith - 115 Michael Smith - 119 Jimmer Fredette - 131

Fred Roberts - 111

Jimmer Fredette - 105

BYU BASKETBALL

HONORS CANDIDATES

Tyler Haws • All-America Candidate

- Named to the All-Junior Team by ESPN's Rece Davis
- Has a current streak of 39-straight games in double figures, 7th in BYU history
- Has scored in double figures in all 24 games played
- Has scored 20-plus points 16 times
- Has scored 30-plus points 7 times, including 35 vs. Pepperdine, 31 vs. Loyola Marymount, 32 at Oregon, 31 at Stanford, 48 at Portland, 38 vs. Pacific and 33 vs. Saint Mary's
- Had a streak of 30-consecutive free throw attempts without a miss this season
- Scored 23 points vs. North Texas to pass his father Marty Haws on BYU's all-time scoring list
- Scored 23 of his 25 points vs. Texas in the 2nd half
- Opened the season with 28 points and 13 boards vs. Weber State
- A Wooden Award and Naismith Trophy preseason candidate and a Lute Olson Preseason All-American
- Named to the 2013-14 Athlon Sports Preseason All-America Second Team
- Named the nation's No. 3 shooting guard in the NBC Sports College Basketball Talk season preview
- Ranked 4th in Lindy's Sports nation's "Top Shooting Guards" and named to the WCC All-Conference First Team
- Named preseason All-WCC by the league's coaches
- Ranked fourth on Jay Bilas' list of 'Players I'd want to take the last shot'

Matt Carlino • All-WCC Candidate

- Has dished out 6-plus assists 11 times
- Has 3 games with 9 assists and 0 turnovers
- Had 25 points, 9 assists and 7 steals at Portland
- Had 15 points, 9 assists, 1 block and 1 steal at Santa Clara
- Scored 17 off the bench at San Francisco and hit 3 of 6 from three
- Had 18 rebounds, 4 assists, 3 rebounds and 2 steals off the bench against Loyola Marymount
- Scored 20 points and added 6 boards, 6 assists vs. Texas
- Totaled 26 points, 5 boards and 3 assists at Stanford
- Opened the season with 22 points, 6 rebounds, 6 assists and 2 steals vs. Weber State

Kyle Collinsworth • All-WCC Candidate

- Has scored in double figures in 24 games
- Has 5 double-doubles
- Has dished out 4-plus assists in 20 of 26 games this season and 6-plus assists 8 times
- Had a near triple-double with 15 points, 10 rebounds and 9 assists vs. Pepperdine
- Tied his career high with 20 points and added 9 rebounds vs. Saint Mary's
- Scored a career-high 20 points and added 9 rebounds, 5 assists, 3 blocks and 2 steals vs. Loyola Marymount
- Against San Diego had 12 points, 7 rebounds, 8 assists and 1 steal
- At Pepperdine had 11 points, 13 rebounds, 7 assists, 2 blocks and 5 steals
- Totaled 7 points, 13 boards, 8 assists, 2 blocks, 2 steals vs. Utah State
- Had 13 points, 8 rebounds, 5 assists vs. Texas
- Had 14 points, 7 rebounds, 9 assists and 3 steals at Stanford

2013-14 BYU STARTIN	IG LINEUPS				
Opponent	(1)	(2)	(3)	(4)	(5)
Weber State	Carlino	Collinsworth	Haws	Austin	Mika
at Stanford	Carlino	Collinsworth	Haws	Austin	Mika
Mount St. Mary's	Carlino	Collinsworth	Winder	Austin	Mika
Colorado Mesa	Carlino	Collinsworth	Winder	Austin	Mika
Iowa State	Carlino	Collinsworth	Haws	Austin	Mika
vs. Texas	Carlino	Collinsworth	Haws	Austin	Mika
vs. Wichita State	Carlino	Collinsworth	Haws	Austin	Mika
vs. Utah State	Carlino	Collinsworth	Haws	Austin	Mika
North Texas	Carlino	Collinsworth	Haws	Austin	Mika
vs. UMass	Carlino	Collinsworth	Haws	Austin	Mika
Prairie View A&M	Carlino	Collinsworth	Haws	Austin	Mika
at Utah	Carlino	Collinsworth	Haws	Austin	Mika
at Oregon	Carlino	Collinsworth	Haws	Austin	Mika
at Loyola Marymount	Carlino	Collinsworth	Haws	Austin	Mika
at Pepperdine	Carlino	Collinsworth	Haws	Austin	Mika
San Diego	Collinsworth	Halford	Haws	Austin	Mika
Pepperdine	Collinsworth	Halford	Haws	Sharp	Austin
Loyola Marymount	Collinsworth	Halford	Haws	Sharp	Austin
at San Francisco	Collinsworth	Halford	Haws	Austin	Mika
at Santa Clara	Collinsworth	Halford	Haws	Austin	Mika
at Portland	Collinsworth	Halford	Haws	Austin	Mika
at Gonzaga	Collinsworth	Halford	Haws	Austin	Mika
Pacific	Collinsworth	Halford	Haws	Austin	Mika
Saint Mary's	Collinsworth	Halford	Haws	Austin	Mika
Santa Clara	Collinsworth	Halford	Haws	Austin	Mika
San Francisco	Collinsworth	Halford	Haws	Austin	Mika
at Pacific					
at Saint Mary's					
Gonzaga					
Portland					
San Diego					
Won-Loss Records	(1)	(2)	(3)	(4)	(5)
6-7	Carlino	Collinsworth	Haws	Austin	Mika
2-0	Carlino	Collinsworth	Winder	Austin	Mika
7-2	Collinsworth	Halford	Haws	Austin	Mika
2-0	Collinsworth	Halford	Haws	Sharp	Austin

GAMES PLAYED	(RECORD)	
	2013-14	Career
Tyler Haws	24 (15-9)	95 (69-26)
Nate Austin	26 (17-9)	97 (67-30)
Anson Winder	26 (17-9)	91 (64-27)
Josh Sharp	23 (15-8)	83 (56-27)
Matt Carlino	26 (17-9)	87 (59-28)
Kyle Collinsworth	26 (17-9)	62 (49-13)
Eric Mika	24 (15-9)	same
Skyler Halford	26 (17-9)	same
Frank Bartley IV	25 (17-8)	same
Luke Worthington	22 (15-7)	same
Andrew Johnston	7 (7-0)	same
Graham Pingree	5 (5-0)	same

CAMES DI AVED (DECORDI

GAMES STARTED (RECORD)			
	2013-14	Career	
Tyler Haws	24 (15-9)	93 (67-26)	
Matt Carlino	15 (8-7)	71 (47-24)	
Kyle Collinsworth	26 (17-9)	53 (40-13)	
Anson Winder	2 (2-0)	18 (15-3)	
Josh Sharp	2 (2-0)	24 (17-7)	
Nate Austin	26 (17-9)	33 (22-12)	
Eric Mika	24 (15-9)	same	
Skyler Halford	11 (9-2)	same	

STREAKS		
Streak	13-14	Overall
Current won/loss streak	4 wins	same
At home	9 wins	same
On the road	2 losses	same
On a neutral floor	1 win	same
At home vs. Nonconference	2 wins	same
At home vs. WCC	7 wins	same
On the road vs. Nonconference	3 losses	same
On the road vs. WCC	2 losses	same
On a neutral floor vs. Nonconference	1 win	same
On a neutral floor vs. WCC	_	2 losses
At regular season tournament	1 loss	same
At WCC Tournament	_	2 losses
NCAA Tournament	_	1 loss
At NIT	_	1 loss
Games with a 3-point make	26	572
Vs. In-state teams	1 loss	same
At home vs. in-state teams	1 win	17 wins
On the road vs. in-state teams	1 loss	same

I	LEADS AND DEFICIT	S, BYU'S BIGGEST
	Halftime lead	20, 54-34 vs. Mount St. Mary's
]	Halftime lead lost in defeat	6, 47-41 at Oregon
	Halftime deficit	15, 33-48 at LMU
]	Halftime deficit erased in victory	5, 39-44 vs. Utah State
	Overall lead	54, 100-46 vs. PVAMU
]	Margin of victory	48, 100-52 vs. PVAMU
]	Margin of defeat	17, 64-81 at Utah
]	Lead lost in defeat	13, 21-8 vs. Wichita State
1	Overall deficit	23, 52-75 at Utah
	Deficit overcome in victory	14, 14-28 vs. Saint Mary's
1		

CAREER				
Po	Points			
Rk	Name, Years			
1	Jimmer Fredette, 2007-11			
0	Denny Ainge 1077 01			

Rk	Name, Years	Pts
1	Jimmer Fredette, 2007-11	2,599
2	Danny Ainge, 1977-81	2,467
3	Michael Smith, 1983-84, 86-89	2,319
4	Devin Durrant, 1978-80, 82-84	2,285
5	Russell Larson, 1991-95	1,885
6	Fred Roberts, 1978-82	1,841
7	Jeff Chatman, 1984-88	1,824
8	Tyler Haws, 2009-10, 12-present	1,765
9	Mekeli Wesley, 1997-01	1,740
10	Mark Bigelow, 1998-99, 01-04	1,715
11	Brandon Davies, 2009-13	1,680
12	Ken Roberts, 1990-91, 93-96	1,652
13	Lee Cummard, 2005-09	1,569
14	Jonathan Tavernari, 2006-10	1,519
15	Kresimir Cosic, 1970-73	1,513
16	Joe Nelson, 1947-50	1,494
17	Jay Cheesman, 1973-77	1,408
18	Roland Minson, 1948-51	1,407
19	Andy Toolson, 1984-85, 87-90	1,388
20	Trent Plaisted, 2004-08	1,372
21	Marty Haws, 1986-90	1,337
22	Dick Nemelka, 1963-66	1,299
23	Alan Taylor, 1976-80	1,284
24	Jackson Emery, 2005-06, 08-11	1,235
25	Doug Richards, 1971-74	1,218
26	Gary Trost, 1987-88, 90-93	1,205
27	Eldon Brinley, 1927-31	1,195
28	Noah Hartsock, 2008-12	1,191
29	Joe Richey, 1950-53	1,177
30	Randy Reid, 1992-96	1,170
31	Kari Liimo, 1966-69	1,156
32	Elwood Romney, 1929-33	1,150
33	Doug Howard, 1967-70	1,143
34	Mel Hutchins, 1947-48, 49-51	1,141
35	Travis Hansen, 2000-03	1,137
36	Steve Schreiner, 1988-91	1,128
37	John Fairchild, 1963-65	1,109
38	Gary Earnest, 1958-61	1,108
39	Terrell Lyday, 1999-01	1,105
40	Mark Handy, 1973-77	1,098
41	Bruce Burton, 1960-63	1,089
42	Keena Young, 2004-07	1,068
43	Matt Carlino, 2011-present	1,065
44	Scott Runia, 1976-80	1,051
45	Bernie Fryer, 1970-72	1,030
46	Dave Eastis, 1958-61	1,015

Free Throws Made

Rk	Name, Years	FT
1_	Jimmer Fredette, 2007-11	627
2	Devin Durrant, 1978-80, 82-84	621
3	Russell Larson, 1991-95	541
4	Ken Roberts, 1990-91, 93-96	511
5	Mekeli Wesley, 1997-01	509
6	Danny Ainge, 1977-81	493
7	Tyler Haws, 2009-10, 12-present	469
8	Fred Roberts, 1978-82	467
9	Brandon Davies, 2009-13	456
10	Michael Smith, 1983-84, 86-89	431
11	Mark Bigelow, 1998-99, 01-04	414
12	Joe Nelson, 1947-50	390
13	Kresimir Cosic, 1970-73	381
14	Gary Trost, 1987-88, 90-93	359
15	Trent Plaisted, 2004-08	346

Points Per Game

0.92
0.91
19.5
19.2
19.0
8.73
8.70
18.6
6.74
6.65
0. 19 19 8. 8. 6.

Free Throw Percentage*

Rk	Name, Years	FT	FTA	Pct	
1	Tyler Haws, 2009-10, 12-present	469	531	.883	
2	Jimmer Fredette, 2007-11	627	711	.882	
3	Michael Smith, 1983-84, 86-89	431	491	.878	
4	Lee Cummard, 2005-09	294	349	.842	
5	Randy Reid, 1992-96	338	407	.830	
6	Brian Taylor, 1982-84, 86-88	229	277	.827	
7	Gary Batchelor, 1960-63	251	304	.826	
8	Noah Hartsock, 2008-12	230	281	.819	
9	Danny Ainge, 1977-81	493	604	.816	
10	Doug Howard, 1967-70	287	353	.813	
*M	*Minimum 200 FT Made				

3-Point Field Goals Made

Rk Name, Years	
1 Jimmer Fredette, 2007-11	296
2 Jonathan Tavernari, 2006-10	265
3 Jackson Emery, 2005-06, 08-11	230
4 Mark Bigelow, 1998-99, 01-04	213
5 Mike Rose, 2003-07	163
6 Lee Cummard, 2005-09	153
7 Andy Toolson, 1984-85, 87-90	141
8 Matt Carlino, 2011-present	135
9 Nick Sanderson, 1991-93	129
10 Terrell Lyday, 1999-01	127
11 Mark Heslop, 1988-92	126
12 Michael Smith, 1983-84, 86-89	116
13 Randy Reid, 1992-96	114
14 Austin Ainge, 2003-07	113
15 Nathan Call, 1986-88, 90-92	110
16 Jimmy Balderson, 2001-02, 04-07	109
17 Todd Christensen, 1995-96, 98-00	104
18 Brock Zylstra, 2009-13	102
Tyler Haws, 09-10, 12-present	102
20 Robbie Reid, 1993-95	96
21 Mekeli Wesley, 1997-01	91

3-Point Field Goal Attempts

Rk	Name, Years	3FG/
1	Jimmer Fredette, 2007-11	752
2	Jonathan Tavernari, 2006-10	698
3		60
4	Mark Bigelow, 1998-99, 01-04	559
5	Matt Carlino, 2011-present	408
6	Mike Rose, 2003-07	38
7	Lee Cummard, 2005-09	355
	Randy Reid, 1992-96	355
9	Nick Sanderson, 1991-93	350
10	Andy Toolson, 1984-85, 87-90	323
11	Terrell Lyday, 1999-01	32
12	Jimmy Balderson, 2001-02, 04-07	294

Assists

Rk	Name, Years	G	Ast	Avg
1	Matt Montague, 1996-97, 99-02	122	570	4.7
2	Danny Ainge, 1977-81	118	539	4.6
3	Nathan Call, 1986-88, 90-92	129	528	4.1
4	Jimmer Fredette, 2007-11	139	515	3.7
5	Marty Haws, 1986-90	123	502	4.1
6	Randy Reid, 1992-96	125	458	3.7
7	Scott Runia, 1976-80	110	405	3.7
8	Matt Carlino, 2011-present	87	407	4.7
9	Lee Cummard, 2005-09	131	372	2.8
10	Austin Ainge, 2003-07	101	355	3.5
11	Fred Roberts, 1978-82	119	341	2.9
12	Brian Taylor, 1982-84, 86-88	118	330	2.8
13	Steve Craig, 1975-76, 78-81	112	329	2.9
14	Michael Smith, 1983-84, 86-89	122	317	2.6
15	Jackson Emery, 2005-06, 08-11	133	312	2.3
16	Scott Sinek, 1981-85	115	311	2.7
17	Marty Perry, 1982-85	85	299	3.5

Assists Per Game*

Rk	Name, Years	G	Ast	Avg
1	Matt Carlino, 2011-present	87	407	4.678
2	Matt Montague, 1996-97, 99-02	122	570	4.672
3	Danny Ainge, 1977-81	118	539	4.6
4	Nathan Call, 1986-88, 90-92	129	528	4.09
5	Marty Haws, 1986-90	123	502	4.08

Rk	Name, Years	G	Stl	Avg
1	Jackson Emery, 2005-06, 08-11	133	249	1.9
2	Danny Ainge, 1977-81	118	195	1.7
3	Marty Haws, 1986-90	123	182	1.5
4	Jimmer Fredette, 2007-11	139	167	1.2
5	Jonathan Tavernari, 2006-10	132	165	1.3
6	Matt Carlino, 2011-present	87	145	1.7
7	Scott Sinek, 1981-85	115	140	1.2
8	Nathan Call, 1986-88, 90-92	129	138	1.1
9	Brandon Davies, 2009-13	135	132	1.0
10	Russell Larson, 1991-95	129	131	1.0
11	Lee Cummard, 2005-09	131	129	1.0
12	Matt Montague, 1996-97, 99-02	122	124	1.0
13	Randy Reid, 1992-96	125	118	0.9
14	Mark Bigelow, 1998-99, 01-04	120	116	1.0
15	Ken Roberts, 1990-91, 93-96	126	104	0.8
16	Justin Weidauer, 1991-92, 95-98	85	102	1.2
17	Terrell Lyday, 1999-01	66	99	1.5
18	Mekeli Wesley, 1997-01	115	97	0.8
19	Charles Abouo, 2008-12	141	96	0.7
20	Robbie Reid, 1993-95	64	94	1.5
21	Tyler Haws, 2009-10, 12-preser	nt 95	94	1.0

Steals Per Game*

Rk	Name, Years	G	StI	Avg
1	Jackson Emery, 2005-06, 08-11	133	249	1.87
2	Matt Carlino, 2011-present	87	148	1.701
3	Danny Ainge, 1977-81	118	195	1.652
4	Terrell Lyday, 1999-01	66	99	1.50
5	Mike Hall, 2003-05	60	89	1.48
6	Marty Haws, 1986-90	123	182	1.48
7	Robbie Reid, 1993-95	64	94	1.47
8	Rafael Araujo, 2002-04	62	88	1.42
9	Jonathan Tavernari, 2006-10	132	165	1.25
10	Brett Applegate, 1982-84	60	74	1.23
11	Scott Sinek, 1981-85	115	140	1.22
12	Jimmer Fredette, 2007-11	139	167	1.20
13	Justin Weidauer, 1991-92, 95-98	85	102	1.20
14	Michael Vranes, 1996-97, 98-00	63	71	1.13
15	Nathan Call, 1986-88, 90-92	129	138	1.07
16	Kevin Woodberry, 2002-04	62	65	1.05
17	Kevin Santiago, 1988-90	59	61	1.03
18	Matt Montague, 1996-97, 99-02	122	124	1.02
19	Russell Larson, 1991-95	129	131	1.02
20	Tyler Haws, 2009-10, 12-13	95	94	0.999

Blocks

Rk	Name, Years	G	Blk	Avg
1	Greg Kite, 1979-83	112	208	1.9
2	Noah Hartsock, 2008-12	134	177	1.3
3	Shawn Bradley , 1990-91	34	177	5.2
4	Russell Larson, 1991-95	129	166	1.3
5	Brandon Davies , 2009-13	135	123	0.9
6	Alan Taylor , 1976-80	110	119	1.1
7	Trent Plaisted , 2004-08	103	107	1.0
8	Jeff Chatman , 1984-88	122	107	0.9
9	Lee Cummard , 2005-09	131	106	0.8
10	Chris Miles , 2004-05, 07-10	131	89	0.7
11	Jim Usevitch , 1982-84, 86-88	107	84	0.8
12	Mekeli Wesley , 1997-01	115	82	0.7
13	Fred Roberts , 1978-82	119	75	0.6
14	Eric Nielsen , 1996-97, 99-02	122	74	0.6
15	Ken Roberts , 1990-91, 93-96	126	73	0.6
16	Nate Austin, 2011-present	97	64	0.7
17	Alan Pollard , 1984-86	60	62	1.0
18	Jared Miller 1990-93	88	60	0.7

Most 20-Point Games

Rk	Name, Years	#
1	Michael Smith, 1983-84, 86-89	67
2	Danny Ainge, 1977-81	65
3	Jimmer Fredette, 2007-11	63
4	Devin Durrant, 1978-80, 82-84	57
5	Tyler Haws, 2009-10, 12-present	45
6	Kresimir Cosic, 1970-73	38
7	Jeff Chatman, 1984-88	36
8	Russell Larson, 1991-95	34
9	Fred Roberts, 1978-82	33
10	Ken Roberts, 1990-91, 93-96	31
11	John Fairchild, 1963-65	30
	Mekeli Wesley, 1997-01	30

Consecutive 20-Point Games

Rk	Name, Years	Pt
1	Jimmer Fredette, 1/5/11 to 3/24/11	2:
2	Danny Ainge, 12/19/80 to 1/24/81	1:
	Michael Smith, 12/17/88 to 2/2/89	13
4	Devin Durrant, 12/28/83 to 2/8/84	1
5	Michael Smith, 2/9/89 to 3/10/89	1
	Tyler Haws, 3/2/13 to 11/25/13	1
7	Timo Saarelainen, 1/17/85 to 2/9/85	
	Michael Smith, 3/11/88 to 12/9/88	
9	Devin Durrant, 11/26/83 to 12/21/83	
	Devin Durrant, 2/25/84 to 3/17/84	
	Jimmer Fredette, 3/11/10 to 11/20/10	
	Tyler Haws, 12/29/12 to 1/19/13	
	Russell Larson, 12/6/94 to 12/30/94	
14	Devin Durrant, 1/14/83 to 1/27/83	
	Jimmer Fredette, 12/8/10 to 12/30/10	
	Tyler Haws, 11/9/12 to 11/24/12	
	Kenneth Roberts, 2/15/96 to 3/7/96	

Most 30-Point Games

Rk	Name, Years	#
1	Jimmer Fredette, 2007-11	24
2	Michael Smith, 1983-84, 86-89	17
	Devin Durrant, 1978-80, 82-84	17
4	Danny Ainge, 1977-81	12
5	Kresimir Cosic, 1970-73	10
	Tyler Haws, 2009-10, 12-present	10
7	Dick Nemelka, 1963-66	8
8	John Fairchild, 1963-65	7
9	Timo Saarelainen, 1980-85	5
10	Russell Larson, 1991-95	4
	Ken Roberts, 1990-91, 93-96	4
	Mekeli Wesley, 1997-01	4

Consecutive Games in Double Figures

Rk Name, Years	Pts
1 Danny Ainge, 12/13/77 to 3/21/81	112
2 Michael Smith, 1/10/87 to 3/10/89	77
3 Devin Durrant, 11/26/82 to 2/16/84	51
4 Jeff Chatman, 1/24/87 to 3/19/88	44
Russell Larson, 12/10/93 to 1/9/95	44
6 Jimmer Fredette, 3/6/10 to 3/24/11	42
7 Tyler Haws, 1/26/13 to present	39
8 Bernie Fryer, 12/4/70 to 12/22/71	37
9 John Fairchild, 2/22/64 to 3/14/65	33
10 Dave Eastis, 12/4/59 to 12/20/60	32
11 Kresimir Cosic, 2/26/71 to 3/3/72	30

FRESHMAN RECORDS Points Per Game

Rk	Name, Years	G	Pts	Avg
1	Danny Ainge, 1977-78	30	632	21.1
2	Mark Bigelow, 1998-99	28	419	15.0
3	Shawn Bradley, 1990-91	34	503	14.8
4	Fred Roberts, 1978-79	28	399	14.3
5	Trent Plaisted, 2005-06	29	394	13.59
6	Mekeli Wesley, 1997-98	30	406	13.53
7	Devin Durrant, 1978-79	28	370	13.2
8	Eric Mika, 2013-14	24	312	13.0
9	Matt Carlino, 2011-12	25	305	12.2
10	Tyler Haws, 2009-10	35	397	11.3

Rebounds Per Game

Rk	Name, Years	G	Pts	Avg
1	Mark Handy, 1973-74	26	227	8.7
2	Shawn Bradley, 1990-91	34	262	7.7
3	Trent Plaisted, 2005-06	29	199	6.9
4	Fred Roberts, 1978-79	28	191	6.821
5	Eric Mika, 2013-14	24	163	6.792
6	Alan Pollard, 1984-85	29	189	6.5
7	Mark Bigelow, 1998-99	28	175	6.3
8	Danny Ainge, 1977-78	30	173	5.8
9	Michael Smith, 1983-84	29	153	5.3
10	Devin Durrant, 1978-79	28	146	5.2

Offensive Rebounds

Rk	Name, Years	G	OReb	Avg
1	Shawn Bradley, 1990-91	34	79	2.3
2	Eric Mika, 2013-14	24	72	3.0
3	Trent Plaisted, 2005-06	29	70	2.4
4	Kyle Collinsworth, 2010-11	36	55	1.5
	Mekeli Wesley, 1997-98	30	55	1.8
6	Nate Austin, 2011-12	35	53	1.5
7	Nathan Cooper, 1995-96	28	50	1.8
	Jared Jensen, 2001-02	30	50	1.7
9	Tyler Haws, 2009-10	35	49	1.4
10	Chris Collinsworth, 2007-08	35	47	1.3

Field Goal Percentage

Rk	Name, Years	FG	FGA	Pct
1	Jared Jensen, 2001-02	88	149	.591
2	Eric Mika, 2013-14	116	212	.547
3	Fred Roberts, 1978-79	158	291	.543
4	Nate Austin, 2011-12	58	107	.542
5	Russell Larson, 1991-92	101	187	.5401
6	Devin Durrant, 1978-79	142	263	.5399
7	Brandon Davies, 2009-10	69	128	.539
8	Trent Plaisted, 2005-06	144	276	.522
9	Shawn Bradley, 1990-91	187	361	.518
10	Eric Nielsen, 1996-97	81	157	.516

Double-Figure Scoring Games

Rk	Name, Years	#
1	Danny Ainge, 1977-78	29
2	Trent Plaisted, 2005-06	25
3	Shawn Bradley, 1990-91	24
4	Mark Bigelow, 1998-99	23
5	Tyler Haws, 2009-10	21
	Eric Mika, 2013-14	21
6	Mekeli Wesley, 1997-98	20
8	Devin Durrant, 1978-79	19
9	Fred Roberts, 1978-79	18
10	Michael Vranes, 1998-99	16
11	Matt Carlino, 2011-12	15

Consecutive Games in Double Figures

Rk	Name, Years	#
1	Danny Ainge, 12/13/77 to 3/4/78	24
2	Eric Mika, 11/11/13 to 1/28/14	17
3	Trent Plaisted, 1/18/06 to 3/15/06	15
4	Mekeli Wesley, 1/31/98 to 3/3/98	10
5	Mark Bigelow, 11/28/98 to 12/22/98	8
	Devin Durrant, 1/4/79 to 2/3/79	8
5		3

BYU BASKETBALL									NOTES
SEASON		6 Brandon Davies, 2012-13			255	16 Jimmer Fredette, 2008-09	33	135 4.1	11 John Fairchild. 1964-65
Points		7 Jimmer Fredette, 2009-10			251	17 Danny Ainge, 1979-80	29	132 4.6	Michael Smith, 1986-87
		8 Ken Roberts, 1995-96			230	18 Marty Haws, 1987-88		131 4.1	13 Russell Larson, 1994-95 1
	G Pts Avg 37 1,068 28.9	9 Mekeli Wesley, 2000-01 Bernie Fryer, 1970-71			222 222	Matt Montague, 1996-97 20 Kyle Collinsworth, 2013-14		131 5.0 128 4.5	
	31 866 27.9	11 Russell Larson, 1993-94			221			120 7.0	16 Russell Larson, 1993-94
	32 782 24.4	12 Fred Roberts, 1980-81			220	Matt Carlino, 2013-14	26	121 4.	
	36 780 21.7	13 Gary Trost, 1992-93			218				18 Jeff Chatman, 1987-88 1- Fred Roberts, 1980-81 1-
	29 765 26.4 34 751 22.1	14 John Benson, 1956-57 15 Tyler Haws, 2012-13			212 211	Assists Per Game*			Ken Roberts, 1995-96
	32 679 21.2	16 Brandon Davies, 2011-12			210	Rk Name, Years	G	Ast Avg	Dick Nemelka, 1965-66
	29 662 22.8	17 Kresimir Cosic, 1971-72			207	1 Matt Montague, 2001-02		217 7.2	
	32 643 20.1	18 John Fairchild, 1964-65			206	2 Nathan Call, 1991-92		204 6.4	Most 30-Point Games
	29 639 22.0 32 637 19.9	19 Travis Hansen, 2002-03 20 Roland Minson, 1950-51			204 203	3 Danny Ainge, 1977-78 4 Marty Haws, 1988-89		158 5.3 149 5.14	Rk Name, Years
	36 637 17.7	20 11010110 1011115011, 1930-31				4 Marty Haws, 1988-89 5 Randy Reid, 1995-96		149 5.12	1 Jimmer Fredette, 2010-11 1
	30 632 21.1	Tyler Haws, 2013-14			200	6 Matt Montague, 1996-97		131 5.03	2 Devin Durrant, 1983-84 1.
	32 623 19.5					7 Kyle Collinsworth, 2013-14		128 4.92	3 Michael Smith, 1988-89 1 4 Jimmer Fredette, 2009-10
	37 619 16.7 32 603 18.8	Free Throw Percentage*				8 Robbie Reid, 1994-95		157 4.9	5 Dick Nemelka, 1965-66
	28 602 21.5	Rk Name, Years	FT	FTA	Pct	9 Scott Runia, 1977-78 10 Nathan Call, 1990-91		145 4.83 164 4.83	Tyler Haws, 2013-14
	25 599 24.0	1 Michael Smith, 1988-89	160	173	.925	11 Matt Carlino, 2012-13		171 4.75	7 Danny Ainge, 1980-81
	34 590 17.4	2 Tyler Haws, 2009-10	110	120	.917	12 Brian Taylor, 1987-88		151 4.72	8 Timo Saarelainen, 1984-85 Kresimir Cosic, 1972-73
20 Tyler Haws, 2013-14	24 588 24.5	3 Michael Smith, 1986-87	103	114	.904	13 Jimmer Fredette, 2009-10		159 4.67	10. Kroeimir Coeic 1071 72
Points Per Game*		4 Jimmer Fredette, 2010-11 5 Jimmer Fredette, 2009-10	252 224	282 251	.894 .892	14 Matt Carlino, 2013-14 15 Matt Carlino, 2011-12		121 4.65 115 4.60	John Fairchild, 1964-65
i omici ei Game		6 Tyler Haws, 2012-13	185		.8770	16 Danny Ainge, 1979-80		132 4.50	Michael Smith, 1986-87
•	G Pts Avg	7 Gary Batchelor, 1962-63	104	119 .	.8739	17 Luiz Lemes, 2003-04	30	136 4.53	13 Tyler Haws, 2012-13 Russell Larson, 1993-94
	37 1,068 28.9	8 Lee Cummard, 2008-09	122	140	.871	18 Danny Ainge, 1978-79		122 4.52	John Fairchild, 1963-64
	31 866 27.9 29 765 26.4	 9 Tyler Haws, 2013-14 10 Danny Ainge, 1977-78 	174 146	200 169	.870 .864	19 Austin Ainge, 2006-07 20 Jimmer Fredette, 2010-11		150 4.4 ⁻ 160 4.3 ²	Danny Ainge, 1979-80
	24 588 24.5	*Minimum 100 FT Made	190	100	.004	*Minimum 20 Games Played	JI.	100 4.32	Bruce Burton, 1962-63
5 Danny Ainge, 1980-81	32 782 24.4					-			Paul Ruffner, 1969-70
	25 599 24.0	Offensive Rebounds				Steals			SINGLE GAME
	29 662 22.8 26 581 22.4	Dk Nama Vaara	•	OReb	Av	Rk Name, Years	G	Sti Avg	Points
	26 581 22.4 34 751 22.1	Rk Name, Years 1 Rafael Araujo , 2002-03	G 32	OKeb 91	AVG 2.8	1 Jackson Emery, 2010-11		50 AV 101 2.7	Dir Nama Vaara
	29 639 22.0	2 Jared Miller , 1992-93	34	90	2.6	2 Jackson Emery, 2009-10	35	91 2.6	Rk Name, Years Jimmer Fredette (Sr.) vs. New Mexico, 03/11/2011 5.
	36 780 21.7	3 Ken Roberts , 1994-95	32	89	2.8	3 Marty Haws, 1989-90		66 2.2	2 Jimmer Fredette (Jr.) at Arizona. 12/28/2009 4
	28 602 21.5	4 Rafael Araujo, 2003-04	30	87	2.9	4 Matt Carlino, 2012-13		64 1.8	3 Tyler Haws (Jr.) at Portland, 1/23/14 4
	32 679 21.2 30 632 21.1	5 Russell Larson , 1993-94 Trent Plaisted , 2006-07	32 34	84 84	2.6 2.5	5 Terrell Lyday, 1999-00 6 Robbie Reid, 1994-95		62 1.9 61 1.9	4 JIIIIII TI TEUELLE (31.) al Olari, 01/11/2011 4
	25 507 20.28	7 Steve Schreiner , 1990-91	34	81	2.4	7 Danny Ainge, 1977-78		60 2.0	Bob Skousen (Jr.) vs. UCLA, 12/02/1961 4 6 Jimmer Fredette (Jr.) vs. TCU, 03/11/2010 4
*Minimum 20 Games Played		8 Shawn Bradley , 1990-91	34	79	2.3	8 Brandon Davies, 2011-12		51 1.5	
		Brandon Davies , 2011-12	35	79	2.3	Brett Applegate, 1983-84		51 1.6	8 Jimmer Fredette (Sr.) vs. San Diego State, 01/26/2011 4
3-Point Field Goal Percentage	*	Keena Young , 2006-07	34	79	2.3	10 Lee Cummard, 2006-07 Jonathan Tavernari, 2009-10		50 1.5 50 1.4	9 Jimmer Fredette (Sr.) at Colorado State, 01/22/2011 4:
Rk Name, Years	FG FGA Pct	11 Gary Trost , 1992-93 12 Nate Austin, 2012-13	34 36	78 77	2.3 2.1	Jimmer Fredette, 2008-09		50 1.5	
	45 85 .529	13 Gary Trost , 1991-92	31	76	2.5	13 Jonathan Tavernari, 2008-09		49 1.5	
2 Andy Toolson, 1989-90	74 151 .490	14 Trent Plaisted, 2007-08	35	75	2.1	Jimmer Fredette, 2010-11		49 1.3	John Fairchild (Sr.) vs. Arizona, 02/26/1965 4
	53 110 .482	15 Brandon Davies , 2012-13	36	74	2.1	15 Brandon Davies, 2012-13 Jonathan Tavernari, 2007-08		48 1.3 48 1.4	many name (on) to distra, 1172 if 1000
	56 117 .479 60 127 .472	16 Ken Roberts , 1993-94 17 Charles Abouo , 2011-12	32 35	73 72	2.3 2.1	Marty Haws, 1988-89		48 1.7	Dick Nemelka (Sr.) vs. St. Bonaventure, 12/29/1965 4
	61 131 .466	Noah Hartsock , 2010-11	37	72	1.9	Matt Carlino, 2013-14		48 1.8	Field Goal Percentage*
	58 127 .457	Eric Mika, 2013-14		72	3.0	19 Mike Hall, 2004-05		47 1.6	-
	34 76 .447	20 Nate Austin, 2013-14		71	2.7	Jackson Emery, 2008-09 21 Russell Larson, 1993-94		47 1.4	
	77 175 .440 40 92 .435	21 Ken Roberts , 1995-96 Russell Larson , 1994-95	28 32	70 70	2.5 2.2	21 Russell Larson, 1993-94	32	46 1.4	1 Kresimir Cosic (So.) vs. Arizona, 02/26/1971 12 12 1.00 2 Lee Cummard (Sr.) at Weber State, 12/03/08 12 13 .92
	49 113 .434	Trent Plaisted, 2005-06	29	70	2.4	Kyle Collinsworth, 2013-14	26	44 1.	
	85 197 .431	•••							Mekeli Wesley (Sr.) vs. New Mexico, 02/11/7811 12 .91
	56 132 .4242	Kyle Collinsworth, 2013-14	26	64	2.5	Steals Per Game*			Scott Runia (So.) vs. Wyoming, 02/11/78 11 12 .91
	36 85 .4235 65 154 .4220								
*Minimum 30 3FG Made						Rk Name. Years	G	Stl Avr	6 Jay Cheesman (So.) vs. Northeast Louisiana 10 11 .90
	101 11220	Offensive Rebounds Per G	ame*			Rk Name, Years 1 Jackson Emery, 2010-11		Sti Av g	
	00 101 1120	Offensive Rebounds Per G	iame* G	OReb	Avg	1 Jackson Emery, 2010-11 2 Jackson Emery, 2009-10	37 35	101 2.7 91 2.6	6 Jay Cheesman (So.) vs. Northeast Louisiana 10 11 .90: 7 Eric Milica (Fr.) vs. Mount St. Mary's, 11/15/13 9 10 .90 11 others 9 10 .90: *Minimum 10 Field Goal Attempts
Free Throws Made	00 101 11220	Rk Name, Years 1 Ron Selleaze, 1997-98	G 21	66	3.1	1 Jackson Emery, 2010-11 2 Jackson Emery, 2009-10 3 Marty Haws, 1989-90	37 35 30	101 2.7 91 2.6 66 2.2	6 Jay Cheesman (So.) vs. Northeast Louisiana 10 11 90: 7 Eric Mika (Fr.) vs. Mount St. Marys, 11/15/13 9 10 90 11 others 9 10 90: *Minimum 10 Field Goal Attempts
		Rk Name, Years 1 Ron Selleaze, 1997-98 2 Eric Mika, 2013-14	G 21 24	66 72	3.1 3.0	1 Jackson Emery, 2010-11 2 Jackson Emery, 2009-10	37 35 30 30	101 2.7 91 2.6	6 Jay Cheesman (So.) vs. Northeast Louisiana 10 11 .90 7 Eric Mika (Fr.) vs. Mount St. Mary's, 11/15/13 9 10 .90 11 others 9 10 .90 *Minimum 10 Field Goal Attempts
Free Throws Made Rk Name, Years 1 Jimmer Fredette, 2010-11	FT 252	Rk Name, Years 1 Ron Selleaze, 1997-98	G 21	66	3.1	1 Jackson Emery, 2010-11 2 Jackson Emery, 2009-10 3 Marty Haws, 1989-90 4 Danny Ainge, 1977-78 5 Robbie Reid, 1994-95 6 Terrell Lyday, 1999-00	37 35 30 30 32 33	101 2.7 91 2.6 66 2.2 60 2.0 61 1.906 62 1.87	6 Jay Cheesman (So.) vs. Northeast Louisiana 10 11 .90: 7 Eric Milica (Fr.) vs. Mount St. Mary's, 11/15/13 9 10 .90: 11 others 9 10 .90: *Minimum 10 Field Goal Attempts Field Goals Made Rk. Name, Years
Rk Name, Years 1 Jimmer Fredette, 2010-11 2 Devin Durrant, 1983-84	FT 252 242	Rk Name, Years 1 Ron Selleaze, 1997-98 2 Eric Mika, 2013-14 3 Rafael Araujo, 2003-04 4 Rafael Araujo, 2002-03 5 Ken Roberts, 1994-95	G 21 24 30 32 32	66 72 87 91 89	3.1 3.0 2.90 2.84 2.78	1 Jackson Emery, 2010-11 2 Jackson Emery, 2009-10 3 Marty Haws, 1989-90 4 Danny Ainge, 1977-78 5 Robbie Reid, 1994-95 6 Terrell Lyday, 1999-00 7 Matt Carlino, 2013-14	37 35 30 30 32 33 26	101 2.6 91 2.6 66 2.2 60 2.0 61 1.906 62 1.879 48 1.846	6 Jay Cheesman (So.) vs. Northeast Louisiana 10 11 90: 7 Eric Mika (Fr.) vs. Mount St. Marys, 11/15/13 9 10 90 11 others 9 10 90: *Minimum 10 Field Goal Attempts Field Goals Made Rk. Name, Years 1 Jimmer Fredette (Sr.) vs. New Mexico, 03/11/2011 2:
Rk Name, Years 1 Jimmer Fredette, 2010-11 2 Devin Durrant, 1983-84 3 Jimmer Fredette, 2009-10	FT 252 242 224	Rk Name, Years 1 Ron Selleaze, 1997-98 2 Eric Mika, 2013-14 3 Rafael Araujo, 2003-04 4 Rafael Araujo, 2002-03 5 Ken Roberts, 1994-95 6 Nate Austin, 2013-14	G 21 24 30 32 32 26	66 72 87 91 89 71	3.1 3.0 2.90 2.84 2.78 2.73	1 Jackson Emery, 2010-11 2 Jackson Emery, 2009-10 3 Marty Haws, 1989-90 4 Danny Ainge, 1977-78 5 Robbie Reid, 1994-95 6 Terrell Lyday, 1999-00 7 Matt Carlino, 2013-14 8 Matt Carlino, 2012-13	37 35 30 30 32 33 26 36	101 2.0 91 2.6 66 2.2 60 2.0 61 1.90 62 1.87 48 1.84 64 1.80	6 Jay Cheesman (So.) vs. Northeast Louisiana 10 11 90: 7 Eric Miller (Fr.) vs. Mount St. Maryls, 11/15/13 9 10 90 11 others 9 10 90 "Minimum 10 Field Goal Attempts Field Goals Made Rk Name, Years 1 Jimmer Fredette (Sr.) vs. New Mexico, 03/11/2011 2 2 Dave Eastis (Jr.) vs. New Mexico, 02/05/1960 2
Rk Name, Years 1 Jimmer Fredette, 2010-11 2 Devin Durrant, 1983-84 3 Jimmer Fredette, 2009-10 4 Devin Durrant, 1982-83	FT 2552 242 224 200	Rk Name, Years 1 Ron Selleaze, 1997-98 2 Eric Mika, 2013-14 3 Rafael Araujo, 2003-04 4 Rafael Araujo, 2002-03 5 Ken Roberts, 1994-95 6 Nate Austin, 2013-14 7 Justin Weidauer, 1996-97	21 24 30 32 32 26 34	66 72 87 91 89 71 90	3.1 3.0 2.90 2.84 2.78 2.73 2.64	1 Jackson Emery, 2010-11 2 Jackson Emery, 2009-10 3 Marty Haws, 1989-90 4 Danny Ainge, 1977-78 5 Robbie Reid, 1994-95 6 Terrell Lyday, 1999-00 7 Matt Carlino, 2013-14	37 35 30 30 32 33 26 36 27 26	101 2.0 91 2.6 66 2.2 60 2.0 61 1.90 62 1.87 48 1.84 64 1.80 46 1.70 44 1.69	6 Jay Cheesman (So.) vs. Northeast Louisiana 10 11 90: 7 Eric Milica (Fr.) vs. Mount St. Mary's, 11/15/13 9 10 90 11 others 9 10 90 *Minimum 10 Field Goal Attempts Field Goals Made Rk. Name, Years 1 Jimmer Fredette (Sr.) vs. New Mexico, 03/11/2011 2 2 Dave Eastis (Jr.) vs. New Mexico, 02/05/1960 2 3 Bob Skousen (Jr.) vs. UCLA, 12/02/1961 1:
Rk Name, Years 1 Jimmer Fredette, 2010-11 2 Devin Durrant, 1983-84 3 Jimmer Fredette, 2009-10	FT 252 242 224	Rk Name, Years 1 Ron Selleaze, 1997-98 2 Eric Mika, 2013-14 3 Rafael Araujo, 2003-04 4 Rafael Araujo, 2002-03 5 Ken Roberts, 1994-95 6 Nate Austin, 2013-14	21 24 30 32 32 26 34 32	66 72 87 91 89 71 90 84	3.1 3.0 2.90 2.84 2.78 2.73 2.64 2.63	1 Jackson Emery, 2010-11 2 Jackson Emery, 2009-10 3 Marty Haws, 1989-90 4 Danny Ainge, 1977-78 5 Robbie Reid, 1994-95 6 Terrell Lyday, 1999-00 7 Matt Carlino, 2013-14 8 Matt Carlino, 2012-13 9 Danny Ainge, 1978-79 10 Kyle Collinsworth, 2013-14 11 Marty Haws, 1988-89	37 35 30 30 32 33 26 36 27 26 29	101 2.1 91 2.6 66 2.2 60 2.0 61 1.90 62 1.87 48 1.84 64 1.80 46 1.70 44 1.69 48 1.65	6 Jay Cheesman (So.) vs. Northeast Louisiana 10 11 90: 7 Eric Miller (Fr.) vs. Mount St. Maryls, 11/15/13 9 10 90 11 others 9 10 90 *Minimum 10 Field Goal Attempts Field Goals Made Rk Name, Years 1 Jimmer Fredette (Sr.) vs. New Mexico, 03/11/2011 2 2 Dave Eastis (Jr.) vs. New Mexico, 02/05/1960 2 3 Bob Skousen (Jr.) vs. UCLA, 12/02/1961 1: 4 Dick Nemelka (Sr.) vs. Houston, 12/04/1965 1 5 Dick Nemelka (Sr.) vs. St. Boraventure, 12/29/1965 1
Rk Name, Years 1	FT 252 242 224 200 187 185 181	Rk Name, Years 1 Ron Selleaze, 1997-98 2 Eric Mika, 2013-14 3 Rafael Araujo, 2003-04 4 Rafael Araujo, 2002-03 5 Ken Roberts, 1994-95 6 Nate Austin, 2013-14 7 Justin Weidauer, 1996-97 8 Jared Miller, 1992-93 Pussell Larson, 1993-94 10 Ken Roberts, 1995-96	21 24 30 32 32 26 34 32 28	66 72 87 91 89 71 90 84 70 84	3.1 3.0 2.90 2.84 2.78 2.64 2.63 2.50 2.47	1 Jackson Emery, 2010-11 2 Jackson Emery, 2009-10 3 Marty Haws, 1989-90 4 Danny Ainge, 1977-78 5 Robbie Reid, 1994-95 6 Terrell Lyday, 1999-00 7 Matt Carlino, 2013-14 8 Matt Carlino, 2012-13 9 Danny Ainge, 1978-79 10 Kyle Collinsworth, 2013-14 11 Marty Haws, 1988-89 12 Brett Applegate, 1983-84	37 35 30 30 32 33 26 36 27 26 29 31	101 2.1 91 2.6 66 2.2 60 2.0 61 1.90 62 1.87 48 1.84 64 1.80 44 1.69 44 1.69 48 1.65 51 1.64	6 Jay Cheesman (So.) vs. Northeast Louisiana 10 11 90: 7 Eric Milka (Fr.) vs. Mount St. Mary's, 11/15/13 9 10 90 11 others 9 10 90 *Minimum 10 Field Goal Attempts Field Goals Made Rk Name, Years 1 Jimmer Fredette (Sr.) vs. New Mexico, 03/11/2011 2: 2 Dave Eastis (Jr.) vs. New Mexico, 02/05/1960 2: 3 Bob Skousen (Jr.) vs. UCLA, 12/02/1961 1: 4 Dick Nemelka (Sr.) vs. Houston, 12/04/1965 1: 5 Dick Nemelka (Sr.) vs. St. Bonaventure, 12/29/1965 1: Dick Nemelka (Sr.) vs. St. Bonaventure, 12/29/1965 1
Rk Name, Years 1	252 242 224 200 187 185 181	Rk Name, Years 1 Ron Selleaze, 1997-98 2 Eric Mika, 2013-14 3 Rafael Araujo, 2003-04 4 Rafael Araujo, 2002-03 5 Ken Roberts, 1994-95 6 Nate Austin, 2013-14 7 Justin Weidauer, 1996-97 8 Jared Miller, 1992-93 9 Russell Laron, 1993-94 10 Ken Roberts, 1995-96 11 Kyle Collinsworth, 2013-14	\$\begin{array}{c} \begin{array}{c} \begin{array}{c} 21 & 24 & 30 & 32 & 32 & 32 & 34 & 32 & 34 & 32 & 34 & 26 & 34 & 34 & 26 & 34 & 36 & 34 & 26 & 34 & 36 & 34 & 26 & 34 & 36 & 34 & 26 & 34 & 36 & 34 & 26 & 34 & 36 & 34 & 26 & 34 & 36 & 34 & 26 & 34 & 26 & 34 & 36 & 34 & 36 & 34 & 36 & 34 & 36 & 34 & 36 & 36	66 72 87 91 89 71 90 84 70 84 64	3.1 3.0 2.90 2.84 2.78 2.73 2.64 2.63 2.50 2.47 2.46	1 Jackson Emery, 2010-11 2 Jackson Emery, 2009-10 3 Marty Haws, 1989-90 4 Danny Ainge, 1977-78 5 Robbie Reid, 1994-95 6 Terrell Lyday, 1999-00 7 Matt Carlino, 2012-13 9 Danny Ainge, 1978-79 10 Kyle Collinsworth, 2013-14 11 Marty Haws, 1988-89 12 Brett Applegate, 1983-84 13 Milke Hall, 2004-05	37 35 30 30 32 33 26 36 27 26 29 31	101 2.6 91 2.6 66 2.2 60 2.0 61 1.90 62 1.87 48 1.80 46 1.70 44 1.69 48 1.65 51 1.64 47 1.56	6 Jay Cheesman (So.) vs. Northeast Louisiana 10 11 90: 7 Eric Milita (Fr.) vs. Mount St. Mary's, 11/15/13 9 10 90 11 others 9 10 90 11 others 11 others 12 Jammer Fredette (Sr.) vs. New Mexico, 03/11/2011 2 13 Jimmer Fredette (Sr.) vs. New Mexico, 03/11/2011 2 14 Dave Eastis (Jr.) vs. New Mexico, 02/05/1960 2 15 Dick Nemelka (Sr.) vs. Chouston, 12/04/1965 1 15 Dick Nemelka (Sr.) vs. St. Bonaventure, 12/29/1965 1 16 Dick Nemelka (Sr.) vs. Cornell, 12/30/1964 1 16 Timo Saarelainen (Sr.) vs. Lorenell, 11/30/1984 1
Rk Name, Years 1	FT 2552 242 224 200 187 185 181 179 175	Rk Name, Years 1 Ron Selleaze, 1997-98 2 Eric Mika, 2013-14 3 Rafael Araujo, 2003-04 4 Rafael Araujo, 2002-03 5 Ken Roberts, 1994-95 6 Nate Austin, 2013-14 7 Justin Weidauer, 1996-97 8 Jared Miller, 1992-93 9 Russell Larson, 1993-94 10 Ken Roberts, 1995-96 11 Kyle Collinsworth, 2013-14 12 Trent Plaisted, 2006-07	21 24 30 32 32 26 34 32 28	66 72 87 91 89 71 90 84 70 84 64	3.1 3.0 2.90 2.84 2.78 2.64 2.63 2.50 2.47	1 Jackson Emery, 2010-11 2 Jackson Emery, 2009-10 3 Marty Haws, 1989-90 4 Danny Ainge, 1977-78 5 Robbie Reid, 1994-95 6 Terrell Lyday, 1999-00 7 Matt Carlino, 2013-14 8 Matt Carlino, 2012-13 9 Danny Ainge, 1978-79 10 Kyle Collinsworth, 2013-14 11 Marty Haws, 1988-89 12 Brett Applegate, 1983-84 13 Mike Hall, 2004-05 14 Scott Sinek, 1984-85 15 Jimmer Fredette, 2008-09	37 35 30 30 32 33 26 36 27 26 29 31 30 27	101 2.3 91 2.6 66 2.2 660 2.6 60 2.6 61 1.99 62 1.87 64 1.80 64 1.80 64 1.70 44 1.69 48 1.65 51 1.64 47 1.56 50 1.51 50 1.51	6 Jay Cheesman (So,) vs. Northeast Louisiana 10 11 90 7 Eric Milka (Fr.) vs. Mount St. Maryls, 11/15/13 9 10 90 11 10 thers 9 10 90 10 90 11 Minimum 10 Field Goal Attempts Field Goals Made Rk Name, Years 1 Jimmer Fredette (Sr.) vs. New Mexico, 03/11/2011 2 2 2 Dave Eastis (Jr.) vs. New Mexico, 02/05/1960 2 3 Bob Skousen (Jr.) vs. UCLA, 12/02/1961 11 Dick Nemelka (Sr.) vs. Houston, 12/04/1965 1 5 Dick Nemelka (Sr.) vs. St. Doraventure, 12/29/1965 1 Dick Nemelka (Sr.) vs. St. Daraventure, 12/29/1965 1 Timo Saarelainen (Sr.) vs. La Salle, 11/30/1964 1 Michael Smith (Jr.) vs. La Salle, 11/30/1984 1 Michael Smith (Jr.) vs. La Salle, 11/29/1987 1
Rk Name, Years 1	252 242 224 200 187 185 181	Rk Name, Years 1 Ron Selleaze, 1997-98 2 Eric Mika, 2013-14 3 Rafael Araujo, 2003-04 4 Rafael Araujo, 2002-03 5 Ken Roberts, 1994-95 6 Nate Austin, 2013-14 7 Justin Weidauer, 1996-97 8 Jared Miller, 1992-93 9 Russell Laron, 1993-94 10 Ken Roberts, 1995-96 11 Kyle Collinsworth, 2013-14	\$\begin{array}{c} \begin{array}{c} \begin{array}{c} 21 & 24 & 30 & 32 & 32 & 32 & 34 & 32 & 34 & 32 & 34 & 26 & 34 & 34 & 26 & 34 & 36 & 34 & 26 & 34 & 36 & 34 & 26 & 34 & 36 & 34 & 26 & 34 & 36 & 34 & 26 & 34 & 36 & 34 & 26 & 34 & 36 & 34 & 26 & 34 & 26 & 34 & 36 & 34 & 36 & 34 & 36 & 34 & 36 & 34 & 36 & 36	66 72 87 91 89 71 90 84 70 84 64	3.1 3.0 2.90 2.84 2.78 2.73 2.64 2.63 2.50 2.47 2.46	1 Jackson Emery, 2010-11 2 Jackson Emery, 2009-10 3 Marty Haws, 1989-90 4 Danny Ainge, 1977-78 5 Robbie Reid, 1994-95 6 Terrell Lyday, 1999-00 7 Matt Carlino, 2012-13 9 Danny Ainge, 1978-79 10 Kyle Collinsworth, 2013-14 11 Marty Haws, 1988-89 12 Brett Applegate, 1983-84 13 Mike Hall, 2004-05 14 Scott Sinek, 1984-85 15 Jimmer Fredette, 2008-09 16 Jonathan Tavernari, 2008-09	37 35 30 30 32 33 26 36 27 26 29 31 30 27 33 33	101 2.6 91 2.6 66 2.2 66 2.2 61 1.90 62 1.87 48 1.84 64 1.80 64 1.70 44 1.65 55 1 1.64 47 1.56 47 1.56 49 1.48	6 Jay Cheesman (So.) vs. Northeast Louisiana 10 11 90: 7 Eric Milica (Fr.) vs. Mount St. Mary's, 11/15/13 9 10 90 11 others 9 10 90 **Minimum 10 Field Goal Attempts* Field Goals Made Rk. Name, Years 1 Jimmer Fredette (Sr.) vs. New Mexico, 03/11/2011 2 2 Dave Eastis (Jr.) vs. New Mexico, 02/05/1960 2 3 Bob Skousen (Jr.) vs. UCLA, 12/02/1961 1: 4 Dick Nemelka (Sr.) vs. Houston, 12/04/1965 1: 5 Dick Nemelka (Sr.) vs. St. Boraventure, 12/29/1965 1: Dick Nemelka (Sr.) vs. St. Boraventure, 12/29/1965 1: Timo Saarelainen (Sr.) vs. La Salle, 11/30/1984 1: Milchael Smith (Jr.) vs. La Salle, 11/30/1984 1: Milchael Smith (Jr.) vs. La Salle, 12/22/1967 1: Bob Quinney (Jr.) vs. Michigan State, 12/23/1967 1: Craig Raymond (Sr.) vs. Utah State, 12/23/1967 1:
Rk Name, Years 1. Jimmer Fredette, 2010-11 2. Devin Durrant, 1983-84 3. Jimmer Fredette, 2009-10 4. Devin Durrant, 1982-83 5. Ken Roberts, 1995-96 6. Tyler Haws, 2012-13 7. Russell Larson, 1993-94 Mekell Wesley, 2000-01 9. Timo Saarelainen, 1984-85 10. Brandon Davies, 2012-13 Tyler Haws, 2013-14 12. Fred Roberts, 1980-81	FT 252 242 224 200 187 185 181 179 175 174 171	Rk Name, Years 1 Ron Selleaze, 1997-98 2 Eric Mika, 2013-14 3 Rafael Araujo, 2003-04 4 Rafael Araujo, 2002-03 5 Ken Roberts, 1994-95 6 Nate Austin, 2013-14 7 Justin Weidauer, 1996-97 8 Jared Miller, 1992-93 9 Russell Larson, 1993-94 10 Ken Roberts, 1995-96 11 Kyle Collinsworth, 2013-14 12 Trent Plaisted, 2006-07	\$\begin{array}{c} \begin{array}{c} \begin{array}{c} 21 & 24 & 30 & 32 & 32 & 32 & 34 & 32 & 34 & 32 & 34 & 26 & 34 & 34 & 26 & 34 & 36 & 34 & 26 & 34 & 36 & 34 & 26 & 34 & 36 & 34 & 26 & 34 & 36 & 34 & 26 & 34 & 36 & 34 & 26 & 34 & 36 & 34 & 26 & 34 & 26 & 34 & 36 & 34 & 36 & 34 & 36 & 34 & 36 & 34 & 36 & 36	66 72 87 91 89 71 90 84 70 84 64	3.1 3.0 2.90 2.84 2.78 2.73 2.64 2.63 2.50 2.47 2.46	1 Jackson Emery, 2010-11 2 Jackson Emery, 2009-10 3 Marty Haws, 1989-90 4 Danny Ainge, 1977-78 5 Robbie Reid, 1994-95 6 Terrell Lyday, 1999-00 7 Matt Carlino, 2013-14 8 Matt Carlino, 2012-13 9 Danny Ainge, 1978-79 10 Kyle Collinsworth, 2013-14 11 Marty Haws, 1988-89 12 Brett Applegate, 1983-84 13 Mike Hall, 2004-05 14 Scott Sinek, 1984-85 15 Jimmer Fredette, 2008-09 16 Jonathan Tavermari, 2008-09 17 Danny Ainge, 1979-80	37 35 30 30 32 33 33 26 36 27 26 29 31 30 27 33 33 29	101 2.5 91 2.6 66 2.2 66 2.6 61 1.90 62 1.87 48 1.84 64 1.80 44 1.65 51 1.64 47 1.56 41 1.51 55 1.51 48 1.44 44 1.65 51 1.54 47 1.56 48 1.44 48 48 1.65 51 1.64 51 1.54 52 1.48 53 1.48 54 1.48 55 1.48 56 1.48 57 1.56 57	6 Jay Cheesman (So.) vs. Northeast Louisiana 10 11 90: 7 Eric Milica (Fr.) vs. Mount St. Mary's, 11/15/13 9 10 90 11 others 9 10 90 "Minimum 10 Field Goal Attempts Field Goals Made Rk Name, Years 1 Jimmer Fredette (Sr.) vs. New Mexico, 03/11/2011 2 2 Dave Eastis (Jr.) vs. New Mexico, 02/05/1960 2 3 Bob Skousen (Jr.) vs. UCLA, 12/02/1961 1: 4 Dick Nemelia (Sr.) vs. Houston, 12/04/1965 1: 5 Dick Nemelia (Sr.) vs. St. Boraventure, 12/29/1965 1: Dick Nemelia (Sr.) vs. St. Boraventure, 12/29/1965 1: Dick Nemelia (Sr.) vs. Louston, 12/04/1965 1: Timo Saarelainen (Sr.) vs. La Salle, 11/30/1964 1: Michael Smith (Jr.) vs. La Salle, 12/29/1987 1: Bob Quinney (Jr.) vs. Michigan State, 12/23/1963 1
Rk Name, Years 1	FT 252 242 224 200 187 185 181 179 175 174 177 170	Rk Name, Years 1. Ron Selleaze, 1997-98 2. Eric Mika, 2013-14 3. Rafael Araujo, 2003-04 4. Rafael Araujo, 2002-03 5. Ken Roberts, 1994-95 6. Nate Austin, 2013-14 7. Justin Weidauer, 1996-97 9. Jared Miller, 1992-93 9. Russell Larson, 1993-94 10. Ken Roberts, 1995-96 11. Kyle Collinsworth, 2013-14 12. Trent Plaisted, 2006-07 *Minimum 20 Games Played Assists	G 21 24 30 32 26 34 32 28 34 26 31	66 72 87 91 89 71 90 84 70 84 64 76	3.1 3.0 2.90 2.84 2.78 2.73 2.64 2.63 2.50 2.47 2.46 2.45	1 Jackson Emery, 2010-11 2 Jackson Emery, 2009-10 3 Marty Haws, 1989-90 4 Danny Ainge, 1977-78 5 Robbie Reid, 1994-95 6 Terrell Lyday, 1999-00 7 Matt Carlino, 2012-13 9 Danny Ainge, 1978-79 10 Kyle Collinsworth, 2013-14 11 Marty Haws, 1988-89 12 Brett Applegate, 1983-84 13 Mike Hall, 2004-05 14 Scott Sinek, 1984-85 15 Jimmer Fredette, 2008-09 16 Jonathan Tavernari, 2008-09	37 35 30 30 32 33 33 26 27 26 29 31 30 27 33 30 29 34	101 2.6 91 2.6 66 2.2 66 2.2 61 1.90 62 1.87 48 1.84 64 1.80 64 1.70 44 1.65 55 1 1.64 47 1.56 47 1.56 49 1.48	6 Jay Cheesman (So.) vs. Northeast Louisiana 10 11 90: 7 Eric Milica (Fr.) vs. Mount St. Mary's, 11/15/13 9 10 90 11 others 9 10 90 **Minimum 10 Field Goal Attempts* Field Goals Made Rk. Name, Years 1 Jimmer Fredette (Sr.) vs. New Mexico, 03/11/2011 2 2 Dave Eastis (Jr.) vs. New Mexico, 02/05/1960 2 3 Bob Skousen (Jr.) vs. UCLA, 12/02/1961 1: 4 Dick Nemelka (Sr.) vs. Houston, 12/04/1965 1: 5 Dick Nemelka (Sr.) vs. St. Boraventure, 12/29/1965 1: Dick Nemelka (Sr.) vs. St. Boraventure, 12/29/1965 1: Timo Saarelainen (Sr.) vs. La Salle, 11/30/1984 1: Milchael Smith (Jr.) vs. La Salle, 11/30/1984 1: Milchael Smith (Jr.) vs. La Salle, 12/22/1967 1: Bob Quinney (Jr.) vs. Michigan State, 12/23/1967 1: Craig Raymond (Sr.) vs. Utah State, 12/23/1967 1:
Rk Name, Years 1	FT 252 242 224 200 187 185 181 179 175 174 171 170 167	Rk Name, Years 1 Ron Selleaze, 1997-98 2 Eric Mika, 2013-14 3 Rafael Araujo, 2003-04 4 Rafael Araujo, 2002-03 5 Ken Roberts, 1994-95 6 Nate Austin, 2013-14 7 Justin Weidauer, 1996-97 8 Jared Miller, 1992-93 9 Russell Larson, 1993-94 10 Ken Roberts, 1995-96 11 Kyle Collinsworth, 2013-14 12 Trent Plaisted, 2006-07 *Minimum 20 Games Played Assists Rk Name, Years	G 21 24 30 32 32 26 34 32 28 34 26 31	66 72 87 91 89 71 90 84 70 84 64 76	3.1 3.0 2.90 2.84 2.78 2.64 2.63 2.50 2.47 2.46 2.45	1 Jackson Emery, 2010-11 2 Jackson Emery, 2009-10 3 Marty Haws, 1989-90 4 Danny Ainge, 1977-78 5 Robbie Reid, 1994-95 6 Terrell Lyday, 1999-00 7 Matt Carlino, 2013-14 8 Matt Carlino, 2012-13 9 Danny Ainge, 1978-79 10 Kyle Collinsworth, 2013-14 11 Marty Haws, 1988-89 12 Brett Applegate, 1983-84 13 Mike Hall, 2004-05 14 Scott Sinek, 1984-85 15 Jimmer Fredette, 2008-09 16 Jonathan Tavernari, 2008-09 17 Danny Ainge, 1979-80 18 Lee Cummard, 2006-07 19 Randy Reid, 1995-96 20 Brandon Davies, 2011-12	37 35 30 30 32 33 26 36 27 26 29 31 30 27 33 33 29 34 28	101 2.7 91 2.6 66 2.2 660 2.2 661 1.90 62 1.87 62 1.87 644 1.69 444 1.69 445 1.6 447 1.5 447 1.5 449 1.4 443 1.4 443 1.4 443 1.4 443 1.4 444 1.5 5 5 5 5 5 6 6 7 7 8 8 8 8 8 8 8 8 8 8 8 8 8 8 8 8	6 Jay Cheesman (So.) vs. Northeast Louisiana 10 11 90: 7 Eric Milica (Fr.) vs. Mount St. Mary's, 11/15/13 9 10 90 11 others 9 10 90 11 others *Minimum 10 Field Goal Attempts Field Goals Made Rk Name, Years 1 Jimmer Fredette (Sr.) vs. New Mexico, 03/11/2011 2 2 Dave Eastis (Jr.) vs. New Mexico, 02/05/1960 2 3 Bob Skousen (Jr.) vs. New Mexico, 02/05/1960 1 4 Dick Nemelka (Sr.) vs. Houston, 12/04/1965 1: 5 Dick Nemelka (Sr.) vs. St. Bonaventure, 12/29/1965 1 Dick Nemelka (Sr.) vs. St. Bonaventure, 12/29/1965 1 Timo Saarelainen (Sr.) vs. La Salle, 11/30/1984 1 Michael Smith (Jr.) vs. Michigan State, 12/23/1963 1 Craig Raymond (Sr.) vs. Li Shale, 10/106/1967 1 Tyler Haws (Jr.) at Portland, 01/23/14 1
Rk Name, Years 1	FT 252 242 224 200 187 185 181 179 175 174 177 170	Rk Name, Years 1	21 24 30 32 32 26 34 32 28 34 32 28 34 26 31	66 72 87 91 89 71 90 84 70 84 64 76	3.1 3.0 2.90 2.84 2.73 2.64 2.63 2.50 2.47 2.46 2.45	1 Jackson Emery, 2010-11 2 Jackson Emery, 2009-10 3 Marty Haws, 1989-90 4 Danny Ainge, 1977-78 5 Robbie Reid, 1994-95 6 Terrell Lyday, 1999-00 7 Matt Carlino, 2012-13 9 Danny Ainge, 1978-79 10 Kyle Collinsworth, 2013-14 11 Marty Haws, 1988-89 12 Brett Applegate, 1983-84 13 Mike Hall, 2004-05 14 Scott Sinek, 1984-85 15 Jimmer Fredette, 2008-09 16 Jonathan Tavermari, 2008-09 17 Danny Ainge, 1979-80 18 Lee Cummard, 2006-07 19 Randy Reid, 1995-96	37 35 30 30 32 33 26 36 27 26 29 31 30 27 33 33 29 34 28	101 2.0 91 2.6 66 2.2 660 2.6 61 1.90 64 1.80 64 1.80 64 1.80 64 1.70 64 1.50 64 1.50 64 1.50 64 1.50 64 1.50 64 1.50 64 1.50 64 1.50 64 1.50 64 1.50 65 1.50 65 1.50 65 1.50 65 1.40 64 1.48 64 1.50 65 1.50 65 1.50 65 1.40 64 1.48 64 1.50 65 1.50 65 1.50 65 1.40 64 1.48 64 1.48 64 1.50 65 1.50 65 1.50 65 1.50 65 1.40 64 1.48 64 1.48 64 1.48 64 1.50 65 1.50 65 1.50 65 1.50 65 1.40 65 1.40	6 Jay Cheesman (So.) vs. Northeast Louisiana 10 11 90: 7 Eric Miller (Fr.) vs. Mount St. Maryls, 11/15/13 9 10 90 11 others 9 10 90 *Minimum 10 Field Goal Attempts Field Goals Made Rk Name, Years 1 Jimmer Fredette (Sr.) vs. New Mexico, 03/11/2011 22 2 Dave Eastis (Jr.) vs. New Mexico, 02/05/1960 2 3 Bob Skousen (Jr.) vs. UCLA, 12/02/1961 1: 4 Dick Nemelka (Sr.) vs. Houston, 12/04/1965 1: 5 Dick Nemelka (Sr.) vs. St. Boraventure, 12/29/1965 1: 5 Dick Nemelka (Sr.) vs. St. Boraventure, 12/29/1965 1: 7 Dick Nemelka (Sr.) vs. Loraventure, 12/29/1965 1: 8 Dick Nemelka (Sr.) vs. Loraventure, 12/29/1965 1: 7 Dick Nemelka (Sr.) vs. St. Boraventure, 12/29/1965 1: 8 Dick Nemelka (Sr.) vs. St. Boraventure, 12/29/1965 1: 8 Dick Nemelka (Sr.) vs. St. Boraventure, 12/29/1965 1: 8 Dick Nemelka (Sr.) vs. St. Boraventure, 12/29/1965 1: 9 Dick Nemelka (Sr.) vs. St. Boraventure, 12/29/1965 1: 9 Dick Nemelka (Sr.) vs. St. Boraventure, 12/29/1965 1: 9 Dick Nemelka (Sr.) vs. St. Boraventure, 12/29/1965 1: 9 Dick Nemelka (Sr.) vs. St. Boraventure, 12/29/1965 1: 9 Dick Nemelka (Sr.) vs. St. Boraventure, 12/29/1965 1: 9 Dick Nemelka (Sr.) vs. St. Boraventure, 12/29/1965 1: 9 Dick Nemelka (Sr.) vs. St. Boraventure, 12/29/1965 1: 1 Dick Nemelka (Sr.) vs. St. Boraventure, 12/29/1965 1: 1 Dick Nemelka (Sr.) vs. St. Boraventure, 12/29/1965 1: 1 Dick Nemelka (Sr.) vs. St. Boraventure, 12/29/1965 1: 1 Dick Nemelka (Sr.) vs. St. Boraventure, 12/29/1965 1: 1 Dick Nemelka (Sr.) vs. St. Boraventure, 12/29/1965 1: 2 Dick Nemelka (Sr.) vs. Dick Nemelka (Sr.) vs. Boraventure, 12/29/1965 1: 2 Dick Nemelka (Sr.) vs. Dick Nemelka (Sr.) vs. Boraventure, 12/29/1965 1: 2 Dick Nemelka (Sr.) vs. Dick Nemelka (Sr.) vs. Boraventure, 12/29/1965 1: 2 Dick Nemelka (Sr.) vs. Dick Nemelka (Sr.) vs. Boraventure, 12/29/1965 1: 2 Dick Nemelka (Sr.) vs. Dick Nemelka (Sr.) vs. Boraventure, 12/29/1965 1: 2 Dave Easte (Sr.) vs. Dick Nemelka (Sr.) vs. Dick
Rk Name, Years 1	FT 252 242 224 200 187 185 181 179 175 174 177 166 166 166 165	Rk Name, Years 1 Ron Selleaze, 1997-98 2 Eric Mika, 2013-14 3 Rafael Araujo, 2003-04 4 Rafael Araujo, 2002-03 5 Ken Roberts, 1994-95 6 Nate Austin, 2013-14 7 Justin Weidauer, 1996-97 8 Jared Miller, 1992-93 9 Russell Larson, 1993-94 10 Ken Roberts, 1995-96 11 Kyle Collinsworth, 2013-14 12 Trent Plaisted, 2006-07 *Minimum 20 Games Played Assists Rk Name, Years	G 21 24 30 32 32 26 34 32 28 34 26 31	66 72 87 91 89 71 90 84 70 84 64 76	3.1 3.0 2.90 2.84 2.78 2.64 2.63 2.50 2.47 2.46 2.45	1 Jackson Emery, 2010-11 2 Jackson Emery, 2009-10 3 Marty Haws, 1989-90 4 Danny Ainge, 1977-78 5 Robbie Reid, 1994-95 6 Terrell Lyday, 1999-00 7 Matt Carlino, 2013-14 8 Matt Carlino, 2012-13 9 Danny Ainge, 1978-79 10 Kyle Collinsworth, 2013-14 11 Marty Haws, 1988-89 12 Brett Applegate, 1983-84 13 Mike Hall, 2004-05 14 Scott Sinek, 1984-85 15 Jimmer Fredette, 2008-09 16 Jonathan Tavernari, 2008-09 17 Danny Ainge, 1979-80 18 Lee Cummard, 2006-07 19 Randy Reid, 1995-96 20 Brandon Davies, 2011-12 *Minimum 20 Games Played	37 35 30 30 32 33 26 36 27 26 29 31 30 27 33 33 29 34 28	101 2.0 91 2.6 66 2.2 660 2.6 61 1.90 64 1.80 64 1.80 64 1.80 64 1.70 64 1.50 64 1.50 64 1.50 64 1.50 64 1.50 64 1.50 64 1.50 64 1.50 64 1.50 64 1.50 65 1.50 65 1.50 65 1.50 65 1.40 64 1.48 64 1.50 65 1.50 65 1.50 65 1.40 64 1.48 64 1.50 65 1.50 65 1.50 65 1.40 64 1.48 64 1.48 64 1.50 65 1.50 65 1.50 65 1.50 65 1.40 64 1.48 64 1.48 64 1.48 64 1.50 65 1.50 65 1.50 65 1.50 65 1.40 65 1.40	6 Jay Cheesman (So.) vs. Northeast Louisiana 10 11 90: 7 Eric Milka (Fr.) vs. Mount St. Marys, 11/15/13 9 10 90 11 others 9 10 90 *Minimum 10 Field Goal Attempts Field Goals Made Rk Name, Years 1 Jimmer Fredette (Sr.) vs. New Mexico, 03/11/2011 2 2 Dave Eastls (Lr), vs. New Mexico, 02/05/1960 2 3 Bob Skousen (Jr.) vs. UCLA, 12/02/1961 1: 4 Dick Nemelka (Sr.) vs. Houston, 12/04/1965 1: 5 Dick Nemelka (Sr.) vs. St. Bonaventure, 12/29/1965 1 5 Dick Nemelka (Sr.) vs. St. Bonaventure, 12/29/1965 1 7 Timo Saarelainen (Sr.) vs. La Salle, 11/30/1984 1 Michael Smith (Jr.) vs. La Salle, 12/29/1987 80 00 0uinney (Jr.) vs. Michigan State, 12/23/1963 1 Craig Raymond (Sr.) vs. Utlah State, 01/06/1967 1 Tyler Haws (Jr.) at Portland, 01/23/14 1 Offensive Rebounds Rk Name, Years 1 Steve Schreiner (Sr.) vs. New Mexico, 01/12/1991
Rk Name, Years 1	FT 252 242 224 200 187 185 181 179 175 174 177 166 166 166 165	Rk Name, Years 1	G 21 24 30 32 26 34 32 28 34 26 31 G 30 32 36 36 34	66 72 87 91 89 71 90 84 70 84 76 Ast 217 204 171 164	3.1 3.0 2.90 2.84 2.78 2.73 2.64 2.63 2.50 2.47 2.46 2.45 Avg 7.2 6.4 4.8 4.8	1 Jackson Emery, 2010-11 2 Jackson Emery, 2009-10 3 Marty Haws, 1989-90 4 Danny Ainge, 1977-78 5 Robbie Reid, 1994-95 6 Terrell Lyday, 1999-00 7 Matt Carlino, 2013-14 8 Matt Carlino, 2012-13 9 Danny Ainge, 1978-79 10 Kyle Collinsworth, 2013-14 11 Marty Haws, 1988-89 12 Brett Applegate, 1983-84 13 Mike Hall, 2004-05 14 Scott Sinek, 1984-85 15 Jimmer Fredette, 2008-09 16 Jonathan Tavernari, 2008-09 17 Danny Ainge, 1979-80 18 Lee Cummard, 2006-07 19 Randy Reid, 1995-96 20 Brandon Davies, 2011-12	37 35 30 30 32 33 26 36 27 26 29 31 30 27 33 33 29 34 28	101 2.0 91 2.6 66 2.2 660 2.6 61 1.90 64 1.80 64 1.80 64 1.80 64 1.70 64 1.50 64 1.50 64 1.50 64 1.50 64 1.50 64 1.50 64 1.50 64 1.50 64 1.50 64 1.50 65 1.50 65 1.50 65 1.50 65 1.40 64 1.48 64 1.50 65 1.50 65 1.50 65 1.40 64 1.48 64 1.50 65 1.50 65 1.50 65 1.40 64 1.48 64 1.48 64 1.50 65 1.50 65 1.50 65 1.50 65 1.40 64 1.48 64 1.48 64 1.48 64 1.50 65 1.50 65 1.50 65 1.50 65 1.40 65 1.40	6 Jay Cheesman (So.) vs. Northeast Louisiana 10 11 90: 7 Eric Miller (Fr.) vs. Mount St. Maryls, 11/15/13 9 10 90 11 others 9 10 90 *Minimum 10 Field Goal Attempts Field Goals Made Rk Name, Years 1 Jimmer Fredette (Sr.) vs. New Mexico, 03/11/2011 22 2 Dave Eastis (Jr.) vs. New Mexico, 02/05/1960 2 3 Bob Skousen (Jr.) vs. UCLA, 12/02/1961 1: 4 Dick Nemelka (Sr.) vs. Houston, 12/04/1965 1: 5 Dick Nemelka (Sr.) vs. St. Boraventure, 12/29/1965 1: 5 Dick Nemelka (Sr.) vs. St. Boraventure, 12/29/1965 1: 7 Dick Nemelka (Sr.) vs. Loraventure, 12/29/1965 1: 8 Dick Nemelka (Sr.) vs. Loraventure, 12/29/1965 1: 7 Dick Nemelka (Sr.) vs. St. Boraventure, 12/29/1965 1: 8 Dick Nemelka (Sr.) vs. St. Boraventure, 12/29/1965 1: 8 Dick Nemelka (Sr.) vs. St. Boraventure, 12/29/1965 1: 8 Dick Nemelka (Sr.) vs. St. Boraventure, 12/29/1965 1: 9 Dick Nemelka (Sr.) vs. St. Boraventure, 12/29/1965 1: 9 Dick Nemelka (Sr.) vs. St. Boraventure, 12/29/1965 1: 9 Dick Nemelka (Sr.) vs. St. Boraventure, 12/29/1965 1: 9 Dick Nemelka (Sr.) vs. St. Boraventure, 12/29/1965 1: 9 Dick Nemelka (Sr.) vs. St. Boraventure, 12/29/1965 1: 9 Dick Nemelka (Sr.) vs. St. Boraventure, 12/29/1965 1: 9 Dick Nemelka (Sr.) vs. St. Boraventure, 12/29/1965 1: 1 Dick Nemelka (Sr.) vs. St. Boraventure, 12/29/1965 1: 1 Dick Nemelka (Sr.) vs. St. Boraventure, 12/29/1965 1: 1 Dick Nemelka (Sr.) vs. St. Boraventure, 12/29/1965 1: 1 Dick Nemelka (Sr.) vs. St. Boraventure, 12/29/1965 1: 1 Dick Nemelka (Sr.) vs. St. Boraventure, 12/29/1965 1: 2 Dick Nemelka (Sr.) vs. Dick Nemelka (Sr.) vs. Boraventure, 12/29/1965 1: 2 Dick Nemelka (Sr.) vs. Dick Nemelka (Sr.) vs. Boraventure, 12/29/1965 1: 2 Dick Nemelka (Sr.) vs. Dick Nemelka (Sr.) vs. Boraventure, 12/29/1965 1: 2 Dick Nemelka (Sr.) vs. Dick Nemelka (Sr.) vs. Boraventure, 12/29/1965 1: 2 Dick Nemelka (Sr.) vs. Dick Nemelka (Sr.) vs. Boraventure, 12/29/1965 1: 2 Dave Easte (Sr.) vs. Dick Nemelka (Sr.) vs. Dick
Rk Name, Years 1 Jimmer Fredette, 2010-11 2 Devin Durrant, 1983-84 3 Jimmer Fredette, 2009-10 4 Devin Durrant, 1982-83 5 Ken Roberts, 1995-96 6 Tyler Haws, 2012-13 7 Russell Larson, 1993-94 8 Mekell Wesley, 2000-01 9 Timo Saarelainen, 1984-85 10 Brandon Davies, 2012-13 Tyler Haws, 2013-14 12 12 Fred Roberts, 1980-81 13 John Benson, 1956-57 14 Kresimir Cosic, 1971-72 15 John Fairchild, 1964-65 Gary Trost, 1992-93 17 Bernie Fryer, 1970-71 18 Danny Ainge, 1980-81 19 Travis Hansen, 2002-03	FT 2552 2442 200 187 185 181 179 175 174 177 166 166 166 165 164	Rk Name, Years 1	\$\begin{array}{c} \textbf{G} \\ 21 \\ 24 \\ 30 \\ 32 \\ 26 \\ 34 \\ 32 \\ 28 \\ 31 \end{array}\$ \$\begin{array}{c} \textbf{G} \\ 30 \\ 32 \\ 36 \\ 34 \\ 37 \end{array}\$	66 72 87 91 89 71 90 84 70 84 64 76 Ast 217 204 171 164 160	3.1 3.0 2.90 2.84 2.78 2.73 2.64 2.63 2.50 2.47 2.46 2.45 Avg 7.2 6.4 4.8 4.8	1 Jackson Emery, 2010-11 2 Jackson Emery, 2009-10 3 Marty Haws, 1989-90 4 Danny Ainge, 1977-78 5 Robbie Reid, 1994-95 6 Terrell Lyday, 1999-00 7 Matt Carlino, 2013-14 8 Matt Carlino, 2013-14 8 Matt Carlino, 2012-13 9 Danny Ainge, 1978-79 10 Kyle Collinsworth, 2013-14 11 Marty Haws, 1988-89 12 Brett Applegate, 1983-84 13 Mike Hall, 2004-05 14 Scott Sinek, 1984-85 15 Jimmer Fredette, 2008-09 16 Jonathan Tavernari, 2008-09 17 Danny Ainge, 1979-80 18 Lee Cummard, 2006-07 19 Randy Reid, 1995-96 20 Brandon Davies, 2011-12 *Minimum 20 Games Played Most 20-Point Games Rk Name, Years	37 35 30 30 32 33 26 36 27 26 29 31 30 27 33 33 29 34 28	101 2.1 91 2.6 66 2.2 660 2.0 661 1.900 662 1.87 48 1.84 44 1.69 44 1.69 551 1.64 47 1.56 41 1.51 50 1.51 50 1.51 49 1.48 43 1.48 550 1.47 41 1.46 551 1.45	6 Jay Cheesman (So.) vs. Northeast Louisiana 10 11 90: 7 Eric Milica (Fr.) vs. Mount St. Marys, 11/15/13 9 10 90 11 others 9 10 90 *Minimum 10 Field Goal Attempts Field Goals Made Rk Name, Years 1 Jimmer Fredette (Sr.) vs. New Mexico, 03/11/2011 2 2 Dave Eastis (Lr), vs. New Mexico, 02/05/1960 2 3 Bob Skousen (Jr.) vs. UCLA, 12/02/1961 1: 4 Dick Nemelka (Sr.) vs. Houston, 12/04/1965 1: 5 Dick Nemelka (Sr.) vs. St. Boraventure, 12/29/1965 1 5 Dick Nemelka (Sr.) vs. St. Boraventure, 12/29/1965 1 Timo Saarelainen (Sr.) vs. La Salle, 11/30/1984 1 Michael Smith (Jr.) vs. La Salle, 11/30/1984 1 Michael Smith (Jr.) vs. La Salle, 12/29/1987 30: Craig Raymond (Sr.) vs. Utlah State, 01/06/1967 1 Tyler Haws (Jr.) at Portland, 01/23/14 7 Offensive Rebounds Rk Name, Years 1 Steve Schreiner (Sr.) vs. New Mexico, 01/12/1991 Ron Selleaze (Jr.) at Colorado State, 02/12/1998 Jared Miller (Sr.) vs. New Mexico, 03/12/1993 Kenneth Roberts (So.) vs. Fresno State, 01/13/1994
Rk Name, Years 1	FT 252 242 224 200 187 185 181 179 175 174 177 166 166 166 165	Rk Name, Years 1	G 21 24 30 32 26 34 26 31 G 30 32 36 34 37 34 34	66 72 87 91 89 71 90 84 70 84 64 76 Ast 217 204 171 164 160 159	3.1 3.0 2.90 2.84 2.78 2.63 2.50 2.47 2.46 2.45 3.45 4.8 4.8 4.3 4.7	1 Jackson Emery, 2010-11 2 Jackson Emery, 2009-10 3 Marty Haws, 1989-90 4 Danny Ainge, 1977-78 5 Robbie Reid, 1994-95 6 Terrell Lyday, 1999-00 7 Matt Carlino, 2013-14 8 Matt Carlino, 2012-13 9 Danny Ainge, 1978-79 10 Kyle Collinsworth, 2013-14 11 Marty Haws, 1988-89 12 Brett Applegate, 1983-84 13 Mike Hall, 2004-05 14 Scott Sinek, 1984-85 15 Jimmer Fredette, 2008-09 17 Danny Ainge, 1979-80 18 Lee Cummard, 2006-07 19 Randy Reid, 1995-96 20 Brandon Davies, 2011-12 *Minimum 20 Games Played Most 20-Point Games Rk Name, Years 1 Jimmer Fredette, 2010-11	37 35 30 30 32 33 26 36 27 26 29 31 30 27 33 33 29 34 28	101 2.0 91 2.6 66 2.2.6 60 2.0 61 1.9006 62 1.875 48 1.844 64 1.800 44 1.690 44 1.690 44 1.690 44 1.515 50 1.515 44 1.485 50 1.47 44 1.485 51 1.455	6 Jay Cheesman (So.) vs. Northeast Louisiana 10 11 90: 7 Eric Millar (Fr.) vs. Mount St. Marys, 11/15/13 9 10 90 11 others 9 10 90 **Minimum 10 Field Goal Attempts* Field Goals Made Rk Name, Years 1 Jimmer Fredette (Sr.) vs. New Mexico, 03/11/2011 2: 2 Dave Eastis (Jr.) vs. New Mexico, 02/05/1960 2: 3 Bob Skousen (Jr.) vs. UCLA, 12/02/1961 1: 4 Dick Nemelka (Sr.) vs. Houston, 12/04/1965 1: 5 Dick Nemelka (Sr.) vs. St. Bonaventure, 12/29/1965 1: 5 Dick Nemelka (Sr.) vs. St. Bonaventure, 12/29/1965 1: 6 Dick Nemelka (Sr.) vs. La Salle, 11/30/1984 1: 6 Michael Smith (Jr.) vs. La Salle, 11/30/1984 1: 7 Michael Smith (Jr.) vs. La Salle, 11/30/1967 1: 7 Bob Quinney (Jr.) vs. Michigan State, 12/23/1963 1: 7 Craig Raymond (Sr.) vs. Utlah State, 01/06/1967 1: 7 Tyler Haws (Jr.) at Portland, 01/23/14 1 Offensive Rebounds Rk Name, Years 1 Steve Schreiner (Sr.) vs. New Mexico, 01/12/1991 Ron Selleaze (Jr.) at Colorado State, 02/12/1998 Jared Miller (Sr.) vs. New Mexico, 03/12/1993 Kenneth Roberts (So.) vs. Fresno State, 01/13/1994 5 Brett Applegate (Sr.) at UCLA, 12/28/1983
Rk Name, Years 1 Jimmer Fredette, 2010-11 2 Devin Durrant, 1983-84 3 Jimmer Fredette, 2009-10 4 Devin Durrant, 1982-83 5 Ken Roberts, 1995-96 6 Tyler Haws, 2012-13 7 Russell Larson, 1993-94 8 Mekell Wesley, 2000-01 9 Timo Saarelainen, 1984-85 10 Brandon Davies, 2012-13 Tyler Haws, 2013-14 12 12 Fred Roberts, 1980-81 13 John Benson, 1956-57 14 Kresimir Cosic, 1971-72 15 John Farichlid, 1964-65 Gary Trost, 1992-93 17 Bernie Fryer, 1970-71 18 Danny Ainge, 1980-81 19 Travis Hansen, 2002-03	FT 2552 2442 200 187 185 181 179 175 174 177 166 166 166 165 164	Rk Name, Years 1	\$\begin{array}{c} \textbf{G} \\ 21 \\ 24 \\ 30 \\ 32 \\ 26 \\ 34 \\ 32 \\ 28 \\ 31 \end{array}\$ \$\begin{array}{c} \textbf{G} \\ 30 \\ 32 \\ 36 \\ 34 \\ 37 \end{array}\$	66 72 87 91 89 71 90 84 70 84 64 76 Ast 217 204 171 164 160	3.1 3.0 2.90 2.84 2.78 2.73 2.64 2.63 2.50 2.47 2.46 2.45 Avg 7.2 6.4 4.8 4.8	1 Jackson Emery, 2010-11 2 Jackson Emery, 2009-10 3 Marty Haws, 1989-90 4 Danny Ainge, 1977-78 5 Robbie Reid, 1994-95 6 Terrell Lyday, 1999-00 7 Matt Carlino, 2013-14 8 Matt Carlino, 2012-13 9 Danny Ainge, 1978-79 10 Kyle Collinsworth, 2013-14 11 Marty Haws, 1988-89 12 Brett Applegate, 1983-84 13 Mike Hall, 2004-05 14 Scott Sinek, 1984-85 15 Jimmer Fredette, 2008-09 16 Jonathan Tavernari, 2008-09 17 Danny Ainge, 1979-80 18 Lee Cummard, 2006-07 19 Randy Reid, 1995-96 20 Brandon Davies, 2011-12 *Minimum 20 Games Played Most 20-Point Games Rk Name, Years 1 Jimmer Fredette, 2010-11 2 Michael Smith, 1988-89	37 35 30 30 32 33 26 36 27 26 29 31 30 27 33 33 29 34 28	101 2.1 91 2.6 66 2.2.6 60 2.0 661 1.90 662 1.87 48 1.84 44 1.69 48 1.65 51 1.64 47 1.56 41 1.51 50 1.51 49 1.48 43 1.48 50 1.47 41 1.46 51 1.45	6 Jay Cheesman (So.) vs. Northeast Louisiana 10 11 90: 7 Eric Millar (Fr.) vs. Mount St. Maryls, 171/15/13 9 10 90 11 others 9 10 90 *Minimum 10 Field Goal Attempts Field Goals Made Rk Name, Years 1 Jimmer Fredette (Sr.) vs. New Mexico, 03/11/2011 2; 2 Dave Eastis (Jr.) vs. New Mexico, 02/05/1960 2; 3 Bob Skousen (Jr.) vs. UCLA, 12/02/1961 1: 4 Dick Nemelka (Sr.) vs. Houston, 12/04/1965 1: 5 Dick Nemelka (Sr.) vs. Houston, 12/04/1965 1: 5 Dick Nemelka (Sr.) vs. St. Boraventure, 12/29/1965 1: Timo Saarelainen (Sr.) vs. La Salle, 17/30/1984 1: Michael Smith (Jr.) vs. La Salle, 12/29/1967 1: Bob Quinney (Jr.) vs. Uclas Salle, 11/30/1984 1: Craig Raymond (Sr.) vs. Utlas Salle, 11/30/1967 1: Tyler Haws (Jr.) at Portland, 01/23/14 1 Offensive Rebounds Rk Name, Years 1 Steve Schreiner (Sr.) vs. New Mexico, 01/12/1991 Ron Selleaze (Jr.) at Colorado State, 02/12/1998 Jared Miller (Sr.) vs. New Mexico, 03/12/1993 Kenneth Roberts (So.) vs. Fresno State, 01/13/1994 5 Brett Applegate (Sr.) at UCLA, 12/28/1983 Gary Trost (Jr.) at Air Force, 02/13/1992
Rk Name, Years 1	FT 252 242 224 200 187 185 181 179 175 174 171 170 167 166 166 165 164 163	Rk Name, Years 1	G 21 24 30 32 26 34 26 31 31 G 32 32 36 34 37 34 30 30 32 32 32 32 32 32 32	66 72 87 91 89 71 90 84 70 84 64 76 Ast 217 204 171 164 160 159 158 157 151	3.1 3.0 2.90 2.84 2.78 2.73 2.64 2.63 2.50 2.47 2.45 2.45 4.8 4.8 4.8 4.8 4.7 5.3 4.7	1 Jackson Emery, 2010-11 2 Jackson Emery, 2009-10 3 Marty Haws, 1989-90 4 Danny Ainge, 1977-78 5 Robbie Reid, 1994-95 6 Terrell Lyday, 1999-00 7 Matt Carlino, 2012-13 9 Danny Ainge, 1978-79 10 Kyle Collinsworth, 2013-14 11 Marty Haws, 1988-89 12 Brett Applegate, 1983-84 13 Mike Hall, 2004-05 14 Scott Sinek, 1984-85 15 Jimmer Fredette, 2008-09 17 Danny Ainge, 1979-80 18 Lee Cummard, 2006-07 19 Randy Reid, 1995-96 20 Brandon Davies, 2011-12 *Minimum 20 Games Played Most 20-Point Games Rk Name, Years 1 Jimmer Fredette, 2010-11 2 Michael Smith, 1988-89 Devin Durrant, 1988-89 Devin Durrant, 1988-84 4 Tyler Haws, 2012-13	37 35 30 30 32 33 26 36 27 26 29 31 30 27 33 33 29 34 28	101 2.0 91 2.6 66 2.2.6 60 2.0 61 1.9006 62 1.875 48 1.844 64 1.800 44 1.690 44 1.690 44 1.690 44 1.515 50 1.515 44 1.485 50 1.47 44 1.485 51 1.455	6 Jay Cheesman (So.) vs. Northeast Louisiana 10 11 90: 7 Eric Miller (Fr.) vs. Mount St. Mary's, 11/15/13 9 10 90 11 others 9 10 90 *Minimum 10 Field Goal Attempts Field Goals Made Rk Name, Years 1 Jimmer Fredette (Sr.) vs. New Mexico, 03/11/2011 2 2 Dave Eastis (Jr.) vs. New Mexico, 02/05/1960 2 3 Bob Skousen (Jr.) vs. UCLA, 12/02/1961 1: 4 Dick Nemelka (Sr.) vs. Houston, 12/04/1965 1: 5 Dick Nemelka (Sr.) vs. St. Bonaventure, 12/29/1965 1: 5 Dick Nemelka (Sr.) vs. St. Bonaventure, 12/29/1965 1: 5 Dick Nemelka (Sr.) vs. St. Bonaventure, 12/29/1965 1: 6 Dick Nemelka (Sr.) vs. St. Bonaventure, 12/29/1965 1: 7 Dick Nemelka (Sr.) vs. St. Bonaventure, 12/29/1965 1: 8 Dick Nemelka (Sr.) vs. St. Bonaventure, 12/29/1965 1: 9 Dick Nemelka (Sr.) vs. St. Bonaventure, 12/29/1965 1: 1 Dick Nemelka (Sr.) vs. St. Bonaventure, 12/29/1965 1: 1 Dick Nemelka (Sr.) vs. St. Bonaventure, 12/29/1965 1: 1 Dick Nemelka (Sr.) vs. St. Bonaventure, 12/29/1965 1: 1 Dick Nemelka (Sr.) vs. St. Bonaventure, 12/29/1965 1: 1 Dick Nemelka (Sr.) vs. St. Bonaventure, 12/29/1965 1: 1 Dick Nemelka (Sr.) vs. Mexidon, 12/23/1963 1: 1 Dick Nemelka (Sr.) vs. Mexidon, 12/23/1963 1: 1 Dick Nemelka (Sr.) vs. Mexidon, 12/23/1993 1: 2 Dick Nemelka (Sr.) vs. New Mexico, 01/12/1991 1: 3 Dick Nemelka (Sr.) vs. New Mexico, 03/12/1993 1: 3 Steve Schreiner (Sr.) vs. New Mexico, 03/12/1993 1: 3 Steve Schreiner (Sr.) vs. New Mexico, 03/12/1993 1: 3 Steve Schreiner (Sr.) vs. New Mexico, 03/12/1993 1: 3 Steve Schreiner (Sr.) vs. New Mexico, 03/12/1993 1: 4 Steve Schreiner (Sr.) vs. New Mexico, 03/12/1993 1: 5 Brett Applegate (Sr.) at UCLA, 12/28/1983 1: 5 Brett Applegate (Sr.) at UCLA, 12/28/1983 1: 5 Brett Applegate (Sr.) at UCLA, 12/28/1993
Rk Name, Years 1	FT 252 242 224 200 187 185 181 179 175 174 177 166 166 165 164 163 162	Rk Name, Years 1	G 21 24 30 32 26 34 26 31	66 72 87 91 89 71 90 84 70 84 76 Ast 217 204 171 164 159 158 157 151 151	3.1 3.0 2.90 2.84 2.73 2.64 2.63 2.50 2.47 2.46 2.45 8 4.8 4.8 4.8 4.8 4.7 5.3 4.9 4.7	1 Jackson Emery, 2010-11 2 Jackson Emery, 2009-10 3 Marty Haws, 1989-90 4 Danny Ainge, 1977-78 5 Robbie Reid, 1994-95 6 Terrell Lyday, 1999-00 7 Matt Carlino, 2013-14 8 Matt Carlino, 2012-13 9 Danny Ainge, 1978-79 10 Kyle Collinsworth, 2013-14 11 Marty Haws, 1988-89 12 Brett Applegate, 1983-84 13 Mike Hall, 2004-05 14 Scott Sinek, 1984-85 15 Jimmer Fredette, 2008-09 16 Jonathan Tavernari, 2008-09 17 Danny Ainge, 1979-80 18 Lee Cummard, 2006-07 19 Randy Reid, 1995-96 20 Brandon Davies, 2011-12 *Minimum 20 Games Played Most 20-Point Games Rk Name, Years 1 Jimmer Fredette, 2010-11 2 Michael Smith, 1988-89 Devin Durrant, 1983-84 4 Tyler Haws, 2012-13 5 Danny Ainge, 1979-81	37 35 30 30 32 33 26 36 27 26 29 31 30 27 33 33 29 34 28	101 2.1 91 2.6 66 2.2.6 60 2.0 661 1.90 662 1.87 48 1.84 44 1.69 48 1.65 51 1.64 47 1.56 41 1.51 50 1.51 49 1.48 43 1.48 43 1.48 51 1.45 51 1.45 51 1.45	6 Jay Cheesman (So,) vs. Northeast Louisiana 10 11 9.00 7 Eric Millar (Fr.) vs. Mount St. Maryls, 171/15/13 9 10 90 11 others 9 10 90 13 11 others 9 10 90 14 Minimum 10 Field Goal Attempts Field Goals Made Rk Name, Years 1 Jimmer Fredette (Sr.) vs. New Mexico, 03/11/2011 2 2 Dave Eastis (Jr.) vs. New Mexico, 02/05/1960 2 3 Bob Skousen (Jr.) vs. UCLA, 12/02/1961 11 4 Dick Nemelka (Sr.) vs. Houston, 12/04/1965 1 5 Dick Nemelka (Sr.) vs. Houston, 12/04/1965 1 5 Dick Nemelka (Sr.) vs. St. Boraventure, 12/29/1965 1 5 Dick Nemelka (Sr.) vs. St. Boraventure, 12/29/1965 1 7 Imno Saarelainen (Sr.) vs. La Salle, 11/30/1984 1 Michael Smith (Jr.) vs. La Salle, 11/30/1984 1 Michael Smith (Jr.) vs. La Salle, 11/30/1967 1 7 Jyler Haws (Jr.) at Portland, 01/23/14 1 Offensive Rebounds Rk Name, Years 1 Steve Schreiner (Sr.) vs. New Mexico, 01/12/1991 Ron Selleaze (Jr.) at Colorado State, 02/12/1998 Jared Miller (Sr.) vs. New Mexico, 03/12/1993 Kenneth Roberts (So.) vs. Fresno State, 01/13/1994 5 Brett Applegate (Sr.) at UCLA, 12/28/1983 Gary Trost (Jr.) at Air Force, 02/13/1992 Rafael Araujo (Jr.) at San Francisco, 12/23/2002 Trent Plaisted (Fr.) vs. TCU, 01/25/2006 Mark Handy (So.) at Uath, 01/18/1975
Rk Name, Years 1. Jimmer Fredette, 2010-11 2. Devin Durrant, 1983-84 3. Jimmer Fredette, 2009-10 4. Devin Durrant, 1982-83 5. Ken Roberts, 1995-96 6. Tyler Haws, 2012-13 7. Russell Larson, 1993-94 8. Mekeli Wesley, 2000-01 9. Timo Saarelainen, 1984-85 10. Brandon Davies, 2012-13 Tyler Haws, 2013-14 12. Fred Roberts, 1980-81 13. John Benson, 1956-57 14. Kresimir Cosic, 1971-72 15. John Farichild, 1964-65 Gary Trost, 1992-93 17. Bernie Fryer, 1970-71 18. Danny Ainge, 1980-81 19. Travis Hansen, 2002-03 20. Terrell Lyday, 2000-01	FT 252 242 224 200 187 185 181 179 175 174 171 170 167 166 166 165 164 163	Rk Name, Years 1. Ron Selleaze, 1997-98 2. Eric Mika, 2013-14 3. Rafael Araujo, 2003-04 4. Rafael Araujo, 2002-03 5. Ken Roberts, 1994-95 6. Nate Austin, 2013-14 7. Justin Weidauer, 1996-97 8. Jared Miller, 1992-93 9. Russell Larson, 1993-94 10. Ken Roberts, 1995-96 11. Kyle Collinsworth, 2013-14 12. Trent Plaisted, 2006-07 *Minimum 20 Games Played Assists Rk Name, Years 1. Matt Montague, 2001-02 2. Nathan Call, 1991-92 3. Matt Carlino, 2012-13 4. Nathan Call, 1991-91 5. Jimmer Fredette, 2010-11 6. Jimmer Fredette, 2010-11 6. Jimmer Fredette, 2000-11 7. Danny Ainge, 1977-78 8. Robbie Reid, 1994-95 9. Brian Taylor, 1987-88 10. Austin Ainge, 2006-07 11. Marly Haws, 1988-89	G 21 24 30 32 26 34 34 37 34 30 32 32 32 34 32 32 32 32 32 32 32 32 32 32 32 32 32	66 72 87 91 89 91 89 71 90 84 70 84 64 76 Ast 217 204 1171 164 160 159 158 157 151 150 149	3.1 3.0 2.90 2.84 2.73 2.64 2.63 2.50 2.47 2.45 2.45 4.8 4.3 4.7 2.49 4.8 4.8 4.3 4.7 4.7 4.9 4.9 4.7 4.9 4.9 4.9 4.9 4.9 4.9 4.9 4.9 4.9 4.9	1 Jackson Emery, 2010-11 2 Jackson Emery, 2009-10 3 Marty Haws, 1989-90 4 Danny Ainge, 1977-78 5 Robbie Reid, 1994-95 6 Terrell Lyday, 1999-00 7 Matt Carlino, 2013-14 8 Matt Carlino, 2013-14 8 Matt Carlino, 2012-13 9 Danny Ainge, 1978-79 10 Kyle Collinsworth, 2013-14 11 Marty Haws, 1988-89 12 Brett Applegate, 1983-84 13 Mike Hall, 2004-05 14 Scott Sinek, 1984-85 15 Jimmer Fredette, 2008-09 16 Jonathan Tavernari, 2008-09 17 Danny Ainge, 1979-80 18 Lee Cummard, 2006-07 19 Randy Reid, 1995-96 20 Brandon Davies, 2011-12 *Minimum 20 Games Played Most 20-Point Games Rk Name, Years 1 Jimmer Fredette, 2010-11 2 Michael Smith, 1988-89 Devin Durrant, 1988-84 4 Tyler Haws, 2012-13 5 Danny Ainge, 1980-81 6 Michael Smith, 1987-88	37 35 30 30 32 33 26 36 27 26 29 31 30 27 33 33 29 34 28	101 2.1 91 2.6 66 2.2 660 2.6 661 1.90 662 1.87 48 1.84 64 1.80 644 1.65 51 1.64 47 1.56 50 1.51 49 1.48 49 1.48 45 1.45 51 1.45 51 1.45 51 1.45 51 1.45 51 2.2 22 22 22 22 22 22 22 22 22 22	6 Jay Cheesman (So.) vs. Northeast Louisiana 10 11 90: 7 Eric Miller (Fr.) vs. Mount St. Maryls, 11/15/13 9 10 90 11 others 9 10 90 "Minimum 10 Field Goal Attempts Field Goals Made Rk Name, Years 1 Jimmer Fredette (Sr.) vs. New Mexico, 03/11/2011 2 2 Dave Eastis (Lr.) vs. New Mexico, 02/05/1960 2 3 Bob Skousen (Lr.) vs. UCLA, 12/02/1961 1: 4 Dick Nemelia (Sr.) vs. Houston, 12/04/1965 1: 5 Dick Nemelia (Sr.) vs. St. Boraventure, 12/29/1965 1: 5 Dick Nemelia (Sr.) vs. Louston, 12/04/1965 1: 5 Dick Nemelia (Sr.) vs. La Sale, 11/30/1984 1: Michael Smith (Lr.) vs. La Sale, 12/29/1987 1: Bob Quinney (Jr.) vs. Michigan State, 12/23/1963 1: Craig Raymond (Sr.) vs. La Sale, 12/23/1967 1: Tyler Haws (Jr.) at Portland, 01/23/14 1. Offensive Rebounds Rk Name, Years 1 Steve Schreiner (Sr.) vs. New Mexico, 01/12/1991 Ron Selleaze (Jr.) at Colorado State, 02/12/1998 Jared Miller (Sr.) vs. New Mexico, 01/13/1994 5 Brett Applegate (Sr.) at UCLA, 12/28/1983 Carry Trost (Jr.) at Air Troce, 02/13/1992 Rafael Araujo (Jr.) at San Francisco, 12/23/2002 Trent Plaisted (Fr.) vs. TOU, 01/15/2006 Mark Handy (So.) at Uthl., 01/18/1975 Lee Cummard (So.) at Uthl., 01/18/1975 Lee Cummard (So.) at Uthl., 01/18/1975
Rk Name, Years 1	FT 252 242 224 200 187 185 181 179 175 174 177 166 166 165 164 163 162 FTA 307 282 262 262	Rk Name, Years 1	G 21 24 30 32 26 34 26 31	66 72 87 91 89 71 90 84 70 84 76 Ast 217 204 171 164 159 158 157 151 151	3.1 3.0 2.90 2.84 2.73 2.64 2.63 2.50 2.47 2.46 2.45 8 4.8 4.8 4.8 4.8 4.7 5.3 4.9 4.7	1 Jackson Emery, 2010-11 2 Jackson Emery, 2009-10 3 Marty Haws, 1989-90 4 Danny Ainge, 1977-78 5 Robbie Reid, 1994-95 6 Terrell Lyday, 1999-00 7 Matt Carlino, 2013-14 8 Matt Carlino, 2012-13 9 Danny Ainge, 1978-79 10 Kyle Collinsworth, 2013-14 11 Marty Haws, 1988-89 12 Brett Applegate, 1983-84 13 Mike Hall, 2004-05 14 Scott Sinek, 1984-85 15 Jimmer Fredette, 2008-09 16 Jonathan Tavernari, 2008-09 17 Danny Ainge, 1979-80 18 Lee Cummard, 2006-07 19 Randy Reid, 1995-96 20 Brandon Davies, 2011-12 *Minimum 20 Games Played Most 20-Point Games Rk Name, Years 1 Jimmer Fredette, 2010-11 2 Michael Smith, 1988-89 Devin Durrant, 1983-84 4 Tyler Haws, 2012-13 5 Danny Ainge, 1979-81	37 35 30 30 32 33 26 36 27 26 29 31 30 27 33 33 29 34 28	101 2.1 91 2.6 66 2.2.6 60 2.0 661 1.90 662 1.87 48 1.84 44 1.69 48 1.65 51 1.64 47 1.56 41 1.51 50 1.51 49 1.48 43 1.48 43 1.48 51 1.45 51 1.45 51 1.45	6 Jay Cheesman (So.) vs. Northeast Louisiana 10 11 90: 7 Eric Milica (Fr.) vs. Mount St. Marys, 11/15/13 9 10 90 11 others 9 10 90 *Minimum 10 Field Goal Attempts Field Goals Made Rk Name, Years 1 Jimmer Fradette (Sr.) vs. New Mexico, 03/11/2011 2 2 Dave Eastis (Lr), vs. New Mexico, 02/05/1960 2 3 Bob Skousen (Jr.) vs. UCLA, 12/02/1961 1: 4 Dick Nemelka (Sr.) vs. Boursenture, 12/29/1965 1 5 Dick Nemelka (Sr.) vs. St. Boraventure, 12/29/1965 1 5 Dick Nemelka (Sr.) vs. St. Boraventure, 12/29/1965 1 7 Imo Saarelainen (Sr.) vs. Casile, 11/30/1984 1 Michael Smith (Jr.) vs. La Salle, 12/29/1987 3 8 Michael Smith (Jr.) vs. La Salle, 12/29/1987 1 8 Ob Quinney (Jr.) vs. Michigan State, 12/23/1963 1 Craig Raymond (Sr.) vs. Utlah State, 01/06/1967 1 Tyler Haws (Jr.) at Portland, 01/23/14 1 Offensive Rebounds Rk Name, Years 1 Steve Schreiner (Sr.) vs. New Mexico, 01/12/1991 8 Annel Noberts (So.) vs. Fresno State, 01/13/1994 3 Senneth Roberts (So.) vs. Fresno State, 01/13/1994 8 Brett Applegate (Sr.) at UCLA, 12/28/1983 6 ary Trost (Jr.) at Air Force, 02/13/1992 8 Rafael Araujo (Jr.) at San Francisco, 12/23/2002 1 Trent Plaisted (Fr.) vs. TCU, 01/25/2006 Mark Handy (So.) at UNINL, 03/10/2007 Josh Sharp (So.) vs. Loyola Marymount, 01/03/2013
Rk Name, Years 1	FT 2552 2442 200 187 185 181 179 175 174 171 170 166 166 165 164 163 162 FTA 307 282	Rk Name, Years 1. Ron Selleaze, 1997-98 2. Eric Mika, 2013-14 3. Rafael Araujo, 2003-04 4. Rafael Araujo, 2002-03 5. Ken Roberts, 1994-95 6. Nate Austin, 2013-14 7. Justin Weldeuer, 1996-97 8. Jared Miller, 1992-93 9. Russell Larson, 1993-94 10. Ken Roberts, 1995-96 11. Kyle Collinsworth, 2013-14 12. Trent Plaisted, 2006-07 *Minimum 20 Games Played Assists Rk Name, Years 1. Matt Montague, 2001-02 2. Nathan Call, 1991-92 3. Matt Carlino, 2012-13 4. Nathan Call, 1990-91 5. Jimmer Fredette, 2010-11 6. Jimmer Fredette, 2009-10 7. Danny Ainge, 1977-78 8. Robbie Reid, 1994-95 9. Brian Taylor, 1987-88 10. Austin Ainge, 2006-07 11. Marty Haws, 1988-89 12. Scott Runia, 1977-78	G 21 24 30 32 26 34 26 31 G 30 32 28 34 26 31 G 30 32 36 34 37 34 30 32 32 32 34 34 30 32 32 32 34 30 30 30 30 30 30 30 30 30 30 30 30 30	66 72 87 91 89 77 90 84 70 84 64 76 Ast 217 204 171 164 160 159 158 158 157 151 151 151 151 149 145	3.1 3.0 2.84 2.73 2.64 2.63 2.50 2.47 2.45 2.45 2.45 4.8 4.3 4.7 5.3 4.7 4.4 4.8 4.3 4.7 4.7 4.4 4.8	1 Jackson Emery, 2010-11 2 Jackson Emery, 2009-10 3 Marty Haws, 1989-90 4 Danny Ainge, 1977-78 5 Robbie Reid, 1994-95 6 Terrell Lyday, 1999-00 7 Matt Carlino, 2013-14 8 Matt Carlino, 2012-13 9 Danny Ainge, 1978-79 10 Kyle Collinsworth, 2013-14 11 Marty Haws, 1988-89 12 Brett Applegate, 1983-84 13 Mike Hall, 2004-05 14 Scott Sinek, 1984-85 15 Jimmer Fredette, 2008-09 16 Jonathan Tavernari, 2008-09 17 Danny Ainge, 1979-80 18 Lee Cummard, 2006-07 19 Randy Reid, 1995-96 20 Brandon Davies, 2011-12 *Minimum 20 Games Played Most 20-Point Games Rk Name, Years 1 Jimmer Fredette, 2010-11 2 Michael Smith, 1988-89 Devin Durrant, 1988-89 1 Danny Ainge, 1980-81 6 Michael Smith, 1988-89 1 Danny Ainge, 1980-81 6 Michael Smith, 1987-88 1 Jimmer Fredette, 2010-10	37 35 30 30 32 33 26 36 27 26 29 31 30 27 33 33 29 34 28	101 2.0 91 2.6 66 2.2 660 2.6 661 1.90 662 1.875 48 1.844 64 1.80 444 1.69 448 1.65 51 1.64 447 1.56 41 1.51 51 1.45	6 Jay Cheesman (So.) vs. Northeast Louisiana 10 11 90: 7 Eric Miller (Fr.) vs. Mount St. Maryls, 11/15/13 9 10 90 11 others 9 10 90 *Minimum 10 Field Goal Attempts Field Goals Made Rk Name, Years 1 Jimmer Fredette (Sr.) vs. New Mexico, 03/11/2011 2 2 Dave Eastis (Lr) vs. New Mexico, 02/05/1960 2 3 Bob Skousen (Lr) vs. UCLA, 12/02/1961 1: 4 Dick Nemelka (Sr.) vs. Houston, 12/04/1965 1: 5 Dick Nemelka (Sr.) vs. Uc. Ban, 12/02/1961 1: 6 Dick Nemelka (Sr.) vs. Leouston, 12/04/1965 1: 7 Dick Nemelka (Sr.) vs. Leouston, 12/04/1965 1: 7 Dick Nemelka (Sr.) vs. La Sale, 11/30/1984 1: 8 Michael Smith (Lr) vs. La Sale, 12/23/1963 1: 9 Craig Raymond (Sr.) vs. La Sale, 12/23/1963 1: 7 Craig Raymond (Sr.) vs. Udlah (State, 01/106/1967 1: 7 Jifer Haws (Jr.) at Portland, 01/23/14 1 Offensive Rebounds Rk Name, Years 1 Steve Schreiner (Sr.) vs. New Mexico, 01/12/1991 Ron Selleaze (Lr) at Colorado State, 02/12/1998 Jared Miller (Sr.) vs. New Mexico, 03/12/1998 Jared Miller (Sr.) vs. New Mexico, 03/12/1998 Jared Miller (Sr.) vs. New Mexico, 03/12/1998 Rots (Lr) at 15 (Lr) at 17 (Troce, 02/13/1992 Rafael Araujo (Jr.) at San Francisco, 12/23/2002 Trent Plaisted (Fr.) vs. TOU, 01/25/2006 Mark Handy (So.) at Utah, 01/15/1905 Lee Cummard (So.) at Utah, 01/16/1975 Lee Cummard (So.) at Utah, 01/18/1975 Lee Cummard (So.) at Utah, 01/19/1995 Fred Roberts (Fr.) vs. Weber State, 12/12/1995 Fred Roberts (Fr.) vs. Urol of 10/1979

BYU BASKETBALL

BYU'S RECORD WHEN	l	
Venue	2013-14	Under Rose
Overall	17-9	226-75
Home	12-1	129-12
Away	3-7	66-42
Neutral	2-1	31-21
Lead at the half/end of game	2013-14	Under Rose
BYU leads at the half	13-3	189-22
Opponent leads at the half	4-6	32-49
Score tied at the half	0-0	5-4
BYU leads w/5 min left	16-1	214-8
Opponent leads w/5 min left	1-8	10-66
Score tied w/5 min left	0-0	2-1
BYU leads w/1 min left	17-1	221-1
Opponent leads w/1 min left	0-8	3-70
Score tied w/1 min left	0-0	2-4
Game goes into overtime	0-2	6-5
BYU scores	2013-14	Under Rose
100-plus points	3-1	12-1
90-99 points	3-2	39-2
80-89 points	10-1	77-8
70-79 points	0-2	75-23
60-69 points	1-3	20-35
60 or less points	0-0	3-6
Opponent scores	2013-14	Under Rose
100-plus points	1-3	2-3
90-99 points	0-1	3-7
80-89 points	2-4	11-26
70-79 points	8-1	47-33
60-69 points	4-0	97-6
50-59 points	2-0	49-0
50 or less points	0-0	18-0
BYU double figure scorers	2013-14	Under Rose
One player in double figures	0-0	1-4
Two players in double figures	1-0	25-18
Three players in double figures	1-3	84-33
Four players in double figures	8-4	77-16
Five players in double figures	3-2	29-4
Six players in double figures	4-0	10-0
Shooting, rebounding and TOs	2013-14	Under Rose
BYU shoots 50% or better	6-0	98-9
Opponent shoots 50% or better	1-3	14-28
BYU outshoots opponent	14-2	185-15
Opponent outshoots BYU	3-7	40-58
Teams shoot equal FG%	0-0	1-2
BYU outrebounds opponent	13-5	173-22
Opponent outrebounds BYU	3-4	43-50
BYU, opponent tie in rebounds	1-0	10-3
BYU has a positive TO margin	8-4	144-29
BYU has a negative TO margin	6-4	59-39
BYU, opponent tie in TOs	3-1	23-7
		Under Rose
Wins, losses and rest Coming off a win	2013-14 10-5	165-59
Coming off a loss	6-4	60-16
Two-plus days between games		191-58
One day between games	12-6 4-2	25-6
	1-1	
Playing the next day		10-11
Days	2013-14	Under Rose
Monday	2-1	5-1
Tuesday	1-1	33-5
Wednesday	1-1	49-12
Thursday	4-1	25-16
Friday	0.0	007
Friday Saturday	2-0 7-5	23-7 91-34

Outuruuy	, 0	0101
DUNKS		
	2013-14	Career
Nate Austin	3	14
Tyler Haws	5	13
Josh Sharp	1	12
Anson Winder	0	2
Matt Carlino	0	1
Kyle Collinsworth	17	24
Eric Mika	19	19
Frank Bartley IV	2	2
BYU	47	
Opponents	40	


BYU'S RECORD WHEN	l	
On television	2013-14	Under Rose
All games on TV	17-9	190-67
On BYUtv	11-0	63-6
On ESPN	0-0	1-1
On ESPN2	2-2	4-13
On ESPNU	3-1	12-4
On ESPNEWS	0-0	1-0
On TWC/ROOT Sports	1-3	3-3
On truTV	0-0	1-2
On CBS	0-0	4-5
On CBS Sports Network	0-1	14-7
On Pac-12 Network	0-2	0-2
Top 25	2013-14	Under Rose
vs. a top 25 opponent	0-5	8-24
as a top 25 team	0-0	57-16
Months	2013-14	Under Rose
November	6-2	44-10
December	2-5	51-18
January	6-2	55-19
February	3-0	48-11
March	0-0	28-16
April	0-0	0-1
Margin of victory/defeat	2013-14	Under Rose
1-4 points	1-3	22-17
5-9 points	4-2	39-19
10-15 points	6-3	57-23
16-19 points	0-1	27-12
20-29 points	2-0	48-4
30-39 points	3-0	21-0
40-49 points	1-0	8-0
50+ points	0-0	4-0

FREE THROW STREAKS					
Haws	30	11/25/13 - 12/11/13			
Haws	18	1/25/14 - 1/30/14			
Haws	15	11/20/13 - 11/25/13			
Haws	15	1/4/14 - 1/11/14			
Haws	15	1/11/14 - 1/16/14			
Sharp	13	1/24/13 - 12/14/13			
Haws	12	11/25/13 - 11/26/13			
Haws	11	3/27/13 - 11/8/13			
Halford	11	1/16/14 - 1/23/14			

LATE GAME	FREE THROWS	, 5:00-2:00
Player	Season	Career
Nate Austin	1-2 (.500)	3-8 (.375)
Matt Carlino	12-18 (.667)	23-35 (.657)
Kyle Collinsworth	4-8 (.500)	15-28 (.536)
Tyler Haws	37-41 (.902)	63-68 (.926)
Josh Sharp	1-2 (.500)	4-8 (.500)
Anson Winder	3-5 (.600)	7-11 (.636)
Eric Mika	9-12 (.750)	9-12 (.750)
Skyler Halford	5-6 (.833)	5-6 (.833)
Frank Bartley IV	2-4 (.500)	1-2 (.500)
Luke Worthington	1-2 (.500)	1-2 (.500)
Totals	75-100 (.750)	
Under Rose	560-771 (.726)	

LATE GAME	FREE THROWS	, 2:00-0:00
Player	Season	Career
Nate Austin	1-2 (.500)	7-12 (.583)
Matt Carlino	16-25 (.640)	39-53 (.736)
Kyle Collinsworth	11-23 (.478)	12-28 (.429)
Tyler Haws	21-24 (.875)	57-63 (.905)
Josh Sharp	1-2 (.500)	8-12 (.667)
Anson Winder	2-4 (.500)	14-23 (.609)
Luke Worthington	2-4 (.500)	2-4 (.500)
Andrew Johnston	1-2 (.500)	1-2 (.500)
Frank Bartley IV	1-7 (.143)	1-7 (.143)
Skyler Halford	8-8 (1.000)	8-8 (1.000)
Eric Mika	1-1 (1.000)	1-1 (1.000)
Totals	65-102 (.637)	
Under Rose	685-923 (.742)	





BYU BASKETBALL

2013-14 SCOR												
Opponent	1st half	Margin	FG %	2nd half	Margin	FG %	OT	Margin	FG %	Final	Margin	FG %
WEBER STATE	44-33	+11	42.5-40.6	37-39	-2	46.9-38.2	_	_	_	81-72	+9	44.4-39.4
at Stanford	54 -46	+8	53.7-41.7	58 -57	+1	53.3-50.0	_	_	_	112 -103	+9	53.5-45.9
MOUNT ST. MARY'S	54 -34	+20	51.4-38.2	54-42	+12	69.7 -36.1	_	_	_	108-76	+32	60.3-37.1
COLORADO MESA	36-28	+8	39.3-45.5	48-32	+16	44.1-25.9	_	_	_	84-60	+24	41.9-34.7
IOWA STATE	47-42	+5	46.8-45.9	41-48	-7	37.8-57.6	_	_	_	88-90	-2	42.9-51.4
vs. Texas	43-42	+1	45.7-35.9	43-40	+3	44.4-40.0	_	_	_	86-82	+4	45.2-37.8
vs. Wichita State	36-34	+2	42.9-33.3	26-41	-15	20.0-37.9	_	_	_	62-75	-13	31.0-35.3
vs. Utah State	39-44	-5	45.7-59.4	46-30	+16	47.1-35.3	_	_	_	85-74	+11	46.4-47.0
NORTH TEXAS	42-35	+7	48.6-39.0	55-32	+23	50.0-31.6	_	_	_	97-67	+30	49.4-35.4
vs. UMass	41-52	-11	50.0-52.9	55-53	+2	47.5-58.6	_	_	_	96-105	-9	48.5-55.6
PRAIRIE VIEW A&M	46-28	+18	55.2-32.3	54-24	+30	67.9-26.5	_	_	_	100-52	+48	61.4-29.2
at Utah	29-42	-13	31.4-42.1	35-39	-4	34.5-40.7	_	_	_	64-81	-17	32.8-41.5
at Oregon	47-41	+6	56.7-40.0	37-43	-6	41.9-36.7	12-16	-4	36.4-54.5	96-100	-4	47.2-40.7
at Loyola Marymount	33-48	-15	40.6-40.0	43-39	+4	48.4-44.8	_	_	_	76-87	-11	44.4-42.0
at Pepperdine	28-40	-12	37.5-45.2	46-40	+6	42.9-44.4	_	_	_	74-80	-6	40.3-44.8
SAN DIEGO	41-23	+18	58.6 -32.1	46-30	+16	48.3-36.7	_	_	_	87-53	+34	53.4-34.5
PEPPERDINE	33-30	+3	40.0-42.9	51-42	+9	53.6-38.7	_	_	_	84-72	+12	46.6-40.4
LOYOLA MARYMOUNT	37-38	-1	40.0-53.3	54-30	+24	63.0-42.3	_	_	_	91-68	+23	50.9-48.2
at San Francisco	34-37	-3	42.4-43.8	49-39	+10	55.0-42.9	_	_	_	83-76	+9	47.2-43.3
at Santa Clara	47-30	+17	58.6 -44.3	44-51	-7	65.2-56.7	_	_	_	91-81	+10	61.5 -44.3
at Portland	40-45	-5	51.9-52.9	40-35	+5	60.0-44.4	30-34	-4	25.0-41.2	110-114	-4	45.0-47.4
at Gonzaga	33-35	-2	41.2-50.0	36-49	-13	50.0-64.3	_	_	_	69-84	-15	44.8-57.4
PACIFIC	45-34	+11	48.5-50.0	43-44	-1	45.6-57.1	_	_	_	88-78	+10	47.4-53.2
SAINT MARY'S	37-38	-1	43.3-42.4	47-33	+14	55.6-36.4	_	_	_	84-71	+13	55.6-40.0
SANTA CLARA	53-40	+13	53.3-40.0	36-36	0	36.7-40.6	_	_	_	89-76	+13	45.0-40.3
SAN FRANCISCO	32-29	+3	38.7-43.3	36-34	+2	44.8-56.5	_		_	68-63	+5	41.7-49.1
at Pacific												
at Saint Mary's												
GONZAGA												
PORTLAND												
at San Diego												
Season Totals	40.4-37.2	+3.2	46.2-42.6	44.6-39.3	+5.3	48.5-42.7	21.0-25.0	-4.0	28.2-46.4	86.7-78.5	+8.2	46.9-42.7
* 0 1 . 12												

^{*} Superlatives in bold

2013-14 OFFEN	ISIVE T	RENDS	(BYU-O	PPONE	NT)							
Opponent	Pts/F	Paint	Pts C	off TO	2nd Cha	ance Pts	Fastbre	eak Pts	Beno	h Pts	Big Run	Big Lead
WEBER STATE	40	36	12	9	12	8	10	6	11	0	10-0/8-0	20/-
at Stanford	28	34	28	11	14	17	2	2	17	15	9-0/6-0	19/3
MOUNT ST. MARY'S	58	10	16	13	12	9	24	0	38	30	13-0/7-0	36/2
COLORADO MESA	42	12	23	4	21	4	4	6	24	17	9-0/10-0	28/2
IOWA STATE	44	50	20	10	11	10	8	10	15	9	8-0/10-0	12/5
vs. Texas	32	34	11	14	5	24	14	9	11	32	10-0/10-0	9/5
vs. Wichita State	20	28	8	11	8	17	3	0	8	17	11-0/11-0	13/13
vs. Utah State	54	38	19	6	9	10	20	0	22	16	9-0/5-0	12/6
NORTH TEXAS	58	30	18	12	13	5	26	2	25	36	8-0/5-0	30/5
vs. UMass	42	50	20	15	13	7	8	9	16	23	10-0/11-0	5/17
PRAIRIE VIEW A&M	44	12	24	8	13	6	12	0	32	28	20-0 /6-0	54 /1
at Utah	26	28	8	10	13	9	6	9	17	28	5-0/10-0	2/23
at Oregon	44	42	10	22	20	18	17	16	17	44	7-0/4-0	10/5
at Loyola Marymount	45	30	8	8	10	15	11	6	15	15	7-0/13-0	1/21
at Pepperdine	44	24	14	13	10	15	16	6	25	18	10-0/8-0	2/13
SAN DIEGO	24	24	11	5	21	4	4	2	15	22	9-0/9-0	37/2
PEPPERDINE	34	22	13	9	15	12	6	0	10	20	12-0/6-0	14/-
LOYOLA MARYMOUNT	36	32	23	15	14	10	10	8	26	32	10-0/7-0	26/10
at San Francisco	24	38	19	4	11	16	2	0	20	5	7-0/5-0	10/4
at Santa Clara	34	26	8	18	4	3	4	4	35	18	10-0/12-0	24/2
at Portland	38	30	21	13	20	23	8	2	26	36	8-0/7-0	8/11
at Gonzaga	34	38	7	13	14	2	2	4	13	20	7-0/8-0	2/15
PACIFIC	33	28	20	21	22	6	7	6	3	45	12-0/9-0	23/2
SAINT MARY'S	26	28	15	4	15	13	4	0	16	8	8-0/6-0	16/14
SANTA CLARA	44	24	11	12	21	13	12	4	15	31	7-0/10-0	27/3
SAN FRANCISCO	30	30	13	7	16	4	6	0	11	20	7-0/6-0	7/5
at Pacific												
at Saint Mary's												
GONZAGA												
PORTLAND												
at San Diego												
Season Totals	978	778	400	287	346	280	238	101	493	595		
Times Led, Record (W/L/T)	11-4/4		13-4/4		13-5/4			-3/2-0	9-2/8-6/0-1			
Under Rose (W/L/T)	148-27/6	6-46/12-2	176-27/4	3-45/7-3	143-30/7	0-42/13-3	162-38/41	-25/23-12	126-31/9	94-42/6-2		

^{*} Superlatives in bold



2013-14 WCC Standings (as of 2/9/14)

	Overall	Pct	WCC	Pct
Gonzaga	21-4	.840	11-1	.917
BYU	17-9	.640	9-4	.692
Saint Mary's	18-7	.720	8-4	.667
San Francisco	15-10	.600	8-5	.615
Pepperdine	14-11	.560	7-6	.538
Portland	13-11	.542	5-7	.417
Pacific	13-10	.565	4-8	.333
San Diego	13-13	.500	4-9	.308
Santa Clara	11-15	.423	4-9	.308
Loyola Marymount	11-14	.440	3-10	.231

2013-14 WCC Players of the Week

Nov. 11	Tony Gill, Pacific
Nov. 18	Stacy Davis, Pepperdine
Nov. 25	Kevin Pangos, Gonzaga
Dec. 2	Kevin Pangos, Gonzaga
Dec. 9	Thomas van der Mars, Portland
Dec. 16	Stephen Holt, Saint Mary's
Dec. 23	Bryce Pressley, Portland
Dec. 30	Malcolm Brooks, Pepperdine
Jan. 6	Skyler Halford, BYU
Jan. 13	Tyler Haws, BYU
Jan. 20	Sam Dower, Gonzaga
Jan. 27	Johnny Dee, San Diego
Feb. 1	Tyler Haws, BYU
Feb. 8	Stephen Holt, Saint Mary's

2013-14 Preseason All-WCC Team

Player	School	Yr.	Pos.
Gary Bell, Jr.	Gonzaga	Jr.	G
Stacy Davis	Pepperdine	So.	F
Johnny Dee	San Diego	Jr.	G
Cole Dickerson	San Francisco	Sr.	F
Cody Doolin	San Francisco	Sr.	G
Tyler Haws	BYU	Jr.	G
Stephen Holt	Saint Mary's	Sr.	G
Anthony Ireland	Loyola Marymount	Sr.	G
Kevin Pangos	Gonzaga	Jr.	G
Brad Waldow	Saint Mary's	Jr.	F

2013-14 WCC Preseason Poll

Tea	am (First Place Votes)	Point
1.	Gonzaga (8)	80
2.	BYU (1)	72
3.	Saint Mary's (1)	66
4.	San Francisco	51
5.	San Diego	50
6.	Loyola Marymount	44
7.	Pacific	28
8.	Santa Clara	25
9.	Portland	24
10.	Pepperdine	10

TEAM		
WCC Stats (2/9/14)	All	Conf
Scoring Offense	1	1
Scoring Defense	10	8
Scoring Margin	3	2
FT Percentage	9	8
FG Percentage	3	2
FG Percentage Defense	3	5
3FG Percentage	9	5
3FG Percentage Defense	4	8
3-Point FG Made/Game	9	9
Rebounding Offense	1	1
Rebounding Defense	8	3
Rebounding Margin	1	1
Blocked Shots	8	8
Assists	1	1
Steals	2	3
Turnover Margin	2	T4
Assist/Turnover Ratio	1	1
Offensive Rebounds	1	1
Defensive Rebounds	1	2
Defensive Reb Pct	1	1
Offensive Reb Pct	2	1
NCAA Stats (2/9/14)	Rank	Actual
Won-Lost Percentage	82	65.4

NCAA Stats (2/9/14)	Rank	Actual
Won-Lost Percentage	82	65.4
Scoring Offense	3	86.7
Scoring Defense	327	78.5
Scoring Margin	54	8.2
Field-Goal Percentage	57	46.9
Field-Goal Pct Defense	132	42.7
3-Point Field Goals/Game	275	5.2
3-Point Field-Goal Pct	89	36.6
3-Point FG Defense	158	34.0
Free-Throw Percentage	201	68.8
Rebound Margin	20	6.6
Assists Per Game	13	16.4
Assist Turnover Ratio	17	1.45
Blocked Shots Per Game	204	3.3
Steals Per Game	83	7.0
Turnovers Per Game	65	11.3
Turnover Margin	98	1.2
Personal Fouls Per Game	189	19.4

INDIVIDUAL				
WCC (2/9/14)	Top BYU player - All	Rank	Top BYU player - Conf	Rank
Scoring	Tyler Haws	1	Tyler Haws	1
Rebounding	Kyle Collinsworth	3	Nate Austin	4
FG Percentage	Eric Mika	8	Eric Mika	3
Assists	Kyle Collinsworth	3	Kyle Collinsworth	4
FT Percentage	Tyler Haws	3	Tyler Haws	T4
Steals	Matt Carlino	1	Kyle Collinsworth	1
3FG Percentage	Tyler Haws	4	Tyler Haws	7
3FG Made/Game	Matt Carlino	14	Matt Carlino	T10
Blocked Shots	Nate Austin	7	Nate Austin	9
Assist/TO Ratio	Matt Carlino	6	Matt Carlino	1
Offensive Rebounds	Eric Mika	3	Kyle Collinsworth	3
Defensive Rebounds	Nate Austin	2	Nate Austin	5
Minutes Played	Kyle Collinsworth	4	Tyler Haws	6
, and the second				

NCAA Stats (2/9/14)	BYU Player	Rank	Actual
Assist Turnover Ratio	Matt Carlino	80	2.20
	Kyle Collinsworth	169	1.78
Assists Per Game	Kyle Collinsworth	61	4.9
	Matt Carlino	79	4.7
Field Goal Percentage	Kyle Collinsworth	101	49.4
	Tyler Haws	134	48.0
Free Throw Percentage	Tyler Haws	39	87.0
Points Per Game	Tyler Haws	3	24.5
Rebounds Per Game	Nate Austin	71	8.4
	Kyle Collinsworth	90	8.0
	Eric Mika	225	6.8
Steals Per Game	Matt Carlino	68	1.85
	Kyle Collinsworth	111	1.69

BYU BASKETBALL	ROSTE	ER AND CAREER HIGHS							
No. Name	Pos.	Ht.	Wt.	Yr.	Hometown (Previous School)	Pronunciations			
00 Eric Mika	F	6-10	230	Fr.	Alpine, Utah (Lone Peak HS)	MATT CARLINO	TERRY NASHIF		
2 Matt Carlino	G	6-2	175	Jr.	Arcadia, Ariz. (Bloomington South HS)	car-LEE-no	NASH-if		
3 Tyler Haws	G	6-5	200	Jr.	Alpine, Utah (Lone Peak HS)	our ELE 110	14/10/11/11		
5 Kyle Collinsworth	G	6-6	215	So.	Provo, Utah (Provo HS)	SKYLER HALFORD	ROBERT RAMOS		
12 Josh Sharp	F	6-7	185	Jr.	Highland, Utah (Utah)	HAL-ford	RAY-mus		
13 Andrew Johnston	G	6-3	185	So.	St. George, Utah (Snow Canyon HS)	ERIC MIKA	BOB MEDINA		
20 Anson Winder	G	6-3	195	Jr.	Las Vegas, Nev. (Bishop Gorman HS)	MEE-kuh	meh-DEE-nuh		
23 Skyler Halford	G	6-1	180	Jr.	Orem, Utah (SLCC)				
24 Frank Bartley IV	G	6-3	200	Fr.	Baton Rouge, La. (Future College Prep)	ANSON WINDER			
30 Chase Fischer	G	6-3	195	Jr.	Ripley, W.Va. (Wake Forest)	AN-sun WINE-der			
33 Nate Austin	F	6-11	230	Jr.	Alpine, Utah (Lone Peak HS)				
41 Luke Worthington	F	6-10	245	Fr.	Mequon, Wis. (Homestead HS)				
45 Graham Pingree	F	6-8	235	Fr.	Greenwood Village, Colo. (Cherry Creek HS)				
Head Coach: Dave Rose, 9th year (Houston, 1983)									

Assistant Coaches: Terry Nashif (BYU, 2005); Tim LaComb (Utah, 2006); Mark Pope (Kentucky, 1996)

Director of Basketball Operations: Cody Fueger (Utah, 2006) Coordinator of Player Development: Garrett Faucette (BYU, 2008)

Team Trainer: Robert Ramos (BYU, 1995)

Strength and Conditioning Coach: Bob Medina (UNLV, 1988)

201	3-14 SEASON AN	D CAREE	R HIGHS		
#	Player		Points	Rebounds	Assists
00	Eric Mika	Season Career	20 vs. Mount St. Mary's, vs. Pacific same	13 vs. San Francisco same	3 vs. Pacific same
2	Matt Carlino	Season Career	26 at Stanford 30 at San Francisco (11-12)	11 at Oregon same	11 vs. North Texas 11 vs. Buffalo (11-12), North Texas (13-14)
3	Tyler Haws	Season Career	48 at Portland same	13 vs. Weber State same	3 at Stanford, vs. Utah State, at Santa Clara 6 vs. Idaho State (09-10)
5	Kyle Collinsworth	Season Career	20 vs. LMU, vs. Saint Mary's same	13 vs. Utah State 15 vs. Florida (10-11)	9 at Stanford, vs. Pepperdine same
12	Josh Sharp	Season Career	10 vs. Loyola Marymount 14 at Gonzaga, vs. Santa Clara (12-13)	7 vs. Pacific 12 vs. LMU (12-13)	3 vs. San Diego 3 vs. Longwood (11-12), vs. San Diego (13-14)
13	Andrew Johnston	Season Career	3 vs. PVAMU same	1 vs. Mount St. Mary's, vs. PVAMU same	1 vs. Mount St. Mary's same
20	Anson Winder	Season Career	22 vs. Mount St. Mary's same	6 vs. Santa Clara 6 at USF (11-12), vs. SCU (13-14)	6 vs. Mount St. Mary's 9 vs. Northern Arizona (11-12)
23	Skyler Halford	Season Career	28 vs. San Diego same	6 vs. Pepperdine, vs. Santa Clara same	4 vs. Santa Clara same
24	Frank Bartley IV	Season Career	16 vs. Mount St. Mary's same	7 vs. Mount St. Mary's, at LMU same	6 vs. PVAMU same
33	Nate Austin	Season Career	12 at Stanford 15 vs. Weber State (11-12)	16 vs. San Francisco same	4 vs. PVAMU 4 vs. ENMU (12-13), vs. PVAMU (13-14)
41	Luke Worthington	Season Career	7 vs. Santa Clara same	3 vs. San Francisco same	1, 3 times, last vs. San Diego same
45	Graham Pingree	Season Career	_	1 vs. Mount St. Mary's same	-

GEOGRAPHIC BREAKDOWN	
Arizona	Matt Carlino
Colorado	Graham Pingree
Louisiana	Frank Bartley IV
Nevada	Anson Winder
Utah	Nate Austin, Kyle Collinsworth, Skyler Halford, Tyler Haws, Eric Mika, Josh Sharp, Andrew Johnston
West Virginia	Chase Fischer
Wisconsin	Luke Worthington

CLASS BREAKD	CLASS BREAKDOWN										
Seniors	Juniors	Sophomores	Freshmen								
None	Nate Austin Matt Carlino Chase Fischer* Skyler Halford Tyler Haws Josh Sharp Anson Winder	Kyle Collinsworth Andrew Johnston	Frank Bartley IV Eric Mika Graham Pingree Luke Worthington								
	*Sitting out in 2013-14 d	ue to NCAA transfer rules	3								

BYU BASKETBALL ERIC MIKA

#00 • ERIC MIKA 6-10 • 230 • FR. • FORWARD



ALPINE, UTAH LONE PEAK HS

2013-14 SEASON HIGHS

2010	- IT OLACOIT IIIGIIO
PTS	20, twice, last vs. Pacific - 1/30/14
1st H	12, twice, last vs. Texas - 11/25/13
2nd H	16 vs. Pacific – 1/30/14
REB	13 vs. San Francisco – 2/8/14
AST	3 vs. Pacific – 1/30/14
STL	3 vs. Pacific – 1/30/14
BLK	3 vs. Weber State - 11/08/13
FGM	9 vs. Mount St. Mary's - 11/15/13
FGA	16 vs. North Texas – 12/3/13
3PM	_
3PA	_
FTM	7, 3 times, last vs. Santa Clara – 2/6/13
FTA	11, twice, last at LMU - 12/28/13

MISCELLANEOUS 13-14 Career Double-Figure Points 21 (13-8) 21 (13-8) 20-plus Points 2 (2-0) 2 (2-0) Double-Figure Reb 4 (3-1) 4 (3-1) Double-Doubles 3 (2-1) 3 (2-1) 3-plus Steals 1 (1-0) 1 (1-0) 3-nlus Blocks 1 (1-0) 1 (1-0) 0 (0-0) 3-plus 3-point FG 0 (0-0) 0 (0-0) 0 (0-0) Scoring Leader Rebound Leader 5 (2-3) 5 (2-3) Assist Leader 0 (0-0) 0 (0-0)

2013-14 SEASON - PPG: 13.0 RPG: 6.8 APG: 1.0 SPG: 0.5 BPG: 0.8 FG%: .547 3FG%: .000 FT%: .615

Last Time Out

 Recorded second consecutive double-double with 13 points and 13 rebounds and added 1 block against San Francisco

In 2013-14 • Freshman

- Has scored in double figures in 21 games and has 4 double-doubles
- Tied his career high in points (20) and set career highs in assists (3) and steals (3) vs. Pacific
- Set a career high with 13 rebounds and had 13 points against San Francisco
- Set career highs in free throws made (7) and attempted (11) against Prairie View A&M (equalled at LMU)
- Set career highs in rebounds (11) and field goal attempts (16) in his first career double-double against North Texas
 Scored 17 points on 8 of 15 shooting and grabbed a then career-
- best 9 rebounds to go with 2 assists vs. lowa State

 Tied a BYU freshman record for field goal percentage (minimum 10
- attempts) by hitting 9 of 10 against Mount St. Mary's

 Posted 12 points, 4 rebounds and 2 assists at Stanford
- Had 7 offensive rebounds against Utah, tied for third most in a single
- Had 7 offensive rebounds against Utan, tied for third most in a single game in BYU history
 Against Weber State, became the first true freshman to start a season
- opener at BYU since 1998
- Named the Preseason All-High Major Freshman of the Year by College Sports Madness
- Ranked 33rd in Sporting News Top 247 Incoming Freshmen
- Ranked 39th in Athlon Sports 2013-14 recruiting report
 Replaced 49th in Linds & Courts Top 100 learning Free lead

OOLO LA CAME DY CAME

• Ranked 48th in Lindy's Sports Top 100 Incoming Freshman

Before BYU

- Played for Quincy Lewis and helped lead Lone Peak to a 26-1 record, the 2012-13 MaxPreps.com National Title and the 5A Utah state title
- Named a third-team All-American by MaxPreps.com
- Named first-team all-state by the Deseret News and the Salt Lake Tribune
- Averaged 16.4 points, 11.2 rebounds, 1.7 blocks 1.0 assists per game and shot .671 from the field
- Earned MVP honors in the West Coast All-Star Classic as he scored a game-high 28 points for the East Team
- Scored 24 points to lead the North to a 118-114 win over the South in the Utah Valley All-Star game
- In the class of 2013 is ranked No. 28 by ESPN.com, No. 37 in Scout. com and No. 49 by Rivals.com
- Ranked No. 3 among centers by ESPN.com and Scout.com
- Ranked No. 14 among power forwards by Rivals.com
- Played his freshman and sophomore seasons at The Waterford School in Salt Lake City
- Averaged 17.1 points, 12.2 rebounds and 3.9 blocks as a sophomore at Waterford
- · Named first-team all-state as a sophomore at Waterford
- Played AAU for the Utah Reign and the Utah Pump-N-Run for John Palica

- Parents are Ron and Sue Mika
- · Has six siblings
- Also recruited by Weber State, Utah State, Utah, Stanford and Boston College

1	2013-14 GAME	:-BY-GA	IVIE																						
┨	Opponent	Date	GS	Min	FG	FGA	Pct	3FG	FGA	Pct	FT	FTA	Pct	Off	Def	TR	Avg	PF	F0	Α	TO	Blk	Stl	Pts	Avg
-	WEBER STATE	11/08/13	*	24	3	6	.500	0	0	.000	1	2	.500	1	4	5	5.0	4	0	2	0	3	0	7	7.0
1	at Stanford	11/11/13	*	26	4	8	.500	0	0	.000	4	7	.571	2	2	4	4.5	3	0	2	0	0	0	12	9.5
	MOUNT ST. MARY'S	11/15/13	*	21	9	10	.900	0	0	.000	2	4	.500	2	2	4	4.3	3	0	1	1	2	0	20	13.0
1	COLORADO MESA	11/16/13	*	19	3	5	.600	0	0	.000	5	7	.714	2	1	3	4.0	4	0	0	0	0	2	11	12.5
1	IOWA STATE	11/20/13	*	32	8	15	.533	0	0	.000	1	4	.250	5	4	9	5.0	3	0	2	1	1	0	17	13.4
┨	vs. Texas	11/25/13	*	26	6	14	.429	0	0	.000	3	4	.750	1	6	7	5.3	4	0	2	1	0	2	15	13.7
J	vs. Wichita State	11/26/13	*	25	3	6	.500	0	0	.000	4	6	.667	1	0	1	4.7	4	0	1	1	0	0	10	13.1
	vs. Utah State	11/30/12	*	34	7	12	.583	0	0	.000	1	1	1.000	5	4	9	5.3	1	0	1	2	0	1	15	13.4
	NORTH TEXAS	12/03/13	*	29	7	16	.438	0	0	.000	3	5	.600	5	6	11	5.9	1	0	0	1	1	0	17	13.8
4	vs. UMass	12/07/13	*	28	6	11	.545	0	0	.000	6	7	.857	5	3	8	6.1	4	0	0	0	0	1	18	14.2
4	PRAIRIE VIEW A&M	12/11/13	*	18	4	8	.500	0	0	.000	7	11	.636	3	3	6	6.1	3	0	1	3	1	0	15	14.3
	at Utah	12/14/13	*	28	5	10	.500	0	0	.000	2	6	.333	7	3	10	6.4	2	0	2	2	1	1	12	14.1
1	at Oregon	12/21/13	*	28	5	8	.625	0	0	.000	3	9	.333	4	4	8	6.5	5	1	1	4	0	0	13	14.0
1	at Loyola Marymount	12/28/13	*	26	5	8	.625	0	0	.000	7	11	.636	2	5	7	6.6	3	0	1	0	1	0	17	14.2
┨	at Pepperdine	12/30/13	*	27	4	7	.571	0	0	.000	2	4	.500	5	2	7	6.6	5	1	0	0	2	0	10	13.9
-	SAN DIEGO	01/04/14	*	17	5	7	.714	0	0	.000	3	3	1.000	0	3	3	6.4	1	0	2	3	1	0	13	13.9
1	PEPPERDINE	01/09/14	DNP																						
	LOYOLA MARYMOUNT	01/11/14	DNP																						
7	at San Francisco	01/16/14	*	24	4	9	.444	0	0	.000	3	4	.750	2	2	4	6.2	5	1	0	1	1	0	11	13.7
1	at Santa Clara	01/18/14	*	25	5	11	.455	0	0	.000	0	0	.000	0	6	6	6.2	2	0	2	4	0	0	10	13.5
┨	at Portland	01/23/14	*	31	1	3	.333	0	0	.000	2	4	.500	1	3	4	6.1	5	1	1	2	1	0	4	13.0
J	at Gonzaga	01/25/14	*	31	5	9	.556	0	0	.000	2	3	.667	4	5	9	6.3	4	0	1	1	0	1	12	13.0
	PACIFIC	01/30/14	*	32	7	9	.778	0	0	.000	6	8	.750	5	3	8	6.3	3	0	3	1	0	3	20	13.3
	SAINT MARY'S	02/01/14	*	28	2	5	.400	0	0	.000	1	2	.500	1	6	7	6.4	4	0	0	2	2	1	5	12.9
	SANTA CLARA	02/06/14	*	25	4	9	.444	0	0	.000	7	10	.700	5	5	10	6.5	2	0	0	2	1	0	15	13.0
	SAN FRANCISCO	02/08/14	*	29	4	6	.667	0	0	.000	5	8	.625	4	9	13	6.8	2	0	0	3	1	0	13	13.0
	at Pacific	02/13/14							\rightarrow																
	at Saint Mary's	02/15/14																							
	GONZAGA	02/20/14							\rightarrow																
	PORTLAND	02/22/14																							
	at San Diego	03/01/14							\rightarrow																
	Totals		24	633	116	212	.547	0	0	.000	80	130	.615	72	91	163	6.8	77	4	25	35	19	12	312	13.0

CAREE	R STA	TIST	ICS (A	ALL G	AMES	S)																			
Year	GP	GS	Min	Avg	FG	FGA	Pct	3FG	FGA	Pct	FT	FTA	Pct	Off	Def	TR	Avg	PF	FO	Α	TO	Blk	Stl	Pts	Avg
2013-14	24	24	633	26.4	116	212	.547	0	0	.000	80	130	.615	72	91	163	6.8	77	4	25	35	19	12	312	13.0
TOTAL	24	24	633	26.4	116	212	.547	0	0	.000	80	130	.615	72	91	163	6.8	77	4	25	35	19	12	312	13.0

CAREE	R STA	TIST	ics (c	CONF	EREN	ICE G	AME:	S)																	
Year	GP	GS	Min	Avg	FG	FGA	Pct	3FG	FGA	Pct	FT	FTA	Pct	Off	Def	TR	Avg	PF	FO	Α	TO	Blk	Stl	Pts	Avg
2013-14	11	11	295	26.8	46	83	.554	0	0	.000	38	57	.667	29	49	78	7.1	36	3	10	19	10	5	130	11.8
TOTAL	11	11	295	26.8	46	83	.554	0	0	.000	38	57	.667	29	49	78	7.1	36	3	10	19	10	5	130	11.8

BYU BASKETBALL MATT CARLINO

2013-14 SEASON - PPG: 13.3 RPG: 3.8 APG: 4.7 SPG: 1.8 BPG: 0.2 FG%: .379 3FG%: .325 FT%: .691

#2 • MATT CARLINO 6-2 • 175 • JR. • GUARD



ARCADIA, ARIZONA BLOOMINGTON SOUTH HS

Last Time Out

Totaled 11 points, 9 assists, 3 steals and 1 rebound vs. San Francisco

In 2013-14 • Junior

- Scored his 1,000th career point at Santa Clara
- Moved into the top 10 at BYU in career assists vs. Prairie View A&M and steals vs. San Diego
- Has 3 games this season with 9 assists and 0 turnovers (at Santa Clara, at Portland, vs. San Francisco)
- Had 25 points, 9 assists, 2 rebounds, 1 block and 7 steals at Portland
- Recorded a double-double with a career-high 10 rebounds and 11 assists to go with 5 points and 3 steals against North Texas
- Had a double-double at Oregon with 15 points and 11 rebounds
- Totaled 20 points, 6 boards, 6 assists and 2 steals vs. Texas ... tied his career high with 5 threes vs. the Longhorns
- Against Iowa State had 19 points, 7 assists, 4 rebounds and 4 steals
 Scored 26 points in 22 minutes and added 5 rebounds and 3 assists
- Scored 26 points in 22 minutes and added 5 rebounds and 3 assists at Stanford
- Posted 22 points, 6 assists, 6 rebounds and 6 steals vs. Weber State
 A team captain

In 2012-13 • Sophomore

- WCC Player of the Week on Feb. 2, 2013, after he averaged 20.5 points, 5.0 assists and 2.5 steals in wins against Pepperdine and Santa Clara
- Was 19th in the WCC in scoring, 5th in assists per game, 3rd in steals, 9th in 3-point field goals, 7th in assist/turnover ratio; was 1st in steals conference games only

- Was 84th in the NCAA in assists per game, 99th in steals per game and 140th in assist to turnover ratio
- His 64 steals are fourth most in a season in BYU history and 1.8 steals per game is eighth-best average
- His 171 steals are third most in a season in BYU history and 4.8 assists per game is 11th-best average
- Hit a 3-pointer in 14-straight games between Jan. 3 and Feb. 19 to tie for the eighth-longest streak of consecutive games with a 3-pointer

In 2011-12 • Freshman

- Named All-WCC Honorable Mention and to the WCC All-Freshman Team
- Averaged 12.2 points, 4.6 assists, 3.0 rebounds and 1.4 steals and started in 24 of 25 games played
- Posted season highs of 30 points, 7 rebounds, 11 assists and 4 steals
- In league games was 14th in scoring, 4th in assists, T-9th in steals, T-12th in 3-point FGs and 3rd in assist/turnover ratio

Before BYU

- Led Bloomington South to a 23-1 record while averaging 13.4 points, 5.9 rebounds and 4.3 assists per game
- Led Bloomington South to the 4A State Regional Finals and a No. 1 ranking for much of the season

Personal

- Parents are Mark and Brett Carlino
- Has one younger sister, Cate, and one younger brother, Jack
- Father, Mark, played basketball at Arizona State and uncle Brock Brunkhorst played basketball at Arizona

2013-14 GAME-BY-GAME Min FG FGA Pct 3FG FGA Pct FT FTA Pct Off Def TR Avg PF FO Date Α TO Blk Stl WFBFR STATE 11/08/13 36 10 22 .455 1 4 .250 1 1 1.000 3 3 6 6.0 0 0 6 2 0 2 22 11/11/13 .500 4 .250 9 3 26 at Stanford 22 8 16 1 12 .750 3 5 5.5 0 3 0 0 24.0 2 3 MOUNT ST. MARY'S 11/15/13 25 3 13 .231 6 .333 2 4 .500 1 5 6 5.7 3 0 8 1 3 10 19.3 COLORADO MESA 11/16/13 32 .294 .000 2 16 18.5 5 17 0 6 6 8 .750 1 4 5 5.5 0 0 3 1 2 IOWA STATE 11/20/13 29 9 20 .450 1 5 .200 0 1 3 4 5.2 1 0 7 0 0 4 19 0 .000 18.6 11/25/13 34 7 16 .438 5 .714 .500 5 6 5.3 2 0 6 4 0 2 20 18.8 vs. Texas 7 2 1 2 vs. Wichita State 11/26/13 39 9 .444 2 0 2 0 7 19 .368 4 3 5 .600 0 6 6 5.4 1 21 19.1 2 2 1 vs. Utah State 11/30/12 35 7 17 .412 0 4 .000 4 6 .667 2 4 5.3 0 2 0 2 18 19.0 NORTH TEXAS 29 2 0 2 1 10 10 5.8 1 0 7 0 5 12/03/13 11 .182 .000 2 .500 0 11 3 17.4 vs. UMass 12/07/13 28 9 18 .500 5 .200 4 4 1.000 0 3 3 5.5 2 0 6 1 0 0 23 18.0 1 PRAIRIE VIEW A&M 2 0 Ω 4 0 1 1 0 6 0 7 12/11/13 25 2 1 000 000 3 750 1 5 1 7 4 17 0 at Utah 12/14/13 20 3 15 .200 5 .200 0 2 .000 0 4 4 5.0 3 0 0 2 0 7 1 2 16.2 2 3 at Oregon 12/21/13 37 5 17 294 2 .286 3 4 750 9 11 5.5 0 4 0 15 16.1 at Loyola Marymount 12/28/13 22 4 1 4 4 4 5 0 13 .308 .250 1.000 1 1 2 5.2 1 1 0 0 13 | 15.9 at Pennerdine 12/30/13 19 1 7 143 Ω 1 000 2 2 1 000 Ω 1 1 49 Ω 0 2 3 Ω 1 4 15.1 SAN DIEGO 01/04/14 21 2 6 .333 0 2 .000 2 4 .500 0 2 2 4.8 1 0 4 2 0 6 14.5 PEPPERDINE 01/09/14 22 2 .500 1 2 .500 9 .778 2 3 4.6 3 0 6 0 0 0 10 14.2 LOYOLA MARYMOUNT 01/11/14 .500 .600 31 6 12 5 3 5 .600 0 3 3 4.6 1 0 4 2 0 2 18 14.4 3 2 2 at San Francisco 01/16/14 27 5 9 556 3 6 500 4 6 667 0 3 3 4.5 Ω 1 Ω 2 17 146 at Santa Clara 01/18/14 24 5 9 .556 3 5 .600 2 5 .400 0 2 2 4.4 3 0 9 0 1 1 15 14.6 at Portland 01/23/14 44 10 435 10 .300 1.000 2 4.2 4 0 9 0 25 3 15.1 2 2 2 01/25/14 19 1 .167 0 2 0 2 0 1 0 at Gonzaga 6 .000 0 .000 0 4.1 1 14.5 1 PACIFIC 01/30/14 20 1 5 200 1 4 250 0 0 000 Ω 1 1 40 4 0 6 2 0 2 3 14.0 25 .333 3 0 0 SAINT MARY'S 02/01/14 3 9 333 1 3 0 0 .000 0 3 4.0 1 2 0 13.7 SANTA CLARA 02/06/14 15 1 4 .250 1 2 .500 2 2 1.000 0 2 2 3.9 0 0 2 2 1 0 5 13.4 SAN FRANCISCO 28 2 0 0 11 02/08/14 3 9 .333 3 7 .429 2 4 .500 0 1 3.8 0 9 3 13.3 at Pacific 02/13/14 at Saint Mary's 02/15/14 GONZAGA 02/20/14 PORTLAND 02/22/14 at San Diego 03/01/14 Totals 708 120 317 .379 38 117 .325 67 97 .691 16 82 98 3.8

2nd H 19 at Stanford – 11/11/13 REB 11 at Oregon – 12/21/13 AST 11 vs. North Texas – 12/3/13 STL 7 at Portland – 1/23/14

18 vs. Wichita State - 11/26/13

2013-14 SEASON HIGHS

1st H

FTA

26 at Stanford - 11/11/13

BLK 1, 5 times, last vs. Santa Clara – 2/6/14
FGM 10, twice, last at Portland – 1/23/14
FGA 23 at Portland – 1/23/14
3PM 5 vs. Texas – 11/25/13
3PA 10 at Portland – 1/23/14
FTM 9 at Stanford – 11/11/13

12 at Stanford - 11/11/13

CAREER HIGHS

PTS	30 at San Francisco – 2/16/12
REB	11 at Oregon - 12/21/13
AST	11, twice, last vs. North Texas - 12/3/13
STL	7 at Portland - 1/23/14
BLK	1, 15 times, last vs. Santa Clara – 2/6/14
FGM	13 at San Francisco – 2/16/12
FGA	23, twice, last at Portland - 1/23/14
3PM	5, 4 times, last vs. Texas - 11/25/13
3PA	14 vs. Baylor – 4/2/13
FTM	9 at Stanford – 11/11/13
FTA	12 at Stanford – 11/11/13

MISCELLANEOUS Career Double-Figure Points 17 (11-6) 53 (36-17) 20-plus Points 6 (3-3) 14 (11-3) Double-Figure Reb 2 (1-1) 2 (1-1) Double-Doubles 2 (1-1) 3 (2-1) 3-plus Steals 6 (4-2) 23 (19-4) 3-plus Blocks 0(0-0)0(0-0)3-plus 3-point FG 7 (5-2) 22 (16-6) Scoring Leader 2 (1-1) 10 (7-3) Rebound Leader 0(0-0)0 (0-0) Assist Leader 13 (10-3) 52 (39-13)

CAREE	R STA	TISTI	ICS (A	ALL G	AME	S)																			
Year	GP	GS	Min	Avg	FG	FGA	Pct	3FG	FGA	Pct	FT	FTA	Pct	Off	Def	TR	Avg	PF	FO	Α	TO	Blk	Stl	Pts	Avg
2011-12	25	24	692	27.7	110	274	.401	41	124	.331	44	58	.759	9	66	75	3.0	58	2	115	75	7	36	305	12.2
2012-13	36	32	1034	28.7	154	377	.408	56	167	.335	51	71	.718	23	105	128	3.6	58	0	171	98	2	64	415	11.5
2013-14	26	15	708	27.2	120	317	.379	38	117	.325	67	97	.691	16	82	98	3.8	49	1	121	55	5	48	345	13.3
TOTAL	87	71	2434	28.0	384	968	.397	135	408	.331	162	226	.717	48	253	301	3.5	165	3	407	228	14	148	1065	12.2

CAREE	R STA	TIST	ics (c	CONF	EREN	ICE G	AME:	S)																	
Year	GP	GS	Min	Avg	FG	FGA	Pct	3FG	FGA	Pct	FT	FTA	Pct	Off	Def	TR	Avg	PF	FO	Α	TO	Blk	Stl	Pts	Avg
2011-12	16	16	437	27.3	72	177	.407	23	77	.299	29	41	.707	7	43	50	3.1	37	2	74	36	4	22	196	12.3
2012-13	16	16	505	31.6	82	188	.436	26	71	.366	30	43	.698	8	44	52	3.3	27	0	77	48	2	37	220	13.8
2013-14	13	2	317	24.4	43	114	.377	20	53	.377	30	43	.698	3	24	27	2.1	28	1	56	14	3	21	136	10.5
TOTAL	45	34	1259	28.0	197	479	.411	69	201	.343	89	127	.701	18	111	129	2.9	92	3	207	98	9	80	552	12.3

BYU BASKETBALL TYLER HAWS

#3 • TYLER HAWS 6-5 • 200 • JR. • GUARD



ALPINE, UTAH LONE PEAK HS

2013-14 SEASON HIGHS

2010	- IT SEASON IIIGIIS
PTS	48 at Portland – 1/23/14
1st H	24 vs. Pacific - 1/30/14
2nd H	32 at Portland – 1/23/14 (includes OT)
REB	13 vs. Weber State - 11/08/13
AST	3, 3 times, last vs. SC - 1/18/14
STL	3, twice, last vs. LMU - 1/11/14
BLK	2 vs. LMU - 1/11/14
FGM	17 at Portland - 1/23/14
FGA	34 at Portland - 1/23/14
3PM	4, 4 times, last vs. Pacific - 1/30/14
3PA	8 at Portland - 1/23/14
FTM	13 vs. LMU – 1/11/14
FTA	14 vs. LMU - 1/11/14

PTS 48 at Portland – 1/2

FIS	40 at Futtanu = 1/23/14
REB	13 vs. Weber State – 11/08/13
AST	6 vs. Idaho State – 11/17/09
STL	4 vs. Air Force – 2/13/10
BLK	2, twice, last vs. LMU - 1/11/14
FGM	17 at Portland – 1/23/14
FGA	34 at Portland – 1/23/14
3PM	6 vs. Virginia Tech – 12/29/12
3PA	8, 3 times, last at Portland - 1/23/14
FTM	14 at LMU - 3/2/13
FTA	14, 3 times, last vs. LMU – 1/11/14

MISCELLANE	ous	
	13-14	Career
Double-Figure Points	24 (15-9)	79 (58-21)
20-plus Points	16 (10-6)	45 (33-12)
Double-Figure Reb	1 (1-0)	3 (3-0)
Double-Doubles	1 (1-0)	3 (3-0)
3-plus Steals	2 (2-0)	9 (7-2)
3-plus Blocks	0 (0-0)	0 (0-0)
3-plus 3-point FG	4 (3-1)	12 (10-2)
Scoring Leader	19 (12-7)	44 (30-14)
Rebound Leader	2 (2-0)	13 (10-3)
Assist Leader	1 (1-0)	10 (5-5)

2013-14 SEASON - PPG: 24.5 RPG: 3.9 APG: 1.2 SPG: 1.0 BPG: 0.3 FG%: .480 3FG%: .447 FT%: .870

Last Time Out

 Scored 19 points and added 1 rebound, assist, block and steal against San Francisco

In 2013-14 • Junior

- Scored a career-high 48 points at Portland, 3rd all-time in BYU history and tied for the most scored in the NCAA this season
- Named WCC Player of the Week for Jan. 13 and Feb. 1
- Scored his 1,600th career point at Portland
- · Scored his 1,700th career points vs. Saint Mary's
- Passed his father, Marty Haws, for 20th on the career points list with 23 points against North Texas
- Has scored in double figures in 39-straight games dating back to last season
- Has scored 20-plus points 16 times this season
- Has scored 30-plus points 7 times this season, including 31 at Stanford, 32 at Oregon, 35 vs. Pepperdine, 31 vs. Loyola Marymount, 48 at Portland, 38 vs. Pacific and 33 vs. Saint Mary's
- Set a career high in rebounds vs. Weber State with 13
- A preseason candidate for the Wooden Award and the Naismith Trophy
- A Lute Olson Preseason All-American and an Athlon Sports Preseason All-America Second Team honoree
- Named the nation's No. 3 shooting guard in the NBC Sports College Basketball Talk season preview

In 2012-13 • Sophomore

 Named to All-West Coast Conference Team, USBWA All-District VIII First Team and NABC All-District 9 First Team

- Ranked 7th in the NCAA in scoring (the only BYU sophomore to finish in the top 10 and only the fifth Cougar to do so), 102nd in field goal percentage and 17th in free throw percentage
- Set the BYU sophomore records for points scored with 780 (4th alltime) and points per game at 21.7 (10th all-time)

In 2011-12 • Freshman

- Named to All-MWC Third Team, Academic All-MWC and the HoopTV Las Vegas Classic All-Tournament Team
- Averaged 11.3 points and 4.2 rebounds and shot .498 from the field, .368 from three and .917 from the free throw line

Before BYU

- Played for Quincy Lewis at Lone Peak High School where he was the all-time leading scorer (1,772 points)
- Named Deseret News Mr. Basketball as a junior and senior, only the second in the history of the state to earn the honor in back-to-back years
- Led Lone Peak to state titles as a sophomore and junior and a second-place finish as a senior
- Participated in the NBA Top 100 camp in Charlottesville, Va., and the Reebok All-America camp in Philadelphia in summer of 2008

- · Parents are Marty and Tiffanie Haws
- Served a mission for The Church of Jesus Christ of Latter-day Saints in the Philippines
- Was born in Belgium
- Father Marty Haws played point guard for BYU from 1986-90

2013-14 GAME	-BY-GA	ME																						
Opponent	Date	GS	Min	FG	FGA	Pct	3FG	FGA	Pct	FT	FTA	Pct	Off	Def	TR	Avg	PF	F0	Α	TO	Blk	StI	Pts	Avg
WEBER STATE	11/08/13	*	36	9	21	.429	1	2	.500	9	12	.750	4	9	13	13	2	0	1	1	0	0	28	28.0
at Stanford	11/11/13	*	35	10	18	.556	2	3	.667	9	13	.692	1	7	8	10.5	2	0	3	1	0	3	31	29.5
MOUNT ST. MARY'S	11/15/13	DNP																						
COLORADO MESA	11/16/13	DNP																						
IOWA STATE	11/20/13	*	33	6	19	.316	1	3	.333	7	8	.875	1	2	3	8.0	3	0	0	3	0	1	20	26.3
vs. Texas	11/25/13	*	37	7	16	.438	2	2	1.000	9	10	.900	1	4	5	7.3	2	0	2	2	0	0	25	26.0
vs. Wichita State	11/26/13	*	38	3	15	.200	0	3	.000	11	11	1.000	1	2	3	6.4	2	0	1	3	0	2	17	24.2
vs. Utah State	11/30/12	*	34	6	13	.462	1	5	.200	8	8	1.000	0	2	2	5.7	2	0	3	1	0	2	21	23.7
NORTH TEXAS	12/03/13	*	29	9	12	.750	1	2	.500	4	4	1.000	1	3	4	5.4	2	0	1	1	0	0	23	23.6
vs. UMass	12/07/13	*	35	9	16	.563	1	3	.333	6	6	1.000	1	2	3	5.1	4	0	1	2	1	0	25	23.8
PRAIRIE VIEW A&M	12/11/13	*	20	7	11	.636	4	6	.667	1	2	.500	1	4	5	5.1	1	0	1	2	0	1	19	23.2
at Utah	12/14/13	*	34	3	11	.273	1	4	.250	7	9	.778	0	6	6	5.2	2	0	1	0	0	1	14	22.3
at Oregon	12/21/13	*	42	13	21	.619	1	4	.250	5	5	1.000	0	2	2	4.9	3	0	0	2	1	1	32	23.2
at Loyola Marymount	12/28/13	*	34	4	15	.267	1	2	.500	2	2	1.000	2	4	6	5.0	0	0	1	5	0	0	11	22.2
at Pepperdine	12/30/13	*	37	7	18	.389	0	3	.000	6	7	.857	2	4	6	5.1	1	0	1	2	0	1	20	22.0
SAN DIEGO	01/04/14	*	29	5	12	.417	1	1	1.000	6	7	.857	0	3	3	4.9	1	0	2	1	0	0	17	21.6
PEPPERDINE	01/09/14	*	33	11	23	.478	4	6	.667	9	9	1.000	0	1	1	4.7	3	0	0	0	0	1	35	22.5
LOYOLA MARYMOUNT	01/11/14	*	33	9	19	.474	0	1	.000	13	14	.929	1	3	4	4.6	3	0	1	3	2	3	31	23.1
at San Francisco	01/16/14	*	31	5	10	.500	1	1	1.000	4	5	.800	0	0	0	4.4	4	0	1	3	0	0	15	22.6
at Santa Clara	01/18/14	*	19	5	8	.625	0	1	.000	6	6	1.000	0	1	1	4.2	3	0	3	1	0	0	16	22.2
at Portland	01/23/14	*	50	17	34	.500	4	8	.500	10	13	.769	1	2	3	4.1	2	0	0	3	1	2	48	23.6
at Gonzaga	01/25/14	*	36	7	15	.467	1	2	.500	8	9	.889	1	0	1	4.0	4	0	1	4	0	0	23	23.6
PACIFIC	01/30/14	*	35	12	20	.600	4	5	.800	10	11	.909	0	2	2	3.9	3	0	1	1	1	2	38	24.2
SAINT MARY'S	02/01/14	*	39	10	17	.588	2	4	.500	11	12	.917	2	5	7	4.0	1	0	1	1	0	2	33	24.6
SANTA CLARA	02/06/14	*	28	9	12	.750	1	2	.500	8	9	.889	1	4	5	4.0	1	0	2	2	1	0	27	24.7
SAN FRANCISCO	02/08/14	*	37	7	20	.350	0	3	.000	5	8	.625	0	1	1	3.9	4	0	1	2	1	1	19	24.5
at Pacific	02/13/14																							
at Saint Mary's	02/15/14																							
GONZAGA	02/20/14																							
PORTLAND	02/22/14																							
at San Diego	03/01/14																							
Totals		24	814	190	396	.480	34	76	.447	174	200	.870	21	73	94	3.9	55	0	29	46	8	23	588	24.5

CAREE	R STA	TIST	ICS (A	LL G	AME	S)																			
Year	GP	GS	Min	Avg	FG	FGA	Pct	3FG	FGA	Pct	FT	FTA	Pct	Off	Def	TR	Avg	PF	FO	Α	ТО	Blk	Stl	Pts	Avg
2009-10	35	33	924	26.4	131	263	.498	25	68	.368	110	120	.917	49	97	146	4.2	53	0	54	41	5	26	397	11.3
2012-13	36	36	1235	34.3	276	571	.483	43	113	.381	185	211	.877	49	116	165	4.6	54	0	71	71	5	45	780	21.7
2013-14	24	24	814	33.9	190	396	.480	34	76	.447	174	200	.870	21	73	94	3.9	55	0	29	46	8	23	588	24.5
TOTAL	95	93	2973	31.3	597	1230	485	102	257	397	469	531	883	119	286	405	4.3	162	0	154	158	18	94	1765	18.6

CAREE	R STA	TIST	ICS (C	ONF	EREN	ICE G	AME	S)																	
Year	GP	GS	Min	Avg	FG	FGA	Pct	3FG	FGA	Pct	FT	FTA	Pct	Off	Def	TR	Avg	PF	FO	Α	ТО	Blk	Stl	Pts	Avg
2009-10	16	16	424	26.5	57	129	.442	14	37	.378	51	55	.927	24	40	64	4.0	18	0	28	18	2	13	179	11.2
2012-13	16	16	562	35.1	117	247	.474	15	41	.366	80	98	.816	18	55	73	4.6	24	0	24	26	0	18	329	20.6
2013-14	13	13	441	33.9	108	223	.484	19	39	.487	98	112	.875	10	30	40	3.1	30	0	15	28	6	12	333	25.6
TOTAL	45	45	1427	31.7	282	599	.471	48	117	.410	229	265	.864	52	125	177	3.9	72	0	67	72	8	43	841	18.7

BYU BASKETBALL KYLE COLLINSWORTH

#5 • KYLE COLLINSWORTH 6-6 • 215 • SO. • GUARD



PROVO, UTAH PROVO HS

2013-14 SEASON HIGHS

PTS	20, twice, last vs. Saint Mary's – 2/1/14
1st H	14 vs. Saint Mary's – 2/1/14
2nd H	13, twice, last at USF - 1/16/14
REB	13, twice, last at Pepperdine – 12/30/13
AST	9, twice, last vs. Pepperdine - 1/09/14
STL	5, twice, last vs. Santa Clara - 2/6/14
BLK	3 vs. LMU – 1/11/14
FGM	8 vs. North Texas - 12/3/13
FGA	13, 3 times, last vs. SMC - 2/1/14
3PM	2 at UMass - 12/7/13
3PA	3, twice, last at UMass - 12/7/13
FTM	8, twice, last vs. SMC - 2/1/14
FTA	12. twice, last at Portland – 1/23/14

CAREER HIGHS

PTS	20, twice, last vs. Saint Mary's - 2/1/14
REB	15 vs. Florida – 3/24/11
AST	9, twice, last vs. Pepperdine - 1/09/14
STL	5, twice, last vs. Santa Clara - 2/6/14
BLK	3, twice, last vs. LMU - 1/11/14
FGM	8 vs. North Texas – 12/3/13
FGA	13, 3 times, last vs. SMC - 2/1/14
3PM	2, twice, last at UMass - 1/1/11
3PA	5 vs. Fresno Pacific – 1/1/11
FTM	8, twice, last vs. SMC - 2/1/14
FTA	12, twice, last at Portland – 1/23/14

MISCELLANE	OUS	
	13-14	Career
Double-Figure Points	24 (16-8)	34 (26-8)
20-plus Points	2 (2-0)	2 (2-0)
Double-Figure Reb	6 (4-2)	10 (7-3)
Double-Doubles	5 (3-2)	6 (4-2)
3-plus Steals	6 (5-1)	11 (10-1)
3-plus Blocks	1 (1-0)	1 (1-0)
3-plus 3-point FG	0 (0-0)	0 (0-0)
Scoring Leader	5 (4-1)	5 (4-1)
Rebound Leader	10 (8-2)	21 (17-4)
Assist Leader	14 (9-5)	19 (12-7)

2013-14 SEASON - PPG: 14.3 RPG: 8.0 APG: 4.9 SPG: 1.7 BPG: 0.6 FG%: .494 3FG%: .412 FT%: .593

Last Time Out

 Scored 19 points, grabbed 8 rebounds, had 4 assists and 2 steals against San Francisco

In 2013-14 • Sophomore

- Has scored in double figures 23 times this season, including the last 18 games
- Has totaled double figure rebounds 6 times and 5 double-doubles
- Has totaled 6-plus assists 10 times this season
- Was an assist shy of a triple double against Pepperdine with 15 points, 10 rebounds, 9 assists and 3 steals
- Scored a career-best 20 points vs. LMU and added 9 rebounds, 5 assists 3 blocks and 2 steals
- Against Utah State had a near triple-double with 7 points, 13 rebounds and 8 assists
- \bullet At Pepperdine totaled 11 points, 13 rebounds, 7 assists, 5 steals and 2 blocks
- Posted 14 points, 7 rebounds, 9 assists, 1 block and 3 steals at Stanford
- Posted 11 points, 10 rebounds, 6 assists, a block and a steal vs.
 Weber State
- Set a career high with 9 assists at Stanford

In 2010-11 • Freshman

- Averaged 5.8 points, 5.1 rebounds, 2.1 assists and 1.1 steals while shooting .481 from the field, .259 from three and .568 from the free throw line
- Posted season highs of 16 points, 15 rebounds, 6 assists, 4 steals and 3 blocks

Scored in double figures 10 times, had double-figure rebounds 3 times and had 1 double-double

Before BYU

- Played for Craig Drury and helped Provo High to state titles as a freshman and sophomore, a second-place state finish as a junior and a trip to the state semifinals as a senior
- Participated in the NBA Players' Association Top 100 camp in Virginia in the summer of 2009
- Named to Long Beach Press-Telegram Best in the West First Team
- Played in the High School Academic All-American Classic and received the Shooter's Touch Community Service Award at the classic
- Named Deseret News Mr. Basketball, Salt Lake Tribune Male Athlete
 of the Year and Utah Gatorade Player of the Year as a senior and
 earned first-team all-state honors from the Deseret News and the Salt
 Lake Tribune and was the Daily Herald's All-Valley Player of the Year
- Averaged 23.7 points, 10.0 rebounds, 7.8 assists and 3.4 steals and recorded five triple-doubles and led Provo to a 19-4 record

- · Parents are Jeff and Alisa
- Has two sisters and two brothers
- Brother is Chris Collinsworth, a former forward for the Cougars
- Served a mission for The Church of Jesus Christ of Latter-day Saints in Russia
- Also recruited by Kansas, Oklahoma State, Arizona State, Utah, Marquette, Virginia, Stanford and USC

2013-14 GAME	-BY-GA	ME																						
Opponent	Date	GS	Min	FG	FGA	Pct	3FG	FGA	Pct	FT	FTA	Pct	Off	Def	TR	Avg	PF	F0	Α	TO	Blk	Stl	Pts	Avg
WEBER STATE	11/08/12	*	37	4	9	.444	0	0	.000	3	4	.750	2	8	10	10	3	0	6	2	1	1	11	11.0
at Stanford	11/11/13	*	36	4	11	.364	1	1	1.000	5	8	.625	2	5	7	8.5	4	0	9	3	1	3	14	12.5
MOUNT ST. MARY'S	11/15/13	*	32	5	7	.714	1	1	1.000	2	4	.500	0	10	10	9.0	1	0	4	1	0	1	13	12.7
COLORADO MESA	11/16/13	*	33	5	11	.455	1	3	.333	4	7	.571	2	4	6	8.3	2	0	6	1	0	4	15	13.3
IOWA STATE	11/20/13	*	34	4	12	.333	0	0	.000	3	4	.750	1	8	9	8.4	2	0	4	0	0	0	11	12.8
vs. Texas	11/25/13	*	35	5	9	.556	0	0	.000	3	5	.600	0	8	8	8.3	4	0	5	6	0	1	13	12.8
vs. Wichita State	11/26/13	*	31	2	6	.333	0	0	.000	2	6	.333	2	7	9	8.4	4	0	3	4	0	1	6	11.9
vs. Utah State	11/30/12	*	38	3	7	.429	0	0	.000	1	4	.250	4	9	13	9.0	2	0	8	1	2	2	7	11.3
NORTH TEXAS	12/03/13	*	25	8	12	.667	0	0	.000	1	1	1.000	2	3	5	8.6	3	0	6	3	0	1	17	11.9
vs. UMass	12/07/13	*	37	4	9	.444	2	3	.667	4	7	.571	1	6	7	8.4	3	0	3	5	0	0	14	12.1
PRAIRIE VIEW A&M	12/11/13	*	34	7	12	.583	0	1	.000	5	8	.625	1	5	6	8.2	1	0	3	0	2	0	19	12.7
at Utah	12/14/13	*	37	3	11	.273	0	2	.000	6	10	.600	2	7	9	8.3	0	0	4	2	1	1	12	12.7
at Oregon	12/21/13	*	41	5	13	.385	0	1	.000	5	8	.625	2	3	5	8.0	2	0	8	4	2	1	15	12.8
at Loyola Marymount	12/28/13	*	34	7	13	.538	0	0	.000	4	5	.800	3	5	8	8.0	1	0	3	5	1	1	18	13.2
at Pepperdine	12/30/13	*	38	4	8	.500	0	0	.000	3	6	.500	6	7	13	8.3	2	0	7	3	2	5	11	13.1
SAN DIEGO	01/04/14	*	30	5	6	.833	1	1	1.000	1	2	.500	3	4	7	8.3	2	0	8	2	0	1	12	13.0
PEPPERDINE	01/09/14	*	35	5	11	.455	0	0	.000	5	8	.625	4	6	10	8.4	3	0	9	2	0	3	15	13.1
LOYOLA MARYMOUNT	01/11/14	*	30	7	9	.778	0	0	.000	6	8	.750	6	3	9	8.4	4	0	5	4	3	2	20	13.5
at San Francisco	01/16/14	*	28	7	10	.700	0	0	.000	5	7	.714	3	1	4	8.2	3	0	0	1	0	3	19	13.8
at Santa Clara	01/18/14	*	37	5	9	.556	0	0	.000	8	12	.667	3	4	7	8.1	2	0	4	4	0	3	18	14.0
at Portland	01/23/14	*	43	3	8	.375	0	0	.000	6	12	.500	3	9	12	8.3	4	0	4	6	0	1	12	13.9
at Gonzaga	01/25/14	*	36	6	12	.500	0	2	.000	1	4	.250	3	4	7	8.2	0	0	4	1	0	0	13	13.9
PACIFIC	01/30/14	*	30	2	9	.222	0	0	.000	6	8	.750	2	4	6	8.1	3	0	5	4	0	2	10	13.7
SAINT MARY'S	02/01/14	*	35	6	13	.462	0	0	.000	8	10	.800	2	7	9	8.2	2	0	2	3	0	0	20	14.0
SANTA CLARA	02/06/14	*	23	6	11	.545	0	0	.000	6	11	.545	2	1	3	8.0	3	0	4	2	0	5	18	14.1
SAN FRANCISCO	02/08/14	*	33	8	15	.533	1	2	.500	2	8	.250	3	5	8	8.0	3	0	4	3	0	2	19	14.3
at Pacific	02/13/14																						\sqsubseteq	
at Saint Mary's	02/15/14																							
GONZAGA	02/20/14																						\Box	
PORTLAND	02/22/14																							
at San Diego	03/01/14																						\Box	
Totals		26	882	130	263	.494	7	17	.412	105	177	.593	64	143	207	8.0	63	0	128	72	15	44	372	14.3

CAREE	R STA	TIST	ICS (#	ALL G	AME:	S)																			
Year	GP	GS	Min	Avg	FG	FGA	Pct	3FG	FGA	Pct	FT	FTA	Pct	Off	Def	TR	Avg	PF	FO	Α	ОТ	Blk	Stl	Pts	Avg
2010-11	36	27	926	25.7	78	162	.481	7	27	.259	46	81	.568	55	128	183	5.1	73	1	75	56	16	39	209	5.8
2013-14	26	26	882	33.9	130	263	.494	7	17	.412	105	177	.593	64	143	207	8.0	63	0	128	72	15	44	372	14.3
TOTAL	62	53	1808	29.2	208	425	.489	14	44	.318	151	258	.585	119	271	390	6.3	136	1	203	128	31	83	581	9.4

CAREE	RSTA	TIST	ics (c	ONF	EREN	ICE G	AME	5)																	
Year	GP	GS	Min	Avg	FG	FGA	Pct	3FG	FGA	Pct	FT	FTA	Pct	Off	Def	TR	Avg	PF	FO	Α	TO	Blk	Stl	Pts	Avg
2010-11	15	10	365	24.3	26	57	.456	3	8	.375	23	31	.742	20	59	79	5.3	31	1	32	26	8	10	78	5.2
2013-14	13	13	432	33.2	71	134	.530	2	5	.400	61	101	.604	43	60	103	7.9	32	0	59	40	6	28	205	15.8
TOTAL	28	23	797	28.5	97	191	.508	5	13	.385	84	132	.636	63	119	182	6.5	63	1	91	66	14	38	283	10.1

BYU BASKETBALL JOSH SHARP

#12 • JOSH SHARP 6-7 • 185 • JR. • FORWARD



HIGHLAND, UTAH UTAH

2013-14 SEASON HIGHS

	T T GET TO GITTE
PTS	10 vs. LMU – 1/11/14
1st H	6 vs. LMU - 1/11/14
2nd H	4, twice, last vs. LMU - 1/11/14
REB	7 vs. Pacific – 1/30/14
AST	3 vs. San Diego – 1/04/14
STL	1, twice, last vs. LMU - 1/11/14
BLK	1, 6 times, last at Santa Clara – 1/18/14
FGM	3 vs. LMU – 1/11/14
FGA	4 vs. LMU – 1/11/14
3PM	_
3PA	1, twice, last at Pepperdine - 12/30/13
FTM	4 vs. LMU – 1/11/14
FTA	5 vs. LMU – 1/11/14

CAREER HIGHS

PTS	14 at Gonzaga - 1/24/13, SCU - 2/2/13
REB	12 vs. LMU – 1/3/13
AST	3, twice, last vs. San Diego - 1/04/14
STL	2, 3 times, last at SCU - 1/12/13
BLK	2, twice, last vs. CSUN - 11/24/12
FGM	6 vs. Montana – 11/28/12
FGA	8 vs. Montana – 11/28/12
3PM	1, 3 times, last vs. SMC - 1/16/13
3PA	1, 13 times, last at Pepperdine – 12/30/13
FTM	4, 4 times, last vs. LMU - 1/11/14
FTA	6 at Gonzaga – 1/24/13

MISCELLANE	OUS	
	13-14	Career
Double-Figure Points	1 (1-0)	5 (4-1)
20-plus Points	0 (0-0)	0 (0-0)
Double-Figure Reb	0 (0-0)	3 (2-1)
Double-Doubles	0 (0-0)	0 (0-0)
3-plus Steals	0 (0-0)	0 (0-0)
3-plus Blocks	0 (0-0)	0 (0-0)
3-plus 3-point FG	0 (0-0)	0 (0-0)
Scoring Leader	0 (0-0)	1 (0-1)
Rebound Leader	0 (0-0)	4 (3-1)
Assist Leader	1 (1-0)	1 (1-0)

2013-14 SEASON - PPG: 1.6 RPG: 3.0 APG: 0.4 SPG: 0.1 BPG: 0.3 FG%: .619 3FG%: .000 FT%: .579

Last Time Out

Played 10 minutes against San Francisco

In 2013-14 • Junior

- Set a season high in points with 10 against LMU
- Tied a career high with 3 assists against San Diego
- Pulled down a season-high 7 rebounds against Pacific
- Scored 4 points and pulled down 2 rebounds in 6 minutes against Prairie View A&M
- · Grabbed 5 rebounds in 3 minutes against North Texas
- Pulled down 2 rebounds in 4 minutes vs. Weber State
- Had 4 rebounds in 8 minutes vs. Colorado Mesa

In 2012-13 • Sophomore

- Was 15th in the WCC in all games in offensive rebounds and 9th in the WCC in conference games
- Played in 32 games, started 22, recorded double-figure points 4 times, double-figure rebounds 3 times ... did not play in the last four games of the season due to a strained Achilles
- Had 3 or more offensive rebounds 11 times
- Tied for second all-time at BYU with 9 offensive rebounds against Loyola Marymount in Provo
- Led team in scoring once against No. 10 Gonzaga and in rebounding 4 times
- Posted season highs of 14 points (at Gonzaga, vs. Santa Clara), 12 rebounds (vs. LMU), 2 assists (5 times), 2 steals (three times) and 2 blocks (twice)
- Averaged 4.4 points, 3.9 rebounds, 0.7 assists and 0.4 steals, shot .567 from the field and .718 from the free throw line

In 2011-12 • Freshman

- Played in 28 games
- Received Bronze Honors on the WCC Commissioner's Honor Roll
- Posted season highs of 5 points, 6 rebounds, 3 assists, 1 block and 1 steal
- Had at least 1 offensive rebound in 11 games
- Averaged 1.2 points and 1.4 rebounds
- Knocked down first career 3-pointer vs. Prairie View A&M
- Shot .391 from the field and .609 from the free throw line

Before BYU

- Played for Quincy Lewis
- Helped the Knights to back-to-back state titles in 2007-08
- Named first-team all-state by the Deseret News and Salt Lake Tribune
- · A team captain as a senior
- Averaged 13.5 points and 6.3 rebounds as a senior
- Redshirted the 2008-09 season at Utah after graduating from Lone Peak

- Parents are Joe and Debbie Sharp
- Wife's name is Jordan
- Served a mission for The Church of Jesus Christ of Latter-day Saints in Houston

2013-14 GAME	-BY-GA	ME																						
Opponent	Date	GS	Min	FG	FGA	Pct	3FG	FGA	Pct	FT	FTA	Pct	Off	Def	TR	Avg	PF	F0	Α	TO	Blk	Stl	Pts	Avg
WEBER STATE	11/08/12		4	0	1	.000	0	0	.000	0	0	.000	1	1	2	2.0	0	0	0	0	0	0	0	0.0
at Stanford	11/11/13		4	1	1	1.000	0	0	.000	0	0	.000	1	0	1	1.5	1	0	0	0	0	0	2	1.0
MOUNT ST. MARY'S	11/15/13		9	0	1	.000	0	0	.000	2	2	1.000	1	4	5	2.7	0	0	0	0	1	0	2	1.3
COLORADO MESA	11/16/13		8	0	0	.000	0	0	.000	0	0	.000	0	4	4	3.0	0	0	0	0	0	0	0	1.0
IOWA STATE	11/20/12	DNP																						
vs. Texas	11/25/13	DNP																						
vs. Wichita State	11/26/13		2	0	0	.000	0	0	.000	0	0	.000	0	0	0	2.4	0	0	0	0	0	0	0	0.8
vs. Utah State	11/30/12	DNP																						
NORTH TEXAS	12/03/13		3	0	0	.000	0	0	.000	0	0	.000	1	4	5	2.8	0	0	0	1	0	0	0	0.7
vs. UMass	12/07/13		2	0	0	.000	0	0	.000	0	0	.000	0	1	1	2.6	0	0	0	1	0	0	0	0.6
PRAIRIE VIEW A&M	12/11/13		6	2	3	.667	0	0	.000	0	0	.000	1	1	2	2.5	0	0	0	0	0	0	4	1.0
at Utah	12/14/13		15	2	3	.667	0	1	.000	0	1	.000	1	2	3	2.6	2	0	1	0	1	0	4	1.3
at Oregon	12/21/13		12	0	0	.000	0	0	.000	0	0	.000	1	2	3	2.6	3	0	0	1	1	0	0	1.2
at Loyola Marymount	12/28/13		8	0	0	.000	0	0	.000	0	0	.000	0	1	1	2.5	1	0	0	0	0	1	0	1.1
at Pepperdine	12/30/13		16	1	2	.500	0	1	.000	2	2	1.000	1	5	6	2.8	2	0	0	0	1	0	4	1.3
SAN DIEGO	01/04/14		16	0	0	.000	0	0	.000	1	2	.500	0	2	2	2.7	3	0	3	0	0	0	1	1.3
PEPPERDINE	01/09/14	*	16	0	0	.000	0	0	.000	0	1	.000	4	1	5	2.9	4	0	1	1	0	0	0	1.2
LOYOLA MARYMOUNT	01/11/14	*	27	3	4	.750	0	0	.000	4	5	.800	0	4	4	2.9	2	0	1	0	0	1	10	1.8
at San Francisco	01/16/14		21	1	3	.333	0	0	.000	1	2	.500	1	4	5	3.1	1	0	1	0	1	0	3	1.9
at Santa Clara	01/18/14		25	2	2	1.000	0	0	.000	0	1	.000	0	6	6	3.2	4	0	0	0	1	0	4	2.0
at Portland	01/23/14		7	0	0	.000	0	0	.000	1	2	.500	3	0	3	3.2	4	0	0	0	0	0	1	1.9
at Gonzaga	01/25/14		17	1	1	1.000	0	0	.000	0	0	.000	0	4	4	3.3	2	0	0	0	0	0	2	1.9
PACIFIC	01/30/14		17	0	0	.000	0	0	.000	0	1	.000	5	2	7	3.5	0	0	2	0	0	0	0	1.9
SAINT MARY'S	02/01/14		8	0	0	.000	0	0	.000	0	0	.000	0	0	0	3.3	3	0	0	0	0	0	0	1.8
SANTA CLARA	02/06/14		9	0	0	.000	0	0	.000	0	0	.000	1	0	1	3.2	1	0	0	0	0	0	0	1.7
SAN FRANCISCO	02/08/14		10	0	0	.000	0	0	.000	0	0	.000	0	0	0	3.0	2	0	0	1	0	0	0	1.6
at Pacific	02/13/14																							
at Saint Mary's	02/15/14																							
GONZAGA	02/20/14																							
PORTLAND	02/22/14																							
at San Diego	03/01/14																							
Totals		2	262	13	21	.619	0	2	.000	11	19	.579	22	48	70	3.0	35	0	9	5	6	2	37	1.6

CAREE	r sta	TIST	ICS (A	ALL G	AME	S)																			
Year	GP	GS	Min	Avg	FG	FGA	Pct	3FG	FGA	Pct	FT	FTA	Pct	Off	Def	TR	Avg	PF	FO	Α	ТО	Blk	Stl	Pts	Avg
2011-12	28	0	197	7.0	9	23	.391	1	5	.200	14	23	.609	16	22	38	1.4	21	0	12	12	3	4	33	1.2
2012-13	32	22	592	18.5	55	97	.567	2	6	.333	28	39	.718	60	64	124	3.9	68	0	21	21	7	13	140	4.4
2013-14	23	2	262	11.4	13	21	.619	0	2	.000	11	19	.579	22	48	70	3.0	35	0	9	5	6	2	37	1.6
TOTAL	83	24	1051	12.7	77	141	.546	3	13	.231	53	81	.654	98	134	232	2.8	124	0	42	38	16	19	210	2.5

CAREE	r sta	TIST	CS (C	ONF	EREN	ICE G	AME	S)																	
Year	GP	GS	Min	Avg	FG	FGA	Pct	3FG	FGA	Pct	FT	FTA	Pct	Off	Def	TR	Avg	PF	FO	Α	TO	Blk	Stl	Pts	Avg
2011-12	13	0	63	4.8	0	4	.000	0	1	.000	10	14	.714	6	4	10	0.8	7	0	3	2	3	2	10	0.8
2012-13	16	11	286	17.9	26	43	.605	2	3	.667	14	19	.737	33	27	60	3.8	32	0	15	9	0	8	68	4.3
2013-14	13	2	197	15.2	8	12	.667	0	1	.000	9	16	.563	15	29	44	3.4	29	0	8	2	3	2	25	1.9
TOTAL	42	13	546	13.0	34	59	.576	2	5	.400	33	49	.673	54	60	114	2.7	68	0	26	13	6	12	103	2.5

BYU BASKETBALL ANDREW JOHNSTON

#13 • ANDREW JOHNSTON 6-3 • 185 • SO. • GUARD



ST. GEORGE, UTAH **SNOW CANYON HS**

2013	-14 SEASON HIGHS
PTS	3 vs. Prairie Vie A&M – 12/11/13
1st H	_
2nd H	3 vs. Prairie View A&M – 12/11/13
REB	1, 3 times, last vs. PVAMU – 12/11/13
AST	1 vs. Mount St. Mary's - 11/15/13
STL	1 vs. LMU – 1/11/14
BLK	_
FGM	1 vs. Prairie View A&M – 12/11/13
FGA	1, twice, last vs. PVAMU - 12/11/13
3PM	1 vs. Prairie View A&M – 12/11/13
3PA	1, 3 times, last vs. PVAMU - 12/3/13
FTM	1 vs. Mount St. Mary's - 11/15/13
FTA	2 vs. Mount St. Mary's - 11/15/13
	·

MISCELLANE	OUS	
	13-14	Career
Double-Figure Points	0 (0-0)	0 (0-0)
20-plus Points	0 (0-0)	0 (0-0)
Double-Figure Reb	0 (0-0)	0 (0-0)
Double-Doubles	0 (0-0)	0 (0-0)
3-plus Steals	0 (0-0)	0 (0-0)
3-plus Blocks	0 (0-0)	0 (0-0)
3-plus 3-point FG	0 (0-0)	0 (0-0)
Scoring Leader	0 (0-0)	0 (0-0)
Rebound Leader	0 (0-0)	0 (0-0)
Assist Leader	0 (0-0)	0 (0-0)

2013-14 SEASON - PPG: 0.6 RPG: 0.4 APG: 0.1 SPG: 0.1 BPG: 0.0 FG%: .333 3FG%: .333 FT%: .500

Last Time Out

Did not play against San Francisco

In 2013-14 • Freshman

- Made his first career field goal, a 3-pointer, against Prairie View A&M
 Played 2 minutes and attempted a 3-pointer vs. North Texas
- Saw the first action of his career against Mount St. Mary's and had 1 point, 1 rebound and 1 assist

Before BYU

- Played for James Brown
- Led Snow Canyon to records of 16-7 as a junior and 15-8 as a senior
- Named Region IX MVP and academic all-state as a senior
- Also played football at Snow Canyon and totaled four interceptions as a senior

- Parents are Dave and Jan Johnston
- Has two sisters
- Sister Jordan plays volleyball at University of Charleston-Beckley
- Served a mission for The Church of Jesus Christ of Latter-day Saints in Osorno, Chile

ł	2013-14 GAME	-BY-GA	ME																						
┨	Opponent	Date	GS	Min	FG	FGA	Pct	3FG	FGA	Pct	FT	FTA	Pct	Off	Def	TR	Avg	PF	F0	Α	TO	Blk	Stl	Pts	Avg
-	WEBER STATE	11/08/12	DNP																						
	at Stanford	11/11/13	DNP																						
	MOUNT ST. MARY'S	11/15/13		3	0	0	.000	0	0	.000	1	2	.500	0	1	1	1.0	1	0	1	0	0	0	1	1.0
1	COLORADO MESA	11/16/13		3	0	1	.000	0	1	.000	0	0	.000	0	1	1	1.0	1	0	0	1	0	0	0	0.5
1	IOWA STATE	11/20/12	DNP																						
┨	vs. Texas	11/25/13	DNP																						
J	vs. Wichita State	11/26/12	DNP																						
	vs. Utah State	11/30/12	DNP																						
	NORTH TEXAS	12/03/13		2	0	1	.000	0	1	.000	0	0	.000	0	0	0	0.7	0	0	0	0	0	0	0	0.3
1	vs. UMass	12/07/13	DNP																						
	Prairie view A&M	12/11/13		2	1	1	1.000	1	1	1.000	0	0	.000	0	1	1	0.8	0	0	0	0	0	0	3	1.0
	at Utah		DNP																						
1	at Oregon	12/21/13	DNP																						
1	at Loyola Marymount	12/28/13	DNP																						
┨	at Pepperdine	12/30/13	DNP																						
-	SAN DIEGO	01/04/14		2	0	0	.000	0	0	.000	0	0	.000	0	0	0	0.6	0	0	0	0	0	0	0	0.8
1	PEPPERDINE	01/09/14	DNP																						
	LOYOLA MARYMOUNT	01/11/14		1	0	0	.000	0	0	.000	0	0	.000	0	0	0	0.5	0	0	0	0	0	1	0	0.7
]	at San Francisco	01/16/14	DNP																						
1	at Santa Clara	01/18/14	DNP																						
┨	at Portland	01/23/14	DNP																						
J	at Gonzaga	0.17 - 0.1	DNP																						
	PACIFIC	01/30/14		1	0	0	.000	0	0	.000	0	0	.000	0	0	0	0.4	0	0	0	0	0	0	0	0.6
	SAINT MARY'S	02/01/14																							
	SANTA CLARA	02/06/14	DNP																						
	SAN FRANCISCO	02/08/14	DNP																						
	at Pacific	02/13/14																							
	at Saint Mary's	02/15/14																							
	GONZAGA	02/20/14																							
	PORTLAND	02/22/14																							
	at San Diego	03/01/14																							
	Totals		0	14	1	3	.333	1	3	.333	1	2	.500	0	3	3	0.4	2	0	1	1	0	1	4	0.6

CAREE	R STA	ATIST	ICS (#	ALL G	AMES	S)																			
Year	GP	GS	Min	Avg	FG	FGA	Pct	3FG	FGA	Pct	FT	FTA	Pct	Off	Def	TR	Avg	PF	FO	Α	TO	Blk	Stl	Pts	Avg
2013-14	7	0	14	2.0	1	3	.333	1	3	.333	1	2	.500	0	3	3	0.4	2	0	1	1	0	1	4	0.6
TOTAL	7	0	14	2.0	1	3	.333	1	3	.333	1	2	.500	0	3	3	0.4	2	0	1	1	0	1	4	0.6

CAREE	R STA	ATIST	ics (c	CONF	EREN	ICE G	AME	S)																	
Year	GP	GS	Min	Avg	FG	FGA	Pct	3FG	FGA	Pct	FT	FTA	Pct	Off	Def	TR	Avg	PF	FO	Α	ТО	Blk	Stl	Pts	Avg
2013-14	3	0	4	1.3	0	0	.000	0	0	.000	0	0	.000	0	0	0	0.0	0	0	0	0	0	1	0	0.0
TOTAL	3	0	4	1.3	0	0	.000	0	0	.000	0	0	.000	0	0	0	0.0	0	0	0	0	0	1	0	0.0

BYU BASKETBALL ANSON WINDER

#20 • ANSON WINDER 6-3 • 195 • JR. • GUARD



LAS VEGAS, NEV. BISHOP GORMAN

2013-14 SEASON HIGHS

22 vs. Mount St. Mary's - 11/15/13
16 at Santa Clara – 1/18/14
11 vs. Prairie View A&M – 12/11/13
6 vs. Santa Clara - 2/6/14
6 vs. Mount St. Mary's - 11/15/13
2 at LMU - 12/28/13
1 vs. lowa State - 11/20/13
9 vs. Mount St. Mary's - 11/15/13
14 vs. Colorado Mesa – 11/16/13
3 vs. Prairie View A&M – 12/11/13
7 vs. Colorado Mesa – 11/16/13
6, vs. Colorado Mesa – 11/16/13
6, vs. Colorado Mesa – 11/16/13

CAREER HIGHS

PTS	22 vs. Mount St. Mary's – 11/15/13
REB	6, twice, last vs. Santa Clara - 2/6/14
AST	9 vs. Northern Arizona – 11/30/11
STL	4 vs. Nevada - 11/25/11
BLK	2 vs. Northern Arizona – 11/30/11
FGM	9 vs. Mount St. Mary's - 11/15/13
FGA	14 vs. Colorado Mesa – 11/16/13
3PM	6 vs. Buffalo – 12/20/11
3PA	7, 3 times, last vs. CMU - 11/16/13
FTM	6, twice, last vs. CMU - 11/16/13
FTA	8 at SCU - 1/12/13

MISCELLANE	OUS	
	13-14	Career
Double-Figure Points	5 (5-0)	11 (11-0)
20-plus Points	1 (1-0)	2 (2-0)
Double-Figure Reb	0 (0-0)	0 (0-0)
Double-Doubles	0 (0-0)	0 (0-0)
3-plus Steals	0 (0-0)	8 (6-2)
3-plus Blocks	0 (0-0)	0 (0-0)
3-plus 3-point FG	1 (1-0)	3 (3-0)
Scoring Leader	1 (1-0)	1 (1-0)
Rebound Leader	0 (0-0)	1 (1-0)
Assist Leader	0 (0-0)	7 (7-0)

2013-14 SEASON - PPG: 5.1 RPG: 1.5 APG: 1.2 SPG: 0.3 BPG: 0.0 FG%: .505 3FG%: .386 FT%: .667

Last Time Out

Played 3 minutes against San Francisco

In 2013-14 • Junior

- Scored 16 points, grabbed 3 rebounds and had 1 assist against Santa Clara ... hit 5 of 7 from the field, 2 of 3 from three and 4 of 4 from the free throw line
- Scored 11 points off the bench against Prairie View A&M
- Totaled 10 points on 4 of 5 shooting from the field and 2 of 3 from three and added 5 assists at Stanford
- Had 5 points, 1 assist and 1 steal vs. Weber State
- Tied his career high with 6 rebounds vs. Santa Clara

In 2012-13 • Sophomore

- Played in 31 games
- Scored in double figures once at Santa Clara
- Recorded 3-plus steals once at Pepperdine
- Posted season highs of 10 points (at Santa Clara), 4 rebounds (3 times), 3 steals (at Pepperdine) and 3 assists (twice)
- Averaged 2.1 points, 1.9 rebounds, 0.5 assists and shot .380 from the field
- Played in 25-straight games between Dec. 18 and March 27 where he improved his points per game average from 1.0 to 2.1

In 2011-12 • Freshman

- Started 15 times and played in 34 games
- Posted season highs of 20 points, 4 rebounds, 9 assists, 4 steals and 2 blocks
- Was 14th in the WCC in steals

- Was BYU's assist leader in 7 games, scored in double figures 5 times and had 3-plus steals 7 times
- Got first start in 14 games vs. Gonzaga and posted 10 points, 5 assists, 4 boards and 3 steals
- Hit 7 of 8 from the field and 6 of 7 from downtown for a career-best 20 points vs. Buffalo
- Had 9 points, 4 rebounds, 4 assists and 4 steals against Nevada, his first career start
- Averaged 4.3 points, 1.7 assists, 1.6 rebounds and 1.0 steals

Before BYU

- Coached by Grant Rice at Bishop Gorman High School
- Helped lead Bishop Gorman to back-to-back Nevada 4A state titles
- Averaged 17 points and 7 boards as a senior and led Bishop Gorman to a 30-2 record
- Earned first-team All-Southwest League and first-team All-Sunset Division honors
- As a junior averaged 13.8 points, 8.2 rebounds and 3.0 assists and helped Bishop Gorman to a 28-5 record
- Earned All-Southwest League honors and Bishop Gorman's Sportsmanship Award as a junior
- Earned all-tournament honors at the Wyoming Energy Classic
- Played for Triple Double Elite AAU team coached by Terrell Jamerson

- Parents are Chuck Winder and Teresa Williams
- · Has one sister
- Also recruited by Nevada, SMU, Portland, UC Riverside and Idaho

2013-14 GAME	-BY-GA	ME																						
Opponent	Date	GS	Min	FG	FGA	Pct	3FG	FGA	Pct	FT	FTA	Pct	Off	Def	TR	Avg	PF	F0	Α	TO	Blk	Stl	Pts	Avg
WEBER STATE	11/08/12		17	2	5	.400	1	2	.500	0	0	.000	0	0	0	0.0	1	0	1	0	0	1	5	5.0
at Stanford	11/11/13		21	4	5	.800	2	3	.667	0	0	.000	0	2	2	1.0	4	0	5	0	0	0	10	7.5
MOUNT ST. MARY'S	11/15/13	*	30	9	12	.750	2	4	.500	2	4	.500	0	3	3	1.7	2	0	6	1	0	1	22	12.3
COLORADO MESA	11/16/13	*	27	4	14	.286	0	7	.000	6	6	1.000	1	4	5	2.5	2	0	1	0	0	1	14	12.8
IOWA STATE	11/20/13		21	2	7	.286	1	3	.333	1	2	.500	1	2	3	2.6	0	0	2	2	1	1	6	11.4
vs. Texas	11/25/13		13	0	0	.000	0	0	.000	0	0	.000	0	1	1	2.3	1	0	1	0	0	0	0	9.5
vs. Wichita State	11/26/13		7	0	1	.000	0	1	.000	0	0	.000	0	0	0	2.0	2	0	0	0	0	0	0	8.1
vs. Utah State	11/30/12		1	0	0	.000	0	0	.000	0	0	.000	0	0	0	1.8	1	0	1	0	0	0	0	7.1
NORTH TEXAS	12/03/13		14	2	2	1.000	0	0	.000	0	0	.000	0	2	2	1.8	1	0	2	0	0	0	4	6.8
vs. UMass	12/07/13		6	0	1	.000	0	0	.000	0	0	.000	0	1	1	1.7	1	0	0	0	0	0	0	6.1
PRAIRIE VIEW A&M	12/11/13		16	4	4	1.000	3	3	1.000	0	0	.000	0	3	3	1.8	2	0	1	0	0	1	11	6.5
at Utah	12/14/13		13	2	4	.500	1	3	.333	2	3	.667	0	1	1	1.8	1	0	1	1	0	1	7	6.6
at Oregon	12/21/13		1	0	0	.000	0	0	.000	0	0	.000	0	0	0	1.6	0	0	0	0	0	0	0	6.1
at Loyola Marymount	12/28/13		18	2	4	.500	0	1	.000	0	2	.000	0	0	0	1.5	4	0	2	2	0	2	4	5.9
at Pepperdine	12/30/13		4	2	4	.500	1	2	.500	0	0	.000	0	0	0	1.4	1	0	0	0	0	0	5	5.9
SAN DIEGO	01/04/14		17	2	4	.500	2	4	.500	2	4	.500	0	1	1	1.4	2	0	0	0	0	0	8	6.0
PEPPERDINE	01/09/14		20	0	4	.000	0	3	.000	0	0	.000	0	2	2	1.4	1	0	2	0	0	0	0	5.6
LOYOLA MARYMOUNT	01/11/14		20	3	5	.600	0	1	.000	0	1	.000	1	2	3	1.5	3	0	1	1	0	1	6	5.7
at San Francisco	01/16/14		5	0	2	.000	0	1	.000	0	0	.000	0	1	1	1.5	0	0	0	0	0	0	0	5.4
at Santa Clara	01/18/14		21	5	7	.714	2	3	.667	4	4	1.000	0	3	3	1.6	1	0	1	1	0	0	16	5.9
at Portland	01/23/14		14	0	1	.000	0	0	.000	0	0	.000	0	0	0	1.5	2	0	2	0	0	1	0	5.6
at Gonzaga	01/25/14		14	1	1	1.000	1	1	1.000	4	5	.800	0	0	0	1.4	0	0	0	0	0	0	7	5.7
PACIFIC	01/30/14		7	0	0	.000	0	0	.000	0	0	.000	0	1	1	1.4	0	0	0	1	0	0	0	5.4
SAINT MARY'S	02/01/14		13	3	3	1.000	1	1	1.000	0	0	.000	0	0	0	1.3	0	0	0	0	0	0	7	5.5
SANTA CLARA	02/06/14		25	0	2	.000	0	1	.000	1	2	.500	0	6	6	1.5	2	0	3	0	0	0	1	5.3
SAN FRANCISCO	02/08/14		3	0	1	.000	0	0	.000	0	0	.000	0	0	0	1.5	0	0	0	0	0	0	0	5.1
at Pacific	02/13/14																						\Box	
at Saint Mary's	02/15/14																							
GONZAGA	02/20/14																							
PORTLAND	02/22/14																							
at San Diego	03/01/14																							
Totals		2	368	47	93	.505	17	44	.386	22	33	.667	3	35	38	1.5	34	0	32	9	1	10	133	5.1

CAREE	R STA	TIST	ICS (A	ALL G	AME	S)																			
Year	GP	GS	Min	Avg	FG	FGA	Pct	3FG	FGA	Pct	FT	FTA	Pct	Off	Def	TR	Avg	PF	FO	Α	TO	Blk	Stl	Pts	Avg
2011-12	34	15	551	16.2	48	131	.366	25	84	.298	26	41	.634	3	50	53	1.6	40	0	57	32	3	35	147	4.3
2012-13	31	1	250	8.1	19	50	.380	5	20	.250	21	33	.636	8	24	32	1.0	28	0	16	9	2	13	64	2.1
2013-14	26	2	368	14.2	47	93	.505	17	44	.386	22	33	.667	3	35	38	1.5	34	0	32	9	1	10	133	5.1
TOTAL	91	18	1169	12.8	114	274	.416	47	148	.318	69	107	.645	14	109	123	1.4	102	0	105	50	6	58	344	3.8

CAREE	r sta	TIST	ics (c	CONF	EREN	ICE G	AME	S)																	
Year	GP	GS	Min	Avg	FG	FGA	Pct	3FG	FGA	Pct	FT	FTA	Pct	Off	Def	TR	Avg	PF	FO	Α	TO	Blk	Stl	Pts	Avg
2011-12	16	7	238	14.9	23	62	.371	10	36	.278	11	14	.786	1	26	27	1.7	26	0	19	11	0	20	67	4.2
2012-13	16	1	160	10.0	17	35	.486	5	14	.357	12	17	.706	6	12	18	1.1	21	0	10	4	1	11	51	3.2
2013-14	13	0	181	13.9	18	38	.474	7	18	.389	11	18	.611	1	16	17	1.3	16	0	11	5	0	4	54	4.2
TOTAL	45	8	579	12.9	58	135	.430	22	68	.324	34	49	.694	8	54	62	1.4	63	0	40	20	1	35	172	3.8

BYU BASKETBALL SKYLER HALFORD

#23 • SKYLER HALFORD 6-1 • 180 • JR. • GUARD



OREM, UTAH SALT LAKE CC

2013-14 SEASON HIGHS 28 vs. San Diego - 1/04/14 1st H 15 vs. San Diego - 1/04/14 2nd H 14 at USF - 1/16/14 REB 6, twice, last vs. Santa Clara - 2/6/14 AST 4 vs. Santa Clara - 2/6/14 STL 3 at San Francisco - 1/16/14 BLK FGM 11 vs. San Diego - 1/04/14 FGA 16 vs. San Diego - 1/04/14 3РМ 4 vs. San Diego - 1/04/14 3PA 9 vs. Pacific - 1/30/14

11 at USF - 1/16/14

12 at USF - 1/16/14

FTM FTA

MISCELLANE	ous	
	13-14	Career
Double-Figure Points	11 (8-3)	11 (8-3)
20-plus Points	1 (1-0)	1 (1-0)
Double-Figure Reb	0 (0-0)	0 (0-0)
Double-Doubles	0 (0-0)	0 (0-0)
3-plus Steals	1 (1-0)	1 (1-0)
3-plus Blocks	0 (0-0)	0 (0-0)
3-plus 3-point FG	3 (3-0)	3 (3-0)
Scoring Leader	1 (1-0)	1 (1-0)
Rebound Leader	0 (0-0)	0 (0-0)
Assist Leader	2 (2-0)	2 (2-0)

2013-14 SEASON - PPG: 8.6 RPG: 1.6 APG: 1.0 SPG: 0.5 BPG: 0.0 FG%: .473 3FG%: .360 FT%: .833

Last Time Out

Had 2 points, 1 rebound and 1 assist against San Francisco

In 2013-14 • Junior

- Had 12 points, hit 2 threes, tied his career high with 6 rebounds and added a career-best 4 assists vs. Santa Clara
- Set a career high in points with 28 in his first career start vs. San Diego and was named WCC Player of the Week
- Had 18 points and a career-high 6 boards vs. Pepperdine
- Totaled 12 points and 2 rebounds against Oregon
- Scored 18 points and added 3 rebounds, 1 assist and 3 steals at San Francisco ... hit a career-best 11 of 12 free throws
- Totaled 11 points, 2 steals, 2 rebounds and 1 assist at Pepperdine
- Scored 15 points against Mount St. Mary's

Before BYU

- Named an NJCAA All-America First Team honoree as a sophomore at Salt Lake CC
- Region 18 MVP and Scenic West Athletic Conference Player of the Year
- Led SLCC to a record of 29-5 overall and 14-1 in the SWAC
- Led SLCC to the SWAC and Region 18 titles and to the round of 16 in the NJCAA Tournament
- Averaged 17.4 points, 4.5 rebounds, 4.0 assists and 1.6 steals
- Shot .461 from the field, .393 from three and .908 from the free throw line
- Averaged 10.6 points, 3.1 rebounds, 1.8 assists and 1.1 steals as a freshman

- Shot .452 from the field, .450 from three and .819 from the free throw line
- Earned second-team all-region honors
- Led SLCC to a record of 22-9 overall and 9-6 in the SWAC
- As a senior at Timpanogos High School was second in 5A in scoring at 23.6 points per game
- Also averaged 5.0 rebounds and 4.5 assists as a senior and led the Timberwolves to the state tournament
- Averaged 19.8 points per game as a junior
- · Averaged 13.2 points per game as sophomore

- · Parents are Rod and Jill
- · Has four siblings
- Served a mission for The Church of Jesus Christ of Latter-day Saints in Brazil

2013-14 GAME	-BY-GA	ME																						
Opponent	Date	GS	Min	FG	FGA	Pct	3FG	FGA	Pct	FT	FTA	Pct	Off	Def	TR	Avg	PF	F0	Α	TO	Blk	Stl	Pts	Avg
WEBER STATE	11/08/12		5	1	2	.500	0	1	.000	0	0	.000	0	0	0	0.0	2	0	0	0	0	0	2	2.0
at Stanford	11/11/13		8	1	2	.500	0	0	.000	0	0	.000	0	1	1	0.5	0	0	0	0	0	0	2	2.0
MOUNT ST. MARY'S	11/15/13		26	6	11	.545	1	5	.200	2	3	.667	0	1	1	0.7	4	0	1	1	0	0	15	6.3
COLORADO MESA	11/16/13		22	4	7	.571	0	2	.000	4	4	1.000	0	2	2	1.0	1	0	1	2	0	1	12	7.8
IOWA STATE	11/20/13		5	2	2	1.000	1	1	1.000	0	0	.000	0	0	0	0.8	0	0	0	0	0	0	5	7.2
vs. Texas	11/25/13		2	0	0	.000	0	0	.000	0	0	.000	0	0	0	0.7	2	0	0	0	0	0	0	6.0
vs. Wichita State	11/26/13		5	0	2	.000	0	2	.000	1	2	.500	0	0	0	0.6	1	0	0	0	0	0	1	5.3
vs. Utah State	11/30/12		13	4	7	.571	0	1	.000	0	0	.000	0	1	1	0.6	2	0	1	0	0	1	8	5.6
NORTH TEXAS	12/03/13		20	5	7	.714	3	5	.600	3	4	.750	0	2	2	0.8	2	0	1	0	0	0	16	6.8
vs. UMass	12/07/13		14	1	3	.333	0	0	.000	0	1	.000	0	1	1	0.8	1	0	2	0	0	1	2	6.3
PRAIRIE VIEW A&M	12/11/13		15	2	5	.400	1	2	.500	2	2	1.000	0	0	0	0.7	1	0	3	1	0	2	7	6.4
at Utah	12/14/13		12	2	3	.667	2	2	1.000	0	0	.000	0	0	0	0.7	3	0	0	1	0	1	6	6.3
at Oregon	12/21/13		14	4	6	.667	2	2	1.000	2	2	1.000	1	1	2	0.8	1	0	0	1	0	0	12	6.8
at Loyola Marymount	12/28/13		11	2	2	1.000	1	1	1.000	0	0	.000	0	1	1	0.8	1	0	0	0	0	0	5	6.6
at Pepperdine	12/30/13		23	4	10	.400	0	3	.000	3	4	.750	1	1	2	0.9	1	0	1	0	0	2	11	6.9
SAN DIEGO	01/04/14	*	26	11	16	.688	4	8	.500	2	2	1.000	0	2	2	0.9	0	0	3	1	0	1	28	8.3
PEPPERDINE	01/09/14	*	31	7	14	.500	2	6	.333	2	2	1.000	1	5	6	1.2	3	0	1	3	0	0	18	8.8
LOYOLA MARYMOUNT	01/11/14	*	20	0	5	.000	0	3	.000	2	2	1.000	0	3	3	1.3	1	0	1	1	0	0	2	8.4
at San Francisco	01/16/14	*	31	3	9	.333	1	3	.333	11	12	.917	0	3	3	1.4	3	0	1	2	0	3	18	8.9
at Santa Clara	01/18/14	*	21	4	5	.800	2	2	1.000	0	0	.000	0	1	1	1.4	2	0	1	2	0	0	10	9.0
at Portland	01/23/14	*	32	4	10	.400	2	6	.333	3	4	.750	1	3	4	1.5	1	0	1	1	0	0	13	9.2
at Gonzaga	01/25/14	*	16	1	7	.143	0	3	.000	0	0	.000	1	1	2	1.5	0	0	1	3	0	0	2	8.9
PACIFIC	01/30/14	*	26	3	10	.300	3	9	.333	1	2	.500	0	0	0	1.5	3	0	1	1	0	1	10	8.9
SAINT MARY'S	02/01/14	*	10	2	4	.500	0	1	.000	0	0	.000	0	1	1	1.5	3	0	0	1	0	0	4	8.7
SANTA CLARA	02/06/14	*	26	4	11	.364	2	5	.400	2	2	1.000	1	5	6	1.6	4	0	4	0	0	0	12	8.8
SAN FRANCISCO	02/08/14	*	19	1	5	.200	0	2	.000	0	0	.000	0	1	1	1.6	0	0	1	0	0	0	2	8.6
at Pacific	02/13/14																						\Box	
at Saint Mary's	02/15/14																							
GONZAGA	02/20/14																							
PORTLAND	02/22/14																							
at San Diego	03/01/14																							
Totals		11	453	78	165	.473	27	75	.360	40	48	.833	6	36	42	1.6	42	0	25	21	0	13	223	8.6

CAREE	R STA	TIST	ICS (A	ALL G	AMES	S)																			
Year	GP	GS	Min	Avg	FG	FGA	Pct	3FG	FGA	Pct	FT	FTA	Pct	Off	Def	TR	Avg	PF	FO	Α	TO	Blk	Stl	Pts	Avg
2013-14	26	11	453	17.4	78	165	.473	27	75	.360	40	48	.833	6	36	42	1.6	42	0	25	21	0	13	223	8.6
TOTAL	26	11	453	17.4	78	165	.473	27	75	.360	40	48	.833	6	36	42	1.6	42	0	25	21	0	13	223	8.6

CAREE	R STA	TIST	ics (c	CONF	EREN	ICE G	AME:	S)																	
Year	GP	GS	Min	Avg	FG	FGA	Pct	3FG	FGA	Pct	FT	FTA	Pct	Off	Def	TR	Avg	PF	FO	Α	ТО	Blk	Stl	Pts	Avg
2013-14	13	11	292	22.5	46	108	.426	17	52	.327	26	30	.867	5	27	32	2.5	22	0	16	15	0	7	135	10.4
TOTAL	13	11	292	22.5	46	108	.426	17	52	.327	26	30	.867	5	27	32	2.5	22	0	16	15	0	7	135	10.4

BYU BASKETBALL FRANK BARTLEY IV

#24 • FRANK BARTLEY IV 6-3 • 200 • FR. • GUARD



BATON ROUGE, LA. FUTURE COLLEGE PREP

2013-14 SEASON HIGHS

2013	-14 SEASON HIGHS
PTS	16 vs. Mount St. Mary's – 11/15/13
1st H	10 vs. Mount St. Mary's - 11/15/13
2nd H	11 vs. Utah State – 11/30/13
REB	7, twice, last vs. North Texas - 12/3/13
AST	6 vs. Prairie View A&M – 12/11/13
STL	2, twice, last vs. North Texas - 12/3/13
BLK	1, 5 times, last at Utah - 12/14/13
FGM	6 vs. Mount St. Mary's - 11/15/13
FGA	11 vs. Utah State - 11/30/13
3PM	3 vs. Texas - 11/25/13
3PA	5 vs. Wichita State - 11/26/13
FTM	6, twice, last at UMass - 12/7/13
FTA	8, twice, last at UMass - 12/7/13

MISCELLANE	OUS	
	13-14	Career
Double-Figure Points	5 (4-1)	5 (4-1)
20-plus Points	0 (0-0)	0 (0-0)
Double-Figure Reb	0 (0-0)	0 (0-0)
Double-Doubles	0 (0-0)	0 (0-0)
3-plus Steals	0 (0-0)	0 (0-0)
3-plus Blocks	0 (0-0)	0 (0-0)
3-plus 3-point FG	1 (1-0)	1 (1-0)
Scoring Leader	0 (0-0)	0 (0-0)
Rebound Leader	0 (0-0)	0 (0-0)
Assist Leader	2 (1-1)	2 (1-1)

2013-14 SEASON - PPG: 4.4 RPG: 2.3 APG: 0.9 SPG: 0.4 BPG: 0.2 FG%: .369 3FG%: .290 FT%: .520

Last Time Out

• Played 1 minute against San Francisco

In 2013-14 • Freshman

- Recorded 6 assists against Prairie View A&M
- Scored 14 points at UMass
- Had 14 points, 5 rebounds, 1 block and 1 steal vs. Utah State
- \bullet Had 11 points, 4 boards, 2 assists and 1 block vs. Texas ... hit 3 of 3 from three
- Scored a career-best 16 points on 6 of 7 shooting vs. Mount St. Mary's
- Hit his first career three at Stanford and finished with 3 points, 1 board and 1 steal

Before BYU

- Played in 2012-13 at Future College Prep for Les Bean
- Led Future College Prep to a record of 52-13 and the West Coast Prep title
- Averaged 19.7 points, 8.5 rebounds, 6.7 assists, 3.3 steals and 1.0 blocks
- Played three years of high school basketball at Christian Life Academy
- As a senior led Christian Life to a 26-7 overall record and the 1A state title
- Was named LSWA Class 1A MVP, first-team all-state and District 7-1A co-MVP while averaging 14.2 points, 6.2 rebounds and 3.3 assists
- As a junior earned District 7-1A MVP honors and was named all-state and all-metro
- Was a member of the state championship team as a sophomore

Played football at Christian Life, earned all-district honors and recorded 800-plus receiving yards as a senior

- Parents are Frank Bartley III and Janice
- · Has three sisters
- Also recruited by Auburn, Fordham, George Mason, Marquette, San Diego State and Utah

0010 11 0445	- DV 04	M		÷																				
2013-14 GAME		_		=0	=0.			=0.					0.11		-		-	=0				0.1		
Opponent	Date	GS	Min	FG	FGA	Pct	3FG	FGA	Pct	FT	FTA	Pct	Off	Def	TR	Avg	PF	F0	Α	TO	Blk	Stl	Pts	Avg
WEBER STATE	11/08/12		5	1	2	.500	0	0	.000	0	1	.000	0	0	0	0.0	3	0	0	1	0	0	2	2.0
at Stanford	11/11/13		11	1	3	.333	1	2	.500	0	0	.000	1	0	1	0.5	0	0	0	0	0	1	3	2.5
MOUNT ST. MARY'S	11/15/13		19	6	7	.857	1	1	1.000	3	3	1.000	2	5	7	2.7	2	0	1	1	0	1	16	7.0
COLORADO MESA	11/16/13		17	2	4	.500	0	2	.000	6	7	.857	1	2	3	2.8	3	0	1	0	0	2	10	7.8
IOWA STATE	11/20/13		8	2	3	.667	0	1	.000	0	2	.000	0	1	1	2.4	2	0	0	0	0	0	4	7.0
vs. Texas	11/25/13		26	3	3	1.000	3	3	1.000	2	5	.400	0	4	4	2.7	2	0	2	2	1	0	11	7.7
vs. Wichita State	11/26/13		20	3	8	.375	1	5	.200	0	0	.000	2	1	3	2.7	1	0	0	0	0	0	7	7.6
vs. Utah State	11/30/12		20	4	11	.364	1	2	.500	5	8	.625	0	5	5	3.0	0	0	1	0	1	1	14	8.4
NORTH TEXAS	12/03/13		13	1	8	.125	0	2	.000	1	2	.500	1	2	3	3.0	1	0	1	0	1	2	3	7.8
vs. UMass	12/07/13		24	4	10	.400	0	2	.000	6	8	.750	1	1	2	2.9	2	0	1	1	0	1	14	8.4
PRAIRIE VIEW A&M	12/11/13		25	2	5	.400	1	1	1.000	0	0	.000	0	4	4	3.0	1	0	6	3	1	1	5	8.1
at Utah	12/14/13		19	0	5	.000	0	2	.000	0	0	.000	0	3	3	3.0	1	0	1	1	1	0	0	7.4
at Oregon	12/21/13		20	1	3	.333	1	2	.500	2	4	.500	2	2	4	3.1	2	0	0	2	0	0	5	7.2
at Loyola Marymount	12/28/13		18	3	7	.429	0	2	.000	0	2	.000	1	6	7	3.4	0	0	4	1	0	0	6	7.1
at Pepperdine	12/30/13		12	2	7	.286	0	1	.000	1	4	.250	0	2	2	3.3	0	0	1	0	0	1	5	7.0
SAN DIEGO	01/04/14		9	0	3	.000	0	1	.000	0	0	.000	0	2	2	3.2	0	0	0	0	0	0	0	6.6
PEPPERDINE	01/09/14		2	0	1	.000	0	0	.000	0	0	.000	0	0	0	3.0	0	0	0	1	0	0	0	6.2
LOYOLA MARYMOUNT	01/11/14		1	0	0	.000	0	0	.000	0	0	.000	0	0	0	2.8	0	0	0	0	0	0	0	5.8
at San Francisco	01/16/14		3	0	0	.000	0	0	.000	0	0	.000	0	0	0	2.7	1	0	1	0	0	0	0	5.5
at Santa Clara	01/18/14		1	0	0	.000	0	0	.000	0	0	.000	0	0	0	2.6	0	0	0	0	0	0	0	5.3
at Portland	01/23/14	DNP																						
at Gonzaga	01/25/14		5	1	3	.333	0	1	.000	0	0	.000	1	0	1	2.5	0	0	0	0	0	0	2	5.1
PACIFIC	01/30/14		3	0	2	.000	0	0	.000	0	2	.000	0	0	0	2.4	1	0	0	0	0	0	0	4.9
SAINT MARY'S	02/01/14		6	1	4	.250	0	1	.000	0	2	.000	2	1	3	2.4	1	0	1	0	0	1	2	4.7
SANTA CLARA	02/06/14		13	1	4	.250	0	0	.000	0	0	.000	1	1	2	2.4	0	0	2	0	0	0	2	4.6
SAN FRANCISCO	02/08/14		1	0	0	.000	0	0	.000	0	0	.000	0	0	0	2.3	0	0	0	0	0	0	0	4.4
at Pacific	02/13/14																							
at Saint Mary's	02/15/14																							
GONZAGA	02/20/14																							
PORTLAND	02/22/14																							
at San Diego	03/01/14																							
Totals		0	301	38	103	.369	9	31	.290	26	50	.520	15	42	57	2.3	23	0	23	13	5	11	111	4.4

CAREE	R STA	TIST	CS (A	ALL G	AMES	S)																			
Year	GP	GS	Min	Avg	FG	FGA	Pct	3FG	FGA	Pct	FT	FTA	Pct	Off	Def	TR	Avg	PF	FO	Α	TO	Blk	Stl	Pts	Avg
2013-14	25	0	301	12.0	38	103	.369	9	31	.290	26	50	.520	15	42	57	2.3	23	0	23	13	5	11	111	4.4
TOTAL	25	0	301	12.0	38	103	.369	9	31	.290	26	50	.520	15	42	57	2.3	23	0	23	13	5	11	111	4.4

CAREE	r sta	ATIST	ICS (C	CONF	EREN	ICE G	AME	S)																	
Year	GP	GS	Min	Avg	FG	FGA	Pct	3FG	FGA	Pct	FT	FTA	Pct	Off	Def	TR	Avg	PF	FO	Α	TO	Blk	Stl	Pts	Avg
2013-14	12	0	74	6.2	8	31	.258	0	6	.000	1	10	.100	5	12	17	1.4	3	0	9	2	0	2	17	1.4
TOTAL	12	0	74	6.2	8	31	.258	0	6	.000	1	10	.100	5	12	17	1.4	3	0	9	2	0	2	17	1.4

BYU BASKETBALL

#33 • NATE AUSTIN 6-11 • 230 • JR. • FORWARD



ALPINE, UTAH LONE PEAK HS

2012 14 SEASON HIGHS

2013	- 14 SEASON RIGHS
PTS	12 at Stanford – 11/11/13
1st H	6, twice, last vs. Pacific - 1/30/14
2nd H	10, twice, last vs. North Texas - 12/3/13
REB	16 vs. San Francisco – 2/08/14
AST	4 vs. Prairie View A&M – 12/11/13
STL	4 vs. Prairie View A&M – 12/11/13
BLK	3 vs. North Texas - 12/3/13
FGM	5 at Stanford – 11/11/13
FGA	7 at Stanford – 11/11/13
3PM	1, twice, last vs. Mt. St. Mary's - 11/15/13
3PA	2 at Stanford - 11/11/13
FTM	5 at Portland - 1/23/14
FTA	6, twice, last vs. Saint Mary's - 2/1/14

CAREER HIGHS

PTS	15 vs. Weber State – 12/07/11
REB	16 vs. San Francisco – 2/08/14
AST	4, twice, last vs. PVAMU - 12/11/13
STL	4 vs. Prairie View A&M – 12/11/13
BLK	3, 3 times, last vs. North Texas -12/3/13
FGM	7 vs. Weber State - 12/07/11
FGA	8 vs. Weber State - 12/07/11
3PM	1, 12 times, last vs. Mt. St. Mary's – 11/15/13
3PA	2, 13 times, last vs. MSM - 11/15/13
FTM	5, twice, last at Portland - 1/23/14
FTA	6, 3 times, last vs. Saint Mary's – 2/1/14

MISCELLANE	ous	
	13-14	Career
Double-Figure Points	2 (2-0)	4 (4-0)
20-plus Points	0 (0-0)	0 (0-0)
Double-Figure Reb	8 (4-4)	10 (4-6)
Double-Doubles	1 (1-0)	1 (1-0)
3-plus Steals	1 (1-0)	2 (1-1)
3-plus Blocks	1 (1-0)	3 (2-1)
3-plus 3-point FG	0 (0-0)	0 (0-0)
Scoring Leader	0 (0-0)	0 (0-0)
Rebound Leader	14 (10-4)	21 (15-6)
Assist Leader	1 (1-0)	1 (1-0)

2013-14 SEASON - PPG: 4.1 RPG: 8.4 APG: 1.2 SPG: 0.7 BPG: 1.0 FG%: .549 3FG%: .500 FT%: .643

Last Time Out

Had a career-high 16 rebounds and added 4 points and 1 block against San Francisco

In 2013-14 • Junior

- Pulled down a career-high 15 rebounds against Portland
- Has totaled double-digit rebounds 6 times
- Recorded first career double-double with 13 rebounds and 10 points against North Texas
- Pulled down a career-best 13 boards vs. lowa State and added 6 points, 1 block and 2 steals
- Scored 12 points on 5 of 7 shooting and added 8 rebounds, 2 blocks and 1 steal at Stanford
- Totaled 4 points and a career-high 12 rebounds along with 2 assists and 2 blocks vs. Colorado Mesa

In 2012-13 • Sophomore

- Was 17th in the WCC in rebounding, 13th in blocked shots, 9th in offensive rebounds
- Played in all 36 games and started 7, including the last 5-straight
- Recorded 3-plus steals once and at least one block in 14 games
- Recorded double-figure rebounds once, against Baylor in the final game of the season
- Let the team in rebounding 4 times

COLO 14 CAME DV CAME

- Posted season highs of 9 points (at Gonzaga, vs. Baylor), 11 rebounds (vs. Baylor), 4 assists (vs. Eastern New Mexico), 3 steals (at lowa State) and 3 blocks (twice)
- Averaged 3.6 points, 4.6 rebounds and 0.6 blocks, shot .477 from the field and .585 from the free throw line

- Hit 14 of 22 from the field (.636) in the last 8 games of the season In 2011-12 • Freshman
- Played in every game this season and started 1 game
- Posted season highs of 15 points, 10 rebounds, 3 assists and 2
- Tied for 10th in the WCC in offensive rebounds in league games
- Career-high 15 points came on 7 of 8 shooting vs. Weber State
- Hit 3-pointers in four-straight games (Northern Arizona, Oregon, Weber State, Utah)

Before BYU

- Helped Lone Peak to a 22-3 record as a senior
- · Earned first-team all-state honors as a senior
- Averaged 11.5 points while helping the Knights to a trip to the state title game in 2009
- Helped Lone Peak win the 2008 state title
- Played with fellow Cougars Tyler Haws and Josh Sharp at Lone Peak
- Coached by Quincy Lewis
- Played for Salt Lake Metro club team directed by Dave Hammer and coached by Marty Haws
- At Las Vegas Spring Showcase scored 24 points and grabbed 22 rebounds in a gold bracket quarterfinal game

- Parents are Randy and Leslie Austin
- Served a mission for The Church of Jesus Christ of Latter-day Saints in McAllen, Texas
- Also recruited by Boise State and Utah State

2	013-14 GAME	:-BY-GA	ME																						
	ponent	Date	GS	Min	FG	FGA	Pct	3FG	FGA	Pct	FT	FTA	Pct	Off	Def	TR	Avg	PF	F0	Α	TO	Blk	Stl	Pts	Avg
1 1	BER STATE	11/08/12	*	26	1	2	.500	0	0	.000	0	0	.000	1	7	8	8.0	4	0	2	0	1	0	2	2.0
1	Stanford	11/11/13	*	26	5	7	.714	1	2	.500	1	2	.500	3	5	8	8.0	4	0	1	0	2	1	12	7.0
1	DUNT ST. MARY'S	11/15/13	*	25	1	2	.500	1	1	1.000	2	2	1.000	3	6	9	8.3	3	0	3	2	1	1	5	6.3
	LORADO MESA	11/16/13	*	31	2	2	1.000	0	0	.000	0	2	.000	3	9	12	9.3	3	0	2	1	2	0	4	5.8
101	WA STATE	11/20/13	*	35	3	5	.600	0	1	.000	0	0	.000	5	8	13	10.0	4	0	0	2	1	2	6	5.8
VS.	Texas	11/25/13	*	22	0	2	.000	0	0	.000	2	2	1.000	1	3	4	9.0	4	0	0	1	1	2	2	5.2
	Wichita State	11/26/13	*	29	0	1	.000	0	0	.000	0	0	.000	2	10	12	9.4	3	0	0	2	1	1	0	4.4
VS.	Utah State	11/30/12	*	25	1	2	.500	0	0	.000	0	0	.000	2	1	3	8.6	0	0	1	1	0	1	2	4.1
NC	ORTH TEXAS	12/03/13	*	29	3	6	.500	0	0	.000	4	5	.800	2	11	13	9.1	4	0	2	2	3	1	10	4.8
_	UMass	12/07/13	*	19	0	0	.000	0	0	.000	0	0	.000	1	4	5	8.7	5	1	2	0	0	0	0	4.3
1 —	AIRIE VIEW A&M	12/11/13	*	28	3	5	.600	0	0	.000	2	2	1.000	2	9	11	8.9	1	0	4	0	0	4	8	4.6
411	Utah	12/14/13	*	19	1	2	.500	0	0	.000	0	0	.000	2	1	3	8.4	4	0	0	1	2	1	2	4.4
_	Oregon	12/21/13	*	30	1	4	.250	0	0	.000	2	4	.500	4	8	12	8.7	5	1	2	1	0	1	4	4.4
_	Loyola Marymount	12/28/13	*	25	1	1	1.000	0	0	.000	0	0	.000	0	5	5	8.4	5	1	2	0	0	0	2	4.2
1	Pepperdine	12/30/13	*	18	2	4	.500	0	0	.000	0	0	.000	3	2	5	8.2	5	1	0	1	1	0	4	4.2
_	N DIEGO	01/04/14	*	24	1	2	.500	0	0	.000	0	0	.000	1	6	7	8.1	3	0	2	0	0	1	2	4.1
1 1	PPERDINE	01/09/14	*	30	3	3	1.000	0	0	.000	0	2	.000	4	5	9	8.2	4	0	0	2	2	0	6	4.2
_	YOLA MARYMOUNT	01/11/14	*	30	1	3	.333	0	0	.000	0	1	.000	5	4	9	8.2	1	0	1	0	0	0	2	4.1
	San Francisco	01/16/14	*	30	0	1	.000	0	0	.000	0	1	.000	2	6	8	8.2	4	0	0	1	1	0	0	3.8
-	Santa Clara	01/18/14	*	27	1	1	1.000	0	0	.000	0	1	.000	1	6	7	8.2	4	0	2	1	0	0	2	3.8
1	Portland	01/23/14	*	52	1	1	1.000	0	0	.000	5	6	.833	5	10	15	8.5	5	1	0	2	2	2	7	3.9
-	Gonzaga	01/25/14	*	22	3	4	.750	0	0	.000	0	0	.000	1	3	4	8.3	4	0	0	0	1	0	6	4.0
_	CIFIC	01/30/14	*	24	2	2	1.000	0	0	.000	3	4	.750	4	4	8	8.3	4	0	1	2	2	0	7	4.1
_	INT MARY'S	02/01/14	*	26	1	1	1.000	0	0	.000	4	6	.667	2	3	5	8.1	3	0	2	1	2	0	6	4.2
1 🚞	NTA CLARA	02/06/14	*	26	0	4	.000	0	0	.000	2	2	1.000	4	4	8	8.1	1	0	1	1	0	1	2	4.1
1	N FRANCISCO	02/08/14	*	35	2	4	.500	0	0	.000	0	0	.000	8	8	16	8.4	2	0	0	4	1	0	4	4.1
1	Pacific	02/13/14																							
	Saint Mary's	02/15/14																							
	NZAGA	02/20/14																							
	RTLAND	02/22/14																							
_	San Diego	03/01/14					- 11	-											_						
To	tals		26	713	39	71	.549	2	4	.500	27	42	.643	71	148	219	8.4	89	5	30	28	26	19	107	4.1

CAREE	R STA	TIST	ICS (A	LL G	AME	S)																			
Year	GP	GS	Min	Avg	FG	FGA	Pct	3FG	FGA	Pct	FT	FTA	Pct	Off	Def	TR	Avg	PF	FO	Α	TO	Blk	Stl	Pts	Avg
2011-12	35	1	450	12.9	58	107	.542	7	23	.304	20	39	.513	53	79	132	3.8	95	6	19	20	15	9	143	4.1
2012-13	36	7	631	17.5	52	109	.477	3	15	.200	24	41	.585	77	88	165	4.6	92	5	20	21	23	21	131	3.6
2013-14	26	26	713	27.4	39	71	.549	2	4	.500	27	42	.643	71	148	219	8.4	89	5	30	28	26	19	107	4.1
TOTAL	97	34	1794	18.5	149	287	.519	12	42	.286	71	122	.582	201	315	516	5.3	276	16	69	69	64	49	381	3.9

CAREE	r sta	TIST	ICS (C	CONF	EREN	ICE G	AME	S)																	
Year	GP	GS	Min	Avg	FG	FGA	Pct	3FG	FGA	Pct	FT	FTA	Pct	Off	Def	TR	Avg	PF	FO	Α	TO	Blk	StI	Pts	Avg
2011-12	16	1	230	14.4	28	52	.538	2	10	.200	12	22	.545	33	36	69	4.3	48	4	9	8	5	5	70	4.4
2012-13	16	0	281	17.6	20	39	.513	1	8	.125	7	15	.467	29	39	68	4.3	41	2	8	9	10	9	48	3.0
2013-14	13	13	369	28.4	18	31	.581	0	0	.000	14	23	.609	40	66	106	8.2	45	3	11	15	12	4	50	3.8
TOTAL	45	14	880	19.6	66	122	.541	3	18	.167	33	60	.550	102	141	243	5.4	134	9	28	32	27	18	168	3.7

BYU BASKETBALL LUKE WORTHINGTON

#41 • LUKE WORTHINGTON 6-10 • 245 • FR. • FORWARD



MEQUON, WIS. HOMESTEAD HS

2013	-14 SEASON HIGHS
PTS	7 vs. Santa Clara – 2/6/14
1st H	4 vs. Santa Clara – 2/6/14
2nd H	3 vs. Santa Clara – 2/6/14
REB	3 vs. San Francisco – 2/8/14
AST	1, 3 times, last vs. San Diego - 1/4/14
STL	_
BLK	1 at Portland - 1/23/14
FGM	2, twice, vs. Santa Clara - 2/6/14
FGA	5 vs. Mount St. Mary's - 11/15/13
3PM	_
3PA	_
FTM	3 vs. Santa Clara – 2/6/14
FTA	4 vs. Santa Clara – 2/6/14

MISCELLANE	OUS	
	13-14	Career
Double-Figure Points	0 (0-0)	0 (0-0)
20-plus Points	0 (0-0)	0 (0-0)
Double-Figure Reb	0 (0-0)	0 (0-0)
Double-Doubles	0 (0-0)	0 (0-0)
3-plus Steals	0 (0-0)	0 (0-0)
3-plus Blocks	0 (0-0)	0 (0-0)
3-plus 3-point FG	0 (0-0)	0 (0-0)
Scoring Leader	0 (0-0)	0 (0-0)
Rebound Leader	0 (0-0)	0 (0-0)
Assist Leader	0 (0-0)	0 (0-0)

2013-14 SEASON - PPG: 1.0 RPG: 0.7 APG: 0.1 SPG: 0.0 BPG: 0.0 FG%: .400 3FG%: .000 FT%: .385

Last Time Out

Grabbed 3 rebounds in 5 minutes against San Francisco

In 2013-14 • Freshman

- Scored 7 points and tied his career high with 2 rebounds vs. Santa
- Totaled 2 points and 2 rebounds against North Texas
- · Scored 4 points vs. Mount St. Mary's
- Scored 2 points and grabbed 1 rebound vs. Weber State

- Played for Kevin McKenna at Homestead High School
- Ranked the No. 7 prospect in the class of 2013 in the state of Wisconsin and No. 43 among power forwards nationally by ESPN.
- One of seven Wisconsin players nominated for the McDonald's All-America Game
- As a senior was a team captain and averaged 13.6 points and 10.0 rebounds per game
- Led Homestead to a record of 13-7 overall and 8-4 in league play
- Named Wisconsin Basketball Coaches Association Division I All-State Honorable Mention
- Named third-team All-Area by the Milwaukee Wisconsin Journal Sentinel
- Named first-team All-North Shore Conference
- As a junior, averaged 12 points, 9 rebounds and 2 blocks
- Led Homestead to a record of 15-5 overall and 10-3 in league play
- Named first-team All-North Shore Conference
- Played for Wisconsin Playground Elite coached by Duane "Ike" Wilson

- · Played football at Homestead, was a team captain and helped lead team to the 2012 Wisconsin state title
- · Received all-conference, all-region and all-state honors in football · Recruited by BYU and Wisconsin to play football
- Maintained a GPA above 4.0 and was a member of the National Honor Society

- Parents are John and Kris Worthington
- Has one brother and two sisters
- Also recruited by Butler, Princeton, Penn, Davidson, Yale, DePaul, Lehigh, Bucknell, Utah State and Saint Louis

2013-14 GAME						,																		
Opponent	Date	GS	Min	FG	FGA	Pct	3FG	FGA	Pct	FT	FTA	Pct	Off	Def	TR	Avq	PF	F0	Α	TO	Blk	Stl	Pts	Avq
WEBER STATE	11/08/12		10	1	2	.500	0	0	.000	0	0	.000	1	0	1	1.0	1	0	0	1	0	0	2	2.0
at Stanford	11/11/13		11	0	0	.000	0	0	.000	0	1	.000	0	0	0	0.5	3	0	0	0	0	0	0	1.0
MOUNT ST. MARY'S	11/15/13		7	2	5	.400	0	0	.000	0	2	.000	0	1	1	0.7	0	0	1	2	0	0	4	2.0
COLORADO MESA	11/16/13		7	1	1	1.000	0	0	.000	0	2	.000	0	0	0	0.5	3	0	0	0	0	0	2	2.0
IOWA STATE	11/20/13		3	0	1	.000	0	0	.000	0	0	.000	0	0	0	0.4	0	0	0	0	0	0	0	1.6
vs. Texas	11/25/13		5	0	2	.000	0	0	.000	0	0	.000	0	1	1	0.5	2	0	0	0	0	0	0	1.3
vs. Wichita State	11/26/13		4	0	0	.000	0	0	.000	0	0	.000	0	1	1	0.6	2	0	0	1	0	0	0	1.1
vs. Utah State	11/30/12	DNP																						
NORTH TEXAS	12/03/13		6	1	2	.500	0	0	.000	0	1	.000	0	2	2	0.8	0	0	0	0	0	0	2	1.3
vs. UMass	12/07/13		7	0	0	.000	0	0	.000	0	0	.000	0	0	0	0.7	2	0	0	1	0	0	0	1.1
PRAIRIE VIEW A&M	12/11/13		9	1	1	1.000	0	0	.000	0	0	.000	1	0	1	0.7	1	0	1	0	0	0	2	1.2
at Utah	12/14/13		3	0	0	.000	0	0	.000	0	0	.000	0	0	0	0.6	1	0	0	0	0	0	0	1.1
at Oregon	12/21/13	DNP																						
at Loyola Marymount	12/28/13		4	0	0	.000	0	0	.000	0	0	.000	0	1	1	0.7	1	0	0	0	0	0	0	1.0
at Pepperdine	12/30/13		6	0	0	.000	0	0	.000	0	0	.000	0	0	0	0.6	1	0	0	0	0	0	0	0.9
SAN DIEGO	01/04/14		9	0	2	.000	0	0	.000	0	0	.000	1	0	1	0.6	5	1	1	0	0	0	0	0.9
PEPPERDINE	01/09/14		11	0	0	.000	0	0	.000	0	0	.000	1	0	1	0.7	1	0	0	2	0	0	0	0.8
LOYOLA MARYMOUNT	01/11/14		7	0	0	.000	0	0	.000	2	2	1.000	0	1	1	0.7	1	0	0	0	0	0	2	0.9
at San Francisco	01/16/14	DNP																						
at Santa Clara	01/18/14	DNP																						
at Portland	01/23/14		2	0	0	.000	0	0	.000	0	0	.000	0	0	0	0.6	0	0	0	0	1	0	0	0.8
at Gonzaga	01/25/14		4	0	0	.000	0	0	.000	0	0	.000	0	0	0	0.6	0	0	0	0	0	0	0	0.8
PACIFIC	01/30/14		5	0	0	.000	0	0	.000	0	0	.000	0	0	0	0.6	2	0	0	0	0	0	0	0.7
SAINT MARY'S	02/01/14		10	0	1	.000	0	0	.000	0	0	.000	0	0	0	0.6	5	1	0	1	0	0	0	0.7
SANTA CLARA	02/06/14		10	2	3	.667	0	0	.000	3	4	.750	0	2	2	0.6	2	0	0	0	0	0	7	1.0
SAN FRANCISCO	02/08/14		5	0	0	.000	0	0	.000	0	1	.000	3	0	3	0.7	1	0	0	0	0	0	0	1.0
at Pacific	02/13/14																							
at Saint Mary's	02/15/14																							
GONZAGA	02/20/14																							
PORTLAND	02/22/14																							
at San Diego	03/01/14																							
Totals		0	145	8	20	.400	0	0	.000	5	13	.385	7	9	16	0.7	34	2	3	8	1	0	21	1.0

CAREE	r sta	TIST	CS (A	ALL G	AMES	S)																			
Year	GP	GS	Min	Avg	FG	FGA	Pct	3FG	FGA	Pct	FT	FTA	Pct	Off	Def	TR	Avg	PF	FO	Α	TO	Blk	Stl	Pts	Avg
2013-14	22	0	145	6.6	8	20	.400	0	0	.000	5	13	.385	7	9	16	0.7	34	2	3	8	1	0	21	1.0
TOTAL	22	0	145	6.6	8	20	.400	0	0	.000	5	13	.385	7	9	16	0.7	34	2	3	8	1	0	21	1.0

CAREE	R STA	ATIST	ics (c	CONF	EREN	ICE G	AME	S)																	
Year	GP	GS	Min	Avg	FG	FGA	Pct	3FG	FGA	Pct	FT	FTA	Pct	Off	Def	TR	Avg	PF	FO	Α	TO	Blk	Stl	Pts	Avg
2013-14	11	0	73	6.6	2	6	.333	0	0	.000	5	7	.714	5	4	9	0.8	19	2	1	3	1	0	9	0.8
TOTAL	11	0	73	6.6	2	6	.333	0	0	.000	5	7	.714	5	4	9	0.8	19	2	1	3	1	0	9	0.8

BYU BASKETBALL **GRAHAM PINGREE**

#45 • GRAHAM PINGREE 6-8 • 235 • FR. • FORWARD



GREENWOOD VILLAGE, COLO.

CHERRY CREEK HS

2013	-14 SEASON HIGHS
PTS	_
1st H	_
2nd H	_
REB	1 vs. Mount St. Mary's - 11/15/13
AST	_
STL	_
BLK	_
FGM	_
FGA	_
3PM	_
3PA	_
FTM	_
FTA	_

MISCELLANE	OUS	
	13-14	Career
Double-Figure Points	0 (0-0)	0 (0-0)
20-plus Points	0 (0-0)	0 (0-0)
Double-Figure Reb	0 (0-0)	0 (0-0)
Double-Doubles	0 (0-0)	0 (0-0)
3-plus Steals	0 (0-0)	0 (0-0)
3-plus Blocks	0 (0-0)	0 (0-0)
3-plus 3-point FG	0 (0-0)	0 (0-0)
Scoring Leader	0 (0-0)	0 (0-0)
Rebound Leader	0 (0-0)	0 (0-0)
Assist Leader	0 (0-0)	0 (0-0)

2013-14 SEASON - PPG: 0.0 RPG: 0.2 APG: 0.0 SPG: 0.0 BPG: 0.0 FG%: .000 3FG%: .000 FT%: .000

Last Time Out

Did not play against San Francisco

In 2013-14 • Freshman

- Grabbed one rebound in first career action vs. Mount St. Mary's
 Grabbed two rebounds in an exhibition vs. Colorado College

- Averaged 11.5 points, 5.5 rebounds and 1.2 assists as a senior at Cherry Creek High School playing for Mike Brookhart
- Shot .557 from the field and .838 from the free throw line as a senior
- Led Cherry Creek to a 14-12 record and a spot in the state playoffs
- Named second-team all-conference as a senior
- Earned academic all-state honors as a junior and senior
 Played AAU ball for BCC for Jason Wilkins and the Elevation for Drew Peterson

- Parents are Tim and LouAnn Pingree
- Has three siblings
- Planning to serve a mission for The Church of Jesus Christ of Latterday Saints in May 2014

2013-14 GAME	BV CA	ME																						
Opponent	Date	GS	Min	FG	FGA	Pct	3FG	FGΔ	Pct	FT	FTA	Pct	Off	Def	TR	Avg	PF	F0	Α	TO	Blk	Stl	Pts	Avg
WEBER STATE	11/08/12	DNP	141111	ı u	1 0/1	1 01	l oi a	1 001	1 01		1 1/ 1	1 01	011	Doi		/ u 9	• •	110	7.	10	Dire	Oti	1 10	7119
at Stanford		DNP																						
MOUNT ST. MARY'S	11/15/13	1	3	0	0	.000	0	0	.000	0	0	.000	0	1	1	1.0	1	0	0	0	0	0	0	0.0
COLORADO MESA	11/16/13		1	0	0	.000	0	0	.000	0	0	.000	0	0	0	0.5	0	0	0	0	0	0	0	0.0
IOWA STATE	11/20/12	DNP			- 1																			
vs. Texas	11/25/13	DNP																						
vs. Wichita State	11/26/12	DNP																						
vs. Utah State	11/30/12	DNP																						
NORTH TEXAS	12/03/13		1	0	0	.000	0	0	.000	0	0	.000	0	0	0	0.3	0	0	0	0	0	0	0	0.0
vs. UMass	12/07/13	DNP																						
PRAIRIE VIEW A&M	12/11/13		2	0	0	.000	0	0	.000	0	0	.000	0	0	0	0.3	1	0	0	0	0	0	0	0.0
at Utah	12/14/13	DNP																						
at Oregon	12/21/13	DNP																						
at Loyola Marymount	12/28/13	DNP																						
at Pepperdine	12/30/13	DNP																						
SAN DIEGO	01/04/14	DNP																						
PEPPERDINE		DNP																						
LOYOLA MARYMOUNT	01/11/14		0	0	0	.000	0	0	.000	0	0	.000	0	0	0	0.2	0	0	0	0	0	0	0	0.0
at San Francisco		DNP																						
at Santa Clara	01/18/14	DNP																						
at Portland	01/23/14	DNP																						
at Gonzaga	01/25/14	DNP																						
PACIFIC	01/30/14	DNP																						
SAINT MARY'S	02/01/14	DNP																						
SANTA CLARA	02/06/14	DNP																						
SAN FRANCISCO		DNP									, ,			,		, ,								
at Pacific	02/13/14																							
at Saint Mary's	02/15/14																							
GONZAGA	02/20/14										\Box													
PORTLAND	02/22/14																							
at San Diego	03/01/14																							
Totals		0	7	0	0	.000	0	0	.000	0	0	.000	0	1	1	0.2	2	0	0	0	0	0	0	0.0

CAREE	R ST/	ATIST	ICS (#	ALL G	AMES	S)																			
Year	GP	GS	Min	Avg	FG	FGA	Pct	3FG	FGA	Pct	FT	FTA	Pct	Off	Def	TR	Avg	PF	FO	Α	TO	Blk	Stl	Pts	Avg
2013-14	5	0	7	1.4	0	0	.000	0	0	.000	0	0	.000	0	1	1	0.2	2	0	0	0	0	0	0	0.0
TOTAL	5	0	7	1.4	0	0	.000	0	0	.000	0	0	.000	0	1	1	0.2	2	0	0	0	0	0	0	0.0

CAREE	R STA	ATIST	ics (c	CONF	EREN	ICE G	AME	S)																	
Year	GP	GS	Min	Avg	FG	FGA	Pct	3FG	FGA	Pct	FT	FTA	Pct	Off	Def	TR	Avg	PF	FO	Α	ТО	Blk	Stl	Pts	Avg
2013-14	1	0	0	0.0	0	0	.000	0	0	.000	0	0	.000	0	0	0	0.0	0	0	0	0	0	0	0	0.0
TOTAL	1	0	0	0.0	0	0	.000	0	0	.000	0	0	.000	0	0	0	0.0	0	0	0	0	0	0	0	0.0

5 players scored in double figures

at San Francisco, Collinsworth 19, Halford 18, Carlino 17, Haws 15, Mika 11

6 players scored in double figures 1/18/14 at Santa Clara, Collinsworth 18, Haws 16, Winder 16, Carlino 15, Mika 10, Halford 10

No players scored in double figures at Air Force, 39-70 L

One player recorded a double-double

vs. San Francisco Eric Mika, 13 points, 13 rebounds

Two players recorded a double-double

vs. North Texas Matt Carlino, 11 assists, 10 rebounds Nate Austin, 13 rebounds, 10 points Eric Mika, 17 points, 11 rebounds

Two double-digit rebounders

vs. San Francisco Austin and Mika - 16 and 13 rebounds

Six players had 5 or more rebounds 1/1/11 vs. Fresno Pacific, C. Collinsworth-8, Rogers-5, Emery-5, Hartsock-5, Abouo-5, Davies-5

Five players had 6 or more rebounds 11/20/10 vs. Chicago State, Abouo-8, K. Collinsworth-7, Rogers-7, Anderson-6, C. Collinsworth-6, Davies-6

Four players had 9 or more rebounds 12/30/06 vs. Seton Hall, Cummard-12, Plaisted-9 Young-9, Ainge-9

Two players fouled out 1/23/14 at Portland

at Portland Nate Austin, Eric Mika

Three or more players fouled out 1/3/09 vs. Wake Forest

Chris Miles, Gavin MacGregor, Charles Abouo

A BYU player received a technical foul vs. Pacific, Kyle Collinsworth

An opponent player received a technical foul 12/7/13 at UMass, Chaz Williams

BYU coach received a technical foul 11/26/13 vs. Wichita State, Dave Rose

An opponent Coach received a technical foul 1/19/13 vs. San Diego, Bill Grier

A BYU player ejected from a game 12/14/13 at Utah, Eric Mika (flagrant 2 foul)

An opponent player ejected from a game 2/1/14 vs. Saint Mary's, Garrett Jackson (flagrant 2 foul)

A coach ejected from the game
11/30/05 vs. Lamar (at Delta Center)
Lamar coach Billy Tubbs (2 technical fouls)

AT LEAST two players scored 20+ points 2/1/14 vs. Saint Mary's, Haws 33, Collinsworth 20

Three players scored 20+ points 3/19/13 vs. Washington, Haws 37, Davies 22, Carlino 20

Four players scored 20+ points
1/13/79 vs. UNM, D. Ainge-27, Scott Runia-25,
Devin Durrant-20, Alan Taylor-20

Two players scored 25+ points 3/18/10 vs. Florida-NCAA 1st Round Jimmer Fredette 37, Michael Loyd, Jr. 26

A player scored 30+ points 2/1/14 vs. Saint Mary's, Tyler Haws 33

A player scored 40+ points 1/23/14 at Portland, Tyler Haws 48

A player attempted 20 or more field goals 2/8/14 vs. San Francisco, Tyler Haws 20

A player with 5 or more steals 2/6/14 vs. Santa Clara, Kyle Collinsworth 5

A player had double-digit assists 12/03/13 vs. North Texas, Matt Carlino 11

A player made double-digit free throws 2/1/14 vs. Saint Mary's, Tyler Haws (11-12)

A player shot 100% at the free throw line (min. 8 atts) 1/09/14 vs. Pepperdine, Tyler Haws (9-9)

A player shot 100% from the floor (min. 5 atts) 1/7/12 vs. San Francisco, Brock Zylstra (8-8)

A player shot 100% on threes (min. 3 atts) 12/11/13 vs. Prairie View A&M, Anson Winder (3-3)

Did not make a three 11/22/96 vs. CS Fullerton (0-9)

Last time opponent did not make a three 2/2/08 at Wyoming (0-15)

24 #BYUhoops

BYU had six or fewer turnovers

BYU committed 25-plus turnovers 12/15/07 vs. Pepperdine, 86-67 W (29)

BYU committed 11 or less team fouls in a game

at Pepperdine, 11

BYU scored 90 points 1/23/14 at Portland, 114-110 L

BYU scored 100 points 1/23/14 at Portland, 114-110 L

BYU scored 110 points 1/23/14 at Portland, 114-110 L

BYU scored less than 50 points in a game 1/15/08 at UNLV 41-70 L

Held opponent to less than 50 points in a game 12/10/11 at Utah 61-42 W

BYU scored less than 40 points in a game 2/21/05 at Air Force 39-70 L

Held opponent to less than 40 points in a game 11/23/10 vs. Mississippi Valley State 83-36 W

Shot 60% from the field 1/18/14 at Santa Clara (.615) 32-52

Opponent shot 60% from the field 12/22/05 at Utah State (.600) 36-60

Shot 70% from the field in a half

Did not miss a 2-point FG attempt in a half 2/23/04 vs. Air Force, 13-13 inside the arc, (14-17, .824 overall)

Shot less than 30% from the field

at Air Force, (.280), 14-50

Shot 100% from the free throw line

Shot 90% from the free throw line (at least 10 attempts) 3/19/13 vs. Washington, (.913), 21-23

Shot less than 50% from the free throw line 2/8/14 vs. San Francisco, (.483), 14-29

Shot 60% on 3-pointers 1/18/14 at Santa Clara (.636), 7-11

Shot 70% on 3-pointers 12/11/13 vs. Prairie View A&M (.714), 10-14

Opponent scored less than 20 points in the 1st half 12/10/11 at Utah, 17 (25-17, 61-42 W)

Opponent scored less than 20 points in the 2nd half 1/10/13 vs. Pepperdine, 16 (46-16, 76-51 W)

BYU scored less than 20 points in the 1st half 2/21/05 at Air Force, 13 (BYU trailed 13-37)

BYU scored less than 20 points in the 2nd half 1/15/00 vs. Utah, 19

Opponent scored 50 or more points in a half 12/07/13 at UMass, 53 (2nd half)

BYU scored 50 or more points in the first half 2/6/14 vs. Santa Clara, 53

BYU scored 50 or more points in the second half 1/11/14 vs. LMU, 54

BYU scored 60 or more points in the first half 11/20/10 vs. Chicago State, 60

BYU scored 60 or more points in the second half vs. Nevada, 6

Won by 50 or more points (largest margin ever)

vs. W. Oregon (62) 102-40 12/22/06

Won by 50 or more points 11/23/10 vs. Mississippi Valley State (50) 86-36

Won by 40 or more points 12/11/13 vs. Prairie View A&M (48) 100-52

Won by 30 or more points 1/04/14 vs. San Diego (34) 87-53

Won by 25 or more points 11/15/13 vs. Mount St. Mary's (32) 108-76

Lost by 35-plus points 11/22/04 vs. North Carolina (36) 86-50

Lost by 30-plus points 2/21/05 at Air Force (31) 39-70

Lost by 25-plus points

at UNLV (29) 70-41

Played an overtime game

at Portland, 114-110 L (3OT)

Won in single overtime

Lost in overtime

at New Mexico, 70-69

1/23/14 at Portland, 114-110 L (3OT)

Played a double OT game 11/26/10 vs. South Florida, 77-75 (2OT)

Played a triple OT game 1/23/14 at Portland, 114-110 L (3OT)

Won 15-straight games 2009-10 (15)

Won 10-straight games 2010-11 (10)

Lost 3-straight games 2013-14 @ Oregon, @ LMU, @ Pepperdine

Lost 4-straight games 2013-14 @ Utah, @ Oregon, @ LMU, @ Pepperdine

Lost 5-straight games 2004-05 @ UNM, @ AFA, @ Utah, UNLV, vs. UNM (at MWC)

Lost 9-straight games 1997-98

Lost 10-straight games 1996-97 (21) - school record

Played an NCAA tournament game 3/15/12 vs. Marquette-NCAA 2nd Round, 68-88

Won an NCAA Tournament game 3/13/12 vs. lona-NCAA 1st Round, 78-72

Won two NCAA Tournament games
1980-81 Princeton 60-51, UCLA 78-55, Notre Dame
51-50, then lost to Virginia 60-74

2010-11 Wofford 74-66, Gonzaga 89-67

Won three NCAA Tournament games
1980-81 Princeton 60-51, UCLA 78-55, Notre Dame
51-50, then lost to Virginia 60-74

Played in the NIT vs. Baylor, 76-70 L

Won an NIT game 3/27/13 at Southern Miss 79-62 W

Won two NIT games

2012-13

Washington, 90-79, Mercer 90-79, Southern Miss 79-62

Won three NIT games 2012-13 Advanced to NIT semifinals 1965-66 NIT CHAMPIONS 1950-51 NIT CHAMPIONS

Won a conference tournament

Won a regular season conference title

Won a conference regular season outright 2007-08

Defeated a ranked team 2/2/12 vs. Gonzaga (24/RV), 83-73

Defeated a ranked team at home

vs. Gonzaga (24/RV), 83-73 Defeated a ranked team on the road

2/26/11 at SDSU (6/4), 80-67

Was ranked in the top 25 AP Poll 3/14/11 Ranked 10th

Was ranked in the top 25 Coaches Poll 3/29/11 Ranked 13th

Finished season ranked in the top 25 polls

Official Basketball Box Score -- Game Totals -- Final Statistics Weber State vs BYU 11/08/13 7:05pm at Provo, Utah, Marriott Center

Weber State 72 ● 0-1

			Total	3-Ptr		Reb	ooun	ds .							
##	Player		FG-FGA	FG-FGA	FT-FTA	Off	Def	Tot	PF	TP	Α	TO	Blk	Stl	Min
05	RICHARDSON, Jordan	*	0-4	0-4	0-0	0	1	1	1	0	3	1	0	0	28
15	BERRY, Davion	*	8-16	3-6	4-5	0	5	5	1	23	2	2	0	0	34
21	BOLOMBOY, Joel	*	4-12	0-0	3-6	6	7	13	3	11	0	1	2	0	34
30	SENGLIN, Jeremy	*	4-11	3-5	3-4	1	5	6	3	14	2	2	0	1	35
44	TRESNAK, Kyle	*	10-16	0-0	4-4	1	5	6	3	24	1	3	1	0	33
23	GITTENS, Richaud		0-1	0-0	0-2	1	1	2	2	0	1	1	0	1	10
32	WILLIAMS, Royce		0-3	0-2	0-0	0	1	1	1	0	0	0	2	0	12
35	HILL, Kyndahl		0-3	0-1	0-0	0	1	1	3	0	0	0	2	1	14
	Team					1	4	5							
	Totals		26-66	6-18	14-21	10	30	40	17	72	9	10	7	3	200

FG % 1st Half: 13-32 40.6% 2nd half: 13-34 38.2% Game: 26-66 39.4% 3FG % 1st Half: 2-7 28.6% 2nd half: 4-11 36.4% Game: 6-18 33.3% FT % 1st Half: 5-6 83.3% 2nd half: 9-15 60.0% Game: 14-21 67.2% Deadball Rebounds

BYU 81 • 1-0

##	Player		FG-FGA	FG-FGA	FT-FTA	Off	Def	Tot	PF	TP	Α	то	Blk	Stl	Min
00	MIKA, Eric	*	3-6	0-0	1-2	1	4	5	4	7	2	0	3	0	24
02	CARLINO, Matt	*	10-22	1-4	1-1	3	3	6	0	22	6	2	0	2	36
03	HAWS, Tyler	*	9-21	1-2	9-12	4	9	13	2	28	1	1	0	0	36
05	COLLINSWORTH, Kyle	*	4-9	0-0	3-4	2	8	10	3	11	6	2	1	1	37
33	AUSTIN, Nate	*	1-2	0-0	0-0	1	7	8	4	2	2	0	1	0	26
12	SHARP, Josh		0-1	0-0	0-0	1	1	2	0	0	0	0	0	0	4
20	WINDER, Anson		2-5	1-2	0-0	0	0	0	1	5	1	0	0	1	17
23	HALFORD, Skyler		1-2	0-1	0-0	0	0	0	2	2	0	0	0	0	5
24	BARTLEY IV, Frank		1-2	0-0	0-1	0	0	0	3	2	0	1	0	0	5
41	WORTHINGTON, Luke		1-2	0-0	0-0	1	0	1	1	2	0	1	0	0	10
	Team					0	1	1							
	Totals		32-72	3-9	14-20	13	33	46	20	81	18	7	5	4	200

Rebounds

FG % 1st Half: 17-40 42.5% 2nd half: 15-32 46.9% Game: 32-72 44.4% 37G % 1st Half: 3-5 60.0% 2nd half: 0-4 0.0% Game: 3-9 33.3% FT % 1st Half: 7-10 70.0% 2nd half: 7-10 70.0% Game: 14-20 70.0%

Officials: Mark Cook, Michael Rapp, Matt Morales Technical fouls: Weber State-BOLOMBOY, Joel. BYU-None. Attendance: 15696

Score by periods	1st	2nd	Total
Weber State	33	39	72
BYU	44	37	81

Last FG - WSU 2nd-01:09, BYU 2nd-03:19. Largest lead - WSU None, BYU by 20 2nd-13:00.

Off 2nd Fast T/O Chance Break Bench 9 8 6 0 12 12 10 11

Deadball Rebounds 3

Score tied - 1 time. Lead changed - 0 times.

Official Basketball Box Score -- Game Totals -- Final Statistics BYU vs Stanford 11/11/13 8 p.m. at Stanford, CA

BYU 112 • 2-0

			Total	3-Ptr											
##	Player		FG-FGA	FG-FGA	FT-FTA	Off	Def	Tot	PF	TP	Α	TO	Blk	Stl	Min
00	MIKA, Eric	f	4-8	0-0	4-7	2	2	4	3	12	2	0	0	0	26
33	AUSTIN, Nate	f	5-7	1-2	1-2	3	5	8	4	12	1	0	2	1	26
02	CARLINO, Matt	g	8-16	1-4	9-12	2	3	5	3	26	3	7	0	0	22
03	HAWS, Tyler	g	10-18	2-3	9-13	1	7	8	2	31	3	1	0	3	35
05	COLLINSWORTH, Kyle	g	4-11	1-1	5-8	2	5	7	4	14	9	3	1	3	36
12	SHARP, Josh		1-1	0-0	0-0	1	0	1	1	2	0	0	0	0	4
20	WINDER, Anson		4-5	2-3	0-0	0	2	2	4	10	5	0	0	0	21
23	HALFORD, Skyler		1-2	0-0	0-0	0	1	1	0	2	0	0	0	0	8
24	BARTLEY IV, Frank		1-3	1-2	0-0	1	0	1	0	3	0	0	0	1	11
41	WORTHINGTON, Luke		0-0	0-0	0-1	0	0	0	3	0	0	0	0	0	11
	Team					2	0	2							
	Totals		38-71	8-15	28-43	14	25	39	24	112	23	11	3	8	200

FG % 1st Half: 22-41 53.7% 2nd half: 16-30 53.3% Game: 38-71 53.5% 3FG % 1st Half: 5-9 55.6% 2nd half: 3-6 50.0% Game: 8-15 53.3% FT % 1st Half: 5-11 45.5% 2nd half: 23-32 71.9% Game: 28-43 65.1% Deadball Rebounds 12,1

Total 3-Ptr

Rehounds

Stanford 103 • 1-1

		Total	J-FU		Rebounds									
##	Player	FG-FGA	FG-FGA	FT-FTA	Off	Def	Tot	PF	TP	Α	TO	Blk	Stl	Min
24	Huestis, Josh f	3-12	0-4	1-2	4	5	9	3	7	2	1	2	0	32
33	Powell, Dwight f	10-15	1-1	7-10	4	3	7	4	28	3	5	0	3	39
04	Nastic, Stefan c	1-3	0-0	2-2	0	2	2	2	4	0	1	0	1	12
05	Randle, Chasson g	12-23	2-7	7-9	2	5	7	4	33	2	3	1	1	38
21	Brown, Anthony g	4-11	2-6	6-7	2	3	5	4	16	2	4	0	0	33
02	Bright, Aaron	0-5	0-4	3-4	0	0	0	2	3	3	0	0	0	18
10	Lemons, Robbie	0-0	0-0	0-0	0	0	0	1	0	0	0	0	0	5
30	Verhoeven, Grant	0-0	0-0	0-0	0	1	1	3	0	0	0	0	0	6
40	Gage, John	4-5	4-5	0-0	2	1	3	5	12	2	2	1	0	17
	Team				3	2	5							
	Totals	34-74	9-27	26-34	17	22	39	28	103	14	16	4	5	200

FG % 1st Half: 15-36 41.7% 2nd half: 19-38 50.0% Game: 34-74 45.9% 3FG % 1st Half: 2-11 18.2% 2nd half: 7-16 43.8% Game: 9-27 33.3% FT % 1st Half: 14-18 77.8% 2nd half: 12-16 75.0% Game: 26-34 76.3%

Officials: Ken Ditty, David Hall, Deron White Technical fouls: BYU-None. Stanford-None. Attendance: 5994

Score by periods	1st	2nd	Total
BYU	54	58	112
Stanford	46	57	103

Last FG - BYU 2nd-02:11, STAN 2nd-00:08. Largest lead - BYU by 19 2nd-06:30, STAN by 3 1st-18:05.

Off 2nd Fast T/O Chance Break Bench 28 14 2 17 11 17 2 15

Score tied - 5 times. Lead changed - 1 time.

Official Basketball Box Score -- Game Totals -- Final Statistics Mount St. Mary's vs BYU 11/15/13 7:30 pm at Provo, Utah, Marriott Center

Mount St. Mary's 76 ● 0-3, 0-0 Total 3-Ptr

		Total	J-F U	Reponing										
##	Player	FG-FGA	FG-FGA	FT-FTA	Off	Def	Tot	PF	TP	Α	TO	Blk	Stl	Min
02	ASHE, Byron *	4-10	3-9	0-0	1	0	1	3	11	0	0	0	1	25
03	PRESCOTT, Sam *	3-8	1-4	0-1	1	1	2	4	7	0	0	0	1	20
13	KRAJINA, Kristijan *	2-4	0-0	0-1	0	2	2	5	4	0	1	0	1	14
15	GRAVES, Gregory *	3-6	1-3	0-1	0	2	2	4	7	0	0	2	1	22
23	NORFLEET, Julian *	7-14	2-4	1-2	0	3	3	1	17	6	2	1	0	27
04	NWANDU, Khalid	0-1	0-0	3-4	2	2	4	2	3	6	2	0	2	20
05	McMANIMON, Liam	0-2	0-2	0-0	0	1	1	1	0	0	0	0	0	3
11	MILLER, Will	2-10	2-10	0-0	1	3	4	3	6	0	1	0	0	22
22	WHACK, Rashad	5-15	3-8	6-6	1	5	6	3	19	1	4	0	4	26
50	DANAHER, Taylor	0-0	0-0	2-3	1	4	5	2	2	0	0	2	0	21
	Team				2	0	2							
	Totals	26-70	12-40	12-18	9	23	32	28	76	13	10	5	10	200

Rehounds

Deadball Rebounds

BYU 108 • 3-0, 0-0

DТ	0 100 • 3-0, 0-0														
			Total	3-Ptr		Rel	ooun	ds							
##	Player		FG-FGA	FG-FGA	FT-FTA	Off	Def	Tot	PF	TP	Α	TO	Blk	Stl	Min
00	MIKA, Eric	*	9-10	0-0	2-4	2	2	4	3	20	1	1	2	0	21
02	CARLINO, Matt	*	3-13	2-6	2-4	1	5	6	3	10	8	3	1	3	25
05	COLLINSWORTH, Kyle	*	5-7	1-1	2-4	0	10	10	1	13	4	1	0	1	32
20	WINDER, Anson	*	9-12	2-4	2-4	0	3	3	2	22	6	1	0	1	30
33	AUSTIN, Nate	*	1-2	1-1	2-2	3	6	9	3	5	3	2	1	1	25
12	SHARP, Josh		0-1	0-0	2-2	1	4	5	0	2	0	0	1	0	9
13	JOHNSTON, Andrew		0-0	0-0	1-2	0	1	1	1	1	1	0	0	0	3
23	HALFORD, Skyler		6-11	1-5	2-3	0	1	1	4	15	1	1	0	0	26
24	BARTLEY IV, Frank		6-7	1-1	3-3	2	5	7	2	16	1	1	0	1	19
41	WORTHINGTON, Luke		2-5	0-0	0-2	0	1	1	0	4	1	2	0	0	7
45	PINGREE, Graham		0-0	0-0	0-0	0	1	1	1	0	0	0	0	0	3
	Team					3	1	4							
	Totals		41-68	8-18	18-30	12	40	52	20	108	26	12	- 5	7	200

FG % 1st Half: 18-35 51.4% 2nd half: 23-33 69.7% Game: 41-68 60.3% 3FG % 1st Half: 6-12 50.0% 2nd half: 2-6 33.3% Game: 8-18 44.4% FT % 1st Half: 12-17 70.6% 2nd half: 6-13 46.2% Game: 18-30 60.0%

Officials: Hal Lusk, K.C. Ely, Byron Jarrett Technical fouls: Mount St. Mary's-None. BYU-None. Attendance: 16481 CBE Hall of Fame Classic

Score by periods	1st	2nd	Total
Mount St. Mary's	34	42	76
BYU	54	54	108

Last FG - MOUNT 2nd-01:32, BYU 2nd-01:37. Largest lead - MOUNT by 2 1st-19:18, BYU by 36 2nd-04:57.

	In	Off	2nd	Fast		
Points	Paint	T/O	Chance	Break	Bench	
MOUNT	10	13	9	0	30	
BYU	58	16	12	24	38	

Score tied - 2 times. Lead changed - 5 times.

Official Basketball Box Score -- Game Totals -- Final Statistics Colorado Mesa vs BYU 11/16/13 7:30 pm at Provo, Utah, Marriott Center

Colorado Mesa 60 • 0-3, 0-0

CO	iorado mesa 60 • 0-3, 0	,-(,												
			Total	3-Ptr		Rel	ooun	ds							
##	Player		FG-FGA	FG-FGA	FT-FTA	Off	Def	Tot	PF	TP	Α	TO	Blk	Stl	Min
04	Landon Vermeer	*	6-13	5-8	6-6	2	0	2	3	23	2	2	0	0	32
13	Jon Orr	*	2-5	2-5	3-8	0	5	5	3	9	0	1	2	0	27
23	Ryan Stephan	*	1-6	0-1	2-4	2	3	5	5	4	0	4	0	0	16
31	Joe Kiely	*	0-5	0-1	0-0	0	6	6	2	0	7	2	0	1	31
32	Mike Melillo	*	3-6	1-2	0-2	0	3	3	3	7	0	0	0	0	23
00	Kane Gunther		0-1	0-1	0-0	0	1	1	0	0	0	0	0	0	3
15	Clay Kame		0-1	0-0	3-4	0	3	3	3	3	3	3	0	3	17
20	Jerry Duckworth		4-7	1-4	3-3	1	2	3	5	12	0	5	0	0	14
21	Carlos Perez		0-3	0-0	0-0	0	2	2	2	0	0	1	0	0	18
22	Daniel Estes		0-0	0-0	0-0	0	0	0	1	0	1	2	0	0	8
24	Mac Alexander		0-0	0-0	0-0	0	0	0	0	0	0	0	0	0	2
33	Nate Hawley		0-1	0-1	0-0	0	0	0	0	0	0	0	0	0	1
35	Jake Ames		0-0	0-0	0-0	0	0	0	0	0	0	0	0	0	1
42	Taylor Shaffer		0-0	0-0	0-0	0	0	0	0	0	0	0	0	0	1
50	Trevor VanTassel		1-1	0-0	0-0	0	0	0	1	2	0	0	0	0	6
	Team					1	3	4							
	Totals		17-49	9-23	17-27	6	28	34	28	60	13	20	2	4	200

FG % 1st Half: 10-22 45.5% 2nd half: 7-27 25.9% Game: 17-49 34.7% 3FG % 1st Half: 5-10 50.0% 2nd half: 4-13 30.8% Game: 9-23 39.1% FT % 1st Half: 3-8 37.5% 2nd half: 14-19 73.7% Game: 17-27 63.0%

Total 3-Dtr

BYU 84 • 4-0, 0-0

		· IOCAI	. 3=PU											
##	Player	FG-FGA	FG-FGA	FT-FTA	Off	Def	Tot	PF	TP	Α	TO	Blk	Stl	Min
00	MIKA, Eric	3-5	0-0	5-7	2	1	3	4	11	0	0	0	2	19
02	CARLINO, Matt	5-17	0-6	6-8	1	4	5	0	16	3	2	1	2	32
05	COLLINSWORTH, Kyle	3-11	1-3	4-7	2	4	6	2	15	6	1	0	4	33
20	WINDER, Anson	4-14	0-7	6-6	1	4	5	2	14	1	0	0	1	27
33	AUSTIN, Nate	2-2	0-0	0-2	3	9	12	3	4	2	1	2	0	31
12	SHARP, Josh	0-0	0-0	0-0	0	4	4	0	0	0	0	0	0	8
13	JOHNSTON, Andrew	0-1	0-1	0-0	0	1	1	1	0	0	1	0	0	3
23	HALFORD, Skyler	4-7	0-2	4-4	0	2	2	1	12	1	2	0	1	22
24	BARTLEY IV, Frank	2-4	0-2	6-7	1	2	3	3	10	1	0	0	2	17
41	WORTHINGTON, Luke	1-1	0-0	0-2	0	0	0	3	2	0	0	0	0	7
45	PINGREE, Graham	0-0	0-0	0-0	0	0	0	0	0	0	0	0	0	1
	Team				2	1	3							
	Totals	26-62	1-21	31-43	12	32	44	19	84	14	7	3	12	200

FG % 1st Half: 11-28 39.3% 2nd half: 15-34 44.1% Game: 26-62 41.9% 3FG % 1st Half: 0-9 0.0% 2nd half: 1-12 8.3% Game: 1-21 4.8% FT % 1st Half: 14-16 87.5% 2nd half: 17-27 63.0% Game: 31-43 72.1%

Officials: Terry Davis, Toby Martinez, Pat Boeh Technical fouls: Colorado Mesa-None. BYU-None. Attendance: 16018 CBE HALL OF FAME CLASSIC

Score by periods
Colorado Mesa
 1st
 2nd
 Total

 28
 32
 60

 36
 48
 84
 BYU

Last FG - CMU 2nd-02:24, BYU 2nd-00:30. Largest lead - CMU by 2 1st-15:42, BYU by 28 2nd-12:16.

 In
 Off Description
 2nd Fast Paint
 Fast Paint
 T/O Chance Break Bench 12
 4 4 6 17
 42 24

Score tied - 4 times.

Official Basketball Box Score -- Game Totals -- Final Statistics Iowa State vs BYU

11/20/13 7:35 pm at Provo, Utah, Marriott Center

Iowa State 90 • 4-0, 0-0

		Total	3-Ptr		Rel	ooun	ds							
##	Player	FG-FGA	FG-FGA	FT-FTA	Off	Def	Tot	PF	TP	Α	TO	Blk	Stl	Min
03	Ejim, Melvin	8-15	3-6	2-2	0	4	4	5	21	3	4	0	1	28
21	Thomas, Matt	5-8	2-5	0-0	1	5	6	2	12	0	3	0	2	34
22	Hogue, Dustin	4-6	0-0	0-0	2	8	10	5	8	1	0	2	1	33
31	Niang, Georges	9-19	1-5	0-0	0	5	5	3	19	8	2	1	0	36
50	Kane, DeAndre	9-15	0-2	3-4	3	8	11	3	21	3	3	0	2	28
11	Morris, Monté	0-3	0-2	3-5	0	0	0	2	3	1	1	0	0	13
15	Long, Naz	1-4	1-4	2-4	0	1	1	0	5	0	0	0	0	21
23	Bluford, K.J.	0-0	0-0	0-0	0	0	0	0	0	0	0	0	0	0+
42	Edozie, Daniel	0-0	0-0	1-2	1	1	2	0	1	0	0	1	0	7
	Team				1	6	7							
	Totals	36-70	7-24	11-17	8	38	46	20	90	16	13	4	6	200

FG % 1st Half: 17-37 45.9% 2nd half: 19-33 57.6% Game: 36-70 51.4% 3FG % 1st Half: 5-15 33.3% 2nd half: 2-9 22.2% Game: 7-24 29.2% FT % 1st Half: 3-4 75.0% 2nd half: 8-13 61.5% Game: 11-17 64.7% Deadball Rebounds 2,1

BYU 88 • 4-1, 0-0

			Total	3-PLF		Ret	Journ	ius .							
##	Player		FG-FGA	FG-FGA	FT-FTA	Off	Def	Tot	PF	TP	Α	TO	Blk	Stl	Min
00	MIKA, Eric	*	8-15	0-0	1-4	5	4	9	3	17	2	1	1	0	32
02	CARLINO, Matt	*	9-20	1-5	0-0	1	3	4	1	19	7	0	0	4	29
03	HAWS, Tyler	*	6-19	1-3	7-8	1	2	3	3	20	0	3	0	1	33
05	COLLINSWORTH, Kyle	*	4-12	0-0	3-4	1	8	9	2	11	4	0	0	0	34
33	AUSTIN, Nate	*	3-5	0-1	0-0	5	8	13	4	6	0	2	1	2	35
20	WINDER, Anson		2-7	1-3	1-2	1	2	3	0	6	2	2	1	1	21
23	HALFORD, Skyler		2-2	1-1	0-0	0	0	0	0	5	0	0	0	0	5
24	BARTLEY IV, Frank		2-3	0-1	0-2	0	1	1	2	4	0	0	0	0	8
41	WORTHINGTON, Luke		0-1	0-0	0-0	0	0	0	0	0	0	0	0	0	3
	Team					0	2	2							
	Totals		36-84	4-14	12-20	14	30	44	15	88	15	8	3	8	200

FG % 1st Half: 22-47 46.8% 2nd half: 14-37 37.8% Game: 36-84 42.9% 3FG % 1st Half: 2-8 25.0% 2nd half: 2-6 33.3% Game: 4-14 28.6% FT % 1st Half: 1-3 33.3% 2nd half: 11-17 64.7% Game: 12-20 60.0%

Officials: Micahel Reed, Gregory Nixon, Ken Ditty Technical fouls: Iowa State-Kane, DeAndre. BYU-None. Attendance: 15808 ISU #50 called for Flagrant 2 and disqualified

Score by periods	1st	2nd	Total
Iowa State	42	48	90
BYU	47	41	88

Last FG - ISU 2nd-01:23, BYU 2nd-00:35. Largest lead - ISU by 5 1st-17:51, BYU by 12 1st-05:53.

 Off
 2nd
 Fast

 T/O
 Chance
 Break
 Bench

 10
 10
 10
 9

 20
 11
 8
 15
 Points ISU BYU

Deadball Rebounds 3

Score tied - 4 times. Lead changed - 6 times.

Official Basketball Box Score -- Game Totals -- Final Statistics 11/25/13 6:30 p.m. at Kansas City, Mo. - Sprint Center

BYU 86 • 5-1

			Total	3-Ptr		Re	ooun	ids _							
##	Player		FG-FGA	FG-FGA	FT-FTA	Off	Def	Tot	PF	TP	Α	TO	Blk	Stl	Min
00	MIKA, Eric	f	6-14	0-0	3-4	1	6	7	4	15	2	1	0	2	26
33	AUSTIN, Nate	f	0-2	0-0	2-2	1	3	4	4	2	0	1	1	2	22
02	CARLINO, Matt	g	7-16	5-7	1-2	1	5	6	2	20	6	4	0	2	34
03	HAWS, Tyler	g	7-16	2-2	9-10	1	4	5	2	25	2	2	0	0	37
05	COLLINSWORTH, Kyle	g	5-9	0-0	3-5	0	8	8	4	13	5	6	0	1	35
20	WINDER, Anson		0-0	0-0	0-0	0	1	1	1	0	1	0	0	0	13
23	HALFORD, Skyler		0-0	0-0	0-0	0	0	0	2	0	0	0	0	0	2
24	BARTLEY IV, Frank		3-3	3-3	2-5	0	4	4	2	11	2	2	1	0	26
41	WORTHINGTON, Luke		0-2	0-0	0-0	0	1	1	2	0	0	0	0	0	5
	Team					3	1	4							
	Totals		28-62	10-12	20-28	7	33	40	23	86	18	16	2	7	200

FG % 1st Half: 16-35 45.7% 2nd half: 12-27 44.4% Game: 28-62 45.2% 3FG % 1st Half: 7-9 77.8% 2nd half: 3-3 100.0 Game: 10-12 83.3% FT % 1st Half: 4-6 66.7% 2nd half: 16-22 72.7% Game: 20-28 71.4% Deadball Rebounds 3,1

Texas 82 • 4-1

16	Nas 02 V T-1													
		Total	3-Ptr		Rel	ooun	ids							
##	Player	FG-FGA	FG-FGA	FT-FTA	Off	Def	Tot	PF	TP	Α	TO	Blk	Stl	Min
10	Holmes, Jonathan f	4-8	0-1	2-3	4	6	10	2	10	0	1	1	2	31
55	Ridley, Cameron	4-7	0-0	4-8	4	6	10	2	12	1	3	6	1	29
01	Taylor, Isaiah	0-5	0-1	7-10	1	1	2	1	7	3	3	0	0	23
02	Holland, Demarcus	3-11	1-3	0-0	1	4	5	4	7	5	3	0	3	38
05	Croaker, Damarcus	4-11	3-9	3-3	0	4	4	2	14	0	1	0	0	17
00	Yancy, Kendal	1-2	0-1	0-0	0	1	1	0	2	0	0	0	0	3
03	Felix, Javan	6-18	2-7	3-5	0	3	3	3	17	4	0	0	4	35
21	Lammert, Connor	0-1	0-1	0-0	0	3	3	4	0	0	0	0	0	10
24	Walker, Martez	1-2	0-1	0-0	0	1	1	0	2	0	1	0	0	2
44	Ibeh, Prince	5-9	0-0	1-2	5	1	6	4	11	0	1	2	2	12
	Team				2	0	2							
	Totals	28-74	6-24	20-31	17	30	47	22	82	13	13	9	12	200

FG % 1st Half: 14-39 35.9% 2nd half: 14-35 40.0% Game: 28-74 37.8% 3F6 % 1st Half: 2-12 16.7% 2nd half: 4-12 33.3% Game: 62-4 25.0% FT % 1st Half: 12-19 63.2% 2nd half: 8-12 66.7% Game: 20-31 64.5%

Officials: Kelly Self, Kipp Kissinger, Terry Oglesby Technical fouls: BYU-None. Texas-None. Attendance: 7682 Game one of CBE Hall of Fame Classic.

Score by periods

1st 2nd Total 43 43 86 42 40 82 BYU Texas

Last FG - BYU 2nd-00:43, UT 2nd-00:19. Largest lead - BYU by 9 1st-13:38, UT by 5 2nd-10:59.

Score tied - 18 times. Lead changed - 21 times.

Official Basketball Box Score -- Game Totals -- Final Statistics BYU vs Wichita State 11/26/13 9:20 p.m. at Kansas City, Mo. - Sprint Center

Total 3-Ptr

BYU 62 • 5-2

##	Player		FG-FGA	FG-FGA	FT-FTA	Off	Def	Tot	PF	TP	Α	TO	Blk	StI	Min
00	MIKA, Eric	f	3-6	0-0	4-6	1	0	1	4	10	1	1	0	0	25
33	AUSTIN, Nate	f	0-1	0-0	0-0	2	10	12	3	0	0	2	1	1	29
02	CARLINO, Matt	g	7-19	4-9	3-5	0	6	6	2	21	2	2	0	1	39
03	HAWS, Tyler	g	3-15	0-3	11-11	1	2	3	2	17	1	3	0	2	38
05	COLLINSWORTH, Kyle	g	2-6	0-0	2-6	2	7	9	4	6	3	4	0	1	31
12	SHARP, Josh		0-0	0-0	0-0	0	0	0	0	0	0	0	0	0	2
20	WINDER, Anson		0-1	0-1	0-0	0	0	0	2	0	0	0	0	0	7
23	HALFORD, Skyler		0-2	0-2	1-2	0	0	0	1	1	0	0	0	0	5
24	BARTLEY IV, Frank		3-8	1-5	0-0	2	1	3	1	7	0	0	0	0	20
41	WORTHINGTON, Luke		0-0	0-0	0-0	0	1	1	2	0	0	1	0	0	4
	Team					5	2	7							
	Totals		18-58	5-20	21-30	13	29	42	21	62	7	13	1	- 5	200

Rehounds

FG % 1st Half: 12-28 42.9% 2nd half: 6-30 20.0% Game: 18-58 31.0% 37G % 1st Half: 5-10 50.0% 2nd half: 0-10 0.0% Game: 5-20 25.0% FT % 1st Half: 7-13 53.8% 2nd half: 14-17 82.4% Game: 21-30 70.0% Deadball Rebounds 4,1

Wichita State 75 ● 7-0

0 2 0 0	Min 35 11
0 2 0 0	35
0 0	
	11
1 1	
	34
2 2	33
0 0	23
1 0	11
0 0	0+
0 0	9
0 0	0+
1 0	21
0 0	0+
1 1	23
6 6 2	200
	0 0 1 0 0 0 0 0 0 0 0 0 1 0 0 0 1 1

FG % 1st Half: 13-39 33.3% 2nd half: 11-29 37.9% Game: 24-68 35.3% 3FG % 1st Half: 3-17 17.6% 2nd half: 3-11 27.3% Game: 6-28 21.4% FT % 1st Half: 5-7 71.4% 2nd half: 16-18 88.9% Game: 21-25 84.0% Deadball Rebounds 3,1

Officials: Duke Edsall, Rick Crawford, Ray Natili Technical fouls: BYU-TEAM. Wichita State-None. Attendance: 8324 Championship Game of 2013 CBE Hall of Fame Classic. #33 for BYU ejected for Flagrant #2 Foul with :45.3 left in game.

Score by periods	1st	2nd	Total
BYU	36	26	62
Wichita State	34	41	75

Last FG - BYU 2nd-08:37, WSU 2nd-01:30. Larqest lead - BYU by 13 1st-12:59, WSU by 13 2nd-00:24.

Off 2nd Fast T/O Chance Break Bench 8 8 3 8 11 17 0 17 WSU

Score tied - 5 times. Lead changed - 10 times.

Official Basketball Box Score -- Game Totals -- Final Statistics Utah State vs BYU 11/30/13 7:05 pm at Salt Lake City, EnergySolutions Arena

Total 3-Ptr

Utah State 74 • 5-1, 0-0

##	Player		FG-FGA	FG-FGA	FT-FTA	Off	Def	Tot	PF	TP	Α	TO	Blk	Stl	Min
05	SHAW, Jarred	*	6-13	0-0	0-0	2	11	13	4	12	3	3	1	1	30
13	MEDLIN, Preston	*	3-12	2-7	2-4	0	3	3	3	10	7	3	0	1	35
20	ROLAND, TeNale	*	0-3	0-2	0-0	0	1	1	2	0	2	1	0	0	20
21	BUTTERFIELD, Spencer	*	8-15	4-8	0-0	1	6	7	4	20	0	4	1	1	33
23	DAVIS, Kyle	*	7-11	0-0	2-2	4	5	9	2	16	3	2	1	1	29
00	DAVIS, Marcel		3-5	1-2	0-0	0	0	0	1	7	3	1	0	0	20
01	CLIFFORD, Ben		0-0	0-0	0-0	0	0	0	1	0	0	0	0	0	3
12	BERGER, Danny		0-1	0-1	0-0	0	0	0	0	0	0	0	0	0	2
14	MOORE, Jalen		3-5	1-2	0-0	1	2	3	0	7	1	2	0	0	16
24	MCGLASTON, JoJo		0-0	0-0	0-0	0	0	0	0	0	0	0	0	0	2
25	STONE, Jordan		1-1	0-0	0-0	1	0	1	0	2	0	0	0	0	10
	Team					2	0	2							
	Totals		31-66	8-22	4-6	11	28	39	17	74	19	16	3	4	200

Rebounds

FG % 1st Half: 19-32 59.4% 2nd half: 12-34 35.3% Game: 31-66 47.0% 3FG % 1st Half: 5-11 45.5% 2nd half: 3-11 27.3% Game: 8-2 36.4% FT% 1st Half: 1-2 50.0% 2nd half: 3-4 75.0% Game: 4-6 66.7%

Total 2 Dtr

BYU 85 • 6-2, 0-0

			IULai	3=PU		. Rei	Journ	us .							
##	Player		FG-FGA	FG-FGA	FT-FTA	Off	Def	Tot	PF	TP	Α	TO	Blk	Stl	Min
00	MIKA, Eric	*	7-12	0-0	1-1	5	4	9	1	15	1	2	0	1	34
02	CARLINO, Matt	*	7-17	0-4	4-6	2	2	4	1	18	2	2	0	2	35
03	HAWS, Tyler	*	6-13	1-5	8-8	0	2	2	2	21	3	1	0	2	34
05	COLLINSWORTH, Kyle	*	3-7	0-0	1-4	4	9	13	2	7	8	1	2	2	38
33	AUSTIN, Nate	*	1-2	0-0	0-0	2	1	3	0	2	1	1	0	1	25
20	WINDER, Anson		0-0	0-0	0-0	0	0	0	1	0	1	0	0	0	1
23	HALFORD, Skyler		4-7	0-1	0-0	0	1	1	2	8	1	0	0	1	13
24	BARTLEY IV, Frank		4-11	1-2	5-8	0	5	5	0	14	1	0	1	1	20
	Team					0	1	1							
	Totals		32-69	2-12	19-27	13	25	38	9	85	18	7	3	10	200

FG % 1st Half: 16-35 45.7% 2nd half: 16-34 47.1% Game: 32-69 46.4% 376 % 1st Half: 1-7 14.3% 2nd half: 1-5 20.0% Game: 2-12 16.7% FT % 1st Half: 6-9 66.7% 2nd half: 13-18 72.2% Game: 19-27 70.4%

Officials: Mike Reed, Mike Scyphers, Tommy Nunez Technical fouls: Utah State-TEAM. BYU-None. Attendance: 18235

Score by periods	1st	2nd	Total
Utah State	44	30	74
BYU	39	46	85

Last FG - USU 2nd-00:49, BYU 2nd-03:56. Largest lead - USU by 6 2nd-15:11, BYU by 12 2nd-03:39.

Deadball Rebounds 1

Deadball Rebounds

Official Basketball Box Score -- Game Totals -- Final Statistics North Texas vs BYU 12/03/13 7:05 pm at Provo, Utah, Marriott Center

Total 3-Ptr

North Texas 67 • 5-4, 0-0

			Total	3-Ptr		Rel	oour	ıds							
##	Player		FG-FG	FG-FG	FT-FT	Of	De	To	PF	TP	Α	Т	ы	Stl	Min
00	VAUGHNS, Vertrail	*	4-14	1-5	0-0	0	3	3	2	9	3	2	0	1	24
03	WILLIAMS, Alzee	*	3-7	0-0	0-3	1	2	3	1	6	0	1	0	1	30
05	JONES, Chris	*	3-12	0-0	3-5	0	2	2	3	9	6	3	0	0	21
33	VOSS, Colin	*	1-4	0-0	0-0	1	2	3	2	2	0	0	0	1	31
44	COLEMAN, Keith	*	2-3	0-0	1-2	2	4	6	3	5	0	3	3	0	29
01	ANIEFIOK, Maurice		4-7	3-5	0-0	0	6	6	4	11	2	1	1	0	11
02	WALTON, Brandan		1-7	1-5	0-0	0	4	4	3	3	0	0	0	0	20
04	FLANNIGAN, Armani		3-3	0-0	0-0	0	1	1	0	6	0	0	1	1	5
21	TAYLOR, T.J.		4-8	1-3	0-2	1	0	1	2	9	2	1	0	2	19
23	WILLIAMS, Jordan		3-14	0-5	1-2	3	2	5	0	7	0	1	0	2	10
	Team					0	4	4							
	Totals		28-79	6-23	5-14	8	30	38	20	67	13	12	5	8	200

FG % 1st Half 16-4 39.0 3FG % 1st Ha 3-12 25.0 FT % 1st Half 0-2 0.0% 2nd half 12-3 2nd half 3-11 2nd half 5-12 Deadball Rebounds

Rehounds

BYU 97 • 7-2, 0-0

			. 1000	310			boui	ius .							
##	Player		FG-FG	FG-FG	FT-FT	Of	De	То	PF	TP	Α	Т	Ы	Stl	Min
00	MIKA, Eric	*	7-16	0-0	3-5	5	6	11	1	17	0	1	1	0	29
02	CARLINO, Matt	*	2-11	0-2	1-2	0	10	10	1	5	11	7	0	3	29
03	HAWS, Tyler	*	9-12	1-2	4-4	1	3	4	2	23	1	1	0	0	29
05	COLLINSWORTH, Kyl	*	8-12	0-0	1-1	2	3	5	3	17	6	3	0	1	25
33	AUSTIN, Nate	*	3-6	0-0	4-5	2	11	13	4	10	2	2	3	1	29
12	SHARP, Josh		0-0	0-0	0-0	1	4	5	0	0	0	1	0	0	3
13	JOHNSTON, Andrew		0-1	0-1	0-0	0	0	0	0	0	0	0	0	0	2
20	WINDER, Anson		2-2	0-0	0-0	0	2	2	1	4	2	0	0	0	14
23	HALFORD, Skyler		5-7	3-5	3-4	0	2	2	2	16	1	0	0	0	20
24	BARTLEY IV, Frank		1-8	0-2	1-2	1	2	3	1	3	1	0	1	2	13
41	WORTHINGTON, Luke		1-2	0-0	0-1	0	2	2	0	2	0	0	0	0	6
45	PINGREE, Graham		0-0	0-0	0-0	0	0	0	0	0	0	0	0	0	1
	Team					1	2	3							
	Totals		38-77	4-12	17-24	13	47	60	15	97	24	15	5	7	200
	% 1st Half 17-3 48.6		2nd half		50.0		me:			49.4					
	% 1st Ha 2-6 33.3		2nd half		33.3		me:			33.3					
FΤ	% 1st Half 6-9 66.7		2nd half	11-1	73.3	Ga	me:	17-	-2	70.8					

Officials: Michael Greenstein, Michael Scyphers, Rob Rorke Technical fouls: North Texas-None. BYU-None. Attendance: 13908

Score by periods	1st	2nd	Total
North Texas	35	32	67
BYU	42	55	97

Last FG - NT 2nd-00:41, BYU 2nd-00:30. Largest lead - NT by 5 1st-18:01, BYU by 30 2nd-02:55.

	In	Off	2nd	Fast	
Points	Paint	T/O	Chance	Break	Bench
NT	30	12	5	2	36
BYU	58	18	13	26	25

Official Basketball Box Score -- Game Totals -- Final Statistics Brigham Young vs Massachusetts
12/07/13 1:30 PM at Springfield, Mass. (Mass Mutual Center)

Brigham Young 96 • 7-3

			Total	3-Ptr		Rel	oour	ıds							
##	Player		FG-FGA	FG-FGA	FT-FTA	Off	Def	Tot	PF	TP	Α	TO	Blk	Stl	Min
00	MIKA, Eric	f	6-11	0-0	6-7	5	3	8	4	18	0	0	0	1	28
33	AUSTIN, Nate	f	0-0	0-0	0-0	1	4	5	5	0	2	0	0	0	19
02	CARLINO, Matt	g	9-18	1-5	4-4	0	3	3	2	23	6	1	0	0	28
03	HAWS, Tyler	g	9-16	1-3	6-6	1	2	3	4	25	1	2	1	0	35
05	COLLINSWORTH, Kyle	g	4-9	2-3	4-7	1	6	7	3	14	3	5	0	0	37
12	SHARP, Josh		0-0	0-0	0-0	0	1	1	0	0	0	1	0	0	2
20	WINDER, Anson		0-1	0-0	0-0	0	1	1	1	0	0	0	0	0	6
23	HALFORD, Skyler		1-3	0-0	0-1	0	1	1	1	2	2	0	0	1	14
24	BARTLEY IV, Frank		4-10	0-2	6-8	1	1	2	2	14	1	1	0	1	24
41	WORTHINGTON, Luke		0-0	0-0	0-0	0	0	0	2	0	0	1	0	0	7
	Team					2	0	2							
	Totals		33-68	4-13	26-33	11	22	33	24	96	15	11	1	3	200

FG % 1st Half: 14-28 50.0% 2nd half: 19-40 47.5% Game: 33-68 48.5% 3FG % 1st Half: 2-6 33.3% 2nd half: 2-7 28.6% Game: 4-13 30.8% FT % 1st Half: 11-14 78.6% 2nd half: 15-19 78.9% Game: 26-33 78.8%

Total 3-Ptr

Massachusetts 105 ● 8-0

##	Player		FG-FGA	FG-FGA	FT-FTA	Off	Def	Tot	PF	TP	Α	ТО	Blk	Stl	Min
22	CARTER, Sampson	f	7-10	1-3	5-6	1	2	3	5	20	1	4	0	0	30
34	PUTNEY, Raphiael	f	4-7	3-6	4-5	0	2	2	3	15	1	1	0	0	22
25	LALANNE, Cady	С	2-3	0-0	1-1	0	3	3	4	5	0	2	2	0	21
02	GORDON, Derrick	g	4-9	0-1	2-4	0	2	2	1	10	6	2	0	2	36
03	WILLIAMS, Chaz	g	9-14	5-7	9-9	1	2	3	3	32	15	1	0	0	34
00	DYSON, Demetrius		0-0	0-0	0-0	0	1	1	1	0	0	0	0	0	3
01	ESHO, Maxie		6-10	0-1	0-0	0	6	6	3	12	0	2	2	2	26
05	SANTEE, Clyde		0-0	0-0	0-0	0	0	0	0	0	0	0	0	0	0+
11	BERGANTINO, Tyler		0-0	0-0	0-0	0	1	1	4	0	0	0	2	0	11
12	DAVIS, Trey		3-10	0-5	5-6	0	3	3	0	11	6	2	0	0	17
24	BERGER, Seth		0-0	0-0	0-0	0	0	0	0	0	0	0	0	0	0+
	Team					2	3	5							
	Totals		35-63	9-23	26-31	4	25	29	24	105	29	14	6	4	200

Rebounds

FG % 1st Halfr. 18-34 52.9% 2nd halfr. 17-29 58.6% Game: 35-63 55.6% 3FG % 1st Halfr. 5-15 33.3% 2nd halfr. 4-8 50.0% Game: 9-23 39.1% FT % 1st Halfr. 11-13 84.6% 2nd halfr. 15-18 83.3% Game: 26-31 83.9%

Deadball Rebounds 5,1

Officials: Tony Crisp, Damon Williams, Ty Melxsell Technical fouls: Brigham Young-MIKA, Eric; HAWS, Tyler. Massachusetts-WILLIAMS, Chaz. Attendance: 7331

Deadball Rebounds

Score by periods	1st	2nd	Total
Brigham Young	41	55	96
Massachusetts	52	53	105

Last FG - BYU 2nd-00:13, UMASS 2nd-02:41. Largest lead - BYU by 5 1st-16:20, UMASS by 17 2nd-05:25.

Score tied - 1 time. Lead changed - 1 time.

Official Basketball Box Score -- Game Totals -- Final Statistics Prairie View A&M vs BYU 12/11/13 7:05 pm at Provo, Utah, Marriott Center

Prairie View A&M 52 ● 2-7, 0-0 Total 3-Ptr

			Total	3-PLF		Rei	Journ	ius							
##	Player		FG-FGA	FG-FGA	FT-FTA	Off	Def	Tot	PF	TP	Α	TO	Blk	Stl	Min
05	Hagood,Tre	*	1-1	1-1	0-0	2	2	4	1	3	2	4	0	1	31
11	Robinson, Hershey	*	5-11	2-7	0-2	2	2	4	2	12	2	2	0	1	29
12	Brisco, John	*	3-14	0-5	0-0	0	0	0	2	6	2	2	0	1	26
31	Scott, Montrael	*	1-5	1-4	0-0	0	0	0	1	3	0	2	0	3	11
35	Onwukamuche,Reggis	*	0-0	0-0	0-0	1	1	2	4	0	0	1	1	0	19
00	Adams,Andre		1-2	0-0	2-2	0	0	0	1	4	1	1	0	1	12
01	Surles,Rashaan		2-4	0-1	0-0	0	1	1	0	4	0	1	0	0	9
03	Munks,Louis		1-9	0-6	5-6	0	1	1	0	7	1	3	0	0	14
15	Agho,Patrick		2-4	0-0	0-0	1	3	4	2	4	0	1	1	0	13
20	Montgomery, Jules		1-5	0-0	1-2	1	1	2	4	3	0	1	0	0	11
22	Jenkins,Rasi		0-0	0-0	2-2	0	2	2	1	2	0	0	0	0	10
30	York,Karim		2-10	0-3	0-0	2	2	4	2	4	0	2	0	0	15
	Team					4	3	7							
	Totals		19-65	4-27	10-14	13	18	31	20	52	8	20	2	7	200

Rehounds

FG % 1st Half: 10-31 32.3% 2nd half: 9-34 26.5% Game: 19-65 29.2% 3FG % 1st Half: 4-18 22.2% 2nd half: 0-9 0.0% Game: 4-27 14.8% FT % 1st Half: 4-6 66.7% 2nd half: 6-8 75.0% Game: 10-14 71.8%

Deadball Rebounds

BYU 100 • 8-3, 0-0

		lotai	3-Ptr		. Kei	ooun	ias į							
##	Player	FG-FGA	FG-FGA	FT-FTA	Off	Def	Tot	PF	TP	Α	TO	Blk	Stl	Min
00	MIKA, Eric *	4-8	0-0	7-11	3	3	6	3	15	1	3	1	0	18
02	CARLINO, Matt *	2-2	0-0	3-4	0	1	1	1	7	7	6	0	4	25
03	HAWS, Tyler *	7-11	4-6	1-2	1	4	5	1	19	1	2	0	1	20
05	COLLINSWORTH, Kyle *	7-12	0-1	5-8	1	5	6	1	19	3	0	2	0	34
33	AUSTIN, Nate *	3-5	0-0	2-2	2	9	11	1	8	4	0	0	4	28
12	SHARP, Josh	2-3	0-0	0-0	1	1	2	0	4	0	0	0	0	6
13	JOHNSTON, Andrew	1-1	1-1	0-0	0	1	1	0	3	0	0	0	0	2
20	WINDER, Anson	4-4	3-3	0-0	0	3	3	2	11	1	0	0	1	16
23	HALFORD, Skyler	2-5	1-2	2-2	0	0	0	1	7	3	1	0	2	15
24	BARTLEY IV, Frank	2-5	1-1	0-0	0	4	4	1	5	6	3	1	1	25
41	WORTHINGTON, Luke	1-1	0-0	0-0	1	0	1	1	2	1	0	0	0	9
45	PINGREE, Graham	0-0	0-0	0-0	0	0	0	1	0	0	0	0	0	2
	Team				0	4	4							
	Totals	35-57	10-14	20-29	9	35	44	13	100	27	15	4	13	200

FG % 1st Half: 16-29 55.2% 2nd half: 19-28 67.9% Game: 35-57 61.4% 3FG % 1st Half: 4-8 50.0% 2nd half: 6-6 100.0 Game: 10-14 71.4% FT % 1st Half: 10-17 58.8% 2nd half: 10-12 83.3% Game: 20-29 69.0%

Officials: Gregory Nixon, Deron White, Brett Nansel Technical fouls: Prairie View A&M-None. BYU-None. Attendance: 15194

Score by periods	1st	2nd	Total
Prairie View A&M	28	24	52
BYU	46	54	100

Official Basketball Box Score -- Game Totals -- Final Statistics

Total 3-Ptr

BYU vs Utah 12/14/13 8:00 pm at Salt Lake City, UT (Huntsman Center)

BYU 64 • 8-4

			IULai	J-F (I		I/CI	Journ	us							
##	Player		FG-FGA	FG-FGA	FT-FTA	Off	Def	Tot	PF	TP	Α	TO	Blk	Stl	Min
00	MIKA, Eric	f	5-10	0-0	2-6	7	3	10	2	12	2	2	1	1	28
33	AUSTIN, Nate	f	1-2	0-0	0-0	2	1	3	4	2	0	1	2	1	19
02	CARLINO, Matt	g	3-15	1-5	0-2	0	4	4	3	7	0	2	0	2	20
03	HAWS, Tyler	g	3-11	1-4	7-9	0	6	6	2	14	1	0	0	1	34
05	COLLINSWORTH, Kyle	g	3-11	0-2	6-10	2	7	9	0	12	4	2	1	1	37
12	SHARP, Josh		2-3	0-1	0-1	1	2	3	2	4	1	0	1	0	15
20	WINDER, Anson		2-4	1-3	2-3	0	1	1	1	7	1	1	0	1	13
23	HALFORD, Skyler		2-3	2-2	0-0	0	0	0	3	6	0	1	0	1	12
24	BARTLEY IV, Frank		0-5	0-2	0-0	0	3	3	1	0	1	1	1	0	19
41	WORTHINGTON, Luke		0-0	0-0	0-0	0	0	0	1	0	0	0	0	0	3
	Team					3	2	5							
	Totals		21-64	5-19	17-31	15	29	44	19	64	10	10	6	8	200

Rehounds

Rehounds

Total 3-Ptr

Utah 81 • 9-1

		1 Ocui	3 1 11		1100	Journ	us							
##	Player	FG-FGA	FG-FGA	FT-FTA	Off	Def	Tot	PF	TP	Α	TO	Blk	Stl	Min
10	Lenz, Renan f	0-0	0-0	0-0	0	2	2	2	0	0	1	0	1	8
21	Loveridge, Jordan f	7-18	3-9	4-4	1	5	6	3	21	5	2	1	1	38
11	Taylor, Brandon g	2-11	2-6	2-2	1	1	2	4	8	5	2	1	2	30
14	Tucker, Dakarai g	2-7	2-6	2-4	0	3	3	1	8	1	0	0	0	26
55	Wright, Delon g	5-10	0-2	6-6	1	5	6	3	16	7	4	1	1	38
03	Onwas, Princeton	1-4	0-2	0-1	1	4	5	3	2	0	0	0	1	17
05	Van Dyke, Parker	2-4	2-4	0-0	0	2	2	1	6	0	0	0	0	11
31	Bachynski, Dallin	4-6	0-0	3-4	2	6	8	3	11	0	0	2	0	19
41	Olsen, Jeremy	4-5	0-0	1-2	0	4	4	2	9	0	0	2	1	13
	Team				5	2	7				1			
	Totals	27-65	9-29	18-23	11	34	45	22	81	18	10	7	7	200

FG % 1st Half: 16-38 42.1% 2nd half: 11-27 40.7% Game: 27-65 41.5% 3FG % 1st Half: 6-18 33.3% 2nd half: 3-11 27.3% Game: 9-29 31.0% FT % 1st Half: 4-4 100.0 2nd half: 14-19 73.7% Game: 18-23 78.3%

Deadball Rebounds 3

Officials: Mike Greenstein, Kevin Brill, Deldre Carr Technical fouls: BYU-None. Utah-None. Attendance: 13733

Score by periods	1st	2na	lotai
BYU	29	35	64
Utah	42	39	81

Last FG - BYU 2nd-00:44, UTAH 2nd-00:52. Largest lead - BYU by 2 1st-19:45, UTAH by 23 2nd-05:30.

Official Basketball Box Score -- Game Totals -- Final Statistics Brigham Young vs Oregon 12/21/13 7:36 PM at Matthew Knight Arena, Eugene, Ore.

Brigham Young 96 • 8-5

			Total	3-Ptr		Reb	ooun	ds							
##	Player		FG-FGA	FG-FGA	FT-FTA	Off	Def	Tot	PF	TP	Α	TO	Blk	Stl	Min
00	MIKA, Eric	f	5-8	0-0	3-9	4	4	8	5	13	1	4	0	0	28
33	AUSTIN, Nate	f	1-4	0-0	2-4	4	8	12	5	4	2	1	0	1	30
02	CARLINO, Matt	g	5-17	2-7	3-4	2	9	11	2	15	4	3	0	2	37
03	HAWS, Tyler	g	13-21	1-4	5-5	0	2	2	3	32	0	2	1	1	42
05	COLLINSWORTH, Kyle	g	5-13	0-1	5-8	2	3	5	2	15	8	4	2	1	41
12	SHARP, Josh		0-0	0-0	0-0	1	2	3	3	0	0	1	1	0	12
20	WINDER, Anson		0-0	0-0	0-0	0	0	0	0	0	0	0	0	0	1
23	HALFORD, Skyler		4-6	2-2	2-2	1	1	2	1	12	0	1	0	0	14
24	BARTLEY IV, Frank		1-3	1-2	2-4	2	2	4	2	5	0	2	0	0	20
	Team					3	1	4							
	Totals		34-72	6-16	22-36	19	32	51	23	96	15	18	4	5	225

FG % 1st Half: 17-30 56.7% 2nd half: 13-31 41.9% OT: 4-11 36.4% Game: 34-72 47.2% Deadball 3FG % 1st Half: 4-8 50.0% 2nd half: 2-3 66.7% OT: 0-5 0.0% Game: 6-16 37.5% Rebounds FT % 1st Half: 9-14 64.3% 2nd half: 9-15 55.3% OT: 4-6 66.7% Game: 22-36 6.11% 9.2

Oregon 100 • 11-0

		Total	3-PLF		Rei	Journ	ius .							
##	Player	FG-FGA	FG-FGA	FT-FTA	Off	Def	Tot	PF	TP	Α	TO	Blk	Stl	Min
00	Moser, Mike f	4-12	1-6	3-4	1	8	9	4	12	3	2	4	2	38
20	Austin, Waverly	0-0	0-0	0-0	0	0	0	1	0	0	1	0	0	3
03	Young, Joseph g	10-23	4-11	1-1	2	3	5	4	25	1	0	0	1	32
10	Loyd, Johnathan g	0-5	0-4	4-4	0	0	0	0	4	6	2	0	2	38
21	Dotson, Damyean g	6-14	1-2	2-2	1	2	3	2	15	1	0	0	3	23
01	Artis, Dominic	0-3	0-1	0-0	0	1	1	0	0	1	0	0	0	11
12	Calliste, Jason	7-13	4-7	13-13	1	2	3	1	31	2	3	0	2	31
13	Amardi, Richard	3-3	0-0	0-0	4	4	8	4	6	0	1	0	2	19
23	Cook, Elgin	3-7	0-1	1-6	5	1	6	2	7	1	1	2	0	24
32	Carter, Ben	0-1	0-0	0-1	0	0	0	4	0	0	0	0	0	6
	Team				3	2	5							
	Totals	33-81	10-32	24-31	17	23	40	22	100	15	10	6	12	225

FG % 1st Half: 16-40 40.0% 2nd half: 11-30 36.7% OT: 6-11 54.5% Game: 33-81 40.7% Deadball 3FG % 1st Half: 6-20 30.0% 2nd half: 3-9 33.3% OT: 1-3 33.3% Game: 10-32 31.3% Rebounds FT % 1st Half: 3-5 60.0% 2nd half: 18-22 81.8% OT: 3-4 75.0% Game: 24-31 77.4% 4.1

Officials: Mike Irving, Frank Harvey, Glenn Mayberry Technical fouls: Brigham Young-None. Oregon-None. Attendance: 8035

Score by periods	1st	2nd	ОТ	Total
Brigham Young	47	37	12	96
Oregon	41	43	16	100

Last FG - BYU OT-01:21, ORE OT-00:25. Largest lead - BYU by 10 2nd-15:27, ORE by 5 OT-00:11.

T/O Chance Break Bench 10 20 17 17 22 18 16 44

Score tied - 8 times. Lead changed - 2 times.

Official Basketball Box Score -- Game Totals -- Final Statistics BYU vs Loyola Marymount 12/28/13 1:00 pm at Los Angeles, CA (Gersten Pavilion)

BYU 76 • 8-6 (0-1 WCC)

			Total	3-Ptr		Rel	bour	ds .							
##	Player		FG-FGA	FG-FGA	FT-FTA	Off	Def	Tot	PF	TP	Α	TO	Blk	Stl	Min
00	MIKA, Eric	f	5-8	0-0	7-11	2	5	7	3	17	1	0	1	0	26
33	AUSTIN, Nate	f	1-1	0-0	0-0	0	5	5	5	2	2	0	0	0	25
02	CARLINO, Matt	g	4-13	1-4	4-4	1	1	2	5	13	1	0	0	0	22
03	HAWS, Tyler	g	4-15	1-2	2-2	2	4	6	0	11	1	5	0	0	34
05	COLLINSWORTH, Kyle	g	7-13	0-0	4-5	3	5	8	1	18	3	5	1	1	34
12	SHARP, Josh		0-0	0-0	0-0	0	1	1	1	0	0	0	0	1	8
20	WINDER, Anson		2-4	0-1	0-2	0	0	0	4	4	2	2	0	2	18
23	HALFORD, Skyler		2-2	1-1	0-0	0	1	1	1	5	0	0	0	0	11
24	BARTLEY IV, Frank		3-7	0-2	0-2	1	6	7	0	6	4	1	0	0	18
41	WORTHINGTON, Luke		0-0	0-0	0-0	0	1	1	1	0	0	0	0	0	4
	Team					2	2	4							
	Totals		28-63	3-10	17-26	11	31	42	21	76	14	13	2	4	200

Loyola Marymount 87 ● 9-4 (1-0 WCC)

		lotal	3-Ptr		Rel	boun	ıds							
##	Player	FG-FGA	FG-FGA	FT-FTA	Off	Def	Tot	PF	TP	Α	TO	Blk	Stl	Min
15	OSBORNE, Alex f	4-6	0-0	0-0	2	6	8	4	8	0	0	1	1	21
32	LEVIN, Gabe f	4-9	1-1	3-5	2	5	7	3	12	3	0	1	0	33
01	PAYNE, Evan g	6-18	5-9	10-12	0	1	1	3	27	3	1	0	1	36
02	BLACKWELL, CJ g	5-9	0-1	1-1	0	2	2	3	11	0	2	0	1	16
03	IRELAND, Anthony g	5-15	1-3	3-5	2	3	5	1	14	9	1	0	3	36
10	DICKINSON, Ben	1-6	0-1	2-2	3	2	5	2	4	0	0	0	1	15
11	STOVER, Nick	1-1	0-0	0-0	0	1	1	2	2	1	1	0	0	9
23	FLINT, Chase	1-2	1-2	0-0	0	4	4	1	3	3	0	0	2	23
42	MORNAR, Marin	2-3	0-0	2-2	1	2	3	1	6	0	1	2	0	11
	Team				1	2	3				1			
	Totals	29-69	8-17	21-27	11	28	39	20	87	19	7	4	9	200

FG % 1st Half: 16-40 40.0% 2nd half: 13-29 44.8% Game: 29-69 42.0% 3FG % 1st Half: 3-9 33.3% 2nd half: 5-8 62.5% Game: 8-17 47.1% FT% 1st Half: 31-15 86.7% 2nd half: 8-12 66.7% Game: 21-27 77.1%

Officials: Michael Irving, Rob Rorke, Daryl Gelinas Technical fouls: BYU-None. Loyola Marymount-None. Attendance: 2908

Score by periods	1st	2nd	Total
BYU	33	43	76
Loyola Marymount	48	39	87

Last FG - BYU 2nd-00:35, LMU 2nd-01:20. Largest lead - BYU by 1 1st-18:27, LMU by 21 2nd-14:05.

Official Basketball Box Score -- Game Totals -- Final Statistics Brigham Young vs Pepperdine 12/30/13 7:04 p.m. at Malibu, Calif. (Firestone Fieldhouse)

Brigham Young 74 ● 8-7, 0-2 WCC

Player		FG-FGA	FG-FGA	FT-FTA	Off	Def	Tot	PF	TP	Α	TO	Blk	Stl	Min
MIKA, Eric	f	4-7	0-0	2-4	5	2	7	5	10	0	0	2	0	27
AUSTIN, Nate	f	2-4	0-0	0-0	3	2	5	5	4	0	1	1	0	18
CARLINO, Matt	g	1-7	0-1	2-2	0	1	1	0	4	2	3	0	1	19
HAWS, Tyler	g	7-18	0-3	6-7	2	4	6	1	20	1	2	0	1	37
COLLINSWORTH, Kyle	g	4-8	0-0	3-6	6	7	13	2	11	7	3	2	5	38
SHARP, Josh		1-2	0-1	2-2	1	5	6	2	4	0	0	1	0	16
WINDER, Anson		2-4	1-2	0-0	0	0	0	1	5	0	0	0	0	4
HALFORD, Skyler		4-10	0-3	3-4	1	1	2	1	11	1	0	0	2	23
BARTLEY IV, Frank		2-7	0-1	1-4	0	2	2	0	5	1	0	0	1	12
WORTHINGTON, Luke		0-0	0-0	0-0	0	0	0	1	0	0	0	0	0	6
Team					0	0	0							
Totals		27-67	1-11	19-29	18	24	42	18	74	12	9	6	10	200
	MIKA, Eric AUSTIN, Nate CARLINO, Matt HAWS, Tyler COLLINSWORTH, Kyle SHARP, Josh WINDER, Anson HALFORD, Skyler BARTLEY IV, Frank WORTHINGTON, Luke Team	MIKA, Eric f AUSTIN, Nate f CARLINO, Matt g HAWS, Tyler g COLLINSWORTH, Kyle g SHARP, Josh WINDER, Anson HALFORD, Skyler BARTLEY IV, Frank WORTHINGTON, Luke Team	MIKA, Eric f 4-7 AUSTIN, Nate f 2-4 CARLINO, Matt g 1-7 HAWS, Tyler g 7-18 COLLINSWORTH, Kyle g 4-8 SHARP, Josh 1-2 WINDER, Anson 2-4 HALFORD, Skyler 4-10 BARTLEY IV, Frank WORTHINGTON, Luke Team	MIKA, Eric f 4-7 0-0 AUSTIN, Nate f 2-4 0-0 CARLINO, Matt g 1-7 0-1 HAWS, Tyler g 4-8 0-0 SHARP, Josh 1-2 0-1 WINDER, Anson 2-4 1-2 HALFORD, Skyler 4-10 0-3 BARTLEY IV, Frank 2-7 0-1 WORTHINGTON, Luke Team 1-2 0-0 0-0 Team 1-2 0-1 WORTHINGTON, Luke 0-0	MIKA, Eric f 4-7 0-0 2-4 AUSTIN, Nate f 2-4 0-0 0-0 CARLINO, Matt g 1-7 0-1 2-2 HAWS, Tyler g 7-18 0-3 6-7 COLLINSWORTH, Kyle g 4-8 0-0 3-6 SHARP, Josh 1-2 0-1 2-2 WINDER, Anson 2-4 1-2 0-0 HALFORD, Skyler 4-10 0-3 3-4 BARTLEY IV, Frank 2-7 0-1 1-4 WORTHINGTON, Luke Team	MIKA, Eric f 4-7 0-0 2-4 5 AUSTIN, Nate f 2-4 0-0 0-0 3 CARLINO, Matt g 1-7 0-1 2-2 0 HAWS, Tyler g 7-18 0-3 6-7 2 COLLINSWORTH, Kyle g 4-8 0-0 3-6 6 SHARP, Josh 1-2 0-1 2-2 1 WINDER, Anson 2-4 1-2 0-0 0 HALFORD, Skyler 4-10 0-3 3-4 1 BARTLEY IV, Frank 2-7 0-1 1-4 0 WORTHINGTON, Luke 0 Team 0	MIKA, Eric f 4-7 0-0 2-4 5 2 AUSTIN, Nate f 2-4 0-0 0-0 3 2 CARLINO, Matt g 1-7 0-1 2-2 0 1 HAWS, Tyler g 7-18 0-3 6-7 2 4 COLLINSWORTH, Kyle g 4-8 0-0 3-6 6 7 SHARP, Josh 1-2 0-1 2-2 1 5 WINDER, Anson 1-2 0-1 2-2 0 0 0 HALFORD, Skyler 4-10 0-3 3-4 1 1 1 BARTLEY IV, Frank 2-7 0-1 1-4 0 2 WORTHINGTON, Luke 0-0 0-0 0 0 0 Team 0-0 0-0 0 0 0	MIKA, Eric f 4-7 0-0 2-4 5 2 7 AUSTIN, Nate f 2-4 0-0 0-0 3 2 5 CARLINO, Matt g 1-7 0-1 2-2 0 1 1 HAWS, Tyler g 7-18 0-3 6-7 2 4 6 COLLINSWORTH, Kyle g 4-8 0-0 3-6 6 7 13 SHARP, Josh 1-2 0-1 2-2 1 5 6 7 13 WINDER, Anson 2-4 1-2 0-0 0 0 0 0 0 HALFORD, Skyler 4-10 0-3 3-4 1 1 2 BARTLEY IV, Frank 2-7 0-1 1-4 0 2 2 WORTHINGTON, Luke 0-0 0-0 0 0 0 0 Team 0 0 0 0 0 0 0	MIKA, Eric f 4-7 0-0 2-4 5 2 7 5 AUSTIN, Nate f 2-4 0-0 0-0 3 2 5 5 CARLINO, Matt g 1-7 0-1 2-2 0 1 1 0 HAWS, Tyler g 7-18 0-3 6-7 2 4 6 1 1 2 4 6 7 13 2 5 5 2 7 13 2 5 5 6 7 13 2 2 0 0 0 0 0 0 1 2 2 0 0 0 0 0 0 0 0 0 0 1 4 0 2 2 0 0 0 0 1 1 2 1 0 0 0 0 0 0 1 0 0 0 0 0	MIKA, Eric f 4-7 0-0 2-4 5 2 7 5 10 AUSTIN, Nate f 2-4 0-0 0-0 3 2 5 5 4 CARLINO, Matt g 1-7 0-1 2-2 0 1 1 0 4 HAWS, Tyler g 7-18 0-3 6-7 2 4 6 1 20 COLLINSWORTH, Kyle g 4-8 0-0 3-6 6 7 13 2 11 SHARP, Josh 1-2 0-1 2-2 1 5 6 2 4 WINDER, Anson 2-4 1-2 0-0 0 0 0 0 5 1 SHALFORD, Skyler 4-10 0-3 3-4 1 1 2 1 11 BARTLEY IV, Frank WORTHINGTON, Luke 0-0 0-0 0-0 0 0 0 1 0 Team	MIKA, Eric f 4-7 0-0 2-4 5 2 7 5 10 0 AUSTIN, Nate f 2-4 0-0 0-0 3 2 5 5 4 0 CARLINO, Matt g 1-7 0-1 2-2 0 1 1 0 4 2 HAWS, Tyler g 7-18 0-3 6-7 2 4 6 1 20 1 COLLINSWORTH, Kyle g 4-8 0-0 3-6 6 7 13 2 11 7 SHARP, Josh 1-2 0-1 2-2 1 5 6 2 4 0 WINDER, Anson 2-4 1-2 0-0 0 0 0 1 5 5 0 HALFORD, Skyler 4-10 0-3 3-4 1 1 2 1 11 1 BARTLEY IV, Frank 2-7 0-1 1-4 0 2 2 0 5 1 WORTHINGTON, Luke 1-0 0-0 0-0 0 0 0 0 0 Team 0 0 0 0 0	MIKA, Eric f 4-7 0-0 2-4 5 2 7 5 10 0 0 0 4 1 1 1 1 0 0 1 1 1 1 0 1 0 1	MIKA, Eric f 4-7 0-0 2-4 5 2 7 5 10 0 0 2 2 4 0-0 0-0 3 2 5 5 4 0 1 1 1 CARLINO, Matt g 1-7 0-1 2-2 0 1 1 0 4 2 3 0 1 1 4 CARLINO, Matt y g 1-7 0-1 2-2 0 1 1 0 4 2 1 2 0 1 1 1 1	MIKA, Eric f 4-7 0-0 2-4 5 2 7 5 10 0 0 2 0 AUSTIN, Nate f 2-4 0-0 0-0 3 2 5 5 4 0 1 1 0 AUSTIN, Nate g 1-7 0-1 2-2 0 1 1 0 4 2 3 0 1 1 AUSTIN, Syler g 7-18 0-3 6-7 2 4 6 1 20 1 2 0 1 2 0 1 AUSTIN, SHARP, Josh 1-2 0-1 2-2 1 5 6 2 4 0 0 1 1 0 1 2 5 SHARP, Josh 1-2 0-1 2-2 1 5 6 2 4 0 0 1 0 0 0 1 AUSTIN, SWIER SHARP, Syler 4-10 0-3 3-4 1 1 2 1 11 1 0 0 2 2 BARTLEY IV, Frank 2-7 0-1 1-4 0 2 2 0 5 1 0 0 1 Team 0-0 0 0 0 1 0 0 0 0 0 0 0 0 0 0 0 0 0 0

FG % 1st Half: 12-32 37.5% 2nd half: 15-35 42.9% Game: 27-67 40.3% 3FG % 1st Half: 0-5 0.0% 2nd half: 1-6 16.7% Game: 1-11 9.1% FT % 1st Half: 4-8 50.0% 2nd half: 15-21 71.4% Game: 19-29 65.5%

Deadball Rebounds

Pepperdine 80 ● 9-5, 2-0 WCC

			Total	3-Ptr		Rel	ooun	ds							
##	Player		FG-FGA	FG-FGA	FT-FTA	Off	Def	Tot	PF	TP	Α	TO	Blk	Stl	Min
05	DAVIS, Stacy	f	3-8	0-1	6-8	7	7	14	2	12	3	7	4	1	35
21	LANE, Brendan	f	4-11	0-0	3-4	0	6	6	4	11	1	0	3	0	31
03	MAJOR, Jeremy	g	4-6	2-3	3-4	1	2	3	1	13	2	3	0	0	28
11	RUSSELL, Atif	g	1-7	0-2	0-0	3	1	4	3	2	2	1	0	1	27
15	BROOKS, Malcolm	g	8-12	6-9	2-3	0	5	5	3	24	1	0	0	1	33
00	UDENYI, Amadi		4-6	4-6	0-0	0	0	0	4	12	5	2	0	0	17
30	MURRAY JR., Lamond		0-3	0-1	0-0	0	1	1	0	0	0	0	0	0	7
31	SKOUEN, Nikolas		1-2	1-2	0-0	0	2	2	1	3	0	1	0	0	9
45	RAINES, Jett		1-3	0-0	1-4	2	1	3	2	3	0	0	2	0	13
	Team					0	2	2				1			
	Totals		26-58	13-24	15-23	13	27	40	20	80	14	15	9	3	200

FG % 1st Half: 14-31 45.2% 2nd half: 12-27 44.4% Game: 26-58 44.8% 3FG % 1st Half: 6-11 54.5% 2nd half: 7-13 53.8% Game: 13-24 54.2% FT % 1st Half: 6-9 66.7% 2nd half: 9-14 64.3% Game: 15-23 65.2%

Officials: Ken Ditty, Michael Scyphers, Deron White Technical fouls: Brigham Young-MIKA, Eric. Pepperdine-None. Attendance: 2317

Score by periods	1st	2nd	Total
Brigham Young	28	46	74
Pepperdine	40	40	80

Last FG - BYU 2nd-00:23, PEP 2nd-00:13. Largest lead - BYU by 2 1st-19:07, PEP by 13 2nd-08:39.

Off 2nd Fast T/O Chance Break Bench 14 10 16 25 13 15 6 18

Official Basketball Box Score -- Game Totals -- Final Statistics San Diego vs BYU 01/04/14 7:05 pm at Provo, Utah, Marriott Center

San Diego 53 • 9-7, 0-3 WCC

			Total	3-Ptr		Rel	ooun	ds							
##	Player		FG-FGA	FG-FGA	FT-FTA	Off	Def	Tot	PF	TP	Α	TO	Blk	Stl	Min
00	ANDERSON, Christopher	*	2-11	0-3	2-4	0	1	1	3	6	4	1	1	0	29
01	DEE, Johnny	*	2-10	1-4	3-3	0	1	1	2	8	2	2	0	0	24
32	BAILEY, Brett	*	2-2	0-0	2-4	0	3	3	2	6	0	0	0	0	16
33	KOK, Jito	*	0-3	0-0	2-4	0	1	1	2	2	0	1	2	0	24
40	KRAMER, Dennis	*	4-7	1-2	0-0	1	2	3	4	9	0	0	0	1	26
04	KERR, Nick		0-1	0-1	0-0	0	0	0	1	0	1	0	0	0	7
05	SARBAUGH, Chris		5-7	0-1	0-1	1	1	2	4	10	2	1	0	0	25
10	SANADZE, Duda		2-12	0-6	0-0	0	1	1	4	4	0	3	0	1	23
15	JACOBS, Thomas		1-2	0-0	2-2	1	1	2	0	4	2	0	0	0	13
25	FAJEMISIN, Simi		2-3	0-0	0-0	2	3	5	2	4	0	1	0	0	13
	Team					4	4	8							
	Totals		20-58	2-17	11-18	9	18	27	24	53	11	9	3	2	200

FG % 1st Half: 9-28 32.1% 2nd half: 11-30 36.7% Game: 20-58 34.5% 3FG % 1st Half: 2-11 18.2% 2nd half: 0-6 0.0% Game: 2-17 11.8% FT % 1st Half: 3-7 42.9% 2nd half: 8-11 72.7% Game: 11-18 61.1%

Total 3-Ptr

BYU 87 • 9-7, 1-2 WCC

		· IOCUI				Journ	us.							
Player		FG-FGA	FG-FGA	FT-FTA	Off	Def	Tot	PF	TP	Α	ТО	Blk	Stl	Min
MIKA, Eric	*	5-7	0-0	3-3	0	3	3	1	13	2	3	1	0	17
HAWS, Tyler	*	5-12	1-1	6-7	0	3	3	1	17	2	1	0	0	29
COLLINSWORTH, Kyle	*	5-6	1-1	1-2	3	4	7	2	12	8	2	0	1	30
HALFORD, Skyler	*	11-16	4-8	2-2	0	2	2	0	28	3	1	0	1	26
AUSTIN, Nate	*	1-2	0-0	0-0	1	6	7	3	2	2	0	0	1	24
CARLINO, Matt		2-6	0-2	2-4	0	2	2	1	6	4	2	0	1	21
SHARP, Josh		0-0	0-0	1-2	0	2	2	3	1	3	0	0	0	16
JOHNSTON, Andrew		0-0	0-0	0-0	0	0	0	0	0	0	0	0	0	2
WINDER, Anson		2-4	2-4	2-4	0	1	1	2	8	0	0	0	0	17
BARTLEY IV, Frank		0-3	0-1	0-0	0	2	2	0	0	0	0	0	0	9
WORTHINGTON, Luke		0-2	0-0	0-0	1	0	1	5	0	1	0	0	0	9
Team					8	7	15							
Totals		31-58	8-17	17-24	13	32	45	18	87	25	9	1	4	200
	MIKA, Eric HAWS, Tyler COLLINSWORTH, Kyle HALFORD, Skyler AUSTIN, Nate CARLINO, Matt SHARP, Josh JOHNSTON, Andrew WINDER, Anson BARTLEY IV, Frank WORTHINGTON, Luke Team	MIKA, Eric * HAWS, Tyler * COLLINSWORTH, Kyle * HALFORD, Skyler * AUSTIN, Nate * CARLINO, Matt * SHARP, Josh JOHNSTON, Andrew WINDER, Anson BARTLEY IV, Frank WORTHINGTON, Luke Team	Player FG-FGA MIKA, Eric * 5-7 HAWS, Tyler * 5-12 COLLINSWORTH, Kyle * 15-6 HALFORD, Skyler * 11-16 AUSTIN, Nate * 2-6 CARLINO, Matt 2-6 0-0 SHARP, Josh 0-0 0-0 JOHNSTON, Andrew 0-0 0-0 WINDER, Anson 2-4 0-3 BARTLEY IV, Frank 0-3 WORTHINGTON, Luke 0-2 Team 0-2	Player FG-FGA FG-FGA MIKA, Eric * \$5-7 0-0 HAWS, Tyler * \$5-12 1-1 COLLINSWORTH, Kyle * \$5-6 1-1 HALFORD, Skyler * \$1-16 4-8 AUSTIN, Nate * \$1-2 0-0 CARLINO, Matt 2-6 0-2 SHARP, Josh 0-0 0-0 JOHNSTON, Andrew 0-0 0-0 0-0 WINDER, Anson 2-4 2-4 BARTLEY IV, Frank WORTHINGTON, Luke 0-3 0-1 WORTHINGTON, Luke 0-2 0-0	Player FG-FGA FG-FGA FT-FTA MIKA, Eric * \$ 5-7 0-0 3-3 HAWS, Tyler * \$ 5-12 1-1 6-7 COLLINSWORTH, Kyle * \$ 5-6 1-1 1-2 HALFORD, Skyler * \$ 11-16 4-8 2-2 AUSTIN, Nate * 1-2 0-0 0-0 CARLINO, Matt 2-6 0-2 2-4 SHARP, Josh 0-0 0-0 1-2 JOHNSTON, Andrew 0-0 0-0 0-0 WINDER, Anson 2-4 2-4 2-4 BARTLEY IV, Frank 0-3 0-1 0-0 WORTHINGTON, Luke 0-2 0-0 0-0	Player FG-FGA FG-FGA FT-FTA Off MIKA, Eric * \$5-7 0-0 3-3 0 HAWS, Tyler * \$5-12 1-1 6-7 0 COLLINSWORTH, Kyle * \$5-6 1-1 1-2 3 HALFORD, Skyler * \$1-16 4-8 2-2 0 AUSTIN, Nate * 2-6 0-2 2-4 0 SHARP, Josh 0-0 0-0 1-2 0 JOHNSTON, Andrew 0-0 0-0 0-0 0 WINDER, Anson 2-4 2-4 2-4 2 BARTLEY IV, Frank 0-3 0-1 0-0 0 WORTHINGTON, Luke 0-2 0-0 0-0 0 Team 0-2 0-0 0 0	Player FG-FGA FG-FGA FT-FTA Off Def MIKA, Eric * \$5-7 0-0 3-3 0 3 HAWS, Tyler * \$5-12 1-1 6-7 0 3 3 COLLINSWORTH, Kyle * \$5-6 1-1 1-2 3 4 HALFORD, Skyler * \$1-16 4-8 2-2 0 2 2 0 2 2 0 2 2 0 2 2 0 2 4 0 1 6 6 -2 2-4 0 2 2 4 0 2 2 4 0	Player FG-FGA FG-FGA FT-FTA Off Def Tot MIKA, Eric * \$5-7 0-0 3-3 0 3 3 HAWS, Tyler * \$5-12 1-1 6-7 0 3 3 4 7 COLLINSWORTH, Kyle * \$5-6 1-1 1-2 3 4 7 HALFORD, Skyler * \$11-16 4-8 2-2 0 2 2 AUSTIN, Nate * 1-2 0-0 0-0 1 6 7 2 2 2 CARLINO, Matt 2-6 0-2 2-4 0 2 2 2 3 1 1 0 0 0 0 2	Player	Player	Player	Player	Player	Player

Rehounds

Officials: Glen Mayberry, Ronald Brokenbrough, Kurt Walker Technical fouls: San Diego-None. BYU-None. Attendance: 15760

Score	by periods	1st	2nd	Total
San Di	ego	23	30	53
BYU		41	46	87

Last FG - USD 2nd-00:59, BYU 2nd-01:19. Largest lead - USD by 2 1st-11:56, BYU by 37 2nd-06:51.

| In Off 2nd Fast | Points | Paint | T/O | Chance Break | Bench | USD | 24 | 5 | 4 | 2 | 22 | BYU | 24 | 11 | 21 | 4 | 15 |

Score tied - 2 times. Lead changed - 6 times.

Official Basketball Box Score -- Game Totals -- Final Statistics Pepperdine vs BYU 01/09/14 7:05 pm at Provo, Utah, Marriott Center

Pepperdine 72 • 10-7, 3-2

			Total	3-Ptr		Rel	ooun	ids į							
##	Player		FG-FGA	FG-FGA	FT-FTA	Off	Def	Tot	PF	TP	Α	TO	Blk	Stl	Min
03	MAJOR, Jeremy	*	3-8	2-4	4-4	2	2	4	2	12	6	3	0	2	34
05	DAVIS, Stacy	*	6-16	1-3	4-6	2	2	4	4	17	1	2	1	0	29
30	MURRAY JR., Lamond	*	3-4	1-1	7-9	2	4	6	2	14	2	2	0	3	29
44	KRAMER, Malte	*	0-3	0-3	0-0	1	0	1	4	0	1	0	0	0	13
45	RAINES, Jett	*	3-5	0-0	3-3	1	0	1	3	9	0	1	0	0	18
00	UDENYI, Amadi		2-5	1-4	2-4	0	2	2	2	7	0	1	0	0	16
10	VAN DYKE, Jeff		1-4	1-4	0-0	0	0	0	3	3	0	0	0	0	12
11	RUSSELL, Atif		1-3	0-1	0-0	0	2	2	1	2	0	1	0	0	7
12	JESPERSON, David		0-0	0-0	3-4	0	5	5	1	3	0	0	0	0	21
13	MILLS, Austin		2-4	1-3	0-0	0	0	0	1	5	1	0	0	0	15
23	ALLEN, Jonathan		0-0	0-0	0-0	0	1	1	3	0	0	0	0	1	6
	Team					1	0	1							
	Totals		21-52	7-23	23-30	9	18	27	26	72	11	10	1	6	200

FG % 1st Half: 9-21 42.9% 2nd half: 12-31 38.7% Game: 21-52 40.4% 3F6 % 1st Half: 3-9 33.3% 2nd half: 4-14 28.6% Game: 23-33 0.4% FT % 1st Half: 9-12 75.0% 2nd half: 14-18 77.8% Game: 23-33 07.6%

Deadball Rebounds 6

BYU 84 • 10-7, 2-2

	· · · · · · /														
			Total	3-Ptr		Rel	ooun	ds							
##	Player		FG-FGA	FG-FGA	FT-FTA	Off	Def	Tot	PF	TP	Α	TO	Blk	Stl	Min
03	HAWS, Tyler	*	11-23	4-6	9-9	0	1	1	3	35	0	0	0	1	33
05	COLLINSWORTH, Kyle	*	5-11	0-0	5-8	4	6	10	3	15	9	2	0	3	35
12	SHARP, Josh	*	0-0	0-0	0-1	4	1	5	4	0	1	1	0	0	16
23	HALFORD, Skyler	*	7-14	2-6	2-2	1	5	6	3	18	1	3	0	0	31
33	AUSTIN, Nate	*	3-3	0-0	0-2	4	5	9	4	6	0	2	2	0	30
02	CARLINO, Matt		1-2	1-2	7-9	1	2	3	3	10	6	0	0	0	22
20	WINDER, Anson		0-4	0-3	0-0	0	2	2	1	0	2	0	0	0	20
24	BARTLEY IV, Frank		0-1	0-0	0-0	0	0	0	0	0	0	1	0	0	2
41	WORTHINGTON, Luke		0-0	0-0	0-0	1	0	1	1	0	0	2	0	0	11
	Team					2	1	3							
	Totals		27-58	7-17	23-31	17	23	40	22	84	19	11	2	4	200

Deadball Rebounds 4

Officials: Richard Batsell, Nate Harris, Casey McClellan Technical fouls: Pepperdine-None. BYU-None. Attendance: 14012

Score by periods	1st	2nd	Total
Pepperdine	30	42	72
BYU	33	51	84

Last FG - PEP 2nd-00:24, BYU 2nd-01:58. Largest lead - PEP None, BYU by 14 2nd-00:34.

	In	Off	2nd	Fast	
Points	Paint	T/O	Chance	Break	Bench
PEP	22	9	12	0	20
BYU	34	13	15	6	10

Score tied - 2 times. Lead changed - 0 times. Official Basketball Box Score -- Game Totals -- Final Statistics Loyola Marymount vs BYU 01/11/14 7:05 pm at Provo, Utah, Marriott Center

Loyola Marymount 68 • 10-8, 2-4 WCC

		Total	3-Ptr		Ret	ooun	ds							
##	Player	FG-FGA	FG-FGA	FT-FTA	Off	Def	Tot	PF	TP	Α	TO	Blk	Stl	Min
01	PAYNE, Evan *	2-7	0-2	0-0	0	2	2	2	4	1	6	0	1	27
03	IRELAND, Anthony *	7-13	1-2	2-3	1	1	2	4	17	6	5	0	2	36
11	STOVER, Nick *	1-6	0-3	0-0	0	0	0	2	2	1	0	0	0	15
15	OSBORNE, Alex *	3-5	0-0	3-5	3	5	8	4	9	0	0	1	1	18
32	LEVIN, Gabe *	1-2	0-0	2-4	0	2	2	3	4	0	1	1	0	22
00	ERONDU, Alozie	0-0	0-0	0-0	0	0	0	1	0	0	0	0	0	1
02	BLACKWELL, CJ	6-10	3-5	0-0	0	1	1	4	15	0	1	0	1	24
10	DICKINSON, Ben	3-5	0-0	0-0	0	1	1	3	6	2	1	0	0	16
21	HELLER, Max	0-1	0-0	0-0	0	0	0	1	0	1	0	0	0	5
23	FLINT, Chase	3-5	1-2	0-0	0	4	4	3	7	2	2	0	2	25
42	MORNAR, Marin	1-2	1-2	1-2	0	0	0	1	4	0	0	1	1	11
	Team				5	3	8							
	Totals	27-56	6-16	8-14	9	19	28	28	68	13	16	3	8	200

FG % 1st Half: 16-30 53.3% 2nd half: 11-26 42.3% Game: 27-56 48.2% Game: 51-56 48.2% Game: 61-61 37.5% FT% 1st Half: 1-2 50.0% 2nd half: 7-12 58.3% Game: 81-14 57.1%

BYU 91 • 11-7, 3-2 WCC

ВТ	U 91 ● 11-7, 3-2 WCC														
			Total	3-Ptr		Rel	ooun	ds .							
##	Player		FG-FGA	FG-FGA	FT-FTA	Off	Def	Tot	PF	TP	Α	TO	Blk	Stl	Min
03	HAWS, Tyler	*	9-19	0-1	13-14	1	3	4	3	31	1	3	2	3	33
05	COLLINSWORTH, Kyle	*	7-9	0-0	6-8	6	3	9	4	20	5	4	3	2	30
12	SHARP, Josh	*	3-4	0-0	4-5	0	4	4	2	10	1	0	0	1	27
23	HALFORD, Skyler	*	0-5	0-3	2-2	0	3	3	1	2	1	1	0	0	20
33	AUSTIN, Nate	*	1-3	0-0	0-1	5	4	9	1	2	1	0	0	0	30
02	CARLINO, Matt		6-12	3-5	3-5	0	3	3	1	18	4	2	0	2	31
13	JOHNSTON, Andrew		0-0	0-0	0-0	0	0	0	0	0	0	0	0	1	1
20	WINDER, Anson		3-5	0-1	0-1	1	2	3	3	6	1	1	0	1	20
24	BARTLEY IV, Frank		0-0	0-0	0-0	0	0	0	0	0	0	0	0	0	1
41	WORTHINGTON, Luke		0-0	0-0	2-2	0	1	1	1	2	0	0	0	0	7
45	PINGREE, Graham		0-0	0-0	0-0	0	0	0	0	0	0	0	0	0	0+
	Team					1	1	2							
	Totals		29-57	3-10	30-38	14	24	38	16	91	14	11	5	10	200

Officials: Glen Mayberry, Dennis Flannery, Jeff Ketchu Technical fouls: Loyola Marymount-None. BYU-None. Attendance: 15187

Score by periods	1st	2nd	Total
Loyola Marymount	38	30	68
BYU	37	54	91

Last FG - LMU 2nd-00:11, BYU 2nd-00:21. Largest lead - LMU by 10 1st-09:06, BYU by 26 2nd-00:21. Score tied - 7 times. Lead changed - 7 times.

Points LMU BYU

Rehounds

Official Basketball Box Score -- Game Totals -- Final Statistics BYU vs San Francisco 1/16/14 6:00 p.m. at San Francisco, CA (Memorial Gymnasium)

Total 3-Ptr

BYU 83 • 12-7 (4-2 WCC)

			TOLAI	3=PU		Rei	Douil	us .							
##	Player		FG-FGA	FG-FGA	FT-FTA	Off	Def	Tot	PF	TP	Α	TO	Blk	Stl	Min
00	MIKA, Eric	*	4-9	0-0	3-4	2	2	4	5	11	0	1	1	0	24
03	HAWS, Tyler	*	5-10	1-1	4-5	0	0	0	4	15	1	3	0	0	31
05	COLLINSWORTH, Kyle	*	7-10	0-0	5-7	3	1	4	3	19	0	1	0	3	28
23	HALFORD, Skyler	*	3-9	1-3	11-12	0	3	3	3	18	1	2	0	3	31
33	AUSTIN, Nate	*	0-1	0-0	0-1	2	6	8	4	0	0	1	1	0	30
02	CARLINO, Matt		5-9	3-6	4-6	0	3	3	2	17	1	2	0	2	27
12	SHARP, Josh		1-3	0-0	1-2	1	4	5	1	3	1	0	1	0	21
20	WINDER, Anson		0-2	0-1	0-0	0	1	1	0	0	0	0	0	0	5
24	BARTLEY IV, Frank		0-0	0-0	0-0	0	0	0	1	0	1	0	0	0	3
	Team					1	0	1							
	Totals		25-53	5-11	28-37	9	20	29	23	83	5	10	3	8	200

Rehounds

FG % 1st Half: 14-33 42.4% 2nd half: 11-20 55.0% Game: 25-53 47.2% Deadball 3FG % 1st Half: 4-8 50.0% 2nd half: 1-3 33.3% Game: 5-11 45.5% Rebounds FT % 1st Half: 2-6 33.3% 2nd half: 26-31 83.9% Game: 28-37 75.7% 4

Official Basketball Box Score -- Game Totals -- Final Statistics BYU vs Santa Clara 01/18/14 7 pm at Santa Clara, Calif.

Total 3-Ptr

BYU 91 • 13-7, 5-2

		TOLAI	3=PU		Rei	Jour	ius							
##	Player	FG-FGA	FG-FGA	FT-FTA	Off	Def	Tot	PF	TP	Α	TO	Blk	Stl	Min
00	MIKA, Eric f	5-11	0-0	0-0	0	6	6	2	10	2	4	0	0	25
33	AUSTIN, Nate f	1-1	0-0	0-1	1	6	7	4	2	2	1	0	0	27
03	HAWS, Tyler	5-8	0-1	6-6	0	1	1	3	16	3	1	0	0	19
05	COLLINSWORTH, Kyle	5-9	0-0	8-12	3	4	7	2	18	4	4	0	3	37
23	HALFORD, Skyler	4-5	2-2	0-0	0	1	1	2	10	1	2	0	0	21
02	CARLINO, Matt	5-9	3-5	2-5	0	2	2	3	15	9	0	1	1	24
12	SHARP, Josh	2-2	0-0	0-1	0	6	6	4	4	0	0	1	0	25
20	WINDER, Anson	5-7	2-3	4-4	0	3	3	1	16	1	1	0	0	21
24	BARTLEY IV, Frank	0-0	0-0	0-0	0	0	0	0	0	0	0	0	0	1
	Team				1	2	3							
	Totals	32-52	7-11	20-29	5	31	36	21	91	22	13	2	4	200

San Francisco 76 • 11-8 (4-3 WCC)

		lotai	3-Ptr		Kei	ooun	ıas							
##	Player	FG-FGA	FG-FGA	FT-FTA	Off	Def	Tot	PF	TP	Α	TO	Blk	Stl	Min
05	GLOVER, Matt	2-11	0-1	0-0	4	3	7	4	4	3	2	0	1	27
12	HOLMES, Avry	5-10	3-4	3-3	0	3	3	2	16	5	3	0	0	34
15	PINKINS, Kruize	5-10	0-0	4-8	4	3	7	5	14	0	3	0	0	27
23	TOLLEFSEN, Mark	3-6	1-1	4-4	2	3	5	4	11	1	1	3	1	34
25	DICKERSON, Cole	10-16	1-3	5-6	5	9	14	3	26	2	5	0	0	34
10	ADAMS, Chris	0-1	0-1	0-0	0	1	1	2	0	2	0	0	0	18
32	DERKSEN, Tim	1-4	0-0	3-3	0	1	1	2	5	0	2	0	0	19
35	XU, Tao	0-2	0-0	0-0	0	0	0	2	0	0	0	1	0	7
	Team				1	1	2							
	Totals	26-60	5-10	19-24	16	24	40	24	76	13	16	4	2	200

Officials: Greg Nixon, Kevin Brill, Tony Padilla Technical fouls: BYU-None. San Francisco-None. Attendance: 2137

Score by periods	1st	2nd	Total
BYU	34	49	83
San Francisco	37	39	76

FG % 1st Half: 14-32 43.8% 2nd half: 12-28 42.9% Game: 26-60 43.3% 3FG % 1st Half: 2-4 50.0% 2nd half: 3-6 50.0% Game: 5-10 50.0% FT % 1st Half: 7-9 77.8% 2nd half: 12-15 80.0% Game: 19-24 79.2%

Last FG - BYU 2nd-03:50, USF 2nd-00:31. Largest lead - BYU by 10 2nd-02:32, USF by 4 1st-10:48.

	In	Off	2nd	Fast	
Points	Paint	T/O	Chance	Break	Bench
BYU	24	19	11	2	20
USF	38	4	16	0	5

Score tied - 8 times. Lead changed - 11 times.

Deadball Rebounds 3

Santa Clara 81 • 10-11, 3-5

		lotal	3-Ptr		. Rei	ooun	ıds į							
##	Player	FG-FG/	FG-FGA	FT-FTA	Off	Def	Tot	PF	TP	Α	TO	Blk	Stl	Min
00	BROWN, Jerry f	2-3	0-0	4-5	0	4	4	3	8	2	1	2	0	24
44	ATANGA, Yannick	0-1	0-0	0-0	2	4	6	4	0	0	0	0	0	14
03	CLARK, Brandon	8-21	2-8	2-2	0	0	0	3	20	7	1	0	2	40-
05	RICHARD, Jalen g	1-4	1-4	2-5	1	2	3	4	5	2	2	0	0	22
23	BROWNRIDGE, Jared	9-21	4-11	8-8	0	1	1	4	30	2	2	0	2	37
20	JOHNSON, Denzel	2-5	1-1	0-0	1	1	2	2	5	1	1	0	2	21
22	CLARKE, Julian	0-1	0-0	0-0	0	0	0	0	0	0	0	0	0	1
30	PAPENFUS, Andrew	0-0	0-0	0-0	1	1	2	2	0	0	2	0	0	12
35	GARRETT, Robert	3-3	0-0	0-0	1	4	5	3	6	0	0	2	0	12
43	KRATCH, Nate	2-2	1-1	2-2	0	4	4	1	7	0	0	1	0	17
	Team				0	0	0							
	Totals	27-61	9-25	18-22	6	21	27	26	81	14	9	5	6	200

FG % 1st Half: 10-31 32.3% 2nd half: 17-30 56.7% Game: 27-61 44.3% 3FG % 1st Half: 2-13 15.4% 2nd half: 7-12 58.3% Game: 9-25 36.0% FT % 1st Half: 8-8 10.00 2nd half: 10-14 71.4% Game: 18-22 81.89

Deadball Rebounds 1

Officials: Michael Greenstein, Horace Sheilds, Ronald Brokenbrough Technical fouls: BYU-None. Santa Clara-None. Attendance: 2560

Score by periods	1:	st	2nd	Total
BYU	4	7	44	91
Santa Clara	3	0	51	81

Last FG - BYU 2nd-01:06, SCU 2nd-00:37. Largest lead - BYU by 24 1st-02:27, SCU by 3 1st-17:50.

Points	In Paint	Off T/O	2nd Chance	Fast Break	Bench
BYU	34	8	4	4	35
SCU	26	18	3	4	18

Score tied - 0 times. Lead changed - 1 time.

Official Basketball Box Score -- Game Totals -- Final Statistics BYU vs Portland

01/23/14 7:00 PM at Portland, Ore. (Chiles Center)

BYU 110 • 13-8, 5-3 WCC

			Total	3-Ptr		Rel	ooun	ds							
##	Player		FG-FGA	FG-FGA	FT-FTA	Off	Def	Tot	PF	TP	Α	TO	Blk	Stl	Min
00	MIKA, Eric	f	1-3	0-0	2-4	1	3	4	5	4	1	2	1	0	31
33	AUSTIN, Nate	f	1-1	0-0	5-6	5	10	15	5	7	0	2	2	2	52
03	HAWS, Tyler	g	17-34	4-8	10-13	1	2	3	2	48	0	3	1	2	50
05	COLLINSWORTH, Kyle	g	3-8	0-0	6-12	3	9	12	4	12	4	6	0	1	43
23	HALFORD, Skyler	g	4-10	2-6	3-4	1	3	4	1	13	1	1	0	0	32
02	CARLINO, Matt		10-23	3-10	2-2	1	1	2	4	25	9	0	1	7	44
12	SHARP, Josh		0-0	0-0	1-2	3	0	3	4	1	0	0	0	0	7
20	WINDER, Anson		0-1	0-0	0-0	0	0	0	2	0	2	0	0	1	14
41	WORTHINGTON, Luke		0-0	0-0	0-0	0	0	0	0	0	0	0	1	0	2
	Team					2	3	5							
	Totals		36-80	9-24	29-43	17	31	48	27	110	17	14	6	13	275

FG % 1st Half: 14-27 51.9% 2nd half: 15-25 60.0% OT: 7-28 25.0% Game: 36-80 45.0% Deadball 3FG % 1st Half: 2-5 40.0% 2nd half: 5-7 71.4% OT: 2-12 16.7% Game: 9-24 37.5% Rebounds FT % 1st Half: 10-13 76.9% 2nd half: 5-12 41.7% OT: 14-18 77.8% Game: 29-43 67.4% 7.1

Portland 114 • 12-8, 4-4 WCC

			lotai	3-Ptr		Kei	ooun	ıas į							
##	Player		FG-FGA	FG-FGA	FT-FTA	Off	Def	Tot	PF	TP	Α	TO	Blk	Stl	Min
00	BAILEY, Kevin	f	4-16	2-4	5-7	1	4	5	5	15	6	3	0	1	44
32	NICHOLAS, Ryan	f	3-6	1-1	8-12	1	6	7	4	15	1	1	0	1	41
12	VAN DER MARS, Thoma	С	9-14	0-0	9-14	10	8	18	2	27	2	1	1	2	47
01	PRESSLEY, Bryce	g	5-10	2-2	0-0	2	1	3	5	12	3	5	0	1	33
02	WINTERING, Alec	g	3-6	1-2	2-2	1	3	4	5	9	3	2	0	2	32
11	SHARP, Bobby		9-14	8-13	1-2	0	2	2	2	27	1	2	1	0	35
14	BARKER, Riley		1-2	0-0	0-0	1	2	3	0	2	1	1	3	0	8
21	THIELEKE, Korey		0-3	0-0	0-0	0	1	1	5	0	1	1	0	1	8
35	CARR, David		0-3	0-1	1-4	0	1	1	1	1	3	1	0	0	15
52	GERUN, Volodymyr		3-4	0-0	0-0	0	1	1	1	6	0	1	1	0	12
	Team					3	3	6							
	Totals		37-78	14-23	26-41	19	32	51	30	114	21	18	6	8	275

FG % 1st Half: 18-34 52.9% 2nd half: 12-27 44.4% OT: 7-17 41.2% Game: 37-78 47.4% Deadball 3FG % 1st Half: 5-7 71.4% 2nd half: 5-10 50.0% OT: 4-6 66.7% Game: 14-23 60.9% Rebounds FT % 1st Half: 4-4 100.0 2nd half: 6-11 54.5% OT: 16-26 61.5% Game: 26-41 63.4% 5.2

Officials: Greg Nixon, Rob Rorke, Scott Brown Technical fouls: BYU-None. Portland-None. Attendance: 2813 Chiles Center Records: BYU Haws - Points (46), FG (t-17) 2nd 3OT game in UP history (2-0)

Last FG - BYU OT3-00:15, POR OT3-04:33. Largest lead - BYU by 8 OT2-02:39, POR by 11 2nd-15:16.

Score tied - 10 times. Lead changed - 7 times.

Off 2nd Fast T/O Chance Break Bench 21 20 8 26 13 23 2 36

Official Basketball Box Score -- Game Totals -- Final Statistics BYU COUGARS vs GONZAGA BULLDOGS 01/25/14 7:00 pm at McCARTHEY ATHLETIC CENTER - SPOKANE, WA

BYU COUGARS 69 • 13-9; 5-4

		Total 3-Ptr Rebounds					as .								
##	Player		FG-FGA	FG-FGA	FT-FTA	Off	Def	Tot	PF	TP	Α	TO	Blk	Stl	Min
00	MIKA, Eric	f	5-9	0-0	2-3	4	5	9	4	12	1	1	0	1	31
33	AUSTIN, Nate	f	3-4	0-0	0-0	1	3	4	4	6	0	0	1	0	22
03	HAWS, Tyler	3	7-15	1-2	8-9	1	0	1	4	23	1	4	0	0	36
05	COLLINSWORTH, Kyle	9	6-12	0-2	1-4	3	4	7	0	13	4	1	0	0	36
23	HALFORD, Skyler	3	1-7	0-3	0-0	1	1	2	0	2	1	3	0	0	16
02	CARLINO, Matt		1-6	0-2	0-0	0	2	2	2	2	1	1	0	1	19
12	SHARP, Josh		1-1	0-0	0-0	0	4	4	2	2	0	0	0	0	17
20	WINDER, Anson		1-1	1-1	4-5	0	0	0	0	7	0	0	0	0	14
24	BARTLEY IV, Frank	1	1-3	0-1	0-0	1	0	1	0	2	0	0	0	0	5
41	WORTHINGTON, Luke		0-0	0-0	0-0	0	0	0	0	0	0	0	0	0	4
	Team	_				2	1	3							
	Totals		26-58	2-11	15-21	13	20	33	16	69	8	10	1	2	200

FG % 1st Half: 14-34 41.2% 2nd half: 12-24 50.0% Game: 26-58 44.8% 3F6 % 1st Half: 1-7 14.3% 2nd half: 1-4 25.0% Game: 2-11 18.2% FT% 1st Half: 4-8 50.0% 2nd half: 11-13 84.6% Game: 15-21 71.4%

3-Ptr

GONZAGA BULLDOGS 84 ◆ 18-3; 8-1

		. 10	·ui			Rebounds									
##	Player	FG-I	GA	FG-FGA	FT-FTA	Off	Def	Tot	PF	TP	Α	TO	Blk	Stl	Min
35	DOWER JR., Sam	7-	12	0-0	4-4	1	0	1	3	18	1	0	2	1	33
24	KARNOWSKI, Przemek	3-	6	0-0	0-0	1	4	5	3	6	0	2	1	0	19
03	DRANGINIS, Kyle	1-	3	0-2	0-0	0	2	2	1	2	3	0	0	2	26
04	PANGOS, Kevin	9-:	14	6-10	0-0	0	4	4	2	24	7	0	0	1	38
11	STOCKTON, David	6-	9	1-3	1-1	0	2	2	2	14	7	2	0	1	34
02	NUNEZ, Angel	0-	0	0-0	0-0	0	1	1	1	0	0	2	0	0	3
05	BELL JR., Gary	3-	5	1-3	7-7	1	3	4	3	14	3	0	0	1	24
25	EDWARDS, Ryan	0-	0	0-0	0-0	0	0	0	1	0	0	0	0	0	2
43	BARHAM, Drew	2-	5	2-4	0-0	0	3	3	1	6	0	0	0	1	21
	Team					0	4	4				1			
	Totals	31-	54	10-22	12-12	3	23	26	17	84	21	7	3	7	200

Rehounds

FG % 1st Half: 13-26 50.0% 2nd half: 18-28 64.3% Game: 31-54 57.4% 3FG % 1st Half: 4-13 30.8% 2nd half: 6-9 65.7% Game: 10-22 45.5% FT % 1st Half: 5-5 10.00 2nd half: 7-7 100.0 Game: 12-12 100.0

Officials: Michael Reed, Kevin Brill, Deldre Carr Technical fouls: BYU COUGARS-None. GONZAGA BULLDOGS-None. Attendance: 6000

Score by periods 1st 2nd Total
 BYU COUGARS
 33
 36
 69

 GONZAGA BULLDOGS
 35
 49
 84

Last FG - BYU OT3-00:15, GON OT3-04:33. Largest lead - BYU by 2 1st-16:04, GON by 22 OT-00:44.

Deadball Rebounds

	In	Off	2nd	Fast	
Points	Paint	T/O	Chance	Break	Bench
BYU	44	14	24	2	16
CON	4.4	1 0	7	4	21

Score tied - 3 times. Lead changed - 2 times.

Official Basketball Box Score -- Game Totals -- Final Statistics Pacific vs BYU 01/30/14 7:05 pm at Provo, Utah, Marriott Center

Total 3-Ptr

Pacific 78 • 11-9, 2-7 WCC

		Total	3-PLF		Rei	Journ	ius ,							
##	Player	FG-FGA	FG-FGA	FT-FTA	Off	Def	Tot	PF	TP	Α	TO	Blk	Stl	Min
01	HARRIS, Trevin *	0-3	0-2	0-0	1	0	1	4	0	0	1	0	1	21
03	TAKU, Sama *	3-6	1-1	2-2	0	1	1	3	9	2	1	0	0	16
12	BOCK, Andrew *	3-5	0-1	7-9	0	0	0	0	13	4	3	1	0	27
13	KELLEY, Khalil *	2-4	0-0	0-0	0	1	1	3	4	0	1	1	0	16
20	RIVERA, Ross *	1-3	1-1	4-4	0	4	4	1	7	1	3	0	0	22
02	WALLACE, T.J.	3-8	0-3	2-2	0	0	0	4	8	1	0	0	2	20
05	LLEWELLYN, Spencer	0-0	0-0	0-0	0	0	0	0	0	0	0	0	0	1
11	AGUIRRE, Gabriel	0-0	0-0	5-6	0	0	0	3	5	0	0	0	0	6
15	SHORT, Aaron	2-2	1-1	0-0	0	3	3	0	5	4	2	0	0	18
24	TAYLOR, David	2-4	1-3	0-1	0	2	2	1	5	0	1	0	1	16
33	GILL, Tony	6-9	3-5	0-0	1	4	5	4	15	1	0	0	1	23
42	THOMAS, Tim	3-3	0-0	1-2	1	0	1	4	7	0	2	0	0	14
	Team				2	4	6							
	Totals	25-47	7-17	21-26	5	19	24	27	78	13	14	2	5	200

Rehounds

FG % 1st Half: 13-26 50.0% 2nd half: 12-21 57.1% Game: 25-47 53.2% 3FG % 1st Half: 4-9 44.4% 2nd half: 3-8 37.5% Game: 7-17 41.2% FT% 1st Half: 4-6 66.7% 2nd half: 17-20 85.0% Game: 21-26 80.2% BYU 88 • 14-9, 6-4 WCC

	•		Total	3-Ptr											
##	Player		FG-FGA	FG-FGA	FT-FTA	Off	Def	Tot	PF	TP	Α	TO	Blk	Stl	Min
00	MIKA, Eric	*	7-9	0-0	6-8	5	3	8	3	20	3	1	0	3	32
03	HAWS, Tyler	*	12-20	4-5	10-11	0	2	2	3	38	1	1	1	2	35
05	COLLINSWORTH, Kyle	*	2-9	0-0	6-8	2	4	6	3	10	5	4	0	2	30
23	HALFORD, Skyler	*	3-10	3-9	1-2	0	0	0	3	10	1	1	0	1	26
33	AUSTIN, Nate	*	2-2	0-0	3-4	4	4	8	4	7	1	2	2	0	24
02	CARLINO, Matt		1-5	1-4	0-0	0	1	1	4	3	6	2	0	2	20
12	SHARP, Josh		0-0	0-0	0-1	5	2	7	0	0	2	0	0	0	17
13	JOHNSTON, Andrew		0-0	0-0	0-0	0	0	0	0	0	0	0	0	0	1
20	WINDER, Anson		0-0	0-0	0-0	0	1	1	0	0	0	1	0	0	7
24	BARTLEY IV, Frank		0-2	0-0	0-2	0	0	0	1	0	0	0	0	0	3
41	WORTHINGTON, Luke		0-0	0-0	0-0	0	0	0	2	0	0	0	0	0	5
	Team					1	1	2							
	Totals		27-57	8-18	26-36	17	18	35	23	88	19	12	3	10	200

FG % 1st Half: 16-33 48.5% 2nd half: 11-24 45.8% Game: 27-57 47.4% 3FG % 1st Half: 510 50.0% 2nd half: 3-8 37.5% Game: 8-18 44.4% FT % 1st Half: 8-11 72.7% 2nd half: 18-25 72.0% Game: 26-36 72.2%

Officials: Michael Greenstein, Frank Harvey, Casey McClellan Technical fouls: Pacific-HARRIS, Trevin. BYU-COLLINSWORTH, Kyle. Attendance: 14262

Score by periods	1st	2nd	Total
Pacific	34	44	78
BYU	45	43	88

Last FG - PAC 2nd-00:43, BYU 2nd-02:36. Largest lead - PAC by 2 1st-17:42, BYU by 23 2nd-04:45.

Off 2nd Fast T/O Chance Break Bench 21 6 6 45 20 22 7 3

Score tied - 1 time. Lead changed - 1 time.

Official Basketball Box Score -- Game Totals -- Final Statistics Saint Mary's vs BYU 02/01/14 9:05 pm at Provo, Utah, Marriott Center

Saint Mary's 71 ● 16-7, 6-4 WCC Total 3-Ptr

##	Player		FG-FGA	FG-FGA	FT-FTA	Off	Def	Tot	PF	TP	Α	TO	Blk	Stl	Min
00	WALDOW, Brad	*	7-16	0-0	11-18	3	4	7	4	25	1	6	1	0	32
03	CARTER, Kerry	*	1-6	0-4	0-0	0	1	1	4	2	1	0	0	0	23
11	PINEAU, Dane	*	2-3	1-2	4-4	2	2	4	3	9	0	0	1	0	22
14	HOLT, Stephen	*	5-11	1-4	5-7	2	6	8	3	16	4	1	0	1	40
35	WALKER III, James	*	4-10	1-4	2-2	1	0	1	2	11	1	0	0	1	32
02	MCCOY, Paul		0-0	0-0	0-0	0	0	0	0	0	0	0	0	0	6
12	GIUSTI, Jordan		0-0	0-0	0-1	0	2	2	3	0	1	0	0	2	18
13	PETRULIS, Eividas		1-1	1-1	0-0	0	0	0	0	3	0	0	0	0	2
15	LEVESQUE, Beau		1-5	1-3	0-0	1	4	5	2	3	0	0	0	0	15
22	JACKSON, Garrett		1-1	0-0	0-0	0	1	1	2	2	0	0	0	0	2
33	HODGSON, Matt		0-2	0-0	0-0	1	0	1	1	0	0	2	0	0	8
	Team					1	2	3							
	Totals		22-55	5-18	22-32	11	22	33	24	71	8	9	2	4	200

Rehounds

FG % 1st Half: 14-33 42.4% 2nd half: 8-22 36.4% Game: 22-55 40.0% 3FG % 1st Half: 1-9 11.1% 2nd half: 4-9 44.4% Game: 5-18 27.8% FT % 1st Half: 9-14 64.3% 2nd half: 13-18 72.2% Game: 5-28 68.8%

BYU 84 • 15-9, 7-4 WCC

			Total	3-Ptr		ıds į									
##	Player		FG-FGA	FG-FGA	FT-FTA	Off	Def	Tot	PF	TP	Α	TO	Blk	Stl	Min
00	MIKA, Eric	*	2-5	0-0	1-2	1	6	7	4	5	0	2	2	1	28
03	HAWS, Tyler	*	10-17	2-4	11-12	2	5	7	1	33	1	1	0	2	39
05	COLLINSWORTH, Kyle	*	6-13	0-0	8-10	2	7	9	2	20	2	3	0	0	35
23	HALFORD, Skyler	*	2-4	0-1	0-0	0	1	1	3	4	0	1	0	0	10
33	AUSTIN, Nate	*	1-1	0-0	4-6	2	3	5	3	6	2	1	2	0	26
02	CARLINO, Matt		3-9	1-3	0-0	0	3	3	1	7	2	0	0	1	25
12	SHARP, Josh		0-0	0-0	0-0	0	0	0	3	0	0	0	0	0	8
20	WINDER, Anson		3-3	1-1	0-0	0	0	0	0	7	0	0	0	0	13
24	BARTLEY IV, Frank		1-4	0-1	0-2	2	1	3	1	2	1	0	0	1	6
41	WORTHINGTON, Luke		0-1	0-0	0-0	0	0	0	5	0	0	1	0	0	10
	Team					2	1	3							
	Totals		28-57	4-10	24-32	11	27	38	23	84	8	9	4	5	200

FG % 1st Half: 13-30 43.3% 2nd half: 15-27 55.6% Game: 28-57 49.1% 3FG % 1st Half: 2-6 33.3% 2nd half: 2-4 50.0% Game: 4-10 40.0% FT % 1st Half: 9-13 69.2% 2nd half: 15-19 78.9% Game: 24-32 75.0%

Deadball Rebounds 4

Officials: Deldre Carr, Marc Beasley, Tom Spitznagel Technical fouls: Saint Mary's-WALDOW, Brad. BYU-None. Attendance: 17982

Score by periods	1st	2nd	Total
Saint Mary's	38	33	71
BYU	37	47	84

Last FG - SMC 2nd-00:12, BYU 2nd-00:33. Largest lead - SMC by 14 1st-09:58, BYU by 16 2nd-05:09.

| In Off | 2nd | Fast | Points | Paint | T/O | Chance | Break | Bench | SMC | 28 | 4 | 13 | 0 | 8 | BYU | 26 | 15 | 15 | 4 | 16 |

Score tied - 4 times. Lead changed - 9 times.

Official Basketball Box Score -- Game Totals -- Final Statistics Santa Clara vs BYU 02/06/14 9:05 pm at Provo, Utah, Marriott Center

Santa Clara 76 • 10-15, 3-9 WCC

			Total	3-Ptr		Rel	oour	ıds							
##	Player		FG-FGA	FG-FGA	FT-FTA	Off	Def	Tot	PF	TP	Α	TO	Blk	Stl	Min
03	CLARK, Brandon	*	7-11	2-4	0-0	0	0	0	4	16	0	2	0	0	23
05	RICHARD, Jalen	*	2-6	2-4	4-5	1	2	3	4	10	2	0	0	0	25
23	BROWNRIDGE, Jared	*	5-19	0-6	6-6	1	1	2	1	16	4	1	0	1	32
25	McARTHUR, John	*	1-3	0-0	1-1	1	2	3	4	3	0	0	1	0	11
44	ATANGA, Yannick	*	0-1	0-0	0-0	1	1	2	1	0	0	0	0	1	9
00	BROWN, Jerry		3-5	0-0	1-2	2	4	6	1	7	0	1	2	2	16
20	JOHNSON, Denzel		2-3	1-1	0-2	1	1	2	0	5	2	1	0	0	6
22	CLARKE, Julian		3-4	3-4	0-0	0	0	0	2	9	0	0	0	0	10
24	ROQUEMORE, Evan		1-7	0-2	1-3	1	2	3	1	3	0	2	2	0	26
30	PAPENFUS, Andrew		0-0	0-0	0-0	0	0	0	4	0	0	0	0	1	8
35	GARRETT, Robert		0-0	0-0	0-0	0	2	2	1	0	1	0	1	1	13
43	KRATCH, Nate		3-8	1-5	0-0	0	4	4	4	7	3	0	1	0	21
	Team					2	3	5							
	Totals		27-67	9-26	13-19	10	22	32	27	76	12	7	7	6	200

FG % 1st Half: 14-35 40.0% 2nd half: 13-32 40.6% Game: 27-67 40.3% 3FG % 1st Half: 3-13 23.1% 2nd half: 6-13 46.2% Game: 9-26 34.6% FT % 1st Half: 9-9 100.0 2nd half: 4-10 40.0% Game: 13-19 68.4%

BYU 89 • 16-9, 8-4 WCC

			Total	3-Ptr		Rel	oun	ds							
##	Player		FG-FGA	FG-FGA	FT-FTA	Off	Def	Tot	PF	TP	Α	TO	Blk	Stl	Min
00	MIKA, Eric	*	4-9	0-0	7-10	5	5	10	2	15	0	2	1	0	25
03	HAWS, Tyler	*	9-12	1-2	8-9	1	4	5	1	27	2	2	1	0	28
05	COLLINSWORTH, Kyle	*	6-11	0-0	6-11	2	1	3	3	18	4	2	0	5	23
23	HALFORD, Skyler	*	4-11	2-5	2-2	1	5	6	4	12	4	0	0	0	26
33	AUSTIN, Nate	*	0-4	0-0	2-2	4	4	8	1	2	1	1	0	1	26
02	CARLINO, Matt		1-4	1-2	2-2	0	2	2	0	5	2	2	1	0	15
12	SHARP, Josh		0-0	0-0	0-0	1	0	1	1	0	0	0	0	0	9
20	WINDER, Anson		0-2	0-1	1-2	0	6	6	2	1	3	0	0	0	25
24	BARTLEY IV, Frank		1-4	0-0	0-0	1	1	2	0	2	2	0	0	0	13
41	WORTHINGTON, Luke		2-3	0-0	3-4	0	2	2	2	7	0	0	0	0	10
	Team					3	2	5							
	Totals		27-60	4-10	31-42	18	32	50	16	89	18	9	3	6	200

FG % 1st Half: 16-30 53.3% 2nd half: 11-30 36.7% Game: 27-60 45.0% 3FG % 1st Half: 2-6 33.3% 2nd half: 2-4 50.0% Game: 4-10 40.0% FT % 1st Half: 19-21 90.5% 2nd half: 12-21 57.1% Game: 31-42 73.8%

Officials: Michael Irving, Klaus Endrissat, James Giron Technical fouls: Santa Clara-None. BYU-None. Attendance: 12518

Score by periods	1st	2nd	Total
Santa Clara	40	36	76
BYU	53	36	89

Last FG - SCU 2nd-01:03, BYU 2nd-01:30. Largest lead - SCU by 3 1st-19:35, BYU by 27 2nd-05:09.

Off 2nd Fast T/O Chance Break Bench 12 13 4 31 11 21 12 15 Score tied - 2 times. Lead changed - 3 times.

Official Basketball Box Score -- Game Totals -- Final Statistics San Francisco vs BYU 02/08/14 7:05 pm at Provo, Utah, Marriott Center

San Francisco 63 • 15-9, 8-4 WCC

				Total	3-Ptr		Rel	boun	ds							
Ι.	##	Player		FG-FGA	FG-FGA	FT-FTA	Off	Def	Tot	PF	TP	Α	TO	Blk	Stl	Min
'	05	GLOVER, Matt	*	2-7	0-2	0-0	1	3	4	4	4	4	2	0	2	30
	12	HOLMES, Avry	*	4-10	1-4	1-2	0	2	2	1	10	3	4	0	2	34
	15	PINKINS, Kruize	*	3-6	0-0	1-2	1	3	4	4	7	0	1	1	1	24
	23	TOLLEFSEN, Mark	*	4-7	0-1	4-5	1	2	3	5	12	1	0	0	0	21
	25	DICKERSON, Cole	*	5-10	0-2	0-1	1	5	6	2	10	2	2	2	1	33
	03	CHRISTIANSEN, Matt		0-2	0-0	0-0	0	0	0	3	0	0	0	0	0	11
	10	ADAMS, Chris		1-3	1-2	0-0	0	4	4	4	3	1	2	0	0	22
	11	HOFFMANN, Gavin		0-0	0-0	0-0	0	1	1	0	0	1	0	0	0	2
	32	DERKSEN, Tim		7-8	3-3	0-1	1	2	3	2	17	3	2	0	1	23
		Team					0	2	2							
`		Totals		26-53	5-14	6-11	5	24	29	25	63	15	13	3	7	200

FG % 1st Half: 13-30 43.3% 2nd half: 13-23 56.5% Game: 26-53 49.1% 3FG % 1st Half: 2-8 25.0% 2nd half: 3-6 50.0% Game: 5-14 35.7% FT % 1st Half: 1-4 25.0% 2nd half: 5-7 71.4% Game: 6-11 54.5%

BYU 68 • 16-9, 8-4 WCC

			lotai	3-Ptr		. Kei	ooun	as							
##	Player		FG-FGA	FG-FGA	FT-FTA	Off	Def	Tot	PF	TP	Α	TO	Blk	Stl	Min
00	MIKA, Eric	*	4-6	0-0	5-8	4	9	13	2	13	0	3	1	0	29
03	HAWS, Tyler	*	7-20	0-3	5-8	0	1	1	4	19	1	2	1	1	37
05	COLLINSWORTH, Kyle	*	8-15	1-2	2-8	3	5	8	3	19	4	3	0	2	33
23	HALFORD, Skyler	*	1-5	0-2	0-0	0	1	1	0	2	1	0	0	0	19
33	AUSTIN, Nate	*	2-4	0-0	0-0	8	8	16	2	4	0	4	1	0	35
02	CARLINO, Matt		3-9	3-7	2-4	0	1	1	2	11	9	0	0	3	28
12	SHARP, Josh		0-0	0-0	0-0	0	0	0	2	0	0	1	0	0	10
20	WINDER, Anson		0-1	0-0	0-0	0	0	0	0	0	0	0	0	0	3
24	BARTLEY IV, Frank		0-0	0-0	0-0	0	0	0	0	0	0	0	0	0	1
41	WORTHINGTON, Luke		0-0	0-0	0-1	3	0	3	1	0	0	0	0	0	5
	Team					2	2	4							
	Totals		25-60	4-14	14-29	20	27	47	16	68	15	13	3	6	200

FG % 1st Half: 12-31 38.7% 2nd half: 13-29 44.8% Game: 25-60 41.7% 3FG % 1st Half: 1-6 16.7% 2nd half: 3-8 37.5% Game: 4-14 28.6% FT % 1st Half: 7-12 58.3% 2nd half: 7-17 41.2% Game: 14-29 48.3%

Officials: Tommy Nunez, Horace Shields, Donald McAllister Technical fouls: San Francisco-None. BYU-None. Attendance: 18327

Score by periods	1st	2nd	Total
San Francisco	29	34	63
BYU	32	36	68

Last FG - USF 2nd-01:49, BYU 2nd-02:02. Largest lead - USF by 5 2nd-10:13, BYU by 7 1st-10:28.

| In Off 2nd Fast | Points | Paint | T/O | Chance Break | Bench | USF | 30 | 7 | 4 | 0 | 20 | Brul | T/O | 13 | 16 | 6 | 11 |

Score tied - 4 times. Lead changed - 6 times.

THE STAT CREW SYSTEM BYU Combined Team Statistics (as of Feb 08, 2014) All games

RECORD:	OVERALL	HOME	AWAY	NEUTRAL
ALL GAMES	17-9	12-1	3-7	2-1
CONFERENCE	9-4	7-0	2-4	0-0
NON-CONFERENCE	8-5	5-1	1-3	2-1

					Total		3-Poir	nt	F-Thro	W		Rebou	ınds									
##	Player	gp-gs	min	avg	fg-fga	fg%	3fg-fga	3fg%	ft-fta	ft%	off	def	tot	avg	pf	dq	а	to	blk	stl	pts	avg
03	HAWS, Tyler	24-24	814	33.9	190-396	.480	34-76	.447	174-200	.870	21	73	94	3.9	55	0	29	46	8	23	588	24.5
05	COLLINSWORTH, Kyl	26-26	882	33.9	130-263	.494	7-17	.412	105-177	.593	64	143	207	8.0	63	0	128	72	15	44	372	14.3
02	CARLINO, Matt	26-15	708	27.2	120-317	.379	38-117	.325	67-97	.691	16	82	98	3.8	49	1	121	55	5	48	345	13.3
00	MIKA, Eric	24-24	633	26.4	116-212	.547	0-0	.000	80-130	.615	72	91	163	6.8	77	4	25	35	19	12	312	13.0
23	HALFORD, Skyler	26-11	453	17.4	78-165	.473	27-75	.360	40-48	.833	6	36	42	1.6	42	0	25	21	0	13	223	8.6
20	WINDER, Anson	26-2	368	14.2	47-93	.505	17-44	.386	22-33	.667	3	35	38	1.5	34	0	32	9	1	10	133	5.1
24	BARTLEY IV, Frank	25-0	301	12.0	38-103	.369	9-31	.290	26-50	.520	15	42	57	2.3	23	0	23	13	5	11	111	4.4
33	AUSTIN, Nate	26-26	713	27.4	39-71	.549	2-4	.500	27-42	.643	71	148	219	8.4	89	5	30	28	26	19	107	4.1
12	SHARP, Josh	23-2	262	11.4	13-21	.619	0-2	.000	11-19	.579	22	48	70	3.0	35	0	9	5	6	2	37	1.6
41	WORTHINGTON, Luke	22-0	145	6.6	8-20	.400	0-0	.000	5-13	.385	7	9	16	0.7	34	2	3	8	1	0	21	1.0
13	JOHNSTON, Andrew	7-0	14	2.0	1-3	.333	1-3	.333	1-2	.500	0	3	3	0.4	2	0	1	1	0	1	4	0.6
45	PINGREE, Graham	5-0	7	1.4	0-0	.000	0-0	.000	0-0	.000	0	1	1	0.2	2	0	0	0	0	0	0	0.0
	Team										51	41	92									
	Total	26	5300		780-1664	.469	135-369	.366	558-811	.688	348	752	1100	42.3	505	12	426	293	86	183	2253	86.7
	Opponents	26	5300		708-1658	.427	201-592	.340	423-591	.716	272	657	929	35.7	609	13	378	325	118	161	2040	78.5

TEAM STATISTICS	BYU	OPP		Date	Oppone
SCORING	2253	2040		11/08/13	WEBER
Points per game	86.7	78.5		11/11/13	at Stanfo
Scoring margin	+8.2	-		11/15/13	MOUNT
FIELD GOALS-ATT	780-1664	708-1658		11/16/13	COLOR
Field goal pct	.469	.427		11/20/13	IOWA S
3 POINT FG-ATT	135-369	201-592		11/25/13	vs Texas
3-point FG pct	.366	.340		11/26/13	vs Wichi
3-pt FG made per game	5.2	7.7		11/30/13	vs Utah
FREE THROWS-ATT	558-811	423-591		12/03/13	NORTH
Free throw pct	.688	.716		12/07/13	at Mass
F-Throws made per game	21.5	16.3		12/11/13	PRAIRIE
REBOUNDS	1100	929		12/14/13	at Utah
Rebounds per game	42.3	35.7		12/21/13	at Orego
Rebounding margin	+6.6	-	*	12/28/13	at Loyola
ASSISTS	426	378	*	12/30/13	at Peppe
Assists per game	16.4	14.5	*	01/04/14	SAN DIE
TURNOVERŠ	293	325	*	01/09/14	PEPPE
Turnovers per game	11.3	12.5	*	01/11/14	LOYOLA
Turnover margin	+1.2	-	*	1/16/14	at San F
Assist/turnover ratio	1.5	1.2	*	01/18/14	at Santa
STEALS	183	161	*	01/23/14	at Portla
Steals per game	7.0	6.2	*	01/25/14	at GONZ
BLOCKS	86	118	*	01/30/14	PACIFIC
Blocks per game	3.3	4.5	*	02/01/14	SAINT
ATTENDANČE	201153	88069	*	02/06/14	SANTA
Home games-Avg/Game	13-15473	10-5383	*	02/08/14	SAN FR
Neutral site-Avg/Game	-	3-11414		32/00/1T	O, 11 1 1 1
3					

Score by Periods	1st	2nd	OT	OT2	OT3	Totals
BYU	1051	1160	23	12	7	2253
Opponents	968	1022	27	12	11	2040

Date	Opponent		Score	Att.
11/08/13	WEBER STATE	W	81-72	15696
11/11/13	at Stanford	W	112-103	5994
11/15/13	MOUNT ST. MARY'S	W	108-76	16481
11/16/13	COLORADO MESA	W	84-60	16018
11/20/13	IOWA STATE	L	88-90	15808
11/25/13	vs Texas	W	86-82	7682
11/26/13	vs Wichita State	L	62-75	8324
11/30/13	vs Utah State	W	85-74	18235
12/03/13	NORTH TEXAS	W	97-67	13908
12/07/13	at Massachusetts	L	96-105	7331
12/11/13	PRAIRIE VIEW A&M	W	100-52	15194
12/14/13	at Utah	L	64-81	13733
12/21/13	at Oregon	Lot	96-100	8035
12/28/13	at Loyola Marymount	L	76-87	2908
12/30/13	at Pepperdine	L	74-80	2317
01/04/14	SAN DIEGO	W	87-53	15760
01/09/14	PEPPERDINE	W	84-72	14012
01/11/14	LOYOLA MARYMOUNT	W	91-68	15187
1/16/14	at San Francisco	W	83-76	2137
01/18/14	at Santa Clara	W	91-81	2560
01/23/14	at Portland	Lo3	110-114	2813
01/25/14	at GONZAGA BULLDOGS	L	69-84	6000
01/30/14	PACIFIC	W	88-78	14262
02/01/14	SAINT MARY'S	W	84-71	17982
02/06/14	SANTA CLARA	W	89-76	12518
02/08/14	SAN FRANCISCO	W	68-63	18327

^{* -} Conference game

THE STAT CREW SYSTEM BYU Combined Team Statistics (as of Feb 08, 2014) Conference games

RECORD:	OVERALL	HOME	AWAY	NEUTRAL
ALL GAMES	9-4	7-0	2-4	0-0
CONFERENCE	9-4	7-0	2-4	0-0
NON-CONFERENCE	0-0	0-0	0-0	0-0

					Total		3-Point		F-Throw		Rebounds											
##	Player	gp-gs	min	avg	fg-fga	fg%	3fg-fga	3fg%	ft-fta	ft%	off	def	tot	avg	pf	dq	а	to	blk	stl	pts	avg
03	HAWS, Tyler	13-13	441	33.9	108-223	.484	19-39	.487	98-112	.875	10	30	40	3.1	30	0	15	28	6	12	333	25.6
05	COLLINSWORTH, Kyl	13-13	432	33.2	71-134	.530	2-5	.400	61-101	.604	43	60	103	7.9	32	0	59	40	6	28	205	15.8
00	MIKA, Eric	11-11	295	26.8	46-83	.554	0-0	.000	38-57	.667	29	49	78	7.1	36	3	10	19	10	5	130	11.8
02	CARLINO, Matt	13-2	317	24.4	43-114	.377	20-53	.377	30-43	.698	3	24	27	2.1	28	1	56	14	3	21	136	10.5
23	HALFORD, Skyler	13-11	292	22.5	46-108	.426	17-52	.327	26-30	.867	5	27	32	2.5	22	0	16	15	0	7	135	10.4
20	WINDER, Anson	13-0	181	13.9	18-38	.474	7-18	.389	11-18	.611	1	16	17	1.3	16	0	11	5	0	4	54	4.2
33	AUSTIN, Nate	13-13	369	28.4	18-31	.581	0-0	.000	14-23	.609	40	66	106	8.2	45	3	11	15	12	4	50	3.8
12	SHARP, Josh	13-2	197	15.2	8-12	.667	0-1	.000	9-16	.563	15	29	44	3.4	29	0	8	2	3	2	25	1.9
24	BARTLEY IV, Frank	12-0	74	6.2	8-31	.258	0-6	.000	1-10	.100	5	12	17	1.4	3	0	9	2	0	2	17	1.4
41	WORTHINGTON, Luke	11-0	73	6.6	2-6	.333	0-0	.000	5-7	.714	5	4	9	8.0	19	2	1	3	1	0	9	0.8
13	JOHNSTON, Andrew	3-0	4	1.3	0-0	.000	0-0	.000	0-0	.000	0	0	0	0.0	0	0	0	0	0	1	0	0.0
45	PINGREE, Graham	1-0	0	0.0	0-0	.000	0-0	.000	0-0	.000	0	0	0	0.0	0	0	0	0	0	0	0	0.0
	Team										27	23	50									
	Total	13	2675		368-780	.472	65-174	.374	293-417	.703	183	340	523	40.2	260	9	196	143	41	86	1094	84.2
	Opponents	13	2675		344-768	.448	100-252	.397	215-299	.719	126	297	423	32.5	318	6	185	150	52	73	1003	77.2

TEAM STATISTICS	BYU	OPP
SCORING	1094	1003
Points per game	84.2	77.2
Scoring margin	+7.0	-
FIELD GOALS-ATT	368-780	344-768
Field goal pct	.472	.448
3 POINT FG-ATT	65-174	100-252
3-point FG pct	.374	.397
3-pt FG made per game	5.0	7.7
FREE THROWS-ATT	293-417	215-299
Free throw pct	.703	.719
F-Throws made per game	22.5	16.5
REBOUNDS	523	423
Rebounds per game	40.2	32.5
Rebounding margin	+7.7	-
ASSISTS	196	185
Assists per game	15.1	14.2
TURNOVERS	143	150
Turnovers per game	11.0	11.5
Turnover margin	+0.5	-
Assist/turnover ratio	1.4	1.2
STEALS	86	73
Steals per game	6.6	5.6
BLOCKS	41	52
Blocks per game	3.2	4.0
ATTENDANCE	108048	18735
Home games-Avg/Game	7-15435	6-3122
Neutral site-Avg/Game	-	0-0

Score by Periods	1st	2nd	OT	OT2	OT3	Totals
BYU	493	571	11	12	7	1094
Opponents	467	502	11	12	11	1003

	Date	Opponent		Score	Att.
*	12/28/13	at Loyola Marymount	L	76-87	2908
*	12/30/13	at Pepperdine	L	74-80	2317
*	01/04/14	SAN DIEGO	W	87-53	15760
*	01/09/14	PEPPERDINE	W	84-72	14012
*	01/11/14	LOYOLA MARYMOUNT	W	91-68	15187
*	1/16/14	at San Francisco	W	83-76	2137
*	01/18/14	at Santa Clara	W	91-81	2560
*	01/23/14	at Portland	Lo3	110-114	2813
*	01/25/14	at GONZAGA BULLDOGS	L	69-84	6000
*	01/30/14	PACIFIC	W	88-78	14262
*	02/01/14	SAINT MARY'S	W	84-71	17982
*	02/06/14	SANTA CLARA	W	89-76	12518
*	02/08/14	SAN FRANCISCO	W	68-63	18327

^{* -} Conference game

Individual Career History vs Pacific

AUSTIN, Nate																			
			Total		3-Point		F-Throws	s		Rebound	s								Scoring
Season	gp-gs	min/avg	fg-fga	pct	fg-fga	pct	ft-fta	pct	off						ast	to	blk	stl	pts avg
2013-14 TOTAL	1-1 1-1	24/24.0 24/24.0		1.000	0-0 0-0	.000	3-4 3-4	.750 .750	4	4 4			4 4	0	1	2	2 2	0	7 7.0 7 7.0
	BARTLEY IV, Frank																		
			Total		3-Point		F-Throws	s		Rebound	s								Scoring
Season	gp-gs	min/avg	fg-fga	pct	fg-fga	pct	ft-fta	pct	off	def t	ot a	ıvg	of '	fo	ast	to	blk	stl	pts avg
2013-14	1-0	3/3.0	0-2	.000	0-0	.000	0-2	.000	0	0		0.0	1	0	0	0	0	0	0.0
TOTAL	1-0	3/3.0	0-2	.000	0-0	.000	0-2	.000	0	0	0 (0.0	1	0	0	0	0	0	0 0.0
CARLINO, Matt																			
			Total		3-Point		F-Throws	s		Rebound	s								Scoring
Season	gp-gs	min/avg	fg-fga	pct	fg-fga	pct	ft-fta	pct	off	def t			of :	fo	ast	to	blk	stl	pts avg
2013-14 TOTAL	1-0 1-0	20/20.0 20/20.0	1-5 1-5	.200 .200	1-4 1-4	.250 .250	0-0 0-0	.000	0	1 1		1.0 1.0	4 4	0	6 6	2 2	0	2	3 3.0 3 3.0
COLLINSWORTH, Kyle																			
		1	Total		3-Point		F-Throws	s		Rebound	s	1						-	Scoring
Season	gp-gs	min/avg	fg-fga	pct	fg-fga	pct	ft-fta	pct	off	def t	ot a	ıvg	of :	fo	ast	to	blk	stl	pts avg
2013-14	1-1	30/30.0	2-9	.222	0-0	.000	6-8	.750	2	4			3	0	5	4	0	2	10 10.0
TOTAL 1-1 30/30.0 2-9 .222 0-0 .000 6-8 .750 2 4 6 6.0 3 0 5 4 0 2 HALFORD, Skyler												10 10.0							
			Total		3-Point		F-Throws	s		Rebound	s								Scoring
Season	gp-gs	min/avg	fg-fga	pct	fg-fga	pct	ft-fta	pct	off						ast	to	blk	stl	pts avg
2013-14 TOTAL	1-1 1-1	26/26.0 26/26.0	3-10 3-10	.300 .300	3-9 3-9	.333 .333	1-2 1-2	.500 .500	0 0	0 0			3 3	0	1 1	1 1	0	1 1	10 10.0 10 10.0
							HAWS, 1	Гуler											
		1	Total		3-Point	- 1	F-Throws	s		Rebound	s								Scoring
Season	gp-gs	min/avg	fg-fga	pct	fg-fga	pct	ft-fta	pct	off			ıvg ı	of i	fo	ast	to	blk	stl	pts avg
2013-14	1-1	35/35.0	12-20	.600	4-5	.800	10-11	.909	0	2	2 2	2.0	3	0	1	1	1	2	38 38.0
TOTAL	1-1	35/35.0	12-20	.600	4-5	.800	10-11	.909	0	2		2.0	3	0	1	1	1	2	38 38.0
						JC	HNSTON,	Andr	ew										
Saaaan		main/assa	Total		3-Point		F-Throws		- 44	Rebound					4	4-	LII.	-41	Scoring
Season 2013-14	gp-gs	min/avg	fg-fga 0-0	.000	fg-fga	.000	ft-fta 0-0	.000	off ∩						ast	to	blk	stl	pts avg
TOTAL	1-0 1-0	1/1.0 1/1.0	0-0	.000	0-0 0-0	.000	0-0	.000	0				0 0	0	0	0	0	0	0 0.0 0 0.0
							MIKA, E	Eric											
			Total		3-Point		F-Throws	s		Rebound	s								Scoring
Season	gp-gs	min/avg	fg-fga	pct	fg-fga	pct	ft-fta	pct	off						ast	to	blk	stl	pts avg
2013-14 TOTAL	1-1 1-1	32/32.0 32/32.0	7-9 7-9	.778 .778	0-0 0-0	.000	6-8 6-8	.750 .750	5 5	3 3			3 3	0	3 3	1 1	0 0	3	20 20.0 20 20.0
							SHARP,	Josh											
		1	Total	1	3-Point	1	F-Throws			Rebound	s	1							Scoring
Season	gp-gs	min/avg	fg-fga	pct	fg-fga	pct	ft-fta	pct	off			ıvg ı	of :	fo	ast	to	blk	stl	pts avg
2013-14	1-0	17/17.0	0-0	.000	0-0	.000	0-1	.000	5				0	0	2	0	0	0	0 0.0
TOTAL	1-0	17/17.0	0-0	.000	0-0	.000	0-1	.000	5	2			0	0	2	0	0	0	0.0

Individual Career History vs Pacific

					WINDER, Anson															
			Total		3-Point	3-Point F-Throws		3-Point F-Throws Rebounds			unds							1	Scori	ng
Season	gp-gs	min/avg	fg-fga	pct	fg-fga	pct	ft-fta	pct	off	def	tot	avg	pf	fo	ast	to	blk	stl	pts	avg
2013-14	1-0	7/7.0	0-0	.000	0-0	.000	0-0	.000	0	1	1	1.0	0	0	0	1	0	0	0	0.0
TOTAL	1-0	7/7.0	0-0	.000	0-0	.000	0-0	.000	0	1	1	1.0	0	0	0	1	0	0	0	0.0
•		•						•				•						•		
						WO	RTHINGT	ON, L	uke											
		1		1		ĺ		1				1						1		
			Total		3-Point		F-Throw	s		Rebo	unds								Scori	ng
Season	gp-gs	min/avg	fg-fga	pct	fg-fga	pct	ft-fta	pct	off	def	tot	avg	pf	fo	ast	to	blk	stl	pts	avg
2013-14	1-0	5/5.0	0-0	.000	0-0	.000	0-0	.000	0	0	0	0.0	2	0	0	0	0	0	0	0.0
TOTAL	1-0	5/5.0	0-0	.000	0-0	.000	0-0	.000	0	0	0	0.0	2	0	0	0	0	0	0	0.0
•		•				•		•				•						•		