

Kyle Chilton, BYU Athletic Communications | O: (801) 422-4909 | C: (801) 372-2080 | kyle_chilton@byu.edu | facebook.com/byubasketball, @byubasketball

	В	YU 2012-13 SC	HEDUL	E
024	Wed	Cougar Tipoff (Ex)		— 84-70
026	Fri	SE Okla. State (Ex)	BYUtv	W, 103-57
N3	Sat	Findlay (Ex)	BYUtv	W, 90-61
N9	Fri	Tennessee State#	BYUtv	W, 81-66
N13	Tue	Georgia State#	BYUtv	W, 80-62
N16	Fri	vs. Florida State#	truTV	L, 70-88
N17	Sat	vs. Notre Dame#	truTV	L, 68-78
N21	Wed	UT-San Antonio	BYUtv	W, 81-62
N24	Sat	Cal State Northridge	BYUtv	7 p.m.
N28	Wed	vs. Montana^	BYUtv	7 p.m.
D1	Sat	at Iowa State	Cyclones.tv	1 p.m.
D5	Wed	Utah State	BYUtv	7 p.m.
D8	Sat	Utah	BYUtv	7 p.m.
D15	Sat	at Weber State	BYUtv	7 p.m.
D18	Tue	Eastern New Mexico	BYUtv	7 p.m.
D21	Fri	at Baylor	ESPN2	8 p.m.
D27	Thu	Northern Arizona	BYUtv	7 p.m.
D29	Sat	vs. Virginia Tech^	ESPNU	12 p.m.
J3	Thu	Loyola Marymount*	BYUtv	7 p.m.
J5	Sat	at San Francisco*	BYUtv	7 p.m.
J10	Thu	Pepperdine*	BYUtv	7 p.m.
J12	Sat	at Santa Clara*	TWC	1:30 p.m.
J16	Wed	Saint Mary's*	ESPNU	9 p.m.
J19	Sat	San Diego*	BYUtv	7 p.m.
J24	Thu	at Gonzaga*	ESPN2	8 p.m.
J26	Sat	at Portland*	ESPNU	7:30 p.m.
<u>J31</u>	Thu	at Pepperdine*	TWC	7 p.m.
F2	Sat	Santa Clara*	BYUtv	7 p.m.
F7	Thu	at San Diego*	BYUtv	7 p.m.
F9	Sat	San Francisco*	BYUtv	7 p.m.
F16	Sat	Portland*	BYUtv	7 p.m.
F21	Thu	at Saint Mary's*	ESPN2	8 p.m.
F28	Thu	Gonzaga*	ESPN2	9 p.m.
M2	Sat	at Loyola Marymount*	ESPNU	8 p.m.
M6-1	1 WCC	Championships ES	SPNU/ESPN2/E	SPN

All times local to site

^ at EnergySolutions Arena

* West Coast Conference game

Acura Coaches vs. Cancer Classic



CS NORTHRIDGE (6-0, 0-0 BW) MATADORS

GAME INFORMATION

IV. BYUV
IV Talent ... Dave McCann (play-by-play)
... Blaine Fowler (analysts)
... Robbie Bullough (reporter)
Live Video ... byutvsports.com
Radio ... KSL 102.7 FM / 1160 AM
... BYU Radio - Sirius XM 143
Radio Talent . Greg Wrubell (play-by-play)
... Mark Durrant (analyst)
Live Audio ... KSL.com
Live Stats BYUcougars.com

SERIES INFORMATION



BYU (3-2, 0-0 WCC) **COUGARS**

Head Coach.....Dave Rose
Alma Mater.....Houston, 1983
Division I Career Record ... 188-56 (8th)
Record at BYU....Same

BYU STORYLINES

- Tyler Haws has opened the 2012-13 season with five-consecutive 20-point games, the longest streak of 20-point games since 2010-11 when Jimmer Fredette ended the season with 22-straight 20-point games. Last season Noah Hartsock and Brandon Davies had streaks of three-consecutive 20-point games.
- Seniors Brandon Davies and Craig Cusick are coming off big games vs. UTSA. Davies had 22 points and 10 boards and Cusick had 7 points, 8 boards and 4 assists vs. UTSA.
- BYU wraps up the month of November with Cal State Northridge Saturday at home and then Montana at EnergySolutions Arena on Nov. 28. The Cougars open the month of December at Iowa State before playing three-straight games against instate foes: Utah State, Utah and Weber State.

BYU'S PROJECTED STARTING LINEUP



#10 | Matt Carlino
Guard
6-2 | 175 | So.
Scottsdale, Ariz.



Bloomington South HS
#13 | Brock Zylstra
Guard
6-6 | 210 | Sr.
La Verne, Calif.
Bonita HS



#3 | Tyler Haws Guard 6-5 | 200 | So. Alpine, Utah Lone Peak HS



#12 | Josh Sharp Forward 6-7 | 185 | So. Highland, Utah Lone Peak HS



#0 | Brandon Davies Forward 6-9 | 235 | Sr. Provo, Utah Provo HS

GP/GS	MPG	Pts	Reb	Ast	Stl	FG%	3PT%	FT%
5/5	23.6	4.8	3.2	5.0	1.4	.278	.067	.600

Last Game: Posted 2 points, 3 assists and 2 rebounds vs. UTSA

Notes: In the first two games of the season posted 17 assists with 10 in the first game and 7 in the second ... has a 2.3 to 1 assist to turnover ratio

GP/GS	MPG	Pts	Reb	Ast	Stl	FG%	3PT%	FT%
5/5	27.2	8.8	3.6	2.4	1.2	.421	.429	1.000

Last Game: Totaled 5 points, 5 rebounds, 3 assists and 1 steal vs. UTSA **Notes:** Has hit a three in each game this season, including 2 threes in each of the first four games

GP/GS	MPG	Pts	Reb	Ast	Stl	FG%	3PT%	FT%
5/5	34.4	21.6	6.8	3.6	1.4	.494	.389	.905

Last Game: Scored 20 points and added 6 rebounds and 3 assists vs. UTSA **Notes:** Has scored 20-plus points in each of BYU's first five games and has led the team in scoring three times ... leads the team in scoring, tied for first in steals and is second in rebounding and assists ... named to the Acura CVC Classic All-Tournament Team

GP/GS	MPG	Pts	Reb	Ast	Blk	FG%	3PT%	FT%
5/5	25.6	5.2	5.0	0.4	0.8	.550	.000	.800

Last Game: Shot 4 of 5 for a career-high 8 points and added 6 rebounds, 1 block and 1 steal vs. UTSA

Notes: 13 of his 25 rebounds have been on the offensive end ... has shot .500 or better three times ... is averaging 8.0 rebounds in BYU's last two games

GP/GS	MPG	Pts	Reb	Ast	Blk	FG%	3PT%	FT%
5/5	25.0	19.4	7.2	2.6	2.0	.586	1.000	.757

 $\textbf{Last Game:} \ Posted his first double-double of the season with 22 points and 10 rebounds vs \ UTSA \dots also \ added \ 3 \ assists \ and \ 1 \ block$

Notes: Named preseason All-WCC and to the Wooden Award Preseason Top 50 ... has scored in double figures in 12-straight games dating back to last season

C	OFF THE BENCH										
No.	Name	Pos.	Ht.	Wt.	Yr.	Pts.	Reb.	Hometown (Previous School)	Notes		
1	Raul Delgado	G	6-2	195	Jr.	0.5	1.0	Chihuahua, Mexico (Western Neb. CC)	Scored first points of BYU career on a jumper vs. UTSA		
2	Craig Cusick	G	6-2	185	Sr.	6.2	3.2	Orem, Utah (Utah)	Had 7 points, a career-best 8 boards and 4 assists vs. UTSA		
5	Agustin Ambrosino	F	6-8	225	Jr.	1.8	1.2	Cordoba, Argentina (Salt Lake CC)	Scored a career-best 6 points on 2 treys vs. UTSA		
20	Anson Winder	G	6-3	195	So.	0.5	0.0	Las Vegas, Nev. (Bishop Gorman HS)	Scored first point of the season on a free throw vs. UTSA		
23	Cory Calvert	G	6-3	185	Fr.	1.8	0.4	Parker, Colo. (Chaparral HS)	Had 2 points, 1 steal and 1 rebound vs. UTSA		
30	Cooper Ainge	G	6-0	175	Fr.	_	_	Wellesley, Mass. (Wellesley HS)	Is redshirting in 2012-13		
33	Nate Austin	F	6-11	230	So.	3.6	4.6	Alpine, Utah (Lone Peak HS)	Had 2 points and 2 rebounds vs. UTSA		
42	lan Harward	С	6-11	215	Fr.	2.2	1.0	Orem, Utah (Orem HS)	Had 4 points and 3 rebounds in 8 minutes vs. UTSA		

BYU VS. CAL STATE NORTHRIDGE

Overall Series Record: BYU leads 4-0

BYU Record in Provo: 4-0

BYU Record at Northridge: 0-0

BYU Record at Neutral Sites: 0-0

BYU Record under Dave Rose: 0-0

Series history vs. Cal State Northridge

3-3-92	Cal State Northridge	100-68	W							
12-8-95	Cal State Northridge*	99-74	W							
12-12-98	Cal State Northridge*	84-78	W							
12-27-01	Cal State Northridge	81-76	W							
*Cougar C	*Courar Classic									

Cal State Northridge's projected starting lineup No. Name Ht. Pos. Ppg Rpg

/ //	J. INAITIE	п.	FUS.	гру	пру
0	Josh Greene	6-0	G	14.0	2.5
25	5 Allan Guei	5-9	G	5.5	1.5
35	Tre Hale-Edmerson	6-9	F/C	6.7	4.0
3	Stephan Hicks	6-6	G/F	17.3	8.5
21	Stephen Maxwell	6-7	F	13.7	7.3

Cal State Northridge's last game

W, 69-58 vs. Northern Kentucky, 11/18/12

BYU	CATEGORY	CSN
3-2, 0-0	W-L	6-0, 0-0
6-4	Last 10	6-4
3-2	Last 5	5-0
76.0	PPG	80.0
71.2	Opp PPG	70.5
+4.8	Margin	+9.5
.450	FG%	.441
.425	FG% Def	.429
.322	3FG%	.299
5.6	3FG/Game	3.8
.330	Opp 3FG%	.352
.761	FT%	.797
41.2	RPG	39.3
33.8	Opp RPG	34.7
+7.4	Margin	+4.7
18.8	Assist/Game	13.8
14.4	TO/Game	14.7
15.0	Opp TO/Game	18.8
+0.6	Margin	+4.2
7.0	Steals/Game	10.5
4.2	Blocks/Game	3.5

BY THE NUMBERS

- Dave Rose and the Cougars have the second-longest current streak of consecutive 25-win campaigns at six (2006-07 to 2011-12). Only Bill Self and Kansas, owners of seven-consecutive 25-win seasons (2005-06 to 2011-12), have a longer current streak.
- Brandon Davies picked up where he left off last season, taking three charges vs. Tennessee State and two more vs.

 UTSA. He has now taken 36 charges since the beginning of last season. Nate Austin has taken two charges this season after drawing 29 offensive fouls lasts season.
- **6** The Cougars have won 25-plus games and advanced to the NCAA Tournament for six-straight seasons (2006-07 to 2011-12). Both streaks are program records.
- Matt Carlino opened the 2012-13 season with 10 assists vs. Tennessee State, one off his career high of 11 set last season vs. Buffalo. With seven assists vs. Georgia State, he had 17 in the first two games of the season the most assists in a two-game stretch in his career.
- Brandon Davies registered his first double-double of the season with 22 points and 10 rebounds vs. UTSA. He now has 14 career double-doubles, including nine last season.
- BYU posted 20-plus assists in consecutive games to start the season with 20 vs. Tennessee State and 21 vs. Georgia State. The last time the Cougars posted back-to-back 20 assist games was Jan. 7 and Jan. 14, 2012, against San Francisco and Santa Clara. Last season BYU averaged 17.1 assists per game, the sixth best average in NCAA Division I basketball. This season the Cougars are averaging 18.8 assists per game.
- Tyler Haws has opened the 2012-13 season with five-straight 20-point games. He is averaging 21.6 points per game while shooting .494 from the field, .389 from three and .905 from the free throw line.
 - Tyler Haws ended his freshman year by making his final 48 free throw attempts, a BYU record for charity-stripe shots without a miss. He extended the streak to 50 with two makes in the first half against Tennessee State. The streak ended with a miss in the second half but he made his last six to finish 8 of 9.
- Dave Rose (2005 to present) is second all-time in BYU basketball history with 188 career victories, behind only the great Stan Watts, who coached the Cougars to 371 wins from 1949 to 1972 and was inducted into the Naismith Memorial Basketball Hall of Fame in 1986.
- Last season Brandon Davies became the 44th Cougar to score 1,000 career points and by the end of the season had climbed to 42nd all-time. With 22 points vs. UTSA he passed Mel Hutchins, Steve Schreiner and Travis Hansen and is now 32nd all-time and is three points from tying Doug Howard for 31st.

			, , , , ,		
IN THE RECORD BOOKS	5				
Career Rebounds			5. Alan Taylor (1976-80)	110	119
Name (Years)	GP	Rebounds	6. Jeff Chatman (1984-88)	122	107
1. Michael Smith (1983-84, 86-89)	122	922	6. Trent Plaisted (2004-08)	103	107
2. Kresimir Cosic (1970-73)	79	919	8. Lee Cummard (2005-09)	131	106
2. Alan Taylor (1976-80)	110	919	9. Brandon Davies (2009-present)	104	98
 23. Tom Gneiting (1984-87)	92	612	Career Points		
24. Roy Thacker (1956-59)	74	607	Name (Years)	GP	Blocks
25. Gary Trost (1987-88, 90-93)	114	600	1. Jimmer Fredette (2007-11)	139	2599
26. Dave Eastis (1958-61)	69	597	2. Danny Ainge (1977-81)	118	2467
27. Rafael Araujo (2002-04)	62	589	3. Michael Smith (1983-84, 86-89)	122	2319
27. Brandon Davies (2009-present)	104	589			
, , ,			26. Noah Hartsock (2008-12)	134	1191
Career Blocks			27. Joe Richey (1950-53)	89	1177
Name (Years)	GP	Blocks	28. Randy Reid (1992-96)	125	1170
1. Greg Kite (1979-83)	112	208	29. Kari Liimo (1966-69)	76	1156
2. Shawn Bradley (1990-91)	34	177	30. Elwood Romney (1929-33)	_	1150
2. Hartsock (2008-11)	129	177	31. Doug Howard (1967-70)	79	1143
4. Russell Larson (1991-95)	100	166	32. Brandon Davies (2009-present)	104	1140

LAST TIME OUT - HAWS'S 20 AND DAVIES' DOUBLE-DOUBLE PACE BYU TO 81-62 WIN

PROVO, Utah – Senior Brandon Davies and sophomore Tyler Haws led the BYU men's basketball team to an 81-62 win over the UT-San Antonio Roadrunners Wednesday night at the Marriott Center.

Davies dropped his first double-double of the season and 14th of his career, with 22 points and 10 rebounds. The senior also recorded three assists, one block and went 8 of 8 from the charity stripe while drawing two charges.

Haws scored 20 points, including 13 in the first half to go along with six rebounds and three assists. The sophomore has scored at least 20 in every game to start the 2012 season.

BYU shot 51.7 percent for the game and held UTSA to 39.3 percent. The Cougar defense limited the Roadrunners to a 26.7 percent clip from behind the arc while shooting 42.9 percent themselves.

Both teams started the game even, taking a few possessions deep into the shot clock and creating extra shots with offensive boards. The Roadrunners took an 8-6 lead before a Cory Calvert steal-and-score evened things up at 8-8 with 14:31 remaining in the first half.

In just under a two-minute span midway through the first half, Haws fed off the midrange jumper and drained four buckets in a row for the Cougars to give BYU an 18-13 edge.

Following Haws' buckets BYU went on an 8-0 run, knocking down two threes during the stretch. Brock Zylstra drained one trey, Agustin Ambrosino drove and dished to lan Harward for an easy layup and Ambrosino drilled another three. Ambrosino landed another trey on BYU's next possession to stretch the Cougar lead to 29-17.

BYU kept the pressure up, getting offensive rebounds and turning them into points. The Cougars took a 38-19 lead when Josh Sharp grabbed a missed Matt Carlino jumper and the team found Haws for a 3-pointer with 5:46 left until halftime

Junior Raul Delgado scored his first points as a Cougar off a baseline fadeaway with 1:54 on the clock in the first half. The shot gave BYU its largest lead of the half at 46-23.

The second half started out with UTSA and the Cougars trading baskets, and the score at 54-36 BYU. Davies scored the Cougars' first eight points in the second half while the Roadrunners' Kannon Burrage picked up six of his own in the first four minutes.

UTSA put together a 7-0 run midway through the second half to cut the lead down to 58-45. BYU was 0 for 5 shooting during the run until a block from Sharp led to a fastbreak dunk from Davies to end it.

Craig Cusick picked up the Cougars's first 3-pointer of the second half off an assist from Davies down low to make the score 71-54 with 5:25 remaining. Cusick was doing most of the assisting on the night, finishing with a game-high five dimes.

The Cougars cleared the bench in the final two minutes and all 12 players to see time on the floor scored when Anson Winder connected on a free throw with under one minute to play as BYU rolled to a 81-62 win.

BYU BASKETBALL NOTES

QUICK FACTS

University Information

Location: Provo, Utah 84602 Elevation: 4,553 feet Enrollment: 32,955 (Daytime) Founded: October 15, 1875

Owned: The Church of Jesus Christ of Latter-day Saints

Nickname: Cougars Mascot: Cosmo Colors: Blue and White

Arena (capacity): Marriott Center (21,000) Conference: West Coast Conference President: Cecil O. Samuelson (Utah, 1966) Athletic Director: Tom Holmoe (BYU, 1983) Athletic Website: BYUcougars.com Tickets: (801) 422-BYU1 or (800) 322-BYU1

2012-13 Preview

Lettermen Returning/Lost: 8/6

Newcomers: 4

Returning Redshirt Freshmen: 1 Starters Returning/Lost: 4/2*

Returning Points: 56.9% (1,552 of 2,727 points)
Returning Rebounds: 66.1% (890 of 1,347 rebounds)
Returning Assists: 69.1% (414 of 599 assists)
Returning Blocks: 53.2% (82 of 154 blocks)
Returning Minutes: 63.4% (4,439 of 7,000 minutes)
*Includes Tyler Haws, who started as a freshman

2011-12 Review

Overall Record: 26-9
Conference Record/Fini

Conference Record/Finish: 12-4 (3rd) 2012 Postseason: (1-1) Lost, NCAA Second Round (Louisville) vs. Marquette, 68-88

2012 Final National Ranking: NR/NR

BYU Coaching Staff

Head Coach: Dave Rose
Alma Mater (year): Houston (1983)
Record at School (years): 188-56 (8th year)
Career Division I Record (years): same
Basketball Office Fax: (801) 422-5965
Assistant Coaches (Alma Mater, year)
Terry Nashif (BYU, 2005)

Terry Nashif (BYU, 2005) Tim LaComb (Utah, 2006) Mark Pope (Kentucky, 1996)

Dir. of Basketball Operations: Mike Hall (BYU, 2005) Coord. of Player Development: Garrett Faucette (BYU, 2008)

BYU History

First Year of Basketball: 1903

Overall All-Time Record: 1669-1016 (.622)

Winning Seasons: 85 (last 2012)

Regular Season Conf. Championships: 29 (last 2011)

Postseason Appearances (record): 37 (26-37) Total NCAA Appearances (record): 27 (15-29)

Last NCAA Appearance: 2012

First Round: W vs. No. 14 seed Iona, 78-72 Second Round: L vs. No. 3 seed Marquette, 68-88

Total NIT Appearances (Record): 10 (12-8)

Last NIT Appearance: 2006

Result: (0-1) lost at Houston, 77-67

2012-13 STORYLINES AND NOTES

Fast start for Tyler Haws

Tyler Haws is off to one of the best starts to a season in the history of BYU basketball. He is one of only five BYU basketball players to open a season with at least five-straight 20-point games, having scored 22, 22, 23, 21 and 20 points in the team's first five contests, respectively. What makes Haws's start even more impressive is that he's the only sophomore on the list and he returned in April from a two-year mission for The Church of Jesus Christ of Latterday Saints in the Philippines.

Name	Class	Season	Consecutive 20-Point Games (point totals)
Devin Durrant	Senior	1983-84	7 (28, 35, 20, 35, 23, 33, 27)
Danny Ainge	Senior	1980-81	5 (24, 22, 22, 29, 29)
Kresimir Cosic	Junior	1971-72	5 (30, 31, 33, 23, 30)
Michael Smith	Senior	1988-89	5 (24, 29, 30, 33, 20)
Tyler Haws	Sophomore	2012-13	5 (22, 22, 23, 21, 20)

Davies does it all

Brandon Davies stuffed the stat sheet in the opener against Tennessee State, tallying 16 points, 7 rebounds, 3 assists, 4 blocks and 2 steals while drawing 3 charges. He did it again vs. Georgia State with 28 points, 9 rebounds, 3 assists, 3 blocks and 2 steals. Through five games he is averaging 19.4 points, 7.2 rebounds, 2.6 assists, 2.0 blocks and 0.8 steals. Last season he became the second Cougar in history to average at least one of everything (points, rebounds, assists, steals and blocks). Russell Larson is the only other BYU player to produce a 'one of everything' season and did so twice, in 1993-94 and 1994-95 (blocks and steals were not tracked until the 1977-78 season).

Taking charge

Brandon Davies drew three charges in the season opener vs. Tennessee State and took two more vs. UTSA to give him five for the season. Last season Brandon Davies made the opposition pay when they drove to the basket, taking 31 charges. Nate Austin took his fair share of charges as well with a total of 29 last season. He has taken two so far this season.

A nose for the ball

Josh Sharp demonstrated his ability to seek out offensive rebounds against Notre Dame, when seven of his 10 boards were collected on the offensive end. Both the seven offensive rebounds and the 10 total boards are career highs for the sophomore from Highland, Utah. Sharp, who has a team-high 13 offensive rebounds this season, isn't the only Cougar with a penchant for offensive rebounds as his two former Lone Peak teammates Tyler Haws and Nate Austin are second and third on the team with 11 and 10 offensive boards, respectively. This season BYU has 61 offensive rebounds compared to their opponents' 43.

Dave Rose

BYU head coach Dave Rose has led BYU to its most successful eight-year run since taking over in 2005. His career record of 188-56 ranks him second in BYU history in total victories and first in winning percentage (.770). Rose has been named conference coach of the year three times, district coach of the year twice and has guided the Cougars to four conference titles, six NCAA Tournament appearances and six 25-win seasons. In 2010 he led BYU to its first NCAA Tournament win in 17 years and the Cougars have also won at least one tournament game in the two seasons since, including a trip to the Sweet 16 in 2011 and the largest comeback in NCAA Tournament history (25-point deficit) in last season's 78-72 win over lona in the First Four in Dayton, Ohio.

Rose among the nation's best

Dave Rose is fifth in career winning percentage among active NCAA Division I head coaches (as of 11/22/12).

Baro 11000 to marin oarour mining personage among active 1107 11 Birlioter made occasion (as of 11722 12).											
	Coach	Yrs.	W	L	Pct.		Coach	Yrs.	W	L	Pct.
1.	Roy Williams, UNC	25	680	170	.800	6.	John Calipari, Kentucky	21	508	153	.769
2.	Mark Few, Gonzaga	14	346	90	.794	7.	Mike Krzyzewski, Duke	38	931	291	.762
3.	Thad Matta, Ohio State	13	326	96	.773	8.	Bo Ryan, Wisconsin	29	654	205	.761
4.	Brad Stevens, Butler	6	142	42	.772	9.	Jamie Dixon, Pittsburgh	10	242	78	.756
5.	Dave Rose, BYU	8	188	56	.770	10	Bill Self, Kansas	20	480	159	.751

Rose vs. the state

BYU basketball coach Dave Rose has compiled a record of 24-6 vs. instate opponents since taking over in 2005-06. He has the best winning percentage (.800) of any coach vs. instate teams during that time and the second-most wins (Utah State's Stew Morrill is 25-8 vs. instate teams since 2005-06 for a .758 winning percentage). BYU hosts Utah State and Utah on Dec. 5 and 8, respectively, and plays at Weber State on Dec. 15.

Rose vs.	W	L	Rose vs.	W	L
Utah	11	3	Weber State	7	0
Utah State	3	3	Southern Utah	3	0

Roster notes

BYU coach Dave Rose announced on Nov. 7 that freshman Cooper Ainge will redshirt this season. Ainge is the son of BYU-great Danny Ainge and prepped at Wellesley High School in Wellesley, Mass. Earlier this fall it was announced that injuries ended the careers of two former Cougars, Chris Collinsworth and Stephen Rogers. Collinsworth had battled knee injuries for two years but was preparing to return to the court before it was discovered he needed microfracture surgery on his left ankle. Rogers tore the meniscus in his right knee last season and had surgery in December 2011 and April 2012. The knee did not respond to treatment and continued to swell and give Rogers pain, preventing him from returning to full activity with the team.

HONORS CANDIDATES

Brandon Davies • All-America Candidate

- Registered a double-double with 22 points and 10 rebounds vs. UTSA and added 3 assists and a block
- Had 19 points, 5 rebounds and 2 blocks vs.
 Florida State
- Posted 28 points, 9 boards, 3 assists, 3 blocks and 2 steals vs. Georgia State
- Opened 2012-13 with 16 points, 7 boards, 3 assists, 4 blocks, 2 steals vs. Tennessee State
- Earned a spot on the Wooden Award Preseason Top 50 and the Lute Olson Award Preseason All-America team
- Named preseason All-WCC by the league's coaches
- Named to the 2012 All-West Coast Conference Team and NABC All-District 9 Second Team
- Two-time WCC Player of the Week (Jan. 2 and Feb. 6) in 2011-12
- Averaged 15.2 points, 7.7 rebounds, 2.1 assists, 1.5 steals and 1.3 blocks and shot .516 from the field and .662 from the free throw line

Matt Carlino • All-WCC Candidate

- Totaled 11 points, 7 assists, 4 rebounds and 4 steals vs. Georgia State
- Posted 9 points, 10 assists and 5 rebounds in season opener vs. Tennessee State
- Named All-WCC Honorable Mention and to the WCC All-Freshman Team in 2012
- Averaged 12.2 points, 4.6 assists, 3.0 rebounds and 1.4 steals and started in 24 of 25 games played in 2011-12
- Posted season highs of 30 points, 7 rebounds, 11 assists and 4 steals
- In league games was 14th in scoring, 4th in assists, T-9th in steals, T-12th in 3-point FGs and 3rd in assist/turnover ratio
- Scored in double figures in 15 games and led the team in scoring 4 times and assists 16 times
- Posted BYU's only 30-point game of the season with 30 points on 13 of 19 shooting, including the game-winner, at San Francisco

Tyler Haws • All-WCC Candidate

- Scored 20 points and added 6 rebounds and 3 assists vs. UTSA
- Had 21 points, 8 rebounds, 4 assists and 2 steals vs. Notre Dame and earned a spot on the Acura CVC Classic All-Tournament Team
- Posted season highs of 23 points, nine rebounds, five assists (tied a season high), 3 steals and 1 block vs. Florida State
- Had 22 points, 7 rebounds, 5 assists and 2 steals vs. Georgia State
- Totaled 22 points and 4 boards and hit 8 of 9 free throws in season opener vs. Tennessee State
- Named to All-MWC Third Team, Academic All-MWC and the HoopTV Las Vegas Classic All-Tournament Team in 2009-10
- Named Male Rookie of the Year at the Y Awards and was named team's Most Inspirational Player at the team banquet
- Averaged 11.3 points and 4.2 rebounds and shot .498 from the field, .368 from three and .917 from the free throw line — a school record and the fourth-best percentage in NCAA history for a freshman
- Posted season highs of 24 points, 11 rebounds, 6 assists, 4 steals and 2 blocks
- Was 15th in the MWC in scoring, 20th in rebounding and 1st in free throw percentage and 4th in the NCAA in free throw percentage

2012-13 BYU STARTIN	G LINEUPS				
Opponent	(1)	(2)	(3)	(4)	(5)
Tennessee State	Carlino	Zylstra	Haws	Sharp	Davies
Georgia State	Carlino	Zylstra	Haws	Sharp	Davies
vs. Florida State	Carlino	Zylstra	Haws	Sharp	Davies
vs. Notre Dame	Carlino	Zylstra	Haws	Sharp	Davies
UTSA	Carlino	Zylstra	Haws	Sharp	Davies
Cal State Northridge					
vs. Montana					
at Iowa State					
Utah State					
Utah					
at Weber State					
Eastern New Mexico					
at Baylor					
Northern Arizona					
vs. Virginia Tech					
Loyola Marymount					
at San Francisco					
Pepperdine					
at Santa Clara					
Saint Mary's					
San Diego					
at Gonzaga					
at Portland					
at Pepperdine					
Santa Clara					
at San Diego					
San Francisco					
Portland					
at Saint Mary's					
Gonzaga					
Loyola Marymount					
Won-Loss Records	(1)	(2)	(3)	(4)	(5)
3-2	Carlino	Zylstra	Haws	Sharp	Davies

GAMES PLAYED			GAMES STARTE		
	2012-13	Career		2012-13	Career
Brandon Davies	5 (3-2)	104 (86-18)	Brandon Davies	5 (3-2)	67 (53-14)
Brock Zylstra	5 (3-2)	88 (70-18)	Tyler Haws	5 (3-2)	38 (31-7)
Tyler Haws	5 (3-2)	40 (33-7)	Brock Zylstra	5 (3-2)	33 (23-10)
Craig Cusick	5 (3-2)	40 (29-11)	Matt Carlino	5 (3-2)	29 (21-8)
Nate Austin	5 (3-2)	40 (29-11)	Anson Winder	0 (0-0)	15 (12-3)
Anson Winder	2 (1-1)	36 (27-9)	Craig Cusick	0 (0-0)	3 (2-1)
Josh Sharp	5 (3-2)	33 (23-10)	Josh Sharp	5 (3-2)	5 (3-2)
Matt Carlino	5 (3-2)	30 (21-9)	Nate Austin	0 (0-0)	1 (1-0)
Agustin Ambrosino	5 (3-2)	same			
Raul Delgado	4 (3-1)	same			
Cory Calvert	5 (3-2)	same			
Ian Harward	5 (3-2)	same			

STREAKS		
Streak	12-13	Overall
Current won/loss streak	1 win	same
At home	3 wins	6 wins
On the road	_	1 loss
On a neutral floor	2 losses	3 losses
At home vs. Nonconference	3 wins	6 wins
At home vs. WCC	_	3 wins
On the road vs. Nonconference	_	2 wins
On the road vs. WCC	_	1 loss
On a neutral floor vs. Nonconference	2 losses	3 losses
On a neutral floor vs. WCC	_	1 loss
At regular season tournament	2 losses	same
At WCC Tournament	_	1 loss
NCAA Tournament	_	1 loss
At NIT	_	2 losses
Games with a 3-point make	5	515

BYU BASKETBALL

BYU'S RECORD WHEN		
Venue	2012-13	Under Rose
Overall	3-2	188-56
Home	3-0	105-8
Away	0-0	56-30
Neutral	0-2	27-18
Lead at the half/end of game	2012-13	Under Rose
BYU leads at the half	3-1	160-16
Opponent leads at the half	0-1	23-36
Score tied at the half	0-0	5-4
BYU leads w/5 min left	3-0	178-5
Opponent leads w/5 min left	0-2	8-50
Score tied w/5 min left	0-0	2-1
BYU leads w/1 min left	3-0	183-0
Opponent leads w/1 min left	0-2	3-53
Score tied w/1 min left	0-0	2-3
Game goes into overtime	0-0	6-3
BYU scores	2012-13	Under Rose
100-plus points	0-0	9-0
90-99 points	0-0	30-0
80-89 points	3-0	60-6
70-79 points	0-1	69-20
60-69 points	0-1	17-25
60 or less points	0-0	3-5
Opponent scores	2012-13	Under Rose
90 or more points	0-0	3-5
80-89 points	0-1	9-20
70-79 points	0-1	31-26
60-69 points	3-0	85-5
50-59 points	0-0	42-0
50 or less points	0-0	18-0
BYU double figure scorers	2012-13	Under Rose
One player in double figures	0-0	1-4
Two players in double figures	1-0	23-14
Three players in double figures	2-1	70-26
Four players in double figures	0-1	63-11
Five players in double figures	0-0	25-1
Six players in double figures	0-0	6-0
Shooting and rebounding	2012-13	Under Rose
BYU shoots 50% or better	3-0	84-7
Opponent shoots 50% or better	0-2	12-23
BYU outshoots opponent	3-0	154-10
Opponent outshoots BYU	0-2	33-44
Teams shoot equal FG%	0-0	1-2
BYU outrebounds opponent	2-1	142-14
Opponent outrebounds BYU		07.00
BYU, opponent tie in rebounds	0-1	37-39
Wins, losses and rest	0-1 1-0	9-3
0 ' " '		
Coming off a win	1-0	9-3
Coming off a loss	1-0 2012-13	9-3 Under Rose
_	1-0 2012-13 1-1	9-3 Under Rose 141-46
Coming off a loss	1-0 2012-13 1-1 2-1	9-3 Under Rose 141-46 47-10
Coming off a loss Two-plus days between games	1-0 2012-13 1-1 2-1 3-1	9-3 Under Rose 141-46 47-10 165-44
Coming off a loss Two-plus days between games One day between games	1-0 2012-13 1-1 2-1 3-1 0-0	9-3 Under Rose 141-46 47-10 165-44 14-2
Coming off a loss Two-plus days between games One day between games Playing the next day	1-0 2012-13 1-1 2-1 3-1 0-0 0-1	9-3 Under Rose 141-46 47-10 165-44 14-2 9-10
Coming off a loss Two-plus days between games One day between games Playing the next day Days	1-0 2012-13 1-1 2-1 3-1 0-0 0-1 2012-13	9-3 Under Rose 141-46 47-10 165-44 14-2 9-10 Under Rose
Coming off a loss Two-plus days between games One day between games Playing the next day Days Monday	1-0 2012-13 1-1 2-1 3-1 0-0 0-1 2012-13 0-0	9-3 Under Rose 141-46 47-10 165-44 14-2 9-10 Under Rose 2-0
Coming off a loss Two-plus days between games One day between games Playing the next day Days Monday Tuesday	1-0 2012-13 1-1 2-1 3-1 0-0 0-1 2012-13 0-0 1-0	9-3 Under Rose 141-46 47-10 165-44 14-2 9-10 Under Rose 2-0 29-3
Coming off a loss Two-plus days between games One day between games Playing the next day Days Monday Tuesday Wednesday	1-0 2012-13 1-1 2-1 3-1 0-0 0-1 2012-13 0-0 1-0	9-3 Under Rose 141-46 47-10 165-44 14-2 9-10 Under Rose 2-0 29-3 46-10

BYU'S RECORD WHEN	l	
On television	2012-13	Under Rose
All games on TV	3-2	152-51
On BYUtv	3-0	39-4
On ESPN	0-0	0-1
On ESPN2	0-0	2-6
On ESPNU	0-0	5-1
On truTV	0-2	1-2
On CBS	0-0	4-5
Top 25	2012-13	Under Rose
vs. a top 25 opponent	0-1	8-17
as a top 25 team	0-0	57-16
Months	2012-13	Under Rose
November	3-2	36-8
December	0-0	44-11
January	0-0	42-15
February	0-0	42-7
March	0-0	24-15
Margin of victory/defeat	2012-13	Under Rose
1-4 points	0-0	16-12
5-9 points	0-0	35-13
10-15 points	0-1	47-18
16-19 points	3-1	22-11
20-29 points	0-0	42-2
30-39 points	0-0	16-0
40-49 points	0-0	6-0
50+ points	0-0	4-0

DUNKS		
	2012-13	Career
Brandon Davies	4	62
Nate Austin	1	5
Brock Zylstra	_	2
Tyler Haws	1	3
Josh Sharp	2	3
Anson Winder	_	1
BYU	8	
Opponents	5	

FREE THROW STREAKS									
Haws	50	2/13/10 - 11/9/12							
Haws	15	11/9/12 - 11/17/12							
Davies	10	11/21/12 - current							
Zylstra	8	3/13/12 - current							
Cusick	4	11/16/12 - current							
Sharp	4	11/9/12 - current							
Haws	2	11/21/12 - current							
Austin	2	11/21/12 - current							
Harward	2	11/21/12 - current							

LATE GAME FREE THROWS										
Player	5:00-2:00	2:00-0:00								
Brandon Davies	6-8 (.750)	0-0 (.000)								
Matt Carlino	3-4 (.750)	0-0 (.000)								
Tyler Haws	2-3 (.667)	0-0 (.000)								
Craig Cusick	0-0 (.000)	0-2 (.000)								
Anson Winder	0-0 (.000)	1-2 (.500)								
Totals	11-15 (.733)	1-4 (.250)								
Under Rose	444-617 (.720)	566-746 (.759)								





BYU BASKETBALL

2012-13 SCORING BY HALF (BYU-OPPONENT)												
Opponent	1st half	Margin	FG %	2nd half	Margin	FG %	OT	Margin	FG %	Final	Margin	FG %
TENNESSEE STATE	34-28	+6	48.3-38.5	47-38	+9	61.5-31.0	_	_		81-66	+15	54.5-33.8
GEORGIA STATE	44-26	+18	58.1-26.5	36-36	0	44.8-45.2	_	_		80-62	+18	51.7-35.4
vs. Florida State	35-44	-9	36.1-60.0	35-44	-9	30.8-56.0	_	_		70-88	-18	33.3-58.0
vs. Notre Dame	32-31	+1	42.3-35.5	36-47	-11	40.6-63.6	_	_		68-78	-10	38.1-52.1
UTSA	48-28	+20	55.9-39.3	33-34	-1	46.2-39.4	_	_	_	81-62	+19	51.7-39.3
CS NORTHRIDGE												
vs. Montana												
at Iowa State												
UTAH STATE												
UTAH												
at Weber State												
EASTERN NM												
at Baylor												
NORTHERN ARIZONA												
vs. Virginia Tech												
LMU												
at San Francisco												
PEPPERDINE												
at Santa Clara												
SAINT MARY'S												
SAN DIEGO												
at Gonzaga												
at Portland												
at Pepperdine												
SANTA CLARA												
at San Diego												
SAN FRANCISCO												
PORTLAND												
at Saint Mary's												
GONZAGA												
at LMU												
Season Totals	38.6-31.4	+7.2	46.6-40.3	37.4-39.8	-2.4	43.4-44.4	_	_	_	76.0-71.2	+4.8	45.0-42.5

2012-13 OFFENSIVE TRENDS (BYU-OPPONENT)												
Opponent		Paint	Pts C		2nd Cha			eak Pts		h Pts	Big Run	Big Lead
TENNESSEE STATE	40-18	+22	17-17	0	2-11	-9	18-2	+16	16-13	+3	9-0/7-0	19/5
GEORGIA STATE	42-24	+18	20-15	+5	7-8	-1	14-4	+10	7-6	+1	16-0/9-0	29/-
vs. Florida State	25-34	-9	15-20	-5	15-6	+9	15-4	+11	18-37	-19	12-0/13-0	-/27
vs. Notre Dame	28-30	-2	13-8	+5	19-4	+15	4-4	0	16-10	+6	7-0/12-0	7/10
UTSA	34-22	+12	15-9	+6	11-5	+6	12-2	+10	24-6	+18	8-0/7-0	23/2
CS NORTHRIDGE												
vs. Montana												
at Iowa State												
UTAH STATE												
UTAH												
at Weber State												
EASTERN NM												
at Baylor												
NORTHERN ARIZONA												
vs. Virginia Tech												
LMU												
at San Francisco												
PEPPERDINE												
at Santa Clara												
SAINT MARY'S												
SAN DIEGO												
at Gonzaga												
at Portland												
at Pepperdine												
SANTA CLARA												
at San Diego												
SAN FRANCISCO												
PORTLAND												
at Saint Mary's												
GONZAGA												
at LMU												
Season Totals	169-128	+41	80-69	+11	54-34	+20	63-16	+47	81-72	+9		
Times Led, Record (W/L/T)	3-0/0	-2/0-0	2-1/0-	-1/1-0	1-2/2-	-0/0-0	3-1/0-	-0/0-1	3-1/0-1/0-0			
Under Rose (W/L/T)	121-18/5	7-36/10-2	145-20/3	6-34/7-2	117-19/60	0-34/11-3	133-27/37	'-18/18-11	108-27/7	74-28/6-1		



2012-13 WCC Standings (as of 11/22/12)

	Overall	Pct	WCC	Pct
No. 16 Gonzaga	4-0	1.000	0-0	.000
Saint Mary's	4-0	1.000	0-0	.000
Santa Clara	4-0	1.000	0-0	.000
San Francisco	2-1	.667	0-0	.000
BYU	3-2	.600	0-0	.000
Loyola Marymount	2-2	.500	0-0	.000
Pepperdine	2-2	.500	0-0	.000
Portland	2-2	.500	0-0	.000
San Diego	3-3	.500	0-0	.000

WCC Players of the Week

Nov. 12 Kevin Foster, Santa Clara Nov. 19 Johnny Dee, San Diego

2012-13 WCC Preseason Poll Team (First Place Votes)

rea	ini (First Place Votes)	Pomis
1. (Gonzaga (7)	63
2.	BYU (1)	55
3.	Saint Mary's (1)	52
4. I	Loyola Marymount	37
5.	San Diego	36
6.	Santa Clara	35
7. 3	San Francisco	19
8. 1	Portland	15

2012-13 Preseason All-WCC Team

Player	School	Yr.	Pos.
Gary Bell, Jr.	Gonzaga	So.	G
Brandon Davies	BYU	Sr.	F
Johnny Dee	San Diego	So.	G
Matthew Dellavedova	Saint Mary's	Sr.	G
Sam Dower	Gonzaga	Jr.	С
Kevin Foster	Santa Clara	Sr.	G
Elias Harris	Gonzaga	Sr.	F
Stephen Holt	Saint Mary's	Jr.	G
Anthony Ireland	Loyola Marymount	Jr.	G
Kevin Pangos	Gonzaga	So.	G

TEAM		
WCC Stats (11/22/12)	All	Conf
Scoring Offense	5th	
Scoring Defense	9th	_
Scoring Margin	6th	_
FT Percentage	1st	_
FG Percentage	6th	—
FG Percentage Defense	7th	_
3FG Percentage	8th	_
3FG Percentage Defense	4th	_
3-Point FG Made/Game	7th	_
Rebounding Offense	2nd	_
Rebounding Defense	7th	_
Rebounding Margin	3rd	_
Blocked Shots	3rd	_
Assists	1st	_
Steals	5th	_
Turnover Margin	5th	_
Assist/Turnover Ratio	3rd	_
Offensive Rebounds	4th	_
Defensive Rebounds	2nd	_
Defensive Reb Pct	2nd	_
Offensive Reb Pct	9th	_
NCAA Stats (Final)*	Rank	Actual
Won-Lost Percentage	37	74.3
Scoring Offense	13	77.9
Scoring Defense	182	67.4
Scoring Margin	19	10.5
Field-Goal Percentage	47	46.5
Field-Goal Pct Defense	88	41.4
3-Point Field Goals/Game	112	6.7
3-Point Field-Goal Pct	160	34.3
3-Point FG Defense	46	31.2
Free-Throw Percentage	138	70.0
Rebound Margin	56	3.8
Assists Per Game	6	17.1
Assist Turnover Ratio	18	1.27
Blocked Shots Per Game	56	4.4
Steals Per Game	16	8.5
Turnovers Per Game	176	13.5
rumovers Per Game		
Turnover Margin	46	2.3
	46 184	18.2

WCC (11/22/12)	Top BYU player - All	Top BYU player - Conf
Scoring	Tyler Haws - 2nd	_
Rebounding	Brandon Davies - 5th	_
FG Percentage	Brandon Davies - 4th	_
Assists	Matt Carlino - T6th	_
FT Percentage	Tyler Haws - T2nd	_
Steals	Carlino, Haws - T13th	_
3FG Percentage	Brock Zylstra - 9th	_
3FG Made/Game	Brock Zylstra - 9th	_
Blocked Shots	Brandon Davies - 3rd	_
Assist/TO Ratio	Matt Carlino - 5th	_
Offensive Rebounds	Josh Sharp - 6th	_
Defensive Rebounds	Brandon Davies - 4th	_
Minutes Played	Tyler Haws - 3rd	_
NCAA Stats (Final)*	BYU Player - Rank	Actual
Points Per Game	Noah Hartsock - 86	16.8
	Brandon Davies - 175	15.2
Field Goal Percentage	Noah Hartsock - 20	56.5
	Brandon Davies - 56	51.6
Free Throw Percentage	Noah Hartsock - 59	84.2
Rebounds Per Game	Brandon Davies - 112	7.7
Blocked Shots Per Game	Noah Hartsock - 86	1.6
	Brandon Davies - 147	1.3
Steals	Brandon Davies - 207	1.5

3	BYU BASKETBALL ROSTER AND CAREER HIGHS									
No	. Name	Pos.	Ht.	Wt.	Yr.	Hometown (Previous School)	Pronunciations			
0	Brandon Davies	F	6-9	235	Sr.	Provo, Utah (Provo HS)	- AGUSTIN AMBROSINO	ANSON WINDER		
1	Raul Delgado	G	6-2	195	Jr.	Chihuahua, Mexico (Western Neb. CC)	- AH-go-steen ahm-bro-	ANSON WINDER AN-sun WINE-der		
2	Craig Cusick	G	6-2	185	Sr.	Orem, Utah (Utah)	SEE-no	711 Gail VIII1E Goi		
3	Tyler Haws	G	6-5	200	So.	Alpine, Utah (Lone Peak HS)	_	BROCK ZYLSTRA		
5	Agustin Ambrosino	F	6-8	225	Jr.	Cordoba, Argentina (Salt Lake CC)	MATT CARLINO	ZIL-stra		
10	Matt Carlino	G	6-2	175	So.	Scottsdale, Ariz. (Bloomington South HS)	car-LEE-no			
12	Josh Sharp	F	6-7	185	So.	Highland, Utah (Utah)	- RAUL DELGADO	TERRY NASHIF		
13	Brock Zylstra	G	6-6	210	Sr.	La Verne, Calif. (Bonita HS)	rah-OOL del-GAH-doh	NASH-if		
20	Anson Winder	G	6-3	195	So.	Las Vegas, Nev. (Bishop Gorman HS)	_			
23	Cory Calvert	G	6-3	185	Fr.	Parker, Colo. (Chaparral HS)	IAN HARWARD	ROBERT RAMOS		
30	Cooper Ainge	G	6-0	175	Fr.	Wellesley, Mass. (Wellesley HS)	- HAR-word	RAY-mus		
33	Nate Austin	F	6-10	230	So.	Alpine, Utah (Lone Peak HS	_			
42	lan Harward	С	6-11	215	Fr.	Orem, Utah (Orem HS)	-			
Lla	Lland Coach, Dava Daga Oth year / Lauston 1000)									

Head Coach: Dave Rose, 8th year (Houston, 1983)

Assistant Coaches: Terry Nashif (BYU, 2005); Tim LaComb (Utah, 2006); Mark Pope (Kentucky, 1996)

Director of Basketball Operations: Mike Hall (BYU, 2005)

Coordinator of Player Development: Garrett Faucette (BYU, 2008)

Team Trainer: Robert Ramos (BYU, 1995)

2012	2012-13 SEASON AND CAREER HIGHS								
#	Player		Points	Rebounds	Assists				
0	Brandon Davies	Season: Career:	28 vs. GSU 29 at Pepperdine (11-12)	10 vs. UTSA 22 vs. San Diego (11-12)	3 vs. TSU, vs. GSU, vs. UND, vs. UTSA 6 at Air Force (10-11), vs. USF (11-12)				
1	Raul Delgado	Season: Career:	2 vs. UTSA same	4 vs GSU same	1 vs. GSU, vs. FSU, vs. UTSA same				
2	Craig Cusick	Season: Career:	10 vs. FSU 12 at Portland, vs. Marquette (11-12)	8 vs. UTSA same	4 vs. TSU, vs. UTSA 8 vs. Weber State (11-12), vs. Iona (11-12)				
3	Tyler Haws	Season: Career:	23 vs. FSU 24 vs. Wyoming (09-10)	9 vs. FSU 11, twice, last at UTEP (09-10)	5 vs. GSU, vs. FSU 6 vs Idaho State (09-10)				
5	Agustin Ambrosino	Season: Career:	6 vs. UTSA same	3 vs. UTSA same	2 vs. UTSA same				
10	Matt Carlino	Season: Career:	11 vs. GSU 30 at San Francisco (11-12)	5 vs. TSU 7 vs. Buffalo (11-12), at USD (11-12)	10 vs. TSU 11 vs. Buffalo (11-12)				
12	Josh Sharp	Season: Career:	8 vs. UTSA same	10 vs. Notre Dame same	1 vs. TSU, Notre Dame 3 vs. Longwood (11-12)				
13	Brock Zylstra	Season: Career:	11 vs. TSU 26 vs. Buffalo (11-12)	5 vs. UTSA 9 vs. Portland (11-12)	4 vs. FSU 5 vs. UC Santa Barbara (11-12)				
20	Anson Winder	Season: Career:	1 vs. UTSA 20 vs. Buffalo (11-12)	- 6 at San Francisco (11-12)	_ 9 vs. Northern Arizona (11-12)				
23	Cory Calvert	Season: Career:	4 vs. FSU same	1 vs. TSU, vs. UTSA same	2 vs. FSU same				
33	Nate Austin	Season: Career:	4 vs. TSU, GSU, vs. FSU, vs. UND 15 vs. Weber State (11-12)	8 vs. FSU 10 at Gonzaga (11-12)	2 vs. GSU 3 vs. San Diego (11-12)				
42	lan Harward	Season: Career:	7 vs. Notre Dame same	3 vs. UTSA same	- same				

GEOGRAPHIC BREAKDOWN	
Argentina	Agustin Ambrosino
Mexico	Raul Delgado
Arizona	Matt Carlino
California	Brock Zylstra
Colorado	Cory Calvert
Massachusetts	Cooper Ainge
Nevada	Anson Winder
Utah	Nate Austin, Brandon Davies, Craig Cusick, Ian Harward, Tyler Haws, Josh Sharp

C	LASS BREAKD	OWN						
	Seniors	Juniors	Sophomores	Freshmen				
	Craig Cusick	Agustin Ambrosino	Nate Austin	Cooper Ainge*				
	Brandon Davies	Raul Delgado	Matt Carlino	Cory Calvert				
	Brock Zylstra		Tyler Haws	lan Harward				
			Josh Sharp					
			Anson Winder					
	*Redshirting in 2012-13							

BYU BASKETBALL DAVE ROSE

CAREER HIGHLIGHTS

- 188-56 overall record (second all-time at BYU in wins) for a BYU record .770 winning percentage
- · With 185 victories through first seven seasons is fourth all-time for best career starts by wins in NCAA history
- With 159 victories through first six seasons is tied for third all-time for best career starts by wins in NCAA history
- Fourth among active coaches in career winning percentage, behind Roy Williams, Mark Few and John Calipari and ahead of Thad Matta and Mike Krzyzewski
- Four Mountain West Conference regular season titles, a BYU and MWC record
- Three-time MWC Coach of the Year (2006, 2007, 2011)
- Two-time USBWA District VIII Coach of the Year (2006, 2011)
- · Naismith Coach of the Year Finalist in 2011
- Finalist for the Clair Bee Award in 2010
- · Honorable Mention for National Coach of the Year by Scout.com (2006)
- · Six-consecutive trips to the NCAA Tournament, a BYU record
- · Six-consecutive 25-win seasons, a BYU record
- BYU basketball has 11 25-win seasons in its 110-year history and Rose has been the head coach of six
 of those teams
- · Holds top two spots for wins in a season in BYU history with 32 in 2010-11 and 30 in 2009-10
- · Only BYU coach to win at least 20 games in each of his first seven seasons
- Took BYU to the Sweet 16 in 2011 for the first time since 1981
- Coached Jimmer Fredette, the 2011 Consensus National Player of the Year (received the Wooden Award, Naismith Trophy, Oscar Robertson Trophy and other national awards)

COACHING EXPERIENCE

- BYU Head Coach (2005-present)
- BYU Associate Head Coach (2000-2005)
- BYU Assistant Coach (1997-2000)
- Dixie State Head Coach (1990-1997)
- Dixie State Assistant Coach (1987-1990)
- · Assistant coach at Pine View High School (1986-87)
- · Head coach at Millard High School (1983-86)

SERVICE

- A member of the National Coaches vs. Cancer Council that includes Mike Krzyzewski (Duke), Roy Williams (North Carolina), Jim Boeheim (Syracuse) and Mike Brey (Notre Dame)
- · Assisting with the Hope Lodge, a facility to be constructed in Salt Lake City to house families of cancer patients
- NABC Game Pillar Award for Service in 2008
- 63rd recipient of the Dale Rex Memorial Award
- Honorary Chair of the Children with Cancer Christmas Foundation
- Was the first coach in the state of Utah to participate in the American Cancer Society's nationwide Coaches vs. Cancer campaign
- Lobbied before Congress for more funding for cancer research in September 2010

EDUCATION

• Houston (1983, B.A.)

PLAYING CAREER

- · Played baseball and basketball at Dixie State College
- Played for Houston from 1980-83 (played in 1980-81 and 82-83, redshirted in 1981-82)
- Co-Captain on the famous "Phi-Slamma Jamma" team that featured Hakeem (the Akeem) Olajuwon and Clyde Drexler
- Helped Houston achieve a No. 1 ranking and reach the national championship game in 1983

MISSION

• Manchester England (1977-79)

PERSONAL/FAMILY

- Wife: Cheryl
- · Children: Daughter Chanell and husband Brock Reichner, son Garrett and wife Brooke, daughter Taylor
- · Dave and Cheryl Rose have seven grandchildren

ROSE ³	ROSE'S BYU COACHING LEDGER											
Season	Overall	Pct.	Home	Pct.	Away	Pct.	Neutral	Pct.	Conf.	Pct.	Tourney	NCAA/NIT
05-06	20-9	.690	14-1	.933	5-7	.417	1-2	.500	12-4	.750	0-1	0-1 NIT
06-07	25-9	.735	17-0	1.000	6-7	.462	2-2	.500	13-3	.813	2-1	0-1 NCAA
07-08	27-8	.771	16-0	1.000	9-3	.615	3-3	.500	14-2	.875	2-1	0-1 NCAA
08-09	25-8	.758	14-2	.875	8-5	.750	2-3	.400	12-4	.750	1-1	0-1 NCAA
09-10	30-6	.833	15-1	.938	10-4	.714	5-1	.833	13-3	.813	1-1	1-1 NCAA
10-11	32-5	.865	13-1	.929	10-1	.909	9-3	.750	14-2	.875	2-1	2-1 NCAA
11-12	26-9	.743	13-3	.813	8-3	.727	5-3	.625	12-4	.750	1-1	1-1 NCAA
12-13	3-2	.600	3-0	1.000	0-0	.000	0-2	.000	0-0	.000	0-0	
Totals	188-56	.770	105-8	.929	56-30	.651	27-18	.600	90-22	.804	9-7	4-7



Scan to view Rose's profile on BYUcougars.com



TOP CAREER START BASED ON CURRENT NUMBER OF YEARS (THROUGH 2011-12) Coach, School Yrs. W L P Steve Prohm, Murray State 1 31 2 .9 Andy Toole Robert Morris 2 44 25 6

Coach, School	Yrs.	VV	L	PCT.
Steve Prohm, Murray State	1	31	2	.939
Andy Toole, Robert Morris	2	44	25	.638
Shaka Smart, VCU	3	84	28	.750
John Groce, Illinois	4	85	56	.603
Brad Stevens, Butler	5	139	40	.777
Anthony Grant, Alabama	6	139	64	.685
Dave Rose, BYU	7	185	54	.774
Sean Miller, Arizona	8	189	82	.697
Jamie Dixon, Pittsburgh	9	238	77	.756
Mike Anderson, Arkansas	10	218	112	.661
Randy Bennett, Saint Mary's	11	235	118	.666
Thad Matta, Ohio State	12	323	96	.771
Mark Few, Gonzaga	13	342	90	.792
Bruce Weber, Kansas State	14	313	155	.669
Mark Gottfried, NC State	15	303	167	.645

BEST CAREER STARTS BY WINS, 7 SEASONS								
Coach, School	Date	W	L	Pct.				
Mark Few, Gonzaga	2000-06	188	41	.821				
Jamie Dixon, Pittsburgh	2004-10	188	54	.777				
Everett Case, NC State	1947-53	187	45	.806				
Dave Rose, BYU	2006-12	185	54	.774				
Roy Williams, Kansas	1989-95	184	51	.783				
Thad Matta, Butler, Xavier, OSU	2001-07	183	53	.775				
Larry Brown, UCLA & Kansas	1980-81, 84-88	172	60	.741				

RO	SE'S MIL	ESTONE VICTO	ORIES	
Win	Date	Opponent	Score	Record
25	12/06/06	San Jose State	81-69	25-11 (.694)
50	11/23/07	vs. No. 6 Louisville	78-76	50-18 (.735)
75	11/20/08	North Florida	74-41	75-26 (.743)
100	11/20/09	at Hawaii	83-65	100-34 (.746)
125	03/06/10	at TCU	107-77	125-38 (.767)
150	02/09/11	at Air Force	90-52	150-42 (.781)
175	01/16/12	at San Diego	82-63	175-49 (.781)

BRANDON DAVIES BRANDON DAVIES

0 - BRANDON DAVIES

6-9 • 235 • SENIOR • FORWARD • PROVO, UTAH (PROVO HS)

BYUcougars.com

回談然孫回

2012-13 SEASON - PPG: 19.4 RPG: 7.2 APG: 2.6 SPG: 0.8 BPG: 2.0 FG%: .586 3FG%: 1.000 FT%: .757

Last Time Out

· Posted his first double-double of the season with 22 points, 10 rebounds, 3 assists and 1 block vs. UTSA

In 2012-13

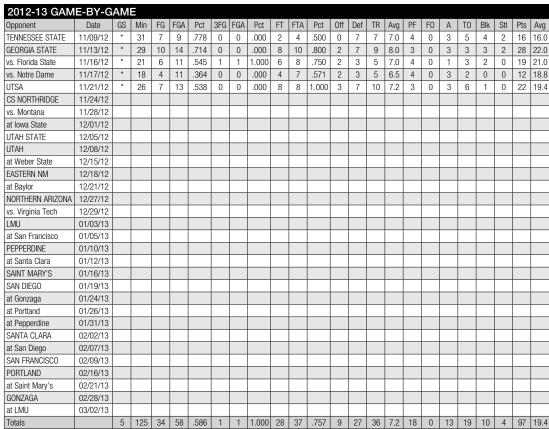
- Posted his first double-double of the season with 22 points, 10 rebounds, 3 assists and 1 block vs. UTSA
- Totaled 19 points, 5 rebounds, 1 assist and 2 blocks vs. Florida State and hit first 3-pointer of the season
- Scored 22 points on 10 of 14 shooting from the field and 8 of 10 from the free throw line and added 9 boards, 3
 assists, 3 blocks and 2 steals vs. Georgia State
- · Posted 16 points on 7 of 9 shooting and added 7 boards, 3 assists, a career-best 4 blocks and 2 steals vs. TSU
- Named to the Wooden Award Preseason Top 50 list, the Lute Olson Preseason All-America team and the preseason All-WCC Team

In 2011-12

- Named to the All-West Coast Conference Team and NABC All-District 9 Second Team
- WCC Player of the Week Jan. 2 and Feb. 6

Other

- Mother is Linda Kathleen Davies and has one brother and one sister
- Played for Craig Drury at Provo High School where he helped lead the Bulldogs to state titles as a sophomore and junior and a second-place finish as a senior



2012-13 SEASON HIGHS 28, Georgia State - 11/13/12 12, Georgia State - 11/13/12 1st H 2nd H 16, Georgia State - 11/13/12 REB 10, UTSA - 11/21/12 AST 3, four times, last vs. UTSA - 11/21/12 STL 2, TSU - 11/9/12, GSU - 11/13/12 BI K 4, Tennessee State - 11/9/12 10, Georgia State - 11/13/12 FGM **FGA** 14, Georgia State - 11/13/12 1, vs. Florida State - 11/16/12 3PM

1, vs. Florida State - 11/16/12

10, Georgia State - 11/13/12

8, GSU - 11/13/12, UTSA - 11/21/12

3PA

FTM

FTA

CAR	EER HIGHS
PTS	29, at Pepperdine – 1/21/12
REB	22, San Diego – 12/31/11
AST	6, 2 times, last vs. USF - 1/7/12
STL	8, at Portland – 2/4/12
BLK	4, Tennessee State – 11/9/12
FGM	11, at Saint Mary's 12/29/11
FGA	18, 3 times, last at Gonzaga - 2/23/12
3PM	1, twice, last vs. FSU - 11/16/12
3PA	1, 5 times, last vs. FSU - 11/16/12
FTM	15, at Pepperdine – 1/21/12
FTA	18, at Pepperdine – 1/21/12

MISCELLANE	OUS	
	12-13	Career
Double-Figure PTS	5 (3-2)	60 (48-12)
20-plus Pts	2 (2-0)	13 (11-2)
Double-Figure REB	1 (1-0)	14 (11-3)
Double-Doubles	1 (1-0)	14 (11-3)
3-plus STL	0 (0-0)	7 (4-3)
3-plus BLK	2 (2-0)	6 (6-0)
3-plus 3-point FG	0 (0-0)	0 (0-0)
Scoring Leader	2 (2-0)	14 (9-5)
Rebound Leader	3 (3-0)	33 (25-8)
Assist Leader	0 (0-0)	5 (5-0)

CAREE	CAREER STATISTICS (ALL GAMES)																								
Year	GP	GS	Min	Avg	FG	FGA	Pct	3FG	FGA	Pct	FT	FTA	Pct	Off	Def	TR	Avg	PF	FO	Α	TO	Blk	Stl	Pts	Avg
2009-10	35	1	474	13.5	69	128	.539	0	1	.000	50	88	.568	30	74	104	3.0	91	1	9	47	14	13	188	5.4
2010-11	29	26	721	24.9	115	219	.525	0	0	.000	93	138	.674	63	117	180	6.2	90	4	43	44	27	20	323	11.1
2011-12	35	35	1002	28.6	196	380	.516	1	3	.333	139	210	.662	79	190	269	7.7	114	4	73	100	47	51	532	15.2
2012-13	5	5	125	25.0	34	58	.586	1	1	1.000	28	37	.757	9	27	36	7.2	18	0	13	19	10	4	97	19.4
TOTAL	104	67	2322	22.3	414	785	.527	2	5	.400	310	473	.655	181	408	589	5.7	313	9	138	210	98	88	1140	11.0

CAREE	R STA	TIST	CS (C	ONF	EREN	ICE G	AME:	S)																	
Year	GP	GS	Min	Avg	FG	FGA	Pct	3FG	FGA	Pct	FT	FTA	Pct	Off	Def	TR	Avg	PF	FO	Α	ТО	Blk	Stl	Pts	Avg
2009-10	15	0	187	12.5	29	63	.460	0	1	.000	22	41	.537	13	35	48	3.2	35	0	3	21	5	6	80	5.3
2010-11	14	14	395	28.2	54	111	.486	0	0	.000	51	74	.689	30	72	102	7.3	46	2	29	25	16	13	159	11.4
2011-12	16	16	491	30.7	103	191	.539	0	0	.000	82	121	.678	37	92	129	8.1	54	2	35	55	25	29	288	18.0
TOTAL	45	30	1073	23.8	186	365	.510	0	1	.000	155	236	.657	80	199	279	6.2	135	4	67	101	46	48	527	11.7

BYU BASKETBALL RAUL DELGADO



2012-13 SEASON HIGHS

2, UTSA – 11/21/12 2, UTSA – 11/21/12

1, UTSA - 11/21/12

3, UTSA - 11/21/12

MISCELLANEOUS

Double-Figure PTS

Double-Figure REB

Double-Doubles

3-plus 3-point FG

Scoring Leader

Rebound Leader

Assist Leader

20-plus Pts

3-plus STL

3-plus BLK

4, Georgia State - 11/13/12

1, Tennessee State - 11/9/12

1, Georgia State - 11/13/12

12-13

0 (0-0)

0(0-0)

0(0-0)

0(0-0)

0(0-0)

0(0-0)

0 (0-0)

0(0-0)

0(0-0)

0(0-0)

Career

0 (0-0)

0(0-0)

0(0-0)

0(0-0)

0(0-0)

0(0-0)

0 (0-0)

0 (0-0)

0 (0-0)

0(0-0)

1, three times, last UTSA - 11/21/12

1st H 2nd H

REB

AST

STL

BI K

FGM

FGA

3PM

3PA

FTM

FTA

1 - RAUL DELGADO

6-2 • 195 • JUNIOR • GUARD • CHIHUAHUA, MEXICO (WESTERN NEBRASKA CC)

2012-13 SEASON - PPG: 0.5 RPG: 1.0 APG: 0.8 SPG: 0.3 BPG: 0.0 FG%: .167 3FG%: .000 FT%: .000

Last Time Out

· Scored first career points as a Cougar with 2 vs. UTSA

In 2012-13

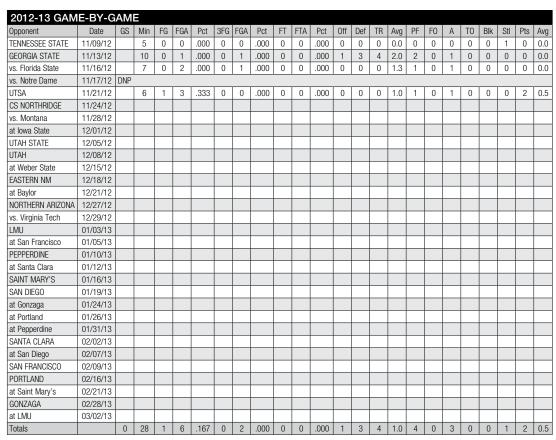
- · Scored first career points as a Cougar with 2 vs. UTSA
- Had 1 assist vs. Florida State
- Totaled 4 rebounds and 1 assist in 10 minutes vs. Georgia State
- Posted 1 steal vs. Tennessee State in first career action at BYU

Before BYU

- · Played two seasons at Western Nebraska Community College for Russell Beck and was a team captain
- As a sophomore in 2011-12 led WNCC to a 26-7 record, averaged 18.3 points, 3.2 rebounds and 1.8 steals per game while shooting .485 from the field, .433 from three and .768 from the free throw line
- · Hit 93 3-pointers on the season and posted season highs of 45 points, 12 threes, 7 assists and 6 steals

Other

- Parents are Luis Raul Delgado Torres and Maria de Los Angeles Cruz Muños and has one sister
- · Lived with his adoptive family, David and Cheri Erekson and their five children, when he came to the United States



CAREE	R STA	TIST	ICS (A	LL G	AMES	S)																			
Year	GP	GS	Min	Avg	FG	FGA	Pct	3FG	FGA	Pct	FT	FTA	Pct	Off	Def	TR	Avg	PF	FO	Α	TO	Blk	Stl	Pts	Avg
2012-13	4	0	28	7.0	1	6	.167	0	2	.000	0	0	.000	1	3	4	1.0	4	0	3	0	0	1	2	0.5
TOTAL	4	0	28	7.0	1	6	.167	0	2	.000	0	0	.000	1	3	4	1.0	4	0	3	0	0	1	2	0.5

CAREE	R STA	TIST	ics (c	CONF	EREN	ICE G	AME	S)																	
Year	GP	GS	Min	Avg	FG	FGA	Pct	3FG	FGA	Pct	FT	FTA	Pct	Off	Def	TR	Avg	PF	FO	Α	ТО	Blk	Stl	Pts	Avg
2012-13	0	0	0	0.0	0	0	.000	0	0	.000	0	0	.000	0	0	0	0.0	0	0	0	0	0	0	0	0.0
TOTAL	0	0	0	0.0	0	0	.000	0	0	.000	0	0	.000	0	0	0	0.0	0	0	0	0	0	0	0	0.0



Scan for Delgado's bio on

BYU BASKETBALL CRAIG CUSICK

2 - CRAIG CUSICK

6-2 • 185 • SENIOR • GUARD • OREM, UTAH (UTAH)

2012-13 SEASON - PPG: 6.2 RPG: 3.2 APG: 3.0 SPG: 0.8 BPG: 0.0 FG%: .385 3FG%: .400 FT%: .556

Last Time Out

• Posted 7 points on 3 of 3 shooting, a career-high 8 rebounds, 4 assists and 1 steal vs. UTSA

n 2012-13

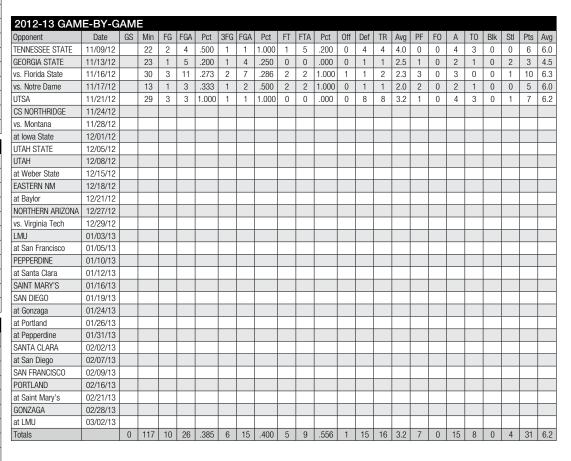
- Posted 7 points on 3 of 3 shooting, a career-high 8 rebounds, 4 assists and 1 steal vs. UTSA
- · Had 5 points, 2 assists and 1 rebound vs. Notre Dame
- · Scored 10 points and added 2 rebounds and 3 assists vs. Florida State
- Scored 6 points and added 4 rebounds and 4 assists against Tennessee State

In 2011-12

- · Named Academic All-WCC and received Silver Honors on the WCC Commissioner's Honor Roll
- · Named to the NABC Honors Court
- · Received the Sixth Man Award at the team banquet
- Posted season highs of 12 points, 4 rebounds, 8 assists and 4 steals

Other

- · Parents are Randy and Debbie Cusick
- Wife's name is Sadie





PIS	10, vs. Florida State – 11/16/12
1st H	3, Georgia State - 11/13/12
2nd H	10, vs. Florida State – 11/16/12
REB	8, vs. UTSA - 11/21/12
AST	4, TSU - 11/9/12, UTSA - 11/21/12
STL	2, Georgia State - 11/13/12
BLK	_
FGM	3, twice, last UTSA - 11/21/12
FGA	11, vs. Florida State – 11/16/12
3PM	2, vs. Florida State – 11/16/12
3PA	7, vs. Florida State – 11/16/12
FTM	2, twice, last vs. UND 11/17/12
FTA	5, Tennessee State - 11/9/12

CAREER HIGHS

PTS	12, at Portland – 2/4/12
REB	8, vs. UTSA - 11/21/12
AST	8, 2 times, last vs. lona – 3/13/12
STL	4, at Portland - 2/4/12
BLK	_
FGM	4, at Portland – 2/4/12
FGA	11, vs. Florida State – 11/16/12
3PM	3, twice, last vs. Marquette - 3/15/12
3PA	7, vs. Florida State – 11/16/12
FTM	4, twice, last at Pepperdine - 1/21/12
FTA	6, at Pepperdine - 1/21/12

MISCELLANE	OUS	
	12-13	Career
Double-Figure PTS	1 (0-1)	4 (2-2)
20-plus Pts	0 (0-0)	0 (0-0)
Double-Figure REB	0 (0-0)	0 (0-0)
Double-Doubles	0 (0-0)	0 (0-0)
3-plus STL	0 (0-0)	1 (1-0)
3-plus BLK	0 (0-0)	0 (0-0)
3-plus 3-point FG	0 (0-0)	2 (1-1)
Scoring Leader	0 (0-0)	0 (0-0)
Rebound Leader	0 (0-0)	0 (0-0)
Assist Leader	1 (1-0)	7 (4-3)

CAREE	CAREER STATISTICS (ALL GAMES)																								
Year	GP	GS	Min	Avg	FG	FGA	Pct	3FG	FGA	Pct	FT	FTA	Pct	Off	Def	TR	Avg	PF	FO	Α	ТО	Blk	Stl	Pts	Avg
2011-12	35	3	588	16.8	33	89	.371	22	58	.379	22	34	.647	5	47	52	1.5	39	0	74	25	0	29	110	3.1
2012-13	5	0	117	23.4	10	26	.385	6	15	.400	5	9	.556	1	15	16	3.2	7	0	15	8	0	4	31	6.2
TOTAL	40	3	705	17.6	43	115	.374	28	73	.384	27	43	.628	6	62	68	1.7	46	0	89	33	0	33	141	3.5

CAREE	R STA	TIST	CS (C	ONF	EREN	ICE G	AME:	S)																	
Year	GP	GS	Min	Avg	FG	FGA	Pct	3FG	FGA	Pct	FT	FTA	Pct	Off	Def	TR	Avg	PF	FO	Α	TO	Blk	Stl	Pts	Avg
2011-12	16	0	286	17.9	18	49	.367	14	30	.467	10	16	.625	4	21	25	1.6	17	0	29	12	0	17	60	3.8
TOTAL	16	0	286	17.9	18	49	.367	14	30	.467	10	16	.625	4	21	25	1.6	17	0	29	12	0	17	60	3.8



BYU BASKETBALL TYLER HAWS

3 - TYLER HAWS

6-5 • 200 • SOPHOMORE • GUARD • ALPINE, UTAH (LONE PEAK HS)

2012-13 SEASON - PPG: 21.6 RPG: 6.8 APG: 3.6 SPG: 1.4 BPG: 0.2 FG%: .494 3FG%: .389 FT%: .905

Last Time Out

• Scored 20 points and added 6 rebounds and 3 assists vs. UTSA

In 2012-13

- Name to the Acura Coaches vs. Cancer Classic All-Tournament Team
- Totaled team highs of 21 points and 4 assists against Notre Dame and added 8 rebounds and 2 steals
- Posted a near double-double with 23 points, 9 rebounds, 5 steals, 1 block and 3 steals vs. Florida State
- Filled the stat sheet with 22 points, 7 rebounds, 5 assists and 2 steals vs. Georgia State and shot 8 of 12 from the field and 4 of 6 from downtown

In 2009-10

- Named to All-MWC Third Team, Academic All-MWC and HoopTV Las Vegas Classic All-Tournament Team
- Named Male Rookie of the Year at the Y Awards and was named team's Most Inspirational Player at the team banquet
- Averaged 11.3 points and 4.2 rebounds and shot .498 from the field, .368 from three and .917 from the free throw line
- Posted season highs of 24 points, 11 rebounds, 6 assists, 4 steals and 2 blocks

Other

- Named 5A state MVP as a junior and senior by the Salt Lake Tribune and as a sophomore by the Deseret News
- Led Lone Peak to state titles as a sophomore and junior and a second-place finish as a senior

2012-13 GAM																								
Opponent	Date	GS	Min	FG	FGA	Pct	3FG	FGA	Pct	FT	FTA	Pct	Off	Def	TR	Avg	PF	F0	Α	TO	Blk	Stl	Pts	Avg
TENNESSEE STATE	11/09/12	*	30	7	15	.467	0	2	.000	8	9	.889	0	4	4	4.0	1	0	1	1	0	0	22	22.0
GEORGIA STATE	11/13/12	*	32	8	12	.667	4	6	.667	2	2	1.000	1	6	7	5.5	0	0	5	4	0	2	22	22.0
vs. Florida State	11/16/12	*	35	10	20	.500	1	4	.250	2	2	1.000	6	3	9	6.7	3	0	5	3	1	3	23	22.3
vs. Notre Dame	11/17/12	*	40	8	20	.400	0	2	.000	5	6	.833	2	6	8	7.0	2	0	4	2	0	2	21	22.0
UTSA	11/21/12	*	35	8	16	.500	2	4	.500	2	2	1.000	2	4	6	6.8	1	0	3	3	0	0	20	21.6
CS NORTHRIDGE	11/24/12																							
vs. Montana	11/28/12																							
at Iowa State	12/01/12																							
UTAH STATE	12/05/12																							
UTAH	12/08/12																							
at Weber State	12/15/12																							
EASTERN NM	12/18/12																							
at Baylor	12/21/12																							
NORTHERN ARIZONA	12/27/12																							
vs. Virginia Tech	12/29/12																							
LMU	01/03/13																							
at San Francisco	01/05/13																							
PEPPERDINE	01/10/13																							
at Santa Clara	01/12/13																							
SAINT MARY'S	01/16/13																							
SAN DIEGO	01/19/13																							
at Gonzaga	01/24/13																							
at Portland	01/26/13																							
at Pepperdine	01/31/13																							
SANTA CLARA	02/02/13																							
at San Diego	02/07/13																							
SAN FRANCISCO	02/09/13																							
PORTLAND	02/16/13																							
at Saint Mary's	02/21/13																							
GONZAGA	02/28/13																							
at LMU	03/02/13																							
Totals		5	172	41	83	.494	7	18	.389	19	21	.905	11	23	34	6.8	7	0	18	13	1	7	108	21.6

2012-13 SEASON HIGHS

PIS	23, vs. Florida State – 11/16/12
1st H	15, vs. Florida State – 11/16/12
2nd H	17, vs. Notre Dame – 11/17/12
REB	9, vs. Florida State – 11/16/12
AST	5, GSU - 11/13/12, vs. FSU - 11/16/12
STL	3, vs. Florida State – 11/16/12
BLK	1, vs. Florida State – 11/16/12
FGM	10, vs. Florida State – 11/16/12
FGA	20, twice, last vs. UND - 11/17/12
3PM	4, Georgia State - 11/13/12
3PA	6, Georgia State - 11/13/12
FTM	8, Tennessee State – 11/9/12
FTA	9, Tennessee State – 11/9/12

CAREER HIGHS

PTS	24, Wyoming – 1/20/10
REB	11, twice, last, at UTEP - 1/9/10
AST	6, Idaho State – 11/17/09
STL	4, Air Force – 2/13/10
BLK	2, Idaho State – 11/17/09
FGM	10, vs. Florida State – 11/16/12
FGA	20, twice, last vs. UND - 11/17/12
3PM	4, Wyoming – 1/20/10, GSU – 11/13/12
3PA	8, New Mexico – 2/27/10
FTM	10, at Wyoming – 2/20/10
FTA	10, twice, last, at Wyoming - 2/20/10

MISCELLANE	OUS	
	12-13	Career
Double-Figure PTS	5 (3-2)	26 (22-4)
20-plus Pts	5 (3-2)	9 (7-2)
Double-Figure REB	0 (0-0)	2 (2-0)
Double-Doubles	0 (0-0)	2 (2-0)
3-plus STL	0 (0-0)	2 (2-0)
3-plus BLK	0 (0-0)	0 (0-0)
3-plus 3-point FG	1 (1-0)	5 (4-1)
Scoring Leader	3 (1-2)	8 (6-2)
Rebound Leader	1 (0-1)	9 (7-2)
Assist Leader	2 (0-2)	5 (3-2)

CAREE	R STA	TIST	CS (A	LL G	AMES	S)																			
Year	GP	GS	Min	Avg	FG	FGA	Pct	3FG	FGA	Pct	FT	FTA	Pct	Off	Def	TR	Avg	PF	FO	Α	TO	Blk	Stl	Pts	Avg
2009-10	35	33	924	26.4	131	263	.498	25	68	.368	110	120	.917	49	97	146	4.2	53	0	54	41	5	26	397	11.3
2012-13	5	5	172	34.4	41	83	.494	7	18	.389	19	21	.905	11	23	34	6.8	7	0	18	13	1	7	108	21.6
TOTAL	40	38	1096	27.4	172	346	.497	32	86	.372	129	141	.915	60	120	180	4.5	60	0	72	54	6	33	505	12.6

CAREE	R STA	TIST	ics (c	ONF	EREN	ICE G	AME	S)																	
Year	GP	GS	Min	Avg	FG	FGA	Pct	3FG	FGA	Pct	FT	FTA	Pct	Off	Def	TR	Avg	PF	FO	Α	TO	Blk	Stl	Pts	Avg
2009-10	16	16	424	26.5	57	129	.442	14	37	.378	51	55	.927	24	40	64	4.0	18	0	28	18	2	13	179	11.2
TOTAL	16	16	424	26.5	57	129	.442	14	37	.378	51	55	.927	24	40	64	4.0	18	0	28	18	2	13	179	11.2

BYU BASKETBALL AGUSTIN AMBROSINO



2012-13 SEASON HIGHS

6, UTSA - 11/21/12

6, UTSA - 11/21/12

3, UTSA - 11/21/12

2, UTSA - 11/21/12

2, UTSA - 11/21/12

2, UTSA - 11/21/12

MISCELLANEOUS

Double-Figure PTS

Double-Figure REB

Double-Doubles

3-plus 3-point FG

Scoring Leader

Rebound Leader

Assist Leader

20-plus Pts

3-plus STL

3-plus BLK

1, vs. Florida State - 11/16/12 1, GSU - 11/13/12, vs. FSU - 11/16/12

2, TSU - 11/9/12, UTSA - 11/21/12

2, TSU - 11/9/12, UTSA - 11/21/12

12-13

0 (0-0)

0 (0-0)

0 (0-0)

0 (0-0)

0(0-0)

0(0-0)

0 (0-0)

0 (0-0)

0 (0-0)

0(0-0)

Career

0 (0-0)

0 (0-0)

0 (0-0)

0 (0-0)

0 (0-0)

0(0-0)

0 (0-0)

0 (0-0) 0 (0-0)

0 (0-0)

1st H

2nd H

REB

AST STL

BI K FGM

FGA

3PM

3PA

FTM FTA

5 — AGUSTIN AMBROSINO 6-8 • 225 • JUNIOR • FORWARD • CORDOBA, ARGENTINA (SALT LAKE CC)

2012-13 SEASON - PPG: 1.8 RPG: 1.2 APG: 0.4 SPG: 0.2 BPG: 0.4 FG%: .375 3FG%: .375 FT%: .000

Last Time Out

· Posted career highs of 6 points, 2 made threes, 3 rebounds and 2 assists vs. UTSA

In 2012-13

- Posted career highs of 6 points, 2 made threes, 3 rebounds and 2 assists vs. UTSA
- · Grabbed 2 rebounds in 2 minutes vs. Notre Dame
- Had 1 block, 1 steal and 1 rebound vs. Florida State
- Post 3 points in his BYU debut vs. Tennessee State

Before BYU

- Played at Salt Lake Community College for Todd Phillips in 2011-12
- Averaged 9.6 points and 5.3 rebounds while shooting .498 from the field, .438 from three and .778 from the free throw line as SLCC went 22-9
- · Earned All-SWAC honors

Other

- Parents are Nestor Ambrosino and Maria Alejandra Noriega and has two sisters
- · His father Nestor played minor league basketball in Argentina

2012-13 GAM	E-BY-G	AM	=																					
Opponent	Date	GS	Min	FG	FGA	Pct	3FG	FGA	Pct	FT	FTA	Pct	Off	Def	TR	Avg	PF	F0	Α	TO	Blk	Stl	Pts	Avg
TENNESSEE STATE	11/09/12		5	1	2	.500	1	2	.500	0	0	.000	0	0	0	0.0	1	0	0	0	0	0	3	3.0
GEORGIA STATE	11/13/12		7	0	2	.000	0	2	.000	0	0	.000	0	0	0	0.0	1	0	0	0	1	0	0	1.5
vs. Florida State	11/16/12		14	0	1	.000	0	1	.000	0	0	.000	0	1	1	0.3	1	0	0	1	1	1	0	1.0
vs. Notre Dame	11/17/12		2	0	1	.000	0	1	.000	0	0	.000	0	2	2	0.8	0	0	0	1	0	0	0	0.8
UTSA	11/21/12		9	2	2	1.000	2	2	1.000	0	0	.000	1	2	3	1.2	2	0	2	3	0	0	6	1.8
CS NORTHRIDGE	11/24/12																							
vs. Montana	11/28/12																							
at Iowa State	12/01/12																							
UTAH STATE	12/05/12																							
UTAH	12/08/12																							
at Weber State	12/15/12																							
EASTERN NM	12/18/12																							
at Baylor	12/21/12																							
NORTHERN ARIZONA	12/27/12																							
vs. Virginia Tech	12/29/12																							
LMU	01/03/13																							
at San Francisco	01/05/13																							
PEPPERDINE	01/10/13																							
at Santa Clara	01/12/13																							
SAINT MARY'S	01/16/13																							
SAN DIEGO	01/19/13																							
at Gonzaga	01/24/13																							
at Portland	01/26/13																							
at Pepperdine	01/31/13																							
SANTA CLARA	02/02/13																							
at San Diego	02/07/13																							
SAN FRANCISCO	02/09/13																							
PORTLAND	02/16/13																							
at Saint Mary's	02/21/13																							
GONZAGA	02/28/13																							
at LMU	03/02/13																							
Totals		0	37	3	8	.375	3	8	.375	0	0	.000	1	5	6	1.2	5	0	2	5	2	1	9	1.8

CAREE	r st <i>i</i>	TIST	ICS (A	ALL G	AME:	S)																			
Year	GP	GS	Min	Avg	FG	FGA	Pct	3FG	FGA	Pct	FT	FTA	Pct	Off	Def	TR	Avg	PF	FO	Α	ТО	Blk	Stl	Pts	Avg
2012-13	5	0	37	7.4	3	8	.375	3	8	.375	0	0	.000	1	5	6	1.2	5	0	2	5	2	1	9	1.8
TOTAL	5	0	37	7.4	3	8	.375	3	8	.375	0	0	.000	1	5	6	1.2	5	0	2	5	2	1	9	1.8

CAREE	R STA	ATIST	ics (c	CONF	EREN	ICE G	AME	S)																	
Year	GP	GS	Min	Avg	FG	FGA	Pct	3FG	FGA	Pct	FT	FTA	Pct	Off	Def	TR	Avg	PF	FO	Α	TO	Blk	Stl	Pts	Avg
2012-13	0	0	0	0.0	0	0	.000	0	0	.000	0	0	.000	0	0	0	0.0	0	0	0	0	0	0	0	0.0
TOTAL	0	0	0	0.0	0	0	.000	0	0	.000	0	0	.000	0	0	0	0.0	0	0	0	0	0	0	0	0.0



BYU BASKETBALL MATT CARLINO



10 — MATT CARLINO 6-2 • 175 • SOPHOMORE • GUARD • SCOTTSDALE, ARIZ. (BLOOMINGTON SOUTH HS)

2012-13 SEASON - PPG: 4.8 RPG: 3.2 APG: 5.0 SPG: 1.4 BPG: 0.0 FG%: .278 3FG%: .067 FT%: .600

Last Time Out

· Had 2 points, 2 rebounds and 3 assists vs. UTSA

In 2012-13

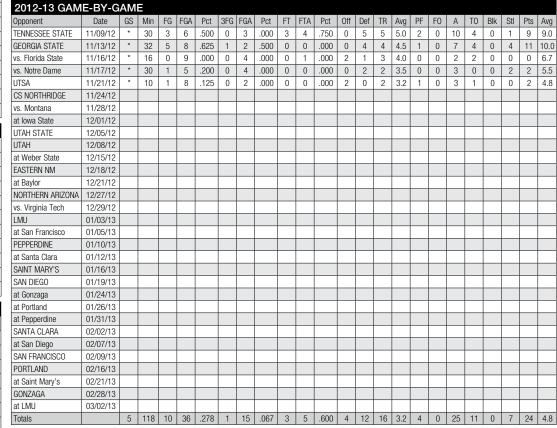
- Against Georgia State posted 11 points, 7 assists, 4 rebounds and 4 steals
- · Posted 9 points, 10 assists and 5 rebounds vs. Tennessee State

In 2011-12

- Named All-WCC Honorable Mention and to the WCC All-Freshman Team
- Averaged 12.2 points, 4.6 assists, 3.0 rebounds and 1.4 steals and started in 24 of 25 games played
- Posted season highs of 30 points, 7 rebounds, 11 assists and 4 steals
- In league games was 14th in scoring, 4th in assists, T-9th in steals, T-12th in 3-point FGs and 3rd in assist/turnover ratio
- · Had 3-plus threes 7 times, 3-plus steals 6 times and 20-plus points 3 times

Other

- · Redshirted at BYU in 2010-11 after transferring from UCLA
- Lists former Utah Jazz great, John Stockton, and New York Yankees' closer Mariano Rivera as his sports heroes
- · Led Bloomington South to a 23-1 record while averaging 13.4 points, 5.9 rebounds and 4.3 assists per game



2012-13 SEASON HIGHS PTS 11, Georgia State - 11/13/12 6, Georgia State - 11/13/12 1st H 2nd H 9, Tennessee State - 11/9/12 REB 5, Tennessee State - 11/9/12 AST 10, Tennessee State - 11/9/12 STL 4, Georgia State - 11/13/12 BI K FGM 5, Georgia State - 11/13/12 9, vs. Florida State - 11/16/12 FGA 3PM 1, Georgia State - 11/13/12 3PA 4, twice, last vs. UND - 11/17/12 FTM 3, Tennessee State - 11/9/12 FTA 4, Tennessee State - 11/9/12

CAR	EER HIGHS
PTS	30, at San Francisco – 2/16/12
REB	7, twice, last at San Diego – 1/16/12
AST	11, Buffalo – 12/20/11
STL	4, at USF - 2/16/12, GSU - 11/13/12
BLK	1, 7 times, last vs. San Diego – 3/2/12
FGM	13, at San Francisco – 2/16/12
FGA	23, at Gonzaga – 2/23/12
3PM	4, twice, last at USF - 2/16/12
3PA	9, at Gonzaga – 2/23/12
FTM	7, at Portland – 2/4/12
FTA	8, at Portland – 2/4/12

MISCELLANE	OUS	
	12-13	Career
Double-Figure PTS	1 (1-0)	16 (11-5)
20-plus Pts	0 (0-0)	3 (3-0)
Double-Figure REB	0 (0-0)	0 (0-0)
Double-Doubles	0 (0-0)	1 (1-0)
3-plus STL	1 (1-0)	7 (7-0)
3-plus BLK	0 (0-0)	0 (0-0)
3-plus 3-point FG	0 (0-0)	7 (4-3)
Scoring Leader	0 (0-0)	4 (2-2)
Rebound Leader	0 (0-0)	0 (0-0)
Assist Leader	2 (2-0)	18 (13-5)

CAREE	CAREER STATISTICS (ALL GAMES)																								
Year	GP	GS	Min	Avg	FG	FGA	Pct	3FG	FGA	Pct	FT	FTA	Pct	Off	Def	TR	Avg	PF	FO	Α	TO	Blk	Stl	Pts	Avg
2011-12	25	24	692	27.7	110	274	.401	41	124	.331	44	58	.759	9	66	75	3.0	58	2	115	75	7	36	305	12.2
2012-13	5	5	118	23.6	10	36	.278	1	15	.067	3	5	.600	4	12	16	3.2	4	0	25	11	0	7	24	4.8
TOTAL	30	29	810	27.0	120	310	.387	42	139	.302	47	63	.746	13	78	91	3.0	62	2	140	86	7	43	329	11.0

CAREE	R STA	TIST	CS (C	CONF	EREN	ICE G	AME	S)																	
Year	GP	GS	Min	Avg	FG	FGA	Pct	3FG	FGA	Pct	FT	FTA	Pct	Off	Def	TR	Avg	PF	FO	Α	ТО	Blk	Stl	Pts	Avg
2011-12	16	16	437	27.3	72	177	.407	23	77	.299	29	41	.707	7	43	50	3.1	37	2	74	36	4	22	196	12.3
TOTAL	16	16	437	27.3	72	177	.407	23	77	.299	29	41	.707	7	43	50	3.1	37	2	74	36	4	22	196	12.3



BYU BASKETBALL JOSH SHARP

12 - JOSH SHARP

6-7 • 185 • SOPHOMORE • FORWARD • HIGHLAND, UTAH (UTAH)

2012-13 SEASON - PPG: 5.2 RPG: 5.0 APG: 0.4 SPG: 0.4 BPG: 0.8 FG%: .550 3FG%: .000 FT%: .800

Last Time Out

• Set a new career high with 8 points and added 6 rebounds, 1 block and 1 steal vs. UTSA

n 2012-13

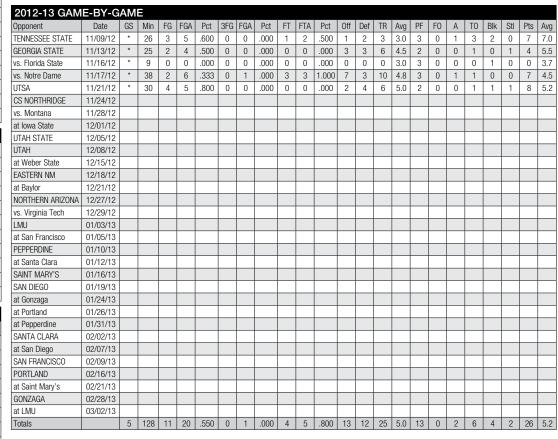
- Set a new career high with 8 points and added 6 rebounds, 1 block and 1 steal vs. UTSA
- · Tied his career high with 7 points and a set a new career high with 10 rebounds vs. Notre Dame
- · Scored 4 points and added 6 rebounds and 1 steal vs. Georgia State
- Posted 7 points, 3 rebounds and a career-high 2 blocks vs. Tennessee State

In 2011-12

- Played in 28 games
- Received Bronze Honors on the WCC Commissioner's Honor Roll
- Averaged 1.2 points and 1.4 rebounds

Other

- · Parents are Joe and Debbie Sharp
- · Wife's name is Jordan
- Served a mission for The Church of Jesus Christ of Latter-day Saints in Houston





PTS	8, UTSA - 11/21/12
1st H	5, vs. Notre Dame – 11/17/12
2nd H	4, GSU - 11/13/12, UTSA - 11/21/12
REB	10, vs. Notre Dame - 11/17/12
AST	1, TSU - 11/9/12, vs. UND - 11/17/12
STL	1, GSU - 11/13/12, UTSA - 11/21/12
BLK	2, Tennessee State – 11/9/12
FGM	4, UTSA - 11/21/12
FGA	6, vs. Notre Dame – 11/17/12
3PM	_
3PA	1, vs. Notre Dame – 11/17/12
FTM	3, vs. Notre Dame - 11/17/12
FTA	3, vs. Notre Dame - 11/17/12

PIS	8, UISA – 11/21/12
REB	10, vs. Notre Dame – 11/17/12
AST	3, Longwood – 11/18/11
STL	1, six times, last, UTSA - 11/21/12
BLK	2, Tennessee State – 11/9/12
FGM	4, UTSA - 11/21/12
FGA	6, vs. Notre Dame - 11/17/12

CAREER HIGHS

TUA	0, VS. NOLLE DAILLE - 11/11/12
3PM	1, Prairie View A&M – 11/22/11
3PA	1, six times, last, vs. UND - 11/17/12
FTM	3, Pepp – 2/11/12, vs. UND – 11/17/12
FTA	4, twice, last, Pepperdine - 2/11/12
	•

MISCELLANE	OUS	
	12-13	Career
Double-Figure PTS	0 (0-0)	0 (0-0)
20-plus Pts	0 (0-0)	0 (0-0)
Double-Figure REB	1 (0-1)	1 (0-1)
Double-Doubles	0 (0-0)	0 (0-0)
3-plus STL	0 (0-0)	0 (0-0)
3-plus BLK	0 (0-0)	0 (0-0)
3-plus 3-point FG	0 (0-0)	0 (0-0)
Scoring Leader	0 (0-0)	0 (0-0)
Rebound Leader	1 (0-1)	1 (0-1)
Assist Leader	0 (0-0)	0 (0-0)

CAREE	CAREER STATISTICS (ALL GAMES)																								
Year	GP	GS	Min	Avg	FG	FGA	Pct	3FG	FGA	Pct	FT	FTA	Pct	Off	Def	TR	Avg	PF	FO	Α	TO	Blk	Stl	Pts	Avg
2011-12	28	0	197	7.0	9	23	.391	1	5	.200	14	23	.609	16	22	38	1.4	21	0	12	12	3	4	33	1.2
2012-13	5	5	128	25.6	11	20	.550	0	1	.000	4	5	.800	13	12	25	5.0	13	0	2	6	4	2	26	5.2
TOTAL	33	5	325	9.8	20	43	.465	1	6	.167	18	28	.643	29	34	63	1.9	34	0	14	18	7	6	59	1.8

CAREE	CAREER STATISTICS (CONFERENCE GAMES)																								
Year	GP	GS	Min	Avg	FG	FGA	Pct	3FG	FGA	Pct	FT	FTA	Pct	Off	Def	TR	Avg	PF	FO	Α	ТО	Blk	Stl	Pts	Avg
2011-12	13	0	63	4.8	0	4	.000	0	1	.000	10	14	.714	6	4	10	0.8	7	0	3	2	3	2	10	0.8
TOTAL	13	0	63	4.8	0	4	.000	0	1	.000	10	14	.714	6	4	10	0.8	7	0	3	2	3	2	10	0.8



BYU BASKETBALL BROCK ZYLSTRA

13 - BROCK ZYLSTRA

6-6 • 210 • SENIOR • GUARD • LA VERNE, CALIF. (BONITA HS)

2012-13 SEASON - PPG: 8.8 RPG: 3.6 APG: 2.4 SPG: 1.2 BPG: 0.0 FG%: .421 3FG%: .429 FT%: 1.000

Last Time Out

• Had 5 points, 5 rebounds, 3 assists and 1 steal vs. UTSA

In 2012-13

- Had 10 points, 4 rebounds and 3 assists vs. Notre Dame
- Against Florida State had 10 points, 3 rebounds, 4 assists and 4 steals
- Scored 8 points and added 2 rebounds, one steal and one assist vs. Georgia State
- Against Tennessee State posted 11 points, 4 rebounds and 1 assist and hit 2 threes

In 2011-12

- Received the Most Improved Player Award at the team banquet
- Received Bronze Honors on the WCC Commissioner's Honor Roll
- Was 8th in the WCC in 3-point FG percentage, 10th in steals and 3-point FGs made and 15th in defensive rebounds
- Posted season highs of 26 points, 9 rebounds, 5 assists and 4 steals


Other

Totals

- Parents are Dave and Maxine Zylstra
- Wife's name is Sarah and they have a daughter, Sophia

2012-13 GAM	E-BY-G	ΑM	E																					
Opponent	Date	GS	Min	FG	FGA	Pct	3FG	FGA	Pct	FT	FTA	Pct	Off	Def	TR	Avg	PF	F0	Α	TO	Blk	Stl	Pts	Avg
TENNESSEE STATE	11/09/12	*	22	4	7	.571	2	4	.500	1	1	1.000	0	4	4	4.0	2	0	1	1	0	0	11	11.0
GEORGIA STATE	11/13/12	*	16	3	7	.429	2	5	.400	0	0	.000	0	2	2	3.0	3	0	1	1	0	1	8	9.5
vs. Florida State	11/16/12	*	31	3	10	.300	2	5	.400	2	2	1.000	1	2	3	3.0	3	0	4	0	0	4	10	9.7
vs. Notre Dame	11/17/12	*	35	4	9	.444	2	4	.500	0	0	.000	0	4	4	3.3	3	0	3	2	0	0	10	9.8
UTSA	11/21/12	*	32	2	5	.400	1	3	.333	0	0	.000	0	5	5	3.6	0	0	3	0	0	1	5	8.8
CS NORTHRIDGE	11/24/12																							
vs. Montana	11/28/12																							
at Iowa State	12/01/12																							
UTAH STATE	12/05/12																							
UTAH	12/08/12																							
at Weber State	12/15/12																							
EASTERN NM	12/18/12																							
at Baylor	12/21/12																							
NORTHERN ARIZONA	12/27/12																							
vs. Virginia Tech	12/29/12																							
LMU	01/03/13																							
at San Francisco	01/05/13																							
PEPPERDINE	01/10/13																							
at Santa Clara	01/12/13																							
SAINT MARY'S	01/16/13																							
SAN DIEGO	01/19/13																							
at Gonzaga	01/24/13																							
at Portland	01/26/13																							
at Pepperdine	01/31/13																							
SANTA CLARA	02/02/13																							
at San Diego	02/07/13																							
SAN FRANCISCO	02/09/13																							
PORTLAND	02/16/13																							
at Saint Mary's	02/21/13																							
GONZAGA	02/28/13																							
at LMU	03/02/13																							

5 | 136 | 16 | 38 | .421 | 9 | 21 | .429 | 3 | 3 | 1.000 | 1 | 17 | 18 | 3.6 | 11 | 0 | 12 | 4 | 0



11, Tennessee State – 11/9/12
10, vs. Notre Dame - 11/17/12
8, Tennessee State – 11/9/12
5, UTSA - 11/21/12
4, vs. Florida State – 11/16/12
4, vs. Florida State – 11/16/12
_
4, TSU - 11/9/12, vs. UND - 11/17/12
10, vs. Florida State - 11/16/12
2, four times, last vs. UND - 11/17/12
5, GSU - 11/13/12, vs. FSU - 11/16/12
2, vs. Florida State – 11/16/12
2, vs. Florida State – 11/16/12

CAR	EER HIGHS
PTS	26, Buffalo 12/20/11
REB	9, Portland – 2/25/12
AST	5, UCSB 12/22/11
STL	4, three times, last vs. FSU - 11/16/12
BLK	1, 8 times, last, vs. Marquette - 3/15/12
FGM	9, Buffalo 12/20/11
FGA	16, Buffalo 12/20/11
3PM	6, vs. San Francisco – 1/7/12
3PA	10, Buffalo 12/20/11
FTM	6, at Portland – 2/4/12
FTA	9, at Portland – 2/4/12


MISCELLANEOUS												
	12-13	Career										
Double-Figure PTS	3 (1-2)	12 (10-2)										
20-plus Pts	0 (0-0)	4 (4-0)										
Double-Figure REB	0 (0-0)	0 (0-0)										
Double-Doubles	0 (0-0)	0 (0-0)										
3-plus STL	1 (0-1)	4 (2-2)										
3-plus BLK	0 (0-0)	0 (0-0)										
3-plus 3-point FG	0 (0-0)	7 (7-0)										
Scoring Leader	0 (0-0)	4 (4-0)										
Rebound Leader	0 (0-0)	2 (2-0)										
Assist Leader	0 (0-0)	1 (0-1)										

CAREE	R STA	TIST	CS (A	LL G	AMES	S)																			
Year	GP	GS	Min	Avg	FG	FGA	Pct	3FG	FGA	Pct	FT	FTA	Pct	Off	Def	TR	Avg	PF	FO	Α	TO	Blk	Stl	Pts	Avg
2009-10	20	0	63	3.2	7	18	.389	0	3	.000	5	8	.625	2	11	13	0.7	4	0	2	4	1	1	19	1.0
2010-11	29	0	150	5.2	10	32	.313	6	22	.273	7	12	.583	5	19	24	0.8	13	0	9	4	0	8	33	1.1
2011-12	34	28	959	28.2	97	213	.455	50	133	.376	38	59	.644	32	115	147	4.3	60	0	64	48	7	40	282	8.3
2012-13	5	5	136	27.2	16	38	.421	9	21	.429	3	3	1.000	1	17	18	3.6	11	0	12	4	0	6	44	8.8
TOTAL	88	33	1308	14.9	130	301	.432	65	179	.363	53	82	.646	40	162	202	2.3	88	0	87	60	8	55	378	4.3

CAREE	R STA	TIST	ics (c	CONF	EREN	ICE G	AME:	S)																	
Year	GP	GS	Min	Avg	FG	FGA	Pct	3FG	FGA	Pct	FT	FTA	Pct	Off	Def	TR	Avg	PF	FO	Α	ТО	Blk	Stl	Pts	Avg
2009-10	8	0	24	3.0	3	7	.429	0	1	.000	2	4	.500	1	1	2	0.3	2	0	1	2	0	0	8	1.0
2010-11	11	0	40	3.6	2	7	.286	0	3	.000	3	7	.429	2	5	7	0.6	4	0	2	0	0	2	7	0.6
2011-12	15	9	426	28.4	41	88	.466	20	57	.351	20	33	.606	17	57	74	4.9	27	0	23	19	2	17	122	8.1
TOTAL	34	9	490	14.4	46	102	.451	20	61	.328	25	44	.568	20	63	83	2.4	33	0	26	21	2	19	137	4.0



BYU BASKETBALL



2012-13 SEASON HIGHS

1, UTSA - 11/21/12

1, UTSA - 11/21/12

PTS

1st H

2nd H

REB AST

STL

BLK

20 - ANSON WINDER

6-3 • 195 • SOPHOMORE • GUARD • LAS VEGAS, NEV. (BISHOP GORMAN HS)

BYUcougars.con

2012-13 SEASON - PPG: 0.5 RPG: 0.0 APG: 0.0 SPG: 0.0 BPG: 0.0 FG%: .000 3FG%: .000 FT%: .000

Last Time Out

• Hit 1 of 2 free throws vs. UTSA

In 2012-13

- · Saw first action of the season against Florida State
- Did not play vs. Tennessee State due to a sprained ankle

- Was 14th in the WCC in steals

2012-13 GAME-BY-GAME

Date

11/00/12 DND

Other

Opponent

TENNIESSEE STATE

- Averaged 17 points and seven boards as a senior and led Bishop Gorman to a 30-2 record



GS Min FG FGA Pct 3FG FGA Pct + FT FTA Pct Off Def TR Avg PF FO A TO BIK St Pts Avg

FGM				TENNESSEE STATE	11/09/12	DNP																						
	_			GEORGIA STATE	11/13/12	DNP																						
FGA	_			vs. Florida State	11/16/12		1	0	0	.000	0	0	.000	0	0	.000	0	0	0	0.0	1	0	0	0	0	0	0	0.0
3PM	_			vs. Notre Dame	11/17/12	DNP																						
3PA	_			UTSA	11/21/12		2	0	0	.000	0	0	.000	1	2	.500	0	0	0	0.0	0	0	0	0	0	0	1	0.5
FTM	1, UTSA - 11	1/21/12		CS NORTHRIDGE	11/24/12																							
FTA	2, UTSA - 11	1/21/12		vs. Montana	11/28/12																							
				at Iowa State	12/01/12																							
	EER HIGI			UTAH STATE	12/05/12																	\perp	\perp	<u> </u>				
PTS	20, Buffalo –	- 12/20/11		UTAH	12/08/12																							
REB	6, at San Fra	ıncisco – 2/16	6/12	at Weber State	12/15/12																	<u> </u>	<u> </u>		<u> </u>			
AST	9, vs Norther	n Arizona – 1	1/30/11	EASTERN NM	12/18/12																							
STL	4. vs Nevada	ı — 11/25/11		at Baylor	12/21/12																	<u> </u>	Щ.	<u> </u>	_			
	,	n Arizona – 1	1/30/11	NORTHERN ARIZONA	12/27/12																							
	7. Buffalo –		1/30/11	vs. Virginia Tech	12/29/12										_							<u> </u>	ـــــ		_			
	.,			LMU	01/03/13																	<u> </u>	4					
-	9, vs Nevada			at San Francisco	01/05/13																	ـــــ	ـــــ	_	_	ш	$ldsymbol{\sqcup}$	
3PM	6, Buffalo –	12/20/11		PEPPERDINE	01/10/13																		₩		-			
3PA	7, twice, last,	, Pepperdine –	2/11/12	at Santa Clara	01/12/13																	_	₩	<u> </u>	_			
FTM	3, twice, last	, UCSB - 12/2	22/11	SAINT MARY'S	01/16/13																	-	₩		-	Ш		
FTA	5, Longwood	I – 11/18/11		SAN DIEGO	01/19/13																	_	_			Ш		
	, ,			at Gonzaga	01/24/13																	-	₩		-			
MISC	ELLANE	ous		at Portland	01/26/13																	_	_		_			
		12-13	Career	at Pepperdine	01/31/13																	<u> </u>	₩		<u> </u>			
Double-	Figure PTS	0 (0-0)	5 (5-0)	SANTA CLARA	02/02/13																		_					
20-plus	Pts	0 (0-0)	1 (1-0)	at San Diego SAN FRANCISCO	02/07/13																	-	+-		-	\vdash		
	Figure REB	0 (0-0)	0 (0-0)	PORTLAND	02/09/13																		_	\vdash				
	-Doubles	0 (0-0)	0 (0-0)	-	02/16/13																	-	+			\vdash		
		` '	· ' /	at Saint Mary's GONZAGA	02/21/13																		_			Н		
3-plus S		0 (0-0)	7 (5-2)	at LMU	02/28/13																	_	-			\vdash		
3-plus E	BLK	0 (0-0)	0 (0-0)	Totals	03/02/13	0	3	0	0	.000	0	0	.000	1	2	.500	0	0	0	0.0	1	0	0	0	0	0	1	0.5
3-plus 3	3-point FG	0 (0-0)	2 (2-0)	Tutals		U	1 3	1 0	0	1.000	U	U	.000		4	.500	U	U	U	0.0				U		U	-	0.5

CAREE	R STA	TIST	CS (A	LL G	AMES	S)																			
Year	GP	GS	Min	Avg	FG	FGA	Pct	3FG	FGA	Pct	FT	FTA	Pct	Off	Def	TR	Avg	PF	FO	А	TO	Blk	Stl	Pts	Avg
2011-12	34	15	551	16.2	48	131	.366	25	84	.298	26	41	.634	3	50	53	1.6	40	0	57	32	3	35	147	4.3
2012-13	2	0	3	1.5	0	0	.000	0	0	.000	1	2	.500	0	0	0	0.0	1	0	0	0	0	0	1	0.5
TOTAL	36	15	554	15.4	48	131	.366	25	84	.298	27	43	.628	3	50	53	1.5	41	0	57	32	3	35	148	4.1

CAREE	R STA	TIST	CS (C	ONF	EREN	ICE G	AME	S)																	
Year	GP	GS	Min	Avg	FG	FGA	Pct	3FG	FGA	Pct	FT	FTA	Pct	Off	Def	TR	Avg	PF	FO	Α	TO	Blk	Stl	Pts	Avg
2011-12	16	7	238	14.9	23	62	.371	10	36	.278	11	14	.786	1	26	27	1.7	26	0	19	11	0	20	67	4.2
TOTAL	16	7	238	14.9	23	62	.371	10	36	.278	11	14	.786	1	26	27	1.7	26	0	19	11	0	20	67	4.2

Scoring Leader

Rebound Leader

Assist Leader

0 (0-0)

0 (0-0)

0 (0-0)

0 (0-0)

1 (1-0)

7 (7-0)

BYU BASKETBALL CORY CALVERT



23 - CORY CALVERT

6-3 • 185 • FRESHMAN • GUARD • PARKER, COLO. (CHAPARRAL HS)

2012-13 SEASON - PPG: 1.8 RPG: 0.4 APG: 0.4 SPG: 0.2 BPG: 0.0 FG%: .333 3FG%: .200 FT%: .000

Last Time Out

• Had 2 points, 1 rebound and 1 steal vs. UTSA

In 2012-13

- Scored 4 points and dished out 2 assists vs. Florida State
- Posted 3 points and 1 rebound vs. Tennessee State

Before BYU

- Prepped at Chaparral High School for Rob Johnson
- Named the 2012 5A MVP in Colorado by the Denver Post and MaxPreps.com
- Named first-team all-state, Continental League Player of the Year and the Joint Effort Co-Player of the Year

• Led Chaparral to the 2012 5A state title and a 25-3 record while averaging 22.3 points, 6.0 rebounds and 5.1 assists

Other

- · Parents are Cory and Michelle
- Has three sisters
- Planning to serve a mission following the season

PTS	4, vs. Florida	State - 11/16	6/12							
1st H	2, UTSA - 1	1/21/12								
2nd H	4, vs. Florida	State - 11/16	6/12							
REB	1, TSU - 11/	9/12, UTSA -	11/21/12							
AST	2, vs. Florida	State - 11/16	6/12							
STL	1, UTSA - 1	1/21/12								
BLK	_									
FGM	2, vs. Florida State – 11/16/12									
FGA	5, vs. Florida State – 11/16/12									
3PM	1, Tennessee	State - 11/9	/12							
3PA	1, TSU - 11/	9/12, UTSA -	11/21/12							
FTM	_									
FTA	_									
MISO	CELLANE	OUS								
IVIIO	Z-L-AINL									
	12-13 Career									
Double	-Figure PTS	0 (0-0)	0 (0-0)							
20-plus	s Pts	0 (0-0)	0 (0-0)							

MISCELLANE	OUS	
	12-13	Career
Double-Figure PTS	0 (0-0)	0 (0-0)
20-plus Pts	0 (0-0)	0 (0-0)
Double-Figure REB	0 (0-0)	0 (0-0)
Double-Doubles	0 (0-0)	0 (0-0)
3-plus STL	0 (0-0)	0 (0-0)
3-plus BLK	0 (0-0)	0 (0-0)
3-plus 3-point FG	0 (0-0)	0 (0-0)
Scoring Leader	0 (0-0)	0 (0-0)
Rebound Leader	0 (0-0)	0 (0-0)
Assist Leader	0 (0-0)	0 (0-0)

2012-13 GAM	E-BY-G	AM	E																					
Opponent	Date	GS	Min	FG	FGA	Pct	3FG	FGA	Pct	FT	FTA	Pct	Off	Def	TR	Avg	PF	F0	Α	TO	Blk	Stl	Pts	Avg
TENNESSEE STATE	11/09/12		10	1	3	.333	1	2	.500	0	0	.000	0	1	1	1.0	0	0	0	0	0	0	3	3.0
GEORGIA STATE	11/13/12		8	0	1	.000	0	0	.000	0	0	.000	0	0	0	0.5	0	0	0	0	0	0	0	1.5
vs. Florida State	11/16/12		12	2	5	.400	0	1	.000	0	0	.000	0	0	0	0.3	3	0	2	1	0	0	4	2.3
vs. Notre Dame	11/17/12		2	0	0	.000	0	0	.000	0	0	.000	0	0	0	0.3	1	0	0	0	0	0	0	1.8
UTSA	11/21/12		6	1	3	.333	0	2	.000	0	0	.000	0	1	1	0.4	0	0	0	0	0	1	2	1.8
CS NORTHRIDGE	11/24/12																							
vs. Montana	11/28/12																							
at Iowa State	12/01/12																							
UTAH STATE	12/05/12																							
UTAH	12/08/12																							
at Weber State	12/15/12																							
EASTERN NM	12/18/12																							
at Baylor	12/21/12																							
NORTHERN ARIZONA	12/27/12																							
vs. Virginia Tech	12/29/12																							
LMU	01/03/13																							
at San Francisco	01/05/13																							
PEPPERDINE	01/10/13																							
at Santa Clara	01/12/13																							
SAINT MARY'S	01/16/13																							
SAN DIEGO	01/19/13																							
at Gonzaga	01/24/13																							
at Portland	01/26/13																							
at Pepperdine	01/31/13																							
SANTA CLARA	02/02/13																							
at San Diego	02/07/13																							
SAN FRANCISCO	02/09/13																							
PORTLAND	02/16/13																							
at Saint Mary's	02/21/13																							
GONZAGA	02/28/13																							
at LMU	03/02/13																							
Totals		0	38	4	12	.333	1	5	.200	0	0	.000	0	2	2	0.4	4	0	2	1	0	1	9	1.8

CAREE	R STA	TIST	ICS (A	ALL G	AME	S)																			
Year	GP	GS	Min	Avg	FG	FGA	Pct	3FG	FGA	Pct	FT	FTA	Pct	Off	Def	TR	Avg	PF	FO	А	TO	Blk	Stl	Pts	Avg
2012-13	5	0	38	7.6	4	12	.333	1	5	.200	0	0	.000	0	2	2	0.4	4	0	2	1	0	1	9	1.8
TOTAL	5	0	38	7.6	4	12	.333	1	5	.200	0	0	.000	0	2	2	0.4	4	0	2	1	0	1	9	1.8

CAREE	r sta	TIST	ics (c	CONF	EREN	ICE G	AME	S)																	
Year	GP	GS	Min	Avg	FG	FGA	Pct	3FG	FGA	Pct	FT	FTA	Pct	Off	Def	TR	Avg	PF	FO	Α	ТО	Blk	Stl	Pts	Avg
2012-13	0	0	0	0.0	0	0	.000	0	0	.000	0	0	.000	0	0	0	0.0	0	0	0	0	0	0	0	0.0
TOTAL	0	0	0	0.0	0	0	.000	0	0	.000	0	0	.000	0	0	0	0.0	0	0	0	0	0	0	0	0.0



BYU BASKETBALL NATE AUSTIN

33 - NATE AUSTIN

6-11 • 230 • SOPHOMORE • FORWARD • ALPINE, UTAH (LONE PEAK HS)

2012-13 SEASON - PPG: 3.6 RPG: 4.6 APG: 0.4 SPG: 0.2 BPG: 0.8 FG%: .350 3FG%: .000 FT%: .667

Last Time Out

· Had 2 points and 2 rebounds vs. UTSA

In 2012-13

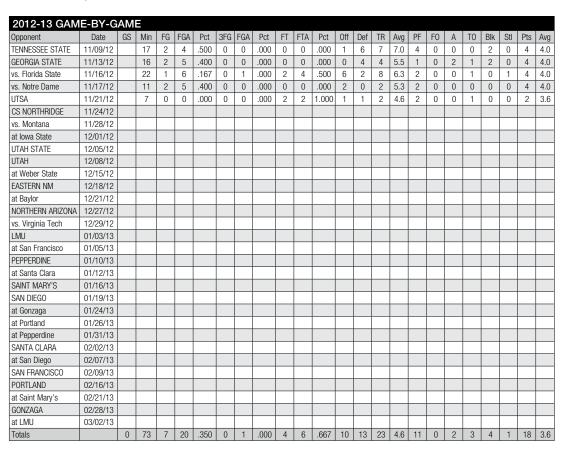
- · Had 4 points, 8 rebounds and 1 steal vs. Florida State
- Had 4 points, 4 boards, 2 assists and 2 blocks against Georgia State
- Totaled 4 points, 7 rebounds and 2 blocks vs. Tennessee State

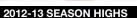
In 2011-12

- · Played in every game this season and started 1 game
- Posted season highs of 15 points, 10 rebounds, 3 assists and 2 blocks
- Tied for 10th in the WCC in offensive rebounds in league games
- Career-high 15 points came on 7 of 8 shooting vs. Weber State
- Hit 3-pointers in four-straight games (Northern Arizona, Oregon, Weber State, Utah)

Other

- Served a mission for The Church of Jesus Christ of Latter-day Saints in McAllen, Texas
- · Also recruited by Boise State and Utah State





PTS	4, four times, last vs. UND - 11/17/12
1st H	4, three times, last vs. FSU - 11/16/12
2nd H	2, vs. Notre Dame – 11/17/12
REB	8, vs. Florida State – 11/16/12
AST	2, Georgia State - 11/13/12
STL	1, vs. Florida State – 11/16/12
BLK	2, TSU - 11/9/12, GSU - 11/13/12
FGM	2, three times, last vs. UND - 11/17/12
FGA	6, vs. Florida State – 11/16/12
3PM	_
3PA	1, vs. Florida State – 11/16/12
FTM	2, vs. Florida State – 11/16/12
FTA	4, vs. Florida State – 11/16/12

CAR	EER HIGHS
PTS	15, Weber State 12/07/11
REB	10, at Gonzaga 2/23/12
AST	3, vs. San Diego 3/2/12
STL	1, 10 times, last vs. FSU - 11/16/12
BLK	2, four times, last, GSU - 11/13/12
FGM	7, Weber State 12/07/11
FGA	8, Weber State 12/07/11
3PM	1, 7 times, last, vs. lona – 3/13/12
3PA	2, 8 times, last, vs. lona – 3/13/12
FTM	3, Buffalo 12/20/11

4, 4 times, last vs. FSU - 11/16/12

MISCELLANE	ous	
	12-13	Career
Double-Figure PTS	0 (0-0)	3 (2-1)
20-plus Pts	0 (0-0)	0 (0-0)
Double-Figure REB	0 (0-0)	0 (0-0)
Double-Doubles	0 (0-0)	0 (0-0)
3-plus STL	0 (0-0)	1 (1-0)
3-plus BLK	0 (0-0)	0 (0-0)
3-plus 3-point FG	0 (0-0)	2 (1-1)
Scoring Leader	0 (0-0)	0 (0-0)
Rebound Leader	1 (1-0)	1 (1-0)
Assist Leader	0 (0-0)	6 (3-3)

CAREE	R STA	TIST	CS (A	LLL G	AME	S)																			
Year	GP	GS	Min	Avg	FG	FGA	Pct	3FG	FGA	Pct	FT	FTA	Pct	Off	Def	TR	Avg	PF	FO	Α	ТО	Blk	Stl	Pts	Avg
2011-12	35	1	450	12.9	58	107	.542	7	23	.304	20	39	.513	53	79	132	3.8	95	6	19	20	15	9	143	4.1
2012-13	5	0	73	14.6	7	20	.350	0	1	.000	4	6	.667	10	13	23	4.6	11	0	2	3	4	1	18	3.6
TOTAL	40	1	523	13.1	65	127	.512	7	24	.292	24	45	.533	63	92	155	3.9	106	6	21	23	19	10	161	4.0

CAREE	R STA	TIST	ics (c	CONF	EREN	ICE G	AME	S)																	
Year	GP	GS	Min	Avg	FG	FGA	Pct	3FG	FGA	Pct	FT	FTA	Pct	Off	Def	TR	Avg	PF	FO	Α	ТО	Blk	StI	Pts	Avg
2011-12	16	1	230	14.4	28	52	.538	2	10	.200	12	22	.545	33	36	69	4.3	48	4	9	8	5	5	70	4.4
TOTAL	16	1	230	14.4	28	52	.538	2	10	.200	12	22	.545	33	36	69	4.3	48	4	9	8	5	5	70	4.4



BYU BASKETBALL IAN HARWARD

2012-13 SEASON HIGHS

42 - IAN HARWARD

6-11 • 215 • FRESHMAN • CENTER • OREM, UTAH (OREM HS)

2012-13 SEASON - PPG: 1.8 RPG: 0.5 APG: 0.0 SPG: 0.3 BPG: 0.0 FG%: .500 3FG%: .000 FT%: .750

Last Time Out

• Scored 4 points and added a career-best 3 boards vs. UTSA

In 2012-13

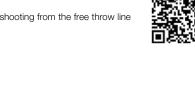
- Scored 4 points and added a career-best 3 boards vs. UTSA
- Scored 7 points vs. Notre Dame on 2 of 3 shooting from the field and 3 of 4 shooting from the free throw line and added 1 steal
- Had 1 rebound vs. Florida State and 1 vs. Georgia State

Before BYU

- Helped Orem to a 15-7 record
- Averaged 14.0 points per game
- Played for the Pump 'N Run AAU team run by John Palica and coached by O'Connor and Todd Phillips

Other

- · Parents are Brad and Alice Harward
- Wife's name is Sarah
- Served a mission for The Church of Jesus Christ of Latter-day Saints in San Antonio, Texas



BYUcougars.com

PTS	7, vs. Notre Dame – 11/17/12
1st H	7, vs. Notre Dame – 11/17/12
2nd H	_
REB	3, UTSA - 11/21/12
AST	_
STL	1, vs. Notre Dame – 11/17/12
BLK	_
FGM	2, vs. UND - 11/17/12, UTSA - 11/21/12
FGA	3, vs. Notre Dame – 11/17/12
3PM	_
3PA	_
FTM	3, vs. Notre Dame – 11/17/12
FTA	4, vs. Notre Dame – 11/17/12
MISC	CELLANEOUS

MISCELLANE	OUS	
	12-13	Career
Double-Figure PTS	0 (0-0)	0 (0-0)
20-plus Pts	0 (0-0)	0 (0-0)
Double-Figure REB	0 (0-0)	0 (0-0)
Double-Doubles	0 (0-0)	0 (0-0)
3-plus STL	0 (0-0)	0 (0-0)
3-plus BLK	0 (0-0)	0 (0-0)
3-plus 3-point FG	0 (0-0)	0 (0-0)
Scoring Leader	0 (0-0)	0 (0-0)
Rebound Leader	0 (0-0)	0 (0-0)
Assist Leader	0 (0-0)	0 (0-0)

2012-13 GAM	E-BY-G	ΑM	Ξ																					
Opponent	Date	GS	Min	FG	FGA	Pct	3FG	FGA	Pct	FT	FTA	Pct	Off	Def	TR	Avg	PF	F0	Α	TO	Blk	Stl	Pts	Avg
TENNESSEE STATE	11/09/12		2	0	0	.000	0	0	.000	0	0	.000	0	0	0	0.0	2	0	0	0	0	0	0	0.0
GEORGIA STATE	11/13/12		2	0	1	.000	0	0	.000	0	0	.000	0	1	1	0.5	1	0	0	1	0	0	0	0.0
vs. Florida State	11/16/12		2	0	0	.000	0	0	.000	0	0	.000	1	0	1	0.7	2	0	0	1	0	0	0	0.0
vs. Notre Dame	11/17/12		11	2	3	.667	0	0	.000	3	4	.750	0	0	0	0.5	5	1	0	0	0	1	7	1.8
UTSA	11/21/12																							
CS NORTHRIDGE	11/24/12																							
vs. Montana	11/28/12																							
at Iowa State	12/01/12																							
UTAH STATE	12/05/12																							
UTAH	12/08/12																							
at Weber State	12/15/12																							
EASTERN NM	12/18/12																							
at Baylor	12/21/12																							
NORTHERN ARIZONA	12/27/12																							
vs. Virginia Tech	12/29/12																							
LMU	01/03/13																							
at San Francisco	01/05/13																							
PEPPERDINE	01/10/13																							
at Santa Clara	01/12/13																							
SAINT MARY'S	01/16/13																							
SAN DIEGO	01/19/13																							
at Gonzaga	01/24/13																							
at Portland	01/26/13																							
at Pepperdine	01/31/13																							
SANTA CLARA	02/02/13																							
at San Diego	02/07/13																							
SAN FRANCISCO	02/09/13																							
PORTLAND	02/16/13																							
at Saint Mary's	02/21/13																							
GONZAGA	02/28/13																							
at LMU	03/02/13																							
Totals		0	17	2	4	.500	0	0	.000	3	4	.750	1	1	2	0.5	10	1	0	2	0	1	7	1.8

CAREE	R STA	TIST	ICS (A	LL G	AME	S)																			
Year	GP	GS	Min	Avg	FG	FGA	Pct	3FG	FGA	Pct	FT	FTA	Pct	Off	Def	TR	Avg	PF	FO	Α	ТО	Blk	Stl	Pts	Avg
2012-13	5	0	25	5.0	4	6	.667	0	0	.000	3	4	.750	2	3	5	1.0	12	1	0	2	0	1	11	2.2
TOTAL	5	0	25	5.0	4	6	.667	0	0	.000	3	4	.750	2	3	5	1.0	12	1	0	2	0	1	11	2.2

CAREE	R STA	TIST	ICS (C	CONF	EREN	ICE G	AME	S)																	
Year	GP	GS	Min	Avg	FG	FGA	Pct	3FG	FGA	Pct	FT	FTA	Pct	Off	Def	TR	Avg	PF	FO	Α	ТО	Blk	Stl	Pts	Avg
2012-13	0	0	0	0.0	0	0	.000	0	0	.000	0	0	.000	0	0	0	0.0	0	0	0	0	0	0	0	0.0
TOTAL	0	0	0	0.0	0	0	000	0	0	000	0	0	000	0	0	0	0.0	0	0	0	0	0	0	0	0.0

5 players scored in double figures 2/4/12 at Portland, 79-60 W, Davies - 18, Carlino - 13, Hartsock - 12, Cusick - 12, Zylstra - 12

6 players scored in double figures
12/7/11 vs. Weber State, 94-66 W, Hartsock - 19, Austin - 15, Abouo - 15, Rogers - 15, Zylstra - 15, Davies - 11

No players scored in double figures at Air Force, 39-70 I

One player recorded a double-double

Brandon Davies, 22 points, 10 rebounds

Two players record a double-double

at Gonzaga Brandon Davies, 23 points, 10 rebounds Charles Abouo, 10 points, 10 rebounds

Two double-digit rebounders

at Gonzaga
Davies, Abouo and Austin - 10 rebounds

Six players had 5 or more rebounds 1/1/11 vs. Fresno Pacific, C. Collinsworth-8, Rogers-5, Emery-5, Hartsock-5, Abouo-5, Davies-5

Five players had 6 or more rebounds

vs. Chicago State, Abouo-8, K. Collinsworth-7, Rogers-7, Anderson-6, C. Collinsworth-6, Davies-6

Four players had 9 or more rebounds

vs. Seton Hall, Cummard-12, Plaisted-9 Young-9, Ainge-9

Two players fouled out

vs. Saint Mary's Brandon Davies, Nate Austin

Three or more players fouled out

vs. Wake Forest Chris Miles, Gavin MacGregor, Charles Abouo

A BYU player received a technical foul 2/23/12 at Gonzaga - Brandon Davies

An opponent player received a technical foul 12/29/11 vs. Saint Mary's - Stephen Holt

A BYU Coach received a technical foul 3/8/12 vs. Gonzaga - Dave Rose

An opponent Coach received a technical foul 12/20/11 vs. Buffalo - Reggie Witherspoon

A BYU player ejected from a game 11/23/02 vs. Kansas State

Travis Hansen (2 technical fouls)

An opponent player ejected from a game 1/30/10 vs. Utah - Marshall Henderson (flagrant foul)

A coach ejected from the game
11/30/05 vs. Lamar (at Delta Center)
Lamar coach Billy Tubbs (2 technical fouls)

AT LEAST two players scored 20+ points 11/21/12 vs. UTSA, Davies 22, Haws 20

Three players scored 20+ points 1/14/12 vs. Santa Clara, Davies 23, Carlino 21, Hartsock 21

Four players scored 20+ points
1/13/79 vs. UNM, D. Ainge-27, Scott Runia-25,
Devin Durrant-20, Alan Taylor-20

Two players scored 25+ points
3/18/10 vs. Florida-NCAA 1st Round
Jimmer Fredette 37, Michael Loyd, Jr. 26

A player scored 30+ points at San Francisco, Matt Carlino, 30

A player attempted 20 or more field goals 11/17/12 vs. Notre Dame, Tyler Haws, 20

A player with 5 or more steals 2/23/12 at Gonzaga, Brandon Davies, 6

A player had double-digit assists 11/13/12 vs. Tennessee State, Matt Carlino, 10

A player made double-digit free throws 1/21/12 at Pepperdine, Brandon Davies (15-18)

A player shot 100% at the free throw line (min. 8 atts) 11/21/12 vs. UTSA, Brandon Davies (8-8)

A player shot 100% from the floor (min. 5 atts) 1/7/12 vs. San Francisco, Brock Zylstra (8-8)

A player shot 100% on threes (min. 3 atts) 1/7/12 vs. San Francisco, Brock Zylstra (6-6)

Did not make a three 11/22/96 vs. CS Fullerton (0-9)

Last time opponent did not make a three 2/2/08 at Wyoming (0-15)

BYU had six or fewer turnovers

BYU committed 25-plus turnovers 12/15/07 vs. Pepperdine, 86-67 W (29)

BYU committed 11 or less team fouls in a game at Pepperdine, 11

BYU scored 90 points 1/14/12 vs. Santa Clara, 95-78 W

BYU scored 100 points

vs. Wyoming, 102-78 W

BYU scored 110 points 12/22/09 vs. Nevada 110-104 W

BYU scored less than 50 points in a game 1/15/08 at UNLV 41-70 L

Held opponent to less than 50 points in a game 12/10/11 at Utah 61-42 W

BYU scored less than 40 points in a game 2/21/05 at Air Force 39-70 L

Held opponent to less than 40 points in a game 11/23/10 vs. Mississippi Valley State 83-36 W

Shot 60% from the field 3/6/10 at TCU, (.623), 38-61

Opponent shot 60% from the field 12/22/05 at Utah State, (.600), 36-60

Shot 70% from the field in a half

Did not miss a 2-point FG attempt in a half 2/23/04 vs. Air Force, 13-13 inside the arc, (14-17, .824 overall)

Shot less than 30% from the field

at Air Force, (.280), 14-50

Shot 100% from the free throw line

Shot 90% from the free throw line (at least 10 attempts) 11/30/11 vs. Northern Arizona, (.900), 9-10

Shot less than 50% from the free throw line 11/20/08 vs. North Florida, (.400), 4-10

Shot 60% on 3-pointers 1/7/12 vs. San Francisco, (.632), 12-19

Shot 70% on 3-pointers 1/26/08 vs. New Mexico, (.813), 13-16

Opponent scored less than 20 points in the 1st half 12/10/11 at Utah, 17 (25-17, 61-42 W)

Opponent scored less than 20 points in the 2nd half 3/13/12 vs. Iona, 17 (38-17, 78-72 W)

BYU scored less than 20 points in the 1st half 2/21/05 at Air Force, 13 (BYU trailed 13-37)

BYU scored less than 20 points in the 2nd half

Opponent scored 50 or more points in a half 3/13/12 vs. lona, 55 (first half)

BYU scored 50 or more points in the first half 1/11/11 at Utah, 53

BYU scored 50 or more points in the second half 1/14/12 vs. Santa Clara, 50

BYU scored 60 or more points in the first half 11/20/10 vs. Chicago State, 60

BYU scored 60 or more points in the second half vs. Nevada, 64

Won by 50 or more points (largest margin ever)

12/22/06 vs. W. Oregon (62) 102-40

Won by 50 or more points 11/23/10 vs. Mississippi Valley State (50) 86-36

Won by 40 or more points 11/23/10 vs. Mississippi Valley State (50) 86-36

Won by 30 or more points 2/11/12 vs. Pepperdine (38) 86-48

Won by 25 or more points 1/7/12 vs. San Francisco (25) 81-56

Lost by 35-plus points 11/22/04 vs. North Carolina (36) 86-50

Lost by 30-plus points 2/21/05 at Air Force (31) 39-70

Lost by 25-plus points at UNLV (29) 70-41 Played an overtime game

vs. Florida, 74-83 (OT)

Won in single overtime 2/26/08 at New Mexico, 70-69

Lost in overtime 3/24/11 vs. Fl

vs. Florida, 74-83 (OT)

Played a double OT game 11/26/10 vs. South Florida, 77-75 (2OT)

Played a triple OT game 2/28/98 at UTEP 76-75 W (3OT)

Won 15-straight games 2009-10 (15)

Won 10-straight games 2010-11 (10)

Lost 3-straight games 2004-05 (three times) last time - @ New Mexico, @ Air Force, @ Utah

Lost 4-straight games 2004-05 @ New Mexico, @ Air Force, @ Utah, UNLV

Lost 5-straight games 2004-05 @ UNM, @ AFA, @ Utah, UNLV, vs. UNM (at MWC)

Lost 9-straight games

Lost 10-straight games

1996-97 (21) - school record

Played an NCAA Tournament game 3/15/12 vs. Marquette-NCAA 2nd Round, 68-88

Won an NCAA Tournament game 3/13/12 vs. lona-NCAA 1st Round, 78-72

 Won two NCAA Tournament games

 1980-81
 Princeton 60-51, UCLA 78-55, Notre Dame

 51-50, then lost to Virginia 60-74

 2010-11
 Wofford 74-66, Gonzaga 89-67

Won three NCAA Tournament games
1980-81 Princeton 60-51, UCLA 78-55, Notre Dame
51-50, then lost to Virginia 60-74

Played in the NIT 3/15/06 at Houston 67-77 L

Won an NIT game 3/14/02 vs. UC Irvine 78-55 W

Won two NIT games
1999-00 Bowling Green 81-54, So. Illinois 82-57
Then lost to Notre Dame in quarterfinals

Won three NIT games 1965-66 NIT CHAMPIONS 1950-51 NIT CHAMPIONS

Won a conference tournament

Won a regular season conference title 2010-11 Won a conference regular season outright

Defeated a ranked team vs. Gonzaga (24/RV), 83-73

Defeated a ranked team at home 2/2/12 vs. Gonzaga (24/RV), 83-73

Defeated a ranked team on the road at SDSU (6/4), 80-67

Was ranked in the top 25 AP Poll 3/14/11 Ranked 10th

Was ranked in the top 25 Coaches Poll 3/29/11 Ranked 13th

Finished season ranked in the top 25 polls 2010-11 10th (AP), 13th (Coaches)

BYU BASKETBALL 2012-13 BOX SCORES

Official Basketball Box Score -- Game Totals -- Final Statistics Tennessee State vs BYU

11/09/12 7:05 pm at Provo, Utah, Marriott Center

Tennessee State 66 • 0-1, 0-0 OVC

			Total	3-Ptr		Rel	ooun	ds							
##	Player		FG-FGA	FG-FGA	FT-FTA	Off	Def	Tot	PF	TP	Α	TO	Blk	Stl	Min
01	THORNTON, Kellen	*	9-18	2-5	0-0	4	4	8	2	20	1	3	0	1	31
02	MILLER, Patrick	*	3-10	2-3	4-4	0	4	4	4	12	9	3	0	3	33
04	RHETT, M.J.	*	1-3	0-0	3-5	3	5	8	3	5	0	2	0	1	17
33	COVINGTON, Robert	*	2-12	0-2	5-6	1	4	5	5	9	1	1	2	2	19
45	CYPHERS, Jordan	*	2-8	1-4	2-3	0	1	1	2	7	0	3	2	1	25
03	BUTCHER, Kharon		1-6	1-4	0-0	1	2	3	4	3	2	0	0	0	21
05	HARRIS, Jay		0-0	0-0	0-2	1	0	1	3	0	1	3	0	0	13
22	FREDRICK, Tashan		0-0	0-0	0-0	0	1	1	0	0	0	0	0	0	6
24	McCLUNG, Devante		1-2	0-0	0-1	0	2	2	1	2	0	2	0	0	10
32	WELLIAN, Chaed		0-2	0-1	0-0	0	0	0	0	0	0	0	0	0	5
44	GREEN, Michael		4-7	0-2	0-2	2	2	4	0	8	1	0	0	0	20
	Team					2	1	3							
	Totals		23-68	6-21	14-23	14	26	40	24	66	15	17	4	8	200

FG % 1st Half: 10-26 38.5% 2nd half: 13-42 31.0% Game: 23-68 33.8% 3FG % 1st Half: 4-11 36.4% 2nd half: 21-10 20.0% Game: 6-21 28.6% FT % 1st Half: 4-7 57.1% 2nd half: 10-16 62.5% Game: 14-23 60.9%

Total 3-Ptr

Deadball Rebounds 3

BYU 81 • 1-0, 0-0 WCC

##	Player		FG-FGA	FG-FGA	FT-FTA	Off	Def	Tot	PF	TP	Α	то	Blk	Stl	Min
00	DAVIES, Brandon	*	7-9	0-0	2-4	0	7	7	4	16	3	5	4	2	31
03	HAWS, Tyler	*	7-15	0-2	8-9	0	4	4	1	22	1	1	0	0	30
10	CARLINO, Matt	*	3-6	0-3	3-4	0	5	5	2	9	10	4	0	1	30
12	SHARP, Josh	*	3-5	0-0	1-2	1	2	3	3	7	1	3	2	0	26
13	ZYLSTRA, Brock	*	4-7	2-4	1-1	0	4	4	2	11	1	1	0	0	22
01	DELGADO, Raul		0-0	0-0	0-0	0	0	0	0	0	0	0	0	1	5
02	CUSICK, Craig		2-4	1-1	1-5	0	4	4	0	6	4	3	0	0	22
05	AMBROSINO, Agustin		1-2	1-2	0-0	0	0	0	1	3	0	0	0	0	5
23	CALVERT, Cory		1-3	1-2	0-0	0	1	1	0	3	0	0	0	0	10
33	AUSTIN, Nate		2-4	0-0	0-0	1	6	7	4	4	0	0	2	0	17
42	HARWARD, Ian		0-0	0-0	0-0	0	0	0	2	0	0	0	0	0	2
	Team					1	4	5							
	Totals		30-55	5-14	16-25	3	37	40	19	81	20	17	8	4	200

Rebounds

FG % 1st Half: 14-29 48.3% 2nd half: 16-26 61.5% Game: 30-55 54.5% 3FG % 1st Half: 2-9 22.2% 2nd half: 3-5 60.0% Game: 5-14 35.7% FT % 1st Half: 4-5 80.0% 2nd half: 12-20 60.0% Game: 16-25 64.0%

Officials: James Giron, Marc Beasley, Jeffrey Kent Technical fouls: Tennessee State-None. BYU-None Attendance: 16283

Score by periods	1st	2nd	Total
Tennessee State	28	38	66
BYU	34	47	81

Last FG - TSU 2nd-01:13, BYU 2nd-00:49. Largest lead - TSU by 5 1st-12:52, BYU by 19 2nd-02:07.

7/0 Chance Break Bench 17 11 2 13 17 2 18 16 Score tied - 5 times. Lead changed - 8 times.

Official Basketball Box Score -- Game Totals -- Final Statistics Georgia State vs BYU 11/13/12 7:05 pm at Provo, Utah, Marriott Center

Georgia State 62 ● 0-2

			Total	3-Ptr		Rel	boun	ds							
##	Player		FG-FGA	FG-FGA	FT-FTA	Off	Def	Tot	PF	TP	Α	TO	Blk	Stl	Min
12	White, Devonta	k	5-17	0-6	4-4	1	4	5	0	14	3	5	0	3	36
22	Hunter, R.J.	k	2-9	0-5	8-9	2	5	7	1	12	2	2	1	2	34
23	Atkins, Manny	k	9-18	3-6	0-0	2	6	8	2	21	1	1	0	3	36
33	Crider, Markus *	k	0-0	0-0	0-0	0	1	1	1	0	0	2	0	0	13
45	Burguillos, Denny	k	4-6	0-0	1-2	3	3	6	4	9	0	0	1	1	28
02	Green, Ryann		0-1	0-1	0-0	0	0	0	0	0	0	0	0	0	1
20	Travers, David		0-0	0-0	0-0	0	0	0	0	0	1	0	0	1	3
21	Solomon, Cameron		0-3	0-0	0-0	1	0	1	0	0	0	2	0	0	5
25	Richardson, Rashaad		3-9	0-4	0-0	0	2	2	4	6	2	1	0	3	32
31	Shipes, T.J.		0-2	0-0	0-0	1	0	1	2	0	0	1	0	0	8
50	Vincent, James		0-0	0-0	0-0	1	0	1	0	0	0	0	1	0	4
	Team					0	1	1							
	Totals		23-65	3-22	13-15	11	22	33	14	62	9	14	3	13	200

FG % 1st Half: 9-34 26.5% 2nd half: 14-31 45.2% Game: 23-65 35.4% 376 % 1st Half: 2-12 16.7% 2nd half: 1-10 10.0% Game: 3-22 13.6% FT % 1st Half: 6-6 100.0 2nd half: 7-9 77.8% Game: 13-15 86.7%

BYU 80 • 2-0

			lotai	3-Ptr		Kebounds									
##	Player		FG-FGA	FG-FGA	FT-FTA	Off	Def	Tot	PF	TP	Α	TO	Blk	Stl	Min
00	DAVIES, Brandon	*	10-14	0-0	8-10	2	7	9	3	28	3	3	3	2	29
03	HAWS, Tyler	*	8-12	4-6	2-2	1	6	7	0	22	5	4	0	2	32
10	CARLINO, Matt	*	5-8	1-2	0-0	0	4	4	1	11	7	4	0	4	32
12	SHARP, Josh	*	2-4	0-0	0-0	3	3	6	2	4	0	1	0	1	25
13	ZYLSTRA, Brock	*	3-7	2-5	0-0	0	2	2	3	8	1	1	0	1	16
01	DELGADO, Raul		0-1	0-1	0-0	1	3	4	2	0	1	0	0	0	10
02	CUSICK, Craig		1-5	1-4	0-0	0	1	1	1	3	2	1	0	2	23
05	AMBROSINO, Agustin		0-2	0-2	0-0	0	0	0	1	0	0	0	1	0	7
23	CALVERT, Cory		0-1	0-0	0-0	0	0	0	0	0	0	0	0	0	8
33	AUSTIN, Nate		2-5	0-0	0-0	0	4	4	1	4	2	1	2	0	16
42	HARWARD, Ian		0-1	0-0	0-0	0	1	1	1	0	0	1	0	0	2
	Team					1	2	3							
	Totals		31-60	8-20	10-12	8	33	41	15	80	21	16	6	12	200
13 01 02 05 23 33	ZYLSTRA, Brock DELGADO, Raul CUSICK, Craig AMBROSINO, Agustin CALVERT, Cory AUSTIN, Nate HARWARD, Ian Team	*	3-7 0-1 1-5 0-2 0-1 2-5 0-1	2-5 0-1 1-4 0-2 0-0 0-0	0-0 0-0 0-0 0-0 0-0 0-0 0-0	0 1 0 0 0 0 0	2 3 1 0 0 4 1 2	2 4 1 0 0 4 1 3	3 2 1 1 0 1	8 0 3 0 0 4 0	1 1 2 0 0 2	1 0 0 1 1	0 0 0 1 0 2	0 0	2

Officials: Michael Reed, Gregory Nixon, Mark Cook Technical fouls: Georgia State-None. BYU-None. Attendance: 13181

Score by periods	1st	2nd	Total
Georgia State	26	36	62
BYU	44	36	80

Points GSU BYU

Last FG - GSU 2nd-00:23, BYU 2nd-02:00. Largest lead - GSU None, BYU by 29 1st-10:31.

Score tied - 0 times. Lead changed - 0 times.

Official Basketball Box Score -- Game Totals -- Final Statistics Florida State vs BYU 11/16/12 7:10 p.m. at Brooklyn, N.Y. (Barclays Center)

Florida State 88 • 2-1

			Total	3-Ptr		Rel	oour	ıds							
##	Player		FG-FGA	FG-FGA	Def	Tot	PF	TP	Α	TO	Blk	Stl	Min		
10	White, Okaro	f	5-6	1-2	6-7	0	6	6	2	17	2	2	2	0	23
11	Turpin, Kiel	С	1-3	0-0	0-0	3	2	5	1	2	1	0	2	1	14
05	Brandon, Montay	g	0-3	0-2	1-4	0	3	3	3	1	3	2	0	0	19
21	Snaer, Michael	g	4-9	3-5	5-5	0	10	10	2	16	4	5	0	1	32
30	Miller, Ian	g	6-8	3-5	0-0	2	1	3	3	15	2	2	0	0	27
01	Bookert, Devon		5-7	3-4	2-3	1	4	5	4	15	5	2	1	1	20
02	Shannon, Terrance		4-6	0-0	0-1	0	3	3	4	8	0	1	0	0	16
14	Gilchrist, Robert		0-1	0-0	0-0	0	0	0	0	0	0	0	1	0	5
15	Bojanovsky, Boris		1-1	0-0	2-2	0	2	2	1	4	2	1	2	1	18
25	Thomas, Aaron		2-4	0-0	2-4	1	1	2	1	6	1	2	0	0	14
31	Whisnant, Terry		1-2	1-2	1-1	0	0	0	1	4	0	1	0	0	10
50	Ojo, Michael		0-0	0-0	0-0	0	0	0	1	0	0	0	0	0	2
	Team					1	1	2				2			
	Totals	Т	29-50	11-20	19-27	8	33	41	23	88	20	20	8	4	200

FG % 1st Half: 15-25 60.0% 2nd half: 14-25 56.0% Game: 29-50 58.0% 3FG % 1st Half: 4-8 50.0% 2nd half: 71-25 58.3% Game: 11-20 55.0% FT % 1st Half: 10-13 76.5% 2nd half: 9-14 64.3% Game: 19-27 70.4% Deadball Rebounds

Official Basketball Box Score -- Game Totals -- Final Statistics BYU vs Notre Dame 11/17/12 7:00 p.m. at Brooklyn, N.Y. (Barclays Center)

Total 3-Ptr

BYU 68 • 2-2

			local	J-FU	J-Fti ,			ius .							
##	Player		FG-FGA	FG-FGA	FT-FTA	Off	Def	Tot	PF	TP	Α	TO	Blk	Stl	Min
00	DAVIES, Brandon	f	4-11	0-0	4-7	2	3	5	4	12	3	2	0	0	18
12	SHARP, Josh	f	2-6	0-1	3-3	7	3	10	3	7	1	1	0	0	38
03	HAWS, Tyler	g	8-20	0-2	5-6	2	6	8	2	21	4	2	0	2	40-
10	CARLINO, Matt	g	1-5	0-4	0-0	0	2	2	0	2	3	0	0	2	30
13	ZYLSTRA, Brock	g	4-9	2-4	0-0	0	4	4	3	10	3	2	0	0	35
02	CUSICK, Craig		1-3	1-2	2-2	0	1	1	2	5	2	1	0	0	13
05	AMBROSINO, Agustin		0-1	0-1	0-0	0	2	2	0	0	0	1	0	0	2
23	CALVERT, Cory		0-0	0-0	0-0	0	0	0	1	0	0	0	0	0	2
33	AUSTIN, Nate		2-5	0-0	0-0	2	0	2	2	4	0	0	0	0	11
42	HARWARD, Ian		2-3	0-0	3-4	0	0	0	5	7	0	0	0	1	11
	Team					3	0	3							
	Totals		24-63	3-14	17-22	16	21	37	22	68	16	9	0	5	200

Rehounds

FG % 1st Half: 11-31 35.5% 2nd half: 13-32 40.6% Game: 24-63 38.1% 3FG % 1st Half: 2-8 25.0% 2nd half: 1-6 16.7% Game: 3-14 21.4% FT % 1st Half: 8-12 66.7% 2nd half: 9-10 90.0% Game: 17-22 77.3%

BYU 70 • 2-1

			Total	3-Ptr		Rel	ooun	ds							
##	Player		FG-FGA	FG-FGA	FT-FTA	Off	Def	Tot	PF	TP	Α	TO	Blk	Stl	Min
00	DAVIES, Brandon	f	6-11	1-1	6-8	2	3	5	4	19	1	3	2	0	21
12	SHARP, Josh	f	0-0	0-0	0-0	0	0	0	3	0	0	0	1	0	9
03	HAWS, Tyler	g	10-20	1-4	2-2	6	3	9	3	23	5	3	1	3	35
10	CARLINO, Matt	g	0-9	0-4	0-1	2	1	3	0	0	2	2	0	0	16
13	ZYLSTRA, Brock	g	3-10	2-5	2-2	1	2	3	3	10	4	0	0	4	31
01	DELGADO, Raul		0-2	0-1	0-0	0	0	0	1	0	1	0	0	0	7
02	CUSICK, Craig		3-11	2-7	2-2	1	1	2	3	10	3	0	0	1	30
05	AMBROSINO, Agustin		0-1	0-1	0-0	0	1	1	1	0	0	1	1	1	14
20	WINDER, Anson		0-0	0-0	0-0	0	0	0	1	0	0	0	0	0	1
23	CALVERT, Cory		2-5	0-1	0-0	0	0	0	3	4	2	1	0	0	12
33	AUSTIN, Nate		1-6	0-1	2-4	6	2	8	2	4	0	1	0	1	22
42	HARWARD, Ian		0-0	0-0	0-0	1	0	1	2	0	0	1	0	0	2
	Team					3	5	8							
	Totals		25-75	6-25	14-19	22	18	40	26	70	18	12	- 5	10	200

FG % 1st Half: 13-36 36.1% 2nd half: 12-39 30.8% Game: 25-75 33.3% 3FG % 1st Half: 3-12 25.0% 2nd half: 3-13 23.1% Game: 6-25 24.0% FT % 1st Half: 6-7 85.7% 2nd half: 8-12 66.7% Game: 14-19 73.7%

Officials: Karl Hess, Les Jones, Ray Natili Technical fouls: Florida State-None. BYU-None. Attendance:
 1st
 2nd
 Total

 44
 44
 88

 35
 35
 70
 Score by periods Florida State

BYU Last FG - FS 2nd-04:01, BYU 2nd-02:08. Largest lead - FS by 27 2nd-09:47, BYU None. | In Off 2nd Fast Points | Points | Paint | T/O | Chance Break Bench | FS | 34 | 20 | 6 | 4 | 37 | BYU | 25 | 15 | 15 | 18 | Score tied - 1 time. Lead changed - 0 times.

Deadball Rebounds 1

Notre Dame 78 ● 3-1

			lotal	3-Ptr		Rei	ooun	ıds							
##	Player		FG-FGA	FG-FGA	FT-FTA	Off	Def	Tot	PF	TP	Α	TO	Blk	Stl	Min
24	CONNAUGHTON, Pat	f	1-5	1-4	2-4	0	6	6	3	5	4	1	3	0	39
45	COOLEY, Jack	f	7-12	0-1	5-8	5	8	13	3	19	1	2	2	0	38
00	ATKINS, Eric	g	5-10	3-4	3-4	0	1	1	2	16	2	3	0	0	38
14	MARTIN, Scott	g	2-4	1-1	4-4	1	5	6	4	9	1	0	2	1	27
22	GRANT, Jerian	g	6-9	1-2	6-6	0	0	0	2	19	5	4	0	3	31
01	BIEDSCHEID, Cameron		2-5	0-1	2-2	0	1	1	0	6	0	0	0	0	12
11	SHERMAN, Garrick		2-3	0-0	0-0	0	2	2	2	4	1	3	0	0	15
	Team					1	4	5							
	Totals		25-48	6-13	22-28	7	27	34	16	78	14	13	7	4	200

FG % 1st Half: 11-26 42.3% 2nd half: 14-22 63.6% Game: 25-48 52.1% 3FG % 1st Half: 1-7 14.3% 2nd half: 5-6 83.3% Game: 6-13 46.2% FT % 1st Half: 8-10 80.0% 2nd half: 14-18 77.8% Game: 22-28 78.6%

Officials: Brian Dorsey, Tim Kelly, Jerry Heater Technical fouls: BYU-None. Notre Dame-None. Attendance:

Score by periods	1st	2nd	Total
BYU	32	36	68
Notre Dame	31	47	78

Last FG - BYU 2nd-00:36, ND 2nd-03:36. Largest lead - BYU by 7 2nd-14:45, ND by 10 2nd-00:02.

Off 2nd Fast T/O Chance Break Bench 13 19 4 16 8 4 4 10 Points Paint BYU 28 ND 30

> Score tied - 12 times Lead changed - 10 times.

BYU BASKETBALL 2012-13 BOX SCORES

Official Basketball Box Score -- Game Totals -- Final Statistics UTSA vs BYU 11/21/12 7:05 pm at Provo, Utah, Marriott Center

UTSA 62 • 3-2, 0-0 WAC

		Total	3-Ptr				ıds							
##	Player	FG-FGA	FG-FGA	FT-FTA	Off	Def	Tot	PF	TP	Α	TO	Blk	Stl	Min
03	Wilkins, Larry *	2-6	0-0	0-0	0	1	1	3	4	3	2	0	0	26
11	Hale III, Michael	4-8	2-4	3-4	0	2	2	1	13	4	4	0	2	40-
12	Hill, Jeromie *	5-17	1-4	1-2	0	6	6	4	12	0	1	0	1	37
22	Burrage, Kannon *	9-21	0-4	4-4	0	3	3	1	22	2	1	0	1	37
32	Sims, Jordan *	2-3	1-2	0-0	0	2	2	1	5	1	0	0	4	23
00	Price, A.J.	0-0	0-0	0-0	0	1	1	0	0	0	0	0	0	8
02	Thomas, Hyjii	1-2	0-0	0-1	0	2	2	1	2	0	1	0	0	11
10	Hines, Jeremy	0-0	0-0	0-0	0	0	0	0	0	0	0	0	0	0+
20	McGregor, Edrico	1-3	0-0	2-2	1	0	1	5	4	0	1	0	0	11
42	Wood, Tyler	0-1	0-1	0-0	0	0	0	0	0	0	1	0	1	7
	Team				2	1	3							
	Totals	24-61	4-15	10-13	3	18	21	16	62	10	11	0	9	200

FG % 1st Half: 1:1-28 39.3% 2nd half: 13-33 39.4% Game: 24-61 39.3% 3FG % 1st Half: 1-5 20.0% 2nd half: 3-10 30.0% Game: 4-15 26.7% FT % 1st Half: 5-8 62.5% 2nd half: 5-5 100.0 Game: 10-13 76.9%

F	Γ % 1st Half: 5-8 62.	5% 2r	id half: 5	-5 100	0.0 Gar	ne:	10-13	76	.9%						1
BY	U 81 • 3-2, 0-0 W	cc													
			Total	3-Ptr		Rel	ooun	ds							
##	Player		FG-FGA	FG-FGA	FT-FTA	Off	Def	Tot	PF	TP	Α	TO	Blk	Stl	Min
00	DAVIES, Brandon	×	7-13	0-0	8-8	3	7	10	3	22	3	6	1	0	26
03	HAWS, Tyler	k	8-16	2-4	2-2	2	4	6	1	20	3	3	0	0	35
10	CARLINO, Matt	k	1-0	0-2	0-0	2	0	2	1	2	3	1	0	0	10
12	SHARP, Josh	*	4-3	0-0	0-0	2	4	6	2	8	0	1	1	1	30
13	ZYLSTRA, Brock		2-5	1-3	0-0	0	5	5	0	5	3	0	0	1	32
01	DELGADO, Raul		1-3	0-0	0-0	0	0	0	1	2	1	0	0	0	6
02	CUSICK, Craig		3-3	1-1	0-0	0	8	8	1	7	4	3	0	1	29
05	AMBROSINO, Agust	in	2-2	2-2	0-0	1	2	3	2	6	2	3	0	0	9
20	WINDER, Anson		0-0	0-0	1-2	0	0	0	0	1	0	0	0	0	2
23	CALVERT, Cory		1-3	0-2	0-0	0	1	1	0	2	0	0	0	1	6
33	AUSTIN, Nate		0-0	0-0	2-2	1	1	2	2	2	0	1	0	0	7
42	HARWARD, Ian		2-2	0-0	0-0	1	2	3	2	4	0	0	0	0	8
	Team					0	2	2							
	Totals		31-60	6-14	13-14	12	36	48	15	81	19	18	2	4	200

 FG % 1st Half:
 19-34
 55.9%
 2nd half:
 12-26
 46.2%
 Game:
 31-60
 51.7%

 3FG % 1st Half:
 4-8
 50.0%
 2nd half:
 2-6
 33.3%
 Game:
 6-14
 42.9%

 FT % 1st Half:
 6-6
 100.0
 2nd half:
 7-8
 87.5%
 Game:
 13-14
 92.9%

Officials: Donald McAllister, Justin Van Duyne, Tom Nally Technical fouls: UTSA-None. BYU-None. Attendance: 16475

Score by periods	1st	2nd	Total
UTSA	28	34	62
BYU	48	33	81

Last FG - UTSA 2nd-00:39, BYU 2nd-02:30. Largest lead - UTSA by 2 1st-16:52, BYU by 23 1st-01:54.

| In Off 2nd Fast | Points | Paint | T/O | Chance Break | Bench | UTSA | 22 | 9 | 5 | 2 | 6 | BYU | 34 | 15 | 11 | 12 | 24 |

Score tied - 4 times. Lead changed - 8 times.

2012-13 SEASON STATISTICS BYU Combined Team Statistics (as of Nov 21, 2012) All games

RECORD:	OVERALL	HOME	AWAY	NEUTRAL
ALL GAMES	3-2	3-0	0-0	0-2
CONFERENCE	0-0	0-0	0-0	0-0
NON-CONFERENCE	3-2	3-0	0-0	0-2

					Total		3-Poi	nt	F-Thro	w	- 1	Rebou	nds									
##	Player	gp-gs	min	avg	fg-fga	fg%	3fg-fga	3fg%	ft-fta	ft%	off	def	tot	avg	pf	dq	а	to	blk	stl	pts	avg
03	HAWS, Tyler	5-5	172	34.4	41-83	.494	7-18	.389	19-21	.905	11	23	34	6.8	7	0	18	13	1	7	108	21.6
00	DAVIES, Brandon	5-5	125	25.0	34-58	.586	1-1	1.000	28-37	.757	9	27	36	7.2	18	0	13	19	10	4	97	19.4
13	ZYLSTRA, Brock	5-5	136	27.2	16-38	.421	9-21	.429	3-3	1.000	1	17	18	3.6	11	0	12	4	0	6	44	8.8
02	CUSICK, Craig	5-0	117	23.4	10-26	.385	6-15	.400	5-9	.556	1	15	16	3.2	7	0	15	8	0	4	31	6.2
12	SHARP, Josh	5-5	128	25.6	11-20	.550	0-1	.000	4-5	.800	13	12	25	5.0	13	0	2	6	4	2	26	5.2
10	CARLINO, Matt	5-5	118	23.6	10-36	.278	1-15	.067	3-5	.600	4	12	16	3.2	4	0	25	11	0	7	24	4.8
33	AUSTIN, Nate	5-0	73	14.6	7-20	.350	0-1	.000	4-6	.667	10	13	23	4.6	11	0	2	3	4	1	18	3.6
42	HARWARD, lan	5-0	25	5.0	4-6	.667	0-0	.000	3-4	.750	2	3	5	1.0	12	1	0	2	0	1	11	2.2
23	CALVERT, Cory	5-0	38	7.6	4-12	.333	1-5	.200	0-0	.000	0	2	2	0.4	4	0	2	1	0	1	9	1.8
05	AMBROSINO, Agustin	5-0	37	7.4	3-8	.375	3-8	.375	0-0	.000	1	5	6	1.2	5	0	2	5	2	1	9	1.8
20	WINDER, Anson	2-0	3	1.5	0-0	.000	0-0	.000	1-2	.500	0	0	0	0.0	1	0	0	0	0	0	1	0.5
01	DELGADO, Raul	4-0	28	7.0	1-6	.167	0-2	.000	0-0	.000	1	3	4	1.0	4	0	3	0	0	1	2	0.5
	Team										8	13	21									
	Total	5	1000		141-313	.450	28-87	.322	70-92	.761	61	145	206	41.2	97	1	94	72	21	35	380	76.0
	Opponents	5	1000		124-292	.425	30-91	.330	78-106	.736	43	126	169	33.8	93	2	68	75	22	38	356	71.2

TEAM STATISTICS	BYU	OPP
SCORING	380	356
Points per game	76.0	71.2
Scoring margin	+4.8	-
FIELD GOALS-ATT	141-313	124-292
Field goal pct	.450	.425
3 POINT FG-ATT	28-87	30-91
3-point FG pct	.322	.330
3-pt FG made per game	5.6	6.0
FREE THROWS-ATT	70-92	78-106
Free throw pct	.761	.736
F-Throws made per game	14.0	15.6
REBOUNDS	206	169
Rebounds per game	41.2	33.8
Rebounding margin	+7.4	-
ASSISTS	94	68
Assists per game	18.8	13.6
TURNOVERS	72	75
Turnovers per game	14.4	15.0
Turnover margin	+0.6	-
Assist/turnover ratio	1.3	0.9
STEALS	35	38
Steals per game	7.0	7.6
BLOCKS	21	22
Blocks per game	4.2	4.4
ATTENDANCE	45939	11935
Home games-Avg/Game	3-15313	0-0
Neutral site-Avg/Game	-	2-5968

Score by Periods	1st	2nd	Totals
BYU	193	187	380
Opponents	157	199	356

Date	Opponent		Score	Att.
11/09/12	TENNESSEE STATE	W	81-66	16283
11/13/12	GEORGIA STATE	W	80-62	13181
11/16/12	vs Florida State	L	70-88	6433
11/17/12	vs Notre Dame	L	68-78	5502
11/21/12	UTSA	W	81-62	16475

^{* -} Conference game